



# NEW ENGLAND PATRIOTS GAME RELEASE





NEW ENGLAND PATRIOTS AT BUFFALO BILLS AFC WILD CARD PLAYOFF







# **TABLE OF CONTENTS**

# **TEAM INFORMATION**

	Game Summary	3
	Broadcast Information	3
	Media Schedule	3
	2021 Patriots Schedule	3
	2021 AFC East Standings	3
	2021 Regular Season Statistics	4
	2021 Player Participation	6
	2021 Game-By-Game Starters & Inactives	7
	Rosters & Depth Chart	8
	Matchup Notes	.15
	What To Look For This Week	. 19
	Week 18 Recap	22
INE	DIVIDUAL AND TEAM NOTES	
	Robert Kraft	27
	Team and Individual Rankings	30
	Patriots Playoff Notes	31
	Patriots Team Notes	.38
	Home Dominance	45
	Inside the Numbers	46
	Bill Belichick	.47
	Patriots Offensive Notes	51
	Patriots Defensive Notes	57
	Special Teams Notes	61
	Patriots Reference Notes	69
	Patriots Football Network	71



NEW ENGLAND PATRIOTS AFC WILD CARD PLAYOFF **NEW ENGLAND PATRIOTS AT BUFFALO BILLS** 



# **MEDIA SCHEDULE**

## ALL TIMES ARE APPROXIMATE (virtual access)

# WEDNESDAY, JANUARY 12

11:00-11:45	2-3 Patriots Player Interviews
11:30	Bill Belichick video conference
12:25	Media access at practice
4:00	Mac Jones plus 2 or 3 players

# **THURSDAY, JANUARY 13**

11:00-11:45	2-3 Patriots Player Interviews
11:30	Bill Belichick video conference
12:25	Media access at practice
4:00	2-3 Patriots Player Interviews

# **FRIDAY, JANUARY 14** Travel to Buffalo - No Media Availability

**SATURDAY, JANUARY 15** Patriots at Bills - 8:15 p.m. ET

# **2021 PATRIOTS SCHEDULE**

# **REGULAR SEASON (10-7)**

KEOVEAN SEASON		• )		
Sun., Sept. 12		Miami	16-17	L
Sun., Sept. 19	at	New York Jets	25-6	w
Sun., Sept. 26		New Orleans	13-28	L
Sun., Oct. 3		Tampa Bay	17-19	L
Sun., Oct. 10	at	Houston	25-22	w
Sun., Oct. 17		Dallas	29-35 OT	L
Sun., Oct. 24		New York Jets	54-13	w
Sun., Oct. 31	at	L.A. Chargers	27-24	w
Sun., Nov. 7	at	Carolina	24-6	w
Sun., Nov. 14		Cleveland	45-7	w
Thurs., Nov. 18	at	Atlanta	25-0	w
Sun., Nov. 28		Tennessee	36-13	w
Mon., Dec. 6	at	Buffalo	14-10	w
Sun., Dec. 12		BYE WEEK		
Sat., Dec. 18	at	Indianapolis	17-27	L
Sun., Dec. 26		Buffalo	21-33	L
Sun., Jan. 2		Jacksonville	50-10	w
Sun., Jan. 9	at	Miami	24-33	L

# **2021 AFC EAST FINAL STANDINGS**

TEAM	W	L	T	PCT.	PF	PA
y-Buffalo Bills	11	6	0	.647	483	289
x-NEW ENGLAND	10	7	0	.588	462	303
Miami Dolphins	9	8	0	.529	341	373
New York Jets	4	13	0	.235	310	504
z-Clinched Division	x-Clinc	hed Pl	ayoff	Berth		

# **GAME SUMMARY**

NEW ENGLAND PATRIOTS (10-7) AT BUFFALO BILLS (11-6) Saturday, January 15, 2022 • Highmark Stadium (71,621) • 8:15 p.m. ET

The New England Patriots will play the Buffalo Bills in the postseason for the first time in 58 years on Saturday in Buffalo. On Dec. 28, 1963, the Boston Patriots played in its first playoff game, a 26-8 Patriots victory at War Memorial Stadium against the Bills. This week, the No. 6 seed Patriots travel to Highmark Stadium to face the No. 3 seed Bills on Saturday night at 8:15 p.m.

The Patriots enter the playoffs as a Wild Card team for the first time since the 1998 season. The Patriots have played on Wild Card Weekend four times under Bill Belichick (2005, 2006, 2009 and 2019), however they played in those games as the division winner.

This week's game marks the seventh time in team history that the Patriots will play a division foe in the postseason and the first time since the 2010 season. The Patriots are 5-1 in those games.

The Patriots and Bills split the annual series with each team winning on the road. New England beat Buffalo, 14-10, in a Monday Night Football contest on Dec. 6 at Highmark Stadium. Buffalo avenged that defeat with a 33-21 win at Gillette Stadium on Dec. 26.

# **BROADCAST INFORMATION**

TELEVISION: This week's game will be broadcast by CBS and can be seen locally on WBZ-TV Channel 4. Ian Eagle will handle play-by-play duties with Charles Davis as the color analyst. Evan Washburn will work from the sidelines. The game will be produced by Mark Wolff and directed by Bob Fishman.

NATIONAL RADIO: Saturday's game will be broadcast to a national audience on Westwood One. John Sadak will call the game with Ross Tucker providing analysis. Steve Tasker will report from the sidelines.

LOCAL RADIO: 98.5 The Sports Hub is the flagship station for the Patriots Radio Network. A complete listing of the network's 35 stations can be found on page 71. Play-by-play broadcaster Bob Socci will call the action along with former Patriots quarterback Scott Zolak, who will provide color analysis. The games are produced by Marc Cappello.

# PATRIOTS AGAINST DIVISION OPPONENTS IN THE POSTSEASON

The Patriots will play a division opponent in the playoffs for the seventh time in team history. The Patriots are 5-1 in the first six games.

Date	Round	Opponent	W/L	Score
12/28/1963	AFL Divisional	at Buffalo	W	26-8
12/28/1985	Wild Card	at N.Y. Jets	W	26-14
01/12/1986	AFC Championship	at Miami	W	31-14
12/28/1997	Wild Card	Miami	W	17-3
01/07/2007	Wild Card	N.Y. Jets	W	37-16
01/16/2011	AFC Divisional	N.Y. Jets	L	21-28

# MEDIA CONTACTS

Stacey James, Vice President of Communications, staceyj@patriots.com, 508-326-6868 Aaron Salkin, Director of Communications, aarons@patriots.com, 508-326-6870 Stephanie Burnham, Communications Coordinator, stephanieb@patriots.com, 508-431-7773 Michael Jurovaty, Corporate Communications Director, mjurovaty@patriots.com, 508-326-6187



# **2021 REGULAR SEASON OFFENSIVE STATISTICS**

WON 10, LOST 7			* RUSHING	No. Yds Avg Long TD
09/12 L 16-17	Miami	65 <b>,</b> 878	Harris	202 929 4.6 64t 15
09/19 W 25- 6	at N.Y. Jets	75 <b>,</b> 626	Stevenson	133 606 4.6 21 5
09/26 L 13-28	New Orleans	65 <b>,</b> 878	Bolden	44 226 5.1 24 1
10/03 L 17-19	Tampa Bay	65,878	M. Jones	44 129 2.9 13 0
10/10 W 25-22	at Houston	68,450	Bourne	12 125 10.4 18 0
10/17 L 29-35 C		65,878	J. Smith	9 40 4.4 9 0
10/24 W 54-13	N.Y. Jets	65,878	White	10 38 3.8 10 1
10/31 W 27-24	at L.A. Charger		Taylor	19 37 1.9 15 2
11/07 W 24- 6	at Carolina	72,203	Agholor	3 11 3.7 6 0
11/14 W 45- 7	Cleveland	65,878	Meyers	1 9 9.0 9 0
11/18 W 25- 0	at Atlanta	68,286	Olszewski	$\begin{array}{cccccccccccccccccccccccccccccccccccc$
11/28 W 36-13	Tennessee	65,878	Ozigbo LG	
12/06 W 14-10	at Buffalo at Indianapolis	69,694 66,391	Hoyer TEAM	11 -87 2 0 489 2151 4.4 64t 24
12/18 L 17-27 12/26 L 21-33	Buffalo	65,878	OPPONENTS	469 2131 4.4 640 24 464 2103 4.5 75 9
01/02 W 50-10	Jacksonville	65,878	* RECEIVING	
01/02 W 30-10 01/09 L 24-33	at Miami	66,514		No. Yds Avg Long TD 83 866 10.4 39 2
01/09 1 24-33	N.E.		Meyers Bourne	55 800 14.5 75t 5
TOTAL FIRST DOW		Opp. 308		50 603 12.1 35 9
Rushing	139	111	Henry Bolden	41 405 9.9 28 2
Passing	187	176	Aqholor	37 473 12.8 44 3
Penalty	36	21	J. Smith	28 294 10.5 28 1
3rd Down: Mad		77/211	Harris	18 132 7.3 21 0
3rd Down Pct.		36.5	Stevenson	14 123 8.8 41 0
4th Down: Mad		17/32	Harry	12 184 15.3 43 0
4th Down Pct.		53.1	White	12 94 7.8 28 0
POSSESSION AVG.		29:32	Johnson	4 43 10.8 29 0
TOTAL NET YARDS		5284	Wilkerson	4 42 10.5 20t 2
Avg. Per Game		310.8	Taylor	4 8 2.0 5 0
Total Plays	1052	1038	Olszewski	2 31 15.5 22 0
Avg. Per Play		5.1	Oziqbo LG	1 7 7.0 7 0
NET YARDS RUSHI		2103	TEAM	364 4098 11.3 75t 24
Avg. Per Game		123.7	OPPONENTS	319 3437 10.8 67t 21
Total Rushes	489	464	* INTERCEPTIONS	No. Yds Avg Long TD
NET YARDS PASSI		3181	J. Jackson	8 92 11.5 88t 1
Avg. Per Game		187.1	Dugger	4 100 25.0 37 0
Sacked/Yards		36/256	Phillips	4 39 9.8 26t 1
Gross Yards	4098	3437	D. McCourty	3 22 7.3 22 0
Att./Completi		538/319	Van Noy	1 35 35.0 35t 1
Completion Po		59.3	Bryant	1 33 33.0 33 0
Had Intercept		23	Collins LG	1 1 1.0 1 0
PUNTS/AVERAGE	52/44.5	55/46.9	Collins TM	1 1 1.0 1 0
NET PUNTING AVO		55/39.3	J. Jones	1 0 0.0 0 0
PENALTIES/YARDS		100/831	TEAM	23 322 14.0 88t 3
FUMBLES/BALL LC		14/7	OPPONENTS	13 262 20.2 46 3
TOUCHDOWNS	51	35	* PUNTING	No. Yds Avg Net TB In Lg B
Rushing	24	9	Bailey	49 2316 47.3 39.6 6 23 71 3
Passing	24	21	TEAM	52 2316 44.5 39.6 6 23 71 3
Returns	3	5	OPPONENTS	55 2580 46.9 39.3 5 9 63 0
* SCORE BY PERI	IODS Q1 Q2 Q3	3 Q4 OT PTS	* PUNT RETURNS	Ret FC Yds Avg Long TD
TEAM	77 143 77			
OPPONENTS			Olszewski	26 10 309 11.9 27 0
	89 77 60	0 71 6 303	Harry	26 10 309 11.9 27 0 1 0 0 0.0 0 0
* SCORING	89 77 60 TD-Ru-Pa-Rt K-PAT			1 0 0 0.0 0 0
* SCORING Folk	TD-Ru-Pa-Rt K-PAT		Harry	1 0 0 0.0 0 0
Folk	TD-Ru-Pa-Rt K-PAI	r fg s pts	Harry Meyers	$\begin{array}{cccccccccccccccccccccccccccccccccccc$
Folk Harris	<b>TD-Ru-Pa-Rt K-PAT</b> 0 0 0 0 42/47	<mark>FG S PTS</mark> 7 36/39 0 150	Harry Meyers TEAM OPPONENTS	$\begin{array}{cccccccccccccccccccccccccccccccccccc$
Folk Harris Henry	TD-Ru-Pa-Rt         K-PAT           0         0         0         42/47           15         15         0         9         0         9         0	F <mark>FGSPTS</mark> 736/390150 090	Harry Meyers TEAM OPPONENTS <b>* KICKOFF RETURNS</b>	1 0 0 0.0 0 0 1 2 7 7.0 7 0 28 12 316 11.3 27 0 16 13 138 8.6 25 0 No. Yds Avg Long TD
Folk Harris Henry Bourne	TD-Ru-Pa-Rt         K-PAI           0         0         0         42/47           15         15         0         0           9         0         9         0           5         0         5         0	<b>FG S PTS</b> 36/39 0 150 0 90 0 54 0 30	Harry Meyers TEAM OPPONENTS <b>* KICKOFF RETURNS</b> Olszewski	1       0       0.0       0       0         1       2       7       7.0       7       0         28       12       316       11.3       27       0         16       13       138       8.6       25       0         No.       Yds       Avg Long       TD         18       416       23.1       37       0
Folk Harris Henry Bourne Stevenson	TD-Ru-Pa-Rt         K-PAT           0         0         0         42/47           15         15         0         0           9         0         9         0           5         0         5         0           5         5         0         0	FG         S         PTS           7         36/39         0         150           0         90         0         54           0         30         30	Harry Meyers TEAM OPPONENTS * KICKOFF RETURNS Olszewski Bolden	1 0 0 0.0 0 0 1 2 7 7.0 7 0 28 12 316 11.3 27 0 16 13 138 8.6 25 0 No. Yds Avg Long TD 18 416 23.1 37 0 3 62 20.7 25 0
Folk Harris Henry Bourne Stevenson Bolden	TD-Ru-Pa-Rt         K-PAI           0         0         0         42/47           15         15         0         0           9         0         9         0           5         0         5         5           3         1         2         0	FG S         PTS           7         36/39         0         150           0         90         0         54           0         30         30         0           0         20         20         100	Harry Meyers TEAM OPPONENTS * KICKOFF RETURNS Olszewski Bolden D. McCourty	1         0         0.0         0         0           1         2         7         7.0         7         0           28         12         316         11.3         27         0           16         13         138         8.6         25         0           No.         Yds         Avg         Long         TD           18         416         23.1         37         0           3         62         20.7         25         0           2         27         13.5         18         0
Folk Harris Henry Bourne Stevenson Bolden Agholor	TD-Ru-Pa-Rt         K-PAI           0         0         0         42/47           15         15         0         0           9         0         9         0           5         0         5         0           5         5         0         0           3         1         2         0           3         0         3         0	FG S         PTS           36/39         0         150           0         90         0         54           0         30         30         0         20           0         20         0         30         0         30           0         20         0         20         0         18	Harry Meyers TEAM OPPONENTS * KICKOFF RETURNS Olszewski Bolden D. McCourty Johnson	1         0         0.0         0         0           1         2         7         7.0         7         0           28         12         316         11.3         27         0           16         13         138         8.6         25         0           No.         Yds         Avg Long         TD           18         416         23.1         37         0           3         62         20.7         25         0           2         27         13.5         18         0           1         14         14.0         14         0
Folk Harris Henry Bourne Stevenson Bolden Agholor Meyers	TD-Ru-Pa-Rt         K-PAI           0         0         0         42/47           15         15         0         0           9         0         9         0           5         0         5         0           3         1         2         0           3         0         3         0           2         0         2         0	FG S         PTS           36/39         0         150           0         90         0         54           0         30         30         0         20           0         20         0         16         0	Harry Meyers TEAM OPPONENTS * KICKOFF RETURNS Olszewski Bolden D. McCourty Johnson Taylor	1         0         0.0         0         0           1         2         7         7.0         7         0           28         12         316         11.3         27         0           16         13         138         8.6         25         0           3         62         20.7         25         0           3         62         20.7         25         18           1         14         14.0         14         0           1         25         25.0         25         0
Folk Harris Henry Bourne Stevenson Bolden Agholor Meyers Taylor	TD-Ru-Pa-Rt         K-PAI           0         0         0         42/47           15         15         0         0           9         0         9         0           5         0         5         0           3         1         2         0           2         0         2         0           2         0         0         0	FG S         PTS           7         36/39         0         150           0         90         0         54           0         30         0         30           0         20         0         16           0         12         12	Harry Meyers TEAM OPPONENTS * KICKOFF RETURNS Olszewski Bolden D. McCourty Johnson Taylor TEAM	$\begin{array}{cccccccccccccccccccccccccccccccccccc$
Folk Harris Henry Bourne Stevenson Bolden Agholor Meyers Taylor Wilkerson	TD-Ru-Pa-Rt         K-PAI           0         0         0         42/47           15         15         0         0           9         0         9         0           5         0         5         0           3         1         2         0           2         0         2         0           2         0         2         0           2         0         2         0	FG S         PTS           7         36/39         0         150           0         90         0         54           0         30         0         30           0         20         20         0           0         16         0         12           0         12         0         12	Harry Meyers TEAM OPPONENTS * KICKOFF RETURNS Olszewski Bolden D. McCourty Johnson Taylor TEAM OPPONENTS	$\begin{array}{cccccccccccccccccccccccccccccccccccc$
Folk Harris Henry Bourne Stevenson Bolden Agholor Meyers Taylor Wilkerson J. Jackson	TD-Ru-Pa-Rt         K-PAI           0         0         0         42/47           15         15         0         0           9         0         9         0           5         0         5         5           3         1         2         0           2         0         2         0         2           2         0         2         0         2           1         0         0         1         1	FG S         PTS           7         36/39         0         150           0         90         0         54           0         30         0         30           0         20         0         18           0         12         0         12           0         12         0         6	Harry Meyers TEAM OPPONENTS * KICKOFF RETURNS Olszewski Bolden D. McCourty Johnson Taylor TEAM OPPONENTS * FIELD GOALS	1       0       0.0       0       0         1       2       7       7.0       7       0         28       12       316       11.3       27       0         16       13       138       8.6       25       0         No.       Yds       Avg Long       TD         18       416       23.1       37       0         2       27       13.5       18       0         1       14       14.0       14       0         1       14       14.0       14       0         25       544       21.8       37       0         25       5166       21.2       38       0
Folk Harris Henry Bourne Stevenson Bolden Agholor Meyers Taylor Wilkerson J. Jackson Phillips	TD-Ru-Pa-Rt         K-PAI           0         0         0         42/47           15         15         0         0           9         0         9         0           5         0         5         5           3         1         2         0           2         0         2         0           2         0         2         0           1         0         0         1	FG S         PTS           7         36/39         0         150           0         90         0         54           0         30         0         30           0         20         0         16           0         12         0         6           0         6         0         6	Harry Meyers TEAM OPPONENTS * KICKOFF RETURNS Olszewski Bolden D. McCourty Johnson Taylor TEAM OPPONENTS * FIELD GOALS Folk	1       0       0.0       0       0         1       2       7       7.0       7       0         28       12       316       11.3       27       0         16       13       138       8.6       25       0         No.       Yds       Avg Long       TD         18       416       23.1       37       0         2       27       13.5       18       0         1       14       14.0       14       0         1       14       14.0       14       0         1       25       55.0       25       0         25       544       21.8       37       0         55       1166       21.2       38       0         1-19       20-29       30-39       40-49       50+         0/0       9/9       11/11       11/11       5/8
Folk Harris Henry Bourne Stevenson Bolden Agholor Meyers Taylor Wilkerson J. Jackson Phillips J. Smith	TD-Ru-Pa-Rt         K-PAI           0         0         0         42/47           15         15         0         0           9         0         9         0           5         0         5         5           3         1         2         0           2         0         2         0           2         0         2         0           1         0         0         1           1         0         1         0	FG S         PTS           36/39         0         150           0         90         0         54           0         30         0         30           0         20         0         18           0         16         0         12           0         6         0         6	Harry Meyers TEAM OPPONENTS * KICKOFF RETURNS Olszewski Bolden D. McCourty Johnson Taylor TEAM OPPONENTS * FIELD GOALS Folk TEAM	1       0       0.0       0       0         1       2       7       7.0       7       0         28       12       316       11.3       27       0         16       13       138       8.6       25       0         No.       Yds       Avg       Long       TD         18       416       23.1       37       0         2       27       13.5       18       0         1       14       14.0       14       0         1       25       25.0       25       0         25       544       21.8       37       0         25       544       21.8       37       0         55       1166       21.2       38       0         55       544       21.8       37       0         55       1166       21.2       38       0         0/0       9/9       11/11       11/11       5/8         0/0       9/9       9/11/11       11/11       5/8
Folk Harris Henry Bourne Stevenson Bolden Agholor Meyers Taylor Wilkerson J. Jackson Phillips J. Smith Van Noy	TD-Ru-Pa-Rt         K-PAI           0         0         0         42/47           15         15         0         0           9         0         9         0           5         5         0         0           3         1         2         0           3         0         3         0           2         0         2         0           2         0         2         0           1         0         0         1           1         0         0         1           1         0         1         0           1         0         0         1	FG S         PTS           36/39         0         150           0         36/39         0         54           0         30         0         30           0         20         0         16           0         12         0         12           0         6         0         6           0         6         0         6           0         6         0         6	Harry Meyers TEAM OPPONENTS * KICKOFF RETURNS Olszewski Bolden D. McCourty Johnson Taylor TEAM OPPONENTS * FIELD GOALS Folk	1       0       0.0       0       0         1       2       7       7.0       7       0         28       12       316       11.3       27       0         16       13       138       8.6       25       0         No.       Yds       Avg Long       TD         18       416       23.1       37       0         2       27       13.5       18       0         1       14       14.0       14       0         1       14       14.0       14       0         1       25       55.0       25       0         25       544       21.8       37       0         55       1166       21.2       38       0         1-19       20-29       30-39       40-49       50+         0/0       9/9       11/11       11/11       5/8
Folk Harris Henry Bourne Stevenson Bolden Agholor Meyers Taylor Wilkerson J. Jackson Phillips J. Smith Van Noy White	$\begin{array}{c ccccccccccccccccccccccccccccccccccc$	FG S         PTS           36/39         0         150           0         90         0         54           0         30         0         30           0         20         18         16           0         12         6         6           0         6         0         6           0         6         0         6           0         6         0         6           0         6         0         6           0         6         0         6	Harry Meyers TEAM OPPONENTS * KICKOFF RETURNS Olszewski Bolden D. McCourty Johnson Taylor TEAM OPPONENTS * FIELD GOALS Folk TEAM	1       0       0.0       0       0         1       2       7       7.0       7       0         28       12       316       11.3       27       0         16       13       138       8.6       25       0         No. Yds       Avg Long       TD         18       416       23.1       37       0         2       27       13.5       18       0         1       14       14.0       14       0         1       25       25.0       25       0         25       544       21.8       37       0         25       544       21.8       37       0         55       1166       21.2       38       0         1       25       544       21.8       37         0       9/9       11/11       11/11       5/       8         0/0       9/9       9       10/11       11/11       5/       8
Folk Harris Henry Bourne Stevenson Bolden Agholor Meyers Taylor Wilkerson J. Jackson Phillips J. Smith Van Noy White TEAM	$\begin{array}{c ccccccccccccccccccccccccccccccccccc$	FG S         PTS           7         36/39         0         150           0         90         0         54           0         30         0         20           0         18         0         16           0         12         0         6           0         6         0         6           0         6         0         6           0         6         0         6           0         6         0         6           0         6         0         6           0         6         0         6           0         6         0         6           0         6         0         6           0         6         0         6           0         6         0         6           0         6         0         6           0         6         0         6           0         6         0         6           0         6         0         6           0         6         0         6	Harry Meyers TEAM OPPONENTS * KICKOFF RETURNS Olszewski Bolden D. McCourty Johnson Taylor TEAM OPPONENTS * FIELD GOALS Folk TEAM OPPONENTS	1       0       0.0       0       0         1       2       7       7.0       7       0         28       12       316       11.3       27       0         16       13       138       8.6       25       0         18       416       23.1       37       0         2       27       13.5       18       0         1       14       14.0       14       0         1       14       14.0       14       0         1       25       54.4       21.8       37       0         25       544       21.8       37       0       0       55         1166       21.2       38       0       0       55       1166       21.2       38       0         0/0       9/9       9       11/11       11/11       5/8       0/       0       9/9       50+         0/0       9/9       9       11/11       11/11       5/8       8       0/0       5
Folk Harris Henry Bourne Stevenson Bolden Agholor Meyers Taylor Wilkerson J. Jackson Phillips J. Smith Van Noy White TEAM OPPONENTS	$\begin{array}{c ccccccccccccccccccccccccccccccccccc$	FG S         PTS           36/39         0         150           0         90         0         54           0         30         0         20           0         20         0         16           0         12         0         6           0         6         0         6           0         6         0         6           0         6         0         6           0         6         0         6           0         6         0         6           0         6         0         6           0         6         0         6           0         6         0         6           0         6         0         6           0         6         0         6           0         6         0         6           0         6         0         6           0         22/33         0         303	Harry Meyers TEAM OPPONENTS * KICKOFF RETURNS Olszewski Bolden D. McCourty Johnson Taylor TEAM OPPONENTS * FIELD GOALS Folk TEAM OPPONENTS Pt Conv: Meyers 2	1 0 0 0.0 0 0 1 2 7 7.0 7 0 28 12 316 11.3 27 0 16 13 138 8.6 25 0 No. Yds Avg Long TD 18 416 23.1 37 0 2 27 13.5 18 0 1 14 14.0 14 0 1 25 25.0 25 0 2 544 21.8 37 0 55 1166 21.2 38 0 1-19 20-29 30-39 40-49 50+ 0/ 0 9/ 9 11/11 11/11 5/ 8 0/ 0 9/ 9 11/11 11/11 5/ 8 0/ 0 6/ 6 7/10 9/12 0/ 5 , Bolden, TM 3-4,0PP 0-3
Folk Harris Henry Bourne Stevenson Bolden Agholor Meyers Taylor Wilkerson J. Jackson Phillips J. Smith Van Noy White TEAM OPPONENTS * PASSING	TD-Ru-Pa-Rt         K-PAI           0         0         0         42/47           15         15         0         0           9         0         9         0           5         0         5         5           3         1         2         0           3         0         3         0           2         0         2         0           2         0         2         0           1         0         0         1           1         0         0         1           1         0         1         0           1         0         1         0           1         0         1         0           1         0         1         0           1         0         0         1           1         0         0         1           1         1         0         0           1         1         0         1           1         1         0         1           1         1         0         1           1         1         0	FG S         PTS           36/39         0         150           0         90         0         54           0         30         0         30           0         20         0         16           0         12         0         12           0         6         0         6           0         6         0         6           0         462         0         30           0         22/33         0         303	Harry Meyers TEAM OPPONENTS * KICKOFF RETURNS Olszewski Bolden D. McCourty Johnson Taylor TEAM OPPONENTS * FIELD GOALS Folk TEAM OPPONENTS Pt Conv: Meyers 2 Yds/Att TD TD% I	1 0 0 0.0 0 0 1 2 7 7.0 7 0 28 12 316 11.3 27 0 16 13 138 8.6 25 0 No. Yds Avg Long TD 18 416 23.1 37 0 3 62 20.7 25 0 2 27 13.5 18 0 1 14 14.0 14 0 1 25 25.0 25 0 25 544 21.8 37 0 55 1166 21.2 38 0 1-19 20-29 30-39 40-49 50+ 0/ 0 9/ 9 11/11 11/11 5/ 8 0/ 0 9/ 9 11/11 11/11 5/ 8 0/ 0 6/ 6 7/10 9/12 0/ 5 A Bolden, TM 3-4,0PP 0-3 Int Int% Long Sack/Lost Rating
Folk Harris Henry Bourne Stevenson Bolden Agholor Meyers Taylor Wilkerson J. Jackson Phillips J. Smith Van Noy White TEAM OPPONENTS <b>* PASSING</b> M. Jones	TD-Ru-Pa-Rt         K-PAI           0         0         0         42/47           15         15         0         0           9         0         9         0           5         0         5         0           3         1         2         0           3         0         3         0           2         0         2         0           2         0         2         0           1         0         0         1           1         0         1         1           1         0         1         1           1         0         1         1           1         0         1         1           1         0         1         1           1         0         1         1           1         0         1         1           1         0         1         1           1         1         0         1           1         1         0         1           1         24         24         3           27/30         27/30     <	FG S         PTS           36/39         0         150           0         90         0         54           0         30         0         30           0         20         0         18           0         16         12         0           0         6         0         6           0         6         0         6           0         6         0         6           0         6         0         6           0         6         0         6           0         6         0         6           0         6         0         6           0         6         0         6           0         6         0         6           0         6         0         303           mp         Yds         Cmp%         352         3801         67.6	Harry Meyers TEAM OPPONENTS * KICKOFF RETURNS Olszewski Bolden D. McCourty Johnson Taylor TEAM OPPONENTS * FIELD GOALS Folk TEAM OPPONENTS Pt Conv: Meyers 2 Yds/Att TD TD% I 7.30 22 4.2 1	1 0 0 0.0 0 0 1 2 7 7.0 7 0 28 12 316 11.3 27 0 16 13 138 8.6 25 0 No. Yds Avg Long TD 18 416 23.1 37 0 3 62 20.7 25 0 2 27 13.5 18 0 1 14 14.0 14 0 1 25 25.0 25 0 25 544 21.8 37 0 55 1166 21.2 38 0 1-19 20-29 30-39 40-49 50+ 0/ 0 9/ 9 11/11 11/11 5/ 8 0/ 0 9/ 9 11/11 11/11 5/ 8 0/ 0 9/ 9 11/11 11/11 5/ 8 0/ 0 6/ 6 7/10 9/12 0/ 5 , Bolden, TM 3-4,0PP 0-3 nt Int% Long Sack/Lost Rating 3 2.5 75t 28/ 241 92.5
Folk Harris Henry Bourne Stevenson Bolden Agholor Meyers Taylor Wilkerson J. Jackson Phillips J. Smith Van Noy White TEAM OPPONENTS * PASSING M. Jones Hoyer	TD-Ru-Pa-Rt         K-PAT           0         0         0         42/47           15         15         0         0           9         0         9         0           5         0         5         5           3         1         2         0           2         0         2         0           2         0         2         0           1         0         0         1           1         0         0         1           1         0         0         1           1         0         0         1           1         0         1         1           1         0         1         1           1         0         1         1           1         0         1         1           1         0         1         1           1         0         1         1           1         0         1         1           1         0         1         5         27/30           1         11         1         1	FG S         PTS           7         36/39         0         150           0         90         0         54           0         90         0         54           0         90         0         54           0         30         0         20           0         18         16           0         12         0         6           0         6         0         6           0         6         0         6           0         22/33         0         462           0         22/33         033         303           mp         Yds         Cmp%         552         3801         67.6           9         227         81.8         8         9         8	Harry Meyers TEAM OPPONENTS * KICKOFF RETURNS Olszewski Bolden D. McCourty Johnson Taylor TEAM OPPONENTS * FIELD GOALS Folk TEAM OPPONENTS Pt Conv: Meyers 2 Yds/Att TD TD% I 7.30 22 4.2 1 20.64 1 9.1	1 0 0 0.0 0 0 1 2 7 7.0 7 0 28 12 316 11.3 27 0 16 13 138 8.6 25 0 No. Yds Avg Long TD 18 416 23.1 37 0 3 62 20.7 25 0 2 27 13.5 18 0 1 14 14.0 14 0 1 25 25.0 25 0 25 544 21.8 37 0 55 1166 21.2 38 0 1-19 20-29 30-39 40-49 50+ 0/ 0 9/ 9 11/11 11/11 5/ 8 0/ 0 9/ 9 11/11 11/11 5/ 8 0/ 0 6/ 6 7/10 9/12 0/ 5 , Bolden, TM 3-4,0PP 0-3 int Int% Long Sack/Lost Rating 3 2.5 75t 28/ 241 92.5 0 0.0 48 0/ 0 149.1
Folk Harris Henry Bourne Stevenson Bolden Agholor Meyers Taylor Wilkerson J. Jackson Phillips J. Smith Van Noy White TEAM OPPONENTS * PASSING M. Jones Hoyer Meyers	$\begin{array}{c ccccccccccccccccccccccccccccccccccc$	FG S         PTS           7         36/39         0         150           0         90         0         54           0         30         0         30           0         20         0         18           0         16         12         0           0         12         0         6           0         6         0         6           12         0         462         22/33         0.303           352         3801         67.6         9         227         81.8           2         45         100.0         100.0         100.0	Harry Meyers TEAM OPPONENTS * KICKOFF RETURNS Olszewski Bolden D. McCourty Johnson Taylor TEAM OPPONENTS * FIELD GOALS Folk TEAM OPPONENTS Pt Conv: Meyers 2 Yds/Att TD TD% I 7.30 22 4.2 1 20.64 1 9.1 22.50 0 0.0	1 0 0 0.0 0 0 1 2 7 7.0 7 0 28 12 316 11.3 27 0 16 13 138 8.6 25 0 No. Yds Avg Long TD 18 416 23.1 37 0 3 62 20.7 25 0 2 27 13.5 18 0 1 14 14.0 14 0 1 25 25.0 25 0 25 544 21.8 37 0 55 1166 21.2 38 0 1-19 20-29 30-39 40-49 50+ 0/ 0 9/ 9 11/11 11/11 5/ 8 0/ 0 9/ 9 11/11 11/11 5/ 8 0/ 0 6/ 6 7/10 9/12 0/ 5 nt Int% Long Sack/Lost Rating 3 2.5 75t 28/ 241 92.5 0 0.0 48 0/ 0 149.1 0 0.0 30 0/ 0 118.8
Folk Harris Henry Bourne Stevenson Bolden Agholor Meyers Taylor Wilkerson J. Jackson Phillips J. Smith Van Noy White TEAM OPPONENTS <b>* PASSING</b> M. Jones Hoyer Bourne	$\begin{array}{c ccccccccccccccccccccccccccccccccccc$	FG S         PTS           7         36/39         0         150           0         90         0         54           0         90         0         54           0         30         0         20           0         18         0         16           0         12         0         6           0         6         0         6           0         6         0         6           12         0         462         22/33         303           152         3801         67.6         9         227         81.8           2         45         100.0         1         25         100.0	Harry Meyers TEAM OPPONENTS * KICKOFF RETURNS Olszewski Bolden D. McCourty Johnson Taylor Taylor TEAM OPPONENTS * FIELD GOALS Folk TEAM OPPONENTS Pt Conv: Meyers 2 Yds/Att TD TD% I 7.30 22 4.2 1 20.64 1 9.1 22.50 0 0.00 25.00 1 100.0	1       0       0.0       0       0         1       2       7       7.0       7       0         28       12       316       11.3       27       0         16       13       138       8.6       25       0         No.       Yds       Avg Long       TD         18       416       23.1       37       0         2       27       13.5       18       0         1       14       14.0       14       0         1       14       14.0       14       0         1       14       14.0       14       0         1       14       14.0       14       0         1       25.50       25.0       25       0         25       544       21.8       37       0         55       1166       21.2       38       0         0/0       9/9       9       11/11       11/11       5/8         0/0       9/9       9       11/11       11/11       5/8         0/0       6/6       7/10       9/12       0/5         int Int% Long Sack/Lost Rating       3
Folk Harris Henry Bourne Stevenson Bolden Agholor Meyers Taylor Wilkerson J. Jackson Phillips J. Smith Van Noy White TEAM OPPONENTS <b>* PASSING</b> M. Jones Hoyer Meyers	$\begin{array}{c ccccccccccccccccccccccccccccccccccc$	FG S         PTS           7         36/39         0         150           0         90         0         54           0         30         0         30           0         20         0         18           0         16         12         0           0         12         0         6           0         6         0         6           12         0         462         22/33         0.303           352         3801         67.6         9         227         81.8           2         45         100.0         100.0         100.0	Harry Meyers TEAM OPPONENTS * KICKOFF RETURNS Olszewski Bolden D. McCourty Johnson Taylor TEAM OPPONENTS * FIELD GOALS Folk TEAM OPPONENTS Pt Conv: Meyers 2 Yds/Att TD TD% I 7.30 22 4.2 1 20.64 1 9.1 22.50 0 0.00 25.00 1 100.0 7.66 24 4.5 1	1 0 0 0.0 0 0 1 2 7 7.0 7 0 28 12 316 11.3 27 0 16 13 138 8.6 25 0 No. Yds Avg Long TD 18 416 23.1 37 0 3 62 20.7 25 0 2 27 13.5 18 0 1 14 14.0 14 0 1 25 25.0 25 0 25 544 21.8 37 0 55 1166 21.2 38 0 1-19 20-29 30-39 40-49 50+ 0/ 0 9/ 9 11/11 11/11 5/ 8 0/ 0 9/ 9 11/11 11/11 5/ 8 0/ 0 6/ 6 7/10 9/12 0/ 5 x, Bolden, TM 3-4,0PP 0-3 nt Int% Long Sack/Lost Rating 3 2.5 75t 28/ 241 92.5 0 0.0 48 0/ 0 149.1 0 0.0 30 0/ 0 118.8 0 0.0 25t 0/ 0 158.3 3 2.4 75t 28/ 241 95.5



# **2021 REGULAR SEASON DEFENSIVE STATISTICS**

PLAYER	T	ACKLE	ES		SACKS	IN	TERCE	PTIO	NS		FUM	BLES		SP. TEAMS					
Name	TT	UT	Α	S	Yds	QH	Int	Yds	TD	PD	FF	FR	Yds	TD	Π	UT	Α	FF	FR
JaWhaun Bentley	108	67	41	1.0	0.0	5	0	0	0	2	3	0	0	0	1	1	0	0	0
Adrian Phillips	87	52	35	0.0	0.0	1	4	39	1	9	1	0	0	0	5	4	1	0	0
Kyle Dugger	86	65	21	0.0	0.0	2	4	100	0	5	0	1	0	0	8	7	1	0	0
Kyle Van Noy	65	43	22	5.0	37.0	7	1	35	1	10	2	1	0	0	0	0	0	0	0
Davon Godchaux	65	32	33	1.0	7.0	5	0	0	0	0	1	0	0	0	0	0	0	0	0
Dont'a Hightower	64	39	25	1.5	13.5	4	0	0	0	1	0	0	0	0	0	0	0	0	0
Devin McCourty	60	42	18	0.0	0.0	0	3	22	0	10	0	0	0	0	0	0	0	0	0
Matthew Judon	60	38	22	12.5	85.0	25	0	0	0	1	0	1	0	0	0	0	0	0	0
Lawrence Guy	60	37	23	1.5	9.0	5	0	0	0	0	0	1	0	0	0	0	0	0	0
J.C. Jackson	58	44	14	0.0	0.0	0	8	92	1	23	1	0	0	0	0	0	0	0	0
Jalen Mills	47	35	12	0.0	0.0	0	0	0	0	7	0	1	0	0	0	0	0	0	0
Christian Barmore	46	23	23	1.5	15.0	9	0	0	0	2	0	0	0	0	0	0	0	0	0
Myles Bryant	41	28	13	1.0	8.0	2	1	33	0	3	1	0	0	0	0	0	0	0	0
Deatrich Wise Jr.	41	28	13	3.0	22.5	9	0	0	0	4	1	0	0	0	0	0	0	0	0
Jamie Collins Sr.	20	11	9	1.0	8.0	2	1	1	0	3	0	0	0	0	0	0	0	0	0
Joejuan Williams	19	14	5	0.0	0.0	1	0	0	0	5	0	0	0	0	1	1	0	0	0
Carl Davis Jr.	19	12	7	1.0	9.0	1	0	0	0	0	0	0	0	0	0	0	0	0	0
Jonathan Jones	18	13	5	0.0	0.0	0	1	0	0	3	0	0	0	0	2	2	0	0	0
Josh Uche	12	10	2	3.0	23.0	4	0	0	0	0	0	1	0	0	0	0	0	0	0
Jahlani Tavai	7	3	4	0.0	0.0	0	0	0	0	0	0	1	0	0	8	3	5	0	0
Daniel Ekuale	5	4	1	2.0	13.0	2	0	0	0	0	0	0	0	0	0	0	0	0	0
Chase Winovich	5	2	3	0.0	0.0	1	0	0	0	0	0	0	0	0	6	4	2	0	0
Justin Bethel	4	4	0	0.0	0.0	0	0	0	0	1	0	0	0	0	8	5	3	0	0
Henry Anderson	3	3	0	0.0	0.0	0	0	0	0	0	0	0	0	0	0	0	0	0	0
Tashawn Bower	3	1	2	1.0	6.0	1	0	0	0	0	0	0	0	0	0	0	0	0	0
Calvin Munson	3	1	2	0.0	0.0	0	0	0	0	0	0	0	0	0	6	5	1	0	0
D.Angelo Ross	3	2	1	0.0	0.0	0	0	0	0	0	0	0	0	0	0	0	0	0	0
Harvey Langi	1	0	1	0.0	0.0	0	0	0	0	0	0	0	0	0	2	1	1	0	0
Shaun Wade	1	0	1	0.0	0.0	0	0	0	0	0	0	0	0	0	0	0	0	0	0
Brandon Bolden	1	1	0	0.0	0.0	0	0	0	0	0	0	0	0	0	8	6	2	0	0
Brandon King	0	0	0	0.0	0.0	0	0	0	0	0	0	0	0	0	10	4	6	0	0
Cody Davis	0	0	0	0.0	0.0	0	0	0	0	0	0	0	0	0	15	9	6	0	0
Joe Cardona	0	0	0	0.0	0.0	0	0	0	0	0	0	0	0	0	1	1	0	0	0
Gunner Olszewski	0	0	0	0.0	0.0	0	0	0	0	0	0	0	0	0	7	3	4	0	0
Matthew Slater	0	0	0	0.0	0.0	0	0	0	0	0	0	0	0	0	11	3	8	0	0
	1012	654	358	36.0	256.0	86	23	322	3	89	10	7	0	0	99	59	40	0	0

FUMBLES -	LOST	(20-10	))	
			Own	
	No.	Lost	Rec	<b>O.B.</b>
Mac Jones	7	3	1	0
Damien Harris	2	2	2	0
N'Keal Harry	1	1	0	0
Jonnu Smith	1	0	2	0
Kendrick Bourne	1	1	0	0
Rhamondre Stevenson	2	1	0	0
J.J. Taylor	1	1	0	0
David Andrews	0	0	1	0
Brandon Bolden	1	0	0	0
Gunner Olszewski	3	0	2	1
Jakobi Meyers	1	1	0	0
Yasir Durant	0	0	1	0
	20	10	9	1

	KEY
TT-Total Tackles	Int/Yds-Interceptions/Yards Returned
UT-Unassisted Tackles	PD-Passes Defensed
A-Assisted Tackles	FF-Forced Fumbles

BLOCKED KICKS											
		ХР	FG	Ρ							
Totals											



# NEW ENGLAND PATRIOTS 2021 STATS PACK PATRIOTS PARTICIPATION

A	Re	gular	r Sea	son											<del></del>						
Player	GP	GS	DNP	INA	MIA	at NYJ	NO	TB	at HOU	DAL	CYN	at LAC	at CAR	CLE	at ATL	TEN	at BUF	at IND	BUF	ЗАХ	at MIA
Agholor, Nelson	15	13	0	2	WR	WR	WR	WR	WR	sub	WR	WR	WR	sub	WR	WR	WR	WR	Х	Х	WR
Anderson, Henry	4	0	0	0	sub	sub	sub	sub	IR	IR	IR	IR	IR	IR	IR	IR	IR	IR	IR	IR	IR
Andrews, David	17	17	0	0	С	С	С	С	С	С	С	С	С	C	С	С	С	С	С	С	С
Asiasi, Devin	1	0	0	16	X	X	X	X	X	X	X	X	X	sub	X	X	X	X	X	X	X
Bailey, Jake	17	0	0	0	sub	sub	sub	sub	sub	sub	sub	sub	sub	sub	sub	sub	sub	sub	sub	sub	sub
Barmore, Christian	17 16	2 16	0	1	sub	sub	sub	sub	sub LB	sub	DE LB	sub	sub	DE LB	sub	sub	sub LB	sub	sub	sub	sub
Bentley, Ja'Whaun	10	0	0	0	LB sub	LB sub	LB sub	X sub	sub	LB sub	sub	LB sub	LB sub	sub	LB sub	LB sub	sub	LB sub	LB sub	LB sub	LB sub
Bethel, Justin Bledsoe, Joshuah	0	0	0	2	Sub	Sub	Sub	Sub	Sub	Sub	Sub	Sub	Sub	Sub	Sub	Sub	Sub	X	X	IR	IR
Bolden, Brandon	17	1	0	0	sub	sub	sub	sub	sub	sub	sub	sub	RB	sub	sub	sub	sub	sub	sub	sub	sub
Bourne, Kendrick	17	5	0	0	sub	sub	WR	WR	sub	sub	sub	sub	sub	sub	sub	WR	WR	sub	sub	WR	sub
Bower, Tashawn	2	0	0	0	ps	sub	ps	ps	ps	ps	ps	ps	ps	sub	ps						
Brown, Trent	9	9	0	3	RT	X	X	X	IR	IR	IR	IR	IR	RT	RT	RT	RT	RT	RT	RT	RT
Bryant, Myles	12	2	0	0	ps	ps	ps	sub	sub	ps	sub	sub	sub	sub	sub	sub	DB	sub	DB	sub	*
Cajuste, Yodny	7	2	6	2	X	sub	sub	dnp	RT	RT	sub	sub	dnp	sub	dnp	dnp	dnp	Х	dnp	*	*
Cardona, Joe	17	0	0	0	sub	sub	sub	sub	sub	sub	sub	sub	sub	sub	sub	sub	sub	sub	sub	sub	sub
Collins, Jamie	10	2	0	0		signe	d 10/	6/21	sub	sub	sub	sub	sub	IR	IR	IR	sub	sub	sub	LB	LB
Davis, Carl	17	4	0	0	sub	sub	sub	sub	sub	sub	DE	sub	DE	sub	sub	DE	sub	DE	sub	sub	sub
Davis, Cody	17	0	0	0	sub	sub	sub	sub	sub	sub	sub	sub	sub	sub	sub	sub	sub	sub	sub	sub	sub
Davis, Sean	1	0	0	0													sub				
Dugger, Kyle	15	13	0	0	DB	DB	DB	DB	DB	S	S	S	sub	sub	DB	S	*	DB	DB	DB	Х
Durant, Yasir	8	1	0	7	sub	RT	sub	sub	sub	sub	Х	Х	Х	Х	Х	Х	Х	*	*	sub	sub
Ekuale, Daniel	7	0	0	0	ps	ps	ps	ps	ps	ps	sub	sub	ps	ps	ps	ps	sub	sub	sub	sub	sub
Ferentz, James	3	2	3	0	ps	ps	ps	ps	LG	LG	sub	dnp	dnp	ps	ps	ps	ps	dnp	ps	ps	ps
Folk, Nick	17	0	0	0	sub	sub	sub	sub	sub	sub	sub	sub	sub	sub	sub	sub	sub	sub	sub	sub	sub
Godchaux, Davon	17	16	0	0	NT	NT	NT	NT	NT	NT	sub	NT	NT	NT	NT	NT	NT	NT	NT	NT	NT
Guy, Lawrence	17	17	0	0	DE	DE	DE	DE	DE	DE	DE	DE	DE	DE	DE	DE	DE	DE	DE	DE	DE
Harris, Damien	15	15	0	2	RB	RB	RB	RB	RB	RB	RB	RB	RB	Х	RB	RB	RB	Х	RB	RB	RB
Harry, N'Keal	12	4	0	2	IR	IR	IR	sub	sub	WR	sub	sub	Х	WR	WR	sub	sub	sub	WR	Х	sub
Henry, Hunter	17	10	0	0	TE	TE	sub	TE	TE	TE	sub	TE	sub	TE	sub	sub	sub	TE	sub	TE	TE
Herron, Justin	16	4	1	0	sub	sub	RT	RT	LT	LT	sub	sub	sub	sub	dnp	sub	sub	sub	sub	sub	sub
Hightower, Dont'a	15	15	0	2	LB	LB	LB	LB	LB	LB	Х	LB	LB	LB	LB	LB	LB	LB	LB	LB	Х
Hoyer, Brian	5	0	12	0	dnp	dnp	dnp	dnp	dnp	dnp	sub	dnp	sub	sub	dnp	sub	dnp	dnp	dnp	sub	dnp
Jackson, J.C.	17	17	0	0	LCB	LCB	LCB	LCB	LCB	LCB	LCB	LCB	LCB	LCB	LCB	LCB	LCB	LCB	LCB	LCB	LCB
Johnson, Jakob	17	7	0	0	sub	FB	sub	sub	sub	FB	FB	sub	sub	FB	FB	sub	sub	FB	sub	sub	FB
Jones, Jonathan	6	1	0	0	sub	sub	sub	sub	sub	DB	IR	IR	IR	IR	IR	IR	IR	IR	IR	IR	IR
Jones, Mac	17	17	0	0	QB	QB	QB	QB	QB	QB	QB	QB	QB	QB	QB	QB	QB	QB	QB	QB	QB
Judon, Matt	17	16	0	0	LB	LB	LB	LB	LB	LB	LB	LB	LB	LB	LB	LB	LB	LB	LB	sub	LB
Karras, Ted	16	12	0	0	sub	sub	sub	sub	RG	RG	LG	LG	LG	LG	LG	LG	LG	LG	LG	LG	LG
King, Brandon	16	0	0	1	sub	sub	sub	sub	sub	sub	sub	Х	sub	sub	sub	sub	sub	sub	sub	sub	sub
LaCosse, Matt	1	0	0	0	ps	ps	ps	ps	ps	ps	ps	ps	ps	sub	ps	ps	ps	ps	ps	ps	ps
Langi, Harvey	7	1	0	0	sub	sub	sub	sub	sub	sub	LB	IR	IR	IR	IR	IR	IR	IR	IR	IR	IR
Mason, Shaq	15	15	0	2	RG	RG	RG	RG	X	X	RG	RG	RG	RG	RG	RG	RG	RG	RG	RG	RG
McCourty, Devin	17	17	0	0	S	S	S	S	S	S	S	S	S	S	S	S	S	S	S	S	S
Meyers, Jakobi	17	16	0	0	WR	WR	WR	WR	WR	sub	WR	WR	WR	WR	WR	WR	WR	WR	WR	WR	WR
Mills, Jalen	16 6	16 0	0	1	RCB	RCB	RCB	RCB	X	RCB	RCB	RCB	RCB	RCB	RCB	RCB	RCB	RCB	RCB	RCB	RCB
Munson, Calvin Nordin, Quinn	0	0	0	1	X	IR	IR	mi pra IR			10/2/ IR	sub IR	sub	sub	sub IR	sub IR	sub	TD	IR	IR	IR
	15	0	0	2									IR	IR			IR	IR			
Olszewski, Gunner Onwenu, Mike	15	8	0	0	sub	sub	sub	sub	sub *	sub	sub	sub	sub	X	X	sub	sub	sub	sub	sub	sub
Ozigbo, Devine	0	0	1	0	LG	LG	LG	LG		sub	RT	RT	RT	sub	sub	sub	sub	sub	TE	sub	sub
Perkins, Ronnie	0	0	0	13	Х	X	X	X	X	Х	X	Х	Х	v	X	Х	Х	dnp TD	IR	TD	IR
Phillips, Adrian	17	13	0	0	^ S	S	S	S	S	sub	sub	S	S	X S	S	sub	S	IR S	sub	IR S	S
Redmond, Alex	0	0	1	0			ps		dnp		ps	ps		ps	ps	ps	ps	ps			ps
Ross, D'Angelo	3	1	0	0	ps ps	ps ps	ps	ps ps	ps	ps ps	ps	ps	ps ps	ps	ps	ps	ps	ps	ps sub	ps sub	DB
Sherman, William	1	0	0	0	ps	ps	ps	ps	sub	ps	ps	ps	ps	ps	ps	ps	ps	ps	ps	ps	ps
Slater, Matthew	17	0	0	0	sub	sub	sub	sub	sub	sub	sub	sub	sub	sub	sub	sub	sub	sub	sub	sub	sub
Smith, Jonnu	16	11	0	1	TE	sub	TE	sub	TE	TE	TE	TE	TE	X	TE	TE	TE	sub	TE	sub	sub
Stevenson, Rhamondre	12	2	0	4	sub	X	X	X	sub	sub	X	sub	sub	RB	sub	sub	sub	RB	*	sub	sub
Stidham, Jarrett	0	0	0	8	pup	pup	pup	pup	pup	pup	pup	pup	pup	X	X	X	X	X	Х	X	X
Taylor, J.J.	5	0	1	9	X	sub	sub	sub	X	Х	sub	Х	Х	sub	X	X	*	*	dnp	X	X
Tavai, Jahlani	13	0	0	1	ps	ps	sub	sub	ps	sub	sub	sub	sub	sub	sub	sub	х	sub	sub	sub	sub
Uche, Josh	12	0	0	1	sub	sub	X	sub	sub	sub	sub	sub	sub	sub	IR	IR	IR	IR	sub	sub	sub
Van Noy, Kyle	16	8	0	1	sub	X	sub	LB	sub	sub	LB	sub	LB	LB	sub	LB	LB	sub	LB	LB	LB
Wade, Shaun	4	0	0	13	X	X	X	X	X	X	X	X	X	X	sub	sub	X	sub	X	X	*
White, James	3	0	0	0	sub	sub	sub	IR	IR	IR	IR	IR	IR	IR	IR	IR	IR	IR	IR	IR	IR
Wilkerson, Kristian	3	1	0	0	ps	ps	ps	ps	ps	ps	ps	ps	sub	ps	ps	ps	ps	ps	sub	WR	ps
Williams, Joejuan	12	1	0	5	sub	sub	sub	X	CB	X	sub	sub	sub	sub	sub	sub	sub	X	X	X	sub
	13	0	0	0	sub	sub	sub	sub	sub	sub	IR	IR	IR	IR	sub	sub	sub	sub	sub	sub	sub
Winovich, Chase																					
Winovich, Chase Wise Jr., Deatrich	16	7	0	0	DE	DE	DE	DE	DE	DE	sub	DE	sub	sub	sub	sub	sub	sub	*	sub	sub
	16 16	7 15	0	0	DE LT	DE LT	DE LT	DE LT	DE *	DE sub	sub LT	DE LT	SUD LT	sub LT	SUD LT	SUD LT	SUD LT	sub LT	* LT	sub LT	SUD LT

 - inactive / CAPS - starters / sub - played / dnp - did not play / PS - I <u>KEY:</u>

Not on active roster



# NEW ENGLAND PATRIOTS 2021 STATS PACK GAME-BY-GAME STARTERS

					20	21 OFFE	SIVE ST	ARTERS BY	GAME			
Date	Opponent	WR	LT	LG	С	RG	RT	TE	TE	WR	QB	RB
09/12	Miami	Agholor	Wynn	Onwenu	Andrews	Mason	Brown	Henry	Smith	Meyers	Jones	Harris
09/19	at N.Y. Jets	Agholor	Wynn	Onwenu	Andrews	Mason	Durant	Henry	Johnson (FB)	Meyers	Jones	Harris
09/26	New Orleans	Agholor	Wynn	Onwenu	Andrews	Mason	Herron	Bourne (WR)	Smith	Meyers	Jones	Harris
10/03	Tampa Bay	Agholor	Wynn	Onwenu	Andrews	Mason	Herron	Henry	Bourne (WR)	Meyers	Jones	Harris
10/10	at Houston	Agholor	Herron	Ferentz	Andrews	Karras	Cajuste	Henry	Smith	Meyers	Jones	Harris
10/17	Dallas	Harry	Herron	Ferentz	Andrews	Karras	Cajuste	Henry	Smith	Johnson (FB)	Jones	Harris
10/24	N.Y. Jets	Agholor	Wynn	Karras	Andrews	Mason	Onwenu	Johnson (FB)	Smith	Meyers	Jones	Harris
10/31	at L.A. Chargers	Agholor	Wynn	Karras	Andrews	Mason	Onwenu	Henry	Smith	Meyers	Jones	Harris
11/07	at Carolina	Agholor	Wynn	Karras	Andrews	Mason	Onwenu	Bolden (RB)	Smith	Meyers	Jones	Harris
11/14	Cleveland	Harry	Wynn	Karras	Andrews	Mason	Brown	Henry	Johnson (FB)	Meyers	Jones	Stevenson
11/18	at Atlanta	Agholor	Wynn	Karras	Andrews	Mason	Brown	Harry (WR)	Smith	Meyers	Jones	Harris
11/28	Tennessee	Harry	Wynn	Karras	Andrews	Mason	Brown	Agholor (WR)	Bourne (WR)	Meyers	Jones	Harris
12/06	at Buffalo	Agholor	Wynn	Karras	Andrews	Mason	Brown	Bourne (WR)	Smith	Meyers	Jones	Harris
12/18	at Indianapolis	Agholor	Wynn	Karras	Andrews	Mason	Brown	Henry	Smith	Meyers	Jones	Stevenson
12/26	Buffalo	Harry	Wynn	Karras	Andrews	Mason	Brown	Onwenu (TE)	Smith	Meyers	Jones	Harris
01/02	Jacksonville	Wilkerson	Wynn	Karras	Andrews	Mason	Brown	Henry	Bourne (WR)	Meyers	Jones	Harris
01/09	at Miami	Agholor	Wynn	Karras	Andrews	Mason	Brown	Henry	Johnson (FB)	Meyers	Jones	Harris
				_				ARTERS BY				
Date	Opponent	DL	DL	DL	LB	LB	LB	DB	LCB	RCB	S	S
09/12	Miami	Wise	Godchaux	Guy	Judon	Bentley	Hightower	Dugger	Jackson	Mills	Phillips	McCourty
09/19	at N.Y. Jets	Wise	Godchaux	Guy	Judon	Bentley	Hightower	Dugger	Jackson	Mills	Phillips	McCourty
09/26	New Orleans	Wise	Godchaux	Guy	Judon	Bentley	Hightower	Dugger	Jackson	Mills	Phillips	McCourty
10/03	Tampa Bay	Wise	Godchaux	Guy	Judon	Van Noy	Hightower	Dugger	Jackson	Mills	Phillips	McCourty
10/10	at Houston	Wise	Godchaux	Guy	Judon	Bentley	Hightower	Dugger	Jackson	Williams	Phillips	McCourty
10/17	Dallas	Wise	Godchaux	Guy	Judon	Bentley	Hightower	Jones	Jackson	Mills	Dugger	McCourty
10/24	N.Y. Jets	Barmore	Ca. Davis	Guy	Judon	Bentley	Van Noy	Langi (LB)	Jackson	Mills	Dugger	McCourty
10/31	at L.A. Chargers	Wise	Godchaux	Guy	Judon	Bentley	Hightower	Dugger	Jackson	Mills	Phillips Dhillips	McCourty McCourty
11/07 11/14	at Carolina Cleveland	Ca. Davis	Godchaux	Guy	Judon	Bentley	-	Van Noy (LB)	Jackson	Mills	Phillips	McCourty
11/14	at Atlanta	Barmore Wise	Godchaux Godchaux	Guy	Judon	Bentley	-	Van Noy (LB)	Jackson	Mills Mills	Phillips	McCourty
11/18	Tennessee		Godchaux	Guy	Judon Judon	Bentley	Hightower	Dugger Van Noy (LB)	Jackson		Phillips	McCourty
12/06	at Buffalo	Ca. Davis Wise	Godchaux	Guy	Judon	Bentley Bentley	Hightower		Jackson Jackson	Mills Mills	Dugger	McCourty McCourty
12/00	at Indianapolis	Ca. Davis	Godchaux	Guy Guy	Judon	Bentley	Hightower	Bryant Dugger	Jackson	Mills	Phillips Phillips	McCourty McCourty
12/10	Buffalo	Van Noy (LB)	Godchaux	Guy	Judon	Bentley	Hightower	Bryant	Jackson	Mills	Dugger	McCourty
01/02	Jacksonville	Van Noy (LB)		Guy	Collins	Bentley	Hightower	Dugger	Jackson	Mills	Phillips	McCourty
01/02	at Miami	Van Noy (LB)		Guy	Judon	Bentley	Collins	Ross	Jackson	Mills	Dugger	McCourty
01/05	at Fildrin	Vall NOy (LD)		,		1E INACT		1033	Jackson	1.1113	Duggei	Necourty
Date	Opponent		20/				VES					
09/12	Miami	Asiasi	Perkins	Wade	Cajuste	Taylor	Nordin					
09/19	at N.Y. Jets	Asiasi	Perkins	Wade	Brown	Stevenson						
09/26	New Orleans	Asiasi	Perkins	Wade	Brown	Stevenson	Uche					
10/03	Tampa Bay	Asiasi	Perkins	Wade	Brown	Stevenson	Bentley	Williams				
10/10	at Houston	Asiasi	Perkins	Wade	Mason	Taylor	Mills					
10/17	Dallas	Asiasi	Perkins	Wade	Mason	Taylor	Williams					
10/24	N.Y. Jets	Asiasi	Perkins	Wade	Durant	Stevenson	Hightower					
10/31	at L.A. Chargers	Asiasi	Perkins	Wade	Durant	Taylor	King					
11/07	at Carolina	Asiasi	Perkins	Wade	Durant	Taylor	Harry					
11/14	Cleveland	Stidham	Perkins	Wade	Durant	Harris	Olszewski	Smith				
11/18	at Atlanta	Asiasi	Perkins	Stidham	Durant	Taylor						
11/28	Tennessee	Asiasi	Perkins	Stidham	Durant	Taylor						
12/06	at Buffalo	Asiasi	Perkins	Stidham	Durant	Tavai	Wade					
12/18	at Indianapolis	Asiasi	Bledsoe	Stidham	Cajuste	Harris	Williams					
12/26	Buffalo	Asiasi	Bledsoe	Wade	Stidham	Agholor	Williams	<b>_</b>				
01/02	Jacksonville	Asiasi	Harry	Stidham	Williams	Agholor	Wade	Taylor				
01/09	at Miami	Asiasi	Dugger	Stidham	Hightower	Taylor						

# 2021 New England Patriots Roster

	V						AS OF JA	NUARY 11, 2022			
					PHABETICAL R				_	NUMERICAL ROSTE	
#	NAME Agholor, Nelson	POS	HT	WT 198	BORN 5/24/1993		COLLEGE Southern California	H.S. HOMETOWN	#	NAME NiKool Horry	POS
15 60	Agnolor, Nelson Andrews, David	C	6-0 6-3	300	7/10/1993	7	Southern California Georgia	Tampa, Fla. Johns Creek, Ga.	1 2	N'Keal Harry Jalen Mills	DB
86	Asiasi, Devin	TE	6-3	257	8/14/1997	2	UCLA	Shoreview, Calif.	4	Jarrett Stidham	QB
7	Bailey, Jake	Р	6-2	205	6/18/1997	3	Stanford	Solana Beach, Calif.	5	Brian Hoyer	QB
90 8	Barmore, Christian Bentley, Ja'Whaun	DL LB	6-5 6-2	310 255	7/28/1999 8/24/1996	R 4	Alabama Purdue	Philadelphia, Pa. Glenarden, Md.	6 7	Nick Folk Jake Bailey	K P
29	Bethel, Justin	DB	6-0	200	6/17/1990	10	Presbyterian	Blythewood, S.C.	8	Ja'Whaun Bentley	LB
25	Bolden, Brandon	RB	5-11	220	1/26/1990	9	Mississippi	Baton Rouge, La.	9	Matthew Judon	LB
84	Bourne, Kendrick	WR	6-1	190	8/4/1995	5	Eastern Washington	Portland, Ore.	10	Mac Jones	QB
77 41	Brown, Trent Bryant, Myles	OL DB	6-8 5-9	380 185	4/13/1993 1/2/1998	7	Florida Washington	Albany, Ga. Pasadena, Claif.	15 16	Nelson Agholor Jakobi Meyers	WR WR
72	Cajuste, Yodny	OL	6-5	310	2/21/1996	3	West Virginia	Miami, Fla.	18	Matthew Slater	WR
49	Cardona, Joe	LS	6-3	245	4/16/1992	7	Navy	El Cajon, Calif.	21	Adrian Phillips	DB
58	Collins Sr., Jamie	LB	6-3	255	10/20/1989	9	Southern Mississippi	McCall Creek, Miss.	22	Cody Davis	DB
98 22	Davis Jr., Carl	DL DB	6-5 6-2	320 203	3/2/1992 6/6/1989	7	lowa	Detroit, Mich.	23 25	Kyle Dugger	DB RB
22	Davis, Cody Dugger, Kyle	DB	6-2 6-2	203	3/22/1996	2	Texas Tech Lenoir-Rhyne	Stephenville, Texas Decatur, Ga.	25	Brandon Bolden Shaun Wade	СВ
70	Durant, Yasir	OL	6-7	330	5/21/1998	2	Missouri	Philadelphia, Pa.	27	J.C. Jackson	DB
6	Folk, Nick	к	6-1	222	11/5/1984		Arizona	Sherman Oaks, Calif.	29	Justin Bethel	DB
92 93	Godchaux, Davon	DL	6-3 6-4	311 315	11/11/1994 3/17/1990	5 11	Louisiana State Arizona State	Plaquemine, La.	32	Devin McCourty	DB CB
93 37	Guy, Lawrence Harris, Damien	RB	6-4 5-11	213	2/11/1990	3	Alabama	Las Vegas, Nev. Richmond, Ky.	36	Joejuan Williams Brandon King	LB
1	Harry, N'Keal	WR	6-4	225	12/17/1997	3	Arizona State	Chandler, Ariz.	37	Damien Harris	RB
85	Henry, Hunter	TE	6-5	250	12/7/1994	6	Arkansas	Little Rock, Ark.	38	Rhamondre Stevenson	RB
75	Herron, Justin	OL	6-5	305	11/27/1995	2	Wake Forest	Potomac, Md.	41	Myles Bryant	DB
54 5	Hightower, Dont'a Hoyer, Brian	LB QB	6-3 6-2	260 216	3/12/1990 10/13/1985	9 13	Alabama Michigan State	Lewisburg, Tenn. North Olmstead, Ohio	42 47	J.J. Taylor Jakob Johnson	RB FB
27	Jackson, J.C.	DB	6-1	198	11/17/1995	4	Maryland	Immokalee, Fla.	47	Jahlani Tavai	LB
47	Johnson, Jakob	FB	6-3	255	12/15/1994	3	Tennessee	Stuttgart, Germany	49	Joe Cardona	LS
10	Jones, Mac	QB	6-3	214	9/5/1998	R	Alabama	Jacksonville, Fla.	50	Chase Winovich	DL
9 67	Judon, Matthew Karras, Ted	LB OL	6-3 6-4	261 305	8/15/1992 3/15/1993	6 6	Grand Valley State Illinois	West Bloomfield, Mich. Indianapolis, Ind.	53 54	Kyle Van Noy Dont'a Hightower	LB LB
36	Karras, Ted King, Brandon	LB	6-4 6-2	305 220	6/8/1993	6 7	Auburn	Alabaster, Ala.	54 55	Josh Uche	LB
69	Mason, Shaq	OL	6-1	310	8/28/1993	7	Georgia Tech	Columbia, Tenn.	58	Jamie Collins Sr.	LB
32	McCourty, Devin	DB	5-10	195	8/13/1987	12	Rutgers	Nyack, N.Y.	60	David Andrews	С
16 2	Meyers, Jakobi Mills. Jalen	WR DB	6-2 6-0	200 191	11/9/1996 4/6/1994	3 6	North Carolina State Louisiana State	Lithonia, Ga. Dallas. Texas	67 69	Ted Karras Shaq Mason	OL OL
2 80	Olszewski, Gunner	WR	6-0 6-0	191	11/26/1994	3	Bemidji State	Alvin, Texas	70	Yasir Durant	OL
71	Onwenu, Mike	OL	6-3	350	12/10/1997	2	Michigan	Detroit, Mich.	71	Mike Onwenu	OL
21	Phillips, Adrian	DB	5-11	210	3/28/1992	8	Texas	Garland, Texas	72	Yodny Cajuste	OL
18	Slater, Matthew	WR	6-0	205	9/9/1985	14	UCLA	Anaheim, Calif.	75	Justin Herron	OL
81 38	Smith, Jonnu Stevenson, Rhamondre	TE RB	6-3 6-0	248 230	8/22/1995 2/23/1998	5 R	Florida Internnational Oklahoma	Ocala, Fla. Las Vegas, Nev.	76 77	lsaiah Wynn Trent Brown	OL OL
4	Stidham, Jarrett	QB	6-3	215	8/8/1996	3	Auburn	Stephenville, Texas	80	Gunner Olszewski	WR
48	Tavai, Jahlani	LB	6-2	246	9/28/1996	3	Hawaii	Inglewood, Calif.	81	Jonnu Smith	TE
42	Taylor, J.J.	RB	5-6	185	1/4/1998	2	Arizona	Corona, Calif.	84	Kendrick Bourne	WR
55 53	Uche, Josh	LB LB	6-3 6-3	245 250	9/18/1998	2	Michigan	Miami, Fla.	85 86	Hunter Henry	TE TE
26	Van Noy, Kyle Wade, Shaun	CB	6-1	191	3/26/1991 9/16/1998	8 R	Brigham Young Ohio State	Reno, Nev. Jacksonville, Fla.	90	Devin Asiasi Christian Barmore	DL
33	Williams, Joejuan	СВ	6-3	212	12/6/1997	3	Vanderbilt	Nashville, Tenn.	91	Deatrich Wise Jr.	DL
50	Winovich, Chase	DL	6-3	250	4/19/1995	3	Michigan	Jefferson Hills, Pa.	92	Davon Godchaux	DL
91	Wise Jr., Deatrich	DL OL	6-5	275	7/26/1994	5	Arkansas	Carroliton, Texas	93	Lawrence Guy	DL DL
76	Wynn, Isaiah	UL	6-2	310	12/9/1995	4	Georgia	St. Petersburg, Fla.	98	Carl Davis Jr.	DL
PRAC	TICE SQUAD								PRAC	TICE SQUAD	
#	NAME	POS	ΗT	WT	BORN		COLLEGE	H.S. HOMETOWN	#	NAME	POS
13 35	Bausby, De'Vante Daniel, DJ	DB DB	6-2 6-1	190 195	1/15/1993 11/27/1998	5 R	Pittsburg State Georgia	Kansas City, Mo. Griffin, Ga.	3 13	Quinn Nordin De'Vante Bausby	K DB
30	Davis, Sean	DB	6-1	202	10/23/1993	6	Maryland	Washington, D.C.	13	Kristian Wilkerson	WR
95	Ekuale, Daniel	DL	6-3	305	1/13/1994	3	Washington State	Pago Pago, Amer. Somoa	30	Sean Davis	DB
65	Ferentz, James	OL	6-2	300	6/5/1989	6	lowa	lowa City, lowa	34	Devine Ozigbo	RB
83	LaCosse, Matt	TE	6-6	255	9/21/1992	5	Illinois	Naperville, III.	35	DJ Daniel	DB
97 87	Murray, Bill Nixon, Tre	DL WR	6-4 6-2	265 180	7/3/1997 1/26/1998	1 R	William & Mary Central Florida	Morristown, N.J. Viera, Fla.	39 59	D'Angelo Ross LaRov Revnolds	DB LB
3	Nordin, Quinn	ĸ	6-1	196	8/16/1998		Michigan	Rockford, Mich.	65	James Ferentz	OL
34	Ozigbo, Devine	RB	6-0	230	10/2/1996	3	Nebraska	Sachse, Texas	68	Will Sherman	OL
59	Reynolds, LaRoy	LB	6-1	243	11/3/1990	9	Virgina	Norfolk, Va.	83	Matt LaCosse	TE
39 68	Ross, D'Angelo Sherman, Will	DB OL	5-9 6-4	190 310	10/29/1996 5/27/1999	2 R	New Mexico Colorado	La Puente, Calif. Allen, Texas	87 88	Tre Nixon Jaylen Smith	WR WR
88	Smith, Jaylen	WR	6-4 6-2	221	8/1/1999	к 1	Louisville	Pascagoula, Miss.	00 95	Daniel Ekuale	DL
17	Wilkerson, Kristian	WR	6-1	201	1/10/1997	1	Southeast Missouri S		97	Bill Murray	DL
DECE									DECE	RVE/INJURED	
RESE #	RVE/INJURED NAME	POS	ΗТ	WТ	BORN	YR	COLLEGE	H.S. HOMETOWN	RESE #	NAME	POS
94	Anderson, Henry	DL	6-6	301	8/3/1991	7	Stanford	Atlanta, Ga.	24	Joshuah Bledsoe	S
24	Bledsoe, Joshuah	S	5-11	201	12/30/1998	R	Missouri	Houston, Texas	28	James White	RB
88	Fumagalli, Troy	TE	6-6	248	2/17/1995	4	Wisconsin	Aurora, III.	31	Jonathan Jones	DB
59 31	Jennings, Anfernee Jones, Jonathan	LB DB	6-3 5-10	259 190	5/1/1997 9/20/1993	2 6	Alabama Auburn	Dadeville, Ala. Carrollton, Ga.	44 46	Dalton Keene Raekwon McMillan	TE LB
44	Keene, Dalton	TE	6-4	251	4/14/1999	2	Virginia Tech	Littleton, Colo.	51	Ronnie Perkins	LB
52	Langi, Harvey	LB	6-2	250	9/24/1992	4	Brigham Young	South Jordan, Utah	52	Harvey Langi	LB
46	McMillan, Raekwon	LB	6-2	242	11/17/1995	5	Ohio State	Hinseville, Ga.	59	Anfernee Jennings	LB
51 28	Perkins, Ronnie White, James	LB RB	6-3 5-10	253 205	9/29/1999 2/3/1992	R 8	Oklahoma Wisconsin	St. Louis Mo. Ft. Lauderdale, Fla.	88 94	Troy Fumagalli Henry Anderson	TE DL
			0-10	200	LIG: 1332	U		Luudoruu/C, 1 Id.			
	TICE SQUAD RESERVE/1									TICE SQUAD RESERVE/IN	
#	NAME Redmond Alex	POS	HT 6-5	WT 320	BORN	YR 5	COLLEGE	H.S. HOMETOWN	# 64	NAME Alex Redmond	POS OL
64	Redmond, Alex	OL	0-5	320	1/18/1995	5	UCLA	Cerritos, Calif.	04	Alex Redmond	UL
	RVE/PUP LIST								RESE	RVE/PUP LIST	
#	NAME Cowart Byron	POS	6.3	WT 300	BORN 5/20/1996	YR 2		H.S. HOMETOWN	#	NAME Toroz Hall	POS
99 59	Cowart, Byron Hall, Terez	DL LB	6-3 6-2	300 235	5/20/1996 11/18/1996	3	Maryland Missouri	Tampa, Fla. Lithonia, Ga.	59 99	Terez Hall Byron Cowart	LB DL
								·			
	RVE/NON-FOOTBALL IN		1157	14/7	ROBN	MD		U.C. HOMETOWN		RVE/NON-FOOTBALL I	
#	NAME	POS	HT	WT	BORN	ΥR	COLLEGE	H.S. HOMETOWN	#	NAME	POS

# McGrone, Cameron HEAD COACH: BTLL BELTCHTCK

LB 6-1 236

HEAD COACH: BILL BELICHICK ASSISTANTS: Cam Achord, Special Teams Coordinator; Brian Belichick, Safeties; Steve Belichick, Outside Linebackers; Carmen Bricillo, Offensive Line; Troy Brown, Wide Receivers/Kick Returners; Moses Cabrera, Head Strength and Conditioning; Nick Caley, Tight Ends/Fullbacks; DeMarcus Covington, Defensive Line; Ross Douglas, NFL Coaching Fellowship/Defense; Ivan Fears, Running Backs; Bo Hardegree, Quality Control/Quarterbacks; Joe Houston, Special Teams Assistant; Tyler Hughes, Offensive Assistant; Mick Lombardi, Wide Receivers; Deron Mayo, Strength and Conditioning Assistant; Jerod Mayo, Inside Linebackers; Josh McDaniels, Offensive Cordinator/Quarterbacks; Mike Pellegrino, Cornerbacks; Cole Popovich, Offensive Line; Evan Rothstein, Research and Analysis/Coaching; Vinnie Sunseri, Running Backs; Billy Yates, Assistant Offensive Line; Matt Patricia, Senior Football Advisor.

R Michigan

Indianapolis, Ind.

45 Cameron McGrone

6/22/2000

45

LB

# 2021 NUMERICAL ROSTER

	January 11, 2022							
#	NAME	POS	HT	WT	AGE	YR	COLLEGE	HOW ACQ.
1	N'Keal Harry	WR	6-4	225	24	3	Arizona State	D1-19
2	Jalen Mills	DB	6-0	191	27	6	Louisiana State	UFA (PHI)-21
4	Jarrett Stidham	QB	6-3	215	25	3	Auburn	D4b-19
5	Brian Hover	QB	6-2	216	36	13	Michigan State	FA-21
6	Nick Folk	ĸ	6-1	222	37	14	Arizona	FA-20
7	Jake Bailey	P	6-2	205	24	3	Stanford	D5b-19
8	Ja'Whaun Bentley	LB	6-2	255	25	4	Purdue	D5-18
9	Matthew Judon	LB	6-2	255	25	6		
-							Grand Valley State	UFA (BAL)-21
10 15	Mac Jones	QB	6-3 6-0	214 198	23 28	R 7	Alabama Southern California	D1-21
	Nelson Agholor	WR	6-0	200	28	3	North Carolina State	UFA (LV)-21
16	Jakobi Meyers	WR						FA-19
18	Matthew Slater	WR	6-0	205	36	14	UCLA	D5-08
21	Adrian Phillips	DB	5-11	210	29	8	Texas	UFA (LAC)-20
22	Cody Davis	DB	6-2	203	32	9	Texas Tech	UFA (JAX)-20
23	Kyle Dugger	DB	6-2	220	25	2	Lenoir-Rhyne	D2a-20
25	Brandon Bolden	RB	5-11	220	31	9	Mississippi	UFA (MIA)-19
26	Shaun Wade	CB	6-1	191	23	R	Ohio State	TR (BAL)-21
27	J.C. Jackson	DB	6-1	198	26	4	Maryland	FA-18
29	Justin Bethel	DB	6-0	200	31	10	Presbyterian	FA-19
32	Devin McCourty	DB	5-10	195	34	12	Rutgers	D1-10
33	Joejuan Williams	СВ	6-3	212	24	3	Vanderbilt	D2-19
36	Brandon King	LB	6-2	220	28	7	Auburn	FA-15
37	Damien Harris	RB	5-11	213	24	3	Alabama	D3b-19
38	Rhamondre Stevenson	RB	6-0	230	23	R	Oklahoma	D4-21
41	Myles Bryant	DB	5-9	185	24	2	Washington	FA-20
42	J.J. Taylor	RB	5-6	185	24	2	Arizona	FA-20
47	Jakob Johnson	FB	6-3	255	27	3	Tennessee	FA-19
48	Jahlani Tavai	LB	6-2	246	25	3	Hawaii	FA-21
49	Joe Cardona	LS	6-3	245	29	7	Navy	D5-15
50	Chase Winovich	DL	6-3	250	26	3	Michigan	D3a-19
53	Kyle Van Noy	LB	6-3	250	30	8	Brigham Young	FA-21
54	Dont'a Hightower	LB	6-3	260	31	9	Alabama	D1b-12
55	Josh Uche	LB	6-3	245	23	2	Michigan	D1b-12 D2b-20
58	Jamie Collins Sr.	LB	6-3	245	32	9	-	FA-21
		С		255		7	Southern Mississippi	
60	David Andrews		6-3		29		Georgia	FA-15
67	Ted Karras	OL	6-4	305	28	6	Illinois	UFA (MIA)-21
69	Shaq Mason	OL	6-1	310	28	7	Georgia Tech	D4c-15
70	Yasir Durant	OL	6-7	330	23	2	Missouri	TR (KC)-21
71	Mike Onwenu	OL	6-3	350	24	2	Michigan	D6a-20
72	Yodny Cajuste	OL	6-5	310	25	3	West Virginia	D3c-19
75	Justin Herron	OL	6-5	305	26	2	Wake Forest	D6b-20
76	Isaiah Wynn	OL	6-2	310	26	4	Georgia	D1a-18
77	Trent Brown	OL	6-8	380	28	7	Florida	TR (LV)-21
80	Gunner Olszewski	WR	6-0	190	25	3	Bemidji State	FA-19
81	Jonnu Smith	TE	6-3	248	26	5	Florida International	UFA (TEN)-21
84	Kendrick Bourne	WR	6-1	190	26	5	Eastern Washington	UFA (SF)-21
85	Hunter Henry	TE	6-5	250	27	6	Arkansas	UFA (LAC)-21
86	Devin Asiasi	TE	6-3	257	24	2	UCLA	D3b-20
90	Christian Barmore	DL	6-5	310	22	R	Alabama	D2-21
91	Deatrich Wise Jr.	DL	6-5	275	27	5	Arkansas	D4-17
92	Davon Godchaux	DL	6-3	311	27	5	Louisiana State	UFA (MIA)-21
93	Lawrence Guy	DL	6-4	315	31	11	Arizona State	UFA (BAL)-17
98	Carl Davis Jr.	DL	6-5	320	29	7	Iowa	FA-20
<u> </u>								

PRAC	TICE SQUAD							
#	NAME	POS	HT	WT	AGE	YR	COLLEGE	HOW ACQ.
3	Quinn Nordin	к	6-1	196	22	R	Michigan	FA-21
13	De'Vante Bausby	DB	6-2	190	28	5	Pittsburg State	FA-21
17	Kristian Wilkerson	WR	6-1	201	24	1	Southeast Missouri State	FA-20
30	Sean Davis	DB	6-1	202	28	6	Maryland	FA-21
34	Devine Ozigbo	RB	6-0	230	25	3	Nebraska	FA-21
35	DJ Daniel	DB	6-1	195	23	R	Georgia	FA_21
39	D'Angelo Ross	DB	5-9	190	25	2	New Mexico	FA-19
59	LaRoy Reynolds	LB	6-1	243	31	9	Virgina	FA-21
65	James Ferentz	OL	6-2	300	32	6	Iowa	FA-17
68	Will Sherman	OL	6-4	310	22	R	Colorado	D6b-21
83	Matt LaCosse	TE	6-6	255	29	5	Illinois	FA-19
87	Tre Nixon	WR	6-2	180	23	R	Central Florida	D7-21
88	Jaylen Smith	WR	6-2	221	24	1	Louisville	FA-21
95	Daniel Ekuale	DL	6-3	305	27	3	Washington State	FA-21
97	Bill Murray	DL	6-4	265	24	1	William & Mary	FA-20

#	NAME	POS	HT	WT	AGE	YR	COLLEGE	DATE
24	Joshuah Bledsoe	S	5-11	201	23	R	Missouri	(12/30/2021)
28	James White	RB	5-10	205	29	8	Wisconsin	(10/1/2021)
31	Jonathan Jones	DB	5-10	190	28	6	Auburn	(10/23/2021)
44	Dalton Keene	TE	6-4	251	22	2	Virginia Tech	(8/7/2021)
46	Raekwon McMillan	LB	6-2	242	26	5	Ohio State	(8/7/2021)
51	Ronnie Perkins	LB	6-3	253	22	R	Oklahoma	(12/16/2021)
52	Harvey Langi	LB	6-2	250	29	4	Brigham Young	(10/26/2021
59	Anfernee Jennings	LB	6-3	259	24	2	Alabama	(8/31/2021)
88	Troy Fumagalli	TE	6-6	248	26	4	Wisconsin	(8/18/2021)
94	Henry Anderson	DL	6-6	301	30	7	Stanford	(10/6/2021)

RESE	KVE/PUP LIST							
#	NAME	POS	HT	WT	AGE	YR	COLLEGE	HOW ACQ.
59	Terez Hall	LB	6-2	235	25	2	Missouri	FA-19
99	Byron Cowart	DL	6-3	300	25	3	Maryland	D5a-19

# RESERVE/NON FOOTBALL INJURY

#	NAME	POS	HT	WT	AGE	YR	COLLEGE	HOW ACQ.
45	Cameron McGrone	LB	6-1	236	21	R	Michigan	D5-21



# 2021 POSITIONAL ROSTER

_	January 11, 2022								
#	NAME	POS	нт	wr	DEFENSE (2 BORN	4) YR	COLLEGE	H.S. HOMETOWN	
DEFE	NSIVE LINE (6)								
90 98	Barmore, Christian	DL DL	6-5 6-5	310 320	7/28/1999	R 7	Alabama Iowa	Philadelphia, Pa.	
98 92	Davis Jr., Carl Godchaux, Davon	DL	6-3	320	3/2/1992 11/11/1994	5	Louisiana State	Detroit, Mich. Plaguemine, La.	
93	Guy, Lawrence	DL	6-4	315	3/17/1990	11	Arizona State	Las Vegas, Nev.	
50	Winovich, Chase	DL	6-3	250	4/19/1995	3	Michigan	Jefferson Hills, Pa.	
91	Wise Jr., Deatrich	DL	6-5	275	7/26/1994	5	Arkansas	Carrollton, Texas	
	BACKER (8)	LB	6-2	255	9/24/1006	4	Durduo	Clanardan Md	
8 58	Bentley, Ja'Whaun Collins Sr., Jamie	LB	6-2	255	8/24/1996 10/20/1999	9	Purdue Southern Mississippi	Glenarden, Md. McCall Creek, Miss.	
54	Hightower, Dont'a	LB	6-3	260	3/12/1990	9	Alabama	Lewisburg, Tenn.	
9	Judon, Matthew	LB	6-3	261	8/15/1992	6	Grand Valley State	West Bloomfield, Mich.	
36	King, Brandon	LB	6-2	220	6/8/1993	7	Auburn	Alabaster, Ala.	
48	Tavai, Jahlani	LB	6-2	246	9/28/1996	3	Hawaii	Inglewood, Calif.	
55 53	Uche, Josh Van Noy, Kyle	LB LB	6-3 6-3	245 250	9/18/1998 3/26/1991	2 8	Michigan Brigham Young	Miami, Fla. Reno, Nev.	
	SIVE BACK (10)	20	0.5	200	5/20/1551	Ū	brightin roung	riendy rien	
29	Bethel, Justin	DB	6-0	200	6/17/1990	10	Presbyterian	Blythewood, S.C.	
41	Bryant, Myles	DB	5-9	185	1/2/1998	2	Washington	Pasadena, Calif	
22 23	Davis, Cody Dugger, Kyle	DB DB	6-2 6-2	203 220	6/6/1989 3/22/1996	9 2	Texas Tech Lenoir-Rhyne	Stephenville, Texas Decatur, Ga.	
27	Jackson, J.C.	DB	6-1	198	11/17/1995	4	Maryland	Immokalee, Fla.	
32	McCourty, Devin	DB	5-10	195	8/13/1987	12	Rutgers	Nyack, N.Y.	
2	Mills, Jalen	DB	6-0	191	4/6/1994	6	Louisiana State	Dallas, Texas	
21	Phillips, Adrian	DB	5-11	210	3/28/1992	8	Texas	Garland, Texas	
26 33	Wade, Shaun Williams, Joejuan	CB CB	6-1 6-3	191 212	9/16/1998 12/6/1997	R 3	Ohio State Vanderbilt	Jacksonville, Fla. Nashville, Tenn.	
55	Williams, Joejuan	CD	0-5	212	OFFENSE (2		Validerblic	Nasiville, Territ.	
#	NAME	POS	HT	WT	BORN	YR	COLLEGE	H.S. HOMETOWN	
	SIVE LINE (9)	_				_			
60 77	Andrews, David Brown, Trent	C OL	6-3 6-8	300 380	7/10/1992 4/13/1993	7 7	Georgia Florida	Johns Creek, Ga. Albany, Ga.	
72	Cajuste, Yodny	OL	6-5	310	2/21/1996	3	West Virginia	Miami, Fla.	
70	Durant, Yasir	OL	6-7	330	5/21/1998	2	Missouri	Philadelphia, Pa.	
75	Herron, Justin	OL	6-5	305	11/27/1995	2	Wake Forest	Potomac, Md.	
67	Karras, Ted	OL	6-4	305	3/15/1993	6	Illinois Caaraia Taab	Indianapolis, Ind.	
69 71	Mason, Shaq Onwenu, Mike	OL OL	6-1 6-3	310 350	8/28/1993 12/10/1997	7 2	Georgia Tech Michigan	Columbia, Tenn. Detroit, Mich.	
76	Wynn, Isaiah	OL	6-2	310	12/9/1995	4	Georgia	St. Petersburg, Fla.	
QUAR	TERBACK (3)								
5	Hoyer, Brian	QB	6-2	216	10/13/1985	13	Michigan State	North Olmsted, Ohio	
10	Jones, Mac	QB	6-3	214	9/5/1998	R 3	Alabama	Jackconville, Fla.	
	Stidham, Jarrett RECEIVER (6)	QB	6-3	215	8/8/1996	2	Auburn	Stephenville, Texas	
15	Agholor, Nelson	WR	6-0	198	5/24/1993	7	Southern California	Tampa, Fla.	
84	Bourne, Kendrick	WR	6-1	190	8/4/1995	5	Eastern Washington	Portland, Ore.	
1	Harry, N'Keal	WR	6-4	225	12/17/1997	3	Arizona State	Chandler, Ariz.	
16 80	Meyers, Jakobi Olszewski, Gunner	WR WR	6-2 6-0	200 190	11/9/1996 11/26/1996	3 3	North Carolina State Bemidji State	Lithonia, Ga. Alvin, Texas	
18	Slater, Matthew	WR	6-0	205	9/9/1985	14	UCLA	Anaheim, Calif.	
RUNN	ING BACK (5)								
25	Bolden, Brandon	RB	5-11	220	1/26/1990	9	Mississippi	Baton Rouge, La.	
37 47	Harris, Damien Johnson, Jakob	RB FB	5-11 6-3	213 255	2/11/1997 12/15/1994	3 3	Alabama Tennessee	Richmond, Ky. Stuttgart, Germany	
38	Stevenson, Rhamondre	RB	6-0	230	2/23/1998	R	Oklahoma	Las Vegas, Nev.	
42	Taylor, J.J.	RB	5-6	185	1/4/1998	2	Airozna	Corono, Calif.	
	FEND (3)								
86 85	Asiasi, Devin	TE TE	6-3 6-5	257 250	8/14/1997	2 6	UCLA	Shoreview, Calif. Little Rock, Ark.	
81	Henry, Hunter Smith, Jonnu	TE	6-3	230	12/7/1994 8/22/1995	5	Arkansas Florida International	Ocala, Fla.	
					SPECIALISTS				
#	NAME	POS	HT	WT	BORN	YR	COLLEGE	H.S. HOMETOWN	
	ALISTS (3)	Р	6.2	205	6/10/1007	3	Stanford	Colona Boach Calif	
7 49	Bailey, Jake Cardona, Joe	LS	6-2 6-3	205 245	6/18/1997 4/16/1992	3 7	Navy	Solana Beach, Calif. El Cajon, Calif.	
6	Folk, Nick	к	6-1	222	11/5/1984	14	Arizona	Sherman Oaks, Calif.	
					SERVE/INJUR		•		
#	NAME	POS	HT	WT	BORN	YR	COLLEGE	H.S. HOMETOWN	
<b>RESE</b> 94	RVE/INJURED (10) Anderson, Henry	DL	6-6	301	8/3/1991	7	Stanford	Atlanta, Ga.	
24	Bledsoe, Joshuah	S	5-11	201	12/30/1998	R	Missouri	Houston, Texas	
88	Fumagalli, Troy	TE	6-6	248	2/17/1995	4	Wisconsin	Aurora, Ill.	
59	Jennings, Anfernee	LB	6-3	259	5/1/1997	2	Alabama	Dadeville, Ala.	
31	Jones, Jonathan	DB	5-10	190	9/20/1993	6	Auburn	Carrollton, Ga.	
44 52	Keene, Dalton Langi, Harvey	TE LB	6-4 6-2	251 250	4/14/1999 9/24/1992	2 4	Virginia Tech Brigham Young	Littleton, Colo. South Jordan, Utah	
52 46	Langi, Harvey McMillan, Raekwon	LB	6-2 6-2	250 242	9/24/1992 11/17/1995	4 5	Ohio State	South Jordan, Utan Hinsevilla, Ga.	
51	Perkins, Ronnie	LB	6-3	253	9/29/1999	R	Oklahoma	St. Louis, Mo.	
28	White, James	RB	5-10	205	2/3/1992	8	Wisconsin	Ft. Lauderdale, Fla.	
					ESERVE/PUP L				
# RESE	NAME RVE/PUP LIST (2)	POS	HT	WT	BORN	YR	COLLEGE	H.S. HOMETOWN	
99	Cowart, Byron	DL	6-3	300	5/20/1996	3	Maryland	Tampa, Fla.	
59	Hall, Terez	LB	6-2	235	11/18/1996	2	Missouri	Lithonia, Ga.	
				RESERVE	/NON-FOOTBA		URY (1)		
#	NAME	POS	HT	WT	BORN	YR	COLLEGE	H.S. HOMETOWN	
45	RVE/NFI (1) McGrone, Cameron	LB	6-1	236	6/22/2000	R	Michigan	Indianapolis, Ind.	
τJ	corone, cameron	LU	0-1	200	0/22/2000	N	iigun	2.1010100003/ 2110.	

# The Patriots Were Built

UPDATED: January 11, 2022

PDATED	: January 11, 2022			
<u>YEAR</u> 2008	DRAFTEES (23) Matthew Slater (5)	VETERAN FREE AGENTS (19)	WAIVERS (0) / <u>) TRADES (3)</u>	ROOKIE AND FIRST-YEAR <u>FREE AGENTS (8)</u>
2010	Devin McCourty (1)			
2012	Dont'a Hightower (1b)			
2015	Shaq Mason (4c) Joe Cardona (5)			David Andrews (fa) Brandon King (fa)
2017	Deatrich Wise Jr. (4)	Lawrence Guy (7) (GB)		
2018	Isaiah Wynn (1a) Ja'Whaun Bentley (5)			J.C. Jackson (fa)
2019	N'Keal Harry (1) Joejuan Williams (2) Chase Winovich (3a) Damien Harris (3b) Yodny Cajuste (3c) Jarrett Stidham (4b) Jake Bailey (5b)	Justin Bethel (6) (ARI) Brandon Bolden (fa) (NE)		Jakob Johnson (fa) Jakobi Meyers (fa) Gunner Olszewski (fa)
2020	Kyle Dugger (2a) Josh Uche (2b) Devin Asiasi (3b) Mike Onwenu (6a) Justin Herron (6b)	Carl Davis Jr. (3) (BAL) Cody Davis (fa) (STL) Nick Folk (6) (DAL) Brian Hoyer (fa) (NE) Adrian Phillips (fa) (SD)		Myles Bryant (fa) J.J. Taylor (fa)
2021	Mac Jones (1) Christian Barmore (2) Rhamondre Stevenson (4)	Nelson Agholor (1) (PHI) Kendrick Bourne (fa) (SF) Jamie Collins Sr. (2) (NE) Davon Godchaux (5) (MIA) Hunter Henry (2) (LAC) Matthew Judon (5) (BAL) Ted Karras (6) (NE) Jalen Mills (7) (PHI) Jahlani Tavai (2) (DET) Jonnu Smith (3) (TEN) Kyle Van Noy (2) (DET)	Trent Brown (7) (tr-LV) Yasir Durant (fa) (tr-KC) Shaun Wade (5) (tr-BAL)	
#) – indica	m in parenthesis is the playe ates round drafted ates non-drafted free agents		RESERVE/PUP LIST Byron Cowart (5a) Terez Hall (fa) RESERVE/NFI LIST Cameron McGrone (5)	<b>RESERVE/INJURED</b> Henry Anderson (3) (IND) Joshua Bledsoe (6a) Troy Fumagalli (5) (DEN) Anfernee Jennings (3a) Jonathan Jones (fa) Dalton Keene (3c) Harvey Langi (fa) (NE) Raekwon McMillan (2) (MIA) Ronnie Perkins (3) James White (4b)



# UNDFFICIAL DEPTH CHART

# Unofficial depth chart compiled by Patriots Media Relations

			FENSE	
WR:	15 Nelson Agholor	80 Gunner Olszewski	18 Matthew Slater	
LT:	76 Isaiah Wynn	75 Justin Herron	72 Yodny Cajuste	
LG:	67 Ted Karras	71 Mike Onwenu		
C:	60 David Andrews	67 Ted Karras		
RG:	69 Shaq Mason	67 Ted Karras		
RT:	77 Trent Brown	71 Mike Onwenu	70 Yasir Durant	
TE:	85 Hunter Henry OI	R 81 Jonnu Smith	86 Devin Asiasi	
WR:	16 Jakobi Meyers	84 Kendrick Bourne	1 N'Keal Harry	
QB:	<u>10</u> Mac Jones	5 Brian Hoyer	4 Jarrett Stidham	
RB:	37 Damien Harris	25 Brandon Bolden	42 J.J. Taylor	
RB:	47 Jakob Johnson (FB)	38 Rhamondre Stevenson		
LE:	91 Deatrich Wise Jr.	● 98 Carl Davis Jr.	FENSE	
DL:	92 Davon Godchaux	<u>90</u> <u>Christian Barmore</u>		
RE:	93 Lawrence Guy	50 Chase Winovich		
LB:	9 Matthew Judon	58 Jamie Collins Sr.		
LB:	54 Dont'a Hightower	55 Josh Uche	48 Jahlani Tavai	
LB:	8 Ja'Whaun Bentley	53 Kyle Van Noy	36 Brandon King	
DB:	23 Kyle Dugger	33 Joejuan Williams	-	
LCB:	27 J.C. Jackson	41 Myles Bryant	26 Shaun Wade	
RCB:	2 Jalen Mills	33 Joejuan Williams		
S:	21 Adrian Phillips	23 Kyle Dugger		
S:	32 Devin McCourty	29 Justin Bethel	22 Cody Davis	
K:	6 Nick Folk	7 Jake Bailey	AL TEAMS	
P:	7 Jake Bailey	6 Nick Folk		
H:	7 Jake Bailey	80 Gunner Olszewski		
PR:	80 Gunner Olszewski	42 J.J. Taylor	16 Jakobi Meyers	
KR:	80 Gunner Olszewski	25 Brandon Bolden	42 J.J. Taylor	
LS:	49 Joe Cardona			
			ATION GUIDE	
	n Agholor ı Asiasi	AGG-uh-lore AH-see AH-see	Ted Karras Jalen Mills	CARE-us JAY-lin
	naun Bentley	ja-WHAN	Gunner Olszewski	O-sheh-ski
-	y Cajuste	YAHD-nee kuh-JUST	Mike Onwenu	oh-WHEN-new
	Cardona	car-DOAN-a	Jonnu Smith	JAH-new
	Durant n Godchaux	YAH-seer duh-VAHN GOD-chaw	Rhamondre Stevenson Jarrett Stidham	ruh-MON-dray STID-um
	en Harris	day-MEE-en	Jahlani Tavai	ja-LAN-EE TAH-vie-ya
	al Harry	nuh-KEEL	Josh Uche	OO-chay
	n Herron	her-RON	Joejuan Williams	joe-WAHN
	a Hightower	don-TAY	Chase Winovich	WIN-o-vich
	Johnson	YAH-kob	Deatrich Wise Jr.	DEE-tritch
Matth	ew Judon	JOO-don	Isaiah Wynn	eye-ZAY-ah WIN



# **2021 TRANSACTIONS**

### UPDATE

ATED: JANUARY 1	1, 2022	
JANUARY 2021		
1/4/2021	Aguayo, Roberto	Signed to a future contract
1/4/2021	Dolegala, Jake	Signed to a future contract
1/4/2021	Murray, Bill	Signed to a future contract
	Reynolds, Ross Rohrwasser, Justin	Signed to a future contract Signed to a future contract
	Ross, D'Angelo	Signed to a future contract
1/4/2021		Signed to a future contract
1/4/2021	Thurman, Nick	Signed to a future contract
	Wilkerson, Kristian	Signed to a future contract
	Zuber, Isaiah Dingknow, Mighaol	Signed to a future contract
1/6/2021 MARCH 2021	Pinckney, Michael	Signed to a future contract
3/18/2021	Brown, Trent	Acquired via Trade (Las Vegas)
	Cannon, Marcus	Traded to Houston
	Allen, Beau	Released
	Lee, Marqise Izzo, Ryan	Released Traded to Houston
	Adams, Montravius	Signed
	Agholor, Nelson	Signed
	Anderson, Henry	Signed
	Bourne, Kendrick Henry, Hunter	Signed Signed
	Judon, Matthew	Signed
3/19/2021	Karras, Ted	Signed
	McMillan, Raekwon	Signed
	Mills, Jalen	Signed
3/19/2021 3/19/2021		Signed Signed
	Davis, Cody	Re-signed
3/19/2021	Wise Jr., Deatrich	Re-signed
3/22/2021		Placed on Reserve/Retired List
3/22/2021 3/23/2021	Andrews, David	Re-signed Re-signed
	Godchaux, Davon	Signed
3/23/2021		Released
3/23/2021		Released
	Rohrwasser, Justin	Released
3/24/2021 3/25/2021	Reynolds, LaRoy Johnson, Jakob	Signed Re-signed
3/25/2021	White, James	Re-signed
3/30/2021	Guy, Lawrence	Re-signed
APRIL 2021		
4/7/2021	Woodard, Dustin	Reinstated from Reserve/Retired
4/9/2021	Reynolds, Ross	Released
	Edelman, Julian	Retired
4/12/2021 4/16/2021	Barnett, Michael Jackson, J.C.	Released Re-signed
	Woodard, Dustin	Released
4/29/2021	Jones, Mac	Drafted
	Dolegala, Jake	Released
4/30/2021 4/30/2021	Barmore, Christian Perkins, Ronnie	Drafted Drafted
MAY 2021		
5/1/2021	Stevenson, Rhamondre	Drafted
5/1/2021		Drafted
5/1/2021 5/1/2021	Bledsoe, Joshuah Sherman, Will	Drafted Drafted
5/1/2021	Nixon, Tre	Drafted
5/6/2021		Signed
5/10/2021		Signed
5/11/2021		Signed/Draft Choice
	Nixon, Tre McGrone, Cameron	Signed/Draft Choice Signed/Draft Choice
5/17/2021	Ferentz, James	Signed
5/17/2021	Redmond, Alex	Signed
	Hoyer, Brian	Signed
5/18/2021	Bledsoe, Joshuah Toran, Najee	Signed/Draft Choice Released
5/19/2021		Signed/Draft Choice
	Farnsworth, Wes	Signed
	Colbert, Adrian	Signed
5/21/2021		Signed
5/27/2021	Fumagalli, Troy Reynolds, LaRoy	Signed Released
5/27/2021		Released
JUNE 2021		
	Hall, Marvin	Signed
	Aguayo, Roberto	Released
6/17/2021		Released
	Prince, R.J. Ross, Devin	Signed Signed
		-
JULY 2021 7/6/2021	Jones, Mac	Signed/Draft Choice
	Perkins, Ronnie	Signed/Draft Choice
7/21/2021	Barmore, Christian	Signed/Draft Choice
	Wells, David	Signed
	Smith, Devin	Released Claimed off Waivers (GB)
	Dolegala, Jake Hawkins, Jerald	Claimed off Waivers (GB) Signed
	* · ·	-
AUGUST 2021 8/7/2021	Maluia Cassh	Signed

Signed Placed on Reserve/Injured Placed on Reserve/Injured

Released

AUGUST 2021 8/9/2021	Khoury, Brian	Signed
8/10/2021	Gant, Malik	Signed
8/10/2021 8/15/2021	Gaffney, Tyler Berry, Rashod	Released Released
8/15/2021	Hawkins, Jerald	Released
8/15/2021 8/17/2021	Wells, David Hall, Marvin	Released
8/17/2021 8/18/2021	Fumagalli, Troy	Placed on Reserve/Injured Placed on Reserve/Injured
8/24/2021	Gant, Malik	Released
8/24/2021 8/24/2021	Khoury, Brian Maluia, Cassh	Released Released
8/24/2021	Prince, R.J.	Released
8/24/2021 8/24/2021	Ross, Devin Martin, Marcus	Released Released
8/24/2021	Warring, Kahale	Claimed off Waivers (Houston)
8/25/2021 8/25/2021	Michel, Sony Hall, Marvin	Traded to LA Rams Waived from Reserve/Injured
8/26/2021	Wade, Shaun	Acquired via Trade (Baltimore)
8/27/2021 8/31/2021	Warring, Kahale Adams, Montravius	Released Released
8/31/2021	Bower, Tashawn	Released
8/31/2021 8/31/2021	Bryant, Myles Colbert, Adrian	Released Released
8/31/2021	Cunningham, Korey	Released
8/31/2021	Ferentz, James	Released
8/31/2021 8/31/2021	Folk, Nick Hoyer, Brian	Released Released
8/31/2021	Jackson, Michael	Released
8/31/2021 8/31/2021	LaCosse, Matt Murray, Bill	Released Released
8/31/2021	Newton, Cam	Released
8/31/2021 8/31/2021	Nixon, Tre Redmond, Alex	Released Released
8/31/2021	Ross, D'Angelo	Released
8/31/2021	Sherman, Will	Released
8/31/2021 8/31/2021	Spence, Akeem Thurman, Nick	Released Released
8/31/2021	Virgin, Dee	Released
8/31/2021 8/31/2021	Wilkerson, Kristian Zuber, Isaiah	Released Released
8/31/2021	Cowart, Byron	Placed on Reserve/PUP List
8/31/2021 8/31/2021	Gilmore, Stephon Hall, Terez	Placed on Reserve/PUP List Placed on Reserve/PUP List
8/31/2021	Stidham, Jarrett	Placed on Reserve/PUP List
8/31/2021 8/31/2021	Jennings, Anfernee Bledsoe, Joshuah	Placed on Reserve/Injured Placed Reserve/NFI List
8/31/2021	McGrone, Cameron	Placed on Reserve/NFI List
8/31/2021	Durant, Yasir	Acquired via Trade (KC)
SEPTEMBER 2021		
9/1/2021 9/1/2021	Thurman, Nick	Placed on Reserve/Injured Signed to the practice squad
9/1/2021	Bower, Tashawn Bryant, Myles	Signed to the practice squad
9/1/2021	Ferentz, James	Signed to the practice squad
9/1/2021 9/1/2021	Folk, Nick Hoyer, Brian	Signed to the practice squad Signed to the practice squad
9/1/2021	LaCosse, Matt	Signed to the practice squad
9/1/2021 9/1/2021	Murray, Bill Nixon, Tre	Signed to the practice squad Signed to the practice squad
9/1/2021	Redmond, Alex	Signed to the practice squad
9/1/2021 9/1/2021	Ross, D'Angelo Sherman, Will	Signed to the practice squad Signed to the practice squad
9/1/2021	Wilkerson, Kristian	Signed to the practice squad
9/2/2021 9/2/2021	Perry, Malcolm Harry, N'Keal	Claimed off Waivers (Miami) Placed on Reserve/Injured
9/2/2021	Gilbert, Garrett	Signed to the practice squad
9/2/2021 9/2/2021	Mason, Ben Tavai, Jahlani	Signed to the practice squad Signed to the practice squad
9/3/2021	Thurman, Nick	Released from Reserve/Injured
9/5/2021	Ekuale, Daniel Folk, Nick	Signed to the practice squad Elevated to the active roster
9/11/2021 9/11/2021	Hoyer, Brian	Elevated to the active roster
9/11/2021	Perry, Malcolm	Placed on Reserve/Injured
9/13/2021 9/13/2021	Folk, Nick Hoyer, Brian	Reverted back to the practice squad Reverted back to the practice squad
9/18/2021	Hoyer, Brian	Signed from the practice squad
9/18/2021 9/18/2021	Nordin, Quinn Folk, Nick	Placed on Reserve/Injured Elevated to the active roster
9/18/2021	Bower, Tashawn	Elevated to the active roster
9/19/2021 9/19/2021	Bower, Tashawn Folk, Nick	Reverted back to the practice squad Reverted back to the practice squad
9/21/2021	Folk, Nick	Signed from the practice squad
9/21/2021	Jackson, Drake	Signed to the practice squad Signed to the practice squad
9/22/2021 9/25/2021	Eldrenkamp, Jake Tavai, Jahlani	Eleavted to the active roster
9/25/2021	Eldrenkamp, Jake	Released from the practice squad
9/27/2021	Tavai, Jahlani	Reverted back to the practice squad
OCTOBER 2021 10/1/2021	White, James	Placed on Reserve/Injured
10/2/2021	Harry, N'Keal	Activated to the 53-man roster
10/2/2021 10/2/2021	Bryant, Myles Tavai, Jahlani	Elevated to the active roster Elevated to the active roster
10/2/2021	Bryant, Myles	Reverted back to the practice squad
10/4/2021	Tavai, Jahlani	Reverted back to the practice squad
10/6/2021 10/6/2021	Gilmore, Stephon Collins Sr., Jamie	Traded to Carolina Signed
10/6/2021	Benton, Elijah	Signed to the practice squad
10/6/2021 10/9/2021	Anderson, Henry Brown, Trent	Placed on Reserve/Injured Placed on Reserve/Injured
10/9/2021	Bryant, Myles	Elevated to the active roster

eserve/Injured the 53-man roster the active roster the active roster ack to the practice squad ack to the practice squad arolina he practice squad Placed on Reserve/Injured Placed on Reserve/Injured Elevated to the active roster Elevated to the active roster

# WWW.PATRIOTS.COM

8/7/2021 Maluia, Cassh 8/7/2021 Keene, Dalton

8/7/2021 McMillan, Raekwon 8/9/2021 Dolegala, Jake

13

10/9/2021 10/9/2021

Bryant, Myles Ferentz, James



# **2021 TRANSACTIONS**

# OCTOBER 2021

2021 (continued)	Deduced Also
10/9/2021 10/9/2021	Redmond, Alex
10/9/2021	Sherman, Alex Bryant, Myles
10/11/2021	Ferentz, James
10/11/2021	Redmond, Alex
10/11/2021	Sherman, Alex
10/13/2021	Tavai, Jahlani
10/13/2021	Davis, Sean
10/16/2021 10/18/2021	Ferentz, James Ferentz, James
10/19/2021	Bryant, Myles
10/19/2021	Winovich, Chase
10/19/2021	Patterson, Riley
10/23/2021	Jones, Jonathan
10/23/2021	Ekuale, Daniel
10/23/2021 10/24/2021	Ferentz, James Ekuale, Daniel
10/24/2021	Ferentz, James
10/26/2021	Langi, Harvey
10/26/2021	Benton, Elijah
10/27/2021	Ferentz, James
10/27/2021	Munson, Calvin
10/27/2021 10/7/2021	Bausby, De'Vante Poole, Brain
10/30/2021	Ekuale, Daniel
10/00/2021	Eladic, Dunici
NOVEMBER 2021	
11/2/2021	Ekuale, Daniel
11/6/2021	Wilkerson, Kristian
11/8/2021 11/8/2021	Wilkerson, Kristian Ferentz, James
11/8/2021	Jackson, Drake
11/8/2021	Mason, Ben
11/9/2021	Stidham, Jarrett
11/9/2021	Poole, Brian
11/10/2021	Ferentz, James
11/14/2021 11/14/2021	Brown, Trent Collins Sr., Jamie
11/14/2021	Bower, Tashawn
11/14/2021	LaCosse, Matt
11/15/2021	Bower, Tashawn
11/15/2021	LaCosse, Matt
11/17/2021	Winovich, Chase
11/17/2021 11/17/2021	Uche, Josh Perry, Malcolm
11/23/2021	Waitman, Corliss
11/25/2021	Scott, Niles
11/30/2021	Keyes, BoPete
11/30/2021	Ozigbo, Devine
11/30/2021	Scott, Niles
DECEMBER 2021	
12/1/2021	Nordin, Quinn
12/1/2021	Keyes, BoPete
12/3/2021	Nordin, Quinn
12/6/2021 12/6/2021	Collins Sr., Jamie
12/6/2021	Davis, Sean Ekuale, Daniel
12/7/2021	Davis, Sean
12/7/2021	Ekuale, Daniel
12/15/2021	Bledsoe, Joshuah
12/15/2021	Munson, Calvin
12/15/2021 12/16/2021	Redmond, Alex Perkins, Ronnie
12/18/2021	Ekuale, Daniel
12/18/2021	Ferentz, James
12/18/2021	Ozigbo, Devin
12/20/2021	Ekuale, Daniel
12/20/2021 12/20/2021	Ferentz, James
12/20/2021	Ozigbo, Devin Uche, Josh
12/25/2021	Ekuale, Daniel
12/25/2021	Ross, D'Angelo
12/25/2021	Wilkerson, Kristian
12/27/2021	Ekuale, Daniel
12/27/2021 12/27/2021	Ross, D'Angelo Wilkerson, Kristian
12/30/2021	Bledsoe, Joshuah
JANUARY 2022	

### JANUARY 2022

1/1/2022	Ekuale, Daniel
1/1/2022	Ross, D'Agelo
1/1/2022	Wilkerson, Kristian
1/3/2022	Ekuale, Daniel
1/3/2022	Ross, D'Agelo
1/3/2022	Wilkerson, Kristian
1/6/2022	Reynolds, LaRaoy
1/8/2022	Davis, Sean
1/8/2022	Ekuale, Daniel
1/8/2022	Ross, D'Agelo
1/10/2022	Davis, Sean
1/10/2022	Ekuale, Daniel
1/10/2022	Ross, D'Agelo
1/10/2022	Daniel, DJ
1/10/2022	Smith, Jaylen

Elavted to the active roster Elavted to the active roster Reverted back to the practice squad Signed from the practice squad Signed to the practice squad Elavted to the active roster Reverted back to the practice squad Signed from the practice squad Placed on Reserve/Injured Signed to the practice squad Placed on Reserve/Injured Elavted to the active roster Elavted to the active roster Reverted back to the practice squad Reverted back to the practice squad Placed on Reserve/Injured Released from the practice squad Signed from the practice squad Signed from the Miami practice squad Signed to the practice squad Signed to the practice squad Elayted to the active roster

Reverted back to the practice squad Elevated to the active roster Reverted back to the practice squad Released Released from the practice squad Released from the practice squad Activated to the 53-man roster Released from the practice squad Signed to the practice squad Activated to the 53-man roster Placed on Reserve/Injured Elevated to the active roster Elevated to the active roster Reverted back to the practice squad Reverted back to the practice squad Activated to the 53-man roster Placed on Reserve/Injured Released Signed to the practice squad Released from the practice squad

## Released

Released from the practice squad Signed to the practice squad Activated to the 53-man roster Elevated to the active roster Elevated to the active roster Reverted back to the practice squad Reverted back to the practice squad Activated to the 53-man roster Released Placed on practice squad Reserve/Injured Placed on Reserve/Injured Elevated to the active roster Elevated to the active roster Elevated to the active roster Reverted back to the practice squad Reverted back to the practice squad Reverted back to the practice squad Activated to the 53-man roster Elevated to the active roster Elevated to the active roster Elevated to the active roster Reverted back to the practice squad Reverted back to the practice squad Reverted back to the practice squad Placed on Reserve/Injured

Elevated to the active roster Elevated to the active roster Elevated to the active roster Revited back to the practice squad Revrted back to the practice squad Revrted back to the practice squad Signed to the practice squad Elevated to the active roster Elevated to the active roster Elevated to the active roster Revrted back to the practice squad Revrted back to the practice squad Revrted back to the practice squad Signed to the practice squad Signed to the practice squad

# **PATRIOTS** AT BUFFALO BILLS

# **SERIES HISTORY**

New England and Buffalo will meet for the third time in 2021 this week after splitting the annual regular season meetings with each team winning on the road. The Patriots won at the Bills on Dec. 6, 14-10 and then Buffalo beat the Patriots at Gillette Stadium, 33-21, on Dec. 26.

This week's game will be the second meeting between the two in the postseason. The Patriots' first ever playoff game was a 26-8 win over the Bills at Buffalo on Dec. 28, 1963. That game was played at War Memorial Stadium.

This week's game will mark the seventh time the Patriots will face a division opponent in the postseason. In addition to the Buffalo postseason game in 1963, the Patriots faced the Miami Dolphins in 1982, the New York Jets and Dolphins in 1985, the Dolphins in 1997 and the Jets in 2006 and 2010.

This week's game will be the 125th meeting between the two teams. New England holds a 77-46-1 edge in the series and have won 36 of the last 44 games between the clubs dating back to 2000.

The Patriots are 38-23-1 overall at Buffalo, including a 31-17 at Highmark Stadium.

The series between the AFC East rivals began in 1960. The Patriots' 77 wins over the Bills is their highest victory total over any opponent, six higher than their next highest win total against the New York Jets (71).

After seven straight series sweeps and 15 consecutive Patriots wins from 2003-10, Buffalo ended the streak with a 34-31 victory at Ralph Wilson Stadium in the first meeting between the teams in 2011. The 15-game win streak is tied for the fourth-longest winning streak over a single opponent in NFL history. The Patriots avenged that loss in the 2011 regular season finale by overcoming a 21-0 first quarter deficit and scoring 49 unanswered points en route to a 49-21 victory.

The teams have had many memorable match ups over the years, including a span from 1999 to 2001 where four-of-five contests were decided in overtime.

# SERIES BREAKDOWN

Home Record
Record in Foxboro33-18
Foxboro Stadium17-14
Gillette Stadium16-4
Record in Boston6-5
Road Record
War Memorial Stadium7-6-1
Ralph Wilson/Rich Stadium/New Era/Highmark
Largest Margin of Victory
Largest Margin of Defeat 35 points (1970)
Longest Win Streak15 games (2003-2010)
Bill Belichick vs. Buffalo
Sean McDermott vs. New England

# **QUICK HITS**

- The Patriots have recorded 77 wins over the Bills, the most by the Patriots against any one opponent. The Jets are second on that list with 71 wins by the Patriots.
- The Buffalo Bills snapped a streak of 13 straight home wins by the Patriots, including 12 straight wins by the Patriots at Gillette Stadium, with their 17-9 win in the 2014 regular season finale on Dec. 28, 2014.
- Bill Belichick has a 99-37 (.728) all-time regular season record against the AFC East as head coach of the Patriots.

# **STREAKING SUCCESS**

The Patriots won 15 straight games against the Buffalo Bills from 2003 through 2010, tied for the fourth-longest winning streak over a single opponent in NFL history.

# LONGEST WIN STREAKS OVER A SINGLE OPPONENT

Winner	Opponent (	Consecutive Win
Miami	Buffalo	20
San Francisco	L.A./St. Louis Rar	ms 17
Washington	Detroit	16
New England	Buffalo	15
Green Bay	Chicago Cardina	ls 15

# TALE OF THE TAPE

2021 Regular Season	New England	Buffalo
Record	10-7	11-6
Divisional Standings	2nd	1st
Total Yards Gained	6,008	6,493
Total Offense (Rank)	353.4 (15)	381.9 (5)
Rush Offense	126.5 (8)	129.9 (6)
Pass Offense	226.9 (14)	252.0 (9)
Points Per Game	27.2 (6)	28.4 (3)
Total Yards Allowed	5,284	4,637
Total Defense (Rank)	310.8 (4)	272.8 (1)
Rush Defense	123.7 (22)	109.8 (13)
Pass Defense	187.1 (2)	163.0 (1)
Points Allowed/Game	17.8 (2)	17.0 (1)
Possession Avg.	30:28	31:34
Sacks Allowed/Yards Lost	28/241	27/166
Sacks Made/Yards	36/256	42/276
Total Touchdowns Scored	51	57
Penalties Against/Yards	95/854	113/980
Punts/Avg.	52/44.5	53/42.1
Turnover Differential	+7 (8T)	+8 (7)



# 2021 FIRST MEETING: DEC. 6, 2021 PATRIOTS 14, BILLS 10

	1	2	3	4	Score
New England	8	3	0	3	14
Buffalo	7	0	3	0	10

# SCORING SUMMARY

## **First Quarter:**

NE: D.Harris 64 yd. run (B.Bolden run) (3-69, 1:37) BUF: G.Davis 14 yd. pass from J.Allen (T.Bass kick) (1-14, 0:05)

# Second Quarter

NE: N.Folk 41 yd. Field Goal (9-52, 5:34)

# Third Quarter

BUF: T.Bass 35 yd. Field Goal (8-46, 2:40)

# Fourth Quarter

NE: N.Folk 34 yd. Field Goal (14-59, 8:34)

TEAM STATISTICS	NE	BUF
First Downs	11	16
Rushes-Yds (Net)	46-222	25-99
Passing Yds (Net)	19	131
Passes Comp-Att-Int	3-2-0	30-15-0
Total Offense Plays-Yds	49-241	57-230
Fumble Returns-Yards	1-0	1-0
Punt Returns-Yards	1-0	1-8
Kickoff Returns-Yards	0-0	1-27
Interception Returns-Yards	0-0	0-0
Punts (Number-Avg)	6-42.0	5-46.6
Fumbles-Lost	2-1	1-1
Penalties-Yards	6-47	3-20
Possession Time	32:01	27:59
Third-Down Conversions	2-12	4-13
Fourth-Down Conversions	1-2	0-1
Red-Zone Scores-Chances	0-1	1-4
Sacks By: Number-Yards	2-14	0-0
Attendance: 69,694		

**RUSHING: NE** - D.Harris 10-111-1 TD, R.Stevenson 24-78, B.Bolden 4-28, N.Agholor 1-6, K.Bourne 1-3, J.SMith 1-(-1), M.Jones 5-(-3). **BUF**- J.Allen 6-39, D.Singletary 10-36, Z.Moss 8-21, M.Breida 1-3.

PASSING: NE -M.Jones 3-2-19 0 TDs/0 INT. BUF - J.Allen 30-15-145 1 TD/0 INT.

**RECEIVING: NE** -J.Smith 1-12, B.Bolden 1-7. **BUF** - S.Diggs 4-51, E.Sanders 3-22, G.Davis 2-30-1 TD, D.Knox 2-14, Z.Moss 2-12, C.Beasley 1-11, M.Breida 1-5.

# 2021 SECOND MEETING: DEC. 26, 2021 BILLS 33. PATRIOTS 21

		~	•	-	~
	1	2	3	4	Score
Buffalo	7	10	3	13	33
New England	0	7	7	7	21

# SCORING SUMMARY

First Quarter:

BUF: I.McKenzie 3 yd. pass from J. Allen (T.Bass kick) (13-61, 6:57)

# Second Quarter

NE: D.Harris 16 yd. run (N.Folk kick) (13-75, 7:09) BUF: T.Bass 25 yd. Field Goal (10-68, 5:27) BUF: S.Diggs 12 yd. pass from J.Allen (T.Bass kick) (7-42, 1:25)

# Third Quarter

BUF: T.Bass 34 yd. Field Goal (14-64, 5:58) NE: D.Harris 1 yd. run (N.Folk kick) (14-75, 7:21)

## Fourth Quarter

BUF: D.Singletary 2 yd. run (pass failed) (9-66, 4:59) NE: D.Harris 8 yd. run (N.Folk kick) (10-75, 4:05) BUF: D.Knox 2 yd. pass from J.Allen (T.Bass kick) (13-75, 5:07)

TEAM STATISTICS	BUF	NE
First Downs	28	20
Rushes-Yds (Net)	28-114	27-149
Passing Yds (Net)	314	139
Passes Comp-Att-Int	47-30-0	32-14-2
Total Offense Plays-Yds	75-428	60-288
Fumble Returns-Yards	0-0	1-0
Punt Returns-Yards	3-34	0-0
Kickoff Returns-Yards	2-49	2-19
Interception Returns-Yards	2-22	0-0
Punts (Number-Avg)	0-0.0	3-52.7
Fumbles-Lost	0-0	0-0
Penalties-Yards	5-45	3-30
Possession Time	35:09	24:51
Third-Down Conversions	6-12	1-10
Fourth-Down Conversions	3-4	5-6
Red-Zone Scores-Chances	2-3	1-1
Sacks By: Number-Yards	1-6	0-0
Attendance: 65,878		

RUSHING: BUF - J.Allen 12-64, D.Singletary 12-39-1 TD, Z.Moss 3-12, I.McKenzie 1-(-1). NE - D.Harris 18-103-3 TDs, M.Jones 6-33, G.Olszewski 1-9, B.Bolden 2-4..

PASSING: BUF - J.Allen 47-30-314 3 TDs/0 INTs. NE -M.Jones 32-14-145 0 TDs/2 INTs.

RECEIVING: BUF -I.McKenzie 11-125-1 TD, S.Diggs 7-85-1 TD, D.Singletary 5-39, E.Sanders 2-20, D.Knox 2-11-1 TD, J.Kumerow 1-13, Z.Moss 1-13, R.Gilliam 1-8. NE - J.Meyers 6-59, K.Bourne 2-33, B.Bolden 2-20, N.Harry 2-15, H.Henry 1-9, J.Johnson 1-9.





# CONNECTIONS

ORMER COLLEGE TE	AMMATES	FORMER	NFL TE	AMMATES
NE RB Damien Harris NE LB Anfernee Jennings BUF OC Brian Daboll BUF Asst. QBC Shea Tierney	(2015-18)* (2015-19)* (2017)* (2016-17)			
UF DB Levi Wallace	(2014-17)*	DB Justin Bethel (2018)		DT Justin Zimmer (2018
eal Harry Douglas Iaack	(2016-18) (2010-14) (2013-16)	DL Carl Davis Jr. (2015-17) DL Lawrence Guy (2014-16) LB Matthew Judon (2016-20)		DC/Asst. HC Leslie Frazier (2016)
nt Brown an Cox Jr.	(2013-14) (2013-16)	LB Jamie Collins (2016-18) QB Brian Hoyer (2013-14) Asst. OLC Billy Yates (Player, 2009-10)		DBC Bobby Babich (2013-15) OC Brian Daboll (2009-10) S Jordan Poyer (2013-16)
ith Bobby Babich	(2013-16) n(2016)			S Jordan Poyer (2013-10)
rews ynn mm	(2011-14) (2014-17) (2017-19)	OL James Ferentz (2015-16) QC/QBs Bo Hardegree (2014) TE Matt LaCosse (2017-19)		Asst. WRC Marc Lubick (2015-16) WR Isaiah McKenzie (2017-18) WR Emanuel Sanders (2014-18)
McKenzie erentz vis Jr.	(2014-16) (2008-12) (2010-14)	Research & Analysis/Coaching Evan Rothstein (2012-20) LB Kyle Van Noy (2014-16)		OLC Bobby Johnson (2013-14)
e Boettger cah Hyde	(2013-17) (2009-12)	QB Brian Hoyer (2015) OL James Ferentz (2014-15)		DBC John Butler (2014-17)
C Nick Caley Klein	(2009-11) (2009-12)	DL Lawrence Guy (2012-13)		DE Mario Addison (2011-12) DE Jerry Hughes (2010-12)
dchaux Iardegree s Json	(2014-16) (2011-13) (2012-15) (2012-15)	TE Hunter Henry (2016-20) DB Adrian Philips (2014-19)		DBC Bob Babich (2016)
us White ion	(2013-16) (2014-17)	DB Cody Davis (2013-17)		TEC Rob Boras (2012-16)
Cowart Diggs	(2015-18) (2012-14)	RB Brandon Bolden (2018) DT Davon Godchaux (2017-20) QC/QBC Bo Hardegree (2016-18) LB Raekwon McMillan (2018-19)		RB Matt Breida (2020) OL Jamil Douglas (2015-16) P Matt Haack (2017-20)
Daniels aboll	(1999) (1998-99)	LB Raekwon McMillan (2018-19)	-	
on Knox Iixon	(2015-18) (2016-17)	TE Matt LaCosse (2015, 2017)		OT Bobby Hart (2015-17)
iie Perkins Ford	(2018-20) (2015-18)	K Nick Folk (2010-16)		S&C Asst. Jason Oszvart (2014)
iley on Phillips	(2015-18) (2014-17)	WR Nelson Agholor (2015-19)^		Asst. QBC Shea Tierney (2013-15)^
C Hal Luther dvisor Matt Patricia	(2000-12) (2001-03)	QB Brian Hoyer (2012)		WR Emanuel Sanders (2010-13)
lixon iel Davis	(2018-20) (2017-19)	WR Kendrick Bourne (2017-20) OL Trent Brown (2015-17) QB Brian Hoyer (2017)		RB Matt Breida (2017-19) WR Emanuel Sanders (2019)
n Keene aine Edmunds	(2017-19) (2016-18)	QB Brian Hoyer (2017)		
n Herron ie Basham	(2015-19) (2016-20)	^ Won Super Bowl		^ Won Super Bowl

WWW.PATRIOTS.COM

\* Won National Championship



# CONNECTIONS

# FORMER PATRIOTS

OC Brian Daboll Defensive Coaching Assistant (2000-01) Wide Receivers Coach (2002-06) Offensive Assistant (2013) Tight Ends Coach (2014-16) - Won Super Bowl XXXVI, XXXVIII, XXXIX, XLIX and LI with the Patriots.

Asst. OL Coach Ryan Wendell (OL 2008-15)

Signed with New England as an undrafted free agent in 2008 out of Fresno State. He spent the '08 season on the practice squad and was promoted to the 53-man roster in December 2009.
Won Super Bowl XLIX with the Patriots.

# PATRIOTS TIES TO BUFFALO/UPSTATE NEW YORK

RBC Ivan Fears

Sr. Def. Advisor Matt Patricia

Research/Analysis Evan Rothstein

Coaching: Syracuse (1980-90) Coaching: Syracuse (2001-03)

Hometown: Merrick, NY Coaching: SUNY Cortland (2006-09) Coaching: Syracuse (2010-11)

# **BILLS TIES TO NEW ENGLAND**

DBC John Butler

Asst. DLC Jacques Cesaire

Head S&C Coach Eric Ciano

DC/Asst. HC Leslie Frazier

Asst. S&C Coach Hal Luther

LB Tyler Matakvich

LB Matt Milano

Nickel Coach Jim Salgado

TE Tommy Sweeney

Asst. STC Matthew Smiley

Coaching: Harvard (2003-06)

Hometown: Gardner, Mass College: Southern Connecticut State

Hometown: Springfield, MA College: Springfield College

Coaching: Trinity College (1988-96)

College: Springfield College (1992-95)

Hometown: East Haven, Conn.

College: Boston College (2013-16)

Coaching: Western Connecticut (1994-96) Coaching: Boston University (1996-97) Coaching: Northeastern (2000-02, 2004-05)

College: Boston College (2015-18)

Coaching: Dartmouth (2005-06)



# **CHAIRMAN & CEO** ROBERT KRAFT

# WHAT TO LOOK FOR...

• The New England Patriots have won 33 playoff games since Robert Kraft bought the franchise in 1994. The 33 wins ranks third among ownership groups in NFL history and are the most by any team since he entered the NFL.

PLAYOFF	VICTORIES	SINCE	1994
am			Wine

<u>Team</u>	Wins
New England	
Green Bay Packers	
Pittsburgh Steelers	
Baltimore Ravens	16



# PLAYOFF VICTORIES BY OWNERSHIP GROUP

Team	Wins
Rooney Family, Pittsburgh (1933-present)	36
Green Bay Packers (1919-present)	36
Robert Kraft, New England Patriots (1994-present)	33

# TEAM NOTES...

downs.

• The Patriots (the sixth-seed) seek to become the 10th team since realignment in 2002 to reach the Super Bowl as a No. 3 seed or lower in the playoffs.

# NO. 3 OR LOWER SEEDS TO REACH THE SUPER BOWL (SINCE REALIGNMENT IN 2002)

Season	Team	Seed #
2020	Tampa Bay Buccaneers	5
2012	Baltimore Ravens	4
2011	New York Giants	4
2010	Green Bay Packers	6
2008	Arizona Čardinals	4
2007	New York Giants	5
2006	Indianapolis Colts	3
	Pittsburgh Steelers	
	Carolina Panthers	

- The Patriots have played in 58 postseason games, fourth-most in NFL history behind Dallas (63), Pittsburgh (62) and Green Bay (60). The Patriots need
  to play in two more postseason games in 2021 to become the fourth NFL team to play in 60 postseason games. The Patriots 37 postseason wins are
  the most all-time.
- The Patriots are one of six NFL teams with 50 or more postseason games played in their franchise's history.
- The Patriots will look to add to their postseason total, entering the 2021 postseason fourth with 1,416 total points and tied for fourth with 165 total touch-

MOST POSTSEASON ALL-TIME	I WINS		OSTSEASON DINTS
Team	Wins	Team Total Points	
New England Patriots .		Green Bay	
Green Bay Packers		Pittsburgh	
Pittsburgh Steelers			
Dallas Cowboys		New England	l1,416
San Francisco 49ers		San Francisco	o 1,348
Oakland Raiders			

# MOST POSTSEASON<br/>GAMES PLAYEDTeamGames PlayedDallas63Pittsburgh62Green Bay60New England58San Francisco53

Minnesota......51

# MOST POSTSEASON TOUCHDOWNS

<u>Team</u>	Total Touchdowns
Green Bay	
Pittsburgh	
Dallas	172
New Englar	nd 165
San Francis	co165

• •The Patriots have appeared in nine wild card playoff games and with a win this week, they will even their record at 5-5.

WILD CARD PLAYOFF RESULTS (4-5)				
Date	Round	Opponent	W/L	Score
01/04/20.	AFC Wild Card.	Tennessee	L	13-20
01/10/10	AFC Wild Card.	Baltimore	L	14-33
01/07/07.	AFC Wild Card.	N.Y. Jets	W	37-16
01/07/06.	AFC Wild Card.	Jacksonville	W	28-3
01/03/99.	AFC Wild Card.	at Jacksonville	L	10-25
12/28/97.	AFC Wild Card.	Miami	W	17-3
01/01/95	AFC Wild Card.	at Cleveland	L	13-20
12/28/85.	AFC Wild Card.	at N.Y. Jets	W	26-14
01/08/83*	First Round	at Miamiat	L	13-28
*16-Team	Format			

# **PATRIOTS** WHAT TO LOOK FOR **THIS WEEK HEAD COACH** BILL BELICHICK

# WHAT TO LOOK FOR ...

• Bill Belichick will extend his NFL record by coaching in his NFL-leading 44th postseason game this week.

EASON GAMES AS A HI Team(s)	
. Cleveland/New England	
Dallas	
Baltimore/Miami	
Philadelphia/Kansas City	
Pittsburgh	
Green Bay/Seattle	
Washington	
	Team(s) . Cleveland/New England Dallas Baltimore/Miami Philadelphia/Kansas City Pittsburgh Green Bay/Seattle



• Belichick will look to extend his NFL lead this week by earning his 32nd postseason victory.

# MOST PLAYOFF WINS BY AN NFL HEAD COACH

Head Coach	Team(s)	Wins
Bill Belichick	CLE/NE	31
Tom Landry	Dallas	
Don Shula	BLT/MIA	
Andy Reid	KC/PHIL	17
Joe Gibbs	Washington	17
Chuck Noll	Pittsburgh	

# **DB** DEVIN MCCOURTY 8 **WR** MATTHEW SLATER

# WHAT TO LOOK FOR ...

• Devin McCourty (23) and Matthew Slater (24) have played in more than 20 postseason games and look to add to that total in the postseason.



MOST POSTSE	ASON GAMES II	N NFL HISTORY
Player	Team(s)	Postseason Games
Tom Brady	NE/TB	
Adam Vinatieri	NE/IND	
Jerry Rice	SF/OAK/SEA	
Stephen Gostkowski	NE/TEN	
D.D. Lewis	Dallas	27
Peyton Manning	IND/DEN	
Bill Romanowski	SF/PHI/DEN/OAK	
Charlie Waters	Dallas	
Matthew Slater	New England .	24
Vince Wilfork	NE/HOU	
Brett Favre	GB/MIN	
Larry Cole	Dallas	24
David Akers		
Devin McCourty	New England .	23
Patrick Chung	NE/PHI	
Jesse Sapolu	San Francisco	
Joe Montana	SF/KC	
Dave Dalby	Oakland	
Robert Newhouse		





• Devin McCourty (23) needs to start in one more postseason game to tie Brett Favre (24) and Gene Upshaw (24) for the fourth-most starts in the postseason by an NFL player.

# MOST POSTSEASON STARTS IN NFL HISTORY

Player	Team/s	Starts
Tom Brady	NE/TB	
Jerry Rice	SF/OAK/SEA	
Peyton Manning	IND/DEN	27
Brett Favre		
Gene Upshaw	Oakland	
Devin McCourty	New England	23
Joe Montana	SF/KC	
Larry Cole	Dallas	

• Matthew Slater (21) is tied with Larry Izzo for most postseason special teams tackles all-time and needs one more special teams tackle to hold sole possession for most special teams tackles since the statistic was tracked beginning in 1994.

# PATRIOTS ALL-TIME LEADING POSTSEASON SPECIAL TEAMS TACKLES

ayer	Special Teams Tackles
atthew Slater	
rry Izzo	
ic Alexander	
att Chatham	
Rod Cherry	12
	atthew Slater rry Izzo ic Alexander att Chatham

# **MOST POSTSEASON SPECIAL TEAMS TACKLES IN NFL HISTORY (SINCE 1994)**

<u>Player</u>	Special Teams Tackles
Larry Izzo	
Brendon Ayanbade	jo16
Mark Pike	

# **QB** MAC JONES

# WHAT TO LOOK FOR...

 Of the rookie quarterbacks who started more than 10 games during their first season, only 11 have led their teams to the playoffs, including New England rookie Mac Jones. Dak Prescott (Dallas in 2016), Robert Griffin III (Washington in 2012), Kyle Orton (Chicago in 2005) and Ben Roethlisberger (Pittsburgh in 2004) led their teams to a division title. Andrew Luck (Indianapolis in 2012), Russell Wilson (Seattle in 2012), Matt Ryan (Atlanta in 2008), Joe Flacco (Baltimore in 2008), Andy Dalton (Cincinnati in 2011) and Mark Sanchez (New York Jets in 2009) led their teams to playoff berths after starting at least 10 games during their rookie season. Only Mark Sanchez (2009), Ben Roethlisberger (2004) and Shaun King (1999) reached the conference championship game.



# ROOKIE QUARTERBACKS THAT HAVE STARTED IN THE POSTSEASON SINCE 1970

Quarterback	Postseason Record
Lamar Jackson (Baltimore, 2018)	
Dak Prescott (Dallas, 2016)	
Connor Cook (Oakland, 2016)	0-1
Russell Wilson (Seattle, 2012)	0-1
Robert Griffin III (Washington, 2012)	0-1
Andrew Luck (Indianapolis, 2012)	
TJ Yates (Houston, 2011)	
Andy Dalton (Cincinnati, 2011)	
Mark Sanchez (N.Y. Jets, 2009)	2-1
Joe Flacco (Baltimore, 2008)	2-1
Matt Ryan (Atlanta, 2008)	0-1
Ben Roethlisberger (Pittsburgh, 2004)	
Shaun King (Tampa Bay, 1999)	1-1
Todd Marinovich (L.A. Raiders, 1991)	0-1
Jim Everett (L.A. Rams, 1986)	0-1
Bernie Kosar (Cleveland, 1985)	0-1
Dan Marino (Miami, 1983)	0-1



# **DOLPHINS 33, PATRIOTS 24**

# JANUARY 9, 2022 · HARD ROCK STADIUM

	1	2	3	4	Final
New England Patriots	0	7	3	14	24
Miami Dolphins	14	3	7	9	33

# **TEAM NOTES**

- Hunter Henry has his longest pass reception of the season.
- Brandon Bolden scores his first rushing touchdown of the season. Has second career-two-touchdown performance.
- Nick Folk extends mark to 55 straight field goal s under 50 yards, one behind the NFL mark of 56 by Ryan Succop.
- RB Damien Harris has second-most rushing TDs in team history with 15.

### PATRIOTS TIE FOR BEST CONFERENCE RECORD

The Patriots finished tied with Cincinnati and Tennessee with an 8-4 conference record.

## PATRIOTS REACH 50 TOUCHDOWNS FOR 12TH TIME IN TEAM HISTORY

The Patriots scored three touchdowns to push their 2021 total to 51 touchdowns. It is the 12th time in team history that they have reached 50 touchdowns in a season.

## PATRIOTS TIE FOR THIRD-MOST RUSHING TOUCHDOWNS IN TEAM HISTORY

The Patriots scored two rushing touchdowns against Miami to finish the 2021 season with 24 rushing touchdowns, tied for the third-most in team history.

# MOST RUSHING TDS IN A SEASON IN TEAM HISTORY

Season	Rush TDs
1978	
2012	25
2021	
1976	24
1981	
2008	21
1974	
2020	
2006	

# **2022 OPPONENTS DETERMINED**

The Patriots 2022 opponents have been determined. In addition to playing each of the other AFC East opponents twice, the Patriots will play one game against each of the AFC North and NFC North teams. As the second-place team in the AFC East, the Patriots will play the second-place team of the AFC South (Indianapolis), AFC West (Las Vegas) and NFC West (Arizona).

Home: Buffalo, Miami, NY Jets, Baltimore, Cincinnati, Chicago, Detroit, Indianapolis

Away: Buffalo, Miami, NY Jets, Cleveland, Pittsburgh, Green Bay, Minnesota, Las Vegas and Arizona.

# **INDIVIDUAL NOTES**

# JONES HAS SECOND-BEST ROOKIE COMPLETION PERCENT-AGE

QB Mac Jones' completion percentage for the season was 67.6, the second-best completion percentage for a season by a rookie quarterback. Dak Prescott at 67.8 percent in 2016 had the highest.

# HIGHEST PASS COMPLETION PERCENTAGE BY A ROOKIE QUARTERBACK

Comp. Pct	Player Team Year
67.8	Dak Prescott – Dallas, 2016
67.6	Mac Jones – New England, 2021
66.6	Justin Herbert – LA Chargers, 2020
66.4	. Ben Roethlisberger – Pittsburgh, 2004

## JONES FIRST YEAR PASSING NUMBERS

Jones led all rookie quarterbacks with 3,801 passing yards in 2021, the fifth-highest for a rookie quarterback.

# MOST PASSING YARDS IN A SEASON BY A ROOKIE QUARTERBACK

Passing Yds	Player	Team	Year
		Indianapolis	
4,336	Justin Herbert	LA Chargers	2020
4,042	Jameis Winston	Tampa Bay	2015
3,801	Mac Jones	New England	2021
3,782	Carson Wentz	Philadelphia	2016
3,739	Peyton Manning	Indianapolis	1998
3,725	Baker Mayfield	Cleveland	2018
3,722	Kyler Murray	Arizona	2019
3,667	Dak Prescott	Dallas	2016
3,641	Trevor Lawrence	Jacksonville	2021

# JONES ON ROOKIE TOUCHDOWN LIST

Jones finished with 22 touchdown passes, which ranks tied for eighthmost among rookie quarterbacks.

## MOST PASSING TOUCHDOWNS BY A ROOKIE QB IN NFL HISTORY

Player	Touchdowns	Year
Justin Herbert (Chargers)		2020
Baker Mayfield (Browns)		
Peyton Manning (Colts)		1988
Russell Wilson (Seahawks)		
Daniel Jones (Giants)		
Dak Prescott (Cowboys)		
Andrew Luck (Colts)		
Mac Jones (Patriots)		2021
Jameis Winston (Buccaneers)	)22	

## JONES MOVES UP IN PASS COMPLETIONS AMONG ROOKIE QUARTERBACKS

Jones finished with 352 completions, the fifth-best among rookie quarterbacks.

# MOST COMPLETIONS IN A SEASON BY A ROOKIE QUARTERBACK

Player	Completions
Justin Herbert (Chargers in 2020)	
Carson Wentz (Eagles in 2016)	379
Trevor Lawrence (Jaguars in 2021)	
Sam Bradford (Rams in 2010)	
Mac Jones (Patriots in 2021)	352
Kyler Murray (Cardinals in 2019)	
Derek Carr (Raiders in 2014)	
Andrew Luck (Colts in 2012)	339

# **LAST GAME** PATRIOTS AT DOLPHINS

# NICK FOLK CLIMBING UP PATRIOTS CHARTS

K Nick Folk's 36 field goals in 2021 are tied for the fourth-most in a season by a Patriots kicker.

# PATRIOTS RECORD FOR MOST FIELD GOALS

	IN A SEASUN	
FGs	Player	Year
38	Stephen Gostkowski	2013
37	Stephen Gostkowski	
36	Nick Folk	2021
36	Stephen Gostkowski	2008
35	Stephen Gostkowski	2014
33	Stephen Gostkowski	
32		
31	Adam Vinatieri	
31	Adam Vinatieri	2004

## FOLK EXTENDS STREAK

Folk extended his streak to 55 straight field goals under 50 yards with a 43-yard field goal in the third quarter. It is the second-longest streak in NFL history behind 56 straight field goals from inside 50 yards by Ryan Succop from 2014-2017 while with Tennessee. Folk's last miss from inside the 50-yard line was a 45-yard field goal attempt in the 2020 season-opener vs. Miami on Sept. 13.

## HENRY HAS HIS LONGEST RECEPTION OF THE SEASON

TE Hunter Henry and QB Mac Jones connected for a 35-yard reception in the second quarter. It s Henry's longest play of the season. His previous best was a 33-yard reception at the LA Chargers on Oct. 31. He added a 32-yard reception in the third quarter. It is the first time in his career he has had two 30-yard receptions in a single game. His 86 receiving yards against Miami were his highest output of the 2021 season. He had 77 yards at Indianapolis.

# BOLDEN SCORES FIRST RUSHING TOUCHDOWN OF THE SEA-SON

RB Brandon Bolden scored his first rushing touchdown of the season on a 15-yard run in the second quarter. It is his second touchdown of the season of 15 yards. He caught a 15-yard touchdown pass from QB Mac Jones in the win vs. the New York Jets on Oct. 24.

## BOLDEN HAS SECOND TWO-TOUCHDOWN DAY OF HIS CA-REER

Bolden scored on an 18-yard touchdown pass from Jones in the fourth quarter. It is his second career two-touchdown game. He had two rushing touchdowns vs. New England on Dec. 8, 2018 when he played for Miami.

## HARRIS 15 RUSHING TOUCHDOWNS ARE SECOND IN TEAM HISTORY

Damien Harris added a 1-yard touchdown run in the fourth quarter for his 15th touchdown of the season, second in New England history to the 18 by RB LeGarrette Blount in 2016.

# MOST RUSHING TOUCHDOWNS/SEASON IN PATRIOTS HISTORY

18.....LeGarrette Blount, 2016 **15.....Damien Harris, 2021** 14.....Curtis Martin, 1996 14....Curtis Martin, 1995

## **BENTLEY HAS CAREER-HIGH IN TACKLES**

LB Ja'Whaun Bentley had a career-high 17 total tackles. It was his third 10plus tackle game of the 2021 season. His previous high in tackles was 14 total tackles vs. Arizona on Nov. 29, 2020.

# **LINEUP NOTES**

- WR Nelson Agholor returned to the lineup after missing the last two games due to injury and was in the starting lineup.
- DB D'Angelo Ross was elevated for his third straight game and made his first NFL start in the nickel defense.
- DL Daniel Ekuale was elevated from the practice squad and played in his seventh game of the season and his fifth straight game.
- **OL Justin Herron** filled in at left tackle after Isaiah Wynn left in the first quarter with an injury.



# **PATRIOTS** PROJECTED CONTRIBUTORS: OFFENSE



25

76

67

60

69

85

RB 37

RB

C

G

TE

TE



# MAC JONES | 6-3 | 214 | ALABAMA

- Was the Patriots first-round draft pick in the 2021 NFL Draft out of Alabama. Tied Joe Burrow for the most completions in his first five NFL games with 135.
- Completed over 70 percent of his passes in nine of his 17 NFL games.
- Selected as one of four Heisman Trophy finalists.

# DAMIEN HARRIS | 5-11 | 213 | ALABAMA

- . Third-round draft pick out of Alabama in 2019.
- Averaged 6.4 yards per carry on 477 carries in college to set the Alabama alltime career mark (minimum 400 rushes).
- Led the Patriots with 929 rushing yards (10th in the NFL) and tied fro second with 15 rushing touchdowns, a total that is second in team history for a season.

### BRANDON BOLDEN | 5-11 | 220 | OLE MISS

- Originally made the Patriots as a rookie free agent in 2012
- Played with the Patriots through 2017, then joined Miami in 2018 before returning to the Patriots.
- Changed his jersev from #38 to #25 to honor his grandfather Frank Pitts, who played in the NFL for 10 seasons with the Chiefs, Browns and Raiders

# ISAIAH WYNN | 6-2 | 310 | GEORGIA

- Drafted 23rd overall in 2018, but missed his rookie season after he was placed on IR.
- Started in all 11 games he played in last season before being placed on IR prior to Week 12. Started in 15 games in 2021.

# TED KARRAS | 6-4 | 305 | ILLINOIS

- In is second stint with the Patriots after re-joining the team following a season in Miami in 2020
- Originally a sixth-round draft pick by New England in 2016. Has started at both guard spots as well as center during his career. Made his
- first starts at left guard in 2021.

# DAVID ANDREWS | 6-3 | 300 | GEORGIA

- Signed as a rookie free agent in 2015 and has played in 89 games over seven seasons at center.
- Two-time Super Bowl winner with the Patriots.
- Has been named team captain the last five seasons (2017-21).
- Was named to the Patriots All-Decade 2010's team at center.

# SHAQ MASON | 6-1 | 310 | GEORGIA TECH

- Drafted in fourth round of the 2015 draft, 131st overall out of Georgia Tech.
- Started at right guard in three consecutive Super Bowls (LI, LII, LIII).
- Was named to the Patriots All-Decade 2010's team at guard.

# TRENT BROWN | 6-8 | 380 | FLORIDA

- Played left and right tackle for two years at Georgia Military College before transferring to University of Florida for his final two collegiate years.
- Won Super Bowl LIIII with the Patriots as the team's starting left tackle. Traded to New England this offseason for the second time in his career.

# HUNTER HENRY | 6-5 | 250 | ARKANSAS

- After spending the first five years of his career in Los Angeles with the Chargers Henry signed with the Patriots in the offseason as an unrestricted free agent.
- Coach Belichick has been following Henry's career since the tight end was in high school at Pulaski Academy in Little Rock, Ark., from 2009 to 2013. Belichick has a relationship with Henry's former high school coach, Kevin Kelley.
- Henry wears No. 85 this season, which is a tribute to his former teammate and legendary tight end, Antonio Gates.

# JONNU SMITH | 6-3 | 248 | FLORIDA INT.

- 100th pick in the 2017 NFL Draft by the Tennessee Titans out of Florida International
- Coming off his best NFL season with 41 receptions for 448 yards and eight touchdowns.

# JAKOBI MEYERS | 6-2 | 200



Signed by New England as an undrafted free agent out North Carolina State University in 2019.



- Leading the team in receptions (83) and receiving yards (866).
- Played guarterback in high school and threw two touchdown passes in 2020.

# NELSON AGHOLOR | 6-0 | 198 15



Born in Lagos, Nigeria; one of only nine active Nigerian-born players in the NFL



- Spent four seasons in Philadelphia after being selected by the Eagles in the first round of the 2015 NFL Draft and one season with Las Vegas in 2020.
- Recorded nine receptions for 84 yards for the Eagles in Philadelphia's Super Bowl LII victory over New England.
- Emerged in 2020 with a career-high 876 receiving yards and 8 touchdowns on 67.5% of the offensive snaps for the Las Vegas Raiders.

# GUNNER OLSZEWSKI | 6-0 | 190



- Played four years at Bemidji State University as a defensive back before switching to wide receiver in
- hopes of an NFL tryout. Signed by the Patriots in 2019 as a rookie free agent.
- Selected to AP First-Team All-Pro for Special Teams in 2020 after averaging 17.3 yards per punt return with a touchdown.



81











# **PATRIOTS** projected contributors: defense



DL

LB

B

DB

DB 23



# DEATRICH WISE JR. | 6-5 | 275 | ARKANSAS

- Selected in the fourth round of the 2017 NFL Draft by the Patriots and re-signed with New England this offseason.
- Became the first Patriot since Chandler, Jones to record a sack in his first two NEL games as a rookie in 2017.
- Has two brothers who play football, Daniel (DT, Washington Football Team) and Solomon (DB, Alcorn State).

# LAWRENCE GUY | 6-4 | 315 | ARIZONA STATE

- Ten-year NFL veteran with stints with the Packers, Colts, Chargers and Ravens.
- Three-time honorable mention All-Pac-10 selection at Arizona State. Was named to the Patriots All-Decade team for the 2010's.



95



# DAVON GODCHAUX | 6-3 | 311| LSU

- Fifth-round pick by the Dolphins out of LSU
- Calls former Patriots nose tackle Vince Wilfork a "mentor" after training with him this offseason in South Florida.
- His hometown of Plaguemine. Louisiana honored him in 2017 by making May 9th "Davon Godchaux Day"

# MATTHEW JUDON | 6-23 | 261 | GRAND VALLEY STATE

- Drafted by the Ravens in the fifth round of the 2016 NFL Draft out of Grand Vallev State.
- Earned his third straight Pro Bowl in 2021 after a 12 1/2 sacks season.
- Signed with the Patriots this offseason as an unrestricted free agent.
- Chose number 9 in New England to represent his nine siblings.

# 53 $\mathbf{B}$















Jackson is first in the NFL with 25 interceptions since entering the NFL in 2018.

# KYLE DUGGER | 6-2 | 220 | LENOIR-RHYNE

- Drafted by New England in the second round of the 2020 NFL Draft out of Lenoir-Rhyne.
- Awarded the 2020 Cliff Harris Award, which is given to the best defensive player in NCAA Division II football.
- Was the highest drafted defensive back from a Division II school since S Danieal Manning was drafted by Chicago in 2006 in the second round out of Abilene Christian.



- KYLE VAN NOY | 6-3 | 250 | BRIGHAM YOUNG Returned to New England this offseason after spending 2020 playing for the Mi-
- ami Dolphins.
- Served as captain and tallied six sacks last season.
- Won two Super Bowls with New England in 2016 and 2018.

# DONT'A HIGHTOWER | 6-3 | 260 | ALABAMA

- Returned to the Patriots this year after opting out of the 2020 season. Nicknamed "Mr. February" for making significant plays in the Patriots' last three Super Bowl victories.
- Played four different positions in high school: tight end, running back, defensive end and linebacker

# DEVIN MCCOURTY | 5-10 | 195 | RUTGERS


- Named captain every year since 2011, his second season in the NFL.
- Was named to the Patriots 2010's All-Decade team as a safety.
- Has started every game he has played in since entering the NFL.
- Led the team in snaps with 981 total defensive snaps.

# ADRIAN PHILLIPS | 5-11 | 210 | TEXAS

- Led the team in tackles last year (107), his first season with the Patriots. An extremely versatile defensive player, Phillips made the Pro Bowl as a spe-
- cial teamer in 2018 with the Chargers.
- Phillips' wife, Camille, is a pediatrician, joining Shahrzad Slater, wife of Matthew Slater, and Michelle Powell, wife of Devin McCourty, as other Patriots wives in the medical field

### J.C. JACKSON | 6-1 | 198 | ΜΔΡΥΙ ΔΝΟ

- Signed as a rookie free agent in March of 2018 of out of Maryland and earned his first Pro Bowl berth in 2021.
- Led the team in interceptions last season with nine, trailing on Miami's Xavier Howard (10) for most in the NFL. Was second in the NFL in 2021 with 8 picks.



# **ROBERT KRAFT** CHAIRMAN & CEO



CONFERENCE

THE MOST BY ANY SINGLE OWNER IN PRO FOOTBALL HISTORY

# FASTEST OWNER IN NFL HISTORY TO REACH 300 WINS

# **23-YEAR** Season ticket holder Before buying the team in 1994

Under Kraft's leadership since he purchased the team in 1994, the Patriots have experienced one of the most dramatic turnarounds in the history of sports. Kraft has led the two most dominant decades in NFL history in terms of overall wins – 141 (2010-19) and 126 (2000-09). Kraft is the most successful owner since he purchased the team in 1994 in terms of wins (341), division titles (19), winning percentage (.686), playoff wins (33) and playoff seasons (22).



Since Robert Kraft purchased the team in 1994, the Patriots have experienced one of the most dramatic turnarounds in the history of sports. In his 28 seasons of ownership, he has transformed one of the league's least successful clubs into what many observers view as a model NFL franchise. In the five seasons immediately preceding his purchase (1989-93), the Patriots were a moribund team, winning just 19 of 80 games (.238 pct.), the worst record in the NFL over that span. When he bought the franchise on Jan. 21, 1994, Kraft announced his intention



to bring a championship to New England, a tall order considering the team's previous success rate. But under Kraft's leadership, the Patriots have won more division titles (19), conference crowns (10) and Super Bowl championships (6) than any other NFL team. Additionally, the Patriots have achieved the most winning seasons (24) and are tied with Pittsburgh for the fewest losing seasons (3) since Kraft assumed ownership beginning in 1994. Super Bowl LIII was the 10th Super Bowl appearance since Kraft purchased the team, a period during which no other team has appeared in more than four Super Bowls. In Kraft's 28 seasons, the Patriots have qualified for the playoffs 22 times, more than doubling the franchise's accomplishments during its first 34 seasons, and finished with a winning record 24 times.

WWW.PATRIOTS.COM

# SINCE ROBERT KRAFT PURCHASED THE TEAM IN 1994

# TOTAL VICTORIES SINCE 1994 (REGULAR SEASON)

New England Patriots	308
Green Bay Packers	
Pittsburgh Steelers	

## TOTAL VICTORIES SINCE 1994 (INCL. POSTSEASON)

New England Patriots	341
Green Bay Packers	
Pittsburgh Steelers	
Indianapolis Colts	

# MOST HOME VICTORIES SINCE 1994 (INCL. POSTSEASON)

New England Patriots	
Green Bay Packers	
Pittsburgh Steelers	
Denver Broncos	

### WINNING PERCENTAGE SINCE 1994 (INCL. POSTSEASON)

TEAM	W	L	Τ	Pct.
New England Patriots	341	156	0	.686
Green Bay Packers	310	177	2	.636
Pittsburgh Steelers	303	178	3	.629
Indianapolis Colts	277	204	0	.576

### **PLAYOFF WINNING PERCENTAGE SINCE 1994**

TEAM	W	L	τ	Pct.
New England Patriots	33	15	0	.688
Denver Broncos	14	9	0	.609
Tampa Bay Buccaneers	9	6	0	.600
Baltimore Ravens	16	11	0	.593
New York Giants	10	7	0	.588

# **SUPER BOWL CHAMPIONSHIPS SINCE 1994**

New England Patriots	6
Denver Broncos	
Baltimore Ravens	
Green Bay Packers	
Pittsburgh Steelers	2
N.Y. Giants	
Tampa Bay Buccaneers	2

# **CONFERENCE CHAMPIONSHIPS SINCE 1994**

New England Patriots	.10
Pittsburgh Steelers	
Denver Broncos	
Los Angeles Rams	3
Green Bay Packers	3
N.Y. Giants	3
San Francisco 49ers	3
Seattle Seahawks	3

# **DIVISION CHAMPIONSHIPS SINCE 1994**

New England Patriots	19
Green Bay Packers	
Pittsburgh Steelers	
Indianapolis Colts	

# **PLAYOFF VICTORIES SINCE 1994**

New England Patriots	
Green Bay Packers	
Pittsburgh Steelers	
Baltimore Ravens	

# **PLAYOFF VICTORIES ALL TIME**

Rooney Family, Pittsburgh (1933-present)	36
Green Bay Packers (1919-present)	36
Robert Kraft, New England Patriots (1994-present)	33

# **PLAYOFF GAMES PLAYED SINCE 1994**

New England Patriots	
Green Bay Packers	
Pittsburgh Steelers	
Indianapolis Colts	

### **PLAYOFF SEASONS SINCE 1994**

New England Patriots	
Green Bay Packers	
Indianapolis Colts	
Pittsburgh Steelers	

# DYNASTY VS. DYNASTY

Of all the great teams throughout the Super Bowl era, the New England Patriots and the San Francisco 49ers have set a standard of extended excellence above all of the others.

**PATRIOTS (2001-2019)** 

### 49ERS (1981-98)

5	Super Bowl Appearances	9
5	Super Bowl Titles	6
10 in 18 years	Conference Title Games	13 in 19 years
22-11 (.667)	Playoff Record	
13	Division Titles	17
16	Playoff Seasons	17
207-72-1 (.741)	Regular Season Record	
108	Pro Bowl Selections	
21 in 18 years	Home Playoff Games	24 in 19 years
13 in 18 years	First-Round Byes	13 in 19 years
4 in 18 years	Playoff One-and-Dones	3 in 19 years
122 (1990-99)	Most Wins in a Decade	141 (2010-19)

	Pre-Kraft	Pre-Kraft	Kraft Era
	1960-93	1989-93	1994-21
Overall Record	225-276-9	19-61	341-156
Winning Pct.	.450	.238	.686
Super Bowl Titles	0	0	6
Conference Titles	1	0	10
Division Titles	3	0	19
Playoff Seasons	6	0	22
Playoff Record	4-6		33-15
Home Playoff Games	1	0	27
Home Playoff Record	O-1		23-4

# WHAT TO LOOK FOR IN 2021

Robert Kraft has 33 career postseason wins as an owner, third most in NFL history behind the Rooney Family in Pittsburgh (36) and the Green Bay Packers (36). Kraft needs three postseason wins in 2021 to match the Rooney family and the Green Bay Packers for the most postseason wins in NFL history.



# ROBERT KRAFT CHAIRMAN 8 CEO

The 2018 AFC Championship marked the 10th conference championship for Robert Kraft as Patriots owner. His 10 conference crowns are more than any other owner in the Super Bowl Era (since 1966).

# MOST CONFERENCE CHAMPIONSHIPS BY AN OWNER IN SUPER BOWL ERA

<b>Owner</b> Robert Kraft	<b>TEAM</b> New England	<i>#</i> 10	<b>SEASONS</b> 1996, 2001, 2003, 2004, 2007	<b>SUPER BOWL APPEARANCES</b> XXXI, XXXVI, XXXVIII, XXXIX,
			2011, 2014, 2016, 2017, 2018	XLII, XLVI, XLIX, LI, LII, LIII
Pat Bowlen	Denver	7	1986, 1987, 1989, 1997, 1998,	XXI, XXII, XXIV, XXXII,
			2013, 2015	XXXIII, XLVIII, 50
Jack Kent Cooke	Washington	5	1972, 1982, 1983, 1987, 1991	VII, XVII, XVIII, XXII, XXVI
Al Davis	Oakland/L.A. Raiders	5	1967, 1976, 1980, 1983, 2002	II, XI, XV, XVIII, XXXVII
Eddie DeBartolo	San Francisco	5	1981, 1984, 1988, 1989, 1994	XVI, XIX, XXIII, XXIV, XXIX
Clint Murchison	Dallas	5	1970, 1971, 1975, 1977, 1978	V, VI, X, XII, XIII
Packers Stockholders	Green Bay	5	1966, 1967, 1996, 1997, 2010	I, II, XXXI, XXXII, XLV
Joe Robbie	Miami	5	1971, 1972, 1973, 1982, 1984	VI, VII, VIII, XVII, XIX

# **A WINNING TRADITION I**

Robert Kraft won his 300th game overall as owner of the New England Patriots against Miami on Sept. 30, 2018. Kraft reached the milestone in his 25th NFL season and in his 432nd game, the fastest an owner has reached the milestone. Al Davis of the Raiders accomplished the feat in 495 games (31 seasons) while Pat Bowlen of Denver reached 300 career wins in 501 games (30 seasons).

# A WINNING TRADITION II

Kraft's winning percentage with the Patriots (.686) since taking over the team in 1994 is the highest among all owners/ownership groups with at least 200 wins (regular and postseason) with one team. He is one of just four owners with at least 200 wins and a winning percentage over .600.

Owner	Team	Years	Winning Pct.
Robert Kraft	Patriots	1994-present	.686
Eddie DeBartolo, Jr.	49ers	1977-1999	.636
Clint Murchison, Jr.	Cowboys	1960-1983	.634
Joe Robbie	Dolphins	1966-1989	.609
Pat Bowlen	Broncos	1984-2018	.596

# **ALL-TIME POSTSEASON WINS**

Robert Kraft has 33 career postseason wins, which are the third-most in NFL history.

OWNERSHIP	YEARS	WINS
The Rooney Family, Pittsburgh (1933-present)	89	
Green Bay Packers (1919-present)	103	
Robert Kraft, New England (1994-present)	28	
The Mara Family, N.Y. Giants (1925-present)		
Eddie DeBartolo, Jr., San Francisco (1977-1999)	23	
Al Davis, Oakland/Los Angeles (1972-2011)	40	
Pat Bowlen, Denver (1984-2018)	35	

# **KRAFT PASSES OTHER OWNERS**

The Patriots have 341 wins overall under Robert Kraft. He has produced more victories than every other Patriots owner combined. Under Kraft, the Patriots are 341-156 overall since he purchased the team in 1994. Kraft's predecessors in the owner's office went 225-276-9 in the 34 years prior to his purchase of the team.

# **CONTINUITY BREEDS SUCCESS**

New England is the first team in NFL history to win six Super Bowls with the same owner (Robert Kraft), head coach (Bill Belichick) and quarterback (Tom Brady).

# PATRIOTS IN THE PLAYOFFS

The Patriots have qualified for the playoffs 28 times in their 62-year history. Twenty-two of those playoff berths have come in the 28 seasons since Robert Kraft purchased the team in 1994, a dramatic contrast to the six total playoff berths the team earned in its first 34 years of existence. The Patriots have won 22 division crowns.

# **PATRIOTS PLAYOFF SEASONS (28)**

Year	How Qualified	Seed	Rec.	Result
2021	Wild Card	6	TBD	TBD
2019	Division Champions	3	0-1	Wild Card Round
2018	Division Champions	2	3-0	Super Bowl Champions
2017	Division Champions	1	2-1	AFC Champions
2016	Division Champions	1	3-0	Super Bowl Champions
2015	Division Champions	2	1-1	AFC Championship Game
2014	Division Champions	1	3-0	Super Bowl Champions
2013	Division Champions	2	1-1	AFC Championship Game
2012	Division Champions	2	1-1	AFC Championship Game
2011	Division Champions	1	2-1	AFC Champions
2010	Division Champions	1	0-1	AFC Divisional Round
2009	Division Champions	3	0-1	Wild Card Round
2007	Division Champions	1	2-1	AFC Champions
2006	Division Champions	4	2-1	AFC Championship Game
2005	Division Champions	4	1-1	AFC Divisional Round
2004	Division Champions	2	3-0	Super Bowl Champions
2003	Division Champions	1	3-0	Super Bowl Champions
2001	Division Champions	2	3-0	Super Bowl Champions
1998	Wild Card	6	0-1	Wild Card Round
1997	Division Champions	3	1-1	AFC Divisional Round
1996	Division Champions	2	2-1	AFC Champions
1994	Wild Card	5	0-1	Wild Card Round
1986	Division Champions	3	0-1	AFC Divisional Round
1985	Wild Card	5	3-1	AFC Champions
1982*	16-Team Format	7	0-1	First Round
1978	Division Champions	2	0-1	AFC Divisional Round
1976	Wild Card	4	0-1	AFC Divisional Round
1963	Division Champions		1-1	AFL Championship Game
*-Striko	Voor   Rold indicatos Kraft		37-21	Pecord

\*-Strike Year | Bold indicates Kraft era

37-21 Record

# A MODEL OF CONSISTENCY

Since Kraft took ownership of the team in 1994, the Patriots have had just three head coaches - Bill Parcells (1994-96), Pete Carroll (1997-99) and current head coach Bill Belichick (2000-present). The only team with fewer head coaches since 1994 is the Pittsburgh Steelers, who have had two: Bill Cowher (1992-2006) and Mike Tomlin (2007-present).

FEWEST HEAD COACHÉS SINCE 1994	AFC EAST HEAD COACHES SINCE 1994	
Pittsburgh2	New England3	
New England3	N.Y. Jets10	
Baltimore Ravens*3	Buffalo10	
NFL average7.4	Miami12	
*Since 1996		

# **PATRIOTS** TEAM 8 INDIVIDUAL RANKINGS

	TEAM			
CATEGORY	STAT	LEAGUE/YEAR	RANK	
Point Differential	+159	NFL in 2021	3rd	
Turnover Differential	+7	NFL in 2021	T-8th	

# TEAM OFFENSE

CATEGORY	STAT	LEAGUE/YEAR	RANK
Completion Percentage	68.0	NFL in 2021	5th
Completion Percentage	68.0	Team History	2nd
Fourth Down Percentage	64.7	NFL in 2021	T-3rd
Points	462	NFL in 2021	6th
Points per Game	27.2	NFL in 2021	6th
Rushing First Downs	139	NFL in 2021	4th
Rushing Yards	2,151	NFL in 2021	8th
Rushing Touchdowns	24	NFL in 2021	2nd
Sacks Allowed	28	NFL in 2021	T-3rd

# **TEAM DEFENSE**

CATEGORY	STAT	LEAGUE/YEAR	RANK
Completion % Allowed	59.3	NFL in 2021	2nd
First Downs Allowed	308	NFL in 2021	3rd
Interceptions	23	NFL in 2021	2nd
Passer Rating	73.3	NFL in 2021	2nd
Passing Touchdowns Allow	/ed 21	NFL in 2021	4th
Passing Yards Allowed	3,181	NFL in 2021	2nd
Points Allowed	303	NFL in 2021	2nd
Points per Game	17.8	NFL in 2021	2nd
Rushing TDs Allowed`	9	NFL in 2021	T-1st
Takeaways	30	NFL in 2021	T-3rd
Total Yards Allowed	5,284	NFL in 2021	4th
Touchdowns Allowed	35	NFL in 2021	T-2nd
Yards Per Game	310.8	NFL in 2021	4th

# SPECIAL TEAMS

CATEGORY	STAT	LEAGUE/YEAR	RANK
FG Made	36	NFL in 2021	T-2nd
FG Made	36	Team History	4th
FG Percentage	92.0	NFL in 2021	5th

BRAND	DON	BOLDEN	
CATEGORY	STAT	LEAGUE/YEAR	RANK
Broken Tackles on Receptions	9	NFL in 2021	T-4th
Catch Percentage	83.7	NFL in 2021	8th
Yards After Catch Average	10.0	NFL in 2021	T-3rd

KENDRICK BOURNE					
CATEGORY	STAT	LEAGUE/YEAR	RANK		
Catch Percentage	78.6	Wide Receivers in 2021	3rd		
Passer Rating when Targeted	132.1	NFL in 2021	5th		

NICK FOLK				
CATEGORY	STAT	LEAGUE/YEAR	RANK	
FG Made	36	NFL in 2021	T-2nd	
FG Made	36	Team History	4th	
FG Percentage	92.0	NFL in 2021	5th	
Total Points	150	NFL in 2021	T-1st	

DAN	<b>MIEN</b>	HARRIS	
CATEGORY	STAT	LEAGUE/YEAR	RANK
Rushing Touchdowns	15	NFL in 2021	T-2nd
Rushing Yards	929	NFL in 2021	10th
Scrimmage Touchdowns	15	NFL in 2021	4th
Yards After Contact	441	NFL in 2021	8th

# HUNTER HENRY

CATEGORY	STAT	LEAGUE/YEAR	RANK
Receiving Touchdowns	9	Tight Ends in 2021	T-1st
Receiving Touchdowns	9	NFL in 2021	7th
Red Zone Targets	17	Tight Ends in 2021	3rd

# J.C. JACKSON

CATEGORY	STAT	LEAGUE/YEAR	RANK
Completion Percentage Allowed	49.0	NFL in 2021	5th
Interceptions	8	NFL in 2021	2nd
Interceptions	8	Team History	T-5th
Pass Defensed	23	NFL in 2021	1st
Total Takeaways	9	NFL in 2021	2nd

MAC JONES					
CATEGORY	STAT	LEAGUE/YEAR	RANK		
Completion Percentage	67.6	Quarterbacks in 2021	8th		
Completion Percentage	67.6	Rookie Quarterbacks All Time	2nd		
Completion Percentage	67.6	Team History	2nd		
Passing Touchdowns	22	Rookie Quarterbacks in 2021	1st		
Passing Touchdowns	22	Team Rookie History	1st		
Passing Yards	3,801	Rookie Quarterbacks in 2021	1st		
Passing Yards	3,801	Team Rookie History	1st		
Wins	10	Team Rookie History	1st		

# MATT JUDON

CATEGORY	STAT	LEAGUE/YEAR	RANK
Sacks	12.5	NFL in 2021	T-7th
Sacks	12.5	Team History	T-3rd
Tackles For Loss	13	NFL in 2021	T-10th
Quarterback Hits	25	NFL in 2021	6th
Quarterback Hurries	18	NFL in 2021	T-4th
Quarterback Pressures	42	NFL in 2021	7th

DEVIN MCCOURTY					
CATEGORY	STAT	LEAGUE/YEAR	RANK		
Completion Percentage Allov	wed 32	NFL in 2021	1st		
Passer Rating Allowed	14	NFL in 2021	1st		

GUNNER OLSZEWSKI				
CATEGORY	STAT	LEAGUE/YEAR	RANK	
Punt Return Average	11.9	NFL in 2021	T-2nd	
Punt Return Yards	309	NFL in 2021	T-3rd	

# **RHAMONDRE STEVENSON**

CATEGORY	STA
Rushing Touchdowns	5
Rushing Yards	60
Rushing Yards Per Game	50.

TATLEAGUE/YEARRANK5Rookie Running Backs in 2021 T-2nd606Rookie Running Backs in 20216th60.5Rookie Running Backs in 20214th

# **PATRIOTS** PLAYOFF NOTES

# **ALL-TIME PLAYOFF RESULTS**

The Patriots have compiled a 37-21 record in their 58 playoff games and their .638 playoff winning percentage is the best in NFL history among teams that have played at least 15 postseason games.

# PATRIOTS PLAYOFF RECORD BY ROUND

Round	Record
First Round*	0-1
Wild Card Round	
Divisional Round	16-6
AFC Championship	11-4
AFL Championship	0-1
Super Bowl	6-5
Total	37-21

\*1982 Strike Season

# ALL-TIME BEST NFL PLAYOFF RECORDS

(MINIMUM 15 POSISEASON GAMES)				
Team	Wins	Losses	Win Pct.	
New England	37	21	.638	
San Francisco	32	21	.604	
Green Bay	36	24	.600	
Baltimore	16	11	.593	
Pittsburgh	36	26	.581	
OAK/L.A. Raiders	25	19	.568	
Dallas	35	28	.556	

# MOST POSTSEASON WINS ALL-TIME

Team	Wins
New England Patriots	37
Green Bay Packers	36
Pittsburgh Steelers	36
Dallas Cowboys	35
San Francisco 49ers	32
Oakland Raiders	25

# **PATRIOTS IN THE PLAYOFFS**

The Patriots have qualified for the playoffs 28 times in their 62-year history. Twenty-two of those playoff berths have come in the 28 seasons since Robert Kraft purchased the team in 1994, a dramatic contrast to the six total playoff berths the team earned in its first 34 years of existence. The Patriots have won 22 division crowns - 19 since Robert Kraft's purchase in 1994 and 17 in the last 19 seasons.

# **PATRIOTS PLAYOFF SEASONS (28)**

				(30113 (20)
Year	How Qualified	Seed		Result
2020	Wild Card	6	TBD	TBD
2019	Division Champions	3	0-1	Wild Card Round
2018	Division Champions	2	3-0	Super Bowl Champions
2017	Division Champions	1	2-1	AFC Champions
2016	Division Champions	1	3-0	Super Bowl Champions
2015	Division Champions	2	1-1	AFC Championship Game
2014	Division Champions	1	3-0	Super Bowl Champions
2013	Division Champions	2	1-1	AFC Championship Game
2012	Division Champions	2	1-1	AFC Championship Game
2011	Division Champions	1	2-1	AFC Champions
2010	Division Champions	1	0-1	AFC Divisional Round
2009	Division Champions	3	0-1	Wild Card Round
2007	Division Champions	1	2-1	AFC Champions
2006	Division Champions	4	2-1	AFC Championship Game
2005	Division Champions	4	1-1	AFC Divisional Round
2004	Division Champions	2	3-0	Super Bowl Champions
2003	Division Champions	1	3-0	Super Bowl Champions
2001	Division Champions	2	3-0	Super Bowl Champions
1998	Wild Card	6	0-1	Wild Card Round
1997	Division Champions	3	1-1	AFC Divisional Round
1996	Division Champions	2	2-1	AFC Champions
1994	Wild Card	5	0-1	Wild Card Round
1986	Division Champions	3	0-1	AFC Divisional Round
1985	Wild Card	5	3-1	AFC Champions
1982*	16-Team Format	7	0-1	First Round
1978	Division Champions	2	0-1	AFC Divisional Round
1976	Wild Card	4	0-1	AFC Divisional Round
1963	Division Champions		1-1	AFL Championship Game

\*-Strike Year | Bold indicates Kraft era

37-21 Record

# PLAYOFF BERTHS UNDER KRAFT

New England has qualified for the playoffs 28 times in the team's 62-year history. The Patriots have earned 22 of those playoff berths in the 28 seasons since Rob-

ert Kraft purchased the team in 1994. New England has won 22 division crowns overall (21 AFC East crowns) and has qualified as a Wild Card team on five occasions (1976, '85, '94, '98 and 2021). The Patriots also qualified for the playoffs in 1982 as part of a 16-team tournament following a players' strike.



# **ANNUAL ACHIEVEMENT**

The Patriots are also the only team to win more than half of their games in 19 straight seasons since the 1970 AFL-NFL merger, more than the 49ers (16 straight from 1983-98) and the Cowboys (16 straight from 1970-85).

The Patriots have now won nine or more games in 23 of the 27 seasons Robert Kraft has owned the team.

# MOST CONSECUTIVE WINNING SEASONS (SINCE 1970 NFL MERGER)

Team	Years	Winning Seasons
New England	2001-19	
San Francisco	1983-98	16
Dallas	1970-85	16
Oakland	1970-80	11

# MOST CONSECUTIVE WINNING SEASONS ALL-TIME

Team	Years	Winning Seasons
Dallas		
New England		
San Francisco		
Oakland		
Chicago	1930-44	
Green Bay	1934-47	
Cleveland	1957-69	

# **CONTINUED ADVANCEMENT**

### TEAMS TO WIN AT LEAST ONE PLAYOFF GAME IN CONSECUTIVE SEASONS

IN CONSECONT E SEASONS					
Team	Years	Consec. Seasons	Wins		
New England	2011-18	8	16		
Dallas	1991-96	6	12		
Seattle	2012-16	5	8		
New England	2003-07	5	11		
Baltimore	2008-12	5	9		
Philadelphia	2000-04	5	7		
Green Bay	1993-97	5	9		
Oakland	1973-77	5	7		

# **2019 AFC EAST CHAMPIONS**

The New England Patriots claimed the AFC East Division title for the 11th consecutive season and for the 19th time under Robert Kraft in 2019. New England joined the Atlanta Braves as the only franchises from the NFL, NBA, MLB or NHL to win at least 10 straight division titles. Atlanta won 14 consecutive division championships from 1991-2005.

# **DIVISION CHAMPIONSHIPS SINCE 1994**

New England	
Green Bay	
Pittsburgh	14
Indianapolis	10

# **PATRIOTS** PLAYOFF NOTES

# **PLAYOFF TRENDS SINCE 1970**

# PATRIOTS PLAYOFF TRENDS (SINCE 1970 NFL MERGER)

All-Time (36-20)	Record
vs. AFC	30-15
vs. NFC	6-5
Home	23-5
Away	7-10
Neutral	6-5
Leading at Halftime	
Trailing at Halftime	6-14
Tied at Halftime	
Leading After 3 Quarters	26-4
Tied After 3 Quarters	
Trailing After 3 Quarters	
Decided by 7 Points or Fewer	
Decided by 3 Points or Fewer	7-4
When Scoring First	
When Not Scoring First	
Positive Turnover Ratio	
Even Turnover Ratio	
Negative Turnover Ratio	
Winning or Even Penalty Ratio	
Losing Penalty Ratio	
With a 100-Yard Rusher	
Without a 100-Yard Rusher	
With a 100-Yard Receiver	
Without a 100-Yard Receiver	
When Allowing a 100-Yard Rusher	
When Not Allowing a 100-Yard Rusher	
When Allowing a 100-Yard Receiver	
When Not Allowing a 100-Yard Receiver	
With a 300-Yard Passer	
Without a 300-Yard Passer	
Allowing a 300-Yard Passer	
Not Allowing a 300-Yard Passer	

# **RECORD PLAYOFF PARTICIPATION**

The Patriots played at least one postseason game for 11 straight seasons from 2009-19, the most consecutive seasons participating in a postseason game in NFL history.

# MOST CONSECUTIVE SEASONS PARTICIPATING IN A PLAYOFF GAME

Team	Consec. Seasons (Yrs)			
New England	11 (2009-19)			
Dallas				
Indianapolis	9 (2002-10)			
Dallas	8 (1966-73)			
Green Bay	8 (2009-16)			
L.A. Rams				
Pittsburgh	8 (1972-79)			
San Francisco	8 (1983-90)			

# MOST PLAYOFF WINS IN A DECADE

The Patriots won 16 playoff games in the 2010's, a new record for the most playoff victories by any NFL team in a decade.

# MOST PLAYOFF VICTORIES IN A DECADE

Team	Decade	<b>Playoff Wins</b>	Championships
New England	2010s	16	2014, 16, 18
New England	2000s	14	2001, 03, 04
Dallas	1970s	14	1971, 77
Pittsburgh	1970s	14	1974-75, 1978-79
San Francisco	1980s	13	1981, 84, 1988-89
Dallas	1990s	12	1992-93, 95
Washington	1980s	11	1982, 87
Buffalo	1990s	10	
Philadelphia	2000s	10	-
Pittsburgh	2000s	10	2005, 08

# SUSTAINED PLAYOFF SUCCESS

The Patriots won 12 playoff games from 2014-18, the NFL's highest playoff victory total over a five-season span.

# MOST PLAYOFF VICTORIES IN A FIVE-YEAR SPAN

Team	5-Year Span	<b>Playoff Wins</b>	SB Wins
New England	2014-18	12	3
New England	2003-07	11	2
Dallas	1991-95	11	3
Dallas	1992-96	11	3
New England	2013-17	10	2
New England	2001-05	10	3
Pittsburgh	1974-78	10	3
Pittsburgh	1975-79	10	3

# PATS REACH 50 PLAYOFF GAMES

The Patriots are one of six NFL teams with 50 or more postseason games played in their franchise's history.

# MOST POSTSEASON GAMES PLAYED

Team	Games Played
Dallas	63
Pittsburgh	62
Green Bay	60
New England	
San Francisco	53
Minnesota	51

# PATRIOTS AT HOME IN THE PLAYOFFS

The Patriots are 23-5 (.821) at home in the playoffs in their history. Twenty-seven of the franchise's 28 home playoff games have taken place since Robert Kraft purchased the team in 1994. After Kraft bought the team, the Patriots won 11 consecutive home playoff games before experiencing a home loss.

# PATRIOTS AT HOME IN THE PLAYOFFS (23-5)

FAIRIOTS AT HOME IN THE FLATOFFS (23-5)				
Date	Round	Opponent	W/L	Score
01/04/20	AFC Wild Card	Tennessee	L	13-20
01/13/19	AFC Divisional	L.A. Chargers	W	41-28
01/21/18	AFC Championship	Jacksonville	W	24-20
01/13/18	AFC Divisional	Tennessee	W	35-14
01/22/17	AFC Championship	Pittsburgh	W	36-17
01/14/17	AFC Divisional	Houston	W	34-16
01/16/16	AFC Divisional	Kansas City	W	27-20
01/18/15	AFC Championship	Indianapolis	W	45-7
01/10/15	AFC Divisional	Baltimore	W	35-31
01/11/14	AFC Divisional	Indianapolis	W	43-22
01/20/13	AFC Championship	Baltimore	L	13-28
01/13/13	AFC Divisional	Houston	W	41-28
01/22/12	AFC Championship	Baltimore	W	23-20
01/14/12	AFC Divisional	Denver	W	45-10
01/16/11	AFC Divisional	N.Y. Jets	L	21-28
01/10/10	AFC Wild Card	Baltimore	L	14-33
01/20/08	AFC Championship	San Diego	W	21-12
01/12/08	AFC Divisional	Jacksonville	W	31-20
01/07/07	AFC Wild Card	N.Y. Jets	W	37-16
01/07/06	AFC Wild Card	Jacksonville	W	28-3
01/16/05	AFC Divisional	Indianapolis	W	20-3
01/18/04	AFC Championship	Indianapolis	W	24-14
01/10/04	AFC Divisional	Tennessee	W	17-14
01/19/02	AFC Divisional	Oakland	W	16-13 (OT)
12/28/97	AFC Wild Card	Miami	W	17-3
01/12/97	AFC Championship	Jacksonville	W	20-6
01/05/97	AFC Divisional	Pittsburgh	W	28-3
12/31/78	AFC Divisional	Houston	L	14-31



# **HOME DOMINANCE**

The Patriots have a 23-5 (.821) all-time record in home playoff games. The Patriots .821 winning percentage at home in the post-season is first among teams with at least 15 home playoff games and their 23 wins are the most. The Patriots are one of four teams with at least 20 playoff wins at home. Pittsburgh, Dallas and San Francisco have 21 home wins in the postseason.

# **BEST HOME PLAYOFF RECORDS**

	Record	
New England	23-5	
Seattle	12-3	
Buffalo		
Las Vegas		
Denver		773
Green Bay		

# AT HOME IN THE PLAYOFFS

# LONGEST CONSECUTIVE HOME PLAYOFF WINNING STREAKS

Team	Wins	Seasons
Green Bay	13	
New England	11	1996-2008
Seattle	10	
New England	9	
Buffalo	9	
Washington	8	

# PATRIOTS IN THE WILD CARD ROUND

# WILD CARD PLAYOFF RESULTS (4-5)

Date	Round	Opponent	W/L	Score
01/04/20	AFC Wild Card	Tennessee	L	13-20
01/10/10	AFC Wild Card	Baltimore	L	14-33
01/07/07	AFC Wild Card	N.Y. Jets	W	37-16
01/07/06	AFC Wild Card	Jacksonville	W	28-3
01/03/99	AFC Wild Card	at Jacksonville	L	10-25
12/28/97	AFC Wild Card	Miami	W	17-3
01/01/95	AFC Wild Card	at Cleveland	L	13-20
12/28/85	AFC Wild Card	at N.Y. Jets	W	26-14
01/08/83*	First Round	at Miami	L	13-28

### \*16-Team Format

# PATRIOTS IN THE DIVISIONAL ROUND

# **DIVISIONAL PLAYOFF RESULTS (16-6)**

DIVISIONAL PLATOFF RESULTS (10-0)						
Date	Round		Opponent	W/L	Score	
01/13/19	AFC Divisional		L.A. Chargers	W	41-28	
01/13/18	AFC Divisional		Tennessee	W	35-14	
01/14/17	AFC Divisional		Houston	W	34-16	
01/16/16	AFC Divisional		Kansas City	W	27-20	
01/10/15	AFC Divisional		Baltimore	W	35-31	
01/11/14	AFC Divisional		Indianapolis	W	43-22	
01/13/13	AFC Divisional		Houston	W	41-28	
01/14/12	AFC Divisional		Denver	W	45-10	
01/16/11	AFC Divisional		N.Y. Jets	L	21-28	
01/12/08	AFC Divisional		Jacksonville	W	31-20	
01/14/07	AFC Divisional	at	San Diego	W	24-21	
01/14/06	AFC Divisional	at	Denver	L	13-27	
01/16/05	AFC Divisional		Indianapolis	W	20-3	
01/10/04	AFC Divisional		Tennessee	W	17-14	
01/19/02	AFC Divisional		Oakland	W	16-13 (OT)	
01/03/98	AFC Divisional	at	Pittsburgh	L	6-7	
01/05/97	AFC Divisional		Pittsburgh	W	28-3	
01/04/87	AFC Divisional	at	Denver	L	17-22	
01/05/86	AFC Divisional	at	L.A. Raiders	W	27-20	
12/31/78	AFC Divisional		Houston	L	14-31	
12/18/76	AFC Divisional	at	Oakland	L	21-24	
12/28/63	AFC Divisional	at	Buffalo	W	26-8	

# PATRIOTS IN THE AFC TITLE GAME

# **AFC CHAMPIONSHIP GAME RESULTS (11-4)**

Date	Round	Opponent	W/L	Score
01/20/19	AFC Championship at	Kansas City	W	37-31 (OT)
01/21/18	AFC Championship	Jacksonville	W	24-20
01/22/17	AFC Championship	Pittsburgh	W	36-17
01/24/16	AFC Championship at	Denver	L	18-20
01/18/15	AFC Championship	Indianapolis	W	45-7
01/19/14	AFC Championship at	Denver	L	16-26
01/20/13	AFC Championship	Baltimore	L	13-28
01/22/12	AFC Championship	Baltimore	W	23-20
01/20/08	AFC Championship	San Diego	W	21-12
01/21/07	AFC Championship at	Indianapolis	L	34-38
01/23/05	AFC Championship at	Pittsburgh	W	41-27
01/18/04	AFC Championship	Indianapolis	W	24-14
01/27/02	AFC Championship at	Pittsburgh	W	24-17
01/12/97	AFC Championship	Jacksonville	W	20-6
01/12/86	AFC Championship at	Miami	W	31-14

# PATRIOTS IN THE SUPER BOWL

# SUPER BOWL RESULTS (6-5)

Date	Round	Opponent	<b>W</b> /	L Score
02/03/19	Super Bowl LIII	L.A. Rams	W	13-3
02/04/18	Super Bowl LII	Philadelphia	L	33-41
02/05/17	Super Bowl LI	Atlanta	W	34-28 (OT)
02/01/15	Super Bowl XLIX	Seattle	W	28-24
02/05/12	Super Bowl XLVI	N.Y. Giants	L	17-21
02/03/08	Super Bowl XLII	N.Y. Giants	L	14-17
02/06/05	Super Bowl XXXIX	Philadelphia	W	24-21
02/01/04	Super Bowl XXXVIII	Carolina	W	32-29
02/03/02	Super Bowl XXXVI	St. Louis	W	20-17
01/26/96	Super Bowl XXXI	Green Bay	L	21-35
01/26/86	Super Bowl XX	Chicago	L	10-46

# WRAPPING IT UP

The Patriots clinched the division title for the 22nd time in their history in 2019. It was the 11th consecutive year that the Patriots won the division.

# **DIVISION-CLINCHING GAMES**

	DIVISIO	CENTON	NO OA		
Year	Date Clinched	Opponent	Score	Record	2nd Place
2019	12/21/19	BUF	24-17	12-4	BUF (10-6)
2018	12/23/18	BUF	24-12	11-5	MIA (7-9)
2017	12/17/17	at PIT	27-24	13-3	BUF (9-7)
2016	12/18/16	at DEN	16-3	14-2	MIA (10-6)
2015	12/13/15	at HOU	27-6	12-4	NYJ (10-6)
2014	12/14/14	MIA	41-13	12-4	BUF (9-7)
2013	12/15/13	at BAL	41-7	12-4	NYJ (8-8)
2012	12/02/12	at MIA	23-16	12-4	MIA (7-9)
2011	12/18/11	at DEN	41-23	13-3	NYJ (8-8)
2010	12/26/10	at BUF	34-3	14-2	NYJ (11-5)
2009	12/27/09	JAX	35-7	10-6	NYJ (9-7)
2007	11/25/07	PHI	31-28	16-0	BUF (7-9)
2006	12/24/06	at JAX	24-21	12-4	NYJ (10-6)
2005	12/17/05	ТВ	28-0	10-6	MIA (9-7)
2004	12/12/04	CIN	35-28	14-2	NYJ (10-6)
2003	12/07/03	MIA	12-0	14-2	MIA (10-6)
2001	01/06/02@	at CAR	38-6	11-5	MIA (11-5)
1997	12/22/97@	at MIA	14-12	10-6	MIA (9-7)
1996	12/15/96	at DAL	6-12	11-5	BUF (10-6)
1986	12/22/86@	at MIA	34-27	11-5	NYJ (10-6)
1978	12/10/78	BUF	26-24	11-5	MIA (11-5)
1963	12/28/63*	at BUF	26-8	7-6-1	BUF (7-6-1)
@Seasor	n Finale				

\*Division-deciding AFL playoff in Buffalo, N.Y.



# EIGHT STRAIGHT AFC CHAMP. GAMES

The Patriots advanced to the AFC Championship for the eighth straight season in 2018, the most consecutive conference title game appearances by any team in NFL history.

# MOST CONSECUTIVE CONFERENCE CHAMPIONSHIP GAME APPEARANCES SINCE 1970 MERGER

GAINE AFFE	ARANCES 3	
Team	Years	Results
New England	(8) 2011-18	(5-3) W, L, L, W, L, W, W, W
Oakland	(5) 1973-77	(1-4) L, L, L, W, L
Philadelphia	(4) 2001-04	(1-3) L, L, L, W
		(4-0) W, W, W, W
Dallas	(4) 1970-73	(2-2) W, W, L, L
Dallas	(4) 1992-95	(3-1) W, W, L, W
Kansas City	(3) 2018-20	(2-1) L, W, W
San Francisco	(3) 2011-13	(1-2) L, W, L
Dallas	(3) 1980-82	(0-3) L, L, L
Green Bay	(3) 1995-97	(2-1) L, W, W
Miami	(3) 1971-73	(3-0) W, W, W
Pittsburgh	(3) 1974-76	(2-1) W, W, L
San Francisco	(3) 1992-94	(1-2) L, L, W
San Francisco	(3) 1988-90	(2-1) W, W, L
		(0-3) L, L, L

# PATRIOTS MOST BYES SINCE 2001

The Patriots secured a first round playoff bye in 2018 for the 13th time since 2001 - a feat unmatched by any team in the NFL in the last 18 years.

# MOST PLAYOFF BYES SINCE 2001

Team	Playoff Byes
New England	13
Denver	5
Pittsburgh	5
Atlanta	4
Chicago	4
Philadelphia	4

# **MOST BYES SINCE 1990**

The Patriots lead the NFL with 14 first-round byes since the current NFL playoff format was instituted in 1990. The Patriots earned a firstround bye for nine straight seasons from 2010-18, becoming the first team in NFL history to do so. Dallas and San Francisco earned four straight byes from 1992-95 and Denver had four straight from 2012-15.

# **MOST BYES SINCE 1990**

Team	Playoff Byes
New England	14
Pittsburgh	9
San Francisco	9
Denver	8

# **TITLE TOWN**

The Patriots extended their mark to 11 straight division titles in 2019. They joined the Atlanta Braves (14) as the only franchises from the NFL, NBA, MLB or NHL to win at least 10 straight division titles. The New York Yankees (1998-2006), Colorado Avalanche (1995-2003), LA Lakers (1982-90) and Boston Celtics (1957-65) are the teams from the other major four sports that have streaks of nine straight titles.

# MOST CONSECUTIVE NFL DIVISION TITLES

Team	Division	Titles	Years
New England	AFC East	11	2009-19
L.A. Rams	NFC West	7	1973-79
Kansas City	AFC West	6	2016-21
Pittsburgh	AFC Central	6	1974-79
Minnesota	NFC Central	6	1973-78
Dallas	NFL Capitol/NFC East	6	1966-71
Cleveland	American/Eastern Conf.	6	1950-55
New England	AFC East	5	2003-07
Denver	AFC West	5	2011-15
Indianapolis	AFC South	5	2003-07
Dallas	NFC East	5	1992-96
San Francisco	NFC West	5	1986-90
Chicago	NFC Central	5	1984-88
Oakland	AFC West	5	1972-76

The Patriots won the AFC East for 11 straight seasons from 2009-19, besting the five straight the team won from 2003-07 for the longest streak in AFC East division history. The Patriots have also won 17 of the last 19 division crowns overall and 19 division titles in the 26 seasons since Robert Kraft bought the team in 1994.

MOST CONSECUTIVE AFC EAST TITLES				
Team	Streak	Years		
New England	11	2009-19		
New England				
Buffalo				
Miami		1981, 83-85*		
Miami				
Baltimore Colts				
Buffalo Bills				

\*Due to 1982 strike, the NFL played just a nine-game season and the standings were not divided into divisions that season. @AFL

# **ALL-TIME SUPER BOWL BERTHS**

The Patriots advanced to their 11th Super Bowl in the 2018 season, a total that is the most in NFL history.

# MOST SUPER BOWL APPEARANCES

Super Bowls
11
8
8
8
7
A5



# PATRIOTS PLAYOFF PARTICIPATION

# PATRIOTS WHO HAVE PLAYED IN PLAYOFFS (33)

Player	Pos.	Exp.	GP/GS
Agholor, Nelson	WR	7	5/5
Andrews, David	С	7	11/9
Bailey, Jake	Р	3	1/1
Bentley, Ja'Whaun	LB	4	1/0
Bethel, Justin	CB	10	4/2
Bolden, Brandon	RB	9	16/2
Bourne, Kendrick	WR	9 5 7	3/0
Brown, Trent	OL	7	3/3
Cardona, Joe	LB	7	12/0
Collins Sr., Jamie	LB	9 9	8/7
Davis, Cody	DB	9	1/0
Durant, Yasir	OL	2	2/0
Folk, Nick	K	14	5/0
Guy, Lawrence	DL	11	12/8
Harry, N'Keal	WR	3 6	1/1
Henry, Hunter	TE	6	1/1
Hightower, Dont'a	LB	9	16/16
Hoyer, Brian	QB	13	2/1
Jackson, J.C.	CB	4	4/2
Judon, Matthew	LB	6	4/3
Karras, Ted	OL	6	10/1
King, Brandon	LB	7	11/0
Mason, Shaq	OL	7	12/12
McCourty, Devin	DB	12	23/23
Mills, Jalen	DB	6	4/4
Phillips, Adrian	DB	8	2/2
Slater, Matthew	WR	14 F	24/1
Smith, Jonnu	TE	5	6/5
Van Noy, Kyle	LB CB	8	11/7 1/0
Williams, Joejuan	DL	5 8 3 3 5 4	1/0 1/0
Winovich, Chase Wise Jr., Deatrich	DL	с Б	5/2
	OL	5	5/2 1/1
Wynn, Isaiah	OL	4	1/1

### PATRIOTS WHO HAVE NOT PLAYED IN PLAYOFFS (20) Player GP/GS Pos. Exp. Asiasi, Devin ΤE 2 0/0Barmore, Christian DL R 0/0 2 Bryant, Myles DB 0/0 3 7 0/0 Cajuste, Yodny OL Davis Jr., Carl DB 0/0 Dugger, Kyle 2 0/0 DB 5 3 Godchaux, Davon DL 0/0 Harris, Damien RB 0/0 2 Herron, Justin OL 0/0 3 Johnson, Jakob 0/0 FΒ QB R 0/0 Jones, Mac 3 Meyers, Jakobi WR 0/0 3 2 Olszewski, Gunner WR 0/0 Onwenu, Mike OL 0/0 R 3 Stevenson. Rhamondre RB 0/0 Stidham, Jarrett 0/0 QB 3 2 Tavai, Jahlani LB 0/0 Taylor, J.J. RB 0/0 2 Uche, Josh LB 0/0 R Wade, Shaun CB 0/0

# PATRIOTS PLAYOFF PARTICIPATION

# PATRIOTS ON THE PRACTICE SQUAD WITH PLAYOFF EXPERIENCE (3)

Player	Pos.	Exp.	GP/GS
Davis, Sean	DB	6	5/4
Ferentz, James	OL	6	2/0
LaCosse, Matt	TE	5	1/0

# PATRIOTS ON THE PRACTICE SQUAD WITHOUT PLAYOFF EXPERIENCE (10)

Player	Pos.	Exp.	GP/GS
Bausby, De'Vante	CB	5	0/0
Ekuale, Daniel	DL	3	0/0
Murray, Bill	DL	1	0/0
Nixon, Tre	WR	R	0/0
Nordin, Quinn	K	R	0/0
Ozigbo, Devine	RB	3	0/0
Redmond, Alex	OL	5	0/0
Ross, D'Angelo	DB	2	0/0
Sherman, Will	OL	R	0/0
Wilkerson, Kristian	WR	1	0/0

PATRIOTS ON IR/PUP WITH PLAYOFF EXPERIENCE (2)					
Player	Pos.	Exp.	GP/GS		
Jones, Jonathan	CB	6	8/2		
White, James	RB	8	12/3		

# PATRIOTS ON IR/PUP WITHOUT PLAYOFF EXPERIENCE (11)

Player	Pos.	Exp.	GP/GS
Anderson, Henry	DL	7	0/0
Bledsoe, Joshuah	S	R	0/0
Cowart, Byron	DL	3	0/0
Fumagalli, Troy	TE	4	0/0
Hall, Terez	LB	2	0/0
Jennings, Anfernee	LB	2	0/0
Keene, Dalton	TE	2	0/0
Langi, Harvey	LB	4	0/0
McGrone, Cameron	LB	R	0/0
McMillan, Raekwon	LB	5	0/0
Perkins, Ronnie	LB	R	0/0

# **PATRIOTS** POINTS OF INTEREST IN 2021

- The New England Patriots are tied with the Pittsburgh Steelers for the most Super Bowl wins in the NFL with six.
- The Patriots have played in 11 Super Bowls, the most by any team in NFL history. Dallas, Denver and Pittsburgh have played in eight.
- The Patriots are third in NFL history with 15 Conference Championship Game appearances, one behind the 16 by Pittsburgh and San Francisco.
- The New England Patriots have 37 postseason victories, the most in NFL history. Pittsburgh is second with 36 playoff wins all-time.
- The New England Patriots earned seven No. 1 seeds, behind Denver (8) and San Francisco (9) since playoff seeding began in 1975.
- The Patriots earned a first-round playoff bye an NFL-best 14 times since 1990. Pittsburgh and San Francisco are second with nine byes since 1990. New England is the only team in NFL history with nine straight first-round byes (2010-18).
- The Patriots have played in 58 postseason games, fourth-most in NFL history behind Dallas (63), Pittsburgh (62) and Green Bay (60). The Patriots need to play in two more postseason games in 2021 to become the fourth NFL team to play in 60 postseason games.
- The Patriots are second with 13 seasons of 12 wins since 1970, behind San Francisco's 14 seasons with 12 victories
- New England has won 13 games in a single season seven times in franchise history. Only San Francisco has more 13-win seasons with 10.
- The New England Patriots have won 14 or more games in a season five times, most in NFL history. San Francisco is second with four 14-win seasons.
- New England has 28 undefeated months since 2000, most in the NFL over that span. Green Bay is second with 20 undefeated months during that time.
- The Patriots have 35 winning seasons since 1970, second all-time behind Pittsburgh's 38



- The Patriots have 566 total victories, the fourth-most wins since 1960, behind the 577 wins by Pittsburgh, the 573 wins by Dallas and the 567 wins by Green Bay.
- New England (1,007) played in their 1,000 games in franchise history (regular season and playoffs combined) against Cleveland on Nov. 14, 2021 and became the first original AFL team to play in 1,000 games.
- With rookie free agent K Quinn Nordin making the initial 53-man roster in 2021, the Patriots have now had a rookie free agent make the opening day roster for the 18th straight season, the third-longest streak in the NFL. The L.A. Chargers have had a rookie free agent make their opening day roster for 25 straight seasons and Indianapolis has had a rookie free agent make their opening day roster for 23 straight seasons.
- The Patriots have finished in the top 10 for fewest points allowed in each of the last 10 seasons (2012-2021) to tie Tampa Bay, who became the last team to reach 10 straight seasons (1996-2005) for the fewest points allowed. The 2021 Patriots finished second in the NFL with 17.8 points allowed per game. Buffalo finished first with 17.0 points allowed per game.









New England Patriots cornerback J.C. Jackson, linebacker Matthew Judon and special teams captain Matthew Slater have been selected to represent the New England Patriots in the 2022 NFL Pro Bowl. The 2022 Pro Bowl will be played on Sunday, Feb. 6 at Allegiant Stadium in Las Vegas.

J.C. JACKSON 1ST PRO BOWL SELECTION **Jackson** earned his first Pro Bowl berth. His eight interceptions this season are the second-most in the NFL, behind Dallas' Trevon Diggs (11). Jackson has the most interceptions since entering the NFL in 2018 as a rookie free agent out of Maryland with 25 picks. Those 25 interceptions in his first four NFL seasons are tied with Lester Hayes (25) and Everson Walls (25) for the most by a player in his first four seasons since 1970.



**3RD PRO BOWL SELECTION** 

**Judon** is headed to his third straight Pro Bowl and first with the Patriots. He has a career-high 12  $\frac{1}{2}$  sacks this season and is tied with Chandler Jones and Mike Vrabel for the most sacks in a season under Bill Belichick. Judon signed with the Patriots last offseason as an unrestricted free agent from Baltimore. He originally entered the NFL as a fifth-round draft pick by the Ravens out of Grand Valley State in the 2016 NFL Draft.



**Slater** has been named to his 10th career Pro Bowl as a special teams player, extending his record for most special teams Pro Bowl honors in NFL history. Steve Tasker is second with seven. Slater moved out of a tie with John Hannah (9) for sole possession for the second-most Pro Bowl selections in franchise history, behind the 14 by Tom Brady. The former fifth-round draft pick out of UCLA earned a roster position with the Patriots as a rookie in 2008 with his contributions on special teams. Entering the 2011 season, teammates elected him as their special teams captain. That year, he was also selected to his first Pro Bowl. Since then, he has earned special teams captain honors to start each season. In addition, he has been voted to the Pro Bowl every year since 2011, except 2018.

MATTHEW SLATER 10th pro bowl selection

# **PATRIOTS** TEAM NOTES

## **2021 TEAM NOTES**

#### **2021 TEAM CAPTAINS**



#### 2021 TEAM CAPTAINS WERE ELECTED BY TEAMMATES

#### **OFFENSE**

C David Andrews and RB James White

#### DEFENSE

LB Dont'a Hightower and DB Devin McCourty

#### SPECIAL TEAMS

WR Matthew Slater

McCourty and Slater were chosen captains for the 11th consecutive season. Andrews is a captain for the fifth straight year, and Hightower and White were elected for the fourth time.

#### **DIFFERENT POSITIONS**

#### 7 BEGAN CAREERS PLAYING A DIFFERENT SPOTS

**JAKOB JOHNSON** – Moved from a college linebacker and tight end at Tennessee to an NFL fullback.

 $\ensuremath{\textbf{BRANDON KING}}$  – Moved from safety and defensive end at Auburn to a linebacker in the NFL.

**JAKOBI MEYERS** – Moved from a quarterback during his first year at North Carolina State to a wide receiver.

**GUNNER OLSZEWSKI** – Moved from a defensive back at Bemidji State to an NFL wide receiver and kick/punt returner.

**MIKE ONWENU** – Onwenu began his collegiate career at Michigan as a defensive lineman before switching to offensive line following his freshman season.

**HARVEY LANGI** – Began college career at Utah as a running back before moving to a linebacker and defensive end at BYU.

**RONNIE PERKINS** – Perkins moved from a defensive lineman at Oklahoma to an NFL linebacker.

#### **GONE AND BACK**

26 players have had at least two stints with New England since 2000 (on the active roster with the Patriots for at least one game in each stint; on the active roster with another team for at least one game in between). That is tied with Seattle for the most in that category. In 2021, the Patriots have five such players returning for a second stint: Trent Brown, Jamie Collins (3 stints), Ted Karras, Harvey Langi and Kyle Van Noy. In addition, Brandon Bolden and Brian Hoyer (3 stints) are two other players on the active roster that have had at least two stints with the team.

#### PLAYERS WITH MULTIPLE STINTS IN NEW ENGLAND

Player	Years
Tully Banta-Cain	
Caleb Benenoch	
Martelllus Bennett	
LeGarrett Blount	
Brandon Bolden	
Deion Branch	
Chad Brown	
Trent Brown	
Andre Carter	
Patrick Chung	
Thomas Clayton	
Michael Cloud	
Jamie Collins	
Jonathan Freeny	
Brian Hoyer	
Ted Karras	
Harvey Langi	2017, 2021
Steve Maneri	
Jordan Richards	
Mike Rivera	
Guss Scott	
Donté Stallworth	
Maugaula Tuitele	
Kyle Van Noy	
Ken Walter	
Ben Watson	

#### **COLLEGE TEAMMATES REUNITING**

The Patriots drafted two players from Alabama (QB Mac Jones and DL Christian Barmore) with their first two picks and drafted two players from Oklahoma with their next two picks (LB Ronnie Perkins and RB Rhamondre Stevenson) in the 2021 NFL Draft. Since 1970, the only other team to have two picks from one school followed by their next two picks from one school was the 1992 Los Angeles Rams who drafted DE Sean Gilbert (Pittsburgh) in the first round followed by DB Steve Israel (Pittsburgh) in the second round and then used two third-round picks for DL Marc Boutte (LSU) and WR Todd Kinchen (LSU).





#### PATRIOTS CLAIM 12 STRAIGHT WINS OVER THE JETS

The Patriots secured a 54-13 victory over the Jets in Week 7 of the 2021 regular season to mark their 12th straight win over the New York Jets.

#### PATRIOTS LONGEST WINNING STREAKS

Win Streak	Opponent	Date Begun	Date Ended			
15	Buffalo Bills	12/27/03	12/26/10			
12	New York Jets	11/27/16	current			
11	Buffalo Bills	01/02/83	12/20/87			
10	San Diego Chargers	12/02/73	10/14/01			

#### LONGEST CURRENT NFL WINNING STREAKS

Team	Opponent	Win Streak
Kansas City Chiefs	Denver Broncos	13
New England Patriots	New York Jets	12
Philadelphia Eagles	New York Jets	12

#### LONGEST NFL WINNING STREAKS

Team	Opponent	Win Streak (Dates)
Miami Dolphins	Buffalo Bills	20 (1970-79)
San Francisco 49ers	St. Louis Rams	17 (1990-98)
Washington	Detroit Lions	16 (1968-97)
New England Patriots	Buffalo Bills	15 (2003-10)
San Francisco 49ers	Arizona Cardinals	15 (1990-98)

#### PATRIOTS DEFENSE PRODUCES FOUR INTERCEPTIONS; END FIRST TWO JETS DRIVES WITH INTERCEPTIONS

The Patriots had four interceptions against the Jets (9/19/21), the most picks in a single game since they had four at Cincinnati on Dec. 15, 2019. The Patriots ended the first two Jets drives with interceptions from CB J.C. Jackson and DB Adrian Phillips, leading to 10 points. Jackson added a second interception in the second quarter, and Devin McCourty had a pick in the third quarter. The Patriots had their second game in 2021 with four picks in the 25-0 shutout win at Atlanta on Nov. 18.

#### PATRIOTS SCORE 50

The Patriots finished with 54 points against the New York Jets on Oct. 24, 2021 and 50 points against Jacksonville on Jan. 2. The Patriots have scored 50 points 10 times under Bill Belichick The 54 points are the 7th most points scored in team history. It is the third time in team history that the Patriots have had a season with two games scoring at least 50 points. They also scored 50 points in two games in 2007 and 2012.

#### PATRIOTS SCORE 50 AGAINST THE JETS FOR THE THIRD TIME IN TEAM HISTORY

The 50-point output marks the third 50-point game the Patriots have produced against the Jets. The Patriots scored a 56-3 win vs. the Jets on Sept. 9, 1979 and a 55-21 victory vs. the Jets on Oct. 29, 1978.

#### PATRIOTS EXPLODE FOR 31 POINTS IN THE FIRST HALF

The Patriots scored 31 points in the first half against the Jets (10/24). It is the 12th time in team history that they have had a 30-point first half, the 10th time under Bill Belichick and the first since a 30-13 halftime lead in a 36-20 win at New Orleans on Sept. 17, 2017.

#### PATRIOTS TIE TEAM RECORD WITH FOUR RUSHING TDS

The Patriots tied a team record with four rushing touchdowns in the wins vs. N.Y. Jets (10/24) and vs. Jacksonville (01/02). The Patriots have had four rushing touchdowns in a game 11 times overall. They have accomplished the mark four times against the Jets – Sept. 8, 1963, Oct. 18, 1976, Oct. 29, 1978 and Oct. 24, 2021.

#### PATRIOTS OFFENSE PRODUCES 32 FIRST DOWNS

The Patriots offense produced 32 first downs in the win against the New York Jets (10/24) and in the win vs. Jacksonville (01/02), the 13th time in team history that they have had at least 32 first downs. It is the most since tying a team record with 35 first downs in the win vs. Jacksonville on Sept. 27, 2015.

#### PATRIOTS OFFENSE GAINS 551 TOTAL YARDS

The Patriots offense generated 551 total yards against the New York Jets (10/24), the 7th highest total in team history and the most since 555 total yards at New Orleans on Sept. 17, 2017.

#### MOST TOTAL NET YARDS/GAME

622	at Miami, Sept. 12, 2011
619	vs. Tennessee, Oct. 18, 2009
610	vs. Pittsburgh, Nov. 3, 2013
597	vs. N.Y. Jets, Sept. 9, 1979
580	at Buffalo, Sept. 30, 2012
555	at New Orleans, Sept. 17, 2017
551	vs. N.Y. Jets, Oct. 24, 2021

#### **RECEIVERS HAVE COMPLETED THREE PASSES IN 2021**

Kendrick Bourne's 25-yard touchdown pass to Nelson Agholor against the Jets on Oct. 24 was the third pass completion by a Patriots wide receiver in 2021. Jakobi Meyers completed two passes vs. Tampa Bay on Oct. 3. The 2020 Patriots had four completions by wide receivers. The most passes completed by a New England team by non-quarterbacks was seven in 1981.

#### PATRIOTS 2ND IN THE NFL WITH 23 INTERCEPTIONS

The Patriots finished second to Dallas (26) in 2021 with 23 interceptions in 2021. In 2020, the Patriots tied for the NFL lead with Miami, New Orleans and Pittsburgh with 18 interceptions. The 2019 New England team led the NFL with 25 interceptions. Two teams have led the NFL in interceptions in three or more straight seasons: Kansas City (5 straight – 1966-70) and the New York Giants (3 straight – 1937-39). Overall, the Patriots have led the NFL in interceptions four times (2003, 2010, 2019 and 2020).

#### **LOCKDOWN DEFENSE**

The 2021 Patriots defense finished 4th in the NFL. Under Bill Belichick, the Patriots have had a defense finish in the top 10 nine times, including the 2019 defense that finished first in the NFL.

#### PATRIOTS PLAY 1,000 GAME

New England (1,007) played in their 1,000 game in franchise history against Cleveland on Nov. 14, 2021 to become the first original AFL team to play in 1,000 games.

#### THIRD HIGHEST COMPLETION PERCENTAGE

QB Mac Jones (19-of-23) and QB Brian Hoyer (3-for-3) combined to go 22-for-26 for an 84.6 completion percentage in the 45-7 win against the Cleveland Browns on Nov. 14. Jones was 22-of-26 in the Atlanta game for an 84.6 completions percentage to tie for the thirdbest completions percentages games in team history.

#### HIGHEST COMPLETION PERCENTAGE IN TEAM HISTORY/GAME

Date	Completion Percentage
Dec. 27, 2009 vs. Jacksonville.	88.5 (23-of-26)
Oct. 26, 2014 vs. Chicago	
Nov. 14, 2021 vs. Cleveland	
Nov. 18, 2021 at Atlanta	
Nov. 3, 2002 at Buffalo	



#### **SCORING OUTPUT**

The Patriots scored 54 points vs. the New York Jets (10/24) and then in their next home game scored 45 points against Cleveland (11/14) for a total of 99 points. It is the second highest output in back-to-back home games in team history to the 101 points following 59 points in the win vs. Indianapolis on Nov. 18, 2012 followed by 42 points in the win vs. Houston on Dec. 10, 2012.

#### PATRIOTS SCORE ON A 99-YARD DRIVE IN SECOND QUAR-TER; THIRD DRIVE OF 99 YARDS SINCE 2000

The Patriots capped an 11-play 99-yard drive with a 23-yard touchdown pass from QB Mac Jones to WR Kendrick Bourne against Cleveland on Nov. 14, 2021. It is the first 99-yard drive for New England since a 10-play, 99-yard drive that was culminated by a 10-yard touchdown pass from Tom Brady to Rob Gronkowski vs. San Diego on Sept. 18, 2011. Since 2000, the Patriots have now had three drives of 99 yards. Brady completed a 99-yard touchdown pass to WR Wes Welker at Miami on Sept. 12, 2011. Those are the only 99-yard drive for the Patriots since 1980.

#### SUNDAY DRIVES

The Patriots offense had three 90-yard drives that resulted in touchdowns against Cleveland on Nov. 14, 2021. The Patriots had an 11play, 99-yard drive in the second quarter that resulted in a touchdown, an 8-play, 92-yard scoring drive and a 6-play, 95-yard scoring drive. It is the only time in the Bill Belichick era that the team has had three 90-play drives in a game.

#### THE PATRIOTS SCORED ON EIGHT OF THEIR NINE DRIVES

The Patriots scored on eight of their first nine offensive drives vs. Jacksonville (01/02) - (the 10th possession was a victory formation kneel down). The Patriots also scored on all but one drive (9-of-10) vs. the New York Jets on Oct. 24 and vs. Cleveland on Nov. 14 (7-of-8).

#### THURSDAY NIGHT DOMINATION

## PATRIOTS RETURN THIRD PICK FOR A TOUCHDOWN OF THE 2021 SEASON

LB Kyle Van Noy's 35-yard interception return for a touchdown in the fourth quarter at Atlanta on Thursday Night Football (11/18) is the third touchdown return off an interception in 2021. The Patriots had three picks returned for a touchdown in 2019.

#### PATRIOTS PICK OFF ALL THREE FALCONS QUARTERBACKS

The Patriots picked off all three Falcons quarterbacks (Matt Ryan, Josh Rosen and Feleipe Franks) vs. Atlanta (11/18). It was the first time three quarterbacks threw picks in the same game since Jim Harbaugh, Ryan Leaf and Moses Moreno did it for the Chargers in a 17-7 loss to the Dolphins on Nov. 12, 2000.

#### PATRIOTS INTERCEPT THREE DIFFERENT QBS IN THE SAME QUARTER

The Patriots intercepted three different Atlanta quarterbacks in the fourth quarter. They are the first team to intercept three different quarterbacks in the same quarter since Chicago picked off Tampa Bay's Craig Erickson, Steve DeBerg and Casey Weldon in the fourth quarter on Sept. 26, 1993.

#### PATRIOTS DEFENSE HOLDS ATLANTA TO 40 YARDS RUSH-ING

The Patriots defense held the Falcons to just 40 yards rushing. It is the lowest since holding the New York Jets to just 36 yards rushing on Sept. 22, 2019. Overall, it is 15th time under Bill Belichick that the Patriots held a team to 40 yards rushing or less.

#### PATRIOTS EARN 30TH SHUTOUT IN TEAM HISTORY, 13TH UNDER BELICHICK

The Patriots earned their 30th shutout in franchise history and 13th under Bill Belichick with the 25-0 victory over the Atlanta Falcons (11/18). It is the Patriots' first shutout since a 45-0 win at Los Angeles Chargers on Dec.6, 2020.

#### PATRIOTS HAVE 15 WINNING STREAKS OF 6 OR MORE GAMES SINCE 2001

The Patriots won their seventh game in a row at Buffalo (12/6) and now have 15 winning streaks of six or more games in a season since 2001, the most in the NFL.

of

Team	Winning Streaks at least 6 games
New England	15
Green Bay	8
Indianapolis	7
New Orleans	7
Philadelphia	6
Pittsburgh	6

#### **GETTING DEFENSIVE**

The 2021 Patriots finished second in the NFL, allowing an NFL-low of 17.8 points per game. Since 2001, the Patriots have recorded 14 seasons of 20.0 points allowed or fewer, tied with Baltimore for the most in the NFL.

#### SEASONS ALLOWING 20 POINTS PER GAME OR FEWER SINCE 2001

Team	Seasons	Years
New England	14	2001, 03-04, 06-10, 14-17, 19, 21
Baltimore	14	2001, 03-06, 08-11, 14, 17-20
Pittsburgh	13	2001, 04-08, 10-12, 15, 17, 20
Denver	9	2003-06, 12, 15-16, 19, 21
Miami	8	2001-03, 05-06, 08, 11-12
Chicago	8	2001, 2005-06, 10, 12, 17-19
Seattle	8	2005, 07, 11-16
Jacksonville	8	2001-02, 04-07, 17-18

## PATRIOTS RUSH FOR 200 YARDS FOR 17TH TIME UNDER BELICHICK

The Patriots rushed for over 200 yards for the first time in 2021 and for the 17th time in a single game under Bill Belichick. The Patriots rushed 46 times for 222 yards against the Bills (12/6/21). The Patriots have rushed for over 200 yards seven times under Belichick.

#### **2021 HONORS**

#### AFC SPECIAL TEAMS PLAYER OF THE WEEK

K Nick Folk in Week 5 at Houston

#### AFC DEFENSIVE PLAYER OF THE WEEK

DB Adrian Phillips in Week 8 at LA Chargers

#### AFC DEFENSIVE PLAYER OF THE MONTH

CB J.C. Jackson for the Month of November

#### **OFFENSIVE ROOKIE OF THE MONTH**

QB Mac Jones for November



## **ARCHIVED TEAM NOTES**

#### **TWO DECADES OF DOMINANCE**

The Patriots finished the 2010s with 125 regular season and 16 postseason wins (141 total), the most ever in a single decade.

#### **TEAMS OF THE DECADES**

Team	Years	Reg. Season	Postseason	n Total
New England	2010-19	125-35 (.781)	16-7 (.696)	141-42 (.770)
New England	2000-09	112-48 (.700)	14-4 (.778)	126-52 (.708)
Indianapolis	2000-09	115-45 (.719)	9-8 (.529)	124-53 (.701)
San Francisco	1990-99	113-47 (.706)	9-7 (.563)	122-54 (.693)

#### **TRIUMPH IN THE 2000S**

The Patriots record of 284-110 (.721) since Bill Belichick became head coach in 2000 is the best in the NFL over that span.

#### BEST RECORDS SINCE 2000 (INCLUDING POSTSEASON)

(INCLUDING FUSISLASUN)							
Team	W	L	T	Pct.			
New England	284	110	0	.721			
Pittsburgh	241	135	3	.640			
Green Bay	237	142	2	.625			
Indianapolis	230	150	0	.605			
Baltimore	225	155	0	.592			

#### **AFC EAST SUPREMACY**

The New England Patriots own a 97-31 (.758) record in regular season AFC East games since the beginning of the 2001 season, compiling the best intra-division record of any team in the NFL.

#### **NFL'S TOP DIVISIONAL RECORDS SINCE 2001**

Team	W	L	Τ	Pct.
New England	97	31	0	.758
Pittsburgh	90	39	1	.696
Green Bay	87	39	2	.688
Indianapolis	86	42	0	.672

#### **AFC EAST DIVISIONAL RECORDS SINCE 2001**

Team	W	L	T	Pct.	Div. Titles	Years
New England	97	31	0	.758	17	2001, 03-07, 09-19
Miami	56	72	0	.438	1	2008
Buffalo	54	74	0	.422	2	2020-21
N.Y. Jets	50	78	0	.391	1	2002

The New England Patriots have won 16 division titles and have 17 playoff berths since realignment in 2002, most in the NFL.

#### MOST DIVISION TITLES SINCE 2002 REALIGNMENT

Team	Division Titles	Playoff Berths
New England		
Green Bay	12	15
•		
Pittsburah		
Philadelphia	8	
	8	

#### **MOST DIVISION TITLES IN A DECADE**

The New England Patriots won 10 division titles in the 2010s, the most ever by a team in a single decade. The Patriots also won 11 straight division crowns overall from 2009-19, an NFL record.

#### MOST DIVISION TITLES IN A DECADE

Team	Decade	<b>Division Titles</b>
New England		10
Minnesota		8
New England	2000-09	7
San Francisco	1980-89	7
Dallas		7
L.A. Rams		7
Pittsburgh		7
Cleveland		7

#### **ALL-TIME WINNING SEASONS**

The Patriots have 35 seasons since the 1970 merger in which the team has finished above .500, second only to the Pittsburgh Steelers (38). New England also had 19 consecutive winning seasons from 2001-19, the second longest streak in NFL history.

#### MOST WINNING SEASONS SINCE THE 1970 MERGER

Team	Seasons
Pittsburgh	
New England	35
Dallas	
Minnesota	
Miami	
Denver	29

#### MOST WINNING SEASONS SINCE 2001

Team	Seasons
New England	20
Green Bay	16
Pittsburgh	16
Indianapolis	15
Seattle	15
Baltimore	14
Philadelphia	14

#### **MOST CONSECUTIVE SEASONS AT .500**

#### MOST CONSECUTIVE SEASONS WITH A .500 RECORD OR

BEITER			
Team	Seasons	<b>Consecutive Seasons</b>	
Dallas	1965-85	21	
New England			
Pittsburgh	2004-present		
Cleveland			

#### **17 STRAIGHT 10-WIN SEASONS**

New England reached at least 10 regular season wins for 17 consecutive seasons (2003-19), most in the NFL since the 1970 merger.

#### **MOST CONSECUTIVE 10-WIN SEASONS**

Team	Years	Consec. Seasons w/10+ Wins
New England	2003-19	
Indianapolis	2002-10	9
Kansas City	2015-21	7
Dallas	1975-81	



#### **MOST 11-WIN SEASONS**

The Patriots have won 11 games 21 times in team history, including an NFL record 10 consecutive seasons from 2010-19. The Patriots have had 11 or more wins 17 times in Robert Kraft's 27 seasons of ownership after having only four 11-win seasons prior to Kraft purchasing the team (1976, '78, '85 & '86).

#### MOST 11-WIN SEASONS SINCE 1970 MERGER

Team	11+	Win	Seasons
			~ ~ ~

New England	21
Pittsburgh	18
Dallas	18
San Francisco	16
Denver	15

#### **TEN STRAIGHT 11-WIN SEASONS**

#### MOST CONSECUTIVE 11-WIN SEASONS

Team	Years	Consec. Seasons w/11+ Wins
New England	2010-19.	10
Indianapolis	.2003-09	7
Dallas	1976-81	6
San Francisco	. 1994-98	5

#### **SEASONS WITH A DOZEN W'S**

The Patriots have 13 seasons of 12 or more wins since 1970, including an NFL-record of eight straight 12-wins season from 2010-17.

#### MOST 12-WIN SEASONS SINCE 1970 MERGER

Team 12+ Win Seas	
San Francisco	14
New England	13
Dallas	
Denver	
Pittsburgh	

#### **FLOATING ABOVE .500**

Since 2001, the New England Patriots have held a record below .500 for only 29 weeks, fewest in the NFL over that span.

#### FEWEST WEEKS UNDER .500 SINCE 2001

Team	Weeks Under .500
New England	29
Pittsburgh	
Baltimore	
Green Bay	
Denver	

#### **MOST WINS AMONG ORIGINAL AFL TEAMS**

The Patriots have the most overall wins among the original eight AFL teams.

#### OVERALL VICTORY TOTAL OF ORIGINAL AFL TEAMS (INCLUDING PLAYOFFS)

(				
Team	W	L	Τ	
New England	566	432	9	
Kansas City	522	450	12	
Denver	518	463	10	
Las Vegas	516	466	11	
L.A. Chargers	480	488	11	
Tennessee	480	502	6	
Buffalo	465	510	8	
N.Y. Jets	426	540	8	

#### **TOP 4 IN WINS SINCE 1960**

Since the Patriots franchise began play in 1960, they have the fourth-most wins.

#### MOST WINS IN PRO FOOTBALL SINCE 1960 (INCLUDING PLAYOFFS)

Team	W	L	T
Pittsburgh Steelers	577	420	11
Dallas Cowboys	573	431	6
Green Bay Packers	567	420	15
New England Patriots	566	432	9

#### **NFL'S BEST AT HOME**

Since Gillette Stadium opened in 2002, the Patriots own the NFL's best home record. The Patriots hold a 130-31 (.807) record at home in regular season games and a 149-35 (.810) record including playoffs. The Patriots are an NFL-best 193-59 at home since 1994, the year Robert Kraft purchased the team.

### BEST HOME RECORDS SINCE 2002

(INCLUDING PLAYOFFS)				
Team	W	L	Τ	Pct
New England	149	35	0	.810
Green Bay	123	48	2	.717
Pittsburgh	122	49	2	.711
Seattle	119	53	0	.692

#### **ROAD WARRIORS**

Since the start of the 1994 season when Robert Kraft purchased the team, the Patriots have the best regular season road record in the NFL. New England has finished undefeated on the road twice (2007 and 2016).

#### **BEST ROAD RECORDS SINCE 1994**

Team	W	L	Τ	Pct
New England	138	86	0	.616
Pittsburgh	123	100	1	.551
Green Bay	117	108	0	.520
Indianapolis	115	109	0	.513
New Orleans	115	110	0	.511

#### WINNING THE CLOSE ONES

Since 2001, New England owns the NFL's best record (including postseason) in games decided by three points or fewer. New England is 7-2 in those close games in the playoffs.

#### BEST RECORD IN GAMES DECIDED BY 3 POINTS OR FEWER SINCE 2001 (INCLUDING PLAYOFFS)

				I LAIGHT
Team	W	L	Τ	Win Pct
New England	46	22	0	.676
Indianapolis	50	31	0	.617
Tennessee	51	39	0	.567
Las Vegas	45	35	0	.563
N.Y. Jets	38	30	0	.559
Pittsburgh	48	38	3	.556
Seattle	47	39	1	.546



#### **INTER-CONFERENCE RECORD**

The New England Patriots own a 61-20 (.753) record vs. NFC teams since realignment in 2002, the best inter-conference record in the NFL during that time.

#### **NFL'S BEST INTER-CONFERENCE RECORD SINCE 2002**

Team	W	L	Τ	Pct.	
New England	61	20	0	.753	
Pittsburgh	53	26	2	.667	
Indianapolis	51	30	0	.630	
Baltimore	50	31	0	.617	

#### **MODEL OF CONSISTENCY**

The New England Patriots have had only one head coach since 2000, showing a level of stability unparalleled in the AFC East.

#### **HEAD COACHES IN AFC EAST SINCE 2000**

Team	Head Coaches
New England	1
N.Y. Jets	
Buffalo	10
Miami	10

## OFFENSE

#### PUT A RUSH ON THAT

The Patriots finished fourth in the NFL with 2,346 rushing yards in 2020, the fourth-highest single-season rushing total in team history. The 2021 Patriots finished 8th in 2021.

#### MOST RUSHING YARDS IN A SEASON IN PATRIOTS HISTORY

Season	Attempts	Yards	Average/Gm
1978	671	3,165	197.8
1976	591	2,948	184.3
1983	538	2,605	162.8
2020	502	2,346	146.6
1985	565	2,331	145.7
1977	603	2,303	164.5

The Patriots finished the season with 4.67 yards per rushing attempt in 2020, the fourth-highest average in team history.

#### HIGHEST RUSHING AVERAGE IN A SEASON IN PATRIOTS HISTORY

Season	Attempts	Yards	Average/Rush
1976	591	2,948	4.99
1983	538	2,605	4.84
1978	671	3,165	4.72
2020	502	2,346	4.67
1962	432	1,970	4.56

The Patriots scored 20 touchdowns in back-to-back seasons for the first time in team history with 20 in 2020 and 24 so far in 2021.

#### MOST RUSHING TDS IN A SEASON IN TEAM HISTORY

Season	Rush TDs
1978	
2012	25
2021	24
1976	24
1981	23
2008	
1974	
2020	20
2006	20

#### **PENALTY-FREE FOOTBALL**

The Patriots committed an NFL-low 62 penalties in 2020, tied for sixth-fewest in a 16-game season.

#### **FEWEST PENALTIES IN A 16-GAME SEASON**

Season	Team	Penalties
2012	Atlanta Falcons	55
2008	New England Patriots	57
2010	Atlanta Falcons	58
2007	Seattle Seahawks	59
1992	New Orleans Saints	60
2020	New England Patriots	62
2001	New York Jets	62
1991	Miami Dolphins	62

#### 400-POINT SEASONS

The Patriots set an NFL record with 13 straight seasons of at least 400 total points (2007-19). The Chargers previously held the record by scoring at least 400 points in eight consecutive seasons from 2004-11. New Orleans has a current streak of 10 straight seasons with 400 points (2011-20).

#### **PROTECTING THE BALL**

Since 2008, the Patriots are second to Green Bay with 89 regular season games without turning the ball over. The Patriots are 78-11 in those games.

#### **ZERO TURNOVER GAMES** (SINCE 2008)

Green Bay	
New England	89
Kansas City	75
Seattle	72
Indianapolis	67
San Francisco	64

#### **BALL SECURITY PAYS OFF**

Since 2001, the Patriots are an NFL-best 153-28 when not throwing an interception.

#### **ZERO INT GAMES**

Team	Games with No Ints	W-L-T	Win Pct.
New England		153-28-0	
Green Bay		. 139-29-2 .	
Kansas City		115-51-0	
Seattle		115-46-1	
Jacksonville		85-69-0	

#### **RUSH TO VICTORY**

Since 2000, New England is 57-6 in the regular season when a Patriot reaches 100 yards rushing. The only losses during the Bill Belichick era came in a 29-28 loss at Miami (12/20/04) when Corey Dillon rushed for 121 yards, at Kansas City (10/05/20) when Damien Harris had 100 yards rushing in a 26-10 loss, a 24-21 defeat at Buffalo (11/01/20) when Harris had 102 yards rushing. vs. Miami (9/12/21) when Harris had 100 vards, vs. Dallas (10/17/21) when Harris had 101 yards and vs. Buffalo (12/26) when Harris had 103 yards.



#### **2 PLAYERS WITH 2**

The Patriots have had three games in their history where two different running backs scored rushing touchdowns in a single game with two coming in 2021.

#### Patriots vs. Jaguars on Jan. 2, 2022

Damien Harris with two rushing touchdowns Rhamondre Stevenson with two rushing touchdowns

#### Patriots vs. Jets on Oct. 24, 2021

Damien Harris with two rushing touchdowns J.J. Taylor with two rushing touchdowns

#### Patriots vs. Jets on Oct. 29, 1978

Horace Ivory with two rushing touchdowns James McAlister with two rushing touchdowns

## DEFENSE

#### **FORCING THE ISSUE**

The Patriots lead the NFL with a plus-235 turnover margin since 1994.

#### **NFL TURNOVER MARGIN SINCE 1994**

New England	+235
Kansas City	
Green Bay	+130

#### LIMITING OFFENSES

The 2021 New England Patriots finished 2nd in the NFL for fewest points allowed with 17.8 points allowed per game. The Patriots have finished in top 10 in fewest points allowed in each of the last 10 seasons, which is the longest current streak. The last team to do that in 10 consecutive seasons is Tampa Bay (10 straight from 1996 to 2005).

## **SPECIAL TEAMS**

#### **BLOCKED KICKS SINCE 2014**

The Patriots are second to Philadelphia for the NFL lead with 20 blocked kicks since 2014.

Philadelphia	
New England	. 20 (9 FGs, 3 XPs & 8 Punts)
Denver	19
Miami	17
Baltimore	16







#### **REGULAR SEASON HOME RECORD SINCE 2002**

Team	W	L	T	Pct.
New England	130	31	0	.807
Green Bay	116	42	2	.731
Baltimore	116	45	0	.720
Pittsburgh	115	44	2	.720
Indianapolis	110	51	0	.683

#### HOME PLAYOFF RECORD SINCE 2002

Team	W	L	Pct.
Seattle	10	2	.833
San Francisco	5	1	.833
New England	19	4	.826
New England	15	-	.020
New Orleans	7	2	.778

#### HOME RECORD SINCE 2002 (INCLUDING PLAYOFFS)

Team	W	L	T	Pct.
New England	149	35	0	.810
Green Bay	123	48	2	.717
Pittsburgh	122	49	2	.711
Baltimore	118	49	0	.707
Seattle	119	53	0	.692
Indianapolis	118	54	0	.686

#### HOME RECORD AFTER HALLOWEEN SINCE 2002 (INCLUDING PLAYOFFS)

Team	W	L	T	Pct.
New England	86	21	0	.804
Pittsburgh	72	28	2	.716
Baltimore	72	29	0	.713
Indianapolis	72	30	0	.706
Seattle	73	32	0	.695

#### HOME RECORD VS. NFC SINCE 2002

Team	W	L	T	Pct.
Pittsburgh	31	8	2	.780
Baltimore	31	10	0	.756
New England	30	11	0	.732
Kansas City	30	11	0	.732

#### HOME RECORD VS. DIVISIONAL OPPONENTS SINCE 2002

Team	W	L	Τ	Pct.
New England	49	11	0	.817
Indianapolis	46	14	0	.767
Pittsburgh	45	15	0	.750
Green Bay	43	15	2	.733
Seattle	41	19	0	.683
Baltimore	40	20	0	.667

#### POINT DIFFERENTIAL AT HOME SINCE 2002 (INCLUDING PLAYOFFS)

Team	<b>Point Differential</b>
New England	1,953
Green Bay	1,323
Baltimore	1,227
Pittsburgh	1,137
Seattle	1,134

#### POINTS ALLOWED PER GAME AT HOME SINCE 2002 (INCLUDING PLAYOFFS)

Point Average
17.4
17.7
19.2
19.2
19.4
19.9

#### POINTS SCORED PER GAME AT HOME SINCE 2002 (INCLUDING PLAYOFFS)

Team	Point Average
New England	27.60
New Orleans	26.39
Green Bay	25.91
Indianapolis	24.78
Los Angeles Chargers	24.65



#### TEAM 6

The Patriots opened and then will closed the season with Miami, marking the sixth time in team history that the team opened and closed the season against the same opponent. It also happened in 2003 and 2013 against Buffalo, 1974 and 1987 against Miami and 1981 against the Baltimore Colts.

#### 10

The Patriots have finished in top 10 in fewest points allowed in each of the last 10 seasons, which is the longest current streak. The last team to do that in 10 consecutive seasons is Tampa Bay (10 straight from 1996 to 2005).

#### 11.9

Gunner Olszewski finished tied for second in the NFL with a 11.9yard punt return average. He led the NFL with a 17.13-yard average in 2020.

#### 18

With K Quinn Nordin making the 53-man roster, the Patriots have now had a rookie free agent make the team for 18 straight seasons.

#### 19

Mac Jones completed 19 straight passes vs. Tampa Bay on Oct. 3, tied with Tom Brady for the longest streak in Patriots history.

#### 19

The Patriots went 19 straight seasons (2001-19) without being swept in a series by a division opponent, the longest such streak since the 1970 NFL merger.

#### 25

J.C. Jackson (25) leads the NFL in interceptions since entering the NFL in 2018.

#### 36

K Nick Folk finished tied for second in the NFL lead with 36 field goals in 2021 and set a single-season personal high. He had 33 field goal sin 2013 with the NY Jets.

#### 36

Folk made a franchise-record 36 straight field goals, tied for the sixth longest in NFL history.

#### 51

Folk's 51-yard field goal at N.Y. Jets (11/09/20) and his 50-yarder vs. Arizona (11/29/20) are the longest game-winning field goals as time expired in Patriots history. The previous long was 48 yards by Adam Vinatieri in Super Bowl XXXVI vs. the Rams.

#### 70

Mac Jones (74.4) and (73.3) completed over 70 percent of his passes in his first two games and became the first NFL quarterback to start his career with two 70-plus completion games.

#### 99

The Patriots ended an NFL record streak of 99 straight games (regular and postseason) scoring in the first half at Indianapolis on Dec. 18. The Patriots also own the second-longest streak at 82 games with a first-half score (2006-11).

#### 106-3

The Patriots are 106-3 all-time at Gillette Stadium in the regular season when leading at halftime.

#### 1,110

Jakob Johnson has played 1,110 career snaps and his the third NFL International player to reach 1,000 snaps.

#### 2,504

The Patriots have 2,504 total touchdowns since 1960, the fourthmost in the NFL since 1960, behind the LA Chargers (2,508), Green Bay (2,513) and Dallas (2,541).

#### 3,801

Mac Jones led all rookie quarterbacks with 3,801 passing yards.

#### **ROBERT KRAFT**

#### 6

The number of Super Bowl championships the Patriots have won since Robert Kraft purchased the team in 1994. That mark is tied for most in Super Bowl history.

#### 10

The number of conference championships the Patriots have won since Robert Kraft purchased the team in 1994, the NFL record for most conference championships as an owner.

#### 19

The number of division championships won by the Patriots since Kraft purchased the team in 1994.

#### 22

The number of playoff berths earned by the Patriots in the 28 seasons since Robert Kraft purchased the team.

#### 48

The number of playoff games the Patriots have appeared in since 1994, the most in the NFL. Green Bay is second with 36.

#### 341

The number of games the Patriots have won, including playoffs, since Robert Kraft purchased the franchise in 1994. Prior to Kraft's ownership, the team had won 225 total games in its entire 34-year history from 1960-93.

#### BILL BELICHICK

#### 3

Bill Belichick's 321 wins (regular season and playoffs combined) ranks third among all-time NFL head coaches.

#### 4

Bill Belichick is the first head coach to lead his team to four 500-point seasons (2007, 10-12).

#### 6

Bill Belichick has won six Super Bowls as a head coach, the most Super Bowl wins by a head coach in NFL history.

#### 7\_.

The number of 13-win seasons by Bill Belichick, the most among all NFL coaches.

#### 9

Bill Belichick has the most conference championships by a head coach with nine.

#### 12

Super Bowl LIII was Belichick's 12th Super Bowl overall, including nine as a head coach and three as an assistant coach.

#### 19

Bill Belichick led the Patriots to 19-straight seasons with a winning record (2001-19), second all-time behind Tom Landry, whose Dallas Cowboys accomplished the feat 20 straight seasons from 1966-85.


#### 31

Bill Belichick has the most postseason victories by an NFL coach with 31. Tom Landry is second with 20 postseason wins.

#### 50

Bill Belichick has won at least one game in 50 different stadiums, including the postseason.

# BILL **BELICHICK** NEWS & NOTES



## **BELICHICK BY THE NUMBERS**

47<sup>™</sup> COACHING SEASON | 47<sup>™</sup> NFL SEASON 22<sup>ST</sup> SEASON AS PATRIOTS HEAD COACH 27<sup>™</sup> HEAD COACHING SEASON

> **SUPER BOWL WINS (8):** '86 | '90 | '01 | '03 | '04 | '14 | '16 | '18

#### **CONFERENCE TITLES (12):**

'86 | '90 | '96 | '01 | '03 | '04 | '07 | '11 | '14 | '16 | '17 | '18

#### **DIVISION TITLES (24):**

75 | 78 | 86 | 89 | 90 | 96 | 98 | 01 | 33 | 04 | 55 06 | 77 | 09 | 10 | 11 | 12 | 13 | 14 | 15 | 16 | 17 | 18 | 19

> CAREER RECORD: **321-155 (.674)** REGULAR SEASON: **290-143 (.670)** POSTSEASON: **31-12 (.721)** PATRIOTS RECORD: **284-110 (.721)**

Bill Belichick is the only head coach in NFL history to win six Super Bowl titles. He won more games overall (141) during a 10-year stretch (2010-19) than any other coach in NFL history. In 2007, Belichick led the Patriots to the fourth undefeated and untied regular season in NFL history and the first since the NFL established a 16-game schedule in 1978. His 47 consecutive years as an NFL coach are most in NFL history, passing the 45 by Dick LeBeau. The only other NFL coach with at least 40 consecutive NFL coaching seasons is Tom Moore with 41.



#### **BELICHICK POINTS OF INTEREST**

- Belichick has an NFL-best six Super Bowl championships as a head coach, joining George Halas and Curly Lambeau as the only NFL coaches with six championships since the league began postseason play in 1933.
- Belichick is third all-time with 290 career regular season wins, behind Don Shula (328) and George Halas (318).
- Belichick has 321 total victories (regular season and playoffs combined), third all-time behind Don Shula (347) and George Halas (324).
- Belichick's 17 division titles are the most by a head coach in NFL history. Don Shula and Tom Landry are tied for second with 13.
- Belichick owns the NFL record with 17 seasons of 11 wins in the regular season. Don Shula and Andy Reid are second with 13.
- Belichick has the NFL record with 13 seasons with 12 regular season victories. Don Shula is second with eight.

#### **BELICHICK POINTS OF INTEREST**

- Belichick is the only head coach in NFL history with seven seasons of 13-plus wins. George Seifert is second with four 13-win seasons.
- Belichick has five 14-win seasons. George Seifert is second with three 14-win seasons.
- Belichick has led his teams to 19 postseason berths as a head coach, tied with Don Shula for the most. .
- The 2021 is Belichick's 47th consecutive NFL season as a coach, the most consecutive coaching seasons in NFL history.
- Belichick has 254 regular season wins with the Patriots, to move past Tom Landry (250), behind Don Shula (257) and George Halas (318). He is the fourth coach with at least 250 career regular season wins with one team.



#### ACCOMPLISHMENTS

- Belichick (476 games) coached in his 455th game at L.A. Chargers (12/06/20), moving past Tom Landry for the third-most games coached, behind the 526 by Don Shula and the 506 by George Halas.
- Belichick now has 21 winning seasons, behind George Halas (34) and Don Shula (27) and Curly Lambeau (27).
- Belichick is in his 22nd year as head coach of the New England Patriots in 2020 and is one of seven to serve as head coach for one team for at least 20 years.

#### THE SECOND HIGHEST WINNING PCT.

Bill Belichick's 321 career wins as a head coach are third-most in NFL history and his career winning percentage of .674 is second in NFL history.

#### TOP WINNING PERCENTAGE AMONG HEAD COACHES WITH AT LEAST 160 WINS (INCL. POSTSEASON)

WITH AT LEAST 100 WINS (INCL. POSTSEASON)						
Head Coach	Team(s)	Years	W	L	T	Pct.
George Halas	Chicago	1920-29, 33-41,	324	151	31	.682
		46-55, 58-67				
Bill Belichick	CLE/NE	1991-95, 2000-21	321	155	0	.674
Don Shula	BLT/MIA	1963-95	347	173	6	.666
Curly Lambeau	GB/CHI/WAS	1921-53	229	134	22	.630
NOTE: Winning percentage calculated using current NFL rules, counting a tie						

as a half-win, half-loss.

#### MOVING ON UP

Bill Belichick ranks third all-time in NFL history with 321 career wins.

#### MOST WINS BY NFL COACHES (INCL. POSTSEASON)

Head Coach	Team(s)	Years	W	L	T
Don Shula	BLT/MIA	1963-95	347	173	6
George Halas	Chicago	1920-29, 33-41,	324	151	31
		46-55, 58-67			
Bill Belichick	CLE/NE	1991-95, 2000-21	321	155	0
Tom Landry	Dallas	1960-88	270	178	6
Andy Reid	PHI/KC	1999-2021	250	150	1
Curly Lambeau	GB/CHI/WAS	1921-53	229	134	22

#### **SUPER SUCCESS**

Bill Belichick has won six Super Bowls, the most by a head coach.

#### MOST SUPER BOWL VICTORIES

Head Coach	Team	Titles	Seasons	
Bill Belichick	New England	6	2001, 03-04, 14, 16, 18	
Chuck Noll	Pittsburgh	4	1974-75, 78-79	
Joe Gibbs	Washington	3	1982, 87, 91	
Bill Walsh	San Francisco	3	1981, 84, 88	
NOTE: Sorted by most recent championship. Super Bowls have determined				

the NFL champion since 1966.

#### **ELITE COMPANY**

Bill Belichick joined George Halas and Curly Lambeau as the only coaches with six NFL championships.

#### HEAD COACHES WITH FOUR OR MORE NFL TITLES

Coach	NFL Titles	Championship Teams
Bill Belichick	6	New England (SB XXXVI, XXXVIII,
		XXXIX, XLIX, LI and LIII)
George Halas	6	Chicago (1921, 33, 40, 41, 46 & 63)
Curly Lambeau	6	Green Bay (1929, 30, 31, 36, 39 & 44)
Vince Lombardi	5	Green Bay (1961, 62, 65, SB   & II)
Chuck Noll	4	Pittsburgh (SB IX, X, XII, XIV)

#### **12 SUPER BOWL APPEARANCES**

Super Bowl LIII was Bill Belichick's 12th career Super Bowl appearance, the most appearances by a coach who eventually became a head coach.

## MOST SUPER BOWL APPEARANCES AS A HEAD COACH (INCLUDING YEARS AS AN ASSISTANT)

Bill Belichick	12 (nine as a head coach)
Dan Reeves	
Don Shula	6 (six as head coach)
Tom Landry	5 (five as a head coach)
Chuck Noll	5 (four as a head coach)
Marv Levy	5 (four as a head coach)
Andy Reid	5 (three as a head coach)

## NINE CONFERENCE TITLES ARE THE MOST IN SUPER BOWL ERA

The 2018 AFC Championship was Bill Belichick's ninth conference championship, the most in NFL history during the Super Bowl era (since 1966).

#### MOST CONFERENCE CHAMPIONSHIPS BY A HEAD COACH IN SUPER BOWL ERA

<b>HEAD COACH</b> Bill Belichick	<b>TEAM</b> New England	# 9	<b>SEASONS</b> 2001, 2003, 2004, 2007, 2011, 2014, 2016, 2017, 2018	SUPER BOWL APPEARANCES XXXVI, XXXVIII, XXXIX, XLII, XLVI, XLIX, LI, LII, LIII
Don Shula	Baltimore/Miami	6	1968, 1971, 1972, 1973, 1982, 1984	III, VI, VII, VIII, XVII, XIX
Tom Landry	Dallas	5	1970, 1971, 1975, 1977, 1978	V, VI, X, XII, XIII
Joe Gibbs	Washington	4	1982, 1983, 1987, 1991	XVII, XVIII, XXII, XXVI
Bud Grant	Minnesota	4	1969, 1973, 1974, 1976	IV, VII, IX, XI
Marv Levy	Buffalo	4	1990, 1991, 1992, 1993	XXV, XXVI, XXVII, XXVIII
Chuck Noll	Pittsburgh	4	1974, 1975, 1978, 1979	IX, X, XIII, XIV
Dan Reeves	Denver/Atlanta	4	1986, 1987, 1989, 1998	XXI, XXII, XXIV, XXIII



# BILL BELICHICK NEWS 8 NOTES

#### POSTSEASON COACHING MARK

Bill Belichick coached in his NFL-record 37th postseason game in the 2017 AFC Divisional Playoff against Tennessee, moving past Tom Landry and Don Shula for the most in NFL history. He has now coached in 43 postseason games.

#### MOST POSTSEASON GAMES AS A HEAD COACH

Head Coach	Team(s)	Games
Bill Belichick	Cleveland/New England	
Tom Landry	Dallas	
Don Shula	Baltimore/Miami	
Andy Reid	Philadelphia/Kansas City	
Chuck Noll	Pittsburgh	
Mike Holmgren	Green Bay/Seattle	
Joe Gibbs	Washington	

#### **13 CONFERENCE CHAMPIONSHIP GAME APPEARANCES**

Coach Belichick reached his 13th conference championship game as a head coach in 2018, extending his record for the most since the 1970 merger.

#### MOST CONFERENCE CHAMPIONSHIP GAMES AS A HEAD COACH

	Conference Championship Games 
Andy Reid	
Don Shula	7
Chuck Noll	7
John Madden	6
Bill Cowher	

#### **MOST POSTSEASON WINS**

Coach Belichick earned his NFL-record 21st postseason victory after the Patriots defeated the Indianapolis Colts in the 2014 AFC Championship Game. He now has 31 career postseason victories.

#### MOST PLAYOFF WINS BY AN NFL HEAD COACH

COACH	TEAM(s)	WINS
Bill Belichick	CLE/NE	31
Tom Landry	Dallas	20
Don Shula	BLT/MIA	19
Andy Reid	KC/PHIL	17
Joe Gibbs	Washington	17
Chuck Noll	Pittsburgh	16

#### BEST NFL POSTSEASON WIN PERCENTAGE (MINIMUM 10 GAMES)

HEAD COACH	TEAM	W	L	PCT.	
Vince Lombardi	GB/WAS	9	1	.900	
Tom Flores	Oakland	8	3	.727	
Bill Belichick	CLE/NE	31	12	.721	
Bill Walsh	San Francisco	10	4	.714	
Joe Gibbs	Washington	17	7	.708	
Jimmy Johnson	DAL/MIA	9	4	.692	

#### **POSTSEASON BERTHS**

Bill Belichick has led his teams to 19 postseason berths, tied for first all-time among NFL head coaches.

#### NFL HEAD COACHES WITH THE MOST POSTSEASON BERTHS

Head Coach Postseason Appeara	
Bill Belichick	
Don Shula	
Tom Landry	
Andy Reid	17

#### **DIVISION TITLES RECORD**

Coach Belichick guided the Patriots to the AFC East title in 2019. His 17 division titles are the most by a head coach in NFL history. Don Shula and Tom Landry are second with 13 titles.

#### **MOST CONSECUTIVE DIVISION TITLES**

Coach Belichick is the first NFL coach to lead his team to 11 consecutive division titles, after claiming the AFC East crown in 2019. Paul Brown (1950-55), Tom Landry (1966-71), Bud Grant (1973-78) and Chuck Noll (1974-79) led their teams to six straight titles.

#### NFL COACHES WITH THE MOST CONSECUTIVE DIVISION TITLES

Head Coach	Team	Consec. Div. Titles
Bill Belichick	New England	11 (2009-19)
Andy Reid	Kansas City	
Paul Brown	Cleveland	6 (1950-55)
Tom Landry	Dallas	6 (1966-71)
Bud Grant	Minnesota	6 (1973-78)
Chuck Noll	Pittsburgh	6 (1974-79)

#### **CAREER MILESTONE**

Coach Belichick is the fourth NFL head coach to reach 250 career regular season victories. His 290 regular season wins are third-most all-time.

#### MOST REGULAR SEASON WINS, NFL HEAD COACHES

Head Coach	Team(s)	W	L	Τ
Don Shula	BLT/MIA	328	156	6
George Halas	Chicago	318	148	31
Bill Belichick	CLE/NE	290	143	0
Tom Landry	Dallas	250	162	6
Andy Reid	PH/KC	233	135	1
Curly Lambeau	GB/CHI/WAS	226	132	22

#### **CLIMBING THE WINS LADDER**

Belichick has 254 career regular season wins with the Patriots and moved past Tom Landry (250) for the third-most regular season wins with one team among head coaches.

NFL HEAD COACHES WITH THE MOST					
REGULAR S	EASON WINS	WITH ONI	E TEAM		
Coach	Team	W	L	T	
George Halas	Chicago	318	148	31	
Don Shula	Miami	257	133	2	
Bill Belichick	New England	254	99	0	
Tom Landry	Dallas	250	162	6	
Curly Lambeau	Green Bay	209	104	21	

# BILL BELICHICK NEWS 8 NOTES

#### PATRIOTS RENAISSANCE

Once head coach Bill Belichick implemented his coaching design on the Patriots, his approach has given him the best record of any NFL head coach since 2001 (including the postseason).

#### NFL COACHES RECORDS SINCE 2001 (MINIMUM 60 GAMES)

(						
Coach	Team(s)	W	L	T	Pct.	
Bill Belichick	New England	279	99	0	.738	
Tony Dungy	TB/IND	101	41	0	.711	
Jim Harbaugh	San Francisco	49	22	1	.688	
Sean McVay	L.A. Rams	58	29	0	.667	
Bill Cowher	Pittsburgh	70	35	1	.665	

#### **3X COACH OF THE YEAR**

The Associated Press has named Bill Belichick the NFL's Coach of the Year in 2003, 2007 and 2010. He joined Don Shula (four-time winner) and Chuck Knox as the only three-time winners.

#### **ABOVE THE CENTURY MARK**

Bill Belichick has an overall record of 321-155, 166 games above the .500 mark. Belichick, Don Shula and George Halas are the only coaches with 100 more wins than losses.

#### **COACHES WITH 100 OR MORE WINS THAN LOSSES**

Head Coach	Team(s)	W	L	Τ	Wins above .500
Don Shula	BLT/MIA	347	173	6	174
George Halas	Chicago	324	151	31	173
Bill Belichick	CLE/NE	321	155	0	166

#### **500+ FOR 3 STRAIGHT YEARS**

Coach Belichick became the first head coach in NFL history to lead his team to three straight 500-point seasons (2010-12) and four overall (2007-589, 2010-518, 2011-513 and 2012-557). St. Louis was the only other team to have done it three times (1999-526, 2000-540, 2001-503).

#### **BILL BELICHICK'S 500-POINT SEASONS**

Season	Points Scored
2007	
2010	
2011	513
2012	

#### **TWO DECADES WITH THE PATRIOTS**

The 2021 season is Bill Belichick's 22nd year as head coach of the New England Patriots. He is one of seven to coach one team for at least 20 years.

#### **20 YEAR HEAD COACHES WITH ONE TEAM**

Head Coach	Years with Team
George Halas	40 with Chicago
Curly Lambeau	29 with Green Bay
Tom Landry	29 with Dallas
Don Shula	
Chuck Noll	
Steve Owen	
Bill Belichick	22 with New England

#### **BETTER THAN AVERAGE**

Coach Belichick led the Patriots to 19 straight seasons with a winning record (2001-19), second all-time behind Tom Landry, whose Dallas Cowboys accomplished the feat 20 straight seasons.

#### MOST CONSECUTIVE SEASONS WITH A WINNING RECORD

Head Coach	Team	Years
Tom Landry	Dallas	
Bill Belichick	New England	
Curly Lambeau	Green Bay	14 – 1934-47
Curly Lambeau	Green Bay	12 – 1921-32
George Halas	Chicago	10 – 1933-42
John Madden	Oakland	10 – 1969-78

#### **DOUBLE-DIGIT WINS**

Coach Belichick led New England to 17 consecutive seasons with at least 10 wins, an NFL record.

#### **MOST CONSECUTIVE 10-WIN SEASONS**

Team	Years	Consec. Seasons w/10+ Wins
New England	2003-19	
San Francisco	1993-98	
Indianapolis	2002-10	9
Dallas	1975-81	7
Kansas City	2015-21	7

#### **DIVISIONAL SUCCESS**

#### HIGHEST WIN PCT. VS. DIVISION OPPONENTS (SINCE 1970 - MINIMUM 60 GAMES)

Head Coach	Team(s)	W	L	T	Win Pct.
George Allen	LAR/WAS	42	18	2	.700
Mike Tomlin	Pittsburgh	61	27	1	.691
Bud Grant	Minnesota	69	31	1	.688
Tom Landry	Dallas	101	46	0	.687
Bill Belichick	CLE/NE	114	54	0	.679

#### MOST WINS VS. DIVISION OPPONENTS SINCE 1970

Head Coach	Team(s)	Wins vs. Div. Opponents
Don Shula	Miami	
Bill Belichick	CLE/NE	114
Tom Landry	Dallas	
Dan Reeves	DEN/NYG/	ATL95
Marty Schottenheimer	CLE/KC/SE	)/WAS95

## BILL BELICHICK SECURES 21ST WINNING SEASON AS A HEAD COACH:

Bill Belichick secured his 21st winning season as a head coach in 2021, including his 20th winning season as the head coach of the Patriots.

Head coach	Winning Seasons
George Halas	34
Don Shula	27
Curly Lambeau	27
Bill Belichick	21
Tom Landry	20

## WR NELSON AGHOLOR



A DEEP THREAT

• WR Nelson Agholor finished second in the NFL in 2020 by averaging a career-high 18.7 yards per reception.

#### 2020 NFL YARDS PER RECEPTION LEADERS (MINIMUM 30 RECEPTIONS)

Player	Team	Rec.	Yds.	Avg.
1. M. Valdes-Scantling	Green Bay	33	690	20.9
2. Nelson Agholor	Las Vegas	48	896	18.7
3. DJ Moore	Carolina	66	1,193	18.1
4. Gabriel Davis	Buffalo	35	599	17.1
5. Breshad Perriman	N.Y. Jets	30	505	16.8

## **RB** BRANDON **BOLDEN**

#### JERSEY SWAP

• In his 9th season in the league, RB Brandon Bolden announced that he would change jersey numbers. Instead of wearing the familiar No. 38 that he wore previously with New England as well as his one season in Miami in 2018, he moved forward in jersey number 25.

• The reason behind the move is in honor of his grandfather Frank Pitts, who wore that number during his time as a pro football player during his 10 seasons with the Kansas City Chiefs, Cleveland Browns and Oakland Raiders.

• "So I was asked 'Why did I change my number?' Well, long story short my grandfather wore it for 11 years and I thought it would be best that he at



least saw his oldest grandson play in the same number he played in, even though it's the NFL now and not the AFL he remembers," Bolden said.

• Pitts was part of the Kansas City Chiefs team that won Super Bowl V and played in the first Super Bowl.

#### **CAREER-HIGHS IN 2021**

• Bolden set career highs in receptions (41) and receiving yards (405) in 2021, surpassing the 21 receptions for 152 yards he had in 2013.

## WR KENDRICK BOURNE

## WR KENDRICK BOURNE COMPLETES FIRST NFL PASS FOR A TOUCHDOWN

WR Kendrick Bourne completed his first NFL pass attempt for a 25-yard touchdown pass to WR Nelson Agholor in the first quarter against the New York Jets on Oct. 24, 2021, giving him a perfect passer rating of 158.3.

#### **KENDRICK BOURNE HAD THREE 10-YARD RUNS**

Bourne had a 15-yard run in the first quarter, an 11-yard run in the second quarter and a 17-yard run in the third quarter against Cleveland on Nov. 14, 2021. He has six 10-yard runs in 2021. He had a 16-yard run at the New York Jets on Sept. 19, a 12-yard run at Houston on Oct. 10 and an 18-yard run at Indianapolis (12/18). Prior to the 2021 season, Bourne never had a rushing attempt in his NFL career.

#### **BOURNE FINISHES WITH 43 YARDS RUSHING**

Bourne finished the game against Cleveland (11/14) with 43 yards rushing on three carries. His 43 yards rushing are the fifth-best rushing total by a Patriots wide receiver in a game.

#### MOST RUSHING YARDS BY A PATRIOTS WIDE RECEIVER IN A GAME

Date	Player	Yards	Opp.
12/23/2018	Cordarrelle Patterson	66	Buffalo
11/04/2018	Cordarrelle Patterson	61	Green Bay
10/03/1976	Darryl Stingley	48	vs. Oakland
11/18/2012	Julian Edelman	47	vs. Indianapolis
11/14/2021	Kendrick Bourne	43	vs. Cleveland
10/29/2019	Cordarrelle Patterson	38	vs. Buffalo

#### **BOURNE HAS CAREER-HIGH IN RECEIVING YARDS**

Bourne caught 4 passes for a career-high 98 yards against Cleveland (11/14). His previous best was 96 yards vs. New Orleans on Sept. 26, 2021.

#### **BOURNE HAS SECOND CAREER TWO-TD GAME**

Bourne scored on a 4-yard touchdown pass in the first quarter and a 41yard touchdown pass in the third quarter vs. Tennessee (11/28/21). It is his second career two-touchdown game. He had two touchdowns at New Orleans on Dec. 8, 2019 when he played for San Francisco.

#### BOURNE TIES HIS CAREER HIGH FOR RECEIVING TOUCH-DOWNS IN A SEASON

Bourne increased his 2021 totals to five receiving touchdowns with his two against Tennessee (11/28) to match his career high. He had five receiving touchdowns in 2019 with San Francisco.

## BOURNE SETS SINGLE-SEASON HIGH IN RECEPTIONS AND YARDS

Bourne set a single-season high with 800 receiving yards and 55 receptions in 2021. His previous high was 667 yards on 47 receptions in 2020 with San Francisco.



### **OL** TRENT **BROWN**

#### BACK IN NEW ENGLAND

• When the Patriots acquired Trent Brown in 2021 via trade for the second time, he became the fourth NFL player since 1980 to be traded to the same team multiple times.

#### PLAYERS TRADED MULTIPLE TIMES TO SAME TEAM

(SINCE 1980)


PLAYER	TEAM	TRADE #1	TRADE #2	
Walter White	Arizona	1980	1980	
Mark Hermann	Indianapolis	1983	1988	
Jerome Harrison	Philadelphia	2010	2011	
Trent Brown	New England	2018	2021	



## **RB** DAMIEN **HARRIS**

#### BACK-TO-BACK RUSHING AVERAGE

• Damien Harris averaged 5.04 yards per carry in 2020 and 4.6 yards per carry in 2021 for a two-year total of 4.8 yards per carry. That total matches Craig James' mark of 4.8 from 1984-1985 for the best back-to-back average in team history.



#### **BETTER THAN AVERAGE**

• Harris averaged 5.04-yards per carry (137 rushing attempts for 691 yards) in 2020. Four other Patriots have finished with at

least a 5.0-yard average (minimum 100 attempts) in a single season. Harris finished 2020 with the fourth-highest single-season rushing average in team history.

#### HIGHEST RUSH AVERAGE IN A SEASON/PATRIOTS HISTORY (MINIMUM 100 ATTEMPTS)

Player	Season	Attempts	Yards	Average
Don Calhoun	1976	129	721	5.59
Mosi Tatupu	1983	106	578	5.45
LeGarrette Blount	2013	153	772	5.05
Damien Harris	2020	137	691	5.04
Carl Garrett	1969	137	691	5.04

#### HARRIS SETS CAREER HIGH

Harris had 929 yards rushing with 15 TDs in 2021, moving past the 641 yards and 5 TDs he had in 2020. He is tied for second in the NFL with the 15 touchdowns in 2021.

#### HARRIS SCORES ON A CAREER-LONG TOUCHDOWN RUN

Harris scored on a career-long 64-yard touchdown run in the first quarter at Buffalo (12/6/21). Harris's previous long was a 41-yard run on Oct. 5, 2020 at Kansas City. It is the longest run and longest touchdown run by the Patriots in the regular season since a 70-yard touchdown run by Curtis Martin on Sept. 21, 1997 vs. Chicago. LeGarrette Blount had a 73yard touchdown run vs. Indianapolis on Jan. 11, 2014 in an AFC Divisional Playoff Game.

#### FOURTH-HIGHEST RUSHING AVERAGE IN A SINGLE GAME

Harris finished with 111 yards on 10 carries for an 11.1-yard average at Buffalo (12/6/21). Harris' 11.1 average is the fourth-highest among all Patriots running backs in a single game with at least 10 rushing attempts.

#### HARRIS 100 YARDS RUSHING

Harris had his fifth 100-yard rushing game of the 2021 season after finishing with 103 yards on 18 attempts vs. Buffalo (1226). Since 1970, only Curtis Martin (9 in 1995) and Corey Dillon (9 in 2004) have had more than five 100-yard games in a season for the Patriots. John Stephens also had five 100-yard games in 1988.

#### HARRIS REACHES DOUBLE-DIGIT RUSHING TOUCHDOWNS

Harris had 15 rushing touchdowns and became the 12th New England player to reach double-digit rushing touchdowns in a season. He joins LeGarrette Blount, Curtis Martin, Corey Dillon, BenJarvus Green-Ellis, Steve Grogan, Cam Newton, Stevan Ridley, Antowain Smith, Horace Ivory, Jim Nance and Tony Collins as the Patriots players to reach 10 rushing touchdowns in a season. Harris is the first Patriot to reach double-digits in rushing touchdowns since LeGarrette Blount set the team mark with 18 during the 2016 season.

#### HARRIS AT 15

Harris's 15 rushing touchdowns are the most by a Patriots player in his first or second season. Curtis Martin had 14 in 1995 and 1996.

#### MOST RUSHING TDS/SEASON IN PATRIOTS HISTORY

<u>TDs</u>	Player, Year
18	LeGarrette Blount , 2016
15	Damien Harris, 2021
14	Curtis Martin, 1996
14	Curtis Martin, 1995

#### **MOST RUSHING TDS IN 2021**

Player	Tds
Jonathan Taylor	
Damien Harris	15
James Conner	15



#### JONES BECOMES 12TH ROOKIE QUAR-TERBACK TO LEAD TEAM TO WINNING RECORD

Mac Jones is the 12th rookie quarterback to lead his team to a winning record and the eighth to lead his team to 10 or more wins during his rookie season.



#### MOST WINS BY A ROOKIE QUARTERBACK (SINCE 1970)

PLAYER	YEAR	WINS
Dak Prescott	2016	13
Ben Roethlisberger	2004	13
Andrew Luck	2012	11
Russell Wilson	2012	11
Matt Ryan	2008	11
Joe Flacco	2008	11
Mac Jones	2021	10
Kyle Orton	2005	10
Robert Griffin III	2012	9
Andy Dalton	2011	9
Chris Chandler	1988	9
Joe Ferguson	1973	9

#### JONES HAS MOST WINS BY A PATRIOTS ROOKIE QB

Jones' 10 wins are the most in a season by a Patriots rookie quarterback, surpassing the six wins by Jim Plunkett in 1971 and the five by Drew Bledsoe in 1993. Jones notched 10 wins while the rest of the 2021 rookie quarterback class won a combined 10 games.

#### JONES FINISHED ROOKIE NFL SEASON LEADING ROOKIE QBS IN PASSING YARDS

 Jones led all rookie quarterbacks with 3,801 passing yards in 2021, the fifth-highest total by a rookie quarterback

#### MOST PASSING YARDS BY ROOKIE QUARTERBACKS IN 2021

Player	Passing Yards
Mac Jones	
Trevor Lawrence	
Davis Mills	2,664

#### MOST PASSING YARDS IN A SEASON BY A ROOKIE QB

Passing Yds	Player – Team	Year
4,374	Andrew Luck – Indianapolis	2012
4,336	Justin Herbert – LA Chargers	2020
4,051	Cam Newton – Carolina	2011
4,042	Jameis Winston – Tampa Bay	2015
3,801	Mac Jones – New England	2021
3,782	Carson Wentz – Philadelphia	2016
3,739	Peyton Manning – Indianapolis	1998
3,725	Baker Mayfield – Cleveland	2018
3,722	Kyler Murray – Arizona	2019
3,667	Dak Prescott – Dallas	2016
3,641	Trevor Lawrence - Jacksonville	2021

#### JONES FINISHES SEASON WITH 22 TOUCHDOWNS

Jones finished with 22 touchdowns, the eighth-highest ever for a rookie quarterback.

#### MOST TOUCHDOWNS BY ROOKIE QUARTERBACKS IN 2021

Player	<u>TDs</u>
Mac Jones	22
Davis Mills	
Trevor Lawrence	12

### MOST PASSING TOUCHDOWNS BY A ROOKIE QB IN NFL

HISTORY		
<u>Player (Team)</u>	Tds	Year
Justin Herbert (Chargers)	31	2020
Baker Mayfield (Browns)	27	2018
Peyton Manning (Colts)	26	1988
Russell Wilson (Seahawks)	26	2012
Daniel Jones (Giants)	24	2019
Dak Prescott (Cowboys)	23	2016
Andrew Luck (Colts)	23	2012
Mac Jones (Patriots)	22	2021
Jameis Winston (Buccaneers)	22	2015

#### JONES MOVES UP IN PASS COMPLETIONS AMONG ROOKIE QUARTERBACKS

• Jones completed 352 passes in 2021, the fifth-best for rookie quarterback.

#### MOST COMPLETIONS IN A SEASON BY A ROOKIE QUAR-TERBACK

<u>Player</u>	<b>Completions</b>
Justin Herbert (Chargers in 2020)	
Carson Wentz (Eagles in 2016)	
Trevor Lawrence (Jaguars in 2021)	359
Sam Bradford (Rams in 2010)	354
Mac Jones (Patriots in 2021)	352
Kyler Murray (Cardinals in 2019)	
Derek Carr (Raiders in 2014)	
Andrew Luck (Colts in 2012)	

#### JONES RECORDS SECOND BEST COMPLETION PERCENTAGE FOR A ROOKIE IN THE NFL

 Jones' completion percentage of 67.6 in 2021 was the second-best for a rookie quarterback. The best completion percentage for a season by a rookie quarterback is Dak Prescott at 67.7 percent in 2016.

#### HIGHEST PASS COMPLETION PERCENTAGE BY A ROOKIE QB

Comp. Pct	<u>Player, Team, Year</u>
67.7	Dak Prescott, Dallas 2016
67.6	Mac Jones, New England 2021
66.6	Justin Herbert LA Chargers 2020
66.4	Ben Roethlisberger Pittsburgh 2004

#### JONES WINS FIRST SIX ROAD GAMES

Jones won his first six road games, joining Dak Prescott (6 in 2016) and Ben Roethlisberger (6 in 2004) as the only rookie quarterbacks to win each of their first six road games in league annals.

#### JONES IS FOURTH ROOKIE QB TO LEAD HIS TEAM TO A 7-GAME WINNING STREAK OR MORE

Jones helped lead the Patriots to seven straight wins. He is the fourth rookie quarterback in the Super Bowl era to lead his team to win at least seven consecutive games.

#### **ROOKIE QBS TO WIN 6+ CONSECUTIVE GAMES / SB ERA**

PLAYER	YEAR	WINNING STREAK
Ben Roethlisberger (Pittsburgh)	2004	13
Dak Prescott (Dallas)	2016	11
Kyle Orton (Chicago)	2005	8
Mac Jones (New England)	2021	7
Mike Kruczek (Pittsburgh)	1976	6
Vince Young (Tennessee)	2006	6
Robert Griffin III (Washington)	2012	6



#### **HIGH COMPLETION PCT.**

Jones made his first NFL start in the season-opener vs. Miami on Sept. 12 and completed 29-of-39 passes for 281 yards with one touchdown for a completion percentage of 74.4. That is the fourth-highest completion percentage by a rookie in Week 1 since 1970 (min. 10 attempts).

Date	Player	Att.	Comp.	PCT.
09/08/2019	Gardner Minshew (Jacksonville)	25	22	.880
09/13/2015	Marcus Mariota (Tennessee)	15	13	.867
09/10/2018	Sam Darnold (New York Jets)	21	16	.762
09/12/2021	Mac Jones (New England)	39	29	.744
09/05/1993	Rick Mirer (Seattle)	27	20	.741

#### MAC JONES - FIRST NFL QB WITH 70-PLUS COMPLETION PERCENTAGE IN FIRST TWO GAMES

Jones followed a 74.4 completion percentage in the opener against Miami by completing 73.3 percent of his passes (22-of-30 passes) for 186 yards at the N.Y. Jets (9/19). He is the first quarterback with a 70-plus completion percentage in each of his first two games (min. 10 attempts in each game). He has now completed over 70 percent of his passes in nine of his first 16 NFL games. He tied Dak Prescott for the most such games by a rookie quarterback in a season.

#### JONES COMPLETES 19 CONSECUTIVE PASSES TO TIE TEAM MARK

Jones completed 19 straight passes during a stretch from the second quarter to the fourth quarter vs. Tampa Bay on Oct. 3, tied for the longest streak in team history. Tom Brady had a streak of 19 consecutive completions in Week 1 of the 2015 season vs. Pittsburgh. The streak of 19 consecutive completions is the most by a rookie in at least the last 40 years.

#### JONES BECOMES 13TH ROOKIE QUARTERBACK TO REACH 300 COMPLETIONS

Mac Jones became the 13th rookie quarterback to reach 300 completions in a season and finished with 352 completions

#### JONES TIES RECORD FOR MOST COMPLETIONS BY A ROOK-IE IN FIRST FIVE STARTS

Jones tied Joe Burrow (135 completions in 2020) for the most completions by a rookie quarterback in his first five starts in NFL history.

#### ROOKIE QUARTERBACKS WITH THE MOST COMPLE-TIONS IN THEIR FIRST FIVE STARTS

Player	Team	Season	Completions
Mac Jones	New England	2021	135
Joe Burrow	Cincinnati	2020	135
Kyler Murray	Arizona	2019	126
Justin Herbert	L.A. Chargers	2020	124

#### JONES FINISHES WITH AN 80 PERCENT PASS COMPLETION FOR SECOND STRAIGHT WEEK

Jones completed 22-of-26 passes for an .846 pass completion percentage at Atlanta (11/18/21). It is tied for the fourth-best in team history. Jones was 19-of-23 for an .826 completion percentage vs. Cleveland on Nov. 14, the sixth-highest in team history. Jones is the first rookie quarterback in NFL history and the first New England player to ever complete at least 80 percent of his passes in back-to-back games (min. 20 attempts). The NFL record for most 80 percent completion games (min. 20 attempts) in a season is four by Drew Brees in 2018 and Kirk Cousins in 2019.

#### **3-TOUCHDOWN PERFORMANCE**

 Jones had his first career three-touchdown performance against Cleveland on Nov. 14 and also had three touchdowns vs. Jacksonville (01/02). He now has seven games in 2021 with at least two touchdowns. The NFL record for most games with at least two touchdown passes by a rookie quarterback is Justin Herbert of the Los Angeles Chargers with 10 games in 2020.

#### JONES BECOMES 15TH ROOKIE QUARTERBACK TO REACH 3,000 PASSING YARDS AND 20 TDS

QB Mac Jones is the 15th rookie quarterback to reach 3,000 passing yards and 20 touchdown passes and now has 3,801 passing yards with 22 touchdowns

#### **OFFENSIVE ROOKIE OF THE MONTH**

Jones was named Offensive Rookie of the Month for November by the National Football League. Jones is the first Patriots rookie to receive a rookie of the month honor since DL Chandler Jones in September of the 2012 season. Jones led the Patriots to a perfect record in November, completing 76-of-99 passes for 854 yards and seven touchdown passes. He completed 76.8 percent of his passes and had a quarterback rating of 117.2.

## WR JAKOBI MEYERS

#### WHAT TO LOOK FOR IN 2021

• WR Jakobi Meyers (168 receptions for 1,954 yards) has the most career receptions and receiving yards by any undrafted Patriots receiver that began his career with the team. His 59 receptions for 729 yards in 2020 were also the most in a single season by a rookie free agent that was originally signed by the team. He surpassed that number with 83 receptions and 866 receiving yards in 2021 for the best statistical receiving season for an undrafted Patriots receiver.



#### A SPECIAL BIRTHDAY PERFORMANCE

• Meyers set career highs on his 24th birthday (11/09/20) with 12 receptions for 169 yards in a win over the New York Jets. The 12 recep-

tions were the most by a Patriot since Julian Edelman caught 13 passes at Miami on Dec. 15, 2013.

#### **MEYERS MAKES HIS MARK**

• Meyers has the most receptions and receiving yards for any undrafted player who signed with the Patriots as an undrafted free agent.

#### MOST RECEPTIONS & YARDS BY AN UNDRAFTED PATRIOT

(SINCE 1970)						
Player Seasons Rec. Yds Avg. TDs						
Jakobi Meyers	2019-21	168	1,954	11.6	2	
Brandon Bolden	2012-17, 19	56	484	8.6	3	
Will Moore	1995-96	46	539	11.7	1	
Ray Crittenden	1993-94	44	672	15.3	4	
Kenbrell Thompkins	2013-14	38	519	13.7	4	

#### MOST RECEPTIONS & YARDS BY AN UNDRAFTED PATRIOT (SINGLE SEASON SINCE 1970)

Player	Season	Rec.	Yds	Avg.	TDs
Jakobi Meyers	2021	83	866	10.4	2
Jakobi Meyers	2020	59	729	12.4	0
Will Moore	1995	43	502	11.7	1
Kenbrell Thompkins	2013	32	466	14.6	4
Ray Crittenden	1994	28	379	13.5	3
Jakobi Meyers	2019	26	359	13.8	0

#### **MEYERS JOINS ELITE CLUB**

• Meyers, who threw touchdown passes in Weeks 10 and 17 in 2020, became the fourth wide receiver with two touchdown passes in a single season in the Super Bowl era, joining Rod Gardner (2003), Antwaan Randle El (2010) and Odell Beckham Jr. (2018).

#### **MEYERS COMPLETES TWO PASSES IN ONE GAME**

• Meyers completed two passes vs. Tampa Bay on Oct. 3, 2021. He caught a backwards pass from QB Mac Jones and then threw across the field to RB Brandon Bolden, who managed a 15-yard gain in the second quarter. He completed a 30-yard pass to WR Nelson Agholor in the fourth quarter on a flea flicker. The only other wide receiver to complete two passes in single game for New England was Julian Edelman vs. Denver on Oct. 18, 2020. The only other non-quarterbacks to complete two passes in a game for New England were running backs – Dick Christy on Nov. 18, 1960 vs. Dallas Texans and Andy Johnson on Sept. 6, 1981 vs. Baltimore Colts.

#### **PERFECT PASSER RATING**

• Meyers has completed 4-of-4 passes for 88 yards with two touchdown passes for a perfect 158.3 passer rating in his career.

#### **MEYERS PASSES = REGULAR SEASON**

• Nov. 15, 2020 vs. Baltimore – 1-for-1 for a 24-yard touchdown to RB Rex Burkhead (second quarter)

• Jan. 3, 2021 vs. N.Y. Jets – 1-for-1 for a 19-yard touchdown to QB Cam Newton (third quarter)

• Oct. 3, 2021 vs. Tampa Bay 2-for-2 for 45 yards (15 yards to RB Brandon Bolden (second quarter) and 30-yards to WR Nelson Agholor (fourth quarter).

#### **POSITIONAL SWITCH AND A CHANCE MEETING**

• Meyers and Cam Newton were teammates in 2020, but the wide receiver and former quarterback looked up to Newton and had a chance meeting with him while at an impressionable age. "When I was younger in high school, I made [Newton's] 7-on-7 team – his all-star team – and we traveled to Florida to play in a league," Meyers said. "We ended up losing, but it was still a great experience. It was a good experience to meet Cam when I was very young. A lot of guys where I come from look up to him, so that was definitely a once-in-a lifetime opportunity for me."

#### **MEYERS SCORES FIRST NFL TOUCHDOWN**

• Meyers scored his first NFL touchdown on an 11-yard pass from QB Brian Hoyer in the fourth quarter against Cleveland (11/14/21). It was his 135th career reception. He has scored on three 2-points plays and thrown for two touchdown passes.

#### **MEYERS USING HIS ARM**

• Meyers threw two touchdown passes in 2020. He completed a 24yard touchdown pass to RB Rex Burkhead vs. Baltimore (11/15) and a 19-yard touchdown pass to QB Cam Newton vs. N.Y. Jets (1/3). Overall, Patriots wide receivers completed four passes in 2020. WR Julian Edelman also completed two passes. The four pass completions by wide receivers are the most in team history. They have three so far in 2021.

#### **MULTIPLE TDS FROM JAKOBI**

• Meyers (two touchdown passes) became the third Patriots wide receiver to throw a touchdown pass under head coach Bill Belichick. David Patten threw a 60-yard touchdown pass on Oct. 21, 2001, at Indianapolis and WR Julian Edelman threw a 15-yard touchdown pass to WR Phillip Dorsett at Philadelphia on Nov. 17, 2019. Kendrick Bourne became the fourth to do so with a 25-yard touchdown to WR Nelson Agholor vs. N.Y. Jets on Oct. 24, 2021.

### **G** SHAQ **Mason**

#### A FAMOUS NAMESAKE

 A noted sports fan and basketball enthusiast, Shaq's mother, Alicia McGuire, named her son Shaquille Olajuwon Mason in 1993 after her two favorite NBA stars at the time, Shaquille O'Neal and Hakeem Olajuwon. The Tennessee native had the opportunity to meet one of his namesakes at a Memphis Grizzlies game while O'Neal was a member of the Miami Heat, receiving a special meet-and-greet and having his jersey signed.





## LB JA'WHAUN BENTLEY

#### **2020 ACCOMPLISHMENTS**

- LB Ja'Whaun Bentley set single-season career-highs with 91 tackles and  $1\!\!\!/_2$  sacks in 2020. He surpasses that total with 108 total tackles in 2021.



Ja'Whaun and his family were homeless starting his freshman year of high school, living with one set of grandparents, then the other, then an aunt. Ja'Whaun and his brother slept on couches and floors at times over the course of several years. Once Ja'Whaun entered the NFL, he was able to secure permanent housing for his family.

## LB JAMIE COLLINS SR.

#### PATH TO THE NFL

- The road to the NFL was anything but easy for linebacker and 2013 second-round draft pick Jamie Collins Sr. The youngest of five siblings growing up in Quentin, Miss., Collins Sr. lost both of his parents when he was six years old and was raised by one of his sisters. Collins Sr. turned to football as an outlet to help him through the tough times.
- "It means a lot. It's my living," Collins Sr. told the Boston Herald. "It kept me on track." Collins Sr.'s resiliency in dealing with adversity has made a lasting impact on fellow Mississippi native and former Patriots teammate Stevan Ridley, who grew up 30 miles west of Meadville in Natchez, Miss., and got to know Collins through a family friend.
- "What I've known about him, he really has been a strong person," Ridley told the Herald in 2013. "Anybody that's gone through the things that he's gone through and still finds a way to be successful on the football field, you have to be mentally tough. That's what he's kind of done as a teammate here. He's come in here and accepted his role and done a pretty good job as a rookie."

#### **SACKS AND PICKS**

• Since entering the NFL in 2013, Collins is the player in the NFL with at least 25 sacks and 10 interceptions. Collins has accumulated 26 ½ sacks and 12 picks during his career. He is the first player to accomplish the feat within his first 100 career games.

## LB DONT'A HIGHTOWER

#### WINNER ON MULTIPLE LEVELS

 Dont'a Hightower (three Super Bowl championships and two national titles at Alabama) and Russell Maryland (two national championships at Miami and three Super Bowl Championships with Dallas) are the only two players in NFL history with at least two national championships and two Super Bowl wins.

#### **MR. FEBRUARY**

- Hightower has made two Super-Bowl altering plays during his career and was part of a record-setting performance in another. Head coach Bill Belichick referred to Hightower as "Mr. February" at the team's Super Bowl LIII ring ceremony.
- In Super Bowl XLIX vs. Seattle, Hightower made a crucial tackle on Seahawks RB Marshawn Lynch at the 1-yard line the play before CB Malcolm Butler intercepted Seattle QB Russell Wilson to seal the victory in the waning moments.
- New England trailed the Atlanta Falcons, 28-12, midway through the fourth quarter when Hightower strip-sacked Falcons QB Matt Ryan at the Atlanta 25-yard line. The fumble was recovered by the Patriots and the turnover led to a touchdown that helped spark the record comeback in Super Bowl LI.
- Led a defensive unit in the Super Bowl LIII win over the L.A. Rams (2/3/19). Hightower recorded two sacks and a pass defensed as part of a stifling defense that became the second team in Super Bowl history to hold its opponent to just three points.





## DB J.C. JACKSON

#### 2021 ACCOMPLISHMENTS

 J.C. Jackson led the Patriots with nine interceptions in 2020. Jackson had eight interceptions in 2021. Jackson had 17 interceptions in back-to-back season and moved past Asante Samuel for the team record for most interceptions in consecutive seasons with 17. Samuel picked off 10 passes in 2006 and six in 2007.



• Jackson has 25 interceptions since 2018, the most in the NFL over that span.

#### **2021 ACCOMPLISHMENTS**

Jackson led the NFL with 11 takeaways in 2020. Since 2019, he has 24 total takeaways (22 interceptions and two fumble recoveries) to move past Ron Hall (1964-66 - 20 interceptions in two fumble recoveries) for the most takeaways in a three-year span by a Patriots player.

#### **EXCLUSIVE INT CLUB**

• Jackson became the fifth Patriot and first since Asante Samuel (2006-07) to net at least five interceptions in consecutive seasons. Jackson had eight picks in 2021 and is the third Patriots player with at least five interceptions in three straight seasons. He is the only NFL player to have at least five picks in the last three seasons.

#### **MOST CONSECUTIVE SEASONS WITH 5+ INTERCEPTIONS**

Player	INTs (Year)	INTs (Year)	INTs (Year)
Ron Bolton	6 (1973)	7 (1974)	5 (1975)
Mike Haynes	8 (1976)	5 (1977)	6 (1978)
J.C. Jackson	5 (2019)	9 (2020)	8 (2021)
Raymond Clayborn	5 (1979)	5 (1980)	
Asante Samuel	10 (2006)	7 (2007)	

#### **ACTION JACKSON**

Jackson has the most interceptions since entering the NFL in 2018 with
 25. He has four games with two interceptions, including two games in
 2021 with two at the New York Jets on Sept. 19, 2021 and at Carolina on
 Nov. 7, 2021. Jackson led the NFL in 2020 with 11 total takeaways (nine
 interceptions and two fumble recoveries).

Player	Team	Interceptions
J.C. Jackson	New England	
Xavien Howard	Miami	23
Justin Simmons	Denver	17
Quandre Diggs	DET/SEA	
Kevin Byard	Tennessee	
Tyrann Mathieu	HOU/KC	

#### JACKSON SETS TEAM PICK RECORD

• Jackson set a team record in the win over Baltimore (11/15/20) with an interception in his fifth consecutive game. Devin McCourty and Mike Haynes held the previous record with picks in four straight games.

#### MOST CONSECUTIVE GAMES WITH AN INT IN PATRIOTS HISTORY

5- J.C. Jackson (10/18/20 – 11/15/20) 4- Devin McCourty (09/08/19 – 09/29/19) 4 - Mike Haynes (11/07/76-11/28/76)

#### JACKSON TAKETH AWAY

• With fumble recoveries in back-to-back contests in Weeks 3 & 4, followed by an interception in five consecutive games, Jackson had a takeaway in seven straight contests in 2020. That mark is a franchise record and is one short of the NFL record for most consecutive games with a takeaway.

#### MOST CONSECUTIVE GAMES WITH A TAKEAWAY (SINCE 1970 MERGER)

Player	Team	Season	Games
Mark Murphy	Washington	1980	8
Al Richardson	Atlanta	1981	8
J.C. Jackson	New England	2020	7
Chris Dishman	Houston Oilers	1991	7

#### J.C. HAS TAKEAWAY RECORD UNDER BELICHICK

• DB Ron Hall set a Patriots franchise record in 1964 with 13 takeaways (11 interceptions & two fumble recoveries) in a single season. J.C. Jackson recorded nine interceptions and recovered two fumbles for an NFL-leading 11 takeaways in 2020. He passed CB Asante Samuel (10 interceptions) for the record for most takeaways in a single season under Bill Belichick as Patriots head coach. His nine interceptions were tied for third-most in a single season in team history.

#### MOST TAKEAWAYS BY A PATRIOT UNDER BILL BELICHICK

Player	Year	Takeaways	Interceptions	Fumble Recoveries
J.C. Jackson	2020	11	9	2
Asante Samuel	2006	10	10	0
Kyle Arrington	2011	8	7	1

#### MOST INTS IN A SINGLE SEASON IN PATRIOTS HISTORY

Player	Season	Interceptions
Ron Hall		11
Asante Samuel		10
J.C. Jackson		9
Ty Law		9
J.C. Jackson		
Ronnie Lippett		8
		8

#### J.C. JACKSON HAS A PICK AGAINST JETS FOR FOURTH STRAIGHT GAME

Jackson registered his first interception of the 2021 season when he intercepted a Zach Wilson pass in the first quarter to give the Patriots a first down at the Jets 35-yard line at the NY Jets (9/19). It was his third straight pick against the Jets after intercepting a pass in both Jets games in 2020. He also picked off a pass in the second Jets game (10/24) in 2021 for his fourth straight game against the Jets with a pick to join Baltimore's Eric Waddle, who had four interceptions against Cleveland (2016-17) as the last player to accomplish the feat.

## JACKSON HAD TWO PICKS IN A GAME FOR FOURTH TIME IN HIS CAREER

Jackson had two interceptions at Carolina on Nov. 7, 2021, his fourth time recording two interceptions in a game and the second time in 2021. He had two picks at the N.Y. Jets (9/19). He also had two picks at Buffalo on Sept. 29, 2019 and two picks at Cincinnati on Dec. 15, 2019.

#### **JACKSON HAD FIRST PICK SIX**

Jackson returned an interception 88 yards for a touchdown in the win at Carolina on Nov. 7, 2021. It is the sixth-longest interception return in team history.

#### JACKSON RETURNS PICK 88 YARDS FOR A TOUCHDOWN

Jackson returned a third quarter interception 88 yards for a touchdown for his first career score at Carolina (11/7/21). It was the second straight week that the Patriots have scored on an interception return following Adrian Phillips' pick six at the LA Chargers (10/31). It is also the sixth-longest return in team history. Jackson's previous longest return was 30 yards vs. Denver on Oct. 18, 2020.

#### JACKSON NOW HAS 25 INTERCEPTIONS THROUGH FIRST FOUR SEASONS

Jackson now has 25 interceptions through his first four NFL seasons, passing Mike Haynes (22) for the most through a player's first four seasons with the Patriots. Jackson's 25 career interceptions are tied with Lester Hayes and Everson Walls for the most interceptions by a player in his first four seasons since 1970.

#### JACKSON SETS CAREER HIGH WITH 23 PASSES DEFENSED

Jackson finished first in the NFL with 23 passes defensed in 2021 and surpassed his previous career high of 14 passes defensed set in 2020.

#### JACKSON MOVES INTO TOP TEN

Jackson secured his 25th interception to move out of a tie with Ronnie Lippett and Nick Buoniconti for 9th place on the Patriots all-time interception list Maurice Hurst is in 8th place with 27 interceptions.

## JACKSON HAS HIGHEST TWO-YEAR INTERCEPTION TOTAL IN TEAM HISTORY

Jackson increased his two-year interception total to 17 (9 in 2020 and 8 in 2021) to move past Asante Samuel (16) - (10 in 2006 and 6 in 2007) for the most interceptions in consecutive seasons for the Patriots.

#### AFC PLAYER OF THE MONTH

Jackson was named AFC Defensive Player of the Month for November. It is the first NFL honor for Jackson and the first AFC Defensive Player of the Month honor for the Patriots since 2019 when Stephon Gilmore (October) and DB Devin McCourty (September) won the award. Jackson helped New England finish the month of November with a perfect 4-0 record behind a defense that allowed just 26 points (6.5 points per game), including all four games without allowing a point in the second half. Jackson had four interceptions in November, including an 88-yard interception return for a touchdown in the third quarter of the victory at Carolina on Nov. 7.

#### JACKSON BECOMES 8TH PATRIOTS DEFENSIVE PLAYER TO REACH 20 PASSES DEFENSED

Jackson led the NFL with a career-high 23 passes defensed. He is the 8th Patriots defensive player to reach 20 passes defensed in a season.

#### MOST PASSES DEFENSED IN A SINGLE SEASON IN PATRIOTS HISTORY

<u>Player</u>	Passes Defensed
Ty Law (1998)	27
Asante Samuel (2006)	24
J.C. Jackson (2021)	23
Maurice Hurst (1994)	23
Ty Law (2003)	23
Tyrone Pool (2003)	21
Stephon Gilmore (2019)	20
Stephon Gilmore (2018)	20

### **LB** MATTHEW **JUDON**

#### **REPRESENTING FAMILY**

• Matthew Judon wore jersey #99 during his five seasons with the Baltimore Ravens but chose jersey #9 upon joining New England in 2021.

• Said Judon, "I'm one of 10 children, so I got nine siblings. Every time I go out there, I represent them. I like nine. That's one of the reasons I rock it. Ninety-nine was taken, so I chose to use the new rule and getting on it."



#### LB MATT JUDON HAS EIGHTH TWO-SACK GAME; SECOND OF THE 2021 SEASON

- Judon had two sacks in a three-play sequence in the second quarter at Houston (10/10/21). It is the 8th time in his career that he has had a multi-sack game and second time in 2021. He had 2  $\frac{1}{2}$  sacks vs. New Orleans on Sept. 26. His career-best is 3 sacks vs. Oakland on Nov. 25, 2018, when he played for Baltimore.

## JUDON SETS TEAM RECORD FOR MOST SACKS IN FIRST FIVE GAMES

- Judon set a team record with 6  $\frac{1}{2}$  sacks through the first five games. The previous record was 5  $\frac{1}{2}$  sacks by Chandler Jones in 2015 and Andre Tippett in 1984.

#### JUDON SETS CAREER-HIGH BY REACHING DOUBLE-DIGIT SACKS

- Judon reached double-digit sacks for the first time in his career after a 9-yard sack of QB Matt Ryan in the second quarter at Atlanta (11/18/21) pushed his season total to 10 ½ sacks. It is the 17th time that the Patriots have had a player reach 10 or more sacks in a season. Judon's previous best was 9 ½ in 2019 with Baltimore. He now has 12 ½ sacks and is tied with Chandler Jones (2015) and Mike Vrabel (2007) for the most sacks in a season by a Patriots player under Bill Belichick.

#### PATRIOTS 10-PLUS SACK SEASONS

Sacks	Player	Year
12.0	Tony McGee	1977
10.0	Bobby Hamilton	1977
11.5	Tony McGee	1978
10.5	Tony McGee	1979
18.5	Andre Tippett	1984
16.5	Andre Tippett	1985
10.0	Garin Veris	1985
11.0	Garin Veris	1986
12.5	Andre Tippett	1987
11.0	Willie McGinest	1995
12.5	Mike Vrabel	2007
10.0	Tully Banta-Cain	2009
10.0	Mark Anderson	2011
10.0	Andre Carter	2011
11.5	Chandler Jones	2013
12.5	Chandler Jones	2015
12.5	Matthew Judon	2021



### **DB** DEVIN McCOURTY

#### **INCHING CLOSER**

 Devin McCourty is fourth all-time in New England history with 37 total takeaways. He needs three total takeaways to join Raymond Clayborn (44), Fred Marion (42) and Ty Law (40) as the only players in team history with 40 total takeaways.



- McCourty is tied with Ty Law for second-most Pro Bowl invitations as a Patriots defensive back with four. Only CB Mike Haynes (6) had more Pro Bowl nods as a Patriots defensive back.
- McCourty tied for fourth in the NFL with five interceptions in 2019, his third career season with five-plus interceptions. That mark tied Marcus Peters and Earl Thomas for most seasons with five-plus interception seasons since 2010. Additionally, McCourty's 31 regular season interceptions since he entered the league in 2010 are tied for the second-most in the NFL over that span.
- McCourty has played in 188 career regular season games, the 10th-most games in New England history.



#### **2021 ACCOMPLISHMENTS**

- McCourty (31) became the third Patriots player too reach 30 interceptions with his pick at Atlanta on Nov. 18, 2021. He is in third on the all-time interception, behind Ty Law (36) and Raymond Clayborn (36).
- McCourty now has 515 interception return yards in his regular season career and became the third Patriot with 500 return yards at the NY Jets (9/19).

#### **NFL INTERCEPTION LEADERS SINCE 2010**

Player	Team(s)	Interceptions
Richard Sherman	SEA/SF/TB	
Devin McCourty	New England	
Reggie Nelson	CIN/OAK	
Marcus Peters	KC/LAR/BAL	
Earl Thomas III	SEA/BAL	
Joe Haden	CLE/PIT	
Harrison Smith	Minnesota	
Patrick Peterson	Arizona/Minnesota	

#### MOST TAKEAWAYS IN PATRIOTS HISTORY

Player	Total Takeaways
Raymond Clayborn	44 (36 INT, 8 opp rec)
Fred Marion	42 (29 INT, 13 opp rec)
Ty Law	40 (36 INT, 4 opp rec)
Devin McCourty	37 (31 INT, 6 opp rec)
Roland James	
Mike Haynes	35 (28 INT, 7 opp rec)

#### THE MOST IMPORTANT ABILITY IS AVAILABILITY

• McCourty has played in the most defensive snaps since he entered the NFL in 2010 with 11,446 defensive snaps. Malcolm Jenkins (New Orleans and Philadelphia) is second with 11,407 defensive snaps.

#### McCOUR-TD

• McCourty has four career touchdowns following a return of a blocked field goal for a touchdown at L.A. Chargers (12/6/20) and his 43-yard interception return for a touchdown at Seattle (9/20/20). McCourty also had an 84-yard interception return for a touchdown at Buffalo in 2018 and a 104-yard kickoff return vs. N.Y. Jets in 2012.

#### **DOUBLE TROUBLE**

• After being selected by the Patriots in the first round of the 2010 NFL Draft, Devin McCourty became part of a select group in league history. McCourty's identical twin brother, Jason, joined the Patriots in 2018 (now with Miami). The two became the 12th set of twins to play in the NFL. In the 2018 season opener, Devin and Jason became the first set of twins to play together on the same NFL team since 1926 when Gene and Tom Golsen suited up together for the Louisville Colonels.

• McCourty became the second twin to suit up for the Patriots, after CB Kato Serwanga was a member of the team from 1998-2000. His twin brother, Jason, played for San Francisco and Minnesota from 1999-2001. According to McCourty's mother, the two can only be told apart by tiny scars on their faces left by chickenpox.

#### **IN GOOD COMPANY**

 McCourty earned Associated Press All-Pro Second Team honors at safety in 2013 and 2016. He also earned Second Team All-Pro Honors as a rookie in 2010 when he played cornerback. McCourty joined Pro Football Hall of Famers Rod Woodson and Ronnie Lott as the only NFL players to earn All-Pro honors at both safety and cornerback.

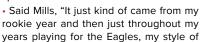
#### **BROTHERS IN ARMS**

• Devin and Jason McCourty have seen first-hand the effects of sickle cell disease. Both their aunt and uncle lived with the disease while their father carried the trait. Devin and Jason partnered with Embrace Kids Foundation to form their own "Tackle Sickle Cell" campaign aiming to educate the public, increase blood donations and raise money and awareness for the fight against sickle cell disease. Devin's work with the local Boston Children's Hospital has helped advance research of the disease with doctors now as close as they've ever been to a cure.'

## **DB** JALEN **MILLS**

#### THE RISE OF THE GREEN GOBLIN

• Jalen Mills has embraced his nickname "The Green Goblin." The origins of the nickname started out as a joke during his rookie season with Philadelphia when he dyed his hair green. Mills is not sure whether it was a coach or the media but the spiderman villain nickname was inspired and took off with the fans.



play. That's what I get it from. It's kind of something that I stuck with."

## **DB** ADRIAN **Phillips**

#### VERSATILITY

 "I'm one of the guys that when you ask me what position I play, I say 'defense.' I want to be able to line up everywhere, and most importantly, I want to be able to produce everywhere."

 Began his career in 2014 in San Diego focusing on special teams and was selected to his first Pro Bowl in 2018 as a special teamer. His 2018 Pro Bowl berth was the only one that Matthew Slater did not get voted in since 2011.

• Started all 16 games at safety last year for the Patriots and led the team in tackles with a career-high 107.

• Phillips scored his first career touchdown on a 26-yard interceptions return at LA Chargers (10/31/21). He has a career-high of four picks in 2021.

#### ADRIAN PHILLIPS HAS FIRST CAREER PICK SIX

Phillips picked off a fourth quarter pass from QB Justin Herbert and returned it 26 yards for a touchdown at the L.A. Chargers on Oct. 31. It is Phillips' first career touchdown. It is the Patriots first interception returned for a touchdown since DB Devin McCourty returned a pick 43 yards for a touchdown at Seattle on Sept. 20, 2020. He was named AFC Defensive Player of the Week for his performance.

#### PHILLIPS HAS FIRST CAREER TWO-INTERCEPTION GAME

Phillips finished with two interceptions against the Chargers. He also picked off Herbert in the second quarter. He earned AFC Defensive Player of the Week honors for his effort.



## LB KYLE VAN NOY

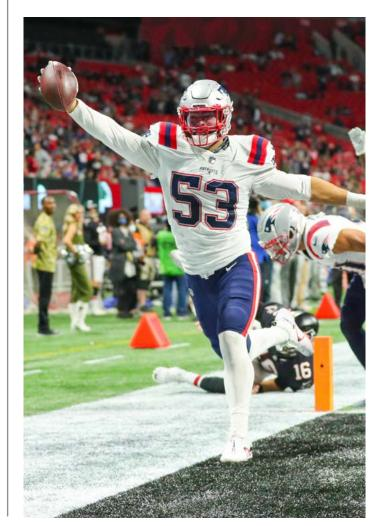
#### LB KYLE VAN NOY HAS FIFTH CAREER GAME WITH AT LEAST TWO SACKS

LB Kyle Van Noy had two second quarter sacks with a 3-yard sack and a 13-yard sack of Atlanta QB Matt Ryan (11/18/21). It is his fifth career two-sack game. Four of his two sack games came while he played for the Patriots. He had two sacks on Oct. 15, 2017 at the New York Jets, Oct. 29, 2018 at Buffalo and Sept. 29, 2019 at Buffalo. He had a career-high three sacks on Dec. 6, 2020 vs. Cincinnati while he played for Miami. It's the third time in 2021 the Patriots had a player finish with at least two sacks. Matthew Judon has had two multiple sack games in 2021.



#### VAN NOY SCORES ON AN INTERCEPTION

Van Noy intercepted QB Matt Ryan in the fourth quarter and returned the pick 35 yards for a touchdown at Atlanta (11/18/21). It is his first pick six and fourth career touchdown. He scored touchdowns when he returned a blocked punt at Chicago (10/21/18), returned a fumble for a touchdown vs. NY Jets (12/30/18) and returned a fumble for a touchdown 22 yards vs. NY Giants (10/10/19).



## **PATRIOTS** SPECIAL TEAMS NOTES

## **P** JAKE **Bailey**

#### **BAILEY SETS TEAM RECORD**

Jake Bailey finished first in the NFL with 45.6 net yards per punt in 2020, a new single-season team record. The previous record was 41.5 by Zoltan Mesko in 2011. His gross punt average of 48.7 is also a team record, besting the 46.5 gross average by Mesko in 2011. His 45.6 net yards per punt is second all-time in NFL history in a single season to the 46.0 net average by Johnny Hekker in 2016 with the Rams.

#### **DIMINISHING [PUNT] RETURNS**

Bailey's punting in 2020 allowed a total of just 71 punt return yards on 12 returns. It is the fewest punt return yards allowed by the Patriots in team history and the sixth-fewest punt return yards allowed in a season in NFL history. The 12 punt returns allowed are second in NFL history and team history to the 11 by New England in 2008.

#### FEWEST PR YARDS ALLOWED IN A 16-GAME SEASON

Season	Team	PR Yards Allowed
2020	New Orleans	46
2008	Atlanta	49
1991	Buffalo	53
1997	Atlanta	55
2018	New Orleans	60
2020	New England	71

#### FEWEST PR YARDS ALLOWED IN TEAM HISTORY

Season	PR Yards Allowed
2020	
2007	75
2017	
2001	
2016	
1973	

#### FEWEST PUNT RETURNS ALLOWED IN A 16-GAME SEASON

Season	Team	Punt Returns Allowed	
2008	New England	11	
2020	New England	12	
2018	New Orleans	12	
2018	L.A. Rams	12	
2007	New England	14	



## **DB** JUSTIN **Bethel**

#### SPECIAL IN TACKLES

Justin Bethel reached double-digit special teams tackles in each of his first nine NFL seasons. Bethel led the team with 14 special teams tackles in 2020. He finished the 2021 season with 8 special teams tackles.

## **DB** CODY **DAVIS**

#### **CODY DAVIS IS SPECIAL**

Cody Davis had a single-season personal high with a team-leading 15 special teams tackles, tied for the third-most in 2021. It is the third time in his career that he has reached double-digit special teams tackles. Davis had 10 special teams tackles in 2015 with St. Louis and 10 special teams tackles in 2018 with Jacksonville.



### WR GUNNER OLSZEWSKI

#### PUNT RETURN RECORD

Gunner Olszewski finished first in the NFL with a 17.3-yard punt return average (20 returns for 346 yards and one touchdown) in 2020. It is the highest return average in Patriots history and the second-highest in the NFL since 1970. Julian Edelman had the highest average in a season at 15.5 in 2012. Olszewski is the fourth Patriots player to lead the league in punt return average. Danny Amendola led the NFL with a 12.0-yard average in 2015, Troy Brown led in 2001 with a 14.2-yard average and Irving Fryar tied for the NFL lead with a 14.1-yard average in 1985. Olszewski tied for second in the NFL in 2021 with Jakeem Grant Sr. (Miami-Chicago) with an 11.9 punt



return average, behind the 13.8-yard average by Devin Duvernay of Baltimore.

#### HIGHEST PUNT RETURN AVERAGE IN A SINGLE SEASON (SINCE 1970 MERGER) (MIN. 20 RETURNS)

(0			
Player	Team	Season	PR Avg.
Leodis McKelvin	Buffalo	2012	18.7
Gunner Olszewski	New England	2020	17.3
Devin Hester	Chicago	2010	17.1

#### **OLSZEWSKI SCORES FIRST NFL TD ON A PUNT RETURN**

Olszewski scored his first NFL touchdown on a 70-yard punt return at the L.A. Chargers on Dec. 6, 2020. It was the first punt return for a touchdown for New England since WR Julian Edelman returned a punt 84 yards vs. Denver on Nov. 2, 2014. Olszewski's return came on the heels of an 82-yard punt return for a touchdown that was called back due to a penalty in the previous game.

#### NO. 2 ON SINGLE GAME LIST

Olszewski finished with 145 punt return yards in the win at the L.A. Chargers (12/6/20), the second-most ever by a Patriot in a single game.

#### MOST PR YARDS IN A SINGLE GAME IN PATRIOTS HISTORY

Player	Game	PR Yards
Mike Haynes	vs. Buffalo - Nov. 7, 1976	156
Gunner Olszewski at	L.A. Chargers - Dec. 6, 2020	145

## **PATRIOTS** SPECIAL TEAMS NOTES

#### **GUNNER GOES LONG TWICE**

Olszewski scored on a 70-yard punt return touchdown and had a 61yard return in the Patriots win at the L.A. Chargers on Dec. 6, 2020. He is the first player in Patriots history with two punt returns of at least 60 yards in a single game and the first NFL player to do so since Indianapolis RB Nyheim Hines had 84 and 71-yard punt return touchdowns vs. Carolina on Dec. 22, 2019. Before Olszewski, the two longest punt returns in a single game for the Patriots was Julian Edelman on Nov. 18, 2012, vs. Indianapolis with a 68-yard punt returned for a touchdown and a 49-yard return.

#### MULTIPLE LONG PUNT RETURNS IN A SINGLE GAME IN PATRIOTS HISTORY

Player	Opponent	Date	PR Yards	Returns
Gunner Olszewski	at L.A. Chargers	12/6/20	131	70t, 61
Julian Edelman	vs. Indianapolis	11/18/12	117	68, 49

#### GAME BALL TO GUNNER

Olszewski scored his first touchdown reception on a career-long 38yard pass in the win at the L.A. Chargers on Dec. 6, 2020. Olszewski joined Julian Edelman (vs. Denver in 2014 and vs. Indianapolis in 2012), Stanley Morgan (vs. Baltimore in 1979) and Irving Fryar (vs. Indianapolis in 1985) as the only Patriots with a punt returned touchdown and a touchdown reception in the same game.

#### **GUNNER OLSZEWSKI GOES LONG THREE TIMES**

Olszewski had three 20-yard punt returns at the L.A. Chargers on Oct. 31, 2021 with a 20-yard return, a 21-yard return and a 27-yard return. The last NFL player with three punt returns of 20 or more yards in a single game was Nyheim Hines of Indianapolis on Dec. 22, 2019 vs. Tennessee. The last New England player to do so was Troy Brown on Sept. 11, 2000 at the New York Jets (31, 21 and 38-yard returns).

#### **OLSZEWSKI MOVING UP TO HISTORIC RECORD**

Olszewski has returned 66 punts for 834 yards for a 12.6-yard punt return average. The NFL uses 75 punt returns to qualify for the NFL record, which is 12.8 yards per return by George McAfee.

#### HIGHEST PUNT RETURN AVERAGE IN THE NFL (75 RETURNS)

Player	Punt Return Avg.	Years
George McAfee (Chicago)	12.8 (112-1,431)	(1940-41, 45-50)
Jack Christiansen (Detroit)	12.8 (85-1,084)	(1951-58)
Claude Gibson (SD, OAK)	12.6 (110-1,381)	(1961-65)
Bill Dudley (PITT, DEN, WAS)	12.2 (124-1,515)	(1942-53)
Rick Upchurch (DEN)	12.1 (248-3,008)	(1975-83)

#### HIGHEST PUNT RETURN AVERAGE IN PATRIOTS HISTORY (20 RETURNS)

#### 12.6 – Gunner Olszewski

- 12.0 Mack Herron
- 11.3 Carl Garrett
- 11.2 Julian Edelman

### WR MATTHEW SLATER

#### **2021 ACCOMPLISHMENTS**

 Matthew Slater earned his 10th Pro Bowl invitation in 2021, extending his NFL record for most Pro Bowl selections as a special teamer. Slater has the second-most Pro Bowl selections as a Patriot with 10. Tom Brady holds the franchise record with 14.



• Slater entered his 14th season with the Patriots in 2021, tied with Stephen Gostkowski, Bruce Armstrong and Steve Nelson for the fourth-most

in team history, behind the 15 by Troy Brown and Julius Adams, the 16 by Steve Grogan and the 20 by Tom Brady.

#### **SLATER REACHES 200 GAMES**

Slater played in his 200th career regular season game against the Atlanta Falcons (11/18/21). He is the fifth Patriots player to reach 200 regular season games.

#### MOST REGULAR SEASON GAMES PLAYED

285	Tom Brady
212	Bruce Armstrong
206	Matthew Slater
206	Julius Adams
204	Stephen Gostkowski

 Slater became the third New England player to play in 100 career regular season games at Gillette Stadium in the game vs. Tennessee on Nov. 28, 2021.

#### MOST REGULAR SEASON GILLETTE STADIUM GAMES

PLAYED FOR THE PATRIOTS		
134	Tom Brady	
102	Matthew Slater	
102	Stephen Gostkowski	

#### LIKE FATHER LIKE SON

Slater is one of 10 sons of Hall of Fame members to be drafted in NFL history.

#### HALL OF FAME FATHERS WITH SONS DRAFTED IN THE NFL

Jackie Slater (class of 2001) – son, Matthew Slater (NE)

Bobby Bell (class of 1983) – son, Bobby Bell (NYJ) Tony Dorsett (class of 1994) – son, Anthony Dorsett (HOU) Bob Griese (class of 1990) – son, Brian Griese (DEN) Russ Grimm (class of 2010) – son, Cody Grimm (TB) Howie Long (class of 2000) – sons Chris Long (STL) and Kyle Long (CHI) Bruce Matthews (class of 2007) – son, Jake Matthews (ATL) Don Shula (class of 1997) – son, Mike Shula (TB) Kellen Winslow (class of 1995) – son, Kellen Winslow (CLE)



#### **PRO BOWL RECORD**

• Slater has earned 10 Pro Bowl invitations (2011-17, 19-21) as a special teams player. Steve Tasker (1987, 90-95) has the second-most with seven Pro Bowl selections. Slater is also the only special teams player to earn seven consecutive Pro Bowls, which he did from 2011-17.



#### **ALL-STAR COMBINATION**

Slater was voted to the Pro Bowl for seven straight

seasons from 2011-17 and three more from 2019-21. Those 10 selections are three more than the seven that his father earned with the L.A. Rams. The Slater family's 17 combined Pro Bowls are the second-most among father-son contingents to have been voted to at least one Pro Bowl each.

### MOST FATHER AND SON PRO BOWL SELECTIONS

Flayers	FIG BOWIS
Archie (2), Peyton (14) and Eli Manning (4)	20
Jackie (7) and Matthew Slater (10)	17

#### **ELECTED TEAM LEADER**

• Slater has been named to 10 Pro Bowls for his special teams work, but perhaps more revealing of his value to New England is the fact that he was elected a captain by his teammates for the 11th straight season in 2021.

• He shared what it means to be a captain with high school football players in a story published by *The Boston Globe*. "You have to be able to put others before yourself. Being a captain and leadership is about serving, and to me, that means a great deal of sacrifice – putting aside personal agendas for the greater common goal. Leadership is equated with sacrifice. I think you have to be willing to do whatever it takes for the unit to succeed. I think you need to lead by example. A lot of times, it's about what you do, not what you say."

#### SLATER'S EMERGENCE WAS SPECIAL

• Bill Belichick acknowledged Matthew Slater's role as a gunner on special teams: "Matt is one of the best in the league," Belichick said. "Any time the punt return team has to double somebody, that makes it one less guy they can use somewhere else in the return. He almost always draws two guys out there unless they're in an eight-man rush. Most of the time, there's two guys out there — fourth-and-short, where they're trying to protect the box — but he draws a lot of double teams, and deservedly so. He does an outstanding job of covering punts."

#### **SLATER'S SCORE**

• During a 2007 game against Arizona State, UCLA's Matthew Slater returned a kickoff 89 yards for the final touchdown of his collegiate career. In the Patriots 16-10 win over Buffalo on Sept. 29, 2019, DB J.C. Jackson blocked a punt, which Slater returned 11 yards for his first NFL touchdown, 12 seasons after his last touchdown.

#### SLATER IS THE PATRIOTS ALL-TIME SPECIAL TEAMS LEADER

• Slater is the team's all-time leader in special teams tackles with 159. Since 1994, Slater is third among all NFL players, behind only Larry Izzo (205) and Keith Burns (197).

#### MOST REGULAR SEASON SPECIAL TEAMS TACKLES

159	Matthew Slater
143	Larry Izzo
91	Nate Ebner



### K NICK FOLK

#### LOCAL LINEAGE

Nick Folk's mother is a direct descendant of William Bradford, a founder, settler and longtime governor of the Plymouth Colony settlement. Bradford was also a passenger on the *Mayflower*'s original voyage to America.



#### FOLK HERO

Folk kicked his second game-winning field goal as time expired in 2020, connecting on a 50-yard field goal against Arizona (11/29/20) to give the Patriots a 20-17 win.

He had a 51-yard game-winning field goal as time expired at the New York Jets on Nov. 9, 2020 to give the Patriots a 30-27 victory. He is the first NFL kicker with two game-winning field goals as time expired in a single season. Overall, he has three-game-winning field goals as time expired. He also kicked a 53-yard field game-winning field goal as time expired at Buffalo on Oct. 8, 2007, when he was a rookie with the Dallas Cowboys.

#### FOLK DIGS THE LONG BALL

Folk's 50-yard game-winning field goal vs. Arizona (11/29/20) was the second-longest game-winning field goal with no time left in Patriots history, behind the 51-yarder he hit at N.Y. Jets (11/9). The previous long was 48 yards by Adam Vinatieri in Super Bowl XXXVI vs. the St. Louis Rams.

#### FOLK TIES FOR THE MOST POINTS IN 2021

Folk finished tied for first in the NFL in 2021 with Daniel Carlson of the Raiders with 150 points, and tied for second in the NFL with Chris Boswell of Pittsburgh with 36 field goals, behind the 40 by Carlson.



#### FOLK SETS TEAM RECORD FOR CONSECUTIVE FIELD GOALS

Folk set the team record with 33 consecutive field goals after connecting on field goals of 46, 49, 32 and 26 yards at the New York (9/19/21) and extended that mark to 36 straight field with a 27-yarder vs. Tampa Bay before missing a 56-yarder in the fourth quarter. He passed Stephen Gostkowski, who connected on 31 straight field goals. After missing his first two field goals of the 2020 season, he kicked 36 straight field goals. Folk's previous longest streak was 23 straight field goals in 2013 when he played for the New York Jets. The NFL record is 44 straight field goals by Adam Vinatieri.

#### MOST CONSECUTIVE FIELD GOALS/PATRIOTS HISTORY 36 Nick Folk

- 31 Stephen Gostkowski
- 25 Adam Vinatieri
- 23 Adam Vinatieri
- 21 Stephen Gostkowski

#### MOST CONSECUTIVE FIELD GOALS/NFL HISTORY

Field Goals	Player	Team	Year
44	Adam Vinatieri	Indianapolis	2015-16
42	Mike Vaderjagt	Indianapolis	2002-04
40	Gary Anderson	SF/MIN	1997-98
37	Graham Gano	New York Giants	2020-2021
37	Jason Myers	Seattle	2019-2021
36	Nick Folk	Patriots	2020-2021
36	Matt Stover	Baltimore	2005-2006
35	Justin Tucker	Baltimore	2015-16
35	Adam Vinatieri	Indianapolis	2013-14
33	Robbie Gould	San Francisco	2017-18
33	Justin Tucker	Baltimore	2013

#### FOLK DRILLS TWO 52-YARD FIELD GOALS LONGEST FIELD GOALS AS A MEMBER OF THE PATRIOTS

Folk drilled a 52-yard field goal in the second quarter and 52-yard field goal in the third quarter at Houston (10/10/21), his longest field goals as a member of the Patriots. He had a 51-yard field goal on Dec. 21, 2019 vs. Buffalo and a 51-yard field goal at the New York Jets on Nov. 9, 2020. His career-long is a 56-yard field goal on Oct. 17, 2010 at Denver when he played for the New York Jets.

#### FOLK HAS SECOND NFL GAME WITH TWO 50-YARD FIELD GOALS

Folk had his second NFL game with two 50-yard field goals at Houston (10/10/21). He had two 51-yard field goals on Nov. 18, 2012 t St. Louis as a member of the New York Jets.

#### FOLK BECOMES SECOND PATS PLAYER TO CONNECT ON TWO 50-YARD FIELD GOALS IN ONE GAME

Folk is the second Patriots player to have two 50-yard field goals in one game after he drilled two 52-yard field goals at Houston on Oct. 10, 2021. K Stephen Gostkowski accomplished the feat three times with the most recent happening against Oakland on Nov. 19, 2017 in Mexico City.

#### FOLK 4-FOR-4 ON FIELD GOALS IN FOUR 2021 ROAD GAMES

Folk connected on all four field goals (52, 52, 32 and 21) at Houston on Oct. 10, 201 and was named AFC Special Teams Player of the Week. He has connected on four field goals in four of the seven 2021 road games - at the NY Jets (9/19), at LA Chargers (10/31) and at Atlanta (11/18). Overall he has had at least four field goals in a game 14 times and six times as a member of the Patriots. He has connected on five field goals in a game three times, including making five field goals vs. Tennessee (11/28/21)

#### FOLK CONNECTS ON HIS 300TH CAREER FIELD GOAL

Nick Folk (321) became the 35th NFL player to reach 300 career field goals following his 39-yard field goal in the second quarter at the New York Jets on Oct. 24, 2021. He became the fifth active kicker to reach 300 career field goals, joining Robbie Gould (420), Mason Crosby (370), Matt Prater (351) and Justin Tucker (326).

#### FOLK MAKES 5TH 50-YARD FIELD GOAL OF THE 2021 SEASON

Folk connected on a 52-yard field goal vs. Tennessee on Nov. 28, 2021 in the fourth quarter. It is his fifth 50-yard field goal of the 2021 season to tie the team record for most 50-yard field goals in one season. Stephen Gostkowski had five 50-yard field goals in 2013.

#### **HISTORICALLY ACCURATE**

Nick Folk posted the third-best field goal percentage in New England history in 2020. He was 36-of-39 (92.3) in 2021.

#### HIGHEST FIELD GOAL PERCENTAGE IN SEASON/PATRIOTS

Player Stephen Gostkowski Adam Vinatieri Nick Folk Stephen Gostkowski Field Goal Percentage 94.6 (35-of-37) in 2014 93.9 (21-of-33) in 2004 92.9 (26-of-28) in 2020 92.7 (38-of-41) in 2013

#### FOLK HITS 30 FIELD GOAL MARK

Nick Folk had a career high with 36 field goals in 2021. He reached 30 field goals in season for the fourth time in his career (30 in 2010), (33 in 2013) and (32 in 2014). The Patriots have now had a player reach 30 field goals in a season nine times.

### PATRIOTS RECORD FOR MOST FIELD GOALS IN A


SEASC	N
Player	Field Goals
Stephen Gostkowski	38 in 2013
Stephen Gostkowski	37 in 2017
Nick Folk	36 in 2021
Stephen Gostkowski	36 in 2008
Stephen Gostkowski	35 in 2014
Stephen Gostkowski	33 in 2015
Tony Franklin	32 in 1986
Adam Vinatieri	31 in 1998
Adam Vinatieri	31 in 2004

#### FOLK BECOMES 11TH NFL PLAYER WITH FOUR 30+ FIELD GOAL SEASONS

Nick Folk is the 11th NFL player to have at least four seasons with 30 field goals.

#### MOST SEASONS WITH 30 FIELD GOALS

Player	Seasons
Justin Tucker	6
Stephen Gostkowski	5
Robbie Gould	5
John Carney	5
David Akers	5
Nick Folk	4
Graham Gano	4
Adam Vinatieri	4
Jay Feely	4
Matt Stover	4
Matt Bryant	4



# MATTHEW SLATER THE SLATER FAMILY FOUNDATION

## MATTHEW SLATER GET TO KNOW YOUR TEAM, MATE! THE SLATER FAMILY FOUNDATION

#### - RESTORATION, RECONCILIATION, AND WHOLENESS THROUGH CHRIST-CENTERED PHILANTHROPY -

The Slater Family Foundation was established in 2020 by Matthew Slater and his wife Dr. Shahrzad Slater. The Foundation aims at empowering individuals, churches, schools, and community groups in all aspects of health and well-being including: spiritual, relational, medical, educational, economical, environmental and to the Glory of God.

In addition to the Foundation, Matthew and Shahrzad have over the years supported a range of non-profit organizations including; International Justice Mission,Compassion International, Ron Burton Training Village, World Vision, the ELISHA Project, Barnabas Fund, Voice of the Martyrs, and Open Doors.

Despite building a Foundation of their own, the Slaters hope to continue to work alongside non-profits, bringing attention to the multiple causes and organizations.

#### **COMMUNITY INITIATIVES**

On August 7, 2021, The Slater Family Foundation hosted a Community Jamboree in Providence, Rhode Island. The Jamboree focused on serving a wide range of ethnic groups and provided resources for career advancement, real estate/housing assistance, health and wellness resources, education assistance, childrens' services and food and nutrition programs. The event hosted over 30 community organizations and included live entertainment and hot-off-the-grill fresh food!

In a year full of struggle for a lot of people due to COVID, Shahrzad, a physician, recognized the need to focus on the wellness of others.

"We know that COVID has ravaged all of our communities in different ways and with me being a physician and Matthew being an athlete, health and wellness are so important to us. We just thought there are so many resources and community groups in Providence that are ready and able to help," she said.

In a community that holds a special place within their family, the Slater family are building their Foundation around the notion of simply just helping people.

"I think for my family and I, Providence is a special place for us. My wife and I met there, my kids were born there, and we have been plugged in the community there for a number of years," said Matthew.

"Helping people and trying to utilize the platform football has given our family to really give back and help others has been an amazing experience. And that's going to be the mission of our Foundation, is just people."

The Jamboree was the first of many, with the event scheduled to become an annual tradition.

In the Foundation's inaugural year in 2020, the Slater Family Foundation hosted a Thanksgiving dinner food give away with Higher Ground 2020, handing out a week's worth of food to families. The event saw the distribution of over 4,000 grocery bags.

On top of the Thanksgiving give away, with the Foundation's focus also on the educational space, the Slater family partnered with the William D'Abate School in Providence, RI to do a reading program with the 5th Grade. Matthew and Shahrzad had the opportunity to read to the class and provide them with some books to assist in their education.



For MLK Day on January 17, 2022, the Foundation will partner with Convoy of Hope, the ELISHA Project and Bethel Ame Church to provide shoes and food to the Rhode Island community. They will be setting up a trailer that will visit several sites across Providence in honor of Dr. Martin Luther King's legacy.

"For us and our family, racial reconciliation is something that we are passionate about and a part of that is uplifting and bringing together communities of color, just making them feel valued and empowered. Education as well connection and resources are a big part of that, so we just thought it would be appropriate to do that on MLK Day." - Matthew Slater

## **PATRIOTS** PLAYER FOUNDATION WORK

## LB JOSH UCHE

#### THE JOSH UCHE FOUNDATION

 The Josh Uche Foundation was created to empower and provide at-risk youth with educational advancement, resource programming, mentorship, and mental health empowerment.

• Josh plans to start an annual football camp that incorporates yoga and athletic mobility to show young athletes that there's more to physical fitness than just lifting weights and running fast.

• On top of the introduction of the football camps, Josh Uche is currently in the process of developing a mental health app specified for athletes.





## **DT** DAVON **GODCHAUX**

#### **CHAUXDOWN FOUNDATION**

The Chauxdown Foundation empowers atrisk youth through fitness, literacy and educational programming. The foundation has helped serve and impact over 2000 youth in the Miami, Florida, and Plaquemine, Louisiana communities. Chauxdown has impacted the community in a variety of ways from giving children toys to play with, to making sure they have the proper school supplies to receive proper education at school.





## **LB** KYLE **VAN NOY**

#### THE VAN NOY VALOR FOUNDATION

 The Van Noy Valor Foundation was created in 2014 by Kyle and Marissa Van Noy. Their inspiration to start their own foundation came from their love of helping adopted, foster, and disadvantaged youth who are in need. Kyle was adopted as a baby, as well as Marissa's father and little brother. The Van Noy Valor Foundation strives to provide opportunities to encourage personal valor in youth by giving them resources and tools to grow, which will teach the youth to

armor themselves for success. The Van Noys believe that children are 100% of our future and know the importance of providing resources to help children reach their full potential starting from a young age.





## **DL** DEATRICH **WISE JR.**

#### WISE UP & CO. FOUNDATION

• Wise Up & Co. is a foundation started by Patriots defensive lineman Deatrich Wise Jr. and his brothers, Daniel and Solomon Wise. The brothers started the Foundation to leverage their name off the field with the aim to have a positive impact on the community.

• Deatrich has been a community pillar by supporting organizations that share the same mission, to assist youth, fight hunger, and celebrate individuality. He has been involved with Big Brothers, Big Sisters and on a yearly basis, runs

a Thanksgiving and Christmas drive to support those in the local Massachusetts community.

• To support the Wise Up & Co. Foundation or to find out more, scan the QR code.





## **PATRIOTS** PLAYER FOUNDATION WORK

## **DB** JONATHAN **JONES**

#### **NEXT STEP FOUNDATION**

 The mission of the Jonathan Jones Next Step Foundation, Inc. is to educate youth on practical life application, to encourage professional development and to empower them through education and mentorship. Established in 2019, the idea was birthed from Jones' love and recognition for developing youth; whether it is by way of football camps, meal distributions or fundraisers, and to pour back into them. However, he was no stranger to volunteerism; growing

up, he would volunteer in the community at a local soup kitchen and became a change agent at a young age. He knew that when he became a professional football player, he would then have the vehicle and platform to give back on a larger scale.

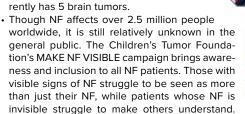




### K NICK FOLK

#### CHILDREN'S TUMOR FOUNDATION

 The Children's Tumor Foundation has a special place in Patriots kicker Nick Folk's heart. His cousin, Blake, has neurofibromatosis (NF), a genetic disorder that causes tumors to grow on nerves throughout the body. The term NF represents three distinct disorders: NF1, NF2 and schwannomatosis. For Blake, his NF impacts him most where his optic nerves cross in his brain. He currently has 5 brain tumors.





MAKE NF VISIBLE is about seeing NF, and seeing the person living with it. Learn more at makenfvisible.org.

## <mark>ol</mark> ted **karras**

#### **CHILDREN'S TUMOR FOUNDATION**

- With a history of autism running in his family, Karras connected with the Village of Merici at a young age in his hometown of Indianapolis and has been supporting the organization ever since.
- The Village of Merici is a 501(c)(3) organization based in Indianapolis, Indiana that provides residential and community opportunities for adults with developmental disabilities. By promoting a strong sense of community, the village creates a sense of belonging among its members leading to more purpose-filled lives.





## **DL** LAWRENCE **GUY**

#### THE LAWRENCE GUY FAMILY FOUNDATION

• The Lawrence Guy Family Foundation is a 501c(3) organization that provides resources and opportunities for financially disadvantaged families. Lawrence and his wife, Andrea Guy, established the foundation in 2019 with the goal to inspire and help families to achieve their full potential.



The Guy family hosted their 11th annual "Guy Family Thanksgiving Giveaway" event at Orchard Gardens Boys & Girls Club of Boston on Tuesday, November 16. The foundation partnered with Roche Bros. Supermarkets to pro-

vide 150 families in need with groceries for

their Thanksgiving meals. Each family received a turkey, fresh vegetables, sides, and fixings.

• On Tuesday, November 23rd, Lawrence & Andrea Guy donated 400 turkeys and Thanksgiving dinners to the students and families of the Martin Luther King School in Dorchester, MA.



## **DL** CARL **DAVIS**

#### THE TRENCHWORK FOUNDATION

 Founded by Carl Davis of the New England Patriots, Trenchwork Foundation, Inc. focuses on revitalizing Carl's hometown of Detroit, Michigan through construction of new and renovation of existing homes. The Trenchwork Foundation will help create opportunities for the children of our future.



• To support the Trenchwork Foundation or to find out more, scan the QR code.

#### HOMES FOR HEROIC FORGOTTEN VET-ERANS

• On top of the Trenchwork Foundation, Carl partnered up with his aunt, Pazzella Colston Bonner, to fight homelessness among military veterans through the creation of a non-profit organization - Homes for Heroic Forgotten Veterans.



#### WWW.PATRIOTS.COM



#### **CONSECUTIVE SEASONS AT .500**

The Patriots have 35 seasons in which the team has finished above .500 since the 1970 merger. New England also led the NFL with 19 consecutive winning seasons (2001-19).

#### MOST CONSECUTIVE SEASONS AT .500 OR BETTER

Team	Seasons	<b>Consecutive Seasons</b>
Dallas		21
New England	2001-19	
Pittsburgh		
Cleveland	1957-73	17

#### **STRONG IN THE SECOND HALF**

Since 2001, the Patriots have done a remarkable job of finishing the season strong, compiling an NFL-best 120-41 (.745) record in games on or after Thanksgiving.

#### PATRIOTS BEFORE AND AFTER THANKSGIVING SINCE 2001

Season	Pre-Thanksgiving	Post-Thanksgiving	Overall
2001	5-5 (.500)	9-0 (1.000)	14-5*
2002	6-5 (.545)	3-2 (.600)^	9-7
2003	9-2 (.818)	8-0 (1.000)	17-2*
2004	9-1 (.900)	8-1 (.889)	17-2*
2005	6-4 (.600)	5-3 (.625)	11-7*
2006	7-3 (.700)	7-2 (.777)	14-5*
2007	10-0 (1.000)	8-1 (.889)	18-1*
2008	7-4 (.636)	4-1 (.800)	11-5
2009	7-3 (.700)	3-4 (.429)	10-7*
2010	8-2 (.800)	6-1 (.857)^	14-3*
2011	7-3 (.700)	8-1 (.889)	15-4*
2012	7-3 (.700)	6-2 (.750)^	13-5*
2013	8-3 (.727)	5-2 (.833)	13-5*
2014	9-2 (.818)	6-2 (.750)	15-4*
2015	10-0 (1.000)	3-5 (.375)	13-5*
2016	8-2 (.800)	9-0 (1.000)	17-2*
2017	8-2 (.800)	7-2 (.777)	15-4*
2018	7-3 (.700)	7-2 (.778)	14-5*
2019	10-1 (.909)	2-4 (.333)	12-5*
2020	4-6 (.400)	3-3 (.500)	7-9
2021	7-4 (.636()	3-3 (.500)	????
Totals	159-58 (.733)	120-41 (.745)	269-92

\*-Includes playoffs ^Includes games played on Thanksgiving

#### BEST RECORDS ON OR AFTER THANKSGIVING SINCE 2001 (INCLUDING PLAYOFFS)

INCE 2001 (INCLUDING PLAYOFFS)				
Team	W	L	T	Pct.
New England	120	41	0	.745
Green Bay	96	53	0	.644
Pittsburgh	95	53	0	.642
Philadelphia	87	59	0	.596
Baltimore	84	60	0	.583

#### **FORCING THE ISSUE**

The Patriots lead the NFL with a plus-235 turnover margin since 1994.

#### **NFL TURNOVER MARGIN SINCE 1994**

New England	+235
Kansas City	+160
Green Bay	+130

#### SHARP AT GILLETTE

The Patriots not only have the second-best home record at their home stadium in the NFL since 1970, but the club also owns three 20-game home win streaks in Gillette Stadium history: a 20-game regular season win streak from 2008-11 and two 21-game win streaks that includes the playoffs.



#### HIGHEST HOME WINNING PERCENTAGE SINCE 1970 (MINIMUM 25 GAMES)

Team	Stadium	W-L-T	Win Pct.
Miami	Orange Bowl	101-22-1	.819
New England	Gillette Stadium	130-31-0	.807
Minnesota	Metropolitan Stadium	64-23-1	.733
Pittsburgh	Heinz Field	122-45-2	.728
Pittsburgh	Three Rivers Stadium	169-67-0	.716
Denver	Mile High Stadium	167-66-4	.715
Baltimore	MT&T Bank Stadium	136-57-0	.705
Seattle	Lumen Field	109-51-0	.681

#### LONGEST HOME WINNING STREAK/PATRIOTS HISTORY (REGULAR SEASON ONLY)

Streak	First Win	Last Win
20	Dec. 21, 2008	Oct. 16, 2011
18	Oct. 22, 2017	Nov. 24, 2019
18	Dec. 29, 2002	Sept. 8, 2005
16	Dec. 30, 2012	Dec. 28, 2014
12	Nov. 26, 2006	Sept. 7, 2008
10	Sept. 18, 1976	Oct. 30, 1977

#### LONGEST HOME WINNING STREAK/NFL HISTORY (REGULAR SEASON)

Streak	Team
27	Miami (1971-74)
25	Green Bay (1995-98)
24	Denver (1996-98)
20	New England (2008-11)
20	Green Bay (1928-32)

#### LONGEST HOME WINNING STREAK/PATRIOTS HISTORY (REGULAR SEASON AND POSTSEASON)

Streak	First Win	Last Win
21	Oct. 22, 2017	Nov. 24, 2019
21	Dec. 29, 2002	Sept. 8, 2005

#### LONGEST HOME WINNING STREAK/NFL HISTORY (REGULAR SEASON AND POSTSEASON)

AR SEASON AND POSTSEAS		
Streak	Team	
31	Miami (1971-74)	
29	Green Bay (1995-98)	
21	New England (2017-19)	
21	New England (2002-05)	
20	Green Bay (1929-32)	

#### **TOP OFFENSE**

The Patriots finished in the top-10 in offense for seven straight seasons (2007-13), third behind the San Francisco 49ers with 15 (1982-96) and the 11 straight by New Orleans (2006-16)



#### **TOP-10 OFFENSE**

Since the 1970 merger, the Patriots offense has finished with a top-10 ranking 23 times, including 13 times under Bill Belichick.

#### TOP-10 OFFENSE UNDER BILL BELICHICK Year Rank Yards per Game

rear	Rank	taras per Gam
2018	5	
2017		
2016	4	
2015	6	
2013	7	
2012		
2011	2	
2010	8	
2009		
2008	5	
2007		411.3
2005	7	
2004	7	411.3

#### **BEND DON'T BREAK**

The Patriots finished first in the NFL in total defense for the first time in team history in 2019 and first in points allowed for the third time in team history.

PATRIOTS	<b>DEFENSIVE RANKIN</b>	GS SINCE 2000
Year	Avg. Points Allowed	Avg. Yds Allowed
2021	17.8 (2)	
2020		
2019		
2018		
2017		
2016		
2015		
2014		
2013		
2012		
2011		
2010		
2009		
2008		
2007	17.1 (4)	
2006	14.8 (2)	
2005		
2004		
2003		
2002		
2001		

#### IN A RUSH FOR THE END ZONE

Since 2003, the Patriots and Saints are the only teams to average at least one rushing touchdown per game. The Patriots have 339 rushing touchdowns in 305 games.

#### MOST RUSHING TOUCHDOWNS SINCE 2003 (REGULAR SEASON ONLY) Team Rush TDs since 2003

#### **HISTORIC SCORING CLIP**

The Patriots had a historic scoring output over a three-game span in October and November 2014. New England tied a team record by scoring 40 or more points in three consecutive games from Oct. 26 to Nov. 16. The Patriots also scored 40 or more in three straight games in 2007. The Patriots have scored 40 or more points 71 times in team history, including 44 times since Bill Belichick became head coach in 2000, and 28 times since 2010.

#### MOST CONSECUTIVE GAMES WITH 40+ POINTS

Gm	Year	Game 1	Game 2	Game 3
3	2014	10/26/14 (51-23 v. CHI)	11/02/14 (43-21 v. DEN)	11/16/14 (42-20 @ IND)
3	2007	10/14/07 (48-27 @ DAL)	10/21/07 (49-28 @ MIA)	10/28/07 (52-7 v. WAS)
2	1962	09/21/62 (41-16 v. DEN)	10/06/62 (43-14 @ NYT)	
2	2002	09/15/02 (44-7 @ NYJ)	09/22/02 (41-38 v. KC)	
2	2008	12/14/08 (49-26 @ OAK)	12/21/08 (47-7 v. ARZ)	
2	2010	11/25/10 (45-24 @ DET)	12/06/10 (45-3 v. NYJ)	
2	2012	11/18/12 (59-24 v. IND)	11/22/12 (49-19 @ NYJ)	
2	2015	09/20/15 (40-32 @ BUF)	09/27/15 (51-17 vs. JACK)	
	2010	00/20/10 (10 02 0 201)		

#### **SCORING FLURRY**

The Patriots scored three touchdowns in a 57-second span during the final two minutes of the first half against Chicago on Oct. 26, 2014, turning a 17-7 lead into a 38-7 cushion. It was the fastest three-touchdown flurry in the NFL since the Patriots had three touchdowns in 52 seconds against the New York Jets on Nov. 22, 2012. The Patriots are one of three teams to score three touchdowns in under a minute since the 1970 merger, and are the only team to have achieved the feat twice.

#### NFL TEAMS TO SCORE THREE TDS IN LESS THAN ONE MINUTE

Team	Opponent	Date
New England	Chicago	10/26/14
New England	N.Y. Jets	11/22/12
Seattle	Minnesota	09/29/02
Atlanta	Carolina	10/04/98

#### HOW THE PATRIOTS SCORED THREE TOUCHDOWNS IN 57 SECONDS:

- Rob Gronkowski caught a 2-yard touchdown pass from Tom Brady with 1:57 left in the first half to make the score 24-7 and cap off a 10-play, 80-yard drive.
- After the Patriots defense forced a three-and-out, a 42-yard Julian Edelman punt return gave New England possession at the Chicago 9-yard line, and Brady found Brandon LaFell for a 9-yard touchdown on the next play to give the Patriots a 31-7 lead with 1:07 left in the first half.
- On the Bears first play following the LaFell touchdown, Zach Moore forced a Jay Cutler fumble that was recovered by Rob Ninkovich and returned for a 15-yard touchdown that gave the Patriots a 38-7 Patriots lead with 55 seconds left in the first half.

#### **COMEBACKS FOR THE AGES**

The Patriots have staged two historic come-from-behind victories over the past several seasons:

Belichick coached the Patriots back from a 25-point deficit to win Super Bowl LI. A comeback of that magnitude is extremely rare. There had been 2,656 games in which a team led by 25 points or more in NFL history, including the postseason. Teams leading by 25 had recorded 2,647 wins, seven losses and two ties, a winning percentage of .997.

New England came back from a 24-point deficit to defeat the Broncos, 34-31, in overtime in a Sunday Night Football matchup on Nov. 24, 2013, marking the largest regular season comeback win in team history, after trailing 24-0 at halftime.

New England's previous best comeback win was from a 23-0 deficit to win, 38-23, vs. Seattle (09/16/84). The Patriots also came back from 22 points down to win at the New York Giants, 23-22 (12/21/96). The Patriots have come from 21 points down to win four times, most recently vs. Buffalo (01/01/12).

## **PATRIOTS** FOOTBALL NETWORK

The Patriots Football Network (PFN) is the full portfolio of media offerings from the six-time Super Bowl Champion New England Patriots. PFN provides Patriots content produced both in-house and with media partners spanning print, television, radio and the Internet.

#### PATRIOTS ALL ACCESS

The Emmy Award-winning "Patriots All-Access" airs weekly throughout the season on WBZ-TV Channel 4 in Boston and regional affiliates in Hartford, Providence, Springfield, Burlington, Portland and Bangor. "Patriots All-Access" features exclusive behind-the-scenes access and in-depth weekly features on Patriots players and personnel. Hosted by WBZ's Steve Burton, the show features weekly sitdowns with Bill Belichick including the popular "Belestrator" segment where the coach breaks down upcoming opponents with Scott Zolak.

"Patriots All-Access" airs Fridays from 7-8 p.m. on **WBZ-TV** and Sunday from 9-10 a.m. on **myTV38** in Boston. **Check local listings for airtime**.

#### **PATRIOTS THIS WEEK**

Insider information. Passionate debate. Timely analysis. That's what "Patriots This Week" delivers. The show, hosted by Bob Socci with former Patriots Scott Zolak and Levin Reid, is a fast-paced, half-hour of football talk. From breaking down the previous contest to game planning the next opponent, there's no better way to get ready for football than "Patriots This Week" — every Friday night at 10:30 p.m. on NBC Sports Boston.

#### **PATRIOTS.COM**

#### NEWS

Patriots.com features daily updates and exclusive content from the writers of Patriots Football Weekly, offering everything from breaking news to player features and the popular "Unfiltered Q&A" postings.

#### VIDEO

The Patriots offer video ready for any device with a screen. Live video includes every Bill Belichick and player press conference, the Dunkin' pregame and postgame shows and other events such as special episodes of Patriots All-Access and the Patriots Hall of Fame induction ceremony. On demand video ranges from daily news updates, special features, player interviews, game highlights and Patriots Cheerleaders. Video offerings also include exclusive content such as postgame locker room celebrations and "Belichick Breakdowns" where coach gives his unique insight into opponents and plays.

#### AUDIO

Live, original radio shows and on demand podcasts produced from the studios at Gillette Stadium are available on Patriots.com, the Patriots app, Tuneln Radio, iTunes and other podcast platforms. The line-up includes "Patriots Unfiltered," the team's flagship show featuring the writers from Patriots.com and "Patriots Playbook" with John Rooke. Also, "Pats from the Past" has Patriots Hall of Fame Executive Director Bryan Morry and Matt Smith, Patriots Executive Producer, sitting down for extended conversations with former Patriots. Morry and Smith's combined 40 years of experience with the team makes for great interviews with fan favorites over the decades.

Additional audio content includes every press conference and conference call, player interviews, Training Camp-cast, Patriots Roster Report, Patriots Prospect Reports and special live NFL Draft shows. Wherever there's a speaker, there's Patriots audio, anytime, anywhere. Check Patriots.com for in-season and out-of-season schedules.

#### PHOTOS

The Patriots in-house photographers produce the largest selection of Patriots game action and behind-the-scenes photos in the world. Hundreds of player and cheerleader galleries will keep you clicking!

#### PATRIOTS SOCIAL MEDIA

The Patriots social media channels bring the fans closer to the team with unmatched behind-the-scenes access. From press releases and roster transactions to action photos and exclusive videos, the Patriots social media accounts are a must follow for all Patriots fans. The Patriots are active on multiple platforms, providing on-field statistics and milestones, off-the-field lifestyle content as well as information, news and updates. Follow the team's official accounts: Facebook (NewEnglandPatriots), Twitter (@patriots), Instagram (@ patriots), Snapchat ('patriots'), YouTube (patriots), Google+ (+patriots) ots) Pinterest (patriots) and TikTok (patriots).

#### PATRIOTS MONDAY ON WEEI

WEEI Sports Radio broadcasts Patriots Monday each week, offering fans unique insight and analysis from Bill Belichick and Patriots players. WEEI will broadcast Patriots Monday each week, kicking off with "The Greg Hill Show" at 6 a.m., followed by Andy Gresh and Rich Keefe at 10 a.m. and Lou Merloni and Christian Fauria from 2 to 6 p.m.

#### PATRIOTS FRIDAY ON WEEI

WEEI also broadcasts Patriots Friday each week, offering fans a look ahead at the weekend's game, match ups and rivalries. Various Patriots players will be featured on air. WEEI will broadcast Patriots Fridays each week throughout the season with.

#### 98.5 THE SPORTS HUB PATRIOTS RADIO NETWORK



FLAGSHIP STATION OF THE NEW ENGLAND PATRIOTS

98.5 The Sports Hub is the Patriots flagship station, broadcasting every Patriots game across its radio network and featuring broadcasting duo Bob Socci and Scott Zolak. Three hours prior to kickoff, during halftime and after the game, Marc Bertrand and Chris Gasper will be serving up all the timely news and notes, while Jim Murray will join Bertrand for the postgame news, including live sound from the postgame press conferences.

#### **FLAGSHIP STATION**

/BZ-FM	Boston	98.5 FM

#### MASSACHUSETTS

w

WBZ-FM	Boston	98.5 FM
WAQY	Springfield	102.1 FM
WBEC	Pittsfield	1420 AM
WPKZ	Fitchburg 1280	AM/105.3 FM
WNAW	North Adams	1230 AM
WBSM	New Bedford	1420 AM
WPVQ	Greenfield	95.3 FM
WSAR	Fall River	1480 AM
WWFX	Worcester	100.1 FM
WXTK	Hyannis	95.1 FM
WMRC	Milford 103.1 F	M/1490 AM
WBOQ	Gloucester	104.9 FM

#### MAINE

WBLM	Portland	102.9 FM
WEBB	Augusta	98.5 FM
WWMJ	Bangor	92.9 FM
WOZI	Presque Isle	101.9 FM

#### CONNECTICUT

WTIC	Hartford	1080 AM
WINY	Putnam	1350 AM
WGCH	Greenwich1490AM/105.5FM	

NEWI	HAMPSHI	RE
WFNQ	Nashua	106.3 FM
WPKQ	North Conv	vay 103.7 FM
WSAK	Hampton	102.1 FM
WSHK	Portsmouth/[	Dover 105.3 FM
WNNH	Concord	99.1 FM
WLNH	Laconia	98.3 FM
WINQ	Keene	98.7 FM
WTSV	Claremont	94.3, 94.5 FM/
		1230 AM

#### VERMONT

WCPV	Burlington	101.3 FM
WDEV	Waterbury550	) AM/96.1 FM
WLVB	Morrisville	93.9 FM
WDVT	Rutland	94.5 FM
WINQ	Brattleboro	1490 AM

#### **RHODE ISLAND**

WPRO	Providence	630 AM
WEAN	Providence	99.7 FM

#### **NEW YORK**

WHTK	Rochester	1280 AM

WINNINGEST PRO SPORTS TEAMS SINCE 1994

#### PATRIOTS ARE WINNINGEST PRO SPORTS FRANCHISE SINCE 1994

Since the 1994 season, the Patriots have won 68.6 percent of their regular season games (308-141), which is the highest winning percentage in major American professional sports over that period. Since 1994, there have been 145 franchises that have fielded teams in the five major American sports leagues (NFL, MLB, NBA, NHL and MLS) and completed more than two full seasons of competition.

#### HIGHEST WINNING PERCENTAGE IN MAJOR AMERICAN PROFESSIONAL SPORTS, 1994-PRESENT

(Regular Season – Includes National Football League, Major League Baseball, National Basketball Association, National Hockey League and Major League Soccer)

#### Records updated through games completed on January 9, 2022

Rk.	Records since 1994	Lg.	w	L	T/OTL	РСТ.
1	New England Patriots	NFL	308	141	0	0.686
2	San Antonio Spurs	NBA	1450	735	0	0.664
3	Green Bay Packers	NFL	288	159	2	0.644
4	Vegas Golden Knights	NHL	196	108	25	0.634
5	Pittsburgh Steelers	NFL	283	163	3	0.634
6	Detroit Red Wings	NHL	1110	665	288	0.608
7	Los Angeles FC	MLS	58	34	32	0.597
8	Seattle Sounders FC	MLS	199	124	99	0.589
9	Utah Jazz	NBA	1286	900	0	0.588
10	New York Yankees	MLB	2560	1803	0	0.587
11	Indianapolis Colts	NFL	262	187	0	0.584
12	Dallas Stars	NHL	1059	722	276	0.582
13	Boston Bruins	NHL	1046	710	301	0.582
14	Pittsburgh Penguins	NHL	1074	742	242	0.581
15	St. Louis Blues	NHL	1057	727	280	0.580
16	Washington Capitals	NHL	1057	734	265	0.579
17	Philadelphia Flyers	NHL	1025	713	309	0.576
18	Colorado Avalanche/Quebec Nordiques	NHL	1058	749	250	0.575
19	Los Angeles Lakers	NBA	1257	929	0	0.575
20	Atlanta United FC	MLS	73	50	36	0.572
21	New Jersey Devils	NHL	1036	744	281	0.571
22	New York City FC	MLS	101	71	55	0.566
23	Denver Broncos	NFL	254	195	0	0.566
24	Miami Heat	NBA	1230	947	0	0.565
25	Oklahoma City/Seattle Thunder	NBA	1230	955	Ō	0.563
26	Nashville Predators	NHL	875	657	225	0.562
27	San Jose Sharks	NHL	1028	772	266	0.562
28	Kansas City Chiefs	NFL	252	197	0	0.561
29	Baltimore Ravens	NFL	233	183	1	0.560
30	Houston Rockets	NBA	1224	963	0	0.560
31	Atlanta Braves	MLB	2422	1942	0	0.555
32	Minnesota Wild	NHL	780	609	211	0.553
33	Indiana Pacers	NBA	1205	981	0	0.551
34	Seattle Seahawks	NFL	247	201	1	0.551
35	Los Angeles Dodgers	MLB	2404	1964	0	0.550
36	Dallas Mavericks	NBA	1202	987	0	0.549
37	Boston Red Sox	MLB	2397	1971	0	0.549
38	Los Angeles Galaxy	MLS	363	285	172	0.548
39	Philadelphia Eagles	NFL	244	202	2	0.547
40	Dallas Cowboys	NFL	244	205	0	0.543
41	Anaheim Ducks	NHL	974	798	289	0.543
42	St. Louis Cardinals	MLB	2366	1997	0	0.542
43	Portland Trail Blazers	NBA	1185	1002	0	0.542
44	New York Rangers	NHL	991	820	251	0.541
45	Toronto Maple Leafs	NHL	978	815	266	0.540
46	Vancouver Canucks	NHL	970	811	271	0.539
47	Minnesota Vikings	NFL	241	206	14	0.538
48	Chicago Blackhawks	NHL	958	804	285	0.538
49	Montreal Canadiens	NHL	959	823	279	0.533
50	Cleveland Indians	MLB	2323	2040	0	0.532

**NOTES:** This analysis uses NFL rules when calculating winning percentage, counting ties as a half-win and a half-loss. For NHL teams, overtime losses (OTL) and ties from 2001-2004 (the NHL abolished ties in 2005-2006 and instituted a shootout system) are counted as ties when calculating winning percentage. *\*The Miami Fusion were contracted following the 2001 MLS season.* 

#### HIGHEST WINNING PERCENTAGE AMONG BOSTON-AREA MAJOR PROFESSIONAL SPORTS TEAMS, 1994-PRESENT

(Rankings listed below are each team's overall ranking among the 145 major American pro sports teams that have completed more than two full seasons of competition)

#### Records updated through games completed on January 3, 2022

Rank	Team	Lg.	w	L	T/OTL	Pct.
1	New England Patriots	NFL	308	141	0	0.686
13	Boston Bruins	NHL	1046	710	301	0.582
37	Boston Red Sox	MLB	2397	1971	0	0.549
63	Boston Celtics	NBA	1127	1058	0	0.516
96	New England Revolution	MLS	314	332	176	0.489