

UPDATED PLAYER BIOGRAPHIES

QUARTERBACKS



AYLOR HEINICKE Ht: 6-1 Wt: 210 Exp: 3 Old Dominion Aqd: WV '18 (Hou)

Career GP/GS: (1/0) [0/0]

HEINICKE CAREER STATISTICS

YR	Team	GP/GS	ATT	CMP	PCT	YDS	TD	INT	LNG	RSH	YDS	TD	RTG S	SK/YDS	
2017	Houston	1/0	1/1	1	100.0	10	0	0	10	0	2	0	108.3	1/16	
2018	Carolina	0/0	0/0	0	0.0	0	0	0	0	0	0	0	-	0/0	
Total		0/0	1/1	0	0.0	10	0	0	10	0	2	0	108.3	1/16	

2018 GAME-BY-GAME

vs. DALLAS (9/9/18): Served as the primary backup quarterback for Carolina...Did not see game action...at ATLANTA (9/16/18): Served as the primary backup quarterback for Carolina...Did not see game action...vs CINCINNATI (9/23/18): Did not see game action.

GP/GS/DNP/IA: (0/0/3/0)



 NEWIUN

 Ht: 6-5
 Wt: 245
 Exp: 8

 Auburn
 Aqd: D1 '11

 Career GP/GS: (112/111) [7/7]

NEWTON CAREER STATISTICS

YR	Team	GP/GS	ATT	CMP	PCT	YDS	TD	INT	LNG	RSH	YDS	TD	RTG	SK/YDS
2011	Carolina	16/16	517	310	60.0	4051	21	17	91	126	706	14	84.5	35/260
2012	Carolina	16/16	485	280	57.7	3869	19	12	82	127	741	8	86.2	36/244
2013	Carolina	16/16	473	292	61.7	3379	24	13	79	111	585	6	88.8	43/336
2014	Carolina	14/14	448	262	58.5	3127	18	12	51	103	539	5	82.1	38/300
2015	Carolina	16/16	495	296	59.8	3837	35	10	74	132	636	10	99.4	33/284
2016	Carolina	15/14	510	270	52.9	3509	19	14	88	90	359	5	75.8	36/277
2017	Carolina	16/16	492	291	59.1	3302	22	16	64	139	754	6	80.7	35/242
2018	Carolina	3/3	95	64	67.4	646	5	1	51	28	136	3	99.7	6/35
Total		112/111	3515	2065	58.7	25720	163	95	91	856	4456	57	85.7	262/1978

JAM

ADDITIONAL STATISTICS

RECEIVING: 2011 (1 rec-27 yds); 2012 (0 rec-6 yds).

52	vs. Philadelphia (10/12/17)
32	at Atlanta (9/16/18)
84.0	at Tennessee (11/15/15)
432	vs. Green Bay (9/18/11)
5	3x, last at New York Giants (12/20/15)
4	at Detroit (11/20/11)
91T	vs. Tampa Bay (12/24/11)
17	at Cincinnati (10/12/14)
116	vs. Atlanta (12/9/12)
3	at Tampa Bay (12/4/11)
72T	vs. Atlanta (12/19/12)
440	2x, last at New York Giants (12/20/15)
5	3x, last at New York Giants (12/20/15)
	32 84.0 432 5 4 91T 17 116 3 72T 440

2018 GAME-BY-GAME

vs. DALLAS (9/9/18): Started at quarterback and completed 17-of-26 passes for 161 yards...Finished with a 82.4 quarterback rating...Ran for a team-high 58 yards on 13 attempts, including a four-yard score in the second quarter... at ATLANTA (9/16/18): Completed a career-high 32 passes on 45 attempts, tallying 335 passing yards, three touchdowns and one interception...Finished with a 105.3 passer rating...Added four rushes for 42 yards...vs CINCINNA-TI (9/23/18): Recorded four total touchdowns, two passing and two rushing, marking his 16th career four-touchdown game and sixth career game with two rushing touchdowns...Was his third career regular season game with two rushing/two passing TDs, ranking second in NFL history...Completed 15-of-24 passes for 150 yards...Finished with a 108.0 passer rating...Tallied 36 rushing yards on 10 attempts.

GP/GS/DNP/IA: (3/3/0/0)

NFL RANKINGS

 \bullet 57 rushing touchdowns are the most by a quarterback since the 1970 NFL-AFL merger.

- Only active player to lead an NFL franchise in both career touchdown passes (163) and rushing touchdowns (57).
- Ranks third all-time in rushing yards by a quarterback in NFL history with
- $4,\!456$ yards, trailing only Michael Vick (6,109) and Randall Cunningham (4,928).
- 57 rushing touchdowns are the second-most by any player in the NFL since entering the league in 2011.

• First player in NFL history to have at least 25,000 passing yards and 4,000 rushing yards in first seven seasons.

• Only player in NFL history to have at least six seasons with 3,000 or more passing yards and 500 or more rushing yards at any point in a career.

• One of three players in NFL history, along with Peyton Manning (Indianapolis Colts, 1998-2004) and Andy Dalton (Cincinnati Bengals, 2011-17) to have at least 3,000 passing yards in each of the first seven seasons.

• In 2015, became the first player in NFL history with at least 30 passing touchdowns (35) and 10 rushing touchdowns (10) in a single season.

• Became the first player in NFL history with 300 or more passing yards, five or more passing touchdowns and 100 or more rushing yards in a single game at New York Giants (12/20/15).

• One of two quarterbacks (Michael Vick) in NFL history with three 700-yard rushing seasons in a career.

• Scored 28 total touchdowns in 2017 (22 passing, 6 rushing) to push career total to 212 total touchdowns, the third-most through any NFL quarterback's first seven seasons.

• Established a single-season NFL record for rushing touchdowns by a quarterback with 14 in 2011.

• Holds NFL record for most career games with at least one passing touchdown and one rushing touchdown with 37 games.

• Has recorded six games with at least three passing touchdowns and one rushing touchdown, tied for most in NFL history.

• Has recorded three regular season games and one playoff game with at least two passing touchdowns and two rushing touchdowns, ranking second in NFL history behind Steve Young's four games.

• Holds NFL record with four career games with at least 200 passing yards, multiple touchdown passes, 80 rushing yards and a touchdown run.

• 35 combined touchdowns (21 passing, 14 rushing) in 2011 were the most by a rookie quarterback in NFL history.

• In 2011, became the first player in NFL history to pass for 4,000 yards and rush for at least 500 yards in a single season.

FRANCHISE RANKINGS

• Panthers' all-time leader in passing yards (25,720), passing touchdowns (163), pass attempts (3,515), pass completions (2,065), 300-yard passing games (17) and wins by a quarterback (64).

• 57 rushing touchdowns are the most in franchise history.

• Became first player in Panthers history to be selected as AP NFL Most Valuable Player in 2015.

• Holds franchise single-game records for passing yards with 432 (vs. Green Bay 9/18/11)...Passer rating with 153.3 (vs. Atlanta 12/13/15)...Longest completion with a 91-yard touchdown to wide receiver Brandon LaFell (vs. Tampa Bay 12/24/11).

• 181 consecutive passes without an interception are the most in team history, breaking the previous record of 176 attempts, also set by Newton...Streak began in first quarter at New Orleans (12/6/15) and ended in the fourth quarter at Denver (9/8/16).

• Set a team record with a 7.98-yard average passing gain in 2012, surpassing the previous mark of 7.94 yards by Jake Delhomme in 2008.

• Set the team record for the lowest interception percentage of 2.02 percent in 2015.

· Holds every franchise single-game, season and career rushing record for a

quarterback, including yards, rushing average, touchdowns and longest rush.

• His 61.73 completion percentage in 2013 ranks as the second-highest completion percentage in team history behind Steve Beuerlein's record 62.97 in 1998.

•Ranks third in franchise history with 4,456 rushing yards.

POSTSEASON FRANCHISE RANKINGS

• Set the franchise postseason record for most passing yards in a single-game with 349 yards at New Orleans (1/7/18)...Completed 24 passes in that same game, tying Jake Delhomme (at Chicago, 1/15/06) for the most completions in a single game.

• Holds Panthers' record for most completions in postseason history with 134.

HONORS

- AP NFL MVP (2015)
- AP Offensive Player of the Year (2015)
- AP First-Team All-Pro (2015)
- 3x Pro Bowl (2015, 2013, 2011)
- 7x NFC Offensive Player of the Week (2017: 10; 2015: 9, 11, 13, 15, 17; 2011: 13)
- PFWA MVP (2015)
- PFWA Offensive Player of the Year (2015)
- PFWA AII-NFL (2015)
- PFWA AII-NFC (2015)
- Sporting News Offensive Player of the Year (2015)
- Sporting News All-Pro (2015)
- Sports Illustrated MVP (2015)
- Maxwell Club Player of the Year (2015)
- AP Offensive Rookie of the Year (2011)
- Pepsi NFL Rookie of the Year (2011)
- NFL 101 NFC Offensive Player of the Year (2011)
- Pro Football Weekly/PFWA All-Rookie (2011)
- Pro Football Weekly/PFWA Rookie of the Year (2011)
- Sporting News Rookie of the Year (2011)
- Sports Illustrated Offensive Rookie of the Year (2011)
- NFC Offensive Rookie of the Month (2011 September)

RUNNING BACKS



C.J. ANDERSON Ht: 5-8 Wt: 225 Exp: 6 California Aqd: FA '18 Career GP/GS: (61/37) [5/2]

ANDERSON CAREER STATISTICS

YR Team	GP/GS	Att	Yds	Avg	Lg	TD	Rec	Yds	Avg	Lg	TD
2013 Denver	5/0	7	38	5.4	11	0	0	0	-	-	0
2014 Denver	15/7	179	849	4.7	27	8	34	324	9.5	51t	2
2015 Denver	15/6	152	720	4.7	48t	5	25	183	7.3	27	0
2016 Denver	7/7	110	437	4.0	28	4	16	128	8.0	25t	1
2017 Denver	16/16	245	1,007	4.1	40	3	28	224	8.0	25	1
2018 Carolina	3/1	12	75	6.3	22	0	1	24	24.0	24	1
Totals	61/37	705	3126	4.4	48	20	104	883	8.5	51	5

2018 GAME-BY-GAME

vs. DALLAS (9/9/18): Rushed the ball seven times for 35 yards...Averaged 5.0 yards per rush, tying Christian McCaffrey for a team-high...at ATLANTA (9/16/18): Started at running back...Opened the game with a 22-yard rush on Carolina's first offensive play of the game...Finished with three rushes for 31 yards, averaging 10.3 yards per rush...vs CINCINNATI (9/23/18): Scored on a 24-yard screen pass in the second quarter...Rushed for nine yards on two attempts.

GP/GS/DNP/IA: (3/1/0/0)

HONORS

- Pro Bowl (2014)
- 2x AFC Offensive Player of the Week (2015 Week 12), (2014 Week 17)

SINGLE-GAME CAREER HIGHS

RUSHES	32
RUSHING YARDS	168
RUSHING TOUCHDOWNS	3
LONGEST RUSH	48t
RECEPTIONS	8
RECEIVING YARDS	86
RECEIVING TOUCHDOWNS	1
LONGEST RECEPTION	51t

at Kansas City (11/30/14) at Kansas City (11/30/14) 2x, last vs. Oakland (12/28/14) vs. New England (11/29/15) 2x, last at Cincinnati (12/22/14) at St. Louis (11/16/14) 5x, last vs. Cincinnati (9/23/18) at Oakland (11/9/14)





Career GP/GS: (12/0) [1/0]

ARMAH CAREER STATISTICS

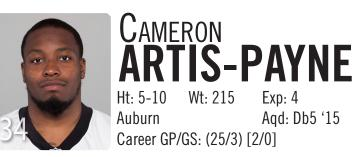
YR	Team	G/GS	RSH	YDS	AVG	LNG	TD	REC	YDS	AVG	LNG	TD
2017	Carolina	9/0	0	0	-	-	0	0	0	-	-	0
2018	Carolina	3/0	3	6	2.0	4	1	0	0	-	-	0
Total		12/0	3	6	2.0	4	1	0	0	-	-	0

AI FX

2018 GAME-BY-GAME

vs. DALLAS (9/9/18): Recorded first career rushing attempt in the fourth quarter and scored on a one-yard run, becoming just second Panther in franchise history to score TD on first career rush (Richie Brockel, 2011)...at ATLANTA (9/16/18): Served as the team's primary fullback and saw action on special teams...Recorded one rush for four yards...vs CINCINNATI (9/23/18): Rushed for one yard on one attempt.

GP/GS/DNP/IA: (3/0/0/0)



ARTIS-PAYNE CAREER STATISTICS

YR	Team	GP/GS	RSH	YDS	AVG	LNG	TD	REC	YDS	AVG	LNG	TD
2015	Carolina	7/0	45	183	4.1	31	1	5	58	11.6	20	0
2016	Carolina	3/3	36	144	4.0	14	2	1	11	11.0	11	0
2017	Carolina	13/0	18	95	5.3	43	1	1	2	2.0	2	0
2018	Carolina	2/0	0	0	-	-	0	0	0	-	-	0
Total		25/3	99	422	4.3	43	4	7	71	10.1	20	0

2018 GAME-BY-GAME

vs. DALLAS (9/9/18): Inactive...at ATLANTA (9/16/18): Served as a reserve running back and saw action on special teams...vs CINCINNATI (9/23/18): Saw action on special teams and served as a reserve running back...Did not record any statistics.

GP/GS/DNP/IA: (2/0/0/1)

RUSH ATTEMPTS	18	vs. Tampa Bay (10/10/16)
RUSHING YARDS	85	vs. Tampa Bay (10/10/16)
LONG RUSH	43	vs. Miami (11/13/17)
RUSHING TDS	2	vs. Tampa Bay (10/10/16)
RECEPTIONS	2	2x, last vs. Tampa Bay (1/3/15)
RECEIVING YARDS	34	at New York Giants (12/20/15)



Christian McCAFFREY Ht: 5-11 Wt: 205 Exp: 2 Stanford Agd: D1 '17 Career GP/GS: (19/13) [1/1]

2018 GAME-BY-GAME

vs. DALLAS (9/9/18): Started at running back...Tallied 50 rushing yards on 10 rushes...Led all Panthers with six receptions and 45 receiving yards... at ATLANTA (9/16/18): Recorded 14 receptions for 102 yards, tying Steve Smith for the most receptions in a single game in franchise history, and setting the record for most receiving yards in a game by running back in Panthers history...Tallied 37 rushing yards on eight attempts...vs CINCIN-NATI (9/23/18): Rushed for 184 yards on 28 attempts, both career highs... His 184 rushing vards rank fourth all-time in franchise history for a single game...After 104 receiving yards in the previous week, he became the first player in Panthers history with 100 yards receiving and 100 yards rushing in consecutive weeks.

GP/GS/DNP/IA: (3/3/0/0)

NFL RANKINGS

• His 14 receptions at Atlanta (9/16/18) tied for the fourth-most by a running back in NFL history.

 Became first rookie running back in NFL history with at least 70 receptions and five receiving touchdowns in Week 15.

 His 80 receptions in 2017 ranked fourth in NFL history among rookie running backs.

• Finished second in NFL in 2017 for receptions (80) and receiving yards (651) by a rookie running back, earning a nod as a finalist for the NFL Rookie of the Year award.

FRANCHISE RANKINGS

 Tied franchise record with 14 receptions at Atlanta (9/16/18) to tie Steve Smith's previous record for catches in a game.

• His 102-yard receiving game at Atlanta (9/16/18) set the single-game franchise record for most receiving yards by a running back.

Set Panthers single-season records for most receptions (80), receiving yards

(651) and receiving touchdowns (5) by a running back in a single season.

• Set Panthers rookie single-season records for most receptions (80), scrimmage yards (1,086), yards after catch (593) and first downs (57).

• Finished third in franchise history for all-purpose yards (1,306) in a rookie season and third in receiving yards (651) in a rookie season.

• Set franchise records for most scrimmage yards (117), receiving yards (101) and longest reception (56) by a rookie in a playoff game (at New Orleans 1/7/18), while receiving yards and TD reception were most by any franchise running back in a playoff game.

• His 184-yard rushing game vs. Cincinnati (9/23/18) ranked fourth all-time in team history for a single game.

McCAFFREY CAREER STATISTICS

YR	Team	G/GS	RSH	YDS	AVG	LNG	TD	REC	YDS	AVG	LNG	TD	
2017	Carolina	16/10	117	435	3.7	40	2	80	651	8.1	37	5	
2018	Carolina	3/3	46	271	5.9	45	0	22	157	7.1	28	0	
Total		19/13	163	706	4.3	45	2	102	808	7.9	37	5	

Punt Return Stats

YR	Team	No.	Yds.	Avg.	FC	Long	TD
2017	Carolina	22	162	7.4	9	25	0
2018	Carolina	0	0	-	-	-	0
Total		22	162	7.4	9	25	0

Kickoff Return Stats									
YR	Team	No.	Yds.	Avg.	FC	Long	TD		
2017	Carolina	3	58	19.3	0	21	0		
2018	Carolina	0	0	-	-	-	0		
Totals	;	3	58	19.3	0	21	0		

RUSH ATTEMPTS	28	vs. Cincinnati (9/23/18)
RUSHING YARDS	184	vs. Cincinnati (9/23/18)
LONG RUSH	45	vs. Cincinnati (9/23/18)
RUSHING TDS	1	2x, last vs. Miami (11/13/17)
RECEPTIONS	14	at Atlanta (9/16/18)
RECEIVING YARDS	102	at Atlanta (9/16/18)
LONG RECEPTION	37	vs. New Orleans (9/24/17)
RECEIVING TDS	1	5x, last vs. Green Bay (12/17/17)
PUNT RETURNS	5	vs. Buffalo (9/17/17)
PUNT RETURN YARDS	35	vs. Philadelphia (10/12/17)
PUNT RETURN LONG	25	vs. Philadelphia (10/12/17)
KICKOFF RETURNS	3	at New England (10/1/17)
KICKOFF RETURN YARDS	58	at New England (10/1/17)
KICKOFF RETURN LONG	21	at New England (10/1/17)

WIDE RECEIVERS



Damiere **BYRD**

Ht: 5-9 Wt: 180 Exp: 3 South Carolina Aqd: FA '15 Career GP/GS: (10/3) [0/0]

BYRD CAREER STATISTICS

YR	Team	G/GS	REC	YDS	AVG	LNG	TD	RSH	YDS	AVG	LNG	TD
2016	Carolina	1/0	1	16	16.0	16	0	0	0	-	-	0
2017	Carolina	8/3	10	105	10.5	31	2	1	12	12.0	12	0
2018	Carolina	1/0	0	0	-	-	0	0	0	-	-	0
Totals		10/3	11	121	11.0	31	2	1	12	12.0	12	0

Kickoff Return Stats

YR	Team	No.	Yds.	Avg.	Long	TD
2016	Carolina	1	31	31.0	31	0
2017	Carolina	7	229	32.7	103t	1
Totals		8	260	32.5	103t	1

Punt Return Stats

YR	Team	No.	Yds.	Avg.	FC	Long	TD
2017	Carolina	1	9	9.0	0	9	0
2018	Carolina	3	47	15.7	1	30	0
Totals		4	56	14.0	1	30	0

2018 GAME-BY-GAME

vs. DALLAS (9/9/18): Saw action as a receiver and served as the primary punt returner...Tallied three returns for 47 yards, including a 30-yard return, the longest of his career...at ATLANTA (9/16/18): Inactive with a knee injury...vs CINCINNATI (9/23/18): Inactive with a knee injury.

GP/GS/DNP/IA: (1/0/0/2)

FRANCHISE RANKINGS

• Recorded a 103-yard kickoff return for a touchdown against Tampa Bay (12/24/17), setting a new franchise record for longest kickoff return, besting Kealoha Pilares' 101-yard return against Detroit (11/20/11).

SINGLE-GAME CAREER HIGHS

RECEPTIONS	4	at Tampa Bay (10/4/15)
RECEIVING YARDS	54	at Tampa Bay (10/4/15)
RECEIVING TDS	1	at Green Bay (10/19/14)
LONG RECEPTION	30	at Tampa Bay (10/4/15)
KICKOFF RETURNS	3	vs. New Orleans (10/30/14)
KICKOFF RETURN YARDS	72	vs. Seattle (10/26/14)
LONG KICKOFF RETURN	49	vs. Seattle (10/26/14)
PUNT RETURNS	3	2x, last vs. Dallas (9/9/18)
PUNT RETURN YARDS	47	vs. Dallas (9/9/18)
LONG PUNT RETURN	30	vs. Dallas (9/9/18)





Ht: 6-4 Wt: 225 Exp: 4 Michigan Aqd: D2 '15 Career GP/GS: (50/31) [4/4]

FUNCHESS CAREER STATISTICS

YR	Team	G/GS	REC	YDS	AVG	LNG	TD
2015	Carolina	16/5	31	473	15.3	52	5
2016	Carolina	15/7	23	371	16.1	48	4
2017	Carolina	16/16	63	840	24.0	44	8
2018	Carolina	3/3	14	185	13.2	27	1
Totals		50/31	131	1869	14.3	52	18

2018 GAME-BY-GAME

vs. DALLAS (9/9/18): Started at wide receiver...Caught three passes for 41 yards...at ATLANTA (9/16/18): Started and tied career-high seven receptions for 77 yards, averaging 11.0 yards per catch...vs CINCINNATI (9/23/18): Recorded 67 receiving yards and one touchdown on four receptions...Tallied first touchdown of the season on a four-yard pass in the second quarter.

GP/GS/DNP/IA: (3/3/0/0)

RECEPTIONS	7	5x, last at Atlanta (9/16/18)
RECEIVING YARDS	120	vs. Tampa Bay (1/3/16)
LONG RECEPTION	52	vs. Green Bay (11/8/15)
RECEIVING TDS	2	2x, last vs. Miami (11/13/17)
LONG TD RECEPTION	38	vs. Kansas City (11/13/16)



MOOREHt: 6-0Wt: 210MarylandAqd: D

Maryland Aqd: D1 '18 Career GP/GS: (3/0) [0/0]

MOORE CAREER STATISTICS

YR	Team	G/GS	REC	YDS	AVG	LNG	TD	RSH	YDS	AVG	LNG	TD
2018	Carolina	3/0	2	54	27.0	51t	1	2	10	5.0	7	0
Total		3/0	2	54	27.0	51t	1	2	10	5.0	7	0

Punt Return Stats

YR	Team	No.	Yds.	Avg.	Long	TD
2018	Carolina	4	28	7.0	15	0
Total		4	28	7.0	15	0

2018 GAME-BY-GAME

vs. DALLAS (9/9/18): Saw action on offense and special teams...Returned one punt for 15 yards...Tallied one rush for three yards...at ATLANTA (9/16/18): Became the fourth player in franchise history to score a touchdown on his first career catch...Tallied a 51-yard touchdown reception in the fourth quarter...Rushed one time for seven yards and returned two punts for nine yards... vs CINCINNATI (9/23/18): Saw significant time as a reserve wide receiver and on special teams...Tallied one reception for three yards.

GP/GS/DNP/IA: (3/0/0/0)

SINGLE-GAME CAREER HIGHS

RECEPTIONS	1	2x, last vs. Cincinnati (9/23/18)
RECEIVING YARDS	51	at Atlanta (9/16/18)
RECEIVING TDS	1	at Atlanta (9/16/18)
LONGEST RECEPTION	51	at Atlanta (9/16/18)
RUSH ATTEMPTS	1	2x, last at Atlanta (9/16/18)
RUSHING YARDS	7	at Atlanta (9/16/18)
RUSHING LONG	7	at Atlanta (9/16/18)
PUNT RETURNS	2	at Atlanta (9/16/18)
PUNT RETURN YARDS	15	vs. Dallas (9/9/18)
LONG PUNT RETURN	15	vs. Dallas (9/9/18)



CURTIS SANUEL Ht: 5-11 Wt: 195 Exp: 2 Ohio State Aqd: D2 '17

Career GP/GS: (9/4) [0/0]

SAMUEL CAREER STATISTICS

YR	Team	G/GS	REC	YDS	AVG	LNG	TD	RSH	YDS	AVG	LNG	TD
2017	Carolina	9/4	15	115	7.7	23	0	4	64	16.0	31	0
2018	Carolina	0/0	0	0	-	-	0	0	0	-	-	0
Total		9/4	15	115	7.7	23	0	4	64	16.0	31	0

Kickoff Return Stats

YR	Team	No.	Yds.	Avg.	Long	TD
2017	Carolina	10	221	22.1	33	0
2018	Carolina	0	0	-	-	0
Total		10	221	22.1	33	0

2018 GAME-BY-GAME

vs. DALLAS (9/9/18): Inactive...at ATLANTA (9/16/18): Inactive...vs CIN-CINNATI (9/23/18): Inactive.

GP/GS/DNP/IA: (0/0/0/3)

RECEPTIONS	5	vs. Miami (11/13/17)
RECEIVING YARDS	45	vs. Miami (11/13/17)
Long Reception	23	vs. Miami (11/13/17)
RUSH ATTEMPTS RUSHING YARDS	23 1 31	4x, last vs. Atlanta (11/15/17) vs. New Orleans (9/24/17)
RUSHING LONG	31	vs. New Orleans (9/24/17)
Kickoff Returns	3	at Detroit (10/8/17)
KICKOFF RETURN YARDS	44	at Detroit (10/8/17)
Long Kickoff Return	33	vs. Philadelphia (10/12/17)



TORREY SMITH Ht: 6-0 Wt: 205 Exp: 8 Maryland Aqd: TR '18 (PHI) Career GP/GS: (111/103) [11/10]

SMITH CAREER STATISTICS

REGEI	VING						
Year	Team	GP/GS	No	Yds	Avg	Lg	TD
2011	Baltimore	16/14	50	841	16.8	74t	7
2012	Baltimore	16/16	49	855	17.4	54	8
2013	Baltimore	16/16	65	1,128	17.4	74	4
2014	Baltimore	16/16	49	767	15.7	53	11
2015	San Francisco	16/12	33	663	11.9	76t	4
2016	San Francisco	12/12	20	267	13.4	53t	3
2017	Philadelphia	16/14	36	430	11.9	59t	2
2018	Carolina	3/3	7	67	9.6	26	1
Totals		111/103	309	5018	16.2	76t	40
RUSHI							
Year	Team	Att	Yds	Avg	Lg	TD	
2011	Baltimore	4	39	9.8	16	0	
2012		3	9	3.0	13	0	
2017	Philadelphia	1	-3	-3.0	0	0	
Totals		8	45	5.6	16	0	
PIINT	RETURNS						
Year	Team	No	Yds	Avg	Lg	TD	
2017	Philadelphia	1	9	9.0	- Б 9	0	
Totals		1	9	9.0	9	Ő	
Totalo			Ū	0.0	Ū	0	
KICKO	FF RETURNS						
Year	Team	No	Yds	Avg	Lg	TD	
2011	Baltimore	1	24	24.0	24	0	
2016	San Francisco	1	13	13.0	13	0	
Totals		2	37	18.5	24	0	

2018 GAME-BY-GAME

vs. DALLAS (9/9/18): Started at receiver and caught one pass for 15 yards...at ATLANTA (9/16/18): Started and recorded three receptions for 33 yards and one touchdown...Scored on a three-yard pass from Cam Newton in the fourth quarter...vs CINCINNATI (9/23/18): Started at receiver...Recorded three receptions for 19 yards.

GP/GS/DNP/IA: (3/3/0/0)

NFL RANKINGS

• Ranks fourth in the NFL in yards per reception (min. 200 receptions) since 2011, averaging 16.2 yards per catch.

• Ranks third in the NFL in third-down receiving average (min. 50 receptions) since 2011, averaging 17.7 yards per catch on third down.

HONORS

• Three-time Walter Payton NFL Man of the Year nominee (2013, 2014, 2016).

• Two-time Super Bowl Champion (2012 Baltimore, 2017 Philadelphia)

SINGLE-GAME CAREER HIGHS

RECEPTIONS	7	2x, last vs. Cleveland (9/15/13)
RECEIVING YARDS	166	at Buffalo (9/29/13)
LONG RECEPTION	76	vs. Baltimore (10/18/15)
RECEIVING TDS	3	at St. Louis Rams (9/25/11)
LONG TD RECEPTION	76	vs. Baltimore (10/18/15)



Ht: 5-10 Wt: 190 Exp: 7 Arkansas Aqd: FA '18 Career GP/GS: (82/17) [4/0]

IGHT

WRIGHT CAREER STATISTICS

RECEIV	ING						
Year	Team	GP/GS	No	Yds	Avg	Lg	TD
2012	Minnesota	7/1	22	310	14.1	65	2
2013	Minnesota	16/3	26	434	16.7	42	3
2014	Minnesota	16/7	42	588	14.0	87	2
2015	Minnesota	16/3	34	442	13.0	52	0
2016	Minnesota	8/1	11	67	6.1	11	1
2017	Minnesota	16/0	18	198	11.0	30	2
2018	Carolina	3/2	9	92	10.2	22	1
Totals		82/17	162	2131	13.2	87	11
RUSHIN	IG						
Year	Team	Att	Yds	Avg	Lg	TD	
2012	Minnesota	2	11	5.5	8	0	
2014	Minnesota	5	71	14.2	27	0	
2015	Minnesota	1	29	29.0	29	0	
Totals		8	111	13.9	29	0	
KICKOF	F RETURNS						
Year	Team	Att	Yds	Avg	Lg	TD	
2013	Minnesota	1	9	9.0	9	0	
Totals		1	9	9.0	9	0	

Jarius

2018 GAME-BY-GAME

vs. DALLAS (9/9/18): Started at wide receiver...Recorded three receptions for 23 yards...at ATLANTA (9/16/18): Recorded five receptions for 62 yards and one touchdown...Averaged 12.4 yards per catch...vs CINCINNATI (9/23/18): Started at wide receiver...Recorded one reception for seven yards.

GP/GS/DNP/IA: (3/2/0/0)

RECEPTIONS	8	vs. Atlanta (9/28/14)
RECEIVING YARDS	132	vs. Atlanta (9/28/14)
LONG RECEPTION	87	vs. N.Y. Jets (12/7/14)
RECEIVING TDS	2	at Seattle (11/17/13)
LONG TD RECEPTION	87	vs. N.Y. Jets (12/7/14)

TIGHT ENDS



CHRIS MANHERTZ Ht: 6-6 Wt: 255 Exp: 3 Conjoine Act Wt/10 (MC

Canisius Aqd: WV '16 (NO) Career GP/GS: (26/6) [0/0]

MANHERTZ CAREER STATISTICS

YR	Team	GP/GS	No	Yds	Avg	Lg	TD
2016	N.O. / Car.	7/2	1	10	10.0	10	0
2017	Carolina	16/4	2	17	8.5	11	0
2018	Carolina	3/0	0	0	-	-	0
Totals		26/6	3	27	9.0	11	0

2018 GAME-BY-GAME

vs. DALLAS (9/9/18): Served as a reserve tight end and saw action on special teams...Did not record any statistics...at ATLANTA (9/16/18): Served as a reserve tight end and saw action on special teams...Did not record any statistics...vs CINCINNATI (9/23/18): Saw action on offense and special teams...Did not record any statistics.

GP/GS/DNP/IA: (3/0/0/0)

SINGLE-GAME CAREER HIGHS

RECEPTIONS 1	3x, last vs. Minnesota (12/10/17)
RECEIVING YARDS 11	at Chicago (10/22/17)
LONG RECEPTION 11	at Chicago (10/22/17)



OLSEN Ht: 6-5 Wt: 255 Exp: 12 Miami Aqd: TR '11 (CHI) Career GP/GS: (166/140) [9/9]

Greg

OLSEN CAREER STATISTICS

YR	Team	G/GS	REC	YDS	AVG	LNG	TD
2007	Chicago	14/4	39	391	10.0	31	2
2008	Chicago	16/7	54	574	10.6	52	5
2009	Chicago	16/15	60	612	10.2	41	8
2010	Chicago	16/13	41	404	9.9	39t	5
2011	Carolina	16/13	45	540	12.0	44t	5
2012	Carolina	16/16	69	843	12.2	47t	5
2013	Carolina	16/16	73	816	11.2	31	6
2014	Carolina	16/16	84	1008	12.0	38	6
2015	Carolina	16/16	77	1104	14.3	52	7
2016	Carolina	16/16	80	1073	13.4	78t	3
2017	Carolina	7/7	17	191	11.2	30t	1
2018	Carolina	1/1	2	33	16.5	19	0
Totals		166/140	641	7589	11.8	78t	53

SINGLE-GAME CAREER HIGHS

RECEPTIONS	10	2x, last vs. Tampa Bay (12/14/14)
RECEIVING YARDS	181	vs. Tampa Bay (10/10/16)
LONG RECEPTION	78	vs. San Francisco (9/18/16)
RECEIVING TDS	3	vs. Arizona (11/8/09)
LONG TD RECEPTION	78	vs. San Francisco (9/18/16)

2018 GAME-BY-GAME

vs. DALLAS (9/9/18): Started at tight end...Recorded two receptions for 33 yards...Exited the game early with a foot injury...at ATLANTA (9/16/18): Inactive with a foot injury...vs CINCINNATI (9/23/18): Inactive with a foot injury.

GP/GS/DNP/IA: (1/1/0/2)

NFL RANKINGS

• Ranks seventh in NFL history for receiving yards among tight ends (7,589)...Currently ranks second in career receiving yards among active tight ends behind Antonio Gates.

- Ranks sixth all-time in receptions (641) among tight ends in NFL history.
- Tied for 10th all-time in receiving touchdowns (53) among tight ends.

• In 2017, saw streak of 160 consecutive games played and 82 consecutive games started come to an end after Week 2 vs. Buffalo (9/17/17) due to foot injury...Both streaks were the second-longest among active NFL tight ends at the time.

• In 2016, became the first tight end in NFL history to record 1,000 receiving yards in three consecutive seasons.

NFL POSTSEASON RANKINGS

• Ranks seventh in NFL history for receiving yards (631) and 10th (41) in receptions among tight ends in the postseason.

FRANCHISE RANKINGS

• Stands as franchise all-time leading tight end in terms of receiving yards (5,608), receptions (447) and 100-yard receiving games (9)...Ranks second among franchise tight ends in receiving touchdowns (33), behind Wesley Walls (44).

• Holds franchise record for most receiving yards in a single season by a tight end (1,104), set in 2015.

• Holds franchise record for most receptions in a single season by a tight end (84), set in 2014.

• Holds franchise record for single-game receiving yards by a tight end with 181, set vs. Tampa Bay (10/10/16).

• Owns the top five single-season receptions totals and five of the top six single-season receiving yards totals by a tight end in team history.

• Ranks third in franchise history in receiving yards (5,575) and receptions (445), regardless of position.

• Ranks fourth in franchise history in receiving touchdowns (33), regardless of position.

• In 2017, saw streak of 160 consecutive games played and 82 consecutive games started come to an end after Week 2 vs. Buffalo (9/17/17) due to foot injury...82 consecutive starts was third-longest streak in franchise history.

• 20 catches over two-game span (Week 14-15 of 2014) are the second most by a Panthers player in a two-game span behind Muhammad's 21 in 2000.

FRANCHISE POSTSEASON RANKINGS

• Ranks second in franchise history in receiving yards (488) and receptions (35) in the postseason, regardless of position.

• Has two 100-yard receiving games in the postseason, tied for second-most in franchise history.

• Holds franchise record for most receiving yards (113) and receptions (8) by a tight end in single postseason game.

HONORS

- Walter Payton NFL Man of the Year Finalist (2017, 2016)
- Pro Bowl (2016, 2015, 2014)
- AP All-Pro Second Team (2016, 2015)
- PFWA AII-NFC (2016, 2015, 2014)
- Pro Football Weekly All-Rookie Team (2007)



THOMAS Ht: 6-4 Wt: 260 Exp: R Indiana Aqd: D4a '18

Career GP/GS: (3/2) [0/0]

THOMAS CAREER STATISTICS

YR	Team	GP/GS	No	Yds	Avg	Lg	TD
2018	Carolina	3/2	7	34	4.9	18	0
Totals		3/2	7	34	4.9	18	0

2018 GAME-BY-GAME

vs. DALLAS (9/9/18): Saw action as a reserve tight end...Caught two passes for four yards...Added one tackle on special teams...at ATLANTA (9/16/18): Recorded first career start...Tallied two receptions for 10 yards, averaging 5.0 yards per catch...vs CINCINNATI (9/23/18): Started at tight end...Posted career highs of three receptions and 20 receiving yards.

GP/GS/DNP/IA: (3/2/0/0)

RECEPTIONS	3	vs. Cincinnati (9/23/18)
RECEIVING YARDS	20	vs. Cincinnati (9/23/18)
LONG RECEPTION	18	vs. Cincinnati (9/23/18)

OFFENSIVE LINE



Chris Ht: 6-4 Wt: 305 Exp: 9 Southern Mississippi Aqd: FA '18 Career GP/GS: (108/55) [10/7]

2018 GAME-BY-GAME

at ATLANTA (9/16/18): Started at left tackle after being signed as a free agent on 9/12/18...Provided protection for quarterback Cam Newton to tally a career-high 32 completions...vs CINCINNATI (9/23/18): Started at left tackle...Part of a unit that allowed just one sack on the day and cleared running lanes for Christian McCaffrey to post 184 yards on the ground, fourth most in a single game in franchise history.

GP/GS/DNP/IA: (2/2/0/0)





Exp: 12

2018 GAME-BY-GAME

vs. DALLAS (9/9/18): Started at center...Helped anchor an offensive line that cleared holes for the Panthers to rush for 147 yards...at ATLANTA (9/16/18): Started at center and led an offensive line that allowed just two sacks in the game...Provided protection for guarterback Cam Newton to record a career-high 32 completions...vs CINCINNATI (9/23/18): Started at center... Part of a unit that allowed just one sack on the day and cleared running lanes for Christian McCaffrey to post 184 yards on the ground, fourth most in a single game in franchise history.

GP/GS/DNP/IA: (3/3/0/0)

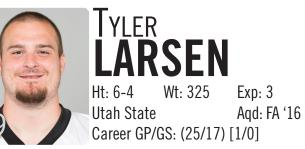
HONORS

- 5x Pro Bowl (2015, 2013, 2011, 2010, 2009)
- 2x PFWA AII-NFL (2015)
- 2x AP First-team All-Pro (2015, 2013)
- 2x Sporting News All-Pro (2015, 2013)
- AP Second-team All-Pro (2011)
- PFWA AII-NFC (2013)

FRANCHISE RANKINGS

 132 career starts are the second-most by an offensive lineman in team history (Jordan Gross - 167).

• Earned fifth career Pro Bowl selection in 2015, tied with Luke Kuechly, Michael Bates, Julius Peppers, Steve Smith and Wesley Walls for the most in franchise history.



2018 GAME-BY-GAME

vs. DALLAS (9/9/18): Served as a reserve offensive lineman and saw action on special teams...at ATLANTA (9/16/18): Started at right guard...Provided protection for quarterback Cam Newton to tally a career-high 32 completions...vs CINCINNATI (9/23/18): Started at right guard in place of an injured Trai Turner...Part of a unit that allowed just one sack on the day and cleared running lanes for Christian McCaffrey to post 184 yards on the ground, fourth most in a single game in franchise history.

Brendan

GP/GS/DNP/IA: (3/2/0/0)



Ht: 6-4 Wt: 320 Exp: R Penn State Agd: FA '18 Career GP/GS: (2/0) [0/0]

2018 GAME-BY-GAME

vs. DALLAS (9/9/18): Inactive...at ATLANTA (9/16/18): Saw action on special teams in NFL debut ... vs CINCINNATI (9/23/18): Served as a reserve lineman...Saw action on special teams.

GP/GS/DNP/IA: (2/0/0/1)





2018 GAME-BY-GAME

vs. DALLAS (9/9/18): Started at left tackle...Key part of an offensive line that cleared holes for the Panthers to rush for 147 yards...at ATLANTA (9/16/18): Started at right tackle...Key contributor to an offensive line that allowed just two sacks on the game...Provided protection for quarterback Cam Newton to record a career-high 32 completions...vs CINCINNATI (9/23/18): Started at right tackle...Part of a unit that allowed just one sack on the day and cleared running lanes for Christian McCaffrey to post 184 yards on the ground, fourth most in a single game in franchise history.

GP/GS/DNP/IA: (3/3/0/0)



MARSHALL **NEWHOUSE** Ht: 6-4 Wt: 330 Exp: 9 Texas Christian Aqd: TR '18 (BUF) Career GP/GS: (130/70) [1/1]

2018 GAME-BY-GAME

(9/25/18): Acquired via trade with Buffalo in exchange for a future, conditional draft choice.

GP/GS/DNP/IA: (0/0/0/0)



I RAI **TURNER** Ht: 6-3 Wt: 315 Exp: 5 LSU Aqd: D3 '14 Career GP/GS: (59/55) [6/6]

2018 GAME-BY-GAME

vs. DALLAS (9/9/18): Started at right guard...Key part of an offensive line that cleared holes for the Panthers to rush for 147 yards...at ATLANTA (9/16/18): Inactive...vs CINCINNATI (9/23/18): Inactive.

GP/GS/DNP/IA: (1/1/0/2)

HONORS

• 3x Pro Bowl (2017, 2016, 2015)



Amini ATOLU Ht: 6-4 Wt: 305 Exp: 6 Midwestern State Aad: FA '17 Career GP/GS: (51/31) [0/0]

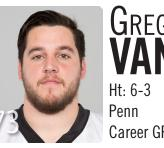
2018 GAME-BY-GAME

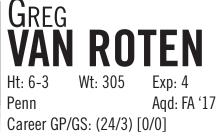
vs. DALLAS (9/9/18): Served as a reserve offensive lineman and saw action on special teams...Stepped in for an injured Daryl Williams in the second half...at ATLANTA (9/16/18): Saw action on special teams...vs CINCINNATI (9/23/18): Served as a reserve offensive lineman and saw action on special teams.

GP/GS/DNP/IA: (3/0/0/0)

HONORS

Pro Football Weekly All-Rookie Team (2012)PFWA All-Rookie Team (2012)





2018 GAME-BY-GAME

vs. DALLAS (9/9/18): Started at left guard, posting first career NFL start... Part of an offensive line that cleared holes for the Panthers to rush for 147 yards...at ATLANTA (9/16/18): Started at left guard...Part of an offensive line that allowed just two sacks in the game...Provided protection for quarterback Cam Newton to tally a career-high 32 completions...vs CIN-CINNATI (9/23/18): Started at left guard...Part of a unit that allowed just one sack on the day and cleared running lanes for Christian McCaffrey to post 184 yards on the ground, fourth most in a single game in franchise history.

GP/GS/DNP/IA: (3/3/0/0)

SPECIALISTS



GRAHAM GANO Ht: 6-2 Wt: 202 Exp: 9 Florida State Aqd: FA '12

Career GP/GS: (125/0) [7/0]

2018 GAME-BY-GAME

vs. DALLAS (9/9/18): Converted a 27-yard field goal just before halftime, his only attempt of the day...Went 1-for-1 on extra point attempts...at ATLANTA (9/16/18): Converted a 54-yard field goal...Made all three extra point attempts...vs CINCINNATI (9/23/18): Went 1-for-1 on field goals, converting a 40-yarder in the fourth quarter...Also made all four PAT attempts.

NFL RANKINGS

 \bullet Led the NFL with a 96.7 field goal percentage in 2017, converting 29-of-30 attempts.

• In 2017, led the league in touchback percentage with 84.8, turning 70-of-83 kickoffs into touchbacks.

• Tied NFL record for longest field goal in the postseason after nailing a 58-yard attempt in a Wild Card Playoff at New Orleans (1/7/18).

 \bullet In 2010, tied NFL record for the most overtime field goals in a season with three.

FRANCHISE RANKINGS

• In 2017, set a franchise record and led the NFL in field goal percentage, hitting on 29-of-30 tries for 96.7 percent.

• Set a franchise record with a league-best 84.8 percent touchback percentage in 2017, booming 70-of-83 kickoffs into the endzone.

• Hit a 58-yard field goal in a Wild Card Playoff at New Orleans (1/7/18), setting a franchise record and tied the NFL record for the longest field goal in postseason history.

• In 2013, set a franchise record and tied for the NFL lead for the most made field goals of 50 yards or more with six.

• Set single-season franchise record in 2015 with a career-high 146 points.

• Ranks second in franchise history with 680 points (153 field goals, 221 PATs).

HONORS

•Pro Bowl (2017)

•Ed Block Courage Award Winner (2017)

•NFC Special Teams Player of the Month (November, 2015)

•NFC Special Teams Player of the Week (Week 16, 2010)

SINGLE-GAME CAREER HIGHS

•••••••••••••••••		-
FG ATTEMPTS	6	at Tennessee (11/21/10)
FG MADE	4	8x, last at Washington (12/19/16)
LONG FG ATTEMPT	63	vs. Atlanta (11/16/14)
LONG FG MADE	59	vs. San Francisco (11/16/11)
PAT ATTEMPTS	6	at New Orleans (12/6/16)
PAT MADE	5	9x, last vs. Tampa Bay (1/3/16)
POINTS	16	vs. San Francisco (9/18/16)

GANO CAREER STATISTICS

Year	Team	GP	FG	FGA	Pct	Lg	Blk	XP	XPA	Pct	Blk	Points
2009	Washington	4	4	4	100	46	0	6	7	85.7	1	18
2010	Washington	16	24	35	68.6	49	1	28	28	100.0	0	100
2011	Washington	16	31	41	75.6	59	5	25	26	96.2	1	118
2012	Carolina	6	9	11	81.8	51	0	20	21	95.2	0	47
2013	Carolina	16	24	27	88.9	55	1	42	42	100.0	0	114
2014	Carolina	16	29	35	82.9	53	1	34	34	100.0	0	121
2015	Carolina	16	30	36	83.3	52	4	56	59	94.9	1	146
2016	Carolina	16	30	38	78.9	54	0	31	34	91.2	2	121
2017	Carolina	16	29	30	96.7	48	0	34	37	91.9	1	121
2018	Carolina	3	3	3	100	54	0	8	8	100	0	17
Totals		125	213	260	81.9	59	12	284	296	95.9	6	923



J.J. JANSEN Ht: 6-2 Wt: 235 Exp: 11 Notre Dame Aqd: TR '09 (GB) Career GP/GS: (147/0) [7/0]

2018 GAME-BY-GAME

vs. DALLAS (9/9/18): Saw action on special teams...Served as the long snapper on punts and placekicks...at ATLANTA (9/16/18): Saw action on special teams...Served as the long snapper on punts and placekicks...vs CINCINNA-TI (9/23/18): Served as the long snapper on punts and placekicks.

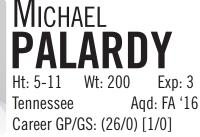
FRANCHISE RANKINGS

•146 regular season games played are the most by a long snapper in franchise history and eighth-most among all-time Panthers.

HONORS

• Pro Bowl (2013)





PALARDY CAREER STATISTICS

Year	Team	GP	No	Yds	Avg	Net	TB	In 20	Lg	Blk
2016	Carolina	7	36	1531	42.5	37.9	2	13	56	0
2017	Carolina	16	71	3269	46.0	42.4	4	25	63	0
2018	Carolina	3	14	643	45.9	42.7	1	8	59	0
Totals		25	121	5443	45.0	41.1	7	46	63	0

2018 GAME-BY-GAME

vs. DALLAS (9/9/18): Saw action on special teams...Punted six times, recorded a 47.8-yard gross average and a 42.3-yard net average...Stuck three punts inside the 20-yard line...at ATLANTA (9/16/18): Punted four times with a 47.8-yard gross average...Recorded a 47.0 net average...Placed two punts inside the 20-yard line...vs CINCINNATI (9/23/18): Punted four times with a 41.3-yard average...Finished with a 39.0-yard net average and placed three punts inside the 20-yard line...Launched a season-long 59-yard punt in the fourth quarter.

NFL RANKINGS

• Ranked fifth in the NFL in net punting average (42.4) in 2017.

FRANCHISE RANKINGS

• Set franchise record for highest net punting average (42.4) in single season in 2017.

• Tied for third-fewest touchbacks (four) among qualifying punters in single season in 2017.

PUNTS	7	2x, last at Atlanta (12/31/17)
PUNTING YARDS	353	at Tampa Bay (10/29/17)
GROSS PUNTING AVERAGE	52.6	at Chicago (10/22/17)
NET PUNTING AVERAGE	48.7	at San Francisco (9/10/17)
LONG PUNT	63	at New York Jets (11/26/17)
PUNTS INSIDE THE 20	4	at Tampa Bay (10/29/17)

DEFENSIVE LINE -



MARIO ADDISON Ht: 6-3 Wt: 260 Exp: 8 Troy Aqd: FA '12 Career GP/GS: (98/23) [7/1]

ADDISON CAREER STATISTICS

YR	Team	G/GS	TOT	Т	Α	SACK	YDS	INT	LG	TD	PD	FF	FR	Yds
2011	Chi./Ind	6/0	5	1	4	0.0	0.0	0	0	0	0	0	0	0
2012	Ind./Was./Car.	12/1	4	4	0	1.0	5.0	0	0	0	0	1	1	0
2013	Carolina	16/2	14	8	6	2.5	20.5	0	0	0	0	1	1	0
2014	Carolina	16/0	21	13	8	6.5	59.5	0	0	0	0	1	2	0
2015	Carolina	14/0	19	11	8	6.0	27.0	0	0	0	1	0	0	0
2016	Carolina	14/1	26	21	5	9.5	49.5	0	0	0	1	2	1	0
2017	Carolina	16/16	50	35	15	11.0	70.5	0	1	0	0	2	0	0
2018	Carolina	3/3	11	8	4	2.5	21.5	0	0	0	0	1	0	0
Total		98/23	150	103	50	39.0	261.5	0	0	0	2	8	5	0

2018 GAME-BY-GAME

vs DALLAS (9/9/18): Started at defensive end...Tallied four tackles, 1.5 sacks and a forced fumble...Recorded a strip-sack on Dallas' final offensive play of the game, knocking the ball out of quarterback Dak Prescott's hands...at ATLANTA (9/16/18): Started at defensive end and recorded five tackles...vs CINCINNATI (9/23/18): Posted a season-high seven tackles with one sack... Key contributor on a defensive line that held Cincinnati to 66 rushing yards and forced four interceptions.

GP/GS/DNP/IA: (3/3/0/0)

NFL RANKINGS

 \bullet Recorded 21.5 sacks over his previous 26 games, dating back to a 2016 game at the Los Angeles Rams (11/6/16). He is tied for fourth in the NFL in sacks over that span.

FRANCHISE RANKINGS

• Ranks fifth all-time in sacks in franchise history with 39.0 career sacks.

SINGLE-GAME CAREER HIGHS

TACKLES	6	vs. New Orleans (9/24/17)
SACKS	2.5	vs. Detroit (9/14/14)
FORCED FUMBLES	1	8x, last vs Dallas (9/9/18)
FUMBLE RECOVERIES	1	5x, last vs. New Orleans (11/17/16)



VERNON BUTLER Ht: 6-4 Wt: 330 Exp: 3

Louisiana Tech Aqd: D1 '16 Career GP/GS: (27/0) [1/0]

BUTLER CAREER STATISTICS

				• • • •										
YR	Team	G/GS	TOT	Т	Α	SACK	YDS	INT	LG	TD	PD	FF	FR	Yds
2016	Carolina	10/0	11	8	3	1.5	11.0	0	0	0	2	0	1	0
2017	Carolina	14/0	14	10	4	0.0	0.0	0	0	0	1	0	0	0
2018	Carolina	3/0	4	2	2	0.0	0.0	0	0	0	0	0	0	0
Total		27/0	29	20	9	1.5	11.0	0	0	1	1	0	1	0

2018 GAME-BY-GAME

vs DALLAS (9/9/18): Saw action as a reserve defensive lineman...Recorded two tackles...at ATLANTA (9/16/18): Saw action as a reserve defensive tackle...Tallied one tackle...vs CINCINNATI (9/23/18): Recorded one tackle and one quarterback pressure.

GP/GS/DNP/IA: (3/0/0/0)

FRANCHISE RANKINGS

• Blocked two field goals in 2016, tying defensive end Julius Peppers for the most blocked field goals in a single season in team history.

RYAN

SINGLE-GAME CAREER HIGHS

3	а
1.0	а
1	3
1	а

at New York Jets (11/26/17) at Denver (9/8/16) 3x, last at New York Jets (11/26/17) at Tampa Bay (1/1/17)



LU	X JR.	
Ht: 6-3	Wt: 270	Exp: 2
Florida		Aqd: FA '17
Career GP	P/GS: (9/0) [1	./0]

COX JR. CAREER STATISTICS

YR	Team	G/GS	TOT	Т	Α	SACK	YDS	INT	LG	TD	PD	FF	FR	Yds
2017	Carolina	7/0	5	4	1	0.0	0.0	0	0	0	0	0	1	15
2018	Carolina	2/0	3	2	1	0.0	0.0	0	0	0	0	0	0	0
Total		9/0	8	6	2	0.0	0.0	0	0	0	0	0	1	15

2018 GAME-BY-GAME

vs DALLAS (9/9/18): Saw action as a reserve defensive lineman...Recorded two tackles...at ATLANTA (9/16/18): Inactive...vs CINCINNATI (9/23/18): Recorded on tackle.

GP/GS/DNP/IA: (2/0/0/1)

TACKLES	2	2x, last vs Dallas (9/9/18)
FUMBLE RECOVERIES	1	vs. Tampa Bay (12/24/17)



MARQUIS HAYNES Ht: 6-2 Wt: 235 EX

Ht: 6-2 Wt: 235 Exp: R Mississippi Aqd: D4b '18 Career GP/GS: (1/0) [0/0]

HAYNES CAREER STATISTICS

YR	Team	G/GS	TOT	Т	Α	SACK	YDS	INT	LG	TD	PD	FF	FR	Yds
2018	Carolina	1/0	0	0	0	0.0	0.0	0	0	0	0	0	0	0
Total		1/0	0	0	0	0.0	0.0	0	0	0	0	0	0	0

2018 GAME-BY-GAME

vs DALLAS (9/9/18): Inactive...at ATLANTA (9/16/18): Saw action as a reserve defensive end...Recorded one special teams tackle...vs CINCINNATI (9/23/18): Inactive.

GP/GS/DNP/IA: (1/0/0/2)



WES HORTON Ht: 6-5 Wt: 265 Exp: 6 Southern California Aqd: FA '16 Career GP/GS: (64/33) [3/2]

HORTON CAREER STATISTICS

YR	Team	G/GS	TOT	T	Α	SACK	YDS	INT	LG	TD	PD	FF	FR	Yds
2013	Carolina	10/0	8	7	1	2.0	9.0	0	0	0	0	0	0	0
2014	Carolina	16/15	26	17	9	3.0	17.0	0	0	0	1	1	0	0
2015	Carolina	8/2	8	6	2	1.0	3.0	0	0	0	0	0	0	0
2016	Carolina	11/10	13	8	5	2.5	11.5	0	0	0	0	2	2	4
2017	Carolina	16/0	17	13	4	5.5	35.5	0	0	0	0	3	0	0
2018	Carolina	2/2	5	4	1	1.5	5.5	0	0	0	0	0	0	0
Total		64/33	77	55	22	15.5	81.5	0	0	0	1	6	2	4

2018 GAME-BY-GAME

vs DALLAS (9/9/18): Started at defensive end...Tallied three tackles, 1.5 sacks and one quarterback pressure...at ATLANTA (9/16/18): Started at defensive end and tallied two tackles...vs CINCINNATI (9/23/18): Started at defensive end but did not record any statistics...Key contributor on a defense that allowed just 66 rushing yards and recorded four interceptions.

GP/GS/DNP/IA: (3/3/0/0)

NFL RANKINGS

• Has recorded five forced fumbles since 12/19/16, tying for third-most among all NFL players in forced fumbles since that date.

TACKLES 4	3x, last at New York Jets (11/26/17)
SACKS 2.0	vs. Tampa Bay (12/1/13)
FORCED FUMBLES 1	6x, last vs. Tampa Bay (12/24/17)





Ht: 6-1 Wt: 310 Exp: 7 Mississippi State Aqd: FA '16 Career GP/GS: (87/28) [11/4]

LOVE CAREER STATISTICS

YR	Team	G/GS	TOT	T	Α	SACK	YDS	INT	LG	TD	PD	FF	FR	Yds
2010	N.E.	9/1	7	5	2	1.0	4.0	0	0	0	1	0	0	0
2011	N.E	16/13	33	20	13	3.0	14.0	0	0	0	0	0	1	0
2012	N.E.	16/11	25	11	14	1.5	4.0	0	0	0	0	0	0	0
2013	K.C./Jac.	2/0	4	1	3	0.0	0.0	0	0	0	0	0	0	0
2014	Carolina	0/0	0	0	0	0.0	0.0	0	0	0	0	0	0	0
2015	Carolina	15/2	19	13	6	3.0	23.0	0	0	0	0	0	1	0
2016	Carolina	10/1	19	11	8	1.5	11.0	0	0	0	0	1	1	0
2017	Carolina	16/0	16	10	6	3.5	26.5	0	0	0	0	0	0	0
2018	Carolina	3/0	5	4	1	0.0	0.0	0	0	0	0	0	0	0
Total		87/28	128	75	53	13.5	82.5	0	0	0	1	1	3	0

2018 GAME-BY-GAME

vs DALLAS (9/9/18): Saw action as a reserve defensive tackle...Recorded three tackles...at ATLANTA (9/16/18): Saw action as a reserve defensive tackle...Recorded one tackle...vs CINCINNATI (9/23/18): Served as a reserve defensive lineman...Recorded one tackle.

GP/GS/DNP/IA: (3/0/0/0)

SINGLE-GAME CAREER HIGHS

4	8x, last at Tampa Bay (1/1/17)
1.0	11x, last vs. Minnesota (12/10/17)
1	3x, last at Washington (12/19/16)
1	at Washington (12/19/16)
	1.0



EFE OBADA Ht: 6-6 Wt: 265 Exp: 1 no college Aqd: FA '17 Career GP/GS: (1/0) [0/0]

OBADA CAREER STATISTICS

YR	Team	G/GS	TOT	Т	Α	SACK	YDS	INT	LG	TD	PD	FF	FR	Yds
2018	Carolina	1/0	2	2	0	1.0	10.0	1	0	0	1	0	0	0
Total		1/0	2	2	0	1.0	10.0	1	0	0	1	0	0	0

2018 GAME-BY-GAME

vs DALLAS (9/9/18): Inactive...at ATLANTA (9/16/18): Inactive...vs CINCIN-NATI (9/23/18): Made NFL debut and earned NFC Defensive Player of the Week honors...Recorded one interception, one sack, one pass defense and two tackles.

GP/GS/DNP/IA: (1/0/0/2)



JULIUS **PEPPERS** Ht: 6-7 Wt: 295 Exp: 17 North Carolina Aqd: UFA '17 (GB) Career GP/GS: (253/232) [18/18]

2018 GAME-BY-GAME

vs DALLAS (9/9/18): Saw action at defensive end...Tallied two tackles and one quarterback pressure...at ATLANTA (9/16/18): Recorded one tackle...vs CINCINNATI (9/23/18): Saw action as a reserve defensive end...Tallied one pass defense.

GP/GS/DNP/IA: (3/0/0/0)

NFL RANKINGS

• Ranks fourth in NFL history with 154.5 career sacks, the most sacks by any active NFL player.

• Only player in NFL history with at least 150 sacks and 10 or more interceptions.

• Has 20 career opponent fumble recoveries, the most among active players and tied for second-most since 2000.

• Has 49 career forced fumbles, ranking second in the NFL in that category since 2000.

• 11 career interceptions ranks second all-time for defensive ends.

• Produced 10 seasons with double-digit sacks which ranks fourth all-time in NFL history.

• First in the NFL among active players with 13 blocked kicks (12 field goals, one extra point).

• Has six career defensive touchdowns (4 INT, 2 FR) which ties for first in the NFL among active defensive linemen and linebackers.

• Played in 253 career games, seventh all-time among defensive players and sixth among all active NFL players.

• Has played in 163 consecutive regular season games, the second-longest active streak in the NFL among position players.

• Named to nine Pro Bowls, tied for sixth-most among all active players.

NFL POSTSEASON RANKINGS

• Has played in 18 career postseason games, tied for fifth-most among active NFL players.

• Has 6.5 career sacks in postseason, tying for seventh among active players.

FRANCHISE RANKINGS

- All-time leader in sacks (92.0).
- All-time leader in forced fumbles (31).
- All-time leader in blocked field goals (8).
- Tied for second in franchise history in opponent fumble recoveries (9).
- Tied for third all-time in defensive touchdowns (3 total: 2 INT, 1 FR).
- Posted the second-most interception return yards for one season (143) in 2004.

• Holds record for longest interception return in a game in franchise history with a 97-yard return at Denver (10/10/04).

FRANCHISE POSTSEASON RANKINGS

• Tied for most career postseason starts (nine) in franchise history, and tied for third in most career postseason games (nine) played.

PEPPERS CAREER STATISTICS

		~					•							
YR	Team	G/GS	TOT	T	Α	SACK	YDS	INT	LG	TD	PD	FF	FR	YDS
2002	Carolina	12/12	54	37	17	12.0	78	1	21	0	4	5	0	0
2003	Carolina	16/16	65	48	17	7.0	39	0	0	0	6	3	0	0
2004	Carolina	16/16	85	63	22	11.0	71	2	97	1	6	4	1	60
2005	Carolina	16/16	70	46	24	10.5	61.5	0	0	0	4	2	1	10
2006	Carolina	16/16	75	61	14	13.0	89	0	0	0	6	3	2	0
2007	Carolina	14/14	55	37	18	2.5	22.5	1	0	0	3	3	2	0
2008	Carolina	16/16	63	41	22	14.5	82.5	0	0	0	7	5	0	0
2009	Carolina	16/14	56	35	21	10.5	52.5	2	13t	1	4	5	1	0
2010	Chicago	16/16	64	47	17	8.0	54	2	1	0	7	3	0	0
2011	Chicago	16/16	43	31	12	11.0	60	0	0	0	1	3	2	0
2012	Chicago	16/16	43	33	10	11.5	73.5	0	0	0	0	1	4	6
2013	Chicago	16/16	47	35	12	7.0	44	1	14	0	4	2	1	42
2014	Green Bay	16/16	45	33	12	7.0	41.5	2	52t	2	11	4	3	2
2015	Green Bay	16/16	42	31	11	10.5	57	0	0	0	0	2	0	0
2016	Green Bay	16/11	30	22	8	7.5	47.5	0	0	0	3	2	1	0
2017	Carolina	16/5	33	27	6	11.0	61.0	0	0	0	0	2	2	0
2018	Carolina	3/0	3	3	0	0.0	0.0	0	0	0	1	0	0	0
Total		253/232	873	630	243	154.5	934.5	11	97	4	67	49	20	120

HONORS

- 9x Pro Bowl (2015, 2012, 2011, 2010, 2009, 2008, 2006, 2005, 2004)
- 3x AP First Team All-Pro (2010, 2006, 2004)
- AP Second Team All-Pro (2009)
- NFL Defensive Player of the Year (2002)
- NFL All-Decade Team (2000s)
- 4x NFC Defensive Player of the Month
- 5x NFC Defensive Player of the Week

TACKLES	12	vs. Baltimore (11/17/13)
SACKS	3.0	9x, last at Arizona (12/23/12)
INTERCEPTIONS	1	11x, last vs. Philadelphia (11/16/14)
FORCED FUMBLES	2	2x, last at Oakland (11/9/08)
FUMBLE RECOVERIES	2	vs. Tampa Bay (12/24/17)





Ht: 6-3 Wt: 346 Exp: 7 Memphis Aqd: UFA '18 (Atl) Career GP/GS: (97/95) [6/6]

POE CAREER STATISTICS

Year	Team	GP/GS	Tot	Т	Α	Sack	Yds	INT	Lg	TD	PD	FF	FR	Yds	TD	
2012	Kansas City	16/16	38	28	10	0.0	0.0	0	0	0	4	0	0	0	0	
2013	Kansas City	15/15	51	43	8	4.5	30.5	0	0	0	4	0	0	0	0	
2014	Kansas City	16/16	45	37	8	6.0	30.5	0	0	0	1	0	0	0	0	
2015	Kansas City	15/13	39	29	10	1.0	2.0	0	0	0	0	1	1	0	0	
2016	Kansas City	16/16	27	18	9	1.5	2.5	0	0	0	3	1	0	0	0	
2017	Atlanta	16/16	39	23	16	2.5	17.5	0	0	0	2	0	0	0	0	
2018	Carolina	3/3	6	2	4	0.0	0.0	0	0	0	0	0	0	0	0	
Totals		97/95	245	180	65	15.5	83.0	0	0	0	14	2	1	0	0	

2018 GAME-BY-GAME

vs DALLAS (9/9/18): Started at defensive tackle and recorded one tackle...at ATLANTA (9/16/18): Started at defensive tackle...Tallied one tackle...vs CIN-CINNATI (9/23/18): Started at defensive tackle and tallied four tackles...Key contributor on a defense that allowed just 66 rushing yards and recorded four interceptions.

GP/GS/DNP/IA: (3/3/0/0)

HONORS

- 2x Pro Bowl (2014, 2013)
- AP Second Team All-Pro (2013)

SINGLE-GAME CAREER HIGHS

TACKLES	9	at Buffalo (11/3/13)
SACKS	2.0	vs. Dallas (9/15/13)
PASSES DEFENSED	2	vs. Miami (12/15/17)
FORCED FUMBLES	1	2x, last vs. Tennessee (12/18/16)
FUMBLE RECOVERIES	1	2x, last vs. Houston (1/9/15)





SHORT CAREER STATISTICS

YR	Team	G/GS	TOT	T	A	SACK	YDS	INT	LG	TD	PD	FF	FR	YDS
2013	Carolina	16/0	33	21	12	1.5	9.0	0	0	0	0	1	1	0
2014	Carolina	16/9	38	28	10	3.5	19.5	0	0	0	3	1	2	0
2015	Carolina	16/16	51	40	11	11.0	91.0	0	0	0	6	3	2	0
2016	Carolina	16/16	54	41	13	6.0	31.0	0	0	0	4	1	0	0
2017	Carolina	16/16	53	40	13	7.5	35.5	0	0	0	1	2	1	0
2018	Carolina	3/3	10	7	3	2.0	10.0	0	0	0	0	1	0	0
Total		83/80	239	177	62	31.5	196.0	0	0	0	14	9	7	0

Kawann

2018 GAME-BY-GAME

vs DALLAS (9/9/18): Started at defensive tackle and tallied two sacks...at ATLANTA (9/16/18): Started at defensive tackle...Recorded four tackles and one forced fumble...vs CINCINNATI (9/23/18): Started at defensive tackle and tallied four tackles...Key contributor on a defense that allowed just 66 rushing yards and recorded four interceptions.

GP/GS/DNP/IA: (3/3/0/0)

NFL RANKINGS

• Recorded 11.0 sacks in 2015, tied for the NFL lead among defensive tackles...Had four games with two or more sacks in 2015, second-most in the NFL.

• Since the start of 2015, has 26.5 sacks, the third-most in the NFL by a defensive tackle in that span.

FRANCHISE RANKINGS

• Led the Panthers with a career-high 11.0 sacks in 2015, most by a defensive tackle in team history.

• Named NFC Defensive Player of the Month for October and December to become the first player in franchise history to win multiple Player of the Month Awards in a single season.

• Became first defensive tackle in team history to be named Defensive Player of the Month (October, December)...Became first defensive tackle in team history to be named Player of the Week (Week 6).

HONORS

- •Pro Bowl (2015)
- •AP All-Pro Second Team (2015)
- •PFWA AII-NFC (2015)
- •NFC Defensive Player of the Month (2015 October, December)
- •NFC Defensive Player of the Week (2015 Week 6)
- •PFWA All-Rookie (2013)

TACKLES	7	2x, last at Atlanta (12/27/15)
SACKS	3.0	vs. Philadelphia (10/25/15)
FORCED FUMBLES	2	vs. Atlanta (12/13/15)
FUMBLE RECOVERIES	1	6x, last vs. Philadelphia (10/12/17)

LINEBACKERS



JERMAINE **CARTER JR.** Ht: 6-1 Wt: 225 Exp: R

Ht: 6-1 Wt: 225 Exp: R Maryland Aqd: D5 '18 Career GP/GS: (3/0) [0/0]

CARTER CAREER STATISTICS

Year	Team	GP/GS							Yds	Lg	TD	PD	FF	FR	Yds
2018	Carolina	3/0	0	0	0	0.0	0.0	0	0	0	0	0	0	0	0
Totals		3/0	0	0	0	0.0	0.0	0	0	0	0	0	0	0	0

2018 GAME-BY-GAME

vs DALLAS (9/9/18): Saw action on special teams...Did not record any statistics...at ATLANTA (9/16/18): Saw action on special teams...Did not record any statistics...vs CINCINNATI (9/23/18): Saw action on special teams...Did not record any statistics.

GP/GS/DNP/IA: (3/0/0/0)



BEN JACOBS

Ht: 6-4 Wt: 240 Exp: 4 Fresno State Aqd: FA '16 Career GP/GS: (60/0) [6/0]

JACOBS CAREER STATISTICS

Year	Team	GP/GS	Tot	Т	Α	Sack	Yds	INT	Yds	Lg	TD	PD	FF	FR	Yds
2011	Cleveland	5/0	0	0	0	0.0	0.0	0	0	0	0	0	0	0	0
2013	Carolina	0/0	0	0	0	0.0	0.0	0	0	0	0	0	0	0	0
2014	Carolina	16/0	1	1	0	0.0	0.0	0	0	0	0	0	0	0	0
2015	Carolina	16/0	7	6	1	0.0	0.0	0	0	0	0	0	0	0	0
2016	Carolina	4/0	0	0	0	0.0	0.0	0	0	0	0	0	0	0	0
2017	Carolina	16/0	0	0	0	0.0	0.0	0	0	0	0	0	0	0	0
2018	Carolina	3/0	0	0	0	0.0	0.0	0	0	0	0	0	0	0	0
Totals		60/0	8	7	1	0.0	0.0	0	0	0	0	0	0	0	0
2016 2017 2018	Carolina Carolina	4/0 16/0 3/0	0	0 0	0	0.0 0.0 0.0	0.0 0.0 0.0	0 0 0							

2018 GAME-BY-GAME

vs DALLAS (9/9/18): Saw action on special teams...Did not record any statistics...at ATLANTA (9/16/18): Saw action on special teams...Recorded one special teams tackle...vs CINCINNATI (9/23/18): Saw action on special teams...Did not record any statistics.

GP/GS/DNP/IA: (3/0/0/0)



LUKE **KUECHLY** Ht: 6-3 Wt: 238 Exp: 7 Boston College Aqd: D1 '12 Career GP/GS: (89/89) [7/7]

2018 GAME-BY-GAME

vs DALLAS (9/9/18): Started at linebacker...Recorded a team-high 13 tackles...Added one quarterback pressure...at ATLANTA (9/16/18): Started at linebacker...Recorded a team-high 10 tackles...vs CINCINNATI (9/23/18): Started at linebacker...Tallied six tackles...Key contributor on a defense that allowed just 66 rushing yards and recorded four interceptions.

GP/GS/DNP/IA: (3/3/0/0)

NFL RANKINGS

• Leads the NFL with 831 tackles (based on press box statistics) since entering the league in 2012.

• Led the NFL in tackles in 2012 and 2014...In 2012, he became the first rookie since San Francisco's Patrick Willis (2007) to lead the NFL in tackles.

• Tied NFL single-game record with 24 tackles (based on press box statistics) vs. New Orleans (12/22/13), previously accomplished by David Harris for the New York Jets (11/4/07).

• Recorded 15 interceptions since entering the league in 2012, the most among NFL linebackers.

• Leads all NFL linebackers with 22 total takeaways (15 interceptions, seven opponent fumble recoveries) since 2012.

FRANCHISE RANKINGS

• Set Panthers single-season record with 205 tackles (coaches film) in 2012.

- Second in franchise history with 959 career tackles (coaches film).
- Owns three of the top five single-season tackle totals in team history.

• Only player in franchise history with more than 100 tackles in each of his first six seasons as a Panther.

• Amassed a team-record 26 tackles in Panthers' 17-13 playoff-clinching win vs. New Orleans (12/22/13).

• Ranks fourth all-time with 15 interceptions and tied for fourth with 22 takeaways.

KUECHLY CAREER STATISTICS

Year	Team	GP/GS	Tot	T	Α	Sack	Yds	INT	Yds	Lg	TD	PD	FF	FR	Yds	TD
2012	Carolina	16/16	205	135	70	1.0	4.0	2	22	25	0	5	0	3	9	0
2013	Carolina	16/16	176	115	61	2.0	15.0	4	33	30	0	5	0	0	0	0
2014	Carolina	16/16	166	124	42	3.0	19.0	1	0	0	0	12	1	1	0	0
2015	Carolina	13/13	137	110	27	1.0	5.0	4	48	32t	1	5	2	1	0	0
2016	Carolina	10/10	112	88	24	2.0	16.0	1	1	1	0	6	1	0	0	0
2017	Carolina	15/15	134	108	26	1.5	6.0	3	23	23	1	4	1	3	34	1
2018	Carolina	3/3	29	25	4	0.0	0.0	1	0	0	0	0	0	0	0	0
Totals		89/89	959	705	254	10.5	65.0	16	127	32t	2	37	5	8	43	1

HONORS

- 4x AP All-Pro First-Team (2017, 2015, 2014, 2013)
- 5x Pro Bowl (2017, 2016, 2015, 2014, 2013)
- 5x Sporting News All-Pro (2017, 2016, 2015, 2014, 2013
- NFL Art Rooney Sportsmanship Award Winner (2017)
- AP All-Pro Second-Team (2016)
- 4x PFWA AII-NFC (2017, 2015, 2014, 2013)
- 2x Sports Illustrated All-Pro (2014, 2013)
- AP Defensive Player of the Year (2013)
- NFL 101 NFC Defensive Player of the Year (2013)
- Sporting News Defensive Player of the Year (2013)
- AP Defensive Rookie of the Year (2012)
- PFWA Defensive Rookie of the Year (2012)
- 5x NFC Defensive Player of the Week (2017, Week 12; 2015, Week 12; 2013, Weeks 10 and 16; 2012, Week 14)
- NFL Defensive Rookie of the Month (2012, December)

TACKLES	26	vs. New Orleans (12/22/13)
SACKS	2.0	at Minnesota (11/30/14)
INTERCEPTIONS	2	vs DALLAS (11/26/15)
PASSES DEFENSED	2	4x, last at Atlanta (12/28/14)
FORCED FUMBLES	1	5x, last vs. Buffalo (9/17/17)
FUMBLE RECOVERIES	1	8x, last at New Orleans (12/3/17)





Ht: 6-2 Wt: 245 Exp: 4 Texas State Aqd: D5a '15 Career GP/GS: (46/3) [4/0]

MAYO CAREER STATISTICS

Year	Team	GP/GS	Tot	Т	Α	Sack	Yds	INT	Yds	Lg	TD	PD	FF	FR	Yds
2015	Carolina	12/0	0	0	0	0.0	0.0	0	0	0	0	0	0	0	0
2016	Carolina	15/0	9	7	2	0.0	0.0	0	0	0	0	0	0	0	0
2017	Carolina	16/1	16	10	6	0.0	0.0	0	0	0	0	1	0	0	0
2018	Carolina	3/2	4	2	2	0.0	0.0	0	0	0	0	0	0	0	0
Totals		46/3	29	19	10	0.0	0.0	0	0	0	0	1	0	0	0

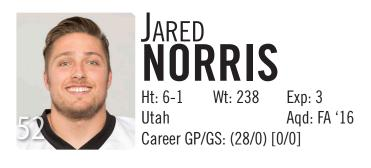
2018 GAME-BY-GAME

vs DALLAS (9/9/18): Started at linebacker in place of a suspended Thomas Davis...Tallied one tackle and one quarterback pressure...at ATLANTA (9/16/18): Started at linebacker...Recorded one tackle...vs CINCINNATI (9/23/18): Tallied two tackles as a reserve linebacker.

GP/GS/DNP/IA: (3/2/0/0)

SINGLE-GAME CAREER HIGHS

TACKLES7at Tampa Bay (1/1/17)PASSES DEFENSED 1vs. Philadelphia (10/12/17)



NORRIS CAREER STATISTICS

Year	Team	GP/GS	Tot	T	Α	Sack	Yds	INT	Yds	Lg	TD	PD	FF	FR	Yds
2016	Carolina	14/0	0	0	0	0.0	0.0	0	0	0	0	0	0	0	0
2017	Carolina	11/0	0	0	0	0.0	0.0	0	0	0	0	0	0	0	0
2018	Carolina	3/0	0	0	0	0.0	0.0	0	0	0	0	0	0	0	0
Totals		28/0	0	0	0	0.0	0.0	0	0	0	0	0	0	0	0

2018 GAME-BY-GAME

vs DALLAS (9/9/18): Saw action on special teams...Posted one special teams tackle on punt...at ATLANTA (9/16/18): Saw action on special teams...vs CINCINNATI (9/23/18): Saw action on special teams...Did not record any statistics.

GP/GS/DNP/IA: (3/0/0/0)



ANDRE SMITH

Ht: 6-0 Wt: 240 Exp: R North Carolina Aqd: D7a '18 Career GP/GS: (0/0) [0/0]

SMITH CAREER STATISTICS

Year	Team	GP/GS							Yds	Lg	TD	PD	FF	FR	Yds
2018	Carolina	0/0	0	0	0	0.0	0.0	0	0	0	0	0	0	0	0
Totals		0/0	0	0	0	0.0	0.0	0	0	0	0	0	0	0	0

2018 GAME-BY-GAME

vs DALLAS (9/9/18): Inactive...at ATLANTA (9/16/18): Inactive...vs CINCIN-NATI (9/23/18): Inactive.

GP/GS/DNP/IA: (0/0/0/3)



Shag TH) DMP	SON
Ht: 6-0	Wt: 230	Exp: 4
Washing	ton	Aqd: D1 '15
Career G	P/GS: (45/39)	[4/4]

THOMPSON CAREER STATISTICS

Year	Team	GP/GS	Tot	Т	Α	Sack	Yds	INT	Yds	Lg	TD	PD	FF	FR	Yds	TD
2015	Carolina	14/10	61	42	19	1.0	0.0	0	0	0	0	4	0	0	0	0
2016	Carolina	14/12	70	56	14	0.0	0.0	1	12	12	0	3	0	2	9	1
2017	Carolina	14/14	75	56	19	2.0	15.0	0	0	0	0	1	0	0	0	0
2018	Carolina	3/3	22	13	9	1.0	7.0	0	0	0	0	0	0	0	0	0
Totals		45/39	228	167	61	4.0	22.0	1	12	12	0	8	0	2	9	1

2018 GAME-BY-GAME

vs DALLAS (9/9/18): Started at linebacker and tallied nine tackles and one sack...Brought down quarterback Dak Prescott for a seven-yard loss...at ATLANTA (9/16/18): Started at linebacker...Recorded five tackles and two quarterback pressures...vs CINCINNATI (9/23/18): Started at linebacker and tallie eight tackles and two quarterback pressures...Key contributor on a defense that allowed just 66 rushing yards and recorded four interceptions.

GP/GS/DNP/IA: (3/3/0/0)

TACKLES	11	2x, last vs. Atlanta (12/24/16)
SACKS	1.0	4x, last vs DALLAS (9/9/18)
INTERCEPTIONS	1	vs. San Diego (12/11/16)
FUMBLE RECOVERIES	1	2x, last vs. San Francisco (9/18/16)

DEFENSIVE BACKS



MIKE **ADAMS** Ht: 5-11 Wt: 205 Exp: 15 Delaware Aqd: UFA '17 (Ind)

Delaware Aqd: UFA '17 (Ind) Career GP/GS: (209/136) [7/7]

ADAMS CAREER STATISTICS

Year	Team	GP/GS	Tot	T	Α	Sack	Yds	INT	Yds	Lg	TD	PD	FF	FR	Yds
2004	San Francisco	8/0	4	2	2	0.0	0.0	1	0	0	0	1	0	1	0
2005	San Francisco	14/10	68	55	13	1.0	5.0	4	36	40t	1	10	1	1	0
2006	San Francisco	16/8	67	53	14	0.0	0.0	0	0	0	0	3	0	0	0
2007	Cleveland	15/0	11	9	2	1.0	7.0	0	0	0	0	2	0	1	0
2008	Cleveland	14/5	42	20	22	0.0	0.0	2	18	18	0	2	0	1	0
2009	Cleveland	16/9	61	52	9	1.0	6.0	0	0	0	0	8	0	1	1
2010	Cleveland	15/2	34	31	3	1.0	10.0	2	51	26	0	6	0	0	0
2011	Cleveland	16/16	61	41	20	0.0	0.0	3	33	29	0	6	1	1	0
2012	Denver	16/16	80	60	20	1.0	2.0	0	0	0	0	11	2	2	0
2013	Denver	16/7	60	45	15	0.0	0.0	1	3	3	0	6	0	1	0
2014	Indianapolis	16/16	93	71	22	0.0	0.0	5	24	10	0	11	2	2	0
2015	Indianapolis	13/13	76	54	22	1.0	8.0	5	63	38	1	6	3	1	0
2016	Indianapolis	15/15	80	65	15	0.0	0.0	2	56	56	0	2	2	2	0
2017	Carolina	16/16	75	68	7	0.0	0.0	2	42	40	0	10	1	2	0
2018	Carolina	3/3	17	16	1	0.0	0.0	0	0	0	0	0	0	0	0
Totals		209/136	829	642	187	6.0	38.0	27	326	56	2	84	12	16	1

2018 GAME-BY-GAME

vs DALLAS (9/9/18): Started at safety and recorded five tackles...at ATLANTA (9/16/18): Started at safety...Tallied five tackles...vs CINCINNATI (9/23/18): Started at safety...Tallied seven tackles...Key contributor on a defense that allowed just 66 rushing yards and recorded four interceptions.

GP/GS/DNP/IA: (3/3/0/0)

NFL RANKINGS

• Recorded 21 takeaways (14 interceptions, seven fumble recoveries) since 2014, ranking third among all NFL defenders over that stretch.

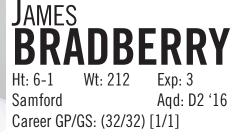
HONORS

- 2x Pro Bowl (2014, 2015)
- AFC Defensive Player of the Week (2015, Week 5)

SINGLE-GAME CAREER HIGHS

••••••••••••••••		
TACKLES	12	2x, last at Dallas (12/21/14)
SACKS	1.0	6x, last at Jacksonville (12/13/15)
FORCED FUMBLES	1	12x, last at New Orleans (12/3/17)
FUMBLE RECOVERIE	S 1	16x, last vs. Green Bay (12/17/17)
INTERCEPTIONS	2	4x, last at Houston (10/8/15)
PASSES DEFENSED	3	4x, last vs. Tennessee (9/28/14)





BRADBERRY CAREER STATISTICS

Year	Team	GP/GS	Tot	Т	Α	Sack	Yds	INT	Yds	Lg	TD	PD	FF	FR	Yds
2016	Carolina	13/13	60	55	5	0.0	0.0	2	21	16	0	11	0	0	0
2017	Carolina	16/16	74	66	8	1.0	7.0	2	3	0	0	12	2	0	0
2018	Carolina	3/3	12	10	2	0.0	0.0	0	0	0	0	4	0	0	0
Totals		32/32	146	131	15	1.0	7.0	4	24	16	0	29	2	0	0

2018 GAME-BY-GAME

vs DALLAS (9/9/18): Started at cornerback...Recorded one tackle and one pass defensed...at ATLANTA (9/16/18): Started at cornerback and recorded seven tackles and one pass defensed...vs CINCINNATI (9/23/18): Recorded four tackles and a career-high four passes defensed...Key contributor on a defense that allowed just 66 rushing yards and recorded four interceptions.

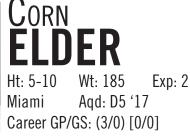
GP/GS/DNP/IA: (3/3/0/0)

NFL RANKINGS

 \bullet Led all NFL cornerbacks with 85 tackles (press box statistics) in 2017 season.

TACKLES	8	3x, last vs. Atlanta (11/5/17)
INTERCEPTIONS	1	4x, last vs. Green Bay (12/17/17)
PASSES DEFENSED	4	vs. Cincinnati (9/23/18)
FORCED FUMBLES	1	2x, last vs. Green Bay (12/17/17)





ELDER CAREER STATISTICS

Year	Team	GP/GS	Tot	Т	Α	Sack	Yds	INT	Yds	Lg	TD	PD	FF	FR	Yds
2017	Carolina	0/0	0	0	0	0.0	0	0	0	0	0	0	0	0	0
2018	Carolina	3/0	3	1	2	0.0	0	0	0	0	0	0	0	0	0
Totals		3/0	3	1	2	0.0	0	0	0	0	0	0	0	0	0

2018 GAME-BY-GAME

vs DALLAS (9/9/18): Saw action on special teams...Did not record any statistics...at ATLANTA (9/16/18): Stepped in for an injured Donte Jackson in the second half...Tallied three tackles...vs CINCINNATI (9/23/18): Saw action on special teams...Did not record any statistics.

GP/GS/DNP/IA: (3/0/0/0)

SINGLE-GAME CAREER HIGHS

 TACKLES
 3
 at Atlanta (9/16/18)



RASHAAN GAULDEN Ht: 6-1 Wt: 200 Exp: R Tennessee Aqd: D3 '18 Career GP/GS: (3/0) [0/0]

GAULDEN CAREER STATISTICS

Year	Team	GP/GS	Tot	Т	Α	Sack	Yds	INT	Yds	Lg	TD	PD	FF	FR	Yds
2018	Carolina	3/0	1	0	0	0.0	0	0	0	0	0	0	0	0	0
Totals		3/0	1	0	0	0.0	0	0	0	0	0	0	0	0	0

2018 GAME-BY-GAME

vs DALLAS (9/9/18): Saw action as a reserve safety...Saw action on special teams...Did not record any statistics...at ATLANTA (9/16/18): Served as a reserve safety...Saw action in place of an injured Da'Norris Searcy...Tallied one tackle on defense and one tackle on special teams...vs CINCINNATI (9/23/18): s

GP/GS/DNP/IA: (3/0/0/0)

SINGLE-GAME CAREER HIGHS

TACKLES 1 at Atlanta (9/16/18)



HAWKINS Ht: 5-10 Wt: 190 Exp: 3 Coastal Carolina Aqd: FA '18 Career GP/GS: (27/3) [3/0]

HAWKINS CAREER STATISTICS

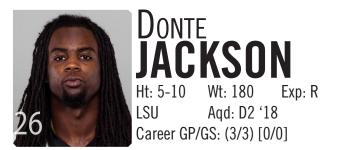
Year	Team	GP/GS	Tot	T	Α	Sack	Yds	INT	Yds	Lg	TD	PD	FF	FR	Yds
2016	Green Bay	11/0	5	5	0	0.0	0	0	0	0	0	1	0	0	0
2017	Carolina	15/3	38	28	10	0.0	0	0	0	0	0	6	1	0	0
2018	Carolina	1/0	0	0	0	0.0	0	0	0	0	0	0	0	0	0
Totals		27/3	43	33	10	0.0	0	0	0	0	0	7	1	0	0

JOSH

2018 GAME-BY-GAME

vs CINCINNATI (9/23/18): Saw action on special teams...Did not record any statistics.

GP/GS/DNP/IA: (1/0/0/0)



JACKSON CAREER STATISTICS

Year	Team	GP/GS	Tot	T	A	Sack	Yds	INT	Yds	Lg	TD	PD	FF	FR	Yds
2018	Carolina	3/3	19	18	1	0.0	0	3	0	0	0	1	1	0	0
Totals		3/3	19	18	1	0.0	0	3	0	0	0	1	1	0	0

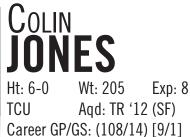
2018 GAME-BY-GAME

vs DALLAS (9/9/18): Started in NFL debut...Recorded five tackles and one pass defensed...**at ATLANTA (9/16/18):** Started at cornerback and tallied six tackles...Recorded an interception and forced fumble, both career-firsts... Tied for fastest interception in a career with James Bradberry and Chris Gamble (Week 2, rookie year)...**vs CINCINNATI (9/23/18):** Started at cornerback and recorded two interceptions and eight tackles...Became one of eight players in NFL history to record three interceptions in his first three career games...Key contributor on a defense that allowed just 66 rushing yards and recorded four interceptions.

GP/GS/DNP/IA: (3/3/0/0)

TACKLES	8	vs. Cincinnati (9/23/18)
FORCED FUMBLES	1	at Atlanta (9/16/18)
INTERCEPTIONS	2	vs. Cincinnati (9/23/18)





JONES CAREER STATISTICS

Year	Team	GP/GS	Tot	Т	A	Sack	Yds	INT	Yds	Lg	TD	PD	FF	FR	Yds
2011	San Francisco	13/0	0	0	0	0.0	0.0	0	0	0	0	0	0	0	0
2012	Carolina	15/0	3	2	1	0.0	0.0	0	0	0	0	0	0	0	0
2013	Carolina	16/0	1	1	0	0.0	0.0	0	0	0	0	0	0	0	0
2014	Carolina	16/2	20	19	1	1.0	6.0	0	0	0	0	4	1	0	0
2015	Carolina	15/3	17	14	3	0.0	0.0	1	0	0	0	0	0	0	0
2016	Carolina	14/1	2	1	1	0.0	0.0	0	0	0	0	0	0	0	0
2017	Carolina	16/7	21	14	7	0.0	0.0	1	10	0	0	2	0	0	0
2018	Carolina	3/1	11	9	2	0.0	0.0	0	0	0	0	0	0	0	0
Totals		108/14	75	60	9	1.0	6.0	2	10	0	0	6	1	0	0

2018 GAME-BY-GAME

vs DALLAS (9/9/18): Saw action as a reserve safety...Tallied two tackles... at ATLANTA (9/16/18): Saw action as a reserve safety...Tallied one tackle... vs CINCINNATI (9/23/18): Started at safety and tallied a career-high eight tackles...Contributed to a defense that allowed just 66 rushing yards and recorded four interceptions.

GP/GS/DNP/IA: (3/1/0/0)

SINGLE-GAME CAREER HIGHS

TACKLES	8	vs. Cincinnati (9/23/18)
INTERCEPTIONS	1	2x, last vs. Green Bay (12/17/17)
FORCED FUMBLES	1	at Tampa Bay (12/14/14)
PASSES DEFENSED	2	at Tampa Bay (12/14/14)



CAPTAIN MUNNERLYN Ht: 5-9 Wt: 195 Exp: 10

South Carolina Aqd: UFA '17 (MIN) Career GP/GS: (141/81) [3/1]

MUNNERLYN CAREER STATISTICS

					• • • •			-							
Year	Team	GP/GS	Tot	T	Α	Sack	Yds	INT	Yds	Lg	TD	PD	FF	FR	Yds
2009	Carolina	15/4	43	35	8	0.0	0.0	0	0	0	0	2	1	1	0
2010	Carolina	16/5	47	41	6	0.0	0.0	3	37	37t	1	10	1	0	0
2011	Carolina	14/14	55	36	19	2.0	7.0	0	0	0	0	7	1	1	0
2012	Carolina	16/11	66	51	15	0.0	0.0	2	107	74t	2	6	0	0	0
2013	Carolina	16/16	86	60	26	3.5	22.5	2	86	45t	2	13	1	1	0
2014	Minnesota	16/16	69	54	15	0.0	0.0	2	1	1	0	7	0	1	0
2015	Minnesota	16/5	56	48	8	1.0	9.0	2	30	32	0	7	1	2	55
2016	Minnesota	15/9	51	38	13	0.0	0.0	0	0	0	0	3	1	0	0
2017	Carolina	14/0	30	24	6	2.0	18.0	0	0	0	0	5	0	0	0
2018	Carolina	3/1	4	3	1	0.0	0.0	0	0	0	0	1	0	1	0
Totals		141/81	507	390	117	8.5	56.5	11	261	74t	5	61	6	7	55

2018 GAME-BY-GAME

vs DALLAS (9/9/18): Served as the primary nickelback...Tallied two tackles and a fumble recovery...**at ATLANTA (9/16/18):** Served as the primary nickelback...Tallied one tackle...**vs CINCINNATI (9/23/18):** Started in the nickel... Tallied one tackle, two quarterback pressures and one pass defense.

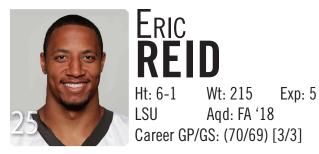
GP/GS/DNP/IA: (3/1/0/0)

FRANCHISE RANKINGS

• Ranks first all-time in franchise history with five career interception returns for touchdowns.

- Tied for first in franchise history with two interception returns for touchdowns in same season (2012, 2013).
- Ranks second in franchise history among defensive backs with 7.5 sacks as a Panther.

TACKLES	9	4x, last Carolina (9/25/16)
INTERCEPTIONS	1	11x, last vs. New York Giants (12/27/15)
PASSES DEFENSED	3	at Seattle (12/5/10)
FORCED FUMBLES	1	6x, last vs. Arizona (11/6/16)
FUMBLE RECOVERIES	1	7x, last vs DALLAS (9/9/18)
SACKS	2.0	vs. New York Jets (12/15/13)
LONG INT RETURN	74t	vs. Tampa Bay (11/18/12)
KICKOFF RETURNS	1	4x, last vs. Seattle (10/7/12)
KICKOFF RETURN YARDS	64	vs. Baltimore (11/21/10)
LONG KICKOFF RETURN	64	vs. Baltimore (11/21/10)
PUNT RETURNS	5	vs. Buffalo (10/25/09)
PUNT RETURN YARDS	52	vs. Arizona (12/19/10)
LONG PUNT RETURN	37	2x, last at Tampa Bay (11/14/10)



REID CAREER STATISTICS

Year	Team	GP/GS	Tot	T	Α	Sack	Yds	INT	Yds	Lg	TD	PD	FF	FR	Yds
2013	San Francisco	16/16	92	69	23	0.0	0.0	4	54	53	0	11	0	1	0
2014	San Francisco	15/15	55	39	16	0.0	0.0	3	138	73	0	7	0	0	0
2015	San Francisco	16/16	81	59	22	1.0	3.0	0	0	0	0	7	1	0	0
2016	San Francisco	10/10	81	55	26	0.0	0.0	1	13	13	0	5	1	0	0
2017	San Francisco	13/12	66	52	14	0.0	0.0	2	0	0	0	4	0	1	0
Totals		70/69	302	245	57	1.0	3.0	10	205	73	0	34	2	2	0

HONORS

• Pro Bowl (2013)

• PFWA All-Rookie Team (2013)

TACKLES	13	2x, last at Seattle (9/25/16)
SACKS	1.0	vs. Cincinnati (12/20/15)
INTERCEPTIONS	1	8x, last at Arizona (11/13/16)
LONG INT RETURN	73	at Seattle (12/14/14)
FORCED FUMBLES	1	2x, last vs Arizona (10/6/16)
FUMBLE RECOVERIES	1	vs. Arizona (10/13/13)
PASSES DEFENSED	2	3x, last at Arizona (11/13/16)