ہRØŁÎÑÅ ₽ÅÑTH£RŠ (6-4) vs SEATTLE SEAHAWKS (5-5)

BANK OF AMERICA STADIUM (73,778) / NOVEMBER 25, 2018 / 1:00 P.M. / PANTHERS.COM

GHRONIGLES

ہRØŁ1ÑÅ R£TURÑŠ HØM£ TØ FÅ€£ SEATTLE



- The Panthers return home to face Seattle looking to expand on Carolina's 5-0 home record this season. The Panthers have won 10 straight at home, tied with the Patriots for the longest active home winning streak in the NFL.
- Carolina trails the all-time series with Seattle, 4-8. The Panthers are 3-3 at home all-time against the Seahawks. Seven of the 12 meetings have been decided by seven points or fewer.
- Cam Newton has now thrown for at least two touchdown passes in nine consecutive games, lengthening his franchise record. He can tie his own franchise record of 10 games with a single touchdown pass with one against Seattle.
- Newton has also tallied a passer rating over 100 in five straight games, setting a new franchise record. If Newton goes over 100 against Seattle, it would tie for the fourth-longest streak over 100 in the NFL since 2008.
- Christian McCaffrey has tallied 1,128 scrimmage yards this season, ranking seventh in the NFL. He is on pace to break DeAngelo Williams' franchise record of 1,636 scrimmage yards set in 2008.
- DJ Moore set a franchise record for the most receiving yards by a rookie wide receiver with 157 against Detroit. On the season, he averages 9.6 yards after the catch per reception, the second-most among all wide receivers in the NFL.



ŠTÅTΊT΀ÅŁ RÅÑKÎÑGŠ Seattle Carolina OFFFNSF Rank Rank Avg. Avg. **Total Yards Per Game** 360.2 15th 351.1 20th **Rushing Yards Per Game** 130.2 7th 154.3 1st **Rushing Yards Per Attempt** 50 3rd 4.8 8th 230.0 196.8 27th **Passing Net Yards Per Game** 22nd 10th 10.3% Sacks Per Pass Play 57% 31st Sacks Allowed 20 8th(t) 32 24th(t) Third Down Efficiency 40.7 12th 37.8 21st(t) **Points Per Game** 26.0 11th 24 6 14th DEFENSE **Total Yards Per Game** 352.4 13th 348.1 11th 111.5 17th **Rushing Yards Per Game** 98.5 8th **Rushing Yards Per Attempt** 4.3 15th 49 28th Passing Net Yards Per Game 253.9 236.6 21st 11th(t) Sacks Per Pass Play 5.9% 24th 7.7% 8th 23rd(t) 28 10th(t) Sacks 23 **Third Down Efficiency** 39.5 17th 36.4 6th **Points Per Game** 25.2 20th 21.6 8th Yds Cmp% TD INT Passing Rtg Cam Newton, Car. 2443 68.4 20 6 102.7 Russell Wilson, Sea. 2192 66.2 23 5 110.2 Rushing 2hY TD Att Avg Lng Christian McCaffrey, Car. 136 632 4.6 45 4 Chris Carson, Sea. 128 580 4.5 24 3 Receiving Rec Yds Avg Lng TD Devin Funchess, Car. 41 516 12.6 27 3 Tyler Lockett, Sea. 52t 38 554 14.6







bēštiñg thē Š£ÅHÅ₩KŠ

Rushing yards: 103, Tim Biakabutuka at Carolina (10/8/00) Receiving yards: 131, Greg Olsen at Seattle (10/18/15) Receptions: 8, 2x Steve Smith (12/16/07) and Muhsin Muhammad (10/31/04)

Passing yards: 332, Steve Beuerlein at Car. (10/8/00)



Greg Olsen had 131 yards and the game-winning touchdown at Seattle in 2015.



Carolina trails the all-time series with Seattle, 4-8. The Panthers are 3-3 at home all-time against the Seahawks. Carolina has faced Seattle three times in the playoffs, tied with Arizona for the most postseason meetings in franchise history. Seven of the 12 meetings have been decided by seven points or fewer.

BY THE NUMBERS

Record vs. Seahawks: 4-8 Home Record: 3-3 Last game: Seattle 40 Carolina 7 (12/4/16) Last game at home: Carolina 31 Seattle 24 (1/17/16) Last Panthers win: Carolina 31 Seattle 24 (1/17/16) Last Seahawks win: Seattle 40 Carolina 7 (12/4/16) Panthers largest winning margin: 23 at Carolina (10/8/00) Seahawks largest winning margin: 33 at Seattle (12/4/16) Current series streak: Seattle W1 **Panthers longest winning streak**: 2 gms (2015-16) Seahawks longest winning streak: 5 gms (2010-15) Most points, Panthers: 31 at Carolina (1/17/16) Most points. Seahawks: 40 at Seattle (12/4/16) Most points, both teams: 55 at Carolina (1/17/16) Fewest points, Panthers: 7 at Seattle (12/4/16) Fewest points, Seahawks: 3 at Carolina (10/8/00)

SER1ES 1NF	Ø	
	7	7
SEATTLE SEAHAWKS (4	-8)	
Home: 3-3Away: 1-5Play	offs: 1-2	2
10/8/00 SEATTLE	W	26-3
10/31/04 at Seattle	L	17-23
01/22/06at Seattle (NFC Championship)	L	14-34
12/16/07 SEATTLE	W	13-10
12/05/10at Seattle	L	14-31
10/07/12 SEATTLE	L	12-16
09/08/13 SEATTLE	L	7-12
10/26/14 SEATTLE	L	9-13
01/10/15at Seattle (Divisional Round)	L	17-31
10/25/15 at Seattle	W	27-23
01/17/16 SEATTLE (Divisional Round)	W	31-24
12/04/16at Seattle (Sunday Night)	L	7-40

ۯÑÑ£€TÎØÑŠ

Coaching Connections

- Seahawks head coach Pete Carroll served as the defensive coordinator and secondary coach at North Carolina State from 1980-82. Panthers players Ryan Kalil, Matt Kalil and Wes Horton played for Carroll when he coached at Southern Cal.
- Panthers assistant special teams coach Heath Farwell played for the Seahawks from 2011-14, and began his professional coaching career with the Seahawks in 2016.
- Seahawks linebackers coach John Glenn coached at North Carolina Wesleyan from 2006-08.
- Panthers linebackers coach Steve Russ played for the Denver Broncos while Seahawks tight ends coach Pat McPherson was on the coaching staff.
- Seahawks offensive line coach Mike Solari coached with Panthers offensive coordinator Norv Turner and tight ends coach Pete Hoener on the 49ers staff. He also coached with Panthers running game coordinator John Matsko with the Chiefs in 2006-07.
- Seahawks co-director of player personnel Trent Kirchner spent eight seasons with Carolina as a pro scout.
- Seahawks quarterbacks coach Carl Smith served as the offensive coordinator at N.C. State in 1982.

Player Connections

• Seahawks tight end Ed Dickson played with the Panthers from 2014-17.

Area connections

- Seahawks guard J.R. Sweezy is from Mooresville, N.C., and played at North Carolina State.
- Seahawks wide receiver Jaron Brown is a native of Cheraw, S.C., and played collegiately at Clemson.
- Seahawks defensive tackle Poona Ford is from Hilton Head, S.C.
- Seahawks defensive tackle Nazair Jones is from Roanoke Rapids, N.C., and played collegiately at North Carolina.

• Seahawks defensive tackle Jarran Reed is a native of Goldsboro, N.C.

College Connections

- Panthers Linebacker Shaq Thompson played collegiately at the University of Washington in Seattle.
- Seahawks quarterback Russell Wilson attended North Carolina State for part of his college career, where he played both football and baseball. During his baseball career, Wilson went on to play a season with the Asheville Tourists, the Class A affiliate of the Colorado Rockies located in Asheville, N.C.
- Seahawks running back Mike Davis went to South Carolina.
- Seahawks defensive lineman Nazair Jones went to North Carolina.
- Seahawks cornerback Neiko Thorpe and Panthers quarterback Cam Newton played at Auburn together.
- Seahawks linebacker Barkevious Mingo and Panthers safety Eric Reid played together at LSU and were both drafted in the first round of the 2013 NFL Draft.
- Seahawks offensive lineman Ethan Pocic and Panthers guard Trai Turner and cornerback Donte Jackson played together at LSU.
- Seahawks defensive lineman Quinton Jefferson and Panthers wide receiver DJ Moore and linebacker Jermaine Carter played together at Maryland.
- Seahawks defensive end Frank Clark and safety Delano Hill played with Panthers wide receiver Devin Funchess at Michigan under Panthers defensive line coach Brady Hoke.
- Seahawks linebacker KJ Wright and Panthers defensive tackle Kyle Love played together at Mississippi State.
- Seahawks tight end Nick Vannett and Panthers wide receiver Curtis Samuel played together at Ohio State.

ۯÅ€H£Š



Ron RIVERA

NFL: 22nd season Panthers HC: 8th season Regular Season: 70-51-1 (.571) Postseason: 3-4 (.429)

Ron Rivera became the fourth coach in Carolina Panthers history on January 11, 2011.

In seven seasons, Rivera has guided the team to a Super Bowl appearance, an NFC Championship and three NFC South titles. The Panthers have advanced to the playoffs in four of the last five seasons, tied for the most in the NFC over that span. Rivera is a twotime (2013 and 2015) Associated Press NFL Coach of the Year award winner. In 2015, Rivera led the Panthers to the second Super Bowl appearance in team history following a franchise-best 15-1 record and their third consecutive NFC South championship. In the process, Carolina became the fourth team in the Super Bowl era to start a season 14-0. Carolina's 18-game regular season winning streak, beginning in 2014, was the longest in NFC history. In 2013, Rivera guided Carolina to its first playoff appearance since 2008 and in 2014, he led the Panthers to the team's first playoff win since 2005.

With 70 career regular season wins, Rivera is four wins away from becoming the Panthers all-time winningest coach, surpassing John Fox.

Before joining the Panthers in 2011, Rivera coached the San Diego Chargers (2007-10), Chicago Bears (2004-06, 1997-98) and Philadelphia Eagles (1999-03). In 2006, the Bears defense led the NFL with 44 takeaways, helping propel Chicago to an appearance in Super Bowl XLI.

Rivera is just the third Latino head coach in NFL history, joining Tom Flores with the Oakland Raiders (1979-87) and Seattle Seahawks (1992-94) and Tom Fears with the New Orleans Saints (1967-70).

A second-round draft choice in 1984 by Chicago, Rivera played nine seasons with the Bears. Primarily an outside linebacker, he was a member of the Super Bowl XX championship team in 1985.

An All-American at the University of California, Rivera finished his career as the school's all-time leader in sacks with 22 and tackles with 336.

Born January 7, 1962 in Fort Ord, Calif., he and his wife, Stephanie, have two children - Christopher and Courtney.

RIVERA COACHING HISTORY

2011-	Carolina Panthers	Head Coach
2008-10	San Diego Chargers	Defensive Coordinator
2007-08	San Diego Chargers	Inside Linebackers
2004-06	Chicago Bears	Defensive Coordinator
1999-2003	Philadelphia Eagles	Linebackers
1997-98	Chicago Bears	Defensive Quality Control



Pete CARROLL

NFL: 25th season Seahawks: 9th season Regular Season: 113-80-1 (.585) Postseason: 10-7 (.588)

Named head coach on January 11, 2010, Pete Carroll became the eighth head coach in Seahawks history after one of the most successful runs in USC history in the college ranks. He brings 25 years of NFL experience and 19 years of collegiate experience to Seattle.

In 2016, he became the 39th head coach in NFL history with 100 wins in the regular season.

In his eight seasons as head coach in Seattle, Carroll and General Manager John Schneider constructed the best teams in Seahawks history over the past six seasons with a combined 65-30-1 record, back-toback Super Bowl appearances in 2013-14, posted 10-plus wins in five consecutive seasons (2012-16) for the first time in franchise history and won four NFC West Division titles.

Seattle has advanced to the divisional round in six of Carroll's eight seasons as coach, winning two NFC Championships and one Super Bowl, while claiming the No. 1 seed in the NFC twice, and third time in franchise history (2005 under Mike Holmgren, 2013-14).

Carroll returned to the NFL after spending nine years (2001-09) as head coach at USC, where he won seven consecutive Pac-10 titles (2002-08), two national championships (2003-04) and led the Trojans to a 97-19 record.

He began his NFL career as defensive backs coach for Buffalo (1984) and Minnesota (1985-89) before becoming the N.Y. Jets defensive coordinator (1990-93) and head coach (1994). He spent two years as San Francisco's defensive coordinator (1995-96), leading the league in total defense in 1995, before leading New England to a 27-21 record and two playoff appearances as head coach (1997-99).

Carroll was a two-time (1971-72) All-Pacific Coast Conference free safety at Pacific and earned his bachelor's degree in 1973 in business administration. He received his secondary teaching credential and a master's degree in physical education from Pacific in 1976. He was inducted into the Pacific Athletic Hall of Fame in 1995.

CARROLL COACHING HISTORY

2010-	Seattle Seahawks	Head Coach
2001-09	Southern Cal	Head Coach
1997-99	New England Patriots	Head Coach
1995-96	San Francisco 49ers	Defensive Coordinator
1994	New York Jets	Head Coach
1990-93	New York Jets	Defensive Coordinator
1985-89	Minnesota Vikings	Defensive Backs Coach
1984	Buffalo Bills	Defensive Backs Coach
1983	Pacific	Defensive Coordinator
1980-82	N.C. State	Defensive Coordinator
1979	Ohio State	Secondary Coordinator
1978	Iowa State	Secondary Coordinator
1977	Arkansas	Graduate Assistant
1973-76	Pacific	Graduate Assistant

GAME SUMMARY

SEATTLE 40, CAROLINA 7 Dec. 7, 2016 • CenturyLink Field • Seattle, Wash.

The Carolina Panthers suffered a 40-7 loss against the Seattle Seahawks on Sunday Night Football at CenturyLink Field. The Seahawks amassed 534 total yards, 240 of which came on the ground against the Carolina defense that entered Week 13 boasting the NFL's second-best run defense. The Panthers threatened to make it a game when wide receiver Ted Ginn, Jr. hauled in a 55-vard touchdown pass early in the second quarter that cut the Seattle lead to 10-7. But wide receiver Tyler Lockett returned the ensuing kickoff to the Seattle 43-yard line, and two plays later, running back Thomas Rawls ran for a 45-yard touchdown. Two field goals before halftime gave Seattle a 23-7 lead, and the Seahawks started the second half with another explosive run play. On the first play from scrimmage of the third quarter, Lockett took a speed sweep off the right side and ran away from everyone for a 75-yard touchdown. Seattle tacked on 10 more points in the fourth quarter with a 1-vard touchdown pass to tight end Jimmy Graham and a third Steven Hauschka field goal. The game started in unusual and unfortunate fashion for the Panthers. On the first play of the game's opening possession, quarterback Derek Anderson rolled right and tried to connect with fullback Mike Tolbert in the flat. The pass went off Tolbert's hands and linebacker Mike Morgan picked it off, setting up a 23-yard field goal to give Seattle a lead it would never relinguish.

RUSHING				ATT	YDS	AVG	LG	TD
J. Stewart				11	50	4.5	29	0
M. Tolbert				4	21	5.3	11	0
C. Newton				3	12	4.0	9	0
T. Ginn				1	6	6.0	6	0
F. Whittaker				1	3	3.0	3	0
C. Brown				1	-3	-3.0	-3	0
Total				21	89	4.2	29	0
PASSING	ATT	CMP	YDS	SK/YD	TD	LG	IN	Rtg.
C. Newton	32	14	182	0/0	1	55	0	72.7
D. Anderson	1	0	0	0/0	0	0	1	0.0
Total	33	14	182	0/0	1	55	1	57.9
PASS RECEIVING				REC	YDS	AVG	LG	TD
T. Ginn				5	80	16.0	55	1
G. Olsen					30	10.0	16	0
D. Funchess				3 2	44	22.0	24	0
K. Benjamin				2	18	9.0	11	0
B. Bersin				1	7	7.0	7	0
J. Stewart				1	3	3.0	3	0
Total				14	182	13.0	55	1

		SCO	RING			
SCORE BY PERIODS	1	2	3	4	OT	TOTAL
Carolina Panthers	0	7	0	0	0	7
Seattle Seahawks	10	13	7	10	0	40

SCORING DRIVES

Team	Qtr	Time	Play Description (Extra Point) (Drive Info)	CAR	SEA
Seahawks	1	13:23	S.Hauschka 23 yd. Field Goal (4-3, 1:23)	0	3
Seahawks	1	6:42	T.Rawls 8 yd. run (S.Hauschka kick) (9-92, 3:55)	0	10
Panthers	2	10:32	T.Ginn 55 yd. pass from C.Newton (G.Gano kick) (3-48, 1:26)	7	10
Seahawks	2	9:44	T.Rawls 45 yd. run (S.Hauschka kick) (2-57, 0:48)	7	17
Seahawks	2	1:45	S.Hauschka 37 yd. Field Goal (11-56, 5:43)	7	20
Seahawks	2	0:07	S.Hauschka 31 yd. Field Goal (9-72, 1:12)	7	23
Seahawks	3	14:48	T.Lockett 75 yd. run (S.Hauschka kick) (1-75, 0:12)	7	30
Seahawks	4	11:09	J.Graham 1 yd. pass from R.Wilson (S.Hauschka kick) (10-84, 5:15) 7	37
Seahawks	4	3:28	S.Hauschka 28 yd. Field Goal (11-70, 6:00)	7	40

TEAM STATISTICS

	PANTHERS	SEAHAWKS
TOTAL FIRST DOWNS	14	29
THIRD DOWN EFFICIENCY	5-12-42%	7-14-50%
FOURTH DOWN EFFICIENCY	0-1-0%	0-1-0%
TOTAL NET YARDS	271	534
NET YARDS RUSHING	89	240
NET YARDS PASSING	182	294
PASS ATTEMPTS-COMPLETIONS-HAD INTERCEPTED	33-14-1	39-28-1
KICKOFFS NUMBER-IN END ZONE-TOUCHBACKS	2-2-1	9-7-5
PUNTS NUMBER AND AVERAGE	6-42.3	1-41.0
TOTAL RETURN YARDAGE (NOT INCLUDING KICKOFFS)	7	26
PENALTIES NUMBER AND YARDS	6-63	6-37
FUMBLES NUMBER AND LOST	1-1	1-0
TOUCHDOWNS	1	4
EXTRA POINTS MADE-ATTEMPTS	1-1	4-4
FIELD GOALS MADE-ATTEMPTS	0-0	4-4
RED ZONE EFFICIENCY	0-1-0%	2-6-33%
GOAL TO GO EFFICIENCY	0-0-0%	2-4-50%
SAFETIES	0	0
TIME OF POSSESSION	25:59	34:01

	SEAH	IAWKS	s Indi	VIDUAL	STATI	STICS		
RUSHING				ATT	YDS	AVG	LG	TD
T. Rawls				15	106	7.1	45	2
T. Lockett				1	75	75.0	75	1
R. Wilson				3	29	9.7	18	0
T. Pope				8	28	3.5	18	0
T. Boykin				1	1	1.0	1	0
G. Farmer				1	1	1.0	1	0
Total				29	240	8.3	75	3
PASSING	ATT	CMP	YDS	SK/YD	TD	LG	IN	Rtg.
R. Wilson	36	26	277	3/21	1	40	1	92.0
T. Boykin	3	2	38	0/0	0	31	0	109.7
Total	39	28	315	3/21	1	40	1	93.4
PASS RECEIVING				REC	YDS	AVG	LG	TD
D. Baldwin				7	65	9.3	29	0
J. Graham				6	63	10.5	18	1
J. Kearse				5	68	13.6	31	0
T. Lockett				5 5 2	63	12.6	40	0
N. Vannett					25	12.5	21	0
T. McEvoy				1	14	14.0	14	0
T. Rawls				1	12	12.0	12	0
T. Pope				1	5	5.0	5	0
Total				28	315	11.3	40	1
Sacks: 0 Interceptions: 1 -	M. Morga	IN						

ñfć šøūthThe Saints host the Falcons on Thanksgiving night, while Seattle
and San Francisco travel east to play Carolina and Tampa Bay.THIS WEEK'S NFC SOUTH SCHEDULEThursdayAtlanta at New OrleansSundaySeattle at CarolinaSundaySan Francisco at Tampa Bay1:00 p.m.SundaySan Francisco at Tampa Bay

2018 NFC SOUTH STANDINGS

	W	L	Т	PCT.	PF	PA	
New Orleans	9	1	0	.900	378	239	
Carolina	6	4	0	.600	260	252	
Atlanta	4	6	0	.400	263	276	
Tampa Bay	3	7	0	.300	267	329	

dr1₽ ćēñträł

Panthers.com – For the most up-to-date information on the Carolina Panthers, please visit the team's official web site at *www.panthers.com*. Media information, including releases, flip cards, transcripts and media guide is available at www.panthers. com/news/media.

Credentialed media in the press box are encouraged to join the Panthers GameDay slack channel for immediate stats, notes and quotes. To join, email a request to will.bryan@panthers.nfl.com.

		TH£ Ñ£XT 1Ñ£	
PRESEASO	N (3-1)	•	
Thursday	Aug. 9	@ Buffalo	W, 28-23
Friday	Aug. 17	MIAMI	W, 27-20
· ·	Aug. 24	NEW ENGLAND	W, 25-14
Thursday	Aug. 30	@ Pittsburgh	L, 24-39
REGULAR	SEASON (6-	4)	
Sunday	Sept. 9	DALLAS	W, 16-8
Sunday	Sept. 16	@ Atlanta	L, 24-31
Sunday	Sept. 23	CINCINNATI	W, 31-21
Sunday	Sept. 30	BYE	
Sunday	0ct. 7	NEW YORK GIANTS	W, 33-31
Sunday	0ct. 14	@ Washington	L, 17-23
Sunday	0ct. 21		W, 21-17
Sunday	0ct. 28	BALTIMORE	W, 36-21
Sunday	Nov. 4	TAMPA BAY	W, 42-28
Thursday	Nov. 8	@ Pittsburgh	L, 21-52
Sunday	Nov. 18	@ Detroit	L, 19-20
Sunday	Nov. 25	SEATTLE	1 p.m.
Sunday	Dec. 2	@ Tampa Bay	1 p.m.
Sunday	Dec.9	@ Cleveland	1 p.m.
Monday	Dec. 17	NEW ORLEANS	8:15 p.m.
Sunday	Dec. 23	ATLANTA	1 p.m.
Sunday	Dec. 30	@ New Orleans	1 p.m.





#ہR£øŁIÑÄ

In the days after Hurricane Florence reached the Carolina coasts, head coach Ron Rivera addressed the media with a new #CAREolinas t-shirt featuring the hashtag and the states of North Carolina and South Carolina with the title "we share more than a state line" along the border.

The shirts were sold online through a link on Panthers.com and in stadium in Week 3, and the proceeds are going directly to the official recovery efforts of both states. Since the web campaign launched, over 10,000 shirts were purchased online.





Carolina Panthers players, staff and families went to the Second Harvest Food Bank of Metrolina during the team's bye week to pack food donation boxes for shipment to areas of the Carolinas affected by the hurricane.

The Panthers packed over 5,000 boxes over three days at the food bank. Panthers owner David Tepper was a hands-on part of the effort as he packed boxes last Monday alongside the players. Continuing over the next few weeks, an additional 23,500 boxes funded by Tepper and his foundation will be shipped to affected areas of the Carolinas.

Prior to Carolina's game against Cincinnati, the David Tepper Charitable Foundation, Inc. and Carolina Panthers Charities announced an initial aid package with \$1 million going to the American Red Cross, \$450,000 going to regional food banks and \$250,000 to high school athletic programs affected by storm damage. Bank of America has pledged an additional \$100,000 to the high school relief fund, increasing the total to \$350,000 for regional high schools.



₽£₽₽£RŠ €ÅM₽ÅÎGÑ

On Friday, Aug. 21st, Julius Peppers announced a donation and the launch of the <u>Julius Peppers Hurricane Relief Fund</u> through the *Foundation For The Carolinas*. Peppers gave \$100,000 to the fund to aid in relief efforts, and he encouraged teammates, fans and the wider community to donate as well. Quarterback Cam Newton then publicly tweeted that he would match Peppers' \$100,000 gift to the campaign.

On Tuesday, Oct. 9, Peppers went to Robeson County, N.C., where he worked with the United Way to assist hurricane victims. On Tuesday, Oct. 23, he traveled to Marlboro County, S.C., to assist with recovery efforts there.

Peppers is originally from Bailey, N.C., and went to college at North Carolina. Info on the campaign is on the front page of Panthers.com.



1Ñ£ €ÅRØŁÎÑÅ

The Panthers wore "One Carolina" helmet stickers to show solidarity with hurricane recovery efforts in North and South Carolina.

Along with the Panthers, 44 colleges and universities from Division I to Division II, Division III, NAIA and even junior colleges wore the same stickers in games in and out of the states to increase awareness and promote the same solidarity.



2018 ₩££KŁ¥ RÅÑK1ÑGŠ

3

r

NFL

Category	Week 1	Week 2	Week 3	Week 4	Week 5	Week 6	Week 7	Week 8	Week 9	Week 10	Week 11	Week 12	Week 13	Week 14	Week 15	Week 16	Week 17
Net Yards per game	28th	16th	15th	18th	19th	22nd	18th	19th	13th	18th	15th						
Rushing Yards per game	6th	5th	1st	1st	1st	4th	4th	2nd	2nd	3rd	7th						
Net Passing Yards per game	28th	20th	25th	25th	25th	26th	22nd	22nd	22nd	24th	12th						
Third Down Efficiency	18th	14th	13th	12th	20th	21st	17th	16th	14th	13th	12th						
Points per game	25th	22nd	13th	16th	12th	17th	18th	12th	11th	9th	11th						
Opp. Net Yards per game	3rd	13th	19th	14th	20th	14th	13th	13th	11th	15th	13th						
Opp. Rushing Yards per game	10th	25th	17th	19th	8th	15th	9th	8th	8th	9th	8th						
Opp. Net Passing Yards per game	3rd	7th	16th	13th	26th	15th	17th	17th	19th	22nd	21st						
Opp. Third Down Efficiency	4th	14th	15th	16th	5th	9th	4th	7th	8th	20th	17th						
Sacks	2nd	8th	10th	21st	24th	22nd	18th	21st	18th	22nd	23rd						
Opp. Points per game	3rd	8th	12th	8th	13th	10th	5th	11th	12th	23rd	20th						

¥£ÅRŁ¥ RÅÑK1ÑGŠ

		8	X								U			ζ									-	
ategory	1995	1996	1997	1998	1999	2000	2001	2002	2003	2004	2005	2006	2007	2008	2009	2010	2011	2012	2013	2014	2015	2016	2017	ZU18
Net Yards per game	26	23	26	20	6	20	30	31	16	13	22	24	29	10	19	32	7	12	26	16	11	19	19	15
Rushing Yards per game	20	15	15	28	20	29	29	25	7	28	19	24	14	3	3	13	3	9	11	7	2	10	4	7
Net Passing Yards per game	24	22	26	14	2	12	26	30	18	9	17	15	29	19	27	32	13	16	29	19	24	21	28	12
Third Down Efficiency	20	21	2	13	10	15	30	30	20	10	6	32	24	19	19	30	10	6	4	12	7	23	7	12
Points per game	25	7	27	12	4	21	29	30	15	13	8	27	26	7	21	32	5	18	18	19	1	15	12	11
Opp. Net Yards per game	7	10	15	30	26	27	31	2	8	20	3	7	16	18	8	18	28	10	2	10	6	21	7	13
Opp. Rushing Yards per game	10	8	22	26	24	26	31	8	11	17	4	11	18	20	22	23	25	14	2	16	4	6	3	8
Opp. Net Passing Yards per game	14	12	9	28	23	26	28	4	9	18	9	4	17	16	4	11	24	13	6	11	11	29	18	21
Opp. Third Down Efficiency	15	1	17	26	30	27	27	2	8	31	27	3	26	18	7	16	27	9	12	22	13	10	13	17
Sacks	14t	1	23	21t	23t	27t	28	2	8	24t	7	6t	31	9	22t	20t	24t	9t	1	12t	6	2	3	23
Opp. Points per game	8	2	13t	27	26	12	28	5	10	15t	5	8t	15	12	9	26	27	18	2	21	6	26	11	20

¥£ÅRŁ¥ ÅV£RÅG£Š

	3			J	5										J				5	5				
Category	1995	1996	1997	1998	1999	2000	2001	2002	2003	2004	2005	2006	2007	2008	2009	2010	2011	2012	2013	2014	2015	2016	2017	2018
Net Yards per game	288.7	300.8	288.4	298.8	355.3	290.9	265.9	267.5	321.3	326.6	309.4	307.7	284.9	349.7	331.0	258.4	389.8	360.7	316.9	346.7	366.9	343.7	323.7	360.2
Rushing Yards per game	98.3	108.1	110.6	91.1	95.3	74.1	85.8	99.1	130.7	98.9	104.9	103.7	114.0	152.3	156.1	115.4	150.5	130.5	126.6	127.3	142.6	113.4	131.4	130.2
Net Passing Yards per game	190.4	192.7	177.8	207.6	260.1	216.1	180.1	168.4	190.6	227.7	204.4	204.0	170.9	197.4	174.9	143.1	239.3	230.2	190.2	219.4	224.3	230.3	192.3	230.0
Third Down Efficiency	38.1	37.2	44.0	37.0	38.3	39.4	30.6	28.6	35.6	40.3	42.2	31.1	36.2	39.3	37.3	30.4	40.5	43.1	43.8	41.9	42.4	37.2	41.9	40.7
Points per game	18.1	22.9	16.6	21.0	26.3	19.4	15.8	16.1	20.3	22.2	24.4	16.9	16.7	25.9	19.7	12.3	25.4	22.3	22.9	21.2	31.3	23.1	22.7	26.0
Opp. Net Yards per game	314.2	298.5	311.3	365.1	343.9	353.5	371.4	290.4	295.3	336.4	282.6	296.1	324.8	331.2	315.8	335.9	377.6	333.1	301.3	339.8	322.9	359.8	317.1	352.4
Opp. Rushing Yards per game	98.5	97.6	123.3	133.3	118.6	121.5	143.8	103.3	107.6	119.0	91.6	108.6	110.7	119.5	124.8	123.8	130.8	110.1	86.9	112.0	88.4	91.6	88.1	98.5
Opp. Net Passing Yards/game	215.7	200.9	187.9	231.8	225.3	232.0	227.6	187.1	187.7	217.4	191.1	187.5	214.1	211.7	191.0	212.1	246.8	223.0	214.3	227.8	234.5	268.2	229.1	253.9
Opp. Third Down Efficiency	40.8	32.4	36.9	41.7	41.6	43.3	41.6	32.9	34.7	46.0	40.7	31.5	42.5	39.7	35.5	38.0	42.8	36.1	35.8	42.4	37.9	37.9	37.9	39.5
Sacks	36	60	36	37	35	27	26	52	39	34	45	41	23	37	31	31	31	39	59	40	44	47	50	23
Opp. Points per game	20.3	13.6	19.6	25.8	23.8	19.4	25.6	18.9	19.0	21.2	16.2	19.1	21.7	20.6	19.3	25.5	26.8	22.7	15.1	23.4	19.3	25.1	20.4	25.2

miłēštøñē šäūćē

Team

• The Panthers need two more wins to reach 200 wins in franchise history, including the postseason. Carolina is 198-196-1 all-time including the postseason.

• Carolina has won 10 home games in a row dating back to last season. That streak ties the Patriots (10) for the longest active home win streak in the NFL. New England's last home loss came against the Panthers (10/1/17). The streak is also tied for the second-longest home win streak, including playoffs in franchise history.

• The Panthers currently sport the NFL's longest consecutive game streak without overtime (51), dating back to Carolina's OT win over Indianapolis (11/12/15).

· Carolina can become one of just five teams to reach the playoffs in five of the last six seasons (if Seattle, Green Bay, Pittsburgh, and New England make the playoffs in 2018).

Ron Rivera

· Rivera needs four more regularseason wins to pass John Fox (73) for the most regular-season coaching wins in franchise history. In his eighth season with Carolina, Rivera has a 70-51-1 record.



Cam Newton

• Newton (9) needs one passing touchdown against Seattle for his 10th straight game with at least one passing touchdown, tying his own franchise record.

• Newton (236) needs 11 total touchdowns to pass Dan Marino (246) for second all-time through the first eight seasons of a career. He just passed Brett Favre for sole possession

of third place.

• Newton (32,191) needs 1,332 total yards to pass Matt Ryan (33,520) for second-most combined yards (passing and rushing) through a quarterback's first eight seasons.

Newton (4,674) needs 255 rushing

yards to pass Randall Cunningham (4,928) for second all-time in rushing yards by a quarterback.

 Newton (354) can become the first QB in NFL history to rush for at least 700 yards in four seasons.

• Newton (17) needs four game-winning drives to tie Jake Delhomme (21) for most in franchise history.

Devin Funchess

• Funchess (2,168) needs 218 receiving yards to pass Brandon LaFell (2,385) for seventh place all-time in franchise history.

• Funchess (158) needs five receptions to pass Jonathan Stewart (162) for ninth place all-time in catches in franchise history.

Christian McCaffrey

• McCaffrey (1,128) needs 509 scrimmage yards to break DeAngelo Williams' franchise record (1,636) for scrimmage yards in a season, set in 2008.

• McCaffrey (58) needs six receiving first downs to pass DeAngelo Williams (63) for the most by a running back in franchise history.

• McCaffrey needs 21 receptions and 156 receiving yards to break his own franchise record for receptions (80) and receiving yards (651) by a running back.

Greg Olsen

- Olsen (7,823) needs 96 receiving yards to pass Jackie Smith (7,918) for seventh all-time in receiving yards among tight ends.
- Olsen (57) needs three touchdown receptions to become the eighth tight end in NFL history with at least 60 career touchdown receptions.

Julius Peppers

• Peppers (158.5) needs two sacks to pass Kevin Greene (160.0) for the third-most sacks in NFL history since it became a statistic in 1982.

- Peppers (51) needs two forced fumbles to pass Robert Mathis (52) for most forced fumbles since 2000.
- Peppers (80) needs four pass deflections to pass Jason Taylor (83) for most since 2000 among defensive linemen.

Luke Kuechly

• Kuechly (16) needs four interceptions to become the third linebacker in NFL history with 20 interceptions his first seven seasons played.

• Kuechly (23) needs four takeaways for the most takeaways by an NFL linebacker in his first seven



 Kuechly (901) needs 16 tackles (press box stats) to pass Patrick Willis (916) for the most tackles in an NFL player's first seven seasons.

Mario Addison

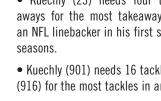
 Addison (44.0) needs 12.0 sacks to pass Mike Rucker (55.5) for third place in franchise history in sacks.

Kawann Short

 Short (32.0) needs 3.0 sacks to pass Greg Hardy (34.0) for sixth all-time in franchise history.

Donte Jackson

• Jackson (4) needs two interceptions to tie Chris Gamble (6) for the most picks by a rookie in franchise history.



tøp 10 ÎÑ ÑFŁ

 $\boldsymbol{\Lambda}$

PANTHERS WITHIN TOP 10 OF NFL RANKINGS

3~35~7g

Passing

Category	Name	Number	NFL Rank
Completion Pct.	Newton	68.4	7th
Passer Rating	Newton	102.7	7th
Fewest INTs	Newton	6	t-8th
Passing TDs	Newton	20	t-9th

Rushing

Category	Name	Number	NFL Rank
Yards	McCaffrey	632	t-10th

Receiving

<u>Category</u>	Name	Number	NFL Rank
Receiving Long	Moore	82	t-1st
YAC/Reception	Moore	9.6	9th

Miscellaneous Offense

<u>Category</u>	Name	Number	NFL Rank
Scrimmage Yards	McCaffrey	1,128	9th

Defense (press box stats)

<u>Category</u>	Name	Number	NFL Rank
Interceptions	Jackson	4	t-2nd
	Adams	3	t-6th
Tackles for Loss	Kuechly	13	t-3rd
Total Tackles	Kuechly	83	t-6th
Pass Deflections	Bradberry	9	t-9th

Special Teams

<u>Category</u>	Name	Number	NFL Rank
Field Goals (50+)	Gano	3	t-8th
Field Goal Pct.	Gano	91.7	9th

rēćørd wätćh

7

NFL

FRANCHISE SEASON RECORDS IN PLAY

Passing

Category	Name	Current	Record	Held By
Completion Pct.	Newton	68.4	63.0	Beuerlein (1998)
Completions	Newton	225	343	Beuerlein (1999)
Touchdowns	Newton	20	36	Beuerlein (1999)
Fewest Interceptions	Newton	6	10	Newton (2015)
Rating	Newton	102.7	99.4	Newton (2015)

Rushing

<u>Category</u>	Name	Current	Record	Held By
Yards (by WR)	Moore	122	98	Ginn (2016) - broken
Touchdown (by WR)	Samuel	2	1	four others - broken
First Down (by WR)	Moore	5	4	five others - broken

Receiving

<u>Category</u>	Name	Current	Record	Held By
Yards (by RB)	McCaffrey	496	651	McCaffrey (2017)
Receptions (by RB)	McCaffrey	60	80	McCaffrey (2017)
Touchdowns (by RB)	McCaffrey	4	5	McCaffrey (2017)
Yards After Catch	Moore	289	593	McCaffrey (2017)

Miscellaneous Offense

<u>Category</u>	Name	Current	Record	Held By
Scrimmage Yards	McCaffrey	1,128	1,636	Williams (2008)

Defense (press box stats)

<u>Category</u>	Name	Current	Record	Held By
Tackles for Loss	Kuechly	13	19	C. Johnson (2011)

Special Teams

<u>Category</u>	Name	Current	Record	Held By
Field Goal Pct. Field Goals (50+)	Gano Gano Delerdu	91.7 3	96.7 6	Gano (2017) Gano (2013) Delectu (2017)
Net Punting Avg.	Palardy	41.0	42.4	Palardy (2017)



2ñd-møšt p1ćkš

Since 2015, the Panthers defense has recorded 62 interceptions, the second-most in the NFL.

NFL TEAM LEADERS, INTERCEPTIONS, 2015-18 Team INTs Kansas Citv 67

Kansas City	6/
Carolina	<i>62</i>
Cincinnati	60

Over that same stretch, the Panthers have totaled 102 takeaways, second-most in the NFL since 2015.

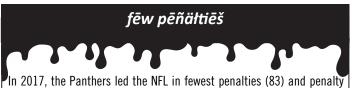
NFL TEAM LEADERS, TOTAL TAKEAWAYS, 2015-18TeamTakeawaysKansas City105Carolina102Arizona94

Since 2015, the Panthers are fourth in the NFL with a turnover differential of +22. Over that stretch, the Panthers lead the NFL with 370 points off turnovers.

Since 2011 with Rivera, the Panthers have gone 52-5-1 when winning the turnover battle. Carolina has won 17 straight games when positive in turnovers.



This season, Carolina has 15 takeaways for a turnover differential of +5. Carolina has scored 51 points off turnovers while allowing 32 points off turnovers. The Panthers have been even or positive in turnovers in seven of 10 games, going 6-1 in those games and 5-0 in games when winning the turnover battle outright.



In 2017, the Panthers led the NFL in fewest penalties (83) and penalty yards (682).

That has continued this season as the Panthers have the second-fewest combined penalties from 2017 and 2018 at 139.

NFL	TEAM	LEADERS,	FEWEST	PENALTIES,	2017-1	8
-				DEMALTIC	•	DEI

Team	PENALTIES	PENALTY YDS
Tennessee	134	1237
Carolina	139	1154
New England	142	1199
New York Giants	153	1470

FRÅZΣR & ₽Ø₽Š

Panthers defensive end Julius Peppers is the longest tenured defensive player currently active in the NFL. He is followed by teammate Mike Adams who is the third-longest on defense in terms of career games played.

With ages of 38 and 37, the two players rank first and second, respectively, as the oldest two defensive players still active.

ALL-TIME GAMES PLAYED - DEFENSE, ACTIVE

Player, Team	Games	Seasons
Julius Peppers, Car.	260	17
Terrell Suggs, Balt.	225	16
Mike Adams, Car.	216	15

This season, Peppers has four sacks and two forced fumbles, while Adams has three interceptions.

The Panthers have three of the top six active tacklers in the NFL on the field every game. Thomas Davis, Luke Kuechly and Mike Adams all rank in the top six.

NFL TACKLE LEADERS / ACTIVE (press box stats)

Player, Team	Tackles
Antoine Bethea, Ariz.	1,181
Thomas Davis, Car.	1,034
Eric Weddle, Balt.	1,014
Luke Kuechly, Car.	901
Bobby Wagner, Sea.	850
Mike Adams, Car.	848





Julius Peppers, Mario Addison, Kawann Short and Thomas Davis all rank in the top eight of the Panthers all-time sack leaders.

PANTHERS CAREER SACK LEADERS

Player	Sacks	Seasons
Julius Peppers	96.0	2002-09; 2017-18
Charles Johnson	67.5	2007-17
Mike Rucker	55.5	1999-2007
Mario Addison	44.0	2012-18
Kevin Greene	41.5	1996, 1998-99
Greg Hardy	34.0	2010-14
Kawann Short	31.5	2013-18
Thomas Davis	28.0	2005-18

Team Notes





Since 2011, the year Carolina drafted Cam Newton, the Panthers rank third in the NFL in rushing yards with 16,058. Carolina also ranks second in rushing touchdowns since 2011 with 133.

Carolina has boasted a top-10 rushing offense in six of the last seven seasons with Newton and head coach Ron Rivera. Under Rivera, the Panthers have gone 63-33 when rushing for over 100 yards in a game.

NFL TEAM RUSHING YARDS LEADERS, 2011-18

Team	Rushing Yards		
Seattle	16,316		
Buffalo	16,094		
Carolina	16,058		
San Francisco	15,473		
NFL TEAM RUSHING TOUCHDOWNS LEADERS, 2011-18			
Team	Rushing TDs		
New England	136		
Carolina	133		
New Orleans	127		
Minnesota	117		



n Weeks 3-5, the Panthers were at the top of the NFL rushing charts and currently rank seventh at 130.2 yards per game.

Since 2011, the Panthers have ranked number one in rushing in seven different weeks, and the team has finished in the top 10 in rushing in all but one season under Rivera when they finished 11th in 2013.

This season, the Panthers rank:

- --7th in rushing yards per game (130.2)
- --3rd in rushing yards per carry (5.01)
- --3rd in rushes over 10 yards (45)
- --t-6th in rushing touchdowns (12)





Under new offensive coordinator Norv Turner, the Panthers have become very versatile with rushing and receiving threats in unconventional places.

Carolina leads the NFL in rushing by non-running backs with 551 yards and six touchdowns. DJ Moore (122) has the second-most rushing yards of any wide receiver, while Cam Newton (354) has the most rushing yards of any quarterback.

NFL / RUSHING YARDS: QB, WR, TE / 2018

Team <i>Carolina</i>	Rush Att <i>92</i>	Rush Yds <i>551</i>	Rush TDs <i>6</i>
Chicago	68	428	3
Baltimore	85	353	1

When adding in receiving yards from running backs, Carolina leads the league in total rushing and receiving yards from non-conventional positions (rushing by non-running backs, receiving by non-receivers or tight ends), as well as total TDs.



NFL / SCRIMMAGE YARDS (non-conventional positions) / 2018

Team	Scrim Yds	Rush Yds	Rec Yds	Total TDs
<i>Carolina</i>	<i>1,071</i>	<i>551</i>	<i>463</i>	<i>11</i>
Chicago	1,006	428	578	6
Jacksonville	934	318	616	6



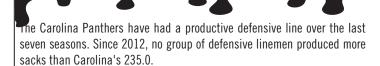
This season, the Panthers rank second in the NFL in points scored in the fourth quarter. Carolina scored 21 unanswered points at Philadelphia in Week 7 to spark the largest fourth quarter comeback in franchise history.

NFL / POINTS IN 4TH QUARTER / 2018

Team	Points	Point Margin
New Orleans	111	+40
Carolina	100	+36
Atlanta	94	-8

Carolina's point differential of +36 in the fourth quarter is second in the NFL, while 100 points is on pace for the most in the fourth quarter in a season (125, 2004) in franchise history.

G 2 X



NFL TEAM LEADERS / SACKS BY DEFENSIVE LINEMEN / 2012-18

Team	Sacks
Carolina	235.0
Minnesota	220.0
Los Angeles Rams	219.0
Cincinnati	201.0

The defensive line's 235.0 sacks are part of an NFL-leading 303 total sacks by Carolina from 2012-18.

NFL TEAM LEADERS / SACKS / 2012-18

Team	Sacks
Carolina	303
Los Angeles Rams	294
Denver	292
Green Bay	286

The defensive line has also been productive at stopping the run. Carolina's run defense has ranked in the top six in the NFL in four of the past seven years.

CAROLINA'S RUN DEFENSE RANKINGS / 2012-18

	Yards/Game
Season	Allowed (NFL Rank)
2012	110.1 (14th)
2013	86.9 (2nd)
2014	112.0 (16th)
2015	88.4 (4th)
2016	91.6 (6th)
2017	88.1 (4th)
2018	98.5 (8th)
Total	96.4 (1st)

Carolina has allowed just 96.4 rushing yards per game in the past seven seasons, best in the NFL.

In 2013, defensive end Greg Hardy earned All-Pro and Pro Bowl honors while defensive tackles Star Lotulelei and Kawann Short earned PFWA All-Rookie honors. Defensive end Kony Ealy was a PFWA All-Rookie choice in 2014, and in 2015, Short earned All-Pro and Pro Bowl honors.

PANTHERS DEFENSIVE LINE POSTSEASON HONORS 2013

Greg Hardy: AP All-Pro 2nd Team; Pro Bowl; Sporting News All-Pro **Star Lotulelei:** PFWA All-Rookie **Kawann Short:** PFWA All-Rookie

2014

Kony Ealy: PFWA All-Rookie

2015

Kawann Short: AP All-Pro Second-Team; Pro Bowl

Since 2013, a Panthers defensive lineman has earned NFC Defensive Player of the Week honors six times, which ranks second among every team's defensive position group since 2013. Hardy was recognized twice in 2013 (Week 3 and Week 17). Short and Lotulelei are the only defensive tackles in Panthers history to earn NFC Defensive Player of the Week honors as Short was recognized in Week 6 of 2015 and Lotulelei received recognition in Week 8 of 2016. Peppers won Defensive Player of the Week honors in Week 4 of 2017. Efe Obada won Defensive Player of the Week honors in Week 3 of 2018.

PANTHERS DEFENSIVE LINE IN-SEASON AWARDS / 2013-18

NFC Defensive Players of the Week 2013 Greg Hardy: Week 3; Week 17 2015 Kawann Short: Week 6 2016 Star Lotulelei: Week 8 2017 Julius Peppers: Week 4 2018 Efe Obada: Week 3 NFC Defensive Players of the Month

2015 Kawann Short: October; December



ÎRØÑM£Ñ

The Panthers have several players that maintain long streaks in terms of consecutive games played and consecutive starts.

Julius Peppers ranks second in the NFL in consecutive games played among position players with 170.

CONSECUTIVE GAMES PLAYED, ALL POSITION PLAYERS (active) Player

Consecutive Games Played

Philip Rivers, LAC Julius Peppers, Car.

203 170

CONSECUTIVE GAMES PLAYED, DEFENSIVE ENDS (active) Consecutive Games Played Player

Julius Peppers, Car.	170
Cameron Jordan, N.O.	122

CONSECUTIVE GAMES PLAYED, DEFENSIVE TACKLES (active) Consecutive Games Played

Player Ndamukong Suh, LA-R Malik Jackson, Jax Damon Harrison, NYG *90* Kawann Short, Car.

110 100 92

CONSECUTIVE GAMES STARTED, DEFENSIVE TACKLES (active)

Player Ndamukong Suh, LA-R Kawann Short, Car. *67*

Consecutive Games Started 110

ñø DRÅFT ñø MÅTT<u>ER</u>

The Panthers have 18 undrafted players on this year's active roster. Of the 18, 10 have started games on offense or defense, while four have earned Pro Bowl accolades at some point in their career.

UNDRAFTED PLAYERS ON ROSTER

Name	Career GP/GS
S Mike Adams	216/143
DE Mario Addison	105/30
WR Damiere Byrd	16/3
RB Travaris Cadet	72/2
T Chris Clark	115/62
DE Bryan Cox, Jr.	12/0
K Graham Gano	132/0
QB Taylor Heinicke	4/0
DE Wes Horton	71/33
LB Ben Jacobs	67/0
LS J.J. Jansen	154/0
C Tyler Larsen	32/17
DT Kyle Love	94/28
G Brendan Mahon	2/0
TE Chris Manhertz	33/8
DE Efe Obada	7/0
P Michael Palardy	33/0
G Greg Van Roten	30/10

møšt pr̂ø bø₩łēr̀š

The Carolina Panthers lead the NFL with the most Pro Bowlers on the team's roster with 14. In 2015, Carolina led the NFL with 10 Pro Bowl selections, setting a franchise record.

PRO BOWLERS ON ROSTER Team <i>Carolina</i> Philadelphia Atlanta Los Angeles Rams Oakland	Pro Bowlers 14 13 12 12 12 12
PANTHERS PRO BOWLERS	
Name	Number of Selections
Julius Peppers	9 (5-Car, 3-Chi, 1-GB)
Luke Kuechly	5
Ryan Kalil	5
Thomas Davis	3
Cam Newton	3
Greg Olsen	3
Trai Turner	3
Mike Adams	2 (2-Ind)
Dontari Poe	2 (2-K.C.)
Graham Gano	1
Kawann Short	1
J.J. Jansen	1
Eric Reid	1 (1-SF)
Matt Kalil*	1 (1-Min)
*-IR	





DÜÅŁ-THR£ÅT

Now in his eighth season, Cam Newton passed Brett Favre and needs 11 total touchdowns to pass Dan Marino for second all-time through his first eight seasons. He has 24 touchdowns in 2018.

MOST TOTAL TOUCHDOWNS / FIRST 8 SEASONS

	Total	Pass	Rush
Player	TD	TD	TD
Peyton Manning	253	244	9
Dan Marino	246	241	5
Cam Newton	236	178	58
Brett Favre	224	213	11

Newton is the only player to lead a current NFL franchise in both career touchdown passes (178) and career rushing touchdowns (58). Newton is the first quarterback in NFL history with at least 50 rushing touchdowns in a career.

Newton has 39 career games with both a passing and rushing touchdown, the most in NFL history. He also has three regular season games and one postseason game with at least two rushing touchdowns and two passing touchdowns. His three regular season games rank second in NFL history.



Newton needs 1,330 total yards to catch Matt Ryan for second-most combined yards through a quarterback's first eight seasons.

MOST COMBINED YARDS RUSH & PASS / FIRST 8 SEASONS

	Total	Pass	
Player	Yards	Yards	
Peyton Manning	33,854	33,189	
Matt Ryan	33,520	32,757	
Cam Newton	32,191	27,517	

Newton is one of just three players in NFL history, along with Peyton Manning of the Indianapolis Colts (1998-2004) and Andy Dalton of the Cincinnati Bengals (2011-17), to have at least 3,000 passing yards in each of their first seven seasons. He needs 557 passing yards to make it eight straight.

Rush

Yards

665

763

4.674

He has recorded six seasons of at least 3,000 passing yards AND 500 rushing yards, the most in NFL history.

Newton has now rushed for at least 700 yards in three NFL seasons and joins Michael Vick (three) as the only quarterbacks with three 700-yard rushing seasons in a career.



Cam Newton has continued to move up the all-time ranks for total rushing yardage among all-time quarterbacks. Newton ranks third all-time in rush yards by a quarterback in NFL history.

Newton had more rushing yards than Michael Vick (3,954) through Vick's first seven seasons of his career. Newton needs 255 rushing yards to pass Randall Cunningham for second all-time.

RUSH YARDS BY A QB / NFL / ALL-TIME

Player	Yards	Years
Michael Vick	6,109	2001-06, 2009-15
Randall Cunningham	4,928	1985-01
Cam Newton	4,674	2011-pres
Steve Young	4,239	1985-99

In Week 5 against the Giants, Newton passed Cunningham's 4,482 rushing yards with the Eagles, becoming the NFL's all-time leader for quarterback rushing yards with a single franchise.





Cam Newton ranks third in franchise history in rushing yards, trailing DeAngelo Williams and Jonathan Stewart.

Newton is the only quarterback in NFL history to rank in the top three in a franchise in rushing yards. While Newton is third in yards among Stewart and Williams, he leads them in rushing touchdowns, rushing average and trails Jonathan Stewart by 20 rushing first downs for first all-time.

CAROLINA PANTHERS ALL-TIME RUSHING LEADERS

Player	Yards	Avg.	Long	TDs	1st Downs
Jonathan Stewart, 2008-2017	7,318	4.31	69	51	368
DeAngelo Williams, 2006-14	6,846	4.78	77	46	290
Cam Newton, 2011-present	4,674	5.17	72	<i>58</i>	348



In 2017, Newton rushed for 754 yards on 139 attempts for a rushing average of 5.42 per carry, setting career highs in rushing yards and attempts. It was the second time in his career that he led the team in rushing.

In 2018, Newton is second among all NFL quarterbacks in rushing. Newton has finished first in rushing by a quarterback in four of his previous seven seasons.

RUSH YARDS BY A QB / NFL / 2018

Player	Yards	Avg.	Long	1stD	TDs
Mitchell Trubisky, Chi.	363	7.12	39	25	3
Cam Newton, Car.	354	4.60	29	25	4
Blake Bortles, Jax.	286	6.50	41	22	1

CAM NEWTON



In his eighth season, quarterback Cam Newton is the Panthers' all-time record holder in passing yards (27,517), passing touchdowns (178), pass attempts (3,749), pass completions (2,229), 300-yard passing games (18) and QB wins (68).

PANTHERS CAREER LEADERS, PASSING YARDS


Player	Yards	Att	Cmp	TD
Cam Newton, 2011-pres	<i>27,517</i>	<i>3,749</i>	<i>2,226</i>	<i>178</i>
Jake Delhomme, 2003-09	19,258	2,669	1,580	120
Steve Beuerlein, 1996-2000	12,690	1,723	1,041	86





Through the first 10 games, some of Newton's passing numbers are on pace to be new career and franchise bests in several different categories:

Category	2018	Previous Best (Yr.)	Franchise Record
Passer Rating:	102.7	99.4 (2015)	99.4
Completion Pct:	68.4	61.7 (2013)	63.0
Completions/game:	22.5	19.4 (2011)	21.4
Sacks/game:	2.00	2.06 (2015)	1.25
Interceptions/game:	0.6	0.6 (2015)	0.6





Quarterback Cam Newton's 58 rushing touchdowns are the second-most among active players in the NFL since his rookie season in 2011.

NFL LEADERS, ACTIVE, RUSHING TOUCHDOWNS, 2011-18

Player	TDs
Marshawn Lynch, Oak.	61
Cam Newton, Car.	58
LeSean McCoy, Buf.	57
Adrian Peterson, Was.	53

Newton scored a team-leading 14 rushing touchdowns in 2011, the most-ever by a quarterback in NFL history, surpassing the previous mark of 12 by Steve Grogan in 1976. He long surpassed the NFL record for most rushing touchdowns by a quarterback, previously held by Steve Young.

NFL QUARTERBACKS LEADERS SINCE 1970, RUSHING TD

Player <i>Cam Newton, 2011-present</i>	TDs <i>58</i>
Steve Young, 1985-99	43
Kordell Stewart, 1995-2005	38

Newton's total 348 rushing first downs are now the all-time NFL record for most rushing first downs by a quarterback, passing Michael Vick's 343.

NFL LEADERS / RUSHING 1ST DOWN PCT / 2011-18

Player	1st Pct.	1st	Att
<i>Cam Newton, Car.</i>	<i>38.5</i>	<i>348</i>	<i>905</i>
Russell Wilson, Sea.	33.1	204	616
Alex Smith, Was.	28.8	127	441

Newton has the most rushing touchdowns in Panthers franchise history with 58. He is also tied with Jonathan Stewart for second in franchise history in total touchdowns.

CAROLINA PANTHERS ALL-TIME RUSHING TOUCHDOWN LEADERS

Player <i>Cam Newton, 2011-present</i> Jonathan Stewart, 2008-17 DeAngelo Williams, 2006-14 Stephen Davis, 2003-05		Rush TD 58 51 46 20		
MOST TOTAL TOUCHDOWNS / PA Team Steve Smith Sr., 2001-13	NTHERS HIS Total TD 75	STORY Rush TD 2	Rec TD 67	Ret TD 6
<i>Cam Newton, 2011-pres</i> Jonathan Stewart, 2008-17 DeAngelo Williams, 2006-14	58 58 53	58 51 46	0 7 7	D 0 0







duarterback Cam Newton has led 17 career game-winning drives (defined as a drive that puts the team ahead for good in the fourth quarter or overtime).

Newton's three game-winning drives in 2017 were the third-most in a season in his career and tied for seventh-most in the NFL in 2017.

Jake Delhomme owns the franchise record with 21 game-winning drives.

CAM NEWTON, GAME-WINNING DRIVES

vs. Jacksonville (9/25/11)

Directed the Panthers 55 yards on five plays in 2:24...Completed all three pass attempts for 47 yards and scrambled once for seven yards, capped by a 16-yard touchdown pass to tight end Greg Olsen.

at Philadelphia (11/26/12)

Guided the Panthers 40 yards on seven plays in 3:36 to set up a 23-yard field goal by Graham Gano...Completed two-of-three passes for 31 yards and picked up seven yards rushing on two carries.

at San Francisco (11/10/13)

Led the Panthers nine yards on seven plays in 3:30 to set up a 53-yard field goal by Graham Gano.

vs. New England (11/18/13)

Directed the Panthers 83 yards on 13 plays in 5:33...Completed 5-of-8 pass attempts for 57 yards and rushed once for 15 yards, capped by a 25-yard touchdown pass to wide receiver Ted Ginn, Jr.

at Miami (11/24/13)

Led the Panthers 80 yards on 12 plays in 3:30...Completed 5-of-7 passes for 34 yards and rushed three times for 16 yards...Converted key fourth-down attempt from Carolina's 20-yard line with pass to Steve Smith...Capped drive with one-yard touchdown pass to tight end Greg Olsen.

vs. New Orleans (12/22/13)

Directed the Panthers 65 yards on five plays in 32 seconds...Completed 3-of-5 passes (including a spike) for 65 yards, including a 14-yard touchdown pass to wide receiver Domenik Hixon.

vs. Chicago (10/5/14)

After a fumble by Chicago, directed the Panthers 23 yards on six plays in 2:00...Completed 2-of-3 passes for 17 yards, including a six-yard touchdown pass to tight end Greg Olsen.

vs. Cleveland (12/28/14)

Led the Panthers 66 yards on seven plays in 2:52...Completed 3-of-4 passes for 44 yards and rushed twice for 19 yards, capped by a nine-yard touchdown pass to running back Jonathan Stewart.

at Seattle (10/18/15)

Led the Panthers 80 yards on eight plays in 1:48...Completed 6-of-7 passes (including a spike) for 89 yards, capped by a 26-yard touchdown pass to tight end Greg Olsen.

vs. Indianapolis (11/3/15)

Led the Panthers five yards on four plays in 1:40 to set up a 52-yard field goal by Graham Gano in overtime.

at New Orleans (12/6/15)

Led the Panthers 75 yards on 11 plays in 4:16...Completed 5-of-8 passes for 63 yards... Added three rushes for 7 yards...Capped the drive with a 15-yard touchdown pass to Jerricho Cotchery.

at New York Giants (12/20/15)

Led the Panthers 49 yards on eight plays in 1:46 to set up a 43-yard field goal from Graham Gano as time expired...Completed 3-of-5 passes (including a spike) for 37 yards... Added two rushes for 12 yards.

at New England (10/1/17)

Led the Panthers 46 yards on 10 plays to set up a 48-yard field goal from Graham Gano as time expired to break a tie...Completed 1-of-3 passes for five yards, converting a third down...Rushed for 11 yards on three carries.

vs. Minnesota (12/10/17)

Led the Panthers 75 yards on five plays to set up a one-yard touchdown run from Jonathan Stewart to break a tie with 1:50 remaining...Keyed the drive with a 62-yard run to the Vikings eight-yard line.

vs. Tampa Bay (12/24/17)

Led the Panthers 59 yards on 10 plays, capped by a three-yard touchdown run by Newton... Completed 4-of-7 passes for 52 yards, while also running for five yards including the goahead touchdown with 39 seconds remaining.

vs. New York Giants (10/8/18)

Led the Panthers 30 yards on eight plays to set up a game-winning 63-yard goal with one second left on the clock...Completed 2-of-6 passes for 29 yards, including a spike.

at Philadelphia Eagles (10/22/18)

Led the Panthers 69 yards on 10 plays to set up a game-winning one-yard touchdown pass to Greg Olsen with 1:22 remaining...Completed 4-of-9 passes for 66 yards, including a 35-yard catch and run to Torrey Smith to convert a fourth and 10.



This season, Cam Newton has thrown for 1,005 yards on 87-of-121 passing in the fourth quarter with nine touchdowns and two interceptions for a passer rating of 114.5.

Newton ranks third among all quarterbacks in fourth quarter passing yards, is second in passing touchdowns and fifth in passer rating.

NFL LEADERS / PASSING	G YARDS,	FOURTH QU	ARTER / 20	18	
Player	Yards	Comp%	Pass TD	Int	Rtg
Matt Ryan, Atl.	1,032	77.6	7	2	120.9
Eli Manning, NYG	1,007	69.3	8	2	107.3
Cam Newton, Car.	1,005	71.9	9	2	114.5
Aaron Rodgers, GB	957	61.8	6	0	108.0





fourth-highest rushing output in franchise history. McCaffrey has averaged 63.2 yards per game on the ground. His 632 rushing yards through the first 10 games rank 10th in the NFL and third in the franchise over the last 10 years.

McCaffrey became just the fifth player in franchise history to reach 1,000 rushing yards in his 25 career games, achieving the feat in Week 10 at Pittsburgh.

PANTHERS LEADERS / RUSHING YARDS / FIRST 25 CAREER GAMES

Player	Rush Yds	Avg.	TDs
Fred Lane	1,454	58.2	12
Jonathan Stewart	1,302	52.1	16
Tim Biakabutuka	1,179	47.2	7
Cam Newton	1,060	42.4	18
Christian McCaffrey	1,014	40.6	6



McCaffrey has scored seven touchdowns in the past four games (four rushing, three receiving), putting him one touchdown behind Alvin Kamara (eight) over the same stretch.





Last season, McCaffrey finished as the franchise record-holder for most receptions (80), receiving yards (651) and receiving touchdowns (5) by a running back in a single season in 2017. He also set franchise records for most receptions by a rookie, scrimmage yards by a rookie (1,086), yards after catch by a rookie (593) and first downs by a rookie (57).

In Week 2 of 2018 at Atlanta, McCaffrey tied Steve Smith's franchise record for most receptions in a game with 14. He also set a new career high with 102 yards receiving, the most by a running back in a game in franchise history.

In his second season, McCaffrey just surpassed the 1,000 career receiving yards mark, the fastest running back to do it in franchise history. He became one of just seven players in NFL history to have both 1,000 receiving and 1,000 rushing yards in his first 25 career games.

PANTHERS LEADERS / REC YDS, RUNNING BACKS / ALL-TIME

Player	Receptions	Rec Yds	TDs
Christian McCaffrey, 2017	80	651	5
Christian McCaffrey, 2018*	60	<i>496</i>	4
Jonathan Stewart, 2011	47	413	1
Nick Goings, 2004	45	394	1
*-through 10 games			

McCaffrey is on pace to break his own receiving running back records that he set last season. With 496 receiving yards, he ranks fourth in the NFL among running backs in receiving.



McCaffrey has 1,128 scrimmage yards through the season's first 10games. He ranks ninth in the NFL in scrimmage yards and is third in franchise history for most scrimmage yards through 10 games.

He is on pace to break the Panthers franchise record for total scrimmage yards in a season (1,636) set by DeAngelo Williams in 2008.







Olsen is the Panthers all-time receiving yards leader among tight ends and the Panthers all-time receptions leader among tight ends. He is second among Panthers tight ends in career touchdowns (37) behind Wesley Walls (44).

PANTHERS	CAREER	RFC	VARDS	IFANERS
FANINERS	GAREER	REG.	IANDS	LEADERS

Player	Yds	Rec	TD	Seasons
Steve Smith, WR	12,197	836	67	2001-13
M. Muhammad, WR	9,255	696	50	1996-2009
Greg Olsen, TE	<i>5,842</i>	469	37	2011-
Wesley Walls, TE	3,902	324	44	1996-2002
Mark Carrier, WR	2,547	176	13	1995-98

Olsen ranks third in franchise history with 10 100-yard receiving games in the regular season.

PANTHERS CAREER 100-YARD RECEIVING GAMES

Player	Games	Single-Game High
Steve Smith, WR	43	218
M. Muhammad, WR	27	192
Greg Olsen, TE	10	181



Carolina's reserve tight ends Chris Manhertz and Ian Thomas are both physically gifted but come from limited college football experience.

Thomas was drafted by the Panthers in the fourth round of the 2018 Draft, despite only starting in one season at Indiana with 375 receiving yards in 2017. He had transferred from Nassau Community College where he was recruited for basketball.

Thomas earned his first career start in Week 2 at Atlanta as Greg Olsen was inactive with a foot injury. Thomas has since made 11 catches for 87 yards this season.

Manhertz didn't play college football at all, signing as an undrafted free agent with the Bills after four seasons as a basketball player at Canisius, where he finished fourth in school history with 789 career rebounds.

Manhertz has played in 33 games with eight starts over the last three seasons with Carolina.



With 663 receptions, 7,823 receiving yards and 57 touchdown receptions in his career, tight end Greg Olsen ranks in the top 10 all-time among NFL tight ends in receptions and receiving yards and is tied for eighth in receiving touchdowns.

Olsen ranks seventh all-time among tight ends in receiving yards, fifth in receptions and eighth in touchdowns.

ALL-TIME NFL RECEIVING YARDS LEADERS, TIGHT ENDS			
Player	Rec.	Yds	TD
Tony Gonzalez, 1997-2013	1,325	15,127	111
Jason Witten, 2003-17	1,152	12,448	68
Antonio Gates, 2003-	945	11,729	116
Shannon Sharpe, 1990-2003	815	10,060	62
Ozzie Newsome, 1978-90	662	7,980	47
Jackie Smith, 1963-78	480	7,918	40
Greg Olsen, 2007-present	<i>663</i>	7, <i>823</i>	57

Olsen ranks second in receiving yards (7,823) among active tight ends, trailing Antonio Gates (11,729). He ranks fourth among active tight ends with 56 receiving touchdowns.



Olsen and quarterback Cam Newton have connected for 35 touchdowns, sitting in third among all active quarterback-tight end duos.

NFL TIGHT END-QUARTERBACH	(COMBOS / ACTIVE
Players	Career Touchdowns
Philip Rivers/Antonio Gates	89
Tom Brady/Rob Gronkowski	78
Cam Newton/Greg Olsen	35
Alex Smith/Vernon Davis	31
Andy Dalton/Tyler Eifert	20



WIDE RECEIVERS



fūñćh wäÿ ūp

Devin Funchess ranks eighth all-time in career receiving yards as a Panther in his fourth season, just recently passing Ted Ginn, Jr. He has 2,200 yards on 158 catches with 20 receiving touchdowns.



He needs 186 receiving yards to pass Brandon LaFell for seventh place all-time in franchise history.

Funchess now ranks 10th in receptions and fifth in receiving touch-downs.



2017 second-round draft pick Curtis Samuel saw his first action of 2018 in Week 5 against New York after he missed time with a medical illness.

On his first touch of the season, Samuel broke several tackles to go 25 yards for his first career touchdown.

In Carolina's fourth quarter comeback at Philadelphia, Samuel scored his first rushing touchdown on a 14-yard end around. Samuel then scored a rushing and receiving touchdown against Tampa Bay in Week 9.

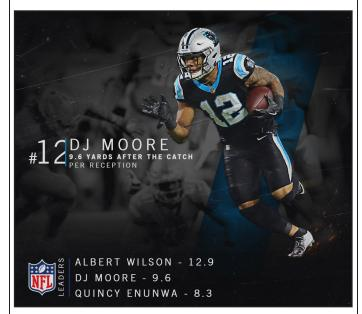
Samuel now has five total touchdowns on just 21 offensive touches. That leads the NFL for fewest touches and at least five total touchdowns.



D£ÑÑΊTØÑ wøñţ štøp

DJ Moore made the most of his first reception as a Panther in Week 2 at Atlanta. He took a 17-yard pass and then went another 34 yards after the catch for a 51-yard touchdown in the fourth quarter. At Detroit in Week 11, Moore had an 82-yard reception as part of a 157-yard receiving day, the most by a Panthers rookie wide receiver in franchise history.

Moore ranks second among NFL wide receivers in yards after the catch per reception with 9.6 (min. 15 receptions).



Moore has 122 rushing yards with an average of 14.6 per rush. He has 8.0 yards after per contact per rush, the most in the NFL (min. 5 rushes). He is second in the NFL in rushing yards by wide receivers.

Moore's rushing yards have already set a new franchise record for rushing yards by a Panthers wide receiver in a season.

NFL LEADERS / RUSHING YARDS / WR, TE		
Player	Rush Yds	YAC/Rush
Cordarrelle Patterson, N.E.	146	2.53
DJ Moore, Car.	122	8.00
Robert Woods, LAR	111	4.15



Jarius Wright has made 24 receptions for 232 yards and one touchdown for the Panthers in 2018. Of his 24 catches, 11 have come on third or fourth down which have converted nine first downs.

Wright's nine receiving first down conversions lead the Panthers.



KÜ£€HŁ¥ ţhē ߣŠT

Since entering the NFL in 2012, press box crews have credited linebacker Luke Kuechly with 890 tackles, the most in the NFL over that stretch.

NFL TACKLE LEADERS / SI	NCE 2012	(Press Bo	ox Stats)
Player	Tot	Sol	Ast
Luke Kuechly, Car.	<i>901</i>	557	321
Bobby Wagner, Sea.	850	473	331
Lavonte David, T.B.	835	521	232

Kuechly ranks fourth in career tackles among all currently active players in the NFL.

Kuechly has the most tackles (press box) over any player's first six seasons played. His 9.4 tackles per game (press box) rank as the second-highest average (Zach Thomas - 9.8) in NFL history (min. 50 games played).



After film review, Panthers' coaches have credited Kuechly with 1,031 career tackles, second-most in team history. He recently joined Thomas Davis as the only two players in franchise history with 1,000 career tackles (coaches film).

He is the only player in franchise history with more than 100 tackles in each of his first six seasons as a Panther, including a team-record 205 stops as a rookie in 2012.



Thomas Davis is the Panthers all-time leading tackler with 1,213 stops according to coaches film.

According to press box stats, Davis has 1,034 tackles, ranking 25th all-time among all players in NFL history and second among active players. Davis has played in 170 career games, 13th among all active NFL defensive players.

PANTHERS CAREER LEADERS, TACKLES (coaches film)

Player	Tackles	Seasons
Thomas Davis	1,213	2005-pres
Luke Kuechly	1,031	2012-pres
Mike Minter	953	1997-2006
Jon Beason	701	2007-13

ߣTT£Ŗ ţhäñ äłł ţhē R£ŠT

In 2017, Luke Kuechly grabbed three interceptions leading all Panthers and tying for first in the NFL in picks among linebackers.

Kuechly added two opponent fumble recoveries for five total takeaways, tying for the most among linebackers in the NFL in 2017.

Since entering the league in 2012, Luke Kuechly has tallied 16 interceptions, the most among NFL linebackers during that time.

Teammate Thomas Davis ranks behind only Kuechly during that time with 10.

NFL LEADERS, LINEBACKERS, INTERCEPTIONS, 2012-18

Team	INTs
Luke Kuechly, Car.	16
Thomas Davis, Car.	10
Lavonte David, T.B.	10
Kiko Alonso, Mia.	10

Since 2012, Kuechly also has the lead in total takeaways (23) among linebackers, tallying 16 interceptions and seven opponent fumble recoveries.

NFL LEADERS, LINEBACKERS, TOTAL TAKEAWAYS, 2012-18

Team	INTs
Luke Kuechly, Car.	23
Lavonte David, T.B.	22
Craig Robertson, N.O.	18
Kiko Alonso, Mia.	17
Thomas Davis, Car.	16



Shaq Thompson had the chance to start in place of Thomas Davis for the first four games as Davis served a suspension. A 2015 draft pick, Thompson is second on the team with 65 total tackles and two sacks and seven quarterback pressures.

He had a career-high 13 tackles against Baltimore.





Julius Peppers currently ranks fourth all-time in NFL history with 158.5 career sacks, trailing Kevin Greene by 1.5 sacks. He is Carolina's all-time leader in sacks with 96.0 of his career sacks coming as a Panther.

Peppers has at least seven sacks in 15 of his 16 NFL seasons (he has four in 2018).

He has the most sacks of any active NFL player, and he is the only player in NFL history with 150 sacks and 10 or more interceptions.

Three of the top four sack artists in NFL history played for the Panthers at some point.

NFL CAREER SACK LEADERS

Player	Sacks	Seasons
Bruce Smith	200.0	1985-2003
Reggie White	198.0	1985-2000
Kevin Greene	160.0	1986-99
Julius Peppers	158.5	2002-present









Three of the top four sack artists in NFL history played for the Panthers at one point in their career.



Julius Peppers had three pass deflections against Tampa Bay in Week 9, tying Carlos Dunlap for the most by a defensive end in a single game this year.

For his career, Peppers has been credited with 80 career pass deflections.

Since that stat has been tracked since 2000, Peppers is second among all defensive linemen, trailing Jason Taylor's 83 career pass deflections.

Peppers has 48 pass deflections as a Panther, which is tied for fifth in franchise history among all positions.



Julius Peppers is Carolina's all-time leader in forced fumbles (33), and has two in the last two games in 2018. In his career, he has 51 forced fumbles, good for second in the NFL since 2000. Peppers needs two forced fumbles to pass Robert Mathis (52) for most forced fumbles since 2000.

NFL LEADERS, FORCED FUMBLES, SINCE 2000

FF	Seasons
52	2003-16
51	2002-pres
48	2000-14
47	2002-17
	52 51 48

PANTHERS CAREER LEADERS, FORCED FUMBLES

Player	FF	Seasons
Julius Peppers	33	2002-09; 2017-pres.
Charles Johnson	20	2007-17
Thomas Davis	16	2005-pres.
Mike Minter	16	1997-2006
Mike Rucker	14	1999-2007



Julius Peppers is the longest tenured and oldest active defensive player in the NFL, tallying 260 career games played in the regular season and another 18 career playoff games. He has also played in 170 consecutive games, one behind Brandon Carr for the most by any active defensive player.

Peppers is moving up the all-time charts for career games played by a defensive player (regular season). He ranks sixth among all-time defenders, trailing Junior Seau by 10 games. Jim Marshall holds the record for most career games by a defensive end with 282.

NFL CAREER LEADERS / GAMES PLAYED / DEFENDERS

Player	GP	Seasons
Darrell Green	295	1983-2002
Jim Marshall	282	1960-1979
Bruce Smith	279	1985-2003
Clay Matthews Jr.	278	1978-1996
Junior Seau	268	1990-2009
Julius Peppers	260	2002-pres.



DEFENSIVE LINE



šūpēr MÅŖÎØ

Defensive end Mario Addison set new career bests in 2017, finishing tied for the team lead in sacks with 11, tying for 11th overall in the NFL.

Addison has recorded 26.5 sacks over his last 32 games, dating back to a 2016 game at the Los Angeles Rams (11/6/16). He is fourth in the NFL in sacks over that span.



NFL SACK LEADERS / SINCE NOV. 6, 2016	
Player	Sacks
Chandler Jones, Ariz.	33.5
Aaron Donald, LAR	28.5
Danielle Hunter, Minn.	27.0
Mario Addison, Car.	26.5
Calais Campbell, Jac.	25.5

Addison started as an undrafted free agent out of Troy, signing with the Chicago Bears in 2011 and landing on the Panthers in 2012.

He has 44.0 career sacks which ranks third in the NFL among active players that were undrafted free agents. Addison now ranks fourth in franchise history in sacks.

NFL SACK LEADERS / ACTIVE / UNDRAFTED

Player	Seasons	Career Sacks
Cameron Wake, Mia.	10	95.5
Michael Bennett, Phi.	10	59.5
Mario Addison, Car.	8	44.0

NØ 1ØV£

Defensive tackle Kyle Love has made several big plays in the last four games games. He had a forced fumble and fumble recovery at Philadelphia, including recovering the ball on the game-sealing play. Against Baltimore, he had a tackle for loss with a jarring hit that forced another fumble.

Love ranks second in the NFL among interior defensive linemen with his two forced fumbles this season. According to coaches stats, he has 10 quarterback pressures, second-most on the team.



Defensive tackle Kawann Short led all Panthers defensive linemen with 53 tackles in 2017, accumulating 7.5 sacks. He also registered 29 QB pressures, second on the team, and had two forced fumbles and one fumble recovery.



Short tied for second in the NFL in forced fumbles among defensive tackles in 2017, and he was third among defensive tackles in sacks.

Since the start of 2015, Short has 26.5 sacks, third in the NFL by a defensive tackle over the past four seasons.

NFL DEFENSIVE TACKLE SACK LEADERS / 2015-18

Team	Sacks
Aaron Donald, L.AR	42.5
Geno Atkins, Cin.	35.0
Kawann Short, Car.	26.5
Gerald McCoy, T.B.	25.5



Defensive end Efe Obada made the most of his first career game in the NFL in Week 3 against Cincinnati. Obada earned NFC Defensive Player of the Week honors after he registered an interception, a sack, two quarterback hurries and a pass deflection in just 19 total snaps. He was part of a defense that recorded four interceptions and limited the Bengals to just 66 rushing yards.

In August, Obada became the first player from the NFL International Pathway Program to make an active roster.

Obada came to America from London in 2015 when he signed to the Dallas Cowboys practice squad despite only playing organized American football for just five games previously with the London Warriors. He was assigned to the Panthers practice squad in 2017 as a practice squad exemption as part of the Pathway Program.



Safety Mike Adams joined the Panthers as a free agent before the 2017 season and had two interceptions last year to go with two fumble recoveries, one forced fumble and 75 total tackles.

Adams has 17 interceptions over the last five seasons, third-most in the NFL in that span, despite entering his 15th season in 2018.

NFL INDIVIDUAL LEADERS, INTERCEPTIONS, 2014-2018				
Player	Interceptions			
Marcus Peters, LA-R	20			
Reggie Nelson, Oak.	19			
Mike Adams, Car. 17				

Mike Adams, Car. Three others

Adams has had a prolific career in recording takeaways, both by interception and fumble recovery. Over his career, Adams has tallied 46 takeaways (30 interceptions, 16 fumble recoveries). That mark leads all active defensive players.

NFL LEADERS, TOTAL TAKEAWAYS, ALL-TIME, ACTIVE PLAYERS

16

Player <i>Mike Adams, Car.</i>	INTs 30	FRs <i>16</i>	Total Takeaways <i>46</i>
Reggie Nelson, Oak.	37	7	44
Tramon Williams, G.B.	32	8	40

Adams (16) and teammate Julius Peppers (20) rank first and second in career fumble recoveries among active players.





Rookie cornerback Donte Jackson secured two interceptions against the Bengals, including one in the fourth quarter that helped seal the team's victory. Jackson also added eight tackles (coaches film) to his stat line.

Jackson is now tied for second in the NFL with four interceptions on the season.

The Panthers record for interceptions by a rookie is six by Chris Gamble in 2004.

NFL LEADERS / INTERCEPTIONS / 2018

Player	INT
Damontae Kazee, Atl.	5
Donte Jackson, Car.	4
D.J. Swearinger, Wash.	4
Kyle Fuller, Chi.	4



Š£€ØÑDÅŖ¥ 4ţh

This season, the Panthers secondary (James Bradberry, Donte Jackson, Mike Adams, Eric Reid, Captain Munnerlyn) has accounted for nine interceptions, tying for third-most among any secondary in the NFL. Carolina's secondary has also tallied two fumble recoveries.

NFL LEADERS / INTERCEPTIONS, SECONDARY / 2018

Team	INT
Chicago	14
Miami	11
Minnesota	10
Carolina	9
Four others	9







Kicker Graham Gano had 121 points in 2017, his fifth consecutive season with at least 100 points scored. He converted 29-of-30 field goal attempts with his only miss coming from 55 yards. This season, he has hit 11-12 field goals, including three from more than 50 yards.

Gano has 728 points in his Panthers career (2012-present), the secondmost in franchise history. John Kasay (1,482 from 1995-2010) is the franchise's all-time leader.

CAROLINA PANTHERS CAREER LEADERS, POINTS SCORED

Player	Points	Seasons
John Kasay, K	1,482	1995-2010
Graham Gano, K	7 <i>28</i>	2012-18
Steve Smith, WR	454	2001-13
Cam Newton, QB	352	2011-18



Over the past two seasons, Gano leads the NFL with a field goal percentage of 95.2, hitting 40-of-42 field goals.

FG% LEADERS / NFL / 2017-18 (min. 10 attempts)				
Player	FG-FGA	Pct.		
Graham Gano, Car.	<i>40-42</i>	<i>95.2</i>		
Robbie Gould, S.F.	60-63	95.2		
Josh Lambo, Jac.	36-38	94.7		

Gano ranks second in franchise history with an all-time field goal percentage of 85.7. His 2017 season of 96.7 percent (29-30) led the NFL and set the franchise single-season record.

FG% LEADERS / PANTHERS / ALL-TIME (min. 10 attempts)

Player	FG-FGA	Pct.
Joe Nedney, 2000	26-28	92.9
Graham Gano, 2012-18	<i>162-189</i>	<i>85.7</i>
John Kasay, 1995-10	351-424	82.8

₽ÅŁÅRD¥ 1šţ øñ ₽FF

Punter Michael Palardy finished the 2017 season with a franchise record for net punting average at 42.4, a mark that ranked sixth in the league. Palardy uncorked a career-long 63-yard punt at the New York Jets (11/27/17).



This season, Palardy has a net average of 41.0 with a gross of 45.3. He has landed 19 punts inside the 20-yard line with three touchbacks. According to Pro Football Focus, Palardy leads the NFL with a punter grade of 76.9.



The Panthers special teams have held opponents to an average starting field position of 26.6, ranking eighth in the NFL.

The unit recovered a muffed punt for a touchdown by Colin Jones in the second quarter of Week 5 against the New York Giants.

Wide receiver Curtis Samuel leads all NFL wide receivers with a teamhigh five special teams tackles.





		Š₩££T €ÅŖØŁÎÑÅ
	ive roster and coaching staff has a ollegiately in the Carolinas.	a distinctive local feel. Three coaches and five players either hail from North Carolina or
Coaches with ties to the l	Carolinas (3)	
Coach	Position	Hometown/College
Jerricho Cotchery	Assistant Wide Receivers	North Carolina State
loe Kenn	Strength and Conditioning	Wake Forest
Tra <mark>vell</mark> e Wharton 🥠	Assistant Offensive Line	Fountain Inn, S.C. / South Carolina
Players with ties to the C	arolinas (5)	
Player	Position	Hometown/College
Damiere Byrd	Wide Receiver	South Carolina
Fravaris Cadet	Running Back	Appalachian State
Captain Munnerlyn	Cornerback	South Carolina
lulius Peppers	Defensive End	Bailey, N.C. / North Carolina
Andre Smith	Linebacker	North Carolina

ŖØŠT£Ŗ ŖÜÑDØ₩Ñ				
Here's a look at Carolina's roster breakdown.				
Rookies and first-year players Players with three years or less NFL experience Players age 30 or older Players drafted by Carolina Average age	9 23 14 25 29			
Other roster notables Original Draftees Oldest Player on roster Youngest Player on roster Most experience Tallest player(s) on roster Shortest player(s) on roster The college that is represented the most: Players not from FBS schools	29-Armah, Artis-Payne, Barner, Bradberry, Butler, Carter Jr., Davis, Elder, Funchess, Gaulden, Haynes, Jackson, R. Kalil, Kuechly, Mayo, McCaffrey, Moore, Moton, Munnerlyn, Newton, Peppers, Samuel, Short, Silatolu, Smith, Thomas, Thompson, Turner, Williams Julius Peppers - 38 years old (1/18/80) Andre Smith - 21 years old (4/20/97) 17 seasons, Julius Peppers Julius Peppers - 6'7" Captain Munnerlyn - 5'9" Maryland/LSU - 3 players 7-Mike Adams (Delaware), Alex Armah (West Georgia), James Bradberry (Samford), Travaris Cadet (Appalachian State), Chris Manhertz (Canisius), Amini Silatolu (Midwestern State), Greg Van Roten (Penn)			

CAROLINA PANTHERS 2018 TRANSACTIONS



-Jan	СВ	Lorenzo Doss	Reserve/Future signing	25-Jul	DE	Bryan Cox Jr.	Placed on physically unable to perform list
S-Jan	DE	Efe Obada	Reserve/Future signing				(ankle)
S-Jan	WR	Jamaal Jones	Reserve/Future signing	25-Jul	WR	Fred Ross	Placed on physically unable to perform list
-Jan	G	Dorian Johnson	Reserve/Future signing				(hip)
-Jan	WR	Austin Duke	Reserve/Future signing	1-Aug	DE	Bryan Cox Jr.	Passed physical
-Jan	LB	Richie Brown	Reserve/Future signing	1-Aug	WR	Curtis Samuel	Passed physical
-Jan	TE	Evan Baylis	Reserve/Future signing	1-Aug	CB	Ross Cockrell	Placed on injured reserve (leg)
-Jan -Jan	WR S	Rasheed Bailey Damian Parms	Reserve/Future signing Reserve/Future signing	1-Aug 5-Aug	T DE	Adam Bisnowaty Julius Peppers	Claimed off waivers (DET) Passed physical
-Jan	s TE	Kent Taylor	Reserve/Future signing	7-Aug	WR	Fred Ross	Passed physical Passed physical
-Jan	S	Dezmen Southward	Reserve/Future signing	7-Aug 7-Aug	DT	Ashaad Mabry	Waived
-Jan	CB	Zack Sanchez	Reserve/Future signing	7-Aug	DE	Sterling Bailey	Free agent signing
9-Jan	G	Greg Van Roten	Extension signing	12-Aug	DB	Alex Carter	Free agent signing
6-Feb	TE	John Theus	Waived	12-Aug	S	Damian Parms	Injured reserve
6-Feb	S	Kurt Coleman	Released	15-Aug	DE	Karter Schult	Waived
6-Feb	DE	Charles Johnson	Released	15-Aug	DE	Kiante Anderson	Free agent signing
8-Feb	RB	Jonathan Stewart	Released	19-Aug	TE	Jason Reese	Free Agent signing
-Mar	Κ	Graham Gano	Extension signing	19-Aug	WR	Fred Ross	Waived with injury designation
-Mar	СВ	Teddy Williams	Released	20-Aug	WR	Fred Ross	Cleared waivers and placed on injured rese
-Mar	DT	Drew Iddings	Extension signing	21-Aug	G	Kyle Bosch	Waived
4-Mar	DE	Julius Peppers	Extension signing	31-Aug	TE	Chris Manhertz	Passed physical
4-Mar	CB	Daryl Worley	Traded to Philadelphia in exchange for WR	1-Sep	RB	Kenjon Barner	Released
			Torrey Smith	1-Sep	WR	Rasheed Bailey	Waived
4-Mar	WR	Torrey Smith	Acquired in a trade with Philadelphia in	1-Sep	DE	Sterling Bailey	Waived
			exchange for CB Daryl Worley	1-Sep	TE	Evan Baylis	Waived
6-Mar	DT	Dontari Poe	Unrestricted free agent signing (Atlanta)	1-Sep	T	Adam Bisnowaty	Waived
6-Mar	TE	Zach Banner	Claimed off waivers (Cleveland)	1-Sep	LB	Richie Brown	Waived
0-Mar	WR	Jarius Wright	Free agent signing	1-Sep	DB	Alex Carter	Waived
3-Mar	T	Jeremiah Sirles	Free agent signing	1-Sep	T	Blaine Clausell	Waived
3-Mar	СВ	Ross Cockrell	Unrestricted free agent signing (New York	1-Sep	S T	Demetrious Cox	Waived Waived
2 Mar	c	De Norrio Coorou	Giants)	1-Sep	T	Quinterrius Eatmon	
3-Mar 6-Mar	S T	Da'Norris Searcy Amini Silatolu	Free agent signing	1-Sep 1-Sep	LB CB	Chris Frey LaDarius Gunter	Waived Waived
6-Mar	CB	LaDarius Gunter	Free agent signing Free agent signing	1-Sep 1-Sep	WR	Bug Howard	Waived
6-Apr	QB	Taylor Heinicke	Claimed off waivers (Houston)	1-Sep 1-Sep	T	Norman Price	Waived
6-Apr	TE	Greg Olsen	Extension signing	1-Sep 1-Sep	TE	Jason Reese	Waived
6-Apr	WR	DJ Moore	Drafted (1)	1-Sep	TE	Cam Serigne	Waived
27-Apr	CB	Donte Jackson	Drafted (2)	1-Sep	DT	Tracy Sprinkle	Waived
27-Apr	S	Rashaan Golden	Drafted (3)	1-Sep	T	Corey Robinson	Acquired in a trade with Philadelphia in
28-Apr	TE	lan Thomas	Drafted (4a)	1 000	•		exchange for an undisclosed 2020 draft pic
8-Apr	DE	Michael Haynes	Drafted (4b)	1-Sep	DE	Zach Moore	Released
28-Apr	LB	Jermaine Carter Jr.	Drafted (5)	1-Sep	S	Dezmen Southward	Released
8-Apr	LB	Andre Smith	Drafted (7a)	1-Sep	QB	Kyle Allen	Waived
28-Apr	DT	Kendrick Norton	Drafted (7b)	1-Sep	DE	Kiante Anderson	Waived
-May	TE	Kent Taylor	Waived	1-Sep	RB	Reggie Bonnafon	Waived
-May	Т	Korren Kirven	Free agent signing	1-Sep	СВ	Lorenzo Doss	Waived
-May	RB	CJ Anderson	Free agent signing	1-Sep	WR	Austin Duke	Waived
-May	RB	Elijah Hood	Claimed off waivers (OAK)	1-Sep	WR	Mose Frazier	Waived
0-May	RB	Fozzy Whittaker	Placed on injured reserve (knee)	1-Sep	С	Kyle Friend	Waived
1-May	RB	Kenjon Barner	Free agent signing	1-Sep	QB	Garrett Gilbert	Waived
1-May	DT	Tracy Sprinkle	Free agent signing	1-Sep	DE	Daeshon Hall	Waived
1-May	LB	Chris Frey	Free agent signing	1-Sep	G	Taylor Hearn	Waived
1-May	RB	Reggie Bonnafon	Free agent signing	1-Sep	G	Dorian Johnson	Waived
1-May	QB	Kyle Allen	Free agent signing	1-Sep	WR	Jamaal Jones	Waived
1-May	G	Brendan Mahon	Free agent signing	1-Sep	CB	Cole Luke	Waived
1-May	G	Taylor Hearn	Free agent signing	1-Sep	DT	Kendrick Norton	Waived
1-May	G	Kyle Bosch	Free agent signing	1-Sep	TE	Jason Vander Laan	Waived
4-May	WR	Russell Shepard	Released	1-Sep	RB	Elijah Hood	Placed on injured reserve (knee)
4-May	CB	Zack Sanchez	Waived with injury settlement	1-Sep	CB	Kevon Seymour	Placed on injured reserve (shoulder)
4-May	DE	Karter Schult Kylo Friend	Free agent signing	1-Sep	T	Jeremiah Sirles	Placed on injured reserve (hamstring)
4-May	CB	Kyle Friend	Free agent signing	2-Sep	RB	Reggie Bonnafon Kylo Allon	Practice squad signing
4-May 4-May	G WR	Quinterrius Eatmon	Free agent signing	2-Sep 2-Sep	QB	Kyle Allen Moso Frazier	Practice squad signing
4-iviay 1-May	T	Bug Howard Korren Kirven	Free agent signing Waived	z-sep 2-Sep	WR DT	Mose Frazier Kendrick Norton	Practice squad signing Practice squad signing
1-May	TE	Jason Vander Laan	Free agent signing	z-sep 2-Sep	DE	Kiante Anderson	Practice squad signing Practice squad signing
1-May	DT	Ashaad Mabry	Free agent signing	2-Sep 2-Sep	CB	Cole Luke	Practice squad signing Practice squad signing
1-May	T	Zach Banner	Waived	2-Sep 2-Sep	S S	Dezmen Southward	Practice squad signing Practice squad signing
Jun	G	Norman Price	Free agent signing	2-Sep 2-Sep	G	Taylor Hearn	Practice squad signing
5-Jul	DT	Drew Iddings	Waived	2-Sep 2-Sep	TE	Jason Vander Laan	Practice squad signing Practice squad signing
5-Jul	TE	Cam Serigne	Free agent signing	2-Sep 2-Sep	G	Dorian Johnson	Practice squad signing
5-Jul	WR	Curtis Samuel	Placed on non-football injury list (ankle)	3-Sep	T	Matt Kalil	Placed on injured reserve (knee)
25-Jul	DE	Julius Peppers	Placed on physically unable to perform list	3-Sep	CB	Lorenzo Doss	Free agent signing
5 541	52	- 2.1.00 · oppoid	(shoulder)	4-Sep	CB	Josh Hawkins	Practice squad signing
5-Jul	TE	Chris Manhertz	Placed on physically unable to perform list	4-Sep 4-Sep	DE	Kiante Anderson	Practice squad injured
J-Jui				· P	· -		· · · · · · · · · · · · · · · · · · ·

CAROLINA PANTHERS 2018 TRANSACTIONS (cont.)

NFL

4-Sep	СВ	Josh Hawkins	Practice squad signing
6-Sep	DT	Kendrick Norton	Released from practice squad
6-Sep	QB	Connor Cook	Practice squad signing
6-Sep	T	Jeremiah Sirles	Released/injury settlement
10-Sep	DE	Kiante Anderson	Released/injury settlement
10-Sep	QB	Josh Allen	Released from practice squad
10-Sep	DT	Kendrick Norton	Practice squad signing
11-Sep	S	Dezmen Southward	Released from practice squad
11-Sep	WR	DeAndrew White	Practice squad signing
12-Sep	Т	Daryl Williams	Placed on injured reserve (knee)
12-Sep	Т	Chris Clark	Free agent signing
21-Sep	S	Da'Norris Searcy	Placed on injured reserve (concussion)
22-Sep	СВ	Josh Hawkins	Signed to active roster from practice squad
24-Sep	S	Dezmen Southward	Practice squad signing
25-Sep	T	Marshall Newhouse	Acquired in a trade with Buffalo in exchange
			for an undisclosed future draft choice
25-Sep	Т	Corey Robinson	Waived
26-Sep	WR	Fred Ross	Waived from injured reserve
27-Sep	S	Eric Reid	Free agent signing
27-Sep	СВ	Lorenzo Doss	Waived
1-0ct	CB	Lorenzo Doss	Practice squad signing
1-0ct	WR	DeAndrew White	Released from practice squad
8-0ct	LB	Thomas Davis	Returned from suspension
8-0ct	LB	Thomas Davis	Roster Exemption
9-0ct	QB	Connor Cook	Released from practice squad
9-0ct	LB	Brandon Chubb	Practice squad signing
12-0ct	LB	Thomas Davis	Activated from roster exemption
12-0ct	LB	Jared Norris	Placed on injured reserve (toe)
30-0ct	S	Dezmen Southward	Released from practice squad
30-0ct	QB	Kyle Allen	Practice squad signing
12-Nov	RB	C.J. Anderson	Waived
12-Nov	RB	Travaris Cadet	Free agent signing
14-Nov	CB	Josh Hawkins	Waived
15-Nov	RB	Kenjon Barner	Claimed off waivers (N.E.)

CAROLINA PANTHERS 2018 UNOFFICIAL DEPTH CHART

			OFFENSE	
WR	17 Devin Funchess	13 Jarius Wright	18 Damiere Byrd	
LT	74 Chris Clark	71 Marshall Newhouse		
LG	73 Greg Van Roten	65 Amini Silatolu	<u>63 Brendan Mahon</u>	
C	67 Ryan Kalil	69 Tyler Larsen		
RG	70 Trai Turner	65 Amini Silatolu		
RT	72 Taylor Moton	71 Marshall Newhouse		
TE	88 Greg Olsen	82 Chris Manhertz	<u>80 Ian Thomas</u>	
WR	11 Torrey Smith	12 DJ Moore	10 Curtis Samuel	
QB	1 Cam Newton	6 Taylor Heinicke		
FB	40 Alex Armah			
RB	22 Christian McCaffrey	34 Cameron Artis-Payne	38 Travaris Cadet	23 Kenjon Barner
			DEFENSE	
DE	97 Mario Addison	94 Efe Obada	<u>98 Marquis Haynes</u>	
DT	99 Kawann Short	93 Kyle Love		
DT	95 Dontari Poe	92 Vernon Butler		
DE	90 Julius Peppers	96 Wes Horton	91 Bryan Cox Jr.	
SLB	54 Shaq Thompson	<u>56 Jermaine Carter Jr.</u>	57 Andre Smith	
MLB	59 Luke Kuechly	55 David Mayo		
WLB	58 Thomas Davis	53 Ben Jacobs		
LCB	24 James Bradberry	41 Captain Munnerlyn		
RCB	<u>26 Donte Jackson</u>	35 Corn Elder		
SS	25 Eric Reid	42 Colin Jones		
FS	29 Mike Adams	<u>28 Rashaan Gaulden</u>		
		SF	PECIAL TEAMS	
PK	9 Graham Gano			
Ρ	5 Michael Palardy			
KO	9 Graham Gano			
Н	5 Michael Palardy			
PR	18 Damiere Byrd	<u>12 DJ Moore</u>	22 Christian McCaffrey	<u>26 Donte Jackson</u>
KOR	18 Damiere Byrd	<u>12 DJ Moore</u>	22 Christian McCaffrey	10 Curtis Samuel
LS	44 J.J. Jansen			
rookies <u>l</u>	<u>Inderlined</u>			

PANTHERS COACHING STAFF

Ron Rivera (head coach); Norv Turner (offensive coordinator); Eric Washington (defensive coordinator); Chase Blackburn (special teams coordinator); Jerricho Cotchery (assistant wide receivers); Heath Farwell (assistant special teams); Pete Hoener (tight ends); Brady Hoke (defensive line); Jeff Imamura (assistant secondary/cornerbacks); Joe Kenn (strength and conditioning); John Matsko (running game coordinator); Sam Mills III (assistant defensive line); Vincent Rivera (defensive quality control); Richard Rodgers (secondary); Steve Russ (linebackers); Jim Skipper (running backs); Lance Taylor (wide receivers); Drew Terrell (offensive quality control); Scott Turner (quarter-backs); Travelle Wharton (assistant offensive line).

PANTHERS PRONUNCIATION

KENJON Barner	KEN-yon
DAMIERE Byrd	duh-MÉER
Devin FUNCHESS	FUN-chess
Graham GANO	guh-KNOW
Rashaan GAULDEN	GAWL-den
Luke KUECHLY	KEEK-lee
Brendan MAHON	MANN
EFE OBADA	EF-ay OH-bahdah
Michael PALARDY	pah-LAR-dee

KAWANN Short	KAY-won
Amini SILATOLU	sill-uh-TOE-lou
TRAI Turner	Trey
Greg Van ROTEN	ROAT-en
JARIUS Wright	JAIR-ee-iss

CAROLINA PANTHERS ALPHABETICAL ROSTER

A	CAROLINA PANTHERS ALPHABETICAL ROSTER												
No	Name	Pos	Ht	Wt	DOB	Age	Exp	College	Hometown	How Acq	GP/GS/DNP/INA		
29	Adams, Mike	S	5-11	205	03/24/81	37	15	Delaware	Wayne, N.J.	UFA '17 (IND)	9/9/0/0		
97	Addison, Mario	DE	6-3	260	09/06/87	31	8	Troy	Tarrant, Ala.	FA '12	9/9/0/0		
40	Armah, Alex	FB	6-2	255	05/17/94	24	2	West Georgia	Lawrenceville, Ga.	D6 '17	9/1/0/0		
34	Artis-Payne, Cameron	RB	5-10	215	06/23/90	28	4	Auburn	Harrisburg, Pa.	D5b '15	2/0/0/7		
23	Barner, Kenjon	RB CB	5-9	195 212	04/28/89 08/04/93	29 25	5 3	Oregon	Riverside, Calif.	WV '18 (NE) D2 '16	0/0/0/0 9/9/0/0		
24 92	Bradberry, James Butler, Vernon	DT	6-1 6-4	330	06/14/93	23 24	3 3	Samford Louisiana Tech	Pleasant Grove, Ala. Summit. Miss.	D2 16 D1 '16	9/0/0/0		
92 18	Byrd, Damiere	WR	0-4 5-9	330 180	01/27/93	24	3	South Carolina	Sicklerville, N.J.	FA '15	6/0/0/3		
38	Cadet, Travaris	RB	6-1	210	02/01/89	29	7	Appalachian State	Miami, Fla.	FA '18	0/0/0/3		
56	Carter Jr. Jermaine	LB	6-1	225	01/14/95	23	Ŕ	Maryland	Rockville, Md.	D5 '18	9/0/0/0		
74	Clark, Chris	T	6-5	305	10/01/85	33	9	Southern Mississippi	New Orleans, La.	FA '18	8/8/0/0		
91	Cox Jr., Bryan	DE	6-3	270	06/25/94	24	2	Florida	Ft. Lauderdale, Fla.	FA '17	5/0/0/4		
58	Davis, Thomas	LB	6-1	235	03/22/83	35	14	Georgia	Shellman, Ga.	D1 '05	5/5/0/0		
35	Elder, Corn	CB	5-10	185	10/09/94	24	2	Miami	Nashville, Tenn.	D5 '17	6/0/0/3		
17	Funchess, Devin	WR	6-4	225	05/21/94	24	4	Michigan	Farmington, Mich.	D2 '15	9/9/0/0		
9	Gano, Graham	K	6-2	202	04/09/87	31	9	Florida State	Cantonment, Fla.	FA '12	9/0/0/0		
28	Gaulden, Rashaan	S	6-1	200	01/23/95	23	R	Tennessee	Spring Hill, Tenn.	D3 '18	8/0/0/1		
98 6	Haynes, Marquis	DE QB	6-2 6-1	235 210	12/16/93 03/15/93	24 25	R 3	Mississippi Old Dominion	Jacksonville, Fla.	D4b '18	1/0/0/8 2/0/7/0		
6 96	Heinicke, Taylor Horton, Wes	QВ DE	6-1 6-5	210	12/17/89	23	5 6	Old Dominion Southern California	Lawrenceville, Ga. Sherman Oaks, Calif.	FA ' 18 FA '16	9/3/0/0		
90 26	Jackson, Donte	CB	6-5 5-10	265 180	12/17/89	28	R	Louisiana State	Metarie, La.	D2 '18	9/9/0/0		
53	Jacobs, Ben	LB	6-4	240	04/17/88	30	4	Fresno State	Las Vegas, Nev.	FA '16	9/0/0/0		
44	Jansen, JJ	LS	6-2	235	01/20/86	32	11	Notre Dame	Phoenix, Ariz.	TR '09 (GB)	9/0/0/0		
42	Jones, Colin	S	6-0	205	10/27/87	31	8	Texas Christian	Bridgeport, Texas	TR '12 (SF)	9/1/0/0		
67	Kalil, Ryan	С	6-2	300	03/29/85	33	12	Southern California	Corona, Calif.	D2b '07	9/9/0/0		
59	Kuechly, Luke	LB	6-3	238	04/20/91	27	7	Boston College	Cincinnati, Ohio	D1 '12	9/9/0/0		
69	Larsen, Tyler	С	6-4	325	07/08/91	27	3	Utah State	Sandy, Utah	FA '16	9/2/0/0		
93	Love, Kyle	DT	6-1	310	11/18/86	32	7	Mississippi State	College Park, Ga.	FA '16	9/0/0/0		
63	Mahon, Brendan	G	6-4	320	01/17/95	23	R	Penn State	Randolph, N.J.	FA '18	2/0/0/7		
82	Manhertz, Chris	TE	6-6	255	04/10/92	26	3	Canisius	New York, N.Y.	WV '16 (NO)	9/2/0/0		
55 22	Mayo, David McCaffrey, Christian	LB RB	6-2 5-11	245 205	08/08/93 06/07/96	25 22	4 2	Texas State Stanford	Scappoose, Ore Highlands Ranch, Colo.	D5a '15 D1 '17	9/3/0/0 9/9/0/0		
12	Moore, DJ	WR	6-0	205	04/14/97	22	R	Maryland	Philadelphia, Pa.	D1 '18	9/3/0/0		
72	Moton, Taylor	T	6-5	325	03/18/94	24	2	Western Michigan	Okemos, Mich.	D2b '17	9/9/0/0		
41	Munnerlyn, Captain	ĊB	5-9	195	04/10/88	30	10	South Carolina	Mobile, Ala.	UFA '17 (MIN)	9/3/0/0		
71	Newhouse, Marshall	T	6-4	330	09/29/88	30	9	Texas Christian	Dallas, Texas	TR '18 (BUF)	4/0/2/0		
1	Newton, Cam	QB	6-5	245	05/11/89	29	8	Auburn	College Park, Ga.	D1 '11	9/9/0/0		
94	Obada, Efe	DE	6-6	265	04/13/92	26	1	none	London, England	FA '17	7/0/0/2		
88	Olsen, Greg	TE	6-5	255	03/11/85	33	12	Miami (Fla.)	Wayne, N.J.	TR '11 (CHI)	6/6/0/3		
5	Palardy, Michael	Р	5-11	200	07/06/92	26	3	Tennessee	Fort Lauderdale, Fla.	FA '16	9/0/0/0		
90	Peppers, Julius	DE	6-7	295	01/18/80	38	17	North Carolina	Bailey, N.C.	UFA '17 (GB)	9/6/0/0		
95	Poe, Dontari	DT	6-3	346	08/18/90	28	7	Memphis	Memphis, Tenn.	UFA '18 (ATL)	9/9/0/0		
25 10	Reid, Eric	S WR	6-1 5-11	215 195	12/10/91 08/11/96	26 22	6 2	Louisiana State Ohio State	Geismar, La.	FA '18 D2a '17	6/6/0/0 6/2/0/3		
99	Samuel, Curtis Short, Kawann	DT	6-3	315	02/02/89	22	6	Purdue	Brooklyn, N.Y. East Chicago, Ind.	D2 '13	9/9/0/0		
65	Silatolu, Amini	G	6-4	305	09/16/88	30	6	Midwestern State	Tracy, Calif.	FA ' 17	6/0/0/3		
57	Smith, Andre	LB	6-0	240	04/20/97	21	R	North Carolina	Jacksonville, Fla.	D7a '18	1/0/0/8		
11	Smith, Torrey	WR	6-0	205	01/26/89	29	8	Maryland	Falmouth, Va.	TR '18 (PHI)	6/5/0/3		
80	Thomas, lan	TE	6-4	260	06/06/96	22	R	Indiana	Baltimore, Md.	D4a '18	9/3/0/0		
54	Thompson, Shaq	LB	6-0	230	04/21/94	24	4	Washington	Sacramento, Calif.	D1 '15	9/7/0/0		
70	Turner, Trai	G	6-3	315	06/14/93	25	5	Louisiana State	New Orleans, La.	D3 '14	7/7/0/2		
73	Van Roten, Greg	G	6-3	305	02/26/90	28	4	Pennsylvania	Mineola, N.Y.	FA '17	9/9/0/0		
13	Wright, Jarius	WR	5-10	191	11/25/89	28	7	Arkansas	Warren, Ark.	FA '18	9/5/0/0		
D	ation Sauce (10)												
Pra 7	ctice Squad (10) Allen, Kyle	QB	6-3	210	03/08/96	22	R	Houston	Scottsdale. Ariz.	FA '18	0/0/0/0		
7 39	Bonnafon, Reggie	RB	6-0	210	03/08/96	22	R	Louisville	Louisville, Ky.	FA 18	0/0/0/0		
50	Chubb. Brandon	LB	6-1	245	10/21/93	25	2	Wake Forest	Marietta, Ga.	FA '18	0/0/0/0		
31	Doss, Lorenzo	CB	5-11	185	04/22/94	24	4	Tulane	New Orleans, La.	FA '18	1/0/0/2		
14	Frazier, Mose	WR	5-11	190	08/30/93	25	1	Memphis	Memphis, Tenn.	FA '17	0/0/0/0		
62	Hearn, Taylor	G	6-4	315	01/11/96	22	R	Clemson	Willston, S.C.	FA '18	0/0/0/0		
64	Johnson, Dorian	G	6-5	305	10/21/94	24	1	Pittsburgh	Belle Vernon, Pa.	FA '17	0/0/0/0		
32	Luke, Cole	S	5-11	200	06/30/95	23	2	Notre Dame	Chandler, Ariz.	FA '17	0/0/0/0		
74	Norton, Kendrick	DT	6-3	315	06/07/97	21	R	Miami (Fla.)	Jacksonville, Fla.	D7b '18	0/0/0/0		
84	Vander Laan, Jason	TE	6-3	245	09/22/92	26	1	Ferris State	Frankfort, III.	FA '18	0/0/0/0		
Dec	orvo / Injurod (0)												
Kes 47	erve / Injured (9) Cockrell, Ross	СВ	6-0	190	08/06/91	27	5	Duke	Charlotte, N.C.	UFA '18 (NYG)	0/0/0/0		
30	Hood, Elijah	RB	5-11	230	08/08/91	22	1	North Carolina	Charlotte, N.C.	WV '18 (OAK)	0/0/0/0		
30 75	Kalil, Matt	кь Т	5-11 6-7	230 315	07/06/89	22	7	Southern California	Corona, Calif.	UFA '17 (MIN)	0/0/0/0		
73 52	Norris, Jared	LB	6-1	238	07/19/93	29	3	Utah	Bakersfield, Calif.	FA '16	3/0/0/1		
45	Parms, Damian	S	6-2	210	10/28/92	25	1	Florida Atlantic	Miami, Fla.	FA '17	0/0/0/0		
21	Searcy, Da'Norris	S	5-11	205	11/16/88	29	8	North Carolina	Decatur, Ga.	FA '18	2/2/0/0		
27	Seymour, Kevon	СВ	6-0	185	11/30/93	24	3	Southern California	Pasadena, Calif.	TR '17 (BUF)	0/0/0/0		
60	Williams, Daryl	Т	6-6	330	08/31/92	26	4	Oklahoma	Lake Dallas, Texas	D4 '15	1/1/0/0		
43	Whittaker, Fozzy	RB	5-10	205	02/02/89	29	6	Texas	Pearland, Texas	FA '14	0/0/0/0		

CAROLINA PANTHERS NUMERICAL ROSTER

Ċġ

											an a
No	Name	Pos	Ht	Wt	DOB	Age	Exp	College	Hometown	How Acq	GP/GS/DNP/INA
1	Cam Newton	QB	6-5	245	05/11/89	29	8	Auburn	College Park, Ga.	D1 '11	9/9/0/0
5	Michael Palardy	Р	5-11	200	07/06/92	26	3	Tennessee	Fort Lauderdale, Fla.	FA '16	9/0/0/0
6	Taylor Heinicke	QB	6-1	210	03/15/93	25	3	Old Dominion	Lawrenceville, Ga.	FA ' 18	2/0/7/0
9	Graham Gano	Κ	6-2	202	04/09/87	31	9	Florida State	Cantonment, Fla.	FA '12	9/0/0/0
10	Curtis Samuel	WR	5-11	195	08/11/96	22	2	Ohio State	Brooklyn, N.Y.	D2a '17	6/2/0/3
11	Torrey Smith	WR	6-0	205	01/26/89	29	8	Maryland	Falmouth, Va.	TR '18 (PHI)	6/5/0/3
12	DJ Moore	WR	6-0	210	04/14/97	21	R	Maryland	Philadelphia, Pa.	D1 '18	9/3/0/0
13	Jarius Wright	WR	5-10	191	11/25/89	28	7	Arkansas	Warren, Ark.	FA '18	9/5/0/0
17	Devin Funchess	WR	6-4	225	05/21/94	24	4	Michigan	Farmington, Mich.	D2 '15	9/9/0/0
18	Damiere Byrd	WR	5-9	180	01/27/93	25	3	South Carolina	Sicklerville, N.J.	FA '15	6/0/0/3
22	Christian McCaffrey	RB	5-11	205	06/07/96	22	2	Stanford	Highlands Ranch, Colo.	D1 '17	9/9/0/0
23	Kenjon Barner	RB	5-9	195	04/28/89	29	5	Oregon	Riverside, Calif.	WV '18 (NE)	0/0/0/0
24	James Bradberry	CB	6-1	212	08/04/93	25	3	Samford	Pleasant Grove, Ala.	D2 '16	9/9/0/0
25	Eric Reid	S	6-1	215	12/10/91	26	6	Louisiana State	Geismar, La.	FA '18	6/6/0/0
26	Donte Jackson	CB	5-10	180	11/08/95	23	R	Louisiana State	Metarie, La.	D2 '18	9/9/0/0
28	Rashaan Gaulden	S	6-1	200	01/23/95	23	R	Tennessee	Spring Hill, Tenn.	D3 '18	8/0/0/1
29	Mike Adams	S	5-11	205	03/24/81	37	15	Delaware	Wayne, N.J.	UFA '17 (IND)	9/9/0/0
34	Cameron Artis-Payne	RB	5-10	215	06/23/90	28	4	Auburn	Harrisburg, Pa.	D5b '15	2/0/0/7
35	Corn Elder	CB	5-10	185	10/09/94	24	2	Miami (Fla.)	Nashville, Tenn.	D5 '17	6/0/0/3
38	Travaris Cadet	RB	6-1	210	02/01/89	29	7	Appalachian State	Miami, Fla.	FA '18	0/0/0/0
40	Alex Armah	FB	6-2	255	05/17/94	22	2	West Georgia	Lawrenceville, Ga.	D6 '17	9/1/0/0
41	Captain Munnerlyn	CB	5-9	195	04/10/88	30	10	South Carolina	Mobile, Ala.	UFA '17 (MIN)	9/3/0/0
42	Colin Jones	S	6-0	205	10/27/87	31	8	Texas Christian	Bridgeport, Texas	TR '12 (SF)	9/1/0/0
44	JJ Jansen	LS	6-2	235	01/20/86	32	11	Notre Dame	Phoenix, Ariz.	TR '09 (GB)	9/0/0/0
53	Ben Jacobs	LB	6-4	240	04/17/88	30	5	Fresno State	Las Vegas, Nev.	FA '16	9/0/0/0
54	Shaq Thompson	LB	6-0	230	04/21/94	24	4	Washington	Sacramento, Calif.	D1 '15	9/7/0/0
55	David Mayo	LB	6-2	245	08/08/93	25	4	Texas State	Scappoose, Ore.	D5a '15	9/3/0/0
56	Jermaine Carter Jr.	LB	6-1	225	01/14/95	23	R	Maryland	Rockville, Md.	D5 '18	9/0/0/0
57	Andre Smith	LB	6-0	240	04/20/97	21	R	North Carolina	Jacksonville, Fla.	D7a '18	1/0/0/8
58	Thomas Davis	LB	6-1	235	03/22/83	35	14	Georgia	Shellman, Ga.	D1 '05	5/5/0/0
59	Luke Kuechly	LB	6-3	238	04/20/91	27	7	Boston College	Cincinnati, Ohio	D1 '12	9/9/0/0
63	Brendan Mahon	G	6-4	320	01/17/95	23	R	Penn State	Randolph, N.J.	FA '18	2/0/0/7
65	Amini Silatolu	G	6-4	305	09/16/88	30	6	Midwestern State	Tracy, Calif.	FA ' 17	6/0/0/3
67	Ryan Kalil	С	6-2	300	03/29/85	33	12	Southern California	Corona, Calif.	D2b '07	9/9/0/0
69	Tyler Larsen	С	6-4	325	07/08/91	27	3	Utah State	Sandy, Utah	FA '16	9/2/0/0
70	Trai Turner	G	6-3	315	06/14/93	25	5	Louisiana State	New Orleans, La.	D3 '14	7/7/0/2
71	Marshall Newhouse	Ţ	6-4	330	09/29/88	30	9	Texas Christian	Dallas, Texas	TR '18 (BUF)	4/0/2/0
72	Taylor Moton	T	6-5	325	03/18/94	24	2	Western Michigan	Okemos, Mich.	D2b '17	9/9/0/0
73	Greg Van Roten	G	6-3	305	02/26/90	28	4	Pennsylvania	Mineola, N.Y.	FA'17	9/9/0/0
74	Chris Clark	T	6-5	305	10/01/85	33	9	Southern Mississippi	New Orleans, La.	FA '18	8/8/0/0
80	lan Thomas	TE	6-4	260	06/06/96	22	R	Indiana	Baltimore, Md.	D4a '18	9/3/0/0
82	Chris Manhertz	TE	6-6	255	04/10/92	26	3	Canisius	New York, N.Y.	WV '16 (NO)	9/2/0/0
88	Greg Olsen	TE	6-5	255	03/11/85	33	12	Miami (Fla.)	Wayne, N.J.	TR '11 (CHI)	6/6/0/3
90	Julius Peppers	DE	6-7	295	01/18/80	38	17	North Carolina	Bailey, N.C.	UFA '17 (GB)	9/6/0/0
91	Bryan Cox Jr.	DE	6-3	270	06/25/94	24	2	Florida	Ft. Lauderdale, Fla.	FA '17	5/0/0/4
92	Vernon Butler	DT	6-4	330	06/14/94	24	3	Louisiana Tech	Summit, Miss.	D1 '16	9/0/0/0
93	Kyle Love	DT	6-1	310	11/18/86	32	7	Mississippi State	College Park, Ga.	FA' 16	9/0/0/0
	Efe Obada	DE	6-6	265	04/13/92	26	1	none	London, England	FA '17	7/0/0/2
95	Dontari Poe	DT	6-3	346	08/18/90	28	7	Memphis	Memphis, Tenn.	UFA '18 (ATL)	9/9/0/0
96	Wes Horton	DE	6-5	265	12/17/89	28	6	Southern California	Sherman Oaks, Calif.	FA '16	9/3/0/0
97	Mario Addison	DE	6-3	260	09/06/87	31	8	Troy	Tarrant, Ala.	FA '12	9/9/0/0
98	Marquis Haynes	DE	6-2	235	12/16/93	24	R	Mississippi	Jacksonville, Fla.	D4b '18	1/0/0/8
99	Kawann Short	DT	6-3	315	02/02/89	29	6	Purdue	East Chicago, Ind.	D2 '13	9/9/0/0
Pra	ctice Squad (10)										
7	Kyle Allen	QB	6-3	210	03/08/96	22	R	Houston	Scottsdale, Ariz.	FA '18	0/0/0/0
14	Mose Frazier	WR	5-11	190	08/30/93	25	1	Memphis	Memphis, Tenn.	FA '17	0/0/0/0
31	Lorenzo Doss	CB	5-11	185	04/22/94	24	4	Tulane	New Orleans, La.	FA '18	1/0/0/2
32	Cole Luke	S	5-11	200	06/30/95	23	2	Notre Dame	Chandler, Ariz.	FA '17	0/0/0/0
39	Reggie Bonnafon	RB	6-0	215	01/04/96	22	R	Louisville	Louisville, Ky.	FA '18	0/0/0/0
50	Brandon Chubb	LB	6-1	245	10/21/93	25	2	Wake Forest	Marietta, Ga.	FA '18	0/0/0/0
62	Taylor Hearn	G	6-4	315	01/11/96	22	R	Clemson	Willston, S.C.	FA '18	0/0/0/0
64	Dorian Johnson	Ğ	6-5	305	10/21/94	24	1	Pittsburgh	Belle Vernon, Pa.	FA '17	0/0/0/0
74	Kendrick Norton	DT	6-3	315	06/07/97	21	R	Miami (Fla.)	Jacksonville, Fla.	D7b '18	0/0/0/0
84	Jason Vander Laan	TE	6-4	245	09/22/92	26	1	Ferris State	Frankfort, III.	FA '18	0/0/0/0
	erve / Injured (9)										
21	Da'Norris Searcy	S	5-11	205	11/16/88	29	8	North Carolina	Decatur, Ga.	FA '18	2/2/0/0
27	Kevon Seymour	CB	6-0	185	11/30/93	24	3	Southern California	Pasadena, Calif.	TR '17 (BUF)	0/0/0/0
30	Elijah Hood	RB	5-11	230	04/22/96	22	1	North Carolina	Charlotte, N.C.	WV '18 (OAK)	0/0/0/0
21	Fozzy Whittaker	RB	5-10	205	02/02/89	29	6	Texas	Pearland, Texas	FA '14	0/0/0/0
45	Damian Parms	S	6-2	210	10/28/92	25	1	Florida Atlantic	Miami, Fla.	FA '17	0/0/0/0
47	Ross Cockrell	CB	6-0	190	08/06/91	27	5	Duke	Charlotte, N.C.	UFA '18 (NYG)	0/0/0/0
52	Jared Norris	LB	6-1	238	07/19/93	25	3	Utah	Bakersfield, Calif.	FA '16	3/0/0/1
60	Daryl Williams	Ţ	6-6	330	08/31/92	26	4	Oklahoma Southarn California	Lake Dallas, Texas	D4 '15	1/1/0/0
75	Matt Kalil	Т	6-7	315	07/06/89	29	7	Southern California	Corona, Calif.	UFA '17 (MIN)	0/0/0/0

NFL

CAROLINA PANTHERS BY EXPERIENCE

CAROLINA PANTHERS BY EXPERIENCE												
No Name 17th Year (1)	Pos	Ht	Wt	DOB	Age	Ехр	College	Hometown	How Acq	GP/GS/DNP/INA		
90 Peppers, Julius	DE	6-7	295	01/18/80	38	17	North Carolina	Bailey, N.C.	UFA '17 (GB)	9/6/0/0		
15th Year (1) 29 Adams, Mike	S	5-11	205	03/24/81	37	15	Delaware	Wayne, N.J.	UFA '17 (IND)	9/9/0/0		
14th Year (1) 58 Davis, Thomas	LB	6-1	235	03/22/83	35	14	Georgia	Shellman, Ga.	D1 '05	5/5/0/0		
12th Year (2) 67 Kalil, Ryan	С	6-2	300	03/29/85	33	12	Southern California	Corona, Calif.	D2b '07	9/9/0/0		
88 Olsen, Greg	TE	6-5	255	03/11/85	33	12	Miami (Fla.)	Wayne, N.J.	TR '11 (CHI)	6/6/0/3		
11th Year (1) 44 Jansen, J.J.	LS	6-2	235	01/20/86	32	11	Notre Dame	Phoenix, Ariz.	TR '09 (GB)	9/0/0/0		
10th Year (1) 41 Munnerlyn, Captain	СВ	5-9	195	04/10/88	30	10	South Carolina	Mobile, Ala.	UFA '17 (MIN)	9/3/0/0		
9th Year (3) 74 Clark, Chris	Т	6-5	305	10/01/85	33	9	Southern Mississippi	New Orleans, La.	FA '18	8/8/0/0		
9 Gano, Graham 71 Newhouse, Marshall	к Т	6-2 6-4	202 330	04/09/87	31 30	9 9	Florida State Texas Christian	Cantonment, Fla. Dallas, Texas	FA '12 TR '18 (BUF)	9/0/0/0 4/0/2/0		
8th Year (4)		0 4	000	03/23/00	50	5		Danas, rexas	11 10 (001)	4707270		
97 Addison, Mario 42 Jones, Colin	DE S	6-3 6-0	260 205	09/06/87 10/27/87	31 31	8 8	Troy Texas Christian	Tarrant, Ala. Bridgeport, Texas	FA '12 TR '12 (SF)	9/9/0/0 9/1/0/0		
1 Newton, Cam	QB	6-5	245	05/11/89	29	8	Auburn	College Park, Ga.	D1 '11	9/9/0/0		
11 Smith, Torrey	WR	6-0	205	01/26/89	29	8	Maryland	Falmouth, Va.	TR '18 (PHI)	6/5/0/3		
7th Year (5) 38 Cadet, Travaris	RB	6-1	210	02/01/89	29	7	Appalachian State	Miami, Fla.	FA '18	0/0/0/0		
59 Kuechly, Luke 93 Love, Kyle	LB DT	6-3 6-1	238 310	04/20/91 11/18/86	27 32	7 7	Boston College Mississippi State	Cincinnati, Ohio College Park, Ga.	D1 '12 FA '16	9/9/0/0 9/0/0/0		
95 Poe, Dontari	DT	6-3	346	08/18/90	27	7	Memphis	Memphis, Tenn.	UFA '18 (ATL)	9/9/0/0		
13 Wright, Jarius	WR	5-10	191	11/25/89	28	7	Arkansas	Warren, Ark.	FA '18	9/5/0/0		
6th Year (4) 96 Horton, Wes	DE	6-5	265	12/17/89	28	6	Southern California	Sherman Oaks, Calif.	FA '16	9/3/0/0		
25 Reid, Eric	S	6-1	215	12/10/91	26	6	Louisiana State	Geismar. La.	FA '18	6/6/0/0		
99 Short, Kawann 65 Silatolu, Amini	DT G	6-3 6-4	315 305	02/02/89 09/16/88	29 30	6 6	Purdue Midwestern State	East Chicago, Ind. Tracy, Calif.	D2 '13 FA ' 17	9/9/0/0 6/0/0/3		
5th Year (3)												
23 Barner, Kenjon	RB	5-9	195	04/28/89	29	5	Oregon	Riverside, Calif.	WV '18 (NE)	0/0/0/0		
53 Jacobs, Ben 70 Turner, Trai	LB G	6-4 6-3	240 315	04/17/88 06/14/93	30 25	5 5	Fresno State Louisiana State	Las Vegas, Nev. New Orleans, La.	FA '16 D3 '14	9/0/0/0 7/7/0/2		
	u	0-5	515	00/14/33	20	5		New offeans, La.	00 14	1111012		
4th Year (5) 34 Artis-Payne, Cameron	RB	5-10	215	06/23/90	28	4	Auburn	Harrisburg, Pa.	D5b '15	2/0/0/7		
17 Funchess, Devin	WR LB	6-4	225	05/21/94	24 25	4 4	Michigan Toyoo State	Farmington, Mich.	D2 '15	9/9/0/0		
55 Mayo, David 54 Thompson, Shaq	LB LB	6-2 6-0	245 230	08/08/93 04/21/94	24	4	Texas State Washington	Scappoose, Ore Sacramento, Calif.	D5a '15 D1 '15	9/3/0/0 9/7/0/0		
73 Van Roten, Greg	G	6-3	305	02/26/90	28	4	Pennsylvania	Mineola, N.Y.	FA'17	9/9/0/0		
3rd Year (7) 24 Bradberry, James	СВ	6 1	212	08/04/02	25	c	Samford	Discount Crows, Ala	D2 '16	9/9/0/0		
24 Bradberry, James 92 Butler, Vernon	DT	6-1 6-4	212 330	08/04/93 06/14/94	25 24	3 3	Louisiana Tech	Pleasant Grove, Ala. Summit, Miss.	D2 16 D1 '16	9/0/0/0		
18 Byrd, Damiere	WR	5-9	180	01/27/93	25	3	South Carolina	Sicklerville, N.J.	FA '15	6/0/0/3		
6 Heinicke, Taylor 69 Larsen, Tyler	QB C	6-1 6-4	210 325	03/15/93 07/08/91	25 27	3 3	Old Dominion Utah State	Lawrenceville, Ga. Sandy, Utah	FA ' 18 FA '16	2/0/7/0 9/2/0/0		
82 Manhertz, Chris 5 Palardy, Michael	TE P	6-6 5-11	255 200	04/10/92 07/06/92	26 26	3 3	Canisius Tennessee	New York, N.Y. Fort Lauderdale, Fla.	WV '16 (NO) FA '16	9/2/0/0 9/0/0/0		
	Г	J-11	200	07700792	20	3	Tellilessee	FUIT Laudeluale, Fla.	FA 10	5/0/0/0		
2nd Year (6) 40 Armah, Alex	FB	6-2	255	05/17/94	24	2	West Georgia	Lawrenceville, Ga.	D6 '17	9/1/0/0		
91 Cox Jr., Bryan	DE	6-3	270	06/25/94	24	2 2	Florida	Ft. Lauderdale, Fla.	FA '17	5/0/0/4		
35 Elder, Corn 22 McCaffrey, Christian	CB RB	5-10 5-11	185 205	10/09/94 06/07/96	24 22	2	Miami (Fla.) Stanford	Nashville, Tenn. Highlands Ranch, Colo.	D5 '17 D1 '17	6/0/0/3 9/9/0/0		
72 Moton, Taylor	Т	6-5	325	03/18/94	24	2	Western Michigan	Okemos, Mich.	D2b '17	9/9/0/0		
10 Samuel, Curtis	WR	5-11	195	08/11/96	22	2	Ohio State	Brooklyn, N.Y.	D2a '17	6/2/0/3		
Rookie/1st Year (9) 56 Carter Jr, Jermaine	LB	6-1	225	01/14/95	23	R	Maryland	Rockville, Md.	D5 '18	9/0/0/0		
28 Gaulden, Rashaan	S	6-1	200	01/23/95	23	R	Tennessee	Spring Hill, Tenn.	D3 '18	8/0/0/1		
98 Haynes, Marquis 26 Jackson, Donte	DE CB	6-2 5-10	235 180	12/16/93 11/08/95	24 23	R R	Mississippi Louisiana State	Jacksonville, Fla. Metarie, La.	D4b '18 D2 '18	1/0/0/8 9/9/0/0		
63 Mahon, Brendan	G	6-4	320	01/17/95	23	R	Penn State	Randolph, N.J.	FA '18	2/0/0/7		
12 Moore, DJ 94 Obada, Efe	WR DE	6-0 6-6	210 265	04/14/97 04/13/92	21 26	R 1	Maryland none	Philadelphia, Pa. London, England	D1 '18 FA '17	9/3/0/0 7/0/0/2		
57 Smith, Andre	LB	6-0	240	04/20/97	21	R	North Carolina	Jacksonville, Fla.	D7a '18	1/0/0/8		
80 Thomas, lan	TE	6-4	260	06/06/96	22	R	Indiana	Baltimore, Md.	D4a '18	9/3/0/0		

CAROLINA PANTHERS BY POSITION

				CAROL	.INA	PAI	NTHERS BY PL	OSITION		H
o Name	Pos	Ht	Wt	DOB	Age	Ехр	College	Hometown	How Acq	N
UARTERBACKS (2)										
Heinicke, Taylor Newton, Cam	QB QB	6-1 6-5	210 245	03/15/93 05/11/89	25 29	3 8	Old Dominion Auburn	Lawrenceville, Ga. College Park, Ga.	FA ' 18 D1 '11	2/0/7/0 9/9/0/0
Newton, Gam	QD	0-0	240	03/11/09	29	0	Aubum	Guilege Faik, Ga.	DI II	9/9/0/0
UNNING BACKS (5)										
0 Armah, Alex	FB	6-2	255	05/17/94	24	2	West Georgia	Lawrenceville, Ga.	D6 '17	9/1/0/0
4 Artis-Payne, Cameron	RB	5-10	215	06/23/90	28	4	Auburn	Harrisburg, Pa.	D5b '15	2/0/0/7
3 Barner, Kenjon	RB	5-9	195	04/28/89	29	5	Oregon	Riverside, Calif.	WV '18 (NE)	0/0/0/0
8 Cadet, Travaris	RB	6-1	210	02/01/89	29	7	Appalachian State	Miami, Fla.	FA '18	0/0/0/0
2 McCaffrey, Christian	RB	5-11	205	06/07/96	20	2	Stanford	Highlands Ranch, Colo.	D1 '17	9/9/0/0
/IDE RECEIVERS (6)										
8 Byrd, Damiere	WR	5-9	180	01/27/93	25	3	South Carolina	Sicklerville, N.J.	FA '15	6/0/0/3
7 Funchess, Devin	WR	6-4	225	05/21/94	24	4	Michigan	Farmington, Mich.	D2 '15	9/9/0/0
2 Moore, DJ	WR	6-0	210	04/14/97	21	R	Maryland	Philadelphia, Pa.	D1 '18	9/3/0/0
0 Samuel, Curtis	WR	5-11	195	08/11/96	22	2	Ohio State	Brooklyn, N.Y.	D2a '17	6/2/0/3
1 Smith, Torrey	WR	6-0	205	01/26/89	29	8	Maryland	Falmouth, Va.	TR '18 (PHI)	6/5/0/3
3 Wright, Jarius	WR	5-10	191	11/25/89	28	7	Arkansas	Warren, Ark.	FA '18	9/5/0/0
IGHT ENDS (3)										
2 Manhertz, Chris	TE	6-6	255	04/10/92	26	3	Canisius	New York, N.Y.	WV '16 (NO)	9/2/0/0
8 Olsen, Greg	TE	6-5	255	03/11/85	33	12	Miami (Fla.)	Wayne, N.J.	TR '11 (CHI)	6/6/0/3
0 Thomas, lan	TE	6-4	260	06/06/96	22	R	Indiana	Baltimore, Md.	D4a '18	9/3/0/0
FFENSIVE LINEMEN (9)										
4 Clark, Chris	Т	6-5	305	10/01/85	33	9	Southern Mississippi	New Orleans, La.	FA '18	8/8/0/0
7 Kalil, Ryan	C	6-2	300	03/29/85	33	12	Southern California	Corona, Calif.	D2b '07	9/9/0/0
9 Larsen, Tyler	C	6-4	300	03/23/83	27	3	Utah State	Sandy, Utah	FA '16	9/2/0/0
3 Mahon, Brendan	G	6-4	320	01/17/95	23	R	Penn State	Randolph, N.J.	FA '18	2/0/0/7
2 Moton, Taylor	T	6-5	325	03/18/94	22	2	Western Michigan	Okemos, Mich.	D2b '17	9/9/0/0
1 Newhouse, Marshall	T	6-4	330	09/29/88	30	9	Texas Christian	Dallas, Texas	TR '18 (BUF)	4/0/2/0
5 Silatolu, Amini	G	6-4	305	09/16/88	30	6	Midwestern State	Tracy, Calif.	FA ' 17	6/0/0/3
0 Turner, Trai	G	6-3	315	06/14/93	25	5	Louisiana State	New Orleans, La.	D3 '14	7/7/0/2
3 Van Roten, Greg	G	6-3	305	02/26/90	28	4	Pennsylvania	Mineola, N.Y.	FA'17	9/9/0/0
PECIALISTS (3)										
Gano, Graham	K	6-2	202	04/09/87	31	9	Florida State	Cantonment, Fla.	FA '12	9/0/0/0
4 Jansen, J.J.	LS	6-2	235	01/20/86	32	11	Notre Dame	Phoenix, Ariz.	TR '09 (GB)	9/0/0/0
Palardy, Michael	Р	5-11	200	07/06/92	26	3	Tennessee	Fort Lauderdale, Fla.	FA '16	9/0/0/0
EFENSIVE LINEMEN (10)										
7 Addison, Mario	DE	6-3	260	09/06/87	31	8	Troy	Tarrant, Ala.	FA '12	9/9/0/0
2 Butler, Vernon	DT	6-4	330	06/14/94	24	3	Louisiana Tech	Summit, Miss.	D1 '16	9/0/0/0
1 Cox Jr., Bryan	DE	6-3	270	06/25/94	24	2	Florida	Ft. Lauderdale, Fla.	FA '17	5/0/0/4
8 Haynes, Marquis	DE	6-2	235	12/16/93	24	R	Mississippi	Jacksonville, Fla.	D4b '18	1/0/0/8
6 Horton, Wes	DE	6-5	265	12/17/89	28	6	Southern California	Sherman Oaks, Calif.	FA '16	9/3/0/0
3 Love, Kyle	DT	6-1	310	11/18/86	32	7	Mississippi State	College Park, Ga.	FA '16	9/0/0/0
4 Obada, Efe	DE	6-6	265	04/13/92	26	1	none	London, England	FA '17	7/0/0/2
0 Peppers, Julius	DE	6-7	205	01/18/80	38	17	North Carolina	Bailey, N.C.	UFA '17 (GB)	9/6/0/0
5 Poe, Dontari	DL	6-3	346	01/18/80	27	7	Memphis	Memphis, Tenn.	UFA '18 (ATL)	9/9/0/0
9 Short, Kawann	DT	6-3	340 315	02/02/89	29	6	Purdue	East Chicago, Ind.	D2 '13	9/9/0/0
									-	
INEBACKERS (7) 6 Carter Jr, Jermaine	LB	6-1	225	01/14/95	23	R	Maryland	Rockville, Md.	D5 '18	9/0/0/0
8 Davis, Thomas	LB	6-1 6-1	225	03/22/83	23 35	к 14	Georgia	Shellman, Ga.	D5 18 D1 '05	5/5/0/0
	LB			03/22/83			•			
3 Jacobs, Ben 9 Kuochly Luko		6-4	240		30 27	5	Fresno State Roston Collogo	Las Vegas, Nev. Cincinnati Obio	FA '16	9/0/0/0
9 Kuechly, Luke	LB	6-3	238	04/20/91	27	7	Boston College	Cincinnati, Ohio	D1 '12	9/9/0/0
5 Mayo, David	LB	6-2	245	08/08/93	25	4	Texas State	Scappoose, Ore	D5a '15	9/3/0/0
7 Smith, Andre 4 Thompson, Shaq	LB LB	6-0 6-0	240 230	04/20/97 04/21/94	21 24	R 4	North Carolina Washington	Jacksonville, Fla. Sacramento, Calif.	D7a '18 D1 '15	1/0/0/8 9/7/0/0
- ποπρουι, οπαγ	LU	0-0	200	07/21/34	24	4	mashingtun		DT 13	5777070
EFENSIVE BACKS (8)	~	F	oo	00/04/04	0-					A 10 10 11
9 Adams, Mike	S	5-11	205	03/24/81	37	15	Delaware	Wayne, N.J.	UFA '17 (IND)	9/9/0/0
4 Bradberry, James	СВ	6-1	212	08/04/93	25	3	Samford	Pleasant Grove, Ala.	D2 '16	9/9/0/0
5 Elder, Corn	CB	5-10	185	10/09/94	24	2	Miami (Fla.)	Nashville, Tenn.	D5 '17	6/0/0/3
8 Gaulden, Rashaan	S	6-1	200	01/23/95	23	R	Tennessee	Spring Hill, Tenn.	D3 '18	8/0/0/1
6 Jackson, Donte	CB	5-10	180	11/08/95	23	R	Louisiana State	Metarie, La.	D2 '18	9/9/0/0
	S	6-0	205	10/27/87	31	8	Texas Christian	Bridgeport, Texas	TR '12 (SF)	9/1/0/0
2 Jones, Colin	3	0 0								
 Jones, Colin Munnerlyn, Captain 	S CB	5-9	195	04/10/88	30	10	South Carolina	Mobile, Ala.	UFA '17 (MIN)	9/3/0/0

NOM 6. LOST 4 * HOSHING No. Yas Avg. Long T 19/16 1.24-33 at. Atlants 77,323 46.45 19/16 1.24-33 at. Atlants 77,324 4.6 45 19/16 1.24-33 at. Atlants 77,324 4.6 45 19/16 1.24-31 at. Nachington 71,364 4.6 45 10/12 1.17-23 at. Nachington 76,462 Barnor 1.6 33 34 10/12 1.17-23 at. Nachington 73,463 Wright 1 34 34.0 34 34.0 <	CAROLINA PANTHER	S / WEEK 11 / TH	ROUGH SUNDAY	, NOVEMBER 18, 2018	
D9/16 24-31 at Atlanta 7,228 March 77 354 4.6 29 D0/07 X 33-31 N.Y. Glants 74,221 C. Anderson 24 104 4.3 22 D0/07 A 17 17-3 at Weylington 66,489 Barmen 10 10 13 713 D0/07 A 17 17-3 at Weylington 66,489 Barmen 1 1 1.7 31 D0/07 A 17 17-3 at Philledelphia 66,489 Barmen 1 1 1.0 1.0 1.0 1.0 1.1 1.0 <th>WON 6, LOST 4</th> <th>· ·</th> <th></th> <th></th> <th>No. Yds Avg Long TD</th>	WON 6, LOST 4	· ·			No. Yds Avg Long TD
19/23 % 31-21 Cincinnati 72,161 Moore 8 122 15.3 32 1 10/14 117-23 at Mushington 60,482 Barner LG 19 71 3.7 11 10/14 117-23 at Mushington 60,482 Barner LG 19 71 3.7 11 10/15 117-23 at Mushington 60,482 Barner LG 19 71 3.4	09/09 W 16- 8	Dallas	74,532	McCaffrey	136 632 4.6 45 4
10/07 Wid-Line 74,221 C. Anderson 24 104 4,3 22 10/14 17.3 at Washington 60,482 Barrer 16 19 72 3.7 11 10/21 W 32-17 at Philadelphia 68,696 Barnel 4 4 30.8 31. 10/21 W 42-23 at Pittaburgh 66,488 Artis-Fayne 1 14 2.0 4 11/04 W 42-28 Tampa Bay 73,533 Artah 7 14 2.0 4 11/23 Sectil 61,999 Wight 78,643 Wright 1 34 3.4 3.4 12/02 at Tempo Bay OPFONENTS 2.00 1.06 4.3 3.4 <t< td=""><td>09/16 L 24-31</td><td>at Atlanta</td><td>72,528</td><td>Newton</td><td>77 354 4.6 29 4</td></t<>	09/16 L 24-31	at Atlanta	72,528	Newton	77 354 4.6 29 4
D1/14 L17-23 at Weshington 60,482 Barner LG 19 71 3.7 11 D0/28 W 36-21 Baltimore 73,643 Wright 1 34 34.0 34.0 L0/28 W 36-21 Baltimore 73,643 Wright 1 34 34.0 34.0 L0/28 W 36-21 Baltimore 62,881 Artis-Payne 1 1 1.0 1 1.0 1 1.0 1 1.0 1 1.0 1 1.0 1 1.0 <td>09/23 W 31-21</td> <td>Cincinnati</td> <td>72,161</td> <td>Moore</td> <td></td>	09/23 W 31-21	Cincinnati	72 , 161	Moore	
10/21 W 21-17 at philadelphia 60,666 samuel 4 4 31.0.3 33.1 10/02 W 30-2.1 Baltimore 73,813 Mrmh 7 14 2.0.3 4 11/04 N 42-23 at pittaburgh 63,833 Mtia-Payne 1 1.0.0 1 11/16 1.19-20 at Detroit 61,939 Meinicke 2 -2.4 -1.0.0 1 11/16 1.19-20 at Detroit 61,939 Meinicke 2 -2.4 -1.0.0 1 12/02 at Cleveland PORNETS 200 Set 4.3 36 -1.5 12/23 at New Orleans Mcorea 30.0 47.15.8 82.2 12/30 at New Orleans Moorea 30.0 47.15.8 82.2 12/30 at New Orleans Manght 1.1 24.2 20.7 28.1 12/30 at New Orleans Moorea 30.0 1.4 24.2 20.7 28.1 12/30 at New Orleans Moorea 30.0 1.0 1.0 20.0 24.2	10/07 W 33-31				
10/28 W 36-21 Baltimore 73,843 Wright 1 34 34,0 34 11/08 U 21-52 at Dittaburgh 62,883 Artis-Payre 1 1 0.0 1 11/18 L 19-20 at Dittaburgh 62,883 Artis-Payre 1 1 0.1 1 11/28 L 21-52 at Dittaburgh 62,883 Artis-Payre 1 1 0.1 1 11/28 L 21-52 at Tampa Bay OFFORENTS 200 985 44.3 36 11/29 at Cleveland * InCCIVING No. 464 Kay Jong T 30 314 15.6 12/30 at New Orleane Moore 30 474 15.8 82 12/30 at New Orleane Moore 34 41.8 82 78 12/30 at New Orleane Moore 34 41.8 82 78 12/30 at Some 1.1 24 24.0 24 23 12/31 1.3 1.3 1.3 1.3 1.3 1.3 1.3	10/14 L 17-23	2			
11/04 M 42-20 Tampa Bay 73,513 Armán 7 14 2.0 4 11/16 L 19-20 at Detroit 61,999 Heinicke 2 -2 -1.0 1 11/16 L 19-20 at Detroit 61,999 Heinicke 2 -2 -1.0 1 11/16 L 19-20 at Detroit 61,999 Heinicke 2 -2 -1.0 1 12/17 New Orleans McCaffrey 60 45 8.3 34 12/17 New Orleans McCaffrey 61 45 22 3.4 34 12/17 New Orleans Opp Olsen 24 25 3.7 28 12/17 New Orleans Opp Olsen 24 27 1.1 3.4 12/17 New Orleans 11 17 17 13 1.1 17 17 13 12/10 Mright 13 1.2 Thomas 11 1.7 1.7 1.8 1.0 1.0 1.0 1.0 1.0 1.0 1.0 1.0 1.0 1.0 1.0 1.0 </td <td></td> <td>-</td> <td></td> <td></td> <td></td>		-			
11/08 L 21-52 at Pittsburgh 62,883 Artis-Payme 1 1 1 0 1 11/18 L 19-0 at Detroit 6299 Heincke 2 -2 -1.0 -1 11/25 Seattle TEAM 260 1302 5.0 45 1 12/09 at Cleveland * RECEIVINO No. 748 Avg Long T 12/10 Atlanta McCorres 41 44 45 45 12/10 at Cleveland * RECEIVINO No. 748 Avg Long T 12/10 at Cleveland * RECEIVINO No. 748 Avg Long T 12/17 Mew Orleans Car. Car. Car. 24 227 1.1 23 12/17 New Orleans 11 21 1.0 24 240 1.4 1.1 23 1.2 1.1 2.1 2.2 2.2 2.4 2.4 2.2 2.4 2.4 2.2 2.4 2.4 2.4 2.2 2.4 2.4 2.4 2.4 2.4 2.4 2.4 2.4 2.4 2.4				2	
11/18.19-20 at Detroit 61,999 Heinicke 2.2 -2.2 -1.0 -1.4 11/25 Geating DEFONENTS 230 985 4.3 36 12/02 at Tampa Bay OFFONENTS 230 985 4.3 36 12/17 New Orleans McCaffrey 60 46 8.3 34 12/17 New Orleans Muchess 41 15(1 12.6 27 12/17 New Orleans Opp Moore 30 471 15.6 27.1 12/17 New Orleans Opp Kight 2.4 22.1 7.7 28 12/18 Nushing 69 66 Samuel 17 17.1 10.7 35.2 Passing 132 1.2 Thomas 11 87.7 27.7 37.1 3rd Down Fot. 40.7 39.5 Byrd 1 8.1 27.6 11.1 18.9 27.0 22.0 22.0 22.0 22.0 22.0 22.0 22.0 22.0 22.0 22.0 22.0<					
11/25 Senitie TEAM 260 1302 5.0 45 12/02 at Tamp Bay OPFONENTS 230 955 4.3 36 12/09 at Cleveland * RECEIVING No. Yds Ydg Long T 12/17 New Orleans Moore 30 44 15.6 12.6 27.2 Atlants Funchess 41 516 12.6 27.2 27.3 27.2 27.4 27.2 27.2 27.2 27.2 27.3 27.2 27.4 27.2 27.2 27.2 27.2 27.2 27.2 27.2 27.2 27.2 27.2 27.2 27.2 27.2 27.2 27.2		-	,	-	
12/02 at Tampa Hay OPDOMENTS 230 965 4.3 36 12/17 New Orleans McCaffrey 60 496 9.3 34 12/13 Atlanta Funchess 41 516 12.5 27 12/30 at New Orleans Moore 30 474 15.8 62 12/30 at New Orleans Moore 30 474 13.5 82 TOTAL FIRST DOWNS 214 210 Wright 24 232 9.7 28 Penalty 132 132 T. Smith 16 17.17 10.5 24 Prenalty Made/Att 46/114 45/114 C. Anderson 1 24.0 24 Att Down Fot. 61 5.8 Maderiz 1 22.6 24 Att Down Fot. 620.2 352.4 Jackoriz 1 22.6 24 Optostring 3.9 3.11 3.7 18 39 3.1 37 </td <td></td> <td></td> <td>61,999</td> <td></td> <td></td>			61,999		
12/09 at Cleveland * RECEIVING No. Yds Nyd Long T 12/17 New Orleans Mcore 30 40 496 8.3 34 12/23 Atlanta Funchess 41 516 12.6 27. 12/23 at New Orleans Moore 30 474 15.8 82 12/23 at New Orleans Moore 24 267 11.1 23. Rushing 69 66 Samuel 17 179 10.5 25. Penalty 13 12 Thomas 11 87 7.9 27. 3rd Down Pct. 40.7 39.5 Byrd 1 22.0 2 2.0 2 4th Down: Made/Att 5/8 7/13 Manhertz 1 22.0 2 2.0 2 4th Down: Made/Att 5/8 7/13 Manhertz 1 3 3.0 3 3.5 3.5 3.6 3.6 3.7 1 3.0 3.0 3.0 3.0 3.0					
12/17 New Orleans McCaffrey 60 96 9.5 37 12/30 at New Orleans Moore 30 474 15.8 62 12/30 at New Orleans Moore 30 474 15.8 62 12/30 at New Orleans Moore 24 267 11.1 23 TOTAL FIRST DOWNS 2.14 2.10 Wright 2.4 232 7.7 28 Passing 132 1.32 T. Smith 16 17 17.9 10.5 25.4 Ard Down: Made/Att 5/7.13 Marinetc 2.6 2.6 1.9 82 0.0 0.0 0 1.2 2.6 2.6 1.1 7.5 27 7.6 1.1 7.5 27 27.6 1.1 7.5 27 2.6 2.6 1.1 7.5 2.6 2.6 1.1 7.5 2.6 2.6 1.1 7.5 2.6 2.6 1.1 7.5 2.6 2					
12/23 Atlanta Funchess ⁻ 41 516 12.6 27. 12/30 atlworcleans Moore 30 474 15.8 82 Car. Opp. Oleen 24 267 11.1 23. Rushing 69 66 Samuel 17 179 10.5 25 Penalty 13 12 Thomas 11 87 7.9 27 Jrd Down: Made/Att 40.7 33.5 Byrd 1 8 8.0 8.0 Ath Down: Made/Att 51.4 7.3 Mahertz 1 2 2.0 2 2 2.0 2 2 2.0<					
12/30 at New Orleans Moore 30 47.4 26.7 11.1 23.2 TOTAL FIRST DONNS 21.4 21.0 Wright 24.267 11.1 23.2 TOTAL FIRST DONNS 21.4 21.0 Wright 24.267 11.1 23.2 Passing 132 Thomas 11 67.7 79.7 24.0 </td <td></td> <td></td> <td></td> <td>-</td> <td></td>				-	
Car. Opp. Oleen 24 267 28 28 20 77 28 28 27 28 28 27 28 28 27 28 27 28 27 28 27 28 27 27 28 27 27 28 27 27 28 27 28 27 28 27 28 27 28 27 28 27 28 27 28 24 26 24 27 27 28 28 28 28 28 28 28 28					
DOTAL FIRST DOWNS 214 210 Wright 24 222 9.7 28 Passing 132 132 T. Smith 16 17 179 10.5 25 25 Passing 132 132 T. Smith 16 17 10.7 35 27 3rd Down: Made/Att 46/113 45/114 C. Anderson 1 24 24.0 24.1 24.0 24.1 24.0 24.1 24.0 24.1 24.0 24.1	12/00		. 990		
Rushing 69 66 Samuel 17 179 10.5 25 Penalty 13 12 Thomas 11 67 7.9 27 Jrd Down: Made/Att 46/113 45/114 C. Anderson 1 24 24.0 24.0 24 24 24 24 24.0 24.0 24.0 24.0 24.0 24.0 24.0 24.0 24.0 24.0 24.0 24.0 24.0 24.0 24.0 24.0 24.0 24.0 25.0 24.0 25.0 24.0 25.0 24.0 25.0 24.0 25.0 25.4 10.0 0.0	TOTAL FIRST DOWN				
Penaltý 11 12 Thomas 11 87 7.9 27 7.3 7.3 7.3 Markertz 1 2.4 2.4.0 2.4	Rushing	69	66	-	17 179 10.5 25t 3
Brd Down: Made/Att 46/113 45/114 C. Anderson 1 2 2.0 2.4 Ath Down: Made/Att 5/8 7/13 Manhertz 1 2 2.0 2.4 Ath Down: Made/Att 5/8 7/13 Manhertz 1 2 2.0 2.4 COSSESSION AVG. 30:14 29:46 OPPOMENTS 241 246 76 1.1 75 226 245 1.0 9.8 241 246 1.0 9.8 241 246 1.0 0.0 0 <td>Passing</td> <td>132</td> <td>132</td> <td>T. Smith</td> <td>16 171 10.7 35 2</td>	Passing	132	132	T. Smith	16 171 10.7 35 2
3rd Down : Made/Att 46/113 45/114 C. Anderson 1 2.4 2.0 2.4 3rd Down Pct. 40.7 39.5 Byrd 1 8 8.0 8 4th Down: Made/Att 5/8 7/1.3 Manhertz 1 2 2.0 2 PCSSESSION AVG. 30:14 29:46 OPPORENTS 241 26/6 1.1 7/5 PCSSESSION AVG. 30:14 29:46 OPPORENTS 241 26/6 1.1 7/5 Avg. Per Game 3602 352.4 INTERCEPTIONS No. Yds Ydu Gong T Avg. Per Game 130.2 98.5 Kuechly 1 0 0.0 0 Avg. Per Game 130.2 98.5 Kuechly 1 0 0.0 0 Scackd/Yards Lost 20/156 23/137 * FUMTING No. Yds Avg Net TB In Lg 2.4.7 39 Avg. Per Game 130.2 26/26 26/14 TEAM 42 1902 45.3 41.0 319 59 Att./Completions 31/226 362/241 TEAM 42 1902 45.3 41.0 319 59 Att./	2	13	12	Thomas	11 87 7.9 27 0
3rd Down Pct. 40.7 39.5 Byrd 1 8 8.0 8 4th Down Nade/Att 5/8 7/13 Manhertz 1 2 2.0 2 4th Down Pct. 62.5 53.8 TEAM 226 2456 10.9 82 2 DOTAL NET YARDS 3602 352.4 * INTERCEPTIONS No. Yds Avg Der Game 360.0 2 0.0 0	-				
4th Down: Made/Att 5/8 7/13 Manhertz 1 2 2.0 2 4th Down Pct. 62.5 53.8 TEAM 226 2456 10.9 82 22 POSSESSION AVG. 30:14 29:46 OPFONENTS 241 2676 11.1 75 t.2 DOTAL NET YADDS 360.2 352.4 Jackson 4 0 0.0 0 Total Plays 611 615 Adams 3 11 37 18 Avg. Per Game 130.2 98.5 Munnerlyn 1 2 0.0 0 Avg. Per Game 230.0 253.9 OPENENTS 6.5 5.4 7.3 9 Avg. Per Game 230.0 253.9 OPENENTS 6.5 3.4 1.0 0.0 0 Sacked/Yacks Lost 20/156 23/157 FDMITING No. Yds Xwg Long T Avg. Per Game 230.0 253.9 OPENENTS 6.6 3.15.7 2.9 Sacked/Yacks Lost 21/26 26/241 TEAM 42 190.245.3 41.0 3.19			39.5	Byrd	1 8 8.0 8 0
4th Down Pct. 62.5 53.8 TEAM 2262 4266 10.9 82 2 DOSSESSION AWG. 3014 29:46 OPPONENTS 241 2676 11.1 75.2 TOTAL NET YARDS 3602 352.4 * INTERCEPTIONS No. Yds Avg Long T Avg. Per Game 360.2 352.4 Jackson 4 0 0.0 0 Total Plays 611 615 Adame 1 12 2.0 2 Avg. Per Game 130.2 98.5 Kuenrlyn 1 2 2.0 2 Avg. Per Game 130.2 98.5 Kuenrlyn 1 0 0.0 0 Total Rushes 260 230 Obada 1 0 0.0 0 Sched/Yards 2456 23/137 * FUNTING No. Yds Avg Net TE In Lg I Gross Yards 2452 2456 2456 2456 2456 2456 2456 2456 2456 2456 2453 341.0 319 59 35 35.1 25 35.1 25 35.1 25 35		e/Att 5/8	7/13	-	
TOTAL NET VARDS 3602 3524 * INTERCEPTIONS No. Yds Avg Long Total Plays 611 615 Adams 3 11 3.7 16 Avg, Per Game 360.2 352.4 Jackson 4 0	4th Down Pct.	62.5	53.8	TEAM	226 2456 10.9 82 20
Avg. Per Game 360.2 352.4 Jackson 4 0 0.0 0 Avg. Per Play 5.9 5.7 Reid 1 39 39.0 39 Neg. Per Play 5.9 5.7 Reid 1 39 39.0 39 Neg. Per Game 130.2 98.5 Kunnerlyn 1 2 2.0 2 Total Plays 610 23.0 Obada 1 0 0.0 0 Avg. Per Game 230.0 253.9 OPFONENTS 6 93 15.5 29 Sacked/Yards Lost 24.65 2676 Palardy 42 100.43.10.3 19 59 Completion Pct. 68.3 66.6 OPFONENTS 38 174 40.41.8 217 57 PUNTS/AVERAGE 42/41.0 38/46.0 Byrd 9 5 5 9.4 30 11 7 800/2 2 3 5.1 17 12.2 8.1 2.3 15 17 7.8 30 1 * KICKOFF RETURNS No. Yds Avg Mod NG	POSSESSION AVG.	30:14	29:46	OPPONENTS	241 2676 11.1 75t 23
Total Plays 611 615 Adams 3 11 3.7 18 Avg. Per Play 5.9 5.7 Reid 1 39 39.0 39 NET YARDS RUSHING 130.2 98.5 Munnerlyn 1 2 2.0 2 Avg. Per Game 130.2 98.5 Muentlyn 1 0 0.0 0 Total Rushes 260 230 Obda 1 0 0.0 0 NET YARDS PASSING 2300 253.9 OPPONENTS 6 93 15.5 2.9 Sacked/Yards 20156 23/137 * PUNTING No. Yds Avg Net TB In Lg1 0 1.0 1.8 1.7 7.8 Completion Pct. 68.1 66.0 OPPONENTS 38 1747 46.0 1.8 2.17 7.7 Had Intercepted 6 1 * PUNT RETURNS Ret PC Vds Avg Long T PUNTS/AVERGE 42/41.0 38/41.8 Moore 6 3 32 5.3 1.5 PUNTS/AVERGE 42/41.0 38/41.8 <	TOTAL NET YARDS	3602	3524	* INTERCEPTIONS	No. Yds Avg Long TD
Avg. Per Play 5.9 5.7 Reid 1 39 39.0 39 MUST YARDS RUSHING 130.2 98.5 Kuechly 1 0 0.0 0 Total Rushes 260 230 Obada 1 0 0.0 0 Avg. Per Game 230.0 253.9 TEAM 11 5.2 4.7 39 Avg. Per Game 230.0 253.9 TEAM 42 10.0 0.0 0 Avg. Per Game 230.0 253.9 TEAM 42 10.0 4.7 39 Sacked/Yards Lost 20/156 23/137 * PUNTING No. Yds Avg Net TB In Lg I 15 5.2 5.5 2.4 1.0 1.9 5.6 9.4 1.0 1.9 5.6 9.4 1.0 1.9 5.6 9.4 1.0 1.5 7.7 8.0 1.5 1.1 7.8 1.0 1.0 2.0 2.5.3 1.5 1.5 1.7 7.8 1.0 1.0 2.5.3 1.5 1.5 1.7 7.8 3.0 1.1 1.0	Avg. Per Game	360.2	352.4	Jackson	4 0 0.0 0 0
NET YARDS RUSHING 1302 985 Munnerlyn 1 2 2.0 2 Total Rushes 260 230 Obada 1 0 0.0 0 NET YARDS PASSING 2300 2339 TEAM 11 52 4.7 39 Arg. Per Game 230.0 253.9 OPPONENTS 6 93 15.5 29 Sacked/Yards Lost 20/156 23/137 * PUNTING No. Yds Avg Net TB In Lg Gross Yards 2456 2676 Palardy 42 1902 45.3 41.0 3 19 59 Att./Completions 331/226 362/241 TEAM 42 1902 45.3 41.0 3 19 59 Att./Completion Fot. 68.3 66.6 OPPONENTS 8 1747 46.0 41.8 2 17 57 Had Intercepted 6 11 * PUNT RETURNS Ret FC Yds Avg Long T Had Intercepted 6 11 * PUNT RETURNS Ret FC Yds Avg Long T Had Intercepted 6 11 * PUNT RETURNS Ret FC Yds Avg Long T PUNTS/AVERAGE 42/41.0 38/41.8 Moore 6 3 32 5.3 15 INT PUNTSAVERAGE 42/445.3 38/46.0 Byrd 9 5 85 9.4 30 NET PUNTSAVERAGE 42/445.3 38/46.0 Byrd 9 5 85 9.4 30 NET PUNTSAVERAGE 42/441.0 38/41.8 Moore 6 3 32 5.3 15 TOUCHDOWNS 3 3 31 * KICKOFF RETURNS No. Yds Avg Long T PUNS/AVERAGE 11/4 13/4 OPPONENTS 15 17 122 8.1 23 TOUCHDOWNS 33 31 * KICKOFF RETURNS No. Yds Avg Long T Rushing 12 7 samuel 10 209 20.9 32 Passing 20 23 Byrd 2 3 41 7.0 22 Passing 20 23 Byrd 2 34 17.0 22 Passing 1 1 Moore 2 44 22.0 26 PONENTS 62 71 55 64 0 252 * FIELD GOALS 1-19 20-29 30-39 40-49 50 + SCORE BY PERIODS 01 02 20,9 32 40 POPONENTS 62 71 55 64 0 252 * FIELD GOALS 1-19 20-29 30-39 40-49 50 PONENTS 62 71 55 64 0 252 * FIELD GOALS 1-19 20-29 30-39 40-49 50 PONENTS 62 71 55 64 0 252 * FIELD GOALS 1-19 20-29 30-39 40-49 50 PONENTS 62 71 55 64 0 252 * FIELD GOALS 1-19 20-29 30-39 40-49 50 PONENTS 62 71 12 0 260 OPPONENTS 14 344 24.6 50 OPPONENTS 62 71 12 0 260 OPPONENTS 14 344 24.6 50 OPPONENTS 62 71 25 24 0 0 0 12 Addition 7.5, PEPER-R.K FC SPTS Gan 0/0 0 1/1 3/ 4 4/ 4 3/ MCCaffrey 8 4 4 0 0 0 24 (54G,44G,30G)() () (300) Samuel 5 2 30 0 0 12 Might 1 0 1 0 0 0 6 C. Anderson 1 0 1 0 0 0 6 C. Anderson 1 0 1 0 0 0 6 C. Anderson 1 0 1 0 0 0 6 DISE 14 344 24 0 0 0 12 Might 1 0 1 0 0 0 6 DISE 14 341 20 1 25/28 11/12 0 260 PONENTS 31 7 23 129/29 11/14 0 252 2-PT Conv: T. Smi	Total Plays	611	615	Adams	3 11 3.7 18 0
Avg. Per Game 130.2 98.5 Kuechly 1 0 0.0 0 NET YARDS PASSING 2300 2539 TEAM 11 52 4.7 39 Avg. Per Game 230.0 253.9 TEAM 11 52 4.7 39 Avg. Per Game 230.0 253.9 TEAM 10 0.0 0 Sacked/Yards Lost 20/156 23/137 * PUNTING No. Yds Avg. Net TE In Lg I Gross Yards 2456 26/76 Palardy 42 1902 45.3 41.0 3 19 59 Completion Pct. 68.3 66.6 OPPONENTS 38 1747 46.0 41.8 2 17.57 PUNTS/AVERAGE 42/45.3 38/46.0 Byrd 9 5 85 9.4 30 NET FUNTING AVG. 42/41.0 38/46.0 Byrd 9 5 85 9.4 30 PUNTS/AVERAGE 42/45.3 38/46.0 Byrd 15 8 117 7.6 30 PUNTS/AVERAGE 42/45.2 Samauel 15 17	Avg. Per Play	5.9	5.7	Reid	1 39 39.0 39 0
To_fal Rushes 260 230 Obada 1 0 0.0 0 NET YARDS PASSING 2300 2539 TEAM 11 52 4.7 39 Mag. Per Game 230.0 253.9 OPPONENTS 0 93 15.5 29 1 Sacked/Yards 20/156 23/137 * PUNTING No. Yds Avg Net TB In Lg I 1 15 1 10 1 15 29 1 Completions 31/226 36/2/241 TEAM 42 1902 45.3 41.0 3 19 59 Completion Pct. 6 1 * PUNT RETURNS Ret FC Yds Avg Long T 17 7.6 RUS PUNTING AVG. 42/41.0 38/41.8 Moore 6 3 25.3 15 17 7.8 30 10 209 20.9 2.4 12.3 7 7 8 10 200 2.3 17 7.7 7.8 30 10 200 2.0 2.4 17.0 2.2 1.5 17 12.2 3.1 10 0.0	NET YARDS RUSHIN	IG 1302	985	Munnerlyn	1 2 2.0 2 0
NET YARDS PASING 2300 2539 TEAM 11 52 4.7 39 Avg. Per Game 230.0 253.9 OPPONENTS 6 93 15.5 29 Sacked/Yards Lost 20/156 23/137 * PUNTIKG No. Yds Avg Net TB In Lg I Gross Yards 2456 2676 Palardy 42 1902 45.3 41.0 3 19 59 Att./Completions 31/226 362/241 TEAM 42 1902 45.3 41.0 3 19 59 Completion Pct. 68.3 66.6 OPPONENTS 38 1747 46.0 41.8 2 17 57 Had Intercepted 6 11 * PUNT RETURNS Ret FC Yds Avg Long T PUNTS/AVERAGE 42/45.3 38/46.0 Byrd 9 5 85 9.4 30 TUTTES/YARDS 56/472 52/433 TEAM 15 8 117 7.8 30 PUNTS/AVERAGE 42/45.3 38/46.0 Byrd 9 5 85 9.4 30 PUNTS/AVERAGE 42/45.3 38/46.0 Byrd 9 5 85 9.4 30 PUNTS/AVERAGE 42/45.3 38/46.0 Byrd 9 5 8 117 7.8 30 PUNTS/AVERAGE 42/45.3 38/46.0 Byrd 9 5 8 117 7.8 30 PUNTS/AVERAGE 56/472 52/433 TEAM 15 8 117 7.8 30 PUNTS/AVERAGE 32 20 23 Byrd 2 34 17.0 22 0 PUNTS/AVERAGE 10 20 23 Byrd 2 34 17.0 22 0 Returns 1 1 Moore 2 44 22.0 26 Passing 20 23 Byrd 2 34 17.0 22 0 Returns 1 1 Moore 2 44 22.0 26 PENAM 52 95 13 100 0 260 OPPONENTS 1.4 344 24.6 50 OPPONENTS 62 71 55 64 0 252 * FIELD GOALS 1-19 20-29 30-39 40-49 50+ * SCORE BY PERIODS 01 02 03 04 0T PTS TEAM 0/0 1/1 3/4 4/4 3/ Groat 10 0 0 0 25/28 11/12 0 58 TEAM 0/0 1/1 3/4 4/4 3/ Canno 0 0 0 0 25/28 11/12 0 58 TEAM 0/0 1/1 3/4 4/4 3/ Samuel 5 2 3 0 0 30 Ganci (27G) (54G) (40G) (40G, 47G, 37G, 63G) (32G) (1) Newton 4 4 0 0 0 24 (56G, 44G, 30G) (1) (1) (3AH) Olsen 4 0 4 0 0 24 (56G, 44G, 30G) (1) (1) (3AH) Olsen 4 0 4 0 0 24 (56G, 44G, 30G) (1) (1) (3AH) Olsen 4 0 4 0 0 24 (56G, 44G, 30G) (1) (1) (3AH) Olsen 4 0 4 0 0 24 (56G, 44G, 30G) (1) (1) (3AH) Olsen 4 0 4 0 0 24 (56G, 44G, 30G) (1) (1) (3AH) Olsen 4 0 4 0 0 24 (56G, 44G, 30G) (1) (1) (3AH) Olsen 4 0 4 0 0 24 (56G, 47K, 47G) (40G) (47G, 47G, 33G, 63G) (32G) (1) PUNChOST Naith, Wright, TM 2-5, DFP 2-2 SACKS: Addison 7.5, Feppers 4, Thompso 2, Kucchly 2, Short 2, Horton 1.5, Jackson 1, Dada 1, Reid 1, (group) 1, TM 23, OPP 20 FW/LOST Newton 50, Moore 3/2, MCCaffrey 1/1, Samuel 1/1, Wright 1/0 * PASSING Att Cmp Yds Cmpš Yds/Att TD TD% Int Intš Long	Avg. Per Game	130.2	98.5	Kuechly	1 0 0.0 0 0
Avg. Per Game 230.0 253.9 OPPONENTS 6 93 15.5 29 Sacked/Yards Lost 20/156 23/137 * PUNTING No. Yds Avg Net TB In Lg I Gross Yards 2456 2676 Palardy 42 1902 45.3 41.0 3 19 59 Completion Pct. 68.3 66.6 OPPONENTS 38 1747 46.0 11 59 Mad Intercepted 6 11 * PUNT REUTENS Ret FC Yds. Avg Long T PUNTS/AVEAGE 42/45.3 38/46.0 Byrd 9 5 85 9.4 30 PUNTS/AVEAGE 42/45.3 38/46.0 Byrd 15 8 117 7.8 30 15 PUNTS/AVEAGE 10/4 13/4 OPPONENTS 15 110 7.8 30 10 TOUCHDOWNS 33 31 * KICKOFF RETURNS No. Yds Avg Long T Returns 1 1 Moore 2 34 17.0 22 Passing 20 23 <	Total Rushes				
Sa ⁻ ked/Yards Lost 20/156 23/137 * PUNTING No. Yds Avg Net TB In Lg Gross Yards 2456 2676 Palardy 42 1902 45.3 41.0 3 19 59 Att./Completion S 31/226 362/241 TEAM 42 1902 45.3 41.0 3 19 59 Completion Pct. 68.3 66.6 OPPONENTS 38 1747 46.0 41.8 2 17 57 Had Intercepted 6 11 * PUNT RETURNS Ret FC Yds Avg Long T PUNTS/AVERACE 42/45.3 38/46.0 Byrd 9 5 85 9.4 30 NET PUNTING AVG. 42/41.0 36/41.8 Moore 6 3 32 5.3 15 5 PENALTIES/YARDS 56/472 52/433 TEAM 15 17 122 8.1 23 7 RUDUCHDOWNS 33 31 * KICKOFF RETURNS No. Yds Avg Long T Rus y Long 2.4 4 22.0 26 2.4 4 22.0 26 2.4 4 22.0 26 2.4 4 22.0 26 2.5 3 2 1 2.5 3 15 00 2.5 3 2 1 2.5 3 2 1 2.5 3 2 1 2.5 3 2 1 2.5 3 2 1 2.5 3 2 1 2.5 3 2 1 2.5 3 2 1 2.5 3 2 1 2.5 3 2 1 2.5 3 2 1 2.5 3 2 1 2.5 3 2 1 2.5 3 2 1 2.5 3 2 1 2.5 3 1 10 0 0 26 0 PPONENTS 1.4 2 87 7 0.5 3 2 1 2.5 4 1 4 2 3 1 </td <td>NET YARDS PASSIN</td> <td>IG 2300</td> <td>2539</td> <td>TEAM</td> <td>11 52 4.7 39 0</td>	NET YARDS PASSIN	IG 2300	2539	TEAM	11 52 4.7 39 0
Gross Yards 2456 2676 Palardy 42 1902 45.5 41.0 3 19 59 Att./Completions 331/226 362/241 TEAM 42 1902 45.3 41.0 3 19 59 Completion Pct. 68.3 66.6 OPPONENTS 38 147 46.0 41.8 2 17 57 Had Intercepted 6 11 * PUNT RENTRNS Ret FC Yds. Avg Long T VUTS/AVERAGE 42/41.0 38/41.8 Moore 6 3 25 5.5 15 17 12 8.1 27 8.1 23 15 17 12 8.1 23 1 100 209 20 32 5 1 10 20 2 34 17.0 22 44 2 0.2 9 32 1 1 100 20 2 34 17.0 22 4 22.0 2 44 2 0.2 2 34 17.0 22 4 2 0.2 0 2	2				
Att./completions 331/226 362/241 TEAM 42 1902 45.3 41.0 3 19 59 Completion Pct. 6 11 * PUNT RETURNS Ret FC Yd& Avg Long T PUNTS/AVERAGE 42/45.3 38/46.0 Byrd 9 5 65 9.4 30 PUNTS/AVERAGE 42/45.3 38/44.0 Byrd 9 5 65 9.4 30 31 FUNTS/AVERAGE 42/41.0 38/41.8 Moore 6 3 32 5.3 15 15 17 7.8 30 PUNTS/AVERAGE 42/41.0 38/41.8 OPPONENTS 15 17 1.2 8.1 2.3 1.3 10 20.9 2.0 9 32 1.1 10 20.9 2.2 1.4 1.4 1.6 2.0 2.6 1.0 1.0 2.0 2.0 2.0 1.0 2.0 2.3 1.0 2.0 2.3 1.0 2.0 2.3 1.0 2.0 2.3 1.0 2.0 2.3 1.0 2.0 2.3 1.0 2.				* PUNTING	
Completion Pct. 68.3 66.6 OPPONENTS 38 1747 46.0 41.8 2 17.57 Had Intercepted 6 11 * PUNT RETURNS Ret FC Yds Avg Long Tr DVTS/AVERAGE 42/41.0 38/46.0 Byrd 9 5 8.5 9.4 30 NET FUNTING AVG. 42/41.0 38/41.8 Moore 6 3 32 5.3 15 PENLITES/YARDS 56/472 52/433 TEAM 15 11 7.8 30 FUMBLES/BALL LOST 11/4 13/4 OPPONENTS 15 17 122 8.1 23 TOUCHDOWNS 33 31 * KICKOFF RETURNS No. Yds Avg Long T 1 10 20 2.9 34 17.0 22 8.1 23.0 10 20.0 32 4 42.0 2.0 34 44.4 34 24.4 2.0 2.0 34 44.4 34 24.4 2.0 2.0 34 44.4 34 34 24.4 34 24.4 34 34.4 34.4<				-	
Had Intercepted 6 11 * PUNT RETURNS Ret FC Yds Avg Long T PUNTS/AVERAGE 42/45.3 38/46.0 Byrd 9 5 65 9.4 30 PUNT FUNG AVG. 42/41.0 38/41.8 Moore 6 3 22 5.3 15 PENDITIES/YARDS 56/472 52/433 TEAM 15 8 117 7.8 30 FUMBLES/BALL LOST 11/4 13/4 OPPONENTS 15 17 122 8.1 23 17.0 22 8.1 17.0 20 20 9 32 17.0 22 1 1 Moore 2 34 17.0 22 0 1 1.0 209 20.9 32 1.0 1 0.0 20 0.2 20.9 32 1.0 1.0 209 20.9 32 1.0 <	-				
PUNTS/AVERAGE 42/45.3 38/46.0 Byrd 9 5 85 9.4 30 NET PUNTING AVG. 42/41.0 38/41.8 Moore 6 3 32 5.3 15 NET PUNTING AVG. 42/41.0 38/41.8 Moore 6 3 32 5.3 15 PENALTIES/PARDS 56/472 52/433 TEAM 15 8 117 7.8 30 FUMDLES/BALL LOST 11/4 13/4 OPPONENTS 15 17 122 8.1 23 TOUCHDOWNS 33 31 * KICKOFF RETURNS No. Yds Avg Long TI Rusing 12 7 Samuel 10 209 20.9 32 5.3 Returns 1 Moore 2 44 22.0 2 6 42 22.0 2 34 17.0 22 FRAM 52 95 13 100 0 260 OPPONENTS 14 344 24.6 50 50 FEAM 52 95 13 100 0 260 OPPONENTS 1-19 20-29 30-39 40-49 50+ * SCORING TD-Ru-Pa-Rt K-PAT FG S PTS Gano 0/0 0 1/1 1 3/4 4/4 3/3 Gano 0 0 0 0 0 2/26 181/12 0 58 TEAM 0/0 1/1 1 3/4 4/4 3/3 Samuel 5 2 3 0 0 30 Gano: (27G) (54G) (40G) (47G, 47G, 39G, 63G) (32G) (1) Olsen 4 0 4 0 0 24 6464, 44G, 30G) (1) (136N)	-				
NET PUNTING AVG. 42/41.0 38/41.8 Moore 6 3 32 5.3 15 PENALTIES/YARDS 56/472 52/433 TEAM 15 8 117 7.8 30 TOUCHDOWNS 33 31 * KICKOFF RETURNS No. Yds Avg Long 7 Rushing 12 7 Samuel 10 20 20.19 32 7 Returns 1 1 Moore 2 44 22.0 26 YEAM 52 95 13 100 260 OPPONENTS 14 344 24.6 50 YEAM 52 95 13 100 260 OPPONENTS 14 344 24.6 50 OPPONENTS 62 71 55 64 0 252 * FIELD GOALS 1-19 20-29 30-39 40-49 50 Samuel 52 3 0 0 0 1/1 3/4 4/4 3/2 Gano 0 0 0 252 * FIELD GOALS <t< td=""><td>-</td><td></td><td></td><td></td><td>5 5</td></t<>	-				5 5
PENALTIES/YARDS 56/472 52/433 TEAM 15 8 117 7.8 30 FUMBLES/BALL LOST 11/4 13/4 OPPONENTS 15 17 12.2 8.1 23 11 Rushing 12 7 Samuel 10 209 22 9.2			,	-	
FUMBLES/BALL LOST 11/4 13/4 OPPONENTS 15 17 12 8.1 23 TOUCHDOWNS 33 31 * KICKOFF RETURNS No. Yds Avg Long T Rushing 12 7 Samuel 10 209 209 32 Passing 20 23 Byrd 2 34 17.0 020 20 32 Returns 1 1 Moore 2 34 17.0 22 44 22.0 26 4 * SCORE BY PERIODS 01 Q2 Q3 Q4 OPTS 14 344 24.6 50 0 OPPONENTS 62 71 55 64 0 252 * FIELD GOALS 1-1 3/4 4/4 3/4 3/4 5/4 3/4 3/5 3/4 3/5 3/4 3/5 3/4 3/5 3/4 3/5 3/4 3/5 3/4 3/4 3/4 3/4 3/4 3/4 3/4 3/4 3/4 3/4 3/4 3/4 3/4 3/4 3/4					
TOUCHDOWNS 33 31 * KICKOFF RETURNS No. Yds Avg Long Ti Rushing 12 7 Samuel 10 209 20.9 32 Passing 20 23 Byrd 2 34 17.0 22 34 17.0 22 34 17.0 22 34 17.0 22 34 17.0 22 34 17.0 22 34 17.0 22 34 17.0 22 34 17.0 22 34 17.0 22 32 44 22.0 26 34 17.0 22 30 32 30 30 00 0 0 2 44 22.0 26 30 32 32 50					
Rushing 12 7 Samuel 10 209 20.9 32 Passing 20 23 Byrd 2 34 17.0 22 Returns 1 Moore 2 44 22.0 26 * SCORE BY PERIODS Q1 Q2 Q3 Q4 OT PTS TEAM 14 287 20.5 32 TEAM 52 95 13 100 0 260 OPPONENTS 14 344 24.6 50 OPPONENTS 62 71 55 64 0 25.2 * STELM 0/0 1/1 3/4 4/4 3/2 Gano 0 0 0 25/28 11/12 0 58 TEAM 0/0 1/1 3/4 4/4 3/2 Samuel 5 2 3 0 30 Gano 0/0 1/1 3/4 4/4 3/2 Samuel 5 2 0 0 24 646,446,306) (1/0 1/1 3/4 4/4 3/2 Samuel					
Passing 20 23 Byrd 2 34 17.0 22 Returns Returns 1 1 Moore 2 34 17.0 22 12 Returns 1 1 Moore 2 34 17.0 22 15 Returns 52 95 13 100 0 260 OPPONENTS 14 347 20.5 32 TEAM 52 95 13 100 0 260 OPPONENTS 14 344 24.6 50 OPPONENTS 62 71 55 64 0 252 * FIELD GOALS 1-19 20-29 30-39 40-4 3/ 3/ Gano 0 0 0 25/28 11/12 58 TEAM 0/0 1/1 3/4 4/4 3/2 3/2 Samuel 5 2 3 0 0 30 Gano 1/1 3/4 4/4 3/2 Samuel 5 2 3 0 0 30 <t< td=""><td></td><td></td><td></td><td></td><td></td></t<>					
Returns 1 1 Moore 2 44 22.0 26 * SCORE BY PERIODS 01 02 03 04 OT FTS TEAM 14 287 20.5 32 TEAM 52 95 13 100 0 260 0PPONENTS 14 344 24.6 50 OPPONENTS 62 71 55 64 0.252 * FIELD GOALS 1-19 20-29 30-39 40-49 50+ * SCORING TD-Ru-Pa-Rt K-PAT FG S PTS Gano 0/0 1/1 3/4 4/4 3/2 Gano 0 0 0 25/28 11/12 0 58 TEAM 0/0 1/1 2/4 4/4 3/2 Samuel 5 2 3 0 0 30 Gano: (27G)(54G)(40G)(47G,47G,39G,63G)(32G)(1) 0 Funchess 3 0 0 24 OPP: (47N)(44G)(53N)(42G,53G,36G)(49G,56G,29G) 0 12 Mcore 2 0 0 12 0 0 12 13 <	-				
* SCORE BY PERIODS Q1 Q2 Q3 Q4 OT PTS TEAM 14 287 20.5 32 7 TEAM 52 95 13 100 0 260 OPPONENTS 14 344 24.6 50 0 OPPONENTS 62 71 55 64 0 252 * FIELD GOALS 1-19 20-29 30-39 40-49 50 Sano 0 0 0 25/28 11/12 0 58 TEAM 0/0 1/1 3/4 4/4 3/4 Samuel 5 2 3 0 0 48 OPONENTS 0/0 1/1 2/3 4/4 3/4 Samuel 5 2 3 0 0 30 Gano:(27G) (54G) (40G) (47G, 47G, 39G, 63G) (32G) (1) 1/4 Samuel 5 2 0 0 14 (340, 446, 30G) (1) (1) (34N) 1/4 2/4 2/4 1/4 2/5 1/2 1/4 1/4 2/4 1/4 1/4 1/4 1/4 1/4 1/4					
TEAM 52 95 13 100 0 260 OPPONENTS 14 344 24.6 50 OPPONENTS 62 71 55 64 0 252 * FIELD GOALS 1-19 20-29 30-39 40-49 50+ Gano 0 0 0 252 # TEAD 0/0 1/1 3/4 4/4 3/3 Gano 0 0 0 25/28 11/12 0 58 TEAM 0/0 1/1 3/4 4/4 3/3 Gano 0 0 0 25/28 11/12 0 58 TEAM 0/0 1/1 2/4 4/4 3/3 Samuel 5 2 3 0 0 24 (54G, 44G, 30G) (1) (1) 0 1/1 2/2 4/5 4/3 Newton 4 0 0 0 24 (54G, 44G, 30G) (1) (1) (36G, 54G, 32G) 1/2 1/2 1/2 1/2 1/2 1/2 0 0 1/2 1/2 1/2 1/2 1/2 <					
DPPONENTS 62 71 55 64 0 252 * FIELD GOALS 1-19 20-29 30-39 40-49 50+ * SCORING TD-Ru-Pa-Rt K-PAT FG S PTS Gano 0 0 1 1 3 4 4 3 Gano 0 0 0 25/28 11/12 0 58 TEAM 0 0 1 1 3 4 4 4 3 2 Gano 0 0 25/28 11/12 0 58 TEAM 0 0 1 1 3 4 4 4 3 2 Samuel 5 2 3 0 0 48 0PONENTS 0 0 1 1 2 4 5 4 3 4 4 4 3 4 4 4 3 4 4 4 4 3 4 4 4 4 4 3 5 4 5 5 5 5 5		~ ~ ~			
* SCORING TD-Ru-Pa-Rt K-PAT FG S PTS Gano 0 / 0 1 / 1 3 / 4 4 / 4 3 / 1 Gano 0 0 0 25/28 11/12 0 58 TEAM 0 / 0 1 / 1 3 / 4 4 / 4 3 / 1 McCaffrey 8 4 4 0 0 48 OPPONENTS 0 / 0 1 / 1 2 / 3 4 / 5 4 / 1 Samuel 5 2 3 0 0 30 Gano: (27G) (54G) (40G) (47G, 47G, 39G, 63G) (32G) () Newton 4 4 0 0 0 24 (54G, 44G, 30G) () () (34N) Olsen 4 0 4 0 0 24 OPP: (47N) (44G) (53N) (42G, 53G, 36G) (49G, 56G, 29G) Funchess 3 0 3 0 0 18 (36N, 46G) () () (50G) (54G, 32G) T. Smith 2 0 2 0 0 12 Moore 2 0 2 0 0 12 Wright 1 0 1 0 0 8 C. Anderson 1 0 1 0 0 6 Jones 1 0 0 1 0 6 Jones 1 0 1 0 0 6 SCKS: Addison 7.5, Peppers 4, Thompson 2, Kuechly 2, Short 2, Horton 1.5, Jackson 1, Obada 1, Reid 1, (group) 1, TM 23, OPP 20 FUM/LOST: Newton 5/0, Moore 3/2, McCaffrey 1/1, Samuel 1/1, Wright 1/0 * 24 13 50.0 6.50 0 0.0 0 0.0 13 0/ 0 70.8 Yetto 329 225 2443 68.4 7.43 20 6.1 6 1.8 82 20/ 156 102.7 Meton 329 225 2443 68.4 7.43 20 6.0 6 1.8 82 20/ 156 102.7 <td></td> <td></td> <td></td> <td></td> <td></td>					
Gano 0 0 0 25/28 11/12 0 58 TEAM 0/0 1/1 3/4 4/4 3/4 McCaffrey 8 4 0 0 48 0PPONENTS 0/0 1/1 2/3 4/5 4/4 Samuel 5 2 3 0 0 30 Gano: (27G) (54G) (40G) (47G, 47G, 39G, 63G) (32G) (1) Newton 4 4 0 0 24 (54G, 44G, 30G) (1) (1) (34N) Olsen 4 0 0 0 24 OPP: (47N) (44G) (53N) (42G, 53G, 36G) (49G, 56G, 29G) Funchess 3 0 0 18 (36N, 46G) (1) (1) (50G) (54G, 32G) T. Smith 2 0 0 14 Armah 2 2 0 0 12 Moore 2 0 1 0 6 Jones 1 0 1 0 6 DPPONENTS 31 7 3 129/29 11/14 0 252 2-Pt Conv: T. Smith, Wright, TM 2-5, DPP 0 <td></td> <td></td> <td></td> <td></td> <td></td>					
McCaffrey 8 4 0 0 48 OPPONENTS 0 / 0 1 / 1 2 / 3 4 / 5 4 / 7 Samuel 5 2 3 0 0 30 Gano: (27G) (54G) (40G) (47G, 47G, 39G, 63G) (32G) () Newton 4 0 0 0 24 (54G, 44G, 30G) () () (34N) Olsen 4 0 4 0 0 24 (54G, 44G, 30G) () () (34N) Funchess 3 0 3 0 18 (36N, 46G) () () (50G) (54G, 32G) Funchess 2 0 0 14 5 4 5 5 5 5 5 5 5 5 6 4 4 4 4 4 4 4 4 4 4 4 4 4 5 4 5 5 5 5 5 5 6 <td< td=""><td>Gano</td><td></td><td></td><td></td><td></td></td<>	Gano				
Samuel 5 2 3 0 30 Gano: (27G) (54G) (40G) (47G, 47G, 39G, 63G) (32G) () Newton 4 4 0 0 24 (54G, 44G, 30G) () () (34N) Olsen 4 0 0 24 (54G, 44G, 30G) () () (34N) Olsen 4 0 0 24 (47T) (44G) (53N) (42G, 53G, 36G) (49G, 56G, 29G) Funchess 3 0 3 0 18 (36N, 46G) () () (50G) (54G, 32G) Funchess 3 0 0 18 (36N, 46G) () () (50G) (54G, 32G) Armah 2 0 0 14 Armah 2 0 0 12 Moore 2 0 0 12 More 1 0 10 0 Jones 1 0 1 0 Jones 1 0 1 0 OPPONENTS 31 7.23 1.29/29 11/14 0.252 2-Pt Conv: T. Smith, Wright, TM 2-5, 0 0 0 0 Dbada 1, Reid 1, (group) 1, TM 23, OPP 20 0 <td></td> <td></td> <td></td> <td></td> <td></td>					
Newton 4 4 0 0 24 (54G, 44G, 30G) () () () (34N) Dlsen 4 0 4 0 0 24 OPP: (47N) (44G) (53N) (42G, 53G, 36G) (49G, 56G, 29G) Funchess 3 0 3 0 0 18 (36N, 46G) () () (50G) (54G, 32G) T. Smith 2 0 0 14 Armah 2 2 0 0 12 Moore 2 0 2 0 0 12 Wright 1 0 1 0 6 100 10 0 6 Jones 1 0 0 1 0 6 100 10 0 6 TEAM 33 12 20 1 25/28 11/12 260 260 DPPONENTS 31 7 23 1 29/29 11/14 252 2-Pt Conv: T. Smith, Wright, TM 2-5, 25 22 2-Pt Conv: T. Smith, Wright 7M 2-3, OPP 20 20 FUM/LOST: Newton 5/0, Moore 3/2, Mccaffrey 1/1, Samuel 1/1, Wright 1/0 * PASSING	Samuel				
Olsen 4 0 0 24 OPP: (47N) (44G) (53N) (42G, 53G, 36G) (49G, 56G, 29G) Funchess 3 0 3 0 0 18 (36N, 46G) () () (50G) (54G, 32G) Funchess 3 0 0 14 (46G) (53N) (42G, 53G, 36G) (49G, 56G, 29G) Armah 2 0 0 18 (36N, 46G) () () (50G) (54G, 32G) Moore 2 0 0 14 Armah 2 2 0 0 12 Moore 2 0 0 12 Mores 1 0 10 0 6 Jones 1 0 0 6 10 Jones 1 0 0 6 11 12 OPPONENTS 31 7 23 129/29 11/14 0 252 2-Pt Conv: T. Smith, Wright, TM 2-5, 0 0 0 0 SACKS: Addison 7.5, Peppers 4, Thompson 2, Kuechly 2, Short 2, Horton 1.5, Jackson 1, 0 0 0 0 0 0	Newton				
Funchess 3 0 3 0 18 (36N, 46G) () () (50G) (54G, 32G) T. Smith 2 0 0 14 Armah 2 2 0 0 12 Moore 2 0 0 12 Wright 1 0 1 0 8 C. Anderson 1 0 1 0 6 Jones 1 0 1 0 6 Jones 1 0 0 6 Jones 1 0 1 0 6 Jones 1 0 0 6 1 Jones 1 0 0 6 1 Jones 1 0 0 6 1 1 OPP 20 Short 2, Horton 1.5, Jackson 1, 2 2 2 1 1 1 1 Obdad 1, Reid 1, (group) 1, TM 23, OPP 20 1 1 1 1 1 1 1 1 1 1 1 1 1 <t< td=""><td>Olsen</td><td></td><td></td><td></td><td></td></t<>	Olsen				
T. Smith 2 0 0 14 Armah 2 2 0 0 12 Moore 2 0 2 0 0 12 Moore 2 0 2 0 0 12 Wright 1 0 1 0 8 C. Anderson 1 0 1 0 6 Jones 1 0 0 6 Jones 1 0 0 6 Jones 1 0 1 0 6 Jones 1 7.3 1.29/29 11/14 0.252 2-Pt Conv: T. Smith, Wright, TM 2-5, DPP 2-2 SACKS: Addison 7.5, Peppers 4, Thompson 2, Kuechly 2, Short 2, Horton 1.5, Jackson 1, Dbada 1, Reid 1, (group) 1, TM 23, OPP 20 FUM/LOST: Newton 5/0, Moore 3/2, McCaffrey 1/1, Samuel 1/1, Wright 1/0 * * * PASSING Att Cmp Yds Cmp% Yds/Att TD TD% Int Int% Long Sack/Lost Ratine, Newton 329 225 2443 68.4 7.43 20 6.1 6 1.8 82 <	Funchess				
Armah 2 2 0 0 12 Moore 2 0 2 0 0 12 Wright 1 0 1 0 0 8 C. Anderson 1 0 1 0 6 Jones 1 0 0 6 TEAM 33 12 20 1 25/28 11/12 0 260 OPPONENTS 31 7 23 1 29/29 11/14 0 252 2-Pt Conv: T. Smith, Wright, TM 2-5, 0PP 2-2 2 SACKS: Addison 7.5, Peppers 4, Thompson 2, Kuechly 2, Short 2, Horton 1.5, Jackson 1, Obada 1, Reid 1, (group) 1, TM 23, OPP 20 FUM/LOST: Newton 329 225 2443 68.4 7.43 20 6.1 6 1.8 82 20/ 156 102.7 Meantified 2 1 3 50.0 6.50 0 0.0					
Moore 2 0 2 0 12 Wright 1 0 1 0 0 8 C. Anderson 1 0 1 0 6 Jones 1 0 0 6 Jones 1 0 0 6 TEAM 33 12 20 125/28 11/12 0 260 OPPONENTS 31 7 23 129/29 11/14 0 252 2-Pt Conv: T. Smith, Wright, TM 2-5, 0PP 2 2 SACKS: Addison 7.5, Peppers 4, Thompson 2, Kuechly 2, Short 2, Horton 1.5, Jackson 1, Obada 1, Reid 1, (group) 1, TM 23, OPP 20 FUM/LOST: Newton 5/0, Moore 3/2, McCaffrey 1/1, Samuel 1/1, Wright 1/0 * * PASSING Att Cmp Yds Cmp% Yds/Att TD TD% Int Int% Long Sack/Lost Rating Newton 329 225 2443 68.4 7.43 20	Armah				
C. Anderson 1 0 1 0 0 6 Jones 1 0 0 1 0 6 TEAM 33 12 20 1 25/28 11/12 0 260 DPPONENTS 31 7 23 1 29/29 11/14 0 252 2-Pt Conv: T. Smith, Wright, TM 2-5, DPP 2-2 SACKS: Addison 7.5, Peppers 4, Thompson 2, Kuechly 2, Short 2, Horton 1.5, Jackson 1, Dbada 1, Reid 1, (group) 1, TM 23, OPP 20 FUM/LOST: Newton 5/0, Moore 3/2, McCaffrey 1/1, Samuel 1/1, Wright 1/0 * PASSING Att Cmp Yds Cmp% Yds/Att TD TD% Int Int% Long Sack/Lost Rating Newton 329 225 2443 68.4 7.43 20 6.1 6 1.8 82 20/ 156 102.7 Heinicke 2 1 13 50.0 6.50 0 0.0 0 0.0 13 0/ 0 70.8 TEAM 331 226 2456 68.3 7.42 20 6.0 6 1.8 82 20/ 156 102.5		2 0 2 0			
Jones 1 0 0 1 0 6 TEAM 33 12 20 1 25/28 11/12 0 260 DPPONENTS 31 7 23 1 29/29 11/14 0 252 2-Pt Conv: T. Smith, Wright, TM 2-5, OPP 2-2 SACKS: Addison 7.5, Peppers 4, Thompson 2, Kuechly 2, Short 2, Horton 1.5, Jackson 1, Obada 1, Reid 1, (group) 1, TM 23, OPP 20 FUM/LOST: Newton 5/0, Moore 3/2, McCaffrey 1/1, Samuel 1/1, Wright 1/0 * PASSING Att Cmp Yds Cmp% Yds/Att TD TD% Int Int% Long Sack/Lost Rating Newton 329 225 2443 68.4 7.43 20 6.1 6 1.8 82 20/ 156 102.7 Heinicke 2 1 13 50.0 6.50 0 0.0 0 0.0 13 0/ 0 70.8 TEAM 331 226 2456 68.3 7.42 20 6.0 6 1.8 82 20/ 156 102.5	Wright	1 0 1 0	0 8		
TEAM 33 12 20 1 25/28 11/12 0 260 OPPONENTS 31 7 23 1 29/29 11/14 0 252 2-Pt Conv: T. Smith, Wright, TM 2-5, OPP 2-2 SACKS: Addison 7.5, Peppers 4, Thompson 2, Kuechly 2, Short 2, Horton 1.5, Jackson 1, Obada 1, Reid 1, (group) 1, TM 23, OPP 20 FUM/LOST: Newton 5/0, Moore 3/2, McCaffrey 1/1, Samuel 1/1, Wright 1/0 * PASSING Att Cmp Yds Cmp% Yds/Att TD Newton 329 225 2443 68.4 7.43 20 6.1 6 1.8 82 20/ 156 102.7 Heinicke 2 1 13 50.0 6.50 0 0.0 0 0.0 13 0/ 0 70.8 TEAM 331 226 2456 68.3 7.42 20 6.0 6 1.8 82 20/ 156 102.5	C. Anderson		0 6		
DPPONENTS 31 7 23 1 29/29 11/14 0 252 2-Pt Conv: T. Smith, Wright, TM 2-5, DPP 2-2 SACKS: Addison 7.5, Peppers 4, Thompson 2, Kuechly 2, Short 2, Horton 1.5, Jackson 1, Obada 1, Reid 1, (group) 1, TM 23, OPP 20 FUM/LOST: Newton 5/0, Moore 3/2, McCaffrey 1/1, Samuel 1/1, Wright 1/0 * PASSING Att Cmp Yds Cmp% Yds/Att TD TD% Int Int% Long Sack/Lost Ratine Newton 329 225 2443 68.4 7.43 20 6.1 6 1.8 82 20/ 156 102.7 Heinicke 2 1 13 50.0 6.50 0 0.0 0 0.1 0/ 0/ 70.8 TEAM 331 226 2456 68.3 7.42 20 6.0 6 1.8 82 20/ 156 102.5	Jones	1 0 0 1	0 6		
2-Pt Conv: T. Smith, Wright, TM 2-5, OPP 2-2 SACKS: Addison 7.5, Peppers 4, Thompson 2, Kuechly 2, Short 2, Horton 1.5, Jackson 1, Obada 1, Reid 1, (group) 1, TM 23, OPP 20 FUM/LOST: Newton 5/0, Moore 3/2, McCaffrey 1/1, Samuel 1/1, Wright 1/0 * PASSING Att Cmp Yds Cmp% Yds/Att TD TD% Int Int% Long Sack/Lost Ratine Newton 329 225 2443 68.4 7.43 20 6.1 6 1.8 82 20/ 156 102.7 Heinicke 2 1 13 50.0 6.50 0 0.0 0 0.0 13 0/ 0 70.8 TEAM 331 226 2456 68.3 7.42 20 6.0 6 1.8 82 20/ 156 102.5	TEAM 3				
OPP 2-2 SACKS: Addison 7.5, Peppers 4, Thompson 2, Kuechly 2, Short 2, Horton 1.5, Jackson 1, Obada 1, Reid 1, (group) 1, TM 23, OPP 20 FUM/LOST: Newton 5/0, Moore 3/2, McCaffrey 1/1, Samuel 1/1, Wright 1/0 * PASSING Att Cmp Yds Cmp% Yds/Att TD Newton 329 225 2443 68.4 7.43 20 6.1 6 1.8 82 20/ 156 102.7 Heinicke 2 1 13 50.0 6.50 0 0.0 0 0.0 13 0/ 0 70.8 TEAM 331 226 2456 68.3 7.42 20 6.0 6 1.8 82 20/ 156 102.5					
SACKS: Addison 7.5, Peppers 4, Thompson 2, Kuechly 2, Short 2, Horton 1.5, Jackson 1, Obada 1, Reid 1, (group) 1, TM 23, OPP 20 FUM/LOST: Newton 5/0, Moore 3/2, McCaffrey 1/1, Samuel 1/1, Wright 1/0 * PASSING Att Cmp Yds Cmp% Yds/Att TD Newton 329 225 2443 68.4 7.43 20 6.1 6 1.8 82 20/ 156 102.7 Heinicke 2 1 13 50.0 6.50 0 0.0 0 0.0 13 0/ 0 70.8 TEAM 331 226 2456 68.3 7.42 20 6.0 6 1.8 82 20/ 156 102.5		ith, Wright, TM	2-5,		
Kuechly 2, Short 2, Horton 1.5, Jackson 1, Obada 1, Reid 1, (group) 1, TM 23, OPP 20 FUM/LOST: Newton 5/0, Moore 3/2, McCaffrey 1/1, Samuel 1/1, Wright 1/0 * PASSING Att Cmp Yds Cmp% Yds/Att TD Newton 329 225 2443 68.4 7.43 20 6.1 6 1.8 82 20/ 156 102.7 Heinicke 2 1 13 50.0 6.50 0.00 0 0.0 13 0/ 0 70.8 TEAM 331 226 2456 68.3 7.42 20 6.0 6 1.8 82 20/ 156 102.5	OPP 2-2				
Dbada 1, Reid 1, (group) 1, TM 23, OPP 20 FUM/LOST: Newton 5/0, Moore 3/2, McCaffrey 1/1, Samuel 1/1, Wright 1/0 * PASSING Att Cmp Yds Cmp% Yds/Att TD Newton 329 225 2443 Heinicke 2 TEAM 331 226 2456 68.3 7.42 6.0 6.1 1.8 82 20/156 1.3 50.0 6.0 6.1 8.2 2.1 1.3 50.0 6.0 6.1 1.8 82 20/156 1.8 82 20/156 1.8 82 20/156 1.4 1.5 1.6 1.8 1.10 1.11 1.12 1.13 1.13 1.14 1.15 1.15 </td <td></td> <td></td> <td>-</td> <td></td> <td></td>			-		
FUM/LOST: Newton 5/0, Moore 3/2, McCaffrey 1/1, Samuel 1/1, Wright 1/0 * PASSING Att Cmp Yds Cmp% Yds/Att TD TD% Int Int% Long Sack/Lost Rating Newton 329 225 2443 68.4 7.43 20 6.1 6 1.8 82 20/ 156 102.7 Heinicke 2 1 13 50.0 6.50 0 0.0 0 0.0 13 0/ 0 70.8 TEAM 331 226 2456 68.3 7.42 20 6.0 6 1.8 82 20/ 156 102.5					
McCaffrey 1/1, Samuel 1/1, Wright 1/0 * PASSING Att Cmp Yds Cmp% Yds/Att TD TD% Int Int% Long Sack/Lost Rating Newton 329 225 2443 68.4 7.43 20 6.1 6 1.8 82 20/ 156 102.7 Heinicke 2 1 13 50.0 6.50 0 0.0 0 0.0 13 0/ 0 70.8 TEAM 331 226 2456 68.3 7.42 20 6.0 6 1.8 82 20/ 156 102.5					
* PASSING Att Cmp Yds Cmp% Yds/Att TD TD% Int Int% Long Sack/Lost Rating Newton 329 225 2443 68.4 7.43 20 6.1 6 1.8 82 20/156 102.7 Heinicke 2 1 13 50.0 6.50 0 0.0 0 0.0 13 0/ 0 70.8 TEAM 331 226 2456 68.3 7.42 20 6.0 6 1.8 82 20/156 102.5					
Newton329225244368.47.43206.161.88220/156102.7Heinicke211350.06.5000.000130/070.8TEAM331226245668.37.42206.061.88220/156102.5	-	amuel 1/1, Wrigh	t 1/0		
Heinicke 2 1 3 50.0 6.50 0 0.0 0 13 0/ 0 70.8 TEAM 331 226 2456 68.3 7.42 20 6.0 6 1.8 82 20/ 156 102.5	* PASSING				
TEAM 331 226 2456 68.3 7.42 20 6.0 6 1.8 82 20/ 156 102.5	Newton				
	Heinicke				
OPPONENTS 362 241 2676 66.6 7.39 23 6.4 11 3.0 75t 23/ 137 96.9	TEAM				
	OPPONENTS	362 2	41 2676 66.	6 7.39 23 6.4 1	1 3.0 75t 23/137 96.9

CAROLINA PANTHERS 2018 REGULAR SEASON DEFENSIVE STATISTICS (coaches film review)

		TACKLES									
PLAYER	TOTAL	SOLO	ASSIST	SACKS	QBP	FF	FR	INT	YDS	PD	TD
Luke Kuechly	101	81	20	2.0	6	-	-	1	0	1	-
Shaq Thompson	65	42	23	2.0	7	-	-	-	-	-	-
Mike Adams	58	51	7	-	3	-	-	3	11	4	-
Donte Jackson	49	44	5	1.0	-	1	-	4	0	4	-
James Bradberry	45	37	8	-	1	-	-	-	-	14	-
Eric Reid	43	40	3	1.0	2	-	-	1	39	1	-
Thomas Davis	39	21	18	-	8	-	-	-	-	4	-
Kawann Short	34	22	12	2.0	13	1	-	-	-	-	-
Captain Munnerlyn	28	23	5	-	5	-	1	-	-	4	-
Mario Addison	28	23	5	7.5	6	2	-	-	-	-	-
Dontari Poe	19	7	12	-	7	-	-	-	-	-	-
Vernon Butler	16	8	8	-	9	-	1	-	-	-	-
Wes Horton	14	11	3	1.5	4	-	-	-	-	-	-
Julius Peppers	16	13	3	4.0	6	2	-	-	-	5	-
Colin Jones	13	11	2	-	-	-	-	-	-	-	-
Kyle Love	13	11	2	-	10	2	1	-	-	1	-
Rashaan Gaulden	10	8	2	-	-	-	-	-	-	-	-
Da'Norris Searcy	7	5	2	-	-	-	-	-	-	-	-
Efe Obada	5	4	1	1.0	4	-	-	1	0	2	-
Jermaine Carter, Jr.	4	2	2	-	1	-	-	-	-	-	-
David Mayo	4	2	2	-	2	-	-	-	-	-	-
Corn Elder	3	1	2	-	-	-	-	-	-	-	-
Bryan Cox, Jr.	7	4	3	-	1	-	-	-	-	-	-
Marquis Haynes	1	1	0	-	-	-	-	-	-	-	-

CAROLINA PANTHERS 2018 REGULAR SEASON SPECIAL TEAMS STATISTICS (coaches film review)

PLAYER	TACKLES	FF	FR	BLK	TD
Curtis Samuel	6	-	-	-	-
Ben Jacobs	5	-	-	-	-
Rashaan Gaulden	4	-	-	-	-
Colin Jones	3	-	1	-	1
Shaq Thompson	3	-	-	-	-
lan Thomas	2	-	-	-	-
Alex Armah	2	-	-	-	-
Damiere Byrd	1	-	-	-	-
Jermaine Carter	1	-	-	-	-
Lorenzo Doss	1	-	-	-	-
Graham Gano	1	-	-	-	-
Marquis Haynes	1	-	-	-	-
Donte Jackson	1	-	-	-	-
J.J. Jansen	1	-	-	-	-
David Mayo	1	-	-	-	-
Jared Norris	1	-	-	-	-
Eric Reid	1	-	-	-	-
Andre Smith	1	-	-	-	-