



#### 2018 SEASON IN REVIEW

# CAROLINA PANTHERS (7-9), 3RD IN NFC SOUTH

### 2018 SEASON HIGHLIGHTS

Carolina wrapped up the 2018 season at 7-9, finishing in third place in the NFC South. Despite missing the playoffs for just the second time in six seasons, the Panthers achieved a handful of accomplishments.

Two Panthers were named AP All-Pro with linebacker Luke Kuechly taking a first-team spot and running back Christian McCaffrey earning a secondteam selection. Three Panthers earned Pro Bowl honors in Kuechly, guard Trai Turner and defensive tackle Kawann Short. Kuechly earned his sixth consecutive Pro Bowl selection, most in team history. Turner earned his fourth consecutive selection and Short earned his second career selection.

The Panthers set a franchise record for largest fourth-quarter comeback, overcoming a 17-0 deficit with 21 unanswered points in Week 7 at Philadelphia. They set a franchise record for most points scored in the first half with 35 vs. Tampa Bay, tying for the second-most in the NFL in 2018. Carolina also set the franchise record with 37 completions in a single game (Taylor Heinicke 33, Kyle Allen 4) against Atlanta in Week 16.

The Panthers led the NFL in rushing yards per carry (5.13), the second-best mark in franchise history. Carolina set a franchise record for most rushing yards by wide receivers with 295, which was the second-most in the NFL in 2018. The Panthers finished the season with a franchise record for most completions in a single season with 378 and set a franchise record for most passing first downs in a single season with 212.

Running back Christian McCaffrey had a standout season, accumulating 1,965 total scrimmage yards, the most in franchise history and third-most in the NFL in 2018. McCaffrey also tallied 107 receptions, the most in a single season by any running back in NFL history and the most by any Panthers' player, regardless of position. He tallied 867 receiving yards, the most among running backs in the NFL in 2018. He finished second in the NFL in yards after catch (851) and was the third player in NFL history with over 1,000 rushing yards and 100 receptions in a single season. He became the third player in NFL history with at least 1,500 career rushing and 1,500 career receiving yards in his first two seasons, joining Alvin Kamara and Herschel Walker.

Prior to missing the final two games of the season, quarterback Cam Newton posted a 67.9 completion percentage, the highest by any player in franchise history and ninth in the NFL in 2018. He threw for at least two touchdown passes in 11 consecutive games (Weeks 2-13), a new franchise record. He also set an NFL record for most career rushing first downs by a quarterback with 359, surpassing Michael Vick.

On the defensive side of the ball, Julius Peppers moved into second place all-time in the following three categories; career passes defensed among defensive linemen (82), career forced fumbles (51) and career fumble recoveries (21). He finished the season a half sack behind Kevin Greene for third most in history. On Feb. 1, Peppers announced his retirement from the NFL.

### STATISTICAL SNAPSHOT

Below are the final 2018 regular season averages and NFL rankings for Carolina in some key statistical categories:

OFFENSE Total Yards Per Game Rushing Yards Per Game Rushing Yards Per Atten Passing Net Yards Per G Sacks Per Pass Play Sacks Allowed Third Down Efficiency Points Per Game	npt	<b>Avg.</b> 373.3 133.5 5.1 239.8 5.4% 32 41.6% 23.5	<b>NFI</b> <b>Ran</b> 10t 4th 1st 16t 6th t-6i 9th t-1	h 75 h 5 1 h 1 h 1 2 th 2 5	FC cank th rd st Oth nd nd th -7th
DEFENSE Total Yards Per Game Rushing Yards Per Game Rushing Yards Per Atten Passing Net Yards Per G Sacks Per Pass Play Sacks Third Down Efficiency Points Per Game	npt	353.2 112.8 4.7 240.4 6.2% 35 39.9% 23.9	15t 12t 23r 18t 25t 27t 19t	h 6 d 1 h 1 h 1 h 1 h 9	th th 2th 1th 4th 5th th
Individual Leaders Passing Cam Newton Taylor Heinicke Kyle Allen	<b>Yds</b> 3395 320 266	<b>Cmp%</b> 67.9 61.4 64.5	<b>TD</b> 24 1 2	INT 13 3 0	<b>Rtg</b> 94.2 60.6 113.1
<b>Rushing</b> Christian McCaffrey Cam Newton DJ Moore	<b>Att</b> 219 101 13	<b>Yds</b> 1098 488 172	<b>Avg</b> 5.0 4.8 13.2	<b>Lng</b> 59 29 32	<b>TD</b> 7 4 0
<b>Receiving</b> Christian McCaffrey DJ Moore Devin Funchess	<b>Rec</b> 107 55 44	<b>Yds</b> 867 788 549	<b>Avg</b> 8.1 14.3 12.5	<b>Lng</b> 38 82 27	<b>TD</b> 6 2 4

### PANTHERS FREE AGENTS

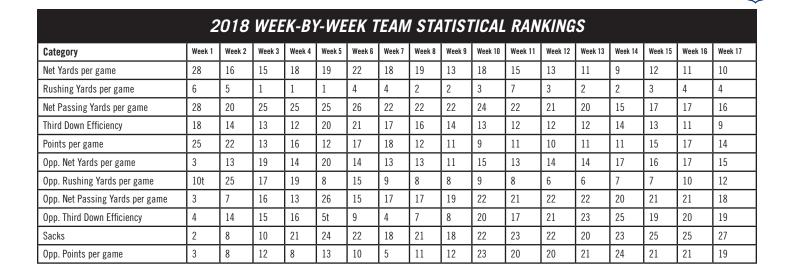
Unrestrict	ed (20)	
Pos	Player	'18 GP/GS
S	Mike Adams	16/16
RB	Cameron Artis-Payne	9/0
RB	Kenjon Barner	4/0 (IR)
RB	Travaris Cadet	1/0
K	Chandler Catanzaro	4/0
0T	Chris Clark	15/13
LB	Thomas Davis	12/12
WR	Devin Funchess	14/12
DE	Wes Horton	16/8
LB	Ben Jacobs	16/0
S	Colin Jones	16/1
С	Ryan Kalil (retired)	16/16
DT	Kyle Love	16/2
LB	David Mayo	16/3
OT	Marshall Newhouse	11/2
DE	Julius Peppers (retired	) 16/8
S	Eric Reid	13/13
G	Amini Silatolu	7/0 (IR)
RB	Fozzy Whittaker	0/0 (IR)
OT	Daryl Williams	0/0 (IR)
Restricted	(4)	
Pos	Player	'18 GP/GS
WR	Damiere Byrd	8/0 (IR)
QB	Taylor Heinicke	6/1 (IR)
TE	Chris Manhertz*	16/4
LB	Jared Norris	3/0 (IR)
Exclusive	Rights (4)	
Pos	Player	'18 GP/GS
DE	Bryan Cox Jr.	11/0
RB	Elijah Hood	0/0 (IR)
DE	Efe Obada**	10/0
S	Damian Parms	0/0 (IR)
	z signed a two-year contra	

\*\* Obada signed a one-year contract on Jan. 23

### 2018 PANTHERS RESULTS

NFL

PRESEASON (3-1)										
Thursday Aug. 9 @ Buffalo W, 28-23										
Friday Aug. 17 MIAMI W, 27-20										
Friday Aug. 24 NEW ENGLAND W, 25-14										
Thursday Aug. 30 @ Pittsburgh L, 39-24										
REGULAR SEASON (7-9)										
SundaySept. 9DALLASW, 16-8SundaySept. 16@ AtlantaL, 31-24										
Sunday Sept. 10 @ Atlanta L, 31-24 Sunday Sept. 23 CINCINNATI W, 31-21										
Sunday Sept. 25 Chickwart W, 51-21 Sunday Sept. 30 BYE										
Sunday Sept. SU DIE										
Sunday Oct. 7 NEW YORK GIANTS W, 33-31										
Sunday Oct. 14 @ Washington L, 23-17										
Thursday Oct. 21 @ Philadelphia W, 21-17										
Sunday Oct. 28 BALTIMORE W, 36-21										
Sunday Nov. 4 TAMPA BAY W, 42-28										
Thursday Nov. 8 @ Pittsburgh L, 52-21										
Sunday Nov. 18 @ Detroit L, 20-19										
Sunday Nov. 25 SEATTLE L, 30-27										
Sunday Dec. 2 @ Tampa Bay L, 24-17										
Sunday Dec. 9 @ Cleveland L, 26-20										
Monday Dec. 17 NEW ORLEANS L, 12-9										
Sunday Dec. 23 ATLANTA L, 24-10										
Sunday Dec. 30 @ New Orleans W, 33-14										

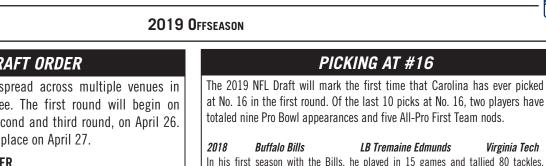


NFL

### ALL-TIME YEAR-BY-YEAR TEAM STATISTICAL RANKINGS

Category	1995	1996	1997	1998	1999	2000	2001	2002	2003	2004	2005	2006	2007	2008	2009	2010	2011	2012	2013	2014	2015	2016	2017	2018
Net Yards per game	26	23	26	20	6	20	30	31	16	13	22	24	29	10	19	32	7	12	26	16	11	19	19	10
Rushing Yards per game	20	15	15	28	20	29	29	25	7	28	19	24	14	3	3	13	3	9	11	7	2	10	4	4
Net Passing Yards per game	24	22	26	14	2	12	26	30	18	9	17	15	29	19	27	32	13	16	29	19	24	21	28	16
Third Down Efficiency	20	21	2	13	10	15	30	30	20	10	6	32	24	19	19	30	10	6	4	12	7	23	7	9
Points per game	25	7	27	12	4	21	29	30	15	13	8	27	26	7	21	32	5	18	18	19	1	15	12	14
Opp. Net Yards per game	7	10	15	30	26	27	31	2	8	20	3	7	16	18	8	18	28	10	2	10	6	21	7	15
Opp. Rushing Yards per game	10	8	22	26	24	26	31	8	11	17	4	11	18	20	22	23	25	14	2	16	4	6	3	12
Opp. Net Passing Yards per game	14	12	9	28	23	26	28	4	9	18	9	4	17	16	4	11	24	13	6	11	11	29	18	18
Opp. Third Down Efficiency	15	1	17	26	30	27	27	2	8	31	27	3	26	18	7	16	27	9	12	22	13	10	13	19
Sacks	14t	1	23	21t	23t	27t	28	2	8	24t	7	6t	31	9	22t	20t	24t	9t	1	12t	6	2	3	27
Opp. Points per game	8	2	13t	27	26	12	28	5	10	15t	5	8t	15	12	9	26	27	18	2	21	6	26	11	19

			ļ	4 <i>LL-</i>	TIM	E YE	EAR	-BY-	YEA	R T	EAN	1 ST	ATI	STIC	AL .	AVE	RAC	<b>ES</b>						
Category	1995	1996	1997	1998	1999	2000	2001	2002	2003	2004	2005	2006	2007	2008	2009	2010	2011	2012	2013	2014	2015	2016	2017	2018
Net Yards per game	288.7	300.8	288.4	298.8	355.3	290.9	265.9	267.5	321.3	326.6	309.4	307.7	284.9	349.7	331.0	258.4	389.8	360.7	316.9	346.7	366.9	343.7	323.7	373.3
Rushing Yards per game	98.3	108.1	110.6	91.1	95.3	74.1	85.8	99.1	130.7	98.9	104.9	103.7	114.0	152.3	156.1	115.4	150.5	130.5	126.6	127.3	142.6	113.4	131.4	133.5
Net Passing Yards per game	190.4	192.7	177.8	207.6	260.1	216.1	180.1	168.4	190.6	227.7	204.4	204.0	170.9	197.4	174.9	143.1	239.3	230.2	190.2	219.4	224.3	230.3	192.3	239.8
Third Down Efficiency	38.1	37.2	44.0	37.0	38.3	39.4	30.6	28.6	35.6	40.3	42.2	31.1	36.2	39.3	37.3	30.4	40.5	43.1	43.8	41.9	42.4	37.2	41.9	41.6
Points per game	18.1	22.9	16.6	21.0	26.3	19.4	15.8	16.1	20.3	22.2	24.4	16.9	16.7	25.9	19.7	12.3	25.4	22.3	22.9	21.2	31.3	23.1	22.7	23.5
Opp. Net Yards per game	314.2	298.5	311.3	365.1	343.9	353.5	371.4	290.4	295.3	336.4	282.6	296.1	324.8	331.2	315.8	335.9	377.6	333.1	301.3	339.8	322.9	359.8	317.1	353.2
Opp. Rushing Yards per game	98.5	97.6	123.3	133.3	118.6	121.5	143.8	103.3	107.6	119.0	91.6	108.6	110.7	119.5	124.8	123.8	130.8	110.1	86.9	112.0	88.4	91.6	88.1	112.8
Opp. Net Passing Yards per game	215.7	200.9	187.9	231.8	225.3	232.0	227.6	187.1	187.7	217.4	191.1	187.5	214.1	211.7	191.0	212.1	246.8	223.0	214.3	227.8	234.5	268.2	229.1	240.4
Opp. Third Down Efficiency	40.8	32.4	36.9	41.7	41.6	43.3	41.6	32.9	34.7	46.0	40.7	31.5	42.5	39.7	35.5	38.0	42.8	36.1	35.8	42.4	37.9	37.9	37.9	39.9
Sacks	36	60	36	37	35	27	26	52	39	34	45	41	23	37	31	31	31	39	59	40	44	47	50	35
Opp. Points per game	20.3	13.6	19.6	25.8	23.8	19.4	25.6	18.9	19.0	21.2	16.2	19.1	21.7	20.6	19.3	25.5	26.8	22.7	15.1	23.4	19.3	25.1	20.4	23.9



#### Virginia Tech In his first season with the Bills, he played in 15 games and tallied 80 tackles. Edmunds had two sacks, two forced fumbles, as well as two interceptions during his rookie campaign with the Bills. He was named NFL Defensive Rookie of the Month for December.

2017 **Baltimore Ravens CB** Marlon Humphrey Alabama In 2018, Humphrey produced 37 tackles, two interceptions and led the team with 15 pass deflections. As a rookie in 2017, he totaled 34 tackles, two interceptions and finished second on the team with 11 passes defensed for a unit that led the league in both takeaways (34) and interceptions (22).

2016 **Detroit Lions** T Taylor Decker Ohio State Decker anchored the left side of Detroit's offensive line in his rookie year and became the first Lions rookie offensive tackle to start all 16 games in a season since 2001. In 2016, he was voted by his teammates as the team's offensive lineman of the year and rookie of the year.

2015 Houston Texans CB Kevin Johnson Wake Forest After suffering a concussion early in the 2018 season he was placed on injured reserve. Prior to this season, Johnson had started in 17 of 35 games since being drafted by the Texans in 2015. He has tallied 122 tackles, 14 passes defensed and one interception in his career.

2014 Dallas Cowboys T Zach Martin Notre Dame Started 78 of 80 games during his five years with the Cowboys. Earned his fifthstraight Pro-Bowl nomination in 2018. Since he joined the team in 2014, Dallas ranks second in the league with 10,773 rushing yards.

2013 **Buffalo Bills** Florida State **QB EJ Manuel** Started 18 of 30 games during his playing career. Manuel spent four seasons with the Bills before signing with the Raiders in 2017. Manuel has completed 343 of 590 passes and has thrown for 3,767 yards over five seasons.

2012 New York Jets **DE Quinton Coples** North Carolina Spent three-plus seasons with the Jets where he started 32 of 56 games, and appeared in six games for the Dolphins in 2015. During his rookie season in 2012, Coples compiled 30 tackles and 5.5 sacks. In his career, he accumulated a total of 114 tackles and 16.5 sacks.

2011 Washington Redskins DE Ryan Kerrigan Purdue Has spent eight seasons with the Redskins where he started all 128 games. Kerrigan was a Pro Bowl selection 2012 and 2018. During the 2018 season, he recorded 43 tackles, 13 sacks, three forced fumbles and one pass defensed.

2010 Tennessee Titans **DE Derrick Morgan** Georgia Tech Started 106 of 118 games in his nine seasons with the Titans. He reached a career high in tackles with 63 in 2014. Over the span of his career, he totaled of 305 tackles, including 28 sacks.

2009 San Diego Chargers **DE Larry English** Northern Illinois Spent five seasons with the Chargers where he started eight games, before being signed by the Buccaneers in 2014. Over the span of his six-year career. English accumulated 12 sacks and 103 tackles.

### 2019 DRAFT ORDER

The 2019 NFL Draft will be spread across multiple venues in downtown Nashville, Tennessee. The first round will begin on Thursday, April 25 with the second and third round, on April 26. The final four rounds will take place on April 27.

### **2018 FIRST ROUND DRAFT ORDER**

Team	W	L	T	Pct.	SOS
1. Arizona Cardinals	3	13	0	.188	.527
2. San Francisco 49ers	4	12	0	.250	.503
3. New York Jets	4	12	0	.250	.505
4. Oakland Raiders	4	12	0	.250	.546
5. Tampa Bay Buccaneers	5	11	0	.313	.523
6. New York Giants	5	11	0	.313	.527
7. Jacksonville Jaguars	5	11	0	.313	.548
8. Detroit Lions	6	10	0	.375	.503
9. Buffalo Bills	6	10	0	.375	.523
10. Denver Broncos	6	10	0	.375	.523
11. Cincinnati Bengals	6	10	0	.375	.535
12. Green Bay Packers	6	9	1	.400	.488
13. Miami Dolphins	7	9	0	.438	.468
14. Atlanta Falcons	7	9	0	.438	.482
15. Washington Redskins	7	9	0	.438	.486
16. Carolina Panthers	7	9	0	.438	.507
17. Cleveland Browns	7	8	1	.467	.515
18. Minnesota Vikings	8	7	1	.533	.503
19. Tennessee Titans	9	7	0	.563	.519
20. Pittsburgh Steelers	9	6	1	.600	.503
21. Seattle Seahawks	10	6	0	.625	.484
22. Baltimore Ravens	10	6	0	.625	.504
23. Houston Texans	11	5	0	.688	.471
24. Chicago Bears (to Oakland)	12	4	0	.750	.430
25. Philadelphia Eagles	9	7	0	.563	.518
26. Indianapolis Colts	10	6	0	.625	.465
27. Dallas Cowboys (to Oakland)	10	6	0	.625	.488
28. Los Angeles Chargers	12	4	0	.750	.488
29. Kansas City Chiefs	12	4	0	.750	.480
30. New Orleans Saints (to Green Bay)		3	0	.813	.482
31. Los Angeles Rams	13	3	0	.813	.482
32. New England Patriots	11	5	0	.688	.482





### 2019 NFL IMPORTANT DATES

Feb. 26-March 4 // NFL Scouting Combine, Lucas Oil Stadium, Indianapolis, Indiana. March 5 // Prior to 4:00 p.m., New York time, deadline for clubs to designate Franchise or Transition Players.

March 11-13 // Clubs are permitted to contact, and enter into contract negotiations with, the certified agents of players who will become Unrestricted Free Agents upon the expiration of their 2018 player contracts at 4:00 p.m., New York time, on March 13.

March 13 // Prior to 4:00 p.m., New York time, clubs must exercise options for 2019 on all players who have option clauses in their 2018 contracts.

March 13 // Prior to 4:00 p.m., New York time, clubs must submit qualifying offers to their Restricted Free Agents with expiring contracts to retain a Right of First Refusal/ Compensation.

March 13 // Prior to 4:00 p.m., New York time, clubs must submit a minimum salary tender to retain exclusive negotiating rights to their players with expiring 2018 contracts who have fewer than three accrued seasons of free agency credit.

March 13 // Top 51 Rule begins. All clubs must be under the 2019 Salary Cap prior to  $4{:}00\ \mathrm{p.m.},$  New York time.

March 13 // All 2018 player contracts will expire at 4:00 p.m., New York time.

March 13 // The 2019 league year and free agency period begin at 4:00 p.m., New York time.

March 13 // The first day of the 2019 league year will end at 11:59:59 p.m., New York time, on March 13. Clubs will receive a personnel notice that will include all transactions submitted to the league office during the period between 4:00 p.m., New York time, and 11:59:59 p.m., New York time, on March 13. Trading period for 2019 begins at 4:00 p.m., New York time, after expiration of all 2018 contracts.

March 24-27 // Annual League Meeting, Phoenix, Arizona.

April 15 // Clubs with returning head coaches may begin offseason workout programs.

April 19 // Deadline for Restricted Free Agents to sign offer sheets.

April 25-27 // 2019 NFL Draft, Nashville, Tennessee.

May 3-6 // Clubs may elect to hold their one three-day post-Draft rookie minicamp from Friday through Sunday or Saturday through Monday.

May 10-13 // Clubs may elect to hold their one three-day post-Draft rookie minicamp from Friday through Sunday or Saturday through Monday.

May 13 // Rookie Football Development Programs begin.

May 16-19 // NFLPA Rookie Premiere. Invited rookies (typically, first and/or secondround selections) must be permitted by their respective clubs to attend. Such players are unavailable for offseason workouts, OTA days, and minicamps during this period.

May 20-22 // Spring League Meeting, Key Biscayne, Florida.

June 2 // For any player removed from the club's roster or whose contract is assigned via waivers or trade on or after June 2, any unamortized signing bonus amounts for future years will be included fully in team salary at the start of the 2020 league year.

June 3 // Deadline for prior club to send "June 1 Tender" to its unsigned Restricted Free Agents who received a qualifying offer for a right of first refusal only in order for such player to be subject to the CBA's "June 15 Tender" provision.

June 15 // Deadline for club to withdraw qualifying offer to Restricted Free Agents and still retain exclusive negotiating rights by substituting "June 15 Tender" of one-year contract at 110 percent of the player's prior-year Paragraph 5 Salary (with all other terms of his prior-year contract carried forward unchanged).

July 15 // At 4:00 p.m., New York time, deadline for any club that designated a Franchise Player to sign such player to a multiyear contract or extension. After this date, the player may sign only a one-year contract with his prior club for the 2019 season, and such contract cannot be extended until after the club's last regular season game.

### 2019 OPPONENTS ANNOUNCED

Carolina's opponents for the 2019 season have been determined. In addition to home and away games against NFC South foes Atlanta, New Orleans and Tampa Bay, Carolina will play all four teams from the NFC West and the AFC South. The Panthers' two remaining intra-conference games include a road game at Green Bay and a home game against Washington.

#### 2019 OPPONENTS

HOME Atlanta Falcons (7-9) New Orleans Saints (13-3) Tampa Bay Buccaneers (5-11) Los Angeles Rams (13-3) Seattle Seahawks (10-6) Jacksonville Jaguars (5-11) Tennessee Titans (9-7) Washington Redskins (7-9)

Atlanta Falcons (7-9) New Orleans Saints (13-3) Tampa Bay Buccaneers (5-11)\* Arizona Cardinals (3-13) San Francisco 49ers (4-12) Houston Texans (11-5) Indianapolis Colts (10-6) Green Bay Packers (6-9-1) \* game will be played in London

AWAY

A few notes on Carolina's 2019 opponents:

- The combined record of the opponents for Carolina's 16 games is 128-127-1, a .502 winning percentage.
- The Panthers will play overseas for the first time in franchise history this fall, taking on NFC South foe Tampa Bay in London.
- Carolina will play six games against teams that made the playoffs in 2018, including three games against the No. 1 and No. 2 seeds in the NFC (Los Angeles Rams and New Orleans twice).
- Carolina has faced the defending NFC Champion every year since 2008. The Panthers have won three of their last four matchups against defending NFC Champions.
- Since divisional realignment in 2002, the Panthers have posted a record of 21-11 versus NFC West opponents, including an 11-5 record at home and 10-6 on the road.
- Carolina is slated to play all of the AFC South teams for the fifth time in team history. Since being named head coach in 2011, Ron Rivera has posted a 7-1 record against these teams, including a 4-0 record on the road.
- Though the Panthers won their most recent matchup with Tennessee in 2015, the Titans remain the only NFL team that the Panthers have not won a game against at home.
- The Panthers will face off with Seattle in what will be the 10th meeting between the franchises since 2010, including two postseason games. Outside of the NFC South, Carolina has matched up with Seattle more than any other team in that period.
- Carolina will travel to Green Bay for the sixth time in franchise history. In the last five matchups, Carolina leads the series with a 3-2 record.
- Carolina and Washington will face off for the ninth time since the 2002 divisional realignment. In that period, the Panthers lead the series with a 6-2 record.
- The Panthers have played the Texans fewer than any other team in the NFL. The all-time series is tied at two.
- The Panthers will travel approximately 11,022 miles, a franchise record after a franchise-low 4,060 miles in 2018. The team will travel approximately 4,000 miles for its game in London.





#### **2018 Season Awards**

### 2018 PANTHERS AWARD WINNERS

#### K Graham Gano

- NFC Special Teams Player of the Week (Week 5)
- NFC Special Teams Player of the Month (October)

#### LB Luke Kuechly

- Pro Bowl
- AP All-Pro First Team
- Sporting News All-Pro

#### **RB** Christian McCaffrey

• AP All-Pro Second Team (flex position)

#### WR DJ Moore

• PFWA All-Rookie Team

### TWO PANTHERS NAMED AP ALL-PRO

Two Panthers were named to the Associated Press All-Pro Team. Linebacker Luke Kuechly was selected to the First Team, while running back Christian McCaffrey was named to the Second Team at the flex position. Kuechly earned his fifth AP All-Pro selection, while McCaffrey was selected AP All-Pro for the first time.

#### LB LUKE KUECHLY (first team)

Kuechly finished the season ranked eighth in the NFL with 130 tackles, according to press box statistics. He tallied 20 tackles for loss, tying for third in the NFL, and the most by any Panthers player all-time. He added two forced fumbles, one interception and one fumble recovery. The honor marked Kuechly's fifth career AP All-Pro First Team honor and his sixth overall AP All-Pro recognition (he earned Second Team honors in 2016). Kuechly's five First Team honors tie J.J. Watt for the most among all players on an active roster in 2018.

#### **RB CHRISTIAN MCCAFFREY (second team)**

McCaffrey finished with a franchise-best 1,965 scrimmage yards, ranking third in the NFL this season. He tallied 107 receptions, the most by any running back in NFL history and the most by any Panthers player regardless of position in one season. He ran for 1,098 rushing yards and had 867 receiving yards, the most receiving yards by any running back in the NFL. He became just the third player in NFL history with over 1,000 yards rushing and 100 receptions. He also joined Walter Payton as the only players with 50 yards rushing, receiving and passing in a single game in NFL history.

#### DE Efe Obada

• NFC Defensive Player of the Week (Week 3)

#### **DE Julius Peppers**

- NFL Walter Payton Man of the Year Nominee
- Ed Block Courage Award Team Winner

#### **DT Kawann Short**

• Pro Bowl (played as alternate)

#### G Trai Turner

• Pro Bowl

### THREE PANTHERS IN PRO BOWL

Linebacker Luke Kuechly, guard Trai Turner and Kawann Short were selected to the Pro Bowl in Orlando, Florida.

#### **LB LUKE KUECHLY**

Kuechly was selected to his sixth consecutive Pro Bowl, the most in team history. He passed Julius Peppers, Ryan Kalil, Steve Smith, Wesley Walls and Michael Bates who all have five career Pro Bowl appearances as Panthers. According to press box statistics, Kuechly ranked eighth in the NFL in total tackles with 130 this season. Kuechly also recorded two forced fumbles and one interception this season, along with two sacks. Since he came into the league, Kuechly has more interceptions (17) and takeaways (24) than any other linebacker in the NFL. He has the most tackles over any player's first seven seasons played (942) and ranks fourth in career tackles among all currently active players.

#### **G TRAI TURNER**

Five-year veteran, Turner was named to his fourth consecutive Pro Bowl. Turner has the second-most total Pro Bowl selections by any lineman in franchise history, trailing only Ryan Kalil (5). This season, Turner helped pave the way for the NFL's fourth-best rushing offense as Carolina averaged 133.5 yards per game on the ground. Since he was drafted in 2014, the Panthers rank fourth in the NFL with 10,370 yards.

#### **DT Kawann Short**

Selected as an alternate, Short earned Pro Bowl honors for the second time in his career after earning his first nod in 2015. He finished the season with three sacks and 12 tackles for loss, tied for the fourth most among defensive tackles this season. Since 2015, he is tied for third in the NFL among defensive tackles with 27.5 sacks. He also has 47 tackles for loss over that span, third among defensive tackles.





### PEPPERS NAMED MAN OF THE YEAR NOMINEE

On the field, Julius Peppers has been one of the most prolific defensive ends to ever play the game. A nine-time Pro Bowler, Peppers ranks fourth in NFL history with 159.5 career sacks and is the only player in history with at least 150 sacks and 10 interceptions. Off the field, Peppers has combined that Hall of Fame-worthy produc-

tion with community contributions.

Following the devastation of Hurricane Florence this past fall, Peppers donated \$100,000 to start the Julius Peppers Hurricane Relief Fund, and encour-



aged teammates and fans to pledge their support. In addition to starting and donating to the fund, Peppers visited hurricaneravaged areas – Robeson County in North Carolina and Marlboro County in South Carolina. When he visited these areas, he did more than just visit, he took the time to listen, help and serve food for those spending each day trying to pick up the pieces.

Also this fall, Peppers joined with teammate Chris Manhertz to encourage and facilitate voter registration around the 2018 November mid-term elections. Peppers saw it as his duty to encourage civic involvement in his home state.

Not only has Peppers been active in the community by being hands on, he's given more than \$300,000 to the University of North Carolina, funding the Light on the Hill Society Scholarship. This scholarship fund supports African-American students and the program is a tribute to Carolina's earliest African-American graduates. The program is used as a vehicle for alumni and friends of the university to support African-American freshmen who exhibit academic excellence and the potential to contribute while at UNC and after graduation. Peppers featured the Light on the Hill Society on his cleats for the NFL's My Cause My Cleats initiative in 2017 and 2018.

During the Christmas season, Peppers partnered with Academy Sports + Outdoors to provide 20 low-income youth from Kannapolis Middle School with a once-in-a-lifetime shopping spree opportunity. Each student received \$200 gift cards to shop at Academy for items on their holiday wish lists, including bikes, shoes, toys, fishing equipment, clothing and more. Also during this time, Peppers helped bring Christmas to 12-year-old Derrick Buchanan and his family after they were displaced from their home in Swansboro, N.C., as a result of Hurricane Florence.

In additon to being named the Panthers Man of the Year representative, Peppers was nominated for the 2018 NFL Art Rooney Sportsmanship award.


### KALIL WINS GOOD GUY AWARD

Panthers center Ryan Kalil was the 2018 winner of the Tom Berry Good Guy Award, which annually honors the Panthers player who was most helpful to the media.

Kalil was open and honest with the media. He was approacable and would often answer every last question the media threw his way.

The award, presented by the Carolinas chapter of the Pro Football Writers of America, is named for a longtime columnist and Panthers beat writer for the High Point (N.C.) Enterprise who died at the start of the 2009 season.

Kalil joins past winners Ed Dickson, Kurt Coleman, Josh Norman, Mike Tolbert, Greg Olsen, James Anderson, Captain Munnerlyn, Jordan Gross and Brad Hoover.



#### PEPPERS WINS ED BLOCK COURAGE AWARD

Panthers defensive end Julius Peppers was the 2018 Ed Block Courage Award team winner.

Peppers returned to the field this fall for his 17th career season after off-season shoulder surgery. A nine-time Pro Bowler, Peppers has played in 176 consecutive games, the second-longest active streak in the NFL among position players. Peppers is the oldest defensive player in the NFL and his 266 career games played rank sixth among all defenders in NFL history.

Peppers currently ranks fourth in NFL history with 159.5 career sacks. He has the most sacks of any active NFL player, and is the only player in history with at least 150 sacks and 10 interceptions. He has recorded 51 career forced fumbles, one behind Robert Mathis for the most forced fumbles since the statistic became official in 2000. Peppers has six career defensive touchdowns, tied for third-most among all NFL defensive linemen and linebackers.

Peppers holds franchise records for sacks, forced fumbles, blocked field goals and is second in fumble recoveries, third in defensive touchdowns while holding the record for the longest interception return in a game.



### 2018 REGULAR SEASON INDIVIDUAL LEADERS

Scoring:	Christian McCaffrey	78
Total Touchdowns:	Christian McCaffrey	13 (7 rushing, 6 receiving)
Pass Attempts:	Cam Newton	471
Pass Completions:	Cam Newton	320
Completion Percentage (min. 50 att):	Cam Newton	67.9% *
Passing Yards:	Cam Newton	3,395
Passing Touchdowns:	Cam Newton	24
-	Cam Newton	94.2
Passer Rating (min. 50 att):		
Rushing Yards:	Christian McCaffrey	1098
Rushing Attempts:	Christian McCaffrey	219
Rushing Touchdowns:	Christian McCaffrey	7
Yards Per Rush (min. 20 att):	Christian McCaffrey	5.0
Receptions:	Christian McCaffrey	107 *
Receiving Yards:	Christian McCaffrey	867
Receiving Touchdowns:	Christian McCaffrey	6
Yards Per Reception (min. 20 rec):	DJ Moore	14.3
Total Yards From Scrimmage:	Christian McCaffrey	1,974 (1,098 rushing, 876 receiving) *
Tackles:	Luke Kuechly	130 (press box)
Sacks:	Mario Addison	9.0
Interceptions:	Donte Jackson	4
Punt Returns:	Damiere Byrd	11
Punt Return Average (min. 10 ret):	Damiere Byrd	9.5
Kickoff Returns:	Curtis Samuel	10
Kickoff Return Average (min. 5 ret):	Kenjon Barner	24.4
Net Punting Average:	Michael Palardy	41.0
		* franchise record

### 2018 ROOKIE REVIEW



WR DJ Moore (1st Round, 24th overall; Maryland) Moore played in all 16 games and started 10. In Week 11 at Detroit, he tallied 157 receiving yards, the most by any rookie wide receiver in franchise history and most by a rookie wide receiver in the NFL in 2018. He finished the season with two receiving touchdowns and 788 receiving yards. His 172 rushing yards were the most by a wide receiver in franchise history, while his 960 scrimmage yards were the most by a rookie in the NFL in 2018.



CB Donte Jackson (2nd Round, 55th overall; LSU)

Jackson started all 16 games for the Panthers in 2018. He was a key contributor on defense, tallying 83 total tackles this season. He became one of eight players in NFL history to record three interceptions in his first three career games, finishing with four interceptions. He also intercepted a two-point conversion attempt and returned it for two points vs. New Orleans, marking it the first time in team history a defensive player return a conversion attempt for two points.



S Rashaan Gaulden (3rd Round, 85th overall; Tennessee) Gaulden saw action in 14 games during his rookie campaign. He totaled 10 tackles on the season, with career highs (3) coming against the Giants (Week 5) and the Saints (Week 17).



TE Ian Thomas (4th Round, 101st overall; Indiana) Saw an increase in reps when Greg Olsen went on injured reserve. Thomas played in all 16 games with six starts and had a season-high nine receptions, and 77 receiving yards against the Browns in Week 9. Thomas ended the season with 36 receptions for 333 yards, most by a rookie tight end in franchise hisory.

#### DE Marquis Haynes (4th Round, 136th overall; Mississippi) Haynes was inactive the majority of the season, but saw action in four games. He tallied two tackles, one against the Lions in Week 11 and one against the Saints in Week 17.



LB Jermaine Carter Jr. (5th Round, 161st overall; Maryland) Carter saw action in all 16 games, starting one. He tallied 11 tackles in the season and one quarterback pressure. His first start came in Week 16 in place of injured linebacker Shaq Thompson.



LB Andre Smith (7th Round, 234th overall: North Carolina) Smith spent majority of the season inactive, dealing with a hamstring injury. He saw action in three games, contributing on special teams.

#### QB Kyle Allen (Undrafted; Houston)

Allen was signed to the active roster in late December. He saw action in the final two games of the season, completing 31 of 20 passes for 266 yards, two passing touchdowns and one rushing touchdown. He won his first career start at New Orleans in Week 17.

### McCAFFREY CONTINUES TO IMPRESS

In Week 2 at Atlanta, running back Christian McCaffrey tallied 14 catches, tying Steve Smith for the most receptions in a single game in Panthers history. He surpassed the previous record of most receptions by a running back in a single game with 12, which was also set by McCaffrey in 2017.

In Week 12 vs. Seattle, McCaffrey broke the franchise record for the most scrimmage yards by one player in a single game. He also set the Panthers' record for most receiving yards by a running back in a game. McCaffrey finished with 237 total scrimmage yards after rushing for 125 yards on 17 attempts and adding 112 receiving yards on 11 receptions. He also scored two touchdowns. His performance topped the previous franchise record of of 222 scrimmage yards by Jonathan Stewart (vs. Seattle 12/27/09). He became the first Panthers player to ever record over 100 rushing yards and 100 receiving yards in a game.

In the first quarter of a Week 15 Monday Night Football game vs. New Orleans, he threw a 50-yard touchdown pass, becoming the first running back in franchise history with a passing touchdown. McCaffrey joined Walter Payton as the only players in NFL history to have 50 yards passing, rushing and receiving in the same game.



### GANO IN THE RECORD BOOK

In Week 5 at home, kicker Graham Gano nailed a 63-yard field goal on the final play from scrimmage to beat the New York Giants, 33-31. The kick tied the record for the longest game-winning field goal in NFL history.

Gano tied the record for the second longest field goal in NFL history and topped the previous franchise record of 56 yards by John Kasay (9/27/98). He finished the game 4-of-4 on field goals and 3-of-3 on PAT attempts.

He was named the NFC Special Teams Player of the Week and went on to earn NFC Special Teams Player of the Month honors three weeks later.

### MOORE TOPS ALL ROOKIES

Rookie wide receiver DJ Moore had a career game in Week 11 at Detroit after posting 157 receiving yards and one touchdown on seven receptions.

Moore surpassed the previous franchise record for most receiving yards in a single game by a rookie which was held by David Gettis (125 yards, vs. San Francisco 10/24/10).

It marked the third-most receiving yards in a game by a Panthers wide receiver since 2010.

In the third quarter, Moore recorded a season-long 82-yard reception, the sixth-longest reception in the NFL in 2018 and tied for the sixth-longest reception in franchise history.



### **OFFENSIVE EXPLOSION**

In Week 9 vs. Tampa Bay, the Panthers set the franchise record for most points scored in the first half with 35, tying for the second-most in the NFL in 2018. Carolina went on to win the game, 42-28.

Quarterback Cam Newton completed 19-of-25 passes for 247 yards and two touchdowns, finishing with a quarterback rating of 133.3, a season high. Newton added 33 yards on the ground, bringing his career total to 31,629 total yards and surpassing Dan Marino for the third-most combined yards in a quarterback's first eight seasons.

Second-year wide receiver Curtis Samuel posted his first career multitouchdown game. He ran for a 33-yard touchdown on his only carry of the game and followed it up with a 19-yard receiving touchdown. Samuel joined Steve Smith and Keyshawn Johnson as the only wide receivers in team history to score a rushing and receiving touchdown in a single game.

Wide receiver DJ Moore recorded 32 rushing yards, passing Ted Ginn (98) for the most rushing yards by a wide receiver in Carolina history.



#### 2018 SINGLE-GAME PERFORMANCES

### PHILLY SPECIAL

The Panthers trailed the Eagles 17-0 entering the fourth quarter in a Week 7 matchup in Philadelphia.

The Panthers' offense scored touchdowns on three consecutive drives in the fourth quarter to ultimately win the game, 21-17.

It marked the largest fourth quarter comeback in franchise history and just the third time in NFL history that a team was held scoreless through three quarters and came back from a 17-point or more deficit to win.

Quarterback Cam Newton posted a 131.1 quarterback rating in the fourth quarter after completing 16 of 22 passes for 201 yards and two touchdowns.

Wide receiver Curtis Samuel started the comeback with a 14-yard rushing touchdown. On the Panthers' next possession, Newton connected with wide receiver Devin Funchess on an 18-yard score. Following a three-and-out by Philadelphia on the ensuing possession, Carolina drove 69 yards in 10 plays to took the lead after a one yard touchdown reception by tight end Greg Olsen.



### OBADA SHINES IN DEBUT

Defensive end Efe Obada made the most of his first career game in the NFL in Week 3 against Cincinnati. Obada earned NFC Defensive Player of the Week honors after he registered an interception, a sack, two quarterback hurries and a pass deflection in just 19 total snaps. He then had another sack at Tampa Bay in Week 13.

In August, Obada became the first player from the NFL International Pathway Program to make an active roster.

Obada came to America from London in 2015 when he signed to the Dallas Cowboys practice squad despite only playing organized American football for just five games previously with the London Warriors. He was assigned to the Panthers practice squad in 2017 as a practice squad exemption as part of the Pathway Program.

### SUPERCAM

Quarterback Cam Newton set a franchise record for the most consecutive completions with 16 straight, spanning two games against Detroit (Week 11) and Seattle (Week 12). The previous record was 15 straight completions by Steve Beuerlein in 1999.

In Weeks 2-13, Newton threw for at least two touchdowns in each game, a new franchise record. His record of 11 straight games shattered the previous team record of seven games in a row with at least two passing touchdowns and tied for the 11th-longest streak in NFL history.



### DONTE MAKES HISTORY

Rookie cornerback Donte Jackson made history in Week 15 as the first player in Panthers' history to return a conversion attempt for two points. Jackson intercepted Saints' quarterback Drew Brees and returned it the full length of the field.

In Week Two vs Atlanta, Jackson recorded his first career interception off of quarterback Matt Ryan.

In Week Three, he tallied two interceptions vs. Cincinnati, becoming the third rookie in franchise history to notch a multi-interception game. He finished the 2018 season with four interceptions.







### 2018 FRANCHISE RECORDS (in MEDIA GUIDE CATEGORIES)

#### SEASON RECORDS

#### TEAM

Most First Downs, Passing, Season 212 2018 Most Completions, Season 378 2018 Highest Completion Percentage, Season 67.1 2018 Fewest Punts, Season 61 2018

#### INDIVIDUAL

Highest Completion Percentage, Season (min 100 att) Cam Newton, 2018 [320-471] 67.9 Most Consecutive Passes Completed Cam Newton, at Detroit 11/18/18 [2], 16 vs. Seattle 11/25/18 [14] Most Consecutive Games, Touchdown Passes Cam Newton, 2018 11 Most Scrimmage Yards, Season 1.965 Christian McCaffrey, 2018 Most Receptions, Season 107 Christian McCaffrey, 2018 Most Consecutive Field Goals Made Graham Gano (Week 5, 2017 - Week 8, 2018) 28 Most Tackles For Loss 20 Luke Kuechly, 2018

#### SINGLE-GAME RECORDS

#### TEAM

Most Points, First Half 35 vs Tampa Bay 11/4/18 Most First Downs, Passing, Game 20 3x, last vs Atlanta 9/16/18 Most Completions, Game 37 vs Atlanta 12/23/18 Highest Average Gain, Rushing, Game 8.84 vs Tampa Bay 12/2/18 Most Points Overcome to Win Game 17 3x, last at Philadelphia 10/21/18

#### INDIVIDUAL

Most Receptions, Game 14 2x, last by Christian McCaffrey, at Atlanta 9/16/18 Most Receiving Yards, Rookie, Game 157 DJ Moore, at Detroit 11/18/18 Longest Field Goal 63 Graham Gano, vs New York Giants 10/7/18

#### Passing NFL Rank **Category** Name Number Completion Pct. 67.9 Newton 9th Longest Pass Newton 82 t-6th Rushing Category Name Number NFL Rank 1.098 **McCaffrey** 6th Yards Average/rush **McCaffrey** 5.01 9th First Downs **McCaffrey** 53 t-8th Yards (by QB) Newton 488 4th First Downs (by QB) Newton 36 3rd Receiving Number NFL Rank **Category** Name Yards After Catch **McCaffrey** 851 2nd **McCaffrey** 867 Yards (by RB) 1st Yards (rookie) Moore 788 2nd **McCaffrey** 86.3 **Reception %** 2nd

73.5

82

107

6th

6th

t-5th

Reception % (rookie) Thomas

Moore

**McCaffrey** 

Longest Catch

Receptions

### 2018 INDIVIDUAL NFL TOP-10 FINISHERS

Miscellaneous Offe Category	Name	Number	NFL Rank
Scrimmage Yards	McCaffrey	1,925	3rd
Total Touchdowns	McCaffrey	13	t-9th
Defense (press box	stats)		
Category	Name	Number	NFL Rank
Tackles for Loss	Kuechly	20	t-3rd
Tackles	Kuechly	130	8th
Fumble Recoveries	Davis	2	t-7th
Fumble Recoveries	Love	2	t-7th
Forced Fumbles	Love	3	t-10th
Interceptions	Jackson	4	t-7th







### LONGEVITY

The Panthers were loaded with experience in 2018. In terms of alltime games played in franchise history, 12 of the top 30 players were on this year's team:

Games Played	Player	Years
221	John Kasay	1995-2010
182	Steve Smith	2001-13
176	Thomas Davis	2005-18
167	Jordan Gross	2003-13
160	J.J. Jansen	2009-18
155	Muhsin Muhammad	1996-2004, 08-09
154	Julius Peppers	2002-09, 17-18
152	Brad Hoover	2000-09
148	Ryan Kalil	2007-18
148	Mike Minter	1997-2006
143	Charles Johnson	2007-17
139	Mike Rucker	1999-2007
131	Jonathan Stewart	2008-17
128	Jason Kyle	2001-08
126	Kris Mangum	1997-2006
123	Cam Newton	2011-18
123	Chris Gamble	2004-12
117	DeAngelo Williams	2006-14
115	Travelle Wharton	2004-13
112	Greg Olsen	2011-18
112	Jason Baker	2005-11
108	Colin Jones	2012-18
107	Captain Munnerlyn	2009-13, 17-18
105	Nick Goings	2001-08
104	Karl Hankton	2000-06
102	Luke Kuechly	2012-18
98	Graham Gano	2012-18
98	Wesley Walls	1996-2002
96	Mario Addison	2012-18
94	Kawann Short	2013-18



### VETERAN PRESENCE

Panthers defensive end Julius Peppers finished the season as the longest tenured defensive player active in the NFL. He was followed by teammate Mike Adams, the third-longest on defense in terms of career games played.

With ages of 38 and 37, the two players finished 2018 ranked first and second, respectively, as the oldest two defensive players.

In 2018, Peppers recorded five sacks and two forced fumbles, while Adams tallied three interceptions.

#### ALL-TIME GAMES PLAYED - DEFENSE, ACTIVE

Player, Team <i>Julius Peppers, Car.</i>	Games <i>266</i>	Seasons 17
Terrell Suggs, Balt.	228	16
Mike Adams, Car.	222	15

The Panthers finished the season with three of the top seven active tacklers in the NFL. Thomas Davis, Luke Kuechly and Mike Adams all rank in the top seven.

#### NFL TACKLE LEADERS / ACTIVE (press box stats)

Player, Team	Career Tackles
Antoine Bethea, Ariz.	1,222
Thomas Davis, Car.	1,077
Eric Weddle, Balt.	1,033
Luke Kuechly, Car.	948
Bobby Wagner, Sea.	914
Lavonte David, T.B.	884
Mike Adams, Car.	867

### RYAN KALIL CAREER ACCOMPLISHMENTS

Center Ryan Kalil finished the 2018 season with the ninth most games played in franchise history (148) and the fourth most starts (145). He has the second most starts among all offensive linemen, trailing only Jordan Gross (167).

A second round draft pick in 2007 out of Southern Cal, Kalil was a cornerstone on the offensive line for 12 years. Since he joined Carolina, the Panthers have ranked in the top 10 in rushing yards in nine of the last 12 years. He earned numerous honors throughout his career:

#### CAREER HONORS

- 5x Pro Bowl (2009-11, 2013, 2015)
- 2x AP All-Pro First Team (2013, 2015)
- AP All-Pro Second Team (2011)
- PFWA All-Rookie Team (2008)







### **RUNNING FOR YEARS**

Since 2011, the year Carolina drafted Cam Newton, the Panthers rank third in the NFL in rushing yards with 16,892. Carolina also ranks second in rushing touchdowns since 2011 with 138.

Carolina has boasted a top-10 rushing offense in seven of the last eight seasons with Newton and head coach Ron Rivera, including fourth in 2018. Under Rivera, the Panthers have gone 64-36-1 when rushing for over 100 yards in a game in the regular season.

NFL TEAM RUSHING YARDS LEADERS, 2011-18								
Team	<b>Rushing Yards</b>							
Seattle	17,333							
Buffalo	16,990							
Carolina	<i>16,892</i>							
San Francisco	16,039							
NFL TEAM RUSHING TOUCHDOWNS LEADERS, 2011-18								
Team	Rushing TDs							
New England	142							
Carolina	138							
New Orleans	134							
Buffalo	121							

### AMONG THE LEAGUE'S BEST

In Weeks 3-5, the Panthers were at the top of the NFL rushing charts and finished the season ranked fourth at 133.5 yards per game.

Since 2011, the Panthers have ranked number one in rushing in seven different weeks, and the team has finished in the top 10 in rushing in all but one season under Rivera when they finished 11th in 2013.

Carolina finished the 2018 season ranked:

- 4th in rushing yards per game (133.5)
- 1st in rushing yards per carry (5.13)
- 2nd in rushes over 10 yards (69)
- 6th in rushing touchdowns (17)

### YOUTH MOVEMENT

Of the 14 players drafted in the last two seasons, 12 players (McCaffrey, Samuel, Moton, Elder, Armah, Moore, Jackson, Gaulden, Thomas, Haynes, Carter and Smith) saw playing time on offense and defense this season.

This season, the Panthers first- and second-year players totaled 3,875 total scrimmage yards and 27 of Carolina's 46 total touch-downs.

Carolina ranked second in the NFL in scrimmage yards and second in offensive touchdowns by first- and second-year players.

### SPREADING THE BALL AROUND

In 2018, 15 different players made receptions for Carolina, tying the franchise record, which was originally set in 1995 and matched in 2000.

Ten different players recorded receiving touchdowns, a number that set a new franchise record and tied for third most in the NFC this season.

#### **RECEIVING LEADERS / PANTHERS / 2018**

Player	Receptions	Rec Yds	TDs
McCaffrey	107*	867	6
Moore	55	788	2
Funchess	44	549	4
Wright	43	447	1
Samuel	39	494	5
Thomas	36	333	2
Olsen	27	291	4
Smith	17	190	2
Artis-Payne	3	15	0
Manhertz	2	52	1
Anderson	1	24	1
Byrd	1	8	0
Armah	1	5	0
Cadet	1	5	0
Barner	1	3	0
* franchise record			

### **REVERSE IT**

Under offensive coordinator Norv Turner, the Panthers became very versatile with rushing and receiving threats in unconventional places.

In 2018, Carolina ranked second in the NFL in rushing by nonrunning backs with 833 yards and seven touchdowns. DJ Moore (172) had the second-most rushing yards of any wide receiver and Curtis Samuel (2) tied for the most rushing touchdowns of any wide receiver. Cam Newton (488) had the fourth-most rushing yards of any quarterback, despite not playing in the final two games of the season.

Carolina set a franchise record for most rushing yards by wide receivers with 295, which was the second-most in the NFL in 2018.

#### NFL / RUSHING YARDS: QB, WR, TE / 2018

Team	Rush Att	Rush Yds	Rush TDs
Baltimore	194	865	5
Carolina	134	833	7
Buffalo	117	747	11

TEAM NOTES



### DEFENSIVE LINE PRODUCTION

The Carolina Panthers have had a productive defensive line over the last seven seasons. Since 2012, no group of defensive linemen produced more sacks than Carolina's 242.5.

# NFL TEAM LEADERS / SACKS BY DEFENSIVE LINEMEN / 2012-18TeamSacksCarolina242.5

Minnesota	231.0
Los Angeles Rams	225.0
Cincinnati	212.0

The defensive line's 242.5 sacks are part of an NFL-leading 315 total sacks by Carolina from 2012-18.

8

/ 2012-1
Sacks
315
306
305
298

The defensive line has also been productive at stopping the run. Carolina's run defense has ranked in the top six in the NFL in four of the past seven years.

#### CAROLINA'S RUN DEFENSE RANKINGS / 2012-18

	Yards/Game
Season	Allowed (NFL Rank)
2012	110.1 (14th)
2013	86.9 (2nd)
2014	112.0 (16th)
2015	88.4 (4th)
2016	91.6 (6th)
2017	88.1 (4th)
2018	112.8 (12th)
Total	98.5 (2nd)

Carolina has allowed just 98.5 rushing yards per game in the past seven seasons, second best in the NFL.

The Panthers defensive line has earned a number of honors since 2012.

# PANTHERS DEFENSIVE LINE POSTSEASON HONORS 2013

**Greg Hardy:** AP All-Pro 2nd Team; Pro Bowl; Sporting News All-Pro **Star Lotulelei:** PFWA All-Rookie **Kawann Short:** PFWA All-Rookie

#### 2014

Kony Ealy: PFWA All-Rookie

#### 2015

Kawann Short: AP All-Pro Second-Team; Pro Bowl

Since 2013, a Panthers defensive lineman has earned NFC Defensive Player of the Week honors six times. Short and Lotulelei are the only defensive tackles in Panthers history to earn NFC Defensive Player of the Week honors.

#### PANTHERS DEFENSIVE LINE IN-SEASON AWARDS / 2013-18

NFC Defensive Players of the Week 2013 Greg Hardy: Week 3; Week 17 2015

Kawann Short: Week 6 2016

Star Lotulelei: Week 8

2017 Julius Peppers: Week 4

2018 Efe Obada: Week 3

# NFC Defensive Players of the Month 2015

Kawann Short: October; December



### SACK LUNCH

Four of the top eight sack artists in franchise history were on the roster in 2018.

#### PANTHERS CAREER SACK LEADERS

Player <i>Julius Peppers</i>	Sacks <i>97.0</i>	Seasons <i>2002-09; 2017-18</i>
Charles Johnson	67.5	2007-17
Mike Rucker	55.5	1999-2007
Mario Addison	45.5	2012-18
Kevin Greene	41.5	1996, 1998-99
Greg Hardy	34.0	2010-14
Kawann Short	32.5	2013-18
Thomas Davis	28.0	2005-18





### DUAL THREAT

CAM NEWTON

In 2018, Cam Newton passed Brett Favre for third-most touchdowns all-time through a player's first eight seasons. He had 28 touchdowns (24 passing, 4 rushing) in 2018.

#### **MOST TOTAL TOUCHDOWNS / FIRST 8 SEASONS**

	Total	Pass	Rush
Player	TD	TD	TD
Peyton Manning	253	244	9
Dan Marino	246	241	5
Cam Newton	240	1 <i>82</i>	<i>58</i>
Brett Favre	224	213	11

Newton is the only player to lead a current NFL franchise in both career touchdown passes (182) and career rushing touchdowns (58). Newton is the first quarterback in NFL history with at least 50 rushing touchdowns in a career.

Newton has 39 career games with both a passing and rushing touchdown, the most in NFL history. He also has three regular season games and one postseason game with at least two rushing touchdowns and two passing touchdowns. His three regular season games rank second in NFL history.

### **3RD AMONG ALL PANTHERS RUSHERS**

Cam Newton ranks third in franchise history in rushing yards, trailing DeAngelo Williams and Jonathan Stewart.

Newton is the only quarterback in NFL history to rank in the top three in a franchise in rushing yards. While Newton is third in yards, he leads Stewart and Williams in rushing touchdowns, rushing average and trails Stewart by nine rushing first downs for first all-time.

#### CAROLINA PANTHERS ALL-TIME RUSHING LEADERS

	Player	Yards	Avg.	Long	TDs	1st Downs
	Jonathan Stewart, 2008-2017	7,318	4.31	69	51	368
	DeAngelo Williams, 2006-14	6,846	4.78	77	46	290
	Cam Newton, 2011-present	4,808	<i>5.18</i>	72	<i>58</i>	359
	DeShaun Foster, 2003-07	3,336	3.92	71	10	160
1						

### ALL-TIME PASSER

In his eighth season, quarterback Cam Newton is the Panthers' alltime record holder in passing yards (28,469), passing touchdowns (182), pass attempts (3,891), pass completions (2,321), 300-yard passing games (19) and QB wins (68).

12,690 1,723

1.340

8.306

TD

182

120

86

47

1,041

694

# PANTHERS CAREER LEADERS, PASSING YARDSPlayerYardsAttCmpCam Newton, 2011-pres28,4693,8912,321Jake Delhomme, 2003-0919,2582,6691,580

Steve Beuerlein, 1996-2000

Kerry Collins, 1995-98

Newton ranks third for the most combined yards through a quar-
terback's first eight seasons. He tallied 3,883 total yards in 2018
(3.395 passing, 488 rushing).

#### MOST COMBINED YARDS RUSH & PASS / FIRST 8 SEASONS

	Total	Pass	Rush
Player	Yards	Yards	Yards
Peyton Manning	33,854	33,189	665
Matt Ryan	33,520	32,757	763
Cam Newton	<i>33,2</i> 77	28,469	4,808

Newton is one of just two players in NFL history, along with Peyton Manning of the Indianapolis Colts (1998-2004), to have at least 3,000 passing yards in each of their first eight seasons.

He has recorded six seasons of at least 3,000 passing yards and 500 rushing yards, the most in NFL history.



### **3RD ALL-TIME IN RUSHING**

Cam Newton has continued to move up the all-time ranks for total rushing yardage among all-time quarterbacks. Newton ranks third all-time in rush yards by a quarterback in NFL history.

Newton had more rushing yards than Michael Vick (4,630) through Vick's first eight seasons of his career. Newton needs 121 rushing yards to pass Randall Cunningham for second all-time.

#### RUSH YARDS BY A QB / NFL / ALL-TIME

Player	Yards	Years
Michael Vick	6,109	2001-06, 2009-15
Randall Cunningham	4,928	1985-01
Cam Newton	4,808	2011-pres
Steve Young	4,239	1985-99

In Week 5 against the Giants, Newton passed Cunningham's 4,482 rushing yards with the Eagles, becoming the NFL's all-time leader for quarterback rushing yards with a single franchise.





### **GAME-WINNING DRIVES**

Quarterback Cam Newton has led 17 career game-winning drives (defined as a drive that puts the team ahead for good in the fourth quarter or overtime).

Jake Delhomme owns the franchise record with 21 game-winning drives.

### CAM NEWTON, GAME-WINNING DRIVES

#### vs. Jacksonville (9/25/11)

Directed the Panthers 55 yards on five plays in 2:24...Completed all three pass attempts for 47 yards and scrambled once for seven yards, capped by a 16-yard touchdown pass to tight end Greg Olsen.

#### at Philadelphia (11/26/12)

Guided the Panthers 40 yards on seven plays in 3:36 to set up a 23-yard field goal by Graham Gano...Completed two-of-three passes for 31 yards and picked up seven yards rushing on two carries.

#### at San Francisco (11/10/13)

Led the Panthers nine yards on seven plays in 3:30 to set up a 53-yard field goal by Graham Gano.

#### vs. New England (11/18/13)

Directed the Panthers 83 yards on 13 plays in 5:33...Completed 5-of-8 pass attempts for 57 yards and rushed once for 15 yards, capped by a 25-yard touchdown pass to wide receiver Ted Ginn, Jr.

#### at Miami (11/24/13)

Led the Panthers 80 yards on 12 plays in 3:30...Completed 5-of-7 passes for 34 yards and rushed three times for 16 yards...Converted key fourthdown attempt from Carolina's 20-yard line with pass to Steve Smith... Capped drive with one-yard touchdown pass to tight end Greg Olsen.

#### vs. New Orleans (12/22/13)

Directed the Panthers 65 yards on five plays in 32 seconds...Completed 3-of-5 passes (including a spike) for 65 yards, including a 14-yard touchdown pass to wide receiver Domenik Hixon.

#### vs. Chicago (10/5/14)

After a fumble by Chicago, directed the Panthers 23 yards on six plays in 2:00...Completed 2-of-3 passes for 17 yards, including a six-yard touchdown pass to tight end Greg Olsen.

#### vs. Cleveland (12/28/14)

Led the Panthers 66 yards on seven plays in 2:52...Completed 3-of-4 passes for 44 yards and rushed twice for 19 yards, capped by a nine-yard touchdown pass to running back Jonathan Stewart.

#### at Seattle (10/18/15)

Led the Panthers 80 yards on eight plays in 1:48...Completed 6-of-7 passes (including a spike) for 89 yards, capped by a 26-yard touchdown pass to tight end Greg Olsen.

#### vs. Indianapolis (11/3/15)

Led the Panthers five yards on four plays in 1:40 to set up a 52-yard field goal by Graham Gano in overtime.

#### at New Orleans (12/6/15)

Led the Panthers 75 yards on 11 plays in 4:16...Completed 5-of-8 passes for 63 yards...Added three rushes for 7 yards...Capped the drive with a 15-yard touchdown pass to Jerricho Cotchery.

#### at New York Giants (12/20/15)

Led the Panthers 49 yards on eight plays in 1:46 to set up a 43-yard field goal from Graham Gano as time expired...Completed 3-of-5 passes (including a spike) for 37 yards...Added two rushes for 12 yards.

#### at New England (10/1/17)

Led the Panthers 46 yards on 10 plays to set up a 48-yard field goal from Graham Gano as time expired to break a tie...Completed 1-of-3 passes for five yards, converting a third down...Rushed for 11 yards on three carries.

#### vs. Minnesota (12/10/17)

Led the Panthers 75 yards on five plays to set up a one-yard touchdown run from Jonathan Stewart to break a tie with 1:50 remaining...Keyed the drive with a 62-yard run to the Vikings eight-yard line.

#### vs. Tampa Bay (12/24/17)

Led the Panthers 59 yards on 10 plays, capped by a three-yard touchdown run by Newton...Completed 4-of-7 passes for 52 yards, while also running for five yards including the go-ahead touchdown with 39 seconds remaining.

#### vs. New York Giants (10/8/18)

Led the Panthers 30 yards on eight plays to set up a game-winning 63-yard goal with one second left on the clock...Completed 2-of-6 passes for 29 yards, including a spike.

#### at Philadelphia Eagles (10/22/18)

Led the Panthers 69 yards on 10 plays to set up a game-winning one-yard touchdown pass to Greg Olsen with 1:22 remaining...Completed 4-of-9 passes for 66 yards, including a 35-yard catch and run to Torrey Smith to convert a fourth and 10.





### CAM ON THE RUN

Quarterback Cam Newton's 58 rushing touchdowns are tied for the second-most among active players in the NFL since his rookie season in 2011.

### NFL LEADERS, ACTIVE, RUSHING TOUCHDOWNS, 2011-18

Player	TDs
Marshawn Lynch, Oak.	61
Cam Newton, Car.	<i>58</i>
LeSean McCoy, Buf.	58
Adrian Peterson, Was.	54

Newton scored a team-leading 14 rushing touchdowns in 2011, the most-ever by a quarterback in NFL history, surpassing the previous mark of 12 by Steve Grogan in 1976. He long surpassed the NFL record for most rushing touchdowns by a quarterback, previously held by Steve Young.

#### NFL QUARTERBACKS LEADERS SINCE 1970, RUSHING TD Player TDs Cam Newton 2011-present 58

Cam Newton, 2011-present	58
Steve Young, 1985-99	43
Kordell Stewart, 1995-2005	38

Newton's total 359 rushing first downs are now the all-time NFL record for most rushing first downs by a quarterback, passing Michael Vick's 343. He has the fourth-most rushing first downs since 2011 and his rushing first down percentage in that stretch leads the NFL.

#### NFL LEADERS / RUSHING 1ST DOWN PCT / 2011-18

Player	1st Pct.	1st	Att
Cam Newton, Car.	38.6	359	<i>929</i>
Aaron Rodgers, G.B.	37.2	141	379
Russell Wilson, Sea.	32.7	211	645

Newton has the most rushing touchdowns in Panthers franchise history with 58. He is also tied with Jonathan Stewart for second in franchise history in total touchdowns.

CAROLINA PANTHERS ALL-	TIME RUSHING TOUCHDOWN LEADERS
Plaver	Rush TD

i layoi	Nusii ID	
Cam Newton, 2011-present	<i>58</i>	
Jonathan Stewart, 2008-17	51	
DeAngelo Williams, 2006-14	46	
Stephen Davis, 2003-05	20	
MOOT TOTAL TOUGUDOWING / DANT		

#### MOST TOTAL TOUCHDOWNS / PANTHERS HISTORY

	Total	Rush	Rec	Ret
Team	TD	TD	TD	TD
Steve Smith Sr., 2001-13	75	2	67	6
Cam Newton, 2011-pres	<i>58</i>	<i>58</i>	0	0
Jonathan Stewart, 2008-17	58	51	7	0
DeAngelo Williams, 2006-14	53	46	7	0

### HEINICKE & ALLEN

Backup quarterbacks Taylor Heinicke and Kyle Allen played in relief of Cam Newton the final two weeks of the season as Newton was inactive with a shoulder injury.

In Week 16 vs Atlanta, Heinicke completed 33 passes for 274 yards and one touchdown in his first career start. His pass attempts (53) and completions (33) marked the third-most in a game in franchise history by one player. Together, they set the franchise record for most completions in a single game with 37.

Allen came in for nine snaps in his first career appearance as Heinicke briefly left the game with an elbow injury. Allen went 4-of-4 for 38 yards in relief of Heinicke.

In Week 17 at New Orleans, Allen notched his first career start after Heinicke was placed on injured reserve. Allen completed 16-of-27 attempts for 228 yards, two touchdowns and no interceptions, finishing with a 111.3 quarterback rating. Carolina won the game, 33-14. Allen joined Matt Moore and Chris Weinke as the only Panthers rookies to win their first starts.

Both players were undrafted out of college with Heinicke playing at Old Dominion and Allen at Houston.





### McCAFFREY'S RECORDS

#### SINGLE-SEASON NFL RECORDS

- 107 receptions, most by a running back in NFL history
- First player in NFL history with 50 rushing and 50 receiving yards in five consecutive games (Weeks 9-13)
- Second player in NFL history with 50 yards rushing, receiving and passing in same game (vs. New Orleans 12/17)

• Third player in NFL history with over 1,000 rushing yards and 100 receptions in single season

### SINGLE-SEASON FRANCHISE RECORDS

- 1,965 scrimmage yards, most by any player
- 107 receptions, most by any player
- 867 receiving yards, most by a running back
- 6 receiving touchdowns, most by a running back
- 41 receiving first downs, most by a running back

 $\bullet$  851 yards after the catch, most by any player since stat became available in 2010

### SINGLE-GAME FRANCHISE RECORDS

• 14 receptions at Atlanta (9/16), most by a running back and tied franchise record for most by any Panther

 $\bullet$  112 receiving yards vs. Seattle (11/25), the most by a running back

237 scrimmage yards vs. Seattle (11/25), the most by any player
First player in franchise history with 100 rushing and 100 receiving yards in same game in franchise history (vs. Seattle, 11/25)

• First non-quarterback with a touchdown pass in franchise history (vs. New Orleans 12/17)

### CATCH CMC

In Week 2 at Atlanta, McCaffrey tallied 14 catches, tying Steve Smith for the most receptions in a single game in Panthers history.

He finished the 2018 season with 107 receptions, an NFL record for receptions by a running back and a franchise record for total receptions by any player.

His 867 receiving yards were the fifth-most receiving yards for a 1,000-yard rusher in NFL history.

#### PANTHER LEADERS / SINGLE-SEASON RECEPTIONS / ALL-TIME

<b>Player</b> <i>Christian McCaffrey, 2018</i> Steve Smith, 2005 Muhsin Muhammad, 2000 Muhsin Muhammad, 1999	<b>Receptions</b> <i>107</i> 103 102 96	<b>Rec Yds</b> <i>867</i> 1,563 1,183 1,253	<b>Rec TDs</b> <i>6</i> 12 6 8
, ,		,	8
Muhsin Muhammad, 2004	93	1,405	16



### RUN CMC

Running back Christian McCaffrey ranked sixth in the NFL in rushing yards (1,098) and ninth in rushing average (5.01 yards per carry) in 2018.

He became the fifth Panther to record a 1,000-yard rushing season and just the third player in NFL history to record at least 1,000 rushing yards and 100 receptions in a single season. In 2018, he became the third player in NFL history with at least 1,500 career rushing and 1,500 career receiving yards through his first two seasons.

In Week 3, he posted the fourth-highest rushing output in franchise history. McCaffrey became the fifth different player in franchise history to run for 1,000 rushing yards after a 101-yard performance against Atlanta in Week 16.

#### PANTHER LEADERS / SINGLE-SEASON RUSHING YARDS / ALL-TIME

Player	Rush Att	Rush Yds	Rush TDs
DeAngelo Williams, 2008	273	1,515	18
Stephen Davis, 2003	318	1,444	8
Jonathan Stewart, 2009	221	1,133	10
Anthony Johnson, 1996	300	1,120	6
DeAngelo Williams, 2009	216	1,117	7
Christian McCaffrey, 2018	219	1,098	7

### PASS CMC

In a Week 16 matchup with New Orleans on Monday Night Football, McCaffrey recorded his first NFL pass attempt which resulted in a 50-yard touchdown by tight end Chris Manhertz.

He became the first non-quarterback to throw a touchdown pass in franchise history. He finished the game with 50 passing yards, 53 rushing yards and 67 receiving yards and joined Walter Payton as the only players in NFL history to have 50+ yards passing, rushing and receiving in the same game.



### SAMUEL'S SOPHOMORE YEAR

In his second NFL season, wide receiver Curtis Samuel finished third on the team with 787 all purpose yards (494 receiving, 84 rushing, 209 kick return).

On his first touch of the season, Samuel caught a screen and broke several tackles to go 25 yards for his first career touchdown.

In Carolina's fourth quarter comeback at Philadelphia in Week 7, Samuel scored his first rushing touchdown on a 14-yard end around.

Samuel then scored a rushing and receiving touchdown against Tampa Bay in Week 9, becoming the first Panthers wide receiver to do both in the same game since Keyshawn Johnson in 2006.

He scored seven touchdowns on the year, five receiving and two rushing. His two rushing touchdowns tied for the most among all NFL receivers.



### FUNCHESS MOVES UP

Devin Funchess ranks eighth all-time in career receiving yards as a Panther. He has recorded 2,233 yards on 161 catches with 21 receiving touchdowns in four years with the team.

Funchess finished the 2018 season with 44 receptions, 549 yards and four touchdowns.

He ranks 11th in receptions and fifth in receiving touchdowns in Carolina history.



### FRESHMAN PHENOM

Carolina's 2018 first round pick DJ Moore made the most of his first reception as a Panther in Week 2 at Atlanta. He took a 17-yard pass and went another 34 yards after the catch for a 51-yard touchdown in the fourth quarter.

At Detroit in Week 11, Moore had an 82-yard reception as part of a 157-yard receiving day, the most by a Panthers rookie wide receiver in franchise history.

Moore posted the most scrimmage yards (960) and second-most receiving yards (788) by any rookie wide receiver in the NFL this season. He had the second-most scrimmage yards by any rookie wide receiver in franchise history (Kelvin Benjamin, 1,008 - 2014).

The rookie led all wide receivers on the team with 55 receptions and 788 receiving yards, averaging 14.3 yards per catch. He also averaged 7.7 yards after the catch, which topped the league among qualifying receivers.

A dual threat, Moore also racked up 172 yards on the ground, the second most among all NFL wide receivers.



### MR. 3RD DOWN

Jarius Wright tallied 43 receptions for 447 yards and one touchdown for the Panthers in 2018. Of his 41 catches, 15 came on third or fourth down which converted 11 first downs.

Wright's 11 receiving first down conversions on 3rd/4th down were second only to McCaffrey on the Panthers.



NFL




### **OLSEN CLIMBING RANKS**

Greg Olsen joined the Panthers in 2011 after a trade with the Chicago Bears in exchange for a third-round draft choice. Since then, Olsen has totaled 472 receptions for 5,866 yards and 37 touchdowns, putting him among the team's all-time leaders.

Olsen is the Panthers all-time receiving yards leader among tight ends and the Panthers all-time receptions leader among tight ends. He holds the team's tight end record with nine 100-yard receiving games. He is second among Panthers tight ends in career touchdowns (37) behind Wesley Walls (44).

#### PANTHERS CAREER REC. YARDS LEADERS

Player	Yds	Rec	TD	Seasons
Steve Smith, WR	12,197	836	67	2001-13
Muhsin Muhammad, WR	9,255	696	50	1996-2009
Greg Olsen, TE	5,866	<i>472</i>	37	2011-2018
Wesley Walls, TE	3,902	324	44	1996-2002
Mark Carrier, WR	2,547	176	13	1995-98



With 666 receptions, 7,847 receiving yards and 57 touchdown receptions in his career, tight end Greg Olsen ranks in the top 10 all-time among NFL tight ends in receptions, receiving yards and receiving touchdowns.

Olsen ranks fifth all-time among tight ends in receptions, eighth all-time among tight ends in receiving yards and eighth in receiving touchdowns.

### ALL-TIME NFL RECEPTIONS LEADERS, TIGHT ENDS

Player	Rec.	Yds	TD
Tony Gonzalez, 1997-2013	1,325	15,127	111
Jason Witten, 2003-17	1,152	12,448	68
Antonio Gates, 2003-present	955	11,841	116
Shannon Sharpe, 1990-2003	815	10,060	62
Greg Olsen, 2007-2018	666	<i>7,8</i> 47	57
Ozzie Newsome, 1978-90	662	7,980	47
Jimmy Graham, 2010-18	611	7,436	71

### THOMAS TIME

After veteran tight end Greg Olsen reinjured his foot at Tampa Bay in Week 13, Ian Thomas replaced him and made an immediate impact with five catches for 46 yards.

One week later, Thomas made nine catches for 77 yards at Cleveland. It marked the most receiving yards for a Panthers rookie tight end in a game in franchise history. He was one reception shy of tying the franchise record for catches by a tight end at 10.

With just six starts on the season, Thomas finished the year with 36 receptions for 333 yards, both new franchise records among rookie tight ends.



### MEGAHERTZ

In Week 15 on Monday Night Football, the Panthers broke out a trick play on their second drive of the game.

On fourth-and-two from midfield, running back Christian McCaffrey took the handoff from Cam Newton and immediately dropped back to pass. McCaffrey found tight end Chris Manhertz running wide open downfield and the play resulted in a 50-yard touchdown.

It was just his fifth career catch and first career touchdown.









### DAVIS IS PANTHERS ALL-TIME TACKLES LEADER


Thomas Davis finished with 84 tackles (coaches film) in 2018, ranking third on the team.

In 2016, Davis led the Panthers with 132 tackles (coaches film), ranking first on the team for the first time in his career.

Davis is the Panthers all-time leading tackler with 1,258 tackles, averaging 117.9 tackles over his previous seven seasons.

#### PANTHERS CAREER LEADERS, TACKLES (coaches film)

Player	Tackles	Seasons
Thomas Davis	1,258	2005-2018
Luke Kuechly	1,086	2012-2018
Mike Minter	953	1997-2006
Jon Beason	701	2007-13



Davis has 1,077 career tackles according to press box stats. That number ranks second among all active players on NFL rosters at the end of the 2018 season, only trailing Antoine Bethea (1,222).

#### NFL ACTIVE CAREER LEADERS, TACKLES (press box stats)

Player	Tackles	GP	
Antoine Bethea, Ari.	1,222	193	
Thomas Davis, Car.	1,077	176	
Eric Weddle, Bal.	1,033	185	
Luke Kuechly, Car.	948	<i>102</i>	

### KUECHLY LEADS THE PACK

Since entering the NFL in 2012, press box crews have credited linebacker Luke Kuechly with 948 tackles, the most in the NFL over that stretch.

#### NFL TACKLE LEADERS / SINCE 2012 (Press Box Stats)

Tot	Sol	Ast
<i>948</i>	609	339
912	556	356
884	641	243
	<b>948</b> 912	<b>948 609</b> 912 556

Kuechly ranks fourth in career tackles among all currently active players in the NFL.

Kuechly has the most tackles (press box) over any player's first seven seasons played. His 9.3 tackles per game (press box) rank as the second-highest average (Zach Thomas - 9.8) in NFL history (min. 50 games played).



After film review, Panthers' coaches have credited Kuechly with 1,086 career tackles, second-most in team history.

He is the only player in franchise history with more than 100 tackles in each of his first seven seasons as a Panther, including a team-record 205 stops (coaches' film) as a rookie in 2012.

### **BEST OF THE BEST**

Since 2012, Luke Kuechly has tallied 16 interceptions, the most among NFL linebackers during that time.

In that same span, Thomas Davis ranks just two spots behind Kuechly with 10 interceptions of his own.

#### NFL LEADERS, LINEBACKERS, INTERCEPTIONS, 2012-18

Team	INTs
Luke Kuechly, Car.	16
Alec Ogletree, NYG	12
Thomas Davis, Car.	10
Lavonte David, T.B.	10
Kiko Alonso, Mia.	10

In the past seven seasons, Kuechly also has the lead in total takeaways (24) among linebackers, tallying 16 interceptions and eight opponent fumble recoveries.

Over that same range, Davis is tied for third among linebackers with 18 takeaways of his own (10 interceptons, eight fumble recoveries),

#### NFL LEADERS, LINEBACKERS, TOTAL TAKEAWAYS, 2012-18

Team	Total Takeaways
Luke Kuechly, Car.	24
Lavonte David, T.B.	23
Thomas Davis, Car.	18
Craig Robertson, N.O.	18



#### JULIUS PEPPERS



### PEP NEARS TOP OF THE LIST

Julius Peppers tallied five sacks in 2018, bringing his career total to 159.5 sacks, fourth all-time in NFL history. He finished his career as Carolina's all-time leader in sacks with 97.0 of his career sacks coming as a Panther.

He has the most sacks of any active NFL player, and he is the only player in NFL history with 150 sacks and 10 or more interceptions.

Three of the top four sack artists in NFL history played for the Panthers at some point.

#### NFL CAREER SACK LEADERS

Player	Sacks	Seasons
Bruce Smith	200.0	1985-2003
Reggie White	198.0	1985-2000
Kevin Greene	160.0	1986-99
Julius Peppers	159.5	2002-18







Three of the top four sack artists in NFL history played for the Panthers at one point in their career.

### PEPPERING THE QB

Julius Peppers had three pass deflections against Tampa Bay in Week 9, tying Carlos Dunlap for the most by a defensive end in a single game this year.

For his career, Peppers was credited with 82 career pass deflections.

Since that stat has been tracked since 2000, Peppers ranks second among all defensive linemen, trailing Jason Taylor's 83 career pass deflections.

Peppers had 50 pass deflections as a Panther, which is the sixthmost in franchise history among all positions.

### FORCED FUMBLES

Julius Peppers is Carolina's all-time leader in forced fumbles (34). In his career, he has 51 forced fumbles, good for second in the NFL since 2000 (when the statistic became available).

#### NFL LEADERS, FORCED FUMBLES, SINCE 2000

FF	Seasons
52	2003-16
51	2002-18
48	2000-14
47	2002-17
	52 <b>51</b> 48

#### PANTHERS CAREER LEADERS, FORCED FUMBLES

Player	FF	Seasons
Julius Peppers	34	2002-09; 2017-18
Charles Johnson	19	2007-17
Thomas Davis	18	2005-18
Mike Rucker	16	1999-2007

#### LONGEVITY

Julius Peppers finifhsed 2018 as the longest tenured and oldest active defensive player in the NFL, tallying 266 career games played in the regular season and another 18 career playoff games. He has also played in 176 consecutive games, tied with Brandon Carr for the most by any active defensive player.

Peppers ranks sixth among all-time defenders, trailing Junior Seau. Jim Marshall holds the record for most career games by a defensive end with 282.

#### NFL CAREER LEADERS / GAMES PLAYED / DEFENDERS

GP	Seasons
295	1983-2002
282	1960-79
279	1985-2003
278	1978-96
268	1990-2009
266	2002-18
	295 282 279 278 268





### SUPER MARIO

Defensive end Mario Addison led the Panthers with 9.0 sacks on the season. This comes one year after he tied for the team lead in 2017 with 11.0 sacks. He has led or tied for the team lead in sacks in each of the past three seasons.



Addison started as an undrafted free agent out of Troy, signing with the Chicago Bears in 2011 and landing on the Panthers in 2012.

He has 45.5 career sacks which ranks third in the NFL among active players that were undrafted free agents. Addison now ranks fourth in franchise history in sacks.

#### NFL SACK LEADERS / ACTIVE / UNDRAFTED

Player	Seasons	Career Sacks
Cameron Wake, Mia.	10	95.5
Michael Bennett, Phi.	10	59.5
Mario Addison, Car.	8	45.5

### NO LOVE

Seventh-year defensive tackle Kyle Love made several big plays throughout the 2018 season.

In Week 7, he had a forced fumble and fumble recovery at Philadelphia, including recovering the ball on the game-sealing play. Against Baltimore the following week, he had a tackle for loss with a jarring hit that forced another fumble. Love added a strip-sack and fumble recovery against Atlanta in Week 16.

Love finished 2018 tied for second in the NFL among interior defensive linemen with his three forced fumbles this season. He led the Panthers in fumble recoveries with two.

According to coaches' stats, he tallied 12 quarterback pressures, tied for third-most on the team.

### SHORT COMES UP TALL

Since the start of 2015, Kawann Short has 27.5 sacks, tied for third in the NFL by a defensive tackle over the past four seasons. In that same span, he tallied 47 tackles for loss, third among defensive tackles. In 2018, Short recorded three sacks and 12 tackles for loss, tied for fourth most among defensive tackles.



NFL DEFENSIVE TACKLE SACK LEADERS / 2015-18		
Team	Sacks	
Aaron Donald, L.AR	50.5	
Geno Atkins, Cin.	39.0	
Kawann Short, Car.	27.5	
Gerald McCoy, T.B.	27.5	

### AGAINST ALL ODDS

Defensive end Efe Obada made the most of his first career game in the NFL in Week 3 against Cincinnati. Obada earned NFC Defensive Player of the Week honors after he registered an interception, a sack, two quarterback hurries and a pass deflection in just 19 total snaps. He then had another sack at Tampa Bay in Week 13.

In August, Obada became the first player from the NFL International Pathway Program to make an active roster.

Obada came to America from London in 2015 when he signed to the Dallas Cowboys practice squad despite only playing organized American football for just five games previously with the London Warriors. He was assigned to the Panthers practice squad in 2017 as a practice squad exemption as part of the Pathway Program.







A 15-year veteran out of the University of Delaware, safety Mike Adams joined the Panthers in 2017 and started every game in the last two seasons.

In those two years, Adams has recorded 152 tackles, five interceptions, 14 passes defensed, two fumble recoveries and one forced fumble. His five interceptions are the most of any Panther in the last two years and he is tied for the most takeaways in that span.

He has 17 interceptions over the last five seasons, tied for thirdmost in the NFL in that span.

#### NFL INDIVIDUAL LEADERS, INTERCEPTIONS, 2014-2018

Player	Interceptions
Marcus Peters, LA-R	22
Reggie Nelson, Oak.	20
Mike Adams, Car.	17
Two others	17

Adams has had a prolific career in recording takeaways, both by interception and fumble recovery. Over his career, Adams has tallied 46 takeaways (30 interceptions, 16 fumble recoveries). That mark leads all active defensive players.

#### NFL LEADERS, TOTAL TAKEAWAYS, ALL-TIME, ACTIVE PLAYERS

Player	INTs	FRs	Total Takeaways
Mike Adams, Car.	30	16	46
Reggie Nelson, Oak.	38	7	45
Tramon Williams, G.B.	32	9	41

Adams (16) and teammate Julius Peppers (20) rank first and second in career fumble recoveries among active players. Thomas Davis ranks sixth with 11.



### BRADBERRY RACKS UP TACKLES

Cornerback James Bradberry wrapped up his third NFL season with a team-high 20 passes defensed (coaches' film), a new career high. He added 69 tackles, one interception, one forced fumble and one sack, the first of his career.

According to press box statistics, Bradberry has tallied 215 tackles since entering the league in 2016, the third most among by any cornerback in the league.



### D-JACK LEADS ALL ROOKIES

Rookie cornerback Donte Jackson secured two interceptions against the Bengals in Week 3, including one in the fourth quarter that helped seal the team's victory. Jackson also added eight tackles (coaches film) to his stat line.

Jackson finished his rookie campaign tied for seventh in the NFL with four interceptions. This marked the second most interceptions by a rookie in team history, only trailing Chris Gamble's six picks in 2004.

On Monday Night Football in Week 15 vs New Orleans, Jackson picked off a pass on a two-point conversion attempt and returned it the length of the field for two points, giving Carolina its first ever





### GANO MOVES UP PANTHERS SCORING LIST

Kicker Graham Gano had 72 points in 2018 after playing in just 12 games due to a knee injury. He converted 30-of-33 PAT attempts and 14-of-16 field goal attempts, including a franchise record 63-yard long.

Gano has 742 points in his Panthers career (2012-present), the second-most in franchise history. John Kasay (1,482 from 1995-2010) is the franchise's all-time leader.

#### **CAROLINA PANTHERS CAREER LEADERS. POINTS SCORED**

Player	Points	Seasons
John Kasay, K	1,482	1995-2010
Graham Gano, K	74 <i>2</i>	2012-18
Steve Smith, WR	454	2001-13
Cam Newton, QB	<i>352</i>	2011-18
DeAngelo Williams, RB	322	2006-14



### NEAR THE TOP

Gano earned Pro Bowl honors in 2017 after setting a Panthers' single-season record 96.7 field goal percentage (29-of-30).

Since the start of the 2017 season, Gano has converted 43-of-46 attempts, a 93.5 field goal percentage which ranks second in the NFL over that span.

FG PERCENTAGE LEADERS / NF	L 2017-18 (min. 16 games)
----------------------------	---------------------------

Player	FG-FGA	Pct.	
Robbie Gould, S.F.	72-75	96.0	
Graham Gano, Car.	<i>43-46</i>	<i>93.5</i>	
Josh Lambo, Jac.	38-41	92.7	
Jason Myers, Jac/NYJ.	33-36	91.7	

### IN THE RECORD BOOK

After setting the franchise record for the highest field goal percentage in 2017, Graham Gano broke another franchise record this season with his 63-yard game-winning field goal in Week 5 against the Giants.

Gano earned NFC Special Teams Player of the Week in Week 5 and was subsequently named the NFC Special Teams Player of the Month for October.

Prior to 2018, Gano was tied with John Kasay for the longest field goal in Panthers history at 55 yards. The 63-yard field goal tied Gano for the second longest field goal in NFL history and also tied the longest game-winning field goal ever.

#### **FIELD GOAL LONG / NFL HISTORY** Player DISTANCE DATE Matt Prater, Den. 64 12/08/13 Graham Gano, Car. 63 10/07/18 David Akers, S.F. 63 09/09/12 Sebastian Janikowski, Oak.

#### FIELD GOAL LONG / CAROLINA PANTHERS HISTORY Plaver DISTANCE

63

09/12/11

Graham Gano	<i>63</i>
Graham Gano	55
John Kasay	55
Graham Gano	54 (4x)
John Kasay	54 (2x)







RUSTER RUNDUWN							
Here's a look at Carolina's roster breakdown.							
Rookies and first-year players	13						
Players with three years or less NFL experience	25						
Players age 30 or older	12						
Players drafted by Carolina	26						
Average age	27						
Other roster notables							
Original Draftees	27-Armah, Artis-Payne, Barner, Bradberry, Butler, Carter Jr., Davis, Elder, Funchess, Gaulden, Haynes, Jackson, R. Kalil, Kuechly, Mayo, McCaffrey, Moore, Moton, Munnerlyn, Newton, Peppers, Samuel, Short, Smith, Thomas, Turner, Williams						
Oldest Player on roster	Julius Peppers - 38 years old (1/18/80)						
Youngest Player on roster	Andre Smith - 21 years old (4/20/97)						
Most experience	17 seasons, Julius Peppers						
Tallest player(s) on roster	Julius Peppers - 6'7"						
Shortest player(s) on roster	Captain Munnerlyn - 5'9"						
The college that is represented the most:	Maryland/LSU - 3 players						
Players not from FBS schools	7-Mike Adams (Delaware), Alex Armah (West Georgia), James Bradberry (Samford), Travaris Cadet (Appalachian State), Chris Manhertz (Canisius), Jason Vander Laan (Ferris State), Greg Van Roten (Penn)						

### CAROLINA PANTHERS 2018 TRANSACTIONS



-Jan	СВ	Lorenzo Doss	Reserve/Future signing	1-Aug	DE	Bryan Cox Jr.	Passed physical
-Jan	DE	Efe Obada	Reserve/Future signing	1-Aug	WR	Curtis Samuel	Passed physical
-Jan	WR	Jamaal Jones	Reserve/Future signing	1-Aug	CB	Ross Cockrell	Placed on injured reserve (leg)
-Jan	G	Dorian Johnson	Reserve/Future signing	1-Aug	T	Adam Bisnowaty	Claimed off waivers (DET)
-Jan	WR	Austin Duke	Reserve/Future signing	5-Aug	DE	Julius Peppers	Passed physical
-Jan	LB	Richie Brown	Reserve/Future signing	7-Aug	WR	Fred Ross	Passed physical
-Jan	TE	Evan Baylis	Reserve/Future signing	7-Aug 7-Aug	DT	Ashaad Mabry	Waived
	WR			•			
-Jan		Rasheed Bailey	Reserve/Future signing	7-Aug	DE	Sterling Bailey	Free agent signing
-Jan	S	Damian Parms	Reserve/Future signing	12-Aug	DB	Alex Carter	Free agent signing
-Jan	TE	Kent Taylor	Reserve/Future signing	12-Aug	S	Damian Parms	Placed on injured reserve (shoulder)
-Jan	S	Dezmen Southward	Reserve/Future signing	15-Aug	DE	Kiante Anderson	Free agent signing
-Jan	CB	Zack Sanchez	Reserve/Future signing	19-Aug	WR	Fred Ross	Waived/injured (hip)
9-Jan	G	Greg Van Roten	Extension signing	19-Aug	TE	Jason Reese	Free agent signing
6-Feb	TE	John Theus	Waived	20-Aug	WR	Fred Ross	Placed on injured reserve (hip)
6-Feb	S	Kurt Coleman	Released	21-Aug	G	Kyle Bosch	Waived
6-Feb	DE	Charles Johnson	Released	31-Aug	TE	Chris Manhertz	Passed physical
8-Feb	RB	Jonathan Stewart	Released	1-Sep	RB	Kenjon Barner	Released
-Mar	K	Graham Gano	Extension signing	1-Sep	WR	Rasheed Bailey	Waived
-Mar	CB	Teddy Williams	Released	1-Sep	DE	Sterling Bailey	Waived
-Mar	DT	Drew Iddings	Extension signing	1-Sep	TE	Evan Baylis	Waived
4-Mar	DE	Julius Peppers	Extension signing	1-Sep	Т	Adam Bisnowaty	Waived
4-Mar	CB	Daryl Worley	Traded to Philadelphia in exchange for	1-Sep	LB	Richie Brown	Waived
			WR Torrey Smith	1-Sep	DB	Alex Carter	Waived
4-Mar	WR	Torrey Smith	Acquired in a trade with Philadelphia in	1-Sep	Т	Blaine Clausell	Waived
		· · · · · ·	exchange for CB Daryl Worley	1-Sep	S	Demetrious Cox	Waived
6-Mar	DT	Dontari Poe	Unrestricted free agent signing (Atlanta)	1-Sep	T	Quinterrius Eatmon	Waived
6-Mar	TE	Zach Banner	Claimed off waivers (Cleveland)	1-Sep	LB	Chris Frey	Waived
0-Mar	WR	Jarius Wright	Free agent signing	1-Sep	CB	LaDarius Gunter	Waived
3-Mar	T	Jeremiah Sirles	Free agent signing	1-Sep	WR	Bug Howard	Waived
3-Mar	CB	Ross Cockrell	Unrestricted free agent signing (New York Giants)	1-Sep	T	Norman Price	Waived
3-Mar	S	Da'Norris Searcy	Free agent signing	1-Sep 1-Sep	TE	Jason Reese	Waived
6-Mar	T	Amini Silatolu		1-Sep 1-Sep	TE	Cam Serigne	Waived
	CB		Free agent signing			•	
6-Mar		LaDarius Gunter	Free agent signing	1-Sep	DT	Tracy Sprinkle	Waived
6-Apr	QB	Taylor Heinicke	Claimed off waivers (Houston)	1-Sep	Т	Corey Robinson	Acquired in a trade with Philadelphia in
6-Apr	TE	Greg Olsen	Extension signing				exchange for an undisclosed 2020 draft cho
6-Apr	WR	DJ Moore	Drafted (1)	1-Sep	DE	Zach Moore	Released
7-Apr	СВ	Donte Jackson	Drafted (2)	1-Sep	S	Dezmen Southward	Released
7-Apr	S	Rashaan Golden	Drafted (3)	1-Sep	QB	Kyle Allen	Waived
8-Apr	TE	lan Thomas	Drafted (4a)	1-Sep	DE	Kiante Anderson	Waived
8-Apr	DE	Michael Haynes	Drafted (4b)	1-Sep	RB	Reggie Bonnafon	Waived
8-Apr	LB	Jermaine Carter Jr.	Drafted (5)	1-Sep	СВ	Lorenzo Doss	Waived
8-Apr	LB	Andre Smith	Drafted (7a)	1-Sep	WR	Austin Duke	Waived
8-Apr	DT	Kendrick Norton	Drafted (7b)	1-Sep	WR	Mose Frazier	Waived
-May	TE	Kent Taylor	Waived	1-Sep	С	Kyle Friend	Waived
-May	T	Korren Kirven	Free agent signing	1-Sep	QB	Garrett Gilbert	Waived
-May	RB	CJ Anderson	Free agent signing	1-Sep	DE	Daeshon Hall	Waived
-May	RB	Elijah Hood	Claimed off waivers (OAK)	1-Sep	G	Taylor Hearn	Waived
0-May	RB	Fozzy Whittaker	Placed on injured reserve (knee)	1-Sep	G	Dorian Johnson	Waived
			•				
1-May	RB	Kenjon Barner	Free agent signing	1-Sep	WR	Jamaal Jones	Waived
1-May	DT	Tracy Sprinkle	Free agent signing	1-Sep	CB	Cole Luke Kondrick Norton	Waived
1-May	LB	Chris Frey	Free agent signing	1-Sep	DT	Kendrick Norton	Waived
1-May	RB	Reggie Bonnafon	Free agent signing	1-Sep	TE	Jason Vander Laan	Waived
1-May	QB	Kyle Allen	Free agent signing	1-Sep	RB	Elijah Hood	Placed on injured reserve (knee)
1-May	G	Brendan Mahon	Free agent signing	1-Sep	CB	Kevon Seymour	Placed on injured reserve (shoulder)
1-May	G	Taylor Hearn	Free agent signing	1-Sep	Т	Jeremiah Sirles	Placed on injured reserve (hamstring)
1-May	G	Kyle Bosch	Free agent signing	2-Sep	RB	Reggie Bonnafon	Practice squad signing
4-May	WR	Russell Shepard	Released	2-Sep	QB	Kyle Allen	Practice squad signing
4-May	СВ	Zack Sanchez	Waived with injury settlement	2-Sep	WR	Mose Frazier	Practice squad signing
4-May	DE	Karter Schult	Free agent signing	2-Sep	DT	Kendrick Norton	Practice squad signing
4-May	СВ	Kyle Friend	Free agent signing	2-Sep	DE	Kiante Anderson	Practice squad signing
4-May	G	Quinterrius Eatmon	Free agent signing	2-Sep	CB	Cole Luke	Practice squad signing
4-May	WR	Bug Howard	Free agent signing	2-Sep	S	Dezmen Southward	Practice squad signing
l-May	Т	Korren Kirven	Waived	2-Sep	G	Taylor Hearn	Practice squad signing
l-May	TE	Jason Vander Laan	Free agent signing	2-Sep 2-Sep	TE	Jason Vander Laan	Practice squad signing
1-May	DT	Ashaad Mabry	Free agent signing	2-Sep 2-Sep	G	Dorian Johnson	Practice squad signing
1-May 1-May			Waived	2-Sep 3-Sep			Placed on injured reserve (knee)
	T	Zach Banner			T	Matt Kalil	
-Jun	G	Norman Price	Free agent signing	3-Sep	CB	Lorenzo Doss	Free agent signing
5-Jul	DT	Drew Iddings	Waived	4-Sep	DE	Kiante Anderson	Placed on practice squad / injured
5-Jul	TE	Cam Serigne	Free agent signing	4-Sep	CB	Josh Hawkins	Practice squad signing
5-Jul	WR	Curtis Samuel	Placed on non-football injury list (ankle)	6-Sep	DT	Kendrick Norton	Released from practice squad
5-Jul	DE	Julius Peppers	Placed on physically unable to perform list (shoulder)	6-Sep	QB	Connor Cook	Practice squad signing
	TE	Chris Manhertz	Placed on physically unable to perform list (foot)	6-Sep	Т	Jeremiah Sirles	Released/injury settlement
5-Jul							
5-Jul 5-Jul	DE	Bryan Cox Jr.	Placed on physically unable to perform list (ankle)	10-Sep	DE	Kiante Anderson	Released from practice squad/injury settlem

## CAROLINA PANTHERS 2018 TRANSACTIONS

17 -

NFL

10.0	DT	Kendelste Neder	Development de la contra de	07 N.	WD	Dumine Dumi	
10-Sep	DT	Kendrick Norton	Practice squad signing	27-Nov	WR	Damiere Byrd	Placed on injured reserve (arm)
11-Sep	S	Dezmen Southward	Released from practice squad	27-Nov	CB	Lorenzo Doss	Signed to active roster from practice squad
11-Sep	WR	DeAndrew White	Practice squad signing	27-Nov	CB	Josh Thornton	Practice squad signing
12-Sep	 _	Daryl Williams	Placed on injured reserve (knee)	28-Nov	S	Da'Norris Searcy	Returned to practice/designated to return
12-Sep	I	Chris Clark	Free agent signing	4-Dec	CB	Josh Thornton	Released from practice squad
21-Sep	S	Da'Norris Searcy	Placed on injured reserve (concussion)	5-Dec	TE	Greg Olsen	Placed on injured reserve (foot)
22-Sep	CB	Josh Hawkins	Signed to active roster from practice squad	5-Dec	WR	Mose Frazier	Signed to active roster from practice squad
24-Sep	S	Dezmen Southward	Practice squad signing	5-Dec	WR	DeAndrew White	Practice squad signing
25-Sep	Т	Marshall Newhouse	Acquired in a trade with Buffalo in exchange	5-Dec	S	Kai Nacua	Practice squad signing
			for an undisclosed future draft choice	6-Dec	G	Brendan Mahon	Placed on injured reserve (concussion)
25-Sep	Т	Corey Robinson	Waived	6-Dec	G	Taylor Hearn	Signed to active roster from practice squad
26-Sep	WR	Fred Ross	Waived from injured reserve	6-Dec	G	lan Silberman	Practice squad signing
27-Sep	S	Eric Reid	Free agent signing	7-Dec	G	Amini Silatolu	Placed on injured reserve (knee)
27-Sep	CB	Lorenzo Doss	Waived	7-Dec	Κ	Chandler Catanzaro	Free agent signing
1-0ct	CB	Lorenzo Doss	Practice squad signing	19-Dec	Κ	Graham Gano	Placed on injured reserve (left knee)
1-0ct	WR	DeAndrew White	Released from practice squad	19-Dec	TE	Jason Vander Laan	Signed to active roster from practice squad
8-0ct	LB	Thomas Davis	Returned from suspension	19-Dec	DT	Kendrick Norton	Signed to Miami's active roster from practice squad
8-0ct	LB	Thomas Davis	Roster Exemption	19-Dec	G	Landon Turner	Practice squad signing
9-0ct	QB	Connor Cook	Released from practice squad	19-Dec	LB	Antwione Williams	Practice squad signing
9-0ct	LB	Brandon Chubb	Practice squad signing	20-Dec	LB	Shaq Thompson	Placed on injured reserve (shoulder)
12-0ct	LB	Thomas Davis	Activated from roster exemption	20-Dec	QB	Kyle Allen	Signed to active roster from practice squad
12-0ct	LB	Jared Norris	Placed on injured reserve (toe)	20-Dec	DT	Elijah Qualls	Practice squad signing
30-0ct	QB	Kyle Allen	Practice squad signing	26-Dec	QB	Taylor Heinicke	Placed on injured reserve (left elbow)
30-0ct	S	Dezmen Southward	Released from practice squad	26-Dec	QB	Garrett Gilbert	Free agent signing
12-Nov	RB	CJ Anderson	Waived	28-Dec	RB	Kenjon Barner	Placed on injured reserve (knee)
13-Nov	RB	Travaris Cadet	Free agent signing	28-Dec	G	Dorian Johnson	Signed to active roster from practice squad
14-Nov	CB	Josh Hawkins	Waived				-
15-Nov	RB	Kenjon Barner	Claimed off waivers (New England)				
			,				

### CAROLINA PANTHERS 2018 UNOFFICIAL DEPTH CHART

#### **OFFENSE**

WR	17 Devin Funchess	13 Jarius Wright	14 Mose Frazier
LT	71 Marshall Newhouse	74 Chris Clark	
LG	73 Greg Van Roten	69 Tyler Larsen	<u>62 Taylor Hearn</u>
C	67 Ryan Kalil	69 Tyler Larsen	
RG	70 Trai Turner	69 Tyler Larsen	64 Dorian Johnson
RT	72 Taylor Moton	74 Chris Clark	
TE	80 Ian Thomas	82 Chris Manhertz	84 Jason Vander Laan
WR	<u>12 DJ Moore</u>	10 Curtis Samuel	11 Torrey Smith
QB	1 Cam Newton	<u>7 Kyle Allen</u>	3 Garrett Gilbert
FB	40 Alex Armah		
RB	22 Christian McCaffrey	34 Cameron Artis-Payne	38 Travaris Cadet

#### DEFENSE

DE	97 Mario Addison	94 Efe Obada	<u>98 Marquis Haynes</u>
DT	99 Kawann Short	93 Kyle Love	
DT	95 Dontari Poe	92 Vernon Butler	
DE	90 Julius Peppers	96 Wes Horton	91 Bryan Cox Jr.
SLB	<u>56 Jermaine Carter Jr.</u>	57 Andre Smith	
MLB	59 Luke Kuechly	55 David Mayo	
WLB	58 Thomas Davis	53 Ben Jacobs	
LCB	24 James Bradberry	41 Captain Munnerlyn	
RCB	<u>26 Donte Jackson</u>	35 Corn Elder	31 Lorenzo Doss
SS	25 Eric Reid	42 Colin Jones	
FS	29 Mike Adams	<u>28 Rashaan Gaulden</u>	

#### SPECIAL TEAMS

PK	4 Chandler Catanzaro			
Ρ	5 Michael Palardy			
KO	4 Chandler Catanzaro			
Н	5 Michael Palardy			
PR	12 DJ Moore	22 Christian McCaffrey	<u>26 Donte Jackson</u>	
KOR	38 Travaris Cadet	10 Curtis Samuel	<u>12 DJ Moore</u>	22 Christian McCaffrey
LS	44 JJ Jansen			-

**ROOKIES** Underlined

### PANTHERS COACHING STAFF

Ron Rivera (head coach); Norv Turner (offensive coordinator); Eric Washington (defensive coordinator); Chase Blackburn (special teams coordinator); Jerricho Cotchery (assistant wide receivers); Heath Farwell (assistant special teams); Pete Hoener (tight ends); Joe Kenn (strength and conditioning); John Matsko (running game coordinator); Sam Mills III (defensive line); Vincent Rivera (defensive quality control); Richard Rodgers (secondary); Steve Russ (linebackers); Jim Skipper (running backs); Lance Taylor (wide receivers); Drew Terrell (offensive quality control); Scott Turner (quarterbacks); Travelle Wharton (assistant offensive line).

### PANTHERS PRONUNCIATION

Chandler CATANZARO	cat-un-ZAIR-oh
Devin FUNCHESS	FUN-chess
Rashaan GAULDEN	GAWL-den
MARQUIS Haynes	mar-KEESE
Luke KUECHLY	KEEK-lee
Taylor MOTON	MOAT-ton
EFE OBADA	EF-ay OH-bah-dah

Michael PALARDY	pah-LAR-dee
DONTARI Poe	don-TAR-ee
KAWANN Short	KAY-won
TRAI Turner	Trey
Greg Van ROTEN	ROAT-en
JARIUS Wright	JAIR-ee-iss

# 2018 ALPHABETICAL ROSTER

NO	NAME	POS	HT	WT	DOB	AGE	EXP	COLLEGE	HOMETOWN	HOW ACQ	GP/GS/DNP/IA
29	Adams, Mike	S	5-11	205	03/24/81	37	15	Delaware	Wayne, N.J.	UFA '17 (IND)	16/16/0/0
97	Addison, Mario	DE	6-3	260	09/06/87	31	8	Troy	Tarrant, Ala.	FA '12	16/16/0/0
7 40	Allen, Kyle Armah, Alex	QB FB	6-3 6-2	210 255	03/08/96 05/17/94	22 24	R 2	Houston West Georgia	Scottsdale, Ariz. Lawrenceville, Ga.	FA '18 D6 '17	2/1/0/0 16/2/0/0
40 34	Artis-Payne, Cameron	RB	5-10	235	06/23/90	24	4	Auburn	Harrisburg, Pa.	D5b '15	9/0/0/7
24	Bradberry, James	CB	6-1	212	08/04/93	25	3	Samford	Pleasant Grove, Ala.	D2 '16	16/16/0/0
92	Butler, Vernon	DT	6-4	330	06/14/94	24	3	Louisiana Tech	Summit, Miss.	D1 '16	14/0/0/2
38	Cadet, Travaris	RB	6-1	210	02/01/89	29	7	Appalachian State	Miami, Fla.	FA '18	1/0/0/6
56	Carter Jr, Jermaine	LB	6-1	225	01/14/95	23	R	Maryland	Rockville, Md.	D5 '18	16/1/0/0
4	Catanzaro, Chandler	K	6-3	200	02/26/91	27	5	Clemson	Greenville, S.C.	FA '18	4/0/0/0
74 91	Clark, Chris Cox Jr., Bryan	T DE	6-5 6-3	305 270	10/01/85 06/25/94	33 24	9 2	Southern Mississippi Florida	New Orleans, La. Ft. Lauderdale, Fla.	FA '18 FA '17	15/13/0/0 11/0/0/5
58	Davis, Thomas	LB	6-1	270	03/22/83	35	14	Georgia	Shellman. Ga.	D1 '05	12/12/0/0
31	Doss, Lorenzo	CB	5-11	185	04/22/94	24	4	Tulane	New Orleans, La.	FA '18	1/0/0/7
35	Elder, Corn	CB	5-10	185	10/09/94	24	2	Miami	Nashville, Tenn.	D5 '17	13/0/0/3
14	Frazier, Mose	WR	5-11	190	08/30/93	25	1	Memphis	Memphis, Tenn.	FA '17	1/0/0/3
17	Funchess, Devin	WR	6-4	225	05/21/94	24	4	Michigan	Farmington, Mich.	D2 '15	14/12/0/2
28	Gaulden, Rashaan	S	6-1	200	01/23/95	23	R	Tennessee	Spring Hill, Tenn.	D3 '18	15/0/0/1
3 98	Gilbert, Garrett	QB DE	6-4 6-2	230 235	07/01/91	27 25	2 R	Southern Methodist	Austin, Texas Jacksonville, Fla.	FA '18 D4b '18	1/0/0/0 4/0/0/12
98 62	Haynes, Marquis Hearn, Taylor	G	6-2 6-4	315	12/16/93 01/11/96	23	R	Mississippi Clemson	Willston, S.C.	FA '18	4/0/0/12
96	Horton. Wes	DE	6-5	265	12/17/89	29	6	Southern California	Sherman Oaks, Calif.	FA '16	16/8/0/0
26	Jackson, Donte	CB	5-10	180	11/08/95	23	Ř	Louisiana State	Metarie, La.	D2 '18	16/16/0/0
53	Jacobs, Ben	LB	6-4	240	04/17/88	30	4	Fresno State	Las Vegas, Nev.	FA '16	16/0/0/0
44	Jansen, JJ	LS	6-2	235	01/20/86	32	11	Notre Dame	Phoenix, Ariz.	TR '09 (GB)	16/0/0/0
64	Johnson, Dorian	G	6-5	305	10/21/94	24	1	Pittsburgh	Belle Vernon, Pa.	FA '17	0/0/1/0
42	Jones, Colin	S	6-0	205	10/27/87	31	8	Texas Christian	Bridgeport, Texas	TR '12 (SF)	16/1/0/0
67	Kalil, Ryan	C LB	6-2	300	03/29/85	33	12 7	Southern California	Corona, Calif.	D2b '07	16/16/0/0 16/16/0/0
59 69	Kuechly, Luke Larsen, Tyler	C	6-3 6-4	238 325	04/20/91 07/08/91	27 27	3	Boston College Utah State	Cincinnati, Ohio Sandy, Utah	D1 '12 FA '16	16/16/0/0
93	Love, Kyle	DT	6-1	323	11/18/86	32	7	Mississippi State	College Park, Ga.	FA '16	16/2/0/0
82	Manhertz, Chris	TE	6-6	255	04/10/92	26	3	Canisius	New York, N.Y.	WV '16 (NO)	16/4/0/0
55	Mayo, David	LB	6-2	245	08/08/93	25	4	Texas State	Scappoose, Ore	D5a '15	16/3/0/0
22	McCaffrey, Christian	RB	5-11	205	06/07/96	22	2	Stanford	Highlands Ranch, Colo.	D1 '17	16/16/0/0
12	Moore, DJ	WR	6-0	210	04/14/97	21	R	Maryland	Philadelphia, Pa.	D1 '18	16/10/0/0
72	Moton, Taylor	T	6-5	325	03/18/94	24	2	Western Michigan	Okemos, Mich.	D2b '17	16/16/0/0
41 71	Munnerlyn, Captain Newhouse, Marshall	CB T	5-9 6-4	195 330	04/10/88 09/29/88	30 30	10 9	South Carolina Texas Christian	Mobile, Ala. Dallas, Texas	UFA '17 (MIN) TR '18 (BUF)	16/5/0/0 11/2/2/0
1	Newton, Cam	QB	6-4 6-5	245	05/11/89	29	8	Auburn	College Park, Ga.	D1 '11	14/14/0/2
94	Obada, Efe	DE	6-6	265	04/13/92	26	1	none	London, England	FA '17	10/0/0/6
5	Palardy, Michael	Р	5-11	200	07/06/92	26	3	Tennessee	Fort Lauderdale, Fla.	FA '16	16/0/0/0
90	Peppers, Julius	DE	6-7	295	01/18/80	38	17	North Carolina	Bailey, N.C.	UFA '17 (GB)	16/8/0/0
95	Poe, Dontari	DT	6-3	346	08/18/90	28	7	Memphis	Memphis, Tenn.	UFA '18 (ATL)	16/16/0/0
25	Reid, Eric	S	6-1	215	12/10/91	27	6	Louisiana State	Geismar, La.	FA '18	13/13/0/0
10 99	Samuel, Curtis Short, Kawann	WR DT	5-11 6-3	195 315	08/11/96 02/02/89	22 29	2 6	Ohio State Purdue	Brooklyn, N.Y. East Chicago, Ind.	D2a '17 D2 '13	13/8/0/3 14/14/0/2
55 57	Smith. Andre	LB	6-0	240	02/02/89	23	R	North Carolina	Jacksonville, Fla.	DZ 13 D7a '18	3/0/0/13
11	Smith, Torrey	WR	6-0	205	01/26/89	29	8	Maryland	Falmouth, Va.	TR '18 (PHI)	11/6/1/4
80	Thomas, Ian	TE	6-4	260	06/06/96	22	Ř	Indiana	Baltimore, Md.	D4a '18	16/7/0/0
70	Turner, Trai	G	6-3	315	06/14/93	25	5	Louisiana State	New Orleans, La.	D3 '14	13/13/0/3
73	Van Roten, Greg	G	6-3	305	02/26/90	28	4	Pennsylvania	Mineola, N.Y.	FA '17	16/16/0/0
84	Vander Laan, Jason	TE	6-3	245	09/22/92	26	1	Ferris State	Frankfort, III.	FA '18	0/0/0/2
13	Wright, Jarius	WR	5-10	191	11/25/89	29	7	Arkansas	Warren, Ark.	FA '18	16/6/0/0
Practic	e Squad (9)										
39	Bonnafon, Reggie	RB	6-0	215	01/04/96	22	R	Louisville	Louisville, Ky.	FA '18	0/0/0/0
50	Chubb, Brandon	LB	6-1	245	10/21/93	25	2	Wake Forest	Marietta, Ga.	FA '18	0/0/0/0
32	Luke, Cole	S	5-11	200	06/30/95	23	2	Notre Dame	Chandler, Ariz.	FA '17	0/0/0/0
36	Nacua, Kai	S	6-0	205	03/03/95	23	2	Brigham Young	Henderson, Nev.	FA '18	0/0/0/0
68	Silberman, lan	G	6-5	305	10/10/92	26	2	Boston College	Orange Park, Fla.	FA '18	0/0/0/0
78 16	Turner, Landon White, DeAndrew	G WR	6-4 6-0	325 195	05/15/93 10/16/91	25 27	1 2	North Carolina	Harrisonburg, Va. Houston, Texas	FA '18 FA '18	0/0/0/0 0/0/0/0
16 49	Williams, Antwione	LB	6-3	195 250	05/26/93	27	2	Alabama Georgia Southern	Lovejoy, Ga.	FA 18 FA 18	0/0/0/0
49 76	Qualls, Elijah	DT	6-1	320	03/20/93	23	2	Washington	Petaluma, Calif.	FA '18	0/0/0/0
	zaano, Enjun	21		020	52/11/00	20	-		· · · · · · · · · · · · · · · · · · ·		0,01010
Reserv	e / Injured (17)										
23	Barner, Kenjon	RB	5-9	195	04/28/89	29	5	Oregon	Riverside, Calif.	WV '18 (NE)	4/0/0/2
18	Byrd, Damiere	WR	5-9	180	01/27/93	25	3	South Carolina	Sicklerville, N.J.	FA '15	8/0/0/3
47	Cockrell, Ross	CB	6-0	190	08/06/91	27	5	Duke	Charlotte, N.C.	UFA '18 (NYG)	0/0/0/0
9	Gano, Graham	K	6-2	202	04/09/87	31	9	Florida State	Cantonment, Fla.	FA '12	12/0/0/2
6 30	Heinicke, Taylor Hood, Elijah	QB RB	6-1 5-11	210 230	03/15/93 04/22/96	25 22	3 1	Old Dominion North Carolina	Lawrenceville, Ga. Charlotte, N.C.	FA ' 18 WV '18 (OAK)	6/1/9/0 0/0/0/0
30 75	Kalil, Matt	кв Т	5-11 6-7	230 315	04/22/96	22	1 7	Southern California	Corona, Calif.	UFA '17 (MIN)	0/0/0/0
63	Mahon, Brendan	G	6-4	313	01/17/95	23	R	Penn State	Randolph, N.J.	FA '18	2/0/0/10
52	Norris, Jared	LB	6-1	238	07/19/93	25	3	Utah	Bakersfield, Calif.	FA '16	3/0/0/1
88	Olsen, Greg	TE	6-5	255	03/11/85	33	12	Miami (Fla.)	Wayne, N.J.	TR '11 (CHI)	9/9/0/3
45	Parms, Damian	S	6-2	210	10/28/92	26	1	Florida Atlantic	Miami, Fla.	FA '17	0/0/0/0
21	Searcy, Da'Norris	S	5-11	205	11/16/88	30	8	North Carolina	Decatur, Ga.	FA '18	2/2/0/0
27	Seymour, Kevon	CB	6-0	185	11/30/93	25	3	Southern California	Pasadena, Calif.	TR '17 (BUF)	0/0/0/0
65 54	Silatolu, Amini	G	6-4	305	09/16/88	30	6 4	Midwestern State	Tracy, Calif.	FA ' 17	7/0/0/5
54 60	Thompson, Shaq Williams, Daryl	LB T	6-0 6-6	230 330	04/21/94 08/31/92	24 26	4	Washington Oklahoma	Sacramento, Calif. Lake Dallas, Texas	D1 '15 D4 '15	14/11/0/0 1/1/0/0
43	Whittaker, Fozzy	RB	5-10	205	02/02/89	20	4 6	Texas	Pearland, Texas	FA '14	0/0/0/0
-	····, · ····,						-		,		2. 5, 6, 6

# 2018 NUMERICAL ROSTER

NO	NAME	POS	HT	WT	DOB	AGE	EXP	COLLEGE	HOMETOWN	HOW ACQ	GP/GS/DNP/IA
1	Cam Newton	QB	6-5	245	05/11/89	29	8	Auburn	College Park, Ga.	D1 '11	14/14/0/2
3	Garrett Gilbert	QB	6-4	230	07/01/91	27	2	Southern Methodist	Austin, Texas	FA '18	1/0/0/0
4	Chandler Catanzaro	K	6-3	200	02/26/91	27	5	Clemson	Greenville, S.C.	FA '18	4/0/0/0
5	Michael Palardy	Р	5-11	200	07/06/92	26	3	Tennessee	Fort Lauderdale, Fla.	FA '16	16/0/0/0
7	Kyle Allen	QB	6-3	210	03/08/96	22	R	Houston	Scottsdale, Ariz.	FA '18	2/1/0/0
10	Curtis Samuel	WR	5-11	195	08/11/96	22	2	Ohio State	Brooklyn, N.Y.	D2a '17	13/8/0/3
11	Torrey Smith	WR	6-0	205	01/26/89	29	8	Maryland	Falmouth, Va.	TR '18 (PHI)	11/6/1/4
12	DJ Moore	WR	6-0	210	04/14/97	21	R	Maryland	Philadelphia, Pa.	D1 '18	16/10/0/0
13	Jarius Wright	WR	5-10	191	11/25/89	29	7	Arkansas	Warren, Ark.	FA '18	16/6/0/0
14	Mose Frazier	WR	5-11	190	08/30/93	25	1	Memphis	Memphis, Tenn.	FA '17	1/0/0/3
17	Devin Funchess	WR	6-4	225	05/21/94	24	4	Michigan	Farmington, Mich.	D2 '15	14/12/0/2
22	Christian McCaffrey	RB	5-11	205	06/07/96	22	2	Stanford	Highlands Ranch, Colo.	D1 '17	16/16/0/0
24	James Bradberry	CB	6-1	212	08/04/93	25	3	Samford	Pleasant Grove, Ala.	D2 '16	16/16/0/0
25	Eric Reid	S	6-1	215	12/10/91	27	6	Louisiana State	Geismar, La.	FA '18	13/13/0/0
26	Donte Jackson	CB	5-10	180	11/08/95	23	R	Louisiana State	Metarie, La.	D2 '18	16/16/0/0
28	Rashaan Gaulden	S	6-1	200	01/23/95	23	R	Tennessee	Spring Hill, Tenn.	D3 '18	15/0/0/1
29	Mike Adams	S	5-11	205	03/24/81	37	15	Delaware	Wayne, N.J.	UFA '17 (IND)	16/16/0/0
31	Lorenzo Doss	CB	5-11	185	04/22/94	24	4	Tulane	New Orleans, La.	FA '18	1/0/0/7
34	Cameron Artis-Payne	RB	5-10	215	06/23/90	28	4	Auburn	Harrisburg, Pa.	D5b '15	9/0/0/7
35	Corn Elder	CB	5-10	185	10/09/94	24	2	Miami (Fla.)	Nashville, Tenn.	D5 '17	13/0/0/3
38	Travaris Cadet	RB	6-1	210	02/01/89	29	7	Appalachian State	Miami, Fla.	FA '18	1/0/0/6
40	Alex Armah	FB	6-2	255	05/17/94	22	2	West Georgia	Lawrenceville, Ga.	D6 '17	16/2/0/0
41	Captain Munnerlyn	CB	5-9	195	04/10/88	30	10	South Carolina	Mobile, Ala.	UFA '17 (MIN)	16/5/0/0
42	Colin Jones	S	6-0	205	10/27/87	31	8	Texas Christian	Bridgeport, Texas	TR '12 (SF)	16/1/0/0
44	JJ Jansen	LS	6-2	235	01/20/86	32	11	Notre Dame	Phoenix, Ariz.	TR '09 (GB)	16/0/0/0
53	Ben Jacobs	LB	6-4	240	04/17/88	30	5	Fresno State	Las Vegas, Nev.	FA '16	16/0/0/0
55	David Mayo	LB	6-2	245	08/08/93	25	4	Texas State	Scappoose, Ore.	D5a '15	16/3/0/0
56	Jermaine Carter Jr.	LB	6-1	225	01/14/95	23	R	Maryland	Rockville, Md.	D5 '18	16/1/0/0
57	Andre Smith	LB	6-0	240	04/20/97	21	R	North Carolina	Jacksonville, Fla.	D7a '18	3/0/0/13
58	Thomas Davis	LB	6-1	235	03/22/83	35	14	Georgia	Shellman, Ga.	D1 '05	12/12/0/0
59	Luke Kuechly	LB	6-3	238	04/20/91	27	7	Boston College	Cincinnati, Ohio	D1 '12	16/16/0/0
62	Taylor Hearn	G	6-4	315	01/11/96	22	R	Clemson	Willston, S.C.	FA '18	4/0/0/0
64	Dorian Johnson	G	6-5	305	10/21/94	24	1	Pittsburgh	Belle Vernon, Pa.	FA '17	0/0/1/0
67	Ryan Kalil	С	6-2	300	03/29/85	33	12	Southern California	Corona, Calif.	D2b '07	16/16/0/0
69	Tyler Larsen	С	6-4	325	07/08/91	27	3	Utah State	Sandy, Utah	FA '16	16/3/0/0
70	Trai Turner	G	6-3	315	06/14/93	25	5	Louisiana State	New Orleans, La.	D3 '14	13/13/0/3
71	Marshall Newhouse	Т	6-4	330	09/29/88	30	9	Texas Christian	Dallas, Texas	TR '18 (BUF)	11/2/2/0
72	Taylor Moton	T	6-5	325	03/18/94	24	2	Western Michigan	Okemos, Mich.	D2b '17	16/16/0/0
73	Greg Van Roten	G	6-3	305	02/26/90	28	4	Pennsylvania	Mineola, N.Y.	FA'17	16/16/0/0
74	Chris Clark	T	6-5	305	10/01/85	33	9	Southern Mississippi	New Orleans, La.	FA '18	15/13/0/0
80	lan Thomas	TE	6-4	260	06/06/96	22	R	Indiana	Baltimore, Md.	D4a '18	16/7/0/0
82	Chris Manhertz	TE	6-6	255	04/10/92	26	3	Canisius	New York, N.Y.	WV '16 (NO)	16/4/0/0
84	Jason Vander Laan	TE	6-4	245	09/22/92	26	1	Ferris State	Frankfort, III.	FA '18	0/0/0/2
90	Julius Peppers	DE	6-7	295	01/18/80	38	17	North Carolina	Bailey, N.C.	UFA '17 (GB)	16/8/0/0
91	Bryan Cox Jr.	DE	6-3	270	06/25/94	24	2	Florida	Ft. Lauderdale, Fla.	FA '17	11/0/0/5
92	Vernon Butler	DT	6-4	330	06/14/94	24	3	Louisiana Tech	Summit, Miss.	D1 '16	14/0/0/2
93	Kyle Love	DT	6-1	310	11/18/86	32	7	Mississippi State	College Park, Ga.	FA' 16	16/2/0/0
94	Efe Obada	DE	6-6	265	04/13/92	26	1	none	London, England	FA '17	10/0/0/6
95	Dontari Poe	DT	6-3	346	08/18/90	28	7	Memphis	Memphis, Tenn.	UFA '18 (ATL)	16/16/0/0
96	Wes Horton	DE	6-5	265	12/17/89	29	6	Southern California	Sherman Oaks, Calif.	FA '16	16/8/0/0
97	Mario Addison	DE	6-3	260	09/06/87	31	8	Troy	Tarrant, Ala.	FA '12	16/16/0/0
98	Marquis Haynes	DE	6-2	235	12/16/93	25	R	Mississippi	Jacksonville, Fla.	D4b '18	4/0/0/12
99	Kawann Short	DT	6-3	315	02/02/89	29	6	Purdue	East Chicago, Ind.	D2 '13	14/14/0/2
	e Squad (9)										
16	DeAndrew White	WR	6-0	195	10/16/91	27	2 2	Alabama	Houston, Texas	FA '18	0/0/0/0
32	Cole Luke	S	5-11	200	06/30/95	23	2	Notre Dame	Chandler, Ariz.	FA '17	0/0/0/0
36	Kai Nacua	S	6-0	205	03/03/95	23	2	Brigham Young	Henderson, Nev.	FA '18	0/0/0/0
39	Reggie Bonnafon	RB	6-0	215	01/04/96	22	R	Louisville	Louisville, Ky.	FA '18	0/0/0/0
49	Antwione Williams	LB	6-3	250	05/26/93	25	2	Georgia Southern	Lovejoy, Ga.	FA '18	0/0/0/0
50	Brandon Chubb	LB	6-1	245	10/21/93	25	2	Wake Forest	Marietta, Ga.	FA '18	0/0/0/0
68	lan Silberman	G	6-5	305	10/10/92	26	2	Boston College	Orange Park, Fla.	FA '18	0/0/0/0
76	Elijah Qualls	DT	6-1	320	02/11/95	23	2	Washington	Petaluma, Calif.	FA '18	0/0/0/0
78	Landon Turner	G	6-4	325	05/15/93	25	1	North Carolina	Harrisonburg, Va.	FA '18	0/0/0/0
									-		
Reserve	e / Injured (17)										
6	Taylor Heinicke	QB	6-1	210	03/15/93	25	3	Old Dominion	Lawrenceville, Ga.	FA ' 18	6/1/9/0
9	Graham Gano	K	6-2	202	04/09/87	31	9	Florida State	Cantonment, Fla.	FA '12	12/0/0/2
18	Damiere Byrd	WR	5-9	180	01/27/93	25	3	South Carolina	Sicklerville, N.J.	FA '15	8/0/0/3
21	Da'Norris Searcy	S	5-11	205	11/16/88	30	8	North Carolina	Decatur, Ga.	FA '18	2/2/0/0
23	Kenjon Barner	RB	5-9	195	04/28/89	29	5	Oregon	Riverside, Calif.	WV '18 (NE)	4/0/0/2
27	Kevon Seymour	CB	6-0	185	11/30/93	25	3	Southern California	Pasadena, Calif.	TR '17 (BUF)	0/0/0/0
30	Elijah Hood	RB	5-11	230	04/22/96	22	1	North Carolina	Charlotte, N.C.	WV '18 (OAK)	0/0/0/0
43	Fozzy Whittaker	RB	5-10	205	02/02/89	29	6	Texas	Pearland, Texas	FA '14	0/0/0/0
45	Damian Parms	S	6-2	210	10/28/92	26	1	Florida Atlantic	Miami, Fla.	FA '17	0/0/0/0
47	Ross Cockrell	CB	6-0	190	08/06/91	27	5	Duke	Charlotte, N.C.	UFA '18 (NYG)	0/0/0/0
52	Jared Norris	LB	6-1	238	07/19/93	25	3	Utah	Bakersfield, Calif.	FA '16	3/0/0/1
54	Shaq Thompson	LB	6-0	230	04/21/94	24	4	Washington	Sacramento, Calif.	D1 '15	14/11/0/0
60	Daryl Williams	T	6-6	330	08/31/92	26	4	Oklahoma	Lake Dallas, Texas	D4 '15	1/1/0/0
63	Brendan Mahon	G	6-4	320	01/17/95	23	R	Penn State	Randolph, N.J.	FA '18	2/0/0/10
65	Amini Silatolu	G	6-4	305	09/16/88	30	6	Midwestern State	Tracy, Calif.	FA ' 17	6/0/0/6
75	Matt Kalil	Ť	6-7	315	07/06/89	29	7	Southern California	Corona, Calif.	UFA '17 (MIN)	0/0/0/0
88	Greg Olsen	ŤĒ	6-5	255	03/11/85	33	12	Miami (Fla.)	Wayne, N.J.	TR '11 (CHI)	9/9/0/3
		-					-			\/	

# 2018 ROSTER BY EXPERIENCE

					UILA			LNILNOL			
NO	NAME	POS	HT	WT	DOB	AGE	EXP	COLLEGE	HOMETOWN	HOW ACQ	GP/GS/DNP/IA
<b>17th Year (1)</b> 90	Peppers, Julius	DE	6-7	295	01/18/80	38	17	North Carolina	Bailey, N.C.	UFA '17 (GB)	16/8/0/0
<b>15th Year (1)</b> 29	Adams, Mike	S	5-11	205	03/24/81	37	15	Delaware	Wayne, N.J.	UFA '17 (IND)	16/16/0/0
<b>14th Year (1)</b> 58	Davis, Thomas	LB	6-1	235	03/22/83	35	14	Georgia	Shellman, Ga.	D1 '05	12/12/0/0
<b>12th Year (1)</b> 67	Kalil, Ryan	С	6-2	300	03/29/85	33	12	Southern California	Corona, Calif.	D2b '07	16/16/0/0
<b>11th Year (1)</b> 44	Jansen, J.J.	LS	6-2	235	01/20/86	32	11	Notre Dame	Phoenix, Ariz.	TR '09 (GB)	16/0/0/0
<b>10th Year (1)</b> 41	Munnerlyn, Captain	СВ	5-9	195	04/10/88	30	10	South Carolina	Mobile, Ala.	UFA '17 (MIN)	16/5/0/0
<b>9th Year (2)</b> 74 71	Clark, Chris Newhouse, Marshall	T T	6-5 6-4	305 330	10/01/85 09/29/88	33 30	9 9	Southern Mississippi Texas Christian	New Orleans, La. Dallas, Texas	FA '18 TR '18 (BUF)	15/13/0/0 11/2/2/0
<b>8th Year (4)</b> 97 42 1 11	Addison, Mario Jones, Colin Newton, Cam Smith, Torrey	DE S QB WR	6-3 6-0 6-5 6-0	260 205 245 205	09/06/87 10/27/87 05/11/89 01/26/89	31 31 29 29	8 8 8	Troy Texas Christian Auburn Maryland	Tarrant, Ala. Bridgeport, Texas College Park, Ga. Falmouth, Va.	FA '12 TR '12 (SF) D1 '11 TR '18 (PHI)	16/16/0/0 16/1/0/0 14/14/0/2 11/6/1/4
<b>7th Year (5)</b> 38 59 93 95 13	Cadet, Travaris Kuechly, Luke Love, Kyle Poe, Dontari Wright, Jarius	RB LB DT DT WR	6-1 6-3 6-1 6-3 5-10	210 238 310 346 191	02/01/89 04/20/91 11/18/86 08/18/90 11/25/89	29 27 32 27 29	7 7 7 7 7	Appalachian State Boston College Mississippi State Memphis Arkansas	Miami, Fla. Cincinnati, Ohio College Park, Ga. Memphis, Tenn. Warren, Ark.	FA '18 D1 '12 FA '16 UFA '18 (ATL) FA '18	1/0/0/6 16/16/0/0 16/2/0/0 16/16/0/0 16/6/0/0
<b>6th Year (3)</b> 96 25 99	Horton, Wes Reid, Eric Short, Kawann	DE S DT	6-5 6-1 6-3	265 215 315	12/17/89 12/10/91 02/02/89	29 27 29	6 6 6	Southern California Louisiana State Purdue	Sherman Oaks, Calif. Geismar, La. East Chicago, Ind.	FA '16 FA '18 D2 '13	16/8/0/0 13/13/0/0 14/14/0/2
<i>5th Year (3)</i> 4 53 70	Catanzaro, Chandler Jacobs, Ben Turner, Trai	K LB G	6-3 6-4 6-3	200 240 315	02/26/91 04/17/88 06/14/93	27 30 25	5 5 5	Clemson Fresno State Louisiana State	Greenville, S.C. Las Vegas, Nev. New Orleans, La.	FA '18 FA '16 D3 '14	4/0/0/0 16/0/0/0 13/13/0/3
<b>4th Year (5)</b> 34 31 17 55 73	Artis-Payne, Cameron Doss, Lorenzo Funchess, Devin Mayo, David Van Roten, Greg	RB CB WR LB G	5-10 5-11 6-4 6-2 6-3	215 185 225 245 305	06/23/90 04/22/94 05/21/94 08/08/93 02/26/90	28 24 24 25 28	4 4 4 4 4	Auburn Tulane Michigan Texas State Pennsylvania	Harrisburg, Pa. New Orleans, La. Farmington, Mich. Scappoose, Ore Mineola, N.Y.	D5b '15 FA '18 D2 '15 D5a '15 FA'17	9/0/0/7 1/0/0/7 14/12/0/2 16/3/0/0 16/16/0/0
<b>3rd Year (5)</b> 24 92 69 82 5	Bradberry, James Butler, Vernon Larsen, Tyler Manhertz, Chris Palardy, Michael	CB DT C TE P	6-1 6-4 6-6 5-11	212 330 325 255 200	08/04/93 06/14/94 07/08/91 04/10/92 07/06/92	25 24 27 26 26	3 3 3 3 3	Samford Louisiana Tech Utah State Canisius Tennessee	Pleasant Grove, Ala. Summit, Miss. Sandy, Utah New York, N.Y. Fort Lauderdale, Fla.	D2 '16 D1 '16 FA '16 WV '16 (NO) FA '16	16/16/0/0 14/0/0/2 16/3/0/0 16/4/0/0 16/0/0/0
2nd Year (7) 40 91 35 3 22 72 10	Armah, Alex Cox Jr., Bryan Elder, Corn Gilbert, Garrett McCaffrey, Christian Moton, Taylor Samuel, Curtis	FB DE CB QB RB T WR	6-2 6-3 5-10 6-4 5-11 6-5 5-11	255 270 185 230 205 325 195	05/17/94 06/25/94 10/09/94 07/01/91 06/07/96 03/18/94 08/11/96	24 24 27 22 24 22	2 2 2 2 2 2 2 2 2	West Georgia Florida Miami (Fla.) Southern Methodist Stanford Western Michigan Ohio State	Lawrenceville, Ga. Ft. Lauderdale, Fla. Nashville, Tenn. Austin, Texas Highlands Ranch, Colo. Okemos, Mich. Brooklyn, N.Y.	D6 '17 FA '17 D5 '17 FA '18 D1 '17 D2b '17 D2a '17	16/2/0/0 11/0/0/5 13/0/0/3 1/0/0/0 16/16/0/0 16/16/0/0 13/8/0/3
<b>Rookie/1st Year (13)</b> 7 56 14 28 98 62 26 64 12 94 57 80 84	Allen, Kyle Carter Jr, Jermaine Frazier, Mose Gaulden, Rashaan Haynes, Marquis Hearn, Taylor Jackson, Donte Johnson, Dorian Moore, DJ Obada, Efe Smith, Andre Thomas, Ian Vander Laan, Jason	QB LB VWR G G G G WR DE LB TE TE		210 225 190 200 235 315 180 305 210 265 240 260 245	03/08/96 01/14/95 08/30/93 01/23/95 12/16/93 01/11/96 11/08/95 10/21/94 04/14/97 04/13/92 04/20/97 06/06/96 09/22/92	22 23 25 23 25 22 23 24 21 26 21 22 26	R R R R 1 R 1 R 1 R	Houston Maryland Memphis Tennessee Mississippi Clemson Louisiana State Pittsburgh Maryland none North Carolina Indiana Ferris State	Scottsdale, Ariz. Rockville, Md. Memphis, Tenn. Spring Hill, Tenn. Jacksonville, Fla. Willston, S.C. Metarie, La. Belle Vernon, Pa. Philadelphia, Pa. London, England Jacksonville, Fla. Baltimore, Md. Frankfort, III.	FA '18 D5 '18 FA '17 D3 '18 D4b '18 FA '18 FA '18 FA '17 D1 '18 FA '17 D7a '18 D4a '18 FA '18	2/1/0/0 16/1/0/0 1/0/0/3 15/0/0/1 4/0/0/12 4/0/0/0 16/16/0/0 0/0/1/0 16/10/0/0 10/0/0/6 3/0/0/13 16/6/0/0 0/0/0/2

# 2018 ROSTER BY POSITION

NO	NAME	POS	HT	WT	DOB	AGE	EXP	COLLEGE	HOMETOWN	HOW ACQ	GP/GS/DNP/IA
QUARTERBACKS (3)											
7	Allen, Kyle	QB	6-3	210	03/08/96	22	R	Houston	Scottsdale, Ariz.	FA '18	2/1/0/0
3	Gilbert, Garrett	QB	6-4	230	07/01/91	27	2	Southern Methodist	Austin, Texas	FA '18	1/0/0/0
1	Newton, Cam	QB	6-5	245	05/11/89	29	8	Auburn	College Park, Ga.	D1 '11	14/14/0/2
RUNNING BACKS (4)											
40	Armah, Alex	FB	6-2	255	05/17/94	24	2	West Georgia	Lawrenceville, Ga.	D6 '17	16/2/0/0
34	Artis-Payne, Cameron	RB	5-10	215	06/23/90	28	4	Auburn	Harrisburg, Pa.	D5b '15	9/0/0/7
38	Cadet, Travaris	RB	6-1	210	02/01/89	29	7	Appalachian State	Miami, Fla.	FA '18	1/0/0/6
22	McCaffrey, Christian	RB	5-11	205	06/07/96	20	2	Stanford	Highlands Ranch, Colo.	D1 '17	16/16/0/0
WIDE RECEIVERS (6)	)										
14	Frazier, Mose	WR	5-11	190	08/30/93	25	1	Memphis	Memphis, Tenn.	FA '17	1/0/0/3
17	Funchess, Devin	WR	6-4	225	05/21/94	24	4	Michigan	Farmington, Mich.	D2 '15	14/12/0/2
12	Moore, DJ	WR	6-0	210	04/14/97	21	R	Maryland	Philadelphia, Pa.	D1 '18	16/10/0/0
10	Samuel, Curtis	WR	5-11	195	08/11/96	22	2	Ohio State	Brooklyn, N.Y.	D2a '17	13/8/0/3
11	Smith, Torrey	WR	6-0	205	01/26/89	29	8	Maryland	Falmouth, Va.	TR '18 (PHI)	11/6/1/4
13	Wright, Jarius	WR	5-10	191	11/25/89	29	7	Arkansas	Warren, Ark.	FA '18	16/7/0/0
TIGHT ENDS (3)											
82	Manhertz, Chris	TE	6-6	255	04/10/92	26	3	Canisius	New York, N.Y.	WV '16 (NO)	16/4/0/0
80	Thomas, Ian	TE	6-4	260	06/06/96	22	R	Indiana	Baltimore, Md.	D4a '18	16/6/0/0
84	Vander Laan, Jason	TE	6-3	245	09/22/92	26	1	Ferris State	Frankfort, III.	FA '18	0/0/0/2
OFFENSIVE LINEMEN	N (9)										
74	Clark, Chris	Т	6-5	305	10/01/85	33	9	Southern Mississippi	New Orleans, La.	FA '18	15/13/0/0
62	Hearn, Taylor	G	6-4	315	01/11/96	22	R	Clemson	Willston, S.C.	FA '18	4/0/0/0
64	Johnson, Dorian	G	6-5	305	10/21/94	24	1	Pittsburgh	Belle Vernon, Pa.	FA '17	0/0/1/0
67	Kalil, Ryan	С	6-2	300	03/29/85	33	12	Southern California	Corona, Calif.	D2b '07	16/16/0/0
69	Larsen, Tyler	C	6-4	325	07/08/91	27	3	Utah State	Sandy, Utah	FA '16	16/3/0/0
72	Moton, Taylor	Ţ	6-5	325	03/18/94	22	2	Western Michigan	Okemos, Mich.	D2b '17	16/16/0/0
71	Newhouse, Marshall	T	6-4	330	09/29/88	30	9	Texas Christian	Dallas, Texas	TR '18 (BUF)	11/3/2/0
70 73	Turner, Trai	G	6-3	315	06/14/93	25 28	5	Louisiana State	New Orleans, La.	D3 '14	13/13/0/3
/3	Van Roten, Greg	G	6-3	305	02/26/90	28	4	Pennsylvania	Mineola, N.Y.	FA'17	16/16/0/0
SPECIALISTS (4)					00/00/01	07	r	01	0	FN (10	A 10 10 10
4	Catanzaro, Chandler	K	6-3	200	02/26/91	27	5	Clemson	Greenville, S.C.	FA '18	4/0/0/0
44 5	Jansen, J.J. Palardy, Michael	LS P	6-2 5-11	235 200	01/20/86 07/06/92	32 26	11 3	Notre Dame Tennessee	Phoenix, Ariz. Fort Lauderdale, Fla.	TR '09 (GB) FA '16	16/0/0/0 16/0/0/0
			0 11	200	01100132	20	0	1011103300	Torr Educidaic, Fla.	11/ 10	10/0/0/0
DEFENSIVE LINEMEN		DE	6-3	200	00/00/07	21	0	Trav	Tarrant, Ala.	FA (1.2	16/16/0/0
97 92	Addison, Mario Butler, Vernon	DE DT	6-3 6-4	260 330	09/06/87 06/14/94	31 24	8 3	Troy Louisiana Tech	Summit, Miss.	FA '12 D1 '16	14/0/0/2
91	Cox Jr., Bryan	DE	6-3	270	06/25/94	24	2	Florida	Ft. Lauderdale, Fla.	FA '17	14/0/0/2
98	Haynes, Marquis	DE	6-2	235	12/16/93	24	R	Mississippi	Jacksonville, Fla.	D4b '18	4/0/0/12
96	Horton, Wes	DE	6-5	265	12/17/89	29	6	Southern California	Sherman Oaks, Calif.	FA '16	16/8/0/0
93	Love, Kyle	DT	6-1	310	11/18/86	32	7	Mississippi State	College Park, Ga.	FA '16	16/2/0/0
94	Obada, Efe	DE	6-6	265	04/13/92	26	1	none	London, England	FA '17	10/0/0/6
90	Peppers, Julius	DE	6-7	295	01/18/80	38	17	North Carolina	Bailey, N.C.	UFA '17 (GB)	16/8/0/0
95	Poe, Dontari	DT	6-3	346	08/18/90	27	7	Memphis	Memphis, Tenn.	UFA '18 (ATL)	
99	Short, Kawann	DT	6-3	315	02/02/89	29	6	Purdue	East Chicago, Ind.	D2 '13	14/14/0/2
LINEBACKERS (6)											
56	Carter Jr, Jermaine	LB	6-1	225	01/14/95	23	R	Maryland	Rockville, Md.	D5 '18	16/1/0/0
58	Davis, Thomas	LB	6-1	235	03/22/83	35	14	Georgia	Shellman, Ga.	D1 '05	12/12/0/0
53	Jacobs, Ben	LB	6-4	240	04/17/88	30	5	Fresno State	Las Vegas, Nev.	FA '16	16/0/0/0
59	Kuechly, Luke	LB	6-3	238	04/20/91	27	7	Boston College	Cincinnati, Ohio	D1 '12	16/16/0/0
55	Mayo, David	LB	6-2	245	08/08/93	25	4	Texas State	Scappoose, Ore	D5a '15	16/3/0/0
57	Smith, Andre	LB	6-0	240	04/20/97	21	R	North Carolina	Jacksonville, Fla.	D7a '18	3/0/0/13
DEFENSIVE BACKS (S	9)										
29	Adams, Mike	S	5-11	205	03/24/81	37	15	Delaware	Wayne, N.J.	UFA '17 (IND)	16/16/0/0
24	Bradberry, James	CB	6-1	212	08/04/93	25	3	Samford	Pleasant Grove, Ala.	D2 '16	16/16/0/0
31	Doss, Lorenzo	CB	5-11	185	04/22/94	24	4	Tulane	New Orleans, La.	FA '18	1/0/0/7
		CB	5-10	185	10/09/94	24	2	Miami (Fla.)	Nashville, Tenn.	D5 '17	13/0/0/3
35	Elder, Corn	02						-	о : IIII т		
35 28	Gaulden, Rashaan	S	6-1	200	01/23/95	23	R	Tennessee	Spring Hill, Tenn.	D3 '18	15/0/0/1
35 28 26	Gaulden, Rashaan Jackson, Donte	S CB	5-10	180	11/08/95	23	R	Louisiana State	Metarie, La.	D2 '18	16/16/0/0
35 28 26 42	Gaulden, Rashaan Jackson, Donte Jones, Colin	S CB S	5-10 6-0	180 205	11/08/95 10/27/87	23 31	R 8	Louisiana State Texas Christian	Metarie, La. Bridgeport, Texas	D2 '18 TR '12 (SF)	16/16/0/0 16/1/0/0
35 28 26	Gaulden, Rashaan Jackson, Donte	S CB	5-10	180	11/08/95	23	R	Louisiana State	Metarie, La.	D2 '18	16/16/0/0 16/1/0/0

# 2018 REGULAR SEASON STATISTICS

WON 7, LOST 9           09/09         W           09/16         L           09/23         W           10/14         L           10/27         W           10/14         L           10/21         W           10/28         W           11/14         L           10/28         W           11/04         W           11/18         L           11/25         L           12/02         L           12/09         L           12/17         L           12/23         L           12/30         W            Mode/Att           3rd Down: Made/Att         3rd Down Pct.           POSSESSION AVG.         TOTAL NET YARDS           TOTAL NET YARDS RUSHING         Avg. Per Game           Total Plays         Avg. Per Game           Total Plays         Avg. Per Game           Avg. Per Game         Scked/Yards Lost           Gross Yards         Att./Completions           Completion Pct.         Had Intercepted           PUNTS/AVERAGE         NET PUNTING AVG.           PENALTIES/VARDS         PENALTIES/VARDS<	16-8 24-31 31-21 33-31 17-23 21-17 36-21 42-28 21-52 19-20 27-30 17-24 20-26 9-12 10-24 33-14	Dallas at Atlanta Cincinnati N.Y. Giants at Washingtoi at Philadelph Baltimore Tampa Bay at Pittsburgh at Detroit Seattle at Tampa Bay at Cleveland New Orlean Atlanta at New Orlean <b>CAROLINA</b> 356 117 212 27 77/185 41.6 9/19 47.4 30.44 5972 373.3 1011 5.9 2136 133.5 416 3836 239.8 32/235 4071 563/378 67.1 16 61/45.2 61/41.0 92/818 20/6	ia 69,6' 73,8 73,5 62,8' 61,9' 74,0' 74,0' 74,0' 74,0' 74,0' 74,0' 74,0' 74,0' 74,0' 74,0' 73,7'	28 51 52 52 53 53 53 53 53 53 53 53 53 53 53 53 53		RUSHING McCaffrey Newton Moore C. Anderson Samuel Artis-Payne Wright Heinicke Allen Cadet Armah TEAM OPPONENTS RECEIVING McCaffrey Moore Funchess Wright Samuel Thomas Olsen T. Smith Artis-Payne Manhertz C. Anderson Byrd Armah Cadet Barner TEAM OPPONENTS INTERCEPTIONS Jackson Adams Reid Bradberry Jones Munnerlyn Kuechly Obada TEAM OPPONENTS		No. 219 101 13 24 8 19 2 5 5 11 9 416 384 No. 107 55 44 43 39 36 27 17 3 22 1 1 1 1 378 353 No. 4 3 1 1 1 1 1 1 1 1 1 1 1 1 1	Yds 1098 488 172 104 84 69 39 31 19 17 15 <b>2136</b> 1804 Yds 867 788 549 447 494 333 291 190 15 52 24 8 5 5 224 8 5 5 3 4071 4062 Yds 0 11 39 29 5 2 0 0 86 179	Avg 5.0 4.8 13.2 4.3 10.5 3.6 19.5 6.2 3.8 1.5 1.7 5.1 4.7 Avg 8.1 14.3 12.5 10.4 12.7 9.3 10.8 11.2 5.0 26.0 24.0 8.0 5.0 3.0 10.8 11.5 Avg 0.0 3.7 39.0 29.0 5.0 2.0 0.0 0.0 6.6 11.2	Long 59 29 32 22 33t 15t 34 19 10 5 4 <b>59</b> <b>60</b> Long 38 82 27 33 55t 23 31 23 35 13 50t 24t 8 5 5 3 82 <b>75t</b> Long 0 18 39 29 5 20 0 38 82 <b>75t</b> 31 23 35 13 50t 24t 8 5 5 3 82 <b>75t</b> 31 23 35 13 50t 24t 8 5 5 3 82 <b>75t</b> 31 23 35 13 50t 24t 8 5 5 3 82 <b>75t</b> 31 23 35 13 50t 24t 8 5 5 3 82 <b>75t</b> <b>1</b> 30 50 13 50t 24t 8 5 5 3 82 <b>75t</b> <b>1</b> 30 50 <b>1</b> 30 50 <b>1</b> 30 50 <b>1</b> 30 50 <b>1</b> 30 50 <b>1</b> 30 50 <b>1</b> 30 50 <b>1</b> 30 50 <b>1</b> 30 50 <b>1</b> 30 50 <b>1</b> 30 50 <b>1</b> 30 50 <b>1</b> 30 50 <b>1</b> 30 50 <b>1</b> 30 <b>5</b> 50 <b>1</b> 30 <b>5</b> 50 <b>1</b> <b>3</b> <b>5</b> <b>5</b> <b>3</b> <b>82</b> <b>75t</b> <b>1</b> <b>3</b> <b>3</b> <b>5</b> <b>5</b> <b>3</b> <b>82</b> <b>75t</b> <b>1</b> <b>3</b> <b>3</b> <b>5</b> <b>5</b> <b>3</b> <b>82</b> <b>75t</b> <b>1</b> <b>3</b> <b>3</b> <b>5</b> <b>5</b> <b>3</b> <b>82</b> <b>75t</b> <b>1</b> <b>3</b> <b>3</b> <b>5</b> <b>5</b> <b>3</b> <b>3</b> <b>5</b> <b>5</b> <b>5</b> <b>3</b> <b>82</b> <b>75t</b> <b>1</b> <b>5</b> <b>5</b> <b>2</b> 0 0 <b>3</b> <b>5</b> <b>5</b> <b>5</b> <b>5</b> <b>5</b> <b>5</b> <b>5</b> <b>5</b>	<b>TD</b> 7 4 0 2 1 0 0 1 0 2 <b>17</b> <b>13</b> <b>TD</b> 6 2 4 1 1 0 0 0 1 1 5 2 4 4 2 0 1 1 1 0 0 0 2 <b>17</b> <b>13</b> <b>TD</b> 6 2 4 1 0 0 2 <b>17</b> <b>1</b> 0 0 0 1 0 2 <b>17</b> <b>1</b> 0 0 0 1 1 0 2 <b>1</b> <b>1</b> 0 0 0 1 1 0 2 <b>1</b> <b>1</b> 0 0 0 1 1 0 2 <b>1</b> <b>1</b> 0 0 0 1 1 0 2 <b>1</b> <b>1</b> 0 0 0 1 1 0 2 <b>1</b> <b>1</b> 0 0 0 1 1 0 0 2 <b>1</b> <b>1</b> <b>1</b> 0 0 0 1 1 0 0 2 <b>1</b> <b>1</b> <b>1</b> <b>1</b> <b>1</b> <b>1</b> <b>1</b> <b>1</b> <b>1</b> <b>1</b>
TOUCHDOWNS Rushing Passing Returns		46 17 28 1	46 13 32 1			PUNTING Palardy CAROLINA OPPONENTS	No. 61 <b>61</b> 64	Yds 2759 <b>2759</b> <b>2928</b>	45.2 4 <b>45.2 4</b>	41.0 4 41.0 4	ln Lg 24 59 24 59 24 59 25 62	<b>B</b> 0 <b>0</b> <b>0</b>
SCORE BY PERIODS Team Opponents Scoring	<b>Q1</b> 96 89 TD Ru	<b>Q2</b> 128 104 <b>Pa</b>	Q3 40 83 Rt K-PAT	112	PTS         975           0         376           0         382           S         PTS	<b>PUNT RETURNS</b> Byrd Barner Moore <b>TEAM</b>		Ret 11 7 6 24	5 1 6 2 5 3	/ds         Avg           104         9.5           29         4.1           32         5.3           165         6.9	<b>Long</b> 30 13 15 <b>30</b>	<b>TD</b> 0 0 0 <b>0</b>
	IJ     RU       13     7       0     0       7     2       4     0       4     4       0     0       2     0       2     2	6 0 5 4 0 4 0 2 0	Rt         F-PAI           0         -           0         30/33           0         -           0         -           0         -           0         -           0         -           0         -           0         -           0         -           0         -           0         -           0         -           0         -           0         -           0         -	5/5	$\begin{array}{cccc} \mathbf{S} & \mathbf{F1S} \\ 0 & 78 \\ 0 & 72 \\ 0 & 42 \\ 0 & 24 \\ 0 & 24 \\ 0 & 24 \\ 0 & 24 \\ 0 & 22 \\ 0 & 14 \\ 0 & 12 \end{array}$	OPPONENTS KICKOFF RETURNS Samuel Barner Moore Byrd TEAM OPPONENTS	5	24 22 No. 10 9 5 2 26 17		Avg         20.9         24.4         23.8         17.0         22.4         23.9         24.4         23.9         24.4         23.8         17.0         22.4         23.9         24.4         23.9         24.4         23.9         24.4         23.9         24.4         23.9         24.4         23.9         24.4         23.9         24.4         23.9         24.4         23.9         24.4         23.9         24.4         23.9         24.4         23.9         24.4         23.9         24.4         23.9         24.4         23.9         24.4         23.9         24.4         23.9         24.4	23 Long 32 37 32 22 37 50	<b>TD</b> 0 0 0 0 0 0 <b>0</b> 0 0 0 0
Moore Thomas Wright Allen C. Anderson Artis-Payne Jones	$\begin{array}{cccc} 2 & 0 \\ 2 & 0 \\ 1 & 0 \\ 1 & 1 \\ 1 & 0 \\ 1 & 1 \\ 1 & 0 \end{array}$	2 1 0 1 0 0	0 - 0 - 0 - 0 - 0 - 1 -		$\begin{array}{cccc} 0 & 12 \\ 0 & 12 \\ 0 & 8 \\ 0 & 6 \\ 0 & 6 \\ 0 & 6 \\ 0 & 6 \\ 0 & 6 \end{array}$	FIELD GOALS Catanzaro Gano TEAM OPPONENTS	0/0 1 0/0 3 0/0 4 0/0 2	-29 30-3 /1 2/2 /3 4/5 /4 6/7 /2 7/8	2 0/0 5 4/4 7 4/4 8 7/8	50+         FG           2/2         5/5           3/4         14/16           5/6         19/21           4/5         20/23	7/8 30/33 <b>37/41</b> <b>42/43</b>	POINTS 22 72 94 102
Manhertz Jackson TEAM OPPONENTS 2-POINT CONVERSIO	1 0 0 0 46 17 46 13	1 0 <b>28</b> <b>32</b> 2-5, Opponents	0 - 0 - 1 37/41 1 42/43	- 19/21 20/23	0 6 0 2 0 376 0 382	FUMBLES (Lost): f 1(0), Samuel 1(1). SACKS: Addison 9. 2.0, Horton 1.5, Lo CAROLINA 35, OPF	0, Peppers 5. ve 1.5, Bradb	0, Thompson	n 3.5, Short 3.	.0, Kuechly 2.0, Mu	ınnerlyn 2.0,	Obada
PASSING Newton Heinicke Allen Gilbert McCaffrey TEAM OPPONEN		Att 471 57 31 3 1 563 529	Cmp         Yds           320         3395           35         320           20         266           2         401           353         4062	67.9 61.4 64.5 66.7 100.0 <b>67.1</b>	Yds/Att 7.21 5.61 8.58 13.33 50.00 7.23 7.68	TD         TD?           24         5.           1         1.           2         6.           0         0.           1         100.           28         5.           32         6.	1 1; 8 ; 5 ; 0 ; 0 ; 0 ; 0 ; 0 ;	3 2 3 5 0 0 0 0 0 0 6 2	%         Long           .8         82           .3         33           .0         53t           .0         31           .0         50t           .8         82           .5         75t	29 (213) 2 (17) 0 (0) 1 (5) 0 (0) <b>32 (235)</b>	<b>Rating</b> 94.2 60.6 113.1 109.7 158.3 <b>92.9</b> <b>99.6</b>	

### CAROLINA PANTHERS 2018 REGULAR SEASON DEFENSIVE STATISTICS (coaches film review)

		TACKLES									
PLAYER	TOTAL	SOLO	ASSIST	SACKS	QBP	FF	FR	INT	YDS	PD	TD
Luke Kuechly	156	122	34	2.0	7	2	1	1	0	6	-
Shaq Thompson	87	55	32	3.5	9	1	-	-	-	2	-
Thomas Davis	84	49	35	-	12	-	2	-	-	6	-
Donte Jackson	83	75	8	1.0	-	1	-	4	0	7	-
Mike Adams	77	65	12	-	3	-	-	3	11	4	-
Eric Reid	73	68	5	1.0	4	-	-	1	39	5	-
James Bradberry	69	57	12	1.0	1	1	-	1	29	20	-
Kawann Short	50	38	12	3.0	22	1	-	-	-	-	-
Captain Munnerlyn	47	40	7	2.0	5	-	1	1	2	10	-
Mario Addison	40	29	11	9.0	14	2	-	-	-	-	-
Dontari Poe	32	14	18	1.0	8	-	-	-	-	-	-
Julius Peppers	27	19	8	5.0	9	2	1	-	-	7	-
Kyle Love	23	16	7	1.5	12	3	2	-	-	1	-
Wes Horton	22	14	8	1.5	5	-	-	-	-	-	-
Vernon Butler	21	10	11	0.5	10	-	1	-	-	-	-
Colin Jones	14	12	2	-	-	-	-	1	5	1	-
Rashaan Gaulden	12	10	2	-	-	-	-	-	-	1	-
Jermaine Carter, Jr.	12	6	6	-	1	-	-	-	-	-	-
Bryan Cox, Jr.	10	6	4	-	3	-	-	-	-	-	-
David Mayo	9	6	3	-	3	-	-	-	-	-	-
Efe Obada	8	6	2	2.0	6	-	-	1	0	3	-
Da'Norris Searcy	7	5	2	-	-	-	-	-	-	-	-
Corn Elder	4	2	2	-	-	-	-	-	-	-	-
Marquis Haynes	1	1	0	-	-	-	-	-	-	-	-
Andre Smith	1	1	0	-	-	-	-	-	-	-	-

#### CAROLINA PANTHERS 2018 REGULAR SEASON SPECIAL TEAMS STATISTICS (coaches film review)

PLAYER	TACKLES	FF	FR	BLK	TD
Colin Jones	6		1	-	1
Curtis Samuel	6	-	_	-	-
Ben Jacobs	6	-	-	-	-
Rashaan Gaulden	4	-	-	-	-
Shaq Thompson	4	-	-	-	-
Alex Armah	2	-	-	-	-
Jermaine Carter	2	-	-	-	-
Marquis Haynes	2	-	-	-	-
David Mayo	2	-	-	-	-
Andre Smith	2	-	-	-	-
lan Thomas	2	-	-	-	-
Cameron Artis-Payne	1	-	-	-	-
Kenjon Barner	1	-	-	-	-
Damiere Byrd	1	-	-	-	-
Chandler Catanzaro	1	-	-	-	-
Lorenzo Doss	1	-	-	-	-
Graham Gano	1	-	-	-	-
Donte Jackson	1	-	-	-	-
J.J. Jansen	1	-	-	-	-
Jared Norris	1	-	-	-	-
Eric Reid	1	-	-	-	-