

GHRUNGLES



ہRØŁÎÑÅ ₽ÅÑTH£RŠ (6-9) AT NEW ORLEANS SAINTS (13-2)

MERCEDES-BENZ SUPERDOME (74,295) / DECEMBER 30, 2018 / 1:00 P.M. / PANTHERS.COM

ہRØŁ1ÑÅ PLÅYŠ Ñ£₩ ØRL£ÅÑŠ 1Ñ F1ÑÅL£

ہRØŁ1ÑÅ AT NEW ORLEANS

- Against Atlanta, Christian McCaffrey finished with 12 receptions for a team-high yards receiving, his fourth career game with at least 10 receptions. The performance gave McCaffrey 106 receptions for the season, breaking the NFL record for receptions by a running back in a single season (Matt Forte, 102, 2014). McCaffrey also broke Steve Smith's single-season franchise record (103 - 2005) for most receptions by a Panthers player, regardless of position.
- Christian McCaffrey rushed for 101 yards on 21 carries, his fourth career 100-yard rushing game. He has 1,080 rushing yards this season, as he recorded the sixth 1,000yard rushing season and became the fifth different player with 1,000 rushing yards in franchise history. McCaffrey became the third player in NFL history, joining LaDainian Tomlinson and Matt Forte, to record at least 100 receptions and 1,000 rushing vards in a single season.
- McCaffrey needs four receiving yards to join Alvin Kamara as the only two players in NFL history with 1,500 career rushing yards and 1,500 career receiving yards in their first two seasons
- Julius Peppers recovered a fumble in the fourth quarter, marking his 21st career fumble recovery and 10th as a Panthers player. Peppers has the most fumble recoveries of any player in the NFL since 2002, the year he was drafted by Carolina.
- In his first career start last week, Taylor Heinicke finished with 274 passing yards on 33-of-53 passing for one touchdown and three interceptions. Heinicke's 33 completions and 53 attempts each ranked third in single-game franchise history. Heinicke and backup quarterback Kyle Allen combined for 37 completions, the most team completions in a single game in franchise history.

brøädćäšt iñførmät1øñ



F₀X

(WJZY in Charlotte)

Play-by-Play: Kenny Albert Analyst: Ronde Barber Sideline: Kristina Pink



WBT-AM (1110 AM/99.3 FM in Charlotte)

Play-by-Play: Mick Mixon Analyst: Jim Szoke Analyst: Eugene Robinson

Sideline: Kevin Donnallev



SPANISH RADIO

WGSP-FM

(102.3 FM in Charlotte) Play-by-Play: Jaime Moreno

Analyst: Luis Moreno, Jr.

ŠTÅTΊT΀ÅŁ RÅÑKÎÑGŠ

			1		
		Caro	lina	w O	rleans
OFFENSE		Avg.	Rank	Avg.	Rank
Total Yards Per Game		373.2	11th	384.9	6th
Rushing Yards Per Game		135.0	4th	122.7	11th
Rushing Yards Per Attempt		5.3	1st	4.1	27th
Passing Net Yards Per Gam	е	238.2	17th(t)	262.1	11th
Sacks Per Pass Play		5.5%	7th	3.5%	3rd
Sacks Allowed		31	7th	18	2nd
Third Down Efficiency		41.3	11th	44.8	7th
Points Per Game		22.9	17th(t)	32.7	2nd
DEFENSE					
Total Yards Per Game		357.1	17th	347.4	13th
Rushing Yards Per Game		108.0	10th	78.1	1st
Rushing Yards Per Attempt		4.5	18th	3.7	3rd
Passing Net Yards Per Gam	е	249.1	21st	269.3	28th
Sacks Per Pass Play		6.1%	26th	8.1%	4th
Sacks		33	25th(t)	48	3rd(t)
Third Down Efficiency		39.9	20th	40.9	23rd
Points Per Game		24.5	21st	21.3	8th(t)
Deseine	Vda	C0/	TD	INT	D4~
Passing Cam Newton, Car.	Yds 3395	Cmp% 67.9	TD 24	INT 13	Rtg 94.2
Drew Brees, N.O.	3992	74.4	32	5	115.7
Diew Diees, N.O.	3332	74.4	32	J	113.7
Rushing	Att	Yds	Avg	Lng	TD
Christian McCaffrey, Car.	215	1080	5.0	59	7
Alvin Kamara, N.O.	194	883	4.6	49t	14
·					
Receiving	Rec	Yds	Avg	Lng	TD
Christian McCaffrey, Car.	106	845	8.0	38	6
Michael Thomas, N.O.	120	1376	11.5	72t	9





WEEK 15: CAROLINA PANTHERS VS NEW ORLEANS SAINTS



bēštiñg thē ŠÅ1ÑTŠ

Rushing yards: 210, DeAngelo Williams at New Orleans (12/30/12) Receiving yards: 192, Muhsin Muhammad at New Orleans (9/13/98) **Receptions:** 10, 3x, Greg Olsen (12/7/14), Steve Smith (10/1/06), Muhsin Muhammad (12/5/04)

Passing yards: 349, Cam Newton at New Orleans (1/7/18)*

*-postseason

Š£R1£Š ñūmßērš

Carolina is tied in the all-time series with New Orleans, 24-24, including a 12-12 record on the road. The Panthers have played the Saints more than any other team in franchise history. New Orleans won the first matchup this season, two weeks ago on Monday Night Football.

BY THE NUMBERS

Record vs. Saints: 24-24 Road record at Saints: 12-12 **Last game:** N.O. 12 Car. 9 (12/17/18)

Last game at New Orleans: N.O. 31 Car. 26 (1/17/18) **Last Panthers win:** Car. 23 N.O. 20 (11/17/16) Last Saints win: N.O. 12 Car. 9 (12/17/18)

Panthers largest winning margin: 32 at Car. (1/2/00) Saints largest winning margin: 31 at Car. (11/1/10)

Current series streak: N.O. W4 (2017-)

Panthers longest win streak: 4 games, twice (2002-04, 2005-07)

Saints longest win streak: 5 games, (2000-02) Most Points, Panthers: 45 at Car. (1/2/00) Most Points, Saints: 45 at N.O. (1/1/12) Most Points, both teams: 82 at N.O. (12/30/12) Fewest Points, Panthers: 3 at Car. (11/7/10) **Fewest Points, Saints:** 0 at N.O. (10/19/97) Fewest Points, both teams: 13 at N.O. (10/19/97)

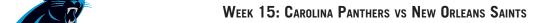
Š£R1£Š 1ÑFØ



	Home: 12-12Away: 12-12		
	NEW ORLEANS		
	at New Orleans		
09/08/96	at New Orleans	.W	22-20
10/20/96	NEW ORLEANS	.W	19-7
10/19/97	at New Orleans	.W	13-0
11/30/97	NEW ORLEANS	.L	13-16
	at New Orleans		
11/01/98	NEW ORLEANS	.W	31-17
09/12/99	at New Orleans	.L	10-19
01/02/00	NEW ORLEANS	.W	45-13
	at New Orleans		
11/12/00	NEW ORLEANS	.L	10-20
10/14/01	NEW ORLEANS	.L	25-27
12/02/01	at New Orleans	.L	23-27
11/10/02	NEW ORLEANS	.L	24-34
	at New Orleans		
	NEW ORLEANS		
	at New Orleans		
	at New Orleans		
	NEW ORLEANS		
	NEW ORLEANS		
12/18/05	at New Orleans (at LSU)	.W	27-10
10/01/06	NEW ORLEANS	.W	. 21-18
	at New Orleans		
10/07/07	at New Orleans	.W	16-13
	NEW ORLEANS		
	NEW ORLEANS		
	at New Orleans		
	at New Orleans		
01/03/10	NEW ORLEANS	.W	. 23-10
	at New Orleans		
	NEW ORLEANS		
	NEW ORLEANS		
	at New Orleans		
	NEW ORLEANS		
12/30/12	at New Orleans	.W	44-38
12/08/13	at New Orleans (Sunday Night)	.L	13-31
12/22/13	NEW ORLEANS	.W	17-13
	NEW ORLEANS (Thursday Night)		
12/07/14	at New Orleans	.W	41-10
09/27/15	NEW ORLEANS	.W	27-22
12/06/15	at New Orleans	.W	41-38
	at New Orleans		
	NEW ORLEANS (Thursday Night)		
	NEW ORLEANS		
12/03/17	at New Orleans	.L	21-31
	at New Orleans (playoffs)		
	NEW ORLEANS		









ۯÑÑ£€TÎØÑŠ

Coaching Connections

- Panthers running game coordinator John Matsko coached for the Saints from 1994-96.
- Panthers running backs coach Jim Skipper coached for the Saints from 1986-95, and was born in Breaux Bridge, La.
- Panthers assistant defensive line coach Sam Mills III is the son of former Saints and Panthers linebacker Sam Mills, who played for New Orleans from 1986-94 and is in the Saints and Panthers Halls of Fame.
- Panthers defensive coordinator Eric Washington is a native of Shreveport, La., and played at Grambling State University.
- Panthers linebackers coach Steve Russ played with Saints quarterbacks coach Joe Lombardi at Air Force.
- Saints assistant wide receivers coach Ronald Curry served as the athletic director and head football coach at Mooresville Christian Academy in Mooresville, N.C. Curry also played collegiately at University of North Carolina. Curry played with Panthers defensive end Julius Peppers on both the football and basketball teams.
- Saints defensive line coach Ryan Nielsen served as the defensive line/recruiting coordinator/run game coordinator at North Carolina State from 2013-16.
- Saints head athletic trainer Scottie Patton served as the student athletic trainer at Appalachian State from 1986-90 and graduate assistant athletic trainer at South Carolina from 1990-91.
- Panthers safety Mike Adams played for Saints linebackers coach Mike Nolan, when he served as head coach of the San Francisco 49ers. Carolina tight ends coach Pete Hoener served on Nolan's San Francisco offensive coaching staff from 2005-08.

Player Connections

- Panthers running back Travaris Cadet played for New Orleans from 2012-16.
- Panthers tight end Chris Manhertz played for New Orleans from 2015-16.
- Saints safety Kurt Coleman played for the Panthers from 2015-2017.
- Saints linebacker A.J. Klein played for the Panthers from 2013-16 after he was drafted by the Panthers in the fifth round of the 2013 NFL Draft.

Regional Connections

- Panthers guard Trai Turner is from New Orleans and played collegiately at LSU.
- Panthers safety Eric Reid is from Geismar, La., and played at LSU.
- Panthers cornerback Donte Jackson is from Metairie, La., and went to LSU.
- Panthers cornerback Lorenzo Doss is from New Orleans and played at Tulane.
- Saints tight end Benjamin Watson is a native of Rock Hill, S.C.

College Connections

- Panthers defensive tackle Vernon Butler played collegiately at Louisiana Tech.
- Saints defensive tackle Taylor Stallworth played at South Carolina.
- Panthers running back Christian McCaffrey and Saints tackle Andrus Peat were college teammates at Stanford.
- Panthers wide receiver Mose Frazier and Saints cornerback Arthur Maulet were college teammates at Memphis.
- Saints linebacker Alex Anzalone and Panthers defensive end Bryan Cox, Jr. played together at Florida.
- Saints defensive tackle Tyeler Davison and Panthers linebacker Ben Jacobs played together at Fresno State.
- Saints tight end Benjamin Watson and Panthers linebacker Thomas Davis played together at Georgia.
- Saints center Will Clapp and Panthers cornerback Donte Jackson played together at LSU.
- Saints wide receiver Michael Thomas, cornerback Eli Apple, safety Vonn Bell, cornerback Marshon Lattimore and Panthers wide receiver Curtis Samuel all played together at Ohio State.
- Saints running back Alvin Kamara and Panthers safety Rashaan Gaulden played together at Tennessee.
- Saints running back Dwayne Washington and Panthers linebacker Shaq Thompson played together at Washington.



ۯÅ€H£Š



Ron RIVERA

NFL: 22nd season

Panthers HC: 8th season

Regular Season: 70-56-1 (.555)

Postseason: 3-4 (.429)

Ron Rivera became the fourth coach in Carolina Panthers history on January 11, 2011.

In seven seasons, Rivera has guided the team to a Super Bowl appearance, an NFC Championship and three NFC South titles. The Panthers have advanced to the playoffs in four of the last five seasons, tied for the most in the NFC over that span. Rivera is a two-time (2013 and 2015) Associated Press NFL Coach of the Year award winner. In 2015, Rivera led the Panthers to the second Super Bowl appearance in team history following a franchise-best 15-1 record and their third consecutive NFC South championship. In the process, Carolina became the fourth team in the Super Bowl era to start a season 14-0. Carolina's 18-game regular season winning streak, beginning in 2014, was the longest in NFC history. In 2013, Rivera guided Carolina to its first playoff appearance since 2008 and in 2014, he led the Panthers to the team's first playoff win since 2005.

Before joining the Panthers in 2011, Rivera coached the San Diego Chargers (2007-10), Chicago Bears (2004-06, 1997-98) and Philadelphia Eagles (1999-03). In 2006, the Bears defense led the NFL with 44 takeaways, helping propel Chicago to an appearance in Super Bowl XLI.

Rivera is just the third Latino head coach in NFL history, joining Tom Flores with the Oakland Raiders (1979-87) and Seattle Seahawks (1992-94) and Tom Fears with the New Orleans Saints (1967-70).

A second-round draft choice in 1984 by Chicago, Rivera played nine seasons with the Bears. Primarily an outside linebacker, he was a member of the Super Bowl XX championship team in 1985.

An All-American at the University of California, Rivera finished his career as the school's all-time leader in sacks with 22 and tackles with 336.

Born January 7, 1962 in Fort Ord, Calif., he and his wife, Stephanie, have two children — Christopher and Courtney.

	RIVERA COACHING	HISTORY
2011-	Carolina Panthers	Head Coach
2008-10	San Diego Chargers	Defensive Coordinator
2007-08	San Diego Chargers	Inside Linebackers
2004-06	Chicago Bears	Defensive Coordinator
1999-2003	Philadelphia Eagles	Linebackers
1997-98	Chicago Bears	Defensive Quality Control



Sean PAYTON

NFL: 22nd season Saints HC: 13th season

Regular Season: 118-73 (.618)

Postseason: 7-5 (.583)

Sean Payton was named the 14th head coach in Saints history on Jan. 18, 2006 and has led the team to six playoff appearances, four NFC South titles, two NFC Championship berths and the Super Bowl XLIV title.

Payton earned unanimous NFL Coach of the Year honors in his first season in 2006 and received the same honors from several outlets in 2009. Considered one of the NFL's brightest offensive minds, Payton has helped the Saints rank among the league's top 10 offenses each season since his arrival, including finishing first in the NFL six times including 2016 and putting up an NFL-record 7,474 net yards in 2011. Defensively, Saints ranked fourth in the league in 2010 and 2013.

Payton previously coached with the Dallas Cowboys (2003-05), New York Giants (1999-2002), and Philadelphia Eagles (1997-98).

Payton earned a degree in communications at Eastern Illinois, where he departed with a school-record 10,665 passing yards, then the third-highest total in NCAA Division I-AA history. A three-time All-American, Payton had brief playing stops with Chicago of the Arena League, the CFL's Ottawa Rough Riders and the Chicago Bears in 1987. Payton coached collegiately at San Diego State (1988-89, 1992-93), Indiana State (1990-91), Miami (Ohio) (1994-95) and Illinois (1996).

Born December 29, 1963 in San Mateo, Calif., and raised in Naperville, III. He has a daughter, Meghan, and a son, Connor.

	PAYTON COACHING	HISTORY
2006-	New Orleans Saints	Head Coach
2005	Dallas Cowboys	Assistant Head Coach/
		Passing Game Coordinator
2003-04	Dallas Cowboys	Assistant Head Coach/
		Quarterbacks
2000-02	New York Giants	Offensive Coordinator
1999	New York Giants	Quarterbacks
1997-98	Philadelphia Eagles	Quarterbacks
1996	Illinois	Quarterbacks
1994-95	Miami (Ohio)	Offensive Coordinator
1992-93	San Diego State	Running Backs/
		Quarterbacks
1990-91	Indiana State	Quarterbacks/Receivers
1988-89	San Diego State	Graduate Assistant

THE LAST TIME...

GAME SUMMARY

New Orleans 12 - Carolina 9 Dec. 17, 2018 • Bank of America Stadium • Charlotte, NC

CHARLOTTE -- Despite holding leading the game through three quarters, the Panthers lost their sixth straight game, falling to the Saints 12-9 at Bank of America Stadium on Monday Night Football. With Carolina clinging to a 7-6 lead since halftime, the Saints seized control early in the fourth with a 16-yard rush from running back Alvin Kamara into the endzone. The Saints elected to go for two, but rookie cornerback Donte Jackson picked off quarterback Drew Brees and exploded into the Panthers endzone, cutting the score to 12-9. An offensive holding call and a sack on quarterback Cam Newton - New Orleans' fourth of the night - spoiled Carolina's drive, giving Brees and the Saints the ball back with 8:51 remaining. With 1:51 left, cornerback James Bradberry forced a fumble by Saints wide receiver Tommylee Lewis after his attempt to score on a four-yard rush. Carolina's offense gained possession with no timeouts, but couldn't score as time ran out. Following a low scoring first half, neither team could find their footing in the third quarter. A roughing the kicker penalty kept New Orleans' second drive alive, but the Panthers defense forced a three-and-out. The offense began chipping away from their own 15, gaining 35 yards, until DJ Moore fumbled after a 22-yard rush. New Orleans offense would take over on its 16 and, following a Carolina sack, benefitted from a defensive pass interference on secondand-18 to build steam near the end of the quarter to set up the finish. After uneventful drives for each team to start the game, the Panthers brought the heat on their second series. On third-and-10, a 17-yard Newton completion to wideout Curtis Samuel netted an extra 15 yards after Saints defensive end Marcus Davenport was called for roughing the passer. Three plays later, on fourth-and-2 from midfield, McCaffrey surprised the Saints - and Panthers fans - with a fake run before lofting a pass to tight end Chris Manhertz for a touchdown and a 7-0 lead. Manhertz was wide open at the Saints 37 and coasted in for his first career touchdown on McCaffrey's first pass as a pro. New Orleans quickly drove into Carolina territory following a 50-yard kickoff return by Kamara and a 22-yard Mark Ingram rush. The drive ended with points after kicker Wil Lutz nailed a 46-yarder near the end of the first quarter. A crucial tackle by linebacker Thomas Davis on third-and-6 would hold the marching Saints to another Lutz field goal to begin the second quarter. The teams traded empty possessions for much of the quarter before an eventful final two minutes. Brees looked to strike on a deep pass to tight end Dan Arnold, but a Davis deflection allowed Bradberry to earn his first interception of the season. With 18 seconds remaining, the Panthers found themselves on the New Orleans 13, but cornerback Eli Apple snatched a Newton pass intended for wideout Devin Funchess out of the air to give the Saints momentum heading into halftime.

RUSHING				ATT	YDS	AVG	LG	TD
C.McCaffrey				15	53	3.5	9	(
D.Moore				1	22	22.0	22	(
C.Newton				5	15	3.0	5	(
C.Samuel				2	8	4.0	6	(
Total				23	98	4.3	22	(
PASSING	ATT	CMP	YDS	SK/YD	TD	LG	IN	Rtg
C.Newton	29	16	131	4/32	0	22	1	52.
C.McCaffrey	1	1	50	0/0	1	50	0	158.
Total	30	17	181	4/32	1	50	1	71.
PASS RECEIVING				REC	YDS	AVG	LG	TI
C.McCaffrey				8	67	8.4	22	(
I.Wright				3 2	21	7.0	9	(
.Thomas				2	14	7.0	8	(
D.Moore				2	12	6.0	7	(
C.Manhertz				1	50	50.0	50	
C.Samuel				1	17	17.0	17	(
Total				17	181	10.6	50	

SCORING							
SCORE BY PERIODS	1	2	3	4	OT	TOTAL	
New Orleans Saints	3	3	0	6	0	12	
Carolina Panthers	7	0	0	2	0	9	

SCORING DRIVES							
<u>Team</u>	Qtr	Time	Play Description (Extra Point) (Drive Info)	NO	CAR		
Panthers	1	4:02	C.Manhertz 50 yd. pass from C.McCaffrey (C.Catanzaro kick) (7-90, 3	:24) 0	7		
Saints	1	2:16	W.Lutz 46 yd. Field Goal (5-23, 1:46)	3	7		
Saints	2	9:56	W.Lutz 24 yd. Field Goal (12-69, 5:50)	6	7		
Saints	4	12:12	A.Kamara 16 yd. run (11-84, 6:13)	12	7		
Panthers	4	12:12	D.Jackson defensive two point conversion	12	9		

TEAM STATIST	ics	
	SAINTS	PANTHERS
TOTAL FIRST DOWNS	21	13
THIRD DOWN EFFICIENCY	4-13-31%	7-15-47%
FOURTH DOWN EFFICIENCY	1-1-100%	1-2-50%
TOTAL NET YARDS	346	247
NET YARDS RUSHING	155	98
NET YARDS PASSING	191	149
PASS ATTEMPTS-COMPLETIONS-HAD INTERCEPTED	35-23-1	30-17-1
KICKOFFS NUMBER-IN END ZONE-TOUCHBACKS	4-4-3	2-2-1
PUNTS NUMBER AND AVERAGE	4-42.0	6-39.8
TOTAL RETURN YARDAGE (NOT INCLUDING KICKOFFS)	13	30
PENALTIES NUMBER AND YARDS	9-80	4-48
FUMBLES NUMBER AND LOST	1-1	1-1
TOUCHDOWNS	1	1
EXTRA POINTS MADE-ATTEMPTS	0-1	1-1
KICKING MADE-ATTEMPTS	0-0	1-1
PASSING MADE-ATTEMPTS	0-1	0-0
FIELD GOALS MADE-ATTEMPTS	2-2	0-0
RED ZONE EFFICIENCY	1-3-33%	0-1-0%
GOAL TO GO EFFICIENCY	0-0-0%	0-0-0%
TIME OF POSSESSION	35:09	24:51

			-	TATIS	100		
			ATT	YDS	AVG	LG	TD
			14	67	4.8	16	1
			12	63	5.3	22	0
			1	17	17.0	17	0
				6	3.0	5	0
				4	4.0	4	0
				-2	-1.0	-1	0
			32	155	4.8	22	1
ATT	CMP	YDS	SK/YD	TD	LG	IN	Rtg.
35	23	203	2/12	0	28	1	69.1
35	23	203	2/12	0	28	1	69.1
			REC	YDS	AVG	LG	TD
			7	49	7.0	12	0
			7	36	5.1	11	0
				40	20.0	21	0
			2	24	12.0	14	0
			2	15	7.5	9	0
			2	11	5.5	9	0
			1	28	28.0	28	0
			23	203	8.8	28	Π
	35	35 23	35 23 203	14 12 1 2 1 2 32 32 ATT CMP YDS SK/YD 35 23 203 2/12 35 23 203 2/12	14 67 12 63 1 17 2 6 6 1 4 2 -2 32 155	14 67 4.8 12 63 5.3 1 17 17.0 2 6 3.0 1 4 4.0 2 -2 -1.0 32 155 4.8 ATT	14

Interceptions: 1 - E.Apple





ñfć šøūth

The Saints have won the NFC South division for the second consecutive season.

THIS WEEK'S NFC SOUTH SCHEDULE

Sunday	Carolina at New Orleans	1:00 p.m.
Sunday	Atlanta at Tampa Bay	1:00 p.m.

2018 NFC SOUTH STANDINGS

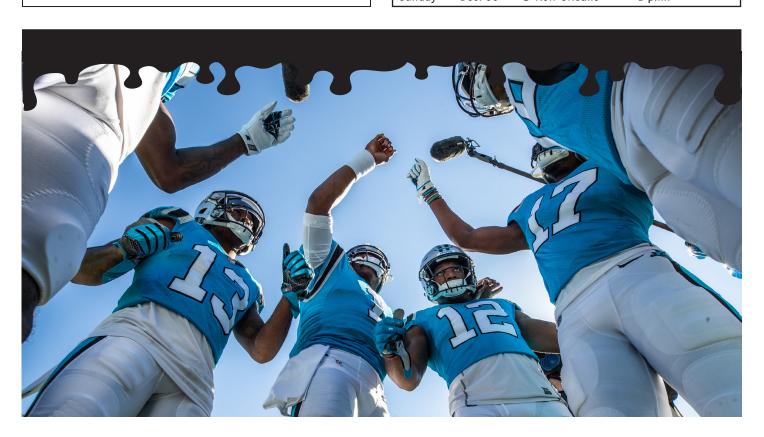
	W	L	T	PCT.	PF	PA
New Orleans	13	2	0	.867	490	320
Atlanta	6	9	0	.400	380	391
Carolina	6	9	0	.400	343	368
Tampa Bay	5	10	0	.333	364	430

dr1₽ ćēñträł

Panthers.com — For the most up-to-date information on the Carolina Panthers, please visit the team's official web site at www.panthers.com. Media information, including releases, flip cards, transcripts and media guide is available at www.panthers.com/news/media.

Credentialed media in the press box are encouraged to join the Panthers GameDay slack channel for immediate stats, notes and quotes. To join, email a request to will.bryan@panthers.nfl.com.

		TH£ Ñ£XT 1Ñ£						
PRESEASO	N (3-1)	_						
Thursday	Aug. 9	@ Buffalo	W, 28-23					
Friday	Aug. 17	MIAMI	W, 27-20					
Friday	Aug. 24	NEW ENGLAND	W, 25-14					
Thursday	Aug. 30	@ Pittsburgh	L, 24-39					
REGULAR SEASON (6-9)								
Sunday	Sept. 9	-	W, 16-8					
Sunday	Sept. 16	@ Atlanta	L, 24-31					
Sunday	Sept. 23	CINCINNATI	W, 31-21					
Sunday	Sept. 30	BYE						
Sunday	Oct. 7	NEW YORK GIANTS	W, 33-31					
Sunday	Oct. 14	@ Washington	L, 17-23					
Sunday	Oct. 21	•	W, 21-17					
Sunday	Oct. 28	BALTIMORE	W, 36-21					
Sunday	Nov. 4	TAMPA BAY	W, 42-28					
Thursday	Nov. 8	@ Pittsburgh	L, 21-52					
Sunday	Nov. 18	· ·	L, 19-20					
Sunday	Nov. 25		L, 27-30					
	D 0	O.T. D	1 17 04					
Sunday	Dec. 2	@ Tampa Bay	L, 17-24					
Sunday	Dec. 9	@ Cleveland	L, 20-26					
Monday	Dec. 17		L, 9-12					
Sunday	Dec. 23		L, 10-24					
Sunday	Dec. 30	@ New Orleans	1 p.m.					







2018 ₩££KŁ¥ RÅÑK1ÑGŠ

Category	Week 1	Week 2	Week 3	Week 4	Week 5	Week 6	Week 7	Week 8	Week 9	Week 10	Week 11	Week 12	Week 13	Week 14	Week 15	Week 16	Week 17
Net Yards per game	28th	16th	15th	18th	19th	22nd	18th	19th	13th	18th	15th	13th	11th	9th	12th	11th	
Rushing Yards per game	6th	5th	1st	1st	1st	4th	4th	2nd	2nd	3rd	7th	3rd	2nd	2nd	3rd	4th	
Net Passing Yards per game	28th	20th	25th	25th	25th	26th	22nd	22nd	22nd	24th	22nd	21st	20th	15th	17th	17th	
Third Down Efficiency	18th	14th	13th	12th	20th	21st	17th	16th	14th	13th	12th	12th	12th	14th	13th	11th	
Points per game	25th	22nd	13th	16th	12th	17th	18th	12th	11th	9th	11th	10th	11th	11th	15th	17th	
Opp. Net Yards per game	3rd	13th	19th	14th	20th	14th	13th	13th	11th	15th	13th	14th	14th	17th	16th	17th	
Opp. Rushing Yards per game	10th	25th	17th	19th	8th	15th	9th	8th	8th	9th	8th	6th	6th	7th	7th	10th	
Opp. Net Passing Yards per game	3rd	7th	16th	13th	26th	15th	17th	17th	19th	22nd	21st	22nd	22nd	20th	21st	21st	
Opp. Third Down Efficiency	4th	14th	15th	16th	5th	9th	4th	7th	8th	20th	17th	21st	23rd	25th	19th	20th	
Sacks	2nd	8th	10th	21st	24th	22nd	18th	21st	18th	22nd	23rd	22nd	20th	23rd	25th	25th	
Opp. Points per game	3rd	8th	12th	8th	13th	10th	5th	11th	12th	23rd	20th	20th	21st	24th	21st	21st	

¥£Ă	RŁ¥	RĂÑ	K1Ñ	GŠ

		A									U													
ategory	1995	1996	1997	1998	1999	2000	2001	2002	2003	2004	2005	2006	2007	2008	2009	2010	2011	2012	2013	2014	2015	2016	2017	2018
Net Yards per game	26	23	26	20	6	20	30	31	16	13	22	24	29	10	19	32	7	12	26	16	11	19	19	11
Rushing Yards per game	20	15	15	28	20	29	29	25	7	28	19	24	14	3	3	13	3	9	11	7	2	10	4	4
Net Passing Yards per game	24	22	26	14	2	12	26	30	18	9	17	15	29	19	27	32	13	16	29	19	24	21	28	17
Third Down Efficiency	20	21	2	13	10	15	30	30	20	10	6	32	24	19	19	30	10	6	4	12	7	23	7	11
Points per game	25	7	27	12	4	21	29	30	15	13	8	27	26	7	21	32	5	18	18	19	1	15	12	17
Opp. Net Yards per game	7	10	15	30	26	27	31	2	8	20	3	7	16	18	8	18	28	10	2	10	6	21	7	17
Opp. Rushing Yards per game	10	8	22	26	24	26	31	8	11	17	4	11	18	20	22	23	25	14	2	16	4	6	3	10
Opp. Net Passing Yards per game	14	12	9	28	23	26	28	4	9	18	9	4	17	16	4	11	24	13	6	11	11	29	18	21
Opp. Third Down Efficiency	15	1	17	26	30	27	27	2	8	31	27	3	26	18	7	16	27	9	12	22	13	10	13	20
Sacks	14t	1	23	21t	23t	27t	28	2	8	24t	7	6t	31	9	22t	20t	24t	9t	1	12t	6	2	3	25
Opp. Points per game	8	2	13t	27	26	12	28	5	10	15t	5	8t	15	12	9	26	27	18	2	21	6	26	11	21

								¥	£ÅR	Ł¥ /	ÅV£	RÅG	ī£Š											
	J			S	K										Z									
Category	1995	1996	1997	1998	1999	2000	2001	2002	2003	2004	2005	2006	2007	2008	2009	2010	2011	2012	2013	2014	2015	2016	2017	2018
Net Yards per game	288.7	300.8	288.4	298.8	355.3	290.9	265.9	267.5	321.3	326.6	309.4	307.7	284.9	349.7	331.0	258.4	389.8	360.7	316.9	346.7	366.9	343.7	323.7	373.2
Rushing Yards per game	98.3	108.1	110.6	91.1	95.3	74.1	85.8	99.1	130.7	98.9	104.9	103.7	114.0	152.3	156.1	115.4	150.5	130.5	126.6	127.3	142.6	113.4	131.4	135.0
Net Passing Yards per game	190.4	192.7	177.8	207.6	260.1	216.1	180.1	168.4	190.6	227.7	204.4	204.0	170.9	197.4	174.9	143.1	239.3	230.2	190.2	219.4	224.3	230.3	192.3	238.2
Third Down Efficiency	38.1	37.2	44.0	37.0	38.3	39.4	30.6	28.6	35.6	40.3	42.2	31.1	36.2	39.3	37.3	30.4	40.5	43.1	43.8	41.9	42.4	37.2	41.9	41.3
Points per game	18.1	22.9	16.6	21.0	26.3	19.4	15.8	16.1	20.3	22.2	24.4	16.9	16.7	25.9	19.7	12.3	25.4	22.3	22.9	21.2	31.3	23.1	22.7	22.9
Opp. Net Yards per game	314.2	298.5	311.3	365.1	343.9	353.5	371.4	290.4	295.3	336.4	282.6	296.1	324.8	331.2	315.8	335.9	377.6	333.1	301.3	339.8	322.9	359.8	317.1	357.1
Opp. Rushing Yards per game	98.5	97.6	123.3	133.3	118.6	121.5	143.8	103.3	107.6	119.0	91.6	108.6	110.7	119.5	124.8	123.8	130.8	110.1	86.9	112.0	88.4	91.6	88.1	108.0
Opp. Net Passing Yards/game	215.7	200.9	187.9	231.8	225.3	232.0	227.6	187.1	187.7	217.4	191.1	187.5	214.1	211.7	191.0	212.1	246.8	223.0	214.3	227.8	234.5	268.2	229.1	249.1
Opp. Third Down Efficiency	40.8	32.4	36.9	41.7	41.6	43.3	41.6	32.9	34.7	46.0	40.7	31.5	42.5	39.7	35.5	38.0	42.8	36.1	35.8	42.4	37.9	37.9	37.9	39.9
Sacks	36	60	36	37	35	27	26	52	39	34	45	41	23	37	31	31	31	39	59	40	44	47	50	33
Opp. Points per game	20.3	13.6	19.6	25.8	23.8	19.4	25.6	18.9	19.0	21.2	16.2	19.1	21.7	20.6	19.3	25.5	26.8	22.7	15.1	23.4	19.3	25.1	20.4	24.5





miłēštøñē šäūćē

Cam Newton

- Newton (33,131) needs 390 total yards to pass Matt Ryan (33,520) for second-most combined yards (passing and rushing) through a quarter-back's first eight seasons.
- Newton (4,793) needs 136 rushing yards to pass Randall Cunningham (4,928) for second all-time in rushing yards by a quarterback.
- Newton (473) needs 27 rushing yards for his seventh season of 500 rushing and 3,000 passing yards, the most in NFL history.

Christian McCaffrey

- McCaffrey needs four receiving yards to join Alvin Kamara as the only two players with 1,500 career rushing yards and 1,500 career receiving yards in their first two NFL seasons.
- McCaffrey needs 75 scrimmage yards to become the 10th player in NFL history with 2,000 scrimmage yards in his first or second NFL season.
- McCaffrey (6) needs three receiving touchdowns to tie Marshall Faulk's NFL record (9) for receiving touchdowns by a running back.

DJ Moore

• Moore (13) needs two rush attempts to pass Ted Ginn (14) for the most rushes by a wide receiver in a single season.

• Moore (879) needs 130 scrimmage yards to break Kelvin Benjamin's franchise record (1,008) for most scrimmage yards by a rookie wide receiver.

Julius Peppers

- Peppers (158.5) needs two sacks to pass Kevin Greene (160.0) for the third-most sacks in NFL history since it became a statistic in 1982.
- Peppers (51) needs two forced fumbles to pass Robert Mathis (52) for most forced fumbles since 2000.
- Peppers (10) needs one fumble recovery to tie Thomas Davis (11) and Mike Minter (11) for the most career fumble recoveries in franchise history.

Luke Kuechly

• Kuechly (19) needs one tackle for loss to pass Charles Johnson (19) for the most in a season in the franchise.

Kawann Short

• Short (33.0) needs 2.0 sacks to pass Greg Hardy (34.0) for sixth all-time in franchise history.

Donte Jackson

• Jackson (4) needs two interceptions to tie Chris Gamble (6) for the most picks by a rookie in franchise history.

Passing			
Category	Name	Number	NFL Rank
Completion Pct.	Newton	67.9	10th
Rushing			
Category	Name	Number	NFL Rank
Yards	McCaffrey	1,080	4th
Average/rush	McCaffrey	5.02	9th
First Downs	McCaffrey	51	7th
Receiving			
Category	Name	Number	NFL Rank
Yards After Catch	McCaffrey	824	1st
Yards (by RB)	McCaffrey	845	1st
Yards (rookie)	Moore	707	2nd
Reception %	McCaffrey	86.2	2nd
Long	Moore	82	5th
Receptions	McCaffrey	106	t-5th
Miscellaneous Offen	se		
Category	Name	Number	NFL Rank
Scrimmage Yards	McCaffrey	1,925	2nd
Total Touchdowns	McCaffrey	13	t-7th
Defense (press box :	stats)		
<u>Category</u>	Name	Number	NFL Rank
Tackles for Loss	Kuechly	19	t-3rd
Total Tackles	Kuechly	130	3rd
Fumble Recoveries	Davis	2	t-5th
Interceptions	Jackson	4	t-6th

rēćørd wätćh FRANCHISE SEASON RECORDS IN PLAY **Passing Category** Current Held By *Name* Record Completion Pct. Newton 68.8 63.0 Beuerlein (1998) Completions Newton 320 343 Beuerlein (1999) Rating Newton 94.2 99.4 Newton (2015) Rushing Category Name Current Record Held By Attempts (by WR) Moore 13 14 Ginn (2016) Yards (by WR) Moore 172 98 Ginn (2016) - broken four others - broken Touchdown (by WR) Samuel 2 1 five others - broken First Down (by WR) Moore 7 4 Receiving **Category** Name Current Record McCaffrey (2017) - broken Yards (by RB) McCaffrey 845 651 Receptions (by RB) McCaffrey 106 80 McCaffrey (2017) - broken Receptions McCaffrey 106 103 Smith (2005) - broken Touchdowns (by RB) McCaffrey 6 5 McCaffrey (2017) - broken First Downs (by RB) McCaffrey 40 36 McCaffrey (2017) - broken Miscellaneous Offense Record <u>Category</u> <u>Name</u> <u>Current</u> <u>Held By</u> Scrimmage Yards McCaffrey 1,925 Williams (2008) - broken 1,636 Defense (press box stats) **Category** Record *Name* <u>Current</u> Tackles for Loss Kuechly 19 19 C. Johnson (2011) - tied





2ñd-møšt p1ćkš

Since 2015, the Panthers defense has recorded 63 interceptions, the second-most in the NFL.

NFL TEAM LEADERS, INTERCEPTIONS, 2015-18

TeamINTsKansas City69Carolina63New York Giants61

Over that same stretch, the Panthers have totaled 109 takeaways, second-most in the NFL since 2015.

NFL TEAM LEADERS, TOTAL TAKEAWAYS, 2015-18

TeamTakeawaysKansas City111Carolina109Philadelphia99

Since 2011 with Rivera, the Panthers have gone 52-6-1 when winning the turnover battle.



YøÜTH

Of the 14 players drafted in the last two seasons, eight players (McCaffrey, Samuel, Moton, Armah, Moore, Jackson, Gaulden and Thomas) have seen playing time on offense and defense this season.

This season, the Panthers first- and second-year players have totaled 3,596 total scrimmage yards and 24 of Carolina's 41 total touchdowns.

Carolina ranks third in the NFL in scrimmage yards and tied for second in offensive touchdowns by first- and second-year players.

FRÅZΣR & ₽Ø₽Š

Panthers defensive end Julius Peppers is the longest tenured defensive player currently active in the NFL. He is followed by teammate Mike Adams who is the third-longest on defense in terms of career games played.

With ages of 38 and 37, the two players rank first and second, respectively, as the oldest two defensive players still active.

ALL-TIME GAMES PLAYED - DEFENSE. ACTIVE

Player, Team	Games	Seasons
Julius Peppers, Car.	<i>265</i>	17
Terrell Suggs, Balt.	228	16
Mike Adams, Car.	221	15

This season, Peppers has four sacks and two forced fumbles, while Adams has three interceptions.

The Panthers have three of the top seven active tacklers in the NFL on the field every game. Thomas Davis, Luke Kuechly and Mike Adams all rank in the top seven.

NFL TACKLE LEADERS / ACTIVE (press box stats)

,
Tackles
1,219
1,073
1,032
948
900
874
866



šäćk łūñćh

Julius Peppers, Mario Addison, Kawann Short and Thomas Davis all rank in the top eight of the Panthers all-time sack leaders.

PANTHERS CARFER SACK LEADERS

I ANTITERO CAREER CACREERO								
Player	Sacks	Seasons						
Julius Peppers	96.0	<i>2002-09; 2017-18</i>						
Charles Johnson	67.5	2007-17						
Mike Rucker	55.5	1999-2007						
Mario Addison	44.5	2012-18						
Kevin Greene	41.5	1996, 1998-99						
Greg Hardy	34.0	2010-14						
Kawann Short	32.5	2013-18						
Thomas Davis	28.0	2005-18						





RÜÑÑ1ÑG før ¥£ÅRŠ

Since 2011, the year Carolina drafted Cam Newton, the Panthers rank third in the NFL in rushing yards with 16,781. Carolina also ranks second in rushing touchdowns since 2011 with 136.

Carolina has boasted a top-10 rushing offense in six of the last seven seasons with Newton and head coach Ron Rivera. Under Rivera, the Panthers have gone 63-36 when rushing for over 100 yards in a game.

NFL TEAM RUSHING YARDS LEADERS, 2011-18

MI E TEAM ROOMING TARDO EEADERO, 2011 10									
Team	Rushing Yards								
Seattle	17,151								
Buffalo	16,824								
Carolina	16,781								
San Francisco	15,912								
NFL TEAM RUSHING TOUCHDOWNS LEADERS	S, 2011-18								
Team	Rushing TDs								
New England	142								
Carolina	<i>136</i>								
New Orleans	133								
Minnesota	120								

tøp 2 ÎÑ ÑFŁ

In Weeks 3-5, the Panthers were at the top of the NFL rushing charts and currently rank second at 135.0 yards per game.

Since 2011, the Panthers have ranked number one in rushing in seven different weeks, and the team has finished in the top 10 in rushing in all but one season under Rivera when they finished 11th in 2013.

This season, the Panthers rank:

- --4th in rushing yards per game (135.0)
- --1st in rushing yards per carry (5.34)
- --2nd in rushes over 10 yards (66)
- --t-7th in rushing touchdowns (15)

The franchise record for rushing yards per attempt is 5.41, set in 2011.



rēvēršē 1t

Under offensive coordinator Norv Turner, the Panthers have become very versatile with rushing and receiving threats in unconventional places.

Carolina leads the NFL in rushing by non-running backs with 814 yards and six touchdowns. DJ Moore (172) has the second-most rushing yards of any wide receiver and Curtis Samuel (2) has the most rushing touchdowns of any wide receiver. Cam Newton (488) has the third-most most rushing yards of any quarterback.

NFL / RUSHING YARDS: QB, WR, TE / 2018

Team	Rush Att	Rush Yds	Rush TDs
Carolina	129	814	6
Baltimore	171	762	3
Buffalo	108	652	9

Carolina's Christian McCaffrey leads all running backs in receiving yards (845) and receptions (106).



1

TEAM NOTES



G 2 X

The Carolina Panthers have had a productive defensive line over the last seven seasons. Since 2012, no group of defensive linemen produced more sacks than Carolina's 240.5.

NFL TEAM LEADERS / SACKS BY DEFENSIVE LINEMEN / 2012-18

Team	Sacks
Carolina	<i>240.5</i>
Minnesota	231.0
Los Angeles Rams	226.0
Cincinnati	211.0

The defensive line's 240.5 sacks are part of an NFL-leading 313 total sacks by Carolina from 2012-18.

NFL TEAM LEADERS / SACKS / 2012-18

Team	Sacks
Carolina	313
Denver	303
Los Angeles Rams	303
Green Bay	295

The defensive line has also been productive at stopping the run. Carolina's run defense has ranked in the top six in the NFL in four of the past seven years.

CAROLINA'S RUN DEFENSE RANKINGS / 2012-18

	Yards/Game
Season	Allowed (NFL Rank)
2012	110.1 (14th)
2013	86.9 (2nd)
2014	112.0 (16th)
2015	88.4 (4th)
2016	91.6 (6th)
2017	88.1 (4th)
2018	108.0 (10th)
Total	97.8 (1st)

Carolina has allowed just 97.8 rushing yards per game in the past seven seasons, best in the NFL.

The Panthers defensive line has earned a number of honors since 2012.

PANTHERS DEFENSIVE LINE POSTSEASON HONORS

2013

Greg Hardy: AP All-Pro 2nd Team; Pro Bowl; Sporting News All-Pro

Star Lotulelei: PFWA All-Rookie Kawann Short: PFWA All-Rookie

2014

Kony Ealy: PFWA All-Rookie

201

Kawann Short: AP All-Pro Second-Team; Pro Bowl

Since 2013, a Panthers defensive lineman has earned NFC Defensive Player of the Week honors six times. Hardy was recognized twice in 2013 (Week 3 and Week 17). Short and Lotulelei are the only defensive tackles in Panthers history to earn NFC Defensive Player of the Week honors as Short was recognized in Week 6 of 2015 and Lotulelei received recognition in Week 8 of 2016. Peppers won Defensive Player of the Week honors in Week 4 of 2017. Efe Obada won Defensive Player of the Week honors in Week 3 of 2018.

PANTHERS DEFENSIVE LINE IN-SEASON AWARDS / 2013-18

NFC Defensive Players of the Week

2013

Greg Hardy: Week 3; Week 17

2015

Kawann Short: Week 6

2016

Star Lotulelei: Week 8

2017

Julius Peppers: Week 4

2018

Efe Obada: Week 3

NFC Defensive Players of the Month

2015

Kawann Short: October; December





The Panthers have several players that maintain long streaks in terms of consecutive games played and consecutive starts.

CONSECUTIVE GAMES PLAYED, ALL POSITION PLAYERS (active)

Player Consecutive Games Played

Philip Rivers, LAC 208 *Julius Peppers, Car.* 175

CONSECUTIVE GAMES PLAYED, DEFENSIVE ENDS (active)

Player Consecutive Games Played

Julius Peppers, Car. 175 Cameron Jordan, N.O. 127

CONSECUTIVE GAMES STARTED, RUNNING BACKS (active)

Player Consecutive Games Started

Frank Gore, Mia. 123 *Christian McCaffrey, Car. 19*

ñø ƊRÅFT ñø MÅTT£R

The Panthers have 19 undrafted players on this week's active roster. Of the 18, nine have started games on offense or defense, while four have earned Pro Bowl accolades at some point in their career.

UNDRAFTED PLAYERS ON ROSTER

Name	Career GP/GS
S Mike Adams	221/148
DE Mario Addison	110/35
QB Kyle Allen	1/0
RB Travaris Cadet	72/2
K Chandler Catanzaro	76/0
T Chris Clark	120/65
DE Bryan Cox, Jr.	17/0
K Graham Gano	134/0
G Taylor Hearn	3/0
QB Taylor Heinicke	7/1
DE Wes Horton	76/37
LB Ben Jacobs	72/0
LS J.J. Jansen	159/0
C Tyler Larsen	37/17
DT Kyle Love	99/29
TE Chris Manhertz	38/8
DE Efe Obada	10/0
P Michael Palardy	38/0
G Greg Van Roten	35/15

møšt prø bø₩łērš

The Carolina Panthers lead the NFL with the most Pro Bowlers on the team's roster with 14. In 2015, Carolina led the NFL with 10 Pro Bowl selections, setting a franchise record.

PRO BOWLERS ON ROSTER

Team	Pro Bowlers
Carolina	14
Philadelphia	13
Atlanta	12
Los Angeles Rams	12
Oakland	12

PANTHERS PRO BOWLERS

Name	Number of Selections
Julius Peppers	9 (5-Car, 3-Chi, 1-GB)
Luke Kuechly	5
Ryan Kalil	5
Thomas Davis	3
Cam Newton	3
Greg Olsen*	3
Trai Turner	3
Mike Adams	2 (2-Ind)
Dontari Poe	2 (2-K.C.)
Graham Gano	1
Kawann Short	1
J.J. Jansen	1
Eric Reid	1 (1-SF)
Matt Kalil*	1 (1-Min)
*_ID	







ƊÜÅŁ-THR£ÅT

In his eighth season, Cam Newton passed Brett Favre and needs seven total touchdowns to pass Dan Marino for second all-time through his first eight seasons. He has 28 touchdowns in 2018.

MOST TOTAL TOUCHDOWNS / FIRST 8 SEASONS

	Total	Pass	Rush
Player	TD	TD	TD
Peyton Manning	253	244	9
Dan Marino	246	241	5
Cam Newton	240	182	58
Brett Favre	224	213	11

Newton is the only player to lead a current NFL franchise in both career touchdown passes (182) and career rushing touchdowns (58). Newton is the first quarterback in NFL history with at least 50 rushing touchdowns in a career.

Newton has 39 career games with both a passing and rushing touchdown, the most in NFL history. He also has three regular season games and one postseason game with at least two rushing touchdowns and two passing touchdowns. His three regular season games rank second in NFL history.



MOST COMBINED YARDS RUSH & PASS / FIRST 8 SEASONS

	iotai	Pass	KUSN
Player	Yards	Yards	Yards
Peyton Manning	33,854	33,189	665
Matt Ryan	33,520	32,757	763
Cam Newton	<i>33,277</i>	<i>28,469</i>	4,808



Newton is one of just two players in NFL history, along with Peyton Manning of the Indianapolis Colts (1998-2004), to have at least 3,000 passing yards in each of their first eight seasons.

He has recorded six seasons of at least 3,000 passing yards and 500 rushing yards, the most in NFL history. He needs 12 rushing yards for seven seasons.

3rd äłł-ţimē

Cam Newton has continued to move up the all-time ranks for total rushing yardage among all-time quarterbacks. Newton ranks third all-time in rush yards by a quarterback in NFL history.

Newton had more rushing yards than Michael Vick (3,954) through Vick's first seven seasons of his career. Newton needs 121 rushing yards to pass Randall Cunningham for second all-time.

RUSH YARDS BY A QB / NFL / ALL-TIME

Player	Yards	Years
Michael Vick	6,109	2001-06, 2009-15
Randall Cunningham	4,928	1985-01
Cam Newton	4,808	2011-pres
Steve Young	4,239	1985-99

In Week 5 against the Giants, Newton passed Cunningham's 4,482 rushing yards with the Eagles, becoming the NFL's all-time leader for quarterback rushing yards with a single franchise.



3rd 1ñ fräñćhΚē



Newton is the only quarterback in NFL history to rank in the top three in a franchise in rushing yards. While Newton is third in yards among Stewart and Williams, he leads them in rushing touchdowns, rushing average and trails Jonathan Stewart by 12 rushing first downs for first all-time.

CAROLINA PANTHERS ALL-TIME RUSHING LEADERS

Player	Yards	Avg.	Long	TDs	1st Downs
Jonathan Stewart, 2008-2017	7,318	4.31	69	51	368
DeAngelo Williams, 2006-14	6,846	4.78	77	46	290
Cam Newton, 2011-present	4,808	<i>5.18</i>	<i>72</i>	<i>58</i>	359

ÅŁŁ-TÎM£ ₽ÅŠŠ£R

In his eighth season, quarterback Cam Newton is the Panthers' all-time record holder in passing yards (28,469), passing touchdowns (182), pass attempts (3,891), pass completions (2,321), 300-yard passing games (19) and QB wins (68).

PANTHERS CAREER LEADERS. PASSING YARDS

Player	Yards	Att	Cmp	TD
Cam Newton, 2011-pres	<i>28,469</i>	<i>3,891</i>	<i>2,321</i>	182
Jake Delhomme, 2003-09	19,258	2,669	1,580	120
Steve Beuerlein, 1996-2000	12,690	1,723	1,041	86





RÜŠH ŠÅÜ€£

Quarterback Cam Newton's 58 rushing touchdowns are the second-most among active players in the NFL since his rookie season in 2011.

NFL LEADERS, ACTIVE, RUSHING TOUCHDOWNS, 2011-18

Player	TDs
Marshawn Lynch, Oak.	61
Cam Newton, Car.	<i>58</i>
LeSean McCoy, Buf.	57
Adrian Peterson, Was.	54

Newton scored a team-leading 14 rushing touchdowns in 2011, the most-ever by a quarterback in NFL history, surpassing the previous mark of 12 by Steve Grogan in 1976. He long surpassed the NFL record for most rushing touchdowns by a quarterback, previously held by Steve Young.

NFL QUARTERBACKS LEADERS SINCE 1970, RUSHING TD

Player	TDs
Cam Newton, 2011-present	<i>58</i>
Steve Young, 1985-99	43
Kordell Stewart, 1995-2005	38

Newton's total 359 rushing first downs are now the all-time NFL record for most rushing first downs by a quarterback, passing Michael Vick's 343. He has the fifth-most rushing first downs since 2011 and his rushing first down percentage in that stretch leads the NFL.

NFL LEADERS / RUSHING 1ST DOWN PCT / 2011-18

Player	1st Pct.	1st	Att
Cam Newton, Car.	38.6	<i>359</i>	929
Russell Wilson, Sea.	32.9	209	635
Alex Smith, Was.	28.8	127	441

Newton has the most rushing touchdowns in Panthers franchise history with 58. He is also tied with Jonathan Stewart for second in franchise history in total touchdowns.

CAROLINA PANTHERS ALL-TIME RUSHING TOUCHDOWN LEADERS

Player	Rush TD
Cam Newton, 2011-present	<i>58</i>
Jonathan Stewart, 2008-17	51
DeAngelo Williams, 2006-14	46
Stephen Davis, 2003-05	20

MOST TOTAL TOUCHDOWNS / PANTHERS HISTORY

	Total	Rush	Rec	Ret
Team	TD	TD	TD	TD
Steve Smith Sr., 2001-13	75	2	67	6
Cam Newton, 2011-pres	<i>58</i>	<i>58</i>	0	0
Jonathan Stewart, 2008-17	58	51	7	0
DeAngelo Williams, 2006-14	53	46	7	0

Backup quarterbacks Taylor Heinicke and Kyle Allen played in relief of

HEINICKE/ALLEN

Backup quarterbacks Taylor Heinicke and Kyle Allen played in relief of Cam Newton against Atlanta as Newton was inactive with a shoulder injury.

Heinicke completed 33 passes for 274 yards and one touchdown in his first career start. His pass attempts (53) and completions (33), marked the third-most in a game in franchise history by one player.

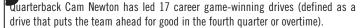
Allen came in for nine snaps in his first career appearance as Heinicke briefly left the game with an elbow injury. Allen went 4-of-4 for 38 yards in relief of Heinicke.

In the 2018 preseason, Heinicke went 24-of-36 for 323 yards and 2 touchdowns. Allen was 25-of-38 for 250 yards and one touchdown. Both players were undrafted out of college with Heinicke playing at Old Dominion and Allen at Houston.





GÅm£-₩ÎÑÑÎÑG ƊŖÎŨ£Š



Newton's three game-winning drives in 2017 were the third-most in a season in his career and tied for seventh-most in the NFL in 2017.

Jake Delhomme owns the franchise record with 21 game-winning drives.

CAM NEWTON, GAME-WINNING DRIVES

vs. Jacksonville (9/25/11)

Directed the Panthers 55 yards on five plays in 2:24...Completed all three pass attempts for 47 yards and scrambled once for seven yards, capped by a 16-yard touchdown pass to tight end Greg Olsen.

at Philadelphia (11/26/12)

Guided the Panthers 40 yards on seven plays in 3:36 to set up a 23-yard field goal by Graham Gano...Completed two-of-three passes for 31 yards and picked up seven yards rushing on two carries.

at San Francisco (11/10/13)

Led the Panthers nine yards on seven plays in 3:30 to set up a 53-yard field goal by Graham Gano.

vs. New England (11/18/13)

Directed the Panthers 83 yards on 13 plays in 5:33...Completed 5-of-8 pass attempts for 57 yards and rushed once for 15 yards, capped by a 25-yard touchdown pass to wide receiver Ted Ginn, Jr.

at Miami (11/24/13)

Led the Panthers 80 yards on 12 plays in 3:30...Completed 5-of-7 passes for 34 yards and rushed three times for 16 yards...Converted key fourth-down attempt from Carolina's 20-yard line with pass to Steve Smith...Capped drive with one-yard touchdown pass to tight end Greg Olsen.

vs. New Orleans (12/22/13)

Directed the Panthers 65 yards on five plays in 32 seconds...Completed 3-of-5 passes (including a spike) for 65 yards, including a 14-yard touchdown pass to wide receiver Domenik Hixon.

vs. Chicago (10/5/14)

After a fumble by Chicago, directed the Panthers 23 yards on six plays in 2:00... Completed 2-of-3 passes for 17 yards, including a six-yard touchdown pass to tight end Greg Olsen.

vs. Cleveland (12/28/14)

Led the Panthers 66 yards on seven plays in 2:52...Completed 3-of-4 passes for 44 yards and rushed twice for 19 yards, capped by a nine-yard touchdown pass to running back Jonathan Stewart.

at Seattle (10/18/15)

Led the Panthers 80 yards on eight plays in 1:48...Completed 6-of-7 passes (including a spike) for 89 yards, capped by a 26-yard touchdown pass to tight end Greg Olsen.

vs. Indianapolis (11/3/15)

Led the Panthers five yards on four plays in 1:40 to set up a 52-yard field goal by Graham Gano in overtime.

at New Orleans (12/6/15)

Led the Panthers 75 yards on 11 plays in 4:16...Completed 5-of-8 passes for 63 yards...Added three rushes for 7 yards...Capped the drive with a 15-yard touchdown pass to Jerricho Cotchery.

at New York Giants (12/20/15)

Led the Panthers 49 yards on eight plays in 1:46 to set up a 43-yard field goal from Graham Gano as time expired...Completed 3-of-5 passes (including a spike) for 37 yards...Added two rushes for 12 yards.

at New England (10/1/17)

Led the Panthers 46 yards on 10 plays to set up a 48-yard field goal from Graham Gano as time expired to break a tie...Completed 1-of-3 passes for five yards, converting a third down...Rushed for 11 yards on three carries.

vs. Minnesota (12/10/17)

Led the Panthers 75 yards on five plays to set up a one-yard touchdown run from Jonathan Stewart to break a tie with 1:50 remaining...Keyed the drive with a 62-yard run to the Vikings eight-yard line.

vs. Tampa Bay (12/24/17)

Led the Panthers 59 yards on 10 plays, capped by a three-yard touchdown run by Newton...Completed 4-of-7 passes for 52 yards, while also running for five yards including the go-ahead touchdown with 39 seconds remaining.

vs. New York Giants (10/8/18)

Led the Panthers 30 yards on eight plays to set up a game-winning 63-yard goal with one second left on the clock...Completed 2-of-6 passes for 29 yards, including a spike.

at Philadelphia Eagles (10/22/18)

Led the Panthers 69 yards on 10 plays to set up a game-winning one-yard touch-down pass to Greg Olsen with 1:22 remaining...Completed 4-of-9 passes for 66 yards, including a 35-yard catch and run to Torrey Smith to convert a fourth and 10.





€-MÅ€ ŖÜÑŠ

Running back Christian McCaffrey ran for 184 yards in Week 3, the fourth-highest rushing output in franchise history. McCaffrey became the fifth different player in franchise history to run for 1,000 rushing yards after a 101-yard performance against Atlanta in Week 16.

McCaffrey ranks fourth in the NFL in rushing yards and ninth in rushing average (5.02 yards per carry).

He became just the third player in NFL history to record at least 1,000 rushing yards and 100 receptions. With 845 receiving yards, he has the sixth-most receiving yards for a 1,000-yard rusher in NFL history.



PANTHER LEADERS / SINGLE-SEASON RUSHING YARDS / ALL-TIME

Player	Rush Att	Rush Yds	Rush TDs
DeAngelo Williams, 2008	273	1,515	18
Stephen Davis, 2003	318	1,444	8
Jonathan Stewart, 2009	221	1,133	10
Anthony Johnson, 1996	300	1,120	6
DeAngelo Williams, 2009	216	1,117	7
Christian McCaffrey, 2018	215	1,080	7



€-MÅ€ €ÅT€H£Š

McCaffrey has put together one of the best receiving seasons by a running back in NFL history.

He currently leads all NFL running backs with 106 receptions for 845 receiving yards and six receiving touchdowns.

Last week, he broke the NFL single-season record for most receptions by a running back and the franchise record for most receptions by a Panthers player in one season regardless of position.

He also now owns the franchise record for most career receptions by a running back, tallying 186 receptions in just two seasons.

In Week 2 of 2018 at Atlanta, McCaffrey tied Steve Smith's franchise record for most receptions in a game with 14.

In Week 12 vs. Seattle, he became the first player in franchise history with 100+ rushing yards and 100+ receiving yards in the same game. In that game, he raised his single-game franchise record for receiving yards by a running back to 112. One week later, he became the first player in NFL history with five straight games of at least 50+ rushing yards and 50+ receiving yards.

Against New Orleans on Monday Night Football, McCaffrey threw a 50-yard touchdown pass while running for 53 yards and gaining 67 yards receiving. He became just the second player in the modern era with 50 yards passing, 50 rushing and 50 receiving in one game, joining Walter Payton from 1985.

McCaffrey now has a franchise record 1,925 scrimmage yards, ranking second in the NFL. He could become just the 10th player in NFL history with 2,000 scrimmage yards in his first or second season.

McCaffrey has 3,011 career scrimmage yards on 1,515 rushing yards and 1,496 receiving yards. He needs four receiving yards to join Alvin Kamara as the only two players in NFL history with at least 1,500 rushing and 1,500 receiving yards in the first two seasons.

McCaffrey's 3,011 career scrimmage yards are the most by any Panther in their first two seasons and ranked 23rd in the NFL among all first- and second-year players all-time.





€ūrt€ø Ŗ£TÜRÑŠ

2017 second-round draft pick Curtis Samuel saw his first action of 2018 in Week 5 against the Giants after he missed time with a medical illness. Samuel now has six total touchdowns with 381 receiving yards and 84 rushing yards.

On his first touch of the season, Samuel caught a screen and broke several tackles to go 25 yards for his first career touchdown.

In Carolina's fourth quarter comeback at Philadelphia, Samuel scored his first rushing touchdown on a 14-yard end around.

Samuel then scored a rushing and receiving touchdown against Tampa Bay in Week 9, becoming the first Panthers wide receiver to do both in the same game since Keyshawn Johnson in 2006.



fūñćh wäÿ ūp

Devin Funchess ranks eighth all-time in career receiving yards as a Panther in his fourth season, just recently passing Ted Ginn, Jr. He has 2,233 yards on 161 catches with 21 receiving touchdowns.

He needs 153 receiving yards to pass Brandon LaFell for seventh place all-time in franchise history.

Funchess now ranks 10th in receptions and fifth in receiving touchdowns.

D£ÑÑΊTØÑ wøñţ štøp

DJ Moore made the most of his first reception as a Panther in Week 2 at Atlanta. He took a 17-yard pass and then went another 34 yards after the catch for a 51-yard touchdown in the fourth quarter. At Detroit in Week 11, Moore had an 82-yard reception as part of a 157-yard receiving day, the most by a Panthers rookie wide receiver in franchise history.

Moore has the most scrimmage yards (879) and second-most receiving yards (707) by any rookie wide receiver in the NFL this season. He has the second-most scrimmage yards by any rookie wide receiver in franchise history (Kelvin Benjamin, 1,008 - 2014).

Moore also leads all wide receivers with 172 rushing yards and has 5.2 yards after contact per rush, the most of any player with 10 or more runs.

mr. 3rd døwñ

Jarius Wright has made 41 receptions for 427 yards and one touchdown for the Panthers in 2018. Of his 41 catches, 14 have come on third or fourth down which have converted 10 first downs.

Wright's 10 receiving first down conversions on 3rd/4th down are second only to McCaffrey on the Panthers.

thømäš t1mē

After veteran tight end Greg Olsen reinjured his foot at Tampa Bay in Week 13, Ian Thomas replaced him to make an immediate impact. In three quarters, he tallied five catches for 46 yards.

One week later, Thomas made nine catches for 77 yards at Cleveland. It marked the most receiving yards for a Panthers rookie tight end in a game in franchise history. He was one reception shy of tying the franchise record for catches by a tight end at 10.

Thomas now has 31 receptions for 272 receiving yards and one touchdown in 2018, the most by any rookie tight end in franchise history.





KÜ£€HŁ¥ ţhē ߣŠT

Since entering the NFL in 2012, press box crews have credited linebacker Luke Kuechly with 942 tackles, the most in the NFL over that stretch.

NFL TACKLE LEADERS / SINCE 2012 (Press Box Stats)

Player	Tot	Sol	Ast
Luke Kuechly, Car.	948	<i>584</i>	<i>340</i>
Bobby Wagner, Sea.	900	495	353
Lavonte David, T.B.	874	549	240

Kuechly ranks fourth in career tackles among all currently active players in the NFL.

Kuechly has the most tackles (press box) over any player's first seven seasons played. His 9.4 tackles per game (press box) rank as the second-highest average (Zach Thomas - 9.8) in NFL history (min. 50 games played).



After film review, Panthers' coaches have credited Kuechly with 1,085 career tackles, second-most in team history. He recently joined Thomas Davis as the only two players in franchise history with 1,000 career tackles (coaches film).

He is the only player in franchise history with more than 100 tackles in each of his first seven seasons as a Panther, including a team-record 205 stops as a rookie in 2012.

ţhē MÅ¥ØR R£TÜRÑŠ

Thomas Davis is the Panthers all-time leading tackler with 1,253 stops according to coaches film.

According to press box stats, Davis has 1,073 tackles, ranking 22nd all-time among all players in NFL history (just two shy of Ronde Barber for 21st) and second among active players. Davis has played in 175 career games, 13th among all active NFL defensive players.

PANTHERS CAREER LEADERS, TACKLES (coaches film - not updated)

Player	Tackles	Seasons
Thomas Davis	<i>1,253</i>	2005-pres
Luke Kuechly	1,085	2012-pres
Mike Minter	953	1997-2006
Ion Reason	701	2007-13

ߣTT£Ŗ̄ ţhäñ äłł ţhē R£ŠT

Since entering the league in 2012, Luke Kuechly has tallied 16 interceptions, the most among NFL linebackers during that time.

Teammate Thomas Davis ranks behind only Kuechly during that time with 10.

NFL LEADERS, LINEBACKERS, INTERCEPTIONS, 2012-18

Team	INTS
Luke Kuechly, Car.	16
Thomas Davis, Car.	10
Lavonte David, T.B.	10
Kiko Alonso, Mia.	10

Since 2012, Kuechly also has the lead in total takeaways (24) among linebackers, tallying 16 interceptions and eight opponent fumble recoveries. Thomas Davis is tied for third among linebackers with 18. Over that same range, Davis also has 10 forced fumbles, tying for 10th among linebackers.

NFL LEADERS, LINEBACKERS, TOTAL TAKEAWAYS, 2012-18

Team	Total Takeaways
Luke Kuechly, Car.	24
Lavonte David, T.B.	22
Thomas Davis, Car.	18
Craig Robertson, N.O.	18
Kiko Alonso, Mia.	17





₽£₽ €ŁØŠÎÑG ÎÑ

Julius Peppers currently ranks fourth all-time in NFL history with 158.5 career sacks, trailing Kevin Greene by 1.5 sacks. He is Carolina's all-time leader in sacks with 96.0 of his career sacks coming as a Panther.

Peppers has at least seven sacks in 15 of his 16 NFL seasons (he has four in 2018).

He has the most sacks of any active NFL player, and he is the only player in NFL history with 150 sacks and 10 or more interceptions.

Three of the top four sack artists in NFL history played for the Panthers at some point.

NFL CAREER SACK LEADERS

Player	Sacks	Seasons
Bruce Smith	200.0	1985-2003
Reggie White	198.0	1985-2000
Kevin Greene	160.0	1986-99
Julius Penners	158.5	2002-present









Three of the top four sack artists in NFL history played for the Panthers at one point in their career.

₽£₽₽£RÎÑG ţhē 9ß

Julius Peppers had three pass deflections against Tampa Bay in Week 9, tying Carlos Dunlap for the most by a defensive end in a single game this year.

For his career, Peppers has been credited with 81 career pass deflections.

Since that stat has been tracked since 2000, Peppers is second among all defensive linemen, trailing Jason Taylor's 83 career pass deflections

Peppers has 49 pass deflections as a Panther, which is tied for fifth in franchise history among all positions.

FŖĀZΣR FØR€£Š FÜMߣ£Š

Julius Peppers is Carolina's all-time leader in forced fumbles (33), and has two in the last two games in 2018. In his career, he has 51 forced fumbles, good for second in the NFL since 2000. Peppers needs two forced fumbles to pass Robert Mathis (52) for most forced fumbles since 2000.

NFL LEADERS, FORCED FUMBLES, SINCE 2000

Player	FF	Seasons
Robert Mathis	52	2003-16
Julius Peppers	<i>51</i>	2002-pres
John Abraham	48	2000-14
Dwight Freeney	47	2002-17

PANTHERS CAREER LEADERS, FORCED FUMBLES

Player	FF	Seasons
Julius Peppers	33	2002-09; 2017-pres.
Charles Johnson	20	2007-17
Thomas Davis	16	2005-pres.
Mike Minter	16	1997-2006
Mike Rucker	14	1999-2007

ŁØÑG£ŨÎT¥

Julius Peppers is the longest tenured and oldest active defensive player in the NFL, tallying 265 career games played in the regular season and another 18 career playoff games. He has also played in 175 consecutive games, tied with Brandon Carr for the most by any active defensive player.

Peppers is moving up the all-time charts for career games played by a defensive player (regular season). He ranks sixth among all-time defenders, trailing Junior Seau. Jim Marshall holds the record for most career games by a defensive end with 282.

NFL CAREER LEADERS / GAMES PLAYED / DEFENDERS

Player	GP	Seasons
Darrell Green	295	1983-2002
Jim Marshall	282	1960-1979
Bruce Smith	279	1985-2003
Clay Matthews Jr.	278	1978-1996
Junior Seau	268	1990-2009
Julius Peppers	<i>265</i>	2002-pres.



DEFENSIVE LINE



šūpēr MÅŖÎØ

Defensive end Mario Addison set new career bests in 2017, finishing tied for the team lead in sacks with 11, tying for 11th overall in the NFL.

Addison has recorded 27.0 sacks over his last 37 games, dating back to a 2016 game at the Los Angeles Rams (11/6/16). He is tied for sixth in the NFL in sacks over that span.



Addison started as an undrafted free agent out of Troy, signing with the Chicago Bears in 2011 and landing on the Panthers in 2012.

He has 44.5 career sacks which ranks third in the NFL among active players that were undrafted free agents. Addison now ranks fourth in franchise history in sacks.

NFL SACK LEADERS / ACTIVE / UNDRAFTED

Player	Seasons	Career Sacks
Cameron Wake, Mia.	10	95.5
Michael Bennett, Phi.	10	59.5
Mario Addison, Car.	8	44.5

NØ 1ØV£

Defensive tackle Kyle Love made several big plays in the month of October. He had a forced fumble and fumble recovery at Philadelphia, including recovering the ball on the game-sealing play. Against Baltimore, he had a tackle for loss with a jarring hit that forced another fumble. He had a strip-sack and fumble recovery against Atlanta in Week 16.

Love ranks second in the NFL among interior defensive linemen with his three forced fumbles this season. According to coaches stats, he has 12 quarterback pressures, tied for second-most on the team.

ΚK

Since the start of 2015, Short has 27.5 sacks, tied for third in the NFL by a defensive tackle over the past four seasons.



NFL DEFENSIVE TACKLE SACK LEADERS / 2015-18

Sacks
46.5
36.0
27.5
27.5

£F£ did 1ţ

Defensive end Efe Obada made the most of his first career game in the NFL in Week 3 against Cincinnati. Obada earned NFC Defensive Player of the Week honors after he registered an interception, a sack, two quarterback hurries and a pass deflection in just 19 total snaps. He then had another sack at Tampa Bay in Week 13.

In August, Obada became the first player from the NFL International Pathway Program to make an active roster.

Obada came to America from London in 2015 when he signed to the Dallas Cowboys practice squad despite only playing organized American football for just five games previously with the London Warriors. He was assigned to the Panthers practice squad in 2017 as a practice squad exemption as part of the Pathway Program.





₽Ø₽Š gøţ ēm

Safety Mike Adams joined the Panthers as a free agent before the 2017 season and had two interceptions last year to go with two fumble recoveries, one forced fumble and 75 total tackles.

Adams has 17 interceptions over the last five seasons, tied for third-most in the NFL in that span, despite entering his 15th season in 2018.

NFL INDIVIDUAL LEADERS, INTERCEPTIONS, 2014-2018

Player	Interceptions
Marcus Peters, LA-R	22
Reggie Nelson, Oak.	20
Mike Adams, Car.	17
Two others	17

Adams has had a prolific career in recording takeaways, both by interception and fumble recovery. Over his career, Adams has tallied 46 takeaways (30 interceptions, 16 fumble recoveries). That mark leads all active defensive players.

NFL LEADERS, TOTAL TAKEAWAYS, ALL-TIME, ACTIVE PLAYERS

Player	INTs	FRs	Total Takeaways
Mike Adams, Car.	<i>30</i>	16	46
Reggie Nelson, Oak.	38	7	45
Tramon Williams, G.B.	32	9	41

Adams (16) and teammate Julius Peppers (20) rank first and second in career fumble recoveries among active players.



Ɗ-jäćkēd Ü₽

Rookie cornerback Donte Jackson secured two interceptions against the Bengals, including one in the fourth quarter that helped seal the team's victory. Jackson also added eight tackles (coaches film) to his stat line.

Jackson is now tied for sixth in the NFL with four interceptions on the season.

The Panthers record for interceptions by a rookie is six by Chris Gamble in 2004.

Jackson picked off a pass on a two-point conversion attempt against New Orleans and returned it the length of the field for two points, giving Carolina its first ever two-point defensive return.









Š₩££T €ÅŖØŁÎÑÅ

The Carolina Panthers active roster and coaching staff has a distinctive local feel. Three coaches and five players either hail from North Carolina or South Carolina or played collegiately in the Carolinas.

Coaches with ties to the Carolinas (3)

Coach

Position Jerricho Cotchery **Assistant Wide Receivers** Strength and Conditioning Joe Kenn Assistant Offensive Line

Travelle Wharton

Hometown/College North Carolina State

Wake Forest

Fountain Inn, S.C. / South Carolina

Players with ties to the Carolinas (5)

Player Travaris Cadet Chandler Catanzaro Captain Munnerlyn

Julius Peppers

Position Running Back Kicker Cornerback

Defensive End

Andre Smith Linebacker Hometown/College

Appalachian State Greenville, S.C./Clemson South Carolina

Bailey, N.C. / North Carolina

North Carolina

ŖØŠT£Ŗ ŖÜÑDØ₩Ñ

Here's a look at Carolina's roster breakdown.

Rookies and first-year players 12 Players with three years or less NFL experience 24 Players age 30 or older 14 Players drafted by Carolina 27 Average age 29

Other roster notables

Original Draftees 27-Armah, Artis-Payne, Barner, Bradberry, Butler, Carter Jr., Davis, Elder,

Funchess, Gaulden, Haynes, Jackson, R. Kalil, Kuechly, Mayo, McCaffrey, Moore, Moton, Munnerlyn, Newton, Peppers,

Samuel, Short, Smith, Thomas, Turner, Williams

Oldest Player on roster Julius Peppers - 38 years old (1/18/80) Youngest Player on roster Andre Smith - 21 years old (4/20/97) 17 seasons, Julius Peppers

Most experience Tallest player(s) on roster

Shortest player(s) on roster

The college that is represented the most:

Players not from FBS schools

Julius Peppers - 6'7" Captain Munnerlyn - 5'9" Maryland/LSU - 3 players

6-Mike Adams (Delaware), Alex Armah (West Georgia), James Bradberry (Samford), Travaris Cadet (Appalachian State), Chris Manhertz (Canisius),

Greg Van Roten (Penn)



CAROLINA PANTHERS 2018 TRANSACTIONS



2-Jan 8-Jan	CB DE	Lorenzo Doss Efe Obada	Reserve/Future signing Reserve/Future signing	25-Jul	DE	Bryan Cox Jr.	Placed on physically unable to perform list (ankle)
8-Jan	WR	Jamaal Jones	Reserve/Future signing	25-Jul	WR	Fred Ross	Placed on physically unable to perform list
8-Jan	G	Dorian Johnson	Reserve/Future signing	1 1	DE	Dryan Cay Ir	(hip)
8-Jan 8-Jan	WR LB	Austin Duke Richie Brown	Reserve/Future signing Reserve/Future signing	1-Aug 1-Aug	DE WR	Bryan Cox Jr. Curtis Samuel	Passed physical Passed physical
8-Jan	TE	Evan Baylis	Reserve/Future signing	1-Aug 1-Aug	CB	Ross Cockrell	Placed on injured reserve (leg)
8-Jan	WR	Rasheed Bailey	Reserve/Future signing	1-Aug	T	Adam Bisnowaty	Claimed off waivers (DET)
8-Jan	S	Damian Parms	Reserve/Future signing	5-Aug	DE	Julius Peppers	Passed physical
8-Jan	TE	Kent Taylor	Reserve/Future signing	7-Aug	WR	Fred Ross	Passed physical
8-Jan	S	Dezmen Southward	Reserve/Future signing	7-Aug	DT	Ashaad Mabry	Waived
8-Jan	CB	Zack Sanchez	Reserve/Future signing	7-Aug	DE	Sterling Bailey	Free agent signing
29-Jan	G	Greg Van Roten	Extension signing	12-Aug	DB	Alex Carter	Free agent signing
26-Feb	TE	John Theus	Waived	12-Aug	S	Damian Parms	Injured reserve
26-Feb	S	Kurt Coleman	Released	15-Aug	DE	Karter Schult	Waived
26-Feb	DE	Charles Johnson	Released	15-Aug	DE	Kiante Anderson	Free agent signing
28-Feb	RB	Jonathan Stewart	Released	19-Aug	TE	Jason Reese	Free Agent signing
6-Mar 7-Mar	K CB	Graham Gano Teddy Williams	Extension signing Released	19-Aug 20-Aug	WR WR	Fred Ross Fred Ross	Waived with injury designation Cleared waivers and placed on injured reserve
9-Mar	DT	Drew Iddings	Extension signing	20-Aug 21-Aug	G	Kyle Bosch	Waived
14-Mar	DE	Julius Peppers	Extension signing Extension signing	31-Aug	TE	Chris Manhertz	Passed physical
14-Mar	CB	Daryl Worley	Traded to Philadelphia in exchange for WR	1-Sep	RB	Kenjon Barner	Released
2	0.5	24.7	Torrey Smith	1-Sep	WR	Rasheed Bailey	Waived
14-Mar	WR	Torrey Smith	Acquired in a trade with Philadelphia in	1-Sep	DE	Sterling Bailey	Waived
		ŕ	exchange for CB Daryl Worley	1-Sep	TE	Evan Baylis	Waived
16-Mar	DT	Dontari Poe	Unrestricted free agent signing (Atlanta)	1-Sep	T	Adam Bisnowaty	Waived
16-Mar	TE	Zach Banner	Claimed off waivers (Cleveland)	1-Sep	LB	Richie Brown	Waived
20-Mar	WR	Jarius Wright	Free agent signing	1-Sep	DB	Alex Carter	Waived
23-Mar	T	Jeremiah Sirles	Free agent signing	1-Sep	Ţ	Blaine Clausell	Waived
23-Mar	CB	Ross Cockrell	Unrestricted free agent signing (New York	1-Sep	S	Demetrious Cox	Waived
22 Mar	c	DalMarria Caaray	Giants)	1-Sep	T	Quinterrius Eatmon	Waived
23-Mar 26-Mar	S T	Da'Norris Searcy Amini Silatolu	Free agent signing Free agent signing	1-Sep 1-Sep	LB CB	Chris Frey LaDarius Gunter	Waived Waived
26-Mar	CB	LaDarius Gunter	Free agent signing	1-Sep	WR	Bug Howard	Waived
16-Apr	QB	Taylor Heinicke	Claimed off waivers (Houston)	1-Sep	T	Norman Price	Waived
26-Apr	TE	Greg Olsen	Extension signing	1-Sep	TE	Jason Reese	Waived
26-Apr	WR	DJ Moore	Drafted (1)	1-Sep	TE	Cam Serigne	Waived
27-Apr	CB	Donte Jackson	Drafted (2)	1-Sep	DT	Tracy Sprinkle	Waived
27-Apr	S	Rashaan Golden	Drafted (3)	1-Sep	T	Corey Robinson	Acquired in a trade with Philadelphia in
28-Apr	TE	lan Thomas	Drafted (4a)				exchange for an undisclosed 2020 draft pick
28-Apr	DE	Michael Haynes	Drafted (4b)	1-Sep	DE	Zach Moore	Released
28-Apr	LB	Jermaine Carter Jr.	Drafted (5)	1-Sep	S	Dezmen Southward	Released
28-Apr 28-Apr	LB DT	Andre Smith	Drafted (7a)	1-Sep 1-Sep	QB DE	Kyle Allen	Waived Waived
1-May	TE	Kendrick Norton Kent Taylor	Drafted (7b) Waived	1-Sep 1-Sep	RB	Kiante Anderson Reggie Bonnafon	Waived
1-May	T	Korren Kirven	Free agent signing	1-Sep	CB	Lorenzo Doss	Waived
7-May	RB	CJ Anderson	Free agent signing	1-Sep	WR	Austin Duke	Waived
8-May	RB	Elijah Hood	Claimed off waivers (OAK)	1-Sep	WR	Mose Frazier	Waived
10-May	RB	Fozzy Whittaker	Placed on injured reserve (knee)	1-Sep	С	Kyle Friend	Waived
11-May	RB	Kenjon Barner	Free agent signing	1-Sep	QB	Garrett Gilbert	Waived
11-May	DT	Tracy Sprinkle	Free agent signing	1-Sep	DE	Daeshon Hall	Waived
11-May	LB	Chris Frey	Free agent signing	1-Sep	G	Taylor Hearn	Waived
11-May	RB	Reggie Bonnafon	Free agent signing	1-Sep	G	Dorian Johnson	Waived
11-May	QB	Kyle Allen	Free agent signing	1-Sep	WR	Jamaal Jones	Waived
11-May	G G	Brendan Mahon Taylor Hearn	Free agent signing	1-Sep 1-Sep	СВ	Cole Luke Kendrick Norton	Waived Waived
11-May 11-May	G	Kyle Bosch	Free agent signing Free agent signing	1-Sep 1-Sep	DT TE	Jason Vander Laan	Waived
14-May	WR	Russell Shepard	Released	1-Sep	RB	Elijah Hood	Placed on injured reserve (knee)
14-May	CB	Zack Sanchez	Waived with injury settlement	1-Sep	CB	Kevon Seymour	Placed on injured reserve (shoulder)
14-May	DE	Karter Schult	Free agent signing	1-Sep	T	Jeremiah Sirles	Placed on injured reserve (hamstring)
14-May	CB	Kyle Friend	Free agent signing	2-Sep	RB	Reggie Bonnafon	Practice squad signing
14-May	G	Quinterrius Eatmon	Free agent signing	2-Sep	QB	Kyle Allen	Practice squad signing
14-May	WR	Bug Howard	Free agent signing	2-Sep	WR	Mose Frazier	Practice squad signing
21-May	T	Korren Kirven	Waived	2-Sep	DT	Kendrick Norton	Practice squad signing
21-May	TE	Jason Vander Laan	Free agent signing	2-Sep	DE	Kiante Anderson	Practice squad signing
21-May	DT	Ashaad Mabry	Free agent signing	2-Sep	CB	Cole Luke	Practice squad signing
31-May	T	Zach Banner	Waived	2-Sep	S	Dezmen Southward	Practice squad signing
4-Jun 25-Jul	G DT	Norman Price	Free agent signing Waived	2-Sep 2-Sep	G TE	Taylor Hearn Jason Vander Laan	Practice squad signing
25-Jul 25-Jul	TE	Drew Iddings Cam Serigne	Free agent signing	2-Sep 2-Sep	G	Dorian Johnson	Practice squad signing Practice squad signing
25-Jul 25-Jul	WR	Curtis Samuel	Placed on non-football injury list (ankle)	2-Sep 3-Sep	u T	Matt Kalil	Placed on injured reserve (knee)
25-Jul	DE	Julius Peppers	Placed on physically unable to perform list	3-Sep 3-Sep	CB	Lorenzo Doss	Free agent signing
> > 41		oppore	(shoulder)	4-Sep	CB	Josh Hawkins	Practice squad signing
			· · · · · · · · · · · · · · · · · · ·				
25-Jul	TE	Chris Manhertz	Placed on physically unable to perform list	4-Sep	DE	Kiante Anderson	Practice squad injured



CAROLINA PANTHERS 2018 TRANSACTIONS (cont.)



			AROLINA I ANTITERO Z
4-Sep	СВ	Josh Hawkins	Practice squad signing
6-Sep	DT	Kendrick Norton	Released from practice squad
6-Sep	QB	Connor Cook	Practice squad signing
6-Sep	T	Jeremiah Sirles	Released/injury settlement
10-Sep	DE	Kiante Anderson	Released/injury settlement
10-Sep	QB	Josh Allen	Released from practice squad
10-Sep	DT	Kendrick Norton	Practice squad signing
11-Sep	S	Dezmen Southward	Released from practice squad
11-Sep	WR	DeAndrew White	Practice squad signing
12-Sep	T	Daryl Williams	Placed on injured reserve (knee)
12-Sep	T	Chris Clark	Free agent signing
21-Sep	S	Da'Norris Searcy	Placed on injured reserve (concussion)
22-Sep	CB	Josh Hawkins	Signed to active roster from practice squad
24-Sep	S	Dezmen Southward	Practice squad signing
25-Sep	T	Marshall Newhouse	Acquired in a trade with Buffalo in exchange for an undisclosed future draft choice
25-Sep	T	Corey Robinson	Waived
26-Sep	WR	Fred Ross	Waived from injured reserve
27-Sep	S	Eric Reid	Free agent signing
27-Sep	CB	Lorenzo Doss	Waived
1-0ct	CB	Lorenzo Doss	Practice squad signing
1-0ct	WR	DeAndrew White	Released from practice squad
8-0ct	LB	Thomas Davis	Returned from suspension
8-0ct	LB	Thomas Davis	Roster Exemption
9-0ct	QB	Connor Cook	Released from practice squad
9-0ct	LB	Brandon Chubb	Practice squad signing
12-0ct	LB	Thomas Davis	Activated from roster exemption
12-0ct	LB	Jared Norris	Placed on injured reserve (toe)
30-0ct	S	Dezmen Southward	Released from practice squad
30-0ct	QB	Kyle Allen	Practice squad signing
12-Nov	RB	CJ Anderson	Waived
13-Nov	RB	Travaris Cadet	Free agent signing
14-Nov	CB	Josh Hawkins	Waived
15-Nov	RB	Kenjon Barner	Claimed off waivers (New England)
27-Nov	WR	Damiere Byrd	Placed on injured reserve (arm)
27-Nov	CB	Lorenzo Doss	Signed to active roster from practice squad
27-Nov	CB	Josh Thornton	Practice squad signing
28-Nov	S	Da'Norris Searcy	Returned to practice/designated to return
4-Dec	CB	Josh Thornton	Released from practice squad
5-Dec	TE WR	Greg Olsen Mose Frazier	Placed on injured reserve (foot)
5-Dec 5-Dec	WR	DeAndrew White	Signed to active roster from practice squad
5-Dec 5-Dec	S	Kai Nacua	Practice squad signing Practice squad signing
6-Dec	G G	Brendan Mahon	Placed on injured reserve (concussion)
6-Dec	G	Taylor Hearn	Signed to active roster from practice squad
6-Dec	G	lan Silberman	Practice squad signing
7-Dec	G	Amini Silatolu	Placed on injured reserve (knee)
7-Dec	K	Chandler Catanzaro	Free agent signing
19-Dec	K	Graham Gano	Placed on injured reserve (left knee)
19-Dec	TE	Jason Vander Laan	Signed to active roster from practice squad
19-Dec	DT	Kendrick Norton	Signed to Miami's active roster from PS
19-Dec	G	Landon Turner	Practice squad signing
19-Dec	LB	Antwione Williams	Practice squad signing
20-Dec	LB	Shaq Thompson	Placed on injured reserve (shoulder)
20-Dec	QB	Kyle Allen	Signed to active roster from practice squad
20-Dec	DT	Elijah Qualls	Practice squad signing
			-



CAROLINA PANTHERS 2018 UNOFFICIAL DEPTH CHART



			OFFENSE	
WR	17 Devin Funchess	13 Jarius Wright	14 Mose Frazier	
LT	71 Marshall Newhouse	74 Chris Clark		
LG	73 Greg Van Roten	69 Tyler Larsen	62 Taylor Hearn	
C	67 Ryan Kalil	69 Tyler Larsen		
RG	70 Trai Turner	69 Tyler Larsen		
RT	72 Taylor Moton	71 Marshall Newhouse		
TE	80 Ian Thomas	82 Chris Manhertz		
WR	12 DJ Moore	11 Torrey Smith	10 Curtis Samuel	
QB	1 Cam Newton	6 Taylor Heinicke	7 Kyle Allen	
FB	40 Alex Armah			
RB	22 Christian McCaffrey	34 Cameron Artis-Payne	38 Travaris Cadet	23 Kenjon Barner
			DEFENSE	
DE	97 Mario Addison	94 Efe Obada	98 Marquis Haynes	
DT	99 Kawann Short	93 Kyle Love		
DT	95 Dontari Poe	92 Vernon Butler		
DE	90 Julius Peppers	96 Wes Horton	91 Bryan Cox Jr.	
SLB	56 Jermaine Carter Jr.	57 Andre Smith		
MLB	59 Luke Kuechly	55 David Mayo		
WLB	58 Thomas Davis	53 Ben Jacobs		
LCB	24 James Bradberry	41 Captain Munnerlyn		
RCB	26 Donte Jackson	35 Corn Elder	31 Lorenzo Doss	
SS	25 Eric Reid	42 Colin Jones		
FS	29 Mike Adams	28 Rashaan Gaulden		
		SF	PECIAL TEAMS	
PK	4 Chandler Catanzaro			
P	5 Michael Palardy			
K0	4 Chandler Catanzaro			
Н	5 Michael Palardy			
PR	23 Kenjon Barner	12 DJ Moore	22 Christian McCaffrey	26 Donte Jackson
KOR	23 Kenjon Barner	10 Curtis Samuel	12 DJ Moore	22 Christian McCaffrey
LS	44 J.J. Jansen			
ROOKIES <u>L</u>	<u> Inderlined</u>			

PANTHERS COACHING STAFF

Ron Rivera (head coach); Norv Turner (offensive coordinator); Eric Washington (defensive coordinator); Chase Blackburn (special teams coordinator); Jerricho Cotchery (assistant wide receivers); Heath Farwell (assistant special teams); Pete Hoener (tight ends); Joe Kenn (strength and conditioning); John Matsko (running game coordinator); Sam Mills III (defensive line); Vincent Rivera (defensive quality control); Richard Rodgers (secondary); Steve Russ (linebackers); Jim Skipper (running backs); Lance Taylor (wide receivers); Drew Terrell (offensive quality control); Scott Turner (quarterbacks); Travelle Wharton (assistant offensive line).

PANTHERS PRONUNCIATION

KENJON Barner Chandler CATANZARO Devin FUNCHESS Rashaan GAULDEN. Luke KUECHLY EFE OBADA	cat-un-ZAIR-oh FUN-chess GAWL-den KEEK-lee EF-ay OH-bahdah	TRAI Turner Greg Van ROTEN	Trey ROAT-en
Michael PALARDY	,		



	CARULINA PANTHERS ALPHABETICAL RUSTER										
No 29	Name Adams, Mike	Pos S	Ht 5-11	Wt 205	DOB 03/24/81	Age 37	Exp 15	College Delaware	Hometown Wayne, N.J.	How Acq UFA '17 (IND)	GP/GS/DNP/INA 15/15/0/0
97	Addison, Mario	DE	6-3	260	09/06/87	31	8	Troy	Tarrant, Ala.	FA '12	15/15/0/0
7	Allen, Kyle	QB	6-3	210	03/08/96	22	R	Houston	Scottsdale, Ariz.	FA '18	1/0/0/0
40 34	Armah, Alex Artis-Payne, Cameron	FB RB	6-2 5-10	255 215	05/17/94 06/23/90	24 28	2 4	West Georgia Auburn	Lawrenceville, Ga. Harrisburg, Pa.	D6 '17 D5b '15	15/2/0/0 8/0/0/7
23	Barner, Kenjon	RB	5-10 5-9	195	04/28/89	29	5	Oregon	Riverside, Calif.	WV '18 (NE)	4/0/0/2
24	Bradberry, James	CB	6-1	212	08/04/93	25	3	Samford	Pleasant Grove, Ala.	D2 '16	15/15/0/0
92	Butler, Vernon	DT	6-4	330	06/14/94	24	3	Louisiana Tech	Summit, Miss.	D1 '16	13/0/0/2
38	Cadet, Travaris	RB	6-1	210	02/01/89	29	7	Appalachian State	Miami, Fla.	FA '18	0/0/0/6
56	Carter Jr, Jermaine	LB	6-1	225	01/14/95	23	R 5	Maryland	Rockville, Md.	D5 '18	15/1/0/0
4 74	Catanzaro, Chandler Clark, Chris	K T	6-3 6-5	200 305	02/26/91 10/01/85	27 33	9	Clemson Southern Mississippi	Greenville, S.C. New Orleans, La.	FA '18 FA '18	3/0/0/0 14/12/0/0
91	Cox Jr., Bryan	DE	6-3	270	06/25/94	24	2	Florida	Ft. Lauderdale, Fla.	FA '17	10/0/0/5
58	Davis, Thomas	LB	6-1	235	03/22/83	35	14	Georgia	Shellman, Ga.	D1 '05	11/11/0/0
31	Doss, Lorenzo	CB	5-11	185	04/22/94	24	4	Tulane	New Orleans, La.	FA '18	1/0/0/6
35	Elder, Corn	CB	5-10	185	10/09/94	24	2	Miami	Nashville, Tenn.	D5 '17	12/0/0/3
14 17	Frazier, Mose Funchess, Devin	WR WR	5-11 6-4	190 225	08/30/93 05/21/94	25 24	1 4	Memphis	Memphis, Tenn. Farmington, Mich.	FA '17 D2 '15	0/0/0/3 14/12/0/1
28	Gaulden, Rashaan	S	6-1	200	03/21/94 01/23/95	23	R R	Michigan Tennessee	Spring Hill, Tenn.	D2 15 D3 '18	14/12/0/1
98	Haynes, Marquis	DE	6-2	235	12/16/93	25	R	Mississippi	Jacksonville, Fla.	D4b '18	3/0/0/12
62	Hearn, Taylor	G	6-4	315	01/11/96	22	R	Clemson	Willston, S.C.	FA '18	3/0/0/0
6	Heinicke, Taylor	QB	6-1	210	03/15/93	25	3	Old Dominion	Lawrenceville, Ga.	FA ' 18	6/1/9/0
96	Horton, Wes	DE	6-5	265	12/17/89	29	6	Southern California	Sherman Oaks, Calif.	FA '16	15/7/0/0
26	Jackson, Donte	CB	5-10	180	11/08/95	23	R	Louisiana State	Metarie, La.	D2 '18	15/15/0/0
53 44	Jacobs, Ben	LB LS	6-4 6-2	240 235	04/17/88 01/20/86	30 32	4 11	Fresno State Notre Dame	Las Vegas, Nev. Phoenix, Ariz.	FA '16 TR '09 (GB)	15/0/0/0 15/0/0/0
44	Jansen, JJ Jones, Colin	S	6-0	205	10/27/87	31	8	Texas Christian	Bridgeport, Texas	TR '12 (SF)	15/1/0/0
67	Kalil, Ryan	C	6-2	300	03/29/85	33	12	Southern California	Corona, Calif.	D2b '07	15/15/0/0
59	Kuechly, Luke	LB	6-3	238	04/20/91	27	7	Boston College	Cincinnati, Ohio	D1 '12	15/15/0/0
69	Larsen, Tyler	С	6-4	325	07/08/91	27	3	Utah State	Sandy, Utah	FA '16	15/2/0/0
93	Love, Kyle	DT	6-1	310	11/18/86	32	7	Mississippi State	College Park, Ga.	FA '16	15/1/0/0
82	Manhertz, Chris	TE	6-6	255	04/10/92	26	3	Canisius	New York, N.Y.	WV '16 (NO)	15/3/0/0
55 22	Mayo, David McCaffrey, Christian	LB RB	6-2 5-11	245 205	08/08/93 06/07/96	25 22	4 2	Texas State Stanford	Scappoose, Ore Highlands Ranch, Colo.	D5a '15 D1 '17	15/3/0/0 15/15/0/0
12	Moore, DJ	WR	6-0	210	04/14/97	21	R	Maryland	Philadelphia, Pa.	D1 '17 D1 '18	15/9/0/0
72	Moton, Taylor	T	6-5	325	03/18/94	24	2	Western Michigan	Okemos, Mich.	D2b '17	15/15/0/0
41	Munnerlyn, Captain	CB	5-9	195	04/10/88	30	10	South Carolina	Mobile, Ala.	UFA '17 (MIN)	15/4/0/0
71	Newhouse, Marshall	T	6-4	330	09/29/88	30	9	Texas Christian	Dallas, Texas	TR '18 (BUF)	10/2/2/0
1	Newton, Cam	QB	6-5	245	05/11/89	29	8	Auburn	College Park, Ga.	D1 '11	14/14/0/1
94 5	Obada, Efe Palardy, Michael	DE P	6-6 5-11	265 200	04/13/92 07/06/92	26 26	1 3	none Tennessee	London, England Fort Lauderdale, Fla.	FA '17 FA '16	10/0/0/5 15/0/0/0
90	Peppers, Julius	DE	6-7	295	01/18/80	38	3 17	North Carolina	Bailey, N.C.	UFA '17 (GB)	15/8/0/0
95	Poe, Dontari	DT	6-3	346	08/18/90	28	7	Memphis	Memphis, Tenn.	UFA '18 (ATL)	15/15/0/0
25	Reid, Eric	S	6-1	215	12/10/91	27	6	Louisiana State	Geismar, La.	FA '18	12/12/0/0
10	Samuel, Curtis	WR	5-11	195	08/11/96	22	2	Ohio State	Brooklyn, N.Y.	D2a '17	12/7/0/3
99	Short, Kawann	DT	6-3	315	02/02/89	29	6	Purdue	East Chicago, Ind.	D2 '13	14/14/0/1
57 11	Smith, Andre Smith, Torrey	LB WR	6-0 6-0	240 205	04/20/97 01/26/89	21 29	R 8	North Carolina Maryland	Jacksonville, Fla. Falmouth, Va.	D7a '18 TR '18 (PHI)	2/0/0/13 10/6/1/4
80	Thomas, lan	TE	6-4	260	06/06/96	22	R	Indiana	Baltimore, Md.	D4a '18	15/6/0/0
70	Turner, Trai	G	6-3	315	06/14/93	25	5	Louisiana State	New Orleans, La.	D3 '14	13/13/0/2
73	Van Roten, Greg	G	6-3	305	02/26/90	28	4	Pennsylvania	Mineola, N.Y.	FA '17	15/15/0/0
84	Vander Laan, Jason	TE	6-3	245	09/22/92	26	1	Ferris State	Frankfort, III.	FA '18	0/0/0/1
13	Wright, Jarius	WR	5-10	191	11/25/89	29	7	Arkansas	Warren, Ark.	FA '18	15/6/0/0
	ctice Squad (10)	DD		015	01/04/00	20	D	Lautauttla	Laudaudilla IV.	FA 110	0/0/0/0
39 50	Bonnafon, Reggie Chubb, Brandon	RB LB	6-0 6-1	215 245	01/04/96 10/21/93	22 25	R 2	Louisville Wake Forest	Louisville, Ky. Marietta. Ga.	FA '18 FA '18	0/0/0/0 0/0/0/0
64	Johnson, Dorian	G	6-5	305	10/21/93	24	1	Pittsburgh	Belle Vernon, Pa.	FA '17	0/0/0/0
32	Luke, Cole	S	5-11	200	06/30/95	23	2	Notre Dame	Chandler, Ariz.	FA '17	0/0/0/0
36	Nacua, Kai	S	6-0	205	03/03/95	23	2	Brigham Young	Henderson, Nev.	FA '18	0/0/0/0
68	Silberman, lan	G	6-5	305	10/10/92	26	2	Boston College	Orange Park, Fla.	FA '18	0/0/0/0
78	Turner, Landon	G	6-4	325	05/15/93	25	1	North Carolina	Harrisonburg, Va.	FA '18	0/0/0/0
16 49	White, DeAndrew Williams, Antwione	WR LB	6-0 6-3	195 250	10/16/91 05/26/93	27 25	2	Alabama Georgia Southern	Houston, Texas Lovejoy, Ga.	FA '18 FA '18	0/0/0/0 0/0/0/0
43	Qualls, Elijah	DT	6-1	320	02/11/95	23	2	Washington	Petaluma, Calif.	FA '18	0/0/0/0
	erve / Injured (15)	WD	F 0	100	01/07/00	0.5	0	0 11 0 11	0:11 :11 N.1	EA 115	0.10.10.10
18 47	Byrd, Damiere Cockrell, Ross	WR CB	5-9 6-0	180 190	01/27/93 08/06/91	25 27	3 5	South Carolina Duke	Sicklerville, N.J. Charlotte, N.C.	FA '15 UFA '18 (NYG)	8/0/0/3 0/0/0/0
9	Gano, Graham	K	6-2	202	04/09/87	31	9	Florida State	Cantonment, Fla.	FA '12	12/0/0/2
30	Hood, Elijah	RB	5-11	230	04/03/07	22	1	North Carolina	Charlotte, N.C.	WV '18 (OAK)	0/0/0/0
75	Kalil, Matt	T	6-7	315	07/06/89	29	7	Southern California	Corona, Calif.	UFA '17 (MIN)	0/0/0/0
63	Mahon, Brendan	G	6-4	320	01/17/95	23	R	Penn State	Randolph, N.J.	FA '18	2/0/0/10
52	Norris, Jared	LB	6-1	238	07/19/93	25	3	Utah Miami (51a)	Bakersfield, Calif.	FA '16	3/0/0/1
88 45	Olsen, Greg Parms, Damian	TE S	6-5 6-2	255 210	03/11/85 10/28/92	33 26	12	Miami (Fla.) Florida Atlantic	Wayne, N.J. Miami, Fla.	TR '11 (CHI) FA '17	9/9/0/3 0/0/0/0
45 21	Searcy, Da'Norris	S S	6-2 5-11	210	10/28/92	30	1 8	North Carolina	Decatur, Ga.	FA 17 FA 18	2/2/0/0
27	Seymour, Kevon	CB	6-0	185	11/30/93	25	3	Southern California	Pasadena, Calif.	TR '17 (BUF)	0/0/0/0
65	Silatolu, Amini	G	6-4	305	09/16/88	30	6	Midwestern State	Tracy, Calif.	FA ' 17	7/0/0/5
54	Thompson, Shaq	LB	6-0	230	04/21/94	24	4	Washington	Sacramento, Calif.	D1 '15	14/11/0/0
60	Williams, Daryl	Ţ	6-6	330	08/31/92	26	4	Oklahoma	Lake Dallas, Texas	D4 '15	1/1/0/0
43	Whittaker, Fozzy	RB	5-10	205	02/02/89	29	6	Texas	Pearland, Texas	FA '14	0/0/0/0



CAROLINA PANTHERS NUMERICAL ROSTER

100											N
No	Name	Pos	Ht	Wt	DOB	Age	Ехр	College	Hometown	How Acq	GP/GS/DNP/INA
1	Cam Newton	QB	6-5	245	05/11/89	29	8	Auburn	College Park, Ga.	D1 '11	14/14/0/1
4	Chandler Catanzaro	K P	6-3 5-11	200 200	02/26/91 07/06/92	27 26	5 3	Clemson	Greenville, S.C.	FA '18 FA '16	3/0/0/0 15/0/0/0
5 6	Michael Palardy Taylor Heinicke	QB	5-11 6-1	210	07/06/92	25	3	Tennessee Old Dominion	Fort Lauderdale, Fla. Lawrenceville, Ga.	FA 10	6/1/9/0
7	Kyle Allen	QB	6-3	210	03/08/96	22	R	Houston	Scottsdale, Ariz.	FA '18	1/0/0/0
10	Curtis Samuel	WR	5-11	195	08/11/96	22	2	Ohio State	Brooklyn, N.Y.	D2a '17	12/7/0/3
11	Torrey Smith	WR	6-0	205	01/26/89	29	8	Maryland	Falmouth, Va.	TR '18 (PHI)	10/6/1/4
12 13	DJ Moore Jarius Wright	WR WR	6-0 5-10	210 191	04/14/97 11/25/89	21 29	R 7	Maryland Arkansas	Philadelphia, Pa. Warren, Ark.	D1 '18 FA '18	15/9/0/0 15/6/0/0
13	Mose Frazier	WR	5-10 5-11	191	08/30/93	29 25	1	Memphis	Memphis, Tenn.	FA 10 FA '17	0/0/0/3
17	Devin Funchess	WR	6-4	225	05/21/94	24	4	Michigan	Farmington, Mich.	D2 '15	14/12/0/1
22	Christian McCaffrey	RB	5-11	205	06/07/96	22	2	Stanford	Highlands Ranch, Colo.	D1 '17	15/15/0/0
23	Kenjon Barner	RB	5-9	195	04/28/89	29	5	Oregon	Riverside, Calif.	WV '18 (NE)	4/0/0/2
24 25	James Bradberry Eric Reid	CB S	6-1 6-1	212 215	08/04/93 12/10/91	25 27	3 6	Samford Louisiana State	Pleasant Grove, Ala. Geismar, La.	D2 '16 FA '18	15/15/0/0 12/12/0/0
26	Donte Jackson	CB	5-10	180	11/08/95	23	R	Louisiana State	Metarie, La.	D2 '18	15/15/0/0
28	Rashaan Gaulden	S	6-1	200	01/23/95	23	R	Tennessee	Spring Hill, Tenn.	D3 '18	14/0/0/1
29	Mike Adams	S	5-11	205	03/24/81	37	15	Delaware	Wayne, N.J.	UFA '17 (IND)	15/15/0/0
31	Lorenzo Doss	CB	5-11	185	04/22/94	24	4	Tulane	New Orleans, La.	FA '18	1/0/0/6
34 35	Cameron Artis-Payne Corn Elder	RB CB	5-10 5-10	215 185	06/23/90 10/09/94	28 24	4 2	Auburn Miami (Fla.)	Harrisburg, Pa. Nashville, Tenn.	D5b '15 D5 '17	8/0/0/7 12/0/0/3
38	Travaris Cadet	RB	6-1	210	02/01/89	29	7	Appalachian State	Miami, Fla.	FA '18	0/0/0/6
40	Alex Armah	FB	6-2	255	05/17/94	22	2	West Georgia	Lawrenceville, Ga.	D6 '17	15/2/0/0
41	Captain Munnerlyn	CB	5-9	195	04/10/88	30	10	South Carolina	Mobile, Ala.	UFA '17 (MIN)	15/4/0/0
42	Colin Jones	S	6-0	205	10/27/87	31	8	Texas Christian	Bridgeport, Texas	TR '12 (SF)	15/1/0/0
44 53	JJ Jansen Ben Jacobs	LS LB	6-2 6-4	235 240	01/20/86 04/17/88	32 30	11 5	Notre Dame Fresno State	Phoenix, Ariz. Las Vegas, Nev.	TR '09 (GB) FA '16	15/0/0/0 15/0/0/0
55	David Mayo	LB	6-2	245	08/08/93	25	4	Texas State	Scappoose, Ore.	D5a '15	15/3/0/0
56	Jermaine Carter Jr.	LB	6-1	225	01/14/95	23	R	Maryland	Rockville, Md.	D5 '18	15/1/0/0
57	Andre Smith	LB	6-0	240	04/20/97	21	R	North Carolina	Jacksonville, Fla.	D7a '18	2/0/0/13
58	Thomas Davis	LB	6-1	235	03/22/83	35	14	Georgia	Shellman, Ga.	D1 '05	11/11/0/0
59 62	Luke Kuechly Taylor Hearn	LB G	6-3 6-4	238 315	04/20/91 01/11/96	27 22	7 R	Boston College Clemson	Cincinnati, Ohio Willston, S.C.	D1 '12 FA '18	15/15/0/0 3/0/0/0
67	Ryan Kalil	C	6-2	300	03/29/85	33	12	Southern California	Corona, Calif.	D2b '07	15/15/0/0
69	Tyler Larsen	C	6-4	325	07/08/91	27	3	Utah State	Sandy, Utah	FA '16	15/2/0/0
70	Trai Turner	G	6-3	315	06/14/93	25	5	Louisiana State	New Orleans, La.	D3 '14	13/13/0/2
71	Marshall Newhouse	T T	6-4 6-5	330 325	09/29/88 03/18/94	30 24	9 2	Texas Christian	Dallas, Texas	TR '18 (BUF) D2b '17	10/2/2/0 15/15/0/0
72 73	Taylor Moton Greg Van Roten	G	6-3	305	03/16/94	24 28	4	Western Michigan Pennsylvania	Okemos, Mich. Mineola, N.Y.	FA'17	15/15/0/0
74	Chris Clark	T	6-5	305	10/01/85	33	9	Southern Mississippi	New Orleans, La.	FA '18	14/12/0/0
80	lan Thomas	TE	6-4	260	06/06/96	22	R	Indiana	Baltimore, Md.	D4a '18	15/6/0/0
82	Chris Manhertz	TE	6-6	255	04/10/92	26	3	Canisius	New York, N.Y.	WV '16 (NO)	15/3/0/0
84 90	Jason Vander Laan Julius Peppers	TE DE	6-4 6-7	245 295	09/22/92 01/18/80	26 38	1 17	Ferris State North Carolina	Frankfort, III. Bailey, N.C.	FA '18 UFA '17 (GB)	0/0/0/1 15/8/0/0
91	Bryan Cox Jr.	DE	6-3	270	06/25/94	24	2	Florida	Ft. Lauderdale, Fla.	FA '17	10/0/0/5
92	Vernon Butler	DT	6-4	330	06/14/94	24	3	Louisiana Tech	Summit, Miss.	D1 '16	13/0/0/2
93	Kyle Love	DT	6-1	310	11/18/86	32	7	Mississippi State	College Park, Ga.	FA' 16	15/1/0/0
94	Efe Obada	DE	6-6	265	04/13/92	26	1	none	London, England	FA '17	10/0/0/5
95 96	Dontari Poe Wes Horton	DT DE	6-3 6-5	346 265	08/18/90 12/17/89	28 29	7 6	Memphis Southern California	Memphis, Tenn. Sherman Oaks, Calif.	UFA '18 (ATL) FA '16	15/15/0/0 15/7/0/0
97	Mario Addison	DE	6-3	260	09/06/87	31	8	Troy	Tarrant, Ala.	FA '12	15/15/0/0
98	Marquis Haynes	DE	6-2	235	12/16/93	25	R	Mississippi	Jacksonville, Fla.	D4b '18	3/0/0/12
99	Kawann Short	DT	6-3	315	02/02/89	29	6	Purdue	East Chicago, Ind.	D2 '13	14/14/0/1
Dro	ctice Squad (10)										
гіа	Elijah Qualls	DT	6-1	320	02/11/95	23	2	Washington	Petaluma, Calif.	FA '18	0/0/0/0
16	DeAndrew White	WR	6-0	195	10/16/91	27	2	Alabama	Houston, Texas	FA '18	0/0/0/0
32	Cole Luke	S	5-11	200	06/30/95	23	2	Notre Dame	Chandler, Ariz.	FA '17	0/0/0/0
36	Kai Nacua	S	6-0	205	03/03/95	23	2	Brigham Young	Henderson, Nev.	FA '18	0/0/0/0
39 49	Reggie Bonnafon Antwione Williams	RB LB	6-0 6-3	215 250	01/04/96 05/26/93	22 25	R 2	Louisville Georgia Southern	Louisville, Ky. Lovejoy, Ga.	FA '18 FA '18	0/0/0/0 0/0/0/0
50	Brandon Chubb	LB	6-1	245	10/21/93	25	2	Wake Forest	Marietta, Ga.	FA '18	0/0/0/0
64	Dorian Johnson	G	6-5	305	10/21/94	24	1	Pittsburgh	Belle Vernon, Pa.	FA '17	0/0/0/0
68	lan Silberman	G	6-5	305	10/10/92	26	2	Boston College	Orange Park, Fla.	FA '18	0/0/0/0
78	Landon Turner	G	6-4	325	05/15/93	25	1	North Carolina	Harrisonburg, Va.	FA '18	0/0/0/0
Res	erve / Injured (15)										
9	Graham Gano	K	6-2	202	04/09/87	31	9	Florida State	Cantonment, Fla.	FA '12	12/0/0/2
18	Damiere Byrd	WR	5-9	180	01/27/93	25	3	South Carolina	Sicklerville, N.J.	FA '15	8/0/0/3
21	Da'Norris Searcy	S	5-11	205	11/16/88	30	8	North Carolina	Decatur, Ga.	FA '18	2/2/0/0
27 30	Kevon Seymour Elijah Hood	CB RB	6-0 5-11	185 230	11/30/93 04/22/96	25 22	3 1	Southern California North Carolina	Pasadena, Calif. Charlotte, N.C.	TR '17 (BUF) WV '18 (OAK)	0/0/0/0 0/0/0/0
43	Fozzy Whittaker	RB	5-10	205	02/02/89	29	6	Texas	Pearland, Texas	FA '14	0/0/0/0
45	Damian Parms	S	6-2	210	10/28/92	26	1	Florida Atlantic	Miami, Fla.	FA '17	0/0/0/0
47	Ross Cockrell	СВ	6-0	190	08/06/91	27	5	Duke	Charlotte, N.C.	UFA '18 (NYG)	0/0/0/0
52 54	Jared Norris	LB	6-1	238	07/19/93	25	3	Utah	Bakersfield, Calif.	FA '16	3/0/0/1
54 60	Shaq Thompson Daryl Williams	LB T	6-0 6-6	230 330	04/21/94 08/31/92	24 26	4 4	Washington Oklahoma	Sacramento, Calif. Lake Dallas, Texas	D1 '15 D4 '15	14/11/0/0 1/1/0/0
63	Brendan Mahon	G	6-4	320	01/17/95	23	R	Penn State	Randolph, N.J.	FA '18	2/0/0/10
65	Amini Silatolu	G	6-4	305	09/16/88	30	6	Midwestern State	Tracy, Calif.	FA ' 17	6/0/0/6
75	Matt Kalil	T	6-7	315	07/06/89	29	7	Southern California	Corona, Calif.	UFA '17 (MIN)	0/0/0/0
88	Greg Olsen	TE	6-5	255	03/11/85	33	12	Miami (Fla.)	Wayne, N.J.	TR '11 (CHI)	9/9/0/3



CAROLINA PANTHERS BY EXPERIENCE

			L	ANULII	1/1 /	AIT	IIILNO DI LAI	LNILNGL		<u></u> ::0
No Name	Pos	Ht	Wt	DOB	Age	Ехр	College	Hometown	How Acq	GP/GS/DNP/INA
17th Year (1) 90 Peppers, Julius	DE	6-7	295	01/18/80	38	17	North Carolina	Bailey, N.C.	UFA '17 (GB)	15/8/0/0
15th Year (1) 29 Adams, Mike	S	5-11	205	03/24/81	37	15	Delaware	Wayne, N.J.	UFA '17 (IND)	15/15/0/0
14th Year (1) 58 Davis, Thomas	LB	6-1	235	03/22/83	35	14	Georgia	Shellman, Ga.	D1 '05	11/11/0/0
12th Year (1) 67 Kalil, Ryan	С	6-2	300	03/29/85	33	12	Southern California	Corona, Calif.	D2b '07	15/15/0/0
11th Year (1) 44 Jansen, J.J.	LS	6-2	235	01/20/86	32	11	Notre Dame	Phoenix, Ariz.	TR '09 (GB)	15/0/0/0
10th Year (1) 41 Munnerlyn, Captain	СВ	5-9	195	04/10/88	30	10	South Carolina	Mobile, Ala.	UFA '17 (MIN)	15/4/0/0
9th Year (2)	т.	C F	205	10/01/05	22	0	Oceahlasan Mississississi	New Orleans La	FA 110	14/10/0/0
74 Clark, Chris 71 Newhouse, Marshall	T T	6-5 6-4	305 330	10/01/85 09/29/88	33 30	9	Southern Mississippi Texas Christian	New Orleans, La. Dallas, Texas	FA '18 TR '18 (BUF)	14/12/0/0 10/2/2/0
8th Year (4) 97 Addison, Mario	DE	6-3	260	09/06/87	31	8	Troy	Tarrant, Ala.	FA '12	15/15/0/0
42 Jones, Colin	S	6-0	205	10/27/87	31	8	Texas Christian	Bridgeport, Texas	TR '12 (SF)	15/1/0/0
1 Newton, Cam 11 Smith, Torrey	QB WR	6-5 6-0	245 205	05/11/89 01/26/89	29 29	8	Auburn Maryland	College Park, Ga. Falmouth, Va.	D1 '11 TR '18 (PHI)	14/14/0/1 10/6/1/4
7th Year (5) 38 Cadet, Travaris	RB	6-1	210	02/01/89	29	7	Appalachian State	Miami, Fla.	FA '18	0/0/0/6
59 Kuechly, Luke	LB	6-3	238	04/20/91	27	7	Boston College	Cincinnati, Ohio	D1 '12	15/15/0/0
93 Love, Kyle 95 Poe, Dontari	DT DT	6-1 6-3	310 346	11/18/86 08/18/90	32 27	7 7	Mississippi State Memphis	College Park, Ga. Memphis, Tenn.	FA '16 UFA '18 (ATL)	15/1/0/0 15/15/0/0
13 Wright, Jarius	WR	5-10	191	11/25/89	29	7	Arkansas	Warren, Ark.	FA '18	15/6/0/0
6th Year (3) 96 Horton, Wes	DE	6-5	265	12/17/89	29	6	Southern California	Sherman Oaks, Calif.	FA '16	15/7/0/0
25 Reid, Éric 99 Short, Kawann	S DT	6-1 6-3	215 315	12/10/91 02/02/89	27 29	6 6	Louisiana State Purdue	Geismar, La. East Chicago, Ind.	FA '18 D2 '13	12/12/0/0 14/14/0/1
5th Year (4)								0.00		
23 Barner, Kenjon	RB	5-9	195	04/28/89	29	5	Oregon	Riverside, Calif.	WV '18 (NE)	4/0/0/2
4 Catanzaro, Chandler 53 Jacobs, Ben	K LB	6-3 6-4	200 240	02/26/91 04/17/88	27 30	5 5	Clemson Fresno State	Greenville, S.C. Las Vegas, Nev.	FA '18 FA '16	3/0/0/0 15/0/0/0
70 Turner, Trai	G	6-3	315	06/14/93	25	5	Louisiana State	New Orleans, La.	D3 '14	13/13/0/2
4th Year (5) 34 Artis-Payne, Cameron	RB	5-10	215	06/23/90	28	4	Auburn	Harrisburg, Pa.	D5b '15	8/0/0/7
31 Doss, Lorenzo	CB	5-11	185	04/22/94	24	4	Tulane	New Orleans, La.	FA '18	1/0/0/6
17 Funchess, Devin 55 Mayo, David	WR LB	6-4 6-2	225 245	05/21/94 08/08/93	24 25	4 4	Michigan Texas State	Farmington, Mich.	D2 '15 D5a '15	14/12/0/1 15/3/0/0
55 Mayo, David 73 Van Roten, Greg	G	6-3	305	02/26/90	28	4	Pennsylvania	Scappoose, Ore Mineola, N.Y.	FA'17	15/15/0/0
3rd Year (6) 24 Bradberry, James	СВ	6-1	212	08/04/93	25	3	Samford	Pleasant Grove, Ala.	D2 '16	15/15/0/0
92 Butler, Vernon	DT	6-4	330	06/14/94	24	3	Louisiana Tech	Summit, Miss.	D1 '16	13/0/0/2
6 Heinicke, Taylor	QB	6-1	210	03/15/93	25	3	Old Dominion	Lawrenceville, Ga.	FA ' 18	6/1/9/0
69 Larsen, Tyler 82 Manhertz, Chris	C TE	6-4 6-6	325 255	07/08/91 04/10/92	27 26	3	Utah State Canisius	Sandy, Utah New York, N.Y.	FA '16 WV '16 (NO)	15/2/0/0 15/3/0/0
5 Palardy, Michael	P	5-11	200	07/06/92	26	3	Tennessee	Fort Lauderdale, Fla.	FA '16	15/0/0/0
2nd Year (6) 40 Armah, Alex	FB	6-2	255	05/17/94	24	2	West Georgia	Lawrenceville, Ga.	D6 '17	15/2/0/0
91 Cox Jr., Bryan	DE	6-3	270	06/25/94	24	2	Florida	Ft. Lauderdale, Fla.	FA '17	10/0/0/5
35 Elder, Corn 22 McCaffrey, Christian	CB RB	5-10 5-11	185 205	10/09/94 06/07/96	24 22	2	Miami (Fla.) Stanford	Nashville, Tenn. Highlands Ranch, Colo.	D5 '17 D1 '17	12/0/0/3 15/15/0/0
72 Moton, Taylor	T	6-5	325	03/18/94	24	2	Western Michigan	Okemos, Mich.	D2b '17	15/15/0/0
10 Samuel, Curtis	WR	5-11	195	08/11/96	22	2	Ohio State	Brooklyn, N.Y.	D2a '17	12/7/0/3
Rookie/1st Year (12) 7 Allen, Kyle	QB	6-3	210	03/08/96	22	R	Houston	Scottsdale, Ariz.	FA '18	1/0/0/0
56 Carter Jr, Jermaine	LB WR	6-1 5-11	225	01/14/95 08/30/93	23 25	R 1	Maryland Memphis	Rockville, Md. Memphis, Tenn.	D5 '18 FA '17	15/1/0/0 0/0/0/3
14 Frazier, Mose 28 Gaulden, Rashaan	S	5-11 6-1	190 200	08/30/93	23 23	R	Tennessee	Spring Hill, Tenn.	D3 '18	14/0/0/1
98 Haynes, Marquis	DE	6-2	235	12/16/93	25	R	Mississippi	Jacksonville, Fla.	D4b '18	3/0/0/12
62 Hearn, Taylor 26 Jackson, Donte	G CB	6-4 5-10	315 180	01/11/96 11/08/95	22 23	R R	Clemson Louisiana State	Willston, S.C. Metarie, La.	FA '18 D2 '18	3/0/0/0 15/15/0/0
12 Moore, DJ	WR	6-0	210	04/14/97	21	R	Maryland	Philadelphia, Pa.	D1 '18	15/9/0/0
94 Obada, Efe	DE	6-6	265	04/13/92	26	1	none	London, England	FA '17	10/0/0/5
57 Smith, Andre 80 Thomas, Ian	LB TE	6-0 6-4	240 260	04/20/97 06/06/96	21 22	R R	North Carolina Indiana	Jacksonville, Fla. Baltimore, Md.	D7a '18 D4a '18	2/0/0/13 15/5/0/0
84 Vander Laan, Jason	TE	6-3	245	09/22/92	26	1	Ferris State	Frankfort, III.	FA '18	0/0/0/1

CAROLINA PANTHERS BY POSITION

No Name	Pos	Ht	Wt	DOB	Age	Ехр	College	Hometown	How Acq	
QUARTERBACKS (3)				505	50		0011080		non noq	
7 Allen, Kyle	QB	6-3	210	03/08/96	22	R	Houston	Scottsdale, Ariz.	FA '18	1/0/0/0
6 Heinicke, Taylor	QB	6-1	210	03/15/93	25	3	Old Dominion	Lawrenceville, Ga.	FA ' 18	6/1/9/0
1 Newton. Cam	QB	6-5	245	05/11/89	29	8	Auburn	College Park, Ga.	D1 '11	14/14/0/1
1 Homon, Juni	QD.	0 0	210	00/11/00	20	Ü	Aubum	ounds runn, du.	D1 11	11/11/0/1
RUNNING BACKS (5)										
40 Armah, Alex	FB	6-2	255	05/17/94	24	2	West Georgia	Lawrenceville, Ga.	D6 '17	15/2/0/0
34 Artis-Payne, Cameron	RB	5-10	215	06/23/90	28	4	Auburn	Harrisburg, Pa.	D5b '15	8/0/0/7
23 Barner, Kenjon	RB	5-9	195	04/28/89	29	5	Oregon	Riverside, Calif.	WV '18 (NE)	4/0/0/2
38 Cadet, Travaris	RB	6-1	210	02/01/89	29	7	Appalachian State	Miami, Fla.	FA '18	0/0/0/6
22 McCaffrey, Christian	RB	5-11	205	06/07/96	20	2	Stanford	Highlands Ranch, Colo.	D1 '17	15/15/0/0
WIDE DEGELVEDS (C)										
WIDE RECEIVERS (6) 14 Frazier, Mose	WR	5-11	190	08/30/93	25	1	Memphis	Memphis, Tenn.	FA '17	0/0/0/3
17 Funchess, Devin	WR	6-4	225	05/21/94	24	4	Michigan	Farmington, Mich.	D2 '15	14/12/0/1
12 Moore, DJ	WR	6-0	210	04/14/97	21	R	Maryland	Philadelphia, Pa.	D1 '18	15/9/0/0
10 Samuel, Curtis	WR	5-11	195	08/11/96	22	2	Ohio State	Brooklyn, N.Y.	D2a '17	12/7/0/3
11 Smith, Torrey	WR	6-0	205	01/26/89	29	8	Maryland	Falmouth, Va.	TR '18 (PHI)	10/6/1/4
13 Wright, Jarius	WR	5-10	191	11/25/89	29	7	Arkansas	Warren, Ark.	FA '18	15/7/0/0
TIGHT ENDS (3)										
82 Manhertz, Chris	TE	6-6	255	04/10/92	26	3	Canisius	New York, N.Y.	WV '16 (NO)	15/3/0/0
80 Thomas, lan	TE TE	6-4	260	06/06/96	22	R	Indiana Famia Stata	Baltimore, Md.	D4a '18	15/5/0/0
84 Vander Laan, Jason	IE	6-3	245	09/22/92	26	1	Ferris State	Frankfort, III.	FA '18	0/0/0/1
OFFENSIVE LINEMEN (8)										
74 Clark, Chris	T	6-5	305	10/01/85	33	9	Southern Mississippi	New Orleans, La.	FA '18	14/12/0/0
62 Hearn, Taylor	G	6-4	315	01/11/96	22	R	Clemson	Willston, S.C.	FA '18	3/0/0/0
67 Kalil, Ryan	С	6-2	300	03/29/85	33	12	Southern California	Corona, Calif.	D2b '07	15/15/0/0
69 Larsen, Tyler	С	6-4	325	07/08/91	27	3	Utah State	Sandy, Utah	FA '16	15/2/0/0
72 Moton, Taylor	T	6-5	325	03/18/94	22	2	Western Michigan	Okemos, Mich.	D2b '17	15/15/0/0
71 Newhouse, Marshall	T	6-4	330	09/29/88	30	9	Texas Christian	Dallas, Texas	TR '18 (BUF)	10/2/2/0
70 Turner, Trai	G	6-3	315	06/14/93	25	5	Louisiana State	New Orleans, La.	D3 '14	13/13/0/2
73 Van Roten, Greg	G	6-3	305	02/26/90	28	4	Pennsylvania	Mineola, N.Y.	FA'17	15/15/0/0
SPECIALISTS (3)										
4 Catanzaro, Chandler	K	6-3	200	02/26/91	27	5	Clemson	Greenville, S.C.	FA '18	3/0/0/0
44 Jansen, J.J.	LS	6-2	235	01/20/86	32	11	Notre Dame	Phoenix, Ariz.	TR '09 (GB)	15/0/0/0
5 Palardy, Michael	Р	5-11	200	07/06/92	26	3	Tennessee	Fort Lauderdale, Fla.	FA '16	15/0/0/0
DEFENSIVE LINEMEN (10)	DE	C 2	200	00/00/07	21	0	Т	Tarrant Ala	FA 110	15/15/0/0
97 Addison, Mario	DE	6-3	260	09/06/87 06/14/94	31	8	Troy	Tarrant, Ala.	FA '12	15/15/0/0
92 Butler, Vernon 91 Cox Jr., Bryan	DT DE	6-4 6-3	330 270	06/14/94	24 24	3 2	Louisiana Tech Florida	Summit, Miss.	D1 '16 FA '17	13/0/0/2 10/0/0/5
	DE	6-2	235		25	R		Ft. Lauderdale, Fla. Jacksonville, Fla.	D4b '18	
98 Haynes, Marquis 96 Horton, Wes	DE	6-5	265	12/16/93 12/17/89	29	6	Mississippi Southern California	Sherman Oaks, Calif.	FA '16	3/0/0/12 15/7/0/0
93 Love, Kyle	DT	6-1	310	11/18/86	32	7	Mississippi State	College Park, Ga.	FA '16	15/1/0/0
94 Obada, Efe	DE	6-6	265	04/13/92	26	1	none	London, England	FA '17	10/0/0/5
90 Peppers, Julius	DE	6-7	295	01/18/80	38	17	North Carolina	Bailey, N.C.	UFA '17 (GB)	15/8/0/0
95 Poe, Dontari	DT	6-3	346	08/18/90	27	7	Memphis	Memphis, Tenn.	UFA '18 (ATL)	15/15/0/0
99 Short, Kawann	DT	6-3	315	02/02/89	29	6	Purdue	East Chicago, Ind.	D2 '13	14/14/0/1
LINEBACKERS (6)	LD	C 1	005	01/14/05	00	D	Mandand	Davids Mil	DE 110	15/1/0/0
56 Carter Jr, Jermaine	LB	6-1	225	01/14/95	23	R	Maryland	Rockville, Md.	D5 '18	15/1/0/0
58 Davis, Thomas 53 Jacobs, Ben	LB LB	6-1 6-4	235 240	03/22/83 04/17/88	35 30	14 5	Georgia Fresno State	Shellman, Ga. Las Vegas, Nev.	D1 '05 FA '16	11/11/0/0 15/0/0/0
59 Kuechly, Luke	LB	6-3	238	04/17/88	27	5 7	Boston College	Cincinnati, Ohio	D1 '12	15/15/0/0
55 Mayo, David	LB	6-2	245	08/08/93	25	4	Texas State	Scappoose, Ore	D5a '15	15/3/0/0
57 Smith, Andre	LB	6-0	240	04/20/97	21	R	North Carolina	Jacksonville, Fla.	D7a '18	2/0/0/13
o. o, rinaro		5 5	_ 10	5 ., E0, 01	-1		Garonna	200.000.1VIII0, 1 IU.	2.4 10	2, 0, 0, 10
DEFENSIVE BACKS (9)										
29 Adams, Mike	S	5-11	205	03/24/81	37	15	Delaware	Wayne, N.J.	UFA '17 (IND)	15/15/0/0
24 Bradberry, James	СВ	6-1	212	08/04/93	25	3	Samford	Pleasant Grove, Ala.	D2 '16	15/15/0/0
31 Doss, Lorenzo	CB	5-11	185	04/22/94	24	4	Tulane	New Orleans, La.	FA '18	1/0/0/6
35 Elder, Corn	CB	5-10	185	10/09/94	24	2	Miami (Fla.)	Nashville, Tenn.	D5 '17	12/0/0/3
28 Gaulden, Rashaan	S	6-1	200	01/23/95	23	R	Tennessee	Spring Hill, Tenn.	D3 '18	14/0/0/1
26 Jackson, Donte	CB	5-10	180	11/08/95	23	R	Louisiana State	Metarie, La.	D2 '18	15/15/0/0
42 Jones, Colin	S	6-0 5.0	205	10/27/87	31	8	Texas Christian South Carolina	Bridgeport, Texas	TR '12 (SF)	15/1/0/0 15/4/0/0
41 Munnerlyn, Captain 25 Reid, Eric	CB S	5-9 6-1	195 215	04/10/88 12/10/91	30 27	10 6	South Carolina Louisiana State	Mobile, Ala. Geismar, La.	UFA '17 (MIN) FA '18	15/4/0/0
20 Noru, Ello	J	0-1	210	14/10/JI	LI	U	Louisiana otate	acioniai, La.	171 10	12/12/0/0

CAROLINA PANTHER	S / WEEK 16 / TH	ROUGH SUNDAY.	DECEMBER 23, 2018	
WON 6, LOST 9	, ,	,	* RUSHING	No. Yds Avg Long TD
09/09 W 16- 8	Dallas	74,532		215 1080 5.0 59 7
09/16 L 24-31	at Atlanta	72,528	Newton	101 488 4.8 29 4
09/23 W 31-21	Cincinnati	72,161	Moore	13 172 13.2 32 0
10/07 W 33-31	N.Y. Giants	74,221	C. Anderson TM	24 104 4.3 22 0
10/14 L 17-23	at Washington	60,482	Samuel	8 84 10.5 33t 2
10/21 W 21-17	at Philadelphia	69,696	Barner LG	19 71 3.7 11 0
10/28 W 36-21	Baltimore	73,843	Wright	2 39 19.5 34 0
11/04 W 42-28	Tampa Bay	73,513	Heinicke	5 31 6.2 19 0
11/08 L 21-52	at Pittsburgh	62,881	Armah	8 14 1.8 4 2
11/18 L 19-20	at Detroit	61,999	Artis-Payne	3 13 4.3 7 0
11/25 L 27-30	Seattle	74,002		379 2025 5.3 59 15
12/02 L 17-24	at Tampa Bay		OPPONENTS	357 1620 4.5 60 12
12/09 L 20-26	at Cleveland		* RECEIVING	No. Yds Avg Long TD
12/17 L 9-12	New Orleans		McCaffrey	106 845 8.0 38 6
12/23 L 10-24	Atlanta	73,722		51 707 13.9 82 2
12/30	at New Orleans		Funchess	44 549 12.5 27 4
momai bibam bara	Car.	Opp.	Wright	41 427 10.4 33 1
TOTAL FIRST DOWN		298	Samuel	37 422 11.4 33 4
Rushing	106	101	Thomas	31 272 8.8 27 1 27 291 10.8 23 4
Passing	202 23	177 20	Olsen T. Smith	27 291 10.8 23 4 17 190 11.2 35 2
Penalty 3rd Down: Made		69/173	Manhertz	2 52 26.0 50t 1
3rd Down Pct.	41.3	39.9	C. Anderson TM	1 24 24.0 24t 1
4th Down: Made		10/16	Artis-Payne	1 13 13.0 13 0
4th Down Pct.	47.1	62.5	Byrd	1 8 8.0 8 0
POSSESSION AVG.	30:33	29:27	Barner LG	1 3 3.0 3 0
TOTAL NET YARDS	5598	5357	Barner TM	1 3 3.0 3 0
Avg. Per Game	373.2	357.1	TEAM	360 3803 10.6 82 26
Total Plays	943	897	OPPONENTS	339 3944 11.6 75t 31
Avg. Per Play	5.9	6.0	* INTERCEPTIONS	No. Yds Avg Long TD
NET YARDS RUSHIN	G 2025	1620	Jackson	4 0 0.0 0 0
Avg. Per Game	135.0	108.0	Adams	3 11 3.7 18 0
Total Rushes	379	357	Reid	1 39 39.0 39 0
NET YARDS PASSIN	G 3573	3737	Bradberry	1 29 29.0 29 0
Avg. Per Game	238.2	249.1	Munnerlyn	1 2 2.0 2 0
Sacked/Yards L	ost 31/230	33/207	Kuechly	1 0 0.0 0 0
Gross Yards	3803	3944	Obada	1 0 0.0 0 0
Att./Completio		507/339	TEAM	12 81 6.8 39 0
Completion Pct		66.9	OPPONENTS	16 179 11.2 50 1
Had Intercepte		12	* PUNTING	No. Yds Avg Net TB In Lg B
PUNTS/AVERAGE	58/44.7	59/46.1	Palardy	58 2595 44.7 40.6 4 24 59 0
NET PUNTING AVG.		59/42.3	TEAM	58 2595 44.7 40.6 4 24 59 0
PENALTIES/YARDS	90/808	85/711	OPPONENTS	59 2718 46.1 42.3 3 24 62 0
FUMBLES/BALL LOS	T 20/6 42	22/10	* PUNT RETURNS Byrd	Ret FC Yds Avg Long TD 11 5 104 9.5 30 0
TOUCHDOWNS	15	44 12	Barner LG	11 5 104 9.5 30 0 7 6 29 4.1 13 0
Rushing Passing	26	31	Barner TM	7 6 29 4.1 13 0
Returns	1	1	Moore	6 3 32 5.3 15 0
* SCORE BY PERIO		Q4 OT PTS	TEAM	24 14 165 6.9 30 0
TEAM		109 0 343	OPPONENTS	20 24 163 8.2 23 0
OPPONENTS	89 104 83			No. Yds Avg Long TD
	D-Ru-Pa-Rt K-PAT	FG S PTS	Samuel	10 209 20.9 32 0
	3 7 6 0	0 78	Barner LG	9 220 24.4 37 0
-		14/16 0 72	Barner TM	9 220 24.4 37 0
Catanzaro LG	0 0 0 0 27/31	14/18 0 69	Moore	5 119 23.8 32 0
Catanzaro TM	0 0 0 0 4/4	3/ 3 0 13	Byrd	2 34 17.0 22 0
Samuel	6 2 4 0	0 36	TEAM	26 582 22.4 37 0
Funchess	4 0 4 0	0 24	OPPONENTS	17 406 23.9 50 0
Newton	4 4 0 0	0 24	* FIELD GOALS	1-19 20-29 30-39 40-49 50+
	4 0 4 0	0 24	Catanzaro LG	0/ 0 3/ 3 9/10 0/ 3 2/ 2
	2 0 2 0	0 14	Catanzaro TM	0/0 0/0 2/2 0/0 1/1
	2 2 0 0	0 12	Gano	0/0 3/3 4/5 4/4 3/4
	2 0 2 0	0 12	TEAM	0/0 3/3 6/7 4/4 4/5
-	1 0 1 0	0 8	OPPONENTS	0/0 2/2 7/8 7/8 4/5
	1 0 1 0	0 6		ar.: () (33G, 36G, 44N) () (21G, 28G)
	1 0 0 1 1 1 0	0 6 0 6	48N) () () (35G) (38G, 4	10N,59G) (25G,38G) () (30N,33G,
	1 0 1 0	0 6		() () () () () () () () () () () (30G ,
	0 0 0 0	0 2	34G) () (50G)	(, (, (, (, (, (, (, (, (, (, (, (, (, (
		17/19 0 343		10G) (47G, 47G, 39G, 63G) (32G) ()
		20/23 0 368		(34N) (26G, 25G, 52N) (37G) () () ()
	ith, Wright, TM			G) (47G, 47G, 39G, 63G) (32G) () (54G,
OPP 2-3	, , ,	•		(26G, 25G, 52N) (37G) (30G, 34G) ()
SACKS: Addison 8	, Peppers 4, Thom	mpson 3.5,	(50G)	
Short 3, Kuechly	2, Munnerlyn 2,	Obada 2,	OPP: (47N)(44G)(53	3N) (42G,53G,36G) (49G,56G,29G)
				(54G, 32G) (33G, 30G, 31G) (35G)
Poe 1, Reid 1, (group) 1, Butler	0.5, TM 33,	(49G,41G)(46G,24G)	(39G)
OPP 31				
	6/0, McCaffrey			
-	t 3/1, Barner(TM			
Barner(LG) 1/0,	Heinicke 1/0, Sa	muel 1/1		
* PASSING	Att Cm	np Yds Cmp%	Yds/Att TD TD% I	int Int% Long Sack/Lost Rating
Newton		320 3395 67.		
Heinicke	57	35 320 61.	4 5.61 1 1.8	3 5.3 33 2/ 17 60.6
Allen	4	4 38 100.		0 0.0 24 0/ 0 106.3
McCaffrey	1	1 50 100.		0 0.0 50t 0/ 0 158.3
TEAM		360 3803 67.		
OPPONENTS	507 3	339 3944 66.	9 7.78 31 6.1 1	.2 2.4 75t 33/ 207 100.7

CAROLINA PANTHERS 2018 REGULAR SEASON DEFENSIVE STATISTICS (coaches film review)

		TACKLES									
PLAYER	TOTAL	SOLO	ASSIST	SACKS	QBP	FF	FR	INT	YDS	PD	TD
Luke Kuechly	132	103	29	2.0	7	2	1	1	0	4	-
Shaq Thompson	87	55	32	3.5	9	1	-	-	-	2	-
Mike Adams	76	64	12	-	3	-	-	3	11	4	-
Donte Jackson	74	66	8	1.0	-	1	-	4	0	7	-
Eric Reid	69	64	5	1.0	3	-	-	1	39	5	-
James Bradberry	63	51	12	1.0	1	-	-	1	29	20	-
Thomas Davis	79	46	33	-	12	-	2	-	-	6	-
Kawann Short	50	38	12	2.0	22	1	-	-	-	-	-
Captain Munnerlyn	46	39	7	2.0	5	-	1	-	-	8	-
Mario Addison	39	28	11	8.0	11	2	-	-	-	-	-
Dontari Poe	31	14	17	1.0	8	-	-	-	-	-	-
Julius Peppers	22	15	7	4.0	9	2	1	-	-	6	-
Kyle Love	20	14	6	0.5	11	2	1	-	-	1	-
Vernon Butler	20	9	11	0.5	9	-	1	-	-	-	-
Wes Horton	22	14	8	1.5	5	-	-	-	-	-	-
Colin Jones	13	11	2	-	-	-	-	-	-	-	-
Rashaan Gaulden	10	8	2	-	-	-	-	-	-	-	-
Bryan Cox, Jr.	10	6	4	-	3	-	-	-	-	-	-
Da'Norris Searcy	7	5	2	-	-	-	-	-	-	-	-
Efe Obada	8	6	2	2.0	6	-	-	1	0	3	-
Jermaine Carter, Jr.	6	3	3	-	1	-	-	-	-	-	-
David Mayo	4	2	2	-	2	-	-	-	-	-	-
Corn Elder	4	2	2	-	-	-	-	-	-	-	-
Marquis Haynes	1	1	0	-	-	-	-	-	-	-	-

CAROLINA PANTHERS 2018 REGULAR SEASON SPECIAL TEAMS STATISTICS (coaches film review)

PLAYER	TACKLES	FF	FR	BLK	TD
Curtis Samuel	6	-	-	-	-
Ben Jacobs	6	-	-	-	-
Colin Jones	5	-	1	-	1
Rashaan Gaulden	4	-	-	-	-
Shaq Thompson	4	-	-	-	-
Jermaine Carter	2	-	-	-	-
lan Thomas	2	-	-	-	-
Alex Armah	2	-	-	-	-
David Mayo	2	-	-	-	-
Cameron Artis-Payne	1	-	-	-	-
Kenjon Barner	1	-	-	-	-
Damiere Byrd	1	-	-	-	-
Chandler Catanzaro	1	-	-	-	-
Lorenzo Doss	1	-	-	-	-
Graham Gano	1	-	-	-	-
Marquis Haynes	1	-	-	-	-
Donte Jackson	1	-	-	-	-
J.J. Jansen	1	-	-	-	-
Jared Norris	1	-	-	-	-
Eric Reid	1	-	-	-	-
Andre Smith	1	-	-	-	-



GAME-BY-GAME STATISTICS

CAROLINA PANTHERS - 2018 TEAM STATISTICS

	FII	RST	DOW	NS		THIF	RD DC	WN		TOTAL OFFENSE INT BY PANTHERS PUNTS PUNT RETURNS KO RETURNS PEN									PEN.	FUM				SCO	RING															
	Т	R	Pa	Pe	MA	DE	ATT	%	YDS	PLAYS	RUSH	ATT	PASS	ATT	COM	INT	SK (YDS)	NO	YDS	LG	TD	NO-AVG.	NO	YDS	FC	LG	TD	NO	YDS	LG	TD	NO (YDS)	NO (LT)	TDS	RU	PA	RT	K-PAT	2-pt.	FG
09-09 DALLAS	20	9	9	2	4	1	12	33.3	293	61	147	32	146	26	17	0	3 (15)	0	0	0	0	6-47.8	4	62	2	30	0	0	0	-	0	9 (80)	2 (1)	2	2	0	0	1-1	0	1
09-16 at Atlanta	27	6	20	1	5	5	11	45.5	439	65	121	18	318	45	32	1	2 (17)	1	0	0	0	4-47.8	2	9	0	5	0	1	26	26	0	7 (49)	0 (0)	3	0	3	0	3-3	0	1
09-23 CINCINNATI	23	11	10	2	6	3	13	46.2	377	66	230	41	147	24	15	0	1 (3)	4	4	4	0	4-41.3	1	4	1	4	0	0	0	-	0	3 (17)	1 (0)	4	2	2	0	4-4	0	1
10-07 NEW YORK GIANTS	21	6	12	3	4	1	13	30.8	350	67	118	31	232	35	21	2	1 (5)	2	18	18	0	3-51.0	1	-3	1	-3	0	0	0	-	0	4 (22)	1 (0)	3	0	2	1	3-3	0	4
10-14 at Washington	22	7	15	0	3	3	9	33.3	350	59	81	18	269	40	27	1	1 (6)	0	0	0	0	3-44.3	1	0	0	0	0	2	37	20	0	8 (55)	3 (2)	2	0	2	0	0-1	1	1
10-21 at Philadelphia	19	6	13	0	5	5	11	45.5	371	58	121	17	250	39	25	0	2 (19)	0	0	0	0	5-41.8	2	12	0	9	0	3	69	32	0	5 (78)	0 (0)	3	1	2	0	1-2	1	0
10-28 BALTIMORE	22	7	14	1	6	3	12	50.0	386	63	154	33	232	30	22	0	0 (0)	2	-5	2	0	3-45.7	2	21	0	17	0	1	14	14	0	4 (30)	1 (0)	4	2	2	0	3-3	0	3
11-04 TAMPA BAY	22	8	11	3	4	1	10	40.0	407	59	179	32	228	25	19	0	2 (19)	2	39	39	0	4-50.0	1	12	2	12	0	0	0	-	0	9 (84)	1 (0)	6	4	2	0	6-6	0	0
11-08 at Pittsburgh	18	5	12	1	4	1	11	36.4	242	56	95	22	147	29	23	1	5 (46)	0	0	0	0	5-41.0	0	0	0	0	0	5	107	31	0	5 (42)	2 (1)	3	1	2	0	3-3	0	0
11-18 at Detroit	20	4	16	0		5	11	45.5	387	57	56	16	331	38	25	1	3 (26)	0	0	0	0	5-44.4	1	-1	1	0	0	2	34	22	0	2 (15)	0 (0)	3	0	3	0	1-2	0	0
11-25 SEATTLE	26	10	13	3	3	3	8	37.5	476	57	220	27	256	30	25	1	0 (0)	0	0	0	0	1-55.0	2	19	0	14	0	3	75	32	0	3 (30)	5 (0)	3	1	2	0	3-3	0	2
12-2 at Tampa Bay	27	8	17	2	3	3	8	37.5	444	65	168	19	276	42	28	4	4 (24)	0	0	0	0	2-56.5	3	6	1	6	0	2	35	27	0	7 (104)	1 (0)	2	0	2	0	2-2	0	1
12-9 at Cleveland	22	6	14	2		5	14	35.7	393	69	96	25	297	43	27	1	1 (1)	0	0	0	0	4-39.5	1	6	2	6	0	2	50	31	0	10 (68)	0 (0)	2	2	0	0	2-2	0	2
12-17 NEW ORLEANS	13	5	7	1	7	7	15	46.7	247	57	98	23	149	30	17	1	4 (32)	1	29	29	0	6-39.8	1	1	0	1	0	1	26	26	0	4 (48)	1 (1)	1	0	1	0	1-1	0	0
12-23 ATLANTA	29	8	19	2	7	7	14	50.0	436	84	141	25	295	57	37	3	2 (17)	0	0	0	0	3-42.7	2	16	3	13	0	4	109	37	0	10 (86)	2 (1)	1	0	1	0	1-1	0	1
																																()								
REGULAR SEASON TOTALS	331	106	202	23	7	1	172	41.3	5598	943	2025	379	3573	533	360	16	31 (230)	12	85	39	0	58-44.7	24	164	13	30	0	26	582	37	0	90 (808)	20 (6)	42	15	26	1	34-36	2	17

CAROLINA PANTHERS - 2018 OPPONENT STATISTICS

	FIF	RST [IWOC	NS	TH	IRD D	OWN			TOTA	AL OF	FENSE					INT	BY OP	PONE	NTS	PUNTS		PUNT	RET	URNS		ŀ	(O RE	TURN	S	PEN.	FUM				SCOR	ING		
-	Т	R	Pa	Pe	MADE	ATT	%	YDS	PLAYS	RUSH	ATT	PASS	ATT	COM	INT	SK (YDS)	NO	YDS	LG	TD	NO-AVG.	NO	YDS	FC	LG	TD	NO	YDS	LG	TD	NO(YDS)	NO(LT)	TDS	RU	PA	RT	K-PAT	2-pt.	FG
09-09 DALLAS	17	4	10	3	2	11	18.2	232	57	94	22	138	29	19	0	6 (32)	0	0	0	0	6-48.8	2	13	3	15	0	4	0	-	0	10 (85)	1 (1)	1	1	0	0	0-0	1	0
09-16 at Atlanta	23	10	12	1	6	11	54.5	442	60	170	32	272	28	23	1	0 (0)	1	28	28	0	4-44.8	1	3	2	3	0	2	50	32	0	2 (26)	3 (0)	4	2	2	0	4-4	0	1
09-23 CINCINNATI	25	6	18	1	4	10	40.0	396	61	66	13	330	46	29	4	2 (22)	0	0	0	0	3-44.0	1	9	3	9	0	6	0	-	0	4 (36)	0 (0)	3	1	2	0	3-3	0	0
10-07 NEW YORK GIANTS	18	3	15	0	0	7	0.0	432	54	50	16	382	37	23	2	1 (1)	2	41	29	0	2-49.5	3	15	0	15	0	3	103	29	0	8 (62)	2 (1)	3	0	3	0	2-2	1	3
10-14 at Washington	18	7	10	1	7	16	43.8	288	67	132	28	156	36	21	0	3 (7)	1	7	7	0	4-41.0	1	10	1	10	0	2	24	18	0	5 (43)	1 (0)	2	0	2	0	2-2	0	3
10-21 at Philadelphia	21	6	14	1	3	12	25.0	342	65	58	24	284	37	30	0	4 (26)	0	0	0	0	3-45.0	2	14	0	13	0	3	73	30	0	4 (35)	3 (1)	2	0	2	0	2-2	0	1
10-28 BALTIMORE	20	8	11	1	6	12	50.0	325	64	101	18	224	44	26	2	2 (14)	0	0	0	0	3-51.0	1	23	0	23	0	1	39	39	0	9 (68)	1 (1)	3	1	2	0	3-3	0	0
11-04 TAMPA BAY	23	3	17	3	5	12	41.7	301	65	82	21	219	41	24	2	3 (24)	0	0	0	0	5-46.2	2	15	1	8	0	1	25	25	0	8 (49)	1 (0)	4	0	4	0	4-4	0	0
11-08 at Pittsburgh	25	10	14	1	8	11	72.7	457	58	138	30	319	27	23	0	1 (6)	1	17	17	1	2-40.0	1	10	3	10	0	1	10	10	0	1 (24)	1 (0)	7	1	5	1	7-7	0	1
11-18 at Detroit	20	9	11	0	4	12	33.3	309	64	94	26	215	37	23	0	1 (5)	1	0	0	0	6-46.8	1	10	4	10	0	1	20	20	0	1 (5)	0 (0)	2	1	1	0	2-2	0	2
11-25 SEATTLE	21	7	13	1	6	14	42.9	397	61	75	28	322	31	22	0	2 (17)	1	0	0	0	3-52.7	0	0	1	0	0	0	0	0	0	4 (36)	1 (0)	3	1	2	0	3-3	0	3
12-2 at Tampa Bay	18	5	11	2	6	13	46.2	315	59	95	25	220	30	20	0	4 (29)	4	71	50	0	6-44.5	1	0	0	0	0	0	0	0	0	9 (69)	2 (1)	3	1	2	0	3-3	0	1
12-9 at Cleveland	12	6	5	1	4	9	44.4	348	45	116	21	232	23	18	0	1 (6)	1	7	7	0	3-47.7	1	19	2	19	0	1	2	2	0	7 (52)	3 (2)	3	2	1	0	2-3	0	2
12-17 NEW ORLEANS	21	11	8	2	4	13	30.8	346	69	155	32	191	35	23	1	2 (12)	1	0	0	0	4-41.8	2	13	2	13	0	1	50	50	0	9 (80)	1 (1)	1	1	0	0	0-0	0	2
12-23 ATLANTA	16	6	8	2	4	10	40.0	427	48	427	48	233	26	15	0	1 (6)	3	8	6	0	5-47.0	1	9	2	9	0	1	10	10	0	4 (41)	2 (2)	3	0	3	0	3-3	0	1
REGULAR SEASON TOTALS	298	101	177	20	69	173	39.9	5357	897	1853	384	3737	507	339	12	33 (207)	16	179	50	1	59-46.1	20	163	24	23	0	27	406	50	0	85 (711)	22 (10)	44	12	31	1	40-41	2	20

CAROLINA PANTHERS - 2018 SCORING SUMMARY

PANTHERS OPPONENT 3RD PANTHERS FIELD GOALS OPPONENT FIELD GOALS 1ST 2ND 4TH OT TOTAL 1ST 2ND 3RD 4TH OT TOTAL 09-09 DALLAS G. Gano (27) none 09-16 at Atlanta G. Gano (54) M. Bryant (44) 09-23 CINCINNATI G. Gano (40) none 10-07 NEW YORK GIANTS G. Gano (47, 47, 39, 63) A. Rosas (42, 53, 36) D. Hopkins (49, 56, 29) 10-14 at Washington G. Gano (32) 10-21 at Philadelphia J. Elliott (46) none 10-28 BALTIMORE G. Gano (54, 44, 30) none 11-04 TAMPA BAY none none 11-08 at Pittsburgh none C. Boswell (50) 11-18 at Detroit none M. Prater (54, 32) 11-25 SEATTLE S. Janikowski (33, 30, 31) G. Gano (26, 25) 12-2 at Tampa Bay G. Gano (37) C. Santos (35) G. Joseph (49, 41) 12-9 at Cleveland C. Catanzaro (30, 34) W. Lutz (46, 24) 12-17 NEW ORLEANS 12-23 ATLANTA C. Catanzaro (50) M. Bryant (39) TOTALS 17-19 FGs 20/22 FGs

CAROLINA PANTHERS - 2018 PASSING

6 HEINICKE

						0111	LIIVIOILE				
										SACKS	
	W/L	P/S	ATT	COMP	YDS	PCT	TD	INT	LG	(LOST)	RATING
09-09 DALLAS	W					DID N	NOT PLAY	′			-
09-16 at Atlanta	L					DID N	NOT PLAY	′			
09-23 CINCINNATI	W					DID N	NOT PLAY	′			
10-07 NEW YORK GIANTS	W					DID N	NOT PLAY	′			
10-14 at Washington	L					DID N	NOT PLAY	′			
10-21 at Philadelphia	W					DID N	NOT PLAY	′			
10-28 BALTIMORE	W	Р	1	1	13	100.0	0	0	13	0 (0)	118.8
11-04 TAMPA BAY	W			•	•	DID N	OT PLAY	,	•	•	
11-08 at Pittsburgh	L	Р	0	0	0	-	0	0	0	0 (0)	
11-18 at Detroit	L	Р	1	0	0	0.0	0	0	0	0 (0)	39.6
11-25 SEATTLE	L			•	•	DID N	OT PLAY	,	•	•	
12-2 at Tampa Bay	L	Р	1	0	0	0.0	0	0	0	0 (0)	39.6
12-9 at Cleveland	L	Р	1	1	33	100.0	0	0	33	0 (0)	118.8
12-17 NEW ORLEANS	L			•	-	DID N	OT PLAY	,	-	-	
12-23 ATLANTA	L	S	53	33	274	62.3	1	3	27	2 (17)	58.2
		•									
2018 TOTALS		6/1	57	35	320	61.4	1	3	33	2 (17)	60.6
PANTHERS TOTALS		6/1	57	35	320	61.4	1	3	33	2 (17)	60.6
CAREER TOTALS		7/1	58	36	330	62.1	1	3	33	3 (33)	61.7

			N

								SACKS	
P/S	ATT	COMP	YDS	PCT	TD	INT	LG	(LOST)	RATING
S	26	17	161	65.4	0	0	19	3 (15)	82.4
S	45	32	335	71.1	3	1	51	2 (17)	105.3
S	24	15	150	62.5	2	0	27	1 (3)	108.0
S	35	21	237	60.0	2	2	27	1 (5)	75.5
S	40	27	275	67.5	2	1	23	1 (6)	93.2
S	39	25	269	64.1	2	0	35	2 (19)	101.3
S	29	21	219	72.4	2	0	33	0 (0)	116.9
S	25	19	247	76.0	2	0	32	2 (19)	133.3
S	29	23	193	79.3	2	1	25	5 (46)	103.0
S	37	25	357	67.6	3	1	82	3 (26)	114.4
S	30	25	256	83.3	2	1	38	0 (0)	110.6
S	41	28	300	68.3	2	4	33	4 (24)	66.2
S	42	26	265	61.9	0	1	40	1 (1)	70.0
S	29	16	131	55.2	0	1	22	4 (32)	52.5
				INA	CTIVE				
14/14	471	320	3395	67.9	24	13	82	29 (213)	94.2
123/122	3891	2321	28469	59.7	182	107	91	285 (2156)	86.4
123/122	3891	2321	28469	59.7	182	107	91	285 (2156)	86.4

P = Played

CAROLINA PANTHERS - 2018 RECEIVING - PAGE 1

		20 ANDERSON					
	W/L	P/S	NO	YDS	AVG	LG	TD
09-09 DALLAS	W	Р	0	0		-	0
09-16 at Atlanta	L	S	0	0		-	0
09-23 CINCINNATI	W	Р	1	24	24.0	24	1
10-07 NEW YORK GIANTS	W	Р	0	0	-	-	0
10-14 at Washington	L	Р	0	0	-	-	0
10-21 at Philadelphia	W	Р	0	0	-	-	0
10-28 BALTIMORE	W	Р	0	0	-	-	0
11-04 TAMPA BAY	W	Р	0	0	-	-	0
11-08 at Pittsburgh	L	Р	0	0	-	-	0
11-18 at Detroit	L			N	ot on roste	er	
11-25 SEATTLE	L			N	ot on roste	er	
12-2 at Tampa Bay	L			N	ot on roste	er	
12-9 at Cleveland	L			N	ot on roste	er	
12-17 NEW ORLEANS	L			N	ot on roste	er	
12-23 ATLANTA	L			N	ot on roste	er	
2018 TOTALS		9/1	1	24	24.0	24	1
PANTHERS TOTALS		9/1	1	24	24.0	24	1
CAREER TOTALS		67/37	104	883	8.5	51	5

		4	40 ARMAH	ł	
P/S	NO	YDS	AVG	LG	TD
Р	0	0	-	-	0
Р	0	0	i	i	0
Р	0	0			0
S	0	0	i	i	0
Р	0	0			0
Р	0	0			0
Р	0	0	-	-	0
Р	0	0			0
Р	0	0	-	-	0
Р	0	0	-	-	0
Р	0	0			0
Р	0	0			0
Р	0	0	i	i	0
Р	0	0	-	-	0
S	0	0			0
		,			
15/2	0	0	-	-	0
24/2	0	0	-	-	0
24/2	0	0	-	-	0

34 ARTIS-PAYNE								
P/S	NO	YDS	AVG	LG	TD			
			INACTIVE					
Р	0	0	-	-	0			
Р	0	0	-	-	0			
			INACTIVE					
			INACTIVE					
			INACTIVE					
			INACTIVE					
			INACTIVE					
	INACTIVE							
Р	0	0	0					
Р	0	0	-	-	0			
Р	0	0	-	-	0			
Р	0	0	-	-	0			
Р	0	0	-	-	0			
Р	1	13	13.0	13	0			
8/0	1	13	-	13	0			
31/3	8	84	10.5	20	0			
31/3	8	84	10.5	20	0			

P/S NO YDS AVG LG TD				18 BYRD						
INACTIVE	P/S	NO	YDS	AVG	LG	TD				
NACTIVE	Р	0	0			0				
P 0 0 0 1 INACTIVE P 1 8 8 8 8 0 P 0 0 0 0 P 0 0 0 0 P 0 0 0 0 P 0 0 0 0 0 P 0 1 NJURED RESERVE INJURED RESERVE INJURED RESERVE			I	NACTIVE						
NACTIVE			ı	NACTIVE						
P 1 8 8 8 0 P 0 0 0 P 0 0 0 P 0 0 0 P 0 0 0 P 0 0 0 P 0 1 - 0 P 0 1 - 0 P 0 1 - 0 INJURED RESERVE INJURED RESERVE	Р	0	0	-	-	0				
P 0 0 0 P 0 0 0 P 0 0 0 P 0 0 0 P 0 0 0 P 0 0 0 P 0 10 0 INJURED RESERVE INJURED RESERVE			l	NACTIVE						
P 0 0 0 P 0 0 0 P 0 0 0 P 0 0 0 P 0 10 0 INJURED RESERVE INJURED RESERVE	Р	1	8	8	8	0				
P 0 0 0 P 0 0 0 P 0 0 0 INJURED RESERVE INJURED RESERVE INJURED RESERVE	Р	0	0	-	-	0				
P 0 0 0 P 0 0 0 INJURED RESERVE INJURED RESERVE INJURED RESERVE	Р	0	0	-	-	0				
P 0 0 0 INJURED RESERVE INJURED RESERVE INJURED RESERVE	Р	0	0	-	-	0				
INJURED RESERVE INJURED RESERVE INJURED RESERVE	Р	0	0	-	-	0				
INJURED RESERVE INJURED RESERVE	Р	0	0	-	-	0				
INJURED RESERVE			INJURED RESERVE							
			INJURED RESERVE							
INJURED RESERVE			INJURED RESERVE							
			INJURED RESERVE							
8/0 1 8 8.0 8 0	8/0	1	8	8.0	8	0				
17/3 12 129 10.8 31 2	17/3	12	129	10.8	31	2				
17/3 12 129 10.8 31 2	17/3	12	129	10.8	31	2				

		17 FUNCHESS						
	W/L	P/S	NO	YDS	AVG	LG	TD	
09-09 DALLAS	W	S	3	41	13.7	15	0	
09-16 at Atlanta	L	S	7	77	11.0	27	0	
09-23 CINCINNATI	W	S	4	67	16.8	27	1	
10-07 NEW YORK GIANTS	W	S	4	53	13.3	21	0	
10-14 at Washington	L	S	5	74	14.8	23	1	
10-21 at Philadelphia	W	S	6	62	10.3	18	1	
10-28 BALTIMORE	W	S	3	27	9.0	18	0	
11-04 TAMPA BAY	W	S	4	44	11.0	23	0	
11-08 at Pittsburgh	L	S	3	32	10.7	15	0	
11-18 at Detroit	L	S	2	39	19.5	23	0	
11-25 SEATTLE	L		INACTIVE					
12-2 at Tampa Bay	L	S	1	10	10.0	10	1	
12-9 at Cleveland	L	S	0	0	0.0	0	0	
12-17 NEW ORLEANS	L	Р	1	0	0.0	0	0	
12-23 ATLANTA	L	Р	2	23	11.5	13	0	
2018 TOTALS		14/12	45	549	12.2	27	4	
PANTHERS TOTALS		61/40	162	2233	13.8	52	21	
CAREER TOTALS		61/40	162	2233	13.8	52	21	1

	82 MANHERTZ								
P/S	NO	YDS	AVG	LG	TD				
Р	0	0			0				
Р	0	0			0				
Р	0	0			0				
S	0	0			0				
Р	1	2	2.0	2	0				
Р	0	0	i	i	0				
Р	0	0	-	-	0				
Р	0	0	i	i	0				
S	0	0			0				
Р	0	0			0				
Р	0	0	i	i	0				
Р	0	0	i	i	0				
Р	0	0			0				
Р	1	50	50.0	50	1				
S	0	0			0				
15/3	2	52	26.0	50	1				
33/7	5	79	15.8	50	1				
38/9	5	79	15.8	50	1				

P/S	NO	YDS	AVG	LG	TD
S	6	45	7.5	14	0
S	14	102	7.3	28	0
S	2	10	5.0	11	0
S	5	35	7.0	18	1
S	7	46	6.6	15	0
S	6	51	8.5	22	0
S	4	11	2.8	8	1
S	5	78	15.6	23	0
S	5	61	12.2	25	2
S	6	57	9.5	34	0
S	11	112	10.2	38	1
S	9	55	6.1	15	1
S	6	38	6.3	20	0
S	8	67	8.4	22	0
S	12	77	6.4	14	0
15/15	106	845	8.0	38	6
31/25	186	1496	8.0	37	11
31/25	186	1496	8.0	37	11

22 MCCAFFREY

	12 MOORE									
P/S	NO	YDS	AVG	LG	TD					
Р	0	0	-	-	0					
Р	1	51	51.0	51	1					
Р	1	3	3.0	3	0					
Р	4	49	12.3	20	0					
Р	4	59	14.8	18	0					
Р	3	29	9.7	16	0					
S	5	90	18.0	33	0					
S	1	16	16.0	16	0					
S	4	20	5.0	11	0					
S	7	157	22.4	82	1					
S	8	91	11.4	28	0					
S	4	44	11.0	16	0					
S	5	67	13.4	40	0					
S	2	12	6.0	7	0					
s	2	19	9.5	15	0					
15/9	51	707	13.9	82	2					
15/9	51	707	13.9	82	2					
15/9	51	707	13.9	82	2					

S = Started

P = Played

CAROLINA PANTHERS - 2018 RECEIVING - PAGE 2

			88 OLSEN					
	W/L	P/S	NO	YDS	AVG	LG	TD	
09-09 DALLAS	W	S	2	33	16.5	19	0	
09-16 at Atlanta	L				INACTIVE		-	
09-23 CINCINNATI	W				INACTIVE			
10-07 NEW YORK GIANTS	W				INACTIVE			
10-14 at Washington	L	S	4	48	12.0	18	0	
10-21 at Philadelphia	W	S	2	5	2.5	4	1	
10-28 BALTIMORE	W	S	4	56	14.0	17	1	
11-04 TAMPA BAY	W	S	6	76	12.7	23	1	
11-08 at Pittsburgh	L	S	4	40	10.0	14	0	
11-18 at Detroit	L	S	2	9	4.5	8	1	
11-25 SEATTLE	L	S	2	11	5.5	6	0	
12-2 at Tampa Bay	L	S	1	13	13.0	13	0	
12-9 at Cleveland	L			INJUF	RED RESI	ERVE		
12-17 NEW ORLEANS	L			INJUF	RED RESI	ERVE		
12-23 ATLANTA	L			INJUF	RED RESI	ERVE		
2018 TOTALS		9/9	27	291	10.8	23	4	
PANTHERS TOTALS		112/109	472	5866	12.4	78	37	
CAREER TOTALS		174/148	666	7847	11.8	78	57	

	10 SAMUEL							
P/S	NO	YDS	AVG	LG	TD			
			INACTIVE					
			INACTIVE					
			INACTIVE					
Р	2	37	18.5	25	1			
Р	0	0	-	-	0			
Р	1	16	16.0	16	0			
S	3	28	9.3	11	0			
S	2	25	12.5	19	1			
Р	4	18	4.5	11	0			
Р	5	55	11.0	17	1			
S	2	17	8.5	10	1			
S	6	88	14.7	31	0			
S	4	80	20.0	33	0			
S	1	17	17.0	17	0			
S	7	41	5.9	9	0			
12/7	37	422	11.4	33	4			
21/11	52	537	10.3	33	4			
21/11	52	537	10.3	33	4			

11 SMITH								
P/S	NO	YDS	AVG	LG	TD			
S	1	15	15.0	15	0			
S	3	33	11.0	26	1			
S	3	19	6.3	8	0			
Р	0	0	-	-	0			
S	5	43	8.6	18	1			
S	4	61	15.3	35	0			
			INACTIVE					
	INACTIVE							
	INACTIVE							
	INACTIVE							
S	0	0	-	-	0			
Р	0	0		٠	0			
Р	0	0	-		0			
		DI	D NOT PL	ΑY				
Р	1	19	19.0	19	0			
10/6	17	190	11.2	35	2			
10/6	17	190	11.2	35	2			
118/107	319	5141	16.1	76	41			

80 THOMAS									
P/S	NO	YDS	AVG	LG	TD				
Р	2	4	2.0	7	0				
S	2	10	5.0	8	0				
S	3	20	6.7	18	0				
S	3	38	12.7	27	0				
Р	0	0			0				
Р	0	0			0				
Р	1	15	15	15	0				
Р	0	0			0				
Р	0	0			0				
Р	0	0	-	-	0				
Р	0	0	-	-	0				
Р	5	46	9.2	20	0				
S	9	77	8.6	16	0				
S	2	14	7.0	8	0				
Р	4	48	12.0	27	1				
15/5	31	272	8.8	27	1				
15/5	31	272	8.8	27	1				
15/5	31	272	8.8	27	1				

13	WRIGHT

				1	3 WRIGH	T	
	W/L	P/S	NO	YDS	AVG	LG	TD
09-09 DALLAS	W	S	3	23	7.7	10	0
09-16 at Atlanta	L	Р	5	62	12.4	22	1
09-23 CINCINNATI	W	S	1	7	7.0	7	0
10-07 NEW YORK GIANTS	W	Р	3	25	8.3	27	0
10-14 at Washington	L	S	1	3	3.0	3	0
10-21 at Philadelphia	W	S	2	37	18.5	28	0
10-28 BALTIMORE	W	Р	2	5	2.5	7	0
11-04 TAMPA BAY	W	Р	1	8	8.0	8	0
11-08 at Pittsburgh	L	Р	3	22	7.3	9	0
11-18 at Detroit	L	S	3	40	13.3	21	0
11-25 SEATTLE	L	Р	2	25	12.5	25	0
12-2 at Tampa Bay	L	Р	2	44	22.0	33	0
12-9 at Cleveland	L	Р	3	36	12.0	24	0
12-17 NEW ORLEANS	L	S	3	21	7.0	8	0
12-23 ATLANTA	L	Р	7	69	9.9	24	0
2018 TOTALS		15/6	41	427	10.4	33	1
PANTHERS TOTALS		15/6	41	427	10.4	33	1
CAREER TOTALS		94/21	194	2466	12.7	87	11

S = Started

P = Played

CAROLINA PANTHERS - 2018 RUSHING - PAGE 1

		20 ANDERSON					
	W/L	P/S	NO	YDS	AVG	LG	TD
09-09 DALLAS	W	Р	7	35	5.0	9	0
09-16 at Atlanta	L	S	3	31	10.3	22	0
09-23 CINCINNATI	W	Р	2	9	4.5	6	0
10-07 NEW YORK GIANTS	W	Р	4	9	2.3	5	0
10-14 at Washington	L	Р	0	0	-	·	0
10-21 at Philadelphia	W	Р	0	0		•	0
10-28 BALTIMORE	W	Р	5	20	4.0	7	0
11-04 TAMPA BAY	W	Р	1	1	1.0	1	0
11-08 at Pittsburgh	L	Р	2	-1	-0.5	3	0
11-18 at Detroit	٦			N	ot on roste	er	
11-25 SEATTLE	L			N	ot on roste	er	
12-2 at Tampa Bay	L			N	ot on roste	er	
12-9 at Cleveland	L			N	ot on roste	er	
12-17 NEW ORLEANS	L			N	ot on roste	er	
12-23 ATLANTA	L			N	ot on roste	er	
2018 TOTALS		9/1	24	104	4.3	22	0
PANTHERS TOTALS		9/1	24	104	4.3	22	0
CAREER TOTALS		67/37	717	3155	4.4	48	20

40 ARMAH								
P/S	NO	YDS	AVG	LG	TD			
Р	1	1	1.0	1	1			
Р	1	4	4.0	4	0			
Р	1	1	1.0	1	0			
S	1	4	4.0	4	0			
Р	0	0	-	-	0			
Р	0	0	-	-	0			
Р	0	0	-	-	0			
Р	1	1	1.0	1	1			
Р	2	3	1.5	3	0			
Р	0	0		1	0			
Р	0	0	-	-	0			
Р	0	0	-	-	0			
Р	1	0	0.0	0	0			
Р	0	0	-	-	0			
S	0	0	-	-	0			
15/2	8	14	1.8	4	2			
24/2	8	14	1.8	4	2			
24/2	8	14	1.8	4	2			

	34 ARTIS-PAYNE									
P/S	NO	YDS	AVG	LG	TD					
	INACTIVE									
Р	0	0	-	-	0					
Р	0	0	-	-	0					
			INACTIVE							
			INACTIVE							
			INACTIVE							
			INACTIVE							
			INACTIVE							
	INACTIVE									
Р	1	1	1.0	1	0					
Р	0	0	-	-	0					
Р	0	0	-	-	0					
Р	1	5	5.0	5	0					
Р	0	0	-	-	0					
Р	1	7	7.0	7	0					
8/0	3	13	4.3	7	0					
31/3	102	435	4.3	43	4					
31/3	102	435	4.3	43	4					

	22 MCCAFFREY									
P/S	NO	YDS	AVG	LG	TD					
S	10	50	5.0	15	0					
S	8	37	4.6	11	0					
S	28	184	6.6	45	0					
S	17	58	3.4	14	0					
S	8	20	2.5	9	0					
S	7	29	4.1	15	0					
S	14	45	3.2	12	1					
S	17	79	4.6	35	2					
S	14	77	5.5	21	1					
S	13	53	4.1	10	0					
S	17	125	7.4	59	1					
S	10	106	10.6	53	0					
S	16	63	3.9	25	2					
S	15	53	3.5	9	0					
S	21	101	4.8	13	0					
15/15	215	1080	5.0	59	7					
31/25	332	1515	4.6	59	9					
31/25	332	1515	4.6	59	9					

				1	12 MOORI	Ē	
	W/L	P/S	NO	YDS	AVG	LG	TD
09-09 DALLAS	W	Р	1	3	3.0	3	0
09-16 at Atlanta	L	Р	1	7	7.0	7	0
09-23 CINCINNATI	W	Р	0	0	0.0	0	0
10-07 NEW YORK GIANTS	W	Р	1	18	18.0	18	0
10-14 at Washington	L	Р	1	18	18.0	18	0
10-21 at Philadelphia	W	Р	0	0	0.0	0	0
10-28 BALTIMORE	W	S	2	39	19.5	28	0
11-04 TAMPA BAY	W	S	1	32	32.0	32	0
11-08 at Pittsburgh	L	S	1	5	5.0	5	0
11-18 at Detroit	L	S	0	0	-	0	0
11-25 SEATTLE	L	S	1	7	7.0	7	0
12-2 at Tampa Bay	L	S	2	21	10.5	13	0
12-9 at Cleveland	L	S	1	0	0.0	0	0
12-17 NEW ORLEANS	L	S	1	22	22.0	22	0
12-23 ATLANTA	L	S	2	19	9.5	15	0
						,	
2018 TOTALS		15/9	15	191	12.7	32	0
PANTHERS TOTALS		15/9	15	191	12.7	32	0
CAREER TOTALS		15/9	15	191	12.7	32	0

	1 NEWTON									
P/S	NO	YDS	AVG	LG	TD					
S	13	58	4.5	29	1					
S	5	42	8.4	16	0					
S	10	36	3.6	12	2					
S	8	29	3.6	9	0					
S	9	43	4.8	15	0					
S	7	49	7.0	14	0					
S	10	52	5.2	12	1					
S	11	33	3.0	12	0					
S	2	10	5.0	8	0					
S	2	2	1	2	0					
S	8	63	7.9	26	0					
S	6	33	5.5	15	0					
S	5	23	4.6	11	0					
S	5	15	3.0	5	0					
		-	INACTIVE		-'					
14/14	101	488	4.8	29	4					
123/122	929	4808	5.2	72	58					
123/122	929	4808	5.2	72	58					

		1	I0 SAMUEI	10 SAMUEL									
P/S	NO	YDS	AVG	LG	TD								
			INACTIVE										
			INACTIVE										
			INACTIVE										
Р	0	0	-	-	0								
Р	0	0	-	-	0								
Р	2	9	4.5	14	1								
S	0	0	-	-	0								
S	1	33	33.0	33	1								
Р	1	1	1.0	1	0								
Р	0	0	-		0								
S	1	25	25.0	25	0								
S	1	8	8.0	8	0								
S	0	0	0.0	0	0								
S	2	8	4.0	6	0								
S	0	0	0.0	0	0								
	,												
•													
12/7	8	84	10.5	33	2								
21/11	12	148	12.3	33	2								
21/11	12	148	12.3	33	2								

		13	3 WRIGHT	•	
P/S	NO	YDS	AVG	LG	TD
S	0	0			0
Р	0	0	-	-	0
S	0	0	-	-	0
Р	0	0			0
S	0	0	-	-	0
S	1	34	34.0	34	0
Р	0	0			0
Р	0	0	-	-	0
Р	0	0	-	-	0
S	0	0			0
Р	0	0	-	-	0
Р	0	0	-	-	0
Р	1	5	5.0	5	0
S	0	0			0
Р	0	0			0
15/7	2	39	19.5	34	0
15/7	2	39	19.5	34	0
94/21	10	150	15.0	34	0

S = Started

P = Played

CAROLINA PANTHERS - 2018 PUNTING

5 PALARDY

	P/S	NO	YDS	AVG	TB	IN20	LG	BLK	NET
09-09 DALLAS	1/0	6	287	47.8	1	3	52	0	42.3
09-16 at Atlanta	1/0	4	191	47.8	0	2	53	0	47.0
09-23 CINCINNATI	1/0	4	165	41.3	0	3	59	0	39.0
10-07 NEW YORK GIANTS	1/0	3	153	51.0	0	2	55	0	46.0
10-14 at Washington	1/0	3	133	44.3	1	0	53	0	34.3
10-21 at Philadelphia	1/0	5	209	41.8	1	3	54	0	35.0
10-28 BALTIMORE	1/0	3	137	45.7	0	2	51	0	38.0
11-04 TAMPA BAY	1/0	4	200	50.0	0	1	59	0	46.3
11-08 at Pittsburgh	1/0	5	205	41.0	0	2	46	0	39.0
11-18 at Detroit	1/0	5	222	44.4	0	1	52	0	42.4
11-25 SEATTLE	1/0	1	55	55.0	0	1	55	0	55.0
12-2 at Tampa Bay	1/0	2	113	56.5	1	0	59	0	46.5
12-9 at Cleveland	1/0	4	158	39.5	0	2	54	0	34.8
12-17 NEW ORLEANS	1/0	6	239	39.8	0	1	56	0	37.7
12-23 ATLANTA	1/0	3	128	42.7	0	1	56	0	39.7
2018 TOTALS	15/0	58	2595	44.7	4	24	59	0	40.6
PANTHERS TOTALS	38/0	165	7395	44.8	10	62	63	0	40.8
CAREER TOTALS	38/0	165	7395	44.8	10	62	63	0	40.8

CAROLINA PANTHERS - 2018 PUNT RETURNS

		23 BARNER						
	NO	YDS	AVG	FC	LG	TD		
09-09 DALLAS								
09-16 at Atlanta								
09-23 CINCINNATI								
10-07 NEW YORK GIANTS								
10-14 at Washington								
10-21 at Philadelphia								
10-28 BALTIMORE								
11-04 TAMPA BAY								
11-08 at Pittsburgh								
11-18 at Detroit			IN	ACTIVE	=			
11-25 SEATTLE			IN	ACTIVE				
12-2 at Tampa Bay	3	6	2.0	1	6	0		
12-9 at Cleveland	1	6	6.0	2	6	0		
12-17 NEW ORLEANS	1	1	1.0	0	1	0		
12-23 ATLANTA	2	16	8.0	3	13	0		
2018 TOTALS	7	29	4.1	6	13	0		
PANTHERS TOTALS	7	29	4.1	6	13	0		
CAREER TOTALS	37	288	7.8	21	76	0		

NO	18 BYRD							
INACTIVE	NO	YDS	AVG	FC	LG	TD		
INACTIVE	3	47	15.7	1	30	0		
1 -3 -3.0 1 -3 0 INACTIVE 1 9 9.0 0 9 0 2 21 10.5 0 17 0 1 12 12.0 2 12 0 0 0 - 0 0 0 1 -1 -1 -1 1 -1 0 2 19 9.5 0 14 0 INJURED RESERVE INJURED RESERVE			IN	IACTIVE				
INACTIVE			IN	IACTIVE				
1 9 9.0 0 9 0 2 21 10.5 0 17 0 1 12 12.0 2 12 0 0 0 - 0 0 0 1 -1 -1 -1 1 -1 0 2 19 9.5 0 14 0 INJURED RESERVE INJURED RESERVE INJURED RESERVE INJURED RESERVE INJURED RESERVE INJURED RESERVE INJURED RESERVE INJURED RESERVE INJURED RESERVE INJURED RESERVE INJURED RESERVE INJURED RESERVE	1	-3	-3.0	1	-3	0		
2 21 10.5 0 17 0 1 12 12.0 2 12 0 0 0 - 0 0 0 1 -1 -1 -1 1 -1 0 2 19 9.5 0 14 0 INJURED RESERVE INJURED RESERVE INJURED RESERVE INJURED RESERVE INJURED RESERVE 11 104 9.5 5 30 0 12 113 9.4 5 30 0			IN	IACTIVE				
1 12 12.0 2 12 0 0 0 - 0 0 0 1 -1 -1 1 -1 0 2 19 9.5 0 14 0 INJURED RESERVE INJURED RESERVE INJURED RESERVE INJURED RESERVE INJURED RESERVE 111 104 9.5 5 30 0 12 113 9.4 5 30 0	1	9	9.0	0	9	0		
0 0 - 0 0 0 1 -1 -1 1 -1 0 2 19 9.5 0 14 0 INJURED RESERVE INJURED RESERVE INJURED RESERVE INJURED RESERVE INJURED RESERVE INJURED RESERVE 111 104 9.5 5 30 0 12 113 9.4 5 30 0	2	21	10.5	0	17	0		
1 -1 -1 1 -1 0 2 19 9.5 0 14 0 INJURED RESERVE INJURED RESERVE INJURED RESERVE INJURED RESERVE INJURED RESERVE INJURED RESERVE 11 104 9.5 5 30 0 12 113 9.4 5 30 0	1	12	12.0	2	12	0		
2 19 9.5 0 14 0 INJURED RESERVE INJURED RESERVE INJURED RESERVE INJURED RESERVE INJURED RESERVE 111 104 9.5 5 30 0 12 113 9.4 5 30 0	0	0		0	0	0		
INJURED RESERVE INJURED RESERVE INJURED RESERVE INJURED RESERVE INJURED RESERVE 11 104 9.5 5 30 0 12 113 9.4 5 30 0	1	-1	-1	1	-1	0		
INJURED RESERVE INJURED RESERVE INJURED RESERVE 11 104 9.5 5 30 0 12 113 9.4 5 30 0	2	19	9.5	0	14	0		
INJURED RESERVE INJURED RESERVE 11 104 9.5 5 30 0 12 113 9.4 5 30 0		IN.	JURED I	RESER\	/E			
11 104 9.5 5 30 0 12 113 9.4 5 30 0		IN	IJURED I	RESER\	/E			
11 104 9.5 5 30 0 12 113 9.4 5 30 0		IN	IJURED I	RESER\	/E			
12 113 9.4 5 30 0		IN	IJURED I	RESER\	/E			
12 113 9.4 5 30 0								
12 113 9.4 5 30 0								
	11	104	9.5	5	30	0		
12 113 9.4 5 30 0	12	113	9.4	5	30	0		
	12	113	9.4	5	30	0		

22 MCCAFFREY						
NO	YDS	AVG	FC	LG	TD	
0	0	1	0	0	0	
0	0	-	0	0	0	
0	0	1	0	0	0	
0	0	-	0	0	0	
0	0	-	0	0	0	
0	0	1	0	0	0	
0	0	-	0	0	0	
0	0	1	0	0	0	
0	0		0	0	0	
0	0	1	0	0	0	
0	0		0	0	0	
0	0	-	0	0	0	
0	0	1	0	0	0	
0	0		0	0	0	
0	0	1	0	0	0	
0	0	0.0	0	0	0	
22	162	7.4	9	21	0	
22	162	7.4	9	21	0	

			12 MO	ORE		
	NO	YDS	AVG	FC	LG	TD
09-09 DALLAS	1	15	15.0	1	15	0
09-16 at Atlanta	2	9	4.5	0	5	0
09-23 CINCINNATI	1	4	4.0	1	4	0
10-07 NEW YORK GIANTS	0	0	0.0	0	0	0
10-14 at Washington	1	0	0.0	1	0	0
10-21 at Philadelphia	1	3	3.0	0	3	0
10-28 BALTIMORE	0	0	-	0	0	0
11-04 TAMPA BAY	0	0	-	0	0	0
11-08 at Pittsburgh	0	0	-	0	0	0
11-18 at Detroit	0	0	1	0	0	0
11-25 SEATTLE	0	0	1	0	0	0
12-2 at Tampa Bay	0	0	-	0	0	0
12-9 at Cleveland	0	0	-	0	0	0
12-17 NEW ORLEANS	0	0	ı	0	0	0
12-23 ATLANTA	0	0	1	0	0	0
2018 TOTALS	6	31	5.2	3	15	0
PANTHERS TOTALS	6	31	5.2	3	15	0
CAREER TOTALS	6	31	5.2	3	15	0

CAROLINA PANTHERS - 2018 KICKOFF RETURNS

22	BA	DN	
23	DA	אוא	

	NO	YDS	AVG	FC	LG	TD
09-09 DALLAS						
09-16 at Atlanta						
09-23 CINCINNATI						
10-07 NEW YORK GIANTS						
10-14 at Washington						
10-21 at Philadelphia						
10-28 BALTIMORE						
11-04 TAMPA BAY						
11-08 at Pittsburgh						
11-18 at Detroit			IN	ACTIVE		
11-25 SEATTLE			IN	ACTIVE		
12-2 at Tampa Bay	2	35	17.5	0	27	0
12-9 at Cleveland	2	50	25.0	0	31	0
12-17 NEW ORLEANS	1	26	26.0	0	26	0
12-23 ATLANTA	4	109	27.3	0	37	0
2018 TOTALS	9	220	24.4	0	37	0
PANTHERS TOTALS	11	237	21.5	0	37	0
CAREER TOTALS	31	718	23.2	0	61	0

18 BYRD

NO	YDS	AVG	FC	LG	TD
0	0	1	0	0	0
		INA	CTIVE		
		INA	CTIVE		
0	0	-	0	0	0
		INA	CTIVE		
0	0	-	0	0	0
0	0	-	0	0	0
0	0	-	0	0	0
0	0	•	0	0	0
2	34	17.0	0	22	0
0	0	-	0	0	0
	INJ	URED RE	SERVE		
	INJ	URED RE	SERVE		
	INJ	URED RE	SERVE		
	INJ	URED RE	SERVE		
2	34	17.0	0	22	0
10	294	29.4	0	103	1
10	294	29.4	0	103	1

22 MCCAFFREY

NO	YDS	AVG	FC	LG	TD
0	0	-	0	0	0
0	0	-	0	0	0
0	0	-	0	0	0
0	0	-	0	0	0
0	0	-	0	0	0
0	0	-	0	0	0
0	0	-	0	0	0
0	0	-	0	0	0
0	0	-	0	0	0
0	0	-	0	0	0
0	0	-	0	0	0
0	0	-	0	0	0
0	0	-	0	0	0
0	0	-	0	0	0
0	0	-	0	0	0
0	0	0.0	0	0	0
3	58	19.3	0	21	0
3	58	19.3	0	21	0

		12 MOORE				
	NO	YDS	AVG	FC	LG	TD
09-09 DALLAS	0	0	-	0	0	0
09-16 at Atlanta	1	26	26.0	0	26	0
09-23 CINCINNATI	0	0	ı	0	0	0
10-07 NEW YORK GIANTS	0	0		0	0	0
10-14 at Washington	0	0		0	0	0
10-21 at Philadelphia	1	18	18.0	0	18	0
10-28 BALTIMORE	0	0	ı	0	0	0
11-04 TAMPA BAY	0	0		0	0	0
11-08 at Pittsburgh	0	0		0	0	0
11-18 at Detroit	0	0	ı	0	0	0
11-25 SEATTLE	3	75	25.0	0	32	0
12-2 at Tampa Bay	0	0	-	0	0	0
12-9 at Cleveland	0	0		0	0	0
12-17 NEW ORLEANS	0	0	ı	0	0	0
12-23 ATLANTA	0	0	-	0	0	0
2018 TOTALS	5	119	23.8	0	32	0
PANTHERS TOTALS	5	119	23.8	0	32	0
CAREER TOTALS	5	119	23.8	0	32	0

10 SAMUEL

		TO OAIVIN							
NO	YDS	AVG	FC	LG	TD				
	INACTIVE								
		INACTI	VE						
		INACTI	VE						
0	0	-	0	0	0				
2	37	18.5	0	20	0				
2	51	25.5	0	32	0				
1	14	14.0	0	14	0				
0	0	•	0	0	0				
5	107	21.4	0	31	0				
0	0	-	0	0	0				
0	0	-	0	0	0				
0	0	•	0	0	0				
0	0	-	0	0	0				
0	0	•	0	0	0				
0	0	•	0	0	0				
10	209	20.9	0	32	0				
20	430	21.5	0	33	0				
20	430	21.5	0	33	0				

CAROLINA PANTHERS - 2018 INTERCEPTIONS - PAGE 1

		29 ADAMS				
	NO	YDS	AVG	LG	TD	
09-09 DALLAS	0	0	0.0	0	0	
09-16 at Atlanta	0	0	0.0	0	0	
09-23 CINCINNATI	0	0	0.0	0	0	
10-07 NEW YORK GIANTS	2	18	9.0	18	0	
10-14 at Washington	0	0	0.0	0	0	
10-21 at Philadelphia	0	0	0.0	0	0	
10-28 BALTIMORE	1	-7	-7.0	-7	0	
11-04 TAMPA BAY	0	0	0.0	0	0	
11-08 at Pittsburgh	0	0	0.0	0	0	
11-18 at Detroit	0	0	0.0	0	0	
11-25 SEATTLE	0	0	0.0	0	0	
12-2 at Tampa Bay	0	0	0.0	0	0	
12-9 at Cleveland	0	0	0.0	0	0	
12-17 NEW ORLEANS	0	0	0.0	0	0	
12-23 ATLANTA	0	0	0.0	0	0	
2018 TOTALS	3	11	3.7	18	0	
PANTHERS TOTALS	5	53	10.6	40	0	
CAREER TOTALS	30	337	11.2	56	2	

24 BRADBERRY							
NO	YDS	AVG	LG	TD			
0	0	0.0	0	0			
0	0	0.0	0	0			
0	0	0.0	0	0			
0	0	0.0	0	0			
0	0	0.0	0	0			
0	0	0.0	0	0			
0	0	0.0	0	0			
0	0	0.0	0	0			
0	0	0.0	0	0			
0	0	0.0	0	0			
0	0	0.0	0	0			
0	0	0.0	0	0			
0	0	0.0	0	0			
1	29	29.0	29	0			
0	0	0.0	0	0			
1	29	29.0	29	0			
5	53	10.6	29	0			
5	53	10.6	29	0			
		·					

NO	YDS	AVG	LG	TD						
·	RESERVE/SUSPENDED									
	RESER	VE/SUSPE	NDED							
·	RESER	VE/SUSPE	NDED	•						
	RESER	VE/SUSPE	NDED							
0	0	0.0	0	0						
0	0	0.0	0	0						
0	0	0.0	0	0						
0	0	0.0	0	0						
0	0	0.0	0	0						
0	0	0.0	0	0						
0	0	0.0	0	0						
0	0	0.0	0	0						
0	0	0.0	0	0						
0	0	0.0	0	0						
0	0	0.0	0	0						
0	0	-	0	0						
13	79	6.1	31	0						
13	79	6.1	31	0						

58 DAVIS

	26 JACKSON							
NO	YDS	AVG	LG	TD				
0	0	0.0	0	0				
1	0	0.0	0	0				
2	0	0.0	0	0				
0	0	0.0	0	0				
0	0	0.0	0	0				
0	0	0.0	0	0				
0	0	0.0	0	0				
1	0	0.0	0	0				
0	0	0.0	0	0				
0	0	0.0	0	0				
0	0	0.0	0	0				
0	0	0.0	0	0				
0	0	0.0	0	0				
0	0	0.0	0	0				
0	0	0.0	0	0				
4	0	0.0	0	0				
4	0	0.0	0	0				
4	0	0	0	0				
-								

		42 JONES					
	NO	YDS	AVG	LG	TD		
09-09 DALLAS	0	0	0.0	0	0		
09-16 at Atlanta	0	0	0.0	0	0		
09-23 CINCINNATI	0	0	0.0	0	0		
10-07 NEW YORK GIANTS	0	0	0.0	0	0		
10-14 at Washington	0	0	0.0	0	0		
10-21 at Philadelphia	0	0	0.0	0	0		
10-28 BALTIMORE	0	0	0.0	0	0		
11-04 TAMPA BAY	0	0	0.0	0	0		
11-08 at Pittsburgh	0	0	0.0	0	0		
11-18 at Detroit	0	0	0.0	0	0		
11-25 SEATTLE	0	0	0.0	0	0		
12-2 at Tampa Bay	0	0	0.0	0	0		
12-9 at Cleveland	0	0	0.0	0	0		
12-17 NEW ORLEANS	0	0	0.0	0	0		
12-23 ATLANTA	0	0	0.0	0	0		
2018 TOTALS	0	0	-	0	0		
PANTHERS TOTALS	2	10	5.0	10	0		
CAREER TOTALS	2	10	5.0	10	0		

59 KUECHLY								
NO	YDS	AVG	LG	TD				
0	0	0.0	0	0				
0	0	0.0	0	0				
1	0	0.0	0	0				
0	0	0.0	0	0				
0	0	0.0	0	0				
0	0	0.0	0	0				
0	0	0.0	0	0				
0	0	0.0	0	0				
0	0	0.0	0	0				
0	0	0.0	0	0				
0	0	0.0	0	0				
0	0	0.0		0				
0	0	0.0	0	0				
0	0	0.0	0	0				
0	0	0.0	0	0				
1	0	0.0	0	0				
16	127	7.9	32	1				
16	127	7.9	32	1				

41 MUNNERLYN							
NO	YDS	AVG	LG	TD			
0	0	0.0	0	0			
0	0	0.0	0	0			
0	0	0.0	0	0			
0	0	0.0	0	0			
0	0	0.0	0	0			
0	0	0.0	0	0			
1	2	2.0	2	0			
0	0	0.0	0	0			
0	0	0.0	0	0			
0	0	0.0	0	0			
0	0	0.0	0	0			
0	0	0.0	0	0			
0	0	0.0	0	0			
0	0	0.0	0	0			
0	0	0.0	0	0			
1	2	2.0	2	0			
8	232	29.0	74	5			
12	263	21.9	74	5			

NO	YDS	AVG							
		, , ,	LG	TD					
	ı	INACTIVE							
	I	NACTIVE							
1	0	0.0	0	0					
0	0	0.0	0	0					
0	0	0.0	0	0					
0	0	0.0	0	0					
0	0	0.0	0	0					
0	0	0.0	0	0					
0	0	0.0	0	0					
0	0	0.0	0	0					
0	0	0.0	0	0					
0	0	0.0	0	0					
0	0	0.0	0	0					
0	0	0.0	0	0					
0	0	0.0	0	0					
1	0	0.0	0	0					
1	0	0.0	0	0					
1	0	0.0	0	0					

CAROLINA PANTHERS - 2018 INTERCEPTIONS - PAGE 2

		90 PEPPERS					
	NO	YDS	AVG	LG	TD		
09-09 DALLAS	0	0	0.0	0	0		
09-16 at Atlanta	0	0	0.0	0	0		
09-23 CINCINNATI	0	0	0.0	0	0		
10-07 NEW YORK GIANTS	0	0	0.0	0	0		
10-14 at Washington	0	0	0.0	0	0		
10-21 at Philadelphia	0	0	0.0	0	0		
10-28 BALTIMORE	0	0	0.0	0	0		
11-04 TAMPA BAY	0	0	0.0	0	0		
11-08 at Pittsburgh	0	0	0.0	0	0		
11-18 at Detroit	0	0	0.0	0	0		
11-25 SEATTLE	0	0	0.0	0	0		
12-2 at Tampa Bay	0	0	0.0	0	0		
12-9 at Cleveland	0	0	0.0	0	0		
12-17 NEW ORLEANS	0	0	0.0	0	0		
12-23 ATLANTA	0	0	0.0	0	0		
2018 TOTALS	0	0	-	0	0		
PANTHERS TOTALS	6	177	29.5	97	2		
CAREER TOTALS	11	293	26.6	97	3		

25 REID								
NO	YDS	AVG	LG	TD				
0	0	0.0	0	0				
0	0	0.0	0	0				
0	0	0.0	0	0				
0	0	0.0	0	0				
1	39	39.0	0	0				
0	0	0.0	0	0				
0	0	0.0	0	0				
0	0	0.0	0	0				
0	0	0.0	0	0				
0	0	0.0	0	0				
0	0	0.0	0	0				
0	0	0.0	0	0				
				,				
			,					
1	39	39.0	0	0				
1	39	39	0	0				
11	244	22.2	73	0				

NO	YDS AVG		LG	TD				
0	0	0.0	0	0				
0	0	0.0	0	0				
	INJU	RED RESE	RVE					
	INJU	RED RESE	RVE					
	INJU	RED RESE	RVE					
	INJU	RED RESE	RVE					
	INJU	RED RESE	RVE					
	INJU	RED RESE	RVE					
	INJURED RESERVE							
	INJU	RED RESE	RVE					
	INJU	RED RESE	RVE					
	INJU	RED RESE	RVE					
	INJU	RED RESE	RVE					
	INJU	RED RESE	RVE					
	INJU	RED RESE	RVE					
,								
0	0	-	0	0				
0	0	-	0	0				
8	115	14.4	70	1				

21 SEARCY

	54	THOMPSO	N	
NO	YDS	AVG	LG	TD
0	0	0.0	0	0
0	0	0.0	0	0
0	0	0.0	0	0
0	0	0.0	0	0
0	0	0.0	0	0
0	0	0.0	0	0
0	0	0.0	0	0
0	0	0.0	0	0
0	0	0.0	0	0
0	0	0.0	0	0
0	0	0.0	0	0
0	0	0.0	0	0
0	0	0.0	0	0
0	0	0.0	0	0
0	0	0.0	0	0
0	0	-	0	0
1	12	12.0	12	0
1	12	12.0	12	0

CAROLINA PANTHERS - 2018 DEFENSE - PAGE 1

						29 ADAMS					
	_		1	ACKLE	S						
	W/L	P/S	TOTAL	SOLO	ASST	SCKS	QBP	FR	FF	PD	TD
09-09 DALLAS	W	S	5	4	1	0.0	0	0	0	0	0
09-16 at Atlanta	L	S	5	5	0	0.0	0	0	0	0	0
09-23 CINCINNATI	W	S	7	7	0	0.0	0	0	0	0	0
10-07 NEW YORK GIANTS	W	S	7	7	0	0.0	0	0	0	0	0
10-14 at Washington	L	S	7	6	1	0.0	1	0	0	1	0
10-21 at Philadelphia	W	S	5	2	3	0.0	1	0	0	2	0
10-28 BALTIMORE	W	S	3	3	0	0.0	0	0	0	0	0
11-04 TAMPA BAY	W	S	6	5	1	0.0	1	0	0	1	0
11-08 at Pittsburgh	L	S	5	4	1	0.0	0	0	0	0	0
11-18 at Detroit	L	S	8	8	0	0.0	0	0	0	0	0
11-25 SEATTLE	L	S	4	4	0	0.0	0	0	0	0	0
12-2 at Tampa Bay	L	S	5	2	3	0.0	0	0	0	0	0
12-9 at Cleveland	L	S	1	1	0	0.0	0	0	0	0	0
12-17 NEW ORLEANS	L	S	6	4	2	0.0	0	0	0	0	0
12-23 ATLANTA	L	S	2	2	0	0.0	0	0	0	0	0
2018 TOTALS		15/15	76	64	12	0.0	3	0	0	4	0
PANTHERS TOTALS		31/31	151	132	19	0.0	3	2	1	14	0
CAREER TOTALS		221/148	888	690	198	6.0	-	16	12	88	2

				97 ADE	DISON				
	Т	ACKLE	S						
P/S	TOTAL	SOLO	ASST	SCKS	QBP	FR	FF	PD	TD
S	4	2	2	1.5	0	0	1	0	0
S	5	4	1	0.0	0	0	0	0	0
S	3	2	1	1.0	1	0	0	0	0
S	1	1	0	0.0	0	0	0	0	0
S	4	4	0	1.0	3	0	0	0	0
S	2	2	0	1.0	0	0	0	0	0
S	0	0	0	0.0	0	0	0	0	0
S	4	4	0	3.0	1	0	1	0	0
S	0	0	0	0.0	0	0	0	0	0
S	5	4	1	0.0	1	0	0	0	0
S	4	1	3	0.0	1	0	0	0	0
S	1	0	1	0.5	0	0	0	0	0
S	0	0	0	0.0	2	0	0	0	0
S	3	2	1	0.0	1	0	0	0	0
S	3	2	1	0.0	1	0	0	0	0
15/15	39	28	11	8.0	11	0	2	0	0
95/35	169	116	53	44.5	138	5	8	2	0
110/35	178	123	57	44.5	140	5	9	2	0

	24 BRADBERRY								
	T.	ACKLES	3						
P/S	TOTAL	SOLO	ASST	SCKS	QBP	FR	FF	PD	TD
S	1	1	0	0.0	1	0	0	1	0
S	7	5	2	0.0	0	0	0	1	0
S	4	4	0	0.0	0	0	0	4	0
S	7	6	1	0.0	0	0	0	2	0
S	5	4	1	0.0	0	0	0	1	0
S	4	4	0	0.0	0	0	0	1	0
S	6	5	1	0.0	0	0	0	0	0
S	4	2	2	0.0	0	0	0	4	0
S	4	3	1	0.0	0	0	0	0	0
S	3	3	0	0.0	0	0	0	0	0
S	7	5	2	1.0	0	0	0	1	0
S	3	1	2	0.0	0	0	0	0	0
S	3	3	0	0.0	0	0	0	0	0
S	4	4	0	0.0	0	0	1	1	0
S	1	1	0	0.0	0	0	0	4	0
15/15	63	51	12	1.0	1	0	1	20	0
44/44	197	172	25	2.0	1	0	3	43	0
44/44	197	172	25	2.0	1	0	3	43	0

					92 BUTLER						
	_		Т	ACKLES	3						
	W/L	P/S	TOTAL	SOLO	ASST	SCKS	QBP	FR	FF	PD	TD
09-09 DALLAS	W	Р	2	1	1	0.0	0	0	0	0	0
09-16 at Atlanta	L	Р	1	1	0	0.0	0	0	0	0	0
09-23 CINCINNATI	W	Р	1	0	1	0.0	1	0	0	0	0
10-07 NEW YORK GIANTS	W	Р	2	1	1	0.0	0	0	0	0	0
10-14 at Washington	L	Р	0	0 0 0 0.0 4 0					0	0	0
10-21 at Philadelphia	W	Р	3	0	3	0.0	0	0	0	0	0
10-28 BALTIMORE	W	Р	2	2	0	0.0	0	1	0	0	0
11-04 TAMPA BAY	W	Р	1	1	0	0.0	4	0	0	0	0
11-08 at Pittsburgh	L	Р	3	2	1	0.0	0	0	0	0	0
11-18 at Detroit	L	Р	1	0	1	0.0	0	0	0	0	0
11-25 SEATTLE	L	Р	2	1	1	0.0	0	0	0	0	0
12-2 at Tampa Bay	L					INAC	TIVE				
12-9 at Cleveland	L					INAC	TIVE				
12-17 NEW ORLEANS	L	Р	1	0	1	0.5	0	0	0	0	0
12-23 ATLANTA	L	Р	1	0	1	0.0	0	0	0	0	0
2018 TOTALS		13/0	20	9	11	0.5	9	1	0	0	0
PANTHERS TOTALS		37/0	45	27	18	2.0	24	2	0	3	0
CAREER TOTALS		37/0	45	27	18	2.0	24	2	0	3	0

				56 CAI	RTER				
	Т	ACKLES	3						
P/S	TOTAL	SOLO	ASST	SCKS	QBP	FR	FF	PD	TD
Р	0	0	0	0.0	0	0	0	0	0
Р	0	0	0	0.0	0	0	0	0	0
Р	0	0	0	0.0	0	0	0	0	0
Р	1	1	0	0.0	1	0	0	0	0
Р	0	0	0	0.0	0	0	0	0	0
Р	0	0	0	0.0	0	0	0	0	0
Р	1	1	0	0.0	0	0	0	0	0
Р	0	0	0	0.0	0	0	0	0	0
Р	2	0	2	0.0	0	0	0	0	0
Р	0	0	0	0.0	0	0	0	0	0
Р	0	0	0	0.0	0	0	0	0	0
Р	0	0	0	0.0	0	0	0	0	0
Р	0	0	0	0.0	0	0	0	0	0
Р	0	0	0	0.0	0	0	0	0	0
S	2	1	1	0.0	0	0	0	0	0
15/1	6	3	3	0.0	1	0	0	0	0
15/1	6	3	3	0.0	1	0	0	0	0
15/1	6	3	3	0.0	1	0	0	0	0

				91 CC	X JR.							
	T.	ACKLES	3									
P/S	TOTAL	SOLO	ASST	SCKS	QBP	FR	FF	PD	TD			
Р	2	1	1	0.0	1	0	0	0	0			
				INAC	TIVE							
Р	1	1	0	0.0	0	0	0	0	0			
				INAC	TIVE							
				INAC	TIVE							
				INAC	TIVE							
Р	0											
Р	0	0	0	0.0	0	0	0	0	0			
				INAC	TIVE							
Р	4	2	2	0.0	0	0	0	0	0			
Р	1	0	1	0.0	1	0	0	0	0			
Р	1	1	0	0.0	0	0	0	0	0			
Р	0	0	0	0.0	0	0	0	0	0			
Р	1	1	0	0.0	0	0	0	0	0			
Р	0	0	0	0.0	1	0	0	0	0			
10/0	10	6	4	0.0	3	0	0	0	0			
17/0	15	10	5	0.0	9	1	0	0	0			
17/0	15	10	5	0.0	9	1	0	0	0			

blank space indicates not on roster

S = Started

P = Played

CAROLINA PANTHERS - 2018 DEFENSE- PAGE 2

			58 DAVIS								
			7	TACKLE	S						
	W/L	P/S	TOTAL	SOLO	ASST	SCKS	QBP	FR	FF	PD	TD
09-09 DALLAS	W					SUSPE	NDED				
09-16 at Atlanta	L					SUSPE	NDED				
09-23 CINCINNATI	W					SUSPE	NDED				
10-07 NEW YORK GIANTS	W					SUSPE	NDED				
10-14 at Washington	L	S	6	4	2	0.0	2	0	0	2	0
10-21 at Philadelphia	W	s	7	6	1	0.0	1	0	0	0	0
10-28 BALTIMORE	W	S	4	1	3	0.0	1	0	0	1	0
11-04 TAMPA BAY	W	S	8	2	6	0.0	3	0	0	1	0
11-08 at Pittsburgh	L	s	7	3	4	0.0	0	0	0	0	0
11-18 at Detroit	L	S	7	5	2	0.0	1	0	0	0	0
11-25 SEATTLE	L	S	7	4	3	0.0	0	0	0	1	0
12-2 at Tampa Bay	L	s	8	4	4	0.0	2	0	0	0	0
12-9 at Cleveland	L	S	6	4	2	0.0	1	2	0	0	0
12-17 NEW ORLEANS	L	S	13	9	4	0.0	1	0	0	1	0
12-23 ATLANTA	L	Ρ	6	4	2	0.0	0	0	0	0	0
2018 TOTALS		11/10	79	46	33	0.0	12	2	0	6	0
PANTHERS TOTALS		175/156	1253	890	356	28.0	95	12	16	49	1
CAREER TOTALS		175/156	1253	890	356	28.0	95	12	16	49	1

	-	TACKLE:	S												
P/S	TOTAL	SOLO	ASST	SCKS	QBP	FR	FF	PD	TD						
				INACT	IVE										
Р	0	0	0	0.0	0	0	0	0	0						
				INACT	IVE										
			ŗ	oractice	squad										
			ŗ	oractice	squad										
			ŗ	oractice	squad										
			F	oractice	squad										
		practice squad													
		practice squad													
			ŗ	oractice	squad										
			F	oractice	squad										
Р	0	0	0	0.0	0	0	0	0	0						
Р	0	0	0	0.0	0	0	0	0	0						
			•	INACT	IVE										
				INACT	IVE										
3/0	0	0	0	0.0	0	0	0	0	0						
3/0	0	0	0	0.0	0	0	0	0	0						
18/0	4	4	0	0.0	0	0	0	0	0						
					4 4 0 0.0 0 0 0 0										

31 DOSS

				. 00 LL								
	T.	ACKLES	3									
P/S	TOTAL	SOLO	ASST	SCKS	QBP	FR	FF	PD	TD			
Р	0	0	0	0.0	0	0	0	0	0			
Р	3	1	2	0.0	0	0	0	0	0			
Р	0	0	0	0.0	0	0	0	0	0			
				INACTIVE								
				INACT	ΠVE							
				INACT	ΠVE							
Р	0											
Р	0	0	0	0.0	0	0	0	0	0			
Р	0	0	0	0.0	0	0	0	0	0			
Р	0	0	0	0.0	0	0	0	0	0			
Р	1	1	0	0.0	0	0	0	0	0			
Р	0	0	0	0.0	0	0	0	0	0			
Р	0	0	0	0.0	0	0	0	0	0			
Р	0	0	0	0.0	0	0	0	0	0			
Р	0	0	0	0.0	0	0	0	0	0			
12/0	4	2	2	0.0	0	0	0	0	0			
12/0	4	2	2	0.0	0	0	0	0	0			
12/0	4	2	2	0.0	0	0	0	0	0			

35 ELDER

			7								
			Т	ACKLES	3						
	W/L	P/S	TOTAL	SOLO	ASST	SCKS	QBP	FR	FF	PD	TD
09-09 DALLAS	W	Р	0	0	0	0.0	0	0	0	0	0
09-16 at Atlanta	L	Р	1	1	0	0.0	0	0	0	0	0
09-23 CINCINNATI	W	Р	0	0	0	0.0	0	0	0	0	0
10-07 NEW YORK GIANTS	W	Р	3	2	1	0.0	0	0	0	0	0
10-14 at Washington	L	Р	1	1	0	0.0	0	0	0	0	0
10-21 at Philadelphia	W	Р	2	2	0	0.0	0	0	0	0	0
10-28 BALTIMORE	W					INAC	TIVE				
11-04 TAMPA BAY	W	Р	1	0	1	0.0	0	0	0	0	0
11-08 at Pittsburgh	L	Р	2	2	0	0.0	0	0	0	0	0
11-18 at Detroit	L	Р	0	0	0	0.0	0	0	0	0	0
11-25 SEATTLE	L	Р	0	0	0	0.0	0	0	0	0	0
12-2 at Tampa Bay	L	Р	0	0	0	0.0	0	0	0	0	0
12-9 at Cleveland	L	Р	0	0	0	0.0	0	0	0	0	0
12-17 NEW ORLEANS	L	Р	0	0	0	0.0	0	0	0	0	0
12-23 ATLANTA	L	Р	0	0	0	0.0	0	0	0	0	0
2018 TOTALS		13/0	10	8	2	0.0	0	0	0	0	0
PANTHERS TOTALS		13/0	10	8	2	0.0	0	0	0	0	0
CAREER TOTALS		13/0	10	8	2	0.0	0	0	0	0	0

28 GAULDEN

				23 HAW	KINS								
	TA	ACKLES											
P/S	TOTAL	SOLO	ASST	SCKS	QBP	FR	FF	PD	TD				
			F	oractice:	squad								
			ŗ	oractice	squad								
Р	0	0	0	0.0	0	0	0	0	0				
Р	0	0	0	0.0	0	0	0	0	0				
Р	0	0	0	0.0	0	0	0	0	0				
Р	0	0	0	0.0	0	0	0	0	0				
Р	0	0	0	0.0	0	0	0	0	0				
		INACTIVE											
		INACTIVE											
				Not on r	oster								
				Not on r	oster								
				Not on r	oster								
				Not on r	oster								
				Not on r	oster								
				Not on r	oster								
6/0	0	0 0 0 0.0 0 0 0 0											
6/0	0	0	0	0.0	0	0	0	0	0				
32/3	43	33	10	0.0	0	0	1	7	0				

	98 HAYNES												
	T.	ACKLES	3										
P/S	TOTAL	SOLO	ASST	SCKS	QBP	FR	FF	PD	TD				
				INACT	ΓIVE								
Р	0	0	0	0.0	0	0	0	0	0				
				INACT	ΠVE								
				INACT	ΓIVE								
				INACT	ΠVE								
				INACT	ΠVE								
				INACT	ΠVE								
	INACTIVE												
		INACTIVE											
Р	1	1	0	0.0	0	0	0	0	0				
Р	0	0	0	0.0	0	0	0	0	0				
				INACT	ΠVE								
				INACT	ΠVE								
				INACT	ΠVE								
				INACT	ΠVE								
3/0	1	1	0	0.0	0	0	0	0	0				
3/0	1	1	0	0.0	0	0	0	0	0				
3/0	1	1 1 0 0.0 0 0 0 0 0											

blank space indicates not on roster

S = Started

P = Played

CAROLINA PANTHERS - 2018 DEFENSE- PAGE 3

96 HORTON TACKLES

42 JONES

		TACKLES									
	W/L	P/S	TOTAL	SOLO	ASST	SCKS	QBP	FR	FF	PD	TD
09-09 DALLAS	W	S	3	2	1	1.5	1	0	0	0	0
09-16 at Atlanta	L	S	2	2	0	0.0	0	0	0	0	0
09-23 CINCINNATI	W	S	0	0	0	0.0	0	0	0	0	0
10-07 NEW YORK GIANTS	W	Р	0	0	0	0.0	1	0	0	0	0
10-14 at Washington	L	Р	3	2	1	0.0	2	0	0	0	0
10-21 at Philadelphia	W	Р	4	3	1	0.0	0	0	0	0	0
10-28 BALTIMORE	W	Р	2	2	0	0.0	0	0	0	0	0
11-04 TAMPA BAY	W	Р	0	0	0	0.0	0	0	0	0	0
11-08 at Pittsburgh	L	Р	0	0	0	0.0	0	0	0	0	0
11-18 at Detroit	L	Р	0	0	0	0.0	0	0	0	0	0
11-25 SEATTLE	L	Р	1	1	0	0.0	0	0	0	0	0
12-2 at Tampa Bay	L	S	1	0	1	0.0	0	0	0	0	0
12-9 at Cleveland	L	S	1	0	1	0.0	0	0	0	0	0
12-17 NEW ORLEANS	L	S	3	1	2	0.0	0	0	0	0	0
12-23 ATLANTA	L	S	2	1	1	0.0	1	0	0	0	0
2018 TOTALS		15/7	22	14	8	1.5	5	0	0	0	0
PANTHERS TOTALS		76/37	94	65	29	15.5	38	2	6	1	0
CAREER TOTALS		76/37	94	65	29	15.5	38	2	6	1	0

	Т	ACKLES	3						
P/S	TOTAL	SOLO	ASST	SCKS	QBP	FR	FF	PD	TD
S	5	4	1	0.0	0	0	0	1	0
S	6	6	0	0.0	0	0	1	0	0
S	8	8	0	0.0	0	0	0	0	0
S	7	7	0	0.0	0	0	0	0	0
S	2	2	0	0.0	0	0	0	2	0
S	5	1	4	0.0	0	0	0	0	0
S	3	3	0	1.0	0	0	0	1	0
S	7	7	0	0.0	0	0	0	0	0
S	4	4	0	0.0	0	0	0	0	0
S	2	2	0	0.0	0	0	0	0	0
S	1	1	0	0.0	0	0	0	0	0
S	8	7	1	0.0	0	0	0	0	0
S	8	8	0	0.0	0	0	0	1	0
S	4	2	2	0.0	0	0	0	2	0
S	4	4	0	0.0	0	0	0	0	0
15/15	74	66	8	1.0	0	0	1	7	0

26 JACKSON

	_			53 JA	COBS				
	T.	ACKLES	3						
P/S	TOTAL	SOLO	ASST	SCKS	QBP	FR	FF	PD	TD
Р	0	0	0	0.0	0	0	0	0	0
Р	0	0	0	0.0	0	0	0	0	0
Р	0	0	0	0.0	0	0	0	0	0
Р	0	0	0	0.0	0	0	0	0	0
Р	0	0	0	0.0	0	0	0	0	0
Р	0	0	0	0.0	0	0	0	0	0
Р	0	0	0	0.0	0	0	0	0	0
Р	0	0	0	0.0	0	0	0	0	0
Р	0	0	0	0.0	0	0	0	0	0
Р	0	0	0	0.0	0	0	0	0	0
Р	0	0	0	0.0	0	0	0	0	0
Р	0	0	0	0.0	0	0	0	0	0
Р	0	0	0	0.0	0	0	0	0	0
Р	0	0	0	0.0	0	0	0	0	0
Р	0	0	0	0.0	0	0	0	0	0
15/0	0	0	0	0.0	0	0	0	0	0
67/0	8	7	1	0.0	0	0	0	0	0
72/0	8	7	1	0.0	0	0	0	0	0

						42 JOINES						
			Т	ACKLES	3							
	W/L	P/S	TOTAL	SOLO	ASST	SCKS	QBP	FR	FF	PD	TD	
09-09 DALLAS	W	Р	2	1	1	0.0	0	0	0	0	0	
09-16 at Atlanta	L	Р	1	1	0	0.0	0	0	0	0	0	
09-23 CINCINNATI	W	s	8	7	1	0.0	0	0	0	0	0	
10-07 NEW YORK GIANTS	W	Р	0	0	0	0.0	0	1	0	0	1	
10-14 at Washington	L	Р	0	0	0	0.0	0	0	0	0	0	
10-21 at Philadelphia	W	Р	0	0	0	0.0	0	0	0	0	0	
10-28 BALTIMORE	W	Р	1	1	0	0.0	0	0	0	0	0	
11-04 TAMPA BAY	W	Р	0	0	0	0.0	0	0	0	0	0	
11-08 at Pittsburgh	L	Р	1	1	0	0.0	0	0	0	0	0	
11-18 at Detroit	L	Р	0	0	0	0.0	0	0	0	0	0	
11-25 SEATTLE	L	Р	0	0	0	0.0	0	0	0	0	0	
12-2 at Tampa Bay	L	Р	0	0	0	0.0	0	0	0	0	0	
12-9 at Cleveland	L	Р	0	0	0	0.0	0	0	0	0	0	
12-17 NEW ORLEANS	L	Р	0	0	0	0.0	0	0	0	0	0	
12-23 ATLANTA	L	Р	0	0	0	0.0	0	0	0	0	0	
					,							
2018 TOTALS		15/1	13	11	2	0.0	0	1	0	0	1	
PANTHERS TOTALS		106/14	77	62	9	1.0	1	1	1	6	1	
CAREER TOTALS		120/14	77	62	9	1.0	1	1	1	6	1	

	Т	ACKLES	3								
P/S	TOTAL	SOLO	ASST	SCKS	QBP	FR	FF	PD	TD		
S	13	9	4	0.0	1	0	0	0	0		
S	10	10	0	0.0	0	0	0	0	0		
S	6	6	0	0.0	0	0	0	0	0		
S	5	3	2	1.0	1	0	0	0	0		
S	13	10	3	0.0	0	0	0	0	0		
S	18	18	0	1.0	0	0	0	0	0		
S	7	5	2	0.0	2	0	0	1	0		
S	8	6	2	0.0	2	0	0	0	0		
S	9	7	2	0.0	0	0	0	0	0		
S	12	7	5	0.0	0	0	0	0	0		
S	13	9	4	0.0	0	0	0	0	0		
S	7	5	2	0.0	0	1	0	2	0		
S	11	8	3	0.0	1	0	2	1	0		
S	16	13	3	0.0	0	0	0	1	0		
S	7	6	1	0.0	0	0	0	1	0		
15/15	155	122	33	2.0	7	1	2	6	0		
100/100	1085	802	283	12.5	31	9	7	43	2		
100/100	1085	802	283	12.5	31	9	7	43	2		

59 KUECHLY

	_			93 L	OVE				
	T.	ACKLES	3						
P/S	TOTAL	SOLO	ASST	SCKS	QBP	FR	FF	PD	TD
Р	3	3	0	0.0	0	0	0	0	0
Р	1	1	0	0.0	0	0	0	0	0
Р	1	0	1	0.0	0	0	0	0	0
Р	0	0	0	0.0	0	0	0	1	0
Р	0	0	0	0.0	5	0	0	0	0
Р	3	3	0	0.0	2	1	1	0	0
Р	3	3	0	0.0	2	0	1	0	0
Р	2	1	1	0.0	1	0	0	0	0
Р	0	0	0	0.0	0	0	0	0	0
Р	0	0	0	0.0	0	0	0	0	0
Р	2	1	1	0.0	1	0	0	0	0
Р	4	1	3	0.5	0	0	0	0	0
Р	1	1	0	0.0	0	0	0	0	0
Р	0	0	0	0.0	1	0	0	0	0
S	2	1	1	1.0	0	1	1	0	0
15/1	22	15	7	1.5	12	2	3	1	0
56/5	76	49	27	9.5	28	4	4	1	0
99/29	145	86	59	15.0	-	5	4	2	0

blank space indicates not on roster

S = Started

P = Played

CAROLINA PANTHERS - 2018 DEFENSE - PAGE 4

			Т	TACKLES							
	W/L	P/S	TOTAL	SOLO	ASST	SCKS	QBP	FR	FF	PD	TD
09-09 DALLAS	W	S	1	1	0	0.0	1	0	0	0	0
09-16 at Atlanta	L	S	1	1	0	0.0	0	0	0	0	0
09-23 CINCINNATI	W	Р	2	0	2	0.0	0	0	0	0	0
10-07 NEW YORK GIANTS	W	S	0	0	0	0.0	1	0	0	0	0
10-14 at Washington	L	Р	0	0	0	0.0	0	0	0	0	0
10-21 at Philadelphia	W	Р	0	0	0	0.0	0	0	0	0	0
10-28 BALTIMORE	W	Р	0	0	0	0.0	0	0	0	0	0
11-04 TAMPA BAY	W	Р	0	0	0	0.0	0	0	0	0	0
11-08 at Pittsburgh	L	Р	0	0	0	0.0	0	0	0	0	0
11-18 at Detroit	L	Р	0	0	0	0.0	0	0	0	0	0
11-25 SEATTLE	L	Р	0	0	0	0.0	0	0	0	0	0
12-2 at Tampa Bay	L	Р	0	0	0	0.0	0	0	0	0	0
12-9 at Cleveland	L	Р	0	0	0	0.0	0	0	0	0	0
12-17 NEW ORLEANS	L	Р	0	0	0	0.0	0	0	0	0	0
12-23 ATLANTA	L	S	0	0	0	0.0	0	0	0	0	0
2018 TOTALS		15/4	4	2	2	0.0	2	0	0	0	0
PANTHERS TOTALS		58/5	29	19	10	0.0	2	0	0	1	0
CAREER TOTALS		58/5	29	19	10	0.0	2	0	0	1	0

41 MUNNERLYN

	1	ACKLE	S						
P/S	TOTAL	SOLO	ASST	SCKS	QBP	FR	FF	PD	TD
Р	2	2	0	0.0	0	1	0	0	0
Р	1	1	0	0.0	0	0	0	0	0
S	1	0	1	0.0	2	0	0	1	0
Р	3	2	1	0.0	1	0	0	1	0
Р	3	3	0	0.0	0	0	0	1	0
Р	2	1	1	0.0	0	0	0	0	0
Р	4	3	1	0.0	0	0	0	0	0
S	9	9	0	0.0	2	0	0	0	0
S	2	1	1	0.0	0	0	0	1	0
Р	1	1	0	0.0	0	0	0	0	0
Р	5	3	2	0.0	0	0	0	0	0
S	3	3	0	0.0	0	0	0	2	0
Р	3	3	0	1.0	0	0	0	0	0
Р	4	4	0	1.0	0	0	0	2	0
Р	3	3	0	0.0	0	0	0	0	0
	,								
15/4	46	39	7	2.0	5	1	0	8	0
106/54	373	286	87	9.5	17	4	4	51	5
154/84	549	426	123	10.5		7	6	68	5

52 NORRIS

	32 NORRIS											
	Т	ACKLE	S									
P/S	TOTAL	SOLO	ASST	SCKS	QBP	FR	FF	PD	TD			
Р	0	0	0	0.0	0	0	0	0	0			
Р	0	0	0	0.0	0	0	0	0	0			
Р	0	0	0	0.0	0	0	0	0	0			
		INJURED RESERVE										
		INJURED RESERVE										
		INJURED RESERVE										
		INJURED RESERVE										
			I	NJUREI	D RESE	ERVE						
			I	NJUREI	D RESE	ERVE						
			I	NJUREI	RESE	ERVE						
			I	NJUREI	RESE	ERVE						
			I	NJUREI	RESE	ERVE						
			I	NJUREI	RESE	ERVE						
				NJUREI	RESE	ERVE						
3/0	0	0	0	0.0	0	0	0	0	0			
28/0	0	0	0	0.0	0	0	0	0	0			
28/0	0	0	0	0.0	0	0	0	0	0			

94 OBADA

			Т	ACKLE	S						
	W/L	P/S	TOTAL	SOLO	ASST	SCKS	QBP	FR	FF	PD	TD
09-09 DALLAS	W			INACTIVE							
09-16 at Atlanta	L					INA	CTIVE				
09-23 CINCINNATI	W	Р	2	2	0	1.0	1	0	0	1	0
10-07 NEW YORK GIANTS	W	Р	0	0	0	0.0	0	0	0	1	0
10-14 at Washington	L	Р	1	1	0	0.0	1	0	0	0	0
10-21 at Philadelphia	W	Р	0	0	0	0.0	1	0	0	0	0
10-28 BALTIMORE	W	Р	1	0	1	0.0	1	0	0	0	0
11-04 TAMPA BAY	W	Р	0	0	0	0.0	0	0	0	0	0
11-08 at Pittsburgh	L	Р	1	1	0	0.0	0	0	0	0	0
11-18 at Detroit	L					INA	CTIVE				
11-25 SEATTLE	L					INA	CTIVE				
12-2 at Tampa Bay	L	Р	2	2	0	1.0	2	0	0	1	0
12-9 at Cleveland	L	Р	1	0	1	0.0	0	0	0	0	0
12-17 NEW ORLEANS	L					INA	CTIVE				
12-23 ATLANTA	L	Р	0	0	0	0.0	0	0	0	0	0
2018 TOTALS		10/0	8	6	2	2.0	6	0	0	3	0
PANTHERS TOTALS		10/0	8	6	2	2.0	6	0	0	3	0
CAREER TOTALS		10/0	8	6	2	2.0	6	0	0	3	0

90 PEPPERS

	Т	ACKLE	S						
P/S	TOTAL	SOLO	ASST	SCKS	QBP	FR	FF	PD	TD
Ρ	2	2	0	0.0	1	0	0	0	0
Р	1	1	0	0.0	0	0	0	0	0
Ρ	0	0	0	0.0	0	0	0	1	0
s	4	4	0	0.0	0	0	0	0	0
s	3	2	1	1.0	0	0	1	0	0
s	1	1	0	1.0	1	0	1	0	0
s	1	1	0	0.0	3	0	0	0	0
s	0	0	0	0.0	1	0	0	3	0
S	1	1	0	1.0	0	0	0	1	0
S	3	1	2	1.0	0	0	0	0	0
S	0	0	0	0.0	2	0	0	0	0
Р	3	1	2	0.0	0	0	0	0	0
Р	0	0	0	0.0	0	0	0	0	0
Ρ	1	0	1	0.0	1	0	0	1	0
Ρ	2	1	1	0.0	0	1	0	0	0
·									
15/8	22	15	7	4.0	9	1	2	6	0
153/133	578	410	168	96.0	266	10	33	49	3
265/240	892	642	250	158.5	-	21	51	81	6

95 POE

	Т	ACKLE	S						
P/S	TOTAL	SOLO	ASST	SCKS	QBP	FR	FF	PD	TD
S	1	0	1	0.0	0	0	0	0	0
S	1	1	0	0.0	0	0	0	0	0
S	4	1	3	0.0	0	0	0	0	0
S	3	1	2	0.0	0	0	0	0	0
S	1	1	0	0.0	1	0	0	0	0
S	1	0	1	0.0	0	0	0	0	0
S	1	0	1	0.0	3	0	0	0	0
S	2	0	2	0.0	3	0	0	0	0
S	4	3	1	0.0	0	0	0	0	0
S	1	0	1	0.0	0	0	0	0	0
S	2	1	1	0.0	0	0	0	0	0
S	6	5	1	1.0	0	0	0	0	0
S	3	1	2	0.0	0	0	0	0	0
S	0	0	0	0.0	1	0	0	0	0
S	1	0	1	0.0	0	0	0	0	0
15/15	31	14	17	1.0	8	0	0	0	0
15/15	31	14	17	1.0	8	0	0	0	0
109/107	270	192	78	16.5	-	1	1	14	0

blank space indicates not on roster

*-Poe has scored 2 rushing TDs and 1 passing TD in his career

S = Started

P = Played

CAROLINA PANTHERS - 2018 DEFENSE - PAGE 5

25	REID				
SCKS	QBP	FR	FF	PD	TE

			TACKLES								
	W/L	P/S	TOTAL	SOLO	ASST	SCKS	QBP	FR	FF	PD	TD
09-09 DALLAS	W										
09-16 at Atlanta	L										
09-23 CINCINNATI	W										
10-07 NEW YORK GIANTS	W	S	3	3	0	0.0	0	0	0	0	0
10-14 at Washington	L	S	7	7	0	0.0	0	0	0	0	0
10-21 at Philadelphia	W	S	8	7	1	0.0	0	0	0	0	0
10-28 BALTIMORE	W	S	9	8	1	1.0	0	0	0	0	0
11-04 TAMPA BAY	W	S	3	3	0	0.0	1	0	0	0	0
11-08 at Pittsburgh	L	S	7	6	1	0.0	0	0	0	0	0
11-18 at Detroit	L	S	6	6	0	0.0	1	0	0	1	0
11-25 SEATTLE	L	S	9	9	0	0.0	0	0	0	0	0
12-2 at Tampa Bay	L	S	5	4	1	0.0	0	0	0	2	0
12-9 at Cleveland	L	S	5	4	1	0.0	0	0	0	0	0
12-17 NEW ORLEANS	L	S	6	6	0	0.0	0	0	0	1	0
12-23 ATLANTA	L	S	1	1	0	0.0	1	0	0	1	0
2018 TOTALS		12/12	69	64	5	1.0	3	0	0	5	0
PANTHERS TOTALS		12/12	69	64	5	1.0	3	0	0	5	0
CAREER TOTALS		82/80	371	309	62	2.0		3	2	39	0

21 SEARCY

	21 SEARCT											
	Т	ACKLE	S									
P/S	TOTAL	SOLO	ASST	SCKS	QBP	FR	FF	PD	TD			
S	5	3	2	0.0	0	0	0	0	0			
S	2	2	0	0.0	0	0	0	0	0			
				IN.	ACTIVE							
				INJURE	D RES	ERVE						
				INJURE	D RES	ERVE						
				INJURE	D RES	ERVE						
				INJURE	D RES	ERVE						
		INJURED RESERVE										
		INJURED RESERVE										
				INJURE	D RES	ERVE						
				INJURE	D RES	ERVE						
				INJURE	D RES	ERVE						
				INJURE	D RES	ERVE						
				INJURE	D RES	ERVE						
				INJURE	D RES	ERVE						
2/2	7	5	2	0.0	0	0	0	0	0			
2/2	7	5	2	0.0	0	0	0	0	0			
109/58	326	225	96	4.5	-	3	3	28	2			

99 SHORT

	TACKLES								
P/S	TOTAL	SOLO	ASST	SCKS	QBP	FR	FF	PD	TD
S	2	2	0	2.0	0	0	0	0	0
S	4	2	2	0.0	0	0	1	0	0
S	4	3	1	0.0	0	0	0	0	0
S	2	1	1	0.0	0	0	0	0	0
S	3	1	2	0.0	4	0	0	0	0
S	6	4	2	0.0	0	0	0	0	0
S	1	1	0	0.0	4	0	0	0	0
S	6	4	2	0.0	2	0	0	0	0
S	3	2	1	0.0	1	0	0	0	0
S	3	2	1	0.0	2	0	0	0	0
S	6	6	0	0.0	3	0	0	0	0
S	5	5	0	0.0	0	0	0	0	0
S	1	1	0	0.0	3	0	0	0	0
S	4	4	0	0.0	3	0	0	0	0
				IN	ACTIV	E			
14/14	50	38	12	2.0	22	0	1	0	0
94/91	279	208	71	31.5	139	6	9	14	0
94/91	279	208	71	31.5	139	6	9	14	0

57	SM	IJТ

			TACKLES									
	W/L	P/S	TOTAL	SOLO	ASST	SCKS	QBP	FR	FF	PD	TD	
09-09 DALLAS	W		INACTIVE									
09-16 at Atlanta	L					INA	CTIVE	=				
09-23 CINCINNATI	W					INA	CTIVE	=				
10-07 NEW YORK GIANTS	W	Р	0	0	0	0.0	0	0	0	0	0	
10-14 at Washington	L					INA	CTIVE	=				
10-21 at Philadelphia	W					INA	CTIVE	=				
10-28 BALTIMORE	W					INA	CTIVE	=				
11-04 TAMPA BAY	W		INACTIVE									
11-08 at Pittsburgh	L		INACTIVE									
11-18 at Detroit	L					INA	CTIVE	=				
11-25 SEATTLE	L					INA	CTIVE	=				
12-2 at Tampa Bay	L					INA	CTIVE	=				
12-9 at Cleveland	L					INA	CTIVE	=				
12-17 NEW ORLEANS	L					INA	CTIVE	=				
12-23 ATLANTA	L	Р	0	0	0	0.0	0	0	0	0	0	
2018 TOTALS		2/0	0	0	0	0.0	0	0	0	0	0	
PANTHERS TOTALS		2/0	0	0	0	0.0	0	0	0	0	0	
CAREER TOTALS		2/0	0	0	0	0.0	0	0	0	0	0	

	1			54 THOMPSON								
	1	ACKLE	S									
P/S	TOTAL	SOLO	ASST	SCKS	QBP	FR	FF	PD	TD			
S	9	5	4	1.0	0	0	0	0	0			
S	5	2	3	0.0	2	0	0	0	0			
S	8	6	2	0.0	2	0	0	0	0			
S	4	2	2	0.0	0	0	0	0	0			
S	5	4	1	1.0	0	0	0	0	0			
S	9	9	0	0.0	0	0	0	0	0			
S	13	7	6	0.0	0	0	0	0	0			
Р	3	2	1	0.0	2	0	0	0	0			
Р	3	2	1	0.0	1	0	0	0	0			
Р	6	3	3	0.0	0	0	0	0	0			
S	7	4	3	1.0	0	0	1	0	0			
Р	6	4	2	0.0	1	0	0	1	0			
Р	1	1	0	0	1	0	0	0	0			
S	8	4	4	0.5	0	0	0	1	0			
				INJURE	D RES	ERVE						
14/11	87	55	32	3.5	9	0	1	2	0			
56/46	293	209	84	6.5	21	2	1	10	1			
56/46	293	209	84	6.5	21	2	1	10	1			

CAROLINA PANTHERS - 2018 STARTERS

	W/L	WR	LT	LG	С	RG	RT	TE	WR/TE	QB	WR/RB/FB/TE	RB
09-09 DALLAS	W	17 Funchess	72 Moton	73 Van Roten	67 R. Kalil	70 Turner	60 Williams	88 Olsen	11 Smith	1 Newton	13 Wright	22 McCaffrey
09-16 at Atlanta	L	17 Funchess	74 Clark	73 Van Roten	67 R. Kalil	69 Larsen	72 Moton	80 Thomas	11 Smith	1 Newton	20 Anderson	22 McCaffrey
09-23 CINCINNATI	W	17 Funchess	74 Clark	73 Van Roten	67 R. Kalil	69 Larsen	72 Moton	80 Thomas	11 Smith	1 Newton	13 Wright	22 McCaffrey
10-07 NEW YORK GIANTS	W	17 Funchess	74 Clark	73 Van Roten	67 R. Kalil	70 Turner	72 Moton	80 Thomas	82 Manhertz	1 Newton	40 Armah	22 McCaffrey
10-14 at Washington	L	17 Funchess	74 Clark	73 Van Roten	67 R. Kalil	70 Turner	72 Moton	88 Olsen	11 Smith	1 Newton	13 Wright	22 McCaffrey
10-21 at Philadelphia	W	17 Funchess	74 Clark	73 Van Roten	67 R. Kalil	70 Turner	72 Moton	88 Olsen	11 Smith	1 Newton	13 Wright	22 McCaffrey
10-28 BALTIMORE	W	17 Funchess	74 Clark	73 Van Roten	67 R. Kalil	70 Turner	72 Moton	88 Olsen	12 Moore	1 Newton	10 Samuel	22 McCaffrey
11-04 TAMPA BAY	W	17 Funchess	74 Clark	73 Van Roten	67 R. Kalil	70 Turner	72 Moton	88 Olsen	12 Moore	1 Newton	10 Samuel	22 McCaffrey
11-08 at Pittsburgh	L	17 Funchess	74 Clark	73 Van Roten	67 R. Kalil	70 Turner	72 Moton	88 Olsen	12 Moore	1 Newton	82 Manhertz	22 McCaffrey
11-18 at Detroit	L	17 Funchess	74 Clark	73 Van Roten	67 R. Kalil	70 Turner	72 Moton	88 Olsen	12 Moore	1 Newton	13 Wright	22 McCaffrey
11-25 SEATTLE	L	12 Moore	74 Clark	73 Van Roten	67 R. Kalil	70 Turner	72 Moton	88 Olsen	11 Smith	1 Newton	10 Samuel	22 McCaffrey
12-2 at Tampa Bay	L	17 Funchess	74 Clark	73 Van Roten	67 R. Kalil	70 Turner	72 Moton	88 Olsen	12 Moore	1 Newton	10 Samuel	22 McCaffrey
12-9 at Cleveland	L	17 Funchess	74 Clark	73 Van Roten	67 R. Kalil	70 Turner	72 Moton	80 Thomas	12 Moore	1 Newton	10 Samuel	22 McCaffrey
12-17 NEW ORLEANS	L	13 Wright	71 Newhouse	73 Van Roten	67 R. Kalil	70 Turner	72 Moton	80 Thomas	12 Moore	1 Newton	10 Samuel	22 McCaffrey
12-23 ATLANTA	L	10 Samuel	71 Newhouse	73 Van Roten	67 R. Kalil	70 Turner	72 Moton	82 Manhertz	12 Moore	6 Heinicke	40 Armah	22 McCaffrey

Game-By-Game Defensive Starters

	W/L	DE	DT	DT	DE	SLB/DB	MLB	WLB/DB	LCB	RCB	SS	FS
09-09 DALLAS	W	97 Addison	99 Short	95 Poe	96 Horton	54 Thompson	59 Kuechly	55 Mayo	24 Bradberry	26 Jackson	21 Searcy	29 Adams
09-16 at Atlanta	L	97 Addison	99 Short	95 Poe	96 Horton	54 Thompson	59 Kuechly	55 Mayo	24 Bradberry	26 Jackson	21 Searcy	29 Adams
09-23 CINCINNATI	W	97 Addison	99 Short	95 Poe	96 Horton	54 Thompson	59 Kuechly	41 Munnerlyn	24 Bradberry	26 Jackson	42 Jones	29 Adams
10-07 NEW YORK GIANTS	W	97 Addison	99 Short	95 Poe	90 Peppers	54 Thompson	59 Kuechly	55 Mayo	24 Bradberry	26 Jackson	25 Reid	29 Adams
10-14 at Washington	L	97 Addison	99 Short	95 Poe	90 Peppers	54 Thompson	59 Kuechly	58 Davis	24 Bradberry	26 Jackson	25 Reid	29 Adams
10-21 at Philadelphia	W	97 Addison	99 Short	95 Poe	90 Peppers	54 Thompson	59 Kuechly	58 Davis	24 Bradberry	26 Jackson	25 Reid	29 Adams
10-28 BALTIMORE	W	97 Addison	99 Short	95 Poe	90 Peppers	54 Thompson	59 Kuechly	58 Davis	24 Bradberry	26 Jackson	25 Reid	29 Adams
11-04 TAMPA BAY	W	97 Addison	99 Short	95 Poe	90 Peppers	41 Munnerlyn	59 Kuechly	58 Davis	24 Bradberry	26 Jackson	25 Reid	29 Adams
11-08 at Pittsburgh	L	97 Addison	99 Short	95 Poe	90 Peppers	41 Munnerlyn	59 Kuechly	58 Davis	24 Bradberry	26 Jackson	25 Reid	29 Adams
11-18 at Detroit	L	97 Addison	99 Short	95 Poe	90 Peppers	54 Thompson	59 Kuechly	58 Davis	24 Bradberry	26 Jackson	25 Reid	29 Adams
11-25 SEATTLE	L	97 Addison	99 Short	95 Poe	90 Peppers	54 Thompson	59 Kuechly	58 Davis	24 Bradberry	26 Jackson	25 Reid	29 Adams
12-2 at Tampa Bay	L	97 Addison	99 Short	95 Poe	96 Horton	41 Munnerlyn	59 Kuechly	58 Davis	24 Bradberry	26 Jackson	25 Reid	29 Adams
12-9 at Cleveland	L	97 Addison	99 Short	95 Poe	96 Horton	54 Thompson	59 Kuechly	58 Davis	24 Bradberry	26 Jackson	25 Reid	29 Adams
12-17 NEW ORLEANS	L	97 Addison	99 Short	95 Poe	96 Horton	54 Thompson	59 Kuechly	58 Davis	24 Bradberry	26 Jackson	25 Reid	29 Adams
12-23 ATLANTA	L	97 Addison	93 Love	95 Poe	96 Horton	56 Carter	59 Kuechly	58 Davis	24 Bradberry	26 Jackson	25 Reid	29 Adams

INA = Inactive ps = Practice Squad

GP = Games Played psi = Practice Squad Injured
GS = Games Started PUP = physically unable to perform

DNP = Did Not Play EXE = roster exemption

IR = Injured Reserve SUS = suspended

Totals

					מיי												Totals
					CIANT										⊿S		
			'مرد	, Sep	, [,] 0,	, with	» .d	ge (n kas			i d	s &	· .	EAR	ه. ح	n ^s
	DALLAS	Atlanta	CINCININA	NEW YORK	Washington	Philadelphi	2 EALTING	RE TAMPA	AAT Pittsburgh	Detroit	SEATIL	k Jampa Ba	Cleveland	NEW OR	EAT ATLANT	Aen Ories	GP/GS/DNP/INA
Adams, Mike	FS	FS	FS	FS	FS	FS	FS	FS	FS	FS	FS	FS	FS	FS	FS		15/15/0/0
Addison, Mario	DE	DE	DE	DE	DE	DE	DE	DE	DE	DE	DE	DE	DE	DE	DE		15/15/0/0
Allen, Kyle	ps							ps	ps	ps	ps	ps	ps	ps	Р		1/0/0/0
Anderson, C.J.	Р	RB	Р	Р	Р	Р	Р	Р	Р								9/1/0/0
Anderson, Kiante	psi																0/0/0/0
Armah, Alex	Р	Р	Р	S	Р	Р	Р	Р	Р	Р	Р	Р	Р	Р	FB		15/2/0/0
Artis-Payne, Cameron	INA	Р	Р	INA	INA	INA	INA	INA	INA	Р	Р	Р	Р	Р	Р		8/0/0/7
Barner, Kenjon										INA	INA	Р	Р	Р	Р		4/0/0/2
Bonnafon, Reggie	ps	ps	ps	ps	ps	ps	ps	ps	ps	ps	ps	ps	ps	ps	ps		0/0/0/0
Bradberry, James	CB	СВ	СВ	СВ	CB	CB	CB	CB	CB	CB	CB	CB	СВ	CB	СВ		15/15/0/0
Butler, Vernon	Р	Р	Р	Р	Р	Р	Р	Р	Р	Р	Р	INA	INA	Р	Р		13/0/0/2
Byrd, Damiere	Р	INA	INA	Р	INA	Р	Р	Р	Р	Р	Р	IR	IR	IR	IR		8/0/0/3
Cadet, Travaris										INA	INA	INA	INA	INA	INA		0/0/0/6
Carter, Jermaine	Р	Р	Р	Р	Р	Р	Р	Р	Р	Р	Р	Р	Р	Р	SLB		15/1/0/0
Catanzaro, Chandler													Р	Р	Р		3/0/0/0
Clark, Chris		LT	LT	LT	LT	LT	LT	LT	LT	LT	LT	LT	LT	Р	Р		14/12/0/0
Cockrell, Ross	IR	IR	IR	IR	IR	IR	IR	IR	IR	IR	IR	IR	IR	IR	IR		0/0/0/0
Cook, Connor	ps	ps	ps	ps													0/0/0/0
Cox Jr., Bryan	Р	INA	Р	INA	INA	INA	Р	Р	INA	Р	Р	Р	Р	Р	Р		10/0/0/5
Davis, Thomas	SUS	SUS	SUS	SUS	WLB	WLB	WLB	WLB	WLB	WLB	WLB	WLB	WLB	WLB	WLB		11/11/0/0
Doss, Lorenzo	INA	Р	INA	ps	ps	ps	ps	ps	ps	ps	ps	Р	INA	INA	INA		2/0/0/5
Elder, Corn	Р	Р	Р	INA	INA	INA	Р	Р	Р	Р	Р	Р	Р	Р	Р		12/0/0/3
Frazier, Mose	ps	ps	ps	ps	ps	ps	ps	ps	ps	ps	ps	ps	INA	INA	INA		0/0/0/3
Funchess, Devin	WR	WR	WR	WR	WR	WR	WR	WR	WR	WR	INA	WR	WR	Р	Р		14/12/0/1
Gano, Graham	Р	Р	Р	Р	Р	P	Р	Р	Р	P	P	Р	INA	INA	IR		12/0/0/2
Gaulden, Rashaan	Р	Р	Р	Р	Р	Р	INA	Р	Р	Р	Р	Р	Р	Р	Р		14/0/0/1
Hawkins, Josh	ps	ps	Р	Р	Р	Р	Р	INA	INA								5/0/0/2
Haynes, Marquis	INA	Р	INA	INA	INA	INA	INA	INA	INA	Р	Р	INA	INA	INA	INA		3/0/0/12
Hearn, Taylor	ps	ps	ps	ps	ps	ps	ps	ps	ps	ps	ps	ps	Р	Р	Р		3/0/0/0
Heinicke, Taylor	DNP	DNP	DNP	DNP	DNP	DNP	P	DNP	Р	Р	DNP	Р	Р	DNP	QB		6/1/9/0
Hood, Elijah	IR	IR	IR	IR	IR	IR	IR	IR	IR	IR	IR	IR	IR	IR	IR		0/0/0/0
Horton, Wes	DE	DE	DE	Р	Р	Р	Р	Р	Р	Р	Р	DE	DE	DE	DE		15/7/0/0
Jackson, Donte	CB	СВ	СВ	СВ	CB	CB	CB	CB	CB	CB	CB	CB	СВ	CB	СВ		15/15/0/0
Jacobs, Ben	Р	Р	Р	Р	Р	Р	Р	Р	Р	Р	Р	Р	Р	Р	Р		15/0/0/0
Jansen, J.J.	Р	Р	Р	Р	Р	Р	Р	Р	Р	Р	Р	Р	Р	Р	Р		15/0/0/0
Johnson, Dorian	ps	ps	ps	ps	ps	ps	ps	ps	ps	ps	ps	ps	ps	ps	ps		0/0/0/0
Jones, Colin	Р	Р	SS	Р	Р	Р	Р	Р	Р	Р	Р	Р	Р	Р	Р		15/1/0/0
Kalil, Matt	IR	IR	IR	IR	IR	IR	IR	IR	IR	IR	IR	IR	IR	IR	IR		0/0/0/0
Kalil, Ryan	С	С	С	С	С	С	С	С	С	С	С	С	С	С	С		15/15/0/0
Kuechly, Luke	MLB	MLB	MLB	MLB	MLB	MLB	MLB	MLB	MLB	MLB	MLB	MLB	MLB	MLB	MLB		15/15/0/0
Larsen, Tyler	P P	RG P	RG P	P P	P P	P P	P P	P P	P P	P P	P P	P P	P P	P P	P DT		15/2/0/0
Love, Kyle Luke, Cole		ps	DS DS	ps	ps ps	ps	+	ps	DS DS	ps ps		ps ps	ps ps		DI ps		15/1/0/0 0/0/0/0
Mahon, Brendan	ps INA	ps P	ps P	INA	INA	INA	ps INA	INA	INA	INA	ps INA	INA	ps IR	ps IR	ps IR		2/0/0/10
Manhertz, Chris	P	P	P	TE	P	P	P	P	TE	P	P	P	P	P	TE		15/3/0/0
Mayo, David	WLB	WLB	P	WLB	P	P	P	P	P	P	P	P	Р	Р	P		15/3/0/0
McCaffrey, Christian	RB	RB	RB	RB	RB	RB	RB	RB	RB	RB	RB	RB	RB	RB	RB		15/15/0/0
Moore, DJ	Р	Р	Р	Р	Р	Р	WR	WR	WR	WR	WR	WR	WR	WR	WR		15/8/0/0
Moton, Taylor	LT	RT	RT	RT	RT	RT	RT	RT	RT	RT	RT	RT	RT	RT	RT		15/15/0/0
Munnerlyn, Captain	Р	Р	DB	P	P	P	P	DB	DB	P	P	DB	P	Р	P		15/4/0/0
Newhouse, Marshall	00	0.5	0.0	DNP	DNP	P	P	P	P	P	P	P	P	LT	LT		10/2/2/0
Newton, Cam Norris, Jared	QB P	QB P	QB P	QB	QB IR	QB IR	QB IR	QB IR	QB IR	QB IR	QB IR	QB IR	QB IR	QB IR	INA IR		14/14/0/1 3/0/0/1
INUITIS, JAIRU	L P		L P	INA	IK	iK	ıĸ	iΚ	IK	iκ	iΚ	IK	iΚ	IK	iΚ	1	3/0/0/1

INA = Inactive ps = Practice Squad

GP = Games Played psi = Practice Squad Injured
GS = Games Started PUP = physically unable to perform

DNP = Did Not Play EXE = roster exemption

IR = Injured Reserve SUS = suspended

					Δ-												Totals
				KEN TOP	CIAM.			4	4					NEW ORL	ANS		6
	DALLAS	**	CINCININ	YOR1	, GIV	Philadelp	EALTIN	JRE TAMPA E	A' Pittethirdh		SEATLE	Tampa Ba	Cleveland	ori	EAR ATLANTA	New Orles	, is
	DALL	Atlanta	CIMC.	MEW	Mash	Philad	BALT	TAMP	Pittsbu	Detroit	SEAT	Tamp	Clene.	MEM	ATLA	Hen	GP/GS/DNP/INA
Norton, Kendrick		ps	ps	ps	ps	ps	ps	ps	ps	ps	ps	ps	ps	ps	ps		0/0/0/0
Obada, Efe	INA	INA	Р	Р	Р	Р	Р	Р	Р	INA	INA	Р	Р	INA	Р		10/0/0/5
Olsen, Greg	TE	INA	INA	INA	TE	TE	TE	TE	TE	TE	TE	TE	IR	IR	IR		9/9/0/3
Palardy, Michael	P	P	P	P	P	P	P	P	P	P	P	P	P	P	P		15/0/0/0
Parms, Damian	IR .	IR B	IR .	IR	IR	IR	IR	IR	IR	IR	IR	IR .	IR .	IR .	IR .		0/0/0/0
Peppers, Julius	P	P	P	DE	DE	DE	DE	DE	DE	DE	DE	P	P	P	P		15/8/0/0
Poe, Dontari Reid, Eric	DT	DT	DT	DT SS	DT SS	DT SS	DT SS	DT SS	DT SS	DT SS	DT SS	DT SS	DT SS	DT SS	DT SS		15/15/0/0 12/12/0/0
Robinson, Corey	Р	Р	DNP	- 33	33	33	33	- 33	33	33	33	33	33	33	33		2/0/1/0
Ross, Fred	IR	IR	IR														0/0/0/0
Samuel, Curtis	INA	INA	INA	Р	Р	Р	WR	WR	Р	Р	WR	WR	WR	WR	WR		12/7/0/3
Searcy, Da'Norris	SS	SS	IR	IR	IR	IR	IR	IR	IR	IR	IR	IR	IR	IR	IR		2/2/0/0
Seymour, Kevon	IR	IR	IR	IR	IR	IR	IR	IR	IR	IR	IR	IR	IR	IR	IR		0/0/0/0
Short, Kawann	DT	DT	DT	DT	DT	DT	DT	DT	DT	DT	DT	DT	DT	DT	INA		14/14/0/1
Silatolu, Amini	Р	Р	Р	Р	Р	INA	INA	INA	Р	INA	INA	INA	IR	IR	IR		6/0/0/6
Smith, Andre	INA	INA	INA	Р	INA	INA	INA	INA	INA	INA	INA	INA	INA	INA	Р		2/0/0/13
Smith, Torrey	WR	WR	WR	Р	WR	WR	INA	INA	INA	INA	WR	Р	Р	DNP	Р		10/6/1/4
Southward, Dezmen	ps			ps	ps	ps	ps										0/0/0/0
Thomas, Ian	Р	TE	TE	TE	Р	Р	Р	Р	Р	Р	Р	Р	TE	TE	Р		14/6/0/0
Thompson, Shaq	SLB	SLB	SLB	SLB	SLB	SLB	SLB	Р	Р	SLB	SLB	Р	SLB	SLB	IR		14/11/0/0
Turner, Trai	RG	INA	INA	RG	RG	RG	RG	RG	RG	RG	RG	RG	RG	RG	RG		13/13/0/2
Van Roten, Greg	LG	LG	LG	LG	LG	LG	LG	LG	LG	LG	LG	LG	LG	LG	LG		15/15/0/0
Vander Laan, Jason	ps	ps	ps	ps	ps	ps	ps	ps	ps	ps	ps	ps	ps	ps	ps		0/0/0/0
White, DeAndrew Whittaker, Fozzy	IR	ps IR	ps IR	IR	IR	IR	IR	IR	IR	IR	IR	IR	ps IR	ps IR	ps IR		0/0/0/0
Williams, Daryl	RT	IR	IR	IR	IR	IR	IR	IR	IR	IR	IR	IR	IR	IR	IR		1/1/0/0
Wright, Jarius	WR	P	WR	P	WR	WR	P	P	P	WR	P	P	P	WR	P		15/6/0/0
, , , , , , , , , , , , , , , , , , ,																	10,0,0,0
						1	<u> </u>										
	1					İ	İ				1			1	1		
		1	1]	<u> </u>		1	1	1		1	1				





2018 SEASON SCORING PLAYS - CAROLINA PANTHERS

Date	Opponent	Scoring Play	Yards	Quarter	Conversion
9/9/18	DALLAS	C. Newton run	4	2	G. Gano kick
(W, 16-8)		G. Gano Field Goal	27	2	
		A. Armah run	1	4	Conversion failed
9/16/18	at Atlanta	G. Gano Field Goal	54	1	
(L, 24-31)		J. Wright pass from C.Newton	5	2	G. Gano kick
		T. Smith pass from C.Newton	3	4	G. Gano kick
_		D. Moore pass from C. Newton	51	4	G. Gano kick
9/23/18	CINCINNATI	C. Newton run	2	1	G. Gano kick
(W, 31-21)		D. Funchess pass from C. Newton	4	2	G. Gano kick
		C. Anderson pass from C. Newton	24	2	G. Gano kick
		C. Newton run	5	3	G. Gano kick
_		G. Gano Field Goal	40	4	
10/7/18	NEW YORK GIANTS	C. Samuel pass from C. Newton	25	1	G. Gano kick
(W, 33-31)		C. Jones fumble recovery	0	2	G. Gano kick
		G. Gano Field Goal	47	2	
		G. Gano Field Goal	47	2	
		C. McCaffrey pass from C. Newton	18	4	G. Gano kick
		G. Gano Field Goal	39	4	
		G. Gano Field Goal	63	4	
10/14/18	at Washington	D. Funchess pass from C. Newton	23	2	G. Gano kick failed
(L, 23-17)		G. Gano Field Goal	32	3	
		T. Smith pass from C. Newton	3	4	C. Newton pass to T. Smith
10/21/18	at Philadelphia	C. Samuel run	14	4	G. Gano kick failed
(W, 21-17)		D. Funchess pass from C. Newton	18	4	C. Newton pass to J. Wright
		G. Olsen pass from C. Newton	1	4	G. Gano kick
10/28/18	BALTIMORE	C. McCaffrey run	11	1	G. Gano kick
(W, 36-21)		G. Olsen pass from C. Newton	11	2	G. Gano kick
		C. McCaffrey pass from C. Newton	6	2	G. Gano kick
		G. Gano Field Goal	54	2	
		G. Gano Field Goal	44	3	
		C. Newton run	12	4	Conversion failed
		G. Gano Field Goal	30	4	
	L				<u> </u>





					Q.
11/4/18	TAMPA BAY	A. Armah	1	1	G. Gano kick
(W, 42-28)		C. McCaffrey run	3	1	G. Gano kick
		C. Samuel run	33	2	G. Gano kick
		C. McCaffrey run	1	2	G. Gano kick
		G. Olsen pass from C. Newton	17	2	G. Gano kick
		C. Samuel pass from C. Newton	19	4	G. Gano kick
11/8/18	at Pittsburgh	C. McCaffrey pass from C. Newton	20	1	G. Gano kick
(L, 52-21)		C. McCaffrey pass from C. Newton	25	2	G. Gano kick
		C. McCaffrey run	1	4	G. Gano kick
11/18/18	at Detroit	G. Olsen pass from C. Newton	1	1	G. Gano kick
(L,20-19)		C. Samuel pass from C. Newton	12	4	Kick failed
		D. Moore pass from C. Newton	8	4	Conversion failed
11/25/18	SEATTLE	G. Gano Field Goal	26	1	
(L, 30-27)		C. Samuel pass from C.Newton	7	2	G. Gano kick
		G. Gano Field Goal	25	2	
		C. McCaffrey run	1	3	G. Gano kick
		C. McCaffrey pass from C. Newton	2	4	G. Gano kick
12/2/18	at Tampa Bay	C. McCaffrey pass from C. Newton	8	1	G. Gano kick
(L, 24-17)		G. Gano Field Goal	37	3	
		D. Funchess pass from C. Newton	10	3	G. Gano kick
12/9/18	at Cleveland	C. McCaffrey run	4	1	C. Catanzaro kick
(L, 26-20)		C. McCaffrey run	1	2	C. Catanzaro kick
		C. Catanzaro Field Goal	30	2	
		C. Catanzaro Field Goal	34	3	
12/17/18	NEW ORLEANS	C. Manhertz pass from C. McCaffrey	50	1	C. Catanzaro kick
(L, 12-9)		D. Jackson defensive two point conversion	-	4	
12/23/18	ATLANTA	I. Thomas pass from T. Heinicke	1	1	C. Catanzaro kick
(L, 24-10)		C. Cantanzaro Field Goal	50	2	
	1		1	1	1



2018 SEASON SCORING PLAYS - OPPONENTS



Date	Opponent	Scoring Play	Yards	Quarter	Conversion
9/9/18	DALLAS	E. Elliott run	4	4	D. Prescott run
(W, 16-8)				1	
9/16/18	at Atlanta	M. Bryant Field Goal	44	1	
(L, 24-31)		C. Ridley pass from M.Ryan	11	2	M. Bryant kick
		A. Hooper pass from M.Ryan	8	2	M. Bryant kick
		M. Ryan run	1	3	M. Bryant kick
		M. Ryan run	8	4	M. Bryant kick
9/23/18	CINCINNATI	G. Bernard run	1	1	R. Bullock kick
(W, 31-21)		C. Uzomah pass from A. Dalton	1	2	R. Bullock kick
		T. Boyd pass from A. Dalton	27	3	R. Bullock kick
10/7/18	NEW YORK GIANTS	A. Rosas Field Goal	42	1	
(W, 33-31)		S. Barkley pass from E. Manning	57	2	A. Rosas kick
		A. Rosas Field Goal	53	2	
		A. Rosas Field Goal	36	3	
		O. Beckham pass from E. Manning	33	4	E. Manning pass to R. Ellison
		S. Barkley pass from E. Manning	15	4	A. Rosas kick
10/14/18	at Washington	V. Davis pass from A. Smith	22	1	D. Hopkins kick
(L, 23-17)		P. Richardson pass from A. Smith	2	1	D. Hopkins kick
		D. Hopkins Field Goal	49	2	
		D. Hopkins Field Goal	56	4	
		D. Hopkins Field Goal	29	4	
10/21/18	at Philadelphia	A. Jeffrey pass from C. Wentz	11	2	J. Elliott kick
(W, 21-17)		J. Elliott Field Goal	46	2	
		D. Goedert pass from C. Wentz	1	3	J. Elliott kick
10/28/18	BALTIMORE	A. Collins run	14	1	J. Tucker Kick
(W, 36-21)		J. Allen pass from J. Flacco	9	3	J. Tucker kick
		H. Hurst pass from L. Jackson	4	4	J. Tucker kick
11/4/18	TAMPA BAY	O. Howard pass from R. Fitzpatrick	4	2	C. Catanzaro kick
(W, 42-28)	1	O. Howard pass from R. Fitzpatrick	3	2	C. Catanzaro kick





		A. Humphries pass from R. Fitzpatrick	5	3	C. Catanzaro kick
		A. Humphries pass from R. Fitzpatrick	30	4	C. Catanzaro kick
11/8/18	at Pittsburgh	J. Smith-Schuster pass from B. Roethlisberger	75	1	C. Boswell kick
L, (52-21)		V. Williams interception return	17	1	C. Boswell kick
		J. Conner run	2	1	C. Boswell kick
		C. Boswell Field Goal	50	2	
		A. Brown pass from B. Roethlisberger	53	2	C. Boswell kick
		V. McDonald pass from B. Roethlisberger	12	3	C. Boswell kick
		J. James pass from B. Roethlisberger	8	3	C. Boswell kick
		J. Samuels pass from B. Roethlisberger	6	4	C. Boswell kick
11/18/18	at Detroit	K. Johnson run	8	1	M. Prater kick
L, (20-19)		M. Prater Field Goal	54	2	
		M. Prater Field Goal	32	3	
		K. Golladay pass from M. Stafford	19	4	M. Prater kick
11/25/18	SEATTLE	S. Janikowski Field goal	33	2	
L, (30-27)		C. Carson run	1	2	S. Janikowski kick
		T. Lockett pass from R. Wilson	12	3	S. Janikowski kick
		S. Janikowski Field goal	30	4	
		D. Moore pass from R. Wilson	35	4	S. Janikowski kick
		S. Janikowski Field goal	31	4	
12/2/18	at Tampa Bay	A. Humphries pass from J. Winston	3	1	C. Santos kick
L, (24-17)		C. Santos Field Goal	35	1	
		C. Godwin pass from J. Winston	13	2	C. Santos kick
		P. Barber run	1	3	C. Santos kick
12/9/18	at Cleveland	J. Landry run	3	1	G. Joseph kick
(L, 26-20)		J. Landry pass from B. Mayfield	51	2	G. Joseph kick
		G. Joseph Field Goal	49	2	
		N. Chubb Run	4	4	PAT failed
		G. Joseph Field Goal	41	4	
12/17/18	NEW ORLEANS	W. Lutz Field Goal	46	1	
(L, 12-9)		W. Lutz Field Goal	24	2	
		A. Kamara run	16	4	Conversion failed
12/23/18	ATLANTA	J. Jones pass from M. Ryan	1	1	M. Bryant kick



© ————				WELL
(L, 24-10)	M. Bryant Field Goal	39	2	
	C. Ridley pass from M. Ryan	75	3	M. Bryant kick
	M. Sanu pass from M. Ryan	44	3	M. Bryant kick



2018 BIG PASS PLAYS (20+ yards)



Date	W/L	Opponent	Panthers Big Play	Yards	Opponent Big Play	Yards
9/9/18	W	DALLAS	none		none	
9/16/18	L	at Atlanta	C. Newton to T. Smith	26	M. Ryan to C. Ridley	22
			C. Newton to D. Funchess	27	M. Ryan to M. Hall	30
			C. Newton to J. Wright	22	M. Ryan to J. Jones	30
			C. Newton to D. Moore	51	M. Ryan to C. Ridley	22
					M. Ryan to A. Hooper	30
9/23/18	W	CINCINNATI	C. Newton to D. Funchess	27	A. Dalton to T. Boyd	49
			C. Newton to C. Anderson	24	A. Dalton to A Green	31
			C. Newton to D Funchess	20	A. Dalton to T. Boyd	27
					A. Dalton to T. Boyd	23
					A. Dalton to T. Boyd	23
					A. Dalton to T. Eifert	20
10/7/18	W	NEW YORK GIANTS	C. Newton to I. Thomas	27	O. Beckham to S. Barkley	57
			C. Newton to J. Wright	27	E. Manning to R. Shepard	40
			C. Newton to C. Samuel	25	E. Manning to O. Beckham	33
			C. Newton to D. Funchess	21	E. Manning to S. Shepard	28
			C. Newton to D. Moore	20	E. Manning to S. Shepard	26
			C. Newton to D. Moore	20	E. Manning to J. Davis	22
10/14/18	L	at Washington	C. Newton to D. Funchess	23	A. Smith to V. Davis	22
			C. Newton to D. Funchess	22	A. Smith to V. Davis	21
					A. Smith to P. Richardson	21
10/21/18	W	at Philadelphia	C. Newton to T. Smith	35	C. Wentz to A. Jeffery	29
			C. Newton to J. Wright	28	C. Wentz to Z. Ertz	27
			C. Newton to C. McCaffrey	22	C. Wentz to Z. Ertz	22
					C. Wentz to D. Goedert	21
					C. Wentz to A. Jeffery	20
10/28/18	W	BALTIMORE	C. Newton to D. Moore	33	L. Jackson pass to H. Hurst	26
11/4/18	W	TAMPA BAY	C. Newton to C. McCaffrey	32	R. Fitzpatrick to O. Howard	31
			C. Newton to G. Olsen	23	R. Fitzpatrick to A. Humphries	30
			C. Newton to D. Funchess	23	R. Fitzpatrick to C. Godwin	25
			C. Newton to C. McCaffrey	20	R. Fitzpatrick	20





			C. Newton to G. Olsen	20		
11/8/18	L	at Pittsburgh	C. Newton to C. McCaffrey	25	B. Roethlisberger to Smith-Schuster	75
			C. Newton to C. McCaffrey	20	B. Roethlisberger to A. Brown	53
					B. Roethlisberger to A. Brown	33
11/18/18	L	at Detroit	C. Newton to D. Moore	82	M. Stafford to K. Golladay	36
			C. Newton to C. McCaffrey	34	M. Stafford to B. Ellington	21
			C. Newton to D. Moore	29		
			C. Newton to D. Funchess	23		
			C. Newton to J. Wright	21		
11/25/18	L	SEATTLE	C. Newton to C. McCaffrey	38	R. Wilson to D. Moore	54
			C. Newton to D. Moore	28	R. Wilson to T. Lockett	43
			C. Newton to J. Wright	25	R. Wilson to D. Moore	35
			C. Newton to C. McCaffrey	23	R. Wilson to T. Madden	28
					R. Wilson to T. Lockett	27
12/2/18	L	at Tampa Bay	C. Newton to J. Wright	33	J. Winston to C. Godwin	48
			C. Newton to C. Samuel	31	J. Winston to M. Evans	20
			C. Newton to C. Samuel	24		
			C. Newton to I. Thomas	20		
12/9/18	L	at Cleveland	C. Newton to D. Moore	40	B. Mayfield to B. Perriman	66
		İ	T. Heinicke to C. Samuel	33	B. Mayfield to J. Landry	51
			C. Newton to C. Samuel	25	B. Mayfield to D. Njoku	28
			C. Newton to J. Wright	24		
			C. Newton to C. McCaffrey	20		
12/17/18	L	NEW ORLEANS	C. McCaffrey to C. Manhertz	50	D. Brees to B. Watson	28
			C. Newton to C. McCaffrey	22	D. Breese to K. Kirkwood	21
12/23/18	L	ATLANTA	T. Heinicke to I. Thomas	27	M. Ryan to C. Ridley	75
			K. Allen to J. Wright	24	M. Ryan to M. Sanu	44
					M. Ryan to A. Hooper	32
TOTAL			48	LONG 82	50	LONG 75



2018 BIG RUN PLAYS (10+ yards)



Date	W/L	Opponent	Panthers Big Play	Yards	Opponent Big Play	Yards
9/9/18	W	DALLAS	C. Newton	29	E. Elliott	17
			C. Newton	16	E. Elliott	16
			C. Newton	12		
			C. McCaffrey	13		
			C. McCaffrey	15		
9/16/18	L	at Atlanta	C. Anderson	22	T. Coleman	36
			C. Newton	10	T. Coleman	27
			C. Newton	10	I. Smith	13
			C. McCaffrey	11	I. Smith	18
			C. Newton	16	T. Coleman	19
9/23/18	W	CINCINNATI	C. McCaffrey	45	G. Bernard	23
			C. McCaffrey	19	G. Bernard	22
			C. McCaffrey	15	G. Bernard	12
			C. McCaffrey	13		
			C. McCaffrey	11		İ
			C. McCaffrey	11		
			C. McCaffrey	10		
			C. Newton	12		
10/7/18	W	NEW YORK GIANTS	C. McCaffrey	13	S. Barkley	30
			D. Moore	18	S. Barkley	20
			C. McCaffrey	14		
10/14/18	L	at Washington	D. Moore	18	A. Peterson	19
			C. Newton	15	A. Peterson	12
			C. Newton	13	A. Peterson	10
10/21/18	W	at Philadelphia	J. Wright	34	W. Smallwood	10
			C. McCaffrey	15		
			C. Newton	14		
			C. Samuel	14		
			C. Newton	12		
			C. Newton	12		
10/28/18	W	BALTIMORE	D. Moore	28	L. Jackson	17
			C. McCaffrey	16	A. Collins	15

4	6	_	G.	y	
4	1	•	Œ	7	

2			C. McCaffrey	12	A. Collins	14
			C. McCaffrey	12	J. Flacco	13
			C. Newton	12		
			C. McCaffrey	11		
			C. Newton	11		
11/4/18	W	TAMPA BAY	C. McCaffrey	35	P. Barber	18
			C. Samuel	33	J. Rodgers	15
			D. Moore	32	R. Fitzpatrick	10
			C. Newton	12		
11/8/18	L	at Pittsburgh	C. McCaffrey	21	B. Roethlisberger	18
			C. McCaffrey	13	J. Connor	15
			C. McCaffrey	12	J. Smith-Schuster	13
					J. Connor	13
					J. Connor	12
11/18/18	L	at Detroit	C. McCaffrey	10	K. Johnson	24
					K. Johnson	14
					K. Johnson	13
					K. Johnson	12
11/25/18	L	SEATTLE	C. McCaffrey	59	C. Carson	16
			C. McCaffrey	15	C. Carson	15
			C. Newton	26	C. Carson	12
			C. Samuel	25	M. Davis	10
			C. McCaffrey	15		
			C. Newton	12		
			C. Newton	10		
12/2/18	L	at Tampa Bay	C. McCaffrey	53	J. Winston	18
			C. McCaffrey	18	J. Winston	18
			C. Newton	15	P. Barber	17
			C. McCaffrey	13	P. Barber	10
		1	D. Moore	13		
	1					

C. McCaffrey

10



				· ·		
12/9/18	L	at Cleveland	C. McCaffrey	25	J. Landry	51
			C. Newton	11	N. Chubb	29
					N. Chubb	13
12/17/18	L	NEW ORLEANS	D. Moore	22	M. Ingram	22
					T. Hill	17
					A. Kamara	16
					A. Kamara	16
12/23/18	L	ATLANTA	T. Heinicke	19	B. Hill	60
			C. McCaffrey	13	M. Sanu	24
			T. Heinicke	11	B. Hill	24
					B. Hill	21
					T. Coleman	20
					T. Coleman	10
TOTAL			65	LONG	53	LONG
				53		60



2018 TAKEAWAYS



Date	W/L	Opponent	Turnover	Qtr	Returned To	Drive Result
9/9	W	DALLAS	D. Prescott fumble recovered by C. Munnerlyn	4	DAL 14	End of Game
9/16	L	at Atlanta	M. Ryan intercepted by D. Jackson	3	CAR 2	Punt
9/9	W	CINCINNATI	A. Dalton intercepted by D. Jackson	1	CAR 33	Touchdown
			A. Dalton intercepted by E. Obada	3	CIN 26	Touchdown
			A. Dalton intercepted by D. Jackson	4	50	Field Goal
			A. Dalton intercepted by L. Kuechly	4	No return	End of Game
10/7	W	NEW YORK GIANTS	C. Jones recovered muffed punt	2	Touchdown	Touchdown
			E. Manning intercepted by M. Adams	3	CAR 32	Touchdown
			E. Manning intercepted by M. Adams	4	CAR 45	Interception
10/14	L	at Washington	none			
10/21	W	at Philadelphia	C. Wentz fumble recovered by K. Love	4	CAR 22	End of Game
10/28	W	BALTIMORE	A. Collins fumble recovered by V. Butler	2	BLT 12	Touchdown
			J. Flacco intercepted by M. Adams	2	CAR 29	Field Goal
			J. Flacco intercepted by C. Munnerlyn	3	CAR 49	Field Goal
11/4	W	TAMPA BAY	R. Fitzpatrick intercepted by E. Reid	1	TB 39	Touchdown
			R. Fitzpatrick intercepted by D. Jackson	4	CAR 20	End of Game
11/8	L	at Pittsburgh	none			
11/18	L	at Detroit	none			
11/25	L	SEATTLE	none			
12/2	L	at Tampa Bay	P. Barber fumble recovered by L. Kuechly	2	CAR O	Punt
12/9	L	at Cleveland	R. Higgins fumble recovered by T. Davis	1	CLV 17	Touchdown
			J. Landry fumble recovered by T. Davis	3	CLV 32	Punt
12/17	L	NEW ORLEANS	D. Brees intercepted by J. Bradberry	2	NO 42	Interception
			T. Lewis fumble out of endzone, touchback	4	CAR 20	Downs
12/23	L	ATLANTA	M. Ryan fumble recovered by K. Love	2	CAR 22	Field Goal
	1		B. Hill fumble recovered by J. Peppers	4	ATL 40	Downs
		1	<u> </u>			



2018 GIVEAWAYS

	. 🔺	

_	MET	
	עזש	
	~	

Date	W/L	Opponent	Turnover	Qtr	Returned To	Drive Result
9/9	W	DALLAS	C. McCaffrey fumble recovered by D. Ross	1	CAR 10	Punt
9/16	L	at Atlanta	C. Newton intercepted by R. Allen	4	ATL 47	Punt
9/23	W	CINCINNATI	none			
10/7	W	NEW YORK GIANTS	C. Newton intercepted by C. Riley	3	NYG 22	Interception
			C. Newton intercepted by J. Jenkins	4	CAR 34	Touchdown
10/14	L	at Washington	D. Moore fumble recovered by J. Sprinkle	1	CAR 22	Touchdown
			C. Newton intercepted by J. Norman	2	WAS 28	Punt
			D. Moore fumble recovered by M. Foster	2	WAS 33	Field Goal
10/21	W	at Philadelphia	none			
10/28	W	BALTIMORE	none			
11/4	W	TAMPA BAY	none			
11/8	L	At Pittsburgh	C. Newton intercepted by V. Williams	1	Touchdown	Touchdown
			C. Samuel fumble recovered by A.Chickillo	3	CAR 9	Touchdown
11/18	L	at Detroit	C. Newton intercepted by T. Walker	2	DET 47	Punt
11/25	L	SEATTLE	C. Newton intercepted by B. McDougald	3	SEA O	Touchdown
12/2	L	at Tampa Bay	C. Newton intercepted by A. Adams	1	CAR 20	Field Goal
			C. Newton intercepted by J. Elliott	2	CAR 32	Touchdown
			C. Newton intercepted by A. Adams	4	TB 29	Punt
			C. Newton intercepted by A. Adams	4	TB 19	Punt
12/9	L	at Cleveland	C. Newton intercepted by D. Randall	4	CAR 48	Punt
12/17	L	NEW ORLEANS	C. Newton intercepted by E. Apple	2	NO 0	End of Half
			D. Moore fumble recovered by A. Klein	3	NO 16	Touchdown
12/23	L	ATLANTA	J. Wright fumble recovered by B. Poole	2	CAR 13	Fumble
			T. Heinicke intercepted by JA. Crawford	2	ATL 8	Punt
			T. Heinicke intercepted by B. Poole	3	ATL 19	Punt
			T. Heinicke intercepted by I. Oliver	4	ATL 0	End of Game

TURNOVER SUMMARY

Offense Giveaways	22	Opponents Points	55	7 TD	2 FG	5 XP	1 2PT
Defense Takeaways	22	Panthers Points	61	7 TD	4 FG	7 XP	0 2PT
Turnover Differential	0	Net Points	+6				





2018 INSIDE THE 20 PRODUCTION - PANTHERS

Date/Opponent	Poss	TD	PAT	2PT	FG	Missed FG	INT	Fumble	Downs	Half	Game	Points	TD %	Score %	Pts/ Poss.
9/9 vs. DALLAS	5	2	1	0	1	0	0	1	0	0	1	16	40.0	60.0	3.2
9/16 at Atlanta	2	2	2	0	0	0	0	0	0	0	0	14	100.0	100.0	7.0
9/23 vs. CINCINNATI	3	3	3	0	0	0	0	0	0	0	0	21	100.0	100.0	7.0
10/7 vs. NEW YORK GIANTS	3	1	1	0	1	0	1	0	0	0	0	10	33.0	66.0	3.3
10/14 at Washington	3	1	0	1	1	0	0	0	1	0	0	11	33.0	66.0	3.7
10/21 at Philadelphia	3	3	1	1	0	0	0	0	0	0	0	21	100.0	100.0	7.0
10/28 BALTIMORE	5	4	3	0	1	0	0	0	0	0	0	30	80.0	100.0	6.0
11/4 TAMPA BAY	5	5	5	0	0	0	0	0	0	0	0	35	100.0	100.0	7.0
11/8 Pittsburgh	1	1	1	0	0	0	0	0	0	0	0	7	100.0	100.0	7.0
11/18 at Detroit	4	3	1	0	0	1	0	0	0	0	0	19	75.0	75.0	4.8
11/25 SEATTLE	7	3	3	0	2	0	1	0	1	0	0	27	42.9	71.4	3.9
12/2 at Tampa Bay	3	2	2	0	1	0	0	0	0	0	0	17	66.7	100.0	5.7
12/9 at Cleveland	5	2	2	0	2	0	0	0	1	0	0	20	40.0	80.0	4.0
12/17 NEW ORLEANS	1	0	0	0	0	0	1	0	0	0	0	0	0.0	0.0	0.0
12/23 ATLANTA	4	1	1	0	0	0	2	0	1	0	0	7	25.0	25.0	1.75
Totals	54	33	26	2	9	1	5	1	4	0	1	255	61.1	77.8	4.7

2018 INSIDE THE 20 PRODUCTION - OPPONENTS

Date/Opponent	Poss	TD	PAT	2PT	FG	Missed FG	INT	Fumble	Downs	Half	Game	Points	TD %	Score %	Pts/ Poss.
9/9 DALLAS	1	1	0	1	0	0	0	0	0	0	0	8	100.0	100.0	8.0
9/16 at Atlanta	4	4	4	0	0	0	0	0	0	0	0	28	100.0	100.0	7.0
9/23 CINCINNATI	2	2	2	0	0	0	0	0	0	0	0	14	100.0	100.0	7.0
10/7 vs. NEW YORK GIANTS	2	1	1	0	1	0	0	0	0	0	0	10	50.0	100.0	5.0
10/14 at Washington	2	1	1	0	1	0	0	0	0	0	0	10	50.0	100.0	5.0
10/21 at Philadelphia	4	2	2	0	0	1	0	1	0	0	0	17	50.0	50.0	4.3
10/28 BALTIMORE	2	2	2	0	0	0	0	0	0	0	0	14	100.0	100.0	7.0
11/4 TAMPA BAY	3	3	3	0	0	0	0	0	0	0	0	28	100.0	100.0	7.0
11/8 at Pittsburgh	4	4	4	0	0	0	0	0	0	0	0	28	100.0	100.0	7.0
11/18 at Detroit	3	2	2	0	1	0	0	0	0	0	0	17	66.7	100.0	5.7
11/25 SEATTLE	5	2	2	0	3	0	0	0	0	0	0	23	40.0	100.0	4.6
12/2 at Tampa Bay	5	3	3	0	1	0	0	1	0	0	0	24	60.0	80.0	4.8
12/9 at Cleveland	2	2	1	0	0	0	0	0	0	0	0	13	100.0	100.0	6.5
12/17 NEW ORLEANS	3	1	0	0	1	0	0	1	0	0	0	9	33.3	66.7	3.0
12/23 ATLANTA	2	1	1	0	0	0	0	1	0	0	0	7	50.0	50.0	3.5
Totals	44	31	29	1	8	1	0	4	0	0	0	240	70.5	88.6	5.5





2018 BALL POSSESSION AND DRIVE CHART

Dallas Cowboys at Carolina Panthers (09/09/18)

Dallas (29:24) AVERAGE - DAL 21

CAROLINA (30:36) AVERAGE - CAR 38

NO	BEGIN	POSS	PLAYS	YDS	PEN	NET	LAST	RESULT	BEGI	N	POSS	PLAYS	YDS	PEN	NET	LAST	RESULT
1	DAL 25	2:40	3	3	-15	-12	DAL 13	Punt	CAR	32	5:44	9	58	5	63	DAL 5	Fumble
2	DAL 10	4:24	7	40	-5	35	DAL 45	Punt	CAR	18	3:11	7	45	-10	35	DAL 47	Punt
3	DAL 14	1:43	3	0	0	0	DAL 14	Punt	DAL 3	35	3:28	7	35	0	35	DAL 4	Touchdown
4	DAL 25	1:43	3	-1	0	-1	DAL 24	Punt	CAR	30	1:25	3	8	-5	3	CAR 33	Punt
5	DAL 17	2:58	5	19	0	19	DAL 36	Punt	CAR	38	2:41	11	63	-10	53	DAL 9	Field Goal
6	DAL 25	0:03	1	-1	0	-1	DAL 25	End of Half	CAR	25	3:14	5	12	5	17	CAR 42	Punt
7	DAL 8	3:30	7	46	0	46	CAR 46	Punt	CAR	15	1:40	3	5	0	5	CAR 20	Punt
8	DAL 45	3:59	8	36	-10	26	CAR 29	Missed FG	CAR	37	3:25	6	58	5	63	DAL 1	Touchdown
9	DAL 25	5:21	10	65	10	75	CAR 4	Touchdown	CAR	25	3:59	5	15	-15	0	CAR 25	Punt
10	DAL 21	2:39	8	31	0	31	CAR 48	Downs	CAR	48	0:22	3	0	0	0	CAR 48	Punt
11	DAL 20	0:24	3	-6	0	-6	DAL 23	Fumble	DAL :	14	1:27	3	-6	-5	-11	DAL 22	End of Game

Carolina Panthers at Atlanta Falcons (09/16/18)

Carolina (30:18) AVERAGE - CAR 20

ATLANTA (29:42) AVERAGE - ATL 26

NO	BEGIN	POSS	PLAYS	YDS	PEN	NET	LAST	RESULT	BEGIN	POSS	PLAYS	YDS	PEN	NET	LAST	RESULT
1	CAR 25	3:24	7	39	0	39	ATL 36	Field Goal	ATL 17	5:55	10	57	0	57	CAR 26	Field Goal
2	CAR 25	2:31	3	-5	-5	-10	CAR 15	Punt	ATL 25	3:00	6	11	0	11	ATL 36	Punt
3	CAR 30	6:28	13	75	-5	70	ATL 5	Touchdown	ATL 25	4:39	9	61	14	75	CAR 11	Touchdown
4	CAR 25	2:28	5	12	-5	7	CAR 32	Punt	ATL 15	1:13	7	85	0	85	CAR 8	<u>Touchdown</u>
5	CAR 18	0:22	1	1	0	1	CAR 18	End of Half	ATL 31	0:44	2	30	0	30	CAR 39	Interception
6	CAR 2	1:27	3	8	0	8	CAR 10	Punt	ATL 42	3:26	7	58	0	58	CAR 1	Touchdown
7	CAR 25	3:50	6	38	-10	28	ATL 47	Punt	ATL 10	3:49	7	48	0	58	CAR 42	Punt
8	CAR 20	5:21	11	64	16	80	ATL 3	Touchdown	ATL 25	4:06	7	70	5	75	CAR 8	Touchdown
9	CAR 25	1:03	4	53	0	53	ATL 22	Interception	ATL 47	2:18	3	5	0	5	CAR 48	Punt
10	CAR 4	1:36	5	96	0	96	CAR 49	Touchdown	ATL 25	0:32	3	9	0	9	CAR 48	Punt
11	CAR 16	1:48	8	58	-5	53	ATL 31	End of Game								

Cincinnati Bengals at Carolina Panthers (09/23/18)

Cincinnati (26:05) AVERAGE - CIN 23

CAROLINA (33:55) AVERAGE - CAR 31

NO	BEGIN	POSS	PLAYS	YDS	PEN	NET	LAST	RESULT	BEGIN	POSS	PLAYS	YDS	PEN	NET	LAST	RESULT
1	CIN 25	6:03	11	73	2	75	CAR 1	Touchdown	CAR 25	1:17	3	8	0	8	CAR 25	Punt
2	CIN 25	1:07	4	24	0	24	CIN 49	<u>Interception</u>	CAR 25	4:38	9	75	0	75	CIN 2	<u>Touchdown</u>
3	CIN 25	5:04	12	75	0	75	CAR 1	Touchdown	CAR 33	4:52	9	67	0	67	CIN 4	Touchdown
4	CIN 25	1:38	6	25	0	25	50	Punt	CAR 25	4:12	7	75	0	75	CIN 24	Touchdown
5	CIN 25	2:10	4	17	0	17	CIN 42	Punt	CAR 2	1:09	3	3	0	3	CAR 6	End of Half
6	CIN 11	1:10	2	18	-5	13	CIN 24	Interception	CAR 24	2:13	5	31	0	31	CIN 45	Punt
7	CIN 25	2:41	5	75	0	75	CAR 27	Touchdown	<u>CIN 26</u>	3:53	6	20	6	26	CIN 5	Touchdown
8	CIN 41	1:32	3	3	0	3	CIN 44	Punt	CAR 25	2:56	7	19	15	34	CIN 41	Downs
9	CIN 14	2:41	7	61	-10	51	CAR 35	Missed FG	CAR 10	3:30	6	26	0	26	CAR 36	Punt
10	CIN 17	0:48	2	-10	0	-10	CIN 7	Interception	CAR 43	2:53	5	25	-15	10	CIN 47	Punt
11	CIN 25	1:11	6	35	0	35	CAR 40	Interception	50	2:22	7	28	0	28	CIN 22	Field Goal



2018 BALL POSSESSION AND DRIVE CHART



New York Giants at Carolina Panthers (09/23/18)

New York Giants (24:33) AVERAGE - NYG 31

CAROLINA (35:27) AVERAGE - CAR 28

NO	BEGIN	POSS	PLAYS	YDS	PEN	NET	LAST	RESULT	BEGIN	POSS	PLAYS	YDS	PEN	NET	LAST	RESULT
1	NYG 27	2:04	5	13	0	13	NYG 40	Punt	CAR 6	2:35	3	0	-7	0	CAR 6	Punt
2	CAR 39	2:57	6	21	-5	16	CAR 23	Field Goal	CAR 25	2:46	5	75	0	75	NYG 25	Touchdown
3	NYG 25	3:53	7	36	0	36	CAR 39	Downs	CAR 39	1:39	3	8	0	8	CAR 47	Punt
4	NYG 28	0:58	3	4	0	4	NYG 32	Punt	CAR 20	4:24	7	51	0	51	NYG 29	Field Goal
5	NYG 25	2:07	4	80	-5	75	NYG 43	Touchdown	CAR 40	4:01	8	31	0	31	NYG 29	Field Goal
6	NYG 25	2:16	7	40	0	40	CAR 35	Field Goal	<u>CAR 25</u>	0:20	1	-1	0	-1	CAR 25	End of Half
7	NYG 7	5:36	13	75	0	75	CAR 18	Field Goal	CAR 25	1:50	3	6	0	6	CAR 31	Punt
8	NYG 22	2:04	4	53	0	53	CAR 25	<u>Interception</u>	<u>CAR 25</u>	4:00	9	34	15	49	NYG 26	Interception
9	NYG 25	0:44	2	1	0	1	NYG 26	Interception	CAR 32	5:09	9	53	15	68	NYG 18	Touchdown
10	CAR 34	0:45	2	34	0	34	CAR 33	Touchdown	NYG 45	1:44	3	2	0	2	NYG 43	Interception
11	NYG 25	1:08	4	75	0	75	CAR 15	Touchdown	CAR 25	5:52	12	54	0	54	NYG 21	Field Goal
12		0:01	0	0	0	0		End of Game	CAR 25	1:07	8	30	0	30	NYG 45	Field Goal

Carolina Panthers at Washington Redskins (10/14/18)

Carolina (24:36) AVERAGE - CAR 20

WASHINGTON (35:24) AVERAGE - WAS 34

NO	BEGIN	POSS	PLAYS	YDS	PEN	NET	LAST	RESULT	BEGIN	POSS	PLAYS	YDS	PEN	NET	LAST	RESULT
1	CAR 25	3:25	5	22	0	22	CAR 47	Punt	WAS 20	1:09	3	8	0	8	WAS 28	Punt
2	CAR 25	1:04	3	-1	0	-1	CAR 24	Punt	CAR 22	0:06	1	22	0	22	CAR 22	Touchdown
3	CAR 18	3:56	7	29	0	29	CAR 47	Interception	WAS 36	6:14	12	59	5	64	CAR 2	<u>Touchdown</u>
4	CAR 24	0:40	2	39	0	39	CAR 46	Fumble	WAS 28	2:02	3	9	-10	-1	WAS 27	Punt
5	CAR 25	2:25	7	75	0	75	WAS 23	Touchdown	WAS 33	5:54	10	36	0	36	CAR 31	Field Goal
6	CAR 3	0:28	3	2	-2	0	CAR 3	Punt	WAS 25	1:41	6	31	0	31	CAR 44	Punt
7	CAR 3	0:17	1	-1	0	-1	CAR3	End of Half	CAR 33	0:39	3	4	-10	-6	CAR 39	Punt
8	CAR 39	5:32	11	42	5	47	WAS 14	Field Goals	WAS 31	4:20	9	31	0	31	CAR 38	Downs
9	CAR 25	4:08	9	75	0	75	WAS 3	Touchdown	WAS 20	7:28	12	42	0	42	CAR 38	Field Goal
10	CAR 16	2:41	12	68	0	68	WAS 16	Downs	WAS 25	5:17	10	49	15	64	CAR 11	Field Goal
11									WAS 8	0:34	1	-1	0	-1	WAS 8	End of Game

Carolina Panthers at Philadelphia Eagles (10/21/18)

Carolina (24:43) AVERAGE - CAR 26

PHILADELPHIA (35:17) AVERAGE - PHI 20

NO	BEGIN	POSS	PLAYS	YDS	PEN	NET	LAST	RESULT	BEGIN	POSS	PLAYS	YDS	PEN	NET	LAST	RESULT
1	CAR 41	2:15	5	15	0	15	PHI 44	Punt	PHI 25	1:38	3	-10	0	-10	PHI 15	Punt
2	CAR 26	2:23	5	7	0	7	CAR 33	Punt	PHI 20	8:21	15	77	-15	62	CAR 18	Missed FG
3	CAR 35	1:42	3	7	0	7	CAR 42	Punt	PHI 26	3:44	7	74	0	47	CAR 11	Touchdown
4	CAR 25	4:26	6	54	-10	44	PHI 31	Punt	PHI 12	3:21	6	65	-5	60	CAR 28	Field Goal
5	CAR 24	4:59	10	53	-20	33	PHI 43	Punt	PHI 4	2:10	6	16	-10	6	PHI 14	End of Half
6	CAR 20	4:58	11	80	0	80	PHI 14	Touchdown	PHI 6	9:22	17	99	-5	94	CAR 1	<u>Touchdown</u>
7	CAR 13	2:44	7	87	0	87	PHI 18	Touchdown	PHI 30	3:49	6	22	0	22	CAR 48	Punt
8	CAR 31	0:55	10	69	0	69	PHI 1	Touchdown	PHI 25	1:51	3	0	0	0	PHI 25	Punt
9	CAR 22	0:21	1	-1	0	-1	CAR 22	End of Game	PHI 30	1:01	4	0	48	44	CAR 14	Fumble

Baltimore Ravens at Carolina Panthers (10/28/18)

Baltimore (25:59) AVERAGE - BLT 23

CAROLINA (34:01) AVERAGE - CAR 37

NO	BEGIN	POSS	PLAYS	YDS	PEN	NET	LAST	RESULT	BEGIN	POSS	PLAYS	YDS	PEN	NET	LAST	RESULT
1	BLT 25	7:10	11	80	-5	75	CAR 14	Touchdown	CAR 25	3:19	7	28	0	28	BLT 47	Punt
2	BLT 1	1:41	3	9	-5	4	BLT 5	Punt	CAR 46	2:14	4	54	0	54	BLT 11	Touchdown
3	BLT 25	0:43	2	-5	0	-5	BLT 31	Fumble	BLT 12	1:28	3	12	0	12	BLT 11	Touchdown
4	BLT 25	3:37	6	31	0	31	CAR 44	Punt	CAR 1	6:03	10	99	0	99	BLT 6	Touchdown
5	BLT 25	2:53	10	30	-15	15	BLT 40	Interception	CAR 29	0:52	6	40	-5	35	BLT 36	Field Goal
6	BLT 35	1:28	6	19	0	19	CAR 46	Downs	CAR 25	3:13	6	17	-5	12	CAR 37	Punt
7	BLT 8	2:30	6	28	0	28	BLT 36	Interception	CAR 46	2:18	3	6	0	6	BLT 48	Punt
8	BLT 25	2:48	10	75	0	75	CAR 9	Touchdown	BLT 49	2:33	5	23	0	23	BLT 26	Field Goal
9	BLT 25	1:01	3	-6	-5	-11	BLT 14	Punt	CAR 15	5:18	9	85	0	85	BLT 12	Touchdown
10	BLT 36	2:08	7	64	0	64	CAR 26	Touchdown	CAR 46	5:41	11	24	18	42	BLT 12	Field Goal
									CAR 40	1:02	2	-2	0	-2	CAR 39	End of Game

Tampa Buccanners at Carolina Panthers (11/4/18)

Tampa Bay (29:00) AVERAGE - TB 25

CAROLINA (31:00) AVERAGE - CAR 35

NO	BEGIN	POSS	PLAYS	YDS	PEN	NET	LAST	RESULT	ı	BEGIN	POSS	PLAYS	YDS	PEN	NET	LAST	RESULT
1	TB 25	0:58	3	3	0	3	TB 28	Punt	(CAR 32	1:29	3	8	0	8	CAR 40	Punt
2	TB 20	0:50	2	2	0	2	TB 22	Interception		TB 10	1:09	3	6	4	10	TB 1	Touchdown
3	TB 25	3:22	6	23	-5	18	TB 43	Punt	(CAR 12	3:58	8	88	0	88	TB 3	<u>Touchdown</u>
4	TB 25	3:59	8	60	15	75	CAR 4	Touchdown	(CAR 25	2:55	5	75	0	75	TB 33	Touchdown
5	TB 20	2:19	3	-14	0	-14	TB 6	Punt		TB 42	1:37	4	42	0	42	TB 1	Touchdown
6	TB 25	0:58	4	1	0	1	TB 26	Downs		TB 25	2:25	5	45	-20	25	TB 17	Touchdown
7	TB 25	3:46	11	70	5	75	CAR 3	<u>Touchdown</u>	<u>(</u>	CAR 25	0:15	1	-1	0	-1	CAR 25	End of Half
8	TB 29	1:35	3	-6	0	-6	TB 23	Punt	(CAR 25	1:32	3	-5	0	-5	CAR 20	Punt
9	TB 16	4:31	10	65	19	84	CAR 5	<u>Touchdown</u>	(CAR 31	2:08	3	5	0	5	CAR 36	Punt
10	TB 21	2:22	6	84	-5	79	CAR 30	Touchdown	(CAR 25	3:28	6	38	1	39	TB 38	Downs
11	TB 25	4:12	8	13	1	14	TB 39	Punt	(CAR 25	5:20	9	90	-15	75	TB 19	Touchdown
12	TB 39	0:08	1	0	0	0	TB 39	Interception	(CAR 9	1:07	3	6	0	6	CAR 15	Punt
									(CAR 20	3:37	6	10	10	20	CAR 41	End of Game

Carolina Panthers at Pittsburgh Steelers (11/8/18)

Carolina (29:25) AVERAGE - CAR 25

PITTSBURGH (30:35) AVERAGE - PIT 30

NO	BEGIN	POSS	PLAYS	YDS	PEN	NET	LAST	RESULT	BEGIN	POSS	PLAYS	YDS	PEN	NET	LAST	RESULT
1	CAR 25	4:31	9	75	0	75	PIT 20	Touchdown	PIT 25	0:11	1	75	0	75	PIT 25	Touchdown
2	CAR 12	0:13	1	0	0	0	CAR 12	Interception	PIT 39	4:21	8	61	0	61	CAR 2	Touchdown
3	CAR 25	1:09	3	1	0	1	CAR 26	Punt	PIT 8	5:01	9	60	0	60	CAR 32	Field Goal
4	CAR 25	4:48	8	34	0	34	PIT 41	Punt	PIT 25	1:56	4	75	0	75	PIT 47	Touchdown
5	CAR 27	4:42	9	73	0	73	PIT 25	Touchdown	PIT 11	1:02	4	25	0	25	PIT 37	End of Half
6	CAR 25	2:06	7	23	-5	18	CAR 43	Punt	PIT 25	6:42	12	75	0	75	CAR 12	Touchdown
7	CAR 30	2:12	3	-2	0	-2	CAR 28	Punt	PIT 35	5:48	11	58	7	65	CAR 8	Touchdown
8		0:08	0	0	0	0		Fumble	CAR 9	0:15	2	9	0	9	CAR 6	Touchdown
9	CAR 26	3:54	6	2	0	2	CAR 28	Punt	PIT 28	1:35	3	2	0	2	PIT 30	Punt
10	CAR 42	3:51	7	34	24	58	PIT 1	Touchdown	PIT 14	3:44	5	17	5	22	PIT 36	Punt
11	CAR 12	1:51	3	2	0	2	CAR 18	End of Game								

Carolina Panthers at Detroit Lions (11/18/18)

Carolina (28:20) AVERAGE - CAR 16

DETROIT (31:40) AVERAGE - DET 32

NO	BEGIN	POSS	PLAYS	YDS	PEN	NET	LAST	RESULT	BE	GIN	POSS	PLAYS	YDS	PEN	NET	LAST	RESULT
1	CAR 10	5:33	10	90	0	90	DET 1	Touchdown	<u>DE</u>	Γ 28	6:51	12	72	0	72	CAR 8	Touchdown
2	CAR 25	2:11	3	0	0	0	CAR 25	Punt	DE	Г 30	2:39	5	13	0	13	DET 43	Punt
3	CAR 2	3:02	5	20	0	20	CAR 22	Punt	DE	Г31	1:59	3	-4	0	-4	DET 27	Punt
4	CAR 25	3:32	7	17	0	17	CAR 42	Punt	DE	Г 16	3:36	10	48	0	48	CAR 36	Field Goal
5	CAR 25	0:08	1	0	-5	-5	CAR 20	Interception	<u>DE</u>	Г 47	0:29	3	0	0	0	DET 47	Punt
6	CAR 6	3:44	7	78	0	78	DET 16	Missed FG	DE	Г 25	2:05	4	32	0	32	CAR 43	Punt
7	CAR 13	3:15	6	13	0	13	CAR 26	Punt	<u>DE</u>	Г 24	5:24	11	62	0	62	CAR 14	Field Goal
8	CAR 8	4:33	10	92	0	92	DET 12	Touchdown	DE	Г 48	1:36	4	12	-5	7	CAR 45	Punt
9	CAR 25	0:45	3	2	0	2	CAR 27	Punt	DE	Г 25	4:10	9	75	0	75	CAR 19	Touchdown
10	CAR 25	1:37	6	75	0	75	DET 8	Touchdown	DE	Г21	1:44	3	2	0	2	DET 23	Punt
11									CA	R 44	1:07	2	-3	0	-3	CAR 46	End of Game

Seattle Seahawks at Carolina Panthers (11/25/18)

Seattle (30:26) AVERAGE - SEA 22

CAROLINA (29:34) AVERAGE - CAR 29

NO	BEGIN	POSS	PLAYS	YDS	PEN	NET	LAST	RESULT	BEGIN	POSS	PLAYS	YDS	PEN	NET	LAST	RESULT
1	SEA 25	2:03	3	-7	0	-7	SEA 18	Punt	CAR 25	5:42	10	57	14	71	SEA 5	Downs
2	SEA 4	1:43	4	19	0	19	SEA 23	Punt	CAR 35	3:21	6	58	0	58	SEA 7	Field Goal
3	SEA 25	4:30	12	65	-5	60	CAR 15	Field Goal	CAR 25	2:14	3	9	0	9	CAR 34	Punt
4	SEA 11	2:00	3	2	0	2	SEA 13	Punt	CAR 47	2:12	4	53	0	53	SEA 7	Touchdown
5	SEA 25	3:51	7	75	0	75	CAR 1	Touchdown	CAR 33	2:24	8	60	0	60	SEA 7	Field Goal
6	SEA 20	3:54	7	80	0	80	CAR 12	Touchdown	CAR 28	4:21	8	58	-4	54	SEA 18	Interception
7	SEA 25	7:14	14	48	15	63	CAR 12	Field Goal	CAR 25	5:04	8	64	11	75	SEA 1	Touchdown
8	SEA 25	3:31	7	70	5	75	CAR 35	Touchdown	CAR 25	2:30	5	75	0	75	SEA 2	Touchdown
9	SEA 42	1:40	7	45	0	45	CAR 13	Field Goal	CAR 21	1:46	8	45	0	45	SEA 34	Missed FG

Carolina Panthers at Tampa Bay Buccaneers (12/2/18)

Carolina (30:06) AVERAGE - CAR 21

TAMPA BAY (29:54) AVERAGE - TB 35

NO	BEGIN	POSS	PLAYS	YDS	PEN	NET	LAST	RESULT	BEGIN	POSS	PLAYS	YDS	PEN	NET	LAST	RESULT
1	CAR 25	1:35	3	-6	0	-6	CAR 19	Interception	TB 25	5:14	11	75	0	75	CAR 3	Touchdown
2	CAR 27	2:27	4	69	4	73	TB 8	Touchdown	CAR 20	1:30	4	3	0	3	CAR 17	Field Goal
3	CAR 20	2:40	5	26	0	26	CAR 46	Punt	TB 25	2:31	4	11	0	11	TB 36	Punt
4	CAR 20	2:56	3	13	-15	-2	CAR 18	Punt	TB 20	4:12	7	79	0	79	CAR 4	Fumble
5	CAR 25	3:09	7	50	0	50	TB 25	Interception	TB 23	2:41	4	-3	0	-3	TB 20	Punt
6	CAR 25	0:13	1	-1	0	-1	CAR 25	End of Half	CAR 32	0:52	5	42	-10	32	CAR 13	<u>Touchdown</u>
7	CAR 25	4:02	9	66	-10	56	TB 19	Field Goal	TB 25	3:35	6	31	44	75	CAR 1	Touchdown
8	CAR 8	4:59	10	92	0	92	TB 10	Touchdown	TB 25	5:00	9	51	-20	31	CAR 44	Punt
9	CAR 13	1:41	4	43	0	43	TB 44	Interception	TB 29	1:59	4	18	0	18	TB 47	Punt
10	CAR 20	3:33	7	43	5	48	TB 32	Interception	TB 19	1:04	3	5	0	5	TB 24	Punt
11	CAR 21	1:46	7	31	0	31	TB 48	Downs	TB 48	1:16	3	3	-5	-2	TB 46	Punt
12	CAR 26	1:05	6	18	5	23	CAR 49	Fnd of Game								

Carolina Panthers at Cleveland Browns (12/9/18)

Carolina (33:50) AVERAGE - CAR 37

CLEVELAND (26:10) AVERAGE - CLV 25

NO	BEGIN	POSS	PLAYS	YDS	PEN	NET	LAST	RESULT	BEGIN	POSS	PLAYS	YDS	PEN	NET	LAST	RESULT
1	CAR 35	5:43	10	70	-5	65	CLV 4	Touchdown	CLV 25	1:36	3	72	3	75	CAR 3	Touchdown
2	CAR 25	5:01	8	34	-10	24	CAR 49	Punt	CLV 14	1:09	2	7	-5	2	CLV 12	<u>Fumble</u>
3	CLV 17	2:18	5	17	0	17	CLV 1	Touchdown	CLV 25	5:46	8	85	-10	75	CLV 49	Touchdown
4	CLV 18	4:24	8	75	-5	70	CLV 12	Field Goal	CLV 25	3:04	8	44	0	44	CAR 31	Field Goal
5	CAR 25	0:59	6	60	0	60	CLV 48	End of Half	CLV 35	0:08	1	-3	0	-3	CLV 35	Fumble
6	CLV 32	1:37	3	-3	-5	-8	CAR 40	Punt	CLV 11	1:38	3	-6	0	-6	CLV 5	Punt
7	CAR 46	4:26	10	63	-25	38	CLV 16	Field Goal	CLV 25	2:55	3	20	-17	3	CLV 28	Punt
8	CAR 25	2:40	5	5	10	15	CAR 40	Punt	CLV 25	3:31	6	70	5	75	CAR 4	Touchdown
9	CAR 25	0:24	3	0	0	0	CAR 25	Punt	CLV 37	3:55	6	40	0	40	CAR 23	Field Goal
10	CAR 35	6:11	12	72	0	72	CLV 3	Downs	CLV 3	1:31	5	21	0	21	CLV 24	Punt
11	CAR 25	0:07	1	0	0	0	CAR 35	Interception	CAR 48	0:57	2	-2	0	-2	CAR 49	End of Game

New Orleans Saints at Carolina Panthers (12/17/18)

New Orleans (35:09) AVERAGE - NO 31

CAROLINA (24:51) AVERAGE - CAR 24

NO	BEGIN	POSS	PLAYS	YDS	PEN	NET	LAST	RESULT	BEGIN	POSS	PLAYS	YDS	PEN	NET	LAST	RESULT
1	NO 14	3:17	6	40	-10	30	NO 44	Punt	CAR 25	4:17	8	25	0	25	50	Punt
2	NO 49	1:46	5	23	0	23	CAR 28	Field Goal	CAR 10	3:24	7	75	15	90	50	Touchdown
3	NO 25	5:50	12	74	-5	69	CAR 6	Field Goal	CAR 25	1:30	3	9	0	9	CAR 34	Punt
4	NO 23	3:28	8	35	-15	20	NO 43	Punt	CAR 25	3:14	6	9	0	9	CAR 34	Punt
5	NO 49	0:22	2	4	0	4	CAR 47	Interception	CAR 23	1:06	3	-5	0	-5	CAR 18	Punt
6	NO 20	0:12	1	-1	0	-1	NO 20	End of Half	NO 42	1:34	6	29	0	29	NO 13	<u>Interception</u>
7	NO 25	2:25	5	14	0	14	NO 39	Punt	CAR 17	1:05	3	3	-5	-2	CAR 15	Punt
8	NO 24	3:54	6	13	10	23	NO 47	Punt	CAR 15	4:11	8	57	0	57	50	<u>Fumble</u>
9	NO 16	6:13	11	66	18	84	CAR 16	Touchdown	CAR 26	3:21	6	26	-10	16	CAR 42	Punt
10	NO 35	7:07	14	79	-15	64	CAR 5	Fumble	CAR 20	1:09	7	19	0	19	CAR 39	Downs
11	NO 39	0:35	1	-1	0	-1	CAR 39	End of Game								

Atlanta Falcons at Carolina Panthers (12/23/18)

Atlanta (22:31) AVERAGE - ATL 26

CAROLINA (37:29) AVERAGE - CAR 27

NO	BEGIN	POSS	PLAYS	YDS	PEN	NET	LAST	RESULT	BEGIN	POSS	PLAYS	YDS	PEN	NET	LAST	RESULT
1	ATL 15	6:19	13	85	0	85	CAR 1	Touchdown	CAR 27	8:03	14	77	-4	73	ATL 1	Touchdown
2	ATL 38	1:31	3	7	0	7	ATL 45	Punt	CAR 11	0:52	3	4	0	4	CAR 15	Punt
3	ATL 13	0:06	1	-6	0	-6	CAR 13	Fumble	CAR 6	0:07	1	3	0	3	CAR 6	Fumble
4	ATL 25	2:09	6	40	15	55	CAR 20	Field Goal	CAR 22	5:22	9	41	5	46	ATL 32	Field Goal
5	ATL 8	0:21	3	9	0	9	ATL 17	Punt	CAR 36	4:42	11	60	0	60	ATL 4	Interception
6	ATL 25	0:09	1	75	0	75	ATL 25	Touchdown	CAR 37	0:28	4	8	0	8	CAR 45	End of Half
7	ATL 15	1:35	4	14	0	14	ATL 29	Punt	CAR 37	1:14	3	3	-5	-2	CAR 35	Punt
8	ATL 15	4:06	7	80	5	85	CAR 44	<u>Touchdown</u>	CAR 20	3:20	5	43	-10	33	ATL 47	Punt
9	ATL 19	1:35	4	27	-15	12	ATL 31	Punt	CAR 25	4:35	9	73	-20	53	ATL 22	Interception
10	ATL 7	0:58	2	30	0	30	ATL 31	Fumble	CAR 33	4:57	11	66	-5	61	ATL 6	Downs
11	ATL 41	2:17	3	7	0	7	ATL 48	Punt	ALT 40	0:55	6	-1	0	-1	ATL 30	Downs
12	ATL 20	1:25	2	59	0	59	CAR 20	End of Game	CAR 15	2:54	9	59	0	59	ATL 26	Interception



2018 PANTHERS BESTS



RUSHING YARDS				
184	Christian McCaffrey	28-184-0	CINCINNATI	9/23/18
125	Christian McCaffrey	17-125-1	SEATTLE	11/25/18
106	Christian McCaffrey	10-106-0	at Tampa Bay	12/2/18
RUSHING ATTEMPTS				
28	Christian McCaffrey	28-184-0	CINCINNATI	9/23/18
21	Christian McCaffrey	21-101-0	ATLANTA	12/23/18
17	Christian McCaffrey	17-58-0	NEW YORK GIANTS	10/8/18
17	Christian McCaffrey	17-79-2	TAMPA BAY	11/4/18
17	Christian McCaffrey	17-79-2	TAMPA BAY	11/4/18
LONGEST RUSH				
59	Christian McCaffrey	17-125-1	SEATTLE	11/25/18
53	Christian McCaffrey	10-106-0	at Tampa Bay	12/2/18
45	Christian McCaffrey	28-184-0	CINCINNATI	9/23/18
YARDS/CARRY (min. 10 attempts)				
10.6	Christian McCaffrey	10-106-0	at Tampa Bay	12/2/18
7.4	Christian McCaffrey	17-125-1	SEATTLE	11/25/18
6.6	Christian McCaffrey	28-184-0	CINCINNATI	9/23/18
YARDS PASSING				
357	Cam Newton	37-25-3	at DETROIT	11/18/18
335	Cam Newton	45-32-3	at Atlanta	9/16/18
300	Cam Newton	41-28-2	at Tampa Bay	12/2/18
PASSES ATTEMPTED				
53	Taylor Heinicke	52-33-1	ATLANTA	12/23/18
45	Cam Newton	45-32-3	at Atlanta	9/16/18
42	Cam Newton	42-26-0	at Cleveland	12/9/18
COMPLETIONS				
33	Taylor Heinicke	52-33-1	ATLANTA	12/23/18
32	Cam Newton	45-32-3	at Atlanta	9/16/18
28	Cam Newton	41-28-2	at Tampa Bay	12/2/18
RECEPTIONS				
14	Christian McCaffrey	14-102-0	at Atlanta	9/16/18





12	Christian McCaffrey	12-77-0	ATLANTA	12/23/18
11	Christian McCaffrey	11-112-1	SEATTLE	11/25/18
RECEIVING YARDS				
157	DJ Moore	7-157-1	at Detroit	11/18/18
112	Christian McCaffrey	11-112-1	SEATTLE	11/25/18
102	Christian McCaffrey	14-102-0	at Atlanta	9/16/18
LONGEST RECEPTION				
82	DJ Moore	7-157-1	at Detroit	11/18/18
51	DJ Moore	1-51-1	at Atlanta	9/16/18
50	Chris Manhertz	1-50-1	NEW ORLEANS	12/17/18
FIELD GOALS				
4	Graham Gano	39, 47, 47, 63	NEW YORK GIANTS	10/3/18
3	Graham Gano	30, 44, 54	BALTIMORE	10/28/18
LONGEST FIELD GOAL				
63	Graham Gano	63	NEW YORK GIANTS	10/3/18
54	Graham Gano	54	at Atlanta	9/16/18
54	Graham Gano	54	BALTIMORE	10/28/18



2018 OPPONENTS BESTS



RUSHING YARDS				
115	Brian Hill	8-115-0	ATLANTA	12/23/18
107	Tevin Coleman	16-107-0	at Atlanta	9/16/18
97	Adrian Peterson	17-97-0	at Washington	10/14/18
RUSHING ATTEMPTS				
17	Adrian Peterson	17-97-0	at Washington	10/14/18
16	Tevin Coleman	16-107-0	at Atlanta	9/16/18
16	Chris Carson	16-55-1	SEATTLE	11/25/18
16	Peyton Barber	16-45-1	at Tampa Bay	12/2/18
LONGEST RUSH				
60	Brian Hill	8-115-0	ATLANTA	12/23/18
51	Jarvis Landry	2-54-1	at Cleveland	12/9/18
36	Tevin Coleman	16-107-0	at Atlanta	9/16/18
YARDS/CARRY (min. 10 attempts)				
6.7	Tevin Coleman	16-107-0	at Atlanta	9/16/18
5.8	Kerryon Johnson	15-87-1	at Detroit	11/18/18
5.7	Adrian Peterson	17-97-0	at Washington	10/14/18
YARDS PASSING				
352	Andy Dalton	46-29-2	CINCINNATI	9/23/18
339	Russell Wilson	31-22-2	SEATTLE	11/24/18
328	Ben Roethlisberger	25-22-5	at Pittsburgh	11/8/18
PASSES ATTEMPTED				
46	Andy Dalton	46-29-2	CINCINNATI	9/23/18
40	Ryan Fitzpatrick	40-24-4	TAMPA BAY	11/4/18
39	Joe Flacco	39-22-1	BALTIMORE	10/28/18
COMPLETIONS				
30	Carson Wentz	37-30-2	at Philadelphia	10/21/18
29	Andy Dalton	46-29-2	CINCINNATI	9/23/18
24	Ryan Fitzpatrick	40-24-4	TAMPA BAY	11/4/18
RECEPTIONS				
9	Zach Ertz	9-138-0	at Philadelphia	10/21/18
8	Odell Beckham	8-131-1	NEW YORK GIANTS	10/7/18





				`
8	Adam Humphries	8-82-2	TAMPA BAY	11/4/18
8	Kenny Golladay	8-113-1	at Detroit	11/18/18
RECEIVING YARDS				
138	Zach Ertz	9-138-0	at Philadelphia	10/21/18
132	Tyler Boyd	6-132-1	CINCINNATI	9/23/18
131	Odell Beckham	8-131-1	NEW YORK GIANTS	10/7/18
LONGEST RECEPTION				
75	Antonio Brown	6-96-1	at Pittsburgh	11/8/18
75	Calvin Ridley	3-90-1	ATLANTA	12/23/18
66	Breshad Perriman	2-81-0	at Cleveland	12/9/18
FIELD GOALS				
3	Dustin Hopkins	49, 56, 29	at Washington	10/14/18
3	Aldrick Rosas	42, 53, 36	NEW YORK GIANTS	10/7/18
3	Sebastian Janikowski	33, 30, 31	SEATTLE	11/25/18
LONGEST FIELD GOAL				
56	Dustin Hopkins	56	at Washington	10/14/18
54	Matt Prater	54	at Detroit	11/18/18
53	Aldrick Rosas	53	NEW YORK GIANTS	10/7/18





2018 REGULAR SEASON RECORDS WHEN...

	1		
OVERALL RECORD	6-9	ON GRASS	6-7
HOME	5-3	ON TURF	0-2
AWAY	1-6	OUTDOORS	6-7
		INDOORS	0-2
PANTHERS WIN COIN TOSS	5-2		
PANTHERS LOSE COIN TOSS	1-7	SEPTEMBER	2-1
SCORING FIRST	2-7	OCTOBER	3-1
OPPONENT SCORES FIRST	4-2	NOVEMBER	1-3
LEADING AT HALFTIME	5-2	DECEMBER	0-4
TIED AT HALFTIME	0-2		
TRAILING AT HALFTIME	1-5	AFC OPPONENTS	2-2
LEADING AFTER THREE QUARTERS	5-3	AFC NORTH	2-2
TIED AFTER THREE QUARTERS	0-0	NFC OPPONENTS	4-7
TRAILING AFTER THREE QUARTERS	1-6	NFC SOUTH	1-4
OVERTIME	0-0	NFC EAST	3-1
		NFC WEST	0-1
SCORING ON FIRST POSSESSION	0-5	NFC NORTH	0-1
SCORING TOUCHDOWN ON FIRST POSSESSION	0-4		
SCORING FIELD GOAL ON FIRST POSSESSION	0-1	WHITE JERSEYS	4-4
SCORING 10 OR MORE POINTS	6-8	BLACK JERSEYS	1-5
SCORING 20 OR MORE POINTS	6-5	BLUE JERSEYS	1-0
SCORING 30 OR MORE POINTS	6-0		
ALLOWING 10 OR FEWER POINTS	1-0	DAY	6-7
ALLOWING 20 OR FEWER POINTS	2-2	NIGHT	0-2
ALLOWING 21 OR MORE POINTS	4-7		
		TURNOVERS POSITIVE	5-1
OUTCOMES OF 7 POINTS OR LESS	2-7	TURNOVERS EVEN	1-2
OUTCOMES OF 3 POINTS OR LESS	1-3	TURNOVERS NEGATIVE	0-6
	† †		
RUSHING 20 OR MORE TIMES	5-5		
RUSHING 30 OR MORE TIMES	5-0		
RUSHING 40 OR MORE TIMES	1-0		
	+		
TIME OF POSSESSION 30:00 OR MORE MINUTES	5-4		
Time of 1 doctorion octor on more minored	+ • •		
INDIVIDUAL PANTHERS 100-YARD RUSHER	1-3		
INDIVIDUAL PANTHERS 100 YARD RECEIVER	0-3		
INDIVIDUAL PANTHERS 300-YARD PASSER	0-3		
PANTHERS OUT-GAIN OPPOSITION	4-6		
PANTHERS OUT-RUSH OPPOSITION	6-2		
PANTHERS OUT-PASS OPPOSITION PANTHERS OUT-PASS OPPOSITION	+		
	3-6		
OPPONENT INDIVIDUAL 100-YARD RUSHER	0-2		
OPPONENT INDIVIDUAL 100-YARD RECEIVER	3-3		
OPPONENT INDIVIDUAL 300-YARD PASSER	3-2		





2018 Season Records

	Highest	Opponent	Lowest	Opponent
Panthers Records				
Total Net Yards	476	SEATTLE	232	DALLAS
Total Plays	84	ATLANTA	56	at Pittsburgh
First Downs	29	ATLANTA	13	NEW ORLEANS
Net Rushing Yards	230	CINCINNATI	56	at Detroit
Rushing Attempts	41	CINCINNATI	16	at Detroit
Avg Gain/Rush	8.8	at Tampa Bay	3.5	at Detroit
Net Passing Yards	331	at Detroit	146	DALLAS
Pass Attempts	53	ATLANTA	24	CINCINNATI
Pass Completions	33	ATLANTA	15	CINCINNATI
Avg Gain/Pass Play	8.5	SEATTLE	4.3	at Pittsburgh
Passes Intercepted	4	at Tampa Bay	0	CINCINNATI/ at PHI/ BLT/TB
Sacks Allowed	5	at Pittsburgh	0	BALTIMORE/SEATTLE
Fumbles Lost	2	at Washington	0	at Atlanta/CIN/NYG/at PHI/ BLT/TB/at DET/ at TB/ at CLV
Penalty Yards	104	at Tampa Bay	15	at Detroit
Points	42	TAMPA BAY	9	NEW ORLEANS
Time of Possession	37:29	ATLANTA	24:36	at Washington
	Highest	Opponent	Lowest	Opponent
Opponents Records				
Total Net Yards	457	at Pittsburgh	232	DALLAS
Total Plays	69	NEW ORLEANS	45	at Cleveland
First Downs	25	CINCINNATI/at PIT	12	at Cleveland
Net Rushing Yards	194	ATLANTA	50	NEW YORK GIANTS
Rushing Attempts	32	at Atlanta/ NEW ORLEANS	13	CINCINNATI/at Cleveland
Avg Gain/Rush	9.2	ATLANTA	2.4	at Philadelphia
Net Passing Yards	330	CINCINNATI	138	DALLAS
Pass Attempts	46	CINCINNATI	22	at Cleveland
Pass Completions	30	at Philadelphia	15	ATLANTA
Avg Gain/Pass Play	11.4	at Pittsburgh	3.9	DALLAS
Passes Intercepted	4	CINCINNATI	0	DALLAS/at WAS/at PHI/at PIT/at DET/SEA/ at TB/ at CLV/ATL
Sacks Allowed	6	DALLAS	0	at Atlanta
Fumbles Lost	2/2	at Cleveland/ ATLANTA	0	at ATL/CIN/at WAS/ at PHI/at PIT/ at DET
Penalty Yards	85	DALLAS	5	at Detroit
Points	52	at Pittsburgh	8	DALLAS
Time of Possession	35:24	at Washington	22:31	ATLANTA



ALL-TIME LEADERS

THE LAST TIME

500 YARDS TOTAL OFFENSE

By Panthers: 548 vs. Miami 11/13/17 Plavoffs: Has never happened

By Opponents: 534 at Seattle 12/4/16 Playoffs: Has never happened

400 YARDS TOTAL OFFENSE

By Panthers: 437 vs. Atlanta 12/23/18
Playoffs: 467 vs. Arizona 1/24/16
By Opponents: 426 vs. Atlanta 12/23/18

Playoffs: 410 at New Orleans 1/7/18

200 YARDS RUSHING OFFENSE

By Panthers: 220 vs. Seattle 11/25/18
Playoffs: 223 at New York Giants 1/8/06
By Opponents: 240 at Seattle 12/4/16
Playoffs: 201 at Green Bay 1/12/97

300 YARDS PASSING IN A GAME BY A PLAYER

By Panthers: 300, Cam Newton at Tampa Bay 12/2/18 Playoffs: 335, Cam Newton vs. Arizona 1/24/16

By Opponents: 328, Ben Roethlisberger at Pittsburgh 11/8/18

Playoffs: 376, Drew Brees at New Orleans 1/7/18

400 YARDS PASSING IN A GAME BY A PLAYER

By Panthers: 432, Cam Newton vs. Green Bay 9/18/11

Playoffs: Has never happened

By Opponents: 465, Drew Brees at New Orleans 10/16/16

Playoffs: Has never happened

3 TOUCHDOWN PASSES IN A GAME BY A PLAYER

By Panthers: Cam Newton at Detroit 11/18/18 Playoffs: Jake Delhomme at Chicago 1/15/06

By Opponents: Ben Roethlisberger at Pittsburgh 11/8/18

Playoffs: Russell Wilson vs. Seattle 1/17/16

4 TOUCHDOWN PASSES IN A GAME BY A PLAYER

By Panthers: Cam Newton vs. Green Bay 12/17/17

Playoffs: Has never happened

By Opponents: Ben Roethlisberger at Pittsburgh 11/8/18

Playoffs: Has never happened

5 TOUCHDOWN PASSES IN A GAME BY A PLAYER

By Panthers: Cam Newton at New York Giants 12/20/15

Playoffs: Has never happened

By Opponents: Ben Roethlisberger at Pittsburgh 11/8/18

Playoffs: Has never happened

100 YARDS RECEIVING IN A GAME BY A PLAYER

By Panthers: 125, Christian McCaffrey vs. Seattle 11/25/18
Playoffs: 107, Greg Olsen and 101, Christian McCaffrey at New Orleans

1/7/18

By Opponents:

101, Chris Godwin at Tampa Bay 12/2/18

200 YARDS RECEIVING IN A GAME BY A PLAYER

By Panthers: 201, Steve Smith vs. Minnesota 10/30/05

Playoffs: 218, Steve Smith at Chicago 1/15/06 By Opponents: 300, Julio Jones at Atlanta 10/2/16

Playoffs: Has never happened

100 YARDS RECEIVING IN A GAME BY TWO PLAYERS

By Panthers: 122, Greg Olsen and 108, Kelvin Benjamin vs. San

Francisco 9/18/16

Playoffs: 107, Greg Olsen and 101, Christian McCaffrey at New Orleans 1/7/18

By Opponents: 107, Tyler Lockett and 103, David Moore vs. Seattle

11/25/18

Playoffs: Has never happened

100 YARDS RECEIVING IN A GAME BY TWO PLAYERS AND 100 YARDS RUSHING BY A PLAYER

By Panthers: 122, Greg Olsen and 108, Kelvin Benjamin; and 100,

Fozzy Whittaker vs. San Francisco 9/18/16

Playoffs: 135, Steve Smith and 103, Muhsin Muhammad vs. Dallas 1/3/04 and 104, Stephen Davis

By Opponents: Has never happened

Playoffs: Has never happened

100 YARDS RECEIVING IN A GAME BY TWO Players, 100 Yards Rushing by a player and 300 Yards Passing by a player in a game

By Panthers: 122, Greg Olsen and 108, Kelvin Benjamin; 100, Fozzy

Whittaker; and 353, Cam Newton vs. San Francisco

9/18/16

Playoffs: Has never happened

By Opponents: Chris Carter (138) and Randy Moss (106)

receiving; Robert Smith (103) rushing; and Daunte Culpepper (357) passing at

Minnesota 11/19/00

Playoffs: Has never happened

100 YARDS RECEIVING AND 100 YARDS RUSHING BY SAME PLAYER IN A GAME

By Panthers: Christian McCaffrey (125 rush, 112 receiving) vs. Seattle

11/25/18

Playoffs: Has never happened
By Opponents: Has never happened
Playoffs: Has never happened

50 YARDS RECEIVING, 50 YARDS RUSHING, 50 YARDS PASSING BY SAME PLAYER IN A GAME

By Panthers: Christian McCaffrey (53 rush, 67 receiving, 50 passing)

vs. New Orleans 12/17/18

Playoffs: Has never happened
By Opponents: Has never happened
Playoffs: Has never happened

3 TOUCHDOWN RECEPTIONS IN A GAME BY A PLAYER

By Panthers: Steve Smith vs. Houston 9/16/07

Playoffs: Has never happened

By Opponents: Hakeem Nicks at New York Giants 9/12/10

Playoffs: Has never happened

100 YARDS RUSHING IN A GAME BY A PLAYER

By Panthers: 101, Christian McCaffrey vs. Atlanta 12/23/18

Playoffs: 106, Jonathan Stewart vs. Seattle 1/17/16

By Opponents: 115, Brian Hill vs. Atlanta 12/23/18 Playoffs: 132, Shaun Alexander at Seattle 1/22/06

100 YARDS RUSHING IN A GAME BY TWO PLAYERS

By Panthers: 152, DeAngelo Williams and 110, Jonathan

Stewart at Tampa Bay 10/18/09

Playoffs: Has never happened

By Opponents: 147, Le'Veon Bell and 118, LeGarrette Blount vs.

Pittsburgh 9/21/14

Playoffs: Has never happened

100 YARDS RUSHING IN A GAME BY TWO PLAYERS AND 100 YARDS RECEIVING BY A PLAYER

By Panthers: 186, DeAngelo Williams and 115, Jonathan

Stewart and 117, Steve Smith vs. Tampa Bay

12/8/08

Playoffs: Has never happened
By Opponents: Has never happened
Playoffs: Has never happened

200 YARDS RUSHING IN A GAME BY A PLAYER

By Panthers: 210, DeAngelo Williams at New Orleans 12/30/12

Playoffs: Has never happened

By Opponents: 205, Matt Forte at Chicago 10/2/11

Playoffs: Has never happened

3 TOUCHDOWNS RUSHING IN A GAME BY A PLAYER

By Panthers: Jonathan Stewart vs. Minnesota 12/10/17

Playoffs: Has never happened

By Opponents: Michael Turner vs. Atlanta 12/12/10

Playoffs: Has never happened

4 TOUCHDOWNS RUSHING IN A GAME BY A PLAYER

By Panthers: DeAngelo Williams at NY Giants 12/21/08

Playoffs: Has never happened

By Opponents: Michael Turner at Atlanta 11/23/08

Playoffs: Has never happened

2 INTERCEPTIONS IN A GAME BY A PLAYER

By Panthers: Donte Jackson vs. Cincinnati 9/23/18

Playoffs: Kurt Coleman vs. Arizona 1/24/16 By Opponents: Robert Alford at Atlanta 10/2/16

Playoffs: Has never happened

3 INTERCEPTIONS IN A GAME BY A PLAYER

By Panthers: Deon Grant at Minnesota 9/22/02
Playoffs: Ricky Manning at Philadelphia 1/18/04
By Opponents: Andrew Adams at Tampa Bay 12/2/18

y Oppolients: Anulew Adams at Tampa Day 12/

Playoffs: Has never happened

3 OR MORE SACKS IN A GAME BY A PLAYER

By Panthers: 3, Mario Addison vs. Tampa Bay 11/4/18

Playoffs: 3, Kony Ealy vs. Denver 2/7/16

By Opponents: 3, Everson Griffen vs. Minnesota 9/25/16

Playoffs: Has never happened

PUNT RETURNED FOR A TOUCHDOWN IN A GAME BY A PLAYER

By Panthers: 60, Kaelin Clay at New York Jets 11/26/17

Playoffs: 59, Steve Smith at Seattle 1/22/06

By Opponents: 54, Marcus Sherels vs. Minnesota 9/25/16

Playoffs: Has never happened

2 PUNTS RETURNED FOR A TOUCHDOWN IN A GAME BY A PLAYER

By Panthers: 87, 61 Steve Smith vs. Cincinnati 12/8/02

Playoffs: Has never happened

By Opponents: 82, 75 Darrien Gordon at Denver 11/9/97

Playoffs: Has never happened

KICKOFF RETURNED FOR A TOUCHDOWN IN A GAME BY A PLAYER

By Panthers: 103, Damiere Byrd vs. Tampa Bay 12/24/17

Playoffs: Has never happened

By Opponents: 99, Andre Roberts vs. Washington 11/22/15

Playoffs: Has never happened

INTERCEPTION RETURNED FOR A TOUCHDOWN IN A GAME BY A PLAYER

By Panthers: 8, Kurt Coleman at Atlanta 10/2/16 Playoffs: 22, Luke Kuechly vs. Arizona 1/24/16

By Opponents: 76, Eddie Jackson at Chicago 10/22/17 Playoffs: 90, Kam Chancellor at Seattle 1/10/15

FUMBLE RETURNED FOR A TOUCHDOWN IN A GAME BY A PLAYER

By Panthers: Colin Jones vs. New York Giants, 10/7/18

Playoffs: Has never happened

By Opponents: Eddie Jackson at Chicago 10/22/17

Playoffs: Malik Jackson vs. Denver 2/7/16

TWO DEFENSIVE RETURNS FOR TOUCHDOWN IN A GAME

By Panthers: Kurt Coleman 36-yard interception return, Luke Kuechly

32-yard interception return at Dallas 11/26/15

Playoffs: Has never happened

By Opponents: Eddie Jackson 75-yard fumble return, Eddie Jackson 76-yard

interception return at Chicago 10/22/17

Playoffs: Has never happened

PUNT BLOCKED

By Panthers: Jason Williams blocks Ryan Quigley vs. New York Jets

12/15/13

Playoffs: Has never happened

By Opponents: Adam Thielen blocks Brad Nortman, returned for

touchdown and Jasper Brinkley blocks Brad Nortman, returned for touchdown by Everson Griffen at Minnesota

11/30/14

Playoffs: Has never happened

PUNT BLOCKED FOR A TOUCHDOWN

By Panthers: Michael Bates blocks Matt Turk recovered by

Dwight Stone in end zone vs. Washington 12/13/98

Playoffs: Has never happened

By Opponents: Adam Thielen blocks Brad Nortman, returned for

touchdown and Jasper Brinkley blocks Brad Nortman, returned for touchdown by Everson Griffen at Minnesota

11/30/14

Playoffs: Has never happened

PUNT BLOCKED FOR A SAFETY

By Panthers: Greg Hardy blocks Matt Dodge punt out of end

zone at New York Giants 9/12/10

Playoffs: Has never happened
By Opponents: Has never happened
Playoffs: Has never happened

PAT KICK MISSED

By Panthers: Graham Gano at Detroit 11/18/18

Playoffs: John Kasay at Chicago 1/15/06

By Opponents: Greg Joseph at Cleveland 12/9/18

Playoffs: Has never happened

PAT KICK BLOCKED

By Panthers: Julius Peppers blocks Matt Bryant kick vs. Tampa Bay 12/8/08

Playoffs: Has never happened

By Opponents: William Gholston blocks Graham Gano kick vs. Tampa Bay

12/24/17

Playoffs: Has never happened

BLOCKED PAT RETURNED FOR TWO POINT CONVERSION

By Panthers: Has never happened Playoffs: Has never happened

By Opponents: Stephone Anthony returns Graham Gano PAT attempt

blocked by Kevin Williams at New Orleans 12/06/15

Playoffs: Has never happened

SAFETY SCORED

By Panthers: Philip Rivers sacked in the end zone by Mario Addison

vs. San Diego 12/11/16

Playoffs: Has never happened

By Opponents: Cam Newton sacked in the end zone by Danielle Hunter

vs. Minnesota 9/25/16

Playoffs: Brad Nortman tackled in the end zone by Justin Bethel vs.

Arizona 1/3/15

FIELD GOAL BLOCKED

By Panthers: Kawann Short blocks Connor Barth's 52-yard field goal

attempt at Chicago

Playoffs: Shane Burton blocks Adam Vinatieri 36-yard field goal

attempt at New England 2/1/04

By Opponents: Dominique Rodgers-Cromartie blocks Graham Gano's

34-yard field goal attempt at New York Giants

12/20/15

Playoffs: Has never happened

BLOCKED FIELD GOAL RETURNED FOR TOUCHDOWN

By Panthers: Doug Evans returns John Carney 37-yard field goal 54

yards vs. San Diego 12/17/00 (kick blocked by Jay

Williams)

Playoffs: Has never happened

By Opponents: Aeneas Williams returns John Kasay 37-yard field goal

72 yards vs. Arizona 11/19/95 (kick blocked by Seth

Joyner)

Playoffs: Has never happened

TWO POINT ATTEMPT MADE

By Panthers: Cam Newton pass to Jarius Wright at Philadelphia 10/21/18

Playoffs: Cam Newton pass to Mike Tolbert vs. Arizona 1/24/16

By Opponents: Eli Manning pass to Rhett Ellison vs. New York Giants,

10/7/18

Playoffs: Peyton Manning pass to Bennie Fowler vs. Denver 1/7/16

TWO POINT ATTEMPT FAILED

By Panthers: Cam Newton pass attempt failed at Detroit 11/18/18
Playoffs: Jake Delhomme pass attempt failed vs. Arizona 1/10/08
By Opponents: Drew Brees pass attempt failed vs. New Orleans

12/17/18

Playoffs: Troy Aikman pass incomplete vs. Dallas 1/5/97

TWO POINT CONVERSION ATTEMPT RETURNED FOR DEFENSIVE TWO POINTS

By Panthers: Donte Jackson intercepted Drew Brees and returned for

conversion score vs. New Orleans 12/17/18

Playoffs: Has never happened
By Opponents: Has never happened
Playoffs: Has never happened

40 POINTS SCORED IN A GAME

By Panthers: 42, vs. Tampa Bay 11/4/18

Playoffs: 49, vs. Arizona 1/24/16

By Opponents: 52, at Pittsburgh 11/8/18

Playoffs: Has never happened

50 POINTS SCORED IN A GAME

By Panthers: 52, vs. Cincinnati 12/8/02

Playoffs: Has never happened

By Opponents: 52, at Pittsburgh 11/8/18

Playoffs: Has never happened

SHUTOUT SCORED IN A GAME

By Panthers: 38-0 vs. Atlanta Falcons 12/13/15

Playoffs: 23-0 at New York Giants 1/8/06 By Opponents: 41-0 vs. Atlanta 11/24/02

Playoffs: Has never happened

ALL-TIME CAREER SCORERS

SCORING	YEARS	TD	TDr	TDp	TDrt	FG		ATT	P	ΑT		ATT	2pt.	s	PTS
Kasay, John	1995-2010	0	0	0	0	351	-	424	42	29	-	438	0	0	1482
Gano, Graham	2012-2018	0	0	0	0	165	-	193	24	47	-	260	0	0	742
Smith, Steve	2001-13	75	2	67	6	0	-	0	(C	-	0	2	0	454
Newton, Cam	2011-2018	58	58	0	0	0	-	0	()	-	0	2	0	352
Stewart, Jonathan	2008-2017	58	51	7	0	0	-	0	()	-	0	0	0	348
Williams, DeAngelo	2006-2014	53	46	7	0	0	-	0	()	-	0	2	0	322
Muhammad, Muhsin	1996-2004; 2008-09	50	0	50	0	0	-	0	(C	-	0	2	0	304
Walls, Wesley	1996-2002	44	0	44	0	0	-	0	()	-	0	0	0	264
Olsen, Greg	2011-2018	37	0	37	0	0	-	0	()	-	0	2	0	226
Funchess, Devin	2015-2018	21	0	21	0	0	-	0	()	-	0	1	0	128
McCaffrey, Christian	2017-2018	20	9	11	0	0	-	0)	-	0	0	0	120
Davis, Stephen	2003-2005	20	20	0	0	0	-	0)	-	0	0	0	120
Ginn Jr., Ted	2013, 2015-2016	19	0	19	0	0	-	0)	-	0	0	0	114
Tolbert, Mike	2012-2016	19	13	6	0	0	-	0)	-	0	0	0	114
Mare, Olindo	2011	0	0	0	0	22	-	28		4	-	45	0	0	110
Benjamin, Kelvin	2014-2017	18	0	18	0	0	-	0)	-	0	0	0	108
Biakabutuka, Tshimanga	1996-2001	17	14	3	0	0	-	0)	-	0	0	0	102
Nedney, Joe	2000	0	0	0	0	26	-	28		0	-	20	0	0	98
Foster, DeShaun	2002-2007	14	10	4	0	0	-	0 0)	-	0 0	0	0	84
Carrier, Mark	1995-1998 2010-2013	13 13	0	13 13	0	0	-	0))	-	0	0 0	0	78 78
LaFell, Brandon Lane, Fred	1997-1999	13	13	0	0	0	_	0)		0	0	0	78
Jeffers, Patrick	1999-2001	12	0	12	0	0	-	0)	:	0	0	0	78 72
Ismail, Raghib	1996-1998	11	1	10	0	0	-	0)	-	0	0	0	66
Graham, Shayne	2002	0	0	0	0	13	-	18		1	-	21	0	0	60
Goings, Nick	2001-2008	9	6	3	0	0	_	0)	_	0	1	0	56
Johnson, Anthony	1995-1999	9	7	2	0	0	_	0)	_	0	1	0	56
Floyd, William	1998-2000	9	7	2	0	0	_	0)	_	0	0	0	54
Green, Willie	1995-1996	9	0	9	0	Ö	_	0)	_	0	0	0	54
Hoover, Brad	2000-2009	9	3	6	0	0	_	0)	_	0	0	0	54
King, Jeff	2006-2010	9	0	9	0	0	_	0)	_	0	0	0	54
Mangum, Kris	1997-2006	9	0	9	0	0	_	0)	_	0	0	0	54
Brown, Corey	2014-2016	8	0	7	1	0	_	0)	_	0	0	0	48
Carter, Drew	2004-2007	8	0	8	0	0	-	0	()	-	0	0	0	48
Proehl, Ricky	2003-2005	8	0	8	0	0	-	0	(C	-	0	0	0	48
Cunningham, Richie	1999-2000	0	0	0	0	8	-	10	2	2	-	23	0	0	46
Colbert, Keary	2004-2007	7	0	7	0	0	-	0	()	-	0	1	0	44
Medlock, Justin	2012	0	0	0	0	7	-	10	2	3	-	23	0	0	44
Hayes, Donald	1998-2001	7	0	7	0	0	-	0	()	-	0	0	0	42
Smith, Lamar	2002	7	7	0	0	0	-	0	(C	-	0	0	0	42
Dickson, Ed	2014-2017	6	0	5	1	0	-	0	()	-	0	0	0	36
Samuel, Curtis	2017-2018	6	2	4	0	0	-	0	()	-	0	0	0	36
Weinke, Chris	2001-2006	6	6	0	0	0	-	0)	-	0	0	0	36
Bates, Michael	1996-2000	5	0	0	5	0	-	0)	-	0	0	0	30
Brown, Dee	2002	5	4	1	0	0	-	0)	-	0	0	0	30
Delhomme, Jake	2003-2009	5	5	0	0	0	-	0)	-	0	0	0	30
Johnson, Keyshawn	2006	5	1	4	0	0	-	0)	-	0	0	0	30
Munnerlyn, Captain	2009-13; 2017-18	5	0	0	5	0	-	0)	-	0	0	0	30
Rosario, Dante	2007-2010	5	0	5	0	0	-	0)	-	0	0	0	30
Cottobory Jorrigha	1995-1998	4	4	0	0	0	-	0)	-	0	2	0	28
Cotchery, Jerricho	2014-2015	4	0	4	0	0	-	0)	-	0	1	0	26 24
Artis-Payne, Cameron	2015-2018	4 4	4	0	0	0	-	0 0)	-	0	0	0	24
Byrd, Isaac	2000-2002 1997-1999	4	0	4 4	0	0	-	0))	-	0 0	0 0	0	24 24
Carruth, Rae		4					-				-			0	24 24
Griffith, Howard	1995-1996 1997-2006	4	2	2	0	0	-	0))	-	0 0	0 0	0	24 24
Minter, Mike	1 777 - 2000	4	U	U	4	U	-	U	(J	-	U	U	U	24

						_					
Moore, Derrick	1995	4	4	0	0	0	- 0	0 - 0	0	0	24
Shockey, Jeremy	2011	4	0	4	0	0	- 0	0 - 0	0	0	24
Whittaker, Fozzy	2014-2018	4	2	2	0	0	- 0	0 - 0	0	0	24
Beuerlein, Steve	1996-2000	3	3	0	0	0	- 0	0 - 0	1	0	20
Gamble, Chris	2004-2012	3	0	0	3	0	- 0	0 - 0	0	0	18
Gettis, David	2010-13	3	0	3	0	0	- 0	0 - 0	0	0	18
Goodson, Mike	2009-2011	3	3	0	0	0	- 0	0 - 0	0	0	18
Greene, Scott	1996-1997	3	1	2	0		- 0	0 - 0	0	0	18
Hetherington, Chris	1999-2001	3	2	1	0		- 0	0 - 0	0	0	18
Huntley, Richard	2001	3	2	1	0		- 0	0 - 0	0	0	18
Metzelaars, Pete	1995	3	0	3	0		- 0	0 - 0	0	0	18
,			-								
Peppers, Julius	2002-09; 2017-18	3	0	0	3	-	- 0	0 - 0	0	0	18
Byrd, Damiere	2016-2018	3	0	2	1	-	- 0	0 - 0	0	0	18
Seidman, Mike	2003-2006	2	0	2	0	-	- 0	0 - 0	1	0	14
Catanzaro, Chandler	2018	0	0	0	0	_	- 3	4 - 4	0	0	13
Armah, Alex	2017-2018	2	2	0	0	0	- 0	0 - 0	0	0	12
Coleman, Kurt	2015-2017	2	0	0	2	0	- 0	0 - 0	0	0	12
Crawford, Casey	2000-2001	2	0	1	1	0	- 0	0 - 0	0	0	12
Davis, Eric	1996-2000	2	0	0	2	0	- 0	0 - 0	0	0	12
Evans, Doug	1998-2001	2	0	0	2	0	- 0	0 - 0	0	0	12
Fauria, Christian	2007	2	0	2	0	0	- 0	0 - 0	0	0	12
Gaines, Michael	2004-2006	2	2	0	0	0	- 0	0 - 0	0	0	12
Guliford, Eric	1995	2	0	1	1	0	- 0	0 - 0	0	0	12
Kinchen, Brian	1999-2000	2	0	2	0		- 0	0 - 0	0	0	12
Kuechly, Luke	2012-2018	2	0	0	2		- 0	0 - 0	Ö	0	12
Manning, Jr., Ricky	2003-2005	2	0	0	2		- 0	0 - 0	0	0	12
Marshall, Richard	2006-2010	2	0	0	2		- 0	0 - 0	0	0	12
Mills, Sam	1995-1997	2	0	0	2		- 0	0 - 0	0	0	12
	2018	2	0		0		- 0		0	0	12
Moore, DJ				2							
Murphy, Louis	2012	2	0	1	1	-	- 0	0 - 0	0	0	12
Norman, Josh	2011-2015	2	0	0	2	-	- 0	0 - 0	0	0	12
Pilares, Kealoha	2011-2012	2	0	1	1	-	- 0	0 - 0	0	0	12
Smith, Torrey	2018	2	0	2	0	-	- 0	0 - 0	0	0	12
Wiggins, Jermaine	2002	2	0	2	0	- C	- 0	0 - 0	0	0	12
Chandler, Jeff	2004	0	0	0	0	0	- 2	8 - 8	0	0	8
Christian, Bob	1995-1996	1	0	1	0	0	- 0	0 - 0	2	0	8
Davis, Thomas	2005-2018	0	0	0	1	0	- 0	0 - 0	0	1	8
Stone, Dwight	1995-1998	1	0	0	1	0	- 0	0 - 0	0	1	8
Sauerbrun, Todd	2001-2004	0	0	0	0	1	- 1	4 - 4	0	0	7
Anderson, C.J.	2018	1	0	1	0	0	- 0	0 - 0	0	0	6
Anderson, Rashard	2000-2001	1	0	0	1	0	- 0	0 - 0	0	0	6
Avant, Jason	2014	1	0	1	0	0	- 0	0 - 0	0	0	6
Barnidge, Gary	2008-12	1	0	1	0	0	- 0	0 - 0	0	0	6
Beebe, Don	1995	1	0	1	0	0	- 0	0 - 0	0	0	6
Bennett, Brandon	2004	1	1	0	0		- 0	0 - 0	0	0	6
Bersin, Brenton	2014-2017	1	0	1	0		- 0	0 - 0	Ö	0	6
Boston, Tre	2014-2016	1	0	0	1	_	- 0	0 - 0	Ö	0	6
Brockel, Richie	2011-2015	1	1	0	0	_	- 0	0 - 0	0	0	6
Broughton, Luther	1997-1998	1	0	1	0	_	- 0	0 - 0	0	0	6
Clay, Kaelin	2017	1	0	0	1	_	- 0	0 - 0	0	0	6
	2017	1	0		1		- 0	0 - 0		0	
Florence, Drayton				0		Ŭ			0		6
Gardner, Rod	2005	1	0	1	0	- C	- 0	0 - 0	0	0	6
Godfrey, Charles	2008-2014	1	0	0	1	- C	- 0	0 - 0	0	0	6
Greene, Kevin	1996; 1998-1999	1	0	0	1	0	- 0	0 - 0	0	0	6
Harper, Roman	2014-2015	1	0	0	1	Ŭ	- 0	0 - 0	0	0	6
Hitchcock, Jimmy	2000-2001	1	0	0	1	-	- 0	0 - 0	0	0	6
Hixon, Domenik	2013	1	0	1	0	- C	- 0	0 - 0	0	0	6
Jarrett, Dwayne	2007-2010	1	0	1	0	0	- 0	0 - 0	0	0	6
Jones, Colin	2012-2018	1	0	0	1	0	- 0	0 - 0	0	0	6
King, Shawn	1996-1998	1	0	0	1	0	- 0	0 - 0	0	0	6

					_	_								
Kragen, Greg	1995-1997	1	0	0	1	0	-	0	0	-	0	0	0	6
Lucas, Ken	2005-2008	1	0	0	1	0	-	0	0	-	0	0	0	6
Manhertz, Chris	2017-2018	1	0	1	0	0	-	0	0	-	0	0	0	6
McKyer, Tim	1995	1	0	0	1	0	-	0	0	-	0	0	0	6
Mills, Ernie	1997	1	0	1	0	0	-	0	0	-	0	0	0	6
Moorehead, Kindal	2003-07	1	0	0	1	0	-	0	0	-	0	0	0	6
Naanee, Legedu	2011	1	0	1	0	0	-	0	0	-	0	0	0	6
Ogbonnaya, Chris	2014	1	1	0	0	0	-	0	0	-	0	0	0	6
Oliver, Winslow	1996-1998	1	0	0	1	0	-	0	0	-	0	0	0	6
Philyaw, Dino	1995-1996	1	1	0	0	0	-	0	0	-	0	0	0	6
Robertson, Jamal	2004-2005	1	1	0	0	0	-	0	0	-	0	0	0	6
Shepard, Russell	2017	1	0	1	0	0	-	0	0	-	0	0	0	6
Smart, Rod	2002-2005	1	0	0	1	0	-	0	0	-	0	0	0	6
Thomas, Ian	2018	1	0	1	0	0	-	0	0	-	0	0	0	6
Thompson, Shaq	2015-2018	1	0	0	1	0	-	0	0	-	0	0	0	6
Uwaezuoke, Iheanyi	2000	1	0	0	1	0	-	0	0	-	0	0	0	6
Vaughan, Josh	2010-2011	1	1	0	0	0	-	0	0	-	0	0	0	6
Wallace, Al	2002-2006	1	0	0	1	0	-	0	0	-	0	0	0	6
Wesley, Dante	2002-05; 2007-09	1	0	0	1	0	-	0	0	-	0	0	0	6
White, Melvin	2013-2014	1	0	0	1	0	-	0	0	-	0	0	0	6
Witherspoon, Will	2002-2005	1	0	0	1	0	-	0	0	-	0	0	0	6
Workman, Vince	1995	1	1	0	0	0	-	0	0	-	0	0	0	6
Wright, Jarius	2018	1	0	1	0	0	-	0	0	-	0	0	0	6
Hardy, Greg	2010-2014	0	0	0	0	0	-	0	0	-	0	0	2	4
Hilbert, Jon	2002	0	0	0	0	0	-	2	3	-	3	0	0	3
Addison, Mario	2012-2018	0	0	0	0	0	-	0	0	-	0	0	1	2
Applewhite, Antwan	2011-2012	0	0	0	0	0	-	0	0	-	0	0	1	2
Jackson, Donte	2018	0	0	0	0	0	-	0	0	-	0	1	0	2
Onatolu, Kenny	2012	0	0	0	0	0	-	0	0	-	0	0	1	2
Rasby, Walter	1995-1997	0	0	0	0	0	-	0	0	-	0	1	0	2
Rucker, Mike	1999-2007	0	0	0	0	0	-	0	0	-	0	0	1	2
Thomas, Hollis	2009	0	0	0	0	0	-	0	0	-	0	0	1	2
TOTALS		897	323	502	73	596	-	719	825	-	849	23	9	8063

ALL-TIME CAREER PASSERS

PASSING YARDS Newton, Cam	YEARS 2011-2018	ATT 3,891	CMP 2,321	PCT 59.7%	YDS 28,469	TD 182	INT 107	SACK 285	YDS LOST 2,156	Rtg 86.4	300yd 19
Delhomme, Jake	2003-2009	2,669	1,580	59.2%	19,258	120	89	154	1,158	82.6	11
Beuerlein, Steve	1996-2000	1,723	1,041	60.4%	12,690	86	50	191	1,109	87.7	8
Collins, Kerry	1995-1998	1,723	694	51.8%	8,306	47	54	79	515	66.0	5
Weinke, Chris	2001-2006	687	373	54.3%	3,800	14	26	42	267	61.4	2
Peete, Rodney	2001-2000	392	228	58.2%	2,652	15	14	34	212	76.6	3
Moore, Matt	2007-2010	392	227	57.9%	2,640	16	17	28	208	73.9	1
Clausen, Jimmy	2010-2012	299	157	52.5%	1,558	3	9	33	223	58.4	0
Anderson, Derek	2010-2012	168	111	66.1%	1,265		5	4	17	90.0	0
Testaverde, Vinny	2007	172	94	54.7%	952	5	6	9	46	65.8	0
Carr, David	2007	136	73	53.7%	635	3	5	13	74	58.3	0
Reich, Frank	1995	84	37	44.0%	441	2	2	12	100	58.7	1
Heinicke, Taylor	2018	57	35	61.4%	320	1	3	2	100 17	60.6	0
St. Pierre, Brian	2010	28	13	46.4%	173	1	2	3	23	48.7	0
Fasani, Randy	2010	44	15	34.1%	173	0	4	7	60	8.8	0
•	2002	30	17	56.7%	133	1	3	3	24	39.3	0
Lytle, Matt	1999-2000	35		51.4%		0	1	8	57	48.6	
Lewis, Jeff	1999-2000	17	18 11	64.7%	131 100	0	3	2	8	40.9	0 0
Trudeau, Jack		17	6	54.5%	56				0		
Basanez, Brett McCaffrey, Christian	2006-2008 2017-2018	1	1	100.0%	50	0 1	1 0	0 0	0	30.9 158.3	0 0
-		12		50.0%	47	0		1	10	60.1	
Pike, Tony	2010 1995	2	6 1	50.0%	47	0	0 1	0	0	56.3	0 0
Guliford, Eric Allen, Kyle	2018	4	4	100.0%	38	0	0	0	0	106.3	0
	2018	8	4	50.0%	34	0	0	2	15	61.5	0
Craig, Dameyune Naanee, Legedu	2001	1	1	100.0%	27	0	0	0	0	118.8	0
Edwards, Armanti	2011-2013	3	2	66.7%	11	0	0	0	0	72.9	0
	2010-2013	6	1	16.7%	2	0	0	1	6	39.6	0
McCown, Josh Bono, Steve	1999	1	0	0.0%	0	0	0	0	0	39.6	0
	2001-2002	1	0	0.0%	0	0	1	0	0	0.0	0
Brown, Dee Floyd, William	1998-2000	1	0	0.0%	0	0	1	0	0	0.0	0
Foster, DeShaun	2002-2005	1	0	0.0%	0	0	0	0	0	39.6	0
Huntley, Richard	2002-2003	1	0	0.0%	0	0	0	1	0	39.6	0
Johnson, Keyshawn	2001	1	0	0.0%	0	0	1	0	0	0.0	0
LaFell, Brandon	2010-2013	1	0	0.0%	0	0	0	0	0	39.6	0
Palardy, Michael	2017-2018	1	0	0.0%	0	0	0	0	0	39.6	0
Proehl, Ricky	2003-2004	1	0	0.0%	0	0	0	0	0	39.6	0
Sauerbrun, Todd	2003-2004	1	0	0.0%	0	0	0	0	0	39.6	0
Smith, Steve	2001-2004	1	0	0.0%	0	0	0	0	0	39.6	0
Walter, Ken	1997-2000	2	0	0.0%	0	0	0	0	0	39.6	0
Workman, Vince	1995	1	0	0.0%	0	0	0	0	0	39.6	0
TOTAL	1333	12,226			84,005	504	405	914	6,305	78.9	50
TOTAL		12,220	7,071	37.6%	64,003	304	403	314	0,303	76.9	30
TEAM YEAR BY YEAR	1995	537	263	49.0%	3,304	16	25	38	258	59.1	3
	1996	487	273	56.1%	3,333	22	11	36	250	83.0	1
	1997	534	289	54.1%	3,156	17	24	44	311	63.7	1
	1998	507	292	57.6%	3,624	25	18	54	302	81.5	1
	1999	575	345	60.0%	4,447	36	15	51	286	94.3	4
	2000	566	340	60.1%	3,850	19	19	69	382	77.7	4
	2001	579	314	54.2%	3,098	12	22	32	216	60.7	1

2002	464	255	55.0%	2,981	15	22	44	287	65.7	3
2003	460	270	58.7%	3,238	19	16	26	188	79.6	2
2004	536	311	58.0%	3,889	29	15	33	246	87.0	4
2005	449	269	59.9%	3,485	25	16	28	214	88.1	1
2006	539	325	60.3%	3,486	19	17	32	222	77.9	2
2007	505	285	56.4%	2,941	19	17	33	206	71.9	1
2008	414	246	59.4%	3,288	15	12	20	130	84.7	0
2009	465	264	56.8%	3,070	16	20	33	271	70.5	2
2010	484	256	52.9%	2,635	9	21	50	346	57.0	1
2011	519	312	60.1%	4,089	21	17	35	260	84.9	3
2012	490	284	58.0%	3,927	19	12	36	244	86.5	3
2013	473	292	61.7%	3,379	24	13	43	336	88.8	1
2014	545	327	60.0%	3,828	23	12	42	317	86.2	1
2015	501	300	59.9%	3,873	35	10	33	284	99.2	3
2016	563	306	54.4%	3,962	21	19	36	277	75.1	3
2017	501	293	58.5%	3,319	22	16	35	242	79.7	2
2018	533	360	67.5%	3,803	26	16	31	230	91.9	3
TOTAL	12,226	7,071	57.8%	84,005	504	405	914	6,305	78.9	50

ALL-TIME CAREER RUSHERS

RUSHING YARDS	YEARS	RSH	YDS	AVG	LONG		100-yd. gms.
Stewart, Jonathan	2008-2017	1,699	7,318	4.3	69t	51	16
Williams, DeAngelo	2006-2014	1,432	6,846	4.8	77 7 0:	46	18
Newton, Cam	2011-2018	929	4,808	5.2	72t	58	3
Foster, DeShaun	2002-2007	851	3,336	3.9	71	10	7
Biakabutuka, Tshimanga		611	2,530	4.1	67t	14	7
Davis, Stephen	2003-2005	522	2,085	4.0	40	20	7
Lane, Fred	1997-1999	502	2,001	4.0	50	13	6
Johnson, Anthony	1995-1999	482	1,795	3.7	29	7	6
McCaffrey, Christian	2017-2018	332	1,515	4.6	59	9	4
Goings, Nick	2001-2008	400	1,470	3.7	57t	6	5
Tolbert, Mike	2012-2016	289	992	3.4	29	13	0
Hoover, Brad	2000-2009	284	961	3.4	35	3	1
Moore, Derrick	1995	195	740	3.8	53t	4	2
Smith, Lamar	2002	209	737	3.5	59	7	1
Huntley, Richard	2001	165	665	4.0	25	2	1
Whittaker, Fozzy	2014-2018	121	536	4.4	25	2	1
Goodson, Mike	2009-2011	125	501	4.0	45	3	2
Artis-Payne, Cameron	2015-2018	102	435	4.3	43	4	0
Smith, Steve	2001-2013	57	387	6.8	39	2	0
Brown, Dee	2002	102	360	3.5	24	4	1
Beuerlein, Steve	1996-2000	109	305	2.8	20	3	0
Delhomme, Jake	2003-2009	152	260	1.7	13	5	0
Collins, Kerry	1995-1998	107	217	2.0	21	4	0
Griffith, Howard	1995-1996	77	204	2.6	15	2	0
Ginn Jr., Ted	2013, 2015-2016	22	187	8.5	43	0	0
Oliver, Winslow	1996-1998	48	183	3.8	16	0	0
Floyd, William	1998-2000	79	182	2.3	16	7	0
Christian, Bob	1995-1996	41	158	3.9	17	0	0
Greene, Scott	1996-1997	45	157	3.5	10t	1	0
Ismail, Raghib	1996-1998	15	154	10.3	36	1	0
Moore, DJ	2018	13	172	13.2	32	0	0
Weinke, Chris	2001-2006	54	148	2.7	23	6	0
Samuel, Curtis	2017-2018	12	148	12.3	33	2	0
Brown, Corey	2014-2016	16	139	8.7	28	0	0
Sutton, Tyrell	2009-2010	25	139	5.6	32	0	0
Workman, Vince	1995	35	139	4.0	14	1	0
LaFell, Brandon	2010-2013	6	110	18.3	60	0	0
Anderson, C.J.	2018	22	105	4.8	22	0	0
Fasani, Randy	2002	18	95	5.3	19	0	0
Thomas, Blair	1995	22	90	4.1	13	0	0
Hetherington, Chris	1999-2001	30	84	2.8	14	2	0
Reaves, Darrin	2014	31	78	2.5	9	0	0
Muhammad, Muhsin	1996-2004	11	64	5.8	20	0	0
Baldwin, Randy	1995	23	61	2.7	9	0	0
Smart, Rod	2002-2005	27	61	2.3	6	0	0
Carr, David	2007	17	59	3.5	15	0	0
Clausen, Jimmy	2010-2012	23	57	2.5	11	0	0
Harris, Joey	2004	15	53	3.5	19	0	0
Ogbonnaya, Chris	2014	14	50	3.6	9	1	0
Robertson, Jamal	2004-2005	14	41	2.9	11	1	0
Wright, Jarius	2018	2	39	19.5	34	0	0

					_	_	_
Philyaw, Dino	1996	12	38	3.2	8	1	0
Lewis, Jeff	1999-2000	12	37	3.1	19	0	0
Heinicke, Taylor	2018	5	31	6.2	19	0	0
Vaughan, Josh	2010-2011	10	31	3.1	9	1	0
Carruth, Rae	1996-1999	7	27	3.9	6	0	0
Clay, Kaelin	2017	2	27	13.5	29	0	0
Moore, Matt	2007-2010	20	27	1.4	8	0	0
Bates, Michael	1996-2000	8	25	3.1	12	0	0
Craig, Dameyune	1999-2001	5	24	4.8	13	0	0
Shelton, Eric	2005-2006	8	23	2.9	9	0	0
Anderson, Derek	2011-2017	25	22	0.9	8	0	0
Fiammetta, Tony	2009-2010	7	22	3.1	11	0	0
Testaverde, Vinny	2007	9	22	2.4	16	0	0
-		2		10.0	17		
Metcalf, Eric	1999		20			0	0
Montgomery, Joe	2002	7	20	2.9	5	0	0
Shepard, Russell	2017	2	19	9.5	11	0	0
Carter, Drew	2004-2007	2	18	9.0	11	0	0
Bennett, Brandon	2004	6	17	2.8	11	1	0
Pilares, Kealoha	2011-2012	1	17	17.0	5	0	0
Cotchery, Jerricho	2014-2015	1	16	16.0	16	0	0
Jeffers, Patrick	1999-2001	2	16	8.0	23	0	0
Adams, Joe	2012	3	13	4.3	5	0	0
Armah, Alex	2017-2018	7	13	1.9	4	2	0
Brockel, Richie	2011-2015	4	13	3.3	7t	1	0
Peete, Rodney	2002-2004	23	13	0.6	10	0	0
Byrd, Damiere	2016-2018	1	12	12.0	12	0	0
Edwards, Armanti	2010-2013	2	12	6.0	7	0	0
Hoard, Leroy	1996	5	11	2.2	5	0	0
Jarrett, Dwayne	2007-2010	1	11	11.0	11	0	0
Felton, Jerome	2011	3	10	3.3	4	0	0
Stone, Dwight	1995-1998	2	9	4.5	6	0	0
Lytle, Matt	2001	2	8	4.0	4	0	0
Barner, Kenjon	2013	6	7	1.2	2	0	0
Colbert, Kerry	2004-2007	1	6	6.0	6	0	0
Senn, Jordan	2010-2013	1	5	5.0	5	0	0
Smith, Armond	2012-2013	7	5	0.7	5	0	0
Johnson, Keyshawn	2006	1	4	4.0	4	1	0
Haynes, Alex	2007	3	3	1.0	3	0	0
Murphy, Louis	2012	1	3	3.0	3	0	0
Reich, Frank	1995	1	3	3.0	3	0	0
Basanez, Brett	2006	1	2	2.0	2	0	0
Gettis, David	2010-2012	3	2	0.7	19	0	0
Guliford, Eric		2	2				
'	1995			1.0	1	0	0
Avant, Jason	2014	1	1	1.0	1	0	0
Green, Willie	1995-1996	1	1	1.0	1	0	0
Proehl, Ricky	2003-2005	2	1	0.5	9	0	0
Baker, Jason	2005-2011	1	0	0.0	0	0	0
Poole, Tauren	2014	1	0	0.0	0	0	0
Sauerbrun, Todd	2001-2004	1	0	0.0	0	0	0
Nortman, Brad	2012-2015	1	-1	-1.0	-1	0	0
Webb, Joe	2014-2016	1	-1	-1.0	-1	0	0
Bono, Steve	1999	2	-2	-1.0	-1	0	0
Byrd, Isaac	2000-2002	2	-2	-1.0	-2	0	0
Presley, De'Andre	2014	1	-2	-2.0	-2	0	0
Rosario, Dante	2007-2010	1	-2	-2.0	-2	0	0
McCown, Josh	2008	4	-3	-0.8	0	0	0

Carrier, Mark Hankton, Karl Nakamura, Haruki Walter, Ken TOTAL	1995-1998 2000-2006 2012 1997-2000	3 2 1 5 10,797	-4 -4 -4 -5 44,596	-1.3 -2.0 -4.0 -1.0 4.1	4 2 -4 -5 77	0 0 0 0 321	0 0 0 0 88
TEAM YEAR BY YEAR	1995 1996 1997 1998 1999 2000 2001 2002 2003 2004 2005 2006 2007 2008 2009 2010 2011 2012 2013 2014 2015 2016 2017 2018	454 502 441 405 356 363 354 452 522 422 487 423 451 504 525 428 445 462 483 473 526 453 490 379	1,573 1,729 1,770 1,458 1,525 1,186 1,372 1,586 2,091 1,582 1,679 1,659 1,824 2,437 2,498 1,846 2,408 2,088 2,026 2,036 2,282 1,814 2,102 2,025	3.5 3.4 4.0 3.6 4.3 3.9 3.5 4.0 3.7 3.4 3.9 4.0 4.8 4.3 5.4 4.5 4.3 4.3 4.0 4.3 5.3	53t 35t 50 41 67t 43 39 59 40 71 70t 43t 75 69t 77 60 74t 72t 56 69t 47 47 69 59	10 9 11 11 12 7 9 11 9 10 17 7 7 30 18 7 26 21 14 10 19 16 15	2 5 6 4 2 2 2 7 6 2 4 3 10 9 4 1 2 1 3 2 2 4 3
TOTAL		10,800	44,596	4.1	77	321	87

ALL-TIME CAREER RECEIVERS

RECEIVING YARDS	YEARS	REC	YDS	AVG	LONG		100-YD GAMES
Smith, Steve	2001-2013	836	12,197	14.6	80t	67	43
Muhammad, Muhsin	1996-04; 2008-09	696	9,255	13.3	72t	50	27
Olsen, Greg	2011-2018	472	5,866	12.4	78t	37	10
Walls, Wesley	1996-2002	324	3,902	12.0	54	44	3
Carrier, Mark	1995-1998	176	2,547	14.5	66t	13	5
Benjamin, Kelvin	2014-2017	168	2,424	14.4	51	18	5
LaFell, Brandon	2010-2013	167	2,385	14.3	91t	13	2
Funchess, Devin	2015-2018	161	2,233	13.9	52	21	2
Ginn Jr., Ted	2013, 2015-2016	134	2,047	15.3	88t	19	2
Hayes, Donald	1998-2001	132	1,855	14.1	56t	7	2
Ismail, Raghib	1996-1998	117	1,657	14.2	62	10	5
Williams, DeAngelo	2006-2014	178	1,621	9.1	72t	7	1
McCaffrey, Christian	2017-2018	186	1,496	8.0	38	11	3
Green, Willie	1995-1996	93	1,496	16.1	89t	9	5
Colbert, Keary	2004-2007	109	1,424	13.1	63	7	2
Mangum, Kris	1997-2006	151	1,424	9.4	35	9	0
Proehl, Ricky	2003-2005	86	1,327	15.4	69	8	2
Stewart, Jonathan	2008-2017	162	1,295	8.0	55t	7	1
Jeffers, Patrick	1999-2001	77	1,209	15.7	88t	12	5
Cotchery, Jerricho	2014-2015	87	1,065	12.2	59	4	0
Hoover, Brad	2000-2009	145	1,046	7.2	34	6	0
Brown, Corey	2014-2016	79	1,019	12.9	47t	7	0
Foster, DeShaun	2002-2007	126	996	7.9	47	4	0
Carter, Drew	2004-2007	71	977	13.8	49	8	2
King, Jeff	2006-2010	112	923	8.2	31	9	0
Byrd, Isaac	2000-2002	73	897	12.3	42	4	0
Rosario, Dante	2007-2010	82	894	10.9	54	5	0
Goings, Nick	2001-2008	110	880	8.0	37	3	0
Johnson, Anthony	1995-1999	103	816	7.9	55	2	0
Johnson, Keyshawn	2006	70	815	11.6	40	4	1
Dickson, Ed	2014-2017	67	807	12.0	64	5	1
Carruth, Rae	1997-1999	62	804	13.0	52	4	2
Biakabutuka, Tshimanga		77	789	10.2	47	3	0
Tolbert, Mike	2012-2016	94	771	8.2	40	6	0
Moore, DJ	2018	51	707	13.9	82	2	1
Samuel, Curtis	2017-2018	52	537	10.3	33	4	0
Gettis, David	2010-2012	37	508	13.7	88	3	1
Naanee, Legedu	2011	44	467	10.6	28	1	0
Shockey, Jeremy	2011	37	455	12.3	29	4	0
Guliford, Eric	1995	29	444	15.3	49	1	0
Jarrett, Dwayne	2007-2010	35	428	12.2	30t	1	0
Wright, Jarius	2018	41	427	10.4	33	1	0
Floyd, William	1998-2000	62	416	6.7	25	2	0
Bersin, Brenton	2014-2017	32	415	13.0	30	1	0
Whittaker, Fozzy	2014-2018	47	397	8.4	28t	2	0
Murphy, Louis	2012	25	336	13.4	55	1	0
Gaines, Michael	2004-2006	31	335	10.8	38	2	0
Goodson, Mike	2009-2011	43	329	7.7	32	0	0
Barnidge, Gary	2008-2012	18	320	17.8	55	1	0
Griffith, Howard	1995-1996	38	286	7.5	21	2	0
Greene, Scott	1996-1997	42	284	6.8	25	2	0

	1007 1000	40	075	<i>c</i>	0.0	•	•	
Lane, Fred	1997-1999	43	275	6.4	23	0	0	
Thomas, Ian	2018	31	272	8.8	27	1	0	
Hankton, Karl	2000-2006	20	267	13.4	31	0	0	
Christian, Bob	1995-1996	29	255	8.8	23	1	0	
Hetherington, Chris	1999-2001	37	240	6.5	19	1	0	
Davis, Stephen	2003-2005	21	236	11.2	25	0	0	
Shepard, Russell	2017	17	202	11.9	40t	1	0	
Avant, Jason	2014	21	201	9.6	22	1	0	
Oliver, Winslow	1996-1998	21	191	9.1	29	0	0	
Smith, Torrey	2018	17	190	11.2	35	2	0	
-		13	181	13.9	33 37			
Hackett, DJ	2008					0	0	
Metzelaars, Pete	1995	20	171	8.6	27	3	0	
Smith, Lamar	2002	20	167	8.4	58	0	0	
Broughton, Luther	1997-1998; 2001	8	164	20.5	68t	1	0	
Seidman, Mike	2003-2006	18	158	8.8	27	2	0	
Beebe, Don	1995	14	152	10.9	24	1	0	
Metcalf, Eric	1999	11	133	12.1	33	0	0	
Sutton, Tyrell	2009-2010	18	132	7.3	14	0	0	
Byrd, Damiere	2016-2018	12	129	10.8	21	2	0	
Mills, Ernie	1997	11	127	11.5	37	1	0	
Wiggins, Jermaine	2002-2003	16	125	7.8	23	2	0	
Edwards, Armanti	2010-2013	5	121	24.2	82	0	0	
Clowney, David	2010-2013	6	102	17.0	31	0	0	
•								
Huntley, Richard	2001	21	101	4.8	23	1	0	
Brown, Dee	2002	17	86	5.1	15	1	0	
Artis-Payne, Cameron	2015-2018	8	84	10.5	20	0	0	
Gardner, Rod	2005	9	84	9.3	15	1	0	
Manhertz, Chris	2016-2018	5	79	15.8	50t	1	0	
Workman, Vince	1995	13	74	5.7	14	0	0	
Moore, Kenny	2008-2009	6	59	9.8	22	0	0	
Clay, Kaelin	2017	5	57	11.4	15	0	0	
Crawford, Casey	2000-2001	5	57	11.4	16	1	0	
Hixon, Domenik	2013	7	55	7.9	14t	1	0	
Kinchen, Brian	1999-2000	6	52	8.7	26t	2	0	
Rasby, Walter	1995-1997	6	48	8.0	15	0	0	
-		4	46	11.5	21		0	
Uwaezuoke, Iheanyi	2000					0		
Williams, Brandon	2013-2015	4	44	11.0	16	0	0	
Pilares, Kealoha	2011-2012	2	42	21.0	36t	1	0	
Bates, Michael	1996-2000	6	40	6.7	23	0	0	
Fauria, Christian	2007	5	39	7.8	16	2	0	
Biddle, Taye	2006	3	37	12.3	22	0	0	
Robinson, Ryne	2007-2008	4	35	8.8	12	0	0	
Fiammetta, Tony	2009-2010	5	34	6.8	11	0	0	
Newton, Cam	2011-2018	1	33	33.0	27	0	0	
Campbell, Matt	1995-2000	3	32	10.7	12	0	0	
Jones, Mark	2008	2	32	16.0	19	0	0	
Reaves, Darrin	2014	5	31	6.2	16	0	0	
Hartsock, Ben	2011-2013	2	30	15.0	25	0	0	
Brockel, Richie	2011-2015	4	25	6.3	12	0	0	
Anderson, C.J.	2018	1	24	24.0	24	1	0	
Felton, Jerome	2011	2	24	12.0	17	0	0	
Thomas, Blair	1995	3	24	8.0	14	0	0	
Tillman, Lawyer	1995	2	22	11.0	12	0	0	
Webb, Joe	2014-2016	2	19	9.5	16	0	0	
Stone, Dwight	1995-1998	2	18	9.0	11	0	0	
Smart, Rod	2002-2005	4	16	4.0	5	0	0	
•								

Dyson, Kevin	2003	2	15	7.5	9	0	0
Haynes, Alex	2007	3	14	4.7	6	0	0
Moore, Derrick	1995	4	12	3.0	5	0	0
Barner, Kenjon	2013, 2018	3	10	3.3	5	0	0
Simonson, Scott	2015-2017	1	10	10.0	10	0	0
Adams, Joe	2012	1	7	7.0	7	0	0
Martin, Charly	2009-2010	1	6	6.0	6	0	0
Shelton, Eric	2006	1	6	6.0	6	0	0
Ajirotutu, Seyi	2011	1	4	4.0	4	0	0
Craig, Dameyune	1999-2001	2	4	2.0	4	0	0
Dennis, Mark	1995-1996	1	3	3.0	3	0	0
Gross, Jordan	2003-13	0	1	0.0	1	0	0
Collins, Kerry	1995-1998	1	-11	-11.0	-11	0	0
TOTAL		7,071	84,005	11.9	91t	504	133
TEAM YEAR BY YEAR	1995	263	3,304	12.6	89t	16	7
	1996	273	3,333	12.2	55	22	3
	1997	289	3,156	10.9	59t	17	5
	1998	292	3,624	12.4	72t	25	7
	1999	345	4,447	12.9	88t	36	11
	2000	340	3,850	11.3	54	19	7
	2001	314	3,098	9.9	48	12	2
	2002	255	2,981	11.7	69	15	5
	2003	270	3,238	12.0	67t	19	5
	2004	311	3,889	12.5	63	29	9
	2005	269	3,485	13.0	80t	25	10
	2006	325	3,486	10.7	72t	19	7
	2007	285	2,941	10.3	74t	19	5
	2008	246	3,288	13.4	65t	15	9
	2009	264	3,070	11.6	66	16	2
	2010	256	2,635	10.3	88t	9	1
	2011	312	4,089	13.1	91t	21	8
	2012	284	3,927	13.8	82	19	6
	2013	292	3,379	11.6	79t	24	1
	2014	327	3,828	11.7	51	23	6
	2015	300	3,873	12.9	74t	35	4
	2016	306	3,962	12.9	88t	21	4
	2017	293	3,319	11.3	64	22	4
	2018	360	3,803	10.6	82	26	3
TOTAL		7,071	84,005	11.9	91t	504	131

ALL-TIME CAREER INTERCEPTORS

INTERCEPTORS	YEARS	INTS	YDS	AVG	LONG	TDs
Gamble, Chris	2004-2012	27	326	12.1	61t	2
Davis, Eric	1996-2000	25	226	9.0	56t	2
Minter, Mike	1997-2006	17	421	24.8	62	4
Kuechly, Luke	2012-2018	16	127	7.9	32t	1
Marshall, Richard	2006-2010	14	315	22.5	73	2
Evans, Doug	1998-2001	14	162	11.6	49	1
Lucas, Ken	2005-2008	13	158	12.2	43	0
Davis, Thomas	2005-2018	13	79	6.1	31	0
Godfrey, Charles	2008-2014	11	179	16.3	38	1
Coleman, Kurt	2015-2017	11	146	13.3	37	2
Grant, Deon	2000-2003	11	137	12.5	43	0
Beason, Jon	2007-2013	9	107	11.9	44	0
Manning, Ricky	2003-2005	9	99	11.0	30	1
Munnerlyn, Captain	2009-13; 2017-18	8	232	29.0	74t	5
Norman, Josh	2012-2015	7	172	24.6	46t	2
Maxie, Brett	1995-1996	7	94	13.4	49	0
Witherspoon, Will	2002-2005	7	93	13.3	35	1
Cota, Chad	1995-1997	7	91	13.0	35	0
Mills, Sam	1995-1997	7	86	12.3	36t	1
Martin, Sherrod	2009-2012	7	85	12.1	34	0
Hitchcock, Jimmy	2000-2001	6	181	30.2	88t	1
Peppers, Julius	2002-09; 2017-18	6	177	29.5	97	2
Terrell, Pat	1995-1997	6	39	6.5	21	0
Morgan, Dan	2001-2007	5	56	11.2	22	0
Adams, Mike	2017-2018	5	53	10.6	40	0
Harris, Chris	2007-2009	5	49	9.8	30	0
Poole, Tyrone	1995-1997	5	43	8.6	35	0
Howard, Reggie	2001-2003	5	37	7.4	16	0
Wallace, Al	2002-2006	4	96	24.0	53	0
Brady, Jeff	1998	4	85	21.3	43	0
Branch, Colin	2003-2006	4	79	19.8	76	0
Mitchell, Mike	2013	4	63	15.8	38	0
Harper, Roman	2014-2015	4	43	10.8	31t	1
Bradberry, James	2016-2018	5	53	10.6	29	0
Jackson, Donte	2018	4	0	0.0	0	0
Boston, Tre	2014-2016	3	113	37.7	84t	1
McKyer, Tim	1995	3	99	33.0	96t	1
McCree, Marlon	2005	3	73	24.3	46	0
White, Melvin	2013-2014	3	32	10.7	23	0
Cook, Toi	1996-1997	3	28	9.3	22	0
Worley, Daryl	2016-2017	3	22	7.3	22	0
Cooper, Deke	2002; 2007	3	19	6.3	19	0
Anderson, James	2006-2012	3	6	2.0	5	0
Lester, Robert	2013-2014	3	5	1.7	5	0
Cason, Antoine	2014	2	81	40.5	80	0
Fields, Mark	2002-2004	2	51	25.5	30	0
Florence, Drayton	2013	2	40	20.0	38t	1
Nakamura, Haruki	2012	2	39	19.5	21	0
Buckner, Brentson	2001-2005	2	37	18.5	29	0
Alexander, Brent	1998-1999	2	18	9.0	18	0
Greene, Kevin	1996,1998-1999	2	18	9.0	18	0

Wells, Dean	1999-2001	2	15	7.5	14	0
McDaniel, Emmanuel	2002	2	13	6.5	13	0
Jones, Colin	2012-2018	2	10	5.0	10	0
Cousin, Terry	2002	2	4	2.0	4	0
Gilbert, Sean	1998-2002	2	4	2.0	4	0
Benwikere, Bené	2014-2016	2	1	0.5	1	0
Williams, Shaun	2006	2	1	0.5	1	0
Tillman, Charles	2015	2	0	0.0	0	0
Stanford, R.J.	2010-2011	1	53	53.0	53	0
Smith, Rod	1995-1996,1997-1998	1	43	43.0	43	0
Lofton, Steve	1995-1996,1998-1999	1	42	42.0	42	0
Reid, Eric	2018	1	39	39.0	39	0
DeCoud, Thomas	2014	1	35	35.0	35	0
McDowell, Bubba	1995	1	33	33.0	33	0
Kragen, Greg	1995-1997	1	29	29.0	29	0
Edwards, Dwan	2012-2015	1	27	27.0	27	0
Richardson, Damien	1998-2004	1	27	27.0	27	0
McClain, Robert	2010; 2015-2016	1	24	24.0	24	0
Veland, Tony	1998	1	24	24.0	24	0
Allen, Brian	2002-2004	1	21	21.0	21	0
Senn, Jordan	2009-2013	1	21	21.0	21	0
Nelson, Jonathan	2011	1	20	20.0	20	0
Williams, Teddy	2015-2017	1	19	19.0	19	0
Moorehead, Kindal	2003-2007	1	17	17.0	17	1
Thompson, Shaq	2015-2018	1	12	12.0	12	0
Barrow, Micheal	1997-1999	1	10	10.0	10	0
Burton, Shane	2002-2003	1	10	10.0	10	0
Hawkins, Artrell	2004	1	9	9.0	9	0
Kesier, Thomas	2011-2012	1	9	9.0	9	0
Klein, A.J.	2013-2015	1	8	8.0	8	0
Morton, Christian	2006	1	8	8.0	8	0
Ealy, Kony	2014-2016	1	7	7.0	7	0
McGill, Lenny	1998	1	6	6.0	6	0
Johnson, Ed	2010	1	5	5.0	5	0
Manuel, Marquand	2007	1	4	4.0	4	0
Lloyd, Greg	1998	1	3	3.0	3	0
King, Shawn	1995-1998	1	1	1.0	1	0
Lathon, Lamar	1995-1998	1	1	1.0	1	0
Anderson, Rashard	2000-2001	1	0	0.0	0	0
Brown, Everette	2009-2010	1	0	0.0	0	0
Diggs, Na'il	2006-2009	1	0	0.0	0	0
Navies, Hannibal	2000-2002	1	0	0.0	0	0
Obada, Efe	2018	1	0	0.0	0	0
Pieri, Damon	1995-1997	1	0	0.0	0	0
Robinson, Eugene	2000	1	0	0.0	0	0
Rucker, Mike	1999-2007	1	0	0.0	0	0
Thomas, Josh	2011-13	1	0	0.0	0	0
Towns, Lester	2000-2003	1	0	0.0	0	0
Williams, Jay	2000-2002	1	0	0.0	0	0
Woodall, Lee	2000	1	0	0.0	0	0
Pugh, Jordan	2010-2011	1	-2 5 3 5 7	-2.0	-2 07	0
TOTAL		385	5,357	13.9	97	31

ALL-TIME 300-YARD PASSING GAMES

Newton, Cam 9/18/2011 Green Bay 46 28 432 1 3 Weinke, Chris 12/10/2006 New York Giants 61 34 423 1 3 Newton, Cam 19/11/2011 at Arizona 37 24 422 2 1 1 Beuerlein, Steve 10/12/2019 at Green Bay 42 29 373 3 0 Beuerlein, Steve 12/18/1999 San Francisco 38 27 368 4 0 Delhomme, Jake 10/15/2006 at Baltimore 39 24 365 2 2 2 Beuerlein, Steve 910/2000 at San Francisco 32 24 365 3 1 Newton, Cam 11/18/2018 at Detroit 33 26 355 3 1 Newton, Cam 9/18/2016 San Francisco 40 24 353 4 1 Delhomme, Jake 10/30/2002 Minnesota 30 21	PLAYER	DATE	OPPONENT	ATT	СМР	YDS	TD	INT
Newton, Cam 9/11/2011 at Arizona 37 24 422 2 1	Newton, Cam	9/18/2011	Green Bay	46	28	432	1	3
Newton, Cam	Weinke, Chris	12/10/2006	New York Giants	61	34	423	1	3
Beuerlein, Steve 12/12/1999 at Green Bay 42 29 373 3 0	Newton, Cam	9/11/2011	at Arizona	37	24	422	2	1
Beuerlein, Steve 12/18/1999 San Francisco 38 27 368 4 0 0 0 0 0 0 10 10	Newton, Cam	10/2/2011	at Chicago	46	27	374	1	1
Delhomme, Jake 10/15/2006 at Baltimore 39 24 365 2 2 2 8 8 8 8 8 8 1 1 1 1	Beuerlein, Steve	12/12/1999	at Green Bay	42	29	373	3	0
Beuerlein, Steve 9/10/2000 at San Francisco 32 24 364 3 1	Beuerlein, Steve	12/18/1999	San Francisco	38	27	368	4	0
Delhomme, Jake 10/19/2003 Tennessee 49 31 362 2 0 Newton, Cam 11/18/2018 at Detroit 37 25 357 3 1 Newton, Cam 10/8/2017 at Detroit 33 26 355 3 0 Newton, Cam 9/18/2016 San Francisco 40 24 353 4 1 Delhomme, Jake 10/30/2005 Minnesota 30 21 341 3 0 Newton, Cam 12/20/2015 at New York Giants 45 25 340 5 0 Delhomme, Jake 12/18/2004 at Atlanta 35 24 340 2 1 Newton, Cam 9/16/2018 at Atlanta 45 32 335 3 1 Newton, Cam 1/24/2016 Arizona 28 19 335 2 1 Ollins, Kerry 11/26/1995 at New Orleans 46 17 335 2 1 Deluerlein, Steve 10/3/1999 at Washington 47 23 334 1 1 Beuerlein, Steve 10/8/2000 Seattle 39 27 332 2 1 Newton, Cam 12/6/2015 at New Orleans 41 28 331 5 1 Newton, Cam 12/8/2016 at New Orleans 41 28 331 5 1 Newton, Cam 12/8/1995 at New Orleans 41 28 331 5 1 Collins, Kerry 9/21/1997 Kansas City 47 24 328 1 4 Collins, Kerry 9/21/1997 Kansas City 47 24 328 1 4 Collins, Kerry 9/21/1997 Kansas City 47 24 328 1 4 Collins, Kerry 12/8/1996 at San Francisco 37 22 327 3 0 Delhomme, Jake 10/16/2016 at New Orleans 41 27 322 2 1 Newton, Cam 10/16/2016 at New Orleans 41 22 322 5 0 Delhomme, Jake 11/16/2000 at Chicago 33 24 319 3 1 Peete, Rodney 12/8/2002 Cincinnati 29 21 319 3 1 Delhomme, Jake 9/16/2007 Houston 41 27 316 3 1 Newton, Cam 10/18/2012 at New Orleans 41 22 322 5 0 Delhomme, Jake 9/16/2007 New Orleans 40 23 310 2 1 Newton, Cam 10/18/2002 Detroit 32 21 310 1 0 Delhomme, Jake 9/16/2007 New Orleans 40 23 310 2 1 Delhomme, Jake 9/16/2007 New Orleans 40 23 308 0 2 Delhomme, Jake 9/20/2000 At Atlanta 41 25 309 2 1 Delhomme, Jake 9/20/2000 At Atlanta 41	Delhomme, Jake	10/15/2006	at Baltimore	39	24	365	2	2
Newton, Cam	Beuerlein, Steve	9/10/2000	at San Francisco	32	24	364	3	1
Newton, Cam	Delhomme, Jake	10/19/2003	Tennessee	49	31	362	2	0
Newton, Cam	Newton, Cam	11/18/2018	at Detroit	37	25	357	3	1
Delhomme, Jake 10/30/2005 Minnesota 30 21 341 3 0 Newton, Cam 12/20/2015 at New York Giants 45 25 340 5 0 Delhomme, Jake 12/18/2004 at Atlanta 35 24 340 2 1 Newton, Cam 9/16/2018 at Atlanta 45 32 335 3 1 Newton, Cam† 1/24/2016 Arizona 28 19 335 2 1 Collins, Kerry 11/26/1995 at New Orleans 46 17 335 3 4 Beuerlein, Steve 10/3/1999 at Washington 47 23 334 1 1 Beuerlein, Steve 10/8/2000 Seattle 39 27 332 2 1 Newton, Cam 12/6/2015 at New Orleans 41 28 331 5 1 Reich, Frank 9/3/1995 at Atlanta 44 23 329 2 0 Collins, Kerry 9/21/1997 Kansas City 47 24 328 1 4 Collins, Kerry 12/8/1996 at San Francisco 37 22 327 3 0 Delhomme, Jake 10/25/2009 Buffalo 44 27 325 0 3 Delhomme, Jake† 2/1/2004 New England 33 16 323 3 0 Newton, Cam 10/16/2016 at New Orleans 47 27 322 2 1 Beuerlein, Steve 1/2/2000 New Orleans 47 27 322 2 1 Beuerlein, Steve 1/2/2000 At Chicago 33 24 319 3 1 Peete, Rodney 12/8/2002 Cincinnati 29 21 319 3 1 Delhomme, Jake 11/16/2003 Washington 30 20 317 0 2 Delhomme, Jake 11/16/2003 Washington 30 20 317 0 2 Newton, Cam 10/1/2017 at New England 29 22 316 3 1 Delhomme, Jake 9/16/2007 Houston 41 27 316 3 1 Delhomme, Jake 11/16/2002 St. Louis 51 24 312 1 0 Newton, Cam 9/27/2015 New Orleans 31 20 315 2 0 Newton, Cam 10/28/2012 at Chicago 39 20 314 0 2 Weinke, Chris 12/23/2001 St. Louis 51 24 312 1 0 Peete, Rodney 9/15/2002 Detroit 32 21 310 1 0 Peete, Rodney 9/15/2002 San Francisco 44 28 309 3 0 Collins, Kerry 10/29/1995 at New England 45 25 309 2 1 Delhomme, Jake 10/3/2004 Atlanta 38 23 308 0 2 Delhomme, Jake 10/3/2004 Atlanta 38 23 308	Newton, Cam	10/8/2017	at Detroit	33	26	355	3	0
Newton, Cam 12/20/2015 at New York Giants 45 25 340 5 0 Delhomme, Jake 12/18/2004 at Atlanta 35 24 340 2 1 Newton, Cam 9/16/2018 at Atlanta 35 24 340 2 1 Newton, Cam† 1/24/2016 Arizona 28 19 335 2 1 Collins, Kerry 11/26/1995 at New Orleans 46 17 335 3 4 Beuerlein, Steve 10/3/1999 at New Orleans 46 17 335 3 4 Beuerlein, Steve 10/8/2000 Seattle 39 27 332 2 1 Newton, Cam 12/6/2015 at New Orleans 41 28 331 5 1 Reich, Frank 9/3/1995 at Atlanta 44 23 329 2 0 Collins, Kerry 12/8/1996 at San Francisco 37 22 327 3 <t< td=""><td>Newton, Cam</td><td>9/18/2016</td><td>San Francisco</td><td>40</td><td>24</td><td>353</td><td>4</td><td>1</td></t<>	Newton, Cam	9/18/2016	San Francisco	40	24	353	4	1
Delhomme, Jake 12/18/2004 at Atlanta 35 24 340 2 1	Delhomme, Jake	10/30/2005	Minnesota	30	21	341		0
Newton, Cam 9/16/2018 at Atlanta 45 32 335 3 1 Newton, Cam† 1/24/2016 Arizona 28 19 335 2 1 Collins, Kerry 11/26/1995 at New Orleans 46 17 335 3 4 Beuerlein, Steve 10/3/1999 at Washington 47 23 334 1 1 Beuerlein, Steve 10/3/1999 at Washington 47 23 334 1 1 Beuerlein, Steve 10/3/1995 at New Orleans 41 28 331 5 1 Reich, Frank 9/3/1995 at Atlanta 44 23 329 2 0 Collins, Kerry 9/21/1997 Kansas City 47 24 328 1 4 Collins, Kerry 1/2/81996 at San Francisco 37 22 327 3 0 Collins, Kerry 1/2/81996 at San Francisco 37 22 327 3	Newton, Cam	12/20/2015	at New York Giants	45	25	340	5	0
Newton, Cam† 1/24/2016 Arizona 28 19 335 2 1 Collins, Kerry 11/26/1995 at New Orleans 46 17 335 3 4 Beuerlein, Steve 10/3/1999 at Washington 47 23 334 1 1 Beuerlein, Steve 10/8/2000 Seattle 39 27 332 2 1 Newton, Cam 12/6/2015 at New Orleans 41 28 331 5 1 Reich, Frank 9/3/1995 at Atlanta 44 23 329 2 0 Collins, Kerry 9/21/1997 Kansas City 47 24 328 1 4 Collins, Kerry 12/8/1996 at San Francisco 37 22 327 3 0 Delhomme, Jake 10/15/2009 Buffalo 44 27 325 0 0 Newton, Cam 10/16/2016 at Chicago 33 16 323 3 0	Delhomme, Jake	12/18/2004	at Atlanta	35	24	340	2	1
Collins, Kerry 11/26/1995 at New Orleans 46 17 335 3 4 Beuerlein, Steve 10/3/1999 at Washington 47 23 334 1 1 Beuerlein, Steve 10/8/2000 Seattle 39 27 332 2 1 Newton, Cam 12/6/2015 at New Orleans 41 28 331 5 1 Reich, Frank 9/3/1995 at Atlanta 44 23 329 2 0 Collins, Kerry 9/21/1997 Kansas City 47 24 328 1 4 Collins, Kerry 12/8/1996 at San Francisco 37 22 327 3 0 Delhomme, Jake 10/25/2009 Buffalo 44 27 325 0 3 Delhomme, Jake 10/16/2016 at New Orleans 47 27 322 2 1 Beuerlein, Steve 1/2/2000 New Orleans 41 22 322 5	Newton, Cam	9/16/2018	at Atlanta	45	32	335	3	1
Beuerlein, Steve 10/3/1999 at Washington 47 23 334 1 1 Beuerlein, Steve 10/8/2000 Seattle 39 27 332 2 1 Newton, Cam 12/6/2015 at New Orleans 41 28 331 5 1 Reich, Frank 9/3/1995 at Atlanta 44 23 329 2 0 Collins, Kerry 9/21/1997 Kansas City 47 24 328 1 4 Collins, Kerry 12/8/1996 at San Francisco 37 22 327 3 0 Delhomme, Jake 10/25/2009 Buffalo 44 27 325 0 3 Delhomme, Jake 10/16/2016 at New Orleans 47 27 322 2 1 Beuerlein, Steve 10/16/2016 at New Orleans 41 22 322 5 0 Delhomme, Jake 11/15/2006 at Chicago 33 24 319 3	Newton, Cam†	1/24/2016	Arizona	28	19	335	2	1
Beuerlein, Steve 10/8/2000 Seattle 39 27 332 2 1 Newton, Cam 12/6/2015 at New Orleans 41 28 331 5 1 Reich, Frank 9/3/1995 at Atlanta 44 23 329 2 0 Collins, Kerry 12/8/1996 at San Francisco 37 22 327 3 0 Delhomme, Jake 10/25/2009 Buffalo 44 27 325 0 3 Delhomme, Jaket 10/16/2016 at New Orleans 47 27 322 2 1 Newton, Cam 10/16/2016 at New Orleans 47 27 322 2 1 Beuerlein, Steve 1/2/2000 New Orleans 41 22 322 5 0 Delhomme, Jaket 1/15/2006 at Chicago 33 24 319 3 1 Peete, Rodney 12/8/2002 Cincinnati 29 21 319 3	Collins, Kerry	11/26/1995	at New Orleans	46	17	335	3	4
Newton, Cam 12/6/2015 at New Orleans 41 28 331 5 1 Reich, Frank 9/3/1995 at Atlanta 44 23 329 2 0 Collins, Kerry 9/21/1997 Kansas City 47 24 328 1 4 Collins, Kerry 12/8/1996 at San Francisco 37 22 327 3 0 Delhomme, Jake 10/25/2009 Buffalo 44 27 325 0 3 Delhomme, Jaket 10/16/2016 at New Orleans 47 27 322 2 1 Beuerlein, Steve 1/2/2000 New Orleans 41 22 322 5 0 Delhomme, Jaket 1/15/2006 at Chicago 33 24 319 3 1 Peet, Rodney 12/8/2002 Cincinnati 29 21 319 3 1 Delhomme, Jake 11/16/2003 Washington 30 20 317 0	Beuerlein, Steve	10/3/1999	at Washington	47	23	334	1	1
Reich, Frank 9/3/1995 at Atlanta 44 23 329 2 0 Collins, Kerry 9/21/1997 Kansas City 47 24 328 1 4 Collins, Kerry 12/8/1996 at San Francisco 37 22 327 3 0 Delhomme, Jake 10/25/2009 Buffalo 44 27 325 0 3 Delhomme, Jaket 10/16/2016 at New Orleans 47 27 322 2 1 Reuerlein, Steve 1/2/2000 New Orleans 41 22 322 5 0 Delhomme, Jaket 1/15/2006 at Chicago 33 24 319 3 1 Peete, Rodney 12/8/2002 Cincinnati 29 21 319 3 1 Delhomme, Jake 11/16/2003 Washington 30 20 317 0 2 Newton, Cam 10/1/2017 at New England 29 22 316 3 <th< td=""><td>Beuerlein, Steve</td><td>10/8/2000</td><td>Seattle</td><td>39</td><td>27</td><td>332</td><td>2</td><td>1</td></th<>	Beuerlein, Steve	10/8/2000	Seattle	39	27	332	2	1
Collins, Kerry 9/21/1997 Kansas City 47 24 328 1 4 Collins, Kerry 12/8/1996 at San Francisco 37 22 327 3 0 Delhomme, Jake 10/25/2009 Buffalo 44 27 325 0 3 Delhomme, Jaket 2/1/2004 New England 33 16 323 3 0 Newton, Cam 10/16/2016 at New Orleans 47 27 322 2 1 Beuerlein, Steve 1/2/2000 New Orleans 41 22 322 5 0 Delhomme, Jaket 1/15/2006 at Chicago 33 24 319 3 1 Peetet, Rodney 12/8/2002 Cincinnati 29 21 319 3 1 Delhomme, Jake 11/16/2003 Washington 30 20 317 0 2 Newton, Cam 10/1/2017 at New England 29 22 316 3 <t< td=""><td>Newton, Cam</td><td>12/6/2015</td><td>at New Orleans</td><td>41</td><td>28</td><td>331</td><td>5</td><td>1</td></t<>	Newton, Cam	12/6/2015	at New Orleans	41	28	331	5	1
Collins, Kerry 12/8/1996 at San Francisco 37 22 327 3 0 Delhomme, Jake 10/25/2009 Buffalo 44 27 325 0 3 Delhomme, Jake† 2/1/2004 New England 33 16 323 3 0 Newton, Cam 10/16/2016 at New Orleans 47 27 322 2 1 Beuerlein, Steve 1/2/2000 New Orleans 41 22 322 5 0 Delhomme, Jake† 1/15/2006 at Chicago 33 24 319 3 1 Peete, Rodney 12/8/2002 Cincinnati 29 21 319 3 1 Peete, Rodney 11/16/2003 Washington 30 20 317 0 2 Newton, Cam 10/1/2017 at New England 29 22 316 3 1 Newton, Cam 9/16/2007 Houston 41 27 316 3 1	Reich, Frank	9/3/1995	at Atlanta	44	23	329	2	0
Delhomme, Jake 10/25/2009 Buffalo 44 27 325 0 3 Delhomme, Jake† 2/1/2004 New England 33 16 323 3 0 Newton, Cam 10/16/2016 at New Orleans 47 27 322 2 1 Beuerlein, Steve 1/2/2000 New Orleans 41 22 322 5 0 Delhomme, Jake† 1/15/2006 at Chicago 33 24 319 3 1 Peete, Rodney 12/8/2002 Cincinnati 29 21 319 3 1 Peete, Rodney 12/8/2002 Cincinnati 29 21 319 3 1 Delhomme, Jake 11/16/2003 Washington 30 20 317 0 2 Newton, Cam 10/1/2017 at New England 29 22 316 3 1 Newton, Cam 10/21/2015 New Orleans 31 20 315 2 0	Collins, Kerry	9/21/1997	Kansas City	47	24	328	1	4
Delhomme, Jake† 2/1/2004 New England 33 16 323 3 0 Newton, Cam 10/16/2016 at New Orleans 47 27 322 2 1 Beuerlein, Steve 1/2/2000 New Orleans 41 22 322 5 0 Delhomme, Jake† 1/15/2006 at Chicago 33 24 319 3 1 Peete, Rodney 12/8/2002 Cincinnati 29 21 319 3 1 Delhomme, Jake 11/16/2003 Washington 30 20 317 0 2 Newton, Cam 10/1/2017 at New England 29 22 316 3 1 Delhomme, Jake 9/16/2007 Houston 41 27 316 3 1 Newton, Cam 10/28/2012 at Chicago 39 20 314 0 2 Weinke, Chris 12/23/2001 St. Louis 51 24 312 1	Collins, Kerry	12/8/1996	at San Francisco	37	22	327	3	0
Newton, Cam 10/16/2016 at New Orleans 47 27 322 2 1 Beuerlein, Steve 1/2/2000 New Orleans 41 22 322 5 0 Delhomme, Jake† 1/15/2006 at Chicago 33 24 319 3 1 Peete, Rodney 12/8/2002 Cincinnati 29 21 319 3 1 Delhomme, Jake 11/16/2003 Washington 30 20 317 0 2 Newton, Cam 10/1/2017 at New England 29 22 316 3 1 Delhomme, Jake 9/16/2007 Houston 41 27 316 3 1 Newton, Cam 9/16/2007 Houston 41 27 316 3 1 Newton, Cam 10/28/2012 at Chicago 39 20 314 0 2 Weinke, Chris 12/23/2001 St. Louis 51 24 312 1 <t< td=""><td>Delhomme, Jake</td><td>10/25/2009</td><td>Buffalo</td><td>44</td><td>27</td><td>325</td><td>0</td><td>3</td></t<>	Delhomme, Jake	10/25/2009	Buffalo	44	27	325	0	3
Beuerlein, Steve 1/2/2000 New Orleans 41 22 322 5 0 Delhomme, Jake† 1/15/2006 at Chicago 33 24 319 3 1 Peete, Rodney 12/8/2002 Cincinnati 29 21 319 3 1 Delhomme, Jake 11/16/2003 Washington 30 20 317 0 2 Newton, Cam 10/1/2017 at New England 29 22 316 3 1 Delhomme, Jake 9/16/2007 Houston 41 27 316 3 1 Newton, Cam 9/16/2007 Houston 41 27 316 3 1 Newton, Cam 9/27/2015 New Orleans 31 20 315 2 0 Newton, Cam 10/28/2012 at Chicago 39 20 314 0 2 Weinke, Chris 12/23/2001 St. Louis 51 24 312 1 Pe	Delhomme, Jake†	2/1/2004	New England	33	16	323	3	0
Delhomme, Jaket 1/15/2006 at Chicago 33 24 319 3 1 Peete, Rodney 12/8/2002 Cincinnati 29 21 319 3 1 Delhomme, Jake 11/16/2003 Washington 30 20 317 0 2 Newton, Cam 10/1/2017 at New England 29 22 316 3 1 Delhomme, Jake 9/16/2007 Houston 41 27 316 3 1 Newton, Cam 9/16/2007 Houston 41 27 316 3 1 Newton, Cam 9/27/2015 New Orleans 31 20 315 2 0 Newton, Cam 10/28/2012 at Chicago 39 20 314 0 2 Weinke, Chris 12/23/2001 St. Louis 51 24 312 1 0 Peete, Rodney 9/15/2002 Detroit 32 21 310 2 1	Newton, Cam	10/16/2016	at New Orleans	47	27	322	2	1
Peete, Rodney 12/8/2002 Cincinnati 29 21 319 3 1 Delhomme, Jake 11/16/2003 Washington 30 20 317 0 2 Newton, Cam 10/1/2017 at New England 29 22 316 3 1 Delhomme, Jake 9/16/2007 Houston 41 27 316 3 1 Newton, Cam 9/27/2015 New Orleans 31 20 315 2 0 Newton, Cam 10/28/2012 at Chicago 39 20 314 0 2 Weinke, Chris 12/23/2001 St. Louis 51 24 312 1 0 Peete, Rodney 11/10/2002 New Orleans 40 23 310 2 1 Peete, Rodney 9/15/2002 Detroit 32 21 310 1 0 Beuerlein, Steve 10/22/2000 San Francisco 44 28 309 3 0 <td>Beuerlein, Steve</td> <td>1/2/2000</td> <td>New Orleans</td> <td>41</td> <td>22</td> <td>322</td> <td>5</td> <td>0</td>	Beuerlein, Steve	1/2/2000	New Orleans	41	22	322	5	0
Delhomme, Jake 11/16/2003 Washington 30 20 317 0 2 Newton, Cam 10/1/2017 at New England 29 22 316 3 1 Delhomme, Jake 9/16/2007 Houston 41 27 316 3 1 Newton, Cam 9/27/2015 New Orleans 31 20 315 2 0 Newton, Cam 10/28/2012 at Chicago 39 20 314 0 2 Weinke, Chris 12/23/2001 St. Louis 51 24 312 1 0 Peete, Rodney 11/10/2002 New Orleans 40 23 310 2 1 Peete, Rodney 9/15/2002 Detroit 32 21 310 1 0 Beuerlein, Steve 10/22/2000 San Francisco 44 28 309 3 0 Collins, Kerry 10/29/1995 at New England 45 25 309 2 1	Delhomme, Jake†	1/15/2006	at Chicago	33	24	319	3	1
Newton, Cam 10/1/2017 at New England 29 22 316 3 1 Delhomme, Jake 9/16/2007 Houston 41 27 316 3 1 Newton, Cam 9/27/2015 New Orleans 31 20 315 2 0 Newton, Cam 10/28/2012 at Chicago 39 20 314 0 2 Weinke, Chris 12/23/2001 St. Louis 51 24 312 1 0 Peete, Rodney 11/10/2002 New Orleans 40 23 310 2 1 Peete, Rodney 9/15/2002 Detroit 32 21 310 1 0 Beuerlein, Steve 10/22/2000 San Francisco 44 28 309 3 0 Collins, Kerry 10/29/1995 at New England 45 25 309 2 1 Delhomme, Jake 10/3/2004 Atlanta 38 23 308 0 2 </td <td>Peete, Rodney</td> <td>12/8/2002</td> <td>Cincinnati</td> <td>29</td> <td>21</td> <td>319</td> <td>3</td> <td>1</td>	Peete, Rodney	12/8/2002	Cincinnati	29	21	319	3	1
Delhomme, Jake 9/16/2007 Houston 41 27 316 3 1 Newton, Cam 9/27/2015 New Orleans 31 20 315 2 0 Newton, Cam 10/28/2012 at Chicago 39 20 314 0 2 Weinke, Chris 12/23/2001 St. Louis 51 24 312 1 0 Peete, Rodney 11/10/2002 New Orleans 40 23 310 2 1 Peete, Rodney 9/15/2002 Detroit 32 21 310 1 0 Beuerlein, Steve 10/22/2000 San Francisco 44 28 309 3 0 Collins, Kerry 10/29/1995 at New England 45 25 309 2 1 Delhomme, Jake 10/3/2004 Atlanta 38 23 308 0 2 Delhomme, Matt 10/24/2010 San Francisco 41 28 308 2 1	Delhomme, Jake	11/16/2003	Washington	30	20	317	0	2
Newton, Cam 9/27/2015 New Orleans 31 20 315 2 0 Newton, Cam 10/28/2012 at Chicago 39 20 314 0 2 Weinke, Chris 12/23/2001 St. Louis 51 24 312 1 0 Peete, Rodney 11/10/2002 New Orleans 40 23 310 2 1 Peete, Rodney 9/15/2002 Detroit 32 21 310 1 0 Beuerlein, Steve 10/22/2000 Detroit 32 21 310 1 0 Collins, Kerry 10/29/1995 at New England 45 25 309 2 1 Delhomme, Jake 10/3/2004 Atlanta 38 23 308 0 2 Delhomme, Jake 9/20/2009 at Atlanta 41 25 308 1 1 Moore, Matt 10/6/2013 at Arizona 39 21 308 0 3 Newton, Cam 10/6/2013 at Arizona 39 21 306 2	Newton, Cam	10/1/2017	at New England	29	22	316	3	1
Newton, Cam 10/28/2012 at Chicago 39 20 314 0 2 Weinke, Chris 12/23/2001 St. Louis 51 24 312 1 0 Peete, Rodney 11/10/2002 New Orleans 40 23 310 2 1 Peete, Rodney 9/15/2002 Detroit 32 21 310 1 0 Beuerlein, Steve 10/22/2000 San Francisco 44 28 309 3 0 Collins, Kerry 10/29/1995 at New England 45 25 309 2 1 Delhomme, Jake 10/3/2004 Atlanta 38 23 308 0 2 Delhomme, Jake 9/20/2009 at Atlanta 41 25 308 1 1 Moore, Matt 10/24/2010 San Francisco 41 28 308 2 1 Newton, Cam 10/6/2013 at Arizona 39 21 308 0 3 Delhomme, Jake 1/2/2005 New Orleans 50 24 307	Delhomme, Jake	9/16/2007	Houston	41	27	316	3	1
Weinke, Chris 12/23/2001 St. Louis 51 24 312 1 0 Peete, Rodney 11/10/2002 New Orleans 40 23 310 2 1 Peete, Rodney 9/15/2002 Detroit 32 21 310 1 0 Beuerlein, Steve 10/22/2000 San Francisco 44 28 309 3 0 Collins, Kerry 10/29/1995 at New England 45 25 309 2 1 Delhomme, Jake 10/3/2004 Atlanta 38 23 308 0 2 Delhomme, Jake 9/20/2009 at Atlanta 41 25 308 1 1 Moore, Matt 10/24/2010 San Francisco 41 28 308 2 1 Newton, Cam 10/6/2013 at Arizona 39 21 308 0 3 Delhomme, Jake 1/2/2005 New Orleans 50 24 307 2 0 Newton, Cam 11/10/2014 at Philadelphia 40 25 306	Newton, Cam	9/27/2015	New Orleans	31	20	315	2	0
Peete, Rodney 11/10/2002 New Orleans 40 23 310 2 1 Peete, Rodney 9/15/2002 Detroit 32 21 310 1 0 Beuerlein, Steve 10/22/2000 San Francisco 44 28 309 3 0 Collins, Kerry 10/29/1995 at New England 45 25 309 2 1 Delhomme, Jake 10/3/2004 Atlanta 38 23 308 0 2 Delhomme, Jake 9/20/2009 at Atlanta 41 25 308 1 1 Moore, Matt 10/24/2010 San Francisco 41 28 308 2 1 Newton, Cam 10/6/2013 at Arizona 39 21 308 0 3 Delhomme, Jake 1/2/2005 New Orleans 50 24 307 2 0 Newton, Cam 11/10/2014 at Philadelphia 40 25 306 2 3 Newton, Cam 11/26/2012 at Philadelphia 28 18 <td< td=""><td>Newton, Cam</td><td>10/28/2012</td><td>at Chicago</td><td>39</td><td>20</td><td>314</td><td>0</td><td>2</td></td<>	Newton, Cam	10/28/2012	at Chicago	39	20	314	0	2
Peete, Rodney 9/15/2002 Detroit 32 21 310 1 0 Beuerlein, Steve 10/22/2000 San Francisco 44 28 309 3 0 Collins, Kerry 10/29/1995 at New England 45 25 309 2 1 Delhomme, Jake 10/3/2004 Atlanta 38 23 308 0 2 Delhomme, Jake 9/20/2009 at Atlanta 41 25 308 1 1 Moore, Matt 10/24/2010 San Francisco 41 28 308 2 1 Newton, Cam 10/6/2013 at Arizona 39 21 308 0 3 Delhomme, Jake 1/2/2005 New Orleans 50 24 307 2 0 Newton, Cam 11/10/2014 at Philadelphia 40 25 306 2 3 Newton, Cam 11/26/2012 at Philadelphia 28 18 306 2 0 Delhomme, Jake 11/14/2004 at San Francisco 34 19	Weinke, Chris	12/23/2001	St. Louis	51	24	312	1	0
Beuerlein, Steve 10/22/2000 San Francisco 44 28 309 3 0 Collins, Kerry 10/29/1995 at New England 45 25 309 2 1 Delhomme, Jake 10/3/2004 Atlanta 38 23 308 0 2 Delhomme, Jake 9/20/2009 at Atlanta 41 25 308 1 1 Moore, Matt 10/24/2010 San Francisco 41 28 308 2 1 Newton, Cam 10/6/2013 at Arizona 39 21 308 0 3 Delhomme, Jake 1/2/2005 New Orleans 50 24 307 2 0 Newton, Cam 11/10/2014 at Philadelphia 40 25 306 2 3 Newton, Cam 11/26/2012 at Philadelphia 28 18 306 2 0 Delhomme, Jake 11/14/2004 at San Francisco 34 19 303 3 0	Peete, Rodney	11/10/2002	New Orleans	40	23	310	2	1
Collins, Kerry 10/29/1995 at New England 45 25 309 2 1 Delhomme, Jake 10/3/2004 Atlanta 38 23 308 0 2 Delhomme, Jake 9/20/2009 at Atlanta 41 25 308 1 1 Moore, Matt 10/24/2010 San Francisco 41 28 308 2 1 Newton, Cam 10/6/2013 at Arizona 39 21 308 0 3 Delhomme, Jake 1/2/2005 New Orleans 50 24 307 2 0 Newton, Cam 11/10/2014 at Philadelphia 40 25 306 2 3 Newton, Cam 11/26/2012 at Philadelphia 28 18 306 2 0 Delhomme, Jake 11/14/2004 at San Francisco 34 19 303 3 0	Peete, Rodney	9/15/2002	Detroit	32	21	310	1	0
Delhomme, Jake 10/3/2004 Atlanta 38 23 308 0 2 Delhomme, Jake 9/20/2009 at Atlanta 41 25 308 1 1 Moore, Matt 10/24/2010 San Francisco 41 28 308 2 1 Newton, Cam 10/6/2013 at Arizona 39 21 308 0 3 Delhomme, Jake 1/2/2005 New Orleans 50 24 307 2 0 Newton, Cam 11/10/2014 at Philadelphia 40 25 306 2 3 Newton, Cam 11/26/2012 at Philadelphia 28 18 306 2 0 Delhomme, Jake 11/14/2004 at San Francisco 34 19 303 3 0	Beuerlein, Steve	10/22/2000	San Francisco	44	28	309	3	0
Delhomme, Jake 9/20/2009 at Atlanta 41 25 308 1 1 Moore, Matt 10/24/2010 San Francisco 41 28 308 2 1 Newton, Cam 10/6/2013 at Arizona 39 21 308 0 3 Delhomme, Jake 1/2/2005 New Orleans 50 24 307 2 0 Newton, Cam 11/10/2014 at Philadelphia 40 25 306 2 3 Newton, Cam 11/26/2012 at Philadelphia 28 18 306 2 0 Delhomme, Jake 11/14/2004 at San Francisco 34 19 303 3 0	Collins, Kerry	10/29/1995	at New England	45	25	309	2	1
Moore, Matt 10/24/2010 San Francisco 41 28 308 2 1 Newton, Cam 10/6/2013 at Arizona 39 21 308 0 3 Delhomme, Jake 1/2/2005 New Orleans 50 24 307 2 0 Newton, Cam 11/10/2014 at Philadelphia 40 25 306 2 3 Newton, Cam 11/26/2012 at Philadelphia 28 18 306 2 0 Delhomme, Jake 11/14/2004 at San Francisco 34 19 303 3 0	Delhomme, Jake	10/3/2004	Atlanta	38	23	308	0	2
Newton, Cam 10/6/2013 at Arizona 39 21 308 0 3 Delhomme, Jake 1/2/2005 New Orleans 50 24 307 2 0 Newton, Cam 11/10/2014 at Philadelphia 40 25 306 2 3 Newton, Cam 11/26/2012 at Philadelphia 28 18 306 2 0 Delhomme, Jake 11/14/2004 at San Francisco 34 19 303 3 0	Delhomme, Jake	9/20/2009	at Atlanta	41	25	308	1	1
Delhomme, Jake 1/2/2005 New Orleans 50 24 307 2 0 Newton, Cam 11/10/2014 at Philadelphia 40 25 306 2 3 Newton, Cam 11/26/2012 at Philadelphia 28 18 306 2 0 Delhomme, Jake 11/14/2004 at San Francisco 34 19 303 3 0	Moore, Matt	10/24/2010	San Francisco	41	28	308	2	1
Newton, Cam 11/10/2014 at Philadelphia 40 25 306 2 3 Newton, Cam 11/26/2012 at Philadelphia 28 18 306 2 0 Delhomme, Jake 11/14/2004 at San Francisco 34 19 303 3 0	Newton, Cam	10/6/2013	at Arizona	39	21	308	0	3
Newton, Cam 11/26/2012 at Philadelphia 28 18 306 2 0 Delhomme, Jake 11/14/2004 at San Francisco 34 19 303 3 0	Delhomme, Jake	1/2/2005	New Orleans	50	24	307	2	0
Delhomme, Jake 11/14/2004 at San Francisco 34 19 303 3 0	Newton, Cam	11/10/2014	at Philadelphia	40	25	306	2	3
, , , , , , , , , , , , , , , , , , ,	Newton, Cam	11/26/2012	at Philadelphia	28	18	306	2	0
Newton, Cam 9/9/2012 at Tampa Bay 33 23 303 1 2	Delhomme, Jake	11/14/2004	at San Francisco	34	19	303	3	0
	Newton, Cam	9/9/2012	at Tampa Bay	33	23	303	1	2

Collins, Kerry	10/4/1998	at Atlanta	38	20	302	3	2
Newton, Cam	12/2/2018	at Tampa Bay	41	28	300	2	4
Newton, Cam	12/19/2016	at Washington	37	21	300	2	0
Beuerlein, Steve	10/17/1999	at San Francisco	36	23	300	4	3
† POSTSEASON							

ALL-TIME 100-YARD RUSHING GAMES

PLAYER	DATE	OPPONENT	RSH	YDS	TD
Williams, DeAngelo	12/30/2012	at New Orleans	21	210	2
Stewart, Jonathan	12/27/2009	at New York Giants	28	206	1
Williams, DeAngelo	12/8/2008	Tampa Bay	19	186	2
McCaffrey, Christian	9/23/2018	Cincinnati	28	184	0
Williams, DeAngelo	12/28/2008	at New Orleans	25	178	0
Davis, Stephen	10/26/2003	at New Orleans	31	178	2
Foster, DeShaun	9/19/2004	at Kansas City	32	174	1
Huntley, Richard	1/6/2002	New England	21	168	0
Foster, DeShaun	1/1/2006	at Atlanta	18	165	1
Davis, Stephen	10/5/2003	New Orleans	30	159	1
Williams, DeAngelo	11/1/2009	at Arizona	23	158	0
Stewart, Jonathan	12/7/2014	New Orleans	20	155	1
Smith, Lamar	9/22/2002	at Minnesota	30	154	2
Davis, Stephen	11/2/2003	at Houston	30	153	0
Davis, Stephen	9/28/2003	Atlanta	21	153	1
Williams, DeAngelo	10/18/2009	at Tampa Bay	30	152	2
Foster, DeShaun†	1/8/2006	at New York Giants	27	151	0
Williams, DeAngelo	11/8/2009	at New Orleans	21	149	2
Lane, Fred	11/2/1997	Oakland	28	147	3
Davis, Stephen	9/14/2003	at Tampa Bay	33	142	0
Biakabutuka, Tshimanga	10/3/1999	at Washington	12	142	3
Williams, DeAngelo	11/9/2008	at Oakland	19	140	1
Lane, Fred	12/8/1997	at Dallas	34	138	0
Stewart, Jonathan	12/19/2010	Arizona	27	137	0
Johnson, Anthony	8/31/1997	Washington	20	134	0
Stewart, Jonathan	12/12/2010	Atlanta	18	133	0
Stewart, Jonathan	12/19/2016	at Washington	25	132	0
Biakabutuka, Tshimanga	9/26/1999	Cincinnati	8	132	2
Foster, DeShaun	12/4/2005	Atlanta	24	131	1
Stewart, Jonathan	11/16/2008	Detroit	15	130	1
Goings, Nick	12/26/2004	at Tampa Bay	33	127	0
Johnson, Anthony	10/13/1996	St. Louis	22	126	0
McCaffrey, Christian	11/25/2018	Seattle	17	125	1
Stewart, Jonathan	10/25/2015	Philadelphia	24	125	0
Stewart, Jonathan	1/3/2010	New Orleans	16	125	1
Stewart, Jonathan†	1/3/2015	Arizona	24	123	1
Williams, DeAngelo	10/5/2008	Kansas City	20	123	2
Johnson, Anthony	11/17/1996	at St. Louis	27	123	1
Johnson, Anthony	10/20/1996	New Orleans	29	123	0
Moore, Derrick	10/1/1995	Tampa Bay	21	123	1
Stewart, Jonathan	12/21/2014	Cleveland	24	122	0
Williams, DeAngelo	11/19/2009	Miami	13	122	0
Foster, DeShaun	9/23/2007	at Atlanta	20	122	0
Goings, Nick	12/5/2004	at New Orleans	36	122	1
Brown, Dee	12/1/2002	at Cleveland	27	122	0
Williams, DeAngelo	12/30/2007	at Tampa Bay	20	121	2
Williams, DeAngelo	10/14/2007	at Arizona	10	121	1
Goings, Nick	11/21/2004	Arizona	22	121	3
Biakabutuka, Tshimanga	10/21/2001	at Washington	20	121	1
Williams, DeAngelo	9/22/2013	New York Giants	23	120	0
Goodson, Mike	11/21/2010	Baltimore	22	120	0

Stewart, Jonathan	12/6/2009	Tampa Bay	26	120	1
Williams, DeAngelo	11/16/2008	Detroit	14	120	2
Lane, Fred	12/14/1997	Green Bay	19	119	1
Moore, Derrick	10/29/1995	at New England	28	119	0
Hoover, Brad	11/27/2000	Green Bay	24	117	1
Newton, Cam	12/9/2012	Atlanta	9	116	1
Williams, DeAngelo	10/9/2011	New Orleans	9	115	1
Stewart, Jonathan	12/8/2008	Tampa Bay	15	115	2
Davis, Stephen	11/30/2003	Philadelphia	23	115	0
Williams, DeAngelo	11/19/2006	St. Louis	20	114	0
Lane, Fred	11/30/1997	New Orleans	13	112	1
Davis, Stephen	9/7/2003	Jacksonville	22	111	0
Johnson, Anthony	12/1/1996	Tampa Bay	26	111	1
Stewart, Jonathan	11/13/2017	Miami	17	110	1
Stewart, Jonathan	10/18/2009	at Tampa Bay	17	110	1
Stewart, Jonathan	12/20/2009	Minnesota	25	109	1
Biakabutuka, Tshimanga	12/27/1998	at Indianapolis	25	109	1
Williams, DeAngelo	12/21/2008	at New York Giants	24	108	4
Williams, DeAngelo	10/26/2008	Arizona	17	108	1
Goings, Nick	12/12/2004	St. Louis	31	108	1
Newton, Cam	10/13/2014	at Cincinnati	17	107	1
McCaffrey, Christian	12/2/2018	at Tampa Bay	10	106	0
Foster, DeShaun	10/8/2006	Cleveland	24	106	0
Goings, Nick	11/28/2004	Tampa Bay	23	106	0
Foster, DeShaun	10/1/2006	New Orleans	16	105	1
Davis, Stephen†	1/3/2004	Dallas	26	104	1
Biakabutuka, Tshimanga	10/26/1997	Atlanta	23	104	2
Johnson, Anthony†	1/5/1997	Dallas	26	104	0
Stewart, Jonathan	12/10/2017	Minnesota	16	103	3
Biakabutuka, Tshimanga	10/8/2000	Seattle	23	103	0
Biakabutuka, Tshimanga	12/13/1998	Washington	17	103	1
Stewart, Jonathan	11/22/2015	Washington	21	102	0
Foster, DeShaun	12/24/2006	at Atlanta	28	102	0
Johnson, Anthony	10/6/1996	at Minnesota	23	102	1
McCaffrey, Christian	12/23/2018	Atlanta	21	101	0
Williams, DeAngelo	11/23/2008	at Atlanta	19	101	1
Lane, Fred	11/1/1998	New Orleans	35	101	1
Whittaker, Fozzy	9/18/2016	San Francisco	16	100	0
Newton, Cam	12/20/2015	at New York Giants	8	100	0
Goodson, Mike	11/14/2010	at Tampa Bay	23	100	0
Lane, Fred	9/13/1998	at New Orleans	18	100	0
,			-		-

[†] POSTSEASON

ALL-TIME 100-YARD RECEIVING GAMES

Player	Date	Opponent	Rec	Yds	TD
Smith, Steve†	1/15/2006	at Chicago	12	218	2
Smith, Steve	10/30/2005	Minnesota	11	201	1
Muhammad, Muhsin		at New Orleans	9	192	1
Smith, Steve	10/15/2006	at Baltimore	8	189	1
Muhammad, Muhsin		Washington	9	189	0
Olsen, Greg	10/10/2016	Tampa Bay	9	181	0
Smith, Steve	10/2/2011	at Chicago	8	181	0
Muhammad, Muhsin		at New Orleans	10	179	1
Smith, Steve	9/11/2011	at Arizona	8	178	2
Smith, Steve	9/25/2005	at Miami	11	170	3
Smith, Steve	11/20/2005	at Chicago	14	169	0
Smith, Steve	11/23/2008	at Atlanta	8	168	0
Smith, Steve	12/14/2008	Denver	9	165	1
Jeffers, Patrick	1/2/2000	New Orleans	7	165	2
Smith, Steve†	1/10/2004	at St. Louis	6	163	1
Jeffers, Patrick	12/27/1999	at Pittsburgh	5	160	2
Moore, DJ	11/18/2018	at Detroit	7	157	1
Smith, Steve	12/20/2009	Minnesota	9	157	1
Green, Willie	12/8/1996	at San Francisco	7	157	1
Green, Willie	11/12/1995	at St. Louis	6	157	1
Smith, Steve	9/18/2011	Green Bay	6	156	0
Smith, Steve	9/16/2007	Houston	8	153	3
Smith, Steve	10/19/2003	Tennessee	10	153	1
Muhammad, Muhsin		at Washington	8	151	0
Smith, Steve	11/13/2006	Tampa Bay	8	149	1
		Atlanta		149	1
Muhammad, Muhsin			8	147	2
Jeffers, Patrick	12/12/1999	at Green Bay	8 7		
Walls, Wesley	9/7/1997	at Atlanta		147	0
Green, Willie	12/17/1995	Atlanta	4	147	1
Carter, Drew	12/10/2006	New York Giants	8	144	1
Smith, Steve	12/8/2002	Cincinnati	5	144	1
Smith, Steve	10/23/2011	Washington	7	143	0
Muhammad, Muhsin		New England	4	140	1
Smith, Steve	9/11/2005	New Orleans	8	138	1
Jeffers, Patrick	12/18/1999	San Francisco	8	138	1
Smith, Steve	12/22/2007	Dallas	9	137	1
Smith, Steve	10/14/2007	at Arizona	10	136	1
Muhammad, Muhsin		at Atlanta	10	135	1
Smith, Steve†	1/3/2004	Dallas	5	135	1
Olsen, Greg	9/27/2015	New Orleans	8	134	2
Smith, Steve	12/28/2008	at New Orleans	5	134	0
Proehl, Ricky	11/9/2003	Tampa Bay	3	133	1
Hayes, Donald	11/28/1999	Atlanta	5	133	1
Carter, Drew	11/18/2007	at Green Bay	5	132	1
Muhammad, Muhsin		at Atlanta	10	132	0
Carrier, Mark	11/26/1995	at New Orleans	6	132	2
Olsen, Greg	10/18/2015	at Seattle	7	131	1
Smith, Steve	9/20/2009	at Atlanta	8	131	0
Smith, Steve	1/1/2006	at Atlanta	9	131	1
Muhammad, Muhsin		Green Bay	11	131	2
Olsen, Greg	12/6/2015	at New Orleans	9	129	0

Muhammad, Muhsin	10/22/2000	San Francisco	9	127	0
Smith, Steve	10/22/2006	at Cincinnati	8	126	0
Muhammad, Muhsin	12/18/1999	San Francisco	11	126	3
Smith, Steve	12/11/2011	Atlanta	6	125	0
Gettis, David	10/24/2010	San Francisco	8	125	2
Muhammad, Muhsin	11/14/1999	at St. Louis	9	125	0
Carrier, Mark	9/26/1996	at Jacksonville	8	124	2
Smith, Steve	10/16/2005	at Detroit	6	123	1
Muhammad, Muhsin	11/14/2004	at San Francisco	6	123	3
Olsen, Greg	9/18/2016	San Francisco	5	122	1
Smith, Steve	10/19/2008	New Orleans	6	122	1
Green, Willie	9/3/1995	at Atlanta	7	121	1
Ginn, Jr., Ted	12/13/2015	Atlanta	2	120	2
Smith, Steve	12/2/2012	at Kansas City	5	120	1
Olsen, Greg	11/10/2014	at Philadelphia	6	119	0
Smith, Steve	10/9/2005	at Arizona	8	119	2
Ismail, Raghib	9/6/1998	Atlanta	6	119	1
Smith, Steve	10/28/2012	at Chicago	7	118	0
Smith, Steve	9/9/2007	at St. Louis	7	118	1
Muhammad, Muhsin	11/21/2004	Arizona	6	118	2
Muhammad, Muhsin	12/13/1998	Washington	7	118	0
Smith, Steve	12/8/2008	Tampa Bay	9	117	1
Smith, Steve	10/26/2008	Arizona	5	117	2
Muhammad, Muhsin	9/26/1999	Cincinnati	8	117	0
Ismail, Raghib	10/11/1998	at Dallas	6	117	2
Olsen, Greg	12/17/2017	Green Bay	9	116	1
Smith, Steve	9/29/2002	at Green Bay	5	116	0
Ginn, Jr., Ted	11/27/2016	at Oakland	4	115	1
Benjamin, Kelvin	9/21/2014	Pittsburgh	8	115	1
Muhammad, Muhsin	12/26/2004	at Tampa Bay	8	115	2
Colbert, Keary	10/10/2004	at Denver	4	115	1
Hayes, Donald	9/10/2000	at San Francisco	6	115	1
Muhammad, Muhsin	10/3/2004	Atlanta	7	114	0
Muhammad, Muhsin	12/24/2000	at Oakland	10	114	0
Carrier, Mark	10/8/1995	at Chicago	5	114	1
Brown, Corey†	1/24/2016	Arizona	4	113	1
Olsen, Greg†	1/24/2016	Arizona	6	113	0
McCaffrey, Christian	11/25/2018	Seattle	11	112	1
Smith, Steve	10/12/2008	at Tampa Bay	6	112	0
Smith, Steve	9/24/2006	at Tampa Bay	7	112	0
Muhammad, Muhsin	11/10/2002	New Orleans	4	112	0
Olsen, Greg	12/14/2014	Tampa Bay	10	110	0
Carruth, Rae	9/21/1997	Kansas City	8	110	0
Benjamin, Kelvin	11/16/2014	Atlanta	9	109	1
Smith, Steve	12/9/2012	Atlanta	7	109	0
Ismail, Raghib	12/27/1998	at Indianapolis	7	109	1
Funchess, Devin	11/26/2017	at New York Jets	7	108	0
Benjamin, Kelvin	9/18/2016	San Francisco	7	108	2
Muhammad, Muhsin	9/10/2000	at San Francisco	8	108	1
Ismail, Raghib	11/3/1996	at Atlanta	5	108	0
LaFell, Brandon	10/13/2013	at Minnesota	4	107	1
Muhammad, Muhsin	9/15/2002	Detroit	8	107	1
Jeffers, Patrick	12/5/1999	St. Louis	7	107	1
Carruth, Rae	10/12/1997	at Minnesota	6	107	1
Smith, Steve	9/9/2012	at Tampa Bay	7	106	0
Johnson, Keyshawn	9/17/2006	at Minnesota	5	106	0

Smith, Steve	11/6/2005	at Tampa Bay	5	106	1
Muhammad, Muhsin	10/31/2004	at Seattle	8	106	2
Muhammad, Muhsin	12/8/2002	Cincinnati	8	106	1
Walls, Wesley	11/23/1997	at St. Louis	8	106	0
Olsen, Greg	10/19/2014	at Green Bay	8	105	0
Smith, Steve	11/30/2008	at Green Bay	4	105	0
Green, Willie	11/26/1995	at New Orleans	4	105	1
Benjamin, Kelvin	10/1/2017	at New England	4	104	0
Benjamin, Kelvin	12/14/2014	Tampa Bay	8	104	0
Ginn, Jr., Ted†	1/12/2014	San Francisco	4	104	0
Smith, Steve	9/16/2012	New Orleans	3	104	0
Proehl, Ricky	12/24/2005	Dallas	2	104	1
Muhammad, Muhsin	12/9/2001	at Buffalo	8	104	0
Muhammad, Muhsin	10/4/1998	at Atlanta	4	104	1
LaFell, Brandon	12/24/2011	Tampa Bay	3	103	1
Smith, Steve	12/11/2005	Tampa Bay	5	103	0
Muhammad, Muhsin†	1/3/2004	Dallas	4	103	0
Smith, Steve	10/12/2003	at Indianapolis	6	103	1
Muhammad, Muhsin	9/19/1999	Jacksonville	4	103	1
McCaffrey, Christian	9/16/2018	at Atlanta	14	102	0
Olsen, Greg	11/11/2012	Denver	9	102	2
Muhammad, Muhsin	12/10/2000	at Kansas City	8	102	0
Walls, Wesley	10/8/2000	Seattle	7	102	0
Ismail, Raghib	11/30/1997	New Orleans	6	102	0
McCaffrey, Christian	9/24/2017	New Orleans	9	101	0
Williams, DeAngelo	12/4/2006	at Philadelphia	7	101	1
Carrier, Mark	12/24/1995	at Washington	7	101	0
Smith, Steve	10/30/2011	Minnesota	7	100	1
Stewart, Jonathan	9/18/2011	Green Bay	8	100	0
Colbert, Keary	10/31/2004	at Seattle	4	100	0
Smith, Steve	10/26/2003	at New Orleans	9	100	0
Carrier, Mark	10/25/1998	Buffalo	5	100	1

[†] POSTSEASON

OPPONENTS' ALL-TIME 300-YARD PASSING GAMES

Ryan, Matt 10/2/2016 at Atlanta 37 28 503 4 1	PLAYER	DATE	OPPONENT	ATT	СМР	YDS	TD	INT
Brees, Drew 10/16/2016 New Orleans 49 34 465 4 1 Green, Trent 11/5/2000 at St. Louis 42 29 431 2 0 Brees, Drew 12/30/2012 at New Orleans 43 29 396 4 1 Mocown, Josh 10/9/2005 at Arizona 46 29 394 2 3 Young, Steve 11/1/2012 at Arizona 46 29 394 2 3 Brese, Drew 11/1/2012 at New Orleans 45 27 388 5 3 Brese, Drew 12/28/2008 at New Orleans 49 35 381 2 1 Rodgers, Aaron 11/19/2015 Green Bay 48 25 369 3 1 Wilson, Bussell† 11/17/2016 Seattle 48 32 365 3 1 Wilson, Russell† 11/19/2004 at Atlanta 44 31 366 3 2								
Green, Trent 11/5/2000 at New Orleans 42 29 431 2 0 Brees, Drew 12/30/2012 at New Orleans 43 29 394 1 McCown, Josh 10/9/2005 at Arizona 46 29 394 2 3 Young, Steve 12/8/1996 at San Francisco 41 27 393 3 2 Brees, Drew 11/12012 at New Orleans 35 28 389 5 1 Brees, Drew 12/2/8/2008 at New Orleans 49 30 386 4 1 Warner, Kurt 10/6/2008 Arizona 49 35 381 2 1 Rodgers, Aaron 11/9/2015 Green Bay 48 25 369 4 1 Winston, Jameis 12/2/2017 Tampa Bay 27 21 367 1 Winston, Jameis 11/17/2016 Seattle 48 31 366 3 2 Palmer, C	•							
Brees, Drew 12/30/2012 at New Orleans 43 29 396 4 1 McCown, Josh 10/9/2005 at Arizona 46 29 394 2 3 Young, Steve 12/8/1996 at San Francisco 41 27 393 3 2 3 Favre, Brett 9/27/1998 Green Bay 45 27 388 5 3 Brees, Drew 12/28/2008 Arizona 49 30 366 4 1 Rodgers, Aaron 11/9/2015 Green Bay 48 25 369 3 1 Rodgers, Aaron 11/9/2015 Green Bay 48 25 369 3 1 Warner, Kurt 10/30/2016 Arizona 46 35 369 3 1 Wilson, Russell† 1/17/2016 Seattle 48 31 366 3 2 Palmer, Carson 10/30/2016 Arizona 46 35 363 3 1 <td></td> <td></td> <td></td> <td></td> <td></td> <td></td> <td></td> <td></td>								
McCown, Josh 10/9/2005 at Arizona 46 29 394 2 3 Young, Steve 12/8/1996 at San Francisco 41 27 393 3 2 2 2 2 3 3 2 3 3								
Young, Steve 12/8/1996 at San Francisco 41 27 393 3 2 Brees, Drew 11/1/2012 at New Orleans 35 28 389 5 1 Fawe, Brett 9/27/1998 Green Bay 45 27 388 5 3 Brees, Drew 12/28/2008 at New Orleans 49 30 386 4 1 Warner, Kurt 10/26/2008 Arizona 49 35 381 2 Rodgers, Aaron 11/9/2015 Green Bay 48 25 369 4 1 Ryan, Matt 9/30/2012 at Atlanta 40 25 369 3 1 Winston, Jameis 11/7/2016 Green Bay 48 25 369 3 1 Winston, Jameis 11/2/2017 Tampa Bay 27 21 367 1 0 Wiston, Jameis 11/2017 Arizona 46 35 363 3 1 Har								
Brees, Drew 1/1/2012 at New Orleans 35 28 389 5 1 Fawre, Brett 9/27/1998 Green Bay 45 27 388 5 3 Brees, Drew 12/28/2008 at New Orleans 49 30 386 4 1 Warner, Kurt 10/26/2008 Arizona 49 35 381 2 1 Rodgers, Aaron 11/9/2015 Green Bay 48 25 369 4 1 Ryan, Matt 9/30/2012 at Atlanta 40 25 369 3 1 Wilson, Jameis 12/24/2017 Tampa Bay 27 21 367 1 0 Wilson, Russell† 1/17/2016 Seattle 48 31 366 3 2 Palmer, Carson 10/30/2016 Arizona 46 35 363 3 1 Harrington, Joey 9/23/2011 New Orleans 45 32 359 2 1								
Favre, Brett 9/27/1998 Green Bay 45 27 388 5 3 Brees, Drew 12/28/2008 at New Orleans 49 30 386 4 1 Warner, Kurt 10/26/2008 Arizona 49 35 381 2 1 Rodgers, Aaron 11/9/2015 Green Bay 48 25 369 3 1 Winston, Jameis 12/24/2017 Tampa Bay 27 21 367 1 0 Winston, Jameis 12/24/2017 Tampa Bay 27 21 367 1 0 Winston, Jameis 11/17/2016 Seattle 48 31 366 3 2 Palmer, Carson 10/30/2016 Arizona 46 35 363 3 1 Harrington, Joey 9/23/2007 at Atlanta 44 31 361 2 Palmer, Carson 10/9/2011 New Orleans 38 32 354 3 1	- :							
Brees, Drew 12/28/2008								
Warner, Kurt 10/26/2008 Arizona 49 35 381 2 1 Rodgers, Aaron 11/9/2015 Green Bay 48 25 369 4 1 Ryan, Matt 9/30/2012 at Atlanta 40 25 369 3 1 Winston, Jameis 12/24/2017 Tampa Bay 27 21 367 1 0 Winston, Jameis 11/17/2016 Seattle 48 31 366 3 2 Palmer, Carson 10/30/2016 Arizona 46 35 363 3 1 Harrington, Joey 9/23/20017 at Atlanta 44 41 366 3 2 Brees, Drew 10/9/2011 New Orleans 45 32 359 2 1 Culpepper, Daunte 11/1/9/2000 at Minnesota 29 22 357 3 0 Brady, Tomf 21/1/2004 at Nee England 48 32 354 3 1 </td <td></td> <td></td> <td>•</td> <td></td> <td></td> <td></td> <td></td> <td></td>			•					
Rodgers, Aaron 11/9/2015 Green Bay 48 25 369 3 1								
Ryan, Matt 9/30/2012 at Atlanta 40 25 369 3 1 Winston, Jameis 12/24/2017 Tampa Bay 27 21 367 1 0 Wilson, Russell† 1/17/2016 Seattle 48 31 366 3 2 Palmer, Carson 10/30/2016 Arizona 46 35 363 3 1 Harrington, Joey 9/23/2007 at Atlanta 44 31 361 2 0 Brees, Drew 10/9/2011 New Orleans 45 32 359 2 1 Culpepper, Daunte 11/19/2000 at Minnesota 29 22 357 3 0 Brady, Tom† 2/1/2004 at New England 48 32 352 2 4 Warner, Kurt 12/5/1999 St. Louis 31 22 351 3 1 Warner, Kurt 12/5/1999 St. Louis 31 22 347 2 1								
Winston, Jameis 12/24/2017 Tampa Bay 27 21 367 1 0 Wilson, Russell† 1/17/2016 Seattle 48 31 366 3 2 Palmer, Carson 10/30/2016 Arizona 46 35 363 3 1 Harrington, Joey 9/23/2007 at Atlanta 44 31 361 2 0 Brees, Drew 10/9/2011 New Orleans 45 32 359 2 1 Culpepper, Daunte 11/19/2000 at Minnesota 29 22 357 3 0 Brady, Tom† 2/1/2004 at New England 48 32 354 3 1 Janton, Andy 9/23/2018 Cincinnati 46 29 352 2 4 Warner, Kurt 12/5/1999 St. Louis 31 22 351 3 2 Bres, Drew 10/1/2006 New Orleans 38 28 349 1 0 <td>•</td> <td></td> <td>•</td> <td></td> <td></td> <td></td> <td></td> <td></td>	•		•					
Wilson, Russell† 1/17/2016 Seattle 48 31 366 3 2 Palmer, Carson 10/30/2016 Arizona 46 35 363 3 1 Harrington, Joey 9/23/2007 at Atlanta 44 31 361 2 0 Breses, Drew 10/9/2011 New Orleans 45 32 359 2 1 Culpepper, Daunte 11/19/2000 at Minnesota 29 22 357 3 0 Brady, Tomt 2/1/2004 at New England 48 32 354 3 1 Dalton, Andy 9/23/2018 Cincinnati 46 29 352 2 4 Warner, Kurt 12/5/1999 St. Louis 31 22 351 3 2 Bress, Drew 10/1/2006 New Orleans 38 28 349 1 0 Griese, Brian 11/28/2004 Tampa Bay 39 27 347 2 1 <td></td> <td></td> <td></td> <td></td> <td></td> <td></td> <td></td> <td></td>								
Palmer, Carson 10/30/2016 Arizona 46 35 363 3 1 Harrington, Joey 9/23/2007 at Atlanta 44 31 361 2 0 Brees, Drew 10/9/2011 New Orleans 45 32 359 2 1 Culpepper, Daunte 11/19/2000 at Minnesota 29 22 357 3 0 Brady, Tom† 2/1/2004 at New England 48 32 354 3 1 Dalton, Andy 9/23/2018 Cincinnati 46 29 352 2 4 Warner, Kurt 12/5/1999 St. Louis 31 22 351 3 2 Brees, Drew 10/1/2006 New Orleans 38 28 349 1 0 Griese, Brian 11/28/2004 Tampa Bay 39 27 347 2 1 Banks, Tony 10/21/2001 at Washington 30 17 346 1 1 King, Shaun 11/21/2004 Arizona 52 28 343 1 3 Ryan, Matt 12/9/2012 Atlanta 49 34 342 2 1 Detmer, Ty 10/27/1996 at Philadelphia 38 23 342 1 1 Johnson, Brad 9/14/2003 at Tampa Bay 61 34 339 1 1 Wilson, Russell† 11/25/2018 Seattle 31 22 339 2 0 Johnson, Brad 10/3/1999 at Washington 33 20 337 4 0 Young, Steve 12/10/1995 San Francisco 45 31 336 2 1 Stafford, Matthew 11/20/2011 at Detroit 36 28 335 5 2 Sanchez, Mark 11/10/2004 St. Louis 46 27 332 0 3 Brees, Drew 11/8/2009 at New Orleans 35 24 330 1 1 Brooks, Aaron 12/2/2001 at New Orleans 40 26 330 3 1 Brooks, Aaron 12/2/2001 at New Orleans 40 26 330 3 1 Brooks, Aaron 12/2/2011 at Detroit 36 22 326 2 2 Manning, Eli 10/7/2018 New Orleans 49 31 325 0 2 Brees, Drew 9/16/2012 New Orleans 49 31 325 0 2 Brees, Drew 9/16/2012 New Orleans 49 31 325 0 2 Brees, Drew 9/16/2012 New Orleans 49 31 325 0 2 Brees, Drew 9/16/2014 at Cincinnati 43 33 323 2 2 Dalton, Andy 10/12/2014 at Cincinnati 43 33 323 2 2 Dalton, Andy 10/12/2014 at Cincinnati 43 33 325 2 2 Dalton								
Harrington, Joey 9/23/2007 at Atlanta 44 31 361 2 0								
Brees, Drew 10/9/2011 New Orleans 45 32 359 2 1								
Culpepper, Daunte 11/19/2000 at Minnesota 29 22 357 3 0 Brady, Tom† 21/2004 at New England 48 32 354 3 1 Dalton, Andy 9/23/2018 Cincinnati 46 29 352 2 4 Warner, Kurt 12/5/1999 St. Louis 31 22 351 3 2 Brees, Drew 10/1/2006 New Orleans 38 28 349 1 0 Griese, Brian 11/28/2004 Tampa Bay 39 27 347 2 1 Banks, Tony 10/21/2001 at Washington 30 17 346 1 1 King, Shaun 11/21/2004 Arizona 52 28 343 1 3 Ryan, Matt 12/9/2012 Atlanta 49 34 342 2 1 Detmer, Ty 10/27/1996 at Philadelphia 38 23 342 1 John	= -							
Brady, Tom† 2/1/2004 at New England 48 32 354 3 1 Dalton, Andy 9/23/2018 Cincinnati 46 29 352 2 4 Warner, Kurt 12/5/1999 St. Louis 31 22 351 3 2 Brees, Drew 10/1/2006 New Orleans 38 349 1 0 Griese, Brian 11/28/2004 Tampa Bay 39 27 347 2 1 Banks, Tony 10/21/2001 at Washington 30 17 346 1 1 King, Shaun 11/21/2004 Arizona 52 28 343 1 3 Ryan, Matt 12/9/2012 Atlanta 49 34 342 2 1 Detmer, Ty 10/27/1996 at Philadelphia 38 23 342 1 Wilson, Russell† 11/25/2018 Seattle 31 22 339 2 0 Johnson, Brad <t< td=""><td></td><td></td><td></td><td></td><td></td><td></td><td></td><td></td></t<>								
Dalton, Andy 9/23/2018 Cincinnati 46 29 352 2 4 Warner, Kurt 12/5/1999 St. Louis 31 22 351 3 2 Brees, Drew 10/1/2006 New Orleans 38 28 349 1 0 Griese, Brian 11/28/2004 Tampa Bay 39 27 347 2 1 Banks, Tony 10/21/2001 at Washington 30 17 346 1 1 King, Shaun 11/21/2004 Arizona 52 28 343 1 3 Ryan, Matt 12/9/2012 Atlanta 49 34 342 2 1 Detmer, Ty 10/27/1996 at Philadelphia 38 23 342 1 1 Wilson, Russell† 11/25/2018 Seattle 31 22 339 2 0 Johnson, Brad 10/3/1999 at Washington 33 20 337 4 0								
Warner, Kurt 12/5/1999 St. Louis 31 22 351 3 2 Brees, Drew 10/1/2006 New Orleans 38 28 349 1 0 Griese, Brian 11/28/2004 Tampa Bay 39 27 347 2 1 Banks, Tony 10/21/2001 at Washington 30 17 346 1 1 King, Shaun 11/21/2004 Arizona 52 28 343 1 3 Ryan, Matt 12/9/2012 Atlanta 49 34 342 2 1 Detmer, Ty 10/27/1996 at Philadelphia 38 23 342 1 1 Johnson, Brad 9/14/2003 at Tampa Bay 61 34 339 1 1 Wilson, Russell† 11/25/2018 Seattle 31 22 339 2 0 Johnson, Brad 10/3/1999 at Washington 33 20 337 4 0 <t< td=""><td></td><td></td><td>•</td><td></td><td></td><td></td><td></td><td>4</td></t<>			•					4
Brees, Drew 10/1/2006 New Orleans 38 28 349 1 0 Griese, Brian 11/28/2004 Tampa Bay 39 27 347 2 1 Banks, Tony 10/21/2001 at Washington 30 17 346 1 1 King, Shaun 11/21/2004 Arizona 52 28 343 1 3 Ryan, Matt 12/9/2012 Atlanta 49 34 342 2 1 Detmer, Ty 10/27/1996 at Philadelphia 38 23 342 1 1 Johnson, Brad 9/14/2003 at Tampa Bay 61 34 339 1 1 Wilson, Russell† 11/25/2018 Seattle 31 22 339 2 0 Johnson, Brad 10/3/1999 at Washington 33 20 337 4 0 Young, Steve 12/10/1995 San Francisco 45 31 336 2 1								2
Griese, Brian 11/28/2004 Tampa Bay 39 27 347 2 1 Banks, Tony 10/21/2001 at Washington 30 17 346 1 1 King, Shaun 11/21/2004 Arizona 52 28 343 1 3 Ryan, Matt 12/9/2012 Atlanta 49 34 342 2 1 Detmer, Ty 10/27/1996 at Philadelphia 38 23 342 1 1 Johnson, Brad 9/14/2003 at Tampa Bay 61 34 339 1 1 Wilson, Russell† 11/25/2018 Seattle 31 22 339 2 0 Johnson, Brad 10/3/1999 at Washington 33 20 337 4 0 Young, Steve 12/10/1995 San Francisco 45 31 336 2 1 Stafford, Matthew 11/20/2014 at Detroit 36 28 335 5 2 <			New Orleans				1	
Banks, Tony 10/21/2001 at Washington 30 17 346 1 1 King, Shaun 11/21/2004 Arizona 52 28 343 1 3 Ryan, Matt 12/9/2012 Atlanta 49 34 342 2 1 Detmer, Ty 10/27/1996 at Philadelphia 38 23 342 1 1 Johnson, Brad 9/14/2003 at Tampa Bay 61 34 339 1 1 Wilson, Russell† 11/25/2018 Seattle 31 22 339 2 0 Johnson, Brad 10/3/1999 at Washington 33 20 337 4 0 Young, Steve 12/10/1995 San Francisco 45 31 336 2 1 Stafford, Matthew 11/20/2011 at Detroit 36 28 335 5 2 Sanchez, Mark 11/10/2004 St. Louis 46 27 332 0			Tampa Bay		27		2	1
King, Shaun 11/21/2004 Arizona 52 28 343 1 3 Ryan, Matt 12/9/2012 Atlanta 49 34 342 2 1 Detmer, Ty 10/27/1996 at Philadelphia 38 23 342 1 1 Johnson, Brad 9/14/2003 at Tampa Bay 61 34 339 1 1 Wilson, Russellt 11/25/2018 Seattle 31 22 339 2 0 Johnson, Brad 10/3/1999 at Washington 33 20 337 4 0 Young, Steve 12/10/1995 San Francisco 45 31 336 2 1 Stafford, Matthew 11/20/2011 at Detroit 36 28 335 5 2 Sanchez, Mark 11/10/2004 St. Louis 46 27 332 0 3 Brees, Drew 11/8/2009 at New Orleans 35 24 330 1 1 <		10/21/2001		30	17	346	1	1
Ryan, Matt 12/9/2012 Atlanta 49 34 342 2 1 Detmer, Ty 10/27/1996 at Philadelphia 38 23 342 1 1 Johnson, Brad 9/14/2003 at Tampa Bay 61 34 339 1 1 Wilson, Russell† 11/25/2018 Seattle 31 22 339 2 0 Johnson, Brad 10/3/1999 at Washington 33 20 337 4 0 Young, Steve 12/10/1995 San Francisco 45 31 336 2 1 Stafford, Matthew 11/20/2011 at Detroit 36 28 335 5 2 Sanchez, Mark 11/10/2004 St. Louis 36 28 335 5 2 Sanchez, March 11/10/2004 St. Louis 46 27 332 0 3 Brees, Drew 11/8/2009 at New Orleans 35 24 330 1 1	· •	11/21/2004	=	52	28	343	1	3
Detmer, Ty 10/27/1996 at Philadelphia 38 23 342 1 Johnson, Brad 9/14/2003 at Tampa Bay 61 34 339 1 1 Wilson, Russell† 11/25/2018 Seattle 31 22 339 2 0 Johnson, Brad 10/3/1999 at Washington 33 20 337 4 0 Young, Steve 12/10/1995 San Francisco 45 31 336 2 1 Stafford, Matthew 11/20/2011 at Detroit 36 28 335 5 2 Sanchez, Mark 11/10/2014 at Philadelphia 37 20 332 2 0 Bulger, Marc† 1/10/2004 St. Louis 46 27 332 0 3 Brees, Drew 11/8/2009 at New Orleans 40 26 330 1 1 Roethlisberger, Ben 11/8/2018 at Pittsburgh 25 22 328 5 0	_	12/9/2012	Atlanta	49	34	342	2	1
Johnson, Brad 9/14/2003 at Tampa Bay 61 34 339 1 1 Wilson, Russell† 11/25/2018 Seattle 31 22 339 2 0 Johnson, Brad 10/3/1999 at Washington 33 20 337 4 0 Young, Steve 12/10/1995 San Francisco 45 31 336 2 1 Stafford, Matthew 11/20/2011 at Detroit 36 28 335 5 2 Sanchez, Mark 11/10/2014 at Philadelphia 37 20 332 2 0 Bulger, Marc† 1/10/2004 St. Louis 46 27 332 0 3 Brees, Drew 11/8/2009 at New Orleans 35 24 330 1 1 Roethlisberger, Ben 11/8/2018 at Pittsburgh 25 22 328 5 0 Flacco, Joe 9/28/2014 at Baltimore 31 22 327 0		10/27/1996	at Philadelphia	38	23	342	1	1
Johnson, Brad 10/3/1999 at Washington 33 20 337 4 0 Young, Steve 12/10/1995 San Francisco 45 31 336 2 1 Stafford, Matthew 11/20/2011 at Detroit 36 28 335 5 2 Sanchez, Mark 11/10/2004 at Philadelphia 37 20 332 2 0 Bulger, Marc† 1/10/2004 St. Louis 46 27 332 0 3 Brees, Drew 11/8/2009 at New Orleans 35 24 330 1 1 Brooks, Aaron 12/2/2001 at New Orleans 40 26 330 3 1 Roethlisberger, Ben 11/8/2018 at Pittsburgh 25 22 328 5 0 Flacco, Joe 9/28/2014 at Baltimore 31 22 327 3 0 Grbac, Elvis 11/5/1995 at San Francisco 37 26 327 0 <td></td> <td>9/14/2003</td> <td>· ·</td> <td>61</td> <td>34</td> <td>339</td> <td>1</td> <td>1</td>		9/14/2003	· ·	61	34	339	1	1
Young, Steve 12/10/1995 San Francisco 45 31 336 2 1 Stafford, Matthew 11/20/2011 at Detroit 36 28 335 5 2 Sanchez, Mark 11/10/2004 at Philadelphia 37 20 332 2 0 Bulger, Marc† 1/10/2004 St. Louis 46 27 332 0 3 Brees, Drew 11/8/2009 at New Orleans 35 24 330 1 1 Brooks, Aaron 12/2/2001 at New Orleans 40 26 330 3 1 Roethlisberger, Ben 11/8/2018 at Pittsburgh 25 22 328 5 0 Flacco, Joe 9/28/2014 at Baltimore 31 22 327 3 0 Grbac, Elvis 11/5/1995 at San Francisco 37 26 327 0 2 Manning, Eli 10/7/2018 New York Giants 36 22 326 2 </td <td>Wilson, Russell†</td> <td>11/25/2018</td> <td>Seattle</td> <td>31</td> <td>22</td> <td>339</td> <td>2</td> <td>0</td>	Wilson, Russell†	11/25/2018	Seattle	31	22	339	2	0
Stafford, Matthew 11/20/2011 at Detroit 36 28 335 5 2 Sanchez, Mark 11/10/2014 at Philadelphia 37 20 332 2 0 Bulger, Marc† 1/10/2004 St. Louis 46 27 332 0 3 Brees, Drew 11/8/2009 at New Orleans 35 24 330 1 1 Brooks, Aaron 12/2/2001 at New Orleans 40 26 330 3 1 Roethlisberger, Ben 11/8/2018 at Pittsburgh 25 22 328 5 0 Flacco, Joe 9/28/2014 at Baltimore 31 22 327 3 0 Grbac, Elvis 11/5/1995 at San Francisco 37 26 327 0 2 Manning, Eli 10/7/2018 New York Giants 36 22 326 2 2 Winston, Jameis 1/3/2016 Tampa Bay 47 29 325 0	Johnson, Brad	10/3/1999	at Washington	33	20	337	4	0
Sanchez, Mark 11/10/2014 at Philadelphia 37 20 332 2 0 Bulger, Marc† 1/10/2004 St. Louis 46 27 332 0 3 Brees, Drew 11/8/2009 at New Orleans 35 24 330 1 1 Brooks, Aaron 12/2/2001 at New Orleans 40 26 330 3 1 Roethlisberger, Ben 11/8/2018 at Pittsburgh 25 22 328 5 0 Flacco, Joe 9/28/2014 at Baltimore 31 22 327 3 0 Grbac, Elvis 11/5/1995 at San Francisco 37 26 327 0 2 Manning, Eli 10/7/2018 New York Giants 36 22 326 2 2 Winston, Jameis 1/3/2016 Tampa Bay 47 29 325 0 2 Brees, Drew 9/16/2012 New Orleans 49 31 325 1	Young, Steve	12/10/1995	San Francisco	45	31	336	2	1
Bulger, Marc† 1/10/2004 St. Louis 46 27 332 0 3 Brees, Drew 11/8/2009 at New Orleans 35 24 330 1 1 Brooks, Aaron 12/2/2001 at New Orleans 40 26 330 3 1 Roethlisberger, Ben 11/8/2018 at Pittsburgh 25 22 328 5 0 Flacco, Joe 9/28/2014 at Baltimore 31 22 327 3 0 Grbac, Elvis 11/5/1995 at San Francisco 37 26 327 0 2 Manning, Eli 10/7/2018 New York Giants 36 22 326 2 2 Winston, Jameis 1/3/2016 Tampa Bay 47 29 325 0 2 Brees, Drew 9/16/2012 New Orleans 49 31 325 1 2 Toliver, Billy Joe 11/1/1998 New Orleans 48 24 325 2	Stafford, Matthew	11/20/2011	at Detroit	36	28	335	5	2
Brees, Drew 11/8/2009 at New Orleans 35 24 330 1 1 Brooks, Aaron 12/2/2001 at New Orleans 40 26 330 3 1 Roethlisberger, Ben 11/8/2018 at Pittsburgh 25 22 328 5 0 Flacco, Joe 9/28/2014 at Baltimore 31 22 327 3 0 Grbac, Elvis 11/5/1995 at San Francisco 37 26 327 0 2 Manning, Eli 10/7/2018 New York Giants 36 22 326 2 2 Winston, Jameis 1/3/2016 Tampa Bay 47 29 325 0 2 Brees, Drew 9/16/2012 New Orleans 49 31 325 1 2 Toliver, Billy Joe 11/1/1998 New Orleans 48 24 325 2 2 Dalton, Andy 10/12/2014 at Cincinnati 43 33 323 2	Sanchez, Mark	11/10/2014	at Philadelphia	37	20	332	2	0
Brooks, Aaron 12/2/2001 at New Orleans 40 26 330 3 1 Roethlisberger, Ben 11/8/2018 at Pittsburgh 25 22 328 5 0 Flacco, Joe 9/28/2014 at Baltimore 31 22 327 3 0 Grbac, Elvis 11/5/1995 at San Francisco 37 26 327 0 2 Manning, Eli 10/7/2018 New York Giants 36 22 326 2 2 Winston, Jameis 1/3/2016 Tampa Bay 47 29 325 0 2 Brees, Drew 9/16/2012 New Orleans 49 31 325 1 2 Toliver, Billy Joe 11/1/1998 New Orleans 48 24 325 2 2 Dalton, Andy 10/12/2014 at Cincinnati 43 33 323 2 2 Freeman, Josh 12/6/2009 Tampa Bay 44 23 321 0 5 Garcia, Jeff 12/8/2008 Tampa Bay 41 30	Bulger, Marc†	1/10/2004	St. Louis	46	27	332	0	3
Roethlisberger, Ben 11/8/2018 at Pittsburgh 25 22 328 5 0 Flacco, Joe 9/28/2014 at Baltimore 31 22 327 3 0 Grbac, Elvis 11/5/1995 at San Francisco 37 26 327 0 2 Manning, Eli 10/7/2018 New York Giants 36 22 326 2 2 Winston, Jameis 1/3/2016 Tampa Bay 47 29 325 0 2 Brees, Drew 9/16/2012 New Orleans 49 31 325 1 2 Toliver, Billy Joe 11/1/1998 New Orleans 48 24 325 2 2 Dalton, Andy 10/12/2014 at Cincinnati 43 33 323 2 2 Freeman, Josh 12/6/2009 Tampa Bay 44 23 321 0 5 Garcia, Jeff 12/8/2008 Tampa Bay 38 24 321 2 Griese, Brian 12/26/2004 at Tampa Bay 41 30 321	Brees, Drew	11/8/2009	at New Orleans	35	24	330	1	1
Flacco, Joe 9/28/2014 at Baltimore 31 22 327 3 0 Grbac, Elvis 11/5/1995 at San Francisco 37 26 327 0 2 Manning, Eli 10/7/2018 New York Giants 36 22 326 2 2 Winston, Jameis 1/3/2016 Tampa Bay 47 29 325 0 2 Brees, Drew 9/16/2012 New Orleans 49 31 325 1 2 Toliver, Billy Joe 11/1/1998 New Orleans 48 24 325 2 2 Dalton, Andy 10/12/2014 at Cincinnati 43 33 323 2 2 Freeman, Josh 12/6/2009 Tampa Bay 44 23 321 0 5 Garcia, Jeff 12/8/2008 Tampa Bay 38 24 321 2 Griese, Brian 12/26/2004 at Tampa Bay 41 30 321 3 2 <t< td=""><td>Brooks, Aaron</td><td>12/2/2001</td><td>at New Orleans</td><td>40</td><td>26</td><td>330</td><td>3</td><td>1</td></t<>	Brooks, Aaron	12/2/2001	at New Orleans	40	26	330	3	1
Grbac, Elvis 11/5/1995 at San Francisco 37 26 327 0 2 Manning, Eli 10/7/2018 New York Giants 36 22 326 2 2 Winston, Jameis 1/3/2016 Tampa Bay 47 29 325 0 2 Brees, Drew 9/16/2012 New Orleans 49 31 325 1 2 Toliver, Billy Joe 11/1/1998 New Orleans 48 24 325 2 2 Dalton, Andy 10/12/2014 at Cincinnati 43 33 323 2 2 Freeman, Josh 12/6/2009 Tampa Bay 44 23 321 0 5 Garcia, Jeff 12/8/2008 Tampa Bay 38 24 321 2 0 Griese, Brian 12/26/2004 at Tampa Bay 41 30 321 3 2 Russell Wilson 9/8/2013 Seattle 33 25 320 1 0 Ryan, Matt 12/21/2010 at Pittsburgh 32 22 320<	Roethlisberger, Ben	11/8/2018	at Pittsburgh	25	22	328	5	0
Manning, Eli 10/7/2018 New York Giants 36 22 326 2 2 Winston, Jameis 1/3/2016 Tampa Bay 47 29 325 0 2 Brees, Drew 9/16/2012 New Orleans 49 31 325 1 2 Toliver, Billy Joe 11/1/1998 New Orleans 48 24 325 2 2 Dalton, Andy 10/12/2014 at Cincinnati 43 33 323 2 2 Freeman, Josh 12/6/2009 Tampa Bay 44 23 321 0 5 Garcia, Jeff 12/8/2008 Tampa Bay 38 24 321 2 0 Griese, Brian 12/26/2004 at Tampa Bay 41 30 321 3 2 Russell Wilson 9/8/2013 Seattle 33 25 320 1 0 Ryan, Matt 12/11/2011 Atlanta 38 22 320 4 0 Roethlisberger, Ben 12/23/2010 at Pittsburgh 32 22 320 </td <td>Flacco, Joe</td> <td>9/28/2014</td> <td>at Baltimore</td> <td>31</td> <td>22</td> <td>327</td> <td>3</td> <td>0</td>	Flacco, Joe	9/28/2014	at Baltimore	31	22	327	3	0
Winston, Jameis 1/3/2016 Tampa Bay 47 29 325 0 2 Brees, Drew 9/16/2012 New Orleans 49 31 325 1 2 Toliver, Billy Joe 11/1/1998 New Orleans 48 24 325 2 2 Dalton, Andy 10/12/2014 at Cincinnati 43 33 323 2 2 Freeman, Josh 12/6/2009 Tampa Bay 44 23 321 0 5 Garcia, Jeff 12/8/2008 Tampa Bay 38 24 321 2 0 Griese, Brian 12/26/2004 at Tampa Bay 41 30 321 3 2 Russell Wilson 9/8/2013 Seattle 33 25 320 1 0 Ryan, Matt 12/11/2011 Atlanta 38 22 320 4 0 Roethlisberger, Ben 12/23/2010 at Pittsburgh 32 22 320 1 0	Grbac, Elvis	11/5/1995	at San Francisco	37	26	327	0	2
Brees, Drew 9/16/2012 New Orleans 49 31 325 1 2 Toliver, Billy Joe 11/1/1998 New Orleans 48 24 325 2 2 Dalton, Andy 10/12/2014 at Cincinnati 43 33 323 2 2 Freeman, Josh 12/6/2009 Tampa Bay 44 23 321 0 5 Garcia, Jeff 12/8/2008 Tampa Bay 38 24 321 2 0 Griese, Brian 12/26/2004 at Tampa Bay 41 30 321 3 2 Russell Wilson 9/8/2013 Seattle 33 25 320 1 0 Ryan, Matt 12/11/2011 Atlanta 38 22 320 4 0 Roethlisberger, Ben 12/23/2010 at Pittsburgh 32 22 320 1 0	Manning, Eli	10/7/2018	New York Giants	36	22	326	2	2
Toliver, Billy Joe 11/1/1998 New Orleans 48 24 325 2 2 Dalton, Andy 10/12/2014 at Cincinnati 43 33 323 2 2 Freeman, Josh 12/6/2009 Tampa Bay 44 23 321 0 5 Garcia, Jeff 12/8/2008 Tampa Bay 38 24 321 2 0 Griese, Brian 12/26/2004 at Tampa Bay 41 30 321 3 2 Russell Wilson 9/8/2013 Seattle 33 25 320 1 0 Ryan, Matt 12/11/2011 Atlanta 38 22 320 4 0 Roethlisberger, Ben 12/23/2010 at Pittsburgh 32 22 320 1 0	Winston, Jameis	1/3/2016	Tampa Bay	47	29	325	0	2
Dalton, Andy 10/12/2014 at Cincinnati 43 33 323 2 2 Freeman, Josh 12/6/2009 Tampa Bay 44 23 321 0 5 Garcia, Jeff 12/8/2008 Tampa Bay 38 24 321 2 0 Griese, Brian 12/26/2004 at Tampa Bay 41 30 321 3 2 Russell Wilson 9/8/2013 Seattle 33 25 320 1 0 Ryan, Matt 12/11/2011 Atlanta 38 22 320 4 0 Roethlisberger, Ben 12/23/2010 at Pittsburgh 32 22 320 1 0	Brees, Drew	9/16/2012	New Orleans	49	31	325	1	
Freeman, Josh 12/6/2009 Tampa Bay 44 23 321 0 5 Garcia, Jeff 12/8/2008 Tampa Bay 38 24 321 2 0 Griese, Brian 12/26/2004 at Tampa Bay 41 30 321 3 2 Russell Wilson 9/8/2013 Seattle 33 25 320 1 0 Ryan, Matt 12/11/2011 Atlanta 38 22 320 4 0 Roethlisberger, Ben 12/23/2010 at Pittsburgh 32 22 320 1 0	Toliver, Billy Joe	11/1/1998	New Orleans	48	24	325	2	
Garcia, Jeff 12/8/2008 Tampa Bay 38 24 321 2 0 Griese, Brian 12/26/2004 at Tampa Bay 41 30 321 3 2 Russell Wilson 9/8/2013 Seattle 33 25 320 1 0 Ryan, Matt 12/11/2011 Atlanta 38 22 320 4 0 Roethlisberger, Ben 12/23/2010 at Pittsburgh 32 22 320 1 0	Dalton, Andy	10/12/2014	at Cincinnati	43	33	323	2	
Griese, Brian 12/26/2004 at Tampa Bay 41 30 321 3 2 Russell Wilson 9/8/2013 Seattle 33 25 320 1 0 Ryan, Matt 12/11/2011 Atlanta 38 22 320 4 0 Roethlisberger, Ben 12/23/2010 at Pittsburgh 32 22 320 1 0								
Russell Wilson 9/8/2013 Seattle 33 25 320 1 0 Ryan, Matt 12/11/2011 Atlanta 38 22 320 4 0 Roethlisberger, Ben 12/23/2010 at Pittsburgh 32 22 320 1 0	Garcia, Jeff	12/8/2008	Tampa Bay	38	24			0
Ryan, Matt 12/11/2011 Atlanta 38 22 320 4 0 Roethlisberger, Ben 12/23/2010 at Pittsburgh 32 22 320 1 0								
Roethlisberger, Ben 12/23/2010 at Pittsburgh 32 22 320 1 0								0
	-							
Ryan, Matt 12/31/2017 at Atlanta 45 28 317 1 0	_		_					
	Ryan, Matt	12/31/2017	at Atlanta	45	28	317	1	0

Cousins, Kirk	12/19/2016	at Washington	47	32	315	0	1
Carr, Derek	11/27/2016	at Oakland	38	26	315	2	1
Grbac, Elvis	12/10/2000	at Kansas City	44	31	315	1	2
Chandler, Chris	11/28/1999	Atlanta	42	24	315	4	0
Ryan, Matt	11/5/2017	Atlanta	38	24	313	2	1
Brees, Drew	12/8/2013	at New Orleans	42	30	313	4	0
Garcia, Jeff	12/4/2006	at Philadelphia	39	21	312	3	0
Wentz, Carson	10/21/2018	at Philadelphia	37	30	310	2	0
McCown, Luke	9/27/2015	New Orleans	38	31	310	0	1
Tannehill, Ryan	11/24/2013	at Miami	42	28	310	1	1
George, Jeff	12/17/1995	Atlanta	53	29	310	2	2
Kolb, Kevin	9/11/2011	at Arizona	27	18	309	2	0
Rodgers, Aaron	9/18/2011	Green Bay	30	19	308	2	0
Favre, Brett	9/30/2001	Green Bay	39	25	308	3	2
McCown, Josh	11/26/2017	at New York Jets	36	19	307	3	0
Brady, Tom	10/1/2017	at New England	45	32	307	2	0
Garcia, Jeff	10/22/2000	San Francisco	39	25	307	2	1
Ryan, Matt	12/27/2015	at Atlanta	30	23	306	1	0
Garcia, Jeff	11/18/2001	San Francisco	54	34	305	3	2
George, Jeff	11/2/1997	Oakland	38	24	304	2	1
Favre, Brett	10/3/2005	Green Bay	47	28	303	4	1
Garcia, Jeff	12/18/1999	San Francisco	46	29	303	2	1
Favre, Brett	12/12/1999	at Green Bay	38	26	302	2	1
Manning, Peyton	11/11/2012	Denver	38	27	301	1	0
Flacco, Joe	11/21/2010	Baltimore	33	24	301	1	0

[†] POSTSEASON

OPPONENTS' ALL-TIME 100-YARD RUSHING GAMES

PLAYER	DATE	OPPONENT	RSH	YDS	TD
Ward, Derrick	12/21/2008	at New York Giants	15	215	0
Forte, Matt	10/2/2011	at Chicago	25	205	1
Faulk, Marshall	12/23/2001	St. Louis	30	202	2
Alexander, Shaun	10/31/2004	at Seattle	32	195	1
Jones, Julius	12/24/2005	Dallas	34	194	2
Droughns, Reuben	10/10/2004	at Denver	30	193	0
Faulk, Marshall	11/11/2001	at St. Louis	15	183	2
Brown, Bryce	11/26/2012	at Philadelphia	19	178	2
Forte, Matt	10/10/2010	Chicago	22	166	2
Martin, Curtis	10/28/2001	New York Jets	27	159	0
Bell, Le'Veon	9/21/2014	Pittsburgh	21	147	0
Williams, Ricky	10/14/2001	New Orleans	31	147	1
Candidate, Trung	11/11/2001	at St. Louis	16	145	1
Williams, Ricky	10/15/2000	at New Orleans	38	144	2
Vick, Michael	12/7/2003	at Atlanta	14	141	1
Hearst, Garrison	9/29/1997	San Francisco	28	141	1
Allen, Terry	8/31/1997	Washington	25	141	2
Smith, Kevin	11/20/2011	at Detroit	16	140	2
McAlister, Deuce	1/2/2005	New Orleans	28	140	1
Staley, Duce	11/7/1999	Philadelphia	17	140	1
Turner, Michael	10/16/2011	at Atlanta	27	139	2
Hearst, Garrison	12/6/1998	San Francisco	20	139	1
Martin, Doug	11/18/2012	Tampa Bay	24	138	0
Bernard, Giovani	10/12/2014	at Cincinnati	18	137	1
Bettis, Jerome	12/26/1999	at Pittsburgh	33	137	1
Dunn, Warrick	12/18/2004	at Atlanta	28	134	1
Davis, Stephen	9/3/2000	at Washington	23	133	1
Taylor, Fred	12/9/2007	at Jacksonville	18	132	1
Parker, Willie	12/17/2006	Pittsburgh	23	132	1
Dunn, Warrick	9/10/2006	Atlanta	29	132	0
Alexander, Shaun†	1/22/2006	at Seattle	34	132	2
Brown, Ronnie	9/25/2005	at Miami	23	132	1
Smith, Emmitt	10/1/2000	Dallas	24	132	1
Hillis, Peyton	11/28/2010	at Cleveland	26	131	3
Johnson, Chris	11/13/2011	Tennessee	27	130	1
Charles, Jamal	12/2/2012	at Kansas City	27	127	0
Ivory, Chris	1/1/2012	at New Orleans	19	127	1
Abdul-Jabbar, Karim	11/15/1998	Miami	25	127	1
McAlister, Deuce	10/5/2003	New Orleans	23	124	0
Stewart, James	9/19/1999	Jacksonville	27	124	2
Jones-Drew, Maurice	9/25/2011	Jacksonville	24	122	0
Smith, Robert	10/12/1997	at Minnesota	23	120	1
Williams, Ricky	11/19/2009	Miami	22	119	2
Green, Ahman	9/13/2004	Green Bay	33	119	2
Blount, LeGarrette	9/21/2014	Pittsburgh	1	118	1
Faulk, Marshall	12/5/1999	St. Louis	22	118	0
Turner, Michael	11/23/2008	at Atlanta	24	117	4
McAlister, Deuce Anderson, Jamal	12/29/2002 10/4/1998	at New Orleans at Atlanta	28 31	117 117	0 1
Hill, Brian	12/23/2018	Atlanta	8	117	0
Dunn, Warrick	10/12/2008	at Tampa Bay	22	115	0
Brown, Andre	9/20/2012	New York Giants	20	113	2
PIOMII, Alluic	312012012	INCM TOLK GIAILS	20	113	۷

Taylor, Chester	9/17/2006	at Minnesota	24	113	0
Dillon, Corey	9/26/1999	Cincinnati	20	113	0
Turner, Michael	12/12/2010	Atlanta	28	112	3
Smith, Kevin	11/16/2008	Detroit	24	112	0
Barber, Tiki	12/10/2006	New York Giants	20	112	0
Williams, Carnell	12/11/2005	Tampa Bay	29	112	2
Smith, Emmitt	10/11/1998	at Dallas	21	112	1
Moore, Jerald	12/20/1997	St. Louis	27	112	0
Turner, Michael	11/15/2009	Atlanta	9	111	0
Thomas, Pierre	9/16/2012	New Orleans	9	110	0
Barber, Marion	12/22/2007	Dallas	22	110	1
Martin, Curtis	11/29/1998	at New York Jets	21	110	2
Foster, Arian	12/18/2011	at Houston	16	109	1
Anderson, Jamal	11/3/1996	at Atlanta	22	109	1
Anderson, Jamal	9/1/1996	Atlanta	14	108	0
Coleman, Tevin	9/16/2018	at Atlanta	16	107	0
Jennings, Rashad	12/20/2015	at New York Giants	16	107	1
Rawls, Thomas	12/4/2016	at Seattle	15	106	2
Turner, Michael	9/20/2009	at Atlanta	28	105	1
Salaam, Rashan	10/8/1995	at Chicago	28	105	0
Betts, Ladell	11/26/2006	at Washington	24	104	0
Davis, Terrell	11/9/1997	at Denver	21	104	0
Spiller, C.J.	9/15/2013	at Buffalo	16	103	0
Turner, Michael	9/30/2012	at Atlanta	13	103	0
Smith, Robert	11/19/2000	at Minnesota	23	103	1
Gore, Frank	10/24/2010	San Francisco	19	102	0
Williams, Ricky	12/2/2001	at New Orleans	27	102	0
Stewart, Kordell	12/22/1996	Pittsburgh	7	102	1
Smith, Robert	10/6/1996	at Minnesota	27	102	0
Rodgers, Jacquizz	10/10/2016	Tampa Bay	30	101	0
Johnson, Rudi	10/22/2006	at Cincinnati	26	101	0
McAlister, Deuce	10/26/2003	at New Orleans	26	101	0
Henry, Travis	12/9/2001	at Buffalo	27	101	1
Ingram, Mark	10/30/2014	New Orleans	30	100	2
White, LenDale	11/4/2007	at Tennessee	31	100	1
Addai, Joseph	10/28/2007	Indianapolis	23	100	2
Duckett, T.J.	9/28/2003	Atlanta	14	100	0

[†] POSTSEASON

OPPONENTS' ALL-TIME 100-YARD RECEIVING GAMES

PLAYER	DATE	OPPONENT	REC	YDS	TD
Jones, Julio	10/2/2016	at Atlanta	12	300	1
Gardner, Rod	10/21/2001	at Washington	6	208	1
Bryant, Antonio	12/8/2008	Tampa Bay	9	200	2
Jones, Julio	12/27/2015	at Atlanta	9	178	1
Sharpe, Shannon	11/9/1997	at Denver	8	174	0
Cooks, Brandin	10/16/2016	New Orleans	7	173	1
White, Roddy	9/30/2012	at Atlanta	8	169	2
Wayne, Reggie	10/28/2007	Indianapolis	7	168	1
Fitzgerald, Larry†	1/10/2009	Arizona	8	166	1
Freeman, Antonio	12/14/1997	Green Bay	10	166	2
Brown, Tim	11/2/1997	Oakland	10	163	0
Boldin, Anquan	10/9/2005	at Arizona	10	162	1
Horn, Joe	12/5/2004	at New Orleans	8	160	2
Holt, Torry	12/12/2004	St. Louis	6	151	1
Horn, Joe	12/2/2001	at New Orleans	13	150	1
Jackson, Vincent	10/4/2015	at Tampa Bay	10	147	1
Hakim, Az-Zahir	11/5/2000	at St. Louis	8	147	1
Anderson, Robby	11/26/2017	at New York Jets	6	146	2
Irvin, Michael	10/11/1998	at Dallas	6	146	0
Colston, Marques	1/1/2012	at New Orleans	7	145	2
Moulds, Eric	10/25/1998	Buffalo	5	145	2
Branch, Deion†	2/1/2004	at New England	10	143	1
Fryar, Irving	10/27/1996	at Philadelphia	7	143	0
Graham, Jimmy	10/18/2015	at Seattle	8	140	0
Westbrook, Michael	10/3/1999	at Washington	8	140	2
Smith, Steve	9/28/2014	at Baltimore	7	139	2
Ertz, Zach	10/21/2018	at Philadelphia	9	138	0
Matthews, Jordan	11/10/2014	at Philadelphia	7	138	2
Barden, Ramses	9/20/2012	New York Giants	9	138	0
Carter, Cris	11/19/2000	at Minnesota	8	138	1
Boldin, Anquan†	1/12/2014	San Francisco	8	136	0
Fitzgerald, Larry	10/9/2005	at Arizona	9	136	1
Thomas, Demaryius	11/11/2012	Denver	9	135	0
Pittman, Michael	11/28/2004	Tampa Bay	8	134	2
Connell, Albert	10/3/1999	at Washington	5	134	2
Boyd, Tyler	9/23/2018	Cincinnati	6	132	1
Colston, Marques	10/1/2006	New Orleans	5	132	1
Beckham, Odell	10/7/2018	New York Giants	8	131	1
Holt, Torry	11/5/2000	at St. Louis	4	130	0
Graham, Jimmy	10/9/2011	New Orleans	8	129	0
Kearse, Jermaine†	1/10/2014	at Seattle	3	129	1
Rice, Jerry	12/8/1996	at San Francisco	10	129	1
Sproles, Darren	9/16/2012	New Orleans	13	128	0
White, Roddy	9/23/2007	at Atlanta	7	127	1
Wallace, Mike	11/24/2013	at Miami	5	127	1
Boston, David	12/30/2001	Arizona	7	127	2
Rice, Jerry	9/22/1996	San Francisco	10	127	0
Colston, Marques	12/8/2013	at New Orleans	9	125	2
Fitzgerald, Larry	12/19/2010	Arizona	9	125	0
Colston, Marques	12/28/2008	at New Orleans	7	123	1
Owens, Terrell	10/17/2004	at Philadelphia	4	123	0

	0/1/1000			100	•
Mathis, Terance	9/1/1996	Atlanta	4	123	0
Wayne, Reggie	11/27/2011	at Indianapolis	5	122	1
Hakim, Az-Zahir	12/5/1999	St. Louis	4	122	2
Cobb, Randall	10/19/2014	at Green Bay	6	121	1
Moore, Lance	12/30/2012	at New Orleans	4	121	0
Rice, Jerry	12/10/1995	San Francisco	6	121	0
Sanu, Mohamed	10/12/2014	at Cincinnati	10	120	1
Johnson, Andre	9/16/2007	Houston	7	120	2
Burress, Plaxico	12/15/2002	at Pittsburgh	6	120	1
Harrison, Marvin	10/12/2003	at Indianapolis	8	119	0
Jones, Julio	11/5/2017	Atlanta	6	118	0
McCardell, Keenan	11/9/2003	Tampa Bay	9	118	1
Owens, Terrell	10/7/2001	at San Francisco	8	118	2
White, Roddy	12/9/2012	Atlanta	9	117	1
Levens, Dorsey†	1/12/1997	at Green Bay	5	117	1
Celek, Brent	11/10/2014	at Philadelphia	5	116	0
Bryant, Antonio	12/6/2009	Tampa Bay	5	116	0
Bruce, Isaac†	1/10/2004	at St. Louis	7	116	0
Connell, Albert	12/13/1998	Washington	8	116	1
Graham, Jimmy	12/30/2012	at New Orleans	9	115	1
Fitzgerald, Larry	10/26/2008	Arizona	7	115	0
Smith, Jimmy	9/19/1999	Jacksonville	10	115	0
Hilliard, Ike	9/30/2007	Tampa Bay	7	114	0
Ochocinco, Chad	12/8/2002	Cincinnati	6	114	0
Golladay, Kenny	11/18/2018	at Detroit	8	113	1
Garner, Charlie	10/22/2000	San Francisco	7		0
				112	
Copeland, Russell	9/10/1995	at Buffalo	2 7	112	1
Jackson, DeSean	12/19/2016	at Washington		111	0
Johnson, Stevie	9/15/2013	at Buffalo	8	111	1
Stallworth, Donte	12/4/2006	at Philadelphia	4	111	1
Bruce, Isaac	12/5/1999	St. Louis	6	111	0
Rice, Jerry	11/5/1995	at San Francisco	8	111	0
Crabtree, Michael	11/27/2016	at Oakland	8	110	0
Kearse, Jermaine†	1/17/2016	Seattle	11	110	2
Mills, Ernie	10/11/1998	at Dallas	5	110	1
Dawkins, Sean	9/13/1998	at New Orleans	5	110	1
Owens, Terrell	12/8/1996	at San Francisco	5	110	1
Bruce, Isaac	11/12/1995	at St. Louis	9	110	1
Harris, Jackie	10/1/1995	Tampa Bay	5	108	0
Lockett, Tyler	11/25/2018	Seattle	5	107	1
Evans, Mike	12/24/2017	Tampa Bay	6	107	0
Williams, Damian	11/13/2011	Tennessee	5	107	1
Owens, Terrell	10/29/2006	Dallas	9	107	0
Chrebet, Wayne	11/29/1998	at New York Jets	7	107	2
Mathis, Terance	10/26/1997	Atlanta	8	107	0
Moss, Randy	11/19/2000	at Minnesota	5	106	1
Thielen, Adam	12/10/2017	Minnesota	6	105	1
Jermaine Kearse	11/26/2017	at New York Jets	7	105	1
Forte, Matt	10/5/2014	Chicago	12	105	1
Doucet, Early	9/11/2011	at Arizona	3	105	1
Welker, Wes	12/13/2009	at New England	10	105	0
Pollard, Marcus	10/16/2005	at Detroit	3	105	0
Cooks, Brandin	12/6/2015	at New Orleans	6	104	1
White, Roddy	12/28/2014	at Atlanta	8	104	0
Jones, Julio	12/11/2011	Atlanta	3	104	2
Wallace, Mike	12/23/2010	at Pittsburgh	4	104	1
Hanacc, Wilke	12/20/2010	at i ittsbuigil	+	104	1

Finneran, Brian	11/24/2002	Atlanta	4	104	0
Galloway, Joey	10/13/2002	at Dallas	3	104	1
Poole, Keith	1/2/2000	New Orleans	6	104	0
Moore, David	11/25/2018	Seattle	4	103	1
Williamson, Troy	9/17/2006	at Minnesota	6	102	0
Stallworth, Donte'	12/18/2005	at New Orleans	5	102	1
Johnson, Keyshawn	9/14/2003	at Tampa Bay	9	102	0
Gadsden, Oronde	11/4/2001	at Miami	5	102	0
Dwight, Tim	11/28/1999	Atlanta	5	102	0
Dawkins, Sean	11/1/1998	New Orleans	6	102	0
Mathis, Terance	12/17/1995	Atlanta	8	102	0
Godwin, Chris	12/2/2018	at Tampa Bay	5	101	1
Henderson, Devery	10/7/2007	at New Orleans	4	101	0
Clayton, Mark	10/15/2006	at Baltimore	5	101	2
Wilson, Cedrick	11/14/2004	at San Francisco	5	101	0
Horn, Joe	11/10/2002	New Orleans	6	101	0
Bruce, Isaac	9/17/1995	St. Louis	5	100	0

[†] POSTSEASON



UPDATED PLAYER BIOGRAPHIES

QUARTERBACKS



KYLE **ALLEN**

Ht: 6-3 Wt: 210 Exp: R

Houston Aqd: FA '18 Career GP/GS: (1/0) [0/0]

HEINICKE CAREER STATISTICS

YR	Team	GP/GS	ATT	CMP	PCT	YDS	TD	INT	LNG	RSH	YDS	TD	RTG S	SK/YDS
2018	Carolina	1/0	4	4	100.0	38	0	0	24	0	0	0	106.2	0/0
Total		1/0	4	4	100.0	38	0	0	24	0	0	0	106.2	0/0

HEINICKE CAREER STATISTICS

	HEIMIONE ONNEEDIN ONNIOTION														
YR	Team	GP/GS	ATT	CMP	PCT	YDS	TD	INT	LNG	RSH	YDS	TD	RTG	SK/YDS	
2017	Houston	1/0	1	1	100.0	10	0	0	10	1	2	0	108.3	1/16	
2018	Carolina	6/1	57	35	320	61.4	1	3	33	5	31	0	60.6	2/17	
Total		7/1	58	36	330	62.1	1	3	33	6	33	0	61.7	3/33	

Old Dominion

TAYLOR HEINICKE

Career GP/GS: (7/1) [0/0]

Exp: 3

Aqd: WV '18 (Hou)

2018 GAME-BY-GAME

	P/S	ATT	COMP	YDS	PCT	TD	INT	LG	SACK (YDS)	RATING	RUSH	YDS	TD
12-23 ATLANTA	1/0	4	4	38	100.0	0	0	24	0 (0)	106.2	0	0	0
TOTALS	1/0	4	4	38	100.0	0	0	24	0 (0)	106.2	0	0	0

2018 NOTES

vs ATLANTA (12/23/18): Played in first career game...Stepped in briefly for an injured Taylor Heinicke and complete all four pass attempts for 38 yards.

n 2018 GAME-BY-GAME

		••••											
	P/S	ATT	COMP	YDS	PCT	TD	INT	LG	SACK (YDS)	RATING	RUSH	YDS	TD
09-09 DALLAS				DID NOT	Γ PLAY								
09-16 at Atlanta				DID NOT	Γ PLAY								
09-23 CINCINNATI				DID NOT	Γ PLAY								
10-07 NEW YORK GIANTS				DID NOT	Γ PLAY								
10-14 at Washington				DID NOT	Γ PLAY								
10-21 at Philadelphia				DID NOT	Γ PLAY								
10-28 BALTIMORE	P	1	1	13	100.0	0	0	13	0 (0)	118.8	0	0	0
11-04 TAMPA BAY				DID NOT	Γ PLAY								
11-08 at Pittsburgh	P	0	0	0	-	0	0	0	0 (0)	-	0	0	0
11-18 at Detroit	P	1	0	0	0.0	0	0	0	0 (0)	39.6	0	0	0
11-25 SEATTLE				DID NOT	Γ PLAY								
12-2 at Tampa Bay	P	1	0	0	0.0	0	0	0	0 (0)	39.6	0	0	0
12-9 at Cleveland	P	1	1	33	100.0	0	0	33	0 (0)	118.8	0	0	0
12-17 NEW ORLEANS				DID NOT	Γ PLAY								
12-23 ATLANTA	S	53	33	274	62.3	1	3	27	2 (17)	58.2	3	33	0
TOTALS	6/1	57	35	320	61.4	1	3	33	2 (17)	60.6	3	33	0

2018 NOTES

vs ATLANTA (12/23/18): Notched first career start...Completed 33-of-53 attempts for 274 yards and one touchdown...Marked third-most completions and pass attempts in single game in franchise history.



Auburn Agd: D1 '11

Career GP/GS: (123/122) [7/7]

NEWTON CAREER STATISTICS

YR	Team	GP/GS	ATT	CMP	PCT	YDS	TD	INT	LNG	RSH	YDS	TD	RTG	SK/YDS
2011	Carolina	16/16	517	310	60.0	4051	21	17	91	126	706	14	84.5	35/260
2012	Carolina	16/16	485	280	57.7	3869	19	12	82	127	741	8	86.2	36/244
2013	Carolina	16/16	473	292	61.7	3379	24	13	79	111	585	6	88.8	43/336
2014	Carolina	14/14	448	262	58.5	3127	18	12	51	103	539	5	82.1	38/300
2015	Carolina	16/16	495	296	59.8	3837	35	10	74	132	636	10	99.4	33/284
2016	Carolina	15/14	510	270	52.9	3509	19	14	88	90	359	5	75.8	36/277
2017	Carolina	16/16	492	291	59.1	3302	22	16	64	139	754	6	80.7	35/242
2018	Carolina	14/14	471	320	3395	67.9	24	13	82	101	488	4	94.2	29/213
Total		123/122	3891	2321	28469	59.7	182	107	91	929	4808	58	86.4	285/2156

ADDITIONAL STATISTICS

RECEIVING: 2011 (1 rec-27 yds); 2012 (0 rec-6 yds).

CINCLE-CAME CAREED HIGHS

SINULL-UNINL CANLL	.n iiiu	แง
PASS ATTEMPTS	52	vs. Philadelphia (10/12/17)
PASS COMPLETIONS	32	at Atlanta (9/16/18)
COMPLETION PCT (min 20)	84.0	at Tennessee (11/15/15)
PASSING YARDS	432	vs. Green Bay (9/18/11)
PASSING TDS	5	3x, last at New York Giants (12/20/15)
INTERCEPTIONS	4	2x, last at Tampa Bay (12/2/18)
LONG PASS	91t	vs. Tampa Bay (12/24/11)
RUSH ATTEMPTS	17	at Cincinnati (10/12/14)
RUSHING YARDS	116	vs. Atlanta (12/9/12)
RUSHING TDS	3	at Tampa Bay (12/4/11)
LONG RUSH	72t	vs. Atlanta (12/19/12)
TOTAL RUSH/PASS YARDS	440	2x, last at New York Giants (12/20/15)
TOTAL RUSH/PASS TDS	5	3x, last at New York Giants (12/20/15)

2018 GAME-BY-GAME

P/S	ATT	COMP	YDS	PCT	TD	INT	LG	SACK (YDS)	RATING	ATT	YDS	TD
1/1	26	17	161	65.4	0	0	19	3 (15)	82.4	13	58	1
1/1	45	32	335	71.1	3	1	51	2 (17)	105.3	5	42	0
1/1	24	15	150	62.5	2	0	27	1(3)	108.0	10	36	2
1/1	35	21	237	60.0	2	2	27	1 (5)	75.5	8	29	0
1/1	40	27	275	67.5	2	1	23	1 (6)	93.2	9	43	0
1/1	39	25	269	64.1	2	0	35	2 (19)	101.3	7	49	0
1/1	29	21	219	72.4	2	0	33	0 (0)	116.9	10	52	1
1/1	25	19	247	76.0	2	0	32	2 (19)	133.3	11	33	0
1/1	29	23	193	79.3	2	1	25	5 (46)	103.0	2	10	0
1/1	37	25	357	67.6	3	1	82	3 (26)	114.4	2	2	0
1/1	30	25	83.3	256	2	1	38	0(0)	110.6	8	63	0
1/1	41	28	300	68.3	2	4	33	4 (24)	66.2	6	33	0
1/1	42	26	265	61.9	0	1	40	1(1)	70.0	5	23	0
1/1	29	16	131	55.2	0	1	22	4 (32)	52.5	5	15	0
				INACTI	VE							
14/14	442	304	3264	68.8	24	12	82	25 (181)	97.0	101	488	4
	1/1 1/1 1/1 1/1 1/1 1/1 1/1 1/1 1/1 1/1	1/1 26 1/1 45 1/1 24 1/1 35 1/1 40 1/1 39 1/1 29 1/1 25 1/1 29 1/1 37 1/1 30 1/1 41 1/1 42	1/1 26 17 1/1 45 32 1/1 24 15 1/1 35 21 1/1 40 27 1/1 39 25 1/1 29 21 1/1 25 19 1/1 29 23 1/1 37 25 1/1 30 25 1/1 41 28 1/1 42 26 1/1 29 16	$\begin{array}{cccccccccccccccccccccccccccccccccccc$	1/1 26	1/1 26 17 161 65.4 0 1/1 45 32 335 71.1 3 1/1 24 15 150 62.5 2 1/1 35 21 237 60.0 2 1/1 39 25 269 64.1 2 1/1 29 21 219 72.4 2 1/1 29 23 193 79.3 2 1/1 29 23 193 79.3 2 1/1 37 25 357 67.6 3 1/1 30 25 83.3 256 2 1/1 41 28 300 68.3 2 1/1 42 26 265 61.9 0 1/1 42 131 55.2 0 1/1 29 16 131 55.2 0 1/1 10 10	1/1 26 17 161 65.4 0 0 1/1 45 32 335 71.11 3 1 1/1 24 15 150 62.5 2 0 1/1 35 21 237 60.0 2 2 1/1 40 27 275 67.5 2 1 1/1 39 25 269 64.1 2 0 1/1 25 19 21 219 72.4 2 0 1/1 29 23 193 79.3 2 1 1/1 29 23 193 79.3 2 1 1/1 37 25 357 67.6 3 1 1/1 30 25 83.3 256 2 1 1/1 41 28 300 68.3 2 4 1/1 42 26 265	1/1 26	1/1 26 17 161 65.4 0 0 19 3 (15) 1/1 45 32 335 71.1 3 1 51 2 (17) 1/1 24 15 150 62.5 2 0 27 1 (3) 1/1 35 21 237 60.0 2 2 27 1 (5) 1/1 40 27 275 67.5 2 1 23 1 (6) 1/1 39 25 269 64.1 2 0 35 2 (19) 1/1 29 21 219 72.4 2 0 33 0 (0) 1/1 25 19 247 76.0 2 0 32 2 (19) 1/1 29 23 193 79.3 2 1 25 5 (46) 1/1 37 25 357 67.6 3 1 82 3 (26) <td>1/1 26 17 161 65.4 0 0 19 3 (15) 82.4 1/1 45 32 335 71.1 3 1 51 2 (17) 105.3 1/1 24 15 150 62.5 2 0 27 1 (3) 108.0 1/1 35 21 237 60.0 2 2 27 1 (5) 75.5 1/1 40 27 275 67.5 2 1 23 1 (6) 93.2 1/1 39 25 269 64.1 2 0 35 2 (19) 101.3 1/1 29 21 219 72.4 2 0 33 0 (0) 116.9 1/1 25 19 247 76.0 2 0 32 2 (19) 133.3 1/1 29 23 193 79.3 2 1 25 5(46) 103.0</td> <td>1/1 26 17 161 65.4 0 0 19 3 (15) 82.4 13 1/1 45 32 335 71.1 3 1 51 2 (17) 105.3 5 1/1 24 15 150 62.5 2 0 27 1 (3) 108.0 10 1/1 35 21 237 60.0 2 2 27 1 (5) 75.5 8 1/1 40 27 275 67.5 2 1 23 1 (6) 93.2 9 1/1 39 25 269 64.1 2 0 35 2 (19) 101.3 7 1/1 29 21 219 72.4 2 0 33 0 (0) 116.9 10 1/1 29 23 193 79.3 2 1 25 5 (46) 103.0 2 1/1 37 25</td> <td>1/1 26 17 161 65.4 0 0 19 3 (15) 82.4 13 58 1/1 45 32 335 71.1 3 1 51 2 (17) 105.3 5 42 1/1 24 15 150 62.5 2 0 27 1 (3) 108.0 10 36 1/1 35 21 237 60.0 2 2 27 1 (5) 75.5 8 29 1/1 40 27 275 67.5 2 1 23 1 (6) 93.2 9 43 1/1 39 25 269 64.1 2 0 35 2 (19) 101.3 7 49 1/1 29 21 219 72.4 2 0 33 0 (0) 116.9 10 52 1/1 25 19 247 76.0 2 0 32</td>	1/1 26 17 161 65.4 0 0 19 3 (15) 82.4 1/1 45 32 335 71.1 3 1 51 2 (17) 105.3 1/1 24 15 150 62.5 2 0 27 1 (3) 108.0 1/1 35 21 237 60.0 2 2 27 1 (5) 75.5 1/1 40 27 275 67.5 2 1 23 1 (6) 93.2 1/1 39 25 269 64.1 2 0 35 2 (19) 101.3 1/1 29 21 219 72.4 2 0 33 0 (0) 116.9 1/1 25 19 247 76.0 2 0 32 2 (19) 133.3 1/1 29 23 193 79.3 2 1 25 5(46) 103.0	1/1 26 17 161 65.4 0 0 19 3 (15) 82.4 13 1/1 45 32 335 71.1 3 1 51 2 (17) 105.3 5 1/1 24 15 150 62.5 2 0 27 1 (3) 108.0 10 1/1 35 21 237 60.0 2 2 27 1 (5) 75.5 8 1/1 40 27 275 67.5 2 1 23 1 (6) 93.2 9 1/1 39 25 269 64.1 2 0 35 2 (19) 101.3 7 1/1 29 21 219 72.4 2 0 33 0 (0) 116.9 10 1/1 29 23 193 79.3 2 1 25 5 (46) 103.0 2 1/1 37 25	1/1 26 17 161 65.4 0 0 19 3 (15) 82.4 13 58 1/1 45 32 335 71.1 3 1 51 2 (17) 105.3 5 42 1/1 24 15 150 62.5 2 0 27 1 (3) 108.0 10 36 1/1 35 21 237 60.0 2 2 27 1 (5) 75.5 8 29 1/1 40 27 275 67.5 2 1 23 1 (6) 93.2 9 43 1/1 39 25 269 64.1 2 0 35 2 (19) 101.3 7 49 1/1 29 21 219 72.4 2 0 33 0 (0) 116.9 10 52 1/1 25 19 247 76.0 2 0 32

2018 NOTES

passing yards, three touchdowns and one interception.

vs CINCINNATI (9/23/18): Recorded four total touchdowns, two passing and two rushing, marking his 16th career four-touchdown game and sixth career game with two a rookie quarterback in NFL history. rushing touchdowns...Third career regular season game with two rushing/two passing • In 2011, became the first player in NFL history to pass for 4,000 yards and rush TDs, ranking second in NFL history.

vs NEW YORK GIANTS (10/7/18): Rushed for 29 yards, bringing career total to 4,485 career rushing yards, the most ever by a quarterback with a single franchise.

at PHILADELPHIA (10/21/18): Led 17th career game-winning drive to cap 21-point fourth quarter comeback.

vs BALTIMORE (10/28/18): Rushed for a team-high 52 yards and one touchdown, tying Jonathan Stewart (58) for second in franchise history in total touchdowns scored (rush-

at PITTSBURGH (11/8/18): Marked eighth consecutive game with at least two passing touchdowns, breaking the franchise record of seven games set by Steve Beuerlein in 1999.

(NEWTON CONTINUED)

at DETROIT (11/18/18): Fifth-straight game with a passer rating of 100 or better, setting a new franchise record.

vs SEATTLE (11/25/18): Went 14-14 in passing in the first half, marking the most completions without an incompletion in a first half in franchise history...Set franchise record with 16 straight completions dating back to Detroit game...Marked sixth-straight game with a passer rating of 100 or better, extending his franchise record.

NFL RANKINGS

- 58 rushing touchdowns are the most by a quarterback since the 1970 NFL-AFL
- Only active player to lead an NFL franchise in both career touchdown passes (182) and rushing touchdowns (58).
- Ranks third all-time in rushing yards by a quarterback in NFL history with 4,808 yards, trailing only Michael Vick (6,109) and Randall Cunningham (4,928).
- His 4,808 rushing yards are the most by a quarterback with a single franchise all-time.
- 58 rushing touchdowns are the second-most by any player in the NFL since entering the league in 2011.
- Holds NFL record for rushing first downs by a quarterback (359), previously held by Michael Vick (343).
- First player in NFL history to have at least 25,000 passing yards and 4,000 rushing yards in first seven seasons.
- Only player in NFL history to have at least six seasons with 3,000 or more passing yards and 500 or more rushing yards at any point in a career.
- One of three players in NFL history, along with Peyton Manning (Indianapolis Colts, 1998-2004) and Andy Dalton (Cincinnati Bengals, 2011-17) to have at least 3,000 passing yards in each of the first seven seasons.
- In 2015, became the first player in NFL history with at least 30 passing touchdowns (35) and 10 rushing touchdowns (10) in a single season.
- Became the first player in NFL history with 300 or more passing yards, five or more passing touchdowns and 100 or more rushing yards in a single game at New York Giants (12/20/15).
- One of two quarterbacks (Michael Vick) in NFL history with three 700-yard rushing seasons in a career.
- Established a single-season NFL record for rushing touchdowns by a quarterback with 14 in 2011.
- Holds NFL record for most career games with at least one passing touchdown and one rushing touchdown with 39 games.
- Has recorded six games with at least three passing touchdowns and one rushing touchdown, tied for most in NFL history.
- Has recorded three regular season games and one playoff game with at least two passing touchdowns and two rushing touchdowns, ranking second in NFL history behind Steve Young's four games.
- Holds NFL record with four career games with at least 200 passing yards, at ATLANTA (9/16/18): Completed a career-high 32 passes on 45 attempts, tallying 335 multiple touchdown passes, 80 rushing yards and a touchdown run.
 - 35 combined touchdowns (21 passing, 14 rushing) in 2011 were the most by
 - for at least 500 yards in a single season.

(NEWTON CONTINUED)

FRANCHISE RANKINGS

- Panthers' all-time leader in passing yards (28,469), passing touchdowns (182), pass attempts (3,891), pass completions (2,321), 300-yard passing games (19) and wins by a quarterback (68).
- 58 rushing touchdowns are the most in franchise history.
- Became first player in Panthers history to be selected as AP NFL Most Valuable Player in 2015.
- Holds franchise single-game records for passing yards with 432 (vs. Green Bay 9/18/11)...Passer rating with 153.3 (vs. Atlanta 12/13/15)...Longest completion with a 91-yard touchdown to wide receiver Brandon LaFell (vs. Tampa Bay 12/24/11).
- 181 consecutive passes without an interception are the most in team history, breaking the previous record of 176 attempts, also set by Newton...Streak began in first quarter at New Orleans (12/6/15) and ended in the fourth quarter at Denver (9/8/16).
- Set a team record with a 7.98-yard average passing gain in 2012, surpassing the previous mark of 7.94 yards by Jake Delhomme in 2008.
- Set the team record for the lowest interception percentage of 2.02 percent in 2015.
- Holds every franchise single-game, season and career rushing record for a quarterback, including yards, rushing average, touchdowns and longest rush
- His 61.73 completion percentage in 2013 ranks as the second-highest completion percentage in team history behind Steve Beuerlein's record 62.97 in 1998
- Ranks third in franchise history with 4,808 rushing yards.

POSTSEASON FRANCHISE RANKINGS

- Set the franchise postseason record for most passing yards in a single-game with 349 yards at New Orleans (1/7/18)...Completed 24 passes in that same game, tying Jake Delhomme (at Chicago, 1/15/06) for the most completions in a single game.
- Holds Panthers' record for most completions in postseason history with 134.

HONORS

- AP NFL MVP (2015)
- AP Offensive Player of the Year (2015)
- AP First-Team All-Pro (2015)
- 3x Pro Bowl (2015, 2013, 2011)
- 8x NFC Offensive Player of the Week (2018: 7; 2017: 10; 2015: 9, 11, 13, 15, 17; 2011: 13)
- PFWA MVP (2015)
- PFWA Offensive Player of the Year (2015)
- PFWA AII-NFL (2015)
- PFWA AII-NFC (2015)
- Sporting News Offensive Player of the Year (2015)
- Sporting News All-Pro (2015)
- Sports Illustrated MVP (2015)
- Maxwell Club Player of the Year (2015)
- AP Offensive Rookie of the Year (2011)
- Pepsi NFL Rookie of the Year (2011)
- NFL 101 NFC Offensive Player of the Year (2011)
- Pro Football Weekly/PFWA All-Rookie (2011)
- Pro Football Weekly/PFWA Rookie of the Year (2011)
- Sporting News Rookie of the Year (2011)
- Sports Illustrated Offensive Rookie of the Year (2011)
- NFC Offensive Rookie of the Month (2011 September)

RUNNING BACKS



Exp: 2 Agd: D6 '17 West Georgia

Career GP/GS: (24/2) [1/0]

ARMAH CAREER STATISTICS

YR	Team	G/GS	RSH	YDS	AVG	LNG	TD	REC	YDS	AVG	LNG	TD
2017	Carolina	9/0	0	0	-	-	0	0	0	-	-	0
2018	Carolina	15/2	8	14	1.8	4	2	0	0	-	-	0
Total		24/2	8	14	1.8	4	2	0	0	_	_	0

SINGLE-GAME CAREER HIGHS

RUSH ATTEMPTS at Pittsburgh (11/8/18) **RUSHING YARDS** vs. New York Giants (10/7/18) LONG RUSH vs. New York Giants (10/7/18) 4 **RUSHING TDS** 2x, last vs. Tampa Bay (11/4/18)

2018 GAME-BY-GAME

		RUS	HING		RECEIVING						
					LG	TD	NO	YDS	AVG	LG	TD
09-09 DALLAS	P	1	1	1.0	1	1	0	0	-	-	0
09-16 at Atlanta	P	1	4	4.0	4	0	0	0	-	-	0
09-23 CINCINNATI	P	1	1	1.0	1	0	0	0	-	-	0
10-07 NEW YORK GIANTS	S	1	4	4.0	4	0	0	0	-	-	0
10-14 at Washington	P	0	0	-	-	0	0	0	-	-	0
10-21 at Philadelphia	P	0	0	-	-	0	0	0	-	-	0
10-28 BALTIMORE	P	0	0	-	-	0	0	0	-	-	0
11-04 TAMPA BAY	P	1	1	1.0	1	1	0	0	-	-	0
11-08 at Pittsburgh	Р	2	3	1.5	3	0	0	0	-	-	0
11-18 at Detroit	P	0	0	-	-	0	0	0	-	-	0
11-25 SEATTLE	P	0	0	-	-	0	0	0	-	-	0
12-2 at Tampa Bay	P	0	0	-	-	0	0	0	-	-	0
12-9 at Cleveland	P	1	0	0.0	0	0	0	0	-	-	0
12-17 NEW ORLEANS	P	0	0	-	-	0	0	0	-	-	0
12-23 ATLANTA	Р	0	0	-	-	0	0	0	-	-	0
TOTALS	8	14	1.8	4	2	0	0	0	0	0	

2018 NOTES

vs DALLAS (9/9/18): Recorded first career rushing attempt in the fourth quarter and scored on a one-yard run, becoming just second Panther in franchise history to score TD on first career rush (Richie Brockel, 2011).

vs TAMPA BAY (11/4/18): Rushed one time for a one-yard touchdown, his second score of the season.



CAMERON ARTIS-PAYNE

Wt: 215

Agd: Db5 '15 Auburn

Career GP/GS: (31/3) [2/0]

ARTIS-PAYNE CAREER STATISTICS

YR	Team	GP/GS	RSH	YDS	AVG	LNG	TD	REC	YDS	AVG	LNG	TD
2015	Carolina	7/0	45	183	4.1	31	1	5	58	11.6	20	0
2016	Carolina	3/3	36	144	4.0	14	2	1	11	11.0	11	0
2017	Carolina	13/0	18	95	5.3	43	1	1	2	2.0	2	0
2018	Carolina	8/0	3	13	4.3	7	0	1	13	13.0	13	0
Total		31/3	102	435	43	43	4	8	84	10.5	20	Λ

SINGLE-GAME CAREER HIGHS

RUSH ATTEMPTS	18	vs. Tampa Bay (10/10/16)
RUSHING YARDS	85	vs. Tampa Bay (10/10/16)
LONG RUSH	43	vs. Miami (11/13/17)
RUSHING TDS	2	vs. Tampa Bay (10/10/16)
RECEPTIONS	2	2x, last vs. Tampa Bay (1/3/15)
RECEIVING YARDS	34	at New York Giants (12/20/15)

2018 GAME-BY-GAME

LUIU WILLIE DI	W/ 11										
		RUS	HING				REC	EIVIN	G		
	P/S	NO	YDS	AVG	LG	TD	NO	YDS	AVG	LG	TD
09-09 DALLAS				INACT	VE						
09-16 at Atlanta	P	0	0	-	-	0	0	0	-	-	0
09-23 CINCINNATI	P	0	0	-	-	0	0	0	-	-	0
10-07 NEW YORK GIANTS		INACT	٧E								
10-14 at Washington		INACTIVE									
10-21 at Philadelphia				INACT	٧E						
10-28 BALTIMORE											
11-04 TAMPA BAY				INACT	٧E						
11-08 at Pittsburgh				INACT	٧E						
11-18 at Detroit	P	1	1	1.0	1	0	0	0	-	-	0
11-25 SEATTLE	P	0	0	-	-	0	0	0	-	-	0
12-2 at Tampa Bay	P	0	0	-	-	0	0	0	-	-	0
12-9 at Cleveland	P	1	5	5.0	5	0	0	0	-	-	0
12-17 NEW ORLEANS	P	0	0	-	-	0	0	0	-	-	0
12-23 ATLANTA	P	1	7	7.0	7	0	1	13	13.0	13	0
TOTALS	7/0	3	13	4.3	7	0	1	13	13.0	13	0



Ht: 5-9 Wt: 195 Exp: 5 **Oregon** Agd: WV '18 (NE) Career GP/GS: (54/1) [4/0]

BARNER CAREER STATISTICS

YR	Team	GP/GS	RSH	YDS	AVG	LNG	TD	REC	YDS	AVG	LNG	TD
2013	Carolina	9/0	6	7	1.2	2	0	2	7	3.5	5	0
2015	Philadelphia	10/0	28	124	4.4	19	0	9	22	2.4	12	0
2016	Philadelphia	13/0	27	129	4.8	19	2	5	42	8.4	15	0
2017	Philadelphia	13/1	16	57	3.6	18	1	5	56	11.2	22	0
2018	New England	5/0	19	71	3.7	11	0	0	0	-	-	0
2018	Carolina	4/0	0	0	-	-	0	0	0	-	-	0
Totals		54/1	77	317	4.1	58	3	21	127	6.1	54	0

SINGLE-GAME CAREER HIGHS

RUSHING YARDS 2x, last vs. Pittsburgh (9/25/16) 42 **RUSHING TDS** 2x, last at New York Giants (11/6/16) 1 LONG RUSH 19 2x, last vs. Cleveland (9/11/16) **RECEPTIONS** 5 at New York Giants (1/3/16) **RECEIVING YARDS** 25 at Baltimore (12/18/16) **LONG RECEPTION** 22 at Dallas (11/19/17)

ZOIO GAINE DI	uni	VII.									
		RUS	HING		RECEIVI				NG		
	P/S	NO	YDS	AVG	LG	TD	NO	YDS	AVG	LG	TD
11-18 at Detroit					INA	CTIVE					
11-25 SEATTLE					INA	CTIVE					
12-2 at Tampa Bay	P	0	0	-	-	0	0	0	-	-	0
12-9 at Cleveland	P	0	0	-	-	0	0	0	-	-	0
12-17 NEW ORLEANS	P	0	0	-	-	0	0	0	-	-	0
12-23 ATLANTA	Р	0	0	-	-	0	0	0	-	-	0
TOTALS	4/0	0	0	0	0	0	0	0	0	0	0



CHRISTIAN McCAFFREY

Ht: 5-11 Wt: 205 Exp: 2 Stanford Aqd: D1 '17 Career GP/GS: (31/25) [1/1]

McCAFFREY CAREER STATISTICS

YR	Team	G/GS	RSH	YDS	AVG	LNG	TD	REC	YDS	AVG	LNG	TD
2017	Carolina	16/10	117	435	3.7	40	2	80	651	8.1	37	5
2018	Carolina	15/15	215	1080	5.0	59	7	106	845	8.0	38	6
Total		31/25	332	1515	4.6	59	9	186	1496	8.0	37	11

Punt Return Stats

YR	Team	No.	Yds.	Avg.	FC	Long	TD
2017	Carolina	22	162	7.4	9	25	0
2018	Carolina	0	0	-	-	-	0
Total		22	162	7.4	9	25	0

ADDITIONAL STATISTICS

PASSING: 2018 (1 att - 1 cmp - 50 yds - 1 TD).

SINGLE-GAME CAREER HIGHS

TOTAL SCRIMMAGE YARDS	237	vs. Seattle (11/25/18)
RUSH ATTEMPTS	28	vs. Cincinnati (9/23/18)
RUSHING YARDS	184	vs. Cincinnati (9/23/18)
LONG RUSH	59	vs. Seattle (11/25/18)
RUSHING TDS	2	vs. Tampa Bay (11/4/18)
RECEPTIONS	14	at Atlanta (9/16/18)
RECEIVING YARDS	112	vs. Seattle (11/25/18)
LONG RECEPTION	38	vs. Seattle (11/25/18)
RECEIVING TDS	2	at Pittsburgh (11/8/18)
PUNT RETURN LONG	25	vs. Philadelphia (10/12/17)
KICKOFF RETURN LONG	21	at New England (10/1/17)

2018 GAME-BY-GAME

	RUSHING				RECEIVING						
	P/S	NO	YDS	AVG	LG	TD	NO	YDS	AVG	LG	TD
09-09 DALLAS	S	10	50	5.0	15	0	6	45	7.5	14	0
09-16 at Atlanta	S	8	37	4.6	11	0	14	102	7.3	28	0
09-23 CINCINNATI	S	28	184	6.6	45	0	2	10	5.0	11	0
10-07 NEW YORK GIANTS	S	17	58	3.4	14	0	5	35	7.0	18	1
10-14 at Washington	S	8	20	2.5	9	0	7	46	6.6	15	0
10-21 at Philadelphia	S	7	29	4.1	15	0	6	51	8.5	22	0
10-28 BALTIMORE	S	14	45	3.2	12	1	4	11	2.8	8	1
11-04 TAMPA BAY	S	17	79	4.6	35	2	5	78	15.6	23	0
11-08 at Pittsburgh	S	14	77	5.5	21	1	5	61	12.2	25	2
11-18 at Detroit	S	13	53	4.1	10	0	6	57	9.5	34	0
11-25 SEATTLE	S	17	125	7.4	59	1	11	112	10.2	38	1
12-2 at Tampa Bay	S	10	106	10.6	53	0	9	55	6.1	15	1
12-9 at Cleveland	S	16	63	3.9	25	2	6	38	6.3	20	0
12-17 NEW ORLEANS	S	15	53	3.5	9	0	8	67	8.4	22	0
12-23 ATLANTA	S	21	101	4.8	13	0	12	77	6.4	14	0
TOTALS	15/15	215	1080	5.0	59	7	106	845	8.0	38	6

2018 NOTES

at ATLANTA (9/16/18): Recorded 14 receptions for 102 yards, tying Steve Smith for the most receptions in a single game in franchise history, and setting the record for most receiving yards in a game by running back in Panthers history.

vs CINCINNATI (9/23/18): Rushed for 184 yards on 28 attempts, both career highs...His 184 rushing yards rank fourth all-time in franchise history for a single game...After 104 receiving yards in the previous week, he became the first player in Panthers history with 100 yards receiving and 100 yards rushing in consecutive weeks.

(2018 NOTES CONTINUED)

vs BALTIMORE (10/28/18): Tallied four receptions for 11 yards and one touchdown, tying Jonathan Stewart and DeAngelo Williams for the most receiving touchdowns by a running

back in franchise history.

at PITTSBURGH (11/8/18): Eclipsed 1,000 career rushing yards after rushing 14 times for 77 yards (5.5 avg) and one touchdown...Added five receptions for 61 yards and two touchdowns... Became one of seven players in NFL history with over 1,000 yards rushing and 1,000 yards receiving in his first 25 career games...Scored seven touchdowns in the previous three games, tying for the most in a three-game stretch since DeAngelo Williams scored seven in Weeks 10-12 of 2008.

vs SEATTLE (11/25): Finished with 237 scrimmage yards (125 rush, 112 receiving), besting the previous franchise record for scrimmage yards held by Jonathan Stewart (222)...Became the first Panthers player to ever tally over 100 yards rushing and 100 yards receiving in a game. It marked his third career 100-yard receiving game, the most ever by a Panthers running back. at TAMPA BAY (12/4): Surpassed his own franchise record for receiving yards by a running back in a single season (651), set in 2017...Finished with 161 scrimmage yards, his fifth-straight game with at least 100 scrimmage yards...Became the first player in NFL history to record 50+ rushing yards and 50+ receiving yards in five consecutive games.

vs NEW ORLEANS (12/17): Broke the franchise record for most scrimmage yards in a single season, previously held by DeAngelo Williams (1,636, 2008)...Became the first player with 50 yards rushing, receiving and passing in a game since Walter Payton (12/22/85)...Became the first non-QB to throw a touchdown pass in franchise history.

vs ATLANTA (12/23): Brought season total to 106 receptions, breaking the NFL record for receptions by a running back in a single season, previously held by Matt Forte (102-2014)... Also broke Steve Smith's single-season franchise record (103-2005) for most receptions by a Panthers player.

NFL RANKINGS

- Owns single-season league record for receptions by a running back with 106 catches (as
 of Week 16, 2018).
- First player in NFL history to record 50+ rushing yards and 50+ receiving yards in five consecutive games (2018, Weeks 9-13).
- Became the third player in league history (LaDainian Tomlinson, Matt Forte) to record at least 100 receptions and 1,000 rushing yards ina single season.
- His 14 receptions at Atlanta (9/16/18) tied for the fourth-most by a running back in NFL history.
- Became first rookie running back in NFL history with at least 70 receptions and five receiving touchdowns in Week 15.
- His 80 receptions in 2017 ranked fourth in NFL history among rookie running backs.
- Finished second in NFL in 2017 for receptions (80) and receiving yards (651) by a rookie running back, earning a nod as a finalist for the NFL Rookie of the Year award.
- One of seven players in NFL history with over 1,000 yards rushing and 1,000 yards receiving in his first 25 career games.
- In Week 15 of 2018, became the first player with 50 yards rushing, receiving and passing in a single game since Walter Payton (12/22/85).

FRANCHISE RANKINGS

- Owns franchise record for most receptions in a single season with 106 catches (as of Week 16, 2018)
- Owns franchise record for most scrimmage yards in a single season with 1,925 yards (as of Week 16, 2018).
- Tied franchise record with 14 receptions at Atlanta (9/16/18) to tie Steve Smith's previous record for catches in a game.
- His 112-yard receiving game vs Seattle (11/25/18) set the single-game franchise record for most receiving yards by a running back.
- As a rookie, set Panthers single-season records for most receptions (80), receiving yards (663) and receiving touchdowns (6) by a running back in a single season.
- Set Panthers rookie single-season records for most receptions (80), scrimmage yards (1,086), yards after catch (593) and first downs (57).
- Finished third in franchise history for all-purpose yards (1,306) in a rookie season and third in receiving yards (651) in a rookie season.
- Set franchise records for most scrimmage yards (117), receiving yards (101) and longest reception (56) by a rookie in a playoff game (at New Orleans 1/7/18), while receiving yards and TD reception were most by any franchise running back in a playoff game.
- His 184-yard rushing game vs. Cincinnati (9/23/18) ranked fourth all-time in team history for a single game.
- First player in franchise history to record 100 rushing yards and 100 receiving yards in a single game (vs Seattle, 11/25/18)...His 237 total scrimmage yards in the game are also a single-game franchise record
- The only non-QB to throw a touchdown pass in franchise history after completing one pass for a touchdown vs. New Orleans (12/17/18).

WIDE RECEIVERS



Mose FRA71FR

Ht:5-11 Wt: 190 Exp: 1 Memphis Aqd: D2 '15

Career GP/GS: (0/0) [1/0]

FRAZIER CAREER STATISTICS

YR	Team	G/GS	REC	YDS	AVG	LNG	TD
2018	Carolina	0/0	0	0	-	-	0
Totals		0/0	0	0	_	_	O

2018 GAME-BY-GAME

	P/S	NO	YDS	AVG	LG	TD
12-9 at Cleveland			INACT	IVE		
12-17 NEW ORLEANS			INACT	IVE		
12-23 ATLANTA			INACT	IVE		
2018 TOTALS	0/0	0	0	-	-	0



DEVIN FUNCHESS

Ht: 6-4 Wt: 225 Exp: 4 Michigan Aqd: D2 '15 Career GP/GS: (61/40) [4/4]

FUNCHESS CAREER STATISTICS

YR	Team	G/GS	REC	YDS	AVG	LNG	TD
2015	Carolina	16/5	31	473	15.3	52	5
2016	Carolina	15/7	23	371	16.1	48	4
2017	Carolina	16/16	63	840	24.0	44	8
2018	Carolina	14/12	45	549	12.2	27	4
Totals		61/40	162	2233	13.8	52	21

SINGLE-GAME CAREER HIGHS

RECEPTIONS	7	5x, last at Atlanta (9/16/18)
RECEIVING YARDS	120	vs. Tampa Bay (1/3/16)
LONG RECEPTION	52	vs. Green Bay (11/8/15)
RECEIVING TDS	2	2x, last vs. Miami (11/13/17)
LONG TD RECEPTION	38	vs. Kansas City (11/13/16)

2018 GAME-BY-GAME

	P/S	NO	YDS	AVG	LG	TD
09-09 DALLAS	S	3	41	13.7	15	0
09-16 at Atlanta	S	7	77	11.0	27	0
09-23 CINCINNATI	S	4	67	16.8	27	1
10-07 NEW YORK GIANTS	S	4	53	13.3	21	0
10-14 at Washington	S	5	74	14.8	23	1
10-21 at Philadelphia	S	6	62	10.3	18	1
10-28 BALTIMORE	S	3	27	9.0	18	0
11-04 TAMPA BAY	S	4	44	11.0	23	0
11-08 at Pittsburgh	S	3	32	10.7	15	0
11-18 at Detroit	S	2	39	19.5	23	0
11-25 SEATTLE		INAC	TIVE - B	ACK		
12-2 at Tampa Bay	S	1	10	10.0	10	1
12-9 at Cleveland	S	0	0	0.0	0	0
12-17 NEW ORLEANS	Р	1	0	0.0	0	0
12-23 ATLANTA	Р	2	23	11.5	13	0
2018 TOTALS	14/12	45	549	12.2	27	4

2018 NOTES

at ATLANTA (9/16/18): Started and tied career-high seven receptions for 77 yards, averaging 11.0 yards per catch.

at WASHINGTON (10/14/18): Recorded a team-high 74 receiving yards on five receptions...Caught a 23-yard touchdown in the second quarter.

at PHILADELPHIA (10/21/18): Led the team with 62 receiving yards on six receptions...Recorded third touchdown reception of the season in the fourth quarter.



MOORE

Ht: 6-0 Wt: 210 Exp: R Maryland Aqd: D1 '18

Career GP/GS: (15/9) [0/0]

MOORE CAREER STATISTICS

YR	Team	G/GS	REC	YDS	AVG	LNG	TD	RSH	YDS	AVG	LNG	TD
2018	Carolina	15/9	51	707	13.9	82	2	15	191	12.7	32	0
Total		15/9	51	707	13.9	82	2	15	191	12.7	32	0

Punt Return Stats

YR	Team	No.	Yds.	Avg.	Long	TD
2018	Carolina	6	31	5.2	15	0
Total		6	31	5.2	15	0

Kick Return Stats

YR	Team	No.	Yds.	Avg.	Long	TD
2018	Carolina	5	119	23.8	32	0
Total		5	119	23.8	32	N

SINGLE-GAME CAREER HIGHS

RECEPTIONS	8	vs. Seattle (11/25/18)
RECEIVING YARDS	157	at Detroit (11/18/18)
RECEIVING TDS	1	2x, last at Detroit (11/18/18)
LONGEST RECEPTION	82	at Detroit (11/18/18)
RUSHING YARDS	39	vs. Baltimore (10/28/18)
RUSHING LONG	32	vs. Tampa Bay (11/4/18)
LONG PUNT RETURN	15	vs. Dallas (9/9/18)
LONG KICK RETURN	32	vs. Seattle (11/25/18)

2018 GAME-BY-GAME

		RECEIVING			RUSHING						
	P/S	NO	YDS	AVG	LG	TD	NO	YDS	AVG	LG	TD
09-09 DALLAS	Р	0	0	-	-	0	1	3	3.0	3	0
09-16 at Atlanta	Р	1	51	51.0	51	1	1	7	7.0	7	0
09-23 CINCINNATI	Р	1	3	3.0	3	0	0	0	0.0	0	0
10-07 N.Y. GIANTS	Р	4	49	12.3	20	0	1	18	18.0	18	0
10-14 at Washington	Р	4	59	14.8	18	0	1	18	18.0	18	0
10-21 at Philadelphia	Р	3	29	9.7	16	0	0	0	0.0	0	0
10-28 BALTIMORE	S	5	90	18.0	33	0	2	39	19.5	28	0
11-04 TAMPA BAY	S	1	16	16.0	16	0	1	32	32.0	32	0
11-08 at Pittsburgh	S	4	20	5.0	11	0	1	5	5.0	5	0
11-18 at Detroit	S	7	157	22.4	82	1	0	0	-	-	0
11-25 SEATTLE	S	8	91	11.4	28	0	1	7	7.0	7	0
12-2 at Tampa Bay	S	4	44	11.0	16	0	2	21	10.5	13	0
12-9 at Cleveland	S	5	67	13.4	40	0	1	0	0.0	0	0
12-17 NEW ORLEANS	S	2	12	6.0	7	0	1	22	22.0	22	0
12-23 ATLANTA	S	2	19	9.5	15	0	2	19	9.5	15	0
2018 TOTALS	15/9	51	707	13.9	82	2	15	191	12.7	32	0

2018 NOTES

at ATLANTA (9/16/18): Became the fourth player in franchise history to score a touchdown on his first career catch.

vs TAMPA BAY (11/4/18): Rushed one time for 32 yards, passing Ted Ginn (98) for the most rushing yards by a Panthers wide receiver in a single season.

at DETROIT (11/18/18): Posted the most receiving yards in a single game by a rookie in franchise history...Tallied an 82-yard catch and run, the longest pass play for the Panthers since Ted Ginn's 88-yard catch at Oakland in Week 12 of 2016.

vs SEATTLE (11/25/18): Has totaled 248 receiving yards in the last two games, marking the most receiving yards by a rookie wide receiver over a two game stretch in franchise history.



Curtis **SAMUEL**

Ht: 5-11 Wt: 195 Exp: 2
Ohio State Aqd: D2 '17
Career GP/GS: (21/11) [0/0]

SAMUEL CAREER STATISTICS

YR	Team	G/GS	REC	YDS	AVG	LNG	TD	RSH	YDS	AVG	LNG	TD	
2017	Carolina	9/4	15	115	7.7	23	0	4	64	16.0	31	0	
2018	Carolina	12/7	37	422	11.4	33	4	8	84	10.5	33	2	
Total		21/11	52	537	10.3	33	4	12	148	12.3	33	2	

Kickoff Return Stats

YR	Team	No.	Yds.	Avg.	Long	TD
2017	Carolina	10	221	22.1	33	0
2018	Carolina	10	209	20.9	32	0
Total		20	430	21.5	33	0

SINGLE-GAME CAREER HIGHS

RECEPTIONS	6	at Tampa Bay (12/2/18)
RECEIVING YARDS	88	at Tampa Bay (12/2/18)
LONG RECEPTION	31	at Tampa Bay (12/2/18)
RECEIVING TDS	1	4x, last vs. Seattle (11/25/18)
RUSH ATTEMPTS	2	at Philadelphia (10/21/18)
RUSHING YARDS	33	vs. Tampa Bay (11/4/18)
RUSHING LONG	33	vs. Tampa Bay (11/4/18)
RECEIVING TDS	1	2x, last vs. Tampa Bay (11/4/18)
LONG KICKOFF RETURN	33	vs. Philadelphia (10/12/17)

2018 GAME-BY-GAME

		RECI	EIVING				RUS	HING			
	P/S	NO	YDS	AVG	LG	TD	NO	YDS	AVG	LG	TD
09-09 DALLAS				INACTI	٧E						
09-16 at Atlanta				INACTI	٧E						
09-23 CINCINNATI				INACTI	٧E						
10-07 NEW YORK GIANTS	Р	2	37	18.5	25	1	0	0	-	-	0
10-14 at Washington	Р	0	0	-	-	0	0	0	-	-	0
10-21 at Philadelphia	Р	1	16	16.0	16	0	2	9	4.5	14	1
10-28 BALTIMORE	S	3	28	9.3	11	0	0	0	-	-	0
11-04 TAMPA BAY	S	2	25	12.5	19	1	1	33	33.0	33	1
11-08 at Pittsburgh	Р	4	18	4.5	11	0	1	1	1.0	1	0
11-18 at Detroit	Р	5	55	11.0	17	1	0	0	-	-	0
11-25 SEATTLE	S	2	17	8.5	10	1	1	25	25.0	25	0
12-2 at Tampa Bay	S	6	88	14.7	31	0	1	8	8.0	8	0
12-9 at Cleveland	S	4	80	20.0	33	0	0	0	-	-	0
12-17 NEW ORLEANS	S	1	17	17.0	17	0	2	8	4.0	6	0
12-23 ATLANTA	S	7	41	5.9	9	0	0	0	-	-	0
TOTALS	21/11	52	537	10.3	33	4	8	84	10.5	33	2

2018 NOTES

vs NEW YORK GIANTS (10/7/18): Scored first career touchdown on a 25-yard screen pass...Finished the game with two receptions for 37 yards and one touchdown.

vs TAMPA BAY (11/4/18): Finished with 58 all-purpose yards and two scores on three offensive touches (two receptions, 25 yards; one rush, 33 yards)...Ran for a 33-yard touchdown on his lone carry of the game...Added a 19-yard receiving touchdown for his first multi-touchdown game of his career.

at **DETROIT** (11/18/18): Set a new career high with 55 receiving yards on five receptions...Added one touchdown on a 12-yard reception in the fourth quarter.



Torrey **SMITH**

Ht: 6-0 Wt: 205 Exp: 8 Maryland Aqd: TR '18 (PHI) Career GP/GS: (118/105) [11/10]

SMITH CAREER STATISTICS

RECEI	VING						
Year	Team	GP/GS	No	Yds	Avg	Lg	TD
2011	Baltimore	16/14	50	841	16.8	74	7
2012	Baltimore	16/16	49	855	17.4	54	8
2013	Baltimore	16/16	65	1,128	17.4	74	4
2014	Baltimore	16/16	49	767	15.7	53	11
2015	San Francisco	16/12	33	663	11.9	76	4
2016	San Francisco	12/12	20	267	13.4	53	3
2017	Philadelphia	16/14	36	430	11.9	59	2
2018	Carolina	10/6	17	190	11.2	35	2
Totals		118/107	319	5141	16.1	76	41

RUSH	RUSHING								
Year	Team	Att	Yds	Avg	Lg	TD			
2011	Baltimore	4	39	9.8	16	0			
2012	Baltimore	3	9	3.0	13	0			
2017	Philadelphia	1	-3	-3.0	0	0			
Totals		8	45	5.6	16	Π			

KICKOFF RETURNS								
Year	Team	No	Yds	Avg	Lg	TD		
2011	Baltimore	1	24	24.0	24	0		
2016	San Francisco	1	13	13.0	13	0		
Totals		2	37	18.5	24	0		

NFL RANKINGS

- \bullet Ranks third among active players in the NFL in yards per reception (min. 200 receptions) since 2011, averaging 16.1 yards per catch.
- Ranks fourth in the NFL in third-down receiving average (min. 50 receptions) since 2011, averaging 17.3 yards per catch on third down.

HONORS

- Three-time Walter Payton NFL Man of the Year nominee (2013, 2014, 2016).
- Two-time Super Bowl Champion (2012 Baltimore, 2017 Philadelphia).

SINGLE-GAME CAREER HIGHS

RECEPTIONS	7	2x, last vs. Cleveland (9/15/13)
RECEIVING YARDS	166	at Buffalo (9/29/13)
LONG RECEPTION	76	vs. Baltimore (10/18/15)
RECEIVING TDS	3	at St. Louis Rams (9/25/11)
LONG TD RECEPTION	76	vs. Baltimore (10/18/15)

2018 GAME-BY-GAME

	P/S	NO	YDS	AVG	LG	TD
09-09 DALLAS	S	1	15	15.0	15	0
09-16 at Atlanta	S	3	33	11.0	26	1
09-23 CINCINNATI	S	3	19	6.3	8	0
10-07 NEW YORK GIANTS	Р	0	0	-	-	0
10-14 at Washington	S	5	43	8.6	18	1
10-21 at Philadelphia	S	4	61	15.3	35	0
10-28 BALTIMORE			INACTI	VE		
11-04 TAMPA BAY			INACTI	VE		
11-08 at Pittsburgh			INACTI	VE		
11-18 at Detroit			INACTI	VE		
11-25 SEATTLE	S	0	0	-	-	0
12-2 at Tampa Bay	Р	0	0	-	-	0
12-9 at Cleveland	Р	0	0	0.0	0	0
12-17 NEW ORLEANS	DID NOT PLAY					
12-23 ATLANTA	Р	1	19	19.0	19	0
TOTALS	10/6	16	171	10.7	35	2



JARIUS WRIGHT

Ht: 5-10 Wt: 190 Exp: 7
Arkansas Aqd: FA '18

Career GP/GS: (94/21) [4/0]

WRIGHT CAREER STATISTICS

IIILIUIII UNILEIL SIAIISIIUS												
RECEIVING												
Team	GP/GS	No	Yds	Avg	Lg	TD						
Minnesota	7/1	22	310	14.1	65	2						
Minnesota	16/3	26	434	16.7	42	3						
Minnesota	16/7	42	588	14.0	87	2						
Minnesota	16/3	34	442	13.0	52	0						
Minnesota	8/1	11	67	6.1	11	1						
Minnesota	16/0	18	198	11.0	30	2						
Carolina	15/6	41	427	10.4	33	1						
	94/21	194	2466	12.7	87	11						
NG												
Team	Att	Yds	Avg	Lg	TD							
Minnesota	2	11	5.5	8	0							
Minnesota	5	71	14.2	27	0							
Minnesota	1	29	29.0	29	0							
Carolina	2	39	19.5	34	0							
	10	150	15.0	34	0							
	Team Minnesota Minnesota Minnesota Minnesota Minnesota Minnesota Minnesota Carolina MG Team Minnesota Minnesota Minnesota Minnesota Minnesota Minnesota Minnesota Minnesota Minnesota Minnesota	Team GP/GS Minnesota 7/1 Minnesota 16/3 Minnesota 16/7 Minnesota 16/3 Minnesota 8/1 Minnesota 16/0 Carolina 15/6 94/21 NG Team Att Minnesota 2 Minnesota 5 Minnesota 1 Carolina 2	Team	Team	Team GP/GS No Yds Avg Minnesota 7/1 22 310 14.1 Minnesota 16/3 26 434 16.7 Minnesota 16/7 42 588 14.0 Minnesota 16/3 34 442 13.0 Minnesota 8/1 11 67 6.1 Minnesota 16/0 18 198 11.0 Carolina 15/6 41 427 10.4 94/21 194 2466 12.7 NG Team Att Yds Avg Lg Minnesota 2 11 5.5 8 Minnesota 5 71 14.2 27 Minnesota 1 29 29.0 29 Carolina 2 39 19.5 34	Team						

SINGLE-GAME CAREER HIGHS

RECEPTIONS	8	vs. Atlanta (9/28/14)
RECEIVING YARDS	132	vs. Atlanta (9/28/14)
LONG RECEPTION	87	vs. New York Jets (12/7/14)
RECEIVING TDS	2	at Seattle (11/17/13)
LONG TD RECEPTION	87	vs. New York Jets (12/7/14)

	P/S	NO	YDS	AVG	LG	TD
09-09 DALLAS	S	3	23	7.7	10	0
09-16 at Atlanta	Р	5	62	12.4	22	1
09-23 CINCINNATI	S	1	7	7.0	7	0
10-07 NEW YORK GIANTS	Р	3	25	8.3	27	0
10-14 at Washington	S	1	3	3.0	3	0
10-21 at Philadelphia	S	2	37	18.5	28	0
10-28 BALTIMORE	Р	2	5	2.5	7	0
11-04 TAMPA BAY	Р	1	8	8.0	8	0
11-08 at Pittsburgh	Р	3	22	7.3	9	0
11-18 at Detroit	S	3	40	13.3	21	0
11-25 SEATTLE	Р	2	25	12.5	25	0
12-2 at Tampa Bay	Р	2	44	22.0	33	0
12-9 at Cleveland	Р	3	36	12.0	24	0
12-17 NEW ORLEANS	S	3	21	7.0	8	0
12-23 ATLANTA	Р	7	69	9.9	24	0
2018 TOTALS	15/6	41	427	10.4	33	1

TIGHT ENDS



Chris **MANHERTZ**

Ht: 6-6 Wt: 255 Exp: 3 Canisius Aqd: WV '16 (NO)

Career GP/GS: (38/9) [0/0]

MANHERTZ CAREER STATISTICS

YR	Team	GP/GS	No	Yds	Avg	Lg	TD
2016	N.O. / Car.	7/2	1	10	10.0	10	0
2017	Carolina	16/4	2	17	8.5	11	0
2018	Carolina	15/3	2	52	26.0	50	1
Totals		38/9	5	79	15.8	50	1

SINGLE-GAME CAREER HIGHS

 RECEPTIONS
 1
 5x, last vs. New Orleans (12/17/18)

 RECEIVING YARDS
 50t
 vs. New Orleans (12/17/18)

 LONG RECEPTION
 50t
 vs. New Orleans (12/17/18)

 TOUCHDOWNS
 1
 vs. New Orleans (12/17/18)

2018 GAME-BY-GAME

	P/S	NO	YDS	AVG	LG	TD
09-09 DALLAS	Р	0	0	-	-	0
09-16 at Atlanta	Р	0	0	-	-	0
09-23 CINCINNATI	Р	0	0	-	-	0
10-07 NEW YORK GIANTS	S	0	0	-	-	0
10-14 at Washington	Р	1	2	2.0	2	0
10-21 at Philadelphia	Р	0	0	-	-	0
10-28 BALTIMORE	Р	0	0	-	-	0
11-04 TAMPA BAY	Р	0	0	-	-	0
11-08 at Pittsburgh	S	0	0	-	-	0
11-18 at Detroit	Р	0	0	-	-	0
11-25 SEATTLE	Р	0	0	-	-	0
12-2 at Tampa Bay	Р	0	0	-	-	0
12-9 at Cleveland	Р	0	0	-	-	0
12-17 NEW ORLEANS	Р	1	50	50.0	50t	1
12-23 ATLANTA	Р	0	0	-	-	0
TOTALS	14/2	2	52	26.0	50t	1

2018 NOTES

vs NEW ORLEANS (12/17/18): Recorded first NFL touchdown on a career-long 50-yard reception.



^{IAN} **THOMAS**

Ht: 6-4 Wt: 260 Exp: R Indiana Aqd: D4a '18 Career GP/GS: (15/5) [0/0]

THOMAS CAREER STATISTICS

YR	Team	GP/GS	No	Yds	Avg	Lg	TD
2018	Carolina	15/5	27	224	8.3	27	0
Totals		15/5	27	224	8.3	27	0

SINGLE-GAME CAREER HIGHS

 RECEPTIONS
 9
 at Cleveland (12/9/18)

 RECEIVING YARDS
 77
 at Cleveland (12/9/18)

 LONG RECEPTION
 27
 vs. New York Giants (10/7/18)

2018 GAME-BY-GAME

	P/S	NO	YDS	AVG	LG	TD
09-09 DALLAS	P	2	4	2.0	7	0
09-16 at Atlanta	S	2	10	5.0	8	0
09-23 CINCINNATI	S	3	20	6.7	18	0
10-07 NEW YORK GIANTS	S	3	38	12.7	27	0
10-14 at Washington	P	0	0	-	-	0
10-21 at Philadelphia	P	0	0	-	-	0
10-28 BALTIMORE	P	1	15	15	15	0
11-04 TAMPA BAY	P	0	0	-	-	0
11-08 at Pittsburgh	P	0	0	-	-	0
11-18 at Detroit	P	0	0	-	-	0
11-25 SEATTLE	P	0	0	-	-	0
12-2 at Tampa Bay	P	5	46	9.2	20	0
12-9 at Cleveland	S	9	77	8.6	16	0
12-17 NEW ORLEANS	S	2	14	7.0	8	0
12-23 ATLANTA	P	4	48	12.0	27	1
2018 TOTALS	15/5	31	272	8.8	27	1

2018 NOTES

vs DALLAS (9/9/18): Made NFL debut...Caught two passes for four yards.

at TAMPA BAY (12/2/18): Stepped in for an injured Greg Olsen...Tallied five receptions for 46 receiving yards.

at CLEVELAND (12/9/18): Posted career highs in receptions (nine) and receiving yards (77).

vs ATLANTA (12/23/18): Tallied first career touchdown on Carolina's opening drive of the game.

OFFENSIVE LINE



CHRIS CLARK

Ht: 6-4 Wt: 305 Exp: 9 Southern Mississippi Aqd: FA '18 Career GP/GS: (120/65) [10/7]

2018 GAME-BY-GAME

at ATLANTA (9/16/18): Started at left tackle after being signed as a free agent on 9/12...Provided protection for quarterback Cam Newton to tally a career-high 32 completions...vs CINCINNATI (9/23/18): Started at left tackle...Part of a unit that allowed just one sack on the day and cleared running lanes for Christian McCaffrey to post 184 yards on the ground, fourth most in a single game in franchise history...vs NEW YORK GIANTS (10/7/18): Started at left tackle...Helped a Carolina offense produce 350 total net yards...at WASHINGTON (10/14/18): Started at left tackle...Helped the Carolina offense to 350 total yards...at PHILADELPHIA (10/21/18): Started at left tackle...Part of an offensive line that helped the Panther record 371 total net yards...vs BALTIMORE (10/28/18): Started at left tackle...Part of an offensive line that helped the Panthers rush for 154 net yards, Carolina's sixth game this year with at least 100 yards on the ground...vs TAMPA BAY (11/4/18): Started at left tackle...Helped a Carolina offense produce 407 total net yards...at PITTSBURGH (11/8/18): Started at left tackle...at DETROIT (11/18/18): Started at left tackle...Helped the offense tally 387 total net yards...vs SEATTLE (11/25): Started at left tackle...Provided protection for an offense that tallied 220 rushing yards and a season-high 476 total net yards...at TAMPA BAY (12/2): Started at left tackle...Provided protection for an offense to produce 444 total yards, the unit's second-highest output of the season...at CLEVELAND (12/9): Started at left tackle...Part of an offense that allowed just one sack on the day...vs. NEW ORLEANS (12/17): Served as a reserve offensive lineman and saw action on special teams...vs. ATLANTA (12/23): Served as a reserve offensive lineman.

GP/GS/DNP/IA: (14/12/0/0)



RYAN **KALIL**

Ht: 6-2 Wt: 300 Exp: 12 USC Aqd: D2b '07 Career GP/GS: (147/144) [8/8]

2018 GAME-BY-GAME

vs DALLAS (9/9/18): Started at center...Helped anchor an offensive line that cleared holes for the Panthers to rush for 147 yards...at ATLANTA (9/16/18): Started at center...Provided protection for quarterback Cam Newton to record a career-high 32 completions...vs CINCINNATI (9/23/18): Started at center...Part of a unit that allowed just one sack on the day and cleared running lanes for Christian McCaffrey to post 184 yards on the ground, fourth most in a single game in franchise history...vs NEW YORK GIANTS (10/7/18): Started at center...Helped a Carolina offense produce 350 total net yards...at WASHINGTON (10/14/18): Started at center...Helped the Carolina offense to 350 total yards...at PHILADELPHIA (10/21/18): Started at center...Part of an offensive line that helped the Panther record 371 total net yards...vs BALTIMORE (10/28/18): Started at center...Part of an offensive line that helped the Panthers rush for 154 net yards, Carolina's sixth game this year with at least 100 yards on the ground...vs TAMPA BAY (11/4/18): Started at center...Helped a Carolina offense produce 407 total net yards...at PITTSBURGH (11/8/18): Started at center...at DETROIT (11/18/18): Started at center...Helped the offense tally 387 total net yards...vs SEATTLE (11/25): Started at center...Provided protection for an offense that tallied 220 rushing yards and 476 total net yards...at TAMPA **BAY (12/2):** Started at center...Provided protection for an offense to produce 444 total yards, the unit's second-highest output of the season...at CLEVE-LAND (12/9): Started at center...Part of an offense that allowed just one sack on the day...vs. NEW ORLEANS (12/17): Started at center...vs. ATLANTA (12/23): Started at center.

GP/GS/DNP/IA: (15/15/0/0)

HONORS

- 5x Pro Bowl (2015, 2013, 2011, 2010, 2009)
- 2x PFWA AII-NFL (2015)
- 2x AP First-team All-Pro (2015, 2013)
- 2x Sporting News All-Pro (2015, 2013)
- AP Second-team All-Pro (2011)
- PFWA AII-NFC (2013)

FRANCHISE RANKINGS

- 143 career starts are the second-most by an offensive lineman in team history (Jordan Gross 167).
- Earned fifth career Pro Bowl selection in 2015, tied with Luke Kuechly, Michael Bates, Julius Peppers, Steve Smith and Wesley Walls for the most in franchise history.



TAYLOR **HEARN**

Ht: 6-4 Wt: 315 Exp: R Clemson Aqd: FA '18

Career GP/GS: (3/0) [0/0]

2018 GAME-BY-GAME

(12/6): Signed to the active roster from the practice squad...at CLEVELAND (12/9): Saw action on special teams...vs. NEW ORLEANS (12/17): Served as a reserve offensive lineman and saw action on special teams...vs. ATLANTA (12/23): Served as a reserve offensive lineman.

GP/GS/DNP/IA: (3/0/0/0)



TYLER LARSEN

Ht: 6-4 Wt: 325 Exp: 3 Utah State Aqd: FA '16 Career GP/GS: (37/18) [1/0]

2018 GAME-BY-GAME

vs DALLAS (9/9/18): Served as a reserve offensive lineman and saw action on special teams...at ATLANTA (9/16/18): Started at right guard...Provided protection for quarterback Cam Newton to tally a career-high 32 completions... vs CINCINNATI (9/23/18): Started at right guard in place of an injured Trai Turner...Part of a unit that allowed just one sack on the day and cleared running lanes for Christian McCaffrey to post 184 yards on the ground, fourth most in a single game in franchise history...vs NEW YORK GIANTS (10/7/18): Served as a reserve lineman...Saw action on special teams...at WASHINGTON (10/14/18): Saw action on special teams...at PHILADELPHIA (10/21/18): Saw action on special teams...vs BALTIMORE (10/28/18): Served as a reserve offensive lineman...vs TAMPA BAY (11/4/18): Saw action on special teams...at PITTSBURGH (11/8/18): Served as a reserve offensive lineman...at DETROIT (11/18/18): Served as a reserve offensive lineman...vs SEATTLE (11/25): Served as a reserve offensive lineman...at TAMPA BAY (12/2): Stepped in for an injured Trai Turner at right guard...Provided protection for an offense to produce 444 total yards, the unit's second-highest output of the season... at CLEVELAND (12/9): Served as a reserve offensive lineman...vs. NEW OR-**LEANS** (12/17): Served as a reserve offensive lineman and saw action on special teams...vs. ATLANTA (12/23): Served as a reserve offensive lineman. GP/GS/DNP/IA: (15/2/0/0)



Taylor **MOTON**

Ht: 6-5 Wt: 325 Exp: 2 Western Michigan Aqd: D2b '17 Career GP/GS: (31/15) [1/0]

2018 GAME-BY-GAME

vs DALLAS (9/9/18): Started at left tackle...Key part of an offensive line that cleared holes for the Panthers to rush for 147 yards...at ATLANTA (9/16/18): Started at right tackle...Provided protection for quarterback Cam Newton to record a career-high 32 completions...vs CINCINNATI (9/23/18): Started at right tackle...Part of a unit that allowed just one sack on the day and cleared running lanes for Christian McCaffrey to post 184 yards on the ground, fourth most in a single game in franchise history...vs NEW YORK GIANTS (10/7/18): Started at right tackle... at WASHINGTON (10/14/18): Started at right tackle...at PHILADELPHIA (10/21/18): Started at right tackle...Part of an offensive line that helped the Panther record 371 total net vards...vs BALTIMORE (10/28/18): Started at right tackle...Part of an offensive line that helped the Panthers rush for 154 net yards, Carolina's sixth game this year with at least 100 yards on the ground...vs TAMPA BAY (11/4/18): Started at right tackle... Helped a Carolina offense produce 407 total net yards...at PITTSBURGH (11/8/18): Started at right tackle...at **DETROIT** (11/18/18): Started at right tackle...Helped the offense tally 387 total net yards...vs SEATTLE (11/25): Started at right tackle...Provided protection for an offense that tallied 220 rushing yards and 476 total net yards...at TAMPA BAY (12/2): Started at right tackle...Provided protection for an offense to produce 444 total yards, the unit's second-highest output of the season...at CLEVE-LAND (12/9): Started at right tackle...Part of an offense that allowed just one sack on the day...vs. NEW ORLEANS (12/17): Started at right tackle... vs. ATLANTA (12/23): Started at right tackle.

GP/GS/DNP/IA: (15/15/0/0)



Marshall **NEWHOUSE**

Ht: 6-4 Wt: 330 Exp: 9 Texas Christian Aqd: TR '18 (BUF) Career GP/GS: (140/72) [1/1]

2018 GAME-BY-GAME

(9/25/18): Acquired via trade with Buffalo in exchange for a future, conditional draft choice...vs NEW YORK GIANTS (10/7/18): Active but did not see any action...at WASHINGTON (10/14/18): Did not see game action... at PHILADELPHIA (10/21/18): Served as a reserve offensive lineman...vs BALTIMORE (10/28/18): Served as a reserve offensive lineman...vs TAMPA BAY (11/4/18): Saw action on special teams...at PITTSBURGH (11/8/18): Served as a reserve offensive lineman...vs DETROIT (11/18/18): Served as a reserve offensive lineman...vs SEATTLE (11/25): Served as an extra offensive lineman in jumbo packages...at TAMPA BAY (12/2): Saw action on special teams and served as an extra lineman in jumbo packages... at CLEVELAND (12/9): Saw action on special teams...vs. NEW ORLEANS (12/17): Started at left tackle...First start of the 2018 season...vs. ATLANTA (12/23): Started at left tackle.

GP/GS/DNP/IA: (10/2/2/0)



Trai **Turner**

Ht: 6-3 Wt: 315 Exp: 5 LSU Agd: D3 '14

Career GP/GS: (71/67) [6/6]

2018 GAME-BY-GAME

vs DALLAS (9/9/18): Started at right guard...Key part of an offensive line that cleared holes for the Panthers to rush for 147 yards...at ATLANTA (9/16/18): Inactive...vs CINCINNATI (9/23/18): Inactive...vs NEW YORK GI-ANTS (10/7/18): Started at right guard...Helped a Carolina offense produce 350 total net yards...at WASHINGTON (10/14/18): Started at right guard... Helped the Carolina offense to 350 total yards...at PHILADELPHIA (10/21/18): Started at right guard...Part of an offensive line that helped the Panther record 371 total net yards...vs BALTIMORE (10/28/18): Started at right guard... Part of an offensive line that helped the Panthers rush for 154 net yards, Carolina's sixth game this year with at least 100 yards on the ground...vs TAMPA BAY (11/4/18): Started at right guard...Helped a Carolina offense produce 407 total net yards...at PITTSBURGH (11/8/18): Started at left guard... at DETROIT (11/18/18): Started at right tackle...Helped the offense tally 387 total net yards...vs SEATTLE (11/25): Started at right guard...Provided protection for an offense that tallied 220 rushing yards and 476 total net yards...at TAMPA BAY (12/2): Started at right guard...Provided protection for an offense to produce 444 total yards, the unit's second-highest output of the season... at CLEVELAND (12/9): Started at right guard...Part of an offense that allowed just one sack on the day...**vs. NEW ORLEANS (12/17):** Started at right guard... vs. ATLANTA (12/23): Started at right guard.

GP/GS/DNP/IA: (13/13/0/2)

HONORS

• 3x Pro Bowl (2017, 2016, 2015)



Greg VAN ROTEN

Ht: 6-3 Wt: 305 Exp: 4 Penn Aqd: FA '17

Career GP/GS: (36/15) [0/0]

2018 GAME-BY-GAME

vs DALLAS (9/9/18): Started at left guard, posting first career NFL start... Part of an offensive line that cleared holes for the Panthers to rush for 147 yards...at ATLANTA (9/16/18): Started at left guard...Part of an offensive line that allowed just two sacks in the game...Provided protection for quarterback Cam Newton to tally a career-high 32 completions...vs CINCINNATI (9/23/18): Started at left guard...Part of a unit that allowed just one sack on the day and cleared running lanes for Christian McCaffrey to post 184 yards on the ground, fourth most in a single game in franchise history... vs NEW YORK GIANTS (10/7/18): Started at left guard...Helped a Carolina offense produce 350 total net yards...at WASHINGTON (10/14/18): Started at left guard...Helped the Carolina offense to 350 total yards...at PHILADELPHIA (10/21/18): Started at left guard...Part of an offensive line that helped the Panther record 371 total net yards...vs BALTIMORE (10/28/18): Started at left guard...Part of an offensive line that helped the Panthers rush for 154 net yards, Carolina's sixth game this year with at least 100 yards on the ground...vs TAMPA BAY (11/4/18): Started at left guard...Helped a Carolina offense produce 407 total net yards...at PITTSBURGH (11/8/18): Started at left guard...at DETROIT (11/18/18): Started at left guard...Helped the offense tally 387 total net yards...vs SEATTLE (11/25): Started at left guard...Provided protection for an offense that tallied 220 rushing vards and 476 total net yards...at TAMPA BAY (12/2): Started at left guard...Provided protection for an offense to produce 444 total yards, the unit's second-highest output of the season...at CLEVELAND (12/9): Started at left guard...Part of an offense that allowed just one sack on the day...vs. NEW ORLEANS (12/17): Started at left guard...vs. ATLANTA (12/23): Started at left guard.

GP/GS/DNP/IA: (15/15/0/0)

SPECIALISTS



Chandler **CATANZARO**

Ht: 6-3 Wt: 200 Exp: 5 Clemson Aqd: FA '18 Career GP/GS: (76/0) [3/0]

2018 GAME-BY-GAME (with Carolina)

	PTS	PAT	FG	1-19	20-29	30-39	40-49	50+	Long	Kicks
12-9 at Cleveland	8	2-2	2-2	0-0	0-0	2-2	0-0	0-0	34	30, 34
12-17 NEW ORLEANS	1	1-1	0-0	0-0	0-0	0-0	0-0	0-0	-	-
12-23 ATLANTA	4	1-1	1-1	0-0	0-0	0-0	0-0	1-1	50	50
TOTALS	12	4-4	3-3	0-0	0-0	2-2	0-0	1-1	50	30, 34, 50

2018 NOTES

(12/7): Signed as a free agent to the active roster.

at CLEVELAND (12/9): Converted every field goal and PAT attempt in debut game for Carolina.

CATANZARO CAREER STATISTICS

Year	Team	GP	FG	FGA	Pct	Lg	Blk	XΡ	XPA	Pct	Blk	Points
2014	Arizona	16	29	33	87.9	51	0	27	27	100	0	114
2015	Arizona	16	28	31	90.3	47	0	53	58	91.4	0	137
2016	Arizona	16	21	28	75	60	1	43	47	91.5	1	106
2017	New York Jets	16	25	30	83.3	57	1	29	29	100	0	104
2018	Tampa Bay	9	11	15	73.3	59	0	23	27	85.2	0	56
2018	Carolina	3	3	3	100	50	0	4	4	100	0	13
Totals		76	117	140	83.6	60	2	179	192	93.2	1	530

SINGLE-GAME CAREER HIGHS

FG ATTEMPTS	5	2x, last vs. St. Louis (10/4/15)
FG MADE	5	vs. St. Louis (10/4/15)
LONG FG MADE	60	vs. Buffalo (9/25/16)
PAT ATTEMPTS	7	vs. Chicago (9/20/15)
PAT MADE	6	4x, last vs. New Orleans (9/9/18)
POINTS	16	vs. St. Louis (10/4/15)

HONORS

• Two-time NFC Special Teams Player of the Week.



J.J. **Jansen**

Ht: 6-2 Wt: 235 Exp: 11 Notre Dame Aqd: TR '09 (GB) Career GP/GS: (159/0) [7/0]

2018 GAME-BY-GAME

vs DALLAS (9/9/18): Saw action on special teams...Served as the long snapper on punts and placekicks...at ATLANTA (9/16/18): Saw action on special teams...Served as the long snapper on punts and placekicks...vs CINCINNA-TI (9/23/18): Served as the long snapper on punts and placekicks...vs NEW YORK GIANTS (10/7/18): Served as the long snapper on punts and placekicks...Recorded one special teams tackle...at WASHINGTON (10/14/18): Served as the long snapper on punts and placekicks...at PHILADELPHIA (10/21/18): Served as the long snapper on punts and placekicks...vs BAL-**TIMORE (10/28/18):** Served as the long snapper on punts and placekicks... vs TAMPA BAY (11/4/18): Served as the long snapper on punts and placekicks...at PITTSBURGH (11/8/18): Served as the long snapper on punts and placekicks...vs SEATTLE (11/25): Served as the long snapper on punts and placekicks...at TAMPA BAY (12/2): Served as the long snapper on punts and placekicks...at CLEVELAND (12/9): Served as the long snapper on punts and placekicks...vs. NEW ORLEANS (12/17): Served as the long snapper on punts and placekicks...vs. ATLANTA (12/23): Served as the long snapper on punts and placekicks.

FRANCHISE RANKINGS

•159 regular season games played are the most by a long snapper in franchise history and sixth-most among all-time Panthers.

HONORS

• Pro Bowl (2013)



MICHAEL **PALARDY**

Tennessee Aqd: FA '16

Career GP/GS: (38/0) [1/0]

PALARDY CAREER STATISTICS

Year	Team	GP	No	Yds	Avg	Net	TB	In 20	Lg	Blk
2016	Carolina	7	36	1531	42.5	37.9	2	13	56	0
2017	Carolina	16	71	3269	46.0	42.4	4	25	63	0
2018	Carolina	15	58	2595	44.7	40.6	4	24	59	0
Totals		38	165	7395	44.8	40.8	10	62	63	0

SINGLE-GAME CAREER HIGHS

		_
PUNTS	7	2x, last at Atlanta (12/31/17
PUNTING YARDS	353	at Tampa Bay (10/29/17)
GROSS PUNTING AVERAGE	56.5	at Tampa Bay (12/2/18)
NET PUNTING AVERAGE	55.0	vs. Seattle (11/25/18)
LONG PUNT	63	at New York Jets (11/26/17)
PUNTS INSIDE THE 20	4	at Tampa Bay (10/29/17)

NFL RANKINGS

• Ranked fifth in the NFL in net punting average (42.4) in 2017.

FRANCHISE RANKINGS

- Set franchise record for highest net punting average (42.4) in single season in 2017.
- Tied for third-fewest touchbacks (four) among qualifying punters in 2017.

	P/S	NO	YDS	AVG	TB	IN20	LG	BLK	NET
09-09 DALLAS	1/0	6	287	47.8	1	3	52	0	42.3
09-16 at Atlanta	1/0	4	191	47.8	0	2	53	0	47.0
09-23 CINCINNATI	1/0	4	165	41.3	0	3	59	0	39.0
10-07 NEW YORK GIANTS	1/0	3	153	51.0	0	2	55	0	46.0
10-14 at Washington	1/0	3	133	44.3	1	0	53	0	34.3
10-21 at Philadelphia	1/0	5	209	41.8	1	3	54	0	35.0
10-28 BALTIMORE	1/0	3	137	45.7	0	2	51	0	38.0
11-04 TAMPA BAY	1/0	4	200	50.0	0	1	59	0	46.3
11-08 at Pittsburgh	1/0	5	205	41.0	0	2	46	0	39.0
11-18 at Detroit	1/0	5	222	44.4	0	1	52	0	42.4
11-25 SEATTLE	1/0	1	55	55.0	0	1	55	0	55.0
12-2 at Tampa Bay	1/0	2	113	56.5	1	0	59	0	46.5
12-9 at Cleveland	1/0	4	158	39.5	0	2	54	0	34.8
12-17 NEW ORLEANS	1/0	6	239	39.8	0	1	56	0	37.7
12-23 ATLANTA	1/0	3	128	42.7	0	1	56	0	39.7
TOTALS	15/0	58	2595	44.7	4	24	59	0	40.6

DEFENSIVE LINE -



Mario ISON

Wt: 260 Aqd: FA '12 Trov

Career GP/GS: (110/35) [7/1]

ADDISON CAREER STATISTICS

YR	Team	G/GS	TOT	T	Α	SACK	YDS	INT	LG	TD	PD	FF	FR	Yds	TD
2011	Chi./Ind	6/0	5	1	4	0.0	0.0	0	0	0	0	0	0	0	0
2012	Ind./Was./Car.	12/1	4	4	0	1.0	5.0	0	0	0	0	1	1	0	0
2013	Carolina	16/2	14	8	6	2.5	20.5	0	0	0	0	1	1	0	0
2014	Carolina	16/0	21	13	8	6.5	59.5	0	0	0	0	1	2	0	0
2015	Carolina	14/0	19	11	8	6.0	27.0	0	0	0	1	0	0	0	0
2016	Carolina	14/1	26	21	5	9.5	49.5	0	0	0	1	2	1	0	0
2017	Carolina	16/16	50	35	15	11.0	70.5	0	0	0	0	2	0	0	0
2018	Carolina	15/15	39	28	11	8.0	28.0	0	0	0	0	2	0	0	0
Total		110/35	178	123	57	44.5	268.0	0	0	0	2	9	5	0	0

SINGLE-GAME CAREER HIGHS

TACKLES 6 vs. New Orleans (9/24/17) **SACKS** 3.0 vs. Tampa Bay (11/4/18)

FORCED FUMBLES 9x, last vs. Tampa Bay (11/4/18) 1 **FUMBLE RECOVERIES** 1 5x, last vs. New Orleans (11/17/16)

FRANCHISE RANKINGS

• Ranks fifth all-time in sacks in franchise history with 44.5 career sacks.

2018 GAME-BY-GAME

	P/S	TOT	SOLO	ASST	SACK	QBP	FR	FF	PD	TD	INT	YDS	TD
09-09 DALLAS	S	4	2	2	1.5	0	0	1	0	0	0	0	0
09-16 at Atlanta	S	5	4	1	0.0	0	0	0	0	0	0	0	0
09-23 CINCINNATI	S	3	2	1	1.0	1	0	0	0	0	0	0	0
10-07 NEW YORK GIANTS	S	1	1	0	0.0	0	0	0	0	0	0	0	0
10-14 at Washington	S	4	4	0	1.0	3	0	0	0	0	0	0	0
10-21 at Philadelphia	S	2	2	0	1.0	0	0	0	0	0	0	0	0
10-28 BALTIMORE	S	0	0	0	0.0	0	0	0	0	0	0	0	0
11-04 TAMPA BAY	S	4	4	0	3.0	1	0	1	0	0	0	0	0
11-08 at Pittsburgh	S	0	0	0	0.0	0	0	0	0	0	0	0	0
11-18 at Detroit	S	5	4	1	0.0	1	0	0	0	0	0	0	0
11-25 SEATTLE	S	4	1	3	0.0	1	0	0	0	0	0	0	0
12-2 at Tampa Bay	S	1	0	1	0.5	0	0	0	0	0	0	0	0
12-9 at Cleveland	S	0	0	0	0.0	2	0	0	0	0	0	0	0
12-17 NEW ORLEANS	S	3	2	1	0.0	1	0	0	0	0	0	0	0
12-23 ATLANTA	S	3	2	1	0.0	1	0	0	0	0	0	0	0
TOTALS	15/15	39	28	11	8.0	11	0	2	0	0	0	0	0

2018 NOTES

vs DALLAS (9/9/18): Recorded a strip-sack on Dallas' final offensive play of the game, knocking the ball out of quarterback Dak Prescott's hands.

vs CINCINNATI (9/23/18): Key contributor on a defensive line that held Cincinnati to 66 rushing yards and forced four interceptions.

vs TAMPA BAY (11/4/18): Set a career high with 3.0 sacks in a single game.



Vernon

Ht: 6-4 Exp: 3 Louisiana Tech

Agd: D1 '16

Career GP/GS: (37/0) [1/0]

BUTLER CAREER STATISTICS

YR	Team	G/GS	TOT	T	Α	SACK	YDS	INT	LG	TD	PD	FF	FR	Yds	TD
2016	Carolina	10/0	11	8	3	1.5	11.0	0	0	0	2	0	1	0	0
2017	Carolina	14/0	14	10	4	0.0	0.0	0	0	0	1	0	0	0	0
2018	Carolina	13/0	20	9	11	0.5	0.0	0	0	0	0	0	1	0	0
Total		37/0	45	27	18	2.0	11.0	0	0	0	3	0	2	0	0

SINGLE-GAME CAREER HIGHS

TACKLES 3x, last vs. Tampa Bay (11/4/18)

SACKS at Denver (9/8/16) 1.0

PASSES DEFENSED 3x, last at New York Jets (11/26/17) 1 **FUMBLE RECOVERIES** 1 2x, last vs Baltimore (10/28/18)

FRANCHISE RANKINGS

• Blocked two field goals in 2016, tying defensive end Julius Peppers for the most blocked field goals in a single season in team history.

	P/S	TOT	SOLO	ASST	SACK	QBP	FR	FF	PD	TD	INT	YDS	TD
09-09 DALLAS	P	2	1	1	0.0	0	0	0	0	0	0	0	0
09-16 at Atlanta	P	1	1	0	0.0	0	0	0	0	0	0	0	0
09-23 CINCINNATI	P	1	0	1	0.0	1	0	0	0	0	0	0	0
10-07 NEW YORK GIANTS	P	2	1	1	0.0	0	0	0	0	0	0	0	0
10-14 at Washington	P	0	0	0	0.0	4	0	0	0	0	0	0	0
10-21 at Philadelphia	P	3	0	3	0.0	0	0	0	0	0	0	0	0
10-28 BALTIMORE	P	2	2	0	0.0	0	1	0	0	0	0	0	0
11-04 TAMPA BAY	P	1	1	0	0.0	4	0	0	0	0	0	0	0
11-08 at Pittsburgh	P	3	2	1	0.0	0	0	0	0	0	0	0	0
11-18 at Detroit	P	1	0	1	0.0	0	0	0	0	0	0	0	0
11-25 SEATTLE	P	2	1	1	0.0	0	0	0	0	0	0	0	0
12-2 at Tampa Bay					INACTI	٧E							
12-9 at Cleveland					INACTI	٧E							
12-17 NEW ORLEANS	P	1	0	1	0.5	0	0	0	0	0	0	0	0
12-23 ATLANTA	P	1	0	1	0.0	0	0	0	0	0	0	0	0
TOTALS	13/0	20	9	11	0.5	9	1	0	0	0	0	0	0



BRYAN COX JR

Ht: 6-3 Wt: 270 Exp: 2 Florida Aqd: FA '17

Career GP/GS: (17/0) [1/0]

COX JR. CAREER STATISTICS

YR	Team	G/GS	TOT	T	Α	SACK	YDS	INT	LG	TD	PD	FF	FR	Yds
2017	Carolina	7/0	5	4	1	0.0	0.0	0	0	0	0	0	1	15
2018	Carolina	10/0	10	6	4	0.0	0.0	0	0	0	0	0	0	0
Total		17/0	15	10	5	0.0	0.0	0	0	0	0	0	1	15

SINGLE-GAME CAREER HIGHS

TACKLES 4 at Detroit (11/18/18) **FUMBLE RECOVERIES** 1 vs. Tampa Bay (12/24/17)

2018 GAME-BY-GAME

	P/S	TOT	SOLO	ASST	SACK	QBP	FR	FF	PD	TD	INT	YDS	TD
09-09 DALLAS	P	2	1	1	0.0	1	0	0	0	0	0	0	0
09-16 at Atlanta					INACTI	VE							
09-23 CINCINNATI	P	1	1	0	0.0	0	0	0	0	0	0	0	0
10-07 NEW YORK GIANTS					INACTI	VE							
10-14 at Washington					INACTI	VE							
10-21 at Philadelphia					INACTI	VE							
10-28 BALTIMORE	P	0	0	0	0.0	0	0	0	0	0	0	0	0
11-04 TAMPA BAY	P	0	0	0	0.0	0	0	0	0	0	0	0	0
11-08 at Pittsburgh					INACTI	VE							
11-18 at Detroit	P	4	2	2	0.0	0	0	0	0	0	0	0	0
11-25 SEATTLE	P	1	0	1	0.0	1	0	0	0	0	0	0	0
12-2 at Tampa Bay	P	1	1	0	0.0	0	0	0	0	0	0	0	0
12-9 at Cleveland	P	0	0	0	0.0	0	0	0	0	0	0	0	0
12-17 NEW ORLEANS	P	1	1	0	0.0	0	0	0	0	0	0	0	0
12-23 ATLANTA	P	0	0	0	0.0	1	0	0	0	0	0	0	0
TOTALS	10/0	10	10	4	0.0	3	0	0	0	0	0	0	0



Marquis **HAYNES**

Ht: 6-2 Wt: 235 Exp: R Mississippi Aqd: D4b '18

Career GP/GS: (3/0) [0/0]

HAYNES CAREER STATISTICS

YR	Team	G/GS	TOT	T	Α	SACK	YDS	INT	LG	TD	PD	FF	FR	Yds
2018	Carolina	3/0	1	1	0	0.0	0.0	0	0	0	0	0	0	0
Total		3/0	1	1	0	0.0	0.0	0	0	0	0	0	0	0

SINGLE-GAME CAREER HIGHS

TACKLES 1 at Detroit (11/18/18)

2018 GAME-BY-GAME

	P/S	TOT	SOLO	ASST	SACK	QBP	FR	FF	PD	TD	INT	YDS	TD
09-09 DALLAS					INACTI	٧E							
09-16 at Atlanta	P	0	0	0	0.0	0	0	0	0	0	0	0	0
09-23 CINCINNATI					INACTI	٧E							
10-07 NEW YORK GIANTS					INACTI	٧E							
10-14 at Washington					INACTI	٧E							
10-21 at Philadelphia					INACTI	٧E							
10-28 BALTIMORE					INACTI	٧E							
11-04 TAMPA BAY					INACTI	٧E							
11-08 at Pittsburgh					INACTI	٧E							
11-18 at Detroit	P	1	1	0	0.0	0	0	0	0	0	0	0	0
11-25 SEATTLE	P	0	0	0	0.0	0	0	0	0	0	0	0	0
12-2 at Tampa Bay					INACTI	٧E							
12-9 at Cleveland					INACTI	٧E							
12-17 NEW ORLEANS					INACTI	٧E							
12-23 ATLANTA					INACTI	٧E							
TOTALS	3/0	1	1	0	0.0	0	0	0	0	0	0	0	0



Wes **HORTON**

Ht: 6-5 Wt: 265 Exp: 6 Southern California Aqd: FA '16 Career GP/GS: (76/37) [3/2]

HORTON CAREER STATISTICS

YR	Team	G/GS	TOT	T	Α	SACK	YDS	INT	LG	TD	PD	FF	FR	Yds
2013	Carolina	10/0	8	7	1	2.0	9.0	0	0	0	0	0	0	0
2014	Carolina	16/15	26	17	9	3.0	17.0	0	0	0	1	1	0	0
2015	Carolina	8/2	8	6	2	1.0	3.0	0	0	0	0	0	0	0
2016	Carolina	11/10	13	8	5	2.5	11.5	0	0	0	0	2	2	4
2017	Carolina	16/0	17	13	4	5.5	35.5	0	0	0	0	3	0	0
2018	Carolina	15/7	22	14	8	1.5	5.5	0	0	0	0	0	0	0
Total		76/37	94	65	29	15.5	81.5	0	0	0	1	6	2	4

SINGLE-GAME CAREER HIGHS

TACKLES 4 3x, last at New York Jets (11/26/17)

SACKS 2.0 vs. Tampa Bay (12/1/13)

FORCED FUMBLES 1 6x, last vs. Tampa Bay (12/24/17)

	P/S	TOT	SOLO	ASST	SACK	QBP	FR	FF	PD	TD	INT	YDS	TD
09-09 DALLAS	S	3	2	1	1.5	1	0	0	0	0	0	0	0
09-16 at Atlanta	S	2	2	0	0.0	0	0	0	0	0	0	0	0
09-23 CINCINNATI	S	0	0	0	0.0	0	0	0	0	0	0	0	0
10-07 NEW YORK GIANTS	P	0	0	0	0.0	1	0	0	0	0	0	0	0
10-14 at Washington	Р	3	2	1	0.0	2	0	0	0	0	0	0	0
10-21 at Philadelphia	P	4	3	1	0.0	0	0	0	0	0	0	0	0
10-28 BALTIMORE	Р	2	2	0	0.0	0	0	0	0	0	0	0	0
11-04 TAMPA BAY	P	0	0	0	0.0	0	0	0	0	0	0	0	0
11-08 at Pittsburgh	P	0	0	0	0.0	0	0	0	0	0	0	0	0
11-18 at Detroit	Р	0	0	0	0.0	0	0	0	0	0	0	0	0
11-25 SEATTLE	P	1	1	0	0.0	0	0	0	0	0	0	0	0
12-2 at Tampa Bay	S	1	0	1	0.0	0	0	0	0	0	0	0	0
12-9 at Cleveland	S	1	0	1	0.0	0	0	0	0	0	0	0	0
12-17 NEW ORLEANS	S	3	1	2	0.0	0	0	0	0	0	0	0	0
12-23 ATLANTA	S	2	1	1	0.0	1	0	0	0	0	0	0	0
TOTALS	15/7	22	14	8	1.5	5	0	0	0	0	0	0	0



Kyle **LOVE**

Ht: 6-1 Wt: 310 Exp: 7 Mississippi State Aqd: FA '16 Career GP/GS: (99/29) [11/4]

LOVE CAREER STATISTICS

YR	Team	G/GS	101	I	Α	SACK	YDS	INT	LG	TD	PD	FF	FR	Yds	
2010	N.E.	9/1	7	5	2	1.0	4.0	0	0	0	1	0	0	0	
2011	N.E	16/13	33	20	13	3.0	14.0	0	0	0	0	0	1	0	
2012	N.E.	16/11	25	11	14	1.5	4.0	0	0	0	0	0	0	0	
2013	K.C./Jac.	2/0	4	1	3	0.0	0.0	0	0	0	0	0	0	0	
2014	Carolina	0/0	0	0	0	0.0	0.0	0	0	0	0	0	0	0	
2015	Carolina	15/2	19	13	6	3.0	23.0	0	0	0	0	0	1	0	
2016	Carolina	10/1	19	11	8	1.5	11.0	0	0	0	0	1	1	0	
2017	Carolina	16/0	16	10	6	3.5	26.5	0	0	0	0	0	0	0	
2018	Carolina	15/1	22	15	7	1.5	8.5	0	0	0	1	2	1	0	
Total		99/29	145	86	59	15.0	91.0	0	0	0	2	3	4	0	

SINGLE-GAME CAREER HIGHS

TACKLES48x, last at Tampa Bay (1/1/17)SACKS1.011x, last vs. Minnesota (12/10/17)FUMBLE RECOVERIES14x, last at Philadelphia (10/21/18)FORCED FUMBLES13x, last vs Baltimore (10/28/18)

2018 GAME-BY-GAME

	P/S	TOT	SOLO	ASST	SACK	QBP	FR	FF	PD	TD	INT	YDS	TD
09-09 DALLAS	P	3	3	0	0.0	0	0	0	0	0	0	0	0
09-16 at Atlanta	P	1	1	0	0.0	0	0	0	0	0	0	0	0
09-23 CINCINNATI	P	1	0	1	0.0	0	0	0	0	0	0	0	0
10-07 NEW YORK GIANTS	P	0	0	0	0.0	0	0	0	1	0	0	0	0
10-14 at Washington	P	0	0	0	0.0	5	0	0	0	0	0	0	0
10-21 at Philadelphia	P	3	3	0	0.0	2	1	1	0	0	0	0	0
10-28 BALTIMORE	P	3	3	0	0.0	2	0	1	0	0	0	0	0
11-04 TAMPA BAY	P	2	1	1	0.0	1	0	0	0	0	0	0	0
11-08 at Pittsburgh	P	0	0	0	0.0	0	0	0	0	0	0	0	0
11-18 at Detroit	P	0	0	0	0.0	0	0	0	0	0	0	0	0
11-25 SEATTLE	P	2	1	1	0.0	1	0	0	0	0	0	0	0
12-2 at Tampa Bay	P	4	1	3	0.5	0	0	0	0	0	0	0	0
12-9 at Cleveland	P	1	1	0	0.0	0	0	0	0	0	0	0	0
12-17 NEW ORLEANS	P	0	0	0	0.0	1	0	0	0	0	0	0	0
12-23 ATLANTA	S	2	1	1	1.0	0	1	1	0	0	0	0	0
TOTALS	15/1	22	15	7	1.5	12	2	3	1	0	0	0	0

2018 NOTES

at PHILADELPHIA (10/21/18): Tallied three tackles, two quarterback pressures, one forced fumble and one fumble recovery as a reserve defensive tackle.

vs BALTIMORE (10/28/18): Recorded three tackles, two quarterback pressures and one forced fumble.



EFE OBADA

Ht: 6-6 Wt: 265 Exp: 1 no college Aqd: FA '17

Career GP/GS: (10/0) [0/0]

OBADA CAREER STATISTICS

	Team						2nv	INT	16	TN	ΡN	FF	FR	VHe
111	Ivaiii	u/u3	101			JAUK	103	1141	Lu	10	10	• • •	111	ius
2018	Carolina	10/0	8	6	2	2.0	18.0	1	0	0	3	0	0	0
Total		10/0	8	6	2	2.0	18.0	1	0	0	3	0	0	0

SINGLE-GAME CAREER HIGHS

TACKLES2vs. Cincinnati (9/23/18)SACKS1.02x, last at Tampa Bay (12/2/18)INTERCEPTIONS1vs. Cincinnati (9/23/18)

HONORS

• NFC Defensive Player of the Week (2018, Week 3)

2018 GAME-BY-GAME

	P/S	TOT	SOLO	ASST	SACK	QBP	FR	FF	PD	TD	INT	YDS	TD
09-09 DALLAS					INACTIV	٧E							
09-16 at Atlanta					INACTIV	٧E							
09-23 CINCINNATI	P	2	2	0	1.0	1	0	0	1	0	1	0	0
10-07 NEW YORK GIANTS	P	0	0	0	0.0	0	0	0	1	0	0	0	0
10-14 at Washington	P	1	1	0	0.0	1	0	0	0	0	0	0	0
10-21 at Philadelphia	P	0	0	0	0.0	1	0	0	0	0	0	0	0
10-28 BALTIMORE	P	1	0	1	0.0	1	0	0	0	0	0	0	0
11-04 TAMPA BAY	P	0	0	0	0.0	0	0	0	0	0	0	0	0
11-08 at Pittsburgh	P	1	1	0	0.0	0	0	0	0	0	0	0	0
11-18 at Detroit					INACTIV	٧E							
11-25 SEATTLE					INACTIV	٧E							
12-2 at Tampa Bay	P	2	2	0	1.0	2	0	0	1	0	0	0	0
12-9 at Cleveland	P	1	0	1	0.0	0	0	0	0	0	0	0	0
12-17 NEW ORLEANS					INACTIV	٧E							
12-23 ATLANTA	P	0	0	0	0.0	0	0	0	0	0	0	0	0
TOTALS	10/0	8	6	2	2.0	6	0	0	3	0	0	0	0

2018 NOTES

vs CINCINNATI (9/23/18): Made NFL debut and earned NFC Defensive Player of the Week honors...Recorded one interception, one sack, one pass defense and two tackles.



JULIUS **PEPPERS**

Ht: 6-7 Wt: 295 Exp: 17 North Carolina Aqd: UFA '17 (GB) Career GP/GS: (265/240) [18/18]

2018 GAME-BY-GAME

		~											
	P/S	TOT	SOLO	ASST	SACK	QBP	FR	FF	PD	TD	INT	YDS	TD
09-09 DALLAS	P	2	2	0	0.0	1	0	0	0	0	0	0	0
09-16 at Atlanta	P	1	1	0	0.0	0	0	0	0	0	0	0	0
09-23 CINCINNATI	P	0	0	0	0.0	0	0	0	1	0	0	0	0
10-07 NEW YORK GIANTS	S	4	4	0	0.0	0	0	0	0	0	0	0	0
10-14 at Washington	S	3	2	1	1.0	0	0	1	0	0	0	0	0
10-21 at Philadelphia	S	1	1	0	1.0	1	0	1	0	0	0	0	0
10-28 BALTIMORE	S	1	1	0	0.0	3	0	0	0	0	0	0	0
11-04 TAMPA BAY	S	0	0	0	0.0	1	0	0	3	0	0	0	0
11-08 at Pittsburgh	S	1	1	0	1.0	0	0	0	1	0	0	0	0
11-18 at Detroit	S	3	1	2	1.0	0	0	0	0	0	0	0	0
11-25 SEATTLE	S	0	0	0	0.0	2	0	0	0	0	0	0	0
12-2 at Tampa Bay	Р	3	1	2	0.0	0	0	0	0	0	0	0	0
12-9 at Cleveland	Р	0	0	0	0.0	0	0	0	0	0	0	0	0
12-17 NEW ORLEANS	Р	1	0	1	0.0	1	0	0	1	0	0	0	0
12-23 ATLANTA	Р	2	1	1	0.0	0	1	0	0	0	0	0	0
TOTALS	15/8	22	15	7	4.0	9	1	2	6	0	0	0	0

2018 NOTES

at WASHINGTON (10/14/18): Started at defensive end and recorded three tackles, one sack and one forced fumble.

at PHILADELPHIA (10/21/18): Tallied one tackle, one sack and one forced fumble...Recorded a strip-sack of Eagles quarterback Carson Wentz on Philadelphia's final offensive play of the game.

at PITTSBURGH (11/8/18): Started and recorded one tackle, one sack and one pass defensed.

NFL RANKINGS

- Ranks fourth in NFL history with 158.5 career sacks, the most sacks by any active NFL player.
- Only player in NFL history with at least 150 sacks and 10 or more intercentions
- Has 20 career opponent fumble recoveries, the most among active players and tied for second-most since 2000.
- Has 51 career forced fumbles, ranking second in the NFL in that category since 2000.
- 11 career interceptions ranks second all-time for defensive ends.
- \bullet Produced 10 seasons with double-digit sacks which ranks fourth all-time in NFL history.
- First in the NFL among active players with 13 blocked kicks (12 field goals, one extra point).
- Has six career defensive touchdowns (4 INT, 2 FR) which ties for first in the NFL among active defensive linemen and linebackers.
- Played in 263 career games, sixth all-time among defensive players and sixth among all active NFL players.
- Has played in 170 consecutive regular season games, the second-longest active streak in the NFL among position players.
- Named to nine Pro Bowls, tied for sixth-most among all active players.

NFL POSTSEASON RANKINGS

- Has played in 18 career postseason games, tied for fifth-most among active NFL players.
- Has 6.5 career sacks in postseason, tying for seventh among active players.

PEPPERS CAREER STATISTICS

YR	Team	G/GS	TOT	T	Α	SACK	YDS	INT	LG	TD	PD	FF	FR	YDS	
2002	Carolina	12/12	54	37	17	12.0	78	1	21	0	4	5	0	0	
2003	Carolina	16/16	65	48	17	7.0	39	0	0	0	6	3	0	0	
2004	Carolina	16/16	85	63	22	11.0	71	2	97	1	6	4	1	60	
2005	Carolina	16/16	70	46	24	10.5	61.5	0	0	0	4	2	1	10	
2006	Carolina	16/16	75	61	14	13.0	89	0	0	0	6	3	2	0	
2007	Carolina	14/14	55	37	18	2.5	22.5	1	0	0	3	3	2	0	
2008	Carolina	16/16	63	41	22	14.5	82.5	0	0	0	7	5	0	0	
2009	Carolina	16/14	56	35	21	10.5	52.5	2	13t	1	4	5	1	0	
2010	Chicago	16/16	64	47	17	8.0	54	2	1	0	7	3	0	0	
2011	Chicago	16/16	43	31	12	11.0	60	0	0	0	1	3	2	0	
2012	Chicago	16/16	43	33	10	11.5	73.5	0	0	0	0	1	4	6	
2013	Chicago	16/16	47	35	12	7.0	44	1	14	0	4	2	1	42	
2014	Green Bay	16/16	45	33	12	7.0	41.5	2	52t	2	11	4	3	2	
2015	Green Bay	16/16	42	31	11	10.5	57	0	0	0	0	2	0	0	
2016	Green Bay	16/11	30	22	8	7.5	47.5	0	0	0	3	2	1	0	
2017	Carolina	16/5	33	27	6	11.0	61.0	0	0	0	0	2	2	0	
2018	Carolina	15/8	22	15	7	4.0	13.0	0	0	0	6	2	1	0	
Total		265/240	892	642	250	158.5	947.5	11	97	4	72	51	21	120	

SINGLE-GAME CAREER HIGHS

TACKLES	12	vs. Baltimore (11/17/13)
SACKS	3.0	9x, last at Arizona (12/23/12)
INTERCEPTIONS	1	11x, last vs. Philadelphia (11/16/14)
FORCED FUMBLES	2	2x, last at Oakland (11/9/08)
FUMBLE RECOVERIES	2	vs. Tampa Bay (12/24/17)

FRANCHISE RANKINGS


- All-time leader in sacks (96.0).
- All-time leader in forced fumbles (33).
- All-time leader in blocked field goals (8).
- Second in franchise history in opponent fumble recoveries (10).
- Tied for third all-time in defensive touchdowns (3 total: 2 INT, 1 FR).
- Posted the second-most interception return yards for one season (143) in 2004.
- Holds record for longest interception return in a game in franchise history with a 97-yard return at Denver (10/10/04).

FRANCHISE POSTSEASON RANKINGS

• Tied for most career postseason starts (nine) in franchise history, and tied for third in most career postseason games (nine) played.

HONORS

- 9x Pro Bowl (2015, 2012, 2011, 2010, 2009, 2008, 2006, 2005, 2004)
- 3x AP First Team All-Pro (2010, 2006, 2004)
- AP Second Team All-Pro (2009)
- NFL Defensive Player of the Year (2002)
- NFL All-Decade Team (2000s)
- 4x NFC Defensive Player of the Month
- 5x NFC Defensive Player of the Week



ONTARI

Wt: 346 Exp: 7 Aqd: UFA '18 (Atl) Memphis Career GP/GS: (107/105) [6/6]

POE CAREER STATISTICS

Year	Team	GP/GS	Tot	T	Α	Sack	Yds	INT	Lg	TD	PD	FF	FR	Yds	TD
2012	Kansas City	16/16	38	28	10	0.0	0.0	0	0	0	4	0	0	0	0
2013	Kansas City	15/15	51	43	8	4.5	30.5	0	0	0	4	0	0	0	0
2014	Kansas City	16/16	45	37	8	6.0	30.5	0	0	0	1	0	0	0	0
2015	Kansas City	15/13	39	29	10	1.0	2.0	0	0	0	0	1	1	0	0
2016	Kansas City	16/16	27	18	9	1.5	2.5	0	0	0	3	1	0	0	0
2017	Atlanta	16/16	39	23	16	2.5	17.5	0	0	0	2	0	0	0	0
2018	Carolina	13/13	30	14	16	1.0	6.0	0	0	0	0	0	0	0	0
Totals		107/105	269	192	77	16.5	89.0	0	0	0	14	2	1	0	0

SINGLE-GAME CAREER HIGHS

TACKLES at Buffalo (11/3/13) 2.0 vs. Dallas (9/15/13) **SACKS PASSES DEFENSED** vs. Miami (12/15/17)

FORCED FUMBLES 1 2x, last vs. Tennessee (12/18/16) **FUMBLE RECOVERIES** 1 2x, last vs. Houston (1/9/15)

HONORS

- 2x Pro Bowl (2014, 2013)
- AP Second Team All-Pro (2013)

2018 GAME-BY-GAME

	P/S	TOT	SOLO	ASST	SACK	QBP	FR	FF	PD	TD	INT	YDS	TD
09-09 DALLAS	S	1	0	1	0.0	0	0	0	0	0	0	0	0
09-16 at Atlanta	S	1	1	0	0.0	0	0	0	0	0	0	0	0
09-23 CINCINNATI	S	4	1	3	0.0	0	0	0	0	0	0	0	0
10-07 NEW YORK GIANTS	S	3	1	2	0.0	0	0	0	0	0	0	0	0
10-14 at Washington	S	1	1	0	0.0	1	0	0	0	0	0	0	0
10-21 at Philadelphia	S	1	0	1	0.0	0	0	0	0	0	0	0	0
10-28 BALTIMORE	S	1	0	1	0.0	3	0	0	0	0	0	0	0
11-04 TAMPA BAY	S	2	0	2	0.0	3	0	0	0	0	0	0	0
11-08 at Pittsburgh	S	4	3	1	0.0	0	0	0	0	0	0	0	0
11-18 at Detroit	S	1	0	1	0.0	0	0	0	0	0	0	0	0
11-25 SEATTLE	S	2	1	1	0.0	0	0	0	0	0	0	0	0
12-2 at Tampa Bay	S	6	5	1	1.0	0	0	0	0	0	0	0	0
12-9 at Cleveland	S	3	1	2	0.0	0	0	0	0	0	0	0	0
12-17 NEW ORLEANS	S	0	0	0	0.0	1	0	0	0	0	0	0	0
12-23 ATLANTA	S	1	0	1	0.0	0	0	0	0	0	0	0	0
TOTALS	15/15	31	14	17	1.0	8	0	0	0	0	0	0	0



Exp: 6 Purdue Aqd: D2 '13 Career GP/GS: (94/91) [7/6]

SHORT CAREER STATISTICS

YR	Team	G/GS	TOT	T	Α	SACK	YDS	INT	LG	TD	PD	FF	FR	YDS
2013	Carolina	16/0	33	21	12	1.5	9.0	0	0	0	0	1	1	0
2014	Carolina	16/9	38	28	10	3.5	19.5	0	0	0	3	1	2	0
2015	Carolina	16/16	51	40	11	11.0	91.0	0	0	0	6	3	2	0
2016	Carolina	16/16	54	41	13	6.0	31.0	0	0	0	4	1	0	0
2017	Carolina	16/16	53	40	13	7.5	35.5	0	0	0	1	2	1	0
2018	Carolina	14/14	50	38	12	3.0	20.0	0	0	0	0	1	0	0
Totals		94/91	274	203	71	32.5	206.0	0	0	0	14	9	6	0

SINGLE-GAME CAREER HIGHS

TACKLES 2x, last at Atlanta (12/27/15) 7 SACKS vs. Philadelphia (10/25/15) **FORCED FUMBLES** 2 vs. Atlanta (12/13/15)

FUMBLE RECOVERIES 1 6x, last vs. Philadelphia (10/12/17)

HONORS

- •Pro Bowl (2015)
- •AP All-Pro Second Team (2015)
- PFWA AII-NFC (2015)
- •NFC Defensive Player of the Month (2015 October, December)
- •NFC Defensive Player of the Week (2015 Week 6)
- PFWA AII-Rookie (2013)

NFL RANKINGS

- Recorded 11.0 sacks in 2015, tied for the NFL lead among defensive tackles...Had four games with two or more sacks in 2015, second-most in the
- Since the start of 2015, has 27.5 sacks, tied for the third-most in the NFL by a defensive tackle in that span.

FRANCHISE RANKINGS

- Led the Panthers with a career-high 11.0 sacks in 2015, most by a defensive tackle in team history.
- Named NFC Defensive Player of the Month for October and December to become the first player in franchise history to win multiple Player of the Month Awards in a single season.
- Became first defensive tackle in team history to be named Defensive Player of the Month (October, December)...Became first defensive tackle in team history to be named Player of the Week (Week 6).

2018 GAME-BY	-GAI	ME											
	P/S	TOT	SOLO	ASST	SACK	QBP	FR	FF	PD	TD	INT	YDS	TD
09-09 DALLAS	S	2	2	0	2.0	0	0	0	0	0	0	0	0
09-16 at Atlanta	S	4	2	2	0.0	0	0	1	0	0	0	0	0
09-23 CINCINNATI	S	4	3	1	0.0	0	0	0	0	0	0	0	0
10-07 NEW YORK GIANTS	S	2	1	1	0.0	0	0	0	0	0	0	0	0
10-14 at Washington	S	3	1	2	0.0	4	0	0	0	0	0	0	0
10-21 at Philadelphia	S	6	4	2	0.0	0	0	0	0	0	0	0	0
10-28 BALTIMORE	S	1	1	0	0.0	4	0	0	0	0	0	0	0
11-04 TAMPA BAY	S	6	4	2	0.0	2	0	0	0	0	0	0	0
11-08 at Pittsburgh	S	3	2	1	0.0	1	0	0	0	0	0	0	0
11-18 at Detroit	S	3	2	1	0.0	2	0	0	0	0	0	0	0
11-25 SEATTLE	S	6	6	0	0.0	3	0	0	0	0	0	0	0
12-2 at Tampa Bay	S	5	5	0	1.0	0	0	0	0	0	0	0	0
12-9 at Cleveland	S	1	1	0	0.0	3	0	0	0	0	0	0	0
12-17 NEW ORLEANS	S	4	4	0	0.0	3	0	0	0	0	0	0	0
12-23 ATLANTA				INAC	ΓIVE								
TOTALS	14/14	50	38	12	2.0	22	0	1	0	0	0	0	0

LINEBACKERS



JERMAINE CARTER JR.

Ht: 6-1 Wt: 225 Exp: R

Maryland Aqd: D5 '18

Career GP/GS: (13/0) [0/0]

CARTER CAREER STATISTICS

Year	Team	GP/GS	Tot	T	Α	Sack	Yds	INT	Yds	Lg	TD	PD	FF	FR	Yds
2018	Carolina	15/1	6	3	3	0.0	0.0	0	0	0	0	0	0	0	0
Totals		15/1	6	3	3	0.0	0.0	0	0	0	0	0	0	0	0

SINGLE-GAME CAREER HIGHS

TACKLES 2 2x, last vs Atlanta (12/23/18)

2018 GAME-BY-GAME

	P/S	TOT	SOLO	ASST	SACK	QBP	FR	FF	PD	TD	INT	YDS	TD
09-09 DALLAS	P	0	0	0	0.0	0	0	0	0	0	0	0	0
09-16 at Atlanta	P	0	0	0	0.0	0	0	0	0	0	0	0	0
09-23 CINCINNATI	P	0	0	0	0.0	0	0	0	0	0	0	0	0
10-07 NEW YORK GIANTS	P	1	1	0	0.0	1	0	0	0	0	0	0	0
10-14 at Washington	P	0	0	0	0.0	0	0	0	0	0	0	0	0
10-21 at Philadelphia	P	0	0	0	0.0	0	0	0	0	0	0	0	0
10-28 BALTIMORE	P	1	1	0	0.0	0	0	0	0	0	0	0	0
11-04 TAMPA BAY	P	0	0	0	0.0	0	0	0	0	0	0	0	0
11-08 at Pittsburgh	P	2	0	2	0.0	0	0	0	0	0	0	0	0
11-18 at Detroit	P	0	0	0	0.0	0	0	0	0	0	0	0	0
11-25 SEATTLE	P	0	0	0	0.0	0	0	0	0	0	0	0	0
12-2 at Tampa Bay	P	0	0	0	0.0	0	0	0	0	0	0	0	0
12-9 at Cleveland	P	0	0	0	0.0	0	0	0	0	0	0	0	0
12-17 NEW ORLEANS	P	0	0	0	0.0	0	0	0	0	0	0	0	0
12-23 ATLANTA	S	2	1	1	0.0	0	0	0	0	0	0	0	0
TOTALS	15/1	6	3	3	0.0	1	0	0	0	0	0	0	0



THOMAS DAVIS

Ht: 6-1 Wt: 235 Exp: 13 Georgia Aqd: D1 '05

Career GP/GS: (175/156) [11/8]

DAVIS CAREER STATISTICS

Year	Team	GP/GS	Tot	T	Α	Sack	Yds	INT	Yds	Lg	TD	PD	FF	FR	Yds
2005	Carolina	16/1	28	18	10	1.5	13.0	0	0	0	0	0	1	0	0
2006	Carolina	14/14	96	73	23	1.5	10.0	0	0	0	0	4	1	0	0
2007	Carolina	16/16	85	68	17	3.0	22.0	1	0	0	0	6	2	1	0
2008	Carolina	16/16	136	94	42	3.5	24.5	0	0	0	0	5	2	1	0
2009	Carolina	7/7	71	53	18	1.5	15.0	2	24	24	0	3	0	0	0
2010	Carolina			PHYSI	CALLY U	NABLE TO	PERFO	RM/R	IGHT I	(NEE					
2011	Carolina	2/2	17	8	9	0.0	0.0	0	0	0	0	0	0	1	0
2012	Carolina	15/12	118	85	33	0.0	0.0	1	0	0	0	2	2	1	0
2013	Carolina	16/16	151	111	40	4.0	36.0	2	-2	0	0	8	1	0	0
2014	Carolina	15/15	129	92	37	2.5	12.5	0	0	0	0	6	2	1	33
2015	Carolina	16/16	123	92	31	5.5	44.0	4	22	22	0	7	4	2	0
2016	Carolina	16/16	132	92	40	2.5	16.5	3	35	31	1	2	1	2	46
2017	Carolina	15/15	88	66	23	2.5	17.5	0	0	0	0	0	0	1	0
2018	Carolina	11/10	79	46	33	0.0	0.0	0	0	0	0	6	0	2	0
Total		175/156	1253	890	356	28.0	206.5	13	79	31	1	49	16	12	79

SINGLE-GAME CAREER HIGHS

TACKLES 18 2x, last vs. Tampa Bay (11/18/12)

SACKS 2.0 at Minnesota (10/13/13)

INTERCEPTIONS 1 13x, last at Oakland (11/27/16)

FORCED FUMBLES 1 16x, last at Los Angeles Rams (11/6/15)

FUMBLE RECOVERIES 2 at Cleveland (12/9/18)

NFL RANKINGS

- Ranks third among active NFL defenders with 1,073 career tackles (according to press box statistics).
- Since 2012, Thomas Davis has tallied 10 interceptions, tied for second-most among NFL linebackers during that time behind only teammate Luke Kuechly (16).

FRANCHISE RANKINGS

- Ranks first in franchise history with 1,253 tackles.
- 175 regular season games played are the most by a linebacker in franchise history and fourth-most among all-time Panthers.
- 156 regular season games started are the third-most in team history.
- Carolina's all-time leader in playoff experience, playing in 11 career postseason contests.

HONORS

- 3x Pro Bowl (2017, 2016, 2015)
- AP All-Pro First Team (2015)
- PFWA All-NFC Team (2015)
- Walter Payton NFL Man of the Year (2014)
- NFC Defensive Player of the Month (2013, November)
- NFC Defensive Player of the Week (2013, Week 6)

	P/S	TOT	SOLO	ASST	SACK	QBP	FR	FF	PD	TD	INT	YDS	TD
09-09 DALLAS					SUSPE	NDED							
09-16 at Atlanta					SUSPE	NDED							
09-23 CINCINNATI					SUSPE	NDED							
10-07 NEW YORK GIANTS					SUSPE	NDED							
10-14 at Washington	S	6	4	2	0.0	2	0	0	2	0	0	0	0
10-21 at Philadelphia	S	7	6	1	0.0	1	0	0	0	0	0	0	0
10-28 BALTIMORE	S	4	1	3	0.0	1	0	0	1	0	0	0	0
11-04 TAMPA BAY	S	8	2	6	0.0	3	0	0	1	0	0	0	0
11-08 at Pittsburgh	S	7	3	4	0.0	0	0	0	0	0	0	0	0
11-18 at Detroit	S	7	5	2	0.0	1	0	0	0	0	0	0	0
11-25 SEATTLE	S	7	4	3	0.0	0	0	0	1	0	0	0	0
12-2 at Tampa Bay	S	8	4	4	0.0	2	0	0	0	0	0	0	0
12-9 at Cleveland	S	6	4	2	0.0	1	2	0	0	0	0	0	0
12-17 NEW ORLEANS	S	13	9	4	0.0	1	0	0	1	0	0	0	0
12-23 ATLANTA	P	6	4	2	0.0	0	0	0	0	0	0	0	0
TOTALS	11/10	79	46	33	0.0	12	2	0	6	0	0	0	0



JACOBS Jacobs

Ht: 6-4 Wt: 240 Exp: 4
Fresno State Aqd: FA '16

Career GP/GS: (72/0) [6/0]

JACOBS CAREER STATISTICS

Year	Team	GP/GS	Tot	T	Α	Sack	Yds	INT	Yds	Lg	TD	PD	FF	FR	Yds
2011	Cleveland	5/0	0	0	0	0.0	0.0	0	0	0	0	0	0	0	0
2013	Carolina	0/0	0	0	0	0.0	0.0	0	0	0	0	0	0	0	0
2014	Carolina	16/0	1	1	0	0.0	0.0	0	0	0	0	0	0	0	0
2015	Carolina	16/0	7	6	1	0.0	0.0	0	0	0	0	0	0	0	0
2016	Carolina	4/0	0	0	0	0.0	0.0	0	0	0	0	0	0	0	0
2017	Carolina	16/0	0	0	0	0.0	0.0	0	0	0	0	0	0	0	0
2018	Carolina	15/0	0	0	0	0.0	0.0	0	0	0	0	0	0	0	0
Totalo		72/0	Q	7	1	0.0	nη	n	n	n	n	n	n	n	n

2018 GAME-BY-GAME

	P/S	TOT	SOLO	ASST	SACK	QBP	FR	FF	PD	TD	INT	YDS	TE
09-09 DALLAS	Р	0	0	0	0.0	0	0	0	0	0	0	0	0
09-16 at Atlanta	P	0	0	0	0.0	0	0	0	0	0	0	0	0
09-23 CINCINNATI	P	0	0	0	0.0	0	0	0	0	0	0	0	0
10-07 NEW YORK GIANTS	P	0	0	0	0.0	0	0	0	0	0	0	0	0
10-14 at Washington	P	0	0	0	0.0	0	0	0	0	0	0	0	0
10-21 at Philadelphia	P	0	0	0	0.0	0	0	0	0	0	0	0	0
10-28 BALTIMORE	P	0	0	0	0.0	0	0	0	0	0	0	0	0
11-04 TAMPA BAY	P	0	0	0	0.0	0	0	0	0	0	0	0	0
11-08 at Pittsburgh	P	0	0	0	0.0	0	0	0	0	0	0	0	0
11-18 at Detroit	P	0	0	0	0.0	0	0	0	0	0	0	0	0
11-26 SEATTLE	P	0	0	0	0.0	0	0	0	0	0	0	0	0
12-2 at Tampa Bay	P	0	0	0	0.0	0	0	0	0	0	0	0	0
12-9 at Cleveland	P	0	0	0	0.0	0	0	0	0	0	0	0	0
12-17 NEW ORLEANS	P	0	0	0	0.0	0	0	0	0	0	0	0	0
12-23 ATLANTA	P	0	0	0	0.0	0	0	0	0	0	0	0	0
TOTALS	15/0	0	0	0	0.0	0	0	0	0	0	0	0	0



LUKE KUECHLY

Ht: 6-3 Wt: 238 Exp: 7
Boston College Aqd: D1 '12

Career GP/GS: (100/100) [7/7]

KUECHLY CAREER STATISTICS

Year	Team	GP/GS	Tot	T	Α	Sack	Yds	INT	Yds	Lg	TD	PD	FF	FR	Yds	TD
2012	Carolina	16/16	205	135	70	1.0	4.0	2	22	25	0	5	0	3	9	0
2013	Carolina	16/16	176	115	61	2.0	15.0	4	33	30	0	5	0	0	0	0
2014	Carolina	16/16	166	124	42	3.0	19.0	1	0	0	0	12	1	1	0	0
2015	Carolina	13/13	137	110	27	1.0	5.0	4	48	32t	1	5	2	1	0	0
2016	Carolina	10/10	112	88	24	2.0	16.0	1	1	1	0	6	1	0	0	0
2017	Carolina	15/15	134	108	26	1.5	6.0	3	23	23	1	4	1	3	34	1
2018	Carolina	15/15	155	122	33	2.0	8.0	1	0	0	0	6	2	1	0	0
Totals		100/100	1085	802	283	12.5	73.0	16	127	32t	2	43	7	9	43	- 1

SINGLE-GAME CAREER HIGHS

 TACKLES
 26
 vs. New Orleans (12/22/13)

 SACKS
 2.0
 at Minnesota (11/30/14)

 INTERCEPTIONS
 2
 vs. Dallas (11/26/15)

PASSES DEFENSED 2 5x, last at Tampa Bay (12/2/18)

FORCED FUMBLES 2 at Cleveland (12/9/18)

FUMBLE RECOVERIES 1 9x, last at Tampa Bay (12/2/18)

HONORS

- 4x AP AII-Pro First-Team (2017, 2015, 2014, 2013)
- 5x Pro Bowl (2017, 2016, 2015, 2014, 2013)
- 5x Sporting News All-Pro (2017, 2016, 2015, 2014, 2013)
- NFL Art Rooney Sportsmanship Award Winner (2017)
- AP All-Pro Second-Team (2016)
- 4x PFWA AII-NFC (2017, 2015, 2014, 2013)
- 2x Sports Illustrated All-Pro (2014, 2013)
- AP Defensive Player of the Year (2013)
- NFL 101 NFC Defensive Player of the Year (2013)
- Sporting News Defensive Player of the Year (2013)
- AP Defensive Rookie of the Year (2012)
- PFWA Defensive Rookie of the Year (2012)
- 5x NFC Defensive Player of the Week (2017, Week 12; 2015, Week 12; 2013, Weeks 10 and 16; 2012, Week 14)
- NFL Defensive Rookie of the Month (2012, December)

NFL RANKINGS

- Leads the NFL with 948 tackles (based on press box statistics) since entering the league in 2012.
- Led the NFL in tackles in 2012 and 2014...In 2012, he became the first rookie since San Francisco's Patrick Willis (2007) to lead the NFL in tackles.
- Tied NFL single-game record with 24 tackles (based on press box statistics) vs. New Orleans (12/22/13), previously accomplished by David Harris for the New York Jets (11/4/07).
- Recorded 16 interceptions since entering the league in 2012, the most among NFL linebackers.
- Leads all NFL linebackers with 24 total takeaways (16 interceptions, eight opponent fumble recoveries) since 2012.

FRANCHISE RANKINGS

- Set Panthers single-season record with 205 tackles (coaches film) in 2012.
- Second in franchise history with 1,085 career tackles (coaches film).
- Owns three of the top five single-season tackle totals in team history.
- Only player in franchise history with more than 100 tackles in each of his first seven seasons as a Panther.
- Amassed a team-record 26 tackles in Panthers' 17-13 playoff-clinching win vs. New Orleans (12/22/13).
- Ranks fourth all-time with 16 interceptions and tied for fourth with 24 takeaways.

(KUECHLY CONTINUED)

2018 GAME-BY-GAME

	P/S	TOT	SOLO	ASST	SACK	QBP	FR	FF	PD	TD	INT	YDS	TD
09-09 DALLAS	S	13	9	4	0.0	1	0	0	0	0	0	0	0
09-16 at Atlanta	S	10	10	0	0.0	0	0	0	0	0	0	0	0
09-23 CINCINNATI	S	6	6	0	0.0	0	0	0	0	0	1	0	0
10-07 NEW YORK GIANTS	S	5	3	2	1.0	1	0	0	0	0	0	0	0
10-14 at Washington	S	13	10	3	0.0	0	0	0	0	0	0	0	0
10-21 at Philadelphia	S	18	18	0	1.0	0	0	0	0	0	0	0	0
10-28 BALTIMORE	S	7	5	2	0.0	2	0	0	1	0	0	0	0
11-04 TAMPA BAY	S	8	6	2	0.0	2	0	0	0	0	0	0	0
11-08 at Pittsburgh	S	9	7	2	0.0	0	0	0	0	0	0	0	0
11-18 at Detroit	S	12	7	5	0.0	0	0	0	0	0	0	0	0
11-25 SEATTLE	S	13	9	4	0.0	0	0	0	0	0	0	0	0
12-2 at Tampa Bay	S	7	5	2	0.0	0	1	0	2	0	0	0	0
12-9 at Cleveland	S	11	8	3	0.0	1	0	2	1	0	0	0	0
12-17 NEW ORLEANS	S	16	13	3	0.0	0	0	0	1	0	0	0	0
12-23 ATLANTA	S	7	6	1	0.0	0	0	0	1	0	0	0	0
TOTALS	15/15	155	122	33	2.0	7	1	2	6	0	0	0	0

2018 NOTES

vs DALLAS (9/9/18): Recorded a team-high 13 tackles.

vs CINCINNATI (9/23/18): Key contributor on a defense that allowed just 66 rushing yards and recorded four interceptions.

at WASHINGTON (10/14/18): Recorded a team-high 13 tackles in the game.

at PHILADELPHIA (10/21/18): Recorded a season-high 18 tackles...Added one sack. at CLEVELAND (12/9/18): Set a single game career high with two forced fumbles.



David **MAYO**

Ht: 6-2 Wt: 245 Exp: 4

Texas State Aqd: D5a '15

Career GP/GS: (58/4) [4/0]

MAYO CAREER STATISTICS

Year	Team	GP/GS	Tot	T	Α	Sack	Yds	INT	Yds	Lg	TD	PD	FF	FR	Yds
201	Carolina	12/0	0	0	0	0.0	0.0	0	0	0	0	0	0	0	0
201	Carolina	15/0	9	7	2	0.0	0.0	0	0	0	0	0	0	0	0
201	7 Carolina	16/1	16	10	6	0.0	0.0	0	0	0	0	1	0	0	0
2018	3 Carolina	15/3	4	2	2	0.0	0.0	0	0	0	0	0	0	0	0
Tota	ls	58/4	29	19	10	0.0	0.0	0	0	0	0	1	0	0	0

SINGLE-GAME CAREER HIGHS

TACKLES7at Tampa Bay (1/1/17)PASSES DEFENSED1vs. Philadelphia (10/12/17)

2018 GAME-BY-GAME

	P/S	TOT	SOLO	ASST	SACK	QBP	FR	FF	PD	TD	INT	YDS	TD
09-09 DALLAS	S	1	1	0	0.0	1	0	0	0	0	0	0	0
09-16 at Atlanta	S	1	1	0	0.0	0	0	0	0	0	0	0	0
09-23 CINCINNATI	P	2	0	2	0.0	0	0	0	0	0	0	0	0
10-07 NEW YORK GIANTS	S	0	0	0	0.0	1	0	0	0	0	0	0	0
10-14 at Washington	P	0	0	0	0.0	0	0	0	0	0	0	0	0
10-21 at Philadelphia	P	0	0	0	0.0	0	0	0	0	0	0	0	0
10-28 BALTIMORE	P	0	0	0	0.0	0	0	0	0	0	0	0	0
11-04 TAMPA BAY	P	0	0	0	0.0	0	0	0	0	0	0	0	0
11-08 at Pittsburgh	P	0	0	0	0.0	0	0	0	0	0	0	0	0
11-18 at Detroit	P	0	0	0	0.0	0	0	0	0	0	0	0	0
11-25 SEATTLE	P	0	0	0	0.0	0	0	0	0	0	0	0	0
12-2 at Tampa Bay	P	0	0	0	0.0	0	0	0	0	0	0	0	0
12-9 at Cleveland	P	0	0	0	0.0	0	0	0	0	0	0	0	0
12-17 NEW ORLEANS	P	0	0	0	0.0	0	0	0	0	0	0	0	0
12-23 ATLANTA	P	0	0	0	0.0	0	0	0	0	0	0	0	0
TOTALS	15/3	4	2	2	0.0	2	0	0	0	0	0	0	0



Andre **SMITH**

Ht: 6-0 Wt: 240 Exp: R North Carolina Aqd: D7a '18 Career GP/GS: (2/0) [0/0]

SMITH CAREER STATISTICS

• • • • • • • • • • • • • • • • • • • •				_				_							
Year	Team	GP/GS	Tot	T	Α	Sack	Yds	INT	Yds	Lg	TD	PD	FF	FR	Yds
2018	Carolina	2/0	0	0	0	0.0	0.0	0	0	0	0	0	0	0	0
Totals		2/0	n	Π	Π	0.0	0.0	n	Π	n	Π	Π	Π	n	Π

	P/S	TOT	SOLO	ASST	SACK	QBP	FR	FF	PD	TD	INT	YDS	TD
09-09 DALLAS					INACTI	VE							
09-16 at Atlanta					INACTI	VE							
09-23 CINCINNATI					INACTI	VE							
10-07 NEW YORK GIANTS	P	0	0	0	0.0	0	0	0	0	0	0	0	0
10-14 at Washington					INACT	VE							
10-21 at Philadelphia					INACTI	VE							
10-28 BALTIMORE					INACT	VE							
11-04 TAMPA BAY					INACTI	VE							
11-08 at Pittsburgh					INACT	VE							
11-18 at Detroit					INACTI	VE							
11-25 SEATTLE					INACT	VE							
12-2 at Tampa Bay					INACT	VE							
12-9 at Cleveland					INACT	VE							
12-17 NEW ORLEANS					INACT	VE							
12-23 ATLANTA	P	0	0	0	0.0	0	0	0	0	0	0	0	0
TOTALS	2/0	0	0	0	0.0	0	0	0	0	0	0	0	0

DEFENSIVE BACKS



MIKE **ADAMS**

Ht: 5-11 Wt: 205 Exp: 15 Delaware Aqd: UFA '17 (Ind) Career GP/GS: (219/146) [7/7]

ADAMS CAREER STATISTICS

Year	Team	GP/GS	Tot	T	Α	Sack	Yds	INT	Yds	Lg	TD	PD	FF	FR	Yds
2004	San Francisco	8/0	4	2	2	0.0	0.0	1	0	0	0	1	0	1	0
2005	San Francisco	14/10	68	55	13	1.0	5.0	4	36	40t	1	10	1	1	0
2006	San Francisco	16/8	67	53	14	0.0	0.0	0	0	0	0	3	0	0	0
2007	Cleveland	15/0	11	9	2	1.0	7.0	0	0	0	0	2	0	1	0
2008	Cleveland	14/5	42	20	22	0.0	0.0	2	18	18	0	2	0	1	0
2009	Cleveland	16/9	61	52	9	1.0	6.0	0	0	0	0	8	0	1	1
2010	Cleveland	15/2	34	31	3	1.0	10.0	2	51	26	0	6	0	0	0
2011	Cleveland	16/16	61	41	20	0.0	0.0	3	33	29	0	6	1	1	0
2012	Denver	16/16	80	60	20	1.0	2.0	0	0	0	0	11	2	2	0
2013	Denver	16/7	60	45	15	0.0	0.0	1	3	3	0	6	0	1	0
2014	Indianapolis	16/16	93	71	22	0.0	0.0	5	24	10	0	11	2	2	0
2015	Indianapolis	13/13	76	54	22	1.0	8.0	5	63	38	1	6	3	1	0
2016	Indianapolis	15/15	80	65	15	0.0	0.0	2	56	56	0	2	2	2	0
2017	Carolina	16/16	75	68	7	0.0	0.0	2	42	40	0	10	1	2	0
2018	Carolina	15/15	76	64	12	0.0	0.0	3	11	18	0	4	0	0	0
Totals		221/148	888	690	198	6.0	38.0	30	337	56	2	88	12	16	1

SINGLE-GAME CAREER HIGHS

TACKLES	12	2x, last at Dallas (12/21/14)
SACKS	1.0	6x, last at Jacksonville (12/13/15)
FORCED FUMBLES	1	12x, last at New Orleans (12/3/17)
FUMBLE RECOVERIES	1	16x, last vs. Green Bay (12/17/17)
INTERCEPTIONS	2	5x, last vs. New York Giants (10/7/18)
PASSES DEFENSED	3	4x. last vs. Tennessee (9/28/14)

NFL RANKINGS

- His 46 takeaways are the most among all active players.
- \bullet Has 17 interceptions since 2014, third-most interceptions in the NFL over that span.

HONORS

- 2x Pro Bowl (2014, 2015)
- AFC Defensive Player of the Week (2015, Week 5)


2018 GAME-BY-GAME

	P/S	TOT	SOLO	ASST	SACK	QBP	FR	FF	PD	TD	INT	YDS	TD
09-09 DALLAS	S	5	4	1	0.0	0	0	0	0	0	0	0	0
09-16 at Atlanta	S	5	5	0	0.0	0	0	0	0	0	0	0	0
09-23 CINCINNATI	S	7	7	0	0.0	0	0	0	0	0	0	0	0
10-07 NEW YORK GIANTS	S	7	7	0	0.0	0	0	0	0	0	2	18	0
10-14 at Washington	S	7	6	1	0.0	1	0	0	1	0	0	0	0
10-21 at Philadelphia	S	5	2	3	0.0	1	0	0	2	0	0	0	0
10-28 BALTIMORE	S	3	3	0	0.0	0	0	0	0	0	1	-7	0
11-04 TAMPA BAY	S	6	5	1	0.0	1	0	0	1	0	0	0	0
11-08 at Pittsburgh	S	5	4	1	0.0	0	0	0	0	0	0	0	0
11-18 at Detroit	S	8	8	0	0.0	0	0	0	0	0	0	0	0
11-25 SEATTLE	S	4	4	0	0.0	0	0	0	0	0	0	0	0
12-2 at Tampa Bay	S	5	2	3	0.0	0	0	0	0	0	0	0	0
12-9 at Cleveland	S	1	1	0	0.0	0	0	0	0	0	0	0	0
12-17 NEW ORLEANS	S	6	4	2	0.0	0	0	0	0	0	0	0	0
12-23 ATLANTA	S	2	2	0	0.0	0	0	0	0	0	0	0	0
TOTALS	15/15	76	64	12	0.0	3	0	0	4	0	3	11	0

2018 NOTES

vs NEW YORK GIANTS (10/7/18): Started at safety...Recorded two interceptions, the fifth multi-interception game of his career...Added seven tackles, tying his season high.

vs BALTIMORE (10/28/18): Tallied three tackles and one interception, his 30th career pick.



JAMES BRADBERRY

Ht: 6-1 Wt: 212 Exp: 3 Samford Aqd: D2 '16 Career GP/GS: (42/42) [1/1]

BRADBERRY CAREER STATISTICS

Year	Team	GP/GS	Tot	T	Α	Sack	Yds	INT	Yds	Lg	TD	PD	FF	FR	Yds
2016	Carolina	13/13	60	55	5	0.0	0.0	2	21	16	0	11	0	0	0
2017	Carolina	16/16	74	66	8	1.0	7.0	2	3	0	0	12	2	0	0
2018	Carolina	15/15	63	50	12	1.0	9.0	1	29	29	0	20	1	0	0
Totals		44/44	197	171	25	2.0	16.0	5	53	29	0	43	3	0	0

SINGLE-GAME CAREER HIGHS

TACKLES	8	3x, last vs. Atlanta (11/5/17)
INTERCEPTIONS	5	4x, last vs. New Orleans (12/23/18)
PASSES DEFENSED	4	3x, last vs. Atlanta (12/23/18)
FORCED FUMBLES	1	3x, last vs. New Orleans (12/23/18)
SVCK2	1	vs Seattle (11/25/18)

NFL RANKINGS

• Led all NFL cornerbacks with 85 tackles (press box statistics) in 2017 season.

	P/3	101	20F0	A221	SAUK	UBP	FK	FF	עץ	Iυ	INI	An2	IJ
09-09 DALLAS	S	1	1	0	0.0	1	0	0	1	0	0	0	0
09-16 at Atlanta	S	7	5	2	0.0	0	0	0	1	0	0	0	0
09-23 CINCINNATI	S	4	4	0	0.0	0	0	0	4	0	0	0	0
10-07 NEW YORK GIANTS	S	7	6	1	0.0	0	0	0	2	0	0	0	0
10-14 at Washington	S	5	4	1	0.0	0	0	0	1	0	0	0	0
10-21 at Philadelphia	S	4	4	0	0.0	0	0	0	1	0	0	0	0
10-28 BALTIMORE	S	6	5	1	0.0	0	0	0	0	0	0	0	0
11-04 TAMPA BAY	S	4	2	2	0.0	0	0	0	4	0	0	0	0
11-08 at Pittsburgh	S	4	3	1	0.0	0	0	0	0	0	0	0	0
11-18 at Detroit	S	3	3	0	0.0	0	0	0	0	0	0	0	0
11-25 SEATTLE	S	7	5	2	1.0	0	0	0	1	0	0	0	0
12-2 at Tampa Bay	S	3	1	2	0.0	0	0	0	0	0	0	0	0
12-9 at Cleveland	S	3	3	0	0.0	0	0	0	0	0	0	0	0
12-17 NEW ORLEANS	S	4	4	0	0.0	0	0	1	1	0	1	29	0
12-23 ATLANTA	S	1	0	0	0.0	0	0	0	4	0	0	0	0
TOTALS	15/15	63	50	12	1.0	1	0	1	20	0	1	29	0



CORN **ELDER**

Ht: 5-10 Wt: 185 Exp: 2 Miami Aqd: D5 '17 Career GP/GS: (12/0) [0/0]

ELDER CAREER STATISTICS

Year	Team	GP/GS	Tot	T	Α	Sack	Yds	INT	Yds	Lg	TD	PD	FF	FR	Yds
2017	Carolina	0/0	0	0	0	0.0	0	0	0	0	0	0	0	0	0
2018	Carolina	12/0	4	2	2	0.0	0	0	0	0	0	0	0	0	0
Totals		12/0	4	2	2	በበ	N	Λ	Λ	Π	Π	Λ	Π	Π	N

2018 GAME-BY-GAME

	P/S	TOT	SOLO	ASST	SACK	QBP	FR	FF	PD	TD	INT	YDS	TD
09-09 DALLAS	P	0	0	0	0.0	0	0	0	0	0	0	0	0
09-16 at Atlanta	P	3	1	2	0.0	0	0	0	0	0	0	0	0
09-23 CINCINNATI	Р	0	0	0	0.0	0	0	0	0	0	0	0	0
10-07 NEW YORK GIANTS					INACTI	VE							
10-14 at Washington					INACTI	VE							
10-21 at Philadelphia					INACTI	VE							
10-28 BALTIMORE	P	0	0	0	0.0	0	0	0	0	0	0	0	0
11-04 TAMPA BAY	Р	0	0	0	0.0	0	0	0	0	0	0	0	0
11-08 at Pittsburgh	P	0	0	0	0.0	0	0	0	0	0	0	0	0
11-18 at Detroit	Р	0	0	0	0.0	0	0	0	0	0	0	0	0
11-25 SEATTLE	P	1	1	0	0.0	0	0	0	0	0	0	0	0
12-2 at Tampa Bay	Р	0	0	0	0.0	0	0	0	0	0	0	0	0
12-9 at Cleveland	Р	0	0	0	0.0	0	0	0	0	0	0	0	0
12-17 NEW ORLEANS	Р	0	0	0	0.0	0	0	0	0	0	0	0	0
12-23 ATLANTA	Р	0	0	0	0.0	0	0	0	0	0	0	0	0
TOTALS	12/0	4	2	2	0.0	0	0	0	0	0	0	0	0



Rashaan **GAULDEN**

Ht: 6-1 Wt: 200 Exp: R
Tennessee Aqd: D3 '18

Career GP/GS: (13/0) [0/0]

GAULDEN CAREER STATISTICS

Year	Team	GP/GS	Tot	T	Α	Sack	Yds	INT	Yds	Lg	TD	PD	FF	FR	Yds
2018	Carolina	13/0	10	8	2	0.0	0	0	0	0	0	0	0	0	0
Totals		13/0	10	8	2	በበ	N	N	N	Π	Π	Π	Π	Π	Π

SINGLE-GAME CAREER HIGHS

TACKLES 3 vs. New York Giants (10/7/18)

2018 GAME-BY-GAME

	P/S	101	SULU	ASSI	SAUK	UBP	FR	FF	PU	עו	INI	YUS	עו
09-09 DALLAS	P	0	0	0	0.0	0	0	0	0	0	0	0	0
09-16 at Atlanta	P	1	1	0	0.0	0	0	0	0	0	0	0	0
09-23 CINCINNATI	P	0	0	0	0.0	0	0	0	0	0	0	0	0
10-07 NEW YORK GIANTS	P	3	2	1	0.0	0	0	0	0	0	0	0	0
10-14 at Washington	P	1	1	0	0.0	0	0	0	0	0	0	0	0
10-21 at Philadelphia	P	2	2	0	0.0	0	0	0	0	0	0	0	0
10-28 BALTIMORE					INACTI	VE							
11-04 TAMPA BAY	P	1	0	1	0.0	0	0	0	0	0	0	0	0
11-08 at Pittsburgh	P	2	2	0	0.0	0	0	0	0	0	0	0	0
11-18 at Detroit	P	0	0	0	0.0	0	0	0	0	0	0	0	0
11-25 SEATTLE	P	0	0	0	0.0	0	0	0	0	0	0	0	0
12-2 at Tampa Bay	P	0	0	0	0.0	0	0	0	0	0	0	0	0
12-9 at Cleveland	P	0	0	0	0.0	0	0	0	0	0	0	0	0
12-17 NEW ORLEANS	P	0	0	0	0.0	0	0	0	0	0	0	0	0
12-23 ATLANTA	P	0	0	0	0.0	0	0	0	0	0	0	0	0
TOTALS	13/0	10	8	2	0.0	0	0	0	0	0	0	0	0



DONTE JACKSON

Ht: 5-10 Wt: 180 Exp: F LSU Aqd: D2 '18 Career GP/GS: (15/15) [0/0]

JACKSON CAREER STATISTICS

Year	Team	GP/GS	Tot	T	Α	Sack	Yds	INT	Yds	Lg	TD	PD	FF	FR	Yds
2018	Carolina	15/15	74	66	8	1.0	8.0	4	0	0	0	7	1	0	0
Totals		15/15	74	66	8	1.0	8.0	4	0	0	0	7	1	0	0

SINGLE-GAME CAREER HIGHS

TACKLES	8	3x, last at Cleveland (12/9/18)
FORCED FUMBLES	1	at Atlanta (9/16/18)
INTERCEPTIONS	2	vs. Cincinnati (9/23/18)

PASSES DEFENSED 2 2x, last vs New Orleans (12/17/18)

2018 GAME-BY-GAME

	P/S	IUI	SULU	ASSI	SAUK	UBP	FR	FF	PU	IИ	INI	YUS	IJ
09-09 DALLAS	S	5	4	1	0.0	0	0	0	1	0	0	0	0
09-16 at Atlanta	S	6	6	0	0.0	0	0	1	0	0	1	0	0
09-23 CINCINNATI	S	8	8	0	0.0	0	0	0	0	0	2	0	0
10-07 NEW YORK GIANTS	S	7	7	0	0.0	0	0	0	0	0	0	0	0
10-14 at Washington	S	2	2	0	0.0	0	0	0	2	0	0	0	0
10-21 at Philadelphia	S	5	1	4	0.0	0	0	0	0	0	0	0	0
10-28 BALTIMORE	S	3	3	0	1.0	0	0	0	1	0	0	0	0
11-04 TAMPA BAY	S	7	7	0	0.0	0	0	0	0	0	1	0	0
11-08 at Pittsburgh	S	4	4	0	0.0	0	0	0	0	0	0	0	0
11-18 at Detroit	S	2	2	0	0.0	0	0	0	0	0	0	0	0
11-25 SEATTLE	S	1	1	0	0.0	0	0	0	0	0	0	0	0
12-2 at Tampa Bay	S	8	7	1	0.0	0	0	0	0	0	0	0	0
12-9 at Cleveland	S	8	8	0	0.0	0	0	0	1	0	0	0	0
12-17 NEW ORLEANS	S	4	2	2	0.0	0	0	0	2	0	0	0	0
12-23 ATLANTA	S	4	4	0	0.0	0	0	0	0	0	0	0	0
TOTALS	15/15	74	66	8	1.0	0	0	1	7	0	4	0	0

2018 NOTES

at ATLANTA (9/16/18): Recorded an interception and forced fumble...Tied for fastest interception in a career with James Bradberry and Chris Gamble (Week 2, rookie year).

vs CINCINNATI (9/23/18): Started at cornerback and recorded two interceptions and eight tackles...Became one of eight players in NFL history to record three interceptions in his first three career games...Key contributor on a defense that allowed just 66 rushing yards and recorded four interceptions.

vs TAMPA BAY (11/4/18): Recorded fourth interception of the season...Added seven tackles.



Colin Jones

Ht: 6-0 Wt: 205 Exp: 8 TCU Aqd: TR '12 (SF) Career GP/GS: (120/14) [9/1]

JONES CAREER STATISTICS

Year	Team	GP/GS	Tot	T	Α	Sack	Yds	INT	Yds	Lg	TD	PD	FF	FR	Yds
2011	San Francisco	13/0	0	0	0	0.0	0.0	0	0	0	0	0	0	0	0
2012	Carolina	15/0	3	2	1	0.0	0.0	0	0	0	0	0	0	0	0
2013	Carolina	16/0	1	1	0	0.0	0.0	0	0	0	0	0	0	0	0
2014	Carolina	16/2	20	19	1	1.0	6.0	0	0	0	0	4	1	0	0
2015	Carolina	15/3	17	14	3	0.0	0.0	1	0	0	0	0	0	0	0
2016	Carolina	14/1	2	1	1	0.0	0.0	0	0	0	0	0	0	0	0
2017	Carolina	16/7	21	14	7	0.0	0.0	1	10	0	0	2	0	0	0
2018	Carolina	15/1	13	11	2	0.0	0.0	0	0	0	1	0	0	1	0
Totals		120/14	77	62	9	1.0	6.0	2	10	0	1	6	1	1	0

SINGLE-GAME CAREER HIGHS

TACKLES 8 vs. Cincinnati (9/23/18)
INTERCEPTIONS 1 2x, last vs. Green Bay (12/17/17)
FORCED FUMBLES 1 at Tampa Bay (12/14/14)
PASSES DEFENSED 2 at Tampa Bay (12/14/14)

2018 GAME-BY-GAME

	P/S	TOT	SOLO	ASST	SACK	QBP	FR	FF	PD	TD	INT	YDS	TD
09-09 DALLAS	P	2	1	1	0.0	0	0	0	0	0	0	0	0
09-16 at Atlanta	P	1	1	0	0.0	0	0	0	0	0	0	0	0
09-23 CINCINNATI	S	8	7	1	0.0	0	0	0	0	0	0	0	0
10-07 NEW YORK GIANTS	P	0	0	0	0.0	0	1	0	0	1	0	0	0
10-14 at Washington	P	0	0	0	0.0	0	0	0	0	0	0	0	0
10-21 at Philadelphia	P	0	0	0	0.0	0	0	0	0	0	0	0	0
10-28 BALTIMORE	P	1	1	0	0.0	0	0	0	0	0	0	0	0
11-04 TAMPA BAY	P	0	0	0	0.0	0	0	0	0	0	0	0	0
11-08 at Pittsburgh	P	1	1	0	0.0	0	0	0	0	0	0	0	0
11-18 at Detroit	P	0	0	0	0.0	0	0	0	0	0	0	0	0
11-25 SEATTLE	P	0	0	0	0.0	0	0	0	0	0	0	0	0
12-2 at Tampa Bay	P	0	0	0	0.0	0	0	0	0	0	0	0	0
12-9 at Cleveland	P	0	0	0	0.0	0	0	0	0	0	0	0	0
12-17 NEW ORLEANS	P	0	0	0	0.0	0	0	0	0	0	0	0	0
12-23 ATLANTA	P	0	0	0	0.0	0	0	0	0	0	0	0	0
TOTALS	14/1	13	11	2	0.0	0	1	0	0	1	0	0	0

2018 NOTES

vs NEW YORK GIANTS (10/7/18): Scored first-career touchdown on a fumble recovery in the end zone on a muffed punt by the Giants.



Captain **MUNNERLYN**

Ht: 5-9 Wt: 195 Exp: 10 South Carolina Aqd: UFA '17 (MIN) Career GP/GS: (154/84) [3/1]

MUNNERLYN CAREER STATISTICS

Year	Team	GP/GS	Tot	T	Α	Sack	Yds	INT	Yds	Lg	TD	PD	FF	FR	Yds
2009	Carolina	15/4	43	35	8	0.0	0.0	0	0	0	0	2	1	1	0
2010	Carolina	16/5	47	41	6	0.0	0.0	3	37	37t	1	10	1	0	0
2011	Carolina	14/14	55	36	19	2.0	7.0	0	0	0	0	7	1	1	0
2012	Carolina	16/11	66	51	15	0.0	0.0	2	107	74t	2	6	0	0	0
2013	Carolina	16/16	86	60	26	3.5	22.5	2	86	45t	2	13	1	1	0
2014	Minnesota	16/16	69	54	15	0.0	0.0	2	1	1	0	7	0	1	0
2015	Minnesota	16/5	56	48	8	1.0	9.0	2	30	32	0	7	1	2	55
2016	Minnesota	15/9	51	38	13	0.0	0.0	0	0	0	0	3	1	0	0
2017	Carolina	14/0	30	24	6	2.0	18.0	0	0	0	0	5	0	0	0
2018	Carolina	15/4	46	39	7	1.0	6.0	1	2	0	0	8	0	1	0
Totals		154/84	549	426	123	9.5	62.5	12	263	74t	5	68	6	7	55

SINGLE-GAME CAREER HIGHS

TACKLES	9	4x, last Carolina (9/25/16)
INTERCEPTIONS	1	12x, last vs. Baltimore (10/28/18)
PASSES DEFENSED	3	at Seattle (12/5/10)
FORCED FUMBLES	1	6x, last vs. Arizona (11/6/16)
FUMBLE RECOVERIES	1	7x, last vs Dallas (9/9/18)
SACKS	2.0	vs. New York Jets (12/15/13)
LONG INT RETURN	74t	vs. Tampa Bay (11/18/12)
LONG KICKOFF RETURN	64	vs. Baltimore (11/21/10)
LONG PUNT RETURN	37	2x. last at Tampa Bay (11/14/10)

FRANCHISE RANKINGS

- Ranks first all-time in franchise history with five career interception returns for touchdowns.
- Tied for first in franchise history with two interception returns for touchdowns in same season (2012, 2013).
- Ranks second in franchise history among defensive backs with 8.5 sacks as a Panther.

2018 GAME-BY-GAME

	r/o	101	JULU	ASSI	SAUN	UDF	ГΚ	ГГ	Гυ	Iυ	IIVI	IDO	ıυ
09-09 DALLAS	P	2	2	0	0.0	0	1	0	0	0	0	0	0
09-16 at Atlanta	P	1	1	0	0.0	0	0	0	0	0	0	0	0
09-23 CINCINNATI	S	1	0	1	0.0	2	0	0	1	0	0	0	0
10-07 NEW YORK GIANTS	P	3	2	1	0.0	1	0	0	1	0	0	0	0
10-14 at Washington	P	3	3	0	0.0	0	0	0	1	0	0	0	0
10-21 at Philadelphia	P	2	1	1	0.0	0	0	0	0	0	0	0	0
10-28 BALTIMORE	P	4	3	1	0.0	0	0	0	0	0	1	2	0
11-04 TAMPA BAY	S	9	9	0	0.0	2	0	0	0	0	0	0	0
11-08 at Pittsburgh	S	2	1	1	0.0	0	0	0	1	0	0	0	0
11-18 at Detroit	P	1	1	0	0.0	0	0	0	0	0	0	0	0
11-25 SEATTLE	P	5	3	2	0.0	0	0	0	0	0	0	0	0
12-2 at Tampa Bay	S	3	3	0	0.0	0	0	0	2	0	0	0	0
12-9 at Cleveland	P	3	3	0	1.0	0	0	0	0	0	0	0	0
12-17 NEW ORLEANS	P	4	4	0	1.0	0	0	0	2	0	0	0	0
12-23 ATLANTA	P	3	3	0	0.0	0	0	0	0	0	0	0	0
TOTALS	15/4	46	39	7	2.0	5	1	0	8	0	1	2	0

2018 NOTES

vs BALTIMORE (10/28/18): Tallied four tackles and one interception, his first since 2015 vs. New York Giants (12/27/15).

vs TAMPA BAY (11/4/18): Started and served as the primary nickelback...Tallied season-high nine tackles and two quarterback pressures.



Eric **REID**

Ht: 6-1 Wt: 215 Exp: 5

LSU Aqd: FA '18 Career GP/GS: (82/81) [3/3]

REID CAREER STATISTICS

Year	Team	GP/GS	Tot	T	Α	Sack	Yds	INT	Yds	Lg	TD	PD	FF	FR	Yds
2013	San Francisco	16/16	92	69	23	0.0	0.0	4	54	53	0	11	0	1	0
2014	San Francisco	15/15	55	39	16	0.0	0.0	3	138	73	0	7	0	0	0
2015	San Francisco	16/16	81	59	22	1.0	3.0	0	0	0	0	7	1	0	0
2016	San Francisco	10/10	81	55	26	0.0	0.0	1	13	13	0	5	1	0	0
2017	San Francisco	13/12	66	52	14	0.0	0.0	2	0	0	0	4	0	1	0
2018	Carolina	12/12	69	64	5	1.0	6.0	1	39	39	0	5	0	0	0
Totals		82/80	371	309	62	2.0	9.0	11	244	73	0	39	2	2	0

SINGLE-GAME CAREER HIGHS

 TACKLES
 13
 2x, last at Seattle (9/25/16)

 SACKS
 1.0
 2x, last vs. Baltimore (10/28/18)

 INTERCEPTIONS
 1
 11x, last vs. Tampa Bay (11/4/18)

LONG INT RETURN 73 at Seattle (12/14/14)

FORCED FUMBLES 1 2x, last vs Arizona (10/6/16)

FUMBLE RECOVERIES 1 vs. Arizona (10/13/13)

PASSES DEFENSED 2 4x, last at Tampa Bay (12/2/18)

HONORS

• Pro Bowl (2013)

• PFWA AII-Rookie Team (2013)

2018 GAME-BY-GAME

	P/S	TOT	SOLO	ASST	SACK	QBP	FR	FF	PD	TD	INT	YDS	TD
09-09 DALLAS					not on	roster							
09-16 at Atlanta					not on	roster							
09-23 CINCINNATI					not on	roster							
10-07 NEW YORK GIANTS	S	3	3	0	0.0	0	0	0	0	0	0	0	0
10-14 at Washington	S	7	7	0	0.0	0	0	0	0	0	0	0	0
10-21 at Philadelphia	S	8	7	1	0.0	0	0	0	0	0	0	0	0
10-28 BALTIMORE	S	9	8	1	1.0	0	0	0	0	0	0	0	0
11-04 TAMPA BAY	S	3	3	0	0.0	1	0	0	0	0	1	39	0
11-08 at Pittsburgh	S	7	6	1	0.0	0	0	0	0	0	0	0	0
11-18 at Detroit	S	6	6	0	0.0	1	0	0	1	0	0	0	0
11-25 SEATTLE	S	9	9	0	0.0	0	0	0	0	0	0	0	0
12-2 at Tampa Bay	S	5	4	1	0.0	0	0	0	2	0	0	0	0
12-9 at Cleveland	S	5	4	1	0.0	0	0	0	0	0	0	0	0
12-17 NEW ORLEANS	S	6	6	0	0.0	0	0	0	1	0	0	0	0
12-23 ATLANTA	S	1	1	0	0.0	1	0	0	1	0	0	0	0
TOTALS	12/12	69	64	5	1.0	3	0	0	5	0	1	39	0

2018 NOTES

vs NEW YORK GIANTS (10/7/18): Started at safety in his debut with Carolina...Recorded three tackles.

vs BALTIMORE (10/28/18): Recorded a season-high nine tackles and one sack. vs TAMPA BAY (11/4/18): Started and recorded three tackles, one interception and one quarterback pressure...Returned the interception 39 yards on the run back.