

# GHRONG GLES



ہRØŁÎÑÅ ₽ÅÑTH£RŠ (6-6) AT CLEVELAND BROWNS (4-7-1)

FIRSTENERGY STADIUM (67,895) / DECEMBER 9, 2018 / 1:00 P.M. / PANTHERS.COM

# ہRØŁ1ÑÅ TRÅV£LŠ TØ €L£V£LÅÑD

# **ہRØŁ1ÑÅ AT CLEVELAND**

- Carolina looks to snap a four-game skid with a trip to Cleveland. The Panthers are 4-1 all-time against the Browns, however Cleveland won the last matchup in Ohio in 2010. 24-23.
- Christian McCaffrey tallied 106 rushing yards and 55 receiving yards last week at Tampa Bay, becoming the first player in NFL history with five straight games of at least 50 rushing and 50 receiving yards.
- McCaffrey needs 111 scrimmage yards to break DeAngelo Williams' franchise record (1,636) for scrimmage yards in a season, set in 2008. McCaffrey currently ranks fourth in the NFL with 1,526 scrimmage yards.
- DJ Moore now leads all rookie NFL wide receivers with 759 scrimmage yards (609 receiving, 150 rushing). He has set the franchise record for rushing yards by a wide receiver and can catch Kelvin Benjamin's franchise mark of 1,008 scrimmage vards for a rookie wide receiver.
- Luke Kuechly's five tackles (press box stats) at Tampa Bay gave him 918 for his career, the most by any NFL player through their first seven seasons.
- Cam Newton has thrown at least two touchdown passes in 11 consecutive games, the second-longest active streak in the NFL behind Philip Rivers (13). Newton's streak ties for 10th-longest in NFL history.
- Carolina ranks second in the NFL in rushing with 140.8 rushing yards per game. If the season ended today, that would rank fourth all-time in the franchise.

# brøädćäšt iñførmät1øñ



F<sub>0</sub>X

(WJZY in Charlotte)

Play-by-Play: Dick Stockton Analyst: Mark Schlereth Sideline: Jennifer Hale



WBT-AM (1110 AM/99.3 FM in Charlotte)

Play-by-Play: Mick Mixon Analyst: Jim Szoke Analyst: Eugene Robinson **Sideline:** Kevin Donnalley



#### SPANISH RADIO

WGSP-FM

(102.3 FM in Charlotte)

Play-by-Play: Jaime Moreno Analyst: Luis Moreno, Jr.

STAT	ISTI€AŁ	RANK	KINGS		
	7	Care	olina	Clay	eland
OFFENSE			Rank	• • • • • • • • • • • • • • • • • • • •	Rank
Total Yards Per Game		<b>Avg.</b> 376.8	naiik 11th	<b>Avg.</b> 360.3	18th
Rushing Yards Per Game		140.8	2nd	120.6	14th
Rushing Yards Per Attempt		5.5	1st	4.5	12th
Passing Net Yards Per Game		236.0	20th	239.8	16th
Sacks Per Pass Play		5.6%	9th	7.3%	20th
Sacks Allowed		24	8th	35	21st
Third Down Efficiency		40.3	12th	33.5	28th
Points Per Game		25.3	11th	22.2	20th
DEFENSE Total Yards Per Game Rushing Yards Per Game Rushing Yards Per Attempt Passing Net Yards Per Game Sacks Per Pass Play Sacks Third Down Efficiency Points Per Game		353.0 96.3 4.1 256.8 6.4% 29 40.3 25.5	14th 6th 8th 22nd 23rd 20th(t) 23rd 21st	412.8 136.4 4.8 276.3 5.6% 29 37.9 26.0	30th 28th 23rd 29th 26th 20th(t) 12th 24th
Passing	Yds	Cmp%	TD	INT	Rtg
Cam Newton, Car.	2999	69.5	24	11	99.8
Baker Mayfield, Cle.	2639	63.3	18	10	91.1
Rushing	Att	Yds	Avg	Lng	ŢD
Christian McCaffrey, Car. Bradley Chubb, Cle.	163 131	863 694	5.3 5.3	59 92t	5 7
Receiving Christian McCaffrey, Car. Jarvis Landry, Cle.	<b>Rec</b> 80 66	<b>Yds</b> 663 733	<b>Avg</b> 8.3 11.1	<b>Lng</b> 38 39	<b>TD</b> 6 2







#### WEEK 14: CAROLINA PANTHERS AT CLEVELAND BROWNS



# bēštiñg thē ßrøwñš

Rushing yards: 122, 2x, Dee Brown at Cleveland (12/1/02),

Jonathan Stewart vs. Cleveland (12/21/14)

**Receiving yards:** 81, Mike Goodson at Cleveland (11/28/10) **Receptions:** 8, Mike Goodson at Cleveland (11/28/10)

Passing yards: 201, Cam Newton vs. Cleveland (12/21/14)



Jonathan Stewart had 122 rushing yards against Cleveland at home on Dec. 21, 2014.

# Š£R1£Š ñūmßērš

Carolina leads the series with Cleveland, 4-1. Sunday marks just the sixth all-time meeting between the two teams. Carolina has only played Houston (4) and Tennessee (5) in fewer games. Carolina won the most recent meeting in Charlotte, while the Browns had their only win in the series in Cleveland in 2010, the last time the Panthers played at Cleveland.

#### BY THE NUMBERS

Record vs. Browns: 4-1

Road Record: 2-1

**Last game**: Carolina 17 Cleveland 13 (12/21/14)

Last game at Cleveland: Cleveland 24 Carolina 23 (11/28/10)
Last Panthers win: Carolina 17 Cleveland 13 (12/21/14)
Last Browns win: Cleveland 24 Carolina 23 (11/28/10)
Panthers largest virging margin, 14 at Cleveland (11/21/00)

**Panthers largest winning margin:** 14 at Cleveland (11/21/99) **Browns largest winning margin:** 1 at Cleveland (11/28/10)

**Current series streak**: Carolina W1

Panthers longest winning streak: 3 gms (1999-2006)

Browns longest winning streak: 1 gm (2010)
Most points, Panthers: 31 at Cleveland (11/21/99)
Most points, Browns: 24 at Cleveland (11/28/10)
Most points, both teams: 48 at Cleveland (11/21/99)
Fewest points, Panthers: 13 at Cleveland (12/01/02)
Fewest points, Browns: 6 at Cleveland (12/01/02)

**Fewest points. both teams**: 19 at Cleveland (12/01/02)

# ۯÑÑ£€TÎØÑŠ

#### Coaching connections

- Panthers offensive coordinator Norv Turner and quarterbacks coach Scott Turner coached on the Browns staff in 2013.
- Browns senior offensive assistant Al Saunders was the assistant head coach for California while Panthers head coach Ron Rivera and secondary coach Richard Rodgers were on the team from 1980-1981. Saunders also worked with Panthers run game coordinator, John Matsko on the St. Louis Rams coaching staff from 1999-2000 and again on the Ravens staff from 2009-2010.
- Panthers cornerback James Bradberry
   played at Samford while Browns assistant
   special teams coach Sam Shade worked as
   the defensive backs coach/defensive pass
   game coordinator.
- Browns defensive line coach Clyde Simmons played collegiately at Western Carolina and is a native of Wilmington, N.C.
- Browns wide receivers coach Adam Henry was a member of the LSU coaching staff while Panthers Eric Reid and Trai Turner were on the team.

#### Player connections

- Panthers safety Mike Adams played for the Browns from 2007-11.
- Panthers linebacker Ben Jacobs played for the Browns in 2011 and was a member of their practice squad in 2012.
- Panthers punter Michael Palardy was signed as free agent by the Browns in 2016 and spent time on their practice squad.

#### Area Connections

 Browns defensive lineman Larry Ogunjobi is a native of Greensboro, N.C., and played collegiately at UNC Charlotte.

 Browns defensive linemen Chris Smith is a native of Mount Ulla, N.C.

#### **College Connections**

- Panthers wide receiver Curtis Samuel played collegiately at Ohio State.
- Browns defensive back Juston Burris played collegiately at N.C. State.
- Panthers wide receiver Curtis Samuel and Browns defensive back Denzel Ward played together at Ohio State.
- Panthers wide receiver Devin Funchess and Browns defensive back Jabrill Peppers played together at Michigan.
- Panthers wide receiver Jarius Wright and Browns defensive lineman Chris Smith played together at Arkansas.
- Panthers running back Cameron Artis-Payne and Browns defensive back Jermaine Whitehead played together at Auburn.
- Panthers defensive end Bryan Cox Jr. and Browns wide receiver Antonio Callaway played together at Florida.
- Panthers guard Trai Turner and safety Eric Reid played with Browns wide receiver Jarvis Landry at LSU.
- Panthers cornerback Corn Elder and Browns tight end David Njoku played together at Miami (Fla.).
- Panthers running back Kenjon Barner and Browns tight end Pharaoh Brown played together at Oregon.
- Panthers cornerback Lorenzo Doss and Browns running back Dontrell Hilliard played together at Tulane.







#### Ron RIVERA

NFL: 22nd season

Panthers HC: 8th season

**Regular Season:** 70-53-1 (.569)

Postseason: 3-4 (.429)

Ron Rivera became the fourth coach in Carolina Panthers history on January 11, 2011.

In seven seasons, Rivera has guided the team to a Super Bowl appearance, an NFC Championship and three NFC South titles. The Panthers have advanced to the playoffs in four of the last five seasons, tied for the most in the NFC over that span. Rivera is a two-time (2013 and 2015) Associated Press NFL Coach of the Year award winner. In 2015, Rivera led the Panthers to the second Super Bowl appearance in team history following a franchise-best 15-1 record and their third consecutive NFC South championship. In the process, Carolina became the fourth team in the Super Bowl era to start a season 14-0. Carolina's 18-game regular season winning streak, beginning in 2014, was the longest in NFC history. In 2013, Rivera guided Carolina to its first playoff appearance since 2008 and in 2014, he led the Panthers to the team's first playoff win since 2005.

With 70 career regular season wins, Rivera is four wins away from becoming the Panthers all-time winningest coach, surpassing John Fox.

Before joining the Panthers in 2011, Rivera coached the San Diego Chargers (2007-10), Chicago Bears (2004-06, 1997-98) and Philadelphia Eagles (1999-03). In 2006, the Bears defense led the NFL with 44 takeaways, helping propel Chicago to an appearance in Super Bowl XLI.

Rivera is just the third Latino head coach in NFL history, joining Tom Flores with the Oakland Raiders (1979-87) and Seattle Seahawks (1992-94) and Tom Fears with the New Orleans Saints (1967-70).

A second-round draft choice in 1984 by Chicago, Rivera played nine seasons with the Bears. Primarily an outside linebacker, he was a member of the Super Bowl XX championship team in 1985.

An All-American at the University of California, Rivera finished his career as the school's all-time leader in sacks with 22 and tackles with 336.

Born January 7, 1962 in Fort Ord, Calif., he and his wife, Stephanie, have two children – Christopher and Courtney.

	RIVERA COACHING	HISTORY
2011-	Carolina Panthers	Head Coach
2008-10	San Diego Chargers	Defensive Coordinator
2007-08	San Diego Chargers	Inside Linebackers
2004-06	Chicago Bears	Defensive Coordinator
1999-2003	Philadelphia Eagles	Linebackers
1997-98	Chicago Bears	<b>Defensive Quality Control</b>



#### **Gregg WILLIAMS**

NFL: 18th season Browns HC: 1st

**Regular Season:** 19-32 (.373)

**Postseason:** 0-0 (.000)

Gregg Williams was named interim head coach of the Cleveland Browns on Oct. 29, 2018 after the dismissal of Hue Jackson.

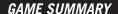
Williams had previously served as the Browns defensive coordinator during the 2017 season and first half of the 2018 season. Prior to Cleveland, Williams spent three seasons as defensive coordinator of the Rams.

Williams spent seasons as defensive coordinator for New Orleans (2009-11), Jacksonville (2008) and Washington (2004-07) after a three-year stint as head coach of the Buffalo Bills from 2001-03. As Bills head coach, he compiled a record of 17-31.

Prior to Buffalo, Williams worked as a defensive assistant and then coordinator for the Houston Oilers and Tennessee Titans from 1990-2000.

Williams started his coaching career at Belton High School before becoming a graduate assistant at the University of Houston. He attended Northeast Missouri State University (now Truman State University).

2009-11 New Orleans Saints Defensive Coordinator 2008 Jacksonville Jaguars Defensive Coordinator 2004-07 Washington Redskins Defensive Coordinator 2001-03 Buffalo Bills Head Coach 1997-00 Tennessee Titans Defensive Coordinator					
2018-	Cleveland Browns	Interim Head Coach			
2017-18	Cleveland Browns	<b>Defensive Coordinator</b>			
2014-16	St. Louis/L.A. Rams	<b>Defensive Coordinator</b>			
2013	Tennessee Titans	Senior assistant defen-			
		sive coach			
2009-11	New Orleans Saints	<b>Defensive Coordinator</b>			
2008	Jacksonville Jaguars	<b>Defensive Coordinator</b>			
2004-07	Washington Redskins	<b>Defensive Coordinator</b>			
2001-03	Buffalo Bills	Head Coach			
1997-00	Tennessee Titans	<b>Defensive Coordinator</b>			
1990-96	Houston Oilers	Defensive assistant			
1988-89	Houston	Graduate assistant			



# CAROLINA 17, CLEVELAND 13 Dec. 21, 2014 • Bank of America Stadium • Charlotte, NC

Carolina Panthers running back Jonathan Stewart rushed for 122 yards on 24 attempts and quarterback Cam Newton accounted for two touchdowns leading Carolina to a 17-13 victory over Cleveland. Carolina took an early lead after a 14-play 77-yard drive ended in a 23-yard Graham Gano field goal. The Browns answered with three points of their own in the second quarter when Garrett Hartley connected on a 43-yard field goal capping a 10-play, 55-yard drive. The Panthers took a 10-3 lead into the half after Newton scored on a two-yard bootleg touchdown run with 1:55 remaining. Cleveland opened the second half with a 31-yard Hartley field goal to cut the margin to four points and took advantage of Carolina's inability to put the game out of reach and pushed them to the limit. Browns quarterback Brian Hoyer – playing in place of Johnny Manziel, who suffered a hamstring injury in the second quarter made the Panthers pay for bringing the blitz. Hoyer released a throw right before the Panthers got to him, and his pass found tight end Jordan Cameron wide open over the middle for an 81-vard touchdown, giving the Browns their first lead -13-10with 9:59 left in the game. Carolina immediately responded. Newton started the drive by completing a 21-yard pass to tight end Greg Olsen, and he kept it alive by picking up 13 yards on a bootleg on a third-and-1. A 14-yard pass to wide receiver Brenton Bersin, which was ruled a catch after Rivera challenged the original ruling of incomplete, putting Carolina at the Browns' 9-yard line. On second-and-goal, Newton improvised to evade pressure and found running back Jonathan Stewart wide open in the middle of the end zone for the 9-yard touchdown, giving the Panthers a 17-13 lead with 7:07 remaining. On the first play of Cleveland's next possession, cornerback Josh Norman leaped to make an incredible interception on a deep pass intended for wide receiver Travis Benjamin. Norman got up and weaved his way downfield. All the while, Benjamin was running him down with eyes on the ball which Norman left exposed. Benjamin eventually chased Norman down and stripped the ball and made the recovery at the Browns' 29-yard line. The Browns went no-huddle and drove to midfield, but the Panthers held their ground. Defensive tackle Kawaan Short sacked Hoyer for a 7-yard loss to set up third-and-21. After a minimal gain on third down, Cleveland punted to the Panthers with 3:24 left in the game. Carolina took an aggressive approach on offense, too. On second-and-nine, Newton completed a 34-yard pass to tight end Ed Dickson, who entered the game with 66 receiving yards on the year.

RUSHING				ATT	YDS	AVG	LG	TE
J. Stewart				24	122	5.1	30	(
C. Newton				12	63	5.3	15	1
M. Tolbert				7	19	2.7	8	(
F. Whittaker				1	5	5.0	5	(
C. Brown				1	0	0.0	0	(
Total				45	209	4.6	30	1
PASSING	ATT	CMP	YDS	SK/YD	TD	LG	IN	Rtg
C. Newton	31	18	201	1/6	1	34	1	74.8
Total	31	18	201	1/6	1	34	1	74.8
PASS RECEIVING				REC	YDS	AVG	LG	TI
K. Benjamin				5	47	9.4	18	(
J. Cotchery				5 2	46	9.2	18	(
E. Dickson				2	44	22.0	34	(
C. Brown				2	22	11.0	12	(
J. Stewart				2	7	3.5	9	
G. Olsen				1	21	21.0	21	(
B. Bersin				1	14	14.0	14	
Total				18	201	11.2	34	1

Interceptions: 1 - J. Norman

		SCO	RING			
SCORE BY PERIODS	1	2	3	4	OT	TOTAL
Cleveland Browns	0	3	3	7	0	13
Carolina Panthers	3	7	0	7	0	17

			SCORING DRIVES		
Team	Qtr	Time	Play Description (Extra Point) (Drive Info)	CLE	CAR
Panthers	1	2:47	G.Gano 23 yd. Field Goal (14-77, 6:25)	0	3
Browns	2	13:25	G.Hartley 43 yd. Field Goal (10-55, 4:22)	3	3
Panthers	2	1:55	C.Newton 2 yd. run (G.Gano kick) (12-57, 6:26)	3	10
Browns	3	3:14	G.Hartley 31 yd. Field Goal (9-43, 5:06)	6	10
Browns	4	9:59	J.Cameron 81 yd. pass from B.Hoyer (G.Hartley kick) (3-85, 1:23)	13	10
Panthers	4	7:07	J.Stewart 9 yd. pass from C.Newton (G.Gano kick) (7-66, 2:52)	13	17

TEAM STATISTIC	cs	
	BROWNS	PANTHERS
TOTAL FIRST DOWNS	14	29
THIRD DOWN EFFICIENCY	5-12-42%	7-14-50%
FOURTH DOWN EFFICIENCY	0-1-0%	0-1-0%
TOTAL NET YARDS	271	534
NET YARDS RUSHING	89	240
NET YARDS PASSING	182	294
PASS ATTEMPTS-COMPLETIONS-HAD INTERCEPTED	33-14-1	39-28-1
KICKOFFS NUMBER-IN END ZONE-TOUCHBACKS	2-2-1	9-7-5
PUNTS NUMBER AND AVERAGE	6-42.3	1-41.0
TOTAL RETURN YARDAGE (NOT INCLUDING KICKOFFS)	7	26
PENALTIES NUMBER AND YARDS	6-63	6-37
FUMBLES NUMBER AND LOST	1-1	1-0
TOUCHDOWNS	1	4
EXTRA POINTS MADE-ATTEMPTS	1-1	4-4
FIELD GOALS MADE-ATTEMPTS	0-0	4-4
RED ZONE EFFICIENCY	0-1-0%	2-6-33%
GOAL TO GO EFFICIENCY	0-0-0%	2-4-50%
SAFETIES	0	0
TIME OF POSSESSION	25:59	34:01

	BRC	WNS	INDIV	IDUAL S	STATIS	TICS				
RUSHING				ATT	YDS	AVG	LG	TD		
I. Crowell				16	55	3.4	26	0		
B. Hoyer				2	19	9.5	11	0		
A. Hawkins				2 2	7	3.5	5	0		
J. Manziel				Z	3	1.5	4	0		
Total				22	84	3.8	26	0		
PASSING	ATT	CMP	YDS	SK/YD	TD	LG	IN	Rtg.		
B. Hoyer	13	7	134	3/22	1	81	1	83.5		
J. Manziel	8	3	32	0/0	0	28	0	50.0		
Total	21	10	166	3/22	1	81	1	70.7		
PASS RECEIVING				REC	YDS	AVG	LG	TD		
J. Gordon				4	45	11.3	18	0		
J. Cameron				3	88	29.3	81	1		
A. Hawkins				1	28	28.0	28	0		
J. Dray				1	4	4.0	4	0		
T. Gabriel				1	1	1.0	1	0		
Total				10	166	16.6	81	1		
	Sacks: 1 - S. Solomon (1.0) Interceptions: 1 - B. Winn									





## ñfć šøūth

Carolina travels to Cleveland, Atlanta heads to Green Bay and the Buccaneers host the Saints.

#### THIS WEEK'S NFC SOUTH SCHEDULE

Sunday	Carolina at Cleveland	1:00 p.m.
Sunday	Atlanta at Green Bay	1:00 p.m.
Sunday	New Orleans at Tampa Bay	1:00 p.m.

#### **2018 NFC SOUTH STANDINGS**

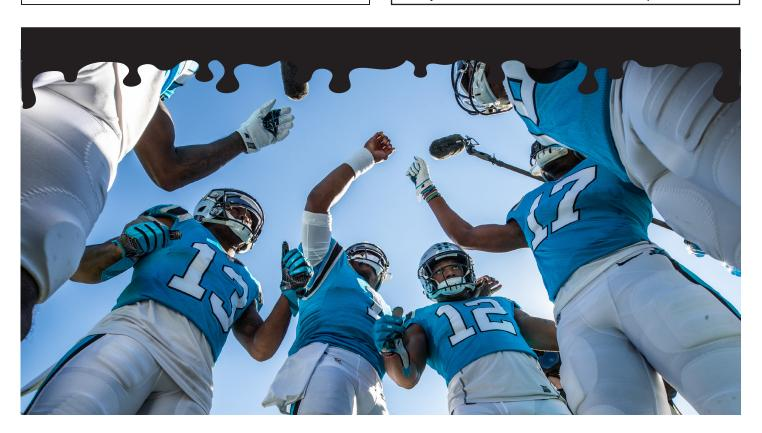
	W	L	T	PCT.	PF	PA
New Orleans	10	2	0	.833	419	269
Carolina	6	6	0	.500	304	306
Tampa Bay	5	7	0	.417	318	355
Atlanta	4	8	0	.333	296	333

#### dr1₽ ćēñträł

**Panthers.com** — For the most up-to-date information on the Carolina Panthers, please visit the team's official web site at www.panthers.com. Media information, including releases, flip cards, transcripts and media guide is available at www.panthers.com/news/media.

Credentialed media in the press box are encouraged to join the Panthers GameDay slack channel for immediate stats, notes and quotes. To join, email a request to will.bryan@panthers.nfl.com.

			TH£ Ñ£XT 1Ñ£								
	PRESEASO	N (3-1)									
	Thursday	Aug. 9	@ Buffalo	W, 28-23							
	Friday	Aug. 17	MIAMI	W, 27-20							
١	Friday	Aug. 24	NEW ENGLAND	W, 25-14							
	Thursday		@ Pittsburgh	L, 24-39							
	REGULAR SEASON (6-6)										
	Sunday	Sept. 9	DALLAS	W, 16-8							
1	Sunday	Sept. 16	@ Atlanta	L, 24-31							
1	Sunday	Sept. 23	CINCINNATI	W, 31-21							
	Sunday	Sept. 30	ВҮЕ	·							
	Sunday	Oct. 7	NEW YORK GIANTS	W, 33-31							
١	Sunday	Oct. 14	@ Washington	L, 17-23							
	Sunday	Oct. 21	@ Philadelphia	W, 21-17							
	Sunday	Oct. 28	BALTIMORE	W, 36-21							
	Sunday	Nov. 4	TAMPA BAY	W, 42-28							
1	Thursday	Nov. 8	@ Pittsburgh	L, 21-52							
1	Sunday	Nov. 18	@ Detroit	L, 19-20							
	Sunday	Nov. 25	SEATTLE	L, 27-30							
	Sunday	Dec. 2	@ Tampa Bay	L, 17-24							
	Sunday	Dec. 9	@ Cleveland	1 p.m.							
	Monday	Dec. 17	NEW ORLEANS	8:15 p.m.							
	Sunday	Dec. 23		1 p.m.							
	Sunday	Dec. 30	@ New Orleans	1 p.m.							







# 2018 ₩££KŁ¥ RÅÑK1ÑGŠ

Category	Week 1	Week 2	Week 3	Week 4	Week 5	Week 6	Week 7	Week 8	Week 9	Week 10	Week 11	Week 12	Week 13	Week 14	Week 15	Week 16	Week 17
Net Yards per game	28th	16th	15th	18th	19th	22nd	18th	19th	13th	18th	15th	13th	11th				
Rushing Yards per game	6th	5th	1st	1st	1st	4th	4th	2nd	2nd	3rd	7th	3rd	2nd				
Net Passing Yards per game	28th	20th	25th	25th	25th	26th	22nd	22nd	22nd	24th	22nd	21st	20th				
Third Down Efficiency	18th	14th	13th	12th	20th	21st	17th	16th	14th	13th	12th	12th	12th				
Points per game	25th	22nd	13th	16th	12th	17th	18th	12th	11th	9th	11th	10th	11th				
Opp. Net Yards per game	3rd	13th	19th	14th	20th	14th	13th	13th	11th	15th	13th	14th	14th				
Opp. Rushing Yards per game	10th	25th	17th	19th	8th	15th	9th	8th	8th	9th	8th	6th	6th				
Opp. Net Passing Yards per game	3rd	7th	16th	13th	26th	15th	17th	17th	19th	22nd	21st	22nd	22nd				
Opp. Third Down Efficiency	4th	14th	15th	16th	5th	9th	4th	7th	8th	20th	17th	21st	23rd				
Sacks	2nd	8th	10th	21st	24th	22nd	18th	21st	18th	22nd	23rd	22nd	20th				
Opp. Points per game	3rd	8th	12th	8th	13th	10th	5th	11th	12th	23rd	20th	20th	21st				

0	o ~	~ ~
VCADLV	DANIV1	INICC
¥£ÅRŁ¥	KANKI	NGS

A	1995	1996	1997	1998	1999	2000	2001	2002	2003	2004	2005	2006	2007	2008	2009	2010	2011	2012	2013	2014	2015	2016	2017	
ategory	1990	1996	1997	1990	1999	2000	2001	2002	2003	2004	2000	2006	2007	2000	2009	2010	2011	2012	2013	2014	2013	2016	2017	2018
Net Yards per game	26	23	26	20	6	20	30	31	16	13	22	24	29	10	19	32	7	12	26	16	11	19	19	11
Rushing Yards per game	20	15	15	28	20	29	29	25	7	28	19	24	14	3	3	13	3	9	11	7	2	10	4	2
Net Passing Yards per game	24	22	26	14	2	12	26	30	18	9	17	15	29	19	27	32	13	16	29	19	24	21	28	20
Third Down Efficiency	20	21	2	13	10	15	30	30	20	10	6	32	24	19	19	30	10	6	4	12	7	23	7	12
Points per game	25	7	27	12	4	21	29	30	15	13	8	27	26	7	21	32	5	18	18	19	1	15	12	11
Opp. Net Yards per game	7	10	15	30	26	27	31	2	8	20	3	7	16	18	8	18	28	10	2	10	6	21	7	14
Opp. Rushing Yards per game	10	8	22	26	24	26	31	8	11	17	4	11	18	20	22	23	25	14	2	16	4	6	3	6
Opp. Net Passing Yards per game	14	12	9	28	23	26	28	4	9	18	9	4	17	16	4	11	24	13	6	11	11	29	18	22
Opp. Third Down Efficiency	15	1	17	26	30	27	27	2	8	31	27	3	26	18	7	16	27	9	12	22	13	10	13	23
Sacks	14t	1	23	21t	23t	27t	28	2	8	24t	7	6t	31	9	22t	20t	24t	9t	1	12t	6	2	3	20
Opp. Points per game	8	2	13t	27	26	12	28	5	10	15t	5	8t	15	12	9	26	27	18	2	21	6	26	11	21

	¥£ÅRŁ¥ ÅV£RÅG£Š																							
Category	1995	1996	1997	1998	1999	2000	2001	2002	2003	2004	2005	2006	2007	2008	2009	2010	2011	2012	2013	2014	2015	2016	2017	2018
Net Yards per game	288.7	300.8	288.4	298.8	355.3	290.9	265.9	267.5	321.3	326.6	309.4	307.7	284.9	349.7	331.0	258.4	389.8	360.7	316.9	346.7	366.9	343.7	323.7	376.8
Rushing Yards per game	98.3	108.1	110.6	91.1	95.3	74.1	85.8	99.1	130.7	98.9	104.9	103.7	114.0	152.3	156.1	115.4	150.5	130.5	126.6	127.3	142.6	113.4	131.4	140.8
Net Passing Yards per game	190.4	192.7	177.8	207.6	260.1	216.1	180.1	168.4	190.6	227.7	204.4	204.0	170.9	197.4	174.9	143.1	239.3	230.2	190.2	219.4	224.3	230.3	192.3	236.0
Third Down Efficiency	38.1	37.2	44.0	37.0	38.3	39.4	30.6	28.6	35.6	40.3	42.2	31.1	36.2	39.3	37.3	30.4	40.5	43.1	43.8	41.9	42.4	37.2	41.9	40.3
Points per game	18.1	22.9	16.6	21.0	26.3	19.4	15.8	16.1	20.3	22.2	24.4	16.9	16.7	25.9	19.7	12.3	25.4	22.3	22.9	21.2	31.3	23.1	22.7	25.3
Opp. Net Yards per game	314.2	298.5	311.3	365.1	343.9	353.5	371.4	290.4	295.3	336.4	282.6	296.1	324.8	331.2	315.8	335.9	377.6	333.1	301.3	339.8	322.9	359.8	317.1	353.0
Opp. Rushing Yards per game	98.5	97.6	123.3	133.3	118.6	121.5	143.8	103.3	107.6	119.0	91.6	108.6	110.7	119.5	124.8	123.8	130.8	110.1	86.9	112.0	88.4	91.6	88.1	96.3
Opp. Net Passing Yards/game	215.7	200.9	187.9	231.8	225.3	232.0	227.6	187.1	187.7	217.4	191.1	187.5	214.1	211.7	191.0	212.1	246.8	223.0	214.3	227.8	234.5	268.2	229.1	256.8
Opp. Third Down Efficiency	40.8	32.4	36.9	41.7	41.6	43.3	41.6	32.9	34.7	46.0	40.7	31.5	42.5	39.7	35.5	38.0	42.8	36.1	35.8	42.4	37.9	37.9	37.9	40.4
Sacks	36	60	36	37	35	27	26	52	39	34	45	41	23	37	31	31	31	39	59	40	44	47	50	29
Opp. Points per game	20.3	13.6	19.6	25.8	23.8	19.4	25.6	18.9	19.0	21.2	16.2	19.1	21.7	20.6	19.3	25.5	26.8	22.7	15.1	23.4	19.3	25.1	20.4	25.5





# miłēštøñē šäūćē

#### Team

- The Panthers need two more wins to reach 200 wins in franchise history, including the postseason. Carolina is 198-198-1 all-time including the postseason.
- The Panthers currently sport the NFL's longest consecutive game streak without overtime (53), dating back to Carolina's OT win over Indianapolis (11/12/15).
- Carolina can become one of just five teams to reach the playoffs in five of the last six seasons (if Seattle, Green Bay, Pittsburgh, and New England make the playoffs in 2018).

#### Ron Rivera

• Rivera needs four more regular-season wins to pass John Fox (73) for the most regular-season coaching wins in franchise history. In his eighth season with Carolina, Rivera has a 70-53-1 record.

#### Cam Newton

- Newton (240) needs seven total touchdowns to pass Dan Marino (246) for second all-time through the first eight seasons of a career. He recently passed Brett Favre for sole possession of third place.
- Newton (32,843) needs 678 total yards to pass Matt Ryan (33,520) for second-most combined yards (passing and rushing) through a quarter-back's first eight seasons.
- Newton (4,770) needs 159 rushing yards to pass Randall Cunningham (4,928) for second all-time in rushing yards by a quarterback.
- Newton needs one passing yard for his eighth-straight season of 3,000 passing yards. He would join Peyton Manning as the only quarterbacks with eight straight seasons to start a career. Additionally, Newton (450) needs 50 rushing yards for his seventh season of 500 rushing and 3,000 passing yards, the most in NFL history.
- Newton needs 66 completions and 13 passing touchdowns to surpass the previous single-season franchise records.
- Newton (17) needs four game-winning drives to tie Jake Delhomme (21) for most in franchise history.

#### Christian McCaffrey

- McCaffrey (1,526) needs 111 scrimmage yards to break DeAngelo Williams' franchise record (1,636) for scrimmage yards in a season, set in 2008.
- McCaffrey (80) needs 24 receptions to pass Steve Smith (103) for the franchise record for receptions in a season. If he gets 23 receptions, he will pass Matt Forte (102) for the most receptions by a running back in a season in NFL history.
- McCaffrey needs 137 rushing yards to become the sixth Panther in history with a 1,000-yard rushing season. He needs 137 rushing yards and 337 receiving yards to become the third player in NFL history (Marshall Faulk, Roger Craig) with 1,000 rushing and 1,000 receiving yards in the same season.
- McCaffrey needs 434 scrimmage yards to 10th player in NFL history with 2,000 scrimmage yards in his first or second NFL season.
- McCaffrey (6) needs four receiving touchdowns to break Marshall Faulk's NFL record (9) for receiving touchdowns by a running back.

#### DJ Moore

- Moore (11) needs four rush attempts to pass Ted Ginn (14) for the most rushes by a wide receiver in a single season.
- Moore (337) needs 123 yards after catch to break Steve Smith's (459) single-season franchise record for YAC by a wide receiver.
- Moore (759) needs 250 scrimmage yards to break Kelvin Benjamin's franchise record (1,008) for most scrimmage yards by a rookie wide receiver.

#### **Curtis Samuel**

• Samuel (2) needs two rushing touchdowns to tie Tavon Austin (4, 2015) for the most rushing touchdowns by a wide receiver in the modern era.

#### **Devin Funchess**

- Funchess (2,178) needs 208 receiving yards to pass Brandon LaFell (2,385) for seventh place all-time in franchise history.
- Funchess (159) needs four receptions to pass Jonathan Stewart (162) for ninth place all-time in catches in franchise history.

#### Julius Peppers

- Peppers (158.5) needs two sacks to pass Kevin Greene (160.0) for the third-most sacks in NFL history since it became a statistic in 1982.
- Peppers (51) needs two forced fumbles to pass Robert Mathis (52) for most forced fumbles since 2000.
- Peppers (80) needs four pass deflections to pass Jason Taylor (83) for most since 2000 among defensive linemen.

#### Luke Kuechly

- Kuechly (16) needs four interceptions to become the third linebacker in NFL history with 20 interceptions in his first seven seasons played.
- Kuechly (24) needs three takeaways for the most takeaways by an NFL linebacker in his first seven seasons.
- Kuechly (16) needs four tackles for loss to pass Charles Johnson (19) for the most in a season in the franchise.

#### Mario Addison

• Addison (44.5) needs 11.5 sacks to pass Mike Rucker (55.5) for third place in franchise history in sacks.

#### Kawann Short

• Short (33.0) needs 2.0 sacks to pass Greg Hardy (34.0) for sixth all-time in franchise history.

#### Donte Jackson

• Jackson (4) needs two interceptions to tie Chris Gamble (6) for the most picks by a rookie in franchise history.





#### PANTHERS WITHIN TOP 10 OF NFL RANKINGS

#### **Passing**

<u>Category</u>	Name	Number	NFL Rank
Completion Pct.	Newton	69.5	6th
Passing TDs	Newton	24	9th
Passer Rating	Newton	99.8	10th

#### Rushing

<u>Category</u>	Name	Number	NFL Rank
Average/rush	McCaffrey	5.29	6th
Yards	McCaffrey	863	7th
First Downs	McCaffrey	41	t-8th
Long	McCaffrey	59	10th

#### Receiving

<u>Category</u>	<u>Name</u>	<u>Number</u>	NFL Rank
Yards After Catch	McCaffrey	651	1st
Reception %	McCaffrey	87.0	2nd
Long	Moore	82	t-3rd
Receptions	McCaffrey	80	t-10th

#### Miscellaneous Offense

Category	Name	Number	NFL Rank		
Scrimmage Vards	McCaffrey	1 526	Лth		

#### Defense (press box stats)

<u>Category</u>	Name	Number	NFL Rank
Tackles for Loss	Kuechly	16	t-2nd
Total Tackles	Kuechly	100	t-5th
Interceptions	Jackson	4	t-4th
	Adams	3	t-9th

#### Special Teams

<u>Category</u>	Name	Number	NFL Rank
Field Goals (50+)	Gano	3	t-9th
Net Punting Avg.	Palardy	41.5	10th

#### rēćørd wätćh



#### FRANCHISE SEASON RECORDS IN PLAY

#### **Passing**

<u>Category</u>	Name	Current	Record	Held By
Completion Pct.	Newton	69.5	63.0	Beuerlein (1998)
Completions	Newton	278	343	Beuerlein (1999)
Touchdowns	Newton	24	36	Beuerlein (1999)
Rating	Newton	99.8	99.4	Newton (2015)

#### Rushing

<u>Category</u>	Name	Current	Record	Held By
Rush Average	McCaffrey	5.29	5.83	Newton (2012)
Attempts (by WR)	Moore	11	14	Ginn (2016)
Yards (by WR)	Moore	150	98	Ginn (2016) - broken
Touchdown (by WR)	Samuel	2	1	four others - broken
First Down (by WR)	Moore	6	4	five others - broken

#### Receiving

<u>Cate</u>	gory	Name	Current	Record	Held By
Yards	(by RB)	McCaffrey	663	651	McCaffrey (2017) - broken
Recep	tions (by RB)	McCaffrey	80	80	McCaffrey (2017) - tied
Recep	otions	McCaffrey	80	103	Smith (2005)
Touch	downs (by RB)	McCaffrey	6	5	McCaffrey (2017) - broken
First I	Downs (by RB)	McCaffrey	31	36	McCaffrey (2017)
YAC		McCaffrey	651	593	McCaffrey (2017)-broken
YAC (	by WR)	Moore	337	459	Smith (2011)

#### Miscellaneous Offense

<u>Category</u>	<u>Name</u>	Current	<u> Kecora</u>	<u>Heia By</u>
Scrimmage Yards	McCaffrey	1 526	1 636	Williams (2008)

#### Defense (press box stats)

<u>Category</u>	Name	Current	Record	Held By
Tackles for Loss	Kuechly	16	19	C. Johnson (2011)

#### Special Teams

<u>Category</u>	Name	Current	Record	Held By
Field Goal Pct.	Gano	87.5	96.7	Gano (2017)
Field Goals (50+)	Gano	3	6	Gano (2013)
Net Punting Avg.	Palardy	41.5	42.4	Palardy (2017)





#### 2ñd-møšt p1ćkš

Since 2015, the Panthers defense has recorded 62 interceptions, the second-most in the NFL.

#### NFL TEAM LEADERS, INTERCEPTIONS, 2015-18

Team	INTs
Kansas City	67
Carolina	<i>62</i>
Cincinnati	60

Over that same stretch, the Panthers have totaled 102 takeaways, second-most in the NFL since 2015.

#### NFL TEAM LEADERS, TOTAL TAKEAWAYS, 2015-18

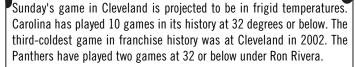
Team	Takeaw
Kansas City	108
Carolina	<i>102</i>
Arizona	95

Since 2011 with Rivera, the Panthers have gone 52-5-1 when winning the turnover battle. Carolina has won 17 straight games when positive in turnovers.

This season, the Panthers have been even or positive in turnovers in seven games, going 6-1 in those games and 5-0 in games when winning the turnover battle outright.



#### ićē ćøłd



#### COLDEST PANTHERS GAMES ON RECORD / REGULAR AND POSTSEASON

Game Temp.	Date	Location	Result
3	1/12/97	Lambeau Field	G.B. 30 Car. 10
12	11/30/14	TCF Bank Stadium	Min. 31 Car. 13
25	12/1/02	Cleveland Browns Stadium	Car. 13 Cle. 6
27	12/23/10	Heinz Field	Pit. 27 Car. 3
28	11/9/97	Mile High Stadium	Den. 34 Car. 0
30	12/10/00	Arrowhead Stadium	K.C. 15 Car. 14
30	1/3/10	Bank of America Stadium	Car. 23 N.O. 10
32	12/26/99	Three Rivers Stadium	Pit. 30 Car. 20
32	12/4/06	Lincoln Financial Field	Phi. 27 Car. 24
32	12/19/16	FedEx Field	Car. 26 Was. 15

#### FRÅZΣR & ₽Ø₽Š

Panthers defensive end Julius Peppers is the longest tenured defensive player currently active in the NFL. He is followed by teammate Mike Adams who is the third-longest on defense in terms of career games played.

With ages of 38 and 37, the two players rank first and second, respectively, as the oldest two defensive players still active.

#### ALL-TIME GAMES PLAYED - DEFENSE, ACTIVE

Player, Team	Games	Seasons
Julius Peppers, Car.	<i>262</i>	17
Terrell Suggs, Balt.	227	16
Mike Adams, Car.	218	15

This season, Peppers has four sacks and two forced fumbles, while Adams has three interceptions.

The Panthers have three of the top six active tacklers in the NFL on the field every game. Thomas Davis, Luke Kuechly and Mike Adams all rank in the top six.

#### NFL TACKLE LEADERS / ACTIVE (press box stats)

Player, Team	Tackles
Antoine Bethea, Ariz.	1,198
Thomas Davis, Car.	1,049
Eric Weddle, Balt.	1,019
Luke Kuechly, Car.	918
Bobby Wagner, Sea.	873
Mike Adams, Car.	<i>855</i>



#### šäćk łūñćh

Julius Peppers, Mario Addison, Kawann Short and Thomas Davis all rank in the top eight of the Panthers all-time sack leaders.

#### PANTHERS CAREER SACK LEADERS

	==	
Player	Sacks	Seasons
Julius Peppers	96.0	2002-09; 2017-18
Charles Johnson	67.5	2007-17
Mike Rucker	55.5	1999-2007
Mario Addison	44.5	<i>2012-18</i>
Kevin Greene	41.5	1996, 1998-99
Greg Hardy	34.0	2010-14
Kawann Short	32.5	2013-18
Thomas Davis	28.0	2005-18





# RÜÑÑ1ÑG før ¥£ÅRŠ

Since 2011, the year Carolina drafted Cam Newton, the Panthers rank third in the NFL in rushing yards with 16,446. Carolina also ranks second in rushing touchdowns since 2011 with 134.

Carolina has boasted a top-10 rushing offense in six of the last seven seasons with Newton and head coach Ron Rivera. Under Rivera, the Panthers have gone 63-35 when rushing for over 100 yards in a game.

#### NFL TEAM RUSHING YARDS LEADERS, 2011-18

= . =	•		
Team	Rushing Yards		
Seattle	16,559		
Buffalo	16,459		
Carolina	16,446		
San Francisco	15,687		
NFL TEAM RUSHING TOUCHDOWNS LEADERS, 2011-18			
Team	Rushing TDs		
New England	139		
Carolina	134		
New Orleans	127		
Minnesota	117		

# tøp 2 ÎÑ ÑFŁ

In Weeks 3-5, the Panthers were at the top of the NFL rushing charts and currently rank second at 140.8 yards per game.

Since 2011, the Panthers have ranked number one in rushing in seven different weeks, and the team has finished in the top 10 in rushing in all but one season under Rivera when they finished 11th in 2013.

This season, the Panthers rank:

- --2nd in rushing yards per game (140.8)
- --1st in rushing yards per carry (5.52)
- --1st in rushes over 10 yards (59)
- --t-7th in rushing touchdowns (13)

The franchise record for rushing yards per game is 156.1, set in 2009. Three of the top five rushing seasons in the franchise have come under Rivera.



#### rēvēršē 1t

Under offensive coordinator Norv Turner, the Panthers have become very versatile with rushing and receiving threats in unconventional places.

Carolina leads the NFL in rushing by non-running backs with 708 yards and six touchdowns. DJ Moore (150) has the second-most rushing yards of any wide receiver and Curtis Samuel (2) has the most rushing touchdowns of any wide receiver. Cam Newton (450) has the most rushing yards of any quarterback.

#### NFL / RUSHING YARDS: QB, WR, TE / 2018

Team	Rush Att	Rush Yds	Rush TDs
Carolina	111	<i>708</i>	6
Baltimore	123	565	3
Buffalo	79	472	6

Carolina's Christian McCaffrey leads all running backs in receiving yards (663) and when adding in receiving yards from running backs, Carolina leads the league in total rushing and receiving yards from non-conventional positions (rushing by non-running backs, receiving by non-receivers or tight ends), as well as total TDs.



NFL / SCRIMMAGE YARDS (non-conventional positions) / 2018

Team <i>Carolina</i>	Scrim Yds <i>1,395</i>	Rush Yds 708	Rec Yds 687	Total TDs 13
Chicago	1,258	436	822	8
Jacksonville	1,142	427	715	6

## ß1G RÜÑS

The Panthers lead the NFL in rushing yards per carry (5.52) and rushes over 10 yards (59).

Carolina's rushing average would set a franchise record if the season ended today. The previous high was 5.41 in 2011.

The franchise record for rushes over 10 yards is 76, set in 2009. The Panthers need 17 long rushes to tie that mark.

In 2018, six different players have rushes over 20 yards, including Christian McCaffrey (5), Cam Newton (2), DJ Moore (2), Curtis Samuel (2), C.J. Anderson (1) and Jarius Wright (1). That marks the most different players with 20-yard runs in the NFL this season and ties for the most in a season in franchise history.

# **1**



#### G 2 X

The Carolina Panthers have had a productive defensive line over the last seven seasons. Since 2012, no group of defensive linemen produced more sacks than Carolina's 239.0.

#### NFL TEAM LEADERS / SACKS BY DEFENSIVE LINEMEN / 2012-18

Team	Sacks
Carolina	<i>239.0</i>
Minnesota	224.0
Los Angeles Rams	221.0
Cincinnati	204.0

The defensive line's 239.0 sacks are part of an NFL-leading 309 total sacks by Carolina from 2012-18.

#### NFL TEAM LEADERS / SACKS / 2012-18

Team	Sacks
Carolina	309
Los Angeles Rams	298
Denver	298
Green Bay	290

The defensive line has also been productive at stopping the run. Carolina's run defense has ranked in the top six in the NFL in four of the past seven years.

#### CAROLINA'S RUN DEFENSE RANKINGS / 2012-18

	Yards/Game
Season	Allowed (NFL Rank)
2012	110.1 (14th)
2013	86.9 (2nd)
2014	112.0 (16th)
2015	88.4 (4th)
2016	91.6 (6th)
2017	88.1 (4th)
2018	96.3 (6th)
Total	96.2 (1st)

Carolina has allowed just 96.2 rushing yards per game in the past seven seasons, best in the NFL.

The Panthers defensive line has earned a number of honors since 2012.

#### PANTHERS DEFENSIVE LINE POSTSEASON HONORS

2013

Greg Hardy: AP All-Pro 2nd Team; Pro Bowl; Sporting News All-Pro

Star Lotulelei: PFWA All-Rookie Kawann Short: PFWA All-Rookie

2014

Kony Ealy: PFWA All-Rookie

201

Kawann Short: AP All-Pro Second-Team; Pro Bowl

Since 2013, a Panthers defensive lineman has earned NFC Defensive Player of the Week honors six times. Hardy was recognized twice in 2013 (Week 3 and Week 17). Short and Lotulelei are the only defensive tackles in Panthers history to earn NFC Defensive Player of the Week honors as Short was recognized in Week 6 of 2015 and Lotulelei received recognition in Week 8 of 2016. Peppers won Defensive Player of the Week honors in Week 4 of 2017. Efe Obada won Defensive Player of the Week honors in Week 3 of 2018.

#### PANTHERS DEFENSIVE LINE IN-SEASON AWARDS / 2013-18

#### **NFC Defensive Players of the Week**

2013

**Greg Hardy:** Week 3; Week 17

2015

Kawann Short: Week 6

2016

Star Lotulelei: Week 8

2017

Julius Peppers: Week 4

2018

**Efe Obada:** Week 3

#### NFC Defensive Players of the Month

2015

Kawann Short: October; December



This season, the Panthers are tied for second in the NFL in points scored in the fourth quarter. Carolina scored 21 unanswered points at Philadelphia in Week 7 to spark the largest fourth quarter comeback in franchise history.

#### NFL / POINTS IN 4TH QUARTER / 2018

Carolina's point differential of +30 in the fourth quarter is tied for fourth in the NFL, while 107 points is on pace for the most in the fourth quarter in a season (125, 2004) in franchise history.





The Panthers have several players that maintain long streaks in terms of consecutive games played and consecutive starts.

#### **CONSECUTIVE GAMES PLAYED, ALL POSITION PLAYERS (active)**

Player Consecutive Games Played

Philip Rivers, LAC 205 *Julius Peppers, Car.* 172

#### **CONSECUTIVE GAMES PLAYED, DEFENSIVE ENDS (active)**

Player Consecutive Games Played

Julius Peppers, Car. 172 Cameron Jordan, N.O. 124

#### **CONSECUTIVE GAMES PLAYED, DEFENSIVE TACKLES (active)**

Player Consecutive Games Played
Ndamukong Suh, LA-R 111
Malik Jackson, Jax 102
Damon Harrison, Det. 94
Kawann Short, Car. 92

#### **CONSECUTIVE GAMES STARTED, DEFENSIVE TACKLES (active)**

Player Consecutive Games Started

Ndamukong Suh, LA-R 111 *Kawann Short, Car.* 69

#### **CONSECUTIVE GAMES STARTED, RUNNING BACKS (active)**

Player Consecutive Games Started

Frank Gore, Mia. 120 *Christian McCaffrey, Car. 16* 

# ñø DRÅFT ñø MÅTT£R

The Panthers have 17 undrafted players on this year's active roster. Of the 17, nine have started games on offense or defense, while four have earned Pro Bowl accolades at some point in their career.

#### **UNDRAFTED PLAYERS ON ROSTER**

Name	Career GP/GS
S Mike Adams	218/145
DE Mario Addison	107/32
RB Travaris Cadet	72/2
T Chris Clark	117/64
DE Bryan Cox, Jr.	14/0
K Graham Gano	134/0
QB Taylor Heinicke	5/0
DE Wes Horton	73/34
LB Ben Jacobs	69/0
LS J.J. Jansen	156/0
C Tyler Larsen	34/17
DT Kyle Love	96/28
G Brendan Mahon	2/0
TE Chris Manhertz	35/8
DE Efe Obada	8/0
P Michael Palardy	35/0
G Greg Van Roten	32/12



#### møšt pr̂ø bø₩łēr̂š

The Carolina Panthers lead the NFL with the most Pro Bowlers on the team's roster with 14. In 2015, Carolina led the NFL with 10 Pro Bowl selections, setting a franchise record.

#### PRO BOWLERS ON ROSTER

Team	Pro Bowlers			
Carolina	14			
Philadelphia	13			
Atlanta	12			
Los Angeles Rams	12			
Oakland	12			

#### PANTHERS PRO BOWLERS

Name	Number of Selections
Julius Peppers	9 (5-Car, 3-Chi, 1-GB)
Luke Kuechly	5
Ryan Kalil	5
Thomas Davis	3
Cam Newton	3
Greg Olsen	3
Trai Turner	3
Mike Adams	2 (2-Ind)
Dontari Poe	2 (2-K.C.)
Graham Gano	1
Kawann Short	1
J.J. Jansen	1
Eric Reid	1 (1-SF)
Matt Kalil*	1 (1-Min)
*-IR	







# ƊÜÅŁ-THR£ÅT

in his eighth season, Cam Newton passed Brett Favre and needs seven total touchdowns to pass Dan Marino for second all-time through his first eight seasons. He has 28 touchdowns in 2018.

#### MOST TOTAL TOUCHDOWNS / FIRST 8 SEASONS

	Total	Pass	Rush
Player	TD	TD	TD
Peyton Manning	253	244	9
Dan Marino	246	241	5
Cam Newton	240	182	58
Brett Favre	224	213	11

Newton is the only player to lead a current NFL franchise in both career touchdown passes (182) and career rushing touchdowns (58). Newton is the first quarterback in NFL history with at least 50 rushing touchdowns in a career.

Newton has 39 career games with both a passing and rushing touchdown, the most in NFL history. He also has three regular season games and one postseason game with at least two rushing touchdowns and two passing touchdowns. His three regular season games rank second in NFL history.

Newton has thrown for at least two touchdown passes in 11 consecutive games, extending his franchise record. His streak is the second longest active one in the NFL behind

Philip Rivers (13). It's the fifth-longest such streak over the last 10 seasons. Peyton Manning's 15 games in 2013-14 were the longest over that stretch.

Newton needs 678 total yards to catch Matt Ryan for second-most combined yards through a quarterback's first eight seasons.

#### MOST COMBINED YARDS RUSH & PASS / FIRST 8 SEASONS

	Total	Pass	Rush
Player	Yards	Yards	Yards
Peyton Manning	33,854	33,189	665
Matt Ryan	33,520	32,757	763
Cam Newton	<i>32,843</i>	28,073	4,770



Newton is one of just three players in NFL history, along with Peyton Manning of the Indianapolis Colts (1998-2004) and Andy Dalton of the Cincinnati Bengals (2011-17), to have at least 3,000 passing yards in each of their first seven seasons. He needs one passing yard to make it eight straight and join Manning as the only quarterbacks to achieve the feat

He has recorded six seasons of at least 3,000 passing yards and 500 rushing yards, the most in NFL history. He needs 50 rushing yards and one passing yard for seven seasons.

#### 3rd äłł-ţi<del>m</del>ē



Newton had more rushing yards than Michael Vick (3,954) through Vick's first seven seasons of his career. Newton needs 159 rushing yards to pass Randall Cunningham for second all-time.

#### RUSH YARDS BY A QB / NFL / ALL-TIME

Player	Yards	Years
Michael Vick	6,109	2001-06, 2009-15
Randall Cunningham	4,928	1985-01
Cam Newton	4,770	2011-pres
Steve Young	4,239	1985-99

In Week 5 against the Giants, Newton passed Cunningham's 4,482 rushing yards with the Eagles, becoming the NFL's all-time leader for quarterback rushing yards with a single franchise.



#### 3rd 1ñ fräñćhîšē



Newton is the only quarterback in NFL history to rank in the top three in a franchise in rushing yards. While Newton is third in yards among Stewart and Williams, he leads them in rushing touchdowns, rushing average and trails Jonathan Stewart by 14 rushing first downs for first all-time.

#### CAROLINA PANTHERS ALL-TIME RUSHING LEADERS

Player	Yards	Avg.	Long	TDs	1st Downs
Jonathan Stewart, 2008-2017	7,318	4.31	69	51	368
DeAngelo Williams, 2006-14	6,846	4.78	77	46	290
Cam Newton, 2011-present	4,770	<i>5.19</i>	<i>72</i>	<i>58</i>	<i>354</i>

# 1šţ 1ñ ÑFŁ

In 2017, Newton rushed for 754 yards on 139 attempts for a rushing average of 5.42 per carry, setting career highs in rushing yards and attempts. It was the second time in his career that he led the team in rushing.

In 2018, Newton is first among all NFL quarterbacks in rushing. Newton has finished first in rushing by a quarterback in four of his previous seven seasons.

#### RUSH YARDS BY A QB / NFL / 2018

Player	Yards	Avg.	Long	1stD	TDs
Cam Newton, Car.	<i>450</i>	<i>4.95</i>	<i>29</i>	<i>31</i>	4
Lamar Jackson, Balt.	404	4.93	39	28	3
Josh Allen, Buff.	389	6.82	45	23	4





# ÅŁŁ-TÎM£ PÅŠŠ£R

In his eighth season, quarterback Cam Newton is the Panthers' all-time record holder in passing yards (28,073), passing touchdowns (182), pass attempts (3,820), pass completions (2,279), 300-yard passing games (19) and QB wins (68).

#### PANTHERS CAREER LEADERS, PASSING YARDS

Player	Yards 28.073	Att <i>3.820</i>	Cmp	TD 182
Cam Newton, 2011-pres	2 <b>0,073</b> 19.258	<b>3,020</b> 2.669	<b>2,279</b> 1.580	1 <b>02</b> 120
Jake Delhomme, 2003-09	,	_,	-,	
Steve Beuerlein, 1996-2000	12,690	1,723	1,041	86

# ØÑ ₽Å€£

Through 12 games, some of Cam Newton's passing numbers are on pace to be new career and franchise bests in several different categories:

In terms of franchise records:

<u>Category</u>	Current	Record	Held By
Completion Pct.	69.5	63.0	Beuerlein (1998)
Completions	278	343	Beuerlein (1999)
Passing TDs	24	36	Beuerlein (1999)
Passer Rating	99.8	99.4	Newton (2015)

#### And personal records:

<u>Category</u>	Current	Previous Best	<u>Year</u>
Completion Pct.	69.5	61.7	2013
Completions	278	310	2011
Passing Yards	2,999	4,051	2011
Passing TDs	24	35	2015
Sacked	24	33	2015
Passer Rating	99.8	99.4	2015



# RÜŠH ŠÅÜ€£

Quarterback Cam Newton's 58 rushing touchdowns are the second-most among active players in the NFL since his rookie season in 2011.

#### NFL LEADERS, ACTIVE, RUSHING TOUCHDOWNS, 2011-18

Player	TDs
Marshawn Lynch, Oak.	61
Cam Newton, Car.	58
LeSean McCoy, Buf.	57
Adrian Peterson, Was.	54

Newton scored a team-leading 14 rushing touchdowns in 2011, the most-ever by a quarterback in NFL history, surpassing the previous mark of 12 by Steve Grogan in 1976. He long surpassed the NFL record for most rushing touchdowns by a quarterback, previously held by Steve Young.

#### NFL QUARTERBACKS LEADERS SINCE 1970. RUSHING TD

Player	TDs
Cam Newton, 2011-present	<i>58</i>
Steve Young, 1985-99	43
Kordell Stewart, 1995-2005	38

Newton's total 354 rushing first downs are now the all-time NFL record for most rushing first downs by a quarterback, passing Michael Vick's 343. He has the fifth-most rushing first downs since 2011 and his rushing first down percentage in that stretch leads the NFL.

#### NFL LEADERS / RUSHING 1ST DOWN PCT / 2011-18

Player	1st Pct.	1st	Att
Cam Newton, Car.	38.5	<i>354</i>	919
Russell Wilson, Sea.	32.9	205	623
Alex Smith, Was,	28.8	127	441

Newton has the most rushing touchdowns in Panthers franchise history with 58. He is also tied with Jonathan Stewart for second in franchise history in total touchdowns.

#### CAROLINA PANTHERS ALL-TIME RUSHING TOUCHDOWN LEADERS

Player	Rush TD
Cam Newton, 2011-present	<i>58</i>
Jonathan Stewart, 2008-17	51
DeAngelo Williams, 2006-14	46
Stephen Davis, 2003-05	20

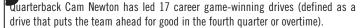
#### MOST TOTAL TOUCHDOWNS / PANTHERS HISTORY

	Total	Rush	Rec	Ret
Team	TD	TD	TD	TD
Steve Smith Sr., 2001-13	75	2	67	6
Cam Newton, 2011-pres	<i>58</i>	<i>58</i>	0	0
Jonathan Stewart, 2008-17	58	51	7	0
DeAngelo Williams, 2006-14	53	46	7	0





## GÅm£-₩ÎÑÑÎÑG ƊŖÎŨ£Š



Newton's three game-winning drives in 2017 were the third-most in a season in his career and tied for seventh-most in the NFL in 2017.

Jake Delhomme owns the franchise record with 21 game-winning drives.

#### CAM NEWTON, GAME-WINNING DRIVES

#### vs. Jacksonville (9/25/11)

Directed the Panthers 55 yards on five plays in 2:24...Completed all three pass attempts for 47 yards and scrambled once for seven yards, capped by a 16-yard touchdown pass to tight end Greg Olsen.

#### at Philadelphia (11/26/12)

Guided the Panthers 40 yards on seven plays in 3:36 to set up a 23-yard field goal by Graham Gano...Completed two-of-three passes for 31 yards and picked up seven yards rushing on two carries.

#### at San Francisco (11/10/13)

Led the Panthers nine yards on seven plays in 3:30 to set up a 53-yard field goal by Graham Gano.

#### vs. New England (11/18/13)

Directed the Panthers 83 yards on 13 plays in 5:33...Completed 5-of-8 pass attempts for 57 yards and rushed once for 15 yards, capped by a 25-yard touchdown pass to wide receiver Ted Ginn, Jr.

#### at Miami (11/24/13)

Led the Panthers 80 yards on 12 plays in 3:30...Completed 5-of-7 passes for 34 yards and rushed three times for 16 yards...Converted key fourth-down attempt from Carolina's 20-yard line with pass to Steve Smith...Capped drive with one-yard touchdown pass to tight end Greg Olsen.

#### vs. New Orleans (12/22/13)

Directed the Panthers 65 yards on five plays in 32 seconds...Completed 3-of-5 passes (including a spike) for 65 yards, including a 14-yard touchdown pass to wide receiver Domenik Hixon.

#### vs. Chicago (10/5/14)

After a fumble by Chicago, directed the Panthers 23 yards on six plays in 2:00... Completed 2-of-3 passes for 17 yards, including a six-yard touchdown pass to tight end Greg Olsen.

#### vs. Cleveland (12/28/14)

Led the Panthers 66 yards on seven plays in 2:52...Completed 3-of-4 passes for 44 yards and rushed twice for 19 yards, capped by a nine-yard touchdown pass to running back Jonathan Stewart.

#### at Seattle (10/18/15)

Led the Panthers 80 yards on eight plays in 1:48...Completed 6-of-7 passes (including a spike) for 89 yards, capped by a 26-yard touchdown pass to tight end Greg Olsen.

#### vs. Indianapolis (11/3/15)

Led the Panthers five yards on four plays in 1:40 to set up a 52-yard field goal by Graham Gano in overtime.

#### at New Orleans (12/6/15)

Led the Panthers 75 yards on 11 plays in 4:16...Completed 5-of-8 passes for 63 yards...Added three rushes for 7 yards...Capped the drive with a 15-yard touchdown pass to Jerricho Cotchery.

#### at New York Giants (12/20/15)

Led the Panthers 49 yards on eight plays in 1:46 to set up a 43-yard field goal from Graham Gano as time expired...Completed 3-of-5 passes (including a spike) for 37 yards...Added two rushes for 12 yards.

#### at New England (10/1/17)

Led the Panthers 46 yards on 10 plays to set up a 48-yard field goal from Graham Gano as time expired to break a tie...Completed 1-of-3 passes for five yards, converting a third down...Rushed for 11 yards on three carries.

#### vs. Minnesota (12/10/17)

Led the Panthers 75 yards on five plays to set up a one-yard touchdown run from Jonathan Stewart to break a tie with 1:50 remaining...Keyed the drive with a 62-yard run to the Vikings eight-yard line.

#### vs. Tampa Bay (12/24/17)

Led the Panthers 59 yards on 10 plays, capped by a three-yard touchdown run by Newton...Completed 4-of-7 passes for 52 yards, while also running for five yards including the go-ahead touchdown with 39 seconds remaining.

#### vs. New York Giants (10/8/18)

Led the Panthers 30 yards on eight plays to set up a game-winning 63-yard goal with one second left on the clock...Completed 2-of-6 passes for 29 yards, including a spike.

#### at Philadelphia Eagles (10/22/18)

Led the Panthers 69 yards on 10 plays to set up a game-winning one-yard touch-down pass to Greg Olsen with 1:22 remaining...Completed 4-of-9 passes for 66 yards, including a 35-yard catch and run to Torrey Smith to convert a fourth and 10.





# €-MÅ€ ŖÜÑŠ

Running back Christian McCaffrey ran for 184 yards in Week 3, the fourth-highest rushing output in franchise history. McCaffrey has averaged 71.9 yards per game on the ground. His 863 rushing yards rank seventh in the NFL, while his 5.29 yards per carry rank sixth.

McCaffrey has 28 rushing attempts of over 10 yards, tied for third in the NFL.

McCaffrey has scored 10 touchdowns in the past six games (five rushing, five receiving), the most in the NFL over that stretch.



McCaffrey needs 137 yards rushing yards to become the sixth Panther with a 1,000-yard rushing season.

#### PANTHER LEADERS / SINGLE-SEASON RUSHING YARDS / ALL-TIME Rush TDs **Plaver** Rush Att Rush Yds DeAngelo Williams, 2008 273 1.515 18 Stephen Davis, 2003 318 1.444 8 1.133 10 Jonathan Stewart, 2009 221 Anthony Johnson, 1996 300 1.120 6 7 DeAngelo Williams, 2009 216 1.117 Jonathan Stewart, 2015 242 989 6 DeShaun Foster, 2006 227 3 897 DeShaun Foster, 2005 2 205 879 DeShaun Foster, 2007 247 876 3 Christian McCaffrey, 2018 163 863 5



## **€-MÅ€ €ÅT€H£Š**

Christian McCaffrey is the franchise record-holder for most receptions (80), receiving yards (663) and receiving touchdowns (6) by a running back in a single season. Last season, he also set franchise records for most receptions by a rookie, scrimmage yards by a rookie (1,086), yards after catch by a rookie (593) and first downs by a rookie (57).

In Week 2 of 2018 at Atlanta, McCaffrey tied Steve Smith's franchise record for most receptions in a game with 14.

In Week 12 vs. Seattle, he became the first player in franchise history with 100+ rushing yards and 100+ receiving yards in the same game. In that game, he raised his single-game franchise record for receiving yards by a running back to 112. One week later, he became the first player in NFL history with five straight games of at least 50+ rushing yards and 50+ receiving yards.

This season, McCaffrey leads all NFL running backs with 663 receiving yards. McCaffrey and others are chasing Marshall Faulk's record of nine receiving touchdowns, the most by a running back in the modern era. Matt Forte holds the NFL record for receptions by a running back (102).

#### NFL LEADERS / REC YDS, RUNNING BACKS / 2018

Player	Receptions	Rec Yds	TDs	
Christian McCaffrey, Car.	80	663	6	
James White, N.E.	74	659	6	
Tarik Cohen, Chi.	59	659	4	



McCaffrey has 1,526 scrimmage yards through the season's first 12 games. He ranks fourth in the NFL in scrimmage yards and is first in franchise history for most scrimmage yards through 12 games.

He is on pace to break the Panthers franchise record for total scrimmage yards in a season (1,636) set by DeAngelo Williams in 2008.

McCaffrey currently has 243 offensive touches (80 receptions, 163 rushes). The franchise record is 332 set by Stephen Davis in 2003.





# GREG ämøng PÅNTH£RŠ

Greg Olsen is the Panthers all-time receiving yards leader among tight ends and the Panthers all-time receptions leader among tight ends. He is second among Panthers tight ends in career touchdowns (37) behind Wesley Walls (44).

#### PANTHERS CAREER REC. YARDS LEADERS

Player	Yds	Rec	TD	Seasons
Steve Smith, WR	12,197	836	67	2001-13
M. Muhammad, WR	9,255	696	50	1996-2009
Greg Olsen, TE	5,866	472	<i>37</i>	2011-
Wesley Walls, TE	3,902	324	44	1996-2002
Mark Carrier, WR	2,547	176	13	1995-98

Olsen ranks third in franchise history with 10 100-yard receiving games in the regular season.

#### PANTHERS CAREER 100-YARD RECEIVING GAMES

Player	Games	Single-Game High
Steve Smith, WR	43	218
M. Muhammad, WR	27	192
Greg Olsen, TE	10	181

# d1ffērēñt ßäćkgrøūñdš

Carolina's reserve tight ends Chris Manhertz and Ian Thomas are both physically gifted but come from limited college football experience.

Thomas was drafted by the Panthers in the fourth round of the 2018 Draft, despite only starting in one season at Indiana with 375 receiving yards in 2017. He had transferred from Nassau Community College where he was recruited for basketball.

Thomas earned his first career start in Week 2 at Atlanta as Greg Olsen was inactive with a foot injury. Thomas has since made 16 catches for 133 yards this season.

Manhertz didn't play college football at all, signing as an undrafted free agent with the Bills after four seasons as a basketball player at Canisius, where he finished fourth in school history with 789 career rebounds.

#### GREG äll-ţ1##ē

With 666 receptions, 7,847 receiving yards and 57 touchdown receptions in his career, tight end Greg Olsen ranks in the top 10 all-time among NFL tight ends in receptions and receiving yards and is tied for eighth in receiving touchdowns.

Olsen ranks seventh all-time among tight ends in receiving yards, fifth in receptions and eighth in touchdowns.

#### ALL-TIME NFL RECEIVING YARDS LEADERS, TIGHT ENDS

Player	Rec.	Yds	TD
Tony Gonzalez, 1997-2013	1,325	15,127	111
Jason Witten, 2003-17	1,152	12,448	68
Antonio Gates, 2003-	946	11,747	116
Shannon Sharpe, 1990-2003	815	10,060	62
Ozzie Newsome, 1978-90	662	7,980	47
Jackie Smith, 1963-78	480	7,918	40
Greg Olsen, 2007-present	666	7,847	<i>57</i>

Olsen ranks second in receiving yards (7,847) among active tight ends, trailing Antonio Gates (11,747). He ranks fourth among active tight ends with 57 receiving touchdowns.



Olsen and quarterback Cam Newton have connected for 35 touchdowns, sitting in third among all active quarterback-tight end duos.

#### NFL TIGHT END-QUARTERBACK COMBOS / ACTIVE

Players	Career Touchdowns
Philip Rivers/Antonio Gates	89
Tom Brady/Rob Gronkowski	79
Cam Newton/Greg Olsen	<i>35</i>
Alex Smith/Vernon Davis	32
Andy Dalton/Tyler Eifert	20

# **/**



# fūñćh wäÿ ūp

Devin Funchess ranks eighth all-time in career receiving yards as a Panther in his fourth season, just recently passing Ted Ginn, Jr. He has 2,210 yards on 159 catches with 21 receiving touchdowns.



He needs 176 receiving yards to pass Brandon LaFell for seventh place all-time in franchise history.

Funchess now ranks 10th in receptions and fifth in receiving touch-downs.

# €ūrt€ø Ŗ£TÜRÑŠ

2017 second-round draft pick Curtis Samuel saw his first action of 2018 in Week 5 against New York after he missed time with a medical illness. Samuel now has six total touchdowns on just 31 offensive touches. That ties for the NFL lead for fewest touches and at least six total touchdowns.

On his first touch of the season, Samuel broke several tackles to go 25 yards for his first career touchdown.

In Carolina's fourth quarter comeback at Philadelphia, Samuel scored his first rushing touchdown on a 14-yard end around.

Samuel then scored a rushing and receiving touchdown against Tampa Bay in Week 9, becoming the first Panthers wide receiver to do both in the same game since Kevshawn Johnson in 2006.




# D£ÑÑΊTØÑ wøñţ štøp

DJ Moore made the most of his first reception as a Panther in Week 2 at Atlanta. He took a 17-yard pass and then went another 34 yards after the catch for a 51-yard touchdown in the fourth quarter. At Detroit in Week 11, Moore had an 82-yard reception as part of a 157-yard receiving day, the most by a Panthers rookie wide receiver in franchise history.

Moore then tallied 91 receiving yards the next week against Seattle. His 248 receiving yards marked the most by a Panthers rookie wide receiver over any two-game stretch in franchise history.

Moore ranks second among NFL wide receivers in yards after the catch per reception with 8.0 (min. 15 receptions).



Moore also has 150 rushing yards with an average of 13.6 per rush. He has 6.1 yards after per contact per rush, the most in the NFL (min. 6 rushes). He is second in the NFL in rushing yards by wide receivers.

Moore's rushing yards have already set a new franchise record for rushing yards by a Panthers wide receiver in a season. He has the most scrimmage yards by any rookie wide receiver in the NFL this season, and the second-most by any rookie wide receiver in franchise history (Kelvin Benjamin, 1,008 - 2014).

#### NFL LEADERS / SCRIMMAGE YARDS / ROOKIE WR

Player	Scrimmage Yds 759	Rec Yds	Rush Yds
DJ Moore, Car.		609	150
Calvin Ridley, Atl.	674	647	27
Christian Kirk, Ariz.	625	590	35



Jarius Wright has made 28 receptions for 301 yards and one touchdown for the Panthers in 2018. Of his 28 catches, 11 have come on third or fourth down which have converted nine first downs.

Wright's nine receiving first down conversions on 3rd/4th down lead the Panthers.





# KÜ£€HŁ¥ ţhē ߣŠT

Since entering the NFL in 2012, press box crews have credited linebacker Luke Kuechly with 918 tackles, the most in the NFL over that stretch.

#### NFL TACKLE LEADERS / SINCE 2012 (Press Box Stats)

Player	Tot	Sol	Ast
Luke Kuechly, Car.	918	<i>564</i>	331
Bobby Wagner, Sea.	875	485	343
Lavonte David, T.B.	847	531	234

Kuechly ranks fourth in career tackles among all currently active players in the NFL.

Kuechly has the most tackles (press box) over any player's first seven seasons played. His 9.4 tackles per game (press box) rank as the second-highest average (Zach Thomas - 9.8) in NFL history (min. 50 games played).



After film review, Panthers' coaches have credited Kuechly with 1,051 career tackles, second-most in team history. He recently joined Thomas Davis as the only two players in franchise history with 1.000 career tackles (coaches film).

He is the only player in franchise history with more than 100 tackles in each of his first seven seasons as a Panther, including a team-record 205 stops as a rookie in 2012.

# ţhē MÅ¥ØR R£TÜRÑŠ

Thomas Davis is the Panthers all-time leading tackler with 1,220 stops according to coaches film.

According to press box stats, Davis has 1,049 tackles, ranking 22nd all-time among all players in NFL history and second among active players. Davis has played in 172 career games, 13th among all active NFL defensive players.

#### PANTHERS CAREER LEADERS, TACKLES (coaches film)

Player	Tackles	Seasons
Thomas Davis	1,228	2005-pres
Luke Kuechly	1,051	2012-pres
Mike Minter	953	1997-2006
Ion Beason	701	2007-13

# ߣTT£Ŗ̄ ţhäñ äłł ţhē R£ŠT

In 2017, Luke Kuechly grabbed three interceptions leading all Panthers and tying for first in the NFL in picks among linebackers.

Kuechly added two opponent fumble recoveries for five total takeaways, tying for the most among linebackers in the NFL in 2017.

Since entering the league in 2012, Luke Kuechly has tallied 16 interceptions, the most among NFL linebackers during that time.

Teammate Thomas Davis ranks behind only Kuechly during that time with 10.

#### NFL LEADERS, LINEBACKERS, INTERCEPTIONS, 2012-18

Team	INTS
Luke Kuechly, Car.	16
Thomas Davis, Car.	10
Lavonte David, T.B.	10
Kiko Alonso, Mia.	10

Since 2012, Kuechly also has the lead in total takeaways (24) among linebackers, tallying 16 interceptions and eight opponent fumble recoveries.

#### NFL LEADERS, LINEBACKERS, TOTAL TAKEAWAYS, 2012-18

<b>Total Takeaways</b>
24
22
18
17
16

# ŠHÅ9 ÅTTÅ€K

Shaq Thompson had the chance to start in place of Thomas Davis for the first four games as Davis served a suspension. A 2015 draft pick, Thompson is second on the team with 78 total tackles and three sacks and seven quarterback pressures.

He had a career-high 13 tackles against Baltimore.







## ₽£₽ €ŁØŠÎÑG ÎÑ

Julius Peppers currently ranks fourth all-time in NFL history with 158.5 career sacks, trailing Kevin Greene by 1.5 sacks. He is Carolina's all-time leader in sacks with 96.0 of his career sacks coming as a Panther.

Peppers has at least seven sacks in 15 of his 16 NFL seasons (he has four in 2018).

He has the most sacks of any active NFL player, and he is the only player in NFL history with 150 sacks and 10 or more interceptions.

Three of the top four sack artists in NFL history played for the Panthers at some point.

#### **NFL CAREER SACK LEADERS**

Player	Sacks	Seasons
Bruce Smith	200.0	1985-2003
Reggie White	198.0	1985-2000
Kevin Greene	160.0	1986-99
Julius Peppers	158.5	2002-present









Three of the top four sack artists in NFL history played for the Panthers at one point in their career.

# ₽£₽₽£RÎÑG ţhē 9ß

Julius Peppers had three pass deflections against Tampa Bay in Week 9, tying Carlos Dunlap for the most by a defensive end in a single game this year.

For his career, Peppers has been credited with 80 career pass deflections.

Since that stat has been tracked since 2000, Peppers is second among all defensive linemen, trailing Jason Taylor's 83 career pass deflections

Peppers has 48 pass deflections as a Panther, which is tied for fifth in franchise history among all positions.

# FŖĀZΣR FØR€£Š FÜMߣ£Š

Julius Peppers is Carolina's all-time leader in forced fumbles (33), and has two in the last two games in 2018. In his career, he has 51 forced fumbles, good for second in the NFL since 2000. Peppers needs two forced fumbles to pass Robert Mathis (52) for most forced fumbles since 2000.

#### NFL LEADERS. FORCED FUMBLES. SINCE 2000

Player	FF	Seasons
Robert Mathis	52	2003-16
Julius Peppers	51	2002-pres
John Abraham	48	2000-14
Dwight Freeney	47	2002-17

#### PANTHERS CAREER LEADERS, FORCED FUMBLES

Player	FF	Seasons
Julius Peppers	33	2002-09; 2017-pres.
Charles Johnson	20	2007-17
Thomas Davis	16	2005-pres.
Mike Minter	16	1997-2006
Mike Rucker	14	1999-2007

#### ŁØÑG£ŨÎT¥

Julius Peppers is the longest tenured and oldest active defensive player in the NFL, tallying 262 career games played in the regular season and another 18 career playoff games. He has also played in 170 consecutive games, one behind Brandon Carr for the most by any active defensive player.

Peppers is moving up the all-time charts for career games played by a defensive player (regular season). He ranks sixth among all-time defenders, trailing Junior Seau. Jim Marshall holds the record for most career games by a defensive end with 282.

#### NFL CAREER LEADERS / GAMES PLAYED / DEFENDERS

Player	GP	Seasons
Darrell Green	295	1983-2002
Jim Marshall	282	1960-1979
Bruce Smith	279	1985-2003
Clay Matthews Jr.	278	1978-1996
Junior Seau	268	1990-2009
Julius Peppers	<i>262</i>	2002-pres.



#### **D**EFENSIVE LINE



# šūpēr MÅŖÎØ

Defensive end Mario Addison set new career bests in 2017, finishing tied for the team lead in sacks with 11, tying for 11th overall in the NFL.

Addison has recorded 27.0 sacks over his last 35 games, dating back to a 2016 game at the Los Angeles Rams (11/6/16). He is tied for sixth in the NFL in sacks over that span.



#### NFL SACK LEADERS / SINCE NOV. 6, 2016

Player	Sacks
Chandler Jones, Ariz.	35.0
Aaron Donald, LAR	32.5
Cameron Jordan, N.O.	28.0
Von Miller, Den.	27.5
Calais Campbell, Jac.	27.5
Mario Addison, Car.	27.0
Danielle Hunter, Minn.	27.0

Addison started as an undrafted free agent out of Troy, signing with the Chicago Bears in 2011 and landing on the Panthers in 2012.

He has 44.5 career sacks which ranks third in the NFL among active players that were undrafted free agents. Addison now ranks fourth in franchise history in sacks.

#### NFL SACK LEADERS / ACTIVE / UNDRAFTED

Player	Seasons	Career Sacks
Cameron Wake, Mia.	10	95.5
Michael Bennett, Phi.	10	59.5
Mario Addison, Car.	8	44.5

#### NØ 1ØV£

Defensive tackle Kyle Love made several big plays in the month of October. He had a forced fumble and fumble recovery at Philadelphia, including recovering the ball on the game-sealing play. Against Baltimore, he had a tackle for loss with a jarring hit that forced another fumble.

Love ranks second in the NFL among interior defensive linemen with his two forced fumbles this season. According to coaches stats, he has 11 quarterback pressures, second-most on the team.

# ΚK

Since the start of 2015, Short has 27.5 sacks, tied for third in the NFL by a defensive tackle over the past four seasons.



#### NFL DEFENSIVE TACKLE SACK LEADERS / 2015-18

Team	Sacks
Aaron Donald, L.AR	46.5
Geno Atkins, Cin.	36.0
Kawann Short, Car.	27.5
Gerald McCoy, T.B.	27.5

# £F£ did 1ţ

Defensive end Efe Obada made the most of his first career game in the NFL in Week 3 against Cincinnati. Obada earned NFC Defensive Player of the Week honors after he registered an interception, a sack, two quarterback hurries and a pass deflection in just 19 total snaps. He was part of a defense that recorded four interceptions and limited the Bengals to just 66 rushing yards. He then had another sack at Tampa Bay in Week 13.

In August, Obada became the first player from the NFL International Pathway Program to make an active roster.

Obada came to America from London in 2015 when he signed to the Dallas Cowboys practice squad despite only playing organized American football for just five games previously with the London Warriors. He was assigned to the Panthers practice squad in 2017 as a practice squad exemption as part of the Pathway Program.





## ₽Ø₽Š gøţ ēm

Safety Mike Adams joined the Panthers as a free agent before the 2017 season and had two interceptions last year to go with two fumble recoveries, one forced fumble and 75 total tackles.

Adams has 17 interceptions over the last five seasons, third-most in the NFL in that span, despite entering his 15th season in 2018.

#### NFL INDIVIDUAL LEADERS, INTERCEPTIONS, 2014-2018

Player	Interceptions
Marcus Peters, LA-R	21
Reggie Nelson, Oak.	20
Mike Adams, Car.	17
Three others	16

Adams has had a prolific career in recording takeaways, both by interception and fumble recovery. Over his career, Adams has tallied 46 takeaways (30 interceptions, 16 fumble recoveries). That mark leads all active defensive players.

#### NFL LEADERS, TOTAL TAKEAWAYS, ALL-TIME, ACTIVE PLAYERS

Player	INTs	FRs	Total Takeaways
Mike Adams, Car.	<i>30</i>	16	46
Reggie Nelson, Oak.	38	7	45
Tramon Williams, G.B.	32	9	41

Adams (16) and teammate Julius Peppers (20) rank first and second in career fumble recoveries among active players.



# Ɗ-jäćkēd Ü₽

Rookie cornerback Donte Jackson secured two interceptions against the Bengals, including one in the fourth quarter that helped seal the team's victory. Jackson also added eight tackles (coaches film) to his stat line.

Jackson is now tied for fourth in the NFL with four interceptions on the

The Panthers record for interceptions by a rookie is six by Chris Gamble in 2004.

#### **NFL LEADERS / INTERCEPTIONS / 2018**

Player	INT
Xavien Howard, Mia.	7
Damontae Kazee, Atl.	6
Kyle Fuller, Chi.	6
Donte Jackson, Car.	4









# GÅÑØŁØ GÅÑØ

Kicker Graham Gano had 121 points in 2017, his fifth consecutive season with at least 100 points scored. He converted 29-of-30 field goal attempts with his only miss coming from 55 yards. This season, he has hit 14-16 field goals, including three from more than 50 yards.

Gano has 742 points in his Panthers career (2012-present), the second-most in franchise history. John Kasay (1,482 from 1995-2010) is the franchise's all-time leader.

#### CAROLINA PANTHERS CAREER LEADERS, POINTS SCORED

Player	Points	Seasons
John Kasay, K	1,482	1995-2010
Graham Gano, K	<i>742</i>	<i>2012-18</i>
Steve Smith, WR	454	2001-13
Cam Newton, QB	<i>352</i>	2011-18



Over the past two seasons, Gano is third in the NFL with a field goal percentage of 93.5, hitting 43-of-46 field goals.

#### **FG% LEADERS / NFL / 2017-18 (min. 10 attempts)**

Player	FG-FGA	Pct.	
Robbie Gould, S.F.	62-65	95.4	
Jason Sanders, Mia.	16-17	94.1	
Graham Gano, Car.	43-46	93.5	

Gano ranks second in franchise history with an all-time field goal percentage of 85.7. His 2017 season of 96.7 percent (29-30) led the NFL and set the franchise single-season record.

#### FG% LEADERS / PANTHERS / ALL-TIME (min. 10 attempts)

Player	FG-FGA	Pct.
Joe Nedney, 2000	26-28	92.9
Graham Gano, 2012-18	165-193	<i>85.5</i>
John Kasay, 1995-10	351-424	82.8

# ₽ÅŁÅRD¥ 1šţ øñ ₽FF

Punter Michael Palardy finished the 2017 season with a franchise record for net punting average at 42.4, a mark that ranked sixth in the league. Palardy uncorked a career-long 63-yard punt at the New York Jets (11/27/17).



This season, Palardy has a net average of 41.5 with a gross of 46.0. He has landed 20 punts inside the 20-yard line with four touchbacks. According to Pro Football Focus, Palardy leads the NFL with a punter grade of 79.1.

# Š₽£€ÎÅŁÎŠTŠ

The Panthers special teams have held opponents to an average starting field position of 26.6, ranking eighth in the NFL.

The unit recovered a muffed punt for a touchdown by Colin Jones in the second quarter of Week 5 against the New York Giants.







# Š₩££T €ÅŖØŁÎÑÅ

The Carolina Panthers active roster and coaching staff has a distinctive local feel. Three coaches and five players either hail from North Carolina or South Carolina or played collegiately in the Carolinas.

#### Coaches with ties to the Carolinas (3)

Coach

Jerricho Cotchery Joe Kenn Travelle Wharton **Position** 

**Assistant Wide Receivers** Strength and Conditioning Assistant Offensive Line

Hometown/College North Carolina State

Wake Forest

Fountain Inn, S.C. / South Carolina

Players with ties to the Carolinas (4)

Player Travaris Cadet Captain Munnerlyn Julius Peppers

Andre Smith

**Position Running Back** Cornerback Defensive End Hometown/College Appalachian State South Carolina Bailey, N.C. / North Carolina

Linebacker North Carolina

# ŖØŠT£ŖŖÜÑDØ₩Ñ

Here's a look at Carolina's roster breakdown.

Rookies and first-year players Players with three years or less NFL experience 23 Players age 30 or older 14 Players drafted by Carolina 25 Average age 29

Other roster notables

Original Draftees 29-Armah, Artis-Payne, Barner, Bradberry, Butler, Carter Jr., Davis, Elder, Funchess, Gaulden, Haynes, Jackson, R. Kalil, Kuechly, Mayo, McCaffrey, Moore, Moton, Munnerlyn, Newton, Peppers,

Samuel, Short, Silatolu, Smith, Thomas, Thompson, Turner, Williams

Oldest Player on roster Julius Peppers - 38 years old (1/18/80) Youngest Player on roster Andre Smith - 21 years old (4/20/97) Most experience 17 seasons, Julius Peppers

Tallest player(s) on roster Shortest player(s) on roster

The college that is represented the most:

Players not from FBS schools

Julius Peppers - 6'7" Captain Munnerlyn - 5'9" Maryland/LSU - 3 players

7-Mike Adams (Delaware), Alex Armah (West Georgia), James Bradberry (Samford), Travaris Cadet (Appalachian State), Chris Manhertz (Canisius),

Amini Silatolu (Midwestern State), Greg Van Roten (Penn)



# CAROLINA PANTHERS 2018 TRANSACTIONS



2-Jan 8-Jan	CB DE	Lorenzo Doss Efe Obada	Reserve/Future signing Reserve/Future signing	25-Jul	DE	Bryan Cox Jr.	Placed on physically unable to perform list (ankle)
8-Jan	WR	Jamaal Jones	Reserve/Future signing	25-Jul	WR	Fred Ross	Placed on physically unable to perform list
8-Jan	G	Dorian Johnson	Reserve/Future signing	1 1	DE	Dryan Cay Ir	(hip)
8-Jan 8-Jan	WR LB	Austin Duke Richie Brown	Reserve/Future signing Reserve/Future signing	1-Aug 1-Aug	DE WR	Bryan Cox Jr. Curtis Samuel	Passed physical Passed physical
8-Jan	TE	Evan Baylis	Reserve/Future signing	1-Aug 1-Aug	CB	Ross Cockrell	Placed on injured reserve (leg)
8-Jan	WR	Rasheed Bailey	Reserve/Future signing	1-Aug	T	Adam Bisnowaty	Claimed off waivers (DET)
8-Jan	S	Damian Parms	Reserve/Future signing	5-Aug	DE	Julius Peppers	Passed physical
8-Jan	TE	Kent Taylor	Reserve/Future signing	7-Aug	WR	Fred Ross	Passed physical
8-Jan	S	Dezmen Southward	Reserve/Future signing	7-Aug	DT	Ashaad Mabry	Waived
8-Jan	CB	Zack Sanchez	Reserve/Future signing	7-Aug	DE	Sterling Bailey	Free agent signing
29-Jan	G	Greg Van Roten	Extension signing	12-Aug	DB	Alex Carter	Free agent signing
26-Feb	TE	John Theus	Waived	12-Aug	S	Damian Parms	Injured reserve
26-Feb	S	Kurt Coleman	Released	15-Aug	DE	Karter Schult	Waived
26-Feb	DE	Charles Johnson	Released	15-Aug	DE	Kiante Anderson	Free agent signing
28-Feb	RB	Jonathan Stewart	Released	19-Aug	TE	Jason Reese	Free Agent signing
6-Mar 7-Mar	K CB	Graham Gano Teddy Williams	Extension signing Released	19-Aug 20-Aug	WR WR	Fred Ross Fred Ross	Waived with injury designation Cleared waivers and placed on injured reserve
9-Mar	DT	Drew Iddings	Extension signing	20-Aug 21-Aug	G	Kyle Bosch	Waived
14-Mar	DE	Julius Peppers	Extension signing  Extension signing	31-Aug	TE	Chris Manhertz	Passed physical
14-Mar	CB	Daryl Worley	Traded to Philadelphia in exchange for WR	1-Sep	RB	Kenjon Barner	Released
2	0.5	24.7	Torrey Smith	1-Sep	WR	Rasheed Bailey	Waived
14-Mar	WR	Torrey Smith	Acquired in a trade with Philadelphia in	1-Sep	DE	Sterling Bailey	Waived
		ŕ	exchange for CB Daryl Worley	1-Sep	TE	Evan Baylis	Waived
16-Mar	DT	Dontari Poe	Unrestricted free agent signing (Atlanta)	1-Sep	T	Adam Bisnowaty	Waived
16-Mar	TE	Zach Banner	Claimed off waivers (Cleveland)	1-Sep	LB	Richie Brown	Waived
20-Mar	WR	Jarius Wright	Free agent signing	1-Sep	DB	Alex Carter	Waived
23-Mar	T	Jeremiah Sirles	Free agent signing	1-Sep	Ţ	Blaine Clausell	Waived
23-Mar	CB	Ross Cockrell	Unrestricted free agent signing (New York	1-Sep	S	Demetrious Cox	Waived
22 Mar	c	DalMarria Caaray	Giants)	1-Sep	T	Quinterrius Eatmon	Waived
23-Mar 26-Mar	S T	Da'Norris Searcy Amini Silatolu	Free agent signing Free agent signing	1-Sep 1-Sep	LB CB	Chris Frey LaDarius Gunter	Waived Waived
26-Mar	CB	LaDarius Gunter	Free agent signing	1-Sep	WR	Bug Howard	Waived
16-Apr	QB	Taylor Heinicke	Claimed off waivers (Houston)	1-Sep	T	Norman Price	Waived
26-Apr	TE	Greg Olsen	Extension signing	1-Sep	TE	Jason Reese	Waived
26-Apr	WR	DJ Moore	Drafted (1)	1-Sep	TE	Cam Serigne	Waived
27-Apr	CB	Donte Jackson	Drafted (2)	1-Sep	DT	Tracy Sprinkle	Waived
27-Apr	S	Rashaan Golden	Drafted (3)	1-Sep	T	Corey Robinson	Acquired in a trade with Philadelphia in
28-Apr	TE	lan Thomas	Drafted (4a)				exchange for an undisclosed 2020 draft pick
28-Apr	DE	Michael Haynes	Drafted (4b)	1-Sep	DE	Zach Moore	Released
28-Apr	LB	Jermaine Carter Jr.	Drafted (5)	1-Sep	S	Dezmen Southward	Released
28-Apr 28-Apr	LB DT	Andre Smith	Drafted (7a)	1-Sep 1-Sep	QB DE	Kyle Allen	Waived Waived
1-May	TE	Kendrick Norton Kent Taylor	Drafted (7b) Waived	1-Sep 1-Sep	RB	Kiante Anderson Reggie Bonnafon	Waived
1-May	T	Korren Kirven	Free agent signing	1-Sep	CB	Lorenzo Doss	Waived
7-May	RB	CJ Anderson	Free agent signing	1-Sep	WR	Austin Duke	Waived
8-May	RB	Elijah Hood	Claimed off waivers (OAK)	1-Sep	WR	Mose Frazier	Waived
10-May	RB	Fozzy Whittaker	Placed on injured reserve (knee)	1-Sep	С	Kyle Friend	Waived
11-May	RB	Kenjon Barner	Free agent signing	1-Sep	QB	Garrett Gilbert	Waived
11-May	DT	Tracy Sprinkle	Free agent signing	1-Sep	DE	Daeshon Hall	Waived
11-May	LB	Chris Frey	Free agent signing	1-Sep	G	Taylor Hearn	Waived
11-May	RB	Reggie Bonnafon	Free agent signing	1-Sep	G	Dorian Johnson	Waived
11-May	QB	Kyle Allen	Free agent signing	1-Sep	WR	Jamaal Jones	Waived
11-May	G G	Brendan Mahon Taylor Hearn	Free agent signing	1-Sep 1-Sep	CB	Cole Luke Kendrick Norton	Waived Waived
11-May 11-May	G	Kyle Bosch	Free agent signing Free agent signing	1-Sep 1-Sep	DT TE	Jason Vander Laan	Waived
14-May	WR	Russell Shepard	Released	1-Sep	RB	Elijah Hood	Placed on injured reserve (knee)
14-May	CB	Zack Sanchez	Waived with injury settlement	1-Sep	CB	Kevon Seymour	Placed on injured reserve (shoulder)
14-May	DE	Karter Schult	Free agent signing	1-Sep	T	Jeremiah Sirles	Placed on injured reserve (hamstring)
14-May	CB	Kyle Friend	Free agent signing	2-Sep	RB	Reggie Bonnafon	Practice squad signing
14-May	G	Quinterrius Eatmon	Free agent signing	2-Sep	QB	Kyle Allen	Practice squad signing
14-May	WR	Bug Howard	Free agent signing	2-Sep	WR	Mose Frazier	Practice squad signing
21-May	T	Korren Kirven	Waived	2-Sep	DT	Kendrick Norton	Practice squad signing
21-May	TE	Jason Vander Laan	Free agent signing	2-Sep	DE	Kiante Anderson	Practice squad signing
21-May	DT	Ashaad Mabry	Free agent signing	2-Sep	CB	Cole Luke	Practice squad signing
31-May	T	Zach Banner	Waived	2-Sep	S	Dezmen Southward	Practice squad signing
4-Jun 25-Jul	G DT	Norman Price	Free agent signing Waived	2-Sep 2-Sep	G TE	Taylor Hearn Jason Vander Laan	Practice squad signing
25-Jul 25-Jul	TE	Drew Iddings Cam Serigne	Free agent signing	2-Sep 2-Sep	G	Dorian Johnson	Practice squad signing Practice squad signing
25-Jul 25-Jul	WR	Curtis Samuel	Placed on non-football injury list (ankle)	2-Sep 3-Sep	u T	Matt Kalil	Placed on injured reserve (knee)
25-Jul	DE	Julius Peppers	Placed on physically unable to perform list	3-Sep 3-Sep	CB	Lorenzo Doss	Free agent signing
> > 41		· ······· · oppoio	(shoulder)	4-Sep	CB	Josh Hawkins	Practice squad signing
			· · · · · · · · · · · · · · · · · · ·				
25-Jul	TE	Chris Manhertz	Placed on physically unable to perform list	4-Sep	DE	Kiante Anderson	Practice squad injured



# CAROLINA PANTHERS 2018 TRANSACTIONS (cont.)



4-Sep	CB	Josh Hawkins	Practice squad signing
6-Sep	DT	Kendrick Norton	Released from practice squad
6-Sep	QB	Connor Cook	Practice squad signing
6-Sep	T	Jeremiah Sirles	Released/injury settlement
10-Sep	DE	Kiante Anderson	Released/injury settlement
10-Sep	QB	Josh Allen	Released from practice squad
10-Sep	DT	Kendrick Norton	Practice squad signing
11-Sep	S	Dezmen Southward	Released from practice squad
11-Sep	WR	DeAndrew White	Practice squad signing
12-Sep	T	Daryl Williams	Placed on injured reserve (knee)
12-Sep	T	Chris Clark	Free agent signing
21-Sep	S	Da'Norris Searcy	Placed on injured reserve (concussion)
22-Sep	CB	Josh Hawkins	Signed to active roster from practice squad
24-Sep	S	Dezmen Southward	Practice squad signing
25-Sep	T	Marshall Newhouse	Acquired in a trade with Buffalo in exchange
			for an undisclosed future draft choice
25-Sep	T	Corey Robinson	Waived
26-Sep	WR	Fred Ross	Waived from injured reserve
27-Sep	S	Eric Reid	Free agent signing
27-Sep	CB	Lorenzo Doss	Waived
1-0ct	CB	Lorenzo Doss	Practice squad signing
1-0ct	WR	DeAndrew White	Released from practice squad
8-0ct	LB	Thomas Davis	Returned from suspension
8-0ct	LB	Thomas Davis	Roster Exemption
9-0ct	QB	Connor Cook	Released from practice squad
9-0ct	LB	Brandon Chubb	Practice squad signing
12-0ct	LB	Thomas Davis	Activated from roster exemption
12-0ct	LB	Jared Norris	Placed on injured reserve (toe)
30-0ct	S	Dezmen Southward	Released from practice squad
30-0ct	QB	Kyle Allen	Practice squad signing
12-Nov	RB	CJ Anderson	Waived
13-Nov	RB	Travaris Cadet	Free agent signing
14-Nov	CB	Josh Hawkins	Waived
15-Nov	RB	Kenjon Barner	Claimed off waivers (New England)
27-Nov	WR	Damiere Byrd	Placed on injured reserve (arm)
27-Nov	СВ	Lorenzo Doss	Signed to active roster from practice squad
27-Nov	CB	Josh Thornton	Practice squad signing
28-Nov	S	Da'Norris Searcy	Returned to practice/designated to return
_0 1100	•	24 .101110 00410)	notanios to practice acongnates to return



#### CAROLINA PANTHERS 2018 UNOFFICIAL DEPTH CHART



			OFFENSE	
WR	17 Devin Funchess	13 Jarius Wright		
LT	74 Chris Clark	71 Marshall Newhouse		
LG	73 Greg Van Roten	65 Amini Silatolu	63 Brendan Mahon	
C	67 Ryan Kalil	69 Tyler Larsen		
RG	70 Trai Turner	65 Amini Silatolu		
RT	72 Taylor Moton	71 Marshall Newhouse		
TE	88 Greg Olsen	82 Chris Manhertz	80 Ian Thomas	
WR	11 Torrey Smith	12 DJ Moore	10 Curtis Samuel	
QB	1 Cam Newton	6 Taylor Heinicke		
FB	40 Alex Armah			
RB	22 Christian McCaffrey	34 Cameron Artis-Payne	38 Travaris Cadet	23 Kenjon Barner
			DEFENSE	
DE	97 Mario Addison	94 Efe Obada	98 Marquis Haynes	
DT	99 Kawann Short	93 Kyle Love		
DT	95 Dontari Poe	92 Vernon Butler		
DE	90 Julius Peppers	96 Wes Horton	91 Bryan Cox Jr.	
SLB	54 Shaq Thompson	56 Jermaine Carter Jr.	57 Andre Smith	
MLB	59 Luke Kuechly	55 David Mayo		
WLB	58 Thomas Davis	53 Ben Jacobs		
LCB	24 James Bradberry	41 Captain Munnerlyn		
RCB	26 Donte Jackson	35 Corn Elder	31 Lorenzo Doss	
SS	25 Eric Reid	42 Colin Jones		
FS	29 Mike Adams	28 Rashaan Gaulden		
		SF	PECIAL TEAMS	
PK	9 Graham Gano			
P	5 Michael Palardy			
K0	9 Graham Gano			
Н	5 Michael Palardy			
PR	23 Kenjon Barner	12 DJ Moore	22 Christian McCaffrey	26 Donte Jackson
KOR	23 Kenjon Barner	10 Curtis Samuel	12 DJ Moore	22 Christian McCaffrey
LS	44 J.J. Jansen			
ROOKIES <u>L</u>	<u> Inderlined</u>			

#### PANTHERS COACHING STAFF

Ron Rivera (head coach); Norv Turner (offensive coordinator); Eric Washington (defensive coordinator); Chase Blackburn (special teams coordinator); Jerricho Cotchery (assistant wide receivers); Heath Farwell (assistant special teams); Pete Hoener (tight ends); Joe Kenn (strength and conditioning); John Matsko (running game coordinator); Sam Mills III (assistant defensive line); Vincent Rivera (defensive quality control); Richard Rodgers (secondary); Steve Russ (linebackers); Jim Skipper (running backs); Lance Taylor (wide receivers); Drew Terrell (offensive quality control); Scott Turner (quarterbacks); Travelle Wharton (assistant offensive line).

#### PANTHERS PRONUNCIATION

Michael PALARDY.....pah-LAR-dee



											<u>N</u>
No	Name	Pos	Ht	Wt	DOB	Age	Ехр	College	Hometown	How Aca	GP/GS/DNP/INA
29	Adams, Mike	S	5-11	205	03/24/81	37	15	Delaware	Wayne, N.J.	UFA '17 (IND)	12/12/0/0
97	Addison, Mario	DE	6-3	260	09/06/87	31	8	Troy	Tarrant, Ala.	FA '12	12/12/0/0
40	Armah, Alex	FB	6-2	255	05/17/94	24	2	West Georgia	Lawrenceville, Ga.	D6 '17	12/1/0/0
34 23	Artis-Payne, Cameron Barner, Kenjon	RB RB	5-10 5-9	215 195	06/23/90 04/28/89	28 29	4 5	Auburn Oregon	Harrisburg, Pa. Riverside, Calif.	D5b '15 WV '18 (NE)	5/0/0/7 1/0/0/2
24	Bradberry, James	CB	6-1	212	08/04/93	25	3	Samford	Pleasant Grove. Ala.	D2 '16	12/12/0/0
92	Butler, Vernon	DT	6-4	330	06/04/94	24	3	Louisiana Tech	Summit, Miss.	D1 '16	11/0/0/1
38	Cadet, Travaris	RB	6-1	210	02/01/89	29	7	Appalachian State	Miami, Fla.	FA '18	0/0/0/3
56	Carter Jr, Jermaine	LB	6-1	225	01/14/95	23	R	Maryland	Rockville, Md.	D5 '18	12/0/0/0
74	Clark, Chris	T	6-5	305	10/01/85	33	9	Southern Mississippi	New Orleans, La.	FA '18	11/11/0/0
91	Cox Jr., Bryan	DE	6-3	270	06/25/94	24	2	Florida	Ft. Lauderdale, Fla.	FA '17	6/0/0/6
58 31	Davis, Thomas Doss, Lorenzo	LB CB	6-1 5-11	235 185	03/22/83 04/22/94	35 24	14 4	Georgia Tulane	Shellman, Ga. New Orleans, La.	D1 '05 FA '18	8/8/0/0 1/0/0/3
35	Elder, Corn	CB	5-11	185	10/09/94	24	2	Miami	Nashville, Tenn.	D5 '17	9/0/0/3
17	Funchess, Devin	WR	6-4	225	05/21/94	24	4	Michigan	Farmington, Mich.	D2 '15	11/11/0/1
9	Gano, Graham	K	6-2	202	04/09/87	31	9	Florida State	Cantonment, Fla.	FA '12	12/0/0/0
28	Gaulden, Rashaan	S	6-1	200	01/23/95	23	R	Tennessee	Spring Hill, Tenn.	D3 '18	11/0/0/1
98	Haynes, Marquis	DE	6-2	235	12/16/93	24	R	Mississippi	Jacksonville, Fla.	D4b '18	3/0/0/9
6	Heinicke, Taylor	QB DE	6-1 6-5	210 265	03/15/93 12/17/89	25 28	3 6	Old Dominion	Lawrenceville, Ga.	FA ' 18 FA '16	4/0/8/0 12/4/0/0
96 26	Horton, Wes Jackson, Donte	CB	5-10	180	12/17/89	28 23	b R	Southern California Louisiana State	Sherman Oaks, Calif. Metarie, La.	D2 '18	12/4/0/0
53	Jacobs, Ben	LB	6-4	240	04/17/88	30	4	Fresno State	Las Vegas, Nev.	FA '16	12/0/0/0
44	Jansen, JJ	LS	6-2	235	01/20/86	32	11	Notre Dame	Phoenix, Ariz.	TR '09 (GB)	12/0/0/0
42	Jones, Colin	S	6-0	205	10/27/87	31	8	Texas Christian	Bridgeport, Texas	TR '12 (SF)	12/1/0/0
67	Kalil, Ryan	С	6-2	300	03/29/85	33	12	Southern California	Corona, Calif.	D2b '07	12/12/0/0
59	Kuechly, Luke	LB	6-3	238	04/20/91	27	7	Boston College	Cincinnati, Ohio	D1 '12	12/12/0/0
69	Larsen, Tyler	С	6-4	325	07/08/91	27	3	Utah State	Sandy, Utah	FA '16	12/2/0/0
93 63	Love, Kyle Mahon, Brendan	DT G	6-1 6-4	310 320	11/18/86 01/17/95	32 23	7 R	Mississippi State Penn State	College Park, Ga. Randolph, N.J.	FA '16 FA '18	12/0/0/0 2/0/0/10
82	Manhertz, Chris	TE	6-6	255	04/10/92	26	3	Canisius	New York, N.Y.	WV '16 (NO)	12/2/0/0
55	Mayo, David	LB	6-2	245	08/08/93	25	4	Texas State	Scappoose, Ore	D5a '15	12/3/0/0
22	McCaffrey, Christian	RB	5-11	205	06/07/96	22	2	Stanford	Highlands Ranch, Colo.	D1 '17	12/12/0/0
12	Moore, DJ	WR	6-0	210	04/14/97	21	R	Maryland	Philadelphia, Pa.	D1 '18	12/6/0/0
72	Moton, Taylor	T	6-5	325	03/18/94	24	2 10	Western Michigan	Okemos, Mich.	D2b '17	12/12/0/0
41 71	Munnerlyn, Captain Newhouse, Marshall	CB T	5-9 6-4	195 330	04/10/88 09/29/88	30 30	9	South Carolina Texas Christian	Mobile, Ala. Dallas, Texas	UFA '17 (MIN) TR '18 (BUF)	12/4/0/0 7/0/2/0
1	Newton, Cam	QB	6-5	245	05/11/89	29	8	Auburn	College Park, Ga.	D1 '11	12/12/0/0
94	Obada, Efe	DE	6-6	265	04/13/92	26	1	none	London, England	FA '17	8/0/0/4
88	Olsen, Greg	TE	6-5	255	03/11/85	33	12	Miami (Fla.)	Wayne, N.J.	TR '11 (CHI)	9/9/0/3
5	Palardy, Michael	Р	5-11	200	07/06/92	26	3	Tennessee	Fort Lauderdale, Fla.	FA '16	12/0/0/0
90	Peppers, Julius	DE	6-7	295	01/18/80	38	17	North Carolina	Bailey, N.C.	UFA '17 (GB)	12/8/0/0
95 25	Poe, Dontari Reid, Eric	DT S	6-3 6-1	346 215	08/18/90 12/10/91	28 26	7 6	Memphis Louisiana State	Memphis, Tenn. Geismar, La.	UFA '18 (ATL) FA '18	12/12/0/0 9/9/0/0
10	Samuel, Curtis	WR	5-11	195	08/11/96	22	2	Ohio State	Brooklyn, N.Y.	D2a '17	9/4/0/3
99	Short, Kawann	DT	6-3	315	02/02/89	29	6	Purdue	East Chicago, Ind.	D2 '13	12/12/0/0
65	Silatolu, Amini	G	6-4	305	09/16/88	30	6	Midwestern State	Tracy, Calif.	FA ' 17	7/0/0/5
57	Smith, Andre	LB	6-0	240	04/20/97	21	R	North Carolina	Jacksonville, Fla.	D7a '18	1/0/0/11
11	Smith, Torrey	WR	6-0	205	01/26/89	29	8	Maryland	Falmouth, Va.	TR '18 (PHI)	8/6/0/4
80 54	Thomas, Ian Thompson, Shaq	TE LB	6-4 6-0	260 230	06/06/96 04/21/94	22 24	R 4	Indiana Washington	Baltimore, Md. Sacramento, Calif.	D4a '18 D1 '15	12/4/0/0 12/9/0/0
70	Turner, Trai	G	6-3	315	06/14/93	25	5	Louisiana State	New Orleans, La.	D3 '14	10/10/0/2
73	Van Roten, Greg	G	6-3	305	02/26/90	28	4	Pennsylvania	Mineola, N.Y.	FA '17	12/12/0/0
13	Wright, Jarius	WR	5-10	191	11/25/89	29	7	Arkansas	Warren, Ark.	FA '18	12/5/0/0
Dua	ation Count (10)										
7	<b>ctice Squad (10)</b> Allen, Kyle	QB	6-3	210	03/08/96	22	R	Houston	Scottsdale, Ariz.	FA '18	0/0/0/0
39	Bonnafon, Reggie	RB	6-0	215	01/04/96	22	R	Louisville	Louisville, Ky.	FA '18	0/0/0/0
50	Chubb, Brandon	LB	6-1	245	10/21/93	25	2	Wake Forest	Marietta, Ga.	FA '18	0/0/0/0
14	Frazier, Mose	WR	5-11	190	08/30/93	25	1	Memphis	Memphis, Tenn.	FA '17	0/0/0/0
62	Hearn, Taylor	G	6-4	315	01/11/96	22	R	Clemson	Willston, S.C.	FA '18	0/0/0/0
64	Johnson, Dorian	G	6-5	305	10/21/94	24	1	Pittsburgh	Belle Vernon, Pa.	FA '17	0/0/0/0
32 74	Luke, Cole Norton, Kendrick	S DT	5-11 6-3	200 315	06/30/95 06/07/97	23 21	2 R	Notre Dame Miami (Fla.)	Chandler, Ariz. Jacksonville, Fla.	FA '17 D7b '18	0/0/0/0 0/0/0/0
36	Thornton, Josh	CB	5-11	185	11/24/92	26	1	Southern Utah	West Palm, Fla.	FA '18	0/0/0/0
84	Vander Laan, Jason	TE	6-3	245	09/22/92	26	1	Ferris State	Frankfort, III.	FA '18	0/0/0/0
									•		
	<b>erve / Injured (10)</b> Byrd, Damiere	WR	5-9	180	01/27/93	25	3	South Carolina	Sicklerville, N.J.	FA '15	8/0/0/3
47	Cockrell, Ross	CB	6-0	190	08/06/91	27	5	Duke	Charlotte, N.C.	UFA '18 (NYG)	0/0/0/0
30	Hood, Elijah	RB	5-11	230	04/22/96	22	1	North Carolina	Charlotte, N.C.	WV '18 (OAK)	0/0/0/0
75	Kalil, Matt	T	6-7	315	07/06/89	29	7	Southern California	Corona, Calif.	UFA '17 (MIN)	0/0/0/0
52	Norris, Jared	LB	6-1	238	07/19/93	25	3	Utah	Bakersfield, Calif.	FA '16	3/0/0/1
45 21	Parms, Damian	S	6-2	210	10/28/92	26	1	Florida Atlantic	Miami, Fla.	FA '17	0/0/0/0
21 27	Searcy, Da'Norris Seymour, Kevon	S CB	5-11 6-0	205 185	11/16/88 11/30/93	30 25	8	North Carolina Southern California	Decatur, Ga. Pasadena, Calif.	FA '18 TR '17 (BUF)	2/2/0/0 0/0/0/0
60	Williams, Daryl	T	6-6	330	08/31/92	26	4	Oklahoma	Lake Dallas, Texas	D4 '15	1/1/0/0
43	Whittaker, Fozzy	RB	5-10	205	02/02/89	29	6	Texas	Pearland, Texas	FA '14	0/0/0/0
									•		





	,
Ŕ	·_
39	



											UN.
No	Name	Pos	Ht	Wt	DOB	Age	Exp	College	Hometown	How Acq	GP/GS/DNP/INA
1	Cam Newton	QB	6-5	245	05/11/89	29	8	Auburn	College Park, Ga.	D1 '11	12/12/0/0
5	Michael Palardy	P	5-11	200	07/06/92	26	3	Tennessee	Fort Lauderdale, Fla.	FA '16	12/0/0/0
6	Taylor Heinicke	QB	6-1	210	03/15/93	25	3	Old Dominion	Lawrenceville, Ga.	FA ' 18	4/0/8/0
9	Graham Gano	K	6-2	202	04/09/87	31	9	Florida State	Cantonment, Fla.	FA '12	12/0/0/0
10	Curtis Samuel	WR	5-11	195	08/11/96	22	2	Ohio State	Brooklyn, N.Y.	D2a '17	9/4/0/3
11	Torrey Smith	WR	6-0	205	01/26/89	29	8	Maryland	Falmouth, Va.	TR '18 (PHI)	8/6/0/4
12	DJ Moore	WR	6-0	210	04/14/97	21	R	Maryland	Philadelphia, Pa.	D1 '18	12/6/0/0
13	Jarius Wright	WR	5-10	191	11/25/89	29	7	Arkansas	Warren, Ark.	FA '18	12/5/0/0
17	Devin Funchess	WR	6-4	225	05/21/94	24	4	Michigan	Farmington, Mich.	D2 '15	11/11/0/1
22	Christian McCaffrey	RB	5-11	205	06/07/96	22	2	Stanford	Highlands Ranch, Colo.	D1 '17	12/12/0/0
23	Kenjon Barner	RB	5-9	195	04/28/89	29	5	Oregon	Riverside, Calif.	WV '18 (NE)	1/0/0/2
24	James Bradberry	CB	6-1	212	08/04/93	25	3	Samford	Pleasant Grove, Ala.	D2 '16	12/12/0/0
25	Eric Reid	S	6-1	215	12/10/91	26	6	Louisiana State	Geismar, La.	FA '18	9/9/0/0
26	Donte Jackson	CB	5-10	180	11/08/95	23	R	Louisiana State	Metarie, La.	D2 '18	12/12/0/0
28	Rashaan Gaulden	S	6-1	200	01/23/95	23	R	Tennessee	Spring Hill, Tenn.	D3 '18	11/0/0/1
29	Mike Adams	S	5-11	205	03/24/81	37	15	Delaware	Wayne, N.J.	UFA '17 (IND)	12/12/0/0
31	Lorenzo Doss	CB	5-11	185	04/22/94	24	4	Tulane	New Orleans, La.	FA '18	1/0/0/3
34	Cameron Artis-Payne	RB	5-10	215	06/23/90	28	4	Auburn	Harrisburg, Pa.	D5b '15	5/0/0/7
35	Corn Elder	CB	5-10	185	10/09/94	24	2	Miami (Fla.)	Nashville, Tenn.	D5 '17	9/0/0/3
38	Travaris Cadet	RB	6-1	210	02/01/89	29	7	Appalachian State	Miami, Fla.	FA '18	0/0/0/3
40	Alex Armah	FB	6-2	255	05/17/94	22	2	West Georgia	Lawrenceville, Ga.	D6 '17	12/1/0/0
41	Captain Munnerlyn	CB	5-9	195	04/10/88	30	10	South Carolina	Mobile, Ala.	UFA '17 (MIN)	12/4/0/0
42	Colin Jones	S	6-0	205	10/27/87	31	8	Texas Christian	Bridgeport, Texas	TR '12 (SF)	12/1/0/0
44	JJ Jansen	LS	6-2	235	01/20/86	32	11	Notre Dame	Phoenix, Ariz.	TR '09 (GB)	12/0/0/0
53	Ben Jacobs	LB	6-4	240	04/17/88	30	5	Fresno State	Las Vegas, Nev.	FA '16	12/0/0/0
54	Shaq Thompson	LB	6-0	230	04/21/94	24	4	Washington	Sacramento, Calif.	D1 '15	12/9/0/0
55	David Mayo	LB	6-2	245	08/08/93	25	4	Texas State	Scappoose, Ore.	D5a '15	12/3/0/0
56	Jermaine Carter Jr.	LB	6-1	225	01/14/95	23	R	Maryland	Rockville, Md.	D5 '18	12/0/0/0
57	Andre Smith	LB	6-0	240	04/20/97	21	R	North Carolina	Jacksonville, Fla.	D7a '18	1/0/0/11
58	Thomas Davis	LB	6-1	235	03/22/83	35	14	Georgia	Shellman, Ga.	D1 '05	8/8/0/0 12/12/0/0
59	Luke Kuechly	LB	6-3 6-4	238	04/20/91	27	7	Boston College	Cincinnati, Ohio	D1 '12	
63	Brendan Mahon	G		320	01/17/95	23	R	Penn State	Randolph, N.J.	FA '18	2/0/0/10
65 67	Amini Silatolu	G C	6-4 6-2	305 300	09/16/88	30 33	6 12	Midwestern State	Tracy, Calif.	FA ' 17 D2b '07	6/0/0/6
67 69	Ryan Kalil	C	6-4	325	03/29/85 07/08/91	33 27	3	Southern California Utah State	Corona, Calif. Sandy, Utah	FA '16	12/12/0/0 12/2/0/0
70	Tyler Larsen Trai Turner	G	6-3	315	06/14/93	25	ა 5	Louisiana State	New Orleans, La.	D3 '14	10/10/0/2
71	Marshall Newhouse	T	6-4	330	09/29/88	30	9	Texas Christian	Dallas, Texas	TR '18 (BUF)	7/0/2/0
72	Taylor Moton	i T	6-5	325	03/23/88	24	2	Western Michigan	Okemos, Mich.	D2b '17	12/12/0/0
73	Greg Van Roten	G	6-3	305	02/26/90	28	4	Pennsylvania	Mineola, N.Y.	FA'17	12/12/0/0
73 74	Chris Clark	T	6-5	305	10/01/85	33	9	Southern Mississippi	New Orleans, La.	FA '18	11/11/0/0
80	lan Thomas	TE	6-4	260	06/06/96	22	R	Indiana	Baltimore, Md.	D4a '18	12/4/0/0
82	Chris Manhertz	TE	6-6	255	04/10/92	26	3	Canisius	New York, N.Y.	WV '16 (NO)	12/2/0/0
88	Greg Olsen	TE	6-5	255	03/11/85	33	12	Miami (Fla.)	Wayne, N.J.	TR '11 (CHI)	9/9/0/3
90	Julius Peppers	DE	6-7	295	01/18/80	38	17	North Carolina	Bailey, N.C.	UFA '17 (GB)	12/8/0/0
91	Bryan Cox Jr.	DE	6-3	270	06/25/94	24	2	Florida	Ft. Lauderdale, Fla.	FA '17	6/0/0/6
92	Vernon Butler	DT	6-4	330	06/14/94	24	3	Louisiana Tech	Summit, Miss.	D1 '16	11/0/0/1
93	Kyle Love	DT	6-1	310	11/18/86	32	7	Mississippi State	College Park, Ga.	FA' 16	12/0/0/0
94	,	DE	6-6	265	04/13/92	26	1	none	London, England	FA '17	8/0/0/4
95	Dontari Poe	DT	6-3	346	08/18/90	28	7	Memphis	Memphis, Tenn.	UFA '18 (ATL)	12/12/0/0
96	Wes Horton	DE	6-5	265	12/17/89	28	6	Southern California	Sherman Oaks, Calif.	FA '16	12/4/0/0
97	Mario Addison	DE	6-3	260	09/06/87	31	8	Troy	Tarrant, Ala.	FA '12	12/12/0/0
98	Marquis Haynes	DE	6-2	235	12/16/93	24	R	Mississippi	Jacksonville, Fla.	D4b '18	3/0/0/9
99	Kawann Short	DT	6-3	315	02/02/89	29	6	Purdue	East Chicago, Ind.	D2 '13	12/12/0/0
									<b>3</b> /		
Pra	ctice Squad (10)										
7	Kyle Allen	QB	6-3	210	03/08/96	22	R	Houston	Scottsdale, Ariz.	FA '18	0/0/0/0
14	Mose Frazier	WR	5-11	190	08/30/93	25	1	Memphis	Memphis, Tenn.	FA '17	0/0/0/0
32	Cole Luke	S	5-11	200	06/30/95	23	2	Notre Dame	Chandler, Ariz.	FA '17	0/0/0/0
39	Reggie Bonnafon	RB	6-0	215	01/04/96	22	R	Louisville	Louisville, Ky.	FA '18	0/0/0/0
50	Brandon Chubb	LB	6-1	245	10/21/93	25	2	Wake Forest	Marietta, Ga.	FA '18	0/0/0/0
62	Taylor Hearn	G	6-4	315	01/11/96	22	R	Clemson	Willston, S.C.	FA '18	0/0/0/0
64	Dorian Johnson	G	6-5	305	10/21/94	24	1	Pittsburgh	Belle Vernon, Pa.	FA '17	0/0/0/0
74	Kendrick Norton	DT	6-3	315	06/07/97	21	R	Miami (Fla.)	Jacksonville, Fla.	D7b '18	0/0/0/0
84	Jason Vander Laan	TE	6-4	245	09/22/92	26	1	Ferris State	Frankfort, III.	FA '18	0/0/0/0
36	Josh Thornton	CB	5-11	185	11/24/92	26	1	Southern Utah	West Palm, Fla.	FA '18	0/0/0/0
_											
	erve / Injured (9)			100	01/07/22	c =	_	0 11 0 11	0.11	54.45	A 1A 1A 17
18	Damiere Byrd	WR	5-9	180	01/27/93	25	3	South Carolina	Sicklerville, N.J.	FA '15	8/0/0/3
21	Da'Norris Searcy	S	5-11	205	11/16/88	30	8	North Carolina	Decatur, Ga.	FA '18	2/2/0/0
27	Kevon Seymour	CB	6-0	185	11/30/93	25	3	Southern California	Pasadena, Calif.	TR '17 (BUF)	0/0/0/0
30	Elijah Hood	RB	5-11	230	04/22/96	22	1	North Carolina	Charlotte, N.C.	WV '18 (OAK)	0/0/0/0
43	Fozzy Whittaker	RB	5-10	205	02/02/89	29	6	Texas	Pearland, Texas	FA '14	0/0/0/0
45	Damian Parms	S	6-2	210	10/28/92	26	1	Florida Atlantic	Miami, Fla.	FA '17	0/0/0/0
47	Ross Cockrell	CB	6-0	190	08/06/91	27	5	Duke	Charlotte, N.C.	UFA '18 (NYG)	0/0/0/0
52	Jared Norris	LB	6-1	238	07/19/93	25	3	Utah	Bakersfield, Calif.	FA '16	3/0/0/1
60 75	Daryl Williams	T	6-6	330	08/31/92	26	4	Oklahoma	Lake Dallas, Texas	D4 '15	1/1/0/0
75	Matt Kalil	T	6-7	315	07/06/89	29	7	Southern California	Corona, Calif.	UFA '17 (MIN)	0/0/0/0

# CAROLINA PANTHERS BY EXPERIENCE

			•	MNULI	<i>'''</i>	7/1/	IIILNS DI LAI	LNILNOL		***
No Name	Pos	Ht	Wt	DOB	Age	Ехр	College	Hometown	How Acq	GP/GS/DNP/INA
<b>17th Year (1)</b> 90 Peppers, Julius	DE	6-7	295	01/18/80	38	17	North Carolina	Bailey, N.C.	UFA '17 (GB)	12/8/0/0
<b>15th Year (1)</b> 29 Adams, Mike	S	5-11	205	03/24/81	37	15	Delaware	Wayne, N.J.	UFA '17 (IND)	12/12/0/0
<b>14th Year (1)</b> 58 Davis, Thomas	LB	6-1	235	03/22/83	35	14	Georgia	Shellman, Ga.	D1 '05	8/8/0/0
<b>12th Year (2)</b> 67 Kalil, Ryan 88 Olsen, Greg	C TE	6-2 6-5	300 255	03/29/85 03/11/85	33 33	12 12	Southern California Miami (Fla.)	Corona, Calif. Wayne, N.J.	D2b '07 TR '11 (CHI)	12/12/0/0 9/9/0/3
<b>11th Year (1)</b> 44 Jansen, J.J.	LS	6-2	235	01/20/86	32	11	Notre Dame	Phoenix, Ariz.	TR '09 (GB)	12/0/0/0
<b>10th Year (1)</b> 41 Munnerlyn, Captain	СВ	5-9	195	04/10/88	30	10	South Carolina	Mobile, Ala.	UFA '17 (MIN)	12/4/0/0
9th Year (3) 74 Clark, Chris 9 Gano, Graham 71 Newhouse, Marshall	T K T	6-5 6-2 6-4	305 202 330	10/01/85 04/09/87 09/29/88	33 31 30	9 9 9	Southern Mississippi Florida State Texas Christian	New Orleans, La. Cantonment, Fla. Dallas, Texas	FA '18 FA '12 TR '18 (BUF)	11/11/0/0 12/0/0/0 7/0/2/0
8th Year (4) 97 Addison, Mario 42 Jones, Colin 1 Newton, Cam 11 Smith, Torrey	DE S QB WR	6-3 6-0 6-5 6-0	260 205 245 205	09/06/87 10/27/87 05/11/89 01/26/89	31 31 29 29	8 8 8	Troy Texas Christian Auburn Maryland	Tarrant, Ala. Bridgeport, Texas College Park, Ga. Falmouth, Va.	FA '12 TR '12 (SF) D1 '11 TR '18 (PHI)	12/12/0/0 12/1/0/0 12/12/0/0 8/6/0/4
7th Year (5) 38 Cadet, Travaris 59 Kuechly, Luke 93 Love, Kyle 95 Poe, Dontari 13 Wright, Jarius	RB LB DT DT WR	6-1 6-3 6-1 6-3 5-10	210 238 310 346 191	02/01/89 04/20/91 11/18/86 08/18/90 11/25/89	29 27 32 27 29	7 7 7 7 7	Appalachian State Boston College Mississippi State Memphis Arkansas	Miami, Fla. Cincinnati, Ohio College Park, Ga. Memphis, Tenn. Warren, Ark.	FA '18 D1 '12 FA '16 UFA '18 (ATL) FA '18	0/0/0/3 12/12/0/0 12/0/0/0 12/12/0/0 12/5/0/0
96 Horton, Wes 25 Reid, Eric 99 Short, Kawann 65 Silatolu, Amini	DE S DT G	6-5 6-1 6-3 6-4	265 215 315 305	12/17/89 12/10/91 02/02/89 09/16/88	28 26 29 30	6 6 6	Southern California Louisiana State Purdue Midwestern State	Sherman Oaks, Calif. Geismar, La. East Chicago, Ind. Tracy, Calif.	FA '16 FA '18 D2 '13 FA ' 17	12/4/0/0 9/9/0/0 12/12/0/0 6/0/0/6
5th Year (3) 23 Barner, Kenjon 53 Jacobs, Ben 70 Turner, Trai	RB LB G	5-9 6-4 6-3	195 240 315	04/28/89 04/17/88 06/14/93	29 30 25	5 5 5	Oregon Fresno State Louisiana State	Riverside, Calif. Las Vegas, Nev. New Orleans, La.	WV '18 (NE) FA '16 D3 '14	1/0/0/2 12/0/0/0 10/10/0/2
4th Year (5) 34 Artis-Payne, Cameron 31 Doss, Lorenzo 17 Funchess, Devin 55 Mayo, David 54 Thompson, Shaq 73 Van Roten, Greg	RB CB WR LB LB G	5-10 5-11 6-4 6-2 6-0 6-3	215 185 225 245 230 305	06/23/90 04/22/94 05/21/94 08/08/93 04/21/94 02/26/90	28 24 24 25 24 28	4 4 4 4 4	Auburn Tulane Michigan Texas State Washington Pennsylvania	Harrisburg, Pa. New Orleans, La. Farmington, Mich. Scappoose, Ore Sacramento, Calif. Mineola, N.Y.	D5b '15 FA '18 D2 '15 D5a '15 D1 '15 FA'17	5/0/0/7 1/0/0/3 11/11/0/1 12/3/0/0 12/9/0/0 12/12/0/0
3rd Year (7) 24 Bradberry, James 92 Butler, Vernon 6 Heinicke, Taylor 69 Larsen, Tyler 82 Manhertz, Chris 7 Palardy, Michael	CB DT QB C TE P	6-1 6-4 6-1 6-4 6-6 5-11	212 330 210 325 255 200	08/04/93 06/14/94 03/15/93 07/08/91 04/10/92 07/06/92	25 24 25 27 26 26	3 3 3 3 3	Samford Louisiana Tech Old Dominion Utah State Canisius Tennessee	Pleasant Grove, Ala. Summit, Miss. Lawrenceville, Ga. Sandy, Utah New York, N.Y. Fort Lauderdale, Fla.	D2 '16 D1 '16 FA ' 18 FA '16 WV '16 (NO) FA '16	12/12/0/0 11/0/0/1 4/0/8/0 12/2/0/0 12/2/0/0 12/0/0/0
2nd Year (6) 40 Armah, Alex 91 Cox Jr., Bryan 35 Elder, Corn 22 McCaffrey, Christian 72 Moton, Taylor 10 Samuel, Curtis	FB DE CB RB T WR	6-2 6-3 5-10 5-11 6-5 5-11	255 270 185 205 325 195	05/17/94 06/25/94 10/09/94 06/07/96 03/18/94 08/11/96	24 24 24 22 24 22	2 2 2 2 2 2	West Georgia Florida Miami (Fla.) Stanford Western Michigan Ohio State	Lawrenceville, Ga. Ft. Lauderdale, Fla. Nashville, Tenn. Highlands Ranch, Colo. Okemos, Mich. Brooklyn, N.Y.	D6 '17 FA '17 D5 '17 D1 '17 D2b '17 D2a '17	12/1/0/0 7/0/0/5 9/0/0/3 12/12/0/0 12/12/0/0 9/3/0/3
Rookie/1st Year (9) 56 Carter Jr, Jermaine 28 Gaulden, Rashaan 98 Haynes, Marquis 26 Jackson, Donte 63 Mahon, Brendan 12 Moore, DJ 94 Obada, Efe 57 Smith, Andre 80 Thomas, Ian	LB S DE CB G WR DE LB TE	6-1 6-1 6-2 5-10 6-4 6-0 6-6 6-0 6-4	225 200 235 180 320 210 265 240 260	01/14/95 01/23/95 12/16/93 11/08/95 01/17/95 04/14/97 04/13/92 04/20/97 06/06/96	23 23 24 23 23 21 26 21 22	R R R R R 1 R	Maryland Tennessee Mississippi Louisiana State Penn State Maryland none North Carolina Indiana	Rockville, Md. Spring Hill, Tenn. Jacksonville, Fla. Metarie, La. Randolph, N.J. Philadelphia, Pa. London, England Jacksonville, Fla. Baltimore, Md.	D5 '18 D3 '18 D4b '18 D2 '18 FA '18 D1 '18 FA '17 D7a '18 D4a '18	12/0/0/0 11/0/0/1 3/0/0/9 12/12/0/0 2/0/0/10 12/6/0/0 8/0/0/4 1/0/0/11 12/3/0/0

# CAROLINA PANTHERS BY POSITION

	b				OnnoL	,,,,,		TITIERO DI T			<b>I</b>
No	Name	Pos	Ht	Wt	DOB	Age	Ехр	College	Hometown	How Acq	<u>u</u>
	ARTERBACKS (2)					Ū	•	, and the second		•	
6	Heinicke, Taylor	QB	6-1	210	03/15/93	25	3	Old Dominion	Lawrenceville, Ga.	FA ' 18	4/0/8/0
1	Newton, Cam	QB	6-5	245	05/11/89	29	8	Auburn	College Park, Ga.	D1 '11	12/12/0/0
RUI	NNING BACKS (5)										
40	Armah, Alex	FB	6-2	255	05/17/94	24	2	West Georgia	Lawrenceville, Ga.	D6 '17	12/1/0/0
34	Artis-Payne, Cameron	RB	5-10	215	06/23/90	28	4	Auburn	Harrisburg, Pa.	D5b '15	5/0/0/7
23	Barner, Kenjon	RB	5-9	195	04/28/89	29	5	Oregon	Riverside, Calif.	WV '18 (NE)	1/0/0/2
38	Cadet, Travaris	RB	6-1	210	02/01/89	29	7	Appalachian State	Miami, Fla.	FA '18	0/0/0/3
22	McCaffrey, Christian	RB	5-11	205	06/07/96	20	2	Stanford	Highlands Ranch, Colo.	D1 '17	12/12/0/0
WIE	DE RECEIVERS (6)										
17	Funchess, Devin	WR	6-4	225	05/21/94	24	4	Michigan	Farmington, Mich.	D2 '15	11/11/0/1
12	Moore, DJ	WR	6-0	210	04/14/97	21	R	Maryland	Philadelphia, Pa.	D1 '18	12/6/0/0
10	Samuel, Curtis	WR	5-11	195	08/11/96	22	2	Ohio State	Brooklyn, N.Y.	D2a '17	9/4/0/3
11	Smith, Torrey	WR	6-0	205	01/26/89	29	8	Maryland	Falmouth, Va.	TR '18 (PHI)	8/6/0/4
13	Wright, Jarius	WR	5-10	191	11/25/89	29	7	Arkansas	Warren, Ark.	FA '18	12/5/0/0
TIG	HT ENDS (3)										
82	Manhertz, Chris	TE	6-6	255	04/10/92	26	3	Canisius	New York, N.Y.	WV '16 (NO)	12/2/0/0
88	Olsen, Greg	TE	6-5	255	03/11/85	33	12	Miami (Fla.)	Wayne, N.J.	TR '11 (CHI)	9/9/0/3
80	Thomas, lan	TE	6-4	260	06/06/96	22	R	Indiana	Baltimore, Md.	D4a '18	12/3/0/0
OFF	FENSIVE LINEMEN (9)										
74	Clark, Chris	T	6-5	305	10/01/85	33	9	Southern Mississippi	New Orleans, La.	FA '18	11/11/0/0
67	Kalil, Ryan	C	6-2	300	03/29/85	33	12	Southern California	Corona, Calif.	D2b '07	12/12/0/0
69	Larsen, Tyler	С	6-4	325	07/08/91	27	3	Utah State	Sandy, Utah	FA '16	12/2/0/0
63	Mahon, Brendan	G	6-4	320	01/17/95	23	R	Penn State	Randolph, N.J.	FA '18	2/0/0/10
72	Moton, Taylor	T	6-5	325	03/18/94	22	2	Western Michigan	Okemos, Mich.	D2b '17	12/12/0/0
71	Newhouse, Marshall	T	6-4	330	09/29/88	30	9	Texas Christian	Dallas, Texas	TR '18 (BUF)	7/0/2/0
65	Silatolu, Amini	G	6-4	305	09/16/88	30	6	Midwestern State	Tracy, Calif.	FA ' 17	7/0/0/5
70	Turner, Trai	G	6-3	315	06/14/93	25	5	Louisiana State	New Orleans, La.	D3 '14	10/10/0/2
73	Van Roten, Greg	G	6-3	305	02/26/90	28	4	Pennsylvania	Mineola, N.Y.	FA'17	12/12/0/0
	CIALISTS (3)										
9	Gano, Graham	K	6-2	202	04/09/87	31	9	Florida State	Cantonment, Fla.	FA '12	12/0/0/0
44	Jansen, J.J.	LS	6-2	235	01/20/86	32	11	Notre Dame	Phoenix, Ariz.	TR '09 (GB)	12/0/0/0
5	Palardy, Michael	Р	5-11	200	07/06/92	26	3	Tennessee	Fort Lauderdale, Fla.	FA '16	12/0/0/0
	ENSIVE LINEMEN (10)	DE		000	00/00/07	21	0	T	Towns Ale	FA 110	10/10/0/0
97	Addison, Mario	DE	6-3	260	09/06/87 06/14/94	31	8	Troy	Tarrant, Ala.	FA '12	12/12/0/0
92	Butler, Vernon	DT	6-4	330		24	3	Louisiana Tech	Summit, Miss.	D1 '16	11/0/0/1
91	Cox Jr., Bryan	DE DE	6-3 6-2	270 235	06/25/94 12/16/93	24 24	2 R	Florida	Ft. Lauderdale, Fla.	FA '17 D4b '18	7/0/0/5 3/0/0/9
98 96	Haynes, Marquis Horton, Wes		6-2 6-5	265	12/16/93		к 6	Mississippi Southern California	Jacksonville, Fla. Sherman Oaks, Calif.	FA '16	12/4/0/0
93	Love, Kyle	DE DT	6-1	310	11/18/86	28 32	7	Mississippi State	College Park, Ga.	FA '16	12/0/0/0
94	Obada, Efe	DE	6-6	265	04/13/92	26	1	none	London, England	FA '17	8/0/0/4
90	Peppers, Julius	DE	6-7	295	01/18/80	38	17	North Carolina	Bailey, N.C.	UFA '17 (GB)	12/8/0/0
95	Poe, Dontari	DT	6-3	346	08/18/90	27	7	Memphis	Memphis, Tenn.	UFA '18 (ATL)	12/12/0/0
99	Short, Kawann	DT	6-3	315	02/02/89	29	6	Purdue	East Chicago, Ind.	D2 '13	12/12/0/0
LIN	EBACKERS (7)										
56	Carter Jr. Jermaine	LB	6-1	225	01/14/95	23	R	Maryland	Rockville, Md.	D5 '18	12/0/0/0
58	Davis, Thomas	LB	6-1	235	03/22/83	35	14	Georgia	Shellman, Ga.	D1 '05	8/8/0/0
53	Jacobs, Ben	LB	6-4	240	04/17/88	30	5	Fresno State	Las Vegas, Nev.	FA '16	12/0/0/0
59	Kuechly, Luke	LB	6-3	238	04/20/91	27	7	Boston College	Cincinnati, Ohio	D1 '12	12/12/0/0
55	Mayo, David	LB	6-2	245	08/08/93	25	4	Texas State	Scappoose, Ore	D5a '15	12/3/0/0
57	Smith, Andre	LB	6-0	240	04/20/97	21	R	North Carolina	Jacksonville, Fla.	D7a '18	1/0/0/11
54	Thompson, Shaq	LB	6-0	230	04/21/94	24	4	Washington	Sacramento, Calif.	D1 '15	12/9/0/0
DEF	FENSIVE BACKS (8)										
29	Adams, Mike	S	5-11	205	03/24/81	37	15	Delaware	Wayne, N.J.	UFA '17 (IND)	12/12/0/0
24	Bradberry, James	CB	6-1	212	08/04/93	25	3	Samford	Pleasant Grove, Ala.	D2 '16	12/12/0/0
31	Doss, Lorenzo	CB	5-11	185	04/22/94	24	4	Tulane	New Orleans, La.	FA '18	1/0/0/3
35	Elder, Corn	CB	5-10	185	10/09/94	24	2	Miami (Fla.)	Nashville, Tenn.	D5 '17	9/0/0/3
28	Gaulden, Rashaan	S	6-1	200	01/23/95	23	R	Tennessee	Spring Hill, Tenn.	D3 '18	11/0/0/1
26	Jackson, Donte	CB	5-10	180	11/08/95	23	R	Louisiana State	Metarie, La.	D2 '18	12/12/0/0
42	Jones, Colin	S	6-0	205	10/27/87	31	8	Texas Christian	Bridgeport, Texas	TR '12 (SF)	12/1/0/0
41	Munnerlyn, Captain	CB	5-9	195	04/10/88	30	10	South Carolina	Mobile, Ala.	UFA '17 (MIN)	12/4/0/0
25	Reid, Eric	S	6-1	215	12/10/91	26	6	Louisiana State	Geismar, La.	FA '18	9/9/0/0

CAROLINA PANTHER	s / WEEK 13 / TH	ROUGH MONDAY	, DECEMBER 3, 2018	
WON 6, LOST 6			* RUSHING	No. Yds Avg Long TD
09/09 W 16- 8	Dallas		McCaffrey	163 863 5.3 59 5
09/16 L 24-31	at Atlanta	· ·	Newton	91 450 4.9 29 4
09/23 W 31-21	Cincinnati	72,161		11 150 13.6 32 0
10/07 W 33-31	N.Y. Giants		C. Anderson	24 104 4.3 22 0
10/14 L 17-23	at Washington	· ·	Samuel	6 76 12.7 33t 2
10/21 W 21-17	at Philadelphia	69 <b>,</b> 696	Barner LG	19 71 3.7 11 0
10/28 W 36-21	Baltimore	73,843	Wright	1 34 34.0 34 0
11/04 W 42-28	Tampa Bay	73,513	Armah	7 14 2.0 4 2
11/08 L 21-52	at Pittsburgh	62,881	Artis-Payne	1 1 1.0 1 0
11/18 L 19-20	at Detroit	61,999	Heinicke	2 -2 -1.0 -1 0
11/25 L 27-30	Seattle	74,002	TEAM	306 1690 5.5 59 13
12/02 L 17-24	at Tampa Bay	52,568	OPPONENTS	283 1155 4.1 36 9
12/09	at Cleveland		* RECEIVING	No. Yds Avg Long TD
12/17	New Orleans		McCaffrey	80 663 8.3 38 6
12/23	Atlanta		Moore	42 609 14.5 82 2
12/30	at New Orleans		Funchess	42 526 12.5 27 4
MOMAI DIDOM DOMA	Car.	Opp.	Wright	28 301 10.8 33 1
TOTAL FIRST DOWN		249	Olsen	27 291 10.8 23 4
Rushing	87	78	Samuel	25 284 11.4 31 4
Passing	162	156	T. Smith	16 171 10.7 35 2
Penalty	18	15	Thomas	16 133 8.3 27 0
3rd Down: Made		57/141	C. Anderson	1 24 24.0 24t 1
3rd Down Pct.	40.3	40.4	Byrd	1 8 8.0 8 0
4th Down: Made		9/15	Manhertz	1 2 2.0 2 0
4th Down Pct.	50.0	60.0	TEAM	279 3012 10.8 82 24
POSSESSION AVG.	30:10	29:50	OPPONENTS	283 3264 11.5 75t 27
TOTAL NET YARDS	4522	4236	* INTERCEPTIONS	No. Yds Avg Long TD
Avg. Per Game	376.8	353.0	Jackson	4 0 0.0 0 0
Total Plays	733	735	Adams	3 11 3.7 18 0
Avg. Per Play	6.2	5.8	Reid	1 39 39.0 39 0
NET YARDS RUSHIN		1155	Munnerlyn	1 2 2.0 2 0
Avg. Per Game	140.8	96.3	Kuechly	1 0 0.0 0 0
Total Rushes	306	283	Obada	1 0 0.0 0 0
NET YARDS PASSIN		3081	TEAM	11 52 4.7 39 0
Avg. Per Game	236.0	256.8	OPPONENTS	11 164 14.9 50 1
Sacked/Yards I		29/183	* PUNTING	No. Yds Avg Net TB In Lg B
Gross Yards	3012	3264	Palardy	45 2070 46.0 41.5 4 20 59 0
Att./Completic		423/283	TEAM	45 2070 46.0 41.5 4 20 59 0
Completion Pct		66.9	OPPONENTS	47 2172 46.2 41.9 3 19 62 0
Had Intercepte		11	* PUNT RETURNS	Ret FC Yds Avg Long TD
PUNTS/AVERAGE	45/46.0	47/46.2	Byrd	11 5 104 9.5 30 0
NET PUNTING AVG.		47/41.9	Moore	6 3 32 5.3 15 0
PENALTIES/YARDS	66/606	65/538	Barner LG	3 1 6 2.0 6 0
FUMBLES/BALL LOS		16/5	Barner TM	3 1 6 2.0 6 0
TOUCHDOWNS	38	37	TEAM	20 9 142 7.1 30 0
Rushing	13	9	OPPONENTS	16 18 122 7.6 23 0
Passing	24	27	* KICKOFF RETURNS	No. Yds Avg Long TD
Returns	1	1	Samuel	10 209 20.9 32 0
* SCORE BY PERIC				5 119 23.8 32 0
TEAM	62 105 30	107 0 304	Barner LG	2 35 17.5 27 0
OPPONENTS	72 88 69	77 0 306	Barner TM	2 35 17.5 27 0
* SCORING I	'D-Ru-Pa-Rt K-PAT		2	2 34 17.0 22 0
Gano	0 0 0 0 30/33	14/16 0 72	TEAM	19 397 20.9 32 0
McCaffrey 1	.1 5 6 0	0 66	OPPONENTS	14 344 24.6 50 0
Samuel	6 2 4 0	0 36	* FIELD GOALS	1-19 20-29 30-39 40-49 50+
Funchess	4 0 4 0		Gano	0/0 3/3 4/5 4/4 3/4
Newton	4 4 0 0	0 24	TEAM	0/ 0 3/ 3 4/ 5 4/ 4 3/ 4
Olsen	4 0 4 0	0 24	OPPONENTS	0/0 1/1 6/7 4/5 4/5
T. Smith	2 0 2 0	0 14	Gano: (27G) (54G) (4	10G) (47G,47G,39G,63G) (32G) ()
Armah	2 2 0 0	0 12	(54G, 44G, 30G) () ()	(34N) (26G,25G,52N) (37G)
Moore	2 0 2 0	0 12	OPP: (47N)(44G)(53	3N) (42G,53G,36G) (49G,56G,29G)
Wright	1 0 1 0	0 8	(36N, 46G) () () (50G)	(54G, 32G) (33G, 30G, 31G) (35G)
C. Anderson	1 0 1 0	0 6		
Jones	1 0 0 1	0 6		
TEAM 3	8 13 24 1 30/33	14/16 0 304		
		15/18 0 306		
	ith, Wright, TM			
OPP 2-2	- , , , , , , ,	- ,		
	, Peppers 4, Tho	mpson 3,		
	2, Obada 2, Hor	_		
	kson 1, Poe 1, R			
_	0.5, TM 29, OPP			
	6/0, McCaffrey			
	it 2/0, Barner(LG			
Barner (TM) 1/0,		, , , , ,		
* PASSING		p Yds Cmp%	Yds/Att TD TD% 1	Int Int% Long Sack/Lost Rating
Newton		78 2999 69.		
Heinicke	3	1 13 33.		0 0.0 13 0/ 0 47.9
TEAM		79 3012 69.		
OPPONENTS		83 3264 66.		
-				,

#### CAROLINA PANTHERS 2018 REGULAR SEASON DEFENSIVE STATISTICS (coaches film review)

		TACKLES									
PLAYER	TOTAL	SOLO	ASSIST	SACKS	QBP	FF	FR	INT	YDS	PD	TD
Luke Kuechly	121	95	26	2.0	6	-	1	1	0	3	-
Shaq Thompson	78	50	28	3.0	8	1	-	-	-	1	-
Mike Adams	67	57	10	-	3	-	-	3	11	4	-
Donte Jackson	58	52	6	1.0	-	1	-	4	0	4	-
Eric Reid	57	53	4	1.0	2	-	-	1	39	3	-
James Bradberry	55	43	12	1.0	1	-	-	-	-	15	-
Thomas Davis	54	29	25	-	10	-	-	-	-	5	-
Kawann Short	45	33	12	2.0	16	1	-	-	-	-	-
Captain Munnerlyn	36	29	7	-	5	-	1	-	-	6	-
Mario Addison	33	24	9	8.0	7	2	-	-	-	-	-
Dontari Poe	27	13	14	1.0	7	-	-	-	-	-	-
Julius Peppers	19	14	5	4.0	8	2	-	-	-	5	-
Kyle Love	19	13	6	0.5	11	2	1	-	-	1	-
Vernon Butler	18	9	9	-	9	-	1	-	-	-	-
Wes Horton	16	12	4	1.5	4	-	-	-	-	-	-
Colin Jones	13	11	2	-	-	-	-	-	-	-	-
Rashaan Gaulden	10	8	2	-	-	-	-	-	-	-	-
Bryan Cox, Jr.	9	5	4	-	2	-	-	-	-	-	-
Da'Norris Searcy	7	5	2	-	-	-	-	-	-	-	-
Efe Obada	7	6	1	2.0	6	-	-	1	0	3	-
Jermaine Carter, Jr.	4	2	2	-	1	-	-	-	-	-	-
David Mayo	4	2	2	-	2	-	-	-	-	-	-
Corn Elder	4	2	2	-	-	-	-	-	-	-	-
Marquis Haynes	1	1	0	-	-	-	-	-	-	-	-

# CAROLINA PANTHERS 2018 REGULAR SEASON SPECIAL TEAMS STATISTICS (coaches film review)

PLAYER	TACKLES	FF	FR	BLK	TD
Curtis Samuel	6	-	-	-	-
Ben Jacobs	5	-	-	-	-
Rashaan Gaulden	4	-	-	-	-
Colin Jones	3	-	1	-	1
Shaq Thompson	3	-	-	-	-
lan Thomas	2	-	-	-	-
Alex Armah	2	-	-	-	-
Kenjon Barner	1	-	-	-	-
Damiere Byrd	1	-	-	-	-
Jermaine Carter	1	-	-	-	-
Lorenzo Doss	1	-	-	-	-
Graham Gano	1	-	-	-	-
Marquis Haynes	1	-	-	-	-
Donte Jackson	1	-	-	-	-
J.J. Jansen	1	-	-	-	-
David Mayo	1	-	-	-	-
Jared Norris	1	-	-	-	-
Eric Reid	1	-	-	-	-
Andre Smith	1	_	-	-	_



# GAME-BY-GAME STATISTICS

# CAROLINA PANTHERS - 2018 TEAM STATISTICS

	FI	RST	DOW	NS		THIE	RD DC	NWC			TOTA	AL OFF	ENSE					INT	BY P	ANTH	ERS	PUNTS		PUNT	RETU	JRNS		K	O RET	ΓURN	S	PEN.	FUM				SCO	RING		
	Т	R	Pa	Ре	MA	DE	ATT	%	YDS	PLAYS	RUSH	ATT	PASS	ATT	СОМ	INT	SK (YDS)	NO	YDS	LG	TD	NO-AVG.	NO	YDS	FC	LG	TD	NO	YDS	LG	TD	NO (YDS)	NO (LT)	TDS	RU	PA	RT	K-PAT	2-pt.	FG
09-09 DALLAS	20	9	9	2	4	4	12	33.3	293	61	147	32	146	26	17	0	3 (15)	0	0	0	0	6-47.8	4	62	2	30	0	0	0	٠	0	9 (80)	2 (1)	2	2	0	0	1-1	0	1
09-16 at Atlanta	27	6	20	1	,	5	11	45.5	439	65	121	18	318	45	32	1	2 (17)	1	0	0	0	4-47.8	2	9	0	5	0	1	26	26	0	7 (49)	0 (0)	3	0	3	0	3-3	0	1
09-23 CINCINNATI	23	11	10	2	- 6	3	13	46.2	377	66	230	41	147	24	15	0	1 (3)	4	4	4	0	4-41.3	1	4	1	4	0	0	0	-	0	3 (17)	1 (0)	4	2	2	0	4-4	0	1
10-07 NEW YORK GIANTS	21	6	12	3	4	4	13	30.8	350	67	118	31	232	35	21	2	1 (5)	2	18	18	0	3-51.0	1	-3	1	-3	0	0	0	-	0	4 (22)	1 (0)	3	0	2	1	3-3	0	4
10-14 at Washington	22	7	15	0	;	3	9	33.3	350	59	81	18	269	40	27	1	1 (6)	0	0	0	0	3-44.3	1	0	0	0	0	2	37	20	0	8 (55)	3 (2)	2	0	2	0	0-1	1	1
10-21 at Philadelphia	19	6	13	0		5	11	45.5	371	58	121	17	250	39	25	0	2 (19)	0	0	0	0	5-41.8	2	12	0	9	0	3	69	32	0	5 (78)	0 (0)	3	1	2	0	1-2	1	0
10-28 BALTIMORE	22	7	14	1	- 6	3	12	50.0	386	63	154	33	232	30	22	0	0 (0)	2	-5	2	0	3-45.7	2	21	0	17	0	1	14	14	0	4 (30)	1 (0)	4	2	2	0	3-3	0	3
11-04 TAMPA BAY	22	8	11	3	4	4	10	40.0	407	59	179	32	228	25	19	0	2 (19)	2	39	39	0	4-50.0	1	12	2	12	0	0	0	-	0	9 (84)	1 (0)	6	4	2	0	6-6	0	0
11-08 at Pittsburgh	18	5	12	1	4	4	11	36.4	242	56	95	22	147	29	23	1	5 (46)	0	0	0	0	5-41.0	0	0	0	0	0	5	107	31	0	5 (42)	2 (1)	3	1	2	0	3-3	0	0
11-18 at Detroit	20	4	16	0		5	11	45.5	387	57	56	16	331	38	25	1	3 (26)	0	0	0	0	5-44.4	1	-1	1	0	0	2	34	22	0	2 (15)	0 (0)	3	0	3	0	1-2	0	0
11-25 SEATTLE	26	10	13	3	;	3	8	37.5	476	57	220	27	256	30	25	1	0 (0)	0	0	0	0	1-55.0	2	19	0	14	0	3	75	32	0	3 (30)	5 (0)	3	1	2	0	3-3	0	2
12-2 at Tampa Bay	27	8	17	2	;	3	8	37.5	444	65	168	19	276	42	28	4	4 (24)	0	0	0	0	2-56.5	3	6	1	6	0	2	35	27	0	7 (104)	1 (0)	2	0	2	0	2-2	0	1
																																								+
	<u> </u>				-									<u> </u>																							<u> </u>		1	$\vdash$
REGULAR SEASON TOTALS	267	87	162	18	5	2	129	40.3	4522	733	1690	306	2832	403	279	11	24 (180)	11	56	39	0	45-46.0	20	141	8	30	0	19	397	32	0	66 (606)	17 (4)	38	13	24	1	30-32	2	14

# CAROLINA PANTHERS - 2018 OPPONENT STATISTICS

	FII	RST	IWOC	NS	TH	IRD D	OWN			TOT	AL OF	FENSE					INT	BY OP	PONE	NTS	PUNTS		PUNT	RET	URNS	3	-	(O RE	TURN	IS	PEN.	FUM				SCOR	ING		
_	Т	R	Pa	Pe	MADE	ATT	%	YDS	PLAYS	RUSH	ATT	PASS	ATT	COM	INT	SK (YDS)	NO	YDS	LG	TD	NO-AVG.	NO	YDS	FC	LG	TD	NO	YDS	LG	TD	NO(YDS)	NO(LT)	TDS	RU	PA	RT	K-PAT	2-pt.	FG
09-09 DALLAS	17	4	10	3	2	11	18.2	232	57	94	22	138	29	19	0	6 (32)	0	0	0	0	6-48.8	2	13	3	15	0	4	0	•	0	10 (85)	1 (1)	1	1	0	0	0-0	1	0
09-16 at Atlanta	23	10	12	1	6	11	54.5	442	60	170	32	272	28	23	1	0 (0)	1	28	28	0	4-44.8	1	3	2	3	0	2	50	32	0	2 (26)	3 (0)	4	2	2	0	4-4	0	1
09-23 CINCINNATI	25	6	18	1	4	10	40.0	396	61	66	13	330	46	29	4	2 (22)	0	0	0	0	3-44.0	1	9	3	9	0	6	0	-	0	4 (36)	0 (0)	3	1	2	0	3-3	0	0
10-07 NEW YORK GIANTS	18	3	15	0	0	7	0.0	432	54	50	16	382	37	23	2	1 (1)	2	41	29	0	2-49.5	3	15	0	15	0	3	103	29	0	8 (62)	2 (1)	3	0	3	0	2-2	1	3
10-14 at Washington	18	7	10	1	7	16	43.8	288	67	132	28	156	36	21	0	3 (7)	1	7	7	0	4-41.0	1	10	1	10	0	2	24	18	0	5 (43)	1 (0)	2	0	2	0	2-2	0	3
10-21 at Philadelphia	21	6	14	1	3	12	25.0	342	65	58	24	284	37	30	0	4 (26)	0	0	0	0	3-45.0	2	14	0	13	0	3	73	30	0	4 (35)	3 (1)	2	0	2	0	2-2	0	1
10-28 BALTIMORE	20	8	11	1	6	12	50.0	325	64	101	18	224	44	26	2	2 (14)	0	0	0	0	3-51.0	1	23	0	23	0	1	39	39	0	9 (68)	1 (1)	3	1	2	0	3-3	0	0
11-04 TAMPA BAY	23	3	17	3	5	12	41.7	301	65	82	21	219	41	24	2	3 (24)	0	0	0	0	5-46.2	2	15	1	8	0	1	25	25	0	8 (49)	1 (0)	4	0	4	0	4-4	0	0
11-08 at Pittsburgh	25	10	14	1	8	11	72.7	457	58	138	30	319	27	23	0	1 (6)	1	17	17	1	2-40.0	1	10	3	10	0	1	10	10	0	1 (24)	1 (0)	7	1	5	1	7-7	0	1
11-18 at Detroit	20	9	11	0	4	12	33.3	309	64	94	26	215	37	23	0	1 (5)	1	0	0	0	6-46.8	1	10	4	10	0	1	20	20	0	1 (5)	0 (0)	2	1	1	0	2-2	0	2
11-25 SEATTLE	21	7	13	1	6	14	42.9	397	61	75	28	322	31	22	0	2 (17)	1	0	0	0	3-52.7	0	0	1	0	0	0	0	0	0	4 (36)	1 (0)	3	1	2	0	3-3	0	3
12-2 at Tampa Bay	18	5	11	2	6	13	46.2	315	59	95	25	220	30	20	0	4 (29)	4	71	50	0	6-44.5	1	0	0	0	0	0	0	0	0	9 (69)	2 (1)	3	1	2	0	3-3	0	1
REGULAR SEASON TOTALS	249	78	156	15	57	141	40.4	4236	735	1155	283	3081	423	283	11	29 (183)	11	164	50	1	47-46.2	16	122	18	23	0	24	344	39	0	65 (538)	16 (5)	37	9	27	1	35-35	2	15

## CAROLINA PANTHERS - 2018 SCORING SUMMARY

**PANTHERS OPPONENT** 1ST 3RD 4TH PANTHERS FIELD GOALS 2ND 3RD OPPONENT FIELD GOALS 2ND OT TOTAL 1ST 4TH OT TOTAL 09-09 DALLAS G. Gano (27) none 09-16 at Atlanta G. Gano (54) M. Bryant (44) 09-23 CINCINNATI G. Gano (40) none 10-07 NEW YORK GIANTS G. Gano (47, 47, 39, 63) A. Rosas (42, 53, 36) D. Hopkins (49, 56, 29) 10-14 at Washington G. Gano (32) 10-21 at Philadelphia J. Elliott (46) none 10-28 BALTIMORE G. Gano (54, 44, 30) none 11-04 TAMPA BAY none none 11-08 at Pittsburgh none C. Boswell (50) 11-18 at Detroit none M. Prater (54, 32) 11-25 SEATTLE G. Gano (26, 25) S. Janikowski (33, 30, 31) 12-2 at Tampa Bay G. Gano (37) C. Santos (35) TOTALS 14/16 FGs 15/17 FGs 

## CAROLINA PANTHERS - 2018 PASSING

6 HEINICKE

						0111					
										SACKS	
	W/L	P/S	ATT	COMP	YDS	PCT	TD	INT	LG	(LOST)	RATING
09-09 DALLAS	W					DID N	IOT PLAY	′			-
09-16 at Atlanta	L			DID NOT PLAY							
09-23 CINCINNATI	W					DID N	IOT PLAY	′			
10-07 NEW YORK GIANTS	W					DID N	IOT PLAY	,			
10-14 at Washington	L					DID N	IOT PLAY	′			
10-21 at Philadelphia	W					DID N	IOT PLAY	′			
10-28 BALTIMORE	W	Р	1	1	13	100.0	0	0	13	0 (0)	118.8
11-04 TAMPA BAY	W			•		DID N	IOT PLAY	,			
11-08 at Pittsburgh	L	Р	0	0	0	-	0	0	0	0 (0)	
11-18 at Detroit	L	Р	1	0	0	0.0	0	0	0	0 (0)	39.6
11-25 SEATTLE	L			•		DID N	IOT PLAY	,			
12-2 at Tampa Bay	L	Р	1	0	0	0.0	0	0	0	0 (0)	
2018 TOTALS		4/0	3	1	13	33.3	0	0	13	0 (0)	47.9
PANTHERS TOTALS		4/0	3	1	13	33.3	0	0	13	0 (0)	47.9
CAREER TOTALS		5/0	3	2	23	66.7	0	0	10	1 (16)	89.6

1 NEWTON

								SACKS	1
P/S	ATT	COMP	YDS	PCT	TD	INT	LG	(LOST)	RATING
S	26	17	161	65.4	0	0	19	3 (15)	82.4
S	45	32	335	71.1	3	1	51	2 (17)	105.3
S	24	15	150	62.5	2	0	27	1 (3)	108.0
S	35	21	237	60.0	2	2	27	1 (5)	75.5
S	40	27	275	67.5	2	1	23	1 (6)	93.2
S	39	25	269	64.1	2	0	35	2 (19)	101.3
S	29	21	219	72.4	2	0	33	0 (0)	116.9
S	25	19	247	76.0	2	0	32	2 (19)	133.3
S	29	23	193	79.3	2	1	25	5 (46)	103.0
S	37	25	357	67.6	3	1	82	3 (26)	114.4
S	30	25	256	83.3	2	1	38	0 (0)	110.6
S	41	28	300	68.3	2	4	33	4 (24)	66.2
							,		
12/12	400	278	2999	69.5	24	11	82	24 (180)	99.8
121/120	3820	2279	28073	59.7	182	105	91	280 (2123)	86.8
121/120	3820	2279	28073	59.7	182	105	91	280 (2123)	86.8

P = Played

## CAROLINA PANTHERS - 2018 RECEIVING - PAGE 1

		20 ANDERSON						
	W/L	P/S	NO	YDS	AVG	LG	TD	
09-09 DALLAS	W	Р	0	0	-	-	0	
09-16 at Atlanta	L	S	0	0	-	-	0	
09-23 CINCINNATI	W	Р	1	24	24.0	24	1	
10-07 NEW YORK GIANTS	W	Р	0	0	-	-	0	
10-14 at Washington	L	Р	0	0	-	-	0	
10-21 at Philadelphia	W	Р	0	0	-	-	0	
10-28 BALTIMORE	W	Р	0	0	-	-	0	
11-04 TAMPA BAY	W	Р	0	0	-	-	0	
11-08 at Pittsburgh	L	Р	0	0	-	-	0	
11-18 at Detroit	L			N	ot on roste	er		
11-25 SEATTLE	L			Ν	ot on roste	er		
12-2 at Tampa Bay	L			N	ot on roste	ər		
2018 TOTALS		9/1	1	24	24.0	24	1	
PANTHERS TOTALS		9/1	1	24	24.0	24	1	
CAREER TOTALS		67/37	104	883	8.5	51	5	

		40 ARMAH								
P/S	NO	YDS	AVG	LG	TD					
Р	0	0			0					
Р	0	0	i	-	0					
Р	0	0	-	-	0					
S	0	0	-	-	0					
Р	0	0	i	-	0					
Р	0	0	-	-	0					
Р	0	0	i	-	0					
Р	0	0	i	-	0					
Р	0	0	-	-	0					
Р	0	0	i	-	0					
Р	0	0	i	-	0					
Р	0	0	-	-	0					
12/1	0	0	-	-	0					
21/1	0	0	i	-	0					
21/1	0	0	-	-	0					

P/S			34	ARTIS-PAY	/NE						
P 0 0 0 - 0 0 1 0 0 0 0 0 0 0 0 0 0 0 0 0	P/S	NO	YDS	AVG	LG	TD					
P 0 0 0 1		INACTIVE									
INACTIVE   INACTIVE	Р	0	0	-	-	0					
INACTIVE   INACTIVE	Р	0	0	-	-	0					
INACTIVE   INACTIVE		INACTIVE									
INACTIVE   INACTIVE   INACTIVE   INACTIVE   INACTIVE   INACTIVE   P				INACTIVE							
INACTIVE   INACTIVE				INACTIVE							
NACTIVE   P   0   0   -   -   0   0   P   0   0   -   -   0   0   P   0   0   0   -     0   0   0   0   0				INACTIVE							
P 0 0 0 P 0 0 0 P 0 0 0 P 0 0 0 5/0 0 0 - 0 0 28/3 7 71 10.1 20 0				INACTIVE							
P 0 0 0 - 0 0 P 0 0 0 0 P 0 0 0 0 P 0 0 0 0				INACTIVE							
P 0 0 0 5/0 0 0 - 0 0 28/3 7 71 10.1 20 0	Р	0	0	-	-	0					
5/0 0 0 - 0 0 28/3 7 71 10.1 20 0	Р	0	0	-	-	0					
28/3 7 71 10.1 20 0	Р	0	0	-	-	0					
28/3 7 71 10.1 20 0											
28/3 7 71 10.1 20 0											
28/3 7 71 10.1 20 0											
28/3 7 71 10.1 20 0											
28/3 7 71 10.1 20 0											
	5/0	0	0	-	0	0					
	28/3	7	71	10.1	20	0					
28/3 7 71 10.1 20 0	28/3	7	71	10.1	20	0					

	18 BYRD									
P/S	NO	YDS	AVG	LG	TD					
Р	0	0	-	-	0					
		ı	NACTIVE							
		I	NACTIVE							
Р	0	0	-	-	0					
		I	NACTIVE							
Р	1	8	8	8	0					
Р	0	0	-	-	0					
Р	0	0	-	-	0					
Р	0	0	-	-	0					
Р	0	0	-	1	0					
Р	0	0			0					
		INJUF	RED RESE	RVE						
8/0	1	8	8.0	8	0					
17/3	12	129	10.8	31	2					
17/3	12	129	10.8	31	2					

		17 FUNCHESS							
	W/L	P/S	NO	YDS	AVG	LG	TD		
09-09 DALLAS	W	S	3	41	13.7	15	0		
09-16 at Atlanta	L	S	7	77	11.0	27	0		
09-23 CINCINNATI	W	S	4	67	16.8	27	1		
10-07 NEW YORK GIANTS	W	S	4	53	13.3	21	0		
10-14 at Washington	L	S	5	74	14.8	23	1		
10-21 at Philadelphia	W	S	6	62	10.3	18	1		
10-28 BALTIMORE	W	S	3	27	9.0	18	0		
11-04 TAMPA BAY	W	S	4	44	11.0	23	0		
11-08 at Pittsburgh	L	S	3	32	10.7	15	0		
11-18 at Detroit	L	S	2	39	19.5	23	0		
11-25 SEATTLE	L				INACTIVE				
12-2 at Tampa Bay	L	S	1	10	10.0	10	1		
2018 TOTALS		11/11	42	526	12.5	27	4		
PANTHERS TOTALS		58/39	159	2210	13.9	52	21		
CAREER TOTALS		58/39	159	2210	13.9	52	21		

	82 MANHERTZ										
P/S	NO	YDS	AVG	LG	TD						
Р	0	0			0						
Р	0	0			0						
Р	0	0	-	i	0						
S	0	0	-	-	0						
Р	1	2	2.0	2	0						
Р	0	0			0						
Р	0	0	-	-	0						
Р	0	0	1	i	0						
S	0	0	-	i	0						
Р	0	0	-	-	0						
Р	0	0	-	-	0						
Р	0	0	-	-	0						
12/2	1	2	2.0	2	0						
31/6	4	29	7.3	11	0						
35/8	4	29	7.3	11	0						

ZZ WOCATTRET									
P/S	NO	YDS	AVG	LG	TD				
S	6	45	7.5	14	0				
S	14	102	7.3	28	0				
S	2	10	5.0	11	0				
S	5	35	7.0	18	1				
S	7	46	6.6	15	0				
S	6	51	8.5	22	0				
S	4	11	2.8	8	1				
S	5	78	15.6	23	0				
S	5	61	12.2	25	2				
S	6	57	9.5	34	0				
S	11	112	10.2	38	1				
S	9	55	6.1	15	1				
12/12	80	663	8.3	38	6				
28/22	160	1314	8.2	37	11				
28/22	160	1314	8.2	37	11				

22 MCCAFFREY

	12 MOORE									
P/S	NO	YDS	AVG	LG	TD					
Р	0	0			0					
Р	1	51	51.0	51	1					
Р	1	3	3.0	3	0					
Р	4	49	12.3	20	0					
Р	4	59	14.8	18	0					
Р	3	29	9.7	16	0					
S	5	90	18.0	33	0					
S	1	16	16.0	16	0					
S	4	20	5.0	11	0					
S	7	157	22.4	82	1					
S	8	91	11.4	28	0					
S	4	44	11.0	16	0					
12/6	42	609	14.5	82	2					
12/6	42	609	14.5	82	2					
12/6	42	609	14.5	82	2					

S = Started

P = Played

## CAROLINA PANTHERS - 2018 RECEIVING - PAGE 2

		88 OLSEN							
	W/L	P/S	NO	YDS	AVG	LG	TD		
09-09 DALLAS	W	S	2	33	16.5	19	0		
09-16 at Atlanta	L				INACTIVE				
09-23 CINCINNATI	W				INACTIVE				
10-07 NEW YORK GIANTS	W				INACTIVE				
10-14 at Washington	L	S	4	48	12.0	18	0		
10-21 at Philadelphia	W	S	2	5	2.5	4	1		
10-28 BALTIMORE	W	S	4	56	14.0	17	1		
11-04 TAMPA BAY	W	S	6	76	12.7	23	1		
11-08 at Pittsburgh	L	S	4	40	10.0	14	0		
11-18 at Detroit	L	S	2	9	4.5	8	1		
11-25 SEATTLE	L	S	2	11	5.5	6	0		
12-2 at Tampa Bay	L	S	1	13	13.0	13	0		
2018 TOTALS		9/9	27	291	10.8	23	4		
PANTHERS TOTALS		112/109	472	5866	12.4	78	37		
CAREER TOTALS		174/148	666	7847	11.8	78	57		

	10 SAMUEL										
P/S	NO	YDS	AVG	LG	TD						
			INACTIVE								
			INACTIVE								
			INACTIVE								
Р	2	37	18.5	25	1						
Р	0	0	-	-	0						
Р	1	16	16.0	16	0						
S	3	28	9.3	11	0						
S	2	25	12.5	19	1						
Р	4	18	4.5	11	0						
Р	5	55	11.0	17	1						
S	2	17	8.5	10	1						
S	6	88	14.7	31	0						
10/4	25	284	11.4	31	4						
18/8	40	399	10.0	25	4						
18/8	40	399	10.0	25	4						

11 SMITH								
P/S	NO	YDS	AVG	LG	TD			
8	1	15	15.0	15	0			
S	3	33	11.0	26	1			
S	3	19	6.3	8	0			
Р	0	0	-	-	0			
8	5	43	8.6	18	1			
S	4	61	15.3	35	0			
			INACTIVE					
			INACTIVE					
	INACTIVE							
			INACTIVE					
S	0	0	-	-	0			
Р	0	0	-		0			
8/6	16	171	10.7	35	2			
8/6	16	171	10.7	35	2			
116/106	318	5122	16.1	76	41			

	80 THOMAS								
P/S	NO	YDS	AVG	LG	TD				
Р	2	4	2.0	7	0				
S	2	10	5.0	8	0				
S	3	20	6.7	18	0				
S	3	38	12.7	27	0				
Р	0	0	-	-	0				
Р	0	0			0				
Р	1	15	15	15	0				
Р	0	0			0				
Р	0	0	-	-	0				
Р	0	0			0				
Р	0	0			0				
Р	5	46	9.2	20	0				
12/3	16	133	8.3	27	0				
12/3	16	133	8.3	27	0				
12/3	16	133	8.3	27	0				

13 WRIGHT	Ī
-----------	---

		13 WRIGHT					
	W/L	P/S	NO	YDS	AVG	LG	TD
09-09 DALLAS	W	S	3	23	7.7	10	0
09-16 at Atlanta	L	Р	5	62	12.4	22	1
09-23 CINCINNATI	W	S	1	7	7.0	7	0
10-07 NEW YORK GIANTS	W	Р	3	25	8.3	27	0
10-14 at Washington	L	S	1	3	3.0	3	0
10-21 at Philadelphia	W	S	2	37	18.5	28	0
10-28 BALTIMORE	W	Р	2	5	2.5	7	0
11-04 TAMPA BAY	W	Р	1	8	8.0	8	0
11-08 at Pittsburgh	L	Р	3	22	7.3	9	0
11-18 at Detroit	L	S	3	40	13.3	21	0
11-25 SEATTLE	L	Р	2	25	12.5	25	0
2018 TOTALS		11/5	26	257	9.9	28	1
PANTHERS TOTALS		11/5	26	257	9.9	28	1
CAREER TOTALS		90/20	179	2296	12.8	87	11

S = Started

P = Played

## CAROLINA PANTHERS - 2018 RUSHING - PAGE 1

		20 ANDERSON					
	W/L	P/S	NO	YDS	AVG	LG	TD
09-09 DALLAS	W	Р	7	35	5.0	9	0
09-16 at Atlanta	L	S	3	31	10.3	22	0
09-23 CINCINNATI	W	Р	2	9	4.5	6	0
10-07 NEW YORK GIANTS	W	Р	4	9	2.3	5	0
10-14 at Washington	L	Р	0	0	-	·	0
10-21 at Philadelphia	W	Р	0	0	-	-	0
10-28 BALTIMORE	W	Р	5	20	4.0	7	0
11-04 TAMPA BAY	W	Р	1	1	1.0	1	0
11-08 at Pittsburgh	L	Р	2	-1	-0.5	3	0
11-18 at Detroit	L			N	ot on roste	er	
11-25 SEATTLE	L			N	ot on roste	er	
12-2 at Tampa Bay	L			N	ot on roste	er	
2018 TOTALS		9/1	24	104	4.3	22	0
PANTHERS TOTALS		9/1	24	104	4.3	22	0
CAREER TOTALS		67/37	717	3155	4.4	48	20

	40 ARMAH							
P/S	NO	YDS	AVG	LG	TD			
Р	1	1	1.0	1	1			
Р	1	4	4.0	4	0			
Р	1	1	1.0	1	0			
S	1	4	4.0	4	0			
Р	0	0	-	-	0			
Р	0	0	-	-	0			
Р	0	0		-	0			
Р	1	1	1.0	1	1			
Р	2	3	1.5	3	0			
Р	0	0	-	-	0			
Р	0	0	-	-	0			
Р	0	0	-	-	0			
12/1	7	14	2.0	4	2			
21/1	7	14	2.0	4	2			
21/1	7	14	2.0	4	2			

P/S P	0 0	YDS 0	AVG INACTIVE	LG	TD
			INACTIVE		
		0			
P	0		-	-	0
		0	-	-	0
			INACTIVE		
Р	1	1	1.0	1	0
Р	0	0	-	-	0
Р	0	0	-	-	0
5/0	1	1	-	1	0
28/3	100	423	4.2	43	4
28/3	100	423	4.2	43	4

	22 MCCAFFREY								
P/S	NO	YDS	AVG	LG	TD				
S	10	50	5.0	15	0				
S	8	37	4.6	11	0				
S	28	184	6.6	45	0				
S	17	58	3.4	14	0				
S	8	20	2.5	9	0				
S	7	29	4.1	15	0				
S	14	45	3.2	12	1				
S	17	79	4.6	35	2				
S	14	77	5.5	21	1				
S	13	53	4.1	10	0				
S	17	125	7.4	59	1				
S	10	106	10.6	53	0				
12/12	163	863	5.3	59	5				
28/22	280	1298	4.6	45	7				
28/22	280	1298	4.6	45	7				

		12 MOORE						
	W/L	P/S	NO	YDS	AVG	LG	TD	
09-09 DALLAS	W	Р	1	3	3.0	3	0	
09-16 at Atlanta	L	Р	1	7	7.0	7	0	
09-23 CINCINNATI	W	Р	0	0	0.0	0	0	
10-07 NEW YORK GIANTS	W	Р	1	18	18.0	18	0	
10-14 at Washington	L	Р	1	18	18.0	18	0	
10-21 at Philadelphia	W	Р	0	0	0.0	0	0	
10-28 BALTIMORE	W	S	2	39	19.5	28	0	
11-04 TAMPA BAY	W	S	1	32	32.0	32	0	
11-08 at Pittsburgh	L	S	1	5	5.0	5	0	
11-18 at Detroit	L	S	0	0	-	0	0	
11-25 SEATTLE	L	S	1	7	7.0	7	0	
12-2 at Tampa Bay	L	S	2	21	10.5	13	0	
2040 TOTAL 0		12/6	11	150	13.6	32		
2018 TOTALS PANTHERS TOTALS		12/6	11	150	13.6	32	0	
CAREER TOTALS		12/6	11	150	13.6	32	0	

	THEWTON						
P/S	NO	YDS	AVG	LG	TD		
S	13	58	4.5	29	1		
S	5	42	8.4	16	0		
S	10	36	3.6	12	2		
S	8	29	3.6	9	0		
S	9	43	4.8	15	0		
S	7	49	7.0	14	0		
S	10	52	5.2	12	1		
S	11	33	3.0	12	0		
S	2	10	5.0	8	0		
S	2	2	1	2	0		
S	8	63	7.9	26	0		
S	6	33	5.5	15	0		
12/12	91	450	4.9	29	4		
121/120	919	4770	5.2	72	58		
121/120	919	4770	5.2	72	58		

1 NEWTON

	10 SAMUEL										
P/S	NO	YDS	AVG	LG	TD						
		INACTIVE									
			INACTIVE								
			INACTIVE								
Р	0	0	-	-	0						
Р	0	0	-	-	0						
Р	2	9	4.5	14	1						
S	0	0	-	-	0						
S	1	33	33.0	33	1						
Р	1	1	1.0	1	0						
Р	0	0	-		0						
S	1	25	25.0	25	0						
S	1	8	8.0	8	0						
•											
•											
9/4	6	76	12.7	33	2						
18/8	10	140	14.0	33	2						
18/8	10	140	14.0	33	2						

		1	13 WRIGHT									
P/S	NO	YDS	AVG	LG	TD							
S	0	0	-	-	0							
Р	0	0	-	-	0							
S	0	0	-	-	0							
Р	0	0	-		0							
S	0	0	-	-	0							
S	1	34	34.0	34	0							
Р	0	0	-		0							
Р	0	0	-	-	0							
Р	0	0	-	-	0							
S	0	0	-	-	0							
Р	0	0	-	-	0							
Р	0	0	-	-	0							
	,											
12/5	1	34	34.0	34	0							
12/5	1	34	34.0	34	0							
91/20	9	145	16.1	34	0							

S = Started

P = Played

# CAROLINA PANTHERS - 2018 PUNTING

5 PALARDY

	P/S	NO	YDS	AVG	TB	IN20	G	BLK	NET
09-09 DALLAS	1/0	6	287	47.8	1	3	52	0	42.3
09-16 at Atlanta	1/0	4	191	47.8	0	2	53	0	47.0
09-23 CINCINNATI	1/0	4	165	41.3	0	3	59	0	39.0
10-07 NEW YORK GIANTS	1/0	3	153	51.0	0	2	55	0	46.0
10-14 at Washington	1/0	3	133	44.3	1	0	53	0	34.3
10-21 at Philadelphia	1/0	5	209	41.8	1	3	54	0	35.0
10-28 BALTIMORE	1/0	3	137	45.7	0	2	51	0	38.0
11-04 TAMPA BAY	1/0	4	200	50.0	0	1	59	0	46.3
11-08 at Pittsburgh	1/0	5	205	41.0	0	2	46	0	39.0
11-18 at Detroit	1/0	5	222	44.4	0	1	52	0	42.4
11-25 SEATTLE	1/0	1	55	55.0	0	1	55	0	55.0
12-2 at Tampa Bay	1/0	2	113	56.5	1	0	59	0	46.5
2018 TOTALS	11/0	45	2070	46.0	4	20	59	0	41.3
PANTHERS TOTALS	34/0	152	6870	45.2	10	58	63	0	41.0
CAREER TOTALS	34/0	152	6870	45.2	10	58	63	0	41.0

## CAROLINA PANTHERS - 2018 PUNT RETURNS

			23 BAF	RNER		
	NO	YDS	AVG	FC	LG	TD
09-09 DALLAS						
09-16 at Atlanta						
09-23 CINCINNATI						
10-07 NEW YORK GIANTS						
10-14 at Washington						
10-21 at Philadelphia						
10-28 BALTIMORE						
11-04 TAMPA BAY						
11-08 at Pittsburgh						
11-18 at Detroit			IN	IACTIVE	Ξ	
11-25 SEATTLE			IN	IACTIVE	Ξ	
12-2 at Tampa Bay	3	6	2.0	1	6	0
						-
2018 TOTALS	3	6	2.0	1	6	0
PANTHERS TOTALS	3	6	2.0	1	6	0

265

33

8.0

12 MOORE AVG FC LG

76

16

		18 B	YRD		
NO	YDS	AVG	FC	LG	TD
3	47	15.7	1	30	0
		IN	IACTIVE		
		IN	IACTIVE	Ξ	
1	-3	-3.0	1	-3	0
		IN	IACTIVE		
1	9	9.0	0	9	0
2	21	10.5	0	17	0
1	12	12.0	2	12	0
0	0	-	0	0	0
1	-1	-1	1	-1	0
2	19	9.5	0	14	0
	IN.	JURED I	RESER\	/E	
11	104	9.5	5	30	0
12	113	9.4	5	30	0
12	113	9.4	5	30	0

	:	22 MCCA	FFREY		
NO	YDS	AVG	FC	LG	TD
0	0	1	0	0	0
0	0		0	0	0
0	0	1	0	0	0
0	0	1	0	0	0
0	0	-	0	0	0
0	0	-	0	0	0
0	0	-	0	0	0
0	0	1	0	0	0
0	0	-	0	0	0
0	0	1	0	0	0
0	0	-	0	0	0
0	0	-	0	0	0
0	0	0.0	0	0	0
22	162	7.4	9	21	0
22	162	7.4	9	21	0

09-09 DALLAS	1	15	15.0	1	15	L
09-16 at Atlanta	2	9	4.5	0	5	Ĺ
09-23 CINCINNATI	1	4	4.0	1	4	Ĺ
10-07 NEW YORK GIANTS	0	0	0.0	0	0	Ĺ
10-14 at Washington	1	0	0.0	1	0	Ĺ
10-21 at Philadelphia	1	3	3.0	0	3	Ī
10-28 BALTIMORE	0	0	-	0	0	Ī
11-04 TAMPA BAY	0	0		0	0	Ĺ
11-08 at Pittsburgh	0	0	-	0	0	Ī

CAREER TOTALS

11-08 at Pittsburgh	0	Ü	-	0	U	0
11-18 at Detroit	0	0	-	0	0	0
11-25 SEATTLE	0	0	-	0	0	0
2018 TOTALS	6	31	5.2	3	15	0
PANTHERS TOTALS	6	31	5.2	3	15	0
CAREER TOTALS	6	31	5.2	3	15	0

# CAROLINA PANTHERS - 2018 KICKOFF RETURNS

23	BARN	EF
----	------	----

			20 27 11 1			
	NO	YDS	AVG	FC	LG	TD
09-09 DALLAS						
09-16 at Atlanta						
09-23 CINCINNATI						
10-07 NEW YORK GIANTS						
10-14 at Washington						
10-21 at Philadelphia						
10-28 BALTIMORE						
11-04 TAMPA BAY						
11-08 at Pittsburgh						
11-18 at Detroit			IN	ACTIVE		
11-25 SEATTLE			IN	ACTIVE		
12-2 at Tampa Bay	2	35	17.5	0	27	0
2018 TOTALS	2	35	17.5	0	27	0
PANTHERS TOTALS	4	52	13.0	0	27	0
CAREER TOTALS	24	533	22.2	0	61	0

#### 18 BYRD

NO	YDS	AVG	FC	LG	TD
0	0	-	0	0	0
		INA	CTIVE		
		INA	CTIVE		
0	0	-	0	0	0
		INA	CTIVE		
0	0	-	0	0	0
0	0	-	0	0	0
0	0	-	0	0	0
0	0	-	0	0	0
2	34	17.0	0	22	0
0	0	-	0	0	0
	INJ	URED RE	SERVE		
2	34	17.0	0	22	0
10	294	29.4	0	103	1
10	294	29.4	0	103	1

#### 22 MCCAFFREY

NO	YDS	AVG	FC	LG	TD
0	0	-	0	0	0
0	0	-	0	0	0
0	0	-	0	0	0
0	0	-	0	0	0
0	0	-	0	0	0
0	0	-	0	0	0
0	0	-	0	0	0
0	0	-	0	0	0
0	0	-	0	0	0
0	0	-	0	0	0
0	0	-	0	0	0
0	0	-	0	0	0
0	0	0.0	0	0	0
3	58	19.3	0	21	0
3	58	19.3	0	21	0

#### 12 MOORE

	NO	YDS	AVG	FC	LG	TD
09-09 DALLAS	0	0	-	0	0	0
09-16 at Atlanta	1	26	26.0	0	26	0
09-23 CINCINNATI	0	0	-	0	0	0
10-07 NEW YORK GIANTS	0	0	-	0	0	0
10-14 at Washington	0	0	-	0	0	0
10-21 at Philadelphia	1	18	18.0	0	18	0
10-28 BALTIMORE	0	0	-	0	0	0
11-04 TAMPA BAY	0	0	-	0	0	0
11-08 at Pittsburgh	0	0	-	0	0	0
11-18 at Detroit	0	0	-	0	0	0
11-25 SEATTLE	3	75	25.0	0	32	0
12-2 at Tampa Bay	0	0	-	0	0	0
2018 TOTALS	5	119	23.8	0	32	0
PANTHERS TOTALS	5	119	23.8	0	32	0
CAREER TOTALS	5	119	23.8	0	32	0

#### 10 SAMUEL

NO	TO SAIVIUEL								
INACTIVE  INACTIVE  0 0 - 0 0 0 2 37 18.5 0 20 0 2 51 25.5 0 32 0 1 14 14 14.0 0 14 0 0 0 - 0 0 0 5 107 21.4 0 31 0 0 0 - 0 0 0 0 0 - 0 0 0 0 0 - 0 0 0 0 0 - 0 0 0 1 0 0 - 0 0 0 0 1 0 0 0 0 0 0 0 0 0 0 0 0 0 0 0	NO	YDS	AVG	FC	LG	TD			
INACTIVE	INACTIVE								
0         0         -         0         0         0           2         37         18.5         0         20         0           2         51         25.5         0         32         0           1         14         14.0         0         14         0           0         0         -         0         0         0           5         107         21.4         0         31         0           0         0         -         0         0         0           0         0         -         0         0         0           0         0         -         0         0         0           0         0         -         0         0         0           0         0         -         0         0         0           0         0         -         0         0         0           0         0         -         0         0         0           0         0         -         0         0         0           0         0         -         0         0         0           0			INACTI	VE					
2     37     18.5     0     20     0       2     51     25.5     0     32     0       1     14     14.0     0     14     0       0     0     -     0     0     0       5     107     21.4     0     31     0       0     0     -     0     0     0       0     0     -     0     0     0       0     0     -     0     0     0       0     0     -     0     0     0       0     0     -     0     0     0       0     0     0     0     0       0     0     0     0     0       0     0     0     0     0       0     0     0     0     0       0     0     0     0     0       0     0     0     0     0       10     209     20.9     0     32     0       20     430     21.5     0     33     0			INACTI	VE					
2     51     25.5     0     32     0       1     14     14.0     0     14     0       0     0     -     0     0     0       5     107     21.4     0     31     0       0     0     -     0     0     0       0     0     -     0     0     0       0     0     -     0     0     0       0     0     -     0     0     0       0     0     -     0     0     0       0     0     -     0     0     0       0     0     32     0     0       10     209     20.9     0     32     0       20     430     21.5     0     33     0	0	0	-	0	0	0			
1     14     14.0     0     14     0       0     0     -     0     0     0       5     107     21.4     0     31     0       0     0     -     0     0     0       0     0     -     0     0     0       0     0     -     0     0     0       0     0     -     0     0     0       0     0     -     0     0     0       0     0     0     0     0       0     0     0     0     0       10     209     20.9     0     32     0       20     430     21.5     0     33     0	2	37	18.5	0	20	0			
0     0     -     0     0     0       5     107     21.4     0     31     0       0     0     -     0     0     0       0     0     -     0     0     0       0     0     -     0     0     0       0     0     -     0     0     0       0     0     -     0     0     0       0     0     0     0     0       0     0     0     0     0       10     209     20.9     0     32     0       20     430     21.5     0     33     0	2	51	25.5	0	32	0			
5     107     21.4     0     31     0       0     0     -     0     0     0       0     0     -     0     0     0       0     0     -     0     0     0       0     0     -     0     0     0       0     0     -     0     0     0       0     0     -     0     0     0       0     0     0     0     0       10     209     20.9     0     32     0       20     430     21.5     0     33     0	1	14	14.0	0	14	0			
0     0     -     0     0     0       0     0     -     0     0     0       0     0     -     0     0     0       0     0     -     0     0     0       0     0     -     0     0     0       0     0     0     0     0     0       10     209     20.9     0     32     0       20     430     21.5     0     33     0	0	0	-	0	0	0			
0 0 - 0 0 0 0 0 - 0 0 0 10 209 20.9 0 32 0 20 430 21.5 0 33 0	5	107	21.4	0	31	0			
0 0 - 0 0 0 10 209 20.9 0 32 0 20 430 21.5 0 33 0	0	0	-	0	0	0			
10 209 20.9 0 32 0 20 430 21.5 0 33 0	0	0	-	0	0	0			
20 430 21.5 0 33 0	0	0	-	0	0	0			
20 430 21.5 0 33 0									
20 430 21.5 0 33 0									
20 430 21.5 0 33 0									
20 430 21.5 0 33 0									
20 430 21.5 0 33 0									
	10	209	20.9	0	32	0			
20 430 21.5 0 33 0	20	430	21.5	0	33	0			
	20	430	21.5	0	33	0			

# CAROLINA PANTHERS - 2018 INTERCEPTIONS - PAGE 1

		29 ADAMS			
	NO	YDS	AVG	LG	TD
09-09 DALLAS	0	0	0.0	0	0
09-16 at Atlanta	0	0	0.0	0	0
09-23 CINCINNATI	0	0	0.0	0	0
10-07 NEW YORK GIANTS	2	18	9.0	18	0
10-14 at Washington	0	0	0.0	0	0
10-21 at Philadelphia	0	0	0.0	0	0
10-28 BALTIMORE	1	-7	-7.0	-7	0
11-04 TAMPA BAY	0	0	0.0	0	0
11-08 at Pittsburgh	0	0	0.0	0	0
11-18 at Detroit	0	0	0.0	0	0
11-25 SEATTLE	0	0	0.0	0	0
12-2 at Tampa Bay	0	0	0.0	0	0
2018 TOTALS	3	11	3.7	18	0
PANTHERS TOTALS	5	53	10.6	40	0
CAREER TOTALS	30	337	11.2	56	2

24 BRADBERRY					
NO	YDS	AVG	LG	TD	
0	0	0.0	0	0	
0	0	0.0	0	0	
0	0	0.0	0	0	
0	0	0.0	0	0	
0	0	0.0	0	0	
0	0	0.0	0	0	
0	0	0.0	0	0	
0	0	0.0	0	0	
0	0	0.0	0	0	
0	0	0.0	0	0	
0	0	0.0	0	0	
0	0	0.0	0	0	
0	0	-	0	0	
4	24	6.0	16	0	
4	24	6.0	16	0	

58 DAVIS					
NO	YDS	AVG	LG	TD	
	RESER	VE/SUSPE	NDED		
	RESER	VE/SUSPE	NDED		
	RESER	VE/SUSPE	NDED		
	RESER	VE/SUSPE	NDED		
0	0	0.0	0	0	
0	0	0.0	0	0	
0	0	0.0	0	0	
0	0	0.0	0	0	
0	0	0.0	0	0	
0	0	0.0	0	0	
0	0	0.0	0	0	
0	0	0.0	0	0	
0	0	-	0	0	
13	79	6.1	31	0	
13	79	6.1	31	0	

	26 JACKSON					
NO	YDS	AVG	LG	TD		
0	0	0.0	0	0		
1	0	0.0	0	0		
2	0	0.0	0	0		
0	0	0.0	0	0		
0	0	0.0	0	0		
0	0	0.0	0	0		
0	0	0.0	0	0		
1	0	0.0	0	0		
0	0	0.0	0	0		
0	0	0.0	0	0		
0	0	0.0	0	0		
0	0	0.0	0	0		
4	0	0.0	0	0		
4	0	0.0	0	0		
4	0	0	0	0		
·	·					

		42 JONES			
	NO	YDS	AVG	LG	TD
09-09 DALLAS	0	0	0.0	0	0
09-16 at Atlanta	0	0	0.0	0	0
09-23 CINCINNATI	0	0	0.0	0	0
10-07 NEW YORK GIANTS	0	0	0.0	0	0
10-14 at Washington	0	0	0.0	0	0
10-21 at Philadelphia	0	0	0.0	0	0
10-28 BALTIMORE	0	0	0.0	0	0
11-04 TAMPA BAY	0	0	0.0	0	0
11-08 at Pittsburgh	0	0	0.0	0	0
11-18 at Detroit	0	0	0.0	0	0
11-25 SEATTLE	0	0	0.0	0	0
12-2 at Tampa Bay	0	0	0.0	0	0
2018 TOTALS	0	0	-	0	0
PANTHERS TOTALS	2	10	5.0	10	0
CAREER TOTALS	2	10	5.0	10	0

59 KUECHLY						
NO	YDS	AVG	LG	TD		
0	0	0.0	0	0		
0	0	0.0	0	0		
1	0	0.0	0	0		
0	0	0.0	0	0		
0	0	0.0	0	0		
0	0	0.0	0	0		
0	0	0.0	0	0		
0	0	0.0	0	0		
0	0	0.0	0	0		
0	0	0.0	0	0		
0	0	0.0	0	0		
0	0	0.0	0	0		
•						
1	0	0.0	0	0		
16	127	7.9	32	1		
16	127	7.9	32	1		

r		VIOIVIVEIVE		
NO	YDS	AVG	LG	TD
0	0	0.0	0	0
0	0	0.0	0	0
0	0	0.0	0	0
0	0	0.0	0	0
0	0	0.0	0	0
0	0	0.0	0	0
1	2	2.0	2	0
0	0	0.0	0	0
0	0	0.0	0	0
0	0	0.0	0	0
0	0	0.0	0	0
0	0	0.0	0	0
1	2	2.0	2	0
8	232	29.0	74	5
12	263	21.9	74	5

41 MUNNERLYN

94 OBADA							
NO	YDS	AVG	LG	TD			
	INACTIVE						
	I	NACTIVE					
1	0	0.0	0	0			
0	0	0.0	0	0			
0	0	0.0	0	0			
0	0	0.0	0	0			
0	0	0.0	0	0			
0	0	0.0	0	0			
0	0	0.0	0	0			
0	0	0.0	0	0			
0	0	0.0	0	0			
0	0	0.0	0	0			
1	0	0.0	0	0			
1	0	0.0	0	0			
1	0	0.0	0	0			

## CAROLINA PANTHERS - 2018 INTERCEPTIONS - PAGE 2

		90 PEPPERS			
	NO	YDS	AVG	LG	TD
09-09 DALLAS	0	0	0.0	0	0
09-16 at Atlanta	0	0	0.0	0	0
09-23 CINCINNATI	0	0	0.0	0	0
10-07 NEW YORK GIANTS	0	0	0.0	0	0
10-14 at Washington	0	0	0.0	0	0
10-21 at Philadelphia	0	0	0.0	0	0
10-28 BALTIMORE	0	0	0.0	0	0
11-04 TAMPA BAY	0	0	0.0	0	0
11-08 at Pittsburgh	0	0	0.0	0	0
11-18 at Detroit	0	0	0.0	0	0
11-25 SEATTLE	0	0	0.0	0	0
12-2 at Tampa Bay	0	0	0.0	0	0
2018 TOTALS	0	0	-	0	0
PANTHERS TOTALS	6	177	29.5	97	2
CAREER TOTALS	11	293	26.6	97	3

	25 REID						
NO	YDS	AVG	LG	TD			
0	0	0.0	0	0			
0	0	0.0	0	0			
0	0	0.0	0	0			
0	0	0.0	0	0			
1	39	39.0	0	0			
0	0	0.0	0	0			
0	0	0.0	0	0			
0	0	0.0	0	0			
0	0	0.0	0	0			
1	39	39.0	0	0			
1	39	39	0	0			
11	244	22.2	73	0			

NO	YDS	AVG	LG	TD	
0	0	0.0	0	0	
0	0	0.0	0	0	
	INJU	RED RESE	RVE		
	INJU	RED RESE	RVE		
	INJU	RED RESE	RVE		
	INJU	RED RESE	RVE		
	INJU	RED RESE	RVE		
	INJU	RED RESE	RVE		
	INJU	RED RESE	RVE		
INJURED RESERVE					
	INJU	RED RESE	RVE		
	INJU	RED RESE	RVE		
0	0	-	0	0	
0	0	-	0	0	
8	115	14.4	70	1	

21 SEARCY

NO	YDS	AVG	LG	TD
0	0	0.0	0	0
0	0	0.0	0	0
0	0	0.0	0	0
0	0	0.0	0	0
0	0	0.0	0	0
0	0	0.0	0	0
0	0	0.0	0	0
0	0	0.0	0	0
0	0	0.0	0	0
0	0	0.0	0	0
0	0	0.0	0	0
0	0	0.0	0	0
0	0	-	0	0
1	12	12.0	12	0
1	12	12.0	12	0

54 THOMPSON

## CAROLINA PANTHERS - 2018 DEFENSE - PAGE 1

				29 ADAMS							
			1	ACKLE	S	1					
	W/L	P/S	TOTAL	SOLO	ASST	SCKS	QBP	FR	FF	PD	TD
09-09 DALLAS	W	S	5	4	1	0.0	0	0	0	0	0
09-16 at Atlanta	L	S	5	5	0	0.0	0	0	0	0	0
09-23 CINCINNATI	W	S	7	7	0	0.0	0	0	0	0	0
10-07 NEW YORK GIANTS	W	S	7	7	0	0.0	0	0	0	0	0
10-14 at Washington	L	S	7	6	1	0.0	1	0	0	1	0
10-21 at Philadelphia	W	S	5	2	3	0.0	1	0	0	2	0
10-28 BALTIMORE	W	S	3	3	0	0.0	0	0	0	0	0
11-04 TAMPA BAY	W	S	6	5	1	0.0	1	0	0	1	0
11-08 at Pittsburgh	L	S	5	4	1	0.0	0	0	0	0	0
11-18 at Detroit	L	S	8	8	0	0.0	0	0	0	0	0
11-25 SEATTLE	L	S	4	4	0	0.0	0	0	0	0	0
12-2 at Tampa Bay	L	S	5	2	3	0.0	0	0	0	0	0
2018 TOTALS		12/12	67	57	10	0.0	3	0	0	4	0
PANTHERS TOTALS		28/28	142	125	17	0.0	3	2	1	14	0
CAREER TOTALS		218/145	879	683	196	6.0	-	16	12	88	2

				97 ADE	DISON				
	Т	ACKLE	S						
P/S	TOTAL	SOLO	ASST	SCKS	QBP	FR	FF	PD	TD
S	4	2	2	1.5	0	0	1	0	0
S	5	4	1	0.0	0	0	0	0	0
S	3	2	1	1.0	1	0	0	0	0
S	1	1	0	0.0	0	0	0	0	0
S	4	4	0	1.0	3	0	0	0	0
S	2	2	0	1.0	0	0	0	0	0
S	0	0	0	0.0	0	0	0	0	0
S	4	4	0	3.0	1	0	1	0	0
S	0	0	0	0.0	0	0	0	0	0
S	5	4	1	0.0	1	0	0	0	0
S	4	1	3	0.0	1	0	0	0	0
S	1	0	1	0.5	0	0	0	0	0
12/12	33	24	9	8.0	7	0	2	0	0
92/32	163	112	51	44.5	134	5	8	2	0
107/32	172	119	55	44.5	136	5	9	2	0

			:	24 BRAI	DBERF	RY			
	T.	ACKLES	3						
P/S	TOTAL	SOLO	ASST	SCKS	QBP	FR	FF	PD	TD
S	1	1	0	0.0	1	0	0	1	0
S	7	5	2	0.0	0	0	0	1	0
S	4	4	0	0.0	0	0	0	4	0
S	7	6	1	0.0	0	0	0	2	0
S	5	4	1	0.0	0	0	0	1	0
S	4	4	0	0.0	0	0	0	1	0
S	6	5	1	0.0	0	0	0	0	0
S	4	2	2	0.0	0	0	0	4	0
S	4	3	1	0.0	0	0	0	0	0
S	3	3	0	0.0	0	0	0	0	0
S	7	5	2	1.0	0	0	0	1	0
S	3	1	2	0.0	0	0	0	0	0
12/12	55	43	12	1.0	1	0	0	15	0
41/41	189	164	25	2.0	1	0	2	38	0
41/41	189	164	25	2.0	1	0	2	38	0

							TLER				
			Т	ACKLES	S						
	W/L	P/S	TOTAL	SOLO	ASST	SCKS	QBP	FR	FF	PD	TD
09-09 DALLAS	W	Р	2	1	1	0.0	0	0	0	0	0
09-16 at Atlanta	L	Р	1	1	0	0.0	0	0	0	0	0
09-23 CINCINNATI	W	Р	1	0	1	0.0	1	0	0	0	0
10-07 NEW YORK GIANTS	W	Р	2	1	1	0.0	0	0	0	0	0
10-14 at Washington	L	Р	0	0	0	0.0	4	0	0	0	0
10-21 at Philadelphia	W	Р	3	0	3	0.0	0	0	0	0	0
10-28 BALTIMORE	W	Р	2	2	0	0.0	0	1	0	0	0
11-04 TAMPA BAY	W	Р	1	1	0	0.0	4	0	0	0	0
11-08 at Pittsburgh	L	Р	3	2	1	0.0	0	0	0	0	0
11-18 at Detroit	L	Р	1	0	1	0.0	0	0	0	0	0
11-25 SEATTLE	L	Р	2	1	1	0.0	0	0	0	0	0
12-2 at Tampa Bay	L					INAC	TIVE				
2018 TOTALS		11/0	18	9	9	0.0	9	1	0	0	0
PANTHERS TOTALS		35/0	43	27	16	1.5	24	2	0	3	0
CAREER TOTALS		35/0	43	27	16	1.5	24	2	0	3	0

				56 CAI	RTER				
	Т	ACKLES	3						
P/S	TOTAL	SOLO	ASST	SCKS	QBP	FR	FF	PD	TD
Р	0	0	0	0.0	0	0	0	0	0
Р	0	0	0	0.0	0	0	0	0	0
Р	0	0	0	0.0	0	0	0	0	0
Р	1	1	0	0.0	1	0	0	0	0
Р	0	0	0	0.0	0	0	0	0	0
Р	0	0	0	0.0	0	0	0	0	0
Р	1	1	0	0.0	0	0	0	0	0
Р	0	0	0	0.0	0	0	0	0	0
Р	2	0	2	0.0	0	0	0	0	0
Р	0	0	0	0.0	0	0	0	0	0
Р	0	0	0	0.0	0	0	0	0	0
Р	0	0	0	0.0	0	0	0	0	0
12/0	4	2	2	0.0	1	0	0	0	0
12/0	4	2	2	0.0	1	0	0	0	0
12/0	4	2	2	0.0	1	0	0	0	0

				91 CC	X JR.					
	T.	ACKLES	3							
P/S	TOTAL	SOLO	ASST	SCKS	QBP	FR	FF	PD	TD	
Р	2	1	1	0.0	1	0	0	0	0	
				INAC	TIVE					
Р	1	1	0	0.0	0	0	0	0	0	
				INAC	TIVE					
				INAC	TIVE					
				INAC	TIVE					
Р	0	<del>-   -   -   -   -   -   -   -   -   -  </del>								
Р	0	0	0	0.0	0	0	0	0	0	
				INAC	TIVE					
Р	4	2	2	0.0	0	0	0	0	0	
Р	1	0	1	0.0	1	0	0	0	0	
Р	1	1	0	0.0	0	0	0	0	0	
7/0	9	5	4	0.0	2	0	0	0	0	
14/0	14	9	5	0.0	8	1	0	0	0	
14/0	14	9	5	0.0	8	1	0	0	0	

S = Started

P = Played

## CAROLINA PANTHERS - 2018 DEFENSE- PAGE 2

			58 DAVIS								
			7	TACKLE	S						
	W/L	P/S	TOTAL	SOLO	ASST	SCKS	QBP	FR	FF	PD	TD
09-09 DALLAS	W					SUSPE	NDED				
09-16 at Atlanta	L					SUSPE	NDED				
09-23 CINCINNATI	W					SUSPE	NDED				
10-07 NEW YORK GIANTS	W					SUSPE	NDED				
10-14 at Washington	L	S	6	4	2	0.0	2	0	0	2	0
10-21 at Philadelphia	W	s	7	6	1	0.0	1	0	0	0	0
10-28 BALTIMORE	W	S	4	1	3	0.0	1	0	0	1	0
11-04 TAMPA BAY	W	S	8	2	6	0.0	3	0	0	1	0
11-08 at Pittsburgh	L	S	7	3	4	0.0	0	0	0	0	0
11-18 at Detroit	L	S	7	5	2	0.0	1	0	0	0	0
11-25 SEATTLE	L	S	7	4	3	0.0	0	0	0	1	0
12-2 at Tampa Bay	L	S	8	4	4	0.0	2	0	0	0	0
2018 TOTALS		8/8	54	29	25	0.0	10	0	0	5	0
PANTHERS TOTALS		172/154	1228	873	348	28.0	93	10	16	48	1
CAREER TOTALS		172/154	1228	873	348	28.0	93	10	16	48	1

				31 DC	SS							
	SOLO   ASST   SCKS   QBP   FR   FF   PD   TOTAL   SOLO   ASST   SCKS   QBP   FR   FF   PD   TOTAL   SOLO   ASST   SCKS   QBP   FR   FF   PD   TOTAL   TOTAL											
P/S	TOTAL	SOLO	ASST	SCKS	QBP	FR	FF	PD	TD			
				INACT	IVE							
Р	0	0	0	0.0	0	0	0	0	0			
				INACT	IVE							
			ŗ	oractice	squad							
			ŗ	oractice	squad							
		practice squad										
		practice squad										
		practice squad										
			ŗ	oractice	squad							
Р	0	0	0	0.0	0	0	0	0	0			
2/0	0	0	0	0.0	0	0	0	0	0			
2/0	0	0	0	0.0	0	0	0	0	0			
17/0	4	4	0	0.0	0	0	0	0	0			

				. 00 LL					
	T.	ACKLES	3						
P/S	TOTAL	SOLO	ASST	SCKS	QBP	FR	FF	PD	TD
Р	0	0	0	0.0	0	0	0	0	0
Р	3	1	2	0.0	0	0	0	0	0
Р	0	0	0	0.0	0	0	0	0	0
				INACT	IVE				
				INACT	IVE				
				INACT	IVE				
Р	0	0	0	0.0	0	0	0	0	0
Р	0	0	0	0.0	0	0	0	0	0
Р	0	0	0	0.0	0	0	0	0	0
Р	0	0	0	0.0	0	0	0	0	0
Р	1	1	0	0.0	0	0	0	0	0
Р	0	0	0	0.0	0	0	0	0	0
	·								
9/0	4	2	2	0.0	0	0	0	0	0
9/0	4	2	2	0.0	0	0	0	0	0
9/0	4	2	2	0.0	0	0	0	0	0

35 ELDER

						ZO GAULDEN					
			Т	ACKLES	S						
	W/L	P/S	TOTAL	SOLO	ASST	SCKS	QBP	FR	FF	PD	TD
09-09 DALLAS	W	Р	0	0	0	0.0	0	0	0	0	0
09-16 at Atlanta	L	Р	1	1	0	0.0	0	0	0	0	0
09-23 CINCINNATI	W	Р	0	0	0	0.0	0	0	0	0	0
10-07 NEW YORK GIANTS	W	Р	3	2	1	0.0	0	0	0	0	0
10-14 at Washington	L	Р	1	1	0	0.0	0	0	0	0	0
10-21 at Philadelphia	W	Р	2	2	0	0.0	0	0	0	0	0
10-28 BALTIMORE	W					INAC	TIVE				
11-04 TAMPA BAY	W	Р	1	0	1	0.0	0	0	0	0	0
11-08 at Pittsburgh	L	Р	2	2	0	0.0	0	0	0	0	0
11-18 at Detroit	L	Р	0	0	0	0.0	0	0	0	0	0
11-25 SEATTLE	L	Р	0	0	0	0.0	0	0	0	0	0
12-2 at Tampa Bay	L	Р	0	0	0	0.0	0	0	0	0	0
2018 TOTALS		10/0	10	8	2	0.0	0	0	0	0	0
PANTHERS TOTALS		10/0	10	8	2	0.0	0	0	0	0	0
CAREER TOTALS		10/0	10	8	2	0.0	0	0	0	0	0

28 GAULDEN

	TA	ACKLES		Ī					
P/S	TOTAL	SOLO	ASST	SCKS	QBP	FR	FF	PD	TD
			-	oractice	squad			•	
			-	oractice:	squad				
Р	0	0	0	0.0	0	0	0	0	0
Р	0	0	0	0.0	0	0	0	0	0
Р	0	0	0	0.0	0	0	0	0	0
Р	0	0	0	0.0	0	0	0	0	0
Р	0	0	0	0.0	0	0	0	0	0
				INACT	IVE				
				INACT	IVE				
				Not on r	oster				
				Not on r	oster				
				Not on r	oster				
5/0	0	0	0	0.0	0	0	0	0	0
5/0	0	0	0	0.0	0	0	0	0	0
31/3	43	33	10	0.0	0	0	1	7	0

23 HAWKINS

	98 HAYNES											
	T.	ACKLES	3									
P/S	TOTAL	SOLO	ASST	SCKS	QBP	FR	FF	PD	TD			
				INACT	IVE							
Р	0	0	0	0.0	0	0	0	0	0			
				INACT	IVE							
				INACT	IVE							
				INACT	IVE							
				INACT	IVE							
		INACTIVE										
		INACTIVE										
		INACTIVE										
Р	1	1	0	0.0	0	0	0	0	0			
Р	0	0	0	0.0	0	0	0	0	0			
				INACT	IVE							
3/0	1	1	0	0.0	0	0	0	0	0			
3/0	1	1	0	0.0	0	0	0	0	0			
3/0	1	1	0	0.0	0	0	0	0	0			

S = Started

P = Played

## CAROLINA PANTHERS - 2018 DEFENSE- PAGE 3

		96 HORTON										
			1	ACKLE	S							
	W/L	P/S	TOTAL	SOLO	ASST	SCKS	QBP	FR	FF	PD	TD	
09-09 DALLAS	W	S	3	2	1	1.5	1	0	0	0	0	
09-16 at Atlanta	L	S	2	2	0	0.0	0	0	0	0	0	
09-23 CINCINNATI	W	S	0	0	0	0.0	0	0	0	0	0	
10-07 NEW YORK GIANTS	W	Р	0	0	0	0.0	1	0	0	0	0	
10-14 at Washington	L	Р	3	2	1	0.0	2	0	0	0	0	
10-21 at Philadelphia	W	Р	4	3	1	0.0	0	0	0	0	0	
10-28 BALTIMORE	W	Р	2	2	0	0.0	0	0	0	0	0	
11-04 TAMPA BAY	W	Р	0	0	0	0.0	0	0	0	0	0	
11-08 at Pittsburgh	L	Р	0	0	0	0.0	0	0	0	0	0	
11-18 at Detroit	L	Р	0	0	0	0.0	0	0	0	0	0	
11-25 SEATTLE	L	Р	1	1	0	0.0	0	0	0	0	0	
12-2 at Tampa Bay	L	S	1	0	1	0.0	0	0	0	0	0	

16

88

88

12

63

63

25

25

1.5 4 0

15.5 37 2

15.5 37 2

0 0 0

6 1

12/4

73/34

73/34

	TACKLES								
P/S	TOTAL	SOLO	ASST	SCKS	QBP	FR	FF	PD	TD
S	5	4	1	0.0	0	0	0	1	0
S	6	6	0	0.0	0	0	1	0	0
S	8	8	0	0.0	0	0	0	0	0
S	7	7	0	0.0	0	0	0	0	0
S	2	2	0	0.0	0	0	0	2	0
S	5	1	4	0.0	0	0	0	0	0
S	3	3	0	1.0	0	0	0	1	0
S	7	7	0	0.0	0	0	0	0	0
S	4	4	0	0.0	0	0	0	0	0
S	2	2	0	0.0	0	0	0	0	0
S	1	1	0	0.0	0	0	0	0	0
S	8	7	1	0.0	0	0	0	0	0
12/12	58	52	6	1.0	0	0	1	4	0
12/12	58	52	6	1.0	0	0	1	4	0
12/12	58	52	6	1.0	0	0	1	4	0

26 JACKSON

				JJ J/	COBS				
	T.	ACKLES	3						
P/S	TOTAL	SOLO	ASST	SCKS	QBP	FR	FF	PD	TD
Р	0	0	0	0.0	0	0	0	0	0
Р	0	0	0	0.0	0	0	0	0	0
Р	0	0	0	0.0	0	0	0	0	0
Р	0	0	0	0.0	0	0	0	0	0
Р	0	0	0	0.0	0	0	0	0	0
Р	0	0	0	0.0	0	0	0	0	0
Р	0	0	0	0.0	0	0	0	0	0
Р	0	0	0	0.0	0	0	0	0	0
Р	0	0	0	0.0	0	0	0	0	0
Р	0	0	0	0.0	0	0	0	0	0
Р	0	0	0	0.0	0	0	0	0	0
Р	0	0	0	0.0	0	0	0	0	0
12/0	0	0	0	0.0	0	0	0	0	0
64/0	8	7	1	0.0	0	0	0	0	0
69/0	8	7	1	0.0	0	0	0	0	0

53 JACOBS

						42 JOI	NES				
			Т	ACKLES	S						
	W/L	P/S	TOTAL	SOLO	ASST	SCKS	QBP	FR	FF	PD	TD
09-09 DALLAS	W	Р	2	1	1	0.0	0	0	0	0	0
09-16 at Atlanta	L	Р	1	1	0	0.0	0	0	0	0	0
09-23 CINCINNATI	W	S	8	7	1	0.0	0	0	0	0	0
10-07 NEW YORK GIANTS	W	Р	0	0	0	0.0	0	1	0	0	1
10-14 at Washington	L	Р	0	0	0	0.0	0	0	0	0	0
10-21 at Philadelphia	W	Р	0	0	0	0.0	0	0	0	0	0
10-28 BALTIMORE	W	Р	1	1	0	0.0	0	0	0	0	0
11-04 TAMPA BAY	W	Р	0	0	0	0.0	0	0	0	0	0
11-08 at Pittsburgh	L	Р	1	1	0	0.0	0	0	0	0	0
11-18 at Detroit	L	Р	0	0	0	0.0	0	0	0	0	0
11-25 SEATTLE	L	Р	0	0	0	0.0	0	0	0	0	0
12-2 at Tampa Bay	L	Р	0	0	0	0.0	0	0	0	0	0
2018 TOTALS		12/1	13	11	2	0.0	0	1	0	0	1
PANTHERS TOTALS		103/14	77	62	9	1.0	1	1	1	6	1
CAREER TOTALS		117/14	77	62	9	1.0	1	1	1	6	1

	59 KUECHLY										
	Т	ACKLES	3								
P/S	TOTAL	SOLO	ASST	SCKS	QBP	FR	FF	PD	TD		
S	13	9	4	0.0	1	0	0	0	0		
S	10	10	0	0.0	0	0	0	0	0		
S	6	6	0	0.0	0	0	0	0	0		
S	5	3	2	1.0	1	0	0	0	0		
S	13	10	3	0.0	0	0	0	0	0		
S	18	18	0	1.0	0	0	0	0	0		
S	7	5	2	0.0	2	0	0	1	0		
S	8	6	2	0.0	2	0	0	0	0		
S	9	7	2	0.0	0	0	0	0	0		
S	12	7	5	0.0	0	0	0	0	0		
S	13	9	4	0.0	0	0	0	0	0		
S	7	5	2	0.0	0	1	0	2	0		
12/12	121	95	26	2.0	6	1	0	3	0		
97/97	1051	775	276	12.5	30	9	5	40	2		
97/97	1051	775	276	12.5	30	9	5	40	2		

P 3 3 0 0.0 0 0 0 0 0 0 0 0 0 0 0 0 0 0 0						93 L	OVE				
P 3 3 0 0.0 0 0 0 0 0 0 0 0 0 0 0 0 0 0 0			T/	ACKLES	3						
P 1 1 0 0 0.0 0 0 0 0 0 0 0 0 0 0 0 0 0 0	P/S	P/S TO	DTAL	SOLO	ASST	SCKS	QBP	FR	FF	PD	TD
P 1 0 1 0.0 0 0 0 0 0 0 0 0 0 0 0 0 0 0 0	Р	Р	3	3	0	0.0	0	0	0	0	0
P 0 0 0 0 0.0 0 0 0 0 1 0 P 0 0 0 0 0.0 5 0 0 0 0 P 3 3 0 0.0 2 1 1 0 0 P 2 1 1 0.0 1 0 0 0 0 0 P 0 0 0 0 0.0 0 0 0 0 P 2 1 1 0.0 1 0 0 0 0 P 0 0 0 0 0.0 0 0 0 0 0 0 P 2 1 1 1 0.0 1 0 0 0 0 P 0 0 0 0 1 0 0 0 0 0 0 0 0 P 2 1 1 0 0.0 1 0 0 0 0 0 0	Р	Р	1	1	0	0.0	0	0	0	0	0
P 0 0 0 0.0 5 0 0 0 0 0 0 P 3 3 0 0.0 0 0 0 0 0 0 0 0 0 0 0 0 0 0 0	Р	Р	1	0	1	0.0	0	0	0	0	0
P 3 3 0 0.00 2 1 1 0 0 0 P 3 3 3 0 0.00 2 0 1 0 0 0 0 0 0 0 0 0 0 0 0 0 0 0 0	Р	Р	0	0	0	0.0	0	0	0	1	0
P 3 3 0 0.00 2 0 1 0 0 P 2 1 1 0.00 1 0 0 0 0 P 0 0 0 0.00 0 0 0 0 0 P 0 0 0 0.00 0 0 0 0 0 P 2 1 1 0.00 1 0 0 0 0 0 0 0 0 0 0 0 0 0 0 0 0	Р	Р	0	0	0	0.0	5	0	0	0	0
P 2 1 1 0.0 1 0 0 0 0 0 P 0 0 0 0 0 0 0 0 0 0 0 0	Р	Р	3	3	0	0.0	2	1	1	0	0
P         0         0         0         0.0         0         0         0         0           P         0         0         0         0.0         0         0         0         0         0           P         2         1         1         0.0         1         0         0         0         0	Р	Р	3	3	0	0.0	2	0	1	0	0
P 0 0 0 0 0.0 0 0 0 0 0 0 P 2 1 1 0.0 1 0 0 0 0	Р	Р	2	1	1	0.0	1	0	0	0	0
P 2 1 1 0.0 1 0 0 0 0	Р	Р	0	0	0	0.0	0	0	0	0	0
	Р	Р	0	0	0	0.0	0	0	0	0	0
P 4 1 3 0.5 0 0 0 0 0	Р	Р	2	1	1	0.0	1	0	0	0	0
	Р	Р	4	1	3	0.5	0	0	0	0	0
12/0 19 13 6 0.5 11 1 2 1 0	12/0	2/0	19	13	6	0.5	11	1	2	1	0
53/4 73 47 26 8.5 27 3 3 1 0	53/4	3/4	73	47	26	8.5	27	3	3	1	0
96/28 142 84 58 14.0 - 4 3 2 0	6/28	6/28 1	142	84	58	14.0	-	4	3	2	0

2018 TOTALS

PANTHERS TOTALS

CAREER TOTALS

S = Started

P = Played

## CAROLINA PANTHERS - 2018 DEFENSE - PAGE 4

						55	MAYO	)			
			Т	ACKLE	S						
_	W/L	P/S	TOTAL	SOLO	ASST	SCKS	QBP	FR	FF	PD	TD
09-09 DALLAS	W	S	1	1	0	0.0	1	0	0	0	0
09-16 at Atlanta	L	S	1	1	0	0.0	0	0	0	0	0
09-23 CINCINNATI	W	Р	2	0	2	0.0	0	0	0	0	0
10-07 NEW YORK GIANTS	W	S	0	0	0	0.0	1	0	0	0	0
10-14 at Washington	L	Р	0	0	0	0.0	0	0	0	0	0
10-21 at Philadelphia	W	Р	0	0	0	0.0	0	0	0	0	0
10-28 BALTIMORE	W	Р	0	0	0	0.0	0	0	0	0	0
11-04 TAMPA BAY	W	Р	0	0	0	0.0	0	0	0	0	0
11-08 at Pittsburgh	L	Р	0	0	0	0.0	0	0	0	0	0
11-18 at Detroit	L	Р	0	0	0	0.0	0	0	0	0	0
11-25 SEATTLE	L	Р	0	0	0	0.0	0	0	0	0	0
12-2 at Tampa Bay	L	Р	0	0	0	0.0	0	0	0	0	0
2018 TOTALS		12/3	4	2	2	0.0	2	0	0	0	0
PANTHERS TOTALS		55/4	29	19	10	0.0	2	0	0	1	0

55/4 29 19 10 0.0 2 0 0 1 0

	TACKLES TOTAL SOLO ASS								
P/S	TOTAL	SOLO	ASST	SCKS	QBP	FR	FF	PD	TD
Р	2	2	0	0.0	0	1	0	0	0
Р	1	1	0	0.0	0	0	0	0	0
S	1	0	1	0.0	2	0	0	1	0
Р	3	2	1	0.0	1	0	0	1	0
Р	3	3	0	0.0	0	0	0	1	0
Р	2	1	1	0.0	0	0	0	0	0
Р	4	3	1	0.0	0	0	0	0	0
S	9	9	0	0.0	2	0	0	0	0
S	2	1	1	0.0	0	0	0	1	0
Р	1	1	0	0.0	0	0	0	0	0
Р	5	3	2	0.0	0	0	0	0	0
S	3	3	0	0.0	0	0	0	2	0
12/4	36	29	7	0.0	5	1	0	6	0
103/54	363	276	87	7.5	17	4	4	49	5
150/84	539	416	123	8.5	-	7	6	66	5

41 MUNNERLYN

	52 NORRIS													
	Т	ACKLE	S											
P/S	TOTAL	SOLO	ASST	SCKS	QBP	FR	FF	PD	TD					
Р	0	0	0	0.0	0	0	0	0	0					
Р	0	0	0	0.0	0	0	0	0	0					
Р	0	0	0	0.0	0	0	0	0	0					
				INA	CTIVE									
			- 1	NJUREI	RESE	RVE								
			- 1	NJUREI	RESE	RVE								
			- 1	NJUREI	RESE	RVE								
		INJURED RESERVE												
			I	NJUREI	D RESE	ERVE								
			I	NJUREI	RESE	ERVE								
			- 1	NJUREI	RESE	RVE								
			- 1	NJUREI	RESE	RVE								
3/0	0	0	0	0.0	0	0	0	0	0					
28/0	0	0	0	0.0	0	0	0	0	0					
28/0	0	0	0	0.0	0	0	0	0	0					

						94	OBADA	A			
	_		Т	ACKLE	S						
	W/L	P/S	TOTAL	SOLO	ASST	SCKS	QBP	FR	FF	PD	TD
09-09 DALLAS	W					INA	CTIVE				
09-16 at Atlanta	L					INA	CTIVE				
09-23 CINCINNATI	W	Р	2	2	0	1.0	1	0	0	1	0
10-07 NEW YORK GIANTS	W	Р	0	0	0	0.0	0	0	0	1	0
10-14 at Washington	L	Р	1	1	0	0.0	1	0	0	0	0
10-21 at Philadelphia	W	Р	0	0	0	0.0	1	0	0	0	0
10-28 BALTIMORE	W	Р	1	0	1	0.0	1	0	0	0	0
11-04 TAMPA BAY	W	Р	0	0	0	0.0	0	0	0	0	0
11-08 at Pittsburgh	L	Р	1	1	0	0.0	0	0	0	0	0
11-18 at Detroit	L					INA	CTIVE				
11-25 SEATTLE	L					INA	CTIVE				
12-2 at Tampa Bay	L	Р	2	2	0	1.0	2	0	0	1	0
		,									
		,									
2018 TOTALS		8/0	7	6	1	2.0	6	0	0	3	0
PANTHERS TOTALS		8/0	7	6	1	2.0	6	0	0	3	0
CAREER TOTALS		8/0	7	6	1	2.0	6	0	0	3	0

				90 F	PEPPEF	RS			
-	Т	ACKLE	S						
P/S	TOTAL	SOLO	ASST	SCKS	QBP	FR	FF	PD	TD
Ρ	2	2	0	0.0	1	0	0	0	0
Р	1	1	0	0.0	0	0	0	0	0
Р	0	0	0	0.0	0	0	0	1	0
S	4	4	0	0.0	0	0	0	0	0
S	3	2	1	1.0	0	0	1	0	0
S	1	1	0	1.0	1	0	1	0	0
S	1	1	0	0.0	3	0	0	0	0
S	0	0	0	0.0	1	0	0	3	0
S	1	1	0	1.0	0	0	0	1	0
S	3	1	2	1.0	0	0	0	0	0
S	0	0	0	0.0	2	0	0	0	0
Р	3	1	2	0.0	0	0	0	0	0
12/8	19	14	5	4.0	8	0	2	5	0
150/133	575	409	166	96.0	265	9	33	48	3
262/240	889	641	248	158.5	-	20	51	80	6

				95	POE				
	Т	ACKLE	S						
P/S	TOTAL	SOLO	ASST	SCKS	QBP	FR	FF	PD	TD
S	1	0	1	0.0	0	0	0	0	0
S	1	1	0	0.0	0	0	0	0	0
S	4	1	3	0.0	0	0	0	0	0
S	3	1	2	0.0	0	0	0	0	0
S	1	1	0	0.0	1	0	0	0	0
S	1	0	1	0.0	0	0	0	0	0
S	1	0	1	0.0	3	0	0	0	0
S	2	0	2	0.0	3	0	0	0	0
S	4	3	1	0.0	0	0	0	0	0
S	1	0	1	0.0	0	0	0	0	0
S	2	1	1	0.0	0	0	0	0	0
S	6	5	1	1.0	0	0	0	0	0
		_	_	,					
12/12	27	13	14	1.0	7	0	0	0	0
12/12	27	13	14	1.0	7	0	0	0	0
106/104	266	191	75	16.5	-	1	1	14	0

CAREER TOTALS

S = Started

P = Played

## CAROLINA PANTHERS - 2018 DEFENSE - PAGE 5

						25	REID					
			Т	ACKLE	S							
	W/L	P/S	TOTAL	SOLO	ASST	SCKS	QBP	FR	FF	PD	TD	
09-09 DALLAS	W											
09-16 at Atlanta	L											
09-23 CINCINNATI	W											
10-07 NEW YORK GIANTS	W	S	3	3	0	0.0	0	0	0	0	0	
10-14 at Washington	L	S	7	7	0	0.0	0	0	0	0	0	
10-21 at Philadelphia	W	S	8	7	1	0.0	0	0	0	0	0	
10-28 BALTIMORE	W	S	9	8	1	1.0	0	0	0	0	0	
11-04 TAMPA BAY	W	S	3	3	0	0.0	1	0	0	0	0	
11-08 at Pittsburgh	L	S	7	6	1	0.0	0	0	0	0	0	
11-18 at Detroit	L	S	6	6	0	0.0	1	0	0	1	0	
1-25 SEATTLE	L	S	9	9	0	0.0	0	0	0	0	0	
12-2 at Tampa Bay	L	S	5	4	1	0.0	0	0	0	2	0	
2018 TOTALS		9/9	57	53	4	1.0	2	0	0	3	0	
PANTHERS TOTALS		9/9	57	53	4	1.0	2	0	0	3	0	
CAREER TOTALS		79/78	359	298	61	2.0	-	3	2	37	0	

	21 SEARCY										
_	Т	ACKLE	S								
P/S	TOTAL	SOLO	ASST	SCKS	QBP	FR	FF	PD	TD		
S	5	3	2	0.0	0	0	0	0	0		
S	2	2	0	0.0	0	0	0	0	0		
				IN	ACTIVE						
	INJURED RESERVE										
				INJURE	D RES	ERVE					
				INJURE	D RES	ERVE					
				INJURE	D RES	ERVE					
				INJURE	D RES	ERVE					
				INJURE	D RES	ERVE					
				INJURE	D RES	ERVE					
				INJURE	D RES	ERVE					
				INJURE	D RES	ERVE					
2/2	7	5	2	0.0	0	0	0	0	0		
2/2	7	5	2	0.0	0	0	0	0	0		
109/58	326 225 96 4.5 - 3 3 28 2										

				99	SHOR	Т			
	Т	ACKLE	S						
P/S	TOTAL	SOLO	ASST	SCKS	QBP	FR	FF	PD	TD
S	2	2	0	2.0	0	0	0	0	0
S	4	2	2	0.0	0	0	1	0	0
S	4	3	1	0.0	0	0	0	0	0
S	2	1	1	0.0	0	0	0	0	0
S	3	1	2	0.0	4	0	0	0	0
S	6	4	2	0.0	0	0	0	0	0
S	1	1	0	0.0	4	0	0	0	0
S	6	4	2	0.0	2	0	0	0	0
S	3	2	1	0.0	1	0	0	0	0
S	3	2	1	0.0	2	0	0	0	0
S	6	6	0	0.0	3	0	0	0	0
S	5	5	0	0.0	0	0	0	0	0
12/12	45	33	12	2.0	16	0	1	0	0
92/89	274	203	71	31.5	133	6	9	14	0
92/89	274	203	71	31.5	133	6	9	14	0

						57	SMITH	1					
			Т	ACKLE	S								
	W/L	P/S	TOTAL	SOLO	ASST	SCKS	QBP	FR	FF	PD	TD		
09-09 DALLAS	W					INA	ACTIVE						
09-16 at Atlanta	L					INA	ACTIVE						
09-23 CINCINNATI	W					INA	ACTIVE						
10-07 NEW YORK GIANTS	W	Ρ	0	0	0	0.0	0	0	0	0	0		
10-14 at Washington	L					INA	ACTIVE						
10-21 at Philadelphia	W					INA	ACTIVE						
10-28 BALTIMORE	W					INA	ACTIVE	=					
11-04 TAMPA BAY	W					INA	ACTIVE	=					
11-08 at Pittsburgh	L					INA	ACTIVE						
11-18 at Detroit	L					INA	ACTIVE						
11-25 SEATTLE	L					INA	ACTIVE						
12-2 at Tampa Bay	L					INA	ACTIVE						
2018 TOTALS		1/0	0	0	0	0.0	0	0	0	0	0		
PANTHERS TOTALS		1/0	0	0	0	0.0	0	0	0	0	0		
CAREER TOTALS		1/0	0	0	0	0.0	0	0	0	0	0		

					54 TH	HOMPS	ON			
		1	ACKLE	S	1					
	P/S	TOTAL	SOLO	ASST	SCKS	QBP	FR	FF	PD	TD
	S	9	5	4	1.0	0	0	0	0	0
	S	5	2	3	0.0	2	0	0	0	0
	S	8	6	2	0.0	2	0	0	0	0
	S	4	2	2	0.0	0	0	0	0	0
	S	5	4	1	1.0	0	0	0	0	0
	S	9	9	0	0.0	0	0	0	0	0
	S	13	7	6	0.0	0	0	0	0	0
	Р	3	2	1	0.0	2	0	0	0	0
	Р	3	2	1	0.0	1	0	0	0	0
	Р	6	3	3	0.0	0	0	0	0	0
	S	7	4	3	1.0	0	0	1	0	0
	Р	6	4	2	0.0	1	0	0	1	0
L	12/9	78	50	28	3.0	8	0	1	1	0
	54/44	284	204	80	6.0	20	2	1	9	1
	54/44	284	204	80	6.0	20	2	1	9	1

## CAROLINA PANTHERS - 2018 STARTERS

Game-By-Game Offensive Starter
--------------------------------

	W/L	WR	LT	LG	С	RG	RT	TE	WR/TE	QB	WR/RB/FB/TE	RB
09-09 DALLAS	W	17 Funchess	72 Moton	73 Van Roten	67 R. Kalil	70 Turner	60 Williams	88 Olsen	11 Smith	1 Newton	13 Wright	22 McCaffrey
09-16 at Atlanta	L	17 Funchess	74 Clark	73 Van Roten	67 R. Kalil	69 Larsen	72 Moton	80 Thomas	11 Smith	1 Newton	20 Anderson	22 McCaffrey
09-23 CINCINNATI	W	17 Funchess	74 Clark	73 Van Roten	67 R. Kalil	69 Larsen	72 Moton	80 Thomas	11 Smith	1 Newton	13 Wright	22 McCaffrey
10-07 NEW YORK GIANTS	W	17 Funchess	74 Clark	73 Van Roten	67 R. Kalil	70 Turner	72 Moton	80 Thomas	82 Manhertz	1 Newton	40 Armah	22 McCaffrey
10-14 at Washington	L	17 Funchess	74 Clark	73 Van Roten	67 R. Kalil	70 Turner	72 Moton	88 Olsen	11 Smith	1 Newton	13 Wright	22 McCaffrey
10-21 at Philadelphia	W	17 Funchess	74 Clark	73 Van Roten	67 R. Kalil	70 Turner	72 Moton	88 Olsen	11 Smith	1 Newton	13 Wright	22 McCaffrey
10-28 BALTIMORE	W	17 Funchess	74 Clark	73 Van Roten	67 R. Kalil	70 Turner	72 Moton	88 Olsen	12 Moore	1 Newton	10 Samuel	22 McCaffrey
11-04 TAMPA BAY	W	17 Funchess	74 Clark	73 Van Roten	67 R. Kalil	70 Turner	72 Moton	88 Olsen	12 Moore	1 Newton	10 Samuel	22 McCaffrey
11-08 at Pittsburgh	L	17 Funchess	74 Clark	73 Van Roten	67 R. Kalil	70 Turner	72 Moton	88 Olsen	12 Moore	1 Newton	82 Manhertz	22 McCaffrey
11-18 at Detroit	L	17 Funchess	74 Clark	73 Van Roten	67 R. Kalil	70 Turner	72 Moton	88 Olsen	12 Moore	1 Newton	13 Wright	22 McCaffrey
11-25 SEATTLE	L	12 Moore	74 Clark	73 Van Roten	67 R. Kalil	70 Turner	72 Moton	88 Olsen	11 Smith	1 Newton	10 Samuel	22 McCaffrey
12-2 at Tampa Bay	L	17 Funchess	74 Clark	73 Van Roten	67 R. Kalil	70 Turner	72 Moton	88 Olsen	12 Moore	1 Newton	10 Samuel	22 McCaffrey

#### Game-By-Game Defensive Starters

	W/L	DE	DT	DT	DE	SLB/DB	MLB	WLB/DB	LCB	RCB	SS	FS
09-09 DALLAS	W	97 Addison	99 Short	95 Poe	96 Horton	54 Thompson	59 Kuechly	55 Mayo	24 Bradberry	26 Jackson	21 Searcy	29 Adams
09-16 at Atlanta	L	97 Addison	99 Short	95 Poe	96 Horton	54 Thompson	59 Kuechly	55 Mayo	24 Bradberry	26 Jackson	21 Searcy	29 Adams
09-23 CINCINNATI	W	97 Addison	99 Short	95 Poe	96 Horton	54 Thompson	59 Kuechly	41 Munnerlyn	24 Bradberry	26 Jackson	42 Jones	29 Adams
10-07 NEW YORK GIANTS	W	97 Addison	99 Short	95 Poe	90 Peppers	54 Thompson	59 Kuechly	55 Mayo	24 Bradberry	26 Jackson	25 Reid	29 Adams
10-14 at Washington	L	97 Addison	99 Short	95 Poe	90 Peppers	54 Thompson	59 Kuechly	58 Davis	24 Bradberry	26 Jackson	25 Reid	29 Adams
10-21 at Philadelphia	W	97 Addison	99 Short	95 Poe	90 Peppers	54 Thompson	59 Kuechly	58 Davis	24 Bradberry	26 Jackson	25 Reid	29 Adams
10-28 BALTIMORE	W	97 Addison	99 Short	95 Poe	90 Peppers	54 Thompson	59 Kuechly	58 Davis	24 Bradberry	26 Jackson	25 Reid	29 Adams
11-04 TAMPA BAY	W	97 Addison	99 Short	95 Poe	90 Peppers	41 Munnerlyn	59 Kuechly	58 Davis	24 Bradberry	26 Jackson	25 Reid	29 Adams
11-08 at Pittsburgh	L	97 Addison	99 Short	95 Poe	90 Peppers	41 Munnerlyn	59 Kuechly	58 Davis	24 Bradberry	26 Jackson	25 Reid	29 Adams
11-18 at Detroit	L	97 Addison	99 Short	95 Poe	90 Peppers	54 Thompson	59 Kuechly	58 Davis	24 Bradberry	26 Jackson	25 Reid	29 Adams
11-25 SEATTLE	L	97 Addison	99 Short	95 Poe	90 Peppers	54 Thompson	59 Kuechly	58 Davis	24 Bradberry	26 Jackson	25 Reid	29 Adams
12-2 at Tampa Bay	L	97 Addison	99 Short	95 Poe	96 Horton	41 Munnerlyn	59 Kuechly	58 Davis	24 Bradberry	26 Jackson	25 Reid	29 Adams

INA = Inactive ps = Practice Squad

GP = Games Played psi = Practice Squad Injured
GS = Games Started PUP = physically unable to perform

DNP = Did Not Play EXE = roster exemption

IR = Injured Reserve SUS = suspended

Totals

					40												Totals
					CIANI										NS.		
	6		JA	, OSA	, Mor	· di	, d	RE (	and in			<b>&amp;</b> si	5. <i>E</i> 2	۵ م	EM (1	٠ ه	w <sub>2</sub>
	DALLAS	Atlanta	CINCINNA	NEW YORK	Washington	Philadelphi	BALTIMO	RE TAMPA	and Diffepringly	Detroit	SEATIL	€ √ampa bis	, evelar	CMOK	EANS	New Orles	
	O <sub>L</sub>	b <sub>Tr</sub>	C.	470	1/1,	6/,	<b>♦</b> r	۲۳	δ <sub>//</sub>		9 <sup>V</sup>	ــــــــــــــــــــــــــــــــــــ		475	<i>b</i> ,	476	GP/GS/DNP/INA
Adams, Mike	FS	FS	FS	FS	FS	FS	FS	FS	FS	FS	FS	FS					12/12/0/0
Addison, Mario	DE	DE	DE	DE	DE	DE	DE	DE	DE	DE	DE	DE					12/12/0/0
Allen, Kyle	ps					_	_	ps	ps	ps	ps	ps					0/0/0/0
Anderson, C.J.	P .	RB	Р	Р	Р	Р	Р	Р	Р								9/1/0/0
Anderson, Kiante	psi					-	Б.	-									0/0/0/0
Armah, Alex	P	P P	P P	S	P	P	P	P	P	P P	P P	P P					12/1/0/0
Artis-Payne, Cameron	INA	Р	Р	INA	INA	INA	INA	INA	INA			1					5/0/0/7
Barner, Kenjon										INA	INA	Р					1/0/0/2
Bonnafon, Reggie	ps	ps	ps	ps	ps	ps	ps	ps	ps	ps	ps	ps					0/0/0/0
Bradberry, James	CB	CB	CB	CB	CB	CB	CB	CB	CB	CB	CB	CB					12/12/0/0
Butler, Vernon	P	Р	Р	P -	Р	P	P	P -	P -	P -	P -	INA					11/0/0/1
Byrd, Damiere	Р	INA	INA	Р	INA	Р	Р	Р	Р	P	P	IR					8/0/0/3
Cadet, Travaris				_	_	_		_		INA	INA	INA					0/0/0/3
Carter, Jermaine	Р	P . –	P . –	P . –	P . –	P	P	P . –	P	P . –	P . –	P					12/0/0/0
Clark, Chris		LT	LT	LT	LT	LT	LT	LT	LT	LT	LT	LT	<del>                                     </del>		-		11/11/0/0
Cockrell, Ross	IR	IR	IR	IR	IR	IR	IR	IR	IR	IR	IR	IR			-		0/0/0/0
Cook, Connor	ps	ps	ps	ps			_					_					0/0/0/0
Cox Jr., Bryan	P	INA	P	INA	INA	INA	Р	P	INA	Р	Р	Р					7/0/0/5
Davis, Thomas	SUS	SUS	SUS	SUS	WLB	WLB	WLB	WLB	WLB	WLB	WLB	WLB					8/8/0/0
Doss, Lorenzo	INA	P -	INA	ps	ps	ps	ps	ps	ps	ps	ps	P					2/0/0/2
Elder, Corn	Р	Р	P	INA	INA	INA	Р	Р	Р	Р	P	Р					9/0/0/3
Frazier, Mose	ps	ps	ps	ps	ps	ps	ps	ps	ps	ps	ps	ps					0/0/0/0
Funchess, Devin	WR	WR	WR	WR	WR	WR	WR	WR	WR	WR	INA	WR					11/11/0/1
Gano, Graham	P	P	P	P	P	P	P	P	P	P	P	P					12/0/0/0
Gaulden, Rashaan	Р	Р	P -	P	P	P -	INA	Р	Р	Р	Р	Р					11/0/0/1
Hawkins, Josh	ps	ps	P	P	P	P	P	INA	INA		_						5/0/0/2
Haynes, Marquis	INA	P	INA	INA	INA	INA	INA	INA	INA	Р	P	INA					3/0/0/9
Hearn, Taylor	ps	ps	ps	ps	ps	ps	ps	ps	ps	ps	ps	ps P					0/0/0/0
Heinicke, Taylor	DNP	DNP	DNP	DNP	DNP	DNP	P	DNP	P	P	DNP	<del></del>					4/0/8/0
Hood, Elijah	IR	IR	IR DE	IR .	IR .	IR .	IR .	IR .	IR .	IR .	IR .	IR					0/0/0/0
Horton, Wes	DE	DE	DE	P	P	P	P	P	P	P	P	DE					12/4/0/0
Jackson, Donte	CB	CB	CB	CB	CB	CB	CB	CB	CB	CB	CB	CB					12/12/0/0
Jacobs, Ben	P	P	P	P	P	P	P	P	P	P	P	P					12/0/0/0
Jansen, J.J.	Р	P	P	Р	Р	Р	Р	Р	Р	Р	P	Р					12/0/0/0
Johnson, Dorian	ps	ps	ps	ps	ps	ps	ps	ps	ps	ps	ps	ps					0/0/0/0
Jones, Colin	Р	P	SS	P	P	P	P	P	P	P	P	P					12/1/0/0
Kalil, Matt	IR .	IR	IR	IR	IR	IR	IR	IR	IR	IR	IR	IR					0/0/0/0
Kalil, Ryan	С	С	С	С	С	С	С	С	С	С	С	С					12/12/0/0
Kuechly, Luke	MLB P	MLB	MLB	MLB P	MLB P	MLB P	MLB P	MLB P	MLB P	MLB	MLB	MLB					12/12/0/0
Larsen, Tyler Love, Kyle	P	RG P	RG P	P	P	P	P	P	P	P P	P P	P P					12/2/0/0 12/0/0/0
Luke, Cole	ps	ps	ps	ps	ps	ps	ps	ps	ps	ps	ps	ps					0/0/0/0
Mahon, Brendan	INA	P	P	INA	INA	INA	INA	INA	INA	INA	INA	INA					2/0/0/10
Manhertz, Chris	P	P	P	TE	P	P	P	P	TE	P	P	P					12/2/0/0
Mayo, David	WLB	WLB	Р	WLB	Р	Р	Р	Р	Р	Р	Р	Р					12/3/0/0
McCaffrey, Christian	RB	RB	RB	RB	RB	RB	RB	RB	RB	RB	RB	RB					12/12/0/0
Moore, DJ	Р	Р	Р	Р	Р	Р	WR	WR	WR	WR	WR	WR					12/6/0/0
Moton, Taylor	LT	RT	RT	RT	RT	RT	RT	RT	RT	RT	RT	RT					12/12/0/0
Munnerlyn, Captain	Р	Р	DB	P	P	P	P	DB	DB	P	P	DB					12/4/0/0
Newhouse, Marshall	0.0	00	0.0	DNP	DNP	P	P	P	P	P	P	P					7/0/2/0
Newton, Cam Norris, Jared	QB P	QB P	QB P	QB INA	QB IR	QB IR	QB IR	QB IR	QB IR	QB IR	QB IR	QB IR	1		-		12/12/0/0 3/0/0/1
Norris, Jared Norton, Kendrick	P	ps	ps ps	ps	ps	ps	ps	ps	ps	ps ps	ps	ps					0/0/0/0
I TOTOH, NEHALICK	1	þδ	þδ	ha	þδ	ha	ha	μs	þδ	μs	ha	Pο	l		1		0/0/0/0

INA = Inactive ps = Practice Squad

GP = Games Played psi = Practice Squad Injured
GS = Games Started PUP = physically unable to perform

DNP = Did Not Play EXE = roster exemption

IR = Injured Reserve SUS = suspended

Totals

					Δ-												Totals
					GIAM.										MS.		
	S		لميد	<sup>271</sup> 10 <sup>81</sup>	F. ago	,	riia .	ORE R	k,			, Ag	. A.	d gel	Er Jul	e <sup>2</sup>	Y <sub>1</sub> 2
	DALLAS	Allanta	CINCINN	AFM TOP	. Washington	Philadelp	nia BALTIN	ORE TAMPA B	A' Pitteburgh	Detroit	SEATILE	Tampa Ba	Clenela	NEW ORL	ATLAN	HenOI	GP/GS/DNP/INA
Obada, Efe	INA	INA	Р	Р	Р	Р	Р	Р	Р	INA	INA	Р					8/0/0/4
Olsen, Greg	TE	INA	INA	INA	TE	TE	TE	TE	TE	TE	TE	TE					9/9/0/3
Palardy, Michael	Р	Р	Р	Р	Р	Р	Р	Р	Р	Р	Р	Р					12/0/0/0
Parms, Damian	IR	IR	IR	IR	IR	IR	IR	IR	IR	IR	IR	IR					0/0/0/0
Peppers, Julius	Р	Р	Р	DE	DE	DE	DE	DE	DE	DE	DE	Р					12/8/0/0
Poe, Dontari	DT	DT	DT	DT	DT	DT	DT	DT	DT	DT	DT	DT					12/12/0/0
Reid, Eric				SS	SS	SS	SS	SS	SS	SS	SS	SS					9/9/0/0
Robinson, Corey	Р	Р	DNP														2/0/1/0
Ross, Fred	IR	IR	IR														0/0/0/0
Samuel, Curtis	INA	INA	INA	Р	Р	Р	WR	WR	Р	Р	WR	WR					8/4/0/3
Searcy, Da'Norris	SS	SS	IR	IR	IR	IR	IR	IR	IR	IR	IR	IR					2/2/0/0
Seymour, Kevon	IR	IR	IR	IR	IR	IR	IR	IR	IR	IR	IR	IR					0/0/0/0
Short, Kawann	DT	DT	DT	DT	DT	DT	DT	DT	DT	DT	DT	DT					12/12/0/0
Silatolu, Amini	Р	Р	Р	Р	Р	INA	INA	INA	Р	INA	INA	INA					6/0/0/6
Smith, Andre	INA	INA	INA	Р	INA	INA	INA	INA	INA	INA	INA	INA					1/0/0/11
Smith, Torrey	WR	WR	WR	Р	WR	WR	INA	INA	INA	INA	WR	Р					8/6/0/4
Southward, Dezmen	ps			ps	ps	ps	ps										0/0/0/0
Thomas, lan	Р	TE	TE	TE	Р	Р	Р	Р	Р	Р	Р	Р					12/4/0/0
Thompson, Shaq	SLB	SLB	SLB	SLB	SLB	SLB	SLB	Р	Р	SLB	SLB	Р					12/9/0/0
Turner, Trai	RG	INA	INA	RG	RG	RG	RG	RG	RG	RG	RG	RG					10/10/0/2
Van Roten, Greg	LG	LG	LG	LG	LG	LG	LG	LG	LG	LG	LG	LG					12/12/0/0
Vander Laan, Jason	ps	ps	ps	ps	ps	ps	ps	ps	ps	ps	ps	ps					0/0/0/0
White, DeAndrew		ps	ps		·		·										0/0/0/0
Whittaker, Fozzy	IR	IR.	IR	IR	IR	IR	IR	IR	IR	IR	IR	IR					0/0/0/0
Williams, Daryl	RT	IR	IR	IR	IR	IR	IR	IR	IR	IR	IR	IR					1/1/0/0
Wright, Jarius	WR	Р	WR	Р	WR	WR	Р	Р	Р	WR	Р	Р					12/5/0/0
<u> </u>																	
																	<del> </del>
																	†
																	<del> </del>
																	+
																	+
													-		-		+
													-		-		+
																	<del> </del>
	+	-			1				-	1			1		-		
	-									-			-		-		1
	+																
	+	<b>.</b>			-		<u> </u>		<b>.</b>						-		
	1	1			1				1	1			1		1		1
	1																





# 2018 SEASON SCORING PLAYS - CAROLINA PANTHERS

Date	Opponent	Scoring Play	Yards	Quarter	Conversion
9/9/18	DALLAS	C. Newton run	4	2	G. Gano kick
(W, 16-8)		G. Gano Field Goal	27	2	
		A. Armah run	1	4	Conversion failed
9/16/18	at Atlanta	G. Gano Field Goal	54	1	
(L, 24-31)		J. Wright pass from C.Newton	5	2	G. Gano kick
		T. Smith pass from C.Newton	3	4	G. Gano kick
_		D. Moore pass from C. Newton	51	4	G. Gano kick
9/23/18	CINCINNATI	C. Newton run	2	1	G. Gano kick
(W, 31-21)		D. Funchess pass from C. Newton	4	2	G. Gano kick
		C. Anderson pass from C. Newton	24	2	G. Gano kick
		C. Newton run	5	3	G. Gano kick
		G. Gano Field Goal	40	4	
10/7/18	NEW YORK GIANTS	C. Samuel pass from C. Newton	25	1	G. Gano kick
(W, 33-31)		C. Jones fumble recovery	0	2	G. Gano kick
		G. Gano Field Goal	47	2	
		G. Gano Field Goal	47	2	
		C. McCaffrey pass from C. Newton	18	4	G. Gano kick
		G. Gano Field Goal	39	4	
		G. Gano Field Goal	63	4	
10/14/18	at Washington	D. Funchess pass from C. Newton	23	2	G. Gano kick failed
(L, 23-17)		G. Gano Field Goal	32	3	
		T. Smith pass from C. Newton	3	4	C. Newton pass to T. Smith
10/21/18	at Philadelphia	C. Samuel run	14	4	G. Gano kick failed
(W, 21-17)		D. Funchess pass from C. Newton	18	4	C. Newton pass to J. Wright
		G. Olsen pass from C. Newton	1	4	G. Gano kick
10/28/18	BALTIMORE	C. McCaffrey run	11	1	G. Gano kick
(W, 36-21)		G. Olsen pass from C. Newton	11	2	G. Gano kick
		C. McCaffrey pass from C. Newton	6	2	G. Gano kick
		G. Gano Field Goal	54	2	
		G. Gano Field Goal	44	3	
		C. Newton run	12	4	Conversion failed
		G. Gano Field Goal	30	4	
	L				<u> </u>





11/4/18	TAMPA BAY	A. Armah	1	1	G. Gano kick
(W, 42-28)		C. McCaffrey run	3	1	G. Gano kick
		C. Samuel run	33	2	G. Gano kick
		C. McCaffrey run	1	2	G. Gano kick
		G. Olsen pass from C. Newton	17	2	G. Gano kick
		C. Samuel pass from C. Newton	19	4	G. Gano kick
11/8/18	at Pittsburgh	C. McCaffrey pass from C. Newton	20	1	G. Gano kick
(L, 52-21)		C. McCaffrey pass from C. Newton	25	2	G. Gano kick
		C. McCaffrey run	1	4	G. Gano kick
11/18/18	at Detroit	G. Olsen pass from C. Newton	1	1	G. Gano kick
(L,20-19)		C. Samuel pass from C. Newton	12	4	Kick failed
		D. Moore pass from C. Newton	8	4	Conversion failed
11/25/18	SEATTLE	G. Gano Field Goal	26	1	
(L, 30-27)		C. Samuel pass from C.Newton	7	2	G. Gano kick
		G. Gano Field Goal	25	2	
		C. McCaffrey run	1	3	G. Gano kick
		C. McCaffrey pass from C. Newton	2	4	G. Gano kick
12/2/18	at Tampa Bay	C. McCaffrey pass from C. Newton	8	1	G. Gano kick
(L, 24-17)		G. Gano Field Goal	37	3	
		D. Funchess pass from C. Newton	10	3	G. Gano kick
		I			



# 2018 SEASON SCORING PLAYS - OPPONENTS



Date	Opponent	Scoring Play	Yards	Quarter	Conversion
9/9/18	DALLAS	E. Elliott run	4	4	D. Prescott run
(W, 16-8)				1	
9/16/18	at Atlanta	M. Bryant Field Goal	44	1	
(L, 24-31)		C. Ridley pass from M.Ryan	11	2	M. Bryant kick
		A. Hooper pass from M.Ryan	8	2	M. Bryant kick
		M. Ryan run	1	3	M. Bryant kick
		M. Ryan run	8	4	M. Bryant kick
9/23/18	CINCINNATI	G. Bernard run	1	1	R. Bullock kick
(W, 31-21)		C. Uzomah pass from A. Dalton	1	2	R. Bullock kick
		T. Boyd pass from A. Dalton	27	3	R. Bullock kick
10/7/18	NEW YORK GIANTS	A. Rosas Field Goal	42	1	
(W, 33-31)		S. Barkley pass from E. Manning	57	2	A. Rosas kick
		A. Rosas Field Goal	53	2	
		A. Rosas Field Goal	36	3	
		O. Beckham pass from E. Manning	33	4	E. Manning pass to R. Ellison
		S. Barkley pass from E. Manning	15	4	A. Rosas kick
10/14/18	at Washington	V. Davis pass from A. Smith	22	1	D. Hopkins kick
(L, 23-17)		P. Richardson pass from A. Smith	2	1	D. Hopkins kick
		D. Hopkins Field Goal	49	2	
		D. Hopkins Field Goal	56	4	
		D. Hopkins Field Goal	29	4	
10/21/18	at Philadelphia	A. Jeffrey pass from C. Wentz	11	2	J. Elliott kick
(W, 21-17)		J. Elliott Field Goal	46	2	
		D. Goedert pass from C. Wentz	1	3	J. Elliott kick
10/28/18	BALTIMORE	A. Collins run	14	1	J. Tucker Kick
(W, 36-21)		J. Allen pass from J. Flacco	9	3	J. Tucker kick
		H. Hurst pass from L. Jackson	4	4	J. Tucker kick
11/4/18	TAMPA BAY	O. Howard pass from R. Fitzpatrick	4	2	C. Catanzaro kick
(W, 42-28)	1	O. Howard pass from R. Fitzpatrick	3	2	C. Catanzaro kick





	1				<u> </u>
		A. Humpheries pass from R. Fitzpatrick	5	3	C. Catanzaro kick
		A. Humpheries pass from R. Fitzpatrick	30	4	C. Catanzaro kick
11/8/18	at Pittsburgh	J. Smith-Schuster pass from B. Roethlisberger	75	1	C. Boswell kick
L, (52-21)		V. Williams interception return	17	1	C. Boswell kick
		J. Conner run	2	1	C. Boswell kick
		C. Boswell Field Goal	50	2	
		A. Brown pass from B. Roethlisberger	53	2	C. Boswell kick
		V. McDonald pass from B. Roethlisberger	12	3	C. Boswell kick
		J. James pass from B. Roethlisberger	8	3	C. Boswell kick
		J. Samuels pass from B. Roethlisberger	6	4	C. Boswell kick
11/18/18	at Detroit	K. Johnson run	8	1	M. Prater kick
L, (20-19)		M. Prater Field Goal	54	2	
		M. Prater Field Goal	32	3	
		K. Golladay pass from M. Stafford	19	4	M. Prater kick
11/25/18	SEATTLE	S. Janikowski Field goal	33	2	
L, (30-27)		C. Carson run	1	2	S. Janikowski kick
		T. Lockett pass from R. Wilson	12	3	S. Janikowski kick
		S. Janikowski Field goal	30	4	
		D. Moore pass from R. Wilson	35	4	S. Janikowski kick
		S. Janikowski Field goal	31	4	
12/2/18	at Tampa Bay	A. Humphries pass from J. Winston	3	1	C. Santos kick
L, (24-17)		C. Santos Field Goal	35	1	
		C. Godwin pass from J. Winston	13	2	C. Santos kick
		P. Barber run	1	3	C. Santos kick



# 2018 BIG PASS PLAYS (20+ yards)



Date	W/L	Opponent	Panthers Big Play	Yards	Opponent Big Play	Yards
9/9/18	W	DALLAS	none		none	
9/16/18	L	at Atlanta	C. Newton to T. Smith	26	M. Ryan to C. Ridley	22
			C. Newton to D. Funchess	27	M. Ryan to M. Hall	30
			C. Newton to J. Wright	22	M. Ryan to J. Jones	30
			C. Newton to D. Moore	51	M. Ryan to C. Ridley	22
					M. Ryan to A. Hooper	30
9/23/18	W	CINCINNATI	C. Newton to D. Funchess	27	A. Dalton to T. Boyd	49
			C. Newton to C. Anderson	24	A. Dalton to A Green	31
			C. Newton to D Funchess	20	A. Dalton to T. Boyd	27
					A. Dalton to T. Boyd	23
					A. Dalton to T. Boyd	23
					A. Dalton to T. Eifert	20
10/7/18	W	NEW YORK GIANTS	C. Newton to I. Thomas	27	O. Beckham to S. Barkley	57
			C. Newton to J. Wright	27	E. Manning to R. Shepard	40
			C. Newton to C. Samuel	25	E. Manning to O. Beckham	33
			C. Newton to D. Funchess	21	E. Manning to S. Shepard	28
			C. Newton to D. Moore	20	E. Manning to S. Shepard	26
			C. Newton to D. Moore	20	E. Manning to J. Davis	22
10/14/18	L	at Washington	C. Newton to D. Funchess	23	A. Smith to V. Davis	22
			C. Newton to D. Funchess	22	A. Smith to V. Davis	21
					A. Smith to P. Richardson	21
10/21/18	W	at Philadelphia	C. Newton to T. Smith	35	C. Wentz to A. Jeffery	29
			C. Newton to J. Wright	28	C. Wentz to Z. Ertz	27
			C. Newton to C. McCaffrey	22	C. Wentz to Z. Ertz	22
					C. Wentz to D. Goedert	21
					C. Wentz to A. Jeffery	20
10/28/18	W	BALTIMORE	C. Newton to D. Moore	33	L. Jackson pass to H. Hurst	26
11/4/18	W	TAMPA BAY	C. Newton to C. McCaffrey	32	R. Fitzpatrick to O. Howard	31
			C. Newton to G. Olsen	23	R. Fitzpatrick to A. Humphries	30
			C. Newton to D. Funchess	23	R. Fitzpatrick to C. Godwin	25
			C. Newton to C. McCaffrey	20	R. Fitzpatrick	20





-						ų.
			C. Newton to G. Olsen	20		
11/8/18	L	at Pittsburgh	C. Newton to C. McCaffrey	25	B. Roethlisberger to Smith-Schuster	75
			C. Newton to C. McCaffrey	20	B. Roethlisberger to A. Brown	53
					B. Roethlisberger to A. Brown	33
11/18/18	L	at Detroit	C. Newton to D. Moore	82	M. Stafford to K. Golladay	36
			C. Newton to C. McCaffrey	34	M. Stafford to B. Ellington	21
			C. Newton to D. Moore	29		
		1	C. Newton to D. Funchess	23		
			C. Newton to J. Wright	21		
11/25/18	L	SEATTLE	C. Newton to C. McCaffrey	38	R. Wilson to D. Moore	54
			C. Newton to D. Moore	28	R. Wilson to T. Lockett	43
			C. Newton to J. Wright	25	R. Wilson to D. Moore	35
		1	C. Newton to C. McCaffrey	23	R. Wilson to T. Madden	28
					R. Wilson to T. Lockett	27
12/2/18	L	at Tampa Bay	C. Newton to J. Wright	33	J. Winston to C. Godwin	48
		1	C. Newton to C. Samuel	31	J. Winston to M. Evans	20
		1	C. Newton to C. Samuel	24		
			C. Newton to I. Thomas	20		
TOTAL			39	LONG 82	42	LONG 75



# 2018 BIG RUN PLAYS (10+ yards)



Date	W/L	Opponent	Panthers Big Play	Yards	Opponent Big Play	Yards
9/9/18	W	DALLAS	C. Newton	29	E. Elliott	17
			C. Newton	16	E. Elliott	16
			C. Newton	12		
			C. McCaffrey	13		
			C. McCaffrey	15		
9/16/18	L	at Atlanta	C. Anderson	22	T. Coleman	36
			C. Newton	10	T. Coleman	27
			C. Newton	10	I. Smith	13
			C. McCaffrey	11	I. Smith	18
			C. Newton	16	T. Coleman	19
9/23/18	W	CINCINNATI	C. McCaffrey	45	G. Bernard	23
			C. McCaffrey	19	G. Bernard	22
			C. McCaffrey	15	G. Bernard	12
			C. McCaffrey	13		
			C. McCaffrey	11		İ
			C. McCaffrey	11		
			C. McCaffrey	10		
			C. Newton	12		
10/7/18	W	NEW YORK GIANTS	C. McCaffrey	13	S. Barkley	30
			D. Moore	18	S. Barkley	20
			C. McCaffrey	14		
10/14/18	L	at Washington	D. Moore	18	A. Peterson	19
			C. Newton	15	A. Peterson	12
			C. Newton	13	A. Peterson	10
10/21/18	W	at Philadelphia	J. Wright	34	W. Smallwood	10
			C. McCaffrey	15		
			C. Newton	14		
			C. Samuel	14		
			C. Newton	12		
			C. Newton	12		
10/28/18	W	BALTIMORE	D. Moore	28	L. Jackson	17
			C. McCaffrey	16	A. Collins	15

	FL
14	<u>(m</u>
13	
18	
15	
10	
18	
15	
13	
13	
12	
24	
14	
13	
12	
16	
15	
12	
10	
10	
18	
18	
17	
10	

•						<u> </u>
			C. McCaffrey	12	A. Collins	14
			C. McCaffrey	12	J. Flacco	13
			C. Newton	12		
			C. McCaffrey	11		
			C. Newton	11		
11/4/18	W	TAMPA BAY	C. McCaffrey	35	P. Barber	18
			C. Samuel	33	J. Rodgers	15
			D. Moore	32	R. Fitzpatrick	10
			C. Newton	12		
11/8/18	L	at Pittsburgh	C. McCaffrey	21	B. Roethlisberger	18
			C. McCaffrey	13	J. Connor	15
			C. McCaffrey	12	J. Smith-Schuster	13
					J. Connor	13
					J. Connor	12
11/18/18	L	at Detroit	C. McCaffrey	10	K. Johnson	24
					K. Johnson	14
					K. Johnson	13
					K. Johnson	12
11/25/18	L	SEATTLE	C. McCaffrey	59	C. Carson	16
			C. McCaffrey	15	C. Carson	15
			C. Newton	26	C. Carson	12
			C. Samuel	25	M. Davis	10
			C. McCaffrey	15		
			C. Newton	12		
			C. Newton	10		
12/2/18	L	at Tampa Bay	C. McCaffrey	53	J. Winston	18
			C. McCaffrey	18	J. Winston	18
			C. Newton	15	P. Barber	17
			C. McCaffrey	13	P. Barber	10
			D. Moore	13		
			C. Newton	11		
			C. McCaffrey	10		
TOTAL			59	LONG 53	40	LONG 36



# 2018 TAKEAWAYS



			ZUIO IANEAWATS			
Date	W/L	Opponent	Turnover	Qtr	Returned To	Drive Result
9/9	W	DALLAS	D. Prescott fumble recovered by C. Munnerlyn	4	DAL 14	End of Game
9/16	L	at Atlanta	M. Ryan intercepted by D. Jackson	3	CAR 2	Punt
9/9	W	CINCINNATI	A. Dalton intercepted by D. Jackson	1	CAR 33	Touchdown
			A. Dalton intercepted by E. Obada	3	CIN 26	Touchdown
			A. Dalton intercepted by D. Jackson	4	50	Field Goal
			A. Dalton intercepted by L. Kuechly	4	No return	End of Game
10/7	W	NEW YORK GIANTS	C. Jones recovered muffed punt	2	Touchdown	Touchdown
			E. Manning intercepted by M. Adams	3	CAR 32	Touchdown
			E. Manning intercepted by M. Adams	4	CAR 45	Interception
10/14	L	at Washington	none			
10/21	W	at Philadelphia	C. Wentz fumble recovered by K. Love	4	CAR 22	End of Game
10/28	W	BALTIMORE	A. Collins fumble recovered by V. Butler	2	BLT 12	Touchdown
			J. Flacco intercepted by M. Adams	2	CAR 29	Field Goal
			J. Flacco intercepted by C. Munnerlyn	3	CAR 49	Field Goal
11/4	W	TAMPA BAY	R. Fitzpatrick intercepted by E. Reid	1	TB 39	Touchdown
			R. Fitzpatrick intercepted by D. Jackson	4	CAR 20	End of Game
11/8	L	at Pittsburgh	none			
11/18	L	at Detroit	none			
11/25	L	SEATTLE	none			
12/2	L	at Tampa Bay	P. Barber fumble recovered by L. Kuechly	2	CAR O	Punt
						. ,



# 2018 GIVEAWAYS

HOR	
NFI	

Date	W/L	Opponent	Turnover	Qtr	Returned To	Drive Result
9/9	W	DALLAS	C. McCaffrey fumble recovered by D. Ross	1	CAR 10	Punt
9/16	L	at Atlanta	C. Newton intercepted by R. Allen	4	ATL 47	Punt
9/23	W	CINCINNATI	none			
10/7	W	NEW YORK GIANTS	C. Newton intercepted by C. Riley	3	NYG 22	Interception
			C. Newton intercepted by J. Jenkins	4	CAR 34	Touchdown
10/14	L	at Washington	D. Moore fumble recovered by J. Sprinkle	1	CAR 22	Touchdown
			C. Newton intercepted by J. Norman	2	WAS 28	Punt
			D. Moore fumble recovered by M. Foster	2	WAS 33	Field Goal
10/21	W	at Philadelphia	none			
10/28	W	BALTIMORE	none			
11/4	W	TAMPA BAY	none			
11/8	L	At Pittsburgh	C. Newton intercepted by V. Williams	1	Touchdown	Touchdown
			C. Samuel fumble recovered by A.Chickillo	3	CAR 9	Touchdown
11/18	L	at Detroit	C. Newton intercepted by T. Walker	2	DET 47	Punt
11/25	L	SEATTLE	C. Newton intercepted by B. McDougald	3	SEA O	Touchdown
12/2	L	at Tampa Bay	C. Newton intercepted by A. Adams	1	CAR 20	Field Goal
			C. Newton intercepted by J. Elliott	2	CAR 32	Touchdown
			C. Newton intercepted by A. Adams	4	TB 29	Punt
			C. Newton intercepted by A. Adams	4	TB 19	Punt

# **TURNOVER SUMMARY**

Offense Giveaways	15	Opponents Points	49	6 TD	2 FG	5 XP	1 2PT
Defense Takeaways	16	Panthers Points	51	6 TD	3 FG	6 XP	0 2PT
Turnover Differential	+1	Net Points	+2				





## **2018 INSIDE THE 20 PRODUCTION - PANTHERS**

Date/Opponent	Poss	TD	PAT	2PT	FG	Missed FG	INT	Fumble	Downs	Half	Game	Points	TD %	Score %	Pts/ Poss.
9/9 vs. DALLAS	5	2	1	0	1	0	0	1	0	0	1	16	40.0	60.0	3.2
9/16 at Atlanta	2	2	2	0	0	0	0	0	0	0	0	14	100.0	100.0	7.0
9/23 vs. CINCINNATI	3	3	3	0	0	0	0	0	0	0	0	21	100.0	100.0	7.0
10/7 vs. NEW YORK GIANTS	3	1	1	0	1	0	1	0	0	0	0	10	33.0	66.0	3.3
10/14 at Washington	3	1	0	1	1	0	0	0	1	0	0	11	33.0	66.0	3.7
10/21 at Philadelphia	3	3	1	1	0	0	0	0	0	0	0	21	100.0	100.0	7.0
10/28 BALTIMORE	5	4	3	0	1	0	0	0	0	0	0	30	80.0	100.0	6.0
11/4 TAMPA BAY	5	5	5	0	0	0	0	0	0	0	0	35	100.0	100.0	7.0
11/8 Pittsburgh	1	1	1	0	0	0	0	0	0	0	0	7	100.0	100.0	7.0
11/18 at Detroit	4	3	1	0	0	1	0	0	0	0	0	19	75.0	75.0	4.8
11/25 SEATTLE	7	3	3	0	2	0	1	0	1	0	0	27	42.9	71.4	3.9
12/2 at Tampa Bay	3	2	2	0	1	0	0	0	0	0	0	17	66.7	100.0	5.7
Totals	44	30	23	2	7	1	2	1	2	0	1	228	68.2	84.1	5.2

## **2018 INSIDE THE 20 PRODUCTION - OPPONENTS**

Date/Opponent	Poss	TD	PAT	2PT	FG	Missed FG	INT	Fumble	Downs	Half	Game	Points	TD %	Score %	Pts/ Poss.
9/9 DALLAS	1	1	0	1	0	0	0	0	0	0	0	8	100.0	100.0	8.0
9/16 at Atlanta	4	4	4	0	0	0	0	0	0	0	0	28	100.0	100.0	7.0
9/23 CINCINNATI	2	2	2	0	0	0	0	0	0	0	0	14	100.0	100.0	7.0
10/7 vs. NEW YORK GIANTS	2	1	1	0	1	0	0	0	0	0	0	10	50.0	100.0	5.0
10/14 at Washington	2	1	1	0	1	0	0	0	0	0	0	10	50.0	100.0	5.0
10/21 at Philadelphia	4	2	2	0	0	1	0	1	0	0	0	17	50.0	50.0	4.3
10/28 BALTIMORE	2	2	2	0	0	0	0	0	0	0	0	14	100.0	100.0	7.0
11/4 TAMPA BAY	3	3	3	0	0	0	0	0	0	0	0	28	100.0	100.0	7.0
11/8 Pittsburgh	4	4	4	0	0	0	0	0	0	0	0	28	100.0	100.0	7.0
11/18 at Detroit	3	2	2	0	1	0	0	0	0	0	0	17	66.7	100.0	5.7
11/25 Seattle	5	2	2	0	3	0	0	0	0	0	0	23	40.0	100.0	4.6
12/2 at Tampa Bay	5	3	3	0	1	0	0	1	0	0	0	24	60.0	80.0	4.8
Totals	37	27	27	1	7	1	0	2	0	0	0	211	73.0	91.9	5.7





### 2018 BALL POSSESSION AND DRIVE CHART

Dallas Cowboys at Carolina Panthers (09/09/18)

Dallas (29:24) AVERAGE - DAL 21

#### CAROLINA (30:36) AVERAGE - CAR 38

NO	BEGIN	POSS	PLAYS	YDS	PEN	NET	LAST	RESULT	BEGI	N	POSS	<b>PLAYS</b>	YDS	PEN	NET	LAST	RESULT
1	DAL 25	2:40	3	3	-15	-12	DAL 13	Punt	CAR	32	5:44	9	58	5	63	DAL 5	Fumble
2	DAL 10	4:24	7	40	-5	35	DAL 45	Punt	CAR	18	3:11	7	45	-10	35	DAL 47	Punt
3	DAL 14	1:43	3	0	0	0	DAL 14	Punt	DAL 3	35	3:28	7	35	0	35	DAL 4	Touchdown
4	DAL 25	1:43	3	-1	0	-1	DAL 24	Punt	CAR	30	1:25	3	8	-5	3	CAR 33	Punt
5	DAL 17	2:58	5	19	0	19	DAL 36	Punt	CAR	38	2:41	11	63	-10	53	DAL 9	Field Goal
6	DAL 25	0:03	1	-1	0	-1	DAL 25	End of Half	CAR	25	3:14	5	12	5	17	CAR 42	Punt
7	DAL 8	3:30	7	46	0	46	CAR 46	Punt	CAR	15	1:40	3	5	0	5	CAR 20	Punt
8	DAL 45	3:59	8	36	-10	26	<b>CAR 29</b>	Missed FG	CAR	37	3:25	6	58	5	63	DAL 1	Touchdown
9	DAL 25	5:21	10	65	10	75	CAR 4	Touchdown	CAR	25	3:59	5	15	-15	0	CAR 25	Punt
10	DAL 21	2:39	8	31	0	31	CAR 48	Downs	CAR	48	0:22	3	0	0	0	CAR 48	Punt
11	DAL 20	0:24	3	-6	0	-6	DAL 23	Fumble	DAL :	14	1:27	3	-6	-5	-11	DAL 22	End of Game

#### Carolina Panthers at Atlanta Falcons (09/16/18)

#### Carolina (30:18) AVERAGE - CAR 20

#### ATLANTA (29:42) AVERAGE - ATL 26

NO	BEGIN	POSS	PLAYS	YDS	PEN	NET	LAST	RESULT	BEGIN	POSS	<b>PLAYS</b>	YDS	PEN	NET	LAST	RESULT
1	CAR 25	3:24	7	39	0	39	ATL 36	Field Goal	ATL 17	5:55	10	57	0	57	CAR 26	Field Goal
2	CAR 25	2:31	3	-5	-5	-10	CAR 15	Punt	ATL 25	3:00	6	11	0	11	ATL 36	Punt
3	CAR 30	6:28	13	75	-5	70	ATL 5	Touchdown	ATL 25	4:39	9	61	14	75	CAR 11	Touchdown
4	CAR 25	2:28	5	12	-5	7	CAR 32	Punt	ATL 15	1:13	7	85	0	85	CAR 8	<u>Touchdown</u>
5	CAR 18	0:22	1	1	0	1	CAR 18	End of Half	ATL 31	0:44	2	30	0	30	CAR 39	Interception
6	CAR 2	1:27	3	8	0	8	CAR 10	Punt	ATL 42	3:26	7	58	0	58	CAR 1	Touchdown
7	CAR 25	3:50	6	38	-10	28	ATL 47	Punt	ATL 10	3:49	7	48	0	58	CAR 42	Punt
8	CAR 20	5:21	11	64	16	80	ATL 3	Touchdown	ATL 25	4:06	7	70	5	75	CAR 8	Touchdown
9	CAR 25	1:03	4	53	0	53	ATL 22	Interception	ATL 47	2:18	3	5	0	5	CAR 48	Punt
10	CAR 4	1:36	5	96	0	96	<b>CAR 49</b>	Touchdown	ATL 25	0:32	3	9	0	9	CAR 48	Punt
11	CAR 16	1:48	8	58	-5	53	ATL 31	End of Game								

#### Cincinnati Bengals at Carolina Panthers (09/23/18)

#### Cincinnati (26:05) AVERAGE - CIN 23

#### CAROLINA (33:55) AVERAGE - CAR 31

NO	BEGIN	POSS	PLAYS	YDS	PEN	NET	LAST	RESULT	BEGIN	POSS	PLAYS	YDS	PEN	NET	LAST	RESULT
1	CIN 25	6:03	11	73	2	75	CAR 1	Touchdown	CAR 25	1:17	3	8	0	8	CAR 25	Punt
2	CIN 25	1:07	4	24	0	24	CIN 49	<u>Interception</u>	CAR 25	4:38	9	75	0	75	CIN 2	<u>Touchdown</u>
3	CIN 25	5:04	12	75	0	75	CAR 1	Touchdown	CAR 33	4:52	9	67	0	67	CIN 4	Touchdown
4	CIN 25	1:38	6	25	0	25	50	Punt	CAR 25	4:12	7	75	0	75	CIN 24	Touchdown
5	CIN 25	2:10	4	17	0	17	CIN 42	Punt	CAR 2	1:09	3	3	0	3	CAR 6	End of Half
6	CIN 11	1:10	2	18	-5	13	CIN 24	Interception	CAR 24	2:13	5	31	0	31	CIN 45	Punt
7	CIN 25	2:41	5	75	0	75	CAR 27	Touchdown	<u>CIN 26</u>	3:53	6	20	6	26	CIN 5	Touchdown
8	CIN 41	1:32	3	3	0	3	<b>CIN 44</b>	Punt	CAR 25	2:56	7	19	15	34	CIN 41	Downs
9	CIN 14	2:41	7	61	-10	51	CAR 35	Missed FG	CAR 10	3:30	6	26	0	26	CAR 36	Punt
10	CIN 17	0:48	2	-10	0	-10	CIN 7	Interception	CAR 43	2:53	5	25	-15	10	CIN 47	Punt
11	CIN 25	1:11	6	35	0	35	CAR 40	Interception	50	2:22	7	28	0	28	CIN 22	Field Goal



### 2018 BALL POSSESSION AND DRIVE CHART



New York Giants at Carolina Panthers (09/23/18)

#### New York Giants (24:33) AVERAGE - NYG 31

#### CAROLINA (35:27) AVERAGE - CAR 28

NO	BEGIN	POSS	PLAYS	YDS	PEN	NET	LAST	RESULT	BEGIN	POSS	PLAYS	YDS	PEN	NET	LAST	RESULT
1	NYG 27	2:04	5	13	0	13	NYG 40	Punt	CAR 6	2:35	3	0	-7	0	CAR 6	Punt
2	<b>CAR 39</b>	2:57	6	21	-5	16	CAR 23	Field Goal	CAR 25	2:46	5	75	0	75	NYG 25	Touchdown
3	NYG 25	3:53	7	36	0	36	CAR 39	Downs	CAR 39	1:39	3	8	0	8	CAR 47	Punt
4	NYG 28	0:58	3	4	0	4	NYG 32	Punt	CAR 20	4:24	7	51	0	51	NYG 29	Field Goal
5	NYG 25	2:07	4	80	-5	75	NYG 43	Touchdown	CAR 40	4:01	8	31	0	31	NYG 29	Field Goal
6	NYG 25	2:16	7	40	0	40	CAR 35	Field Goal	<u>CAR 25</u>	0:20	1	-1	0	-1	CAR 25	End of Half
7	NYG 7	5:36	13	75	0	75	CAR 18	Field Goal	CAR 25	1:50	3	6	0	6	CAR 31	Punt
8	NYG 22	2:04	4	53	0	53	CAR 25	<u>Interception</u>	<u>CAR 25</u>	4:00	9	34	15	49	NYG 26	Interception
9	NYG 25	0:44	2	1	0	1	NYG 26	Interception	CAR 32	5:09	9	53	15	68	NYG 18	Touchdown
10	CAR 34	0:45	2	34	0	34	CAR 33	Touchdown	NYG 45	1:44	3	2	0	2	NYG 43	Interception
11	NYG 25	1:08	4	75	0	75	CAR 15	Touchdown	CAR 25	5:52	12	54	0	54	NYG 21	Field Goal
12		0:01	0	0	0	0		End of Game	CAR 25	1:07	8	30	0	30	NYG 45	Field Goal

#### Carolina Panthers at Washington Redskins (10/14/18)

#### Carolina (24:36) AVERAGE - CAR 20

#### WASHINGTON (35:24) AVERAGE - WAS 34

NO	BEGIN	POSS	PLAYS	YDS	PEN	NET	LAST	RESULT	BEGIN	POSS	PLAYS	YDS	PEN	NET	LAST	RESULT
1	CAR 25	3:25	5	22	0	22	CAR 47	Punt	WAS 20	1:09	3	8	0	8	<b>WAS 28</b>	Punt
2	CAR 25	1:04	3	-1	0	-1	CAR 24	Punt	CAR 22	0:06	1	22	0	22	CAR 22	Touchdown
3	<b>CAR 18</b>	3:56	7	29	0	29	CAR 47	Interception	WAS 36	6:14	12	59	5	64	CAR 2	<u>Touchdown</u>
4	CAR 24	0:40	2	39	0	39	CAR 46	Fumble	<b>WAS 28</b>	2:02	3	9	-10	-1	<b>WAS 27</b>	Punt
5	CAR 25	2:25	7	75	0	75	WAS 23	Touchdown	<b>WAS 33</b>	5:54	10	36	0	36	CAR 31	Field Goal
6	CAR 3	0:28	3	2	-2	0	CAR 3	Punt	WAS 25	1:41	6	31	0	31	CAR 44	Punt
7	CAR 3	0:17	1	-1	0	-1	CAR3	End of Half	CAR 33	0:39	3	4	-10	-6	CAR 39	Punt
8	CAR 39	5:32	11	42	5	47	WAS 14	Field Goals	WAS 31	4:20	9	31	0	31	CAR 38	Downs
9	CAR 25	4:08	9	75	0	75	WAS 3	Touchdown	WAS 20	7:28	12	42	0	42	CAR 38	Field Goal
10	CAR 16	2:41	12	68	0	68	WAS 16	Downs	WAS 25	5:17	10	49	15	64	CAR 11	Field Goal
11									WAS 8	0:34	1	-1	0	-1	WAS 8	End of Game

#### Carolina Panthers at Philadelphia Eagles (10/21/18)

#### Carolina (24:43) AVERAGE - CAR 26

#### PHILADELPHIA (35:17) AVERAGE - PHI 20

NO	BEGIN	POSS	PLAYS	YDS	PEN	NET	LAST	RESULT	BEGIN	POSS	PLAYS	YDS	PEN	NET	LAST	RESULT
1	CAR 41	2:15	5	15	0	15	PHI 44	Punt	PHI 25	1:38	3	-10	0	-10	PHI 15	Punt
2	CAR 26	2:23	5	7	0	7	CAR 33	Punt	PHI 20	8:21	15	77	-15	62	CAR 18	Missed FG
3	CAR 35	1:42	3	7	0	7	CAR 42	Punt	PHI 26	3:44	7	74	0	47	CAR 11	Touchdown
4	CAR 25	4:26	6	54	-10	44	PHI 31	Punt	PHI 12	3:21	6	65	-5	60	CAR 28	Field Goal
5	CAR 24	4:59	10	53	-20	33	PHI 43	Punt	PHI 4	2:10	6	16	-10	6	PHI 14	End of Half
6	CAR 20	4:58	11	80	0	80	PHI 14	Touchdown	PHI 6	9:22	17	99	-5	94	CAR 1	<u>Touchdown</u>
7	CAR 13	2:44	7	87	0	87	PHI 18	Touchdown	PHI 30	3:49	6	22	0	22	CAR 48	Punt
8	CAR 31	0:55	10	69	0	69	PHI 1	Touchdown	PHI 25	1:51	3	0	0	0	PHI 25	Punt
9	CAR 22	0:21	1	-1	0	-1	CAR 22	End of Game	PHI 30	1:01	4	0	48	44	CAR 14	Fumble

#### Baltimore Ravens at Carolina Panthers (10/28/18)

#### Baltimore (25:59) AVERAGE - BLT 23

#### CAROLINA (34:01) AVERAGE - CAR 37

NO	BEGIN	POSS	PLAYS	YDS	PEN	NET	LAST	RESULT	BEGIN	POSS	PLAYS	YDS	PEN	NET	LAST	RESULT
1	BLT 25	7:10	11	80	-5	75	CAR 14	Touchdown	CAR 25	3:19	7	28	0	28	<b>BLT 47</b>	Punt
2	BLT 1	1:41	3	9	-5	4	BLT 5	Punt	CAR 46	2:14	4	54	0	54	BLT 11	Touchdown
3	BLT 25	0:43	2	-5	0	-5	BLT 31	Fumble	BLT 12	1:28	3	12	0	12	BLT 11	Touchdown
4	BLT 25	3:37	6	31	0	31	CAR 44	Punt	CAR 1	6:03	10	99	0	99	BLT 6	Touchdown
5	BLT 25	2:53	10	30	-15	15	BLT 40	Interception	CAR 29	0:52	6	40	-5	35	BLT 36	Field Goal
6	BLT 35	1:28	6	19	0	19	CAR 46	Downs	CAR 25	3:13	6	17	-5	12	CAR 37	Punt
7	BLT 8	2:30	6	28	0	28	BLT 36	Interception	CAR 46	2:18	3	6	0	6	<b>BLT 48</b>	Punt
8	BLT 25	2:48	10	75	0	75	CAR 9	Touchdown	BLT 49	2:33	5	23	0	23	BLT 26	Field Goal
9	BLT 25	1:01	3	-6	-5	-11	BLT 14	Punt	CAR 15	5:18	9	85	0	85	<b>BLT 12</b>	Touchdown
10	BLT 36	2:08	7	64	0	64	CAR 26	Touchdown	CAR 46	5:41	11	24	18	42	<b>BLT 12</b>	Field Goal
									CAR 40	1:02	2	-2	0	-2	CAR 39	End of Game

#### Tampa Buccanners at Carolina Panthers (11/4/18)

#### Tampa Bay (29:00) AVERAGE - TB 25

#### CAROLINA (31:00) AVERAGE - CAR 35

NO	BEGIN	POSS	<b>PLAYS</b>	YDS	PEN	NET	LAST	RESULT	ı	BEGIN	POSS	PLAYS	YDS	PEN	NET	LAST	RESULT
1	TB 25	0:58	3	3	0	3	TB 28	Punt	(	CAR 32	1:29	3	8	0	8	CAR 40	Punt
2	TB 20	0:50	2	2	0	2	TB 22	Interception		TB 10	1:09	3	6	4	10	TB 1	Touchdown
3	TB 25	3:22	6	23	-5	18	TB 43	Punt	(	CAR 12	3:58	8	88	0	88	TB 3	<u>Touchdown</u>
4	TB 25	3:59	8	60	15	75	CAR 4	Touchdown	(	CAR 25	2:55	5	75	0	75	TB 33	Touchdown
5	TB 20	2:19	3	-14	0	-14	TB 6	Punt		TB 42	1:37	4	42	0	42	TB 1	Touchdown
6	TB 25	0:58	4	1	0	1	TB 26	Downs		TB 25	2:25	5	45	-20	25	TB 17	Touchdown
7	TB 25	3:46	11	70	5	75	CAR 3	<u>Touchdown</u>	<u>(</u>	CAR 25	0:15	1	-1	0	-1	CAR 25	End of Half
8	TB 29	1:35	3	-6	0	-6	TB 23	Punt	(	CAR 25	1:32	3	-5	0	-5	CAR 20	Punt
9	TB 16	4:31	10	65	19	84	CAR 5	<u>Touchdown</u>	(	CAR 31	2:08	3	5	0	5	CAR 36	Punt
10	TB 21	2:22	6	84	-5	79	CAR 30	Touchdown	(	CAR 25	3:28	6	38	1	39	TB 38	Downs
11	TB 25	4:12	8	13	1	14	TB 39	Punt	(	CAR 25	5:20	9	90	-15	75	TB 19	Touchdown
12	TB 39	0:08	1	0	0	0	TB 39	Interception	(	CAR 9	1:07	3	6	0	6	CAR 15	Punt
									(	CAR 20	3:37	6	10	10	20	CAR 41	End of Game

#### Carolina Panthers at Pittsburgh Steelers (11/8/18)

#### Carolina (29:25) AVERAGE - CAR 25

#### PITTSBURGH (30:35) AVERAGE - PIT 30

NO	BEGIN	POSS	PLAYS	YDS	PEN	NET	LAST	RESULT	BEGIN	POSS	PLAYS	YDS	PEN	NET	LAST	RESULT
1	CAR 25	4:31	9	75	0	75	PIT 20	Touchdown	PIT 25	0:11	1	75	0	75	PIT 25	Touchdown
2	CAR 12	0:13	1	0	0	0	CAR 12	Interception	PIT 39	4:21	8	61	0	61	CAR 2	Touchdown
3	CAR 25	1:09	3	1	0	1	CAR 26	Punt	PIT 8	5:01	9	60	0	60	CAR 32	Field Goal
4	CAR 25	4:48	8	34	0	34	PIT 41	Punt	PIT 25	1:56	4	75	0	75	PIT 47	Touchdown
5	CAR 27	4:42	9	73	0	73	PIT 25	Touchdown	PIT 11	1:02	4	25	0	25	PIT 37	End of Half
6	CAR 25	2:06	7	23	-5	18	CAR 43	Punt	PIT 25	6:42	12	75	0	75	CAR 12	Touchdown
7	CAR 30	2:12	3	-2	0	-2	CAR 28	Punt	PIT 35	5:48	11	58	7	65	CAR 8	Touchdown
8		0:08	0	0	0	0		Fumble	CAR 9	0:15	2	9	0	9	CAR 6	Touchdown
9	CAR 26	3:54	6	2	0	2	CAR 28	Punt	PIT 28	1:35	3	2	0	2	PIT 30	Punt
10	CAR 42	3:51	7	34	24	58	PIT 1	Touchdown	PIT 14	3:44	5	17	5	22	PIT 36	Punt
11	CAR 12	1:51	3	2	0	2	CAR 18	End of Game								

#### Carolina Panthers at Detroit Lions (11/18/18)

#### Carolina (28:20) AVERAGE - CAR 16

#### DETROIT (31:40) AVERAGE - DET 32

NO	BEGIN	POSS	PLAYS	YDS	PEN	NET	LAST	RESULT	BEGIN	POSS	PLAYS	YDS	PEN	NET	LAST	RESULT
1	CAR 10	5:33	10	90	0	90	DET 1	Touchdown	<u>DET 28</u>	6:51	12	72	0	72	CAR 8	Touchdown
2	CAR 25	2:11	3	0	0	0	CAR 25	Punt	DET 30	2:39	5	13	0	13	DET 43	Punt
3	CAR 2	3:02	5	20	0	20	CAR 22	Punt	DET 31	1:59	3	-4	0	-4	DET 27	Punt
4	CAR 25	3:32	7	17	0	17	CAR 42	Punt	DET 16	3:36	10	48	0	48	CAR 36	Field Goal
5	CAR 25	0:08	1	0	-5	-5	CAR 20	<u>Interception</u>	<u>DET 47</u>	0:29	3	0	0	0	DET 47	Punt
6	CAR 6	3:44	7	78	0	78	DET 16	Missed FG	DET 25	2:05	4	32	0	32	CAR 43	Punt
7	CAR 13	3:15	6	13	0	13	CAR 26	Punt	<u>DET 24</u>	5:24	11	62	0	62	CAR 14	Field Goal
8	CAR 8	4:33	10	92	0	92	DET 12	Touchdown	DET 48	1:36	4	12	-5	7	CAR 45	Punt
9	CAR 25	0:45	3	2	0	2	CAR 27	Punt	DET 25	4:10	9	75	0	75	CAR 19	Touchdown
10	CAR 25	1:37	6	75	0	75	DET 8	Touchdown	DET 21	1:44	3	2	0	2	DET 23	Punt
11									CAR 44	1:07	2	-3	0	-3	CAR 46	End of Game

#### Seattle Seahawks at Carolina Panthers (11/25/18)

#### Seattle (30:26) AVERAGE - SEA 22

#### CAROLINA (29:34) AVERAGE - CAR 29

NO	BEGIN	POSS	PLAYS	YDS	PEN	NET	LAST	RESULT	BEGIN	POSS	PLAYS	YDS	PEN	NET	LAST	RESULT
1	SEA 25	2:03	3	-7	0	-7	SEA 18	Punt	CAR 25	5:42	10	57	14	71	SEA 5	Downs
2	SEA 4	1:43	4	19	0	19	SEA 23	Punt	CAR 35	3:21	6	58	0	58	SEA 7	Field Goal
3	SEA 25	4:30	12	65	-5	60	CAR 15	Field Goal	CAR 25	2:14	3	9	0	9	CAR 34	Punt
4	SEA 11	2:00	3	2	0	2	SEA 13	Punt	CAR 47	2:12	4	53	0	53	SEA 7	Touchdown
5	SEA 25	3:51	7	75	0	75	CAR 1	Touchdown	CAR 33	2:24	8	60	0	60	SEA 7	Field Goal
6	SEA 20	3:54	7	80	0	80	CAR 12	Touchdown	CAR 28	4:21	8	58	-4	54	SEA 18	Interception
7	SEA 25	7:14	14	48	15	63	CAR 12	Field Goal	CAR 25	5:04	8	64	11	75	SEA 1	Touchdown
8	SEA 25	3:31	7	70	5	75	CAR 35	Touchdown	CAR 25	2:30	5	75	0	75	SEA 2	Touchdown
9	SEA 42	140	7	45	0	45	CAR 13	Field Goal	CAR 21	1:46	8	45	0	45	SEA 34	Missed FG

#### Carolina Panthers at Tampa Bay Buccaneers (12/2/18)

#### Carolina (30:06) AVERAGE - CAR 21

#### TAMPA BAY (29:54) AVERAGE - DET 35

NO	BEGIN	POSS	PLAYS	YDS	PEN	NET	LAST	RESULT	BEGIN	POSS	PLAYS	YDS	PEN	NET	LAST	RESULT
1	CAR 25	1:35	3	-6	0	-6	<b>CAR 19</b>	Interception	TB 25	5:14	11	75	0	75	CAR 3	Touchdown
2	CAR 27	2:27	4	69	4	73	TB 8	Touchdown	CAR 20	1:30	4	3	0	3	CAR 17	Field Goal
3	CAR 20	2:40	5	26	0	26	CAR 46	Punt	TB 25	2:31	4	11	0	11	TB 36	Punt
4	CAR 20	2:56	3	13	-15	-2	CAR 18	Punt	TB 20	4:12	7	79	0	79	CAR 4	Fumble
5	CAR 25	3:09	7	50	0	50	TB 25	Interception	TB 23	2:41	4	-3	0	-3	TB 20	Punt
6	CAR 25	0:13	1	-1	0	-1	CAR 25	End of Half	CAR 32	0:52	5	42	-10	32	CAR 13	<u>Touchdown</u>
7	CAR 25	4:02	9	66	-10	56	TB 19	Field Goal	TB 25	3:35	6	31	44	75	CAR 1	Touchdown
8	CAR 8	4:59	10	92	0	92	TB 10	<u>Touchdown</u>	TB 25	5:00	9	51	-20	31	CAR 44	Punt
9	CAR 13	1:41	4	43	0	43	TB 44	Interception	TB 29	1:59	4	18	0	18	TB 47	Punt
10	CAR 20	3:33	7	43	5	48	TB 32	Interception	TB 19	1:04	3	5	0	5	TB 24	Punt
11	CAR 21	1:46	7	31	0	31	TB 48	Downs	TB 48	1:16	3	3	-5	-2	TB 46	Punt
12	CAR 26	1:05	6	18	5	23	CAR 49	End of Game								



# **2018 PANTHERS BESTS**



RUSHING YARDS				
184	Christian McCaffrey	28-184-0	CINCINNATI	9/23/18
125	Christian McCaffrey	17-125-1	SEATTLE	11/25/18
106	Christian McCaffrey	10-106-0	at Tampa Bay	12/2/18
RUSHING ATTEMPTS				
28	Christian McCaffrey	28-184-0	CINCINNATI	9/23/18
17	Christian McCaffrey	17-58-0	NEW YORK GIANTS	10/8/18
17	Christian McCaffrey	17-79-2	TAMPA BAY	11/4/18
17	Christian McCaffrey	17-79-2	TAMPA BAY	11/4/18
LONGEST RUSH				
59	Christian McCaffrey	17-125-1	SEATTLE	11/25/18
53	Christian McCaffrey	10-106-0	at Tampa Bay	12/2/18
45	Christian McCaffrey	28-184-0	CINCINNATI	9/23/18
YARDS/CARRY (min. 10 attempts)				
10.6	Christian McCaffrey	10-106-0	at Tampa Bay	12/2/18
7.4	Christian McCaffrey	17-125-1	SEATTLE	11/25/18
6.6	Christian McCaffrey	28-184-0	CINCINNATI	9/23/18
YARDS PASSING				
357	Cam Newton	37-25-3	at DETROIT	11/18/18
335	Cam Newton	45-32-3	at Atlanta	9/16/18
300	Cam Newton	41-28-2	at Tampa Bay	12/2/18
PASSES ATTEMPTED				
45	Cam Newton	45-32-3	at Atlanta	9/16/18
41	Cam Newton	41-28-2	at Tampa Bay	12/2/18
40	Cam Newton	40-27-2	at Washington	10/14/18
COMPLETIONS				
32	Cam Newton	45-32-3	at Atlanta	9/16/18
28	Cam Newton	41-28-2	at Tampa Bay	12/2/18
27	Cam Newton	40-27-2	at Washington	10/14/18
RECEPTIONS				
14	Christian McCaffrey	14-102-0	at Atlanta	9/16/18
11	Christian McCaffrey	11-112-1	SEATTLE	11/25/18





9	Christian McCaffrey	9-55-1	at Tampa Bay	12/2/18
RECEIVING YARDS				
157	DJ Moore	7-157-1	at Detroit	11/18/18
112	Christian McCaffrey	11-112-1	SEATTLE	11/25/18
102	Christian McCaffrey	14-102-0	at Atlanta	9/16/18
LONGEST RECEPTION				
82	DJ Moore	7-157-1	at Detroit	11/18/18
51	DJ Moore	1-51-1	at Atlanta	9/16/18
38	Christian McCaffrey	11-112-1	SEATTLE	11/25/18
FIELD GOALS				
4	Graham Gano	39, 47, 47, 63	NEW YORK GIANTS	10/3/18
3	Graham Gano	30, 44, 54	BALTIMORE	10/28/18
LONGEST FIELD GOAL				
63	Graham Gano	63	NEW YORK GIANTS	10/3/18
54	Graham Gano	54	at Atlanta	9/16/18
54	Graham Gano	54	BALTIMORE	10/28/18



# **2018 OPPONENTS BESTS**



RUSHING YARDS				
107	Tevin Coleman	16-107-0	at Atlanta	9/16/18
97	Adrian Peterson	17-97-0	at Washington	10/14/18
87	Kerryon Johnson	15-87-1	at Detroit	11/18/18
RUSHING ATTEMPTS				
17	Adrian Peterson	17-97-0	at Washington	10/14/18
16	Tevin Coleman	16-107-0	at Atlanta	9/16/18
16	Chris Carson	16-55-1	SEATTLE	11/25/18
16	Peyton Barber	16-45-1	at Tampa Bay	12/2/18
LONGEST RUSH				
36	Tevin Coleman	16-107-0	at Atlanta	9/16/18
30	Saquon Barkley	15-48-0	NEW YORK GIANTS	10/7/18
24	Kerryon Johnson	15-87-1	at Detroit	11/18/18
YARDS/CARRY (min. 10 attempts)				
6.7	Tevin Coleman	16-107-0	at Atlanta	9/16/18
5.8	Kerryon Johnson	15-87-1	at Detroit	11/18/18
5.7	Adrian Peterson	17-97-0	at Washington	10/14/18
YARDS PASSING				
352	Andy Dalton	46-29-2	CINCINNATI	9/23/18
339	Russell Wilson	31-22-2	SEATTLE	11/24/18
328	Ben Roethlisberger	25-22-5	at Pittsburgh	11/8/18
PASSES ATTEMPTED				
46	Andy Dalton	46-29-2	CINCINNATI	9/23/18
40	Ryan Fitzpatrick	40-24-4	TAMPA BAY	11/4/18
39	Joe Flacco	39-22-1	BALTIMORE	10/28/18
COMPLETIONS				
30	Carson Wentz	37-30-2	at Philadelphia	10/21/18
29	Andy Dalton	46-29-2	CINCINNATI	9/23/18
24	Ryan Fitzpatrick	40-24-4	TAMPA BAY	11/4/18
RECEPTIONS				
9	Zach Ertz	9-138-0	at Philadelphia	10/21/18
8	Odell Beckham	8-131-1	NEW YORK GIANTS	10/7/18





8	Adam Humphries	8-82-2	TAMPA BAY	11/4/18
8	Kenny Golladay	8-113-1	at Detroit	11/18/18
RECEIVING YARDS				
138	Zach Ertz	9-138-0	at Philadelphia	10/21/18
132	Tyler Boyd	6-132-1	CINCINNATI	9/23/18
131	Odell Beckham	8-131-1	NEW YORK GIANTS	10/7/18
LONGEST RECEPTION				
75	Antonio Brown	6-96-1	at Pittsburgh	11/8/18
57	Saquon Barkley	4-81-2	NEW YORK GIANTS	10/7/18
54	David Moore	4-103-1	SEATTLE	11/25/18
FIELD GOALS				
3	Dustin Hopkins	49, 56, 29	at Washington	10/14/18
3	Aldrick Rosas	42, 53, 36	NEW YORK GIANTS	10/7/18
3	Sebastian Janikowski	33, 30, 31	SEATTLE	11/25/18
LONGEST FIELD GOAL				
56	Dustin Hopkins	56	at Washington	10/14/18
54	Matt Prater	54	at Detroit	11/18/18
53	Aldrick Rosas	53	NEW YORK GIANTS	10/7/18





# 2018 REGULAR SEASON RECORDS WHEN...

OVERALL RECORD	6-6	ON GRASS	6-4
HOME	5-1	ON TURF	0-2
AWAY	1-5	OUTDOORS	6-4
		INDOORS	0-2
PANTHERS WIN COIN TOSS	5-2		
PANTHERS LOSE COIN TOSS	1-4	SEPTEMBER	2-1
SCORING FIRST	2-4	OCTOBER	3-1
OPPONENT SCORES FIRST	4-2	NOVEMBER	1-3
LEADING AT HALFTIME	5-1	DECEMBER	0-1
TIED AT HALFTIME	0-0		
TRAILING AT HALFTIME	1-5	AFC OPPONENTS	2-1
LEADING AFTER THREE QUARTERS	5-1	AFC NORTH	2-1
TIED AFTER THREE QUARTERS	0-0	NFC OPPONENTS	4-5
TRAILING AFTER THREE QUARTERS	1-5	NFC SOUTH	1-2
OVERTIME	0-0	NFC EAST	3-1
		NFC WEST	0-1
SCORING ON FIRST POSSESSION	0-3	NFC NORTH	0-1
SCORING TOUCHDOWN ON FIRST POSSESSION	0-2		
SCORING FIELD GOAL ON FIRST POSSESSION	0-1	WHITE JERSEYS	4-4
SCORING 10 OR MORE POINTS	6-6	BLACK JERSEYS	1-2
SCORING 20 OR MORE POINTS	6-4	BLUE JERSEYS	1-0
SCORING 30 OR MORE POINTS	6-0		
ALLOWING 10 OR FEWER POINTS	1-0	DAY	6-5
ALLOWING 20 OR FEWER POINTS	2-1	NIGHT	0-1
ALLOWING 21 OR MORE POINTS	4-5		
	+ +	TURNOVERS POSITIVE	5-0
OUTCOMES OF 7 POINTS OR LESS	2-5	TURNOVERS EVEN	1-1
OUTCOMES OF 3 POINTS OR LESS	1-2	TURNOVERS NEGATIVE	0-5
	<del>                                     </del>		
RUSHING 20 OR MORE TIMES	5-2		
RUSHING 30 OR MORE TIMES	5-0		
RUSHING 40 OR MORE TIMES	1-0		
100111111111111111111111111111111111111	+		
TIME OF POSSESSION 30:00 OR MORE MINUTES	5-2		
Time of 1 doctorion octor on more minores	1 02		
INDIVIDUAL PANTHERS 100-YARD RUSHER	1-2		
INDIVIDUAL PANTHERS 100-YARD RECEIVER	0-3		+
INDIVIDUAL PANTHERS 300-YARD REGEIVER	0-3		
PANTHERS OUT-GAIN OPPOSITION	4-4		
PANTHERS OUT-RUSH OPPOSITION	6-2		
PANTHERS OUT-PASS OPPOSITION  PANTHERS OUT-PASS OPPOSITION	3-4		+
OPPONENT INDIVIDUAL 100-YARD RUSHER	0-1		
OPPONENT INDIVIDUAL 100-YARD RECEIVER	3-3		+
OPPONENT INDIVIDUAL 300-YARD PASSER	3-2		





# **2018 Season Records**

	Highest	Opponent	Lowest	Opponent
Panthers Records				
Total Net Yards	476	SEATTLE	232	DALLAS
Total Plays	67	NEW YORK GIANTS	56	at Pittsburgh
First Downs	27	at Atlanta/at Tampa Bay	18	at Pittsburgh
Net Rushing Yards	230	CINCINNATI	56	at Detroit
Rushing Attempts	41	CINCINNATI	16	at Detroit
Avg Gain/Rush	8.8	at Tampa Bay	3.5	at Detroit
Net Passing Yards	331	at Detroit	146	DALLAS
Pass Attempts	45	at Atlanta	24	CINCINNATI
Pass Completions	32	at Atlanta	15	CINCINNATI
Avg Gain/Pass Play	8.5	SEATTLE	4.3	at Pittsburgh
Passes Intercepted	4	at Tampa Bay	0	CINCINNATI/ at PHI/ BLT/TB
Sacks Allowed	5	at Pittsburgh	0	BALTIMORE/SEATTLE
Fumbles Lost	2	at Washington	0	at Atlanta/CIN/NYG/at PHI/ BLT/TB/at DET/ at TB
Penalty Yards	104	at Tampa Bay	15	at Detroit
Points	42	TAMPA BAY	16	DALLAS
Time of Possession	35:27	CINCINNATI	24:36	at Washington
	Highest	Opponent	Lowest	Opponent
Opponents Records				
Total Net Yards	457	at Pittsburgh	232	DALLAS
Total Plays	67	at Washington	54	NEW YORK GIANTS
First Downs	25	CINCINNATI/at PIT	17	DALLAS
Net Rushing Yards	170	at Atlanta	50	NEW YORK GIANTS
Rushing Attempts	32	at Atlanta	13	CINCINNATI
Avg Gain/Rush	5.6	BALTIMORE	2.4	at Philadelphia
Net Passing Yards	330	CINCINNATI	138	DALLAS
Pass Attempts	46	CINCINNATI	27	at Pittsburgh
Pass Completions	30	at Philadelphia	19	DALLAS
Avg Gain/Pass Play	11.4	at Pittsburgh	3.9	DALLAS
Passes Intercepted	4	CINCINNATI	0	DALLAS/at WAS/at PHI/at PIT/at DET/SEA/ at TB
Sacks Allowed	6	DALLAS	0	at Atlanta
Fumbles Lost	1	DALLAS/NYG/at PHI/ BLT/ at TB	0	at ATL/CIN/at WAS/ at PHI/at PIT/ at DET
Penalty Yards	85	DALLAS	5	at Detroit
Points	52	at Pittsburgh	8	DALLAS
Time of Possession	35:24	at Washington	24:33	NEW YORK GIANTS



# ALL-TIME LEADERS

# THE LAST TIN

#### **500 YARDS TOTAL OFFENSE**

548 vs. Miami 11/13/17 By Panthers:

Playoffs: Has never happened

534 at Seattle 12/4/16 By Opponents:

Playoffs: Has never happened

#### **400 YARDS TOTAL OFFENSE**

By Panthers: 444 at Tampa Bay 12/2/18

Playoffs: 467 vs. Arizona 1/24/16

By Opponents: 457 at Pittsburgh 11/8/18 Playoffs: 410 at New Orleans 1/7/18

#### 200 YARDS RUSHING OFFENSE

220 vs. Seattle 11/25/18 By Panthers: Playoffs: 223 at New York Giants 1/8/06 By Opponents: 240 at Seattle 12/4/16 Playoffs: 201 at Green Bay 1/12/97

#### 300 YARDS PASSING IN A GAME BY A PLAYER

By Panthers: 300. Cam Newton at Tampa Bay 12/2/18

Playoffs: 335, Cam Newton vs. Arizona 1/24/16

328, Ben Roethlisberger at Pittsburgh 11/8/18 By Opponents:

Playoffs: 376, Drew Brees at New Orleans 1/7/18

#### 400 YARDS PASSING IN A GAME BY A PLAYER

By Panthers: 432. Cam Newton vs. Green Bay 9/18/11

Playoffs: Has never happened

By Opponents: 465, Drew Brees at New Orleans 10/16/16

Playoffs: Has never happened

#### 3 TOUCHDOWN PASSES IN A GAME BY A PLAYER

Cam Newton at Detroit 11/18/18 By Panthers: Playoffs: Jake Delhomme at Chicago 1/15/06

By Opponents: Ben Roethlisberger at Pittsburgh 11/8/18

Playoffs: Russell Wilson vs. Seattle 1/17/16

#### 4 TOUCHDOWN PASSES IN A GAME BY A PLAYER

By Panthers: Cam Newton vs. Green Bay 12/17/17

Playoffs: Has never happened

By Opponents: Ben Roethlisberger at Pittsburgh 11/8/18

Playoffs: Has never happened

#### 5 TOUCHDOWN PASSES IN A GAME BY A PLAYER

By Panthers: Cam Newton at New York Giants 12/20/15

Playoffs: Has never happened

Ben Roethlisberger at Pittsburgh 11/8/18 By Opponents:

Playoffs: Has never happened

#### 100 YARDS RECEIVING IN A GAME BY A PLAYER

125, Christian McCaffrey vs. Seattle 11/25/18 By Panthers:

Playoffs: 107, Greg Olsen and 101, Christian McCaffrey at New Orleans

1/7/18

By Opponents: 101, Chris Godwin at Tampa Bay 12/2/18

#### 200 YARDS RECEIVING IN A GAME BY A PLAYER

By Panthers: 201, Steve Smith vs. Minnesota 10/30/05

Playoffs: 218, Steve Smith at Chicago 1/15/06

By Opponents: 300, Julio Jones at Atlanta 10/2/16

Playoffs: Has never happened

#### 100 YARDS RECEIVING IN A GAME BY TWO PLAYERS

By Panthers: 122, Greg Olsen and 108, Kelvin Benjamin vs. San

Francisco 9/18/16

Playoffs: 107, Greg Olsen and 101, Christian McCaffrey at New Orleans 1/7/18

By Opponents: 107, Tyler Lockett and 103, David Moore vs. Seattle

11/25/18

Playoffs: Has never happened

#### 100 YARDS RECEIVING IN A GAME BY TWO PLAYERS AND 100 YARDS RUSHING BY A PLAYER

By Panthers: 122, Greg Olsen and 108, Kelvin Benjamin; and 100,

Fozzy Whittaker vs. San Francisco 9/18/16

Playoffs: 135, Steve Smith and 103, Muhsin Muhammad

vs. Dallas 1/3/04 and 104, Stephen Davis

By Opponents: Has never happened

Playoffs: Has never happened

#### 100 YARDS RECEIVING IN A GAME BY TWO PLAYERS. 100 YARDS RUSHING BY A PLAYER AND 300 YARDS PASSING BY A PLAYER IN A GAME

By Panthers: 122, Greg Olsen and 108, Kelvin Benjamin; 100, Fozzy

Whittaker; and 353, Cam Newton vs. San Francisco

9/18/16

Playoffs: Has never happened

By Opponents: Chris Carter (138) and Randy Moss (106)

> receiving; Robert Smith (103) rushing; and Daunte Culpepper (357) passing at

Minnesota 11/19/00

Playoffs: Has never happened

#### 100 YARDS RECEIVING AND 100 YARDS RUSHING BY SAME PLAYER IN A GAME

By Panthers: Christian McCaffrey (125 rush, 112 receiving) vs. Seattle

11/25/18

Playoffs: Has never happened By Opponents: Has never happened Playoffs: Has never happened

#### 3 TOUCHDOWN RECEPTIONS IN A GAME BY A PLAYER

By Panthers: Steve Smith vs. Houston 9/16/07

Playoffs: Has never happened

By Opponents: Hakeem Nicks at New York Giants 9/12/10

Playoffs: Has never happened

#### 100 YARDS RUSHING IN A GAME BY A PLAYER

By Panthers: 106. Christian McCaffrey at Tampa Bay 12/2/18

Playoffs: 106. Jonathan Stewart vs. Seattle 1/17/16 By Opponents: 107, Tevin Coleman at Atlanta 9/16/18

Playoffs: 132. Shaun Alexander at Seattle 1/22/06

#### 100 YARDS RUSHING IN A GAME BY TWO PLAYERS

By Panthers: 152. DeAngelo Williams and 110. Jonathan

Stewart at Tampa Bay 10/18/09

Playoffs: Has never happened

By Opponents: 147, Le'Veon Bell and 118, LeGarrette Blount vs.

Pittsburgh 9/21/14

Playoffs: Has never happened

# 100 YARDS RUSHING IN A GAME BY TWO PLAYERS AND 100 YARDS RECEIVING BY A PLAYER

By Panthers: 186, DeAngelo Williams and 115, Jonathan

Stewart and 117, Steve Smith vs. Tampa Bay

12/8/08

Playoffs: Has never happened
By Opponents: Has never happened
Playoffs: Has never happened

#### 200 YARDS RUSHING IN A GAME BY A PLAYER

By Panthers: 210, DeAngelo Williams at New Orleans 12/30/12

Playoffs: Has never happened

By Opponents: 205, Matt Forte at Chicago 10/2/11

Playoffs: Has never happened

#### 3 TOUCHDOWNS RUSHING IN A GAME BY A PLAYER

By Panthers: Jonathan Stewart vs. Minnesota 12/10/17

Playoffs: Has never happened

By Opponents: Michael Turner vs. Atlanta 12/12/10

Playoffs: Has never happened

#### 4 TOUCHDOWNS RUSHING IN A GAME BY A PLAYER

By Panthers: DeAngelo Williams at NY Giants 12/21/08

Playoffs: Has never happened

By Opponents: Michael Turner at Atlanta 11/23/08

Playoffs: Has never happened

#### 2 INTERCEPTIONS IN A GAME BY A PLAYER

By Panthers: Donte Jackson vs. Cincinnati 9/23/18

Playoffs: Kurt Coleman vs. Arizona 1/24/16
By Opponents: Robert Alford at Atlanta 10/2/16

Playoffs: Has never happened

#### 3 INTERCEPTIONS IN A GAME BY A PLAYER

By Panthers: Deon Grant at Minnesota 9/22/02 Playoffs: Ricky Manning at Philadelphia 1/18/04

By Opponents: Andrew Adams at Tampa Bay 12/2/18

Playoffs: Has never happened

#### 3 OR MORE SACKS IN A GAME BY A PLAYER

By Panthers: 3, Mario Addison vs. Tampa Bay 11/4/18

Playoffs: 3, Kony Ealy vs. Denver 2/7/16

By Opponents: 3, Everson Griffen vs. Minnesota 9/25/16

Playoffs: Has never happened

#### PUNT RETURNED FOR A TOUCHDOWN IN A GAME BY A PLAYER

By Panthers: 60, Kaelin Clay at New York Jets 11/26/17

Playoffs: 59, Steve Smith at Seattle 1/22/06

By Opponents: 54, Marcus Sherels vs. Minnesota 9/25/16

Playoffs: Has never happened

#### 2 PUNTS RETURNED FOR A TOUCHDOWN IN A GAME BY A PLAYER

By Panthers: 87, 61 Steve Smith vs. Cincinnati 12/8/02

Playoffs: Has never happened

By Opponents: 82, 75 Darrien Gordon at Denver 11/9/97

Playoffs: Has never happened

#### KICKOFF RETURNED FOR A TOUCHDOWN IN A GAME BY A PLAYER

By Panthers: 103, Damiere Byrd vs. Tampa Bay 12/24/17

Playoffs: Has never happened

By Opponents: 99, Andre Roberts vs. Washington 11/22/15

Playoffs: Has never happened

#### INTERCEPTION RETURNED FOR A TOUCHDOWN IN A GAME BY A PLAYER

By Panthers: 8, Kurt Coleman at Atlanta 10/2/16 Playoffs: 22, Luke Kuechly vs. Arizona 1/24/16

By Opponents: 76, Eddie Jackson at Chicago 10/22/17 Playoffs: 90, Kam Chancellor at Seattle 1/10/15

#### FUMBLE RETURNED FOR A TOUCHDOWN IN A GAME BY A PLAYER

By Panthers: Colin Jones vs. New York Giants, 10/7/18

Playoffs: Has never happened

By Opponents: Eddie Jackson at Chicago 10/22/17

Playoffs: Malik Jackson vs. Denver 2/7/16

#### TWO DEFENSIVE RETURNS FOR TOUCHDOWN IN A GAME

By Panthers: Kurt Coleman 36-yard interception return, Luke Kuechly

32-yard interception return at Dallas 11/26/15

Playoffs: Has never happened

By Opponents: Eddie Jackson 75-yard fumble return, Eddie Jackson 76-yard

interception return at Chicago 10/22/17

Playoffs: Has never happened

#### **PUNT BLOCKED**

By Panthers: Jason Williams blocks Ryan Quigley vs. New York Jets

12/15/13

Playoffs: Has never happened

By Opponents: Adam Thielen blocks Brad Nortman, returned for

touchdown and Jasper Brinkley blocks Brad Nortman, returned for touchdown by Everson Griffen at Minnesota

11/30/14

Playoffs: Has never happened

#### **PUNT BLOCKED FOR A TOUCHDOWN**

By Panthers: Michael Bates blocks Matt Turk recovered by

Dwight Stone in end zone vs. Washington 12/13/98

Playoffs: Has never happened

By Opponents: Adam Thielen blocks Brad Nortman, returned for

touchdown and Jasper Brinkley blocks Brad Nortman, returned for touchdown by Everson Griffen at Minnesota

11/30/14

Playoffs: Has never happened

#### **PUNT BLOCKED FOR A SAFETY**

By Panthers: Greg Hardy blocks Matt Dodge punt out of end

zone at New York Giants 9/12/10

Playoffs: Has never happened
By Opponents: Has never happened
Playoffs: Has never happened

#### PAT KICK MISSED

By Panthers: Graham Gano at Detroit 11/18/18

Playoffs: John Kasay at Chicago 1/15/06

By Opponents: Dustin Hopkins at Washington 12/19/16

Playoffs: Has never happened

#### PAT KICK BLOCKED

By Panthers: Julius Peppers blocks Matt Bryant kick vs. Tampa Bay 12/8/08

Playoffs: Has never happened

By Opponents: William Gholston blocks Graham Gano kick vs. Tampa Bay

12/24/17

Playoffs: Has never happened

#### **BLOCKED PAT RETURNED FOR TWO POINT CONVERSION**

By Panthers: Has never happened Playoffs: Has never happened

By Opponents: Stephone Anthony returns Graham Gano PAT attempt

blocked by Kevin Williams at New Orleans 12/06/15

Playoffs: Has never happened

#### **SAFETY SCORED**

By Panthers: Philip Rivers sacked in the end zone by Mario Addison

vs. San Diego 12/11/16

Playoffs: Has never happened

By Opponents: Cam Newton sacked in the end zone by Danielle Hunter

vs. Minnesota 9/25/16

Playoffs: Brad Nortman tackled in the end zone by Justin Bethel vs.

Arizona 1/3/15

#### FIELD GOAL BLOCKED

By Panthers: Kawann Short blocks Connor Barth's 52-yard field goal

attempt at Chicago

Playoffs: Shane Burton blocks Adam Vinatieri 36-yard field goal

attempt at New England 2/1/04

By Opponents: Dominique Rodgers-Cromartie blocks Graham Gano's

34-yard field goal attempt at New York Giants

12/20/15

Playoffs: Has never happened

#### **BLOCKED FIELD GOAL RETURNED FOR TOUCHDOWN**

By Panthers: Doug Evans returns John Carney 37-yard field goal 54

yards vs. San Diego 12/17/00 (kick blocked by Jay

Williams)

Playoffs: Has never happened

By Opponents: Aeneas Williams returns John Kasay 37-yard field goal

72 yards vs. Arizona 11/19/95 (kick blocked by Seth

Joyner)

Playoffs: Has never happened

#### TWO POINT ATTEMPT MADE

By Panthers: Cam Newton pass to Jarius Wright at Philadelphia 10/21/18

Playoffs: Cam Newton pass to Mike Tolbert vs. Arizona 1/24/16

By Opponents: Eli Manning pass to Rhett Ellison vs. New York Giants,

10/7/18

Playoffs: Peyton Manning pass to Bennie Fowler vs. Denver 1/7/16

#### TWO POINT ATTEMPT FAILED

By Panthers: Cam Newton pass attempt failed at Detroit 11/18/18
Playoffs: Jake Delhomme pass attempt failed vs. Arizona 1/10/08
By Opponents: Philip Rivers pass attempt failed vs. San Diego

12/11/16

Playoffs: Troy Aikman pass incomplete vs. Dallas 1/5/97

#### **40 POINTS SCORED IN A GAME**

By Panthers: 42, vs. Tampa Bay 11/4/18

Playoffs: 49, vs. Arizona 1/24/16

By Opponents: 52, at Pittsburgh 11/8/18

Playoffs: Has never happened

#### **50 POINTS SCORED IN A GAME**

By Panthers: 52, vs. Cincinnati 12/8/02

Playoffs: Has never happened

By Opponents: 52, at Pittsburgh 11/8/18

Playoffs: Has never happened

#### SHUTOUT SCORED IN A GAME

By Panthers: 38-0 vs. Atlanta Falcons 12/13/15

Playoffs: 23-0 at New York Giants 1/8/06 By Opponents: 41-0 vs. Atlanta 11/24/02

Playoffs: Has never happened

# **ALL-TIME CAREER SCORERS**

SCORING	YEARS	TD	TDr	TDp	TDrt	FG		ATT	PAT	А	ΛTT	2pt.	s	PTS
Kasay, John	1995-2010	0	0	0	0	351	-	424	429		38	0	0	1482
Gano, Graham	2012-2018	0	0	0	0	165	-	193	247	- 2	60	0	0	742
Smith, Steve	2001-13	75	2	67	6	0	-	0	0	-	0	2	0	454
Newton, Cam	2011-2018	58	58	0	0	0	-	0	0	-	0	2	0	352
Stewart, Jonathan	2008-2017	58	51	7	0	0	_	0	0	-	0	0	0	348
Williams, DeAngelo	2006-2014	53	46	7	0	0	-	0	0	-	0	2	0	322
Muhammad, Muhsin	1996-2004; 2008-09	50	0	50	0	0	-	0	0	-	0	2	0	304
Walls, Wesley	1996-2002	44	0	44	0	0	-	0	0	-	0	0	0	264
Olsen, Greg	2011-2018	37	0	37	0	0	-	0	0	-	0	2	0	226
Funchess, Devin	2015-2018	21	0	21	0	0	-	0	0	-	0	1	0	128
Davis, Stephen	2003-2005	20	20	0	0	0	-	0	0	-	0	0	0	120
Ginn Jr., Ted	2013, 2015-2016	19	0	19	0	0	-	0	0		0	0	0	114
Tolbert, Mike	2012-2016	19	13	6	0	0	-	0	0	-	0	0	0	114
Mare, Olindo	2011	0	0	0	0	22	-	28	44		45	0	0	110
Benjamin, Kelvin	2014-2017	18	0	18	0	0	-	0	0		0	0	0	108
McCaffrey, Christian	2017-2018	18	7	11	0	0	-	0	0		0	0	0	108
Biakabutuka, Tshimanga	1996-2001	17	14	3	0	0	-	0	0		0	0	0	102
Nedney, Joe	2000	0	0	0	0	26	-	28	20		20	0	0	98
Foster, DeShaun	2002-2007	14	10	4	0	0	-	0	0		0	0	0	84
Carrier, Mark	1995-1998	13	0	13	0	0	-	0	0		0	0	0	78
LaFell, Brandon	2010-2013	13	0	13	0	0	-	0	0		0	0	0	78
Lane, Fred	1997-1999	13	13	0	0	0	-	0	0		0	0	0	78
Jeffers, Patrick	1999-2001	12	0	12	0	0	-	0	0		0	0	0	72
Ismail, Raghib	1996-1998	11	1	10	0	0	-	0	0		0 21	0	0	66 60
Graham, Shayne	2002 2001-2008	0 9	0 6	0	0	13 0	:	18 0	21		0	0 1	0	60 56
Goings, Nick Johnson, Anthony	1995-1999	9	7	3 2	0	0	-	0	0		0	1	0	56
Floyd, William	1998-2000	9	7	2	0	0	-	0	0		0	0	0	54
Green, Willie	1995-1996	9	0	9	0	0	-	0	0		0	0	0	54
Hoover, Brad	2000-2009	9	3	6	0	0	_	0	0		0	0	0	54
King, Jeff	2006-2010	9	0	9	0	0	-	0	0		0	0	0	54
Mangum, Kris	1997-2006	9	0	9	0	0	_	0	0		0	0	0	54
Brown, Corey	2014-2016	8	0	7	1	0	_	0	Ö		0	0	0	48
Carter, Drew	2004-2007	8	0	8	0	0	_	0	0		0	0	0	48
Proehl, Ricky	2003-2005	8	0	8	0	0	-	0	0	_	0	0	0	48
Cunningham, Richie	1999-2000	0	0	0	0	8	-	10	22	- 2	23	0	0	46
Colbert, Keary	2004-2007	7	0	7	0	0	-	0	0	-	0	1	0	44
Medlock, Justin	2012	0	0	0	0	7	-	10	23	- 2	23	0	0	44
Hayes, Donald	1998-2001	7	0	7	0	0	-	0	0	-	0	0	0	42
Smith, Lamar	2002	7	7	0	0	0	-	0	0	-	0	0	0	42
Dickson, Ed	2014-2017	6	0	5	1	0	-	0	0	-	0	0	0	36
Samuel, Curtis	2017-2018	6	2	4	0	0	-	0	0	-	0	0	0	36
Weinke, Chris	2001-2006	6	6	0	0	0	-	0	0	-	0	0	0	36
Bates, Michael	1996-2000	5	0	0	5	0	-	0	0	-	0	0	0	30
Brown, Dee	2002	5	4	1	0	0	-	0	0	-	0	0	0	30
Delhomme, Jake	2003-2009	5	5	0	0	0	-	0	0		0	0	0	30
Johnson, Keyshawn	2006	5	1	4	0	0	-	0	0		0	0	0	30
Munnerlyn, Captain	2009-13; 2017-18	5	0	0	5	0	-	0	0		0	0	0	30
Rosario, Dante	2007-2010	5	0	5	0	0	-	0	0		0	0	0	30
Collins, Kerry	1995-1998	4	4	0	0	0	-	0	0		0	2	0	28
Cotchery, Jerricho	2014-2015	4	0	4	0	0	-	0	0		0	1	0	26
Artis-Payne, Cameron	2015-2018	4	4	0	0	0	-	0	0		0	0	0	24
Byrd, Isaac	2000-2002	4	0	4	0	0	-	0	0		0	0	0	24
Carruth, Rae	1997-1999	4	0	4	0	0	-	0	0		0	0	0	24
Griffith, Howard	1995-1996	4	2	2	0	0	-	0	0		0	0	0	24
Minter, Mike	1997-2006	4	0	0	4	0	-	0	0	-	0	0	0	24

Moore, Derrick	1995	4	4	0	0	0 -	0	0 - 0	0	0	24
Shockey, Jeremy	2011	4	0	4	0	0 -	0	0 - 0	0	0	24
Whittaker, Fozzy	2014-2018	4	2	2	0	0 -	0	0 - 0	0	0	24
Beuerlein, Steve	1996-2000	3	3	0	0	0 -	0	0 - 0	1	0	20
Gamble, Chris	2004-2012	3	0	0	3	0 -	0	0 - 0	0	0	18
Gettis, David	2010-13	3	0	3	0	0 -	0	0 - 0	0	0	18
Goodson, Mike	2009-2011	3	3	0	0	0 -	0	0 - 0	0	0	18
Greene, Scott	1996-1997	3	1	2	0	0 -	0	0 - 0	0	0	18
,		3	2	1	0	0 -	0	0 - 0	0	0	18
Hetherington, Chris	1999-2001		2								
Huntley, Richard	2001	3		1	0	0 -	0	0 - 0	0	0	18
Metzelaars, Pete	1995	3	0	3	0	0 -	0	0 - 0	0	0	18
Peppers, Julius	2002-09; 2017-18	3	0	0	3	0 -	0	0 - 0	0	0	18
Byrd, Damiere	2016-2018	3	0	2	1	0 -	0	0 - 0	0	0	18
Seidman, Mike	2003-2006	2	0	2	0	0 -	0	0 - 0	1	0	14
Armah, Alex	2017-2018	2	2	0	0	0 -	0	0 - 0	0	0	12
Coleman, Kurt	2015-2017	2	0	0	2	0 -	0	0 - 0	0	0	12
Crawford, Casey	2000-2001	2	0	1	1	0 -	0	0 - 0	0	0	12
Davis, Eric	1996-2000	2	0	0	2	0 -	0	0 - 0	0	0	12
Evans, Doug	1998-2001	2	0	0	2	0 -	0	0 - 0	0	0	12
Fauria, Christian	2007	2	0	2	0	0 -	0	0 - 0	0	0	12
Gaines, Michael	2004-2006	2	2	0	0	0 -	0	0 - 0	0	0	12
Guliford, Eric	1995	2	0	1	1	0 -	0	0 - 0	0	0	12
Kinchen, Brian	1999-2000	2	0	2	0	0 -	0	0 - 0	0	0	12
Kuechly, Luke	2012-2018	2	0	0	2	0 -	0	0 - 0	0	0	12
		2	0	0	2	0 -	0	0 - 0	0	0	12
Manning, Jr., Ricky	2003-2005		-								12
Marshall, Richard	2006-2010	2	0	0	2	0 -	0	0 - 0	0	0	
Mills, Sam	1995-1997	2	0	0	2	0 -	0	0 - 0	0	0	12
Moore, DJ	2018	2	0	2	0	0 -	0	0 - 0	0	0	12
Murphy, Louis	2012	2	0	1	1	0 -	0	0 - 0	0	0	12
Norman, Josh	2011-2015	2	0	0	2	0 -	0	0 - 0	0	0	12
Pilares, Kealoha	2011-2012	2	0	1	1	0 -	0	0 - 0	0	0	12
Smith, Torrey	2018	2	0	2	0	0 -	0	0 - 0	0	0	12
Wiggins, Jermaine	2002	2	0	2	0	0 -	0	0 - 0	0	0	12
Chandler, Jeff	2004	0	0	0	0	0 -	2	8 - 8	0	0	8
Christian, Bob	1995-1996	1	0	1	0	0 -	0	0 - 0	2	0	8
Davis, Thomas	2005-2018	0	0	0	1	0 -	0	0 - 0	0	1	8
Stone, Dwight	1995-1998	1	0	0	1	0 -	0	0 - 0	0	1	8
Sauerbrun, Todd	2001-2004	0	0	0	0	1 -	1	4 - 4	0	0	7
Anderson, C.J.	2018	1	0	1	0	0 -	0	0 - 0	0	0	6
Anderson, Rashard	2000-2001	1	0	0	1	0 -	0	0 - 0	0	0	6
Avant, Jason	2014	1	0	1	0	0 -	0	0 - 0	0	0	6
Barnidge, Gary	2008-12	1	0	1	0	0 -	0	0 - 0	0	0	6
Beebe, Don	1995	1	0	1	0	0 -	0	0 - 0	0	0	6
Bennett, Brandon	2004	1	1	0	0	0 -	0	0 - 0	0	0	6
		1	0	1	0	0 -	0	0 - 0	0	0	
Bersin, Brenton	2014-2017										6
Boston, Tre	2014-2016	1	0	0	1	0 -	0	0 - 0	0	0	6
Brockel, Richie	2011-2015	1	1	0	0	0 -	0	0 - 0	0	0	6
Broughton, Luther	1997-1998	1	0	1	0	0 -	0	0 - 0	0	0	6
Clay, Kaelin	2017	1	0	0	1	0 -	0	0 - 0	0	0	6
Florence, Drayton	2013	1	0	0	1	0 -	0	0 - 0	0	0	6
Gardner, Rod	2005	1	0	1	0	0 -	0	0 - 0	0	0	6
Godfrey, Charles	2008-2014	1	0	0	1	0 -	0	0 - 0	0	0	6
Greene, Kevin	1996; 1998-1999	1	0	0	1	0 -	0	0 - 0	0	0	6
Harper, Roman	2014-2015	1	0	0	1	0 -	0	0 - 0	0	0	6
Hitchcock, Jimmy	2000-2001	1	0	0	1	0 -	0	0 - 0	0	0	6
Hixon, Domenik	2013	1	0	1	0	0 -	0	0 - 0	0	0	6
Jarrett, Dwayne	2007-2010	1	0	1	0	0 -	0	0 - 0	0	0	6
Jones, Colin	2012-2018	1	0	0	1	0 -	0	0 - 0	0	0	6
King, Shawn	1996-1998	1	0	0	1	0 -	0	0 - 0	0	0	6
Kragen, Greg	1995-1997	1	0	0	1	0 -	0	0 - 0	0	0	6
· 0 · , ··· -0		-	-	-	-	-	-		-	-	-

Lucas, Ken	2005-2008	1	0	0	1	0	-	0	0	-	0	0	C	)	6
McKyer, Tim	1995	1	0	0	1	0	-	0	0	-	0	0	C	)	6
Mills, Ernie	1997	1	0	1	0	0	-	0	0	-	0	0	C	)	6
Moorehead, Kindal	2003-07	1	0	0	1	0	-	0	0	-	0	0	C	)	6
Naanee, Legedu	2011	1	0	1	0	0	-	0	0	-	0	0	C	)	6
Ogbonnaya, Chris	2014	1	1	0	0	0	-	0	0	-	0	0	C	)	6
Oliver, Winslow	1996-1998	1	0	0	1	0	-	0	0	-	0	0	0	)	6
Philyaw, Dino	1995-1996	1	1	0	0	0	-	0	0	-	0	0	C	)	6
Robertson, Jamal	2004-2005	1	1	0	0	0	-	0	0	-	0	0	C	)	6
Shepard, Russell	2017	1	0	1	0	0	-	0	0	-	0	0	О	)	6
Smart, Rod	2002-2005	1	0	0	1	0	-	0	0	-	0	0	0	)	6
Thompson, Shaq	2015-2018	1	0	0	1	0	-	0	0	-	0	0	0	)	6
Uwaezuoke, Iheanyi	2000	1	0	0	1	0	-	0	0	-	0	0	C	)	6
Vaughan, Josh	2010-2011	1	1	0	0	0	-	0	0	-	0	0	0	)	6
Wallace, Al	2002-2006	1	0	0	1	0	-	0	0	-	0	0	0	)	6
Wesley, Dante	2002-05; 2007-09	1	0	0	1	0	-	0	0	-	0	0	0	)	6
White, Melvin	2013-2014	1	0	0	1	0	-	0	0	-	0	0	0	)	6
Witherspoon, Will	2002-2005	1	0	0	1	0	-	0	0	-	0	0	0	)	6
Workman, Vince	1995	1	1	0	0	0	-	0	0	-	0	0	0	)	6
Wright, Jarius	2018	1	0	1	0	0	-	0	0	-	0	0	0	)	6
Hardy, Greg	2010-2014	0	0	0	0	0	-	0	0	-	0	0	2		4
Hilbert, Jon	2002	0	0	0	0	0	-	2	3	-	3	0	C	)	3
Addison, Mario	2012-2018	0	0	0	0	0	-	0	0	-	0	0	1		2
Applewhite, Antwan	2011-2012	0	0	0	0	0	-	0	0	-	0	0	1		2
Onatolu, Kenny	2012	0	0	0	0	0	-	0	0	-	0	0	1		2
Rasby, Walter	1995-1997	0	0	0	0	0	-	0	0	-	0	1	C	)	2
Rucker, Mike	1999-2007	0	0	0	0	0	-	0	0	-	0	0	1		2
Thomas, Hollis	2009	0	0	0	0	0	-	0	0	-	0	0	1		2
TOTALS		893	321	500	73	593	-	716	821	-	845	22	9	80	024

# **ALL-TIME CAREER PASSERS**

										_	
PASSING YARDS	YEARS	ATT	CMP	PCT	YDS	TD	INT		YDS LOST	Rtg	300yd
Newton, Cam	2011-2018	3,820	2,279	59.7%	28,073	182	105	280	2,123	86.8	19
Delhomme, Jake	2003-2009	2,669	1,580	59.2%	19,258	120	89	154	1,158	82.6	11
Beuerlein, Steve	1996-2000	1,723	1,041	60.4%	12,690	86	50	191	1,109	87.7	8
Collins, Kerry	1995-1998	1,340	694	51.8%	8,306	47	54	79	515	66.0	5
Weinke, Chris	2001-2006	687	373	54.3%	3,800	14	26	42	267	61.4	2
Peete, Rodney	2002-2004	392	228	58.2%	2,652	15	14	34	212	76.6	3
Moore, Matt	2007-2010	392	227	57.9%	2,640	16	17	28	208	73.9	1
Clausen, Jimmy	2010-2012	299	157	52.5%	1,558	3	9	33	223	58.4	0
Anderson, Derek	2011-2017	168	111	66.1%	1,265	7	5	4	17	90.0	0
Testaverde, Vinny	2007	172	94	54.7%	952	5	6	9	46	65.8	0
Carr, David	2007	136	73	53.7%	635	3	5	13	74	58.3	0
Reich, Frank	1995	84	37	44.0%	441	2	2	12	100	58.7	1
St. Pierre, Brian	2010	28	13	46.4%	173	1	2	3	23	48.7	0
Fasani, Randy	2002	44	15	34.1%	171	0	4	7	60	8.8	0
Lytle, Matt	2001	30	17	56.7%	133	1	3	3	24	39.3	0
Lewis, Jeff	1999-2000	35	18	51.4%	131	0	1	8	57	48.6	0
Trudeau, Jack	1995	17	11	64.7%	100	0	3	2	8	40.9	0
Basanez, Brett	2006-2008	11	6	54.5%	56	0	1	0	0	30.9	0
Pike, Tony	2010	12	6	50.0%	47	0	0	1	10	60.1	0
Guliford, Eric	1995	2	1	50.0%	46	0	1	0	0	56.3	0
Craig, Dameyune	2001	8	4	50.0%	34	0	0	2	15	61.5	0
Naanee, Legedu	2011	1	1	100.0%	27	0	0	0	0	118.8	0
Heinicke, Taylor	2018	3	1	33.3%	13	0	0	0	0	47.9	0
Edwards, Armanti	2010-2013	3	2	66.7%	11	0	0	0	0	72.9	0
McCown, Josh	2008-2009	6	1	16.7%	2	0	0	1	6	39.6	0
Bono, Steve	1999	1	0	0.0%	0	0	0	0	0	39.6	0
Brown, Dee	2001-2002	1	0	0.0%	0	0	1	0	0	0.0	0
Floyd, William	1998-2000	1	0	0.0%	0	0	1	0	0	0.0	0
Foster, DeShaun	2002-2005	1	0	0.0%	0	0	0	0	0	39.6	0
Huntley, Richard	2001	1	0	0.0%	0	0	0	1	0	39.6	0
Johnson, Keyshawn	2006	1	0	0.0%	0	0	1	0	0	0.0	0
LaFell, Brandon	2010-2013	1	0	0.0%	0	0	0	0	0	39.6	0
Palardy, Michael	2017-2018	1	0	0.0%	0	0	0	0	0	39.6	0
Proehl, Ricky	2003-2004	1	0	0.0%	0	0	0	0	0	39.6	0
Sauerbrun, Todd	2001-2004	1	0	0.0%	0	0	0	0	0	39.6	0
Smith, Steve	2001-2013	1	0	0.0%	0	0	0	0	0	39.6	0
Walter, Ken	1997-2000	2	0	0.0%	0	0	0	0	0	39.6	0
Workman, Vince	1995	1	0	0.0%	0	0	0	0	0	39.6	0
TOTAL		12,096	6,990	57.8%	83,214	502	400	907	6,255	79.0	50
TEAM YEAR BY YEAR	1005	537	263	49.0%	3,304	16	25	38	258	59.1	3
TEMINITEME DI TEME	1995	487	273	56.1%	3,333	22	25 11	36	250 250	83.0	3 1
	1996	534	289	54.1%		22 17	24	44	311	63.7	
	1997	507	289 292	54.1%	3,156	17 25	24 18	54 54	302	81.5	1
	1998				3,624					94.3	1
	2000	575 566	345 340	60.0% 60.1%	4,447 3,850	36 19	15 19	51 69	286 382	94.3 77.7	4
					3,850						4
	2001	579 464	314	54.2%	3,098	12 15	22	32	216	60.7	1
	2002	464	255	55.0%	2,981	15 10	22 16	44	287	65.7	3

2003 460 270 58.7% 3,238 19 16

26 188 79.6 2

2004	536	311	58.0%	3,889	29	15	33	246	87.0	4
2005	449	269	59.9%	3,485	25	16	28	214	88.1	1
2006	539	325	60.3%	3,486	19	17	32	222	77.9	2
2007	505	285	56.4%	2,941	19	17	33	206	71.9	1
2008	414	246	59.4%	3,288	15	12	20	130	84.7	0
2009	465	264	56.8%	3,070	16	20	33	271	70.5	2
2010	484	256	52.9%	2,635	9	21	50	346	57.0	1
2011	519	312	60.1%	4,089	21	17	35	260	84.9	3
2012	490	284	58.0%	3,927	19	12	36	244	86.5	3
2013	473	292	61.7%	3,379	24	13	43	336	88.8	1
2014	545	327	60.0%	3,828	23	12	42	317	86.2	1
2015	501	300	59.9%	3,873	35	10	33	284	99.2	3
2016	563	306	54.4%	3,962	21	19	36	277	75.1	3
2017	501	293	58.5%	3,319	22	16	35	242	79.7	2
2018	403	279	69.2%	3,012	24	11	24	180	99.4	3
TOTAL	12,096	6,990	57.8%	83,214	502	400	907	6,255	79.0	50

# **ALL-TIME CAREER RUSHERS**

RUSHING YARDS	YEARS	RSH	YDS	AVG	LONG	TDs	100-yd. gms.
Stewart, Jonathan	2008-2017	1,699	7,318	4.3	69t	51	16
Williams, DeAngelo	2006-2014	1,432	6,846	4.8	77	46	18
Newton, Cam	2011-2018	919	4,770	5.2	72t	58	3
Foster, DeShaun	2002-2007	851	3,336	3.9	71	10	7
Biakabutuka, Tshimanga	1996-2001	611	2,530	4.1	67t	14	7
Davis, Stephen	2003-2005	522	2,085	4.0	40	20	7
Lane, Fred	1997-1999	502	2,001	4.0	50	13	6
Johnson, Anthony	1995-1999	482	1,795	3.7	29	7	6
Goings, Nick	2001-2008	400	1,470	3.7	57t	6	5
McCaffrey, Christian	2017-2018	280	1,298	4.6	59	7	3
Tolbert, Mike	2012-2016	289	992	3.4	29	13	0
Hoover, Brad	2000-2009	284	961	3.4	35	3	1
Moore, Derrick	1995	195	740	3.8	53t	4	2
Smith, Lamar	2002	209	737	3.5	59	7	1
Huntley, Richard	2001	165	665	4.0	25	2	1
Whittaker, Fozzy	2014-2018	121	536	4.4	25	2	1
Goodson, Mike	2009-2011	125	501	4.0	45	3	2
Artis-Payne, Cameron	2015-2018	100	423	4.2	43	4	0
Smith, Steve	2001-2013	57	387	6.8	39	2	0
Brown, Dee	2002	102	360	3.5	24	4	1
Beuerlein, Steve	1996-2000	109	305	2.8	20	3	0
Delhomme, Jake	2003-2009	152	260	1.7	13	5	0
Collins, Kerry	1995-1998	107	217	2.0	21	4	0
Griffith, Howard	1995-1996	77	204	2.6	15	2	0
Ginn Jr., Ted	2013, 2015-2016	22	187	8.5	43	0	0
Oliver, Winslow	1996-1998	48	183	3.8	16	0	0
Floyd, William	1998-2000	79	182	2.3	16	7	0
Christian, Bob	1995-1996	41	158	3.9	17	0	0
Greene, Scott	1996-1997	45	157	3.5	10t	1	0
Ismail, Raghib	1996-1998	15	154	10.3	36	1	0
Moore, DJ	2018	11	150	13.6	32	0	0
Weinke, Chris	2001-2006	54	148	2.7	23	6	0
Samuel, Curtis	2017-2018	10	140	14.0	33	2	0
Brown, Corey	2014-2016	16	139	8.7	28	0	0
Sutton, Tyrell	2009-2010	25	139	5.6	32	0	0
Workman, Vince	1995	35	139	4.0	14	1	0
LaFell, Brandon	2010-2013	6	110	18.3	60	0	0
Anderson, C.J.	2018	22	105	4.8	22	0	0
Fasani, Randy	2002	18	95	5.3	19	0	0
Thomas, Blair	1995	22	90	4.1	13	0	0
Hetherington, Chris	1999-2001	30	84	2.8	14	2	0
Reaves, Darrin	2014	31	78	2.5	9	0	0
Muhammad, Muhsin	1996-2004	11	64	5.8	20	0	0
Baldwin, Randy	1995	23	61	2.7	9	0	0
Smart, Rod	2002-2005	27	61	2.3	6	0	0
Carr, David	2007	17	59	3.5	15	0	0
Clausen, Jimmy	2010-2012	23	57	2.5	11	0	0
Harris, Joey	2004	15	53	3.5	19	0	0
Ogbonnaya, Chris	2014	14	50	3.6	9	1	0
Robertson, Jamal	2004-2005	14	41	2.9	11	1	0
Philyaw, Dino	1996	12	38	3.2	8	1	0
•							

	1000 0000	1.0	0.7	0.1	10	•	0
Lewis, Jeff	1999-2000	12	37	3.1	19	0	0
Wright, Jarius	2018	1	34	34.0	34	0	0
Vaughan, Josh	2010-2011	10	31	3.1	9	1	0
Carruth, Rae	1996-1999	7	27	3.9	6	0	0
Clay, Kaelin	2017	2	27	13.5	29	0	0
Moore, Matt	2007-2010	20	27	1.4	8	0	0
Bates, Michael	1996-2000	8	25	3.1	12	0	0
Craig, Dameyune	1999-2001	5	24	4.8	13	0	0
Shelton, Eric	2005-2006	8	23	2.9	9	0	0
Anderson, Derek	2011-2017	25	22	0.9	8	0	0
Fiammetta, Tony	2009-2010	7	22	3.1	11	0	0
Testaverde, Vinny	2007	9	22	2.4	16	0	0
Metcalf, Eric	1999	2	20	10.0	17	0	0
		7					
Montgomery, Joe	2002		20	2.9	5	0	0
Shepard, Russell	2017	2	19	9.5	11	0	0
Carter, Drew	2004-2007	2	18	9.0	11	0	0
Bennett, Brandon	2004	6	17	2.8	11	1	0
Pilares, Kealoha	2011-2012	1	17	17.0	5	0	0
Cotchery, Jerricho	2014-2015	1	16	16.0	16	0	0
Jeffers, Patrick	1999-2001	2	16	8.0	23	0	0
Adams, Joe	2012	3	13	4.3	5	0	0
Armah, Alex	2017-2018	6	13	2.2	4	2	0
Brockel, Richie	2011-2015	4	13	3.3	7t	1	0
Peete, Rodney	2002-2004	23	13	0.6	10	0	0
Byrd, Damiere	2016-2018	1	12	12.0	12	0	0
Edwards, Armanti	2010-2013	2	12	6.0	7	0	0
Hoard, Leroy	1996	5	11	2.2	5	0	0
Jarrett, Dwayne	2007-2010	1	11	11.0	11	0	0
Felton, Jerome	2011	3	10	3.3	4	0	0
Stone, Dwight	1995-1998	2	9	4.5	6	0	0
Lytle, Matt	2001	2	8	4.0	4	0	0
-		6	o 7	1.2	2		0
Barner, Kenjon	2013					0	
Colbert, Kerry	2004-2007	1	6	6.0	6	0	0
Senn, Jordan	2010-2013	1	5	5.0	5	0	0
Smith, Armond	2012-2013	7	5	0.7	5	0	0
Johnson, Keyshawn	2006	1	4	4.0	4	1	0
Haynes, Alex	2007	3	3	1.0	3	0	0
Murphy, Louis	2012	1	3	3.0	3	0	0
Reich, Frank	1995	1	3	3.0	3	0	0
Basanez, Brett	2006	1	2	2.0	2	0	0
Gettis, David	2010-2012	3	2	0.7	19	0	0
Guliford, Eric	1995	2	2	1.0	1	0	0
Avant, Jason	2014	1	1	1.0	1	0	0
Green, Willie	1995-1996	1	1	1.0	1	0	0
Proehl, Ricky	2003-2005	2	1	0.5	9	0	0
Baker, Jason	2005-2011	1	0	0.0	0	0	0
Poole, Tauren	2014	1	0	0.0	0	0	0
Sauerbrun, Todd	2001-2004	1	0	0.0	0	0	0
Nortman, Brad	2012-2015	1	-1	-1.0	-1	0	0
Webb, Joe	2014-2016	1	-1	-1.0	-1	0	0
Bono, Steve	1999	2	-2	-1.0	-1	0	0
Byrd, Isaac	2000-2002	2	-2 -2	-1.0	-1 -2	0	0
Heinicke, Taylor	<b>2018</b>	2	-∠ -2	-1.0 - <b>1.0</b>	-2 -1	<b>0</b>	<b>0</b>
Presley, De'Andre	2018	1	- <b>2</b> -2	- <b>1.0</b> -2.0	<b>-1</b> -2	0	0
Rosario, Dante	2014	1	-2 -2	-2.0 -2.0	-2 -2	0	0
	2007-2010	4	-2 -3	-2.0 -0.8	0	0	0
McCown, Josh	2000	4	-3	-0.0	U	U	U

Carrier, Mark Hankton, Karl Nakamura, Haruki Walter, Ken <b>TOTAL</b>	1995-1998 2000-2006 2012 1997-2000	3 2 1 5 <b>10,724</b>	-4 -4 -4 -5 <b>44,261</b>	-1.3 -2.0 -4.0 -1.0 <b>4.1</b>	4 2 -4 -5 <b>77</b>	0 0 0 0 319	0 0 0 0 87
TEAM YEAR BY YEAR	1995 1996 1997 1998 1999 2000 2001 2002 2003 2004 2005 2006 2007 2008 2009 2010 2011 2012 2013 2014 2015 2016 2017 2018	454 502 441 405 356 363 354 452 522 422 487 423 451 504 525 428 445 462 483 473 526 453 490 306	1,573 1,729 1,770 1,458 1,525 1,186 1,372 1,586 2,091 1,582 1,679 1,659 1,824 2,437 2,498 1,846 2,408 2,088 2,026 2,036 2,282 1,814 2,102 1,690	3.5 3.4 4.0 3.6 4.3 3.9 3.5 4.0 3.7 3.4 3.9 4.0 4.8 4.3 4.5 4.2 4.3 4.3 4.0 4.3 5.5	53t 35t 50 41 67t 43 39 59 40 71 70t 43t 75 69t 77 60 74t 72t 56 69t 47 47 69 59	10 9 11 11 12 7 9 11 9 10 17 7 7 30 18 7 26 21 14 10 19 16 15	2 5 6 4 2 2 2 7 6 2 4 3 10 9 4 1 2 1 3 2 2 2 3
TOTAL		10,727	44,261	4.1	77	319	86

# **ALL-TIME CAREER RECEIVERS**

RECEIVING YARDS	YEARS	REC	YDS	AVG	LONG	TDs	100-YD GAMES
Smith, Steve	2001-2013	836	12,197	14.6	80t	67	43
Muhammad, Muhsin	1996-04; 2008-09	696	9,255	13.3	72t	50	27
Olsen, Greg	2011-2018	472	5,866	12.4	78t	37	10
Walls, Wesley	1996-2002	324	3,902	12.0	54	44	3
Carrier, Mark	1995-1998	176	2,547	14.5	66t	13	5
Benjamin, Kelvin	2014-2017	168	2,424	14.4	51	18	5
LaFell, Brandon	2010-2013	167	2,385	14.3	91t	13	2
Funchess, Devin	2015-2018	159	2,210	13.9	52	21	2
Ginn Jr., Ted	2013, 2015-2016	134	2,047	15.3	88t	19	2
Hayes, Donald	1998-2001	132	1,855	14.1	56t	7	2
Ismail, Raghib	1996-1998	117	1,657	14.2	62	10	5
Williams, DeAngelo	2006-2014	178	1,621	9.1	72t	7	1
Green, Willie	1995-1996	93	1,496	16.1	89t	9	5
Colbert, Keary	2004-2007	109	1,424	13.1	63	7	2
Mangum, Kris	1997-2006	151	1,424	9.4	35	9	0
Proehl, Ricky	2003-2005	86	1,327	15.4	69	8	2
McCaffrey, Christian	2017-2018	160	1,314	8.2	38	11	3
Stewart, Jonathan	2008-2017	162	1,295	8.0	55t	7	1
Jeffers, Patrick	1999-2001	77	1,209	15.7	88t	12	5
Cotchery, Jerricho	2014-2015	87	1,065	12.2	59	4	0
Hoover, Brad	2000-2009	145	1,046	7.2	34	6	0
Brown, Corey	2014-2016	79	1,019	12.9	47t	7	0
Foster, DeShaun	2002-2007	126	996	7.9	47	4	0
Carter, Drew	2004-2007	71	977	13.8	49	8	2
King, Jeff	2006-2010	112	923	8.2	31	9	0
Byrd, Isaac	2000-2002	73	897	12.3	42	4	0
Rosario, Dante	2007-2010	82	894	10.9	54	5	0
Goings, Nick	2001-2008	110	880	8.0	37	3	0
Johnson, Anthony	1995-1999	103	816	7.9	55	2	0
Johnson, Keyshawn	2006	70	815	11.6	40	4	1
Dickson, Ed	2014-2017	67	807	12.0	64	5	1
Carruth, Rae	1997-1999	62	804	13.0	52	4	2
Biakabutuka, Tshimanga		77	789	10.2	47	3	0
Tolbert, Mike	2012-2016	94	771	8.2	40	6	0
Moore, DJ	2018	42	609	14.5	82	2	1
Gettis, David	2010-2012	37	508	13.7	88	3	1
Naanee, Legedu	2011	44	467	10.6	28	1	0
Shockey, Jeremy	2011	37	455	12.3	29	4	0
Guliford, Eric	1995	29	444	15.3	49	1	0
Jarrett, Dwayne	2007-2010	35	428	12.2	30t	1	0
Floyd, William	1998-2000	62	416	6.7	25	2	0
Bersin, Brenton	2014-2017	32	415	13.0	30	1	0
Samuel, Curtis	2017-2018	40	399	10.0	25t	4	0
Whittaker, Fozzy	2014-2018	47	397	8.4	28t	2	0
Murphy, Louis	2012	25	336	13.4	55	1	0
Gaines, Michael	2004-2006	31	335	10.8	38	2	0
Goodson, Mike	2009-2011	43	329	7.7	32	0	0
Barnidge, Gary	2008-2012	18	320	17.8	55	1	0
Wright, Jarius	2018	<b>28</b>	301	10.8	<b>33</b>	1	Ö
Griffith, Howard	1995-1996	38	286	7.5	21	2	0
Greene, Scott	1996-1997	42	284	6.8	25	2	0
2.000, 00011	1000 1001	Τ <b>∠</b>	204	0.0	20	_	J

Lane, Fred	1997-1999	43	275	6.4	23	0	0
Hankton, Karl	2000-2006	20	267	13.4	31	0	0
Christian, Bob	1995-1996	29	255	8.8	23	1	0
Hetherington, Chris	1999-2001	37	240	6.5	19	1	0
Davis, Stephen	2003-2005	21	236	11.2	25	0	0
Shepard, Russell	2017	17	202	11.9	40t	1	0
Avant, Jason	2014	21	201	9.6	22	1	0
Oliver, Winslow	1996-1998	21	191	9.1	29	0	0
Hackett, DJ	2008	13	181	13.9	37	0	0
	2018	16	171	10.7		<b>2</b>	0
Smith, Torrey					<b>35</b>		
Metzelaars, Pete	1995	20	171	8.6	27	3	0
Smith, Lamar	2002	20	167	8.4	58	0	0
Broughton, Luther	1997-1998; 2001	8	164	20.5	68t	1	0
Seidman, Mike	2003-2006	18	158	8.8	27	2	0
Beebe, Don	1995	14	152	10.9	24	1	0
Metcalf, Eric	1999	11	133	12.1	33	0	0
Sutton, Tyrell	2009-2010	18	132	7.3	14	0	0
Byrd, Damiere	2016-2018	12	129	10.8	21	2	0
Mills, Ernie	1997	11	127	11.5	37	1	0
Wiggins, Jermaine	2002-2003	16	125	7.8	23	2	0
Edwards, Armanti	2010-2013	5	121	24.2	82	0	0
Clowney, David	2010	6	102	17.0	31	0	0
Huntley, Richard	2001	21	101	4.8	23	1	0
Thomas, Ian	2018	16	133	8.3	27	0	0
Brown, Dee	2002	17	86	5.1	15	1	0
Gardner, Rod	2005	9	84	9.3	15	1	0
Workman, Vince	1995	13	74	5.7	14	0	0
Artis-Payne, Cameron	2015-2018	7	71	10.1	20	0	0
Moore, Kenny	2008-2009	6	59	9.8	22	0	0
Clay, Kaelin	2017	5	57	11.4	15	0	0
Crawford, Casey	2000-2001	5	57	11.4	16	1	0
Hixon, Domenik	2013	7	55	7.9	14t	1	0
Kinchen, Brian	1999-2000	6	52	8.7	26t	2	0
Rasby, Walter	1995-1997	6	48	8.0	15	0	0
Uwaezuoke, Iheanyi	2000	4	46	11.5	21	0	0
Williams, Brandon	2013-2015	4	44	11.0	16	0	0
Pilares, Kealoha	2011-2012	2	42	21.0	36t	1	0
Bates, Michael	1996-2000	6	40	6.7	23	0	0
Fauria, Christian	2007	5	39	7.8	25 16	2	0
Biddle, Taye	2006	3	37	12.3	22	0	0
Robinson, Ryne	2007-2008	4	35	8.8	12	0	0
Fiammetta, Tony	2007-2008	5	34	6.8	11	0	0
					<b>27</b>		
Newton, Cam	2011-2018	1	33	33.0		0	0
Campbell, Matt	1995-2000	3	32	10.7	12	0	0
Jones, Mark	2008	2	32	16.0	19	0	0
Reaves, Darrin	2014	5	31	6.2	16	0	0
Hartsock, Ben	2011-2013	2	30	15.0	25	0	0
Manhertz, Chris	2016-2018	4	29	7.3	11	0	0
Brockel, Richie	2011-2015	4	25	6.3	12	0	0
Anderson, C.J.	2018	1	24	24.0	24	1	0
Felton, Jerome	2011	2	24	12.0	17	0	0
Thomas, Blair	1995	3	24	8.0	14	0	0
Tillman, Lawyer	1995	2	22	11.0	12	0	0
Webb, Joe	2014-2016	2	19	9.5	16	0	0
Stone, Dwight	1995-1998	2	18	9.0	11	0	0
Smart, Rod	2002-2005	4	16	4.0	5	0	0

Dyson, Kevin Haynes, Alex Moore, Derrick Simonson, Scott Adams, Joe Barner, Kenjon Martin, Charly Shelton, Eric Ajirotutu, Seyi Craig, Dameyune	2003 2007 1995 2015-2017 2012 2013 2009-2010 2006 2011 1999-2001	2 3 4 1 1 2 1 1 1 2	15 14 12 10 7 7 6 6 4 4	7.5 4.7 3.0 10.0 7.0 3.5 6.0 4.0 2.0	9 6 5 10 7 5 6 4 4	0 0 0 0 0 0 0 0 0 0 0 0 0 0 0 0 0 0 0 0	0 0 0 0 0 0
Dennis, Mark	1995-1996	1	3	3.0	3	0	0
Gross, Jordan	2003-13	0	1	0.0	1	0	0
Collins, Kerry <b>TOTAL</b>	1995-1998		-11	-11.0	-11	0	0
IUIAL		6,990	83,214	11.9	91t	502	133
TEAM YEAR BY YEAR	1995	263	3,304	12.6	89t	16	7
	1996	273	3,333	12.2	55	22	3
	1997	289	3,156	10.9	59t	17	5
	1998	292	3,624	12.4	72t	25	7
	1999	345	4,447	12.9	88t	36	11
	2000	340	3,850	11.3	54	19	7
	2001	314	3,098	9.9	48	12	2
	2002	255	2,981	11.7	69	15	5
	2003	270	3,238	12.0	67t	19	5
	2004	311	3,889	12.5	63	29	9
	2005	269	3,485	13.0	80t	25	10
	2006	325	3,486	10.7	72t	19	7
	2007	285	2,941	10.3	74t	19	5
	2008	246	3,288	13.4	65t	15	9
	2009	264	3,070	11.6	66	16	2
	2010	256	2,635	10.3	88t	9	1
	2011	312	4,089	13.1	91t	21	8
	2012	284	3,927	13.8	82	19	6
	2013	292	3,379	11.6	79t	24	1
	2014	327	3,828	11.7	51	23	6
	2015	300	3,873	12.9	74t	35	4
	2016	306	3,962	12.9	88t	21	4
	2017	293	3,319	11.3	64	22	4
TOTAL	2018	279	3,012	10.8	82	24	3
TOTAL		6,990	83,214	11.9	91t	502	131

# **ALL-TIME CAREER INTERCEPTORS**

INTERCEPTORS	YEARS	INTS	YDS	AVG	LONG	TDs
Gamble, Chris	2004-2012	27	326	12.1	61t	2
Davis, Eric	1996-2000	25	226	9.0	56t	2
Minter, Mike	1997-2006	17	421	24.8	62	4
Kuechly, Luke	2012-2018	16	127	7.9	32t	1
Marshall, Richard	2006-2010	14	315	22.5	73	2
Evans, Doug	1998-2001	14	162	11.6	49	1
Lucas, Ken	2005-2008	13	158	12.2	43	0
Davis, Thomas	2005-2018	13	79	6.1	31	0
Godfrey, Charles	2008-2014	11	179	16.3	38	1
Coleman, Kurt	2015-2017	11	146	13.3	37	2
Grant, Deon	2000-2003	11	137	12.5	43	0
Beason, Jon	2007-2013	9	107	11.9	44	0
Manning, Ricky	2003-2005	9	99	11.0	30	1
Munnerlyn, Captain	2009-13; 2017-18	8	232	29.0	74t	5
Norman, Josh	2012-2015	7	172	24.6	46t	2
Maxie, Brett	1995-1996	7	94	13.4	49	0
Witherspoon, Will	2002-2005	7	93	13.3	35	1
Cota, Chad	1995-1997	7	91	13.0	35	0
Mills, Sam	1995-1997	7	86	12.3	36t	1
Martin, Sherrod	2009-2012	7	85	12.1	34	0
Hitchcock, Jimmy	2000-2001	6	181	30.2	88t	1
Peppers, Julius	2002-09; 2017-18	6	177	29.5	97	2
Terrell, Pat	1995-1997	6	39	6.5	21	0
Morgan, Dan	2001-2007	5	56	11.2	22	0
Adams, Mike	2017-2018	5	53	10.6	40	0
Harris, Chris	2007-2009	5	49	9.8	30	0
Poole, Tyrone	1995-1997	5	43	8.6	35	0
Howard, Reggie	2001-2003	5	37	7.4	16	0
Wallace, Al	2002-2006	4	96	24.0	53	0
Brady, Jeff	1998	4	85	21.3	43	0
Branch, Colin	2003-2006	4	79	19.8	76	0
Mitchell, Mike	2013	4	63	15.8	38	0
Harper, Roman	2014-2015	4	43	10.8	31t	1
Bradberry, James	2016-2017	4	24	6.0	16	0
Jackson, Donte	2018	4	0	0.0	0	0
Boston, Tre	2014-2016	3	113	37.7	84t	1
McKyer, Tim	1995	3	99	33.0	96t	1
McCree, Marlon	2005	3	73	24.3	46	0
White, Melvin	2013-2014	3	32	10.7	23	0
Cook, Toi	1996-1997	3	28	9.3	22	0
Worley, Daryl	2016-2017	3	22	7.3	22	0
Cooper, Deke	2002; 2007	3	19	6.3	19	0
Anderson, James	2006-2012	3	6	2.0	5	0
Lester, Robert	2013-2014	3	5	1.7	5	0
Cason, Antoine	2014	2	81	40.5	80	0
Fields, Mark	2002-2004	2	51	25.5	30	0
Florence, Drayton	2013	2	40	20.0	38t	1
Nakamura, Haruki	2012	2	39	19.5	21	0
Buckner, Brentson	2001-2005	2	37	18.5	29	0
Alexander, Brent	1998-1999	2	18	9.0	18	0
Greene, Kevin	1996,1998-1999	2	18	9.0	18	0

Wells, Dean	1999-2001	2	15	7.5	14	0
McDaniel, Emmanuel	2002	2	13	6.5	13	0
Jones, Colin	2012-2018	2	10	5.0	10	0
Cousin, Terry	2002	2	4	2.0	4	0
Gilbert, Sean	1998-2002	2	4	2.0	4	0
Benwikere, Bené	2014-2016	2	1	0.5	1	0
Williams, Shaun	2006	2	1	0.5	1	0
Tillman, Charles	2015	2	0	0.0	0	0
Stanford, R.J.	2010-2011	1	53	53.0	53	0
Smith, Rod	1995-1996,1997-1998	1	43	43.0	43	0
Lofton, Steve	1995-1996,1998-1999	1	42	42.0	42	0
Reid, Eric	2018	1	39	39.0	39	0
DeCoud, Thomas	2014	1	35	35.0	35	0
McDowell, Bubba	1995	1	33	33.0	33	0
Kragen, Greg	1995-1997	1	29	29.0	29	0
Edwards, Dwan	2012-2015	1	27	27.0	27	0
Richardson, Damien	1998-2004	1	27	27.0	27	0
McClain, Robert	2010; 2015-2016	1	24	24.0	24	0
Veland, Tony	1998	1	24	24.0	24	0
Allen, Brian	2002-2004	1	21	21.0	21	0
Senn, Jordan	2009-2013	1	21	21.0	21	0
Nelson, Jonathan	2011	1	20	20.0	20	0
Williams, Teddy	2015-2017	1	19	19.0	19	0
Moorehead, Kindal	2003-2007	1	17	17.0	17	1
Thompson, Shaq	2015-2018	1	12	12.0	12	0
Barrow, Micheal	1997-1999	1	10	10.0	10	0
Burton, Shane	2002-2003	1	10	10.0	10	0
Hawkins, Artrell	2004	1	9	9.0	9	0
Kesier, Thomas	2011-2012	1	9	9.0	9	0
Klein, A.J.	2013-2015	1	8	8.0	8	0
Morton, Christian	2006	1	8	8.0	8	0
Ealy, Kony	2014-2016	1	7	7.0	7	0
McGill, Lenny	1998	1	6	6.0	6	0
Johnson, Ed	2010	1	5	5.0	5	0
Manuel, Marquand	2007	1	4	4.0	4	0
Lloyd, Greg	1998	1	3	3.0	3	0
King, Shawn	1995-1998	1	1	1.0	1	0
Lathon, Lamar	1995-1998	1	1	1.0	1	0
Anderson, Rashard	2000-2001	1	0	0.0	0	0
Brown, Everette	2009-2010	1	0	0.0	0	0
Diggs, Na'il	2006-2009	1	0	0.0	0	0
Navies, Hannibal	2000-2009	1	0	0.0	0	0
Obada, Efe	2018	1	<b>0</b>	<b>0.0</b>	<b>o</b>	0
Pieri, Damon	1995-1997	1	0	0.0	0	0
	2000	1				
Robinson, Eugene		1	0	0.0	0	0
Rucker, Mike	1999-2007		0	0.0	0	0
Thomas, Josh	2011-13	1	0	0.0	0	0
Towns, Lester	2000-2003	1	0	0.0	0	0
Williams, Jay	2000-2002	1	0	0.0	0	0
Woodall, Lee	2000	1	0	0.0	0	0
Pugh, Jordan	2010-2011	1	-2	-2.0	-2	0
TOTAL		384	5,328	13.9	97	31

# ALL-TIME 300-YARD PASSING GAMES

Newton, Cam         9/18/2011         Green Bay         46         28         432         1         3           Weinke, Chris         12/10/2006         New York Giants         61         34         423         1         3           Newton, Cam         19/11/2011         at Arizona         37         24         422         2         1         1           Beuerlein, Steve         10/12/2019         at Green Bay         42         29         373         3         0           Beuerlein, Steve         12/18/1999         San Francisco         38         27         368         4         0           Delhomme, Jake         10/15/2006         at Baltimore         39         24         365         2         2         2           Beuerlein, Steve         910/2000         at San Francisco         32         24         365         3         1           Newton, Cam         11/18/2018         at Detroit         33         26         355         3         1           Newton, Cam         9/18/2016         San Francisco         40         24         353         4         1           Delhomme, Jake         10/30/2002         Minnesota         30         21	PLAYER	DATE	OPPONENT	ATT	СМР	YDS	TD	INT
Newton, Cam   9/11/2011   at Arizona   37   24   422   2   1	Newton, Cam	9/18/2011	Green Bay	46	28	432	1	3
Newton, Cam	Weinke, Chris	12/10/2006	New York Giants	61	34	423	1	3
Beuerlein, Steve   12/12/1999   at Green Bay   42   29   373   3   0	Newton, Cam	9/11/2011	at Arizona	37	24	422	2	1
Beuerlein, Steve   12/18/1999   San Francisco   38   27   368   4   0   0   0   0   0   0   10   10	Newton, Cam	10/2/2011	at Chicago	46	27	374	1	1
Delhomme, Jake   10/15/2006   at Baltimore   39   24   365   2   2   2   8   8   8   8   8   8   1   1   1   1	Beuerlein, Steve	12/12/1999	at Green Bay	42	29	373	3	0
Beuerlein, Steve   9/10/2000   at San Francisco   32   24   364   3   1	Beuerlein, Steve	12/18/1999	San Francisco	38	27	368	4	0
Delhomme, Jake   10/19/2003   Tennessee   49   31   362   2   0   Newton, Cam   11/18/2018   at Detroit   37   25   357   3   1   Newton, Cam   10/8/2017   at Detroit   33   26   355   3   0   Newton, Cam   9/18/2016   San Francisco   40   24   353   4   1   Delhomme, Jake   10/30/2005   Minnesota   30   21   341   3   0   Newton, Cam   12/20/2015   at New York Giants   45   25   340   5   0   Delhomme, Jake   12/18/2004   at Atlanta   35   24   340   2   1   Newton, Cam   9/16/2018   at Atlanta   45   32   335   3   1   Newton, Cam   1/24/2016   Arizona   28   19   335   2   1   Ollins, Kerry   11/26/1995   at New Orleans   46   17   335   2   1   Deluerlein, Steve   10/3/1999   at Washington   47   23   334   1   1   Beuerlein, Steve   10/8/2000   Seattle   39   27   332   2   1   Newton, Cam   12/6/2015   at New Orleans   41   28   331   5   1   Newton, Cam   12/8/2016   at New Orleans   41   28   331   5   1   Newton, Cam   12/8/1995   at New Orleans   41   28   331   5   1   Collins, Kerry   9/21/1997   Kansas City   47   24   328   1   4   Collins, Kerry   9/21/1997   Kansas City   47   24   328   1   4   Collins, Kerry   9/21/1997   Kansas City   47   24   328   1   4   Collins, Kerry   12/8/1996   at San Francisco   37   22   327   3   0   Delhomme, Jake   10/16/2016   at New Orleans   41   27   322   2   1   Newton, Cam   10/16/2016   at New Orleans   41   22   322   5   0   Delhomme, Jake   11/16/2000   at Chicago   33   24   319   3   1   Peete, Rodney   12/8/2002   Cincinnati   29   21   319   3   1   Delhomme, Jake   9/16/2007   Houston   41   27   316   3   1   Newton, Cam   10/18/2012   at New Orleans   41   22   322   5   0   Delhomme, Jake   9/16/2007   New Orleans   40   23   310   2   1   Newton, Cam   10/18/2002   Detroit   32   21   310   1   0   Delhomme, Jake   9/16/2007   New Orleans   40   23   310   2   1   Delhomme, Jake   9/16/2007   New Orleans   40   23   308   0   2   Delhomme, Jake   9/20/2000   At Atlanta   41   25   309   2   1   Delhomme, Jake   9/20/2000   At Atlanta   41	Delhomme, Jake	10/15/2006	at Baltimore	39	24	365	2	2
Newton, Cam	Beuerlein, Steve	9/10/2000	at San Francisco	32	24	364	3	1
Newton, Cam	Delhomme, Jake	10/19/2003	Tennessee	49	31	362	2	0
Newton, Cam	Newton, Cam	11/18/2018	at Detroit	37	25	357	3	1
Delhomme, Jake   10/30/2005   Minnesota   30   21   341   3   0   Newton, Cam   12/20/2015   at New York Giants   45   25   340   5   0   Delhomme, Jake   12/18/2004   at Atlanta   35   24   340   2   1   Newton, Cam   9/16/2018   at Atlanta   45   32   335   3   1   Newton, Cam†   1/24/2016   Arizona   28   19   335   2   1   Collins, Kerry   11/26/1995   at New Orleans   46   17   335   3   4   Beuerlein, Steve   10/3/1999   at Washington   47   23   334   1   1   Beuerlein, Steve   10/8/2000   Seattle   39   27   332   2   1   Newton, Cam   12/6/2015   at New Orleans   41   28   331   5   1   Reich, Frank   9/3/1995   at Atlanta   44   23   329   2   0   Collins, Kerry   9/21/1997   Kansas City   47   24   328   1   4   Collins, Kerry   12/8/1996   at San Francisco   37   22   327   3   0   Delhomme, Jake   10/25/2009   Buffalo   44   27   325   0   3   Delhomme, Jake†   2/1/2004   New England   33   16   323   3   0   Newton, Cam   10/16/2016   at New Orleans   41   22   322   2   1   Beuerlein, Steve   1/2/2000   New Orleans   47   27   322   2   1   Beuerlein, Steve   1/2/2000   At Chicago   33   24   319   3   1   Peete, Rodney   12/8/2002   Cincinnati   29   21   319   3   1   Delhomme, Jake   11/16/2003   Washington   30   20   317   0   2   Delhomme, Jake   11/16/2003   Washington   30   20   317   0   2   Newton, Cam   10/1/2017   at New England   29   22   316   3   1   Delhomme, Jake   9/16/2007   Houston   41   27   316   3   1   Delhomme, Jake   11/16/2002   St. Louis   51   24   312   1   0   Newton, Cam   9/27/2015   New Orleans   31   20   315   2   0   Newton, Cam   10/28/2012   at Chicago   39   20   314   0   2   Weinke, Chris   12/23/2001   St. Louis   51   24   312   1   0   Peete, Rodney   9/15/2002   Detroit   32   21   310   1   0   Delhomme, Jake   10/3/2004   Atlanta   38   23   308   0   2   Delhomme, Jake   10/3/2004   Atlanta   38   23   308   0   2   Delhomme, Jake   10/3/2004   Atlanta   38   23   308   0   2   Delhomme, Jake   11/10/2001   Atlanta   41   25   306   2   0   De	Newton, Cam	10/8/2017	at Detroit	33	26	355	3	0
Newton, Cam         12/20/2015         at New York Giants         45         25         340         5         0           Delhomme, Jake         12/18/2004         at Atlanta         35         24         340         2         1           Newton, Cam         9/16/2018         at Atlanta         35         24         340         2         1           Newton, Cam†         1/24/2016         Arizona         28         19         335         2         1           Collins, Kerry         11/26/1995         at New Orleans         46         17         335         3         4           Beuerlein, Steve         10/3/1999         at New Orleans         46         17         335         3         4           Beuerlein, Steve         10/8/2000         Seattle         39         27         332         2         1           Newton, Cam         12/6/2015         at New Orleans         41         28         331         5         1           Reich, Frank         9/3/1995         at Atlanta         44         23         329         2         0           Collins, Kerry         12/8/1996         at San Francisco         37         22         327         3 <t< td=""><td>Newton, Cam</td><td>9/18/2016</td><td>San Francisco</td><td>40</td><td>24</td><td>353</td><td>4</td><td>1</td></t<>	Newton, Cam	9/18/2016	San Francisco	40	24	353	4	1
Delhomme, Jake   12/18/2004   at Atlanta   35   24   340   2   1	Delhomme, Jake	10/30/2005	Minnesota	30	21	341		0
Newton, Cam         9/16/2018         at Atlanta         45         32         335         3         1           Newton, Cam†         1/24/2016         Arizona         28         19         335         2         1           Collins, Kerry         11/26/1995         at New Orleans         46         17         335         3         4           Beuerlein, Steve         10/3/1999         at Washington         47         23         334         1         1           Beuerlein, Steve         10/3/1999         at Washington         47         23         334         1         1           Beuerlein, Steve         10/3/1995         at New Orleans         41         28         331         5         1           Reich, Frank         9/3/1995         at Atlanta         44         23         329         2         0           Collins, Kerry         9/21/1997         Kansas City         47         24         328         1         4           Collins, Kerry         1/2/81996         at San Francisco         37         22         327         3         0           Collins, Kerry         1/2/81996         at San Francisco         37         22         327         3	Newton, Cam	12/20/2015	at New York Giants	45	25	340	5	0
Newton, Cam†         1/24/2016         Arizona         28         19         335         2         1           Collins, Kerry         11/26/1995         at New Orleans         46         17         335         3         4           Beuerlein, Steve         10/3/1999         at Washington         47         23         334         1         1           Beuerlein, Steve         10/8/2000         Seattle         39         27         332         2         1           Newton, Cam         12/6/2015         at New Orleans         41         28         331         5         1           Reich, Frank         9/3/1995         at Atlanta         44         23         329         2         0           Collins, Kerry         9/21/1997         Kansas City         47         24         328         1         4           Collins, Kerry         12/8/1996         at San Francisco         37         22         327         3         0           Delhomme, Jake         10/15/2009         Buffalo         44         27         325         0         0           Newton, Cam         10/16/2016         at Chicago         33         16         323         3         0	Delhomme, Jake	12/18/2004	at Atlanta	35	24	340	2	1
Collins, Kerry         11/26/1995         at New Orleans         46         17         335         3         4           Beuerlein, Steve         10/3/1999         at Washington         47         23         334         1         1           Beuerlein, Steve         10/8/2000         Seattle         39         27         332         2         1           Newton, Cam         12/6/2015         at New Orleans         41         28         331         5         1           Reich, Frank         9/3/1995         at Atlanta         44         23         329         2         0           Collins, Kerry         9/21/1997         Kansas City         47         24         328         1         4           Collins, Kerry         12/8/1996         at San Francisco         37         22         327         3         0           Delhomme, Jake         10/25/2009         Buffalo         44         27         325         0         3           Delhomme, Jake         10/16/2016         at New Orleans         47         27         322         2         1           Beuerlein, Steve         1/2/2000         New Orleans         41         22         322         5	Newton, Cam	9/16/2018	at Atlanta	45	32	335	3	1
Beuerlein, Steve         10/3/1999         at Washington         47         23         334         1         1           Beuerlein, Steve         10/8/2000         Seattle         39         27         332         2         1           Newton, Cam         12/6/2015         at New Orleans         41         28         331         5         1           Reich, Frank         9/3/1995         at Atlanta         44         23         329         2         0           Collins, Kerry         9/21/1997         Kansas City         47         24         328         1         4           Collins, Kerry         12/8/1996         at San Francisco         37         22         327         3         0           Delhomme, Jake         10/25/2009         Buffalo         44         27         325         0         3           Delhomme, Jake         10/16/2016         at New Orleans         47         27         322         2         1           Beuerlein, Steve         10/16/2016         at New Orleans         41         22         322         5         0           Delhomme, Jake         11/15/2006         at Chicago         33         24         319         3	Newton, Cam†	1/24/2016	Arizona	28	19	335	2	1
Beuerlein, Steve         10/8/2000         Seattle         39         27         332         2         1           Newton, Cam         12/6/2015         at New Orleans         41         28         331         5         1           Reich, Frank         9/3/1995         at Atlanta         44         23         329         2         0           Collins, Kerry         12/8/1996         at San Francisco         37         22         327         3         0           Delhomme, Jake         10/25/2009         Buffalo         44         27         325         0         3           Delhomme, Jaket         10/16/2016         at New Orleans         47         27         322         2         1           Newton, Cam         10/16/2016         at New Orleans         47         27         322         2         1           Beuerlein, Steve         1/2/2000         New Orleans         41         22         322         5         0           Delhomme, Jaket         1/15/2006         at Chicago         33         24         319         3         1           Peete, Rodney         12/8/2002         Cincinnati         29         21         319         3	Collins, Kerry	11/26/1995	at New Orleans	46	17	335	3	4
Newton, Cam         12/6/2015         at New Orleans         41         28         331         5         1           Reich, Frank         9/3/1995         at Atlanta         44         23         329         2         0           Collins, Kerry         9/21/1997         Kansas City         47         24         328         1         4           Collins, Kerry         12/8/1996         at San Francisco         37         22         327         3         0           Delhomme, Jake         10/25/2009         Buffalo         44         27         325         0         3           Delhomme, Jaket         10/16/2016         at New Orleans         47         27         322         2         1           Beuerlein, Steve         1/2/2000         New Orleans         41         22         322         5         0           Delhomme, Jaket         1/15/2006         at Chicago         33         24         319         3         1           Peet, Rodney         12/8/2002         Cincinnati         29         21         319         3         1           Delhomme, Jake         11/16/2003         Washington         30         20         317         0	Beuerlein, Steve	10/3/1999	at Washington	47	23	334	1	1
Reich, Frank         9/3/1995         at Atlanta         44         23         329         2         0           Collins, Kerry         9/21/1997         Kansas City         47         24         328         1         4           Collins, Kerry         12/8/1996         at San Francisco         37         22         327         3         0           Delhomme, Jake         10/25/2009         Buffalo         44         27         325         0         3           Delhomme, Jaket         10/16/2016         at New Orleans         47         27         322         2         1           Reuerlein, Steve         1/2/2000         New Orleans         41         22         322         5         0           Delhomme, Jaket         1/15/2006         at Chicago         33         24         319         3         1           Peete, Rodney         12/8/2002         Cincinnati         29         21         319         3         1           Delhomme, Jake         11/16/2003         Washington         30         20         317         0         2           Newton, Cam         10/1/2017         at New England         29         22         316         3 <th< td=""><td>Beuerlein, Steve</td><td>10/8/2000</td><td>Seattle</td><td>39</td><td>27</td><td>332</td><td>2</td><td>1</td></th<>	Beuerlein, Steve	10/8/2000	Seattle	39	27	332	2	1
Collins, Kerry         9/21/1997         Kansas City         47         24         328         1         4           Collins, Kerry         12/8/1996         at San Francisco         37         22         327         3         0           Delhomme, Jake         10/25/2009         Buffalo         44         27         325         0         3           Delhomme, Jaket         2/1/2004         New England         33         16         323         3         0           Newton, Cam         10/16/2016         at New Orleans         47         27         322         2         1           Beuerlein, Steve         1/2/2000         New Orleans         41         22         322         5         0           Delhomme, Jaket         1/15/2006         at Chicago         33         24         319         3         1           Peetet, Rodney         12/8/2002         Cincinnati         29         21         319         3         1           Delhomme, Jake         11/16/2003         Washington         30         20         317         0         2           Newton, Cam         10/1/2017         at New England         29         22         316         3 <t< td=""><td>Newton, Cam</td><td>12/6/2015</td><td>at New Orleans</td><td>41</td><td>28</td><td>331</td><td>5</td><td>1</td></t<>	Newton, Cam	12/6/2015	at New Orleans	41	28	331	5	1
Collins, Kerry         12/8/1996         at San Francisco         37         22         327         3         0           Delhomme, Jake         10/25/2009         Buffalo         44         27         325         0         3           Delhomme, Jake†         2/1/2004         New England         33         16         323         3         0           Newton, Cam         10/16/2016         at New Orleans         47         27         322         2         1           Beuerlein, Steve         1/2/2000         New Orleans         41         22         322         5         0           Delhomme, Jake†         1/15/2006         at Chicago         33         24         319         3         1           Peete, Rodney         12/8/2002         Cincinnati         29         21         319         3         1           Peete, Rodney         11/16/2003         Washington         30         20         317         0         2           Newton, Cam         10/1/2017         at New England         29         22         316         3         1           Newton, Cam         9/16/2007         Houston         41         27         316         3         1	Reich, Frank	9/3/1995	at Atlanta	44	23	329	2	0
Delhomme, Jake         10/25/2009         Buffalo         44         27         325         0         3           Delhomme, Jake†         2/1/2004         New England         33         16         323         3         0           Newton, Cam         10/16/2016         at New Orleans         47         27         322         2         1           Beuerlein, Steve         1/2/2000         New Orleans         41         22         322         5         0           Delhomme, Jake†         1/15/2006         at Chicago         33         24         319         3         1           Peete, Rodney         12/8/2002         Cincinnati         29         21         319         3         1           Peete, Rodney         12/8/2002         Cincinnati         29         21         319         3         1           Delhomme, Jake         11/16/2003         Washington         30         20         317         0         2           Newton, Cam         10/1/2017         at New England         29         22         316         3         1           Newton, Cam         10/21/2015         New Orleans         31         20         315         2         0	Collins, Kerry	9/21/1997	Kansas City	47	24	328	1	4
Delhomme, Jake†         2/1/2004         New England         33         16         323         3         0           Newton, Cam         10/16/2016         at New Orleans         47         27         322         2         1           Beuerlein, Steve         1/2/2000         New Orleans         41         22         322         5         0           Delhomme, Jake†         1/15/2006         at Chicago         33         24         319         3         1           Peete, Rodney         12/8/2002         Cincinnati         29         21         319         3         1           Delhomme, Jake         11/16/2003         Washington         30         20         317         0         2           Newton, Cam         10/1/2017         at New England         29         22         316         3         1           Delhomme, Jake         9/16/2007         Houston         41         27         316         3         1           Newton, Cam         10/28/2012         at Chicago         39         20         314         0         2           Weinke, Chris         12/23/2001         St. Louis         51         24         312         1	Collins, Kerry	12/8/1996	at San Francisco	37	22	327	3	0
Newton, Cam         10/16/2016         at New Orleans         47         27         322         2         1           Beuerlein, Steve         1/2/2000         New Orleans         41         22         322         5         0           Delhomme, Jake†         1/15/2006         at Chicago         33         24         319         3         1           Peete, Rodney         12/8/2002         Cincinnati         29         21         319         3         1           Delhomme, Jake         11/16/2003         Washington         30         20         317         0         2           Newton, Cam         10/1/2017         at New England         29         22         316         3         1           Delhomme, Jake         9/16/2007         Houston         41         27         316         3         1           Newton, Cam         9/16/2007         Houston         41         27         316         3         1           Newton, Cam         10/28/2012         at Chicago         39         20         314         0         2           Weinke, Chris         12/23/2001         St. Louis         51         24         312         1 <t< td=""><td>Delhomme, Jake</td><td>10/25/2009</td><td>Buffalo</td><td>44</td><td>27</td><td>325</td><td>0</td><td>3</td></t<>	Delhomme, Jake	10/25/2009	Buffalo	44	27	325	0	3
Beuerlein, Steve         1/2/2000         New Orleans         41         22         322         5         0           Delhomme, Jake†         1/15/2006         at Chicago         33         24         319         3         1           Peete, Rodney         12/8/2002         Cincinnati         29         21         319         3         1           Delhomme, Jake         11/16/2003         Washington         30         20         317         0         2           Newton, Cam         10/1/2017         at New England         29         22         316         3         1           Delhomme, Jake         9/16/2007         Houston         41         27         316         3         1           Newton, Cam         9/16/2007         Houston         41         27         316         3         1           Newton, Cam         9/27/2015         New Orleans         31         20         315         2         0           Newton, Cam         10/28/2012         at Chicago         39         20         314         0         2           Weinke, Chris         12/23/2001         St. Louis         51         24         312         1           Pe	Delhomme, Jake†	2/1/2004	New England	33	16	323	3	0
Delhomme, Jaket         1/15/2006         at Chicago         33         24         319         3         1           Peete, Rodney         12/8/2002         Cincinnati         29         21         319         3         1           Delhomme, Jake         11/16/2003         Washington         30         20         317         0         2           Newton, Cam         10/1/2017         at New England         29         22         316         3         1           Delhomme, Jake         9/16/2007         Houston         41         27         316         3         1           Newton, Cam         9/16/2007         Houston         41         27         316         3         1           Newton, Cam         9/27/2015         New Orleans         31         20         315         2         0           Newton, Cam         10/28/2012         at Chicago         39         20         314         0         2           Weinke, Chris         12/23/2001         St. Louis         51         24         312         1         0           Peete, Rodney         9/15/2002         Detroit         32         21         310         2         1	Newton, Cam	10/16/2016	at New Orleans	47	27	322	2	1
Peete, Rodney         12/8/2002         Cincinnati         29         21         319         3         1           Delhomme, Jake         11/16/2003         Washington         30         20         317         0         2           Newton, Cam         10/1/2017         at New England         29         22         316         3         1           Delhomme, Jake         9/16/2007         Houston         41         27         316         3         1           Newton, Cam         9/27/2015         New Orleans         31         20         315         2         0           Newton, Cam         10/28/2012         at Chicago         39         20         314         0         2           Weinke, Chris         12/23/2001         St. Louis         51         24         312         1         0           Peete, Rodney         11/10/2002         New Orleans         40         23         310         2         1           Peete, Rodney         9/15/2002         Detroit         32         21         310         1         0           Beuerlein, Steve         10/22/2000         San Francisco         44         28         309         3         0 <td>Beuerlein, Steve</td> <td>1/2/2000</td> <td>New Orleans</td> <td>41</td> <td>22</td> <td>322</td> <td>5</td> <td>0</td>	Beuerlein, Steve	1/2/2000	New Orleans	41	22	322	5	0
Delhomme, Jake         11/16/2003         Washington         30         20         317         0         2           Newton, Cam         10/1/2017         at New England         29         22         316         3         1           Delhomme, Jake         9/16/2007         Houston         41         27         316         3         1           Newton, Cam         9/27/2015         New Orleans         31         20         315         2         0           Newton, Cam         10/28/2012         at Chicago         39         20         314         0         2           Weinke, Chris         12/23/2001         St. Louis         51         24         312         1         0           Peete, Rodney         11/10/2002         New Orleans         40         23         310         2         1           Peete, Rodney         9/15/2002         Detroit         32         21         310         1         0           Beuerlein, Steve         10/22/2000         San Francisco         44         28         309         3         0           Collins, Kerry         10/29/1995         at New England         45         25         309         2         1	Delhomme, Jake†	1/15/2006	at Chicago	33	24	319	3	1
Newton, Cam         10/1/2017         at New England         29         22         316         3         1           Delhomme, Jake         9/16/2007         Houston         41         27         316         3         1           Newton, Cam         9/27/2015         New Orleans         31         20         315         2         0           Newton, Cam         10/28/2012         at Chicago         39         20         314         0         2           Weinke, Chris         12/23/2001         St. Louis         51         24         312         1         0           Peete, Rodney         11/10/2002         New Orleans         40         23         310         2         1           Peete, Rodney         9/15/2002         Detroit         32         21         310         1         0           Beuerlein, Steve         10/22/2000         San Francisco         44         28         309         3         0           Collins, Kerry         10/29/1995         at New England         45         25         309         2         1           Delhomme, Jake         10/3/2004         Atlanta         38         23         308         0         2 </td <td>Peete, Rodney</td> <td>12/8/2002</td> <td>Cincinnati</td> <td>29</td> <td>21</td> <td>319</td> <td>3</td> <td>1</td>	Peete, Rodney	12/8/2002	Cincinnati	29	21	319	3	1
Delhomme, Jake         9/16/2007         Houston         41         27         316         3         1           Newton, Cam         9/27/2015         New Orleans         31         20         315         2         0           Newton, Cam         10/28/2012         at Chicago         39         20         314         0         2           Weinke, Chris         12/23/2001         St. Louis         51         24         312         1         0           Peete, Rodney         11/10/2002         New Orleans         40         23         310         2         1           Peete, Rodney         9/15/2002         Detroit         32         21         310         1         0           Beuerlein, Steve         10/22/2000         San Francisco         44         28         309         3         0           Collins, Kerry         10/29/1995         at New England         45         25         309         2         1           Delhomme, Jake         10/3/2004         Atlanta         38         23         308         0         2           Delhomme, Matt         10/24/2010         San Francisco         41         28         308         2         1	Delhomme, Jake	11/16/2003	Washington	30	20	317	0	2
Newton, Cam       9/27/2015       New Orleans       31       20       315       2       0         Newton, Cam       10/28/2012       at Chicago       39       20       314       0       2         Weinke, Chris       12/23/2001       St. Louis       51       24       312       1       0         Peete, Rodney       11/10/2002       New Orleans       40       23       310       2       1         Peete, Rodney       9/15/2002       Detroit       32       21       310       1       0         Beuerlein, Steve       10/22/2000       Detroit       32       21       310       1       0         Collins, Kerry       10/29/1995       at New England       45       25       309       2       1         Delhomme, Jake       10/3/2004       Atlanta       38       23       308       0       2         Delhomme, Jake       9/20/2009       at Atlanta       41       25       308       1       1         Moore, Matt       10/6/2013       at Arizona       39       21       308       0       3         Newton, Cam       10/6/2013       at Arizona       39       21       306       2	Newton, Cam	10/1/2017	at New England	29	22	316	3	1
Newton, Cam       10/28/2012       at Chicago       39       20       314       0       2         Weinke, Chris       12/23/2001       St. Louis       51       24       312       1       0         Peete, Rodney       11/10/2002       New Orleans       40       23       310       2       1         Peete, Rodney       9/15/2002       Detroit       32       21       310       1       0         Beuerlein, Steve       10/22/2000       San Francisco       44       28       309       3       0         Collins, Kerry       10/29/1995       at New England       45       25       309       2       1         Delhomme, Jake       10/3/2004       Atlanta       38       23       308       0       2         Delhomme, Jake       9/20/2009       at Atlanta       41       25       308       1       1         Moore, Matt       10/24/2010       San Francisco       41       28       308       2       1         Newton, Cam       10/6/2013       at Arizona       39       21       308       0       3         Delhomme, Jake       1/2/2005       New Orleans       50       24       307	Delhomme, Jake	9/16/2007	Houston	41	27	316	3	1
Weinke, Chris       12/23/2001       St. Louis       51       24       312       1       0         Peete, Rodney       11/10/2002       New Orleans       40       23       310       2       1         Peete, Rodney       9/15/2002       Detroit       32       21       310       1       0         Beuerlein, Steve       10/22/2000       San Francisco       44       28       309       3       0         Collins, Kerry       10/29/1995       at New England       45       25       309       2       1         Delhomme, Jake       10/3/2004       Atlanta       38       23       308       0       2         Delhomme, Jake       9/20/2009       at Atlanta       41       25       308       1       1         Moore, Matt       10/24/2010       San Francisco       41       28       308       2       1         Newton, Cam       10/6/2013       at Arizona       39       21       308       0       3         Delhomme, Jake       1/2/2005       New Orleans       50       24       307       2       0         Newton, Cam       11/10/2014       at Philadelphia       40       25       306	Newton, Cam	9/27/2015	New Orleans	31	20	315	2	0
Peete, Rodney       11/10/2002       New Orleans       40       23       310       2       1         Peete, Rodney       9/15/2002       Detroit       32       21       310       1       0         Beuerlein, Steve       10/22/2000       San Francisco       44       28       309       3       0         Collins, Kerry       10/29/1995       at New England       45       25       309       2       1         Delhomme, Jake       10/3/2004       Atlanta       38       23       308       0       2         Delhomme, Jake       9/20/2009       at Atlanta       41       25       308       1       1         Moore, Matt       10/24/2010       San Francisco       41       28       308       2       1         Newton, Cam       10/6/2013       at Arizona       39       21       308       0       3         Delhomme, Jake       1/2/2005       New Orleans       50       24       307       2       0         Newton, Cam       11/10/2014       at Philadelphia       40       25       306       2       3         Newton, Cam       11/26/2012       at Philadelphia       28       18 <td< td=""><td>Newton, Cam</td><td>10/28/2012</td><td>at Chicago</td><td>39</td><td>20</td><td>314</td><td>0</td><td>2</td></td<>	Newton, Cam	10/28/2012	at Chicago	39	20	314	0	2
Peete, Rodney       9/15/2002       Detroit       32       21       310       1       0         Beuerlein, Steve       10/22/2000       San Francisco       44       28       309       3       0         Collins, Kerry       10/29/1995       at New England       45       25       309       2       1         Delhomme, Jake       10/3/2004       Atlanta       38       23       308       0       2         Delhomme, Jake       9/20/2009       at Atlanta       41       25       308       1       1         Moore, Matt       10/24/2010       San Francisco       41       28       308       2       1         Newton, Cam       10/6/2013       at Arizona       39       21       308       0       3         Delhomme, Jake       1/2/2005       New Orleans       50       24       307       2       0         Newton, Cam       11/10/2014       at Philadelphia       40       25       306       2       3         Newton, Cam       11/26/2012       at Philadelphia       28       18       306       2       0         Delhomme, Jake       11/14/2004       at San Francisco       34       19	Weinke, Chris	12/23/2001	St. Louis	51	24	312	1	0
Beuerlein, Steve       10/22/2000       San Francisco       44       28       309       3       0         Collins, Kerry       10/29/1995       at New England       45       25       309       2       1         Delhomme, Jake       10/3/2004       Atlanta       38       23       308       0       2         Delhomme, Jake       9/20/2009       at Atlanta       41       25       308       1       1         Moore, Matt       10/24/2010       San Francisco       41       28       308       2       1         Newton, Cam       10/6/2013       at Arizona       39       21       308       0       3         Delhomme, Jake       1/2/2005       New Orleans       50       24       307       2       0         Newton, Cam       11/10/2014       at Philadelphia       40       25       306       2       3         Newton, Cam       11/26/2012       at Philadelphia       28       18       306       2       0         Delhomme, Jake       11/14/2004       at San Francisco       34       19       303       3       0	Peete, Rodney	11/10/2002	New Orleans	40	23	310	2	1
Collins, Kerry       10/29/1995       at New England       45       25       309       2       1         Delhomme, Jake       10/3/2004       Atlanta       38       23       308       0       2         Delhomme, Jake       9/20/2009       at Atlanta       41       25       308       1       1         Moore, Matt       10/24/2010       San Francisco       41       28       308       2       1         Newton, Cam       10/6/2013       at Arizona       39       21       308       0       3         Delhomme, Jake       1/2/2005       New Orleans       50       24       307       2       0         Newton, Cam       11/10/2014       at Philadelphia       40       25       306       2       3         Newton, Cam       11/26/2012       at Philadelphia       28       18       306       2       0         Delhomme, Jake       11/14/2004       at San Francisco       34       19       303       3       0	Peete, Rodney	9/15/2002	Detroit	32	21	310	1	0
Delhomme, Jake       10/3/2004       Atlanta       38       23       308       0       2         Delhomme, Jake       9/20/2009       at Atlanta       41       25       308       1       1         Moore, Matt       10/24/2010       San Francisco       41       28       308       2       1         Newton, Cam       10/6/2013       at Arizona       39       21       308       0       3         Delhomme, Jake       1/2/2005       New Orleans       50       24       307       2       0         Newton, Cam       11/10/2014       at Philadelphia       40       25       306       2       3         Newton, Cam       11/26/2012       at Philadelphia       28       18       306       2       0         Delhomme, Jake       11/14/2004       at San Francisco       34       19       303       3       0	Beuerlein, Steve	10/22/2000	San Francisco	44	28	309	3	0
Delhomme, Jake       9/20/2009       at Atlanta       41       25       308       1       1         Moore, Matt       10/24/2010       San Francisco       41       28       308       2       1         Newton, Cam       10/6/2013       at Arizona       39       21       308       0       3         Delhomme, Jake       1/2/2005       New Orleans       50       24       307       2       0         Newton, Cam       11/10/2014       at Philadelphia       40       25       306       2       3         Newton, Cam       11/26/2012       at Philadelphia       28       18       306       2       0         Delhomme, Jake       11/14/2004       at San Francisco       34       19       303       3       0	Collins, Kerry	10/29/1995	at New England	45	25	309	2	1
Moore, Matt       10/24/2010       San Francisco       41       28       308       2       1         Newton, Cam       10/6/2013       at Arizona       39       21       308       0       3         Delhomme, Jake       1/2/2005       New Orleans       50       24       307       2       0         Newton, Cam       11/10/2014       at Philadelphia       40       25       306       2       3         Newton, Cam       11/26/2012       at Philadelphia       28       18       306       2       0         Delhomme, Jake       11/14/2004       at San Francisco       34       19       303       3       0	Delhomme, Jake	10/3/2004	Atlanta	38	23	308	0	2
Newton, Cam       10/6/2013       at Arizona       39       21       308       0       3         Delhomme, Jake       1/2/2005       New Orleans       50       24       307       2       0         Newton, Cam       11/10/2014       at Philadelphia       40       25       306       2       3         Newton, Cam       11/26/2012       at Philadelphia       28       18       306       2       0         Delhomme, Jake       11/14/2004       at San Francisco       34       19       303       3       0	Delhomme, Jake	9/20/2009	at Atlanta	41	25	308	1	1
Delhomme, Jake       1/2/2005       New Orleans       50       24       307       2       0         Newton, Cam       11/10/2014       at Philadelphia       40       25       306       2       3         Newton, Cam       11/26/2012       at Philadelphia       28       18       306       2       0         Delhomme, Jake       11/14/2004       at San Francisco       34       19       303       3       0	Moore, Matt	10/24/2010	San Francisco	41	28	308	2	1
Newton, Cam       11/10/2014       at Philadelphia       40       25       306       2       3         Newton, Cam       11/26/2012       at Philadelphia       28       18       306       2       0         Delhomme, Jake       11/14/2004       at San Francisco       34       19       303       3       0	Newton, Cam	10/6/2013	at Arizona	39	21	308	0	3
Newton, Cam       11/26/2012       at Philadelphia       28       18       306       2       0         Delhomme, Jake       11/14/2004       at San Francisco       34       19       303       3       0	Delhomme, Jake	1/2/2005	New Orleans	50	24	307	2	0
Delhomme, Jake 11/14/2004 at San Francisco 34 19 303 3 0	Newton, Cam	11/10/2014	at Philadelphia	40	25	306	2	3
, , , , , , , , , , , , , , , , , , ,	Newton, Cam	11/26/2012	at Philadelphia	28	18	306	2	0
Newton, Cam 9/9/2012 at Tampa Bay 33 23 303 1 2	Delhomme, Jake	11/14/2004	at San Francisco	34	19	303	3	0
	Newton, Cam	9/9/2012	at Tampa Bay	33	23	303	1	2

Collins, Kerry	10/4/1998	at Atlanta	38	20	302	3	2
Newton, Cam	12/2/2018	at Tampa Bay	41	28	300	2	4
Newton, Cam	12/19/2016	at Washington	37	21	300	2	0
Beuerlein, Steve	10/17/1999	at San Francisco	36	23	300	4	3
† POSTSEASON							

# **ALL-TIME 100-YARD RUSHING GAMES**

PLAYER	DATE	OPPONENT	RSH	YDS	TD
Williams, DeAngelo	12/30/2012	at New Orleans	21	210	2
Stewart, Jonathan	12/27/2009	at New York Giants	28	206	1
Williams, DeAngelo	12/8/2008	Tampa Bay	19	186	2
McCaffrey, Christian	9/23/2018	Cincinnati	28	184	0
Williams, DeAngelo	12/28/2008	at New Orleans	25	178	0
Davis, Stephen	10/26/2003	at New Orleans	31	178	2
Foster, DeShaun	9/19/2004	at Kansas City	32	174	1
Huntley, Richard	1/6/2002	New England	21	168	0
Foster, DeShaun	1/1/2006	at Atlanta	18	165	1
Davis, Stephen	10/5/2003	New Orleans	30	159	1
Williams, DeAngelo	11/1/2009	at Arizona	23	158	0
Stewart, Jonathan	12/7/2014	New Orleans	20	155	1
Smith, Lamar	9/22/2002	at Minnesota	30	154	2
Davis, Stephen	11/2/2003	at Houston	30	153	0
Davis, Stephen	9/28/2003	Atlanta	21	153	1
Williams, DeAngelo	10/18/2009	at Tampa Bay	30	152	2
Foster, DeShaun†	1/8/2006	at New York Giants	27	151	0
Williams, DeAngelo	11/8/2009	at New Orleans	21	149	2
Lane, Fred	11/2/1997	Oakland	28	147	3
Davis, Stephen	9/14/2003	at Tampa Bay	33	142	0
Biakabutuka, Tshimanga	10/3/1999	at Washington	12	142	3
Williams, DeAngelo	11/9/2008	at Oakland	19	140	1
Lane, Fred	12/8/1997	at Dallas	34	138	0
Stewart, Jonathan	12/19/2010	Arizona	27	137	0
Johnson, Anthony	8/31/1997	Washington	20	134	0
Stewart, Jonathan	12/12/2010	Atlanta	18	133	0
Stewart, Jonathan	12/19/2016	at Washington	25	132	0
Biakabutuka, Tshimanga	9/26/1999	Cincinnati	8	132	2
Foster, DeShaun	12/4/2005	Atlanta	24	131	1
Stewart, Jonathan	11/16/2008	Detroit	15	130	1
Goings, Nick	12/26/2004	at Tampa Bay	33	127	0
Johnson, Anthony	10/13/1996	St. Louis	22	126	0
McCaffrey, Christian	11/25/2018	Seattle	17	125	1
Stewart, Jonathan	10/25/2015	Philadelphia	24	125	0
Stewart, Jonathan	1/3/2010	New Orleans	16	125	1
Stewart, Jonathan†	1/3/2015	Arizona	24	123	1
Williams, DeAngelo	10/5/2008	Kansas City	20	123	2
Johnson, Anthony	11/17/1996	at St. Louis	27	123	1
Johnson, Anthony	10/20/1996	New Orleans	29	123	0
Moore, Derrick	10/1/1995	Tampa Bay	21	123	1
Stewart, Jonathan	12/21/2014	Cleveland	24	122	0
Williams, DeAngelo	11/19/2009	Miami	13	122	0
Foster, DeShaun	9/23/2007	at Atlanta	20	122	0
Goings, Nick	12/5/2004	at New Orleans	36	122	1
Brown, Dee	12/1/2002	at Cleveland	27	122	0
Williams, DeAngelo	12/30/2007	at Tampa Bay	20	121	2
Williams, DeAngelo	10/14/2007	at Arizona	10	121	1
Goings, Nick	11/21/2004	Arizona	22	121	3
Biakabutuka, Tshimanga	10/21/2001	at Washington	20	121	1
Williams, DeAngelo	9/22/2013	New York Giants	23	120	0
Goodson, Mike	11/21/2010	Baltimore	22	120	0

Stewart, Jonathan	12/6/2009	Tampa Bay	26	120	1
Williams, DeAngelo	11/16/2008	Detroit	14	120	2
Lane, Fred	12/14/1997	Green Bay	19	119	1
Moore, Derrick	10/29/1995	at New England	28	119	0
Hoover, Brad	11/27/2000	Green Bay	24	117	1
Newton, Cam	12/9/2012	Atlanta	9	116	1
Williams, DeAngelo	10/9/2011	New Orleans	9	115	1
Stewart, Jonathan	12/8/2008	Tampa Bay	15	115	2
Davis, Stephen	11/30/2003	Philadelphia	23	115	0
Williams, DeAngelo	11/19/2006	St. Louis	20	114	0
Lane, Fred	11/30/1997	New Orleans	13	112	1
Davis, Stephen	9/7/2003	Jacksonville	22	111	0
Johnson, Anthony	12/1/1996	Tampa Bay	26	111	1
Stewart, Jonathan	11/13/2017	Miami	17	110	1
Stewart, Jonathan	10/18/2009	at Tampa Bay	17	110	1
Stewart, Jonathan	12/20/2009	Minnesota	25	109	1
Biakabutuka, Tshimanga	12/27/1998	at Indianapolis	25	109	1
Williams, DeAngelo	12/21/2008	at New York Giants	24	108	4
Williams, DeAngelo	10/26/2008	Arizona	17	108	1
Goings, Nick	12/12/2004	St. Louis	31	108	1
Newton, Cam	10/13/2014	at Cincinnati	17	107	1
McCaffrey, Christian	12/2/2018	at Tampa Bay	10	106	0
Foster, DeShaun	10/8/2006	Cleveland	24	106	0
Goings, Nick	11/28/2004	Tampa Bay	23	106	0
Foster, DeShaun	10/1/2006	New Orleans	16	105	1
Davis, Stephen†	1/3/2004	Dallas	26	104	1
Biakabutuka, Tshimanga	10/26/1997	Atlanta	23	104	2
Johnson, Anthony†	1/5/1997	Dallas	26	104	0
Stewart, Jonathan	12/10/2017	Minnesota	16	103	3
Biakabutuka, Tshimanga	10/8/2000	Seattle	23	103	0
Biakabutuka, Tshimanga	12/13/1998	Washington	17	103	1
Stewart, Jonathan	11/22/2015	Washington	21	102	0
Foster, DeShaun	12/24/2006	at Atlanta	28	102	0
Johnson, Anthony	10/6/1996	at Minnesota	23	102	1
Williams, DeAngelo	11/23/2008	at Atlanta	19	101	1
Lane, Fred	11/1/1998	New Orleans	35	101	1
Whittaker, Fozzy	9/18/2016	San Francisco	16	100	0
Newton, Cam	12/20/2015	at New York Giants	8	100	0
Goodson, Mike	11/14/2010	at Tampa Bay	23	100	0
Lane, Fred	9/13/1998	at New Orleans	18	100	0
<b>,</b> <del></del>					-

#### † POSTSEASON

# **ALL-TIME 100-YARD RECEIVING GAMES**

Player	Date	Opponent	Rec	Yds	TD
Smith, Steve†	1/15/2006	at Chicago	12	218	2
Smith, Steve	10/30/2005	Minnesota	11	201	1
Muhammad, Muhsin		at New Orleans	9	192	1
Smith, Steve	10/15/2006	at Baltimore	8	189	1
Muhammad, Muhsin		Washington	9	189	0
Olsen, Greg	10/10/2016	Tampa Bay	9	181	0
Smith, Steve	10/2/2011	at Chicago	8	181	0
Muhammad, Muhsin		at New Orleans	10	179	1
Smith, Steve	9/11/2011	at Arizona	8	178	2
Smith, Steve	9/25/2005	at Miami	11	170	3
Smith, Steve	11/20/2005	at Chicago	14	169	0
Smith, Steve	11/23/2008	at Atlanta	8	168	0
Smith, Steve	12/14/2008	Denver	9	165	1
Jeffers, Patrick	1/2/2000	New Orleans	7	165	2
Smith, Steve†	1/10/2004	at St. Louis	6	163	1
Jeffers, Patrick	12/27/1999	at Pittsburgh	5	160	2
Moore, DJ	11/18/2018	at Detroit	7	157	1
Smith, Steve	12/20/2009	Minnesota	9	157	1
Green, Willie	12/8/1996	at San Francisco	7	157	1
Green, Willie	11/12/1995	at St. Louis	6	157	1
Smith, Steve	9/18/2011	Green Bay	6	156	0
Smith, Steve	9/16/2007	Houston	8	153	3
Smith, Steve	10/19/2003	Tennessee	10	153	1
Muhammad, Muhsin		at Washington	8	151	0
Smith, Steve	11/13/2006	Tampa Bay	8	149	1
		Atlanta		149	1
Muhammad, Muhsin			8	147	2
Jeffers, Patrick	12/12/1999	at Green Bay	8 7		
Walls, Wesley	9/7/1997	at Atlanta		147	0
Green, Willie	12/17/1995	Atlanta	4	147	1
Carter, Drew	12/10/2006	New York Giants	8	144	1
Smith, Steve	12/8/2002	Cincinnati	5	144	1
Smith, Steve	10/23/2011	Washington	7	143	0
Muhammad, Muhsin		New England	4	140	1
Smith, Steve	9/11/2005	New Orleans	8	138	1
Jeffers, Patrick	12/18/1999	San Francisco	8	138	1
Smith, Steve	12/22/2007	Dallas	9	137	1
Smith, Steve	10/14/2007	at Arizona	10	136	1
Muhammad, Muhsin		at Atlanta	10	135	1
Smith, Steve†	1/3/2004	Dallas	5	135	1
Olsen, Greg	9/27/2015	New Orleans	8	134	2
Smith, Steve	12/28/2008	at New Orleans	5	134	0
Proehl, Ricky	11/9/2003	Tampa Bay	3	133	1
Hayes, Donald	11/28/1999	Atlanta	5	133	1
Carter, Drew	11/18/2007	at Green Bay	5	132	1
Muhammad, Muhsin		at Atlanta	10	132	0
Carrier, Mark	11/26/1995	at New Orleans	6	132	2
Olsen, Greg	10/18/2015	at Seattle	7	131	1
Smith, Steve	9/20/2009	at Atlanta	8	131	0
Smith, Steve	1/1/2006	at Atlanta	9	131	1
Muhammad, Muhsin		Green Bay	11	131	2
Olsen, Greg	12/6/2015	at New Orleans	9	129	0

Muhammad, Muhsin	10/22/2000	San Francisco	9	127	0
Smith, Steve	10/22/2006	at Cincinnati	8	126	0
Muhammad, Muhsin	12/18/1999	San Francisco	11	126	3
Smith, Steve	12/11/2011	Atlanta	6	125	0
Gettis, David	10/24/2010	San Francisco	8	125	2
Muhammad, Muhsin	11/14/1999	at St. Louis	9	125	0
Carrier, Mark	9/26/1996	at Jacksonville	8	124	2
Smith, Steve	10/16/2005	at Detroit	6	123	1
Muhammad, Muhsin	11/14/2004	at San Francisco	6	123	3
Olsen, Greg	9/18/2016	San Francisco	5	122	1
Smith, Steve	10/19/2008	New Orleans	6	122	1
Green, Willie	9/3/1995	at Atlanta	7	121	1
Ginn, Jr., Ted	12/13/2015	Atlanta	2	120	2
Smith, Steve	12/2/2012	at Kansas City	5	120	1
Olsen, Greg	11/10/2014	at Philadelphia	6	119	0
Smith, Steve	10/9/2005	at Arizona	8	119	2
Ismail, Raghib	9/6/1998	Atlanta	6	119	1
Smith, Steve	10/28/2012	at Chicago	7	118	0
Smith, Steve	9/9/2007	at St. Louis	7	118	1
Muhammad, Muhsin	11/21/2004	Arizona	6	118	2
Muhammad, Muhsin	12/13/1998	Washington	7	118	0
Smith, Steve	12/8/2008	Tampa Bay	9	117	1
Smith, Steve	10/26/2008	Arizona	5	117	2
Muhammad, Muhsin	9/26/1999	Cincinnati	8	117	0
Ismail, Raghib	10/11/1998	at Dallas	6	117	2
Olsen, Greg	12/17/2017	Green Bay	9	116	1
Smith, Steve	9/29/2002	at Green Bay	5	116	0
Ginn, Jr., Ted	11/27/2016	at Oakland	4	115	1
Benjamin, Kelvin	9/21/2014	Pittsburgh	8	115	1
Muhammad, Muhsin	12/26/2004	at Tampa Bay	8	115	2
Colbert, Keary	10/10/2004	at Denver	4	115	1
Hayes, Donald	9/10/2000	at San Francisco	6	115	1
Muhammad, Muhsin	10/3/2004	Atlanta	7	114	0
Muhammad, Muhsin	12/24/2000	at Oakland	10	114	0
Carrier, Mark	10/8/1995	at Chicago	5	114	1
Brown, Corey†	1/24/2016	Arizona	4	113	1
Olsen, Greg†	1/24/2016	Arizona	6	113	0
McCaffrey, Christian	11/25/2018	Seattle	11	112	1
Smith, Steve	10/12/2008	at Tampa Bay	6	112	0
Smith, Steve	9/24/2006	at Tampa Bay	7	112	0
Muhammad, Muhsin	11/10/2002	New Orleans	4	112	0
Olsen, Greg	12/14/2014	Tampa Bay	10	110	0
Carruth, Rae	9/21/1997	Kansas City	8	110	0
Benjamin, Kelvin	11/16/2014	Atlanta	9	109	1
Smith, Steve	12/9/2012	Atlanta	7	109	0
Ismail, Raghib	12/27/1998	at Indianapolis	7	109	1
Funchess, Devin	11/26/2017	at New York Jets	7	108	0
Benjamin, Kelvin	9/18/2016	San Francisco	7	108	2
Muhammad, Muhsin	9/10/2000	at San Francisco	8	108	1
Ismail, Raghib	11/3/1996	at Atlanta	5	108	0
LaFell, Brandon	10/13/2013	at Minnesota	4	107	1
Muhammad, Muhsin	9/15/2002	Detroit	8	107	1
Jeffers, Patrick	12/5/1999	St. Louis	7	107	1
Carruth, Rae	10/12/1997	at Minnesota	6	107	1
Smith, Steve	9/9/2012	at Tampa Bay	7	106	0
Johnson, Keyshawn	9/17/2006	at Minnesota	5	106	0

Smith, Steve	11/6/2005	at Tampa Bay	5	106	1
Muhammad, Muhsin	10/31/2004	at Seattle	8	106	2
Muhammad, Muhsin	12/8/2002	Cincinnati	8	106	1
Walls, Wesley	11/23/1997	at St. Louis	8	106	0
Olsen, Greg	10/19/2014	at Green Bay	8	105	0
Smith, Steve	11/30/2008	at Green Bay	4	105	0
Green, Willie	11/26/1995	at New Orleans	4	105	1
Benjamin, Kelvin	10/1/2017	at New England	4	104	0
Benjamin, Kelvin	12/14/2014	Tampa Bay	8	104	0
Ginn, Jr., Ted†	1/12/2014	San Francisco	4	104	0
Smith, Steve	9/16/2012	New Orleans	3	104	0
Proehl, Ricky	12/24/2005	Dallas	2	104	1
Muhammad, Muhsin	12/9/2001	at Buffalo	8	104	0
Muhammad, Muhsin	10/4/1998	at Atlanta	4	104	1
LaFell, Brandon	12/24/2011	Tampa Bay	3	103	1
Smith, Steve	12/11/2005	Tampa Bay	5	103	0
Muhammad, Muhsin†	1/3/2004	Dallas	4	103	0
Smith, Steve	10/12/2003	at Indianapolis	6	103	1
Muhammad, Muhsin	9/19/1999	Jacksonville	4	103	1
McCaffrey, Christian	9/16/2018	at Atlanta	14	102	0
Olsen, Greg	11/11/2012	Denver	9	102	2
Muhammad, Muhsin	12/10/2000	at Kansas City	8	102	0
Walls, Wesley	10/8/2000	Seattle	7	102	0
Ismail, Raghib	11/30/1997	New Orleans	6	102	0
McCaffrey, Christian	9/24/2017	New Orleans	9	101	0
Williams, DeAngelo	12/4/2006	at Philadelphia	7	101	1
Carrier, Mark	12/24/1995	at Washington	7	101	0
Smith, Steve	10/30/2011	Minnesota	7	100	1
Stewart, Jonathan	9/18/2011	Green Bay	8	100	0
Colbert, Keary	10/31/2004	at Seattle	4	100	0
Smith, Steve	10/26/2003	at New Orleans	9	100	0
Carrier, Mark	10/25/1998	Buffalo	5	100	1

<sup>†</sup> POSTSEASON

# **OPPONENTS' ALL-TIME 300-YARD PASSING GAMES**

PLAYER	DATE	OPPONENT	ATT	СМР	YDS	TD	INT
Ryan, Matt	10/2/2016	at Atlanta	37	28	503	4	1
Brees, Drew	10/16/2016	New Orleans	49	34	465	4	1
Green, Trent	11/5/2000	at St. Louis	42	29	431	2	0
Brees, Drew	12/30/2012	at New Orleans	43	29	396	4	1
McCown, Josh	10/9/2005	at Arizona	46	29	394	2	3
Young, Steve	12/8/1996	at San Francisco	41	27	393	3	2
Brees, Drew	1/1/2012	at New Orleans	35	28	389	5	1
Favre, Brett	9/27/1998	Green Bay	45	27	388	5	3
Brees, Drew	12/28/2008	at New Orleans	49	30	386	4	1
Warner, Kurt	10/26/2008	Arizona	49	35	381	2	1
Rodgers, Aaron	11/9/2015	Green Bay	48	25	369	4	1
Ryan, Matt	9/30/2012	at Atlanta	40	25	369	3	1
Winston, Jameis	12/24/2017	Tampa Bay	27	21	367	1	0
Wilson, Russell†	1/17/2016	Seattle	48	31	366	3	2
Palmer, Carson	10/30/2016	Arizona	46	35	363	3	1
Harrington, Joey	9/23/2007	at Atlanta	44	31	361	2	0
Brees, Drew	10/9/2011	New Orleans	45	32	359	2	1
Culpepper, Daunte	11/19/2000	at Minnesota	29	22	357	3	0
Brady, Tom†	2/1/2004	at New England	48	32	354	3	1
Dalton, Andy	9/23/2018	Cincinnati	46	29	352	2	4
Warner, Kurt	12/5/1999	St. Louis	31	22	351	3	2
Brees, Drew	10/1/2006	New Orleans	38	28	349	1	0
Griese, Brian	11/28/2004	Tampa Bay	39	27	347	2	1
Banks, Tony	10/21/2001	at Washington	30	17	346	1	1
King, Shaun	11/21/2004	Arizona	52	28	343	1	3
Ryan, Matt	12/9/2012	Atlanta	49	34	342	2	1
Detmer, Ty	10/27/1996	at Philadelphia	38	23	342	1	1
Johnson, Brad	9/14/2003	at Tampa Bay	61	34	339	1	1
Wilson, Russell†	11/25/2018	Seattle	31	22	339	2	0
Johnson, Brad	10/3/1999	at Washington	33	20	337	4	0
Young, Steve	12/10/1995	San Francisco	45	31	336	2	1
Stafford, Matthew	11/20/2011	at Detroit	36	28	335	5	2
Sanchez, Mark	11/20/2011	at Philadelphia	37	20	332	2	0
Bulger, Marc†	1/10/2014	St. Louis	46	27	332	0	3
Brees, Drew	11/8/2004	at New Orleans	35	24	330	1	1
Brooks, Aaron	12/2/2001	at New Orleans	40	26	330	3	1
Roethlisberger, Ben	11/8/2018	at New Orleans at Pittsburgh	25	22	328	5	0
Flacco, Joe	9/28/2014	at Baltimore	31	22	327	3	0
Grbac, Elvis	11/5/1995	at San Francisco	37	26	327	0	2
Manning, Eli	10/7/2018	New York Giants	36	22	326	2	2
Winston, Jameis	1/3/2016	Tampa Bay	47	29	325	0	2
Brees, Drew	9/16/2012	New Orleans	49	31	325	1	2
Toliver, Billy Joe	11/1/1998	New Orleans	48	24	325	2	2
Dalton, Andy	10/12/2014	at Cincinnati	43	33	323	2	2
Freeman, Josh	12/6/2009	Tampa Bay	44	23	321	0	5
Garcia, Jeff	12/8/2009	Tampa Bay	38	23 24	321	2	0
Griese, Brian	12/8/2008	таптра вау at Tampa Bay	38 41	30	321	3	2
Russell Wilson		at Tampa Bay Seattle	33	25	321	3 1	0
	9/8/2013						
Ryan, Matt	12/11/2011	Atlanta	38	22	320	4	0
Roethlisberger, Ben	12/23/2010	at Pittsburgh	32 45	22	320	1	0
Ryan, Matt	12/31/2017	at Atlanta	45	28	317	1	0

Cousins, Kirk	12/19/2016	at Washington	47	32	315	0	1
Carr, Derek	11/27/2016	at Oakland	38	26	315	2	1
Grbac, Elvis	12/10/2000	at Kansas City	44	31	315	1	2
Chandler, Chris	11/28/1999	Atlanta	42	24	315	4	0
Ryan, Matt	11/5/2017	Atlanta	38	24	313	2	1
Brees, Drew	12/8/2013	at New Orleans	42	30	313	4	0
Garcia, Jeff	12/4/2006	at Philadelphia	39	21	312	3	0
Wentz, Carson	10/21/2018	at Philadelphia	37	30	310	2	0
McCown, Luke	9/27/2015	New Orleans	38	31	310	0	1
Tannehill, Ryan	11/24/2013	at Miami	42	28	310	1	1
George, Jeff	12/17/1995	Atlanta	53	29	310	2	2
Kolb, Kevin	9/11/2011	at Arizona	27	18	309	2	0
Rodgers, Aaron	9/18/2011	Green Bay	30	19	308	2	0
Favre, Brett	9/30/2001	Green Bay	39	25	308	3	2
McCown, Josh	11/26/2017	at New York Jets	36	19	307	3	0
Brady, Tom	10/1/2017	at New England	45	32	307	2	0
Garcia, Jeff	10/22/2000	San Francisco	39	25	307	2	1
Ryan, Matt	12/27/2015	at Atlanta	30	23	306	1	0
Garcia, Jeff	11/18/2001	San Francisco	54	34	305	3	2
George, Jeff	11/2/1997	Oakland	38	24	304	2	1
Favre, Brett	10/3/2005	Green Bay	47	28	303	4	1
Garcia, Jeff	12/18/1999	San Francisco	46	29	303	2	1
Favre, Brett	12/12/1999	at Green Bay	38	26	302	2	1
Manning, Peyton	11/11/2012	Denver	38	27	301	1	0
Flacco, Joe	11/21/2010	Baltimore	33	24	301	1	0

<sup>†</sup> POSTSEASON

# **OPPONENTS' ALL-TIME 100-YARD RUSHING GAMES**

PLAYER	DATE	OPPONENT	RSH	YDS	TD
Ward, Derrick	12/21/2008	at New York Giants	15	215	0
Forte, Matt	10/2/2011	at Chicago	25	205	1
Faulk, Marshall	12/23/2001	St. Louis	30	202	2
Alexander, Shaun	10/31/2004	at Seattle	32	195	1
Jones, Julius	12/24/2005	Dallas	34	194	2
Droughns, Reuben	10/10/2004	at Denver	30	193	0
Faulk, Marshall	11/11/2001	at St. Louis	15	183	2
Brown, Bryce	11/26/2012	at Philadelphia	19	178	2
Forte, Matt	10/10/2010	Chicago	22	166	2
Martin, Curtis	10/28/2001	New York Jets	27	159	0
Bell, Le'Veon	9/21/2014	Pittsburgh	21	147	0
Williams, Ricky	10/14/2001	New Orleans	31	147	1
Candidate, Trung	11/11/2001	at St. Louis	16	145	1
Williams, Ricky	10/15/2000	at New Orleans	38	144	2
Vick, Michael	12/7/2003	at Atlanta	14	141	1
Hearst, Garrison	9/29/1997	San Francisco	28	141	1
Allen, Terry	8/31/1997	Washington	25	141	2
Smith, Kevin	11/20/2011	at Detroit	16	140	2
McAlister, Deuce	1/2/2005	New Orleans	28	140	1
Staley, Duce	11/7/1999	Philadelphia	17	140	1
Turner, Michael	10/16/2011	at Atlanta	27	139	2
Hearst, Garrison	12/6/1998	San Francisco	20	139	1
Martin, Doug	11/18/2012	Tampa Bay	24	138	0
Bernard, Giovani	10/12/2014	at Cincinnati	18	137	1
Bettis, Jerome	12/26/1999	at Pittsburgh	33	137	1
Dunn, Warrick	12/18/2004	at Atlanta	28	134	1
Davis, Stephen	9/3/2000	at Washington	23	133	1
Taylor, Fred	12/9/2007	at Jacksonville	18	132	1
Parker, Willie	12/17/2006	Pittsburgh	23	132	1
Dunn, Warrick	9/10/2006	Atlanta	29	132	0
Alexander, Shaun†	1/22/2006	at Seattle	34	132	2
Brown, Ronnie	9/25/2005	at Miami	23	132	1
Smith, Emmitt	10/1/2000	Dallas	24	132	1
Hillis, Peyton	11/28/2010	at Cleveland	26	131	3
Johnson, Chris	11/13/2011	Tennessee	27	130	1
Charles, Jamal	12/2/2012	at Kansas City	27	127	0
Ivory, Chris	1/1/2012	at New Orleans	19	127	1
Abdul-Jabbar, Karim	11/15/1998	Miami	25	127	1
McAlister, Deuce	10/5/2003	New Orleans	23	124	0
Stewart, James	9/19/1999	Jacksonville	27	124	2
Jones-Drew, Maurice	9/25/2011	Jacksonville	24	122	0
Smith, Robert	10/12/1997	at Minnesota	23	120	1
Williams, Ricky Green, Ahman	11/19/2009	Miami Green Bay	22 33	119	2 2
Blount, LeGarrette	9/13/2004	Pittsburgh	33 1	119	
Faulk, Marshall	9/21/2014 12/5/1999	St. Louis	22	118 118	1 0
Turner, Michael	11/23/2008	at Atlanta	24	117	4
McAlister, Deuce	12/29/2002	at New Orleans	28	117	0
Anderson, Jamal	10/4/1998	at Atlanta	31	117	1
Dunn, Warrick	10/4/1998	at Tampa Bay	22	115	0
Brown, Andre	9/20/2012	New York Giants	20	113	2
Taylor, Chester	9/17/2006	at Minnesota	24	113	0
	-, -,				J

Dillon, Corey	9/26/1999	Cincinnati	20	113	0
Turner, Michael	12/12/2010	Atlanta	28	112	3
Smith, Kevin	11/16/2008	Detroit	24	112	0
Barber, Tiki	12/10/2006	New York Giants	20	112	0
Williams, Carnell	12/11/2005	Tampa Bay	29	112	2
Smith, Emmitt	10/11/1998	at Dallas	21	112	1
Moore, Jerald	12/20/1997	St. Louis	27	112	0
Turner, Michael	11/15/2009	Atlanta	9	111	0
Thomas, Pierre	9/16/2012	New Orleans	9	110	0
Barber, Marion	12/22/2007	Dallas	22	110	1
Martin, Curtis	11/29/1998	at New York Jets	21	110	2
Foster, Arian	12/18/2011	at Houston	16	109	1
Anderson, Jamal	11/3/1996	at Atlanta	22	109	1
Anderson, Jamal	9/1/1996	Atlanta	14	108	0
Coleman, Tevin	9/16/2018	at Atlanta	16	107	0
Jennings, Rashad	12/20/2015	at New York Giants	16	107	1
Rawls, Thomas	12/4/2016	at Seattle	15	106	2
Turner, Michael	9/20/2009	at Atlanta	28	105	1
Salaam, Rashan	10/8/1995	at Chicago	28	105	0
Betts, Ladell	11/26/2006	at Washington	24	104	0
Davis, Terrell	11/9/1997	at Denver	21	104	0
Spiller, C.J.	9/15/2013	at Buffalo	16	103	0
Turner, Michael	9/30/2012	at Atlanta	13	103	0
Smith, Robert	11/19/2000	at Minnesota	23	103	1
Gore, Frank	10/24/2010	San Francisco	19	102	0
Williams, Ricky	12/2/2001	at New Orleans	27	102	0
Stewart, Kordell	12/22/1996	Pittsburgh	7	102	1
Smith, Robert	10/6/1996	at Minnesota	27	102	0
Rodgers, Jacquizz	10/10/2016	Tampa Bay	30	101	0
Johnson, Rudi	10/22/2006	at Cincinnati	26	101	0
McAlister, Deuce	10/26/2003	at New Orleans	26	101	0
Henry, Travis	12/9/2001	at Buffalo	27	101	1
Ingram, Mark	10/30/2014	New Orleans	30	100	2
White, LenDale	11/4/2007	at Tennessee	31	100	1
Addai, Joseph	10/28/2007	Indianapolis	23	100	2
Duckett, T.J.	9/28/2003	Atlanta	14	100	0

<sup>†</sup> POSTSEASON

# **OPPONENTS' ALL-TIME 100-YARD RECEIVING GAMES**

PLAYER	DATE	OPPONENT	REC	YDS	TD
Jones, Julio	10/2/2016	at Atlanta	12	300	1
Gardner, Rod	10/21/2001	at Washington	6	208	1
Bryant, Antonio	12/8/2008	Tampa Bay	9	200	2
Jones, Julio	12/27/2015	at Atlanta	9	178	1
Sharpe, Shannon	11/9/1997	at Denver	8	174	0
Cooks, Brandin	10/16/2016	New Orleans	7	173	1
White, Roddy	9/30/2012	at Atlanta	8	169	2
Wayne, Reggie	10/28/2007	Indianapolis	7	168	1
Fitzgerald, Larry†	1/10/2009	Arizona	8	166	1
Freeman, Antonio	12/14/1997	Green Bay	10	166	2
Brown, Tim	11/2/1997	Oakland	10	163	0
Boldin, Anquan	10/9/2005	at Arizona	10	162	1
Horn, Joe	12/5/2004	at New Orleans	8	160	2
Holt, Torry	12/12/2004	St. Louis	6	151	1
Horn, Joe	12/2/2001	at New Orleans	13	150	1
Jackson, Vincent	10/4/2015	at Tampa Bay	10	147	1
Hakim, Az-Zahir	11/5/2000	at St. Louis	8	147	1
Anderson, Robby	11/26/2017	at New York Jets	6	146	2
Irvin, Michael	10/11/1998	at Dallas	6	146	0
Colston, Marques	1/1/2012	at New Orleans	7	145	2
Moulds, Eric	10/25/1998	Buffalo	5	145	2
Branch, Deion†	2/1/2004	at New England	10	143	1
Fryar, Irving	10/27/1996	at Philadelphia	7	143	0
Graham, Jimmy	10/18/2015	at Seattle	8	140	0
Westbrook, Michael	10/3/1999	at Washington	8	140	2
Smith, Steve	9/28/2014	at Baltimore	7	139	2
Ertz, Zach	10/21/2018	at Philadelphia	9	138	0
Matthews, Jordan	11/10/2014	at Philadelphia	7	138	2
Barden, Ramses	9/20/2012	New York Giants	9	138	0
Carter, Cris	11/19/2000	at Minnesota	8	138	1
Boldin, Anquan†	1/12/2014	San Francisco	8	136	0
Fitzgerald, Larry	10/9/2005	at Arizona	9	136	1
Thomas, Demaryius	11/11/2012	Denver	9	135	0
Pittman, Michael	11/28/2004	Tampa Bay	8	134	2
Connell, Albert	10/3/1999	at Washington	5	134	2
Boyd, Tyler	9/23/2018	Cincinnati	6	132	1
Colston, Marques	10/1/2006	New Orleans	5	132	1
Beckham, Odell	10/7/2018	New York Giants	8	131	1
Holt, Torry	11/5/2000	at St. Louis	4	130	0
Graham, Jimmy	10/9/2011	New Orleans	8	129	0
Kearse, Jermaine†	1/10/2014	at Seattle	3	129	1
Rice, Jerry	12/8/1996	at San Francisco	10	129	1
Sproles, Darren	9/16/2012	New Orleans	13	128	0
White, Roddy	9/23/2007	at Atlanta	7	127	1
Wallace, Mike	11/24/2013	at Miami	5	127	1
Boston, David	12/30/2001	Arizona	7	127	2
Rice, Jerry	9/22/1996	San Francisco	10	127	0
Colston, Marques	12/8/2013	at New Orleans	9	125	2
Fitzgerald, Larry	12/19/2010	Arizona	9	125	0
Colston, Marques	12/28/2008	at New Orleans	7	123	1
Owens, Terrell	10/17/2004	at Philadelphia	4	123	0

	0/1/1000			100	
Mathis, Terance	9/1/1996	Atlanta	4	123	0
Wayne, Reggie	11/27/2011	at Indianapolis	5	122	1
Hakim, Az-Zahir	12/5/1999	St. Louis	4	122	2
Cobb, Randall	10/19/2014	at Green Bay	6	121	1
Moore, Lance	12/30/2012	at New Orleans	4	121	0
Rice, Jerry	12/10/1995	San Francisco	6	121	0
Sanu, Mohamed	10/12/2014	at Cincinnati	10	120	1
Johnson, Andre	9/16/2007	Houston	7	120	2
Burress, Plaxico	12/15/2002	at Pittsburgh	6	120	1
Harrison, Marvin	10/12/2003	at Indianapolis	8	119	0
Jones, Julio	11/5/2017	Atlanta	6	118	0
McCardell, Keenan	11/9/2003	Tampa Bay	9	118	1
Owens, Terrell	10/7/2001	at San Francisco	8	118	2
White, Roddy	12/9/2012	Atlanta	9	117	1
Levens, Dorsey†	1/12/1997	at Green Bay	5	117	1
Celek, Brent	11/10/2014	at Philadelphia	5	116	0
Bryant, Antonio	12/6/2009	Tampa Bay	5	116	0
Bruce, Isaac†	1/10/2004	at St. Louis	7	116	0
Connell, Albert	12/13/1998	Washington	8	116	1
Graham, Jimmy	12/30/2012	at New Orleans	9	115	1
Fitzgerald, Larry	10/26/2008	Arizona	7	115	0
Smith, Jimmy	9/19/1999	Jacksonville	10	115	0
Hilliard, Ike	9/30/2007	Tampa Bay	7	114	0
Ochocinco, Chad	12/8/2002	Cincinnati	6	114	0
Golladay, Kenny	11/18/2018	at Detroit	8	113	1
Garner, Charlie	10/22/2000	San Francisco	7		0
				112	
Copeland, Russell	9/10/1995	at Buffalo	2 7	112	1
Jackson, DeSean	12/19/2016	at Washington		111	0
Johnson, Stevie	9/15/2013	at Buffalo	8	111	1
Stallworth, Donte	12/4/2006	at Philadelphia	4	111	1
Bruce, Isaac	12/5/1999	St. Louis	6	111	0
Rice, Jerry	11/5/1995	at San Francisco	8	111	0
Crabtree, Michael	11/27/2016	at Oakland	8	110	0
Kearse, Jermaine†	1/17/2016	Seattle	11	110	2
Mills, Ernie	10/11/1998	at Dallas	5	110	1
Dawkins, Sean	9/13/1998	at New Orleans	5	110	1
Owens, Terrell	12/8/1996	at San Francisco	5	110	1
Bruce, Isaac	11/12/1995	at St. Louis	9	110	1
Harris, Jackie	10/1/1995	Tampa Bay	5	108	0
Lockett, Tyler	11/25/2018	Seattle	5	107	1
Evans, Mike	12/24/2017	Tampa Bay	6	107	0
Williams, Damian	11/13/2011	Tennessee	5	107	1
Owens, Terrell	10/29/2006	Dallas	9	107	0
Chrebet, Wayne	11/29/1998	at New York Jets	7	107	2
Mathis, Terance	10/26/1997	Atlanta	8	107	0
Moss, Randy	11/19/2000	at Minnesota	5	106	1
Thielen, Adam	12/10/2017	Minnesota	6	105	1
Jermaine Kearse	11/26/2017	at New York Jets	7	105	1
Forte, Matt	10/5/2014	Chicago	12	105	1
Doucet, Early	9/11/2011	at Arizona	3	105	1
Welker, Wes	12/13/2009	at New England	10	105	0
Pollard, Marcus	10/16/2005	at Detroit	3	105	0
Cooks, Brandin	12/6/2015	at New Orleans	6	104	1
White, Roddy	12/28/2014	at Atlanta	8	104	0
Jones, Julio	12/11/2011	Atlanta	3	104	2
Wallace, Mike	12/23/2010	at Pittsburgh	4	104	1
Hanacc, Wilke	12/20/2010	at i ittsbuigil	+	104	1

Finneran, Brian	11/24/2002	Atlanta	4	104	0
Galloway, Joey	10/13/2002	at Dallas	3	104	1
Poole, Keith	1/2/2000	New Orleans	6	104	0
Moore, David	11/25/2018	Seattle	4	103	1
Williamson, Troy	9/17/2006	at Minnesota	6	102	0
Stallworth, Donte'	12/18/2005	at New Orleans	5	102	1
Johnson, Keyshawn	9/14/2003	at Tampa Bay	9	102	0
Gadsden, Oronde	11/4/2001	at Miami	5	102	0
Dwight, Tim	11/28/1999	Atlanta	5	102	0
Dawkins, Sean	11/1/1998	New Orleans	6	102	0
Mathis, Terance	12/17/1995	Atlanta	8	102	0
Godwin, Chris	12/2/2018	at Tampa Bay	5	101	1
Henderson, Devery	10/7/2007	at New Orleans	4	101	0
Clayton, Mark	10/15/2006	at Baltimore	5	101	2
Wilson, Cedrick	11/14/2004	at San Francisco	5	101	0
Horn, Joe	11/10/2002	New Orleans	6	101	0
Bruce, Isaac	9/17/1995	St. Louis	5	100	0

<sup>†</sup> POSTSEASON



# GAME SUNIARIES

### GAME 1 CAROLINA 16 - DALLAS 8

After a late surge by the visiting Dallas Cowboys, the Carolina Panthers hung on for a 16-8 victory in their season opener Sunday at Bank of America Stadium. Dallas running back Ezekiel Elliott scored on a 4-yard run with 8:51 left to cut the Panthers' 16-0 lead in half, and then the Carolina defense was once again called upon to make a big play - something the unit had done all game. With 1:39 remaining in the contest, defensive end Mario Addison crunched quarterback Dak Prescott, forcing a fumble that cornerback Captain Munnerlyn recovered to allow Carolina to run out the clock. The defense dominated most of the game, holding the Cowboys to 60 yards, zero third-down conversions and no scoring drives in the first half. Linebacker Shaq Thompson was a major piece to the defense's game-winning puzzle, totaling nine tackles and a sack that eventually helped set up the Panthers' first touchdown after a quick Dallas three-and-out. While the defense made the big play to seal the win, the offense put all of Carolina's points on the board. Quarterback Cam Newton finished the night 17-of-26 for 161 yards and led the team with 58 rushing yards, including a touchdown in the second quarter. After Newton's touchdown run, the Panthers' next score came by way of a field goal from kicker Graham Gano to close the first half. Their final score of the night came early in the fourth when fullback Alex Armah punched in his first career TD on a 1-yard plunge.

				Dallas Co	nwhove	FINA	L INDI	VIDUA	L and	TEAM S	STATIS	STICS		r	arnlina I	Panthers				
RUSHING			ATT	Υ	'DS	AVG	LG			RUSHING			ATT	T		/DS	AV		LG	TD
Elliott Prescott			15 5		69 19	4.6 3.8	17 9			Newton McCaffrey			13 10			58 50	4. 5.		29 15	1
R. Smith			1		5	5.0	5	(	)	Anderson			7	7		35	5.	0	9	0
Austin			1		1	1.0	1	(	)	Moore Armah			1 1			3 1	3. 1.		3 1	0 1
Total			22		94	4.3	17	1		Total			32	2	1	147	4.	6	29	2
PASSING	ATT	C	MP	YDS	SK/YD	TD	LG IN	_		PASSING		ATT	CMP		YDS	SK/YD	TD	LG	IN	Rtg.
Prescott Total	29 <b>29</b>		19 <b>19</b>	170 <b>170</b>	6/32 <b>6/32</b>	2 <b>2</b>	20 0 20 0			Newton <b>Total</b>		26 <b>26</b>	17 <b>17</b>		161 <b>161</b>	3/15 <b>3/15</b>	0 <b>0</b>	19 <b>19</b>	0 <b>0</b>	82.4 <b>82.4</b>
PASS RECEIVING				NO	YDS	AVI				PASS RECEI	VING				NO	YD		AVG	LG	TD
Beasley Thompson				7 3	73 27	10.4 9.0				McCaffrey Funchess					6		15 11	7.5 13.7	14 15	0
Swaim				3	18	6.0	0 1	1 (	)	Wright					3	2	23	7.7	10	0
Elliott Hurns				3 1	18 20	5.1 20.0				Olsen Thomas					2		33 4	16.5 2.0	19 7	0
Gallup				1	9	9.0	0	9 (	)	T. Smith					1		15	15.0	15	0
Williams				1	6	6.0	0	ŝ (	)											
Total				19	170	8.9	9 2	0 (	1	Total					17	16	61	9.5	19	0
INTERCEPTIONS Total			N	0 0	YDS O	AVG 	LG 	TI (		INTERCEPTI Total	DNS			NO 0		YDS O	AV 		LG 	TD O
PUNTING		NO		YDS	AVG					PUNTING			NO		YDS		IVG	TB	IN20	LG
C. Jones <b>Total</b>		6 <b>6</b>		293 <b>293</b>	48.8 <b>48.8</b>			2 56 2 56		Palardy <b>Total</b>			6 <b>6</b>		287 <b>287</b>		7.8 <b>7.8</b>	1 1	3 <b>3</b>	52 <b>52</b>
PUNT RETURNS			NO.	YDS	AV		LG			PUNT RETUR	NS			NO	YDS		AVG	FC	LG	TD
Austin Beasley			2	13 0	6		15	. (		Byrd Moore				3 1	47 15		15.7 15.0	1 1	30 15	0
[TOUCHBACK]			1	0		0				<b>.</b>								•		
Total			2	13	6	.5 3	15	0	ı	Total				4	62		15.5	2	30	0
KICKOFF RETURNS [TOUCHBACK]			<b>NO</b>	Y		AVG I	F <b>C</b> 0	L <b>G T</b> D		KICKOFF RE				<b>NO</b> 2	,	<b>7DS</b> 0	<b>AVG</b> 0.0	<b>FC</b> 0	LG 0	<b>TD</b> 0
Total			0			0.0	Ö	0 0		Total	·1			0		0	0.0	Ö	Ō	Ô
FUMBLES Fum	Own Rec.	Yds	TD			Opp. Rec. Y	'ds	Out TD Bnds		FUMBLES	Fum	Own Rec.	Yds	TD		FF	Opp. Rec.	Yds	TD	Out Bnds
Prescott 1	0	0	0		0	0	0	0 (		Wright	1	1	0	0		0	0	0	0	0
Ross 0 Awuzie 0	0	0	0		1	0	0	0 0		McCaffrey Addison	1 0	0	0	0		0 1	0	0 0	0	0
Lawrence 0	0	0	0		0	1	0	0 (	)	Munnerlyn	Ö	0	0	0		0	1	0	0	0
Total 1	0	0	0		2	1	0	0 0	1	Total	1	0	0	0		1	1	0	0	
TOTAL FIRST DOWNS						Cov	wboys 17	PANTHER 20	)	PUNTS Numb	er and Av	/erage						Cowboys 6-48.8	PAN	<b>NTHERS</b> 6-47.8
By Rushing By Passing							4 10			Had Blo Net Pun		240						0 38.5		0 42.3
By Penalty							3	2	2	FGs - PATs H	ad Blocke	ed						0-0		0-0
THIRD DOWN EFFICI FOURTH DOWN EFFI							1-18% -1-0%	4-12-33% 0-0-0%		TOTAL RETUR				Kick	offs)			13		62
TOTAL NET YARDS						ŭ	232	293	- 1	No. and No. and								2-13 0-0		4-62 0-0
Total Offensive				n passin	g)		57	6	1	No. and	Yards Int	erception		S				0-0		0-0
Average gain p NET YARDS RUSHIN		ve pray					4.1 94	4.8		PENALTIES N FUMBLES Nu								10-85 1-1		9-80 2-1
Total Rushing I							22	32	2	TOUCHDOWN		I LUST						1-1		2-1
Average gain p Tackles for a lo			iarde				4.3 2-2	4.6 2-2		Rushing								1		2
NET YARDS PASSING		cı allu y	yaius				138	140		Passing								0		0
Times thrown -	yards los	t attem	pting t	o pass			6-32 170	3-1: 16:	5	EXTRA POINT Kicking								1-1 0-0		1-2 1-1
PASS ATTEMPTS-CO	MPLETION					25	9-19-0	26-17-0		Rushing FIELD GOALS	Made-At Made-At	tempts tempts						1-1 0-1		0-1 1-1
Avg gain per p KICKOFFS Number-I				0.			3.9 2-2-2	5.0 4-4-4		RED ZONE EI GOAL TO GO	FICIENCY	1						1-1-100% 0-0-0%		2-5-40% 2-100%
										SAFETIES	LI I IOILIN	υ I						0-0-0%	4-1	0
										FINAL SCORE								8		

#### GAME 2 ATLANTA 31 — CAROLINA 24

The Falcons scored 21 unanswered points and held on to hand the Panthers their first loss of the season, 31-24, at Mercedes-Benz Stadium. The Panthers took an early 10-3 lead before Atlanta quarterback Matt Ryan put his stamp on three touchdown drives to seize control for the Falcons. Carolina threatened to rally when quarterback Cam Newton used his arm to help lead an 11-play, 80-yard drive that ended with a 3-yard touchdown pass to wide receiver Torrey Smith early in the fourth quarter. That brought the Panthers within 24-17, but then Ryan responded with an 8-yard touchdown run, increasing the Falcons lead back to 14. A Newton interception on a pass that bounced off running back C.J. Anderson on the ensuing drive appeared to ice the game, but the Panthers managed to make it interesting. Rookie wide receiver DJ Moore turned his first career catch into a 51-yard touchdown with 2:20 left to pull the Panthers within seven, and Carolina got the ball back with 1:48 left and moved into Atlanta territory but ran out of time. Newton finished the game 32-of-45 for 335 yards with three touchdown passes while Ryan completed 23 of his 28 passes for 272 yards and four touchdowns. For the second straight week, Newton led the team with 42 rushing yards while running back Christian McCaffrey also led the team again with 102 receiving yards on 14 catches - matching the franchise record.

			Е	INAI IN	ועוח	NIIAI an	d TEAM STATI	פחודפ							
RUSHING Newton McCaffrey Anderson Moore Armah	ATT 5 8 3 1 1		nthers \$	VG 8.4 4.6 0.3 7.0 4.0	LG 16 11 22 7 4	TD 0 0 0 0 0 0 0 0 0 0 0 0 0 0 0 0 0 0 0	RUSHING Coleman Smith Ryan Ridley Schaub Sanu	31163	ATT 16 9 4 1 1		Falcons YDS 107 46 18 3 0	AVG 6.7 5.1 4.5 3.0 0.0 -4.0		LG 36 18 8 3 0 -4	TD 0 0 2 0 0 0 0 0
Total	18	12	1	6.7	22	0	Total		32		170	5.3		36	2
PASSING Newton Total	ATT CMP 45 32 45 32	YDS 335 <b>335</b>		LG 3 51 3 <b>51</b>	IN 1 1	Rtg. 105.3 105.3	PASSING Ryan Total	<b>ATT</b> 28 <b>28</b>	CMP 23 23	YDS 272 272	<b>SK/YD</b> 0/0 <b>0/0</b>	<b>TD</b> 2 <b>2</b>	LG 30 30	IN 1 1	Rtg. 116.1 116.1
PASS RECEIVING McCaffrey Funchess Wright T. Smith Thomas Moore		NO 14 7 5 3 2 1	YDS 102 77 62 33 10 51	7.3 11.0 12.4 11.0 5.0 51.0	LG 18 27 22 26 8 51	TD 0 0 0 1 1 1 0 1 1 1 1 1 1 1 1 1 1 1 1	PASS RECEIVING Jones Hooper Ridley Coleman Sanu Hall Paulsen Smith Total			NO 5 5 4 4 4 2 1 1 1 23	YDS 64 59 64 18 19 30 10 8		AVG 12.8 11.8 16.0 4.5 9.5 30.0 10.0 8.0 11.8	LG 30 30 22 9 12 30 10 8 30	TD 0 1 1 0 0 0 0 0 0 0 2
INTERCEPTIONS Jackson Total		NO 1	YDS 0 0	AVG 0.0 0.0	<b>LG</b> 0 <b>0</b>	<b>TD</b> 0 <b>0</b>	INTERCEPTIONS Allen Total		<b>NC</b> 1	l	YDS 28 28	AVG 28.0 28.0	2	_ <b>G</b> 28	<b>TD</b> 0 <b>0</b>
PUNTING Palardy Total	NO 4 4	YDS 191 191	AVG 47.8 47.8	<b>TB</b> 0 <b>0</b>	IN20 2 2	<b>LG</b> 53 <b>53</b>	PUNTING Bosher Total		NO 4 4	YDS 179 179	AV 44. 44.	8	TB 1	IN20 2 2	LG 54 <b>54</b>
PUNT RETURNS Moore [DOWNED] [TOUCHBACK]	NO 2 1	YDS 9 0	<b>AVG</b> 4.5 0.0 0	FC 0 0	<b>LG</b> 5 0	TD 0 0 0 0	PUNT RETURNS Hardy [DOWNED]		<b>NO</b> 1 1	(	3 3 0 0	VG 3.0 0.0	FC 2 0	LG 3 0	<b>TD</b> 0 0
Total	2	9	4.5	0	5	0	Total		1	;	3 3	3.0	2	3	0
KICKOFF RETURNS Moore [Touchback] Total		NO YD: 1 2: 5 1 2:	6 26.0 0 0.0	FC 0 0	26 0 26	<b>TD</b> 0 0 0	KICKOFF RETURNS Ridley [TOUCHBACK] Total			<b>0</b> 2 2 0	YDS 50 0	AVG 50.0 0.0 0.0	FC 0 0 0	1G 32 0 0	<b>TD</b> 0 0 0
	Own Rec. Yds 0 0 0 0	TD FI 0 0 0	1 0	Yds 0 0 0	<b>TD</b> 0 0 0	Out Bnds 0 0	FUMBLES         Fum           Schaub         1           Coleman         1           Smith         1           Fusco         0           Total         3	Own Rec. 1 0 0 1 2	0 0 0	<b>D</b> O O O O O		Opp. Rec. 0 0 0 0 0 0	Yds 0 0 0 0 0	TD 0 0 0 0	Out Bnds 0 1 0 0
TOTAL FIRST DOWNS By Rushing By Passing By Penalty  THIRD DOWN EFFICIENC  FOURTH DOWN EFFICIENC  TOTAL NET YARDS Total Offensive Play Average gain per of  NET YARDS RUSHING Total Rushing Plays Average gain per ru Tackles for a loss-n  NET YARDS PASSING Times thrown - yard Gross yards passing  PASS ATTEMPTS-COMPLE Avg gain per pass p  KICKOFFS Number-In End	CY  rs (inc. times thr fensive play  shing play umber and yard: Is lost attempting ETIONS-HAD INTE play (inc.# throw	s g to pass ERCEPTED n passing)		Panthers 27 6 20 1 5-11-45% 1-1-100% 439 65 6.8 121 18 6.7 0-0 318 2-17 335 45-32-1 6.8 5-5-3	6-	23 10 12 1 1-11-55% 0-0-0% 442 60 7.4 170 32 5.3 5-20 272 0-0 272 28-23-1 9.7 6-6-5	PUNTS Number and AHad BlockedNet Punting Ave FGS - PATS Had Block TOTAL RETURN YARDNo. and Yards NNo. and Yards In PENALTIES Number a FUMBLES Number a FUMBLES Number an TOUCHDOWNSRushingPassing EXTRA POINTS Made-At KICKING MAde-At RED ZONE EFFICIEN GOAL TO GO EFFICIEN SAFETIES FINAL SCORE TIME OF POSSESSION	rage ted AGE (Not In unt Returns ckoff Retur tterception I d Yards d Lost  Attempts ttempts ttempts ttempts ttempts ttempts	ns	ckoffs)		2-	anthers 4-47.8 0 47.0 0-0 9 1-26 1-0 7-49 0-0 3 3 3-3 3-3 0-0 1-1 -2-100% 24 30:18	4	4-44.8 4-44.8 0 37.5 0-0 31 1-3 2-50 1-28 2-26 3-0 4 2 2 4-4 4-4 0-0 1-1 4-100% 1-100% 1-29.42

#### GAME 3 CAROLINA 31-CINCINNATI 21

Running back Christian McCaffrey ran for 184 yards as he earned his first career 100-yard rushing game while quarterback Cam Newton accounted for four touchdowns to help propel the Panthers past the Bengals 31-21 Sunday at Bank of America Stadium. An interception of Bengals quarterback Andy Dalton by defensive end Efe Obada - in his first career game - late in the third quarter set up a 5-yard charge up the middle by Newton for his second rushing touchdown of the contest, putting the Panthers up 28-14. On the ensuing drive, Dalton would find wide receiver Tyler Boyd in the endzone to pull Cincinnati within seven heading into the fourth quarter. After a devastating sack on Dalton by Obada with under four minutes remaining, rookie cornerback Donte Jackson nabbed his third career interception - his second of the game - to give Carolina the ball. A 40-yard Graham Gano field goal would put away the visiting team and secure a Carolina victory heading into the bye week. Newton finished 15-of-24 for 150 passing yards with two passing touchdowns and two rushing touchdowns. After leading the team in receiving yards the first two games, and tying a single-game franchise record with 14 receptions against Atlanta, McCaffrey dominated a Bengals defense that had been stopping the run well through two games. He ended his career day with 184 rushing yards on 28 carries, and two receptions for 10 yards.

						FIN	AL II	NDIVI	DUAL a	nd TEAM STATI	STICS							
				innati Be	-									na Panthe				
RUSHING		A.		YDS		AVG		LG	TD	RUSHING		ATT		YDS		AVG	LG	TD
Bernard			.2	61		5.1		23	1	McCaffrey		28		184		6.6	45	0
Boyd			1	5	i	5.0		5	0	Newton		10		36		3.6	12	2
										Anderson		2		9		4.5	6	0
										Armah		1		1		1.0	1	0
Total		1	3	66	i	5.1		23	1	Total		41		230		5.6	45	2
PASSING	ATT	CM	P	YDS	SK/YD	TD	LG	IN	Rtg.	PASSING	ATT	CMP	YDS	SK/\	D T	TD LG	IN	Rtg.
Dalton	46	2	9	352	2/22	2	49	4	64.8	Newton	24	15	150	1	/3	2 27	0	108.0
Total	46	2	9	352	2/22	2	49	4	64.8	Total	24	15	150	1.	/3	2 27	0	108.0
PASS RECEIVING				10	YDS		AVG	LG	TD	PASS RECEIVING				0	YDS	AVG	LG	TD
Boyd				6	132	2	2.0	49	1	Funchess				4	67	16.8	27	1
Eifert				6	74	1	2.3	20	0	Thomas				3	20	6.7	18	0
Green				5	58	1	1.6	31	0	T. Smith				3	19	6.3	8	0
Bernard				5	25		5.0	8	0	McCaffrey				2	10	5.0	11	0
Ross				3	16		5.3	9	0	Anderson				1	24	24.0	24	1
Uzomah				2	19		9.5	18	1	Wright				1	7	7.0	7	0
Kroft				1	16	1	6.0	16	0	Moore				1	3	3.0	3	0
Malone				1	12	1	2.0	12	0									
Total				29	352	1	2.1	49	2	Total			1	5	150	10.0	27	2
INTERCEPTIONS			NO		YDS	AVG		LG	TD	INTERCEPTIONS			NO	YDS		AVG	LG	TD
Total			0		0				0	Jackson			2	0		0.0	0	0
										Obada			1	4		4.0	4	0
										Kuechly			1	0		0.0	0	0
										Total			4	4		1.0	4	0
PUNTING		NO	Υ	DS	AVG		ТВ	IN20	LG	PUNTING		NO	YI	ıs	AVG	TB	IN20	LG
Huber		3	1	32	44.0		0	2	48	Palardy		4	1	35	41.3	0	3	59
Total		3	1	32	44.0		0	2	48	Total		4	1	35	41.3	0	3	59
PUNT RETURNS		N	)	YDS	AVG	F	C	LG	TD	PUNT RETURNS			NO '	/DS	AVG	FC	LG	TD
Erickson				9	9.0		3	9	0	Moore			1	4	4.0	1	4	0
										[DOWNED]			1	0	0.0	1	0	0
Total			l	9	9.0		3	9	0	Total			1	4	4.0	1	4	0
KICKOFF RETURNS			NO	YDS	AV		FC	LG	TD	KICKOFF RETURNS			NO	YDS	AV		LG	TD
			6	0	0		0	0	0	[TOUCHBACK]			4	0	0.		0	0
[TOUCHBACK]				0	n	.0	0	0	0	Total			0	0	0.	0 0	0	0
			0	U	U											-		
[TOUCHBACK]	Own		U	U		op.			Out		Own				Opp			Out
[TOUCHBACK]	Own Rec.	Yds	U TD	FF	01		Yds	TD	Out Bnds	FUMBLES Fum	Own Rec.	Yds	TD	FF	Opp Red	1.	TD	
[TOUCHBACK] Total		Yds 0			01	op.	Yds 0	<b>TD</b> 0		FUMBLES Fum Newton 1		<b>Yds</b> 0	<b>TD</b> 0	<b>FF</b> 0	Red	1.	<b>TD</b> 0	Out Bnds 0

TOTAL FIRST DOWNSBy RushingBy PassingBy Penalty THIRD DOWN EFFICIENCY FOURTH DOWN EFFICIENCY	Bengals 25 6 18 1 4-10-40% 0-0-0%	23 11 10 2 6-13-46% 0-1-0%
TOTAL NET YARDSTotal Offensive Plays (inc. times thrown passing)Average gain per offensive play	396 61 6.5	377 66 5.7
NET YARDS RUSHINGTotal Rushing PlaysAverage gain per rushing playTackles for a loss-number and yards	66 13 5.1 2-11	230 41 5.6 1-1
NET YARDS PASSINGTimes thrown - yards lost attempting to passGross yards passing	330 2-22 352	147 1-3 150
PASS ATTEMPTS-COMPLETIONS-HAD INTERCEPTEDAvg gain per pass play (inc.# thrown passing)	46-29-4 6.9	24-15-0 5.9
KICKOFFS Number-In End Zone-Touchbacks	4-4-4	6-6-6

PUNTS Number and AverageHad BlockedNet Punting Average FGs - PATs Had Blocked	Bengals 3-44.0 0 42.7 0-0	PANTHERS 4-41.3 0 39.0 0-0
TOTAL RETURN YARDAGE (Not Including Kickoffs)No. and Yards Punt ReturnsNo. and Yards Kickoff ReturnsNo. and Yards Kickoff Returns	9 1-9 0-0 0-0	8 1-4 0-0 4-4
PENALTIES Number and Yards	4-36	3-17
FUMBLES Number and Lost	0-0	1-0
TOUCHDOWNSRushingPassing	3 1 2	4 2 2
EXTRA POINTS Made-Attempts	3-3	4-4
Kicking Made-Attempts	3-3	4-4
FIELD GOALS Made-Attempts	0-1	1-1
RED ZONE EFFICIENCY	2-2-100%	3-3-100%
GOAL TO GO EFFICIENCY	2-2-100%	3-3-100%
SAFETIES	0	0
FINAL SCORE	21	31
TIME OF POSSESSION	26:05	33:55

#### **GAME 4 CAROLINA 33-NEW YORK GIANTS 31**

In a game loaded with ups and downs, the Panthers - behind the leg of kicker Graham Gano - escaped Bank of America Stadium with a dramatic 33-31 victory over the Giants on Sunday. Gano's 63-yard conversion - his fourth successful attempt of the game - as time expired marked both a franchise and career long for the veteran, who won the game in similar fashion for the Panthers in the teams' last meeting in 2015. Down 31-30, Carolina's offense took the field with a 1:08 left in regulation. Quarterback Cam Newton connected on two of his four pass attempts to place the Panthers on the New York 45 with 30 seconds left. A 1-yard rush by running back Christian McCaffrey and a Newton spike eventually set the stage for Gano's heroics. Newton finished 21-of-35 for 237 yards, with two touchdowns and two interceptions to go along with 29 rushing yards. McCaffrey, who hauled in his first touchdown of the season late in the game, ended the night with 58 yards on 17 rushes, and five receptions for 35 yards. Despite trailing for most of the afternoon, New York hung around throughout the second half. A 33-yard touchdown pass from quarterback Eli Manning to wide receiver Odell Beckham Jr. early in the fourth quarter pulled New York within three. Following McCaffrey's score after a pick of Manning by Carolina safety Mike Adams - his second of the game - the Giants answered with a 15-yard Manning pass to rookie running back Saquon Barkley to go up by one. But it would prove to not be enough. Manning went 22-of-36 for 326 yards, with two touchdowns and two interceptions while Beckham finished with 131 receiving yards and one touchdown, and a passing touchdown.

						FIN	AL I	NDIVII	DUAL a	ind TEAM S	TATIS	STICS							
				New York G										Carolina			_		
RUSHING			ATT	YD		AVG		LG	TD	RUSHING			ATT	1	/DS	AV		LG	TD
Barkley			15 1	4	8 2	3.2		30 2	0	McCaffrey			17		58	3.		14 9	0
Manning			1		2	2.0		Z	U	Newton Moore			8 1		29 18	3. 18.		18	0
										Anderson			4		9	2.		5	0
										Armah			1		4	4.		4	0
<b>Total</b>			16	5	0	3.1		30	0	Total			31		118	3.		18	0
PASSING	ATT		CMP	YDS	SK/YD	TD	LG	IN	Rtg.	PASSING		ATT	CMP	YDS	SK/YD	TD	LG	IN	Rtg.
Manning	36		22	326	1/1	2	40	2	86.1	Newton		35	21	237	1/5	2	27	2	75.5
Beckham	1		1	57	0/0	1	57	0	158.3										
otal	37		23	383	1/1	3	57	2	101.5	Total		35	21	237	1/5	2	27	2	75.5
PASS RECEIVING				NO	YDS		AVG	LG	TD	PASS RECEI	/ING			NO	ΥĽ		AVG	LG	TD
Beckham				8	131		16.4	33	1	McCaffrey				5		35	7.0	18	1
Barkley				4	81		20.3	57	2	Funchess				4 4		i3 19	13.3 12.3	21 20	0
S. Shepard R. Shepard				3	75 52		18.8 17.3	28 40	0	Moore Thomas				3		19	12.3	27	0
)avis				2	27		13.5	22	0	Wright				3		25	8.3	27	0
Ellison				2	17		8.5	12	0	Samuel				2		37	18.5	25	1
<b>Total</b>				23	383		16.7	57	3	Total				15	15	50	10.0	27	2
NTERCEPTIONS			N	10	YDS	AVO	:	LG	TD	INTERCEPTI	2NC		NO	1	YDS	AV	G	LG	TD
enkins				1	29	29.0		29	0	Adams				2	18	9.		18	0
Riley				1	12	12.0		12	0	Total				2	18	9.		18	Ö
Total .				2	41	20.		29	0					=		-	-		-
PUNTING		NO		YDS	AVG		ТВ	IN20	LG	PUNTING			NO	YDS	ı	<b>IVG</b>	ТВ	IN20	LG
Dixon		2		99	49.5		0	1	51	Palardy			3	153	5	1.0	0	2	55
<b>Total</b>		2		99	49.5		0	1	51	Total			3	153	5	1.0	0	2	55
PUNT RETURNS			NO	YDS	AV		FC	LG	TD	PUNT RETUR	NS		NO			AVG	FC	LG	TD
Beckham			3	15	5.0		0	15	0	Byrd			1			3.0	1	-3	0
otal			3	15	5.0	)	0	15	0	Total			1	-3		3.0	1	-3	0
CICKOFF RETURNS			NO			VG	FC	LG	TD	KICKOFF RE	TURNS		N	0	YDS	AVG	FC	LG	TD
)avis			2			3.5	0	29	0	[OUT OF BOL				1	0	0.0	0	0	0
Beckham			1			6.6	0	26	0	[TOUCHBACK	(]			6	0	0.0	0	0	0
S.Shepard			0			0.0	0	27	0										
Riley			5			0.0	0	-3 0	0										
TOUCHBACK] [otal			3			).0 <b>1.3</b>	0 <b>0</b>	2 <b>9</b>	0 <b>0</b>	Total				0	0	0.0	0	0	0
	Own					pp.			Out			Own				Орр.			Out
UMBLES Fum	Rec.	Yds	TD	) FI		ec.	Yds	TD	Bnds	FUMBLES	Fum	Rec.	Yds T	D	FF	Rec.	Yds	TD	Bnd:
Beckham 1	0	0	0			0	0	0	0	Newton	1	0		0	0	0	0	0	1
S.Shepard 1	0	0	0	) (	)	0	0	0	0	C. Jones	0	0		0	0	1	0	1	0
Apple 0	0	0	0			0	0	0	1										
Total 2	0	0	0	) 1	1	0	0	0	1	Total	1	0	0	0	0	1	0	1	1

	Giants	PANTHERS
TOTAL FIRST DOWNS	18 3	21
By Rushing By Passing	3 15	6 12
By Penalty	0	3
THIRD DOWN EFFICIENCY FOURTH DOWN EFFICIENCY	0-7-0% 1-2-50%	4-13-31% 1-1-100%
TOTAL NET YARDS	432	350
Total Offensive Plays (inc. times thrown passing)	54	66
Average gain per offensive play	8.0	5.2
NET YARDS RUSHING	50	118
Total Rushing Plays	16	31
Average gain per rushing play	3.1	3.8
Tackles for a loss-number and yards	6-15	5-6
NET YARDS PASSING	382	232
Times thrown - yards lost attempting to pass	1-1	1-5
Gross yards passing	383	237
PASS ATTEMPTS-COMPLETIONS-HAD INTERCEPTED	37-23-2	35-21-2
Avg gain per pass play (inc.# thrown passing)	10.1	6.4
KICKOFFS Number-In End Zone-Touchbacks	7-6-6	8-7-5

PUNTS Number and AverageHad BlockedNet Punting Average FGs - PATs Had Blocked	<b>Giants</b> 2-49.5 0 51.0 0-0	PANTHERS 3-51.0 0 46.0 0-0
TOTAL RETURN YARDAGE (Not Including Kickoffs) No. and Yards Punt Returns No. and Yards Kickoff Returns No. and Yards Interception Returns	56 3-15 3-103 2-41	15 1-3 0-0 2-18
PENALTIES Number and Yards FUMBLES Number and Lost	8-62 2-1	4-22 1-0
TOUCHDOWNSRushingPassingFumbles	3 0 3 0	3 0 2 1
EXTRA POINTS Made-AttemptsKicking Made-Attempts	3-3 2-2	3-3 3-3
Passing Made-Attempts FIELD GOALS Made-Attempts	1-1 3-3	0-0 4-4
RED ZONE EFFICIENCY GOAL TO GO EFFICIENCY SAFETIES	1-2-50% 0-0-0% 0	1-3-33% 0-0-0% 0
FINAL SCORE TIME OF POSSESSION	31 24:33	33 35:27

#### GAME 5 WASHINGTON 23 - CAROLINA 17

LANDOVER, Md. -- Turnovers defined the game early, and the miscues ended up costing the Panthers as they fell 23-17 to the Redskins at FedEX Field on Sunday afternoon. Down 17-0 in the first half, Carolina threatened to pull it out late after quarterback Cam Newton found wide receiver Torrey Smith for a 3-yard touchdown pass with under nine minutes remaining. Smith would follow up by hauling in the two-point conversion to put Carolina within three. On the subsequent drive, Washington ate away at the clock with a 10-play, 64-yard series that ended with a 29-yard field goal by kicker Dustin Hopkins to extend the lead to 23-17. The Panthers had one last chance and drove into the red zone, but a pair of incomplete passes from the 16-yard-line ended the threat and allowed Washington to run out the final seconds after holding on downs. Newton completed 27 of his 40 pass attempts for 275 yards, two touchdowns and one interception, and added 43 yards on nine rushes. Tight end Greg Olsen made a few big plays in his first game back from injury, finishing with four receptions for 48 yards. Wide receiver Devin Funchess led the team with 74 receiving yards and a touchdown while Smith caught all five of his targets for 43 yards and a score. Washington quarterback Alex Smith went 21-for-36 for 163 yards and two touchdowns, and running back Adrian Peterson earned 97 yards on 17 carries. In a bright spot for the defense, linebacker Thomas Davis made his 2018 debut and finished with six tackles and two deflections. Three different players earned a sack in the loss, including defensive end Julius Peppers as he inches closer to becoming third all-time in that category.

							INAL IN	DIVI	DUAL a	nd TEAM STA	TISTICS						
RUSHING Newton McCaffrey Moore				9 8 1	Carolina Pai YD: 4 2 1:	<b>S</b> 33	AVG 4.8 2.5 18.0	<b>LG</b> 15 9 18	<b>TD</b> 0 0 0	RUSHING Peterson Smith Bibbs Harris Perine Richardson		ATT 17 6 2 1 1		S A' 5 5 6 6 6 6 3 6 6 6 6 6	VG 5.7 2.2 5.5 6.0 3.0 2.0	LG 19 5 8 6 3 2	TD 0 0 0 0 0 0 0 0 0
Total				18	8	ı	4.5	18	0	Total		28	132	2 4	1.7	19	0
PASSING Newton Total		<b>ATT</b> 40 <b>40</b>	C	MP 27 <b>27</b>	YDS 275 <b>275</b>	SK/YD 1/6 1/6	TD LG 2 23 2 23	IN 1 1	<b>Rtg.</b> 93.2 <b>93.2</b>	PASSING A. Smith Total	<b>ATT</b> 36 <b>36</b>	CMP 21 21	YDS 163 163	SK/YD TD 3/7 2 3/7 2	22	IN 0 0	Rtg. 88.1 88.1
PASS RECEIVING McCaffrey Funchess T. Smith Moore Olsen Wright Manhertz Total	i				NO 7 5 5 4 4 1 1 1 27	YDS 46 74 43 59 48 3 2	AVG 6.6 14.8 8.6 14.8 12.0 3.0 2.0	15 23 12 18 18 3 2	TD 0 1 1 1 0 0 0 0 0 0 0 0 0 2	PASS RECEIVING Reed Davis Richardson Doctson Harris Quick Bibbs Perine Total			NO 5 3 3 3 3 2 1 1 1 21	YDS 36 48 31 20 13 12 6 -3 163	AVG 7.2 16.0 10.3 6.7 4.3 6.0 6.0 -3.0 7.8	LG 10 22 21 8 13 6 6 -3 2	TD 0 1 1 0 0 0 0 0 0 0 0 2
INTERCEPTIONS Total					0	YDS 0	AVG	LG 	TD O	INTERCEPTIONS Norman Total		<b>NO</b> 1 1	Y	7	VG 7.0 <b>7.0</b>	LG 7 <b>7</b>	<b>TD</b> 0 <b>0</b>
PUNTING Palardy Total			NO 3 3		YDS 133 133	<b>AVG</b> 44.3 <b>44.3</b>	<b>TB</b> 1	IN20 0 0	LG 53 <b>53</b>	PUNTING Way Total		NO 4 4	YDS 164 164	AVG 41.0 41.0	<b>TB</b> 0 <b>0</b>	IN20 2 2	LG 51 51
PUNT RETURNS Moore [DOWNED] Total				NO 1 2 1	YDS 0 0	0.0 0.0 0.0	FC 1 0 1	<b>LG</b> 0 0 0	<b>TD</b> 0 0 0	PUNT RETURNS Stroman [TOUCHBACK] Total		NO 1 1	YDS 10 0 10	AVG 10.0 0.0 10.0	FC 1 0 1	LG 10 0 10	<b>TD</b> 0 0
KICKOFF RETURN Samuel [TOUCHBACK]	NS			NO 2	2 37	18.5 0.0	FC 0 0	LG 20 0	<b>TD</b> 0 0 0	KICKOFF RETURN: Bibbs Sprinkle [TOUCHBACK] Total	S	NC 1 1 2 2	. 1	8 18.0 6 6.0 0 0.0	FC 0 0 0 0	LG 18 6 0	<b>TD</b> 0 0 0 <b>0</b>
FUMBLES Moore Newton Van Roten Peppers Total	Fum 2 1 0 0 3	0 0 0 1 0 1	Yds 0 0 0 0 0	T[ ( ( ( (	) ( ) ( ) (	0 0	Yds 0 0 0 0	TD 0 0 0 0 0 0	Out Bnds 0 0 0 0	FUMBLES For A.Smith T. Williams Hamilton Norman Swearinger Foster Sprinkle Total	Own Rec.  1 0 1 0 0 1 0 0 0 0 0 0 0 0 0 0 0 0 1 1 1	Yds TD 0 0 2 0 0 0 0 0 0 0 0 0 2 0 2 0		0 0	Yds 0 0 0 0 0 0 0 -1 -1	TD 0 0 0 0 0 0 0 0 0 0 0 0 0	Out Bnds 0 1 0 0 0 0 0 0 0 0
TOTAL FIRST DOBy RushinBy Passin,By PenaltyBy PenaltyTotal OfferAverage g,Tackles fo NET YARDS PASTimes throGross yard PASS ATTEMPT:Avg gain I KICKOFFS Num	g y FFICIEN EFFICIE DS nsive PI ain per SHING ning PIa ain per r a loss SSING own - ya ds passi S-COMF oer pass	ENCY lays (incoffension ays rushing -number ards los ing PLETION s play (	y play g play er and y t attem IS-HAD inc.# th	yards opting INTER orown p	to pass CEPTED passing)		Panthers 22 7 7 15 0 0 3-9-33% 0-1-0% 59 5.9 81 188 4.5 2-2 269 1-6-6 275 40-27-1 6.6 4-2-2	7.	EDSKINS  18 7 10 11 -16-44% 1-2-50% 288 67 4.3 132 28 4.7 1-1 156 3-7 163 36-21-0 4.0 6-5-4	PUNTS Number arHad BlockedNet Punting, FGS - PATS HAD RII TOTAL RETURN YANo. and YardNo. and YardNo. and YardNo. Browner FUMBLES Number FUMBLES Number TOUCHDOWNSRushingPassing EXTRA POINTS MaKicking MadePassing Mad FIELD GOAL'S Mad RED ZONE EFFICI GOAL TO GO EFFICI GOAL TO GO EFFICI SAFETIES FINAL SCORE TIME OF POSSESS	Average locked  ARDAGE (Not Interpretation of the control of the c	s rns	koffs)		Panthers 3-44.3 0-0 34.3 0-0 1-0 2-37 0-0 8-55 3-2 2 2 1-2 0-1 1-1 1-3-33% 1-1-100%	1	DSKINS 4-41.0 0 41.0 0.0 41.0 0.0 0.1 77 1-10 2-24 1-7 5-43 1-0 2 2 2-2 2-2 0.3 -3 3-2 -2-50% 1-100% 23 35:24

#### GAME 6 CAROLINA 21-PHILADELPHIA 17

PHILADELPHIA -- Carolina earned its first road win of the season in highly dramatic fashion Sunday, completing the largest fourth-quarter comeback in franchise history to beat the reigning Super Bowl champion Eagles 21-17. In addition to a few timely defensive plays, quarterback Cam Newton provided the spark that surged the Panthers late. After completing just 8 of 15 passes for 59 yards to start, Newton completed 17 of his final 24 attempts for 210 yards and two TDs, including a 1-yard pass to tight end Greg Olsen - his first score of the year - to give Carolina its lone lead. Down 17-0, Carolina's offense came alive early in the fourth quarter with a 14-yard rushing touchdown by wide receiver Curtis Samuel to end an 11-play, 80-yard series. A sack by linebacker Luke Kuechly on quarterback Carson Wentz resulted in third-and-18 on the Eagles' subsequent drive and a punt soon after, giving Newton and Co. another scoring chance. Five straight Newton completions - the biggest a 28-yarder to receiver Jarius Wright - set up Newton for a 18-yard connection to wideout Devin Funchess for Carolina's second score of the quarter. Wright secured the two-point conversion to put the Panthers within three. After cornerback James Bradberry came up with a huge pass break-up on third-and-10 on a pass intended for receiver Alshon Jeffrey, the offense was gifted one final shot to complete the unlikely comeback. The threat was in jeopardy after three incompletions, but Newton hit wideout Torrey Smith for a 35-yard catch and run to give Carolina life approaching the two-minute warning. A few chunk plays allowed Newton to find Olsen in the end zone with 1:22 to go. A strip-sack by defensive end Julius Peppers ended the Eagles' last-gasp effort on fourth-and-2 at the Panthers' 14-yard line and gave Carolina the shocking victory.

#### FINAL INDIVIDUAL and TEAM STATISTICS

			Ca	arolina Pan	thers							Phila	delphia Ea	igles			
RUSHING Newton Wright McCaffrey Samuel Total			7 1 7 2 17	YDS 49 34 29 9 121		7.0 24.0 4.1 4.5 7.1	14 34 15 14 34	TD 0 0 0 1 1 1	RUSHING Smallwood J. Adams Clement Wentz Total			9 4 8 3	YDS 32 17 6 3 58	4 0 1	/ <b>G</b> .6 .3 .8 .0	LG 10 9 4 2	<b>TD</b> 0 0 0 0 0 0 0
PASSING Newton Total	39 39		1 <b>P</b> 25 <b>25</b>	YDS 269 269	2/19 2/19	TD LG 2 35 2 35	5 0	Rtg. 101.3 101.3	PASSING Wentz Total	<b>ATT</b> 37 <b>37</b>	CMF 30 30	3	10 4	(/YD TD 1/26 2 1/26 2	LG 29 <b>29</b>	IN 0 0	Rtg. 119.6 119.6
PASS RECEIVING Funchess McCaffrey T. Smith Moore Wright Olsen Samuel Byrd				NO 6 6 4 3 2 2 1 1 1 1	YDS 62 51 61 29 37 5 16 8	AVG 10.3 8.5 15.3 9.7 18.5 2.5 16.0 8.0	18 22 35 16 28 4 16 8	TD 1 0 0 0 0 1 0 0 0 0 0 0 0 0 0 0 0 0 0	PASS RECEIVING Ertz Jeffery Agholor Goedert Clement Smallwood	ì			9 7 6 4 2 2	YDS 138 88 20 43 16 5	AVG 15.3 12.6 3.3 10.8 8.0 2.5	27 29 13 21 11 7	TD 0 1 0 1 0 0 0
Total INTERCEPTIONS Total			NO C		163 YDS 0	7.8 AVG	2 LG 	2 TD 0	Total Interceptions Total			NO O	30 YDS 0		10.3 /G 	29 LG 	2 TD 0
PUNTING Palardy Total		NO 5 <b>5</b>		YDS 209 209	AVG 41.8 41.8	<b>TB</b> 1	IN20 3 3	LG 54 <b>54</b>	PUNTING Johnston Total		NO 3 3		YDS 135 135	AVG 45.0 45.0	<b>TB</b> 0 <b>0</b>	IN20 1 1	LG 53 <b>53</b>
PUNT RETURNS Byrd Moore [OUT OF BOUNDS] Total			1 1 1 2	YDS 9 3 0 12	9.0 3.0 0.0 <b>6.0</b>	FC 0 0 0	LG 9 3 0 9	<b>TD</b> 0 0 0 0 0	PUNT RETURNS Carter [DOWNED] [TOUCHBACK] Total			NO 2 2 1 2	YDS 14 0 0 14	<b>AVG</b> 7.0 0.0 0.0 <b>7.0</b>	FC 0 0 0 0	LG 13 0 0	<b>TD</b> 0 0 0 0 0
KICKOFF RETURNS Samuel Moore [TOUCHBACK] Total			NO 2 1 1 3	YDS 51 18 0 69	AVG 25.5 18.0 0.0 23.0	FC 0 0 0	LG 32 18 0 32	<b>TD</b> 0 0 0 0 0	KICKOFF RETURI Carter [TOUCHBACK] Total	NS		NO 3 1	<b>YDS</b> 73 0	AVG 24.3 0.0 24.3	FC 0 0	LG 30 0	<b>TD</b> 0 0 0
FUMBLES Fum Love 0 Peppers 0 Total 3	Own Rec. 0 0	Yds 0 0 0	<b>TD</b> 0 0 0	<b>FF</b> 1 1 2	<b>Opp</b> <b>Rec</b> 1 0	. <b>Yds</b> 0 0	<b>TD</b> 0 0 0	Out Bnds 0 0	FUMBLES F Wentz Clement Total		. Yds	<b>TD</b> 0 0 0	<b>FF</b> 0 0 0	Opp. Rec. 0 0	<b>Yds</b> 0 0 <b>0</b>	<b>TD</b> 0 0 0	Out Bnds 0 0

TOTAL FIRST DOWNS By Rushing By Passing By Penalty THIRD DOWN EFFICIENCY FOURTH DOWN EFFICIENCY	Panthers	21 6 14 1 3-12-25% 3-4-75%
TOTAL NET YARDSTotal Offensive Plays (inc. times thrown passing)Average gain per offensive play	371 58 6.4	342 65 5.3
NET YARDS RUSHINGTotal Rushing PlaysAverage gain per rushing playTackles for a loss-number and yards	121 17 7.1 2-12	58 24 2.4 4-10
NET YARDS PASSINGTimes thrown - yards lost attempting to passGross yards passing	250 2-19 269	284 4-26 310
PASS ATTEMPTS-COMPLETIONS-HAD INTERCEPTEDAvg gain per pass play (inc.# thrown passing)	39-25-0 6.1	37-30-0 6.9
KICKOFFS Number-In End Zone-Touchbacks	4-2-1	4-1-1

PUNTS Number and AverageHad BlockedNet Punting Average FS - PATS Had Blocked	Panthers 5-41.8 0 35.0 0-0	EAGLES 3-45.0 0 41.0 0-0
TOTAL RETURN YARDAGE (Not Including Kickoffs)No. and Yards Punt ReturnsNo. and Yards Kickoff ReturnsNo. and Yards Interception Returns	12 2-12 3-69 0-0	14 2-14 3-73 0-0
PENALTIES Number and Yards FUMBLES Number and Lost	5-78 0-0	4-35 3-1
TOUCHDOWNSRushingPassing	3 1 2	2 0 2
EXTRA POINTS Made-AttemptsKicking Made-Attempts	2-3 1-2	2-2 2-2
Passing Made-Attempts FIELD GOALS Made-Attempts	1-1 0-0	0-0 0-0
RED ZONE EFFICIENCY GOAL TO GO EFFICIENCY SAFETIES	3-3-33% 1-1-100% 0	2-4-50% 2-2-100% 0
FINAL SCORE TIME OF POSSESSION	21 24:43	17 35:17

#### **GAME 7 CAROLINA 36-BALTIMORE 21**

After two consecutive weeks of slow starts, the Panthers hung 24 first-half points on the Ravens and their No. 1-ranked defense en route to a 36-21 victory at Bank of America Stadium on Sunday. After trailing 7-0 early, Carolina began the second half with a 17-point lead after scoring touchdowns on three of their five first-half drives. Quarterback Joe Flacco looked to get Baltimore back in it after halftime, but nickel cornerback Captain Munnerlyn would end a Ravens drive with his first interception since 2015. Carolina took over at the Baltimore 49, and kicker Graham Gano eventually drilled a 44-yard field goal to increase the lead to 20. Flacco responded with a 9-yard TD pass to close the third quarter, but a 12-yard rushing TD by Panthers quarterback Cam Newton early in the fourth effectively iced a dominant Carolina performance. Newton finished 21-of-29 for 219 yards and two touchdowns, and one rushing touchdown. Rookie wide receiver DJ Moore had his best game of the season, tallying 90 yards on five receptions and 39 rushing yards on two carries. The offensive line allowed zero sacks while the defense added two sacks, seven QB hits and two interceptions. For the Ravens, Flacco went 22-of-39 for 192 yards, one touchdown and two interceptions while running back Alex Collins was limited to 49 yards on 11 carries. Rookie quarterback Lamar Jackson contributed 26 yards on three carries and went 4-of-5 for 46 passing yards and a touchdown.

				В	altimore R		rinal II	ואועוי	DUAL a	nd TEAM ST	AHSHI	۰9		Carolina	Panthe	ers			
RUSHING				ATT	YD		AVG	LG	TD	RUSHING			TT		YDS		AVG	LG	TI
ollins . Jackson				11 3	4:		4.5 8.7	15 17	1	Newton McCaffrey			10 14		52 45		5.2 3.2	12 12	
lacco				2	1		7.0	13	0	Moore		•	2		39		9.5	28	
dwards				2	1		6.0	8	0	Anderson			5		20		4.0	7	
atol .				10	10	1	5 C	17	1	Heinicke Total			2		-2 154		1.0	-1	
ital				18	10		5.6	17	1	Total			33		154		4.7	28	:
ASSING acco		<b>ATT</b> 39		MP 22	YDS 192	<b>SK/YD</b> 2/14	<b>TD LG</b> 1 19	IN 2	Rtg. 56.8	PASSING Newton	<b>ATT</b> 29			YDS 219	<b>SK/</b> 1		<b>D LG</b> 2 33	IN 0	<b>Rtg</b> 116.
Jackson		5		4	46	0/0	1 26	0	144.6	Heinicke	1			13			0 13	0	118.
ital		44		26	238	2/14	2 26	2	70.1	Total	30	) 2	2	232	0	/0	2 33	0	117.
ASS RECEIV	/ING				NO	YDS	AVG	LG	TD	PASS RECEIVIN	IG			NO		YDS	AVG	LG	T
nead IV					5	54	10.8	19	0	Moore				5		90	18.0	33	
idrews abtree					4	31 31	7.8 10.3	10 13	0	Olsen McCaffrey				4		56 11	14.0 2.8	17 8	
Brown					3	28	9.3	14	0	Samuel				3		28	9.3	11	
len					3	18	6.0	9	1	Funchess				3		27	9.0	18	
urst					2	29	14.5	26	1	Wright				2		5	2.5	7	
. Moore					2	19	9.5	12	0	Thomas				1		15	15.0	15	
ollins oyle					2	14 7	7.0 7.0	10 7	0										
dwards					1	7	7.0	7	0										
ital					26	238	9.2	26	2	Total				22		232	10.5	33	
ITERCEPTIC	INS			NO	)	YDS	AVG	LG	TD	INTERCEPTIONS	S		NO	ı	YDS		AVG	LG	Т
otal				(	)	0			0	Munnerlyn			1		2		2.0	2	
										Adams			1		-7		-7.0	-7	
										Total			2	!	-5		-2.5	2	
JNTING			NO		YDS	AVG	ТВ	IN20	LG	PUNTING		NO		YDS		AVG	ТВ	IN20	L
. Koch			3		153	51.0	0	1	57	Palardy		3		137		45.7	0	2	5
tal			3		153	51.0	0	1	57	Total		3		137		45.7	0	2	5
UNT RETUR Jones	NS			<b>NO</b> 1	YDS 23	AVG 23.0	<b>FC</b> 0	<b>LG</b> 23	<b>TD</b> 0	PUNT RETURNS Byrd			<b>NO</b>	YDS		<b>AVG</b> 3.0	<b>FC</b> 1	LG -3	T
OOWNED]				1	0	0.0	0	0	0	byid			1	_,	,	5.0	1	-3	
OUT OF BOU	NDS]			1	0	0.0	0	0	0						_				
otal				3	15	5.0	0	15	0	Total			1	-:	3	3.0	1	-3	
ICKOFF RET .Moore	TURNS			NO	YDS	S AVO	FC FC	LG	TD	KICKOFF RETUR Byrd	RNS		NO 2		<b>YDS</b> 21	<b>AV</b> 0		<b>LG</b> 17	T
										[DOWNED]				l	0	0.0	0	0	
otal		0wn		1	23	34.3 Op		23	0 Out	Total	0w	m	:	2	21	10.5 Opp		0	Ou
UMBLES	Fum	Rec.	Yds	TD	FF	Re	c. Yds	TD	Bnds		Fum Red	c. Yds			FF	Rec	. Yds	TD	Bn
ollins	1	0 <b>0</b>	0 <b>0</b>	0 <b>0</b>	( (		0 0 <b>0 0</b>	0 <b>0</b>	0	Newton		0 (			0	(		0	
otal	1	U	U	U	·	J	0 0	U	0	Moore Love		1 (			0 1	(		0	
										Butler		0 0			0	1		0	
										Total		1 (			1	1		Ō	
							Raven	s PA	NTHERS								Ravens		NTHER
OTAL FIRS							2	0	22	PUNTS Number							3-51.0 0		3-45
By Rus								8	7	Had Blocke Net Puntin							44.0		38
By Pas By Pen							1	1	14 1	FGs - PATs Had	Blocked						0-0		0
	'N EFFICIEI	NCY					6-12-509		12-50%	TOTAL RETURN		ot Includin	σ Kir	knffs)			23		
OURTH DO	WN EFFICI	IENCY					1-2-509	6 1-	1-100%	No. and Ya			5 1410	1101107			1-23		2-
OTAL NET	YARDS						32	5	386	No. and Ya							1-39		1-
	Offensive P				n passing)		6	4	63	No. and Ya	rds Intercept	tion Returr	18				0-0		2-
-	ge gain per	r offensiv	ve play				5.		6.1	PENALTIES Num		ds					9-68		4-
	RUSHING						10		154	FUMBLES Numb	per and Lost						1-1		1
	Rushing Pla		r play				1		33	TOUCHDOWNS							3		
	ge gain per s for a loss			ards			5. 2-1		4.7 2-6	Rushing Passing							1 2		
ET YARDS			,				22		232	Fumbles							1		
Times	thrown - y		t attem	pting to	pass		2-1	4	0-0	EXTRA POINTS I							3-3		3
	yards pass		C UAD	INITEDO	EDTED		23		232	_	ide-Attempts						3-3		3
	MPTS-COM iin per pas						44-26 4.		30-22-0 7.7		ade-Attempts						0-0		0
					ussilig)					FIELD GOALS M		2					0-0		3
iunuff5 N	lumber-In	ciia Zon	e-Ioucl	IIDacks			4-2-	۷	7-7-6	RED ZONE EFFI GOAL TO GO EF							2-2-100% 0-0-0%		4-5-80 -1-100
										SAFETIES	0121101						0-0-070		1 100
										•									
										FINAL SCORE							21		;
										FINAL SCORE TIME OF POSSE	SSION						21 25:59		34:

4-4

4-4

0-0

0-0

3-3-100%

2-2-100%

29:00

2

6-6

0-1

3-3

31:00

5-5-100%

4-4-100%

#### **GAME 8 CAROLINA 42-TAMPA BAY 28**

NET YARDS PASSING

--Gross yards passing

--Tackles for a loss-number and yards

KICKOFFS Number-In End Zone-Touchbacks

--Times thrown - yards lost attempting to pass

PASS ATTEMPTS-COMPLETIONS-HAD INTERCEPTED

--Avg gain per pass play (inc.# thrown passing)

A productive first half - five touchdowns on five straight possessions - catapulted the Panthers to a 42-28 victory over the Buccaneers at Bank of America Stadium on Sunday. On the second play of the Buccaneers' second drive of the game, Panthers safety Eric Reid intercepted quarterback Ryan Fitzpatrick on a pass intended for wide receiver Mike Evans and returned it for 39 yards to the Tampa 10. Reid's first pick as a Panther set the table for a quick Carolina scoring drive, capped by fullback Alex Armah scoring on a 1-yard rush. After cornerback James Bradberry's pass breakup ended the Bucs' next series, the offense put together another scoring drive. Back-to-back explosive 32-yard runs by running back Christian McCaffrey and wideout DJ Moore paved the way for a short McCaffrey rushing touchdown, giving Carolina a 14-0 lead. Fitzpatrick responded with a 4-yard touchdown pass to tight end O.J. Howard to start the second. Curtis Samuel answered right back with an absurd 33-yard rushing touchdown to increase the lead back to 14. The Panthers' defense would prove huge again with defensive end Mario Addison nabbing two sacks in three plays to bring out the Bucs' punting unit. Another short McCaffrey run and a difficult 17-yard grab by tight end Greg Olsen would give Carolina their fourth and fifth scores of the half on consecutive drives to go up 35-7. After the dominant first half, Carolina's first two drives of the second half were each stifled by a sack, giving the Buccaneers' high-powered offense early scoring opportunities. Midway through the third quarter, Fitzpatrick narrowed Carolina's 35-21 lead with a 5-yard touchdown to wide receiver Adam Humphries. The Buccaneers scored a 30-yard catch-and-run Humphries touchdown, inching the Buccaneers within seven. On the ensuing drive, Panthers quarterback Cam Newton led a nine-play, 75-yard series that ended with Newton finding wideout Curtis Samuel for a 19-yard touchdown, putting Carolina up 42-28. An interception by rookie cornerback Donte Jackson ended a last-ditch Bucs' effort and secure a huge Carolina home victory.

ended a last-ditch	Rucs, et	Tort a	na sec	ure a h	uge Ca	arolina ho	ome v	rictory.													
							FIN	AL IN	IDIVI	DUAL a	nd TEAM S	STATIS	STICS								
DUQUUU				ımpa Bay		aneers					BH					arolina Pan		,,,,,			
RUSHING			ATT		YDS		AVG		LG	TD	RUSHING			AT		YDS		AVG		LG	TD
Barber			11		31		2.8		18	0	McCaffrey			1		79		4.6		35	2
Fitzpatrick			5 2		23		4.6		10	0	Newton			1		33		3.0		12	0
Rodgers			2		14 7		7.0 3.5		15 5	0	Samuel				1 1	33 32		33.0 32.0		33 32	1 0
Wilson			1		7		7.0		7	0	Moore				1	1		1.0		1	1
Humphries			1		/		7.0		/	U	Armah Anderson				1	1		1.0		1	0
Total			21		82		3.9		18	0	Total			3		179		5.6		35	4
PASSING	ATT		CMP	YDS		SK/YD	TD	LG	IN	Rtg.	PASSING		ATT	CMP		YDS	SK/YD	TD	LG	IN	
Fitzpatrick	40		24	243		3/24	4	31	2	89.9	Newton		25	19		247	2/19	2	32	0	Rtg. 133.2
Anger	1		0	243		0/0	0	0	0	39.6	Newton		23	13		247	2/13	2	32	U	133.2
Total	41		24	243		3/24	4	31	2	87.8	Total		25	19		247	2/19	2	32	0	133.2
Total	**			2-10		0/24	•	• • • • • • • • • • • • • • • • • • • •	-	07.0	iotai			10		217	2710	-	02	٠	100.2
PASS RECEIVING				NO		YDS		AVG	LG	TD	PASS RECEIV	VING				NO	YDS		AVG	LG	TD
Humphries				8		82		10.3	30	2	Olsen					6	76		12.7	23	1
Howard				4		53		13.3	31	2	McCaffrey					5	78		15.6	32	0
Brate				3		15		5.0	9	0	Funchess					4	44		11.0	23	0
Godwin				2		40		20.0	25	0	Samuel					2	25		12.5	19	1
D. Jackson				2		32		16.0	20	0	Moore					1	16		16.0	16	0
Barber				2		9		4.5	10	0	Wright					1	8		8.0	8	0
Rodgers				2		-4		-2.0	4	0											
Evans Total				1 <b>24</b>		16 <b>243</b>		16.0 <b>10.1</b>	16 <b>31</b>	0 <b>4</b>	Total					19	247		13.0	32	2
iulai				24		243		10.1	31	4	iutai					13	241		13.0	32	2
INTERCEPTIONS				NO	Y	DS	AVI	ì	LG	TD	INTERCEPTION	ONS			NO	YD	S	AVG		LG	TD
Total				0		0		-		0	Reid				1	3	9	39.0		39	0
											Jackson				1		0	0.0		0	0
											Total				2	3	9	19.5		39	0
PUNTING		NO		YDS		AVG		ТВ	IN20	LG	PUNTING			NO		YDS	AVG		ТВ	IN20	LG
Anger		5		231		46.2		0	2	52	Palardy			4		200	50.0		0	1	59
Total		5		231		46.2		0	2	52	Total			4		200	50.0		0	1	59
PUNT RETURNS			NO	YD	S	AVG		FC	LG	TD	PUNT RETUR	INS			NO	YDS	AVI	G	FC	LG	TD
Humphries			2	1	5	7.5		1	8	0	Byrd				1	12	12.	0	2	12	0
[DOWNED]			1		)	0.0		0	0	0	[DOWNED]				1	0	0.		0	0	0
(			_		_			-	-	-	[OUT OF BOL	JNDS]			1	0	0.		0	0	0
Total			2	1	5	7.5		1	8	0	Total				1	12	12.		2	12	0
KICKOFF RETURNS				10	YDS	AVG	i	FC	LG	TD	KICKOFF RE	TURNS			NO	YDS		AVG	FC	LG	TD
Wilson				1	25	25.0	)	0	25	0	[TOUCHBACK	()			5	0	)	0.0	0	0	0
[TOUCHBACK]				1	0	0.0	)	0	0	0											
Total				1	25	25.0	)	0	25	0	Total				0	0	)	0.0	0	0	0
	0wn					Opp	).			Out			Own				0	pp.			Out
FUMBLES Fum	Rec.	Yds		TD	FF	Red	<b>.</b>	Yds	TD	Bnds	FUMBLES	Fum	Rec.	Yds	TD	FF	R	ec.	Yds	TD	Bnd
Fitzpatrick 1	0	0		0	0		0	0	0	0	Moore	1	0	0	0	0		0	0	0	1
Jensen 0		0		0	0		0	0	0	0	Addison	0	0	0	0	1		0	0	0	0
Grimes 0		0		0	1		0	0	0	0											
Total 1	1	0		0	1		0	0	0	0	Total	1	0	0	0	1		0	0	0	1
							Buco	aneers	PAN	NTHERS								Buc	caneers		NTHERS
TOTAL FIRST DOWNS	;							23 3		22	PUNTS Numb		/erage						5-46.2		4-50.0
By Rushing								3		8	Had Blo		0.00						120		16
By Passing								17		11	Net Pun FGs - PATs H	ad Blocks	iq 18c						43.8 0-0		46.3 0-0
By Penalty	ENOV						-	3		3				,		"					
THIRD DOWN EFFICI								12-42%		0-40%	TOTAL RETUR				g Kicko	offs)			15		5
FOURTH DOWN EFFI	CIENCY						]	1-2-50%	(	)-1-0%	No. and								2-15		1-1
TOTAL NET YARDS								301		407	No. and								1-25		0-
Total Offensive				vn passi	ng)			65		59	No. and			keturns	S				0-0		2-3
Average gain p	er offensiv	ve plag	y					4.6		6.9	PENALTIES N								8-49		9-8
NET YARDS RUSHING	G							82		179	FUMBLES Nu	mber and	l Lost						1-0		1-
Total Rushing F	Plays							21		32	TOUCHDOWN								4		
Average gain p								3.9		5.6	Rushing								0		4
Tackles for a lo	ee_numha	r and	varde					2_11		1_1	Doccing								4		

--Passing

EXTRA POINTS Made-Attempts

--Kicking Made-Attempts

--Passing Made-Attempts

FIELD GOALS Made-Attempts

RED ZONE EFFICIENCY

FINAL SCORE TIME OF POSSESSION

GOAL TO GO EFFICIENCY

3-11

219

3-24

41-24-2

243

5.0

5-5-5

1-1

228

2-19

25-19-0

247

8.4

7-7-6

#### GAME 9 PITTSBURGH 52 — CAROLINA 21

Constant defensive pressure and a blazing Steelers' offense gave the Panthers fits throughout their 52-21 loss on Thursday Night Football. Carolina began the game with a nine-play, 75-yard scoring drive for their first points on an opening series since Week 2. Running back Christian McCaffrey continued to produce, compiling 40 rushing yards and hauling in a 20-yard touchdown pass from quarterback Cam Newton to put Carolina up 7-0. The lead would be short-lived as the Steelers would need just two plays to score two touchdowns. Quarterback Ben Roethlisberger started and finished the offense's first drive with a 75-yard touchdown pass to wideout JuJu Smith-Schuster, and then linebacker Vince Williams followed that with a pick-six on the first play of Carolina's next drive. Running back James Conner capped the Steelers' second offensive drive with a 2-yard touchdown run, increasing their lead to 21-7 near the end of the first quarter. A Julius Peppers sack - his third of the season - and a pass deflection by the defensive end helped prevent another Steelers touchdown, but kicker Chris Boswell nailed a 50-yard field goal to make it 24-7.After the Panthers gained a first down on a reversed call, Newton hit McCaffrey for a 25-yard catch-and-run touchdown to cut into the 17-point deficit. A few plays later, wide receiver Antonio Brown caught a 53-yard touchdown pass over Panthers rookie cornerback Donte Jackson to give Pittsburgh a 31-14 lead heading into halftime. Newton finished 23-of-29 for 193 yards, two touchdowns and an interception. McCaffrey ended with 77 yards and a score on 14 carries, and 61 receiving yards and two touchdowns on five receptions. Roethlisberger threw for 328 yards and five touchdowns on 22-of-25 completions while Brown and Smith-Schuster combined for 186 receiving yards and two scores. Conner added 65 rushing yards and a touchdown.

			Caroli	ıa Panthei		INAL IN	DIVI	DUAL a	nd TEAM STATI	STICS		Dit	tsburgh St	aalars			
RUSHING McCaffrey Newton Moore Armah		ATT 14 2 2 1 2 2 2 2 2 2 2 2 2 2 2 2 2 2 2	[ ] ]	YDS 77 10 5	ı	5.0 5.0 5.0 5.0	<b>LG</b> 21 8 5	<b>TD</b> 1 0 0 0	RUSHING Conner Roethlisberger S. Ridley Smith-Schuster		AT1 13 3 8	T 13 13	YDS 65 27 26		5.0 9.0 3.3 3.0	LG 15 18 9	TD 1 0 0
Samuel Anderson <b>Total</b>		1 2 22	2	1 -1 <b>95</b>	-	1.0 0.5 <b>4.3</b>	1 3 <b>21</b>	0 0 1	Samules Total		30		7 <b>138</b>		1.4 <b>4.6</b>	5 <b>18</b>	0
PASSING	ATT	CMP			/YD TI		IN	Rtg.	PASSING	ATT	CMP			SK/YD TI		IN	Rtg.
Newton Total	29 <b>29</b>	23 <b>23</b>	19	3 5	/46	2 25 2 25	1	103.0	Roethlisberger Dobbs <b>Total</b>	25 2 <b>27</b>	22 1 <b>23</b>		328 -3 <b>325</b>	1/6 5 0/0 0	75 3 -3	0	158.3 56.2 <b>156.4</b>
PASS RECEIVING	20	20	NO		YDS	AVG	LG	TD	PASS RECEIVING	2,	20		NO	YDS	AVG	LG	TD
ACCAFfrey  Joseph Moore  Samuel  Funchess  Vright			5 4 4 4 4 3 3		61 40 20 18 32 22	12.2 10.0 5.0 4.5 10.7 7.3	25 14 11 11 15 9	2 0 0 0 0	A. Brown McDonald Smith-Schuster Samuels Switzer Nix Heyward-Bey				6 4 3 3 2 2	96 44 90 22 31 17	16.0 11.0 30.0 7.3 15.5 8.5 9.0	53 19 75 14 18 11	1 1 1 1 0 0
<b>Total</b>			23		193	8.4	25	2	Conner James <b>Total</b>				1 1 23	8 8 <b>325</b>	8.0 8.0 <b>14.1</b>	8 0 <b>75</b>	0 1 <b>5</b>
INTERCEPTIONS			NO	YDS	3	AVG	LG	TD	INTERCEPTIONS V. Williams			<b>NO</b>	<b>YD</b>		<b>AVG</b> 7.0	<b>LG</b> 17	<b>TD</b> 1
<b>Total</b>			0	(	1			0	Total			1	1	7 1	7.0	17	1
PUNTING Palardy Fotal		NO 5 <b>5</b>	YDS 205 <b>205</b>		AVG 41.0 41.0	<b>TB</b> 0 <b>0</b>	1N20 2 2	<b>LG</b> 46 <b>46</b>	PUNTING Berry Total		NO 2 2		<b>YDS</b> 80 <b>80</b>	<b>AVG</b> 40.0 <b>40.0</b>	<b>TB</b> 0 <b>0</b>	1 1 1	<b>LG</b> 52 <b>52</b>
PUNT RETURNS [DOWNED]		<b>NO</b> 2	Y	<b>OS</b> 0	<b>AVG</b> 0.0	<b>FC</b> 0	<b>LG</b> 0	<b>TD</b> 0	PUNT RETURNS Switzer [DOWNED]			<b>NO</b> 1 1	YDS 10 0	AVG 10.0 0.0	FC 3 0	<b>LG</b> 10 0	<b>TD</b> 0 0
Total		0		0	0.0	0	0	0	Total			1	10	10.0	3	10	0
KICKOFF RETURNS Samuel TOUCHBACK] Total			<b>NO</b> 5 4 <b>5</b>	YDS 107 0 107	AVG 21.4 0.0 21.4	FC 0 0	10 31 0 31	<b>TD</b> 0 0 <b>0</b>	KICKOFF RETURNS Switzer [TOUCHBACK] Total			NO 1 3	YDS 10 0 10	10.0	0	LG 10 0 10	<b>TD</b> 0 0 <b>0</b>
FUMBLES Fum Newton 1 Samuel 1 McCaffrey 0 Total 2	0wn Rec. 0 0 1	Yds 0 0 0	<b>TD</b> 0 0 0 0 0	<b>FF</b> 0 0 0 0	Opp. Rec. 0 0 0	Yds 0 0 0	<b>TD</b> 0 0 0 0 0	Out Bnds 0 0 0	FUMBLES Fum Roethlisberger 1 Nix 0 Watt 0 Chickillo 0 Total 1	Own Rec. 1 0 0 0	Yds 0 0 0 0	<b>TD</b> 0 0 0 0 0 0	FF 0 1 1 0 2	0 0 0 1	Yds 0 0 0 0	<b>TD</b> 0 0 0 0 0 0	Out Bnds 0 0 0 0
						Panthers		TEELERS							Panthers		EELERS
TOTAL FIRST DOWNSBy RushingBy PassingBy Penalty						18 5 12 1		25 10 14 1	PUNTS Number and <i>F</i> Had Blocked Net Punting Avel FGs - PATs Had Block	age					5-41.0 0 39.0 0-0		2-40.0 0 40.0 0-0
THIRD DOWN EFFICI FOURTH DOWN EFFICE TOTAL NET YARDS Total Offensive	CIENCY	times th	rown nas	sing)		4-11-36% 1-1-100% 242 56		-11-73% 0-0-0% 457 58	TOTAL RETURN YARD, No. and Yards Pi No. and Yards Ki No. and Yards In	ınt Return: ckoff Retu	s rns		offs)		0 0-0 5-107 0-0		27 1-10 1-10 1-17
Average gain po NET YARDS RUSHING Total Rushing F	er offensiv G Plays	e play				4.3 95 22		7.9 138 30	PENALTIES Number a FUMBLES Number an TOUCHDOWNS						5-42 2-1 3		1-24 1-0 7
Average gain pe Tackles for a lo	ss-numbe		ls			4.3 1-4		4.6 4-4	Rushing Passing						1 2		1 5
NET YARDS PASSING Times thrown - Gross yards pas	yards lost	attempti	ng to pas	iS		147 5-46 193		319 1-6 325	EXTRA POINTS Made- Kicking Made-At	tempts					3-3 3-3		7-7 7-7
PASS ATTEMPTS-COI Avg gain per pa	MPLETIONS ass play (in	nc.# throv	vn passir			29-23-1 4.3		27-23-0 11.4	Rushing Made-A FIELD GOALS Made-A RED ZONE EFFICIENC	ttempts					0-0 0-0 1-1-100%	4-	0-0 1-1 4-100%
KICKOFFS Number-I	n End Zone	e-Touchba	icks			4-3-3		9-6-4	GOAL TO GO EFFICIEN SAFETIES						1-1-100% 0		3-100% 0
									FINAL SCORE TIME OF POSSESSION						21 29:25		52 30:35

It was nearly another fourth-quarter comeback for the ages, but a failed two-point conversion sealed Carolina's fate as the Panthers fell 20-19 against Detroit at Ford Field on Sunday. Down 13-7, Carolina's comeback hopes were almost dashed near the end of the third quarter when quarterback Cam Newton's left leg buckled after a Lions defender landed on him on second-and-8. Newton stayed down for couple of minutes, but would only miss one snap before returning at the start of the fourth quarter. A Lions' three-and-out brought Newton and Co. back on the field, and the Panthers rallied with a 10-play, 92-yard scoring drive ended by a Newton pass to wide receiver Curtis Samuel from 12 yards out. The lead was within reach, but the score remained 13-13 after kicker Graham Gano missed the extra point. Stafford responded by hitting Kenny Golladay for a 19-yard go-ahead touchdown. A short Panthers drive gave Detroit a chance to ice the game, but linebacker Luke Kuechly came up with a big stop on second-and-6 that led to a Lions punt. A 34-yard bomb from Newton to running back Christian McCaffrey set the table for an exciting final two minutes of regulation. Four plays later, rookie wideout DJ Moore secured an 8-yard Newton pass deep in the right corner of the endzone to cut the deficit to one point. With the game on the line, Carolina opted to go for two, but Newton's pass to receiver Jarius Wright was incomplete. Gano would attempt an onside kick but the Panthers failed to recover, allowing Stafford to kneel and close the door on Carolina's comeback dreams. Newton completed 13 of his 18 fourth-quarter passes for 163 yards and two touchdowns. He finished with 357 yards, three scores and an interception on 25-of-37 completions. Tight end Greg Olsen had just 8 yards on two receptions, but Newton connected with him for the duo's 35th TD - the third most among active QB-TE combos. Moore led all receivers with a career-high 157 receiving yards and a TD, the most receiving yards by a rookie wide receiver in franchise history.

			0	- D	FIN	AL I	INDIVI	DUAL	and TEAM STAT	ISTICS		D-4	* 1:				
RUSHING		AT		a Panthers	AVC		10	TD	RUSHING		ATT		it Lions YDS	AV		10	TD
McCaffrey		<b>AT</b> 1:		YDS 53	AVG 4.1		<b>LG</b> 10	0	Johnson		<b>ATT</b> 15		87	AVI 5.3		<b>LG</b> 24	<b>TD</b> 1
Newton		1		2	1.0		2	0	Stafford		3		6	2.0		9	0
Artis-Payne				1	1.0		1	0	Blount		7		1	0.		4	0
			=	-			-	-	Riddick		1		0	0.0		0	0
Total		1	6	56	3.5		10	1	Total		26		94	3.0	6	24	1
PASSING	ATT	CMP	YD	S SK/YD	TD	LG	IN	Rtg.	PASSING	ATT	CMP	YDS	SK/YD	TD	LG	IN	Rtg.
Newton	37	25	35	7 3/26	3	82	1	114.4	Stafford	37	23	220	1/5	1	36	0	87.7
Heinicke	1	0		0/0	0	0	0	39.6									
Total	38	25	35	3/26	3	82	1	111.4	Total	37	23	220	1/5	1	36	0	87.8
PASS RECEIVING			NO	YDS		AVG	LG	TD	PASS RECEIVING			NO	YDS		AVG	LG	TD
Moore			7	157		2.4	82	1	Golladay			8	113		14.1	36	1
McCaffrey			6	57		9.5	34	0	Ellington			6	52		8.7	21	0
Samuel			5	55		1.0	17	1	Riddick			5	30		6.0	18	0
Wright			3	40		3.3	21	0	Johnson			2	10		5.0	7	0
Funchess			2	39		9.5	23	0	Toilolo			1	13		13.0	13	0
Olsen			2 <b>25</b>	9 <b>357</b>		4.5	8 <b>82</b>	1 <b>3</b>	Jones Total			1 <b>23</b>	220		2.0 <b>9.6</b>	2 <b>36</b>	0 <b>1</b>
Total			20	337	1	4.3	82	3	Total			23	220	J	9.6	36	'
INTERCEPTIONS			NO	YDS	AVG		LG	TD	INTERCEPTIONS Walker		<b>NO</b>		YDS 0	<b>AV</b> 0.		LG 0	<b>TD</b> 0
Total			0	0				0	Total		1		0	0.		0	0
PUNTING		NO	YDS	AV	G 1	тв	IN20	LG	PUNTING		NO	YDS	AV	/G	ТВ	IN20	LG
Palardy		5	222	44		0	1	52	Martin		6	281	46		1	3	55
Total		5	222	44		0	1	52	Total		6	281	46		1	3	55
PUNT RETURNS		NO	YD	S	AVG F	C	LG	TD	PUNT RETURNS		NO	YD	S A	VG	FC	LG	TD
Byrd		1	-	1 .	1.0	1	-1	0	Jones		1		0 10	0.0	1	10	0
[DOWNED]		2		0	0.0	0	0	0	Ellington		0		0 (	0.0	3	0	0
[OUT OF BOUNDS]		1		0		0	0	0									
[TOUCHBACK]		1		0		0	0	0									
Total		1	-	1 -	1.0	1	0	0	Total		1	11	0 11	0.0	4	10	0
KICKOFF RETURNS			NO	YDS	AVG	FC	LG	TD	KICKOFF RETURNS		N		YDS	AVG	FC	LG	TD
Byrd			2	34	17.0	0	22	0	Wilson			1	20	20.0	0	20	0
[TOUCHBACK]			3	0	0.0	0	0	0	[TOUCHBACK]			2	0	0.0	0	0	0
Total			2	34	17.0	0	22	0	Total			1	20	20.0	0	20	0
FUMBLES Fum	Own Rec.	Yds	TD	FF	Opp. Rec.	Yds	TD	Out Bnds	FUMBLES Fum	Own Rec.	Yds TI	D	FF	Opp. Rec.	Yds	TD	Out Bnds
Total 0																	

TOTAL FIRST DOWNS By Rushing By Passing By Penalty	Panthers 20 4 16 0	20 9 11 0
THIRD DOWN EFFICIENCY FOURTH DOWN EFFICIENCY	5-11-45% 0-0-0%	4-12-33% 0-0-0%
TOTAL NET YARDSTotal Offensive Plays (inc. times thrown passing)Average gain per offensive play	387 57 6.8	309 64 4.8
NET YARDS RUSHINGTotal Rushing PlaysAverage gain per rushing playTackles for a loss-number and yards	56 16 3.5 0-0	94 26 3.6 6-12
NET YARDS PASSINGTimes thrown - yards lost attempting to passGross yards passing	331 3-26 357	215 1-5 220
PASS ATTEMPTS-COMPLETIONS-HAD INTERCEPTEDAvg gain per pass play (inc.# thrown passing)	38-25-1 8.1	37-23-0 5.7
KICKOFFS Number-In End Zone-Touchbacks	4-2-2	5-4-3

PUNTS Number and AverageHad BlockedNet Punting Average FGs - PATs Had Blocked	<b>Panthers</b> 5-44.4 0 42.4 0-0	LIONS 6-46.8 0 43.7 0-0
TOTAL RETURN YARDAGE (Not Including Kickoffs)No. and Yards Punt ReturnsNo. and Yards Kickoff ReturnsNo. and Yards Kickoff Returns	-1 11 2-34 0-0	10 1-10 1-20 1-0
PENALTIES Number and Yards	2-15	1-5
FUMBLES Number and Lost	0-0	0-0
TOUCHDOWNS	3	2
Rushing	0	1
Passing	3	1
EXTRA POINTS Made-AttemptsKicking Made-Attempts	1-3 1-2	2-2 2-2
Rushing Made-Attempts	0-1	0-0
FIELD GOALS Made-Attempts	0-1	2-2
RED ZONE EFFICIENCY	3-4-75%	2-3-67%
GOAL TO GO EFFICIENCY	2-2-100%	1-1-100%
SAFETIES	0	0
FINAL SCORE	19	20
TIME OF POSSESSION	28:20	31:40

#### **GAME 11 SEATTLE 30-CAROLINA 27**

It came down to the wire, but kicker Sebastian Janikowski won it for Seattle with a 31-yard field goal to hand the Panthers their third straight loss - their first at Bank of America Stadium this season. Early in the fourth quarter, a Carolina face mask penalty, along with a crucial reversed fumble ruling, helped position Janikowski for a 30-yard field goal to tie the game 20-20. On the ensuing drive, running back Christian McCaffrey was unstoppable, bursting up the middle for a 59-yard gain before following it with a 15-yard run. On third-and-2, quarterback Cam Newton found McCaffrey for an unimpeded 2-yard touchdown catch to retake the lead. After completing four straight passes to get to the Carolina 35, Seahawks quarterback Russell Wilson tied the game 27-all after connecting with wide receiver David Moore for a deep 35-yard touchdown pass. Moore was being covered by cornerback Corn Elder, who replaced rookie Donte Jackson after he was injured in the first quarter. With under two minutes remaining, the Panthers' offense would get to the Seattle 34 to give kicker Graham Gano a chance at a 52-yarder, but the attempt sailed wide right. A 43-yard Wilson bomb to receiver Tyler Lockett set the table for the Janikowski kick and the Seahawks victory. Lost in the defeat were the performances of McCaffrey and Newton. With his 125 rushing yards and 112 receiving yards, McCaffrey became the first Panther to post over 100 yards in both categories in one game. He also scored two touchdowns. Newton, who finished the first half 14-of-14 for 159 yards and a score, ended the game 25-of-30 for 256 yards and two touchdowns, and contributed 63 rushing yards. He also posted his sixth passer rating of 100 or higher. Wilson finished with 339 passing yards and two touchdowns on 22-of-31 completions. Lockett and Moore each had 100-plus receiving yards and a TD while running back Chris Carson added 55 rushing yards and a score.

1	0	0	0		1	0	0	0	1	Total	<b>5</b>	4	0	0	1	•		0	0 1
										Olsen	0	1	0	0	0	0	0	0	0
0	U	U	0		ı	U	U	0	U			•			-				0
											_	•				-			0
	-	-						•				-							0
1	-							-	1										1
Fum	Rec.	Yds			F Re	C.	Yds	TD	Bnds			Rec.	Yds	TD	FF	Rec.	Yds	TD	Bnds
	Own				On	D.			Out			Own				Opn.			Out
			0		0.	0	0	0	0	Total				3	<b>75</b>			32	0
							0	0	0	Moore	-			3	75	25.0	0	32	0
IRNS			NU	Yns	S AV	G	FC	LG	TD	KICKOFF RFTIIR	NS.			NO	YDS	AVG	FC	LG	TD
			0	0	0.0		1	0	0	[DOWNED] <b>Total</b>				2	1 <b>9</b>	9.5	0	14	0 <b>0</b>
S			<b>NO</b> 0	<b>YDS</b> 0	<b>AVG</b> 0.0			LG 0	<b>TD</b> 0	PUNT RETURNS Byrd				2	YDS 19	9.5	<b>FC</b> 0	14	<b>TD</b> 0
								U											
										,									55 55
		NO 2		YDS	AVG	1		IN20	LG 62	PUNTING Polardy			NO 1			AVG	TB	IN20	LG
				1	U	U.U		U	U										
										Total				0	0				0
IS					YDS	AVG		LG	TD		5				YDS	ı	N/G	LG	TD
							J.4												
										Total					25	250	10.2	20	2
				1	28			28	0										
				2	8			6	0										
				2	13			9	0						4	11	5.5	6	0
																			0
																			0
				5	107	2	1.4	43	1	McCaffrey	-				11	112	10.2	38	1
NC				NO	2NV		VC.	16	TD	DACC BECEIVIN	c				NO	2NV	AVG	1G	TD
	31		22	339	2/17	2	54	Ö	128.3	Total		30	25					1	110.6
		C																	Rtg. 110.6
		_																	
										Total			27		220		5.6	35	1
										Moore			1		7		7.0	7	0
			4			1.0		2	0	Samuel					25			25	0
			4			3.5		10	0	Newton					63			26	0
			16			3.4		16	1	McCaffrey			17		125			59	1
			ATT	YD	S	AVG		LG	TD	RUSHING			ATT		YDS	Į.	VG	LG	TD
				eattle Seal											lina Panth				
ı:	Fum 1 0 0 0 0	S	31 31 31 31 31 31 31 31 31 31 31 31 31 3	16	16	16	16	16	16	16	16	16	166	16	16	15	16	16	16

	Seahawks	PANTHERS
TOTAL FIRST DOWNS	21	26
By Rushing	7	10
By Passing	13	13
By Penalty	1	3
THIRD DOWN EFFICIENCY	6-14-43%	3-8-38%
FOURTH DOWN EFFICIENCY	2-2-100%	0-1-0%
TOTAL NET YARDS	397	476
Total Offensive Plays (inc. times thrown passing)	61	57
Average gain per offensive play	6.5	8.4
NET YARDS RUSHING	75	220
Total Rushing Plays	28	27
Average gain per rushing play	2.7	8.1
Tackles for a loss-number and yards	6-14	2-4
NET YARDS PASSING	322	256
Times thrown - yards lost attempting to pass	2-17	0-0
Gross yards passing	339	256
PASS ATTEMPTS-COMPLETIONS-HAD INTERCEPTED	31-22-0	30-25-1
Avg gain per pass play (inc.# thrown passing)	9.8	8.5
KICKOFFS Number-In End Zone-Touchbacks	6-4-3	5-5-5

PUNTS Number and AverageHad Blocked	Seahawks 3-52.7 0	PANTHERS 1-55.0 0
Net Punting Average	46.3	55.0
FGs - PATs Had Blocked	0-0	0-0
TOTAL RETURN YARDAGE (Not Including Kickoffs) No. and Yards Punt Returns No. and Yards Kickoff Returns No. and Yards Interception Returns	0 0-0 0-0 1-0	19 2-19 3-75 0-0
PENALTIES Number and Yards	4-36	3-30
FUMBLES Number and Lost	1-0	5-0
TOUCHDOWNSRushingPassing	3 1 2	3 1 2
EXTRA POINTS Made-Attempts	3-3	3-3
Kicking Made-Attempts	3-3	3-3
Passing Made-Attempts	0-0	0-0
FIELD GOALS Made-Attempts	3-3	2-3
RED ZONE EFFICIENCY	2-5-40%	3-7-43%
GOAL TO GO EFFICIENCY	1-2-50%	2-3-67%
SAFETIES	0	0
FINAL SCORE	30	27
TIME OF POSSESSION	30:26	29:34

28:20

31:40

Four interceptions, including a pair in the fourth quarter when the Panthers were driving to possibly tie the game, proved too much for Carolina to overcome in a 24-17 loss to Tampa Bay. The Buccaneers had just three interceptions entering the game but more than doubled the team's season output to send Cam Newton and Co. to a fourth consecutive defeat. Once 6-2, the Panthers fell to 6-6. Tampa led 17-7 at the half before Carolina closed the gap early in the second half. After an offensive holding call nullified a 9-yard touchdown pass from Newton to Funchess, kicker Graham Gano converted from 37 yards out to cut the deficit to 17-10. Soon after, running back Peyton Barber ended a lengthy Bucs drive — marred by penalties on both teams - with a 1-yard punch into the end zone to jump the lead to 14. Carolina followed with an impressive 10-play, 92-yard scoring drive. An 18-yard Christian McCaffrey rush complemented an efficient Newton, who hit five different targets for 63 yards. Funchess ended the series with a 10-yard catch, inching Carolina within 24-17 near the end of the third. Newton finished 28-of-41 for 300 yards and two touchdowns, but his four interceptions tied a career high he set in 2011. McCaffrey added 106 yards on 10 carries, and nine receptions for 55 yards and a score. Tight end Greg Olsen left early in the second quarter after re-injuring his foot and didn't return. For the Buccaneers, quarterback Jameis Winston threw for 249 yards and two touchdowns on 20-of-30 completions, adding 48 rushing yards. Barber ran for 45 rushing yards and a score while wideout Chris Godwin - starting in place of the injured DeSean Jackson - finished with 101 receiving yards and caught one of Winston's touchdown passes.

					FINAL	. INDIV	IDUAL	and TEAM STATI	ISTICS			_				
			Carolina Pa	inthers						Ta	mpa Bay	Buccaneers				
RUSHING		ATT	YI	os	AVG	LG	TD	RUSHING		ATT		YDS	AVG		LG	TD
McCaffrey		10	10	06	10.6	53	0	Winston		5		48	9.6		18	0
Newton		6	;	33	5.5	15	0	Barber		16		45	2.8		17	1
Moore		2		21	10.5	13	0	Jones II		4		2	0.5		3	0
Samuel		1		8	8.0	8	0									
Total		19	10	68	8.8	53	0	Total		25		95	3.8		18	1
PASSING	ATT	CMP	YDS	SK/YD	TD	LG IN	Rtg.	PASSING	ATT	CMP	YDS	SK/YD	TD	LG	IN	Rtg.
Newton	41	28	300	4/24		33 4	66.2	Winston	30	20	249	4/29	2	48	0	114.4
Heinicke	1	0	0	0/0	0	0 0	39.6	WIIISTOII	30	20	243	4/23	2	40	U	114.4
Total	42	28	300	4/24		33 4	63.7	Total	30	20	249	4/29	2	48	0	114.4
iutai	42	20	300	4/24	2	<b>33 4</b>	03.1	IULAI	30	20	243	4/23	2	40	U	114.4
PASS RECEIVING			NO	YDS	AVG	LG	TD	PASS RECEIVING			NO	YDS		AVG	LG	TD
McCaffrey			9	55	6.1	15	1	Golladay			8	113		14.1	36	1
Samuel			6	88	14.7	31	0	Ellington			6	52		8.7	21	0
Thomas			5	46	9.2	20	0	Riddick			5	30		6.0	18	0
Moore			4	44	11.0	16	0	Johnson			2	10		5.0	7	0
Wright			2	44	22.0	33	0	Toilolo			1	13		13.0	13	0
Olsen			1	13	13.0	13	0	Jones			1	2		2.0	2	0
Funchess			1	10	10.0	10	1									
Total			28	357	10.7	33	2	Total			23	220		9.6	36	1
INTERCEPTIONS			NO	YDS	AVG	LG	TD	INTERCEPTIONS Walker		NO		YDS 0	<b>AVG</b> 0.0		LG 0	<b>TD</b> 0
Total			0	0			0	Total		1		0	0.0		0	Ö
PUNTING		NO	YDS	AVG	TB	IN20	LG	PUNTING		NO	YDS	AV		TB	IN20	LG
Palardy		5	222	44.4	0	1	52	Martin		6	281	46.		1	3	55
Total		5	222	44.4	0	1	52	Total		6	281	46.	8	1	3	55
PUNT RETURNS		NO	YDS	AVG	FC.	LG	TD	PUNT RETURNS		NO	YD	S A	VG	FC	LG	TD
Byrd		1	-1	-1.0	) 1	-1	0	Jones		1	10	0 10	0.0	1	10	0
[DOWNED]		2	0	0.0	0	0	0	Ellington		0		0 0	0.0	3	0	0
[OUT OF BOUNDS]		1	0	0.0	0	0	0	-								
[TOUCHBACK]		1	0	0.0	0	0	0									
Total		1	-1	-1.0	1	0	0	Total		1	10	0 10	1.0	4	10	0
						C LG	TD	KICKOFF RETURNS		N	n	YDS	AVG	FC	LG	TD
KICKUEE BETIIRNS			un vn	11 21	/G F											
KICKOFF RETURNS		- 1	NO YD													0
Byrd		I	2 3	4 17	.0	0 22	0	Wilson			1	20	20.0	0	20	0
Byrd [TOUCHBACK]		I	2 3	4 17 0 0	.0 .0	0 22 0 0	0	Wilson [TOUCHBACK]			1 2	20 0	20.0	0	20 0	0
Byrd		1	2 3	4 17	.0 .0	0 22	0	Wilson			1	20 0	20.0	0	20	
Byrd [TOUCHBACK]	Own Rec.		2 3 3 <b>2</b> 3	14 17 0 0 14 17 0	.0 .0	0 22 0 0 <b>0 22</b>	0	Wilson [TOUCHBACK]	Own Rec.		1 2 <b>1</b>	20 0 <b>20</b>	20.0	0	20 0	0
Byrd [TOUCHBACK] <b>Total</b>			2 3 3 <b>2</b> 3	14 17 0 0 14 17 0	1.0 1.0 1. <b>0</b> pp.	0 22 0 0 <b>0 22</b>	0 0 <b>0</b>	Wilson [TOUCHBACK] <b>Total</b>			1 2 <b>1</b>	20 0 <b>20</b>	20.0 0.0 <b>20.0</b> <b>Opp.</b>	0 0 <b>0</b>	20 0 <b>20</b>	0 <b>0</b> <b>Out</b>

	Panthers	BUCCANEERS		Panthers B	UCCANEERS
TOTAL FIRST DOWNSBy RushingBy PassingBy Penalty	20 4 16 0	20 9 11 0	PUNTS Number and AverageHad BlockedNet Punting Average FGs - PATs Had Blocked	5-44.4 0 42.4 0-0	6-46.8 0 43.7 0-0
THIRD DOWN EFFICIENCY FOURTH DOWN EFFICIENCY	5-11-45% 0-0-0%	4-12-33% 0-0-0%	TOTAL RETURN YARDAGE (Not Including Kickoffs)No. and Yards Punt Returns	-1 11	10 1-10
TOTAL NET YARDSTotal Offensive Plays (inc. times thrown passing)	387 57	309 64	No. and Yards Kickoff Returns No. and Yards Interception Returns	2-34 0-0	1-20 1-0
Average gain per offensive play NET YARDS RUSHING	6.8 56	4.8 94	PENALTIES Number and Yards FUMBLES Number and Lost	2-15 0-0	1-5 0-0
Total Rushing Plays Average gain per rushing play Tackles for a loss-number and yards	16 3.5 0-0	26 3.6 6-12	TOUCHDOWNSRushingPassing	3 0 3	2 1 1
NET YARDS PASSINGTimes thrown - yards lost attempting to pass	331 3-26 357	215 1-5 220	EXTRA POINTS Made-Attempts Kicking Made-Attempts	1-3 1-2	2-2 2-2
Gross yards passing PASS ATTEMPTS-COMPLETIONS-HAD INTERCEPTED	38-25-1 8.1	37-23-0 5.7	Rushing Made-Attempts FIELD GOALS Made-Attempts	0-1 0-1	0-0 2-2
Avg gain per pass play (inc.# thrown passing) KICKOFFS Number-In End Zone-Touchbacks	4-2-2	5-4-3	RED ZONE EFFICIENCY GOAL TO GO EFFICIENCY SAFETIES	3-4-75% 2-2-100% 0	2-3-67% 1-1-100% 0
			FINAL SCORE	19	20

TIME OF POSSESSION



# LAST WEEK'S PLAY-BY-PLAY

#### **National Football League Game Summary**

NFL Copyright © 2018 by The National Football League. All rights reserved. This summary and play-by-play is for the express purpose of assisting media in their coverage of the game; any other use of this material is prohibited without the written permission of the National Football League.

Updated: 12/2/2018

Date: Sunday, 12/2/2018 Carolina Panthers at Tampa Bay Buccaneers Start Time: 1:03 PM EST

at Raymond James Stadium, Tampa, FL

— Game Day Weather –

Game Weather: Cloudy Played Outdoor on Turf: Natural Grass

94 E.Obada

Temp: 81° F (27.2° C) Humidity: 75%, Wind: SSW 15 mph

Outdoor Weather: Cloudy, Wind Chill: 87

Officials -

Referee: Cheffers, Carl (51) Line Judge: Arthur, Gary (108)

Back Judge: Meyer, Greg (78)

Umpire: Anderson, Barry (20) Field Judge: Clark, V. Land (130)

Down Judge: Spanier, Michael (90) Side Judge: Hall, Eugene (103)

Replay Official: Stewart, Charles (0)

Lineups

		<b>Carolina Panthers</b>				Tampa Bay	Buccaneers	
	Offense		Defense			Offense		Defense
WR	17 D.Funchess	DE	97 M.Addison	WR	12	C.Godwin	DE	94 C.Nassib
LT	74 C.Clark	DT	99 K.Short	WR	10	A.Humphries	DT	93 G.McCoy
LG	73 G.Van Roten	DT	95 D.Poe	LT	76	D.Smith	DT	50 V.Vea
С	67 R.Kalil	DE	96 W.Horton	LG	74	A.Marpet	DE	90 J.Pierre-Paul
RG	70 T.Turner	MLB	59 L.Kuechly	С	66	R.Jensen	MLB	53 A.Taylor
RT	72 T.Moton	WLB	58 T.Davis	RG	77	C.Benenoch	WLB	54 L.David
TE	88 G.Olsen	NB	41 C.Munnerlyn	RT	61	L.Wester	NB	35 J.Elliott
WR	10 C.Samuel	LCB	24 J.Bradberry	TE	82	A.Auclair	СВ	29 R.Smith
WR	12 D.Moore	RCB	26 D.Jackson	WR	13	M.Evans	СВ	22 Dev.Harris
QB	1 C.Newton	SS	25 E.Reid	QB	3	J.Winston	S	31 J.Whitehead
RB	22 C.McCaffrey	FS	29 M.Adams	RB	25	P.Barber	S	21 J.Evans

P 5 M.Palardy, QB 6 T.Heinicke, K 9 G.Gano, WR 11 T.Smith, WR 13 J.Wright, RB 23 K.Barner, S 28 R.Gaulden, RB 34 C.Artis-Payne, CB 35 C.Elder, FB 40 A.Armah, S 42 C.Jones, LS 44 J.Jansen, LB 53 B.Jacobs, LB 54 S.Thompson, LB 55 D.Mayo, LB 56 J.Carter, C 69 T.Larsen, T 71 M.Newhouse, TE 80 I.Thomas, TE 82 C.Manhertz, DE 90 J.Peppers, DE 91 B.Cox, DT 93 K.Love, DE

Substitutions

K 5 C.Santos, P 9 B.Anger, WR 17 J.Watson, S 26 A.Adams, RB 27 R.Jones II, DB 30 J.Shaw, RB 32 J.Rodgers, CB 37 D.Rivers, S 39 I.Johnson, LB 41 K.Minter, TE 45 A.Cross, LB 49 R.Bullough, LB 52 C.Lynch, DE 57 N.Spence, LB 59 D.Bond, OL 65 A.Cappa, OL 67 M.Liedtke, TE 84 C.Brate, WR 85 B.Wilson, LS 89 G.Sanborn, DT 91 B.Allen, DE 92 W.Gholston, DE 97 V.Curry

Substitutions -

QB 14 R.Fitzpatrick

Not Active — Not Active

DB 31 L.Doss, RB 38 T.Cadet, LB 57 A.Smith, G 63 B.Mahon, G 65 A.Silatolu, DT 92 V.Butler, DE 98 M.Haynes

QB 4 R.Griffin, WR 11 D.Jackson, CB 24 B.Grimes, CB 33 C.Davis III, CB 36 M.Stewart, DT 56 R.Nunez-Roches, T 69 D.Dotson

Field Goals (made ( ) & missed)											
G.Gano	(37)	C.Santos			(35)						
		1	2	3	4	ОТ	Total				
VISITOR:	Carolina Panthers	7	0	10	0	0	17				
HOME:	Tampa Bay Buccaneers	10	7	7	0	0	24				
		Scoring Plays									

Team	Qtr	Time	Play Description (Extra Point) (Drive Info)	Visitor	Home
Buccaneers	1	9:46	A.Humphries 3 yd. pass from J.Winston (C.Santos kick) (11-75, 5:14)	0	7
Buccaneers	1	6:41	C.Santos 35 yd. Field Goal (4-3, 1:30)	0	10
Panthers	1	4:14	C.McCaffrey 8 yd. pass from C.Newton (G.Gano kick) (4-73, 2:27)	7	10
Buccaneers	2	0:13	C.Godwin 13 yd. pass from J.Winston (C.Santos kick) (5-32, 0:52)	7	17
Panthers	3	10:58	G.Gano 37 yd. Field Goal (9-56, 4:02)	10	17
Buccaneers	3	7:23	P.Barber 1 yd. run (C.Santos kick) (6-75, 3:35)	10	24
Panthers	3	2:24	D.Funchess 10 yd. pass from C.Newton (G.Gano kick) (10-92, 4:59)	17	24
Paid Attendan	ce: 52,56	8		Tir	ne: 3:02

#### **Carolina Panthers vs Tampa Bay Buccaneers** 12/2/2018 at Raymond James Stadium

### **Final Individual Statistics**

Net		Car	olina I	Panth	ers							Т	ampa	a Bay	Bucc	aneers				
Mathematical Content	RUSHING			ATT	YDS	AVG		LG	TD	RUSH	ING		•	-				L	G	TD
Monor	C.McCaffrey			10	106	10.6		53	0	J.Wins	ton				5	48	9.6	1	8	0
Table 1	•			6	33	5.5		15	0	P.Barb	er				16	45	2.8	1	7	1
ASSIGIO         ATT         CMP         VAS         SALT         Total         LIS         SALT         LIS         LIS         LIS         AND         AND <t< td=""><td>D.Moore</td><td></td><td></td><td>2</td><td>21</td><td>10.5</td><td></td><td>13</td><td>0</td><td>R.Jone</td><td>es II</td><td></td><td></td><td></td><td>4</td><td>2</td><td>0.5</td><td></td><td>3</td><td>0</td></t<>	D.Moore			2	21	10.5		13	0	R.Jone	es II				4	2	0.5		3	0
Parish	C.Samuel			1	8	8.0		8	0											
Chewtorn	Total			19	168	8.8		53	0	Total					25	95	3.8	1	8	1
The link in the lange of the l	PASSING	ATT	СМР	YDS	SK/YD	TD I	LG 1	ΙN	RT	PASS	ING		ATT	СМР	YDS	SK/YD	TD	LG IN		RT
The link in the lange of the l	C.Newton	41	28	300	4/24	2	33	4	66.2	J.Wins	ton		30	20	249	4/29	2	48	) 1	14.4
PASS RECEIVING         TAR         RC         VDS         AVG         LG         TD         PASS RECEIVING         TAR         RCC         VDS         AVG         LG         TD         PASS RECEIVING         TAR         RCC         VDS         AVG         LG         TD         AUGUST HAM PASS PASS PASS PASS PASS PASS PASS PA								0								,				
CNCAGIFITY C.Samuel         11         6         88         14.7         31         OLSOWINGO         16         6.1         2.2         48         14.7         31         OLSOWINGO         6         6         5         10         20.2         48         12.2         20         0.0         CSOWINGO         6         4         44         12.0         16         0.0         CSPATE         0.0         6         4         44         12.0         16         0.0         13         3         0.0	Total	42	28	300		2	33	4	63.7	Total			30	20	249	4/29	2	48	) 1	14.4
CASAMULI         11         6         88         1.47         31         0         CAGONITION         16         0         10         2         0         M.EVarian         1         6         4         4         12         20         0         M.EVarian         1         6         3         30         12         18         0         0         0         0         0         1         1         10         0 <th< td=""><td>PASS RECEIVING</td><td></td><td>TAR</td><td>REC</td><td>YDS</td><td>AVG</td><td></td><td>LG</td><td>TD</td><td>PASS</td><td>RECE</td><td>IVING</td><td></td><td>TAR</td><td>REC</td><td>YDS</td><td>AVG</td><td>L</td><td>3</td><td>TD</td></th<>	PASS RECEIVING		TAR	REC	YDS	AVG		LG	TD	PASS	RECE	IVING		TAR	REC	YDS	AVG	L	3	TD
CABMIN         11         6         88         4.7         31         0         CACHALLITION         5         46         2.0         0         M.Evariar         1.6         6         5         10         20         0         M.Evariar         1.6         6         5         40         20         0         D.Danier         6         3         30         1.2         20         0         D.Danier         6         3         30         1.0         1.0         0	C.McCaffrey		10	9	55	6.1		15	1	A.Hum	phries	<u> </u>		9	7	61	8.7	1	3	1
I.Thomas D.Moore         8         4         44         11.0         16         0         Califorma         6         3         3         6         12.0         18         0         Author D.Moore         8         4         44         11.0         16         0         Califorma         1         1         13         13         13         13         0         ALTON D.Moore         1         1         1         13         13.0         13         0         ALTON D.Moore         1         0	•		11	6	88	14.7		31	0		•			6	5	101	20.2	4	8	1
DMOORE (NAME)         8         4         44         21.0         16         0         CBR INTERCEPTION         3         2         44         22.0         33         0         ACCOVER         1         1         3         3.0         3.0         3         0         ACCOVER         1         1         3         3         0	I.Thomas		5	5	46	9.2		20	0					6	4	48		2	0	0
Mathicipy   Ma	D.Moore		8	4	44	11.0		16	0					6	3	36	12.0	1	8	0
GOISEN     D-FUNCTIONES			3	2	44	22.0		33	0					1	1	3	3.0		3	0
THETOLE	G.Olsen		1	1	13	13.0		13	0	P.Barb	er			1	0	0	0.0		0	0
No	D.Funchess		3	1	10	10.0		10	1	J.Wats	son			1	0	0	0.0		0	0
Total	Total		41	28	300	10.7		33	2	Total				30	20	249	12.5	4	8	2
Total 0 0 0 0 0 0 0 0 0 0 0 0 0 0 0 0 0 0 0	INTERCEPTIONS			NO	YDS	AVG		LG	TD	INTE	RCEPT	TIONS			NO	YDS	AVG	L	3	TD
PUNTING         NO         YOS         AVG         TM         TM         VB										A.Adaı	ms				3	21	7.0	1	6	0
PUNTING   NO   ND   NO   ND   NO   ND   ND   ND										J.Elliot	t				1	50	50.0	5	0	0
M.Palardy	Total			0	0	0		0	0	Total					4	71	17.8	5	0	0
Total         2         113         56.5         46.5         1         0         59         Total         Foreign Februars         Foreign Februars         NO         YDS         AVG         FC         LG         TD         PUNT FETURNS         NO         YDS         AVG         FC         LG         TD         PUNT FETURNS         NO         YDS         AVG         FC         LG         TD         PUNT FETURNS         1         0         0.0         <	PUNTING	NO	YDS	AVG	NET	ТВ	IN	20	LG	PUNT	ING		NO		AVG	NET	ТВ	IN2	0	LG
PUNT RETURNS   NO   YDS   AVG   FC   LG   TD   PUNT   FUNT   NO   YDS   AVG   FC   LG   TD	•					1				_	er		6				1			
KBarner	Total	2	113	56.5	46.5	1		0	59	Total			6	267	44.5	40.2	1		2	55
TOUCHBACK    1	PUNT RETURNS		NO	YDS	AVG	FC		LG	TD	PUNT	RETU	IRNS		NO	YDS	AVG	FC	L	3	TD
TOUCHBACK    1   0   0.0   0   0   0   0   0   0   0	K.Barner		3	6	2.0	1		6	0	A.Hum	phries	;		1	0	0.0	0		0	0
Total         3         6         2.0         1         6         0         Total         1         0         0.0         0	[DOWNED]		1	0	0.0	0		0	0	[TOUC	CHBACI	K]		1	0	0.0	0		0	0
KICKOFF RETURNS         NO         YDS         AVG         FC         LG         TD         KICKOFF RETURNS         NO         YDS         AVG         FC         LG         TD           K.Barner         2         35         17.5         0         27         0         [TOUCHBACK]         4         0         0.0         0         0         0           Total         2         35         17.5         0         27         0         Total         0 </td <td>[TOUCHBACK]</td> <td></td> <td></td> <td>0</td> <td></td> <td>0</td> <td></td> <td>0</td> <td>0</td> <td></td>	[TOUCHBACK]			0		0		0	0											
Total	Total		3	6	2.0	1		6	0	Total				1	0	0.0	0		0	0
TOUCHBACK    3	KICKOFF RETURNS																			
Total 2 35 17.5 0 27 0 Total 0 0 0 0 0 0 0 0 0 0 0 0 0 0 0 0 0 0 0										[TOUC	CHBACI	K]		4	0	0.0	0		0	0
Carolina Panthers         FUMBLES         FUM         LOST         OWN-REC         YDS         TD         FORCED         OPP-REC         YDS         TD         OUT-BDS           K.Barner         1         0         0         0         0         0         0         0         1           L.Kuechly         0         0         0         0         0         0         1         0         0         0           Total         1         0	= =																			
FUMBLES         FUM         LOST         OWN-REC         YDS         TD         FORCED         OPP-REC         YDS         TD         OUT-BDS           K.Barner         1         0         0         0         0         0         0         0         0         1         0         0         1         0	Total		2	35	17.5	0		27	0	Total				0	0	0.0	0		0	0
K.Barner         1         0         0         0         0         0         0         0         1           L.Kuechly         0         0         0         0         0         0         1         0         0         0           Total         1         0         0         0         0         0         1         0         0         1           Tampa Bay Buccaneers           FUMBLES         FUM         LOST         OWN-REC         YDS         TD         FORCED         OPP-REC         YDS         TD         OUT-BDS           A.Humphries         1         0         1         0         0         0         0         0         0           P.Barber         1         1         0         0         0         0         0         0         0		thers			FUM	LOS	т	ow	/N-REC	YDS	TD	FORCED	OPP	-REC	YDS	TD	OUT-	BDS		
L.Kuechly         0         0         0         0         0         1         0         0         0           Total         1         0         0         0         0         0         1         0         0         1           Tampa Bay Buccaneers         FUM LOST         OWN-REC         YDS         TD         FORCED         OPP-REC         YDS         TD         OUT-BDS           A.Humphries         1         0         1         0         0         0         0         0         0         0           P.Barber         1         1         0         0         0         0         0         0         0         0																				
Total         1         0         0         0         0         1         0         0         1           Tampa Bay Buccaneers           FUMBLES         FUM         LOST         OWN-REC         YDS         TD         FORCED         OPP-REC         YDS         TD         OUT-BDS           A.Humphries         1         0         1         0         0         0         0         0         0         0           P.Barber         1         1         0         0         0         0         0         0         0         0									-	_										
Tampa Bay Buccaneers           FUMBLES         FUM         LOST         OWN-REC         YDS         TD         FORCED         OPP-REC         YDS         TD         OUT-BDS           A.Humphries         1         0         1         0         0         0         0         0         0         0           P.Barber         1         1         0         0         0         0         0         0         0         0	•																			
FUMBLES         FUM         LOST         OWN-REC         YDS         TD         FORCED         OPP-REC         YDS         TD         OUT-BDS           A.Humphries         1         0         1         0         0         0         0         0         0         0           P.Barber         1         1         0         0         0         0         0         0         0         0		Buccan	eers		_		•		·	J		· ·		_	· ·	· ·		-		
P.Barber 1 1 0 0 0 0 0 0 0					FUM	LOS	т	ow	/N-REC	YDS	TD	FORCED	OPP	-REC	YDS	TD	OUT-	BDS		
	A.Humphries				1		0		1	0	0	0		0	0	0		0		
Total 2 1 1 0 0 0 0 0 0	P.Barber				1		1		0	0	0	0		0	0	0		0		
	Total				2		1		1	0	0	0		0	0	0		0		

#### **Final Team Statistics**

	Visitor Panthers	Home Buccaneers
TOTAL FIRST DOWNS	27	18
By Rushing	8	5
By Passing	17	11
By Penalty	2	2
THIRD DOWN EFFICIENCY	3-8-38%	6-13-46%
FOURTH DOWN EFFICIENCY	0-1-0%	0-0-0%
TOTAL NET YARDS	444	315
	65	59
Total Offensive Plays (inc. times thrown passing)	6.8	5.3
Average gain per offensive play		95
NET YARDS RUSHING	168	
Total Rushing Plays	19	25
Average gain per rushing play	8.8	3.8
Tackles for a loss-number and yards	0-0	5-8
NET YARDS PASSING	276	220
Times thrown - yards lost attempting to pass	4-24	4-29
Gross yards passing	300	249
PASS ATTEMPTS-COMPLETIONS-HAD INTERCEPTED	42-28-4	30-20-0
Avg gain per pass play (inc.# thrown passing)	6.0	6.5
KICKOFFS Number-In End Zone-Touchbacks	4-4-4	5-5-3
PUNTS Number and Average	2-56.5	6-44.5
Had Blocked	0	0
FGs - PATs Had Blocked	0-0	0-0
Net Punting Average	46.5	40.2
TOTAL RETURN YARDAGE (Not Including Kickoffs)	6	71
No. and Yards Punt Returns	3-6	1-0
No. and Yards Kickoff Returns	2-35	0-0
No. and Yards Interception Returns	0-0	4-71
PENALTIES Number and Yards	7-104	9-69
FUMBLES Number and Lost	1-0	2-1
TOUCHDOWNS	2	3
Rushing	0	1
Passing	2	2
EXTRA POINTS Made-Attempts	2-2	3-3
Kicking Made-Attempts	2-2	3-3
FIELD GOALS Made-Attempts	1-1	1-1
RED ZONE EFFICIENCY	2-3-67%	3-5-60%
GOAL TO GO EFFICIENCY	2-2-100%	2-3-67%
SAFETIES	0	0
FINAL SCORE	17	24
TIME OF POSSESSION	30:06	29:54

# Carolina Panthers vs Tampa Bay Buccaneers 12/2/2018 at Raymond James Stadium

#### **Ball Possession And Drive Chart**

#### **Carolina Panthers**

#	Time Recd	Time Lost		How Ball Obtained	Drive Began	# Play	Yds Gain	Yds Pen	Net Yds	1st Down	Last Scrm	How Given Up
1	9:46	8:11	1:35	Kickoff	CAR 25	3	-6	0	-6	0	CAR 19	Interception
2	6:41	4:14		Kickoff	CAR 27	4	69	4	73	3	* TB 8	Touchdown
3	1:43	14:03		Punt	CAR 20	5	26	0	26	2	CAR 46	Punt
4	9:51	6:55	2:56	Fumble	CAR 20	3	13	-15	-2	0	CAR 18	Punt
5	4:14	1:05	3:09	Punt	CAR 25	7	50	0	50	4	TB 25	Interception
6	0:13	0:00	0:13	Kickoff	CAR 25	1	-1	0	-1	0	CAR 25	End of Half
7	15:00	10:58	4:02	Kickoff	CAR 25	9	66	-10	56	3	* TB 19	Field Goal
8	7:23	2:24		Kickoff	CAR 8	10	92	0	92	7	* TB 10	Touchdown
9	12:24	10:43		Punt	CAR 13	4	43	0	43	2	TB 44	Interception
10	8:44	5:11	3:33	Punt	CAR 20	7	43	5	48	2	TB 32	Interception
11	4:07	2:21	1:46	Punt	CAR 21	7	31	0	31	2	TB 48	Downs
12	1:05	0:00	1:05	Punt	CAR 26	6	18	5	23	2	CAR 49	End of Game

(255) Average CAR 21

#### **Tampa Bay Buccaneers**

#	Time Recd	Time Lost		How Ball Obtained	Drive Began	# Play	Yds Gain	Yds Pen	Net Yds	1st Down	Last Scrm	How Given Up
					•	_						•
1	15:00	9:46	5:14	Kickoff	TB 25	11	75	0	75	5	* CAR 3	Touchdown
2	8:11	6:41	1:30	Interception	CAR 20	4	3	0	3	0	* CAR 17	Field Goal
3	4:14	1:43	2:31	Kickoff	TB 25	4	11	0	11	1	TB 36	Punt
4	14:03	9:51	4:12	Punt	TB 20	7	79	0	79	2	* CAR 4	Fumble
5	6:55	4:14	2:41	Punt	TB 23	4	-3	0	-3	1	TB 20	Punt
6	1:05	0:13	0:52	Interception	CAR 32	5	42	-10	32	2	* CAR 13	Touchdown
7	10:58	7:23	3:35	Kickoff	TB 25	6	31	44	75	4	* CAR 1	Touchdown
8	2:24	12:24	5:00	Kickoff	TB 25	9	51	-20	31	2	CAR 44	Punt
9	10:43	8:44	1:59	Interception	TB 29	4	18	0	18	1	TB 47	Punt
10	5:11	4:07	1:04	Interception	TB 19	3	5	0	5	0	TB 24	Punt
11	2:21	1:05	1:16	Downs	TB 48	3	3	-5	-2	0	TB 46	Punt

(387) Average TB 35

<sup>\*</sup> inside opponent's 20

Time of	Possession by Quarter	1st	2nd	3rd	4th	ОТ	Total
Visitor	Carolina Panthers	5:45	7:15	9:01	8:05		30:06
Home	Tampa Bay Buccaneers	9:15	7:45	5:59	6:55		29:54

Panthers: 5 - CAR 22

Buccaneers: 4 - TB 25

Kickoff Drive No.-Start Average

# Carolina Panthers vs Tampa Bay Buccaneers 12/2/2018 at Raymond James Stadium

#### **Final Defensive Statistics**

Carolina Panthers Regular Defensive Plays Special Team					ıs			Misc												
	TKL	AST	СОМВ	SK	/ YDS	TFL	Q	IN	PD	FF	FR	TKL	AST	FF	FR	BL	TKL	AST	FF	FR
T.Davis	5	3	8	0	0	1	0	0	0	0	0	0	0	0	0	0	0	0	0	0
C.Munnerlyn	7	0	7	0	0	0	0	0	1	0	0	0	0	0	0	0	0	0	0	0
D.Jackson	6	0	6	0	0	0	0	0	0	0	0	0	0	0	0	0	0	0	0	0
L.Kuechly	3	2	5	0	0	2	. 0	0	2	0	1	0	0	0	0	0	0	0	0	0
J.Bradberry	4	0	4	0	0	0	0	0	0	0	0	0	0	0	0	0	0	0	0	0
E.Reid	3	1	4	0	0	0	0	0	1	0	0	0	0	0	0	0	0	0	0	0
D.Poe	3	0	3	1	6	3	1	0	0	0	0	0	0	0	0	0	0	0	0	0
S.Thompson	3	0	3	0	0	0	1	0	1	0	0	0	0	0	0	0	0	0	0	0
K.Short	2	1	3	1	10	1	1	0	0	0	0	0	0	0	0	0	0	0	0	0
E.Obada	2	0	2	1	8	1	1	0	1	0	0	0	0	0	0	0	0	0	0	0
W.Horton	2	0	2	0	0	0	0	0	0	0	0	0	0	0	0	0	0	0	0	0
K.Love	1	1	2	0.5	2.5	0	1	0	0	0	0	0	0	0	0	0	0	0	0	0
M.Adams	1	1	2	0	0	0	0	0	0	0	0	0	0	0	0	0	0	0	0	0
B.Cox	1	0	1	0	0	0	0	0	0	0	0	0	0	0	0	0	0	0	0	0
J.Peppers	1	0	1	0	0	0	0	0	0	0	0	0	0	0	0	0	0	0	0	0
M.Addison	0	1	1	0.5	2.5	0	1	0	0	0	0	0	0	0	0	0	0	0	0	0
K.Barner	0	0	0	0	0	0	0	0	0	0	0	1	0	0	0	0	0	0	0	0
C.Clark	0	0	0	0	0	0	0	0	0	0	0	0	0	0	0	0	1	0	0	0
C.McCaffrey	0	0	0	0	0	0	0	0	0	0	0	0	0	0	0	0	1	0	0	0
C.Samuel	0	0	0	0	0	0	0	0	0	0	0	0	0	0	0	0	1	0	0	0
Total	44	10	54	4	29	8	6	0	6	0	1	1	0	0	0	0	3	0	0	0

TKL = Tackle AST = Assist COMB = Combined QH=QB Hit IN = Interception PD = Pass Defense FF = Forced Fumble FR = Fumble Recovery

Tampa Bay Buccaneers			Re	egular	Defens	ive P	lays					S	pecial <sup>-</sup>	Геат	s			Misc		
	TKL	AST	СОМВ	SK	/ YDS	TFL	QH	IN	PD	FF	FR	TKL	AST	FF	FR	BL	TKL	AST	FF	FR
L.David	10	2	12	1	7	1	. 1	0	1	0	0	0	0	0	0	0	0	0	0	0
J.Whitehead	5	2	7	0	0	0	0	0	0	0	0	0	0	0	0	0	0	0	0	0
A.Taylor	4	0	4	0	0	0	0	0	1	0	0	0	0	0	0	0	0	0	0	0
J.Elliott	4	0	4	0	0	1	. 0	1	1	0	0	0	0	0	0	0	0	0	0	0
I.Johnson	4	0	4	0	0	0	0	0	0	0	0	0	0	0	0	0	0	0	0	0
J.Pierre-Paul	3	0	3	1	4	1	. 2	0	0	0	0	0	0	0	0	0	0	0	0	0
K.Minter	3	0	3	1	8	1	. 1	0	0	0	0	0	0	0	0	0	0	0	0	0
Dev.Harris	3	0	3	0	0	0	0	0	3	0	0	0	0	0	0	0	0	0	0	0
R.Smith	3	0	3	0	0	0	0	0	1	0	0	0	0	0	0	0	0	0	0	0
J.Evans	2	0	2	0	0	0	0	0	0	0	0	0	0	0	0	0	0	0	0	0
V.Curry	1	0	1	1	5	1	. 1	0	0	0	0	0	0	0	0	0	0	0	0	0
G.McCoy	1	0	1	0	0	0	2	0	0	0	0	0	0	0	0	0	0	0	0	0
A.Adams	1	0	1	0	0	0	0	3	3	0	0	0	0	0	0	0	0	0	0	0
W.Gholston	1	0	1	0	0	0	0	0	0	0	0	0	0	0	0	0	0	0	0	0
V.Vea	0	1	1	0	0	0	0	0	0	0	0	0	0	0	0	0	0	0	0	0
C.Nassib	0	0	0	0	0	0	2	0	0	0	0	0	0	0	0	0	0	0	0	0
C.Lynch	0	0	0	0	0	0	0	0	0	0	0	1	0	0	0	0	0	0	0	0
B.Anger	0	0	0	0	0	0	0	0	0	0	0	1	0	0	0	0	0	0	0	0
J.Watson	0	0	0	0	0	0	0	0	0	0	0	1	0	0	0	0	0	0	0	0
B.Wilson	0	0	0	0	0	0	0	0	0	0	0	1	0	0	0	0	0	0	0	0
A.Humphries	0	0	0	0	0	0	0	0	0	0	0	0	0	0	1	0	0	0	0	0
Total	45	5	50	4	24	5	9	4	10	0	0	4	0	0	1	0	0	0	0	0

#### Carolina Panthers vs Tampa Bay Buccaneers 12/2/2018 at Raymond James Stadium

#### **First Half Summary**

PERIOD SCORES

TIME OF POSSESSION

		Scoring riays	
		Scoring Plays —	
Buccaneers	10 7 = 17	Buccaneers	17:00
Panthers	7 0 = 7	Panthers	13:00

			5001g : 1475			
Team	Qtr	Time	Play Description (Extra Point) (Drive Info)	Visitor	Home	
Buccaneers	1	9:46	A.Humphries 3 yd. pass from J.Winston (C.Santos kick) (11-75, 5:14)	0	7	
Buccaneers	1	6:41	C.Santos 35 yd. Field Goal (4-3, 1:30)	0	10	
Panthers	1	4:14	C.McCaffrey 8 yd. pass from C.Newton (G.Gano kick) (4-73, 2:27)	7	10	
Buccaneers	2	0:13	C.Godwin 13 yd. pass from J.Winston (C.Santos kick) (5-32, 0:52)	7	17	

	Carolina Panthers	Tampa Bay Buccaneers
TOTAL FIRST DOWNS	9	11
First Downs Rushing-Passing-by Penalty	5 - 3 - 1	3 - 8 - 0
THIRD DOWN EFFICIENCY	0-3-0%	4-7-57%
TOTAL NET YARDS	151	207
Total Offensive Plays	23	34
NET YARDS RUSHING	112	70
NET YARDS PASSING	39	137
Gross Yards Passing	54	160
Times thrown-yards lost attempting to pass	2-15	3-23
Pass Attempts-Completions-Had Intercepted	10 - 6 - 2	16 - 12 - 0
Punts-Number and Average	2 - 56.5	2 - 50
Penalties-Number and Yards	4 - 30	2 - 14
Fumbles-Number and Lost	1 - 0	2 - 1
Red Zone Efficiency	1-1-100%	2-4-50%
Average Drive Start	CAR 24	TB 40

	Ca	arolina	Panthe	ers						Tamp	a Bay E	Buccan	eers				
RUSHING			ATT	YDS	AVC	G	LG	TD	RUSHING			ATT	YDS	AV	G	LG	TD
C.McCaffrey			5	76	15.2	2	53	0	P.Barber			10	38	3.	8	17	0
C.Newton			5	28	5.6	6	15	0	J.Winston			3	26	8.	7	18	0
D.Moore			1	8	8.0	0	8	0	R.Jones II			2	6	3.	0	3	0
Total			11	112	10.2	2	53	0	Total			15	70	4.	7	18	0
PASSING	ATT	СМР	YDS	SK/YD	TD	LG	IN	RT	PASSING	ATT	СМР	YDS	SK/YD	TD	LG	IN	RT
C.Newton	10	6	54	2/15	1	13	2	68.3	J.Winston	16	12	160	3/23	2	48	0	145.8
Total	10	6	54	2/15	1	13	2	68.3	Total	16	12	160	3/23	2	48	0	145.8
PASS RECEIVING		TAR	REC	YDS	AVC	G	LG	TD	PASS RECEIVING		TAR	REC	YDS	AV	G	LG	TD
C.McCaffrey		3	3	29	9.7	7	11	1	M.Evans		4	4	48	12.	0	20	0
G.Olsen		1	1	13	13.0	0	13	0	A.Humphries		4	4	32	8.	0	13	1
C.Samuel		3	1	12	12.0	0	12	0	C.Godwin		4	3	71	23.	7	48	1
I.Thomas		1	1	0	0.0	0	0	0	C.Brate		3	1	9	9.	0	9	0
D.Moore		2	0	0	0.0	0	0	0	P.Barber		1	0	0	0.	0	0	0
Total		10	6	54	9.0	0	13	1	Total		16	12	160	13.	3	48	2

<b>Carolina Panthers</b>			Re	egular	Defens	ive Pl	ays				Special Teams					Misc				
	TKL	AST	СОМВ	SK	/ YDS	TFL	Q	IN	PD	FF	FR	TKL	AST	FF	FR	BL	TKL	AST	FF	FR
T.Davis	4	2	6	0	0	1	0	0	0	0	0	0	0	0	0	0	0	0	0	0
J.Bradberry	4	0	4	0	0	0	0	0	0	0	0	0	0	0	0	0	0	0	0	0
D.Jackson	4	0	4	0	0	0	0	0	0	0	0	0	0	0	0	0	0	0	0	0
C.Munnerlyn	3	0	3	0	0	0	0	0	1	0	0	0	0	0	0	0	0	0	0	0
Total	15	2	17	0	0	1	0	0	1	0	0	0	0	0	0	0	0	0	0	0

#### Carolina Panthers vs Tampa Bay Buccaneers 12/2/2018 at Raymond James Stadium

# **First Half Summary**

Tampa Bay Buccaneers			R	egular	Defens	ive Pla	ays					Special Teams					Misc			
	TKL	AST	СОМВ	SK	/ YDS	TFL	QН	IN	PD	FF	FR	TKL	AST	FF	FR	BL	TKL	AST	FF	FR
L.David	2	2	4	1	7	1	1	0	1	0	0	0	0	0	0	0	0	0	0	0
K.Minter	3	0	3	1	8	1	1	0	0	0	0	0	0	0	0	0	0	0	0	0
J.Evans	2	0	2	0	0	0	0	0	0	0	0	0	0	0	0	0	0	0	0	0
A.Taylor	2	0	2	0	0	0	0	0	0	0	0	0	0	0	0	0	0	0	0	0
Total	9	2	11	2	15	2	2	0	1	0	0	0	0	0	0	0	0	0	0	0

Carolina Panthers vs Tampa Bay Buccaneers at Raymond James Stadium **First Quarter Play By Play** 12/2/2018 CAR wins the coin toss and elects to defer. TB elects to Receive, and CAR elects to defend the north goal. G.Gano kicks 65 yards from CAR 35 to end zone, Touchback. Tampa Bay Buccaneers at 15:00 1-10-TB 25 (15:00) J.Winston pass short right to A.Humphries pushed ob at TB 36 for 11 yards (C.Munnerlyn). P1 (14:29) (No Huddle) P.Barber up the middle to TB 39 for 3 yards (W.Horton, K.Short). 1-10-TB 36 (14:04) (No Huddle, Shotgun) J.Winston pass short left to A.Humphries to TB 44 for 5 yards (D.Jackson). 2-7-TB 39 3-2-TB 44 (13:35) (No Huddle, Shotgun) J.Winston pass short left to C.Godwin to CAR 46 for 10 yards (D.Jackson). P2. (13:00) (No Huddle) J. Winston scrambles left end to CAR 40 for 6 yards (W. Horton). 1-10-CAR 46 2-4-CAR 40 (12:27) P.Barber up the middle to CAR 23 for 17 yards (E.Reid). R3 1-10-CAR 23 (11:50) (No Huddle, Shotgun) P.Barber up the middle to CAR 24 for -1 yards (T.Davis, L.Kuechly). 2-11-CAR 24 (11:12) (Shotgun) J.Winston scrambles up the middle to CAR 6 for 18 yards (S.Thompson). R4 1-6-CAR 6 (10:30) P.Barber left end pushed ob at CAR 3 for 3 yards (T.Davis). 2-3-CAR 3 (9:58) (No Huddle, Shotgun) J.Winston pass incomplete short middle to C.Brate (S.Thompson). 3-3-CAR 3 (9:53) (Shotgun) J.Winston pass short left to A.Humphries for 3 yards, TOUCHDOWN. P5 C.Santos extra point is GOOD, Center-G.Sanborn, Holder-B.Anger. PENALTY on CAR-D. Jackson, Defensive Offside, 5 yards, enforced between downs. CAR 0 TB 7, 11 plays, 75 yards, 5:14 drive, 5:14 elapsed C.Santos kicks 60 yards from TB 40 to end zone, Touchback. Carolina Panthers at 9:46 (9:46) (Shotgun) C.Newton left end to CAR 27 for 2 yards (L.David). 1-10-CAR 25 2-8-CAR 27 (9:07) C.Newton sacked at CAR 19 for -8 yards (K.Minter). (8:22) (Shotgun) C.Newton pass deep middle intended for D.Moore INTERCEPTED by A.Adams (L.David) at CAR 36. A.Adams pushed ob at 3-16-CAR 19 CAR 20 for 16 yards (C.Clark). Tampa Bay Buccaneers at 8:11 1-10-CAR 20 (8:11) J. Winston pass incomplete short middle to P.Barber (L.Kuechly).

4-7-CAR 17	(6:44) C.Santos 35 yard field goal is GOOD, Center-G.Sanborn, Holder-B.Anger.
3-9-CAR 19	(7:22) (Shotgun) J.Winston scrambles left end pushed ob at CAR 17 for 2 yards (C.Munnerlyn).
2-10-CAR 20	(6.07) 1. Barber right tacket to CAR 17 for 1 yard (E.Reid).
2-10-CAR 20	(8:07) P.Barber right tackle to CAR 19 for 1 yard (E.Reid).
1 10 0111120	(011) VIVI motor pass meomptee short made to 1 Barber (Birtaberry).

#### CAR 0 TB 10, 4 plays, 3 yards, 1:30 drive, 8:19 elapsed

C.Santos kicks 65 yards from TB 35 to CAR 0. K.Barner to CAR 27 for 27 yards (C.Lynch).

#### Carolina Panthers at 6:41, (1st play from scrimmage 6:36)

	G.Gano extra point is GOOD, Center-J.Jansen, Holder-M.Palardy.	
<u>1-8-TB 8</u>	(4:20) C.Newton pass short right to C.McCaffrey for 8 yards, TOUCHDOWN.	P3
2-2-CAR 39	(5:02) (Shotgun) C.McCaffrey up the middle pushed ob at TB 8 for 53 yards (J.Evans).	R2
<u>1-10-CAR 31</u>	(5:48) (Shotgun) D.Moore left end pushed ob at CAR 39 for 8 yards (R.Smith).	
	PENALTY on TB-A.Taylor, Defensive Pass Interference, 4 yards, enforced at CAR 27 - No Play.	X1
2-10-CAR 27	(5:53) (Shotgun) C.Newton pass incomplete short middle to G.Olsen.	
1-10-CAR 27	(6:36) C.McCaffrey up the middle to CAR 27 for no gain (J.Pierre-Paul, L.David).	

#### $CAR\ 7\ TB\ 10,\ 4\ plays, 73\ yards, 1\ penalty,\ 2:27\ drive, 10:46\ elapsed$

G.Gano kicks 65 yards from CAR 35 to end zone, Touchback.

#### Tampa Bay Buccaneers at 4:14

1-10-TB 25	(4:14) (Shotgun) P.Barber up the middle to TB 35 for 10 yards (T.Davis).	R6
<u>1-10-TB 35</u>	(3:37) (No Huddle, Shotgun) J.Winston pass short right to M.Evans to TB 40 for 5 yards (J.Bradberry).	
2-5-TB 40	(3:06) (No Huddle) P.Barber up the middle to TB 41 for 1 yard (K.Love, E.Reid).	
3-4-TB 41	(2:28) (Shotgun) J.Winston sacked at TB 36 for -5 yards (sack split by K.Love and M.Addison).	

(1:54) B.Anger punts 49 yards to CAR 15, Center-G.Sanborn. K.Barner MUFFS catch, ball out of bounds at CAR 20.

#### Carolina Panthers at 1:43

4-9-TB 36

1-10-CAR 20	(1:43) (Shotgun) C.Newton pass short right to G.Olsen to CAR 33 for 13 yards (I.Johnson).	P4
1-10-CAR 33	(1:05) C.McCaffrey left end pushed ob at CAR 43 for 10 yards (J.Evans).	R5
1-10-CAR 43	(:26) (Shotgun) C.Newton sacked at CAR 36 for -7 vards (L.David).	

#### Carolina Panthers vs Tampa Bay Buccaneers at Raymond James Stadium

END OF QUARTER	Time	First Downs				<b>Efficiencies</b>			
	Score	Poss	R	P	$\mathbf{X}$	T	3 Down	4 Down	
Carolina Panthers	7	5:45	2	2	1	5	0/1	0/0	
Tampa Bay Buccaneers	10	9:15	3	3	0	6	2/4	0/0	

Play By Play	Second Quarter	2/2/2018
Carolina Panthers co		
2-17-CAR 36	(15:00) (Shotgun) C.Newton pass short middle to C.McCaffrey to CAR 46 for 10 yards (G.McCoy).	
3-7-CAR 46	(14:18) (Shotgun) C.Newton pass incomplete short left to C.Samuel.	
4-7-CAR 46	(14:12) M.Palardy punts 54 yards to end zone, Center-J.Jansen, Touchback.	
Tampa Bay Buccar	neers at 14:03	
1-10-TB 20	(14:03) J.Winston pass short left to M.Evans to TB 27 for 7 yards (J.Bradberry, T.Davis).	
2-3-TB 27	(13:29) (Shotgun) J.Winston pass short middle to C.Godwin to CAR 25 for 48 yards (D.Jackson).	P7
1-10-CAR 25	(12:43) R.Jones II left guard to CAR 22 for 3 yards (B.Cox).	
2-7-CAR 22	(12:05) (Shotgun) R.Jones II left guard to CAR 19 for 3 yards (D.Jackson, T.Davis).	
3-4-CAR 19	(11:27) (No Huddle, Shotgun) J.Winston pass short left to A.Humphries to CAR 6 for 13 yards (C.Munnerlyn).	P8
<u>1-6-CAR 6</u>	(10:45) P.Barber up the middle to CAR 4 for 2 yards (J.Peppers).	
2-4-CAR 4	(10:03) (Shotgun) P.Barber up the middle to CAR 1 for 3 yards. FUMBLES, RECOVERED by CAR-L.Kuechly at CAR 0. Touchback.	
Carolina Panthers	at 9:51	
1-10-CAR 20	(9:51) C.McCaffrey right end to CAR 21 for 1 yard (A.Taylor).	
	PENALTY on CAR-T.Moton, Offensive Holding, 10 yards, enforced at CAR 20 - No Play.	
1-20-CAR 10	(9:21) (Shotgun) PENALTY on CAR-C.Newton, False Start, 5 yards, enforced at CAR 10 - No Play.	
1-25-CAR 5	(9:02) (Shotgun) C.Newton pass short middle to C.Samuel to CAR 17 for 12 yards (Dev.Harris).	
2-13-CAR 17	(8:29) (Shotgun) C.Newton pass short left to I.Thomas to CAR 17 for no gain (A.Taylor).	
3-13-CAR 17	(7:47) (Shotgun) C.Newton scrambles right end pushed ob at CAR 18 for 1 yard (W.Gholston).	
4-12-CAR 18	(7:06) M.Palardy punts 55 yards to TB 27, Center-J.Jansen. A.Humphries MUFFS catch, and recovers at TB 23. A.Humphries to TB 23 for no	
Tampa Bay Buccar	gain (K.Barner).	
1-10-TB 23	(6:55) J.Winston pass deep middle to M.Evans to TB 39 for 16 yards (J.Bradberry) [S.Thompson].	P9
1-10-TB 23	(6:30) P.Barber left guard to TB 38 for -1 yards (D.Poe).	1)
2-11-TB 38	(5:47) (Shotgun) J.Winston sacked at TB 30 for -8 yards (E.Obada).	
3-19-TB 30	(5:07) (Shotgun) J.Winston sacked at TB 20 for -10 yards (K.Short).	
4-29-TB 20	(4:29) B.Anger punts 51 yards to CAR 29, Center-G.Sanborn. K.Barner to TB 42 for 29 yards (B.Anger).	
4 2) IB 20	PENALTY on CAR-B.Jacobs, Illegal Block Above the Waist, 10 yards, enforced at CAR 35.	
Carolina Panthers		
1-10-CAR 25	(4:14) (Shotgun) C.Newton scrambles right end pushed ob at CAR 40 for 15 yards (Dev.Harris).	R6
1-10-CAR 40	(3:34) C.McCaffrey right end to CAR 40 for no gain (K.Minter, J.Whitehead).	110
2-10-CAR 40	(2:51) (Shotgun) C.Newton right end to TB 49 for 11 yards (A.Taylor).	R7
1-10-TB 49	(2:08) C.Newton pass short middle to C.McCaffrey to TB 38 for 11 yards (K.Minter).	P8
Two-Minute Warnin		10
1-10-TB 38	(2:00) (Shotgun) C.McCaffrey right guard to TB 25 for 13 yards (L.David; J.Whitehead).	R9
1-10-TB 25	(1:23) (Shotgun) C.Newton pass incomplete deep right to C.Samuel (Dev.Harris).	10
2-10-TB 25	(1:16) (Shotgun) C.Newton pass short left intended for D.Moore INTERCEPTED by J.Elliott at TB 18. J.Elliott pushed ob at CAR 32 for 50 yard	ds
	(C.McCaffrey).	as
Tampa Bay Buccar		
1-10-CAR 32	(1:05) (Shotgun) J.Winston pass incomplete deep left to C.Brate (C.Munnerlyn).	
2-10-CAR 32	(1:01) (Shotgun) J.Winston pass deep right to M.Evans to CAR 12 for 20 yards (J.Bradberry).	P10
	Timeout #1 by TB at 00:51.	
<u>1-10-CAR 12</u>	(:51) (Shotgun) J.Winston pass short left to C.Brate to CAR 3 for 9 yards (T.Davis).	
	Timeout #2 by TB at 00:30.	
2-1-CAR 3	(:30) P.Barber up the middle to CAR 3 for no gain (K.Short).	
	PENALTY on TB-D.Smith, Offensive Holding, 10 yards, enforced at CAR 3 - No Play.	
2-11-CAR 13	(:26) (Shotgun) J.Winston pass incomplete short left to C.Godwin (E.Reid).	
3-11-CAR 13	(:20) (Shotgun) J.Winston pass short right to C.Godwin for 13 yards, TOUCHDOWN.	P11
	C.Santos extra point is GOOD, Center-G.Sanborn, Holder-B.Anger.	_
	CAR 7 TB 17, 5 plays, 32 yards, 0:52 drive, 14:47 elapsed	

#### Carolina Panthers vs Tampa Bay Buccaneers at Raymond James Stadium

1-10-CAR 25 (:13) C.Newton kneels to CAR 24 for -1 yards.

END OF QUARTER	Time	F	irst D	owns		Efficiencies			
	Score	Poss	R	P	$\mathbf{X}$	T	3 Down	4 Down	
Carolina Panthers	7	7:15	3	1	0	4	0/2	0/0	
Tampa Bay Buccaneers	17	7:45	0	5	0	5	2/3	0/0	

Play By Play Third Quarter 12/2/2018

CAR elects to Receive, and TB elects to defend the South goal.

C.Santos kicks 65 yards from TB 35 to end zone, Touchback.

#### Carolina Panthers at 15:00

1-10-CAR 25	(15:00) (Shotgun) C.McCaffrey left end to CAR 27 for 2 yards (A.Taylor).						
2-8-CAR 27	(14:23) (Shotgun) C.Newton pass short middle to D.Moore to CAR 43 for 16 yards (I.Johnson).	P10					
1-10-CAR 43	(13:53) (Shotgun) C.Newton pass short left to D.Moore to TB 45 for 12 yards (R.Smith).	P11					
1-10-TB 45	(13:17) (Shotgun) C.Newton pass incomplete deep middle to C.Samuel (R.Smith).						
2-10-TB 45	(13:11) (Shotgun) C.Newton pass short right to J.Wright to TB 12 for 33 yards (J.Whitehead).	P12					
<u>1-10-TB 12</u>	(12:37) (No Huddle, Shotgun) C.Newton sacked at TB 17 for -5 yards (V.Curry).						
2-15-TB 17	(11:55) (Shotgun) C.Newton pass short right to C.Samuel to TB 9 for 8 yards (J.Whitehead).						
3-7-TB 9	(11:14) (Shotgun) C.Newton pass short left to D.Funchess for 9 yards, TOUCHDOWN NULLIFIED by Penalty.						
	PENALTY on CAR-C.Clark, Offensive Holding, 10 yards, enforced at TB 9 - No Play.						
3-17-TB 19	(11:07) (Shotgun) C.Newton pass incomplete short right to C.McCaffrey.						
4-17-TB 19	(11:02) G.Gano 37 yard field goal is GOOD, Center-J.Jansen, Holder-M.Palardy.						
CAR 10 TB 17, 9 plays, 56 yards, 4:02 drive, 4:02 elapsed							

G.Gano kicks 65 yards from CAR 35 to end zone, Touchback.

#### Tampa Bay Buccaneers at 10:58

1-10-TB 25	(10:58) (Shotgun) J.Winston pass short right to A.Cross to TB 28 for 3 yards (C.Munnerlyn).	
2-7-TB 28	(10:22) (No Huddle, Shotgun) J.Winston pass incomplete short middle to A.Humphries.	
3-7-TB 28	(10:19) (Shotgun) J.Winston pass incomplete deep right to M.Evans.	
	PENALTY on CAR-J.Bradberry, Defensive Pass Interference, 12 yards, enforced at TB 28 - No Play.	X12
<u>1-10-TB 40</u>	(10:15) P.Barber left end to CAR 29 for 31 yards (S.Thompson).	
	PENALTY on TB-C.Brate, Offensive Holding, 10 yards, enforced at TB 40 - No Play.	
1-20-TB 30	(9:54) (Shotgun) J.Winston pass short left to A.Humphries to TB 35 for 5 yards (C.Munnerlyn).	
2-15-TB 35	(9:15) (Shotgun) J.Winston scrambles left end to TB 39 for 4 yards (E.Obada).	
3-11-TB 39	(8:36) (Shotgun) J.Winston pass deep right to C.Godwin pushed ob at CAR 43 for 18 yards (D.Jackson).	P13
<u>1-10-CAR 43</u>	(8:01) P.Barber up the middle to CAR 41 for 2 yards (K.Short, J.Peppers).	
	PENALTY on TB, Offensive Holding, 10 yards, enforced at CAR 43 - No Play.	
1-20-TB 47	(7:39) J.Winston pass incomplete deep middle to B.Wilson.	
	PENALTY on CAR-D. Jackson, Defensive Pass Interference, 52 yards, enforced at TB 47 - No Play.	X14
<u>1-1-CAR 1</u>	(7:29) M.Liedtke reported in as eligible. P.Barber up the middle for 1 yard, TOUCHDOWN.	R15
	C.Santos extra point is GOOD, Center-G.Sanborn, Holder-B.Anger.	

#### CAR 10 TB 24, 6 plays, 75 yards, 2 penalties, 3:35 drive, 7:37 elapsed

C.Santos kicks 66 yards from TB 35 to CAR -1. K.Barner MUFFS catch, and recovers at CAR 0. K.Barner to CAR 8 for 8 yards (J.Watson).

#### Carolina Panthers at 7:23, (1st play from scrimmage 7:17)

1-10-CAR 8	(7:17) (Shotgun) C.McCaffrey left guard to CAR 11 for 3 yards (L.David).	
2-7-CAR 11	(6:51) (Shotgun) C.Newton pass incomplete short right [C.Nassib].	
3-7-CAR 11	(6:44) (Shotgun) C.Newton pass short middle to C.McCaffrey to CAR 26 for 15 yards (L.David).	P13
<u>1-10-CAR 26</u>	(6:13) (No Huddle, Shotgun) C.Newton pass short left to D.Moore pushed ob at CAR 37 for 11 yards (I.Johnson).	P14
<u>1-10-CAR 37</u>	(5:34) (Shotgun) C.Newton pass short left to I.Thomas pushed ob at CAR 48 for 11 yards (R.Smith).	P15
<u>1-10-CAR 48</u>	(4:54) (Shotgun) C.Newton pass short middle to J.Wright pushed ob at TB 41 for 11 yards (L.David).	P16
<u>1-10-TB 41</u>	(4:16) (Shotgun) C.McCaffrey left end to TB 23 for 18 yards (I.Johnson).	R17
<u>1-10-TB 23</u>	(3:44) (No Huddle, Shotgun) C.Samuel right end pushed ob at TB 15 for 8 yards (J.Whitehead).	
2-2-TB 15	(3:09) (Shotgun) C.Newton pass short left to D.Moore to TB 10 for 5 yards (J.Elliott).	P18
<u>1-10-TB 10</u>	(2:29) (Shotgun) C.Newton pass short left to D.Funchess for 10 yards, TOUCHDOWN.	P19
	G.Gano extra point is GOOD, Center-J.Jansen, Holder-M.Palardy.	

#### CAR 17 TB 24, 10 plays, 92 yards, 4:59 drive, 12:36 elapsed

G.Gano kicks 65 yards from CAR 35 to end zone, Touchback.

#### Tampa Bay Buccaneers at 2:24

1-10-TB 25 (2:24) R.Jones II left end to TB 24 for -1 yards (L.Kuechly).

#### Carolina Panthers vs Tampa Bay Buccaneers at Raymond James Stadium

2-11-TB 24 (1:42) (Shotgun) J.Winston sacked at TB 18 for -6 yards (D.Poe).

3-17-TB 18 (:59) (Shotgun) J.Winston pass deep left to C.Brate to TB 36 for 18 yards (D.Jackson, L.Kuechly).

 $\underline{\text{1-10-TB 36}}$  (:22) R.Jones II right guard to TB 33 for -3 yards (L.Kuechly).

END OF QUARTER	Time	F	irst D	owns		Efficiencies		
	Score	Poss	R	P	$\mathbf{X}$	T	3 Down	4 Down
Carolina Panthers	17	9:01	1	9	0	10	1/2	0/0
Tampa Bay Buccaneers	24	5:59	1	2	2	5	2/2	0/0

P16

Play By Play	Fourth Quarter	12/2/2018
Tampa Bay Buccane	ers continued.	
2-13-TB 33	(15:00) (Shotgun) J.Winston scrambles up the middle to CAR 49 for 18 yards (L.Kuechly).	R17
1-10-CAR 49	(14:15) (Shotgun) J.Winston pass incomplete short right to J.Watson (E.Obada).	
2-10-CAR 49	(14:11) (Shotgun) J.Winston pass short right to A.Humphries to CAR 47 for 2 yards (L.Kuechly).	
	PENALTY on TB-M.Evans, Offensive Pass Interference, 10 yards, enforced at CAR 49 - No Play.	
2-20-TB 41	(13:54) (Shotgun) J.Winston pass short left to A.Humphries pushed ob at CAR 39 for 20 yards (E.Reid).	
	PENALTY on TB-C.Benenoch, Offensive Holding, 10 yards, enforced at CAR 46.	
2-17-TB 44	(13:14) (Shotgun) J.Winston pass short middle to C.Godwin to CAR 44 for 12 yards (C.Munnerlyn).	
3-5-CAR 44	(12:36) (Shotgun) J.Winston pass incomplete deep left to M.Evans.	
	Penalty on TB-M.Evans, Offensive Pass Interference, declined.	
4-5-CAR 44	(12:31) B.Anger punts 31 yards to CAR 13, Center-G.Sanborn, fair catch by K.Barner.	
Carolina Panthers a	at 12:24	
1-10-CAR 13	(12:24) (Shotgun) C.Newton pass short left to C.McCaffrey pushed ob at CAR 12 for -1 yards (J.Elliott).	
2-11-CAR 12	(11:57) (No Huddle, Shotgun) C.Newton pass short right to C.Samuel to CAR 43 for 31 yards (J.Whitehead).	P20
1-10-CAR 43	(11:25) (No Huddle, Shotgun) D.Moore right end to TB 44 for 13 yards (J.Whitehead).	R21
1-10-TB 44  Tampa Bay Buccan	(10:49) (No Huddle, Shotgun) C.Newton pass short left intended for J.Wright INTERCEPTED by A.Adams [G.McCoy] at TB 29. A.Adams rat ob at TB 29 for no gain.	n
1-10-TB 29	(10:43) (Shotgun) J.Winston pass short middle to A.Humphries to TB 40 for 11 yards (M.Adams).	P18
1-10-TB 40	(10:10) P.Barber right guard to TB 38 for -2 yards (D.Poe).	110
2-12-TB 38	(9:39) (No Huddle, Shotgun) J.Winston pass incomplete short right to M.Evans (L.Kuechly).	
3-12-TB 38	(9:36) (Shotgun) J.Winston pass short left to C.Brate to TB 47 for 9 yards (C.Munnerlyn, T.Davis).	
4-3-TB 47	(8:54) B.Anger punts 53 yards to end zone, Center-G.Sanborn, Touchback.	
Carolina Panthers a		
1-10-CAR 20	(8:44) (Shotgun) C.McCaffrey up the middle to CAR 22 for 2 yards (J.Pierre-Paul, V.Vea).	
2-8-CAR 22	(8:14) (No Huddle, Shotgun) C.Newton pass short middle to C.McCaffrey to CAR 24 for 2 yards (L.David).	
3-6-CAR 24	(7:34) (Shotgun) C.Newton pass deep left to C.Samuel pushed ob at CAR 48 for 24 yards (J.Elliott).	P22
1-10-CAR 48	(7:09) (No Huddle, Shotgun) C.Newton pass incomplete short right to C.Samuel (Dev.Harris).	
2-10-CAR 48	(7:04) (Shotgun) C.Newton pass short middle to D.Moore to TB 46 for 6 yards (J.Whitehead).	
	PENALTY on TB-J.Pierre-Paul, Defensive Offside, 5 yards, enforced at CAR 48 - No Play.	
2-5-TB 47	(6:36) (Shotgun) C.Newton pass short middle to C.Samuel to TB 37 for 10 yards (L.David).	P23
1-10-TB 37	(5:58) (Shotgun) C.Newton right end to TB 32 for 5 yards (Dev.Harris).	
2-5-TB 32	(5:19) (Shotgun) C.Newton pass deep middle intended for C.Samuel INTERCEPTED by A.Adams [G.McCoy] at TB 14. A.Adams to TB 19 fo yards (C.Samuel).	or 5
Tampa Bay Buccan	eers at 5:11	
1-10-TB 19	(5:11) P.Barber right tackle to TB 24 for 5 yards (S.Thompson, M.Adams).	
2-5-TB 24	(4:25) (Shotgun) J.Winston pass incomplete short left to A.Humphries.	
3-5-TB 24 4-5-TB 24	(4:22) (Shotgun) J.Winston pass incomplete short right to C.Brate.  Tampa Bay challenged the incomplete pass ruling, and the play was Upheld. The ruling on the field stands. (Timeout #1.)  (4:17) B.Anger punts 55 yards to CAR 21, Center-G.Sanborn. K.Barner to CAR 21 for no gain (B.Wilson).	
Carolina Panthers a		
1-10-CAR 21	(4:07) (Shotgun) C.Newton pass short right to C.McCaffrey pushed ob at CAR 26 for 5 yards (A.Taylor).	
2-5-CAR 26	(4:02) (Shotgun) C.McCaffrey up the middle to CAR 31 for 5 yards (L.David).	R24
1-10-CAR 31	(3:34) (Shotgun) C.Newton pass deep right to I.Thomas ran ob at TB 49 for 20 yards.	P25
1-10-TB 49	(3:27) (Shotgun) C.Newton pass short right to C.McCaffrey to TB 44 for 5 yards (L.David).	
2-5-TB 44	(2:57) (No Huddle, Shotgun) C.Newton pass incomplete short left to D.Funchess (A.Taylor).	
	Timeout #1 by CAR at 02:51.	
3-5-TB 44	(2:51) (Shotgun) C.Newton sacked at TB 48 for -4 yards (J.Pierre-Paul).	
	Timeout #2 by CAR at 02:25.	
4-9-TB 48	(2:25) (Shotgun) C.Newton pass incomplete deep middle to D.Funchess.	
Tampa Bay Buccan		
1-10-TB 48	(2:21) P.Barber up the middle to TB 48 for no gain (T.Davis).	

#### Carolina Panthers vs Tampa Bay Buccaneers at Raymond James Stadium

Timeout #3 by CAR at 02:13. (2:13) M.Liedtke reported in as eligible. P.Barber up the middle to CAR 49 for 3 yards (S.Thompson). 2-10-TB 48 Two-Minute Warning 3-7-CAR 49 (2:00) P.Barber left tackle to CAR 49 for no gain (K.Short). 4-7-CAR 49 (1:13) (Punt formation) PENALTY on TB, Delay of Game, 5 yards, enforced at CAR 49 - No Play. (1:13) B.Anger punts 28 yards to CAR 26, Center-G.Sanborn, downed by TB-J.Rodgers. 4-12-TB 46 Carolina Panthers at 1:05 1-10-CAR 26 (1:05) (Shotgun) C.Newton pass short right to I.Thomas to CAR 35 for 9 yards (J.Elliott). 2-1-CAR 35 (:44) (No Huddle, Shotgun) C.Newton pass short right to C.McCaffrey to CAR 35 for no gain (L.David). 3-1-CAR 35 (:22) C.Newton pass short right to C.Samuel ran ob at CAR 38 for 3 yards. P26 (:20) (Shotgun) C.Newton pass short right to I.Thomas pushed ob at CAR 44 for 6 yards (A.Adams). 1-10-CAR 38 Timeout #2 by TB at 00:13. 2-4-CAR 44 (:13) (Shotgun) C.Newton pass incomplete deep right to D.Moore [C.Nassib].

X27

Carolina Panthers 17 8:05 2 5 1 8 2/3	END OF QUARTER		Time	F.	irst D	owns		Effici	encies
		Score	Poss	R	P	X	T	3 Down	4 Down
Tampa Bay Buccaneers 24 6:55 1 1 0 2 0/4	Carolina Panthers	17	8:05	2	5	1	8	2/3	0/1
1 umpu 2 uj 2 uceumeers 2. viet 1 1 v 2 vii.	Tampa Bay Buccaneers	24	6:55	1	1	0	2	0/4	0/0

(:06) (Shotgun) C.Newton pass incomplete deep middle to D.Funchess (Dev.Harris). PENALTY on TB-J.Pierre-Paul, Defensive Offside, 5 yards, enforced at CAR 44 - No Play.

(:00) (Shotgun) T.Heinicke pass incomplete deep right to D.Moore (Dev.Harris) [J.Pierre-Paul].

3-4-CAR 44

<u>1-10-CAR 49</u>

#### **Miscellaneous Statistics Report**

# Carolina Panthers vs Tampa Bay Buccaneers 12/2/2018 at Raymond James Stadium

#### **Ten Longest Plays for Carolina Panthers**

Yards	Qtr	Play Start	Play Description
53	1	2-2-CAR 39	(5:02) (Shotgun) C.McCaffrey up the middle pushed ob at TB 8 for 53 yards (J.Evans).
33	3	2-10-TB 45	(13:11) (Shotgun) C.Newton pass short right to J.Wright to TB 12 for 33 yards (J.Whitehead).
31	4	2-11-CAR 12	(11:57) (No Huddle, Shotgun) C.Newton pass short right to C.Samuel to CAR 43 for 31 yards (J.Whitehead).
24	4	3-6-CAR 24	(7:34) (Shotgun) C.Newton pass deep left to C.Samuel pushed ob at CAR 48 for 24 yards (J.Elliott).
20	4	1-10-CAR 31	(3:34) (Shotgun) C.Newton pass deep right to I.Thomas ran ob at TB 49 for 20 yards.
18	3	1-10-TB 41	(4:16) (Shotgun) C.McCaffrey left end to TB 23 for 18 yards (I.Johnson).
16	3	2-8-CAR 27	(14:23) (Shotgun) C.Newton pass short middle to D.Moore to CAR 43 for 16 yards (I.Johnson).
15	2	1-10-CAR 25	(4:14) (Shotgun) C.Newton scrambles right end pushed ob at CAR 40 for 15 yards (Dev.Harris).
15	3	3-7-CAR 11	(6:44) (Shotgun) C.Newton pass short middle to C.McCaffrey to CAR 26 for 15 yards (L.David).
13	1	1-10-CAR 20	(1:43) (Shotgun) C.Newton pass short right to G.Olsen to CAR 33 for 13 yards (I.Johnson).

#### **Ten Longest Plays for Tampa Bay Buccaneers**

Yards	Qtr	Play Start	Play Description
48	2	2-3-TB 27	(13:29) (Shotgun) J.Winston pass short middle to C.Godwin to CAR 25 for 48 yards (D.Jackson).
20	2	2-10-CAR 32	(1:01) (Shotgun) J.Winston pass deep right to M.Evans to CAR 12 for 20 yards (J.Bradberry).
18	1	2-11-CAR 24	(11:12) (Shotgun) J.Winston scrambles up the middle to CAR 6 for 18 yards (S.Thompson).
18	3	3-11-TB 39	(8:36) (Shotgun) J.Winston pass deep right to C.Godwin pushed ob at CAR 43 for 18 yards (D.Jackson).
18	3	3-17-TB 18	(:59) (Shotgun) J.Winston pass deep left to C.Brate to TB 36 for 18 yards (D.Jackson, L.Kuechly).
18	4	2-13-TB 33	(15:00) (Shotgun) J.Winston scrambles up the middle to CAR 49 for 18 yards (L.Kuechly).
17	1	2-4-CAR 40	(12:27) P.Barber up the middle to CAR 23 for 17 yards (E.Reid).
16	2	1-10-TB 23	(6:55) J.Winston pass deep middle to M.Evans to TB 39 for 16 yards (J.Bradberry) [S.Thompson].
13	2	3-4-CAR 19	(11:27) (No Huddle, Shotgun) J.Winston pass short left to A.Humphries to CAR 6 for 13 yards (C.Munnerlyn).
13	2	3-11-CAR 13	(:20) (Shotgun) J.Winston pass short right to C.Godwin for 13 yards, TOUCHDOWN.

Touchdown Sco	ring Information	Offense	Defense	<b>Special Teams</b>
VISITOR	Carolina Panthers	2	0	0
HOME	Tampa Bay Buccaneers	3	0	0

#### **Player Scoring Information**

Club	Player	TD	Rush TD	Rec K	O TD	Punt In	t TD	Fum TD	Misc TD	FG	ХP	2Pt Rush	2Pt Rec	Sfty	Points
CAR	C.McCaffrey	0	0	1	0	0	0	0	0	0	0	0	0	0	6
CAR	D.Funchess	0	0	1	0	0	0	0	0	0	0	0	0	0	6
CAR	G.Gano	0	0	0	0	0	0	0	0	1	2	0	0	0	5
TB	P.Barber	0	1	0	0	0	0	0	0	0	0	0	0	0	6
TB	A.Humphries	0	0	1	0	0	0	0	0	0	0	0	0	0	6
TB	C.Godwin	0	0	1	0	0	0	0	0	0	0	0	0	0	6
TB	C.Santos	0	0	0	0	0	0	0	0	1	3	0	0	0	6

Possession Detail	First Half		Second	Half	Game			
	Visitor	Home	Visitor	Home	Visitor	Home		
Largest Lead	0	10	0	14	0	14		
Drives Leading	0	5	0	5	0	10		
Time of Possession Leading	0:00	11:46	0:00	12:54	0:00	24:40		
Largest Deficit	-10	0	-14	0	-14	0		
Drives Trailing	6	0	6	0	12	0		
Time of Possession Trailing	13:00	0:00	17:06	0:00	30:06	0:00		
Times Score Tied Up		0		0		0		
Lead Changes		1		0		1		

#### **Playtime Percentage**

Percent of playtime per player on offense, defense and special teams

Carolina Panthers Tampa Bay Buccaneers

Offense Defense Special Teams Offense Defense Special Teams



# UPDATED PLAYER BIOGRAPHIES

# **QUARTERBACKS**



# TAYLOR HEINICKE

tt: 6-1 Wt: 210 Exp: 3

Old Dominion Aqd: WV '18 (Hou)

Career GP/GS: (5/0) [0/0]



# Cam **NEWTON**

Ht: 6-5 Auburn

Wt: 245

Exp: 8 Aqd: D1 '11

Career GP/GS: (121/120) [7/7]

#### **HEINICKE CAREER STATISTICS**

YR	Team	GP/GS	ATT	CMP	PCT	YDS	TD	INT	LNG	RSH	YDS	TD	RTG :	SK/YDS
2017	Houston	1/0	1	1	100.0	10	0	0	10	1	2	0	108.3	1/16
2018	Carolina	4/0	1	3	33.3	13	0	0	13	2	-2	0	47.9	0/0
Total		5/0	2	4	50.0	23	0	0	13	3	0	0	89.6	1/16

## NEWTON CAREER STATISTICS YR Team GP/GS ATT CMP PCT YDS

YR	Team	GP/GS	ATT	CMP	PCT	YDS	TD	INT	LNG	RSH	YDS	TD	RTG	SK/YDS
2011	Carolina	16/16	517	310	60.0	4051	21	17	91	126	706	14	84.5	35/260
2012	Carolina	16/16	485	280	57.7	3869	19	12	82	127	741	8	86.2	36/244
2013	Carolina	16/16	473	292	61.7	3379	24	13	79	111	585	6	88.8	43/336
2014	Carolina	14/14	448	262	58.5	3127	18	12	51	103	539	5	82.1	38/300
2015	Carolina	16/16	495	296	59.8	3837	35	10	74	132	636	10	99.4	33/284
2016	Carolina	15/14	510	270	52.9	3509	19	14	88	90	359	5	75.8	36/277
2017	Carolina	16/16	492	291	59.1	3302	22	16	64	139	754	6	80.7	35/242
2018	Carolina	12/12	400	278	69.5	2999	24	11	82	91	450	4	99.8	24/180
Total		121/120	3820	2279	59 7	28073	182	105	91	919	4770	58	86.8	280/2123

#### 2018 GAME-BY-GAME

ZUIU UAINL	ו ט־	-un	141 L									
	P/S	ATT	COMP	YDS	PCT	TD	INT	LG	SACK (YDS)	RATING	RUSH	YDS
09-09 DALLAS				DID NO	T PLAY							
09-16 at Atlanta				DID NO	T PLAY							
09-23 CINCINNATI				DID NO	T PLAY							
10-07 NEW YORK GIANTS				DID NO	T PLAY							
10-14 at Washington				DID NO	T PLAY							
10-21 at Philadelphia				DID NO	T PLAY							
10-28 BALTIMORE	P	1	1	13	100.0	0	0	13	0 (0)	118.8	0	0
11-04 TAMPA BAY				DID NO	T PLAY							
11-08 at Pittsburgh	Р	0	0	0	-	0	0	0	0 (0)	-	0	0
11-18 at Detroit	Р	1	0	0	0.0	0	0	0	0 (0)	39.6	0	0
11-25 SEATTLE				DID NO	T PLAY							
12-2 at Tampa Bay	P	1	0	0	0.0	0	0	0	0 (0)	39.6	0	0
TOTALS	4/0	3	1	13	50.0	0	0	13	0 (0)	47.9	0	0

#### ADDITIONAL STATISTICS

**RECEIVING:** 2011 (1 rec-27 yds); 2012 (0 rec-6 yds).

#### **SINGLE-GAME CAREER HIGHS**

PASS ATTEMPTS	52	vs. Philadelphia (10/12/17)
PASS COMPLETIONS	32	at Atlanta (9/16/18)
COMPLETION PCT (min 20)	84.0	at Tennessee (11/15/15)
PASSING YARDS	432	vs. Green Bay (9/18/11)
PASSING TDS	5	3x, last at New York Giants (12/20/15)
INTERCEPTIONS	4	2x, last at Tampa Bay (12/2/18)
LONG PASS	91t	vs. Tampa Bay (12/24/11)
RUSH ATTEMPTS	17	at Cincinnati (10/12/14)
RUSHING YARDS	116	vs. Atlanta (12/9/12)
RUSHING TDS	3	at Tampa Bay (12/4/11)
LONG RUSH	72t	vs. Atlanta (12/19/12)
TOTAL RUSH/PASS YARDS	440	2x, last at New York Giants (12/20/15)
TOTAL RUSH/PASS TDS	5	3x, last at New York Giants (12/20/15)

#### 2018 GAME-BY-GAME

	P/S	ATT	COMP	YDS	PCT	TD	INT	LG	SACK (YDS)	RATING	ATT	YDS	TD
09-09 DALLAS	1/1	26	17	161	65.4	0	0	19	3 (15)	82.4	13	58	1
09-16 at Atlanta	1/1	45	32	335	71.1	3	1	51	2 (17)	105.3	5	42	0
09-23 CINCINNATI	1/1	24	15	150	62.5	2	0	27	1(3)	108.0	10	36	2
10-07 NEW YORK GIANTS	1/1	35	21	237	60.0	2	2	27	1 (5)	75.5	8	29	0
10-14 at Washington	1/1	40	27	275	67.5	2	1	23	1 (6)	93.2	9	43	0
10-21 at Philadelphia	1/1	39	25	269	64.1	2	0	35	2 (19)	101.3	7	49	0
10-28 BALTIMORE	1/1	29	21	219	72.4	2	0	33	0 (0)	116.9	10	52	1
11-04 TAMPA BAY	1/1	25	19	247	76.0	2	0	32	2 (19)	133.3	11	33	0
11-08 at Pittsburgh	1/1	29	23	193	79.3	2	1	25	5 (46)	103.0	2	10	0
11-18 at Detroit	1/1	37	25	357	67.6	3	1	82	3 (26)	114.4	2	2	0
11-25 SEATTLE	1/1	30	25	83.3	256	2	1	38	0(0)	110.6	8	63	0
12-2 at Tampa Bay	1/1	41	28	300	68.3	2	4	33	4 (24)	66.2	6	33	0
TOTALS	12/12	400	278	2999	69.5	24	11	82	24 (180)	99.8	91	450	4

#### **2018 NOTES**

**at ATLANTA (9/16/18):** Completed a career-high 32 passes on 45 attempts, tallying 335 passing yards, three touchdowns and one interception.

vs CINCINNATI (9/23/18): Recorded four total touchdowns, two passing and two rushing, marking his 16th career four-touchdown game and sixth career game with two rushing touchdowns...Third career regular season game with two rushing/two passing TDs, ranking second in NFL history.

**vs NEW YORK GIANTS (10/7/18):** Rushed for 29 yards, bringing career total to 4,485 career rushing yards, the most ever by a quarterback with a single franchise.

at PHILADELPHIA (10/21/18): Led 17th career game-winning drive to cap 21-point fourth quarter comeback.

**vs BALTIMORE (10/28/18):** Rushed for a team-high 52 yards and one touchdown, tying Jonathan Stewart (58) for second in franchise history in total touchdowns scored (rushing, receiving, returns).

**at PITTSBURGH (11/8/18):** Marked eighth consecutive game with at least two passing touchdowns, breaking the franchise record of seven games set by Steve Beuerlein in 1999.

#### (NEWTON CONTINUED)

at DETROIT (11/18/18): Fifth-straight game with a passer rating of 100 or better, setting a new franchise record.

vs SEATTLE (11/25/18): Went 14-14 in passing in the first half, marking the most completions without an incompletion in a first half in franchise history...Set franchise record with 16 straight completions dating back to Detroit game...Marked sixth-straight game with a passer rating of 100 or better, extending his franchise record.

#### **NFL RANKINGS**

- 58 rushing touchdowns are the most by a quarterback since the 1970 NFL-AFL merger
- Only active player to lead an NFL franchise in both career touchdown passes (182) and rushing touchdowns (58).
- Ranks third all-time in rushing yards by a quarterback in NFL history with 4,770 yards, trailing only Michael Vick (6,109) and Randall Cunningham (4,928).
- His 4,770 rushing yards are the most by a quarterback with a single franchise all-time.
- 58 rushing touchdowns are the second-most by any player in the NFL since entering the league in 2011.
- Holds NFL record for rushing first downs by a quarterback (354), previously held by Michael Vick (343).
- First player in NFL history to have at least 25,000 passing yards and 4,000 rushing yards in first seven seasons.
- Only player in NFL history to have at least six seasons with 3,000 or more passing yards and 500 or more rushing yards at any point in a career.
- One of three players in NFL history, along with Peyton Manning (Indianapolis Colts, 1998-2004) and Andy Dalton (Cincinnati Bengals, 2011-17) to have at least 3,000 passing yards in each of the first seven seasons.
- In 2015, became the first player in NFL history with at least 30 passing touchdowns (35) and 10 rushing touchdowns (10) in a single season.
- Became the first player in NFL history with 300 or more passing yards, five or more passing touchdowns and 100 or more rushing yards in a single game at New York Giants (12/20/15).
- One of two quarterbacks (Michael Vick) in NFL history with three 700-yard rushing seasons in a career.
- Established a single-season NFL record for rushing touchdowns by a quarter-back with 14 in 2011.
- Holds NFL record for most career games with at least one passing touchdown and one rushing touchdown with 39 games.
- Has recorded six games with at least three passing touchdowns and one rushing touchdown, tied for most in NFL history.
- Has recorded three regular season games and one playoff game with at least two passing touchdowns and two rushing touchdowns, ranking second in NFL history behind Steve Young's four games.
- Holds NFL record with four career games with at least 200 passing yards, multiple touchdown passes, 80 rushing yards and a touchdown run.
- 35 combined touchdowns (21 passing, 14 rushing) in 2011 were the most by a rookie quarterback in NFL history.
- In 2011, became the first player in NFL history to pass for 4,000 yards and rush for at least 500 yards in a single season.

#### **FRANCHISE RANKINGS**

- Panthers' all-time leader in passing yards (28,073), passing touchdowns (182), pass attempts (3,820), pass completions (2,279), 300-yard passing games (19) and wins by a quarterback (68).
- 58 rushing touchdowns are the most in franchise history.
- Became first player in Panthers history to be selected as AP NFL Most Valuable Player in 2015.
- Holds franchise single-game records for passing yards with 432 (vs. Green Bay 9/18/11)...Passer rating with 153.3 (vs. Atlanta 12/13/15)...Longest completion with a 91-yard touchdown to wide receiver Brandon LaFell (vs. Tampa Bay 12/24/11).
- 181 consecutive passes without an interception are the most in team history, breaking the previous record of 176 attempts, also set by Newton...Streak began in first quarter at New Orleans (12/6/15) and ended in the fourth quarter at Denver (9/8/16).
- Set a team record with a 7.98-yard average passing gain in 2012, surpassing the previous mark of 7.94 yards by Jake Delhomme in 2008.
- Set the team record for the lowest interception percentage of 2.02 percent in 2015
- Holds every franchise single-game, season and career rushing record for a quarterback, including yards, rushing average, touchdowns and longest rush.
- His 61.73 completion percentage in 2013 ranks as the second-highest completion percentage in team history behind Steve Beuerlein's record 62.97 in 1998.
- Ranks third in franchise history with 4,770 rushing yards.

#### POSTSEASON FRANCHISE RANKINGS

- Set the franchise postseason record for most passing yards in a single-game with 349 yards at New Orleans (1/7/18)...Completed 24 passes in that same game, tying Jake Delhomme (at Chicago, 1/15/06) for the most completions in a single game.
- Holds Panthers' record for most completions in postseason history with 134.

#### **HONORS**

- AP NFL MVP (2015)
- AP Offensive Player of the Year (2015)
- AP First-Team All-Pro (2015)
- 3x Pro Bowl (2015, 2013, 2011)
- 8x NFC Offensive Player of the Week (2018: 7; 2017: 10; 2015: 9, 11, 13, 15, 17; 2011: 13)
- PFWA MVP (2015)
- PFWA Offensive Player of the Year (2015)
- PFWA AII-NFL (2015)
- PFWA AII-NFC (2015)
- Sporting News Offensive Player of the Year (2015)
- Sporting News All-Pro (2015)
- Sports Illustrated MVP (2015)
- Maxwell Club Player of the Year (2015)
- AP Offensive Rookie of the Year (2011)
- Pepsi NFL Rookie of the Year (2011)
- NFL 101 NFC Offensive Player of the Year (2011)
- Pro Football Weekly/PFWA All-Rookie (2011)
- Pro Football Weekly/PFWA Rookie of the Year (2011)
- Sporting News Rookie of the Year (2011)
- Sports Illustrated Offensive Rookie of the Year (2011)
- NFC Offensive Rookie of the Month (2011 September)

# **RUNNING BACKS**



# Alex **ARMAH**

Ht: 6-2 Wt: 255 Exp: 2 West Georgia Aqd: D6 '17

Career GP/GS: (21/1) [1/0]

#### ARMAH CAREER STATISTICS

YR	Team	G/GS	RSH	YDS	AVG	LNG	TD	REC	YDS	AVG	LNG	TD
2017	Carolina	9/0	0	0	-	-	0	0	0	-	-	0
2018	Carolina	12/1	7	14	2.0	4	2	0	0	-	-	0
Total		21/1	7	14	2.0	4	2	0	0	-	-	0

#### SINGLE-GAME CAREER HIGHS

RUSH ATTEMPTS2at Pittsburgh (11/8/18)RUSHING YARDS4vs. New York Giants (10/7/18)LONG RUSH4vs. New York Giants (10/7/18)RUSHING TDS12x, last vs. Tampa Bay (11/4/18)

#### 2018 GAME-BY-GAME

		RUS	HING			RECEIVING					
	P/S	NO	YDS	AVG	LG	TD	NO	YDS	AVG	LG	TD
09-09 DALLAS	P	1	1	1.0	1	1	0	0	-	-	0
09-16 at Atlanta	P	1	4	4.0	4	0	0	0	-	-	0
09-23 CINCINNATI	P	1	1	1.0	1	0	0	0	-	-	0
10-07 NEW YORK GIANTS	S	1	4	4.0	4	0	0	0	-	-	0
10-14 at Washington	P	0	0	-	-	0	0	0	-	-	0
10-21 at Philadelphia	P	0	0	-	-	0	0	0	-	-	0
10-28 BALTIMORE	P	0	0	-	-	0	0	0	-	-	0
11-04 TAMPA BAY	P	1	1	1.0	1	1	0	0	-	-	0
11-08 at Pittsburgh	P	2	3	1.5	3	0	0	0	-	-	0
11-18 at Detroit	P	0	0	-	-	0	0	0	-	-	0
11-25 SEATTLE	P	0	0	-	-	0	0	0	-	-	0
12-2 at Tampa Bay	P	0	0	-	-	0	0	0	-	-	0
TOTALS 12/1 7 14 2.0 4						2	0	0	0	0	0

#### **2018 NOTES**

vs DALLAS (9/9/18): Recorded first career rushing attempt in the fourth quarter and scored on a one-yard run, becoming just second Panther in franchise history to score TD on first career rush (Richie Brockel, 2011).

vs TAMPA BAY (11/4/18): Rushed one time for a one-yard touchdown, his second score of the season.



# CAMERON ARTIS-PAYNE

lt: 5-10 Wt: 215 Exp

Auburn Aqd: Db5 '15

Career GP/GS: (28/3) [2/0]

#### ARTIS-PAYNE CAREER STATISTICS

YR	Team	GP/GS	RSH	YDS	AVG	LNG	TD	REC	YDS	AVG	LNG	TD
2015	Carolina	7/0	45	183	4.1	31	1	5	58	11.6	20	0
2016	Carolina	3/3	36	144	4.0	14	2	1	11	11.0	11	0
2017	Carolina	13/0	18	95	5.3	43	1	1	2	2.0	2	0
2018	Carolina	5/0	1	1	1.0	1	0	0	0	-	-	0
Total		28/3	100	423	4.2	43	4	7	71	10.1	20	0

#### SINGLE-GAME CAREER HIGHS

RUSH ATTEMPTS	18	vs. Tampa Bay (10/10/16)
RUSHING YARDS	85	vs. Tampa Bay (10/10/16)
LONG RUSH	43	vs. Miami (11/13/17)
RUSHING TDS	2	vs. Tampa Bay (10/10/16)
RECEPTIONS	2	2x, last vs. Tampa Bay (1/3/15)
RECEIVING YARDS	34	at New York Giants (12/20/15)

#### 2018 GAME-BY-GAME

		RUS	HING			REC	EIVIN				
	P/S	NO	YDS	AVG	LG	TD	NO	YDS	AVG	LG	TD
09-09 DALLAS				INACT	IVE						
09-16 at Atlanta	Р	0	0	-	-	0	0	0	-	-	0
09-23 CINCINNATI	Р	0	0	-	-	0	0	0	-	-	0
10-07 NEW YORK GIANTS				INACT	IVE						
10-14 at Washington				INACT	IVE						
10-21 at Philadelphia				INACT	IVE						
10-28 BALTIMORE				INACT	IVE						
11-04 TAMPA BAY				INACT	IVE						
11-08 at Pittsburgh				INACT	IVE						
11-18 at Detroit	Р	1	1	1.0	1	0	0	0	-	-	0
11-25 SEATTLE	Р	0	0	-	-	0	0	0	-	-	0
12-2 at Tampa Bay	Р	0	0	-	-	0	0	0	-	-	0
TOTALS	5/0	1	1	-	1	0	0	0	0	0	0



# Kenjon BARNER

Ht: 5-9 Wt: 195 Exp: 5 Oregon Aqd: WV '18 (NE) Career GP/GS: (51/1) [4/0]

#### **BARNER CAREER STATISTICS**

2015       Philadelphia 10/0       28       124       4.4       19       0       9       22       2         2016       Philadelphia 13/0       27       129       4.8       19       2       5       42       8         2017       Philadelphia 13/1       16       57       3.6       18       1       5       56       1         2018       New England 5/0       19       71       3.7       11       0       0       0       -         2018       Carolina       1/0       0       0       -       -       0       0       0	YR	Team	GP/GS	RSH	YDS	AVG	LNG	TD	REC	YDS	AVG	LNG	TD
2016       Philadelphia 13/0       27       129       4.8       19       2       5       42       8         2017       Philadelphia 13/1       16       57       3.6       18       1       5       56       1         2018       New England 5/0       19       71       3.7       11       0       0       0       -         2018       Carolina       1/0       0       0       -       -       0       0       0       -	2013	Carolina	9/0	6	7	1.2	2	0	2	7	3.5	5	0
2017 Philadelphia 13/1       16       57       3.6       18       1       5       56       1         2018 New England 5/0       19       71       3.7       11       0       0       0       -         2018 Carolina       1/0       0       0       -       -       0       0       0       -	2015	Philadelphia	10/0	28	124	4.4	19	0	9	22	2.4	12	0
2018 New England 5/0 19 71 3.7 11 0 0 0 - 2018 Carolina 1/0 0 0 0 0 0 -	2016	Philadelphia	13/0	27	129	4.8	19	2	5	42	8.4	15	0
2018 Carolina 1/0 0 0 0 0 0 -	2017	Philadelphia	13/1	16	57	3.6	18	1	5	56	11.2	22	0
	2018	New England	5/0	19	71	3.7	11	0	0	0	-	-	0
Totals 51/1 77 317 4.1 58 3 21 127 6	2018	Carolina	1/0	0	0	-	-	0	0	0	-	-	0
101.013 0171 77 017 4.1 00 0 21 127 0	Totals		51/1	77	317	4.1	58	3	21	127	6.1	54	0

#### SINGLE-GAME CAREER HIGHS

**RUSHING YARDS** 42 2x, last vs. Pittsburgh (9/25/16) **RUSHING TDS** 1 2x, last at New York Giants (11/6/16) 2x, last vs. Cleveland (9/11/16) LONG RUSH 19 **RECEPTIONS** 5 at New York Giants (1/3/16) **RECEIVING YARDS** 25 at Baltimore (12/18/16) LONG RECEPTION at Dallas (11/19/17)

#### 2018 GAME-BY-GAME

		RUS	HING		RECEIVING						
	P/S	NO	YDS	AVG	LG	TD	NO	YDS	AVG	LG	TD
11-18 at Detroit	Р				INA	CTIVE					
11-25 SEATTLE	Р				INA	CTIVE					
12-2 at Tampa Bay	Р	0	0	-	-	0	0	0	-	-	0
TOTALS	1/0	0	0	0	0	0	0	0	0	0	0



# CHRISTIAN McCAFFREY

Ht: 5-11 Wt: 205 Exp: 2
Stanford Aqd: D1 '17

Career GP/GS: (28/22) [1/1]

#### McCAFFREY CAREER STATISTICS

YR	Team	G/GS	RSH	YDS	AVG	LNG	TD	REC	YDS	AVG	LNG	TD
2017	Carolina	16/10	117	435	3.7	40	2	80	651	8.1	37	5
2018	Carolina	12/12	163	863	5.3	59	5	80	663	8.3	38	6
Total		28/22	280	1298	4.6	45	7	160	1314	8.2	37	11

#### **Punt Return Stats**

YR	Team	No.	Yds.	Avg.	FC	Long	TD
2017	Carolina	22	162	7.4	9	25	0
2018	Carolina	0	0	-	-	-	0
Total		22	162	7.4	9	25	0

#### SINGLE-GAME CAREER HIGHS

TOTAL SCRIMMAGE YARDS	237	vs. Seattle (11/25/18)
RUSH ATTEMPTS	28	vs. Cincinnati (9/23/18)
RUSHING YARDS	184	vs. Cincinnati (9/23/18)
LONG RUSH	59	vs. Seattle (11/25/18)
RUSHING TDS	2	vs. Tampa Bay (11/4/18)
RECEPTIONS	14	at Atlanta (9/16/18)
RECEIVING YARDS	112	vs. Seattle (11/25/18)
LONG RECEPTION	38	vs. Seattle (11/25/18)
RECEIVING TDS	2	at Pittsburgh (11/8/18)
PUNT RETURN LONG	25	vs. Philadelphia (10/12/17)
KICKOFF RETURN LONG	21	at New England (10/1/17)

#### 2018 GAME-BY-GAME

		RUS	HING		RECEIVING						
	P/S	NO	YDS	AVG	LG	TD	NO	YDS	AVG	LG	TD
09-09 DALLAS	S	10	50	5.0	15	0	6	45	7.5	14	0
09-16 at Atlanta	S	8	37	4.6	11	0	14	102	7.3	28	0
09-23 CINCINNATI	S	28	184	6.6	45	0	2	10	5.0	11	0
10-07 NEW YORK GIANTS	S	17	58	3.4	14	0	5	35	7.0	18	1
10-14 at Washington	S	8	20	2.5	9	0	7	46	6.6	15	0
10-21 at Philadelphia	S	7	29	4.1	15	0	6	51	8.5	22	0
10-28 BALTIMORE	S	14	45	3.2	12	1	4	11	2.8	8	1
11-04 TAMPA BAY	S	17	79	4.6	35	2	5	78	15.6	23	0
11-08 at Pittsburgh	S	14	77	5.5	21	1	5	61	12.2	25	2
11-18 at Detroit	S	13	53	4.1	10	0	6	57	9.5	34	0
11-25 SEATTLE	S	17	125	7.4	59	1	11	112	10.2	38	1
12-2 at Tampa Bay	S	10	106	10.6	53	0	9	55	6.1	15	1
TOTALS	12/12	163	863	5.3	59	5	80	663	8.3	38	6

#### **2018 NOTES**

**at ATLANTA (9/16/18):** Recorded 14 receptions for 102 yards, tying Steve Smith for the most receptions in a single game in franchise history, and setting the record for most receiving yards in a game by running back in Panthers history.

vs CINCINNATI (9/23/18): Rushed for 184 yards on 28 attempts, both career highs...His 184 rushing yards rank fourth all-time in franchise history for a single game...After 104 receiving yards in the previous week, he became the first player in Panthers history with 100 yards receiving and 100 yards rushing in consecutive weeks.

vs BALTIMORE (10/28/18): Tallied four receptions for 11 yards and one touchdown, tying Jonathan Stewart and DeAngelo Williams for the most receiving touchdowns by a running back in franchise history.

at PITTSBURGH (11/8/18): Eclipsed 1,000 career rushing yards after rushing 14 times for 77 yards (5.5 avg) and one touchdown...Added five receptions for 61 yards and two touchdowns...Became one of seven players in NFL history with over 1,000 yards rushing and 1,000 yards receiving in his first 25 career games...Scored seven touchdowns in the previous three games, tying for the most in a three-game stretch since DeAngelo Williams scored seven in Weeks 10-12 of 2008.

vs SEATTLE (11/25): Finished with 237 scrimmage yards (125 rush, 112 receiving), besting the previous franchise record for scrimmage yards held by Jonathan Stewart (222)...Became the first Panthers player to ever tally over 100 yards rushing and 100 yards receiving in a game. It marked his third career 100-yard receiving game, the most ever by a Panthers running back. at TAMPA BAY (12/4): Surpassed his own franchise record for receiving yards by a running back in a single season (651), set in 2017...Finished with 161 scrimmage yards, his fifth-straight game with at least 100 scrimmage yards.

#### **NFL RANKINGS**

- His 14 receptions at Atlanta (9/16/18) tied for the fourth-most by a running back in NFL history.
- Became first rookie running back in NFL history with at least 70 receptions and five receiving touchdowns in Week 15.
- His 80 receptions in 2017 ranked fourth in NFL history among rookie running backs.
- Finished second in NFL in 2017 for receptions (80) and receiving yards (651) by a rookie running back, earning a nod as a finalist for the NFL Rookie of the Year award.
- One of seven players in NFL history with over 1,000 yards rushing and 1,000 yards receiving in his first 25 career games.

#### FRANCHISE RANKINGS

- Tied franchise record with 14 receptions at Atlanta (9/16/18) to tie Steve Smith's previous record for catches in a game.
- His 112-yard receiving game vs Seattle (11/25/18) set the single-game franchise record for most receiving yards by a running back.
- Set Panthers single-season records for most receptions (80), receiving yards (663) and receiving touchdowns (6) by a running back in a single season.
- Set Panthers rookie single-season records for most receptions (80), scrimmage yards (1,086), yards after catch (593) and first downs (57).
- Finished third in franchise history for all-purpose yards (1,306) in a rookie season and third in receiving yards (651) in a rookie season.
- Set franchise records for most scrimmage yards (117), receiving yards (101) and longest reception (56) by a rookie in a playoff game (at New Orleans 1/7/18), while receiving yards and TD reception were most by any franchise running back in a playoff game.
- His 184-yard rushing game vs. Cincinnati (9/23/18) ranked fourth all-time in team history for a single game.
- First player in franchise history to record 100 rushing yards and 100 receiving yards in a single game (vs Seattle, 11/25/18)...His 237 total scrimmage yards in the game are also a single-game franchise record.

# **WIDE RECEIVERS**



# DEVIN FUNCHESS

Ht: 6-4 Wt: 225 Exp: 4
Michigan Aqd: D2 '15

Career GP/GS: (58/39) [4/4]

#### **FUNCHESS CAREER STATISTICS**

YR	Team	G/GS	REC	YDS	AVG	LNG	TD
2015	Carolina	16/5	31	473	15.3	52	5
2016	Carolina	15/7	23	371	16.1	48	4
2017	Carolina	16/16	63	840	24.0	44	8
2018	Carolina	11/11	42	526	12.5	27	4
Totals		58/39	159	2210	13.9	52	21

#### **SINGLE-GAME CAREER HIGHS**

RECEPTIONS	7	5x, last at Atlanta (9/16/18)
RECEIVING YARDS	120	vs. Tampa Bay (1/3/16)
LONG RECEPTION	52	vs. Green Bay (11/8/15)
RECEIVING TDS	2	2x, last vs. Miami (11/13/17)
LONG TD RECEPTION	38	vs. Kansas City (11/13/16)

#### 2018 GAME-BY-GAME

	P/S	NO	YDS	AVG	LG	TD
09-09 DALLAS	S	3	41	13.7	15	0
09-16 at Atlanta	S	7	77	11.0	27	0
09-23 CINCINNATI	S	4	67	16.8	27	1
10-07 NEW YORK GIANTS	S	4	53	13.3	21	0
10-14 at Washington	S	5	74	14.8	23	1
10-21 at Philadelphia	S	6	62	10.3	18	1
10-28 BALTIMORE	S	3	27	9.0	18	0
11-04 TAMPA BAY	S	4	44	11.0	23	0
11-08 at Pittsburgh	S	3	32	10.7	15	0
11-18 at Detroit	S	2	39	19.5	23	0
11-25 SEATTLE		INAC				
12-2 at Tampa Bay	S	1	10	10.0	10	1
2018 TOTALS	11/11	42	526	12.5	27	4

#### **2018 NOTES**

**at ATLANTA (9/16/18):** Started and tied career-high seven receptions for 77 yards, averaging 11.0 yards per catch.

**at WASHINGTON (10/14/18):** Recorded a team-high 74 receiving yards on five receptions...Caught a 23-yard touchdown in the second quarter.

**at PHILADELPHIA (10/21/18):** Led the team with 62 receiving yards on six receptions...Recorded third touchdown reception of the season in the fourth quarter.



# DJ **MOORE**

Ht: 6-0 Wt: 210 Exp: R

Maryland Aqd: D1 '18

Career GP/GS: (12/6) [0/0]

#### **MOORE CAREER STATISTICS**

YR	Team	G/GS	REC	YDS	AVG	LNG	TD	RSH	YDS	AVG	LNG	TD
2018	Carolina	12/6	42	609	14.5	82	2	11	150	13.6	32	0
Total		12/6	42	609	14.5	82	2	11	150	13.6	32	0

Punt Return Stats												
YR	Team	No.	Yds.	Avg.	Long	TD						
2018	Carolina	6	31	5.2	15	0						
Total		G	21	5 2	15	n						

**Kick Return Stats** 

YR	Team	No.	Yds.	Avg.	Long	TD
2018	Carolina	5	119	23.8	32	0
Total		5	119	23.8	32	0

#### SINGLE-GAME CAREER HIGHS

RECEPTIONS	8	vs. Seattle (11/25/18)
RECEIVING YARDS	157	at Detroit (11/18/18)
RECEIVING TDS	1	2x, last at Detroit (11/18/18)
LONGEST RECEPTION	82	at Detroit (11/18/18)
RUSHING YARDS	39	vs. Baltimore (10/28/18)
RUSHING LONG	32	vs. Tampa Bay (11/4/18)
LONG PUNT RETURN	15	vs. Dallas (9/9/18)
LONG KICK RETURN	32	vs. Seattle (11/25/18)

#### 2018 GAME-BY-GAME

		RECEIVING				RUSHING						
	P/S	NO	YDS	AVG	LG	TD	NO	YDS	AVG	LG	TD	
09-09 DALLAS	Р	0	0	-	-	0	1	3	3.0	3	0	
09-16 at Atlanta	Р	1	51	51.0	51	1	1	7	7.0	7	0	
09-23 CINCINNATI	P	1	3	3.0	3	0	0	0	0.0	0	0	
10-07 N.Y. GIANTS	Р	4	49	12.3	20	0	1	18	18.0	18	0	
10-14 at Washington	Р	4	59	14.8	18	0	1	18	18.0	18	0	
10-21 at Philadelphia	Р	3	29	9.7	16	0	0	0	0.0	0	0	
10-28 BALTIMORE	S	5	90	18.0	33	0	2	39	19.5	28	0	
11-04 TAMPA BAY	S	1	16	16.0	16	0	1	32	32.0	32	0	
11-08 at Pittsburgh	S	4	20	5.0	11	0	1	5	5.0	5	0	
11-18 at Detroit	S	7	157	22.4	82	1	0	0	-	-	0	
11-25 SEATTLE	S	8	91	11.4	28	0	1	7	7.0	7	0	
12-2 at Tampa Bay	S	4	44	11.0	16	0	2	21	10.5	13	0	
2018 TOTALS	12/6	42	609	14.5	82	2	11	150	13.6	32	0	

#### **2018 NOTES**

**at ATLANTA (9/16/18):** Became the fourth player in franchise history to score a touchdown on his first career catch.

**vs TAMPA BAY (11/4/18):** Rushed one time for 32 yards, passing Ted Ginn (98) for the most rushing yards by a Panthers wide receiver in a single season.

at DETROIT (11/18/18): Recorded seven receptions for 157 yards and one touchdown, all career bests...Posted the most receiving yards in a single game by a rookie in franchise history...Tallied an 82-yard catch and run, the longest pass play for the Panthers since Ted Ginn had an 88-yard touchdown at Oakland in Week 12 of 2016.

vs SEATTLE (11/25/18): Has totaled 248 receiving yards in the last two games, marking the most receiving yards by a rookie wide receiver over a two game stretch in franchise history.



# Curtis **SAMUEL**

Ht: 5-11 Wt: 195 Exp: 2
Ohio State Aqd: D2 '17

Career GP/GS: (18/8) [0/0]

#### SAMUEL CAREER STATISTICS

YR	Team	G/GS	REC	YDS	AVG	LNG	TD	RSH	YDS	AVG	LNG	TD
2017	Carolina	9/4	15	115	7.7	23	0	4	64	16.0	31	0
2018	Carolina	10/4	25	284	11.4	31	4	6	76	12.7	33	2
Total		18/8	40	399	10.0	25	4	10	140	14.0	33	2

#### **Kickoff Return Stats**

YR	Team	No.	Yds.	Avg.	Long	TD
2017	Carolina	10	221	22.1	33	0
2018	Carolina	10	209	20.9	32	0
Total		20	430	21 5	33	N

#### SINGLE-GAME CAREER HIGHS

RECEPTIONS	6	at Tampa Bay (12/2/18)
RECEIVING YARDS	88	at Tampa Bay (12/2/18)
LONG RECEPTION	31	at Tampa Bay (12/2/18)
RECEIVING TDS	1	4x, last vs. Seattle (11/25/18)
RUSH ATTEMPTS	2	at Philadelphia (10/21/18)
RUSHING YARDS	33	vs. Tampa Bay (11/4/18)
RUSHING LONG	33	vs. Tampa Bay (11/4/18)
RECEIVING TDS	1	2x, last vs. Tampa Bay (11/4/18)
LONG KICKOFF RETURN	33	vs. Philadelphia (10/12/17)

#### 2018 GAME-BY-GAME

		RECEIVING					RUS	RUSHING			
	P/S	NO	YDS	AVG	LG	TD	NO	YDS	AVG	LG	TD
09-09 DALLAS				INACTI	٧E						
09-16 at Atlanta				INACTI	٧E						
09-23 CINCINNATI				INACTI	٧E						
10-07 NEW YORK GIANTS	P	2	37	18.5	25	1	0	0	-	-	0
10-14 at Washington	P	0	0	-	-	0	0	0	-	-	0
10-21 at Philadelphia	P	1	16	16.0	16	0	2	9	4.5	14	1
10-28 BALTIMORE	S	3	28	9.3	11	0	0	0	-	-	0
11-04 TAMPA BAY	S	2	25	12.5	19	1	1	33	33.0	33	1
11-08 at Pittsburgh	P	4	18	4.5	11	0	1	1	1.0	1	0
11-18 at Detroit	P	5	55	11.0	17	1	0	0	-	-	0
11-25 SEATTLE	S	2	17	8.5	10	1	1	25	25.0	25	0
12-2 at Tampa Bay	S	6	88	14.7	31	0	1	8	8.0	8	0
TOTALS	10/4	25	284	11.4	31	4	6	76	12.7	33	2

#### **2018 NOTES**

vs NEW YORK GIANTS (10/7/18): Scored first career touchdown on a 25-yard screen pass...Finished the game with two receptions for 37 yards and one touchdown.

vs TAMPA BAY (11/4/18): Finished with 58 all-purpose yards and two scores on three offensive touches (two receptions, 25 yards; one rush, 33 yards)...Ran for a 33-yard touchdown on his lone carry of the game...Added a 19-yard receiving touchdown for his first multi-touchdown game of his career

**at DETROIT (11/18/18):** Set a new career high with 55 receiving yards on five receptions...Added one touchdown on a 12-yard reception in the fourth quarter.



# Torrey **SMITH**

Ht: 6-0 Wt: 205 Exp: 8 Maryland Aqd: TR '18 (PHI) Career GP/GS: (115/105) [11/10]

#### **SMITH CAREER STATISTICS**

RECEIVING							
Year	Team	GP/GS	No	Yds	Avg	Lg	TD
2011	Baltimore	16/14	50	841	16.8	74	7
2012	Baltimore	16/16	49	855	17.4	54	8
2013	Baltimore	16/16	65	1,128	17.4	74	4
2014	Baltimore	16/16	49	767	15.7	53	11
2015	San Francisco	16/12	33	663	11.9	76	4
2016	San Francisco	12/12	20	267	13.4	53	3
2017	Philadelphia	16/14	36	430	11.9	59	2
2018	Carolina	8/6	16	171	10.7	35	2
Totals		116/106	318	5122	16.1	76	41

RUSHING								
Year	Team	Att	Yds	Avg	Lg	TD		
2011	Baltimore	4	39	9.8	16	0		
2012	Baltimore	3	9	3.0	13	0		
2017	Philadelphia	1	-3	-3.0	0	0		
Totals		8	45	5.6	16	0		
KICKOFF RETURNS								
Year	Team	No	Yds	Avg	Lg	TD		
2011	Baltimore	1	24	24.0	24	0		
2016	San Francisco	1	13	13.0	13	0		

#### **NFL RANKINGS**

Totals

- Ranks third among active players in the NFL in yards per reception (min. 200 receptions) since 2011, averaging 16.1 yards per catch.
- Ranks third in the NFL in third-down receiving average (min. 50 receptions) since 2011, averaging 17.7 yards per catch on third down.

#### HONORS

- Three-time Walter Payton NFL Man of the Year nominee (2013, 2014, 2016).
- Two-time Super Bowl Champion (2012 Baltimore, 2017 Philadelphia).

#### **SINGLE-GAME CAREER HIGHS**

RECEPTIONS	7	2x, last vs. Cleveland (9/15/13)
RECEIVING YARDS	166	at Buffalo (9/29/13)
LONG RECEPTION	76	vs. Baltimore (10/18/15)
RECEIVING TDS	3	at St. Louis Rams (9/25/11)
LONG TO RECEPTION	76	vs. Baltimore (10/18/15)

#### 2018 GAME-BY-GAME

	P/S	NO	YDS	AVG	LG	TD
09-09 DALLAS	S	1	15	15.0	15	0
09-16 at Atlanta	S	3	33	11.0	26	1
09-23 CINCINNATI	S	3	19	6.3	8	0
10-07 NEW YORK GIANTS	Р	0	0	-	-	0
10-14 at Washington	S	5	43	8.6	18	1
10-21 at Philadelphia	S	4	61	15.3	35	0
10-28 BALTIMORE			INACTIVE			
11-04 TAMPA BAY			INACTIVE			
11-08 at Pittsburgh			INACTIVE			
11-18 at Detroit			INACTIVE			
11-25 SEATTLE	S	0	0	-	-	0
12-2 at Tampa Bay	Р	0	0	-	-	0
TOTALS	8/6	16	171	10.7	35	2



### Jarius WRIGHT

Ht: 5-10 Wt: 190 Exp: 7

Arkansas Aqd: FA '18

Career GP/GS: (91/20) [4/0]

### WRIGHT CAREER STATISTICS

RECEI	VING						
Year	Team	GP/GS	No	Yds	Avg	Lg	TD
2012	Minnesota	7/1	22	310	14.1	65	2
2013	Minnesota	16/3	26	434	16.7	42	3
2014	Minnesota	16/7	42	588	14.0	87	2
2015	Minnesota	16/3	34	442	13.0	52	0
2016	Minnesota	8/1	11	67	6.1	11	1
2017	Minnesota	16/0	18	198	11.0	30	2
2018	Carolina	12/5	28	301	10.8	33	1
Totals		91/20	181	2340	12.9	87	11

#### RUSHING Year Team 2012 Minnesota TD Att Yds Avg 11 5.5 14.2 2014 Minnesota 71 27 0 2015 Minnesota 29 29.0 2018 Carolina 34 34.0 34 0 Totals 9 145 16.1

#### **SINGLE-GAME CAREER HIGHS**

RECEPTIONS	8	vs. Atlanta (9/28/14)
RECEIVING YARDS	132	vs. Atlanta (9/28/14)
LONG RECEPTION	87	vs. New York Jets (12/7/14)
RECEIVING TDS	2	at Seattle (11/17/13)
LONG TD RECEPTION	87	vs. New York Jets (12/7/14)

	P/S	NO	YDS	AVG	LG	TD
09-09 DALLAS	S	3	23	7.7	10	0
09-16 at Atlanta	Р	5	62	12.4	22	1
09-23 CINCINNATI	S	1	7	7.0	7	0
10-07 NEW YORK GIANTS	Р	3	25	8.3	27	0
10-14 at Washington	S	1	3	3.0	3	0
10-21 at Philadelphia	S	2	37	18.5	28	0
10-28 BALTIMORE	Р	2	5	2.5	7	0
11-04 TAMPA BAY	Р	1	8	8.0	8	0
11-08 at Pittsburgh	Р	3	22	7.3	9	0
11-18 at Detroit	S	3	40	13.3	21	0
11-25 SEATTLE	Р	2	25	12.5	25	0
12-2 at Tampa Bay	Р	2	44	22.0	33	0
2018 TOTALS	12/5	28	301	10.8	33	1

### **TIGHT ENDS**



### CHRIS **MANHERTZ**

Ht: 6-6 Wt: 255 Exp: 3 Canisius Aqd: WV '16 (NO)

Career GP/GS: (35/8) [0/0]

#### MANHERTZ CAREER STATISTICS

YR	Team	GP/GS	No	Yds	Avg	Lg	TD
2016	N.O. / Car.	7/2	1	10	10.0	10	0
2017	Carolina	16/4	2	17	8.5	11	0
2018	Carolina	12/2	1	2	2.0	2	0
<b>Totals</b>		35/8	4	29	7.3	11	0

#### SINGLE-GAME CAREER HIGHS

RECEPTIONS 1 4x, last at Washington (10/14/18) RECEIVING YARDS 11 at Chicago (10/22/17)

LONG RECEPTION 11 at Chicago (10/22/17)

#### 2018 GAME-BY-GAME

	P/S	NO	YDS	AVG	LG	TD
09-09 DALLAS	Р	0	0	-	-	0
09-16 at Atlanta	Р	0	0	-	-	0
09-23 CINCINNATI	Р	0	0	-	-	0
10-07 NEW YORK GIANTS	S	0	0	-	-	0
10-14 at Washington	Р	1	2	2.0	2	0
10-21 at Philadelphia	Р	0	0	-	-	0
10-28 BALTIMORE	Р	0	0	-	-	0
11-04 TAMPA BAY	Р	0	0	-	-	0
11-08 at Pittsburgh	S	0	0	-	-	0
11-18 at Detroit	Р	0	0	-	-	0
11-25 SEATTLE	Р	0	0	-	-	0
12-2 at Tampa Bay	Р	0	0	-	-	0
TOTALS	12/2	1	2	2.0	2	0



# GREG OLSEN

Ht: 6-5 Wt: 255 Exp: 12 Miami Aqd: TR '11 (CHI) Career GP/GS: (174/148) [9/9]

#### **OLSEN CAREER STATISTICS**

YR	Team	G/GS	REC	YDS	AVG	LNG	TD
2007	Chicago	14/4	39	391	10.0	31	2
2008	Chicago	16/7	54	574	10.6	52	5
2009	Chicago	16/15	60	612	10.2	41	8
2010	Chicago	16/13	41	404	9.9	39t	5
2011	Carolina	16/13	45	540	12.0	44t	5
2012	Carolina	16/16	69	843	12.2	47t	5
2013	Carolina	16/16	73	816	11.2	31	6
2014	Carolina	16/16	84	1008	12.0	38	6
2015	Carolina	16/16	77	1104	14.3	52	7
2016	Carolina	16/16	80	1073	13.4	78t	3
2017	Carolina	7/7	17	191	11.2	30t	1
2018	Carolina	9/9	27	291	10.8	23	4
<b>Totals</b>		174/148	666	7847	11.8	78	57

#### **SINGLE-GAME CAREER HIGHS**

RECEPTIONS	10	2x, last vs. Tampa Bay (12/14/14)
RECEIVING YARDS	181	vs. Tampa Bay (10/10/16)
LONG RECEPTION	78	vs. San Francisco (9/18/16)
RECEIVING TDS	3	vs. Arizona (11/8/09)
LONG TD RECEPTION	78	vs. San Francisco (9/18/16)

#### 2018 GAME-BY-GAME

	P/S	NO	YDS	AVG	LG	TD
09-09 DALLAS	S	2	33	16.5	19	0
09-16 at Atlanta			INACT	ΓIVE		
09-23 CINCINNATI			INACT	ΓIVE		
10-07 NEW YORK GIANTS			INACT	ΓIVE		
10-14 at Washington	S	4	48	12.0	18	0
10-21 at Philadelphia	S	2	5	2.5	4	1
10-28 BALTIMORE	S	4	56	14.0	17	1
11-04 TAMPA BAY	S	6	76	12.7	23	1
11-08 at Pittsburgh	S	4	40	10.0	14	0
11-18 at Detroit	S	2	9	4.5	8	1
11-25 SEATTLE	S	2	11	5.5	6	0
12-2 at Tampa Bay	S	1	13	13.0	13	0
2018 TOTALS	9/9	27	291	10.8	23	4

#### **2018 NOTES**

at PHILADELPHIA (10/21/18): Started at tight end...Caught two passes for five yards, including the game-winning one-yard touchdown reception.

**vs TAMPA BAY (11/4/18):** Started at tight end...Tallied a team-high six receptions for 76 yards and one touchdown.

**at DETROIT (11/18/18):** Reeled in fourth touchdown of the season on Carolina's opening drive of the game.

at TAMPA BAY (12/2/18): Left the game early with a footb injury.

#### (OLSEN CONTINUED)

#### NFL RANKINGS

- Ranks seventh in NFL history for receiving yards among tight ends (7,847)...Currently ranks second in career receiving yards among active tight ends behind Antonio Gates.
- Ranks sixth all-time in receptions (666) among tight ends in NFL history.
- Tied for eighth all-time in receiving touchdowns (57) among tight ends.
- In 2017, saw streak of 160 consecutive games played and 82 consecutive games started come to an end after Week 2 vs. Buffalo (9/17/17) due to foot injury...Both streaks were the second-longest among active NFL tight ends at the time.
- In 2016, became the first tight end in NFL history to record 1,000 receiving yards in three consecutive seasons.

#### NFL POSTSEASON RANKINGS

• Ranks seventh in NFL history for receiving yards (631) and 10th (41) in receptions among tight ends in the postseason.

#### FRANCHISE RANKINGS

- Stands as franchise all-time leading tight end in terms of receiving yards (5,866), receptions (472) and 100-yard receiving games (9)...Ranks second among franchise tight ends in receiving touchdowns (37), behind Wesley Walls (44).
- Holds franchise record for most receiving yards in a single season by a tight end (1,104), set in 2015.
- Holds franchise record for most receptions in a single season by a tight end (84), set in 2014.
- Holds franchise record for single-game receiving yards by a tight end with 181, set vs. Tampa Bay (10/10/16).
- Owns the top five single-season receptions totals and five of the top six single-season receiving yards totals by a tight end in team history.
- Ranks third in franchise history in receiving yards (5,866) and receptions (472), regardless of position.
- Ranks fourth in franchise history in receiving touchdowns (37), regardless of position.
- In 2017, saw streak of 160 consecutive games played and 82 consecutive games started come to an end after Week 2 vs. Buffalo (9/17/17) due to foot injury...82 consecutive starts was third-longest streak in franchise history.
- 20 catches over two-game span (Week 14-15 of 2014) are the second most by a Panthers player in a two-game span behind Muhammad's 21 in 2000.

#### FRANCHISE POSTSEASON RANKINGS

- Ranks second in franchise history in receiving yards (488) and receptions (35) in the postseason, regardless of position.
- Has two 100-yard receiving games in the postseason, tied for second-most in franchise history.
- Holds franchise record for most receiving yards (113) and receptions (8) by a tight end in single postseason game.

#### **HONORS**

- Walter Payton NFL Man of the Year Finalist (2017, 2016)
- Pro Bowl (2016, 2015, 2014)
- AP AII-Pro Second Team (2016, 2015)
- PFWA AII-NFC (2016, 2015, 2014)
- Pro Football Weekly All-Rookie Team (2007)



### <sup>Ian</sup> Thomas

Ht: 6-4 Wt: 260 Exp: R Indiana Aqd: D4a '18 Career GP/GS: (12/3) [0/0]

#### THOMAS CAREER STATISTICS

YR	Team	GP/GS	No	Yds	Avg	Lg	TD
2018	Carolina	12/3	16	133	8.3	27	0
Totals		12/3	16	133	8.3	27	0

#### SINGLE-GAME CAREER HIGHS

RECEPTIONS	3	2x, last vs. New York Giants (10/7/18)
RECEIVING YARDS	38	vs. New York Giants (10/7/18)
LONG RECEPTION	27	vs. New York Giants (10/7/18)

#### 2018 GAME-BY-GAME

	P/S	NO	YDS	AVG	LG	TD
09-09 DALLAS	Р	2	4	2.0	7	0
09-16 at Atlanta	S	2	10	5.0	8	0
09-23 CINCINNATI	S	3	20	6.7	18	0
10-07 NEW YORK GIANTS	S	3	38	12.7	27	0
10-14 at Washington	Р	0	0	-	-	0
10-21 at Philadelphia	Р	0	0	-	-	0
10-28 BALTIMORE	Р	1	15	15	15	0
11-04 TAMPA BAY	Р	0	0	-	-	0
11-08 at Pittsburgh	Р	0	0	-	-	0
11-18 at Detroit	Р	0	0	-	-	0
11-25 SEATTLE	Р	0	0	-	-	0
12-2 at Tampa Bay	Р	5	46	9.2	20	0
2018 TOTALS	12/3	16	133	8.3	27	0

#### **2018 NOTES**

vs DALLAS (9/9/18): Made NFL debut...Caught two passes for four yards. at TAMPA BAY (12/2/18): Stepped in for an injured Greg Olsen...Tallied career highs of five receptions and 46 receiving yards.

### **OFFENSIVE LINE**



CHRIS **CLARK** 

Ht: 6-4 Wt: 305 Exp: 9 Southern Mississippi Aqd: FA '18 Career GP/GS: (117/64) [10/7]

#### 2018 GAME-BY-GAME

at ATLANTA (9/16/18): Started at left tackle after being signed as a free agent on 9/12/18...Provided protection for quarterback Cam Newton to tally a career-high 32 completions...vs CINCINNATI (9/23/18): Started at left tackle...Part of a unit that allowed just one sack on the day and cleared running lanes for Christian McCaffrey to post 184 yards on the ground, fourth most in a single game in franchise history...vs NEW YORK **GIANTS (10/7/18):** Started at left tackle...Helped a Carolina offense produce 350 total net yards...at WASHINGTON (10/14/18): Started at left tackle...Helped the Carolina offense to 350 total yards...at PHILADELPHIA (10/21/18): Started at left tackle...Part of an offensive line that helped the Panther record 371 total net yards...vs BALTIMORE (10/28/18): Started at left tackle...Part of an offensive line that helped the Panthers rush for 154 net yards, Carolina's sixth game this year with at least 100 yards on the ground...vs TAMPA BAY (11/4/18): Started at left tackle...Helped a Carolina offense produce 407 total net yards...at PITTSBURGH (11/8/18): Started at left tackle...at DETROIT (11/18/18): Started at left tackle...Helped the offense tally 387 total net yards...vs SEATTLE (11/25): Started at left tackle...Provided protection for an offense that tallied 220 rushing yards and a season-high 476 total net yards...at TAMPA BAY (12/2): Started at left tackle...Provided protection for an offense to produce 444 total yards, the unit's second-highest output of the season.

GP/GS/DNP/IA: (11/11/0/0)



### RYAN **KALIL**

Ht: 6-2 Wt: 300 Exp: 12 USC Aqd: D2b '07 Career GP/GS: (144/141) [8/8]

#### 2018 GAME-BY-GAME

vs DALLAS (9/9/18): Started at center...Helped anchor an offensive line that cleared holes for the Panthers to rush for 147 yards...at ATLANTA (9/16/18): Started at center...Provided protection for quarterback Cam Newton to record a career-high 32 completions...vs CINCINNATI (9/23/18): Started at center...Part of a unit that allowed just one sack on the day and cleared running lanes for Christian McCaffrey to post 184 yards on the ground, fourth most in a single game in franchise history...vs **NEW YORK GIANTS (10/7/18)**: Started at center...Helped a Carolina offense produce 350 total net yards... at WASHINGTON (10/14/18): Started at center...Helped the Carolina offense to 350 total yards...at PHILADELPHIA (10/21/18): Started at center...Part of an offensive line that helped the Panther record 371 total net yards... vs BALTIMORE (10/28/18): Started at center...Part of an offensive line that helped the Panthers rush for 154 net yards, Carolina's sixth game this year with at least 100 yards on the ground...vs TAMPA BAY (11/4/18): Started at center...Helped a Carolina offense produce 407 total net yards...at PITTSBURGH (11/8/18): Started at center...at DETROIT (11/18/18): Started at center...Helped the offense tally 387 total net yards...vs SEATTLE (11/25): Started at center...Provided protection for an offense that tallied 220 rushing yards and 476 total net yards...at TAMPA BAY (12/2): Started at center... Provided protection for an offense to produce 444 total yards, the unit's second-highest output of the season.

#### GP/GS/DNP/IA: (12/12/0/0)

#### **HONORS**

- 5x Pro Bowl (2015, 2013, 2011, 2010, 2009)
- 2x PFWA AII-NFL (2015)
- 2x AP First-team All-Pro (2015, 2013)
- 2x Sporting News All-Pro (2015, 2013)
- AP Second-team All-Pro (2011)
- PFWA AII-NFC (2013)

#### FRANCHISE RANKINGS

- 141 career starts are the second-most by an offensive lineman in team history (Jordan Gross 167).
- Earned fifth career Pro Bowl selection in 2015, tied with Luke Kuechly, Michael Bates, Julius Peppers, Steve Smith and Wesley Walls for the most in franchise history.



### Tyler **LARSEN**

Ht: 6-4 Wt: 325 Exp: 3 Utah State Aqd: FA '16 Career GP/GS: (34/17) [1/0]

#### 2018 GAME-BY-GAME

vs DALLAS (9/9/18): Served as a reserve offensive lineman and saw action on special teams...at ATLANTA (9/16/18): Started at right guard...Provided protection for quarterback Cam Newton to tally a career-high 32 completions... vs CINCINNATI (9/23/18): Started at right guard in place of an injured Trai Turner...Part of a unit that allowed just one sack on the day and cleared running lanes for Christian McCaffrey to post 184 yards on the ground, fourth most in a single game in franchise history...vs NEW YORK GIANTS (10/7/18): Served as a reserve lineman...Saw action on special teams...at WASHINGTON (10/14/18): Saw action on special teams...at PHILADELPHIA (10/21/18): Saw action on special teams...vs BALTIMORE (10/28/18): Served as a reserve offensive lineman...vs TAMPA BAY (11/4/18): Saw action on special teams...at PITTSBURGH (11/8/18): Served as a reserve offensive lineman...at DETROIT (11/18/18): Served as a reserve offensive lineman...vs SEATTLE (11/25): Served as a reserve offensive lineman...at TAMPA BAY (12/2): Stepped in for an injured Trai Turner at right guard...Provided protection for an offense to produce 444 total yards, the unit's second-highest output of the season.

GP/GS/DNP/IA: (12/2/0/0)



### Brendan **MAHON**

Ht: 6-4 Wt: 320 Exp: R
Penn State Aqd: FA '18

Career GP/GS: (4/0) [0/0]

#### 2018 GAME-BY-GAME

vs DALLAS (9/9/18): Inactive...at ATLANTA (9/16/18): Saw action on special teams in NFL debut...vs CINCINNATI (9/23/18): Served as a reserve lineman...Saw action on special teams...vs NEW YORK GIANTS (10/7/18): Served as a reserve lineman...Saw action on special teams...at WASHINGTON (10/14/18): Inactive...at PHILADELPHIA (10/21/18): Inactive...vs BALTIMORE (10/28/18): Inactive...vs TAMPA BAY (11/4/18): Inactive...at PITTSBURGH (11/8/18): Inactive...at DETROIT (11/18/18): Inactive...vs SEATTLE (11/25): Inactive...at TAMPA BAY (12/2): Inactive.

GP/GS/DNP/IA: (3/0/0/9)



### Taylor **MOTON**

Ht: 6-5 Wt: 325 Exp: 2 Western Michigan Aqd: D2b '17

Career GP/GS: (28/12) [1/0]

#### 2018 GAME-BY-GAME

vs DALLAS (9/9/18): Started at left tackle...Key part of an offensive line that cleared holes for the Panthers to rush for 147 yards...at ATLANTA (9/16/18): Started at right tackle...Provided protection for quarterback Cam Newton to record a career-high 32 completions...vs CINCINNATI (9/23/18): Started at right tackle...Part of a unit that allowed just one sack on the day and cleared running lanes for Christian McCaffrey to post 184 yards on the ground, fourth most in a single game in franchise history...vs NEW YORK GIANTS (10/7/18): Started at right tackle... at WASHINGTON (10/14/18): Started at right tackle...at PHILADELPHIA (10/21/18): Started at right tackle...Part of an offensive line that helped the Panther record 371 total net yards...vs BALTIMORE (10/28/18): Started at right tackle...Part of an offensive line that helped the Panthers rush for 154 net yards, Carolina's sixth game this year with at least 100 yards on the ground...vs TAMPA BAY (11/4/18): Started at right tackle... Helped a Carolina offense produce 407 total net yards...at PITTSBURGH (11/8/18): Started at right tackle...at **DETROIT** (11/18/18): Started at right tackle...Helped the offense tally 387 total net yards...vs SEATTLE (11/25): Started at right tackle...Provided protection for an offense that tallied 220 rushing yards and 476 total net yards...at TAMPA BAY (12/2): Started at right tackle...Provided protection for an offense to produce 444 total yards, the unit's second-highest output of the season.

GP/GS/DNP/IA: (12/12/0/0)



## Marshall **NEWHOUSE**

Ht: 6-4 Wt: 330 Exp: 9
Texas Christian Aqd: TR '18 (BUF)
Career GP/GS: (137/70) [1/1]

#### 2018 GAME-BY-GAME

(9/25/18): Acquired via trade with Buffalo in exchange for a future, conditional draft choice...vs NEW YORK GIANTS (10/7/18): Active but did not see any action...at WASHINGTON (10/14/18): Did not see game action... at PHILADELPHIA (10/21/18): Served as a reserve offensive lineman...vs BALTIMORE (10/28/18): Served as a reserve offensive lineman...vs TAMPA BAY (11/4/18): Served as an extra offensive lineman in jumbo packages...Saw action on special teams...at PITTSBURGH (11/8/18): Served as a reserve offensive lineman...vs SEATTLE (11/25): Served as an extra offensive lineman in jumbo packages...at TAMPA BAY (12/2): Saw action on special teams and served as an extra lineman in jumbo packages.

GP/GS/DNP/IA: (7/0/2/0)



### Amini **SILATOLU**

Ht: 6-4 Wt: 305 Exp: 6
Midwestern State Aqd: FA '17

Career GP/GS: (55/31) [0/0]

#### 2018 GAME-BY-GAME

vs DALLAS (9/9/18): Served as a reserve offensive lineman...Stepped in for an injured Daryl Williams in the second half...at ATLANTA (9/16/18): Saw action on special teams...vs CINCINNATI (9/23/18): Served as a reserve offensive lineman and saw action on special teams...vs NEW YORK GIANTS (10/7/18): Served as a reserve lineman...Saw action on special teams...at WASHINGTON (10/14/18): Saw action on special teams...at PHILADELPHIA (10/21/18): Saw action on special teams...vs BALTIMORE (10/28/18): Inactive...vs TAMPA BAY (11/4/18): Inactive...at PITTSBURGH (11/8/18): Served as a reserve offensive lineman...at DETROIT (11/18/18): Inactive...vs SEATTLE (11/25): Inactive...at TAMPA BAY (12/2): Inactive.

GP/GS/DNP/IA: (7/0/0/5)

#### **HONORS**

- Pro Football Weekly All-Rookie Team (2012)
- •PFWA AII-Rookie Team (2012)



### Trai TURNER

Ht: 6-3 Wt: 315 Exp: 5 LSU Aqd: D3 '14

Career GP/GS: (68/64) [6/6]

#### 2018 GAME-BY-GAME

vs DALLAS (9/9/18): Started at right guard...Key part of an offensive line that cleared holes for the Panthers to rush for 147 yards...at ATLANTA (9/16/18): Inactive...vs CINCINNATI (9/23/18): Inactive...vs NEW YORK GIANTS (10/7/18): Started at right guard...Helped a Carolina offense produce 350 total net yards...at WASHINGTON (10/14/18): Started at right guard...Helped the Carolina offense to 350 total yards...at PHILADELPHIA (10/21/18): Started at right guard...Part of an offensive line that helped the Panther record 371 total net yards...vs BALTIMORE (10/28/18): Started at right guard...Part of an offensive line that helped the Panthers rush for 154 net yards, Carolina's sixth game this year with at least 100 yards on the ground...vs TAMPA BAY (11/4/18): Started at right guard...Helped a Carolina offense produce 407 total net yards...at PITTSBURGH (11/8/18): Started at left guard...at DETROIT (11/18/18): Started at right tackle...Helped the offense tally 387 total net yards...vs SEATTLE (11/25): Started at right guard...Provided protection for an offense that tallied 220 rushing yards and 476 total net yards...at TAMPA BAY (12/2): Started at right guard...Provided protection for an offense to produce 444 total yards, the unit's second-highest output of the season.

GP/GS/DNP/IA: (10/10/0/2)

#### **HONORS**

• 3x Pro Bowl (2017, 2016, 2015)



### Greg VAN ROTEN

Ht: 6-3 Wt: 305 Exp: 4
Penn Aqd: FA '17
Career GP/GS: (33/12) [0/0]

#### 2018 GAME-BY-GAME

vs DALLAS (9/9/18): Started at left guard, posting first career NFL start... Part of an offensive line that cleared holes for the Panthers to rush for 147 yards...at ATLANTA (9/16/18): Started at left guard...Part of an offensive line that allowed just two sacks in the game...Provided protection for quarterback Cam Newton to tally a career-high 32 completions...vs CINCINNATI (9/23/18): Started at left guard...Part of a unit that allowed just one sack on the day and cleared running lanes for Christian McCaffrey to post 184 yards on the ground, fourth most in a single game in franchise history... vs NEW YORK GIANTS (10/7/18): Started at left guard...Helped a Carolina offense produce 350 total net yards...at WASHINGTON (10/14/18): Started at left guard...Helped the Carolina offense to 350 total yards...at PHILADELPHIA (10/21/18): Started at left guard...Part of an offensive line that helped the Panther record 371 total net yards...vs BALTIMORE (10/28/18): Started at left guard...Part of an offensive line that helped the Panthers rush for 154 net yards, Carolina's sixth game this year with at least 100 yards on the ground...vs TAMPA BAY (11/4/18): Started at left guard...Helped a Carolina offense produce 407 total net yards...at PITTSBURGH (11/8/18): Started at left guard...at DETROIT (11/18/18): Started at left guard...Helped the offense tally 387 total net yards...vs SEATTLE (11/25): Started at left guard...Provided protection for an offense that tallied 220 rushing vards and 476 total net yards...at TAMPA BAY (12/2): Started at left guard...Provided protection for an offense to produce 444 total yards, the unit's second-highest output of the season.

GP/GS/DNP/IA: (12/12/0/0)

### **SPECIALISTS**



### GRAHAM **GANO**

Ht: 6-2 Wt: 202 Exp: 9
Florida State Aqd: FA '12
Career GP/GS: (134/0) [7/0]

#### 2018 GAME-BY-GAME

	PTS	PAT	FG	1-19	20-29	30-39	40-49	50+	Long	Kicks
09-09 DALLAS	4	1-1	1-1	0-0	1-1	0-0	0-0	0-0	27	27
09-16 at Atlanta	6	3-3	1-1	0-0	0-0	0-0	0-0	1-1	54	54
09-23 CINCINNATI	7	4-4	1-1	0-0	0-0	0-0	1-1	0-0	40	40
10-07 NEW YORK GIANTS	15	3-3	4-4	0-0	0-0	1-1	2-2	1-1	63	47, 47, 39, 63
10-14 at Washington	3	0-1	1-1	0-0	0-0	1-1	0-0	0-0	32	32
10-21 at Philadelphia	1	1-2	0-0	0-0	0-0	0-0	0-0	0-0	-	-
10-28 BALTIMORE	12	3-3	3-3	0-0	0-0	1-1	1-1	1-1	54	54, 44, 30
11-04 TAMPA BAY	6	6-6	0-0	0-0	0-0	0-0	0-0	0-0	-	-
11-08 at Pittsburgh	3	3-3	0-0	0-0	0-0	0-0	0-0	0-0	-	-
11-18 at Detroit	1	1-2	0-1	0-0	0-0	0-1	0-0	0-0	-	34N
11-26 SEATTLE	9	3-3	2-3	0-0	2-2	0-0	0-0	0-1	26	26, 25, 52WR
12-2 at Tampa Bay	5	2-2	1-1	0-0	0-0	1-1	0-0	0-0	37	37
TOTALS	72	30-33	14-16	0-0	3-3	4-5	4-4	3-4	63	

#### **2018 NOTES**

vs NEW YORK GIANTS (10/7/18): Nailed a 63-yard field goal with 0:01 remaining to win the game...It marked a franchise record and tied for the second-longest field goal in NFL history...Marked his sixth career game-winning field goal...Finished the game 4-for-4 on field goals and 3-for-3 on PATs.

#### **NFL RANKINGS**

- Nailed a 63-yard field goal vs. New York Giants (10/7/18), tying for the second-longest field goal in NFL history.
- Led the NFL with a 96.7 field goal percentage in 2017, converting 29-of-30 attempts.
- In 2017, led the league in touchback percentage with 84.8, turning 70-of-83 kickoffs into touchbacks.
- Tied NFL record for longest field goal in the postseason after nailing a 58-yard attempt in a Wild Card Playoff at New Orleans (1/7/18).
- In 2010, tied NFL record for the most overtime field goals in a season with three.

#### FRANCHISE RANKINGS

- Set a franchise record with his 63-yard field goal vs. New York Giants (10/7/18).
- Broke the franchise record of 21 consecutive field goal makes set by John Kasay. Currently sports a 24-kick streak that is the longest active streak in the NFL.
- $\bullet$  In 2017, set a franchise record and led the NFL in field goal percentage, hitting on 29-of-30 tries for 96.7 percent.
- Set a franchise record with a league-best 84.8 percent touchback percentage in 2017, booming 70-of-83 kickoffs into the endzone.
- Hit a 58-yard field goal in a Wild Card Playoff at New Orleans (1/7/18), setting a franchise record and tied the NFL record for the longest field goal in postseason history.
- In 2013, set a franchise record and tied for the NFL lead for the most made field goals of 50 yards or more with six.
- Set single-season franchise record in 2015 with a career-high 146 points.
- Ranks second in franchise history with 742 points (165 field goals, 247 PATs).

#### **GANO CAREER STATISTICS**

Year	Team	GP	FG	FGA	Pct	Lg	Blk	XΡ	XPA	Pct	Blk	<b>Points</b>
2009	Washington	4	4	4	100	46	0	6	7	85.7	1	18
2010	Washington	16	24	35	68.6	49	1	28	28	100.0	0	100
2011	Washington	16	31	41	75.6	59	5	25	26	96.2	1	118
2012	Carolina	6	9	11	81.8	51	0	20	21	95.2	0	47
2013	Carolina	16	24	27	88.9	55	1	42	42	100.0	0	114
2014	Carolina	16	29	35	82.9	53	1	34	34	100.0	0	121
2015	Carolina	16	30	36	83.3	52	4	56	59	94.9	1	146
2016	Carolina	16	30	38	78.9	54	0	31	34	91.2	2	121
2017	Carolina	16	29	30	96.7	48	0	34	37	91.9	1	121
2018	Carolina	11	14	16	87.5	37	0	28	31	90.3	0	72
Totals		134	227	276	82.2	63	12	306	321	95.3	6	978

#### SINGLE-GAME CAREER HIGHS

FG ATTEMPTS	6	at Tennessee (11/21/10)
FG MADE	4	8x, last at Washington (12/19/16)
LONG FG ATTEMPT	63	2x, last vs. New York Giants (10/7/18)
LONG FG MADE	63	vs. New York Giants (10/7/18)
PAT ATTEMPTS	6	2x, last vs. Tampa Bay (11/4/18)
PAT MADE	6	vs. Tampa Bay (11/4/18)
POINTS	16	vs. San Francisco (9/18/16)

#### **HONORS**

- Pro Bowl (2017)
- Ed Block Courage Award Winner (2017)
- 2x NFC Special Teams Player of the Month (October, 2018; November, 2015)
- 2x NFC Special Teams Player of the Week (2018, Week 5; 2010, Week 16)



### J.J. Jansen

Ht: 6-2 Wt: 235 Exp: 11

Notre Dame Aqd: TR '09 (GB)

Career GP/GS: (156/0) [7/0]

#### 2018 GAME-BY-GAME

vs DALLAS (9/9/18): Saw action on special teams...Served as the long snapper on punts and placekicks...at ATLANTA (9/16/18): Saw action on special teams...Served as the long snapper on punts and placekicks...vs CINCINNATI (9/23/18): Served as the long snapper on punts and placekicks...vs NEW YORK GIANTS (10/7/18): Served as the long snapper on punts and placekicks...Recorded one special teams tackle...at WASHINGTON (10/14/18): Served as the long snapper on punts and placekicks...vs BALTIMORE (10/28/18): Served as the long snapper on punts and placekicks...vs TAMPA BAY (11/4/18): Served as the long snapper on punts and placekicks...vs TAMPA BAY (11/4/18): Served as the long snapper on punts and placekicks...vs SEATTLE (11/25): Served as the long snapper on punts and placekicks...at TAMPA BAY (12/2): Served as the long snapper on punts and placekicks...at TAMPA BAY (12/2): Served as the long snapper on punts and placekicks...at TAMPA BAY (12/2): Served as the long snapper on punts and placekicks...at TAMPA BAY (12/2): Served as the long snapper on punts and placekicks...

#### FRANCHISE RANKINGS

•156 regular season games played are the most by a long snapper in franchise history and sixth-most among all-time Panthers.

#### **HONORS**

• Pro Bowl (2013)



### MICHAEL **PALARDY**

Ht: 5-11 Wt: 200 Exp: 3 Tennessee Aqd: FA '16 Career GP/GS: (35/0) [1/0]

#### **PALARDY CAREER STATISTICS**

Year	Team	GP	No	Yds	Avg	Net	TB	In 20	Lg	Blk
2016	Carolina	7	36	1531	42.5	37.9	2	13	56	0
2017	Carolina	16	71	3269	46.0	42.4	4	25	63	0
2018	Carolina	12	45	2070	46.0	41.3	4	20	59	0
Totals		35	152	6870	45.2	41.0	10	58	63	0

#### SINGLE-GAME CAREER HIGHS

PUNTS	7	2x, last at Atlanta (12/31/17)
PUNTING YARDS	353	at Tampa Bay (10/29/17)
GROSS PUNTING AVERAGE	56.5	at Tampa Bay (12/2/18)
NET PUNTING AVERAGE	55.0	vs. Seattle (11/25/18)
LONG PUNT	63	at New York Jets (11/26/17)
PUNTS INSIDE THE 20	4	at Tampa Bay (10/29/17)

#### NFL RANKINGS

• Ranked fifth in the NFL in net punting average (42.4) in 2017.

#### FRANCHISE RANKINGS

- Set franchise record for highest net punting average (42.4) in single season in 2017.
- Tied for third-fewest touchbacks (four) among qualifying punters in 2017.

	P/S	NO	YDS	AVG	IB	IN20	LG	BLK	NET
09-09 DALLAS	1/0	6	287	47.8	1	3	52	0	42.3
09-16 at Atlanta	1/0	4	191	47.8	0	2	53	0	47.0
09-23 CINCINNATI	1/0	4	165	41.3	0	3	59	0	39.0
10-07 NEW YORK GIANTS	1/0	3	153	51.0	0	2	55	0	46.0
10-14 at Washington	1/0	3	133	44.3	1	0	53	0	34.3
10-21 at Philadelphia	1/0	5	209	41.8	1	3	54	0	35.0
10-28 BALTIMORE	1/0	3	137	45.7	0	2	51	0	38.0
11-04 TAMPA BAY	1/0	4	200	50.0	0	1	59	0	46.3
11-08 at Pittsburgh	1/0	5	205	41.0	0	2	46	0	39.0
11-18 at Detroit	1/0	5	222	44.4	0	1	52	0	42.4
11-25 SEATTLE	1/0	1	55	55.0	0	1	55	0	55.0
12-2 at Tampa Bay	1/0	2	113	56.5	1	0	59	0	46.5
TOTALS	12/0	45	2070	46.0	4	20	59	0	41.3

### **DEFENSIVE LINE** -



### Mario ADDISON

Ht: 6-3 Wt: 260 Exp: Troy Agd: FA '12

Career GP/GS: (107/32) [7/1]

#### ADDISON CAREER STATISTICS

YR	Team	G/GS	TOT	T	Α	SACK	YDS	INT	LG	TD	PD	FF	FR	Yds	TD
2011	Chi./Ind	6/0	5	1	4	0.0	0.0	0	0	0	0	0	0	0	0
2012	Ind./Was./Car.	12/1	4	4	0	1.0	5.0	0	0	0	0	1	1	0	0
2013	Carolina	16/2	14	8	6	2.5	20.5	0	0	0	0	1	1	0	0
2014	Carolina	16/0	21	13	8	6.5	59.5	0	0	0	0	1	2	0	0
2015	Carolina	14/0	19	11	8	6.0	27.0	0	0	0	1	0	0	0	0
2016	Carolina	14/1	26	21	5	9.5	49.5	0	0	0	1	2	1	0	0
2017	Carolina	16/16	50	35	15	11.0	70.5	0	0	0	0	2	0	0	0
2018	Carolina	12/12	33	24	9	8.0	28.0	0	0	0	0	2	0	0	0
Total		107/32	172	119	55	44.5	268.0	0	0	0	2	9	5	0	0

#### SINGLE-GAME CAREER HIGHS

 TACKLES
 6
 vs. New Orleans (9/24/17)

 SACKS
 3.0
 vs. Tampa Bay (11/4/18)

 FORCED FUMBLES
 1
 9x, last vs. Tampa Bay (11/4/18)

FUMBLE RECOVERIES 1 5x, last vs. New Orleans (11/17/16)

#### **NFL RANKINGS**

• Recorded 27.0 sacks over his previous 35 games, dating back to a 2016 game at the Los Angeles Rams (11/6/16). He is tied for third in the NFL in sacks over that span.

#### FRANCHISE RANKINGS

• Ranks fifth all-time in sacks in franchise history with 44.5 career sacks.

#### 2018 GAME-BY-GAME

	P/S	TOT	SOLO	ASST	SACK	QBP	FR	FF	PD	TD	INT	YDS	TD
09-09 DALLAS	S	4	2	2	1.5	0	0	1	0	0	0	0	0
09-16 at Atlanta	S	5	4	1	0.0	0	0	0	0	0	0	0	0
09-23 CINCINNATI	S	3	2	1	1.0	1	0	0	0	0	0	0	0
10-07 NEW YORK GIANTS	S	1	1	0	0.0	0	0	0	0	0	0	0	0
10-14 at Washington	S	4	4	0	1.0	3	0	0	0	0	0	0	0
10-21 at Philadelphia	S	2	2	0	1.0	0	0	0	0	0	0	0	0
10-28 BALTIMORE	S	0	0	0	0.0	0	0	0	0	0	0	0	0
11-04 TAMPA BAY	S	4	4	0	3.0	1	0	1	0	0	0	0	0
11-08 at Pittsburgh	S	0	0	0	0.0	0	0	0	0	0	0	0	0
11-18 at Detroit	S	5	4	1	0.0	1	0	0	0	0	0	0	0
11-25 SEATTLE	S	4	1	3	0.0	1	0	0	0	0	0	0	0
12-2 at Tampa Bay	S	1	0	1	0.5	0	0	0	0	0	0	0	0
TOTALS	12/12	33	24	9	8.0	7	0	2	0	0	0	0	0

#### **2018 NOTES**

**vs DALLAS (9/9/18):** Recorded a strip-sack on Dallas' final offensive play of the game, knocking the ball out of quarterback Dak Prescott's hands.

**vs CINCINNATI (9/23/18):** Key contributor on a defensive line that held Cincinnati to 66 rushing yards and forced four interceptions.

vs TAMPA BAY (11/4/18): Set a career high with 3.0 sacks in a single game.



### VERNON BUTLER

Ht: 6-4 Wt: 330 Exp: 3 Louisiana Tech Agd: D1 '16

Career GP/GS: (35/0) [1/0]

#### **BUTLER CAREER STATISTICS**

YR	Team	G/GS	TOT	T	Α	SACK	YDS	INT	LG	TD	PD	FF	FR	Yds	TD
2016	Carolina	10/0	11	8	3	1.5	11.0	0	0	0	2	0	1	0	0
2017	Carolina	14/0	14	10	4	0.0	0.0	0	0	0	1	0	0	0	0
2018	Carolina	11/0	18	9	9	0.0	0.0	0	0	0	0	0	1	0	0
Total		35/0	43	27	16	1.5	11.0	0	0	0	3	0	2	0	0

#### **SINGLE-GAME CAREER HIGHS**

**TACKLES** 3 3x, last vs. Tampa Bay (11/4/18)

**SACKS** 1.0 at Denver (9/8/16)

PASSES DEFENSED 1 3x, last at New York Jets (11/26/17) FUMBLE RECOVERIES 1 2x, last vs Baltimore (10/28/18)

#### FRANCHISE RANKINGS

• Blocked two field goals in 2016, tying defensive end Julius Peppers for the most blocked field goals in a single season in team history.

	P/S	TOT	SOLO	ASST	SACK	QBP	FR	FF	PD	TD	INT	YDS	TD
09-09 DALLAS	P	2	1	1	0.0	0	0	0	0	0	0	0	0
09-16 at Atlanta	P	1	1	0	0.0	0	0	0	0	0	0	0	0
09-23 CINCINNATI	P	1	0	1	0.0	1	0	0	0	0	0	0	0
10-07 NEW YORK GIANTS	P	2	1	1	0.0	0	0	0	0	0	0	0	0
10-14 at Washington	P	0	0	0	0.0	4	0	0	0	0	0	0	0
10-21 at Philadelphia	P	3	0	3	0.0	0	0	0	0	0	0	0	0
10-28 BALTIMORE	P	2	2	0	0.0	0	1	0	0	0	0	0	0
11-04 TAMPA BAY	P	1	1	0	0.0	4	0	0	0	0	0	0	0
11-08 at Pittsburgh	P	3	2	1	0.0	0	0	0	0	0	0	0	0
11-18 at Detroit	P	1	0	1	0.0	0	0	0	0	0	0	0	0
11-25 SEATTLE	P	2	1	1	0.0	0	0	0	0	0	0	0	0
12-2 at Tampa Bay					INACTI	٧E							
TOTALS	11/0	18	9	9	0.0	9	1	0	0	0	0	0	0



### BRYAN COX JR

Ht: 6-3 Wt: 270 Exp: 2 Florida Aqd: FA '17

Career GP/GS: (14/0) [1/0]

#### COX JR. CAREER STATISTICS

YR	Team	G/GS	TOT	T	Α	SACK	YDS	INT	LG	TD	PD	FF	FR	Yds
2017	Carolina	7/0	5	4	1	0.0	0.0	0	0	0	0	0	1	15
2018	Carolina	7/0	9	5	4	0.0	0.0	0	0	0	0	0	0	0
Total		14/0	14	9	5	0.0	0.0	0	0	0	0	0	1	15

#### **SINGLE-GAME CAREER HIGHS**

**TACKLES** 4 at Detroit (11/18/18) **FUMBLE RECOVERIES** 1 vs. Tampa Bay (12/24/17)

#### 2018 GAME-BY-GAME

	P/S	TOT	SOLO	ASST	SACK	QBP	FR	FF	PD	TD	INT	YDS	TD
09-09 DALLAS	Р	2	1	1	0.0	1	0	0	0	0	0	0	0
09-16 at Atlanta					INACTI	VE							
09-23 CINCINNATI	Р	1	1	0	0.0	0	0	0	0	0	0	0	0
10-07 NEW YORK GIANTS					INACTI	VE							
10-14 at Washington					INACTI	VE							
10-21 at Philadelphia	delphia INACTIVE												
10-28 BALTIMORE	Р	0	0	0	0.0	0	0	0	0	0	0	0	0
11-04 TAMPA BAY	Р	0	0	0	0.0	0	0	0	0	0	0	0	0
11-08 at Pittsburgh					INACTI	VE							
11-18 at Detroit	P	4	2	2	0.0	0	0	0	0	0	0	0	0
11-25 SEATTLE	Р	1	0	1	0.0	1	0	0	0	0	0	0	0
12-2 at Tampa Bay	Р	1	1	0	0.0	0	0	0	0	0			
TOTALS	7/0	9	5	4	0.0	2	0	0	0	0	0	0	0



### Marquis **HAYNES**

Ht: 6-2 Wt: 235 Exp: R Mississippi Aqd: D4b '18

Career GP/GS: (3/0) [0/0]

#### HAYNES CAREER STATISTICS

YR	Team	G/GS	TOT	T	Α	SACK	YDS	INT	LG	TD	PD	FF	FR	Yds
2018	Carolina	3/0	1	1	0	0.0	0.0	0	0	0	0	0	0	0
Total		3/0	1	1	0	0.0	0.0	0	0	0	0	0	0	0

#### **SINGLE-GAME CAREER HIGHS**

**TACKLES** 1 at Detroit (11/18/18)

#### 2018 GAME-BY-GAME

	•												
	P/S	TOT	SOLO	ASST	SACK	QBP	FR	FF	PD	TD	INT	YDS	TD
09-09 DALLAS					INACT	IVE							
09-16 at Atlanta	P	0	0	0	0.0	0	0	0	0	0	0	0	0
09-23 CINCINNATI					INACT	VΕ							
10-07 NEW YORK GIANTS					INACT	IVE							
10-14 at Washington					INACT	VΕ							
10-21 at Philadelphia					INACT	IVE							
10-28 BALTIMORE					INACT	VΕ							
11-04 TAMPA BAY					INACT	ΙVΕ							
11-08 at Pittsburgh					INACT	IVE							
11-18 at Detroit	Р	1	1	0	0.0	0	0	0	0	0	0	0	0
11-25 SEATTLE	P	0	0	0	0.0	0	0	0	0	0	0	0	0
12-2 at Tampa Bay					INACT	IVE							
TOTALS	3/0	1	1	0	0.0	0	0	0	0	0	0	0	0



### Wes HORTON

Ht: 6-5 Wt: 265 Exp: 6 Southern California Aqd: FA '16 Career GP/GS: (73/34) [3/2]

#### **HORTON CAREER STATISTICS**

YR	Team	G/GS	TOT	T	Α	SACK	YDS	INT	LG	TD	PD	FF	FR	Yds
2013	Carolina	10/0	8	7	1	2.0	9.0	0	0	0	0	0	0	0
2014	Carolina	16/15	26	17	9	3.0	17.0	0	0	0	1	1	0	0
2015	Carolina	8/2	8	6	2	1.0	3.0	0	0	0	0	0	0	0
2016	Carolina	11/10	13	8	5	2.5	11.5	0	0	0	0	2	2	4
2017	Carolina	16/0	17	13	4	5.5	35.5	0	0	0	0	3	0	0
2018	Carolina	12/4	16	12	4	1.5	5.5	0	0	0	0	0	0	0
Total		73/34	88	63	25	15.5	81.5	0	0	0	1	6	2	4

#### SINGLE-GAME CAREER HIGHS

**TACKLES** 4 3x, last at New York Jets (11/26/17)

**SACKS** 2.0 vs. Tampa Bay (12/1/13)

**FORCED FUMBLES** 1 6x, last vs. Tampa Bay (12/24/17)

	•												
	P/S	TOT	SOLO	ASST	SACK	QBP	FR	FF	PD	TD	INT	YDS	TD
09-09 DALLAS	S	3	2	1	1.5	1	0	0	0	0	0	0	0
09-16 at Atlanta	S	2	2	0	0.0	0	0	0	0	0	0	0	0
09-23 CINCINNATI	S	0	0	0	0.0	0	0	0	0	0	0	0	0
10-07 NEW YORK GIANTS	P	0	0	0	0.0	1	0	0	0	0	0	0	0
10-14 at Washington	P	3	2	1	0.0	2	0	0	0	0	0	0	0
10-21 at Philadelphia	P	4	3	1	0.0	0	0	0	0	0	0	0	0
10-28 BALTIMORE	P	2	2	0	0.0	0	0	0	0	0	0	0	0
11-04 TAMPA BAY	P	0	0	0	0.0	0	0	0	0	0	0	0	0
11-08 at Pittsburgh	P	0	0	0	0.0	0	0	0	0	0	0	0	0
11-18 at Detroit	P	0	0	0	0.0	0	0	0	0	0	0	0	0
11-25 SEATTLE	P	1	1	0	0.0	0	0	0	0	0	0	0	0
12-2 at Tampa Bay	S	1	0	1	0.0	0	0	0	0	0	0	0	0
TOTALS	12/4	16	12	4	1.5	4	0	0	0	0	0	0	0



### K<sub>yle</sub> LOVE

Ht: 6-1 Wt: 310 Exp: 7 Mississippi State Aqd: FA '16 Career GP/GS: (96/28) [11/4]

### LOVE CAREER STATISTICS

YR	Team	G/GS	101	I	Α	SACK	YDS	INT	LG	TD	PD	FF	FR	Yds	
2010	N.E.	9/1	7	5	2	1.0	4.0	0	0	0	1	0	0	0	
2011	N.E	16/13	33	20	13	3.0	14.0	0	0	0	0	0	1	0	
2012	N.E.	16/11	25	11	14	1.5	4.0	0	0	0	0	0	0	0	
2013	K.C./Jac.	2/0	4	1	3	0.0	0.0	0	0	0	0	0	0	0	
2014	Carolina	0/0	0	0	0	0.0	0.0	0	0	0	0	0	0	0	
2015	Carolina	15/2	19	13	6	3.0	23.0	0	0	0	0	0	1	0	
2016	Carolina	10/1	19	11	8	1.5	11.0	0	0	0	0	1	1	0	
2017	Carolina	16/0	16	10	6	3.5	26.5	0	0	0	0	0	0	0	
2018	Carolina	12/0	19	13	6	0.5	2.5	0	0	0	1	2	1	0	
Total		96/28	142	84	58	14.0	85.0	0	0	0	2	3	4	0	

#### **SINGLE-GAME CAREER HIGHS**

TACKLES48x, last at Tampa Bay (1/1/17)SACKS1.011x, last vs. Minnesota (12/10/17)FUMBLE RECOVERIES14x, last at Philadelphia (10/21/18)FORCED FUMBLES13x, last vs Baltimore (10/28/18)

#### 2018 GAME-BY-GAME

	P/S	TOT	SOLO	ASST	SACK	QBP	FR	FF	PD	TD	INT	YDS	TD
09-09 DALLAS	P	3	3	0	0.0	0	0	0	0	0	0	0	0
09-16 at Atlanta	P	1	1	0	0.0	0	0	0	0	0	0	0	0
09-23 CINCINNATI	P	1	0	1	0.0	0	0	0	0	0	0	0	0
10-07 NEW YORK GIANTS	P	0	0	0	0.0	0	0	0	1	0	0	0	0
10-14 at Washington	P	0	0	0	0.0	5	0	0	0	0	0	0	0
10-21 at Philadelphia	P	3	3	0	0.0	2	1	1	0	0	0	0	0
10-28 BALTIMORE	P	3	3	0	0.0	2	0	1	0	0	0	0	0
11-04 TAMPA BAY	P	2	1	1	0.0	1	0	0	0	0	0	0	0
11-08 at Pittsburgh	P	0	0	0	0.0	0	0	0	0	0	0	0	0
11-18 at Detroit	P	0	0	0	0.0	0	0	0	0	0	0	0	0
11-25 SEATTLE	P	2	1	1	0.0	1	0	0	0	0	0	0	0
12-2 at Tampa Bay	P	4	1	3	0.5	0	0	0	0	0	0	0	0
TOTALS	12/0	19	13	6	0.5	11	1	2	1	0	0	0	0

#### **2018 NOTES**

**at PHILADELPHIA (10/21/18):** Tallied three tackles, two quarterback pressures, one forced fumble and one fumble recovery as a reserve defensive tackle.

vs BALTIMORE (10/28/18): Recorded three tackles, two quarterback pressures and one forced fumble.



### EFE OBADA

Ht: 6-6 Wt: 265 Exp: 1 no college Aqd: FA '17

Career GP/GS: (8/0) [0/0]

#### **OBADA CAREER STATISTICS**

	Team						YDS	INT	LG	TD	PD	FF	FR	Yds
2018	Carolina	8/0	7	6	1	2.0	18.0	1	0	0	3	0	0	0
Total		8/0	7	6	1	2.0	18.0	1	0	0	3	0	0	0

#### **SINGLE-GAME CAREER HIGHS**

TACKLES 2 vs. Cincinnati (9/23/18)
SACKS 1.0 2x, last at Tampa Bay (12/2/18)
INTERCEPTIONS 1 vs. Cincinnati (9/23/18)

#### **HONORS**

• NFC Defensive Player of the Week (2018, Week 3)

#### 2018 GAME-BY-GAME

	P/S	TOT	SOLO	ASST	SACK	QBP	FR	FF	PD	TD	INT	YDS	TD
09-09 DALLAS					INACTI	٧E							
09-16 at Atlanta					INACTI	٧E							
09-23 CINCINNATI	P	2	2	0	1.0	1	0	0	1	0	1	0	0
10-07 NEW YORK GIANTS	P	0	0	0	0.0	0	0	0	1	0	0	0	0
10-14 at Washington	P	1	1	0	0.0	1	0	0	0	0	0	0	0
10-21 at Philadelphia	P	0	0	0	0.0	1	0	0	0	0	0	0	0
10-28 BALTIMORE	P	1	0	1	0.0	1	0	0	0	0	0	0	0
11-04 TAMPA BAY	P	0	0	0	0.0	0	0	0	0	0	0	0	0
11-08 at Pittsburgh	P	1	1	0	0.0	0	0	0	0	0	0	0	0
11-18 at Detroit					INACTI	٧E							
11-25 SEATTLE					INACTI	٧E							
12-2 at Tampa Bay	P	2	2	0	1.0	2	0	0	1	0	0	0	0
TOTALS	8/0	7	6	1	2.0	6	0	0	3	0	0	0	0

#### **2018 NOTES**

vs CINCINNATI (9/23/18): Made NFL debut and earned NFC Defensive Player of the Week honors...Recorded one interception, one sack, one pass defense and two tackles.



### JULIUS **PEPPERS**

Ht: 6-7 Wt: 295 Exp: 17 North Carolina Aqd: UFA '17 (GB) Career GP/GS: (262/240) [18/18]

#### 2018 GAME-BY-GAME

	P/3	101	20LU	A221	SACK	MRL	FK	FF	עץ	Iυ	INI	An2	IJ
09-09 DALLAS	P	2	2	0	0.0	1	0	0	0	0	0	0	0
09-16 at Atlanta	P	1	1	0	0.0	0	0	0	0	0	0	0	0
09-23 CINCINNATI	P	0	0	0	0.0	0	0	0	1	0	0	0	0
10-07 NEW YORK GIANTS	S	4	4	0	0.0	0	0	0	0	0	0	0	0
10-14 at Washington	S	3	2	1	1.0	0	0	1	0	0	0	0	0
10-21 at Philadelphia	S	1	1	0	1.0	1	0	1	0	0	0	0	0
10-28 BALTIMORE	S	1	1	0	0.0	3	0	0	0	0	0	0	0
11-04 TAMPA BAY	S	0	0	0	0.0	1	0	0	3	0	0	0	0
11-08 at Pittsburgh	S	1	1	0	1.0	0	0	0	1	0	0	0	0
11-18 at Detroit	S	3	1	2	1.0	0	0	0	0	0	0	0	0
11-25 SEATTLE	S	0	0	0	0.0	2	0	0	0	0	0	0	0
12-2 at Tampa Bay	P	3	1	2	0.0	0	0	0	0	0	0	0	0
TOTALS	12/8	19	14	5	4.0	8	0	2	5	0	0	0	0

#### **2018 NOTES**

**at WASHINGTON (10/14/18):** Started at defensive end and recorded three tackles, one sack and one forced fumble.

**at PHILADELPHIA (10/21/18):** Tallied one tackle, one sack and one forced fumble...Recorded a strip-sack of Eagles quarterback Carson Wentz on Philadelphia's final offensive play of the game.

**at PITTSBURGH (11/8/18):** Started and recorded one tackle, one sack and one pass defensed.

#### **NFL RANKINGS**

- Ranks fourth in NFL history with 158.5 career sacks, the most sacks by any active NFL player.
- Only player in NFL history with at least 150 sacks and 10 or more interceptions.
- Has 20 career opponent fumble recoveries, the most among active players and tied for second-most since 2000.
- Has 51 career forced fumbles, ranking second in the NFL in that category since 2000.
- 11 career interceptions ranks second all-time for defensive ends.
- Produced 10 seasons with double-digit sacks which ranks fourth all-time in NFL history.
- First in the NFL among active players with 13 blocked kicks (12 field goals, one extra point).
- Has six career defensive touchdowns (4 INT, 2 FR) which ties for first in the NFL among active defensive linemen and linebackers.
- Played in 261 career games, sixth all-time among defensive players and sixth among all active NFL players.
- Has played in 169 consecutive regular season games, the second-longest active streak in the NFL among position players.
- Named to nine Pro Bowls, tied for sixth-most among all active players.

#### **NFL POSTSEASON RANKINGS**

- Has played in 18 career postseason games, tied for fifth-most among active NFL players.
- Has 6.5 career sacks in postseason, tying for seventh among active players.

#### PEPPERS CAREER STATISTICS

YR	Team	G/GS	TOT	T	Α	SACK	YDS	INT	LG	TD	PD	FF	FR	YDS	
2002	Carolina	12/12	54	37	17	12.0	78	1	21	0	4	5	0	0	
2003	Carolina	16/16	65	48	17	7.0	39	0	0	0	6	3	0	0	
2004	Carolina	16/16	85	63	22	11.0	71	2	97	1	6	4	1	60	
2005	Carolina	16/16	70	46	24	10.5	61.5	0	0	0	4	2	1	10	
2006	Carolina	16/16	75	61	14	13.0	89	0	0	0	6	3	2	0	
2007	Carolina	14/14	55	37	18	2.5	22.5	1	0	0	3	3	2	0	
2008	Carolina	16/16	63	41	22	14.5	82.5	0	0	0	7	5	0	0	
2009	Carolina	16/14	56	35	21	10.5	52.5	2	13t	1	4	5	1	0	
2010	Chicago	16/16	64	47	17	8.0	54	2	1	0	7	3	0	0	
2011	Chicago	16/16	43	31	12	11.0	60	0	0	0	1	3	2	0	
2012	Chicago	16/16	43	33	10	11.5	73.5	0	0	0	0	1	4	6	
2013	Chicago	16/16	47	35	12	7.0	44	1	14	0	4	2	1	42	
2014	Green Bay	16/16	45	33	12	7.0	41.5	2	52t	2	11	4	3	2	
2015	Green Bay	16/16	42	31	11	10.5	57	0	0	0	0	2	0	0	
2016	Green Bay	16/11	30	22	8	7.5	47.5	0	0	0	3	2	1	0	
2017	Carolina	16/5	33	27	6	11.0	61.0	0	0	0	0	2	2	0	
2018	Carolina	12/8	19	14	5	4.0	13.0	0	0	0	5	2	0	0	
Total		262/240	889	641	248	158.5	947.5	11	97	4	71	51	20	120	

#### SINGLE-GAME CAREER HIGHS

TACKLES	12	vs. Baltimore (11/17/13)
SACKS	3.0	9x, last at Arizona (12/23/12)
INTERCEPTIONS	1	11x, last vs. Philadelphia (11/16/14)
FORCED FUMBLES	2	2x, last at Oakland (11/9/08)
<b>FUMBLE RECOVERIES</b>	2	vs. Tampa Bay (12/24/17)

#### FRANCHISE RANKINGS

- All-time leader in sacks (96.0).
- All-time leader in forced fumbles (33).
- All-time leader in blocked field goals (8).
- Tied for second in franchise history in opponent fumble recoveries (9).
- Tied for third all-time in defensive touchdowns (3 total: 2 INT, 1 FR).
- Posted the second-most interception return yards for one season (143) in 2004.
- Holds record for longest interception return in a game in franchise history with a 97-yard return at Denver (10/10/04).

#### FRANCHISE POSTSEASON RANKINGS

• Tied for most career postseason starts (nine) in franchise history, and tied for third in most career postseason games (nine) played.

#### **HONORS**

- 9x Pro Bowl (2015, 2012, 2011, 2010, 2009, 2008, 2006, 2005, 2004)
- 3x AP First Team All-Pro (2010, 2006, 2004)
- AP Second Team All-Pro (2009)
- NFL Defensive Player of the Year (2002)
- NFL All-Decade Team (2000s)
- 4x NFC Defensive Player of the Month
- 5x NFC Defensive Player of the Week



### Dontari **POE**

Ht: 6-3 Wt: 346 Exp: 7 Memphis Aqd: UFA '18 (Atl) Career GP/GS: (106/104) [6/6]

#### **POE CAREER STATISTICS**

Year	Team	GP/GS	Tot	T	Α	Sack	Yds	INT	Lg	TD	PD	FF	FR	Yds	TD
2012	Kansas City	16/16	38	28	10	0.0	0.0	0	0	0	4	0	0	0	0
2013	Kansas City	15/15	51	43	8	4.5	30.5	0	0	0	4	0	0	0	0
2014	Kansas City	16/16	45	37	8	6.0	30.5	0	0	0	1	0	0	0	0
2015	Kansas City	15/13	39	29	10	1.0	2.0	0	0	0	0	1	1	0	0
2016	Kansas City	16/16	27	18	9	1.5	2.5	0	0	0	3	1	0	0	0
2017	Atlanta	16/16	39	23	16	2.5	17.5	0	0	0	2	0	0	0	0
2018	Carolina	12/12	27	13	14	1.0	6.0	0	0	0	0	0	0	0	0
Totals		106/104	266	191	75	16.5	89.0	0	0	0	14	2	1	0	0

#### **SINGLE-GAME CAREER HIGHS**

 TACKLES
 9
 at Buffalo (11/3/13)

 SACKS
 2.0
 vs. Dallas (9/15/13)

 PASSES DEFENSED
 2
 vs. Miami (12/15/17)

**FORCED FUMBLES** 1 2x, last vs. Tennessee (12/18/16) **FUMBLE RECOVERIES** 1 2x, last vs. Houston (1/9/15)

#### HONORS

- 2x Pro Bowl (2014, 2013)
- AP Second Team All-Pro (2013)

#### 2018 GAME-BY-GAME

	P/S	TOT	SOLO	ASST	SACK	QBP	FR	FF	PD	TD	INT	YDS	TD
09-09 DALLAS	S	1	0	1	0.0	0	0	0	0	0	0	0	0
09-16 at Atlanta	S	1	1	0	0.0	0	0	0	0	0	0	0	0
09-23 CINCINNATI	S	4	1	3	0.0	0	0	0	0	0	0	0	0
10-07 NEW YORK GIANTS	S	3	1	2	0.0	0	0	0	0	0	0	0	0
10-14 at Washington	S	1	1	0	0.0	1	0	0	0	0	0	0	0
10-21 at Philadelphia	S	1	0	1	0.0	0	0	0	0	0	0	0	0
10-28 BALTIMORE	S	1	0	1	0.0	3	0	0	0	0	0	0	0
11-04 TAMPA BAY	S	2	0	2	0.0	3	0	0	0	0	0	0	0
11-08 at Pittsburgh	S	4	3	1	0.0	0	0	0	0	0	0	0	0
11-18 at Detroit	S	1	0	1	0.0	0	0	0	0	0	0	0	0
11-25 SEATTLE	S	2	1	1	0.0	0	0	0	0	0	0	0	0
12-2 at Tampa Bay	S	6	5	1	1.0	0	0	0	0	0	0	0	0
TOTALS	12/12	27	13	14	1.0	7	0	0	0	0	0	0	0



### Kawann SHORT

Ht: 6-3 Wt: 315 Exp: 6
Purdue Aqd: D2 '13
Career GP/GS: (92/89) [7/6]

#### SHORT CAREER STATISTICS

YR	Team	G/GS	TOT	T	Α	SACK	YDS	INT	LG	TD	PD	FF	FR	YDS
2013	Carolina	16/0	33	21	12	1.5	9.0	0	0	0	0	1	1	0
2014	Carolina	16/9	38	28	10	3.5	19.5	0	0	0	3	1	2	0
2015	Carolina	16/16	51	40	11	11.0	91.0	0	0	0	6	3	2	0
2016	Carolina	16/16	54	41	13	6.0	31.0	0	0	0	4	1	0	0
2017	Carolina	16/16	53	40	13	7.5	35.5	0	0	0	1	2	1	0
2018	Carolina	12/12	45	33	12	3.0	20.0	0	0	0	0	1	0	0
Totals		92/89	274	203	71	32.5	206.0	0	0	0	14	9	6	0

#### **SINGLE-GAME CAREER HIGHS**

 TACKLES
 7
 2x, last at Atlanta (12/27/15)

 SACKS
 3.0
 vs. Philadelphia (10/25/15)

 FORCED FUMBLES
 2
 vs. Atlanta (12/13/15)

**FUMBLE RECOVERIES** 1 6x, last vs. Philadelphia (10/12/17)

#### HONORS

- •Pro Bowl (2015)
- •AP All-Pro Second Team (2015)
- PFWA AII-NFC (2015)
- •NFC Defensive Player of the Month (2015 October, December)
- •NFC Defensive Player of the Week (2015 Week 6)
- ●PFWA AII-Rookie (2013)

#### **NFL RANKINGS**

- Recorded 11.0 sacks in 2015, tied for the NFL lead among defensive tackles...Had four games with two or more sacks in 2015, second-most in the NFI
- Since the start of 2015, has 26.5 sacks, the third-most in the NFL by a defensive tackle in that span.

#### FRANCHISE RANKINGS

- Led the Panthers with a career-high 11.0 sacks in 2015, most by a defensive tackle in team history.
- Named NFC Defensive Player of the Month for October and December to become the first player in franchise history to win multiple Player of the Month Awards in a single season.
- Became first defensive tackle in team history to be named Defensive Player of the Month (October, December)...Became first defensive tackle in team history to be named Player of the Week (Week 6).

	P/S	TOT	SOLO	ASST	SACK	QBP	FR	FF	PD	TD	INT	YDS	TD
09-09 DALLAS	S	2	2	0	2.0	0	0	0	0	0	0	0	0
09-16 at Atlanta	S	4	2	2	0.0	0	0	1	0	0	0	0	0
09-23 CINCINNATI	S	4	3	1	0.0	0	0	0	0	0	0	0	0
10-07 NEW YORK GIANTS	S	2	1	1	0.0	0	0	0	0	0	0	0	0
10-14 at Washington	S	3	1	2	0.0	4	0	0	0	0	0	0	0
10-21 at Philadelphia	S	6	4	2	0.0	0	0	0	0	0	0	0	0
10-28 BALTIMORE	S	1	1	0	0.0	4	0	0	0	0	0	0	0
11-04 TAMPA BAY	S	6	4	2	0.0	2	0	0	0	0	0	0	0
11-08 at Pittsburgh	S	3	2	1	0.0	1	0	0	0	0	0	0	0
11-18 at Detroit	S	3	2	1	0.0	2	0	0	0	0	0	0	0
11-25 SEATTLE	S	6	6	0	0.0	3	0	0	0	0	0	0	0
12-2 at Tampa Bay	S	5	5	0	0.0	0	0	0	0	0	0	0	0
TOTALS	12/12	45	33	12	3.0	16	0	1	0	0	0	0	0

### **LINEBACKERS**



### JERMAINE CARTER JR.

 Ht: 6-1
 Wt: 225
 Exp: R

 Maryland
 Aqd: D5 '18

Career GP/GS: (12/0) [0/0]

#### **CARTER CAREER STATISTICS**

Year	Team	GP/GS	Tot	T	Α	Sack	Yds	INT	Yds	Lg	TD	PD	FF	FR	Yds
2018	Carolina	12/0	4	2	2	0.0	0.0	0	0	0	0	0	0	0	0
Totals		12/0	4	2	2	0.0	0.0	0	0	0	0	0	0	0	0

#### SINGLE-GAME CAREER HIGHS

**TACKLES** 2 at Pittsburgh (11/8/18)

#### 2018 GAME-BY-GAME

	P/S	TOT	SOLO	ASST	SACK	QBP	FR	FF	PD	TD	INT	YDS	TD
09-09 DALLAS	P	0	0	0	0.0	0	0	0	0	0	0	0	0
09-16 at Atlanta	P	0	0	0	0.0	0	0	0	0	0	0	0	0
09-23 CINCINNATI	P	0	0	0	0.0	0	0	0	0	0	0	0	0
10-07 NEW YORK GIANTS	P	1	1	0	0.0	1	0	0	0	0	0	0	0
10-14 at Washington	P	0	0	0	0.0	0	0	0	0	0	0	0	0
10-21 at Philadelphia	P	0	0	0	0.0	0	0	0	0	0	0	0	0
10-28 BALTIMORE	P	1	1	0	0.0	0	0	0	0	0	0	0	0
11-04 TAMPA BAY	P	0	0	0	0.0	0	0	0	0	0	0	0	0
11-08 at Pittsburgh	P	2	0	2	0.0	0	0	0	0	0	0	0	0
11-18 at Detroit	P	0	0	0	0.0	0	0	0	0	0	0	0	0
11-25 SEATTLE	P	0	0	0	0.0	0	0	0	0	0	0	0	0
12-2 at Tampa Bay	P	0	0	0	0.0	0	0	0	0	0	0	0	0
TOTALS	12/0	4	2	2	0.0	1	0	0	0	0	0	0	0



## THOMAS DAVIS

Ht: 6-1 Wt: 235 Exp: 13 Georgia Add: D1 '05

Georgia Aqd: D1 '05 Career GP/GS: (172/154) [11/8]

#### DAVIS CAREER STATISTICS

Year	Team	GP/GS	Tot	T	Α	Sack	Yds	INT	Yds	Lg	TD	PD	FF	FR	Yds
2005	Carolina	16/1	28	18	10	1.5	13.0	0	0	0	0	0	1	0	0
2006	Carolina	14/14	96	73	23	1.5	10.0	0	0	0	0	4	1	0	0
2007	Carolina	16/16	85	68	17	3.0	22.0	1	0	0	0	6	2	1	0
2008	Carolina	16/16	136	94	42	3.5	24.5	0	0	0	0	5	2	1	0
2009	Carolina	7/7	71	53	18	1.5	15.0	2	24	24	0	3	0	0	0
2010	Carolina			PHYSI	CALLY U	NABLE TO	) PERFO	RM/R	IGHT I	KNEE					
2011	Carolina	2/2	17	8	9	0.0	0.0	0	0	0	0	0	0	1	0
2012	Carolina	15/12	118	85	33	0.0	0.0	1	0	0	0	2	2	1	0
2013	Carolina	16/16	151	111	40	4.0	36.0	2	-2	0	0	8	1	0	0
2014	Carolina	15/15	129	92	37	2.5	12.5	0	0	0	0	6	2	1	33
2015	Carolina	16/16	123	92	31	5.5	44.0	4	22	22	0	7	4	2	0
2016	Carolina	16/16	132	92	40	2.5	16.5	3	35	31	1	2	1	2	46
2017	Carolina	15/15	88	66	23	2.5	17.5	0	0	0	0	0	0	1	0
2018	Carolina	8/8	54	29	25	0.0	0.0	0	0	0	0	5	0	0	0
Total		172/154	1228	873	348	28.0	206.5	13	79	31	1	48	16	10	79

#### SINGLE-GAME CAREER HIGHS

**TACKLES** 18 2x, last vs. Tampa Bay (11/18/12)

**SACKS** 2.0 at Minnesota (10/13/13)

INTERCEPTIONS 1 13x, last at Oakland (11/27/16)

**FORCED FUMBLES** 1 16x, last at Los Angeles Rams (11/6/15)

**FUMBLE RECOVERIES** 1 10x, last at Detroit (10/8/17)

#### **NFL RANKINGS**

- Ranks third among active NFL defenders with 1,049 career tackles (according to press box statistics).
- Since 2012, Thomas Davis has tallied 10 interceptions, tied for second-most among NFL linebackers during that time behind only teammate Luke Kuechly (16).

#### FRANCHISE RANKINGS

- Ranks first in franchise history with 1.228 tackles.
- 172 regular season games played are the most by a linebacker in franchise history and fourth-most among all-time Panthers.
- 154 regular season games started are the third-most in team history.
- Carolina's all-time leader in playoff experience, playing in 11 career postseason contests.

#### **HONORS**

- 3x Pro Bowl (2017, 2016, 2015)
- AP All-Pro First Team (2015)
- PFWA AII-NFC Team (2015)
- Walter Payton NFL Man of the Year (2014)
- NFC Defensive Player of the Month (2013, November)
- NFC Defensive Player of the Week (2013, Week 6)

	•													
	P/S	TOT	SOLO	ASST	SACK	QBP	FR	FF	PD	TD	INT	YDS	TD	
09-09 DALLAS					SUSPE	NDED								
09-16 at Atlanta					SUSPE	NDED								
09-23 CINCINNATI					SUSPE	NDED								
10-07 NEW YORK GIANTS					SUSPE	NDED								
10-14 at Washington	S	6	4	2	0.0	2	0	0	2	0	0	0	0	
10-21 at Philadelphia	S	7	6	1	0.0	1	0	0	0	0	0	0	0	
10-28 BALTIMORE	S	4	1	3	0.0	1	0	0	1	0	0	0	0	
11-04 TAMPA BAY	S	8	2	6	0.0	3	0	0	1	0	0	0	0	
11-08 at Pittsburgh	S	7	3	4	0.0	0	0	0	0	0	0	0	0	
11-18 at Detroit	S	7	5	2	0.0	1	0	0	0	0	0	0	0	
11-25 SEATTLE	S	7	4	3	0.0	0	0	0	1	0	0	0	0	
12-2 at Tampa Bay	S	8	4	4	0.0	2	0	0	0	0	0	0	0	
TOTALS	8/8	54	29	25	0.0	10	0	0	5	0	0	0	0	



### JACOBS Jacobs

Ht: 6-4 Wt: 240 Exp: 4
Fresno State Aqd: FA '16

Career GP/GS: (69/0) [6/0]

#### **JACOBS CAREER STATISTICS**

Year	Team	GP/GS	Tot	T	Α	Sack	Yds	INT	Yds	Lg	TD	PD	FF	FR	Yds	
2011	Cleveland	5/0	0	0	0	0.0	0.0	0	0	0	0	0	0	0	0	
2013	Carolina	0/0	0	0	0	0.0	0.0	0	0	0	0	0	0	0	0	
2014	Carolina	16/0	1	1	0	0.0	0.0	0	0	0	0	0	0	0	0	
2015	Carolina	16/0	7	6	1	0.0	0.0	0	0	0	0	0	0	0	0	
2016	Carolina	4/0	0	0	0	0.0	0.0	0	0	0	0	0	0	0	0	
2017	Carolina	16/0	0	0	0	0.0	0.0	0	0	0	0	0	0	0	0	
2018	Carolina	12/0	0	0	0	0.0	0.0	0	0	0	0	0	0	0	0	
Totalo		CO/0	0	7	1	0.0	0.0	n	n	n	n	n	n	n	n	

#### 2018 GAME-BY-GAME

	P/S	TOT	SOLO	ASST	SACK	QBP	FR	FF	PD	TD	INT	YDS	TD
09-09 DALLAS	P	0	0	0	0.0	0	0	0	0	0	0	0	0
09-16 at Atlanta	P	0	0	0	0.0	0	0	0	0	0	0	0	0
09-23 CINCINNATI	P	0	0	0	0.0	0	0	0	0	0	0	0	0
10-07 NEW YORK GIANTS	P	0	0	0	0.0	0	0	0	0	0	0	0	0
10-14 at Washington	P	0	0	0	0.0	0	0	0	0	0	0	0	0
10-21 at Philadelphia	P	0	0	0	0.0	0	0	0	0	0	0	0	0
10-28 BALTIMORE	P	0	0	0	0.0	0	0	0	0	0	0	0	0
11-04 TAMPA BAY	P	0	0	0	0.0	0	0	0	0	0	0	0	0
11-08 at Pittsburgh	P	0	0	0	0.0	0	0	0	0	0	0	0	0
11-18 at Detroit	P	0	0	0	0.0	0	0	0	0	0	0	0	0
11-26 SEATTLE	P	0	0	0	0.0	0	0	0	0	0	0	0	0
12-2 at Tampa Bay	P	0	0	0	0.0	0	0	0	0	0	0	0	0
TOTALS	12/0	0	0	0	0.0	0	0	0	0	0	0	0	0



### \_UKE KUECHLY

Ht: 6-3 Wt: 238 Exp: 7

Boston College Aqd: D1 '12 Career GP/GS: (98/98) [7/7]

#### **KUECHLY CAREER STATISTICS**

Year	Team	GP/GS	Tot	T	Α	Sack	Yds	INT	Yds	Lg	TD	PD	FF	FR	Yds	TD
2012	Carolina	16/16	205	135	70	1.0	4.0	2	22	25	0	5	0	3	9	0
2013	Carolina	16/16	176	115	61	2.0	15.0	4	33	30	0	5	0	0	0	0
2014	Carolina	16/16	166	124	42	3.0	19.0	1	0	0	0	12	1	1	0	0
2015	Carolina	13/13	137	110	27	1.0	5.0	4	48	32t	1	5	2	1	0	0
2016	Carolina	10/10	112	88	24	2.0	16.0	1	1	1	0	6	1	0	0	0
2017	Carolina	15/15	134	108	26	1.5	6.0	3	23	23	1	4	1	3	34	1
2018	Carolina	12/12	121	95	26	2.0	8.0	1	0	0	0	3	0	1	0	0
Totals		98/98	1051	775	276	12.5	73.0	16	127	32t	2	40	5	9	43	1

#### SINGLE-GAME CAREER HIGHS

 TACKLES
 26
 vs. New Orleans (12/22/13)

 SACKS
 2.0
 at Minnesota (11/30/14)

 INTERCEPTIONS
 2
 vs. Dallas (11/26/15)

PASSES DEFENSED25x, last at Tampa Bay (12/2/18)FORCED FUMBLES15x, last vs. Buffalo (9/17/17)FUMBLE RECOVERIES19x, last at Tampa Bay (12/2/18)

#### **HONORS**

- 4x AP AII-Pro First-Team (2017, 2015, 2014, 2013)
- 5x Pro Bowl (2017, 2016, 2015, 2014, 2013)
- 5x Sporting News All-Pro (2017, 2016, 2015, 2014, 2013
- NFL Art Rooney Sportsmanship Award Winner (2017)
- AP All-Pro Second-Team (2016)
- 4x PFWA AII-NFC (2017, 2015, 2014, 2013)
- 2x Sports Illustrated All-Pro (2014, 2013)
- AP Defensive Player of the Year (2013)
- NFL 101 NFC Defensive Player of the Year (2013)
- Sporting News Defensive Player of the Year (2013)
- AP Defensive Rookie of the Year (2012)
- PFWA Defensive Rookie of the Year (2012)
- 5x NFC Defensive Player of the Week (2017, Week 12; 2015, Week 12; 2013, Weeks 10 and 16; 2012, Week 14)
- NFL Defensive Rookie of the Month (2012, December)

#### NFL RANKINGS

- Leads the NFL with 918 tackles (based on press box statistics) since entering the league in 2012.
- Led the NFL in tackles in 2012 and 2014...In 2012, he became the first rookie since San Francisco's Patrick Willis (2007) to lead the NFL in tackles.
- Tied NFL single-game record with 24 tackles (based on press box statistics) vs. New Orleans (12/22/13), previously accomplished by David Harris for the New York Jets (11/4/07).
- Recorded 16 interceptions since entering the league in 2012, the most among NFL linebackers.
- Leads all NFL linebackers with 24 total takeaways (16 interceptions, eight opponent fumble recoveries) since 2012.

#### FRANCHISE RANKINGS

- Set Panthers single-season record with 205 tackles (coaches film) in 2012.
- Second in franchise history with 1,051 career tackles (coaches film).
- Owns three of the top five single-season tackle totals in team history.
- Only player in franchise history with more than 100 tackles in each of his first seven seasons as a Panther.
- Amassed a team-record 26 tackles in Panthers' 17-13 playoff-clinching win vs. New Orleans (12/22/13).
- Ranks fourth all-time with 16 interceptions and tied for fourth with 24 takeaways.

#### (KUECHLY CONTINUED)

#### 2018 GAME-BY-GAME

	P/S	TOT	SOLO	ASST	SACK	QBP	FR	FF	PD	TD	INT	YDS	TD
09-09 DALLAS	S	13	9	4	0.0	1	0	0	0	0	0	0	0
09-16 at Atlanta	S	10	10	0	0.0	0	0	0	0	0	0	0	0
09-23 CINCINNATI	S	6	6	0	0.0	0	0	0	0	0	1	0	0
10-07 NEW YORK GIANTS	S	5	3	2	1.0	1	0	0	0	0	0	0	0
10-14 at Washington	S	13	10	3	0.0	0	0	0	0	0	0	0	0
10-21 at Philadelphia	S	18	18	0	1.0	0	0	0	0	0	0	0	0
10-28 BALTIMORE	S	7	5	2	0.0	2	0	0	1	0	0	0	0
11-04 TAMPA BAY	S	8	6	2	0.0	2	0	0	0	0	0	0	0
11-08 at Pittsburgh	S	9	7	2	0.0	0	0	0	0	0	0	0	0
11-18 at Detroit	S	12	7	5	0.0	0	0	0	0	0	0	0	0
11-25 SEATTLE	S	13	9	4	0.0	0	0	0	0	0	0	0	0
12-2 at Tampa Bay	S	7	5	2	0.0	0	1	0	2	0	0	0	0
TOTALS	12/12	121	95	26	2.0	6	1	0	3	0	0	0	0

#### **2018 NOTES**

vs DALLAS (9/9/18): Recorded a team-high 13 tackles.

vs CINCINNATI (9/23/18): Key contributor on a defense that allowed just 66 rushing yards and recorded four interceptions.

at WASHINGTON (10/14/18): Recorded a team-high 13 tackles in the game. at PHILADELPHIA (10/21/18): Recorded a season-high 18 tackles...Added one sack.



### David **MAYO**

Ht: 6-2 Wt: 245 Exp: 4
Texas State Aqd: D5a '15
Career GP/GS: (55/4) [4/0]

#### MAYO CAREER STATISTICS

Year	Team	GP/GS	Tot	T	Α	Sack	Yds	INT	Yds	Lg	TD	PD	FF	FR	Yds
2015	Carolina	12/0	0	0	0	0.0	0.0	0	0	0	0	0	0	0	0
2016	Carolina	15/0	9	7	2	0.0	0.0	0	0	0	0	0	0	0	0
2017	Carolina	16/1	16	10	6	0.0	0.0	0	0	0	0	1	0	0	0
2018	Carolina	12/3	4	2	2	0.0	0.0	0	0	0	0	0	0	0	0
Totals		55/4	29	19	10	0.0	0.0	0	0	0	0	1	0	0	0

#### SINGLE-GAME CAREER HIGHS

**TACKLES** 7 at Tampa Bay (1/1/17) **PASSES DEFENSED** 1 vs. Philadelphia (10/12/17)

#### 2018 GAME-BY-GAME

	P/S	TOT	SOLO	ASST	SACK	QBP	FR	FF	PD	TD	INT	YDS	TD
09-09 DALLAS	S	1	1	0	0.0	1	0	0	0	0	0	0	0
09-16 at Atlanta	S	1	1	0	0.0	0	0	0	0	0	0	0	0
09-23 CINCINNATI	P	2	0	2	0.0	0	0	0	0	0	0	0	0
10-07 NEW YORK GIANTS	S	0	0	0	0.0	1	0	0	0	0	0	0	0
10-14 at Washington	P	0	0	0	0.0	0	0	0	0	0	0	0	0
10-21 at Philadelphia	P	0	0	0	0.0	0	0	0	0	0	0	0	0
10-28 BALTIMORE	P	0	0	0	0.0	0	0	0	0	0	0	0	0
11-04 TAMPA BAY	Р	0	0	0	0.0	0	0	0	0	0	0	0	0
11-08 at Pittsburgh	P	0	0	0	0.0	0	0	0	0	0	0	0	0
11-18 at Detroit	Р	0	0	0	0.0	0	0	0	0	0	0	0	0
11-25 SEATTLE	P	0	0	0	0.0	0	0	0	0	0	0	0	0
12-2 at Tampa Bay	P	0	0	0	0.0	0	0	0	0	0	0	0	0
TOTALS	12/3	4	2	2	0.0	2	0	0	0	0	0	0	0



### Andre **SMITH**

Ht: 6-0 Wt: 240 Exp: R North Carolina Aqd: D7a '18 Career GP/GS: (1/0) [0/0]

#### SMITH CAREER STATISTICS

• • • • • • • • • • • • • • • • • • • •				_				_							
Year	Team	GP/GS	Tot	T	Α	Sack	Yds	INT	Yds	Lg	TD	PD	FF	FR	Yds
2018	Carolina	1/0	0	0	0	0.0	0.0	0	0	0	0	0	0	0	0
Totals		1/0	Π	Π	Π	0.0	0.0	n	Π	n	Π	Π	Π	Π	Π

#### 2018 GAME-BY-GAME

	P/S	TOT	SOLO	ASST	SACK	QBP	FR	FF	PD	TD	INT	YDS	TD
09-09 DALLAS					INACTI	٧E							
09-16 at Atlanta					INACTI	٧E							
09-23 CINCINNATI					INACTI	VE							
10-07 NEW YORK GIANTS	P	0	0	0	0.0	0	0	0	0	0	0	0	0
10-14 at Washington					INACTI	VE							
10-21 at Philadelphia					INACTI	VE							
10-28 BALTIMORE					INACTI	٧E							
11-04 TAMPA BAY					INACTI	VE							
11-08 at Pittsburgh					INACTI	٧E							
11-18 at Detroit					INACTI	VE							
11-25 SEATTLE					INACTI	٧E							
12-2 at Tampa Bay					INACTI	٧E							
TOTALS	1/0	0	0	0	0.0	0	0	0	0	0	0	0	0



### SHAQ THOMPSON

Ht: 6-0 Wt: 230 Exp: 4
Washington Aqd: D1 '15
Career GP/GS: (54/45) [4/4]

#### THOMPSON CAREER STATISTICS

Year	leam	GP/GS	lot	- 1	Α	Sack	Yas	INI	Yas	Lg	Iυ	עץ	FF.	FK	Yas	עו
2015	Carolina	14/10	61	42	19	1.0	0.0	0	0	0	0	4	0	0	0	0
2016	Carolina	14/12	70	56	14	0.0	0.0	1	12	12	0	3	0	2	9	1
2017	Carolina	14/14	75	56	19	2.0	15.0	0	0	0	0	1	0	0	0	0
2018	Carolina	12/9	78	50	28	3.0	19.0	0	0	0	0	1	1	0	0	0
Totals		54/44	284	204	80	6.0	34.0	1	12	12	0	9	1	2	9	1

#### SINGLE-GAME CAREER HIGHS

 TACKLES
 13
 vs. Baltimore (10/28/18)

 SACKS
 1.0
 6x, last vs Seattle (11/25/18)

 INTERCEPTIONS
 1
 vs. San Diego (12/11/16)

**FUMBLE RECOVERIES** 1 2x, last vs. San Francisco (9/18/16)

#### 2018 GAME-BY-GAME

	P/S	TOT	SOLO	ASST	SACK	QBP	FR	FF	PD	TD	INT	YDS	TD
09-09 DALLAS	S	9	5	4	1.0	0	0	0	0	0	0	0	0
09-16 at Atlanta	S	5	2	3	0.0	2	0	0	0	0	0	0	0
09-23 CINCINNATI	S	8	6	2	0.0	2	0	0	0	0	0	0	0
10-07 NEW YORK GIANTS	S	4	2	2	0.0	0	0	0	0	0	0	0	0
10-14 at Washington	S	5	4	1	1.0	0	0	0	0	0	0	0	0
10-21 at Philadelphia	S	9	9	0	0.0	0	0	0	0	0	0	0	0
10-28 BALTIMORE	S	13	7	6	0.0	0	0	0	0	0	0	0	0
11-04 TAMPA BAY	P	3	2	1	0.0	2	0	0	0	0	0	0	0
11-08 at Pittsburgh	P	3	2	1	0.0	1	0	0	0	0	0	0	0
11-18 at Detroit	P	6	3	3	0.0	0	0	0	0	0	0	0	0
11-25 SEATTLE	S	7	4	3	1.0	0	0	1	0	0	0	0	0
12-2 at Tampa Bay	P	6	4	2	0.0	1	0	0	1	0	0	0	0
TOTALS	12/9	78	50	28	3.0	8	0	1	1	0	0	0	0

#### **2018 NOTES**

**vs CINCINNATI (9/23/18):** Key contributor on a defense that allowed just 66 rushing yards and forced four interceptions.


vs BALTIMORE (10/28/18): Recorded a career-high 13 tackles.

### **DEFENSIVE BACKS**



### MIKE **ADAMS**

Ht: 5-11 Wt: 205 Exp: 15 Delaware Aqd: UFA '17 (Ind) Career GP/GS: (218/145) [7/7]



### JAMES **BRADBERRY**

Ht: 6-1 Wt: 212 Exp: 3 Samford Aqd: D2 '16 Career GP/GS: (41/41) [1/1]

#### ADAMS CAREER STATISTICS

Year	Team	GP/GS	Tot	T	Α	Sack	Yds	INT	Yds	Lg	TD	PD	FF	FR	Yds
2004	San Francisco	8/0	4	2	2	0.0	0.0	1	0	0	0	1	0	1	0
2005	San Francisco	14/10	68	55	13	1.0	5.0	4	36	40t	1	10	1	1	0
2006	San Francisco	16/8	67	53	14	0.0	0.0	0	0	0	0	3	0	0	0
2007	Cleveland	15/0	11	9	2	1.0	7.0	0	0	0	0	2	0	1	0
2008	Cleveland	14/5	42	20	22	0.0	0.0	2	18	18	0	2	0	1	0
2009	Cleveland	16/9	61	52	9	1.0	6.0	0	0	0	0	8	0	1	1
2010	Cleveland	15/2	34	31	3	1.0	10.0	2	51	26	0	6	0	0	0
2011	Cleveland	16/16	61	41	20	0.0	0.0	3	33	29	0	6	1	1	0
2012	Denver	16/16	80	60	20	1.0	2.0	0	0	0	0	11	2	2	0
2013	Denver	16/7	60	45	15	0.0	0.0	1	3	3	0	6	0	1	0
2014	Indianapolis	16/16	93	71	22	0.0	0.0	5	24	10	0	11	2	2	0
2015	Indianapolis	13/13	76	54	22	1.0	8.0	5	63	38	1	6	3	1	0
2016	Indianapolis	15/15	80	65	15	0.0	0.0	2	56	56	0	2	2	2	0
2017	Carolina	16/16	75	68	7	0.0	0.0	2	42	40	0	10	1	2	0
2018	Carolina	12/12	67	57	10	0.0	0.0	3	11	18	0	4	0	0	0
Totals		218/145	879	683	196	6.0	38.0	30	337	56	2	88	12	16	1

#### SINGLE-GAME CAREER HIGHS

**TACKLES** 2x, last at Dallas (12/21/14) 12 **SACKS** 1.0 6x, last at Jacksonville (12/13/15) **FORCED FUMBLES** 1 12x, last at New Orleans (12/3/17) **FUMBLE RECOVERIES** 1 16x, last vs. Green Bay (12/17/17) 5x. last vs. New York Giants (10/7/18) **INTERCEPTIONS** 2 **PASSES DEFENSED** 4x. last vs. Tennessee (9/28/14)

#### **NFL RANKINGS**

- His 46 takeaways are the most among all active players.
- Has 17 interceptions since 2014, third-most interceptions in the NFL over that span.

#### **HONORS**

- 2x Pro Bowl (2014, 2015)
- AFC Defensive Player of the Week (2015, Week 5)

#### 2018 GAME-BY-GAME

	P/S	TOT	SOLO	ASST	SACK	QBP	FR	FF	PD	TD	INT	YDS	TD
09-09 DALLAS	S	5	4	1	0.0	0	0	0	0	0	0	0	0
09-16 at Atlanta	S	5	5	0	0.0	0	0	0	0	0	0	0	0
09-23 CINCINNATI	S	7	7	0	0.0	0	0	0	0	0	0	0	0
10-07 NEW YORK GIANTS	S	7	7	0	0.0	0	0	0	0	0	2	18	0
10-14 at Washington	S	7	6	1	0.0	1	0	0	1	0	0	0	0
10-21 at Philadelphia	S	5	2	3	0.0	1	0	0	2	0	0	0	0
10-28 BALTIMORE	S	3	3	0	0.0	0	0	0	0	0	1	-7	0
11-04 TAMPA BAY	S	6	5	1	0.0	1	0	0	1	0	0	0	0
11-08 at Pittsburgh	S	5	4	1	0.0	0	0	0	0	0	0	0	0
11-18 at Detroit	S	8	8	0	0.0	0	0	0	0	0	0	0	0
11-25 SEATTLE	S	4	4	0	0.0	0	0	0	0	0	0	0	0
12-2 at Tampa Bay	S	5	2	3	0.0	0	0	0	0	0	0	0	0
TOTALS	12/12	67	57	10	0.0	3	0	0	4	0	3	11	0

#### **2018 NOTES**

**vs NEW YORK GIANTS (10/7/18):** Started at safety...Recorded two interceptions, the fifth multi-interception game of his career...Added seven tackles, tying his season high.

vs BALTIMORE (10/28/18): Tallied three tackles and one interception, his 30th career pick.

#### **BRADBERRY CAREER STATISTICS**

Year	Team	GP/GS	Tot	T	A	Sack	Yds	INT	Yds	Lg	TD	PD	FF	FR	Yds
2016	Carolina	13/13	60	55	5	0.0	0.0	2	21	16	0	11	0	0	0
2017	Carolina	16/16	74	66	8	1.0	7.0	2	3	0	0	12	2	0	0
2018	Carolina	12/12	55	43	12	1.0	9.0	0	0	0	0	15	0	0	0
Totals		41/41	189	164	25	2.0	16.0	4	24	16	0	38	2	0	0

#### **SINGLE-GAME CAREER HIGHS**

TACKLES83x, last vs. Atlanta (11/5/17)INTERCEPTIONS14x, last vs. Green Bay (12/17/17)PASSES DEFENSED42x, last vs. Tampa Bay (11/4/18)FORCED FUMBLES12x, last vs. Green Bay (12/17/17)SACKS1vs. Seattle (11/25/18)

#### **NFL RANKINGS**

• Led all NFL cornerbacks with 85 tackles (press box statistics) in 2017 season.

	P/S	TOT	SOLO	ASST	SACK	QBP	FR	FF	PD	TD	INT	YDS	TD
09-09 DALLAS	S	1	1	0	0.0	1	0	0	1	0	0	0	0
09-16 at Atlanta	S	7	5	2	0.0	0	0	0	1	0	0	0	0
09-23 CINCINNATI	S	4	4	0	0.0	0	0	0	4	0	0	0	0
10-07 NEW YORK GIANTS	S	7	6	1	0.0	0	0	0	2	0	0	0	0
10-14 at Washington	S	5	4	1	0.0	0	0	0	1	0	0	0	0
10-21 at Philadelphia	S	4	4	0	0.0	0	0	0	1	0	0	0	0
10-28 BALTIMORE	S	6	5	1	0.0	0	0	0	0	0	0	0	0
11-04 TAMPA BAY	S	4	2	2	0.0	0	0	0	4	0	0	0	0
11-08 at Pittsburgh	S	4	3	1	0.0	0	0	0	0	0	0	0	0
11-18 at Detroit	S	3	3	0	0.0	0	0	0	0	0	0	0	0
11-25 SEATTLE	S	7	5	2	1.0	0	0	0	1	0	0	0	0
12-2 at Tampa Bay	S	3	1	2	0.0	0	0	0	0	0	0	0	0
TOTALS	12/12	55	43	12	1.0	1	0	0	15	0	0	0	0



### CORN **ELDER**

Ht: 5-10 Wt: 185 Exp: 2 Miami Aqd: D5 '17 Career GP/GS: (9/0) [0/0]

#### **ELDER CAREER STATISTICS**

Year	Team	GP/GS	Tot	T	Α	Sack	Yds	INT	Yds	Lg	TD	PD	FF	FR	Yds
2017	Carolina	0/0	0	0	0	0.0	0	0	0	0	0	0	0	0	0
2018	Carolina	9/0	4	2	2	0.0	0	0	0	0	0	0	0	0	0
Totals		9/0	4	2	2	0.0	0	0	0	0	0	0	0	0	0

#### 2018 GAME-BY-GAME

	P/S	TOT	SOLO	ASST	SACK	QBP	FR	FF	PD	TD	INT	YDS	TD
09-09 DALLAS	P	0	0	0	0.0	0	0	0	0	0	0	0	0
09-16 at Atlanta	P	3	1	2	0.0	0	0	0	0	0	0	0	0
09-23 CINCINNATI	P	0	0	0	0.0	0	0	0	0	0	0	0	0
10-07 NEW YORK GIANTS					INACTIV	/E							
10-14 at Washington					INACTIV	/E							
10-21 at Philadelphia					INACTIV	/E							
10-28 BALTIMORE	P	0	0	0	0.0	0	0	0	0	0	0	0	0
11-04 TAMPA BAY	P	0	0	0	0.0	0	0	0	0	0	0	0	0
11-08 at Pittsburgh	P	0	0	0	0.0	0	0	0	0	0	0	0	0
11-18 at Detroit	P	0	0	0	0.0	0	0	0	0	0	0	0	0
11-25 SEATTLE	P	1	1	0	0.0	0	0	0	0	0	0	0	0
12-2 at Tampa Bay	P	0	0	0	0.0	0	0	0	0	0	0	0	0
TOTALS	9/0	4	2	2	0.0	0	0	0	0	0	0	0	0



### Rashaan **GAULDEN**

Ht: 6-1 Wt: 200 Exp: R
Tennessee Aqd: D3 '18

Career GP/GS: (11/0) [0/0]

#### **GAULDEN CAREER STATISTICS**

Year	Team	GP/GS	Tot	T	Α	Sack	Yds	INT	Yds	Lg	TD	PD	FF	FR	Yds
2018	Carolina	11/0	10	8	2	0.0	0	0	0	0	0	0	0	0	0
Totals		11/0	10	8	2	0.0	0	0	0	0	0	0	0	0	0

#### **SINGLE-GAME CAREER HIGHS**

**TACKLES** 3 vs. New York Giants (10/7/18)

#### 2018 GAME-BY-GAME

	P/S	TOT	SOLO	ASST	SACK	QBP	FR	FF	PD	TD	INT	YDS	TD
09-09 DALLAS	P	0	0	0	0.0	0	0	0	0	0	0	0	0
09-16 at Atlanta	P	1	1	0	0.0	0	0	0	0	0	0	0	0
09-23 CINCINNATI	P	0	0	0	0.0	0	0	0	0	0	0	0	0
10-07 NEW YORK GIANTS	P	3	2	1	0.0	0	0	0	0	0	0	0	0
10-14 at Washington	P	1	1	0	0.0	0	0	0	0	0	0	0	0
10-21 at Philadelphia	P	2	2	0	0.0	0	0	0	0	0	0	0	0
10-28 BALTIMORE					INACTI	VE							
11-04 TAMPA BAY	P	1	0	1	0.0	0	0	0	0	0	0	0	0
11-08 at Pittsburgh	P	2	2	0	0.0	0	0	0	0	0	0	0	0
11-18 at Detroit	P	0	0	0	0.0	0	0	0	0	0	0	0	0
11-25 SEATTLE	P	0	0	0	0.0	0	0	0	0	0	0	0	0
12-2 at Tampa Bay	P	0	0	0	0.0	0	0	0	0	0	0	0	0
TOTALS	11/0	10	8	2	0.0	0	0	0	0	0	0	0	0



### Donte **JACKSON**

Ht: 5-10 Wt: 180 Exp: R LSU Aqd: D2 '18 Career GP/GS: (12/12) [0/0]

#### **JACKSON CAREER STATISTICS**

Year	Team	GP/GS	Tot	T	Α	Sack	Yds	INT	Yds	Lg	TD	PD	FF	FR	Yds
2018	Carolina	12/12	58	52	6	1.0	8.0	4	0	0	0	4	1	0	0
Totals		12/12	58	52	6	1.0	8.0	4	0	0	0	4	1	0	0

#### **SINGLE-GAME CAREER HIGHS**

**TACKLES** 8 2x, last at Tampa Bay (12/2/18)

FORCED FUMBLES 1 at Atlanta (9/16/18)
INTERCEPTIONS 2 vs. Cincinnati (9/23/18)
PASSES DEFENSED 2 at Washington (10/14/18)

#### 2018 GAME-BY-GAME

	P/S	TOT	SOLO	ASST	SACK	QBP	FR	FF	PD	TD	INT	YDS	TD
09-09 DALLAS	S	5	4	1	0.0	0	0	0	1	0	0	0	0
09-16 at Atlanta	S	6	6	0	0.0	0	0	1	0	0	1	0	0
09-23 CINCINNATI	S	8	8	0	0.0	0	0	0	0	0	2	0	0
10-07 NEW YORK GIANTS	S	7	7	0	0.0	0	0	0	0	0	0	0	0
10-14 at Washington	S	2	2	0	0.0	0	0	0	2	0	0	0	0
10-21 at Philadelphia	S	5	1	4	0.0	0	0	0	0	0	0	0	0
10-28 BALTIMORE	S	3	3	0	1.0	0	0	0	1	0	0	0	0
11-04 TAMPA BAY	S	7	7	0	0.0	0	0	0	0	0	1	0	0
11-08 at Pittsburgh	S	4	4	0	0.0	0	0	0	0	0	0	0	0
11-18 at Detroit	S	2	2	0	0.0	0	0	0	0	0	0	0	0
11-25 SEATTLE	S	1	1	0	0.0	0	0	0	0	0	0	0	0
12-2 at Tampa Bay	S	8	7	1	0.0	0	0	0	0	0	0	0	0
TOTALS	11/11	50	45	5	1.0	0	0	1	4	0	4	0	0

#### **2018 NOTES**

**at ATLANTA (9/16/18):** Recorded an interception and forced fumble...Tied for fastest interception in a career with James Bradberry and Chris Gamble (Week 2, rookie year).

vs CINCINNATI (9/23/18): Started at cornerback and recorded two interceptions and eight tackles...Became one of eight players in NFL history to record three interceptions in his first three career games...Key contributor on a defense that allowed just 66 rushing yards and recorded four interceptions.

vs TAMPA BAY (11/4/18): Recorded fourth interception of the season...Added seven tackles.



### Colin **JONES**

Ht: 6-0 Wt: 205 Exp: 8 TCU Aqd: TR '12 (SF) Career GP/GS: (117/14) [9/1]

#### **JONES CAREER STATISTICS**

Year	Team	GP/GS	Tot	T	Α	Sack	Yds	INT	Yds	Lg	TD	PD	FF	FR	Yds
2011	San Francisco	13/0	0	0	0	0.0	0.0	0	0	0	0	0	0	0	0
2012	Carolina	15/0	3	2	1	0.0	0.0	0	0	0	0	0	0	0	0
2013	Carolina	16/0	1	1	0	0.0	0.0	0	0	0	0	0	0	0	0
2014	Carolina	16/2	20	19	1	1.0	6.0	0	0	0	0	4	1	0	0
2015	Carolina	15/3	17	14	3	0.0	0.0	1	0	0	0	0	0	0	0
2016	Carolina	14/1	2	1	1	0.0	0.0	0	0	0	0	0	0	0	0
2017	Carolina	16/7	21	14	7	0.0	0.0	1	10	0	0	2	0	0	0
2018	Carolina	12/1	13	11	2	0.0	0.0	0	0	0	1	0	0	1	0
Totals		117/14	77	62	9	1.0	6.0	2	10	0	1	6	1	1	0

#### **SINGLE-GAME CAREER HIGHS**

TACKLES 8 vs. Cincinnati (9/23/18)

INTERCEPTIONS12x, last vs. Green Bay (12/17/17)FORCED FUMBLES1at Tampa Bay (12/14/14)PASSES DEFENSED2at Tampa Bay (12/14/14)

#### 2018 GAME-BY-GAME

	P/S	TOT	SOLO	ASST	SACK	QBP	FR	FF	PD	TD	INT	YDS	TD
09-09 DALLAS	P	2	1	1	0.0	0	0	0	0	0	0	0	0
09-16 at Atlanta	P	1	1	0	0.0	0	0	0	0	0	0	0	0
09-23 CINCINNATI	S	8	7	1	0.0	0	0	0	0	0	0	0	0
10-07 NEW YORK GIANTS	P	0	0	0	0.0	0	1	0	0	1	0	0	0
10-14 at Washington	P	0	0	0	0.0	0	0	0	0	0	0	0	0
10-21 at Philadelphia	P	0	0	0	0.0	0	0	0	0	0	0	0	0
10-28 BALTIMORE	P	1	1	0	0.0	0	0	0	0	0	0	0	0
11-04 TAMPA BAY	P	0	0	0	0.0	0	0	0	0	0	0	0	0
11-08 at Pittsburgh	P	1	1	0	0.0	0	0	0	0	0	0	0	0
11-18 at Detroit	P	0	0	0	0.0	0	0	0	0	0	0	0	0
11-25 SEATTLE	P	0	0	0	0.0	0	0	0	0	0	0	0	0
12-2 at Tampa Bay	P	0	0	0	0.0	0	0	0	0	0	0	0	0
TOTALS	11/1	13	11	2	0.0	0	1	0	0	1	0	0	0

#### **2018 NOTES**

vs NEW YORK GIANTS (10/7/18): Scored first-career touchdown on a fumble recovery in the end zone on a muffed punt by the Giants.



### Captain **MUNNERLYN**

Ht: 5-9 Wt: 195 Exp: 10 South Carolina Aqd: UFA '17 (MIN) Career GP/GS: (150/84) [3/1]

#### **MUNNERLYN CAREER STATISTICS**

Year	Team	GP/GS	Tot	T	Α	Sack	Yds	INT	Yds	Lg	TD	PD	FF	FR	Yds
2009	Carolina	15/4	43	35	8	0.0	0.0	0	0	0	0	2	1	1	0
2010	Carolina	16/5	47	41	6	0.0	0.0	3	37	37t	1	10	1	0	0
2011	Carolina	14/14	55	36	19	2.0	7.0	0	0	0	0	7	1	1	0
2012	Carolina	16/11	66	51	15	0.0	0.0	2	107	74t	2	6	0	0	0
2013	Carolina	16/16	86	60	26	3.5	22.5	2	86	45t	2	13	1	1	0
2014	Minnesota	16/16	69	54	15	0.0	0.0	2	1	1	0	7	0	1	0
2015	Minnesota	16/5	56	48	8	1.0	9.0	2	30	32	0	7	1	2	55
2016	Minnesota	15/9	51	38	13	0.0	0.0	0	0	0	0	3	1	0	0
2017	Carolina	14/0	30	24	6	2.0	18.0	0	0	0	0	5	0	0	0
2018	Carolina	12/4	36	29	7	0.0	0.0	1	2	0	0	6	0	1	0
Totals		150/84	539	416	123	8.5	56.5	12	263	74t	5	66	6	7	55

4x, last Carolina (9/25/16)

2x, last at Tampa Bay (11/14/10)

#### SINGLE-GAME CAREER HIGHS

TACKLES

INTERCEPTIONS	1	12x, last vs. Baltimore (10/28/18)
PASSES DEFENSED	3	at Seattle (12/5/10)
FORCED FUMBLES	1	6x, last vs. Arizona (11/6/16)
FUMBLE RECOVERIES	1	7x, last vs Dallas (9/9/18)
SACKS	2.0	vs. New York Jets (12/15/13)
LONG INT RETURN	74t	vs. Tampa Bay (11/18/12)
LONG KICKOFF RETURN	64	vs. Baltimore (11/21/10)

#### FRANCHISE RANKINGS

LONG PUNT RETURN

- Ranks first all-time in franchise history with five career interception returns for touchdowns.
- Tied for first in franchise history with two interception returns for touchdowns in same season (2012, 2013).
- Ranks second in franchise history among defensive backs with 7.5 sacks as a Panther.

#### 2018 GAME-BY-GAME

	P/S	TOT	SOLO	ASST	SACK	QBP	FR	FF	PD	TD	INT	YDS	TD
09-09 DALLAS	P	2	2	0	0.0	0	1	0	0	0	0	0	0
09-16 at Atlanta	P	1	1	0	0.0	0	0	0	0	0	0	0	0
09-23 CINCINNATI	S	1	0	1	0.0	2	0	0	1	0	0	0	0
10-07 NEW YORK GIANTS	P	3	2	1	0.0	1	0	0	1	0	0	0	0
10-14 at Washington	P	3	3	0	0.0	0	0	0	1	0	0	0	0
10-21 at Philadelphia	P	2	1	1	0.0	0	0	0	0	0	0	0	0
10-28 BALTIMORE	P	4	3	1	0.0	0	0	0	0	0	1	2	0
11-04 TAMPA BAY	S	9	9	0	0.0	2	0	0	0	0	0	0	0
11-08 at Pittsburgh	S	2	1	1	0.0	0	0	0	1	0	0	0	0
11-18 at Detroit	P	1	1	0	0.0	0	0	0	0	0	0	0	0
11-25 SEATTLE	P	5	3	2	0.0	0	0	0	0	0	0	0	0
12-2 at Tampa Bay	S	3	3	0	0.0	0	0	0	2	0	0	0	0
TOTALS	12/4	36	29	7	0.0	5	1	0	6	0	1	2	0

#### **2018 NOTES**

**vs BALTIMORE (10/28/18):** Tallied four tackles and one interception, his first since 2015 vs. New York Giants (12/27/15).

vs TAMPA BAY (11/4/18): Started and served as the primary nickelback...Tallied season-high nine tackles and two quarterback pressures.



### Eric **REID**

Ht: 6-1 Wt: 215 Exp: 5

LSU Aqd: FA '18 Career GP/GS: (79/78) [3/3]

#### **REID CAREER STATISTICS**

Year	Team	GP/GS	Tot	T	Α	Sack	Yds	INT	Yds	Lg	TD	PD	FF	FR	Yds
2013	San Francisco	16/16	92	69	23	0.0	0.0	4	54	53	0	11	0	1	0
2014	San Francisco	15/15	55	39	16	0.0	0.0	3	138	73	0	7	0	0	0
2015	San Francisco	16/16	81	59	22	1.0	3.0	0	0	0	0	7	1	0	0
2016	San Francisco	10/10	81	55	26	0.0	0.0	1	13	13	0	5	1	0	0
2017	San Francisco	13/12	66	52	14	0.0	0.0	2	0	0	0	4	0	1	0
2018	Carolina	9/9	57	53	4	1.0	6.0	1	39	39	0	3	0	0	0
<b>Totals</b>		79/78	359	298	61	2.0	9.0	11	244	73	0	37	2	2	0

#### **SINGLE-GAME CAREER HIGHS**

 TACKLES
 13
 2x, last at Seattle (9/25/16)

 SACKS
 1.0
 2x, last vs. Baltimore (10/28/18)

 INTERCEPTIONS
 1
 11x, last vs. Tampa Bay (11/4/18)

**LONG INT RETURN** 73 at Seattle (12/14/14) **FORCED FUMBLES** 1 2x, last vs Arizona (10/6/16)

**FUMBLE RECOVERIES** 1 vs. Arizona (10/13/13)

PASSES DEFENSED 2 4x, last at Tampa Bay (12/2/18)

#### **HONORS**

• Pro Bowl (2013)

• PFWA All-Rookie Team (2013)

#### 2018 GAME-BY-GAME

	•												
	P/S	TOT	SOLO	ASST	SACK	QBP	FR	FF	PD	TD	INT	YDS	TD
09-09 DALLAS					not on	roster							
09-16 at Atlanta					not on	roster							
09-23 CINCINNATI					not on	roster							
10-07 NEW YORK GIANTS	S	3	3	0	0.0	0	0	0	0	0	0	0	0
10-14 at Washington	S	7	7	0	0.0	0	0	0	0	0	0	0	0
10-21 at Philadelphia	S	8	7	1	0.0	0	0	0	0	0	0	0	0
10-28 BALTIMORE	S	9	8	1	1.0	0	0	0	0	0	0	0	0
11-04 TAMPA BAY	S	3	3	0	0.0	1	0	0	0	0	1	39	0
11-08 at Pittsburgh	S	7	6	1	0.0	0	0	0	0	0	0	0	0
11-18 at Detroit	S	6	6	0	0.0	1	0	0	1	0	0	0	0
11-25 SEATTLE	S	9	9	0	0.0	0	0	0	0	0	0	0	0
12-2 at Tampa Bay	S	5	4	1	0.0	0	0	0	2	0	0	0	0
TOTALS	9/9	57	53	4	1.0	2	0	0	3	0	1	39	0

#### **2018 NOTES**

vs NEW YORK GIANTS (10/7/18): Started at safety in his debut with Carolina...Recorded three tackles.

vs BALTIMORE (10/28/18): Recorded a season-high nine tackles and one sack.

vs TAMPA BAY (11/4/18): Started and recorded three tackles, one interception and one quarterback pressure...Returned the interception 39 yards on the run back.