ہRØŁÎÑÅ ₽ÅÑTH£RŠ (6-8) vs ATLANTA FALCONS (5-9)


BANK OF AMERICA STADIUM (73,778) / DECEMBER 23, 2018 / 1:00 P.M. / PANTHERS.COM

GRANGLE

ہRØŁ1ÑÅ HØŠTŠ ATLANTA 1Ñ HØM£ F1ÑÅŁ£



- Carolina plays its final home game of the season against Atlanta. The Panthers
 are looking to snap a six-game losing streak. The game marks the second of
 three divisional games to end the season.
- Panthers running back Christian McCaffrey broke the franchise record for scrimmage yards in a season, passing DeAngelo Williams mark of 1,636 scrimmage yards in 2008. McCaffrey now has 1,747 scrimmage yards, ranking fourth in the NFL.
- Against New Orleans, McCaffrey threw a 50-yard touchdown pass to Chris Manhertz on a fourth down in the first quarter. He became the first non-QB to throw a touchdown pass in franchise history, and the first Panthers player with career rushing, receiving and passing touchdowns. McCaffrey became the first player with 50 yards rushing, receiving and passing in a game since Walter Payton achieved it in 1985 (12/22/85).
- Carolina held the Saints offense to just 12 points, the sixth-fewest points scored by New Orleans in the last five seasons.
- Luke Kuechly recorded 12 tackles (press box stats) against New Orleans, including two tackles for loss. He now has 19 tackles for loss, tying Charles Johnson's mark for tackles for loss in a season, set in 2011. Kuechly ranks third in the NFL in tackles for loss, and has the most by a linebacker in a season since Kansas City's Justin Houston had 23 in 2014.



ŠTÅTΊT΀ÅŁ RÅÑKÎÑGŠ

		Caro	lina	Atla	inta
OFFENSE		Avg.	Rank	Avg.	Rank
Total Yards Per Game		368.7	12th	379.3	9th
Rushing Yards Per Game		134.6	3rd	90.7	31st
Rushing Yards Per Attempt		5.3	1st	4.2	22nd
Passing Net Yards Per Gan	ie	234.1	17th	288.6	5th
Sacks Per Pass Play		5.7%	9th	6.8%	17th
Sacks Allowed		29	7th(t)	40	20th(t)
Third Down Efficiency		40.5	13th	45.6	5th
Points Per Game		23.8	15th	25.4	10th
DEFENSE					
Total Yards Per Game		352.1	16th	377.4	24th
Rushing Yards Per Game		101.9	7th	126.1	25th
Rushing Yards Per Attempt		4.2	11th	4.9	27th
Passing Net Yards Per Gan		250.3	21st	251.2	22nd
Sacks Per Pass Play		6.2%	24th	6.5%	22nd
Sacks		32	25th(t)		19th(t)
Third Down Efficiency		39.9	19th	49.1	31st
Points Per Game		24.6	21st	27.2	29th
Passing	Yds	Cmp%	TD	INT	Rtg
Cam Newton, Car.	3395	67.9	24	13	94.2
Matt Ryan, Atl.	4307	69.9	30	6	107.6
Rushing	Att	Yds	Avg	Lng	TD
Christian McCaffrey, Car.	194	979	5.0	59	7
Tevin Coleman, Atl.	149	704	4.7	65	3
			-		
Receiving	Rec	Yds	Avg	Lng	TD
Christian McCaffrey, Car.	94	768	8.2	38	6
Julio Jones, Atl.	100	1511	15.1	58	6




09/16/18



bēštiñg thē FÅŁ€ØÑŠ

Rushing yards: Receiving yards: **Receptions:** Passing yards:

165, DeShaun Foster at Atlanta (1/1/06) 168, Steve Smith at Atlanta (11/23/08) 14, Christian McCaffrey at Atlanta (9/16/18) 340, Jake Delhomme at Atlanta (12/18/04)



Š£R1£Š ñūmßērš

Carolina trails Atlanta in the all-time series, 18-29. The Falcons defeated Carolina, 31-24, earlier this season in Atlanta. The Panthers have won four of the last six matchups in Charlotte against the Falcons and have a 12-11 all-time mark at home against Atlanta.

BY THE NUMBERS

Record vs. Falcons: 18-29 Home Record vs. Falcons: 12-11 Last game: Atlanta 31 Carolina 24 (9/16/18) Last game at home: Carolina 20 Atlanta 17 (11/5/17) Last Panthers win: Carolina 20 Atlanta 17 (11/5/17) Last Falcons win: Atlanta 31 Carolina 24 (9/16/18) **Panthers largest winning margin:** 38 at Carolina (12/13/15) **Falcons largest winning margin**: 41 at Carolina (11/24/02) Current series streak: Atlanta W2 (2017-) Panthers longest winning streak: 3 gms (2012-13) **Falcons longest winning streak**: 6 gms (2000-02) Most points, Panthers: 44 at Atlanta (1/1/06) Most points, Falcons: 51 at Atlanta (10/4/98) Most points, both teams: 77 at Atlanta (10/4/98) Fewest points, Panthers: 0, 2x (11/24/02) Fewest points, Falcons: 0 at Carolina (12/13/15) Fewest points, both teams: 13 at Atlanta (12/24/06)

			• •
		A FALCONS (18-2	20)
,		A FALCONS (10-2 Away: 6-18Pla	
09/03/95	at Atlanta		
12/17/95	ATLANTA (at Clemson)		
09/01/96	ATLANTA (at clenison)		
11/03/96	at Atlanta		
09/07/97	at Atlanta		
10/26/97	ATLANTA		
09/06/98	ATLANTA		
10/04/98	at Atlanta		
10/31/99	at Atlanta		
11/28/99	ATLANTA		
09/17/00	ATLANTA		
10/29/00	at Atlanta		
09/23/01	at Atlanta		
11/25/01	ATLANTA		
10/20/02	at Atlanta		
11/24/02	ATLANTA		
09/28/03	ATLANTA		
12/07/03	at Atlanta (Sunday Night		
10/03/04	ATLANTA		
12/18/04	at Atlanta (Saturday Nigl		
12/04/05	ATLANTA		
01/01/06	at Atlanta		
09/10/06	ATLANTA	L	
12/24/06	at Atlanta	W	10-3
09/23/07	at Atlanta	W	
11/11/07	ATLANTA	L	13-20
09/28/08	ATLANTA	W	
11/23/08	at Atlanta		
09/20/09	at Atlanta	L	20-28
11/15/09	ATLANTA	W	
12/12/10	ATLANTA	L	10-31
01/02/11	at Atlanta	L	10-31
10/16/11	at Atlanta	L	17-31
12/11/11	ATLANTA	L	
09/30/12	at Atlanta		
12/09/12	ATLANTA		
11/03/13	ATLANTA		
12/29/13	at Atlanta		
11/16/14	ATLANTA		
12/28/14	at Atlanta		
12/13/15	ATLANTA		
12/27/15	at Atlanta		
10/02/16	at Atlanta	L	33-48
12/24/16	ATLANTA		
11/05/17	ATLANTA		
12/31/17	at Atlanta	L	

ŠER1EŠ 1ÑFØ



ۯÑÑ£€TÎØÑŠ



- Panthers defensive coordinator Eric Washington was a coaching intern with Atlanta during the 2004 training camp, assisting with the linebackers.
- Panthers running game coordinator John Matsko and Falcons tight ends coach Wade Harman were both on the Ravens coaching staff from 2008-10.
- Falcons defensive coordinator Marguand Manuel played for the Panthers in 2007.
- Falcons quarterback coach Bush Hamdan was the offensive coordinator/QBs coach at Davidson in 2014.
- Falcons offensive assistant coach Dave Brock was the assistant head coach/recruiting coordinator and wide receivers coach at North Carolina from 2005-06.

Player connections

- Panthers defensive tackle Dontari Poe played for the Falcons in 2017.
- Panthers punter Michael Palardy spent time with Atlanta in 2016.

Area Connections

- Panthers quarterback Cam Newton is a native of College Park, Ga., and attended Westlake High School.
- Panthers defensive tackle Kyle Love is from College Park, Ga.
- Panthers fullback Alex Armah played collegiately at West Georgia and is from Dacula, Ga.
- Falcons safety Justin Bethel is from Blythewood, S.C., and went to Presbyterian College.
- Falcons wide receiver Justin Hardy is from Vanceboro, N.C. and played collegiately at East Carolina.
- Falcons defensive linemen Grady Jarrett and Vic Beasley Jr. played at Clemson University.
- Falcons linebacker Bruce Carter is from Havelock, N.C., and played at North Carolina.

College Connections

- Panthers quarterback Cam Newton and Falcons long snapper Josh Harris were college teammates at Auburn.
- Panthers linebacker Shaq Thompson was college teammates with Falcons wide receiver Marvin Hall and cornerback Desmond Trufant at Washington.
- Panthers defensive end Bryan Cox Jr. was college teammates with Falcons cornerback Brian Poole at Florida.
- Falcons wide receiver Russell Gage played with Panthers cornerback Donte Jackson at LSU. Jackson, Panthers guard Trai Turner and Panthers safety Eric Reid were also college teammates with Falcons linebacker Deion Jones at LSU.
- Falcons safety Jordan Richards and tight end Austin Hooper were college teammates with Panthers running back Christian McCaffrey at Stanford.

ۯÅ€H£Š



Ron RIVERA

NFL: 22nd season Panthers HC: 8th season Regular Season: 70-55-1 (.562) Postseason: 3-4 (.429)

Ron Rivera became the fourth coach in Carolina Panthers history on January 11, 2011.

In seven seasons, Rivera has guided the team to a Super Bowl appearance, an NFC Championship and three NFC South titles. The Panthers have advanced to the playoffs in four of the last five seasons, tied for the most in the NFC over that span. Rivera is a two-time (2013 and 2015) Associated Press NFL Coach of the Year award winner. In 2015, Rivera led the Panthers to the second Super Bowl appearance in team history following a franchise-best 15-1 record and their third consecutive NFC South championship. In the process, Carolina became the fourth team in the Super Bowl era to start a season 14-0. Carolina's 18-game regular season winning streak, beginning in 2014, was the longest in NFC history. In 2013, Rivera guided Carolina to its first playoff appearance since 2008 and in 2014, he led the Panthers to the team's first playoff win since 2005.

Before joining the Panthers in 2011, Rivera coached the San Diego Chargers (2007-2010), Chicago Bears (2004-06, 1997-98) and Philadelphia Eagles (1999-2003). In 2006, the Bears defense led the NFL with 44 takeaways, helping propel Chicago to an appearance in Super Bowl XLI.

Rivera is just the third Latino head coach in NFL history, joining Tom Flores with the Oakland Raiders (1979-1987) and Seattle Seahawks (1992-94) and Tom Fears with the New Orleans Saints (1967-1970).

A second-round draft choice in 1984 by Chicago, Rivera played nine seasons with the Bears. Primarily an outside linebacker, he was a member of the Super Bowl XX championship team in 1985.

An All-American at the University of California, Rivera finished his career as the school's all-time leader in sacks with 22 and tackles with 336.

Born January 7, 1962 in Fort Ord, Calif., he and his wife, Stephanie, have two children - Christopher and Courtney.

RIVERA COACHING HISTORY

Carolina Panthers	Head Coach
San Diego Chargers	Defensive Coordinator
San Diego Chargers	Inside Linebackers
Chicago Bears	Defensive Coordinator
Philadelphia Eagles	Linebackers
Chicago Bears	Defensive Quality Control
	San Diego Chargers San Diego Chargers Chicago Bears Philadelphia Eagles



Dan QUINN

NFL: 4th season Falcons HC: 4th season Regular Season: 33-28 (.541) Postseason: 3-2 (.600)

Dan Quinn was named the 16th head coach in Atlanta Falcons history and took over the club after serving as the Seattle Seahawks defensive coordinator for the last two seasons (2013-14).

In 2016, Quinn guided the Falcons to the second Super Bowl in franchise history. Atlanta scored 540 points, 97 more than any other team in the league. From 2013-14, Quinn oversaw the NFL's top defensive unit as Seattle led the League allowing 270.4 yards per game, 15.2 points per game, and 178.8 passing yards per game while holding opponents to 9120.6 rushing yards per game. Quinn originally joined the Seahawks in 2009, after spending the previous six years coaching the defensive lines for the San Francisco 49ers (2003-04), Miami Dolphins (2005-06) and the New York Jets (2007-08). He previously served as the Seahawks assistant head coach/defensive line coach in 2009. He began his NFL coaching career in San Francisco as its defensive assistant in 2001 before moving on to coach the 49ers defensive line from 2003-2004.

Quinn got his start coaching the defensive line at William and Mary in 1994, followed by a season at Virginia Military Institute. He held the same position with Hofstra for four seasons before being promoted to defensive coordinator in 2000. Quinn was a four-year letter winner and two-time co-captain at Division III Salisbury (Md.) State as a defensive lineman, where he recorded 139 tackles and eight tackles for loss. He also lettered in track and held the school record in the hammer throw. He was inducted into the Salisbury State Athletic Hall of Fame in 2005.

He was born September 11, 1970 in Morristown, New Jersey.

QUINN COACHING HISTORY Atlanta Falcons 2015-pres Head Coach 2013-14 Seattle Seahawks **Defensive Coordinator** 2011-12 Florida Gators **Defensive Coordinator** 2009-10 Seattle Seahawks Defensive Line Coach 2007-08 New York Jets Defensive Line Coach Miami Dolphins 2005-06 **Defensive Line Coach** 2003-04 San Francisco 49ers **Defensive Line Coach** 2001-02 San Francisco 49ers **Defensive Quality Control** 2000 Hofstra **Defensive Coordinator** 1996-99 Hofstra **Defensive Line Coach** 1995 VMI **Defensive Line Coach** 1994 William & Mary **Defensive Line Coach**

THE LAST TIME...

GAME SUMMARY

Atlanta 31 - Carolina 24 Sept. 16, 2018 • Mercedes-Benz Stadium • Atlanta, GA

ATLANTA - The Falcons scored 21 unanswered points and held on to hand the Panthers their first loss of the season, 31-24, in an NFC South showdown at Mercedes-Benz Stadium. The Panthers took an early 10-3 lead before Atlanta guarterback Matt Ryan put his stamp on three touchdown drives to seize control for the Falcons. Carolina threatened to rally when quarterback Cam Newton used his arm to help lead an 11-play, 80-yard drive that ended with a three-yard touchdown pass to wide receiver Torrey Smith early in the fourth quarter. That brought the Panthers within seven, but then Ryan responded with an eight-yard touchdown run, increasing the Falcons lead back to 14. A Newton interception on a pass that bounced off running back C.J. Anderson on the ensuing drive appeared to ice the game, but the Panthers managed to make it interesting. Rookie wide receiver DJ Moore turned his first career catch into a 51-yard touchdown with 2:20 left to pull the Panthers within seven, and Carolina got the ball back with 1:48 left and moved into Atlanta territory but ran out of time. A 22-yard Anderson run on the first snap of the game eventually set up a 54-yard field goal by kicker Graham Gano to give the Panthers a 3-0 lead. The Falcons would answer back a short while later with a field goal of their own, a 44-yarder from kicker Matt Bryant. Early in the second quarter, tensions rose between the NFC South rivals as Carolina began building momentum. As Newton slid following a 10-yard scramble, safety Damontae Kazee delivered a big shot to his head. Once cooler heads prevailed, Kazee, who replaced injured Pro Bowl safety Keanu Neal in the starting lineup, was hit with a helmet-to-helmet penalty and was ejected from the contest. Newton would recover quickly from the hit, not missing a snap after a quick medical check and capping off a 13-play, 70-yard drive with a five-yard touchdown pass to Wright to put Carolina up 10-3. After a rough Week 1 red zone performance, Ryan converted on both of his first-half attempts from inside the 20-yard line. Ryan connected with rookie wide receiver Calvin Ridley and tight end Austin Hooper for touchdowns to give Atlanta a 17-10 lead going into halftime. After a day of dealing with cornerbacks James Bradberry and rookie Donte Jackson, Riley finished with 64 receiving yards, matching veteran wide receiver Julio Jones' output. After a crafty catch by Jones to open the third quarter, Jackson would earn his first career interception on a pass from Ryan to Jones on the next play. But a quick three-and-out would give the Falcons the ball back at their 42, and Ryan would go on to score on a one-yard sneak to put the Falcons up 24-10. They converted all four red zone trips into touchdowns.

	PAN	THERS	S INDI	VIDUAL	STATI	STICS		
RUSHING				ATT	YDS	AVG	LG	TD
C.Newton				5	42	8.4	16	0
C.McCaffrey				8 3	37	4.6	11	0
C.Anderson					31	10.3	22	0
D.Moore				1	7	7.0	7	0
A.Armah				1	4	4.0	4	0
Total				18	121	6.7	22	0
PASSING	ATT	CMP	YDS	SK/YD	TD	LG	IN	<u>Rtg.</u>
C.Newton	45	32	335	2/17	3	51	1	105.3
Total	45	32	335	2/17	3	51	1	105.3
PASS RECEIVING				REC	YDS	AVG	LG	TD
C.McCaffrey				14	102	7.3	18	0
D.Funchess				7	77	11.0	27	0 1
J.Wright				5 3 2	62	12.4	22	
T.Smith				3	33	11.0	26	1
I.Thomas					10	5.0	8	0
D.Moore				1	51	51.0	51	1
Total				32	335	10.5	51	3
Sacks: 0 Interceptions: 1 -	- D.Jacksoi	1						

		SCO	RING			
SCORE BY PERIODS	1	2	3	4	OT	TOTAL
Carolina Panthers	3	7	0	14	0	24
Atlanta Falcons	3	14	7	7	0	31

SCORING DRIVES

Team	Qtr	Time	Play Description (Extra Point) (Drive Info)	CAR	ATL
Panthers	1	11:36	G.Gano 54 yd. Field Goal (7-39, 3:24)	3	0
Falcons	1	5:41	M.Bryant 44 yd. Field Goal (10-57, 5:55)	3	3
Panthers	2	8:42	J.Wright 5 yd. pass from C.Newton (G.Gano kick) (13-70, 6:28)	10	3
Falcons	2	4:03	C.Ridley 11 yd. pass from M.Ryan (M.Bryant kick) (9-75, 4:39)	10	10
Falcons	2	0:22	A.Hooper 8 yd. pass from M.Ryan (M.Bryant kick) (7-85, 1:13)	10	17
Falcons	3	9:23	M.Ryan 1 yd. run (M.Bryant kick) (7-58, 3:26)	10	24
Panthers	4	11:23	T.Smith 3 yd. pass from C.Newton (G.Gano kick) (11-80, 5:21)	17	24
Falcons	4	7:17	M.Ryan 8 yd. run (M.Bryant kick) (7-75, 4:06)	17	31
Panthers	4	2:20	D.Moore 51 yd. pass from C.Newton (G.Gano kick) (5-96, 1:36)	24	31

TEAM STATISTICS

	PANTHERS	FALCONS
TOTAL FIRST DOWNS	27	23
THIRD DOWN EFFICIENCY	5-11-45%	6-11-55%
FOURTH DOWN EFFICIENCY	1-1-100%	0-0-0%
TOTAL NET YARDS	439	442
NET YARDS RUSHING	121	170
NET YARDS PASSING	318	272
PASS ATTEMPTS-COMPLETIONS-HAD INTERCEPTED	45-32-1	28-23-1
KICKOFFS NUMBER-IN END ZONE-TOUCHBACKS	5-5-3	6-6-5
PUNTS NUMBER AND AVERAGE	4-47.8	4-44.8
TOTAL RETURN YARDAGE (NOT INCLUDING KICKOFFS)	9	31
PENALTIES NUMBER AND YARDS	7-49	2-26
FUMBLES NUMBER AND LOST	0-0	3-0
TOUCHDOWNS	3	4
EXTRA POINTS MADE-ATTEMPTS	3-3	4-4
FIELD GOALS MADE-ATTEMPTS	1-1	1-1
RED ZONE EFFICIENCY	2-2-100%	4-4-100%
GOAL TO GO EFFICIENCY	2-2-100%	1-1-100%
SAFETIES	0	0
TIME OF POSSESSION	30:18	29:42

	FAL	CUNS	ΙΝΠΙΛ		STATIS	TICS		
DUQUUUQ	176	00110					10	70
RUSHING				ATT	YDS	AVG		<u>TD</u>
T.Coleman				16	107	6.7	36	0
I.Smith	<u>ATT CMF</u> 28 23 28 23 Ving			9	46	5.1	18	0
M.Ryan	28 23 28 23			4	18	4.5	8	2
C.Ridley				1	3	3.0	3	0
M.Schaub				1	0	0.0	0	0
M.Sanu				1	-4	-4.0	-4	0
Total				32	170	5.3	36	2
PASSING	ATT	CMP	YDS	SK/YD	TD	LG	IN	Rtg.
M.Ryan			272	0/0	2	30	1	116.1
Total			272	0/0	2	30	1	116.1
Total	20	20	2/2	0/0	-		'	
PASS RECEIVING				REC	YDS	AVG	LG	TD
J.Jones				5	64	12.8	30	0
A.Hooper				5	59	11.8	30	1
C.Ridley				4	64	16.0	22	1
T.Coleman				4	18	4.5	9	0
M.Sanu				2	19	9.5	12	0
M.Hall				1	30	30.0	30	Ō
L.Paulsen				1	10	10.0	10	Ō
L.Smith				1	8	8.0	8	Ō
Total				23	272	11.8	3Ŭ	2
				20	-/-		50	-
Sacks: 2 - B.Poole Interceptions: 1 -		Kinley (1.0)					

		ñfo	ć šøūt	th		
Orleans ho	vels to Caro sts Pittsbur	gh.	·		o Dallas a	nd New
Sunday	Atlanta at			•	1:00 p.m	
Sunday	Tampa Bay				1:00 p.m	
Sunday	Pittsburgh			ns	4:25 p.m	
2018 NFC	SOUTH STAN	IDING	S			
	W	L	Т	PCT.	PF	PA
New Orlean	ıs 12	2	0	.857	459	292
Carolina	6	8	0	.429	333	344
Atlanta	5	9	0	.357	356	381
Tampa Bay	y 5	9	0	.357	344	403
		dr1	₽ ćēñt	räł		

Panthers.com – For the most up-to-date information on the Carolina Panthers, please visit the team's official web site at *www.panthers.com*. Media information, including releases, flip cards, transcripts and media guide is available at www.panthers. com/news/media.

Credentialed media in the press box are encouraged to join the Panthers GameDay slack channel for immediate stats, notes and quotes. To join, email a request to will.bryan@panthers.nfl.com.

		TH£ Ñ£XT 1Ñ£	
PRESEASO	N (3-1)		•
Thursday	Aug. 9	@ Buffalo	W, 28-23
Friday	Aug. 17	MIAMI	W, 27-20
Friday	Aug. 24	NEW ENGLAND	W, 25-14
Thursday	Aug. 30	@ Pittsburgh	L, 24-39
REGULAR	SEASON (6-	8)	
Sunday	Sept. 9	DALLAS	W, 16-8
Sunday	Sept. 16	@ Atlanta	L, 24-31
Sunday	Sept. 23	CINCINNATI	W, 31-21
Sunday	Sept. 30	BYE	
Sunday	0ct. 7	NEW YORK GIANTS	W, 33-31
Sunday	0ct. 14	@ Washington	L, 17-23
Sunday	0ct. 21	@ Philadelphia	W, 21-17
Sunday	0ct. 28	BALTIMORE	W, 36-21
Sunday	Nov. 4	Tampa Bay	W, 42-28
	Nov. 8	@ Pittsburgh	L, 21-52
Sunday	Nov. 18	@ Detroit	L, 19-20
Sunday	Nov. 25	SEATTLE	L, 27-30
Sunday	Dec. 2	@ Tampa Bay	L, 17-24
Sunday	Dec. 9	@ Cleveland	L, 20-26
Monday	Dec. 17	NEW ORLEANS	L, 9-12
Sunday	Dec. 23	ATLANTA	1 p.m.
Sunday	Dec. 30	@ New Orleans	1 p.m.

NFL



2018 ₩££KŁ¥ RÅÑK1ÑGŠ

- 2

NFL

Category	Week 1	Week 2	Week 3	Week 4	Week 5	Week 6	Week 7	Week 8	Week 9	Week 10	Week 11	Week 12	Week 13	Week 14	Week 15	Week 16	Week 17
Net Yards per game	28th	16th	15th	18th	19th	22nd	18th	19th	13th	18th	15th	13th	11th	9th	12th		
Rushing Yards per game	6th	5th	1st	1st	1st	4th	4th	2nd	2nd	3rd	7th	3rd	2nd	2nd	3rd		
Net Passing Yards per game	28th	20th	25th	25th	25th	26th	22nd	22nd	22nd	24th	22nd	21st	20th	15th	17th		
Third Down Efficiency	18th	14th	13th	12th	20th	21st	17th	16th	14th	13th	12th	12th	12th	14th	13th		
Points per game	25th	22nd	13th	16th	12th	17th	18th	12th	11th	9th	11th	10th	11th	11th	15th		
Opp. Net Yards per game	3rd	13th	19th	14th	20th	14th	13th	13th	11th	15th	13th	14th	14th	17th	16th		
Opp. Rushing Yards per game	10th	25th	17th	19th	8th	15th	9th	8th	8th	9th	8th	6th	6th	7th	7th		
Opp. Net Passing Yards per game	3rd	7th	16th	13th	26th	15th	17th	17th	19th	22nd	21st	22nd	22nd	20th	21st		
Opp. Third Down Efficiency	4th	14th	15th	16th	5th	9th	4th	7th	8th	20th	17th	21st	23rd	25th	19th		
Sacks	2nd	8th	10th	21st	24th	22nd	18th	21st	18th	22nd	23rd	22nd	20th	23rd	25th		
Opp. Points per game	3rd	8th	12th	8th	13th	10th	5th	11th	12th	23rd	20th	20th	21st	24th	21st		

¥£ÅRŁ¥ RÅÑK1ÑGŠ

ategory	1995	1996	1997	1998	1999	2000	2001	2002	2003	2004	2005	2006	2007	2008	2009	2010	2011	2012	2013	2014	2015	2016	2017	2018
Net Yards per game	26	23	26	20	6	20	30	31	16	13	22	24	29	10	19	32	7	12	26	16	11	19	19	12
Rushing Yards per game	20	15	15	28	20	29	29	25	7	28	19	24	14	3	3	13	3	9	11	7	2	10	4	3
Net Passing Yards per game	24	22	26	14	2	12	26	30	18	9	17	15	29	19	27	32	13	16	29	19	24	21	28	17
Third Down Efficiency	20	21	2	13	10	15	30	30	20	10	6	32	24	19	19	30	10	6	4	12	7	23	7	13
Points per game	25	7	27	12	4	21	29	30	15	13	8	27	26	7	21	32	5	18	18	19	1	15	12	15
Opp. Net Yards per game	7	10	15	30	26	27	31	2	8	20	3	7	16	18	8	18	28	10	2	10	6	21	7	16
Opp. Rushing Yards per game	10	8	22	26	24	26	31	8	11	17	4	11	18	20	22	23	25	14	2	16	4	6	3	7
Opp. Net Passing Yards per game	14	12	9	28	23	26	28	4	9	18	9	4	17	16	4	11	24	13	6	11	11	29	18	21
Opp. Third Down Efficiency	15	1	17	26	30	27	27	2	8	31	27	3	26	18	7	16	27	9	12	22	13	10	13	19
Sacks	14t	1	23	21t	23t	27t	28	2	8	24t	7	6t	31	9	22t	20t	24t	9t	1	12t	6	2	3	25
Opp. Points per game	8	2	13t	27	26	12	28	5	10	15t	5	8t	15	12	9	26	27	18	2	21	6	26	11	21

¥£ÅRŁ¥ ÅV£RÅG£Š

	3			J	5										J				5	5				2
Category	1995	1996	1997	1998	1999	2000	2001	2002	2003	2004	2005	2006	2007	2008	2009	2010	2011	2012	2013	2014	2015	2016	2017	2018
Net Yards per game	288.7	300.8	288.4	298.8	355.3	290.9	265.9	267.5	321.3	326.6	309.4	307.7	284.9	349.7	331.0	258.4	389.8	360.7	316.9	346.7	366.9	343.7	323.7	368.7
Rushing Yards per game	98.3	108.1	110.6	91.1	95.3	74.1	85.8	99.1	130.7	98.9	104.9	103.7	114.0	152.3	156.1	115.4	150.5	130.5	126.6	127.3	142.6	113.4	131.4	134.6
Net Passing Yards per game	190.4	192.7	177.8	207.6	260.1	216.1	180.1	168.4	190.6	227.7	204.4	204.0	170.9	197.4	174.9	143.1	239.3	230.2	190.2	219.4	224.3	230.3	192.3	234.1
Third Down Efficiency	38.1	37.2	44.0	37.0	38.3	39.4	30.6	28.6	35.6	40.3	42.2	31.1	36.2	39.3	37.3	30.4	40.5	43.1	43.8	41.9	42.4	37.2	41.9	40.5
Points per game	18.1	22.9	16.6	21.0	26.3	19.4	15.8	16.1	20.3	22.2	24.4	16.9	16.7	25.9	19.7	12.3	25.4	22.3	22.9	21.2	31.3	23.1	22.7	23.8
Opp. Net Yards per game	314.2	298.5	311.3	365.1	343.9	353.5	371.4	290.4	295.3	336.4	282.6	296.1	324.8	331.2	315.8	335.9	377.6	333.1	301.3	339.8	322.9	359.8	317.1	352.1
Opp. Rushing Yards per game	98.5	97.6	123.3	133.3	118.6	121.5	143.8	103.3	107.6	119.0	91.6	108.6	110.7	119.5	124.8	123.8	130.8	110.1	86.9	112.0	88.4	91.6	88.1	101.9
Opp. Net Passing Yards/game	215.7	200.9	187.9	231.8	225.3	232.0	227.6	187.1	187.7	217.4	191.1	187.5	214.1	211.7	191.0	212.1	246.8	223.0	214.3	227.8	234.5	268.2	229.1	250.3
Opp. Third Down Efficiency	40.8	32.4	36.9	41.7	41.6	43.3	41.6	32.9	34.7	46.0	40.7	31.5	42.5	39.7	35.5	38.0	42.8	36.1	35.8	42.4	37.9	37.9	37.9	39.9
Sacks	36	60	36	37	35	27	26	52	39	34	45	41	23	37	31	31	31	39	59	40	44	47	50	32
Opp. Points per game	20.3	13.6	19.6	25.8	23.8	19.4	25.6	18.9	19.0	21.2	16.2	19.1	21.7	20.6	19.3	25.5	26.8	22.7	15.1	23.4	19.3	25.1	20.4	24.6

miłēštøñē šäūćē

Team

• The Panthers need two more wins to reach 200 wins in franchise history, including the postseason. Carolina is 198-200-1 all-time including the postseason.

• The Panthers currently sport the NFL's longest consecutive game streak without overtime (55), dating back to Carolina's OT win over Indianapolis (11/2/15).

Cam Newton

• Newton (240) needs seven total touchdowns to pass Dan Marino (246) for second all-time through the first eight seasons of a career. He recently passed Brett Favre for sole possession of third place.

• Newton (33,277) needs 244 total yards to pass Matt Ryan (33,520) for second-most combined yards (passing and rushing) through a quarter-back's first eight seasons.

• Newton (4,808) needs 121 rushing yards to pass Randall Cunningham (4,928) for second all-time in rushing yards by a quarterback.

• Newton (488) needs 12 rushing yards for his seventh season of 500 rushing and 3,000 passing yards, the most in NFL history.

• Newton needs 24 completions and 13 passing touchdowns to surpass the previous single-season franchise records.

Christian McCaffrey

• McCaffrey needs 21 rushing yards to become the sixth Panther in history with a 1,000-yard rushing season. He needs 21 rushing yards and 232 receiving yards to become the third player in NFL history (Marshall Faulk, Roger Craig) with 1,000 rushing and 1,000 receiving yards in the same season.

• In terms of receptions, McCaffrey (94) needs

5 receptions to pass DeAngelo Williams (178) for the most career receptions by a running back in franchise history.

9 receptions to pass Matt Forte (102) for the most by a running back in a season in NFL history.

10 receptions to pass Steve Smith (103) for the franchise record for receptions in a season at any position.

14 receptions to pass Odell Beckham (187) for third-most receptions by any NFL player in their first two seasons.

• McCaffrey needs 213 scrimmage yards to become the 10th player in NFL history with 2,000 scrimmage yards in his first or second NFL season.

• McCaffrey (6) needs four receiving touchdowns to break Marshall Faulk's NFL record (9) for receiving touchdowns by a running back.

McCaffrey (13) needs seven total touchdowns to tie DeAngelo Williams' (20) franchise record for total touchdowns in a season.

DJ Moore

• Moore (13) needs two rush attempts to pass Ted Ginn (14) for the most

rushes by a wide receiver in a single season.

 Moore (860) needs 149 scrimmage yards to break Kelvin Benjamin's franchise record (1,008) for most scrimmage yards by a rookie wide receiver.

Curtis Samuel

• Samuel (2) needs two rushing touchdowns to tie Tavon Austin (4, 2015) for the most rushing touchdowns by a wide receiver in the modern era.

Devin Funchess

• Funchess (2,178) needs 208 receiving yards to pass Brandon LaFell (2,385) for seventh place all-time in franchise history.

• Funchess (159) needs four receptions to pass Jonathan Stewart (162) for ninth place all-time in catches in franchise history.

Julius Peppers

• Peppers (158.5) needs two sacks to pass Kevin Greene (160.0) for the third-most sacks in NFL history since it became a statistic in 1982.

• Peppers (51) needs two forced fumbles to pass Robert Mathis (52) for most forced fumbles since 2000.

Luke Kuechly

• Kuechly (16) needs four interceptions to become the third linebacker in NFL history with 20 interceptions in his first seven seasons played.

• Kuechly (24) needs three takeaways for the most takeaways by an NFL linebacker in his first seven seasons.

• Kuechly (19) needs one tackle for loss to pass Charles Johnson (19) for the most in a season in the franchise. He is currently tied.

Kawann Short

• Short (33.0) needs 2.0 sacks to pass Greg Hardy (34.0) for sixth all-time in franchise history.

Donte Jackson

• Jackson (4) needs two interceptions to tie Chris Gamble (6) for the most picks by a rookie in franchise history.

tøp 10 ÎÑ ÑFŁ

 $\mathbf{\Lambda}$

PANTHERS WITHIN TOP 10 OF NFL RANKINGS

2-12-14

Passing

Category	Name	Number	NFL Rank
Completion Pct.	Newton	67.9	8th
Passing TDs	Newton	24	t-10th

Rushing

<u>Category</u>	Name	Number	NFL Rank
Yards	McCaffrey	979	6th
Average/rush	McCaffrey	5.05	9th
First Downs	McCaffrey	46	t-8th
Yards (by WR)	Moore	172	1st

Receiving

<u>Category</u>	Name	Number	NFL Rank
Yards After Catch	McCaffrey	754	1st
Yards (by RB)	McCaffrey	768	1st
Yards (rookie)	Moore	688	2nd
Reception %	McCaffrey	85.5	3rd
Long	Moore	82	4th
Receptions	McCaffrey	94	t-7th

Miscellaneous Offense

<u>Category</u>	Name	Number	NFL Rank
Scrimmage Yards	McCaffrey	1,747	4th
Total Touchdowns	McCaffrey	13	t-4th

Defense (press box stats)

Category	Name	Number	NFL Rank
Tackles for Loss	Kuechly	19	3rd
Total Tackles	Kuechly	124	2nd
Fumble Recoveries	Davis	2	t-4th

rēćørd wätćh

7

FRANCHISE SEASON RECORDS IN PLAY

Passing

Category	Name	Current	Record	Held By
Completion Pct.	Newton	67.9	63.0	Beuerlein (1998)
Completions	Newton	320	343	Beuerlein (1999)
Touchdowns	Newton	24	36	Beuerlein (1999)
Rating	Newton	94.2	99.4	Newton (2015)

Rushing

<u>Category</u>	Name	Current	Record	Held By
Rush Average	McCaffrey	5.05	5.83	Newton (2012)
Attempts (by WR)	Moore	13	14	Ginn (2016)
Yards (by WR)	Moore	172	98	Ginn (2016) - broken
Touchdown (by WR)	Samuel	2	1	four others - broken
First Down (by WR)	Moore	6	4	five others - broken

Receiving

<u>Category</u>	Name	Current	Record	<u>Held By</u>	
Yards (by RB)	McCaffrey	768	651	McCaffrey (2017) - broken	
Receptions (by RB)	McCaffrey	94	80	McCaffrey (2017) - broken	
Receptions	McCaffrey	94	103	Smith (2005)	
Touchdowns (by RB)	McCaffrey	6	5	McCaffrey (2017) - broken	
First Downs (by RB)	McCaffrey	36	36	McCaffrey (2017) - tied	

Miscellaneous Offense

<u>Category</u>	Name	Current	Record	Held By
Scrimmage Yards	McCaffrey	,	1,636	Williams (2008)
Total Touchdowns	McCaffrey		20	Williams (2008)

Defense (press box stats)

<u>Category</u>	Name	Current	Record	Held By
Tackles for Loss	Kuechly	19	19	C. Johnson (2011)





2ñd-møšt p1ćkš

Since 2015, the Panthers defense has recorded 63 interceptions, the second-most in the NFL.

NFL TEAM LEADERS, INTERCEPTIONS, 2015-18 Team INTs Kansas City 60

Kansas City	69
Carolina	<i>63</i>
Cincinnati	60

Over that same stretch, the Panthers have totaled 107 takeaways, second-most in the NFL since 2015.

NFL TEAM LEADERS, TOTAL TAKEAWAYS, 2015-18			
Team	Takeaways		
Kansas City	111		
Carolina	107		
Philadelphia	98		

Since 2011 with Rivera, the Panthers have gone 52-6-1 when winning the turnover battle.

This season, the Panthers have been even or positive in turnovers in nine games, going 6-3 in those games and 5-1 in games when winning the turnover battle outright.





Of the 14 players drafted in the last two seasons, eight players (McCaffrey, Samuel, Moton, Armah, Moore, Jackson, Gaulden and Thomas) have seen playing time on offense and defense this season.

This season, the Panthers first- and second-year players have totaled 3,310 total scrimmage yards and 23 of Carolina's 41 total touch-downs.

Carolina ranks third in the NFL in scrimmage yards, third in total touches and tied for second in offensive touchdowns by first- and second-year players.

NFL SCRIMMAGE YARDS / 1st and 2nd Year Players

Touches	Scrimmage Yards	Touchdowns
433	3,671	19
462	3,430	23
<i>423</i>	3,310	23
409	2,788	20
	433 462 423	462 3,430 423 3,310

FRÅZΣR & ₽Ø₽Š

Panthers defensive end Julius Peppers is the longest tenured defensive player currently active in the NFL. He is followed by teammate Mike Adams who is the third-longest on defense in terms of career games played.

With ages of 38 and 37, the two players rank first and second, respectively, as the oldest two defensive players still active.

ALL-TIME GAMES PLAYED - DEFENSE, ACTIVE

Player, Team	Games	Seasons
Julius Peppers, Car.	264	17
Terrell Suggs, Balt.	227	16
Mike Adams, Car.	220	15

This season, Peppers has four sacks and two forced fumbles, while Adams has three interceptions.

The Panthers have three of the top seven active tacklers in the NFL on the field every game. Thomas Davis, Luke Kuechly and Mike Adams all rank in the top seven.

NFL TACKLE LEADERS / ACTIVE (press box stats)

Player, Team	Tackles
Antoine Bethea, Ariz.	1,211
Thomas Davis, Car.	1,067
Eric Weddle, Balt.	1,031
Luke Kuechly, Car.	<i>942</i>
Bobby Wagner, Sea.	888
Lavonte David, T.B.	869
Mike Adams, Car.	<i>862</i>



šäćk łūñćh

Julius Peppers, Mario Addison, Kawann Short and Thomas Davis all rank in the top eight of the Panthers all-time sack leaders.

PANTHERS CAREER SACK LEADERS

Player	Sacks	Seasons
Julius Peppers	96.0	2002-09; 2017-18
Charles Johnson	67.5	2007-17
Mike Rucker	55.5	1999-2007
Mario Addison	44.5	2012-18
Kevin Greene	41.5	1996, 1998-99
Greg Hardy	34.0	2010-14
Kawann Short	32.5	2013-18
Thomas Davis	28.0	2005-18





Since 2011, the year Carolina drafted Cam Newton, the Panthers rank third in the NFL in rushing yards with 16,640. Carolina also ranks second in rushing touchdowns since 2011 with 136.

Carolina has boasted a top-10 rushing offense in six of the last seven seasons with Newton and head coach Ron Rivera. Under Rivera, the Panthers have gone 63-35 when rushing for over 100 yards in a game.

NFL TEAM RUSHING YARDS LEADERS, 2011-18

Team	Rushing Yards		
Seattle	16,941		
Buffalo	16,752		
Carolina	16,640		
San Francisco	15,865		
NFL TEAM RUSHING TOUCHDOWNS LEADERS, 2011-18			
Team	Rushing TDs		
New England	140		
Carolina	136		
New Orleans	127		
Minnesota	117		



n Weeks 3-5, the Panthers were at the top of the NFL rushing charts and currently rank second at 137.4 yards per game.

Since 2011, the Panthers have ranked number one in rushing in seven different weeks, and the team has finished in the top 10 in rushing in all but one season under Rivera when they finished 11th in 2013.

This season, the Panthers rank:

--3rd in rushing yards per game (134.6)

--1st in rushing yards per carry (5.32)

--2nd in rushes over 10 yards (62)

--t-7th in rushing touchdowns (15)

The franchise record for rushing yards per game is 156.1, set in 2009. Three of the top five rushing seasons in the franchise have come under Rivera.





Under offensive coordinator Norv Turner, the Panthers have become very versatile with rushing and receiving threats in unconventional places.

Carolina leads the NFL in rushing by wide receivers with 295 yards on 23 attempts. DJ Moore (172) has the most rushing yards of any wide receiver and Curtis Samuel (2) has the most rushing touchdowns of any wide receiver. Cam Newton (473) has the third-most most rushing yards of any quarterback.

NFL / RUSHING YARDS: WR / 2018

Team <i>Carolina</i>	Rush Att <i>23</i>	Rush Yds <i>295</i>	Rush TDs <i>2</i>
New England	45	245	1
Los Angeles Rams	29	215	1

When adding in rushing yards from quarterback Cam Newton (488) and receiving yards from running back Christian McCaffrey who leads all running backs in receiving yards (768), Carolina leads the league in total rushing and receiving yards from non-conventional positions (rushing by non-running backs, receiving by non-receivers or tight ends). Carolina also now has a 50-yard TD pass from McCaffrey.



NFL	/ SCRIMMAGE	YARDS	(non-conventional	positions) /	2018
-----	-------------	-------	-------------------	--------------	------

Team	Scrim Yds	Rush Yds	Rec Yds	Total TDs
<i>Carolina</i>	<i>1,573</i>	<i>781</i>	<i>792</i>	<i>13</i>
Chicago	1,382	475	907	9
Jacksonville	1,282	532	750	6

ß1G RÜÑS

The Panthers lead the NFL in rushing yards per carry (5.32) and is second in rushes over 10 yards (62).

Carolina's rushing average is near to the franchise team record of 5.41 set in 2011.

The franchise record for rushes over 10 yards is 76, set in 2009. The Panthers need 14 long rushes to tie that mark.

In 2018, six different players have rushes over 20 yards, including Christian McCaffrey (5), Cam Newton (2), DJ Moore (3), Curtis Samuel (2), C.J. Anderson (1) and Jarius Wright (1). That marks the most different players with 20-yard runs in the NFL this season and ties for the most in a season in franchise history.



G 2 X



The Carolina Panthers have had a productive defensive line over the last seven seasons. Since 2012, no group of defensive linemen produced more sacks than Carolina's 239.0.

NFL TEAM LEADERS /	SACKS BY DEFENSIVI	E LINEMEN / 2012-18

Team	Sacks
Carolina	239.5
Minnesota	230.0
Los Angeles Rams	222.0
Cincinnati	211.0

The defensive line's 239.5 sacks are part of an NFL-leading 312 total sacks by Carolina from 2012-18.

NFL T	EAM LEA	DERS /	SACKS	/ 2012-18
-------	---------	--------	-------	-----------

Team	Sacks
Carolina	312
Denver	303
Los Angeles Rams	299
Minnesota	294

The defensive line has also been productive at stopping the run. Carolina's run defense has ranked in the top six in the NFL in four of the past seven years.

CAROLINA'S RUN DEFENSE RANKINGS / 2012-18

	Yards/Game
Season	Allowed (NFL Rank)
2012	110.1 (14th)
2013	86.9 (2nd)
2014	112.0 (16th)
2015	88.4 (4th)
2016	91.6 (6th)
2017	88.1 (4th)
2018	101.9 (7th)
Total	96.9 (1st)

Carolina has allowed just 96.9 rushing yards per game in the past seven seasons, best in the NFL.

The Panthers defensive line has earned a number of honors since 2012.

PANTHERS DEFENSIVE LINE POSTSEASON HONORS 2013

Greg Hardy: AP All-Pro 2nd Team; Pro Bowl; Sporting News All-Pro **Star Lotulelei:** PFWA All-Rookie **Kawann Short:** PFWA All-Rookie

2014

Kony Ealy: PFWA All-Rookie

2015

Kawann Short: AP All-Pro Second-Team; Pro Bowl

Since 2013, a Panthers defensive lineman has earned NFC Defensive Player of the Week honors six times. Hardy was recognized twice in 2013 (Week 3 and Week 17). Short and Lotulelei are the only defensive tackles in Panthers history to earn NFC Defensive Player of the Week honors as Short was recognized in Week 6 of 2015 and Lotulelei received recognition in Week 8 of 2016. Peppers won Defensive Player of the Week honors in Week 4 of 2017. Efe Obada won Defensive Player of the Week honors in Week 3 of 2018.

PANTHERS DEFENSIVE LINE IN-SEASON AWARDS / 2013-18

NFC Defensive Players of the Week 2013 Greg Hardy: Week 3; Week 17 2015 Kawann Short: Week 6 2016 Star Lotulelei: Week 8 2017 Julius Peppers: Week 4 2018 Efe Obada: Week 3

NFC Defensive Players of the Month 2015 Kawann Short: October; December

ÎRØÑM£Ñ

The Panthers have several players that maintain long streaks in terms of consecutive games played and consecutive starts.

CONSECUTIVE GAMES PLAYED, ALL POSITION PLAYERS (active)

Player Philip Rivers, LAC *Julius Peppers, Car.* Consecutive Games Played 207 174

CONSECUTIVE GAMES PLAYED, DEFENSIVE ENDS (active) Player Consecutive Games Played

Julius Peppers, Car. Cameron Jordan, N.O.

174 126

CONSECUTIVE GAMES PLAYED, DEFENSIVE TACKLES (active) Player Consecutive Games Played

PlayerConNdamukong Suh, LA-R113Malik Jackson, Jax104Damon Harrison, Det.96Kawann Short, Car.94

CONSECUTIVE GAMES STARTED, DEFENSIVE TACKLES (active) Player Consecutive Games Started

Ndamukong Suh, LA-R *Kawann Short, Car.*

n, LA-R 113 **Car. 71**

CONSECUTIVE GAMES STARTED, RUNNING BACKS (active) Player Consecutive Games Started

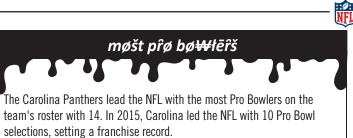
Frank Gore, Mia. 122 Christian McCaffrey, Car. 18

ñø DRÅFT ñø MÅTT£R

The Panthers have 18 undrafted players on this year's active roster. Of the 18, nine have started games on offense or defense, while four have earned Pro Bowl accolades at some point in their career.

UNDRAFTED PLAYERS ON ROSTER

Name	Career GP/GS
S Mike Adams	220/147
DE Mario Addison	109/34
RB Travaris Cadet	72/2
K Chandler Catanzaro	75/0
T Chris Clark	119/65
DE Bryan Cox, Jr.	16/0
K Graham Gano	134/0
G Taylor Hearn	2/0
QB Taylor Heinicke	6/0
DE Wes Horton	75/36
LB Ben Jacobs	71/0
LS J.J. Jansen	158/0
C Tyler Larsen	36/17
DT Kyle Love	98/28
TE Chris Manhertz	37/8
DE Efe Obada	9/0
P Michael Palardy	37/0
G Greg Van Roten	34/14



The 2019 Pro Bowl teams will be announced on Tuesday, Dec. 18 at 8 p.m.

PRO BOWLERS ON ROSTERTeamPro BowlersCarolina14Philadelphia13Atlanta12Los Angeles Rams12Oakland12

PANTHERS PRO BOWLERS

FANTHERS FRU DUWLERS	
Name	Number of Selections
Julius Peppers	9 (5-Car, 3-Chi, 1-GB)
Luke Kuechly	5
Ryan Kalil	5
Thomas Davis	3
Cam Newton	3
Greg Olsen*	3
Trai Turner	3
Mike Adams	2 (2-Ind)
Dontari Poe	2 (2-K.C.)
Graham Gano	1
Kawann Short	1
J.J. Jansen	1
Eric Reid	1 (1-SF)
Matt Kalil*	1 (1-Min)
*-IR	





DÜÅŁ-THR£ÅT

In his eighth season, Cam Newton passed Brett Favre and needs seven total touchdowns to pass Dan Marino for second all-time through his first eight seasons. He has 28 touchdowns in 2018.

MOST TOTAL TOUCHDOWNS / FIRST 8 SEASONS

	Total	Pass	Rush
Player	TD	TD	TD
Peyton Manning	253	244	9
Dan Marino	246	241	5
Cam Newton	240	1 <i>82</i>	58
Brett Favre	224	213	11

Newton is the only player to lead a current NFL franchise in both career touchdown passes (182) and career rushing touchdowns (58). Newton is the first quarterback in NFL history with at least 50 rushing touchdowns in a career.

Newton has 39 career games with both a passing and rushing touchdown, the most in NFL history. He also has three regular season games and one postseason game with at least two rushing touchdowns and two passing touchdowns. His three regular season games rank second in NFL history.



Newton needs 244 total yards to catch Matt Ryan for second-most combined yards through a quarterback's first eight seasons. He needs 578 total yards to catch Peyton Manning's mark for the most combined yards through the first eight seasons.

MOST COMBINED YARDS RUSH & PASS / FIRST 8 SEASONS

	Total	Pass	Rush
Player	Yards	Yards	Yards
Peyton Manning	33,854	33,189	665
Matt Ryan	33,520	32,757	763
Cam Newton	33,277	28,469	4,808

Newton is one of just two players in NFL history, along with Peyton Manning of the Indianapolis Colts (1998-2004), to have at least 3,000 passing yards in each of their first eight seasons.

He has recorded six seasons of at least 3,000 passing yards and 500 rushing yards, the most in NFL history. He needs 12 rushing yards for seven seasons.



Cam Newton has continued to move up the all-time ranks for total rushing yardage among all-time quarterbacks. Newton ranks third all-time in rush yards by a quarterback in NFL history.

Newton had more rushing yards than Michael Vick (3,954) through Vick's first seven seasons of his career. Newton needs 121 rushing yards to pass Randall Cunningham for second all-time.

RUSH YARDS BY A QB / NFL / ALL-TIME

Player	Yards	Years
Michael Vick	6,109	2001-06, 2009-15
Randall Cunningham	4,928	1985-01
Cam Newton	4,808	2011-pres
Steve Young	4,239	1985-99

In Week 5 against the Giants, Newton passed Cunningham's 4,482 rushing yards with the Eagles, becoming the NFL's all-time leader for quarterback rushing yards with a single franchise.





Cam Newton ranks third in franchise history in rushing yards, trailing DeAngelo Williams and Jonathan Stewart.

Newton is the only quarterback in NFL history to rank in the top three in a franchise in rushing yards. While Newton is third in yards among Stewart and Williams, he leads them in rushing touchdowns, rushing average and trails Jonathan Stewart by 12 rushing first downs for first all-time.

CAROLINA PANTHERS ALL-TIME RUSHING LEADERS

Player	Yards	Avg.	Long	TDs	1st Downs
Jonathan Stewart, 2008-2017	7,318	4.31	69	51	368
DeAngelo Williams, 2006-14	6,846	4.78	77	46	290
Cam Newton, 2011-present	4,808	5.18	72	<i>58</i>	359

CAM NEWTON



ÅŁŁ-TÎM£ ₽ÅŠŠ£R

In his eighth season, quarterback Cam Newton is the Panthers' all-time record holder in passing yards (28,469), passing touchdowns (182), pass attempts (3,891), pass completions (2,321), 300-yard passing games (19) and QB wins (68).

PANTHERS CAREER LEADERS, PASSING YARDS

Player	Yards	Att	Cmp	TD
<i>Cam Newton, 2011-pres</i>	<i>28,469</i>	<i>3,891</i>	<i>2,321</i>	<i>182</i>
Jake Delhomme, 2003-09	19,258	2,669	1,580	120
Steve Beuerlein, 1996-2000	12.690	1.723	1.041	86
Sleve Deuenenii, 1990-2000	12,090	1,723	1,041	



to be new career and franchise bests in several different categories:

In terms of franchise records:

Sacked

Passer Rating

<u>Category</u>	Current	Record	Held By
Completion Pct.	67.9	63.0	Beuerlein (1998)
Completions	320	343	Beuerlein (1999)
Passer Rating	94.2	99.4	Newton (2015)
And personal rec	cords:		
<u>Category</u>	Current	Previous	<u>Best Year</u>
Completion Pct.	67.9	61.7	2013
Completions	320	310	2011

33

99.4

2015

2015

29

94.2





Quarterback Cam Newton's 58 rushing touchdowns are the second-most among active players in the NFL since his rookie season in 2011.

NFL LEADERS, ACTIVE, RUSHING TOUCHDOWNS, 2011-18

Player	TDs
Marshawn Lynch, Oak.	61
Cam Newton, Car.	<i>58</i>
LeSean McCoy, Buf.	57
Adrian Peterson, Was.	54

Newton scored a team-leading 14 rushing touchdowns in 2011, the most-ever by a quarterback in NFL history, surpassing the previous mark of 12 by Steve Grogan in 1976. He long surpassed the NFL record for most rushing touchdowns by a quarterback, previously held by Steve Young.

NFL QUARTERBACKS LEADERS SINCE 1970, RUSHING TD

Player <i>Cam Newton, 2011-present</i>	TDs <i>58</i>
Steve Young, 1985-99	43
Kordell Stewart, 1995-2005	38

Newton's total 359 rushing first downs are now the all-time NFL record for most rushing first downs by a quarterback, passing Michael Vick's 343. He has the fifth-most rushing first downs since 2011 and his rushing first down percentage in that stretch leads the NFL.

NFL LEADERS / RUSHING 1ST DOWN PCT / 2011-18

Player	1st Pct.	1st	Att
<i>Cam Newton, Car.</i>	<i>38.6</i>	<i>359</i>	<i>929</i>
Russell Wilson, Sea.	32.9	209	635
Alex Smith, Was.	28.8	127	441

Newton has the most rushing touchdowns in Panthers franchise history with 58. He is also tied with Jonathan Stewart for second in franchise history in total touchdowns.

CAROLINA PANTHERS ALL-TIME RUSHING TOUCHDOWN LEADERS

	ms, 2006-14 46	Player Cam Newton, 2011 Jonathan Stewart, 2 DeAngelo Williams, Stephen Davis, 200
--	----------------	---

MOST TOTAL TOUCHDOWNS / PANTHERS HISTORY

	Total	Rush	Rec	Ret
Team	TD	TD	TD	TD
Steve Smith Sr., 2001-13	75	2	67	6
Cam Newton, 2011-pres	58	<i>58</i>	0	0
Jonathan Stewart, 2008-17	58	51	7	0
DeAngelo Williams, 2006-14	53	46	7	0



GÅm£-₩ÎÑÑÎÑG DŖÎŶ£Š

quarterback Cam Newton has led 17 career game-winning drives (defined as a drive that puts the team ahead for good in the fourth quarter or overtime).

Newton's three game-winning drives in 2017 were the third-most in a season in his career and tied for seventh-most in the NFL in 2017.

Jake Delhomme owns the franchise record with 21 game-winning drives.

CAM NEWTON, GAME-WINNING DRIVES

vs. Jacksonville (9/25/11)

Directed the Panthers 55 yards on five plays in 2:24...Completed all three pass attempts for 47 yards and scrambled once for seven yards, capped by a 16-yard touchdown pass to tight end Greg Olsen.

at Philadelphia (11/26/12)

Guided the Panthers 40 yards on seven plays in 3:36 to set up a 23-yard field goal by Graham Gano...Completed two-of-three passes for 31 yards and picked up seven yards rushing on two carries.

at San Francisco (11/10/13)

Led the Panthers nine yards on seven plays in 3:30 to set up a 53-yard field goal by Graham Gano.

vs. New England (11/18/13)

Directed the Panthers 83 yards on 13 plays in 5:33...Completed 5-of-8 pass attempts for 57 yards and rushed once for 15 yards, capped by a 25-yard touch-down pass to wide receiver Ted Ginn, Jr.

at Miami (11/24/13)

Led the Panthers 80 yards on 12 plays in 3:30...Completed 5-of-7 passes for 34 yards and rushed three times for 16 yards...Converted key fourth-down attempt from Carolina's 20-yard line with pass to Steve Smith...Capped drive with one-yard touchdown pass to tight end Greg Olsen.

vs. New Orleans (12/22/13)

Directed the Panthers 65 yards on five plays in 32 seconds...Completed 3-of-5 passes (including a spike) for 65 yards, including a 14-yard touchdown pass to wide receiver Domenik Hixon.

vs. Chicago (10/5/14)

After a fumble by Chicago, directed the Panthers 23 yards on six plays in 2:00... Completed 2-of-3 passes for 17 yards, including a six-yard touchdown pass to tight end Greg Olsen.

vs. Cleveland (12/28/14)

Led the Panthers 66 yards on seven plays in 2:52...Completed 3-of-4 passes for 44 yards and rushed twice for 19 yards, capped by a nine-yard touchdown pass to running back Jonathan Stewart.

at Seattle (10/18/15)

Led the Panthers 80 yards on eight plays in 1:48...Completed 6-of-7 passes (including a spike) for 89 yards, capped by a 26-yard touchdown pass to tight end Greg Olsen.

vs. Indianapolis (11/3/15)

Led the Panthers five yards on four plays in 1:40 to set up a 52-yard field goal by Graham Gano in overtime.

at New Orleans (12/6/15)

Led the Panthers 75 yards on 11 plays in 4:16...Completed 5-of-8 passes for 63 yards...Added three rushes for 7 yards...Capped the drive with a 15-yard touch-down pass to Jerricho Cotchery.

at New York Giants (12/20/15)

Led the Panthers 49 yards on eight plays in 1:46 to set up a 43-yard field goal from Graham Gano as time expired...Completed 3-of-5 passes (including a spike) for 37 yards...Added two rushes for 12 yards.

at New England (10/1/17)

Led the Panthers 46 yards on 10 plays to set up a 48-yard field goal from Graham Gano as time expired to break a tie...Completed 1-of-3 passes for five yards, converting a third down...Rushed for 11 yards on three carries.

vs. Minnesota (12/10/17)

Led the Panthers 75 yards on five plays to set up a one-yard touchdown run from Jonathan Stewart to break a tie with 1:50 remaining...Keyed the drive with a 62-yard run to the Vikings eight-yard line.

vs. Tampa Bay (12/24/17)

Led the Panthers 59 yards on 10 plays, capped by a three-yard touchdown run by Newton...Completed 4-of-7 passes for 52 yards, while also running for five yards including the go-ahead touchdown with 39 seconds remaining.

vs. New York Giants (10/8/18)

Led the Panthers 30 yards on eight plays to set up a game-winning 63-yard goal with one second left on the clock...Completed 2-of-6 passes for 29 yards, including a spike.

at Philadelphia Eagles (10/22/18)

Led the Panthers 69 yards on 10 plays to set up a game-winning one-yard touchdown pass to Greg Olsen with 1:22 remaining...Completed 4-of-9 passes for 66 yards, including a 35-yard catch and run to Torrey Smith to convert a fourth and 10.

CHRISTIAN MCCAFFREY



Running back Christian McCaffrey ran for 184 yards in Week 3, the fourth-highest rushing output in franchise history. McCaffrey's 863 rushing yards rank fifth in the NFL, while his 5.17 yards per carry rank eighth.

McCaffrey has 29 rushing attempts of over 10 yards, good for third in the NFL.

McCaffrey has scored 12 touchdowns in the past eight games (seven rushing, five receiving), the most in the NFL over that stretch. His 13 total touchdowns this season are currently tied for fourth in the NFL.



McCaffrey needs 21 yards rushing yards to become the sixth Panther with a 1,000-yard rushing season and first since 2009.

PANTHER LEADERS / SINGLE-SEASON RUSHING YARDS / ALL-TIME

Player	Rush Att	Rush Yds	Rush TDs
DeAngelo Williams, 2008	273	1,515	18
Stephen Davis, 2003	318	1,444	8
Jonathan Stewart, 2009	221	1,133	10
Anthony Johnson, 1996	300	1,120	6
DeAngelo Williams, 2009	216	1,117	7
Jonathan Stewart, 2015	242	989	6
Christian McCaffrey, 2018	194	979	7





This season, McCaffrey has reset his own franchise records for most receptions, receiving yards and receiving touchdowns by a Panthers running back in a single season.

In Week 2 of 2018 at Atlanta, McCaffrey tied Steve Smith's franchise record for most receptions in a game with 14.

In Week 12 vs. Seattle, he became the first player in franchise history with 100+ rushing yards and 100+ receiving yards in the same game. In that game, he raised his single-game franchise record for receiving yards by a running back to 112. One week later, he became the first player in NFL history with five straight games of at least 50+ rushing yards and 50+ receiving yards.



McCaffrey leads all NFL running backs with 768 receiving yards and 94 receptions. He also has six receiving touchdowns.

McCaffrey is chasing the NFL record for receptions by a running back, needing nine catches to pass Matt Forte's record of 102 receptions. The Panthers franchise record for catches by any position is 103, set by Steve Smith.

McCaffrey's 174 career receptions are just shy of DeAngelo Williams' 178 career receptions for the most by a Panthers running back ever.

Against New Orleans on Monday Night Football, McCaffrey threw a 50-yard touchdown pass while running for 53 yards and gaining 67 yards receiving. He became the second player in the modern era with 50 yards passing, 50 rushing and 50 receiving in one game, joining Walter Payton from 1985.

McCaffrey now has a franchise record 1,747 scrimmage yards. He could become just the 10th player in NFL history with 2,000 scrimmage yards in his first or second season.

WIDE RECEIVERS/TIGHT ENDS





2017 second-round draft pick Curtis Samuel saw his first action of 2018 in Week 5 against the Giants after he missed time with a medical illness. Samuel now has six total touchdowns with 381 receiving yards and 84 rushing yards.

On his first touch of the season, Samuel caught a screen and broke several tackles to go 25 yards for his first career touchdown.

In Carolina's fourth quarter comeback at Philadelphia, Samuel scored his first rushing touchdown on a 14-yard end around.

Samuel then scored a rushing and receiving touchdown against Tampa Bay in Week 9, becoming the first Panthers wide receiver to do both in the same game since Keyshawn Johnson in 2006.



fūñćh wäÿ ūp

Devin Funchess ranks eighth all-time in career receiving yards as Panther in his fourth season, just recently passing Ted Ginn, Jr. He has 2,210 yards on 159 catches with 21 receiving touchdowns.

He needs 176 receiving yards to pass Brandon LaFell for seventh place all-time in franchise history.

Funchess now ranks 10th in receptions and fifth in receiving touch-downs.



After veteran tight end Greg Olsen reinjured his foot at Tampa Bay in Week 13, Ian Thomas replaced him to make an immediate impact. In three quarters, he tallied five catches for 46 yards.


One week later, Thomas made nine catches for 77 yards at Cleveland. It marked the most receiving yards for a Panthers rookie tight end in a game in franchise history. He was one reception shy of tying the franchise record for catches by a tight end at 10.

Thomas now has 27 receptions for 224 receiving yards in 2018, the most by any rookie tight end in franchise history. He trails the New York Jets' Christopher Herndon (32) for the most receptions by a rookie tight end this season.

УÑÑΊTØÑ wøñţ štøp

DJ Moore made the most of his first reception as a Panther in Week 2 at Atlanta. He took a 17-yard pass and then went another 34 yards after the catch for a 51-yard touchdown in the fourth quarter. At Detroit in Week 11, Moore had an 82-yard reception as part of a 157-yard receiving day, the most by a Panthers rookie wide receiver in franchise history.

Moore has the most scrimmage yards and second-most receiving yards by any rookie wide receiver in the NFL this season. He has the secondmost scrimmage yards by any rookie wide receiver in franchise history (Kelvin Benjamin, 1,008 - 2014).



Moore also leads all wide receivers with 172 rushing yards and has 5.2 yards after contact per rush, the most of any player with 10 or more runs.



Jarius Wright has made 34 receptions for 358 yards and one touchdown for the Panthers in 2018. Of his 34 catches, 13 have come on third or fourth down which have converted 10 first downs.

Wright's 10 receiving first down conversions on 3rd/4th down are second only to McCaffrey on the Panthers.



KÜ£€HŁ¥ ţhē ߣŠT

Since entering the NFL in 2012, press box crews have credited linebacker Luke Kuechly with 942 tackles, the most in the NFL over that stretch.

NFL TACKLE LEADERS / SI	(Press Bo	x Stats)	
Player	Tot	Sol	Ast
Luke Kuechly, Car.	<i>942</i>	581	338
Bobby Wagner, Sea.	888	490	347
Lavonte David, T.B.	869	546	238

Kuechly ranks fourth in career tackles among all currently active players in the NFL.

Kuechly has the most tackles (press box) over any player's first seven seasons played. His 9.4 tackles per game (press box) rank as the second-highest average (Zach Thomas - 9.8) in NFL history (min. 50 games played).



After film review, Panthers' coaches have credited Kuechly with 1,062 career tackles, second-most in team history. He recently joined Thomas Davis as the only two players in franchise history with 1,000 career tackles (coaches film).

He is the only player in franchise history with more than 100 tackles in each of his first seven seasons as a Panther, including a team-record 205 stops as a rookie in 2012.



Thomas Davis is the Panthers all-time leading tackler with 1,234 stops according to coaches film.

According to press box stats, Davis has 1,067 tackles, ranking 22nd all-time among all players in NFL history and second among active players. Davis has played in 174 career games, 13th among all active NFL defensive players.

PANTHERS CAREER LEADERS, TACKLES (coaches film - not updated)

Player <i>Thomas Davis</i>	Tackles <i>1,234</i>	Seasons <i>2005-pres</i>
Luke Kuechly	1,062	2012-pres
Mike Minter	953	1997-2006
Jon Beason	701	2007-13

ߣTT£Ŗ ţhäñ äłł ţhē R£ŠT

In 2017, Luke Kuechly grabbed three interceptions leading all Panthers and tying for first in the NFL in picks among linebackers.

Kuechly added two opponent fumble recoveries for five total takeaways, tying for the most among linebackers in the NFL in 2017.

Since entering the league in 2012, Luke Kuechly has tallied 16 interceptions, the most among NFL linebackers during that time.

Teammate Thomas Davis ranks behind only Kuechly during that time with 10.

NFL LEADERS, LINEBACKERS, INTERCEPTIONS, 2012-18

Team	INTs
Luke Kuechly, Car.	16
Thomas Davis, Car.	10
Lavonte David, T.B.	10
Kiko Alonso, Mia.	10

Since 2012, Kuechly also has the lead in total takeaways (24) among linebackers, tallying 16 interceptions and eight opponent fumble recoveries. Thomas Davis is tied for third among linebackers with 18. Over that same range, Davis also has 10 forced fumbles, tying for 10th among linebackers.

NFL LEADERS, LINEBACKERS, TOTAL TAKEAWAYS, 2012-18

Team	Total Takeaways
Luke Kuechly, Car.	24
Lavonte David, T.B.	22
Thomas Davis, Car.	18
Craig Robertson, N.O.	18
Kiko Alonso, Mia.	17



A 2015 draft pick, Shaq Thompson is second on the team with 76 total tackles (press box stats), 3.5 sacks and six quarterback pressures.

He had a career-high 13 tackles against Baltimore.

Over the last two seasons, Thompson has tallied 12 tackles for loss, the fifth-most among Panthers players.





Julius Peppers currently ranks fourth all-time in NFL history with 158.5 career sacks, trailing Kevin Greene by 1.5 sacks. He is Carolina's all-time leader in sacks with 96.0 of his career sacks coming as a Panther.

Peppers has at least seven sacks in 15 of his 16 NFL seasons (he has four in 2018).

He has the most sacks of any active NFL player, and he is the only player in NFL history with 150 sacks and 10 or more interceptions.

Three of the top four sack artists in NFL history played for the Panthers at some point.

NFL CAREER SACK LEADERS

Player	Sacks	Seasons
Bruce Smith	200.0	1985-2003
Reggie White	198.0	1985-2000
Kevin Greene	160.0	1986-99
Julius Peppers	158.5	2002-present









Three of the top four sack artists in NFL history played for the Panthers at one point in their career.



Julius Peppers had three pass deflections against Tampa Bay in Week 9, tying Carlos Dunlap for the most by a defensive end in a single game this year.

For his career, Peppers has been credited with 81 career pass deflections.

Since that stat has been tracked since 2000, Peppers is second among all defensive linemen, trailing Jason Taylor's 83 career pass deflections.

Peppers has 49 pass deflections as a Panther, which is tied for fifth in franchise history among all positions.



Julius Peppers is Carolina's all-time leader in forced fumbles (33), and has two in the last two games in 2018. In his career, he has 51 forced fumbles, good for second in the NFL since 2000. Peppers needs two forced fumbles to pass Robert Mathis (52) for most forced fumbles since 2000.

NFL LEADERS, FORCED FUMBLES, SINCE 2000

FF	Seasons
52	2003-16
51	2002-pres
48	2000-14
47	2002-17
	52 51 48

PANTHERS CAREER LEADERS, FORCED FUMBLES

Player	FF	Seasons
Julius Peppers	33	2002-09; 2017-pres.
Charles Johnson	20	2007-17
Thomas Davis	16	2005-pres.
Mike Minter	16	1997-2006
Mike Rucker	14	1999-2007



Julius Peppers is the longest tenured and oldest active defensive player in the NFL, tallying 263 career games played in the regular season and another 18 career playoff games. He has also played in 173 consecutive games, tied with Brandon Carr for the most by any active defensive player.

Peppers is moving up the all-time charts for career games played by a defensive player (regular season). He ranks sixth among all-time defenders, trailing Junior Seau. Jim Marshall holds the record for most career games by a defensive end with 282.

NFL CAREER LEADERS / GAMES PLAYED / DEFENDERS

Player	GP	Seasons
Darrell Green	295	1983-2002
Jim Marshall	282	1960-1979
Bruce Smith	279	1985-2003
Clay Matthews Jr.	278	1978-1996
Junior Seau	268	1990-2009
Julius Peppers	264	2002-pres.



DEFENSIVE LINE



šūpēr MÅŖÎØ

Defensive end Mario Addison set new career bests in 2017, finishing tied for the team lead in sacks with 11, tying for 11th overall in the NFL.

Addison has recorded 27.0 sacks over his last 36 games, dating back to a 2016 game at the Los Angeles Rams (11/6/16). He is tied for sixth in the NFL in sacks over that span.



Addison started as an undrafted free agent out of Troy, signing with the Chicago Bears in 2011 and landing on the Panthers in 2012.

He has 44.5 career sacks which ranks third in the NFL among active players that were undrafted free agents. Addison now ranks fourth in franchise history in sacks.

NFL SACK LEADERS / ACTIVE / UNDRAFTED

Player	Seasons	Career Sacks
Cameron Wake, Mia.	10	95.5
Michael Bennett, Phi.	10	59.5
Mario Addison, Car.	8	44.5



Defensive tackle Kyle Love made several big plays in the month of October. He had a forced fumble and fumble recovery at Philadelphia, including recovering the ball on the game-sealing play. Against Baltimore, he had a tackle for loss with a jarring hit that forced another fumble.

Love ranks second in the NFL among interior defensive linemen with his two forced fumbles this season. According to coaches stats, he has 11 quarterback pressures, tied for second-most on the team.



Since the start of 2015, Short has 27.5 sacks, tied for third in the NFL by a defensive tackle over the past four seasons.



NFL DEFENSIVE TACKLE SACK LEADERS / 2015-18 Team Sacks Aaron Donald, L.A.-R 46.5 Geno Atkins, Cin. 36.0 Kawann Short, Car. 27.5 Gerald McCoy, T.B. 27.5



Defensive end Efe Obada made the most of his first career game in the NFL in Week 3 against Cincinnati. Obada earned NFC Defensive Player of the Week honors after he registered an interception, a sack, two quarterback hurries and a pass deflection in just 19 total snaps. He then had another sack at Tampa Bay in Week 13.

In August, Obada became the first player from the NFL International Pathway Program to make an active roster.

Obada came to America from London in 2015 when he signed to the Dallas Cowboys practice squad despite only playing organized American football for just five games previously with the London Warriors. He was assigned to the Panthers practice squad in 2017 as a practice squad exemption as part of the Pathway Program.



Safety Mike Adams joined the Panthers as a free agent before the 2017 season and had two interceptions last year to go with two fumble recoveries, one forced fumble and 75 total tackles.

Adams has 17 interceptions over the last five seasons, tied for thirdmost in the NFL in that span, despite entering his 15th season in 2018.

NFL INDIVIDUAL LEADERS, INTERCEPTIONS, 2014-2018								
Player	Interceptions							
Marcus Peters, LA-R	22							
Reggie Nelson, Oak.	20							
Miles Adams Ora	17							

Mike Adams, Car. Two others

17 17

Adams has had a prolific career in recording takeaways, both by interception and fumble recovery. Over his career, Adams has tallied 46 takeaways (30 interceptions, 16 fumble recoveries). That mark leads all active defensive players.

NFL LEADERS, TOTAL TAKEAWAYS, ALL-TIME, ACTIVE PLAYERS

Player <i>Mike Adams, Car.</i>	INTs 30	FRs <i>16</i>	Total Takeaways <i>46</i>
Reggie Nelson, Oak.	38	7	45
Tramon Williams, G.B.	32	9	41

Adams (16) and teammate Julius Peppers (20) rank first and second in career fumble recoveries among active players.





Rookie cornerback Donte Jackson secured two interceptions against the Bengals, including one in the fourth quarter that helped seal the team's victory. Jackson also added eight tackles (coaches film) to his stat line.

Jackson is now tied for sixth in the NFL with four interceptions on the season.

The Panthers record for interceptions by a rookie is six by Chris Gamble in 2004.

Jackson picked off a pass on a two-point conversion attempt against New Orleans and returned it the length of the field for two points, giving Carolina its first ever two-point defensive return.









Kicker Graham Gano had 121 points in 2017, his fifth consecutive season with at least 100 points scored. He converted 29-of-30 field goal attempts with his only miss coming from 55 yards. This season, he has hit 14-16 field goals, including three from more than 50 yards.

Gano has 742 points in his Panthers career (2012-present), the secondmost in franchise history. John Kasay (1,482 from 1995-2010) is the franchise's all-time leader.

CAROLINA PANTHERS CAREER LEADERS, POINTS SCORED

Points	Seasons
1,482	1995-2010
74 <i>2</i>	2012-18
454	2001-13
<i>352</i>	2011-18
	1,482 742 454



Over the past two seasons, Gano is third in the NFL with a field goal percentage of 93.5, hitting 43-of-46 field goals.

FG% LEADERS / NFL / 2017-18 (min. 10 attempts)									
Player FG-FGA Pc									
Robbie Gould, S.F.	62-65	95.4							
Jason Sanders, Mia.	16-17	94.1							
Graham Gano, Car.	43-46	93.5							

Gano ranks second in franchise history with an all-time field goal percentage of 85.7. His 2017 season of 96.7 percent (29-30) led the NFL and set the franchise single-season record.

FG% LEADERS / PANTHERS / ALL-TIME (min. 10 attempts)

Player	FG-FGA	Pct.
Joe Nedney, 2000	26-28	92.9
Graham Gano, 2012-18	165-193	85.5
John Kasay, 1995-10	351-424	82.8



Punter Michael Palardy finished the 2017 season with a franchise record for net punting average at 42.4, a mark that ranked sixth in the league. Palardy uncorked a career-long 63-yard punt at the New York Jets (11/27/17).



This season, Palardy has a net average of 40.6 with a gross of 44.9. He has landed 23 punts inside the 20-yard line with four touchbacks.

According to Pro Football Focus, Palardy is second in the NFL with a punter grade of 78.0.



The Panthers special teams have held opponents to an average starting field position of 27.2, ranking seventh in the NFL.

The unit recovered a muffed punt for a touchdown by Colin Jones in the second quarter of Week 5 against the New York Giants.





Š₩££T €ÅŖØŁÎÑÅ The Carolina Panthers active roster and coaching staff has a distinctive local feel. Three coaches and five players either hail from North Carolina or South Carolina or played collegiately in the Carolinas. Coaches with ties to the Carolinas (3) Hometown/College Coach Position Jerricho Cotchery **Assistant Wide Receivers** North Carolina State Joe Kenn Strength and Conditioning Wake Forest Travelle Wharton Assistant Offensive Line Fountain Inn, S.C. / South Carolina Players with ties to the Carolinas (5) Player Position Hometown/College Travaris Cadet **Running Back** Appalachian State Greenville, S.C./Clemson Chandler Catanzaro Kicker Captain Munnerlyn Cornerback South Carolina Julius Peppers Defensive End Bailey, N.C. / North Carolina Andre Smith Linebacker North Carolina ŖØŠT£Ŗ ŖÜÑDØ₩Ñ

Here's a look at Carolina's roster breakdown.

Rookies and first-year players	9
Players with three years or less NFL experience	23
Players age 30 or older	14
Players drafted by Carolina	28
Average age	29
Other roster notables	
Original Draftees	28-Armah, Artis-Payne, Barner, Bradberry, Butler, Carter Jr., Davis, Elder, Funchess, Gaulden, Haynes, Jackson, R. Kalil, Kuechly, Mayo, McCaffrey, Moore, Moton, Munnerlyn, Newton, Peppers, Samuel, Short, Smith, Thomas, Thompson, Turner, Williams
Oldest Player on roster	Julius Peppers - 38 years old (1/18/80)
Youngest Player on roster	Andre Smith – 21 years old $(4/20/97)$
Most experience	17 seasons, Julius Peppers
Tallest player(s) on roster	Julius Peppers - 6'7"
Shortest player(s) on roster	Captain Munnerlyn - 5'9"
The college that is represented the most:	Maryland/LSU - 3 players
Players not from FBS schools	6-Mike Adams (Delaware), Alex Armah (West Georgia), James Bradberry (Samford), Travaris Cadet (Appalachian State), Chris Manhertz (Canisius),
	Greg Van Roten (Penn)

CAROLINA PANTHERS 2018 TRANSACTIONS



-Jan	СВ	Lorenzo Doss	Reserve/Future signing	25-Jul	DE	Bryan Cox Jr.	Placed on physically unable to perform list
S-Jan	DE	Efe Obada	Reserve/Future signing				(ankle)
S-Jan	WR	Jamaal Jones	Reserve/Future signing	25-Jul	WR	Fred Ross	Placed on physically unable to perform list
-Jan	G	Dorian Johnson	Reserve/Future signing				(hip)
-Jan	WR	Austin Duke	Reserve/Future signing	1-Aug	DE	Bryan Cox Jr.	Passed physical
-Jan	LB	Richie Brown	Reserve/Future signing	1-Aug	WR	Curtis Samuel	Passed physical
-Jan	TE	Evan Baylis	Reserve/Future signing	1-Aug	CB	Ross Cockrell	Placed on injured reserve (leg)
-Jan -Jan	WR S	Rasheed Bailey Damian Parms	Reserve/Future signing Reserve/Future signing	1-Aug 5-Aug	T DE	Adam Bisnowaty Julius Peppers	Claimed off waivers (DET) Passed physical
-Jan	S TE	Kent Taylor	Reserve/Future signing	7-Aug	WR	Fred Ross	Passed physical Passed physical
-Jan	S	Dezmen Southward	Reserve/Future signing	7-Aug 7-Aug	DT	Ashaad Mabry	Waived
-Jan	CB	Zack Sanchez	Reserve/Future signing	7-Aug	DE	Sterling Bailey	Free agent signing
9-Jan	G	Greg Van Roten	Extension signing	12-Aug	DB	Alex Carter	Free agent signing
6-Feb	TE	John Theus	Waived	12-Aug	S	Damian Parms	Injured reserve
6-Feb	S	Kurt Coleman	Released	15-Aug	DE	Karter Schult	Waived
6-Feb	DE	Charles Johnson	Released	15-Aug	DE	Kiante Anderson	Free agent signing
8-Feb	RB	Jonathan Stewart	Released	19-Aug	TE	Jason Reese	Free Agent signing
-Mar	Κ	Graham Gano	Extension signing	19-Aug	WR	Fred Ross	Waived with injury designation
-Mar	СВ	Teddy Williams	Released	20-Aug	WR	Fred Ross	Cleared waivers and placed on injured rese
-Mar	DT	Drew Iddings	Extension signing	21-Aug	G	Kyle Bosch	Waived
4-Mar	DE	Julius Peppers	Extension signing	31-Aug	TE	Chris Manhertz	Passed physical
4-Mar	CB	Daryl Worley	Traded to Philadelphia in exchange for WR	1-Sep	RB	Kenjon Barner	Released
			Torrey Smith	1-Sep	WR	Rasheed Bailey	Waived
4-Mar	WR	Torrey Smith	Acquired in a trade with Philadelphia in	1-Sep	DE	Sterling Bailey	Waived
			exchange for CB Daryl Worley	1-Sep	TE	Evan Baylis	Waived
6-Mar	DT	Dontari Poe	Unrestricted free agent signing (Atlanta)	1-Sep	T	Adam Bisnowaty	Waived
6-Mar	TE	Zach Banner	Claimed off waivers (Cleveland)	1-Sep	LB	Richie Brown	Waived
0-Mar	WR	Jarius Wright	Free agent signing	1-Sep	DB	Alex Carter	Waived
3-Mar	T	Jeremiah Sirles	Free agent signing	1-Sep	T	Blaine Clausell	Waived
3-Mar	СВ	Ross Cockrell	Unrestricted free agent signing (New York	1-Sep	S	Demetrious Cox	Waived Waived
2 Mar	c	De Norrio Coorou	Giants)	1-Sep	T	Quinterrius Eatmon	
3-Mar 6-Mar	S T	Da'Norris Searcy Amini Silatolu	Free agent signing	1-Sep 1-Sep	LB CB	Chris Frey LaDarius Gunter	Waived Waived
6-Mar	CB	LaDarius Gunter	Free agent signing Free agent signing	1-Sep 1-Sep	WR	Bug Howard	Waived
6-Apr	QB	Taylor Heinicke	Claimed off waivers (Houston)	1-Sep 1-Sep	T	Norman Price	Waived
6-Apr	TE	Greg Olsen	Extension signing	1-Sep 1-Sep	TE	Jason Reese	Waived
6-Apr	WR	DJ Moore	Drafted (1)	1-Sep	TE	Cam Serigne	Waived
27-Apr	CB	Donte Jackson	Drafted (2)	1-Sep	DT	Tracy Sprinkle	Waived
27-Apr	S	Rashaan Golden	Drafted (3)	1-Sep	T	Corey Robinson	Acquired in a trade with Philadelphia in
28-Apr	TE	lan Thomas	Drafted (4a)	1 000	•		exchange for an undisclosed 2020 draft pic
8-Apr	DE	Michael Haynes	Drafted (4b)	1-Sep	DE	Zach Moore	Released
28-Apr	LB	Jermaine Carter Jr.	Drafted (5)	1-Sep	S	Dezmen Southward	Released
8-Apr	LB	Andre Smith	Drafted (7a)	1-Sep	QB	Kyle Allen	Waived
28-Apr	DT	Kendrick Norton	Drafted (7b)	1-Sep	DE	Kiante Anderson	Waived
-May	TE	Kent Taylor	Waived	1-Sep	RB	Reggie Bonnafon	Waived
-May	Т	Korren Kirven	Free agent signing	1-Sep	СВ	Lorenzo Doss	Waived
-May	RB	CJ Anderson	Free agent signing	1-Sep	WR	Austin Duke	Waived
-May	RB	Elijah Hood	Claimed off waivers (OAK)	1-Sep	WR	Mose Frazier	Waived
0-May	RB	Fozzy Whittaker	Placed on injured reserve (knee)	1-Sep	С	Kyle Friend	Waived
1-May	RB	Kenjon Barner	Free agent signing	1-Sep	QB	Garrett Gilbert	Waived
1-May	DT	Tracy Sprinkle	Free agent signing	1-Sep	DE	Daeshon Hall	Waived
1-May	LB	Chris Frey	Free agent signing	1-Sep	G	Taylor Hearn	Waived
1-May	RB	Reggie Bonnafon	Free agent signing	1-Sep	G	Dorian Johnson	Waived
1-May	QB	Kyle Allen	Free agent signing	1-Sep	WR	Jamaal Jones	Waived
1-May	G	Brendan Mahon	Free agent signing	1-Sep	CB	Cole Luke	Waived
1-May	G	Taylor Hearn	Free agent signing	1-Sep	DT	Kendrick Norton	Waived
1-May	G	Kyle Bosch	Free agent signing	1-Sep	TE	Jason Vander Laan	Waived
4-May	WR	Russell Shepard	Released	1-Sep	RB	Elijah Hood	Placed on injured reserve (knee)
4-May	CB	Zack Sanchez	Waived with injury settlement	1-Sep	CB	Kevon Seymour	Placed on injured reserve (shoulder)
4-May	DE	Karter Schult Kylo Friend	Free agent signing	1-Sep	T	Jeremiah Sirles	Placed on injured reserve (hamstring)
4-May	CB	Kyle Friend	Free agent signing	2-Sep	RB	Reggie Bonnafon Kylo Allon	Practice squad signing
4-May 4-May	G WR	Quinterrius Eatmon	Free agent signing	2-Sep 2-Sep	QB	Kyle Allen Moso Frazier	Practice squad signing
4-iviay 1-May	T	Bug Howard Korren Kirven	Free agent signing Waived	z-sep 2-Sep	WR DT	Mose Frazier Kendrick Norton	Practice squad signing Practice squad signing
1-May	TE	Jason Vander Laan	Free agent signing	z-sep 2-Sep	DE	Kiante Anderson	Practice squad signing Practice squad signing
1-May	DT	Ashaad Mabry	Free agent signing	2-Sep 2-Sep	CB	Cole Luke	Practice squad signing Practice squad signing
1-May	T	Zach Banner	Waived	2-Sep 2-Sep	S S	Dezmen Southward	Practice squad signing Practice squad signing
Jun	G	Norman Price	Free agent signing	2-Sep 2-Sep	G	Taylor Hearn	Practice squad signing
5-Jul	DT	Drew Iddings	Waived	2-Sep 2-Sep	TE	Jason Vander Laan	Practice squad signing Practice squad signing
5-Jul	TE	Cam Serigne	Free agent signing	2-Sep 2-Sep	G	Dorian Johnson	Practice squad signing
5-Jul	WR	Curtis Samuel	Placed on non-football injury list (ankle)	3-Sep	T	Matt Kalil	Placed on injured reserve (knee)
25-Jul	DE	Julius Peppers	Placed on physically unable to perform list	3-Sep	CB	Lorenzo Doss	Free agent signing
5 541	52	- 2.1.00 · oppoid	(shoulder)	4-Sep	CB	Josh Hawkins	Practice squad signing
5-Jul	TE	Chris Manhertz	Placed on physically unable to perform list	4-Sep 4-Sep	DE	Kiante Anderson	Practice squad injured
J-Jui				· P	· -		· · · · · · · · · · · · · · · · · · ·

CAROLINA PANTHERS 2018 TRANSACTIONS (cont.)

4-Sep	СВ	Josh Hawkins	Practice squad sig
6-Sep	DT	Kendrick Norton	Released from pra
6-Sep	QB	Connor Cook	Practice squad sig
6-Sep	T	Jeremiah Sirles	Released/injury se
10-Sep	DE	Kiante Anderson	Released/injury se
10-Sep	QB	Josh Allen	Released from pra
10-Sep	DT	Kendrick Norton	Practice squad sig
11-Sep	S	Dezmen Southward	Released from pra
11-Sep	WR	DeAndrew White	Practice squad sig
12-Sep	T	Daryl Williams	Placed on injured i
12-Sep	T	Chris Clark	Free agent signing
21-Sep	S	Da'Norris Searcy	Placed on injured i
22-Sep	CB	Josh Hawkins	Signed to active ro
24-Sep	S	Dezmen Southward	Practice squad sig
25-Sep	T	Marshall Newhouse	Acquired in a trade
20.000			for an undisclosed
25-Sep	Т	Corey Robinson	Waived
26-Sep	WR	Fred Ross	Waived from injure
27-Sep	S	Eric Reid	Free agent signing
27-Sep	СВ	Lorenzo Doss	Waived
1-0ct	CB	Lorenzo Doss	Practice squad sig
1-0ct	WR	DeAndrew White	Released from pra
8-0ct	LB	Thomas Davis	Returned from sus
8-0ct	LB	Thomas Davis	Roster Exemption
9-0ct	QB	Connor Cook	Released from pra
9-0ct	LB	Brandon Chubb	Practice squad sig
12-0ct	LB	Thomas Davis	Activated from ros
12-0ct	LB	Jared Norris	Placed on injured r
30-0ct	S	Dezmen Southward	Released from pra
30-0ct	QB	Kyle Allen	Practice squad sig
12-Nov	RB	CJ Anderson	Waived
13-Nov	RB	Travaris Cadet	Free agent signing
14-Nov	СВ	Josh Hawkins	Waived
15-Nov	RB	Kenjon Barner	Claimed off waiver
27-Nov	WR	Damiere Byrd	Placed on injured
27-Nov	СВ	Lorenzo Doss	Signed to active ro
27-Nov	СВ	Josh Thornton	Practice squad sig
28-Nov	S	Da'Norris Searcy	Returned to practi
4-Dec	CB	Josh Thornton	Released from pra
5-Dec	TE	Greg Olsen	Placed on injured i
5-Dec	WR	Mose Frazier	Signed to active ro
5-Dec	WR	DeAndrew White	Practice squad sig
5-Dec	S	Kai Nacua	Practice squad sig
6-Dec	G	Brendan Mahon	Placed on injured r
6-Dec	G	Taylor Hearn	Signed to active ro
6-Dec	G	lan Silberman	Practice squad sig
7-Dec	G	Amini Silatolu	Placed on injured r
7-Dec	Κ	Chandler Catanzaro	Free agent signing

gning actice squad gning ettlement ettlement actice squad gning actice squad gning reserve (knee) g reserve (concussion) roster from practice squad gning de with Buffalo in exchange d future draft choice red reserve g gning actice squad spension actice squad gning ster exemption reserve (toe) actice squad gning g ers (New England) reserve (arm) roster from practice squad gning ice/designated to return actice squad reserve (foot) roster from practice squad gning gning reserve (concussion) roster from practice squad gning reserve (knee) g

CAROLINA PANTHERS 2018 UNOFFICIAL DEPTH CHART

			OFFENSE	
WR	17 Devin Funchess	13 Jarius Wright	14 Mose Frazier	
LT	74 Chris Clark	71 Marshall Newhouse		
LG	73 Greg Van Roten	69 Tyler Larsen	<u>62 Taylor Hearn</u>	
C	67 Ryan Kalil	69 Tyler Larsen		
RG	70 Trai Turner	69 Tyler Larsen		
RT	72 Taylor Moton	71 Marshall Newhouse		
TE	<u>80 Ian Thomas</u>	82 Chris Manhertz		
WR	<u>12 DJ Moore</u>	11 Torrey Smith	10 Curtis Samuel	
QB	1 Cam Newton	6 Taylor Heinicke		
FB	40 Alex Armah			
RB	22 Christian McCaffrey	34 Cameron Artis-Payne	38 Travaris Cadet	23 Kenjon Barner
			DEFENSE	
DE	97 Mario Addison	94 Efe Obada	<u>98 Marquis Haynes</u>	
DT	99 Kawann Short	93 Kyle Love		
DT	95 Dontari Poe	92 Vernon Butler		
DE	90 Julius Peppers	96 Wes Horton	91 Bryan Cox Jr.	
SLB	54 Shaq Thompson	<u>56 Jermaine Carter Jr.</u>	57 Andre Smith	
MLB	59 Luke Kuechly	55 David Mayo		
WLB	58 Thomas Davis	53 Ben Jacobs		
LCB	24 James Bradberry	41 Captain Munnerlyn		
RCB	<u>26 Donte Jackson</u>	35 Corn Elder	31 Lorenzo Doss	
SS	25 Eric Reid	42 Colin Jones		
FS	29 Mike Adams	<u>28 Rashaan Gaulden</u>		
		SF	PECIAL TEAMS	
PK	9 Graham Gano	4 Chandler Catanzaro		
Р	5 Michael Palardy			
KO	9 Graham Gano	4 Chandler Catanzaro		
Н	5 Michael Palardy			
PR	23 Kenjon Barner	12 DJ Moore	22 Christian McCaffrey	<u>26 Donte Jackson</u>
KOR	23 Kenjon Barner	10 Curtis Samuel	<u>12 DJ Moore</u>	22 Christian McCaffrey
LS	44 J.J. Jansen			
rookies <u>u</u>	Inderlined			

PANTHERS COACHING STAFF

Ron Rivera (head coach); Norv Turner (offensive coordinator); Eric Washington (defensive coordinator); Chase Blackburn (special teams coordinator); Jerricho Cotchery (assistant wide receivers); Heath Farwell (assistant special teams); Pete Hoener (tight ends); Joe Kenn (strength and conditioning); John Matsko (running game coordinator); Sam Mills III (defensive line); Vincent Rivera (defensive quality control); Richard Rodgers (secondary); Steve Russ (linebackers); Jim Skipper (running backs); Lance Taylor (wide receivers); Drew Terrell (offensive quality control); Scott Turner (quarterbacks); Travelle Wharton (assistant offensive line).

PANTHERS PRONUNCIATION

CAROLINA PANTHERS ALPHABETICAL ROSTER

<u>S</u>				CAF	ROLINA	PAN	THE	ERS ALPHABE	TICAL ROSTER		
No 29	Name Adams, Mike	Pos S	Ht 5-11	Wt 205	DOB 03/24/81	Age 37	Exp 15	College Delaware	Hometown Wayne, N.J.	How Acq UFA '17 (IND)	GP/GS/DNP/INA 14/14/0/0
97	Addison, Mario	DE	6-3	260	09/06/87	31	8	Troy	Tarrant, Ala.	FA '12	14/14/0/0
40	Armah, Alex	FB	6-2	255	05/17/94	24	2	West Georgia	Lawrenceville, Ga.	D6 '17	14/1/0/0
34 23	Artis-Payne, Cameron Barner, Kenjon	RB RB	5-10 5-9	215 195	06/23/90 04/28/89	28 29	4 5	Auburn Oregon	Harrisburg, Pa. Riverside, Calif.	D5b '15 WV '18 (NE)	7/0/0/7 3/0/0/2
23 24	Bradberry, James	CB	6-1	212	04/28/89	29 25	3	Samford	Pleasant Grove, Ala.	D2 '16	14/14/0/0
92	Butler, Vernon	DT	6-4	330	06/14/94	24	3	Louisiana Tech	Summit, Miss.	D1 '16	12/0/0/2
38	Cadet, Travaris	RB	6-1	210	02/01/89	29	7	Appalachian State	Miami, Fla.	FA '18	0/0/0/5
56	Carter Jr, Jermaine	LB	6-1	225	01/14/95	23	R	Maryland	Rockville, Md.	D5 '18	14/0/0/0
4	Catanzaro, Chandler	K	6-3	200	02/26/91	27	5	Clemson	Greenville, S.C.	FA '18	2/0/0/0
74 91	Clark, Chris Cox Jr., Bryan	T DE	6-5 6-3	305 270	10/01/85 06/25/94	33 24	9 2	Southern Mississippi Florida	New Orleans, La. Ft. Lauderdale, Fla.	FA '18 FA '17	13/12/0/0 9/0/0/5
58	Davis, Thomas	LB	6-1	235	03/22/83	35	14	Georgia	Shellman, Ga.	D1 '05	10/10/0/0
31	Doss, Lorenzo	CB	5-11	185	04/22/94	24	4	Tulane	New Orleans, La.	FA '18	1/0/0/5
35	Elder, Corn	CB	5-10	185	10/09/94	24	2	Miami	Nashville, Tenn.	D5 '17	11/0/0/3
14	Frazier, Mose	WR	5-11	190	08/30/93	25	1	Memphis	Memphis, Tenn.	FA '17	0/0/0/2
17	Funchess, Devin	WR	6-4	225	05/21/94	24	4	Michigan	Farmington, Mich.	D2 '15	13/12/0/1
9	Gano, Graham	K	6-2	202	04/09/87	31	9	Florida State	Cantonment, Fla.	FA '12	12/0/0/2
28 98	Gaulden, Rashaan Haynes, Marquis	S DE	6-1 6-2	200 235	01/23/95 12/16/93	23 25	R R	Tennessee Mississippi	Spring Hill, Tenn. Jacksonville, Fla.	D3 '18 D4b '18	13/0/0/1 3/0/0/11
62	Hearn, Taylor	G	6-4	315	01/11/96	22	R	Clemson	Willston, S.C.	FA '18	2/0/0/0
6	Heinicke, Taylor	QB	6-1	210	03/15/93	25	3	Old Dominion	Lawrenceville, Ga.	FA ' 18	5/0/9/0
96	Horton, Wes	DE	6-5	265	12/17/89	29	6	Southern California	Sherman Oaks, Calif.	FA '16	14/6/0/0
26	Jackson, Donte	CB	5-10	180	11/08/95	23	R	Louisiana State	Metarie, La.	D2 '18	14/14/0/0
53	Jacobs, Ben	LB	6-4	240	04/17/88	30	4	Fresno State	Las Vegas, Nev.	FA '16	14/0/0/0
44	Jansen, JJ	LS	6-2	235	01/20/86 10/27/87	32	11	Notre Dame	Phoenix, Ariz.	TR '09 (GB)	14/0/0/0
42 67	Jones, Colin Kalil, Ryan	S C	6-0 6-2	205 300	10/2//8/ 03/29/85	31 33	8 12	Texas Christian Southern California	Bridgeport, Texas Corona, Calif.	TR '12 (SF) D2b '07	14/1/0/0 14/14/0/0
59	Kuechly, Luke	LB	6-3	238	03/29/83	27	7	Boston College	Cincinnati, Ohio	D2 07 D1 '12	14/14/0/0
69	Larsen, Tyler	C	6-4	325	07/08/91	27	3	Utah State	Sandy, Utah	FA '16	14/2/0/0
93	Love, Kyle	DT	6-1	310	11/18/86	32	7	Mississippi State	College Park, Ga.	FA '16	14/0/0/0
82	Manhertz, Chris	TE	6-6	255	04/10/92	26	3	Canisius	New York, N.Y.	WV '16 (NO)	14/2/0/0
55	Mayo, David	LB	6-2	245	08/08/93	25	4	Texas State	Scappoose, Ore	D5a '15	14/3/0/0
22	McCaffrey, Christian	RB WR	5-11 6-0	205 210	06/07/96 04/14/97	22 21	2 R	Stanford Mondand	Highlands Ranch, Colo.	D1 '17 D1 '18	14/14/0/0 14/8/0/0
12 72	Moore, DJ Moton, Taylor	T	6-0 6-5	325	04/14/9/ 03/18/94	21	к 2	Maryland Western Michigan	Philadelphia, Pa. Okemos, Mich.	D1 18 D2b '17	14/14/0/0
41	Munnerlyn, Captain	ĊB	5-9	195	04/10/88	30	10	South Carolina	Mobile, Ala.	UFA '17 (MIN)	14/4/0/0
71	Newhouse, Marshall	T	6-4	330	09/29/88	30	9	Texas Christian	Dallas, Texas	TR '18 (BUF)	9/1/2/0
1	Newton, Cam	QB	6-5	245	05/11/89	29	8	Auburn	College Park, Ga.	D1 '11	14/14/0/0
94	Obada, Efe	DE	6-6	265	04/13/92	26	1	none	London, England	FA '17	9/0/0/5
5	Palardy, Michael	Р	5-11	200	07/06/92	26	3	Tennessee	Fort Lauderdale, Fla.	FA '16	14/0/0/0
90 95	Peppers, Julius Poe, Dontari	DE DT	6-7 6-3	295 346	01/18/80 08/18/90	38 28	17 7	North Carolina Memphis	Bailey, N.C. Memphis, Tenn.	UFA '17 (GB) UFA '18 (ATL)	14/8/0/0 14/14/0/0
25	Reid, Eric	S	6-1	215	12/10/91	20	6	Louisiana State	Geismar, La.	FA '18 (ATL)	11/11/0/0
10	Samuel, Curtis	WR	5-11	195	08/11/96	22	2	Ohio State	Brooklyn, N.Y.	D2a '17	11/6/0/3
99	Short, Kawann	DT	6-3	315	02/02/89	29	6	Purdue	East Chicago, Ind.	D2 '13	14/14/0/0
57	Smith, Andre	LB	6-0	240	04/20/97	21	R	North Carolina	Jacksonville, Fla.	D7a '18	1/0/0/13
11	Smith, Torrey	WR	6-0	205	01/26/89	29	8	Maryland	Falmouth, Va.	TR '18 (PHI)	9/6/1/4
80 54	Thomas, Ian Thompson, Shaq	TE LB	6-4 6-0	260 230	06/06/96 04/21/94	22 24	R 4	Indiana Washington	Baltimore, Md. Sacramento, Calif.	D4a '18 D1 '15	14/6/0/0 14/11/0/0
70	Turner, Trai	G	6-3	315	04/21/94	24	5	Louisiana State	New Orleans, La.	D3 '14	12/12/0/2
73	Van Roten, Greg	G	6-3	305	02/26/90	28	4	Pennsylvania	Mineola, N.Y.	FA '17	14/14/0/0
13	Wright, Jarius	WR	5-10	191	11/25/89	29	7	Arkansas	Warren, Ark.	FA '18	14/6/0/0
	ctice Squad (10)	0.0		010	00/00/00	00			0 11 1 1	54.110	0.10.10.10
7	Allen, Kyle	QB	6-3 6-0	210	03/08/96	22	R	Houston	Scottsdale, Ariz. Louisville, Ky.	FA '18	0/0/0/0 0/0/0/0
39 50	Bonnafon, Reggie Chubb, Brandon	RB LB	6-0 6-1	215 245	01/04/96 10/21/93	22 25	R 2	Louisville Wake Forest	Marietta, Ga.	FA '18 FA '18	0/0/0/0
64	Johnson, Dorian	G	6-5	305	10/21/94	24	1	Pittsburgh	Belle Vernon, Pa.	FA '17	0/0/0/0
32	Luke, Cole	Š	5-11	200	06/30/95	23	2	Notre Dame	Chandler, Ariz.	FA '17	0/0/0/0
36	Nacua, Kai	S	6-0	205	03/03/95	23	2	Brigham Young	Henderson, Nev.	FA '18	0/0/0/0
74	Norton, Kendrick	DT	6-3	315	06/07/97	21	R	Miami (Fla.)	Jacksonville, Fla.	D7b '18	0/0/0/0
68	Silberman, lan	G	6-5	305	10/10/92	26	2	Boston College	Orange Park, Fla.	FA '18	0/0/0/0
84	Vander Laan, Jason	TE	6-3	245	09/22/92	26	1	Ferris State	Frankfort, III.	FA '18	0/0/0/0
16	White, DeAndrew	WR	6-0	195	10/16/91	27	2	Alabama	Houston, Texas	FA '18	0/0/0/0
Res	erve / Injured (13)										
18	Byrd, Damiere	WR	5-9	180	01/27/93	25	3	South Carolina	Sicklerville, N.J.	FA '15	8/0/0/3
47	Cockrell, Ross	CB	6-0	190	08/06/91	27	5	Duke	Charlotte, N.C.	UFA '18 (NYG)	0/0/0/0
30	Hood, Elijah	RB	5-11	230	04/22/96	22	1	North Carolina	Charlotte, N.C.	WV '18 (OAK)	0/0/0/0
75	Kalil, Matt Mahan Brandan	T	6-7	315	07/06/89	29	7	Southern California	Corona, Calif.	UFA '17 (MIN)	0/0/0/0
63 52	Mahon, Brendan Norris, Jared	G LB	6-4 6-1	320 238	01/17/95 07/19/93	23 25	R 3	Penn State Utah	Randolph, N.J. Bakersfield, Calif.	FA '18 FA '16	2/0/0/10 3/0/0/1
52 88	Olsen, Greg	TE	6-1 6-5	238 255	07/19/95 03/11/85	25 33	5 12	Miami (Fla.)	Wayne, N.J.	TR '11 (CHI)	9/9/0/3
45	Parms, Damian	S	6-2	210	10/28/92	26	1	Florida Atlantic	Miami, Fla.	FA '17	0/0/0/0
21	Searcy, Da'Norris	S	5-11	205	11/16/88	30	8	North Carolina	Decatur, Ga.	FA '18	2/2/0/0
27	Seymour, Kevon	CB	6-0	185	11/30/93	25	3	Southern California	Pasadena, Calif.	TR '17 (BUF)	0/0/0/0
65	Silatolu, Amini	G	6-4	305	09/16/88	30	6	Midwestern State	Tracy, Calif.	FA ' 17	7/0/0/5
60	Williams, Daryl	T	6-6	330	08/31/92	26	4	Oklahoma	Lake Dallas, Texas	D4 '15	1/1/0/0
43	Whittaker, Fozzy	RB	5-10	205	02/02/89	29	6	Texas	Pearland, Texas	FA '14	0/0/0/0

CAROLINA PANTHERS NUMERICAL ROSTER

											<u>M</u>
No	Name	Pos	Ht	Wt	DOB	Age	Exp	College	Hometown	How Acq	GP/GS/DNP/INA
1	Cam Newton	QB	6-5	245	05/11/89	29	8	Auburn	College Park, Ga.	D1 '11	14/14/0/0
4	Chandler Catanzaro	K	6-3	200	02/26/91	27	5	Clemson	Greenville, S.C.	FA '18	2/0/0/0
5	Michael Palardy	Р	5-11	200	07/06/92	26	3	Tennessee	Fort Lauderdale, Fla.	FA '16	14/0/0/0
6	Taylor Heinicke	QB	6-1	210	03/15/93	25	3	Old Dominion	Lawrenceville, Ga.	FA ' 18	5/0/9/0
9	Graham Gano	K	6-2	202	04/09/87	31	9	Florida State	Cantonment, Fla.	FA '12	12/0/0/2
10	Curtis Samuel Torrey Smith	WR WR	5-11 6-0	195 205	08/11/96 01/26/89	22 29	2 8	Ohio State Maryland	Brooklyn, N.Y.	D2a '17 TR '18 (PHI)	11/6/0/3 9/6/1/4
11 12	DJ Moore	WR	6-0 6-0	205	01/26/89 04/14/97	29 21	o R	Maryland	Falmouth, Va. Philadelphia, Pa.	D1 '18	9/6/1/4 14/8/0/0
12	Jarius Wright	WR	0-0 5-10	191	11/25/89	29	7	Arkansas	Warren. Ark.	FA '18	14/6/0/0
14	Mose Frazier	WR	5-11	190	08/30/93	25	1	Memphis	Memphis, Tenn.	FA '17	0/0/0/2
17	Devin Funchess	WR	6-4	225	05/21/94	24	4	Michigan	Farmington, Mich.	D2 '15	13/12/0/1
22	Christian McCaffrey	RB	5-11	205	06/07/96	22	2	Stanford	Highlands Ranch, Colo.	D1 '17	14/14/0/0
23	Kenjon Barner	RB	5-9	195	04/28/89	29	5	Oregon	Riverside, Calif.	WV '18 (NE)	3/0/0/2
24	James Bradberry	CB	6-1	212	08/04/93	25	3	Samford	Pleasant Grove, Ala.	D2 '16	14/14/0/0
25	Eric Reid	S	6-1	215	12/10/91	27	6	Louisiana State	Geismar, La.	FA '18	11/11/0/0
26	Donte Jackson	CB	5-10	180	11/08/95	23	R	Louisiana State	Metarie, La.	D2 '18	14/14/0/0
28	Rashaan Gaulden	S	6-1	200	01/23/95	23	R	Tennessee	Spring Hill, Tenn.	D3 '18	13/0/0/1
29	Mike Adams	S	5-11	205	03/24/81	37	15	Delaware	Wayne, N.J.	UFA '17 (IND)	14/14/0/0
31 34	Lorenzo Doss	CB	5-11 5-10	185	04/22/94 06/23/90	24 28	4 4	Tulane Auburn	New Orleans, La.	FA '18	1/0/0/5
34 35	Cameron Artis-Payne Corn Elder	RB CB	5-10 5-10	215 185	10/09/94	20 24	4	Miami (Fla.)	Harrisburg, Pa. Nashville. Tenn.	D5b '15 D5 '17	7/0/0/7 11/0/0/3
38	Travaris Cadet	RB	6-1	210	02/01/89	29	7	Appalachian State	Miami, Fla.	FA '18	0/0/0/5
40	Alex Armah	FB	6-2	255	05/17/94	22	2	West Georgia	Lawrenceville, Ga.	D6 '17	14/1/0/0
41	Captain Munnerlyn	CB	5-9	195	04/10/88	30	10	South Carolina	Mobile, Ala.	UFA '17 (MIN)	14/4/0/0
42	Colin Jones	S	6-0	205	10/27/87	31	8	Texas Christian	Bridgeport, Texas	TR '12 (SF)	14/1/0/0
44	JJ Jansen	LS	6-2	235	01/20/86	32	11	Notre Dame	Phoenix, Ariz.	TR '09 (GB)	14/0/0/0
53	Ben Jacobs	LB	6-4	240	04/17/88	30	5	Fresno State	Las Vegas, Nev.	FA '16	14/0/0/0
54	Shaq Thompson	LB	6-0	230	04/21/94	24	4	Washington	Sacramento, Calif.	D1 '15	14/11/0/0
55	David Mayo	LB	6-2	245	08/08/93	25	4	Texas State	Scappoose, Ore.	D5a '15	14/3/0/0
56	Jermaine Carter Jr.	LB	6-1	225	01/14/95	23	R	Maryland	Rockville, Md.	D5 '18	14/0/0/0
57	Andre Smith	LB	6-0	240	04/20/97	21	R	North Carolina	Jacksonville, Fla.	D7a '18	1/0/0/13
58	Thomas Davis	LB	6-1	235	03/22/83	35	14	Georgia	Shellman, Ga.	D1 '05	10/10/0/0
59	Luke Kuechly	LB	6-3	238	04/20/91	27	7	Boston College	Cincinnati, Ohio	D1 '12	14/14/0/0
62	Taylor Hearn	G	6-4	315	01/11/96	22	R	Clemson	Willston, S.C.	FA '18	2/0/0/0
67	Ryan Kalil Tular Largan	C C	6-2 6-4	300	03/29/85 07/08/91	33	12 3	Southern California Utah State	Corona, Calif.	D2b '07	14/14/0/0
69 70	Tyler Larsen Trai Turner	G	6-4 6-3	325 315	06/14/93	27 25	з 5	Louisiana State	Sandy, Utah New Orleans, La.	FA '16 D3 '14	14/2/0/0 12/12/0/2
70	Marshall Newhouse	T	6-4	330	00/14/93	30	9	Texas Christian	Dallas, Texas	TR '18 (BUF)	9/1/2/0
72	Taylor Moton	Ť	6-5	325	03/18/94	24	2	Western Michigan	Okemos, Mich.	D2b '17	14/14/0/0
73	Greg Van Roten	G	6-3	305	02/26/90	28	4	Pennsylvania	Mineola, N.Y.	FA'17	14/14/0/0
74	Chris Clark	Ť	6-5	305	10/01/85	33	9	Southern Mississippi	New Orleans, La.	FA '18	13/12/0/0
80	lan Thomas	TE	6-4	260	06/06/96	22	R	Indiana	Baltimore, Md.	D4a '18	14/6/0/0
82	Chris Manhertz	TE	6-6	255	04/10/92	26	3	Canisius	New York, N.Y.	WV '16 (NO)	14/2/0/0
90	Julius Peppers	DE	6-7	295	01/18/80	38	17	North Carolina	Bailey, N.C.	UFA '17 (GB)	14/8/0/0
91	Bryan Cox Jr.	DE	6-3	270	06/25/94	24	2	Florida	Ft. Lauderdale, Fla.	FA '17	9/0/0/5
92	Vernon Butler	DT	6-4	330	06/14/94	24	3	Louisiana Tech	Summit, Miss.	D1 '16	12/0/0/2
93	Kyle Love	DT	6-1	310	11/18/86	32	7	Mississippi State	College Park, Ga.	FA' 16	14/0/0/0
94	Efe Obada	DE	6-6	265	04/13/92	26	1	none	London, England	FA '17	9/0/0/5
95	Dontari Poe	DT	6-3	346	08/18/90	28	7	Memphis Southern California	Memphis, Tenn.	UFA '18 (ATL)	14/14/0/0
96 97	Wes Horton Mario Addison	DE DE	6-5 6-3	265 260	12/17/89 09/06/87	29 31	6 8	Southern California Troy	Sherman Oaks, Calif. Tarrant, Ala.	FA '16 FA '12	14/6/0/0 14/14/0/0
97 98	Marguis Haynes	DE	6-2	235	12/16/93	25	o R	Mississippi	Jacksonville, Fla.	D4b '18	3/0/0/11
99	Kawann Short	DT	6-3	315	02/02/89	29	6	Purdue	East Chicago, Ind.	D4 J 18 D2 '13	14/14/0/0
55	Nawalin Shore	DI	0-5	515	02/02/03	25	0	Tuluuc	Last onicago, nu.	DZ 15	14/14/0/0
Pra	ctice Squad (10)										
7	Kyle Allen	QB	6-3	210	03/08/96	22	R	Houston	Scottsdale, Ariz.	FA '18	0/0/0/0
16	DeAndrew White	WR	6-0	195	10/16/91	27	2	Alabama	Houston, Texas	FA '18	0/0/0/0
32	Cole Luke	S	5-11	200	06/30/95	23	2	Notre Dame	Chandler, Ariz.	FA '17	0/0/0/0
36	Kai Nacua	S	6-0	205	03/03/95	23	2	Brigham Young	Henderson, Nev.	FA '18	0/0/0/0
39	Reggie Bonnafon	RB	6-0	215	01/04/96	22	R	Louisville	Louisville, Ky.	FA '18	0/0/0/0
50	Brandon Chubb	LB	6-1	245	10/21/93	25	2	Wake Forest	Marietta, Ga.	FA '18	0/0/0/0
64	Dorian Johnson	G	6-5	305	10/21/94	24	1	Pittsburgh	Belle Vernon, Pa.	FA '17	0/0/0/0
68	lan Silberman	G	6-5	305	10/10/92	26	2	Boston College	Orange Park, Fla.	FA '18	0/0/0/0
74	Kendrick Norton	DT	6-3	315	06/07/97	21	R	Miami (Fla.)	Jacksonville, Fla.	D7b '18	0/0/0/0
84	Jason Vander Laan	TE	6-4	245	09/22/92	26	1	Ferris State	Frankfort, III.	FA '18	0/0/0/0
Res	erve / Injured (13)										
18	Damiere Byrd	WR	5-9	180	01/27/93	25	3	South Carolina	Sicklerville, N.J.	FA '15	8/0/0/3
21	Da'Norris Searcy	S	5-11	205	11/16/88	30	8	North Carolina	Decatur, Ga.	FA '18	2/2/0/0
27	Kevon Seymour	CB	6-0	185	11/30/93	25	3	Southern California	Pasadena, Calif.	TR '17 (BUF)	0/0/0/0
30	Elijah Hood	RB	5-11	230	04/22/96	22	1	North Carolina	Charlotte, N.C.	WV '18 (OAK)	0/0/0/0
43	Fozzy Whittaker	RB	5-10	205	02/02/89	29	6	Texas	Pearland, Texas	FA '14	0/0/0/0
45	Damian Parms	S	6-2	210	10/28/92	26	1	Florida Atlantic	Miami, Fla.	FA '17	0/0/0/0
47	Ross Cockrell	СВ	6-0	190	08/06/91	27	5	Duke	Charlotte, N.C.	UFA '18 (NYG)	0/0/0/0
52	Jared Norris	LB	6-1	238	07/19/93	25	3	Utah	Bakersfield, Calif.	FA '16	3/0/0/1
60	Daryl Williams	T	6-6	330	08/31/92	26	4	Oklahoma	Lake Dallas, Texas	D4 '15	1/1/0/0
63	Brendan Mahon	G	6-4	320	01/17/95	23	R	Penn State	Randolph, N.J.	FA '18	2/0/0/10
65 75	Amini Silatolu Matt Kalil	G	6-4 6 7	305	09/16/88	30 20	6	Midwestern State	Tracy, Calif. Corona, Calif	FA ' 17	6/0/0/6 0/0/0/0
75 88	Matt Kalil Greg Olsen	T TE	6-7 6-5	315 255	07/06/89 03/11/85	29 33	7 12	Southern California Miami (Fla.)	Corona, Calif. Wayne, N.J.	UFA '17 (MIN) TR '11 (CHI)	0/0/0/0 9/9/0/3
00	מופצ טוזכוו	IL.	0-J	200	00/11/00	55	12	miaiiii (i ia.)	wayiic, W.J.		51 31 01 3

NFL

CAROLINA PANTHERS BY EXPERIENCE

S			l	CAROLII	VA P.	AN	THERS BY EXP	PERIENCE		HOH
No Name 17th Year (1)	Pos	Ht	Wt	DOB	Age	Ехр	College	Hometown	How Acq	GP/GS/DNP/INA
90 Peppers, Julius	DE	6-7	295	01/18/80	38	17	North Carolina	Bailey, N.C.	UFA '17 (GB)	14/8/0/0
1 5th Year (1) 29 Adams, Mike	S	5-11	205	03/24/81	37	15	Delaware	Wayne, N.J.	UFA '17 (IND)	14/14/0/0
14th Year (1) 58 Davis, Thomas	LB	6-1	235	03/22/83	35	14	Georgia	Shellman, Ga.	D1 '05	10/10/0/0
12th Year (1) 67 Kalil, Ryan	С	6-2	300	03/29/85	33	12	Southern California	Corona, Calif.	D2b '07	14/14/0/0
11th Year (1) 44 Jansen, J.J.	LS	6-2	235	01/20/86	32	11	Notre Dame	Phoenix, Ariz.	TR '09 (GB)	14/0/0/0
1 0th Year (1) 41 Munnerlyn, Captain	СВ	5-9	195	04/10/88	30	10	South Carolina	Mobile, Ala.	UFA '17 (MIN)	14/4/0/0
9th Year (3) 74 Clark, Chris 9 Gano, Graham 71 Newhouse, Marshall	T K T	6-5 6-2 6-4	305 202 330	10/01/85 04/09/87 09/29/88	33 31 30	9 9 9	Southern Mississippi Florida State Texas Christian	New Orleans, La. Cantonment, Fla. Dallas, Texas	FA '18 FA '12 TR '18 (BUF)	13/12/0/0 12/0/0/2 9/1/2/0
8th Year (4)97Addison, Mario42Jones, Colin1Newton, Cam11Smith, Torrey	DE S QB WR	6-3 6-0 6-5 6-0	260 205 245 205	09/06/87 10/27/87 05/11/89 01/26/89	31 31 29 29	8 8 8	Troy Texas Christian Auburn Maryland	Tarrant, Ala. Bridgeport, Texas College Park, Ga. Falmouth, Va.	FA '12 TR '12 (SF) D1 '11 TR '18 (PHI)	14/14/0/0 14/1/0/0 14/14/0/0 9/6/1/4
7th Year (5) 38 Cadet, Travaris 59 Kuechly, Luke 93 Love, Kyle 95 Poe, Dontari 13 Wright, Jarius	RB LB DT DT WR	6-1 6-3 6-1 6-3 5-10	210 238 310 346 191	02/01/89 04/20/91 11/18/86 08/18/90 11/25/89	29 27 32 27 29	7 7 7 7 7	Appalachian State Boston College Mississippi State Memphis Arkansas	Miami, Fla. Cincinnati, Ohio College Park, Ga. Memphis, Tenn. Warren, Ark.	FA '18 D1 '12 FA '16 UFA '18 (ATL) FA '18	0/0/0/5 14/14/0/0 14/0/0/0 14/14/0/0 14/6/0/0
6th Year (3) 96 Horton, Wes 25 Reid, Eric 99 Short, Kawann	DE S DT	6-5 6-1 6-3	265 215 315	12/17/89 12/10/91 02/02/89	29 27 29	6 6 6	Southern California Louisiana State Purdue	Sherman Oaks, Calif. Geismar, La. East Chicago, Ind.	FA '16 FA '18 D2 '13	14/6/0/0 11/11/0/0 14/14/0/0
5th Year (4) 23 Barner, Kenjon 4 Catanzaro, Chandler 53 Jacobs, Ben 70 Turner, Trai	RB K LB G	5-9 6-3 6-4 6-3	195 200 240 315	04/28/89 02/26/91 04/17/88 06/14/93	29 27 30 25	5 5 5 5	Oregon Clemson Fresno State Louisiana State	Riverside, Calif. Greenville, S.C. Las Vegas, Nev. New Orleans, La.	WV '18 (NE) FA '18 FA '16 D3 '14	3/0/0/2 2/0/0/0 14/0/0/0 12/12/0/2
4th Year (6)34Artis-Payne, Cameron31Doss, Lorenzo17Funchess, Devin55Mayo, David54Thompson, Shaq73Van Roten, Greg	RB CB WR LB G	5-10 5-11 6-4 6-2 6-0 6-3	215 185 225 245 230 305	06/23/90 04/22/94 05/21/94 08/08/93 04/21/94 02/26/90	28 24 24 25 24 28	4 4 4 4 4	Auburn Tulane Michigan Texas State Washington Pennsylvania	Harrisburg, Pa. New Orleans, La. Farmington, Mich. Scappoose, Ore Sacramento, Calif. Mineola, N.Y.	D5b '15 FA '18 D2 '15 D5a '15 D1 '15 FA'17	7/0/0/7 1/0/0/5 13/12/0/1 14/3/0/0 14/11/0/0 14/14/0/0
3rd Year (6) 24 Bradberry, James 92 Butler, Vernon 6 Heinicke, Taylor 69 Larsen, Tyler 82 Manhertz, Chris 5 Palardy, Michael	CB DT QB C TE P	6-1 6-4 6-1 6-4 6-6 5-11	212 330 210 325 255 200	08/04/93 06/14/94 03/15/93 07/08/91 04/10/92 07/06/92	25 24 25 27 26 26	3 3 3 3 3 3	Samford Louisiana Tech Old Dominion Utah State Canisius Tennessee	Pleasant Grove, Ala. Summit, Miss. Lawrenceville, Ga. Sandy, Utah New York, N.Y. Fort Lauderdale, Fla.	D2 '16 D1 '16 FA ' 18 FA '16 WV '16 (NO) FA '16	14/14/0/0 12/0/0/2 5/0/9/0 14/2/0/0 14/2/0/0 14/2/0/0
2nd Year (6) 40 Armah, Alex 91 Cox Jr., Bryan 35 Elder, Corn 22 McCaffrey, Christian 72 Moton, Taylor 10 Samuel, Curtis	FB DE CB RB T WR	6-2 6-3 5-10 5-11 6-5 5-11	255 270 185 205 325 195	05/17/94 06/25/94 10/09/94 06/07/96 03/18/94 08/11/96	24 24 24 22 24 22	2 2 2 2 2 2	West Georgia Florida Miami (Fla.) Stanford Western Michigan Ohio State	Lawrenceville, Ga. Ft. Lauderdale, Fla. Nashville, Tenn. Highlands Ranch, Colo. Okemos, Mich. Brooklyn, N.Y.	D6 '17 FA '17 D5 '17 D1 '17 D2b '17 D2a '17	14/1/0/0 9/0/0/5 11/0/0/3 14/14/0/0 14/14/0/0 11/6/0/3
Rookie/1st Year (10)56Carter Jr, Jermaine14Frazier, Mose28Gaulden, Rashaan98Haynes, Marquis62Hearn, Taylor64Jackson, Donte12Moore, DJ94Obada, Efe57Smith, Andre80Thomas, Ian	LB WR S DE G CB WR DE LB TE	6-1 5-11 6-2 6-4 5-10 6-0 6-6 6-0 6-4	225 190 200 235 315 180 210 265 240 260	01/14/95 08/30/93 01/23/95 12/16/93 01/11/96 11/08/95 04/14/97 04/13/92 04/20/97 06/06/96	23 25 23 25 22 23 21 26 21 22	R R R R R R R R R	Maryland Memphis Tennessee Mississippi Clemson Louisiana State Maryland none North Carolina Indiana	Rockville, Md. Memphis, Tenn. Spring Hill, Tenn. Jacksonville, Fla. Willston, S.C. Metarie, La. Philadelphia, Pa. London, England Jacksonville, Fla. Baltimore, Md.	D5 '18 FA '17 D3 '18 D4b '18 FA '18 D2 '18 D1 '18 FA '17 D7a '18 D4a '18	14/0/0/0 0/0/0/2 13/0/0/1 3/0/0/11 2/0/0/0 14/14/0/0 14/8/0/0 9/0/0/5 1/0/0/13 14/5/0/0

CAROLINA PANTHERS BY POSITION

				CAROL	.INA	PAI	NTHERS BY PL	DSITION		
o Name	Pos	Ht	Wt	DOB	Age	Ехр	College	Hometown	How Acq	
UARTERBACKS (2)										
Heinicke, Taylor Newton, Cam	QB QB	6-1 6-5	210 245	03/15/93 05/11/89	25 29	3 8	Old Dominion Auburn	Lawrenceville, Ga. College Park, Ga.	FA ' 18 D1 '11	5/0/9/0 14/14/0/0
Newton, Gam	QD	0-5	24J	03/11/03	ZJ	0	Aubum	Guilege I aik, da.	DI II	14/14/0/0
UNNING BACKS (5)										
) Armah, Alex	FB	6-2	255	05/17/94	24	2	West Georgia	Lawrenceville, Ga.	D6 '17	14/1/0/0
Artis-Payne, Cameron	RB	5-10	215	06/23/90	28	4	Auburn	Harrisburg, Pa.	D5b '15	7/0/0/7
Barner, Kenjon	RB	5-9	195	04/28/89	29	5	Oregon	Riverside, Calif.	WV '18 (NE)	3/0/0/2
Cadet, Travaris	RB	6-1	210	02/01/89	29	7	Appalachian State	Miami, Fla.	FA '18	0/0/0/5
McCaffrey, Christian	RB	5-11	205	06/07/96	20	2	Stanford	Highlands Ranch, Colo.	D1 '17	14/14/0/0
IDE RECEIVERS (6)										
Frazier, Mose	WR	5-11	190	08/30/93	25	1	Memphis	Memphis, Tenn.	FA '17	0/0/0/2
Funchess, Devin	WR	6-4	225	05/21/94	24	4	Michigan	Farmington, Mich.	D2 '15	13/12/0/1
Moore, DJ	WR	6-0	210	04/14/97	21	R	Maryland	Philadelphia, Pa.	D1 '18	14/8/0/0
Samuel, Curtis	WR	5-11	195	08/11/96	22	2	Ohio State	Brooklyn, N.Y.	D2a '17	11/6/0/3
Smith, Torrey	WR	6-0	205	01/26/89	29	8	Maryland	Falmouth, Va.	TR '18 (PHI)	9/6/1/4
Wright, Jarius	WR	5-10	191	11/25/89	29	7	Arkansas	Warren, Ark.	FA '18	14/6/0/0
GHT ENDS (2)										
2 Manhertz, Chris	TE	6-6	255	04/10/92	26	3	Canisius	New York, N.Y.	WV '16 (NO)	14/2/0/0
) Thomas, lan	TE	6-4	260	06/06/96	22	R	Indiana	Baltimore, Md.	D4a '18	14/5/0/0
FENSIVE LINEMEN (8)										
Clark, Chris	Т	6-5	305	10/01/85	33	9	Southern Mississippi	New Orleans, La.	FA '18	13/12/0/0
Hearn, Taylor	G	6-4	315	01/11/96	22	R	Clemson	Willston, S.C.	FA '18	2/0/0/0
Kalil, Ryan	С	6-2	300	03/29/85	33	12	Southern California	Corona, Calif.	D2b '07	14/14/0/0
Larsen, Tyler	С	6-4	325	07/08/91	27	3	Utah State	Sandy, Utah	FA '16	14/2/0/0
Moton, Taylor	Т	6-5	325	03/18/94	22	2	Western Michigan	Okemos, Mich.	D2b '17	14/14/0/0
Newhouse, Marshall	Т	6-4	330	09/29/88	30	9	Texas Christian	Dallas, Texas	TR '18 (BUF)	9/1/2/0
Turner, Trai	G	6-3	315	06/14/93	25	5	Louisiana State	New Orleans, La.	D3 '14	12/12/0/2
Van Roten, Greg	G	6-3	305	02/26/90	28	4	Pennsylvania	Mineola, N.Y.	FA'17	14/14/0/0
PECIALISTS (4)										
Catanzaro, Chandler	К	6-3	200	02/26/91	27	5	Clemson	Greenville, S.C.	FA '18	2/0/0/0
Gano, Graham	K	6-2	202	04/09/87	31	9	Florida State	Cantonment, Fla.	FA '12	12/0/0/2
Jansen, J.J.	LS	6-2	235	01/20/86	32	11	Notre Dame	Phoenix, Ariz.	TR '09 (GB)	14/0/0/0
Palardy, Michael	Р	5-11	200	07/06/92	26	3	Tennessee	Fort Lauderdale, Fla.	FA '16	14/0/0/0
FENSIVE LINEMEN (10)										
Addison, Mario	DE	6-3	260	09/06/87	31	8	Troy	Tarrant, Ala,	FA '12	14/14/0/0
Butler, Vernon	DT	6-4	330	06/14/94	24	3	Louisiana Tech	Summit, Miss.	D1 '16	12/0/0/2
Cox Jr., Bryan	DE	6-3	270	06/25/94	24	2	Florida	Ft. Lauderdale, Fla.	FA '17	9/0/0/5
Haynes, Marquis	DE	6-2	235	12/16/93	24	R	Mississippi	Jacksonville, Fla.	D4b '18	3/0/0/11
Horton, Wes	DE	6-5	265	12/17/89	29	6	Southern California	Sherman Oaks, Calif.	FA '16	14/6/0/0
Love, Kyle	DT	6-1	310	11/18/86	32	7	Mississippi State	College Park, Ga.	FA '16	14/0/0/0
Obada, Efe	DE	6-6	265	04/13/92	26	1	none	London, England	FA '17	9/0/0/5
Peppers, Julius	DE	6-7	205	04/13/32	38	17	North Carolina	Bailey, N.C.	UFA '17 (GB)	14/8/0/0
Poe, Dontari	DT	6-3	346	08/18/90	27	7	Memphis	Memphis, Tenn.	UFA '18 (ATL)	14/14/0/0
Short, Kawann	DT	6-3	315	02/02/89	29	6	Purdue	East Chicago, Ind.	D2 '13	14/14/0/0
NEBACKERS (7) Carter Jr, Jermaine	LB	6-1	225	01/14/95	23	R	Maryland	Rockville, Md.	D5 '18	14/0/0/0
				01/14/95 03/22/83				,		
Davis, Thomas	LB	6-1 6 4	235		35	14 5	Georgia Freene State	Shellman, Ga.	D1 '05	10/10/0/0
Jacobs, Ben Kuochly, Luko	LB LB	6-4	240	04/17/88 04/20/91	30 27	5 7	Fresno State Boston College	Las Vegas, Nev. Cincinnati Obio	FA '16	14/0/0/0
Kuechly, Luke Mayo, David	LB LB	6-3 6-2	238 245	04/20/91 08/08/93	27 25	7 4	Texas State	Cincinnati, Ohio Scappoose, Ore	D1 '12 D5a '15	14/14/0/0 14/3/0/0
Smith, Andre	LB	6-2 6-0	245 240	08/08/93 04/20/97	25 21	4 R	North Carolina	Jacksonville, Fla.	D5a 15 D7a '18	14/3/0/0
Thompson, Shaq	LB	6-0 6-0	240 230	04/20/97 04/21/94	21	к 4	Washington	Sacramento, Calif.	D1 '15	14/11/0/0
							-			
EFENSIVE BACKS (9) Adams, Mike	S	5-11	205	03/24/81	37	15	Delaware	Wayne, N.J.	UFA '17 (IND)	14/14/0/0
Bradberry, James	CB	6-1	212	08/04/93	25	3	Samford	Pleasant Grove, Ala.	D2 '16	14/14/0/0
Doss, Lorenzo	CB	5-11	185	04/22/94	24	4	Tulane	New Orleans, La.	FA '18	1/0/0/5
Elder, Corn	CB	5-10	185	10/09/94	24	2	Miami (Fla.)	Nashville, Tenn.	D5 '17	11/0/0/3
Gaulden, Rashaan	S	6-1	200	01/23/95	24	R	Tennessee	Spring Hill, Tenn.	D3 '18	13/0/0/1
Jackson, Donte	CB	5-10	180	11/08/95	23	R	Louisiana State	Metarie, La.	D2 '18	14/14/0/0
Jones, Colin	S	6-0	205	10/27/87	31	8	Texas Christian	Bridgeport, Texas	TR '12 (SF)	14/14/0/0
	CB	0-0 5-9	195	04/10/88	30	0 10	South Carolina	Mobile, Ala.	UFA '17 (MIN)	14/1/0/0
Munnerlyn Cantain			133	04/10/00	30	τU				14/4/0/0
1 Munnerlyn, Captain 5 Reid, Eric	S	6-1	215	12/10/91	27	6	Louisiana State	Geismar, La.	FA '18	11/11/0/0

CAROLINA PANTHER	S / WEEK 15 / TH	ROUGH MONDAY	, DECEMBER 17, 2018	
WON 6, LOST 8			* RUSHING	No. Yds Avg Long TD
09/09 W 16- 8	Dallas at Atlanta		McCaffrey Newton	$\begin{array}{rrrrrrrrrrrrrrrrrrrrrrrrrrrrrrrrrrrr$
09/16 L 24-31 09/23 W 31-21	Cincinnati	72,161		101 488 4.8 29 4 13 172 13.2 32 0
10/07 W 33-31	N.Y. Giants		C. Anderson TM	24 104 4.3 22 0
10/14 L 17-23	at Washington		Samuel	8 84 10.5 33t 2
10/21 W 21-17	at Philadelphia		Barner LG	19 71 3.7 11 0
10/28 W 36-21	Baltimore		Wright	2 39 19.5 34 0
11/04 W 42-28 11/08 L 21-52	Tampa Bay at Pittsburgh	73,513	Arman Artis-Payne	$\begin{array}{cccccccccccccccccccccccccccccccccccc$
11/18 L 19-20	at Detroit		Heinicke	2 -2 -1.0 -1 0
11/25 L 27-30	Seattle	74,002		354 1884 5.3 59 15
12/02 L 17-24	at Tampa Bay		OPPONENTS	336 1426 4.2 51 12
12/09 L 20-26	at Cleveland	,	* RECEIVING	No. Yds Avg Long TD
12/17 L 9-12 12/23	New Orleans Atlanta	/4,188	McCaffrey Moore	94 768 8.2 38 6 49 688 14.0 82 2
12/30	at New Orleans		Funchess	42 526 12.5 27 4
	Car.	Opp.	Wright	34 358 10.5 33 1
TOTAL FIRST DOWN		282	Samuel	30 381 12.7 33 4
Rushing	98	95	Olsen	27 291 10.8 23 4
Passing Penalty	183 21	169 18	Thomas T. Smith	27 224 8.3 27 0 16 171 10.7 35 2
3rd Down: Made		65/163	Manhertz	2 52 26.0 50t 1
3rd Down Pct.	40.5	39.9	C. Anderson TM	1 24 24.0 24t 1
4th Down: Made	/Att 8/15	10/16	Byrd	1 8 8.0 8 0
4th Down Pct.	53.3	62.5	TEAM	323 3491 10.8 82 25
POSSESSION AVG.	30:03	29:57	OPPONENTS	324 3705 11.4 75t 28
TOTAL NET YARDS Avg. Per Game	5162 368.7	4930 352.1	* INTERCEPTIONS Jackson	No. Yds Avg Long TD 4 0 0.0 0 0
Total Plays	859	849	Adams	3 11 3.7 18 0
Avg. Per Play	6.0	5.8	Reid	1 39 39.0 39 0
NET YARDS RUSHIN		1426	Bradberry	1 29 29.0 29 0
Avg. Per Game	134.6	101.9	Munnerlyn	1 2 2.0 2 0
Total Rushes NET YARDS PASSIN	354 G 3278	336 3504	Kuechly Obada	$\begin{array}{cccccccccccccccccccccccccccccccccccc$
Avg. Per Game	234.1	250.3	TEAM	12 81 6.8 39 0
Sacked/Yards L		32/201	OPPONENTS	13 171 13.2 50 1
Gross Yards	3491	3705	* PUNTING	No. Yds Avg Net TB In Lg B
Att./Completio		481/324	Palardy	55 2467 44.9 40.6 4 23 59 0
Completion Pct		67.4 12	TEAM OPPONENTS	55 2467 44.9 40.6 4 23 59 0 54 2483 46.0 42.1 3 22 62 0
Had Intercepte PUNTS/AVERAGE	55/44.9	54/46.0	* PUNT RETURNS	Ret FC Yds Avg Long TD
NET PUNTING AVG.		54/42.1	Byrd	11 5 104 9.5 30 0
PENALTIES/YARDS	80/722	81/670	Moore	6 3 32 5.3 15 0
FUMBLES/BALL LOS		20/8	Barner LG	5 3 13 2.6 6 0
TOUCHDOWNS Rushing	41 15	41 12	Barner TM TEAM	5 3 13 2.6 6 0 22 11 149 6.8 30 0
Passing	25	28	OPPONENTS	19 22 154 8.1 23 0
Returns	1	1	* KICKOFF RETURNS	No. Yds Avg Long TD
* SCORE BY PERIO				10 209 20.9 32 0
TEAM		109 0 333		5 111 22.2 31 0
OPPONENTS * SCORING T	82 101 69 D-Ru-Pa-Rt K-PAT	92 U 344 FG S PTS	Barner TM	5 111 22.2 31 0 5 119 23.8 32 0
	3 7 6 0		Byrd	2 34 17.0 22 0
4			TEAM	22 473 21.5 32 0
Catanzaro LG			OPPONENTS	16 396 24.8 50 0
			* FIELD GOALS	1-19 20-29 30-39 40-49 50+
	6 2 4 0 4 0 4 0		Catanzaro LG Catanzaro TM	0/ 0 3/ 3 9/10 0/ 3 1/ 1 0/ 0 0/ 0 2/ 2 0/ 0 0/ 0
	4 4 0 0		Gano	0/0 3/3 4/5 4/4 3/4
	4 0 4 0		TEAM	0/0 3/3 6/7 4/4 3/4
	2 0 2 0		OPPONENTS	0/0 2/2 6/7 7/8 4/5
	2 2 0 0			r.: ()(33G,36G,44N)()(21G,28G)
	2 0 2 0 1 0 1 0		(30G) () (35G) (38G, 4 48N) () () () (30G, 34G	0N,59G)(25G,38G)()(30N,33G,
C. Anderson TM				,) () () () () () () () () () () () (30G,
	1 0 0 1		34G)()	
Manhertz	1 0 1 0			OG)(47G,47G,39G,63G)(32G)()
	0 0 0 0			34N) (26G, 25G, 52N) (37G) () ()
) (47G,47G,39G,63G) (32G) () (54G, 26G,25G,52N) (37G) (30G,34G) ()
	ith, Wright, TM			N) (42G, 53G, 36G) (49G, 56G, 29G)
OPP 2-3	,,	-,		(54G, 32G) (33G, 30G, 31G) (35G)
SACKS: Addison 8			(49G,41G)(46G,24G)	
				1, Jackson 1, Poe 1, Reid 1,
				6/0, McCaffrey 4/1, Moore 4/3,
* PASSING	er(LG) 1/0, Barn Att Cm	er(TM) 1/0, 3 p Yds Cmp%		nt Int% Long Sack/Lost Rating
Newton			9 7.21 24 5.1 1	
Heinicke	4	2 46 50.	0 11.50 0 0.0	0 0.0 33 0/ 0 91.7
McCaffrey	1	1 50 100.		
OPPONENTS			9 7.33 25 5.3 1 4 7.70 28 5.8 1	
OPPONENTS	481 3	24 3705 67.	4 7.70 28 5.8 1	2 2.5 75t 32/201 99.3

CAROLINA PANTHERS 2018 REGULAR SEASON DEFENSIVE STATISTICS (coaches film review)

		TACKLES									
PLAYER	TOTAL	SOLO	ASSIST	SACKS	QBP	FF	FR	INT	YDS	PD	TD
Luke Kuechly	132	103	29	2.0	7	2	1	1	0	4	-
Shaq Thompson	79	51	28	3.0	9	1	-	-	-	1	-
Mike Adams	68	58	10	-	3	-	-	3	11	4	-
Donte Jackson	66	60	6	1.0	-	1	-	4	0	5	-
Eric Reid	62	57	5	1.0	2	-	-	1	39	3	-
James Bradberry	58	46	12	1.0	1	-	-	-	-	15	-
Thomas Davis	60	33	27	-	11	-	2	-	-	5	-
Kawann Short	46	34	12	2.0	19	1	-	-	-	-	-
Captain Munnerlyn	39	32	7	1.0	5	-	1	-	-	6	-
Mario Addison	33	24	9	8.0	9	2	-	-	-	-	-
Dontari Poe	30	14	16	1.0	7	-	-	-	-	-	-
Julius Peppers	19	14	5	4.0	8	2	-	-	-	5	-
Kyle Love	20	14	6	0.5	11	2	1	-	-	1	-
Vernon Butler	18	9	9	-	9	-	1	-	-	-	-
Wes Horton	17	12	5	1.5	4	-	-	-	-	-	-
Colin Jones	13	11	2	-	-	-	-	-	-	-	-
Rashaan Gaulden	10	8	2	-	-	-	-	-	-	-	-
Bryan Cox, Jr.	9	5	4	-	2	-	-	-	-	-	-
Da'Norris Searcy	7	5	2	-	-	-	-	-	-	-	-
Efe Obada	8	6	2	2.0	6	-	-	1	0	3	-
Jermaine Carter, Jr.	4	2	2	-	1	-	-	-	-	-	-
David Mayo	4	2	2	-	2	-	-	-	-	-	-
Corn Elder	4	2	2	-	-	-	-	-	-	-	-
Marquis Haynes	1	1	0	-	-	-	-	-	-	-	-

CAROLINA PANTHERS 2018 REGULAR SEASON SPECIAL TEAMS STATISTICS (coaches film review)

PLAYER	TACKLES	FF	FR	BLK	TD
Curtis Samuel	6	-	-	-	-
Ben Jacobs	5	-	-	-	-
Rashaan Gaulden	4	-	-	-	-
Shaq Thompson	4	-	-	-	-
Colin Jones	3	-	1	-	1
lan Thomas	2	-	-	-	-
Alex Armah	2	-	-	-	-
Kenjon Barner	1	-	-	-	-
Damiere Byrd	1	-	-	-	-
Jermaine Carter	1	-	-	-	-
Lorenzo Doss	1	-	-	-	-
Graham Gano	1	-	-	-	-
Marquis Haynes	1	-	-	-	-
Donte Jackson	1	-	-	-	-
J.J. Jansen	1	-	-	-	-
David Mayo	1	-	-	-	-
Jared Norris	1	-	-	-	-
Eric Reid	1	-	-	-	-
Andre Smith	1	-	-	-	-

DUE TO MONDAY NIGHT GAME, COACHES STATS NOT AVAILABLE



GAME-BY-GAME STATISTICS

CAROLINA PANTHERS - 2018 TEAM STATISTICS

	FI	RST [DOW	NS	TH	IIRD D	OWN			TOTA	LOFF	ENSE					INT	BY P	ANTH	ERS	PUNTS		PUNT	RETU	JRNS		K	O REI	URN	5	PEN.	FUM	1			SCO	RING		
	Т	R	Pa	Pe	MADE	ATT	%	YDS	PLAYS	RUSH	ATT	PASS	ATT	COM	INT	SK (YDS)	NO	YDS	LG	TD	NO-AVG.	NO	YDS	FC	LG	TD	NO	YDS	LG	TD	NO (YDS)	NO (LT)) TDS	RU	PA	RT	K-PAT	2-pt.	FG
09-09 DALLAS	20	9	9	2	4	12	33.3	293	61	147	32	146	26	17	0	3 (15)	0	0	0	0	6-47.8	4	62	2	30	0	0	0	-	0	9 (80)	2 (1)	2	2	0	0	1-1	0	1
09-16 at Atlanta	27	6	20	1	5	11	45.5	439	65	121	18	318	45	32	1	2 (17)	1	0	0	0	4-47.8	2	9	0	5	0	1	26	26	0	7 (49)	0 (0)	3	0	3	0	3-3	0	1
09-23 CINCINNATI	23	11	10	2	6	13	46.2	377	66	230	41	147	24	15	0	1 (3)	4	4	4	0	4-41.3	1	4	1	4	0	0	0	-	0	3 (17)	1 (0)	4	2	2	0	4-4	0	1
10-07 NEW YORK GIANTS	21	6	12	3	4	13	30.8	350	67	118	31	232	35	21	2	1 (5)	2	18	18	0	3-51.0	1	-3	1	-3	0	0	0	-	0	4 (22)	1 (0)	3	0	2	1	3-3	0	4
10-14 at Washington	22	7	15	0	3	9	33.3	350	59	81	18	269	40	27	1	1 (6)	0	0	0	0	3-44.3	1	0	0	0	0	2	37	20	0	8 (55)	3 (2)	2	0	2	0	0-1	1	1
10-21 at Philadelphia	19	6	13	0	5	11	45.5	371	58	121	17	250	39	25	0	2 (19)	0	0	0	0	5-41.8	2	12	0	9	0	3	69	32	0	5 (78)	0 (0)	3	1	2	0	1-2	1	0
10-28 BALTIMORE	22	7	14	1	6	12	50.0	386	63	154	33	232	30	22	0	0 (0)	2	-5	2	0	3-45.7	2	21	0	17	0	1	14	14	0	4 (30)	1 (0)	4	2	2	0	3-3	0	3
11-04 TAMPA BAY	22	8	11	3	4	10	40.0	407	59	179	32	228	25	19	0	2 (19)	2	39	39	0	4-50.0	1	12	2	12	0	0	0	-	0	9 (84)	1 (0)	6	4	2	0	6-6	0	0
11-08 at Pittsburgh	18	5	12	1	4	11	36.4	242	56	95	22	147	29	23	1	5 (46)	0	0	0	0	5-41.0	0	0	0	0	0	5	107	31	0	5 (42)	2 (1)	3	1	2	0	3-3	0	0
11-18 at Detroit	20	4	16	0	5	11	45.5	387	57	56	16	331	38	25	1	3 (26)	0	0	0	0	5-44.4	1	-1	1	0	0	2	34	22	0	2 (15)	0 (0)	3	0	3	0	1-2	0	0
11-25 SEATTLE	26	10	13	3	3	8	37.5	476	57	220	27	256	30	25	1	0 (0)	0	0	0	0	1-55.0	2	19	0	14	0	3	75	32	0	3 (30)	5 (0)	3	1	2	0	3-3	0	2
12-2 at Tampa Bay	27	8	17	2	3	8	37.5	444	65	168	19	276	42	28	4	4 (24)	0	0	0	0	2-56.5	3	6	1	6	0	2	35	27	0	7 (104)	1 (0)	2	0	2	0	2-2	0	1
12-9 at Cleveland	22	6	14	2	5	14	35.7	393	69	96	25	297	43	27	1	1 (1)	0	0	0	0	4-39.5	1	6	2	6	0	2	50	31	0	10 (68)	0 (0)	2	2	0	0	2-2	0	2
12-17 NEW ORLEANS	13	5	7	1	7	15	46.7	247	57	98	23	149	30	17	1	4 (32)	1	29	29	0	6-39.8	1	1	0	1	0	1	26	26	0	4 (48)	1 (1)	1	0	1	0	1-1	0	0
										1			1																				1					1	
							l –	1																															
REGULAR SEASON TOTALS	302	98	183	21	64	158	40.5	5162	859	1884	354	3278	476	323	13	29 (213)	12	85	39	0	55-44.9	22	148	10	30	0	22	473	32	0	80 (722)	18 (5)	41	15	25	1	33-35	2	16

CAROLINA PANTHERS - 2018 OPPONENT STATISTICS

	FIF	RST [DOW	NS	TH	IRD [DOWN TOTAL OFFENSE INT BY OPPONENTS PUNTS PUNT RETURNS KO RETURNS PEN.											PEN.	FUM				SCOR	ING																
	Т	R	Pa	Pe	MADE	AT	Г %	Y	DS F	PLAYS	RUSH	ATT	PASS	ATT	COM	INT	SK (YDS)	NO	YDS	LG	TD	NO-AVG.	NO	YDS	FC	LG	TD	NO	YDS	LG	TD	NO(YDS)	NO(LT)	TDS	RU	PA	RT	K-PAT	2-pt.	FG
09-09 DALLAS	17	4	10	3	2	11	18.	2 2	32	57	94	22	138	29	19	0	6 (32)	0	0	0	0	6-48.8	2	13	3	15	0	4	0	-	0	10 (85)	1 (1)	1	1	0	0	0-0	1	0
09-16 at Atlanta	23	10	12	1	6	11	54.	54	42	60	170	32	272	28	23	1	0 (0)	1	28	28	0	4-44.8	1	3	2	3	0	2	50	32	0	2 (26)	3 (0)	4	2	2	0	4-4	0	1
09-23 CINCINNATI	25	6	18	1	4	10	40.	0 3	96	61	66	13	330	46	29	4	2 (22)	0	0	0	0	3-44.0	1	9	3	9	0	6	0	-	0	4 (36)	0 (0)	3	1	2	0	3-3	0	0
10-07 NEW YORK GIANTS	18	3	15	0	0	7	0.0) 4	32	54	50	16	382	37	23	2	1 (1)	2	41	29	0	2-49.5	3	15	0	15	0	3	103	29	0	8 (62)	2 (1)	3	0	3	0	2-2	1	3
10-14 at Washington	18	7	10	1	7	16	43.	82	88	67	132	28	156	36	21	0	3 (7)	1	7	7	0	4-41.0	1	10	1	10	0	2	24	18	0	5 (43)	1 (0)	2	0	2	0	2-2	0	3
10-21 at Philadelphia	21	6	14	1	3	12	25.	0 3	42	65	58	24	284	37	30	0	4 (26)	0	0	0	0	3-45.0	2	14	0	13	0	3	73	30	0	4 (35)	3 (1)	2	0	2	0	2-2	0	1
10-28 BALTIMORE	20	8	11	1	6	12	50.	0 3	25	64	101	18	224	44	26	2	2 (14)	0	0	0	0	3-51.0	1	23	0	23	0	1	39	39	0	9 (68)	1 (1)	3	1	2	0	3-3	0	0
11-04 TAMPA BAY	23	3	17	3	5	12	41.	73	01	65	82	21	219	41	24	2	3 (24)	0	0	0	0	5-46.2	2	15	1	8	0	1	25	25	0	8 (49)	1 (0)	4	0	4	0	4-4	0	0
11-08 at Pittsburgh	25	10	14	1	8	11	72.	74	57	58	138	30	319	27	23	0	1 (6)	1	17	17	1	2-40.0	1	10	3	10	0	1	10	10	0	1 (24)	1 (0)	7	1	5	1	7-7	0	1
11-18 at Detroit	20	9	11	0	4	12	33.	3 3	809	64	94	26	215	37	23	0	1 (5)	1	0	0	0	6-46.8	1	10	4	10	0	1	20	20	0	1 (5)	0 (0)	2	1	1	0	2-2	0	2
11-25 SEATTLE	21	7	13	1	6	14	42.	93	97	61	75	28	322	31	22	0	2 (17)	1	0	0	0	3-52.7	0	0	1	0	0	0	0	0	0	4 (36)	1 (0)	3	1	2	0	3-3	0	3
12-2 at Tampa Bay	18	5	11	2	6	13	46.	2 3	15	59	95	25	220	30	20	0	4 (29)	4	71	50	0	6-44.5	1	0	0	0	0	0	0	0	0	9 (69)	2 (1)	3	1	2	0	3-3	0	1
12-9 at Cleveland	12	6	5	1	4	9	44.	4 3	48	45	116	21	232	23	18	0	1 (6)	1	7	7	0	3-47.7	1	19	2	19	0	1	2	2	0	7 (52)	3 (2)	3	2	1	0	2-3	0	2
12-17 NEW ORLEANS	21	11	8	2	4	13	30.	83	46	69	155	32	191	35	23	1	2 (12)	1	0	0	0	4-41.8	2	13	2	13	0	1	50	50	0	9 (80)	1 (1)	1	1	0	0	0-0	0	2
																																			1					
																																			1					
REGULAR SEASON TOTALS	282	95	169	18	65	163	3 39.	9 49	930	849	1426	336	3504	481	324	12	32 (201)	13	171	50	1	54-46.0	19	154	22	23	0	26	396	50	0	81 (670)	20 (8)	41	12	28	1	37-38	2	19

CAROLINA PANTHERS - 2018 SCORING SUMMARY

	PANTHERS													
	1ST	2ND	3RD	4TH	ОТ	TOTAL	PANTHERS FIELD GOALS	1ST	2ND	3RD	4TH	ОТ	TOTAL	OPPONENT FIELD GOALS
09-09 DALLAS	0	10	0	6		16	G. Gano (27)	0	0	0	8		8	none
09-16 at Atlanta	3	7	0	14		24	G. Gano (54)	3	14	7	7		31	M. Bryant (44)
09-23 CINCINNATI	7	14	7	3		31	G. Gano (40)	7	7	7	0		21	none
10-07 NEW YORK GIANTS	7	13	0	13		33	G. Gano (47, 47, 39, 63)	3	10	3	15		31	A. Rosas (42, 53, 36)
10-14 at Washington	0	6	3	8		17	G. Gano (32)	14	3	0	6		23	D. Hopkins (49, 56, 29)
10-21 at Philadelphia	0	0	0	21		21	none	0	10	7	0		17	J. Elliott (46)
10-28 BALTIMORE	7	17	3	9		36	G. Gano (54, 44, 30)	7	0	7	7		21	none
11-04 TAMPA BAY	14	21	0	7		42	none	0	14	7	7		28	none
11-08 at Pittsburgh	7	7	0	7		21	none	21	10	14	7		52	C. Boswell (50)
11-18 at Detroit	7	0	0	12		19	none	7	3	3	7		20	M. Prater (54, 32)
11-25 SEATTLE	3	10	7	7		27	G. Gano (26, 25)	0	10	7	13		30	S. Janikowski (33, 30, 31)
12-2 at Tampa Bay	7	0	10	0		17	G. Gano (37)	10	7	7	0		24	C. Santos (35)
12-9 at Cleveland	7	10	3	0		20	C. Catanzaro (30, 34)	7	10	0	9		26	G. Joseph (49, 41)
12-17 NEW ORLEANS	7	0	0	2		9	none	3	3	0	6		12	W. Lutz (46, 24)
707440	=0			400			10/40 50							40.04 50
TOTALS	76	115	33	109	0	333	16/18 FGs	82	101	69	92	0	344	19/21 FGs

CAROLINA PANTHERS - 2018 PASSING

6 HEINICKE

1 NEWTON

											_	
										SACKS		
	W/L	P/S	ATT	COMP	YDS	PCT	TD	INT	LG	(LOST)	RATING	
09-09 DALLAS	W					DID N	IOT PLAY	<i>'</i>			-	
09-16 at Atlanta	L			DID NOT PLAY								
09-23 CINCINNATI	W			DID NOT PLAY								
10-07 NEW YORK GIANTS	W			DID NOT PLAY								
10-14 at Washington	L			DID NOT PLAY								
10-21 at Philadelphia	W					DID N	IOT PLAY	/				
10-28 BALTIMORE	W	Р	1	1	13	100.0	0	0	13	0 (0)	118.8	
11-04 TAMPA BAY	W			DID NOT PLAY								
11-08 at Pittsburgh	L	Р	0	0	0	-	0	0	0	0 (0)		
11-18 at Detroit	L	Р	1	0	0	0.0	0	0	0	0 (0)	39.6	
11-25 SEATTLE	L					DID N	OT PLAY	/				
12-2 at Tampa Bay	L	Р	1	0	0	0.0	0	0	0	0 (0)	39.6	
12-9 at Cleveland	L	Р	1	1	33	100.0	0	0	33	0 (0)	118.8	
12-17 NEW ORLEANS	L			-		DID N	OT PLAY	·				
2018 TOTALS		5/0	4	2	46	50.0	0	0	33	0 (0)	91.7	
PANTHERS TOTALS		5/0	4	2	46	50.0	0	0	33	0 (0)	91.7	
CAREER TOTALS		6/0	5	3	56	60.0	0	0	33	1 (16)	98.8	

				I INE					
								SACKS	
P/S	ATT	COMP	YDS	PCT	TD	INT	LG	(LOST)	RATING
S	26	17	161	65.4	0	0	19	3 (15)	82.4
S	45	32	335	71.1	3	1	51	2 (17)	105.3
S	24	15	150	62.5	2	0	27	1 (3)	108.0
S	35	21	237	60.0	2	2	27	1 (5)	75.5
S	40	27	275	67.5	2	1	23	1 (6)	93.2
S	39	25	269	64.1	2	0	35	2 (19)	101.3
S	29	21	219	72.4	2	0	33	0 (0)	116.9
S	25	19	247	76.0	2	0	32	2 (19)	133.3
S	29	23	193	79.3	2	1	25	5 (46)	103.0
S	37	25	357	67.6	3	1	82	3 (26)	114.4
S	30	25	256	83.3	2	1	38	0 (0)	110.6
S	41	28	300	68.3	2	4	33	4 (24)	66.2
S	42	26	265	61.9	0	1	40	1 (1)	70.0
S	29	16	131	55.2	0	1	22	4 (32)	52.5
14/14	471	320	3395	67.9	24	13	82	29 (213)	94.2
123/122	3891	2321	28469	59.7	182	107	91	285 (2156)	86.4
123/122	3891	2321	28469	59.7	182	107	91	285 (2156)	86.4

S = Started

CAROLINA PANTHERS - 2018 RECEIVING - PAGE 1

				20	ANDERS	ON	
	W/L	P/S	NO	YDS	AVG	LG	TD
09-09 DALLAS	W	Р	0	0	-	-	0
09-16 at Atlanta	L	S	0	0	-	-	0
09-23 CINCINNATI	W	Р	1	24	24.0	24	1
10-07 NEW YORK GIANTS	W	Р	0	0	-	-	0
10-14 at Washington	L	Р	0	0	-	-	0
10-21 at Philadelphia	W	Р	0	0	-	-	0
10-28 BALTIMORE	W	Р	0	0	-	-	0
11-04 TAMPA BAY	W	Р	0	0	-	-	0
11-08 at Pittsburgh	L	Р	0	0	-	-	0
11-18 at Detroit	L			N	ot on roste	er	
11-25 SEATTLE	L			N	ot on roste	er	
12-2 at Tampa Bay	L			N	ot on roste	ər	
12-9 at Cleveland	L			N	ot on roste	ər	
12-17 NEW ORLEANS	L			N	ot on roste	ər	
2018 TOTALS		9/1	1	24	24.0	24	1
PANTHERS TOTALS		9/1	1	24	24.0	24	1
CAREER TOTALS		67/37	104	883	8.5	51	5

	40 ARMAH											
P/S	NO	YDS	AVG	LG	TD							
Р	0	0	-	-	0							
Р	0	0	-	-	0							
Р	0	0	-	-	0							
S	0	0	-	-	0							
Р	0	0	-	-	0							
Р	0	0	-	-	0							
Р	0	0	-	-	0							
Р	0	0	-	-	0							
Р	0	0	-	-	0							
Р	0	0	-	-	0							
Р	0	0	-	-	0							
Р	0	0	-	-	0							
Р	0	0	-	-	0							
Р	0	0	-	-	0							
14/1	0	0	-	-	0							
23/1	0	0	-	_	0							
23/1	0	0	-	-	0							

	34 ARTIS-PAYNE												
P/S	NO	YDS	AVG	LG	TD								
		INACTIVE											
Р	0	0	-	-	0								
Р	0	0	-	-	0								
	INACTIVE												
	INACTIVE												
	INACTIVE												
	INACTIVE												
	INACTIVE												
	INACTIVE												
Р	0	0	0 0										
Р	0	0	-	-	0								
Р	0	0	-	-	0								
Р	0	0	-	-	0								
Р	0	0	-	-	0								
7/0	0	0	-	0	0								
30/3	7	71	10.1	20	0								
30/3	7	71	10.1	20	0								

			18 BYRD	-	-					
P/S	NO	YDS	AVG	LG	TD					
Р	0	0	-	-	0					
		I	NACTIVE							
		I	NACTIVE							
Р	0	0	-	-	0					
	INACTIVE									
Р	1	1 8 8 8 0								
Р	0	0	-	-	0					
Р	0	0	-	-	0					
Р	0	0	-	-	0					
Р	0	0	-	-	0					
Р	0	0	-	-	0					
		INJUF	RED RESE	RVE						
		INJUF	RED RESE	RVE						
		INJUF	RED RESE	RVE						
8/0	1	8	8.0	8	0					
17/3	12	129	10.8	31	2					
17/3	12	129	10.8	31	2					

82 MANHERTZ

		17 FUNCHESS							
	W/L	P/S	NO	YDS	AVG	LG	TD		
09-09 DALLAS	W	S	3	41	13.7	15	0		
09-16 at Atlanta	L	S	7	77	11.0	27	0		
09-23 CINCINNATI	W	S	4	67	16.8	27	1		
10-07 NEW YORK GIANTS	W	S	4	53	13.3	21	0		
10-14 at Washington	L	S	5	74	14.8	23	1		
10-21 at Philadelphia	W	S	6	62	10.3	18	1		
10-28 BALTIMORE	w	S	3	27	9.0	18	0		
11-04 TAMPA BAY	W	S	4	44	11.0	23	0		
11-08 at Pittsburgh	L	S	3	32	10.7	15	0		
11-18 at Detroit	L	S	2	39	19.5	23	0		
11-25 SEATTLE	L				INACTIVE				
12-2 at Tampa Bay	L	S	1	10	10.0	10	1		
12-9 at Cleveland	L	S	0	0	0.0	0	0		
12-17 NEW ORLEANS	L	Р	1	0	0.0	0	0		
2018 TOTALS		13/12	43	526	12.2	27	4		
PANTHERS TOTALS		60/40	160	2210	13.8	52	21		
CAREER TOTALS		60/40	160	2210	13.8	52	21		

	02 MANHER IZ							
P/S	NO	YDS	AVG	LG	TD			
Р	0	0	-	-	0			
Р	0	0	-	-	0			
Р	0	0	-	-	0			
S	0	0	-	-	0			
Р	1	2	2.0	2	0			
Р	0	0	-	-	0			
Р	0	0	-	-	0			
Р	0	0	-	-	0			
S	0	0	-	-	0			
Р	0	0	-	-	0			
Р	0	0	-	-	0			
Р	0	0	-	-	0			
Р	0	0	-	-	0			
Р	1	50	50.0	50	1			
14/2	2	52	26.0	50	1			
32/6	5	79	15.8	50	1			
37/8	5	79	15.8	50	1			

		22	MCCAFFR	EY	
P/S	NO	YDS	AVG	LG	TD
S	6	45	7.5	14	0
S	14	102	7.3	28	0
S	2	10	5.0	11	0
S	5	35	7.0	18	1
S	7	46	6.6	15	0
S	6	51	8.5	22	0
S	4	11	2.8	8	1
S	5	78	15.6	23	0
S	5	61	12.2	25	2
S	6	57	9.5	34	0
S	11	112	10.2	38	1
S	9	55	6.1	15	1
S	6	38	6.3	20	0
S	8	67	8.4	22	0
14/14	94	768	8.2	38	6
30/24	174	1419	8.2	37	11
30/24	174	1419	8.2	37	11

	12 MOORE												
P/S	NO	YDS	AVG	LG	TD								
Р	0	0	-	-	0								
Р	1	51	51.0	51	1								
Р	1	3	3.0	3	0								
Р	4	49	12.3	20	0								
Ρ	4	59	14.8	18	0								
Р	3	29	9.7	16	0								
s	5	90	18.0	33	0								
s	1	16	16.0	16	0								
s	4	20	5.0	11	0								
s	7	157	22.4	82	1								
s	8	91	11.4	28	0								
s	4	44	11.0	16	0								
s	5	67	13.4	40	0								
S	2	12	6.0	7	0								
14/8	49	688	14.0	82	2								
14/8	49	688	14.0	82	2								
14/8	49	688	14.0	82	2								

S = Started

CAROLINA PANTHERS - 2018 RECEIVING - PAGE 2

10 SAMUEL

88 OLSEN W/L P/S AVG LG TD NO YDS W 09-09 DALLAS s 2 33 16.5 19 0 09-16 at Atlanta L INACTIVE A 09-23 CINCINNATI INACTIVE 10-07 NEW YORK GIANTS M INACTIVE L 4 48 12.0 18 0 10-14 at Washington s 10-21 at Philadelphia W s 2.5 4 1 2 5 W S 14.0 17 1 10-28 BALTIMORE 4 56 11-04 TAMPA BAY w s 6 76 12.7 23 1 s 11-08 at Pittsburgh L 4 40 10.0 14 0 Г s 11-18 at Detroit 2 9 4.5 8 1 L 11-25 SEATTLE s 2 11 5.5 6 0 12-2 at Tampa Bay L s 1 13 13.0 13 0 L INJURED RESERVE 12-9 at Cleveland L 12-17 NEW ORLEANS INJURED RESERVE 4 2018 TOTALS 9/9 27 291 10.8 23 PANTHERS TOTALS 112/109 472 5866 12.4 78 37 CAREER TOTALS 174/148 666 78 57 7847 11.8

P/S	NO	YDS	AVG	LG	TD						
		INACTIVE									
		INACTIVE									
		INACTIVE									
Р	2	37	18.5	25	1						
Р	0	0	-	-	0						
Р	1	16	16.0	16	0						
S	3	28	9.3	11	0						
S	2	25	12.5	19	1						
Р	4	18	4.5	11	0						
Р	5	55	11.0	17	1						
S	2	17	8.5	10	1						
S	6	88	14.7	31	0						
S	4	80	20.0	33	0						
s	1	17	17.0	17	0						
11/6	30	381	12.7	33	4						
20/10	45	496	11.0	33	4						
20/10	45	496	11.0	33	4						

	11 SMITH							
P/S	NO	YDS	AVG	LG	TD			
S	1	15	15.0	15	0			
S	3	33	11.0	26	1			
S	3	19	6.3	8	0			
Р	0	0	-	-	0			
S	5	43	8.6	18	1			
S	4	61	15.3	35	0			
			INACTIVE					
			INACTIVE					
	INACTIVE							
			INACTIVE					
S	0	0	-	-	0			
Р	0	0	-		0			
Р	0	0	-	-	0			
		DI	D NOT PL/	٩Y				
9/6	16	171	10.7	35	2			
9/6	16	171	10.7	35	2			
117/106	318	5122	16.1	76	41			

		80) THOMAS	3	
P/S	NO	YDS	AVG	LG	TD
Р	2	4	2.0	7	0
S	2	10	5.0	8	0
S	3	20	6.7	18	0
S	3	38	12.7	27	0
Р	0	0	-	-	0
Р	0	0	-	-	0
Р	1	15	15	15	0
Р	0	0	-	-	0
Р	0	0	-	-	0
Р	0	0	-	-	0
Р	0	0	-	-	0
Р	5	46	9.2	20	0
S	9	77	8.6	16	0
S	2	14	7.0	8	0
14/5	27	224	8.3	27	0
14/5	27	224	8.3	27	0
14/5	27	224	8.3	27	0

		13 WRIGHT					
	W/L	P/S	NO	YDS	AVG	LG	TD
09-09 DALLAS	W	S	3	23	7.7	10	0
09-16 at Atlanta	L	Р	5	62	12.4	22	1
09-23 CINCINNATI	W	S	1	7	7.0	7	0
10-07 NEW YORK GIANTS	W	Р	3	25	8.3	27	0
10-14 at Washington	L	S	1	3	3.0	3	0
10-21 at Philadelphia	W	S	2	37	18.5	28	0
10-28 BALTIMORE	W	Р	2	5	2.5	7	0
11-04 TAMPA BAY	W	Р	1	8	8.0	8	0
11-08 at Pittsburgh	L	Р	3	22	7.3	9	0
11-18 at Detroit	L	S	3	40	13.3	21	0
11-25 SEATTLE	L	Р	2	25	12.5	25	0
12-2 at Tampa Bay	L	Р	2	44	22.0	33	0
12-9 at Cleveland	L	Р	3	36	12.0	24	0
12-17 NEW ORLEANS	L	S	3	21	7.0	8	0
2018 TOTALS		14/6	34	358	10.5	33	1
PANTHERS TOTALS		14/6	34	358	10.5	33	1
CAREER TOTALS		93/21	187	2397	12.8	87	11

S = Started

CAROLINA PANTHERS - 2018 RUSHING - PAGE 1

40 ARMAH

20 ANDERSON W/L P/S NO YDS AVG LG TD 09-09 DALLAS W Р 7 35 0 5.0 9 09-16 at Atlanta L s 3 31 10.3 22 0 09-23 CINCINNATI W Ρ 2 9 4.5 6 0 W Р 4 5 10-07 NEW YORK GIANTS 9 2.3 0 10-14 at Washington L Р 0 0 --0 10-21 at Philadelphia W Р 0 0 0 -W 10-28 BALTIMORE Р 5 20 4.0 7 0 W Ρ 1-04 TAMPA BAY 1 1 1.0 1 0 L 11-08 at Pittsburgh Ρ 2 -1 -0.5 3 0 11-18 at Detroit L Not on roster 11-25 SEATTLE L Not on roster L 12-2 at Tampa Bay Not on roster L 12-9 at Cleveland Not on roster 12-17 NEW ORLEANS L Not on roster 2018 TOTALS 9/1 24 104 4.3 22 0 PANTHERS TOTALS 9/1 24 104 4.3 22 0 CAREER TOTALS 67/37 717 3155 4.4 48 20

P/S	NO	YDS	AVG	LG	TD
Р	1	1	1.0	1	1
Р	1	4	4.0	4	0
Р	1	1	1.0	1	0
S	1	4	4.0	4	0
Р	0	0	-	-	0
Р	0	0	-	-	0
Р	0	0	-	-	0
Р	1	1	1.0	1	1
Р	2	3	1.5	3	0
Р	0	0	-	-	0
Р	0	0	-	-	0
Р	0	0	-	-	0
Р	1	0	0.0	0	0
Р	0	0	-	-	0
14/1	8	14	1.8	4	2
23/1	8	14	1.8	4	2
23/1	8	14	1.8	4	2

	34 ARTIS-PAYNE							
P/S	NO	YDS	AVG	LG	TD			
			INACTIVE					
Р	0	0	-	-	0			
Р	0	0	-	-	0			
			INACTIVE					
		INACTIVE						
			INACTIVE					
			INACTIVE					
			INACTIVE					
			INACTIVE					
Р	1	1	1.0	1	0			
Р	0	0	-	-	0			
Р	0	0	-	-	0			
Р	1	5	5.0	5	0			
Р	0	0	-	-	0			
7/0	2	6	3.0	5	0			
30/3	101	428	4.2	43	4			
30/3	101	428	4.2	43	4			

		22 M	ICCAFFR	EY	
P/S	NO	YDS	AVG	LG	TD
S	10	50	5.0	15	0
S	8	37	4.6	11	0
S	28	184	6.6	45	0
S	17	58	3.4	14	0
S	8	20	2.5	9	0
S	7	29	4.1	15	0
S	14	45	3.2	12	1
S	17	79	4.6	35	2
S	14	77	5.5	21	1
S	13	53	4.1	10	0
S	17	125	7.4	59	1
S	10	106	10.6	53	0
S	16	63	3.9	25	2
S	15	53	3.5	9	0
14/14	194	979	5.0	59	7
30/24	311	1414	4.5	59	9
30/24	311	1414	4.5	59	9

				1	12 MOOR	E	
	W/L	P/S	NO	YDS	AVG	LG	TD
09-09 DALLAS	W	Р	1	3	3.0	3	0
09-16 at Atlanta	L	Р	1	7	7.0	7	0
09-23 CINCINNATI	W	Р	0	0	0.0	0	0
10-07 NEW YORK GIANTS	W	Р	1	18	18.0	18	0
10-14 at Washington	L	Р	1	18	18.0	18	0
10-21 at Philadelphia	W	Р	0	0	0.0	0	0
10-28 BALTIMORE	W	S	2	39	19.5	28	0
11-04 TAMPA BAY	W	S	1	32	32.0	32	0
11-08 at Pittsburgh	L	S	1	5	5.0	5	0
11-18 at Detroit	L	S	0	0	-	0	0
11-25 SEATTLE	L	S	1	7	7.0	7	0
12-2 at Tampa Bay	L	S	2	21	10.5	13	0
12-9 at Cleveland	L	S	1	0	0.0	0	0
12-17 NEW ORLEANS	L	S	1	22	22.0	22	0

14/8

14/8

14/8

13

13

13

172

172

172

32

32

32

13.2

13.2

13.2

0

0

0

		1	NEWTON				
P/S	NO	YDS	AVG	LG	TD		
S	13	58	4.5	29	1		
S	5	42	8.4	16	0		
S	10	36	3.6	12	2		
S	8	29	3.6	9	0		
S	9	43	4.8	15	0		
S	7	49	7.0	14	0		
S	10	52	5.2	12	1		
S	11	33	3.0	12	0		
S	2	10	5.0	8	0		
S	2	2	1	2	0		
S	8	63	7.9	26	0		
S	6	33	5.5	15	0		
S	5	23	4.6	11	0		
S	5	15	3.0	5	0		
14/14	101	488	4.8	29	4		
123/122	929	4808	5.2	72	58		
123/122	929	4808	5.2	72	58		

	10 SAMUEL								
P/S	NO	YDS	AVG	LG	TD				
	INACTIVE								
		INACTIVE							
			INACTIVE						
Р	0	0	-	-	0				
Р	0	0	-	-	0				
Р	2	9	4.5	14	1				
S	0	0	-	-	0				
S	1	33	33.0	33	1				
Р	1	1	1.0	1	0				
Р	0	0	-	-	0				
S	1	25	25.0	25	0				
S	1	8	8.0	8	0				
S	0	0	0.0	0	0				
S	2	8	4.0	6	0				
11/6	8	84	10.5	33	2				
20/10	12	148	12.3	33	2				
20/10	12	148	12.3	33	2				

	13 WRIGHT							
P/S	NO	YDS	AVG	LG	TD			
S	0	0	-	-	0			
Р	0	0	-	-	0			
S	0	0	-	-	0			
Р	0	0	-	-	0			
s	0	0	-	-	0			
S	1	34	34.0	34	0			
Р	0	0	-	-	0			
Ρ	0	0	-	-	0			
Р	0	0	-	-	0			
s	0	0	-	-	0			
Ρ	0	0	-	-	0			
Р	0	0	-	-	0			
Р	1	5	5.0	5	0			
S	0	0	-	-	0			
14/6	2	39	19.5	34	0			
14/6	2	39	19.5	34	0			
93/21	10	150	15.0	34	0			

S = Started

2018 TOTALS

PANTHERS TOTALS

CAREER TOTALS

CAROLINA PANTHERS - 2018 PUNTING

	5 PALARDY								
	P/S	NO	YDS	AVG	ΤB	IN20	LG	BLK	NET
09-09 DALLAS	1/0	6	287	47.8	1	3	52	0	42.3
09-16 at Atlanta	1/0	4	191	47.8	0	2	53	0	47.0
09-23 CINCINNATI	1/0	4	165	41.3	0	3	59	0	39.0
10-07 NEW YORK GIANTS	1/0	3	153	51.0	0	2	55	0	46.0
10-14 at Washington	1/0	3	133	44.3	1	0	53	0	34.3
10-21 at Philadelphia	1/0	5	209	41.8	1	3	54	0	35.0
10-28 BALTIMORE	1/0	3	137	45.7	0	2	51	0	38.0
11-04 TAMPA BAY	1/0	4	200	50.0	0	1	59	0	46.3
11-08 at Pittsburgh	1/0	5	205	41.0	0	2	46	0	39.0
11-18 at Detroit	1/0	5	222	44.4	0	1	52	0	42.4
11-25 SEATTLE	1/0	1	55	55.0	0	1	55	0	55.0
12-2 at Tampa Bay	1/0	2	113	56.5	1	0	59	0	46.5
12-9 at Cleveland	1/0	4	158	39.5	0	2	54	0	34.8
12-17 NEW ORLEANS	1/0	6	239	39.8	0	1	56	0	37.7
2018 TOTALS	14/0	55	2467	44.9	4	23	59	0	40.6
PANTHERS TOTALS	37/0	162	7267	44.9	10	61	63	0	40.8
CAREER TOTALS	37/0	162	7267	44.9	10	61	63	0	40.8

5 PALARDY

CAROLINA PANTHERS - 2018 PUNT RETURNS

			23 BAF	RNER		
	NO	YDS	AVG	FC	LG	TD
09-09 DALLAS						
09-16 at Atlanta						
09-23 CINCINNATI						
10-07 NEW YORK GIANTS						
10-14 at Washington						
10-21 at Philadelphia						
10-28 BALTIMORE						
11-04 TAMPA BAY						
11-08 at Pittsburgh						
11-18 at Detroit			IN	IACTIVE		
11-25 SEATTLE			IN	ACTIVE		-
12-2 at Tampa Bay	3	6	2.0	1	6	0
12-9 at Cleveland	1	6	6.0	2	6	0
12-17 NEW ORLEANS	1	1	1.0	0	1	0
2018 TOTALS	5	13	2.6	3	6	0
PANTHERS TOTALS	5	13	2.6	3	6	0
CAREER TOTALS	35	272	7.8	18	76	0

18 BYRD											
NO	YDS	AVG	FC	LG	TD						
3	47	15.7	1	30	0						
	INACTIVE										
		IN	IACTIVE								
1	-3	-3.0	1	-3	0						
		IN	IACTIVE		-						
1	9	9.0	0	9	0						
2	21	10.5	0	17	0						
1	12	12.0	2	12	0						
0	0	-	0	0	0						
1	-1	-1	1	-1	0						
2	19	9.5	0	14	0						
	IN	JURED I	RESER	/E							
	IN	JURED I	RESER	/E							
	١١	JURED I	RESER	/E							
11	104	9.5	5	30	0						
12	113	9.4	5	30	0						
12	113	9.4	5	30	0						

	22 MCCAFFREY										
NO	YDS	AVG	FC	LG	TD						
0	0	-	0	0	0						
0	0	-	0	0	0						
0	0	-	0	0	0						
0	0	-	0	0	0						
0	0	-	0	0	0						
0	0	-	0	0	0						
0	0	-	0	0	0						
0	0	-	0	0	0						
0	0	-	0	0	0						
0	0	-	0	0	0						
0	0	-	0	0	0						
0	0	-	0	0	0						
0	0	-	0	0	0						
0	0	-	0	0	0						
0	0	0.0	0	0	0						
22	162	7.4	9	21	0						
22	162	7.4	9	21	0						

			12 MO	ORE		
	NO	YDS	AVG	FC	LG	TD
09-09 DALLAS	1	15	15.0	1	15	0
09-16 at Atlanta	2	9	4.5	0	5	0
09-23 CINCINNATI	1	4	4.0	1	4	0
10-07 NEW YORK GIANTS	0	0	0.0	0	0	0
10-14 at Washington	1	0	0.0	1	0	0
10-21 at Philadelphia	1	3	3.0	0	3	0
10-28 BALTIMORE	0	0	-	0	0	0
11-04 TAMPA BAY	0	0	-	0	0	0
11-08 at Pittsburgh	0	0	-	0	0	0
11-18 at Detroit	0	0	-	0	0	0
11-25 SEATTLE	0	0	-	0	0	0
12-2 at Tampa Bay	0	0	-	0	0	0
12-9 at Cleveland	0	0	-	0	0	0
12-17 NEW ORLEANS	0	0	-	0	0	0
2018 TOTALS	6	31	5.2	3	15	0
PANTHERS TOTALS	6	31	5.2	3	15	0
CAREER TOTALS	6	31	5.2	3	15	0

CAROLINA PANTHERS - 2018 KICKOFF RETURNS

			23 BAR	NER		
	NO	YDS	AVG	FC	LG	TD
09-09 DALLAS						
09-16 at Atlanta						
09-23 CINCINNATI						
10-07 NEW YORK GIANTS						
10-14 at Washington						
10-21 at Philadelphia						
10-28 BALTIMORE						
11-04 TAMPA BAY						
11-08 at Pittsburgh						
11-18 at Detroit			IN	ACTIVE		
11-25 SEATTLE			IN	ACTIVE		
12-2 at Tampa Bay	2	35	17.5	0	27	0
12-9 at Cleveland	2	50	25.0	0	31	0
12-17 NEW ORLEANS	1	26	26.0	0	26	0
						┢
2018 TOTALS	5	111	22.2	0	31	0
PANTHERS TOTALS	7	128	18.3	0	31	0
CAREER TOTALS	27	609	22.6	0	61	0

18 BYRD											
NO	YDS	AVG	FC	LG	TD						
0	0	-	0	0	0						
	INACTIVE										
		INA	CTIVE								
0	0	-	0	0	0						
		INA	CTIVE								
0	0	-	0	0	0						
0	0	-	0	0	0						
0	0	-	0	0	0						
0	0	-	0	0	0						
2	34	17.0	0	22	0						
0	0	-	0	0	0						
	INJ	URED RE	SERVE								
	INJ	URED RE	SERVE								
	INJ	URED RE	SERVE								
2	34	17.0	0	22	0						
10	294	29.4	0	103	1						
10	294	29.4	0	103	1						

22 MCCAFFREY										
NO	YDS	AVG	FC	LG	TD					
0	0	-	0	0	0					
0	0	-	0	0	0					
0	0	-	0	0	0					
0	0	-	0	0	0					
0	0	-	0	0	0					
0	0	-	0	0	0					
0	0	-	0	0	0					
0	0	-	0	0	0					
0	0	-	0	0	0					
0	0	-	0	0	0					
0	0	-	0	0	0					
0	0	-	0	0	0					
0	0	-	0	0	0					
0	0	-	0	0	0					
0	0	0.0	0	0	0					
3	58	19.3	0	21	0					
3	58	19.3	0	21	0					

		12 MOORE						
	NO	YDS	AVG	FC	LG	TD		
09-09 DALLAS	0	0	-	0	0	0		
09-16 at Atlanta	1	26	26.0	0	26	0		
09-23 CINCINNATI	0	0	-	0	0	0		
10-07 NEW YORK GIANTS	0	0	-	0	0	0		
10-14 at Washington	0	0	-	0	0	0		
10-21 at Philadelphia	1	18	18.0	0	18	0		
10-28 BALTIMORE	0	0	-	0	0	0		
11-04 TAMPA BAY	0	0	-	0	0	0		
11-08 at Pittsburgh	0	0	-	0	0	0		
11-18 at Detroit	0	0	-	0	0	0		
11-25 SEATTLE	3	75	25.0	0	32	0		
12-2 at Tampa Bay	0	0	-	0	0	0		
12-9 at Cleveland	0	0	-	0	0	0		
12-17 NEW ORLEANS	0	0	-	0	0	0		
2018 TOTALS	5	119	23.8	0	32	0		
PANTHERS TOTALS	5	119	23.8	0	32	0		
CAREER TOTALS	5	119	23.8	0	32	0		

	10 SAMUEL										
NO	YDS	AVG	FC	LG	TD						
	INACTIVE										
	INACTIVE										
	INACTIVE										
0	0	-	0	0	0						
2	37	18.5	0	20	0						
2	51	25.5	0	32	0						
1	14	14.0	0	14	0						
0	0	-	0	0	0						
5	107	21.4	0	31	0						
0	0	-	0	0	0						
0	0	-	0	0	0						
0	0	-	0	0	0						
0	0	-	0	0	0						
0	0	-	0	0	0						
10	209	20.9	0	32	0						
20	430	21.5	0	33	0						
20	430	21.5	0	33	0						

CAROLINA PANTHERS - 2018 INTERCEPTIONS - PAGE 1

			29 ADAM	S			2	1 BRADBE	RRY		_			58 DAVIS				26	JACKSO	N	
	NO	YDS	AVG	LG	TD	N) YDS	AVG	LG	TD		NO	YDS	AVG	LG	TD	NO	YDS	AVG	LG	TD
09-09 DALLAS	0	0	0.0	0	0	(0	0.0	0	0			RESEF	RVE/SUSPI	ENDED		0	0	0.0	0	0
09-16 at Atlanta	0	0	0.0	0	0	(0	0.0	0	0			RESEF	RVE/SUSPI	ENDED		1	0	0.0	0	0
09-23 CINCINNATI	0	0	0.0	0	0	(0	0.0	0	0			RESEF	RVE/SUSPI	ENDED		2	0	0.0	0	0
10-07 NEW YORK GIANTS	2	18	9.0	18	0	(0	0.0	0	0			RESEF	VE/SUSPI	ENDED		0	0	0.0	0	0
10-14 at Washington	0	0	0.0	0	0	(0	0.0	0	0		0	0	0.0	0	0	0	0	0.0	0	0
10-21 at Philadelphia	0	0	0.0	0	0	(0	0.0	0	0		0	0	0.0	0	0	0	0	0.0	0	0
10-28 BALTIMORE	1	-7	-7.0	-7	0	(0	0.0	0	0		0	0	0.0	0	0	0	0	0.0	0	0
11-04 TAMPA BAY	0	0	0.0	0	0	(0	0.0	0	0		0	0	0.0	0	0	1	0	0.0	0	0
11-08 at Pittsburgh	0	0	0.0	0	0	(0	0.0	0	0		0	0	0.0	0	0	0	0	0.0	0	0
11-18 at Detroit	0	0	0.0	0	0	(0	0.0	0	0		0	0	0.0	0	0	0	0	0.0	0	0
11-25 SEATTLE	0	0	0.0	0	0	(0	0.0	0	0		0	0	0.0	0	0	0	0	0.0	0	0
12-2 at Tampa Bay	0	0	0.0	0	0	(0	0.0	0	0		0	0	0.0	0	0	0	0	0.0	0	0
12-9 at Cleveland	0	0	0.0	0	0	(0	0.0	0	0		0	0	0.0	0	0	0	0	0.0	0	0
12-17 NEW ORLEANS	0	0	0.0	0	0		29	29.0	29	0		0	0	0.0	0	0	0	0	0.0	0	0
2018 TOTALS	3	11	3.7	18	0		29	29.0	29	0		0	0	-	0	0	4	0	0.0	0	0
PANTHERS TOTALS	5	53	10.6	40	0		53	10.6	29	0		13	79	6.1	31	0	4	0	0.0	0	0
CAREER TOTALS	30	337	11.2	56	2		53	10.6	29	0		13	79	6.1	31	0	4	0	0	0	0

			42 JUNES	b	
	NO	YDS	AVG	LG	TD
09-09 DALLAS	0	0	0.0	0	0
09-16 at Atlanta	0	0	0.0	0	0
09-23 CINCINNATI	0	0	0.0	0	0
10-07 NEW YORK GIANTS	0	0	0.0	0	0
10-14 at Washington	0	0	0.0	0	0
10-21 at Philadelphia	0	0	0.0	0	0
10-28 BALTIMORE	0	0	0.0	0	0
11-04 TAMPA BAY	0	0	0.0	0	0
11-08 at Pittsburgh	0	0	0.0	0	0
11-18 at Detroit	0	0	0.0	0	0
11-25 SEATTLE	0	0	0.0	0	0
12-2 at Tampa Bay	0	0	0.0	0	0
12-9 at Cleveland	0	0	0.0	0	0
12-17 NEW ORLEANS	0	0	0.0	0	0
2018 TOTALS	0	0	-	0	0
PANTHERS TOTALS	2	10	5.0	10	0
CAREER TOTALS	2	10	5.0	10	0

_	59 KUECHLY										
NO	YDS	AVG	LG	TD							
0	0	0.0	0	0							
0	0	0.0	0	0							
1	0	0.0	0	0							
0	0	0.0	0	0							
0	0	0.0	0	0							
0	0	0.0	0	0							
0	0	0.0	0	0							
0	0	0.0	0	0							
0	0	0.0	0	0							
0	0	0.0	0	0							
0	0	0.0	0	0							
0	0	0.0	0	0							
0	0	0.0	0	0							
0	0	0.0	0	0							
1	0	0.0	0	0							
16	127	7.9	32	1							
16	127	7.9	32	1							

	41 MUNNERLYN										
NO	YDS	AVG	LG	TD							
0	0	0.0	0	0							
0	0	0.0	0	0							
0	0	0.0	0	0							
0	0	0.0	0	0							
0	0	0.0	0	0							
0	0	0.0	0	0							
1	2	2.0	2	0							
0	0	0.0	0	0							
0	0	0.0	0	0							
0	0	0.0	0	0							
0	0	0.0	0	0							
0	0	0.0	0	0							
0	0	0.0	0	0							
0	0	0.0	0	0							
1	2	2.0	2	0							
8	232	29.0	74	5							
12	263	21.9	74	5							

94 OBADA NO YDS AVG LG TD INACTIVE INACTIVE 1 0 0.0 0 0 0 0.0 0 0 0 0 0 0.0 0 0 0 0 0.0 0 0 0 0 0.0 0 0 0 0 0.0 0 0 0 0 0.0 0 0 0 0 0.0 0 0 0 0 0.0 0 0 0 0 0.0 0 0 0 0 0.0 0 0 0 0 0.0 0 0 0 0 0.0 0 0 0 0 0.0 0 0 0 0 0.0 0 0						
NO	YDS	AVG	LG	TD		
	I	NACTIVE				
		NACTIVE				
1	0	0.0	0	0		
0	0	0.0	0	0		
0	0	0.0	0	0		
0	0	0.0	0	0		
0	0	0.0	0	0		
0	0	0.0	0	0		
0	0	0.0	0	0		
0	0	0.0	0	0		
0	0	0.0	0	0		
0	0	0.0	0	0		
0	0	0.0	0	0		
0	0	0.0	0	0		
1	0	0.0	0	0		
1	0	0.0	0	0		
1	0	0.0	0	0		

CAROLINA PANTHERS - 2018 INTERCEPTIONS - PAGE 2

		9	0 PEPPEF	RS	
	NO	YDS	AVG	LG	TD
09-09 DALLAS	0	0	0.0	0	0
09-16 at Atlanta	0	0	0.0	0	0
09-23 CINCINNATI	0	0	0.0	0	0
10-07 NEW YORK GIANTS	0	0	0.0	0	0
10-14 at Washington	0	0	0.0	0	0
10-21 at Philadelphia	0	0	0.0	0	0
10-28 BALTIMORE	0	0	0.0	0	0
11-04 TAMPA BAY	0	0	0.0	0	0
11-08 at Pittsburgh	0	0	0.0	0	0
11-18 at Detroit	0	0	0.0	0	0
11-25 SEATTLE	0	0	0.0	0	0
12-2 at Tampa Bay	0	0	0.0	0	0
12-9 at Cleveland	0	0	0.0	0	0
12-17 NEW ORLEANS	0	0	0.0	0	0
2018 TOTALS	0	0	-	0	0
PANTHERS TOTALS	6	177	29.5	97	2
CAREER TOTALS	11	293	26.6	97	3

NO	YDS	AVG	LG	TD
0	0	0.0	0	0
0	0	0.0	0	0
0	0	0.0	0	0
0	0	0.0	0	0
1	39	39.0	0	0
0	0	0.0	0	0
0	0	0.0	0	0
0	0	0.0	0	0
0	0	0.0	0	0
0	0	0.0	0	0
0	0	0.0	0	0
1	39	39.0	0	0
1	39	39	0	0
11	244	22.2	73	0

25 REID

-	2	1 SEARCY	(
NO	YDS	AVG	LG	TD
0	0	0.0	0	0
0	0	0.0	0	0
	INJU	RED RESE	RVE	
	INJU	RED RESE	RVE	
	INJU	RED RESE	RVE	
	INJU	RED RESE	RVE	
	INJU	RED RESE	RVE	
	INJU	RED RESE	RVE	
	INJU	RED RESE	RVE	
	INJU	RED RESE	RVE	
	INJU	RED RESE	RVE	
	INJU	RED RESE	RVE	
	INJU	RED RESE	RVE	
	INJU	RED RESE	RVE	
0	0	-	0	0
0	0	-	0	0
8	115	14.4	70	1

	54	THOMPSC	N	
NO	YDS	AVG	LG	TD
0	0	0.0	0	0
0	0	0.0	0	0
0	0	0.0	0	0
0	0	0.0	0	0
0	0	0.0	0	0
0	0	0.0	0	0
0	0	0.0	0	0
0	0	0.0	0	0
0	0	0.0	0	0
0	0	0.0	0	0
0	0	0.0	0	0
0	0	0.0	0	0
0	0	0.0	0	0
0	0	0.0	0	0
0	0	-	0	0
1	12	12.0	12	0
1	12	12.0	12	0

CAROLINA PANTHERS - 2018 DEFENSE - PAGE 1

24 BRADBERRY

						29 AC	29 ADAMS					
	W/L	P/S	TOTAL	SOLO	S ASST	SCKS QBP FR FF PD TD					TD	
09-09 DALLAS	W	F/S S	5	30L0 4	1	0.0	0	0	0	0	0	
09-16 at Atlanta	L	s	5	5	0	0.0	0	0	0	0	0	
09-23 CINCINNATI	W	S	7	7	0	0.0	0	0	0	0	0	
10-07 NEW YORK GIANTS	W	S	7	7	0	0.0	0	0	0	0	0	
10-14 at Washington	L	S	7	6	1	0.0	1	0	0	1	0	
10-21 at Philadelphia	W	S	5	2	3	0.0	1	0	0	2	0	
10-28 BALTIMORE	W	S	3	3	0	0.0	0	0	0	0	0	
11-04 TAMPA BAY	W	S	6	5	1	0.0	1	0	0	1	0	
11-08 at Pittsburgh	L	S	5	4	1	0.0	0	0	0	0	0	
11-18 at Detroit	L	S	8	8	0	0.0	0	0	0	0	0	
11-25 SEATTLE	L	s	4	4	0	0.0	0	0	0	0	0	
12-2 at Tampa Bay	L	S	5	2	3	0.0	0	0	0	0	0	
12-9 at Cleveland	L	S	1	1	0	0.0	0	0	0	0	0	
12-17 NEW ORLEANS												
2018 TOTALS		13/13	68	58	10	0.0	3	0	0	4	0	
PANTHERS TOTALS		29/29	143	126	17	0.0	3	2	1	14	0	
CAREER TOTALS		219/146	880	684	196	6.0	-	16	12	88	2	

				97 ADE	DISON				
	Т	ACKLE	S						
P/S	TOTAL	SOLO	ASST	SCKS	QBP	FR	FF	PD	TD
S	4	2	2	1.5	0	0	1	0	0
S	5	4	1	0.0	0	0	0	0	0
S	3	2	1	1.0	1	0	0	0	0
S	1	1	0	0.0	0	0	0	0	0
S	4	4	0	1.0	3	0	0	0	0
S	2	2	0	1.0	0	0	0	0	0
S	0	0	0	0.0	0	0	0	0	0
S	4	4	0	3.0	1	0	1	0	0
S	0	0	0	0.0	0	0	0	0	0
S	5	4	1	0.0	1	0	0	0	0
S	4	1	3	0.0	1	0	0	0	0
S	1	0	1	0.5	0	0	0	0	0
S	0	0	0	0.0	2	0	0	0	0
13/13	33	24	9	8.0	9	0	2	0	0
93/33	163	112	51	44.5	136	5	8	2	0
108/33	172	119	55	44.5	138	5	9	2	0

				24 DINAI	DELKI	1			
	T.	ACKLES	6						
P/S	TOTAL	SOLO	ASST	SCKS	QBP	FR	FF	PD	TD
S	1	1	0	0.0	1	0	0	1	0
S	7	5	2	0.0	0	0	0	1	0
S	4	4	0	0.0	0	0	0	4	0
S	7	6	1	0.0	0	0	0	2	0
S	5	4	1	0.0	0	0	0	1	0
S	4	4	0	0.0	0	0	0	1	0
S	6	5	1	0.0	0	0	0	0	0
S	4	2	2	0.0	0	0	0	4	0
S	4	3	1	0.0	0	0	0	0	0
S	3	3	0	0.0	0	0	0	0	0
S	7	5	2	1.0	0	0	0	1	0
S	3	1	2	0.0	0	0	0	0	0
S	3	3	0	0.0	0	0	0	0	0
13/13	58	46	12	1.0	1	0	0	15	0
42/42	192	167	25	2.0	1	0	2	38	0
42/42	192	167	25	2.0	1	0	2	38	0

						92 BU	TLER				
			Т	ACKLES	3	1					
	W/L	P/S	TOTAL	SOLO	ASST	SCKS	QBP	FR	FF	PD	TD
09-09 DALLAS	W	Р	2	1	1	0.0	0	0	0	0	0
09-16 at Atlanta	L	Р	1	1	0	0.0	0	0	0	0	0
09-23 CINCINNATI	W	Р	1	0	1	0.0	1	0	0	0	0
10-07 NEW YORK GIANTS	W	Р	2	1	1	0.0	0	0	0	0	0
10-14 at Washington	L	Р	0	0	0	0.0	4	0	0	0	0
10-21 at Philadelphia	W	Р	3	0	3	0.0	0	0	0	0	0
10-28 BALTIMORE	W	Р	2	2	0	0.0	0	1	0	0	0
11-04 TAMPA BAY	W	Р	1	1	0	0.0	4	0	0	0	0
11-08 at Pittsburgh	L	Р	3	2	1	0.0	0	0	0	0	0
11-18 at Detroit	L	Р	1	0	1	0.0	0	0	0	0	0
11-25 SEATTLE	L	Р	2	1	1	0.0	0	0	0	0	0
12-2 at Tampa Bay	L					INAC	TIVE				
12-9 at Cleveland	L					INAC	TIVE				
12-17 NEW ORLEANS											
2018 TOTALS		11/0	18	9	9	0.0	9	1	0	0	0
PANTHERS TOTALS		35/0	43	27	16	1.5	24	2	0	3	0
CAREER TOTALS		35/0	43	27	16	1.5	24	2	0	3	0

				56 CAI	RTER				
	Т	ACKLES	6						
P/S	TOTAL	SOLO	ASST	SCKS	QBP	FR	FF	PD	TD
Р	0	0	0	0.0	0	0	0	0	0
Р	0	0	0	0.0	0	0	0	0	0
Р	0	0	0	0.0	0	0	0	0	0
Р	1	1	0	0.0	1	0	0	0	0
Р	0	0	0	0.0	0	0	0	0	0
Р	0	0	0	0.0	0	0	0	0	0
Р	1	1	0	0.0	0	0	0	0	0
Р	0	0	0	0.0	0	0	0	0	0
Р	2	0	2	0.0	0	0	0	0	0
Р	0	0	0	0.0	0	0	0	0	0
Р	0	0	0	0.0	0	0	0	0	0
Р	0	0	0	0.0	0	0	0	0	0
Р	0	0	0	0.0	0	0	0	0	0
13/0	4	2	2	0.0	1	0	0	0	0
13/0	4	2	2	0.0	1	0	0	0	0
13/0	4	2	2	0.0	1	0	0	0	0

				91 CC	DX JR.				
	T.	ACKLES	6						
P/S	TOTAL	SOLO	ASST	SCKS	QBP	FR	FF	PD	TD
Р	2	1	1	0.0	1	0	0	0	0
				INAC	TIVE				
Р	1	1	0	0.0	0	0	0	0	0
				INAC	TIVE				
				INAC	TIVE				
				INAC	TIVE				
Р	0	0	0	0.0	0	0	0	0	0
Р	0	0	0	0.0	0	0	0	0	0
				INAC	TIVE				
Р	4	2	2	0.0	0	0	0	0	0
Р	1	0	1	0.0	1	0	0	0	0
Р	1	1	0	0.0	0	0	0	0	0
Р	0	0	0	0.0	0	0	0	0	0
						-			
						-			
8/0	9	5	4	0.0	2	0	0	0	0
15/0	14	9	5	0.0	8	1	0	0	0
15/0	14	9	5	0.0	8	1	0	0	0

S = Started

P = Played

blank space indicates not on roster

DEFENSIVE COACHES FILM NOT UPDATED AFTER MONDAY NIGHT GAME

CAROLINA PANTHERS - 2018 DEFENSE- PAGE 2

			58 DAVIS								
			٦	ACKLE	S						
	W/L	P/S	TOTAL	SOLO	ASST	SCKS	QBP	FR	FF	PD	TD
09-09 DALLAS	W					SUSPE	INDED				
09-16 at Atlanta	L					SUSPE	INDED				
09-23 CINCINNATI	W					SUSPE	NDED				
10-07 NEW YORK GIANTS	W					SUSPE	INDED				
10-14 at Washington	L	s	6	4	2	0.0	2	0	0	2	0
10-21 at Philadelphia	W	s	7	6	1	0.0	1	0	0	0	0
10-28 BALTIMORE	W	S	4	1	3	0.0	1	0	0	1	0
11-04 TAMPA BAY	W	S	8	2	6	0.0	3	0	0	1	0
11-08 at Pittsburgh	L	S	7	3	4	0.0	0	0	0	0	0
11-18 at Detroit	L	S	7	5	2	0.0	1	0	0	0	0
11-25 SEATTLE	L	S	7	4	3	0.0	0	0	0	1	0
12-2 at Tampa Bay	L	S	8	4	4	0.0	2	0	0	0	0
12-9 at Cleveland	L	S	6	4	2	0.0	1	2	0	0	0
12-17 NEW ORLEANS											
2018 TOTALS		9/9	60	33	27	0.0	11	2	0	5	0
PANTHERS TOTALS		173/155	1234	877	350	28.0	94	12	16	48	1
CAREER TOTALS		173/155	1234	877	350	28.0	94	12	16	48	1

				31 DC	SS					
	٦	FACKLE	S	ĺ						
P/S	TOTAL	SOLO	ASST	SCKS	QBP	FR	FF	PD	TD	
				INACT	IVE					
Р	0	0	0	0.0	0	0	0	0	0	
				INACT	IVE					
		practice squad								
		practice squad								
		practice squad								
		practice squad								
		practice squad								
		practice squad								
				oractice						
				oractice						
Р	0	0	0	0.0	0	0	0	0	0	
Р	0	0	0	0.0	0	0	0	0	0	
3/0	0	0	0	0.0	0	0	0	0	0	
3/0	0	0	0	0.0	0	0	0	0	0	
18/0	4	4	0	0.0	0	0	0	0	0	

				35 ELI	DER				
	T.	ACKLES	6						
P/S	TOTAL	SOLO	ASST	SCKS	QBP	FR	FF	PD	TD
Р	0	0	0	0.0	0	0	0	0	0
Р	3	1	2	0.0	0	0	0	0	0
Р	0	0	0	0.0	0	0	0	0	0
				INACT	IVE				
			_	INACT	IVE	_	_	_	
				INACT	IVE				
Р	0	0	0	0.0	0	0	0	0	0
Р	0	0	0	0.0	0	0	0	0	0
Р	0	0	0	0.0	0	0	0	0	0
Р	0	0	0	0.0	0	0	0	0	0
Р	1	1	0	0.0	0	0	0	0	0
Р	0	0	0	0.0	0	0	0	0	0
Р	0	0	0	0.0	0	0	0	0	0
10/0	4	2	2	0.0	0	0	0	0	0
10/0	4	2	2	0.0	0	0	0	0	0
10/0	4	2	2	0.0	0	0	0	0	0

	28 GAULDEN										
			Т	ACKLES	3						
	W/L	P/S	TOTAL	SOLO	ASST	SCKS	QBP	FR	FF	PD	TD
09-09 DALLAS	W	Р	0	0	0	0.0	0	0	0	0	0
09-16 at Atlanta	L	Р	1	1	0	0.0	0	0	0	0	0
09-23 CINCINNATI	W	Р	0	0	0	0.0	0	0	0	0	0
10-07 NEW YORK GIANTS	W	Р	3	2	1	0.0	0	0	0	0	0
10-14 at Washington	L	Р	1	1	0	0.0	0	0	0	0	0
10-21 at Philadelphia	W	Р	2	2	0	0.0	0	0	0	0	0
10-28 BALTIMORE	W					INAC	TIVE				
11-04 TAMPA BAY	W	Р	1	0	1	0.0	0	0	0	0	0
11-08 at Pittsburgh	L	Р	2	2	0	0.0	0	0	0	0	0
11-18 at Detroit	L	Р	0	0	0	0.0	0	0	0	0	0
11-25 SEATTLE	L	Р	0	0	0	0.0	0	0	0	0	0
12-2 at Tampa Bay	L	Р	0	0	0	0.0	0	0	0	0	0
12-9 at Cleveland	L	Р	0	0	0	0.0	0	0	0	0	0
12-17 NEW ORLEANS											
							-				
2018 TOTALS		11/0	10	8	2	0.0	0	0	0	0	0
PANTHERS TOTALS		11/0	10	8	2	0.0	0	0	0	0	0
CAREER TOTALS		11/0	10	8	2	0.0	0	0	0	0	0

		23 HAWKINS										
	TA	ACKLES		Ī								
P/S	TOTAL	SOLO	ASST	SCKS	QBP	FR	FF	PD	TD			
			ŀ	oractice	squad							
			F	oractice	squad							
Р	0	0	0	0.0	0	0	0	0	0			
Р	0	0	0	0.0	0	0	0	0	0			
Р	0	0	0	0.0	0	0	0	0	0			
Р	0	0	0	0.0	0	0	0	0	0			
Р	0	0	0	0.0	0	0	0	0	0			
		INACTIVE										
				INACT	IVE							
				Not on r	oster							
				Not on r	roster							
				Not on r	oster							
				Not on r	oster							
						-			-			
6/0	0	0	0	0.0	0	0	0	0	0			
6/0	0	0	0	0.0	0	0	0	0	0			
32/3	43	33	10	0.0	0	0	1	7	0			

				98 HAY	'NES				
	T/	ACKLES	6						
P/S	TOTAL	SOLO	ASST	SCKS	QBP	FR	FF	PD	TD
				INACT	IVE				
Р	0	0	0	0.0	0	0	0	0	0
				INACT	IVE				
				INACT	IVE				
				INACT	IVE				
				INACT	IVE				
				INACT	IVE				
			INACTIVE						
			INACTIVE						
Р	1	1	0	0.0	0	0	0	0	0
Р	0	0	0	0.0	0	0	0	0	0
				INACT	IVE				
				INACT	IVE				
3/0	1	1	0	0.0	0	0	0	0	0
3/0	1	1	0	0.0	0	0	0	0	0
3/0	1	1	0	0.0	0	0	0	0	0

S = Started

P = Played

blank space indicates not on roster

CAROLINA PANTHERS - 2018 DEFENSE- PAGE 3

96 HORTON

26 JACKSON

53 JACOBS

			TACKLES								
	W/L	P/S	TOTAL	SOLO	ASST	SCKS	QBP	FR	FF	PD	TD
09-09 DALLAS	W	S	3	2	1	1.5	1	0	0	0	0
09-16 at Atlanta	L	S	2	2	0	0.0	0	0	0	0	0
09-23 CINCINNATI	W	S	0	0	0	0.0	0	0	0	0	0
10-07 NEW YORK GIANTS	W	Р	0	0	0	0.0	1	0	0	0	0
10-14 at Washington	L	Р	3	2	1	0.0	2	0	0	0	0
10-21 at Philadelphia	W	Р	4	3	1	0.0	0	0	0	0	0
10-28 BALTIMORE	W	Р	2	2	0	0.0	0	0	0	0	0
11-04 TAMPA BAY	W	Р	0	0	0	0.0	0	0	0	0	0
11-08 at Pittsburgh	L	Р	0	0	0	0.0	0	0	0	0	0
11-18 at Detroit	L	Р	0	0	0	0.0	0	0	0	0	0
11-25 SEATTLE	L	Р	1	1	0	0.0	0	0	0	0	0
12-2 at Tampa Bay	L	S	1	0	1	0.0	0	0	0	0	0
12-9 at Cleveland	L	S	1	0	1	0.0	0	0	0	0	0
12-17 NEW ORLEANS											
2018 TOTALS		13/5	17	12	5	1.5	4	0	0	0	0
PANTHERS TOTALS		74/35	89	63	26	15.5	37	2	6	1	0
CAREER TOTALS		74/35	89	63	26	15.5	37	2	6	1	0

	Т	TACKLES							
P/S	TOTAL	SOLO	ASST	SCKS	QBP	FR	FF	PD	TD
S	5	4	1	0.0	0	0	0	1	0
S	6	6	0	0.0	0	0	1	0	0
S	8	8	0	0.0	0	0	0	0	0
S	7	7	0	0.0	0	0	0	0	0
S	2	2	0	0.0	0	0	0	2	0
S	5	1	4	0.0	0	0	0	0	0
S	3	3	0	1.0	0	0	0	1	0
S	7	7	0	0.0	0	0	0	0	0
S	4	4	0	0.0	0	0	0	0	0
S	2	2	0	0.0	0	0	0	0	0
S	1	1	0	0.0	0	0	0	0	0
S	8	7	1	0.0	0	0	0	0	0
S	8	8	0	0.0	0	0	0	1	0
13/13	66	60	6	1.0	0	0	1	5	0
13/13	66	60	6	1.0	0	0	1	5	0
13/13	66	60	6	1.0	0	0	1	5	0

				00 07	00000				
	T.	ACKLES	6						
P/S	TOTAL	SOLO	ASST	SCKS	QBP	FR	FF	PD	TD
Р	0	0	0	0.0	0	0	0	0	0
Р	0	0	0	0.0	0	0	0	0	0
Р	0	0	0	0.0	0	0	0	0	0
Р	0	0	0	0.0	0	0	0	0	0
Р	0	0	0	0.0	0	0	0	0	0
Р	0	0	0	0.0	0	0	0	0	0
Р	0	0	0	0.0	0	0	0	0	0
Р	0	0	0	0.0	0	0	0	0	0
Р	0	0	0	0.0	0	0	0	0	0
Р	0	0	0	0.0	0	0	0	0	0
Р	0	0	0	0.0	0	0	0	0	0
Р	0	0	0	0.0	0	0	0	0	0
Р	0	0	0	0.0	0	0	0	0	0
13/0	0	0	0	0.0	0	0	0	0	0
65/0	8	7	1	0.0	0	0	0	0	0
70/0	8	7	1	0.0	0	0	0	0	0

			42 JOI	NES							
			Т	ACKLES	3						
	W/L	P/S	TOTAL	SOLO	ASST	SCKS	QBP	FR	FF	PD	TD
09-09 DALLAS	W	Р	2	1	1	0.0	0	0	0	0	0
09-16 at Atlanta	L	Р	1	1	0	0.0	0	0	0	0	0
09-23 CINCINNATI	W	s	8	7	1	0.0	0	0	0	0	0
10-07 NEW YORK GIANTS	W	Р	0	0	0	0.0	0	1	0	0	1
10-14 at Washington	L	Р	0	0	0	0.0	0	0	0	0	0
10-21 at Philadelphia	W	Р	0	0	0	0.0	0	0	0	0	0
10-28 BALTIMORE	W	Р	1	1	0	0.0	0	0	0	0	0
11-04 TAMPA BAY	W	Р	0	0	0	0.0	0	0	0	0	0
11-08 at Pittsburgh	L	Р	1	1	0	0.0	0	0	0	0	0
11-18 at Detroit	L	Р	0	0	0	0.0	0	0	0	0	0
11-25 SEATTLE	L	Р	0	0	0	0.0	0	0	0	0	0
12-2 at Tampa Bay	L	Р	0	0	0	0.0	0	0	0	0	0
12-9 at Cleveland	L	Р	0	0	0	0.0	0	0	0	0	0
12-17 NEW ORLEANS											
2018 TOTALS		13/1	13	11	2	0.0	0	1	0	0	1
PANTHERS TOTALS		104/14	77	62	9	1.0	1	1	1	6	1
CAREER TOTALS		118/14	77	62	9	1.0	1	1	1	6	1

				59 KUE	CHLY				
	Т	ACKLES	6						
P/S	TOTAL	SOLO	ASST	SCKS	QBP	FR	FF	PD	TD
S	13	9	4	0.0	1	0	0	0	0
S	10	10	0	0.0	0	0	0	0	0
S	6	6	0	0.0	0	0	0	0	0
S	5	3	2	1.0	1	0	0	0	0
S	13	10	3	0.0	0	0	0	0	0
S	18	18	0	1.0	0	0	0	0	0
S	7	5	2	0.0	2	0	0	1	0
S	8	6	2	0.0	2	0	0	0	0
S	9	7	2	0.0	0	0	0	0	0
S	12	7	5	0.0	0	0	0	0	0
S	13	9	4	0.0	0	0	0	0	0
S	7	5	2	0.0	0	1	0	2	0
S	11	8	3	0.0	1	0	2	1	0
13/13	132	103	29	2.0	7	1	2	4	0
98/98	1062	783	279	12.5	31	9	7	41	2
98/98	1062	783	279	12.5	31	9	7	41	2

				93 L	OVE.				
	T.	ACKLES	\$						
P/S	TOTAL	SOLO	ASST	SCKS	QBP	FR	FF	PD	TD
Р	3	3	0	0.0	0	0	0	0	0
Р	1	1	0	0.0	0	0	0	0	0
Р	1	0	1	0.0	0	0	0	0	0
Р	0	0	0	0.0	0	0	0	1	0
Р	0	0	0	0.0	5	0	0	0	0
Р	3	3	0	0.0	2	1	1	0	0
Р	3	3	0	0.0	2	0	1	0	0
Р	2	1	1	0.0	1	0	0	0	0
Р	0	0	0	0.0	0	0	0	0	0
Р	0	0	0	0.0	0	0	0	0	0
Р	2	1	1	0.0	1	0	0	0	0
Р	4	1	3	0.5	0	0	0	0	0
Р	1	1	0	0.0	0	0	0	0	0
13/0	20	14	6	0.5	11	1	2	1	0
54/4	74	48	26	8.5	27	3	3	1	0
97/28	143	85	58	14.0	-	4	3	2	0

S = Started

P = Played

blank space indicates not on roster

CAROLINA PANTHERS - 2018 DEFENSE - PAGE 4

55 MAYO

_	41	MUNNERLYN

Ę	52 NORRIS
---	-----------

			Т	ACKLE	S	ſ					
	W/L	P/S	TOTAL	SOLO	ASST	SCKS	QBP	FR	FF	PD	TD
09-09 DALLAS	W	S	1	1	0	0.0	1	0	0	0	0
09-16 at Atlanta	L	S	1	1	0	0.0	0	0	0	0	0
09-23 CINCINNATI	W	Р	2	0	2	0.0	0	0	0	0	0
10-07 NEW YORK GIANTS	W	S	0	0	0	0.0	1	0	0	0	0
10-14 at Washington	L	Р	0	0	0	0.0	0	0	0	0	0
10-21 at Philadelphia	W	Р	0	0	0	0.0	0	0	0	0	0
10-28 BALTIMORE	W	Р	0	0	0	0.0	0	0	0	0	0
11-04 TAMPA BAY	W	Р	0	0	0	0.0	0	0	0	0	0
11-08 at Pittsburgh	L	Р	0	0	0	0.0	0	0	0	0	0
11-18 at Detroit	L	Р	0	0	0	0.0	0	0	0	0	0
11-25 SEATTLE	L	Р	0	0	0	0.0	0	0	0	0	0
12-2 at Tampa Bay	L	Р	0	0	0	0.0	0	0	0	0	0
12-9 at Cleveland	L	Р	0	0	0	0.0	0	0	0	0	0
12-17 NEW ORLEANS											
2018 TOTALS		13/3	4	2	2	0.0	2	0	0	0	0
PANTHERS TOTALS		56/4	29	19	10	0.0	2	0	0	1	0
CAREER TOTALS		56/4	29	19	10	0.0	2	0	0	1	0

	Т	ACKLE	S						
P/S	TOTAL	SOLO	ASST	SCKS	QBP	FR	FF	PD	TD
Р	2	2	0	0.0	0	1	0	0	0
Р	1	1	0	0.0	0	0	0	0	0
S	1	0	1	0.0	2	0	0	1	0
Р	3	2	1	0.0	1	0	0	1	0
Р	3	3	0	0.0	0	0	0	1	0
Р	2	1	1	0.0	0	0	0	0	0
Р	4	3	1	0.0	0	0	0	0	0
S	9	9	0	0.0	2	0	0	0	0
S	2	1	1	0.0	0	0	0	1	0
Р	1	1	0	0.0	0	0	0	0	0
Р	5	3	2	0.0	0	0	0	0	0
S	3	3	0	0.0	0	0	0	2	0
Р	3	3	0	1.0	0	0	0	0	0
13/4	39	32	7	1.0	5	1	0	6	0
104/54	366	279	87	8.5	17	4	4	49	5
151/84	542	419	123	9.5	-	7	6	66	5

						-				
	Т	ACKLE	S							
P/S	TOTAL	SOLO	ASST	SCKS	QBP	FR	FF	PD	TD	
Р	0	0	0	0.0	0	0	0	0	0	
Р	0	0	0	0.0	0	0	0	0	0	
Р	0	0	0	0.0	0	0	0	0	0	
				INA	CTIVE					
				NJUREI	D RESE	ERVE				
			1	NJURE	D RESE	ERVE				
		INJURED RESERVE								
			1	NJURE	D RESE	ERVE				
	INJURED RESERVE									
				NJURE	D RESE	ERVE				
				NJURE	D RESE	ERVE				
				NJUREI						
				NJURE	D RESE	RVE				
3/0	0	0	0	0.0	0	0	0	0	0	
28/0	0	0	0	0.0	0	0	0	0	0	
28/0	0	0	0	0.0	0	0	0	0	0	

			94 OBADA								
			Т	ACKLE	S						
	W/L	P/S	TOTAL	SOLO	ASST	SCKS	QBP	FR	FF	PD	TD
09-09 DALLAS	W					INA	ACTIVE				
09-16 at Atlanta	L					INA	ACTIVE				
09-23 CINCINNATI	W	Р	2	2	0	1.0	1	0	0	1	0
10-07 NEW YORK GIANTS	W	Р	0	0	0	0.0	0	0	0	1	0
10-14 at Washington	L	Р	1	1	0	0.0	1	0	0	0	0
10-21 at Philadelphia	W	Р	0	0	0	0.0	1	0	0	0	0
10-28 BALTIMORE	W	Р	1	0	1	0.0	1	0	0	0	0
11-04 TAMPA BAY	W	Р	0	0	0	0.0	0	0	0	0	0
11-08 at Pittsburgh	L	Р	1	1	0	0.0	0	0	0	0	0
11-18 at Detroit	L					INA	ACTIVE				
11-25 SEATTLE	L					INA	ACTIVE				
12-2 at Tampa Bay	L	Р	2	2	0	1.0	2	0	0	1	0
12-9 at Cleveland	L	Р	1	0	1	0.0	0	0	0	0	0
12-17 NEW ORLEANS											
2018 TOTALS		9/0	8	6	2	2.0	6	0	0	3	0
PANTHERS TOTALS		9/0	8	6	2	2.0	6	0	0	3	0
CAREER TOTALS		9/0	8	6	2	2.0	6	0	0	3	0

				90 F	PEPPEF	RS			
	Т	ACKLE	s						
P/S	TOTAL	SOLO	ASST	SCKS	QBP	FR	FF	PD	TD
Р	2	2	0	0.0	1	0	0	0	0
Р	1	1	0	0.0	0	0	0	0	0
Р	0	0	0	0.0	0	0	0	1	0
S	4	4	0	0.0	0	0	0	0	0
S	3	2	1	1.0	0	0	1	0	0
S	1	1	0	1.0	1	0	1	0	0
S	1	1	0	0.0	3	0	0	0	0
S	0	0	0	0.0	1	0	0	3	0
S	1	1	0	1.0	0	0	0	1	0
S	3	1	2	1.0	0	0	0	0	0
S	0	0	0	0.0	2	0	0	0	0
Р	3	1	2	0.0	0	0	0	0	0
Р	0	0	0	0.0	0	0	0	0	0
13/8	19	14	5	4.0	8	0	2	5	0
151/133	575	409	166	96.0	265	9	33	48	3
263/240	889	641	248	158.5	-	20	51	80	6

				95	POE				
	Т	ACKLE	s						
P/S	TOTAL	SOLO	ASST	SCKS	QBP	FR	FF	PD	TD
S	1	0	1	0.0	0	0	0	0	0
S	1	1	0	0.0	0	0	0	0	0
S	4	1	3	0.0	0	0	0	0	0
S	3	1	2	0.0	0	0	0	0	0
S	1	1	0	0.0	1	0	0	0	0
S	1	0	1	0.0	0	0	0	0	0
S	1	0	1	0.0	3	0	0	0	0
S	2	0	2	0.0	3	0	0	0	0
S	4	3	1	0.0	0	0	0	0	0
S	1	0	1	0.0	0	0	0	0	0
S	2	1	1	0.0	0	0	0	0	0
S	6	5	1	1.0	0	0	0	0	0
S	3	1	2	0.0	0	0	0	0	0
13/13	30	14	16	1.0	7	0	0	0	0
13/13	30	14	16	1.0	7	0	0	0	0
107/105	269	192	77	16.5	-	1	1	14	0

S = Started

P = Played

blank space indicates not on roster

DEFENSIVE COACHES FILM NOT UPDATED AFTER MONDAY NIGHT GAME

*-Poe has scored 2 rushing TDs and 1 passing TD in his career

CAROLINA PANTHERS - 2018 DEFENSE - PAGE 5

						25	REID				
			Т	ACKLE	S						
	W/L	P/S	TOTAL	SOLO	ASST	SCKS	QBP	FR	FF	PD	TD
09-09 DALLAS	W										
09-16 at Atlanta	L										
09-23 CINCINNATI	W										
10-07 NEW YORK GIANTS	W	S	3	3	0	0.0	0	0	0	0	0
10-14 at Washington	L	S	7	7	0	0.0	0	0	0	0	0
10-21 at Philadelphia	W	S	8	7	1	0.0	0	0	0	0	0
10-28 BALTIMORE	W	S	9	8	1	1.0	0	0	0	0	0
11-04 TAMPA BAY	W	S	3	3	0	0.0	1	0	0	0	0
11-08 at Pittsburgh	L	S	7	6	1	0.0	0	0	0	0	0
11-18 at Detroit	L	S	6	6	0	0.0	1	0	0	1	0
11-25 SEATTLE	L	S	9	9	0	0.0	0	0	0	0	0
12-2 at Tampa Bay	L	S	5	4	1	0.0	0	0	0	2	0
12-9 at Cleveland	L	S	5	4	1	0.0	0	0	0	0	0
12-17 NEW ORLEANS											
2018 TOTALS		10/10	62	57	5	1.0	2	0	0	3	0
PANTHERS TOTALS		10/10	62	57	5	1.0	2	0	0	3	0
CAREER TOTALS		80/79	364	302	62	2.0	-	3	2	37	0

TACKLES P/S TOTAL SOLO ASST SCKS QBP FR FF PD S 5 3 2 0.0 0 0 0 0 0 S 2 2 0 0.0 0 <t< th=""><th></th><th></th><th></th><th></th><th>21 \$</th><th>SEARC</th><th>Y</th><th></th><th></th><th></th></t<>					21 \$	SEARC	Y			
S 5 3 2 0.0 0		1	TACKLE	s						
S 2 2 0 0.0 0	P/S	TOTAL	SOLO	ASST	SCKS	QBP	FR	FF	PD	TD
INACTIVE INJURED RESERVE	S	5	3	2	0.0	0	0	0	0	0
INJURED RESERVE INJURED RESERVE INJURED RESERVE INJURED RESERVE INJURED RESERVE INJURED RESERVE INJURED RESERVE INJURED RESERVE INJURED RESERVE INJURED RESERVE	S	2	2	0	0.0	0	0	0	0	0
INJURED RESERVE INJURED RESERVE INJURED RESERVE INJURED RESERVE INJURED RESERVE INJURED RESERVE INJURED RESERVE INJURED RESERVE INJURED RESERVE					IN	ACTIVE				
INJURED RESERVE INJURED RESERVE INJURED RESERVE INJURED RESERVE INJURED RESERVE INJURED RESERVE INJURED RESERVE INJURED RESERVE					INJURE	D RES	ERVE			
INJURED RESERVE INJURED RESERVE INJURED RESERVE INJURED RESERVE INJURED RESERVE INJURED RESERVE INJURED RESERVE					INJURE	D RES	ERVE			
INJURED RESERVE INJURED RESERVE INJURED RESERVE INJURED RESERVE INJURED RESERVE INJURED RESERVE					INJURE	D RES	ERVE			
INJURED RESERVE INJURED RESERVE INJURED RESERVE INJURED RESERVE INJURED RESERVE					INJURE	D RES	ERVE			
INJURED RESERVE INJURED RESERVE INJURED RESERVE										
INJURED RESERVE INJURED RESERVE										
INJURED RESERVE										
		-								
			1		INJURE	D RES	ERVE			
2/2 7 5 2 0.0 0 0 0	2/2	7	-	2	0.0	0	0	0	0	0
2/2 7 5 2 0.0 0 0 0 0			-	_		-	-	-	-	0
<u>2/2</u> 7 5 2 0.0 0 0 0 0 109/58 326 225 96 4.5 - 3 3 28	_,_		-	_	0.0	-	-	-	-	2

					99	SHOR	Т			
		Т	ACKLE	S						
	P/S	TOTAL	SOLO	ASST	SCKS	QBP	FR	FF	PD	TD
	S	2	2	0	2.0	0	0	0	0	0
	S	4	2	2	0.0	0	0	1	0	0
	S	4	3	1	0.0	0	0	0	0	0
ſ	S	2	1	1	0.0	0	0	0	0	0
ſ	S	3	1	2	0.0	4	0	0	0	0
	S	6	4	2	0.0	0	0	0	0	0
ſ	S	1	1	0	0.0	4	0	0	0	0
ſ	S	6	4	2	0.0	2	0	0	0	0
ſ	S	3	2	1	0.0	1	0	0	0	0
ſ	S	3	2	1	0.0	2	0	0	0	0
	S	6	6	0	0.0	3	0	0	0	0
	S	5	5	0	0.0	0	0	0	0	0
	S	1	1	0	0.0	3	0	0	0	0
	13/13	46	34	12	2.0	19	0	1	0	0
	93/90	275	204	71	31.5	136	6	9	14	0
Γ	93/90	275	204	71	31.5	136	6	9	14	0

						57	SMITH	ł			
			Т	ACKLE	S						
	W/L	P/S	TOTAL	SOLO	ASST	SCKS	QBP	FR	FF	PD	TD
09-09 DALLAS	W					INA	CTIVE	-			
09-16 at Atlanta	L					INA	CTIVE	-			
09-23 CINCINNATI	W					INA	CTIVE	-			
10-07 NEW YORK GIANTS	W	Р	0	0	0	0.0	0	0	0	0	0
10-14 at Washington	L					INA	CTIVE	-			
10-21 at Philadelphia	W					INA	CTIVE	-			
10-28 BALTIMORE	W					INA	CTIVE	-			
11-04 TAMPA BAY	W										
11-08 at Pittsburgh	L		INACTIVE								
11-18 at Detroit	L		INACTIVE								
11-25 SEATTLE	L					INA	CTIVE	-			
12-2 at Tampa Bay	L					INA	CTIVE				
12-9 at Cleveland	L					INA	CTIVE				
12-17 NEW ORLEANS											
2018 TOTALS		1/0	0	0	0	0.0	0	0	0	0	0
PANTHERS TOTALS		1/0	0	0	0	0.0	0	0	0	0	0
CAREER TOTALS		1/0	0	0	0	0.0	0	0	0	0	0

				54 TH	IOMPS	ON			
	1	ACKLE	S						
P/S	TOTAL	SOLO	ASST	SCKS	QBP	FR	FF	PD	TD
S	9	5	4	1.0	0	0	0	0	0
S	5	2	3	0.0	2	0	0	0	0
S	8	6	2	0.0	2	0	0	0	0
S	4	2	2	0.0	0	0	0	0	0
S	5	4	1	1.0	0	0	0	0	0
S	9	9	0	0.0	0	0	0	0	0
S	13	7	6	0.0	0	0	0	0	0
Р	3	2	1	0.0	2	0	0	0	0
Р	3	2	1	0.0	1	0	0	0	0
Р	6	3	3	0.0	0	0	0	0	0
S	7	4	3	1.0	0	0	1	0	0
Р	6	4	2	0.0	1	0	0	1	0
Р	1	1	0	0	1	0	0	0	0
13/10	79	51	28	3.0	9	0	1	1	0
55/45	285	205	80	6.0	21	2	1	9	1
55/45	285	205	80	6.0	21	2	1	9	1

DEFENSIVE COACHES FILM NOT UPDATED AFTER MONDAY NIGHT

CAROLINA PANTHERS - 2018 STARTERS

						Game	-By-Game Offensive	Starters				
	W/L	WR	LT	LG	С	RG	RT	TE	WR/TE	QB	WR/RB/FB/TE	RB
09-09 DALLAS	W	17 Funchess	72 Moton	73 Van Roten	67 R. Kalil	70 Turner	60 Williams	88 Olsen	11 Smith	1 Newton	13 Wright	22 McCaffrey
09-16 at Atlanta	L	17 Funchess	74 Clark	73 Van Roten	67 R. Kalil	69 Larsen	72 Moton	80 Thomas	11 Smith	1 Newton	20 Anderson	22 McCaffrey
09-23 CINCINNATI	W	17 Funchess	74 Clark	73 Van Roten	67 R. Kalil	69 Larsen	72 Moton	80 Thomas	11 Smith	1 Newton	13 Wright	22 McCaffrey
10-07 NEW YORK GIANTS	W	17 Funchess	74 Clark	73 Van Roten	67 R. Kalil	70 Turner	72 Moton	80 Thomas	82 Manhertz	1 Newton	40 Armah	22 McCaffrey
10-14 at Washington	L	17 Funchess	74 Clark	73 Van Roten	67 R. Kalil	70 Turner	72 Moton	88 Olsen	11 Smith	1 Newton	13 Wright	22 McCaffrey
10-21 at Philadelphia	W	17 Funchess	74 Clark	73 Van Roten	67 R. Kalil	70 Turner	72 Moton	88 Olsen	11 Smith	1 Newton	13 Wright	22 McCaffrey
10-28 BALTIMORE	W	17 Funchess	74 Clark	73 Van Roten	67 R. Kalil	70 Turner	72 Moton	88 Olsen	12 Moore	1 Newton	10 Samuel	22 McCaffrey
11-04 TAMPA BAY	W	17 Funchess	74 Clark	73 Van Roten	67 R. Kalil	70 Turner	72 Moton	88 Olsen	12 Moore	1 Newton	10 Samuel	22 McCaffrey
11-08 at Pittsburgh	L	17 Funchess	74 Clark	73 Van Roten	67 R. Kalil	70 Turner	72 Moton	88 Olsen	12 Moore	1 Newton	82 Manhertz	22 McCaffrey
11-18 at Detroit	L	17 Funchess	74 Clark	73 Van Roten	67 R. Kalil	70 Turner	72 Moton	88 Olsen	12 Moore	1 Newton	13 Wright	22 McCaffrey
11-25 SEATTLE	L	12 Moore	74 Clark	73 Van Roten	67 R. Kalil	70 Turner	72 Moton	88 Olsen	11 Smith	1 Newton	10 Samuel	22 McCaffrey
12-2 at Tampa Bay	L	17 Funchess	74 Clark	73 Van Roten	67 R. Kalil	70 Turner	72 Moton	88 Olsen	12 Moore	1 Newton	10 Samuel	22 McCaffrey
12-9 at Cleveland	L	17 Funchess	74 Clark	73 Van Roten	67 R. Kalil	70 Turner	72 Moton	80 Thomas	12 Moore	1 Newton	10 Samuel	22 McCaffrey
12-17 NEW ORLEANS	L	13 Wright	71 Newhouse	73 Van Roten	67 R. Kalil	70 Turner	72 Moton	80 Thomas	12 Moore	1 Newton	10 Samuel	22 McCaffrey

						Game-	By-Game Defensive	e Starters				
	W/L	DE	DT	DT	DE	SLB/DB	MLB	WLB/DB	LCB	RCB	SS	FS
)9-09 DALLAS	W	97 Addison	99 Short	95 Poe	96 Horton	54 Thompson	59 Kuechly	55 Mayo	24 Bradberry	26 Jackson	21 Searcy	29 Adams
)9-16 at Atlanta	L	97 Addison	99 Short	95 Poe	96 Horton	54 Thompson	59 Kuechly	55 Mayo	24 Bradberry	26 Jackson	21 Searcy	29 Adam
9-23 CINCINNATI	W	97 Addison	99 Short	95 Poe	96 Horton	54 Thompson	59 Kuechly	41 Munnerlyn	24 Bradberry	26 Jackson	42 Jones	29 Adam
10-07 NEW YORK GIANTS	w	97 Addison	99 Short	95 Poe	90 Peppers	54 Thompson	59 Kuechly	55 Mayo	24 Bradberry	26 Jackson	25 Reid	29 Adams
0-14 at Washington	L	97 Addison	99 Short	95 Poe	90 Peppers	54 Thompson	59 Kuechly	58 Davis	24 Bradberry	26 Jackson	25 Reid	29 Adam
10-21 at Philadelphia	W	97 Addison	99 Short	95 Poe	90 Peppers	54 Thompson	59 Kuechly	58 Davis	24 Bradberry	26 Jackson	25 Reid	29 Adam
0-28 BALTIMORE	W	97 Addison	99 Short	95 Poe	90 Peppers	54 Thompson	59 Kuechly	58 Davis	24 Bradberry	26 Jackson	25 Reid	29 Adam
11-04 TAMPA BAY	W	97 Addison	99 Short	95 Poe	90 Peppers	41 Munnerlyn	59 Kuechly	58 Davis	24 Bradberry	26 Jackson	25 Reid	29 Adam
1-08 at Pittsburgh	L	97 Addison	99 Short	95 Poe	90 Peppers	41 Munnerlyn	59 Kuechly	58 Davis	24 Bradberry	26 Jackson	25 Reid	29 Adam
1-18 at Detroit	L	97 Addison	99 Short	95 Poe	90 Peppers	54 Thompson	59 Kuechly	58 Davis	24 Bradberry	26 Jackson	25 Reid	29 Adam
11-25 SEATTLE	L	97 Addison	99 Short	95 Poe	90 Peppers	54 Thompson	59 Kuechly	58 Davis	24 Bradberry	26 Jackson	25 Reid	29 Adam
2-2 at Tampa Bay	L	97 Addison	99 Short	95 Poe	96 Horton	41 Munnerlyn	59 Kuechly	58 Davis	24 Bradberry	26 Jackson	25 Reid	29 Adam
2-9 at Cleveland	L	97 Addison	99 Short	95 Poe	96 Horton	54 Thompson	59 Kuechly	58 Davis	24 Bradberry	26 Jackson	25 Reid	29 Adam
2-17 NEW ORLEANS	L	97 Addison	99 Short	95 Poe	96 Horton	54 Thompson	59 Kuechly	58 Davis	24 Bradberry	26 Jackson	25 Reid	29 Adam

Carolina Panthers - Participation Chart - PAGE 1

 GP = Games Played
 psi = Practice Squad Injured

 GS = Games Started
 PUP = physically unable to perform

ps = Practice Squad

EXE = roster exemption

DNP = Did Not Play

INA = Inactive

IR = Injured Reserve SUS = suspended

					17												Totals
					3IAN 12				د						ans		
	DALLAS	Atlanta	CINCINNA	NEWYORK	Nashington	Philadelphi	BALTIMO	RE TANPA	Pittsburgh	Dettoit	SEATIL	rampa Be	develant	NEWORI	EANS	Nen Ore	هر GP/GS/DNP/INA
Adams, Mike	FS	FS	FS	FS	FS	FS	FS	FS	FS	FS	FS	FS	FS	FS			14/14/0/0
Addison, Mario	DE	DE	DE	DE	DE	DE	DE	DE	DE	DE	DE	DE	DE	DE			14/14/0/0
Allen, Kyle	ps							ps	ps	ps	ps	ps	ps	ps			0/0/0/0
Anderson, C.J.	Р	RB	Р	Р	Р	Р	Р	Р	Р								9/1/0/0
Anderson, Kiante	psi																0/0/0/0
Armah, Alex	Р	Р	Р	S	Р	Р	Р	Р	Р	Р	Р	Р	Р	Р			14/1/0/0
Artis-Payne, Cameron	INA	Р	Р	INA	INA	INA	INA	INA	INA	Р	Р	Р	Р	Р			7/0/0/7
Barner, Kenjon										INA	INA	Р	Р	Р			3/0/0/2
Bonnafon, Reggie	ps	ps	ps	ps	ps	ps	ps	ps	ps	ps	ps	ps	ps	ps			0/0/0/0
Bradberry, James	CB	CB	CB	CB	CB	CB	CB	CB	CB	CB	CB	CB	CB	CB			14/14/0/0
Butler, Vernon	Р	Р	Р	Р	Р	Р	Р	Р	Р	Р	Р	INA	INA	Р			12/0/0/2
Byrd, Damiere	Р	INA	INA	Р	INA	Р	Р	Р	Р	Р	Р	IR	IR	IR			8/0/0/3
Cadet, Travaris						<u> </u>				INA	INA	INA	INA	INA			0/0/0/5
Carter, Jermaine	Р	Р	Р	Р	Р	Р	Р	Р	Р	Р	Р	Р	Р	Р			14/0/0/0
Catanzaro, Chandler													Р	Р			2/0/0/0
Clark, Chris		LT	LT	LT	LT	LT	LT	LT	LT	LT	LT	LT	LT	Р			13/12/0/0
Cockrell, Ross	IR	IR	IR	IR	IR	IR	IR	IR	IR	IR	IR	IR	IR	IR			0/0/0/0
Cook, Connor	ps	ps	ps	ps				_		_	_	_	_	_			0/0/0/0
Cox Jr., Bryan	P	INA	P	INA	INA	INA	P	P	INA	P	P	P	P	P			9/0/0/5
Davis, Thomas	SUS	SUS	SUS	SUS	WLB	WLB	WLB	WLB	WLB	WLB	WLB	WLB	WLB	WLB			10/10/0/0
Doss, Lorenzo	INA P	P	INA	ps	ps	ps	ps	ps P	ps	ps P	ps	P P	INA	INA			2/0/0/4
Elder, Corn		P	P	INA	INA	INA	P		P		P		P	P			11/0/0/3
Frazier, Mose	ps	ps	ps	ps WD	ps	ps	ps	ps	ps	ps	ps	ps	INA	INA P			0/0/0/2
Funchess, Devin Gano, Graham	WR P	WR P	WR P	WR P	WR P	WR P	WR P	WR P	WR P	WR P	INA P	WR P	WR INA	INA			13/12/0/1 12/0/0/2
Gaulden. Rashaan	P	Р	P	P	Р	P	INA	P	P	P	P	P	P	P			13/0/0/1
Hawkins, Josh	ps	ps	P	P	P	P	P	INA	INA								5/0/0/2
Haynes, Marquis	INA	P3	INA	INA	INA	INA	INA	INA	INA	Р	Р	INA	INA	INA			3/0/0/2
Hearn, Taylor	ps	ps	ps	ps	ps	ps	ps	ps	ps	ps	ps	ps	P	P			2/0/0/0
Heinicke, Taylor	DNP	DNP	DNP	DNP	DNP	DNP	P	DNP	P	р <u>з</u> Р	DNP	P	P	DNP			5/0/9/0
Hood, Elijah	IR	IR	IR	IR	IR	IR	IR	IR	IR	IR	IR	IR	IR	IR			0/0/0/0
Horton, Wes	DE	DE	DE	P	P	P	P	P	P	P	P	DE	DE	DE			14/6/0/0
Jackson, Donte	CB	CB	CB	CB	CB	CB	CB	CB	CB	CB	CB	CB	CB	CB			14/14/0/0
Jacobs, Ben	P	P	P	P	P	P	P	P	P	P	P	P	P	P			14/0/0/0
Jansen, J.J.	Р	Р	Р	Р	Р	Р	Р	Р	Р	Р	Р	Р	Р	Р			14/0/0/0
Johnson, Dorian	ps	ps	ps	ps	ps	ps	ps	ps	ps	ps	ps	ps	ps	ps			0/0/0/0
Jones, Colin	P	P	SS	P	P	P	P	P	P	P	P	P	P	P			14/1/0/0
Kalil, Matt	IR	IR	IR	IR	IR	IR	IR	IR	IR	IR	IR	IR	IR	IR			0/0/0/0
Kalil, Ryan	С	С	С	С	С	С	С	С	С	С	С	С	С	СВ			14/14/0/0
Kuechly, Luke	MLB	MLB	MLB	MLB	MLB	MLB	MLB	MLB	MLB	MLB	MLB	MLB	MLB	MLB			14/14/0/0
Larsen, Tyler	Р	RG	RG	Р	Р	Р	Р	Р	Р	Р	Р	Р	Р	Р			14/2/0/0
Love, Kyle	Р	Р	Р	Р	Р	Р	Р	Р	Р	Р	Р	Р	Р	Р			14/0/0/0
Luke, Cole	ps	ps	ps	ps	ps	ps	ps	ps	ps	ps	ps	ps	ps	ps			0/0/0/0
Mahon, Brendan	INA	P	P	INA	INA	INA	INA	INA	INA	INA	INA	INA	IR	IR			2/0/0/10
Manhertz, Chris Mayo, David	P WLB	P WLB	P P	TE WLB	P P	P P	P P	P P	TE P	P P	P P	P	P P	P P		-	14/2/0/0 14/3/0/0
Mayo, David McCaffrey, Christian	RB	RB	RB	RB	RB	RB	RB	RB	RB	RB	RB	RB	RB	RB			14/14/0/0
Moore, DJ	P	P	P	P	P	P	WR	WR	WR	WR	WR	WR	WR	WR		-	14/7/0/0
Moton, Taylor	LT	RT	RT	RT	RT	RT	RT	RT	RT	RT	RT	RT	RT	RT			14/14/0/0
Munnerlyn, Captain	Р	Р	DB	Р	Р	Р	Р	DB	DB	Р	Р	DB	Р	Р			14/4/0/0
Newhouse, Marshall				DNP	DNP	Р	Р	Р	Р	Р	Р	Р	Р	LT			9/1/2/0
Newton, Cam	QB	QB	QB	QB	QB	QB	QB	QB	QB	QB	QB	QB	QB	QB			14/14/0/0
Norris, Jared	Р	Р	Р	INA	IR	IR	IR	IR	IR	IR	IR	IR	IR	IR			3/0/0/1

INA = Inactive	ps = Practice Squad	Carolina Panthers - Participation Chart - PAGE 2	
GP = Games Played GS = Games Started	psi = Practice Squad Injured PUP = physically unable to perform		
DNP = Did Not Play	EXE = roster exemption		
IR = Injured Reserve	SUS = suspended		
	a stati	APP and a set of a se	Totals

b b<					л a	t GIL	、 、、	10	R ^{EF}	rt .				Δ.		EAN		n ⁵
Worldi, Fabrillock ps ps <th></th> <th>OALLAS</th> <th>Atlanta</th> <th>CINCINN</th> <th>NEW YOL</th> <th>. washingto</th> <th>philadelf</th> <th>BALTIM</th> <th>TAMPAE</th> <th>oitsburgh</th> <th>Detroit</th> <th>SEATTLE</th> <th>Tampa Be</th> <th>., Clevelan</th> <th>» NEW ORI</th> <th>ATLANTI</th> <th>NewOrles</th> <th>GP/GS/DNP/INA</th>		OALLAS	Atlanta	CINCINN	NEW YOL	. washingto	philadelf	BALTIM	TAMPAE	oitsburgh	Detroit	SEATTLE	Tampa Be	., Clevelan	» NEW ORI	ATLANTI	NewOrles	GP/GS/DNP/INA
Obada, Ele INA	Norton, Kendrick		ps	ps	ps	ps	ps	ps	ps	ps	ps	ps	ps	ps		Г` П	È	0/0/0/0
Olsen, Greg TE INA INA INA TE TR IR	Obada, Efe	INA	INA								INA	1			INA			9/0/0/5
Palardy, Michael P DE DT				INA	INA	TE	TE	TE	TE	TE		1	TE	IR				
Parma, Damian IR	-																	
Peppers, Julius P P P DE DT		IR		IR	IR	IR	IR	IR	IR	IR	IR	IR	IR	IR				
Poe. Dontari DT						1												
Reid, Eric V V SS III IR		DT	DT	DT	DT	DT	DT	DT	DT	DT	DT	DT	DT	DT	DT			
Robinson, Corey P P DNP Image: Constraint of the state of the																		
Ross, Fred IR		Р	Р	DNP														
Samuel, Curtis INA INA INA INA P P P WR WR P P WR MR 11/6/0/3 Segrour, Kevon IR																		
Searcy, Da'Norris SS SS IR		-			Р	Р	Р	WR	WR	Р	Р	WR	WR	WR	WR			
Seymur, KevonIRIIIIShort, KawannDTIIII4/14/00Silatolu, AminiPPPPPINAIN					IR	IR	IR			IR	IR							
Short, KawannDT <td></td> <td></td> <td></td> <td></td> <td></td> <td>1</td> <td></td>						1												
Silablu, AminiPPPPPINAI		-		1														
Smith, AndreINAINAINAPINA <td></td> <td>1</td> <td></td> <td></td> <td></td> <td></td> <td></td> <td></td>												1						
Sinth, TorreyWRWRWRPWRINAINAINAINAINAINAINAWRPPDNPMRMRSouthward, Dezmenps	-																	
Southward, Dezmenps						1												
Thomas, IanPTETETETEPPPPPPPPTETETE13/6/0/Thompson, ShaqSLBSLBSLBSLBSLBSLBSLBSLBSLBSLBSLBSLBSLBSLB14/11/0/Turner, TraiRGINAINARGRGRGRGRGRGRGRGRGRGRGRGRGRGRG12/12/0/Van Roten, GregLGLGLGLGLGLGLGLGLGLGLG14/14/0/Vander Laan, Jasonpspspspspspspspspspspsps0/0/0/0White, DeAndrewpspspspspspspspspspsps0/0/0/0Whitaker, FozzyIRIII	· · · · · · · · · · · · · · · · · · ·		WIN	Wh					INA	INA	INA	WIN	F	г	DINF			
Thompson, Shaq SLB			TE	тг	1				P	Р	Р	Р	Р	тг	TE			
Turner, Trai RG INA INA RG LG LG <thlg< th=""> LG <thlg< th=""></thlg<></thlg<>						1												
Van Roten, Greg LG LG <thlg< th=""> LG LG</thlg<>																-		
Vander Laan, Jason ps ps <td></td>																		
White, DeAndrew ps	-																	
Whitaker, Fozzy IR		ps			ps	ps	ps	ps	ps	ps	ps	ps	ps					
Williams, Daryl RT IR 1/1/0/0																		
	-	-																
Winght, Janus WR P WR VR VR VR VR P P WR P P P WR P 1111 <t< td=""><td>· · · · · · · · · · · · · · · · · · ·</td><td></td><td></td><td></td><td></td><td></td><td></td><td></td><td></td><td></td><td></td><td></td><td></td><td></td><td></td><td></td><td></td><td></td></t<>	· · · · · · · · · · · · · · · · · · ·																	
Image: series of the series	Wright, Jarius	WR	P	WR	P	WR	WR	P	P	P	WR	P	P	P	WR			14/6/0/0
Image: Problem Imade: Problem Image: Problem Image: Proble																		
Image: Problem information of the state																		
Image: Problem index inde																		
Image: state in the state interview of the state in																		
Image: Problem interview Image: Problem																		
Image: Problem index into the symbol interval into the symbol into the symbol																		
Image: Sector of the sector																		
Image: Sector of the sector																		
Image: state in the state interval of the state i																		
Image: state in the state interview of the state in																		
Image: state in the state interval of the state i																		
Image: state in the state interview of the state in																		
Image: state of the state o																		
Image: state in the state interview of the state interview o																		
Image: state in the state interview of the state interview o																		
Image: state of the state																		
Image: state of the state																		
Image: Second system Image: Second system <td< td=""><td></td><td></td><td></td><td></td><td></td><td></td><td></td><td></td><td></td><td></td><td></td><td></td><td></td><td></td><td></td><td></td><td></td><td></td></td<>																		
Image: Second																		1
					1		1							1				1
									1	İ			İ		İ			1
		1	1	1	1	1	1		1	1		1	1	1	1	1	1	1
																		1
																		1
																		1

2018 SEASON SCORING PLAYS - CAROLINA PANTHERS

NFL

Date	Opponent	Scoring Play	Yards	Quarter	Conversion
9/9/18	DALLAS	C. Newton run	4	2	G. Gano kick
(W, 16-8)		G. Gano Field Goal	27	2	
		A. Armah run	1	4	Conversion failed
9/16/18	at Atlanta	G. Gano Field Goal	54	1	
(L, 24-31)		J. Wright pass from C.Newton	5	2	G. Gano kick
		T. Smith pass from C.Newton	3	4	G. Gano kick
		D. Moore pass from C. Newton	51	4	G. Gano kick
9/23/18	CINCINNATI	C. Newton run	2	1	G. Gano kick
(W, 31-21)		D. Funchess pass from C. Newton	4	2	G. Gano kick
		C. Anderson pass from C. Newton	24	2	G. Gano kick
		C. Newton run	5	3	G. Gano kick
		G. Gano Field Goal	40	4	
10/7/18	NEW YORK GIANTS	C. Samuel pass from C. Newton	25	1	G. Gano kick
(W, 33-31)		C. Jones fumble recovery	0	2	G. Gano kick
		G. Gano Field Goal	47	2	
		G. Gano Field Goal	47	2	
		C. McCaffrey pass from C. Newton	18	4	G. Gano kick
		G. Gano Field Goal	39	4	
		G. Gano Field Goal	63	4	
10/14/18	at Washington	D. Funchess pass from C. Newton	23	2	G. Gano kick failed
(L, 23-17)		G. Gano Field Goal	32	3	
		T. Smith pass from C. Newton	3	4	C. Newton pass to T. Smith
10/21/18	at Philadelphia	C. Samuel run	14	4	G. Gano kick failed
(W, 21-17)		D. Funchess pass from C. Newton	18	4	C. Newton pass to J. Wright
		G. Olsen pass from C. Newton	1	4	G. Gano kick
10/28/18	BALTIMORE	C. McCaffrey run	11	1	G. Gano kick
(W, 36-21)		G. Olsen pass from C. Newton	11	2	G. Gano kick
		C. McCaffrey pass from C. Newton	6	2	G. Gano kick
		G. Gano Field Goal	54	2	
	1	G. Gano Field Goal	44	3	1
		C. Newton run	12	4	Conversion failed
		G. Gano Field Goal	30	4	

11/4/18	TAMPA BAY	A. Armah	1	1	G. Gano kick
(W, 42-28)		C. McCaffrey run	3	1	G. Gano kick
		C. Samuel run	33	2	G. Gano kick
		C. McCaffrey run	1	2	G. Gano kick
		G. Olsen pass from C. Newton	17	2	G. Gano kick
		C. Samuel pass from C. Newton	19	4	G. Gano kick
11/8/18	at Pittsburgh	C. McCaffrey pass from C. Newton	20	1	G. Gano kick
(L, 52-21)		C. McCaffrey pass from C. Newton	25	2	G. Gano kick
		C. McCaffrey run	1	4	G. Gano kick
11/18/18	at Detroit	G. Olsen pass from C. Newton	1	1	G. Gano kick
(L,20-19)		C. Samuel pass from C. Newton	12	4	Kick failed
		D. Moore pass from C. Newton	8	4	Conversion failed
11/25/18	SEATTLE	G. Gano Field Goal	26	1	
(L, 30-27)		C. Samuel pass from C.Newton	7	2	G. Gano kick
		G. Gano Field Goal	25	2	
		C. McCaffrey run	1	3	G. Gano kick
		C. McCaffrey pass from C. Newton	2	4	G. Gano kick
12/2/18	at Tampa Bay	C. McCaffrey pass from C. Newton	8	1	G. Gano kick
(L, 24-17)		G. Gano Field Goal	37	3	
		D. Funchess pass from C. Newton	10	3	G. Gano kick
12/9/18	at Cleveland	C. McCaffrey run	4	1	C. Catanzaro kick
(L, 26-20)		C. McCaffrey run	1	2	C. Catanzaro kick
		C. Catanzaro Field Goal	30	2	
		C. Catanzaro Field Goal	34	3	
12/17/18	NEW ORLEANS	C. Manhertz pass from C. McCaffrey	50	1	C. Catanzaro kick
(L, 12-9)		D. Jackson defensive two point conversion	-	4	

2018 SEASON SCORING PLAYS - OPPONENTS

NFL

Date	Opponent	Scoring Play	Yards	Quarter	Conversion
9/9/18	DALLAS	E. Elliott run	4	4	D. Prescott run
(W, 16-8)					
9/16/18	at Atlanta	M. Bryant Field Goal	44	1	
(L, 24-31)		C. Ridley pass from M.Ryan	11	2	M. Bryant kick
		A. Hooper pass from M.Ryan	8	2	M. Bryant kick
		M. Ryan run	1	3	M. Bryant kick
		M. Ryan run	8	4	M. Bryant kick
9/23/18	CINCINNATI	G. Bernard run	1	1	R. Bullock kick
(W, 31-21)		C. Uzomah pass from A. Dalton	1	2	R. Bullock kick
		T. Boyd pass from A. Dalton	27	3	R. Bullock kick
10/7/18	NEW YORK GIANTS	A. Rosas Field Goal	42	1	
(W, 33-31)		S. Barkley pass from E. Manning	57	2	A. Rosas kick
		A. Rosas Field Goal	53	2	
		A. Rosas Field Goal	36	3	
		0. Beckham pass from E. Manning	33	4	E. Manning pass to R. Ellison
		S. Barkley pass from E. Manning	15	4	A. Rosas kick
10/14/18	at Washington	V. Davis pass from A. Smith	22	1	D. Hopkins kick
(L, 23-17)		P. Richardson pass from A. Smith	2	1	D. Hopkins kick
		D. Hopkins Field Goal	49	2	
		D. Hopkins Field Goal	56	4	
		D. Hopkins Field Goal	29	4	
10/21/18	at Philadelphia	A. Jeffrey pass from C. Wentz	11	2	J. Elliott kick
(W, 21-17)		J. Elliott Field Goal	46	2	
		D. Goedert pass from C. Wentz	1	3	J. Elliott kick
10/28/18	BALTIMORE	A. Collins run	14	1	J. Tucker Kick
(W, 36-21)		J. Allen pass from J. Flacco	9	3	J. Tucker kick
		H. Hurst pass from L. Jackson	4	4	J. Tucker kick
11/4/18	TAMPA BAY	0. Howard pass from R. Fitzpatrick	4	2	C. Catanzaro kick
(W, 42-28)		0. Howard pass from R. Fitzpatrick	3	2	C. Catanzaro kick

		A. Humphries pass from R. Fitzpatrick	5	3	C. Catanzaro kick
		A. Humphries pass from R. Fitzpatrick	30	4	C. Catanzaro kick
11/8/18	at Pittsburgh	J. Smith-Schuster pass from B. Roethlisberger	75	1	C. Boswell kick
L, (52-21)		V. Williams interception return	17	1	C. Boswell kick
		J. Conner run	2	1	C. Boswell kick
		C. Boswell Field Goal	50	2	
		A. Brown pass from B. Roethlisberger	53	2	C. Boswell kick
		V. McDonald pass from B. Roethlisberger	12	3	C. Boswell kick
		J. James pass from B. Roethlisberger	8	3	C. Boswell kick
		J. Samuels pass from B. Roethlisberger	6	4	C. Boswell kick
11/18/18	at Detroit	K. Johnson run	8	1	M. Prater kick
L, (20-19)		M. Prater Field Goal	54	2	
		M. Prater Field Goal	32	3	
		K. Golladay pass from M. Stafford	19	4	M. Prater kick
11/25/18	SEATTLE	S. Janikowski Field goal	33	2	
L, (30-27)		C. Carson run	1	2	S. Janikowski kicl
		T. Lockett pass from R. Wilson	12	3	S. Janikowski kicl
		S. Janikowski Field goal	30	4	
		D. Moore pass from R. Wilson	35	4	S. Janikowski kicl
		S. Janikowski Field goal	31	4	
12/2/18	at Tampa Bay	A. Humphries pass from J. Winston	3	1	C. Santos kick
L, (24-17)		C. Santos Field Goal	35	1	
		C. Godwin pass from J. Winston	13	2	C. Santos kick
		P. Barber run	1	3	C. Santos kick
12/9/18	at Cleveland	J. Landry run	3	1	G. Joseph kick
(L, 26-20)		J. Landry pass from B. Mayfield	51	2	G. Joseph kick
		G. Joseph Field Goal	49	2	
		N. Chubb Run	4	4	PAT failed
		G. Joseph Field Goal	41	4	
12/17/18	NEW ORLEANS	W. Lutz Field Goal	46	1	
(L, 12-9)		W. Lutz Field Goal	24	2	
		A. Kamara run	16	4	Conversion failed

2018 BIG PASS PLAYS (20+ yards)



Date	W/L	Opponent	Panthers Big Play	Yards	Opponent Big Play	Yards
9/9/18	w	DALLAS	none		none	
9/16/18	L	at Atlanta	C. Newton to T. Smith	26	M. Ryan to C. Ridley	22
			C. Newton to D. Funchess	27	M. Ryan to M. Hall	30
			C. Newton to J. Wright	22	M. Ryan to J. Jones	30
			C. Newton to D. Moore	51	M. Ryan to C. Ridley	22
					M. Ryan to A. Hooper	30
9/23/18	W	CINCINNATI	C. Newton to D. Funchess	27	A. Dalton to T. Boyd	49
			C. Newton to C. Anderson	24	A. Dalton to A Green	31
			C. Newton to D Funchess	20	A. Dalton to T. Boyd	27
					A. Dalton to T. Boyd	23
					A. Dalton to T. Boyd	23
					A. Dalton to T. Eifert	20
10/7/18	W	NEW YORK GIANTS	C. Newton to I. Thomas	27	O. Beckham to S. Barkley	57
			C. Newton to J. Wright	27	E. Manning to R. Shepard	40
			C. Newton to C. Samuel	25	E. Manning to O. Beckham	33
			C. Newton to D. Funchess	21	E. Manning to S. Shepard	28
			C. Newton to D. Moore	20	E. Manning to S. Shepard	26
			C. Newton to D. Moore	20	E. Manning to J. Davis	22
10/14/18	L	at Washington	C. Newton to D. Funchess	23	A. Smith to V. Davis	22
			C. Newton to D. Funchess	22	A. Smith to V. Davis	21
					A. Smith to P. Richardson	21
10/21/18	W	at Philadelphia	C. Newton to T. Smith	35	C. Wentz to A. Jeffery	29
			C. Newton to J. Wright	28	C. Wentz to Z. Ertz	27
			C. Newton to C. McCaffrey	22	C. Wentz to Z. Ertz	22
					C. Wentz to D. Goedert	21
					C. Wentz to A. Jeffery	20
10/28/18	W	BALTIMORE	C. Newton to D. Moore	33	L. Jackson pass to H. Hurst	26
11/4/18	w	TAMPA BAY	C. Newton to C. McCaffrey	32	R. Fitzpatrick to O. Howard	31
			C. Newton to G. Olsen	23	R. Fitzpatrick to A. Humphries	30
			C. Newton to D. Funchess	23	R. Fitzpatrick to C. Godwin	25
			C. Newton to C. McCaffrey	20	R. Fitzpatrick	20

			C. Newton to G. Olsen	20		
11/8/18	L	at Pittsburgh	C. Newton to C. McCaffrey	25	B. Roethlisberger to Smith-Schuster	75
			C. Newton to C. McCaffrey	20	B. Roethlisberger to A. Brown	53
					B. Roethlisberger to A. Brown	33
11/18/18	L	at Detroit	C. Newton to D. Moore	82	M. Stafford to K. Golladay	36
			C. Newton to C. McCaffrey	34	M. Stafford to B. Ellington	21
			C. Newton to D. Moore	29		
			C. Newton to D. Funchess	23		
			C. Newton to J. Wright	21		
11/25/18	L	SEATTLE	C. Newton to C. McCaffrey	38	R. Wilson to D. Moore	54
			C. Newton to D. Moore	28	R. Wilson to T. Lockett	43
			C. Newton to J. Wright	25	R. Wilson to D. Moore	35
			C. Newton to C. McCaffrey	23	R. Wilson to T. Madden	28
					R. Wilson to T. Lockett	27
12/2/18	L	at Tampa Bay	C. Newton to J. Wright	33	J. Winston to C. Godwin	48
			C. Newton to C. Samuel	31	J. Winston to M. Evans	20
			C. Newton to C. Samuel	24		
			C. Newton to I. Thomas	20		
12/9/18	L	at Cleveland	C. Newton to D. Moore	40	B. Mayfield to B. Perriman	66
			T. Heinicke to C. Samuel	33	B. Mayfield to J. Landry	51
			C. Newton to C. Samuel	25	B. Mayfield to D. Njoku	28
			C. Newton to J. Wright	24		
			C. Newton to C. McCaffrey	20		
12/17/18	L	NEW ORLEANS	C. McCaffrey to C. Manhertz	50	D. Brees to B. Watson	28
			C. Newton to C. McCaffrey	22	D. Breese to K. Kirkwood	21
TOTAL			46	LONG 82	47	LONG 75

2018 BIG RUN PLAYS (10+ yards)



Date	W/L	Opponent	Panthers Big Play	Yards	Opponent Big Play	Yards
9/9/18	W	DALLAS	C. Newton	29	E. Elliott	17
			C. Newton	16	E. Elliott	16
			C. Newton	12		
			C. McCaffrey	13		
			C. McCaffrey	15		
9/16/18	L	at Atlanta	C. Anderson	22	T. Coleman	36
			C. Newton	10	T. Coleman	27
			C. Newton	10	I. Smith	13
			C. McCaffrey	11	I. Smith	18
			C. Newton	16	T. Coleman	19
9/23/18	W	CINCINNATI	C. McCaffrey	45	G. Bernard	23
			C. McCaffrey	19	G. Bernard	22
			C. McCaffrey	15	G. Bernard	12
			C. McCaffrey	13		
			C. McCaffrey	11		
			C. McCaffrey	11		
			C. McCaffrey	10		
			C. Newton	12		
10/7/18	W	NEW YORK GIANTS	C. McCaffrey	13	S. Barkley	30
			D. Moore	18	S. Barkley	20
			C. McCaffrey	14		
10/14/18	L	at Washington	D. Moore	18	A. Peterson	19
			C. Newton	15	A. Peterson	12
			C. Newton	13	A. Peterson	10
10/21/18	W	at Philadelphia	J. Wright	34	W. Smallwood	10
			C. McCaffrey	15		
			C. Newton	14		
		1	C. Samuel	14		
			C. Newton	12		
		1	C. Newton	12		
10/28/18	W	BALTIMORE	D. Moore	28	L. Jackson	17
			C. McCaffrey	16	A. Collins	15

			C. McCaffrey	12	A. Collins	14
			C. McCaffrey	12	J. Flacco	13
			C. Newton	12		
			C. McCaffrey	11		
			C. Newton	11		
11/4/18	W	TAMPA BAY	C. McCaffrey	35	P. Barber	18
			C. Samuel	33	J. Rodgers	15
			D. Moore	32	R. Fitzpatrick	10
			C. Newton	12		
11/8/18	L	at Pittsburgh	C. McCaffrey	21	B. Roethlisberger	18
			C. McCaffrey	13	J. Connor	15
			C. McCaffrey	12	J. Smith-Schuster	13
					J. Connor	13
					J. Connor	12
11/18/18	L	at Detroit	C. McCaffrey	10	K. Johnson	24
					K. Johnson	14
					K. Johnson	13
					K. Johnson	12
11/25/18	L	SEATTLE	C. McCaffrey	59	C. Carson	16
			C. McCaffrey	15	C. Carson	15
			C. Newton	26	C. Carson	12
			C. Samuel	25	M. Davis	10
			C. McCaffrey	15		
			C. Newton	12		
			C. Newton	10		
12/2/18	L	at Tampa Bay	C. McCaffrey	53	J. Winston	18
			C. McCaffrey	18	J. Winston	18
			C. Newton	15	P. Barber	17
			C. McCaffrey	13	P. Barber	10
			D. Moore	13		
			C. Newton	11		
			C. McCaffrey	10		

2/9/18	1	at Cleveland	C. MaCoffroy	25	Llandmi	
2/9/10	L	at cieveiallu	C. McCaffrey	25	J. Landry	51
			C. Newton	11	N. Chubb	29
					N. Chubb	13
12/17/18	L	NEW ORLEANS	D. Moore	22	M. Ingram	22
					T. Hill	17
					A. Kamara	16
					A. Kamara	16
OTAL			62	LONG	47	LONG
				53		51

			2018 TAKEAWAYS			
Date	W/L	Opponent	Turnover	Qtr	Returned To	Drive Result
9/9	W	DALLAS	D. Prescott fumble recovered by C. Munnerlyn	4	DAL 14	End of Game
9/16	L	at Atlanta	M. Ryan intercepted by D. Jackson	3	CAR 2	Punt
9/9	W	CINCINNATI	A. Dalton intercepted by D. Jackson	1	CAR 33	Touchdown
			A. Dalton intercepted by E. Obada	3	CIN 26	Touchdown
			A. Dalton intercepted by D. Jackson	4	50	Field Goal
			A. Dalton intercepted by L. Kuechly	4	No return	End of Game
10/7	W	NEW YORK GIANTS	C. Jones recovered muffed punt	2	Touchdown	Touchdown
			E. Manning intercepted by M. Adams	3	CAR 32	Touchdown
			E. Manning intercepted by M. Adams	4	CAR 45	Interception
10/14	L	at Washington	none			
10/21	W	at Philadelphia	C. Wentz fumble recovered by K. Love	4	CAR 22	End of Game
10/28	W	BALTIMORE	A. Collins fumble recovered by V. Butler	2	BLT 12	Touchdown
			J. Flacco intercepted by M. Adams	2	CAR 29	Field Goal
			J. Flacco intercepted by C. Munnerlyn	3	CAR 49	Field Goal
11/4	w	TAMPA BAY	R. Fitzpatrick intercepted by E. Reid	1	TB 39	Touchdown
			R. Fitzpatrick intercepted by D. Jackson	4	CAR 20	End of Game
11/8	L	at Pittsburgh	none			
11/18	L	at Detroit	none			
11/25	L	SEATTLE	none			
12/2	L	at Tampa Bay	P. Barber fumble recovered by L. Kuechly	2	CAR O	Punt
12/9	L	at Cleveland	R. Higgins fumble recovered by T. Davis	1	CLV 17	Touchdown
			J. Landry fumble recovered by T. Davis	3	CLV 32	Punt
12/17	L	NEW ORLEANS	D. Brees intercepted by J. Bradberry	2	NO 42	Interception
			T. Lewis fumble out of endzone, touchback	4	CAR 20	Downs

2018 GIVEAWAYS

Date	W/L	Opponent	Turnover	Qtr	Returned To	Drive Result
9/9	W	DALLAS	C. McCaffrey fumble recovered by D. Ross	1	CAR 10	Punt
9/16	L	at Atlanta	C. Newton intercepted by R. Allen	4	ATL 47	Punt
9/23	W	CINCINNATI	none			
10/7	W	NEW YORK GIANTS	C. Newton intercepted by C. Riley	3	NYG 22	Interception
			C. Newton intercepted by J. Jenkins	4	CAR 34	Touchdown
10/14	L	at Washington	D. Moore fumble recovered by J. Sprinkle	1	CAR 22	Touchdown
			C. Newton intercepted by J. Norman	2	WAS 28	Punt
			D. Moore fumble recovered by M. Foster	2	WAS 33	Field Goal
10/21	W	at Philadelphia	none			
10/28	W	BALTIMORE	none			
11/4	W	TAMPA BAY	none			
11/8	L	At Pittsburgh	C. Newton intercepted by V. Williams	1	Touchdown	Touchdown
			C. Samuel fumble recovered by A.Chickillo	3	CAR 9	Touchdown
11/18	L	at Detroit	C. Newton intercepted by T. Walker	2	DET 47	Punt
11/25	L	SEATTLE	C. Newton intercepted by B. McDougald	3	SEA O	Touchdown
12/2	L	at Tampa Bay	C. Newton intercepted by A. Adams	1	CAR 20	Field Goal
			C. Newton intercepted by J. Elliott	2	CAR 32	Touchdown
			C. Newton intercepted by A. Adams	4	TB 29	Punt
			C. Newton intercepted by A. Adams	4	TB 19	Punt
12/9	L	at Cleveland	C. Newton intercepted by D. Randall	4	CAR 48	Punt
12/17	L	NEW ORLEANS	C. Newton intercepted by E. Apple	2	NO 0	End of Half
			D. Moore fumble recovered by A. Klein	3	NO 16	Touchdown

TURNOVER SUMMARY

Offense Giveaways	18	Opponents Points	55	7 TD	2 FG	5 XP	1 2PT
Defense Takeaways	20	Panthers Points	58	7 TD	3 FG	7 XP	0 2PT
Turnover Differential	+2	Net Points	+3				

NFL

Date/Opponent	Poss	TD	PAT	2PT	FG	Missed FG	INT	Fumble	Downs	Half	Game	Points	TD %	Score %	Pts/ Poss.
9/9 vs. DALLAS	5	2	1	0	1	0	0	1	0	0	1	16	40.0	60.0	3.2
9/16 at Atlanta	2	2	2	0	0	0	0	0	0	0	0	14	100.0	100.0	7.0
9/23 vs. CINCINNATI	3	3	3	0	0	0	0	0	0	0	0	21	100.0	100.0	7.0
10/7 vs. NEW YORK GIANTS	3	1	1	0	1	0	1	0	0	0	0	10	33.0	66.0	3.3
10/14 at Washington	3	1	0	1	1	0	0	0	1	0	0	11	33.0	66.0	3.7
10/21 at Philadelphia	3	3	1	1	0	0	0	0	0	0	0	21	100.0	100.0	7.0
10/28 BALTIMORE	5	4	3	0	1	0	0	0	0	0	0	30	80.0	100.0	6.0
11/4 TAMPA BAY	5	5	5	0	0	0	0	0	0	0	0	35	100.0	100.0	7.0
11/8 Pittsburgh	1	1	1	0	0	0	0	0	0	0	0	7	100.0	100.0	7.0
11/18 at Detroit	4	3	1	0	0	1	0	0	0	0	0	19	75.0	75.0	4.8
11/25 SEATTLE	7	3	3	0	2	0	1	0	1	0	0	27	42.9	71.4	3.9
12/2 at Tampa Bay	3	2	2	0	1	0	0	0	0	0	0	17	66.7	100.0	5.7
12/9 at Cleveland	5	2	2	0	2	0	0	0	1	0	0	20	40.0	80.0	4.0
12/17 New Orleans	1	0	0	0	0	0	1	0	0	0	0	0	0.0	0.0	0.0
Totals	50	32	25	2	9	1	3	1	3	0	1	248	64.0	82.0	5.0

2018 INSIDE THE 20 PRODUCTION - PANTHERS

NFL

2018 INSIDE THE 20 PRODUCTION - OPPONENTS

Date/Opponent	Poss	TD	PAT	2PT	FG	Missed FG	INT	Fumble	Downs	Half	Game	Points	TD %	Score %	Pts/ Poss.
9/9 DALLAS	1	1	0	1	0	0	0	0	0	0	0	8	100.0	100.0	8.0
9/16 at Atlanta	4	4	4	0	0	0	0	0	0	0	0	28	100.0	100.0	7.0
9/23 CINCINNATI	2	2	2	0	0	0	0	0	0	0	0	14	100.0	100.0	7.0
10/7 vs. NEW YORK GIANTS	2	1	1	0	1	0	0	0	0	0	0	10	50.0	100.0	5.0
10/14 at Washington	2	1	1	0	1	0	0	0	0	0	0	10	50.0	100.0	5.0
10/21 at Philadelphia	4	2	2	0	0	1	0	1	0	0	0	17	50.0	50.0	4.3
10/28 BALTIMORE	2	2	2	0	0	0	0	0	0	0	0	14	100.0	100.0	7.0
11/4 TAMPA BAY	3	3	3	0	0	0	0	0	0	0	0	28	100.0	100.0	7.0
11/8 Pittsburgh	4	4	4	0	0	0	0	0	0	0	0	28	100.0	100.0	7.0
11/18 at Detroit	3	2	2	0	1	0	0	0	0	0	0	17	66.7	100.0	5.7
11/25 Seattle	5	2	2	0	3	0	0	0	0	0	0	23	40.0	100.0	4.6
12/2 at Tampa Bay	5	3	3	0	1	0	0	1	0	0	0	24	60.0	80.0	4.8
12/9 at Cleveland	2	2	1	0	0	0	0	0	0	0	0	13	100.0	100.0	6.5
12/17 New Orleans	3	1	0	0	1	0	0	1	0	0	0	9	33.3	66.7	3.0
Totals	42	30	28	1	8	1	0	3	0	0	0	233	71.4	90.5	5.5

2018 BALL POSSESSION AND DRIVE CHART

Dallas Cowboys at Carolina Panthers (09/09/18)

Dallas (29:24) AVERAGE - DAL 21

NO	BEGIN	POSS	PLAYS	YDS	PEN	NET	LAST	RESULT
1	DAL 25	2:40	3	3	-15	-12	DAL 13	Punt
2	DAL 10	4:24	7	40	-5	35	DAL 45	Punt
3	DAL 14	1:43	3	0	0	0	DAL 14	Punt
4	DAL 25	1:43	3	-1	0	-1	DAL 24	Punt
5	DAL 17	2:58	5	19	0	19	DAL 36	Punt
6	DAL 25	0:03	1	-1	0	-1	DAL 25	End of Half
7	DAL 8	3:30	7	46	0	46	CAR 46	Punt
8	DAL 45	3:59	8	36	-10	26	CAR 29	<u>Misse</u> d FG
9	DAL 25	5:21	10	65	10	75	CAR 4	Touchdown
10	DAL 21	2:39	8	31	0	31	CAR 48	Downs
11	DAL 20	0:24	3	-6	0	-6	DAL 23	Fumble

CAROLINA (30:36) AVERAGE - CAR 38

BEGIN	POSS	PLAYS	YDS	PEN	NET	LAST	RESULT
CAR 32	5:44	9	58	5	63	DAL 5	Fumble
CAR 18	3:11	7	45	-10	35	DAL 47	Punt
DAL 35	3:28	7	35	0	35	DAL 4	Touchdown
CAR 30	1:25	3	8	-5	3	CAR 33	Punt
CAR 38	2:41	11	63	-10	53	DAL 9	Field Goal
CAR 25	3:14	5	12	5	17	CAR 42	Punt
CAR 15	1:40	3	5	0	5	CAR 20	Punt
CAR 37	3:25	6	58	5	63	DAL 1	Touchdown
CAR 25	3:59	5	15	-15	0	CAR 25	Punt
CAR 48	0:22	3	0	0	0	CAR 48	Punt
DAL 14	1:27	3	-6	-5	-11	DAL 22	End of Game

Carolina Panthers at Atlanta Falcons (09/16/18)

Carolina (30:18) AVERAGE - CAR 20

NO	BEGIN	POSS	PLAYS	YDS	PEN	NET	LAST	RESULT
1	CAR 25	3:24	7	39	0	39	ATL 36	Field Goal
2	<u>CAR 25</u>	2:31	3	-5	-5	-10	CAR 15	Punt
3	CAR 30	6:28	13	75	-5	70	ATL 5	Touchdown
4	CAR 25	2:28	5	12	-5	7	CAR 32	Punt
5	<u>CAR 18</u>	0:22	1	1	0	1	CAR 18	End of Half
6	CAR 2	1:27	3	8	0	8	CAR 10	Punt
7	<u>CAR 25</u>	3:50	6	38	-10	28	ATL 47	Punt
8	CAR 20	5:21	11	64	16	80	ATL 3	Touchdown
9	CAR 25	1:03	4	53	0	53	ATL 22	Interception
10	CAR 4	1:36	5	96	0	96	CAR 49	Touchdown
11	CAR 16	1:48	8	58	-5	53	ATL 31	End of Game

ATLANTA (29:42) AVERAGE - ATL 26

BEGIN	POSS	PLAYS	YDS	PEN	NET	LAST	RESULT
ATL 17	5:55	10	57	0	57	CAR 26	Field Goal
ATL 25	3:00	6	11	0	11	ATL 36	Punt
ATL 25	4:39	9	61	14	75	CAR 11	Touchdown
ATL 15	1:13	7	85	0	85	CAR 8	Touchdown
ATL 31	0:44	2	30	0	30	CAR 39	Interception
ATL 42	3:26	7	58	0	58	CAR 1	Touchdown
<u>ATL 10</u>	3:49	7	48	0	58	CAR 42	Punt
ATL 25	4:06	7	70	5	75	CAR 8	Touchdown
ATL 47	2:18	3	5	0	5	CAR 48	Punt
ATL 25	0:32	3	9	0	9	CAR 48	Punt

Cincinnati Bengals at Carolina Panthers (09/23/18)

Cincinnati (26:05) AVERAGE - CIN 23

NO 1

2 3

4

5 6 7

8

9

10

11

BEGIN POSS PLAYS YDS PEN NET LAST RESULT CIN 25 6:03 11 73 2 75 CAR 1 Touchdown <u>CIN 25</u> 1:07 24 24 CIN 49 4 0 Interception CIN 25 12 75 75 5:04 0 CAR 1 Touchdown **CIN 25** 1:38 25 25 6 0 Punt 50 **CIN 25** 2:10 17 **CIN 42** 4 17 0 Punt 2 **CIN** 11 13 CIN 24 1:10 18 -5 Interception <u>CIN 25</u> 2:41 5 75 0 75 CAR 27 Touchdown **CIN 41** 1:32 3 0 3 CIN 44 3 Punt CIN 14 2:41 7 61 -10 51 CAR 35 Missed FG CIN 17 0:48 2 -10 0 -10 CIN 7 Interception CIN 25 1:11 6 35 0 35 CAR 40 Interception

CAROLINA (33:55) AVERAGE - CAR 31

BEGIN	POSS	PLAYS	YDS	PEN	NET	LAST	RESULT
CAR 25	1:17	3	8	0	8	CAR 25	Punt
CAR 25	4:38	9	75	0	75	CIN 2	Touchdown
CAR 33	4:52	9	67	0	67	CIN 4	Touchdown
CAR 25	4:12	7	75	0	75	CIN 24	Touchdown
CAR 2	1:09	3	3	0	3	CAR 6	End of Half
CAR 24	2:13	5	31	0	31	CIN 45	Punt
CIN 26	3:53	6	20	6	26	CIN 5	Touchdown
CAR 25	2:56	7	19	15	34	CIN 41	Downs
CAR 10	3:30	6	26	0	26	CAR 36	Punt
CAR 43	2:53	5	25	-15	10	CIN 47	Punt
50	2:22	7	28	0	28	CIN 22	Field Goal



2018 BALL POSSESSION AND DRIVE CHART

New York Giants at Carolina Panthers (09/23/18)

New York Giants (24:33) AVERAGE - NYG 31

NO	BEGIN	POSS	PLAYS	YDS	PEN	NET	LAST	RESULT	BEGIN	POSS	PLAYS	YDS	PEN	NET	LAST	RESULT
1	NYG 27	2:04	5	13	0	13	NYG 40	Punt	CAR 6	2:35	3	0	-7	0	CAR 6	Punt
2	CAR 39	2:57	6	21	-5	16	CAR 23	Field Goal	CAR 25	2:46	5	75	0	75	NYG 25	Touchdown
3	NYG 25	3:53	7	36	0	36	CAR 39	Downs	CAR 39	1:39	3	8	0	8	CAR 47	Punt
4	NYG 28	0:58	3	4	0	4	NYG 32	Punt	CAR 20	4:24	7	51	0	51	NYG 29	Field Goal
5	NYG 25	2:07	4	80	-5	75	NYG 43	Touchdown	CAR 40	4:01	8	31	0	31	NYG 29	Field Goal
6	NYG 25	2:16	7	40	0	40	CAR 35	Field Goal	CAR 25	0:20	1	-1	0	-1	CAR 25	End of Half
7	NYG 7	5:36	13	75	0	75	CAR 18	Field Goal	CAR 25	1:50	3	6	0	6	CAR 31	Punt
8	NYG 22	2:04	4	53	0	53	CAR 25	Interception	CAR 25	4:00	9	34	15	49	NYG 26	Interception
9	NYG 25	0:44	2	1	0	1	NYG 26	Interception	CAR 32	5:09	9	53	15	68	NYG 18	Touchdown
10	CAR 34	0:45	2	34	0	34	CAR 33	Touchdown	NYG 45	1:44	3	2	0	2	NYG 43	Interception
11	NYG 25	1:08	4	75	0	75	CAR 15	Touchdown	CAR 25	5:52	12	54	0	54	NYG 21	Field Goal
12		0:01	0	0	0	0		End of Game	CAR 25	1:07	8	30	0	30	NYG 45	Field Goal

Carolina Panthers at Washington Redskins (10/14/18)

Carolina (24:36) AVERAGE - CAR 20

NO	BEGIN	POSS	PLAYS	YDS	PEN	NET	LAST	RESULT
1	CAR 25	3:25	5	22	0	22	CAR 47	Punt
2	<u>CAR 25</u>	1:04	3	-1	0	-1	CAR 24	Punt
3	CAR 18	3:56	7	29	0	29	CAR 47	Interception
4	CAR 24	0:40	2	39	0	39	CAR 46	Fumble
5	CAR 25	2:25	7	75	0	75	WAS 23	Touchdown
6	CAR 3	0:28	3	2	-2	0	CAR 3	Punt
7	CAR 3	0:17	1	-1	0	-1	CAR3	End of Half
8	<u>CAR 39</u>	5:32	11	42	5	47	WAS 14	Field Goals
9	CAR 25	4:08	9	75	0	75	WAS 3	Touchdown
10	CAR 16	2:41	12	68	0	68	WAS 16	Downs
11								

WASHINGTON (35:24) AVERAGE - WAS 34

CAROLINA (35:27) AVERAGE - CAR 28

BEGIN	POSS	PLAYS	YDS	PEN	NET	LAST	RESULT
WAS 20	1:09	3	8	0	8	WAS 28	Punt
CAR 22	0:06	1	22	0	22	CAR 22	Touchdown
WAS 36	6:14	12	59	5	64	CAR 2	<u>Touchdown</u>
WAS 28	2:02	3	9	-10	-1	WAS 27	Punt
WAS 33	5:54	10	36	0	36	CAR 31	Field Goal
WAS 25	1:41	6	31	0	31	CAR 44	Punt
<u>CAR 33</u>	0:39	3	4	-10	-6	CAR 39	Punt
WAS 31	4:20	9	31	0	31	CAR 38	Downs
WAS 20	7:28	12	42	0	42	CAR 38	Field Goal
WAS 25	5:17	10	49	15	64	CAR 11	Field Goal
WAS 8	0:34	1	-1	0	-1	WAS 8	End of Game

Carolina Panthers at Philadelphia Eagles (10/21/18)

Carolina (24:43) AVERAGE - CAR 26

NO	BEGIN	POSS	PLAYS	YDS	PEN	NET	LAST	RESULT
1	CAR 41	2:15	5	15	0	15	PHI 44	Punt
2	<u>CAR 26</u>	2:23	5	7	0	7	CAR 33	Punt
3	CAR 35	1:42	3	7	0	7	CAR 42	Punt
4	<u>CAR 25</u>	4:26	6	54	-10	44	PHI 31	Punt
5	<u>CAR 24</u>	4:59	10	53	-20	33	PHI 43	Punt
6	CAR 20	4:58	11	80	0	80	PHI 14	Touchdown
7	CAR 13	2:44	7	87	0	87	PHI 18	Touchdown
8	CAR 31	0:55	10	69	0	69	PHI 1	Touchdown
9	CAR 22	0:21	1	-1	0	-1	CAR 22	End of Game

PHILADELPHIA (35:17) AVERAGE - PHI 20

BEGIN	POSS	PLAYS	YDS	PEN	NET	LAST	RESULT
PHI 25	1:38	3	-10	0	-10	PHI 15	Punt
<u>PHI 20</u>	8:21	15	77	-15	62	CAR 18	Missed FG
PHI 26	3:44	7	74	0	47	CAR 11	Touchdown
PHI 12	3:21	6	65	-5	60	CAR 28	Field Goal
PHI 4	2:10	6	16	-10	6	PHI 14	End of Half
PHI 6	9:22	17	99	-5	94	CAR 1	Touchdown
PHI 30	3:49	6	22	0	22	CAR 48	Punt
PHI 25	1:51	3	0	0	0	PHI 25	Punt
PHI 30	1:01	4	0	48	44	CAR 14	Fumble



Baltimore (25:59) AVERAGE - BLT 23

NO	BEGIN	POSS	PLAYS	YDS	PEN	NET	LAST	RESULT
1	BLT 25	7:10	11	80	-5	75	CAR 14	Touchdown
2	<u>BLT 1</u>	1:41	3	9	-5	4	BLT 5	Punt
3	BLT 25	0:43	2	-5	0	-5	BLT 31	Fumble
4	BLT 25	3:37	6	31	0	31	CAR 44	Punt
5	<u>BLT 25</u>	2:53	10	30	-15	15	BLT 40	Interception
6	BLT 35	1:28	6	19	0	19	CAR 46	Downs
7	BLT 8	2:30	6	28	0	28	BLT 36	Interception
8	<u>BLT 25</u>	2:48	10	75	0	75	CAR 9	Touchdown
9	BLT 25	1:01	3	-6	-5	-11	BLT 14	Punt
10	BLT 36	2:08	7	64	0	64	CAR 26	Touchdown

CAROLINA (34:01) AVERAGE - CAR 37

BEGIN	POSS	PLAYS	YDS	PEN	NET	LAST	RESULT
CAR 25	3:19	7	28	0	28	BLT 47	Punt
<u>CAR 46</u>	2:14	4	54	0	54	BLT 11	<u>Touchdown</u>
BLT 12	1:28	3	12	0	12	BLT 11	Touchdown
CAR 1	6:03	10	99	0	99	BLT 6	Touchdown
CAR 29	0:52	6	40	-5	35	BLT 36	Field Goal
CAR 25	3:13	6	17	-5	12	CAR 37	Punt
CAR 46	2:18	3	6	0	6	BLT 48	Punt
BLT 49	2:33	5	23	0	23	BLT 26	Field Goal
CAR 15	5:18	9	85	0	85	BLT 12	Touchdown
CAR 46	5:41	11	24	18	42	BLT 12	Field Goal
CAR 40	1:02	2	-2	0	-2	CAR 39	End of Game

CAROLINA (31:00) AVERAGE - CAR 35

Tampa Buccanners at Carolina Panthers (11/4/18)

Tampa Bay (29:00) AVERAGE - TB 25

NO	BEGIN	POSS	PLAYS	YDS	PEN	NET	LAST	RESULT	BEGIN	POSS	PLAYS	YDS	PEN	NET	LAST	RESULT
1	TB 25	0:58	3	3	0	3	TB 28	Punt	CAR 32	1:29	3	8	0	8	CAR 40	Punt
2	TB 20	0:50	2	2	0	2	TB 22	Interception	TB 10	1:09	3	6	4	10	TB 1	Touchdown
3	<u>TB 25</u>	3:22	6	23	-5	18	TB 43	Punt	<u>CAR 12</u>	3:58	8	88	0	88	TB 3	<u>Touchdown</u>
4	TB 25	3:59	8	60	15	75	CAR 4	Touchdown	CAR 25	2:55	5	75	0	75	TB 33	Touchdown
5	TB 20	2:19	3	-14	0	-14	TB 6	Punt	TB 42	1:37	4	42	0	42	TB 1	Touchdown
6	TB 25	0:58	4	1	0	1	TB 26	Downs	TB 25	2:25	5	45	-20	25	TB 17	Touchdown
7	<u>TB 25</u>	3:46	11	70	5	75	CAR 3	<u>Touchdown</u>	<u>CAR 25</u>	0:15	1	-1	0	-1	CAR 25	End of Half
8	TB 29	1:35	3	-6	0	-6	TB 23	Punt	CAR 25	1:32	3	-5	0	-5	CAR 20	Punt
9	<u>TB 16</u>	4:31	10	65	19	84	CAR 5	<u>Touchdown</u>	CAR 31	2:08	3	5	0	5	CAR 36	Punt
10	TB 21	2:22	6	84	-5	79	CAR 30	Touchdown	<u>CAR 25</u>	3:28	6	38	1	39	TB 38	Downs
11	TB 25	4:12	8	13	1	14	TB 39	Punt	CAR 25	5:20	9	90	-15	75	TB 19	Touchdown
12	TB 39	0:08	1	0	0	0	TB 39	Interception	CAR 9	1:07	3	6	0	6	CAR 15	Punt
									CAR 20	3:37	6	10	10	20	CAR 41	End of Game

Carolina Panthers at Pittsburgh Steelers (11/8/18)

Carolina (29:25) AVERAGE - CAR 25

NO	BEGIN	POSS	PLAYS	YDS	PEN	NET	LAST	RESULT
1	CAR 25	4:31	9	75	0	75	PIT 20	Touchdown
2	CAR 12	0:13	1	0	0	0	CAR 12	Interception
3	<u>CAR 25</u>	1:09	3	1	0	1	CAR 26	Punt
4	CAR 25	4:48	8	34	0	34	PIT 41	Punt
5	CAR 27	4:42	9	73	0	73	PIT 25	Touchdown
6	<u>CAR 25</u>	2:06	7	23	-5	18	CAR 43	Punt
7	CAR 30	2:12	3	-2	0	-2	CAR 28	Punt
8		0:08	0	0	0	0		Fumble
9	CAR 26	3:54	6	2	0	2	CAR 28	Punt
10	CAR 42	3:51	7	34	24	58	PIT 1	Touchdown
11	CAR 12	1:51	3	2	0	2	CAR 18	End of Game

PITTSBURGH (30:35) AVERAGE - PIT 30

BEGIN	POSS	PLAYS	YDS	PEN	NET	LAST	RESULT
PIT 25	0:11	1	75	0	75	PIT 25	Touchdown
<u>PIT 39</u>	4:21	8	61	0	61	CAR 2	<u>Touchdown</u>
PIT 8	5:01	9	60	0	60	CAR 32	Field Goal
PIT 25	1:56	4	75	0	75	PIT 47	Touchdown
PIT 11	1:02	4	25	0	25	PIT 37	End of Half
PIT 25	6:42	12	75	0	75	CAR 12	Touchdown
<u>PIT 35</u>	5:48	11	58	7	65	CAR 8	Touchdown
CAR 9	0:15	2	9	0	9	CAR 6	Touchdown
PIT 28	1:35	3	2	0	2	PIT 30	Punt
PIT 14	3:44	5	17	5	22	PIT 36	Punt

Carolina (28:20) AVERAGE - CAR 16

NO	BEGIN	POSS	PLAYS	YDS	PEN	NET	LAST	RESULT
1	CAR 10	5:33	10	90	0	90	DET 1	Touchdown
2	<u>CAR 25</u>	2:11	3	0	0	0	CAR 25	Punt
3	CAR 2	3:02	5	20	0	20	CAR 22	Punt
4	CAR 25	3:32	7	17	0	17	CAR 42	Punt
5	<u>CAR 25</u>	0:08	1	0	-5	-5	CAR 20	Interception
6	CAR 6	3:44	7	78	0	78	DET 16	Missed FG
7	CAR 13	3:15	6	13	0	13	CAR 26	Punt
8	CAR 8	4:33	10	92	0	92	DET 12	Touchdown
9	CAR 25	0:45	3	2	0	2	CAR 27	Punt
10	CAR 25	1:37	6	75	0	75	DET 8	Touchdown
11								

DETROIT (31:40) AVERAGE - DET 32

BEGIN	POSS	PLAYS	YDS	PEN	NET	LAST	RESULT
<u>DET 28</u>	6:51	12	72	0	72	CAR 8	<u>Touchdown</u>
DET 30	2:39	5	13	0	13	DET 43	Punt
DET 31	1:59	3	-4	0	-4	DET 27	Punt
DET 16	3:36	10	48	0	48	CAR 36	Field Goal
<u>DET 47</u>	0:29	3	0	0	0	DET 47	Punt
DET 25	2:05	4	32	0	32	CAR 43	Punt
<u>DET 24</u>	5:24	11	62	0	62	CAR 14	Field Goal
DET 48	1:36	4	12	-5	7	CAR 45	Punt
DET 25	4:10	9	75	0	75	CAR 19	Touchdown
DET 21	1:44	3	2	0	2	DET 23	Punt
CAR 44	1:07	2	-3	0	-3	CAR 46	End of Game

Seattle Seahawks at Carolina Panthers (11/25/18)

Seattle (30:26) AVERAGE - SEA 22

CAROLINA (29:34) AVERAGE - CAR 29

NO	BEGIN	POSS	PLAYS	YDS	PEN	NET	LAST	RESULT	BEGIN	POSS	PLAYS	YDS	PEN	NET	LAST	RESULT
1	SEA 25	2:03	3	-7	0	-7	SEA 18	Punt	CAR 25	5:42	10	57	14	71	SEA 5	Downs
2	SEA 4	1:43	4	19	0	19	SEA 23	Punt	CAR 35	3:21	6	58	0	58	SEA 7	Field Goal
3	SEA 25	4:30	12	65	-5	60	CAR 15	Field Goal	CAR 25	2:14	3	9	0	9	CAR 34	Punt
4	SEA 11	2:00	3	2	0	2	SEA 13	Punt	CAR 47	2:12	4	53	0	53	SEA 7	Touchdown
5	<u>SEA 25</u>	3:51	7	75	0	75	CAR 1	<u>Touchdown</u>	CAR 33	2:24	8	60	0	60	SEA 7	Field Goal
6	<u>SEA 20</u>	3:54	7	80	0	80	CAR 12	<u>Touchdown</u>	CAR 28	4:21	8	58	-4	54	SEA 18	Interception
7	SEA 25	7:14	14	48	15	63	CAR 12	Field Goal	CAR 25	5:04	8	64	11	75	SEA 1	<u>Touchdown</u>
8	SEA 25	3:31	7	70	5	75	CAR 35	Touchdown	CAR 25	2:30	5	75	0	75	SEA 2	Touchdown
9	SEA 42	1:40	7	45	0	45	CAR 13	Field Goal	CAR 21	1:46	8	45	0	45	SEA 34	Missed FG

Carolina Panthers at Tampa Bay Buccaneers (12/2/18)

Carolina (30:06) AVERAGE - CAR 21

NO	BEGIN	POSS	PLAYS	YDS	PEN	NET	LAST	RESULT
1	CAR 25	1:35	3	-6	0	-6	CAR 19	Interception
2	<u>CAR 27</u>	2:27	4	69	4	73	TB 8	Touchdown
3	CAR 20	2:40	5	26	0	26	CAR 46	Punt
4	CAR 20	2:56	3	13	-15	-2	CAR 18	Punt
5	CAR 25	3:09	7	50	0	50	TB 25	Interception
6	CAR 25	0:13	1	-1	0	-1	CAR 25	End of Half
7	CAR 25	4:02	9	66	-10	56	TB 19	Field Goal
8	CAR 8	4:59	10	92	0	92	TB 10	Touchdown
9	CAR 13	1:41	4	43	0	43	TB 44	Interception
10	CAR 20	3:33	7	43	5	48	TB 32	Interception
11	CAR 21	1:46	7	31	0	31	TB 48	Downs
12	CAR 26	1:05	6	18	5	23	CAR 49	End of Game

TAMPA BAY (29:54) AVERAGE - TB 35

BEGIN TB 25	POSS 5:14	PLAYS	YDS 75	PEN 0	NET 75	LAST CAR 3	RESULT Touchdown
CAR 20 TB 25	1:30 2:31	4 4	3 11	0 0	3 11	CAR 17 TB 36	Field Goal Punt
TB 20	4:12	7	79	0	79	CAR 4	Fumble
TB 23 CAR 32	2:41 0:52	4 5	-3 42	0 -10	-3 32	TB 20 CAR 13	Punt Touchdown
TB 25	3:35	6	31	44	75	CAR 1	Touchdown
TB 25 TB 29	5:00 1:59	9 4	51 18	-20 0	31 18	CAR 44 TB 47	Punt Punt
TB 19	1:04	3	5	0	5	TB 24	Punt
TB 48	1:16	3	3	-5	-2	TB 46	Punt

Carolina (33:50) AVERAGE - CAR 37

NO	BEGIN	POSS	PLAYS	YDS	PEN	NET	LAST	RESULT
1	CAR 35	5:43	10	70	-5	65	CLV 4	Touchdown
2	<u>CAR 25</u>	5:01	8	34	-10	24	CAR 49	Punt
3	CLV 17	2:18	5	17	0	17	CLV 1	Touchdown
4	CLV 18	4:24	8	75	-5	70	CLV 12	Field Goal
5	CAR 25	0:59	6	60	0	60	CLV 48	End of Half
6	CLV 32	1:37	3	-3	-5	-8	CAR 40	Punt
7	CAR 46	4:26	10	63	-25	38	CLV 16	Field Goal
8	<u>CAR 25</u>	2:40	5	5	10	15	CAR 40	Punt
9	CAR 25	0:24	3	0	0	0	CAR 25	Punt
10	CAR 35	6:11	12	72	0	72	CLV 3	Downs
11	CAR 25	0:07	1	0	0	0	CAR 35	Interception

CLEVELAND (26:10) AVERAGE - CLV 25

BEGIN	POSS	PLAYS	YDS	PEN	NET	LAST	RESULT
CLV 25	1:36	3	72	3	75	CAR 3	Touchdown
<u>CLV 14</u>	1:09	2	7	-5	2	CLV 12	Fumble
CLV 25	5:46	8	85	-10	75	CLV 49	Touchdown
<u>CLV 25</u>	3:04	8	44	0	44	CAR 31	Field Goal
CLV 35	0:08	1	-3	0	-3	CLV 35	Fumble
CLV 11	1:38	3	-6	0	-6	CLV 5	Punt
CLV 25	2:55	3	20	-17	3	CLV 28	Punt
CLV 25	3:31	6	70	5	75	CAR 4	Touchdown
CLV 37	3:55	6	40	0	40	CAR 23	Field Goal
CLV 3	1:31	5	21	0	21	CLV 24	Punt
CAR 48	0:57	2	-2	0	-2	CAR 49	End of Game

New Orleans Saints at Carolina Panthers (12/17/18)

New Orleans (35:09) AVERAGE - NO 31

CAROLINA (24:51) AVERAGE - CAR 24

NO	BEGIN	POSS	PLAYS	YDS	PEN	NET	LAST	RESULT	BEGIN	POSS	PLAYS	YDS	PEN	NET	LAST	RESULT
1	NO 14	3:17	6	40	-10	30	NO 44	Punt	CAR 25	4:17	8	25	0	25	50	Punt
2	NO 49	1:46	5	23	0	23	CAR 28	Field Goal	CAR 10	3:24	7	75	15	90	50	Touchdown
3	NO 25	5:50	12	74	-5	69	CAR 6	Field Goal	CAR 25	1:30	3	9	0	9	CAR 34	Punt
4	NO 23	3:28	8	35	-15	20	NO 43	Punt	CAR 25	3:14	6	9	0	9	CAR 34	Punt
5	NO 49	0:22	2	4	0	4	CAR 47	Interception	CAR 23	1:06	3	-5	0	-5	CAR 18	Punt
6	NO 20	0:12	1	-1	0	-1	NO 20	End of Half	NO 42	1:34	6	29	0	29	NO 13	Interception
7	NO 25	2:25	5	14	0	14	NO 39	Punt	CAR 17	1:05	3	3	-5	-2	CAR 15	Punt
8	NO 24	3:54	6	13	10	23	NO 47	Punt	<u>CAR 15</u>	4:11	8	57	0	57	50	Fumble
9	NO 16	6:13	11	66	18	84	CAR 16	Touchdown	CAR 26	3:21	6	26	-10	16	CAR 42	Punt
10	NO 35	7:07	14	79	-15	64	CAR 5	Fumble	CAR 20	1:09	7	19	0	19	CAR 39	Downs
11	NO 39	0:35	1	-1	0	-1	CAR 39	End of Game								

2018 PANTHERS BESTS

RUSHING YARDS				
184	Christian McCaffrey	28-184-0	CINCINNATI	9/23/18
125	Christian McCaffrey	17-125-1	SEATTLE	11/25/18
106	Christian McCaffrey	10-106-0	at Tampa Bay	12/2/18
RUSHING ATTEMPTS				
28	Christian McCaffrey	28-184-0	CINCINNATI	9/23/18
17	Christian McCaffrey	17-58-0	NEW YORK GIANTS	10/8/18
17	Christian McCaffrey	17-79-2	TAMPA BAY	11/4/18
17	Christian McCaffrey	17-79-2	TAMPA BAY	11/4/18
LONGEST RUSH				
59	Christian McCaffrey	17-125-1	SEATTLE	11/25/18
53	Christian McCaffrey	10-106-0	at Tampa Bay	12/2/18
45	Christian McCaffrey	28-184-0	CINCINNATI	9/23/18
YARDS/CARRY (min. 10 attempts)				
10.6	Christian McCaffrey	10-106-0	at Tampa Bay	12/2/18
7.4	Christian McCaffrey	17-125-1	SEATTLE	11/25/18
6.6	Christian McCaffrey	28-184-0	CINCINNATI	9/23/18
YARDS PASSING				
357	Cam Newton	37-25-3	at DETROIT	11/18/18
335	Cam Newton	45-32-3	at Atlanta	9/16/18
300	Cam Newton	41-28-2	at Tampa Bay	12/2/18
PASSES ATTEMPTED				
45	Cam Newton	45-32-3	at Atlanta	9/16/18
42	Cam Newton	42-26-0	at Cleveland	12/9/18
41	Cam Newton	41-28-2	at Tampa Bay	12/2/18
COMPLETIONS				
32	Cam Newton	45-32-3	at Atlanta	9/16/18
28	Cam Newton	41-28-2	at Tampa Bay	12/2/18
27	Cam Newton	40-27-2	at Washington	10/14/18
RECEPTIONS				
14	Christian McCaffrey	14-102-0	at Atlanta	9/16/18
11	Christian McCaffrey	11-112-1	SEATTLE	11/25/18

•				4.0.10.11.0
9	Christian McCaffrey	9-55-1	at Tampa Bay	12/2/18
9	Christian McCaffrey	9-77-0	at Cleveland	12/9/18
RECEIVING YARDS				
157	DJ Moore	7-157-1	at Detroit	11/18/18
112	Christian McCaffrey	11-112-1	SEATTLE	11/25/18
102	Christian McCaffrey	14-102-0	at Atlanta	9/16/18
ONGEST RECEPTION				
82	DJ Moore	7-157-1	at Detroit	11/18/18
51	DJ Moore	1-51-1	at Atlanta	9/16/18
50	Chris Manhertz	1-50-1	NEW ORLEANS	12/17/18
FIELD GOALS				
4	Graham Gano	39, 47, 47, 63	NEW YORK GIANTS	10/3/18
3	Graham Gano	30, 44, 54	BALTIMORE	10/28/18
ONGEST FIELD GOAL				
63	Graham Gano	63	NEW YORK GIANTS	10/3/18
54	Graham Gano	54	at Atlanta	9/16/18
54	Graham Gano	54	BALTIMORE	10/28/18

2018 OPPONENTS BESTS

Tevin Coleman	16-107-0	at Atlanta	9/16/18
			10/14/18
			11/18/18
	13-07-1		11/10/10
Adrian Dataraan	17.07.0	at Washington	10/14/18
			9/16/18
			11/25/18
Peyton Barber	16-45-1	at Tampa Bay	12/2/18
Jarvis Landry	2-54-1	at Cleveland	12/9/18
Tevin Coleman	16-107-0	at Atlanta	9/16/18
Saquon Barkley	15-48-0	NEW YORK GIANTS	10/7/18
Tevin Coleman	16-107-0	at Atlanta	9/16/18
Kerryon Johnson	15-87-1	at Detroit	11/18/18
Adrian Peterson	17-97-0	at Washington	10/14/18
Andy Dalton	46-29-2	CINCINNATI	9/23/18
Russell Wilson	31-22-2	SEATTLE	11/24/18
Ben Roethlisberger	25-22-5	at Pittsburgh	11/8/18
Andy Dalton	46-29-2	CINCINNATI	9/23/18
Ryan Fitzpatrick	40-24-4	TAMPA BAY	11/4/18
Joe Flacco	39-22-1	BALTIMORE	10/28/18
Carson Wentz	37-30-2	at Philadelphia	10/21/18
Andy Dalton	46-29-2	CINCINNATI	9/23/18
	40-24-4	TAMPA BAY	11/4/18
Zach Ertz	9-138-0	at Philadelphia	10/21/18
Odell Beckham	8-131-1		10/7/18
	Tevin Coleman Saquon Barkley Tevin Coleman Kerryon Johnson Adrian Peterson Adrian Peterson Andy Dalton Russell Wilson Ben Roethlisberger Andy Dalton Ryan Fitzpatrick Joe Flacco Carson Wentz Andy Dalton Ryan Fitzpatrick Zach Ertz	Adrian Peterson 17-97-0 Kerryon Johnson 15-87-1 Adrian Peterson 17-97-0 Tevin Coleman 16-107-0 Chris Carson 16-55-1 Peyton Barber 16-45-1 Jarvis Landry 2-54-1 Tevin Coleman 16-107-0 Saquon Barkley 15-48-0 Saquon Barkley 15-87-1 Varian Peterson 16-107-0 Saquon Barkley 15-48-0 Varian Peterson 15-87-1 Adrian Peterson 15-87-1 Adrian Peterson 17-97-0 Matrian Peterson 17-97-0 Russell Wilson 31-22-2 Ben Roethlisberger 25-22-5 Andy Dalton 46-29-2 Ryan Fitzpatrick 40-24-4 Joe Flacco 39-22-1 Carson Wentz 37-30-2 Andy Dalton 46-29-2 Ryan Fitzpatrick 40-24-4 Joe Flacco 39-22-1 Zach Ertz 9-138-0	Adrian Peterson17-97-0at WashingtonKerryon Johnson15-87-1at DetroitAdrian Peterson17-97-0at WashingtonTevin Coleman16-107-0at AtlantaChris Carson16-55-1SEATTLEPeyton Barber16-45-1at ClevelandJarvis Landry2-54-1at ClevelandTevin Coleman16-107-0at AtlantaSaquon Barkley15-48-0NEW YORK GIANTSChris Coleman16-107-0at AtlantaSaquon Barkley15-67-1at DetroitAdrian Peterson17-97-0at AtlantaKerryon Johnson15-87-1at DetroitAdrian Peterson17-97-0at WashingtonInstruction12-22SEATTLEBen Roethlisberger25-22-5at PittsburghJoe Flacco39-22-1BALTIMORELandy Dalton46-29-2CINCINNATIRyan Fitzpatrick40-24-4TAMPA BAYJoe Flacco37-30-2at PhiladelphiaAndy Dalton46-29-2CINCINNATIRyan Fitzpatrick40-24-4TAMPA BAYJoe Flacco39-22-1BALTIMORECarson Wentz37-30-2at PhiladelphiaAndy Dalton46-29-2CINCINNATIRyan Fitzpatrick40-24-4TAMPA BAYJoe Flacco37-30-2at PhiladelphiaAndy Dalton46-29-2CINCINNATIRyan Fitzpatrick40-24-4TAMPA BAYAndy Dalton46-29-2CINCINNATIAndy Dalton

NFL

8	Adam Humphries	8-82-2	TAMPA BAY	11/4/18
8	Kenny Golladay	8-113-1	at Detroit	11/18/18
RECEIVING YARDS				
138	Zach Ertz	9-138-0	at Philadelphia	10/21/18
132	Tyler Boyd	6-132-1	CINCINNATI	9/23/18
131	Odell Beckham	8-131-1	NEW YORK GIANTS	10/7/18
ONGEST RECEPTION				
75	Antonio Brown	6-96-1	at Pittsburgh	11/8/18
66	Breshad Perriman	2-81-0	at Cleveland	12/9/18
57	Saquon Barkley	4-81-2	NEW YORK GIANTS	10/7/18
FIELD GOALS				
3	Dustin Hopkins	49, 56, 29	at Washington	10/14/18
3	Aldrick Rosas	42, 53, 36	NEW YORK GIANTS	10/7/18
3	Sebastian Janikowski	33, 30, 31	SEATTLE	11/25/18
ONGEST FIELD GOAL				
56	Dustin Hopkins	56	at Washington	10/14/18
54	Matt Prater	54	at Detroit	11/18/18
53	Aldrick Rosas	53	NEW YORK GIANTS	10/7/18



OVERALL RECORD	6-8	ON GRASS	6-6
НОМЕ	5-2	ON TURF	0-2
AWAY	1-6	OUTDOORS	6-6
		INDOORS	0-2
PANTHERS WIN COIN TOSS	5-2		
PANTHERS LOSE COIN TOSS	1-6	SEPTEMBER	2-1
SCORING FIRST	2-6	OCTOBER	3-1
OPPONENT SCORES FIRST	4-2	NOVEMBER	1-3
LEADING AT HALFTIME	5-2	DECEMBER	0-3
TIED AT HALFTIME	0-1		
TRAILING AT HALFTIME	1-5	AFC OPPONENTS	2-2
LEADING AFTER THREE QUARTERS	5-3	AFC NORTH	2-2
TIED AFTER THREE QUARTERS	0-0	NFC OPPONENTS	4-6
TRAILING AFTER THREE QUARTERS	1-5	NFC SOUTH	1-3
OVERTIME	0-0	NFC EAST	3-1
		NFC WEST	0-1
SCORING ON FIRST POSSESSION	0-4	NFC NORTH	0-1
SCORING TOUCHDOWN ON FIRST POSSESSION	0-3		
SCORING FIELD GOAL ON FIRST POSSESSION	0-1	WHITE JERSEYS	4-4
SCORING 10 OR MORE POINTS	6-7	BLACK JERSEYS	1-4
SCORING 20 OR MORE POINTS	6-5	BLUE JERSEYS	1-0
SCORING 30 OR MORE POINTS	6-0		
ALLOWING 10 OR FEWER POINTS	1-0	DAY	6-6
ALLOWING 20 OR FEWER POINTS	2-2	NIGHT	0-2
ALLOWING 21 OR MORE POINTS	4-6		
		TURNOVERS POSITIVE	5-1
OUTCOMES OF 7 POINTS OR LESS	2-7	TURNOVERS EVEN	1-2
OUTCOMES OF 3 POINTS OR LESS	1-3	TURNOVERS NEGATIVE	0-5
RUSHING 20 OR MORE TIMES	5-4		
RUSHING 30 OR MORE TIMES	5-0		
RUSHING 40 OR MORE TIMES	1-0		
TIME OF POSSESSION 30:00 OR MORE MINUTES	5-3		
INDIVIDUAL PANTHERS 100-YARD RUSHER	1-2		1
INDIVIDUAL PANTHERS 100-YARD RECEIVER	0-3		
INDIVIDUAL PANTHERS 300-YARD PASSER	0-3		1
PANTHERS OUT-GAIN OPPOSITION	4-5		
PANTHERS OUT-RUSH OPPOSITION	6-2		
PANTHERS OUT-PASS OPPOSITION	3-5		
OPPONENT INDIVIDUAL 100-YARD RUSHER	0-1		
OPPONENT INDIVIDUAL 100-YARD RECEIVER	3-3		
OPPONENT INDIVIDUAL 100-1ARD RECEIVER	3-3		

NFL

2018 Season Records

	Highest	Opponent	Lowest	Opponent
Panthers Records				
Total Net Yards	476	SEATTLE	232	DALLAS
Total Plays	69	at Cleveland	56	at Pittsburgh
First Downs	27	at Atlanta/at Tampa Bay	13	NEW ORLEANS
Net Rushing Yards	230	CINCINNATI	56	at Detroit
Rushing Attempts	41	CINCINNATI	16	at Detroit
Avg Gain/Rush	8.8	at Tampa Bay	3.5	at Detroit
Net Passing Yards	331	at Detroit	146	DALLAS
Pass Attempts	45	at Atlanta	24	CINCINNATI
Pass Completions	32	at Atlanta	15	CINCINNATI
Avg Gain/Pass Play	8.5	SEATTLE	4.3	at Pittsburgh
Passes Intercepted	4	at Tampa Bay	0	CINCINNATI/ at PHI/ BLT/TB
Sacks Allowed	5	at Pittsburgh	0	BALTIMORE/SEATTLE
Fumbles Lost	2	at Washington	0	at Atlanta/CIN/NYG/at PHI/ BLT/TB/at DET/ at TB/ at CLV
Penalty Yards	104	at Tampa Bay	15	at Detroit
Points	42	TAMPA BAY	9	NEW ORLEANS
Time of Possession	35:27	CINCINNATI	24:36	at Washington
	Highest	Opponent	Lowest	Opponent
Opponents Records				
Total Net Yards	457	at Pittsburgh	232	DALLAS
Total Plays	69	NEW ORLEANS	45	at Cleveland
First Downs	25	CINCINNATI/at PIT	12	at Cleveland
Net Rushing Yards	170	at Atlanta	50	NEW YORK GIANTS
Rushing Attempts	32	at Atlanta/ NEW ORLEANS	13	CINCINNATI/at Cleveland
Avg Gain/Rush	5.6	BALTIMORE	2.4	at Philadelphia
Net Passing Yards	330	CINCINNATI	138	DALLAS
Pass Attempts	46	CINCINNATI	22	at Cleveland
Pass Completions	30	at Philadelphia	18	at Cleveland
Avg Gain/Pass Play	11.4	at Pittsburgh	3.9	DALLAS
Passes Intercepted	4	CINCINNATI	0	DALLAS/at WAS/at PHI/at PIT/at DET/SEA/ at TB/ at CLV
Sacks Allowed	6	DALLAS	0	at Atlanta
Fumbles Lost	2	at Cleveland	0	at ATL/CIN/at WAS/ at PHI/at PIT/ at DET
Penalty Yards	85	DALLAS	5	at Detroit
Points	52	at Pittsburgh	8	DALLAS
Time of Possession	35:24	at Washington	24:33	NEW YORK GIANTS





ALL-TIME LEADERS

500 YARDS TOTAL OFFENSE

- By Panthers: 548 vs. Miami 11/13/17 Playoffs: Has never happened
- By Opponents: 534 at Seattle 12/4/16 Playoffs: Has never happened

400 YARDS TOTAL OFFENSE

By Panthers:444 at Tampa Bay 12/2/18Playoffs: 467 vs. Arizona 1/24/16By Opponents:457 at Pittsburgh 11/8/18

Playoffs: 410 at New Orleans 1/7/18

200 YARDS RUSHING OFFENSE

- By Panthers: 220 vs. Seattle 11/25/18 Playoffs: 223 at New York Giants 1/8/06
- By Opponents: 240 at Seattle 12/4/16 Playoffs: 201 at Green Bay 1/12/97

300 YARDS PASSING IN A GAME BY A PLAYER

- By Panthers: 300, Cam Newton at Tampa Bay 12/2/18 Playoffs: 335, Cam Newton vs. Arizona 1/24/16
- By Opponents: 328, Ben Roethlisberger at Pittsburgh 11/8/18 Playoffs: 376, Drew Brees at New Orleans 1/7/18

400 YARDS PASSING IN A GAME BY A PLAYER

- By Panthers: 432, Cam Newton vs. Green Bay 9/18/11 Playoffs: Has never happened
- By Opponents: 465, Drew Brees at New Orleans 10/16/16 Playoffs: Has never happened

3 TOUCHDOWN PASSES IN A GAME BY A PLAYER

- By Panthers: Cam Newton at Detroit 11/18/18 Playoffs: Jake Delhomme at Chicago 1/15/06
- By Opponents: Ben Roethlisberger at Pittsburgh 11/8/18 Playoffs: Russell Wilson vs. Seattle 1/17/16

4 TOUCHDOWN PASSES IN A GAME BY A PLAYER

- By Panthers: Cam Newton vs. Green Bay 12/17/17 Playoffs: Has never happened
- By Opponents: Ben Roethlisberger at Pittsburgh 11/8/18 Playoffs: Has never happened

5 TOUCHDOWN PASSES IN A GAME BY A PLAYER

- By Panthers: Cam Newton at New York Giants 12/20/15 Playoffs: Has never happened
- By Opponents: Ben Roethlisberger at Pittsburgh 11/8/18 Playoffs: Has never happened

100 YARDS RECEIVING IN A GAME BY A PLAYER

- By Panthers: 125, Christian McCaffrey vs. Seattle 11/25/18 Playoffs: 107, Greg Olsen and 101, Christian McCaffrey at New Orleans 1/7/18
- By Opponents: 101, Chris Godwin at Tampa Bay 12/2/18

200 YARDS RECEIVING IN A GAME BY A PLAYER

- By Panthers: 201, Steve Smith vs. Minnesota 10/30/05 Playoffs: 218, Steve Smith at Chicago 1/15/06
- By Opponents: 300, Julio Jones at Atlanta 10/2/16 Playoffs: Has never happened

THE LAST TIME 100 YARDS RECEIVING IN A GAME BY TWO PLAYERS

By Panthers: 122, Greg Olsen and 108, Kelvin Benjamin vs. San Francisco 9/18/16 Playoffs: 107, Greg Olsen and 101, Christian McCaffrey at New Orleans 1/7/18 By Opponents: 107, Tyler Lockett and 103, David Moore vs. Seattle 11/25/18 Playoffs: Has never happened

100 YARDS RECEIVING IN A GAME BY TWO PLAYERS AND 100 Yards Rushing by a player

By Panthers: 122, Greg Olsen and 108, Kelvin Benjamin; and 100, Fozzy Whittaker vs. San Francisco 9/18/16 Playoffs: 135, Steve Smith and 103, Muhsin Muhammad

vs. Dallas 1/3/04 and 104, Stephen Davis

By Opponents: Has never happened Playoffs: Has never happened

100 YARDS RECEIVING IN A GAME BY TWO Players, 100 Yards Rushing by a player and 300 Yards Passing by a player in a game

By Panthers: 122, Greg Olsen and 108, Kelvin Benjamin; 100, Fozzy Whittaker; and 353, Cam Newton vs. San Francisco 9/18/16

Playoffs: Has never happened

By Opponents: Chris Carter (138) and Randy Moss (106) receiving; Robert Smith (103) rushing; and Daunte Culpepper (357) passing at Minnesota 11/19/00 Playoffs: Has never happened

100 YARDS RECEIVING AND 100 YARDS RUSHING BY SAME PLAYER IN A GAME

By Panthers: Christian McCaffrey (125 rush, 112 receiving) vs. Seattle 11/25/18

Playoffs: Has never happened

By Opponents: Has never happened Playoffs: Has never happened

50 YARDS RECEIVING, 50 YARDS RUSHING, 50 YARDS PASSING BY SAME PLAYER IN A GAME

By Panthers: Christian McCaffrey (53 rush, 67 receiving, 50 passing) vs. New Orleans 12/17/18

Playoffs: Has never happened

By Opponents: Has never happened Playoffs: Has never happened

3 TOUCHDOWN RECEPTIONS IN A GAME BY A PLAYER

- By Panthers: Steve Smith vs. Houston 9/16/07 Playoffs: Has never happened
- By Opponents: Hakeem Nicks at New York Giants 9/12/10 Playoffs: Has never happened

100 YARDS RUSHING IN A GAME BY A PLAYER

- By Panthers: 106, Christian McCaffrey at Tampa Bay 12/2/18 Playoffs: 106, Jonathan Stewart vs. Seattle 1/17/16
- By Opponents: 107, Tevin Coleman at Atlanta 9/16/18 Playoffs: 132, Shaun Alexander at Seattle 1/22/06

100 YARDS RUSHING IN A GAME BY TWO PLAYERS

By Panthers: 152, DeAngelo Williams and 110, Jonathan Stewart at Tampa Bay 10/18/09

Playoffs: Has never happened

By Opponents: 147, Le'Veon Bell and 118, LeGarrette Blount vs. Pittsburgh 9/21/14

Playoffs: Has never happened

100 YARDS RUSHING IN A GAME BY TWO PLAYERS AND 100 YARDS RECEIVING BY A PLAYER

By Panthers: 186, DeAngelo Williams and 115, Jonathan Stewart and 117, Steve Smith vs. Tampa Bay 12/8/08

Playoffs: Has never happened

By Opponents: Has never happened Playoffs: Has never happened

200 YARDS RUSHING IN A GAME BY A PLAYER

- By Panthers: 210, DeAngelo Williams at New Orleans 12/30/12 Playoffs: Has never happened
- By Opponents: 205, Matt Forte at Chicago 10/2/11 Playoffs: Has never happened

3 TOUCHDOWNS RUSHING IN A GAME BY A PLAYER

- By Panthers: Jonathan Stewart vs. Minnesota 12/10/17 Playoffs: Has never happened
- By Opponents: Michael Turner vs. Atlanta 12/12/10 Playoffs: Has never happened

4 TOUCHDOWNS RUSHING IN A GAME BY A PLAYER

- By Panthers: DeAngelo Williams at NY Giants 12/21/08 Playoffs: Has never happened
- By Opponents: Michael Turner at Atlanta 11/23/08 Playoffs: Has never happened

2 INTERCEPTIONS IN A GAME BY A PLAYER

- By Panthers: Donte Jackson vs. Cincinnati 9/23/18 Playoffs: Kurt Coleman vs. Arizona 1/24/16
- By Opponents: Robert Alford at Atlanta 10/2/16 Playoffs: Has never happened

3 INTERCEPTIONS IN A GAME BY A PLAYER

- By Panthers: Deon Grant at Minnesota 9/22/02 Playoffs: Ricky Manning at Philadelphia 1/18/04
- By Opponents: Andrew Adams at Tampa Bay 12/2/18 Playoffs: Has never happened

3 OR MORE SACKS IN A GAME BY A PLAYER

- By Panthers: 3, Mario Addison vs. Tampa Bay 11/4/18 Playoffs: 3, Kony Ealy vs. Denver 2/7/16
- By Opponents: 3, Everson Griffen vs. Minnesota 9/25/16 Playoffs: Has never happened

PUNT RETURNED FOR A TOUCHDOWN IN A GAME BY A PLAYER

- By Panthers: 60, Kaelin Clay at New York Jets 11/26/17 Playoffs: 59, Steve Smith at Seattle 1/22/06
- By Opponents: 54, Marcus Sherels vs. Minnesota 9/25/16 Playoffs: Has never happened

2 PUNTS RETURNED FOR A TOUCHDOWN IN A GAME BY A PLAYER

By Panthers: 87, 61 Steve Smith vs. Cincinnati 12/8/02 Playoffs: Has never happened By Opponents: 82, 75 Darrien Gordon at Denver 11/9/97 Playoffs: Has never happened

KICKOFF RETURNED FOR A TOUCHDOWN IN A GAME BY A PLAYER

- By Panthers: 103, Damiere Byrd vs. Tampa Bay 12/24/17 Playoffs: Has never happened
- By Opponents: 99, Andre Roberts vs. Washington 11/22/15 Playoffs: Has never happened

INTERCEPTION RETURNED FOR A TOUCHDOWN IN A GAME BY A PLAYER

- By Panthers: 8, Kurt Coleman at Atlanta 10/2/16 Playoffs: 22, Luke Kuechly vs. Arizona 1/24/16
- By Opponents: 76, Eddie Jackson at Chicago 10/22/17 Playoffs: 90, Kam Chancellor at Seattle 1/10/15

FUMBLE RETURNED FOR A TOUCHDOWN IN A GAME BY A PLAYER

- By Panthers: Colin Jones vs. New York Giants, 10/7/18 Playoffs: Has never happened
- By Opponents: Eddie Jackson at Chicago 10/22/17 Playoffs: Malik Jackson vs. Denver 2/7/16

TWO DEFENSIVE RETURNS FOR TOUCHDOWN IN A GAME

- By Panthers: Kurt Coleman 36-yard interception return, Luke Kuechly 32-yard interception return at Dallas 11/26/15
- Playoffs: Has never happened
- By Opponents: Eddie Jackson 75-yard fumble return, Eddie Jackson 76-yard interception return at Chicago 10/22/17 Playoffs: Has never happened

PUNT BLOCKED

By Panthers: Jason Williams blocks Ryan Quigley vs. New York Jets 12/15/13

Playoffs: Has never happened

By Opponents: Adam Thielen blocks Brad Nortman, returned for touchdown and Jasper Brinkley blocks Brad Nortman, returned for touchdown by Everson Griffen at Minnesota 11/30/14

Playoffs: Has never happened

PUNT BLOCKED FOR A TOUCHDOWN

- By Panthers: Michael Bates blocks Matt Turk recovered by Dwight Stone in end zone vs. Washington 12/13/98 Playoffs: Has never happened
- By Opponents: Adam Thielen blocks Brad Nortman, returned for touchdown and Jasper Brinkley blocks Brad Nortman, returned for touchdown by Everson Griffen at Minnesota 11/30/14
 - Playoffs: Has never happened

PUNT BLOCKED FOR A SAFETY

By Panthers: Greg Hardy blocks Matt Dodge punt out of end zone at New York Giants 9/12/10

Playoffs: Has never happened

By Opponents: Has never happened Playoffs: Has never happened

PAT KICK MISSED

- By Panthers: Graham Gano at Detroit 11/18/18 Playoffs: John Kasay at Chicago 1/15/06
- By Opponents: Greg Joseph at Cleveland 12/9/18 Playoffs: Has never happened

PAT KICK BLOCKED

- By Panthers: Julius Peppers blocks Matt Bryant kick vs. Tampa Bay 12/8/08 Playoffs: Has never happened
- By Opponents: William Gholston blocks Graham Gano kick vs. Tampa Bay 12/24/17

Playoffs: Has never happened

BLOCKED PAT RETURNED FOR TWO POINT CONVERSION

- By Panthers: Has never happened
- Playoffs: Has never happened
- By Opponents: Stephone Anthony returns Graham Gano PAT attempt blocked by Kevin Williams at New Orleans 12/06/15 Playoffs: Has never happened

SAFETY SCORED

By Panthers: Philip Rivers sacked in the end zone by Mario Addison vs. San Diego 12/11/16

Playoffs: Has never happened

By Opponents: Cam Newton sacked in the end zone by Danielle Hunter vs. Minnesota 9/25/16

Playoffs: Brad Nortman tackled in the end zone by Justin Bethel vs. Arizona 1/3/15

FIELD GOAL BLOCKED

By Panthers: Kawann Short blocks Connor Barth's 52-yard field goal attempt at Chicago

Playoffs: Shane Burton blocks Adam Vinatieri 36-yard field goal attempt at New England 2/1/04

By Opponents: Dominique Rodgers-Cromartie blocks Graham Gano's 34-yard field goal attempt at New York Giants 12/20/15

Playoffs: Has never happened

BLOCKED FIELD GOAL RETURNED FOR TOUCHDOWN

By Panthers: Doug Evans returns John Carney 37-yard field goal 54 yards vs. San Diego 12/17/00 (kick blocked by Jay Williams)

Playoffs: Has never happened

By Opponents: Aeneas Williams returns John Kasay 37-yard field goal 72 yards vs. Arizona 11/19/95 (kick blocked by Seth Joyner)

Playoffs: Has never happened

TWO POINT ATTEMPT MADE

- By Panthers: Cam Newton pass to Jarius Wright at Philadelphia 10/21/18 Playoffs: Cam Newton pass to Mike Tolbert vs. Arizona 1/24/16
- By Opponents: Eli Manning pass to Rhett Ellison vs. New York Giants, 10/7/18

Playoffs: Peyton Manning pass to Bennie Fowler vs. Denver 1/7/16

TWO POINT ATTEMPT FAILED

By Panthers:Cam Newton pass attempt failed at Detroit 11/18/18Playoffs:JakeDelhomme pass attempt failed vs. Arizona 1/10/08By Opponents:Drew Brees pass attempt failed vs. New Orleans
12/17/18

Playoffs: Troy Aikman pass incomplete vs. Dallas 1/5/97

TWO POINT CONVERSION ATTEMPT RETURNED FOR DEFENSIVE TWO POINTS

- By Panthers: Donte Jackson intercepted Drew Brees and returned for conversion score vs. New Orleans 12/17/18
 - Playoffs: Has never happened
- By Opponents: Has never happened Playoffs: Has never happened

40 POINTS SCORED IN A GAME

- By Panthers: 42, vs. Tampa Bay 11/4/18 Playoffs: 49, vs. Arizona 1/24/16
- By Opponents: 52, at Pittsburgh 11/8/18 Playoffs: Has never happened

50 POINTS SCORED IN A GAME

- By Panthers: 52, vs. Cincinnati 12/8/02 Playoffs: Has never happened
- By Opponents: 52, at Pittsburgh 11/8/18 Playoffs: Has never happened

SHUTOUT SCORED IN A GAME

- By Panthers: 38-0 vs. Atlanta Falcons 12/13/15 Playoffs: 23-0 at New York Giants 1/8/06
- By Opponents: 41-0 vs. Atlanta 11/24/02 Playoffs: Has never happened

ALL-TIME CAREER SCORERS

SCORING	YEARS	TD	TDr	TDp	TDrt	FG		ATT	PAT		ATT	2pt.	s	PTS
Kasay, John	1995-2010	0	0	0	0	351	-	424	429	-	438	0	0	1482
Gano, Graham	2012-2018	0	0	0	0	165	-	193	247	-	260	0	0	742
Smith, Steve	2001-13	75	2	67	6	0	-	0	0	-	0	2	0	454
Newton, Cam	2011-2018	58	58	0	0	0	-	0	0	-	0	2	0	352
Stewart, Jonathan	2008-2017	58	51	7	0	0	-	0	0	-	0	0	0	348
Williams, DeAngelo	2006-2014	53	46	7	0	0	-	0	0	-	0	2	0	322
Muhammad, Muhsin	1996-2004; 2008-0	50	0	50	0	0	-	0	0	-	0	2	0	304
Walls, Wesley	1996-2002	44	0	44	0	0	-	0	0	-	0	0	0	264
Olsen, Greg	2011-2018	37	0	37	0	0	-	0	0	-	0	2	0	226
Funchess, Devin	2015-2018	21	0	21	0	0	-	0	0	-	0	1	0	128
McCaffrey, Christian	2017-2018	20	9	11	0	0	-	0	0	-	0	0	0	120
Davis, Stephen	2003-2005	20	20	0	0	0	-	0	0	-	0	0	0	120
Ginn Jr., Ted	2013, 2015-2016	19	0	19	0	0	-	0	0	-	0	0	0	114
Tolbert, Mike	2012-2016	19	13	6	0	0	-	0	0	-	0	0	0	114
Mare, Olindo Baniamin, Kalvin	2011 2014-2017	0 18	0 0	0 18	0	22 0	-	28 0	44 0	-	45 0	0	0 0	110 108
Benjamin, Kelvin Biokobutuko, Tahimanga	1996-2001	18		10 3	0	0	-	0	0	-	0	0		108
Biakabutuka, Tshimanga Nedney, Joe	2000	0	14 0	5 0	0	26	-	28	20	-	20	0 0	0 0	98
Foster, DeShaun	2000-2007	14	10	4	0	20	-	20 0	20	2	20	0	0	98 84
Carrier, Mark	1995-1998	14	0	13	0	0		0	0	-	0	0	0	78
LaFell, Brandon	2010-2013	13	0	13	0	0	-	0	0	_	0	0	0	78
Lane, Fred	1997-1999	13	13	0	0	0	-	0	0	_	0	0	0	78
Jeffers, Patrick	1999-2001	12	0	12	0	0	-	0	0	-	0	0	0	72
Ismail, Raghib	1996-1998	11	1	10	0	0	-	0	0	-	0	0	0	66
Graham, Shayne	2002	0	0	0	0	13	-	18	21	-	21	0	0	60
Goings, Nick	2001-2008	9	6	3	0	0	-	0	0	-	0	1	0	56
Johnson, Anthony	1995-1999	9	7	2	0	0	-	0	0	-	0	1	0	56
Floyd, William	1998-2000	9	7	2	0	0	-	0	0	-	0	0	0	54
Green, Willie	1995-1996	9	0	9	0	0	-	0	0	-	0	0	0	54
Hoover, Brad	2000-2009	9	3	6	0	0	-	0	0	-	0	0	0	54
King, Jeff	2006-2010	9	0	9	0	0	-	0	0	-	0	0	0	54
Mangum, Kris	1997-2006	9	0	9	0	0	-	0	0	-	0	0	0	54
Brown, Corey	2014-2016	8	0	7	1	0	-	0	0	-	0	0	0	48
Carter, Drew	2004-2007	8	0	8	0	0	-	0	0	-	0	0	0	48
Proehl, Ricky	2003-2005	8	0	8	0	0	-	0	0	-	0	0	0	48
Cunningham, Richie	1999-2000	0	0	0	0	8	-	10	22	-	23	0	0	46
Colbert, Keary	2004-2007	7	0	7	0	0	-	0	0	-	0	1	0	44
Medlock, Justin	2012	0	0	0	0	7	-	10	23	-	23	0	0	44
Hayes, Donald	1998-2001	/	0	7	0	0	-	0	0	-	0	0	0	42
Smith, Lamar	2002	7	7	0	0	0	-	0	0	-	0	0	0	42
Dickson, Ed	2014-2017	6	0	5	1	0	-	0	0	-	0	0	0	36
Samuel, Curtis	2017-2018	6 6	2 6	4 0	0	0	-	0 0	0 0	-	0 0	0 0	0 0	36 36
Weinke, Chris Bates, Michael	2001-2006 1996-2000	5	0	0	0 5	0	-	0	0	-	0	0	0	30 30
Brown, Dee	2002	5	4	1	0	0	-	0	0	-	0	0	0	30
Delhomme, Jake	2002	5	4 5	0	0	0		0	0	-	0	0	0	30
Johnson, Keyshawn	2005-2005	5	1	4	0	0	-	0	0	-	0	0	0	30
Munnerlyn, Captain	2009-13; 2017-18	5	Ō	0	5	0	_	0	0	_	Õ	0	0	30
Rosario, Dante	2007-2010	5	0	5	0	0	-	0	0	-	0	0	0	30
Collins, Kerry	1995-1998	4	4	0	0	0	-	0	0	-	0	2	0	28
Cotchery, Jerricho	2014-2015	4	0	4	0	0	-	0	0	-	0	1	0	26
Artis-Payne, Cameron	2015-2018	4	4	0	Ő	Ő	-	0	0	-	0	0	0	24
Byrd, Isaac	2000-2002	4	0	4	0	0	-	0	0	-	0	0	0	24
Carruth, Rae	1997-1999	4	0	4	0	0	-	0	0	-	0	0	0	24
Griffith, Howard	1995-1996	4	2	2	0	0	-	0	0	-	0	0	0	24
Minter, Mike	1997-2006	4	0	0	4	0	-	0	0	-	0	0	0	24

Moore, Derrick	1995	4	4	0	0	0 - 0	0 -	0	0	0	24
Shockey, Jeremy	2011	4	0	4	0	0 - 0	0 -	0	0	0	24
Whittaker, Fozzy	2014-2018	4	2	2	0	0 - 0	0 -	0	0	0	24
Beuerlein, Steve	1996-2000	3	3	0	0	0 - 0	0 -	0	1	0	20
Gamble, Chris	2004-2012	3	0	0	3	0 - 0	0 -	0	0	0	18
Gettis, David	2010-13	3	0	3	0	0 - 0	0 -	0	0	0	18
Goodson, Mike	2009-2011	3	3	0	0	0 - 0	0 -	0	0	0	18
Greene, Scott	1996-1997	3	1	2	0	0 - 0	0 -	0	0	0	18
		3	2		0	0 - 0		0	0	0	18
Hetherington, Chris	1999-2001			1			0 -				
Huntley, Richard	2001	3	2	1	0	0 - 0	0 -	0	0	0	18
Metzelaars, Pete	1995	3	0	3	0	0 - 0	0 -	0	0	0	18
Peppers, Julius	2002-09; 2017-18	3	0	0	3	0 - 0	0 -	0	0	0	18
Byrd, Damiere	2016-2018	3	0	2	1	0 - 0	0 -	0	0	0	18
Seidman, Mike	2003-2006	2	0	2	0	0 - 0	0 -	0	1	0	14
Armah, Alex	2017-2018	2	2	0	0	0 - 0	0 -	0	0	0	12
Coleman, Kurt	2015-2017	2	0	0	2	0 - 0	0 -	0	0	0	12
Crawford, Casey	2000-2001	2	0	1	1	0 - 0	0 -	0	0	0	12
Davis, Eric	1996-2000	2	0	0	2	0 - 0	0 -	0	0	0	12
Evans, Doug	1998-2001	2	0	0	2	0 - 0	0 -	0	0	0	12
Fauria, Christian	2007	2	0	2	0	0 - 0	0 -	0	0	0	12
Gaines, Michael	2004-2006	2	2	0	0	0 - 0	0 -	0	0	0	12
,											
Guliford, Eric	1995	2	0	1	1	0 - 0	0 -	0	0	0	12
Kinchen, Brian	1999-2000	2	0	2	0	0 - 0	0 -	0	0	0	12
Kuechly, Luke	2012-2018	2	0	0	2	0 - 0	0 -	0	0	0	12
Manning, Jr., Ricky	2003-2005	2	0	0	2	0 - 0	0 -	0	0	0	12
Marshall, Richard	2006-2010	2	0	0	2	0 - 0	0 -	0	0	0	12
Mills, Sam	1995-1997	2	0	0	2	0 - 0	0 -	0	0	0	12
Moore, DJ	2018	2	0	2	0	0 - 0	0 -	0	0	0	12
Murphy, Louis	2012	2	0	1	1	0 - 0	0 -	0	0	0	12
Norman, Josh	2011-2015	2	0	0	2	0 - 0	0 -	0	0	0	12
Pilares, Kealoha	2011-2012	2	0	1	1	0 - 0	0 -	0	0	0	12
Smith, Torrey	2018	2	Ő	2	Ō	0 - 0	0 -	Õ	Ő	Ő	12
Wiggins, Jermaine	2002	2	0	2	0	0 - 0	0 -	0	0	0	12
	2002 2018	0	0	0	o	2 - 2	0 - 2 -	2	0	0	8
Catanzaro, Chandler											
Chandler, Jeff	2004	0	0	0	0	0 - 2	8 -	8	0	0	8
Christian, Bob	1995-1996	1	0	1	0	0 - 0	0 -	0	2	0	8
Davis, Thomas	2005-2018	0	0	0	1	0 - 0	0 -	0	0	1	8
Stone, Dwight	1995-1998	1	0	0	1	0 - 0	0 -	0	0	1	8
Sauerbrun, Todd	2001-2004	0	0	0	0	1 - 1	4 -	4	0	0	7
Anderson, C.J.	2018	1	0	1	0	0 - 0	0 -	0	0	0	6
Anderson, Rashard	2000-2001	1	0	0	1	0 - 0	0 -	0	0	0	6
Avant, Jason	2014	1	0	1	0	0 - 0	0 -	0	0	0	6
Barnidge, Gary	2008-12	1	0	1	0	0 - 0	0 -	0	0	0	6
Beebe, Don	1995	1	0	1	0	0 - 0	0 -	0	0	0	6
Bennett, Brandon	2004	1	1	0	0	0 - 0	0 -	0	0	0	6
Bersin, Brenton	2014-2017	1	0	1	0	0 - 0	0 -	0	0	0	6
Boston, Tre	2014-2016	1	0	0	1	0 - 0	0 -	0	0	0	6
Brockel, Richie	2011-2015	1	1	0	0	0 - 0	0 -	0	0	0	6
Broughton, Luther	1997-1998	1	0	1	0	0 - 0	~	0	0	0	6
Clay, Kaelin	2017	1	0	0	1	0 - 0	0 -	0	0	0	6
Florence, Drayton	2013	1	0	0	1	0 - 0	0 -	0	0	0	6
Gardner, Rod	2005	1	0	1	0	0 - 0	0 -	0	0	0	6
		1	0	0	1	0 - 0	0 -	0	0	0	6
Godfrey, Charles	2008-2014	-					-				
Godfrey, Charles Greene, Kevin	2008-2014 1996; 1998-1999	1	0	0	1	0 - 0	0 -	0	0	0	6
Greene, Kevin Harper, Roman		-	0 0	0 0	1 1	0 - 0 0 - 0	0 - 0 -	0 0	0 0	0 0	6 6
Greene, Kevin	1996; 1998-1999	1									
Greene, Kevin Harper, Roman	1996; 1998-1999 2014-2015	1 1	0	0	1	0 - 0	0 -	0	0	0	6
Greene, Kevin Harper, Roman Hitchcock, Jimmy Hixon, Domenik	1996; 1998-1999 2014-2015 2000-2001 2013	1 1 1	0 0	0 0	1 1	0 - 0 0 - 0	0 - 0 -	0 0	0 0	0 0	6 6
Greene, Kevin Harper, Roman Hitchcock, Jimmy Hixon, Domenik Jarrett, Dwayne	1996; 1998-1999 2014-2015 2000-2001 2013 2007-2010	1 1 1 1	0 0 0	0 0 1	1 1 0 0	0 - 0 0 - 0 0 - 0	0 - 0 - 0 -	0 0 0	0 0 0	0 0 0	6 6 6
Greene, Kevin Harper, Roman Hitchcock, Jimmy Hixon, Domenik	1996; 1998-1999 2014-2015 2000-2001 2013	1 1 1 1 1	0 0 0 0	0 0 1 1	1 1 0	0 - 0 0 - 0 0 - 0 0 - 0	0 - 0 - 0 - 0 -	0 0 0 0	0 0 0 0	0 0 0 0	6 6 6

Kragen, Greg	1995-1997	1	0	0	1	0	-	0	C)	- ()	0	0	6
Lucas, Ken	2005-2008	1	0	0	1	0	-	0	C)	- ()	0	0	6
Manhertz, Chris	2017-2018	1	0	1	0	0	-	0	C)	- ()	0	0	6
McKyer, Tim	1995	1	0	0	1	0	-	0	C)	- ()	0	0	6
Mills, Ernie	1997	1	0	1	0	0	-	0	C)	- ()	0	0	6
Moorehead, Kindal	2003-07	1	0	0	1	0	-	0	C)	- ()	0	0	6
Naanee, Legedu	2011	1	0	1	0	0	-	0	C)	- ()	0	0	6
Ogbonnaya, Chris	2014	1	1	0	0	0	-	0	C)	- ()	0	0	6
Oliver, Winslow	1996-1998	1	0	0	1	0	-	0	C)	- ()	0	0	6
Philyaw, Dino	1995-1996	1	1	0	0	0	-	0	C)	- ()	0	0	6
Robertson, Jamal	2004-2005	1	1	0	0	0	-	0	C)	- ()	0	0	6
Shepard, Russell	2017	1	0	1	0	0	-	0	C)	- ()	0	0	6
Smart, Rod	2002-2005	1	0	0	1	0	-	0	C)	- ()	0	0	6
Thompson, Shaq	2015-2018	1	0	0	1	0	-	0	C)	- ()	0	0	6
Uwaezuoke, Iheanyi	2000	1	0	0	1	0	-	0	C)	- ()	0	0	6
Vaughan, Josh	2010-2011	1	1	0	0	0	-	0	C)	- ()	0	0	6
Wallace, Al	2002-2006	1	0	0	1	0	-	0	C)	- ()	0	0	6
Wesley, Dante	2002-05; 2007-09	1	0	0	1	0	-	0	C)	- ()	0	0	6
White, Melvin	2013-2014	1	0	0	1	0	-	0	C)	- ()	0	0	6
Witherspoon, Will	2002-2005	1	0	0	1	0	-	0	C)	- ()	0	0	6
Workman, Vince	1995	1	1	0	0	0	-	0	C)	- ()	0	0	6
Wright, Jarius	2018	1	0	1	0	0	-	0	C)	- ()	0	0	6
Hardy, Greg	2010-2014	0	0	0	0	0	-	0	C)	- ()	0	2	4
Hilbert, Jon	2002	0	0	0	0	0	-	2	3	3	- 3		0	0	3
Addison, Mario	2012-2018	0	0	0	0	0	-	0	C)	- (· ·	0	1	2
Applewhite, Antwan	2011-2012	0	0	0	0	0	-	0	C)	- ()	0	1	2
Jackson, Donte	2018	0	0	0	0	0	-	0	C)	- ()	1	0	2
Onatolu, Kenny	2012	0	0	0	0	0	-	0	C)	- (· ·	0	1	2
Rasby, Walter	1995-1997	0	0	0	0	0	-	0	C)	- (1	0	2
Rucker, Mike	1999-2007	0	0	0	0	0	-	0	C)	- ()	0	1	2
Thomas, Hollis	2009	0	0	0	0	0	-	0	C		- (0	1	2
TOTALS		896	323	501	73	595	-	718	82	23	- 84	17	23	9	8052

ALL-TIME CAREER PASSERS

PASSING YARDS	YEARS	ATT	CMP	PCT	YDS 28,469	TD 182	INT		YDS LOST	Rtg	300yd
Newton, Cam	2011-2018	3,891	2,321	59.7%			107	285	2,156	86.4	19
Delhomme, Jake	2003-2009	2,669	1,580	59.2%	19,258	120	89	154	1,158	82.6	11
Beuerlein, Steve	1996-2000	1,723	1,041	60.4%	12,690	86	50	191	1,109	87.7	8
Collins, Kerry	1995-1998	1,340	694	51.8%	8,306	47	54	79	515	66.0	5
Weinke, Chris	2001-2006	687	373	54.3%	3,800	14	26	42	267	61.4	2
Peete, Rodney	2002-2004	392	228	58.2%	2,652	15	14	34	212	76.6	3
Moore, Matt	2007-2010	392	227	57.9%	2,640	16	17	28	208	73.9	1
Clausen, Jimmy	2010-2012	299	157	52.5%	1,558	3	9	33	223	58.4	0
Anderson, Derek	2011-2017	168	111	66.1%	1,265	7	5	4	17	90.0	0
Testaverde, Vinny	2007	172	94	54.7%	952	5	6	9	46	65.8	0
Carr, David	2007	136	73	53.7%	635	3	5	13	74	58.3	0
Reich, Frank	1995	84	37	44.0%	441	2	2	12	100	58.7	1
St. Pierre, Brian	2010	28	13	46.4%	173	1	2	3	23	48.7	0
Fasani, Randy	2002	44	15	34.1%	171	0	4	7	60	8.8	0
Lytle, Matt	2001	30	17	56.7%	133	1	3	3	24	39.3	0
Lewis, Jeff	1999-2000	35	18	51.4%	131	0	1	8	57	48.6	0
Trudeau, Jack	1995	17	11	64.7%	100	0	3	2	8	40.9	0
Basanez, Brett	2006-2008	11	6	54.5%	56	0	1	0	0	30.9	0
McCaffrey, Christian	2017-2018	1	1	100.0%	50	1	0	0	0	158.3	0
Pike, Tony	2010	12	6	50.0%	47	0	0	1	10	60.1	0
Heinicke, Taylor	2018	4	2	50.0%	46	0	0	0	0	91.7	0
Guliford, Eric	1995	2	1	50.0%	46	0	1	0	0	56.3	0
Craig, Dameyune	2001	8	4	50.0%	34	0	0	2	15	61.5	0
Naanee, Legedu	2011	1	1	100.0%	27	0	0	0	0	118.8	0
Edwards, Armanti	2010-2013	3	2	66.7%	11	0	0	0	0	72.9	0
McCown, Josh	2008-2009	6	1	16.7%	2	0	0	1	6	39.6	0
Bono, Steve	1999	1	0	0.0%	0	0	0	0	0	39.6	0
Brown, Dee	2001-2002	1	0	0.0%	0	0	1	0	0	0.0	0
Floyd, William	1998-2000	1	0	0.0%	0	0	1	0	0	0.0	0
Foster, DeShaun	2002-2005	1	0	0.0%	0	0	0	0	0	39.6	0
Huntley, Richard	2001	1	0	0.0%	0	0	0	1	0	39.6	0
Johnson, Keyshawn	2006	1	0	0.0%	0	0	1	0	0	0.0	0
LaFell, Brandon	2010-2013	1	0	0.0%	0	0	0	0	0	39.6	0
Palardy, Michael	2017-2018	1	0	0.0%	0	0	0	0	0	39.6	0
Proehl, Ricky	2003-2004	1	0	0.0%	0	0	0	0	0	39.6	0
Sauerbrun, Todd	2001-2004	1	0	0.0%	0	0	0	0	0	39.6	0
Smith, Steve	2001-2013	1	0	0.0%	0	0	0	0	0	39.6	0
Walter, Ken	1997-2000	2	0	0.0%	0	0	0	0	0	39.6	0
Workman, Vince	1995	1	0	0.0%	0	0	0	0	0	39.6	0
TOTAL		12,169	7,034	57.8%	83,693	503	402	912	6,288	78.9	50
TEAM YEAR BY YEAR	1995	537	263	49.0%	3,304	16	25	38	258	59.1	3
	1996	487	273	56.1%	3,333	22	11	36	250	83.0	1
	1997	534	289	54.1%	3,156	17	24	44	311	63.7	1
	1998	507	292	57.6%	3,624	25	18	54	302	81.5	1
	1999	575	345	60.0%	4,447	36	15	51	286	94.3	4
	2000	566	340	60.1%	3,850	19	19	69	382	77.7	4
	2000	579	314	54.2%	3,098	12	22	32	216	60.7	1
	2001	464	255	55.0%	2,981	15	22	44	287	65.7	3
		107	200	00.070	2,301	10		77	207	00.7	0

4	2003	460	270	58.7%	3,238	19	16	26	188	79.6	2
	2004	536	311	58.0%	3,889	29	15	33	246	87.0	4
	2005	449	269	59.9%	3,485	25	16	28	214	88.1	1
	2006	539	325	60.3%	3,486	19	17	32	222	77.9	2
	2007	505	285	56.4%	2,941	19	17	33	206	71.9	1
	2008	414	246	59.4%	3,288	15	12	20	130	84.7	0
	2009	465	264	56.8%	3,070	16	20	33	271	70.5	2
	2010	484	256	52.9%	2,635	9	21	50	346	57.0	1
	2011	519	312	60.1%	4,089	21	17	35	260	84.9	3
	2012	490	284	58.0%	3,927	19	12	36	244	86.5	3
	2013	473	292	61.7%	3,379	24	13	43	336	88.8	1
	2014	545	327	60.0%	3,828	23	12	42	317	86.2	1
	2015	501	300	59.9%	3,873	35	10	33	284	99.2	3
	2016	563	306	54.4%	3,962	21	19	36	277	75.1	3
	2017	501	293	58.5%	3,319	22	16	35	242	79.7	2
	2018	476	323	67.9%	3,491	25	13	29	213	95.3	3
		12,169	7,034	57.8%	83,693	503	402	912	6,288	78.9	50

TOTAL

ALL-TIME CAREER RUSHERS

RUSHING YARDS	YEARS	RSH	YDS	AVG	LONG	TDs	100-yd. gms.
Stewart, Jonathan	2008-2017	1,699	7,318	4.3	69t	51	16
Williams, DeAngelo	2006-2014	1,432	6,846	4.8	77	46	18
Newton, Cam	2011-2018	929	4,808	5.2	72t	58	3
Foster, DeShaun	2002-2007	851	3,336	3.9	71	10	7
Biakabutuka, Tshimanga	1996-2001	611	2,530	4.1	67t	14	7
Davis, Stephen	2003-2005	522	2,085	4.0	40	20	7
Lane, Fred	1997-1999	502	2,001	4.0	50	13	6
Johnson, Anthony	1995-1999	482	1,795	3.7	29	7	6
Goings, Nick	2001-2008	400	1,470	3.7	57t	6	5
McCaffrey, Christian	2017-2018	311	1,414	4.5	59	9	3
Tolbert, Mike	2012-2016	289	992	3.4	29	13	0
Hoover, Brad	2000-2009	284	961	3.4	35	3	1
Moore, Derrick	1995	195	740	3.8	53t	4	2
Smith, Lamar	2002	209	737	3.5	59	7	1
Huntley, Richard	2001	165	665	4.0	25	2	1
Whittaker, Fozzy	2014-2018	121	536	4.4	25	2	1
Goodson, Mike	2009-2011	125	501	4.0	45	3	2
Artis-Payne, Cameron	2015-2018	101	428	4.2	43	4	0
Smith, Steve	2001-2013	57	387	6.8	39	2	0
Brown, Dee	2002	102	360	3.5	24	4	1
Beuerlein, Steve	1996-2000	109	305	2.8	20	3	0
Delhomme, Jake	2003-2009	152	260	1.7	13	5	0
Collins, Kerry	1995-1998	107	217	2.0	21	4	0
Griffith, Howard	1995-1996	77	204	2.6	15	2	0
Ginn Jr., Ted	2013, 2015-2016	22	187	8.5	43	0	0
Oliver, Winslow	1996-1998	48	183	3.8	16	0	0
Floyd, William	1998-2000	79	182	2.3	16	7	0
Christian, Bob	1995-1996	41	158	3.9	17	0	0
Greene, Scott	1996-1997	45	157	3.5	10t	1	0
Ismail, Raghib	1996-1998	15	154	10.3	36	1	0
Moore, DJ	2018	13	172	13.2	32	0	0
Weinke, Chris	2001-2006	54	148	2.7	23	6	0
Samuel, Curtis	2017-2018	12	148	12.3	33	2	0
Brown, Corey	2014-2016	16	139	8.7	28	0	0
Sutton, Tyrell	2009-2010	25	139	5.6	32	0	0
Workman, Vince	1995	35	139	4.0	14	1	0
LaFell, Brandon	2010-2013	6	110	18.3	60	0	0
Anderson, C.J.	2018	22	105	4.8	22	0	0
Fasani, Randy	2002	18	95	5.3	19	0	0
Thomas, Blair	1995	22	90	4.1	13	0	0
Hetherington, Chris	1999-2001	30	84	2.8	14	2	0
Reaves, Darrin	2014	31	78	2.5	9	0	0
Muhammad, Muhsin	1996-2004	11	64	5.8	20	0	0
Baldwin, Randy	1995	23	61	2.7	9	0	0
Smart, Rod	2002-2005	27	61	2.3	6	0	0
Carr, David	2007	17	59	3.5	15	0	0
Clausen, Jimmy	2010-2012	23	57	2.5	11	0	0
Harris, Joey	2004	15	53	3.5	19	0	0
Ogbonnaya, Chris	2014	14	50	3.6	9	1	0
Robertson, Jamal	2004-2005	14	41	2.9	11	1	0
Wright, Jarius	2018	2	39	19.5	34	0	0

Philyaw, Dino	1996	12	38	3.2	8	1	0
Lewis, Jeff	1999-2000	12	37	3.1	19	0	0
Vaughan, Josh	2010-2011	10	31	3.1	9	1	0
Carruth, Rae	1996-1999	7	27	3.9	6	0	0
Clay, Kaelin	2017	2	27	13.5	29	0	0
Moore, Matt	2007-2010	20	27	1.4	8	0	0
Bates, Michael	1996-2000	8	25	3.1	12	0	0
Craig, Dameyune	1999-2001	5	24	4.8	13	0	0
Shelton, Eric	2005-2006	8	23	2.9	9	0	0
Anderson, Derek	2011-2017	25	22	0.9	8	0	0
Fiammetta, Tony	2009-2010	23	22	3.1	11	0	0
		-					
Testaverde, Vinny	2007	9	22	2.4	16 17	0	0
Metcalf, Eric	1999	2	20	10.0	17	0	0
Montgomery, Joe	2002	7	20	2.9	5	0	0
Shepard, Russell	2017	2	19	9.5	11	0	0
Carter, Drew	2004-2007	2	18	9.0	11	0	0
Bennett, Brandon	2004	6	17	2.8	11	1	0
Pilares, Kealoha	2011-2012	1	17	17.0	5	0	0
Cotchery, Jerricho	2014-2015	1	16	16.0	16	0	0
Jeffers, Patrick	1999-2001	2	16	8.0	23	0	0
Adams, Joe	2012	3	13	4.3	5	0	0
Armah, Alex	2017-2018	7	13	1.9	4	2	0
Brockel, Richie	2011-2015	4	13	3.3	7t	1	0
Peete, Rodney	2002-2004	23	13	0.6	10	0	0
Byrd, Damiere	2016-2018	1	12	12.0	12	0	0
Edwards, Armanti	2010-2013	2	12	6.0	7	0	0
Hoard, Leroy	1996	5	11	2.2	5	0	0
Jarrett, Dwayne	2007-2010	1	11	11.0	11	0	0
Felton, Jerome	2011	3	10	3.3	4	0	0
Stone, Dwight	1995-1998	2	9	4.5	6	0	0
Lytle, Matt	2001	2	8	4.0	4	0	0
Barner, Kenjon	2013	6	7	1.2	2	0	0
Colbert, Kerry	2004-2007	1	6	6.0	6	0	0
Senn, Jordan	2010-2013	1	5	5.0	5	0	0
Smith, Armond	2012-2013	7	5	0.7	5	0	0
Johnson, Keyshawn	2006	1	4	4.0	4	1	0
Haynes, Alex	2007	3	3	1.0	3	0	0
Murphy, Louis	2012	1	3	3.0	3	0	0
Reich, Frank	1995	1	3	3.0	3	0	0
Basanez, Brett	2006	1	2	2.0	2	0	0
Gettis, David	2010-2012	3	2	0.7	19	0	0
Guliford, Eric	1995	2	2	1.0	1	0	0
Avant, Jason	2014	1	1	1.0	1	0	0
Green, Willie	1995-1996	1	1	1.0	1	0	0
Proehl, Ricky	2003-2005	2	1	0.5	9	0	0
Baker, Jason	2005-2005	1	0	0.0	0	0	0
Poole, Tauren	2005-2011	1	0	0.0	0	0	0
	2001-2004	1	0	0.0	0	0	0
Sauerbrun, Todd							
Nortman, Brad Webb, Joe	2012-2015	1 1	-1 -1	-1.0	-1	0	0
	2014-2016			-1.0	-1	0	0
Bono, Steve	1999	2	-2	-1.0	-1	0	0
Byrd, Isaac	2000-2002	2	-2	-1.0	-2	0	0
Heinicke, Taylor	2018	2	- 2	-1.0	-1	0	0
Presley, De'Andre	2014	1	-2	-2.0	-2	0	0
Rosario, Dante	2007-2010	1	-2	-2.0	-2	0	0
McCown, Josh	2008	4	-3	-0.8	0	0	0

Carrier, Mark Hankton, Karl Nakamura, Haruki Walter, Ken TOTAL	1995-1998 2000-2006 2012 1997-2000	3 2 1 5 10,772	-4 -4 -5 44,455	-1.3 -2.0 -4.0 -1.0 4.1	4 2 -4 -5 77	0 0 0 321	0 0 0 87
TEAM YEAR BY YEAR	1995 1996 1997 1998 1999 2000 2001 2002 2003 2004 2005 2006 2007 2008 2009 2010 2011 2012 2013 2014 2015 2016 2017 2018	454 502 441 405 356 363 354 452 522 422 487 423 451 504 525 428 445 462 483 473 526 453 490 354	1,573 1,729 1,770 1,458 1,525 1,186 1,372 1,586 2,091 1,582 1,679 1,659 1,824 2,408 2,408 2,408 2,408 2,088 2,026 2,036 2,282 1,814 2,102 1,884	3.5 3.4 4.0 3.6 4.3 3.9 3.5 4.0 3.7 3.4 3.9 4.0 4.8 4.3 5.4 4.5 4.2 4.3 4.3 4.0 4.3 5.4 4.5 4.2 4.3 4.0 4.3 5.4 5.4 4.5 4.2 4.3 4.3 5.4 4.5 4.2 4.3 4.3 5.4 4.5 4.2 4.3 4.3 4.5 4.2 4.3 4.3 4.5 4.5 4.2 4.3 4.3 4.5	53t 35t 50 41 67t 43 39 59 40 71 70t 43t 75 69t 77 60 74t 72t 56 69t 47 47 69 59	10 9 11 12 7 9 11 9 10 17 7 7 30 18 7 26 21 14 10 19 16 15 15	2 5 6 4 2 2 2 7 6 2 4 3 10 9 4 1 2 1 3 2 2 2 3
TOTAL		10,775	44,455	4.1	77	321	86

ALL-TIME CAREER RECEIVERS

RECEIVING YARDS	YEARS	REC	YDS	AVG	LONG	TDs	100-YD GAMES
Smith, Steve	2001-2013	836	12,197	14.6	80t	67	43
Muhammad, Muhsin	1996-04; 2008-09	696	9,255	13.3	72t	50	27
Olsen, Greg	2011-2018	472	5,866	12.4	78t	37	10
Walls, Wesley	1996-2002	324	3,902	12.0	54	44	3
Carrier, Mark	1995-1998	176	2,547	14.5	66t	13	5
Benjamin, Kelvin	2014-2017	168	2,424	14.4	51	18	5
LaFell, Brandon	2010-2013	167	2,385	14.3	91t	13	2
Funchess, Devin	2015-2018	159	2,210	13.9	52	21	2
Ginn Jr., Ted	2013, 2015-2016	134	2,047	15.3	88t	19	2
Hayes, Donald	1998-2001	132	1,855	14.1	56t	7	2
Ismail, Raghib	1996-1998	117	1,657	14.2	62	10	5
Williams, DeAngelo	2006-2014	178	1,621	9.1	72t	7	1
Green, Willie	1995-1996	93	1,496	16.1	89t	9	5
Colbert, Keary	2004-2007	109	1,424	13.1	63	7	2
Mangum, Kris	1997-2006	151	1,424	9.4	35	9	0
McCaffrey, Christian	2017-2018	174	1,419	8.2	38	11	3
Proehl, Ricky	2003-2005	86	1,327	15.4	69	8	2
Stewart, Jonathan	2008-2017	162	1,295	8.0	55t	7	1
Jeffers, Patrick	1999-2001	77	1,209	15.7	88t	12	5
Cotchery, Jerricho	2014-2015	87	1,065	12.2	59	4	0
Hoover, Brad	2000-2009	145	1,046	7.2	34	6	0
Brown, Corey	2014-2016	79	1,019	12.9	47t	7	0
Foster, DeShaun	2002-2007	126	996	7.9	47	4	0
Carter, Drew	2004-2007	71	977	13.8	49	8	2
King, Jeff	2006-2010	112	923	8.2	31	9	0
Byrd, Isaac	2000-2002	73	897	12.3	42	4	0
Rosario, Dante	2007-2010	82	894	10.9	54	5	0
Goings, Nick	2001-2008	110	880	8.0	37	3	0
Johnson, Anthony	1995-1999	103	816	7.9	55	2	0
Johnson, Keyshawn	2006	70	815	11.6	40	4	1
Dickson, Ed	2014-2017	67	807	12.0	64	5	1
Carruth, Rae	1997-1999	62	804	13.0	52	4	2
Biakabutuka, Tshimanga	1996-2001	77	789	10.2	47	3	0
Tolbert, Mike	2012-2016	94	771	8.2	40	6	0
Moore, DJ	2018	49	688	14.0	82	2	1
Gettis, David	2010-2012	37	508	13.7	88	3	1
Samuel, Curtis	2017-2018	45	496	11.0	33	4	0
Naanee, Legedu	2011	44	467	10.6	28	1	0
Shockey, Jeremy	2011	37	455	12.3	29	4	0
Guliford, Eric	1995	29	444	15.3	49	1	0
Jarrett, Dwayne	2007-2010	35	428	12.2	30t	1	0
Floyd, William	1998-2000	62	416	6.7	25	2	0
Bersin, Brenton	2014-2017	32	415	13.0	30	1	0
Whittaker, Fozzy	2014-2018	47	397	8.4	28t	2	0
Wright, Jarius	2018	34	358	10.5	33	1	0
Murphy, Louis	2012	25	336	13.4	55	1	0
Gaines, Michael	2004-2006	31	335	10.8	38	2	0
Goodson, Mike	2009-2011	43	329	7.7	32	0	0
Barnidge, Gary	2008-2012	18	320	17.8	55	1	0
Griffith, Howard	1995-1996	38	286	7.5	21	2	0
Greene, Scott	1996-1997	42	284	6.8	25	2	0

Lane, Fred	1997-1999	43	275	6.4	23	0	0
Hankton, Karl	2000-2006	20	267	13.4	31	0	0
Christian, Bob	1995-1996	29	255	8.8	23	1	0
Hetherington, Chris	1999-2001	37	240	6.5	19	1	0
Davis, Stephen	2003-2005	21	236	11.2	25	0	0
Thomas, Ian	2018	27	224	8.3	27	0	0
Shepard, Russell	2017	17	202	11.9	40t	1	0
Avant, Jason	2014	21	201	9.6	22	1	0
Oliver, Winslow	1996-1998	21	191	9.1	29	0	0
Hackett, DJ	2008	13	181	13.9	37	0	0
Smith, Torrey	2018	16	171	10.7	35	2	0
Metzelaars, Pete	1995	20	171	8.6	27	3	0
Smith, Lamar	2002	20	167	8.4	58	0	0
Broughton, Luther	1997-1998; 2001	8	164	20.5	68t	1	0
Seidman, Mike	2003-2006	18	158	8.8	27	2	0
Beebe, Don	1995	14	152	10.9	24	1	0
Metcalf, Eric	1999	11	133	12.1	33	0	0
Sutton, Tyrell	2009-2010	18	132	7.3	14	0	0
Byrd, Damiere	2016-2018	12	129	10.8	21	2	0
Mills, Ernie	1997	11	127	11.5	37	1	0
Wiggins, Jermaine	2002-2003	16	125	7.8	23	2	0
Edwards, Armanti	2010-2013	5	121	24.2	82	0	0
Clowney, David	2010	6	102	17.0	31	0	0
Huntley, Richard	2001	21	101	4.8	23	1	0
Brown, Dee	2002	17	86	5.1	15	1	0
Gardner, Rod	2005	9	84	9.3	15	1	0
Manhertz, Chris	2016-2018	5	79	15.8	50t	1	Ő
Workman, Vince	1995	13	74	5.7	14	0	0
			7 -		14	0	
Artis-Payne Cameron	2015-2018	7	71	10.1	20	0	0
Artis-Payne, Cameron	2015-2018	7	71	10.1	20	0	0
Moore, Kenny	2008-2009	6	59	9.8	22	0	0
Moore, Kenny Clay, Kaelin	2008-2009 2017	6 5	59 57	9.8 11.4	22 15	0 0	0 0
Moore, Kenny Clay, Kaelin Crawford, Casey	2008-2009 2017 2000-2001	6 5 5	59 57 57	9.8 11.4 11.4	22 15 16	0 0 1	0 0 0
Moore, Kenny Clay, Kaelin Crawford, Casey Hixon, Domenik	2008-2009 2017 2000-2001 2013	6 5 5 7	59 57 57 55	9.8 11.4 11.4 7.9	22 15 16 14t	0 0 1 1	0 0 0
Moore, Kenny Clay, Kaelin Crawford, Casey Hixon, Domenik Kinchen, Brian	2008-2009 2017 2000-2001 2013 1999-2000	6 5 7 6	59 57 57 55 52	9.8 11.4 11.4 7.9 8.7	22 15 16 14t 26t	0 0 1 1 2	0 0 0 0
Moore, Kenny Clay, Kaelin Crawford, Casey Hixon, Domenik Kinchen, Brian Rasby, Walter	2008-2009 2017 2000-2001 2013 1999-2000 1995-1997	6 5 7 6 6	59 57 57 55 52 48	9.8 11.4 11.4 7.9 8.7 8.0	22 15 16 14t 26t 15	0 0 1 1 2 0	0 0 0 0 0
Moore, Kenny Clay, Kaelin Crawford, Casey Hixon, Domenik Kinchen, Brian Rasby, Walter Uwaezuoke, Iheanyi	2008-2009 2017 2000-2001 2013 1999-2000 1995-1997 2000	6 5 7 6 4	59 57 55 52 48 46	9.8 11.4 11.4 7.9 8.7 8.0 11.5	22 15 16 14t 26t 15 21	0 0 1 2 0 0	0 0 0 0 0 0
Moore, Kenny Clay, Kaelin Crawford, Casey Hixon, Domenik Kinchen, Brian Rasby, Walter Uwaezuoke, Iheanyi Williams, Brandon	2008-2009 2017 2000-2001 2013 1999-2000 1995-1997 2000 2013-2015	6 5 7 6 4 4	59 57 55 52 48 46 44	9.8 11.4 11.4 7.9 8.7 8.0 11.5 11.0	22 15 16 14t 26t 15 21 16	0 0 1 2 0 0 0	0 0 0 0 0 0 0
Moore, Kenny Clay, Kaelin Crawford, Casey Hixon, Domenik Kinchen, Brian Rasby, Walter Uwaezuoke, Iheanyi Williams, Brandon Pilares, Kealoha	2008-2009 2017 2000-2001 2013 1999-2000 1995-1997 2000 2013-2015 2011-2012	6 5 7 6 4 4 2	59 57 55 52 48 46 44 42	9.8 11.4 11.4 7.9 8.7 8.0 11.5 11.0 21.0	22 15 16 14t 26t 15 21 16 36t	0 0 1 2 0 0 0 1	0 0 0 0 0 0 0 0
Moore, Kenny Clay, Kaelin Crawford, Casey Hixon, Domenik Kinchen, Brian Rasby, Walter Uwaezuoke, Iheanyi Williams, Brandon Pilares, Kealoha Bates, Michael	2008-2009 2017 2000-2001 2013 1999-2000 1995-1997 2000 2013-2015 2011-2012 1996-2000	6 5 7 6 4 4 2 6	59 57 55 52 48 46 44 42 40	9.8 11.4 11.4 7.9 8.7 8.0 11.5 11.0 21.0 6.7	22 15 16 14t 26t 15 21 16 36t 23	0 0 1 2 0 0 0 0 1	0 0 0 0 0 0 0 0 0 0
Moore, Kenny Clay, Kaelin Crawford, Casey Hixon, Domenik Kinchen, Brian Rasby, Walter Uwaezuoke, Iheanyi Williams, Brandon Pilares, Kealoha Bates, Michael Fauria, Christian	2008-2009 2017 2000-2001 2013 1999-2000 1995-1997 2000 2013-2015 2011-2012 1996-2000 2007	6 5 7 6 4 4 2 6 5	59 57 55 52 48 46 44 42 40 39	9.8 11.4 7.9 8.7 8.0 11.5 11.0 21.0 6.7 7.8	22 15 16 14t 26t 15 21 16 36t 23 16	0 0 1 2 0 0 0 0 1 0 2	0 0 0 0 0 0 0 0 0 0 0
Moore, Kenny Clay, Kaelin Crawford, Casey Hixon, Domenik Kinchen, Brian Rasby, Walter Uwaezuoke, Iheanyi Williams, Brandon Pilares, Kealoha Bates, Michael Fauria, Christian Biddle, Taye	2008-2009 2017 2000-2001 2013 1999-2000 1995-1997 2000 2013-2015 2011-2012 1996-2000 2007 2006	6 5 7 6 4 4 2 6 5 3	59 57 55 52 48 46 44 42 40 39 37	9.8 11.4 11.4 7.9 8.7 8.0 11.5 11.0 21.0 6.7 7.8 12.3	22 15 16 14t 26t 15 21 16 36t 23 16 22	0 0 1 2 0 0 0 0 1 0 2 0	0 0 0 0 0 0 0 0 0 0 0 0 0
Moore, Kenny Clay, Kaelin Crawford, Casey Hixon, Domenik Kinchen, Brian Rasby, Walter Uwaezuoke, Iheanyi Williams, Brandon Pilares, Kealoha Bates, Michael Fauria, Christian Biddle, Taye Robinson, Ryne	2008-2009 2017 2000-2001 2013 1999-2000 1995-1997 2000 2013-2015 2011-2012 1996-2000 2007 2006 2007-2008	6 5 7 6 4 4 2 6 5 3 4	59 57 55 52 48 46 44 42 40 39 37 35	9.8 11.4 11.4 7.9 8.7 8.0 11.5 11.0 21.0 6.7 7.8 12.3 8.8	22 15 16 14t 26t 15 21 16 36t 23 16 22 12	0 0 1 2 0 0 0 1 0 2 0 0 0	0 0 0 0 0 0 0 0 0 0 0 0 0 0
Moore, Kenny Clay, Kaelin Crawford, Casey Hixon, Domenik Kinchen, Brian Rasby, Walter Uwaezuoke, Iheanyi Williams, Brandon Pilares, Kealoha Bates, Michael Fauria, Christian Biddle, Taye Robinson, Ryne Fiammetta, Tony	2008-2009 2017 2000-2001 2013 1999-2000 1995-1997 2000 2013-2015 2011-2012 1996-2000 2007 2006 2007-2008 2009-2010	6 5 7 6 4 4 2 6 5 3 4 5	59 57 55 52 48 46 44 42 40 39 37 35 34	9.8 11.4 11.4 7.9 8.7 8.0 11.5 11.0 21.0 6.7 7.8 12.3 8.8 6.8	22 15 16 14t 26t 15 21 16 36t 23 16 22 12 11	0 0 1 2 0 0 0 1 0 2 0 0 0 0 0	0 0 0 0 0 0 0 0 0 0 0 0 0 0 0 0
Moore, Kenny Clay, Kaelin Crawford, Casey Hixon, Domenik Kinchen, Brian Rasby, Walter Uwaezuoke, Iheanyi Williams, Brandon Pilares, Kealoha Bates, Michael Fauria, Christian Biddle, Taye Robinson, Ryne Fiammetta, Tony Newton, Cam	2008-2009 2017 2000-2001 2013 1999-2000 1995-1997 2000 2013-2015 2011-2012 1996-2000 2007 2006 2007-2008 2009-2010 2011-2018	6 5 7 6 4 4 2 6 5 3 4 5 3 4 5 1	59 57 55 52 48 46 44 42 40 39 37 35 34 33	9.8 11.4 11.4 7.9 8.7 8.0 11.5 11.0 21.0 6.7 7.8 12.3 8.8 6.8 33.0	22 15 16 14t 26t 15 21 16 36t 23 16 22 12 12 11 27	0 0 1 2 0 0 0 1 0 2 0 0 0 0 0 0 0 0 0 0 0 0 0	0 0 0 0 0 0 0 0 0 0 0 0 0 0 0 0 0 0 0
Moore, Kenny Clay, Kaelin Crawford, Casey Hixon, Domenik Kinchen, Brian Rasby, Walter Uwaezuoke, Iheanyi Williams, Brandon Pilares, Kealoha Bates, Michael Fauria, Christian Biddle, Taye Robinson, Ryne Fiammetta, Tony Newton, Cam Campbell, Matt	2008-2009 2017 2000-2001 2013 1999-2000 1995-1997 2000 2013-2015 2011-2012 1996-2000 2007 2006 2007-2008 2009-2010 2011-2018 1995-2000	6 5 7 6 4 4 2 6 5 3 4 5 3 4 5 1 3	59 57 55 52 48 46 44 42 40 39 37 35 34 33 32	9.8 11.4 11.4 7.9 8.7 8.0 11.5 11.0 21.0 6.7 7.8 12.3 8.8 6.8 33.0 10.7	22 15 16 14t 26t 15 21 16 36t 23 16 22 12 11 27 12	0 0 1 2 0 0 0 1 0 2 0 0 0 0 0 0 0 0	0 0 0 0 0 0 0 0 0 0 0 0 0 0 0 0 0 0 0
Moore, Kenny Clay, Kaelin Crawford, Casey Hixon, Domenik Kinchen, Brian Rasby, Walter Uwaezuoke, Iheanyi Williams, Brandon Pilares, Kealoha Bates, Michael Fauria, Christian Biddle, Taye Robinson, Ryne Fiammetta, Tony Newton, Cam Campbell, Matt Jones, Mark	2008-2009 2017 2000-2001 2013 1999-2000 1995-1997 2000 2013-2015 2011-2012 1996-2000 2007 2006 2007-2008 2009-2010 2011-2018 1995-2000 2008	6 5 7 6 4 4 2 6 5 3 4 5 1 3 2	 59 57 55 52 48 46 44 42 40 39 37 35 34 32 32 32 	9.8 11.4 11.4 7.9 8.7 8.0 11.5 11.0 21.0 6.7 7.8 12.3 8.8 6.8 33.0 10.7 16.0	22 15 16 14t 26t 15 21 16 36t 23 16 22 12 11 27 12 19	0 0 1 2 0 0 0 1 0 0 0 0 0 0 0 0 0 0 0	0 0 0 0 0 0 0 0 0 0 0 0 0 0 0 0 0 0 0
Moore, Kenny Clay, Kaelin Crawford, Casey Hixon, Domenik Kinchen, Brian Rasby, Walter Uwaezuoke, Iheanyi Williams, Brandon Pilares, Kealoha Bates, Michael Fauria, Christian Biddle, Taye Robinson, Ryne Fiammetta, Tony Newton, Cam Campbell, Matt Jones, Mark Reaves, Darrin	2008-2009 2017 2000-2001 2013 1999-2000 1995-1997 2000 2013-2015 2011-2012 1996-2000 2007 2006 2007-2008 2007-2008 2009-2010 2011-2018 1995-2000 2008 2014	6 5 7 6 4 4 2 6 5 3 4 5 1 3 2 5	 59 57 55 52 48 46 44 42 40 39 37 35 34 32 32 31 	9.8 11.4 11.4 7.9 8.7 8.0 11.5 11.0 21.0 6.7 7.8 12.3 8.8 6.8 33.0 10.7 16.0 6.2	22 15 16 14t 26t 15 21 16 36t 23 16 22 12 11 27 12 19 16	0 0 1 2 0 0 0 1 0 2 0 0 0 0 0 0 0 0 0 0	0 0 0 0 0 0 0 0 0 0 0 0 0 0 0 0 0 0 0
Moore, Kenny Clay, Kaelin Crawford, Casey Hixon, Domenik Kinchen, Brian Rasby, Walter Uwaezuoke, Iheanyi Williams, Brandon Pilares, Kealoha Bates, Michael Fauria, Christian Biddle, Taye Robinson, Ryne Fiammetta, Tony Newton, Cam Campbell, Matt Jones, Mark Reaves, Darrin Hartsock, Ben	2008-2009 2017 2000-2001 2013 1999-2000 1995-1997 2000 2013-2015 2011-2012 1996-2000 2007 2006 2007-2008 2009-2010 2011-2018 1995-2000 2008 2014 2011-2013	6 5 7 6 4 4 2 6 5 3 4 5 1 3 2 5 2	 59 57 55 52 48 46 44 42 40 39 37 35 34 32 32 31 30 	9.8 11.4 11.4 7.9 8.7 8.0 11.5 11.0 21.0 6.7 7.8 12.3 8.8 6.8 33.0 10.7 16.0 6.2 15.0	22 15 16 14t 26t 15 21 16 36t 23 16 22 12 11 27 12 19 16 25	0 0 1 2 0 0 0 1 0 2 0 0 0 0 0 0 0 0 0 0	0 0 0 0 0 0 0 0 0 0 0 0 0 0 0 0 0 0 0
Moore, Kenny Clay, Kaelin Crawford, Casey Hixon, Domenik Kinchen, Brian Rasby, Walter Uwaezuoke, Iheanyi Williams, Brandon Pilares, Kealoha Bates, Michael Fauria, Christian Biddle, Taye Robinson, Ryne Fiammetta, Tony Newton, Cam Campbell, Matt Jones, Mark Reaves, Darrin Hartsock, Ben Brockel, Richie	2008-2009 2017 2000-2001 2013 1999-2000 1995-1997 2000 2013-2015 2011-2012 1996-2000 2007 2006 2007-2008 2009-2010 2011-2018 1995-2000 2008 2014 2011-2013 2011-2015	6 5 7 6 6 4 4 2 6 5 3 4 5 3 4 5 1 3 2 5 2 4	 59 57 55 52 48 46 44 42 40 39 37 35 34 32 32 31 30 25 	9.8 11.4 11.4 7.9 8.7 8.0 11.5 11.0 21.0 6.7 7.8 12.3 8.8 6.8 33.0 10.7 16.0 6.2 15.0 6.3	22 15 16 14t 26t 15 21 16 36t 23 16 22 12 11 27 12 19 16 25 12	0 0 1 2 0 0 0 1 0 0 0 0 0 0 0 0 0 0 0 0	0 0 0 0 0 0 0 0 0 0 0 0 0 0 0 0 0 0 0
Moore, Kenny Clay, Kaelin Crawford, Casey Hixon, Domenik Kinchen, Brian Rasby, Walter Uwaezuoke, Iheanyi Williams, Brandon Pilares, Kealoha Bates, Michael Fauria, Christian Biddle, Taye Robinson, Ryne Fiammetta, Tony Newton, Cam Campbell, Matt Jones, Mark Reaves, Darrin Hartsock, Ben Brockel, Richie Anderson, C.J.	2008-2009 2017 2000-2001 2013 1999-2000 1995-1997 2000 2013-2015 2011-2012 1996-2000 2007 2006 2007-2008 2009-2010 2011-2018 1995-2000 2008 2014 2011-2013 2011-2015 2018	6 5 7 6 6 4 4 2 6 5 3 4 5 3 4 5 1 3 2 5 2 4 1	 59 57 55 52 48 46 44 42 40 39 37 35 34 32 32 31 30 25 24 	9.8 11.4 11.4 7.9 8.7 8.0 11.5 11.0 21.0 6.7 7.8 12.3 8.8 6.8 33.0 10.7 16.0 6.2 15.0 6.3 24.0	22 15 16 14t 26t 15 21 16 36t 23 16 22 12 11 27 12 19 16 25	0 0 1 2 0 0 0 1 0 0 0 0 0 0 0 0 0 0 0 0	0 0 0 0 0 0 0 0 0 0 0 0 0 0 0 0 0 0 0
Moore, Kenny Clay, Kaelin Crawford, Casey Hixon, Domenik Kinchen, Brian Rasby, Walter Uwaezuoke, Iheanyi Williams, Brandon Pilares, Kealoha Bates, Michael Fauria, Christian Biddle, Taye Robinson, Ryne Fiammetta, Tony Newton, Cam Campbell, Matt Jones, Mark Reaves, Darrin Hartsock, Ben Brockel, Richie Anderson, C.J. Felton, Jerome	2008-2009 2017 2000-2001 2013 1999-2000 1995-1997 2000 2013-2015 2011-2012 1996-2000 2007 2006 2007-2008 2009-2010 2011-2018 1995-2000 2008 2014 2011-2013 2011-2015 2018 2011	6 5 7 6 4 4 2 6 5 3 4 5 3 4 5 1 3 2 5 2 4 1 2	 59 57 55 52 48 46 44 42 40 39 37 35 34 32 32 31 30 25 24 24 	9.8 11.4 11.4 7.9 8.7 8.0 11.5 11.0 21.0 6.7 7.8 12.3 8.8 6.8 33.0 10.7 16.0 6.2 15.0 6.3 24.0 12.0	22 15 16 14t 26t 15 21 16 36t 23 16 22 12 11 27 12 19 16 25 12 24 17	0 0 1 2 0 0 0 1 0 0 0 0 0 0 0 0 0 0 0 0	0 0 0 0 0 0 0 0 0 0 0 0 0 0 0 0 0 0 0
Moore, Kenny Clay, Kaelin Crawford, Casey Hixon, Domenik Kinchen, Brian Rasby, Walter Uwaezuoke, Iheanyi Williams, Brandon Pilares, Kealoha Bates, Michael Fauria, Christian Biddle, Taye Robinson, Ryne Fiammetta, Tony Newton, Cam Campbell, Matt Jones, Mark Reaves, Darrin Hartsock, Ben Brockel, Richie Anderson, C.J. Felton, Jerome Thomas, Blair	2008-2009 2017 2000-2001 2013 1999-2000 1995-1997 2000 2013-2015 2011-2012 1996-2000 2007 2006 2007-2008 2009-2010 2011-2018 1995-2000 2008 2014 2011-2013 2011-2015 2018 2011 1995	6 5 7 6 6 4 4 2 6 5 3 4 5 1 3 2 5 2 4 1 2 3	 59 57 55 52 48 46 44 42 40 39 37 35 34 32 32 31 30 25 24 24 24 	9.8 11.4 11.4 7.9 8.7 8.0 11.5 11.0 21.0 6.7 7.8 12.3 8.8 6.8 33.0 10.7 16.0 6.2 15.0 6.3 24.0 12.0 8.0	22 15 16 14t 26t 15 21 16 36t 23 16 22 12 11 27 12 19 16 25 12 24 17 14	0 0 1 2 0 0 0 1 0 0 0 0 0 0 0 0 0 0 0 0	0 0 0 0 0 0 0 0 0 0 0 0 0 0 0 0 0 0 0
Moore, Kenny Clay, Kaelin Crawford, Casey Hixon, Domenik Kinchen, Brian Rasby, Walter Uwaezuoke, Iheanyi Williams, Brandon Pilares, Kealoha Bates, Michael Fauria, Christian Biddle, Taye Robinson, Ryne Fiammetta, Tony Newton, Cam Campbell, Matt Jones, Mark Reaves, Darrin Hartsock, Ben Brockel, Richie Anderson, C.J. Felton, Jerome Thomas, Blair Tillman, Lawyer	2008-2009 2017 2000-2001 2013 1999-2000 1995-1997 2000 2013-2015 2011-2012 1996-2000 2007 2006 2007-2008 2007-2008 2009-2010 2011-2018 1995-2000 2008 2014 2011-2013 2011-2015 2018 2011 1995	6 5 7 6 6 4 4 2 6 5 3 4 5 1 3 2 5 2 4 1 2 3 2	 59 57 55 52 48 46 44 42 40 39 37 35 34 32 32 31 30 25 24 24 24 22 	9.8 11.4 11.4 7.9 8.7 8.0 11.5 11.0 21.0 6.7 7.8 12.3 8.8 6.8 33.0 10.7 16.0 6.2 15.0 6.3 24.0 12.0 8.0 11.0	$\begin{array}{c} 22\\ 15\\ 16\\ 14t\\ 26t\\ 15\\ 21\\ 16\\ 36t\\ 23\\ 16\\ 22\\ 12\\ 11\\ 27\\ 12\\ 19\\ 16\\ 25\\ 12\\ 24\\ 17\\ 14\\ 12\\ \end{array}$	0 0 1 2 0 0 0 0 0 0 0 0 0 0 0 0 0 0 0 0	0 0 0 0 0 0 0 0 0 0 0 0 0 0 0 0 0 0 0
Moore, Kenny Clay, Kaelin Crawford, Casey Hixon, Domenik Kinchen, Brian Rasby, Walter Uwaezuoke, Iheanyi Williams, Brandon Pilares, Kealoha Bates, Michael Fauria, Christian Biddle, Taye Robinson, Ryne Fiammetta, Tony Newton, Cam Campbell, Matt Jones, Mark Reaves, Darrin Hartsock, Ben Brockel, Richie Anderson, C.J. Felton, Jerome Thomas, Blair	2008-2009 2017 2000-2001 2013 1999-2000 1995-1997 2000 2013-2015 2011-2012 1996-2000 2007 2006 2007-2008 2009-2010 2011-2018 1995-2000 2008 2014 2011-2013 2011-2015 2018 2011 1995	6 5 7 6 6 4 4 2 6 5 3 4 5 1 3 2 5 2 4 1 2 3 2 2 2	 59 57 55 52 48 46 44 42 40 39 37 35 34 32 32 31 30 25 24 24 24 	9.8 11.4 11.4 7.9 8.7 8.0 11.5 11.0 21.0 6.7 7.8 12.3 8.8 6.8 33.0 10.7 16.0 6.2 15.0 6.3 24.0 12.0 8.0 11.0 9.5	22 15 16 14t 26t 15 21 16 36t 23 16 22 12 11 27 12 19 16 25 12 24 17 14	0 0 1 2 0 0 0 0 0 0 0 0 0 0 0 0 0 0 0 0	0 0 0 0 0 0 0 0 0 0 0 0 0 0 0 0 0 0 0
Moore, Kenny Clay, Kaelin Crawford, Casey Hixon, Domenik Kinchen, Brian Rasby, Walter Uwaezuoke, Iheanyi Williams, Brandon Pilares, Kealoha Bates, Michael Fauria, Christian Biddle, Taye Robinson, Ryne Fiammetta, Tony Newton, Cam Campbell, Matt Jones, Mark Reaves, Darrin Hartsock, Ben Brockel, Richie Anderson, C.J. Felton, Jerome Thomas, Blair Tillman, Lawyer	2008-2009 2017 2000-2001 2013 1999-2000 1995-1997 2000 2013-2015 2011-2012 1996-2000 2007 2006 2007-2008 2007-2008 2009-2010 2011-2018 1995-2000 2008 2014 2011-2013 2011-2015 2018 2011 1995	6 5 5 7 6 6 4 4 2 6 5 3 4 5 1 3 2 5 2 4 1 2 3 2 2 2 2	 59 57 55 52 48 46 44 42 40 39 37 35 34 32 32 31 30 25 24 24 24 22 	9.8 11.4 11.4 7.9 8.7 8.0 11.5 11.0 21.0 6.7 7.8 12.3 8.8 6.8 33.0 10.7 16.0 6.2 15.0 6.3 24.0 12.0 8.0 11.0	$\begin{array}{c} 22\\ 15\\ 16\\ 14t\\ 26t\\ 15\\ 21\\ 16\\ 36t\\ 23\\ 16\\ 22\\ 12\\ 11\\ \textbf{27}\\ 12\\ 19\\ 16\\ 25\\ 12\\ 24\\ 17\\ 14\\ 12\\ 16\\ 11\end{array}$	0 0 1 2 0 0 0 0 0 0 0 0 0 0 0 0 0 0 0 0	0 0 0 0 0 0 0 0 0 0 0 0 0 0 0 0 0 0 0
Moore, Kenny Clay, Kaelin Crawford, Casey Hixon, Domenik Kinchen, Brian Rasby, Walter Uwaezuoke, Iheanyi Williams, Brandon Pilares, Kealoha Bates, Michael Fauria, Christian Biddle, Taye Robinson, Ryne Fiammetta, Tony Newton, Cam Campbell, Matt Jones, Mark Reaves, Darrin Hartsock, Ben Brockel, Richie Anderson, C.J. Felton, Jerome Thomas, Blair Tillman, Lawyer Webb, Joe	2008-2009 2017 2000-2001 2013 1999-2000 1995-1997 2000 2013-2015 2011-2012 1996-2000 2007 2006 2007-2008 2007-2008 2009-2010 2011-2018 1995-2000 2008 2014 2011-2013 2011-2015 2018 2011 1995 1995 2014-2016	6 5 7 6 6 4 4 2 6 5 3 4 5 1 3 2 5 2 4 1 2 3 2 2 2	 59 57 57 52 48 46 44 42 40 39 37 35 34 33 32 31 30 25 24 24 24 22 19 	9.8 11.4 11.4 7.9 8.7 8.0 11.5 11.0 21.0 6.7 7.8 12.3 8.8 6.8 33.0 10.7 16.0 6.2 15.0 6.3 24.0 12.0 8.0 11.0 9.5	$\begin{array}{c} 22\\ 15\\ 16\\ 14t\\ 26t\\ 15\\ 21\\ 16\\ 36t\\ 23\\ 16\\ 22\\ 12\\ 11\\ 27\\ 12\\ 19\\ 16\\ 25\\ 12\\ 24\\ 17\\ 14\\ 12\\ 16\end{array}$	0 0 1 2 0 0 0 0 0 0 0 0 0 0 0 0 0 0 0 0	0 0 0 0 0 0 0 0 0 0 0 0 0 0 0 0 0 0 0

Dyson, Kevin Haynes, Alex Moore, Derrick Simonson, Scott Adams, Joe Barner, Kenjon Martin, Charly Shelton, Eric Ajirotutu, Seyi Craig, Dameyune Dennis, Mark Gross, Jordan Collins, Kerry TOTAL	2003 2007 1995 2015-2017 2012 2013 2009-2010 2006 2011 1999-2001 1995-1996 2003-13 1995-1998	2 3 4 1 2 1 1 2 1 0 1 7,034	15 14 12 10 7 7 6 6 4 4 3 1 -11 83,693	7.5 4.7 3.0 10.0 7.0 3.5 6.0 6.0 4.0 2.0 3.0 0.0 -11.0 11.9	9 6 5 10 7 5 6 6 4 4 3 1 -11 91t	0 0 0 0 0 0 0 0 0 0 0 0 0 503	0 0 0 0 0 0 0 0 0 0 0 0 0 0 133
TEAM YEAR BY YEAR	1995 1996 1997 1998 1999 2000 2001 2002 2003 2004 2005 2006 2007 2008 2009 2010 2011 2012 2013 2014 2015 2016 2017 2018	263 273 289 292 345 340 314 255 270 311 269 325 285 246 264 256 312 284 292 327 300 306 293 323	3,304 3,333 3,156 3,624 4,447 3,850 3,098 2,981 3,238 3,485 3,927 3,379 3,828 3,873 3,962 3,319 3,491	12.6 12.2 10.9 12.4 12.9 11.3 9.9 11.7 12.0 12.5 13.0 10.7 10.3 13.4 11.6 10.3 13.1 13.8 11.6 11.7 12.9 12.9 11.3 10.8	89t 55 59t 72t 88t 54 48 69 67t 63 80t 72t 74t 65t 66 88t 91t 82 79t 51 74t 88t 64 82	 16 22 17 25 36 19 12 15 19 29 25 19 19 15 16 9 21 19 24 23 35 21 22 25 	7 3 5 7 11 7 2 5 9 10 7 5 9 2 1 8 6 1 6 4 4 4 3
TOTAL		7,034	83,693	11.9	91t	503	131

ALL-TIME CAREER INTERCEPTORS

INTERCEPTORS	YEARS	INTS	YDS	AVG	LONG	TDs
Gamble, Chris	2004-2012	27	326	12.1	61t	2
Davis, Eric	1996-2000	25	226	9.0	56t	2
Minter, Mike	1997-2006	17	421	24.8	62	4
Kuechly, Luke	2012-2018	16	127	7.9	32t	1
Marshall, Richard	2006-2010	14	315	22.5	73	2
Evans, Doug	1998-2001	14	162	11.6	49	1
Lucas, Ken	2005-2008	13	158	12.2	43	0
Davis, Thomas	2005-2018	13	79	6.1	31	0
Godfrey, Charles	2008-2014	11	179	16.3	38	1
Coleman, Kurt	2015-2017	11	146	13.3	37	2
Grant, Deon	2000-2003	11	137	12.5	43	0
Beason, Jon	2007-2013	9	107	11.9	44	0
Manning, Ricky	2003-2005	9	99	11.0	30	1
Munnerlyn, Captain	2009-13; 2017-18	8	232	29.0	74t	5
Norman, Josh	2012-2015	7	172	24.6	46t	2
Maxie, Brett	1995-1996	7	94	13.4	49	0
Witherspoon, Will	2002-2005	7	93	13.3	35	1
Cota, Chad	1995-1997	7	91	13.0	35	0
Mills, Sam	1995-1997	7	86	12.3	36t	1
Martin, Sherrod	2009-2012	7	85	12.1	34	0
Hitchcock, Jimmy	2000-2001	6	181	30.2	88t	1
Peppers, Julius	2002-09; 2017-18	6	177	29.5	97	2
Terrell, Pat	1995-1997	6	39	6.5	21	0
Morgan, Dan	2001-2007	5	56	11.2	22	0
Adams, Mike	2017-2018	5	53	10.6	40	0
Harris, Chris	2007-2009	5	49	9.8	30	0
Poole, Tyrone	1995-1997	5	43	8.6	35	0
Howard, Reggie	2001-2003	5	37	7.4	16	0
Wallace, Al	2002-2006	4	96	24.0	53	0
Brady, Jeff	1998	4	85	21.3	43	0
Branch, Colin	2003-2006	4	79	19.8	76	0
Mitchell, Mike	2013	4	63	15.8	38	0
Harper, Roman	2014-2015	4	43	10.8	31t	1
Bradberry, James	2016-2017	5	53	10.6	29	0
Jackson, Donte	2018	4	0	0.0	0	0
Boston, Tre	2014-2016	3	113	37.7	84t	1
McKyer, Tim	1995	3	99	33.0	96t	1
McCree, Marlon	2005	3	73	24.3	46	0
White, Melvin	2013-2014	3	32	10.7	23	0
Cook, Toi	1996-1997	3	28	9.3	22	0
Worley, Daryl	2016-2017	3	22	7.3	22	0
Cooper, Deke	2002; 2007	3	19	6.3	19	0
Anderson, James	2006-2012	3	6	2.0	5	0
Lester, Robert	2013-2014	3	5	1.7	5	0
Cason, Antoine	2014	2	81	40.5	80	0
Fields, Mark	2002-2004	2	51	25.5	30	0
Florence, Drayton	2013	2	40	20.0	38t	1
Nakamura, Haruki	2012	2	39	19.5	21	0
Buckner, Brentson	2001-2005	2	37	18.5	29	0
Alexander, Brent	1998-1999	2	18	9.0	18	0
Greene, Kevin	1996,1998-1999	2	18	9.0	18	0
		-	10	510	10	5

Wells, Dean	1999-2001	2	15	7.5	14	0
McDaniel, Emmanuel	2002	2	13	6.5	13	0
Jones, Colin	2012-2018	2	10	5.0	10	0
Cousin, Terry	2002	2	4	2.0	4	0
Gilbert, Sean	1998-2002	2	4	2.0	4	0
Benwikere, Bené	2014-2016	2	1	0.5	1	0
Williams, Shaun	2006	2	1	0.5	1	0
Tillman, Charles	2015	2	0	0.0	0	0
Stanford, R.J.	2010-2011	1	53	53.0	53	0
Smith, Rod	1995-1996,1997-1998	1	43	43.0	43	0
Lofton, Steve	1995-1996,1998-1999	1	42	42.0	42	0
Reid, Eric	2018	1	39	39.0	39	0
DeCoud, Thomas	2014	1	35	35.0	35	0
McDowell, Bubba	1995	1	33	33.0	33	0
Kragen, Greg	1995-1997	1	29	29.0	29	0
Edwards, Dwan	2012-2015	1	27	27.0	27	0
Richardson, Damien	1998-2004	1	27	27.0	27	0
McClain, Robert	2010; 2015-2016	1	24	24.0	24	0
Veland, Tony	1998	1	24	24.0	24	0
Allen, Brian	2002-2004	1	21	21.0	21	0
Senn, Jordan	2009-2013	1	21	21.0	21	0
Nelson, Jonathan	2011	1	20	20.0	20	0
Williams, Teddy	2015-2017	1	19	19.0	19	0
Moorehead, Kindal	2003-2007	1	17	19.0	13	1
Thompson, Shaq	2003-2007 2015-2018	1	17 12	17.0 12.0	17 12	0
Barrow, Micheal	1997-1999	1	10	10.0	12	0
	2002-2003	1	10	10.0	10	0
Burton, Shane		1		9.0		0
Hawkins, Artrell	2004	1	9 9		9 9	0
Kesier, Thomas	2011-2012	1		9.0	9 8	0
Klein, A.J.	2013-2015		8	8.0		
Morton, Christian	2006	1 1	8 7	8.0 7.0	8 7	0 0
Ealy, Kony	2014-2016					
McGill, Lenny	1998	1	6	6.0	6	0
Johnson, Ed	2010	1	5	5.0	5	0
Manuel, Marquand	2007	1	4	4.0	4	0
Lloyd, Greg	1998	1	3	3.0	3	0
King, Shawn	1995-1998	1	1	1.0	1	0
Lathon, Lamar	1995-1998	1	1	1.0	1	0
Anderson, Rashard	2000-2001	1	0	0.0	0	0
Brown, Everette	2009-2010	1	0	0.0	0	0
Diggs, Na'il	2006-2009	1	0	0.0	0	0
Navies, Hannibal	2000-2002	1	0	0.0	0	0
Obada, Efe	2018	1	0	0.0	0	0
Pieri, Damon	1995-1997	1	0	0.0	0	0
Robinson, Eugene	2000	1	0	0.0	0	0
Rucker, Mike	1999-2007	1	0	0.0	0	0
Thomas, Josh	2011-13	1	0	0.0	0	0
Towns, Lester	2000-2003	1	0	0.0	0	0
Williams, Jay	2000-2002	1	0	0.0	0	0
Woodall, Lee	2000	1	0	0.0	0	0
Pugh, Jordan	2010-2011	1	-2	-2.0	-2	0
TOTAL		385	5,357	13.9	97	31

ALL-TIME 300-YARD PASSING GAMES

			551				
PLAYER	DATE	OPPONENT	ATT	СМР	YDS	TD	INT
Newton, Cam	9/18/2011	Green Bay	46	28	432	1	3
Weinke, Chris	12/10/2006	New York Giants	61	34	423	1	3
Newton, Cam	9/11/2011	at Arizona	37	24	422	2	1
Newton, Cam	10/2/2011	at Chicago	46	27	374	1	1
Beuerlein, Steve	12/12/1999	at Green Bay	42	29	373	3	0
Beuerlein, Steve	12/18/1999	San Francisco	38	27	368	4	0
Delhomme, Jake	10/15/2006	at Baltimore	39	24	365	2	2
Beuerlein, Steve	9/10/2000	at San Francisco	32	24	364	3	1
Delhomme, Jake	10/19/2003	Tennessee	49	31	362	2	0
Newton, Cam	11/18/2018	at Detroit	37	25	357	3	1
Newton, Cam	10/8/2017	at Detroit	33	26	355	3	0
Newton, Cam	9/18/2016	San Francisco	40	24	353	4	1
Delhomme, Jake	10/30/2005	Minnesota	30	21	341	3	0
Newton, Cam	12/20/2015	at New York Giants	45	25	340	5	0
Delhomme, Jake	12/18/2004	at Atlanta	35	24	340	2	1
Newton, Cam	9/16/2018	at Atlanta	45	32	335	3	1
Newton, Cam†	1/24/2016	Arizona	43 28	19	335	2	1
Collins, Kerry	11/26/1995	at New Orleans	28 46	17	335	3	4
Beuerlein, Steve	10/3/1999	at Washington	40	23	334	1	1
Beuerlein, Steve	10/8/2000	Seattle	39	23	332	2	1
,	12/6/2015	at New Orleans	39 41	27	331	2 5	1
Newton, Cam		at Atlanta	41 44	20 23	329	5 2	0
Reich, Frank	9/3/1995						
Collins, Kerry	9/21/1997	Kansas City	47	24	328	1 3	4
Collins, Kerry	12/8/1996	at San Francisco	37	22	327		0
Delhomme, Jake	10/25/2009	Buffalo	44	27	325	0	3
Delhomme, Jake†	2/1/2004	New England	33	16	323	3	0
Newton, Cam	10/16/2016	at New Orleans	47	27	322	2	1
Beuerlein, Steve	1/2/2000	New Orleans	41	22	322	5	0
Delhomme, Jake†	1/15/2006	at Chicago	33	24	319	3	1
Peete, Rodney	12/8/2002	Cincinnati	29	21	319	3	1
Delhomme, Jake	11/16/2003	Washington	30	20	317	0	2
Newton, Cam	10/1/2017	at New England	29	22	316	3	1
Delhomme, Jake	9/16/2007	Houston	41	27	316	3	1
Newton, Cam	9/27/2015	New Orleans	31	20	315	2	0
Newton, Cam	10/28/2012	at Chicago	39	20	314	0	2
Weinke, Chris	12/23/2001	St. Louis	51	24	312	1	0
Peete, Rodney	11/10/2002	New Orleans	40	23	310	2	1
Peete, Rodney	9/15/2002	Detroit	32	21	310	1	0
Beuerlein, Steve	10/22/2000	San Francisco	44	28	309	3	0
Collins, Kerry	10/29/1995	at New England	45	25	309	2	1
Delhomme, Jake	10/3/2004	Atlanta	38	23	308	0	2
Delhomme, Jake	9/20/2009	at Atlanta	41	25	308	1	1
Moore, Matt	10/24/2010	San Francisco	41	28	308	2	1
Newton, Cam	10/6/2013	at Arizona	39	21	308	0	3
Delhomme, Jake	1/2/2005	New Orleans	50	24	307	2	0
Newton, Cam	11/10/2014	at Philadelphia	40	25	306	2	3
Newton, Cam	11/26/2012	at Philadelphia	28	18	306	2	0
Delhomme, Jake	11/14/2004	at San Francisco	34	19	303	3	0
Newton, Cam	9/9/2012	at Tampa Bay	33	23	303	1	2
		-					

Collins, Kerry	10/4/1998	at Atlanta	38	20	302	3	2
Newton, Cam	12/2/2018	at Tampa Bay	41	28	300	2	4
Newton, Cam	12/19/2016	at Washington	37	21	300	2	0
Beuerlein, Steve	10/17/1999	at San Francisco	36	23	300	4	3
† POSTSEASON							

ALL-TIME 100-YARD RUSHING GAMES

PLAYER	DATE	OPPONENT	RSH	YDS	TD
Williams, DeAngelo	12/30/2012	at New Orleans	21	210	2
Stewart, Jonathan	12/27/2009	at New York Giants	28	206	1
Williams, DeAngelo	12/8/2008	Tampa Bay	19	186	2
McCaffrey, Christian	9/23/2018	Cincinnati	28	184	0
Williams, DeAngelo	12/28/2008	at New Orleans	25	178	0
Davis, Stephen	10/26/2003	at New Orleans	31	178	2
Foster, DeShaun	9/19/2004	at Kansas City	32	174	1
Huntley, Richard	1/6/2002	New England	21	168	0
Foster, DeShaun	1/1/2006	at Atlanta	18	165	1
Davis, Stephen	10/5/2003	New Orleans	30	159	1
Williams, DeAngelo	11/1/2009	at Arizona	23	158	0
Stewart, Jonathan	12/7/2014	New Orleans	20	155	1
Smith, Lamar	9/22/2002	at Minnesota	30	154	2
Davis, Stephen	11/2/2003	at Houston	30	153	0
Davis, Stephen	9/28/2003	Atlanta	21	153	1
Williams, DeAngelo	10/18/2009	at Tampa Bay	30	152	2
Foster, DeShaun†	1/8/2006	at New York Giants	27	151	0
Williams, DeAngelo	11/8/2009	at New Orleans	21	149	2
Lane, Fred	11/2/1997	Oakland	28	147	3
Davis, Stephen	9/14/2003	at Tampa Bay	33	142	0
Biakabutuka, Tshimanga	10/3/1999	at Washington	12	142	3
Williams, DeAngelo	11/9/2008	at Oakland	19	140	1
Lane, Fred	12/8/1997	at Dallas	34	138	0
Stewart, Jonathan	12/19/2010	Arizona	27	137	0
Johnson, Anthony	8/31/1997	Washington	20	134	0
Stewart, Jonathan	12/12/2010	Atlanta	18	133	0
Stewart, Jonathan	12/19/2016	at Washington	25	132	0
Biakabutuka, Tshimanga	9/26/1999	Cincinnati	8	132	2
Foster, DeShaun	12/4/2005	Atlanta	24	131	1
Stewart, Jonathan	11/16/2008	Detroit	15	130	1
Goings, Nick	12/26/2004	at Tampa Bay	33	127	0
Johnson, Anthony	10/13/1996	St. Louis Seattle	22 17	126	0 1
McCaffrey, Christian	11/25/2018			125	_
Stewart, Jonathan	10/25/2015 1/3/2010	Philadelphia New Orleans	24 16	125	0 1
Stewart, Jonathan				125	
Stewart, Jonathan†	1/3/2015 10/5/2008	Arizona Kansas City	24 20	123 123	1 2
Williams, DeAngelo	11/17/1996	at St. Louis	20	123	2
Johnson, Anthony Johnson, Anthony	10/20/1996	New Orleans	27	123	0
Moore, Derrick	10/20/1990		29	123	1
Stewart, Jonathan	12/21/2014	Tampa Bay Cleveland	21	123	0
Williams, DeAngelo	11/19/2009	Miami	13	122	
Foster, DeShaun	9/23/2007	at Atlanta	20	122	0 0
Goings, Nick	9/23/2007 12/5/2004	at New Orleans	20 36	122	1
Brown, Dee	12/1/2004	at Cleveland	27	122	0
Williams, DeAngelo	12/1/2002	at Tampa Bay	20	122	2
Williams, DeAngelo	10/14/2007	at Arizona	10	121	2
Goings, Nick	11/21/2007	Arizona	22	121	1 3
Biakabutuka, Tshimanga	10/21/2004	at Washington	22	121	5 1
Williams, DeAngelo	9/22/2013	New York Giants	20	121	0
Goodson, Mike	11/21/2013	Baltimore	23	120	0
	11/21/2010	Daltimore	22	120	U

Stewart, Jonathan	12/6/2009	Tampa Bay	26	120	1
Williams, DeAngelo	11/16/2008	Detroit	14	120	2
Lane, Fred	12/14/1997	Green Bay	19	119	1
Moore, Derrick	10/29/1995	at New England	28	119	Ō
Hoover, Brad	11/27/2000	Green Bay	24	117	1
Newton, Cam	12/9/2012	Atlanta	9	116	1
Williams, DeAngelo	10/9/2011	New Orleans	9	115	1
Stewart, Jonathan	12/8/2008	Tampa Bay	15	115	2
Davis, Stephen	11/30/2003	Philadelphia	23	115	0
Williams, DeAngelo	11/19/2006	St. Louis	20	114	0
Lane, Fred	11/30/1997	New Orleans	13	112	1
Davis, Stephen	9/7/2003	Jacksonville	22	111	0
Johnson, Anthony	12/1/1996	Tampa Bay	26	111	1
Stewart, Jonathan	11/13/2017	Miami	17	110	1
Stewart, Jonathan	10/18/2009	at Tampa Bay	17	110	1
Stewart, Jonathan	12/20/2009	Minnesota	25	109	1
Biakabutuka, Tshimanga	12/27/1998	at Indianapolis	25	109	1
Williams, DeAngelo	12/21/2008	at New York Giants	24	108	4
Williams, DeAngelo	10/26/2008	Arizona	17	108	1
Goings, Nick	12/12/2004	St. Louis	31	108	1
Newton, Cam	10/13/2014	at Cincinnati	17	107	1
McCaffrey, Christian	12/2/2018	at Tampa Bay	10	106	0
Foster, DeShaun	10/8/2006	Cleveland	24	106	0
Goings, Nick	11/28/2004	Tampa Bay	23	106	0
Foster, DeShaun	10/1/2006	New Orleans	16	105	1
Davis, Stephen†	1/3/2004	Dallas	26	104	1
Biakabutuka, Tshimanga	10/26/1997	Atlanta	23	104	2
Johnson, Anthony†	1/5/1997	Dallas	26	104	0
Stewart, Jonathan	12/10/2017	Minnesota	16	103	3
Biakabutuka, Tshimanga	10/8/2000	Seattle	23	103	0
Biakabutuka, Tshimanga	12/13/1998	Washington	17	103	1
Stewart, Jonathan	11/22/2015	Washington	21	102	0
Foster, DeShaun	12/24/2006	at Atlanta	28	102	0
Johnson, Anthony	10/6/1996	at Minnesota	23	102	1
Williams, DeAngelo	11/23/2008	at Atlanta	19	101	1
Lane, Fred	11/1/1998	New Orleans	35	101	1
Whittaker, Fozzy	9/18/2016	San Francisco	16	100	0
Newton, Cam	12/20/2015	at New York Giants	8	100	0
Goodson, Mike	11/14/2010	at Tampa Bay	23	100	0
Lane, Fred	9/13/1998	at New Orleans	18	100	0

† POSTSEASON

ALL-TIME 100-YARD RECEIVING GAMES

Player	Date	Opponent	Rec	Yds	TD	
Smith, Steve†	1/15/2006	at Chicago	12	218	2	
Smith, Steve	10/30/2005	Minnesota	11	201	1	
Muhammad, Muhsin	9/13/1998	at New Orleans	9	192	1	
Smith, Steve	10/15/2006	at Baltimore	8	189	1	
Muhammad, Muhsin	11/16/2003	Washington	9	189	0	
Olsen, Greg	10/10/2016	Tampa Bay	9	181	0	
Smith, Steve	10/2/2011	at Chicago	8	181	0	
Muhammad, Muhsin	12/5/2004	at New Orleans	10	179	1	
Smith, Steve	9/11/2011	at Arizona	8	178	2	
Smith, Steve	9/25/2005	at Miami	11	170	3	
Smith, Steve	11/20/2005	at Chicago	14	169	0	
Smith, Steve	11/23/2008	at Atlanta	8	168	0	
Smith, Steve	12/14/2008	Denver	9	165	1	
Jeffers, Patrick	1/2/2000	New Orleans	7	165	2	
Smith, Steve†	1/10/2004	at St. Louis	6	163	1	
Jeffers, Patrick	12/27/1999	at Pittsburgh	5	160	2	
Moore, DJ	11/18/2018	at Detroit	7	157	1	
Smith, Steve	12/20/2009	Minnesota	9	157	1	
Green, Willie	12/8/1996	at San Francisco	7	157	1	
Green, Willie	11/12/1995	at St. Louis	6	157	1	
Smith, Steve	9/18/2011	Green Bay	6	156	0	
Smith, Steve	9/16/2007	Houston	8	153	3	
Smith, Steve	10/19/2003	Tennessee	10	151	1	
Muhammad, Muhsin	10/3/1999	at Washington	8	151	0	
Smith, Steve	11/13/2006	Tampa Bay	8	149	1	
Muhammad, Muhsin	9/28/2008	Atlanta	8	147	1	
Jeffers, Patrick	12/12/1999	at Green Bay	8	147	2	
Walls, Wesley	9/7/1997	at Atlanta	7	147	0	
Green, Willie	12/17/1995	Atlanta	4	147	1	
Carter, Drew	12/10/2006	New York Giants	8	144	1	
Smith, Steve	12/8/2002	Cincinnati	5	144	1	
Smith,Steve	10/23/2011	Washington	7	143	0	
Muhammad, Muhsin†	2/1/2004	New England	4	140	1	
Smith, Steve	9/11/2005	New Orleans	8	138	1	
Jeffers, Patrick	12/18/1999	San Francisco	8	138	1	
Smith, Steve	12/22/2007	Dallas	9	137	1	
Smith, Steve	10/14/2007	at Arizona	10	136	1	
Muhammad, Muhsin	12/18/2004	at Atlanta	10	135	1	
Smith, Steve†	1/3/2004	Dallas	5	135	1	
Olsen, Greg	9/27/2015	New Orleans	8	134	2	
Smith, Steve	12/28/2008	at New Orleans	5	134	0	
Proehl, Ricky	11/9/2003	Tampa Bay	3	133	1	
Hayes, Donald	11/28/1999	Atlanta	5	133	1	
Carter, Drew	11/18/2007	at Green Bay	5	132	1	
Muhammad, Muhsin	9/23/2001	at Atlanta	10	132	0	
Carrier, Mark	11/26/1995	at New Orleans	6	132	2	
Olsen, Greg	10/18/2015	at Seattle	7	131	1	
Smith, Steve	9/20/2009	at Atlanta	8	131	0	
Smith, Steve	1/1/2006	at Atlanta	9	131	1	
Muhammad, Muhsin	11/27/2000	Green Bay	11	131	2	
Olsen, Greg	12/6/2015	at New Orleans	9	129	0	
			-		-	

Muhammad, Muhsin	10/22/2000	San Francisco	9	127	0
Smith, Steve	10/22/2006	at Cincinnati	8	126	0
Muhammad, Muhsin	12/18/1999	San Francisco	11	126	3
Smith, Steve	12/11/2011	Atlanta	6	125	0
Gettis, David	10/24/2010	San Francisco	8	125	2
Muhammad, Muhsin	11/14/1999	at St. Louis	9	125	0
Carrier, Mark	9/26/1996	at Jacksonville	8	124	2
Smith, Steve	10/16/2005	at Detroit	6	123	1
Muhammad, Muhsin	11/14/2004	at San Francisco	6	123	3
Olsen, Greg	9/18/2016	San Francisco	5	122	1
Smith, Steve	10/19/2008	New Orleans	6	122	1
Green, Willie	9/3/1995	at Atlanta	7	121	1
Ginn, Jr., Ted	12/13/2015	Atlanta	2	120	2
Smith, Steve	12/2/2012	at Kansas City	5	120	1
Olsen, Greg	11/10/2014	at Philadelphia	6	119	0
Smith, Steve	10/9/2005	at Arizona	8	119	2
Ismail, Raghib	9/6/1998	Atlanta	6	119	1
Smith, Steve	10/28/2012	at Chicago	7	118	0
Smith, Steve	9/9/2007	at St. Louis	7	118	1
Muhammad, Muhsin	11/21/2004	Arizona	6	118	2
Muhammad, Muhsin	12/13/1998	Washington	7	118	0
Smith, Steve	12/8/2008	Tampa Bay	9	117	1
Smith, Steve	10/26/2008	Arizona	5	117	2
Muhammad, Muhsin	9/26/1999	Cincinnati	8	117	0
Ismail, Raghib	10/11/1998	at Dallas	6	117	2
Olsen, Greg	12/17/2017	Green Bay	9	116	1
Smith, Steve	9/29/2002	at Green Bay	5	116	0
Ginn, Jr., Ted	11/27/2016	at Oakland	4	115	1
Benjamin, Kelvin	9/21/2014	Pittsburgh	8	115	1
Muhammad, Muhsin	12/26/2004	at Tampa Bay	8	115	2
Colbert, Keary	10/10/2004	at Denver	4	115	1
Hayes, Donald	9/10/2000	at San Francisco	6	115	1
Muhammad, Muhsin	10/3/2004	Atlanta	7	114	0
Muhammad, Muhsin	12/24/2000	at Oakland	10	114	0
Carrier, Mark	10/8/1995	at Chicago	5	114	1
Brown, Corey†	1/24/2016	Arizona	4	113	1
Olsen, Greg†	1/24/2016	Arizona	6	113	0
McCaffrey, Christian	11/25/2018	Seattle	11	112	1
Smith, Steve	10/12/2008	at Tampa Bay	6	112	0
Smith, Steve	9/24/2006	at Tampa Bay	7	112	0
Muhammad, Muhsin	11/10/2002	New Orleans	4	112	0
Olsen, Greg	12/14/2014	Tampa Bay	10	110	0
Carruth, Rae	9/21/1997	Kansas City	8	110	0
Benjamin, Kelvin	11/16/2014	Atlanta	9	109	1
Smith, Steve	12/9/2012	Atlanta	7	109	0
Ismail, Raghib	12/27/1998	at Indianapolis	7	109	1
Funchess, Devin	11/26/2017	at New York Jets	7	108	0
Benjamin, Kelvin	9/18/2016	San Francisco	7	108	2
Muhammad, Muhsin	9/10/2000	at San Francisco	8	108	1
Ismail, Raghib	11/3/1996	at Atlanta	5	108	0
LaFell, Brandon	10/13/2013	at Minnesota	4	107	1
Muhammad, Muhsin	9/15/2002	Detroit	8	107	1
Jeffers, Patrick	12/5/1999	St. Louis	7	107	1
Carruth, Rae	10/12/1997	at Minnesota	6	107	1
Smith,Steve	9/9/2012	at Tampa Bay	7	106	0
Johnson, Keyshawn	9/17/2006	at Minnesota	5	106	0
· · · · · · · · · · · · · · · · · · ·			-		5

Smith, Steve	11/6/2005	at Tampa Bay	5	106	1
Muhammad, Muhsin	10/31/2004	at Seattle	8	106	2
Muhammad, Muhsin	12/8/2002	Cincinnati	8	106	1
Walls, Wesley	11/23/1997	at St. Louis	8	106	0
Olsen, Greg	10/19/2014	at Green Bay	8	105	0
Smith, Steve	11/30/2008	at Green Bay	4	105	0
Green, Willie	11/26/1995	at New Orleans	4	105	1
Benjamin, Kelvin	10/1/2017	at New England	4	104	0
Benjamin, Kelvin	12/14/2014	Tampa Bay	8	104	0
Ginn, Jr., Ted†	1/12/2014	San Francisco	4	104	0
Smith, Steve	9/16/2012	New Orleans	3	104	0
Proehl, Ricky	12/24/2005	Dallas	2	104	1
Muhammad, Muhsin	12/9/2001	at Buffalo	8	104	0
Muhammad, Muhsin	10/4/1998	at Atlanta	4	104	1
LaFell, Brandon	12/24/2011	Tampa Bay	3	103	1
Smith, Steve	12/11/2005	Tampa Bay	5	103	0
Muhammad, Muhsin†	1/3/2004	Dallas	4	103	0
Smith, Steve	10/12/2003	at Indianapolis	6	103	1
Muhammad, Muhsin	9/19/1999	Jacksonville	4	103	1
McCaffrey, Christian	9/16/2018	at Atlanta	14	102	0
Olsen, Greg	11/11/2012	Denver	9	102	2
Muhammad, Muhsin	12/10/2000	at Kansas City	8	102	0
Walls, Wesley	10/8/2000	Seattle	7	102	0
Ismail, Raghib	11/30/1997	New Orleans	6	102	0
McCaffrey, Christian	9/24/2017	New Orleans	9	101	0
Williams, DeAngelo	12/4/2006	at Philadelphia	7	101	1
Carrier, Mark	12/24/1995	at Washington	7	101	0
Smith, Steve	10/30/2011	Minnesota	7	100	1
Stewart, Jonathan	9/18/2011	Green Bay	8	100	0
Colbert, Keary	10/31/2004	at Seattle	4	100	0
Smith, Steve	10/26/2003	at New Orleans	9	100	0
Carrier, Mark	10/25/1998	Buffalo	5	100	1

† POSTSEASON

OPPONENTS' ALL-TIME 300-YARD PASSING GAMES

Fyan, Matt 10/2/2016 at Atlanta 37 28 50.3 4 1 Brees, Drew 10/16/2016 New Orleans 49 34 465 4 1 Green, Trent 11/5/2000 at St. Louis 42 29 336 4 1 McCown, Josh 10/9/2005 at Arizona 46 29 394 2 3 Young, Steve 12/8/1996 at Arizona 46 29 394 2 3 Brees, Drew 11/2012 at New Orleans 49 35 381 2 1 Rodgers, Aaron 11/9/2015 Green Bay 48 25 369 3 1 Winston, Jameis 12/2/42017 Tampa Bay 27 1 366 3 2 0 Winston, Jameis 12/2/42017 Tampa Bay 27 1 0 0 0 1 1 0 0 1 0 0 0 1 1	PLAYER	DATE	OPPONENT	ATT	СМР	YDS	TD	INT
Green, Trent 11/5/2000 at St. Louis 42 29 431 2 0 Brees, Drew 12/30/2012 at New Orleans 43 29 396 4 2 McCown, Josh 10/9/2005 at Arizona 46 29 394 2 3 Young, Steve 12/8/1996 at San Francisco 41 27 393 3 2 Bress, Drew 12/28/2008 at New Orleans 49 30 386 4 1 Warner, Kurt 10/26/2008 Arizona 49 35 381 2 1 Rodgers, Aaron 11/9/2015 Green Bay 48 25 369 3 1 Winston, Jameis 12/24/2017 Tampa Bay 27 1 366 3 2 Palmer, Carson 10/30/2016 Arizona 46 35 363 1 1 Culpepper, Daunte 11/19/2000 at New England 48 32 357 3 2 <td>Ryan, Matt</td> <td>10/2/2016</td> <td>at Atlanta</td> <td>37</td> <td>28</td> <td>503</td> <td>4</td> <td>1</td>	Ryan, Matt	10/2/2016	at Atlanta	37	28	503	4	1
Green, Trent 11/5/2000 at St. Louis 42 29 431 2 0 Brees, Drew 12/30/2012 at New Orleans 43 29 396 1 McCown, Josh 10/9/2005 at Arizona 46 29 394 2 3 Young, Steve 12/8/1996 at San Francisco 41 27 398 5 3 Brees, Drew 11/12012 at New Orleans 49 30 386 4 1 Warner, Kurt 10/26/2008 at New Orleans 49 30 386 4 1 Ryan, Matt 9/30/2012 at Atlanta 40 25 369 3 1 Winston, Jameis 12/24/2017 Tampa Bay 27 21 366 3 2 0 Brees, Drew 10/30/2016 Arizona 46 35 363 3 1 Culpepper, Daunte 11/19/2000 at Minnesota 29 22 357 3 2		10/16/2016	New Orleans	49	34	465	4	1
Brees, Drew 12/30/2012 at New Orleans 43 29 396 4 1 McCown, Josh 10/9/2005 at Arizona 46 29 394 2 3 Young, Steve 12/8/1996 at San Francisco 41 27 388 5 1 Favre, Brett 9/27/1998 Green Bay 45 27 388 5 3 Brees, Drew 12/28/2008 At New Orleans 49 30 386 4 1 Wangers, Aaron 11/9/2015 Green Bay 48 25 369 3 1 Wilson, Russell† 1/17/2016 Seattle 48 31 366 3 2 Palmer, Carson 10/30/2016 Arloana 46 35 363 3 1 Vilson, Russell† 1/17/2016 Seattle 48 31 361 2 0 Brees, Drew 10/30/2017 at Minnesota 29 22 357 3 0 Griese, Brian 11/19/2007 at Minnesota 29 32 354	Green, Trent	11/5/2000	at St. Louis	42	29	431	2	0
McCown, Josh 10/9/2005 at Xarona 46 29 394 2 3 Young, Steve 12/8/1996 at San Francisco 41 27 393 3 2 Brees, Drew 11/1/2012 at New Orleans 49 30 386 4 1 Warner, Kurt 10/26/2008 at New Orleans 49 30 386 4 1 Ryan, Matt 9/30/2015 Green Bay 48 25 369 4 1 Ryan, Matt 9/30/2012 at Atlanta 40 25 369 3 1 Winson, Jameis 12/24/2017 Tampa Bay 27 21 366 3 2 Palmer, Carson 10/30/2016 Arizona 46 35 363 1 Harrington, Joep 9/23/2007 at Namesta 48 32 359 2 1 Culepper, Daunte 11/19/2000 at New Creans 38 28 34 1 Datton, An		12/30/2012	at New Orleans	43	29	396	4	1
Young, Steve 12/8/1996 at San Francisco 41 27 393 3 2 Brees, Drew 1/1/2012 at New Orleans 35 28 389 5 1 Favre, Brett 9/27/1998 at New Orleans 49 30 386 4 1 Warner, Kurt 10/26/2008 Arizona 49 35 381 2 1 Rodgers, Aaron 11/9/2015 Green Bay 48 25 369 4 1 Ryan, Matt 9/30/2012 at Atlanta 40 25 369 3 1 Wilson, Russellt 11/7/2016 Seattle 48 31 366 3 2 Palmer, Carson 10/30/2016 Arizona 46 35 363 3 1 Culpepper, Daunte 11/1/2000 at New England 48 32 354 3 1 Dalton, Andy 9/23/2018 Cincinnati 46 29 32 3 1 Grees, Drew 10/1/2006 New Orleans 38 28 349		10/9/2005	at Arizona	46	29	394	2	3
Brees, Drew 1/1/2012 at New Orleans 35 28 389 5 1 Fave, Brett 9/27/1998 Green Bay 45 27 388 6 1 Brees, Drew 12/28/2008 at New Orleans 49 35 381 2 1 Rogers, Aaron 11/9/2015 Green Bay 48 25 369 3 1 Winston, Jameis 12/24/2017 Tampa Bay 27 21 367 1 0 Winston, Russell† 1/17/2016 Seattle 48 31 361 2 0 Palmer, Carson 10/30/2016 Arizona 46 35 363 3 1 Harrington, Joey 9/23/2007 at Atlanta 44 31 361 2 0 Breas, Drew 10/9/2011 New Orleans 45 32 359 2 1 Datton, Andy 9/23/2018 Cincinnati 46 29 352 2 4			at San Francisco	41	27	393		
Favre, Brett 9/27/1998 Green Bay 45 27 388 5 3 Brees, Drew 12/28/2008 at New Orleans 49 30 386 4 1 Rodgers, Aaron 11/9/2015 Green Bay 48 25 369 4 1 Ryan, Matt 9/30/2012 at Atlanta 40 25 369 3 1 Winson, Russell1 1/17/2016 Arizona 46 35 363 3 1 Harrington, Joey 9/23/2007 at Atlanta 44 31 361 2 0 Brees, Drew 10/9/2011 New Orleans 45 32 359 2 1 Culpepper, Daunte 11/19/2000 at Minnesota 29 22 357 3 0 Bress, Drew 10/1/2004 at Wen England 48 32 354 1 0 Ortnes, Firain 11/28/2004 Tampa Bay 39 27 347 2 1 Banks, Tony 10/21/2001 at Washington 30 17 346 <td>-</td> <td>1/1/2012</td> <td>at New Orleans</td> <td>35</td> <td>28</td> <td>389</td> <td>5</td> <td>1</td>	-	1/1/2012	at New Orleans	35	28	389	5	1
Brees, Drew 12/28/2008 at New Orleans 49 30 386 4 1 Warner, Kurt 10/26/2008 Arizona 49 35 381 2 1 Rodgers, Aaron 11/9/2015 Green Bay 48 25 369 3 1 Winson, Russellt 11/1/2016 Seattle 48 31 366 3 2 Palmer, Carson 10/30/2016 Arizona 46 35 363 1 Harrington, Joey 9/23/2007 at Atlanta 44 31 361 2 0 Brees, Drew 10/9/2011 New Orleans 45 32 359 2 1 Dalton, Andy 9/23/2018 cincinnati 46 29 352 2 4 Warner, Kurt 11/28/2004 Tampa Bay 39 27 347 2 1 Banks, Tony 10/21/2001 at Warbington 30 17 346 1 1 K			Green Bay		27	388	5	3
Warner, Kurt 10/26/2008 Arizona 49 35 381 2 1 Rodgers, Aaron 11/9/2015 Green Bay 48 25 369 3 1 Ryan, Matt 9/30/2012 at Atlanta 40 25 369 3 1 Winston, Jameis 12/24/2017 Tampa Bay 27 21 367 1 0 Winston, Jameis 10/30/2016 Arizona 46 35 363 3 1 Harrington, Joey 9/23/2007 at Atlanta 44 41 31 361 2 0 Brees, Drew 10/9/2011 New Orleans 45 32 354 3 1 Dalton, Andy 9/23/2018 Cincinnati 46 29 352 2 4 Warner, Kurt 12//2004 at New Orleans 38 28 349 1 2 Brees, Drew 10/1/2006 New Orleans 38 23 342 1 1 </td <td></td> <td></td> <td>•</td> <td></td> <td>30</td> <td>386</td> <td>4</td> <td>1</td>			•		30	386	4	1
Rodgers, Aaron 11/9/2015 Green Bay 48 25 369 4 1 Ryan, Matt 9/30/2012 at Atlanta 40 25 369 3 1 Winson, Jameis 12/24/2017 Tampa Bay 27 21 367 1 0 Wilson, Russell† 11/1/2016 Seattle 48 31 366 3 1 Harrington, Joey 9/23/2007 at Atlanta 44 31 361 2 0 Brees, Drew 10/9/2011 New Orleans 45 32 354 3 1 Dalton, Andy 9/23/2018 Cincinnati 46 29 352 2 4 Warner, Kurt 12/5/1999 St. Louis 31 22 351 3 2 Brees, Drew 10/1/2006 New Orleans 38 28 349 1 0 Griese, Brian 11/28/2004 Tampa Bay 39 27 347 1 Banks,	,	10/26/2008	Arizona				2	
Ryan, Matt 9/30/2012 at Atlanta 40 25 369 3 1 Winston, Jameis 12/24/2017 Tampa Bay 27 21 367 1 0 Wilson, Russell† 1/17/2016 Seattle 48 31 366 3 2 Palmer, Carson 10/30/2016 Arizona 46 35 363 3 1 Harrington, Joey 9/23/2007 at Atlanta 44 31 361 2 0 Brees, Drew 10/9/2011 New Orleans 45 32 359 2 1 Dalton, Andy 9/23/2018 Cincinnati 46 29 352 2 4 Warner, Kurt 12/5/199 St. Louis 31 22 351 3 2 Brees, Drew 10/1/2006 New Orleans 38 28 349 1 0 Griese, Brian 11/21/2004 Arizona 52 28 343 1 3 Ryan, Matt 12/9/2012 Atlanta 49 34 342 2								
Winston, Jameis 12/24/2017 Tampa Bay 27 21 367 1 0 Winston, Russelli 1/17/2016 Seattle 48 31 366 3 2 Palmer, Carson 10/30/2016 Arizona 46 35 363 3 1 Harrington, Joey 9/23/2007 at Atlanta 44 31 361 2 0 Brees, Drew 10/9/2011 New Orleans 45 32 359 2 1 Culpepper, Daunte 11/19/2000 at Minnesota 29 22 351 3 1 Dalton, Andy 9/23/2018 Cincinnati 46 32 354 3 1 Datton, Andy 9/23/2018 Cincinnati 46 29 352 2 4 Warner, Kurt 12/5/1999 St. Louis 31 22 351 3 2 1 Banks, Tony 10/21/2001 at Washington 30 17 346 1	•		,					
Wilson, Russell† 1/17/2016 Seattle 48 31 366 3 2 Palmer, Carson 10/30/2016 Arizona 46 35 363 3 1 Harrington, Joey 9/23/2007 at Atlanta 44 31 361 2 0 Brees, Drew 10/9/2011 New Orleans 45 32 359 2 1 Culpepper, Daunte 11/19/2000 at Minnesota 29 22 357 3 0 Brady, Tomt 2/1/2004 at New England 48 32 354 3 1 Dalton, Andy 9/23/2018 Cincinnati 46 29 352 2 4 Warner, Kurt 12/5/1999 St. Louis 31 22 351 3 2 Banks, Tony 10/21/2001 at Washington 30 17 346 1 1 King, Shaun 11/21/2004 Arizona 52 28 343 1 1	-							
Palmer, Carson 10/30/2016 Arizona 46 35 363 3 1 Harrington, Joey 9/23/2007 at Atlanta 44 31 361 2 0 Brees, Drew 10/9/2011 New Orleans 45 32 359 2 1 Culpepper, Daunte 11/19/2000 at Minnesota 29 22 357 3 0 Brady, Tom† 2/1/2004 at New England 48 32 354 3 1 Datton, Andy 9/23/2018 Cincinnati 46 29 352 2 4 Warner, Kurt 12/5/1999 St. Louis 31 22 351 3 2 Brees, Drew 10/12/2004 Tampa Bay 39 27 347 2 1 Banks, Tony 10/21/2001 at Washington 30 17 346 1 1 King, Shaun 11/21/2004 Arizona 52 28 343 1 1 Detmer, Ty 10/27/1996 at Philadelphia 38 23 32								
Harrington, Joey9/23/2007at Atlanta443136120Brees, Drew10/9/2011New Orleans453235921Culpepper, Daunte11/19/2000at Minesota292235730Brady, Tom†2/1/2004at New England483235431Dalton, Andy9/23/2018Cincinnati462935224Warner, Kurt12/5/1999St. Louis312235132Brees, Drew10/1/2006New Orleans382834910Griese, Brian11/28/2004Tampa Bay392734721Banks, Tony10/21/2001at Washington301734611King, Shaun11/21/2004Arizona522834313Ryan, Matt12/9/2012Atlanta493434221Detmer, Ty10/27/1996at Philadelphia382334211Wilson, Russell†11/25/2018Seattle312233920Johnson, Brad9/14/2003at Tampa Bay613433911Wilson, Russell†11/25/2018Seattle312233220Johnson, Brad10/3/1999at Washington332033740Young, Steve12/10/1995San Francisco45 <t< td=""><td></td><td></td><td></td><td></td><td></td><td></td><td></td><td></td></t<>								
Brees, Drew 10/9/2011 New Orleans 45 32 359 2 1 Culpepper, Daunte 11/19/2000 at Minnesota 29 22 357 3 0 Brady, Tom† 2/1/2004 at New England 48 32 354 3 1 Dalton, Andy 9/23/2018 Cincinnati 46 29 352 2 4 Warner, Kurt 12/5/1999 St. Louis 31 22 351 3 2 Brese, Drew 10/1/2006 New Orleans 38 28 349 1 0 Griese, Brian 11/28/2004 Tampa Bay 39 27 347 2 1 Banks, Tony 10/21/2004 Arizona 52 28 343 1 3 Ryan, Matt 12/9/2012 Atlanta 49 34 342 2 1 Detmer, Ty 10/21/2003 at Tampa Bay 61 34 339 1 1 Wilson, Russell* 11/25/2018 Seattle 31 22 337 4								
Culpepper, Daunte 11/19/2000 at Minnesota 29 22 357 3 0 Brady, Tom† 2/1/2004 at New England 48 32 354 3 1 Dalton, Andy 9/23/2018 Cincinnati 46 29 352 2 4 Warner, Kurt 12/5/1999 St. Louis 31 22 351 3 2 Brees, Drew 10/1/2006 New Orleans 38 28 349 1 0 Griese, Brian 11/28/2004 Tampa Bay 39 27 347 2 1 Banks, Tony 10/21/2001 at Washington 30 17 346 1 1 King, Shaun 11/21/2004 Arizona 52 28 343 1 3 Detmer, Ty 10/27/1996 at Philadelphia 38 23 342 1 1 Johnson, Brad 9/14/2003 at Tampa Bay 61 34 339 1 1 Voung, Steve 12/10/1995 San Francisco 45 31 336								
Brady, Tom† 2/1/2004 at New England 48 32 354 3 1 Dalton, Andy 9/23/2018 Cincinnati 46 29 352 2 4 Warner, Kurt 12/5/1999 St. Louis 31 22 351 3 2 Brees, Drew 10/1/2006 New Orleans 38 28 349 1 0 Griese, Brian 11/28/2004 Tampa Bay 39 27 347 2 1 Banks, Tony 10/21/2001 at Washington 30 17 346 1 1 King, Shaun 11/21/2004 Arizona 52 28 343 1 3 Petmer, Ty 10/27/1996 at Philadelphia 38 23 342 1 1 Johnson, Brad 9/14/2003 at Tampa Bay 61 34 339 1 1 Wilson, Russell† 11/25/2018 Seattle 31 22 339 2 0 Johnson, Brad 10/3/1999 at Washington 33 20 337	,							
Dalton, Andy 9/23/2018 Cincinnati 46 29 352 2 4 Warner, Kurt 12/5/1999 St. Louis 31 22 351 3 2 Brees, Drew 10/1/2006 New Orleans 38 28 349 1 0 Griese, Brian 11/28/2004 Tampa Bay 39 27 347 2 1 Banks, Tony 10/21/2001 at Washington 30 17 346 1 1 King, Shaun 11/21/2004 Arizona 52 28 343 1 3 Ryan, Matt 12/9/2012 Atlanta 49 34 342 2 1 Johnson, Brad 9/14/2003 at Tampa Bay 61 34 339 1 1 Young, Steve 12/10/1995 San Francisco 45 31 336 2 1 Stafford, Matthew 11/20/2011 at Detroit 36 28 335 5 2 33 </td <td></td> <td></td> <td></td> <td></td> <td></td> <td></td> <td></td> <td></td>								
Warner, Kurt 12/5/1999 St. Louis 31 22 351 3 2 Brees, Drew 10/1/2006 New Orleans 38 28 349 1 0 Griese, Brian 11/28/2004 Tampa Bay 39 27 347 2 1 Banks, Tony 10/21/2001 at Washington 30 17 346 1 1 King, Shaun 11/21/2004 Arizona 52 28 343 1 3 Ryan, Matt 12/9/2012 Atlanta 49 34 342 2 1 Detmer, Ty 10/27/1996 at Philadelphia 38 23 342 1 1 Johnson, Brad 9/14/2003 at Tampa Bay 61 34 339 1 1 Wilson, Russell† 11/25/2018 Seattle 31 32 337 4 0 Young, Steve 12/10/1995 San Francisco 45 31 336 2 1 Stafford, Mathew 11/20/2014 at Philadelphia 37 20 332	-							
Brees, Drew 10/1/2006 New Orleans 38 28 349 1 0 Griese, Brian 11/28/2004 Tampa Bay 39 27 347 2 1 Banks, Tony 10/21/2001 at Washington 30 17 346 1 1 King, Shaun 11/21/2004 Arizona 52 28 343 1 3 Ryan, Matt 12/9/2012 Atlanta 49 34 342 2 1 Johnson, Brad 9/14/2003 at Tampa Bay 61 34 339 1 1 Wilson, Russell† 11/25/2018 Seattle 31 22 337 4 0 Young, Steve 12/10/1995 San Francisco 45 31 336 2 1 Stafford, Matthew 11/20/2011 at Detroit 36 28 335 5 2 Sanchez, Mark 11/10/2014 at Philadelphia 37 20 332 2 0 Bulger, Marc† 1/10/2004 St. Louis 46 27 332	-							
Griese, Brian11/28/2004Tampa Bay392734721Banks, Tony10/21/2001at Washington301734611King, Shaun11/21/2004Arizona522834313Ryan, Matt12/9/2012Atlanta493434221Detmer, Ty10/27/1996at Philadelphia382334211Johnson, Brad9/14/2003at Tampa Bay613433911Wilson, Russell†11/25/2018Seattle312233740Young, Steve12/10/1995San Francisco453133621Stafford, Matthew11/20/2011at Detroit362833552Sanchez, Mark11/10/2004St. Louis462733203Brees, Drew11/8/2009at New Orleans352430011Brooks, Aaron12/2/2001at New Orleans402633031Roethlisberger, Ben11/8/2018at Pittsburgh252232850Flacco, Joe9/28/2014at Baltimore312222Manning, Eli10/7/2018New York Giants362222Manning, Eli10/7/2014At Cincinnati433332322Dalton, Andy10/12/2014at Cincinnati4333								
Banks, Tony10/21/2001at Washington301734611King, Shaun11/21/2004Arizona522834313Ryan, Matt12/9/2012Atlanta493434221Detmer, Ty10/27/1996at Philadelphia382334211Johnson, Brad9/14/2003at Tampa Bay613433911Wilson, Russell†11/25/2018Seattle312233920Johnson, Brad10/3/1999at Washington332033740Young, Steve12/10/1995San Francisco453133621Stafford, Matthew11/20/2011at Detroit362833552Sanchez, Mark11/10/2014at Philadelphia372033220Bulger, Marc†1/10/2004St. Louis462733203Brees, Drew11/8/2018at Phitsburgh252232850Flacco, Joe9/28/2014at Baltimore312232730Grbac, Elvis11/5/1995at San Francisco372632702Manning, Eli10/7/2018New York Giants362232622Winston, Jameis1/3/2016Tampa Bay472932502Brees, Drew9/16/2012New Orleans								
King, Shaun11/21/2004Arizona522834313Ryan, Matt12/9/2012Atlanta493434221Detmer, Ty10/27/1996at Philadelphia382334211Johnson, Brad9/14/2003at Tampa Bay613433911Wilson, Russell†11/25/2018Seattle312233920Johnson, Brad10/3/1999at Washington332033740Young, Steve12/10/1995San Francisco453133621Stafford, Matthew11/20/2011at Detroit362833552Sanchez, Mark11/10/2004St. Louis462733203Brees, Drew11/8/2009at New Orleans352433011Brooks, Aaron12/2/2001at New Orleans402633031Roethlisberger, Ben11/8/2018at Pittsburgh252232850Flacco, Joe9/28/2014at Baltimore312232730Grbac, Elvis11/5/1995at San Francisco372632702Manning, Eli10/7/2018New Orleans493132512Ditor, Jameis1/3/2016Tampa Bay472932502Brees, Drew9/16/2012New Orleans <td></td> <td></td> <td></td> <td></td> <td></td> <td></td> <td></td> <td></td>								
Ryan, Matt12/9/2012Atlanta493434221Detmer, Ty10/27/1996at Philadelphia382334211Johnson, Brad9/14/2003at Tampa Bay613433911Wilson, Russell†11/25/2018Seattle312233920Johnson, Brad10/3/1999at Washington332033740Young, Steve12/10/1995San Francisco453133621Stafford, Matthew11/20/2011at Detroit362833552Sanchez, Mark11/10/2014at Philadelphia372033220Bulger, Marc†1/10/2004St. Louis462733203Brees, Drew11/8/2009at New Orleans352433011Brooks, Aaron12/2/2001at New Orleans402633031Roethlisberger, Ben11/8/2018at Pittsburgh252232622Manning, Eli10/7/2018New York Giants362232622Winston, Jameis1/3/2016Tampa Bay472932502Brees, Drew9/16/2012New Orleans493132512Dalton, Andy10/12/2014at Cincinnati433332322Dilorer, Billy Joe11/11/98<	•		-					
Detmer, Ty 10/27/1996 at Philadelphia 38 23 342 1 1 Johnson, Brad 9/14/2003 at Tampa Bay 61 34 339 1 1 Wilson, Russell† 11/25/2018 Seattle 31 22 339 2 0 Johnson, Brad 10/3/1999 at Washington 33 20 337 4 0 Young, Steve 12/10/1995 San Francisco 45 31 336 2 1 Stafford, Matthew 11/20/2011 at Detroit 36 28 335 5 2 Sanchez, Mark 11/10/2014 at Philadelphia 37 20 332 2 0 Bulger, Marc† 1/10/2004 St. Louis 46 27 332 0 3 1 Brooks, Aaron 12/2/2010 at New Orleans 40 26 330 3 1 Roethlisberger, Ben 11/8/2018 at Pittsburgh 25 22 328 <td>-</td> <td></td> <td></td> <td></td> <td></td> <td></td> <td></td> <td></td>	-							
Johnson, Brad9/14/2003at Tampa Bay613433911Wilson, Russell†11/25/2018Seattle312233920Johnson, Brad10/3/1999at Washington332033740Young, Steve12/10/1995San Francisco453133621Stafford, Matthew11/20/2011at Detroit362833552Sanchez, Mark11/10/2014at Philadelphia372033220Bulger, Marc†1/10/2004St. Louis462733203Brees, Drew11/8/2009at New Orleans352433011Brooks, Aaron12/2/2001at New Orleans402633031Roethlisberger, Ben11/8/2018at Pittsburgh252232850Flacco, Joe9/28/2014at Baltimore312232702Manning, Eli10/7/2018New York Giants362232622Winston, Jameis1/3/2016Tampa Bay472932502Brees, Drew9/16/2012New Orleans482432522Dalton, Andy10/12/2014at Cincinnati433332322Freeman, Josh12/6/2009Tampa Bay442332105 <tr< tr="">Garcia, Jeff12/8/2008<</tr<>	-							
Wilson, Russell†11/25/2018Seattle312233920Johnson, Brad10/3/1999at Washington332033740Young, Steve12/10/1995San Francisco453133621Stafford, Matthew11/20/2011at Detroit362833552Sanchez, Mark11/10/2014at Philadelphia372033220Bulger, Marc†1/10/2004St. Louis462733203Brees, Drew11/8/2009at New Orleans352433011Brooks, Aaron12/2/2001at New Orleans402633031Roethlisberger, Ben11/8/2018at Pittsburgh252232850Flacco, Joe9/28/2014at Baltimore312232730Grbac, Elvis11/5/1995at San Francisco372632702Manning, Eli10/7/2018New York Giants362232622Winston, Jameis1/3/2016Tampa Bay472932502Joher, Billy Joe11/1/1998New Orleans482432522Jolton, Andy10/12/2014at Cincinnati433332322Freeman, Josh12/6/2009Tampa Bay442332105Garcia, Jeff12/8/2008<	-		-					
Johnson, Brad10/3/1999at Washington332033740Young, Steve12/10/1995San Francisco453133621Stafford, Matthew11/20/2011at Detroit362833552Sanchez, Mark11/10/2014at Philadelphia372033220Bulger, Marc†1/10/2004St. Louis462733203Brees, Drew11/8/2009at New Orleans352433011Brooks, Aaron12/2/2001at New Orleans402633031Roethlisberger, Ben11/8/2018at Pittsburgh252232850Flacco, Joe9/28/2014at Baltimore312232730Grbac, Elvis11/5/1995at San Francisco372632702Manning, Eli10/7/2018New York Giants362232622Winston, Jameis1/3/2016Tampa Bay472932502Brees, Drew9/16/2012New Orleans482432522Dalton, Andy10/12/2014at Cincinnati433332322Freeman, Josh12/6/2009Tampa Bay442332105Garcia, Jeff12/8/2008Tampa Bay413032132 <tr< tr="">Russell Wilson9/8/2013</tr<>								
Young, Steve12/10/1995San Francisco453133621Stafford, Matthew11/20/2011at Detroit362833552Sanchez, Mark11/10/2014at Philadelphia372033220Bulger, Marct1/10/2004St. Louis462733203Brees, Drew11/8/2009at New Orleans352433011Brooks, Aaron12/2/2001at New Orleans402633031Roethlisberger, Ben11/8/2018at Pittsburgh252232850Flacco, Joe9/28/2014at Baltimore312232730Grbac, Elvis11/5/1995at San Francisco372632702Manning, Eli10/7/2018New York Giants362232622Winston, Jameis1/3/2016Tampa Bay472932502Brees, Drew9/16/2012New Orleans493132512Dalton, Andy10/12/2014at Cincinnati433332322Freeman, Josh12/6/2009Tampa Bay442332105Garcia, Jeff12/8/2008Tampa Bay413032132Russell Wilson9/8/2013Seattle332532010Ryan, Matt12/11/2011Atlanta								
Stafford, Matthew11/20/2011at Detroit362833552Sanchez, Mark11/10/2014at Philadelphia372033220Bulger, Marc†1/10/2004St. Louis462733203Brees, Drew11/8/2009at New Orleans352433011Brooks, Aaron12/2/2001at New Orleans402633031Roethlisberger, Ben11/8/2018at Pittsburgh252232850Flacco, Joe9/28/2014at Baltimore312232730Grbac, Elvis11/5/1995at San Francisco372632702Manning, Eli10/7/2018New York Giants362232622Winston, Jameis1/3/2016Tampa Bay472932502Brees, Drew9/16/2012New Orleans493132512Dalton, Andy10/12/2014at Cincinnati433332322Dalton, Andy10/12/2014at Cincinnati433332105Garcia, Jeff12/8/2008Tampa Bay442332120Griese, Brian12/26/2004at Tampa Bay413032132Russell Wilson9/8/2013Seattle332532010Ryan, Matt12/11/2011Atl			-					
Sanchez, Mark11/10/2014at Philadelphia372033220Bulger, Marc†1/10/2004St. Louis462733203Brees, Drew11/8/2009at New Orleans352433011Brooks, Aaron12/2/2001at New Orleans402633031Roethlisberger, Ben11/8/2018at Pittsburgh252232850Flacco, Joe9/28/2014at Baltimore312232730Grbac, Elvis11/5/1995at San Francisco372632702Manning, Eli10/7/2018New York Giants362232622Winston, Jameis1/3/2016Tampa Bay472932502Brees, Drew9/16/2012New Orleans482432522Dalton, Andy10/12/2014at Cincinnati433332322Dalton, Andy10/12/2014at Tampa Bay442332105Garcia, Jeff12/8/2008Tampa Bay382432120Griese, Brian12/26/2004at Tampa Bay413032132Russell Wilson9/8/2013Seattle332532010Ryan, Matt12/11/2011Atlanta382232040Roethlisberger, Ben12/23/2010at Pi	_							
Bulger, Marc†1/10/2004St. Louis462733203Brees, Drew11/8/2009at New Orleans352433011Brooks, Aaron12/2/2001at New Orleans402633031Roethlisberger, Ben11/8/2018at Pittsburgh252232850Flacco, Joe9/28/2014at Baltimore312232730Grbac, Elvis11/5/1995at San Francisco372632702Manning, Eli10/7/2018New York Giants362232622Winston, Jameis1/3/2016Tampa Bay472932502Brees, Drew9/16/2012New Orleans493132512Dalton, Andy10/12/2014at Cincinnati433332322Dalton, Andy10/12/2014at Cincinnati433332122Garcia, Jeff12/8/2008Tampa Bay382432120Griese, Brian12/26/2004at Tampa Bay413032132Russell Wilson9/8/2013Seattle332532010Ryan, Matt12/11/2011Atlanta382232040Roethlisberger, Ben12/23/2010at Pittsburgh322232010	,							
Brees, Drew11/8/2009at New Orleans352433011Brooks, Aaron12/2/2001at New Orleans402633031Roethlisberger, Ben11/8/2018at Pittsburgh252232850Flacco, Joe9/28/2014at Baltimore312232730Grbac, Elvis11/5/1995at San Francisco372632702Manning, Eli10/7/2018New York Giants362232622Winston, Jameis1/3/2016Tampa Bay472932502Brees, Drew9/16/2012New Orleans493132512Dalton, Andy10/12/2014at Cincinnati433332322Freeman, Josh12/6/2009Tampa Bay442332105Garcia, Jeff12/8/2008Tampa Bay413032132Russell Wilson9/8/2013Seattle332532010Ryan, Matt12/11/2011Atlanta382232040Roethlisberger, Ben12/23/2010at Pittsburgh322232010								
Brooks, Aaron12/2/2001at New Orleans402633031Roethlisberger, Ben11/8/2018at Pittsburgh252232850Flacco, Joe9/28/2014at Baltimore312232730Grbac, Elvis11/5/1995at San Francisco372632702Manning, Eli10/7/2018New York Giants362232622Winston, Jameis1/3/2016Tampa Bay472932502Brees, Drew9/16/2012New Orleans493132512Dalton, Andy10/12/2014at Cincinnati433332322Freeman, Josh12/6/2009Tampa Bay442332105Garcia, Jeff12/8/2008Tampa Bay413032132Russell Wilson9/8/2013Seattle332532010Ryan, Matt12/11/2011Atlanta382232040Roethlisberger, Ben12/23/2010at Pittsburgh322232010	-							
Roethlisberger, Ben11/8/2018at Pittsburgh252232850Flacco, Joe9/28/2014at Baltimore312232730Grbac, Elvis11/5/1995at San Francisco372632702Manning, Eli10/7/2018New York Giants362232622Winston, Jameis1/3/2016Tampa Bay472932502Brees, Drew9/16/2012New Orleans493132512Dalton, Andy10/12/2014at Cincinnati433332322Freeman, Josh12/6/2009Tampa Bay442332105Garcia, Jeff12/8/2008Tampa Bay382432120Griese, Brian12/26/2004at Tampa Bay413032132Russell Wilson9/8/2013Seattle332532010Ryan, Matt12/11/2011Atlanta382232040Roethlisberger, Ben12/23/2010at Pittsburgh322232010								
Flacco, Joe9/28/2014at Baltimore312232730Grbac, Elvis11/5/1995at San Francisco372632702Manning, Eli10/7/2018New York Giants362232622Winston, Jameis1/3/2016Tampa Bay472932502Brees, Drew9/16/2012New Orleans493132512Toliver, Billy Joe11/1/1998New Orleans482432522Dalton, Andy10/12/2014at Cincinnati433332322Freeman, Josh12/6/2009Tampa Bay442332105Garcia, Jeff12/8/2008Tampa Bay382432120Griese, Brian12/26/2004at Tampa Bay413032132Russell Wilson9/8/2013Seattle332532010Ryan, Matt12/11/2011Atlanta382232040Roethlisberger, Ben12/23/2010at Pittsburgh322232010								
Grbac, Elvis11/5/1995at San Francisco372632702Manning, Eli10/7/2018New York Giants362232622Winston, Jameis1/3/2016Tampa Bay472932502Brees, Drew9/16/2012New Orleans493132512Toliver, Billy Joe11/1/1998New Orleans482432522Dalton, Andy10/12/2014at Cincinnati433332322Freeman, Josh12/6/2009Tampa Bay442332105Garcia, Jeff12/8/2008Tampa Bay382432120Griese, Brian12/26/2004at Tampa Bay413032132Russell Wilson9/8/2013Seattle332532010Ryan, Matt12/11/2011Atlanta382232040Roethlisberger, Ben12/23/2010at Pittsburgh322232010	-		0					
Manning, Eli10/7/2018New York Giants362232622Winston, Jameis1/3/2016Tampa Bay472932502Brees, Drew9/16/2012New Orleans493132512Toliver, Billy Joe11/1/1998New Orleans482432522Dalton, Andy10/12/2014at Cincinnati433332322Freeman, Josh12/6/2009Tampa Bay442332105Garcia, Jeff12/8/2008Tampa Bay382432120Griese, Brian12/26/2004at Tampa Bay413032132Russell Wilson9/8/2013Seattle332532010Ryan, Matt12/11/2011Atlanta382232040Roethlisberger, Ben12/23/2010at Pittsburgh322232010								
Winston, Jameis1/3/2016Tampa Bay472932502Brees, Drew9/16/2012New Orleans493132512Toliver, Billy Joe11/1/1998New Orleans482432522Dalton, Andy10/12/2014at Cincinnati433332322Freeman, Josh12/6/2009Tampa Bay442332105Garcia, Jeff12/8/2008Tampa Bay382432120Griese, Brian12/26/2004at Tampa Bay413032132Russell Wilson9/8/2013Seattle332532010Ryan, Matt12/11/2011Atlanta382232040Roethlisberger, Ben12/23/2010at Pittsburgh322232010								
Brees, Drew9/16/2012New Orleans493132512Toliver, Billy Joe11/1/1998New Orleans482432522Dalton, Andy10/12/2014at Cincinnati433332322Freeman, Josh12/6/2009Tampa Bay442332105Garcia, Jeff12/8/2008Tampa Bay382432120Griese, Brian12/26/2004at Tampa Bay413032132Russell Wilson9/8/2013Seattle332532010Ryan, Matt12/11/2011Atlanta382232040Roethlisberger, Ben12/23/2010at Pittsburgh322232010								
Toliver, Billy Joe11/1/1998New Orleans482432522Dalton, Andy10/12/2014at Cincinnati433332322Freeman, Josh12/6/2009Tampa Bay442332105Garcia, Jeff12/8/2008Tampa Bay382432120Griese, Brian12/26/2004at Tampa Bay413032132Russell Wilson9/8/2013Seattle332532010Ryan, Matt12/11/2011Atlanta382232040Roethlisberger, Ben12/23/2010at Pittsburgh322232010								
Dalton, Andy10/12/2014at Cincinnati433332322Freeman, Josh12/6/2009Tampa Bay442332105Garcia, Jeff12/8/2008Tampa Bay382432120Griese, Brian12/26/2004at Tampa Bay413032132Russell Wilson9/8/2013Seattle332532010Ryan, Matt12/11/2011Atlanta382232040Roethlisberger, Ben12/23/2010at Pittsburgh322232010								
Freeman, Josh12/6/2009Tampa Bay442332105Garcia, Jeff12/8/2008Tampa Bay382432120Griese, Brian12/26/2004at Tampa Bay413032132Russell Wilson9/8/2013Seattle332532010Ryan, Matt12/11/2011Atlanta382232040Roethlisberger, Ben12/23/2010at Pittsburgh322232010								
Garcia, Jeff12/8/2008Tampa Bay382432120Griese, Brian12/26/2004at Tampa Bay413032132Russell Wilson9/8/2013Seattle332532010Ryan, Matt12/11/2011Atlanta382232040Roethlisberger, Ben12/23/2010at Pittsburgh322232010								
Griese, Brian12/26/2004at Tampa Bay413032132Russell Wilson9/8/2013Seattle332532010Ryan, Matt12/11/2011Atlanta382232040Roethlisberger, Ben12/23/2010at Pittsburgh322232010								
Russell Wilson9/8/2013Seattle332532010Ryan, Matt12/11/2011Atlanta382232040Roethlisberger, Ben12/23/2010at Pittsburgh322232010								
Ryan, Matt 12/11/2011 Atlanta 38 22 320 4 0 Roethlisberger, Ben 12/23/2010 at Pittsburgh 32 22 320 1 0								
Roethlisberger, Ben12/23/2010at Pittsburgh322232010								
	•							
Ryan, Matt 12/31/2017 at Atlanta 45 28 317 1 0	-		-					
	Ryan, Matt	12/31/2017	at Atlanta	45	28	317	1	0

Coucino Kirk	12/19/2016	at Washington	47	32	315	0	1
Cousins, Kirk		at Washington				-	=
Carr, Derek	11/27/2016	at Oakland	38	26	315	2	1
Grbac, Elvis	12/10/2000	at Kansas City	44	31	315	1	2
Chandler, Chris	11/28/1999	Atlanta	42	24	315	4	0
Ryan, Matt	11/5/2017	Atlanta	38	24	313	2	1
Brees, Drew	12/8/2013	at New Orleans	42	30	313	4	0
Garcia, Jeff	12/4/2006	at Philadelphia	39	21	312	3	0
Wentz, Carson	10/21/2018	at Philadelphia	37	30	310	2	0
McCown, Luke	9/27/2015	New Orleans	38	31	310	0	1
Tannehill, Ryan	11/24/2013	at Miami	42	28	310	1	1
George, Jeff	12/17/1995	Atlanta	53	29	310	2	2
Kolb, Kevin	9/11/2011	at Arizona	27	18	309	2	0
Rodgers, Aaron	9/18/2011	Green Bay	30	19	308	2	0
Favre, Brett	9/30/2001	Green Bay	39	25	308	3	2
McCown, Josh	11/26/2017	at New York Jets	36	19	307	3	0
Brady, Tom	10/1/2017	at New England	45	32	307	2	0
Garcia, Jeff	10/22/2000	San Francisco	39	25	307	2	1
Ryan, Matt	12/27/2015	at Atlanta	30	23	306	1	0
Garcia, Jeff	11/18/2001	San Francisco	54	34	305	3	2
George, Jeff	11/2/1997	Oakland	38	24	304	2	1
Favre, Brett	10/3/2005	Green Bay	47	28	303	4	1
Garcia, Jeff	12/18/1999	San Francisco	46	29	303	2	1
Favre, Brett	12/12/1999	at Green Bay	38	26	302	2	1
Manning, Peyton	11/11/2012	Denver	38	27	301	1	0
Flacco, Joe	11/21/2010	Baltimore	33	24	301	1	0

† POSTSEASON

OPPONENTS' ALL-TIME 100-YARD RUSHING GAMES

PLAYER	DATE	OPPONENT	RSH	YDS	TD
Ward, Derrick	12/21/2008	at New York Giants	15	215	0
Forte, Matt	10/2/2011	at Chicago	25	205	1
Faulk, Marshall	12/23/2001	St. Louis	30	202	2
Alexander, Shaun	10/31/2004	at Seattle	32	195	1
Jones, Julius	12/24/2005	Dallas	34	194	2
Droughns, Reuben	10/10/2004	at Denver	30	193	0
Faulk, Marshall	11/11/2001	at St. Louis	15	183	2
Brown, Bryce	11/26/2012	at Philadelphia	19	178	2
Forte, Matt	10/10/2010	Chicago	22	166	2
Martin, Curtis	10/28/2001	New York Jets	27	159	0
Bell, Le'Veon	9/21/2014	Pittsburgh	21	147	0
Williams, Ricky	10/14/2001	New Orleans	31	147	1
Candidate, Trung	11/11/2001	at St. Louis	16	145	1
Williams, Ricky	10/15/2000	at New Orleans	38	144	2
Vick, Michael	12/7/2003	at Atlanta	14	141	1
Hearst, Garrison	9/29/1997	San Francisco	28	141	1
Allen, Terry	8/31/1997	Washington	25	141	2
Smith, Kevin	11/20/2011	at Detroit	16	140	2
McAlister, Deuce	1/2/2005	New Orleans	28	140	1
Staley, Duce	11/7/1999	Philadelphia	17	140	1
Turner, Michael	10/16/2011	at Atlanta	27	139	1
Hearst, Garrison	12/6/1998	San Francisco	20	139	1
Martin, Doug	11/18/2012	Tampa Bay	20	139	0
Bernard, Giovani	10/12/2012	at Cincinnati	24 18	138	1
Bettis, Jerome	12/26/1999	at Pittsburgh	33	137	1
Dunn, Warrick	12/18/2004	at Atlanta	28	137	1
Davis, Stephen	9/3/2000	at Washington	23	134	1
Taylor, Fred	12/9/2007	at Jacksonville	18	133	1
Parker, Willie	12/17/2006	Pittsburgh	23	132	1
Dunn, Warrick	9/10/2006	Atlanta	23 29	132	1
Alexander, Shaun†	1/22/2006	at Seattle	34	132	2
Brown, Ronnie	9/25/2005	at Miami	23	132	1
Smith, Emmitt	10/1/2000	Dallas	23	132	1
Hillis, Peyton	11/28/2010	at Cleveland	24	132	3
Johnson, Chris	11/13/2011	Tennessee	20	131	1
Charles, Jamal	12/2/2012	at Kansas City	27	130	0
Ivory, Chris	1/1/2012	at New Orleans	19	127	1
Abdul-Jabbar, Karim	11/15/1998	Miami	25	127	1
McAlister, Deuce	10/5/2003	New Orleans	23	124	0
Stewart, James	9/19/1999	Jacksonville	27	124	2
Jones-Drew, Maurice	9/25/2011	Jacksonville	24	124	0
Smith, Robert	10/12/1997	at Minnesota	24	122	1
Williams, Ricky	11/19/2009	Miami	22	119	2
Green, Ahman	9/13/2004	Green Bay	33	119	2
Blount, LeGarrette	9/21/2014	Pittsburgh	1	119	1
Faulk, Marshall	12/5/1999	St. Louis	22	118	0
Turner, Michael	11/23/2008	at Atlanta	22	118	4
McAlister, Deuce	12/29/2002	at New Orleans	24		4
Anderson, Jamal	10/4/1998	at Atlanta	28 31	117 117	1
Dunn, Warrick	10/12/2008	at Tampa Bay	22	117	1 0
Brown, Andre	9/20/2012	New York Giants	22	113	2
Taylor, Chester	9/17/2006	at Minnesota	20	113	0
rayior, onester	511112000	at withitsold	24	110	U

Dillon, Corey	9/26/1999	Cincinnati	20	113	0
Turner, Michael	12/12/2010	Atlanta	28	112	3
Smith, Kevin	11/16/2008	Detroit	24	112	0
Barber, Tiki	12/10/2006	New York Giants	20	112	0
Williams, Carnell	12/11/2005	Tampa Bay	29	112	2
Smith, Emmitt	10/11/1998	at Dallas	21	112	1
Moore, Jerald	12/20/1997	St. Louis	27	112	0
Turner, Michael	11/15/2009	Atlanta	9	111	0
Thomas, Pierre	9/16/2012	New Orleans	9	110	0
Barber, Marion	12/22/2007	Dallas	22	110	1
Martin, Curtis	11/29/1998	at New York Jets	21	110	2
Foster, Arian	12/18/2011	at Houston	16	109	1
Anderson, Jamal	11/3/1996	at Atlanta	22	109	1
Anderson, Jamal	9/1/1996	Atlanta	14	108	0
Coleman, Tevin	9/16/2018	at Atlanta	16	107	0
Jennings, Rashad	12/20/2015	at New York Giants	16	107	1
Rawls, Thomas	12/4/2016	at Seattle	15	106	2
Turner, Michael	9/20/2009	at Atlanta	28	105	1
Salaam, Rashan	10/8/1995	at Chicago	28	105	0
Betts, Ladell	11/26/2006	at Washington	24	104	0
Davis, Terrell	11/9/1997	at Denver	21	104	0
Spiller, C.J.	9/15/2013	at Buffalo	16	103	0
Turner, Michael	9/30/2012	at Atlanta	13	103	0
Smith, Robert	11/19/2000	at Minnesota	23	103	1
Gore, Frank	10/24/2010	San Francisco	19	102	0
Williams, Ricky	12/2/2001	at New Orleans	27	102	0
Stewart, Kordell	12/22/1996	Pittsburgh	7	102	1
Smith, Robert	10/6/1996	at Minnesota	27	102	0
Rodgers, Jacquizz	10/10/2016	Tampa Bay	30	101	0
Johnson, Rudi	10/22/2006	at Cincinnati	26	101	0
McAlister, Deuce	10/26/2003	at New Orleans	26	101	0
Henry, Travis	12/9/2001	at Buffalo	27	101	1
Ingram, Mark	10/30/2014	New Orleans	30	100	2
White, LenDale	11/4/2007	at Tennessee	31	100	1
Addai, Joseph	10/28/2007	Indianapolis	23	100	2
Duckett, T.J.	9/28/2003	Atlanta	14	100	0

† POSTSEASON

OPPONENTS' ALL-TIME 100-YARD RECEIVING GAMES

PLAYER	DATE	OPPONENT	REC	YDS	TD
Jones, Julio	10/2/2016	at Atlanta	12	300	1
Gardner, Rod	10/21/2001	at Washington	6	208	1
Bryant, Antonio	12/8/2008	Tampa Bay	9	200	2
Jones, Julio	12/27/2015	at Atlanta	9	178	1
Sharpe, Shannon	11/9/1997	at Denver	8	174	0
Cooks, Brandin	10/16/2016	New Orleans	7	173	1
White, Roddy	9/30/2012	at Atlanta	8	169	2
Wayne, Reggie	10/28/2007	Indianapolis	7	168	1
Fitzgerald, Larry†	1/10/2009	Arizona	8	166	1
Freeman, Antonio	12/14/1997	Green Bay	10	166	2
Brown, Tim	11/2/1997	Oakland	10	163	0
Boldin, Anquan	10/9/2005	at Arizona	10	162	1
Horn, Joe	12/5/2004	at New Orleans	8	160	2
Holt, Torry	12/12/2004	St. Louis	6	151	1
Horn, Joe	12/2/2001	at New Orleans	13	150	1
Jackson, Vincent	10/4/2015	at Tampa Bay	10	147	1
Hakim, Az-Zahir	11/5/2000	at St. Louis	8	147	1
Anderson, Robby	11/26/2017	at New York Jets	6	146	2
Irvin, Michael	10/11/1998	at Dallas	6	146	0
Colston, Marques	1/1/2012	at New Orleans	7	145	2
Moulds, Eric	10/25/1998	Buffalo	5	145	2
Branch, Deion†	2/1/2004	at New England	10	143	1
Fryar, Irving	10/27/1996	at Philadelphia	7	143	0
Graham, Jimmy	10/18/2015	at Seattle	8	140	0
Westbrook, Michael	10/3/1999	at Washington	8	140	2
Smith, Steve	9/28/2014	at Baltimore	7	139	2
Ertz, Zach	10/21/2018	at Philadelphia	9	138	0
Matthews, Jordan	11/10/2014	at Philadelphia	7	138	2
Barden, Ramses	9/20/2012	New York Giants	9	138	0
Carter, Cris	11/19/2000	at Minnesota	8	138	1
Boldin, Anquan†	1/12/2014	San Francisco	8	136	0
Fitzgerald, Larry	10/9/2005	at Arizona	9	136	1
Thomas, Demaryius	11/11/2012	Denver	9	135	0
Pittman, Michael	11/28/2004	Tampa Bay	8	134	2
Connell, Albert	10/3/1999	at Washington	5	134	2
Boyd, Tyler	9/23/2018	Cincinnati	6	132	1
Colston, Marques	10/1/2006	New Orleans	5	132	1
Beckham, Odell	10/7/2018	New York Giants	8	131	1
Holt, Torry	11/5/2000	at St. Louis	4	130	0
Graham, Jimmy	10/9/2011	New Orleans	8	129	0
Kearse, Jermaine†	1/10/2014	at Seattle	3	129	1
Rice, Jerry	12/8/1996	at San Francisco	10	129	1
Sproles, Darren	9/16/2012	New Orleans	13	128	0
White, Roddy	9/23/2007	at Atlanta	7	127	1
Wallace, Mike	11/24/2013	at Miami	5	127	1
Boston, David	12/30/2001	Arizona	7	127	2
Rice, Jerry	9/22/1996	San Francisco	10	127	0
Colston, Marques	12/8/2013	at New Orleans	9	125	2
Fitzgerald, Larry	12/19/2010	Arizona	9	125	0
Colston, Marques	12/28/2008	at New Orleans	7	123	1
Owens, Terrell	10/17/2004	at Philadelphia	4	123	0

Mathis, Terance	9/1/1996	Atlanta	4	123	0
Wayne, Reggie	11/27/2011	at Indianapolis	5	122	1
Hakim, Az-Zahir	12/5/1999	St. Louis	4	122	2
Cobb, Randall	10/19/2014	at Green Bay	6	121	1
Moore, Lance	12/30/2012	at New Orleans	4	121	0
Rice, Jerry	12/10/1995	San Francisco	6	121	0
Sanu, Mohamed	10/12/2014	at Cincinnati	10	120	1
Johnson, Andre	9/16/2007	Houston	7	120	2
Burress, Plaxico	12/15/2002	at Pittsburgh	6	120	1
Harrison, Marvin	10/12/2003	at Indianapolis	8	119	0
Jones, Julio	11/5/2017	Atlanta	6	118	0
McCardell, Keenan	11/9/2003	Tampa Bay	9	118	1
Owens, Terrell	10/7/2001	at San Francisco	8	118	2
White, Roddy	12/9/2012	Atlanta	9	117	1
· •	1/12/1997	at Green Bay	9 5	117	1
Levens, Dorsey†		•			
Celek, Brent	11/10/2014	at Philadelphia	5	116	0
Bryant, Antonio	12/6/2009	Tampa Bay	5	116	0
Bruce, Isaac†	1/10/2004	at St. Louis	7	116	0
Connell, Albert	12/13/1998	Washington	8	116	1
Graham, Jimmy	12/30/2012	at New Orleans	9	115	1
Fitzgerald, Larry	10/26/2008	Arizona	7	115	0
Smith, Jimmy	9/19/1999	Jacksonville	10	115	0
Hilliard, Ike	9/30/2007	Tampa Bay	7	114	0
Ochocinco, Chad	12/8/2002	Cincinnati	6	114	0
Golladay, Kenny	11/18/2018	at Detroit	8	113	1
Garner, Charlie	10/22/2000	San Francisco	7	112	0
Copeland, Russell	9/10/1995	at Buffalo	2	112	1
Jackson, DeSean	12/19/2016	at Washington	7	111	0
Johnson, Stevie	9/15/2013	at Buffalo	8	111	1
Stallworth, Donte'	12/4/2006	at Philadelphia	4	111	1
Bruce, Isaac	12/5/1999	St. Louis	6	111	0
Rice, Jerry	11/5/1995	at San Francisco	8	111	0
Crabtree, Michael	11/27/2016	at Oakland	8	110	0
Kearse, Jermaine†	1/17/2016	Seattle	11	110	2
Mills, Ernie	10/11/1998	at Dallas	5	110	1
Dawkins, Sean	9/13/1998	at New Orleans	5	110	1
Owens, Terrell	12/8/1996	at San Francisco	5	110	1
Bruce, Isaac	11/12/1995	at St. Louis	9	110	1
Harris, Jackie	10/1/1995	Tampa Bay	5	108	0
Lockett, Tyler	11/25/2018	Seattle	5	100	1
Evans, Mike	12/24/2017	Tampa Bay	6	107	0
Williams, Damian	11/13/2011	Tennessee	5	107	1
Owens, Terrell	10/29/2006	Dallas	9	107	0
		at New York Jets	9 7		
Chrebet, Wayne	11/29/1998			107	2
Mathis, Terance	10/26/1997	Atlanta	8	107	0
Moss, Randy	11/19/2000	at Minnesota	5	106	1
Thielen, Adam	12/10/2017	Minnesota	6	105	1
Jermaine Kearse	11/26/2017	at New York Jets	7	105	1
Forte, Matt	10/5/2014	Chicago	12	105	1
Doucet, Early	9/11/2011	at Arizona	3	105	1
Welker, Wes	12/13/2009	at New England	10	105	0
Pollard, Marcus	10/16/2005	at Detroit	3	105	0
Cooks, Brandin	12/6/2015	at New Orleans	6	104	1
White, Roddy	12/28/2014	at Atlanta	8	104	0
Jones, Julio	12/11/2011	Atlanta	3	104	2
Wallace, Mike	12/23/2010	at Pittsburgh	4	104	1

Finneran, Brian	11/24/2002	Atlanta	4	104	0
Galloway, Joey	10/13/2002	at Dallas	3	104	1
Poole, Keith	1/2/2000	New Orleans	6	104	0
Moore, David	11/25/2018	Seattle	4	103	1
Williamson, Troy	9/17/2006	at Minnesota	6	102	0
Stallworth, Donte'	12/18/2005	at New Orleans	5	102	1
Johnson, Keyshawn	9/14/2003	at Tampa Bay	9	102	0
Gadsden, Oronde	11/4/2001	at Miami	5	102	0
Dwight, Tim	11/28/1999	Atlanta	5	102	0
Dawkins, Sean	11/1/1998	New Orleans	6	102	0
Mathis, Terance	12/17/1995	Atlanta	8	102	0
Godwin, Chris	12/2/2018	at Tampa Bay	5	101	1
Henderson, Devery	10/7/2007	at New Orleans	4	101	0
Clayton, Mark	10/15/2006	at Baltimore	5	101	2
Wilson, Cedrick	11/14/2004	at San Francisco	5	101	0
Horn, Joe	11/10/2002	New Orleans	6	101	0
Bruce, Isaac	9/17/1995	St. Louis	5	100	0

† POSTSEASON



UPDATED PLAYER BIOGRAPHIES

QUARTERBACKS





 Ht: 6-1
 Wt: 210
 Exp: 3

 Old Dominion
 Aqd: WV '18 (Hou)

 Career GP/GS: (6/0) [0/0]

HEINICKE CAREER STATISTICS

YR	Team	GP/GS	ATT	CMP	PCT	YDS	TD	INT	LNG	RSH	YDS	TD	RTG	SK/YDS	1
2017	Houston	1/0	1	1	100.0	10	0	0	10	1	2	0	108.3	1/16	1
2018	Carolina	5/0	4	2	50.0	46	0	0	33	2	-2	0	91.7	0/0	1
Total		6/0	5	3	60.0	56	0	0	33	3	0	0	98.8	1/16	1

2018 GAME-BY-GAME

	-													
	P/S	ATT	COMP	YDS	PCT	TD	INT	LG	SACK (YDS)	RATING	RUSH	YDS	TD	
09-09 DALLAS				DID NO	t play									
09-16 at Atlanta				DID NO	t play									
09-23 CINCINNATI				DID NO	t play									
10-07 NEW YORK GIANTS				DID NO	t play									
10-14 at Washington				DID NO	t play									
10-21 at Philadelphia				DID NO	t play									
10-28 BALTIMORE	Р	1	1	13	100.0	0	0	13	0 (0)	118.8	0	0	0	
11-04 TAMPA BAY				DID NO	t play									
11-08 at Pittsburgh	Р	0	0	0	-	0	0	0	0 (0)	-	0	0	0	
11-18 at Detroit	Р	1	0	0	0.0	0	0	0	0 (0)	39.6	0	0	0	
11-25 SEATTLE				DID NO	t play									
12-2 at Tampa Bay	Р	1	0	0	0.0	0	0	0	0 (0)	39.6	0	0	0	
12-9 at Cleveland	Р	1	1	33	100.0	0	0	33	0 (0)	118.8	0	0	0	
12-17 NEW ORLEANS				DID NO	t play									
TOTALS	5/0	4	2	46	50.0	0	0	33	0 (0)	91.7	0	0	0	



 Ht: 6-5
 Wt: 245
 Exp: 8

 Auburn
 Aqd: D1 '11

 Career GP/GS: (123/122) [7/7]

NEWTON CAREER STATISTICS

YR	Team	GP/GS	ATT	CMP	PCT	YDS	TD	INT	LNG	RSH	YDS	TD	RTG	SK/YDS
2011	Carolina	16/16	517	310	60.0	4051	21	17	91	126	706	14	84.5	35/260
2012	Carolina	16/16	485	280	57.7	3869	19	12	82	127	741	8	86.2	36/244
2013	Carolina	16/16	473	292	61.7	3379	24	13	79	111	585	6	88.8	43/336
2014	Carolina	14/14	448	262	58.5	3127	18	12	51	103	539	5	82.1	38/300
2015	Carolina	16/16	495	296	59.8	3837	35	10	74	132	636	10	99.4	33/284
2016	Carolina	15/14	510	270	52.9	3509	19	14	88	90	359	5	75.8	36/277
2017	Carolina	16/16	492	291	59.1	3302	22	16	64	139	754	6	80.7	35/242
2018	Carolina	14/14	471	320	3395	67.9	24	13	82	101	488	4	94.2	29/213
Total		123/122	3891	2321	28469	59.7	182	107	91	929	4808	58	86.4	285/2156

JAM

ADDITIONAL STATISTICS

RECEIVING: 2011 (1 rec-27 yds); 2012 (0 rec-6 yds).

SINGLE-GAME CAREER HIGHS

PASS ATTEMPTS	52	vs. Philadelphia (10/12/17)	
PASS COMPLETIONS	32	at Atlanta (9/16/18)	
COMPLETION PCT (min 20)	84.0	at Tennessee (11/15/15)	
PASSING YARDS	432	vs. Green Bay (9/18/11)	
PASSING TDS	5	3x, last at New York Giants (12/20/15)	
INTERCEPTIONS	4	2x, last at Tampa Bay (12/2/18)	
LONG PASS	91t	vs. Tampa Bay (12/24/11)	
RUSH ATTEMPTS	17	at Cincinnati (10/12/14)	
RUSHING YARDS	116	vs. Atlanta (12/9/12)	
RUSHING TDS	3	at Tampa Bay (12/4/11)	
LONG RUSH	72t	vs. Atlanta (12/19/12)	
TOTAL RUSH/PASS YARDS	440	2x, last at New York Giants (12/20/15)	
TOTAL RUSH/PASS TDS	5	3x, last at New York Giants (12/20/15)	

2018 GAME-BY-GAME

		M / II											
	P/S	ATT	COMP	YDS	PCT	TD	INT	LG	SACK (YDS)	RATING	ATT	YDS	TD
09-09 DALLAS	1/1	26	17	161	65.4	0	0	19	3 (15)	82.4	13	58	1
09-16 at Atlanta	1/1	45	32	335	71.1	3	1	51	2 (17)	105.3	5	42	0
09-23 CINCINNATI	1/1	24	15	150	62.5	2	0	27	1 (3)	108.0	10	36	2
10-07 NEW YORK GIANTS	1/1	35	21	237	60.0	2	2	27	1 (5)	75.5	8	29	0
10-14 at Washington	1/1	40	27	275	67.5	2	1	23	1 (6)	93.2	9	43	0
10-21 at Philadelphia	1/1	39	25	269	64.1	2	0	35	2 (19)	101.3	7	49	0
10-28 BALTIMORE	1/1	29	21	219	72.4	2	0	33	0 (0)	116.9	10	52	1
11-04 TAMPA BAY	1/1	25	19	247	76.0	2	0	32	2 (19)	133.3	11	33	0
11-08 at Pittsburgh	1/1	29	23	193	79.3	2	1	25	5 (46)	103.0	2	10	0
11-18 at Detroit	1/1	37	25	357	67.6	3	1	82	3 (26)	114.4	2	2	0
11-25 SEATTLE	1/1	30	25	83.3	256	2	1	38	0(0)	110.6	8	63	0
12-2 at Tampa Bay	1/1	41	28	300	68.3	2	4	33	4 (24)	66.2	6	33	0
12-9 at Cleveland	1/1	42	26	265	61.9	0	1	40	1(1)	70.0	5	23	0
12-17 NEW ORLEANS	S	29	16	131	55.2	0	1	22	4 (32)	52.5	5	15	0
TOTALS	13/13	442	304	3264	68.8	24	12	82	25 (181)	97.0	101	488	4

2018 NOTES

at ATLANTA (9/16/18): Completed a career-high 32 passes on 45 attempts, tallying 335 passing yards, three touchdowns and one interception.

vs CINCINNATI (9/23/18): Recorded four total touchdowns, two passing and two rushing, marking his 16th career four-touchdown game and sixth career game with two rushing touchdowns...Third career regular season game with two rushing/two passing TDs, ranking second in NFL history.

vs NEW YORK GIANTS (10/7/18): Rushed for 29 yards, bringing career total to 4,485 career rushing yards, the most ever by a quarterback with a single franchise.

at PHILADELPHIA (10/21/18): Led 17th career game-winning drive to cap 21-point fourth quarter comeback.

vs BALTIMORE (10/28/18): Rushed for a team-high 52 yards and one touchdown, tying Jonathan Stewart (58) for second in franchise history in total touchdowns scored (rushing, receiving, returns).

at PITTSBURGH (11/8/18): Marked eighth consecutive game with at least two passing touchdowns, breaking the franchise record of seven games set by Steve Beuerlein in 1999.

at DETROIT (11/18/18): Fifth-straight game with a passer rating of 100 or better, setting a new franchise record.

vs SEATTLE (11/25/18): Went 14-14 in passing in the first half, marking the most completions without an incompletion in a first half in franchise history...Set franchise record with 16 straight completions dating back to Detroit game...Marked sixth-straight game with a passer rating of 100 or better, extending his franchise record.

NFL RANKINGS

• 58 rushing touchdowns are the most by a quarterback since the 1970 NFL-AFL merger.

• Only active player to lead an NFL franchise in both career touchdown passes (182) and rushing touchdowns (58).

• Ranks third all-time in rushing yards by a quarterback in NFL history with

4,808 yards, trailing only Michael Vick (6,109) and Randall Cunningham (4,928).His 4,808 rushing vards are the most by a quarterback with a single franchise

 Ins 4,808 rushing yards are the most by a quarterback with a single franchist all-time.

• 58 rushing touchdowns are the second-most by any player in the NFL since entering the league in 2011.

• Holds NFL record for rushing first downs by a quarterback (359), previously held by Michael Vick (343).

• First player in NFL history to have at least 25,000 passing yards and 4,000 rushing yards in first seven seasons.

• Only player in NFL history to have at least six seasons with 3,000 or more passing yards and 500 or more rushing yards at any point in a career.

• One of three players in NFL history, along with Peyton Manning (Indianapolis Colts, 1998-2004) and Andy Dalton (Cincinnati Bengals, 2011-17) to have at least 3,000 passing yards in each of the first seven seasons.

• In 2015, became the first player in NFL history with at least 30 passing touchdowns (35) and 10 rushing touchdowns (10) in a single season.

• Became the first player in NFL history with 300 or more passing yards, five or more passing touchdowns and 100 or more rushing yards in a single game at New York Giants (12/20/15).

• One of two quarterbacks (Michael Vick) in NFL history with three 700-yard rushing seasons in a career.

• Established a single-season NFL record for rushing touchdowns by a quarterback with 14 in 2011.

• Holds NFL record for most career games with at least one passing touchdown and one rushing touchdown with 39 games.

• Has recorded six games with at least three passing touchdowns and one rushing touchdown, tied for most in NFL history.

• Has recorded three regular season games and one playoff game with at least two passing touchdowns and two rushing touchdowns, ranking second in NFL history behind Steve Young's four games.

• Holds NFL record with four career games with at least 200 passing yards, multiple touchdown passes, 80 rushing yards and a touchdown run.

• 35 combined touchdowns (21 passing, 14 rushing) in 2011 were the most by a rookie quarterback in NFL history.

• In 2011, became the first player in NFL history to pass for 4,000 yards and rush for at least 500 yards in a single season.

FRANCHISE RANKINGS

• Panthers' all-time leader in passing yards (28,469), passing touchdowns (182), pass attempts (3,891), pass completions (2,321), 300-yard passing games (19) and wins by a quarterback (68).

• 58 rushing touchdowns are the most in franchise history.

• Became first player in Panthers history to be selected as AP NFL Most Valuable Player in 2015.

• Holds franchise single-game records for passing yards with 432 (vs. Green Bay 9/18/11)...Passer rating with 153.3 (vs. Atlanta 12/13/15)...Longest completion with a 91-yard touchdown to wide receiver Brandon LaFell (vs. Tampa Bay 12/24/11).

• 181 consecutive passes without an interception are the most in team history, breaking the previous record of 176 attempts, also set by Newton...Streak began in first quarter at New Orleans (12/6/15) and ended in the fourth quarter at Denver (9/8/16).

• Set a team record with a 7.98-yard average passing gain in 2012, surpassing the previous mark of 7.94 yards by Jake Delhomme in 2008.

• Set the team record for the lowest interception percentage of 2.02 percent in 2015.

• Holds every franchise single-game, season and career rushing record for a quarterback, including yards, rushing average, touchdowns and longest rush.

• His 61.73 completion percentage in 2013 ranks as the second-highest completion percentage in team history behind Steve Beuerlein's record 62.97 in 1998.

• Ranks third in franchise history with 4,808 rushing yards.

POSTSEASON FRANCHISE RANKINGS

• Set the franchise postseason record for most passing yards in a single-game with 349 yards at New Orleans (1/7/18)...Completed 24 passes in that same game, tying Jake Delhomme (at Chicago, 1/15/06) for the most completions in a single game.

• Holds Panthers' record for most completions in postseason history with 134.

HONORS

- AP NFL MVP (2015)
- AP Offensive Player of the Year (2015)
- AP First-Team All-Pro (2015)
- 3x Pro Bowl (2015, 2013, 2011)

• 8x NFC Offensive Player of the Week (2018: 7; 2017: 10; 2015: 9, 11, 13, 15, 17; 2011: 13)

- PFWA MVP (2015)
- PFWA Offensive Player of the Year (2015)
- PFWA AII-NFL (2015)
- PFWA AII-NFC (2015)
- Sporting News Offensive Player of the Year (2015)
- Sporting News All-Pro (2015)
- Sports Illustrated MVP (2015)
- Maxwell Club Player of the Year (2015)
- AP Offensive Rookie of the Year (2011)
- Pepsi NFL Rookie of the Year (2011)
- NFL 101 NFC Offensive Player of the Year (2011)
- Pro Football Weekly/PFWA All-Rookie (2011)
- Pro Football Weekly/PFWA Rookie of the Year (2011)
- Sporting News Rookie of the Year (2011)
- Sports Illustrated Offensive Rookie of the Year (2011)
- NFC Offensive Rookie of the Month (2011 September)

RUNNING BACKS



AI FX

Ht: 6-2 Wt: 255 Exp: 2 Aqd: D6 '17 West Georgia Career GP/GS: (23/1) [1/0]

ARMAH CAREER STATISTICS

YR	Team	G/GS	RSH	YDS	AVG	LNG	TD	REC	YDS	AVG	LNG	TD
2017	Carolina	9/0	0	0	-	-	0	0	0	-	-	0
2018	Carolina	14/1	8	14	1.8	4	2	0	0	-	-	0
Total		23/1	8	14	1.8	4	2	0	0	-	-	0

SINGLE-GAME CAREER HIGHS

RUSH ATTEMPTS	2	at Pittsburgh (11/8/18)
RUSHING YARDS	4	vs. New York Giants (10/7/18)
LONG RUSH	4	vs. New York Giants (10/7/18)
RUSHING TDS	1	2x, last vs. Tampa Bay (11/4/18)

2018 GAME-BY-GAME

		RUS	HING		RECEIVING						
	P/S	NO	YDS	AVG	LG	TD	NO	YDS	AVG	LG	TD
09-09 DALLAS	Р	1	1	1.0	1	1	0	0	-	-	0
09-16 at Atlanta	Р	1	4	4.0	4	0	0	0	-	-	0
09-23 CINCINNATI	Р	1	1	1.0	1	0	0	0	-	-	0
10-07 NEW YORK GIANTS	S	1	4	4.0	4	0	0	0	-	-	0
10-14 at Washington	Р	0	0	-	-	0	0	0	-	-	0
10-21 at Philadelphia	Р	0	0	-	-	0	0	0	-	-	0
10-28 BALTIMORE	Р	0	0	-	-	0	0	0	-	-	0
11-04 TAMPA BAY	Р	1	1	1.0	1	1	0	0	-	-	0
11-08 at Pittsburgh	Р	2	3	1.5	3	0	0	0	-	-	0
11-18 at Detroit	Р	0	0	-	-	0	0	0	-	-	0
11-25 SEATTLE	Р	0	0	-	-	0	0	0	-	-	0
12-2 at Tampa Bay	Р	0	0	-	-	0	0	0	-	-	0
12-9 at Cleveland	Р	1	0	0.0	0	0	0	0	-	-	0
12-17 NEW ORLEANS P 0 0				-	-	0	0	0	-	-	0
TOTALS 14/1 8 14 1.8					4	2	0	0	0	0	0

2018 NOTES

vs DALLAS (9/9/18): Recorded first career rushing attempt in the fourth quarter and scored on a one-yard run, becoming just second Panther in franchise history to score TD on first career rush (Richie Brockel, 2011).

vs TAMPA BAY (11/4/18): Rushed one time for a one-yard touchdown, his second score of the season.





Career GP/GS: (53/1) [4/0]

BARNER CAREER STATISTICS

YR	Team	GP/GS	RSH	YDS	AVG	LNG	TD	REC	YDS	AVG	LNG	TD
2013	Carolina	9/0	6	7	1.2	2	0	2	7	3.5	5	0
2015	Philadelphia	10/0	28	124	4.4	19	0	9	22	2.4	12	0
2016	Philadelphia	13/0	27	129	4.8	19	2	5	42	8.4	15	0
2017	Philadelphia	13/1	16	57	3.6	18	1	5	56	11.2	22	0
2018	New England	5/0	19	71	3.7	11	0	0	0	-	-	0
2018	Carolina	3/0	0	0	-	-	0	0	0	-	-	0
Totals		53/1	77	317	4.1	58	3	21	127	6.1	54	0





Career GP/GS: (30/3) [2/0]

ARTIS-PAYNE CAREER STATISTICS

YR	Team	GP/GS	RSH	YDS	AVG	LNG	TD	REC	YDS	AVG	LNG	TD
2015	Carolina	7/0	45	183	4.1	31	1	5	58	11.6	20	0
2016	Carolina	3/3	36	144	4.0	14	2	1	11	11.0	11	0
2017	Carolina	13/0	18	95	5.3	43	1	1	2	2.0	2	0
2018	Carolina	7/0	2	6	3.0	5	0	0	0	-	-	0
Total		30/3	101	428	4.2	43	4	7	71	10.1	20	0

SINGLE-GAME CAREER HIGHS

RUSH ATTEMPTS	18	vs. Tampa Bay (10/10/16)
RUSHING YARDS	85	vs. Tampa Bay (10/10/16)
LONG RUSH	43	vs. Miami (11/13/17)
RUSHING TDS	2	vs. Tampa Bay (10/10/16)
RECEPTIONS	2	2x, last vs. Tampa Bay (1/3/15)
RECEIVING YARDS	34	at New York Giants (12/20/15)

2018 GAME-BY-GAME

		RUS	HING				REC	EIVIN	G		
	P/S	NO	YDS	AVG	LG	TD	NO	YDS	AVG	LG	TD
09-09 DALLAS				INACTI	VE						
09-16 at Atlanta	Р	0	0	-	-	0	0	0	-	-	0
09-23 CINCINNATI	Р	0	0	-	-	0	0	0	-	-	0
10-07 NEW YORK GIANTS				INACTI	VE						
10-14 at Washington				INACTI	VE						
10-21 at Philadelphia				INACTI	VE						
10-28 BALTIMORE				INACTI	VE						
11-04 TAMPA BAY				INACTI	VE						
11-08 at Pittsburgh				INACTI	VE						
11-18 at Detroit	Р	1	1	1.0	1	0	0	0	-	-	0
11-25 SEATTLE	Р	0	0	-	-	0	0	0	-	-	0
12-2 at Tampa Bay	Р	0	0	-	-	0	0	0	-	-	0
12-9 at Cleveland	Р	1	5	5.0	5	0	0	0	-	-	0
12-17 NEW ORLEANS	Р	0	0	-	-	0	0	0	-	-	0
TOTALS	7/0	2	6	3.0	5	0	0	0	0	0	0

SINGLE-GAME CAREER HIGHS

RUSHING YARDS	42	2x, last vs. Pittsburgh (9/25/16)
RUSHING TDS	1	2x, last at New York Giants (11/6/16)
LONG RUSH	19	2x, last vs. Cleveland (9/11/16)
RECEPTIONS	5	at New York Giants (1/3/16)
RECEIVING YARDS	25	at Baltimore (12/18/16)
LONG RECEPTION	22	at Dallas (11/19/17)

2018 GAME-BY-GAME

	RUSHING				RECEIVING						
	P/S	NO	YDS	AVG	LG	TD	NO	YDS	AVG	LG	TD
11-18 at Detroit					INA	CTIVE					
11-25 SEATTLE					INA	CTIVE					
12-2 at Tampa Bay	Р	0	0	-	-	0	0	0	-	-	0
12-9 at Cleveland	Р	0	0	-	-	0	0	0	-	-	0
12-17 NEW ORLEANS	Р	0	0	-	-	0	0	0	-	-	0
TOTALS	3/0	0	0	0	0	0	0	0	0	0	0



CHRISTIAN MCCAFFREY Ht: 5-11 Wt: 205 Exp: 2 Stanford Aqd: D1 '17

Career GP/GS: (30/24) [1/1]

McCAFFREY CAREER STATISTICS

YR	Team	G/GS	RSH	YDS	AVG	LNG	TD	REC	YDS	AVG	LNG	TD
2017	Carolina	16/10	117	435	3.7	40	2	80	651	8.1	37	5
2018	Carolina	14/14	194	979	5.0	59	7	94	768	8.2	38	6
Total		30/24	311	1414	4.5	59	9	174	1419	8.2	37	11

Punt Return Stats

YR	Team	No.	Yds.	Avg.	FC	Long	TD
2017	Carolina	22	162	7.4	9	25	0
2018	Carolina	0	0	-	-	-	0
Total		22	162	7.4	9	25	0

ADDITIONAL STATISTICS

PASSING: 2018 (1 att - 1 cmp - 50 yds - 1 TD).

SINGLE-GAME CAREER HIGHS

TOTAL SCRIMMAGE YARDS	237	vs. Seattle (11/25/18)
RUSH ATTEMPTS	28	vs. Cincinnati (9/23/18)
RUSHING YARDS	184	vs. Cincinnati (9/23/18)
LONG RUSH	59	vs. Seattle (11/25/18)
RUSHING TDS	2	vs. Tampa Bay (11/4/18)
RECEPTIONS	14	at Atlanta (9/16/18)
RECEIVING YARDS	112	vs. Seattle (11/25/18)
LONG RECEPTION	38	vs. Seattle (11/25/18)
RECEIVING TDS	2	at Pittsburgh (11/8/18)
PUNT RETURN LONG	25	vs. Philadelphia (10/12/17)
KICKOFF RETURN LONG	21	at New England (10/1/17)

2018 GAME-BY-GAME

	RUSHING				RECEIVING						
	P/S	NO	YDS	AVG	LG	TD	NO	YDS	AVG	LG	TD
09-09 DALLAS	S	10	50	5.0	15	0	6	45	7.5	14	0
09-16 at Atlanta	S	8	37	4.6	11	0	14	102	7.3	28	0
09-23 CINCINNATI	S	28	184	6.6	45	0	2	10	5.0	11	0
10-07 NEW YORK GIANTS	S	17	58	3.4	14	0	5	35	7.0	18	1
10-14 at Washington	S	8	20	2.5	9	0	7	46	6.6	15	0
10-21 at Philadelphia	S	7	29	4.1	15	0	6	51	8.5	22	0
10-28 BALTIMORE	S	14	45	3.2	12	1	4	11	2.8	8	1
11-04 TAMPA BAY	S	17	79	4.6	35	2	5	78	15.6	23	0
11-08 at Pittsburgh	S	14	77	5.5	21	1	5	61	12.2	25	2
11-18 at Detroit	S	13	53	4.1	10	0	6	57	9.5	34	0
11-25 SEATTLE	S	17	125	7.4	59	1	11	112	10.2	38	1
12-2 at Tampa Bay	S	10	106	10.6	53	0	9	55	6.1	15	1
12-9 at Cleveland	S	16	63	3.9	25	2	6	38	6.3	20	0
12-17 NEW ORLEANS	S	15	53	3.5	9	0	8	67	8.4	22	0
TOTALS	14/14	194	979	5.0	59	7	94	768	8.2	38	6

2018 NOTES

at ATLANTA (9/16/18): Recorded 14 receptions for 102 yards, tying Steve Smith for the most receptions in a single game in franchise history, and setting the record for most receiving yards in a game by running back in Panthers history.

vs CINCINNATI (9/23/18): Rushed for 184 yards on 28 attempts, both career highs...His 184 rushing yards rank fourth all-time in franchise history for a single game...After 104 receiving yards in the previous week, he became the first player in Panthers history with 100 yards receiving and 100 yards rushing in consecutive weeks.

(2018 NOTES CONTINUED)

vs BALTIMORE (10/28/18): Tallied four receptions for 11 yards and one touchdown, tying Jonathan Stewart and DeAngelo Williams for the most receiving touchdowns by a running back in franchise history.

at PITTSBURGH (11/8/18): Eclipsed 1,000 career rushing yards after rushing 14 times for 77 yards (5.5 avg) and one touchdown...Added five receptions for 61 yards and two touchdowns...Became one of seven players in NFL history with over 1,000 yards rushing and 1,000 yards receiving in his first 25 career games...Scored seven touchdowns in the previous three games, tying for the most in a three-game stretch since DeAngelo Williams scored seven in Weeks 10-12 of 2008.

vs SEATTLE (11/25): Finished with 237 scrimmage yards (125 rush, 112 receiving), besting the previous franchise record for scrimmage yards held by Jonathan Stewart (222)...Became the first Panthers player to ever tally over 100 yards rushing and 100 yards receiving in a game. It marked his third career 100-yard receiving game, the most ever by a Panthers running back.

at TAMPA BAY (12/4): Surpassed his own franchise record for receiving yards by a running back in a single season (651), set in 2017...Finished with 161 scrimmage yards, his fifth-straight game with at least 100 scrimmage yards...Became the first player in NFL history to record 50+ rushing yards and 50+ receiving yards in five consecutive games.

vs NEW ORLEANS (12/17): Broke the franchise record for most scrimmage yards in a single season, previously held by DeAngelo Williams (1,636, 2008)...Became the first player with 50 yards rushing, receiving and passing in a game since Walter Payton (12/22/85)...Became the first non-QB to throw a touchdown pass in franchise history.

NFL RANKINGS

• First player in NFL history to record 50+ rushing yards and 50+ receiving yards in five consecutive games (2018, Weeks 9-13).

 \bullet His 14 receptions at Atlanta (9/16/18) tied for the fourth-most by a running back in NFL history.

• Became first rookie running back in NFL history with at least 70 receptions and five receiving touchdowns in Week 15.

 \bullet His 80 receptions in 2017 ranked fourth in NFL history among rookie running backs.

• Finished second in NFL in 2017 for receptions (80) and receiving yards (651) by a rookie running back, earning a nod as a finalist for the NFL Rookie of the Year award.

• One of seven players in NFL history with over 1,000 yards rushing and 1,000 yards receiving in his first 25 career games.

• In Week 15 of 2018, became the first player with 50 yards rushing, receiving and passing in a single game since Walter Payton (12/22/85).

FRANCHISE RANKINGS

In Week 15 of 2018 vs. New Orleans, broke the franchise record for most scrimmage yards in a single season, previously held by DeAngelo Williams (1,636, 2008).
Tied franchise record with 14 receptions at Atlanta (9/16/18) to tie Steve Smith's previous record for catches in a game.

• His 112-yard receiving game vs Seattle (11/25/18) set the single-game franchise record for most receiving yards by a running back.

• Set Panthers single-season records for most receptions (80), receiving yards (663) and receiving touchdowns (6) by a running back in a single season.

• Set Panthers rookie single-season records for most receptions (80), scrimmage yards (1,086), yards after catch (593) and first downs (57).

• Finished third in franchise history for all-purpose yards (1,306) in a rookie season and third in receiving yards (651) in a rookie season.

• Set franchise records for most scrimmage yards (117), receiving yards (101) and longest reception (56) by a rookie in a playoff game (at New Orleans 1/7/18), while receiving yards and TD reception were most by any franchise running back in a playoff game.

• His 184-yard rushing game vs. Cincinnati (9/23/18) ranked fourth all-time in team history for a single game.

• First player in franchise history to record 100 rushing yards and 100 receiving yards in a single game (vs Seattle, 11/25/18)...His 237 total scrimmage yards in the game are also a single-game franchise record.

• The only non-QB to throw a touchdown pass in franchise history after completing one pass for a touchdown vs. New Orleans (12/17/18).

WIDE RECEIVERS



DEVIN FUNCHESS Ht: 6-4 Wt: 225 Exp: 4

Michigan Aqd: D2 '15 Career GP/GS: (60/40) [4/4]

FUNCHESS CAREER STATISTICS

YR	Team	G/GS	REC	YDS	AVG	LNG	TD
2015	Carolina	16/5	31	473	15.3	52	5
2016	Carolina	15/7	23	371	16.1	48	4
2017	Carolina	16/16	63	840	24.0	44	8
2018	Carolina	13/12	43	526	12.2	27	4
Totals		60/40	160	2210	13.8	52	21

SINGLE-GAME CAREER HIGHS

RECEPTIONS	7	5x, last at Atlanta (9/16/18)
RECEIVING YARDS	120	vs. Tampa Bay (1/3/16)
LONG RECEPTION	52	vs. Green Bay (11/8/15)
RECEIVING TDS	2	2x, last vs. Miami (11/13/17)
LONG TD RECEPTION	38	vs. Kansas City (11/13/16)

2018 GAME-BY-GAME

	P/S	NO	YDS	AVG	LG	TD
09-09 DALLAS	S	3	41	13.7	15	0
09-16 at Atlanta	S	7	77	11.0	27	0
09-23 CINCINNATI	S	4	67	16.8	27	1
10-07 NEW YORK GIANTS	S	4	53	13.3	21	0
10-14 at Washington	S	5	74	14.8	23	1
10-21 at Philadelphia	S	6	62	10.3	18	1
10-28 BALTIMORE	S	3	27	9.0	18	0
11-04 TAMPA BAY	S	4	44	11.0	23	0
11-08 at Pittsburgh	S	3	32	10.7	15	0
11-18 at Detroit	S	2	39	19.5	23	0
11-25 SEATTLE		INACTIVE - BACK				
12-2 at Tampa Bay	S	1	10	10.0	10	1
12-9 at Cleveland	S	0	0	0.0	0	0
12-17 NEW ORLEANS	Р	1	0	0.0	0	0
2018 TOTALS	13/12	43	526	12.2	27	4

2018 NOTES

at ATLANTA (9/16/18): Started and tied career-high seven receptions for 77 yards, averaging 11.0 yards per catch.

at WASHINGTON (10/14/18): Recorded a team-high 74 receiving yards on five receptions...Caught a 23-yard touchdown in the second quarter.

at PHILADELPHIA (10/21/18): Led the team with 62 receiving yards on six receptions...Recorded third touchdown reception of the season in the fourth quarter.



MOORE

Ht: 6-0 Wt: 210 Exp: R Maryland Aqd: D1 '18 Career GP/GS: (14/8) [0/0]

MOORE CAREER STATISTICS

YR	Team	G/GS	REC	YDS	AVG	LNG	TD	RSH	YDS	AVG	LNG	TD
2018	Carolina	14/8	49	688	14.0	82	2	13	172	13.2	32	0
Total		14/8	49	688	14.0	82	2	13	172	13.2	32	0

Punt Return Stats

YR	Team	No.	Yds.	Avg.	Long	TD
2018	Carolina	6	31	5.2	15	0
Total		6	31	5.2	15	0

Kick Return Stats										
YR	Team	No.	Yds.	Avg.	Long	TD				
2018	Carolina	5	119	23.8	32	0				
Total		5	119	23.8	32	0				

SINGLE-GAME CAREER HIGHS

RECEPTIONS	8	vs. Seattle (11/25/18)
RECEIVING YARDS	157	at Detroit (11/18/18)
RECEIVING TDS	1	2x, last at Detroit (11/18/18)
LONGEST RECEPTION	82	at Detroit (11/18/18)
RUSHING YARDS	39	vs. Baltimore (10/28/18)
RUSHING LONG	32	vs. Tampa Bay (11/4/18)
LONG PUNT RETURN	15	vs. Dallas (9/9/18)
LONG KICK RETURN	32	vs. Seattle (11/25/18)

2018 GAME-BY-GAME

		RECEIVING				RUSHING					
	P/S	NO	YDS	AVG	LG	TD	NO	YDS	AVG	LG	TD
09-09 DALLAS	Р	0	0	-	-	0	1	3	3.0	3	0
09-16 at Atlanta	Р	1	51	51.0	51	1	1	7	7.0	7	0
09-23 CINCINNATI	Р	1	3	3.0	3	0	0	0	0.0	0	0
10-07 N.Y. GIANTS	Р	4	49	12.3	20	0	1	18	18.0	18	0
10-14 at Washington	Р	4	59	14.8	18	0	1	18	18.0	18	0
10-21 at Philadelphia	Р	3	29	9.7	16	0	0	0	0.0	0	0
10-28 BALTIMORE	S	5	90	18.0	33	0	2	39	19.5	28	0
11-04 TAMPA BAY	S	1	16	16.0	16	0	1	32	32.0	32	0
11-08 at Pittsburgh	S	4	20	5.0	11	0	1	5	5.0	5	0
11-18 at Detroit	S	7	157	22.4	82	1	0	0	-	-	0
11-25 SEATTLE	S	8	91	11.4	28	0	1	7	7.0	7	0
12-2 at Tampa Bay	S	4	44	11.0	16	0	2	21	10.5	13	0
12-9 at Cleveland	S	5	67	13.4	40	0	1	0	0.0	0	0
12-17 NEW ORLEANS	S	2	12	6.0	7	0	1	22	22.0	22	0
2018 TOTALS	14/8	49	688	14.0	82	2	13	172	13.2	32	0

2018 NOTES

at ATLANTA (9/16/18): Became the fourth player in franchise history to score a touchdown on his first career catch.

vs TAMPA BAY (11/4/18): Rushed one time for 32 yards, passing Ted Ginn (98) for the most rushing yards by a Panthers wide receiver in a single season.

at DETROIT (11/18/18): Posted the most receiving yards in a single game by a rookie in franchise history...Tallied an 82-yard catch and run, the longest pass play for the Panthers since Ted Ginn's 88-yard catch at Oakland in Week 12 of 2016.

vs SEATTLE (11/25/18): Has totaled 248 receiving yards in the last two games, marking the most receiving yards by a rookie wide receiver over a two game stretch in franchise history.



CURTIS SAMUEL Ht: 5-11 Wt: 195 Exp: 2

Ohio State Aqd: D2 '17 Career GP/GS: (20/10) [0/0]

SAMUEL CAREER STATISTICS

YR	Team	G/GS	REC	YDS	AVG	LNG	TD	RSH	YDS	AVG	LNG	TD
2017	Carolina	9/4	15	115	7.7	23	0	4	64	16.0	31	0
2018	Carolina	11/6	30	381	12.7	33	4	8	84	10.5	33	2
Total		20/10	45	496	11.0	33	4	12	148	12.3	33	2

Kickoff Return Stats

YR	Team	No.	Yds.	Avg.	Long	TD
2017	Carolina	10	221	22.1	33	0
2018	Carolina	10	209	20.9	32	0
Total		20	430	21.5	33	0

SINGLE-GAME CAREER HIGHS

RECEPTIONS	6	at Tampa Bay (12/2/18)
RECEIVING YARDS	88	at Tampa Bay (12/2/18)
LONG RECEPTION	31	at Tampa Bay (12/2/18)
RECEIVING TDS	1	4x, last vs. Seattle (11/25/18)
RUSH ATTEMPTS	2	at Philadelphia (10/21/18)
RUSHING YARDS	33	vs. Tampa Bay (11/4/18)
RUSHING LONG	33	vs. Tampa Bay (11/4/18)
RECEIVING TDS	1	2x, last vs. Tampa Bay (11/4/18)
LONG KICKOFF RETURN	33	vs. Philadelphia (10/12/17)

2018 GAME-BY-GAME

		RECEIVING					RUSHING				
	P/S	NO	YDS	AVG	LG	TD	NO	YDS	AVG	LG	TD
09-09 DALLAS				INACT	IVE						
09-16 at Atlanta				INACT	IVE						
09-23 CINCINNATI				INACT	IVE						
10-07 NEW YORK GIANTS	Р	2	37	18.5	25	1	0	0	-	-	0
10-14 at Washington	Р	0	0	-	-	0	0	0	-	-	0
10-21 at Philadelphia	Р	1	16	16.0	16	0	2	9	4.5	14	1
10-28 BALTIMORE	S	3	28	9.3	11	0	0	0	-	-	0
11-04 TAMPA BAY	S	2	25	12.5	19	1	1	33	33.0	33	1
11-08 at Pittsburgh	Р	4	18	4.5	11	0	1	1	1.0	1	0
11-18 at Detroit	Р	5	55	11.0	17	1	0	0	-	-	0
11-25 SEATTLE	S	2	17	8.5	10	1	1	25	25.0	25	0
12-2 at Tampa Bay	S	6	88	14.7	31	0	1	8	8.0	8	0
12-9 at Cleveland	S	4	80	20.0	33	0	0	0	-	-	0
12-17 NEW ORLEANS	S	1	17	17.0	17	0	2	8	4.0	6	0
TOTALS	11/6	30	381	12.7	33	4	8	84	10.5	33	2

2018 NOTES

vs NEW YORK GIANTS (10/7/18): Scored first career touchdown on a 25-yard screen pass...Finished the game with two receptions for 37 yards and one touchdown.

vs TAMPA BAY (11/4/18): Finished with 58 all-purpose yards and two scores on three offensive touches (two receptions, 25 yards; one rush, 33 yards)...Ran for a 33-yard touchdown on his lone carry of the game...Added a 19-yard receiving touchdown for his first multi-touchdown game of his career.

at DETROIT (11/18/18): Set a new career high with 55 receiving yards on five receptions...Added one touchdown on a 12-yard reception in the fourth quarter.



TORREY SMITH

Ht: 6-0 Wt: 205 Exp: 8 Maryland Aqd: TR '18 (PHI) Career GP/GS: (117/105) [11/10]

SMITH CAREER STATISTICS

RECE	IVING						
Year	Team	GP/GS	No	Yds	Avg	Lg	TD
2011	Baltimore	16/14	50	841	16.8	74	7
2012	Baltimore	16/16	49	855	17.4	54	8
2013	Baltimore	16/16	65	1,128	17.4	74	4
2014	Baltimore	16/16	49	767	15.7	53	11
2015	San Francisco	16/12	33	663	11.9	76	4
2016	San Francisco	12/12	20	267	13.4	53	3
2017	Philadelphia	16/14	36	430	11.9	59	2
2018	Carolina	9/6	16	171	10.7	35	2
Totals		117/106	318	5122	16.1	76	41
RUSH	ING						
Year	Team	Att	Yds	Avg	Lg	TD	
2011	Baltimore	4	39	9.8	16	0	
2012	Baltimore	3	9	3.0	13	0	
2017	Philadelphia	1	-3	-3.0	0	0	
Totals		8	45	5.6	16	0	
кіско	FF RETURNS						
Year	Team	No	Yds	Avg	Lg	TD	
2011	Baltimore	1	24	24.0	24	0	
2016	San Francisco	1	13	13.0	13	0	
Totals		2	37	18.5	24	0	

NFL RANKINGS

• Ranks third among active players in the NFL in yards per reception (min. 200 receptions) since 2011, averaging 16.1 yards per catch.

• Ranks fourth in the NFL in third-down receiving average (min. 50 receptions) since 2011, averaging 17.3 yards per catch on third down.

HONORS

• Three-time Walter Payton NFL Man of the Year nominee (2013, 2014, 2016).

• Two-time Super Bowl Champion (2012 Baltimore, 2017 Philadelphia).

SINGLE-GAME CAREER HIGHS

RECEPTIONS	7	2x, last vs. Cleveland (9/15/13)
RECEIVING YARDS	166	at Buffalo (9/29/13)
LONG RECEPTION	76	vs. Baltimore (10/18/15)
RECEIVING TDS	3	at St. Louis Rams (9/25/11)
LONG TD RECEPTION	76	vs. Baltimore (10/18/15)

	P/S	NO	YDS	AVG	LG	TD
09-09 DALLAS	S	1	15	15.0	15	0
09-16 at Atlanta	S	3	33	11.0	26	1
09-23 CINCINNATI	S	3	19	6.3	8	0
10-07 NEW YORK GIANTS	Р	0	0	-	-	0
10-14 at Washington	S	5	43	8.6	18	1
10-21 at Philadelphia	S	4	61	15.3	35	0
10-28 BALTIMORE			INACT	IVE		
11-04 TAMPA BAY			INACT	IVE		
11-08 at Pittsburgh			INACT	IVE		
11-18 at Detroit			INACT	IVE		
11-25 SEATTLE	S	0	0	-	-	0
12-2 at Tampa Bay	Р	0	0	-	-	0
12-9 at Cleveland	S	0	0	0.0	0	0
12-17 NEW ORLEANS		DID I	NOT PLA	Y		
TOTALS	9/7	16	171	10.7	35	2



JARIUS WRIGHT

Ht: 5-10 Wt: 190 Exp: 7 Arkansas Aqd: FA '18 Career GP/GS: (93/21) [4/0]

WRIGHT CAREER STATISTICS

NEOLI	THU .						
Year	Team	GP/GS	No	Yds	Avg	Lg	TD
2012	Minnesota	7/1	22	310	14.1	65	2
2013	Minnesota	16/3	26	434	16.7	42	3
2014	Minnesota	16/7	42	588	14.0	87	2
2015	Minnesota	16/3	34	442	13.0	52	0
2016	Minnesota	8/1	11	67	6.1	11	1
2017	Minnesota	16/0	18	198	11.0	30	2
2018	Carolina	14/6	34	358	10.5	33	1
Totals		93/21	187	2397	12.8	87	11
RUSHI	NG						
Year	Team	Att	Yds	Avg	Lg	TD	
2012	Minnocoto	2	11	55	0	Δ	

1641	Icalli	All	Tus	Avg	Lg	10	
2012	Minnesota	2	11	5.5	8	0	
2014	Minnesota	5	71	14.2	27	0	
2015	Minnesota	1	29	29.0	29	0	
2018	Carolina	2	39	19.5	34	0	
Totals		10	150	15.0	34	0	

SINGLE-GAME CAREER HIGHS

RECEPTIONS	8	vs. Atlanta (9/28/14)
RECEIVING YARDS	132	vs. Atlanta (9/28/14)
LONG RECEPTION	87	vs. New York Jets (12/7/14)
RECEIVING TDS	2	at Seattle (11/17/13)
LONG TD RECEPTION	87	vs. New York Jets (12/7/14)

	P/S	NO	YDS	AVG	LG	TD
09-09 DALLAS	S	3	23	7.7	10	0
09-16 at Atlanta	Р	5	62	12.4	22	1
09-23 CINCINNATI	S	1	7	7.0	7	0
10-07 NEW YORK GIANTS	Р	3	25	8.3	27	0
10-14 at Washington	S	1	3	3.0	3	0
10-21 at Philadelphia	S	2	37	18.5	28	0
10-28 BALTIMORE	Р	2	5	2.5	7	0
11-04 TAMPA BAY	Р	1	8	8.0	8	0
11-08 at Pittsburgh	Р	3	22	7.3	9	0
11-18 at Detroit	S	3	40	13.3	21	0
11-25 SEATTLE	Р	2	25	12.5	25	0
12-2 at Tampa Bay	Р	2	44	22.0	33	0
12-9 at Cleveland	Р	3	36	12.0	24	0
12-17 NEW ORLEANS	S	3	21	7.0	8	0
2018 TOTALS	14/6	34	358	10.5	33	1

TIGHT ENDS



CHRIS NHERTZ Ht: 6-6 Wt: 255 Exp: 3

Aqd: WV '16 (NO) Canisius Career GP/GS: (37/8) [0/0]

MANHERTZ CAREER STATISTICS

TD
0
0
1
1

SINGLE-GAME CAREER HIGHS

RECEPTIONS	1	5x, last vs. New Orleans (12/17/18)
RECEIVING YARDS	50t	vs. New Orleans (12/17/18)
LONG RECEPTION	50t	vs. New Orleans (12/17/18)
TOUCHDOWNS	1	vs. New Orleans (12/17/18)

2018 GAME-BY-GAME

	P/S	NO	YDS	AVG	LG	TD
09-09 DALLAS	Р	0	0	-	-	0
09-16 at Atlanta	Р	0	0	-	-	0
09-23 CINCINNATI	Р	0	0	-	-	0
10-07 NEW YORK GIANTS	S	0	0	-	-	0
10-14 at Washington	Р	1	2	2.0	2	0
10-21 at Philadelphia	Р	0	0	-	-	0
10-28 BALTIMORE	Р	0	0	-	-	0
11-04 TAMPA BAY	Р	0	0	-	-	0
11-08 at Pittsburgh	S	0	0	-	-	0
11-18 at Detroit	Р	0	0	-	-	0
11-25 SEATTLE	Р	0	0	-	-	0
12-2 at Tampa Bay	Р	0	0	-	-	0
12-9 at Cleveland	Р	0	0	-	-	0
12-17 NEW ORLEANS	Р	1	50	50.0	50t	1
TOTALS	14/2	2	52	26.0	50t	1

2018 NOTES

vs NEW ORLEANS (12/17/18): Recorded first NFL touchdown on a career-long 50yard reception.



AN OMAS

Ht: 6-4 Wt: 260 Exp: R Aqd: D4a '18 Indiana Career GP/GS: (14/5) [0/0]

THOMAS CAREER STATISTICS

YR	Team	GP/GS	No	Yds	Avg	Lg	TD
2018	Carolina	14/5	27	224	8.3	27	0
Totals		14/5	27	224	8.3	27	0

SINGLE-GAME CAREER HIGHS

RECEPTIONS	9	at Cleveland (12/9/18)
RECEIVING YARDS	77	at Cleveland (12/9/18)
LONG RECEPTION	27	vs. New York Giants (10/7/18)

2018 GAME-BY-GAME

	P/S	NO	YDS	AVG	LG	TD
09-09 DALLAS	Р	2	4	2.0	7	0
09-16 at Atlanta	S	2	10	5.0	8	0
09-23 CINCINNATI	S	3	20	6.7	18	0
10-07 NEW YORK GIANTS	S	3	38	12.7	27	0
10-14 at Washington	Р	0	0	-	-	0
10-21 at Philadelphia	Р	0	0	-	-	0
10-28 BALTIMORE	Р	1	15	15	15	0
11-04 TAMPA BAY	Р	0	0	-	-	0
11-08 at Pittsburgh	Р	0	0	-	-	0
11-18 at Detroit	Р	0	0	-	-	0
11-25 SEATTLE	Р	0	0	-	-	0
12-2 at Tampa Bay	Р	5	46	9.2	20	0
12-9 at Cleveland	S	9	77	8.6	16	0
12-17 NEW ORLEANS	S	2	14	7.0	8	0
2018 TOTALS	14/5	27	224	8.3	27	0

2018 NOTES

vs DALLAS (9/9/18): Made NFL debut...Caught two passes for four yards.

at TAMPA BAY (12/2/18): Stepped in for an injured Greg Olsen...Tallied five receptions for 46 receiving yards.

at CLEVELAND (12/9/18): Posted career highs in receptions (nine) and receiving yards (77).

OFFENSIVE LINE



CHRIS CLARK Ht: 6-4 Wt: 305 Exp: 9 Southern Mississippi Aqd: FA '18

Career GP/GS: (119/65) [10/7]

2018 GAME-BY-GAME

at ATLANTA (9/16/18): Started at left tackle after being signed as a free agent on 9/12...Provided protection for guarterback Cam Newton to tally a career-high 32 completions...vs CINCINNATI (9/23/18): Started at left tackle...Part of a unit that allowed just one sack on the day and cleared running lanes for Christian McCaffrey to post 184 yards on the ground, fourth most in a single game in franchise history...vs NEW **YORK GIANTS (10/7/18):** Started at left tackle...Helped a Carolina offense produce 350 total net yards...at WASHINGTON (10/14/18): Started at left tackle...Helped the Carolina offense to 350 total yards...at PHILADELPHIA (10/21/18): Started at left tackle...Part of an offensive line that helped the Panther record 371 total net yards...vs BALTIMORE (10/28/18): Started at left tackle...Part of an offensive line that helped the Panthers rush for 154 net yards, Carolina's sixth game this year with at least 100 yards on the ground...vs TAMPA BAY (11/4/18): Started at left tackle...Helped a Carolina offense produce 407 total net yards...at PITTSBURGH (11/8/18): Started at left tackle...at DETROIT (11/18/18): Started at left tackle...Helped the offense tally 387 total net yards...vs SEATTLE (11/25): Started at left tackle...Provided protection for an offense that tallied 220 rushing yards and a season-high 476 total net yards...at TAMPA BAY (12/2): Started at left tackle...Provided protection for an offense to produce 444 total yards, the unit's second-highest output of the season...at CLEVELAND (12/9): Started at left tackle...Part of an offense that allowed just one sack on the day...vs. NEW ORLEANS (12/17): Served as a reserve offensive lineman and saw action on special teams.

GP/GS/DNP/IA: (13/12/0/0)



RYAN KALIL Ht: 6-2 Wt: 300 Exp: 12 USC Aqd: D2b '07 Career GP/GS: (146/143) [8/8]

2018 GAME-BY-GAME

vs DALLAS (9/9/18): Started at center...Helped anchor an offensive line that cleared holes for the Panthers to rush for 147 yards...at ATLANTA (9/16/18): Started at center...Provided protection for guarterback Cam Newton to record a career-high 32 completions...vs CINCINNATI (9/23/18): Started at center...Part of a unit that allowed just one sack on the day and cleared running lanes for Christian McCaffrey to post 184 yards on the ground, fourth most in a single game in franchise history...vs NEW YORK GIANTS (10/7/18): Started at center...Helped a Carolina offense produce 350 total net yards... at WASHINGTON (10/14/18): Started at center...Helped the Carolina offense to 350 total yards...at PHILADELPHIA (10/21/18): Started at center...Part of an offensive line that helped the Panther record 371 total net yards... vs BALTIMORE (10/28/18): Started at center...Part of an offensive line that helped the Panthers rush for 154 net yards, Carolina's sixth game this year with at least 100 yards on the ground ... vs TAMPA BAY (11/4/18): Started at center...Helped a Carolina offense produce 407 total net yards...at PITTSBURGH (11/8/18): Started at center...at DETROIT (11/18/18): Started at center...Helped the offense tally 387 total net yards...vs SEATTLE (11/25): Started at center...Provided protection for an offense that tallied 220 rushing yards and 476 total net yards...at TAMPA BAY (12/2): Started at center... Provided protection for an offense to produce 444 total yards, the unit's second-highest output of the season...at CLEVELAND (12/9): Started at center...Part of an offense that allowed just one sack on the day...vs. NEW ORLEANS (12/17): Started at center.

GP/GS/DNP/IA: (14/14/0/0)

HONORS

- 5x Pro Bowl (2015, 2013, 2011, 2010, 2009)
- 2x PFWA AII-NFL (2015)
- 2x AP First-team All-Pro (2015, 2013)
- 2x Sporting News All-Pro (2015, 2013)
- AP Second-team All-Pro (2011)
- PFWA AII-NFC (2013)

FRANCHISE RANKINGS

• 143 career starts are the second-most by an offensive lineman in team history (Jordan Gross - 167).

• Earned fifth career Pro Bowl selection in 2015, tied with Luke Kuechly, Michael Bates, Julius Peppers, Steve Smith and Wesley Walls for the most in franchise history.



AYLOR HEARN Ht: 6-4 Wt: 315 Exp: R Clemson Aqd: FA '18 Career GP/GS: (2/0) [0/0]

2018 GAME-BY-GAME

(12/6): Signed to the active roster from the practice squad...at CLEVELAND (12/9): Saw action on special teams...vs. NEW ORLEANS (12/17): Served as a reserve offensive lineman and saw action on special teams.

GP/GS/DNP/IA: (2/0/0/0)



TYLER LARSEN Ht: 6-4 Wt: 325 Exp: 3 Utah State Aqd: FA '16 Career GP/GS: (36/18) [1/0]

2018 GAME-BY-GAME

vs DALLAS (9/9/18): Served as a reserve offensive lineman and saw action on special teams...at ATLANTA (9/16/18): Started at right guard...Provided protection for quarterback Cam Newton to tally a career-high 32 completions... vs CINCINNATI (9/23/18): Started at right guard in place of an injured Trai Turner...Part of a unit that allowed just one sack on the day and cleared running lanes for Christian McCaffrey to post 184 yards on the ground, fourth most in a single game in franchise history...vs NEW YORK GIANTS (10/7/18): Served as a reserve lineman...Saw action on special teams...at WASHING-TON (10/14/18): Saw action on special teams...at PHILADELPHIA (10/21/18): Saw action on special teams...vs BALTIMORE (10/28/18): Served as a reserve offensive lineman...vs TAMPA BAY (11/4/18): Saw action on special teams...at PITTSBURGH (11/8/18): Served as a reserve offensive lineman... at DETROIT (11/18/18): Served as a reserve offensive lineman...vs SEAT-TLE (11/25): Served as a reserve offensive lineman...at TAMPA BAY (12/2): Stepped in for an injured Trai Turner at right guard...Provided protection for an offense to produce 444 total yards, the unit's second-highest output of the season...at CLEVELAND (12/9): Served as a reserve offensive lineman... vs. NEW ORLEANS (12/17): Served as a reserve offensive lineman and saw action on special teams.

GP/GS/DNP/IA: (14/2/0/0)



Ht: 6-5 Wt: 325 Exp: 2 Western Michigan Aqd: D2b '17 Career GP/GS: (30/14) [1/0]

2018 GAME-BY-GAME

vs DALLAS (9/9/18): Started at left tackle...Key part of an offensive line that cleared holes for the Panthers to rush for 147 yards...at ATLANTA (9/16/18): Started at right tackle...Provided protection for guarterback Cam Newton to record a career-high 32 completions...vs CINCINNATI (9/23/18): Started at right tackle...Part of a unit that allowed just one sack on the day and cleared running lanes for Christian McCaffrey to post 184 yards on the ground, fourth most in a single game in franchise history...vs NEW YORK GIANTS (10/7/18): Started at right tackle... at WASHINGTON (10/14/18): Started at right tackle...at PHILADELPHIA (10/21/18): Started at right tackle...Part of an offensive line that helped the Panther record 371 total net yards...vs BALTIMORE (10/28/18): Started at right tackle...Part of an offensive line that helped the Panthers rush for 154 net yards, Carolina's sixth game this year with at least 100 yards on the ground...vs TAMPA BAY (11/4/18): Started at right tackle... Helped a Carolina offense produce 407 total net yards...at PITTSBURGH (11/8/18): Started at right tackle...at DETROIT (11/18/18): Started at right tackle...Helped the offense tally 387 total net yards...vs SEATTLE (11/25): Started at right tackle...Provided protection for an offense that tallied 220 rushing yards and 476 total net yards...at TAMPA BAY (12/2): Started at right tackle...Provided protection for an offense to produce 444 total yards, the unit's second-highest output of the season...at CLEVE-LAND (12/9): Started at right tackle...Part of an offense that allowed just one sack on the day...vs. NEW ORLEANS (12/17): Started at right tackle.

TAYLOR

GP/GS/DNP/IA: (14/14/0/0)



MARSHALL **NEWHOUSE** Ht: 6-4 Wt: 330 Exp: 9 Texas Christian Aqd: TR '18 (BUF) Career GP/GS: (139/71) [1/1]

2018 GAME-BY-GAME

(9/25/18): Acquired via trade with Buffalo in exchange for a future, conditional draft choice...vs NEW YORK GIANTS (10/7/18): Active but did not see any action...at WASHINGTON (10/14/18): Did not see game action... at PHILADELPHIA (10/21/18): Served as a reserve offensive lineman...vs BALTIMORE (10/28/18): Served as a reserve offensive lineman...vs BALTIMORE (11/4/18): Saw action on special teams...at PITTSBURGH (11/8/18): Served as a reserve offensive lineman...vs SEATTLE (11/25): Served as an extra offensive lineman in jumbo packages...at TAMPA BAY (12/2): Saw action on special teams and served as an extra lineman in jumbo packages... at CLEVELAND (12/9): Saw action on special teams...vs. NEW ORLEANS (12/17): Started at left tackle...First start of the 2018 season.

GP/GS/DNP/IA: (9/1/2/0)





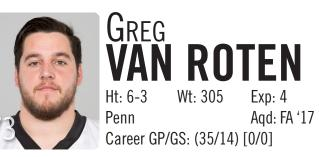
2018 GAME-BY-GAME

vs DALLAS (9/9/18): Started at right guard...Key part of an offensive line that cleared holes for the Panthers to rush for 147 yards...at ATLANTA (9/16/18): Inactive...vs CINCINNATI (9/23/18): Inactive...vs NEW YORK GIANTS (10/7/18): Started at right guard...Helped a Carolina offense produce 350 total net yards...at WASHINGTON (10/14/18): Started at right guard...Helped the Carolina offense to 350 total yards...at PHILADELPHIA (10/21/18): Started at right guard...Part of an offensive line that helped the Panther record 371 total net yards...vs BALTIMORE (10/28/18): Started at right guard...Part of an offensive line that helped the Panthers rush for 154 net yards, Carolina's sixth game this year with at least 100 yards on the ground...vs TAMPA BAY (11/4/18): Started at right guard...Helped a Carolina offense produce 407 total net yards...at PITTSBURGH (11/8/18): Started at left guard...at DETROIT (11/18/18): Started at right tackle...Helped the offense tally 387 total net yards...vs SEATTLE (11/25): Started at right guard...Provided protection for an offense that tallied 220 rushing yards and 476 total net yards...at TAMPA BAY (12/2): Started at right guard...Provided protection for an offense to produce 444 total yards, the unit's second-highest output of the season...at CLEVE-LAND (12/9): Started at right guard...Part of an offense that allowed just one sack on the day...vs. NEW ORLEANS (12/17): Started at right guard.

GP/GS/DNP/IA: (12/12/0/2)

HONORS

• 3x Pro Bowl (2017, 2016, 2015)



2018 GAME-BY-GAME

vs DALLAS (9/9/18): Started at left guard, posting first career NFL start... Part of an offensive line that cleared holes for the Panthers to rush for 147 yards...at ATLANTA (9/16/18): Started at left guard...Part of an offensive line that allowed just two sacks in the game ... Provided protection for quarterback Cam Newton to tally a career-high 32 completions...vs CINCINNATI (9/23/18): Started at left guard...Part of a unit that allowed just one sack on the day and cleared running lanes for Christian McCaffrey to post 184 yards on the ground, fourth most in a single game in franchise history... vs NEW YORK GIANTS (10/7/18): Started at left guard...Helped a Carolina offense produce 350 total net yards...at WASHINGTON (10/14/18): Started at left guard...Helped the Carolina offense to 350 total yards...at PHILADELPHIA (10/21/18): Started at left guard...Part of an offensive line that helped the Panther record 371 total net yards...vs BALTIMORE (10/28/18): Started at left guard...Part of an offensive line that helped the Panthers rush for 154 net vards. Carolina's sixth game this year with at least 100 yards on the ground...vs TAMPA BAY (11/4/18): Started at left guard...Helped a Carolina offense produce 407 total net yards...at PITTSBURGH (11/8/18): Started at left guard...at DETROIT (11/18/18): Started at left guard...Helped the offense tally 387 total net yards...vs SEATTLE (11/25): Started at left guard...Provided protection for an offense that tallied 220 rushing vards and 476 total net yards...at TAMPA BAY (12/2): Started at left guard...Provided protection for an offense to produce 444 total yards, the unit's second-highest output of the season...at CLEVELAND (12/9): Started at left guard...Part of an offense that allowed just one sack on the day ... vs. NEW ORLEANS (12/17): Started at left guard.

GP/GS/DNP/IA: (14/14/0/0)

SPECIALISTS



CHANDLER CATANZARO Ht: 6-3 Wt: 200 Exp: 5 Clemson Aqd: FA '18 Career GP/GS: (75/0) [3/0]

2018 GAME-BY-GAME (with Carolina)

	PTS	PAT	FG	1-19	20-29	30-39	40-49	50+	Long	Kicks
12-9 at Cleveland	9	3-3	2-2	0-0	0-0	2-2	0-0	0-0	34	30, 34
TOTALS	9	3-3	2-2	0-0	0-0	2-2	0-0	0-0	34	30, 34

2018 NOTES

(12/7): Signed as a free agent to the active roster.

at **CLEVELAND (12/9):** Converted every field goal and PAT attempt in debut game for Carolina.

CATANZARO CAREER STATISTICS

Year	Team	GP	FG	FGA	Pct	Lg	Blk	XP	XPA	Pct	Blk	Points
2014	Arizona	16	29	33	87.9	51	0	27	27	100	0	114
2015	Arizona	16	28	31	90.3	47	0	53	58	91.4	0	137
2016	Arizona	16	21	28	75	60	1	43	47	91.5	1	106
2017	New York Jets	16	25	30	83.3	57	1	29	29	100	0	104
2018	Tampa Bay	9	11	15	73.3	59	0	23	27	85.2	0	56
2018	Carolina	2	2	2	100	34	0	3	3	100	0	8
Totals		75	116	139	83.5	60	2	178	191	93.2	1	525

SINGLE-GAME CAREER HIGHS

FG ATTEMPTS	5	2x, last vs. St. Louis (10/4/15)
FG MADE	5	vs. St. Louis (10/4/15)
LONG FG MADE	60	vs. Buffalo (9/25/16)
PAT ATTEMPTS	7	vs. Chicago (9/20/15)
PAT MADE	6	4x, last vs. New Orleans (9/9/18)
POINTS	16	vs. St. Louis (10/4/15)

HONORS

• Two-time NFC Special Teams Player of the Week.



GRAHAM GANO Ht: 6-2 Wt: 202

Ht: 6-2 Wt: 202 Exp: 9 Florida State Aqd: FA '12 Career GP/GS: (134/0) [7/0]

2018 GAME-BY-GAME

	PTS	PAT	FG	1-19	20-29	30-39	40-49	50+	Long	Kicks
09-09 DALLAS	4	1-1	1-1	0-0	1-1	0-0	0-0	0-0	27	27
09-16 at Atlanta	6	3-3	1-1	0-0	0-0	0-0	0-0	1-1	54	54
09-23 CINCINNATI	7	4-4	1-1	0-0	0-0	0-0	1-1	0-0	40	40
10-07 NEW YORK GIANTS	15	3-3	4-4	0-0	0-0	1-1	2-2	1-1	63	47, 47, 39, 63
10-14 at Washington	3	0-1	1-1	0-0	0-0	1-1	0-0	0-0	32	32
10-21 at Philadelphia	1	1-2	0-0	0-0	0-0	0-0	0-0	0-0	-	-
10-28 BALTIMORE	12	3-3	3-3	0-0	0-0	1-1	1-1	1-1	54	54, 44, 30
11-04 TAMPA BAY	6	6-6	0-0	0-0	0-0	0-0	0-0	0-0	-	-
11-08 at Pittsburgh	3	3-3	0-0	0-0	0-0	0-0	0-0	0-0	-	-
11-18 at Detroit	1	1-2	0-1	0-0	0-0	0-1	0-0	0-0	-	34N
11-26 SEATTLE	9	3-3	2-3	0-0	2-2	0-0	0-0	0-1	26	26, 25, 52WR
12-2 at Tampa Bay	5	2-2	1-1	0-0	0-0	1-1	0-0	0-0	37	37
12-9 at Cleveland				INACTI	IVE					
12-17 NEW ORLEANS				INACTI	IVE					
TOTALS	72	30-33	14-16	0-0	3-3	4-5	4-4	3-4	63	

2018 NOTES

vs NEW YORK GIANTS (10/7/18): Nailed a 63-yard field goal with 0:01 remaining to win the game...It marked a franchise record and tied for the second-longest field goal in NFL history...Marked his sixth career game-winning field goal...Finished the game 4-for-4 on field goals and 3-for-3 on PATs.

NFL RANKINGS

• Nailed a 63-yard field goal vs. New York Giants (10/7/18), tying for the second-longest field goal in NFL history.

• Led the NFL with a 96.7 field goal percentage in 2017, converting 29-of-30 attempts.

• In 2017, led the league in touchback percentage with 84.8, turning 70-of-83 kickoffs into touchbacks.

• Tied NFL record for longest field goal in the postseason after nailing a 58-yard attempt in a Wild Card Playoff at New Orleans (1/7/18).

• In 2010, tied NFL record for the most overtime field goals in a season with three.

FRANCHISE RANKINGS

• Set a franchise record with his 63-yard field goal vs. New York Giants (10/7/18).

• Broke the franchise record of 21 consecutive field goal makes set by John Kasay. Currently sports a 24-kick streak that is the longest active streak in the NFL.

• In 2017, set a franchise record and led the NFL in field goal percentage, hitting on 29of-30 tries for 96.7 percent.

• Set a franchise record with a league-best 84.8 percent touchback percentage in 2017, booming 70-of-83 kickoffs into the endzone.

• Hit a 58-yard field goal in a Wild Card Playoff at New Orleans (1/7/18), setting a franchise record and tied the NFL record for the longest field goal in postseason history.

• In 2013, set a franchise record and tied for the NFL lead for the most made field goals of 50 yards or more with six.

- Set single-season franchise record in 2015 with a career-high 146 points.
- Ranks second in franchise history with 742 points (165 field goals, 247 PATs).

GANO CAREER STATISTICS

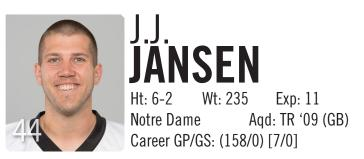
Year	Team	GP	FG	FGA	Pct	Lg	Blk	XP	XPA	Pct	Blk	Points
2009	Washington	4	4	4	100	46	0	6	7	85.7	1	18
2010	Washington	16	24	35	68.6	49	1	28	28	100.0	0	100
2011	Washington	16	31	41	75.6	59	5	25	26	96.2	1	118
2012	Carolina	6	9	11	81.8	51	0	20	21	95.2	0	47
2013	Carolina	16	24	27	88.9	55	1	42	42	100.0	0	114
2014	Carolina	16	29	35	82.9	53	1	34	34	100.0	0	121
2015	Carolina	16	30	36	83.3	52	4	56	59	94.9	1	146
2016	Carolina	16	30	38	78.9	54	0	31	34	91.2	2	121
2017	Carolina	16	29	30	96.7	48	0	34	37	91.9	1	121
2018	Carolina	11	14	16	87.5	37	0	28	31	90.3	0	72
Totals		134	227	276	82.2	63	12	306	321	95.3	6	978

SINGLE-GAME CAREER HIGHS

at Tennes	at Tennessee (11/21/10)							
4	8x, last at Washington (12/19/16)							
63	2x, last vs. New York Giants (10/7/18)							
63	vs. New York Giants (10/7/18)							
6	2x, last vs. Tampa Bay (11/4/18)							
6	vs. Tampa Bay (11/4/18)							
16	vs. San Francisco (9/18/16)							
	4 63 63 6 6							

HONORS

- Pro Bowl (2017)
- Ed Block Courage Award Winner (2017)
- 2x NFC Special Teams Player of the Month (October, 2018; November, 2015)
- 2x NFC Special Teams Player of the Week (2018, Week 5; 2010, Week 16)



2018 GAME-BY-GAME

vs DALLAS (9/9/18): Saw action on special teams...Served as the long snapper on punts and placekicks...at ATLANTA (9/16/18): Saw action on special teams...Served as the long snapper on punts and placekicks...vs CINCINNA-TI (9/23/18): Served as the long snapper on punts and placekicks...vs NEW YORK GIANTS (10/7/18): Served as the long snapper on punts and placekicks...Recorded one special teams tackle...at WASHINGTON (10/14/18): Served as the long snapper on punts and placekicks...at PHILADELPHIA (10/21/18): Served as the long snapper on punts and placekicks...vs BAL-TIMORE (10/28/18): Served as the long snapper on punts and placekicks... vs TAMPA BAY (11/4/18): Served as the long snapper on punts and placekicks...at PITTSBURGH (11/8/18): Served as the long snapper on punts and placekicks...vs SEATTLE (11/25): Served as the long snapper on punts and placekicks...at TAMPA BAY (12/2): Served as the long snapper on punts and placekicks...at CLEVELAND (12/9): Served as the long snapper on punts and placekicks...vs. NEW ORLEANS (12/17): Served as the long snapper on punts and placekicks.

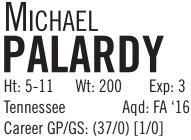
FRANCHISE RANKINGS

•158 regular season games played are the most by a long snapper in franchise history and sixth-most among all-time Panthers.

HONORS

• Pro Bowl (2013)





PALARDY CAREER STATISTICS

Year	Team	GP	No	Yds	Avg	Net	TB	In 20	Lg	Blk	
2016	Carolina	7	36	1531	42.5	37.9	2	13	56	0	
2017	Carolina	16	71	3269	46.0	42.4	4	25	63	0	
2018	Carolina	14	55	2467	44.9	40.6	4	23	59	0	
Totals		37/0	162	7267	44.9	40.8	10	61	63	0	

SINGLE-GAME CAREER HIGHS

PUNTS	7	2x, last at Atlanta (12/31/17)
PUNTING YARDS	353	at Tampa Bay (10/29/17)
GROSS PUNTING AVERAGE	56.5	at Tampa Bay (12/2/18)
NET PUNTING AVERAGE	55.0	vs. Seattle (11/25/18)
LONG PUNT	63	at New York Jets (11/26/17)
PUNTS INSIDE THE 20	4	at Tampa Bay (10/29/17)

NFL RANKINGS

• Ranked fifth in the NFL in net punting average (42.4) in 2017.

FRANCHISE RANKINGS

 \bullet Set franchise record for highest net punting average (42.4) in single season in 2017.

• Tied for third-fewest touchbacks (four) among qualifying punters in 2017.

	P/S	NO	YDS	AVG	TB	IN20	LG	BLK	NET
09-09 DALLAS	1/0	6	287	47.8	1	3	52	0	42.3
09-16 at Atlanta	1/0	4	191	47.8	0	2	53	0	47.0
09-23 CINCINNATI	1/0	4	165	41.3	0	3	59	0	39.0
10-07 NEW YORK GIANTS	1/0	3	153	51.0	0	2	55	0	46.0
10-14 at Washington	1/0	3	133	44.3	1	0	53	0	34.3
10-21 at Philadelphia	1/0	5	209	41.8	1	3	54	0	35.0
10-28 BALTIMORE	1/0	3	137	45.7	0	2	51	0	38.0
11-04 TAMPA BAY	1/0	4	200	50.0	0	1	59	0	46.3
11-08 at Pittsburgh	1/0	5	205	41.0	0	2	46	0	39.0
11-18 at Detroit	1/0	5	222	44.4	0	1	52	0	42.4
11-25 SEATTLE	1/0	1	55	55.0	0	1	55	0	55.0
12-2 at Tampa Bay	1/0	2	113	56.5	1	0	59	0	46.5
12-9 at Cleveland	1/0	4	158	39.5	0	2	54	0	34.8
12-17 NEW ORLEANS	1/0	6	239	39.8	0	1	56	0	37.7
TOTALS	14/0	55	2467	44.9	4	23	59	0	40.6

DEFENSIVE LINE -



MARIO ADDISON Ht: 6-3 Wt: 260 Exp: 8 Troy Aqd: FA '12 Career GP/GS: (108/33) [7/1]

ADDISON CAREER STATISTICS

YR	Team	G/GS	TOT	T	A	SACK	YDS	INT	LG	TD	PD	FF	FR	Yds	TD
2011	Chi./Ind	6/0	5	1	4	0.0	0.0	0	0	0	0	0	0	0	0
2012	Ind./Was./Car.	12/1	4	4	0	1.0	5.0	0	0	0	0	1	1	0	0
2013	Carolina	16/2	14	8	6	2.5	20.5	0	0	0	0	1	1	0	0
2014	Carolina	16/0	21	13	8	6.5	59.5	0	0	0	0	1	2	0	0
2015	Carolina	14/0	19	11	8	6.0	27.0	0	0	0	1	0	0	0	0
2016	Carolina	14/1	26	21	5	9.5	49.5	0	0	0	1	2	1	0	0
2017	Carolina	16/16	50	35	15	11.0	70.5	0	0	0	0	2	0	0	0
2018	Carolina	13/13	33	24	9	8.0	28.0	0	0	0	0	2	0	0	0
Total		108/33	172	119	55	44.5	268.0	0	0	0	2	9	5	0	0

SINGLE-GAME CAREER HIGHS

TACKLES	6	vs. New Orleans (9/24/17)
SACKS	3.0	vs. Tampa Bay (11/4/18)
FORCED FUMBLES	1	9x, last vs. Tampa Bay (11/4/18)
FUMBLE RECOVERIES	1	5x, last vs. New Orleans (11/17/16)

NFL RANKINGS

 \bullet Recorded 27.0 sacks over his previous 36 games, dating back to a 2016 game at the Los Angeles Rams (11/6/16). He is tied for third in the NFL in sacks over that span.

FRANCHISE RANKINGS

• Ranks fifth all-time in sacks in franchise history with 44.5 career sacks.

2018 GAME-BY-GAME

	P/S	TOT	SOLO	ASST	SACK	QBP	FR	FF	PD	TD	INT	YDS	TD
09-09 DALLAS	S	4	2	2	1.5	0	0	1	0	0	0	0	0
09-16 at Atlanta	S	5	4	1	0.0	0	0	0	0	0	0	0	0
09-23 CINCINNATI	S	3	2	1	1.0	1	0	0	0	0	0	0	0
10-07 NEW YORK GIANTS	S	1	1	0	0.0	0	0	0	0	0	0	0	0
10-14 at Washington	S	4	4	0	1.0	3	0	0	0	0	0	0	0
10-21 at Philadelphia	S	2	2	0	1.0	0	0	0	0	0	0	0	0
10-28 BALTIMORE	S	0	0	0	0.0	0	0	0	0	0	0	0	0
11-04 TAMPA BAY	S	4	4	0	3.0	1	0	1	0	0	0	0	0
11-08 at Pittsburgh	S	0	0	0	0.0	0	0	0	0	0	0	0	0
11-18 at Detroit	S	5	4	1	0.0	1	0	0	0	0	0	0	0
11-25 SEATTLE	S	4	1	3	0.0	1	0	0	0	0	0	0	0
12-2 at Tampa Bay	S	1	0	1	0.5	0	0	0	0	0	0	0	0
12-9 at Cleveland	S	0	0	0	0.0	2	0	0	0	0	0	0	0
TOTALS	13/13	33	24	9	8.0	7	0	2	0	0	0	0	0

2018 NOTES

vs DALLAS (9/9/18): Recorded a strip-sack on Dallas' final offensive play of the game, knocking the ball out of quarterback Dak Prescott's hands.

vs CINCINNATI (9/23/18): Key contributor on a defensive line that held Cincinnati to 66 rushing yards and forced four interceptions.

vs TAMPA BAY (11/4/18): Set a career high with 3.0 sacks in a single game.



VERNON BUTLER

Ht: 6-4 Wt: 330 Exp: 3 Louisiana Tech Aqd: D1 '16 Career GP/GS: (35/0) [1/0]

BUTLER CAREER STATISTICS

	Team						YDS	INT	LG	TD	PD	FF	FR	Yds	TD
2016	Carolina	10/0	11	8	3	1.5	11.0	0	0	0	2	0	1	0	0
2017	Carolina	14/0	14	10	4	0.0	0.0	0	0	0	1	0	0	0	0
2018	Carolina	11/0	18	9	9	0.0	0.0	0	0	0	0	0	1	0	0
Total		35/0	43	27	16	1.5	11.0	0	0	0	3	0	2	0	0

SINGLE-GAME CAREER HIGHS

TACKLES	3
SACKS	1.0
PASSES DEFENSED	1
FUMBLE RECOVERIES	1

3x, last vs. Tampa Bay (11/4/18) at Denver (9/8/16) 3x, last at New York Jets (11/26/17) 2x, last vs Baltimore (10/28/18)

FRANCHISE RANKINGS

• Blocked two field goals in 2016, tying defensive end Julius Peppers for the most blocked field goals in a single season in team history.

	P/S	TOT	SOLO	ASST	SACK	QBP	FR	FF	PD	TD	INT	YDS	TD
09-09 DALLAS	Р	2	1	1	0.0	0	0	0	0	0	0	0	0
09-16 at Atlanta	Р	1	1	0	0.0	0	0	0	0	0	0	0	0
09-23 CINCINNATI	Р	1	0	1	0.0	1	0	0	0	0	0	0	0
10-07 NEW YORK GIANTS	Р	2	1	1	0.0	0	0	0	0	0	0	0	0
10-14 at Washington	Р	0	0	0	0.0	4	0	0	0	0	0	0	0
10-21 at Philadelphia	Р	3	0	3	0.0	0	0	0	0	0	0	0	0
10-28 BALTIMORE	Р	2	2	0	0.0	0	1	0	0	0	0	0	0
11-04 TAMPA BAY	Р	1	1	0	0.0	4	0	0	0	0	0	0	0
11-08 at Pittsburgh	Р	3	2	1	0.0	0	0	0	0	0	0	0	0
11-18 at Detroit	Р	1	0	1	0.0	0	0	0	0	0	0	0	0
11-25 SEATTLE	Р	2	1	1	0.0	0	0	0	0	0	0	0	0
12-2 at Tampa Bay INACTIVE													
12-9 at Cleveland					INACTI	VE							
TOTALS	11/0	18	9	9	0.0	9	1	0	0	0	0	0	0





Ht: 6-3 Wt: 270 Exp: 2 Florida Aqd: FA '17 Career GP/GS: (15/0) [1/0]

COX JR. CAREER STATISTICS

YR	Team	G/GS	TOT	T	Α	SACK	YDS	INT	LG	TD	PD	FF	FR	Yds
2017	Carolina	7/0	5	4	1	0.0	0.0	0	0	0	0	0	1	15
2018	Carolina	8/0	9	5	4	0.0	0.0	0	0	0	0	0	0	0
Total		15/0	14	9	5	0.0	0.0	0	0	0	0	0	1	15

SINGLE-GAME CAREER HIGHS

TACKLES	4	at Detroit (11/18/18)
FUMBLE RECOVERIES	1	vs. Tampa Bay (12/24/17)

2018 GAME-BY-GAME

	P/S	TOT	SOLO	ASST	SACK	QBP	FR	FF	PD	TD	INT	YDS	TD
09-09 DALLAS	Р	2	1	1	0.0	1	0	0	0	0	0	0	0
09-16 at Atlanta					INACTI	VE							
09-23 CINCINNATI	Р	1	1	0	0.0	0	0	0	0	0	0	0	0
10-07 NEW YORK GIANTS					INACTI	VE							
10-14 at Washington					INACTI	VE							
10-21 at Philadelphia					INACTI	VE							
10-28 BALTIMORE	Р	0	0	0	0.0	0	0	0	0	0	0	0	0
11-04 TAMPA BAY	Р	0	0	0	0.0	0	0	0	0	0	0	0	0
11-08 at Pittsburgh					INACTI	VE							
11-18 at Detroit	Р	4	2	2	0.0	0	0	0	0	0	0	0	0
11-25 SEATTLE	Р	1	0	1	0.0	1	0	0	0	0	0	0	0
12-2 at Tampa Bay	Р	1	1	0	0.0	0	0	0	0	0	0	0	0
12-9 at Cleveland	Р	0	0	0	0.0	0	0	0	0	0	0	0	0
TOTALS	8/0	9	5	4	0.0	2	0	0	0	0	0	0	0





Ht: 6-2 Wt: 235 Exp: R Mississippi Aqd: D4b '18 Career GP/GS: (3/0) [0/0]

HAYNES CAREER STATISTICS

YR	Team	G/GS	TOT	Т	Α	SACK	YDS	INT	LG	TD	PD	FF	FR	Yds	
2018	Carolina	3/0	1	1	0	0.0	0.0	0	0	0	0	0	0	0	
Total		3/0	1	1	0	0.0	0.0	0	0	0	0	0	0	0	

SINGLE-GAME CAREER HIGHS

TACKLES



2018 GAME-BY-GAME

	P/S	TOT	SOLO	ASST	SACK	QBP	FR	FF	PD	TD	INT	YDS	TD
09-09 DALLAS					INACTI	VE							
09-16 at Atlanta	Р	0	0	0	0.0	0	0	0	0	0	0	0	0
09-23 CINCINNATI					INACTI	VE							
10-07 NEW YORK GIANTS					INACTI	VE							
10-14 at Washington					INACTI	VE							
10-21 at Philadelphia					INACTI	VE							
10-28 BALTIMORE					INACTI	VE							
11-04 TAMPA BAY					INACTI	VE							
11-08 at Pittsburgh					INACTI	VE							
11-18 at Detroit	Р	1	1	0	0.0	0	0	0	0	0	0	0	0
11-25 SEATTLE	Р	0	0	0	0.0	0	0	0	0	0	0	0	0
12-2 at Tampa Bay					INACTIVE								
12-9 at Cleveland					INACTIVE								
TOTALS	3/0	1	1	0	0.0	0	0	0	0	0	0	0	0



WES HORTON Ht: 6-5 Wt: 265 Exp: 6 Southern California Aqd: FA '16 Career GP/GS: (74/35) [3/2]

HORTON CAREER STATISTICS

YR	Team	G/GS	TOT	Т	Α	SACK	YDS	INT	LG	TD	PD	FF	FR	Yds
2013	Carolina	10/0	8	7	1	2.0	9.0	0	0	0	0	0	0	0
2014	Carolina	16/15	26	17	9	3.0	17.0	0	0	0	1	1	0	0
2015	Carolina	8/2	8	6	2	1.0	3.0	0	0	0	0	0	0	0
2016	Carolina	11/10	13	8	5	2.5	11.5	0	0	0	0	2	2	4
2017	Carolina	16/0	17	13	4	5.5	35.5	0	0	0	0	3	0	0
2018	Carolina	13/5	17	12	5	1.5	5.5	0	0	0	0	0	0	0
Total		74/35	89	63	26	15.5	81.5	0	0	0	1	6	2	4

SINGLE-GAME CAREER HIGHS

TACKLES 4	3x, last at New York Jets (11/26/17)
SACKS 2.0	vs. Tampa Bay (12/1/13)
FORCED FUMBLES 1	6x, last vs. Tampa Bay (12/24/17)

	D/0	TOT	0010	A00T	0.001/	000			-	TD		VDO	TD
	P/S	TOT	SOLO	A221	SACK	QBP	FR	FF	PD	TD	INT	YDS	TD
09-09 DALLAS	S	3	2	1	1.5	1	0	0	0	0	0	0	0
09-16 at Atlanta	S	2	2	0	0.0	0	0	0	0	0	0	0	0
09-23 CINCINNATI	S	0	0	0	0.0	0	0	0	0	0	0	0	0
10-07 NEW YORK GIANTS	Р	0	0	0	0.0	1	0	0	0	0	0	0	0
10-14 at Washington	Р	3	2	1	0.0	2	0	0	0	0	0	0	0
10-21 at Philadelphia	Р	4	3	1	0.0	0	0	0	0	0	0	0	0
10-28 BALTIMORE	Р	2	2	0	0.0	0	0	0	0	0	0	0	0
11-04 TAMPA BAY	Р	0	0	0	0.0	0	0	0	0	0	0	0	0
11-08 at Pittsburgh	Р	0	0	0	0.0	0	0	0	0	0	0	0	0
11-18 at Detroit	Р	0	0	0	0.0	0	0	0	0	0	0	0	0
11-25 SEATTLE	Р	1	1	0	0.0	0	0	0	0	0	0	0	0
12-2 at Tampa Bay	S	1	0	1	0.0	0	0	0	0	0	0	0	0
12-9 at Cleveland	S	1	0	1	0.0	0	0	0	0	0	0	0	0
TOTALS	13/5	17	12	5	1.5	4	0	0	0	0	0	0	0



KYLE LOVE Ht: 6-1 Wt: 310 Mississippi State

Ht: 6-1 Wt: 310 Exp: 7 Mississippi State Aqd: FA '16 Career GP/GS: (97/28) [11/4]

LOVE CAREER STATISTICS

YR	Team	G/GS	TOT	Т	Α	SACK	YDS	INT	LG	TD	PD	FF	FR	Yds
2010	N.E.	9/1	7	5	2	1.0	4.0	0	0	0	1	0	0	0
2011	N.E	16/13	33	20	13	3.0	14.0	0	0	0	0	0	1	0
2012	N.E.	16/11	25	11	14	1.5	4.0	0	0	0	0	0	0	0
2013	K.C./Jac.	2/0	4	1	3	0.0	0.0	0	0	0	0	0	0	0
2014	Carolina	0/0	0	0	0	0.0	0.0	0	0	0	0	0	0	0
2015	Carolina	15/2	19	13	6	3.0	23.0	0	0	0	0	0	1	0
2016	Carolina	10/1	19	11	8	1.5	11.0	0	0	0	0	1	1	0
2017	Carolina	16/0	16	10	6	3.5	26.5	0	0	0	0	0	0	0
2018	Carolina	13/0	20	14	6	0.5	2.5	0	0	0	1	2	1	0
Total		97/28	143	85	58	14.0	85.0	0	0	0	2	3	4	0

SINGLE-GAME CAREER HIGHS

TACKLES	4	8x, last at Tampa Bay (1/1/17)
SACKS	1.0	11x, last vs. Minnesota (12/10/17)
FUMBLE RECOVERIES	1	4x, last at Philadelphia (10/21/18)
FORCED FUMBLES	1	3x, last vs Baltimore (10/28/18)

2018 GAME-BY-GAME

	P/S	TOT	SOLO	ASST	SACK	QBP	FR	FF	PD	TD	INT	YDS	TD
09-09 DALLAS	Р	3	3	0	0.0	0	0	0	0	0	0	0	0
09-16 at Atlanta	Р	1	1	0	0.0	0	0	0	0	0	0	0	0
09-23 CINCINNATI	Р	1	0	1	0.0	0	0	0	0	0	0	0	0
10-07 NEW YORK GIANTS	Р	0	0	0	0.0	0	0	0	1	0	0	0	0
10-14 at Washington	Р	0	0	0	0.0	5	0	0	0	0	0	0	0
10-21 at Philadelphia	Р	3	3	0	0.0	2	1	1	0	0	0	0	0
10-28 BALTIMORE	Р	3	3	0	0.0	2	0	1	0	0	0	0	0
11-04 TAMPA BAY	Р	2	1	1	0.0	1	0	0	0	0	0	0	0
11-08 at Pittsburgh	Р	0	0	0	0.0	0	0	0	0	0	0	0	0
11-18 at Detroit	Р	0	0	0	0.0	0	0	0	0	0	0	0	0
11-25 SEATTLE	Р	2	1	1	0.0	1	0	0	0	0	0	0	0
12-2 at Tampa Bay	Р	4	1	3	0.5	0	0	0	0	0	0	0	0
12-9 at Cleveland	Р	1	1	0	0.0	0	0	0	0	0	0	0	0
TOTALS	13/0	20	14	6	0.5	11	1	2	1	0	0	0	0

2018 NOTES

at PHILADELPHIA (10/21/18): Tallied three tackles, two quarterback pressures, one forced fumble and one fumble recovery as a reserve defensive tackle.

vs BALTIMORE (10/28/18): Recorded three tackles, two quarterback pressures and one forced fumble.



Ht: 6-6 Wt: 265 Exp: 1 no college Aqd: FA '17 Career GP/GS: (9/0) [0/0]

OBADA CAREER STATISTICS

YR		G/GS				SACK	YDS	INT	LG	TD	PD	FF	FR	Yds
2018	Carolina	9/0	8	6	2	2.0	18.0	1	0	0	3	0	0	0
Total		9/0	8	6	2	2.0	18.0	1	0	0	3	0	0	0

SINGLE-GAME CAREER HIGHS

TACKLES	2	vs. Cincinnati (9/23/18)
SACKS	1.0	2x, last at Tampa Bay (12/2/18)
INTERCEPTIONS	1	vs. Cincinnati (9/23/18)

Efe

BADA

HONORS

• NFC Defensive Player of the Week (2018, Week 3)

2018 GAME-BY-GAME

	P/S	TOT	SOLO	ASST	SACK	QBP	FR	FF	PD	TD	INT	YDS	TD
09-09 DALLAS					INACTI	٧E							
09-16 at Atlanta					INACTI	٧E							
09-23 CINCINNATI	Р	2	2	0	1.0	1	0	0	1	0	1	0	0
10-07 NEW YORK GIANTS	Р	0	0	0	0.0	0	0	0	1	0	0	0	0
10-14 at Washington	Р	1	1	0	0.0	1	0	0	0	0	0	0	0
10-21 at Philadelphia	Р	0	0	0	0.0	1	0	0	0	0	0	0	0
10-28 BALTIMORE	Р	1	0	1	0.0	1	0	0	0	0	0	0	0
11-04 TAMPA BAY	Р	0	0	0	0.0	0	0	0	0	0	0	0	0
11-08 at Pittsburgh	Р	1	1	0	0.0	0	0	0	0	0	0	0	0
11-18 at Detroit					INACTI	٧E							
11-25 SEATTLE	INACTIVE												
12-2 at Tampa Bay	Р	2	2	0	1.0	2	0	0	1	0	0	0	0
12-9 at Cleveland	Р	1	0	1	0.0	0	0	0	0	0	0	0	0
TOTALS	9/0	8	6	2	2.0	6	0	0	3	0	0	0	0

2018 NOTES

vs CINCINNATI (9/23/18): Made NFL debut and earned NFC Defensive Player of the Week honors...Recorded one interception, one sack, one pass defense and two tackles.



JULIUS **PEPPERS** Ht: 6-7 Wt: 295 Exp:

Ht: 6-7 Wt: 295 Exp: 17 North Carolina Aqd: UFA '17 (GB) Career GP/GS: (263/240) [18/18]

2018 GAME-BY-GAME

	P/S	TOT	SOLO	ASST	SACK	QBP	FR	FF	PD	TD	INT	YDS	TD
09-09 DALLAS	Р	2	2	0	0.0	1	0	0	0	0	0	0	0
09-16 at Atlanta	Р	1	1	0	0.0	0	0	0	0	0	0	0	0
09-23 CINCINNATI	Р	0	0	0	0.0	0	0	0	1	0	0	0	0
10-07 NEW YORK GIANTS	S	4	4	0	0.0	0	0	0	0	0	0	0	0
10-14 at Washington	S	3	2	1	1.0	0	0	1	0	0	0	0	0
10-21 at Philadelphia	S	1	1	0	1.0	1	0	1	0	0	0	0	0
10-28 BALTIMORE	S	1	1	0	0.0	3	0	0	0	0	0	0	0
11-04 TAMPA BAY	S	0	0	0	0.0	1	0	0	3	0	0	0	0
11-08 at Pittsburgh	S	1	1	0	1.0	0	0	0	1	0	0	0	0
11-18 at Detroit	S	3	1	2	1.0	0	0	0	0	0	0	0	0
11-25 SEATTLE	S	0	0	0	0.0	2	0	0	0	0	0	0	0
12-2 at Tampa Bay	Р	3	1	2	0.0	0	0	0	0	0	0	0	0
12-9 at Cleveland	Р	0	0	0	0.0	0	0	0	0	0	0	0	0
TOTALS	13/8	19	14	5	4.0	8	0	2	5	0	0	0	0

2018 NOTES

at WASHINGTON (10/14/18): Started at defensive end and recorded three tackles, one sack and one forced fumble.

at PHILADELPHIA (10/21/18): Tallied one tackle, one sack and one forced fumble...Recorded a strip-sack of Eagles quarterback Carson Wentz on Philadelphia's final offensive play of the game.

at PITTSBURGH (11/8/18): Started and recorded one tackle, one sack and one pass defensed.

NFL RANKINGS

• Ranks fourth in NFL history with 158.5 career sacks, the most sacks by any active NFL player.

• Only player in NFL history with at least 150 sacks and 10 or more interceptions.

• Has 20 career opponent fumble recoveries, the most among active players and tied for second-most since 2000.

- Has 51 career forced fumbles, ranking second in the NFL in that category since 2000.
- 11 career interceptions ranks second all-time for defensive ends.
- Produced 10 seasons with double-digit sacks which ranks fourth all-time in NFL history.

• First in the NFL among active players with 13 blocked kicks (12 field goals, one extra point).

• Has six career defensive touchdowns (4 INT, 2 FR) which ties for first in the NFL among active defensive linemen and linebackers.

• Played in 263 career games, sixth all-time among defensive players and sixth among all active NFL players.

• Has played in 170 consecutive regular season games, the second-longest active streak in the NFL among position players.

• Named to nine Pro Bowls, tied for sixth-most among all active players.

NFL POSTSEASON RANKINGS

• Has played in 18 career postseason games, tied for fifth-most among active NFL players.

• Has 6.5 career sacks in postseason, tying for seventh among active players.

PEPPERS CAREER STATISTICS

	I LIVA	UAN				JIIU	0							
YR	Team	G/GS	TOT	T	Α	SACK	YDS	INT	LG	TD	PD	FF	FR	YDS
2002	Carolina	12/12	54	37	17	12.0	78	1	21	0	4	5	0	0
2003	Carolina	16/16	65	48	17	7.0	39	0	0	0	6	3	0	0
2004	Carolina	16/16	85	63	22	11.0	71	2	97	1	6	4	1	60
2005	Carolina	16/16	70	46	24	10.5	61.5	0	0	0	4	2	1	10
2006	Carolina	16/16	75	61	14	13.0	89	0	0	0	6	3	2	0
2007	Carolina	14/14	55	37	18	2.5	22.5	1	0	0	3	3	2	0
2008	Carolina	16/16	63	41	22	14.5	82.5	0	0	0	7	5	0	0
2009	Carolina	16/14	56	35	21	10.5	52.5	2	13t	1	4	5	1	0
2010	Chicago	16/16	64	47	17	8.0	54	2	1	0	7	3	0	0
2011	Chicago	16/16	43	31	12	11.0	60	0	0	0	1	3	2	0
2012	Chicago	16/16	43	33	10	11.5	73.5	0	0	0	0	1	4	6
2013	Chicago	16/16	47	35	12	7.0	44	1	14	0	4	2	1	42
2014	Green Bay	16/16	45	33	12	7.0	41.5	2	52t	2	11	4	3	2
2015	Green Bay	16/16	42	31	11	10.5	57	0	0	0	0	2	0	0
2016	Green Bay	16/11	30	22	8	7.5	47.5	0	0	0	3	2	1	0
2017	Carolina	16/5	33	27	6	11.0	61.0	0	0	0	0	2	2	0
2018	Carolina	13/8	19	14	5	4.0	13.0	0	0	0	5	2	0	0
Total		263/240	889	641	248	158.5	947.5	11	97	4	71	51	20	120

SINGLE-GAME CAREER HIGHS

TACKLES	12	vs. Baltimore (11/17/13)
SACKS	3.0	9x, last at Arizona (12/23/12)
INTERCEPTIONS	1	11x, last vs. Philadelphia (11/16/14)
FORCED FUMBLES	2	2x, last at Oakland (11/9/08)
FUMBLE RECOVERIES	2	vs. Tampa Bay (12/24/17)

FRANCHISE RANKINGS

- All-time leader in sacks (96.0).
- All-time leader in forced fumbles (33).
- All-time leader in blocked field goals (8).
- Tied for second in franchise history in opponent fumble recoveries (9).
- Tied for third all-time in defensive touchdowns (3 total: 2 INT, 1 FR).
- Posted the second-most interception return yards for one season (143) in 2004.

• Holds record for longest interception return in a game in franchise history with a 97-yard return at Denver (10/10/04).

FRANCHISE POSTSEASON RANKINGS

• Tied for most career postseason starts (nine) in franchise history, and tied for third in most career postseason games (nine) played.

HONORS

- 9x Pro Bowl (2015, 2012, 2011, 2010, 2009, 2008, 2006, 2005, 2004)
- 3x AP First Team All-Pro (2010, 2006, 2004)
- AP Second Team All-Pro (2009)
- NFL Defensive Player of the Year (2002)
- NFL All-Decade Team (2000s)
- 4x NFC Defensive Player of the Month
- 5x NFC Defensive Player of the Week





Ht: 6-3 Wt: 346 Exp: 7 Memphis Aqd: UFA '18 (Atl) Career GP/GS: (107/105) [6/6]

POE CAREER STATISTICS

Year	Team	GP/GS	Tot	Т	Α	Sack	Yds	INT	Lg	TD	PD	FF	FR	Yds	TD	
2012	Kansas City	16/16	38	28	10	0.0	0.0	0	0	0	4	0	0	0	0	
2013	Kansas City	15/15	51	43	8	4.5	30.5	0	0	0	4	0	0	0	0	
2014	Kansas City	16/16	45	37	8	6.0	30.5	0	0	0	1	0	0	0	0	
2015	Kansas City	15/13	39	29	10	1.0	2.0	0	0	0	0	1	1	0	0	
2016	Kansas City	16/16	27	18	9	1.5	2.5	0	0	0	3	1	0	0	0	
2017	Atlanta	16/16	39	23	16	2.5	17.5	0	0	0	2	0	0	0	0	
2018	Carolina	13/13	30	14	16	1.0	6.0	0	0	0	0	0	0	0	0	
Totals		107/105	269	192	77	16 5	89 N	n	Π	n	14	2	1	n	n	

SINGLE-GAME CAREER HIGHS

TACKLES	9	at Buffalo (11/3/13)
SACKS	2.0	vs. Dallas (9/15/13)
PASSES DEFENSED	2	vs. Miami (12/15/17)
FORCED FUMBLES	1	2x, last vs. Tennessee (12/18/16)
FUMBLE RECOVERIES	1	2x, last vs. Houston (1/9/15)

HONORS

• 2x Pro Bowl (2014, 2013)

• AP Second Team All-Pro (2013)

2018 GAME-BY-GAME

	P/S	TOT	SOLO	ASST	SACK	QBP	FR	FF	PD	TD	INT	YDS	TD	
09-09 DALLAS	S	1	0	1	0.0	0	0	0	0	0	0	0	0	
09-16 at Atlanta	S	1	1	0	0.0	0	0	0	0	0	0	0	0	
09-23 CINCINNATI	S	4	1	3	0.0	0	0	0	0	0	0	0	0	
10-07 NEW YORK GIANTS	S	3	1	2	0.0	0	0	0	0	0	0	0	0	
10-14 at Washington	S	1	1	0	0.0	1	0	0	0	0	0	0	0	
10-21 at Philadelphia	S	1	0	1	0.0	0	0	0	0	0	0	0	0	
10-28 BALTIMORE	S	1	0	1	0.0	3	0	0	0	0	0	0	0	
11-04 TAMPA BAY	S	2	0	2	0.0	3	0	0	0	0	0	0	0	
11-08 at Pittsburgh	S	4	3	1	0.0	0	0	0	0	0	0	0	0	
11-18 at Detroit	S	1	0	1	0.0	0	0	0	0	0	0	0	0	
11-25 SEATTLE	S	2	1	1	0.0	0	0	0	0	0	0	0	0	
12-2 at Tampa Bay	S	6	5	1	1.0	0	0	0	0	0	0	0	0	
12-9 at Cleveland	S	3	1	2	0.0	0	0	0	0	0	0	0	0	
TOTALS	13/13	30	14	16	1.0	7	0	0	0	0	0	0	0	



Ht: 6-3 Wt: 315 Exp: 6 Purdue Aqd: D2 '13 Career GP/GS: (93/90) [7/6]

SHORT CAREER STATISTICS

YR	Team	G/GS	TOT	Т	Α	SACK	YDS	INT	LG	TD	PD	FF	FR	YDS
2013	Carolina	16/0	33	21	12	1.5	9.0	0	0	0	0	1	1	0
2014	Carolina	16/9	38	28	10	3.5	19.5	0	0	0	3	1	2	0
2015	Carolina	16/16	51	40	11	11.0	91.0	0	0	0	6	3	2	0
2016	Carolina	16/16	54	41	13	6.0	31.0	0	0	0	4	1	0	0
2017	Carolina	16/16	53	40	13	7.5	35.5	0	0	0	1	2	1	0
2018	Carolina	12/12	45	33	12	3.0	20.0	0	0	0	0	1	0	0
Totals		92/89	274	203	71	32.5	206.0	0	0	0	14	9	6	0

Kawann

SINGLE-GAME CAREER HIGHS

TACKLES	7	2x, last at Atlanta (12/27/15)
SACKS	3.0	vs. Philadelphia (10/25/15)
FORCED FUMBLES	2	vs. Atlanta (12/13/15)
FUMBLE RECOVERIES	1	6x, last vs. Philadelphia (10/12/17)

HONORS

- •Pro Bowl (2015)
- •AP All-Pro Second Team (2015)
- •PFWA AII-NFC (2015)
- •NFC Defensive Player of the Month (2015 October, December)
- •NFC Defensive Player of the Week (2015 Week 6)
- •PFWA All-Rookie (2013)

NFL RANKINGS

• Recorded 11.0 sacks in 2015, tied for the NFL lead among defensive tack-les...Had four games with two or more sacks in 2015, second-most in the NFL.

• Since the start of 2015, has 27.5 sacks, tied for the third-most in the NFL by a defensive tackle in that span.

FRANCHISE RANKINGS

• Led the Panthers with a career-high 11.0 sacks in 2015, most by a defensive tackle in team history.

• Named NFC Defensive Player of the Month for October and December to become the first player in franchise history to win multiple Player of the Month Awards in a single season.

• Became first defensive tackle in team history to be named Defensive Player of the Month (October, December)...Became first defensive tackle in team history to be named Player of the Week (Week 6).

	P/S	TOT	SOLO	ACCT	SACK	OBP	FR	FF	PD	TD	INT	YDS	TD
	P/3	101	SOLO	4221	SACK	UDP	гк	rr	۳IJ	ID	INT	102	ID
09-09 DALLAS	S	2	2	0	2.0	0	0	0	0	0	0	0	0
09-16 at Atlanta	S	4	2	2	0.0	0	0	1	0	0	0	0	0
09-23 CINCINNATI	S	4	3	1	0.0	0	0	0	0	0	0	0	0
10-07 NEW YORK GIANTS	S	2	1	1	0.0	0	0	0	0	0	0	0	0
10-14 at Washington	S	3	1	2	0.0	4	0	0	0	0	0	0	0
10-21 at Philadelphia	S	6	4	2	0.0	0	0	0	0	0	0	0	0
10-28 BALTIMORE	S	1	1	0	0.0	4	0	0	0	0	0	0	0
11-04 TAMPA BAY	S	6	4	2	0.0	2	0	0	0	0	0	0	0
11-08 at Pittsburgh	S	3	2	1	0.0	1	0	0	0	0	0	0	0
11-18 at Detroit	S	3	2	1	0.0	2	0	0	0	0	0	0	0
11-25 SEATTLE	S	6	6	0	0.0	3	0	0	0	0	0	0	0
12-2 at Tampa Bay	S	5	5	0	1.0	0	0	0	0	0	0	0	0
12-9 at Cleveland	S	1	1	0	0.0	3	0	0	0	0	0	0	0
TOTALS	13/13	46	34	12	3.0	19	0	1	0	0	0	0	0

LINEBACKERS



Jermaine **CARTER Jr.**

Ht: 6-1 Wt: 225 Exp: R Maryland Aqd: D5 '18 Career GP/GS: (13/0) [0/0]

CARTER CAREER STATISTICS

GP/GS 13/0 Tot T A 4 2 2 Sack Yds INT Yds Year Team Lg TD PD FF FR Yds 2018 Carolina 0 0 0 0 0 0 0 0 Totals 4 2 2 0.0 0.0 Ő Ő Ő 13/0 0 0

SINGLE-GAME CAREER HIGHS

```
TACKLES2at Pittsburgh (11/8/18)
```

2018 GAME-BY-GAME

	P/S	TOT	SOLO	ASST	SACK	QBP	FR	FF	PD	TD	INT	YDS	TD
09-09 DALLAS	Р	0	0	0	0.0	0	0	0	0	0	0	0	0
09-16 at Atlanta	Р	0	0	0	0.0	0	0	0	0	0	0	0	0
09-23 CINCINNATI	Р	0	0	0	0.0	0	0	0	0	0	0	0	0
10-07 NEW YORK GIANTS	Р	1	1	0	0.0	1	0	0	0	0	0	0	0
10-14 at Washington	Р	0	0	0	0.0	0	0	0	0	0	0	0	0
10-21 at Philadelphia	Р	0	0	0	0.0	0	0	0	0	0	0	0	0
10-28 BALTIMORE	Р	1	1	0	0.0	0	0	0	0	0	0	0	0
11-04 TAMPA BAY	Р	0	0	0	0.0	0	0	0	0	0	0	0	0
11-08 at Pittsburgh	Р	2	0	2	0.0	0	0	0	0	0	0	0	0
11-18 at Detroit	Р	0	0	0	0.0	0	0	0	0	0	0	0	0
11-25 SEATTLE	Р	0	0	0	0.0	0	0	0	0	0	0	0	0
12-2 at Tampa Bay	Р	0	0	0	0.0	0	0	0	0	0	0	0	0
12-9 at Cleveland	Р	0	0	0	0.0	0	0	0	0	0	0	0	0
TOTALS	13/0	4	2	2	0.0	1	0	0	0	0	0	0	0



Ht: 6-1 Wt: 235 Exp: 13 Georgia Aqd: D1 '05 Career GP/GS: (173/155) [11/8]

DAVIS CAREER STATISTICS

Year	Team	GP/GS	Tot	Т	Α	Sack	Yds	INT	Yds	Lg	TD	PD	FF	FR	Yds
2005	Carolina	16/1	28	18	10	1.5	13.0	0	0	0	0	0	1	0	0
2006	Carolina	14/14	96	73	23	1.5	10.0	0	0	0	0	4	1	0	0
2007	Carolina	16/16	85	68	17	3.0	22.0	1	0	0	0	6	2	1	0
2008	Carolina	16/16	136	94	42	3.5	24.5	0	0	0	0	5	2	1	0
2009	Carolina	7/7	71	53	18	1.5	15.0	2	24	24	0	3	0	0	0
2010	Carolina			PHYSIC	ALLY UN	ABLE TO	PERFO	RM/R	IGHT K	NEE					
2011	Carolina	2/2	17	8	9	0.0	0.0	0	0	0	0	0	0	1	0
2012	Carolina	15/12	118	85	33	0.0	0.0	1	0	0	0	2	2	1	0
2013	Carolina	16/16	151	111	40	4.0	36.0	2	-2	0	0	8	1	0	0
2014	Carolina	15/15	129	92	37	2.5	12.5	0	0	0	0	6	2	1	33
2015	Carolina	16/16	123	92	31	5.5	44.0	4	22	22	0	7	4	2	0
2016	Carolina	16/16	132	92	40	2.5	16.5	3	35	31	1	2	1	2	46
2017	Carolina	15/15	88	66	23	2.5	17.5	0	0	0	0	0	0	1	0
2018	Carolina	9/9	60	33	27	0.0	0.0	0	0	0	0	5	0	2	0
Total		173/155	1234	877	350	28.0	206.5	13	79	31	1	48	16	12	79

THOMAS

SINGLE-GAME CAREER HIGHS

TACKLES	18	2x, last vs. Tampa Bay (11/18/12)
SACKS	2.0	at Minnesota (10/13/13)
INTERCEPTIONS	1	13x, last at Oakland (11/27/16)
FORCED FUMBLES	1	16x, last at Los Angeles Rams (11/6/15)
FUMBLE RECOVERIES	2	at Cleveland (12/9/18)

NFL RANKINGS

• Ranks third among active NFL defenders with 1,055 career tackles (according to press box statistics).

• Since 2012, Thomas Davis has tallied 10 interceptions, tied for second-most among NFL linebackers during that time behind only teammate Luke Kuechly (16).

FRANCHISE RANKINGS

- Ranks first in franchise history with 1,234 tackles.
- 173 regular season games played are the most by a linebacker in franchise history and fourth-most among all-time Panthers.
- 155 regular season games started are the third-most in team history.

• Carolina's all-time leader in playoff experience, playing in 11 career postseason contests.

HONORS

- 3x Pro Bowl (2017, 2016, 2015)
- AP All-Pro First Team (2015)
- PFWA AII-NFC Team (2015)
- Walter Payton NFL Man of the Year (2014)
- NFC Defensive Player of the Month (2013, November)
- NFC Defensive Player of the Week (2013, Week 6)

	P/S	TOT	SOLO	ASST	SACK	QBP	FR	FF	PD	TD	INT	YDS	TD
09-09 DALLAS					SUSPE	NDED							
09-16 at Atlanta					SUSPE	NDED							
09-23 CINCINNATI					SUSPE	NDED							
10-07 NEW YORK GIANTS					SUSPE	NDED							
10-14 at Washington	S	6	4	2	0.0	2	0	0	2	0	0	0	0
10-21 at Philadelphia	S	7	6	1	0.0	1	0	0	0	0	0	0	0
10-28 BALTIMORE	S	4	1	3	0.0	1	0	0	1	0	0	0	0
11-04 TAMPA BAY	S	8	2	6	0.0	3	0	0	1	0	0	0	0
11-08 at Pittsburgh	S	7	3	4	0.0	0	0	0	0	0	0	0	0
11-18 at Detroit	S	7	5	2	0.0	1	0	0	0	0	0	0	0
11-25 SEATTLE	S	7	4	3	0.0	0	0	0	1	0	0	0	0
12-2 at Tampa Bay	S	8	4	4	0.0	2	0	0	0	0	0	0	0
12-9 at Cleveland	S	6	4	2	0.0	1	2	0	0	0	0	0	0
TOTALS	9/9	60	33	27	0.0	11	2	0	5	0	0	0	0



JACOBS

Ht: 6-4 Wt: 240 Exp: 4 Fresno State Aqd: FA '16 Career GP/GS: (70/0) [6/0]

JACOBS CAREER STATISTICS

Year	Team	GP/GS	Tot	Т	Α	Sack	Yds	INT	Yds	Lg	TD	PD	FF	FR	Yds	
2011	Cleveland	5/0	0	0	0	0.0	0.0	0	0	0	0	0	0	0	0	
2013	Carolina	0/0	0	0	0	0.0	0.0	0	0	0	0	0	0	0	0	
2014	Carolina	16/0	1	1	0	0.0	0.0	0	0	0	0	0	0	0	0	
2015	Carolina	16/0	7	6	1	0.0	0.0	0	0	0	0	0	0	0	0	
2016	Carolina	4/0	0	0	0	0.0	0.0	0	0	0	0	0	0	0	0	
2017	Carolina	16/0	0	0	0	0.0	0.0	0	0	0	0	0	0	0	0	
2018	Carolina	13/0	0	0	0	0.0	0.0	0	0	0	0	0	0	0	0	
Totals		70/0	8	7	1	0.0	0.0	0	0	0	0	0	0	0	0	

2018 GAME-BY-GAME

	P/S	TOT	SOLO	ASST	SACK	QBP	FR	FF	PD	TD	INT	YDS	TD
09-09 DALLAS	Р	0	0	0	0.0	0	0	0	0	0	0	0	0
09-16 at Atlanta	Р	0	0	0	0.0	0	0	0	0	0	0	0	0
09-23 CINCINNATI	Р	0	0	0	0.0	0	0	0	0	0	0	0	0
10-07 NEW YORK GIANTS	Р	0	0	0	0.0	0	0	0	0	0	0	0	0
10-14 at Washington	Р	0	0	0	0.0	0	0	0	0	0	0	0	0
10-21 at Philadelphia	Р	0	0	0	0.0	0	0	0	0	0	0	0	0
10-28 BALTIMORE	Р	0	0	0	0.0	0	0	0	0	0	0	0	0
11-04 TAMPA BAY	Р	0	0	0	0.0	0	0	0	0	0	0	0	0
11-08 at Pittsburgh	Р	0	0	0	0.0	0	0	0	0	0	0	0	0
11-18 at Detroit	Р	0	0	0	0.0	0	0	0	0	0	0	0	0
11-26 SEATTLE	Р	0	0	0	0.0	0	0	0	0	0	0	0	0
12-2 at Tampa Bay	Р	0	0	0	0.0	0	0	0	0	0	0	0	0
12-9 at Cleveland	Р	0	0	0	0.0	0	0	0	0	0	0	0	0
TOTALS	13/0	Π	n	n	0 0	Π	Λ	Λ	Π	Λ	n	n	Π



LUKE KUECHLY

Ht: 6-3 Wt: 238 Exp: 7 Boston College Aqd: D1 '12 Career GP/GS: (99/99) [7/7]

KUECHLY CAREER STATISTICS

Year	Team	GP/GS	Tot	Т	Α	Sack	Yds	INT	Yds	Lg	TD	PD	FF	FR	Yds	TD
2012	Carolina	16/16	205	135	70	1.0	4.0	2	22	25	0	5	0	3	9	0
2013	Carolina	16/16	176	115	61	2.0	15.0	4	33	30	0	5	0	0	0	0
2014	Carolina	16/16	166	124	42	3.0	19.0	1	0	0	0	12	1	1	0	0
2015	Carolina	13/13	137	110	27	1.0	5.0	4	48	32t	1	5	2	1	0	0
2016	Carolina	10/10	112	88	24	2.0	16.0	1	1	1	0	6	1	0	0	0
2017	Carolina	15/15	134	108	26	1.5	6.0	3	23	23	1	4	1	3	34	1
2018	Carolina	13/13	132	103	29	2.0	8.0	1	0	0	0	4	2	1	0	0
Totals		99/99	1062	783	279	12.5	73.0	16	127	32t	2	41	7	9	43	1

SINGLE-GAME CAREER HIGHS

26	vs. New Orleans (12/22/13)
2.0	at Minnesota (11/30/14)
2	vs Dallas (11/26/15)
2	5x, last at Tampa Bay (12/2/18)
2	at Cleveland (12/9/18)
1	9x, last at Tampa Bay (12/2/18)
	2.0 2 2 2

HONORS

- 4x AP All-Pro First-Team (2017, 2015, 2014, 2013)
- 5x Pro Bowl (2017, 2016, 2015, 2014, 2013)
- 5x Sporting News All-Pro (2017, 2016, 2015, 2014, 2013
- NFL Art Rooney Sportsmanship Award Winner (2017)
- AP All-Pro Second-Team (2016)
- 4x PFWA AII-NFC (2017, 2015, 2014, 2013)
- 2x Sports Illustrated All-Pro (2014, 2013)
- AP Defensive Player of the Year (2013)
- NFL 101 NFC Defensive Player of the Year (2013)
- Sporting News Defensive Player of the Year (2013)
- AP Defensive Rookie of the Year (2012)
- PFWA Defensive Rookie of the Year (2012)
- 5x NFC Defensive Player of the Week (2017, Week 12; 2015, Week 12; 2013, Weeks 10 and 16; 2012, Week 14)
- NFL Defensive Rookie of the Month (2012, December)

NFL RANKINGS

• Leads the NFL with 929 tackles (based on press box statistics) since entering the league in 2012.

• Led the NFL in tackles in 2012 and 2014...In 2012, he became the first rookie since San Francisco's Patrick Willis (2007) to lead the NFL in tackles.

• Tied NFL single-game record with 24 tackles (based on press box statistics) vs. New Orleans (12/22/13), previously accomplished by David Harris for the New York Jets (11/4/07).

 \bullet Recorded 16 interceptions since entering the league in 2012, the most among NFL linebackers.

• Leads all NFL linebackers with 24 total takeaways (16 interceptions, eight opponent fumble recoveries) since 2012.

FRANCHISE RANKINGS

- Set Panthers single-season record with 205 tackles (coaches film) in 2012.
- Second in franchise history with 1,051 career tackles (coaches film).
- Owns three of the top five single-season tackle totals in team history.
- Only player in franchise history with more than 100 tackles in each of his first seven seasons as a Panther.
- Amassed a team-record 26 tackles in Panthers' 17-13 playoff-clinching win vs. New Orleans (12/22/13).

• Ranks fourth all-time with 16 interceptions and tied for fourth with 24 takeaways.

(KUECHLY CONTINUED) 2018 GAME-BY-GAME

	P/S	TOT	SOLO	ASST	SACK	QBP	FR	FF	PD	TD	INT	YDS	TD
09-09 DALLAS	S	13	9	4	0.0	1	0	0	0	0	0	0	0
09-16 at Atlanta	S	10	10	0	0.0	0	0	0	0	0	0	0	0
09-23 CINCINNATI	S	6	6	0	0.0	0	0	0	0	0	1	0	0
10-07 NEW YORK GIANTS	S	5	3	2	1.0	1	0	0	0	0	0	0	0
10-14 at Washington	S	13	10	3	0.0	0	0	0	0	0	0	0	0
10-21 at Philadelphia	S	18	18	0	1.0	0	0	0	0	0	0	0	0
10-28 BALTIMORE	S	7	5	2	0.0	2	0	0	1	0	0	0	0
11-04 TAMPA BAY	S	8	6	2	0.0	2	0	0	0	0	0	0	0
11-08 at Pittsburgh	S	9	7	2	0.0	0	0	0	0	0	0	0	0
11-18 at Detroit	S	12	7	5	0.0	0	0	0	0	0	0	0	0
11-25 SEATTLE	S	13	9	4	0.0	0	0	0	0	0	0	0	0
12-2 at Tampa Bay	S	7	5	2	0.0	0	1	0	2	0	0	0	0
12-9 at Cleveland	S	11	8	3	0.0	1	0	2	1	0	0	0	0
TOTALS	13/13	132	103	29	2.0	7	1	2	4	0	0	0	0

2018 NOTES

vs DALLAS (9/9/18): Recorded a team-high 13 tackles.

vs CINCINNATI (9/23/18): Key contributor on a defense that allowed just 66 rushing yards and recorded four interceptions.

at WASHINGTON (10/14/18): Recorded a team-high 13 tackles in the game. at PHILADELPHIA (10/21/18): Recorded a season-high 18 tackles...Added one sack. at CLEVELAND (12/9/18): Set a single game career high with two forced fumbles.

	David MAYO			
	Ht: 6-2 Wt: 2	45	Exp: 4	ļ
	Texas State		Aqd: [D5a '15
	Career GP/GS: (5	6/4) [4	/0]	
MAYO CAREER ST	ATISTICS			
Year Team GP/GS Tot T 2015 Carolina 12/0 0 0 2016 Carolina 15/0 9 7	A Sack Yds INT Yds Lg 0 0.0 0.0 0 0 0 2 0.0 0.0 0 0 0	TD PD 0 0 0 0	FF FR 0 0 0 0	Yds O O

0 0 0

0 0 0 0

0

0 0 0

0.0

0.0

0

0

0

29 SINGLE-GAME CAREER HIGHS

16 10 6 2 0.0 0.0

SINULL-UAML UA		IIUIIS
TACKLES	7	at Tampa Bay (1/1/17)
PASSES DEFENSED	1	vs. Philadelphia (10/12/17)

0.0

19 10 0.0

2018 GAME-BY-GAME

16/1

13/3 4 2

56/4

2017 Carolina

2018 Carolina

Totals

	P/S	TOT	SOLO	ASST	SACK	QBP	FR	FF	PD	TD	INT	YDS	TD
09-09 DALLAS	S	1	1	0	0.0	1	0	0	0	0	0	0	0
09-16 at Atlanta	S	1	1	0	0.0	0	0	0	0	0	0	0	0
09-23 CINCINNATI	Р	2	0	2	0.0	0	0	0	0	0	0	0	0
10-07 NEW YORK GIANTS	S	0	0	0	0.0	1	0	0	0	0	0	0	0
10-14 at Washington	Р	0	0	0	0.0	0	0	0	0	0	0	0	0
10-21 at Philadelphia	Р	0	0	0	0.0	0	0	0	0	0	0	0	0
10-28 BALTIMORE	Р	0	0	0	0.0	0	0	0	0	0	0	0	0
11-04 TAMPA BAY	Р	0	0	0	0.0	0	0	0	0	0	0	0	0
11-08 at Pittsburgh	Р	0	0	0	0.0	0	0	0	0	0	0	0	0
11-18 at Detroit	Р	0	0	0	0.0	0	0	0	0	0	0	0	0
11-25 SEATTLE	Р	0	0	0	0.0	0	0	0	0	0	0	0	0
12-2 at Tampa Bay	Р	0	0	0	0.0	0	0	0	0	0	0	0	0
12-9 at Cleveland	Р	0	0	0	0.0	0	0	0	0	0	0	0	0
TOTALS	13/3	4	2	2	0.0	2	0	0	0	0	0	0	0



Andre

Ht: 6-0 Wt: 240 Exp: R Aqd: D7a '18 North Carolina Career GP/GS: (1/0) [0/0]

SMITH CAREER STATISTICS

Year	Team	GP/GS							Yds	Lg	TD	PD	FF	FR	Yds
2018	Carolina	1/0	0	0	0	0.0	0.0	0	0	0	0	0	0	0	0
Totals		1/0	0	0	0	0.0	0.0	0	0	0	0	0	0	0	0

2018 GAME-BY-GAME

	P/S	TOT	SOLO	ASST	SACK	QBP	FR	FF	PD	TD	INT	YDS	TD
09-09 DALLAS					INACTI	VE							
09-16 at Atlanta					INACTI	VE							
09-23 CINCINNATI					INACTI	VE							
10-07 NEW YORK GIANTS	Р	0	0	0	0.0	0	0	0	0	0	0	0	0
10-14 at Washington					INACTI	VE							
10-21 at Philadelphia					INACTI	VE							
10-28 BALTIMORE					INACTI	VE							
11-04 TAMPA BAY					INACTI	VE							
11-08 at Pittsburgh					INACTI	VE							
11-18 at Detroit					INACTI	VE							
11-25 SEATTLE					INACTI	VE							
12-2 at Tampa Bay					INACTI	VE							
12-9 at Cleveland					INACTI	VE							
TOTALS	1/0	0	0	0	0.0	0	0	0	0	0	0	0	0



Shaq TH()MP	SON
Ht: 6-0	Wt: 230	Exp: 4
Washingt	on	Aqd: D1 '15
Career GP	/GS: (55/46)) [4/4]

THOMPSON CAREER STATISTICS

			Unit			, I M			•							
Year	Team	GP/GS	Tot	T	Α	Sack	Yds	INT	Yds	Lg	TD	PD	FF	FR	Yds	TD
2015	Carolina	14/10	61	42	19	1.0	0.0	0	0	0	0	4	0	0	0	0
2016	Carolina	14/12	70	56	14	0.0	0.0	1	12	12	0	3	0	2	9	1
2017	Carolina	14/14	75	56	19	2.0	15.0	0	0	0	0	1	0	0	0	0
2018	Carolina	13/10	79	51	28	3.0	19.0	0	0	0	0	1	1	0	0	0
Totals		55/46	285	205	80	6.0	34.0	1	12	12	0	9	1	2	9	1

SINGLE-GAME CAREER HIGHS

TACKLES	13	vs. Baltimore (10/28/18)
SACKS	1.0	6x, last vs Seattle (11/25/18)
INTERCEPTIONS	1	vs. San Diego (12/11/16)
FUMBLE RECOVERIES 1	2x, la	st vs. San Francisco (9/18/16)

2018 GAME-BY-GAME

ZUIU UAML-DI	-uni												
	P/S	TOT	SOLO	ASST	SACK	QBP	FR	FF	PD	TD	INT	YDS	TD
09-09 DALLAS	S	9	5	4	1.0	0	0	0	0	0	0	0	0
09-16 at Atlanta	S	5	2	3	0.0	2	0	0	0	0	0	0	0
09-23 CINCINNATI	S	8	6	2	0.0	2	0	0	0	0	0	0	0
10-07 NEW YORK GIANTS	S	4	2	2	0.0	0	0	0	0	0	0	0	0
10-14 at Washington	S	5	4	1	1.0	0	0	0	0	0	0	0	0
10-21 at Philadelphia	S	9	9	0	0.0	0	0	0	0	0	0	0	0
10-28 BALTIMORE	S	13	7	6	0.0	0	0	0	0	0	0	0	0
11-04 TAMPA BAY	Р	3	2	1	0.0	2	0	0	0	0	0	0	0
11-08 at Pittsburgh	Р	3	2	1	0.0	1	0	0	0	0	0	0	0
11-18 at Detroit	Р	6	3	3	0.0	0	0	0	0	0	0	0	0
11-25 SEATTLE	S	7	4	3	1.0	0	0	1	0	0	0	0	0
12-2 at Tampa Bay	Р	6	4	2	0.0	1	0	0	1	0	0	0	0
12-9 at Cleveland	S	1	1	0	0	1	0	0	0	0	0	0	0
TOTALS	13/10	79	51	28	3.0	9	0	1	1	0	0	0	0

2018 NOTES

vs CINCINNATI (9/23/18): Key contributor on a defense that allowed just 66 rushing yards and forced four interceptions.

vs BALTIMORE (10/28/18): Recorded a career-high 13 tackles.

DEFENSIVE BACKS



ADAMS Ht: 5-11 Wt: 205 Exp: 15 Delaware Aqd: UFA '17 (Ind) Career GP/GS: (219/146) [7/7]

ADAMS CAREER STATISTICS

			•											
Team	GP/GS	Tot	T	Α	Sack	Yds	INT	Yds	Lg	TD	PD	FF	FR	Yds
San Francisco	8/0	4	2	2	0.0	0.0	1	0	0	0	1	0	1	0
San Francisco	14/10	68	55	13	1.0	5.0	4	36	40t	1	10	1	1	0
San Francisco	16/8	67	53	14	0.0	0.0	0	0	0	0	3	0	0	0
Cleveland	15/0	11	9	2	1.0	7.0	0	0	0	0	2	0	1	0
Cleveland	14/5	42	20	22	0.0	0.0	2	18	18	0	2	0	1	0
Cleveland	16/9	61	52	9	1.0	6.0	0	0	0	0	8	0	1	1
Cleveland	15/2	34	31	3	1.0	10.0	2	51	26	0	6	0	0	0
Cleveland	16/16	61	41	20	0.0	0.0	3	33	29	0	6	1	1	0
Denver	16/16	80	60	20	1.0	2.0	0	0	0	0	11	2	2	0
Denver	16/7	60	45	15	0.0	0.0	1	3	3	0	6	0	1	0
Indianapolis	16/16	93	71	22	0.0	0.0	5	24	10	0	11	2	2	0
Indianapolis	13/13	76	54	22	1.0	8.0	5	63	38	1	6	3	1	0
Indianapolis	15/15	80	65	15	0.0	0.0	2	56	56	0	2	2	2	0
Carolina	16/16	75	68	7	0.0	0.0	2	42	40	0	10	1	2	0
Carolina	13/13	68	58	10	0.0	0.0	3	11	18	0	4	0	0	0
	219/146	880	684	196	6.0	38.0	30	337	56	2	88	12	16	1
	Team San Francisco San Francisco San Francisco Cleveland Cleveland Cleveland Cleveland Denver Denver Indianapolis Indianapolis Carolina	Team GP/GS San Francisco 8/0 San Francisco 14/10 San Francisco 14/10 San Francisco 16/8 Cleveland 15/0 Cleveland 14/5 Cleveland 16/9 Cleveland 15/2 Cleveland 16/16 Denver 16/16 Indianapolis 13/13 Indianapolis 15/15 Carolina 16/16	Team GP/GS Tot San Francisco 8/0 4 San Francisco 14/10 68 San Francisco 16/8 67 Cleveland 15/0 11 Cleveland 14/5 42 Cleveland 16/9 61 Cleveland 15/2 34 Cleveland 16/16 61 Denver 16/16 80 Denver 16/16 63 Indianapolis 13/13 76 Indianapolis 15/15 80 Carolina 16/16 75	Team GP/GS Tot T San Francisco 8/0 4 2 San Francisco 14/10 68 55 San Francisco 16/8 67 53 Cleveland 15/0 11 9 Cleveland 14/5 42 20 Cleveland 16/9 61 52 Cleveland 15/2 34 31 Cleveland 16/16 61 41 Denver 16/16 80 60 Denver 16/16 83 71 Indianapolis 13/13 76 54 Indianapolis 15/15 80 65 Carolina 16/16 75 68	Team GP/GS Tot T A San Francisco 8/0 4 2 2 San Francisco 14/10 68 55 13 San Francisco 16/8 67 53 14 Cleveland 15/0 11 9 2 Cleveland 14/15 42 20 22 Cleveland 16/9 61 52 9 Cleveland 16/9 61 52 9 Cleveland 16/16 61 41 20 Denver 16/16 61 41 20 Denver 16/16 61 41 20 Denver 16/16 80 60 20 Denver 16/16 93 71 22 Indianapolis 13/13 76 54 22 Indianapolis 15/15 80 65 15 Carolina 16/16 75 68 7 <	Team GP/GS Tot T A Sack San Francisco 8/0 4 2 2 0.0 San Francisco 14/10 68 55 13 1.0 San Francisco 16/8 67 53 14 0.0 Cleveland 15/0 11 9 2 1.0 Cleveland 14/5 42 20 22 0.0 Cleveland 15/0 11 9 2 1.0 Cleveland 16/9 61 52 9 1.0 Cleveland 16/16 61 41 20 0.0 Denver 16/16 61 41 20 0.0 Denver 16/16 63 71 22 0.0 Indianapolis 13/13 76 54 22 1.0 Indianapolis 15/15 80 65 15 0.0 Indianapolis 15/15 80 55	Team GP/GS Tot T A Sack Yds San Francisco 8/0 4 2 2 0.0 0.0 San Francisco 14/10 68 55 13 1.0 5.0 San Francisco 16/8 67 53 14 0.0 0.0 Cleveland 15/0 11 9 2 1.0 7.0 Cleveland 16/9 61 52 9 1.0 6.0 Cleveland 16/9 61 52 9 1.0 6.0 Cleveland 16/16 61 41 20 0.0 0.0 Cleveland 16/16 61 41 20 0.0 0.0 Denver 16/16 61 41 20 0.0 0.0 Indianapolis 16/16 93 71 22 0.0 0.0 Indianapolis 15/15 80 65 15 0.0 0.0 <	Team GP/GS Tot T A Sack HX San Francisco 8/0 4 2 2 0.0 0.0 1 San Francisco 14/10 68 55 13 1.0 5.0 4 San Francisco 16/8 67 53 14 0.0 0.0 0 Cleveland 15/0 11 9 2 1.0 7.0 0 Cleveland 16/9 61 52 9 1.0 6.0 0 Cleveland 16/9 61 52 9 1.0 0.0 2 Cleveland 16/16 61 41 20 0.0 0.0 3 Denver 16/16 61 41 20 0.0 0.0 3 Denver 16/16 61 41 20 0.0 0.0 1 Indianapolis 15/15 80 62 15 0.0 0.0	Team GP/GS Tot T A Sack Yds INT Yds San Francisco 8/0 4 2 2 0.0 0.0 1 0 San Francisco 14/10 68 55 13 1.0 5.0 4 36 San Francisco 16/8 67 53 14 0.0 0.0 0 0 Cleveland 15/0 11 9 2 1.0 7.0 0 0 Cleveland 14/5 42 20 22 0.0 0.0 2 18 Cleveland 16/9 61 52 9 1.0 6.0 0 0 Cleveland 16/9 61 52 9 1.0 6.0 0 0 Cleveland 16/16 61 41 20 0.0 0.0 3 33 Denver 16/16 80 60 20 1.0 0.0	Team GP/GS Tot T A Sack Vds INT Vds Lg San Francisco 8/0 4 2 2 0.0 0.0 1 0 0 San Francisco 14/10 68 55 13 1.0 5.0 4 36 40t San Francisco 16/8 67 53 14 0.0 0.0 0	Team GP/GS Tot T A Sack Yds INT Yds Lg TD San Francisco 8/0 4 2 2 0.0 0.0 1 0 0 0 San Francisco 14/10 68 55 13 1.0 5.0 4 36 40t 1 San Francisco 16/8 67 53 14 0.0 0.0 0 <td< th=""><th>Team GP/GS Tot T A Sack Vds INT Vds Lg TD PD San Francisco 8/0 4 2 2 0.0 0.0 1 0 0 0 1 San Francisco 14/10 68 55 13 1.0 5.0 4 36 40t 1 10 San Francisco 16/8 67 53 14 0.0 0.0 0 0 0 2 2 Cleveland 15/0 11 9 2 1.0 7.0 0 0 0 0 2 2 Cleveland 16/9 61 52 9 1.0 6.0 0 0 0 0 0 2 2 Cleveland 15/2 34 31 3 1.0 10.0 2 51 26 0 6 Cleveland 16/16 61 41 20</th></td<> <th>Team GP/GS Tot T A Sack Yds INT Yds Lg TD PD FF San Francisco 8/0 4 2 2 0.0 0.0 1 0 0 0 1 0 San Francisco 14/10 68 55 13 1.0 5.0 4 36 40t 1 10 1 San Francisco 16/8 67 53 14 0.0 0.0 0 0 0 0 0 2 0 Cleveland 15/0 11 9 2 1.0 7.0 0 0 0 0 2 0 Cleveland 16/9 61 52 9 1.0 6.0 0 0 0 0 0 8 0 Cleveland 16/7 61 52 9 1.0 6.0 0 0 0 0 0 0 0<!--</th--><th>Team GP/GS Tot T A Sack Yds INT Yds Lg TD PD FF FR San Francisco 8/0 4 2 2 0.0 0.0 1 0 0 0 1 0 1 0 1 0 1 0 1 0 1 0 1 0 1 0 1 0 1 0 1 0 1 0 1</th></th>	Team GP/GS Tot T A Sack Vds INT Vds Lg TD PD San Francisco 8/0 4 2 2 0.0 0.0 1 0 0 0 1 San Francisco 14/10 68 55 13 1.0 5.0 4 36 40t 1 10 San Francisco 16/8 67 53 14 0.0 0.0 0 0 0 2 2 Cleveland 15/0 11 9 2 1.0 7.0 0 0 0 0 2 2 Cleveland 16/9 61 52 9 1.0 6.0 0 0 0 0 0 2 2 Cleveland 15/2 34 31 3 1.0 10.0 2 51 26 0 6 Cleveland 16/16 61 41 20	Team GP/GS Tot T A Sack Yds INT Yds Lg TD PD FF San Francisco 8/0 4 2 2 0.0 0.0 1 0 0 0 1 0 San Francisco 14/10 68 55 13 1.0 5.0 4 36 40t 1 10 1 San Francisco 16/8 67 53 14 0.0 0.0 0 0 0 0 0 2 0 Cleveland 15/0 11 9 2 1.0 7.0 0 0 0 0 2 0 Cleveland 16/9 61 52 9 1.0 6.0 0 0 0 0 0 8 0 Cleveland 16/7 61 52 9 1.0 6.0 0 0 0 0 0 0 0 </th <th>Team GP/GS Tot T A Sack Yds INT Yds Lg TD PD FF FR San Francisco 8/0 4 2 2 0.0 0.0 1 0 0 0 1 0 1 0 1 0 1 0 1 0 1 0 1 0 1 0 1 0 1 0 1 0 1 0 1</th>	Team GP/GS Tot T A Sack Yds INT Yds Lg TD PD FF FR San Francisco 8/0 4 2 2 0.0 0.0 1 0 0 0 1 0 1 0 1 0 1 0 1 0 1 0 1 0 1 0 1 0 1 0 1 0 1 0 1

MIKE

SINGLE-GAME CAREER HIGHS

TACKLES	12	2x, last at Dallas (12/21/14)
SACKS	1.0	6x, last at Jacksonville (12/13/15)
FORCED FUMBLES	1	12x, last at New Orleans (12/3/17)
FUMBLE RECOVERIES	1	16x, last vs. Green Bay (12/17/17)
INTERCEPTIONS	2	5x, last vs. New York Giants (10/7/18)
PASSES DEFENSED	3	4x, last vs. Tennessee (9/28/14)

NFL RANKINGS

• His 46 takeaways are the most among all active players.

• Has 17 interceptions since 2014, third-most interceptions in the NFL over that span.

HONORS

• 2x Pro Bowl (2014, 2015)

• AFC Defensive Player of the Week (2015, Week 5)

2018 GAME-BY-GAME

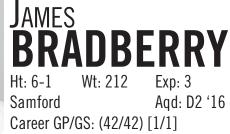
	P/S	TOT	SOLO	ASST	SACK	QBP	FR	FF	PD	TD	INT	YDS	TD
09-09 DALLAS	S	5	4	1	0.0	0	0	0	0	0	0	0	0
09-16 at Atlanta	S	5	5	0	0.0	0	0	0	0	0	0	0	0
09-23 CINCINNATI	S	7	7	0	0.0	0	0	0	0	0	0	0	0
10-07 NEW YORK GIANTS	S	7	7	0	0.0	0	0	0	0	0	2	18	0
10-14 at Washington	S	7	6	1	0.0	1	0	0	1	0	0	0	0
10-21 at Philadelphia	S	5	2	3	0.0	1	0	0	2	0	0	0	0
10-28 BALTIMORE	S	3	3	0	0.0	0	0	0	0	0	1	-7	0
11-04 TAMPA BAY	S	6	5	1	0.0	1	0	0	1	0	0	0	0
11-08 at Pittsburgh	S	5	4	1	0.0	0	0	0	0	0	0	0	0
11-18 at Detroit	S	8	8	0	0.0	0	0	0	0	0	0	0	0
11-25 SEATTLE	S	4	4	0	0.0	0	0	0	0	0	0	0	0
12-2 at Tampa Bay	S	5	2	3	0.0	0	0	0	0	0	0	0	0
12-9 at Cleveland	S	1	1	0	0.0	0	0	0	0	0	0	0	0
TOTALS	13/13	68	58	10	0.0	3	0	0	4	0	3	11	0

2018 NOTES

vs NEW YORK GIANTS (10/7/18): Started at safety...Recorded two interceptions, the fifth multi-interception game of his career...Added seven tackles, tying his season high.

vs BALTIMORE (10/28/18): Tallied three tackles and one interception, his 30th career pick.





BRADBERRY CAREER STATISTICS

Year	Team	GP/GS	Tot	Т	Α	Sack	Yds	INT	Yds	Lg	TD	PD	FF	FR	Yds
2016	Carolina	13/13	60	55	5	0.0	0.0	2	21	16	0	11	0	0	0
2017	Carolina	16/16	74	66	8	1.0	7.0	2	3	0	0	12	2	0	0
2018	Carolina	13/13	58	46	12	1.0	9.0	0	0	0	0	15	0	0	0
Totals		42/42	192	167	25	2.0	16.0	4	24	16	0	38	2	0	0

SINGLE-GAME CAREER HIGHS

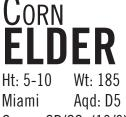
TACKLES	8	3x, last vs. Atlanta (11/5/17)
INTERCEPTIONS	1	4x, last vs. Green Bay (12/17/17)
PASSES DEFENSED	4	2x, last vs. Tampa Bay (11/4/18)
Forced fumbles	1	2x, last vs. Green Bay (12/17/17)
SACKS	1	vs. Seattle (11/25/18)

NFL RANKINGS

• Led all NFL cornerbacks with 85 tackles (press box statistics) in 2017 season.

	P/S	TOT	SOLO	ASST	SACK	QBP	FR	FF	PD	TD	INT	YDS	TD
09-09 DALLAS	S	1	1	0	0.0	1	0	0	1	0	0	0	0
09-16 at Atlanta	S	7	5	2	0.0	0	0	0	1	0	0	0	0
09-23 CINCINNATI	S	4	4	0	0.0	0	0	0	4	0	0	0	0
10-07 NEW YORK GIANTS	S	7	6	1	0.0	0	0	0	2	0	0	0	0
10-14 at Washington	S	5	4	1	0.0	0	0	0	1	0	0	0	0
10-21 at Philadelphia	S	4	4	0	0.0	0	0	0	1	0	0	0	0
10-28 BALTIMORE	S	6	5	1	0.0	0	0	0	0	0	0	0	0
11-04 TAMPA BAY	S	4	2	2	0.0	0	0	0	4	0	0	0	0
11-08 at Pittsburgh	S	4	3	1	0.0	0	0	0	0	0	0	0	0
11-18 at Detroit	S	3	3	0	0.0	0	0	0	0	0	0	0	0
11-25 SEATTLE	S	7	5	2	1.0	0	0	0	1	0	0	0	0
12-2 at Tampa Bay	S	3	1	2	0.0	0	0	0	0	0	0	0	0
12-9 at Cleveland	S	3	3	0	0.0	0	0	0	0	0	0	0	0
TOTALS	13/13	58	46	12	1.0	1	0	0	15	0	0	0	0





Aqd: D5 '17 Career GP/GS: (10/0) [0/0]

Exp: 2

ELDER CAREER STATISTICS

Year	Team	GP/GS	Tot	Т	Α	Sack	Yds	INT	Yds	Lg	TD	PD	FF	FR	Yds
2017	Carolina	0/0	0	0	0	0.0	0	0	0	0	0	0	0	0	0
2018	Carolina	10/0	4	2	2	0.0	0	0	0	0	0	0	0	0	0
Totals		10/0	4	2	2	0.0	0	0	0	0	0	0	0	0	0

2018 GAME-BY-GAME

	P/S	TOT	SOLO	ASST	SACK	QBP	FR	FF	PD	TD	INT	YDS	TD
09-09 DALLAS	Р	0	0	0	0.0	0	0	0	0	0	0	0	0
09-16 at Atlanta	Р	3	1	2	0.0	0	0	0	0	0	0	0	0
09-23 CINCINNATI	Р	0	0	0	0.0	0	0	0	0	0	0	0	0
10-07 NEW YORK GIANTS					INACTI	VE							
10-14 at Washington					INACTI	VE							
10-21 at Philadelphia					INACTI	VE							
10-28 BALTIMORE	Р	0	0	0	0.0	0	0	0	0	0	0	0	0
11-04 TAMPA BAY	Р	0	0	0	0.0	0	0	0	0	0	0	0	0
11-08 at Pittsburgh	Р	0	0	0	0.0	0	0	0	0	0	0	0	0
11-18 at Detroit	Р	0	0	0	0.0	0	0	0	0	0	0	0	0
11-25 SEATTLE	Р	1	1	0	0.0	0	0	0	0	0	0	0	0
12-2 at Tampa Bay	Р	0	0	0	0.0	0	0	0	0	0	0	0	0
12-9 at Cleveland	Р	0	0	0	0.0	0	0	0	0	0	0	0	0
TOTALS	10/0	4	2	2	0.0	0	0	0	0	0	0	0	0



Rashaan Ht: 6-1 Wt: 200 Exp: R Aqd: D3 '18 Tennessee

Career GP/GS: (12/0) [0/0]

GAULDEN CAREER STATISTICS

Year	Team	GP/GS	Tot	Т	Α	Sack	Yds	INT	Yds	Lg	TD	PD	FF	FR	Yds
2018	Carolina	12/0	10	8	2	0.0	0	0	0	0	0	0	0	0	0
Totals		12/0	10	8	2	0.0	0	0	0	0	0	0	0	0	0

SINGLE-GAME CAREER HIGHS

TACKLES 3 vs. New York Giants (10/7/18)

2018 GAME-BY-GAME

	P/S	TOT	SOLO	ASST	SACK	QBP	FR	FF	PD	TD	INT	YDS	TD
09-09 DALLAS	Р	0	0	0	0.0	0	0	0	0	0	0	0	0
09-16 at Atlanta	Р	1	1	0	0.0	0	0	0	0	0	0	0	0
09-23 CINCINNATI	Р	0	0	0	0.0	0	0	0	0	0	0	0	0
10-07 NEW YORK GIANTS	Р	3	2	1	0.0	0	0	0	0	0	0	0	0
10-14 at Washington	Р	1	1	0	0.0	0	0	0	0	0	0	0	0
10-21 at Philadelphia	Р	2	2	0	0.0	0	0	0	0	0	0	0	0
10-28 BALTIMORE					INACTI	VE							
11-04 TAMPA BAY	Р	1	0	1	0.0	0	0	0	0	0	0	0	0
11-08 at Pittsburgh	Р	2	2	0	0.0	0	0	0	0	0	0	0	0
11-18 at Detroit	Р	0	0	0	0.0	0	0	0	0	0	0	0	0
11-25 SEATTLE	Р	0	0	0	0.0	0	0	0	0	0	0	0	0
12-2 at Tampa Bay	Р	0	0	0	0.0	0	0	0	0	0	0	0	0
12-9 at Cleveland	Р	0	0	0	0.0	0	0	0	0	0	0	0	0
TOTALS	12/0	10	8	2	0.0	0	0	0	0	0	0	0	0



KSON Wt: 180 Ht: 5 - 10Exp: R Agd: D2 '18 LSU Career GP/GS: (13/13) [0/0]

JACKSON CAREER STATISTICS

Year	Team	GP/GS	Tot	T	A	Sack	Yds	INT	Yds	Lg	TD	PD	FF	FR	Yds
2018	Carolina	13/13	66	60	6	1.0	8.0	4	0	0	0	5	1	0	0
Totals		13/13	66	60	6	1.0	8.0	4	0	0	0	5	1	0	0

ONTE

SINGLE-GAME CAREER HIGHS

TACKLES	8	3x, last at Cleveland (12/9/18)
FORCED FUMBLES	1	at Atlanta (9/16/18)
INTERCEPTIONS	2	vs. Cincinnati (9/23/18)
PASSES DEFENSED	2	at Washington (10/14/18)

2018 GAME-BY-GAME

	P/S	TOT	SOLO	ASST	SACK	QBP	FR	FF	PD	TD	INT	YDS	TD
09-09 DALLAS	S	5	4	1	0.0	0	0	0	1	0	0	0	0
09-16 at Atlanta	S	6	6	0	0.0	0	0	1	0	0	1	0	0
09-23 CINCINNATI	S	8	8	0	0.0	0	0	0	0	0	2	0	0
10-07 NEW YORK GIANTS	S	7	7	0	0.0	0	0	0	0	0	0	0	0
10-14 at Washington	S	2	2	0	0.0	0	0	0	2	0	0	0	0
10-21 at Philadelphia	S	5	1	4	0.0	0	0	0	0	0	0	0	0
10-28 BALTIMORE	S	3	3	0	1.0	0	0	0	1	0	0	0	0
11-04 TAMPA BAY	S	7	7	0	0.0	0	0	0	0	0	1	0	0
11-08 at Pittsburgh	S	4	4	0	0.0	0	0	0	0	0	0	0	0
11-18 at Detroit	S	2	2	0	0.0	0	0	0	0	0	0	0	0
11-25 SEATTLE	S	1	1	0	0.0	0	0	0	0	0	0	0	0
12-2 at Tampa Bay	S	8	7	1	0.0	0	0	0	0	0	0	0	0
12-9 at Cleveland	S	8	8	0	0.0	0	0	0	1	0	0	0	0
TOTALS	13/13	66	60	6	1.0	0	0	1	5	0	4	0	0

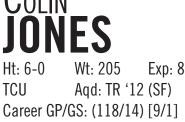
2018 NOTES

at ATLANTA (9/16/18): Recorded an interception and forced fumble...Tied for fastest interception in a career with James Bradberry and Chris Gamble (Week 2, rookie year).

vs CINCINNATI (9/23/18): Started at cornerback and recorded two interceptions and eight tackles...Became one of eight players in NFL history to record three interceptions in his first three career games...Key contributor on a defense that allowed just 66 rushing yards and recorded four interceptions.

vs TAMPA BAY (11/4/18): Recorded fourth interception of the season...Added seven tackles.





JONES CAREER STATISTICS

Year	Team	GP/GS	Tot	Т	A	Sack	Yds	INT	Yds	Lg	TD	PD	FF	FR	Yds
2011	San Francisco	13/0	0	0	0	0.0	0.0	0	0	0	0	0	0	0	0
2012	Carolina	15/0	3	2	1	0.0	0.0	0	0	0	0	0	0	0	0
2013	Carolina	16/0	1	1	0	0.0	0.0	0	0	0	0	0	0	0	0
2014	Carolina	16/2	20	19	1	1.0	6.0	0	0	0	0	4	1	0	0
2015	Carolina	15/3	17	14	3	0.0	0.0	1	0	0	0	0	0	0	0
2016	Carolina	14/1	2	1	1	0.0	0.0	0	0	0	0	0	0	0	0
2017	Carolina	16/7	21	14	7	0.0	0.0	1	10	0	0	2	0	0	0
2018	Carolina	13/1	13	11	2	0.0	0.0	0	0	0	1	0	0	1	0
Totals		118/14	77	62	9	1.0	6.0	2	10	0	1	6	1	1	0

SINGLE-GAME CAREER HIGHS

TACKLES	8	vs. Cincinnati (9/23/18)
INTERCEPTIONS	1	2x, last vs. Green Bay (12/17/17)
FORCED FUMBLES	1	at Tampa Bay (12/14/14)
PASSES DEFENSED	2	at Tampa Bay (12/14/14)

2018 GAME-BY-GAME

	P/S	TOT	SOLO	ASST	SACK	QBP	FR	FF	PD	TD	INT	YDS	TD	
09-09 DALLAS	Р	2	1	1	0.0	0	0	0	0	0	0	0	0	
09-16 at Atlanta	Р	1	1	0	0.0	0	0	0	0	0	0	0	0	
09-23 CINCINNATI	S	8	7	1	0.0	0	0	0	0	0	0	0	0	
10-07 NEW YORK GIANTS	Р	0	0	0	0.0	0	1	0	0	1	0	0	0	
10-14 at Washington	Р	0	0	0	0.0	0	0	0	0	0	0	0	0	
10-21 at Philadelphia	Р	0	0	0	0.0	0	0	0	0	0	0	0	0	
10-28 BALTIMORE	Р	1	1	0	0.0	0	0	0	0	0	0	0	0	
11-04 TAMPA BAY	Р	0	0	0	0.0	0	0	0	0	0	0	0	0	
11-08 at Pittsburgh	Р	1	1	0	0.0	0	0	0	0	0	0	0	0	
11-18 at Detroit	Р	0	0	0	0.0	0	0	0	0	0	0	0	0	
11-25 SEATTLE	Р	0	0	0	0.0	0	0	0	0	0	0	0	0	
12-2 at Tampa Bay	Р	0	0	0	0.0	0	0	0	0	0	0	0	0	
12-9 at Cleveland	Р	0	0	0	0.0	0	0	0	0	0	0	0	0	
TOTALS	12/1	13	11	2	0.0	0	1	0	0	1	0	0	0	

2018 NOTES

vs NEW YORK GIANTS (10/7/18): Scored first-career touchdown on a fumble recovery in the end zone on a muffed punt by the Giants.



Ht: 5-9 Wt: 195 Exp: 10 South Carolina Aqd: UFA '17 (MIN) Career GP/GS: (151/84) [3/1]

MUNNERLYN CAREER STATISTICS

Year	Team	GP/GS	Tot	T	Α	Sack	Yds	INT	Yds	Lg	TD	PD	FF	FR	Yds
2009	Carolina	15/4	43	35	8	0.0	0.0	0	0	0	0	2	1	1	0
2010	Carolina	16/5	47	41	6	0.0	0.0	3	37	37t	1	10	1	0	0
2011	Carolina	14/14	55	36	19	2.0	7.0	0	0	0	0	7	1	1	0
2012	Carolina	16/11	66	51	15	0.0	0.0	2	107	74t	2	6	0	0	0
2013	Carolina	16/16	86	60	26	3.5	22.5	2	86	45t	2	13	1	1	0
2014	Minnesota	16/16	69	54	15	0.0	0.0	2	1	1	0	7	0	1	0
2015	Minnesota	16/5	56	48	8	1.0	9.0	2	30	32	0	7	1	2	55
2016	Minnesota	15/9	51	38	13	0.0	0.0	0	0	0	0	3	1	0	0
2017	Carolina	14/0	30	24	6	2.0	18.0	0	0	0	0	5	0	0	0
2018	Carolina	13/4	39	32	7	1.0	6.0	1	2	0	0	6	0	1	0
Totals		151/84	542	419	123	9.5	62.5	12	263	74t	5	66	6	7	55

CAPTAIN

SINGLE-GAME CAREER HIGHS

TACKLES	9	4x, last Carolina (9/25/16)
INTERCEPTIONS	1	12x, last vs. Baltimore (10/28/18)
PASSES DEFENSED	3	at Seattle (12/5/10)
FORCED FUMBLES	1	6x, last vs. Arizona (11/6/16)
FUMBLE RECOVERIES	1	7x, last vs Dallas (9/9/18)
SACKS	2.0	vs. New York Jets (12/15/13)
LONG INT RETURN	74t	vs. Tampa Bay (11/18/12)
LONG KICKOFF RETURN	64	vs. Baltimore (11/21/10)
LONG PUNT RETURN	37	2x, last at Tampa Bay (11/14/10)

FRANCHISE RANKINGS

• Ranks first all-time in franchise history with five career interception returns for touchdowns.

• Tied for first in franchise history with two interception returns for touchdowns in same season (2012, 2013).

• Ranks second in franchise history among defensive backs with 8.5 sacks as a Panther.

2018 GAME-BY-GAME

	P/S	TOT	SOLO	ASST	SACK	QBP	FR	FF	PD	TD	INT	YDS	TD
09-09 DALLAS	Р	2	2	0	0.0	0	1	0	0	0	0	0	0
09-16 at Atlanta	Р	1	1	0	0.0	0	0	0	0	0	0	0	0
09-23 CINCINNATI	S	1	0	1	0.0	2	0	0	1	0	0	0	0
10-07 NEW YORK GIANTS	Р	3	2	1	0.0	1	0	0	1	0	0	0	0
10-14 at Washington	Р	3	3	0	0.0	0	0	0	1	0	0	0	0
10-21 at Philadelphia	Р	2	1	1	0.0	0	0	0	0	0	0	0	0
10-28 BALTIMORE	Р	4	3	1	0.0	0	0	0	0	0	1	2	0
11-04 TAMPA BAY	S	9	9	0	0.0	2	0	0	0	0	0	0	0
11-08 at Pittsburgh	S	2	1	1	0.0	0	0	0	1	0	0	0	0
11-18 at Detroit	Р	1	1	0	0.0	0	0	0	0	0	0	0	0
11-25 SEATTLE	Р	5	3	2	0.0	0	0	0	0	0	0	0	0
12-2 at Tampa Bay	S	3	3	0	0.0	0	0	0	2	0	0	0	0
12-9 at Cleveland	Р	3	3	0	1.0	0	0	0	0	0	0	0	0
TOTALS	13/4	39	32	7	1.0	5	1	0	6	0	1	2	0

2018 NOTES

vs BALTIMORE (10/28/18): Tallied four tackles and one interception, his first since 2015 vs. New York Giants (12/27/15).

vs TAMPA BAY (11/4/18): Started and served as the primary nickelback...Tallied season-high nine tackles and two quarterback pressures.



Ht: 6-1 Wt: 215 Exp: 5 LSU Aqd: FA '18 Career GP/GS: (80/79) [3/3]

REID CAREER STATISTICS

Year	Team	GP/GS	Tot	Т	Α	Sack	Yds	INT	Yds	Lg	TD	PD	FF	FR	Yds
2013	San Francisco	16/16	92	69	23	0.0	0.0	4	54	53	0	11	0	1	0
2014	San Francisco	15/15	55	39	16	0.0	0.0	3	138	73	0	7	0	0	0
2015	San Francisco	16/16	81	59	22	1.0	3.0	0	0	0	0	7	1	0	0
2016	San Francisco	10/10	81	55	26	0.0	0.0	1	13	13	0	5	1	0	0
2017	San Francisco	13/12	66	52	14	0.0	0.0	2	0	0	0	4	0	1	0
2018	Carolina	10/10	62	57	5	1.0	6.0	1	39	39	0	3	0	0	0
Totals		80/79	364	302	62	2.0	9.0	11	244	73	0	37	2	2	0

SINGLE-GAME CAREER HIGHS

TACKLES	13	2x, last at Seattle (9/25/16)
SACKS	1.0	2x, last vs. Baltimore (10/28/18)
INTERCEPTIONS	1	11x, last vs. Tampa Bay (11/4/18)
LONG INT RETURN	73	at Seattle (12/14/14)
FORCED FUMBLES	1	2x, last vs Arizona (10/6/16)
FUMBLE RECOVERIES	1	vs. Arizona (10/13/13)
PASSES DEFENSED	2	4x, last at Tampa Bay (12/2/18)

HONORS

• Pro Bowl (2013)

• PFWA All-Rookie Team (2013)

2018 GAME-BY-GAME

	P/S	TOT	SOLO	ASST	SACK	QBP	FR	FF	PD	TD	INT	YDS	TD
09-09 DALLAS					not on	roster							
09-16 at Atlanta					not on roster								
09-23 CINCINNATI					not on roster								
10-07 NEW YORK GIANTS	S	3	3	0	0.0	0	0	0	0	0	0	0	0
10-14 at Washington	S	7	7	0	0.0	0	0	0	0	0	0	0	0
10-21 at Philadelphia	S	8	7	1	0.0	0	0	0	0	0	0	0	0
10-28 BALTIMORE	S	9	8	1	1.0	0	0	0	0	0	0	0	0
11-04 TAMPA BAY	S	3	3	0	0.0	1	0	0	0	0	1	39	0
11-08 at Pittsburgh	S	7	6	1	0.0	0	0	0	0	0	0	0	0
11-18 at Detroit	S	6	6	0	0.0	1	0	0	1	0	0	0	0
11-25 SEATTLE	S	9	9	0	0.0	0	0	0	0	0	0	0	0
12-2 at Tampa Bay	S	5	4	1	0.0	0	0	0	2	0	0	0	0
12-9 at Cleveland	S	5	4	1	0.0	0	0	0	0	0	0	0	0
TOTALS	10/10	62	57	5	1.0	2	0	0	3	0	1	39	0

2018 NOTES

vs NEW YORK GIANTS (10/7/18): Started at safety in his debut with Carolina...Recorded three tackles.

vs BALTIMORE (10/28/18): Recorded a season-high nine tackles and one sack. vs TAMPA BAY (11/4/18): Started and recorded three tackles, one interception and one quarterback pressure...Returned the interception 39 yards on the run back.