

# GHRUNGLES



**ہRØŁÎÑÅ ₽ÅÑTH£RŠ (6-9) AT NEW ORLEANS SAINTS (13-2)** 

MERCEDES-BENZ SUPERDOME (74,295) / DECEMBER 30, 2018 / 1:00 P.M. / PANTHERS.COM

# ہRØŁ1ÑÅ PLÅYŠ Ñ£₩ ØRL£ÅÑŠ 1Ñ F1ÑÅL£

# **ہRØŁ1ÑÅ AT NEW ORLEANS**

- Against Atlanta, Christian McCaffrey finished with 12 receptions for a team-high yards receiving, his fourth career game with at least 10 receptions. The performance gave McCaffrey 106 receptions for the season, breaking the NFL record for receptions by a running back in a single season (Matt Forte, 102, 2014). McCaffrey also broke Steve Smith's single-season franchise record (103 - 2005) for most receptions by a Panthers player, regardless of position.
- Christian McCaffrey rushed for 101 yards on 21 carries, his fourth career 100-yard rushing game. He has 1,080 rushing yards this season, as he recorded the sixth 1,000yard rushing season and became the fifth different player with 1,000 rushing yards in franchise history. McCaffrey became the third player in NFL history, joining LaDainian Tomlinson and Matt Forte, to record at least 100 receptions and 1,000 rushing vards in a single season.
- McCaffrey needs four receiving yards to join Alvin Kamara as the only two players in NFL history with 1,500 career rushing yards and 1,500 career receiving yards in their first two seasons
- Julius Peppers recovered a fumble in the fourth quarter, marking his 21st career fumble recovery and 10th as a Panthers player. Peppers has the most fumble recoveries of any player in the NFL since 2002, the year he was drafted by Carolina.
- In his first career start last week, Taylor Heinicke finished with 274 passing yards on 33-of-53 passing for one touchdown and three interceptions. Heinicke's 33 completions and 53 attempts each ranked third in single-game franchise history. Heinicke and backup quarterback Kyle Allen combined for 37 completions, the most team completions in a single game in franchise history.

# brøädćäšt iñførmät1øñ



F<sub>0</sub>X

(WJZY in Charlotte)

Play-by-Play: Kenny Albert Analyst: Ronde Barber Sideline: Kristina Pink



WBT-AM (1110 AM/99.3 FM in Charlotte)

Play-by-Play: Mick Mixon Analyst: Jim Szoke Analyst: Eugene Robinson

Sideline: Kevin Donnallev



#### **SPANISH RADIO**

WGSP-FM

(102.3 FM in Charlotte) Play-by-Play: Jaime Moreno

Analyst: Luis Moreno, Jr.

# ŠTÅTΊT΀ÅŁ RÅÑKÎÑGŠ

			1		
		Caro	lina	w O	rleans
OFFENSE		Avg.	Rank	Avg.	Rank
Total Yards Per Game		373.2	11th	384.9	6th
Rushing Yards Per Game		135.0	4th	122.7	11th
Rushing Yards Per Attempt		5.3	1st	4.1	27th
Passing Net Yards Per Gam	ie	238.2	17th(t)	262.1	11th
Sacks Per Pass Play		5.5%	7th	3.5%	3rd
Sacks Allowed		31	7th	18	2nd
Third Down Efficiency		41.3	11th	44.8	7th
Points Per Game		22.9	17th(t)	32.7	2nd
DEFENSE					
Total Yards Per Game		357.1	17th	347.4	13th
Rushing Yards Per Game		108.0	10th	78.1	1st
Rushing Yards Per Attempt		4.5	18th	3.7	3rd
Passing Net Yards Per Gam		249.1	21st	269.3	28th
Sacks Per Pass Play		6.1%	26th	8.1%	4th
Sacks		33	25th(t)	48	3rd(t)
Third Down Efficiency		39.9	20th	40.9	23rd
Points Per Game		24.5	21st	21.3	8th(t)
Danaina	Vala	00/	TD	INT	D4
Passing	Yds	Cmp%	TD	INT	Rtg
Cam Newton, Car.	3395	67.9	24	13	94.2
Drew Brees, N.O.	3992	74.4	32	5	115.7
Rushing	Att	Yds	Avg	Lng	TD
Christian McCaffrey, Car.	215	1080	5.0	59	7
Alvin Kamara, N.O.	194	883	4.6	49t	14
,					
Receiving	Rec	Yds	Avg	Lng	TD
Christian McCaffrey, Car.	106	845	8.0	38	6
Michael Thomas, N.O.	120	1376	11.5	72t	9





#### WEEK 15: CAROLINA PANTHERS VS NEW ORLEANS SAINTS



# bēštiñg thē ŠÅ1ÑTŠ

Rushing yards: 210, DeAngelo Williams at New Orleans (12/30/12) Receiving yards: 192, Muhsin Muhammad at New Orleans (9/13/98) **Receptions:** 10, 3x, Greg Olsen (12/7/14), Steve Smith (10/1/06), Muhsin Muhammad (12/5/04)

Passing yards: 349, Cam Newton at New Orleans (1/7/18)\*

\*-postseason

## Š£R1£Š ñūmßērš

Carolina is tied in the all-time series with New Orleans, 24-24, including a 12-12 record on the road. The Panthers have played the Saints more than any other team in franchise history. New Orleans won the first matchup this season, two weeks ago on Monday Night Football.

#### BY THE NUMBERS

Record vs. Saints: 24-24 Road record at Saints: 12-12 **Last game:** N.O. 12 Car. 9 (12/17/18)

Last game at New Orleans: N.O. 31 Car. 26 (1/17/18) **Last Panthers win:** Car. 23 N.O. 20 (11/17/16) Last Saints win: N.O. 12 Car. 9 (12/17/18)

Panthers largest winning margin: 32 at Car. (1/2/00) Saints largest winning margin: 31 at Car. (11/1/10)

Current series streak: N.O. W4 (2017-)

Panthers longest win streak: 4 games, twice (2002-04, 2005-07)

Saints longest win streak: 5 games, (2000-02) Most Points, Panthers: 45 at Car. (1/2/00) Most Points, Saints: 45 at N.O. (1/1/12) Most Points, both teams: 82 at N.O. (12/30/12) Fewest Points, Panthers: 3 at Car. (11/7/10) **Fewest Points, Saints:** 0 at N.O. (10/19/97) **Fewest Points, both teams:** 13 at N.O. (10/19/97)

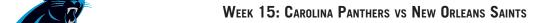
## Š£R1£Š 1ÑFØ



	Home: 12-12Away: 12-12		
	NEW ORLEANS		
	at New Orleans		
09/08/96	at New Orleans	.W	22-20
10/20/96	NEW ORLEANS	.W	19-7
10/19/97	at New Orleans	.W	13-0
11/30/97	NEW ORLEANS	.L	13-16
	at New Orleans		
11/01/98	NEW ORLEANS	.W	31-17
09/12/99	at New Orleans	.L	10-19
01/02/00	NEW ORLEANS	.W	45-13
	at New Orleans		
11/12/00	NEW ORLEANS	.L	10-20
10/14/01	NEW ORLEANS	.L	25-27
	at New Orleans		
11/10/02	NEW ORLEANS	.L	. 24-34
	at New Orleans		
	NEW ORLEANS		
	at New Orleans		
	at New Orleans		
	NEW ORLEANS		
	NEW ORLEANS		
12/18/05	at New Orleans (at LSU)	.W	27-10
10/01/06	NEW ORLEANS	W	21-18
	at New Orleans		
10/07/07	at New Orleans	W	16-13
	NEW ORLEANS		
	NEW ORLEANS		
	at New Orleans		
	at New Orleans		
01/03/10	NEW ORLEANS	W	23-10
	at New Orleans		
	NEW ORLEANS		
	NEW ORLEANS		
	at New Orleans		
	NEW ORLEANS		
	at New Orleans		
12/08/13	at New Orleans (Sunday Night)	.L	13-31
12/22/13	NEW ORLEANS	W	. 17-13
	NEW ORLEANS (Thursday Night)		
12/07/14	at New Orleans	W	41-10
	NEW ORLEANS		
	at New Orleans		
	at New Orleans		
	NEW ORLEANS (Thursday Night)		
	NEW ORLEANS		
	at New Orleans		
	at New Orleans (playoffs)		
	NEW ORLEANS		
,,,			









# ۯÑÑ£€TÎØÑŠ

#### Coaching Connections

- Panthers running game coordinator John Matsko coached for the Saints from 1994-96.
- Panthers running backs coach Jim Skipper coached for the Saints from 1986-95, and was born in Breaux Bridge, La.
- Panthers assistant defensive line coach Sam Mills III is the son of former Saints and Panthers linebacker Sam Mills, who played for New Orleans from 1986-94 and is in the Saints and Panthers Halls of Fame.
- Panthers defensive coordinator Eric Washington is a native of Shreveport, La., and played at Grambling State University.
- Panthers linebackers coach Steve Russ played with Saints quarterbacks coach Joe Lombardi at Air Force.
- Saints assistant wide receivers coach Ronald Curry served as the athletic director and head football coach at Mooresville Christian Academy in Mooresville, N.C. Curry also played collegiately at University of North Carolina. Curry played with Panthers defensive end Julius Peppers on both the football and basketball teams.
- Saints defensive line coach Ryan Nielsen served as the defensive line/recruiting coordinator/run game coordinator at North Carolina State from 2013-16.
- Saints head athletic trainer Scottie Patton served as the student athletic trainer at Appalachian State from 1986-90 and graduate assistant athletic trainer at South Carolina from 1990-91.
- Panthers safety Mike Adams played for Saints linebackers coach Mike Nolan, when he served as head coach of the San Francisco 49ers. Carolina tight ends coach Pete Hoener served on Nolan's San Francisco offensive coaching staff from 2005-08.

#### **Player Connections**

- Panthers running back Travaris Cadet played for New Orleans from 2012-16.
- Panthers tight end Chris Manhertz played for New Orleans from 2015-16.
- Saints safety Kurt Coleman played for the Panthers from 2015-2017.
- Saints linebacker A.J. Klein played for the Panthers from 2013-16 after he was drafted by the Panthers in the fifth round of the 2013 NFL Draft.

#### Regional Connections

- Panthers guard Trai Turner is from New Orleans and played collegiately at LSU.
- Panthers safety Eric Reid is from Geismar, La., and played at LSU.
- Panthers cornerback Donte Jackson is from Metairie, La., and went to LSU.
- Panthers cornerback Lorenzo Doss is from New Orleans and played at Tulane.
- Saints tight end Benjamin Watson is a native of Rock Hill, S.C.

#### **College Connections**

- Panthers defensive tackle Vernon Butler played collegiately at Louisiana Tech.
- Saints defensive tackle Taylor Stallworth played at South Carolina.
- Panthers running back Christian McCaffrey and Saints tackle Andrus Peat were college teammates at Stanford.
- Panthers wide receiver Mose Frazier and Saints cornerback Arthur Maulet were college teammates at Memphis.
- Saints linebacker Alex Anzalone and Panthers defensive end Bryan Cox, Jr. played together at Florida.
- Saints defensive tackle Tyeler Davison and Panthers linebacker Ben Jacobs played together at Fresno State.
- Saints tight end Benjamin Watson and Panthers linebacker Thomas Davis played together at Georgia.
- Saints center Will Clapp and Panthers cornerback Donte Jackson played together at LSU.
- Saints wide receiver Michael Thomas, cornerback Eli Apple, safety Vonn Bell, cornerback Marshon Lattimore and Panthers wide receiver Curtis Samuel all played together at Ohio State.
- Saints running back Alvin Kamara and Panthers safety Rashaan Gaulden played together at Tennessee.
- Saints running back Dwayne Washington and Panthers linebacker Shaq Thompson played together at Washington.



# ۯÅ€H£Š



#### Ron RIVERA

NFL: 22nd season

Panthers HC: 8th season

**Regular Season:** 70-56-1 (.555)

Postseason: 3-4 (.429)

Ron Rivera became the fourth coach in Carolina Panthers history on January 11, 2011.

In seven seasons, Rivera has guided the team to a Super Bowl appearance, an NFC Championship and three NFC South titles. The Panthers have advanced to the playoffs in four of the last five seasons, tied for the most in the NFC over that span. Rivera is a two-time (2013 and 2015) Associated Press NFL Coach of the Year award winner. In 2015, Rivera led the Panthers to the second Super Bowl appearance in team history following a franchise-best 15-1 record and their third consecutive NFC South championship. In the process, Carolina became the fourth team in the Super Bowl era to start a season 14-0. Carolina's 18-game regular season winning streak, beginning in 2014, was the longest in NFC history. In 2013, Rivera guided Carolina to its first playoff appearance since 2008 and in 2014, he led the Panthers to the team's first playoff win since 2005.

Before joining the Panthers in 2011, Rivera coached the San Diego Chargers (2007-10), Chicago Bears (2004-06, 1997-98) and Philadelphia Eagles (1999-03). In 2006, the Bears defense led the NFL with 44 takeaways, helping propel Chicago to an appearance in Super Bowl XLI.

Rivera is just the third Latino head coach in NFL history, joining Tom Flores with the Oakland Raiders (1979-87) and Seattle Seahawks (1992-94) and Tom Fears with the New Orleans Saints (1967-70).

A second-round draft choice in 1984 by Chicago, Rivera played nine seasons with the Bears. Primarily an outside linebacker, he was a member of the Super Bowl XX championship team in 1985.

An All-American at the University of California, Rivera finished his career as the school's all-time leader in sacks with 22 and tackles with 336.

Born January 7, 1962 in Fort Ord, Calif., he and his wife, Stephanie, have two children — Christopher and Courtney.

RIVERA COACHING HISTORY						
2011-	Carolina Panthers	Head Coach				
2008-10	San Diego Chargers	Defensive Coordinator				
2007-08	San Diego Chargers	Inside Linebackers				
2004-06	Chicago Bears	Defensive Coordinator				
1999-2003	Philadelphia Eagles	Linebackers				
1997-98	Chicago Bears	Defensive Quality Control				



#### Sean PAYTON

NFL: 22nd season Saints HC: 13th season

**Regular Season:** 118-73 (.618)

**Postseason:** 7-5 (.583)

Sean Payton was named the 14th head coach in Saints history on Jan. 18, 2006 and has led the team to six playoff appearances, four NFC South titles, two NFC Championship berths and the Super Bowl XLIV title.

Payton earned unanimous NFL Coach of the Year honors in his first season in 2006 and received the same honors from several outlets in 2009. Considered one of the NFL's brightest offensive minds, Payton has helped the Saints rank among the league's top 10 offenses each season since his arrival, including finishing first in the NFL six times including 2016 and putting up an NFL-record 7,474 net yards in 2011. Defensively, Saints ranked fourth in the league in 2010 and 2013.

Payton previously coached with the Dallas Cowboys (2003-05), New York Giants (1999-2002), and Philadelphia Eagles (1997-98).

Payton earned a degree in communications at Eastern Illinois, where he departed with a school-record 10,665 passing yards, then the third-highest total in NCAA Division I-AA history. A three-time All-American, Payton had brief playing stops with Chicago of the Arena League, the CFL's Ottawa Rough Riders and the Chicago Bears in 1987. Payton coached collegiately at San Diego State (1988-89, 1992-93), Indiana State (1990-91), Miami (Ohio) (1994-95) and Illinois (1996).

Born December 29, 1963 in San Mateo, Calif., and raised in Naperville, III. He has a daughter, Meghan, and a son, Connor.

	PAYTON COACHING	HISTORY
2006-	New Orleans Saints	Head Coach
2005	Dallas Cowboys	Assistant Head Coach/
		Passing Game Coordinator
2003-04	Dallas Cowboys	Assistant Head Coach/
		Quarterbacks
2000-02	New York Giants	Offensive Coordinator
1999	New York Giants	Quarterbacks
1997-98	Philadelphia Eagles	Quarterbacks
1996	Illinois	Quarterbacks
1994-95	Miami (Ohio)	Offensive Coordinator
1992-93	San Diego State	Running Backs/
		Quarterbacks
1990-91	Indiana State	Quarterbacks/Receivers
1988-89	San Diego State	Graduate Assistant

#### THE LAST TIME...

#### **GAME SUMMARY**

# New Orleans 12 - Carolina 9 Dec. 17, 2018 • Bank of America Stadium • Charlotte, NC

CHARLOTTE -- Despite holding leading the game through three quarters, the Panthers lost their sixth straight game, falling to the Saints 12-9 at Bank of America Stadium on Monday Night Football. With Carolina clinging to a 7-6 lead since halftime, the Saints seized control early in the fourth with a 16-yard rush from running back Alvin Kamara into the endzone. The Saints elected to go for two, but rookie cornerback Donte Jackson picked off quarterback Drew Brees and exploded into the Panthers endzone, cutting the score to 12-9. An offensive holding call and a sack on quarterback Cam Newton - New Orleans' fourth of the night - spoiled Carolina's drive, giving Brees and the Saints the ball back with 8:51 remaining. With 1:51 left, cornerback James Bradberry forced a fumble by Saints wide receiver Tommylee Lewis after his attempt to score on a four-yard rush. Carolina's offense gained possession with no timeouts, but couldn't score as time ran out. Following a low scoring first half, neither team could find their footing in the third quarter. A roughing the kicker penalty kept New Orleans' second drive alive, but the Panthers defense forced a three-and-out. The offense began chipping away from their own 15, gaining 35 yards, until DJ Moore fumbled after a 22-yard rush. New Orleans offense would take over on its 16 and, following a Carolina sack, benefitted from a defensive pass interference on secondand-18 to build steam near the end of the quarter to set up the finish. After uneventful drives for each team to start the game, the Panthers brought the heat on their second series. On third-and-10, a 17-yard Newton completion to wideout Curtis Samuel netted an extra 15 yards after Saints defensive end Marcus Davenport was called for roughing the passer. Three plays later, on fourth-and-2 from midfield, McCaffrey surprised the Saints - and Panthers fans - with a fake run before lofting a pass to tight end Chris Manhertz for a touchdown and a 7-0 lead. Manhertz was wide open at the Saints 37 and coasted in for his first career touchdown on McCaffrey's first pass as a pro. New Orleans quickly drove into Carolina territory following a 50-yard kickoff return by Kamara and a 22-yard Mark Ingram rush. The drive ended with points after kicker Wil Lutz nailed a 46-yarder near the end of the first quarter. A crucial tackle by linebacker Thomas Davis on third-and-6 would hold the marching Saints to another Lutz field goal to begin the second quarter. The teams traded empty possessions for much of the quarter before an eventful final two minutes. Brees looked to strike on a deep pass to tight end Dan Arnold, but a Davis deflection allowed Bradberry to earn his first interception of the season. With 18 seconds remaining, the Panthers found themselves on the New Orleans 13, but cornerback Eli Apple snatched a Newton pass intended for wideout Devin Funchess out of the air to give the Saints momentum heading into halftime.

RUSHING				ATT	YDS	AVG	LG	TD
C.McCaffrey				15	53	3.5	9	0
D.Moore				1	22	22.0	22	(
C.Newton				5	15	3.0	5	(
C.Samuel				2	8	4.0	6	(
Total				23	98	4.3	22	0
PASSING	ATT	CMP	YDS	SK/YD	TD	LG	IN	Rtg
C.Newton	29	16	131	4/32	0	22	1	52.5
C.McCaffrey	1	1	50	0/0	1	50	0	158.3
Total	30	17	181	4/32	1	50	1	71.7
PASS RECEIVING				REC	YDS	AVG	LG	II
C.McCaffrey				8	67	8.4	22	(
J.Wright				3 2	21	7.0	9	(
I.Thomas				2	14	7.0	8	(
D.Moore				2	12	6.0	7	(
C.Manhertz				1	50	50.0	50	
C.Samuel				1	17	17.0	17	(
Total				17	181	10.6	50	1

SCORING							
SCORE BY PERIODS	1	2	3	4	OT	TOTAL	
New Orleans Saints	3	3	0	6	0	12	
Carolina Panthers	7	0	0	2	0	9	

SCORING DRIVES							
<u>Team</u>	Qtr	Time	Play Description (Extra Point) (Drive Info)	NO	CAR		
Panthers	1	4:02	C.Manhertz 50 yd. pass from C.McCaffrey (C.Catanzaro kick) (7-90, 3	:24) 0	7		
Saints	1	2:16	W.Lutz 46 yd. Field Goal (5-23, 1:46)	3	7		
Saints	2	9:56	W.Lutz 24 yd. Field Goal (12-69, 5:50)	6	7		
Saints	4	12:12	A.Kamara 16 yd. run (11-84, 6:13)	12	7		
Panthers	4	12:12	D.Jackson defensive two point conversion	12	9		

TEAM STATIST	ics	
	SAINTS	PANTHERS
TOTAL FIRST DOWNS	21	13
THIRD DOWN EFFICIENCY	4-13-31%	7-15-47%
FOURTH DOWN EFFICIENCY	1-1-100%	1-2-50%
TOTAL NET YARDS	346	247
NET YARDS RUSHING	155	98
NET YARDS PASSING	191	149
PASS ATTEMPTS-COMPLETIONS-HAD INTERCEPTED	35-23-1	30-17-1
KICKOFFS NUMBER-IN END ZONE-TOUCHBACKS	4-4-3	2-2-1
PUNTS NUMBER AND AVERAGE	4-42.0	6-39.8
TOTAL RETURN YARDAGE (NOT INCLUDING KICKOFFS)	13	30
PENALTIES NUMBER AND YARDS	9-80	4-48
FUMBLES NUMBER AND LOST	1-1	1-1
TOUCHDOWNS	1	1
EXTRA POINTS MADE-ATTEMPTS	0-1	1-1
KICKING MADE-ATTEMPTS	0-0	1-1
PASSING MADE-ATTEMPTS	0-1	0-0
FIELD GOALS MADE-ATTEMPTS	2-2	0-0
RED ZONE EFFICIENCY	1-3-33%	0-1-0%
GOAL TO GO EFFICIENCY	0-0-0%	0-0-0%
TIME OF POSSESSION	35:09	24:51

	SAINTS INDIVIDUAL STATISTICS								
			ATT	YDS	AVG	LG	TD		
			14	67	4.8	16	1		
			12	63	5.3	22	0		
			1	17	17.0	17	0		
				6	3.0	5	0		
				4	4.0	4	0		
				-2	-1.0	-1	0		
			32	155	4.8	22	1		
ATT	CMP	YDS	SK/YD	TD	LG	IN	Rtg.		
35	23	203	2/12	0	28	1	69.1		
35	23	203	2/12	0	28	1	69.1		
			REC	YDS	AVG	LG	TD		
			7	49	7.0	12	0		
			7	36	5.1	11	0		
				40	20.0	21	0		
			2	24	12.0	14	0		
			2	15	7.5	9	0		
			2	11	5.5	9	0		
			1	28	28.0	28	0		
			23	203	8.8	28	Π		
	35	35 23	35 23 203	14 12 1 2 1 2 32 32  ATT CMP YDS SK/YD 35 23 203 2/12 35 23 203 2/12	14   67   12   63   1   17   2   6   6   1   4   2   -2   32   155	14   67   4.8   12   63   5.3   1   17   17.0   2   6   3.0   1   4   4.0   2   -2   -1.0   32   155   4.8       ATT	14		

Interceptions: 1 - E.Apple





# ñfć šøūth

The Saints have won the NFC South division for the second consecutive season.

#### THIS WEEK'S NFC SOUTH SCHEDULE

Sunday	Carolina at New Orleans	1:00 p.m.
Sunday	Atlanta at Tampa Bay	1:00 p.m.

#### **2018 NFC SOUTH STANDINGS**

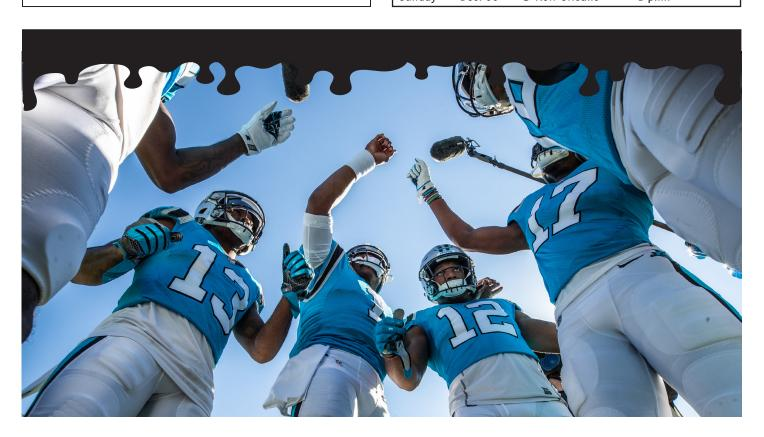
	W	L	T	PCT.	PF	PA
New Orleans	13	2	0	.867	490	320
Atlanta	6	9	0	.400	380	391
Carolina	6	9	0	.400	343	368
Tampa Bay	5	10	0	.333	364	430

#### dr1₽ ćēñträł

**Panthers.com** — For the most up-to-date information on the Carolina Panthers, please visit the team's official web site at www.panthers.com. Media information, including releases, flip cards, transcripts and media guide is available at www.panthers.com/news/media.

Credentialed media in the press box are encouraged to join the Panthers GameDay slack channel for immediate stats, notes and quotes. To join, email a request to will.bryan@panthers.nfl.com.

		TH£ Ñ£XT 1Ñ£	
	1		
PRESEASO	N (3-1)	-	
Thursday	Aug. 9	@ Buffalo	W, 28-23
Friday	Aug. 17	MIAMI	W, 27-20
Friday	Aug. 24	NEW ENGLAND	W, 25-14
Thursday	Aug. 30	@ Pittsburgh	L, 24-39
REGULAR S	SEASON (6-	9)	
Sunday	Sept. 9	-	W, 16-8
Sunday	Sept. 16	@ Atlanta	L, 24-31
Sunday	Sept. 23	CINCINNATI	W, 31-21
Sunday	Sept. 30	BYE	
Sunday	Oct. 7	NEW YORK GIANTS	W, 33-31
Sunday	Oct. 14	@ Washington	L, 17-23
Sunday	Oct. 21	•	W, 21-17
Sunday	Oct. 28	BALTIMORE	W, 36-21
Sunday	Nov. 4	TAMPA BAY	W, 42-28
Thursday	Nov. 4	@ Pittsburgh	t, 21-52
Sunday	Nov. 18	•	L, 19-20
Sunday	Nov. 25		L, 27-30
		<b>5</b>	_, 00
Sunday	Dec. 2	@ Tampa Bay	L, 17-24
Sunday	Dec. 9	@ Cleveland	L, 20-26
Monday	Dec. 17		L, 9-12
Sunday	Dec. 23		L, 10-24
Sunday	Dec. 30	@ New Orleans	1 p.m.







# 2018 ₩££KŁ¥ RÅÑK1ÑGŠ

Category	Week 1	Week 2	Week 3	Week 4	Week 5	Week 6	Week 7	Week 8	Week 9	Week 10	Week 11	Week 12	Week 13	Week 14	Week 15	Week 16	Week 17
Net Yards per game	28th	16th	15th	18th	19th	22nd	18th	19th	13th	18th	15th	13th	11th	9th	12th	11th	
Rushing Yards per game	6th	5th	1st	1st	1st	4th	4th	2nd	2nd	3rd	7th	3rd	2nd	2nd	3rd	4th	
Net Passing Yards per game	28th	20th	25th	25th	25th	26th	22nd	22nd	22nd	24th	22nd	21st	20th	15th	17th	17th	
Third Down Efficiency	18th	14th	13th	12th	20th	21st	17th	16th	14th	13th	12th	12th	12th	14th	13th	11th	
Points per game	25th	22nd	13th	16th	12th	17th	18th	12th	11th	9th	11th	10th	11th	11th	15th	17th	
Opp. Net Yards per game	3rd	13th	19th	14th	20th	14th	13th	13th	11th	15th	13th	14th	14th	17th	16th	17th	
Opp. Rushing Yards per game	10th	25th	17th	19th	8th	15th	9th	8th	8th	9th	8th	6th	6th	7th	7th	10th	
Opp. Net Passing Yards per game	3rd	7th	16th	13th	26th	15th	17th	17th	19th	22nd	21st	22nd	22nd	20th	21st	21st	
Opp. Third Down Efficiency	4th	14th	15th	16th	5th	9th	4th	7th	8th	20th	17th	21st	23rd	25th	19th	20th	
Sacks	2nd	8th	10th	21st	24th	22nd	18th	21st	18th	22nd	23rd	22nd	20th	23rd	25th	25th	
Opp. Points per game	3rd	8th	12th	8th	13th	10th	5th	11th	12th	23rd	20th	20th	21st	24th	21st	21st	

¥£Ă	RŁ¥	RĂÑ	K1Ñ	GŠ

		A									U													
ategory	1995	1996	1997	1998	1999	2000	2001	2002	2003	2004	2005	2006	2007	2008	2009	2010	2011	2012	2013	2014	2015	2016	2017	2018
Net Yards per game	26	23	26	20	6	20	30	31	16	13	22	24	29	10	19	32	7	12	26	16	11	19	19	11
Rushing Yards per game	20	15	15	28	20	29	29	25	7	28	19	24	14	3	3	13	3	9	11	7	2	10	4	4
Net Passing Yards per game	24	22	26	14	2	12	26	30	18	9	17	15	29	19	27	32	13	16	29	19	24	21	28	17
Third Down Efficiency	20	21	2	13	10	15	30	30	20	10	6	32	24	19	19	30	10	6	4	12	7	23	7	11
Points per game	25	7	27	12	4	21	29	30	15	13	8	27	26	7	21	32	5	18	18	19	1	15	12	17
Opp. Net Yards per game	7	10	15	30	26	27	31	2	8	20	3	7	16	18	8	18	28	10	2	10	6	21	7	17
Opp. Rushing Yards per game	10	8	22	26	24	26	31	8	11	17	4	11	18	20	22	23	25	14	2	16	4	6	3	10
Opp. Net Passing Yards per game	14	12	9	28	23	26	28	4	9	18	9	4	17	16	4	11	24	13	6	11	11	29	18	21
Opp. Third Down Efficiency	15	1	17	26	30	27	27	2	8	31	27	3	26	18	7	16	27	9	12	22	13	10	13	20
Sacks	14t	1	23	21t	23t	27t	28	2	8	24t	7	6t	31	9	22t	20t	24t	9t	1	12t	6	2	3	25
Opp. Points per game	8	2	13t	27	26	12	28	5	10	15t	5	8t	15	12	9	26	27	18	2	21	6	26	11	21

								¥	£ÅR	Ł¥ /	ÅV£	RÅG												
	J			S	K										Z									
Category	1995	1996	1997	1998	1999	2000	2001	2002	2003	2004	2005	2006	2007	2008	2009	2010	2011	2012	2013	2014	2015	2016	2017	2018
Net Yards per game	288.7	300.8	288.4	298.8	355.3	290.9	265.9	267.5	321.3	326.6	309.4	307.7	284.9	349.7	331.0	258.4	389.8	360.7	316.9	346.7	366.9	343.7	323.7	373.2
Rushing Yards per game	98.3	108.1	110.6	91.1	95.3	74.1	85.8	99.1	130.7	98.9	104.9	103.7	114.0	152.3	156.1	115.4	150.5	130.5	126.6	127.3	142.6	113.4	131.4	135.0
Net Passing Yards per game	190.4	192.7	177.8	207.6	260.1	216.1	180.1	168.4	190.6	227.7	204.4	204.0	170.9	197.4	174.9	143.1	239.3	230.2	190.2	219.4	224.3	230.3	192.3	238.2
Third Down Efficiency	38.1	37.2	44.0	37.0	38.3	39.4	30.6	28.6	35.6	40.3	42.2	31.1	36.2	39.3	37.3	30.4	40.5	43.1	43.8	41.9	42.4	37.2	41.9	41.3
Points per game	18.1	22.9	16.6	21.0	26.3	19.4	15.8	16.1	20.3	22.2	24.4	16.9	16.7	25.9	19.7	12.3	25.4	22.3	22.9	21.2	31.3	23.1	22.7	22.9
Opp. Net Yards per game	314.2	298.5	311.3	365.1	343.9	353.5	371.4	290.4	295.3	336.4	282.6	296.1	324.8	331.2	315.8	335.9	377.6	333.1	301.3	339.8	322.9	359.8	317.1	357.1
Opp. Rushing Yards per game	98.5	97.6	123.3	133.3	118.6	121.5	143.8	103.3	107.6	119.0	91.6	108.6	110.7	119.5	124.8	123.8	130.8	110.1	86.9	112.0	88.4	91.6	88.1	108.0
Opp. Net Passing Yards/game	215.7	200.9	187.9	231.8	225.3	232.0	227.6	187.1	187.7	217.4	191.1	187.5	214.1	211.7	191.0	212.1	246.8	223.0	214.3	227.8	234.5	268.2	229.1	249.1
Opp. Third Down Efficiency	40.8	32.4	36.9	41.7	41.6	43.3	41.6	32.9	34.7	46.0	40.7	31.5	42.5	39.7	35.5	38.0	42.8	36.1	35.8	42.4	37.9	37.9	37.9	39.9
Sacks	36	60	36	37	35	27	26	52	39	34	45	41	23	37	31	31	31	39	59	40	44	47	50	33
Opp. Points per game	20.3	13.6	19.6	25.8	23.8	19.4	25.6	18.9	19.0	21.2	16.2	19.1	21.7	20.6	19.3	25.5	26.8	22.7	15.1	23.4	19.3	25.1	20.4	24.5





#### miłēštøñē šäūćē

#### Cam Newton

- Newton (33,131) needs 390 total yards to pass Matt Ryan (33,520) for second-most combined yards (passing and rushing) through a quarter-back's first eight seasons.
- Newton (4,793) needs 136 rushing yards to pass Randall Cunningham (4,928) for second all-time in rushing yards by a quarterback.
- Newton (473) needs 27 rushing yards for his seventh season of 500 rushing and 3,000 passing yards, the most in NFL history.

#### Christian McCaffrey

- McCaffrey needs four receiving yards to join Alvin Kamara as the only two players with 1,500 career rushing yards and 1,500 career receiving yards in their first two NFL seasons.
- McCaffrey needs 75 scrimmage yards to become the 10th player in NFL history with 2,000 scrimmage yards in his first or second NFL season.
- McCaffrey (6) needs three receiving touchdowns to tie Marshall Faulk's NFL record (9) for receiving touchdowns by a running back.

#### DJ Moore

• Moore (13) needs two rush attempts to pass Ted Ginn (14) for the most rushes by a wide receiver in a single season.

• Moore (879) needs 130 scrimmage yards to break Kelvin Benjamin's franchise record (1,008) for most scrimmage yards by a rookie wide receiver.

#### Julius Peppers

- Peppers (158.5) needs two sacks to pass Kevin Greene (160.0) for the third-most sacks in NFL history since it became a statistic in 1982.
- Peppers (51) needs two forced fumbles to pass Robert Mathis (52) for most forced fumbles since 2000.
- Peppers (10) needs one fumble recovery to tie Thomas Davis (11) and Mike Minter (11) for the most career fumble recoveries in franchise history.

#### Luke Kuechly

• Kuechly (19) needs one tackle for loss to pass Charles Johnson (19) for the most in a season in the franchise.

#### Kawann Short

• Short (33.0) needs 2.0 sacks to pass Greg Hardy (34.0) for sixth all-time in franchise history.

#### Donte Jackson

• Jackson (4) needs two interceptions to tie Chris Gamble (6) for the most picks by a rookie in franchise history.

Passing			
Category	Name	Number	NFL Rank
Completion Pct.	Newton	67.9	10th
Rushing			
Category	Name	Number	NFL Rank
Yards	McCaffrey	1,080	4th
Average/rush	McCaffrey	5.02	9th
First Downs	McCaffrey	51	7th
Receiving			
Category	Name	Number	NFL Rank
Yards After Catch	McCaffrey	824	1st
Yards (by RB)	McCaffrey	845	1st
Yards (rookie)	Moore	707	2nd
Reception %	McCaffrey	86.2	2nd
Long	Moore	82	5th
Receptions	McCaffrey	106	t-5th
Miscellaneous Offen	se		
Category	Name	Number	NFL Rank
Scrimmage Yards	McCaffrey	1,925	2nd
Total Touchdowns	McCaffrey	13	t-7th
Defense (press box	stats)		
Category	Name	Number	NFL Rank
Tackles for Loss	Kuechly	19	t-3rd
Total Tackles	Kuechly	130	3rd
Fumble Recoveries	Davis	2	t-5th
Interceptions	Jackson	4	t-6th

#### rēćørd wätćh FRANCHISE SEASON RECORDS IN PLAY **Passing Category** Current Held By *Name* Record Completion Pct. Newton 68.8 63.0 Beuerlein (1998) Completions Newton 320 343 Beuerlein (1999) Rating Newton 94.2 99.4 Newton (2015) Rushing Category Name Current Record Held By Attempts (by WR) Moore 13 14 Ginn (2016) Yards (by WR) Moore 172 98 Ginn (2016) - broken four others - broken Touchdown (by WR) Samuel 2 1 five others - broken First Down (by WR) Moore 7 4 Receiving **Category** Name Current Record McCaffrey (2017) - broken Yards (by RB) McCaffrey 845 651 Receptions (by RB) McCaffrey 106 80 McCaffrey (2017) - broken Receptions McCaffrey 106 103 Smith (2005) - broken Touchdowns (by RB) McCaffrey 6 5 McCaffrey (2017) - broken First Downs (by RB) McCaffrey 40 36 McCaffrey (2017) - broken Miscellaneous Offense Record <u>Category</u> <u>Name</u> <u>Current</u> <u>Held By</u> Scrimmage Yards McCaffrey 1,925 Williams (2008) - broken 1,636 Defense (press box stats) **Category** Record *Name* **Current** Tackles for Loss Kuechly 19 19 C. Johnson (2011) - tied





## 2ñd-møšt p1ćkš

Since 2015, the Panthers defense has recorded 63 interceptions, the second-most in the NFL.

#### NFL TEAM LEADERS, INTERCEPTIONS, 2015-18

TeamINTsKansas City69Carolina63New York Giants61

Over that same stretch, the Panthers have totaled 109 takeaways, second-most in the NFL since 2015.

#### NFL TEAM LEADERS, TOTAL TAKEAWAYS, 2015-18

TeamTakeawaysKansas City111Carolina109Philadelphia99

Since 2011 with Rivera, the Panthers have gone 52-6-1 when winning the turnover battle.



# YøÜTH

Of the 14 players drafted in the last two seasons, eight players (McCaffrey, Samuel, Moton, Armah, Moore, Jackson, Gaulden and Thomas) have seen playing time on offense and defense this season.

This season, the Panthers first- and second-year players have totaled 3,596 total scrimmage yards and 24 of Carolina's 41 total touchdowns.

Carolina ranks third in the NFL in scrimmage yards and tied for second in offensive touchdowns by first- and second-year players.

# FRÅZΣR & ₽Ø₽Š

Panthers defensive end Julius Peppers is the longest tenured defensive player currently active in the NFL. He is followed by teammate Mike Adams who is the third-longest on defense in terms of career games played.

With ages of 38 and 37, the two players rank first and second, respectively, as the oldest two defensive players still active.

#### ALL-TIME GAMES PLAYED - DEFENSE. ACTIVE

Player, Team	Games	Seasons
Julius Peppers, Car.	<i>265</i>	17
Terrell Suggs, Balt.	228	16
Mike Adams, Car.	221	15

This season, Peppers has four sacks and two forced fumbles, while Adams has three interceptions.

The Panthers have three of the top seven active tacklers in the NFL on the field every game. Thomas Davis, Luke Kuechly and Mike Adams all rank in the top seven.

#### NFL TACKLE LEADERS / ACTIVE (press box stats)

,
Tackles
1,219
1,073
1,032
948
900
874
866



#### šäćk łūñćh

Julius Peppers, Mario Addison, Kawann Short and Thomas Davis all rank in the top eight of the Panthers all-time sack leaders.

#### PANTHERS CARFER SACK LEADERS

I ANTIHERO CAREER CAC	IL ELADEILO	
Player	Sacks	Seasons
Julius Peppers	96.0	<i>2002-09; 2017-18</i>
Charles Johnson	67.5	2007-17
Mike Rucker	55.5	1999-2007
Mario Addison	44.5	2012-18
Kevin Greene	41.5	1996, 1998-99
Greg Hardy	34.0	2010-14
Kawann Short	32.5	2013-18
Thomas Davis	28.0	2005-18





# RÜÑÑ1ÑG før ¥£ÅRŠ

Since 2011, the year Carolina drafted Cam Newton, the Panthers rank third in the NFL in rushing yards with 16,781. Carolina also ranks second in rushing touchdowns since 2011 with 136.

Carolina has boasted a top-10 rushing offense in six of the last seven seasons with Newton and head coach Ron Rivera. Under Rivera, the Panthers have gone 63-36 when rushing for over 100 yards in a game.

#### NFL TEAM RUSHING YARDS LEADERS, 2011-18

MI E TEAM ROOMING TARDO EEADERO, 2011 10								
Team	<b>Rushing Yards</b>							
Seattle	17,151							
Buffalo	16,824							
Carolina	16,781							
San Francisco	15,912							
NFL TEAM RUSHING TOUCHDOWNS LEADERS	S, 2011-18							
Team	Rushing TDs							
New England	142							
Carolina	<i>136</i>							
New Orleans	133							
Minnesota	120							

# tøp 2 ÎÑ ÑFŁ

In Weeks 3-5, the Panthers were at the top of the NFL rushing charts and currently rank second at 135.0 yards per game.

Since 2011, the Panthers have ranked number one in rushing in seven different weeks, and the team has finished in the top 10 in rushing in all but one season under Rivera when they finished 11th in 2013.

This season, the Panthers rank:

- --4th in rushing yards per game (135.0)
- --1st in rushing yards per carry (5.34)
- --2nd in rushes over 10 yards (66)
- --t-7th in rushing touchdowns (15)

The franchise record for rushing yards per attempt is 5.41, set in 2011.



#### rēvēršē 1t

Under offensive coordinator Norv Turner, the Panthers have become very versatile with rushing and receiving threats in unconventional places.

Carolina leads the NFL in rushing by non-running backs with 814 yards and six touchdowns. DJ Moore (172) has the second-most rushing yards of any wide receiver and Curtis Samuel (2) has the most rushing touchdowns of any wide receiver. Cam Newton (488) has the third-most most rushing yards of any quarterback.

#### NFL / RUSHING YARDS: QB, WR, TE / 2018

Team	Rush Att	Rush Yds	Rush TDs
Carolina	129	814	6
Baltimore	171	762	3
Buffalo	108	652	9

Carolina's Christian McCaffrey leads all running backs in receiving yards (845) and receptions (106).



# **1**

#### TEAM NOTES



#### G 2 X

The Carolina Panthers have had a productive defensive line over the last seven seasons. Since 2012, no group of defensive linemen produced more sacks than Carolina's 240.5.

#### NFL TEAM LEADERS / SACKS BY DEFENSIVE LINEMEN / 2012-18

Team	Sacks
Carolina	<i>240.5</i>
Minnesota	231.0
Los Angeles Rams	226.0
Cincinnati	211.0

The defensive line's 240.5 sacks are part of an NFL-leading 313 total sacks by Carolina from 2012-18.

#### NFL TEAM LEADERS / SACKS / 2012-18

Team	Sacks
Carolina	313
Denver	303
Los Angeles Rams	303
Green Bay	295

The defensive line has also been productive at stopping the run. Carolina's run defense has ranked in the top six in the NFL in four of the past seven years.

#### CAROLINA'S RUN DEFENSE RANKINGS / 2012-18

	Yards/Game
Season	Allowed (NFL Rank)
2012	110.1 (14th)
2013	86.9 (2nd)
2014	112.0 (16th)
2015	88.4 (4th)
2016	91.6 (6th)
2017	88.1 (4th)
2018	108.0 (10th)
Total	97.8 (1st)

Carolina has allowed just 97.8 rushing yards per game in the past seven seasons, best in the NFL.

The Panthers defensive line has earned a number of honors since 2012.

#### PANTHERS DEFENSIVE LINE POSTSEASON HONORS

2013

Greg Hardy: AP All-Pro 2nd Team; Pro Bowl; Sporting News All-Pro

Star Lotulelei: PFWA All-Rookie Kawann Short: PFWA All-Rookie

2014

Kony Ealy: PFWA All-Rookie

201

Kawann Short: AP All-Pro Second-Team; Pro Bowl

Since 2013, a Panthers defensive lineman has earned NFC Defensive Player of the Week honors six times. Hardy was recognized twice in 2013 (Week 3 and Week 17). Short and Lotulelei are the only defensive tackles in Panthers history to earn NFC Defensive Player of the Week honors as Short was recognized in Week 6 of 2015 and Lotulelei received recognition in Week 8 of 2016. Peppers won Defensive Player of the Week honors in Week 4 of 2017. Efe Obada won Defensive Player of the Week honors in Week 3 of 2018.

#### PANTHERS DEFENSIVE LINE IN-SEASON AWARDS / 2013-18

#### **NFC Defensive Players of the Week**

2013

**Greg Hardy:** Week 3; Week 17

2015

Kawann Short: Week 6

2016

Star Lotulelei: Week 8

2017

Julius Peppers: Week 4

2018

Efe Obada: Week 3

#### **NFC Defensive Players of the Month**

2015

Kawann Short: October; December





The Panthers have several players that maintain long streaks in terms of consecutive games played and consecutive starts.

#### **CONSECUTIVE GAMES PLAYED, ALL POSITION PLAYERS (active)**

Player Consecutive Games Played

Philip Rivers, LAC 208 *Julius Peppers, Car.* 175

#### **CONSECUTIVE GAMES PLAYED, DEFENSIVE ENDS (active)**

Player Consecutive Games Played

Julius Peppers, Car. 175 Cameron Jordan, N.O. 127

#### **CONSECUTIVE GAMES STARTED, RUNNING BACKS (active)**

Player Consecutive Games Started

Frank Gore, Mia. 123 *Christian McCaffrey, Car. 19* 

# ñø ƊRÅFT ñø MÅTT£R

The Panthers have 19 undrafted players on this week's active roster. Of the 18, nine have started games on offense or defense, while four have earned Pro Bowl accolades at some point in their career.

#### **UNDRAFTED PLAYERS ON ROSTER**

Name	Career GP/GS
S Mike Adams	221/148
DE Mario Addison	110/35
QB Kyle Allen	1/0
RB Travaris Cadet	72/2
K Chandler Catanzaro	76/0
T Chris Clark	120/65
DE Bryan Cox, Jr.	17/0
K Graham Gano	134/0
G Taylor Hearn	3/0
QB Taylor Heinicke	7/1
DE Wes Horton	76/37
LB Ben Jacobs	72/0
LS J.J. Jansen	159/0
C Tyler Larsen	37/17
DT Kyle Love	99/29
TE Chris Manhertz	38/8
DE Efe Obada	10/0
P Michael Palardy	38/0
G Greg Van Roten	35/15

### møšt prø bø₩łērš

The Carolina Panthers lead the NFL with the most Pro Bowlers on the team's roster with 14. In 2015, Carolina led the NFL with 10 Pro Bowl selections, setting a franchise record.

#### PRO BOWLERS ON ROSTER

Team	Pro Bowlers
Carolina	14
Philadelphia	13
Atlanta	12
Los Angeles Rams	12
Oakland	12

#### **PANTHERS PRO BOWLERS**

Name	Number of Selections
Julius Peppers	9 (5-Car, 3-Chi, 1-GB)
Luke Kuechly	5
Ryan Kalil	5
Thomas Davis	3
Cam Newton	3
Greg Olsen*	3
Trai Turner	3
Mike Adams	2 (2-Ind)
Dontari Poe	2 (2-K.C.)
Graham Gano	1
Kawann Short	1
J.J. Jansen	1
Eric Reid	1 (1-SF)
Matt Kalil*	1 (1-Min)
*_ID	







## ƊÜÅŁ-THR£ÅT

In his eighth season, Cam Newton passed Brett Favre and needs seven total touchdowns to pass Dan Marino for second all-time through his first eight seasons. He has 28 touchdowns in 2018.

#### MOST TOTAL TOUCHDOWNS / FIRST 8 SEASONS

	Total	Pass	Rush
Player	TD	TD	TD
Peyton Manning	253	244	9
Dan Marino	246	241	5
Cam Newton	240	182	58
Brett Favre	224	213	11

Newton is the only player to lead a current NFL franchise in both career touchdown passes (182) and career rushing touchdowns (58). Newton is the first quarterback in NFL history with at least 50 rushing touchdowns in a career.

Newton has 39 career games with both a passing and rushing touchdown, the most in NFL history. He also has three regular season games and one postseason game with at least two rushing touchdowns and two passing touchdowns. His three regular season games rank second in NFL history.



#### **MOST COMBINED YARDS RUSH & PASS / FIRST 8 SEASONS**

	iotai	Pass	KUSN
Player	Yards	Yards	Yards
Peyton Manning	33,854	33,189	665
Matt Ryan	33,520	32,757	763
Cam Newton	<i>33,277</i>	<i>28,469</i>	4,808



Newton is one of just two players in NFL history, along with Peyton Manning of the Indianapolis Colts (1998-2004), to have at least 3,000 passing yards in each of their first eight seasons.

He has recorded six seasons of at least 3,000 passing yards and 500 rushing yards, the most in NFL history. He needs 12 rushing yards for seven seasons.

#### 3rd äłł-ţi<del>m</del>ē

Cam Newton has continued to move up the all-time ranks for total rushing yardage among all-time quarterbacks. Newton ranks third all-time in rush yards by a quarterback in NFL history.

Newton had more rushing yards than Michael Vick (3,954) through Vick's first seven seasons of his career. Newton needs 121 rushing yards to pass Randall Cunningham for second all-time.

#### RUSH YARDS BY A QB / NFL / ALL-TIME

Player	Yards	Years
Michael Vick	6,109	2001-06, 2009-15
Randall Cunningham	4,928	1985-01
Cam Newton	4,808	2011-pres
Steve Young	4,239	1985-99

In Week 5 against the Giants, Newton passed Cunningham's 4,482 rushing yards with the Eagles, becoming the NFL's all-time leader for quarterback rushing yards with a single franchise.



### 3rd 1ñ fräñćhΚē



Newton is the only quarterback in NFL history to rank in the top three in a franchise in rushing yards. While Newton is third in yards among Stewart and Williams, he leads them in rushing touchdowns, rushing average and trails Jonathan Stewart by 12 rushing first downs for first all-time.

#### CAROLINA PANTHERS ALL-TIME RUSHING LEADERS

Player	Yards	Avg.	Long	TDs	1st Downs
Jonathan Stewart, 2008-2017	7,318	4.31	69	51	368
DeAngelo Williams, 2006-14	6,846	4.78	77	46	290
Cam Newton, 2011-present	4,808	<i>5.18</i>	<i>72</i>	<i>58</i>	359

# ÅŁŁ-TÎM£ ₽ÅŠŠ£R

In his eighth season, quarterback Cam Newton is the Panthers' all-time record holder in passing yards (28,469), passing touchdowns (182), pass attempts (3,891), pass completions (2,321), 300-yard passing games (19) and QB wins (68).

#### PANTHERS CAREER LEADERS. PASSING YARDS

Player	Yards	Att	Cmp	TD
Cam Newton, 2011-pres	<i>28,469</i>	<i>3,891</i>	<i>2,321</i>	182
Jake Delhomme, 2003-09	19,258	2,669	1,580	120
Steve Beuerlein, 1996-2000	12,690	1,723	1,041	86





# RÜŠH ŠÅÜ€£

Quarterback Cam Newton's 58 rushing touchdowns are the second-most among active players in the NFL since his rookie season in 2011.

#### NFL LEADERS, ACTIVE, RUSHING TOUCHDOWNS, 2011-18

Player	TDs
Marshawn Lynch, Oak.	61
Cam Newton, Car.	<i>58</i>
LeSean McCoy, Buf.	57
Adrian Peterson, Was.	54

Newton scored a team-leading 14 rushing touchdowns in 2011, the most-ever by a quarterback in NFL history, surpassing the previous mark of 12 by Steve Grogan in 1976. He long surpassed the NFL record for most rushing touchdowns by a quarterback, previously held by Steve Young.

#### NFL QUARTERBACKS LEADERS SINCE 1970, RUSHING TD

Player	TDs
Cam Newton, 2011-present	<i>58</i>
Steve Young, 1985-99	43
Kordell Stewart, 1995-2005	38

Newton's total 359 rushing first downs are now the all-time NFL record for most rushing first downs by a quarterback, passing Michael Vick's 343. He has the fifth-most rushing first downs since 2011 and his rushing first down percentage in that stretch leads the NFL.

#### NFL LEADERS / RUSHING 1ST DOWN PCT / 2011-18

Player	1st Pct.	1st	Att
Cam Newton, Car.	38.6	359	929
Russell Wilson, Sea.	32.9	209	635
Alex Smith, Was.	28.8	127	441

Newton has the most rushing touchdowns in Panthers franchise history with 58. He is also tied with Jonathan Stewart for second in franchise history in total touchdowns.

#### CAROLINA PANTHERS ALL-TIME RUSHING TOUCHDOWN LEADERS

Player	Rush TD
Cam Newton, 2011-present	<i>58</i>
Jonathan Stewart, 2008-17	51
DeAngelo Williams, 2006-14	46
Stephen Davis, 2003-05	20

#### MOST TOTAL TOUCHDOWNS / PANTHERS HISTORY

	Total	Rush	Rec	Ret
Team	TD	TD	TD	TD
Steve Smith Sr., 2001-13	75	2	67	6
Cam Newton, 2011-pres	<i>58</i>	<i>58</i>	0	0
Jonathan Stewart, 2008-17	58	51	7	0
DeAngelo Williams, 2006-14	53	46	7	0

# Backup quarterbacks Taylor Heinicke and Kyle Allen played in relief of

HEINICKE/ALLEN

Backup quarterbacks Taylor Heinicke and Kyle Allen played in relief of Cam Newton against Atlanta as Newton was inactive with a shoulder injury.

Heinicke completed 33 passes for 274 yards and one touchdown in his first career start. His pass attempts (53) and completions (33), marked the third-most in a game in franchise history by one player.

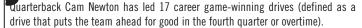
Allen came in for nine snaps in his first career appearance as Heinicke briefly left the game with an elbow injury. Allen went 4-of-4 for 38 yards in relief of Heinicke.

In the 2018 preseason, Heinicke went 24-of-36 for 323 yards and 2 touchdowns. Allen was 25-of-38 for 250 yards and one touchdown. Both players were undrafted out of college with Heinicke playing at Old Dominion and Allen at Houston.





## GÅm£-₩ÎÑÑÎÑG ƊŖÎŨ£Š



Newton's three game-winning drives in 2017 were the third-most in a season in his career and tied for seventh-most in the NFL in 2017.

Jake Delhomme owns the franchise record with 21 game-winning drives.

#### CAM NEWTON, GAME-WINNING DRIVES

#### vs. Jacksonville (9/25/11)

Directed the Panthers 55 yards on five plays in 2:24...Completed all three pass attempts for 47 yards and scrambled once for seven yards, capped by a 16-yard touchdown pass to tight end Greg Olsen.

#### at Philadelphia (11/26/12)

Guided the Panthers 40 yards on seven plays in 3:36 to set up a 23-yard field goal by Graham Gano...Completed two-of-three passes for 31 yards and picked up seven yards rushing on two carries.

#### at San Francisco (11/10/13)

Led the Panthers nine yards on seven plays in 3:30 to set up a 53-yard field goal by Graham Gano.

#### vs. New England (11/18/13)

Directed the Panthers 83 yards on 13 plays in 5:33...Completed 5-of-8 pass attempts for 57 yards and rushed once for 15 yards, capped by a 25-yard touchdown pass to wide receiver Ted Ginn, Jr.

#### at Miami (11/24/13)

Led the Panthers 80 yards on 12 plays in 3:30...Completed 5-of-7 passes for 34 yards and rushed three times for 16 yards...Converted key fourth-down attempt from Carolina's 20-yard line with pass to Steve Smith...Capped drive with one-yard touchdown pass to tight end Greg Olsen.

#### vs. New Orleans (12/22/13)

Directed the Panthers 65 yards on five plays in 32 seconds...Completed 3-of-5 passes (including a spike) for 65 yards, including a 14-yard touchdown pass to wide receiver Domenik Hixon.

#### vs. Chicago (10/5/14)

After a fumble by Chicago, directed the Panthers 23 yards on six plays in 2:00... Completed 2-of-3 passes for 17 yards, including a six-yard touchdown pass to tight end Greg Olsen.

#### vs. Cleveland (12/28/14)

Led the Panthers 66 yards on seven plays in 2:52...Completed 3-of-4 passes for 44 yards and rushed twice for 19 yards, capped by a nine-yard touchdown pass to running back Jonathan Stewart.

#### at Seattle (10/18/15)

Led the Panthers 80 yards on eight plays in 1:48...Completed 6-of-7 passes (including a spike) for 89 yards, capped by a 26-yard touchdown pass to tight end Greg Olsen.

#### vs. Indianapolis (11/3/15)

Led the Panthers five yards on four plays in 1:40 to set up a 52-yard field goal by Graham Gano in overtime.

#### at New Orleans (12/6/15)

Led the Panthers 75 yards on 11 plays in 4:16...Completed 5-of-8 passes for 63 yards...Added three rushes for 7 yards...Capped the drive with a 15-yard touchdown pass to Jerricho Cotchery.

#### at New York Giants (12/20/15)

Led the Panthers 49 yards on eight plays in 1:46 to set up a 43-yard field goal from Graham Gano as time expired...Completed 3-of-5 passes (including a spike) for 37 yards...Added two rushes for 12 yards.

#### at New England (10/1/17)

Led the Panthers 46 yards on 10 plays to set up a 48-yard field goal from Graham Gano as time expired to break a tie...Completed 1-of-3 passes for five yards, converting a third down...Rushed for 11 yards on three carries.

#### vs. Minnesota (12/10/17)

Led the Panthers 75 yards on five plays to set up a one-yard touchdown run from Jonathan Stewart to break a tie with 1:50 remaining...Keyed the drive with a 62-yard run to the Vikings eight-yard line.

#### vs. Tampa Bay (12/24/17)

Led the Panthers 59 yards on 10 plays, capped by a three-yard touchdown run by Newton...Completed 4-of-7 passes for 52 yards, while also running for five yards including the go-ahead touchdown with 39 seconds remaining.

#### vs. New York Giants (10/8/18)

Led the Panthers 30 yards on eight plays to set up a game-winning 63-yard goal with one second left on the clock...Completed 2-of-6 passes for 29 yards, including a spike.

#### at Philadelphia Eagles (10/22/18)

Led the Panthers 69 yards on 10 plays to set up a game-winning one-yard touch-down pass to Greg Olsen with 1:22 remaining...Completed 4-of-9 passes for 66 yards, including a 35-yard catch and run to Torrey Smith to convert a fourth and 10.





# €-MÅ€ ŖÜÑŠ

Running back Christian McCaffrey ran for 184 yards in Week 3, the fourth-highest rushing output in franchise history. McCaffrey became the fifth different player in franchise history to run for 1,000 rushing yards after a 101-yard performance against Atlanta in Week 16.

McCaffrey ranks fourth in the NFL in rushing yards and ninth in rushing average (5.02 yards per carry).

He became just the third player in NFL history to record at least 1,000 rushing yards and 100 receptions. With 845 receiving yards, he has the sixth-most receiving yards for a 1,000-yard rusher in NFL history.



#### PANTHER LEADERS / SINGLE-SEASON RUSHING YARDS / ALL-TIME

Player	Rush Att	Rush Yds	<b>Rush TDs</b>
DeAngelo Williams, 2008	273	1,515	18
Stephen Davis, 2003	318	1,444	8
Jonathan Stewart, 2009	221	1,133	10
Anthony Johnson, 1996	300	1,120	6
DeAngelo Williams, 2009	216	1,117	7
Christian McCaffrey, 2018	215	1,080	7



# **€-MÅ€ €ÅT€H£Š**

McCaffrey has put together one of the best receiving seasons by a running back in NFL history.

He currently leads all NFL running backs with 106 receptions for 845 receiving yards and six receiving touchdowns.

Last week, he broke the NFL single-season record for most receptions by a running back and the franchise record for most receptions by a Panthers player in one season regardless of position.

He also now owns the franchise record for most career receptions by a running back, tallying 186 receptions in just two seasons.

In Week 2 of 2018 at Atlanta, McCaffrey tied Steve Smith's franchise record for most receptions in a game with 14.

In Week 12 vs. Seattle, he became the first player in franchise history with 100+ rushing yards and 100+ receiving yards in the same game. In that game, he raised his single-game franchise record for receiving yards by a running back to 112. One week later, he became the first player in NFL history with five straight games of at least 50+ rushing yards and 50+ receiving yards.

Against New Orleans on Monday Night Football, McCaffrey threw a 50-yard touchdown pass while running for 53 yards and gaining 67 yards receiving. He became just the second player in the modern era with 50 yards passing, 50 rushing and 50 receiving in one game, joining Walter Payton from 1985.

McCaffrey now has a franchise record 1,925 scrimmage yards, ranking second in the NFL. He could become just the 10th player in NFL history with 2,000 scrimmage yards in his first or second season.

McCaffrey has 3,011 career scrimmage yards on 1,515 rushing yards and 1,496 receiving yards. He needs four receiving yards to join Alvin Kamara as the only two players in NFL history with at least 1,500 rushing and 1,500 receiving yards in the first two seasons.

McCaffrey's 3,011 career scrimmage yards are the most by any Panther in their first two seasons and ranked 23rd in the NFL among all first- and second-year players all-time.





# €ūrt€ø Ŗ£TÜRÑŠ

2017 second-round draft pick Curtis Samuel saw his first action of 2018 in Week 5 against the Giants after he missed time with a medical illness. Samuel now has six total touchdowns with 381 receiving yards and 84 rushing yards.

On his first touch of the season, Samuel caught a screen and broke several tackles to go 25 yards for his first career touchdown.

In Carolina's fourth quarter comeback at Philadelphia, Samuel scored his first rushing touchdown on a 14-yard end around.

Samuel then scored a rushing and receiving touchdown against Tampa Bay in Week 9, becoming the first Panthers wide receiver to do both in the same game since Keyshawn Johnson in 2006.



# fūñćh wäÿ ūp

Devin Funchess ranks eighth all-time in career receiving yards as a Panther in his fourth season, just recently passing Ted Ginn, Jr. He has 2,233 yards on 161 catches with 21 receiving touchdowns.

He needs 153 receiving yards to pass Brandon LaFell for seventh place all-time in franchise history.

Funchess now ranks 10th in receptions and fifth in receiving touchdowns.

# D£ÑÑΊTØÑ wøñţ štøp

DJ Moore made the most of his first reception as a Panther in Week 2 at Atlanta. He took a 17-yard pass and then went another 34 yards after the catch for a 51-yard touchdown in the fourth quarter. At Detroit in Week 11, Moore had an 82-yard reception as part of a 157-yard receiving day, the most by a Panthers rookie wide receiver in franchise history.

Moore has the most scrimmage yards (879) and second-most receiving yards (707) by any rookie wide receiver in the NFL this season. He has the second-most scrimmage yards by any rookie wide receiver in franchise history (Kelvin Benjamin, 1,008 - 2014).

Moore also leads all wide receivers with 172 rushing yards and has 5.2 yards after contact per rush, the most of any player with 10 or more runs.

# mr. 3rd døwñ

Jarius Wright has made 41 receptions for 427 yards and one touchdown for the Panthers in 2018. Of his 41 catches, 14 have come on third or fourth down which have converted 10 first downs.

Wright's 10 receiving first down conversions on 3rd/4th down are second only to McCaffrey on the Panthers.

## thø<del>m</del>äš t1<del>m</del>ē

After veteran tight end Greg Olsen reinjured his foot at Tampa Bay in Week 13, Ian Thomas replaced him to make an immediate impact. In three quarters, he tallied five catches for 46 yards.

One week later, Thomas made nine catches for 77 yards at Cleveland. It marked the most receiving yards for a Panthers rookie tight end in a game in franchise history. He was one reception shy of tying the franchise record for catches by a tight end at 10.

Thomas now has 31 receptions for 272 receiving yards and one touchdown in 2018, the most by any rookie tight end in franchise history.





# KÜ£€HŁ¥ ţhē ߣŠT

Since entering the NFL in 2012, press box crews have credited linebacker Luke Kuechly with 942 tackles, the most in the NFL over that stretch.

#### NFL TACKLE LEADERS / SINCE 2012 (Press Box Stats)

Player	Tot	Sol	Ast
Luke Kuechly, Car.	948	<i>584</i>	<i>340</i>
Bobby Wagner, Sea.	900	495	353
Lavonte David, T.B.	874	549	240

Kuechly ranks fourth in career tackles among all currently active players in the NFL.

Kuechly has the most tackles (press box) over any player's first seven seasons played. His 9.4 tackles per game (press box) rank as the second-highest average (Zach Thomas - 9.8) in NFL history (min. 50 games played).



After film review, Panthers' coaches have credited Kuechly with 1,085 career tackles, second-most in team history. He recently joined Thomas Davis as the only two players in franchise history with 1,000 career tackles (coaches film).

He is the only player in franchise history with more than 100 tackles in each of his first seven seasons as a Panther, including a team-record 205 stops as a rookie in 2012.

# ţhē MÅ¥ØR R£TÜRÑŠ

Thomas Davis is the Panthers all-time leading tackler with 1,253 stops according to coaches film.

According to press box stats, Davis has 1,073 tackles, ranking 22nd all-time among all players in NFL history (just two shy of Ronde Barber for 21st) and second among active players. Davis has played in 175 career games, 13th among all active NFL defensive players.

#### PANTHERS CAREER LEADERS, TACKLES (coaches film - not updated)

Player	Tackles	Seasons
Thomas Davis	<i>1,253</i>	2005-pres
Luke Kuechly	1,085	2012-pres
Mike Minter	953	1997-2006
Ion Reason	701	2007-13

# ߣTT£Ŗ̄ ţhäñ äłł ţhē R£ŠT

Since entering the league in 2012, Luke Kuechly has tallied 16 interceptions, the most among NFL linebackers during that time.

Teammate Thomas Davis ranks behind only Kuechly during that time with 10.

#### NFL LEADERS, LINEBACKERS, INTERCEPTIONS, 2012-18

Team	INTS
Luke Kuechly, Car.	16
Thomas Davis, Car.	10
Lavonte David, T.B.	10
Kiko Alonso, Mia.	10

Since 2012, Kuechly also has the lead in total takeaways (24) among linebackers, tallying 16 interceptions and eight opponent fumble recoveries. Thomas Davis is tied for third among linebackers with 18. Over that same range, Davis also has 10 forced fumbles, tying for 10th among linebackers.

#### NFL LEADERS, LINEBACKERS, TOTAL TAKEAWAYS, 2012-18

Team	Total Takeaways
Luke Kuechly, Car.	24
Lavonte David, T.B.	22
Thomas Davis, Car.	18
Craig Robertson, N.O.	18
Kiko Alonso, Mia.	17





## ₽£₽ €ŁØŠÎÑG ÎÑ

Julius Peppers currently ranks fourth all-time in NFL history with 158.5 career sacks, trailing Kevin Greene by 1.5 sacks. He is Carolina's all-time leader in sacks with 96.0 of his career sacks coming as a Panther.

Peppers has at least seven sacks in 15 of his 16 NFL seasons (he has four in 2018).

He has the most sacks of any active NFL player, and he is the only player in NFL history with 150 sacks and 10 or more interceptions.

Three of the top four sack artists in NFL history played for the Panthers at some point.

#### **NFL CAREER SACK LEADERS**

Player	Sacks	Seasons
Bruce Smith	200.0	1985-2003
Reggie White	198.0	1985-2000
Kevin Greene	160.0	1986-99
Julius Penners	158.5	2002-present









Three of the top four sack artists in NFL history played for the Panthers at one point in their career.

# ₽£₽₽£RÎÑG ţhē 9ß

Julius Peppers had three pass deflections against Tampa Bay in Week 9, tying Carlos Dunlap for the most by a defensive end in a single game this year.

For his career, Peppers has been credited with 81 career pass deflections.

Since that stat has been tracked since 2000, Peppers is second among all defensive linemen, trailing Jason Taylor's 83 career pass deflections

Peppers has 49 pass deflections as a Panther, which is tied for fifth in franchise history among all positions.

# FŖĀZΣR FØR€£Š FÜMߣ£Š

Julius Peppers is Carolina's all-time leader in forced fumbles (33), and has two in the last two games in 2018. In his career, he has 51 forced fumbles, good for second in the NFL since 2000. Peppers needs two forced fumbles to pass Robert Mathis (52) for most forced fumbles since 2000.

#### NFL LEADERS, FORCED FUMBLES, SINCE 2000

Player	FF	Seasons
Robert Mathis	52	2003-16
Julius Peppers	<i>51</i>	2002-pres
John Abraham	48	2000-14
Dwight Freeney	47	2002-17

#### PANTHERS CAREER LEADERS, FORCED FUMBLES

Player	FF	Seasons
Julius Peppers	33	2002-09; 2017-pres.
Charles Johnson	20	2007-17
Thomas Davis	16	2005-pres.
Mike Minter	16	1997-2006
Mike Rucker	14	1999-2007

## ŁØÑG£ŨÎT¥

Julius Peppers is the longest tenured and oldest active defensive player in the NFL, tallying 265 career games played in the regular season and another 18 career playoff games. He has also played in 175 consecutive games, tied with Brandon Carr for the most by any active defensive player.

Peppers is moving up the all-time charts for career games played by a defensive player (regular season). He ranks sixth among all-time defenders, trailing Junior Seau. Jim Marshall holds the record for most career games by a defensive end with 282.

#### NFL CAREER LEADERS / GAMES PLAYED / DEFENDERS

Player	GP	Seasons
Darrell Green	295	1983-2002
Jim Marshall	282	1960-1979
Bruce Smith	279	1985-2003
Clay Matthews Jr.	278	1978-1996
Junior Seau	268	1990-2009
Julius Peppers	<i>265</i>	2002-pres.



#### DEFENSIVE LINE



# šūpēr MÅŖÎØ

Defensive end Mario Addison set new career bests in 2017, finishing tied for the team lead in sacks with 11, tying for 11th overall in the NFL.

Addison has recorded 27.0 sacks over his last 37 games, dating back to a 2016 game at the Los Angeles Rams (11/6/16). He is tied for sixth in the NFL in sacks over that span.



Addison started as an undrafted free agent out of Troy, signing with the Chicago Bears in 2011 and landing on the Panthers in 2012.

He has 44.5 career sacks which ranks third in the NFL among active players that were undrafted free agents. Addison now ranks fourth in franchise history in sacks.

#### NFL SACK LEADERS / ACTIVE / UNDRAFTED

Player	Seasons	Career Sacks
Cameron Wake, Mia.	10	95.5
Michael Bennett, Phi.	10	59.5
Mario Addison, Car.	8	44.5

## NØ 1ØV£

Defensive tackle Kyle Love made several big plays in the month of October. He had a forced fumble and fumble recovery at Philadelphia, including recovering the ball on the game-sealing play. Against Baltimore, he had a tackle for loss with a jarring hit that forced another fumble. He had a strip-sack and fumble recovery against Atlanta in Week 16.

Love ranks second in the NFL among interior defensive linemen with his three forced fumbles this season. According to coaches stats, he has 12 quarterback pressures, tied for second-most on the team.

# ΚK

Since the start of 2015, Short has 27.5 sacks, tied for third in the NFL by a defensive tackle over the past four seasons.



#### NFL DEFENSIVE TACKLE SACK LEADERS / 2015-18

Sacks
46.5
36.0
27.5
27.5

# £F£ did 1ţ

Defensive end Efe Obada made the most of his first career game in the NFL in Week 3 against Cincinnati. Obada earned NFC Defensive Player of the Week honors after he registered an interception, a sack, two quarterback hurries and a pass deflection in just 19 total snaps. He then had another sack at Tampa Bay in Week 13.

In August, Obada became the first player from the NFL International Pathway Program to make an active roster.

Obada came to America from London in 2015 when he signed to the Dallas Cowboys practice squad despite only playing organized American football for just five games previously with the London Warriors. He was assigned to the Panthers practice squad in 2017 as a practice squad exemption as part of the Pathway Program.





## ₽Ø₽Š gøţ ēm

Safety Mike Adams joined the Panthers as a free agent before the 2017 season and had two interceptions last year to go with two fumble recoveries, one forced fumble and 75 total tackles.

Adams has 17 interceptions over the last five seasons, tied for third-most in the NFL in that span, despite entering his 15th season in 2018.

#### NFL INDIVIDUAL LEADERS, INTERCEPTIONS, 2014-2018

Player	Interceptions
Marcus Peters, LA-R	22
Reggie Nelson, Oak.	20
Mike Adams, Car.	17
Two others	17

Adams has had a prolific career in recording takeaways, both by interception and fumble recovery. Over his career, Adams has tallied 46 takeaways (30 interceptions, 16 fumble recoveries). That mark leads all active defensive players.

#### NFL LEADERS, TOTAL TAKEAWAYS, ALL-TIME, ACTIVE PLAYERS

Player	INTs	FRs	Total Takeaways
Mike Adams, Car.	<i>30</i>	16	46
Reggie Nelson, Oak.	38	7	45
Tramon Williams, G.B.	32	9	41

Adams (16) and teammate Julius Peppers (20) rank first and second in career fumble recoveries among active players.



# Ɗ-jäćkēd Ü₽

Rookie cornerback Donte Jackson secured two interceptions against the Bengals, including one in the fourth quarter that helped seal the team's victory. Jackson also added eight tackles (coaches film) to his stat line.

Jackson is now tied for sixth in the NFL with four interceptions on the season.

The Panthers record for interceptions by a rookie is six by Chris Gamble in 2004.

Jackson picked off a pass on a two-point conversion attempt against New Orleans and returned it the length of the field for two points, giving Carolina its first ever two-point defensive return.









# Š₩££T €ÅŖØŁÎÑÅ

The Carolina Panthers active roster and coaching staff has a distinctive local feel. Three coaches and five players either hail from North Carolina or South Carolina or played collegiately in the Carolinas.

#### Coaches with ties to the Carolinas (3)

Coach

**Position** Jerricho Cotchery **Assistant Wide Receivers** Strength and Conditioning Joe Kenn Assistant Offensive Line

Travelle Wharton

Hometown/College North Carolina State

Wake Forest

Fountain Inn, S.C. / South Carolina

Players with ties to the Carolinas (5)

Player Travaris Cadet Chandler Catanzaro Captain Munnerlyn

Julius Peppers

**Position** Running Back Kicker Cornerback

Defensive End

Andre Smith Linebacker Hometown/College

Appalachian State Greenville, S.C./Clemson South Carolina

Bailey, N.C. / North Carolina

North Carolina

# ŖØŠT£Ŗ ŖÜÑDØ₩Ñ

Here's a look at Carolina's roster breakdown.

Rookies and first-year players 12 Players with three years or less NFL experience 24 Players age 30 or older 14 Players drafted by Carolina 27 Average age 29

Other roster notables

Original Draftees 27-Armah, Artis-Payne, Barner, Bradberry, Butler, Carter Jr., Davis, Elder,

Funchess, Gaulden, Haynes, Jackson, R. Kalil, Kuechly, Mayo, McCaffrey, Moore, Moton, Munnerlyn, Newton, Peppers,

Samuel, Short, Smith, Thomas, Turner, Williams

Oldest Player on roster Julius Peppers - 38 years old (1/18/80) Youngest Player on roster Andre Smith - 21 years old (4/20/97) 17 seasons, Julius Peppers

Most experience Tallest player(s) on roster

Shortest player(s) on roster

The college that is represented the most:

Players not from FBS schools

Julius Peppers - 6'7" Captain Munnerlyn - 5'9" Maryland/LSU - 3 players

6-Mike Adams (Delaware), Alex Armah (West Georgia), James Bradberry (Samford), Travaris Cadet (Appalachian State), Chris Manhertz (Canisius),

Greg Van Roten (Penn)



# CAROLINA PANTHERS 2018 TRANSACTIONS



2-Jan 8-Jan	CB DE	Lorenzo Doss Efe Obada	Reserve/Future signing Reserve/Future signing	25-Jul	DE	Bryan Cox Jr.	Placed on physically unable to perform list (ankle)
8-Jan	WR	Jamaal Jones	Reserve/Future signing	25-Jul	WR	Fred Ross	Placed on physically unable to perform list
8-Jan	G	Dorian Johnson	Reserve/Future signing	1 1	DE	Dryan Cay Ir	(hip)
8-Jan 8-Jan	WR LB	Austin Duke Richie Brown	Reserve/Future signing Reserve/Future signing	1-Aug 1-Aug	DE WR	Bryan Cox Jr. Curtis Samuel	Passed physical Passed physical
8-Jan	TE	Evan Baylis	Reserve/Future signing	1-Aug 1-Aug	CB	Ross Cockrell	Placed on injured reserve (leg)
8-Jan	WR	Rasheed Bailey	Reserve/Future signing	1-Aug	T	Adam Bisnowaty	Claimed off waivers (DET)
8-Jan	S	Damian Parms	Reserve/Future signing	5-Aug	DE	Julius Peppers	Passed physical
8-Jan	TE	Kent Taylor	Reserve/Future signing	7-Aug	WR	Fred Ross	Passed physical
8-Jan	S	Dezmen Southward	Reserve/Future signing	7-Aug	DT	Ashaad Mabry	Waived
8-Jan	CB	Zack Sanchez	Reserve/Future signing	7-Aug	DE	Sterling Bailey	Free agent signing
29-Jan	G	Greg Van Roten	Extension signing	12-Aug	DB	Alex Carter	Free agent signing
26-Feb	TE	John Theus	Waived	12-Aug	S	Damian Parms	Injured reserve
26-Feb	S	Kurt Coleman	Released	15-Aug	DE	Karter Schult	Waived
26-Feb	DE	Charles Johnson	Released	15-Aug	DE	Kiante Anderson	Free agent signing
28-Feb	RB	Jonathan Stewart	Released	19-Aug	TE	Jason Reese	Free Agent signing
6-Mar 7-Mar	K CB	Graham Gano Teddy Williams	Extension signing Released	19-Aug 20-Aug	WR WR	Fred Ross Fred Ross	Waived with injury designation Cleared waivers and placed on injured reserve
9-Mar	DT	Drew Iddings	Extension signing	21-Aug	G	Kyle Bosch	Waived
14-Mar	DE	Julius Peppers	Extension signing	31-Aug	TE	Chris Manhertz	Passed physical
14-Mar	CB	Daryl Worley	Traded to Philadelphia in exchange for WR	1-Sep	RB	Kenjon Barner	Released
2	0.5	24.5	Torrey Smith	1-Sep	WR	Rasheed Bailey	Waived
14-Mar	WR	Torrey Smith	Acquired in a trade with Philadelphia in	1-Sep	DE	Sterling Bailey	Waived
		·	exchange for CB Daryl Worley	1-Sep	TE	Evan Baylis	Waived
16-Mar	DT	Dontari Poe	Unrestricted free agent signing (Atlanta)	1-Sep	T	Adam Bisnowaty	Waived
16-Mar	TE	Zach Banner	Claimed off waivers (Cleveland)	1-Sep	LB	Richie Brown	Waived
20-Mar	WR	Jarius Wright	Free agent signing	1-Sep	DB	Alex Carter	Waived
23-Mar	T	Jeremiah Sirles	Free agent signing	1-Sep	Ţ	Blaine Clausell	Waived
23-Mar	CB	Ross Cockrell	Unrestricted free agent signing (New York	1-Sep	S	Demetrious Cox	Waived
22 Mar	c	DalMarria Caaray	Giants)	1-Sep	T	Quinterrius Eatmon	Waived
23-Mar 26-Mar	S T	Da'Norris Searcy Amini Silatolu	Free agent signing Free agent signing	1-Sep 1-Sep	LB CB	Chris Frey LaDarius Gunter	Waived Waived
26-Mar	CB	LaDarius Gunter	Free agent signing	1-Sep	WR	Bug Howard	Waived
16-Apr	QB	Taylor Heinicke	Claimed off waivers (Houston)	1-Sep	T	Norman Price	Waived
26-Apr	TE	Greg Olsen	Extension signing	1-Sep	TE	Jason Reese	Waived
26-Apr	WR	DJ Moore	Drafted (1)	1-Sep	TE	Cam Serigne	Waived
27-Apr	CB	Donte Jackson	Drafted (2)	1-Sep	DT	Tracy Sprinkle	Waived
27-Apr	S	Rashaan Golden	Drafted (3)	1-Sep	T	Corey Robinson	Acquired in a trade with Philadelphia in
28-Apr	TE	lan Thomas	Drafted (4a)				exchange for an undisclosed 2020 draft pick
28-Apr	DE	Michael Haynes	Drafted (4b)	1-Sep	DE	Zach Moore	Released
28-Apr	LB	Jermaine Carter Jr.	Drafted (5)	1-Sep	S	Dezmen Southward	Released
28-Apr 28-Apr	LB DT	Andre Smith	Drafted (7a)	1-Sep 1-Sep	QB DE	Kyle Allen	Waived Waived
1-May	TE	Kendrick Norton Kent Taylor	Drafted (7b) Waived	1-Sep 1-Sep	RB	Kiante Anderson Reggie Bonnafon	Waived
1-May	T	Korren Kirven	Free agent signing	1-Sep	CB	Lorenzo Doss	Waived
7-May	RB	CJ Anderson	Free agent signing	1-Sep	WR	Austin Duke	Waived
8-May	RB	Elijah Hood	Claimed off waivers (OAK)	1-Sep	WR	Mose Frazier	Waived
10-May	RB	Fozzy Whittaker	Placed on injured reserve (knee)	1-Sep	С	Kyle Friend	Waived
11-May	RB	Kenjon Barner	Free agent signing	1-Sep	QB	Garrett Gilbert	Waived
11-May	DT	Tracy Sprinkle	Free agent signing	1-Sep	DE	Daeshon Hall	Waived
11-May	LB	Chris Frey	Free agent signing	1-Sep	G	Taylor Hearn	Waived
11-May	RB	Reggie Bonnafon	Free agent signing	1-Sep	G	Dorian Johnson	Waived
11-May	QB	Kyle Allen	Free agent signing	1-Sep	WR	Jamaal Jones	Waived
11-May 11-May	G G	Brendan Mahon Taylor Hearn	Free agent signing Free agent signing	1-Sep 1-Sep	CB DT	Cole Luke Kendrick Norton	Waived Waived
11-May	G	Kyle Bosch	Free agent signing	1-Sep	TE	Jason Vander Laan	Waived
14-May	WR	Russell Shepard	Released	1-Sep	RB	Elijah Hood	Placed on injured reserve (knee)
14-May	CB	Zack Sanchez	Waived with injury settlement	1-Sep	CB	Kevon Seymour	Placed on injured reserve (shoulder)
14-May	DE	Karter Schult	Free agent signing	1-Sep	T	Jeremiah Sirles	Placed on injured reserve (hamstring)
14-May	CB	Kyle Friend	Free agent signing	2-Sep	RB	Reggie Bonnafon	Practice squad signing
14-May	G	Quinterrius Eatmon	Free agent signing	2-Sep	QB	Kyle Allen	Practice squad signing
14-May	WR	Bug Howard	Free agent signing	2-Sep	WR	Mose Frazier	Practice squad signing
21-May	T	Korren Kirven	Waived	2-Sep	DT	Kendrick Norton	Practice squad signing
21-May	TE	Jason Vander Laan	Free agent signing	2-Sep	DE	Kiante Anderson	Practice squad signing
21-May	DT	Ashaad Mabry	Free agent signing	2-Sep	CB	Cole Luke	Practice squad signing
31-May	T	Zach Banner	Waived	2-Sep	S	Dezmen Southward	Practice squad signing
4-Jun 25-Jul	G DT	Norman Price	Free agent signing Waived	2-Sep 2-Sep	G TE	Taylor Hearn Jason Vander Laan	Practice squad signing
25-Jul 25-Jul	TE	Drew Iddings Cam Serigne	Free agent signing	2-Sep 2-Sep	G	Dorian Johnson	Practice squad signing Practice squad signing
25-Jul 25-Jul	WR	Curtis Samuel	Placed on non-football injury list (ankle)	2-Sep 3-Sep	u T	Matt Kalil	Placed on injured reserve (knee)
25-Jul	DE	Julius Peppers	Placed on physically unable to perform list	3-Sep	CB	Lorenzo Doss	Free agent signing
> > 41		oppore	(shoulder)	4-Sep	CB	Josh Hawkins	Practice squad signing
			· · · · · · · · · · · · · · · · · · ·				
25-Jul	TE	Chris Manhertz	Placed on physically unable to perform list	4-Sep	DE	Kiante Anderson	Practice squad injured



# CAROLINA PANTHERS 2018 TRANSACTIONS (cont.)



			AROLINA I ANTITIERO E
4-Sep	СВ	Josh Hawkins	Practice squad signing
6-Sep	DT	Kendrick Norton	Released from practice squad
6-Sep	QB	Connor Cook	Practice squad signing
6-Sep	T	Jeremiah Sirles	Released/injury settlement
10-Sep	DE	Kiante Anderson	Released/injury settlement
10-Sep	QB	Josh Allen	Released from practice squad
10-Sep	DT	Kendrick Norton	Practice squad signing
11-Sep	S	Dezmen Southward	Released from practice squad
11-Sep	WR	DeAndrew White	Practice squad signing
12-Sep	T	Daryl Williams	Placed on injured reserve (knee)
12-Sep	T	Chris Clark	Free agent signing
21-Sep	S	Da'Norris Searcy	Placed on injured reserve (concussion)
22-Sep	CB	Josh Hawkins	Signed to active roster from practice squad
24-Sep	S	Dezmen Southward	Practice squad signing
25-Sep	T	Marshall Newhouse	Acquired in a trade with Buffalo in exchange for an undisclosed future draft choice
25-Sep	T	Corey Robinson	Waived
26-Sep	WR	Fred Ross	Waived from injured reserve
27-Sep	S	Eric Reid	Free agent signing
27-Sep	CB	Lorenzo Doss	Waived
1-0ct	CB	Lorenzo Doss	Practice squad signing
1-0ct	WR	DeAndrew White	Released from practice squad
8-0ct	LB	Thomas Davis	Returned from suspension
8-0ct	LB	Thomas Davis	Roster Exemption
9-0ct	QB	Connor Cook	Released from practice squad
9-0ct	LB	Brandon Chubb	Practice squad signing
12-0ct	LB	Thomas Davis	Activated from roster exemption
12-0ct	LB	Jared Norris	Placed on injured reserve (toe)
30-0ct	S	Dezmen Southward	Released from practice squad
30-0ct	QB	Kyle Allen	Practice squad signing
12-Nov	RB	CJ Anderson	Waived
13-Nov	RB	Travaris Cadet	Free agent signing
14-Nov	CB	Josh Hawkins	Waived
15-Nov	RB	Kenjon Barner	Claimed off waivers (New England)
27-Nov	WR	Damiere Byrd	Placed on injured reserve (arm)
27-Nov	CB	Lorenzo Doss	Signed to active roster from practice squad
27-Nov	CB	Josh Thornton	Practice squad signing
28-Nov	S	Da'Norris Searcy	Returned to practice/designated to return
4-Dec	CB	Josh Thornton	Released from practice squad
5-Dec	TE WR	Greg Olsen Mose Frazier	Placed on injured reserve (foot)
5-Dec 5-Dec	WR	DeAndrew White	Signed to active roster from practice squad
5-Dec 5-Dec	S	Kai Nacua	Practice squad signing Practice squad signing
6-Dec	G G	Brendan Mahon	Placed on injured reserve (concussion)
6-Dec	G	Taylor Hearn	Signed to active roster from practice squad
6-Dec	G	lan Silberman	Practice squad signing
7-Dec	G	Amini Silatolu	Placed on injured reserve (knee)
7-Dec	K	Chandler Catanzaro	Free agent signing
19-Dec	K	Graham Gano	Placed on injured reserve (left knee)
19-Dec	TE	Jason Vander Laan	Signed to active roster from practice squad
19-Dec	DT	Kendrick Norton	Signed to Miami's active roster from PS
19-Dec	G	Landon Turner	Practice squad signing
19-Dec	LB	Antwione Williams	Practice squad signing
20-Dec	LB	Shaq Thompson	Placed on injured reserve (shoulder)
20-Dec	QB	Kyle Allen	Signed to active roster from practice squad
20-Dec	DT	Elijah Qualls	Practice squad signing
		•	. 5 6



#### CAROLINA PANTHERS 2018 UNOFFICIAL DEPTH CHART



			OFFENSE	
WR	17 Devin Funchess	13 Jarius Wright	14 Mose Frazier	
LT	71 Marshall Newhouse	74 Chris Clark		
LG	73 Greg Van Roten	69 Tyler Larsen	62 Taylor Hearn	
C	67 Ryan Kalil	69 Tyler Larsen		
RG	70 Trai Turner	69 Tyler Larsen		
RT	72 Taylor Moton	71 Marshall Newhouse		
TE	80 Ian Thomas	82 Chris Manhertz		
WR	12 DJ Moore	11 Torrey Smith	10 Curtis Samuel	
QB	1 Cam Newton	6 Taylor Heinicke	7 Kyle Allen	
FB	40 Alex Armah			
RB	22 Christian McCaffrey	34 Cameron Artis-Payne	38 Travaris Cadet	23 Kenjon Barner
			DEFENSE	
DE	97 Mario Addison	94 Efe Obada	98 Marquis Haynes	
DT	99 Kawann Short	93 Kyle Love		
DT	95 Dontari Poe	92 Vernon Butler		
DE	90 Julius Peppers	96 Wes Horton	91 Bryan Cox Jr.	
SLB	56 Jermaine Carter Jr.	57 Andre Smith		
MLB	59 Luke Kuechly	55 David Mayo		
WLB	58 Thomas Davis	53 Ben Jacobs		
LCB	24 James Bradberry	41 Captain Munnerlyn		
RCB	26 Donte Jackson	35 Corn Elder	31 Lorenzo Doss	
SS	25 Eric Reid	42 Colin Jones		
FS	29 Mike Adams	28 Rashaan Gaulden		
		SF	PECIAL TEAMS	
PK	4 Chandler Catanzaro			
P	5 Michael Palardy			
K0	4 Chandler Catanzaro			
Н	5 Michael Palardy			
PR	23 Kenjon Barner	12 DJ Moore	22 Christian McCaffrey	26 Donte Jackson
KOR	23 Kenjon Barner	10 Curtis Samuel	12 DJ Moore	22 Christian McCaffrey
LS	44 J.J. Jansen			
ROOKIES <u>L</u>	<u>Inderlined</u>			

## PANTHERS COACHING STAFF

Ron Rivera (head coach); Norv Turner (offensive coordinator); Eric Washington (defensive coordinator); Chase Blackburn (special teams coordinator); Jerricho Cotchery (assistant wide receivers); Heath Farwell (assistant special teams); Pete Hoener (tight ends); Joe Kenn (strength and conditioning); John Matsko (running game coordinator); Sam Mills III (defensive line); Vincent Rivera (defensive quality control); Richard Rodgers (secondary); Steve Russ (linebackers); Jim Skipper (running backs); Lance Taylor (wide receivers); Drew Terrell (offensive quality control); Scott Turner (quarterbacks); Travelle Wharton (assistant offensive line).

### PANTHERS PRONUNCIATION

KENJON Barner	cat-un-ZAIR-oh FUN-chess GAWL-den KEEK-lee EF-ay OH-bahdah	TRAI Turner Greg Van ROTEN	Trey ROAT-en
Michael PALARDY	•		



	CARULINA PANTHERS ALPHABETICAL RUSTER										
<b>No</b> 29	<b>Name</b> Adams, Mike	Pos S	<b>Ht</b> 5-11	<b>Wt</b> 205	<b>DOB</b> 03/24/81	<b>Age</b> 37	<b>Exp</b> 15	<b>College</b> Delaware	<b>Hometown</b> Wayne, N.J.	How Acq UFA '17 (IND)	<b>GP/GS/DNP/INA</b> 15/15/0/0
97	Addison, Mario	DE	6-3	260	09/06/87	31	8	Troy	Tarrant, Ala.	FA '12	15/15/0/0
7	Allen, Kyle	QB	6-3	210	03/08/96	22	R	Houston	Scottsdale, Ariz.	FA '18	1/0/0/0
40 34	Armah, Alex Artis-Payne, Cameron	FB RB	6-2 5-10	255 215	05/17/94 06/23/90	24 28	2 4	West Georgia Auburn	Lawrenceville, Ga. Harrisburg, Pa.	D6 '17 D5b '15	15/2/0/0 8/0/0/7
23	Barner, Kenjon	RB	5-10 5-9	195	04/28/89	29	5	Oregon	Riverside, Calif.	WV '18 (NE)	4/0/0/2
24	Bradberry, James	CB	6-1	212	08/04/93	25	3	Samford	Pleasant Grove, Ala.	D2 '16	15/15/0/0
92	Butler, Vernon	DT	6-4	330	06/14/94	24	3	Louisiana Tech	Summit, Miss.	D1 '16	13/0/0/2
38	Cadet, Travaris	RB	6-1	210	02/01/89	29	7	Appalachian State	Miami, Fla.	FA '18	0/0/0/6
56	Carter Jr, Jermaine	LB	6-1	225	01/14/95	23	R 5	Maryland	Rockville, Md.	D5 '18	15/1/0/0
4 74	Catanzaro, Chandler Clark, Chris	K T	6-3 6-5	200 305	02/26/91 10/01/85	27 33	9	Clemson Southern Mississippi	Greenville, S.C. New Orleans, La.	FA '18 FA '18	3/0/0/0 14/12/0/0
91	Cox Jr., Bryan	DE	6-3	270	06/25/94	24	2	Florida	Ft. Lauderdale, Fla.	FA '17	10/0/0/5
58	Davis, Thomas	LB	6-1	235	03/22/83	35	14	Georgia	Shellman, Ga.	D1 '05	11/11/0/0
31	Doss, Lorenzo	CB	5-11	185	04/22/94	24	4	Tulane	New Orleans, La.	FA '18	1/0/0/6
35	Elder, Corn	CB	5-10	185	10/09/94	24	2	Miami	Nashville, Tenn.	D5 '17	12/0/0/3
14 17	Frazier, Mose Funchess, Devin	WR WR	5-11 6-4	190 225	08/30/93 05/21/94	25 24	1 4	Memphis	Memphis, Tenn. Farmington, Mich.	FA '17 D2 '15	0/0/0/3 14/12/0/1
28	Gaulden, Rashaan	S	6-1	200	03/21/94 01/23/95	23	R R	Michigan Tennessee	Spring Hill, Tenn.	D2 15 D3 '18	14/12/0/1
98	Haynes, Marquis	DE	6-2	235	12/16/93	25	R	Mississippi	Jacksonville, Fla.	D4b '18	3/0/0/12
62	Hearn, Taylor	G	6-4	315	01/11/96	22	R	Clemson	Willston, S.C.	FA '18	3/0/0/0
6	Heinicke, Taylor	QB	6-1	210	03/15/93	25	3	Old Dominion	Lawrenceville, Ga.	FA ' 18	6/1/9/0
96	Horton, Wes	DE	6-5	265	12/17/89	29	6	Southern California	Sherman Oaks, Calif.	FA '16	15/7/0/0
26	Jackson, Donte	CB	5-10	180	11/08/95	23	R	Louisiana State	Metarie, La.	D2 '18	15/15/0/0
53 44	Jacobs, Ben	LB LS	6-4 6-2	240 235	04/17/88 01/20/86	30 32	4 11	Fresno State Notre Dame	Las Vegas, Nev. Phoenix, Ariz.	FA '16 TR '09 (GB)	15/0/0/0 15/0/0/0
44	Jansen, JJ Jones, Colin	S	6-0	205	10/27/87	31	8	Texas Christian	Bridgeport, Texas	TR '12 (SF)	15/1/0/0
67	Kalil, Ryan	C	6-2	300	03/29/85	33	12	Southern California	Corona, Calif.	D2b '07	15/15/0/0
59	Kuechly, Luke	LB	6-3	238	04/20/91	27	7	Boston College	Cincinnati, Ohio	D1 '12	15/15/0/0
69	Larsen, Tyler	С	6-4	325	07/08/91	27	3	Utah State	Sandy, Utah	FA '16	15/2/0/0
93	Love, Kyle	DT	6-1	310	11/18/86	32	7	Mississippi State	College Park, Ga.	FA '16	15/1/0/0
82	Manhertz, Chris	TE	6-6	255	04/10/92	26	3	Canisius	New York, N.Y.	WV '16 (NO)	15/3/0/0
55 22	Mayo, David McCaffrey, Christian	LB RB	6-2 5-11	245 205	08/08/93 06/07/96	25 22	4 2	Texas State Stanford	Scappoose, Ore Highlands Ranch, Colo.	D5a '15 D1 '17	15/3/0/0 15/15/0/0
12	Moore, DJ	WR	6-0	210	04/14/97	21	R	Maryland	Philadelphia, Pa.	D1 '17 D1 '18	15/9/0/0
72	Moton, Taylor	T	6-5	325	03/18/94	24	2	Western Michigan	Okemos, Mich.	D2b '17	15/15/0/0
41	Munnerlyn, Captain	CB	5-9	195	04/10/88	30	10	South Carolina	Mobile, Ala.	UFA '17 (MIN)	15/4/0/0
71	Newhouse, Marshall	T	6-4	330	09/29/88	30	9	Texas Christian	Dallas, Texas	TR '18 (BUF)	10/2/2/0
1	Newton, Cam	QB	6-5	245	05/11/89	29	8	Auburn	College Park, Ga.	D1 '11	14/14/0/1
94 5	Obada, Efe Palardy, Michael	DE P	6-6 5-11	265 200	04/13/92 07/06/92	26 26	1 3	none Tennessee	London, England Fort Lauderdale, Fla.	FA '17 FA '16	10/0/0/5 15/0/0/0
90	Peppers, Julius	DE	6-7	295	01/18/80	38	17	North Carolina	Bailey, N.C.	UFA '17 (GB)	15/8/0/0
95	Poe, Dontari	DT	6-3	346	08/18/90	28	7	Memphis	Memphis, Tenn.	UFA '18 (ATL)	15/15/0/0
25	Reid, Eric	S	6-1	215	12/10/91	27	6	Louisiana State	Geismar, La.	FA '18	12/12/0/0
10	Samuel, Curtis	WR	5-11	195	08/11/96	22	2	Ohio State	Brooklyn, N.Y.	D2a '17	12/7/0/3
99	Short, Kawann	DT	6-3	315	02/02/89	29	6	Purdue	East Chicago, Ind.	D2 '13	14/14/0/1
57 11	Smith, Andre Smith, Torrey	LB WR	6-0 6-0	240 205	04/20/97 01/26/89	21 29	R 8	North Carolina Maryland	Jacksonville, Fla. Falmouth, Va.	D7a '18 TR '18 (PHI)	2/0/0/13 10/6/1/4
80	Thomas, lan	TE	6-4	260	06/06/96	22	R	Indiana	Baltimore, Md.	D4a '18	15/6/0/0
70	Turner, Trai	G	6-3	315	06/14/93	25	5	Louisiana State	New Orleans, La.	D3 '14	13/13/0/2
73	Van Roten, Greg	G	6-3	305	02/26/90	28	4	Pennsylvania	Mineola, N.Y.	FA '17	15/15/0/0
84	Vander Laan, Jason	TE	6-3	245	09/22/92	26	1	Ferris State	Frankfort, III.	FA '18	0/0/0/1
13	Wright, Jarius	WR	5-10	191	11/25/89	29	7	Arkansas	Warren, Ark.	FA '18	15/6/0/0
<b>Pra</b> 39	ctice Squad (10) Bonnafon, Reggie	RB	6-0	215	01/04/96	22	D	Louisville	Louisville, Ky.	FA '18	0/0/0/0
50	Chubb, Brandon	LB	6-1	245	10/21/93	22 25	R 2	Wake Forest	Marietta. Ga.	FA '18	0/0/0/0
64	Johnson, Dorian	G	6-5	305	10/21/94	24	1	Pittsburgh	Belle Vernon, Pa.	FA '17	0/0/0/0
32	Luke, Cole	S	5-11	200	06/30/95	23	2	Notre Dame	Chandler, Ariz.	FA '17	0/0/0/0
36	Nacua, Kai	S	6-0	205	03/03/95	23	2	Brigham Young	Henderson, Nev.	FA '18	0/0/0/0
68	Silberman, lan	G	6-5	305	10/10/92	26	2	Boston College	Orange Park, Fla.	FA '18	0/0/0/0
78 16	Turner, Landon White, DeAndrew	G WR	6-4 6-0	325 195	05/15/93 10/16/91	25 27	1 2	North Carolina Alabama	Harrisonburg, Va. Houston, Texas	FA '18 FA '18	0/0/0/0 0/0/0/0
49	Williams, Antwione	LB	6-3	250	05/26/93	25	2	Georgia Southern	Lovejoy, Ga.	FA 18	0/0/0/0
73	Qualls, Elijah	DT	6-1	320	02/11/95	23	2	Washington	Petaluma, Calif.	FA '18	0/0/0/0
	erve / Injured (15)	WD	г о	100	01/07/02	0.5	2	On the Onestine	O'aller '' Ha N. I	FA 115	0.40.40.40
18 47	Byrd, Damiere Cockrell, Ross	WR CB	5-9 6-0	180 190	01/27/93 08/06/91	25 27	3 5	South Carolina Duke	Sicklerville, N.J. Charlotte, N.C.	FA '15 UFA '18 (NYG)	8/0/0/3 0/0/0/0
9	Gano, Graham	K	6-2	202	04/09/87	31	9	Florida State	Cantonment, Fla.	FA '12	12/0/0/2
30	Hood, Elijah	RB	5-11	230	04/22/96	22	1	North Carolina	Charlotte, N.C.	WV '18 (OAK)	0/0/0/0
75	Kalil, Matt	T	6-7	315	07/06/89	29	7	Southern California	Corona, Calif.	UFA '17 (MIN)	0/0/0/0
63	Mahon, Brendan	G	6-4	320	01/17/95	23	R	Penn State	Randolph, N.J.	FA '18	2/0/0/10
52	Norris, Jared	LB TE	6-1	238	07/19/93	25 22	3	Utah Miami (Fla.)	Bakersfield, Calif.	FA '16	3/0/0/1 9/9/0/3
88 45	Olsen, Greg Parms, Damian	S	6-5 6-2	255 210	03/11/85 10/28/92	33 26	12 1	Florida Atlantic	Wayne, N.J. Miami, Fla.	TR '11 (CHI) FA '17	0/0/0/0
21	Searcy, Da'Norris	S	5-11	205	11/16/88	30	8	North Carolina	Decatur, Ga.	FA '18	2/2/0/0
27	Seymour, Kevon	CB	6-0	185	11/30/93	25	3	Southern California	Pasadena, Calif.	TR '17 (BUF)	0/0/0/0
65	Silatolu, Amini	G	6-4	305	09/16/88	30	6	Midwestern State	Tracy, Calif.	FA ' 17	7/0/0/5
54 60	Thompson, Shaq	LB	6-0	230	04/21/94	24	4	Washington	Sacramento, Calif.	D1 '15	14/11/0/0
60 43	Williams, Daryl Whittaker, Fozzy	T RB	6-6 5-10	330 205	08/31/92 02/02/89	26 29	4 6	Oklahoma Texas	Lake Dallas, Texas Pearland, Texas	D4 '15 FA '14	1/1/0/0 0/0/0/0
43	TTIIILLANGI, I UZZY	מא	2-10	200	02/02/03	23	U	ι σνα ο	i caiiallu, ICAAS	IA 14	0/0/0/0



# CAROLINA PANTHERS NUMERICAL ROSTER

100											N
No	Name	Pos	Ht	Wt	DOB	Age	Ехр	College	Hometown	How Acq	GP/GS/DNP/INA
1	Cam Newton	QB	6-5	245	05/11/89	29	8	Auburn	College Park, Ga.	D1 '11	14/14/0/1
4	Chandler Catanzaro	K P	6-3 5-11	200 200	02/26/91 07/06/92	27 26	5 3	Clemson	Greenville, S.C.	FA '18 FA '16	3/0/0/0 15/0/0/0
5 6	Michael Palardy Taylor Heinicke	QB	5-11 6-1	210	07/06/92	25	3	Tennessee Old Dominion	Fort Lauderdale, Fla. Lawrenceville, Ga.	FA 10	6/1/9/0
7	Kyle Allen	QB	6-3	210	03/08/96	22	R	Houston	Scottsdale, Ariz.	FA '18	1/0/0/0
10	Curtis Samuel	WR	5-11	195	08/11/96	22	2	Ohio State	Brooklyn, N.Y.	D2a '17	12/7/0/3
11	Torrey Smith	WR	6-0	205	01/26/89	29	8	Maryland	Falmouth, Va.	TR '18 (PHI)	10/6/1/4
12 13	DJ Moore Jarius Wright	WR WR	6-0 5-10	210 191	04/14/97 11/25/89	21 29	R 7	Maryland Arkansas	Philadelphia, Pa. Warren, Ark.	D1 '18 FA '18	15/9/0/0 15/6/0/0
13	Mose Frazier	WR	5-10 5-11	191	08/30/93	29 25	1	Memphis	Memphis, Tenn.	FA 10 FA '17	0/0/0/3
17	Devin Funchess	WR	6-4	225	05/21/94	24	4	Michigan	Farmington, Mich.	D2 '15	14/12/0/1
22	Christian McCaffrey	RB	5-11	205	06/07/96	22	2	Stanford	Highlands Ranch, Colo.	D1 '17	15/15/0/0
23	Kenjon Barner	RB	5-9	195	04/28/89	29	5	Oregon	Riverside, Calif.	WV '18 (NE)	4/0/0/2
24 25	James Bradberry Eric Reid	CB S	6-1 6-1	212 215	08/04/93 12/10/91	25 27	3 6	Samford Louisiana State	Pleasant Grove, Ala. Geismar, La.	D2 '16 FA '18	15/15/0/0 12/12/0/0
26	Donte Jackson	CB	5-10	180	11/08/95	23	R	Louisiana State	Metarie, La.	D2 '18	15/15/0/0
28	Rashaan Gaulden	S	6-1	200	01/23/95	23	R	Tennessee	Spring Hill, Tenn.	D3 '18	14/0/0/1
29	Mike Adams	S	5-11	205	03/24/81	37	15	Delaware	Wayne, N.J.	UFA '17 (IND)	15/15/0/0
31	Lorenzo Doss	CB	5-11	185	04/22/94	24	4	Tulane	New Orleans, La.	FA '18	1/0/0/6
34 35	Cameron Artis-Payne Corn Elder	RB CB	5-10 5-10	215 185	06/23/90 10/09/94	28 24	4 2	Auburn Miami (Fla.)	Harrisburg, Pa. Nashville, Tenn.	D5b '15 D5 '17	8/0/0/7 12/0/0/3
38	Travaris Cadet	RB	6-1	210	02/01/89	29	7	Appalachian State	Miami, Fla.	FA '18	0/0/0/6
40	Alex Armah	FB	6-2	255	05/17/94	22	2	West Georgia	Lawrenceville, Ga.	D6 '17	15/2/0/0
41	Captain Munnerlyn	CB	5-9	195	04/10/88	30	10	South Carolina	Mobile, Ala.	UFA '17 (MIN)	15/4/0/0
42	Colin Jones	S	6-0	205	10/27/87	31	8	Texas Christian	Bridgeport, Texas	TR '12 (SF)	15/1/0/0
44 53	JJ Jansen Ben Jacobs	LS LB	6-2 6-4	235 240	01/20/86 04/17/88	32 30	11 5	Notre Dame Fresno State	Phoenix, Ariz. Las Vegas, Nev.	TR '09 (GB) FA '16	15/0/0/0 15/0/0/0
55	David Mayo	LB	6-2	245	08/08/93	25	4	Texas State	Scappoose, Ore.	D5a '15	15/3/0/0
56	Jermaine Carter Jr.	LB	6-1	225	01/14/95	23	R	Maryland	Rockville, Md.	D5 '18	15/1/0/0
57	Andre Smith	LB	6-0	240	04/20/97	21	R	North Carolina	Jacksonville, Fla.	D7a '18	2/0/0/13
58	Thomas Davis	LB	6-1	235	03/22/83	35	14	Georgia	Shellman, Ga.	D1 '05	11/11/0/0
59 62	Luke Kuechly Taylor Hearn	LB G	6-3 6-4	238 315	04/20/91 01/11/96	27 22	7 R	Boston College Clemson	Cincinnati, Ohio Willston, S.C.	D1 '12 FA '18	15/15/0/0 3/0/0/0
67	Ryan Kalil	C	6-2	300	03/29/85	33	12	Southern California	Corona, Calif.	D2b '07	15/15/0/0
69	Tyler Larsen	C	6-4	325	07/08/91	27	3	Utah State	Sandy, Utah	FA '16	15/2/0/0
70	Trai Turner	G	6-3	315	06/14/93	25	5	Louisiana State	New Orleans, La.	D3 '14	13/13/0/2
71	Marshall Newhouse	T T	6-4 6-5	330 325	09/29/88 03/18/94	30 24	9 2	Texas Christian	Dallas, Texas	TR '18 (BUF) D2b '17	10/2/2/0 15/15/0/0
72 73	Taylor Moton Greg Van Roten	G	6-3	305	03/16/94	24 28	4	Western Michigan Pennsylvania	Okemos, Mich. Mineola, N.Y.	FA'17	15/15/0/0
74	Chris Clark	T	6-5	305	10/01/85	33	9	Southern Mississippi	New Orleans, La.	FA '18	14/12/0/0
80	lan Thomas	TE	6-4	260	06/06/96	22	R	Indiana	Baltimore, Md.	D4a '18	15/6/0/0
82	Chris Manhertz	TE	6-6	255	04/10/92	26	3	Canisius	New York, N.Y.	WV '16 (NO)	15/3/0/0
84 90	Jason Vander Laan Julius Peppers	TE DE	6-4 6-7	245 295	09/22/92 01/18/80	26 38	1 17	Ferris State North Carolina	Frankfort, III. Bailey, N.C.	FA '18 UFA '17 (GB)	0/0/0/1 15/8/0/0
91	Bryan Cox Jr.	DE	6-3	270	06/25/94	24	2	Florida	Ft. Lauderdale, Fla.	FA '17	10/0/0/5
92	Vernon Butler	DT	6-4	330	06/14/94	24	3	Louisiana Tech	Summit, Miss.	D1 '16	13/0/0/2
93	Kyle Love	DT	6-1	310	11/18/86	32	7	Mississippi State	College Park, Ga.	FA' 16	15/1/0/0
94	Efe Obada	DE	6-6	265	04/13/92	26	1	none	London, England	FA '17	10/0/0/5
95 96	Dontari Poe Wes Horton	DT DE	6-3 6-5	346 265	08/18/90 12/17/89	28 29	7 6	Memphis Southern California	Memphis, Tenn. Sherman Oaks, Calif.	UFA '18 (ATL) FA '16	15/15/0/0 15/7/0/0
97	Mario Addison	DE	6-3	260	09/06/87	31	8	Troy	Tarrant, Ala.	FA '12	15/15/0/0
98	Marquis Haynes	DE	6-2	235	12/16/93	25	R	Mississippi	Jacksonville, Fla.	D4b '18	3/0/0/12
99	Kawann Short	DT	6-3	315	02/02/89	29	6	Purdue	East Chicago, Ind.	D2 '13	14/14/0/1
Dro	ctice Squad (10)										
гіа	Elijah Qualls	DT	6-1	320	02/11/95	23	2	Washington	Petaluma, Calif.	FA '18	0/0/0/0
16	DeAndrew White	WR	6-0	195	10/16/91	27	2	Alabama	Houston, Texas	FA '18	0/0/0/0
32	Cole Luke	S	5-11	200	06/30/95	23	2	Notre Dame	Chandler, Ariz.	FA '17	0/0/0/0
36	Kai Nacua	S	6-0	205	03/03/95	23	2	Brigham Young	Henderson, Nev.	FA '18	0/0/0/0
39 49	Reggie Bonnafon Antwione Williams	RB LB	6-0 6-3	215 250	01/04/96 05/26/93	22 25	R 2	Louisville Georgia Southern	Louisville, Ky. Lovejoy, Ga.	FA '18 FA '18	0/0/0/0 0/0/0/0
50	Brandon Chubb	LB	6-1	245	10/21/93	25	2	Wake Forest	Marietta, Ga.	FA '18	0/0/0/0
64	Dorian Johnson	G	6-5	305	10/21/94	24	1	Pittsburgh	Belle Vernon, Pa.	FA '17	0/0/0/0
68	lan Silberman	G	6-5	305	10/10/92	26	2	Boston College	Orange Park, Fla.	FA '18	0/0/0/0
78	Landon Turner	G	6-4	325	05/15/93	25	1	North Carolina	Harrisonburg, Va.	FA '18	0/0/0/0
Res	erve / Injured (15)										
9	Graham Gano	K	6-2	202	04/09/87	31	9	Florida State	Cantonment, Fla.	FA '12	12/0/0/2
18	Damiere Byrd	WR	5-9	180	01/27/93	25	3	South Carolina	Sicklerville, N.J.	FA '15	8/0/0/3
21	Da'Norris Searcy	S	5-11	205	11/16/88	30	8	North Carolina	Decatur, Ga.	FA '18	2/2/0/0
27 30	Kevon Seymour Elijah Hood	CB RB	6-0 5-11	185 230	11/30/93 04/22/96	25 22	3 1	Southern California North Carolina	Pasadena, Calif. Charlotte, N.C.	TR '17 (BUF) WV '18 (OAK)	0/0/0/0 0/0/0/0
43	Fozzy Whittaker	RB	5-10	205	02/02/89	29	6	Texas	Pearland, Texas	FA '14	0/0/0/0
45	Damian Parms	S	6-2	210	10/28/92	26	1	Florida Atlantic	Miami, Fla.	FA '17	0/0/0/0
47	Ross Cockrell	СВ	6-0	190	08/06/91	27	5	Duke	Charlotte, N.C.	UFA '18 (NYG)	0/0/0/0
52 54	Jared Norris	LB	6-1	238	07/19/93	25	3	Utah	Bakersfield, Calif.	FA '16	3/0/0/1
54 60	Shaq Thompson Daryl Williams	LB T	6-0 6-6	230 330	04/21/94 08/31/92	24 26	4 4	Washington Oklahoma	Sacramento, Calif. Lake Dallas, Texas	D1 '15 D4 '15	14/11/0/0 1/1/0/0
63	Brendan Mahon	G	6-4	320	01/17/95	23	R	Penn State	Randolph, N.J.	FA '18	2/0/0/10
65	Amini Silatolu	G	6-4	305	09/16/88	30	6	Midwestern State	Tracy, Calif.	FA ' 17	6/0/0/6
75	Matt Kalil	T	6-7	315	07/06/89	29	7	Southern California	Corona, Calif.	UFA '17 (MIN)	0/0/0/0
88	Greg Olsen	TE	6-5	255	03/11/85	33	12	Miami (Fla.)	Wayne, N.J.	TR '11 (CHI)	9/9/0/3



# CAROLINA PANTHERS BY EXPERIENCE

			L	ANULII	1/1 /	AIT	IIILNO DI LAI	LNILNGL		<u></u> ::0
No Name	Pos	Ht	Wt	DOB	Age	Ехр	College	Hometown	How Acq	GP/GS/DNP/INA
<b>17th Year (1)</b> 90 Peppers, Julius	DE	6-7	295	01/18/80	38	17	North Carolina	Bailey, N.C.	UFA '17 (GB)	15/8/0/0
<b>15th Year (1)</b> 29 Adams, Mike	S	5-11	205	03/24/81	37	15	Delaware	Wayne, N.J.	UFA '17 (IND)	15/15/0/0
<b>14th Year (1)</b> 58 Davis, Thomas	LB	6-1	235	03/22/83	35	14	Georgia	Shellman, Ga.	D1 '05	11/11/0/0
<b>12th Year (1)</b> 67 Kalil, Ryan	С	6-2	300	03/29/85	33	12	Southern California	Corona, Calif.	D2b '07	15/15/0/0
<b>11th Year (1)</b> 44 Jansen, J.J.	LS	6-2	235	01/20/86	32	11	Notre Dame	Phoenix, Ariz.	TR '09 (GB)	15/0/0/0
<b>10th Year (1)</b> 41 Munnerlyn, Captain	СВ	5-9	195	04/10/88	30	10	South Carolina	Mobile, Ala.	UFA '17 (MIN)	15/4/0/0
9th Year (2)	т.	C F	205	10/01/05	22	0	Oceahlasan Mississississi	New Orleans La	FA 110	14/10/0/0
74 Clark, Chris 71 Newhouse, Marshall	T T	6-5 6-4	305 330	10/01/85 09/29/88	33 30	9	Southern Mississippi Texas Christian	New Orleans, La. Dallas, Texas	FA '18 TR '18 (BUF)	14/12/0/0 10/2/2/0
<b>8th Year (4)</b> 97 Addison, Mario	DE	6-3	260	09/06/87	31	8	Troy	Tarrant, Ala.	FA '12	15/15/0/0
42 Jones, Colin	S	6-0	205	10/27/87	31	8	Texas Christian	Bridgeport, Texas	TR '12 (SF)	15/1/0/0
1 Newton, Cam 11 Smith, Torrey	QB WR	6-5 6-0	245 205	05/11/89 01/26/89	29 29	8	Auburn Maryland	College Park, Ga. Falmouth, Va.	D1 '11 TR '18 (PHI)	14/14/0/1 10/6/1/4
<b>7th Year (5)</b> 38 Cadet, Travaris	RB	6-1	210	02/01/89	29	7	Appalachian State	Miami, Fla.	FA '18	0/0/0/6
59 Kuechly, Luke	LB	6-3	238	04/20/91	27	7	Boston College	Cincinnati, Ohio	D1 '12	15/15/0/0
93 Love, Kyle 95 Poe, Dontari	DT DT	6-1 6-3	310 346	11/18/86 08/18/90	32 27	7 7	Mississippi State Memphis	College Park, Ga. Memphis, Tenn.	FA '16 UFA '18 (ATL)	15/1/0/0 15/15/0/0
13 Wright, Jarius	WR	5-10	191	11/25/89	29	7	Arkansas	Warren, Ark.	FA '18	15/6/0/0
<b>6th Year (3)</b> 96 Horton, Wes	DE	6-5	265	12/17/89	29	6	Southern California	Sherman Oaks, Calif.	FA '16	15/7/0/0
25 Reid, Eric 99 Short, Kawann	S DT	6-1 6-3	215 315	12/10/91 02/02/89	27 29	6 6	Louisiana State Purdue	Geismar, La. East Chicago, Ind.	FA '18 D2 '13	12/12/0/0 14/14/0/1
5th Year (4)	DD	г о	105	04/00/00	00	-	0	Discoulds Oalif	MAN (110 (ME)	4/0/0/0
23 Barner, Kenjon 4 Catanzaro, Chandler	RB K	5-9 6-3	195 200	04/28/89 02/26/91	29 27	5 5	Oregon Clemson	Riverside, Calif. Greenville, S.C.	WV '18 (NE) FA '18	4/0/0/2 3/0/0/0
53 Jacobs, Ben 70 Turner, Trai	LB G	6-4 6-3	240 315	04/17/88 06/14/93	30 25	5 5	Fresno State Louisiana State	Las Vegas, Nev. New Orleans, La.	FA '16 D3 '14	15/0/0/0 13/13/0/2
4th Year (5)	ū	0 0	010	00/1 // 00	20		zouloiana otato	non choune, zu	50 1.	10, 10, 0, 2
34 Artis-Payne, Cameron	RB	5-10	215	06/23/90	28	4	Auburn	Harrisburg, Pa.	D5b '15	8/0/0/7
31 Doss, Lorenzo 17 Funchess, Devin	CB WR	5-11 6-4	185 225	04/22/94 05/21/94	24 24	4 4	Tulane Michigan	New Orleans, La. Farmington, Mich.	FA '18 D2 '15	1/0/0/6 14/12/0/1
55 Mayo, David	LB	6-2	245	08/08/93	25	4	Texas State	Scappoose, Ore	D5a '15	15/3/0/0
73 Van Roten, Greg	G	6-3	305	02/26/90	28	4	Pennsylvania	Mineola, N.Y.	FA'17	15/15/0/0
<b>3rd Year (6)</b> 24 Bradberry, James	СВ	6-1	212	08/04/93	25	3	Samford	Pleasant Grove, Ala.	D2 '16	15/15/0/0
92 Butler, Vernon 6 Heinicke, Taylor	DT QB	6-4 6-1	330 210	06/14/94 03/15/93	24 25	3	Louisiana Tech Old Dominion	Summit, Miss. Lawrenceville, Ga.	D1 '16 FA ' 18	13/0/0/2 6/1/9/0
69 Larsen, Tyler	С	6-4	325	07/08/91	27	3	Utah State	Sandy, Utah	FA '16	15/2/0/0
<ul><li>82 Manhertz, Chris</li><li>5 Palardy, Michael</li></ul>	TE P	6-6 5-11	255 200	04/10/92 07/06/92	26 26	3	Canisius Tennessee	New York, N.Y. Fort Lauderdale, Fla.	WV '16 (NO) FA '16	15/3/0/0 15/0/0/0
<b>2nd Year (6)</b> 40 Armah, Alex	FB	6-2	255	05/17/94	24	2	West Georgia	Lawrenceville, Ga.	D6 '17	15/2/0/0
40 Armah, Alex 91 Cox Jr., Bryan	DE	6-3	270	06/25/94	24	2	Florida	Ft. Lauderdale, Fla.	FA '17	10/0/0/5
35 Elder, Corn	CB	5-10	185	10/09/94	24	2	Miami (Fla.)	Nashville, Tenn.	D5 '17	12/0/0/3
22 McCaffrey, Christian 72 Moton, Taylor	RB T	5-11 6-5	205 325	06/07/96 03/18/94	22 24	2	Stanford Western Michigan	Highlands Ranch, Colo. Okemos, Mich.	D1 '17 D2b '17	15/15/0/0 15/15/0/0
10 Samuel, Curtis	WR	5-11	195	08/11/96	22	2	Ohio State	Brooklyn, N.Y.	D2a '17	12/7/0/3
<b>Rookie/1st Year (12)</b> 7 Allen, Kyle	QB	6-3	210	03/08/96	22	R	Houston	Scottsdale, Ariz.	FA '18	1/0/0/0
56 Carter Jr, Jermaine	LB	6-1	225	01/14/95	23	R	Maryland	Rockville, Md.	D5 '18	15/1/0/0
14 Frazier, Mose 28 Gaulden, Rashaan	WR S	5-11 6-1	190 200	08/30/93 01/23/95	25 23	1 R	Memphis Tennessee	Memphis, Tenn. Spring Hill, Tenn.	FA '17 D3 '18	0/0/0/3 14/0/0/1
98 Haynes, Marquis	DE	6-2	235	12/16/93	25	R	Mississippi	Jacksonville, Fla.	D4b '18	3/0/0/12
62 Hearn, Taylor 26 Jackson, Donte	G CB	6-4 5-10	315 180	01/11/96 11/08/95	22 23	R R	Clemson Louisiana State	Willston, S.C. Metarie, La.	FA '18 D2 '18	3/0/0/0 15/15/0/0
12 Moore, DJ	WR	6-0	210	04/14/97	21	R	Maryland	Philadelphia, Pa.	D1 '18	15/9/0/0
94 Obada, Efe 57 Smith, Andre	DE LB	6-6 6-0	265 240	04/13/92 04/20/97	26 21	1 R	none North Carolina	London, England Jacksonville, Fla.	FA '17 D7a '18	10/0/0/5 2/0/0/13
80 Thomas, lan	TE	6-4	260	06/06/96	22	R	Indiana	Baltimore, Md.	D4a '18	15/5/0/0
84 Vander Laan, Jason	TE	6-3	245	09/22/92	26	1	Ferris State	Frankfort, III.	FA '18	0/0/0/1

# CAROLINA PANTHERS BY POSITION

No	Name	Pos	Ht	Wt	DOB	Age	Exp	College	Hometown	How Acq	<u>N</u>
	RTERBACKS (3)										
7	Allen, Kyle	QB	6-3	210	03/08/96	22	R	Houston	Scottsdale, Ariz.	FA '18	1/0/0/0
6	Heinicke, Taylor	QB	6-1	210	03/15/93	25	3	Old Dominion	Lawrenceville, Ga.	FA ' 18	6/1/9/0
1	Newton. Cam	QB	6-5	245	05/11/89	29	8	Auburn	College Park, Ga.	D1 '11	14/14/0/1
1	newton, oan	QD	0-0	240	03/11/03	23	U	Aubuiii	oonege rain, da.	DI II	14/14/0/1
RUN	NING BACKS (5)										
	Armah, Alex	FB	6-2	255	05/17/94	24	2	West Georgia	Lawrenceville, Ga.	D6 '17	15/2/0/0
34	Artis-Payne, Cameron	RB	5-10	215	06/23/90	28	4	Auburn	Harrisburg, Pa.	D5b '15	8/0/0/7
23	Barner, Kenjon	RB	5-9	195	04/28/89	29	5	Oregon	Riverside, Calif.	WV '18 (NE)	4/0/0/2
38	Cadet, Travaris	RB	6-1	210	02/01/89	29	7	Appalachian State	Miami, Fla.	FA '18	0/0/0/6
22	McCaffrey, Christian	RB	5-11	205	06/07/96	20	2	Stanford	Highlands Ranch, Colo.	D1 '17	15/15/0/0
	E RECEIVERS (6)			100	00/00/00	0.5				54.147	0.10.10.10
14	Frazier, Mose	WR	5-11	190	08/30/93	25	1	Memphis	Memphis, Tenn.	FA '17	0/0/0/3
17	Funchess, Devin	WR	6-4	225	05/21/94	24	4	Michigan	Farmington, Mich.	D2 '15	14/12/0/1
12 10	Moore, DJ Samuel, Curtis	WR WR	6-0 5-11	210 195	04/14/97 08/11/96	21 22	R 2	Maryland Ohio State	Philadelphia, Pa. Brooklyn, N.Y.	D1 '18 D2a '17	15/9/0/0 12/7/0/3
	Smith, Torrey	WR	6-0	205	01/26/89	29	8	Maryland	Falmouth, Va.	TR '18 (PHI)	10/6/1/4
13	Wright, Jarius	WR	5-10	191	11/25/89	29	7	Arkansas	Warren, Ark.	FA '18	15/7/0/0
13	Wilgitt, Janus	WIL	3-10	131	11/23/03	23	1	Aikaiisas	Wallell, Alk.	TA 10	13///0/0
TIGH	IT ENDS (3)										
82	Manhertz, Chris	TE	6-6	255	04/10/92	26	3	Canisius	New York, N.Y.	WV '16 (NO)	15/3/0/0
80	Thomas, lan	TE	6-4	260	06/06/96	22	R	Indiana	Baltimore, Md.	D4a '18	15/5/0/0
84	Vander Laan, Jason	TE	6-3	245	09/22/92	26	1	Ferris State	Frankfort, III.	FA '18	0/0/0/1
0.55	FNOWE LINEMEN (A)										
	ENSIVE LINEMEN (8)	т	6-5	205	10/01/85	22	0	Couthorn Mississippi	Now Orloops Lo	FA '18	14/12/0/0
	Clark, Chris Hearn, Taylor	T	6-4	305 315	01/11/96	33 22	9 R	Southern Mississippi	New Orleans, La. Willston, S.C.	FA 18	3/0/0/0
62 67	Kalil, Ryan	G C	6-2	300	03/29/85	33	r 12	Clemson Southern California	Corona, Calif.	D2b '07	15/15/0/0
69	Larsen, Tyler	C	6-4	325	03/23/63	27	3	Utah State	Sandy, Utah	FA '16	15/2/0/0
72	Moton, Taylor	T	6-5	325	03/18/94	22	2	Western Michigan	Okemos, Mich.	D2b '17	15/15/0/0
	Newhouse, Marshall	T	6-4	330	09/29/88	30	9	Texas Christian	Dallas, Texas	TR '18 (BUF)	10/2/2/0
	Turner, Trai	G	6-3	315	06/14/93	25	5	Louisiana State	New Orleans, La.	D3 '14	13/13/0/2
73	Van Roten, Greg	G	6-3	305	02/26/90	28	4	Pennsylvania	Mineola, N.Y.	FA'17	15/15/0/0
	CIALISTS (3)	.,		000	00/00/01	07	_	0.1		54.110	0.10.10.10
4	Catanzaro, Chandler	K	6-3	200	02/26/91	27	5	Clemson	Greenville, S.C.	FA '18	3/0/0/0
	Jansen, J.J.	LS	6-2	235	01/20/86	32	11	Notre Dame	Phoenix, Ariz.	TR '09 (GB)	15/0/0/0
5	Palardy, Michael	Р	5-11	200	07/06/92	26	3	Tennessee	Fort Lauderdale, Fla.	FA '16	15/0/0/0
DEF	ENSIVE LINEMEN (10)										
97	Addison, Mario	DE	6-3	260	09/06/87	31	8	Troy	Tarrant, Ala.	FA '12	15/15/0/0
92	Butler, Vernon	DT	6-4	330	06/14/94	24	3	Louisiana Tech	Summit, Miss.	D1 '16	13/0/0/2
91	Cox Jr., Bryan	DE	6-3	270	06/25/94	24	2	Florida	Ft. Lauderdale, Fla.	FA '17	10/0/0/5
98	Haynes, Marquis	DE	6-2	235	12/16/93	25	R	Mississippi	Jacksonville, Fla.	D4b '18	3/0/0/12
96	Horton, Wes	DE	6-5	265	12/17/89	29	6	Southern California	Sherman Oaks, Calif.	FA '16	15/7/0/0
93	Love, Kyle	DT	6-1	310	11/18/86	32	7	Mississippi State	College Park, Ga.	FA '16	15/1/0/0
94	Obada, Efe	DE	6-6	265	04/13/92	26	1	none	London, England	FA '17	10/0/0/5
90	Peppers, Julius	DE	6-7	295	01/18/80	38	17	North Carolina	Bailey, N.C.	UFA '17 (GB)	15/8/0/0
95	Poe, Dontari	DT	6-3	346	08/18/90	27	7	Memphis	Memphis, Tenn.	UFA '18 (ATL)	15/15/0/0
99	Short, Kawann	DT	6-3	315	02/02/89	29	6	Purdue	East Chicago, Ind.	D2 '13	14/14/0/1
IINE	BACKERS (6)										
56	Carter Jr, Jermaine	LB	6-1	225	01/14/95	23	R	Maryland	Rockville, Md.	D5 '18	15/1/0/0
58	Davis, Thomas	LB	6-1	235	03/22/83	35	14	Georgia	Shellman, Ga.	D1 '05	11/11/0/0
53	Jacobs, Ben	LB	6-4	240	04/17/88	30	5	Fresno State	Las Vegas, Nev.	FA '16	15/0/0/0
59	Kuechly, Luke	LB	6-3	238	04/20/91	27	7	Boston College	Cincinnati, Ohio	D1 '12	15/15/0/0
55	Mayo, David	LB	6-2	245	08/08/93	25	4	Texas State	Scappoose, Ore	D5a '15	15/3/0/0
57	Smith, Andre	LB	6-0	240	04/20/97	21	R	North Carolina	Jacksonville, Fla.	D7a '18	2/0/0/13
									•		
	ENSIVE BACKS (9)			0.05	00/6-10:						
29	Adams, Mike	S	5-11	205	03/24/81	37	15	Delaware	Wayne, N.J.	UFA '17 (IND)	15/15/0/0
24	Bradberry, James	CB	6-1	212	08/04/93	25	3	Samford	Pleasant Grove, Ala.	D2 '16	15/15/0/0
31	Doss, Lorenzo	CB	5-11	185	04/22/94	24	4	Tulane	New Orleans, La.	FA '18	1/0/0/6
	Elder, Corn	CB	5-10	185	10/09/94	24	2	Miami (Fla.)	Nashville, Tenn.	D5 '17	12/0/0/3
28	Gaulden, Rashaan	S	6-1 5-10	200	01/23/95	23	R	Tennessee	Spring Hill, Tenn.	D3 '18	14/0/0/1
26 42	Jackson, Donte Jones, Colin	CB S	5-10 6-0	180 205	11/08/95 10/27/87	23 31	R 8	Louisiana State Texas Christian	Metarie, La. Bridgeport, Texas	D2 '18 TR '12 (SF)	15/15/0/0 15/1/0/0
	Munnerlyn, Captain	S CB	5-9	205 195	04/10/88	30	8 10	South Carolina	Mobile, Ala.	UFA '17 (MIN)	15/1/0/0
41 25	Reid, Eric	S	5-9 6-1	215	12/10/91	30 27	6	Louisiana State	Geismar, La.	FA '18	12/12/0/0
20	בווט	J	0 1	_10	12, 10, 01	-/	J	Louisiana otato	acioniai, Lu.	10	12, 12, 0, 0

CAROLINA PANTHER	S / WEEK 16 / TH	ROUGH SUNDAY.	DECEMBER 23, 2018	
WON 6, LOST 9	, ,	,	* RUSHING	No. Yds Avg Long TD
09/09 W 16- 8	Dallas	74,532		215 1080 5.0 59 7
09/16 L 24-31	at Atlanta	72,528	Newton	101 488 4.8 29 4
09/23 W 31-21	Cincinnati	72,161	Moore	13 172 13.2 32 0
10/07 W 33-31	N.Y. Giants	74,221	C. Anderson TM	24 104 4.3 22 0
10/14 L 17-23	at Washington	60,482	Samuel	8 84 10.5 33t 2
10/21 W 21-17	at Philadelphia	69,696	Barner LG	19 71 3.7 11 0
10/28 W 36-21	Baltimore	73,843	Wright	2 39 19.5 34 0
11/04 W 42-28	Tampa Bay	73,513	Heinicke	5 31 6.2 19 0
11/08 L 21-52	at Pittsburgh	62,881	Armah	8 14 1.8 4 2
11/18 L 19-20	at Detroit	61,999	Artis-Payne	3 13 4.3 7 0
11/25 L 27-30	Seattle	74,002		379 2025 5.3 59 15
12/02 L 17-24	at Tampa Bay		OPPONENTS	357 1620 4.5 60 12
12/09 L 20-26	at Cleveland		* RECEIVING	No. Yds Avg Long TD
12/17 L 9-12	New Orleans		McCaffrey	106 845 8.0 38 6
12/23 L 10-24	Atlanta	73,722		51 707 13.9 82 2
12/30	at New Orleans		Funchess	44 549 12.5 27 4
momai bibam bara	Car.	Opp.	Wright	41 427 10.4 33 1
TOTAL FIRST DOWN		298	Samuel	37 422 11.4 33 4
Rushing	106	101	Thomas	31 272 8.8 27 1 27 291 10.8 23 4
Passing	202 23	177 20	Olsen T. Smith	27 291 10.8 23 4 17 190 11.2 35 2
Penalty 3rd Down: Made		69/173	Manhertz	2 52 26.0 50t 1
3rd Down Pct.	41.3	39.9	C. Anderson TM	1 24 24.0 24t 1
4th Down: Made		10/16	Artis-Payne	1 13 13.0 13 0
4th Down Pct.	47.1	62.5	Byrd	1 8 8.0 8 0
POSSESSION AVG.	30:33	29:27	Barner LG	1 3 3.0 3 0
TOTAL NET YARDS	5598	5357	Barner TM	1 3 3.0 3 0
Avg. Per Game	373.2	357.1	TEAM	360 3803 10.6 82 26
Total Plays	943	897	OPPONENTS	339 3944 11.6 75t 31
Avg. Per Play	5.9	6.0	* INTERCEPTIONS	No. Yds Avg Long TD
NET YARDS RUSHIN	G 2025	1620	Jackson	4 0 0.0 0 0
Avg. Per Game	135.0	108.0	Adams	3 11 3.7 18 0
Total Rushes	379	357	Reid	1 39 39.0 39 0
NET YARDS PASSIN	G 3573	3737	Bradberry	1 29 29.0 29 0
Avg. Per Game	238.2	249.1	Munnerlyn	1 2 2.0 2 0
Sacked/Yards L	ost 31/230	33/207	Kuechly	1 0 0.0 0 0
Gross Yards	3803	3944	Obada	1 0 0.0 0 0
Att./Completio		507/339	TEAM	12 81 6.8 39 0
Completion Pct		66.9	OPPONENTS	16 179 11.2 50 1
Had Intercepte		12	* PUNTING	No. Yds Avg Net TB In Lg B
PUNTS/AVERAGE	58/44.7	59/46.1	Palardy	58 2595 44.7 40.6 4 24 59 0
NET PUNTING AVG.		59/42.3	TEAM	58 2595 44.7 40.6 4 24 59 0
PENALTIES/YARDS	90/808	85/711	OPPONENTS	59 2718 46.1 42.3 3 24 62 0
FUMBLES/BALL LOS	T 20/6 42	22/10	* PUNT RETURNS Byrd	Ret FC Yds Avg Long TD 11 5 104 9.5 30 0
TOUCHDOWNS	15	44 12	Barner LG	11 5 104 9.5 30 0 7 6 29 4.1 13 0
Rushing Passing	26	31	Barner TM	7 6 29 4.1 13 0
Returns	1	1	Moore	6 3 32 5.3 15 0
* SCORE BY PERIO		Q4 OT PTS	TEAM	24 14 165 6.9 30 0
TEAM		109 0 343	OPPONENTS	20 24 163 8.2 23 0
OPPONENTS	89 104 83			No. Yds Avg Long TD
	D-Ru-Pa-Rt K-PAT	FG S PTS	Samuel	10 209 20.9 32 0
	3 7 6 0	0 78	Barner LG	9 220 24.4 37 0
-		14/16 0 72	Barner TM	9 220 24.4 37 0
Catanzaro LG	0 0 0 0 27/31	14/18 0 69	Moore	5 119 23.8 32 0
Catanzaro TM	0 0 0 0 4/4	3/ 3 0 13	Byrd	2 34 17.0 22 0
Samuel	6 2 4 0	0 36	TEAM	26 582 22.4 37 0
Funchess	4 0 4 0	0 24	OPPONENTS	17 406 23.9 50 0
Newton	4 4 0 0	0 24	* FIELD GOALS	1-19 20-29 30-39 40-49 50+
	4 0 4 0	0 24	Catanzaro LG	0/ 0 3/ 3 9/10 0/ 3 2/ 2
	2 0 2 0	0 14	Catanzaro TM	0/0 0/0 2/2 0/0 1/1
	2 2 0 0	0 12	Gano	0/0 3/3 4/5 4/4 3/4
	2 0 2 0	0 12	TEAM	0/0 3/3 6/7 4/4 4/5
_	1 0 1 0	0 8	OPPONENTS	0/0 2/2 7/8 7/8 4/5
	1 0 1 0	0 6		ar.: () (33G, 36G, 44N) () (21G, 28G)
	1 0 0 1 1 1 0	0 6 0 6	48N) () () (35G) (38G, 4	10N,59G) (25G,38G) () (30N,33G,
	1 0 1 0	0 6		() () () () () () () () () () () (30G <b>,</b>
	0 0 0 0	0 2	34G) () (50G)	(, (, (, (, (, (, (, (, (, (, (, (, (, (
		17/19 0 343		10G) (47G, 47G, 39G, 63G) (32G) ()
		20/23 0 368		(34N) (26G, 25G, 52N) (37G) () () ()
	ith, Wright, TM			G) (47G, 47G, 39G, 63G) (32G) () (54G,
OPP 2-3	, , ,	•		(26G, 25G, 52N) (37G) (30G, 34G) ()
SACKS: Addison 8	, Peppers 4, Thom	mpson 3.5,	(50G)	
Short 3, Kuechly	2, Munnerlyn 2,	Obada 2,	OPP: (47N)(44G)(53	3N) (42G,53G,36G) (49G,56G,29G)
				(54G, 32G) (33G, 30G, 31G) (35G)
Poe 1, Reid 1, (	group) 1, Butler	0.5, TM 33,	(49G,41G)(46G,24G)	(39G)
OPP 31				
	6/0, McCaffrey			
-	t 3/1, Barner(TM			
Barner(LG) 1/0,	Heinicke 1/0, Sa	muel 1/1		
* PASSING	Att Cm	np Yds Cmp%	Yds/Att TD TD% I	int Int% Long Sack/Lost Rating
Newton		320 3395 67.		
Heinicke	57	35 320 61.	4 5.61 1 1.8	3 5.3 33 2/ 17 60.6
Allen	4	4 38 100.		0 0.0 24 0/ 0 106.3
McCaffrey	1	1 50 100.		0 0.0 50t 0/ 0 158.3
TEAM		360 3803 67.		
OPPONENTS	507 3	339 3944 66.	9 7.78 31 6.1 1	.2 2.4 75t 33/ 207 100.7

## CAROLINA PANTHERS 2018 REGULAR SEASON DEFENSIVE STATISTICS (coaches film review)

		<b>TACKLES</b>									
PLAYER	TOTAL	SOLO	ASSIST	SACKS	QBP	FF	FR	INT	YDS	PD	TD
Luke Kuechly	132	103	29	2.0	7	2	1	1	0	4	-
Shaq Thompson	87	55	32	3.5	9	1	-	-	-	2	-
Mike Adams	76	64	12	-	3	-	-	3	11	4	-
Donte Jackson	74	66	8	1.0	-	1	-	4	0	7	-
Eric Reid	69	64	5	1.0	3	-	-	1	39	5	-
James Bradberry	63	51	12	1.0	1	-	-	1	29	20	-
Thomas Davis	79	46	33	-	12	-	2	-	-	6	-
Kawann Short	50	38	12	2.0	22	1	-	-	-	-	-
Captain Munnerlyn	46	39	7	2.0	5	-	1	-	-	8	-
Mario Addison	39	28	11	8.0	11	2	-	-	-	-	-
Dontari Poe	31	14	17	1.0	8	-	-	-	-	-	-
Julius Peppers	22	15	7	4.0	9	2	1	-	-	6	-
Kyle Love	20	14	6	0.5	11	2	1	-	-	1	-
Vernon Butler	20	9	11	0.5	9	-	1	-	-	-	-
Wes Horton	22	14	8	1.5	5	-	-	-	-	-	-
Colin Jones	13	11	2	-	-	-	-	-	-	-	-
Rashaan Gaulden	10	8	2	-	-	-	-	-	-	-	-
Bryan Cox, Jr.	10	6	4	-	3	-	-	-	-	-	-
Da'Norris Searcy	7	5	2	-	-	-	-	-	-	-	-
Efe Obada	8	6	2	2.0	6	-	-	1	0	3	-
Jermaine Carter, Jr.	6	3	3	-	1	-	-	-	-	-	-
David Mayo	4	2	2	-	2	-	-	-	-	-	-
Corn Elder	4	2	2	-	-	-	-	-	-	-	-
Marquis Haynes	1	1	0	-	-	-	-	-	-	-	-

# CAROLINA PANTHERS 2018 REGULAR SEASON SPECIAL TEAMS STATISTICS (coaches film review)

PLAYER	TACKLES	FF	FR	BLK	TD
Curtis Samuel	6	-	-	-	-
Ben Jacobs	6	-	-	-	-
Colin Jones	5	-	1	-	1
Rashaan Gaulden	4	-	-	-	-
Shaq Thompson	4	-	-	-	-
Jermaine Carter	2	-	-	-	-
lan Thomas	2	-	-	-	-
Alex Armah	2	-	-	-	-
David Mayo	2	-	-	-	-
Cameron Artis-Payne	1	-	-	-	-
Kenjon Barner	1	-	-	-	-
Damiere Byrd	1	-	-	-	-
Chandler Catanzaro	1	-	-	-	-
Lorenzo Doss	1	-	-	-	-
Graham Gano	1	-	-	-	-
Marquis Haynes	1	-	-	-	-
Donte Jackson	1	-	-	-	-
J.J. Jansen	1	-	-	-	-
Jared Norris	1	-	-	-	-
Eric Reid	1	-	-	-	-
Andre Smith	1	-	-	-	-