

# GHRUNG LES



ہRØŁÎÑÅ ₽ÅÑTH£RŠ (6-5) AT TAMPA BAY BUCCANEERS (4-7)

RAYMOND JAMES STADIUM (65,618) / DECEMBER 2, 2018 / 1:00 P.M. / PANTHERS.COM

ہRØŁ1ÑÅ TRÅV£LŠ TØ TÅM₽Å BÅY

# ہRØŁ1ÑÅ AT TAMPA BAY

- Carolina looks to snap a three-game skid with a trip to Tampa Bay. The Buccaneers represented Carolina's last win, a 42-28 victory on Nov. 4. In that meeting, Carolina held the NFL's top passing offense to its lowest output of the
- Carolina leads the all-time series 23-13 with three straight victories dating back to the 2016 season finale at Tampa Bay.

season with just 243 passing yards.

- Christian McCaffrey set a franchise record with 237 scrimmage yards (125 rush, 112 receiving) against Seattle. He became the first Panthers player to ever tally over 100 rushing and receiving yards in the same game.
- McCaffrey now ranks fourth in the NFL with his 1,365 scrimmage yards. He has the most receiving yards (757) among all NFL running backs, while his nine touchdowns over the last five weeks are the most in the league.
- Cam Newton extended his franchise record with two passing touchdowns to 10 games, while he extended his franchise record for passer rating over 100 to six games. Newton tied for the fourth-longest passer rating streak in the NFL since 2008.
- Newton currently ranks sixth in the NFL in completion percentage (69.6) and seventh in passer rating (103.7). He is on pace to set franchise records in completions, completion percentage, passing touchdowns, fewest interceptions and passer rating.

# brøädćäšt iñførmät1øñ



F<sub>0</sub>X

(WJZY in Charlotte)

Play-by-Play: Kenny Albert Analyst: Ronde Barber Sideline: Sara Walsh



WBT-AM (1110 AM/99.3 FM in Charlotte)

Play-by-Play: Mick Mixon Analyst: Jim Szoke Analyst: Eugene Robinson **Sideline:** Kevin Donnalley



#### SPANISH RADIO

WGSP-FM

(102.3 FM in Charlotte)

Play-by-Play: Jaime Moreno Analyst: Luis Moreno, Jr.

# ŠTÅTΊT΀ÅŁ RÅÑKÎÑGŠ

	7	1						
			olina	Campa Bay				
OFFENSE		Avg.	Rank	Avg.	Rank			
Total Yards Per Game		370.7	13th	454.3	1st			
Rushing Yards Per Game		138.4	3rd	98.5	26th			
Rushing Yards Per Attempt		5.3	1st	3.9	28th			
Passing Net Yards Per Game		232.4	21st	355.8	1st			
Sacks Per Pass Play		5.2%	8th	5.9%	10th			
Sacks Allowed		20	5th(t)	28	15th(t)			
Third Down Efficiency		40.5	12th	49.6	2nd			
Points Per Game		26.1	10th	26.7	9th			
DEFENSE Total Yards Per Game Rushing Yards Per Game Rushing Yards Per Attempt Passing Net Yards Per Game Sacks Per Pass Play Sacks Third Down Efficiency Points Per Game  Passing Cam Newton, Car. Jameis Winston, T.B.	<b>Yds</b> 2699 1692	356.5 96.4 4.3 260.1 5.9% 25 39.8 25.6 <b>Cmp</b> % 69.6 67.8	14th 6th 9th 22nd 23rd 22nd(t) 21st 20th(t) <b>TD</b> 22 10	391.0 116.7 6.7 274.3 7.3% 29 37.4 30.7 INT 7	27th 18th 22nd 27th 12th 13th(t) 11th 31st <b>Rtg</b> 103.7 87.3			
Rushing	Att	Yds	Avg	Lng	TD			
Christian McCaffrey, Car.	153	757	4.9	59	5			
Peyton Barber, T.B.	153	590	3.9	28	3			
Receiving Christian McCaffrey, Car. Mike Evans, T.B.	<b>Rec</b> 71 62	<b>Yds</b> 608 1073	<b>Avg</b> 8.6 17.3	<b>Lng</b> 38 72t	<b>TD</b> 5 5			













**Rushing yards:** 186, DeAngelo Williams vs. Tampa Bay (12/8/08)

**Receiving yards:** 181, Greg Olsen vs. Tampa Bay (10/10/16) **Receptions:** 10, Greg Olsen vs. Tampa Bay (12/14/14) **Passing yards:** 303, Cam Newton at Tampa Bay (9/9/12)



Greg Olsen had 181 yards receiving against Tampa Bay in 2016.

# Š£R1£Š ñūmßērš

Carolina leads the series with Tampa Bay, 23-13, including an 11-6 record on the road. The Panthers have won nine of the last 11 games in the series with a 11-4 record under Ron Rivera. Carolina won the first game of the series at home this season, 42-28, which marked the highest scoring matchup between the teams in 36 meetings.

#### BY THE NUMBERS

**Record vs. Buccaneers: 23-13** 

Road Record: 11-6

Last game: Carolina 42 Tampa Bay 28 (11/4/18)

Last game at Tampa Bay: Carolina 17 Tampa Bay 3 (10/29/17)
Last Panthers win: Carolina 42 Tampa Bay 28 (11/4/18)
Last Buccaneers win: Tampa Bay 17 Carolina 16 (1/1/17)
Panthers largest winning margin: 32 at Carolina (12/24/11)
Buccaneers largest winning margin: 24 at Tampa Bay (10/12/08)

**Current series streak:** Carolina W3

Panthers longest winning streak: 6 gms (2013-16)

Buccaneers longest winning streak: 3 gms (1998-2002)

Most points, Panthers: 48 at Carolina (12/24/11)

Most points, Buccaneers: 31 at Tampa Bay (11/14/10)

Most points, both teams 70 et Carolina (11/4/18)

Most points, both teams: 70 at Carolina (11/4/18) Fewest points, Panthers: 3 at Tampa Bay (11/14/10) Fewest points, Buccaneers: 0 at Carolina (12/1/96)

# Š£R1£Š 1ÑFØ

#### TAMPA BAY BUCCANEERS (23-13)

Home: 12-7...Away: 11-6...Playoffs: 0-0 10/01/95 ...... TAMPA BAY......13-20 10/27/02 ...... TAMPA BAY .......9-12 09/30/07 ....... TAMPA BAY.......7-20 09/19/10 ...... at TAMPA BAY......7-20 11/18/12 ...... TAMPA BAY ......21-27 (OT) 

# Š£R1£Š ñūmßērš



Cam Newton (12 gms): 219.1 pass yd/gm, 64.1 comp %, 18 pass TD, 9

INT, 96.4 rtg, 39.8 rush yds/gm, 9 rush TD

Christian McCaffrey (3 gms):40.3 rush yds/gm, 48.7 rec yds/gm, 2 total TDDevin Funchess (5 gms):37.2 rec yd/gm, 1 rec TD, 120 rec yds game highGreg Olsen (15 gms):52.3 rec yd/gm, 3 rec TD, 181 rec yds game highJulius Peppers (20 gms):63 tackles, 19.5 sacks, 5 FF, 3 FR, 1 INT, 1 TD

Mario Addison (11 gms):21 tackles, 7.5 sacks, 3 FFKawann Short (11 gms):34 tackles, 1.5 sacks, 1 FF, 1 FRLuke Kuechly (11 gms):89 tackles, 2 INT, 1 FF, 1 FRThomas Davis (21 gms):122 tackles, 3 INT, 1 FF, 1 FR









#### WEEK 13: CAROLINA PANTHERS AT TAMPA BAY BUCCANEERS



# ۯÑÑ£€TÎØÑŠ



- Tampa Bay head coach Dirk Koetter was on the Boise State coaching staff and Arizona State staff with Panthers strength and conditioning coach Joe Kenn. Panthers athletic performance analyst Brett Nenaber played at Arizona State when Koetter and Kenn were part of the staff.
- Panthers regional director of college scouting Eric Stokes was the director of college scouting for the Buccaneers from 2012-13.
- Panthers head coach Ron Rivera and Buccaneers offensive quality control, wide receivers coach Mike Bajakian were both on the Bears coaching staff from 2004-06.
- Panthers running back coach Jim Skipper were on the same coaching staff with Buccaneers special teams coordinator Nate Kaczor for the Titans in 2012.
- Panthers area scout Mike Martin spent four seasons in the Buccaneers scouting department from 2003-07.
- Buccaneers general manager Jason Licht was a scout for the Panthers in 1998.
- Buccaneers defensive line coach Brentson Buckner played for the Panthers from 2001-2005.
- Buccaneers secondary coach Jon Hoke is the older brother of Panthers defensive line coach Brady Hoke. Hoke spent one season on the coaching staff at South Carolina in 2015.
- Buccaneers assistant offensive line coach Butch Barry was the offensive coordinator/ offensive line coach/recruiting coordinator at North Greenville University in 2009.
- Buccaneers defensive backs coach Brett Maxie played for the Panthers from 1995-96 and was the quality control and defensive backs coach for the team in 1998.
- Buccaneers director of pro scouting Rob McCartney graduated from the University of South Carolina in 2009.

#### **Player Connections**

- Panthers tackle Chris Clark originally signed as an undrafted free agent with Tampa Bay in 2008, before being waived later that year.
- Buccaneers linebacker Adarius Taylor (formerly Adarius Glanton) spent time on the active roster and practice squad with the Panthers from 2014-15.

#### Area Connections

 Panthers defensive end Bryan Cox, Jr. and punter Michael Palardy went to high school at St. Thomas Aquinas in Ft. Lauderdale, Fla. Cox played collegiately at Florida.

- Panthers kicker Graham Gano is a native of Cantonment, Fla., and played at Florida State.
- Panthers defensive Marquis Haynes and linebacker Andre Smith are natives of Jacksonville. Fla.
- Buccaneers defensive end Robert Ayers, Jr. attended Marlboro County High School in Bennettsville, S.C.
- Buccaneers wide receiver Adam Humphries is from Spartanburg, S.C., and attended Clemson
- Buccaneers safety Isaiah Johnson is from Cary, N.C., and played collegiately at South Carolina
- Buccaneers kicker Chandler Catanzaro is a native of Simpsonville, S.C., and played at Clemson.

#### **College Connections**

- Panthers tight end Greg Olsen played collegiately at Miami.
- Buccaneers safety Ryan Smith played collegiately at North Carolina.
- Panthers running back Cameron Artis-Payne and Buccaneers running back Peyton Barber were college teammates at Auburn.
- Panthers kicker Graham Gano and Buccaneers long snapper Garrison Sanborn played together at Florida State.
- Panthers safety Eric Reid and guard Trai Turner and Buccaneers linebacker Kevin Minter played together at LSU. Turner was also teammates with Buccaneers linebacker Kwon Alexander at LSU.
- Panthers linebacker Andre Smith and Buccaneers MJ Stewart played together at North Carolina.
- Panthers guard Brendan Mahon and Buccaneers tackle Donovan Smith, defensive end Carl Nassib and wide receiver Chris Godwin played together at Penn State.
- Buccaneers kicker Chandler Catanzaro played collegiately at Clemson.
- Buccaneers safety Ryan Smith played collegiately at North Carolina Central.
- Buccaneers running back Shaun Wilson played collegiately at Duke.



# ۯÅ€H£Š



#### Ron RIVERA

NFL: 22nd season

Panthers HC: 8th season

**Regular Season:** 70-52-1 (.573)

Postseason: 3-4 (.429)

Ron Rivera became the fourth coach in Carolina Panthers history on January 11, 2011.

In seven seasons, Rivera has guided the team to a Super Bowl appearance, an NFC Championship and three NFC South titles. The Panthers have advanced to the playoffs in four of the last five seasons, tied for the most in the NFC over that span. Rivera is a two-time (2013 and 2015) Associated Press NFL Coach of the Year award winner. In 2015, Rivera led the Panthers to the second Super Bowl appearance in team history following a franchise-best 15-1 record and their third consecutive NFC South championship. In the process, Carolina became the fourth team in the Super Bowl era to start a season 14-0. Carolina's 18-game regular season winning streak, beginning in 2014, was the longest in NFC history. In 2013, Rivera guided Carolina to its first playoff appearance since 2008 and in 2014, he led the Panthers to the team's first playoff win since 2005.

With 70 career regular season wins, Rivera is four wins away from becoming the Panthers all-time winningest coach, surpassing John Fox.

Before joining the Panthers in 2011, Rivera coached the San Diego Chargers (2007-10), Chicago Bears (2004-06, 1997-98) and Philadelphia Eagles (1999-03). In 2006, the Bears defense led the NFL with 44 takeaways, helping propel Chicago to an appearance in Super Bowl XLI.

Rivera is just the third Latino head coach in NFL history, joining Tom Flores with the Oakland Raiders (1979-87) and Seattle Seahawks (1992-94) and Tom Fears with the New Orleans Saints (1967-70).

A second-round draft choice in 1984 by Chicago, Rivera played nine seasons with the Bears. Primarily an outside linebacker, he was a member of the Super Bowl XX championship team in 1985.

An All-American at the University of California, Rivera finished his career as the school's all-time leader in sacks with 22 and tackles with 336.

Born January 7, 1962 in Fort Ord, Calif., he and his wife, Stephanie, have two children – Christopher and Courtney.

	RIVERA COACHING	HISTORY
2011-	Carolina Panthers	Head Coach
2008-10	San Diego Chargers	Defensive Coordinator
2007-08	San Diego Chargers	Inside Linebackers
2004-06	Chicago Bears	Defensive Coordinator
1999-2003	Philadelphia Eagles	Linebackers
1997-98	Chicago Bears	Defensive Quality Control



#### **Dirk KOETTER**

NFL: 12th season

**Buccaneers HC:** 3rd season **Regular Season:** 18-25 (.418)

**Postseason:** 0-0 (.000)

Dirk Koetter was named the 11th head coach in franchise history on January 15, 2016, after serving as the offensive coordinator in 2015. Since joining Tampa Bay, Koetter has helped guide the Buccaneers to one of the NFL's top offenses, ranking seventh in yards per game, third in third-down conversion rate, and fifth in first downs. Tampa Bay has tallied three of the top four offensive seasons in franchise history under Koetter's leadership. The Buccaneers are one of only five teams to record at least 5,500 yards and 335 points in each of the past three seasons (also Falcons, Patriots, Saints and Steelers). In his first season as an NFL head coach, he led Tampa Bay to a 9-7 record, the team's most wins since 2010 and the second-most wins by any coach in their first season with the club (Jon Gruden—12). Was previously the offensive coordinator with the Atlanta Falcons (2012-14) and Jacksonville Jaguars (2007-2011).

He played quarterback at Idaho State (1978-1981), helping the team to a Division I-AA national championship as a senior. Coached at Highland H.S. in his hometown of Pocatello, Idaho, winning a 1984 state championship. He coached collegiately at San Francisco State (1985), Texas-El Paso (1986-88), Missouri (1989-1993), Boston College (1994-95), and Oregon (1996-97), before being named head coach at Boise State (1998-2000) and Arizona State (2001-06).

He was born on February 5, 1959 in Pocatello, Idaho. He and his wife, Kim, have two daughters, Kaylee and Kendra, and two sons, Derek and Davis.

	KOETTER COACHING	G HISTORY
2016-	Tampa Bay Buccaneers	Head Coach
2015	Tampa Bay Buccaneers	Offensive Coordinator
2012-14	Atlanta Falcons	Offensive Coordinator
2007-11	Jacksonville Jaguars	Offensive Coordinator
2001-06	Arizona State	Head Coach
1998-00	Boise State	Head Coach
1996-97	Oregon	Offensive Coordinator
1994-95	Boston College	Offensive Coordinator
1989-93	Missouri	Offensive Coordinator
1986-88	UTEP	Offensive Coordinator
1985	San Francisco State	Offensive Coordinator

#### ŁÅŠT TÎM£

### GAME SUMMARY

# CAROLINA 42, TAMPA BAY 28 Nov. 11, 2018 • Bank of America Stadium • Charlotte, NC

CHARLOTTE -- A productive first half catapulted the Panthers to a 42-28 victory over the Buccaneers at Bank of America Stadium on Sunday. On the second play of the Buccaneers' second drive of the game, Panthers safety Eric Reid intercepted quarterback Ryan Fitzpatrick on a pass intended for wide receiver Mike Evans and returned it for 39 yards to the Tampa 10. Reid's first pick as a Panther set the table for a quick Carolina scoring drive, capped by fullback Alex Armah pounding into the end zone on a 1-yard rush. After cornerback James Bradberry's pass breakup ended the Bucs' next series, the offense put together another scoring drive. Back-to-back explosive 32-yard runs by running back Christian McCaffrey and wideout DJ Moore paved the way for a short McCaffrey rushing touchdown, giving Carolina a 14-0 lead. A roughing the passer penalty gave a Tampa Bay drive life towards the end of the first quarter, and Fitzpatrick would capitalize with a 4-yard touchdown pass to tight end O.J. Howard to start the second. Carolina wide receiver Curtis Samuel would answer right back with an absurd 33-yard rushing touchdown to increase the lead back to 14. The Panthers' defense would prove huge again with defensive end Mario Addison nabbing two sacks in three plays. Another short McCaffrey run and a difficult 17-yard grab by tight end Greg Olsen would give Carolina their fourth and fifth scores of the half on consecutive drives to go up 35-7. Fitzpatrick would connect again with Howard in the closing seconds to cut Carolina's lead to 21 going into halftime. After the dominant first half, Carolina's first two drives of the second half were each stifled by a sack, giving the Buccaneers' high-powered offense early scoring opportunities. Midway through the third quarter, Fitzpatrick narrowed Carolina's 35-21 lead with a 5-yard touchdown pass to wide receiver Adam Humphries. A Tampa Bay challenge early in the fourth reversed a critical 30-yard catch-andrun Humphries touchdown, inching the Buccaneers within seven. On the ensuing drive, Panthers quarterback Cam Newton would lead a nine-play, 75-yard series that ended with Newton finding wideout Curtis Samuel for a 19-yard touchdown, putting Carolina up 42-28. An interception by rookie cornerback Donte Jackson on a deep pass intended for wide receiver DeSean Jackson would end a last-ditch Bucs' effort and secure a huge Carolina home victory.

				VIDUAL				
RUSHING				ATT	YDS	AVG	<u>LG</u>	<u>td</u>
C.McCaffrey				17	79	4.6	35	2
C.Newton				11	33	3.0	12	0
C.Samuel				1	33	33.0	33	1
D.Moore				1	32	32.0	32	0
A.Armah				1	1	1.0	1	1
C.Anderson				1	1	1.0	1	0
Total				32	179	5.6	35	4
PASSING	ATT	CMP	YDS	SK/YD	TD	LG	IN	Rtg.
C.Newton	25	19	247	2/19	2	32	0	133.2
Total	25	19	247	2/19	2	32	0	133.3
PASS RECEIVING				REC	YDS	AVG	LG	TD
G.Olsen				6	76	12.7	23	1
C.McCaffrey				5	78	15.6	32	0
D.Funchess				4	44	11.0	23	0
C.Samuel				2	25	12.5	19	1
D.Moore				1	16	16.0	16	0
J.Wright				1	8	8.0	8	0
Tatal				10	247	10.0	20	1
Total				19	247	13.0	32	2

		SCO	RING	_		
SCORE BY PERIODS	11	2	3	4	OT	TOTA.
Tampa Bay Buccaneers	0	14	7	7	0	28
Carolina Panthers	14	21	0	7	0	42

			SCORING DRIVES		
<u>Team</u>	Qtr	Time	Play Description (Extra Point) (Drive Info)	TB	CAR
Panthers	1	10:34	A.Armah 1 yd. run (G.Gano kick) (3-10, 1:09)	0	7
Panthers	1	3:14	C.McCaffrey 3 yd. run (G.Gano kick) (8-88, 3:58)	0	14
Buccaneers	3 2	14:15	O.Howard 4 yd. pass from R.Fitzpatrick (C.Catanzaro kick) (8-75, 3:59)	7	14
Panthers	2	11:20	C.Samuel 33 yd. run (G.Gano kick) (5-75, 2:55)	7	21
Panthers	2	7:24	C.McCaffrey 1 yd. run (G.Gano kick) (4-42, 1:37)	7	28
Panthers	2	4:01	G.Olsen 17 yd. pass from C.Newton (G.Gano kick) (5-25, 2:25)	7	35
Buccaneers	3 2	0:15	O.Howard 3 yd. pass from R.Fitzpatrick (C.Catanzaro kick) (11-75, 3:46)	14	35
Buccaneers	3	5:14	A.Humphries 5 yd. pass from R.Fitzpatrick (C.Catanzaro kick) (10-84, 4:31)	21	35
Buccaneers	3 4	14:24	A.Humphries 30 yd. pass from R.Fitzpatrick (C.Catanzaro kick) (6-79, 2:22)	28	35
Panthers	4	9:04	C.Samuel 19 yd. pass from C.Newton (G.Gano kick) (9-75, 5:20)	28	42

TEAM STATIS	TICS	
	BUCCANEERS	PANTHERS
TOTAL FIRST DOWNS	14	29
THIRD DOWN EFFICIENCY	5-12-42%	7-14-50%
FOURTH DOWN EFFICIENCY	0-1-0%	0-1-0%
TOTAL NET YARDS	271	534
NET YARDS RUSHING	89	240
NET YARDS PASSING	182	294
PASS ATTEMPTS-COMPLETIONS-HAD INTERCEPTED	33-14-1	39-28-1
KICKOFFS NUMBER-IN END ZONE-TOUCHBACKS	2-2-1	9-7-5
PUNTS NUMBER AND AVERAGE	6-42.3	1-41.0
TOTAL RETURN YARDAGE (NOT INCLUDING KICKOFFS)	7	26
PENALTIES NUMBER AND YARDS	6-63	6-37
FUMBLES NUMBER AND LOST	1-1	1-0
TOUCHDOWNS	1	4
EXTRA POINTS MADE-ATTEMPTS	1-1	4-4
FIELD GOALS MADE-ATTEMPTS	0-0	4-4
RED ZONE EFFICIENCY	0-1-0%	2-6-33%
GOAL TO GO EFFICIENCY	0-0-0%	2-4-50%
SAFETIES	0	0
TIME OF POSSESSION	25:59	34:01

E	BUCCA	4 <i>NEER</i>	RS IND	IVIDUA	L STAT	ISTICS	5	
RUSHING				ATT	YDS	AVG	LG	TD
P.Barber				11	31	2.8	18	0
R.Fitzpatrick				5	23	4.6	10	0
J.Rodgers				2	14	7.0	15	0
S.Wilson				2	7	3.5	5	0
A.Humphries				1	7	7.0	7	0
Total				21	82	3.9	18	0
PASSING	ATT	CMP	YDS	SK/YD	TD	LG	IN	Rtg.
R.Fitzpatrick	40	24	243	3/24	4	31	2	89.9
B.Anger	1	0	0	0/0	0	0	0	39.6
Total	41	24	243	3/24	4	31	2	87.8
PASS RECEIVING				REC	YDS	AVG	LG	TD
A.Humphries				<u> </u>	82	10.3	30	2
O.Howard				4	53	13.3	31	2
C.Brate				3	15	5.0	9	0
C.Godwin				2	40	20.0	25	0
D.Jackson				2	32	16.0	20	0
P.Barber				2	9	4.5	10	0
J.Rodgers				2	-4	-2.0	4	0
M.Evans				1	16	16.0	16	0
A.Cross				0	0	0.0	0	0
Total				24	243	10.1	31	4
Sacks: 2 - C.Nass Interceptions: 0	ib (1.0), L	.David (0.5	5), G.McCoy	(0.5)				





# ñfć šøūth

Carolina travels to Tampa Bay, Atlanta hosts Baltimore and New Orleans heads to Dallas on Thursday night.

#### THIS WEEK'S NFC SOUTH SCHEDULE

Thursday	New Orleans at Dallas	8:20 p.m.
Sunday	Baltimore at Atlanta	1:00 p.m.
Sunday	Carolina at Tampa Bay	1:00 p.m.

#### **2018 NFC SOUTH STANDINGS**

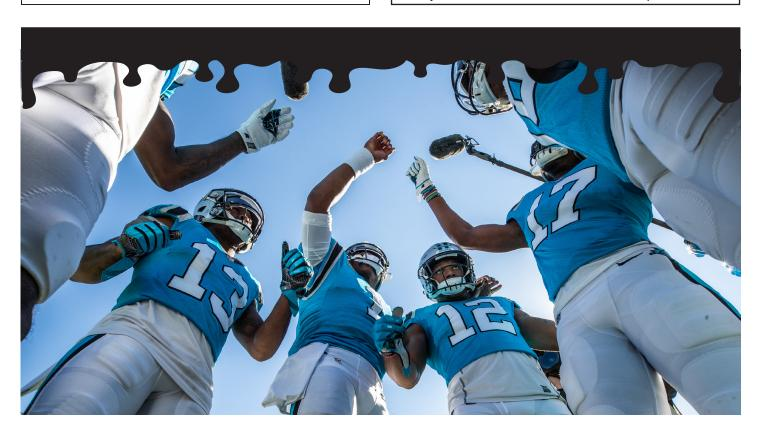
	W	L	T	PCT.	PF	PA
New Orleans	10	1	0	.909	409	256
Carolina	6	5	0	.545	287	282
Atlanta	4	7	0	.364	280	307
Tampa Bay	4	7	0	.364	294	338

#### dr1₽ ćēñträł

**Panthers.com** — For the most up-to-date information on the Carolina Panthers, please visit the team's official web site at *www.panthers.com*. Media information, including releases, flip cards, transcripts and media guide is available at www.panthers.com/news/media.

Credentialed media in the press box are encouraged to join the Panthers GameDay slack channel for immediate stats, notes and quotes. To join, email a request to will.bryan@panthers.nfl.com.

		TH£ Ñ£XT 1Ñ£	
PRESEASO	. ,	•	
Thursday	Ü	@ Buffalo	W, 28-23
Friday	Aug. 17		W, 27-20
Friday	Aug. 24		W, 25-14
Thursday	Aug. 30	@ Pittsburgh	L, 24-39
REGULAR	SEASON (6-	5)	
Sunday	Sept. 9	DALLAS	W, 16-8
Sunday	•	@ Atlanta	L, 24-31
1 -	•	CINCINNATI	W, 31-21
Sunday	Sept. 30	BYE	
Sunday	Oct. 7	NEW YORK GIANTS	W, 33-31
Sunday	Oct. 14	@ Washington	L, 17-23
Sunday	Oct. 21	@ Philadelphia	W, 21-17
Sunday	Oct. 28	BALTIMORE	W, 36-21
Sunday	Nov. 4	TAMPA BAY	W, 42-28
Thursday	Nov. 8	@ Pittsburgh	L, 21-52
Sunday	Nov. 18	@ Detroit	L, 19-20
Sunday	Nov. 25	SEATTLE	L, 27-30
Sunday	Dec. 2	@ Tampa Bay	1 p.m.
Sunday	Dec. 9	@ Cleveland	1 p.m.
Monday	Dec. 17		8:15 p.m.
Sunday	Dec. 23		1 p.m.
Sunday	Dec. 30		1 p.m.







# #ہR£øŁIÑÄ

In the days after Hurricane Florence reached the Carolina coasts, head coach Ron Rivera addressed the media with a new #CAREolinas t-shirt featuring the hashtag and the states of North Carolina and South Carolina with the title "we share more than a state line" along the border.

The shirts were sold online through a link on Panthers.com and in stadium in Week 3, and the proceeds are going directly to the official recovery efforts of both states. Since the web campaign launched, over 10,000 shirts were purchased online.



# ₽Å€K1ÑG ߨX£Š

Carolina Panthers players, staff and families went to the Second Harvest Food Bank of Metrolina during the team's bye week to pack food donation boxes for shipment to areas of the Carolinas affected by the hurricane.

The Panthers packed over 5,000 boxes over three days at the food bank. Panthers owner David Tepper was a hands-on part of the effort as he packed boxes last Monday alongside the players. Continuing over the next few weeks, an additional 23,500 boxes funded by Tepper and his foundation will be shipped to affected areas of the Carolinas.

Prior to Carolina's game against Cincinnati, the David Tepper Charitable Foundation, Inc. and Carolina Panthers Charities announced an initial aid package with \$1 million going to the American Red Cross, \$450,000 going to regional food banks and \$250,000 to high school athletic programs affected by storm damage. Bank of America has pledged an additional \$100,000 to the high school relief fund, increasing the total to \$350,000 for regional high schools.



# ₽£₽₽£RŠ €ÅM₽ÅÎGÑ

On Friday, Aug. 21st, Julius Peppers announced a donation and the launch of the <u>Julius Peppers Hurricane Relief Fund</u> through the *Foundation For The Carolinas*. Peppers gave \$100,000 to the fund to aid in relief efforts, and he encouraged teammates, fans and the wider community to donate as well. Quarterback Cam Newton then publicly tweeted that he would match Peppers' \$100,000 gift to the campaign.

On Tuesday, Oct. 9, Peppers went to Robeson County, N.C., where he worked with the United Way to assist hurricane victims. On Tuesday, Oct. 23, he traveled to Marlboro County, S.C., to assist with recovery efforts there.

Peppers is originally from Bailey, N.C., and went to college at North Carolina. Info on the campaign is on the front page of Panthers.com.



# 1Ñ£ €ÅRØŁÎÑÅ

The Panthers wore "One Carolina" helmet stickers to show solidarity with hurricane recovery efforts in North and South Carolina.

Along with the Panthers, 44 colleges and universities from Division I to Division II, Division III, NAIA and even junior colleges wore the same stickers in games in and out of the states to increase awareness and promote the same solidarity.







# 2018 ₩££KŁ¥ RÅÑK1ÑGŠ

Category	Week 1	Week 2	Week 3	Week 4	Week 5	Week 6	Week 7	Week 8	Week 9	Week 10	Week 11	Week 12	Week 13	Week 14	Week 15	Week 16	Week 17
Net Yards per game	28th	16th	15th	18th	19th	22nd	18th	19th	13th	18th	15th	13th					
Rushing Yards per game	6th	5th	1st	1st	1st	4th	4th	2nd	2nd	3rd	7th	3rd					
Net Passing Yards per game	28th	20th	25th	25th	25th	26th	22nd	22nd	22nd	24th	22nd	21st					
Third Down Efficiency	18th	14th	13th	12th	20th	21st	17th	16th	14th	13th	12th	12th					
Points per game	25th	22nd	13th	16th	12th	17th	18th	12th	11th	9th	11th	10th					
Opp. Net Yards per game	3rd	13th	19th	14th	20th	14th	13th	13th	11th	15th	13th	14th					
Opp. Rushing Yards per game	10th	25th	17th	19th	8th	15th	9th	8th	8th	9th	8th	6th					
Opp. Net Passing Yards per game	3rd	7th	16th	13th	26th	15th	17th	17th	19th	22nd	21st	22nd					
Opp. Third Down Efficiency	4th	14th	15th	16th	5th	9th	4th	7th	8th	20th	17th	21st					
Sacks	2nd	8th	10th	21st	24th	22nd	18th	21st	18th	22nd	23rd	22nd					
Opp. Points per game	3rd	8th	12th	8th	13th	10th	5th	11th	12th	23rd	20th	20th					

•	o ~	~ ~
¥£ÅRŁ¥	DANIU	1 NICC
#FAK1#	KANK	IINGS

ategory	1995	1996	1997	1998	1999	2000	2001	2002	2003	2004	2005	2006	2007	2008	2009	2010	2011	2012	2013	2014	2015	2016	2017	2018
Net Yards per game	26	23	26	20	6	20	30	31	16	13	22	24	29	10	19	32	7	12	26	16	11	19	19	13
Rushing Yards per game	20	15	15	28	20	29	29	25	7	28	19	24	14	3	3	13	3	9	11	7	2	10	4	3
Net Passing Yards per game	24	22	26	14	2	12	26	30	18	9	17	15	29	19	27	32	13	16	29	19	24	21	28	21
Third Down Efficiency	20	21	2	13	10	15	30	30	20	10	6	32	24	19	19	30	10	6	4	12	7	23	7	12
Points per game	25	7	27	12	4	21	29	30	15	13	8	27	26	7	21	32	5	18	18	19	1	15	12	10
Opp. Net Yards per game	7	10	15	30	26	27	31	2	8	20	3	7	16	18	8	18	28	10	2	10	6	21	7	14
Opp. Rushing Yards per game	10	8	22	26	24	26	31	8	11	17	4	11	18	20	22	23	25	14	2	16	4	6	3	6
Opp. Net Passing Yards per game	14	12	9	28	23	26	28	4	9	18	9	4	17	16	4	11	24	13	6	11	11	29	18	22
Opp. Third Down Efficiency	15	1	17	26	30	27	27	2	8	31	27	3	26	18	7	16	27	9	12	22	13	10	13	21
Sacks	14t	1	23	21t	23t	27t	28	2	8	24t	7	6t	31	9	22t	20t	24t	9t	1	12t	6	2	3	22
Opp. Points per game	8	2	13t	27	26	12	28	5	10	15t	5	8t	15	12	9	26	27	18	2	21	6	26	11	20

¥£ÅRŁ¥ ÅV£RÅG£Š																								
	3			S	5										Z									
Category	1995	1996	1997	1998	1999	2000	2001	2002	2003	2004	2005	2006	2007	2008	2009	2010	2011	2012	2013	2014	2015	2016	2017	2018
Net Yards per game	288.7	300.8	288.4	298.8	355.3	290.9	265.9	267.5	321.3	326.6	309.4	307.7	284.9	349.7	331.0	258.4	389.8	360.7	316.9	346.7	366.9	343.7	323.7	370.7
Rushing Yards per game	98.3	108.1	110.6	91.1	95.3	74.1	85.8	99.1	130.7	98.9	104.9	103.7	114.0	152.3	156.1	115.4	150.5	130.5	126.6	127.3	142.6	113.4	131.4	138.4
Net Passing Yards per game	190.4	192.7	177.8	207.6	260.1	216.1	180.1	168.4	190.6	227.7	204.4	204.0	170.9	197.4	174.9	143.1	239.3	230.2	190.2	219.4	224.3	230.3	192.3	232.4
Third Down Efficiency	38.1	37.2	44.0	37.0	38.3	39.4	30.6	28.6	35.6	40.3	42.2	31.1	36.2	39.3	37.3	30.4	40.5	43.1	43.8	41.9	42.4	37.2	41.9	40.5
Points per game	18.1	22.9	16.6	21.0	26.3	19.4	15.8	16.1	20.3	22.2	24.4	16.9	16.7	25.9	19.7	12.3	25.4	22.3	22.9	21.2	31.3	23.1	22.7	25.6
Opp. Net Yards per game	314.2	298.5	311.3	365.1	343.9	353.5	371.4	290.4	295.3	336.4	282.6	296.1	324.8	331.2	315.8	335.9	377.6	333.1	301.3	339.8	322.9	359.8	317.1	356.5
Opp. Rushing Yards per game	98.5	97.6	123.3	133.3	118.6	121.5	143.8	103.3	107.6	119.0	91.6	108.6	110.7	119.5	124.8	123.8	130.8	110.1	86.9	112.0	88.4	91.6	88.1	96.4
Opp. Net Passing Yards/game	215.7	200.9	187.9	231.8	225.3	232.0	227.6	187.1	187.7	217.4	191.1	187.5	214.1	211.7	191.0	212.1	246.8	223.0	214.3	227.8	234.5	268.2	229.1	260.1
Opp. Third Down Efficiency	40.8	32.4	36.9	41.7	41.6	43.3	41.6	32.9	34.7	46.0	40.7	31.5	42.5	39.7	35.5	38.0	42.8	36.1	35.8	42.4	37.9	37.9	37.9	39.8
Sacks	36	60	36	37	35	27	26	52	39	34	45	41	23	37	31	31	31	39	59	40	44	47	50	25
Opp. Points per game	20.3	13.6	19.6	25.8	23.8	19.4	25.6	18.9	19.0	21.2	16.2	19.1	21.7	20.6	19.3	25.5	26.8	22.7	15.1	23.4	19.3	25.1	20.4	25.6





## miłēštøñē šäūćē

#### Team

- The Panthers need two more wins to reach 200 wins in franchise history, including the postseason. Carolina is 198-197-1 all-time including the postseason.
- The Panthers currently sport the NFL's longest consecutive game streak without overtime (52), dating back to Carolina's OT win over Indianapolis (11/12/15).
- Carolina can become one of just five teams to reach the playoffs in five of the last six seasons (if Seattle, Green Bay, Pittsburgh, and New England make the playoffs in 2018).

#### Ron Rivera

• Rivera needs four more regularseason wins to pass John Fox (73) for the most regular-season coaching wins in franchise history. In his eighth season with Carolina, Rivera has a 70-52-1 record.



#### Cam Newton

- Newton (238) needs nine total touchdowns to pass Dan Marino (246) for second all-time through the first eight seasons of a career. He just passed Brett Favre for sole possession of third place.
- Newton (32,510) needs 1,011 total yards to pass Matt Ryan (33,520) for second-most combined yards (passing and rushing) through a quarterback's first eight seasons.
- Newton (4,737) needs 192 rushing yards to pass Randall Cunningham (4,928) for second all-time in rushing yards by a quarterback.
- Newton needs 301 passing yards for his eighth-straight season of

3,000 passing yards. He would join Peyton Manning as the only quarter-backs with eight straight seasons to start a career. Additionally, Newton (417) needs 83 rushing yards for his seventh season of 500 rushing and 3,000 passing yards, the most in NFL history.



- Newton needs 94 completions and
   15 passing touchdowns to surpass the previous single-season franchise records.
- Newton (17) needs four game-winning drives to tie Jake Delhomme (21) for most in franchise history.

#### **Devin Funchess**

- Funchess (2,168) needs 218 receiving yards to pass Brandon LaFell (2,385) for seventh place all-time in franchise history.
- Funchess (158) needs five receptions to pass Jonathan Stewart (162) for ninth place all-time in catches in franchise history.

#### Christian McCaffrey

- McCaffrey (1,365) needs 272 scrimmage yards to break DeAngelo Williams' franchise record (1,636) for scrimmage yards in a season, set in 2008.
- McCaffrey needs 10 receptions and 44 receiving yards to break his own franchise record for receptions (80) and receiving yards (651) by a running back in a single season.

#### Greg Olsen

- Olsen (7,834) needs 85 receiving yards to pass Jackie Smith (7,918) for seventh all-time in receiving yards among tight ends.
- Olsen (57) needs three touchdown receptions to become the eighth tight end in NFL history with at least 60 career touchdown receptions.

#### Julius Peppers

- Peppers (158.5) needs two sacks to pass Kevin Greene (160.0) for the third-most sacks in NFL history since it became a statistic in 1982.
- Peppers (51) needs two forced fumbles to pass Robert Mathis (52) for most forced fumbles since 2000.
- Peppers (80) needs four pass deflections to pass Jason Taylor (83) for most since 2000 among defensive linemen.

#### Luke Kuechly

- Kuechly (16) needs four interceptions to become the third linebacker in NFL history with 20 interceptions in his first seven seasons played.
- Kuechly (23) needs four takeaways for the most takeaways by an NFL linebacker in his first seven seasons.
- Kuechly (913) needs four tackles (press box stats) to pass Patrick Willis (916) for the most tackles in an NFL player's first seven seasons.



#### Mario Addison

• Addison (44.0) needs 12.0 sacks to pass Mike Rucker (55.5) for third place in franchise history in sacks.

#### Kawann Short

• Short (32.0) needs 3.0 sacks to pass Greg Hardy (34.0) for sixth all-time in franchise history.

#### Donte Jackson

• Jackson (4) needs two interceptions to tie Chris Gamble (6) for the most picks by a rookie in franchise history.



# tøp 10 ÎÑ ÑFŁ

# PANTHERS WITHIN TOP 10 OF NFL RANKINGS

### **Passing**

<u>Category</u>	Name	Number	NFL Rank
Completion Pct.	Newton	69.6	6th
Passer Rating	Newton	103.7	7th
Passing TDs	Newton	22	t-9th

#### Rushing

<u>Name</u>	<u>Number</u>	NFL Rank
McCaffrey	757	10th
McCaffrey	153	t-10th
McCaffrey	59	10th
McCaffrey	36	t-9th
	McCaffrey McCaffrey McCaffrey	McCaffrey 757 McCaffrey 153 McCaffrey 59

## Receiving

<u>Category</u>	<i>Name</i>	Number	NFL Rank
Yards After Catch	McCaffrey	607	2nd
Long	Moore	82	t-3rd
Receptions	McCaffrey	71	t-10th

#### Miscellaneous Offense

<u>Category</u>	Name	Number	NFL Rank
Scrimmage Yards	McCaffrey	1.365	4th

### Defense (press box stats)

<u>Category</u>	Name	Number	NFL Rank
Tackles for Loss	Kuechly	14	3rd
Total Tackles	Kuechly	95	t-4th
Interceptions	Jackson	4	t-4th
	Adams	3	t-8th
Pass Deflections	Bradberry	10	t-9th

#### Special Teams

<u>Category</u>	Name	Number	NFL Rank
Field Goals (50+)	Gano	3	t-8th
Net Punting Avg.	Palardy	41.3	10th

# rēćørd wätćh



## FRANCHISE SEASON RECORDS IN PLAY

### **Passing**

<u>Category</u>	Name	Current	Record	Held By
Completion Pct.	Newton	69.6	63.0	Beuerlein (1998)
Completions	Newton	250	343	Beuerlein (1999)
Touchdowns	Newton	22	36	Beuerlein (1999)
<b>Fewest Interceptions</b>	Newton	7	10	Newton (2015)
Rating	Newton	103.7	99.4	Newton (2015)

### Rushing

<u>Category</u>	Name	Current	Record	Held By
Yards (by WR)	Moore	129	98	Ginn (2016) - broken
Touchdown (by WR)	Samuel	2	1	four others - broken
First Down (by WR)	Moore	5	4	five others - broken

### Receiving

<u>Category</u>	Name	Current	Record	Held By
Yards (by RB)	McCaffrey	608	651	McCaffrey (2017)
Receptions (by RB)	McCaffrey	71	80	McCaffrey (2017)
Touchdowns (by RB)	McCaffrey	5	5	McCaffrey (2017)
YAC	McCaffrey	607	593	McCaffrey (2017)-broken
YAC (by WR)	Moore	315	459	Smith (2011)

#### Miscellaneous Offense

<u> Category                                    </u>	Name	Current	Kecord	Held By
Scrimmage Yards	McCaffrey	1 365	1.636	Williams (2008)

### Defense (press box stats)

<u>Category</u>	Name	Current	Record	Held By
Tackles for Loss	Kuechly	14	19	C. Johnson (2011)

#### Special Teams

I	<u>Category</u>	Name	Current	Record	Held By
I	Field Goal Pct.	Gano	86.7	96.7	Gano (2017)
ı	Field Goals (50+)	Gano	3	6	Gano (2013)
ı	Net Punting Avg.	Palardy	41.3	42.4	Palardy (2017)





# 2ñd-møšt p1ćkš

Since 2015, the Panthers defense has recorded 62 interceptions, the second-most in the NFL.

#### NFL TEAM LEADERS, INTERCEPTIONS, 2015-18

Team	INTs
Kansas City	67
Carolina	<i>62</i>
Cincinnati	60

Over that same stretch, the Panthers have totaled 102 takeaways, second-most in the NFL since 2015.

#### NFL TEAM LEADERS, TOTAL TAKEAWAYS, 2015-18

Team	Takeaways
Kansas City	105
Carolina	<i>102</i>
Arizona	95

Since 2015, the Panthers are fifth in the NFL with a turnover differential of +21. Over that stretch, the Panthers lead the NFL with 370 points off turnovers.

Since 2011 with Rivera, the Panthers have gone 52-5-1 when winning the turnover battle. Carolina has won 17 straight games when positive in turnovers.



This season, Carolina has 15 takeaways for a turnover differential of +4. Carolina has scored 51 points off turnovers while allowing 39 points off turnovers. The Panthers have been even or positive in turnovers in seven of 11 games, going 6-1 in those games and 5-0 in games when winning the turnover battle outright.

#### fēw pēñäłtiēš



In 2017, the Panthers led the NFL in fewest penalties (83) and penalty yards (682).

That has continued this season as the Panthers have the second-fewest combined penalties from 2017 and 2018 at 142.

#### NFL TEAM LEADERS, FEWEST PENALTIES, 2017-18

Team	PENALTIES	PENALTY YDS
Tennessee	141	1287
Carolina	142	1184
New England	153	1304
Dallas	157	1447

### FRÅZΣR & ₽Ø₽Š

Panthers defensive end Julius Peppers is the longest tenured defensive player currently active in the NFL. He is followed by teammate Mike Adams who is the third-longest on defense in terms of career games played.

With ages of 38 and 37, the two players rank first and second, respectively, as the oldest two defensive players still active.

#### ALL-TIME GAMES PLAYED - DEFENSE. ACTIVE

Player, Team	Games	Seasons
Julius Peppers, Car.	<i>261</i>	17
Terrell Suggs, Balt.	226	16
Mike Adams, Car.	<i>217</i>	15

This season, Peppers has four sacks and two forced fumbles, while Adams has three interceptions.

The Panthers have three of the top six active tacklers in the NFL on the field every game. Thomas Davis, Luke Kuechly and Mike Adams all rank in the top six.

#### NFL TACKLE LEADERS / ACTIVE (press box stats)

Player, Team	Tackles
Antoine Bethea, Ariz.	1,188
Thomas Davis, Car.	1,041
Eric Weddle, Balt.	1,017
Luke Kuechly, Car.	913
Bobby Wagner, Sea.	861
Mike Adams, Car.	853



#### šäćk łūñćh

# Julius Peppers, Mario Addison, Kawann Short and Thomas Davis all

Julius Peppers, Mario Addison, Kawann Short and Thomas Davis al rank in the top eight of the Panthers all-time sack leaders.

#### PANTHERS CAREER SACK LEADERS

THE THE CHILDREN CHOICE PERSON				
Player	Sacks	Seasons		
Julius Peppers	96.0	2002-09; 2017-18		
Charles Johnson	67.5	2007-17		
Mike Rucker	55.5	1999-2007		
Mario Addison	44.0	<i>2012-18</i>		
Kevin Greene	41.5	1996, 1998-99		
Greg Hardy	34.0	2010-14		
Kawann Short	31.5	<i>2013-18</i>		
Thomas Davis	28.0	2005-18		





# RÜÑÑ1ÑG før ¥£ÅRŠ

Since 2011, the year Carolina drafted Cam Newton, the Panthers rank second in the NFL in rushing yards with 16,278. Carolina also ranks second in rushing touchdowns since 2011 with 134.

Carolina has boasted a top-10 rushing offense in six of the last seven seasons with Newton and head coach Ron Rivera. Under Rivera, the Panthers have gone 63-34 when rushing for over 100 yards in a game.

#### NFL TEAM RUSHING YARDS LEADERS, 2011-18

Team	<b>Rushing Yards</b>
Seattle	16,391
Carolina	16,278
Buffalo	16,261
San Francisco	15,621
NFL TEAM RUSHING TOUCHDOWNS LEADERS,	2011-18
Team	Rushing TDs
New England	137
Carolina	134
New Orleans	127

# tøp 3 ÎÑ ÑFŁ

117

In Weeks 3-5, the Panthers were at the top of the NFL rushing charts and currently rank third at 138.4 yards per game.

Since 2011, the Panthers have ranked number one in rushing in seven different weeks, and the team has finished in the top 10 in rushing in all but one season under Rivera when they finished 11th in 2013.

This season, the Panthers rank:

Minnesota

- --3rd in rushing yards per game (138.4)
- --1st in rushing yards per carry (5.30)
- --1st in rushes over 10 yards (52)
- --t-5th in rushing touchdowns (13)



#### rēvēršē 1t

Under offensive coordinator Norv Turner, the Panthers have become very versatile with rushing and receiving threats in unconventional places.

Carolina leads the NFL in rushing by non-running backs with 646 yards and six touchdowns. DJ Moore (129) has the second-most rushing yards of any wide receiver and Curtis Samuel (2) has the most rushing touchdowns of any wide receiver. Cam Newton (417) has the most rushing yards of any quarterback.

#### NFL / RUSHING YARDS: QB, WR, TE / 2018

Team	Rush Att	Rush Yds	Rush TDs
Carolina	<i>102</i>	<i>646</i>	6
Baltimore	103	477	2
Chicago	72	432	3

When adding in receiving yards from running backs, Carolina leads the league in total rushing and receiving yards from non-conventional positions (rushing by non-running backs, receiving by non-receivers or tight ends), as well as total TDs.



NFL / SCRIMMAGE YARDS (non-conventional positions) / 2018

Team <i>Carolina</i>	Scrim Yds 1,278	Rush Yds <i>646</i>	Rec Yds <i>632</i>	Total TDs <i>12</i>
Chicago	1,078	432	646	8
Jacksonville	1,065	400	665	6



This season, the Panthers rank second in the NFL in points scored in the fourth quarter. Carolina scored 21 unanswered points at Philadelphia in Week 7 to spark the largest fourth quarter comeback in franchise history.

#### NFL / POINTS IN 4TH QUARTER / 2018

Team	Points	Point Margin		
New Orleans	118	+40		
Carolina	107	+30		
Indianapolis	106	+36		

Carolina's point differential of +30 in the fourth quarter is third in the NFL, while 107 points is on pace for the most in the fourth quarter in a season (125, 2004) in franchise history.

#### TEAM NOTES





The Carolina Panthers have had a productive defensive line over the last seven seasons. Since 2012, no group of defensive linemen produced more sacks than Carolina's 235.0.

#### NFL TEAM LEADERS / SACKS BY DEFENSIVE LINEMEN / 2012-18

Team	Sacks
Carolina	<i>235.0</i>
Minnesota	224.0
Los Angeles Rams	219.0
Cincinnati	202.0

The defensive line's 235.0 sacks are part of an NFL-leading 303 total sacks by Carolina from 2012-18.

#### NFL TEAM LEADERS / SACKS / 2012-18

Team	Sacks
Carolina	305
Los Angeles Rams	294
Denver	294
Green Bay	288

The defensive line has also been productive at stopping the run. Carolina's run defense has ranked in the top six in the NFL in four of the past seven years.

#### CAROLINA'S RUN DEFENSE RANKINGS / 2012-18

	Yards/Game	
Season	Allowed (NFL Rank)	
2012	110.1 (14th)	
2013	86.9 (2nd)	
2014	112.0 (16th)	
2015	88.4 (4th)	
2016	91.6 (6th)	
2017	88.1 (4th)	
2018	96.4 (6th)	
Total	96.2 (1st)	

Carolina has allowed just 96.2 rushing yards per game in the past seven seasons, best in the NFL.

In 2013, defensive end Greg Hardy earned All-Pro and Pro Bowl honors while defensive tackles Star Lotulelei and Kawann Short earned PFWA All-Rookie honors. Defensive end Kony Ealy was a PFWA All-Rookie choice in 2014, and in 2015, Short earned All-Pro and Pro Bowl honors.

#### PANTHERS DEFENSIVE LINE POSTSEASON HONORS

2013

Greg Hardy: AP All-Pro 2nd Team; Pro Bowl; Sporting News All-Pro

Star Lotulelei: PFWA AII-Rookie Kawann Short: PFWA AII-Rookie

2014

Kony Ealy: PFWA All-Rookie

2015

Kawann Short: AP All-Pro Second-Team; Pro Bowl

Since 2013, a Panthers defensive lineman has earned NFC Defensive Player of the Week honors six times, which ranks second among every team's defensive position group since 2013. Hardy was recognized twice in 2013 (Week 3 and Week 17). Short and Lotulelei are the only defensive tackles in Panthers history to earn NFC Defensive Player of the Week honors as Short was recognized in Week 6 of 2015 and Lotulelei received recognition in Week 8 of 2016. Peppers won Defensive Player of the Week honors in Week 4 of 2017. Efe Obada won Defensive Player of the Week honors in Week 3 of 2018.

#### PANTHERS DEFENSIVE LINE IN-SEASON AWARDS / 2013-18

NFC Defensive Players of the Week

2013

Greg Hardy: Week 3; Week 17

2015

Kawann Short: Week 6

2016

Star Lotulelei: Week 8

2017

Julius Peppers: Week 4

2018

Efe Obada: Week 3

NFC Defensive Players of the Month

2015

Kawann Short: October; December





The Panthers have several players that maintain long streaks in terms of consecutive games played and consecutive starts.

#### **CONSECUTIVE GAMES PLAYED, ALL POSITION PLAYERS (active)**

Player Consecutive Games Played

Philip Rivers, LAC 204 *Julius Peppers, Car.* 171

#### **CONSECUTIVE GAMES PLAYED, DEFENSIVE ENDS (active)**

Player Consecutive Games Played

Julius Peppers, Car. 171 Cameron Jordan, N.O. 123

#### **CONSECUTIVE GAMES PLAYED, DEFENSIVE TACKLES (active)**

Player Consecutive Games Played
Ndamukong Suh, LA-R 110
Malik Jackson, Jax 101
Damon Harrison, Det. 93
Kawann Short, Car. 91

#### **CONSECUTIVE GAMES STARTED, DEFENSIVE TACKLES (active)**

Player Consecutive Games Started

Ndamukong Suh, LA-R 110 *Kawann Short, Car.* 68

#### **CONSECUTIVE GAMES STARTED, RUNNING BACKS (active)**

Player Consecutive Games Started

Frank Gore, Mia. 119 Kareem Hunt, K.C. 27 *Christian McCaffrey, Car. 15* 

# ñø ƊRÅFT ñø MÅTT£R

The Panthers have 18 undrafted players on this year's active roster. Of the 18, 10 have started games on offense or defense, while four have earned Pro Bowl accolades at some point in their career.

#### **UNDRAFTED PLAYERS ON ROSTER**

Name	Career GP/GS
S Mike Adams	217/144
DE Mario Addison	106/31
WR Damiere Byrd	17/3
RB Travaris Cadet	72/2
T Chris Clark	116/63
DE Bryan Cox, Jr.	13/0
K Graham Gano	133/0
QB Taylor Heinicke	4/0
DE Wes Horton	72/33
LB Ben Jacobs	68/0
LS J.J. Jansen	155/0
C Tyler Larsen	33/17
DT Kyle Love	95/28
G Brendan Mahon	2/0
TE Chris Manhertz	34/8
DE Efe Obada	7/0
P Michael Palardy	34/0
G Greg Van Roten	31/11

# møšt pr̂ø bø₩łēr̂š

The Carolina Panthers lead the NFL with the most Pro Bowlers on the team's roster with 14. In 2015, Carolina led the NFL with 10 Pro Bowl selections, setting a franchise record.

#### PRO BOWLERS ON ROSTER

Team	Pro Bowlers			
Carolina	14			
Philadelphia	13			
Atlanta	12			
Los Angeles Rams	12			
Oakland	12			

#### **PANTHERS PRO BOWLERS**

Name	Number of Selections
Julius Peppers	9 (5-Car, 3-Chi, 1-GB)
Luke Kuechly	5
Ryan Kalil	5
Thomas Davis	3
Cam Newton	3
Greg Olsen	3
Trai Turner	3
Mike Adams	2 (2-Ind)
Dontari Poe	2 (2-K.C.)
Graham Gano	1
Kawann Short	1
J.J. Jansen	1
Eric Reid	1 (1-SF)
Matt Kalil*	1 (1-Min)
*-IR	







# ƊÜÅŁ-THR£ÅT

in his eighth season, Cam Newton passed Brett Favre and needs nine total touchdowns to pass Dan Marino for second all-time through his first eight seasons. He has 26 touchdowns in 2018.

#### **MOST TOTAL TOUCHDOWNS / FIRST 8 SEASONS**

	Total	Pass	Rush
Player	TD	TD	TD
Peyton Manning	253	244	9
Dan Marino	246	241	5
Cam Newton	238	180	58
Brett Favre	224	213	11

Newton is the only player to lead a current NFL franchise in both career touchdown passes (180) and career rushing touchdowns (58). Newton is the first quarterback in NFL history with at least 50 rushing touchdowns in a career.

Newton has 39 career games with both a passing and rushing touchdown, the most in NFL history. He also has three regular season games and one postseason game with at least two rushing touchdowns and two passing touchdowns. His three regular season games rank second in NFL history.

Newton has thrown for at least two touchdown passes in 10 consecutive games, extending his franchise record. His streak is the second longest active one in the NFL behind

Philip Rivers (12). It's the sixth-longest such streak over the last 10 seasons. Peyton Manning's 15 games in 2013-14 were the longest over that stretch.

Newton needs 1,011 total yards to catch Matt Ryan for second-most combined yards through a quarterback's first eight seasons.

#### MOST COMBINED YARDS RUSH & PASS / FIRST 8 SEASONS

	lotal	Pass	Kush	
Player	Yards	Yards	Yards	
Peyton Manning	33,854	33,189	665	
Matt Ryan	33,520	32,757	763	
Cam Newton	<i>32,510</i>	27,773	4,737	



Newton is one of just three players in NFL history, along with Peyton Manning of the Indianapolis Colts (1998-2004) and Andy Dalton of the Cincinnati Bengals (2011-17), to have at least 3,000 passing yards in each of their first seven seasons. He needs 301 passing yards to make it eight straight.

He has recorded six seasons of at least 3,000 passing yards and 500 rushing yards, the most in NFL history.

Newton has now rushed for at least 700 yards in three NFL seasons and joins Michael Vick (three) as the only quarter-backs with three 700-yard rushing seasons in a career.

### 3rd äłł-ţi#ē



Newton had more rushing yards than Michael Vick (3,954) through Vick's first seven seasons of his career. Newton needs 192 rushing yards to pass Randall Cunningham for second all-time.

#### RUSH YARDS BY A QB / NFL / ALL-TIME

Player	Yards	Years
Michael Vick	6,109	2001-06, 2009-15
Randall Cunningham	4,928	1985-01
Cam Newton	4,737	2011-pres
Steve Young	4,239	1985-99

In Week 5 against the Giants, Newton passed Cunningham's 4,482 rushing yards with the Eagles, becoming the NFL's all-time leader for quarterback rushing yards with a single franchise.



# 3rd 1ñ fräñćhîšē



Newton is the only quarterback in NFL history to rank in the top three in a franchise in rushing yards. While Newton is third in yards among Stewart and Williams, he leads them in rushing touchdowns, rushing average and trails Jonathan Stewart by 16 rushing first downs for first all-time.

#### CAROLINA PANTHERS ALL-TIME RUSHING LEADERS

Player	Yards	Avg.	Long	TDs	1st Downs
Jonathan Stewart, 2008-2017	7,318	4.31	69	51	368
DeAngelo Williams, 2006-14	6,846	4.78	77	46	290
Cam Newton, 2011-present	4,737	<i>5.19</i>	<i>72</i>	<i>58</i>	<i>352</i>

# 1šţ 1ñ ÑFŁ

In 2017, Newton rushed for 754 yards on 139 attempts for a rushing average of 5.42 per carry, setting career highs in rushing yards and attempts. It was the second time in his career that he led the team in rushing.

In 2018, Newton is first among all NFL quarterbacks in rushing. Newton has finished first in rushing by a quarterback in four of his previous seven seasons.

#### RUSH YARDS BY A QB / NFL / 2018

Player	Yards	Avg.	Long	1stD	TDs
Cam Newton, Car.	<i>417</i>	<i>4.91</i>	<i>29</i>	<i>29</i>	4
Mitchell Trubisky, Chi.	363	7.12	39	25	3
Deshaun Watson, Hou.	345	5.56	34	16	2





# ÅŁŁ-TÎM£ ₽ÅŠŠ£R

In his eighth season, quarterback Cam Newton is the Panthers' all-time record holder in passing yards (27,773), passing touchdowns (180), pass attempts (3,779), pass completions (2,251), 300-yard passing games (18) and QB wins (68).

#### PANTHERS CAREER LEADERS, PASSING YARDS

Player	Yards	Att	Cmp	TD
Cam Newton, 2011-pres	<i>27,773</i>	3,779	<i>2,251</i>	180
Jake Delhomme, 2003-09	19,258	2,669	1,580	120
Steve Beuerlein, 1996-2000	12,690	1,723	1,041	86



Through 11 games, some of Cam Newton's passing numbers are on pace to be new career and franchise bests in several different categories:



# RÜŠH ŠÅÜ€£

Quarterback Cam Newton's 58 rushing touchdowns are the second-most among active players in the NFL since his rookie season in 2011.

#### NFL LEADERS, ACTIVE, RUSHING TOUCHDOWNS, 2011-18

Player	TDs
Marshawn Lynch, Oak.	61
Cam Newton, Car.	58
LeSean McCoy, Buf.	57
Adrian Peterson, Was.	53

Newton scored a team-leading 14 rushing touchdowns in 2011, the most-ever by a quarterback in NFL history, surpassing the previous mark of 12 by Steve Grogan in 1976. He long surpassed the NFL record for most rushing touchdowns by a quarterback, previously held by Steve Young.

#### NFL QUARTERBACKS LEADERS SINCE 1970, RUSHING TD

Player	TDs
Cam Newton, 2011-present	58
Steve Young, 1985-99	43
Kordell Stewart, 1995-2005	38

Newton's total 348 rushing first downs are now the all-time NFL record for most rushing first downs by a quarterback, passing Michael Vick's 343.

#### NFL LEADERS / RUSHING 1ST DOWN PCT / 2011-18

Player	1st Pct.	1st	Att
Cam Newton, Car.	38.6	<i>352</i>	913
Russell Wilson, Sea.	33.1	205	619
Alex Smith, Was.	28.8	127	441

Newton has the most rushing touchdowns in Panthers franchise history with 58. He is also tied with Jonathan Stewart for second in franchise history in total touchdowns.

#### CAROLINA PANTHERS ALL-TIME RUSHING TOUCHDOWN LEADERS

Player	Rush TD
Cam Newton, 2011-present	<i>58</i>
Jonathan Stewart, 2008-17	51
DeAngelo Williams, 2006-14	46
Stephen Davis, 2003-05	20

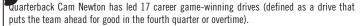
#### MOST TOTAL TOUCHDOWNS / PANTHERS HISTORY

	Total	Rush	Rec	Ret
Team	TD	TD	TD	TD
Steve Smith Sr., 2001-13	75	2	67	6
Cam Newton, 2011-pres	<i>58</i>	<i>58</i>	0	0
Jonathan Stewart, 2008-17	58	51	7	0
DeAngelo Williams, 2006-14	53	46	7	0





# GÅm£-₩ÎÑÑÎÑG ƊŖÎŨ£Š



Newton's three game-winning drives in 2017 were the third-most in a season in his career and tied for seventh-most in the NFL in 2017.

Jake Delhomme owns the franchise record with 21 game-winning drives.

#### CAM NEWTON, GAME-WINNING DRIVES

#### vs. Jacksonville (9/25/11)

Directed the Panthers 55 yards on five plays in 2:24...Completed all three pass attempts for 47 yards and scrambled once for seven yards, capped by a 16-yard touchdown pass to tight end Greg Olsen.

#### at Philadelphia (11/26/12)

Guided the Panthers 40 yards on seven plays in 3:36 to set up a 23-yard field goal by Graham Gano...Completed two-of-three passes for 31 yards and picked up seven yards rushing on two carries.

#### at San Francisco (11/10/13)

Led the Panthers nine yards on seven plays in 3:30 to set up a 53-yard field goal by Graham Gano

#### vs. New England (11/18/13)

Directed the Panthers 83 yards on 13 plays in 5:33...Completed 5-of-8 pass attempts for 57 yards and rushed once for 15 yards, capped by a 25-yard touchdown pass to wide receiver Ted Ginn. Jr.

#### at Miami (11/24/13)

Led the Panthers 80 yards on 12 plays in 3:30...Completed 5-of-7 passes for 34 yards and rushed three times for 16 yards...Converted key fourth-down attempt from Carolina's 20-yard line with pass to Steve Smith...Capped drive with one-yard touchdown pass to tight end Greg Olsen.

#### vs. New Orleans (12/22/13)

Directed the Panthers 65 yards on five plays in 32 seconds...Completed 3-of-5 passes (including a spike) for 65 yards, including a 14-yard touchdown pass to wide receiver Domenik Hixon.

#### vs. Chicago (10/5/14)

After a fumble by Chicago, directed the Panthers 23 yards on six plays in 2:00...Completed 2-of-3 passes for 17 yards, including a six-yard touchdown pass to tight end Greg Olsen.

#### vs. Cleveland (12/28/14)

Led the Panthers 66 yards on seven plays in 2:52...Completed 3-of-4 passes for 44 yards and rushed twice for 19 yards, capped by a nine-yard touchdown pass to running back Jonathan Stewart.

#### at Seattle (10/18/15)

Led the Panthers 80 yards on eight plays in 1:48...Completed 6-of-7 passes (including a spike) for 89 yards, capped by a 26-yard touchdown pass to tight end Greg Olsen.

#### vs. Indianapolis (11/3/15)

Led the Panthers five yards on four plays in 1:40 to set up a 52-yard field goal by Graham Gano in overtime.

#### at New Orleans (12/6/15)

Led the Panthers 75 yards on 11 plays in 4:16...Completed 5-of-8 passes for 63 yards... Added three rushes for 7 yards...Capped the drive with a 15-yard touchdown pass to Jerricho Cotchery.

#### at New York Giants (12/20/15)

Led the Panthers 49 yards on eight plays in 1:46 to set up a 43-yard field goal from Graham Gano as time expired...Completed 3-of-5 passes (including a spike) for 37 yards... Added two rushes for 12 yards.

#### at New England (10/1/17)

Led the Panthers 46 yards on 10 plays to set up a 48-yard field goal from Graham Gano as time expired to break a tie...Completed 1-of-3 passes for five yards, converting a third down...Rushed for 11 yards on three carries.

#### vs. Minnesota (12/10/17)

Led the Panthers 75 yards on five plays to set up a one-yard touchdown run from Jonathan Stewart to break a tie with 1:50 remaining...Keyed the drive with a 62-yard run to the Vikings eight-yard line.

#### vs. Tampa Bay (12/24/17)

Led the Panthers 59 yards on 10 plays, capped by a three-yard touchdown run by Newton... Completed 4-of-7 passes for 52 yards, while also running for five yards including the goahead touchdown with 39 seconds remaining.

#### vs. New York Giants (10/8/18)

Led the Panthers 30 yards on eight plays to set up a game-winning 63-yard goal with one second left on the clock...Completed 2-of-6 passes for 29 yards, including a spike.

#### at Philadelphia Eagles (10/22/18)

Led the Panthers 69 yards on 10 plays to set up a game-winning one-yard touchdown pass to Greg Olsen with 1:22 remaining...Completed 4-of-9 passes for 66 yards, including a 35-yard catch and run to Torrey Smith to convert a fourth and 10.

### 4 - 9 ߨØG1£

This season, Cam Newton has thrown for 1,005 yards on 87-of-121 passing in the fourth quarter with nine touchdowns and two interceptions for a passer rating of 114.5.

Newton ranks third among all quarterbacks in fourth quarter passing yards, is second in passing touchdowns and fifth in passer rating.

#### NFL LEADERS / PASSING YARDS, FOURTH QUARTER / 2018

Player	Yards	Comp%	Pass TD	Int	Rtg
Matt Ryan, Atl.	1,162	78.2	8	3	117.1
Eli Manning, NYG	1,070	69.1	8	2	105.9
Cam Newton, Car.	1,049	71.3	10	2	114.8
Aaron Rodgers, GB	1,039	61.9	6	0	107.3





# €-MÅ€ ŖÜÑŠ

Running back Christian McCaffrey ran for 184 yards in Week 3, the fourth-highest rushing output in franchise history. McCaffrey has averaged 68.8 yards per game on the ground. His 757 rushing yards rank ninth in the NFL.

McCaffrey has 24 rushing attempts of over 10 yards, ranking sixth in the NFL.

McCaffrey has scored nine touchdowns in the past five games (five rushing, four receiving), the most in the NFL over that stretch.



McCaffrey became just the fifth player in franchise history to reach 1,000 rushing yards in his 25 career games, achieving the feat in Week 10 at Pittsburgh.

#### PANTHERS LEADERS / RUSHING YARDS / FIRST 25 CAREER GAMES

Player	Rush Yds	Avg.	TDs
Fred Lane	1,454	58.2	12
Jonathan Stewart	1,302	52.1	16
Tim Biakabutuka	1,179	47.2	7
Cam Newton	1,060	42.4	18
Christian McCaffrey	1,014	40.6	6



# **€-MÅ€ €ÅT€H£Š**

Last season, Christian McCaffrey finished as the franchise record-holder for most receptions (80), receiving yards (651) and receiving touchdowns (5) by a running back in a single season in 2017. He also set franchise records for most receptions by a rookie, scrimmage yards by a rookie (1,086), yards after catch by a rookie (593) and first downs by a rookie (57).

In Week 2 of 2018 at Atlanta, McCaffrey tied Steve Smith's franchise record for most receptions in a game with 14.

In Week 12 vs. Seattle, he became the first player in franchise history with 100+ rushing yards and 100+ receiving yards in the same game, the most by a running back in a game in franchise history. In that game, he raised his single-game franchise record for receiving yards by a running back to 112.

McCaffrey is on pace to break his own receiving running back records that he set last season, needing 10 receptions, 44 receiving yards and one receiving touchdown to do so.

This season, McCaffrey leads all NFL running backs with 608 receiving yards. McCaffrey and others are chasing Marshall Faulk's record of nine receiving touchdowns, the most by a running back in the modern era.

#### NFL LEADERS / REC YDS, RUNNING BACKS / 2018

Player	Receptions	Rec Yds	TDs
Christian McCaffrey, Car.	71	<i>608</i>	5
Saquon Barkley, NYG	71	581	4
James White, N.E.	67	567	6



McCaffrey has 1,365 scrimmage yards through the season's first 11 games. He ranks fourth in the NFL in scrimmage yards and is first in franchise history for most scrimmage yards through 11 games.

He is on pace to break the Panthers franchise record for total scrimmage yards in a season (1,636) set by DeAngelo Williams in 2008.





# GREG ämøñg PÅÑTH£RŠ

Greg Olsen is the Panthers all-time receiving yards leader among tight ends and the Panthers all-time receptions leader among tight ends. He is second among Panthers tight ends in career touchdowns (37) behind Wesley Walls (44).

#### PANTHERS CAREER REC. YARDS LEADERS

Player	Yds	Rec	TD	Seasons
Steve Smith, WR	12,197	836	67	2001-13
M. Muhammad, WR	9,255	696	50	1996-2009
Greg Olsen, TE	<i>5,853</i>	471	<i>37</i>	2011-
Wesley Walls, TE	3,902	324	44	1996-2002
Mark Carrier, WR	2,547	176	13	1995-98

Olsen ranks third in franchise history with 10 100-yard receiving games in the regular season.

#### PANTHERS CAREER 100-YARD RECEIVING GAMES

Player	Games	Single-Game High
Steve Smith, WR	43	218
M. Muhammad, WR	27	192
Greg Olsen, TE	10	181

# d1ffērēñt ßäćkgrøūñdš

Carolina's reserve tight ends Chris Manhertz and Ian Thomas are both physically gifted but come from limited college football experience.

Thomas was drafted by the Panthers in the fourth round of the 2018 Draft, despite only starting in one season at Indiana with 375 receiving yards in 2017. He had transferred from Nassau Community College where he was recruited for basketball.

Thomas earned his first career start in Week 2 at Atlanta as Greg Olsen was inactive with a foot injury. Thomas has since made 11 catches for 87 yards this season.

Manhertz didn't play college football at all, signing as an undrafted free agent with the Bills after four seasons as a basketball player at Canisius, where he finished fourth in school history with 789 career rebounds.

Manhertz has played in 33 games with eight starts over the last three seasons with Carolina.

### GREG äll-ţ1mē

With 665 receptions, 7,834 receiving yards and 57 touchdown receptions in his career, tight end Greg Olsen ranks in the top 10 all-time among NFL tight ends in receptions and receiving yards and is tied for eighth in receiving touchdowns.

Olsen ranks seventh all-time among tight ends in receiving yards, fifth in receptions and eighth in touchdowns.

#### ALL-TIME NFL RECEIVING YARDS LEADERS, TIGHT ENDS

Player	Rec.	Yds	TD
Tony Gonzalez, 1997-2013	1,325	15,127	111
Jason Witten, 2003-17	1,152	12,448	68
Antonio Gates, 2003-	946	11,747	116
Shannon Sharpe, 1990-2003	815	10,060	62
Ozzie Newsome, 1978-90	662	7,980	47
Jackie Smith, 1963-78	480	7,918	40
Greg Olsen, 2007-present	665	7,834	<i>57</i>

Olsen ranks second in receiving yards (7,834) among active tight ends, trailing Antonio Gates (11,747). He ranks fourth among active tight ends with 56 receiving touchdowns.



Olsen and quarterback Cam Newton have connected for 35 touchdowns, sitting in third among all active quarterback-tight end duos.

#### NFL TIGHT END-QUARTERBACK COMBOS / ACTIVE

Players	Career Touchdowns
Philip Rivers/Antonio Gates	89
Tom Brady/Rob Gronkowski	79
Cam Newton/Greg Olsen	<i>35</i>
Alex Smith/Vernon Davis	32
Andy Dalton/Tyler Eifert	20







# fūñćh wäÿ ūp

Devin Funchess ranks eighth all-time in career receiving yards as Panther in his fourth season, just recently passing Ted Ginn, Jr. He has 2,200 yards on 158 catches with 20 receiving touchdowns.



He needs 186 receiving yards to pass Brandon LaFell for seventh place all-time in franchise history.

Funchess now ranks 10th in receptions and fifth in receiving touchdowns.

# €ūrt€ø Ŗ£TÜRÑŠ

2017 second-round draft pick Curtis Samuel saw his first action of 2018 in Week 5 against New York after he missed time with a medical illness. Samuel now has six total touchdowns on just 24 offensive touches. That leads the NFL for fewest touches and at least six total touchdowns.

On his first touch of the season, Samuel broke several tackles to go 25 yards for his first career touchdown.

In Carolina's fourth quarter comeback at Philadelphia, Samuel scored his first rushing touchdown on a 14-yard end around. Samuel then scored a rushing and receiving touchdown against Tampa Bay in Week 9.




# D£ÑÑΊTØÑ wøñţ štøp

DJ Moore made the most of his first reception as a Panther in Week 2 at Atlanta. He took a 17-yard pass and then went another 34 yards after the catch for a 51-yard touchdown in the fourth quarter. At Detroit in Week 11, Moore had an 82-yard reception as part of a 157-yard receiving day, the most by a Panthers rookie wide receiver in franchise history.

Moore then tallied 91 receiving yards the next week against Seattle. His 248 receiving yards marked the most by a Panthers rookie wide receiver over any two-game stretch in franchise history.

Moore ranks second among NFL wide receivers in yards after the catch per reception with 8.3 (min. 15 receptions).



Moore has 129 rushing yards with an average of 14.3 per rush. He has 7.1 yards after per contact per rush, the most in the NFL (min. 6 rushes). He is second in the NFL in rushing yards by wide receivers.

Moore's rushing yards have already set a new franchise record for rushing yards by a Panthers wide receiver in a season.

#### NFL LEADERS / RUSHING YARDS / WR. TE

Player	Rush Yds	YAC/Rush
Cordarrelle Patterson, N.E.	156	2.54
DJ Moore, Car.	129	7.11
Robert Woods, LAR	111	4.15

# mr. 3rd døwñ

Jarius Wright has made 26 receptions for 257 yards and one touchdown for the Panthers in 2018. Of his 26 catches, 11 have come on third or fourth down which have converted nine first downs.

Wright's nine receiving first down conversions on 3rd/4th down lead the Panthers.





# KÜ£€HŁ¥ ţhē ߣŠT

Since entering the NFL in 2012, press box crews have credited linebacker Luke Kuechly with 913 tackles, the most in the NFL over that stretch.

#### NFL TACKLE LEADERS / SINCE 2012 (Press Box Stats)

Player	Tot	Sol	Ast
Luke Kuechly, Car.	913	<i>561</i>	329
Bobby Wagner, Sea.	861	477	338
Lavonte David, T.B.	835	521	232

Kuechly ranks fourth in career tackles among all currently active players in the NFL.

Kuechly has the most tackles (press box) over any player's first six seasons played. His 9.4 tackles per game (press box) rank as the second-highest average (Zach Thomas - 9.8) in NFL history (min. 50 games played).



After film review, Panthers' coaches have credited Kuechly with 1,044 career tackles, second-most in team history. He recently joined Thomas Davis as the only two players in franchise history with 1,000 career tackles (coaches film).

He is the only player in franchise history with more than 100 tackles in each of his first six seasons as a Panther, including a team-record 205 stops as a rookie in 2012.

# ţhē MÅ¥ØR R£TÜRÑŠ

Thomas Davis is the Panthers all-time leading tackler with 1,220 stops according to coaches film.

According to press box stats, Davis has 1,041 tackles, ranking 23rd all-time among all players in NFL history and second among active players. Davis has played in 171 career games, 13th among all active NFL defensive players.

#### PANTHERS CAREER LEADERS, TACKLES (coaches film)

Player <i>Thomas Davis</i>	Tackles <i>1,220</i>	Seasons 2005-pres	
Luke Kuechly	1,044	2012-pres	
Mike Minter	953	1997-2006	
Jon Beason	701	2007-13	

# ߣTT£Ŗ̄ ţhäñ äłł ţhē R£ŠT

In 2017, Luke Kuechly grabbed three interceptions leading all Panthers and tying for first in the NFL in picks among linebackers.

Kuechly added two opponent fumble recoveries for five total takeaways, tying for the most among linebackers in the NFL in 2017.

Since entering the league in 2012, Luke Kuechly has tallied 16 interceptions, the most among NFL linebackers during that time.

Teammate Thomas Davis ranks behind only Kuechly during that time with 10.

#### NFL LEADERS, LINEBACKERS, INTERCEPTIONS, 2012-18

Team	INTS
Luke Kuechly, Car.	16
Thomas Davis, Car.	10
Lavonte David, T.B.	10
Kiko Alonso, Mia.	10

Since 2012, Kuechly also has the lead in total takeaways (23) among linebackers, tallying 16 interceptions and seven opponent fumble recoveries.

#### NFL LEADERS, LINEBACKERS, TOTAL TAKEAWAYS, 2012-18

Team	INTs	
Luke Kuechly, Car.	23	
Lavonte David, T.B.	22	
Craig Robertson, N.O.	18	
Kiko Alonso, Mia.	17	
Thomas Davis, Car.	16	

# ŠHÅ9 ÅTTÅ€K

Shaq Thompson had the chance to start in place of Thomas Davis for the first four games as Davis served a suspension. A 2015 draft pick, Thompson is second on the team with 72 total tackles and three sacks and seven quarterback pressures.

He had a career-high 13 tackles against Baltimore.







# ₽£₽ €ŁØŠÎÑG ÎÑ

Julius Peppers currently ranks fourth all-time in NFL history with 158.5 career sacks, trailing Kevin Greene by 1.5 sacks. He is Carolina's all-time leader in sacks with 96.0 of his career sacks coming as a Panther.

Peppers has at least seven sacks in 15 of his 16 NFL seasons (he has four in 2018).

He has the most sacks of any active NFL player, and he is the only player in NFL history with 150 sacks and 10 or more interceptions.

Three of the top four sack artists in NFL history played for the Panthers at some point.

#### **NFL CAREER SACK LEADERS**

Player	Sacks	Seasons
Bruce Smith	200.0	1985-2003
Reggie White	198.0	1985-2000
Kevin Greene	160.0	1986-99
Julius Penners	158.5	2002-present









Three of the top four sack artists in NFL history played for the Panthers at one point in their career.

# ₽£₽₽£RÎÑG ţhē 9ß

Julius Peppers had three pass deflections against Tampa Bay in Week 9, tying Carlos Dunlap for the most by a defensive end in a single game this year.

For his career, Peppers has been credited with 80 career pass deflections.

Since that stat has been tracked since 2000, Peppers is second among all defensive linemen, trailing Jason Taylor's 83 career pass deflections

Peppers has 48 pass deflections as a Panther, which is tied for fifth in franchise history among all positions.

# FŖĀZΣR FØR€£Š FÜMߣ£Š

Julius Peppers is Carolina's all-time leader in forced fumbles (33), and has two in the last two games in 2018. In his career, he has 51 forced fumbles, good for second in the NFL since 2000. Peppers needs two forced fumbles to pass Robert Mathis (52) for most forced fumbles since 2000.

#### NFL LEADERS, FORCED FUMBLES, SINCE 2000

Player	FF	Seasons
Robert Mathis	52	2003-16
Julius Peppers	<i>51</i>	2002-pres
John Abraham	48	2000-14
Dwight Freeney	47	2002-17

#### PANTHERS CAREER LEADERS, FORCED FUMBLES

Player	FF	Seasons
Julius Peppers	33	2002-09; 2017-pres.
Charles Johnson	20	2007-17
Thomas Davis	16	2005-pres.
Mike Minter	16	1997-2006
Mike Rucker	14	1999-2007

# ŁØÑG£ŨÎT¥

Julius Peppers is the longest tenured and oldest active defensive player in the NFL, tallying 261 career games played in the regular season and another 18 career playoff games. He has also played in 170 consecutive games, one behind Brandon Carr for the most by any active defensive player.

Peppers is moving up the all-time charts for career games played by a defensive player (regular season). He ranks sixth among all-time defenders, trailing Junior Seau. Jim Marshall holds the record for most career games by a defensive end with 282.

#### NFL CAREER LEADERS / GAMES PLAYED / DEFENDERS

GP	Seasons
295	1983-2002
282	1960-1979
279	1985-2003
278	1978-1996
268	1990-2009
<i>261</i>	2002-pres.
	295 282 279 278 268



#### **D**EFENSIVE LINE





# šūpēr MÅŖÎØ

Defensive end Mario Addison set new career bests in 2017, finishing tied for the team lead in sacks with 11, tying for 11th overall in the NFL.

Addison has recorded 26.5 sacks over his last 34 games, dating back to a 2016 game at the Los Angeles Rams (11/6/16). He is fourth in the NFL in sacks over that span.



#### NFL SACK LEADERS / SINCE NOV. 6, 2016

Player	Sacks
Chandler Jones, Ariz.	34.0
Aaron Donald, LAR	30.5
Danielle Hunter, Minn.	27.0
Mario Addison, Car.	<i>26.5</i>
Calais Campbell, Jac.	26.5

Addison started as an undrafted free agent out of Troy, signing with the Chicago Bears in 2011 and landing on the Panthers in 2012.

He has 44.0 career sacks which ranks third in the NFL among active players that were undrafted free agents. Addison now ranks fourth in franchise history in sacks.

#### **NFL SACK LEADERS / ACTIVE / UNDRAFTED**

Player	Seasons	Career Sacks
Cameron Wake, Mia.	10	95.5
Michael Bennett, Phi.	10	59.5
Mario Addison, Car.	8	44.0

# NØ 1ØV£

Defensive tackle Kyle Love made several big plays in the month of October. He had a forced fumble and fumble recovery at Philadelphia, including recovering the ball on the game-sealing play. Against Baltimore, he had a tackle for loss with a jarring hit that forced another fumble.

Love ranks second in the NFL among interior defensive linemen with his two forced fumbles this season. According to coaches stats, he has 11 quarterback pressures, second-most on the team.

# ΚK

Since the start of 2015, Short has 26.5 sacks, third in the NFL by a defensive tackle over the past four seasons.



#### NFL DEFENSIVE TACKLE SACK LEADERS / 2015-18

Team	Sacks
Aaron Donald, L.AR	43.5
Geno Atkins, Cin.	35.0
Kawann Short, Car.	26.5
Gerald McCoy, T.B.	25.5

# £F£ did 1ţ

Defensive end Efe Obada made the most of his first career game in the NFL in Week 3 against Cincinnati. Obada earned NFC Defensive Player of the Week honors after he registered an interception, a sack, two quarterback hurries and a pass deflection in just 19 total snaps. He was part of a defense that recorded four interceptions and limited the Bengals to just 66 rushing yards.

In August, Obada became the first player from the NFL International Pathway Program to make an active roster.

Obada came to America from London in 2015 when he signed to the Dallas Cowboys practice squad despite only playing organized American football for just five games previously with the London Warriors. He was assigned to the Panthers practice squad in 2017 as a practice squad exemption as part of the Pathway Program.





# ₽Ø₽Š gøţ ēm

Safety Mike Adams joined the Panthers as a free agent before the 2017 season and had two interceptions last year to go with two fumble recoveries, one forced fumble and 75 total tackles.

Adams has 17 interceptions over the last five seasons, third-most in the NFL in that span, despite entering his 15th season in 2018.

#### NFL INDIVIDUAL LEADERS, INTERCEPTIONS, 2014-2018

Player	Interception
Marcus Peters, LA-R	21
Reggie Nelson, Oak.	20
Mike Adams, Car.	17
Three others	16

Adams has had a prolific career in recording takeaways, both by interception and fumble recovery. Over his career, Adams has tallied 46 takeaways (30 interceptions, 16 fumble recoveries). That mark leads all active defensive players.

#### NFL LEADERS, TOTAL TAKEAWAYS, ALL-TIME, ACTIVE PLAYERS

INTs	FRs	Total Takeaways		
<i>30</i>	16	46		
38	7	45		
32	9	41		
	<b>30</b> 38	<b>30 16</b> 38 7		

Adams (16) and teammate Julius Peppers (20) rank first and second in career fumble recoveries among active players.



# Ɗ-jäćkēd Ü₽

Rookie cornerback Donte Jackson secured two interceptions against the Bengals, including one in the fourth quarter that helped seal the team's victory. Jackson also added eight tackles (coaches film) to his stat line.

Jackson is now tied for second in the NFL with four interceptions on the season

The Panthers record for interceptions by a rookie is six by Chris Gamble in 2004.

#### **NFL LEADERS / INTERCEPTIONS / 2018**

Player	IN.
Damontae Kazee, Atl.	6
Kyle Fuller, Chi.	5
Xavien Howard, Mia.	5
Donte Jackson, Car.	4



# Š£€ØÑƊÅŖ¥ 6ţh

This season, the Panthers secondary (James Bradberry, Donte Jackson, Mike Adams, Eric Reid, Captain Munnerlyn) has accounted for nine interceptions, tying for sixth-most among any secondary in the NFL. Carolina's secondary has also tallied two fumble recoveries.



grade of 77.0.





# GÅÑØŁØ GÅÑØ

Kicker Graham Gano had 121 points in 2017, his fifth consecutive season with at least 100 points scored. He converted 29-of-30 field goal attempts with his only miss coming from 55 yards. This season, he has hit 13-15 field goals, including three from more than 50 yards.

Gano has 737 points in his Panthers career (2012-present), the second-most in franchise history. John Kasay (1,482 from 1995-2010) is the franchise's all-time leader.

#### CAROLINA PANTHERS CAREER LEADERS, POINTS SCORED

Player	Points	Seasons
John Kasay, K	1,482	1995-2010
Graham Gano, K	737	<i>2012-18</i>
Steve Smith, WR	454	2001-13
Cam Newton, QB	<i>352</i>	2011-18



Over the past two seasons, Gano is third in the NFL with a field goal percentage of 93.3, hitting 42-of-45 field goals.

#### **FG% LEADERS / NFL / 2017-18 (min. 10 attempts)**

Player	FG-FGA	Pct.
Robbie Gould, S.F.	61-64	95.3
Jason Sanders	16-17	94.1
Graham Gano, Car.	<i>42-45</i>	93.3

Gano ranks second in franchise history with an all-time field goal percentage of 85.7. His 2017 season of 96.7 percent (29-30) led the NFL and set the franchise single-season record.

#### FG% LEADERS / PANTHERS / ALL-TIME (min. 10 attempts)

FG-FGA	Pct.
26-28	92.9
<i>164-192</i>	<i>85.4</i>
351-424	82.8
	164-192

# ₽ÅŁÅRD¥ 1šţ øñ ₽FF

Punter Michael Palardy finished the 2017 season with a franchise record for net punting average at 42.4, a mark that ranked sixth in the league. Palardy uncorked a career-long 63-yard punt at the New York Jets (11/27/17).



This season, Palardy has a net average of 41.3 with a gross of 45.5. He has landed 20 punts inside the 20-yard line with three touchbacks. According to Pro Football Focus, Palardy leads the NFL with a punter

# Š₽£€ÎÅŁÎŠTŠ

The Panthers special teams have held opponents to an average starting field position of 26.6, ranking eighth in the NFL.

The unit recovered a muffed punt for a touchdown by Colin Jones in the second quarter of Week 5 against the New York Giants.

Wide receiver Curtis Samuel leads all NFL wide receivers with a teamhigh five special teams tackles.







# Š₩££T €ÅŖØŁÎÑÅ

The Carolina Panthers active roster and coaching staff has a distinctive local feel. Three coaches and five players either hail from North Carolina or South Carolina or played collegiately in the Carolinas.

#### Coaches with ties to the Carolinas (3)

Coach

Jerricho Cotchery Joe Kenn Travelle Wharton Position

Assistant Wide Receivers
Strength and Conditioning

Assistant Offensive Line

Hometown/College

North Carolina State

Wake Forest

Fountain Inn, S.C. / South Carolina

#### Players with ties to the Carolinas (5)

Player
Damiere Byrd
Travaris Cadet
Captain Munnerlyn
Julius Peppers

Andre Smith

Position
Wide Receiver
Running Back
Cornerback
Defensive End
Linebacker

Hometown/College South Carolina Appalachian State South Carolina

Bailey, N.C. / North Carolina

North Carolina

# ŖØŠT£ŖŖÜÑDØ₩Ñ

Here's a look at Carolina's roster breakdown.

Rookies and first-year players 9
Players with three years or less NFL experience 23
Players age 30 or older 14
Players drafted by Carolina 25
Average age 29

Other roster notables Original Draftees

Oldest Player on roster Youngest Player on roster Most experience

Tallest player(s) on roster Shortest player(s) on roster

The college that is represented the most:

Players not from FBS schools

29-Armah, Artis-Payne, Barner, Bradberry, Butler, Carter Jr., Davis, Elder,

Funchess, Gaulden, Haynes, Jackson, R. Kalil, Kuechly, Mayo, McCaffrey, Moore, Moton, Munnerlyn, Newton, Peppers,

Samuel, Short, Silatolu, Smith, Thomas, Thompson, Turner, Williams

Julius Peppers - 38 years old (1/18/80) Andre Smith - 21 years old (4/20/97)

17 seasons, Julius Peppers Julius Peppers - 6'7" Captain Munnerlyn - 5'9" Maryland/LSU - 3 players

7-Mike Adams (Delaware), Alex Armah (West Georgia), James Bradberry (Samford), Travaris Cadet (Appalachian State), Chris Manhertz (Canisius),

Amini Silatolu (Midwestern State), Greg Van Roten (Penn)



# CAROLINA PANTHERS 2018 TRANSACTIONS



2-Jan 8-Jan	CB DE	Lorenzo Doss Efe Obada	Reserve/Future signing Reserve/Future signing	25-Jul	DE	Bryan Cox Jr.	Placed on physically unable to perform list (ankle)
8-Jan	WR	Jamaal Jones	Reserve/Future signing	25-Jul	WR	Fred Ross	Placed on physically unable to perform list
8-Jan	G	Dorian Johnson	Reserve/Future signing	1 1	DE	Dryan Cay Ir	(hip)
8-Jan 8-Jan	WR LB	Austin Duke Richie Brown	Reserve/Future signing Reserve/Future signing	1-Aug 1-Aug	DE WR	Bryan Cox Jr. Curtis Samuel	Passed physical Passed physical
8-Jan	TE	Evan Baylis	Reserve/Future signing	1-Aug 1-Aug	CB	Ross Cockrell	Placed on injured reserve (leg)
8-Jan	WR	Rasheed Bailey	Reserve/Future signing	1-Aug	T	Adam Bisnowaty	Claimed off waivers (DET)
8-Jan	S	Damian Parms	Reserve/Future signing	5-Aug	DE	Julius Peppers	Passed physical
8-Jan	TE	Kent Taylor	Reserve/Future signing	7-Aug	WR	Fred Ross	Passed physical
8-Jan	S	Dezmen Southward	Reserve/Future signing	7-Aug	DT	Ashaad Mabry	Waived
8-Jan	CB	Zack Sanchez	Reserve/Future signing	7-Aug	DE	Sterling Bailey	Free agent signing
29-Jan	G	Greg Van Roten	Extension signing	12-Aug	DB	Alex Carter	Free agent signing
26-Feb	TE	John Theus	Waived	12-Aug	S	Damian Parms	Injured reserve
26-Feb	S	Kurt Coleman	Released	15-Aug	DE	Karter Schult	Waived
26-Feb	DE	Charles Johnson	Released	15-Aug	DE	Kiante Anderson	Free agent signing
28-Feb	RB	Jonathan Stewart	Released	19-Aug	TE	Jason Reese	Free Agent signing
6-Mar 7-Mar	K CB	Graham Gano Teddy Williams	Extension signing Released	19-Aug 20-Aug	WR WR	Fred Ross Fred Ross	Waived with injury designation Cleared waivers and placed on injured reserve
9-Mar	DT	Drew Iddings	Extension signing	21-Aug	G	Kyle Bosch	Waived
14-Mar	DE	Julius Peppers	Extension signing	31-Aug	TE	Chris Manhertz	Passed physical
14-Mar	CB	Daryl Worley	Traded to Philadelphia in exchange for WR	1-Sep	RB	Kenjon Barner	Released
2 1 11101	0.5	24.5	Torrey Smith	1-Sep	WR	Rasheed Bailey	Waived
14-Mar	WR	Torrey Smith	Acquired in a trade with Philadelphia in	1-Sep	DE	Sterling Bailey	Waived
		•	exchange for CB Daryl Worley	1-Sep	TE	Evan Baylis	Waived
16-Mar	DT	Dontari Poe	Unrestricted free agent signing (Atlanta)	1-Sep	T	Adam Bisnowaty	Waived
16-Mar	TE	Zach Banner	Claimed off waivers (Cleveland)	1-Sep	LB	Richie Brown	Waived
20-Mar	WR	Jarius Wright	Free agent signing	1-Sep	DB	Alex Carter	Waived
23-Mar	T	Jeremiah Sirles	Free agent signing	1-Sep	Ţ	Blaine Clausell	Waived
23-Mar	CB	Ross Cockrell	Unrestricted free agent signing (New York	1-Sep	S	Demetrious Cox	Waived
22 Mar	c	DalMarria Caaray	Giants)	1-Sep	T	Quinterrius Eatmon	Waived
23-Mar 26-Mar	S T	Da'Norris Searcy Amini Silatolu	Free agent signing Free agent signing	1-Sep 1-Sep	LB CB	Chris Frey LaDarius Gunter	Waived Waived
26-Mar	CB	LaDarius Gunter	Free agent signing	1-Sep	WR	Bug Howard	Waived
16-Apr	QB	Taylor Heinicke	Claimed off waivers (Houston)	1-Sep	T	Norman Price	Waived
26-Apr	TE	Greg Olsen	Extension signing	1-Sep	TE	Jason Reese	Waived
26-Apr	WR	DJ Moore	Drafted (1)	1-Sep	TE	Cam Serigne	Waived
27-Apr	CB	Donte Jackson	Drafted (2)	1-Sep	DT	Tracy Sprinkle	Waived
27-Apr	S	Rashaan Golden	Drafted (3)	1-Sep	T	Corey Robinson	Acquired in a trade with Philadelphia in
28-Apr	TE	lan Thomas	Drafted (4a)				exchange for an undisclosed 2020 draft pick
28-Apr	DE	Michael Haynes	Drafted (4b)	1-Sep	DE	Zach Moore	Released
28-Apr	LB	Jermaine Carter Jr.	Drafted (5)	1-Sep	S	Dezmen Southward	Released
28-Apr 28-Apr	LB DT	Andre Smith	Drafted (7a)	1-Sep 1-Sep	QB DE	Kyle Allen	Waived Waived
1-May	TE	Kendrick Norton Kent Taylor	Drafted (7b) Waived	1-Sep 1-Sep	RB	Kiante Anderson Reggie Bonnafon	Waived
1-May	T	Korren Kirven	Free agent signing	1-Sep	CB	Lorenzo Doss	Waived
7-May	RB	CJ Anderson	Free agent signing	1-Sep	WR	Austin Duke	Waived
8-May	RB	Elijah Hood	Claimed off waivers (OAK)	1-Sep	WR	Mose Frazier	Waived
10-May	RB	Fozzy Whittaker	Placed on injured reserve (knee)	1-Sep	С	Kyle Friend	Waived
11-May	RB	Kenjon Barner	Free agent signing	1-Sep	QB	Garrett Gilbert	Waived
11-May	DT	Tracy Sprinkle	Free agent signing	1-Sep	DE	Daeshon Hall	Waived
11-May	LB	Chris Frey	Free agent signing	1-Sep	G	Taylor Hearn	Waived
11-May	RB	Reggie Bonnafon	Free agent signing	1-Sep	G	Dorian Johnson	Waived
11-May	QB	Kyle Allen	Free agent signing	1-Sep	WR	Jamaal Jones	Waived
11-May 11-May	G G	Brendan Mahon Taylor Hearn	Free agent signing Free agent signing	1-Sep 1-Sep	CB DT	Cole Luke Kendrick Norton	Waived Waived
11-May	G	Kyle Bosch	Free agent signing	1-Sep	TE	Jason Vander Laan	Waived
14-May	WR	Russell Shepard	Released	1-Sep	RB	Elijah Hood	Placed on injured reserve (knee)
14-May	CB	Zack Sanchez	Waived with injury settlement	1-Sep	CB	Kevon Seymour	Placed on injured reserve (shoulder)
14-May	DE	Karter Schult	Free agent signing	1-Sep	T	Jeremiah Sirles	Placed on injured reserve (hamstring)
14-May	CB	Kyle Friend	Free agent signing	2-Sep	RB	Reggie Bonnafon	Practice squad signing
14-May	G	Quinterrius Eatmon	Free agent signing	2-Sep	QB	Kyle Allen	Practice squad signing
14-May	WR	Bug Howard	Free agent signing	2-Sep	WR	Mose Frazier	Practice squad signing
21-May	T	Korren Kirven	Waived	2-Sep	DT	Kendrick Norton	Practice squad signing
21-May	TE	Jason Vander Laan	Free agent signing	2-Sep	DE	Kiante Anderson	Practice squad signing
21-May	DT	Ashaad Mabry	Free agent signing	2-Sep	CB	Cole Luke	Practice squad signing
31-May	T	Zach Banner	Waived	2-Sep	S	Dezmen Southward	Practice squad signing
4-Jun 25-Jul	G DT	Norman Price	Free agent signing Waived	2-Sep 2-Sep	G TE	Taylor Hearn Jason Vander Laan	Practice squad signing
25-Jul 25-Jul	TE	Drew Iddings Cam Serigne	Free agent signing	2-Sep 2-Sep	G	Dorian Johnson	Practice squad signing Practice squad signing
25-Jul 25-Jul	WR	Curtis Samuel	Placed on non-football injury list (ankle)	2-Sep 3-Sep	u T	Matt Kalil	Placed on injured reserve (knee)
25-Jul	DE	Julius Peppers	Placed on physically unable to perform list	3-Sep	CB	Lorenzo Doss	Free agent signing
> > 41		oppore	(shoulder)	4-Sep	CB	Josh Hawkins	Practice squad signing
			· · · · · · · · · · · · · · · · · · ·				
25-Jul	TE	Chris Manhertz	Placed on physically unable to perform list	4-Sep	DE	Kiante Anderson	Practice squad injured



# CAROLINA PANTHERS 2018 TRANSACTIONS (cont.)



4-Sep	СВ	Josh Hawkins	Practice squad signing
6-Sep	DT	Kendrick Norton	Released from practice squad
6-Sep	QB	Connor Cook	Practice squad signing
6-Sep	T	Jeremiah Sirles	Released/injury settlement
10-Sep	DE	Kiante Anderson	Released/injury settlement
10-Sep	QB	Josh Allen	Released from practice squad
10-Sep	DT	Kendrick Norton	Practice squad signing
11-Sep	S	Dezmen Southward	Released from practice squad
11-Sep	WR	DeAndrew White	Practice squad signing
12-Sep	T	Daryl Williams	Placed on injured reserve (knee)
12-Sep	T	Chris Clark	Free agent signing
21-Sep	S	Da'Norris Searcy	Placed on injured reserve (concussion)
22-Sep	CB	Josh Hawkins	Signed to active roster from practice squad
24-Sep	S	Dezmen Southward	Practice squad signing
25-Sep	T	Marshall Newhouse	Acquired in a trade with Buffalo in exchange
			for an undisclosed future draft choice
25-Sep	T	Corey Robinson	Waived
26-Sep	WR	Fred Ross	Waived from injured reserve
27-Sep	S	Eric Reid	Free agent signing
27-Sep	CB	Lorenzo Doss	Waived
1-0ct	CB	Lorenzo Doss	Practice squad signing
1-0ct	WR	DeAndrew White	Released from practice squad
8-0ct	LB	Thomas Davis	Returned from suspension
8-0ct	LB	Thomas Davis	Roster Exemption
9-0ct	QB	Connor Cook	Released from practice squad
9-0ct	LB	Brandon Chubb	Practice squad signing
12-0ct	LB	Thomas Davis	Activated from roster exemption
12-0ct	LB	Jared Norris	Placed on injured reserve (toe)
30-0ct	S	Dezmen Southward	Released from practice squad
30-0ct	QB	Kyle Allen	Practice squad signing
12-Nov	RB	C.J. Anderson	Waived
12-Nov	RB	Travaris Cadet	Free agent signing
14-Nov	CB	Josh Hawkins	Waived
15-Nov	RB	Kenjon Barner	Claimed off waivers (N.E.)



#### CAROLINA PANTHERS 2018 UNOFFICIAL DEPTH CHART



			OFFENSE	
WR	17 Devin Funchess	13 Jarius Wright	18 Damiere Byrd	
LT	74 Chris Clark	71 Marshall Newhouse		
LG	73 Greg Van Roten	65 Amini Silatolu	63 Brendan Mahon	
C	67 Ryan Kalil	69 Tyler Larsen		
RG	70 Trai Turner	65 Amini Silatolu		
RT	72 Taylor Moton	71 Marshall Newhouse		
TE	88 Greg Olsen	82 Chris Manhertz	80 Ian Thomas	
WR	11 Torrey Smith	12 DJ Moore	10 Curtis Samuel	
QB	1 Cam Newton	6 Taylor Heinicke		
FB	40 Alex Armah			
RB	22 Christian McCaffrey	34 Cameron Artis-Payne	38 Travaris Cadet	23 Kenjon Barner
			DEFENSE	
DE	97 Mario Addison	94 Efe Obada	98 Marquis Haynes	
DT	99 Kawann Short	93 Kyle Love		
DT	95 Dontari Poe	92 Vernon Butler		
DE	90 Julius Peppers	96 Wes Horton	91 Bryan Cox Jr.	
SLB	54 Shaq Thompson	56 Jermaine Carter Jr.	57 Andre Smith	
MLB	59 Luke Kuechly	55 David Mayo		
WLB	58 Thomas Davis	53 Ben Jacobs		
LCB	24 James Bradberry	41 Captain Munnerlyn		
RCB	26 Donte Jackson	35 Corn Elder		
SS	25 Eric Reid	42 Colin Jones		
FS	29 Mike Adams	28 Rashaan Gaulden		
		SF	PECIAL TEAMS	
PK	9 Graham Gano			
P	5 Michael Palardy			
K0	9 Graham Gano			
Н	5 Michael Palardy			
PR	18 Damiere Byrd	12 DJ Moore	22 Christian McCaffrey	26 Donte Jackson
KOR	18 Damiere Byrd	12 DJ Moore	22 Christian McCaffrey	10 Curtis Samuel
LS	44 J.J. Jansen			
ROOKIES <u>I</u>	<u>Underlined</u>			

### PANTHERS COACHING STAFF

Ron Rivera (head coach); Norv Turner (offensive coordinator); Eric Washington (defensive coordinator); Chase Blackburn (special teams coordinator); Jerricho Cotchery (assistant wide receivers); Heath Farwell (assistant special teams); Pete Hoener (tight ends); Brady Hoke (defensive line); Jeff Imamura (assistant secondary/cornerbacks); Joe Kenn (strength and conditioning); John Matsko (running game coordinator); Sam Mills III (assistant defensive line); Vincent Rivera (defensive quality control); Richard Rodgers (secondary); Steve Russ (linebackers); Jim Skipper (running backs); Lance Taylor (wide receivers); Drew Terrell (offensive quality control); Scott Turner (quarterbacks); Travelle Wharton (assistant offensive line).

### PANTHERS PRONUNCIATION

Michael PALARDY.....pah-LAR-dee



No	Name	Pos	Ht	Wt	DOB	Age		College	Hometown	How Acq	GP/GS/DNP/INA
29	Adams, Mike	S	5-11	205	03/24/81	37	15	Delaware	Wayne, N.J.	UFA '17 (IND)	11/11/0/0
97	Addison, Mario	DE	6-3	260	09/06/87	31	8	Troy	Tarrant, Ala.	FA '12	11/11/0/0
40 34	Armah, Alex Artis-Payne, Cameron	FB RB	6-2 5-10	255 215	05/17/94 06/23/90	24 28	2 4	West Georgia Auburn	Lawrenceville, Ga. Harrisburg, Pa.	D6 '17 D5b '15	11/1/0/0 4/0/0/7
23	Barner, Kenjon	RB	5-10 5-9	195	04/28/89	29	5	Oregon	Riverside, Calif.	WV '18 (NE)	0/0/0/2
24	Bradberry, James	CB	6-1	212	08/04/93	25	3	Samford	Pleasant Grove, Ala.	D2 '16	11/11/0/0
92	Butler, Vernon	DT	6-4	330	06/14/94	24	3	Louisiana Tech	Summit, Miss.	D1 '16	11/0/0/0
18	Byrd, Damiere	WR	5-9	180	01/27/93	25	3	South Carolina	Sicklerville, N.J.	FA '15	8/0/0/3
38	Cadet, Travaris	RB	6-1	210	02/01/89	29	7	Appalachian State	Miami, Fla.	FA '18	0/0/0/2
56	Carter Jr, Jermaine	LB	6-1	225	01/14/95	23	R	Maryland	Rockville, Md.	D5 '18	11/0/0/0
74 91	Clark, Chris Cox Jr., Bryan	T DE	6-5 6-3	305 270	10/01/85 06/25/94	33 24	9 2	Southern Mississippi Florida	New Orleans, La. Ft. Lauderdale, Fla.	FA '18 FA '17	10/10/0/0 5/0/0/6
58	Davis. Thomas	LB	6-1	235	03/22/83	35	14	Georgia	Shellman, Ga.	D1 '05	7/7/0/0
35	Elder, Corn	CB	5-10	185	10/09/94	24	2	Miami	Nashville, Tenn.	D5 '17	8/0/0/3
17	Funchess, Devin	WR	6-4	225	05/21/94	24	4	Michigan	Farmington, Mich.	D2 '15	10/10/0/1
9	Gano, Graham	K	6-2	202	04/09/87	31	9	Florida State	Cantonment, Fla.	FA '12	11/0/0/0
28	Gaulden, Rashaan	S	6-1	200	01/23/95	23	R	Tennessee	Spring Hill, Tenn.	D3 '18	10/0/0/1
98	Haynes, Marquis	DE	6-2	235	12/16/93	24	R	Mississippi	Jacksonville, Fla.	D4b '18	3/0/0/8
6 96	Heinicke, Taylor Horton, Wes	QB DE	6-1 6-5	210 265	03/15/93 12/17/89	25 28	3 6	Old Dominion Southern California	Lawrenceville, Ga. Sherman Oaks, Calif.	FA ' 18 FA '16	3/0/8/0 11/3/0/0
26	Jackson, Donte	CB	5-10	180	11/08/95	23	R	Louisiana State	Metarie, La.	D2 '18	11/11/0/0
53	Jacobs, Ben	LB	6-4	240	04/17/88	30	4	Fresno State	Las Vegas, Nev.	FA '16	11/0/0/0
44	Jansen, JJ	LS	6-2	235	01/20/86	32	11	Notre Dame	Phoenix, Ariz.	TR '09 (GB)	11/0/0/0
42	Jones, Colin	S	6-0	205	10/27/87	31	8	Texas Christian	Bridgeport, Texas	TR '12 (SF)	11/1/0/0
67	Kalil, Ryan	C	6-2	300	03/29/85	33	12	Southern California	Corona, Calif.	D2b '07	11/11/0/0
59	Kuechly, Luke	LB	6-3	238	04/20/91	27	7	Boston College	Cincinnati, Ohio	D1 '12	11/11/0/0
69 93	Larsen, Tyler	C DT	6-4 6-1	325 310	07/08/91 11/18/86	27	3 7	Utah State	Sandy, Utah	FA '16 FA '16	11/2/0/0 11/0/0/0
63	Love, Kyle Mahon, Brendan	G	6-4	320	01/17/95	32 23	r R	Mississippi State Penn State	College Park, Ga. Randolph, N.J.	FA 10 FA '18	2/0/0/9
82	Manhertz, Chris	TE	6-6	255	04/10/92	26	3	Canisius	New York, N.Y.	WV '16 (NO)	11/2/0/0
55	Mayo, David	LB	6-2	245	08/08/93	25	4	Texas State	Scappoose, Ore	D5a '15	11/3/0/0
22	McCaffrey, Christian	RB	5-11	205	06/07/96	22	2	Stanford	Highlands Ranch, Colo.	D1 '17	11/11/0/0
12	Moore, DJ	WR	6-0	210	04/14/97	21	R	Maryland	Philadelphia, Pa.	D1 '18	11/5/0/0
72	Moton, Taylor	T	6-5	325	03/18/94	24	2	Western Michigan	Okemos, Mich.	D2b '17	11/11/0/0
41 71	Munnerlyn, Captain Newhouse, Marshall	CB T	5-9 6-4	195 330	04/10/88 09/29/88	30 30	10 9	South Carolina Texas Christian	Mobile, Ala. Dallas, Texas	UFA '17 (MIN) TR '18 (BUF)	11/3/0/0 6/0/2/0
1	Newton, Cam	QB	6-5	245	05/11/89	29	8	Auburn	College Park, Ga.	D1 '11	11/11/0/0
94	Obada, Efe	DE	6-6	265	04/13/92	26	1	none	London, England	FA '17	7/0/0/4
88	Olsen, Greg	TE	6-5	255	03/11/85	33	12	Miami (Fla.)	Wayne, N.J.	TR '11 (CHI)	8/8/0/3
5	Palardy, Michael	Р	5-11	200	07/06/92	26	3	Tennessee	Fort Lauderdale, Fla.	FA '16	11/0/0/0
90	Peppers, Julius	DE	6-7	295	01/18/80	38	17	North Carolina	Bailey, N.C.	UFA '17 (GB)	11/8/0/0
95	Poe, Dontari	DT S	6-3 6-1	346	08/18/90	28 26	7 6	Memphis Louisiana State	Memphis, Tenn.	UFA '18 (ATL)	11/11/0/0 8/8/0/0
25 10	Reid, Eric Samuel, Curtis	S WR	5-11	215 195	12/10/91 08/11/96	22	2	Ohio State	Geismar, La. Brooklyn, N.Y.	FA '18 D2a '17	8/3/0/3
99	Short, Kawann	DT	6-3	315	02/02/89	29	6	Purdue	East Chicago, Ind.	D2 '13	11/11/0/0
65	Silatolu, Amini	G	6-4	305	09/16/88	30	6	Midwestern State	Tracy, Calif.	FA ' 17	6/0/0/5
57	Smith, Andre	LB	6-0	240	04/20/97	21	R	North Carolina	Jacksonville, Fla.	D7a '18	1/0/0/10
11	Smith, Torrey	WR	6-0	205	01/26/89	29	8	Maryland	Falmouth, Va.	TR '18 (PHI)	7/6/0/4
80	Thomas, lan	TE	6-4	260	06/06/96	22	R	Indiana	Baltimore, Md.	D4a '18	11/4/0/0
54 70	Thompson, Shaq Turner, Trai	LB G	6-0 6-3	230 315	04/21/94 06/14/93	24 25	4 5	Washington Louisiana State	Sacramento, Calif. New Orleans, La.	D1 '15 D3 '14	11/9/0/0 9/9/0/2
73	Van Roten, Greg	G	6-3	305	02/26/90	28	4	Pennsylvania	Mineola, N.Y.	FA '17	11/11/0/0
13	Wright, Jarius	WR	5-10	191	11/25/89	29	7	Arkansas	Warren, Ark.	FA '18	11/5/0/0
	<b>3</b> ,								,		
	ctice Squad (10)										
7	Allen, Kyle	QB	6-3	210	03/08/96	22	R	Houston	Scottsdale, Ariz.	FA '18	0/0/0/0
39 50	Bonnafon, Reggie Chubb, Brandon	RB LB	6-0 6-1	215 245	01/04/96 10/21/93	22 25	R 2	Louisville Wake Forest	Louisville, Ky. Marietta, Ga.	FA '18 FA '18	0/0/0/0 0/0/0/0
31	Doss, Lorenzo	CB	5-11	185	04/22/94	24	4	Tulane	New Orleans, La.	FA '18	1/0/0/2
14	Frazier, Mose	WR	5-11	190	08/30/93	25	1	Memphis	Memphis, Tenn.	FA '17	0/0/0/0
62	Hearn, Taylor	G	6-4	315	01/11/96	22	R	Clemson	Willston, S.C.	FA '18	0/0/0/0
64	Johnson, Dorian	G	6-5	305	10/21/94	24	1	Pittsburgh	Belle Vernon, Pa.	FA '17	0/0/0/0
32	Luke, Cole	S	5-11	200	06/30/95	23	2	Notre Dame	Chandler, Ariz.	FA '17	0/0/0/0
74	Norton, Kendrick	DT	6-3	315	06/07/97	21	R	Miami (Fla.)	Jacksonville, Fla.	D7b '18	0/0/0/0
84	Vander Laan, Jason	TE	6-3	245	09/22/92	26	1	Ferris State	Frankfort, III.	FA '18	0/0/0/0
Res	erve / Injured (9)										
47	Cockrell, Ross	CB	6-0	190	08/06/91	27	5	Duke	Charlotte, N.C.	UFA '18 (NYG)	0/0/0/0
30	Hood, Elijah	RB	5-11	230	04/22/96	22	1	North Carolina	Charlotte, N.C.	WV '18 (OAK)	0/0/0/0
75	Kalil, Matt	T	6-7	315	07/06/89	29	7	Southern California	Corona, Calif.	UFA '17 (MIN)	0/0/0/0
52	Norris, Jared	LB	6-1	238	07/19/93	25	3	Utah	Bakersfield, Calif.	FA '16	3/0/0/1
45 21	Parms, Damian Searcy, Da'Norris	S S	6-2 5-11	210 205	10/28/92 11/16/88	25 29	1 8	Florida Atlantic North Carolina	Miami, Fla. Decatur, Ga.	FA '17 FA '18	0/0/0/0 2/2/0/0
27	Seymour, Kevon	CB	6-0	185	11/10/00	24	3	Southern California	Pasadena, Calif.	TR '17 (BUF)	0/0/0/0
60	Williams, Daryl	T	6-6	330	08/31/92	26	4	Oklahoma	Lake Dallas, Texas	D4 '15	1/1/0/0
43	Whittaker, Fozzy	RB	5-10	205	02/02/89	29	6	Texas	Pearland, Texas	FA '14	0/0/0/0





_	=	<u>-</u>
	~ U	_



											<u>u</u>
No	Name	Pos	Ht	Wt	DOB	Age	Exp	College	Hometown	How Acq	GP/GS/DNP/INA
1	Cam Newton	QB	6-5	245	05/11/89	29	8	Auburn	College Park, Ga.	D1 '11	11/11/0/0
5	Michael Palardy	P	5-11	200	07/06/92	26	3	Tennessee	Fort Lauderdale, Fla.	FA '16	11/0/0/0
6	Taylor Heinicke	QB	6-1	210	03/15/93	25	3	Old Dominion	Lawrenceville, Ga.	FA ' 18	3/0/8/0
9	Graham Gano	K	6-2	202	04/09/87	31	9	Florida State	Cantonment, Fla.	FA '12	11/0/0/0
10	Curtis Samuel	WR	5-11	195	08/11/96	22	2	Ohio State	Brooklyn, N.Y.	D2a '17	8/3/0/3
11	Torrey Smith	WR	6-0	205	01/26/89	29	8	Maryland	Falmouth, Va.	TR '18 (PHI)	7/6/0/4
12	DJ Moore	WR	6-0	210	04/14/97	21	R	Maryland	Philadelphia, Pa.	D1 '18	11/5/0/0
13	Jarius Wright	WR	5-10	191	11/25/89	29	7	Arkansas	Warren, Ark.	FA '18	11/5/0/0
17	Devin Funchess	WR	6-4	225	05/21/94	24	4	Michigan	Farmington, Mich.	D2 '15	10/10/0/1
18	Damiere Byrd	WR	5-9	180	01/27/93	25	3	South Carolina	Sicklerville, N.J.	FA '15	8/0/0/3
22	Christian McCaffrey	RB	5-11	205	06/07/96	22	2	Stanford	Highlands Ranch, Colo.	D1 '17	11/11/0/0
23	Kenion Barner	RB	5-9	195	04/28/89	29	5	Oregon	Riverside, Calif.	WV '18 (NE)	0/0/0/2
24	James Bradberry	CB	6-1	212	08/04/93	25	3	Samford	Pleasant Grove, Ala.	D2 '16	11/11/0/0
25	Eric Reid	S	6-1	215	12/10/91	26	6	Louisiana State	,	FA '18	8/8/0/0
									Geismar, La.		
26	Donte Jackson	CB	5-10	180	11/08/95	23	R	Louisiana State	Metarie, La.	D2 '18	11/11/0/0
28	Rashaan Gaulden	S	6-1	200	01/23/95	23	R	Tennessee	Spring Hill, Tenn.	D3 '18	10/0/0/1
29	Mike Adams	S	5-11	205	03/24/81	37	15	Delaware	Wayne, N.J.	UFA '17 (IND)	11/11/0/0
34	Cameron Artis-Payne	RB	5-10	215	06/23/90	28	4	Auburn	Harrisburg, Pa.	D5b '15	4/0/0/7
35	Corn Elder	CB	5-10	185	10/09/94	24	2	Miami (Fla.)	Nashville, Tenn.	D5 '17	8/0/0/3
38	Travaris Cadet	RB	6-1	210	02/01/89	29	7	Appalachian State	Miami, Fla.	FA '18	0/0/0/2
40	Alex Armah	FB	6-2	255	05/17/94	22	2	West Georgia	Lawrenceville, Ga.	D6 '17	11/1/0/0
41	Captain Munnerlyn	CB	5-9	195	04/10/88	30	10	South Carolina	Mobile, Ala.	UFA '17 (MIN)	11/3/0/0
42	Colin Jones	S	6-0	205	10/27/87	31	8	Texas Christian	Bridgeport, Texas	TR '12 (SF)	11/1/0/0
44	JJ Jansen	LS	6-2	235	01/20/86	32	11	Notre Dame	Phoenix, Ariz.	TR '09 (GB)	11/0/0/0
53	Ben Jacobs	LB	6-4	240	04/17/88	30	5	Fresno State	Las Vegas, Nev.	FA '16	11/0/0/0
54	Shaq Thompson	LB	6-0	230	04/21/94	24	4	Washington	Sacramento, Calif.	D1 '15	11/9/0/0
55	David Mayo	LB	6-2	245	08/08/93	25	4	Texas State	Scappoose, Ore.	D5a '15	11/3/0/0
56	Jermaine Carter Jr.	LB	6-1	225	01/14/95	23	R	Maryland	Rockville, Md.	D5 '18	11/0/0/0
57	Andre Smith	LB	6-0	240	04/20/97	21	R	North Carolina	Jacksonville, Fla.	D7a '18	1/0/0/10
58	Thomas Davis	LB	6-1	235	03/22/83	35	14	Georgia	Shellman, Ga.	D1 '05	7/7/0/0
59	Luke Kuechly	LB	6-3	238	04/20/91	27	7	Boston College	Cincinnati, Ohio	D1 '12	11/11/0/0
63	Brendan Mahon	G	6-4	320	01/17/95	23	R	Penn State	Randolph, N.J.	FA '18	2/0/0/9
65	Amini Silatolu	G	6-4	305	09/16/88	30	6	Midwestern State	Tracy, Calif.	FA ' 17	6/0/0/5
67	Ryan Kalil	C	6-2	300	03/29/85	33	12	Southern California	Corona, Calif.	D2b '07	11/11/0/0
69	Tyler Larsen	Č	6-4	325	07/08/91	27	3	Utah State	Sandy, Utah	FA '16	11/2/0/0
70	Trai Turner	G	6-3	315	06/14/93	25	5	Louisiana State	New Orleans, La.	D3 '14	9/9/0/2
71	Marshall Newhouse	T	6-4	330	09/29/88	30	9	Texas Christian	Dallas, Texas	TR '18 (BUF)	6/0/2/0
		Ť									
72	Taylor Moton	•	6-5	325	03/18/94	24	2	Western Michigan	Okemos, Mich.	D2b '17	11/11/0/0
73	Greg Van Roten	G	6-3	305	02/26/90	28	4	Pennsylvania	Mineola, N.Y.	FA'17	11/11/0/0
74	Chris Clark	T	6-5	305	10/01/85	33	9	Southern Mississippi	New Orleans, La.	FA '18	10/10/0/0
80	lan Thomas	TE	6-4	260	06/06/96	22	R	Indiana	Baltimore, Md.	D4a '18	11/4/0/0
82	Chris Manhertz	TE	6-6	255	04/10/92	26	3	Canisius	New York, N.Y.	WV '16 (NO)	11/2/0/0
88	Greg Olsen	TE	6-5	255	03/11/85	33	12	Miami (Fla.)	Wayne, N.J.	TR '11 (CHI)	8/8/0/3
90	Julius Peppers	DE	6-7	295	01/18/80	38	17	North Carolina	Bailey, N.C.	UFA '17 (GB)	11/8/0/0
91	Bryan Cox Jr.	DE	6-3	270	06/25/94	24	2	Florida	Ft. Lauderdale, Fla.	FA '17	5/0/0/6
92	Vernon Butler	DT	6-4	330	06/14/94	24	3	Louisiana Tech	Summit, Miss.	D1 '16	11/0/0/0
93	Kyle Love	DT	6-1	310	11/18/86	32	7	Mississippi State	College Park, Ga.	FA' 16	11/0/0/0
94	Efe Obada	DE	6-6	265	04/13/92	26	1	none	London, England	FA '17	7/0/0/4
95	Dontari Poe	DT	6-3	346	08/18/90	28	7	Memphis	Memphis, Tenn.	UFA '18 (ATL)	11/11/0/0
96	Wes Horton	DE	6-5	265	12/17/89	28	6	Southern California	Sherman Oaks, Calif.	FA '16	11/3/0/0
			6-3				8				11/11/0/0
97	Mario Addison	DE		260	09/06/87	31		Troy	Tarrant, Ala.	FA '12	
98	Marquis Haynes	DE	6-2	235	12/16/93	24	R	Mississippi	Jacksonville, Fla.	D4b '18	3/0/0/8
99	Kawann Short	DT	6-3	315	02/02/89	29	6	Purdue	East Chicago, Ind.	D2 '13	11/11/0/0
_											
	ctice Squad (10)										
7	Kyle Allen	QB	6-3	210	03/08/96	22	R	Houston	Scottsdale, Ariz.	FA '18	0/0/0/0
14	Mose Frazier	WR	5-11	190	08/30/93	25	1	Memphis	Memphis, Tenn.	FA '17	0/0/0/0
31	Lorenzo Doss	CB	5-11	185	04/22/94	24	4	Tulane	New Orleans, La.	FA '18	1/0/0/2
32	Cole Luke	S	5-11	200	06/30/95	23	2	Notre Dame	Chandler, Ariz.	FA '17	0/0/0/0
39	Reggie Bonnafon	RB	6-0	215	01/04/96	22	R	Louisville	Louisville, Ky.	FA '18	0/0/0/0
50	Brandon Chubb	LB	6-1	245	10/21/93	25	2	Wake Forest	Marietta, Ga.	FA '18	0/0/0/0
62	Taylor Hearn	G	6-4	315	01/11/96	22	R	Clemson	Willston, S.C.	FA '18	0/0/0/0
64	Dorian Johnson	G	6-5	305	10/21/94	24	î	Pittsburgh	Belle Vernon, Pa.	FA '17	0/0/0/0
	Kendrick Norton	DT	6-3	315	06/07/97	21	R	•	Jacksonville, Fla.	D7b '18	0/0/0/0
74								Miami (Fla.)	,		
84	Jason Vander Laan	TE	6-4	245	09/22/92	26	1	Ferris State	Frankfort, III.	FA '18	0/0/0/0
Doo	erve / Injured (9)										
		C	F 11	205	11/10/00	20	0	North Corolina	Danatur Ca	FA 110	0/0/0/0
21	Da'Norris Searcy	S	5-11	205	11/16/88	29	8	North Carolina	Decatur, Ga.	FA '18	2/2/0/0
27	Kevon Seymour	CB	6-0	185	11/30/93	24	3	Southern California	Pasadena, Calif.	TR '17 (BUF)	0/0/0/0
30	Elijah Hood	RB	5-11	230	04/22/96	22	1	North Carolina	Charlotte, N.C.	WV '18 (OAK)	0/0/0/0
21	Fozzy Whittaker	RB	5-10	205	02/02/89	29	6	Texas	Pearland, Texas	FA '14	0/0/0/0
45	Damian Parms	S	6-2	210	10/28/92	25	1	Florida Atlantic	Miami, Fla.	FA '17	0/0/0/0
47	Ross Cockrell	CB	6-0	190	08/06/91	27	5	Duke	Charlotte, N.C.	UFA '18 (NYG)	0/0/0/0
52	Jared Norris	LB	6-1	238	07/19/93	25	3	Utah	Bakersfield, Calif.	FA '16	3/0/0/1
60	Daryl Williams	T	6-6	330	08/31/92	26	4	Oklahoma	Lake Dallas, Texas	D4 '15	1/1/0/0
75	Matt Kalil	T	6-7	315	07/06/89	29	7	Southern California	Corona, Calif.	UFA '17 (MIN)	0/0/0/0
								•	,		

# CAROLINA PANTHERS BY EXPERIENCE

CANOLINA I ANTIILIS DI LAI LITILIGE										
No Name	Pos	Ht	Wt	DOB	Age	Ехр	College	Hometown	How Acq	GP/GS/DNP/INA
17th Year (1) 90 Peppers, Julius	DE	6-7	295	01/18/80	38	17	North Carolina	Bailey, N.C.	UFA '17 (GB)	11/8/0/0
<b>15th Year (1)</b> 29 Adams, Mike	S	5-11	205	03/24/81	37	15	Delaware	Wayne, N.J.	UFA '17 (IND)	11/11/0/0
14th Year (1) 58 Davis, Thomas	LB	6-1	235	03/22/83	35	14	Georgia	Shellman, Ga.	D1 '05	7/7/0/0
12th Year (2) 67 Kalil, Ryan 88 Olsen, Greg	C TE	6-2 6-5	300 255	03/29/85 03/11/85	33 33	12 12	Southern California Miami (Fla.)	Corona, Calif. Wayne, N.J.	D2b '07 TR '11 (CHI)	11/11/0/0 8/8/0/3
<b>11th Year (1)</b> 44 Jansen, J.J.	LS	6-2	235	01/20/86	32	11	Notre Dame	Phoenix, Ariz.	TR '09 (GB)	11/0/0/0
10th Year (1) 41 Munnerlyn, Captain	СВ	5-9	195	04/10/88	30	10	South Carolina	Mobile, Ala.	UFA '17 (MIN)	11/3/0/0
9th Year (3) 74 Clark, Chris 9 Gano, Graham 71 Newhouse, Marshall	T K T	6-5 6-2 6-4	305 202 330	10/01/85 04/09/87 09/29/88	33 31 30	9 9 9	Southern Mississippi Florida State Texas Christian	New Orleans, La. Cantonment, Fla. Dallas, Texas	FA '18 FA '12 TR '18 (BUF)	10/10/0/0 11/0/0/0 6/0/2/0
8th Year (4) 97 Addison, Mario 42 Jones, Colin 1 Newton, Cam 11 Smith, Torrey	DE S QB WR	6-3 6-0 6-5 6-0	260 205 245 205	09/06/87 10/27/87 05/11/89 01/26/89	31 31 29 29	8 8 8	Troy Texas Christian Auburn Maryland	Tarrant, Ala. Bridgeport, Texas College Park, Ga. Falmouth, Va.	FA '12 TR '12 (SF) D1 '11 TR '18 (PHI)	11/11/0/0 11/1/0/0 11/11/0/0 7/6/0/4
7th Year (5) 38 Cadet, Travaris 59 Kuechly, Luke 93 Love, Kyle 95 Poe, Dontari 13 Wright, Jarius	RB LB DT DT WR	6-1 6-3 6-1 6-3 5-10	210 238 310 346 191	02/01/89 04/20/91 11/18/86 08/18/90 11/25/89	29 27 32 27 29	7 7 7 7	Appalachian State Boston College Mississippi State Memphis Arkansas	Miami, Fla. Cincinnati, Ohio College Park, Ga. Memphis, Tenn. Warren, Ark.	FA '18 D1 '12 FA '16 UFA '18 (ATL) FA '18	0/0/0/0 11/11/0/0 11/0/0/0 11/11/0/0 11/5/0/0
96 Horton, Wes 25 Reid, Eric 99 Short, Kawann 65 Silatolu, Amini	DE S DT G	6-5 6-1 6-3 6-4	265 215 315 305	12/17/89 12/10/91 02/02/89 09/16/88	28 26 29 30	6 6 6	Southern California Louisiana State Purdue Midwestern State	Sherman Oaks, Calif. Geismar, La. East Chicago, Ind. Tracy, Calif.	FA '16 FA '18 D2 '13 FA ' 17	11/3/0/0 8/8/0/0 11/11/0/0 6/0/0/5
5th Year (3) 23 Barner, Kenjon 53 Jacobs, Ben 70 Turner, Trai	RB LB G	5-9 6-4 6-3	195 240 315	04/28/89 04/17/88 06/14/93	29 30 25	5 5 5	Oregon Fresno State Louisiana State	Riverside, Calif. Las Vegas, Nev. New Orleans, La.	WV '18 (NE) FA '16 D3 '14	0/0/0/0 11/0/0/0 9/9/0/2
4th Year (5) 34 Artis-Payne, Cameron 17 Funchess, Devin 55 Mayo, David 54 Thompson, Shaq 73 Van Roten, Greg	RB WR LB LB G	5-10 6-4 6-2 6-0 6-3	215 225 245 230 305	06/23/90 05/21/94 08/08/93 04/21/94 02/26/90	28 24 25 24 28	4 4 4 4	Auburn Michigan Texas State Washington Pennsylvania	Harrisburg, Pa. Farmington, Mich. Scappoose, Ore Sacramento, Calif. Mineola, N.Y.	D5b '15 D2 '15 D5a '15 D1 '15 FA'17	4/0/0/7 10/10/0/1 11/3/0/0 11/9/0/0 11/11/0/0
3rd Year (7) 24 Bradberry, James 92 Butler, Vernon 18 Byrd, Damiere 6 Heinicke, Taylor 69 Larsen, Tyler 82 Manhertz, Chris 5 Palardy, Michael	CB DT WR QB C TE P	6-1 6-4 5-9 6-1 6-4 6-6 5-11	212 330 180 210 325 255 200	08/04/93 06/14/94 01/27/93 03/15/93 07/08/91 04/10/92 07/06/92	25 24 25 25 27 26 26	3 3 3 3 3 3	Samford Louisiana Tech South Carolina Old Dominion Utah State Canisius Tennessee	Pleasant Grove, Ala. Summit, Miss. Sicklerville, N.J. Lawrenceville, Ga. Sandy, Utah New York, N.Y. Fort Lauderdale, Fla.	D2 '16 D1 '16 FA '15 FA ' 18 FA '16 WV '16 (NO) FA '16	11/11/0/0 11/0/0/0 8/0/0/3 3/0/8/0 11/2/0/0 11/2/0/0 11/0/0/0
2nd Year (6) 40 Armah, Alex 91 Cox Jr., Bryan 35 Elder, Corn 22 McCaffrey, Christian 72 Moton, Taylor 10 Samuel, Curtis	FB DE CB RB T WR	6-2 6-3 5-10 5-11 6-5 5-11	255 270 185 205 325 195	05/17/94 06/25/94 10/09/94 06/07/96 03/18/94 08/11/96	24 24 24 22 24 22 24 22	2 2 2 2 2 2	West Georgia Florida Miami (Fla.) Stanford Western Michigan Ohio State	Lawrenceville, Ga. Ft. Lauderdale, Fla. Nashville, Tenn. Highlands Ranch, Colo. Okemos, Mich. Brooklyn, N.Y.	D6 '17 FA '17 D5 '17 D1 '17 D2b '17 D2a '17	11/1/0/0 6/0/0/5 8/0/0/3 11/11/0/0 11/11/0/0 8/2/0/3
Rookie/1st Year (9) 56 Carter Jr, Jermaine 28 Gaulden, Rashaan 98 Haynes, Marquis 26 Jackson, Donte 63 Mahon, Brendan 12 Moore, DJ 94 Obada, Efe 57 Smith, Andre 80 Thomas, Ian	LB S DE CB G WR DE LB TE	6-1 6-1 6-2 5-10 6-4 6-0 6-6 6-0 6-4	225 200 235 180 320 210 265 240 260	01/14/95 01/23/95 12/16/93 11/08/95 01/17/95 04/14/97 04/13/92 04/20/97 06/06/96	23 23 24 23 23 21 26 21 22	R R R R R 1 R	Maryland Tennessee Mississippi Louisiana State Penn State Maryland none North Carolina Indiana	Rockville, Md. Spring Hill, Tenn. Jacksonville, Fla. Metarie, La. Randolph, N.J. Philadelphia, Pa. London, England Jacksonville, Fla. Baltimore, Md.	D5 '18 D3 '18 D4b '18 D2 '18 FA '18 D1 '18 FA '17 D7a '18 D4a '18	11/0/0/0 10/0/0/1 3/0/0/8 11/11/0/0 2/0/0/9 11/5/0/0 7/0/0/4 1/0/0/10 11/3/0/0

# CAROLINA PANTHERS BY POSITION

<b>167</b> ————										📆
No Name	Pos	Ht	Wt	DOB	Age	Fvn	College	Hometown	How Acq	UN.
		110	***	БОБ	ngu	rvh	ouncec	Hometown	now Acq	
QUARTERBACKS (2		0.1	010	00/15/00	0.5	•	0115		54.140	0.10.10.10
6 Heinicke, Tayl		6-1	210	03/15/93	25	3	Old Dominion	Lawrenceville, Ga.	FA ' 18	3/0/8/0
1 Newton, Cam	QB	6-5	245	05/11/89	29	8	Auburn	College Park, Ga.	D1 '11	11/11/0/0
RUNNING BACKS (	i)									
40 Armah, Alex	FB	6-2	255	05/17/94	24	2	West Georgia	Lawrenceville, Ga.	D6 '17	11/1/0/0
34 Artis-Payne, C		5-10	215	06/23/90	28	4	Auburn	Harrisburg, Pa.	D5b '15	4/0/0/7
		5-10 5-9	195	04/28/89		5		o.		0/0/0/0
23 Barner, Kenjor					29		Oregon	Riverside, Calif.	WV '18 (NE)	
38 Cadet, Travari 22 McCaffrey, Ch		6-1 5-11	210 205	02/01/89 06/07/96	29 20	7 2	Appalachian State Stanford	Miami, Fla. Highlands Ranch, Colo.	FA '18 D1 '17	0/0/0/0 11/11/0/0
ZZ WicGarriey, Gri	iistiaii ND	J-11	203	00/07/30	20	۷	Stalliolu	riiginanus Mancii, Goio.	DI I/	11/11/0/0
WIDE RECEIVERS (	6)									
18 Byrd, Damiere	WR	5-9	180	01/27/93	25	3	South Carolina	Sicklerville, N.J.	FA '15	8/0/0/3
17 Funchess, Dev	rin WR	6-4	225	05/21/94	24	4	Michigan	Farmington, Mich.	D2 '15	10/10/0/1
12 Moore, DJ	WR	6-0	210	04/14/97	21	R	Maryland	Philadelphia, Pa.	D1 '18	11/5/0/0
10 Samuel, Curti	s WR	5-11	195	08/11/96	22	2	Ohio State	Brooklyn, N.Y.	D2a '17	8/3/0/3
11 Smith, Torrey	WR	6-0	205	01/26/89	29	8	Maryland	Falmouth, Va.	TR '18 (PHI)	7/6/0/4
13 Wright, Jarius	WR	5-10	191	11/25/89	29	7	Arkansas	Warren, Ark.	FA '18	11/5/0/0
TIGHT ENDS (3)										
82 Manhertz, Chr	is TE	6-6	255	04/10/92	26	3	Canisius	New York, N.Y.	WV '16 (NO)	11/2/0/0
88 Olsen, Greg	TE	6-5	255	03/11/85	33	12	Miami (Fla.)	Wayne, N.J.	TR '11 (CHI)	8/8/0/3
80 Thomas, lan	TE	6-4	260	06/06/96	22	R	Indiana	Baltimore, Md.	D4a '18	11/3/0/0
oo momas, m	IL	0-4	200	00/00/30	22	IX	iliulalia	Daitiiioie, Mu.	D4a 10	11/3/0/0
OFFENSIVE LINEMI	N (9)									
74 Clark, Chris	T	6-5	305	10/01/85	33	9	Southern Mississippi	New Orleans, La.	FA '18	10/10/0/0
67 Kalil, Ryan	С	6-2	300	03/29/85	33	12	Southern California	Corona, Calif.	D2b '07	11/11/0/0
69 Larsen, Tyler	С	6-4	325	07/08/91	27	3	Utah State	Sandy, Utah	FA '16	11/2/0/0
63 Mahon, Brend	an G	6-4	320	01/17/95	23	R	Penn State	Randolph, N.J.	FA '18	2/0/0/9
72 Moton, Taylor	T	6-5	325	03/18/94	22	2	Western Michigan	Okemos, Mich.	D2b '17	11/11/0/0
71 Newhouse, Ma	rshall T	6-4	330	09/29/88	30	9	Texas Christian	Dallas, Texas	TR '18 (BUF)	6/0/2/0
65 Silatolu, Amin	i G	6-4	305	09/16/88	30	6	Midwestern State	Tracy, Calif.	FA ' 17	6/0/0/5
70 Turner, Trai	G	6-3	315	06/14/93	25	5	Louisiana State	New Orleans, La.	D3 '14	9/9/0/2
73 Van Roten, Gr		6-3	305	02/26/90	28	4	Pennsylvania	Mineola, N.Y.	FA'17	11/11/0/0
CDFOLALICTC (O)										
SPECIALISTS (3) 9 Gano, Graham	К	6-2	202	04/09/87	31	9	Florida State	Cantonment, Fla.	FA '12	11/0/0/0
44 Jansen, J.J.	LS	6-2	235	01/20/86	32	11	Notre Dame	Phoenix, Ariz.	TR '09 (GB)	11/0/0/0
5 Palardy, Mich		5-11	200	07/06/92	26	3	Tennessee	Fort Lauderdale, Fla.	FA '16	11/0/0/0
o raidray, inion	1	0 11	200	07700702	20	Ü	10111100000	Total Education of Train	171 10	11/0/0/0
DEFENSIVE LINEMI										
97 Addison, Mari	DE DE	6-3	260	09/06/87	31	8	Troy	Tarrant, Ala.	FA '12	11/11/0/0
92 Butler, Vernon	DT	6-4	330	06/14/94	24	3	Louisiana Tech	Summit, Miss.	D1 '16	11/0/0/0
91 Cox Jr., Bryan	DE	6-3	270	06/25/94	24	2	Florida	Ft. Lauderdale, Fla.	FA '17	6/0/0/5
98 Haynes, Marq	uis DE	6-2	235	12/16/93	24	R	Mississippi	Jacksonville, Fla.	D4b '18	3/0/0/8
96 Horton, Wes	DE	6-5	265	12/17/89	28	6	Southern California	Sherman Oaks, Calif.	FA '16	11/3/0/0
93 Love, Kyle	DT	6-1	310	11/18/86	32	7	Mississippi State	College Park, Ga.	FA '16	11/0/0/0
94 Obada, Efe	DE	6-6	265	04/13/92	26	1	none	London, England	FA '17	7/0/0/4
90 Peppers, Juliu	s DE	6-7	295	01/18/80	38	17	North Carolina	Bailey, N.C.	UFA '17 (GB)	11/8/0/0
95 Poe, Dontari	DT	6-3	346	08/18/90	27	7	Memphis	Memphis, Tenn.	UFA '18 (ATL)	11/11/0/0
99 Short, Kawani		6-3	315	02/02/89	29	6	Purdue	East Chicago, Ind.	D2 '13	11/11/0/0
LIMPRANCES (C.										
LINEBACKERS (7) 56 Carter Jr, Jerm	aine LB	6-1	225	01/14/95	23	D	Maryland	Rockville, Md.	D5 '18	11/0/0/0
		6-1				R				7/7/0/0
58 Davis, Thomas			235	03/22/83	35	14	Georgia	Shellman, Ga.	D1 '05	
53 Jacobs, Ben	LB	6-4	240	04/17/88	30	5	Fresno State	Las Vegas, Nev.	FA '16	11/0/0/0
59 Kuechly, Luke	LB	6-3	238	04/20/91	27	7	Boston College	Cincinnati, Ohio	D1 '12	11/11/0/0
55 Mayo, David	LB	6-2	245	08/08/93	25	4	Texas State	Scappoose, Ore	D5a '15	11/3/0/0
57 Smith, Andre	LB	6-0	240	04/20/97	21	R	North Carolina	Jacksonville, Fla.	D7a '18	1/0/0/10
54 Thompson, Sh	aq LB	6-0	230	04/21/94	24	4	Washington	Sacramento, Calif.	D1 '15	11/9/0/0
DEFENSIVE BACKS	(8)									
29 Adams, Mike	S	5-11	205	03/24/81	37	15	Delaware	Wayne, N.J.	UFA '17 (IND)	11/11/0/0
24 Bradberry, Jar		6-1	212	08/04/93	25	3	Samford	Pleasant Grove, Ala.	D2 '16	11/11/0/0
35 Elder, Corn	CB	5-10	185	10/09/94	24	2	Miami (Fla.)	Nashville, Tenn.	D5 '17	8/0/0/3
28 Gaulden, Rasi		6-1	200	01/23/95	23	R	Tennessee	Spring Hill, Tenn.	D3 '18	10/0/0/1
26 Jackson, Dont		5-10	180	11/08/95	23	R	Louisiana State	Metarie, La.	D2 '18	11/11/0/0
42 Jones, Colin	S	6-0	205	10/27/87	31	8	Texas Christian	Bridgeport, Texas	TR '12 (SF)	11/1/0/0
41 Munnerlyn, Ca		5-9	195	04/10/88	30	10	South Carolina	Mobile, Ala.	UFA '17 (MIN)	11/3/0/0
25 Reid, Eric	S S	6-1	215	12/10/91	26	6	Louisiana State	Geismar, La.	FA '18	6/6/0/0
20 Moiu, Liio	J	0-1	210	14/10/JI	۷.	U	Edulatura Otate	aoisinai, La.	111 10	0/0/0/0

	RS / WEEK 12 / TH	ROUGH SUNDAY,	NOVEMBER 25, 2018	
WON 6, LOST 5	n 11	54.500	* RUSHING	No. Yds Avg Long TD
09/09 W 16- 8	Dallas	74,532	McCaffrey	153 757 4.9 59 5
09/16 L 24-31	at Atlanta	72,528		85 417 4.9 29 4 9 129 14.3 32 0
09/23 W 31-21	Cincinnati	72,161		9 129 14.3 32 0 24 104 4.3 22 0
10/07 W 33-31 10/14 L 17-23	N.Y. Giants at Washington	74,221 60,482	C. Anderson Barner LG	19 71 3.7 11 0
10/14 H 17 23 10/21 W 21-17	at Philadelphia	·	Samuel	5 68 13.6 33t 2
10/21 W 21 17 10/28 W 36-21	Baltimore	73,843		1 34 34.0 34 0
11/04 W 42-28	Tampa Bay	73,513	_	7 14 2.0 4 2
11/08 L 21-52	at Pittsburgh	62,881		1 1 1.0 1 0
11/18 L 19-20	at Detroit	61,999	-	2 -2 -1.0 -1 0
11/25 L 27-30	Seattle	74,002		287 1522 5.3 59 13
12/02	at Tampa Bay		OPPONENTS	258 1060 4.1 36 8
12/09	at Cleveland		* RECEIVING	No. Yds Avg Long TD
12/17	New Orleans		McCaffrey	71 608 8.6 38 5
12/23	Atlanta		Funchess	41 516 12.6 27 3
12/30	at New Orleans		Moore	38 565 14.9 82 2
	Car.	Opp.	Olsen	26 278 10.7 23 4
TOTAL FIRST DOWN		231	Wright	26 257 9.9 28 1
Rushing	79	73	Samuel	19 196 10.3 25t 4
Passing Penalty	145 16	145 13	T. Smith Thomas	16 171 10.7 35 2 11 87 7.9 27 0
3rd Down: Made		51/128	C. Anderson	1 24 24.0 24t 1
3rd Down Pct.	40.5	39.8	Byrd	1 8 8.0 8 0
4th Down: Made		9/15	Manhertz	1 2 2.0 2 0
4th Down Pct.	55.6	60.0	TEAM	251 2712 10.8 82 22
POSSESSION AVG.	30:10	29:50	OPPONENTS	263 3015 11.5 75t 25
TOTAL NET YARDS	4078	3921	* INTERCEPTIONS	No. Yds Avg Long TD
Avg. Per Game	370.7	356.5	Jackson	4 0 0.0 0 0
Total Plays	668	676	Adams	3 11 3.7 18 0
Avg. Per Play	6.1	5.8	Reid	1 39 39.0 39 0
NET YARDS RUSHI	NG 1522	1060	Munnerlyn	1 2 2.0 2 0
Avg. Per Game	138.4	96.4	Kuechly	1 0 0.0 0 0
Total Rushes	287	258	Obada	1 0 0.0 0 0
NET YARDS PASSI		2861	TEAM	11 52 4.7 39 0 7 93 13.3 29 1
Avg. Per Game Sacked/Yards 1	232.4 Lost 20/156	260.1 25/154	OPPONENTS * PUNTING	7 93 13.3 29 1 No. Yds Avg Net TB In Lg B
Gross Yards	2712	3015	Palardy	43 1957 45.5 41.3 3 20 59 0
Att./Completion		393/263	TEAM	43 1957 45.5 41.3 3 20 59 0
Completion Pct		66.9	OPPONENTS	41 1905 46.5 42.2 2 17 62 0
Had Intercepte		11	* PUNT RETURNS	Ret FC Yds Avg Long TD
PUNTS/AVERAGE	43/45.5	41/46.5	Byrd	11 5 104 9.5 30 0
NET PUNTING AVG	43/41.3	41/42.2	Moore	6 3 32 5.3 15 0
PENALTIES/YARDS	59/502	56/469	TEAM	17 8 136 8.0 30 0
FUMBLES/BALL LOS	ST 16/4	14/4	OPPONENTS	15 18 122 8.1 23 0
TOUCHDOWNS	36	34	* KICKOFF RETURNS	No. Yds Avg Long TD
Rushing	13	8	Samuel	10 209 20.9 32 0
Passing	22	25	Moore	5 119 23.8 32 0
Returns * SCORE BY PERIO	1	1 O4 OT PTS	Byrd	2 34 17.0 22 0 17 362 21.3 32 0
TEAM		Q4 OT PTS 107 0 287	TEAM OPPONENTS	14 344 24.6 50 0
OPPONENTS	62 81 62	77 0 282	* FIELD GOALS	1-19 20-29 30-39 40-49 50+
	TD-Ru-Pa-Rt K-PAT		Gano	0/0 3/3 3/4 4/4 3/4
Gano		13/15 0 67	TEAM	0/0 3/3 3/4 4/4 3/4
	10 5 5 0	0 60	OPPONENTS	0/0 1/1 5/6 4/5 4/5
Samuel	6 2 4 0	0 36	Gano: (27G) (54G) (4	10G) (47G,47G,39G,63G) (32G) ()
Newton	4 4 0 0	0 24	(54G,44G,30G)()()	(34N) (26G,25G,52N)
Olsen	4 0 4 0	0 24		3N) (42G,53G,36G) (49G,56G,29G)
Funchess	3 0 3 0	0 18	(36N, 46G) () () (50G)	(54G, 32G) (33G, 30G, 31G)
T. Smith	2 0 2 0	0 14		
Armah	2 2 0 0	0 12		
Moore	2 0 2 0	0 12		
Wright	1 0 1 0 1 0	0 8 0 6		
C. Anderson Jones	1 0 1 0 1 0 1	0 6 0 6		
		13/15 0 287		
	34 8 25 1 32/32			
	mith, Wright, TM			
OPP 2-2	. 3 -,	-		
	7.5, Peppers 4, T			
	2, Horton 1.5,			
	a 1, Reid 1, (gro	up) 1, TM 25,		
OPP 20	6.40			
	n 6/0, McCaffrey			
	nt 2/0, Samuel 1/		V-1-/3++ mp ==^ =	
* PASSING	·	p Yds Cmp%'		nt Int% Long Sack/Lost Rating
Newton Heinicke	359 2 2	50 2699 69.6 1 13 50.0		
TEAM		51 2712 69.5		
OPPONENTS		63 3015 66.9		
	333 2		20 0.1 11	111 111 20, 101 30,4

## CAROLINA PANTHERS 2018 REGULAR SEASON DEFENSIVE STATISTICS (coaches film review)

		TACKLES									
PLAYER	TOTAL	SOLO	ASSIST	SACKS	QBP	FF	FR	INT	YDS	PD	TD
Luke Kuechly	114	90	24	2.0	6	-	-	1	0	1	-
Shaq Thompson	72	46	26	3.0	7	1	-	-	-	-	-
Mike Adams	62	57	7	-	3	-	-	3	11	4	-
James Bradberry	52	42	10	1.0	1	-	-	-	-	15	-
Eric Reid	52	49	3	1.0	2	-	-	1	39	1	-
Donte Jackson	50	45	5	1.0	-	1	-	4	0	4	-
Thomas Davis	46	25	21	-	8	-	-	-	-	5	-
Kawann Short	40	28	12	2.0	16	1	-	-	-	-	-
Captain Munnerlyn	33	26	7	-	5	-	1	-	-	4	-
Mario Addison	32	24	8	7.5	7	2	-	-	-	-	-
Dontari Poe	21	8	13	-	7	-	-	-	-	-	-
Vernon Butler	18	9	9	-	9	-	1	-	-	-	-
Julius Peppers	16	13	3	4.0	8	2	-	-	-	5	-
Wes Horton	15	12	3	1.5	4	-	-	-	-	-	-
Kyle Love	15	12	3	-	11	2	1	-	-	1	-
Colin Jones	13	11	2	-	-	-	-	-	-	-	-
Rashaan Gaulden	10	8	2	-	-	-	-	-	-	-	-
Bryan Cox, Jr.	8	4	4	-	2	-	-	-	-	-	-
Da'Norris Searcy	7	5	2	-	-	-	-	-	-	-	-
Efe Obada	5	4	1	1.0	4	-	-	1	0	2	-
Jermaine Carter, Jr.	4	2	2	-	1	-	-	-	-	-	-
David Mayo	4	2	2	-	2	-	-	-	-	-	-
Corn Elder	4	2	2	-	-	-	-	-	-	-	-
Marquis Haynes	1	1	0	-	-	-	-	-	-	-	-

# CAROLINA PANTHERS 2018 REGULAR SEASON SPECIAL TEAMS STATISTICS (coaches film review)

PLAYER	TACKLES	FF	FR	BLK	TD
Curtis Samuel	6	•••	-	-	- 10
Ben Jacobs	5	_	_	_	_
Rashaan Gaulden	4	_	_	_	_
Colin Jones	3		1		1
Shaq Thompson	3	_	1	_	1
lan Thomas	2	-	-	-	-
	_	-	-	-	-
Alex Armah	2	-	-	-	-
Damiere Byrd	I	-	-	-	-
Jermaine Carter	1	-	-	-	-
Lorenzo Doss	1	-	-	-	-
Graham Gano	1	-	-	-	-
Marquis Haynes	1	-	-	-	-
Donte Jackson	1	-	-	-	-
J.J. Jansen	1	-	-	-	-
David Mayo	1	-	-	-	-
Jared Norris	1	-	-	-	-
Eric Reid	1	-	-	-	_
Andre Smith	1	_	_	_	_