ہRØŁÎÑÅ ₽ÅÑTH£RŠ (6-7) vs NEW ORLEANS SAINTS (11-2)

BANK OF AMERICA STADIUM (73,778) / DECEMBER 17, 2018 / 8:15 P.M. / PANTHERS.COM

GHRONIGLES

ہRØŁ1ÑÅ HØŠTŠ Ñ£₩ ØRL£ÅÑŠ ØÑ MØÑDÅY Ñ1GHT



- Carolina returns home to face division foe New Orleans on Monday Night Football. The Saints are Carolina's most frequent opponent over the franchise's history, with the Panthers holding a 24-23 edge in the all-time series.
- The Panthers are 10-6 on Monday Night Football all-time, including a 5-2 record since 2011 under head coach Ron Rivera. Over that span, Carolina's win percentage on MNF ranks fourth in the NFL.
- Christian McCaffrey is closing in on the most productive offensive season in . franchise history. He needs just 10 scrimmage yards to break DeAngelo Williams' franchise record of 1,636 scrimmage yards set in 2008. Over the last seven weeks, McCaffrey has scored a league-best 12 total touchdowns, and now ranks fourth in the NFL with 13 touchdowns.
- With 926 rushing yards and 701 receiving yards, McCaffrey could become just • the 10th different player in NFL history to record at least 1,000 rushing vards and 750 receiving yards in a single season.
- Cam Newton eclipsed the 3,000-yard passing mark last week at Cleveland. He • has now thrown for over 3,000 yards in each of the first eight seasons of his career, joining Peyton Manning as the only other player to do so.
- DJ Moore now leads all rookie wide receivers in receiving yards (676) and scrim-. mage yards (826). He needs 183 scrimmage yards to pass Kelvin Benjamin's franchise mark for the most by a rookie wide receiver.



ŠTÅTΊT΀<u>ÅŁ RÅÑKÎÑ</u>GŠ ew Orleans Carolina OFFENSE Rank Avg. Rank Avg. **Total Yards Per Game** 378.1 9th 389.0 7th **Rushing Yards Per Game** 137.4 2nd 125.3 9th(t) **Rushing Yards Per Attempt** 54 1st 4.1 23rd 240.7 263.7 **Passing Net Yards Per Game** 15th 3rd 7th 3.2% 3rd Sacks Per Pass Play 5.3% Sacks Allowed 7th 1st 25 14 Third Down Efficiency 39.9 14th 45.6 6th **Points Per Game** 249 11th 34 4 2nd DEFENSE **Total Yards Per Game** 352.6 17th 348.8 14th 77.6 **Rushing Yards Per Game** 97.8 7th 1st **Rushing Yards Per Attempt** 4.2 11th 3.6 3rd Passing Net Yards Per Game 254.8 20th 271.2 28th Sacks Per Pass Play 6.3% 23rd 8.1% 6th 23rd(t) 3rd Sacks 30 41 **Third Down Efficiency** 40.7 25th 39.9 22nd **Points Per Game** 25.5 24th(t) 21.8 10th Cmp% TD INT Passing Yds Rtg Cam Newton, Car. 3264 24 12 970 68.8 Drew Brees, N.O. 3463 75.7 31 4 120.8 Rushing Yds TD Att Avg Lng Christian McCaffrey, Car. 179 926 5.2 59 Alvin Kamara, N.O. 173 793 4.6 49t 11 Receiving Rec Yds Avg Lng TD Christian McCaffrey, Car. 86 701 8.2 38 6 Michael Thomas, N.O. 102 11.9 72t



1218





bēštiñg thē ŠÅ1ÑTŠ

Rushing yards: 210, DeAngelo Williams at New Orleans (12/30/12) Receiving yards: 192, Muhsin Muhammad at New Orleans (9/13/98) Receptions: 10, 3x, Greg Olsen (12/7/14), Steve Smith (10/1/06), Muhsin Muhammad (12/5/04)

Passing yards: 349, Cam Newton at New Orleans (1/7/18)* *-postseason



Cam Newton threw for 349 yards against New Orleans in the playoffs last season.



Carolina leads the all-time series with New Orleans, 24-23, including a 12-11 record at home. The Panthers have played the Saints more than any other team in franchise history. New Orleans won all three matchups last season, including a 31-26 game in the NFC Wild Card round in New Orleans. This marks the first time that Carolina and New Orleans have played on Monday Night Football. The teams have played on Sunday and Thursday night three times since 2013.

BY THE NUMBERS

Record vs. Saints: 24-23 Home record vs. Saints: 12-11 Last game: N.O. 31 Car. 26 (1/7/18) Last game at Carolina: N.O. 34 Car. 13 (9/24/17) Last Panthers win: Car. 23 N.O. 20 (11/17/16) Last Saints win: N.O. 31 Car. 26 (1/7/18) Panthers largest winning margin: 32 at Car. (1/2/00) Saints largest winning margin: 31 at Car. (11/1/10) Current series streak: N.O. W3 (2017-) Panthers longest win streak: 4 games, twice (2002-04, 2005-07) Saints longest win streak: 5 games, (2000-02) Most Points, Panthers: 45 at Car. (1/2/00) Most Points, Saints: 45 at N.O. (1/1/12) Most Points, both teams: 82 at N.O. (12/30/12) Fewest Points, Panthers: 3 at Car. (11/7/10) Fewest Points, Saints: 0 at N.O. (10/19/97) Fewest Points, both teams: 13 at N.O. (10/19/97)

	SER1ES 1NI	FØ	
	NEW ORLEANS SAINTS	• •	
10/00/05	Home: 12-11Away: 12-12.		
	NEW ORLEANS		
	at New Orleans		
	at New Orleans		
	NEW ORLEANS		
	at New Orleans		
	NEW ORLEANS		
	at New Orleans		
	NEW ORLEANS		
	at New Orleans		
	NEW ORLEANS		
	at New Orleans NEW ORLEANS		
	NEW ORLEANS		
	at New Orleans		
11/10/02	NEW ORLEANS at New Orleans	L	24-34
	at new orieans NEW ORLEANS		
	at New Orleans		
	at New Orleans		
	NEW ORLEANS		
	NEW ORLEANS		
	at New Orleans (at LSU)		
	NEW ORLEANS		
	at New Orleans		
	at New Orleans NEW ORLEANS		
	NEW ORLEANS		
	at New Orleans		
	at New Orleans NEW ORLEANS		
	new Orleans		
	AL New Orleans		
	NEW ORLEANS		
	new Orleans		
	NEW ORLEANS		
	at New Orleans		
	at New Orleans (Sunday Night)		
	NEW ORLEANS		
	NEW ORLEANS (Thursday Night)		
	at New Orleans		
	NEW ORLEANS		
	at New Orleans		
	at New Orleans		
	NEW ORLEANS (Thursday Night)		
	NEW ORLEANS		
12/03/1/	at New Orleans at New Orleans (playoffs)	L	21-31 26 21
01/0//10	at NEW UTEATS (PIAYUTS)	L	20-31

č*r*n*1 cč 1 Ñrd*



WEEK 15: CAROLINA PANTHERS VS NEW ORLEANS SAINTS

ۯÑÑ£€TÎØÑŠ

Coaching Connections

Panthers running game coordinator John Matsko coached for the Saints from 1994-96.

• Panthers running backs coach Jim Skipper coached for the Saints from 1986-95, and was born in Breaux Bridge, La.

- Panthers assistant defensive line coach Sam Mills III is the son of former Saints and Panthers linebacker Sam Mills, who played for New Orleans from 1986-94 and is in the Saints and Panthers Halls of Fame.
- Panthers defensive coordinator Eric Washington is a native of Shreveport, La., and played at Grambling State University.
- Panthers linebackers coach Steve Russ played with Saints Quarterbacks coach Joe Lombardi at Air Force.

• Saints assistant wide receivers coach Ronald Curry served as the athletic director and head football coach at Mooresville Christian Academy in Mooresville, N.C. Curry also played collegiately at University of North Carolina. Curry played with Panthers defensive end Julius Peppers on both the football and basketball teams.

• Saints defensive line coach Ryan Nielsen served as the defensive line/recruiting coordinator/run game coordinator at North Carolina State from 2013-16.

• Saints head athletic trainer Scottie Patton served as the student athletic trainer at Appalachian State from 1986-90 and graduate assistant athletic trainer at South Carolina from 1990-91.

• Panthers safety Mike Adams played for Saints linebackers coach Mike Nolan, when he served as head coach of the San Francisco 49ers. Carolina tight ends coach Pete Hoener served on Nolan's San Francisco offensive coaching staff from 2005-08.

Player Connections

- Panthers running back Travaris Cadet played for New Orleans from 2012-16.
- Panthers tight end Chris Manhertz played for New Orleans from 2015-16.
- Saints safety Kurt Coleman played for the Panthers from 2015-2017.
- Saints linebacker A.J. Klein played for the Panthers from 2013-16 after he was drafted by the Panthers in the fifth round of the 2013 NFL Draft.

Regional Connections

- Panthers guard Trai Turner is from New Orleans and played collegiately at LSU.
- Panthers safety Eric Reid is from Geismar, La., and played at LSU.
- Panthers cornerback Donte Jackson is from Metairie, La., and went to LSU.
- Panthers cornerback Lorenzo Doss is from New Orleans and played at Tulane.
- Saints tight end Benjamin Watson is a native of Rock Hill, S.C.

College Connections

- Panthers defensive tackle Vernon Butler played collegiately at Louisiana Tech.
- Saints defensive tackle Taylor Stallworth played at South Carolina.
- Panthers running back Christian McCaffrey and Saints tackle Andrus Peat were college teammates at Stanford.
- Panthers wide receiver Mose Frazier and Saints cornerback Arthur Maulet were college teammates at Memphis.

• Saints linebacker Alex Anzalone and Panthers defensive end Bryan Cox, Jr. played together at Florida.

• Saints defensive tackle Tyeler Davison and Panthers linebacker Ben Jacobs played together at Fresno State.

• Saints tight end Benjamin Watson and Panthers linebacker Thomas Davis played together at Georgia. Both

• Saints center Will Clapp and Panthers cornerback Donte Jackson played together at LSU.

• Saints wide receiver Michael Thomas, cornerback Eli Apple, safety Vonn Bell, cornerback Marshon Lattimore and Panthers wide receiver Curtis Samuel all played together at Ohio State.

• Saints running back Alvin Kamara and Panthers safety Rashaan Gaulden played together at Tennessee.

• Saints running back Dwayne Washington and Panthers linebacker Shaq Thompson played together at Washington.

ۯÅ€H£Š



Ron RIVERA

NFL: 22nd season Panthers HC: 8th season Regular Season: 70-54-1 (.565) Postseason: 3-4 (.429)

Ron Rivera became the fourth coach in Carolina Panthers history on January 11, 2011.

In seven seasons, Rivera has guided the team to a Super Bowl appearance, an NFC Championship and three NFC South titles. The Panthers have advanced to the playoffs in four of the last five seasons, tied for the most in the NFC over that span. Rivera is a two-time (2013 and 2015) Associated Press NFL Coach of the Year award winner. In 2015, Rivera led the Panthers to the second Super Bowl appearance in team history following a franchise-best 15-1 record and their third consecutive NFC South championship. In the process, Carolina became the fourth team in the Super Bowl era to start a season 14-0. Carolina's 18-game regular season winning streak, beginning in 2014, was the longest in NFC history. In 2013, Rivera guided Carolina to its first playoff appearance since 2008 and in 2014, he led the Panthers to the team's first playoff win since 2005.

With 70 career regular season wins, Rivera is four wins away from becoming the Panthers all-time winningest coach, surpassing John Fox.

Before joining the Panthers in 2011, Rivera coached the San Diego Chargers (2007-10), Chicago Bears (2004-06, 1997-98) and Philadelphia Eagles (1999-03). In 2006, the Bears defense led the NFL with 44 takeaways, helping propel Chicago to an appearance in Super Bowl XLI.

Rivera is just the third Latino head coach in NFL history, joining Tom Flores with the Oakland Raiders (1979-87) and Seattle Seahawks (1992-94) and Tom Fears with the New Orleans Saints (1967-70).

A second-round draft choice in 1984 by Chicago, Rivera played nine seasons with the Bears. Primarily an outside linebacker, he was a member of the Super Bowl XX championship team in 1985.

An All-American at the University of California, Rivera finished his career as the school's all-time leader in sacks with 22 and tackles with 336.

Born January 7, 1962 in Fort Ord, Calif., he and his wife, Stephanie, have two children - Christopher and Courtney.

RIVERA COACHING HISTORY

2011-	Carolina Panthers	Head Coach
2008-10	San Diego Chargers	Defensive Coordinator
2007-08	San Diego Chargers	Inside Linebackers
2004-06	Chicago Bears	Defensive Coordinator
1999-2003	Philadelphia Eagles	Linebackers
1997-98	Chicago Bears	Defensive Quality Control



Sean PAYTON

NFL: 22nd season Saints HC: 13th season Regular Season: 116-73 (.614) Postseason: 7-5 (.583)

Sean Payton was named the 14th head coach in Saints history on Jan. 18, 2006 and has led the team to six playoff appearances, four NFC South titles, two NFC Championship berths and the Super Bowl XLIV title.

Payton earned unanimous NFL Coach of the Year honors in his first season in 2006 and received the same honors from several outlets in 2009. Considered one of the NFL's brightest offensive minds, Payton has helped the Saints rank among the league's top 10 offenses each season since his arrival, including finishing first in the NFL six times including 2016 and putting up an NFL-record 7,474 net yards in 2011. Defensively, Saints ranked fourth in the league in 2010 and 2013.

Payton previously coached with the Dallas Cowboys (2003-05), New York Giants (1999-2002), and Philadelphia Eagles (1997-98).

Payton earned a degree in communications at Eastern Illinois, where he departed with a school-record 10,665 passing yards, then the third-highest total in NCAA Division I-AA history. A three-time All-American, Payton had brief playing stops with Chicago of the Arena League, the CFL's Ottawa Rough Riders and the Chicago Bears in 1987. Payton coached collegiately at San Diego State (1988-89, 1992-93), Indiana State (1990-91), Miami (Ohio) (1994-95) and Illinois (1996).

Born December 29, 1963 in San Mateo, Calif., and raised in Naperville, III. He has a daughter, Meghan, and a son, Connor.

	PAYTON COACHING	G HISTORY
2006-	New Orleans Saints	Head Coach
2005	Dallas Cowboys	Assistant Head Coach/
		Passing Game Coordinator
2003-04	Dallas Cowboys	Assistant Head Coach/
		Quarterbacks
2000-02	New York Giants	Offensive Coordinator
1999	New York Giants	Quarterbacks
1997-98	Philadelphia Eagles	Quarterbacks
1996	Illinois	Quarterbacks
1994-95	Miami (Ohio)	Offensive Coordinator
1992-93	San Diego State	Running Backs/
		Quarterbacks
1990-91	Indiana State	Quarterbacks/Receivers
1988-89	San Diego State	Graduate Assistant

GAME SUMMARY

New Orleans 31 - Carolina 26 Jan. 7, 2018 • Mercedes-Benz Superdome • New Orleans, LA

NEW ORLEANS - Carolina had its chances, but the Panthers couldn't keep up with New Orleans' high-powered passing game and suffered a 31-26 loss to the Saints in the NFC Wild Card round. Even after settling for field goals four times over the first three quarters, the Panthers had the ball just outside the red zone with less than a minute remaining with a chance to pull it out. The Panthers had battled back from a 24-12 deficit in the fourth guarter courtesy of two Cam Newton passing touchdowns - 14 yards to tight end Greg Olsen and 56 yards to running back Christian McCaffrey. Newton's offense set up first-and-10 at New Orleans' 21 with 46 seconds remaining in regulation. After an incomplete pass intended for wide receiver Devin Funchess, the Saints forced Newton into an intentional grounding penalty that cost Carolina 13 yards. Newton's second attempt to Funchess on third-and-23 fell incomplete once more, and on fourth down, he was pressured and ultimately sacked, ending Carolina's season. The Panthers produced 413 total yards, 24 first downs and converted on 47 percent of third downs. The Panthers kicked four field goals through the first three quarters while the Saints punched in three touchdowns. After the Panthers' defense forced two punts from the Saints on their first two possessions, wide receiver Kaelin Clay dropped a touchdown pass that would've gave the Panthers a 7-0 advantage in the first quarter. Kicker Graham Gano missed the subsequent 25-yard field goal attempt wide right, and within one play of getting the ball back, New Orleans took the lead 7-0. Saints quarterback Drew Brees connected with former Panthers receiver Ted Ginn Jr. for an 80-yard touchdown pass and like Ginn, who ran past the Panthers' secondary, New Orleans didn't look back. While Brees tossed two touchdown passes and fullback Zach Line rushed for another in the first half, Gano booted three field goals -27, 39 and 58 yards as Carolina finished 0-for-2 from the red zone in the opening half. The Panthers set a number of franchise playoff records as Newton finished the game with 349 passing yards and two touchdowns with no interceptions for a passer rating of 105.1, setting the record for most passing yards in a Panthers postseason game. Gano's 58-yard field goal before halftime was the longest in franchise history and tied for the longest in NFL postseason history.

	PAN	THERS	s Indi	VIDUAL	STATI	STICS		
RUSHING				ATT	YDS	AVG	LG	TD
J. Stewart				11	51	4.6	29	0
C. Newton				8	37	4.6	10	0
C. McCaffrey				6	16	2.7	7	0
F. Whittaker				1	3	3.0	3	0
Total				26	107	4.1	29	0
PASSING	ATT	CMP	YDS	SK/YD	TD	LG	IN	Rtg.
C. Newton	40	24	349	4/43	2	56	0	105.1
D. Anderson	1	0	0	0/0	0	0	0	39.6
Total	41	24	349	4/43	2	56	0	102.6
PASS RECEIVING				REC	YDS	AVG	LG	TD
G. Olsen				8	107	13.4	24	1
C. McCaffrey				6	101	16.8	56	1
D. Funchess				4	79	19.8	24	0
K. Clay				3 2	32	10.7	21	0
B. Bersin					27	13.5	19	0
E. Dickson				1	3	3.0	3	0
Total				24	349	14.5	56	2
Sacks: 1 - K. Shor Interceptions: 1		S						

			SCO	RING			
SCORE	BY PERIODS	1	2	3	4	OT	TOTAL
Carolina	a Panthers	0	9	3	14	0	26
New Orl	leans Saints	7	14	3	7	0	31
		S	CORINO	G DRIV	'ES		
Team	Otr Time	Play Description	nn (Extra Pr	nint) (Drive	e Info)		CAR NO

Team	Qtr	Time	Play Description (Extra Point) (Drive Info)	CAR	N.O
Saints	1	1:46	T.Ginn 80 yd. pass from D.Brees (W.Lutz kick) (2-80, 0:18)	0	7
Panthers	2	14:12	G.Gano 27 yd. Field Goal (6-66, 2:34)	3	7
Saints	2	9:04	J.Hill 9 yd. pass from D.Brees (W.Lutz kick) (9-75, 5:08)	3	14
Panthers	2	2:47	G.Gano 39 yd. Field Goal (12-54, 6:17)	6	14
Saints	2	0:43	Z.Line 1 yd. run (W.Lutz kick) (8-75, 2:04)	6	21
Panthers	2	0:00	G.Gano 58 yd. Field Goal (5-35, 0:43)	9	21
Panthers	3	10:58	G.Gano 29 yd. Field Goal (9-64, 4:02)	12	21
Saints	3	6:05	W.Lutz 57 yd. Field Goal (10-36, 4:53)	12	24
Panthers	4	12:47	G.Olsen 14 yd. pass from C.Newton (G.Gano kick) (8-68, 3:45)	19	24
Saints	4	5:08	A.Kamara 2 yd. run (W.Lutz kick) (5-62, 3:02)	19	31
Panthers	4	4:09	C.McCaffrey 56 yd. pass from C.Newton (G.Gano kick) (3-75, 0:59)	26	31

TEAM STATISTICS

	PANTHERS	SAINTS
TOTAL FIRST DOWNS	24	21
THIRD DOWN EFFICIENCY	8-17-47%	2-8-25%
FOURTH DOWN EFFICIENCY	1-2-50%	0-1-0%
TOTAL NET YARDS	413	410
NET YARDS RUSHING	107	41
NET YARDS PASSING	306	369
PASS ATTEMPTS-COMPLETIONS-HAD INTERCEPTED	41-24-0	33-23-1
KICKOFFS NUMBER-IN END ZONE-TOUCHBACKS	6-6-6	6-6-6
PUNTS NUMBER AND AVERAGE	3-48.3	4-45.8
FGS - PATS HAD BLOCKED	0-0	0-0
TOTAL RETURN YARDAGE (NOT INCLUDING KICKOFFS)	12	17
PENALTIES NUMBER AND YARDS	2-18	7-96
FUMBLES NUMBER AND LOST	1-0	1-0
TOUCHDOWNS	2	4
EXTRA POINTS MADE-ATTEMPTS	2-2	4-4
FIELD GOALS MADE-ATTEMPTS	4-5	1-1
RED ZONE EFFICIENCY	1-4-25%	3-3-100%
GOAL TO GO EFFICIENCY	0-1-0%	3-3-100%
TIME OF POSSESSION	33:49	26:11

	SA	INTS	INDIVI	DUAL S	TATIS	TICS		
RUSHING				ATT	YDS	AVG	LG	TD
A. Kamara				10	23	2.3	5	1
M. Ingram				9	22	2.4	7	0
Z. Line				1	1	1.0	1	1
D. Brees				1	-1	-1.0	-1	0
T. Lewis				1	-4	-4.0	-4	0
Total				22	41	1.9	7	2
PASSING	ATT	CMP	YDS	SK/YD	TD	LG	IN	Rtg.
D. Brees	33	23	376	1/7	2	80	1	115.2
Total	33	23	376	1/7	2	80	1	115.2
PASS RECEIVING				REC	YDS	AVG	LG	TD
M. Thomas				8	131	16.4	46	0
T. Ginn				4	115	28.8	80	1
B. Coleman				4	44	11.0	18	0
J. Hill				3	49	16.3	25	1
M. Ingram				1	13	13.0	13	0
A. Kamara				1	10	10.0	10	0
W. Snead				1	7	7.0	7	0
Z. Line				1	7	7.0	7	0
Total				23	376	16.3	80	2
Sacks: 4 - V. Bell (Interceptions: 0	1.0), T. D	avison (1.	0), J. Freen	y (1.0), C. Jore	dan (1.0)			

ñfć šøūth Arizona travels to Atlanta, Tampa Bay heads to Baltimore and Carolina plays New Orleans on Monday Night Football. THIS WEEK'S NFC SOUTH SCHEDULE Sunday Arizona at Atlanta 1:00 p.m. Sunday Tampa Bay at Baltimore 1:00 p.m. Monday New Orleans at Carolina 8:15 p.m. **2018 NFC SOUTH STANDINGS** W Т PCT. PF PA L New Orleans 11 2 0 .846 447 283 Carolina 6 7 N .462 324 332 Tampa Bay 5 8 0 .385 332 383 Atlanta 4 9 0 .308 316 367

dr1₽ ćēñträł

Panthers.com – For the most up-to-date information on the Carolina Panthers, please visit the team's official web site at *www.panthers.com*. Media information, including releases, flip cards, transcripts and media guide is available at www.panthers. com/news/media.

Credentialed media in the press box are encouraged to join the Panthers GameDay slack channel for immediate stats, notes and quotes. To join, email a request to will.bryan@panthers.nfl.com.

	-	TH£ Ñ£XT 1Ñ£	
	~~		
PRESEASON	(3-1)	•	
Thursday A	Aug.9	@ Buffalo	W, 28-23
Friday A	Aug. 17	MIAMI	W, 27-20
Friday A	Aug.24	NEW ENGLAND	W, 25-14
Thursday A	Aug. 30	@ Pittsburgh	L, 24-39
REGULAR SE	ASON (6-7))	
Sunday S	Sept. 9	DALLAS	W, 16-8
Sunday S	Sept. 16	@ Atlanta	L, 24-31
Sunday S	Sept. 23	CINCINNATI	W, 31-21
Sunday S	Sept. 30	BYE	
Sunday (Oct. 7	NEW YORK GIANTS	W, 33-31
Sunday (Oct. 14	@ Washington	L, 17-23
Sunday (Oct. 21	@ Philadelphia	W, 21-17
Sunday (Oct. 28	BALTIMORE	W, 36-21
Sunday N	Nov. 4	Tampa Bay	W, 42-28
Thursday N	Nov. 8	@ Pittsburgh	L, 21-52
Sunday N	Nov. 18	@ Detroit	L, 19-20
Sunday N	Nov. 25	SEATTLE	L, 27-30
Sunday [Dec. 2	@ Tampa Bay	L, 17-24
1 1	Dec. 9	@ Cleveland	L, 20-26
1 1	Dec. 17	NEW ORLEANS	8:15 p.m.
1 '		ATLANTA	1 p.m.
-	Dec. 30	@ New Orleans	1 p.m.



2018 ₩££KŁ¥ RÅÑK1ÑGŠ

2

3

r

NFL

Category	Week 1	Week 2	Week 3	Week 4	Week 5	Week 6	Week 7	Week 8	Week 9	Week 10	Week 11	Week 12	Week 13	Week 14	Week 15	Week 16	Week 17
Net Yards per game	28th	16th	15th	18th	19th	22nd	18th	19th	13th	18th	15th	13th	11th	9th			
Rushing Yards per game	6th	5th	1st	1st	1st	4th	4th	2nd	2nd	3rd	7th	3rd	2nd	2nd			
Net Passing Yards per game	28th	20th	25th	25th	25th	26th	22nd	22nd	22nd	24th	22nd	21st	20th	15th			
Third Down Efficiency	18th	14th	13th	12th	20th	21st	17th	16th	14th	13th	12th	12th	12th	14th			
Points per game	25th	22nd	13th	16th	12th	17th	18th	12th	11th	9th	11th	10th	11th	11th			
Opp. Net Yards per game	3rd	13th	19th	14th	20th	14th	13th	13th	11th	15th	13th	14th	14th	17th			
Opp. Rushing Yards per game	10th	25th	17th	19th	8th	15th	9th	8th	8th	9th	8th	6th	6th	7th			
Opp. Net Passing Yards per game	3rd	7th	16th	13th	26th	15th	17th	17th	19th	22nd	21st	22nd	22nd	20th			
Opp. Third Down Efficiency	4th	14th	15th	16th	5th	9th	4th	7th	8th	20th	17th	21st	23rd	25th			
Sacks	2nd	8th	10th	21st	24th	22nd	18th	21st	18th	22nd	23rd	22nd	20th	23rd			
Opp. Points per game	3rd	8th	12th	8th	13th	10th	5th	11th	12th	23rd	20th	20th	21st	24th			

¥£ÅRŁ¥ RÅÑK1ÑGŠ

														2										
ategory	1995	1996	1997	1998	1999	2000	2001	2002	2003	2004	2005	2006	2007	2008	2009	2010	2011	2012	2013	2014	2015	2016	2017	ZU18
Net Yards per game	26	23	26	20	6	20	30	31	16	13	22	24	29	10	19	32	7	12	26	16	11	19	19	9
Rushing Yards per game	20	15	15	28	20	29	29	25	7	28	19	24	14	3	3	13	3	9	11	7	2	10	4	2
Net Passing Yards per game	24	22	26	14	2	12	26	30	18	9	17	15	29	19	27	32	13	16	29	19	24	21	28	15
Third Down Efficiency	20	21	2	13	10	15	30	30	20	10	6	32	24	19	19	30	10	6	4	12	7	23	7	14
Points per game	25	7	27	12	4	21	29	30	15	13	8	27	26	7	21	32	5	18	18	19	1	15	12	11
Opp. Net Yards per game	7	10	15	30	26	27	31	2	8	20	3	7	16	18	8	18	28	10	2	10	6	21	7	17
Opp. Rushing Yards per game	10	8	22	26	24	26	31	8	11	17	4	11	18	20	22	23	25	14	2	16	4	6	3	7
Opp. Net Passing Yards per game	14	12	9	28	23	26	28	4	9	18	9	4	17	16	4	11	24	13	6	11	11	29	18	20
Opp. Third Down Efficiency	15	1	17	26	30	27	27	2	8	31	27	3	26	18	7	16	27	9	12	22	13	10	13	25
Sacks	14t	1	23	21t	23t	27t	28	2	8	24t	7	6t	31	9	22t	20t	24t	9t	1	12t	6	2	3	23
Opp. Points per game	8	2	13t	27	26	12	28	5	10	15t	5	8t	15	12	9	26	27	18	2	21	6	26	11	24

¥£ÅRŁ¥ ÅV£RÅG£Š

	3			J	5										J				5					
Category	1995	1996	1997	1998	1999	2000	2001	2002	2003	2004	2005	2006	2007	2008	2009	2010	2011	2012	2013	2014	2015	2016	2017	2018
Net Yards per game	288.7	300.8	288.4	298.8	355.3	290.9	265.9	267.5	321.3	326.6	309.4	307.7	284.9	349.7	331.0	258.4	389.8	360.7	316.9	346.7	366.9	343.7	323.7	378.1
Rushing Yards per game	98.3	108.1	110.6	91.1	95.3	74.1	85.8	99.1	130.7	98.9	104.9	103.7	114.0	152.3	156.1	115.4	150.5	130.5	126.6	127.3	142.6	113.4	131.4	137.4
Net Passing Yards per game	190.4	192.7	177.8	207.6	260.1	216.1	180.1	168.4	190.6	227.7	204.4	204.0	170.9	197.4	174.9	143.1	239.3	230.2	190.2	219.4	224.3	230.3	192.3	240.7
Third Down Efficiency	38.1	37.2	44.0	37.0	38.3	39.4	30.6	28.6	35.6	40.3	42.2	31.1	36.2	39.3	37.3	30.4	40.5	43.1	43.8	41.9	42.4	37.2	41.9	39.9
Points per game	18.1	22.9	16.6	21.0	26.3	19.4	15.8	16.1	20.3	22.2	24.4	16.9	16.7	25.9	19.7	12.3	25.4	22.3	22.9	21.2	31.3	23.1	22.7	24.9
Opp. Net Yards per game	314.2	298.5	311.3	365.1	343.9	353.5	371.4	290.4	295.3	336.4	282.6	296.1	324.8	331.2	315.8	335.9	377.6	333.1	301.3	339.8	322.9	359.8	317.1	378.1
Opp. Rushing Yards per game	98.5	97.6	123.3	133.3	118.6	121.5	143.8	103.3	107.6	119.0	91.6	108.6	110.7	119.5	124.8	123.8	130.8	110.1	86.9	112.0	88.4	91.6	88.1	97.8
Opp. Net Passing Yards/game	215.7	200.9	187.9	231.8	225.3	232.0	227.6	187.1	187.7	217.4	191.1	187.5	214.1	211.7	191.0	212.1	246.8	223.0	214.3	227.8	234.5	268.2	229.1	254.8
Opp. Third Down Efficiency	40.8	32.4	36.9	41.7	41.6	43.3	41.6	32.9	34.7	46.0	40.7	31.5	42.5	39.7	35.5	38.0	42.8	36.1	35.8	42.4	37.9	37.9	37.9	40.7
Sacks	36	60	36	37	35	27	26	52	39	34	45	41	23	37	31	31	31	39	59	40	44	47	50	30
Opp. Points per game	20.3	13.6	19.6	25.8	23.8	19.4	25.6	18.9	19.0	21.2	16.2	19.1	21.7	20.6	19.3	25.5	26.8	22.7	15.1	23.4	19.3	25.1	20.4	25.5

miłēštøñē šäūćē

Team

• The Panthers need two more wins to reach 200 wins in franchise history, including the postseason. Carolina is 198-199-1 all-time including the postseason.

• The Panthers currently sport the NFL's longest consecutive game streak without overtime (54), dating back to Carolina's OT win over Indianapolis (11/12/15).

• Carolina can become one of just five teams to reach the playoffs in five of the last six seasons (if Seattle, Green Bay, Pittsburgh, and New England make the playoffs in 2018).

Cam Newton

• Newton (240) needs seven total touchdowns to pass Dan Marino (246) for second all-time through the first eight seasons of a career. He recently passed Brett Favre for sole possession of third place.

• Newton (33,131) needs 390 total yards to pass Matt Ryan (33,520) for second-most combined yards (passing and rushing) through a quarter-back's first eight seasons.

• Newton (4,793) needs 136 rushing yards to pass Randall Cunningham (4,928) for second all-time in rushing yards by a quarterback.

• Newton (473) needs 27 rushing yards for his seventh season of 500 rushing and 3,000 passing yards, the most in NFL history.

• Newton needs 40 completions and 13 passing touchdowns to surpass the previous single-season franchise records.

• Newton (17) needs four game-winning drives to tie Jake Delhomme (21) for most in franchise history.

Christian McCaffrey

• McCaffrey (1,627) needs 10 scrimmage yards to break DeAngelo Williams' franchise record (1,636) for scrimmage yards in a season, set in 2008.

• McCaffrey (86) needs 18 receptions to pass Steve Smith (103) for the franchise record for receptions in a season. If he gets 17 receptions, he will pass Matt Forte (102) for the most receptions by a running back in a season in NFL history.

• McCaffrey needs 74 rushing yards to become the sixth Panther in history with a 1,000-yard rushing season. He needs 74 rushing yards and 299 receiving yards to become the third player in NFL history (Marshall Faulk, Roger Craig) with 1,000 rushing and 1,000 receiving yards in the same season.

• McCaffrey needs 333 scrimmage yards to become the 10th player in NFL history with 2,000 scrimmage yards in his first or second NFL season.

• McCaffrey (6) needs four receiving touchdowns to break Marshall Faulk's NFL record (9) for receiving touchdowns by a running back.

McCaffrey (13) needs seven total touchdowns to tie DeAngelo Williams' (20) franchise record for total touchdowns in a season.

DJ Moore

• Moore (12) needs three rush attempts to pass Ted Ginn (14) for the most rushes by a wide receiver in a single season.

• Moore (826) needs 183 scrimmage yards to break Kelvin Benjamin's franchise record (1,008) for most scrimmage yards by a rookie wide receiver.

Curtis Samuel

• Samuel (2) needs two rushing touchdowns to tie Tavon Austin (4, 2015) for the most rushing touchdowns by a wide receiver in the modern era.

Devin Funchess

• Funchess (2,178) needs 208 receiving yards to pass Brandon LaFell (2,385) for seventh place all-time in franchise history.

• Funchess (159) needs four receptions to pass Jonathan Stewart (162) for ninth place all-time in catches in franchise history.

Julius Peppers

• Peppers (158.5) needs two sacks to pass Kevin Greene (160.0) for the third-most sacks in NFL history since it became a statistic in 1982.

• Peppers (51) needs two forced fumbles to pass Robert Mathis (52) for most forced fumbles since 2000.

Luke Kuechly

• Kuechly (16) needs four interceptions to become the third linebacker in NFL history with 20 interceptions in his first seven seasons played.

• Kuechly (24) needs three takeaways for the most takeaways by an NFL linebacker in his first seven seasons.

• Kuechly (17) needs three tackles for loss to pass Charles Johnson (19) for the most in a season in the franchise.

Kawann Short

• Short (33.0) needs 2.0 sacks to pass Greg Hardy (34.0) for sixth all-time in franchise history.

Donte Jackson

• Jackson (4) needs two interceptions to tie Chris Gamble (6) for the most picks by a rookie in franchise history.

tøp 10 ÎÑ ÑFŁ

 $\boldsymbol{\Lambda}$

PANTHERS WITHIN TOP 10 OF NFL RANKINGS

2 - U - U

Passing

Category	Name	Number	NFL Rank
Completion Pct.	Newton	68.8	8th
Passing TDs	Newton	24	9th

Rushing

Category	Name	Number	NFL Rank
Yards	McCaffrey	926	5th
Average/rush	McCaffrey	5.17	8th
First Downs	McCaffrey	44	t-8th
Touchdowns	McCaffrey	7	t-10th

Receiving

<u>Category</u>	Name	Number	NFL Rank
Yards After Catch	McCaffrey	710	1st
Yards (by RB)	McCaffrey	701	1st
Yards (rookie)	Moore	676	1st
Reception %	McCaffrey	86.9	2nd
Long	Moore	82	4th
Receptions	McCaffrey	86	8th

Miscellaneous Offense

<u>Category</u>	Name	Number	NFL Rank
Scrimmage Yards	McCaffrey	1,627	4th
Total Touchdowns	McCaffrey	13	t-4th

Defense (press box stats)

Category	Name	Number	NFL Rank
Tackles for Loss	Kuechly	17	t-2nd
Total Tackles	Kuechly	111	t-4th
Fumble Recoveries	Davis	2	t-4th
Interceptions	Jackson	4	t-6th

rēćørd wätćh

5

7



2-12-22

Passing

Category	Name	Current	Record	Held By
Completion Pct.	Newton	68.8	63.0	Beuerlein (1998)
Completions	Newton	304	343	Beuerlein (1999)
Touchdowns	Newton	24	36	Beuerlein (1999)
Rating	Newton	97.0	99.4	Newton (2015)

Rushing

<u>Category</u>	Name	Current	Record	Held By
Rush Average	McCaffrey	5.17	5.83	Newton (2012)
Attempts (by WR)	Moore	12	14	Ginn (2016)
Yards (by WR)	Moore	150	98	Ginn (2016) - broken
Touchdown (by WR)	Samuel	2	1	four others - broken
First Down (by WR)	Moore	6	4	five others - broken

Receiving

<u>Category</u>	Name	Current	Record	Held By	
Yards (by RB)	McCaffrey	701	651	McCaffrey (2017) - broken	
Receptions (by RB)	McCaffrey	86	80	McCaffrey (2017) - broken	
Receptions	McCaffrey	86	103	Smith (2005)	
Touchdowns (by RB)	McCaffrey	6	5	McCaffrey (2017) - broken	
First Downs (by RB)	McCaffrey	33	36	McCaffrey (2017)	

Miscellaneous Offense

<u>Category</u>	Name	Current	Record	Held By
Scrimmage Yards	McCaffrey	/ -	1,636	Williams (2008)
Total Touchdowns	McCaffrey		20	Williams (2008)

Defense (press box stats)

<u>Category</u>	Name	Current	Record	Held By
Tackles for Loss	Kuechly	17	19	C. Johnson (2011)





2ñd-møšt p1ćkš

Since 2015, the Panthers defense has recorded 62 interceptions, the second-most in the NFL.

NFL TEAM LEADERS, INTERCEPTIONS, 2015-18 Team INTs Kansas City 67

Kansas City	6/
Carolina	<i>62</i>
Cincinnati	60

Over that same stretch, the Panthers have totaled 105 takeaways, second-most in the NFL since 2015.

NFL TEAM LEADERS, TOTAL TAKEAWAYS, 2015-18			
Team	Takeaways		
Kansas City	109		
Carolina	105		
Arizona	96		

Since 2011 with Rivera, the Panthers have gone 52-6-1 when winning the turnover battle.

This season, the Panthers have been even or positive in turnovers in eight games, going 6-2 in those games and 5-1 in games when winning the turnover battle outright.





Of the 14 players drafted in the last two seasons, eight players (McCaffrey, Samuel, Moton, Armah, Moore, Jackson, Gaulden and Thomas) have seen playing time on offense and defense this season.

This season, the Panthers first- and second-year players have totaled 3,117 total scrimmage yards and 23 of Carolina's 40 total touch-downs.

Carolina ranks third in the NFL in scrimmage yards and tied for second in offensive touchdowns by first- and second-year players.

FRÅZΣR & ₽Ø₽Š

Panthers defensive end Julius Peppers is the longest tenured defensive player currently active in the NFL. He is followed by teammate Mike Adams who is the third-longest on defense in terms of career games played.

With ages of 38 and 37, the two players rank first and second, respectively, as the oldest two defensive players still active.

ALL-TIME GAMES PLAYED - DEFENSE, ACTIVE

Player, Team	Games	Seasons
Julius Peppers, Car.	263	17
Terrell Suggs, Balt.	226	16
Mike Adams, Car.	219	15

This season, Peppers has four sacks and two forced fumbles, while Adams has three interceptions.

The Panthers have three of the top seven active tacklers in the NFL on the field every game. Thomas Davis, Luke Kuechly and Mike Adams all rank in the top seven.

NFL TACKLE LEADERS / ACTIVE (press box stats)

,
Tackles
1,206
1,055
1,024
<i>929</i>
873
857
856





Julius Peppers, Mario Addison, Kawann Short and Thomas Davis all rank in the top eight of the Panthers all-time sack leaders.

PANTHERS CAREER SACK LEADERS

Player	Sacks	Seasons
Julius Peppers	96.0	2002-09; 2017-18
Charles Johnson	67.5	2007-17
Mike Rucker	55.5	1999-2007
Mario Addison	44.5	2012-18
Kevin Greene	41.5	1996, 1998-99
Greg Hardy	34.0	2010-14
Kawann Short	32.5	2013-18
Thomas Davis	28.0	2005-18

Team Notes





Since 2011, the year Carolina drafted Cam Newton, the Panthers rank third in the NFL in rushing yards with 16,542. Carolina also ranks second in rushing touchdowns since 2011 with 136.

Carolina has boasted a top-10 rushing offense in six of the last seven seasons with Newton and head coach Ron Rivera. Under Rivera, the Panthers have gone 63-35 when rushing for over 100 yards in a game.

NFL TEAM RUSHING YARDS LEADERS, 2011-18

Team	Rushing Yards
Seattle	16,635
Buffalo	16,559
Carolina	<i>16,542</i>
San Francisco	15,771
NFL TEAM RUSHING TOUCHDOWNS LEADERS	, 2011-18
Team	Rushing TDs
New England	140
Carolina	136
New Orleans	127
Minnesota	117



n Weeks 3-5, the Panthers were at the top of the NFL rushing charts and currently rank second at 137.4 yards per game.

Since 2011, the Panthers have ranked number one in rushing in seven different weeks, and the team has finished in the top 10 in rushing in all but one season under Rivera when they finished 11th in 2013.

This season, the Panthers rank:

--2nd in rushing yards per game (137.4)

--1st in rushing yards per carry (5.40)

--1st in rushes over 10 yards (61)

--t-7th in rushing touchdowns (15)

The franchise record for rushing yards per game is 156.1, set in 2009. Three of the top five rushing seasons in the franchise have come under Rivera.





Under offensive coordinator Norv Turner, the Panthers have become very versatile with rushing and receiving threats in unconventional places.

Carolina leads the NFL in rushing by non-running backs with 736 yards and six touchdowns. DJ Moore (150) has the second-most rushing yards of any wide receiver and Curtis Samuel (2) has the most rushing touchdowns of any wide receiver. Cam Newton (473) has the third-most most rushing yards of any quarterback.

NFL / RUSHING YARDS: QB, WR, TE / 2018

Team <i>Carolina</i>	Rush Att <i>118</i>	Rush Yds <i>736</i>	Rush TDs <i>6</i>
Baltimore	123	565	3
Buffalo	79	472	6

Carolina's Christian McCaffrey leads all running backs in receiving yards (701) and when adding in receiving yards from running backs, Carolina leads the league in total rushing and receiving yards from non-conventional positions (rushing by non-running backs, receiving by non-receivers or tight ends), as well as total TDs.



NFL	/ SCRIMMAGE	YARDS	(non-conventional	positions) /	2018
-----	-------------	-------	-------------------	--------------	------

Team <i>Carolina</i>	Scrim Yds <i>1,437</i>	Rush Yds <i>736</i>	Rec Yds <i>701</i>	Total TDs <i>13</i>
Chicago	1,303	459	844	8
Jacksonville	1,171	444	727	6

ß1G RÜÑS



The Panthers lead the NFL in rushing yards per carry (5.40) and rushes over 10 yards (61).

Carolina's rushing average is near to the franchise team record of 5.41 set in 2011.

The franchise record for rushes over 10 yards is 76, set in 2009. The Panthers need 15 long rushes to tie that mark.

In 2018, six different players have rushes over 20 yards, including Christian McCaffrey (5), Cam Newton (2), DJ Moore (2), Curtis Samuel (2), C.J. Anderson (1) and Jarius Wright (1). That marks the most different players with 20-yard runs in the NFL this season and ties for the most in a season in franchise history. G 2 X



The Carolina Panthers have had a productive defensive line over the last seven seasons. Since 2012, no group of defensive linemen produced more sacks than Carolina's 239.0.

NFL TEAM LEADERS / SACKS BY DEFENSIVE LINEMEN / 2012-18

Team	Sacks
Carolina	239.0
Minnesota	224.0
Los Angeles Rams	222.0
Cincinnati	206.0

The defensive line's 239.0 sacks are part of an NFL-leading 310 total sacks by Carolina from 2012-18.

NFL TEAM LEADERS / SACKS / 2012-18

Team	Sacks
Carolina	310
Denver	301
Los Angeles Rams	299
Green Bay	292

The defensive line has also been productive at stopping the run. Carolina's run defense has ranked in the top six in the NFL in four of the past seven years.

CAROLINA'S RUN DEFENSE RANKINGS / 2012-18

	Yards/Game
Season	Allowed (NFL Rank)
2012	110.1 (14th)
2013	86.9 (2nd)
2014	112.0 (16th)
2015	88.4 (4th)
2016	91.6 (6th)
2017	88.1 (4th)
2018	97.8 (7th)
Total	96.2 (1st)

Carolina has allowed just 96.2 rushing yards per game in the past seven seasons, best in the NFL.

The Panthers defensive line has earned a number of honors since 2012.

PANTHERS DEFENSIVE LINE POSTSEASON HONORS 2013

Greg Hardy: AP All-Pro 2nd Team; Pro Bowl; Sporting News All-Pro **Star Lotulelei:** PFWA All-Rookie **Kawann Short:** PFWA All-Rookie

2014

Kony Ealy: PFWA All-Rookie

2015

Kawann Short: AP All-Pro Second-Team; Pro Bowl

Since 2013, a Panthers defensive lineman has earned NFC Defensive Player of the Week honors six times. Hardy was recognized twice in 2013 (Week 3 and Week 17). Short and Lotulelei are the only defensive tackles in Panthers history to earn NFC Defensive Player of the Week honors as Short was recognized in Week 6 of 2015 and Lotulelei received recognition in Week 8 of 2016. Peppers won Defensive Player of the Week honors in Week 4 of 2017. Efe Obada won Defensive Player of the Week honors in Week 3 of 2018.

PANTHERS DEFENSIVE LINE IN-SEASON AWARDS / 2013-18

NFC Defensive Players of the Week 2013 Greg Hardy: Week 3; Week 17 2015 Kawann Short: Week 6 2016 Star Lotulelei: Week 8 2017 Julius Peppers: Week 4 2018 Efe Obada: Week 3

NFC Defensive Players of the Month 2015 Kawann Short: October; December

		MN	F I	
Record on Monday Night Football: 10-6 Record at home: 7-3 Record on road: 3-3	Date 11/13/17 12/19/16 10/10/16	Home Carolina 45 Washington 15 Carolina 14	Away Miami 21 Carolina 26 Tampa Bay 17	Carolina is 5-2 on Monday Night Football since 2011 with Ron Rivera and Cam Newton. Carolina's 71.4 winning percentage on Monday night since 2011 ranks fourth in the NFL.
Record in OT: 1-0 Record in September: 0-3 Record in October: 1-1 Record in November: 6-1	11/2/15 11/10/14 11/18/13 11/26/12 9/28/09	Carolina 29 Philadelphia 45 Carolina 24 Philadelphia 22 Dallas 21	Indianapolis 26 Carolina 21 New England 20 Carolina 30 Carolina 7	Monday marks the fifth time that the Panthers have played a divisional opponent on MNF, going 2-2 in previous battles against Tampa Bay and then-division rival San Francisco.
Record in December: 3-1 Record under Rivera: 5-2 Overall streak: W2	12/8/08 12/4/06 11/13/06 10/3/05 9/13/04	Carolina 38 Philadelphia 27 Carolina 24 Carolina 32 Carolina 14	Tampa Bay 23 Carolina 24 Tampa Bay 10 Green Bay 29 Green Bay 24	Carolina has gone 3-1 when playing on Monday Night Football in December. Since 2011, Carolina has a 69.7 winning percentage (23-10) in
Streak at home: W1 Streak on road: W1	9/13/04 11/27/00 12/8/97 9/29/97	Carolina 14 Carolina 31 Dallas 13 Carolina 21	Green Bay 24 Green Bay 14 Carolina 23 San Francisco 34	December, ranking fifth in the NFL.

ÎRØÑM£Ñ

The Panthers have several players that maintain long streaks in terms of consecutive games played and consecutive starts.

CONSECUTIVE GAMES PLAYED, ALL POSITION PLAYERS (active) Player Consecutive Games Played

Philip Rivers, LAC Julius Peppers, Car. Consecutive Games Played 206 173

CONSECUTIVE GAMES PLAYED, DEFENSIVE ENDS (active) Player Consecutive Games Played

Julius Peppers, Car. Cameron Jordan, N.O.

Consecutive Games 173 125

CONSECUTIVE GAMES PLAYED, DEFENSIVE TACKLES (active) Player Consecutive Games Played

PlayerConNdamukong Suh, LA-R112Malik Jackson, Jax103Damon Harrison, Det.95Kawann Short, Car.93

CONSECUTIVE GAMES STARTED, DEFENSIVE TACKLES (active) Player Consecutive Games Started

Ndamukong Suh, LA-R *Kawann Short, Car.*

CONSECUTIVE GAMES STARTED, RUNNING BACKS (active)

112

70

PlayerConsecutive Games StartedFrank Gore, Mia.121Christian McCaffrey, Car. 17

ñø DRÅFT ñø MÅTTER

The Panthers have 18 undrafted players on this year's active roster. Of the 18, nine have started games on offense or defense, while four have earned Pro Bowl accolades at some point in their career.

UNDRAFTED PLAYERS ON ROSTER

Name	Career GP/GS
S Mike Adams	219/146
DE Mario Addison	108/33
RB Travaris Cadet	72/2
K Chandler Catanzaro	74/0
T Chris Clark	118/65
DE Bryan Cox, Jr.	15/0
K Graham Gano	134/0
G Taylor Hearn	1/0
QB Taylor Heinicke	6/0
DE Wes Horton	74/35
LB Ben Jacobs	70/0
LS J.J. Jansen	157/0
C Tyler Larsen	35/17
DT Kyle Love	97/28
TE Chris Manhertz	36/8
DE Efe Obada	9/0
P Michael Palardy	36/0
G Greg Van Roten	33/13

møšt pr̂ø bø₩łēr̀š

The Carolina Panthers lead the NFL with the most Pro Bowlers on the team's roster with 14. In 2015, Carolina led the NFL with 10 Pro Bowl selections, setting a franchise record.

PRO BOWLERS ON ROSTER	
Team	Pro Bowlers
Carolina	14
Philadelphia	13
Atlanta	12
Los Angeles Rams	12
Oakland	12
PANTHERS PRO BOWLERS	
Name	Number of Selections
Julius Peppers	9 (5-Car, 3-Chi, 1-GB)
Luke Kuechly	5
Ryan Kalil	5
Thomas Davis	3
Cam Newton	3
Greg Olsen*	3
Trai Turner	3
Mike Adams	2 (2-Ind)
Dontari Poe	2 (2-K.C.)
Graham Gano	1
Kawann Short	1
J.J. Jansen	1
Eric Reid	1 (1-SF)
Matt Kalil*	1 (1-Min)
*-IR	





DÜÅŁ-THR£ÅT

In his eighth season, Cam Newton passed Brett Favre and needs seven total touchdowns to pass Dan Marino for second all-time through his first eight seasons. He has 28 touchdowns in 2018.

MOST TOTAL TOUCHDOWNS / FIRST 8 SEASONS

	Total	Pass	Rush
Player	TD	TD	TD
Peyton Manning	253	244	9
Dan Marino	246	241	5
Cam Newton	240	1 <i>82</i>	58
Brett Favre	224	213	11

Newton is the only player to lead a current NFL franchise in both career touchdown passes (182) and career rushing touchdowns (58). Newton is the first quarterback in NFL history with at least 50 rushing touchdowns in a career.

Newton has 39 career games with both a passing and rushing touchdown, the most in NFL history. He also has three regular season games and one postseason game with at least two rushing touchdowns and two passing touchdowns. His three regular season games rank second in NFL history.



Newton needs 390 total yards to catch Matt Ryan for second-most combined yards through a quarterback's first eight seasons. He needs 724 total yards to catch Peyton Manning's mark for the most combined yards through the first eight seasons.

MOST COMBINED YARDS RUSH & PASS / FIRST 8 SEASONS

	Total	Pass	Rush
Player	Yards	Yards	Yards
Peyton Manning	33,854	33,189	665
Matt Ryan	33,520	32,757	763
Cam Newton	33,131	28,338	4,793

Newton is one of just two players in NFL history, along with Peyton Manning of the Indianapolis Colts (1998-2004), to have at least 3,000 passing yards in each of their first eight seasons.

He has recorded six seasons of at least 3,000 passing yards and 500 rushing yards, the most in NFL history. He needs 27 rushing yards for seven seasons.



Cam Newton has continued to move up the all-time ranks for total rushing yardage among all-time quarterbacks. Newton ranks third all-time in rush yards by a quarterback in NFL history.

Newton had more rushing yards than Michael Vick (3,954) through Vick's first seven seasons of his career. Newton needs 136 rushing yards to pass Randall Cunningham for second all-time.

RUSH YARDS BY A QB / NFL / ALL-TIME

Player	Yards	Years
Michael Vick	6,109	2001-06, 2009-15
Randall Cunningham	4,928	1985-01
Cam Newton	<i>4,793</i>	2011-pres
Steve Young	4,239	1985-99

In Week 5 against the Giants, Newton passed Cunningham's 4,482 rushing yards with the Eagles, becoming the NFL's all-time leader for quarterback rushing yards with a single franchise.





Cam Newton ranks third in franchise history in rushing yards, trailing DeAngelo Williams and Jonathan Stewart.

Newton is the only quarterback in NFL history to rank in the top three in a franchise in rushing yards. While Newton is third in yards among Stewart and Williams, he leads them in rushing touchdowns, rushing average and trails Jonathan Stewart by 12 rushing first downs for first all-time.

CAROLINA PANTHERS ALL-TIME RUSHING LEADERS

Player	Yards	Avg.	Long	TDs	1st Downs
Jonathan Stewart, 2008-2017	7,318	4.31	69	51	368
DeAngelo Williams, 2006-14	6,846	4.78	77	46	290
Cam Newton, 2011-present	<i>4,793</i>	5.19	72	<i>58</i>	356

CAM NEWTON



ÅŁŁ-TÎM£ ₽ÅŠŠ£R

In his eighth season, quarterback Cam Newton is the Panthers' all-time record holder in passing yards (28,338), passing touchdowns (182), pass attempts (3,862), pass completions (2,305), 300-yard passing games (19) and QB wins (68).

PANTHERS CAREER LEADERS, PASSING YARDS

Player	Yards	Att	Cmp	TD
<i>Cam Newton, 2011-pres</i>	<i>28,338</i>	<i>3,862</i>	<i>2,305</i>	<i>182</i>
Jake Delhomme, 2003-09	19,258	2,669	1,580	120
Steve Beuerlein, 1996-2000	12,690	1,723	1,041	86



Through 13 games, some of Cam Newton's passing numbers are on pace to be new career and franchise bests in several different categories:

In terms of franchise records:

Current	Record	Held By
68.8	63.0	Beuerlein (1998)
304	343	Beuerlein (1999)
24	36	Beuerlein (1999)
97.0	99.4	Newton (2015)
	68.8 304 24	68.8 63.0 304 343 24 36

And personal records:

<u>Category</u>	Current	Previous Best	<u>Year</u>
Completion Pct.	68.8	61.7	2013
Completions	304	310	2011
Passing Yards	3,264	4,051	2011
Passing TDs	24	35	2015
Sacked	25	33	2015
Passer Rating	97.0	99.4	2015





Quarterback Cam Newton's 58 rushing touchdowns are the second-most among active players in the NFL since his rookie season in 2011.

NFL LEADERS, ACTIVE, RUSHING TOUCHDOWNS, 2011-18

Player	TDs
Marshawn Lynch, Oak.	61
Cam Newton, Car.	<i>58</i>
LeSean McCoy, Buf.	57
Adrian Peterson, Was.	54

Newton scored a team-leading 14 rushing touchdowns in 2011, the most-ever by a quarterback in NFL history, surpassing the previous mark of 12 by Steve Grogan in 1976. He long surpassed the NFL record for most rushing touchdowns by a quarterback, previously held by Steve Young.

NFL QUARTERBACKS LEADERS SINCE 1970, RUSHING TD

Player <i>Cam Newton, 2011-present</i>	TDs <i>58</i>
Steve Young, 1985-99	43
Kordell Stewart, 1995-2005	38

Newton's total 356 rushing first downs are now the all-time NFL record for most rushing first downs by a quarterback, passing Michael Vick's 343. He has the fifth-most rushing first downs since 2011 and his rushing first down percentage in that stretch leads the NFL.

NFL LEADERS / RUSHING 1ST DOWN PCT / 2011-18

Player	1st Pct.	1st	Att
<i>Cam Newton, Car.</i>	<i>39.1</i>	<i>356</i>	<i>924</i>
Russell Wilson, Sea.	33.2	209	630
Alex Smith, Was.	28.8	127	441

Newton has the most rushing touchdowns in Panthers franchise history with 58. He is also tied with Jonathan Stewart for second in franchise history in total touchdowns.

CAROLINA PANTHERS ALL-TIME RUSHING TOUCHDOWN LEADERS

Player		Rush TD	
Cam Newton, 2011-present		<i>58</i>	
Jonathan Stewart, 2008-17		51	
DeAngelo Williams, 2006-14		46	
Stephen Davis, 2003-05		20	
MOST TOTAL TOUCHDOWNS / PA	NTHERS HIS	STORY	
	Total	Duch	Doo

	Total	Rush	Rec	Ret
Team	TD	TD	TD	TD
Steve Smith Sr., 2001-13	75	2	67	6
Cam Newton, 2011-pres	58	<i>58</i>	0	0
Jonathan Stewart, 2008-17	58	51	7	0
DeAngelo Williams, 2006-14	53	46	7	0



GÅm£-₩ÎÑÑÎÑG DŖÎŶ£Š

quarterback Cam Newton has led 17 career game-winning drives (defined as a drive that puts the team ahead for good in the fourth quarter or overtime).

Newton's three game-winning drives in 2017 were the third-most in a season in his career and tied for seventh-most in the NFL in 2017.

Jake Delhomme owns the franchise record with 21 game-winning drives.

CAM NEWTON, GAME-WINNING DRIVES

vs. Jacksonville (9/25/11)

Directed the Panthers 55 yards on five plays in 2:24...Completed all three pass attempts for 47 yards and scrambled once for seven yards, capped by a 16-yard touchdown pass to tight end Greg Olsen.

at Philadelphia (11/26/12)

Guided the Panthers 40 yards on seven plays in 3:36 to set up a 23-yard field goal by Graham Gano...Completed two-of-three passes for 31 yards and picked up seven yards rushing on two carries.

at San Francisco (11/10/13)

Led the Panthers nine yards on seven plays in 3:30 to set up a 53-yard field goal by Graham Gano.

vs. New England (11/18/13)

Directed the Panthers 83 yards on 13 plays in 5:33...Completed 5-of-8 pass attempts for 57 yards and rushed once for 15 yards, capped by a 25-yard touch-down pass to wide receiver Ted Ginn, Jr.

at Miami (11/24/13)

Led the Panthers 80 yards on 12 plays in 3:30...Completed 5-of-7 passes for 34 yards and rushed three times for 16 yards...Converted key fourth-down attempt from Carolina's 20-yard line with pass to Steve Smith...Capped drive with one-yard touchdown pass to tight end Greg Olsen.

vs. New Orleans (12/22/13)

Directed the Panthers 65 yards on five plays in 32 seconds...Completed 3-of-5 passes (including a spike) for 65 yards, including a 14-yard touchdown pass to wide receiver Domenik Hixon.

vs. Chicago (10/5/14)

After a fumble by Chicago, directed the Panthers 23 yards on six plays in 2:00... Completed 2-of-3 passes for 17 yards, including a six-yard touchdown pass to tight end Greg Olsen.

vs. Cleveland (12/28/14)

Led the Panthers 66 yards on seven plays in 2:52...Completed 3-of-4 passes for 44 yards and rushed twice for 19 yards, capped by a nine-yard touchdown pass to running back Jonathan Stewart.

at Seattle (10/18/15)

Led the Panthers 80 yards on eight plays in 1:48...Completed 6-of-7 passes (including a spike) for 89 yards, capped by a 26-yard touchdown pass to tight end Greg Olsen.

vs. Indianapolis (11/3/15)

Led the Panthers five yards on four plays in 1:40 to set up a 52-yard field goal by Graham Gano in overtime.

at New Orleans (12/6/15)

Led the Panthers 75 yards on 11 plays in 4:16...Completed 5-of-8 passes for 63 yards...Added three rushes for 7 yards...Capped the drive with a 15-yard touch-down pass to Jerricho Cotchery.

at New York Giants (12/20/15)

Led the Panthers 49 yards on eight plays in 1:46 to set up a 43-yard field goal from Graham Gano as time expired...Completed 3-of-5 passes (including a spike) for 37 yards...Added two rushes for 12 yards.

at New England (10/1/17)

Led the Panthers 46 yards on 10 plays to set up a 48-yard field goal from Graham Gano as time expired to break a tie...Completed 1-of-3 passes for five yards, converting a third down...Rushed for 11 yards on three carries.

vs. Minnesota (12/10/17)

Led the Panthers 75 yards on five plays to set up a one-yard touchdown run from Jonathan Stewart to break a tie with 1:50 remaining...Keyed the drive with a 62-yard run to the Vikings eight-yard line.

vs. Tampa Bay (12/24/17)

Led the Panthers 59 yards on 10 plays, capped by a three-yard touchdown run by Newton...Completed 4-of-7 passes for 52 yards, while also running for five yards including the go-ahead touchdown with 39 seconds remaining.

vs. New York Giants (10/8/18)

Led the Panthers 30 yards on eight plays to set up a game-winning 63-yard goal with one second left on the clock...Completed 2-of-6 passes for 29 yards, including a spike.

at Philadelphia Eagles (10/22/18)

Led the Panthers 69 yards on 10 plays to set up a game-winning one-yard touchdown pass to Greg Olsen with 1:22 remaining...Completed 4-of-9 passes for 66 yards, including a 35-yard catch and run to Torrey Smith to convert a fourth and 10.

CHRISTIAN MCCAFFREY



Running back Christian McCaffrey ran for 184 yards in Week 3, the fourth-highest rushing output in franchise history. McCaffrey's 863 rushing yards rank fifth in the NFL, while his 5.17 yards per carry rank eighth.

McCaffrey has 29 rushing attempts of over 10 yards, good for third in the NFL.

McCaffrey has scored 12 touchdowns in the past six games (seven rushing, five receiving), the most in the NFL over that stretch. His 13 total touchdowns this season are currently tied for fourth in the NFL.



McCaffrey needs 74 yards rushing yards to become the sixth Panther with a 1,000-yard rushing season and first since 2009.

PANTHER LEADERS / SINGLE-SEASON RUSHING YARDS / ALL-TIME			
Player	Rush Att	Rush Yds	Rush TDs
DeAngelo Williams, 2008	273	1,515	18
Stephen Davis, 2003	318	1,444	8
Jonathan Stewart, 2009	221	1,133	10
Anthony Johnson, 1996	300	1,120	6
DeAngelo Williams, 2009	216	1,117	7
Jonathan Stewart, 2015	242	989	6
Christian McCaffrey, 2018	179	926	7





This season, McCaffrey has reset his own franchise records for most receptions, receiving yards and receiving touchdowns by a Panthers running back in a single season.

In Week 2 of 2018 at Atlanta, McCaffrey tied Steve Smith's franchise record for most receptions in a game with 14.

In Week 12 vs. Seattle, he became the first player in franchise history with 100+ rushing yards and 100+ receiving yards in the same game. In that game, he raised his single-game franchise record for receiving yards by a running back to 112. One week later, he became the first player in NFL history with five straight games of at least 50+ rushing yards and 50+ receiving yards.



McCaffrey has 1,627 scrimmage yards, ranking fourth in the NFL in scrimmage yards and just 10 scrimmage yards from breaking the franchise single-season record set by DeAngelo Williams (1,636) in 2008.

McCaffrey is also chasing the NFL record for receptions by a running back, needing 17 catches to pass Matt Forte's record of 102 receptions. The franchise record for catches by any position is 103, set by Steve Smith.

WIDE RECEIVERS/TIGHT ENDS





2017 second-round draft pick Curtis Samuel saw his first action of 2018 in Week 5 against the Giants after he missed time with a medical illness. Samuel now has six total touchdowns with 364 receiving yards and 76 rushing yards.

On his first touch of the season, Samuel caught a screen and broke several tackles to go 25 yards for his first career touchdown.

In Carolina's fourth quarter comeback at Philadelphia, Samuel scored his first rushing touchdown on a 14-yard end around.

Samuel then scored a rushing and receiving touchdown against Tampa Bay in Week 9, becoming the first Panthers wide receiver to do both in the same game since Keyshawn Johnson in 2006.



fūñćh wäÿ ūp

Devin Funchess ranks eighth all-time in career receiving yards as Panther in his fourth season, just recently passing Ted Ginn, Jr. He has 2,210 yards on 159 catches with 21 receiving touchdowns.

He needs 176 receiving yards to pass Brandon LaFell for seventh place all-time in franchise history.

Funchess now ranks 10th in receptions and fifth in receiving touch-downs.



After veteran tight end Greg Olsen reinjured his foot at Tampa Bay in Week 13, Ian Thomas replaced him to make an immediate impact. In three quarters, he tallied five catches for 46 yards.

One week later, Thomas made nine catches for 77 yards at Cleveland. It marked the most receiving yards for a Panthers rookie tight end in a game in franchise history. He was one reception shy of tying the franchise record for catches by a tight end at 10.


Thomas now has 25 receptions for 210 receiving yards in 2018, the most by any rookie tight end in franchise history. He trails the New York Jets' Christopher Herndon (29) for the most receptions by a rookie tight end this season.

D£ÑÑΊTØÑ wøñţ štøp

DJ Moore made the most of his first reception as a Panther in Week 2 at Atlanta. He took a 17-yard pass and then went another 34 yards after the catch for a 51-yard touchdown in the fourth quarter. At Detroit in Week 11, Moore had an 82-yard reception as part of a 157-yard receiving day, the most by a Panthers rookie wide receiver in franchise history.

Moore ranks second among NFL wide receivers in yards after the catch per reception with 8.2 (min. 15 receptions).

Moore also has 150 rushing yards with 5.6 yards after per contact per rush, the most in the NFL (min. 10 rushes). He is second in the NFL in rushing yards by wide receivers with 150 rushing yards.



Moore has the most receiving yards and scrimmage yards by any rookie wide receiver in the NFL this season, and the second-most scrimmage yards by any rookie wide receiver in franchise history (Kelvin Benjamin, 1,008 - 2014).



Jarius Wright has made 31 receptions for 337 yards and one touchdown for the Panthers in 2018. Of his 31 catches, 11 have come on third or fourth down which have converted nine first downs.

Wright's nine receiving first down conversions on 3rd/4th down tie with McCaffrey for the most on the Panthers.



KÜ£€HŁ¥ ţhē ߣŠT

Since entering the NFL in 2012, press box crews have credited linebacker Luke Kuechly with 929 tackles, the most in the NFL over that stretch.

NFL TACKLE LEADERS / SINCE 2012 (Press Box Stats)			x Stats)
Player	Tot	Sol	Ast
Luke Kuechly, Car.	<i>929</i>	570	336
Bobby Wagner, Sea.	884	489	348
Lavonte David, T.B.	857	537	236

Kuechly ranks fourth in career tackles among all currently active players in the NFL.

Kuechly has the most tackles (press box) over any player's first seven seasons played. His 9.4 tackles per game (press box) rank as the second-highest average (Zach Thomas - 9.8) in NFL history (min. 50 games played).



After film review, Panthers' coaches have credited Kuechly with 1,062 career tackles, second-most in team history. He recently joined Thomas Davis as the only two players in franchise history with 1,000 career tackles (coaches film).

He is the only player in franchise history with more than 100 tackles in each of his first seven seasons as a Panther, including a team-record 205 stops as a rookie in 2012.



Thomas Davis is the Panthers all-time leading tackler with 1,234 stops according to coaches film.

According to press box stats, Davis has 1,055 tackles, ranking 22nd all-time among all players in NFL history and second among active players. Davis has played in 173 career games, 13th among all active NFL defensive players.

PANTHERS CAREER LEADERS, TACKLES (coaches film)

Player	Tackles	Seasons
Thomas Davis	1 <i>,23</i> 4	2005-pres
Luke Kuechly	1,062	2012-pres
Mike Minter	953	1997-2006
Jon Beason	701	2007-13

ߣTT£Ŗ ţhäñ äłł ţhē R£ŠT

In 2017, Luke Kuechly grabbed three interceptions leading all Panthers and tying for first in the NFL in picks among linebackers.

Kuechly added two opponent fumble recoveries for five total takeaways, tying for the most among linebackers in the NFL in 2017.

Since entering the league in 2012, Luke Kuechly has tallied 16 interceptions, the most among NFL linebackers during that time.

Teammate Thomas Davis ranks behind only Kuechly during that time with 10.

NFL LEADERS, LINEBACKERS, INTERCEPTIONS, 2012-18

Team	INTs
Luke Kuechly, Car.	16
Thomas Davis, Car.	10
Lavonte David, T.B.	10
Kiko Alonso, Mia.	10

Since 2012, Kuechly also has the lead in total takeaways (24) among linebackers, tallying 16 interceptions and eight opponent fumble recoveries. Thomas Davis is tied for third among linebackers with 18. Over that same range, Davis also has 10 forced fumbles, tying for 10th among linebackers.

NFL LEADERS, LINEBACKERS, TOTAL TAKEAWAYS, 2012-18

Team	Total Takeaways
Luke Kuechly, Car.	24
Lavonte David, T.B.	22
Thomas Davis, Car.	18
Craig Robertson, N.O.	18
Kiko Alonso, Mia.	17



A 2015 draft pick, Shaq Thompson is second on the team with 79 total tackles and three sacks and nine quarterback pressures.

He had a career-high 13 tackles against Baltimore.

Over the last two seasons, Thompson has tallied 10 tackles for loss, the fifth-most among Panthers players.





Julius Peppers currently ranks fourth all-time in NFL history with 158.5 career sacks, trailing Kevin Greene by 1.5 sacks. He is Carolina's all-time leader in sacks with 96.0 of his career sacks coming as a Panther.

Peppers has at least seven sacks in 15 of his 16 NFL seasons (he has four in 2018).

He has the most sacks of any active NFL player, and he is the only player in NFL history with 150 sacks and 10 or more interceptions.

Three of the top four sack artists in NFL history played for the Panthers at some point.

NFL CAREER SACK LEADERS

Player	Sacks	Seasons
Bruce Smith	200.0	1985-2003
Reggie White	198.0	1985-2000
Kevin Greene	160.0	1986-99
Julius Peppers	158.5	2002-present









Three of the top four sack artists in NFL history played for the Panthers at one point in their career.



Julius Peppers had three pass deflections against Tampa Bay in Week 9, tying Carlos Dunlap for the most by a defensive end in a single game this year.

For his career, Peppers has been credited with 80 career pass deflections.

Since that stat has been tracked since 2000, Peppers is second among all defensive linemen, trailing Jason Taylor's 83 career pass deflections.

Peppers has 48 pass deflections as a Panther, which is tied for fifth in franchise history among all positions.



Julius Peppers is Carolina's all-time leader in forced fumbles (33), and has two in the last two games in 2018. In his career, he has 51 forced fumbles, good for second in the NFL since 2000. Peppers needs two forced fumbles to pass Robert Mathis (52) for most forced fumbles since 2000.

NFL LEADERS, FORCED FUMBLES, SINCE 2000

FF	Seasons
52	2003-16
51	2002-pres
48	2000-14
47	2002-17
	52 51 48

PANTHERS CAREER LEADERS, FORCED FUMBLES

Player	FF	Seasons
Julius Peppers	33	2002-09; 2017-pres.
Charles Johnson	20	2007-17
Thomas Davis	16	2005-pres.
Mike Minter	16	1997-2006
Mike Rucker	14	1999-2007



Julius Peppers is the longest tenured and oldest active defensive player in the NFL, tallying 263 career games played in the regular season and another 18 career playoff games. He has also played in 173 consecutive games, tied with Brandon Carr for the most by any active defensive player.

Peppers is moving up the all-time charts for career games played by a defensive player (regular season). He ranks sixth among all-time defenders, trailing Junior Seau. Jim Marshall holds the record for most career games by a defensive end with 282.

NFL CAREER LEADERS / GAMES PLAYED / DEFENDERS

Player	GP	Seasons
Darrell Green	295	1983-2002
Jim Marshall	282	1960-1979
Bruce Smith	279	1985-2003
Clay Matthews Jr.	278	1978-1996
Junior Seau	268	1990-2009
Julius Peppers	263	2002-pres.



DEFENSIVE LINE



šūpēr MÅŖÎØ

Defensive end Mario Addison set new career bests in 2017, finishing tied for the team lead in sacks with 11, tying for 11th overall in the NFL.

Addison has recorded 27.0 sacks over his last 36 games, dating back to a 2016 game at the Los Angeles Rams (11/6/16). He is tied for sixth in the NFL in sacks over that span.



Addison started as an undrafted free agent out of Troy, signing with the Chicago Bears in 2011 and landing on the Panthers in 2012.

He has 44.5 career sacks which ranks third in the NFL among active players that were undrafted free agents. Addison now ranks fourth in franchise history in sacks.

NFL SACK LEADERS / ACTIVE / UNDRAFTED

Player	Seasons	Career Sacks
Cameron Wake, Mia.	10	95.5
Michael Bennett, Phi.	10	59.5
Mario Addison, Car.	8	44.5



Defensive tackle Kyle Love made several big plays in the month of October. He had a forced fumble and fumble recovery at Philadelphia, including recovering the ball on the game-sealing play. Against Baltimore, he had a tackle for loss with a jarring hit that forced another fumble.

Love ranks second in the NFL among interior defensive linemen with his two forced fumbles this season. According to coaches stats, he has 11 quarterback pressures, tied for second-most on the team.



Since the start of 2015, Short has 27.5 sacks, tied for third in the NFL by a defensive tackle over the past four seasons.



NFL DEFENSIVE TACKLE SACK LEADERS / 2015-18 Team Sacks Aaron Donald, L.A.-R 46.5 Geno Atkins, Cin. 36.0 Kawann Short, Car. 27.5 Gerald McCoy, T.B. 27.5



Defensive end Efe Obada made the most of his first career game in the NFL in Week 3 against Cincinnati. Obada earned NFC Defensive Player of the Week honors after he registered an interception, a sack, two quarterback hurries and a pass deflection in just 19 total snaps. He then had another sack at Tampa Bay in Week 13.

In August, Obada became the first player from the NFL International Pathway Program to make an active roster.

Obada came to America from London in 2015 when he signed to the Dallas Cowboys practice squad despite only playing organized American football for just five games previously with the London Warriors. He was assigned to the Panthers practice squad in 2017 as a practice squad exemption as part of the Pathway Program.



Safety Mike Adams joined the Panthers as a free agent before the 2017 season and had two interceptions last year to go with two fumble recoveries, one forced fumble and 75 total tackles.

Adams has 17 interceptions over the last five seasons, tied for thirdmost in the NFL in that span, despite entering his 15th season in 2018.

NFL INDIVIDUAL LEADERS, INTERCEPTIONS, 2014-2018		
Player	Interceptions	
Marcus Peters, LA-R	22	
Reggie Nelson, Oak.	20	
Mike Adams, Car.	17	

Mike Adams, Car. Two others

Adams has had a prolific career in recording takeaways, both by interception and fumble recovery. Over his career, Adams has tallied 46 takeaways (30 interceptions, 16 fumble recoveries). That mark leads all active defensive players.

17

NFL LEADERS, TOTAL TAKEAWAYS, ALL-TIME, ACTIVE PLAYERS

Player <i>Mike Adams, Car.</i>	INTs 30	FRs <i>16</i>	Total Takeaways <i>46</i>
Reggie Nelson, Oak.	38	7	45
Tramon Williams, G.B.	32	9	41

Adams (16) and teammate Julius Peppers (20) rank first and second in career fumble recoveries among active players.





Rookie cornerback Donte Jackson secured two interceptions against the Bengals, including one in the fourth quarter that helped seal the team's victory. Jackson also added eight tackles (coaches film) to his stat line.

Jackson is now tied for sixth in the NFL with four interceptions on the season.

The Panthers record for interceptions by a rookie is six by Chris Gamble in 2004.

Jackson also has 58 tackles according to press box stats, the most among all rookie cornerbacks.









Kicker Graham Gano had 121 points in 2017, his fifth consecutive season with at least 100 points scored. He converted 29-of-30 field goal attempts with his only miss coming from 55 yards. This season, he has hit 14-16 field goals, including three from more than 50 yards.

Gano has 742 points in his Panthers career (2012-present), the secondmost in franchise history. John Kasay (1,482 from 1995-2010) is the franchise's all-time leader.

CAROLINA PANTHERS CAREER LEADERS, POINTS SCORED

Points	Seasons
1,482	1995-2010
74 <i>2</i>	2012-18
454	2001-13
352	2011-18
	1,482 742 454



Over the past two seasons, Gano is third in the NFL with a field goal percentage of 93.5, hitting 43-of-46 field goals.

FG% LEADERS / NFL / 2017-18 (min. 10 attempts)								
Player	FG-FGA	Pct.						
Robbie Gould, S.F.	62-65	95.4						
Jason Sanders, Mia.	16-17	94.1						
Graham Gano, Car.	43-46	93.5						

Gano ranks second in franchise history with an all-time field goal percentage of 85.7. His 2017 season of 96.7 percent (29-30) led the NFL and set the franchise single-season record.

FG% LEADERS / PANTHERS / ALL-TIME (min. 10 attempts)

Player	FG-FGA	Pct.
Joe Nedney, 2000	26-28	92.9
Graham Gano, 2012-18	165-193	85.5
John Kasay, 1995-10	351-424	82.8



Punter Michael Palardy finished the 2017 season with a franchise record for net punting average at 42.4, a mark that ranked sixth in the league. Palardy uncorked a career-long 63-yard punt at the New York Jets (11/27/17).



This season, Palardy has a net average of 41.0 with a gross of 45.5. He has landed 22 punts inside the 20-yard line with four touchbacks.

According to Pro Football Focus, Palardy leads the NFL with a punter grade of 78.0.



The Panthers special teams have held opponents to an average starting field position of 26.6, ranking eighth in the NFL.

The unit recovered a muffed punt for a touchdown by Colin Jones in the second quarter of Week 5 against the New York Giants.





Š₩££T €ÅŖØŁÎÑÅ The Carolina Panthers active roster and coaching staff has a distinctive local feel. Three coaches and five players either hail from North Carolina or South Carolina or played collegiately in the Carolinas. Coaches with ties to the Carolinas (3) Hometown/College Coach Position Jerricho Cotchery **Assistant Wide Receivers** North Carolina State Joe Kenn Strength and Conditioning Wake Forest Travelle Wharton Assistant Offensive Line Fountain Inn, S.C. / South Carolina Players with ties to the Carolinas (5) Player Position Hometown/College Travaris Cadet **Running Back** Appalachian State Greenville, S.C./Clemson Chandler Catanzaro Kicker Captain Munnerlyn Cornerback South Carolina Julius Peppers Defensive End Bailey, N.C. / North Carolina Andre Smith Linebacker North Carolina ŖØŠT£Ŗ ŖÜÑDØ₩Ñ

Here's a look at Carolina's roster breakdown.

Rookies and first-year players	9
Players with three years or less NFL experience	23
Players age 30 or older	14
Players drafted by Carolina	28
Average age	29
Other roster notables	
Original Draftees	28-Armah, Artis-Payne, Barner, Bradberry, Butler, Carter Jr., Davis, Elder, Funchess, Gaulden, Haynes, Jackson, R. Kalil, Kuechly, Mayo, McCaffrey, Moore, Moton, Munnerlyn, Newton, Peppers, Samuel, Short, Smith, Thomas, Thompson, Turner, Williams
Oldest Player on roster	Julius Peppers - 38 years old (1/18/80)
Youngest Player on roster	Andre Smith - 21 years old $(4/20/97)$
Most experience	17 seasons, Julius Peppers
Tallest player(s) on roster	Julius Peppers - 6'7"
Shortest player(s) on roster	Captain Munnerlyn - 5'9"
The college that is represented the most:	Maryland/LSU - 3 players
Players not from FBS schools	6-Mike Adams (Delaware), Alex Armah (West Georgia), James Bradberry (Samford), Travaris Cadet (Appalachian State), Chris Manhertz (Canisius),
	Greg Van Roten (Penn)

CAROLINA PANTHERS 2018 TRANSACTIONS



-Jan	СВ	Lorenzo Doss	Reserve/Future signing	25-Jul	DE	Bryan Cox Jr.	Placed on physically unable to perform list
S-Jan	DE	Efe Obada	Reserve/Future signing				(ankle)
S-Jan	WR	Jamaal Jones	Reserve/Future signing	25-Jul	WR	Fred Ross	Placed on physically unable to perform list
-Jan	G	Dorian Johnson	Reserve/Future signing				(hip)
-Jan	WR	Austin Duke	Reserve/Future signing	1-Aug	DE	Bryan Cox Jr.	Passed physical
-Jan	LB	Richie Brown	Reserve/Future signing	1-Aug	WR	Curtis Samuel	Passed physical
-Jan	TE	Evan Baylis	Reserve/Future signing	1-Aug	CB	Ross Cockrell	Placed on injured reserve (leg)
-Jan -Jan	WR S	Rasheed Bailey Damian Parms	Reserve/Future signing Reserve/Future signing	1-Aug 5-Aug	T DE	Adam Bisnowaty Julius Peppers	Claimed off waivers (DET) Passed physical
-Jan	S TE	Kent Taylor	Reserve/Future signing	7-Aug	WR	Fred Ross	Passed physical Passed physical
-Jan	S	Dezmen Southward	Reserve/Future signing	7-Aug 7-Aug	DT	Ashaad Mabry	Waived
-Jan	CB	Zack Sanchez	Reserve/Future signing	7-Aug	DE	Sterling Bailey	Free agent signing
9-Jan	G	Greg Van Roten	Extension signing	12-Aug	DB	Alex Carter	Free agent signing
6-Feb	TE	John Theus	Waived	12-Aug	S	Damian Parms	Injured reserve
6-Feb	S	Kurt Coleman	Released	15-Aug	DE	Karter Schult	Waived
6-Feb	DE	Charles Johnson	Released	15-Aug	DE	Kiante Anderson	Free agent signing
8-Feb	RB	Jonathan Stewart	Released	19-Aug	TE	Jason Reese	Free Agent signing
-Mar	Κ	Graham Gano	Extension signing	19-Aug	WR	Fred Ross	Waived with injury designation
-Mar	СВ	Teddy Williams	Released	20-Aug	WR	Fred Ross	Cleared waivers and placed on injured rese
-Mar	DT	Drew Iddings	Extension signing	21-Aug	G	Kyle Bosch	Waived
4-Mar	DE	Julius Peppers	Extension signing	31-Aug	TE	Chris Manhertz	Passed physical
4-Mar	CB	Daryl Worley	Traded to Philadelphia in exchange for WR	1-Sep	RB	Kenjon Barner	Released
			Torrey Smith	1-Sep	WR	Rasheed Bailey	Waived
4-Mar	WR	Torrey Smith	Acquired in a trade with Philadelphia in	1-Sep	DE	Sterling Bailey	Waived
			exchange for CB Daryl Worley	1-Sep	TE	Evan Baylis	Waived
6-Mar	DT	Dontari Poe	Unrestricted free agent signing (Atlanta)	1-Sep	T	Adam Bisnowaty	Waived
6-Mar	TE	Zach Banner	Claimed off waivers (Cleveland)	1-Sep	LB	Richie Brown	Waived
0-Mar	WR	Jarius Wright	Free agent signing	1-Sep	DB	Alex Carter	Waived
3-Mar	T	Jeremiah Sirles	Free agent signing	1-Sep	T	Blaine Clausell	Waived
3-Mar	СВ	Ross Cockrell	Unrestricted free agent signing (New York	1-Sep	S T	Demetrious Cox	Waived Waived
2 Mar	c	De Norrio Coorou	Giants)	1-Sep	T	Quinterrius Eatmon	
3-Mar 6-Mar	S T	Da'Norris Searcy Amini Silatolu	Free agent signing	1-Sep 1-Sep	LB CB	Chris Frey LaDarius Gunter	Waived Waived
6-Mar	CB	LaDarius Gunter	Free agent signing Free agent signing	1-Sep 1-Sep	WR	Bug Howard	Waived
6-Apr	QB	Taylor Heinicke	Claimed off waivers (Houston)	1-Sep 1-Sep	T	Norman Price	Waived
6-Apr	TE	Greg Olsen	Extension signing	1-Sep 1-Sep	TE	Jason Reese	Waived
6-Apr	WR	DJ Moore	Drafted (1)	1-Sep	TE	Cam Serigne	Waived
27-Apr	CB	Donte Jackson	Drafted (2)	1-Sep	DT	Tracy Sprinkle	Waived
27-Apr	S	Rashaan Golden	Drafted (3)	1-Sep	T	Corey Robinson	Acquired in a trade with Philadelphia in
28-Apr	TE	lan Thomas	Drafted (4a)	1 000	•		exchange for an undisclosed 2020 draft pic
8-Apr	DE	Michael Haynes	Drafted (4b)	1-Sep	DE	Zach Moore	Released
28-Apr	LB	Jermaine Carter Jr.	Drafted (5)	1-Sep	S	Dezmen Southward	Released
8-Apr	LB	Andre Smith	Drafted (7a)	1-Sep	QB	Kyle Allen	Waived
28-Apr	DT	Kendrick Norton	Drafted (7b)	1-Sep	DE	Kiante Anderson	Waived
-May	TE	Kent Taylor	Waived	1-Sep	RB	Reggie Bonnafon	Waived
-May	Т	Korren Kirven	Free agent signing	1-Sep	СВ	Lorenzo Doss	Waived
-May	RB	CJ Anderson	Free agent signing	1-Sep	WR	Austin Duke	Waived
-May	RB	Elijah Hood	Claimed off waivers (OAK)	1-Sep	WR	Mose Frazier	Waived
0-May	RB	Fozzy Whittaker	Placed on injured reserve (knee)	1-Sep	С	Kyle Friend	Waived
1-May	RB	Kenjon Barner	Free agent signing	1-Sep	QB	Garrett Gilbert	Waived
1-May	DT	Tracy Sprinkle	Free agent signing	1-Sep	DE	Daeshon Hall	Waived
1-May	LB	Chris Frey	Free agent signing	1-Sep	G	Taylor Hearn	Waived
1-May	RB	Reggie Bonnafon	Free agent signing	1-Sep	G	Dorian Johnson	Waived
1-May	QB	Kyle Allen	Free agent signing	1-Sep	WR	Jamaal Jones	Waived
1-May	G	Brendan Mahon	Free agent signing	1-Sep	CB	Cole Luke	Waived
1-May	G	Taylor Hearn	Free agent signing	1-Sep	DT	Kendrick Norton	Waived
1-May	G	Kyle Bosch	Free agent signing	1-Sep	TE	Jason Vander Laan	Waived
4-May	WR	Russell Shepard	Released	1-Sep	RB	Elijah Hood	Placed on injured reserve (knee)
4-May	CB	Zack Sanchez	Waived with injury settlement	1-Sep	CB	Kevon Seymour	Placed on injured reserve (shoulder)
4-May	DE	Karter Schult Kylo Friend	Free agent signing	1-Sep	T	Jeremiah Sirles	Placed on injured reserve (hamstring)
4-May	CB	Kyle Friend	Free agent signing	2-Sep	RB	Reggie Bonnafon Kylo Allon	Practice squad signing
4-May 4-May	G WR	Quinterrius Eatmon	Free agent signing	2-Sep 2-Sep	QB	Kyle Allen Moso Frazier	Practice squad signing
4-iviay 1-May	T	Bug Howard Korren Kirven	Free agent signing Waived	z-sep 2-Sep	WR DT	Mose Frazier Kendrick Norton	Practice squad signing Practice squad signing
1-May	TE	Jason Vander Laan	Free agent signing	z-sep 2-Sep	DE	Kiante Anderson	Practice squad signing Practice squad signing
1-May	DT	Ashaad Mabry	Free agent signing	2-Sep 2-Sep	CB	Cole Luke	Practice squad signing Practice squad signing
1-May	T	Zach Banner	Waived	2-Sep 2-Sep	S S	Dezmen Southward	Practice squad signing Practice squad signing
Jun	G	Norman Price	Free agent signing	2-Sep 2-Sep	G	Taylor Hearn	Practice squad signing
5-Jul	DT	Drew Iddings	Waived	2-Sep 2-Sep	TE	Jason Vander Laan	Practice squad signing Practice squad signing
5-Jul	TE	Cam Serigne	Free agent signing	2-Sep 2-Sep	G	Dorian Johnson	Practice squad signing
5-Jul	WR	Curtis Samuel	Placed on non-football injury list (ankle)	3-Sep	T	Matt Kalil	Placed on injured reserve (knee)
25-Jul	DE	Julius Peppers	Placed on physically unable to perform list	3-Sep	CB	Lorenzo Doss	Free agent signing
5 541	52	- 2.1.00 · oppoid	(shoulder)	4-Sep	CB	Josh Hawkins	Practice squad signing
5-Jul	TE	Chris Manhertz	Placed on physically unable to perform list	4-Sep 4-Sep	DE	Kiante Anderson	Practice squad injured
J-Jui				· P	· -		· · · · · · · · · · · · · · · · · · ·

CAROLINA PANTHERS 2018 TRANSACTIONS (cont.)

4-Sep	СВ	Josh Hawkins	Practice squad sig
6-Sep	DT	Kendrick Norton	Released from pra
6-Sep	QB	Connor Cook	Practice squad sig
6-Sep	T	Jeremiah Sirles	Released/injury se
10-Sep	DE	Kiante Anderson	Released/injury se
10-Sep	QB	Josh Allen	Released from pra
10-Sep	DT	Kendrick Norton	Practice squad sig
11-Sep	S	Dezmen Southward	Released from pra
11-Sep	WR	DeAndrew White	Practice squad sig
12-Sep	T	Daryl Williams	Placed on injured i
12-Sep	T	Chris Clark	Free agent signing
21-Sep	S	Da'Norris Searcy	Placed on injured i
22-Sep	CB	Josh Hawkins	Signed to active ro
24-Sep	S	Dezmen Southward	Practice squad sig
25-Sep	T	Marshall Newhouse	Acquired in a trade
20.000			for an undisclosed
25-Sep	Т	Corey Robinson	Waived
26-Sep	WR	Fred Ross	Waived from injure
27-Sep	S	Eric Reid	Free agent signing
27-Sep	СВ	Lorenzo Doss	Waived
1-0ct	CB	Lorenzo Doss	Practice squad sig
1-0ct	WR	DeAndrew White	Released from pra
8-0ct	LB	Thomas Davis	Returned from sus
8-0ct	LB	Thomas Davis	Roster Exemption
9-0ct	QB	Connor Cook	Released from pra
9-0ct	LB	Brandon Chubb	Practice squad sig
12-0ct	LB	Thomas Davis	Activated from ros
12-0ct	LB	Jared Norris	Placed on injured r
30-0ct	S	Dezmen Southward	Released from pra
30-0ct	QB	Kyle Allen	Practice squad sig
12-Nov	RB	CJ Anderson	Waived
13-Nov	RB	Travaris Cadet	Free agent signing
14-Nov	СВ	Josh Hawkins	Waived
15-Nov	RB	Kenjon Barner	Claimed off waiver
27-Nov	WR	Damiere Byrd	Placed on injured
27-Nov	СВ	Lorenzo Doss	Signed to active ro
27-Nov	СВ	Josh Thornton	Practice squad sig
28-Nov	S	Da'Norris Searcy	Returned to practi
4-Dec	CB	Josh Thornton	Released from pra
5-Dec	TE	Greg Olsen	Placed on injured i
5-Dec	WR	Mose Frazier	Signed to active ro
5-Dec	WR	DeAndrew White	Practice squad sig
5-Dec	S	Kai Nacua	Practice squad sig
6-Dec	G	Brendan Mahon	Placed on injured r
6-Dec	G	Taylor Hearn	Signed to active ro
6-Dec	G	lan Silberman	Practice squad sig
7-Dec	G	Amini Silatolu	Placed on injured r
7-Dec	Κ	Chandler Catanzaro	Free agent signing

gning actice squad gning ettlement ettlement actice squad gning actice squad gning reserve (knee) g reserve (concussion) roster from practice squad gning de with Buffalo in exchange d future draft choice red reserve g gning actice squad spension actice squad gning ster exemption reserve (toe) actice squad gning g ers (New England) reserve (arm) roster from practice squad gning ice/designated to return actice squad reserve (foot) roster from practice squad gning gning reserve (concussion) roster from practice squad gning reserve (knee) g

CAROLINA PANTHERS 2018 UNOFFICIAL DEPTH CHART

			OFFENSE	
WR	17 Devin Funchess	13 Jarius Wright	14 Mose Frazier	
LT	74 Chris Clark	71 Marshall Newhouse		
LG	73 Greg Van Roten	69 Tyler Larsen	<u>62 Taylor Hearn</u>	
C	67 Ryan Kalil	69 Tyler Larsen		
RG	70 Trai Turner	69 Tyler Larsen		
RT	72 Taylor Moton	71 Marshall Newhouse		
TE	<u>80 Ian Thomas</u>	82 Chris Manhertz		
WR	11 Torrey Smith	12 DJ Moore	10 Curtis Samuel	
QB	1 Cam Newton	6 Taylor Heinicke		
FB	40 Alex Armah			
RB	22 Christian McCaffrey	34 Cameron Artis-Payne	38 Travaris Cadet	23 Kenjon Barner
			DEFENSE	
DE	97 Mario Addison	94 Efe Obada	<u>98 Marquis Haynes</u>	
DT	99 Kawann Short	93 Kyle Love		
DT	95 Dontari Poe	92 Vernon Butler		
DE	90 Julius Peppers	96 Wes Horton	91 Bryan Cox Jr.	
SLB	54 Shaq Thompson	<u>56 Jermaine Carter Jr.</u>	57 Andre Smith	
MLB	59 Luke Kuechly	55 David Mayo		
WLB	58 Thomas Davis	53 Ben Jacobs		
LCB	24 James Bradberry	41 Captain Munnerlyn		
RCB	<u>26 Donte Jackson</u>	35 Corn Elder	31 Lorenzo Doss	
SS	25 Eric Reid	42 Colin Jones		
FS	29 Mike Adams	<u>28 Rashaan Gaulden</u>		
		SF	PECIAL TEAMS	
PK	9 Graham Gano	4 Chandler Catanzaro		
Р	5 Michael Palardy			
KO	9 Graham Gano	4 Chandler Catanzaro		
H	5 Michael Palardy			
PR	23 Kenjon Barner	<u>12 DJ Moore</u>	22 Christian McCaffrey	<u>26 Donte Jackson</u>
KOR	23 Kenjon Barner	10 Curtis Samuel	<u>12 DJ Moore</u>	22 Christian McCaffrey
LS	44 J.J. Jansen			
rookies <u>u</u>	Inderlined			

PANTHERS COACHING STAFF

Ron Rivera (head coach); Norv Turner (offensive coordinator); Eric Washington (defensive coordinator); Chase Blackburn (special teams coordinator); Jerricho Cotchery (assistant wide receivers); Heath Farwell (assistant special teams); Pete Hoener (tight ends); Joe Kenn (strength and conditioning); John Matsko (running game coordinator); Sam Mills III (defensive line); Vincent Rivera (defensive quality control); Richard Rodgers (secondary); Steve Russ (linebackers); Jim Skipper (running backs); Lance Taylor (wide receivers); Drew Terrell (offensive quality control); Scott Turner (quarterbacks); Travelle Wharton (assistant offensive line).

PANTHERS PRONUNCIATION

KENJON Barner	KEN-yon
DAMIERE Byrd	duh-MEER
Devin FUNCHESS	FUN-chess
Graham GANO	guh-KNOW
Rashaan GAULDEN	GAWL-den
Luke KUECHLY	KEEK-lee
Brendan MAHON	MANN
EFE OBADA	EF-ay OH-bahdah
Michael PALARDY	pah-LAR-dee

KAWANN Short	KAY-won
TRAI Turner	Trey
Greg Van ROTEN	ROAT-en
JARIUS Wright	JAIR-ee-iss

NFL

CAROLINA PANTHERS ALPHABETICAL ROSTER

CAROLINA PANTHERS ALPHABETICAL ROSTER											
No	Name	Pos	Ht	Wt	DOB	Age	Ехр	College	Hometown	How Acq	GP/GS/DNP/INA
29	Adams, Mike	S	5-11	205	03/24/81	37	15	Delaware	Wayne, N.J.	UFA '17 (IND)	13/13/0/0
97	Addison, Mario	DE	6-3	260	09/06/87	31	8	Troy	Tarrant, Ala.	FA '12	13/13/0/0
40 34	Armah, Alex Artis-Payne, Cameron	FB RB	6-2 5-10	255 215	05/17/94 06/23/90	24 28	2 4	West Georgia Auburn	Lawrenceville, Ga. Harrisburg, Pa.	D6 '17 D5b '15	13/1/0/0 6/0/0/7
23	Barner, Kenjon	RB	5-10 5-9	195	04/28/89	20	4 5	Oregon	Riverside, Calif.	WV '18 (NE)	2/0/0/2
24	Bradberry, James	CB	6-1	212	08/04/93	25	3	Samford	Pleasant Grove, Ala.	D2 '16	13/13/0/0
92	Butler, Vernon	DT	6-4	330	06/14/94	24	3	Louisiana Tech	Summit, Miss.	D1 '16	11/0/0/2
38	Cadet, Travaris	RB	6-1	210	02/01/89	29	7	Appalachian State	Miami, Fla.	FA '18	0/0/0/4
56	Carter Jr, Jermaine	LB	6-1	225	01/14/95	23	R	Maryland	Rockville, Md.	D5 '18	13/0/0/0
4 74	Catanzaro, Chandler	K T	6-3 6-5	200 305	02/26/91 10/01/85	27 33	5 9	Clemson Southorn Mississippi	Greenville, S.C. New Orleans. La.	FA '18 FA '18	1/0/0/0 12/12/0/0
74 91	Clark, Chris Cox Jr., Bryan	DE	6-3	305 270	06/25/94	33 24	9 2	Southern Mississippi Florida	Ft. Lauderdale, Fla.	FA 10 FA '17	8/0/0/5
58	Davis, Thomas	LB	6-1	235	03/22/83	35	14	Georgia	Shellman, Ga.	D1 '05	9/9/0/0
31	Doss, Lorenzo	CB	5-11	185	04/22/94	24	4	Tulane	New Orleans, La.	FA '18	1/0/0/4
35	Elder, Corn	CB	5-10	185	10/09/94	24	2	Miami	Nashville, Tenn.	D5 '17	10/0/0/3
14	Frazier, Mose	WR	5-11	190	08/30/93	25	1	Memphis	Memphis, Tenn.	FA '17	0/0/0/1
17	Funchess, Devin	WR	6-4	225	05/21/94	24	4	Michigan	Farmington, Mich.	D2 '15	12/12/0/1
9	Gano, Graham	K	6-2	202	04/09/87	31	9	Florida State	Cantonment, Fla.	FA '12	12/0/0/1
28	Gaulden, Rashaan	S	6-1 6-2	200 235	01/23/95 12/16/93	23	R R	Tennessee	Spring Hill, Tenn.	D3 '18 D4b '18	12/0/0/1 3/0/0/10
98 62	Haynes, Marquis Hearn, Taylor	DE G	6-2 6-4	235 315	01/11/96	24 22	R	Mississippi Clemson	Jacksonville, Fla. Willston, S.C.	FA '18	1/0/0/0
6	Heinicke, Taylor	QB	6-1	210	03/15/93	25	3	Old Dominion	Lawrenceville, Ga.	FA ' 18	5/0/8/0
96	Horton, Wes	DE	6-5	265	12/17/89	28	6	Southern California	Sherman Oaks, Calif.	FA '16	13/5/0/0
26	Jackson, Donte	CB	5-10	180	11/08/95	23	R	Louisiana State	Metarie, La.	D2 '18	13/13/0/0
53	Jacobs, Ben	LB	6-4	240	04/17/88	30	4	Fresno State	Las Vegas, Nev.	FA '16	13/0/0/0
44	Jansen, JJ	LS	6-2	235	01/20/86	32	11	Notre Dame	Phoenix, Ariz.	TR '09 (GB)	13/0/0/0
42	Jones, Colin	S	6-0	205	10/27/87	31	8	Texas Christian	Bridgeport, Texas	TR '12 (SF)	13/1/0/0
67	Kalil, Ryan Kuaabhu Luka	C LB	6-2 6-3	300 238	03/29/85 04/20/91	33 27	12 7	Southern California	Corona, Calif.	D2b '07 D1 '12	13/13/0/0
59 69	Kuechly, Luke Larsen, Tyler	C	0-3 6-4	238 325	07/08/91	27	3	Boston College Utah State	Cincinnati, Ohio Sandy, Utah	FA '16	13/13/0/0 13/2/0/0
93	Love, Kyle	DT	6-1	310	11/18/86	32	7	Mississippi State	College Park, Ga.	FA '16	13/0/0/0
82	Manhertz, Chris	TE	6-6	255	04/10/92	26	3	Canisius	New York, N.Y.	WV '16 (NO)	13/2/0/0
55	Mayo, David	LB	6-2	245	08/08/93	25	4	Texas State	Scappoose, Ore	D5a '15	13/3/0/0
22	McCaffrey, Christian	RB	5-11	205	06/07/96	22	2	Stanford	Highlands Ranch, Colo.	D1 '17	13/13/0/0
12	Moore, DJ	WR	6-0	210	04/14/97	21	R	Maryland	Philadelphia, Pa.	D1 '18	13/7/0/0
72	Moton, Taylor	T	6-5	325	03/18/94	24	2	Western Michigan	Okemos, Mich.	D2b '17	13/13/0/0
41 71	Munnerlyn, Captain Newhouse, Marshall	CB T	5-9 6-4	195 330	04/10/88 09/29/88	30 30	10 9	South Carolina Texas Christian	Mobile, Ala. Dallas, Texas	UFA '17 (MIN) TR '18 (BUF)	13/4/0/0 8/0/2/0
1	Newton, Cam	QB	0-4 6-5	245	05/11/89	29	8	Auburn	College Park, Ga.	D1 '11	13/13/0/0
94	Obada, Efe	DE	6-6	265	04/13/92	26	1	none	London, England	FA '17	9/0/0/4
5	Palardy, Michael	P	5-11	200	07/06/92	26	3	Tennessee	Fort Lauderdale, Fla.	FA '16	13/0/0/0
90	Peppers, Julius	DE	6-7	295	01/18/80	38	17	North Carolina	Bailey, N.C.	UFA '17 (GB)	13/8/0/0
95	Poe, Dontari	DT	6-3	346	08/18/90	28	7	Memphis	Memphis, Tenn.	UFA '18 (ATL)	13/13/0/0
25	Reid, Eric	S	6-1	215	12/10/91	27	6	Louisiana State	Geismar, La.	FA '18	10/10/0/0
10	Samuel, Curtis	WR	5-11	195	08/11/96	22	2	Ohio State	Brooklyn, N.Y.	D2a '17	10/5/0/3
99 57	Short, Kawann Smith, Andre	DT LB	6-3 6-0	315 240	02/02/89 04/20/97	29 21	6 R	Purdue North Carolina	East Chicago, Ind. Jacksonville, Fla.	D2 '13 D7a '18	13/13/0/0 1/0/0/12
11	Smith, Torrey	WR	6-0	205	01/26/89	29	8	Maryland	Falmouth, Va.	TR '18 (PHI)	9/6/0/4
80	Thomas, lan	TE	6-4	260	06/06/96	22	R	Indiana	Baltimore, Md.	D4a '18	13/5/0/0
54	Thompson, Shaq	LB	6-0	230	04/21/94	24	4	Washington	Sacramento, Calif.	D1 '15	13/10/0/0
70	Turner, Trai	G	6-3	315	06/14/93	25	5	Louisiana State	New Orleans, La.	D3 '14	11/11/0/2
73	Van Roten, Greg	G	6-3	305	02/26/90	28	4	Pennsylvania	Mineola, N.Y.	FA '17	13/13/0/0
13	Wright, Jarius	WR	5-10	191	11/25/89	29	7	Arkansas	Warren, Ark.	FA '18	13/5/0/0
Dra	ctice Squad (10)										
7 7	Allen, Kyle	QB	6-3	210	03/08/96	22	R	Houston	Scottsdale, Ariz.	FA '18	0/0/0/0
, 39	Bonnafon, Reggie	RB	6-0	215	01/04/96	22	R	Louisville	Louisville, Ky.	FA '18	0/0/0/0
50	Chubb, Brandon	LB	6-1	245	10/21/93	25	2	Wake Forest	Marietta, Ga.	FA '18	0/0/0/0
64	Johnson, Dorian	G	6-5	305	10/21/94	24	1	Pittsburgh	Belle Vernon, Pa.	FA '17	0/0/0/0
32	Luke, Cole	S	5-11	200	06/30/95	23	2	Notre Dame	Chandler, Ariz.	FA '17	0/0/0/0
36	Nacua, Kai	S	6-0	205	03/03/95	23	2	Brigham Young	Henderson, Nev.	FA '18	0/0/0/0
74	Norton, Kendrick	DT	6-3 6-5	315 305	06/07/97 10/10/92	21	R	Miami (Fla.) Boston College	Jacksonville, Fla.	D7b '18	0/0/0/0 0/0/0/0
68 84	Silberman, lan Vander Laan, Jason	G TE	6-3	305 245	09/22/92	26 26	2 1	Ferris State	Orange Park, Fla. Frankfort, III.	FA '18 FA '18	0/0/0/0
16	White, DeAndrew	WR	6-0	195	10/16/91	20	2	Alabama	Houston, Texas	FA '18	0/0/0/0
			_ 0				-		·····, ······		
	erve / Injured (13)		_			-	_				
18	Byrd, Damiere	WR	5-9	180	01/27/93	25	3	South Carolina	Sicklerville, N.J.	FA '15	8/0/0/3
47	Cockrell, Ross	CB	6-0	190	08/06/91	27	5	Duke North Corolina	Charlotte, N.C.	UFA '18 (NYG)	0/0/0/0
30 75	Hood, Elijah Kalil Matt	RB T	5-11 6-7	230	04/22/96 07/06/89	22	1	North Carolina	Charlotte, N.C.	WV '18 (OAK)	0/0/0/0 0/0/0/0
75 63	Kalil, Matt Mahon, Brendan	T G	6-7 6-4	315 320	07/06/89 01/17/95	29 23	7 R	Southern California Penn State	Corona, Calif. Randolph, N.J.	UFA '17 (MIN) FA '18	2/0/0/10
63 52	Norris, Jared	LB	6-4 6-1	320 238	07/19/93	23 25	к 3	Utah	Bakersfield, Calif.	FA 16	3/0/0/1
88	Olsen, Greg	TE	6-5	255	03/11/85	33	12	Miami (Fla.)	Wayne, N.J.	TR '11 (CHI)	9/9/0/3
45	Parms, Damian	S	6-2	210	10/28/92	26	1	Florida Atlantic	Miami, Fla.	FA '17	0/0/0/0
21	Searcy, Da'Norris	S	5-11	205	11/16/88	30	8	North Carolina	Decatur, Ga.	FA '18	2/2/0/0
27	Seymour, Kevon	CB	6-0	185	11/30/93	25	3	Southern California	Pasadena, Calif.	TR '17 (BUF)	0/0/0/0
65	Silatolu, Amini	G	6-4	305	09/16/88	30	6	Midwestern State	Tracy, Calif.	FA ' 17	7/0/0/5
60	Williams, Daryl Whitteker, Formu	T RB	6-6	330	08/31/92	26	4	Oklahoma	Lake Dallas, Texas	D4 '15	1/1/0/0
43	Whittaker, Fozzy	ΠĎ	5-10	205	02/02/89	29	6	Texas	Pearland, Texas	FA '14	0/0/0/0

CAROLINA PANTHERS NUMERICAL ROSTER

											<u>M</u>
No	Name	Pos	Ht	Wt	DOB	Age	Exp	College	Hometown	How Acq	GP/GS/DNP/INA
1	Cam Newton	QB	6-5	245	05/11/89	29	8	Auburn	College Park, Ga.	D1 '11	13/13/0/0
4	Chandler Catanzaro	K	6-3	200	02/26/91	27	5	Clemson	Greenville, S.C.	FA '18	1/0/0/0
5	Michael Palardy	Р	5-11	200	07/06/92	26	3	Tennessee	Fort Lauderdale, Fla.	FA '16	13/0/0/0
6	Taylor Heinicke	QB	6-1	210	03/15/93	25	3	Old Dominion	Lawrenceville, Ga.	FA ' 18	5/0/8/0
9	Graham Gano	K	6-2	202	04/09/87	31	9	Florida State	Cantonment, Fla.	FA '12	12/0/0/1
10	Curtis Samuel Torrey Smith	WR WR	5-11 6-0	195 205	08/11/96 01/26/89	22 29	2 8	Ohio State Maryland	Brooklyn, N.Y.	D2a '17 TR '18 (PHI)	10/5/0/3 9/6/0/4
11 12	DJ Moore	WR	6-0 6-0	205	01/26/89 04/14/97	29 21	o R	Maryland	Falmouth, Va. Philadelphia, Pa.	D1 '18	13/7/0/0
12	Jarius Wright	WR	0-0 5-10	191	11/25/89	29	7	Arkansas	Warren. Ark.	FA '18	13/5/0/0
14	Mose Frazier	WR	5-11	190	08/30/93	25	1	Memphis	Memphis, Tenn.	FA '17	1/0/0/0
17	Devin Funchess	WR	6-4	225	05/21/94	24	4	Michigan	Farmington, Mich.	D2 '15	12/12/0/1
22	Christian McCaffrey	RB	5-11	205	06/07/96	22	2	Stanford	Highlands Ranch, Colo.	D1 '17	13/13/0/0
23	Kenjon Barner	RB	5-9	195	04/28/89	29	5	Oregon	Riverside, Calif.	WV '18 (NE)	2/0/0/2
24	James Bradberry	CB	6-1	212	08/04/93	25	3	Samford	Pleasant Grove, Ala.	D2 '16	13/13/0/0
25	Eric Reid	S	6-1	215	12/10/91	27	6	Louisiana State	Geismar, La.	FA '18	10/10/0/0
26	Donte Jackson	CB	5-10	180	11/08/95	23	R	Louisiana State	Metarie, La.	D2 '18	13/13/0/0
28	Rashaan Gaulden	S	6-1	200	01/23/95	23	R	Tennessee	Spring Hill, Tenn.	D3 '18	12/0/0/1
29	Mike Adams	S	5-11	205	03/24/81	37	15	Delaware	Wayne, N.J.	UFA '17 (IND)	13/13/0/0
31	Lorenzo Doss	CB	5-11	185	04/22/94	24	4	Tulane	New Orleans, La.	FA '18	1/0/0/4
34	Cameron Artis-Payne	RB	5-10	215	06/23/90	28	4	Auburn	Harrisburg, Pa.	D5b '15	6/0/0/7
35	Corn Elder	CB	5-10	185	10/09/94	24	2	Miami (Fla.)	Nashville, Tenn.	D5 '17	10/0/0/3
38	Travaris Cadet Alex Armah	RB FB	6-1 6-2	210 255	02/01/89 05/17/94	29 22	7	Appalachian State	Miami, Fla.	FA '18 D6 '17	0/0/0/4
40 41	Captain Munnerlyn	гь СВ	6-2 5-9	255 195	03/17/94 04/10/88	30	2 10	West Georgia South Carolina	Lawrenceville, Ga. Mobile, Ala.	UFA '17 (MIN)	13/1/0/0 13/4/0/0
41	Colin Jones	S	6-0	205	10/27/87	30 31	8	Texas Christian	Bridgeport, Texas	TR '12 (SF)	13/1/0/0
44	JJ Jansen	LS	6-2	205	01/20/86	32	11	Notre Dame	Phoenix, Ariz.	TR '09 (GB)	13/0/0/0
53	Ben Jacobs	LB	6-4	240	04/17/88	30	5	Fresno State	Las Vegas, Nev.	FA '16	13/0/0/0
54	Shaq Thompson	LB	6-0	230	04/21/94	24	4	Washington	Sacramento, Calif.	D1 '15	13/10/0/0
55	David Mayo	LB	6-2	245	08/08/93	25	4	Texas State	Scappoose, Ore.	D5a '15	13/3/0/0
56	Jermaine Carter Jr.	LB	6-1	225	01/14/95	23	R	Maryland	Rockville, Md.	D5 '18	13/0/0/0
57	Andre Smith	LB	6-0	240	04/20/97	21	R	North Carolina	Jacksonville, Fla	D7a '18	1/0/0/12
58	Thomas Davis	LB	6-1	235	03/22/83	35	14	Georgia	Shellman, Ga.	D1 '05	9/9/0/0
59	Luke Kuechly	LB	6-3	238	04/20/91	27	7	Boston College	Cincinnati, Ohio	D1 '12	13/13/0/0
62	Taylor Hearn	G	6-4	315	01/11/96	22	R	Clemson	Willston, S.C.	FA '18	1/0/0/0
67	Ryan Kalil	С	6-2	300	03/29/85	33	12	Southern California	Corona, Calif.	D2b '07	13/13/0/0
69	Tyler Larsen	C	6-4	325	07/08/91	27	3	Utah State	Sandy, Utah	FA '16	13/2/0/0
70	Trai Turner	G	6-3	315	06/14/93	25	5	Louisiana State	New Orleans, La.	D3 '14	11/11/0/2
71	Marshall Newhouse	T T	6-4	330	09/29/88	30	9	Texas Christian	Dallas, Texas	TR '18 (BUF)	8/0/2/0
72	Taylor Moton	G	6-5 6-3	325	03/18/94	24 28	2 4	Western Michigan	Okemos, Mich.	D2b '17	13/13/0/0
73 74	Greg Van Roten Chris Clark	u T	6-5 6-5	305 305	02/26/90 10/01/85	20 33	4 9	Pennsylvania Southern Mississippi	Mineola, N.Y. New Orleans, La.	FA'17 FA '18	13/13/0/0 12/12/0/0
80	lan Thomas	TE	6-4	260	06/06/96	22	R	Indiana	Baltimore, Md.	D4a '18	13/5/0/0
82	Chris Manhertz	TE	6-6	255	04/10/92	26	3	Canisius	New York, N.Y.	WV '16 (NO)	13/2/0/0
90	Julius Peppers	DE	6-7	295	01/18/80	38	17	North Carolina	Bailey, N.C.	UFA '17 (GB)	13/8/0/0
91	Bryan Cox Jr.	DE	6-3	270	06/25/94	24	2	Florida	Ft. Lauderdale, Fla.	FA '17	8/0/0/5
92	Vernon Butler	DT	6-4	330	06/14/94	24	3	Louisiana Tech	Summit, Miss.	D1 '16	11/0/0/2
93	Kyle Love	DT	6-1	310	11/18/86	32	7	Mississippi State	College Park, Ga.	FA' 16	13/0/0/0
94	Efe Obada	DE	6-6	265	04/13/92	26	1	none	London, England	FA '17	9/0/0/4
95	Dontari Poe	DT	6-3	346	08/18/90	28	7	Memphis	Memphis, Tenn.	UFA '18 (ATL)	13/13/0/0
96	Wes Horton	DE	6-5	265	12/17/89	28	6	Southern California	Sherman Oaks, Calif.	FA '16	13/5/0/0
97	Mario Addison	DE	6-3	260	09/06/87	31	8	Troy	Tarrant, Ala.	FA '12	13/13/0/0
98	Marquis Haynes	DE	6-2	235	12/16/93	24	R	Mississippi	Jacksonville, Fla.	D4b '18	3/0/0/10
99	Kawann Short	DT	6-3	315	02/02/89	29	6	Purdue	East Chicago, Ind.	D2 '13	13/13/0/0
_											
	ctice Squad (10)	00	<u> </u>	010	02/08/00	00	п	Heusten	Contradala Aria	FA 110	0/0/0/0
7 16	Kyle Allen DeAndrew White	QB WR	6-3 6-0	210 195	03/08/96 10/16/91	22 27	R 2	Houston Alabama	Scottsdale, Ariz. Houston. Texas	FA '18 FA '18	0/0/0/0 0/0/0/0
32	Cole Luke	S	6-0 5-11	200	06/30/95	27	2	Notre Dame	Chandler, Ariz.	FA 10 FA '17	0/0/0/0
36	Kai Nacua	S	6-0	200	03/03/95	23	2	Brigham Young	Henderson, Nev.	FA '18	0/0/0/0
39	Reggie Bonnafon	RB	6-0	205	01/04/96	22	R	Louisville	Louisville, Ky.	FA '18	0/0/0/0
50	Brandon Chubb	LB	6-1	245	10/21/93	25	2	Wake Forest	Marietta, Ga.	FA '18	0/0/0/0
64	Dorian Johnson	G	6-5	305	10/21/94	24	1	Pittsburgh	Belle Vernon, Pa.	FA '17	0/0/0/0
68	lan Silberman	Ğ	6-5	305	10/10/92	26	2	Boston College	Orange Park, Fla.	FA '18	0/0/0/0
74	Kendrick Norton	DT	6-3	315	06/07/97	21	R	Miami (Fla.)	Jacksonville, Fla.	D7b '18	0/0/0/0
84	Jason Vander Laan	TE	6-4	245	09/22/92	26	1	Ferris State	Frankfort, III.	FA '18	0/0/0/0
	erve / Injured (13)										
18	Damiere Byrd	WR	5-9	180	01/27/93	25	3	South Carolina	Sicklerville, N.J.	FA '15	8/0/0/3
21	Da'Norris Searcy	S	5-11	205	11/16/88	30	8	North Carolina	Decatur, Ga.	FA '18	2/2/0/0
27	Kevon Seymour	CB	6-0	185	11/30/93	25	3	Southern California	Pasadena, Calif.	TR '17 (BUF)	0/0/0/0
30	Elijah Hood	RB	5-11	230	04/22/96	22	1	North Carolina	Charlotte, N.C.	WV '18 (OAK)	0/0/0/0
43	Fozzy Whittaker	RB	5-10 6-2	205	02/02/89	29 26	6	Texas Elorido Atlantic	Pearland, Texas Miami, Ela	FA '14 FA '17	0/0/0/0
45 47	Damian Parms Ross Cockrell	S CB	6-2 6-0	210 190	10/28/92 08/06/91	26 27	1 5	Florida Atlantic Duke	Miami, Fla. Charlotte, N.C.	FA '17 UFA '18 (NYG)	0/0/0/0 0/0/0/0
47 52	Jared Norris	LB	6-0 6-1	238	08/08/91 07/19/93	27	5 3	Utah	Bakersfield, Calif.	FA '16	3/0/0/1
60	Daryl Williams	T	6-6	330	08/31/92	26	4	Oklahoma	Lake Dallas, Texas	D4 '15	1/1/0/0
63	Brendan Mahon	G	6-4	320	01/17/95	23	R	Penn State	Randolph, N.J.	FA '18	2/0/0/10
65	Amini Silatolu	G	6-4	305	09/16/88	30	6	Midwestern State	Tracy, Calif.	FA ' 17	6/0/0/6
75	Matt Kalil	Ť	6-7	315	07/06/89	29	7	Southern California	Corona, Calif.	UFA '17 (MIN)	0/0/0/0
88	Greg Olsen	TE	6-5	255	03/11/85	33	12	Miami (Fla.)	Wayne, N.J.	TR '11 (CHI)	9/9/0/3

NFL

CAROLINA PANTHERS BY EXPERIENCE

S			l	CAROLII	NA P.	AN	THERS BY EXP	PERIENCE		HOH
No Name 17th Year (1)	Pos	Ht	Wt	DOB	Age	Ехр	College	Hometown	How Acq	GP/GS/DNP/INA
90 Peppers, Julius	DE	6-7	295	01/18/80	38	17	North Carolina	Bailey, N.C.	UFA '17 (GB)	13/8/0/0
15th Year (1) 29 Adams, Mike	S	5-11	205	03/24/81	37	15	Delaware	Wayne, N.J.	UFA '17 (IND)	13/13/0/0
14th Year (1) 58 Davis, Thomas	LB	6-1	235	03/22/83	35	14	Georgia	Shellman, Ga.	D1 '05	9/9/0/0
12th Year (1) 67 Kalil, Ryan	С	6-2	300	03/29/85	33	12	Southern California	Corona, Calif.	D2b '07	13/13/0/0
11th Year (1) 44 Jansen, J.J.	LS	6-2	235	01/20/86	32	11	Notre Dame	Phoenix, Ariz.	TR '09 (GB)	13/0/0/0
10th Year (1) 41 Munnerlyn, Captain	СВ	5-9	195	04/10/88	30	10	South Carolina	Mobile, Ala.	UFA '17 (MIN)	13/4/0/0
9th Year (3) 74 Clark, Chris 9 Gano, Graham 71 Newhouse, Marshall	T K T	6-5 6-2 6-4	305 202 330	10/01/85 04/09/87 09/29/88	33 31 30	9 9 9	Southern Mississippi Florida State Texas Christian	New Orleans, La. Cantonment, Fla. Dallas, Texas	FA '18 FA '12 TR '18 (BUF)	12/12/0/0 13/0/0/0 8/0/2/0
8th Year (4) 97 Addison, Mario 42 Jones, Colin 1 Newton, Cam 11 Smith, Torrey	DE S QB WR	6-3 6-0 6-5 6-0	260 205 245 205	09/06/87 10/27/87 05/11/89 01/26/89	31 31 29 29	8 8 8	Troy Texas Christian Auburn Maryland	Tarrant, Ala. Bridgeport, Texas College Park, Ga. Falmouth, Va.	FA '12 TR '12 (SF) D1 '11 TR '18 (PHI)	13/13/0/0 13/1/0/0 13/13/0/0 9/6/0/4
7th Year (5) 38 Cadet, Travaris 59 Kuechly, Luke 93 Love, Kyle 95 Poe, Dontari 13 Wright, Jarius	RB LB DT DT WR	6-1 6-3 6-1 6-3 5-10	210 238 310 346 191	02/01/89 04/20/91 11/18/86 08/18/90 11/25/89	29 27 32 27 29	7 7 7 7 7	Appalachian State Boston College Mississippi State Memphis Arkansas	Miami, Fla. Cincinnati, Ohio College Park, Ga. Memphis, Tenn. Warren, Ark.	FA '18 D1 '12 FA '16 UFA '18 (ATL) FA '18	0/0/0/4 13/13/0/0 13/0/0/0 13/13/0/0 13/5/0/0
6th Year (3) 96 Horton, Wes 25 Reid, Eric 99 Short, Kawann	DE S DT	6-5 6-1 6-3	265 215 315	12/17/89 12/10/91 02/02/89	28 27 29	6 6 6	Southern California Louisiana State Purdue	Sherman Oaks, Calif. Geismar, La. East Chicago, Ind.	FA '16 FA '18 D2 '13	13/5/0/0 10/10/0/0 13/13/0/0
5th Year (4) 23 Barner, Kenjon 4 Catanzaro, Chandler 53 Jacobs, Ben 70 Turner, Trai	RB K LB G	5-9 6-3 6-4 6-3	195 200 240 315	04/28/89 02/26/91 04/17/88 06/14/93	29 27 30 25	5 5 5 5	Oregon Clemson Fresno State Louisiana State	Riverside, Calif. Greenville, S.C. Las Vegas, Nev. New Orleans, La.	WV '18 (NE) FA '18 FA '16 D3 '14	2/0/0/2 1/0/0/0 13/0/0/0 11/11/0/2
4th Year (5)34Artis-Payne, Cameron31Doss, Lorenzo17Funchess, Devin55Mayo, David54Thompson, Shaq73Van Roten, Greg	RB CB WR LB G	5-10 5-11 6-4 6-2 6-0 6-3	215 185 225 245 230 305	06/23/90 04/22/94 05/21/94 08/08/93 04/21/94 02/26/90	28 24 24 25 24 28	4 4 4 4 4	Auburn Tulane Michigan Texas State Washington Pennsylvania	Harrisburg, Pa. New Orleans, La. Farmington, Mich. Scappoose, Ore Sacramento, Calif. Mineola, N.Y.	D5b '15 FA '18 D2 '15 D5a '15 D1 '15 FA'17	6/0/0/7 1/0/0/4 12/12/0/1 13/3/0/0 13/10/0/0 13/13/0/0
3rd Year (7)24Bradberry, James92Butler, Vernon6Heinicke, Taylor69Larsen, Tyler82Manhertz, Chris5Palardy, Michael	CB DT QB C TE P	6-1 6-4 6-1 6-4 6-6 5-11	212 330 210 325 255 200	08/04/93 06/14/94 03/15/93 07/08/91 04/10/92 07/06/92	25 24 25 27 26 26	3 3 3 3 3 3	Samford Louisiana Tech Old Dominion Utah State Canisius Tennessee	Pleasant Grove, Ala. Summit, Miss. Lawrenceville, Ga. Sandy, Utah New York, N.Y. Fort Lauderdale, Fla.	D2 '16 D1 '16 FA ' 18 FA '16 WV '16 (NO) FA '16	13/13/0/0 11/0/0/2 5/0/8/0 13/2/0/0 13/2/0/0 13/2/0/0 13/0/0/0
2nd Year (6) 40 Armah, Alex 91 Cox Jr., Bryan 35 Elder, Corn 22 McCaffrey, Christian 72 Moton, Taylor 10 Samuel, Curtis	FB DE CB RB T WR	6-2 6-3 5-10 5-11 6-5 5-11	255 270 185 205 325 195	05/17/94 06/25/94 10/09/94 06/07/96 03/18/94 08/11/96	24 24 24 22 24 22	2 2 2 2 2 2 2	West Georgia Florida Miami (Fla.) Stanford Western Michigan Ohio State	Lawrenceville, Ga. Ft. Lauderdale, Fla. Nashville, Tenn. Highlands Ranch, Colo. Okemos, Mich. Brooklyn, N.Y.	D6 '17 FA '17 D5 '17 D1 '17 D2b '17 D2a '17	13/1/0/0 8/0/0/5 10/0/0/3 13/13/0/0 13/13/0/0 10/4/0/3
Rookie/1st Year (10)56Carter Jr, Jermaine14Frazier, Mose28Gaulden, Rashaan98Haynes, Marquis62Hearn, Taylor64Jackson, Donte12Moore, DJ94Obada, Efe57Smith, Andre80Thomas, Ian	LB WR S DE G CB WR DE LB TE	6-1 5-11 6-2 6-4 5-10 6-0 6-6 6-0 6-4	225 190 200 235 315 180 210 265 240 260	01/14/95 08/30/93 01/23/95 12/16/93 01/11/96 11/08/95 04/14/97 04/13/92 04/20/97 06/06/96	23 25 23 24 22 23 21 26 21 22	R R R R R R R R	Maryland Memphis Tennessee Mississippi Clemson Louisiana State Maryland none North Carolina Indiana	Rockville, Md. Memphis, Tenn. Spring Hill, Tenn. Jacksonville, Fla. Willston, S.C. Metarie, La. Philadelphia, Pa. London, England Jacksonville, Fla. Baltimore, Md.	D5 '18 FA '17 D3 '18 D4b '18 FA '18 D2 '18 D1 '18 FA '17 D7a '18 D4a '18	13/0/0/0 0/0/0/1 12/0/0/1 3/0/0/10 13/13/0/0 13/13/0/0 9/0/0/4 1/0/0/12 13/4/0/0

CAROLINA PANTHERS BY POSITION

	CAROLINA PANTHERS BY POSITION													
o Name	Pos	Ht	Wt	DOB	Age	Exp	College	Hometown	How Acq					
UARTERBACKS (2)														
Heinicke, Taylor Newton, Cam	QB QB	6-1 6-5	210 245	03/15/93 05/11/89	25 29	3 8	Old Dominion Auburn	Lawrenceville, Ga. College Park, Ga.	FA ' 18 D1 '11	5/0/8/0 13/13/0/0				
Newton, Oan	QD	0-5	245	00/11/05	25	0	Aubum		DI II	13/13/0/0				
JNNING BACKS (5)	FD	C 0	255	05/17/04	04	0	West Coursis		DC 117	10/1/0/0				
) Armah, Alex	FB	6-2	255	05/17/94	24	2	West Georgia	Lawrenceville, Ga.	D6 '17	13/1/0/0				
Artis-Payne, Cameron	RB	5-10	215	06/23/90	28	4	Auburn	Harrisburg, Pa.	D5b '15	6/0/0/7				
Barner, Kenjon	RB	5-9	195	04/28/89	29	5	Oregon	Riverside, Calif.	WV '18 (NE)	2/0/0/2				
Cadet, Travaris McCaffrey, Christian	RB RB	6-1 5-11	210 205	02/01/89 06/07/96	29 20	7 2	Appalachian State Stanford	Miami, Fla. Highlands Ranch, Colo.	FA '18 D1 '17	0/0/0/4 13/13/0/0				
	ND	5-11	203	00/07/30	20	2	Stanioru	mgmanus Kanch, colo.	DI I/	13/13/0/0				
IDE RECEIVERS (6)														
Frazier, Mose	WR	5-11	190	08/30/93	25	1	Memphis	Memphis, Tenn.	FA '17	0/0/0/1				
Funchess, Devin	WR	6-4	225	05/21/94	24	4	Michigan	Farmington, Mich.	D2 '15	12/12/0/1				
2 Moore, DJ	WR	6-0	210	04/14/97	21	R	Maryland	Philadelphia, Pa.	D1 '18	13/7/0/0				
) Samuel, Curtis	WR	5-11	195	08/11/96	22	2	Ohio State	Brooklyn, N.Y.	D2a '17	10/5/0/3				
Smith, Torrey	WR	6-0	205	01/26/89	29	8	Maryland	Falmouth, Va.	TR '18 (PHI)	9/6/0/4				
Wright, Jarius	WR	5-10	191	11/25/89	29	7	Arkansas	Warren, Ark.	FA '18	13/5/0/0				
GHT ENDS (2)														
2 Manhertz, Chris	TE	6-6	255	04/10/92	26	3	Canisius	New York, N.Y.	WV '16 (NO)	13/2/0/0				
Thomas, Ian	TE	6-4	260	06/06/96	22	R	Indiana	Baltimore, Md.	D4a '18	13/4/0/0				
FFENSIVE LINEMEN (8)														
Clark, Chris	Т	6-5	305	10/01/85	33	9	Southern Mississippi	New Orleans, La.	FA '18	12/12/0/0				
P Hearn, Taylor	G	6-4	315	01/11/96	22	R	Clemson	Willston, S.C.	FA '18	1/0/0/0				
' Kalil, Ryan	C	6-2	300	03/29/85	33	12	Southern California	Corona, Calif.	D2b '07	13/13/0/0				
Larsen, Tyler	C	6-4	325	07/08/91	27	3	Utah State	Sandy, Utah	FA '16	13/2/0/0				
Moton, Taylor	T	6-5	325	03/18/94	22	2	Western Michigan	Okemos, Mich.	D2b '17	13/13/0/0				
Newhouse, Marshall	T	6-4	325	03/18/94	30	2	Texas Christian	Dallas, Texas	TR '18 (BUF)	8/0/2/0				
								'						
Turner, Trai	G	6-3	315	06/14/93	25	5	Louisiana State	New Orleans, La.	D3 '14	11/11/0/2				
8 Van Roten, Greg	G	6-3	305	02/26/90	28	4	Pennsylvania	Mineola, N.Y.	FA'17	13/13/0/0				
PECIALISTS (4)														
Catanzaro, Chandler	K	6-3	200	02/26/91	27	5	Clemson	Greenville, S.C.	FA '18	1/0/0/0				
Gano, Graham	K	6-2	202	04/09/87	31	9	Florida State	Cantonment, Fla.	FA '12	12/0/0/1				
Jansen, J.J.	LS	6-2	235	01/20/86	32	11	Notre Dame	Phoenix, Ariz.	TR '09 (GB)	13/0/0/0				
Palardy, Michael	Р	5-11	200	07/06/92	26	3	Tennessee	Fort Lauderdale, Fla.	FA '16	13/0/0/0				
FENSIVE LINEMEN (10)														
Addison, Mario	DE	6-3	260	09/06/87	31	8	Troy	Tarrant, Ala.	FA '12	13/13/0/0				
Butler, Vernon	DT	6-4	330	06/14/94	24	3	Louisiana Tech	Summit, Miss.	D1 '16	11/0/0/2				
Cox Jr., Bryan	DE	6-3	270	06/25/94	24	2	Florida	Ft. Lauderdale, Fla.	FA '17	8/0/0/5				
		6-2							D4b '18	3/0/0/10				
	DE		235	12/16/93	24	R	Mississippi Southern Colifornia	Jacksonville, Fla.						
Horton, Wes Love, Kyle	DE	6-5	265	12/17/89	28	6	Southern California	Sherman Oaks, Calif.	FA '16	13/5/0/0				
	DT	6-1	310	11/18/86	32	7	Mississippi State	College Park, Ga.	FA '16	13/0/0/0				
Obada, Efe	DE	6-6	265	04/13/92	26	1	none	London, England	FA '17	9/0/0/4				
Peppers, Julius	DE	6-7	295	01/18/80	38	17	North Carolina	Bailey, N.C.	UFA '17 (GB)	13/8/0/0				
Poe, Dontari	DT	6-3	346	08/18/90	27	7	Memphis	Memphis, Tenn.	UFA '18 (ATL)	13/13/0/0				
Short, Kawann	DT	6-3	315	02/02/89	29	6	Purdue	East Chicago, Ind.	D2 '13	13/13/0/0				
NEBACKERS (7)														
Carter Jr, Jermaine	LB	6-1	225	01/14/95	23	R	Maryland	Rockville, Md.	D5 '18	13/0/0/0				
Davis, Thomas	LB	6-1	235	03/22/83	35	14	Georgia	Shellman, Ga.	D1 '05	9/9/0/0				
Jacobs, Ben	LB	6-4	240	04/17/88	30	5	Fresno State	Las Vegas, Nev.	FA '16	13/0/0/0				
Kuechly, Luke	LB	6-3	238	04/20/91	27	7	Boston College	Cincinnati, Ohio	D1 '12	13/13/0/0				
Mayo, David	LB	6-2	245	08/08/93	25	4	Texas State	Scappoose, Ore	D5a '15	13/3/0/0				
Smith, Andre	LB	6-0	240	04/20/97	21	R	North Carolina	Jacksonville, Fla.	D7a '18	1/0/0/12				
Thompson, Shaq	LB	6-0	230	04/21/94	24	4	Washington	Sacramento, Calif.	D1 '15	13/10/0/0				
FENSIVE BACKS (9)														
Adams, Mike	S	5-11	205	03/24/81	37	15	Delaware	Wayne, N.J.	UFA '17 (IND)	13/13/0/0				
Bradberry, James	CB	6-1	212	08/04/93	25	3	Samford	Pleasant Grove, Ala.	D2 '16	13/13/0/0				
Doss, Lorenzo	CB	5-11	185	08/04/93		4	Tulane	New Orleans, La.	FA '18	1/0/0/4				
Elder, Corn	CB	5-11 5-10	185 185	04/22/94 10/09/94	24 24		Miami (Fla.)	New Orleans, La. Nashville, Tenn.	D5 '17	1/0/0/4				
					24	2 P								
Gaulden, Rashaan	S	6-1	200	01/23/95	23	R	Tennessee	Spring Hill, Tenn.	D3 '18	12/0/0/1				
Jackson, Donte	CB	5-10	180	11/08/95	23	R	Louisiana State	Metarie, La.	D2 '18	13/13/0/0				
2 Jones, Colin	S	6-0	205	10/27/87	31	8	Texas Christian	Bridgeport, Texas	TR '12 (SF)	13/1/0/0				
	CB	5-9	195	04/10/88	30	10	South Carolina	Mobile, Ala.	UFA '17 (MIN)	13/4/0/0				
1 Munnerlyn, Captain 5 Reid, Eric	S	6-1	215	12/10/91	27	6	Louisiana State	Geismar, La.	FA '18	10/10/0/0				

CAROLINA PANTHER	S / WEEK 14 / TH	ROUGH SUNDAY	, DECEMBER 9, 2018
WON 6, LOST 7 09/09 W 16- 8	Dallas	74 522	* RUSHING No. Yds Avg Long TD McCaffrey 179 926 5.2 59 7
09/16 L 24-31	at Atlanta		Newton 96 473 4.9 29 4
09/23 W 31-21	Cincinnati	72,161	
10/07 W 33-31	N.Y. Giants		C. Anderson TM 24 104 4.3 22 0
10/14 L 17-23	at Washington		Samuel 6 76 12.7 33t 2
10/21 W 21-17	at Philadelphia	69 , 696	Barner LG 19 71 3.7 11 0
10/28 W 36-21	Baltimore		Wright 2 39 19.5 34 0
11/04 W 42-28	Tampa Bay	73 , 513	
11/08 L 21-52	at Pittsburgh		Artis-Payne 2 6 3.0 5 0
11/18 L 19-20	at Detroit		Heinicke 2 -2 -1 0 TEAM 331 1786 5.4 59 15
11/25 L 27-30 12/02 L 17-24	Seattle at Tampa Bay	74,002	TEAM 331 1786 5.4 59 15 OPPONENTS 304 1271 4.2 51 11
12/09 L 20-26	at Cleveland		* RECEIVING No. Yds Avg Long TD
12/17	New Orleans	55,552	McCaffrey 86 701 8.2 38 6
12/23	Atlanta		Moore 47 676 14.4 82 2
12/30	at New Orleans		Funchess 42 526 12.5 27 4
,	Car.	Opp.	Wright 31 337 10.9 33 1
TOTAL FIRST DOWN	S 289	261	Samuel 29 364 12.6 33 4
Rushing	93	84	Olsen 27 291 10.8 23 4
Passing	176	161	Thomas 25 210 8.4 27 0
Penalty	20	16	T. Smith 16 171 10.7 35 2
3rd Down: Made		61/150	C. Anderson TM 1 24 24.0 24t 1
3rd Down Pct.	39.9	40.7	Byrd 1 8 8.0 8 0
4th Down: Made		9/15	Manhertz 1 2 2.0 2 0
4th Down Pct.	53.8	60.0	TEAM 306 3310 10.8 82 24
POSSESSION AVG. TOTAL NET YARDS	30:27	29:33	OPPONENTS 301 3502 11.6 75t 28 * INTERCEPTIONS No. Vdc. Aug. Long. TD
Avg. Per Game	4915 378.1	4584 352.6	* INTERCEPTIONS No. Yds Avg Long TD Jackson 4 0 0.0 0 0
Total Plays	802	780	Adams 3 11 3.7 18 0
Avg. Per Play	6.1	5.9	Reid 1 39 39.0 39 0
NET YARDS RUSHIN		1271	Munnerlyn 1 2 2.0 2 0
Avg. Per Game	137.4	97.8	Kuechly 1 0 0.0 0 0
Total Rushes	331	304	Obada 1 0 0.0 0 0
NET YARDS PASSIN	G 3129	3313	TEAM 11 52 4.7 39 0
Avg. Per Game	240.7	254.8	OPPONENTS 12 171 14.3 50 1
Sacked/Yards L		30/189	* PUNTING No. Yds Avg Net TB In Lg B
Gross Yards	3310	3502	Palardy 49 2228 45.5 41.0 4 22 59 0
Att./Completio		446/301	TEAM 49 2228 45.5 41.0 4 22 59 0 OPPONENTS 50 2315 46.3 42.1 3 19 62 0
Completion Pct Had Intercepte		67.5 11	OPPONENTS 50 2315 46.3 42.1 3 19 62 0 * PUNT RETURNS Ret FC Yds Avg Long TD
PUNTS/AVERAGE	49/45.5	50/46.3	Byrd 11 5 104 9.5 30 0
NET PUNTING AVG.		50/42.1	Moore 6 3 32 5.3 15 0
PENALTIES/YARDS	76/674	72/590	Barner LG 4 3 12 3.0 6 0
FUMBLES/BALL LOS	т 17/4	19/7	Barner TM 4 3 12 3.0 6 0
TOUCHDOWNS	40	40	TEAM 21 11 148 7.0 30 0
Rushing	15	11	OPPONENTS 17 20 141 8.3 23 0
Passing	24	28	* KICKOFF RETURNS No. Yds Avg Long TD
Returns	1	1	Samuel 10 209 20.9 32 0
* SCORE BY PERIO			
TEAM OPPONENTS	69 115 33 79 98 69		Barner LG 4 85 21.3 31 0 Barner TM 4 85 21.3 31 0
	D-Ru-Pa-Rt K-PAT		
McCaffrey 1			TEAM 21 447 21.3 32 0
			OPPONENTS 15 346 23.1 50 0
			* FIELD GOALS 1-19 20-29 30-39 40-49 50+
Catanzaro TM	0 0 0 0 2/2	2/208	Catanzaro LG 0/0 3/3 9/10 0/3 1/1
Samuel	6 2 4 0	0 36	Catanzaro TM 0/0 0/0 2/2 0/0 0/0
	4 0 4 0		Gano 0/0 3/3 4/5 4/4 3/4
	4 4 0 0		TEAM 0/ 0 3/ 3 6/ 7 4/ 4 3/ 4
	4 0 4 0		OPPONENTS 0/0 1/1 6/7 6/7 4/5 Catangara T R -Car () (220, 260, 440) () (210, 280)
	2 0 2 0 2 2 0 0		Catanzaro, T.BCar.: () (33G, 36G, 44N) () (21G, 28G) (30G) () (35G) (38G, 40N, 59G) (25G, 38G) () (30N, 33G,
	2 0 2 0		48N) () () () (30G, 34G)
	1 0 1 0		Catanzaro, Car.: ()()()()()()()()()()()()()()()
-	1 0 1 0		34G)
	1 0 0 1		Gano: (27G) (54G) (40G) (47G, 47G, 39G, 63G) (32G) ()
	0 15 24 1 32/35		(54G, 44G, 30G) () () (34N) (26G, 25G, 52N) (37G) ()
OPPONENTS 4	0 11 28 1 37/38	17/20 0 332	TM: (27G) (54G) (40G) (47G, 47G, 39G, 63G) (32G) () (54G,
2-Pt Conv: T. Sm	ith, Wright, TM	2-5,	44G,30G)()()(34N)(26G,25G,52N)(37G)(30G,34G)
OPP 2-2			OPP: (47N) (44G) (53N) (42G, 53G, 36G) (49G, 56G, 29G)
SACKS: Addison 8			(36N,46G)()()(50G)(54G,32G)(33G,30G,31G)(35G)
Short 3, Kuechly			(49G,41G)
Bradberry 1, Jac			
Reid 1, (group)			
FUM/LOST: Newton Moore 3/2, Wrigh	· -		
Barner(TM) 1/0,		, ±,∪ ,	
* PASSING		p Yds Cmp%	Yds/Att TD TD% Int Int% Long Sack/Lost Rating
Newton		04 3264 68.	
Heinicke	4		0 11.50 0 0.0 0 0.0 33 0/ 0 91.7
TEAM		06 3310 68.	
OPPONENTS	446 3	01 3502 67.	5 7.85 28 6.3 11 2.5 75t 30/ 189 101.7

CAROLINA PANTHERS 2018 REGULAR SEASON DEFENSIVE STATISTICS (coaches film review)

		TACKLES									
PLAYER	TOTAL	SOLO	ASSIST	SACKS	QBP	FF	FR	INT	YDS	PD	TD
Luke Kuechly	132	103	29	2.0	7	2	1	1	0	4	-
Shaq Thompson	79	51	28	3.0	9	1	-	-	-	1	-
Mike Adams	68	58	10	-	3	-	-	3	11	4	-
Donte Jackson	66	60	6	1.0	-	1	-	4	0	5	-
Eric Reid	62	57	5	1.0	2	-	-	1	39	3	-
James Bradberry	58	46	12	1.0	1	-	-	-	-	15	-
Thomas Davis	60	33	27	-	11	-	2	-	-	5	-
Kawann Short	46	34	12	2.0	19	1	-	-	-	-	-
Captain Munnerlyn	39	32	7	1.0	5	-	1	-	-	6	-
Mario Addison	33	24	9	8.0	9	2	-	-	-	-	-
Dontari Poe	30	14	16	1.0	7	-	-	-	-	-	-
Julius Peppers	19	14	5	4.0	8	2	-	-	-	5	-
Kyle Love	20	14	6	0.5	11	2	1	-	-	1	-
Vernon Butler	18	9	9	-	9	-	1	-	-	-	-
Wes Horton	17	12	5	1.5	4	-	-	-	-	-	-
Colin Jones	13	11	2	-	-	-	-	-	-	-	-
Rashaan Gaulden	10	8	2	-	-	-	-	-	-	-	-
Bryan Cox, Jr.	9	5	4	-	2	-	-	-	-	-	-
Da'Norris Searcy	7	5	2	-	-	-	-	-	-	-	-
Efe Obada	8	6	2	2.0	6	-	-	1	0	3	-
Jermaine Carter, Jr.	4	2	2	-	1	-	-	-	-	-	-
David Mayo	4	2	2	-	2	-	-	-	-	-	-
Corn Elder	4	2	2	-	-	-	-	-	-	-	-
Marquis Haynes	1	1	0	-	-	-	-	-	-	-	-

CAROLINA PANTHERS 2018 REGULAR SEASON SPECIAL TEAMS STATISTICS (coaches film review)

PLAYER	TACKLES	FF	FR	BLK	TD
Curtis Samuel	6	-	-	-	-
Ben Jacobs	5	-	-	-	-
Rashaan Gaulden	4	-	-	-	-
Shaq Thompson	4	-	-	-	-
Colin Jones	3	-	1	-	1
lan Thomas	2	-	-	-	-
Alex Armah	2	-	-	-	-
Kenjon Barner	1	-	-	-	-
Damiere Byrd	1	-	-	-	-
Jermaine Carter	1	-	-	-	-
Lorenzo Doss	1	-	-	-	-
Graham Gano	1	-	-	-	-
Marquis Haynes	1	-	-	-	-
Donte Jackson	1	-	-	-	-
J.J. Jansen	1	-	-	-	-
David Mayo	1	-	-	-	-
Jared Norris	1	-	-	-	-
Eric Reid	1	-	-	-	-
Andre Smith	1	-	-	-	-



GAME-BY-GAME STATISTICS

CAROLINA PANTHERS - 2018 TEAM STATISTICS

	FI	RST	DOW	NS	TH	IIRD D	OWN	TOTAL OFFENSE									INT	BY P	ANTH	ERS	PUNTS		PUNT	RETU	JRNS		K) RET	URN	S	PEN.	FUM				SCO	RING		
	Т	R	Ра	Pe	MADE	ATT	%	YDS	PLAYS	RUSH	ATT	PASS	ATT	COM	INT	SK (YDS)	NO	YDS	LG	TD	NO-AVG.	NO	YDS	FC	LG	TD	NO	YDS	LG	TD	NO (YDS)	NO (LT)	TDS	RU	PA	RT	K-PAT	2-pt.	FG
09-09 DALLAS	20	9	9	2	4	12	33.3	293	61	147	32	146	26	17	0	3 (15)	0	0	0	0	6-47.8	4	62	2	30	0	0	0	-	0	9 (80)	2 (1)	2	2	0	0	1-1	0	1
09-16 at Atlanta	27	6	20	1	5	11	45.5	439	65	121	18	318	45	32	1	2 (17)	1	0	0	0	4-47.8	2	9	0	5	0	1	26	26	0	7 (49)	0 (0)	3	0	3	0	3-3	0	1
09-23 CINCINNATI	23	11	10	2	6	13	46.2	377	66	230	41	147	24	15	0	1 (3)	4	4	4	0	4-41.3	1	4	1	4	0	0	0	-	0	3 (17)	1 (0)	4	2	2	0	4-4	0	1
10-07 NEW YORK GIANTS	21	6	12	3	4	13	30.8	350	67	118	31	232	35	21	2	1 (5)	2	18	18	0	3-51.0	1	-3	1	-3	0	0	0	-	0	4 (22)	1 (0)	3	0	2	1	3-3	0	4
10-14 at Washington	22	7	15	0	3	9	33.3	350	59	81	18	269	40	27	1	1 (6)	0	0	0	0	3-44.3	1	0	0	0	0	2	37	20	0	8 (55)	3 (2)	2	0	2	0	0-1	1	1
10-21 at Philadelphia	19	6	13	0	5	11	45.5	371	58	121	17	250	39	25	0	2 (19)	0	0	0	0	5-41.8	2	12	0	9	0	3	69	32	0	5 (78)	0 (0)	3	1	2	0	1-2	1	0
10-28 BALTIMORE	22	7	14	1	6	12	50.0	386	63	154	33	232	30	22	0	0 (0)	2	-5	2	0	3-45.7	2	21	0	17	0	1	14	14	0	4 (30)	1 (0)	4	2	2	0	3-3	0	3
11-04 TAMPA BAY	22	8	11	3	4	10	40.0	407	59	179	32	228	25	19	0	2 (19)	2	39	39	0	4-50.0	1	12	2	12	0	0	0	-	0	9 (84)	1 (0)	6	4	2	0	6-6	0	0
11-08 at Pittsburgh	18	5	12	1	4	11	36.4	242	56	95	22	147	29	23	1	5 (46)	0	0	0	0	5-41.0	0	0	0	0	0	5	107	31	0	5 (42)	2 (1)	3	1	2	0	3-3	0	0
11-18 at Detroit	20	4	16	0	5	11	45.5	387	57	56	16	331	38	25	1	3 (26)	0	0	0	0	5-44.4	1	-1	1	0	0	2	34	22	0	2 (15)	0 (0)	3	0	3	0	1-2	0	0
11-25 SEATTLE	26	10	13	3	3	8	37.5	476	57	220	27	256	30	25	1	0 (0)	0	0	0	0	1-55.0	2	19	0	14	0	3	75	32	0	3 (30)	5 (0)	3	1	2	0	3-3	0	2
12-2 at Tampa Bay	27	8	17	2	3	8	37.5	444	65	168	19	276	42	28	4	4 (24)	0	0	0	0	2-56.5	3	6	1	6	0	2	35	27	0	7 (104)	1 (0)	2	0	2	0	2-2	0	1
12-9 at Cleveland	22	6	14	2	5	14	35.7	393	69	96	25	297	43	27	1	1 (1)	0	0	0	0	4-39.5	1	6	2	6	0	2	50	31	0	10 (68)	0 (0)	2	2	0	0	2-2	0	2
																						1														1		1	
REGULAR SEASON TOTALS	289	93	176	20	57	143	39.9	4915	802	1786	331	3129	446	306	12	25 (181)	11	56	39	0	49-45.5	21	147	10	30	0	21	447	32	0	76 (674)	17 (4)	40	15	24	1	32-34	2	16

CAROLINA PANTHERS - 2018 OPPONENT STATISTICS

	FIF	RST E	ow	٧S	TH	IRD D	OWN			TOT	AL OF	FENSE					INT BY OPPONENTS PUNTS						PUNT	RET	URNS		K	O RE	TURN	S	PEN.	FUM	1			SCOR	ING		
	Т	R	Pa	Pe	MADE	ATT	%	YDS	PLAYS	RUSH	ATT	PASS	ATT	COM	INT	SK (YDS)	NO	YDS	LG	TD	NO-AVG.	NO	YDS	FC	LG	TD	NO	YDS	LG	TD	NO(YDS)	NO(LT)	TDS	RU	PA	RT	K-PAT	2-pt.	FG
09-09 DALLAS	17	4	10	3	2	11	18.2	232	57	94	22	138	29	19	0	6 (32)	0	0	0	0	6-48.8	2	13	3	15	0	4	0	-	0	10 (85)	1 (1)	1	1	0	0	0-0	1	0
09-16 at Atlanta	23	10	12	1	6	11	54.5	442	60	170	32	272	28	23	1	0 (0)	1	28	28	0	4-44.8	1	3	2	3	0	2	50	32	0	2 (26)	3 (0)	4	2	2	0	4-4	0	1
09-23 CINCINNATI	25	6	18	1	4	10	40.0	396	61	66	13	330	46	29	4	2 (22)	0	0	0	0	3-44.0	1	9	3	9	0	6	0	-	0	4 (36)	0 (0)	3	1	2	0	3-3	0	0
10-07 NEW YORK GIANTS	18	3	15	0	0	7	0.0	432	54	50	16	382	37	23	2	1 (1)	2	41	29	0	2-49.5	3	15	0	15	0	3	103	29	0	8 (62)	2 (1)	3	0	3	0	2-2	1	3
10-14 at Washington	18	7	10	1	7	16	43.8	288	67	132	28	156	36	21	0	3 (7)	1	7	7	0	4-41.0	1	10	1	10	0	2	24	18	0	5 (43)	1 (0)	2	0	2	0	2-2	0	3
10-21 at Philadelphia	21	6	14	1	3	12	25.0	342	65	58	24	284	37	30	0	4 (26)	0	0	0	0	3-45.0	2	14	0	13	0	3	73	30	0	4 (35)	3 (1)	2	0	2	0	2-2	0	1
10-28 BALTIMORE	20	8	11	1	6	12	50.0	325	64	101	18	224	44	26	2	2 (14)	0	0	0	0	3-51.0	1	23	0	23	0	1	39	39	0	9 (68)	1 (1)	3	1	2	0	3-3	0	0
11-04 TAMPA BAY	23	3	17	3	5	12	41.7	301	65	82	21	219	41	24	2	3 (24)	0	0	0	0	5-46.2	2	15	1	8	0	1	25	25	0	8 (49)	1 (0)	4	0	4	0	4-4	0	0
11-08 at Pittsburgh	25	10	14	1	8	11	72.7	457	58	138	30	319	27	23	0	1 (6)	1	17	17	1	2-40.0	1	10	3	10	0	1	10	10	0	1 (24)	1 (0)	7	1	5	1	7-7	0	1
11-18 at Detroit	20	9	11	0	4	12	33.3	309	64	94	26	215	37	23	0	1 (5)	1	0	0	0	6-46.8	1	10	4	10	0	1	20	20	0	1 (5)	0 (0)	2	1	1	0	2-2	0	2
11-25 SEATTLE	21	7	13	1	6	14	42.9	397	61	75	28	322	31	22	0	2 (17)	1	0	0	0	3-52.7	0	0	1	0	0	0	0	0	0	4 (36)	1 (0)	3	1	2	0	3-3	0	3
12-2 at Tampa Bay	18	5	11	2	6	13	46.2	315	59	95	25	220	30	20	0	4 (29)	4	71	50	0	6-44.5	1	0	0	0	0	0	0	0	0	9 (69)	2 (1)	3	1	2	0	3-3	0	1
12-9 at Cleveland	12	6	5	1	4	9	44.4	348	45	116	21	232	23	18	0	1 (6)	1	7	7	0	3-47.7	1	19	2	19	0	1	2	2	0	7 (52)	3 (2)	3	2	1	0	2-3	0	2
																																	í						
																																	i						
													1																				i						
																																	í						
REGULAR SEASON TOTALS	261	84	161	16	61	150	40.7	4584	780	1271	304	3313	446	301	11	30 (189)	12	171	50	1	50-46.3	17	141	20	23	0	25	346	39	0	72 (590)	19 (7)	40	11	28	1	37-38	2	17

CAROLINA PANTHERS - 2018 SCORING SUMMARY

	PANTHERS							OPPONENT						
	1ST	2ND	3RD	4TH	ОТ	TOTAL	PANTHERS FIELD GOALS	1ST	2ND	3RD	4TH	ОТ	TOTAL	OPPONENT FIELD GOALS
09-09 DALLAS	0	10	0	6		16	G. Gano (27)	0	0	0	8		8	none
09-16 at Atlanta	3	7	0	14		24	G. Gano (54)	3	14	7	7		31	M. Bryant (44)
09-23 CINCINNATI	7	14	7	3		31	G. Gano (40)	7	7	7	0		21	none
10-07 NEW YORK GIANTS	7	13	0	13		33	G. Gano (47, 47, 39, 63)	3	10	3	15		31	A. Rosas (42, 53, 36)
10-14 at Washington	0	6	3	8		17	G. Gano (32)	14	3	0	6		23	D. Hopkins (49, 56, 29)
10-21 at Philadelphia	0	0	0	21		21	none	0	10	7	0		17	J. Elliott (46)
10-28 BALTIMORE	7	17	3	9		36	G. Gano (54, 44, 30)	7	0	7	7		21	none
11-04 TAMPA BAY	14	21	0	7		42	none	0	14	7	7		28	none
11-08 at Pittsburgh	7	7	0	7		21	none	21	10	14	7		52	C. Boswell (50)
11-18 at Detroit	7	0	0	12		19	none	7	3	3	7		20	M. Prater (54, 32)
11-25 SEATTLE	3	10	7	7		27	G. Gano (26, 25)	0	10	7	13		30	S. Janikowski (33, 30, 31)
12-2 at Tampa Bay	7	0	10	0		17	G. Gano (37)	10	7	7	0		24	C. Santos (35)
12-9 at Cleveland	7	10	3	0		20	C. Catanzaro (30, 34)	7	10	0	9		26	G. Joseph (49, 41)
TOTALS	69	115	33	107	0	324	16/18 FGs	79	98	69	86	0	332	17/19 FGs

CAROLINA PANTHERS - 2018 PASSING

6 HEINICKE

1 NEWTON

										SACKS	
	W/L	P/S	ATT	COMP	YDS	PCT	TD	INT	LG	(LOST)	RATING
09-09 DALLAS	W					DID N	IOT PLAY	/			-
09-16 at Atlanta	L					DID N	IOT PLAY	/			
09-23 CINCINNATI	W					DID N	IOT PLAY	/			
10-07 NEW YORK GIANTS	W			DID NOT PLAY							
10-14 at Washington	L			DID NOT PLAY							
10-21 at Philadelphia	W			DID NOT PLAY							
10-28 BALTIMORE	W	Р	1	1	13	100.0	0	0	13	0 (0)	118.8
11-04 TAMPA BAY	W					DID N	IOT PLAY	/			
11-08 at Pittsburgh	L	Р	0	0	0	-	0	0	0	0 (0)	
11-18 at Detroit	L	Р	1	0	0	0.0	0	0	0	0 (0)	39.6
11-25 SEATTLE	L					DID N	IOT PLAY	/			
12-2 at Tampa Bay	L	Р	1	0	0	0.0	0	0	0	0 (0)	39.6
12-9 at Cleveland	L	Р	1	1	33	100.0	0	0	33	0 (0)	118.8
2018 TOTALS		5/0	4	2	46	50.0	0	0	33	0 (0)	91.7
PANTHERS TOTALS		5/0	4	2	46	50.0	0	0	33	0 (0)	91.7
CAREER TOTALS		6/0	5	3	56	60.0	0	0	33	1 (16)	98.8

				I ING					_
								SACKS	
P/S	ATT	COMP	YDS	PCT	TD	INT	LG	(LOST)	RATING
S	26	17	161	65.4	0	0	19	3 (15)	82.4
S	45	32	335	71.1	3	1	51	2 (17)	105.3
S	24	15	150	62.5	2	0	27	1 (3)	108.0
S	35	21	237	60.0	2	2	27	1 (5)	75.5
S	40	27	275	67.5	2	1	23	1 (6)	93.2
S	39	25	269	64.1	2	0	35	2 (19)	101.3
S	29	21	219	72.4	2	0	33	0 (0)	116.9
S	25	19	247	76.0	2	0	32	2 (19)	133.3
S	29	23	193	79.3	2	1	25	5 (46)	103.0
S	37	25	357	67.6	3	1	82	3 (26)	114.4
S	30	25	256	83.3	2	1	38	0 (0)	110.6
S	41	28	300	68.3	2	4	33	4 (24)	66.2
S	42	26	265	61.9	0	1	40	1 (1)	70.0
13/13	442	304	3264	68.8	24	12	82	25 (181)	97.0
122/121	3862	2305	28338	59.7	182	106	91	281 (2124)	86.7
122/121	3862	2305	28338	59.7	182	106	91	281 (2124)	86.7

S = Started P = Played

CAROLINA PANTHERS - 2018 RECEIVING - PAGE 1

				20	ANDERS	ON	
	W/L	P/S	NO	YDS	AVG	LG	TD
09-09 DALLAS	W	Р	0	0	-	-	0
09-16 at Atlanta	L	S	0	0	-	-	0
09-23 CINCINNATI	W	Р	1	24	24.0	24	1
10-07 NEW YORK GIANTS	W	Р	0	0	-	-	0
10-14 at Washington	L	Р	0	0	-	-	0
10-21 at Philadelphia	W	Р	0	0	-	-	0
10-28 BALTIMORE	W	Р	0	0	-	-	0
11-04 TAMPA BAY	W	Р	0	0	-	-	0
11-08 at Pittsburgh	L	Р	0	0	-	-	0
11-18 at Detroit	L			N	ot on roste	ər	
11-25 SEATTLE	L			N	ot on roste	ər	
12-2 at Tampa Bay	L			N	ot on roste	ər	
12-9 at Cleveland	L			N	ot on roste	er	
2018 TOTALS		9/1	1	24	24.0	24	1
PANTHERS TOTALS		9/1	1	24	24.0	24	1
CAREER TOTALS		67/37	104	883	8.5	51	5

		4	40 ARMAH	ł	
P/S	NO	YDS	AVG	LG	TD
Р	0	0	-	-	0
Р	0	0	-	-	0
Р	0	0	-	-	0
S	0	0	-	-	0
Р	0	0	-	-	0
Р	0	0	-	-	0
Р	0	0	-	-	0
Р	0	0	-	-	0
Р	0	0	-	-	0
Р	0	0	-	-	0
Р	0	0	-	-	0
Р	0	0	-	-	0
Р	0	0	-	-	0
13/1	0	0	-	-	0
22/1	0	0	-	-	0
22/1	0	0	-	-	0

34 ARTIS-PAYNE													
P/S	NO	YDS	AVG	LG	TD								
			INACTIVE										
Р	0	0	-	-	0								
Р	0	0	-	-	0								
			INACTIVE										
		INACTIVE											
		INACTIVE											
			INACTIVE										
		INACTIVE											
	INACTIVE												
Р	0	0	-	-	0								
Р	0	0	-	-	0								
Р	0	0	-	-	0								
Р	0	0	-	-	0								
6/0	0	0	-	0	0								
29/3	7	71	10.1	20	0								
29/3	7	71	10.1	20	0								

	18 BYRD											
P/S	NO	YDS	AVG	LG	TD							
Р	0	0	-	-	0							
		I	NACTIVE									
		I	NACTIVE									
Р	0	0	-	-	0							
		I	NACTIVE									
Р	1	8	8	8	0							
Р	0	0	-	-	0							
Р	0	0	-	-	0							
Р	0	0	-	-	0							
Р	0	0	-	-	0							
Р	0	0	-	-	0							
		INJUF	RED RESE	RVE								
		INJUF	RED RESE	RVE								
8/0	1	8	8.0	8	0							
17/3	12	129	10.8	31	2							
17/3	12	129	10.8	31	2							

82 MANHERTZ

	111011011200						
	W/L	P/S	NO	YDS	AVG	LG	TD
09-09 DALLAS	W	s	3	41	13.7	15	0
09-16 at Atlanta	L	s	7	77	11.0	27	0
09-23 CINCINNATI	W	s	4	67	16.8	27	1
10-07 NEW YORK GIANTS	w	s	4	53	13.3	21	0
10-14 at Washington	L	s	5	74	14.8	23	1
10-21 at Philadelphia	W	s	6	62	10.3	18	1
10-28 BALTIMORE	W	s	3	27	9.0	18	0
11-04 TAMPA BAY	W	s	4	44	11.0	23	0
11-08 at Pittsburgh	L	s	3	32	10.7	15	0
11-18 at Detroit	L	S	2	39	19.5	23	0
11-25 SEATTLE	L				INACTIVE		
12-2 at Tampa Bay	L	s	1	10	10.0	10	1
12-9 at Cleveland	L	S	0	0	0.0	0	0
2018 TOTALS		12/12	42	526	12.5	27	4
PANTHERS TOTALS		59/40	159	2210	13.9	52	21
CAREER TOTALS		59/40	159	2210	13.9	52	21

17 FUNCHESS

P/S	NO	YDS	AVG	LG	TD						
Р	0	0	-	-	0						
Р	0	0	-	-	0						
Р	0	0	-	-	0						
S	0	0	-	-	0						
Р	1	2	2.0	2	0						
Р	0	0	-	-	0						
Р	0	0	-	-	0						
Р	0	0	-	-	0						
S	0	0	-	-	0						
Р	0	0	-	-	0						
Р	0	0	-	-	0						
Р	0	0	-	-	0						
Р	0	0	-	-	0						
13/2	1	2	2.0	2	0						
32/6	4	29	7.3	11	0						
36/8	4	29	7.3	11	0						

	22 MCCAFFREY											
P/S	NO	YDS	AVG	LG	TD							
s	6	45	7.5	14	0							
S	14	102	7.3	28	0							
S	2	10	5.0	11	0							
s	5	35	7.0	18	1							
S	7	46	6.6	15	0							
S	6	51	8.5	22	0							
S	4	11	2.8	8	1							
S	5	78	15.6	23	0							
S	5	61	12.2	25	2							
S	6	57	9.5	34	0							
S	11	112	10.2	38	1							
S	9	55	6.1	15	1							
s	6	38	6.3	20	0							
13/13	86	701	8.2	38	6							
29/23	166	1352	8.1	37	11							
29/23	166	1352	8.1	37	11							

		1	2 MOORE		
P/S	NO	YDS	AVG	LG	TD
Р	0	0	-	-	0
Р	1	51	51.0	51	1
Р	1	3	3.0	3	0
Р	4	49	12.3	20	0
Р	4	59	14.8	18	0
Р	3	29	9.7	16	0
s	5	90	18.0	33	0
s	1	16	16.0	16	0
S	4	20	5.0	11	0
s	7	157	22.4	82	1
s	8	91	11.4	28	0
S	4	44	11.0	16	0
s	5	67	13.4	40	0
13/7	47	676	14.4	82	2
13/7	47	676	14.4	82	2
13/7	47	676	14.4	82	2

S = Started

P = Played

CAROLINA PANTHERS - 2018 RECEIVING - PAGE 2

10 SAMUEL

88 OLSEN W/L P/S AVG LG TD NO YDS W 09-09 DALLAS s 2 33 16.5 19 0 L 09-16 at Atlanta INACTIVE A 09-23 CINCINNATI INACTIVE 10-07 NEW YORK GIANTS M INACTIVE L 4 48 12.0 18 0 10-14 at Washington s 10-21 at Philadelphia W s 2.5 4 1 2 5 W S 14.0 17 1 10-28 BALTIMORE 4 56 11-04 TAMPA BAY w s 6 76 12.7 23 1 S 11-08 at Pittsburgh L 4 40 10.0 14 0 Г s 11-18 at Detroit 2 9 4.5 8 1 Г 11-25 SEATTLE s 2 11 5.5 6 0 12-2 at Tampa Bay L s 1 13 13.0 13 0 L INJURED RESERVE 12-9 at Cleveland 2018 TOTALS 9/9 27 291 10.8 23 4 PANTHERS TOTALS 112/109 472 5866 12.4 78 37 CAREER TOTALS 174/148 666 78 57 7847 11.8

P/S	NO	YDS	AVG	LG	TD								
			INACTIVE										
		INACTIVE											
		INACTIVE											
Р	2	37	18.5	25	1								
Р	0	0	-	-	0								
Р	1	16	16.0	16	0								
S	3	28	9.3	11	0								
S	2	25	12.5	19	1								
Р	4	18	4.5	11	0								
Р	5	55	11.0	17	1								
S	2	17	8.5	10	1								
S	6	88	14.7	31	0								
S	4	80	20.0	33	0								
11/5	29	364	12.6	33	4								
19/9	44	479	10.9	25	4								
19/9	44	479	10.9	25	4								

			11 SMITH					
P/S	NO	YDS	AVG	LG	TD			
S	1	15	15.0	15	0			
s	3	33	11.0	26	1			
S	3	19	6.3	8	0			
Р	0	0	-	-	0			
s	5	43	8.6	18	1			
S	4	61	15.3	35	0			
	INACTIVE							
	INACTIVE							
	INACTIVE							
	INACTIVE							
S	0	0	-	-	0			
Р	0	0	-		0			
Р	0	0	-	-	0			
9/6	16	171	10.7	35	2			
9/6	16	171	10.7	35	2			
117/106	318	5122	16.1	76	41			

11 SMITH

	80 THOMAS							
P/S	NO	YDS	AVG	LG	TD			
Р	2	4	2.0	7	0			
S	2	10	5.0	8	0			
S	3	20	6.7	18	0			
S	3	38	12.7	27	0			
Р	0	0	-	-	0			
Р	0	0	-	-	0			
Р	1	15	15	15	0			
Р	0	0	-	-	0			
Р	0	0	-	-	0			
Р	0	0	-	-	0			
Р	0	0	-	-	0			
Р	5	46	9.2	20	0			
S	9	77	8.6	16	0			
13/4	25	210	8.4	27	0			
13/4	25	210	8.4	27	0			
13/4	25	210	8.4	27	0			

	13 WRIGHT						
	W/L	P/S	NO	YDS	AVG	LG	TD
09-09 DALLAS	W	S	3	23	7.7	10	0
09-16 at Atlanta	L	Р	5	62	12.4	22	1
09-23 CINCINNATI	W	s	1	7	7.0	7	0
10-07 NEW YORK GIANTS	W	Р	3	25	8.3	27	0
10-14 at Washington	L	S	1	3	3.0	3	0
10-21 at Philadelphia	w	S	2	37	18.5	28	0
10-28 BALTIMORE	W	Р	2	5	2.5	7	0
11-04 TAMPA BAY	W	Р	1	8	8.0	8	0
11-08 at Pittsburgh	L	Р	3	22	7.3	9	0
11-18 at Detroit	L	S	3	40	13.3	21	0
11-25 SEATTLE	L	Р	2	25	12.5	25	0
12-2 at Tampa Bay	L	Р	2	44	22.0	33	0
12-9 at Cleveland	L	Р	3	36	12.0	24	0
2018 TOTALS		13/5	31	337	10.9	33	1
PANTHERS TOTALS		13/5	31	337	10.9	33	1
CAREER TOTALS		92/20	184	2376	12.9	87	11

S = Started

P = Played

CAROLINA PANTHERS - 2018 RUSHING - PAGE 1

		20 ANDERSON					
	W/L	P/S	NO	YDS	AVG	LG	TD
09-09 DALLAS	W	Р	7	35	5.0	9	0
09-16 at Atlanta	L	S	3	31	10.3	22	0
09-23 CINCINNATI	W	Р	2	9	4.5	6	0
10-07 NEW YORK GIANTS	W	Р	4	9	2.3	5	0
10-14 at Washington	L	Р	0	0	-	-	0
10-21 at Philadelphia	W	Р	0	0	-	-	0
10-28 BALTIMORE	W	Р	5	20	4.0	7	0
11-04 TAMPA BAY	W	Р	1	1	1.0	1	0
11-08 at Pittsburgh	L	Р	2	-1	-0.5	3	0
11-18 at Detroit	L			N	ot on roste	ər	
11-25 SEATTLE	L			Ν	ot on roste	ər	
12-2 at Tampa Bay	L			N	ot on roste	ər	
12-9 at Cleveland	L			N	ot on roste	ər	
2018 TOTALS		9/1	24	104	4.3	22	0
PANTHERS TOTALS		9/1	24	104	4.3	22	0
CAREER TOTALS		67/37	717	3155	4.4	48	20

L S

L

L

s

S

13/7

13/7

13/7

	40 ARMAH						
P/S	NO	YDS	AVG	LG	TD		
Р	1	1	1.0	1	1		
Р	1	4	4.0	4	0		
Р	1	1	1.0	1	0		
S	1	4	4.0	4	0		
Р	0	0	-	-	0		
Р	0	0	-	-	0		
Р	0	0	-	-	0		
Р	1	1	1.0	1	1		
Р	2	3	1.5	3	0		
Р	0	0	-	-	0		
Р	0	0	-	-	0		
Р	0	0	-	-	0		
Р	1	0	0.0	0	0		
13/1	8	14	1.8	4	2		
22/1	8	14	1.8	4	2		
22/1	8	14	1.8	4	2		

	34 ARTIS-PAYNE								
P/S	NO	YDS	AVG	LG	TD				
			INACTIVE						
Р	0	0	-	-	0				
Р	0	0	-	-	0				
			INACTIVE						
			INACTIVE						
		INACTIVE							
		INACTIVE							
	INACTIVE								
	INACTIVE								
Р	1	1	1.0	1	0				
Р	0	0	-	-	0				
Р	0	0	-	-	0				
Р	1	5	5.0	5	0				
6/0	2	6	3.0	5	0				
29/3	101	428	4.2	43	4				
29/3	101	428	4.2	43	4				

		22 M	ICCAFFR	EY	
P/S	NO	YDS	AVG	LG	TD
S	10	50	5.0	15	0
S	8	37	4.6	11	0
S	28	184	6.6	45	0
S	17	58	3.4	14	0
S	8	20	2.5	9	0
S	7	29	4.1	15	0
S	14	45	3.2	12	1
S	17	79	4.6	35	2
S	14	77	5.5	21	1
S	13	53	4.1	10	0
S	17	125	7.4	59	1
S	10	106	10.6	53	0
S	16	63	3.9	25	2
13/13	179	926	5.2	59	7
29/23	296	1361	4.6	45	9
29/23	296	1361	4.6	45	9

12 1100112							
	W/L	P/S	NO	YDS	AVG	LG	TD
	W	Р	1	3	3.0	3	0
	L	Р	1	7	7.0	7	0
	W	Р	0	0	0.0	0	0
	W	Р	1	18	18.0	18	0
	L	Р	1	18	18.0	18	0
	W	Р	0	0	0.0	0	0
	W	s	2	39	19.5	28	0
	W	S	1	32	32.0	32	0
	L	s	1	5	5.0	5	0
	L	S	0	0	-	0	0

7

21

0

150

150

150

1

2

1

12

12

12

12 MOORE

7.0

10.5

0.0

12.5

12.5

12.5

7

13

0

32

32

32

0

0

0

0

0

0

	1 NEWTON						
P/S	NO	YDS	AVG	LG	TD		
S	13	58	4.5	29	1		
S	5	42	8.4	16	0		
S	10	36	3.6	12	2		
S	8	29	3.6	9	0		
S	9	43	4.8	15	0		
S	7	49	7.0	14	0		
S	10	52	5.2	12	1		
S	11	33	3.0	12	0		
S	2	10	5.0	8	0		
S	2	2	1	2	0		
S	8	63	7.9	26	0		
S	6	33	5.5	15	0		
S	5	23	4.6	11	0		
13/13	96	473	4.9	29	4		
122/121	924	4793	5.2	72	58		
122/121	924	4793	5.2	72	58		

	10 SAMUEL								
P/S	NO	YDS	AVG	LG	TD				
		INACTIVE							
			INACTIVE						
			INACTIVE						
Р	0	0	-	-	0				
Р	0	0	-	-	0				
Р	2	9	4.5	14	1				
S	0	0	-	-	0				
S	1	33	33.0	33	1				
Р	1	1	1.0	1	0				
Р	0	0	-	-	0				
S	1	25	25.0	25	0				
S	1	8	8.0	8	0				
S	0	0	0.0	0	0				
10/5	6	76	12.7	33	2				
19/9	10	140	14.0	33	2				
19/9	10	140	14.0	33	2				

	13 WRIGHT								
P/S	NO	YDS	AVG	LG	TD				
S	0	0	-	-	0				
Р	0	0	-	-	0				
s	0	0	-	-	0				
Р	0	0	-	-	0				
s	0	0	-	-	0				
s	1	34	34.0	34	0				
Р	0	0	-	-	0				
Ρ	0	0	-	-	0				
Р	0	0	-	-	0				
s	0	0	-	-	0				
Ρ	0	0	-	-	0				
Ρ	0	0	-	-	0				
Р	1	5	5.0	5	0				
13/5	2	39	19.5	34	0				
13/5	2	39	19.5	34	0				
92/20	10	150	15.0	34	0				

S = Started

2018 TOTALS

PANTHERS TOTALS

CAREER TOTALS

09-09 DALLAS 09-16 at Atlanta 09-23 CINCINNATI 10-07 NEW YORK GIANTS 10-14 at Washington 10-21 at Philadelphia 10-28 BALTIMORE 11-04 TAMPA BAY 11-08 at Pittsburgh 11-18 at Detroit

11-25 SEATTLE

12-2 at Tampa Bay

12-9 at Cleveland

P = Played

CAROLINA PANTHERS - 2018 PUNTING

	5 PALARDY								
	P/S	NO	YDS	AVG	ΤB	IN20	LG	BLK	NET
09-09 DALLAS	1/0	6	287	47.8	1	3	52	0	42.3
09-16 at Atlanta	1/0	4	191	47.8	0	2	53	0	47.0
09-23 CINCINNATI	1/0	4	165	41.3	0	3	59	0	39.0
10-07 NEW YORK GIANTS	1/0	3	153	51.0	0	2	55	0	46.0
10-14 at Washington	1/0	3	133	44.3	1	0	53	0	34.3
10-21 at Philadelphia	1/0	5	209	41.8	1	3	54	0	35.0
10-28 BALTIMORE	1/0	3	137	45.7	0	2	51	0	38.0
11-04 TAMPA BAY	1/0	4	200	50.0	0	1	59	0	46.3
11-08 at Pittsburgh	1/0	5	205	41.0	0	2	46	0	39.0
11-18 at Detroit	1/0	5	222	44.4	0	1	52	0	42.4
11-25 SEATTLE	1/0	1	55	55.0	0	1	55	0	55.0
12-2 at Tampa Bay	1/0	2	113	56.5	1	0	59	0	46.5
12-9 at Cleveland	1/0	4	158	39.5	0	2	54	0	34.8
2018 TOTALS	13/0	49	2228	45.5	4	22	59	0	41.0
PANTHERS TOTALS	36/0	156	7028	45.1	10	60	63	0	40.9
CAREER TOTALS	36/0	156	7028	45.1	10	60	63	0	40.9

5 PALARDY

CAROLINA PANTHERS - 2018 PUNT RETURNS

			23 BAF	RNER		
	NO	YDS	AVG	FC	LG	TD
09-09 DALLAS						
09-16 at Atlanta						
09-23 CINCINNATI						
10-07 NEW YORK GIANTS						
10-14 at Washington						
10-21 at Philadelphia						
10-28 BALTIMORE						
11-04 TAMPA BAY						
11-08 at Pittsburgh						
11-18 at Detroit			IN	ACTIVE		
11-25 SEATTLE			IN	ACTIVE		
12-2 at Tampa Bay	3	6	2.0	1	6	0
12-9 at Cleveland	1	6	6.0	2	6	0
2018 TOTALS	4	12	3.0	3	6	0
PANTHERS TOTALS	4	12	3.0	3	6	0
CAREER TOTALS	34	271	8.0	18	76	0

18 BYRD									
NO	YDS	AVG	FC	LG	TD				
3	47	15.7	1	30	0				
		IN	IACTIVE						
		IN	IACTIVE						
1	-3	-3.0	1	-3	0				
		IN	IACTIVE						
1	9	9.0	0	9	0				
2	21	10.5	0	17	0				
1	12	12.0	2	12	0				
0	0	-	0	0	0				
1	-1	-1	1	-1	0				
2	19	9.5	0	14	0				
	IN	JURED I	RESER	/E					
	IN	JURED I	RESER	/E					
11	104	9.5	5	30	0				
12	113	9.4	5	30	0				
12	113	9.4	5	30	0				

22 MCCAFFREY									
NO	YDS	AVG	FC	LG	TD				
0	0	-	0	0	0				
0	0	-	0	0	0				
0	0	-	0	0	0				
0	0	-	0	0	0				
0	0	-	0	0	0				
0	0	-	0	0	0				
0	0	-	0	0	0				
0	0	-	0	0	0				
0	0	-	0	0	0				
0	0	-	0	0	0				
0	0	-	0	0	0				
0	0	-	0	0	0				
0	0	-	0	0	0				
0	0	0.0	0	0	0				
22	162	7.4	9	21	0				
22	162	7.4	9	21	0				

			12 MO	ORE		
	NO	YDS	AVG	FC	LG	TD
09-09 DALLAS	1	15	15.0	1	15	0
09-16 at Atlanta	2	9	4.5	0	5	0
09-23 CINCINNATI	1	4	4.0	1	4	0
10-07 NEW YORK GIANTS	0	0	0.0	0	0	0
10-14 at Washington	1	0	0.0	1	0	0
10-21 at Philadelphia	1	3	3.0	0	3	0
10-28 BALTIMORE	0	0	-	0	0	0
11-04 TAMPA BAY	0	0	-	0	0	0
11-08 at Pittsburgh	0	0	-	0	0	0
11-18 at Detroit	0	0	-	0	0	0
11-25 SEATTLE	0	0	-	0	0	0
12-2 at Tampa Bay	0	0	-	0	0	0
12-9 at Cleveland	0	0	-	0	0	0
2018 TOTALS	6	31	5.2	3	15	0
PANTHERS TOTALS	6	31	5.2	3	15	0
CAREER TOTALS	6	31	5.2	3	15	0

CAROLINA PANTHERS - 2018 KICKOFF RETURNS

			23 BAR	NER		
	NO	YDS	AVG	FC	LG	TD
09-09 DALLAS						
09-16 at Atlanta						
09-23 CINCINNATI						
10-07 NEW YORK GIANTS						
10-14 at Washington						
10-21 at Philadelphia						
10-28 BALTIMORE						
11-04 TAMPA BAY						
11-08 at Pittsburgh						
11-18 at Detroit			IN	ACTIVE		
11-25 SEATTLE			IN	ACTIVE		
12-2 at Tampa Bay	2	35	17.5	0	27	0
12-9 at Cleveland	2	50	25.0	0	31	0
2018 TOTALS	4	85	21.3	0	31	0
PANTHERS TOTALS	6	102	17.0	0	31	0
CAREER TOTALS	26	583	22.4	0	61	0

	18 BYRD										
NO	YDS	AVG	FC	LG	TD						
0	0	-	0	0	0						
		INA	CTIVE								
		INA	CTIVE								
0	0	-	0	0	0						
		INA	CTIVE								
0	0	-	0	0	0						
0	0	-	0	0	0						
0	0	-	0	0	0						
0	0	-	0	0	0						
2	34	17.0	0	22	0						
0	0	-	0	0	0						
	INJ	URED RE	SERVE								
	INJ	URED RE	SERVE								
2	34	17.0	0	22	0						
10	294	29.4	0	103	1						
10	294	29.4	0	103	1						

	22 MCCAFFREY										
NO	YDS	AVG	FC	LG	TD						
0	0	-	0	0	0						
0	0	-	0	0	0						
0	0	-	0	0	0						
0	0	-	0	0	0						
0	0	-	0	0	0						
0	0	-	0	0	0						
0	0	-	0	0	0						
0	0	-	0	0	0						
0	0	-	0	0	0						
0	0	-	0	0	0						
0	0	-	0	0	0						
0	0	-	0	0	0						
0	0	-	0	0	0						
0	0	0.0	0	0	0						
3	58	19.3	0	21	0						
3	58	19.3	0	21	0						

		12 MOORE							
	NO	YDS	AVG	FC	LG	TD			
09-09 DALLAS	0	0	-	0	0	0			
09-16 at Atlanta	1	26	26.0	0	26	0			
09-23 CINCINNATI	0	0	-	0	0	0			
10-07 NEW YORK GIANTS	0	0	-	0	0	0			
10-14 at Washington	0	0	-	0	0	0			
10-21 at Philadelphia	1	18	18.0	0	18	0			
10-28 BALTIMORE	0	0	-	0	0	0			
11-04 TAMPA BAY	0	0	-	0	0	0			
11-08 at Pittsburgh	0	0	-	0	0	0			
11-18 at Detroit	0	0	-	0	0	0			
11-25 SEATTLE	3	75	25.0	0	32	0			
12-2 at Tampa Bay	0	0	-	0	0	0			
12-9 at Cleveland	0	0	-	0	0	0			
2018 TOTALS	5	119	23.8	0	32	0			
PANTHERS TOTALS	5	119	23.8	0	32	0			
CAREER TOTALS	5	119	23.8	0	32	0			

	10 SAMUEL									
NO	YDS	AVG	FC	LG	TD					
	INACTIVE									
		INACTI	VE							
		INACTI	VE							
0	0	-	0	0	0					
2	37	18.5	0	20	0					
2	51	25.5	0	32	0					
1	14	14.0	0	14	0					
0	0	-	0	0	0					
5	107	21.4	0	31	0					
0	0	-	0	0	0					
0	0	-	0	0	0					
0	0	-	0	0	0					
0	0	-	0	0	0					
10	209	20.9	0	32	0					
20	430	21.5	0	33	0					
20	430	21.5	0	33	0					

CAROLINA PANTHERS - 2018 INTERCEPTIONS - PAGE 1

			29 ADAMS	S			24	BRADBEF	RRY		_			58 DAVIS				2	5 JACKSOI	N	
	NO	YDS	AVG	LG	TD	NO	YDS	AVG	LG	TD		NO	YDS	AVG	LG	TD	NO	YDS	AVG	LG	TD
09-09 DALLAS	0	0	0.0	0	0	0	0	0.0	0	0			RESER	VE/SUSPE	ENDED		0	0	0.0	0	0
09-16 at Atlanta	0	0	0.0	0	0	0	0	0.0	0	0			RESER	VE/SUSPE	ENDED		1	0	0.0	0	0
09-23 CINCINNATI	0	0	0.0	0	0	0	0	0.0	0	0			RESER	VE/SUSPE	ENDED		2	0	0.0	0	0
10-07 NEW YORK GIANTS	2	18	9.0	18	0	0	0	0.0	0	0			RESER	VE/SUSPE	ENDED		0	0	0.0	0	0
10-14 at Washington	0	0	0.0	0	0	0	0	0.0	0	0		0	0	0.0	0	0	0	0	0.0	0	0
10-21 at Philadelphia	0	0	0.0	0	0	0	0	0.0	0	0		0	0	0.0	0	0	0	0	0.0	0	0
10-28 BALTIMORE	1	-7	-7.0	-7	0	0	0	0.0	0	0		0	0	0.0	0	0	0	0	0.0	0	0
11-04 TAMPA BAY	0	0	0.0	0	0	0	0	0.0	0	0		0	0	0.0	0	0	1	0	0.0	0	0
11-08 at Pittsburgh	0	0	0.0	0	0	0	0	0.0	0	0		0	0	0.0	0	0	0	0	0.0	0	0
11-18 at Detroit	0	0	0.0	0	0	0	0	0.0	0	0		0	0	0.0	0	0	0	0	0.0	0	0
11-25 SEATTLE	0	0	0.0	0	0	0	0	0.0	0	0		0	0	0.0	0	0	0	0	0.0	0	0
12-2 at Tampa Bay	0	0	0.0	0	0	0	0	0.0	0	0		0	0	0.0	0	0	0	0	0.0	0	0
12-9 at Cleveland	0	0	0.0	0	0	0	0	0.0	0	0		0	0	0.0	0	0	0	0	0.0	0	0
2018 TOTALS	3	11	3.7	18	0	0	0		0	0		0	0		0	0	4	0	0.0	0	0
PANTHERS TOTALS	5	53	10.6	40	0	4	24	- 6.0	16	0		13	79	- 6.1	31	0	4	0	0.0	0	0
CAREER TOTALS	30	337	11.2	40 56	2	4	24	6.0	16	0		13	79	6.1	31	0	4	0	0.0	0	0
			42 JONES	6			59	9 KUECHI	LY				41 1	MUNNERL	YN			,	94 OBADA		

		12 001120					
	NO	YDS	AVG	LG	TD		
09-09 DALLAS	0	0	0.0	0	0		
09-16 at Atlanta	0	0	0.0	0	0		
09-23 CINCINNATI	0	0	0.0	0	0		
10-07 NEW YORK GIANTS	0	0	0.0	0	0		
10-14 at Washington	0	0	0.0	0	0		
10-21 at Philadelphia	0	0	0.0	0	0		
10-28 BALTIMORE	0	0	0.0	0	0		
11-04 TAMPA BAY	0	0	0.0	0	0		
11-08 at Pittsburgh	0	0	0.0	0	0		
11-18 at Detroit	0	0	0.0	0	0		
11-25 SEATTLE	0	0	0.0	0	0		
12-2 at Tampa Bay	0	0	0.0	0	0		
12-9 at Cleveland	0	0	0.0	0	0		
2018 TOTALS	0	0	-	0	0		
PANTHERS TOTALS	2	10	5.0	10	0		
CAREER TOTALS	2	10	5.0	10	0		

	59 KUECHLY										
NO	YDS	AVG	LG	TD							
0	0	0.0	0	0							
0	0	0.0	0	0							
1	0	0.0	0	0							
0	0	0.0	0	0							
0	0	0.0	0	0							
0	0	0.0	0	0							
0	0	0.0	0	0							
0	0	0.0	0	0							
0	0	0.0	0	0							
0	0	0.0	0	0							
0	0	0.0	0	0							
0	0	0.0	0	0							
0	0	0.0	0	0							
1	0	0.0	0	0							
16	127	7.9	32	1							
16	127	7.9	32	1							

	41 M	MUNNERL	HUNNERLYN NO YDS AVG LG TD 0 0 0.0 0 0 0 0 0.0 0 0 0 0 0.0 0 0 0 0 0.0 0 0 0 0 0.0 0 0 0 0 0.0 0 0 0 0 0.0 0 0 0 0 0.0 0 0 0 0 0.0 0 0 0 0 0.0 0 0 0 0 0.0 0 0 0 0 0.0 0 0 0 0 0.0 0 0									
NO	YDS	AVG	LG	TD								
0	0	0.0	0	0								
0	0	0.0	0	0								
0	0	0.0	0	0								
0	0	0.0	0	0								
0	0	0.0	0	0								
0	0	0.0	0	0								
1	2	2.0	2	0								
0	0	0.0	0	0								
0	0	0.0	0	0								
0	0	0.0	0	0								
0	0	0.0	0	0								
0	0	0.0	0	0								
0	0	0.0	0	0								
1	2	2.0	2	0								
8	232	29.0	74	5								
12	263	21.9	74	5								

	ç	4 OBADA		
NO	YDS	AVG	LG	TD
	I	NACTIVE		
	I	NACTIVE		
1	0	0.0	0	0
0	0	0.0	0	0
0	0	0.0	0	0
0	0	0.0	0	0
0	0	0.0	0	0
0	0	0.0	0	0
0	0	0.0	0	0
0	0	0.0	0	0
0	0	0.0	0	0
0	0	0.0	0	0
0	0	0.0	0	0
1	0	0.0	0	0
1	0	0.0	0	0
1	0	0.0	0	0

CAROLINA PANTHERS - 2018 INTERCEPTIONS - PAGE 2

		9	0 PEPPEF	RS			25 REID					
	NO	YDS	AVG	LG	TD	Ī	NO	YDS	AVG	LG	TD	
09-09 DALLAS	0	0	0.0	0	0							
09-16 at Atlanta	0	0	0.0	0	0							
09-23 CINCINNATI	0	0	0.0	0	0							
10-07 NEW YORK GIANTS	0	0	0.0	0	0		0	0	0.0	0	0	
10-14 at Washington	0	0	0.0	0	0		0	0	0.0	0	0	
10-21 at Philadelphia	0	0	0.0	0	0		0	0	0.0	0	0	
10-28 BALTIMORE	0	0	0.0	0	0		0	0	0.0	0	0	
11-04 TAMPA BAY	0	0	0.0	0	0		1	39	39.0	0	0	
11-08 at Pittsburgh	0	0	0.0	0	0		0	0	0.0	0	0	
11-18 at Detroit	0	0	0.0	0	0		0	0	0.0	0	0	
11-25 SEATTLE	0	0	0.0	0	0		0	0	0.0	0	0	
12-2 at Tampa Bay	0	0	0.0	0	0		0	0	0.0	0	0	
12-9 at Cleveland	0	0	0.0	0	0		0	0	0.0	0	0	
2018 TOTALS	0	0	-	0	0		1	39	39.0	0	0	_
PANTHERS TOTALS	6	177	29.5	97	2		1	39	39	0	0	_
CAREER TOTALS	11	293	26.6	97	3		11	244	22.2	73	0	

	2	1 SEARCY	(
NO	YDS	AVG	LG	TD							
0	0	0.0	0	0							
0	0	0.0 0									
	INJU	RED RESE	RVE								
	INJU	RED RESE	RVE								
	INJU	RED RESE	RVE								
	INJU	RED RESE	RVE								
	INJU	RED RESE	RVE								
	INJU	RED RESE	RVE								
	INJU	RED RESE	RVE								
	INJU	RED RESE	RVE								
	INJU	RED RESE	RVE								
	INJU	RED RESE	RVE								
	INJU	RED RESE	RVE								
0	0	-	0	0							
0	0	-	0	0							
8	8 115 14.4 70 1										

	54	THOMPSC	DN	
NO	YDS	AVG	LG	TD
0	0	0.0	0	0
0	0	0.0	0	0
0	0	0.0	0	0
0	0	0.0	0	0
0	0	0.0	0	0
0	0	0.0	0	0
0	0	0.0	0	0
0	0	0.0	0	0
0	0	0.0	0	0
0	0	0.0	0	0
0	0	0.0	0	0
0	0	0.0	0	0
0	0	0.0	0	0
0	0	-	0	0
1	12	12.0	12	0
1	12	12.0	12	0

CAROLINA PANTHERS - 2018 DEFENSE - PAGE 1

97 ADDISON

24 BRADBERRY

										DAMS			
	W/L	P/S	TOTAL	SOLO	S ASST	SCKS	QBP	FR	FF	PD	TD		
09-09 DALLAS	W	s	5	4	1	0.0	0	0	0	0	0		
09-16 at Atlanta	L	S	5	5	0	0.0	0	0	0	0	0		
09-23 CINCINNATI	W	S	7	7	0	0.0	0	0	0	0	0		
10-07 NEW YORK GIANTS	W	S	7	7	0	0.0	0	0	0	0	0		
10-14 at Washington	L	S	7	6	1	0.0	1	0	0	1	0		
10-21 at Philadelphia	W	S	5	2	3	0.0	1	0	0	2	0		
10-28 BALTIMORE	W	S	3	3	0	0.0	0	0	0	0	0		
11-04 TAMPA BAY	W	S	6	5	1	0.0	1	0	0	1	0		
11-08 at Pittsburgh	L	S	5	4	1	0.0	0	0	0	0	0		
11-18 at Detroit	L	S	8	8	0	0.0	0	0	0	0	0		
11-25 SEATTLE	L	S	4	4	0	0.0	0	0	0	0	0		
12-2 at Tampa Bay	L	S	5	2	3	0.0	0	0	0	0	0		
12-9 at Cleveland	L	S	1	1	0	0.0	0	0	0	0	0		
2018 TOTALS		13/13	68	58	10	0.0	3	0	0	4	0		
PANTHERS TOTALS		29/29	143	126	17	0.0	3	2	1	14	0		
CAREER TOTALS		219/146	880	684	196	6.0	-	16	12	88	2		

				01 1100	10014				
	Т	ACKLE	S						
P/S	TOTAL	SOLO	ASST	SCKS	QBP	FR	FF	PD	TD
S	4	2	2	1.5	0	0	1	0	0
S	5	4	1	0.0	0	0	0	0	0
S	3	2	1	1.0	1	0	0	0	0
S	1	1	0	0.0	0	0	0	0	0
S	4	4	0	1.0	3	0	0	0	0
S	2	2	0	1.0	0	0	0	0	0
S	0	0	0	0.0	0	0	0	0	0
S	4	4	0	3.0	1	0	1	0	0
S	0	0	0	0.0	0	0	0	0	0
S	5	4	1	0.0	1	0	0	0	0
S	4	1	3	0.0	1	0	0	0	0
S	1	0	1	0.5	0	0	0	0	0
S	0	0	0	0.0	2	0	0	0	0
13/13	33	24	9	8.0	9	0	2	0	0
93/33	163	112	51	44.5	136	5	8	2	0
108/33	172	119	55	44.5	138	5	9	2	0

	T					N			
		ACKLES							
P/S	TOTAL	SOLO	ASST	SCKS	QBP	FR	FF	PD	TD
S	1	1	0	0.0	1	0	0	1	0
S	7	5	2	0.0	0	0	0	1	0
S	4	4	0	0.0	0	0	0	4	0
S	7	6	1	0.0	0	0	0	2	0
S	5	4	1	0.0	0	0	0	1	0
s	4	4	0	0.0	0	0	0	1	0
s	6	5	1	0.0	0	0	0	0	0
s	4	2	2	0.0	0	0	0	4	0
S	4	3	1	0.0	0	0	0	0	0
S	3	3	0	0.0	0	0	0	0	0
S	7	5	2	1.0	0	0	0	1	0
S	3	1	2	0.0	0	0	0	0	0
S	3	3	0	0.0	0	0	0	0	0
13/13	58	46	12	1.0	1	0	0	15	0
42/42	192	167	25	2.0	1	0	2	38	0
42/42	192	167	25	2.0	1	0	2	38	0

						92 BU	TLER	92 BUTLER				
			Т	ACKLES	S							
	W/L	P/S	TOTAL	SOLO	ASST	SCKS	QBP	FR	FF	PD	TD	
09-09 DALLAS	W	Р	2	1	1	0.0	0	0	0	0	0	
09-16 at Atlanta	L	Р	1	1	0	0.0	0	0	0	0	0	
09-23 CINCINNATI	W	Р	1	0	1	0.0	1	0	0	0	0	
10-07 NEW YORK GIANTS	W	Р	2	1	1	0.0	0	0	0	0	0	
10-14 at Washington	L	Р	0	0	0	0.0	4	0	0	0	0	
10-21 at Philadelphia	W	Р	3	0	3	0.0	0	0	0	0	0	
10-28 BALTIMORE	W	Р	2	2	0	0.0	0	1	0	0	0	
11-04 TAMPA BAY	W	Р	1	1	0	0.0	4	0	0	0	0	
11-08 at Pittsburgh	L	Р	3	2	1	0.0	0	0	0	0	0	
11-18 at Detroit	L	Р	1	0	1	0.0	0	0	0	0	0	
11-25 SEATTLE	L	Р	2	1	1	0.0	0	0	0	0	0	
12-2 at Tampa Bay	L					INAC	TIVE					
12-9 at Cleveland	L					INAC	TIVE				-	
								-				
2018 TOTALS		11/0	18	9	9	0.0	9	1	0	0	0	
PANTHERS TOTALS		35/0	43	27	16	1.5	24	2	0	3	0	
CAREER TOTALS		35/0	43	27	16	1.5	24	2	0	3	0	

				56 CAI	RTER				
	Т	ACKLES	6						
P/S	TOTAL	SOLO	ASST	SCKS	QBP	FR	FF	PD	TD
Р	0	0	0	0.0	0	0	0	0	0
Р	0	0	0	0.0	0	0	0	0	0
Р	0	0	0	0.0	0	0	0	0	0
Р	1	1	0	0.0	1	0	0	0	0
Р	0	0	0	0.0	0	0	0	0	0
Р	0	0	0	0.0	0	0	0	0	0
Р	1	1	0	0.0	0	0	0	0	0
Р	0	0	0	0.0	0	0	0	0	0
Р	2	0	2	0.0	0	0	0	0	0
Р	0	0	0	0.0	0	0	0	0	0
Р	0	0	0	0.0	0	0	0	0	0
Р	0	0	0	0.0	0	0	0	0	0
Р	0	0	0	0.0	0	0	0	0	0
13/0	4	2	2	0.0	1	0	0	0	0
13/0	4	2	2	0.0	1	0	0	0	0
13/0	4	2	2	0.0	1	0	0	0	0

				91 CC	DX JR.						
	Т	ACKLES	6								
P/S	TOTAL	SOLO	ASST	SCKS	QBP	FR	FF	PD	TD		
Р	2	1	1	0.0	1	0	0	0	0		
				INAC	TIVE						
Р	1	1	0	0.0	0	0	0	0	0		
				INAC	TIVE						
				INAC	TIVE						
Р	0	0	0	0.0	0	0	0	0	0		
Р	0	0	0	0.0	0	0	0	0	0		
				INAC	TIVE						
Р	4	2	2	0.0	0	0	0	0	0		
Р	1	0	1	0.0	1	0	0	0	0		
Р	1	1	0	0.0	0	0	0	0	0		
Р	0	0	0	0.0	0	0	0	0	0		
8/0	9	5	4	0.0	2	0	0	0	0		
15/0	14	9	5	0.0	8	1	0	0	0		
15/0	14	9	5	0.0	8	1	0	0	0		

S = Started

P = Played

blank space indicates not on roster

CAROLINA PANTHERS - 2018 DEFENSE- PAGE 2

						58 D.	AVIS				
			٦	FACKLE	s						
	W/L	P/S	TOTAL	SOLO	ASST	SCKS	QBP	FR	FF	PD	TD
09-09 DALLAS	W					SUSPE	INDED				
09-16 at Atlanta	L					SUSPE	INDED				
09-23 CINCINNATI	W					SUSPE	ENDED				
10-07 NEW YORK GIANTS	W					SUSPE	ENDED				
10-14 at Washington	L	S	6	4	2	0.0	2	0	0	2	0
10-21 at Philadelphia	W	S	7	6	1	0.0	1	0	0	0	0
10-28 BALTIMORE	W	S	4	1	3	0.0	1	0	0	1	0
11-04 TAMPA BAY	W	S	8	2	6	0.0	3	0	0	1	0
11-08 at Pittsburgh	L	S	7	3	4	0.0	0	0	0	0	0
11-18 at Detroit	L	S	7	5	2	0.0	1	0	0	0	0
11-25 SEATTLE	L	S	7	4	3	0.0	0	0	0	1	0
12-2 at Tampa Bay	L	S	8	4	4	0.0	2	0	0	0	0
12-9 at Cleveland	L	S	6	4	2	0.0	1	2	0	0	0
					-						
2018 TOTALS		9/9	60	33	27	0.0	11	2	0	5	0
PANTHERS TOTALS		173/155	1234	877	350	28.0	94	12	16	48	1
CAREER TOTALS		173/155	1234	877	350	28.0	94	12	16	48	1

	31 DOSS												
	٦	FACKLE	S										
P/S	TOTAL	SOLO	ASST	SCKS	QBP	FR	FF	PD	TD				
				INACT	IVE								
Р	0	0	0	0.0	0	0	0	0	0				
				INACT	IVE								
			F	oractice	squad								
			F	oractice	squad								
		practice squad											
		practice squad											
		practice squad											
	practice squad												
			F	oractice	squad								
			F	oractice	squad								
Р	0	0	0	0.0	0	0	0	0	0				
Р	0	0	0	0.0	0	0	0	0	0				
_													
3/0	0	0	0	0.0	0	0	0	0	0				
3/0	0	0	0	0.0	0	0	0	0	0				
18/0	4	4	0	0.0	0	0	0	0	0				

				35 ELI	DER				
	T	ACKLES	6						
P/S	TOTAL	SOLO	ASST	SCKS	QBP	FR	FF	PD	TD
Р	0	0	0	0.0	0	0	0	0	0
Р	3	1	2	0.0	0	0	0	0	0
Р	0	0	0	0.0	0	0	0	0	0
				INACT	IVE				
				INACT	IVE				
				INACT	IVE				
Р	0	0	0	0.0	0	0	0	0	0
Р	0	0	0	0.0	0	0	0	0	0
Р	0	0	0	0.0	0	0	0	0	0
Р	0	0	0	0.0	0	0	0	0	0
Р	1	1	0	0.0	0	0	0	0	0
Р	0	0	0	0.0	0	0	0	0	0
Р	0	0	0	0.0	0	0	0	0	0
10/0	4	2	2	0.0	0	0	0	0	0
10/0	4	2	2	0.0	0	0	0	0	0
10/0	4	2	2	0.0	0	0	0	0	0

			28 GAULDEN								
			Т	ACKLE	S						
	W/L	P/S	TOTAL	SOLO	ASST	SCKS	QBP	FR	FF	PD	TD
09-09 DALLAS	W	Р	0	0	0	0.0	0	0	0	0	0
09-16 at Atlanta	L	Р	1	1	0	0.0	0	0	0	0	0
09-23 CINCINNATI	W	Р	0	0	0	0.0	0	0	0	0	0
10-07 NEW YORK GIANTS	W	Р	3	2	1	0.0	0	0	0	0	0
10-14 at Washington	L	Р	1	1	0	0.0	0	0	0	0	0
10-21 at Philadelphia	W	Р	2	2	0	0.0	0	0	0	0	0
10-28 BALTIMORE	W					INAC	TIVE				
11-04 TAMPA BAY	W	Р	1	0	1	0.0	0	0	0	0	0
11-08 at Pittsburgh	L	Р	2	2	0	0.0	0	0	0	0	0
11-18 at Detroit	L	Р	0	0	0	0.0	0	0	0	0	0
11-25 SEATTLE	L	Р	0	0	0	0.0	0	0	0	0	0
12-2 at Tampa Bay	L	Р	0	0	0	0.0	0	0	0	0	0
12-9 at Cleveland	L	Р	0	0	0	0.0	0	0	0	0	0
2018 TOTALS		11/0	10	8	2	0.0	0	0	0	0	0
PANTHERS TOTALS		11/0	10	8	2	0.0	0	0	0	0	0
CAREER TOTALS		11/0	10	8	2	0.0	0	0	0	0	0

				23 HAW	KINS						
	TA	ACKLES		I							
P/S	TOTAL	SOLO	ASST	SCKS	QBP	FR	FF	PD	TD		P/S
			F	oractice	squad						
			F	oractice	squad						Р
Р	0	0	0	0.0	0	0	0	0	0		
Р	0	0	0	0.0	0	0	0	0	0		
Р	0	0	0	0.0	0	0	0	0	0		
Р	0	0	0	0.0	0	0	0	0	0		
Р	0	0	0	0.0	0	0	0	0	0		
	INACTIVE										
				INACT	IVE						
				Not on r	roster						Р
				Not on r	roster						Р
				Not on r	roster						
				Not on r	roster						
6/0	0	0	0	0.0	0	0	0	0	0		3/0
6/0	0	0	0	0.0	0	0	0	0	0		3/0
32/3	43	33	10	0.0	0	0	1	7	0		3/0

	98 HAYNES											
	T	ACKLES	3									
P/S	TOTAL	SOLO	ASST	SCKS	QBP	FR	FF	PD	TD			
				INACT	IVE							
Р	0	0	0	0.0	0	0	0	0	0			
				INACT	IVE							
				INACT	IVE							
				INACT	IVE							
				INACT	IVE							
		INACTIVE										
		INACTIVE										
	INACTIVE											
Р	1	1	0	0.0	0	0	0	0	0			
Р	0	0	0	0.0	0	0	0	0	0			
				INACT	IVE							
				INACT	IVE							
3/0	1	1	0	0.0	0	0	0	0	0			
3/0	1	1	0	0.0	0	0	0	0	0			
3/0	1	1	0	0.0	0	0	0	0	0			

S = Started

P = Played

blank space indicates not on roster

CAROLINA PANTHERS - 2018 DEFENSE- PAGE 3

96 HORTON -

26 JACKSON

53 JACOBS ٦

			96 HORION								
			Т	ACKLE	S						
	W/L	P/S	TOTAL	SOLO	ASST	SCKS	QBP	FR	FF	PD	TD
09-09 DALLAS	W	S	3	2	1	1.5	1	0	0	0	0
09-16 at Atlanta	L	S	2	2	0	0.0	0	0	0	0	0
09-23 CINCINNATI	W	S	0	0	0	0.0	0	0	0	0	0
10-07 NEW YORK GIANTS	W	Р	0	0	0	0.0	1	0	0	0	0
10-14 at Washington	L	Р	3	2	1	0.0	2	0	0	0	0
10-21 at Philadelphia	W	Р	4	3	1	0.0	0	0	0	0	0
10-28 BALTIMORE	W	Р	2	2	0	0.0	0	0	0	0	0
11-04 TAMPA BAY	W	Р	0	0	0	0.0	0	0	0	0	0
11-08 at Pittsburgh	L	Р	0	0	0	0.0	0	0	0	0	0
11-18 at Detroit	L	Р	0	0	0	0.0	0	0	0	0	0
11-25 SEATTLE	L	Р	1	1	0	0.0	0	0	0	0	0
12-2 at Tampa Bay	L	S	1	0	1	0.0	0	0	0	0	0
12-9 at Cleveland	L	S	1	0	1	0.0	0	0	0	0	0
2018 TOTALS		13/5	17	12	5	1.5	4	0	0	0	0
PANTHERS TOTALS		74/35	89	63	26	15.5	37	2	6	1	0
CAREER TOTALS		74/35	89	63	26	15.5	37	2	6	1	0

	-			20 JACI	1301				
	Т	ACKLES	6						
P/S	TOTAL	SOLO	ASST	SCKS	QBP	FR	FF	PD	TD
S	5	4	1	0.0	0	0	0	1	0
S	6	6	0	0.0	0	0	1	0	0
S	8	8	0	0.0	0	0	0	0	0
S	7	7	0	0.0	0	0	0	0	0
S	2	2	0	0.0	0	0	0	2	0
S	5	1	4	0.0	0	0	0	0	0
S	3	3	0	1.0	0	0	0	1	0
S	7	7	0	0.0	0	0	0	0	0
S	4	4	0	0.0	0	0	0	0	0
S	2	2	0	0.0	0	0	0	0	0
S	1	1	0	0.0	0	0	0	0	0
S	8	7	1	0.0	0	0	0	0	0
S	8	8	0	0.0	0	0	0	1	0
13/13	66	60	6	1.0	0	0	1	5	0
13/13	66	60	6	1.0	0	0	1	5	0
13/13	66	60	6	1.0	0	0	1	5	0

				53 JA	COBS				
	T.	ACKLES	6						
P/S	TOTAL	SOLO	ASST	SCKS	QBP	FR	FF	PD	TD
Р	0	0	0	0.0	0	0	0	0	0
Р	0	0	0	0.0	0	0	0	0	0
Р	0	0	0	0.0	0	0	0	0	0
Р	0	0	0	0.0	0	0	0	0	0
Р	0	0	0	0.0	0	0	0	0	0
Р	0	0	0	0.0	0	0	0	0	0
Р	0	0	0	0.0	0	0	0	0	0
Р	0	0	0	0.0	0	0	0	0	0
Р	0	0	0	0.0	0	0	0	0	0
Р	0	0	0	0.0	0	0	0	0	0
Р	0	0	0	0.0	0	0	0	0	0
Р	0	0	0	0.0	0	0	0	0	0
Р	0	0	0	0.0	0	0	0	0	0
13/0	0	0	0	0.0	0	0	0	0	0
65/0	8	7	1	0.0	0	0	0	0	0
70/0	8	7	1	0.0	0	0	0	0	0

			42 JONES								
			Т	ACKLES	S	1					
	W/L	P/S	TOTAL	SOLO	ASST	SCKS	QBP	FR	FF	PD	TD
09-09 DALLAS	W	Р	2	1	1	0.0	0	0	0	0	0
09-16 at Atlanta	L	Р	1	1	0	0.0	0	0	0	0	0
09-23 CINCINNATI	W	s	8	7	1	0.0	0	0	0	0	0
10-07 NEW YORK GIANTS	W	Р	0	0	0	0.0	0	1	0	0	1
10-14 at Washington	L	Р	0	0	0	0.0	0	0	0	0	0
10-21 at Philadelphia	W	Р	0	0	0	0.0	0	0	0	0	0
10-28 BALTIMORE	W	Р	1	1	0	0.0	0	0	0	0	0
11-04 TAMPA BAY	W	Р	0	0	0	0.0	0	0	0	0	0
11-08 at Pittsburgh	L	Р	1	1	0	0.0	0	0	0	0	0
11-18 at Detroit	L	Р	0	0	0	0.0	0	0	0	0	0
11-25 SEATTLE	L	Р	0	0	0	0.0	0	0	0	0	0
12-2 at Tampa Bay	L	Р	0	0	0	0.0	0	0	0	0	0
12-9 at Cleveland	L	Р	0	0	0	0.0	0	0	0	0	0
2018 TOTALS		13/1	13	11	2	0.0	0	1	0	0	1
PANTHERS TOTALS		104/14	77	62	9	1.0	1	1	1	6	1
CAREER TOTALS		118/14	77	62	9	1.0	1	1	1	6	1

				59 KUE	CHLY				
	Т	ACKLES	3						
P/S	TOTAL	SOLO	ASST	SCKS	QBP	FR	FF	PD	TD
S	13	9	4	0.0	1	0	0	0	0
S	10	10	0	0.0	0	0	0	0	0
S	6	6	0	0.0	0	0	0	0	0
S	5	3	2	1.0	1	0	0	0	0
S	13	10	3	0.0	0	0	0	0	0
S	18	18	0	1.0	0	0	0	0	0
S	7	5	2	0.0	2	0	0	1	0
S	8	6	2	0.0	2	0	0	0	0
S	9	7	2	0.0	0	0	0	0	0
S	12	7	5	0.0	0	0	0	0	0
S	13	9	4	0.0	0	0	0	0	0
S	7	5	2	0.0	0	1	0	2	0
S	11	8	3	0.0	1	0	2	1	0
13/13	132	103	29	2.0	7	1	2	4	0
98/98	1062	783	279	12.5	31	9	7	41	2
98/98	1062	783	279	12.5	31	9	7	41	2

	_			93 L	OVE				
	T	ACKLES	6						
P/S	TOTAL	SOLO	ASST	SCKS	QBP	FR	FF	PD	TD
Р	3	3	0	0.0	0	0	0	0	0
Р	1	1	0	0.0	0	0	0	0	0
Р	1	0	1	0.0	0	0	0	0	0
Р	0	0	0	0.0	0	0	0	1	0
Р	0	0	0	0.0	5	0	0	0	0
Р	3	3	0	0.0	2	1	1	0	0
Р	3	3	0	0.0	2	0	1	0	0
Р	2	1	1	0.0	1	0	0	0	0
Р	0	0	0	0.0	0	0	0	0	0
Р	0	0	0	0.0	0	0	0	0	0
Р	2	1	1	0.0	1	0	0	0	0
Р	4	1	3	0.5	0	0	0	0	0
Р	1	1	0	0.0	0	0	0	0	0
13/0	20	14	6	0.5	11	1	2	1	0
54/4	74	48	26	8.5	27	3	3	1	0
97/28	143	85	58	14.0	-	4	3	2	0

S = Started

P = Played

blank space indicates not on roster

CAROLINA PANTHERS - 2018 DEFENSE - PAGE 4

55 MAYO

41	MUNNERLYN	

			TACKLES			Ī					
	W/L	P/S	TOTAL	SOLO	ASST	SCKS	QBP	FR	FF	PD	TD
09-09 DALLAS	W	S	1	1	0	0.0	1	0	0	0	0
09-16 at Atlanta	L	S	1	1	0	0.0	0	0	0	0	0
09-23 CINCINNATI	W	Р	2	0	2	0.0	0	0	0	0	0
10-07 NEW YORK GIANTS	W	S	0	0	0	0.0	1	0	0	0	0
10-14 at Washington	L	Р	0	0	0	0.0	0	0	0	0	0
10-21 at Philadelphia	W	Р	0	0	0	0.0	0	0	0	0	0
10-28 BALTIMORE	W	Р	0	0	0	0.0	0	0	0	0	0
11-04 TAMPA BAY	W	Р	0	0	0	0.0	0	0	0	0	0
11-08 at Pittsburgh	L	Р	0	0	0	0.0	0	0	0	0	0
11-18 at Detroit	L	Р	0	0	0	0.0	0	0	0	0	0
11-25 SEATTLE	L	Р	0	0	0	0.0	0	0	0	0	0
12-2 at Tampa Bay	L	Р	0	0	0	0.0	0	0	0	0	0
12-9 at Cleveland	L	Р	0	0	0	0.0	0	0	0	0	0
2018 TOTALS		13/3	4	2	2	0.0	2	0	0	0	0
PANTHERS TOTALS		56/4	29	19	10	0.0	2	0	0	1	0
CAREER TOTALS		56/4	29	19	10	0.0	2	0	0	1	0

Т	ACKLE	s						
TOTAL	SOLO	ASST	SCKS	QBP	FR	FF	PD	TD
2	2	0	0.0	0	1	0	0	0
1	1	0	0.0	0	0	0	0	0
1	0	1	0.0	2	0	0	1	0
3	2	1	0.0	1	0	0	1	0
3	3	0	0.0	0	0	0	1	0
2	1	1	0.0	0	0	0	0	0
4	3	1	0.0	0	0	0	0	0
9	9	0	0.0	2	0	0	0	0
2	1	1	0.0	0	0	0	1	0
1	1	0	0.0	0	0	0	0	0
5	3	2	0.0	0	0	0	0	0
3	3	0	0.0	0	0	0	2	0
3	3	0	1.0	0	0	0	0	0
39	32	7	1.0	5	1	0	6	0
366	279	87	8.5	17	4	4	49	5
542	419	123	9.5	-	7	6	66	5
	TOTAL 2 1 1 3 2 4 9 2 1 5 3 3 3 3 3 3 3 3 3 3 3 3 3	TOTAL SOLO 2 2 1 1 1 0 3 2 1 1 4 3 9 9 2 1 1 1 5 3 3 3<	$\begin{array}{c ccccccccccccccccccccccccccccccccccc$	TACKLES TOTAL SOLO ASST SCKS 2 2 0 0.0 1 1 0 0.0 1 0 1 0.0 1 0 1 0.0 3 2 1 0.0 3 3 0 0.0 2 1 1 0.0 2 1 1 0.0 4 3 1 0.0 4 3 1 0.0 2 1 1 0.0 2 1 1 0.0 5 3 2 0.0 3 3 0 1.0 5 3 2 0.0 3 3 0 1.0 5 3 2 0.0 3 3 0 1.0 6 2 2 1.0 39	TACKLES TOTAL SOLO ASST SCKS QBP 2 2 0 0.0 0 1 1 0 0.0 0 1 1 0 0.0 0 1 0 1 0.0 1 3 2 1 0.0 1 3 3 0 0.0 0 2 1 1 0.0 0 2 1 1 0.0 0 4 3 1 0.0 0 4 3 1 0.0 0 4 3 1 0.0 0 4 3 1 0.0 0 5 3 2 0.0 0 5 3 2 0.0 0 3 3 0 1.0 0 3 3 0 1.0 0	TACKLES TOTAL SOLO ASST SCKS QBP FR 2 2 0 0.0 0 1 1 1 0 0.0 0 1 1 1 0 0.0 0 1 1 0 1 0.0 2 0 3 2 1 0.0 1 0 3 2 1 0.0 1 0 3 2 1 0.0 0 0 2 1 1 0.0 0 0 2 1 1 0.0 0 0 4 3 1 0.0 0 0 2 1 1 0.0 0 0 2 1 1 0.0 0 0 2 1 1 0.0 0 0 3 2 0.0 0 0 0 3	TOTAL SOLO ASST SCKS QBP FR FF 2 0 0.0 0 1 0 1 1 0 0.0 0 1 0 1 1 0 0.0 0 1 0 1 0 1 0.0 2 0 0 3 2 1 0.0 1 0 0 3 3 0 0.0 0 0 0 2 1 1 0.0 0 0 0 2 1 1 0.0 0 0 0 4 3 1 0.0 0 0 0 9 9 0 0.0 2 0 0 0 1 1 0.0 0 0 0 0 0 3 2 0.0 0 0 0 0 0	TACKLES TOTAL SOLO ASST SCKS QBP FR FF PD 2 2 0 0.0 0 1 0 0 1 1 0 0.0 0 1 0 0 1 1 0 0.0 0 1 0 0 1 0 1 0.0 2 0 0 1 3 2 1 0.0 1 0 0 1 3 3 0 0.0 0 0 0 1 2 1 1 0.0 0 0 0 0 4 3 1 0.0 0 0 0 0 4 3 1 0.0 0 0 0 0 9 9 0 0.0 2 0 0 0 1 1 0.0 0 0 0 0 0

	52 NORRIS											
	Т	ACKLE	S									
P/S	TOTAL	SOLO	ASST	SCKS	QBP	FR	FF	PD	TD			
Р	0	0	0	0.0	0	0	0	0	0			
Р	0	0	0	0.0	0	0	0	0	0			
Р	0	0	0	0.0	0	0	0	0	0			
				INA	CTIVE							
			1	NJUREI	D RESE	ERVE						
			1	NJUREI	D RESE	ERVE						
		INJURED RESERVE										
		INJURED RESERVE										
				NJUREI	D RESE	ERVE						
				NJUREI	D RESE	ERVE						
				NJUREI	D RESE	ERVE						
				NJUREI	D RESE	ERVE						
		-		NJUREI	D RESE	RVE						
3/0	0	0	0	0.0	0	0	0	0	0			
28/0	0	0	0	0.0	0	0	0	0	0			
28/0	0	0	0	0.0	0	0	0	0	0			

		94 OBADA									
			Т	ACKLE	S	[
	W/L	P/S	TOTAL	SOLO	ASST	SCKS	QBP	FR	FF	PD	TD
09-09 DALLAS	W					INA	ACTIVE				
09-16 at Atlanta	L					INA	ACTIVE	-			
09-23 CINCINNATI	W	Р	2	2	0	1.0	1	0	0	1	0
10-07 NEW YORK GIANTS	W	Р	0	0	0	0.0	0	0	0	1	0
10-14 at Washington	L	Р	1	1	0	0.0	1	0	0	0	0
10-21 at Philadelphia	W	W P 0 0 0 0.0 1 0 0					0	0			
10-28 BALTIMORE	W P 1 0 1 0.0 1 0 0 0						0	0			
11-04 TAMPA BAY	W	Р	0	0	0	0.0	0	0	0	0	0
11-08 at Pittsburgh	L	Р	1	1	0	0.0	0	0	0	0	0
11-18 at Detroit	L					INA	ACTIVE				
11-25 SEATTLE	L					INA	ACTIVE				
12-2 at Tampa Bay	L	Р	2	2	0	1.0	2	0	0	1	0
12-9 at Cleveland	L	Р	1	0	1	0.0	0	0	0	0	0
2018 TOTALS		9/0	8	6	2	2.0	6	0	0	3	0
PANTHERS TOTALS		9/0	8	6	2	2.0	6	0	0	3	0
CAREER TOTALS		9/0	0 8 6 2 2.0 6 0 0 3						0		

				90 F	EPPER	10			
	Г	ACKLE	s						
P/S	TOTAL	SOLO	ASST	SCKS	QBP	FR	FF	PD	TD
Р	2	2	0	0.0	1	0	0	0	0
Р	1	1	0	0.0	0	0	0	0	0
Р	0	0	0	0.0	0	0	0	1	0
S	4	4	0	0.0	0	0	0	0	0
S	3	2	1	1.0	0	0	1	0	0
S	1	1	0	1.0	1	0	1	0	0
S	1	1	0	0.0	3	0	0	0	0
S	0	0	0	0.0	1	0	0	3	0
S	1	1	0	1.0	0	0	0	1	0
S	3	1	2	1.0	0	0	0	0	0
S	0	0	0	0.0	2	0	0	0	0
Р	3	1	2	0.0	0	0	0	0	0
Р	0	0	0	0.0	0	0	0	0	0
13/8	19	14	5	4.0	8	0	2	5	0
151/133	575	409	166	96.0	265	9	33	48	3
263/240	889	641	248	158.5	-	20	51	80	6

90 PEPPERS

				95	POE				
	Т	ACKLE	s						
P/S	TOTAL	SOLO	ASST	SCKS	QBP	FR	FF	PD	TD
S	1	0	1	0.0	0	0	0	0	0
S	1	1	0	0.0	0	0	0	0	0
S	4	1	3	0.0	0	0	0	0	0
S	3	1	2	0.0	0	0	0	0	0
S	1	1	0	0.0	1	0	0	0	0
S	1	0	1	0.0	0	0	0	0	0
S	1	0	1	0.0	3	0	0	0	0
S	2	0	2	0.0	3	0	0	0	0
S	4	3	1	0.0	0	0	0	0	0
S	1	0	1	0.0	0	0	0	0	0
S	2	1	1	0.0	0	0	0	0	0
S	6	5	1	1.0	0	0	0	0	0
S	3	1	2	0.0	0	0	0	0	0
13/13	30	14	16	1.0	7	0	0	0	0
13/13	30	14	16	1.0	7	0	0	0	0
107/105	269	192	77	16.5	-	1	1	14	0

S = Started

P = Played

blank space indicates not on roster

*-Poe has scored 2 rushing TDs and 1 passing TD in his career

CAROLINA PANTHERS - 2018 DEFENSE - PAGE 5

						25	REID				
			Т	ACKLE	S	1					
	W/L	P/S	TOTAL	SOLO	ASST	SCKS	QBP	FR	FF	PD	TD
09-09 DALLAS	W										
09-16 at Atlanta	L										
09-23 CINCINNATI	W										
10-07 NEW YORK GIANTS	W	S	3	3	0	0.0	0	0	0	0	0
10-14 at Washington	L	S	7	7	0	0.0	0	0	0	0	0
10-21 at Philadelphia	W	S	8	7	1	0.0	0	0	0	0	0
10-28 BALTIMORE	W	S	9	8	1	1.0	0	0	0	0	0
11-04 TAMPA BAY	W	S	3	3	0	0.0	1	0	0	0	0
11-08 at Pittsburgh	L	S	7	6	1	0.0	0	0	0	0	0
11-18 at Detroit	L	S	6	6	0	0.0	1	0	0	1	0
11-25 SEATTLE	L	S	9	9	0	0.0	0	0	0	0	0
12-2 at Tampa Bay	L	S	5	4	1	0.0	0	0	0	2	0
12-9 at Cleveland	L	S	5	4	1	0.0	0	0	0	0	0
2018 TOTALS		10/10	62	57	5	1.0	2	0	0	3	0
PANTHERS TOTALS		10/10	62	57	5	1.0	2	0	0	3	0
CAREER TOTALS		80/79	364	302	62	2.0	1	3	2	37	0

				21 \$	SEARC	Y						
	Т	ACKLE	S									
P/S	TOTAL	SOLO	ASST	SCKS	QBP	FR	FF	PD	TD			
S	5	3	2	0.0	0	0	0	0	0			
S	2	2	0	0.0	0	0	0	0	0			
				IN.	ACTIVE							
				INJURE	D RES	ERVE						
				INJURE	D RES	ERVE						
				INJURE	D RES	ERVE						
		INJURED RESERVE										
		INJURED RESERVE										
				INJURE	D RES	ERVE						
				INJURE	D RES	ERVE						
				INJURE	D RES	ERVE						
				INJURE	D RES	ERVE						
			-	INJURE	D RES	ERVE	-					
2/2	7	5	2	0.0	0	0	0	0	0			
2/2	7	5	2	0.0	0	0	0	0	0			
109/58	326	225	96	4.5	-	3	3	28	2			

					99	SHOR	т			
		Т	ACKLE	s						
	P/S	TOTAL	SOLO	ASST	SCKS	QBP	FR	FF	PD	TD
	S	2	2	0	2.0	0	0	0	0	0
	S	4	2	2	0.0	0	0	1	0	0
	S	4	3	1	0.0	0	0	0	0	0
	S	2	1	1	0.0	0	0	0	0	0
	S	3	1	2	0.0	4	0	0	0	0
	S	6	4	2	0.0	0	0	0	0	0
	S	1	1	0	0.0	4	0	0	0	0
	S	6	4	2	0.0	2	0	0	0	0
	S	3	2	1	0.0	1	0	0	0	0
	S	3	2	1	0.0	2	0	0	0	0
	S	6	6	0	0.0	3	0	0	0	0
	S	5	5	0	0.0	0	0	0	0	0
	S	1	1	0	0.0	3	0	0	0	0
1	3/13	46	34	12	2.0	19	0	1	0	0
9	3/90	275	204	71	31.5	136	6	9	14	0
9	3/90	275	204	71	31.5	136	6	9	14	0

			ı —			57	SMITH	ł			
			-	ACKLE							
	W/L	P/S	TOTAL	SOLO	ASST	SCKS	QBP	FR	FF	PD	TD
09-09 DALLAS	W					INA	CTIVE				
09-16 at Atlanta	L					INA	CTIVE				
09-23 CINCINNATI	W		INACTIVE								
10-07 NEW YORK GIANTS	W	Р	0	0	0	0.0	0	0	0	0	0
10-14 at Washington	L		INACTIVE								
10-21 at Philadelphia	W		INACTIVE								
10-28 BALTIMORE	W					INA	CTIVE				
11-04 TAMPA BAY	W					INA	CTIVE				
11-08 at Pittsburgh	L					INA	CTIVE				
11-18 at Detroit	L					INA	CTIVE				
11-25 SEATTLE	L					INA	CTIVE				
12-2 at Tampa Bay	L					INA	CTIVE				
12-9 at Cleveland	L					INA	CTIVE				
2018 TOTALS		1/0	0	0	0	0.0	0	0	0	0	0
PANTHERS TOTALS		1/0	0	0	0	0.0	0	0	0	0	0
CAREER TOTALS		1/0	0 0 0 0.0 0 0 0 0						0		

	54 THOMPSON TACKLES									
_	٦	ACKLE	S							
P/S	TOTAL	SOLO	ASST	SCKS	QBP	FR	FF	PD	TD	
S	9	5	4	1.0	0	0	0	0	0	
S	5	2	3	0.0	2	0	0	0	0	
S	8	6	2	0.0	2	0	0	0	0	
S	4	2	2	0.0	0	0	0	0	0	
S	5	4	1	1.0	0	0	0	0	0	
S	9	9	0	0.0	0	0	0	0	0	
S	13	7	6	0.0	0	0	0	0	0	
Р	3	2	1	0.0	2	0	0	0	0	
Р	3	2	1	0.0	1	0	0	0	0	
Р	6	3	3	0.0	0	0	0	0	0	
S	7	4	3	1.0	0	0	1	0	0	
Р	6	4	2	0.0	1	0	0	1	0	
Р	1	1	0	0	1	0	0	0	0	
					-					
13/10	79	51	28	3.0	9	0	1	1	0	
55/45	285	205	80	6.0	21	2	1	9	1	
55/45	285	205	80	6.0	21	2	1	9	1	

54 THOMPSON

CAROLINA PANTHERS - 2018 STARTERS

	Game-By-Game Offensive Starters												
	W/L	WR	LT	LG	С	RG	RT	TE	WR/TE	QB	WR/RB/FB/TE	RB	
09-09 DALLAS	W	17 Funchess	72 Moton	73 Van Roten	67 R. Kalil	70 Turner	60 Williams	88 Olsen	11 Smith	1 Newton	13 Wright	22 McCaffrey	
09-16 at Atlanta	L	17 Funchess	74 Clark	73 Van Roten	67 R. Kalil	69 Larsen	72 Moton	80 Thomas	11 Smith	1 Newton	20 Anderson	22 McCaffrey	
09-23 CINCINNATI	W	17 Funchess	74 Clark	73 Van Roten	67 R. Kalil	69 Larsen	72 Moton	80 Thomas	11 Smith	1 Newton	13 Wright	22 McCaffrey	
10-07 NEW YORK GIANTS	W	17 Funchess	74 Clark	73 Van Roten	67 R. Kalil	70 Turner	72 Moton	80 Thomas	82 Manhertz	1 Newton	40 Armah	22 McCaffrey	
10-14 at Washington	L	17 Funchess	74 Clark	73 Van Roten	67 R. Kalil	70 Turner	72 Moton	88 Olsen	11 Smith	1 Newton	13 Wright	22 McCaffrey	
10-21 at Philadelphia	W	17 Funchess	74 Clark	73 Van Roten	67 R. Kalil	70 Turner	72 Moton	88 Olsen	11 Smith	1 Newton	13 Wright	22 McCaffrey	
10-28 BALTIMORE	W	17 Funchess	74 Clark	73 Van Roten	67 R. Kalil	70 Turner	72 Moton	88 Olsen	12 Moore	1 Newton	10 Samuel	22 McCaffrey	
11-04 TAMPA BAY	W	17 Funchess	74 Clark	73 Van Roten	67 R. Kalil	70 Turner	72 Moton	88 Olsen	12 Moore	1 Newton	10 Samuel	22 McCaffrey	
11-08 at Pittsburgh	L	17 Funchess	74 Clark	73 Van Roten	67 R. Kalil	70 Turner	72 Moton	88 Olsen	12 Moore	1 Newton	82 Manhertz	22 McCaffrey	
11-18 at Detroit	L	17 Funchess	74 Clark	73 Van Roten	67 R. Kalil	70 Turner	72 Moton	88 Olsen	12 Moore	1 Newton	13 Wright	22 McCaffrey	
11-25 SEATTLE	L	12 Moore	74 Clark	73 Van Roten	67 R. Kalil	70 Turner	72 Moton	88 Olsen	11 Smith	1 Newton	10 Samuel	22 McCaffrey	
12-2 at Tampa Bay	L	17 Funchess	74 Clark	73 Van Roten	67 R. Kalil	70 Turner	72 Moton	88 Olsen	12 Moore	1 Newton	10 Samuel	22 McCaffrey	
12-9 at Cleveland	L	17 Funchess	74 Clark	73 Van Roten	67 R. Kalil	70 Turner	72 Moton	80 Thomas	12 Moore	1 Newton	10 Samuel	22 McCaffrey	

						Game-	By-Game Defensiv	e Starters				
	W/L	DE	DT	DT	DE	SLB/DB	MLB	WLB/DB	LCB	RCB	SS	FS
9-09 DALLAS	W	97 Addison	99 Short	95 Poe	96 Horton	54 Thompson	59 Kuechly	55 Mayo	24 Bradberry	26 Jackson	21 Searcy	29 Adams
)9-16 at Atlanta	L	97 Addison	99 Short	95 Poe	96 Horton	54 Thompson	59 Kuechly	55 Mayo	24 Bradberry	26 Jackson	21 Searcy	29 Adams
9-23 CINCINNATI	W	97 Addison	99 Short	95 Poe	96 Horton	54 Thompson	59 Kuechly	41 Munnerlyn	24 Bradberry	26 Jackson	42 Jones	29 Adams
10-07 NEW YORK GIANTS	W	97 Addison	99 Short	95 Poe	90 Peppers	54 Thompson	59 Kuechly	55 Mayo	24 Bradberry	26 Jackson	25 Reid	29 Adams
10-14 at Washington	L	97 Addison	99 Short	95 Poe	90 Peppers	54 Thompson	59 Kuechly	58 Davis	24 Bradberry	26 Jackson	25 Reid	29 Adams
10-21 at Philadelphia	W	97 Addison	99 Short	95 Poe	90 Peppers	54 Thompson	59 Kuechly	58 Davis	24 Bradberry	26 Jackson	25 Reid	29 Adams
10-28 BALTIMORE	W	97 Addison	99 Short	95 Poe	90 Peppers	54 Thompson	59 Kuechly	58 Davis	24 Bradberry	26 Jackson	25 Reid	29 Adams
11-04 TAMPA BAY	W	97 Addison	99 Short	95 Poe	90 Peppers	41 Munnerlyn	59 Kuechly	58 Davis	24 Bradberry	26 Jackson	25 Reid	29 Adams
11-08 at Pittsburgh	L	97 Addison	99 Short	95 Poe	90 Peppers	41 Munnerlyn	59 Kuechly	58 Davis	24 Bradberry	26 Jackson	25 Reid	29 Adams
11-18 at Detroit	L	97 Addison	99 Short	95 Poe	90 Peppers	54 Thompson	59 Kuechly	58 Davis	24 Bradberry	26 Jackson	25 Reid	29 Adams
11-25 SEATTLE	L	97 Addison	99 Short	95 Poe	90 Peppers	54 Thompson	59 Kuechly	58 Davis	24 Bradberry	26 Jackson	25 Reid	29 Adams
2-2 at Tampa Bay	L	97 Addison	99 Short	95 Poe	96 Horton	41 Munnerlyn	59 Kuechly	58 Davis	24 Bradberry	26 Jackson	25 Reid	29 Adams
12-9 at Cleveland	L	97 Addison	99 Short	95 Poe	96 Horton	54 Thompson	59 Kuechly	58 Davis	24 Bradberry	26 Jackson	25 Reid	29 Adams

Carolina Panthers - Participation Chart - PAGE 1

 GP = Games Played
 psi = Practice Squad Injured

 GS = Games Started
 PUP = physically unable to perform

ps = Practice Squad

EXE = roster exemption

DNP = Did Not Play

IR = Injured Reserve SUS = suspended

					13												Totals
					GIANT			<i>u</i> .	4						ans		<u>^</u>
	DALLAS	Atlanta	CINCINNA	NEWYORK	VNashington	Philadelphi	BALTIMO	RE TAMPA	PHESDURGE	Detroit	SEATIL	t ampa Ba	d clevelan	NEWOR	ATLANT	Nen Ote	GP/GS/DNP/INA
Adams, Mike	FS	FS	FS	FS	FS	FS	FS	FS	FS	FS	FS	FS	FS				13/13/0/0
Addison, Mario	DE	DE	DE	DE	DE	DE	DE	DE	DE	DE	DE	DE	DE				13/13/0/0
Allen, Kyle	ps							ps	ps	ps	ps	ps	ps				0/0/0/0
Anderson, C.J.	Р	RB	Р	Р	Р	Р	Р	Р	Р								9/1/0/0
Anderson, Kiante	psi																0/0/0/0
Armah, Alex	Р	Р	Р	S	Р	Р	Р	Р	Р	Р	Р	Р	Р				13/1/0/0
Artis-Payne, Cameron	INA	Р	Р	INA	INA	INA	INA	INA	INA	Р	Р	Р	Р				6/0/0/7
Barner, Kenjon										INA	INA	Р	Р				2/0/0/2
Bonnafon, Reggie	ps	ps	ps	ps	ps	ps	ps	ps	ps	ps	ps	ps	ps				0/0/0/0
Bradberry, James	CB	CB	CB	CB	CB	CB	CB	CB	CB	CB	CB	CB	CB				13/13/0/0
Butler, Vernon	Р	Р	Р	P	Р	Р	Р	Р	Р	Р	Р	INA	INA				11/0/0/2
Byrd, Damiere	Р	INA	INA	Р	INA	Р	Р	Р	Р	Р	Р	IR	IR				8/0/0/3
Cadet, Travaris										INA	INA	INA	INA				0/0/0/4
Carter, Jermaine	Р	Р	Р	Р	Р	Р	Р	Р	Р	Р	Р	Р	Р				13/0/0/0
Catanzaro, Chandler													Р				1/0/0/0
Clark, Chris	-	LT	LT	LT	LT	LT	LT	LT	LT	LT	LT	LT	LT				12/12/0/0
Cockrell, Ross	IR	IR	IR	IR	IR	IR	IR	IR	IR	IR	IR	IR	IR				0/0/0/0
Cook, Connor	ps	ps	ps	ps			_	_		_	_	_	_				0/0/0/0
Cox Jr., Bryan	Р	INA	P	INA	INA	INA	Р	Р	INA	Р	Р	Р	Р				8/0/0/5
Davis, Thomas	SUS	SUS	SUS	SUS	WLB	WLB	WLB	WLB	WLB	WLB	WLB	WLB	WLB				9/9/0/0
Doss, Lorenzo	INA	P	INA	ps	ps	ps	ps	ps	ps	ps	ps	P	INA				2/0/0/3
Elder, Corn	Р	P	P	INA	INA	INA	Р	P	P	P	P	P	P				10/0/0/3
Frazier, Mose	ps	ps	ps	ps	ps	ps	ps	ps	ps	ps	ps	ps	INA				0/0/0/1
Funchess, Devin	WR P	WR P	WR P	WR P	WR P	WR P	WR P	WR P	WR P	WR P	INA P	WR P	WR				12/12/0/1
Gano, Graham Gaulden, Rashaan	Р	P	P	P	P	P	INA	P	P	P	P	P	INA P				12/0/0/1 12/0/0/1
Hawkins, Josh			P	P	Р	Р	P	INA	INA	г	г	г	F				5/0/0/2
Hawkins, Josh Haynes, Marquis	ps INA	ps P	INA	INA	INA	INA	INA	INA	INA	Р	Р	INA	INA				3/0/0/2
Hearn, Taylor	ps	ps	ps	ps	ps	ps		ps	ps		ps	ps	P				1/0/0/0
Heinicke, Taylor	DNP	DNP	DNP	DNP	DNP	DNP	ps P	DNP	Ps P	ps P	DNP	P3	P				5/0/8/0
Hood, Elijah	IR	IR	IR	IR	IR	IR	IR	IR	IR	IR	IR	IR	IR				0/0/0/0
Horton, Wes	DE	DE	DE	P	P	P	P	P	P	P	P	DE	DE				13/5/0/0
Jackson, Donte	CB	CB	CB	CB	CB	СВ	CB	CB	СВ	CB	CB	CB	CB				13/13/0/0
Jacobs, Ben	P	P	P	P	P	P	P	P	P	P	P	P	P				13/0/0/0
Jansen, J.J.	P	P	P	P	P	P	P.	P	P	P	P	P	P				13/0/0/0
Johnson, Dorian	ps	ps	ps	ps	ps	ps	ps	ps	ps	ps	ps	ps	ps				0/0/0/0
Jones, Colin	P	P	SS	P	P	P	P	P	P	P	P	P	P				13/1/0/0
Kalil, Matt	IR	IR	IR	IR	IR	IR	IR	IR	IR	IR	IR	IR	IR				0/0/0/0
Kalil, Ryan	С	С	С	С	С	С	С	С	С	С	С	С	С				13/13/0/0
Kuechly, Luke	MLB	MLB	MLB	MLB	MLB	MLB	MLB	MLB	MLB	MLB	MLB	MLB	MLB				13/13/0/0
Larsen, Tyler	Р	RG	RG	Р	Р	Р	Р	Р	Р	Р	Р	Р	Р				13/2/0/0
Love, Kyle	Р	Р	Р	Р	Р	Р	Р	Р	Р	Р	Р	Р	Р				13/0/0/0
Luke, Cole	ps	ps	ps	ps	ps	ps	ps	ps	ps	ps	ps	ps	ps				0/0/0/0
Mahon, Brendan	INA	P	Р	INA	INA	INA	INA	INA	INA	INA	INA	INA	IR				2/0/0/10
Manhertz, Chris	P WLB	P	P P	TE	P P	P P	P P	P P	TE P	P P	P P	P P	P		-		13/2/0/0
Mayo, David McCaffrey, Christian	RB	WLB RB	P RB	WLB RB	P RB	RB	RB	RB	P RB	RB	P RB	P RB	RB		+		13/3/0/0 13/13/0/0
Moore, DJ	P	P	P	P	P	P	WR	WR	WR	WR	WR	WR	WR				13/6/0/0
Moton, Taylor	LT	RT	RT	RT	RT	RT	RT	RT	RT	RT	RT	RT	RT		1		13/13/0/0
Munnerlyn, Captain	P	P	DB	P	P	P	P	DB	DB	P	P	DB	P	1	1	1	13/4/0/0
Newhouse, Marshall				DNP	DNP	Р	Р	Р	Р	Р	Р	Р	Р				8/0/2/0
Newton, Cam	QB	QB	QB	QB	QB	QB	QB	QB	QB	QB	QB	QB	QB				13/13/0/0
Norris, Jared	Р	Р	P	INA	IR	IR	IR	IR	IR	IR	IR	IR	IR				3/0/0/1

INA = Inactive

INA = Inactive	ps = Practice Squad	Carolina Panthers - Participation Chart - PAGE 2	
GP = Games Played	psi = Practice Squad Injured		
GS = Games Started	PUP = physically unable to perform		
DNP = Did Not Play	EXE = roster exemption		
IR = Injured Reserve	SUS = suspended		
		~	Totals

					<u></u>												Totals
				~	GIAN.			4.	4						ANS		6
	DALLAS	Atlanta	CINCINN	NEWYORK	GIF Nashington	Philadelp	BALTING BALTING	JRE TAMPAP	Pitsburgh	Detroit	SEATLE	Tampa Ba	H Clevelan	WOR	ATLANT	Nen Ofer	1.12
Norton Kondrick	Qr	Attr	ঁ	₩v	No	Q41.	& ^r	<u>۸</u> ۳	P ^N		9 ⁵	1 ¹⁰	C ^{NO}	Hr.	P'	40	GP/GS/DNP/INA
Norton, Kendrick	INIA	ps	ps P	ps P	ps P	ps P	ps P	ps P	ps P	ps INA	ps INA	ps P	ps P				0/0/0/0 9/0/0/4
Obada, Efe	INA TE	INA			TE	TE	TE	TE	TE	TE	TE	TE					
Olsen, Greg	P	INA P	INA P	INA P	P	P	P	P	P	P	P	P	IR P				9/9/0/3
Palardy, Michael Parms, Damian	IR	IR	IR	IR	IR	IR	IR	IR	IR	IR	IR	IR	IR				13/0/0/0 0/0/0/0
Peppers, Julius	P	P	P	DE	DE	DE	DE	DE	DE	DE	DE	P	P				13/8/0/0
Poe, Dontari	DT	DT	DT	DT	DT	DT	DT	DT	DE	DT	DT	DT	DT				13/13/0/0
Reid, Eric	DI	DI		SS	SS	SS	SS	SS	SS	SS	SS	SS	SS				10/10/0/0
Robinson, Corey	Р	Р	DNP	00	00	00						00	00				2/0/1/0
Ross, Fred	IR	IR	IR														0/0/0/0
Samuel, Curtis	INA	INA	INA	Р	Р	Р	WR	WR	Р	Р	WR	WR	WR				9/5/0/3
Searcy, Da'Norris	SS	SS	IR	IR	IR	IR	IR	IR	IR	IR	IR	IR	IR				2/2/0/0
Seymour, Kevon	IR	IR	IR	IR	IR	IR	IR	IR	IR	IR	IR	IR	IR				0/0/0/0
Short, Kawann	DT	DT	DT	DT	DT	DT	DT	DT	DT	DT	DT	DT	DT				13/13/0/0
Silatolu, Amini	P	P	P	P	P	INA	INA	INA	P	INA	INA	INA	IR				6/0/0/6
Smith, Andre	INA	INA	INA	P	INA	INA	INA	INA	INA	INA	INA	INA	INA				1/0/0/12
Smith, Torrey	WR	WR	WR	P	WR	WR	INA	INA	INA	INA	WR	P	P				9/6/0/4
Southward, Dezmen	ps			ps	ps	ps	ps										0/0/0/0
Thomas, Ian	P	TE	TE	TE	P	P	P	Р	Р	Р	Р	Р	TE				12/5/0/0
Thompson, Shaq	SLB	SLB	SLB	SLB	SLB	SLB	SLB	P	P	SLB	SLB	P	SLB				13/10/0/0
Turner, Trai	RG	INA	INA	RG	RG	RG	RG	RG	RG	RG	RG	RG	RG				11/11/0/2
Van Roten, Greg	LG	LG	LG	LG	LG	LG	LG	LG	LG	LG	LG	LG	LG				13/13/0/0
Vander Laan, Jason	ps	ps	ps	ps	ps	ps	ps	ps	ps	ps	ps	ps	ps				0/0/0/0
White, DeAndrew	F -	ps	ps	P -	P -	F -	- F-	- F-	F -	F-		P -	F-				0/0/0/0
Whittaker, Fozzy	IR	IR	IR	IR	IR	IR	IR	IR	IR	IR	IR	IR	IR				0/0/0/0
Williams, Daryl	RT	IR	IR	IR	IR	IR	IR	IR	IR	IR	IR	IR	IR				1/1/0/0
Wright, Jarius	WR	Р	WR	Р	WR	WR	Р	Р	Р	WR	Р	Р	Р				13/5/0/0
	_									_							
	_									_							
						-			-		-						

2018 SEASON SCORING PLAYS - CAROLINA PANTHERS

NFL

Date	Opponent	Scoring Play	Yards	Quarter	Conversion
9/9/18	DALLAS	C. Newton run	4	2	G. Gano kick
(W, 16-8)		G. Gano Field Goal	27	2	
		A. Armah run	1	4	Conversion failed
9/16/18	at Atlanta	G. Gano Field Goal	54	1	
(L, 24-31)		J. Wright pass from C.Newton	5	2	G. Gano kick
		T. Smith pass from C.Newton	3	4	G. Gano kick
		D. Moore pass from C. Newton	51	4	G. Gano kick
9/23/18	CINCINNATI	C. Newton run	2	1	G. Gano kick
(W, 31-21)		D. Funchess pass from C. Newton	4	2	G. Gano kick
		C. Anderson pass from C. Newton	24	2	G. Gano kick
		C. Newton run	5	3	G. Gano kick
		G. Gano Field Goal	40	4	
10/7/18	NEW YORK GIANTS	C. Samuel pass from C. Newton	25	1	G. Gano kick
(W, 33-31)		C. Jones fumble recovery	0	2	G. Gano kick
		G. Gano Field Goal	47	2	
		G. Gano Field Goal	47	2	
		C. McCaffrey pass from C. Newton	18	4	G. Gano kick
		G. Gano Field Goal	39	4	
		G. Gano Field Goal	63	4	
10/14/18	at Washington	D. Funchess pass from C. Newton	23	2	G. Gano kick failed
(L, 23-17)		G. Gano Field Goal	32	3	
		T. Smith pass from C. Newton	3	4	C. Newton pass to T. Smith
10/21/18	at Philadelphia	C. Samuel run	14	4	G. Gano kick failed
(W, 21-17)		D. Funchess pass from C. Newton	18	4	C. Newton pass to J. Wright
		G. Olsen pass from C. Newton	1	4	G. Gano kick
10/28/18	BALTIMORE	C. McCaffrey run	11	1	G. Gano kick
(W, 36-21)		G. Olsen pass from C. Newton	11	2	G. Gano kick
		C. McCaffrey pass from C. Newton	6	2	G. Gano kick
		G. Gano Field Goal	54	2	
	1	G. Gano Field Goal	44	3	1
		C. Newton run	12	4	Conversion failed
		G. Gano Field Goal	30	4	

11/4/18	TAMPA BAY	A. Armah	1	1	G. Gano kick
(W, 42-28)		C. McCaffrey run	3	1	G. Gano kick
		C. Samuel run	33	2	G. Gano kick
		C. McCaffrey run	1	2	G. Gano kick
		G. Olsen pass from C. Newton	17	2	G. Gano kick
		C. Samuel pass from C. Newton	19	4	G. Gano kick
11/8/18	at Pittsburgh	C. McCaffrey pass from C. Newton	20	1	G. Gano kick
(L, 52-21)		C. McCaffrey pass from C. Newton	25	2	G. Gano kick
		C. McCaffrey run	1	4	G. Gano kick
11/18/18	at Detroit	G. Olsen pass from C. Newton	1	1	G. Gano kick
(L,20-19)		C. Samuel pass from C. Newton	12	4	Kick failed
		D. Moore pass from C. Newton	8	4	Conversion failed
11/25/18	SEATTLE	G. Gano Field Goal	26	1	
(L, 30-27)		C. Samuel pass from C.Newton	7	2	G. Gano kick
		G. Gano Field Goal	25	2	
		C. McCaffrey run	1	3	G. Gano kick
		C. McCaffrey pass from C. Newton	2	4	G. Gano kick
12/2/18	at Tampa Bay	C. McCaffrey pass from C. Newton	8	1	G. Gano kick
(L, 24-17)		G. Gano Field Goal	37	3	
		D. Funchess pass from C. Newton	10	3	G. Gano kick
12/9/18	at Cleveland	C. McCaffrey run	4	1	C. Catanzaro Kicl
(L, 26-20)		C. McCaffrey run	1	2	C. Catanzaro Kicl
		C. Catanzaro Field Goal	30	2	
		C. Catanzaro Field Goal	34	3	

2018 SEASON SCORING PLAYS - OPPONENTS

NFL

Date	Opponent	Scoring Play	Yards	Quarter	Conversion
9/9/18	DALLAS	E. Elliott run	4	4	D. Prescott run
(W, 16-8)					
9/16/18	at Atlanta	M. Bryant Field Goal	44	1	
(L, 24-31)		C. Ridley pass from M.Ryan	11	2	M. Bryant kick
		A. Hooper pass from M.Ryan	8	2	M. Bryant kick
		M. Ryan run	1	3	M. Bryant kick
		M. Ryan run	8	4	M. Bryant kick
9/23/18	CINCINNATI	G. Bernard run	1	1	R. Bullock kick
(W, 31-21)		C. Uzomah pass from A. Dalton	1	2	R. Bullock kick
		T. Boyd pass from A. Dalton	27	3	R. Bullock kick
10/7/18	NEW YORK GIANTS	A. Rosas Field Goal	42	1	
(W, 33-31)		S. Barkley pass from E. Manning	57	2	A. Rosas kick
		A. Rosas Field Goal	53	2	
		A. Rosas Field Goal	36	3	
		0. Beckham pass from E. Manning	33	4	E. Manning pass to R. Ellison
		S. Barkley pass from E. Manning	15	4	A. Rosas kick
10/14/18	at Washington	V. Davis pass from A. Smith	22	1	D. Hopkins kick
(L, 23-17)		P. Richardson pass from A. Smith	2	1	D. Hopkins kick
		D. Hopkins Field Goal	49	2	
		D. Hopkins Field Goal	56	4	
		D. Hopkins Field Goal	29	4	
10/21/18	at Philadelphia	A. Jeffrey pass from C. Wentz	11	2	J. Elliott kick
(W, 21-17)		J. Elliott Field Goal	46	2	
		D. Goedert pass from C. Wentz	1	3	J. Elliott kick
10/28/18	BALTIMORE	A. Collins run	14	1	J. Tucker Kick
(W, 36-21)		J. Allen pass from J. Flacco	9	3	J. Tucker kick
		H. Hurst pass from L. Jackson	4	4	J. Tucker kick
11/4/18	TAMPA BAY	0. Howard pass from R. Fitzpatrick	4	2	C. Catanzaro kick
(W, 42-28)		0. Howard pass from R. Fitzpatrick	3	2	C. Catanzaro kick

		A. Humphries pass from R. Fitzpatrick	5	3	C. Catanzaro kick
		A. Humphries pass from R. Fitzpatrick	30	4	C. Catanzaro kick
11/8/18	at Pittsburgh	J. Smith-Schuster pass from B. Roethlisberger	75	1	C. Boswell kick
L, (52-21)		V. Williams interception return	17	1	C. Boswell kick
		J. Conner run	2	1	C. Boswell kick
		C. Boswell Field Goal	50	2	
	1	A. Brown pass from B. Roethlisberger	53	2	C. Boswell kick
		V. McDonald pass from B. Roethlisberger	12	3	C. Boswell kick
		J. James pass from B. Roethlisberger	8	3	C. Boswell kick
		J. Samuels pass from B. Roethlisberger	6	4	C. Boswell kick
11/18/18	at Detroit	K. Johnson run	8	1	M. Prater kick
L, (20-19)	1	M. Prater Field Goal	54	2	
		M. Prater Field Goal	32	3	
		K. Golladay pass from M. Stafford	19	4	M. Prater kick
11/25/18	SEATTLE	S. Janikowski Field goal	33	2	
L, (30-27)		C. Carson run	1	2	S. Janikowski kick
		T. Lockett pass from R. Wilson	12	3	S. Janikowski kick
		S. Janikowski Field goal	30	4	
		D. Moore pass from R. Wilson	35	4	S. Janikowski kick
		S. Janikowski Field goal	31	4	
12/2/18	at Tampa Bay	A. Humphries pass from J. Winston	3	1	C. Santos kick
L, (24-17)		C. Santos Field Goal	35	1	
		C. Godwin pass from J. Winston	13	2	C. Santos kick
		P. Barber run	1	3	C. Santos kick
12/9/18	at Cleveland	J. Landry run	3	1	G. Joseph kick
(L, 26-20)		J. Landry pass from B. Mayfield	51	2	G. Joseph kick
		G. Joseph Field Goal	49	2	
		N. Chubb Run	4	4	PAT failed
	1	G. Joseph Field Goal	41	4	

2018 BIG PASS PLAYS (20+ yards)



Date	W/L	Opponent	Panthers Big Play	Yards	Opponent Big Play	Yards
9/9/18	w	DALLAS	none		none	
9/16/18	L	at Atlanta	C. Newton to T. Smith	26	M. Ryan to C. Ridley	22
			C. Newton to D. Funchess	27	M. Ryan to M. Hall	30
			C. Newton to J. Wright	22	M. Ryan to J. Jones	30
			C. Newton to D. Moore	51	M. Ryan to C. Ridley	22
					M. Ryan to A. Hooper	30
9/23/18	W	CINCINNATI	C. Newton to D. Funchess	27	A. Dalton to T. Boyd	49
			C. Newton to C. Anderson	24	A. Dalton to A Green	31
			C. Newton to D Funchess	20	A. Dalton to T. Boyd	27
					A. Dalton to T. Boyd	23
					A. Dalton to T. Boyd	23
					A. Dalton to T. Eifert	20
10/7/18	W	NEW YORK GIANTS	C. Newton to I. Thomas	27	O. Beckham to S. Barkley	57
			C. Newton to J. Wright	27	E. Manning to R. Shepard	40
			C. Newton to C. Samuel	25	E. Manning to O. Beckham	33
			C. Newton to D. Funchess	21	E. Manning to S. Shepard	28
			C. Newton to D. Moore	20	E. Manning to S. Shepard	26
			C. Newton to D. Moore	20	E. Manning to J. Davis	22
10/14/18	L	at Washington	C. Newton to D. Funchess	23	A. Smith to V. Davis	22
			C. Newton to D. Funchess	22	A. Smith to V. Davis	21
					A. Smith to P. Richardson	21
10/21/18	W	at Philadelphia	C. Newton to T. Smith	35	C. Wentz to A. Jeffery	29
			C. Newton to J. Wright	28	C. Wentz to Z. Ertz	27
			C. Newton to C. McCaffrey	22	C. Wentz to Z. Ertz	22
					C. Wentz to D. Goedert	21
					C. Wentz to A. Jeffery	20
10/28/18	W	BALTIMORE	C. Newton to D. Moore	33	L. Jackson pass to H. Hurst	26
11/4/18	w	TAMPA BAY	C. Newton to C. McCaffrey	32	R. Fitzpatrick to O. Howard	31
			C. Newton to G. Olsen	23	R. Fitzpatrick to A. Humphries	30
			C. Newton to D. Funchess	23	R. Fitzpatrick to C. Godwin	25
			C. Newton to C. McCaffrey	20	R. Fitzpatrick	20

			C. Newton to G. Olsen	20		
11/8/18	L	at Pittsburgh	C. Newton to C. McCaffrey	25	B. Roethlisberger to Smith-Schuster	75
			C. Newton to C. McCaffrey	20	B. Roethlisberger to A. Brown	53
					B. Roethlisberger to A. Brown	33
11/18/18	L	at Detroit	C. Newton to D. Moore	82	M. Stafford to K. Golladay	36
			C. Newton to C. McCaffrey	34	M. Stafford to B. Ellington	21
			C. Newton to D. Moore	29		
			C. Newton to D. Funchess	23		
			C. Newton to J. Wright	21		
11/25/18	L	SEATTLE	C. Newton to C. McCaffrey	38	R. Wilson to D. Moore	54
			C. Newton to D. Moore	28	R. Wilson to T. Lockett	43
			C. Newton to J. Wright	25	R. Wilson to D. Moore	35
			C. Newton to C. McCaffrey	23	R. Wilson to T. Madden	28
					R. Wilson to T. Lockett	27
12/2/18	L	at Tampa Bay	C. Newton to J. Wright	33	J. Winston to C. Godwin	48
			C. Newton to C. Samuel	31	J. Winston to M. Evans	20
			C. Newton to C. Samuel	24		
			C. Newton to I. Thomas	20		
12/9/18	L	at Cleveland	C. Newton to D. Moore	40	B. Mayfield to B. Perriman	66
			T. Heinicke to C. Samuel	33	B. Mayfield to J. Landry	51
			C. Newton to C. Samuel	25	B. Mayfield to D. Njoku	28
			C. Newton to J. Wright	24		
			C. Newton to C. McCaffrey	20		
TOTAL			44	LONG 82	45	LONG 75

2018 BIG RUN PLAYS (10+ yards)



Date	W/L	Opponent	Panthers Big Play	Yards	Opponent Big Play	Yards
9/9/18	W	DALLAS	C. Newton	29	E. Elliott	17
			C. Newton	16	E. Elliott	16
			C. Newton	12		
			C. McCaffrey	13		
			C. McCaffrey	15		
9/16/18	L	at Atlanta	C. Anderson	22	T. Coleman	36
			C. Newton	10	T. Coleman	27
			C. Newton	10	I. Smith	13
			C. McCaffrey	11	I. Smith	18
			C. Newton	16	T. Coleman	19
9/23/18	W	CINCINNATI	C. McCaffrey	45	G. Bernard	23
			C. McCaffrey	19	G. Bernard	22
			C. McCaffrey	15	G. Bernard	12
			C. McCaffrey	13		
			C. McCaffrey	11		
			C. McCaffrey	11		
			C. McCaffrey	10		
			C. Newton	12		
10/7/18	W	NEW YORK GIANTS	C. McCaffrey	13	S. Barkley	30
			D. Moore	18	S. Barkley	20
			C. McCaffrey	14		
10/14/18	L	at Washington	D. Moore	18	A. Peterson	19
			C. Newton	15	A. Peterson	12
			C. Newton	13	A. Peterson	10
10/21/18	W	at Philadelphia	J. Wright	34	W. Smallwood	10
			C. McCaffrey	15		
			C. Newton	14		
		1	C. Samuel	14		
			C. Newton	12		
		1	C. Newton	12		
10/28/18	W	BALTIMORE	D. Moore	28	L. Jackson	17
			C. McCaffrey	16	A. Collins	15

			C. McCaffrey	12	A. Collins	14
			C. McCaffrey	12	J. Flacco	13
			C. Newton	12		
			C. McCaffrey	11		
			C. Newton	11		
11/4/18	W	TAMPA BAY	C. McCaffrey	35	P. Barber	18
			C. Samuel	33	J. Rodgers	15
			D. Moore	32	R. Fitzpatrick	10
			C. Newton	12		
11/8/18	L	at Pittsburgh	C. McCaffrey	21	B. Roethlisberger	18
			C. McCaffrey	13	J. Connor	15
			C. McCaffrey	12	J. Smith-Schuster	13
					J. Connor	13
					J. Connor	12
11/18/18	L	at Detroit	C. McCaffrey	10	K. Johnson	24
					K. Johnson	14
					K. Johnson	13
					K. Johnson	12
11/25/18	L	SEATTLE	C. McCaffrey	59	C. Carson	16
			C. McCaffrey	15	C. Carson	15
			C. Newton	26	C. Carson	12
			C. Samuel	25	M. Davis	10
			C. McCaffrey	15		
			C. Newton	12		
			C. Newton	10		
12/2/18	L	at Tampa Bay	C. McCaffrey	53	J. Winston	18
			C. McCaffrey	18	J. Winston	18
			C. Newton	15	P. Barber	17
			C. McCaffrey	13	P. Barber	10
			D. Moore	13		
			C. Newton	11		
			C. McCaffrey	10		

12/9/18	L	at Cleveland	C. McCaffrey	25	J. Landry	51
			C. Newton	11	N. Chubb	29
					N. Chubb	13
FOTAL	1		61	LONG	43	LONG
				53		51

¥			2018 TAKEAWAYS			
Date	W/L	Opponent	Turnover	Qtr	Returned To	Drive Result
9/9	W	DALLAS	D. Prescott fumble recovered by C. Munnerlyn	4	DAL 14	End of Game
9/16	L	at Atlanta	M. Ryan intercepted by D. Jackson	3	CAR 2	Punt
9/9	W	CINCINNATI	A. Dalton intercepted by D. Jackson	1	CAR 33	Touchdown
			A. Dalton intercepted by E. Obada	3	CIN 26	Touchdown
			A. Dalton intercepted by D. Jackson	4	50	Field Goal
			A. Dalton intercepted by L. Kuechly	4	No return	End of Game
10/7	W	NEW YORK GIANTS	C. Jones recovered muffed punt	2	Touchdown	Touchdown
	1		E. Manning intercepted by M. Adams	3	CAR 32	Touchdown
			E. Manning intercepted by M. Adams	4	CAR 45	Interception
10/14	L	at Washington	none			
10/21	W	at Philadelphia	C. Wentz fumble recovered by K. Love	4	CAR 22	End of Game
10/28	W	BALTIMORE	A. Collins fumble recovered by V. Butler	2	BLT 12	Touchdown
			J. Flacco intercepted by M. Adams	2	CAR 29	Field Goal
			J. Flacco intercepted by C. Munnerlyn	3	CAR 49	Field Goal
11/4	W	TAMPA BAY	R. Fitzpatrick intercepted by E. Reid	1	TB 39	Touchdown
	1		R. Fitzpatrick intercepted by D. Jackson	4	CAR 20	End of Game
11/8	L	at Pittsburgh	none			
11/18	L	at Detroit	none			
11/25	L	SEATTLE	none			
12/2	L	at Tampa Bay	P. Barber fumble recovered by L. Kuechly	2	CAR O	Punt
12/9	L	at Cleveland	R. Higgins fumble recovered by T. Davis	1	CLV 17	Touchdown
			J. Landry fumble recovered by T. Davis	3	CLV 32	Punt

2018 GIVEAWAYS

Date	W/L	Opponent	Turnover	Qtr	Returned To	Drive Result
9/9	W	DALLAS	C. McCaffrey fumble recovered by D. Ross	1	CAR 10	Punt
9/16	L	at Atlanta	C. Newton intercepted by R. Allen	4	ATL 47	Punt
9/23	W	CINCINNATI	none			
10/7	W	NEW YORK GIANTS	C. Newton intercepted by C. Riley	3	NYG 22	Interception
			C. Newton intercepted by J. Jenkins	4	CAR 34	Touchdown
10/14	L	at Washington	D. Moore fumble recovered by J. Sprinkle	1	CAR 22	Touchdown
	1		C. Newton intercepted by J. Norman	2	WAS 28	Punt
	1		D. Moore fumble recovered by M. Foster	2	WAS 33	Field Goal
10/21	w	at Philadelphia	none			
10/28	W	BALTIMORE	none			
11/4	W	TAMPA BAY	none			
11/8	L	At Pittsburgh	C. Newton intercepted by V. Williams	1	Touchdown	Touchdown
			C. Samuel fumble recovered by A.Chickillo	3	CAR 9	Touchdown
11/18	L	at Detroit	C. Newton intercepted by T. Walker	2	DET 47	Punt
11/25	L	SEATTLE	C. Newton intercepted by B. McDougald	3	SEA O	Touchdown
12/2	L	at Tampa Bay	C. Newton intercepted by A. Adams	1	CAR 20	Field Goal
			C. Newton intercepted by J. Elliott	2	CAR 32	Touchdown
	1		C. Newton intercepted by A. Adams	4	TB 29	Punt
			C. Newton intercepted by A. Adams	4	TB 19	Punt
12/9	L	at Cleveland	C. Newton intercepted by D. Randall	4	CAR 48	Punt

TURNOVER SUMMARY

Offense Giveaways	16	Opponents Points	49	6 TD	2 FG	5 XP	1 2PT
Defense Takeaways	18	Panthers Points	58	7 TD	3 FG	7 XP	0 2PT
Turnover Differential	+2	Net Points	+9				

NFL

2018 INSIDE THE 20 PRODUCTION - PANTHERS

Date/Opponent	Poss	TD	PAT	2PT	FG	Missed FG	INT	Fumble	Downs	Half	Game	Points	TD %	Score %	Pts/ Poss.
9/9 vs. DALLAS	5	2	1	0	1	0	0	1	0	0	1	16	40.0	60.0	3.2
9/16 at Atlanta	2	2	2	0	0	0	0	0	0	0	0	14	100.0	100.0	7.0
9/23 vs. CINCINNATI	3	3	3	0	0	0	0	0	0	0	0	21	100.0	100.0	7.0
10/7 vs. NEW YORK GIANTS	3	1	1	0	1	0	1	0	0	0	0	10	33.0	66.0	3.3
10/14 at Washington	3	1	0	1	1	0	0	0	1	0	0	11	33.0	66.0	3.7
10/21 at Philadelphia	3	3	1	1	0	0	0	0	0	0	0	21	100.0	100.0	7.0
10/28 BALTIMORE	5	4	3	0	1	0	0	0	0	0	0	30	80.0	100.0	6.0
11/4 TAMPA BAY	5	5	5	0	0	0	0	0	0	0	0	35	100.0	100.0	7.0
11/8 Pittsburgh	1	1	1	0	0	0	0	0	0	0	0	7	100.0	100.0	7.0
11/18 at Detroit	4	3	1	0	0	1	0	0	0	0	0	19	75.0	75.0	4.8
11/25 SEATTLE	7	3	3	0	2	0	1	0	1	0	0	27	42.9	71.4	3.9
12/2 at Tampa Bay	3	2	2	0	1	0	0	0	0	0	0	17	66.7	100.0	5.7
12/9 at Cleveland	5	2	2	0	2	0	0	0	1	0	0	20	40.0	80.0	4.0
Totals	49	32	25	2	9	1	2	1	3	0	1	248	65.3	83.7	5.1

2018 INSIDE THE 20 PRODUCTION - OPPONENTS

Date/Opponent	Poss	TD	PAT	2PT	FG	Missed FG	INT	Fumble	Downs	Half	Game	Points	TD %	Score %	Pts/ Poss.
9/9 DALLAS	1	1	0	1	0	0	0	0	0	0	0	8	100.0	100.0	8.0
9/16 at Atlanta	4	4	4	0	0	0	0	0	0	0	0	28	100.0	100.0	7.0
9/23 CINCINNATI	2	2	2	0	0	0	0	0	0	0	0	14	100.0	100.0	7.0
10/7 vs. NEW YORK GIANTS	2	1	1	0	1	0	0	0	0	0	0	10	50.0	100.0	5.0
10/14 at Washington	2	1	1	0	1	0	0	0	0	0	0	10	50.0	100.0	5.0
10/21 at Philadelphia	4	2	2	0	0	1	0	1	0	0	0	17	50.0	50.0	4.3
10/28 BALTIMORE	2	2	2	0	0	0	0	0	0	0	0	14	100.0	100.0	7.0
11/4 TAMPA BAY	3	3	3	0	0	0	0	0	0	0	0	28	100.0	100.0	7.0
11/8 Pittsburgh	4	4	4	0	0	0	0	0	0	0	0	28	100.0	100.0	7.0
11/18 at Detroit	3	2	2	0	1	0	0	0	0	0	0	17	66.7	100.0	5.7
11/25 Seattle	5	2	2	0	3	0	0	0	0	0	0	23	40.0	100.0	4.6
12/2 at Tampa Bay	5	3	3	0	1	0	0	1	0	0	0	24	60.0	80.0	4.8
12/9 at Cleveland	2	2	1	0	0	0	0	0	0	0	0	13	100.0	100.0	6.5
Totals	39	29	28	1	7	1	0	2	0	0	0	224	74.4	92.3	5.7



2018 BALL POSSESSION AND DRIVE CHART

Dallas Cowboys at Carolina Panthers (09/09/18)

Dallas (29:24) AVERAGE - DAL 21

NO	BEGIN	POSS	PLAYS	YDS	PEN	NET	LAST	RESULT
1	DAL 25	2:40	3	3	-15	-12	DAL 13	Punt
2	DAL 10	4:24	7	40	-5	35	DAL 45	Punt
3	DAL 14	1:43	3	0	0	0	DAL 14	Punt
4	DAL 25	1:43	3	-1	0	-1	DAL 24	Punt
5	DAL 17	2:58	5	19	0	19	DAL 36	Punt
6	DAL 25	0:03	1	-1	0	-1	DAL 25	End of Half
7	DAL 8	3:30	7	46	0	46	CAR 46	Punt
8	DAL 45	3:59	8	36	-10	26	CAR 29	<u>Misse</u> d FG
9	DAL 25	5:21	10	65	10	75	CAR 4	Touchdown
10	DAL 21	2:39	8	31	0	31	CAR 48	Downs
11	DAL 20	0:24	3	-6	0	-6	DAL 23	Fumble

CAROLINA (30:36) AVERAGE - CAR 38

BEGIN	POSS	PLAYS	YDS	PEN	NET	LAST	RESULT
CAR 32	5:44	9	58	5	63	DAL 5	Fumble
CAR 18	3:11	7	45	-10	35	DAL 47	Punt
DAL 35	3:28	7	35	0	35	DAL 4	Touchdown
CAR 30	1:25	3	8	-5	3	CAR 33	Punt
CAR 38	2:41	11	63	-10	53	DAL 9	Field Goal
CAR 25	3:14	5	12	5	17	CAR 42	Punt
CAR 15	1:40	3	5	0	5	CAR 20	Punt
CAR 37	3:25	6	58	5	63	DAL 1	Touchdown
CAR 25	3:59	5	15	-15	0	CAR 25	Punt
CAR 48	0:22	3	0	0	0	CAR 48	Punt
DAL 14	1:27	3	-6	-5	-11	DAL 22	End of Game

Carolina Panthers at Atlanta Falcons (09/16/18)

Carolina (30:18) AVERAGE - CAR 20

NO	BEGIN	POSS	PLAYS	YDS	PEN	NET	LAST	RESULT
1	CAR 25	3:24	7	39	0	39	ATL 36	Field Goal
2	<u>CAR 25</u>	2:31	3	-5	-5	-10	CAR 15	Punt
3	CAR 30	6:28	13	75	-5	70	ATL 5	Touchdown
4	CAR 25	2:28	5	12	-5	7	CAR 32	Punt
5	<u>CAR 18</u>	0:22	1	1	0	1	CAR 18	End of Half
6	CAR 2	1:27	3	8	0	8	CAR 10	Punt
7	<u>CAR 25</u>	3:50	6	38	-10	28	ATL 47	Punt
8	CAR 20	5:21	11	64	16	80	ATL 3	Touchdown
9	CAR 25	1:03	4	53	0	53	ATL 22	Interception
10	CAR 4	1:36	5	96	0	96	CAR 49	Touchdown
11	CAR 16	1:48	8	58	-5	53	ATL 31	End of Game

ATLANTA (29:42) AVERAGE - ATL 26

BEGIN	POSS	PLAYS	YDS	PEN	NET	LAST	RESULT
ATL 17	5:55	10	57	0	57	CAR 26	Field Goal
ATL 25	3:00	6	11	0	11	ATL 36	Punt
ATL 25	4:39	9	61	14	75	CAR 11	Touchdown
ATL 15	1:13	7	85	0	85	CAR 8	Touchdown
ATL 31	0:44	2	30	0	30	CAR 39	Interception
ATL 42	3:26	7	58	0	58	CAR 1	Touchdown
<u>ATL 10</u>	3:49	7	48	0	58	CAR 42	Punt
ATL 25	4:06	7	70	5	75	CAR 8	Touchdown
ATL 47	2:18	3	5	0	5	CAR 48	Punt
ATL 25	0:32	3	9	0	9	CAR 48	Punt

Cincinnati Bengals at Carolina Panthers (09/23/18)

Cincinnati (26:05) AVERAGE - CIN 23

NO 1

2 3

4

5 6 7

8

9

10

11

BEGIN POSS PLAYS YDS PEN NET LAST RESULT CIN 25 6:03 11 73 2 75 CAR 1 Touchdown <u>CIN 25</u> 1:07 24 24 CIN 49 4 0 Interception CIN 25 12 75 75 5:04 0 CAR 1 Touchdown **CIN 25** 1:38 25 25 6 0 Punt 50 **CIN 25** 2:10 17 **CIN 42** 4 17 0 Punt 2 **CIN** 11 13 CIN 24 1:10 18 -5 Interception <u>CIN 25</u> 2:41 5 75 0 75 CAR 27 Touchdown **CIN 41** 1:32 3 0 3 CIN 44 3 Punt CIN 14 2:41 7 61 -10 51 CAR 35 Missed FG CIN 17 0:48 2 -10 0 -10 CIN 7 Interception CIN 25 1:11 6 35 0 35 CAR 40 Interception

CAROLINA (33:55) AVERAGE - CAR 31

BEGIN	POSS	PLAYS	YDS	PEN	NET	LAST	RESULT
CAR 25	1:17	3	8	0	8	CAR 25	Punt
CAR 25	4:38	9	75	0	75	CIN 2	Touchdown
CAR 33	4:52	9	67	0	67	CIN 4	Touchdown
CAR 25	4:12	7	75	0	75	CIN 24	Touchdown
CAR 2	1:09	3	3	0	3	CAR 6	End of Half
CAR 24	2:13	5	31	0	31	CIN 45	Punt
CIN 26	3:53	6	20	6	26	CIN 5	Touchdown
CAR 25	2:56	7	19	15	34	CIN 41	Downs
CAR 10	3:30	6	26	0	26	CAR 36	Punt
CAR 43	2:53	5	25	-15	10	CIN 47	Punt
50	2:22	7	28	0	28	CIN 22	Field Goal



2018 BALL POSSESSION AND DRIVE CHART

New York Giants at Carolina Panthers (09/23/18)

New York Giants (24:33) AVERAGE - NYG 31

NO	BEGIN	POSS	PLAYS	YDS	PEN	NET	LAST	RESULT	BEGIN	POSS	PLAYS	YDS	PEN	NET	LAST	RESULT
1	NYG 27	2:04	5	13	0	13	NYG 40	Punt	CAR 6	2:35	3	0	-7	0	CAR 6	Punt
2	CAR 39	2:57	6	21	-5	16	CAR 23	Field Goal	CAR 25	2:46	5	75	0	75	NYG 25	Touchdown
3	NYG 25	3:53	7	36	0	36	CAR 39	Downs	CAR 39	1:39	3	8	0	8	CAR 47	Punt
4	NYG 28	0:58	3	4	0	4	NYG 32	Punt	CAR 20	4:24	7	51	0	51	NYG 29	Field Goal
5	NYG 25	2:07	4	80	-5	75	NYG 43	Touchdown	CAR 40	4:01	8	31	0	31	NYG 29	Field Goal
6	NYG 25	2:16	7	40	0	40	CAR 35	Field Goal	CAR 25	0:20	1	-1	0	-1	CAR 25	End of Half
7	NYG 7	5:36	13	75	0	75	CAR 18	Field Goal	CAR 25	1:50	3	6	0	6	CAR 31	Punt
8	NYG 22	2:04	4	53	0	53	CAR 25	Interception	CAR 25	4:00	9	34	15	49	NYG 26	Interception
9	NYG 25	0:44	2	1	0	1	NYG 26	Interception	CAR 32	5:09	9	53	15	68	NYG 18	Touchdown
10	CAR 34	0:45	2	34	0	34	CAR 33	Touchdown	NYG 45	1:44	3	2	0	2	NYG 43	Interception
11	NYG 25	1:08	4	75	0	75	CAR 15	Touchdown	CAR 25	5:52	12	54	0	54	NYG 21	Field Goal
12		0:01	0	0	0	0		End of Game	CAR 25	1:07	8	30	0	30	NYG 45	Field Goal

Carolina Panthers at Washington Redskins (10/14/18)

Carolina (24:36) AVERAGE - CAR 20

NO	BEGIN	POSS	PLAYS	YDS	PEN	NET	LAST	RESULT
1	CAR 25	3:25	5	22	0	22	CAR 47	Punt
2	<u>CAR 25</u>	1:04	3	-1	0	-1	CAR 24	Punt
3	CAR 18	3:56	7	29	0	29	CAR 47	Interception
4	CAR 24	0:40	2	39	0	39	CAR 46	Fumble
5	CAR 25	2:25	7	75	0	75	WAS 23	Touchdown
6	CAR 3	0:28	3	2	-2	0	CAR 3	Punt
7	CAR 3	0:17	1	-1	0	-1	CAR3	End of Half
8	<u>CAR 39</u>	5:32	11	42	5	47	WAS 14	Field Goals
9	CAR 25	4:08	9	75	0	75	WAS 3	Touchdown
10	CAR 16	2:41	12	68	0	68	WAS 16	Downs
11								

WASHINGTON (35:24) AVERAGE - WAS 34

CAROLINA (35:27) AVERAGE - CAR 28

BEGIN	POSS	PLAYS	YDS	PEN	NET	LAST	RESULT
WAS 20	1:09	3	8	0	8	WAS 28	Punt
CAR 22	0:06	1	22	0	22	CAR 22	Touchdown
WAS 36	6:14	12	59	5	64	CAR 2	<u>Touchdown</u>
WAS 28	2:02	3	9	-10	-1	WAS 27	Punt
WAS 33	5:54	10	36	0	36	CAR 31	Field Goal
WAS 25	1:41	6	31	0	31	CAR 44	Punt
<u>CAR 33</u>	0:39	3	4	-10	-6	CAR 39	Punt
WAS 31	4:20	9	31	0	31	CAR 38	Downs
WAS 20	7:28	12	42	0	42	CAR 38	Field Goal
WAS 25	5:17	10	49	15	64	CAR 11	Field Goal
WAS 8	0:34	1	-1	0	-1	WAS 8	End of Game

Carolina Panthers at Philadelphia Eagles (10/21/18)

Carolina (24:43) AVERAGE - CAR 26

NO	BEGIN	POSS	PLAYS	YDS	PEN	NET	LAST	RESULT
1	CAR 41	2:15	5	15	0	15	PHI 44	Punt
2	<u>CAR 26</u>	2:23	5	7	0	7	CAR 33	Punt
3	CAR 35	1:42	3	7	0	7	CAR 42	Punt
4	<u>CAR 25</u>	4:26	6	54	-10	44	PHI 31	Punt
5	<u>CAR 24</u>	4:59	10	53	-20	33	PHI 43	Punt
6	CAR 20	4:58	11	80	0	80	PHI 14	Touchdown
7	CAR 13	2:44	7	87	0	87	PHI 18	Touchdown
8	CAR 31	0:55	10	69	0	69	PHI 1	Touchdown
9	CAR 22	0:21	1	-1	0	-1	CAR 22	End of Game

PHILADELPHIA (35:17) AVERAGE - PHI 20

BEGIN	POSS	PLAYS	YDS	PEN	NET	LAST	RESULT
PHI 25	1:38	3	-10	0	-10	PHI 15	Punt
<u>PHI 20</u>	8:21	15	77	-15	62	CAR 18	Missed FG
PHI 26	3:44	7	74	0	47	CAR 11	Touchdown
PHI 12	3:21	6	65	-5	60	CAR 28	Field Goal
<u>PHI 4</u>	2:10	6	16	-10	6	PHI 14	End of Half
PHI 6	9:22	17	99	-5	94	CAR 1	Touchdown
PHI 30	3:49	6	22	0	22	CAR 48	Punt
PHI 25	1:51	3	0	0	0	PHI 25	Punt
PHI 30	1:01	4	0	48	44	CAR 14	Fumble



Baltimore (25:59) AVERAGE - BLT 23

NO	BEGIN	POSS	PLAYS	YDS	PEN	NET	LAST	RESULT
1	BLT 25	7:10	11	80	-5	75	CAR 14	Touchdown
2	<u>BLT 1</u>	1:41	3	9	-5	4	BLT 5	Punt
3	BLT 25	0:43	2	-5	0	-5	BLT 31	Fumble
4	BLT 25	3:37	6	31	0	31	CAR 44	Punt
5	<u>BLT 25</u>	2:53	10	30	-15	15	BLT 40	Interception
6	BLT 35	1:28	6	19	0	19	CAR 46	Downs
7	BLT 8	2:30	6	28	0	28	BLT 36	Interception
8	<u>BLT 25</u>	2:48	10	75	0	75	CAR 9	Touchdown
9	BLT 25	1:01	3	-6	-5	-11	BLT 14	Punt
10	BLT 36	2:08	7	64	0	64	CAR 26	Touchdown

CAROLINA (34:01) AVERAGE - CAR 37

BEGIN	POSS	PLAYS	YDS	PEN	NET	LAST	RESULT
CAR 25	3:19	7	28	0	28	BLT 47	Punt
<u>CAR 46</u>	2:14	4	54	0	54	BLT 11	<u>Touchdown</u>
BLT 12	1:28	3	12	0	12	BLT 11	Touchdown
CAR 1	6:03	10	99	0	99	BLT 6	Touchdown
CAR 29	0:52	6	40	-5	35	BLT 36	Field Goal
CAR 25	3:13	6	17	-5	12	CAR 37	Punt
CAR 46	2:18	3	6	0	6	BLT 48	Punt
BLT 49	2:33	5	23	0	23	BLT 26	Field Goal
CAR 15	5:18	9	85	0	85	BLT 12	Touchdown
CAR 46	5:41	11	24	18	42	BLT 12	Field Goal
CAR 40	1:02	2	-2	0	-2	CAR 39	End of Game

CAROLINA (31:00) AVERAGE - CAR 35

Tampa Buccanners at Carolina Panthers (11/4/18)

Tampa Bay (29:00) AVERAGE - TB 25

NO	BEGIN	POSS	PLAYS	YDS	PEN	NET	LAST	RESULT	BEGIN	POSS	PLAYS	YDS	PEN	NET	LAST	RESULT
1	TB 25	0:58	3	3	0	3	TB 28	Punt	CAR 32	1:29	3	8	0	8	CAR 40	Punt
2	TB 20	0:50	2	2	0	2	TB 22	Interception	TB 10	1:09	3	6	4	10	TB 1	Touchdown
3	<u>TB 25</u>	3:22	6	23	-5	18	TB 43	Punt	<u>CAR 12</u>	3:58	8	88	0	88	TB 3	<u>Touchdown</u>
4	TB 25	3:59	8	60	15	75	CAR 4	Touchdown	CAR 25	2:55	5	75	0	75	TB 33	Touchdown
5	TB 20	2:19	3	-14	0	-14	TB 6	Punt	TB 42	1:37	4	42	0	42	TB 1	Touchdown
6	TB 25	0:58	4	1	0	1	TB 26	Downs	TB 25	2:25	5	45	-20	25	TB 17	Touchdown
7	<u>TB 25</u>	3:46	11	70	5	75	CAR 3	<u>Touchdown</u>	<u>CAR 25</u>	0:15	1	-1	0	-1	CAR 25	End of Half
8	TB 29	1:35	3	-6	0	-6	TB 23	Punt	CAR 25	1:32	3	-5	0	-5	CAR 20	Punt
9	<u>TB 16</u>	4:31	10	65	19	84	CAR 5	<u>Touchdown</u>	CAR 31	2:08	3	5	0	5	CAR 36	Punt
10	TB 21	2:22	6	84	-5	79	CAR 30	Touchdown	<u>CAR 25</u>	3:28	6	38	1	39	TB 38	Downs
11	TB 25	4:12	8	13	1	14	TB 39	Punt	CAR 25	5:20	9	90	-15	75	TB 19	Touchdown
12	TB 39	0:08	1	0	0	0	TB 39	Interception	CAR 9	1:07	3	6	0	6	CAR 15	Punt
									CAR 20	3:37	6	10	10	20	CAR 41	End of Game

Carolina Panthers at Pittsburgh Steelers (11/8/18)

Carolina (29:25) AVERAGE - CAR 25

NO	BEGIN	POSS	PLAYS	YDS	PEN	NET	LAST	RESULT
1	CAR 25	4:31	9	75	0	75	PIT 20	Touchdown
2	CAR 12	0:13	1	0	0	0	CAR 12	Interception
3	<u>CAR 25</u>	1:09	3	1	0	1	CAR 26	Punt
4	CAR 25	4:48	8	34	0	34	PIT 41	Punt
5	CAR 27	4:42	9	73	0	73	PIT 25	Touchdown
6	<u>CAR 25</u>	2:06	7	23	-5	18	CAR 43	Punt
7	CAR 30	2:12	3	-2	0	-2	CAR 28	Punt
8		0:08	0	0	0	0		Fumble
9	CAR 26	3:54	6	2	0	2	CAR 28	Punt
10	CAR 42	3:51	7	34	24	58	PIT 1	Touchdown
11	CAR 12	1:51	3	2	0	2	CAR 18	End of Game

PITTSBURGH (30:35) AVERAGE - PIT 30

BEGIN	POSS	PLAYS	YDS	PEN	NET	LAST	RESULT
PIT 25	0:11	1	75	0	75	PIT 25	Touchdown
<u>PIT 39</u>	4:21	8	61	0	61	CAR 2	<u>Touchdown</u>
PIT 8	5:01	9	60	0	60	CAR 32	Field Goal
PIT 25	1:56	4	75	0	75	PIT 47	Touchdown
PIT 11	1:02	4	25	0	25	PIT 37	End of Half
PIT 25	6:42	12	75	0	75	CAR 12	Touchdown
<u>PIT 35</u>	5:48	11	58	7	65	CAR 8	Touchdown
CAR 9	0:15	2	9	0	9	CAR 6	Touchdown
PIT 28	1:35	3	2	0	2	PIT 30	Punt
PIT 14	3:44	5	17	5	22	PIT 36	Punt

Carolina (28:20) AVERAGE - CAR 16

NO	BEGIN	POSS	PLAYS	YDS	PEN	NET	LAST	RESULT
1	CAR 10	5:33	10	90	0	90	DET 1	Touchdown
2	<u>CAR 25</u>	2:11	3	0	0	0	CAR 25	Punt
3	CAR 2	3:02	5	20	0	20	CAR 22	Punt
4	CAR 25	3:32	7	17	0	17	CAR 42	Punt
5	<u>CAR 25</u>	0:08	1	0	-5	-5	CAR 20	Interception
6	CAR 6	3:44	7	78	0	78	DET 16	Missed FG
7	CAR 13	3:15	6	13	0	13	CAR 26	Punt
8	CAR 8	4:33	10	92	0	92	DET 12	Touchdown
9	CAR 25	0:45	3	2	0	2	CAR 27	Punt
10	CAR 25	1:37	6	75	0	75	DET 8	Touchdown
11								

DETROIT (31:40) AVERAGE - DET 32

BEGIN	POSS	PLAYS	YDS	PEN	NET	LAST	RESULT
<u>DET 28</u>	6:51	12	72	0	72	CAR 8	<u>Touchdown</u>
DET 30	2:39	5	13	0	13	DET 43	Punt
DET 31	1:59	3	-4	0	-4	DET 27	Punt
DET 16	3:36	10	48	0	48	CAR 36	Field Goal
<u>DET 47</u>	0:29	3	0	0	0	DET 47	Punt
DET 25	2:05	4	32	0	32	CAR 43	Punt
<u>DET 24</u>	5:24	11	62	0	62	CAR 14	Field Goal
DET 48	1:36	4	12	-5	7	CAR 45	Punt
DET 25	4:10	9	75	0	75	CAR 19	Touchdown
DET 21	1:44	3	2	0	2	DET 23	Punt
CAR 44	1:07	2	-3	0	-3	CAR 46	End of Game

Seattle Seahawks at Carolina Panthers (11/25/18)

Seattle (30:26) AVERAGE - SEA 22

CAROLINA (29:34) AVERAGE - CAR 29

NO	BEGIN	POSS	PLAYS	YDS	PEN	NET	LAST	RESULT	BEGIN	POSS	PLAYS	YDS	PEN	NET	LAST	RESULT
1	SEA 25	2:03	3	-7	0	-7	SEA 18	Punt	CAR 25	5:42	10	57	14	71	SEA 5	Downs
2	SEA 4	1:43	4	19	0	19	SEA 23	Punt	<u>CAR 35</u>	3:21	6	58	0	58	SEA 7	Field Goal
3	SEA 25	4:30	12	65	-5	60	CAR 15	Field Goal	CAR 25	2:14	3	9	0	9	CAR 34	Punt
4	SEA 11	2:00	3	2	0	2	SEA 13	Punt	CAR 47	2:12	4	53	0	53	SEA 7	Touchdown
5	<u>SEA 25</u>	3:51	7	75	0	75	CAR 1	<u>Touchdown</u>	<u>CAR 33</u>	2:24	8	60	0	60	SEA 7	Field Goal
6	<u>SEA 20</u>	3:54	7	80	0	80	CAR 12	<u>Touchdown</u>	CAR 28	4:21	8	58	-4	54	SEA 18	Interception
7	SEA 25	7:14	14	48	15	63	CAR 12	Field Goal	<u>CAR 25</u>	5:04	8	64	11	75	SEA 1	<u>Touchdown</u>
8	SEA 25	3:31	7	70	5	75	CAR 35	Touchdown	CAR 25	2:30	5	75	0	75	SEA 2	Touchdown
9	SEA 42	140	7	45	0	45	CAR 13	Field Goal	CAR 21	1:46	8	45	0	45	SEA 34	Missed FG

Carolina Panthers at Tampa Bay Buccaneers (12/2/18)

Carolina (30:06) AVERAGE - CAR 21

NO	BEGIN	POSS	PLAYS	YDS	PEN	NET	LAST	RESULT
1	CAR 25	1:35	3	-6	0	-6	CAR 19	Interception
2	<u>CAR 27</u>	2:27	4	69	4	73	TB 8	Touchdown
3	CAR 20	2:40	5	26	0	26	CAR 46	Punt
4	CAR 20	2:56	3	13	-15	-2	CAR 18	Punt
5	CAR 25	3:09	7	50	0	50	TB 25	Interception
6	CAR 25	0:13	1	-1	0	-1	CAR 25	End of Half
7	CAR 25	4:02	9	66	-10	56	TB 19	Field Goal
8	CAR 8	4:59	10	92	0	92	TB 10	Touchdown
9	CAR 13	1:41	4	43	0	43	TB 44	Interception
10	CAR 20	3:33	7	43	5	48	TB 32	Interception
11	CAR 21	1:46	7	31	0	31	TB 48	Downs
12	CAR 26	1:05	6	18	5	23	CAR 49	End of Game

TAMPA BAY (29:54) AVERAGE - TB 35

BEGIN TB 25	POSS 5:14	PLAYS	YDS 75	PEN 0	NET 75	LAST CAR 3	RESULT Touchdown
CAR 20 TB 25	1:30 2:31	4 4	3 11	0 0	3 11	CAR 17 TB 36	Field Goal Punt
TB 20	4:12	7	79	0	79	CAR 4	Fumble
TB 23 CAR 32	2:41 0:52	4 5	-3 42	0 -10	-3 32	TB 20 CAR 13	Punt Touchdown
TB 25	3:35	6	31	44	75	CAR 1	Touchdown
TB 25	5:00	9	51	-20	31	CAR 44	Punt
TB 29 TB 19	1:59 1:04	4 3	18 5	0 0	18 5	TB 47 TB 24	Punt Punt
TB 48	1:16	3	3	-5	-2	TB 46	Punt

Carolina (33:50) AVERAGE - CAR 37

CLEVELAND (26:10) AVERAGE - CLV 25

NO	BEGIN	POSS	PLAYS	YDS	PEN	NET	LAST	RESULT
1	CAR 35	5:43	10	70	-5	65	CLV 4	Touchdown
2	<u>CAR 25</u>	5:01	8	34	-10	24	CAR 49	Punt
3	CLV 17	2:18	5	17	0	17	CLV 1	Touchdown
4	CLV 18	4:24	8	75	-5	70	CLV 12	Field Goal
5	<u>CAR 25</u>	0:59	6	60	0	60	CLV 48	End of Half
6	CLV 32	1:37	3	-3	-5	-8	CAR 40	Punt
7	CAR 46	4:26	10	63	-25	38	CLV 16	Field Goal
8	<u>CAR 25</u>	2:40	5	5	10	15	CAR 40	Punt
9	CAR 25	0:24	3	0	0	0	CAR 25	Punt
10	CAR 35	6:11	12	72	0	72	CLV 3	Downs
11	CAR 25	0:07	1	0	0	0	CAR 35	Interception

BEGIN	POSS	PLAYS	YDS	PEN	NET	LAST	RESULT
CLV 25 CLV 14	1:36 1:09	3	72 7	3 -5	75 2	CAR 3 CLV 12	Touchdown Fumble
CLV 25	5:46	8	85	-10	75	CLV 49	Touchdown
<u>CLV 25</u>	3:04	8	44	0	44	CAR 31	Field Goal
CLV 35	0:08	1	-3	0	-3	CLV 35	Fumble
CLV 11	1:38	3	-6	0	-6	CLV 5	Punt
<u>CLV 25</u>	2:55	3	20	-17	3	CLV 28	Punt
CLV 25	3:31	6	70	5	75	CAR 4	Touchdown
CLV 37	3:55	6	40	0	40	CAR 23	Field Goal
CLV 3	1:31	5	21	0	21	CLV 24	Punt
CAR 48	0:57	2	-2	0	-2	CAR 49	End of Game

2018 PANTHERS BESTS

RUSHING YARDS				
184	Christian McCaffrey	28-184-0	CINCINNATI	9/23/18
125	Christian McCaffrey	17-125-1	SEATTLE	11/25/18
106	Christian McCaffrey	10-106-0	at Tampa Bay	12/2/18
RUSHING ATTEMPTS				
28	Christian McCaffrey	28-184-0	CINCINNATI	9/23/18
17	Christian McCaffrey	17-58-0	NEW YORK GIANTS	10/8/18
17	Christian McCaffrey	17-79-2	TAMPA BAY	11/4/18
17	Christian McCaffrey	17-79-2	TAMPA BAY	11/4/18
LONGEST RUSH				
59	Christian McCaffrey	17-125-1	SEATTLE	11/25/18
53	Christian McCaffrey	10-106-0	at Tampa Bay	12/2/18
45	Christian McCaffrey	28-184-0	CINCINNATI	9/23/18
YARDS/CARRY (min. 10 attempts)				
10.6	Christian McCaffrey	10-106-0	at Tampa Bay	12/2/18
7.4	Christian McCaffrey	17-125-1	SEATTLE	11/25/18
6.6	Christian McCaffrey	28-184-0	CINCINNATI	9/23/18
YARDS PASSING				
357	Cam Newton	37-25-3	at DETROIT	11/18/18
335	Cam Newton	45-32-3	at Atlanta	9/16/18
300	Cam Newton	41-28-2	at Tampa Bay	12/2/18
PASSES ATTEMPTED				
45	Cam Newton	45-32-3	at Atlanta	9/16/18
42	Cam Newton	42-26-0	at Cleveland	12/9/18
41	Cam Newton	41-28-2	at Tampa Bay	12/2/18
COMPLETIONS				
32	Cam Newton	45-32-3	at Atlanta	9/16/18
28	Cam Newton	41-28-2	at Tampa Bay	12/2/18
27	Cam Newton	40-27-2	at Washington	10/14/18
RECEPTIONS				
14	Christian McCaffrey	14-102-0	at Atlanta	9/16/18
11	Christian McCaffrey	11-112-1	SEATTLE	11/25/18

•				4.0.10.11.0
9	Christian McCaffrey	9-55-1	at Tampa Bay	12/2/18
9	Christian McCaffrey	9-77-0	at Cleveland	12/9/18
RECEIVING YARDS				
157	DJ Moore	7-157-1	at Detroit	11/18/18
112	Christian McCaffrey	11-112-1	SEATTLE	11/25/18
102	Christian McCaffrey	14-102-0	at Atlanta	9/16/18
ONGEST RECEPTION				
82	DJ Moore	7-157-1	at Detroit	11/18/18
51	DJ Moore	1-51-1	at Atlanta	9/16/18
38	Christian McCaffrey	11-112-1	SEATTLE	11/25/18
FIELD GOALS				
4	Graham Gano	39, 47, 47, 63	NEW YORK GIANTS	10/3/18
3	Graham Gano	30, 44, 54	BALTIMORE	10/28/18
ONGEST FIELD GOAL				
63	Graham Gano	63	NEW YORK GIANTS	10/3/18
54	Graham Gano	54	at Atlanta	9/16/18
54	Graham Gano	54	BALTIMORE	10/28/18

2018 OPPONENTS BESTS

Tevin Coleman	16-107-0	at Atlanta	9/16/18
			10/14/18
			11/18/18
	13-07-1		11/10/10
Adrian Dataraan	17.07.0	at Washington	10/14/18
			9/16/18
			11/25/18
Peyton Barber	16-45-1	at Tampa Bay	12/2/18
Jarvis Landry	2-54-1	at Cleveland	12/9/18
Tevin Coleman	16-107-0	at Atlanta	9/16/18
Saquon Barkley	15-48-0	NEW YORK GIANTS	10/7/18
Tevin Coleman	16-107-0	at Atlanta	9/16/18
Kerryon Johnson	15-87-1	at Detroit	11/18/18
Adrian Peterson	17-97-0	at Washington	10/14/18
Andy Dalton	46-29-2	CINCINNATI	9/23/18
Russell Wilson	31-22-2	SEATTLE	11/24/18
Ben Roethlisberger	25-22-5	at Pittsburgh	11/8/18
Andy Dalton	46-29-2	CINCINNATI	9/23/18
Ryan Fitzpatrick	40-24-4	TAMPA BAY	11/4/18
Joe Flacco	39-22-1	BALTIMORE	10/28/18
Carson Wentz	37-30-2	at Philadelphia	10/21/18
Andy Dalton	46-29-2	CINCINNATI	9/23/18
	40-24-4	TAMPA BAY	11/4/18
Zach Ertz	9-138-0	at Philadelphia	10/21/18
Odell Beckham	8-131-1		10/7/18
	Tevin Coleman Saquon Barkley Tevin Coleman Kerryon Johnson Adrian Peterson Adrian Peterson Andy Dalton Russell Wilson Ben Roethlisberger Andy Dalton Ryan Fitzpatrick Joe Flacco Carson Wentz Andy Dalton Ryan Fitzpatrick Zach Ertz	Adrian Peterson 17-97-0 Kerryon Johnson 15-87-1 Adrian Peterson 17-97-0 Tevin Coleman 16-107-0 Chris Carson 16-55-1 Peyton Barber 16-45-1 Jarvis Landry 2-54-1 Tevin Coleman 16-107-0 Saquon Barkley 15-48-0 Saquon Barkley 15-87-1 Adrian Peterson 16-107-0 Saquon Barkley 15-48-0 Image: Coleman 16-107-0 Saquon Barkley 15-87-1 Adrian Peterson 17-97-0 Image: Coleman 15-87-1 Adrian Peterson 17-97-0 Image: Coleman 46-29-2 Russell Wilson 31-22-2 Ben Roethlisberger 25-22-5 Image: Coleman 46-29-2 Ryan Fitzpatrick 40-24-4 Joe Flacco 39-22-1 Carson Wentz 37-30-2 Andy Dalton 46-29-2 Ryan Fitzpatrick 40-24-4 Joe Flacco 39-22-1 Carson Wentz 37-30-2 And	Adrian Peterson17-97-0at WashingtonKerryon Johnson15-87-1at DetroitAdrian Peterson17-97-0at WashingtonTevin Coleman16-107-0at AtlantaChris Carson16-55-1SEATTLEPeyton Barber16-45-1at ClevelandJarvis Landry2-54-1at ClevelandTevin Coleman16-107-0at AtlantaSaquon Barkley15-48-0NEW YORK GIANTSChris Coleman16-107-0at AtlantaSaquon Barkley15-67-1at DetroitAdrian Peterson17-97-0at AtlantaKerryon Johnson15-87-1at DetroitAdrian Peterson17-97-0at WashingtonInterson17-97-0at MashingtonKerryon Johnson15-87-1at DetroitAdrian Peterson17-97-0at WashingtonInterson17-97-0at WashingtonInterson31-22-2SEATTLEBen Roethlisberger25-22-5at PittsburghAndy Dalton46-29-2CINCINNATIRyan Fitzpatrick40-24-4TAMPA BAYJoe Flacco39-22-1BALTIMORECarson Wentz37-30-2at PhiladelphiaAndy Dalton46-29-2CINCINNATIRyan Fitzpatrick40-24-4TAMPA BAYJoe Flacco39-22-1at PhiladelphiaAndy Dalton46-29-2CINCINNATIRyan Fitzpatrick40-24-4TAMPA BAYAndy Dalton46-29-2CINCINNATIAndy Dalton<

NFL

8	Adam Humphries	8-82-2	TAMPA BAY	11/4/18
8	Kenny Golladay	8-113-1	at Detroit	11/18/18
RECEIVING YARDS				
138	Zach Ertz	9-138-0	at Philadelphia	10/21/18
132	Tyler Boyd	6-132-1	CINCINNATI	9/23/18
131	Odell Beckham	8-131-1	NEW YORK GIANTS	10/7/18
ONGEST RECEPTION				
75	Antonio Brown	6-96-1	at Pittsburgh	11/8/18
66	Breshad Perriman	2-81-0	at Cleveland	12/9/18
57	Saquon Barkley	4-81-2	NEW YORK GIANTS	10/7/18
FIELD GOALS				
3	Dustin Hopkins	49, 56, 29	at Washington	10/14/18
3	Aldrick Rosas	42, 53, 36	NEW YORK GIANTS	10/7/18
3	Sebastian Janikowski	33, 30, 31	SEATTLE	11/25/18
ONGEST FIELD GOAL				
56	Dustin Hopkins	56	at Washington	10/14/18
54	Matt Prater	54	at Detroit	11/18/18
53	Aldrick Rosas	53	NEW YORK GIANTS	10/7/18



OVERALL RECORD	6-7	ON GRASS	6-5
НОМЕ	5-1	ON TURF	0-2
AWAY	1-6	OUTDOORS	6-5
	+	INDOORS	0-2
PANTHERS WIN COIN TOSS	5-2		
PANTHERS LOSE COIN TOSS	1-5	SEPTEMBER	2-1
SCORING FIRST	2-5	OCTOBER	3-1
OPPONENT SCORES FIRST	4-2	NOVEMBER	1-3
	5-1	DECEMBER	0-2
	0-1		
	1-5	AFC OPPONENTS	2-2
LEADING AFTER THREE QUARTERS	5-2	AFC NORTH	2-2
TIED AFTER THREE QUARTERS	0-0		4-5
TRAILING AFTER THREE QUARTERS	1-5	NFC SOUTH	1-2
OVERTIME	0-0	NFC EAST	3-1
of Extime		NFC WEST	0-1
SCORING ON FIRST POSSESSION	0-4	NFC NORTH	0-1
SCORING TOUCHDOWN ON FIRST POSSESSION	0-4	N O NORTH	0-1
SCORING FIELD GOAL ON FIRST POSSESSION	0-1	WHITE JERSEYS	4-4
SCORING 10 OR MORE POINTS	6-7	BLACK JERSEYS	1-3
SCORING 20 OR MORE POINTS	6-5	BLUE JERSEYS	1-0
SCORING 20 OR MORE POINTS	6-0		1-0
ALLOWING 10 OR FEWER POINTS	1-0	DAY	6-6
ALLOWING 10 OK FEWER POINTS	2-1	NIGHT	0-0
ALLOWING 20 OK TEWER FORMS	4-6	Nidili	0-1
ALLOWING 21 OK MORE FOINTS	4-0	TURNOVERS POSITIVE	5-1
OUTCOMES OF 7 POINTS OR LESS	2-6	TURNOVERS EVEN	1-1
OUTCOMES OF 7 POINTS OR LESS	1-2	TURNOVERS EVEN	0-5
OUTCOMES OF 3 POINTS OR LESS	1-2	TORNOVERS NEGATIVE	0-5
RUSHING 20 OR MORE TIMES	5-3		
RUSHING 20 OR MORE TIMES	5-0		
RUSHING 40 OR MORE TIMES			
RUSHING 40 OR MORE TIMES	1-0		
TIME OF POSSESSION 30:00 OR MORE MINUTES	5-3		
INDIVIDUAL PANTHERS 100-YARD RUSHER	1-2		
INDIVIDUAL PANTHERS 100-YARD RECEIVER	0-3		_
INDIVIDUAL PANTHERS 300-YARD PASSER	0-3		_
PANTHERS OUT-GAIN OPPOSITION	4-5		
PANTHERS OUT-RUSH OPPOSITION	6-2		
PANTHERS OUT-PASS OPPOSITION	3-5		
OPPONENT INDIVIDUAL 100-YARD RUSHER	0-1		
OPPONENT INDIVIDUAL 100-YARD RECEIVER	3-3		
OPPONENT INDIVIDUAL 300-YARD PASSER	3-2		

NFL

2018 Season Records

	Highest	Opponent	Lowest	Opponent
Panthers Records				
Total Net Yards	476	SEATTLE	232	DALLAS
Total Plays	69	at Cleveland	56	at Pittsburgh
First Downs	27	at Atlanta/at Tampa Bay	18	at Pittsburgh
Net Rushing Yards	230	CINCINNATI	56	at Detroit
Rushing Attempts	41	CINCINNATI	16	at Detroit
Avg Gain/Rush	8.8	at Tampa Bay	3.5	at Detroit
Net Passing Yards	331	at Detroit	146	DALLAS
Pass Attempts	45	at Atlanta	24	CINCINNATI
Pass Completions	32	at Atlanta	15	CINCINNATI
Avg Gain/Pass Play	8.5	SEATTLE	4.3	at Pittsburgh
Passes Intercepted	4	at Tampa Bay	0	CINCINNATI/ at PHI/ BLT/TB
Sacks Allowed	5	at Pittsburgh	0	BALTIMORE/SEATTLE
Fumbles Lost	2	at Washington	0	at Atlanta/CIN/NYG/at PHI/ BLT/TB/at DET/ at TB/ at CLV
Penalty Yards	104	at Tampa Bay	15	at Detroit
Points	42	TAMPA BAY	16	DALLAS
Time of Possession	35:27	CINCINNATI	24:36	at Washington
	Highest	Opponent	Lowest	Opponent
Opponents Records				
Total Net Yards	457	at Pittsburgh	232	DALLAS
Total Plays	67	at Washington	45	at Cleveland
First Downs	25	CINCINNATI/at PIT	12	at Cleveland
Net Rushing Yards	170	at Atlanta	50	NEW YORK GIANTS
Rushing Attempts	32	at Atlanta	13	CINCINNATI/at Cleveland
Avg Gain/Rush	5.6	BALTIMORE	2.4	at Philadelphia
Net Passing Yards	330	CINCINNATI	138	DALLAS
Pass Attempts	46	CINCINNATI	22	at Cleveland
Pass Completions	30	at Philadelphia	18	at Cleveland
Avg Gain/Pass Play	11.4	at Pittsburgh	3.9	DALLAS
Passes Intercepted	4	CINCINNATI	0	DALLAS/at WAS/at PHI/at PIT/at DET/SEA/ at TB/ at CLV
Sacks Allowed	6	DALLAS	0	at Atlanta
Fumbles Lost	2	at Cleveland	0	at ATL/CIN/at WAS/ at PHI/at PIT/ at DET
Penalty Yards	85	DALLAS	5	at Detroit
Points	52	at Pittsburgh	8	DALLAS
Time of Possession	35:24	at Washington	24:33	NEW YORK GIANTS





ALL-TIME LEADERS

ALL-TIME CAREER SCORERS

SCORING	YEARS	TD	TDr	TDp	TDrt	FG		ATT	PAT		ATT	2pt.	s	PTS
Kasay, John	1995-2010	0	0	0	0	351	-	424	429	-	438	0	0	1482
Gano, Graham	2012-2018	0	0	0	0	165	-	193	247	-	260	0	0	742
Smith, Steve	2001-13	75	2	67	6	0	-	0	0	-	0	2	0	454
Newton, Cam	2011-2018	58	58	0	0	0	-	0	0	-	0	2	0	352
Stewart, Jonathan	2008-2017	58	51	7	0	0	-	0	0	-	0	0	0	348
Williams, DeAngelo	2006-2014	53	46	7	0	0	-	0	0	-	0	2	0	322
Muhammad, Muhsin	1996-2004; 2008-0	50	0	50	0	0	-	0	0	-	0	2	0	304
Walls, Wesley	1996-2002	44	0	44	0	0	-	0	0	-	0	0	0	264
Olsen, Greg	2011-2018	37	0	37	0	0	-	0	0	-	0	2	0	226
Funchess, Devin	2015-2018	21	0	21	0	0	-	0	0	-	0	1	0	128
McCaffrey, Christian	2017-2018	20	9	11	0	0	-	0	0	-	0	0	0	120
Davis, Stephen	2003-2005	20	20	0	0	0	-	0	0	-	0	0	0	120
Ginn Jr., Ted	2013, 2015-2016	19	0	19	0	0	-	0	0	-	0	0	0	114
Tolbert, Mike	2012-2016	19	13	6	0	0	-	0	0	-	0	0	0	114
Mare, Olindo Baniamin, Kalvin	2011 2014-2017	0 18	0 0	0 18	0	22 0	-	28 0	44 0	-	45 0	0	0 0	110 108
Benjamin, Kelvin Biokobutuko, Tahimanga	1996-2001	18		10 3	0	0	-	0	0	-	0	0		108
Biakabutuka, Tshimanga Nedney, Joe	2000	0	14 0	5 0	0	26	-	28	20	-	20	0 0	0 0	98
Foster, DeShaun	2000-2007	14	10	4	0	20	-	20 0	20	2	20	0	0	98 84
Carrier, Mark	1995-1998	14	0	13	0	0		0	0	-	0	0	0	78
LaFell, Brandon	2010-2013	13	0	13	0	0	-	0	0	_	0	0	0	78
Lane, Fred	1997-1999	13	13	0	0	0	-	0	0	_	0	0	0	78
Jeffers, Patrick	1999-2001	12	0	12	0	0	-	0	0	-	0	0	0	72
Ismail, Raghib	1996-1998	11	1	10	0	0	-	0	0	-	0	0	0	66
Graham, Shayne	2002	0	0	0	0	13	-	18	21	-	21	0	0	60
Goings, Nick	2001-2008	9	6	3	0	0	-	0	0	-	0	1	0	56
Johnson, Anthony	1995-1999	9	7	2	0	0	-	0	0	-	0	1	0	56
Floyd, William	1998-2000	9	7	2	0	0	-	0	0	-	0	0	0	54
Green, Willie	1995-1996	9	0	9	0	0	-	0	0	-	0	0	0	54
Hoover, Brad	2000-2009	9	3	6	0	0	-	0	0	-	0	0	0	54
King, Jeff	2006-2010	9	0	9	0	0	-	0	0	-	0	0	0	54
Mangum, Kris	1997-2006	9	0	9	0	0	-	0	0	-	0	0	0	54
Brown, Corey	2014-2016	8	0	7	1	0	-	0	0	-	0	0	0	48
Carter, Drew	2004-2007	8	0	8	0	0	-	0	0	-	0	0	0	48
Proehl, Ricky	2003-2005	8	0	8	0	0	-	0	0	-	0	0	0	48
Cunningham, Richie	1999-2000	0	0	0	0	8	-	10	22	-	23	0	0	46
Colbert, Keary	2004-2007	7	0	7	0	0	-	0	0	-	0	1	0	44
Medlock, Justin	2012	0	0	0	0	7	-	10	23	-	23	0	0	44
Hayes, Donald	1998-2001	/	0	7	0	0	-	0	0	-	0	0	0	42
Smith, Lamar	2002	7	7	0	0	0	-	0	0	-	0	0	0	42
Dickson, Ed	2014-2017	6	0	5	1	0	-	0	0	-	0	0	0	36
Samuel, Curtis	2017-2018	6 6	2 6	4 0	0	0	-	0 0	0 0	-	0 0	0 0	0 0	36 36
Weinke, Chris Bates, Michael	2001-2006 1996-2000	5	0	0	0 5	0	-	0	0	-	0	0	0	30 30
Brown, Dee	2002	5	4	1	0	0	-	0	0	-	0	0	0	30
Delhomme, Jake	2002	5	4 5	0	0	0	-	0	0	-	0	0	0	30
Johnson, Keyshawn	2005-2005	5	1	4	0	0	-	0	0	-	0	0	0	30
Munnerlyn, Captain	2009-13; 2017-18	5	Ō	0	5	0	_	0	0	_	Õ	0	0	30
Rosario, Dante	2007-2010	5	0	5	0	0	-	0	0	-	0	0	0	30
Collins, Kerry	1995-1998	4	4	0	0	0	-	0	0	-	0	2	0	28
Cotchery, Jerricho	2014-2015	4	0	4	0	0	-	0	0	-	0	1	0	26
Artis-Payne, Cameron	2015-2018	4	4	0	Ő	Ő	-	0	0	-	0	0	0	24
Byrd, Isaac	2000-2002	4	0	4	0	0	-	0	0	-	0	0	0	24
Carruth, Rae	1997-1999	4	0	4	0	0	-	0	0	-	0	0	0	24
Griffith, Howard	1995-1996	4	2	2	0	0	-	0	0	-	0	0	0	24
Minter, Mike	1997-2006	4	0	0	4	0	-	0	0	-	0	0	0	24

Moore, Derrick	1995	4	4	0	0	0 - 0	0 -	0	0	0	24
Shockey, Jeremy	2011	4	0	4	0	0 - 0	0 -	0	0	0	24
Whittaker, Fozzy	2014-2018	4	2	2	0	0 - 0	0 -	0	0	0	24
Beuerlein, Steve	1996-2000	3	3	0	0	0 - 0	0 -	0	1	0	20
Gamble, Chris	2004-2012	3	0	0	3	0 - 0	0 -	0	0	0	18
Gettis, David	2010-13	3	0	3	0	0 - 0	0 -	0	0	0	18
Goodson, Mike	2009-2011	3	3	0	0	0 - 0	0 -	0	0	0	18
Greene, Scott	1996-1997	3	1	2	0	0 - 0	0 -	0	0	0	18
		3	2		0	0 - 0		0	0	0	18
Hetherington, Chris	1999-2001			1			0 -				
Huntley, Richard	2001	3	2	1	0	0 - 0	0 -	0	0	0	18
Metzelaars, Pete	1995	3	0	3	0	0 - 0	0 -	0	0	0	18
Peppers, Julius	2002-09; 2017-18	3	0	0	3	0 - 0	0 -	0	0	0	18
Byrd, Damiere	2016-2018	3	0	2	1	0 - 0	0 -	0	0	0	18
Seidman, Mike	2003-2006	2	0	2	0	0 - 0	0 -	0	1	0	14
Armah, Alex	2017-2018	2	2	0	0	0 - 0	0 -	0	0	0	12
Coleman, Kurt	2015-2017	2	0	0	2	0 - 0	0 -	0	0	0	12
Crawford, Casey	2000-2001	2	0	1	1	0 - 0	0 -	0	0	0	12
Davis, Eric	1996-2000	2	0	0	2	0 - 0	0 -	0	0	0	12
Evans, Doug	1998-2001	2	0	0	2	0 - 0	0 -	0	0	0	12
Fauria, Christian	2007	2	0	2	0	0 - 0	0 -	0	0	0	12
Gaines, Michael	2004-2006	2	2	0	0	0 - 0	0 -	0	0	0	12
,											
Guliford, Eric	1995	2	0	1	1	0 - 0	0 -	0	0	0	12
Kinchen, Brian	1999-2000	2	0	2	0	0 - 0	0 -	0	0	0	12
Kuechly, Luke	2012-2018	2	0	0	2	0 - 0	0 -	0	0	0	12
Manning, Jr., Ricky	2003-2005	2	0	0	2	0 - 0	0 -	0	0	0	12
Marshall, Richard	2006-2010	2	0	0	2	0 - 0	0 -	0	0	0	12
Mills, Sam	1995-1997	2	0	0	2	0 - 0	0 -	0	0	0	12
Moore, DJ	2018	2	0	2	0	0 - 0	0 -	0	0	0	12
Murphy, Louis	2012	2	0	1	1	0 - 0	0 -	0	0	0	12
Norman, Josh	2011-2015	2	0	0	2	0 - 0	0 -	0	0	0	12
Pilares, Kealoha	2011-2012	2	0	1	1	0 - 0	0 -	0	0	0	12
Smith, Torrey	2018	2	Ő	2	Ō	0 - 0	0 -	Õ	Ő	Ő	12
Wiggins, Jermaine	2002	2	0	2	0	0 - 0	0 -	0	0	0	12
	2002 2018	0	0	0	o	2 - 2	0 - 2 -	2	0	0	8
Catanzaro, Chandler											
Chandler, Jeff	2004	0	0	0	0	0 - 2	8 -	8	0	0	8
Christian, Bob	1995-1996	1	0	1	0	0 - 0	0 -	0	2	0	8
Davis, Thomas	2005-2018	0	0	0	1	0 - 0	0 -	0	0	1	8
Stone, Dwight	1995-1998	1	0	0	1	0 - 0	0 -	0	0	1	8
Sauerbrun, Todd	2001-2004	0	0	0	0	1 - 1	4 -	4	0	0	7
Anderson, C.J.	2018	1	0	1	0	0 - 0	0 -	0	0	0	6
Anderson, Rashard	2000-2001	1	0	0	1	0 - 0	0 -	0	0	0	6
Avant, Jason	2014	1	0	1	0	0 - 0	0 -	0	0	0	6
Barnidge, Gary	2008-12	1	0	1	0	0 - 0	0 -	0	0	0	6
Beebe, Don	1995	1	0	1	0	0 - 0	0 -	0	0	0	6
Bennett, Brandon	2004	1	1	0	0	0 - 0	0 -	0	0	0	6
Bersin, Brenton	2014-2017	1	0	1	0	0 - 0	0 -	0	0	0	6
Boston, Tre	2014-2016	1	0	0	1	0 - 0	0 -	0	0	0	6
Brockel, Richie	2011-2015	1	1	0	0	0 - 0	0 -	0	0	0	6
Broughton, Luther	1997-1998	1	0	1	0	0 - 0	~	0	0	0	6
Clay, Kaelin	2017	1	0	0	1	0 - 0	0 -	0	0	0	6
Florence, Drayton	2013	1	0	0	1	0 - 0	0 -	0	0	0	6
Gardner, Rod	2005	1	0	1	0	0 - 0	0 -	0	0	0	6
		1	0	0	1	0 - 0	0 -	0	0	0	6
Godfrey, Charles	2008-2014	-					-				
Godfrey, Charles Greene, Kevin	2008-2014 1996; 1998-1999	1	0	0	1	0 - 0	0 -	0	0	0	6
Greene, Kevin Harper, Roman		-	0 0	0 0	1 1	0 - 0 0 - 0	0 - 0 -	0 0	0 0	0 0	6 6
Greene, Kevin	1996; 1998-1999	1									
Greene, Kevin Harper, Roman	1996; 1998-1999 2014-2015	1 1	0	0	1	0 - 0	0 -	0	0	0	6
Greene, Kevin Harper, Roman Hitchcock, Jimmy Hixon, Domenik	1996; 1998-1999 2014-2015 2000-2001 2013	1 1 1	0 0	0 0	1 1	0 - 0 0 - 0	0 - 0 -	0 0	0 0	0 0	6 6
Greene, Kevin Harper, Roman Hitchcock, Jimmy Hixon, Domenik Jarrett, Dwayne	1996; 1998-1999 2014-2015 2000-2001 2013 2007-2010	1 1 1 1	0 0 0	0 0 1	1 1 0 0	0 - 0 0 - 0 0 - 0	0 - 0 - 0 -	0 0 0	0 0 0	0 0 0	6 6 6
Greene, Kevin Harper, Roman Hitchcock, Jimmy Hixon, Domenik	1996; 1998-1999 2014-2015 2000-2001 2013	1 1 1 1 1	0 0 0 0	0 0 1 1	1 1 0	0 - 0 0 - 0 0 - 0 0 - 0	0 - 0 - 0 - 0 -	0 0 0 0	0 0 0 0	0 0 0 0	6 6 6

Kragen, Greg	1995-1997	1	0	0	1	0	- 0	0	-	0	0	0	6
Lucas, Ken	2005-2008	1	0	0	1	0	- 0	0	-	0	0	0	6
McKyer, Tim	1995	1	0	0	1	0	- 0	0	-	0	0	0	6
Mills, Ernie	1997	1	0	1	0	0	- 0	0	-	0	0	0	6
Moorehead, Kindal	2003-07	1	0	0	1	0	- 0	0	-	0	0	0	6
Naanee, Legedu	2011	1	0	1	0	0	- 0	0	-	0	0	0	6
Ogbonnaya, Chris	2014	1	1	0	0	0	- 0	0	-	0	0	0	6
Oliver, Winslow	1996-1998	1	0	0	1	0	- 0	0	-	0	0	0	6
Philyaw, Dino	1995-1996	1	1	0	0	0	- 0	0	-	0	0	0	6
Robertson, Jamal	2004-2005	1	1	0	0	0	- 0	0	-	0	0	0	6
Shepard, Russell	2017	1	0	1	0	0	- 0	0	-	0	0	0	6
Smart, Rod	2002-2005	1	0	0	1	0	- 0	0	-	0	0	0	6
Thompson, Shaq	2015-2018	1	0	0	1	0	- 0	0	-	0	0	0	6
Uwaezuoke, Iheanyi	2000	1	0	0	1	0	- 0	0	-	0	0	0	6
Vaughan, Josh	2010-2011	1	1	0	0	0	- 0	0	-	0	0	0	6
Wallace, Al	2002-2006	1	0	0	1	0	- 0	0	-	0	0	0	6
Wesley, Dante	2002-05; 2007-09	1	0	0	1	0	- 0	0	-	0	0	0	6
White, Melvin	2013-2014	1	0	0	1	0	- 0	0	-	0	0	0	6
Witherspoon, Will	2002-2005	1	0	0	1	0	- 0	0	-	0	0	0	6
Workman, Vince	1995	1	1	0	0	0	- 0	0	-	0	0	0	6
Wright, Jarius	2018	1	0	1	0	0	- 0	0	-	0	0	0	6
Hardy, Greg	2010-2014	0	0	0	0	0	- 0	0	-	0	0	2	4
Hilbert, Jon	2002	0	0	0	0	0	- 2	3	-	3	0	0	3
Addison, Mario	2012-2018	0	0	0	0	0	- 0	0	-	0	0	1	2
Applewhite, Antwan	2011-2012	0	0	0	0	0	- 0	0	-	0	0	1	2
Onatolu, Kenny	2012	0	0	0	0	0	- 0	0	-	0	0	1	2
Rasby, Walter	1995-1997	0	0	0	0	0	- 0	0	-	0	1	0	2
Rucker, Mike	1999-2007	0	0	0	0	0	- 0	0	-	0	0	1	2
Thomas, Hollis	2009	0	0	0	0	0	- 0	0	-	0	0	1	2
TOTALS		895	323	500	73	595	- 718	823	-	847	22	9	8044

ALL-TIME CAREER PASSERS

PASSING YARDS	YEARS	ATT	СМР	РСТ	YDS	TD	INT	SACK	YDS LOST	Rtg	300yd
Newton, Cam	2011-2018	3,862	2,305	59.7%	28,338	182	106	281	2,124	86.7	19
Delhomme, Jake	2003-2009	2,669	1,580	59.2%	19,258	120	89	154	1,158	82.6	11
Beuerlein, Steve	1996-2000	1,723	1,041	60.4%	12,690	86	50	191	1,109	87.7	8
Collins, Kerry	1995-1998	1,340	694	51.8%	8,306	47	54	79	515	66.0	5
Weinke, Chris	2001-2006	687	373	54.3%	3,800	14	26	42	267	61.4	2
Peete, Rodney	2002-2004	392	228	58.2%	2,652	15	14	34	212	76.6	3
Moore, Matt	2007-2010	392	227	57.9%	2,640	16	17	28	208	73.9	1
Clausen, Jimmy	2010-2012	299	157	52.5%	1,558	3	9	33	223	58.4	0
Anderson, Derek	2011-2017	168	111	66.1%	1,265	7	5	4	17	90.0	0
Testaverde, Vinny	2007	172	94	54.7%	952	5	6	9	46	65.8	0
Carr, David	2007	136	73	53.7%	635	3	5	13	74	58.3	0
Reich, Frank	1995	84	37	44.0%	441	2	2	12	100	58.7	1
St. Pierre, Brian	2010	28	13	46.4%	173	1	2	3	23	48.7	0
Fasani, Randy	2002	44	15	34.1%	171	0	4	7	60	8.8	0
Lytle, Matt	2001	30	17	56.7%	133	1	3	3	24	39.3	0
Lewis, Jeff	1999-2000	35	18	51.4%	131	0	1	8	57	48.6	0
Trudeau, Jack	1995	17	11	64.7%	100	0	3	2	8	40.9	0
Basanez, Brett	2006-2008	11	6	54.5%	56	0	1	0	0	30.9	0
Pike, Tony	2010	12	6	50.0%	47	0	0	1	10	60.1	0
Heinicke, Taylor	2018	4	2	50.0%	46	0	0	0	0	91.7	0
Guliford, Eric	1995	2	1	50.0%	46	0	1	0	0	56.3	0
Craig, Dameyune	2001	8	4	50.0%	34	0	0	2	15	61.5	0
Naanee, Legedu	2011	1	1	100.0%	27	0	0	0	0	118.8	0
Edwards, Armanti	2010-2013	3	2	66.7%	11	0	0	0	0	72.9	0
McCown, Josh	2008-2009	6	1	16.7%	2	0	0	1	6	39.6	0
Bono, Steve	1999	1	0	0.0%	0	0	0	0	0	39.6	0
Brown, Dee	2001-2002	1	0	0.0%	0	0	1	0	0	0.0	0
Floyd, William	1998-2000	1	0	0.0%	0	0	1	0	0	0.0	0
Foster, DeShaun	2002-2005	1	0	0.0%	0	0	0	0	0	39.6	0
Huntley, Richard	2001	1	0	0.0%	0	0	0	1	0	39.6	0
Johnson, Keyshawn	2006	1	0	0.0%	0	0	1	0	0	0.0	0
LaFell, Brandon	2010-2013	1	0	0.0%	0	0	0	0	0	39.6	0
Palardy, Michael	2017-2018	1	0	0.0%	0	0	0	0	0	39.6	0
Proehl, Ricky	2003-2004	1	0	0.0%	0	0	0	0	0	39.6	0
Sauerbrun, Todd	2001-2004	1	0	0.0%	0	0	0	0	0	39.6	0
Smith, Steve	2001-2013	1	0	0.0%	0	0	0	0	0	39.6	0
Walter, Ken	1997-2000	2	0	0.0%	0	0	0	0	0	39.6	0
Workman, Vince	1995	1	0	0.0%	0	0	0	0	0	39.6	0
TOTAL		12,139	7,017		83,512	502	401	908	6,256	78.9	50
TEAM YEAR BY YEAR		537	263	49.0%	3,304	16	25	38	258	59.1	3
	1996	487	273	56.1%	3,333	22	11	36	250	83.0	1
	1997	534	289	54.1%	3,156	17	24	44	311	63.7	1
	1998	507	292	57.6%	3,624	25	18	54	302	81.5	1
	1999	575	345	60.0%	4,447	36	15	51	286	94.3	4
	2000	566	340	60.1%	3,850	19	19	69	382	77.7	4
	2001	579	314	54.2%	3,098	12	22	32	216	60.7	1
	2002	464	255	55.0%	2,981	15	22	44	287	65.7	3
	2003	460	270	58.7%	3,238	19	16	26	188	79.6	2

2004	536	311	58.0%	3,889	29	15	33	246	87.0	4
2005	449	269	59.9%	3,485	25	16	28	214	88.1	1
2006	539	325	60.3%	3,486	19	17	32	222	77.9	2
2007	505	285	56.4%	2,941	19	17	33	206	71.9	1
2008	414	246	59.4%	3,288	15	12	20	130	84.7	0
2009	465	264	56.8%	3,070	16	20	33	271	70.5	2
2010	484	256	52.9%	2,635	9	21	50	346	57.0	1
2011	519	312	60.1%	4,089	21	17	35	260	84.9	3
2012	490	284	58.0%	3,927	19	12	36	244	86.5	3
2013	473	292	61.7%	3,379	24	13	43	336	88.8	1
2014	545	327	60.0%	3,828	23	12	42	317	86.2	1
2015	501	300	59.9%	3,873	35	10	33	284	99.2	3
2016	563	306	54.4%	3,962	21	19	36	277	75.1	3
2017	501	293	58.5%	3,319	22	16	35	242	79.7	2
2018	403	279	69.2%	3,012	24	11	24	180	99.4	3
	12,096	6,990	57.8%	83,214	502	400	907	6,255	79.0	50

TOTAL

ALL-TIME CAREER RUSHERS

RUSHING YARDS	YEARS	RSH	YDS	AVG	LONG		100-yd. gms.
Stewart, Jonathan	2008-2017	1,699	7,318	4.3	69t	51	16
Williams, DeAngelo	2006-2014	1,432	6,846	4.8	77	46	18
Newton, Cam	2011-2018	924	4,793	5.2	72t	58	3
Foster, DeShaun	2002-2007	851	3,336	3.9	71	10	7
Biakabutuka, Tshimanga	1996-2001	611	2,530	4.1	67t	14	7
Davis, Stephen	2003-2005	522	2,085	4.0	40	20	7
Lane, Fred	1997-1999	502	2,001	4.0	50	13	6
Johnson, Anthony	1995-1999	482	1,795	3.7	29	7	6
Goings, Nick	2001-2008	400	1,470	3.7	57t	6	5
McCaffrey, Christian	2017-2018	296	1,361	4.6	59	9	3
Tolbert, Mike	2012-2016	289	992	3.4	29	13	0
Hoover, Brad	2000-2009	284	961	3.4	35	3	1
Moore, Derrick	1995	195	740	3.8	53t	4	2
Smith, Lamar	2002	209	737	3.5	59	7	1
Huntley, Richard	2001	165	665	4.0	25	2	1
Whittaker, Fozzy	2014-2018	121	536	4.4	25	2	1
Goodson, Mike	2009-2011	125	501	4.0	45	3	2
Artis-Payne, Cameron	2015-2018	101	428	4.2	43	4	0
Smith, Steve	2001-2013	57	387	6.8	39	2	0
Brown, Dee	2002	102	360	3.5	24	4	1
Beuerlein, Steve	1996-2000	109	305	2.8	20	3	0
Delhomme, Jake	2003-2009	152	260	1.7	13	5	0
Collins, Kerry	1995-1998	107	217	2.0	21	4	0
Griffith, Howard	1995-1996	77	204	2.6	15	2	0
Ginn Jr., Ted	2013, 2015-2016	22	187	8.5	43	0	0
Oliver, Winslow	1996-1998	48	183	3.8	16	0	0
Floyd, William	1998-2000	79	182	2.3	16	7	0
Christian, Bob	1995-1996	41	158	3.9	17	0	0
Greene, Scott	1996-1997	45	157	3.5	10t	1	0
Ismail, Raghib	1996-1998	15	154	10.3	36	1	0
Moore, DJ	2018	12	150	12.5	32	0	0
Weinke, Chris	2001-2006	54	148	2.7	23	6	0
Samuel, Curtis	2017-2018	10	140	14.0	33	2	0
Brown, Corey	2014-2016	16	139	8.7	28	0	0
Sutton, Tyrell	2009-2010	25	139	5.6	32	0	0
Workman, Vince	1995	35	139	4.0	14	1	0
LaFell, Brandon	2010-2013	6	110	18.3	60	0	0
Anderson, C.J.	2018	22	105	4.8	22	0	0
Fasani, Randy	2002	18	95	5.3	19	0	0
Thomas, Blair	1995	22	90	4.1	13	0	0
Hetherington, Chris	1999-2001	30	84	2.8	14	2	0
Reaves, Darrin	2014	31	78	2.5	9	0	0
Muhammad, Muhsin	1996-2004	11	64	5.8	20	0	0
Baldwin, Randy	1995	23	61	2.7	9	0	0
Smart, Rod	2002-2005	27	61	2.3	6	0	0
Carr, David	2007	17	59	3.5	15	0	0
Clausen, Jimmy	2010-2012	23	57	2.5	11	0	0
Harris, Joey	2004	15	53	3.5	19	0	0
Ogbonnaya, Chris	2014	14	50	3.6	9	1	0
Robertson, Jamal	2004-2005	14	41	2.9	11	1	0
Wright, Jarius	2018	2	39	19.5	34	0	0
		-	00	2010	0.	5	5

Philyaw, Dino	1996	12	38	3.2	8	1	0
Lewis, Jeff	1999-2000	12	37	3.1	19	0	0
Vaughan, Josh	2010-2011	10	31	3.1	9	1	0
Carruth, Rae	1996-1999	7	27	3.9	6	0	0
Clay, Kaelin	2017	2	27	13.5	29	0	0
Moore, Matt	2007-2010	20	27	1.4	8	0	0
Bates, Michael	1996-2000	8	25	3.1	12	0	0
Craig, Dameyune	1999-2001	5	24	4.8	13	0	0
Shelton, Eric	2005-2006	8	23	2.9	9	0	0
Anderson, Derek	2011-2017	25	22	0.9	8	0	0
Fiammetta, Tony	2009-2010	23	22	3.1	11	0	0
		-					
Testaverde, Vinny	2007	9	22	2.4	16 17	0	0
Metcalf, Eric	1999	2	20	10.0	17	0	0
Montgomery, Joe	2002	7	20	2.9	5	0	0
Shepard, Russell	2017	2	19	9.5	11	0	0
Carter, Drew	2004-2007	2	18	9.0	11	0	0
Bennett, Brandon	2004	6	17	2.8	11	1	0
Pilares, Kealoha	2011-2012	1	17	17.0	5	0	0
Cotchery, Jerricho	2014-2015	1	16	16.0	16	0	0
Jeffers, Patrick	1999-2001	2	16	8.0	23	0	0
Adams, Joe	2012	3	13	4.3	5	0	0
Armah, Alex	2017-2018	7	13	1.9	4	2	0
Brockel, Richie	2011-2015	4	13	3.3	7t	1	0
Peete, Rodney	2002-2004	23	13	0.6	10	0	0
Byrd, Damiere	2016-2018	1	12	12.0	12	0	0
Edwards, Armanti	2010-2013	2	12	6.0	7	0	0
Hoard, Leroy	1996	5	11	2.2	5	0	0
Jarrett, Dwayne	2007-2010	1	11	11.0	11	0	0
Felton, Jerome	2011	3	10	3.3	4	0	0
Stone, Dwight	1995-1998	2	9	4.5	6	0	0
Lytle, Matt	2001	2	8	4.0	4	0	0
Barner, Kenjon	2013	6	7	1.2	2	0	0
Colbert, Kerry	2004-2007	1	6	6.0	6	0	0
Senn, Jordan	2010-2013	1	5	5.0	5	0	0
Smith, Armond	2012-2013	7	5	0.7	5	0	0
Johnson, Keyshawn	2006	1	4	4.0	4	1	0
Haynes, Alex	2007	3	3	1.0	3	0	0
Murphy, Louis	2012	1	3	3.0	3	0	0
Reich, Frank	1995	1	3	3.0	3	0	0
Basanez, Brett	2006	1	2	2.0	2	0	0
Gettis, David	2010-2012	3	2	0.7	19	0	0
Guliford, Eric	1995	2	2	1.0	1	0	0
Avant, Jason	2014	1	1	1.0	1	0	0
Green, Willie	1995-1996	1	1	1.0	1	0	0
Proehl, Ricky	2003-2005	2	1	0.5	9	0	0
Baker, Jason	2005-2005	1	0	0.0	0	0	0
Poole, Tauren	2005-2011	1	0	0.0	0	0	0
	2001-2004	1	0	0.0	0	0	0
Sauerbrun, Todd							
Nortman, Brad Webb, Joe	2012-2015	1 1	-1 -1	-1.0	-1	0	0
	2014-2016			-1.0	-1	0	0
Bono, Steve	1999	2	-2	-1.0	-1	0	0
Byrd, Isaac	2000-2002	2	-2	-1.0	-2	0	0
Heinicke, Taylor	2018	2	- 2	-1.0	-1	0	0
Presley, De'Andre	2014	1	-2	-2.0	-2	0	0
Rosario, Dante	2007-2010	1	-2	-2.0	-2	0	0
McCown, Josh	2008	4	-3	-0.8	0	0	0

Carrier, Mark Hankton, Karl Nakamura, Haruki Walter, Ken TOTAL	1995-1998 2000-2006 2012 1997-2000	3 2 1 5 10,749	-4 -4 -5 44,357	-1.3 -2.0 -4.0 -1.0 4.1	4 2 -4 -5 77	0 0 0 321	0 0 0 87
TEAM YEAR BY YEAR	1995 1996 1997 1998 1999 2000 2001 2002 2003 2004 2005 2006 2007 2008 2007 2008 2009 2010 2011 2012 2013 2014 2015 2016 2017 2018	454 502 441 405 356 363 354 452 522 422 487 423 451 504 525 428 445 462 483 473 526 453 490 331	1,573 1,729 1,770 1,458 1,525 1,186 1,372 1,586 2,091 1,582 1,679 1,659 1,824 2,408 2,408 2,408 2,408 2,088 2,026 2,036 2,282 1,814 2,102 1,786	3.5 3.4 4.0 3.6 4.3 3.9 3.5 4.0 3.7 3.4 3.9 4.0 4.8 4.3 5.4 4.5 4.2 4.3 4.3 4.0 4.3 5.4	53t 35t 50 41 67t 43 39 59 40 71 70t 43t 75 69t 77 60 74t 72t 56 69t 47 47 69 59	10 9 11 12 7 9 11 9 10 17 7 7 30 18 7 26 21 14 10 19 16 15 15	2 5 6 4 2 2 2 7 6 2 4 3 10 9 4 1 2 1 3 2 2 2 3
TOTAL		10,752	44,357	4.1	77	321	86

ALL-TIME CAREER RECEIVERS

RECEIVING YARDS	YEARS	REC	YDS	AVG	LONG	TDs	100-YD GAMES
Smith, Steve	2001-2013	836	12,197	14.6	80t	67	43
Muhammad, Muhsin	1996-04; 2008-09	696	9,255	13.3	72t	50	27
Olsen, Greg	2011-2018	472	5,866	12.4	78t	37	10
Walls, Wesley	1996-2002	324	3,902	12.0	54	44	3
Carrier, Mark	1995-1998	176	2,547	14.5	66t	13	5
Benjamin, Kelvin	2014-2017	168	2,424	14.4	51	18	5
LaFell, Brandon	2010-2013	167	2,385	14.3	91t	13	2
Funchess, Devin	2015-2018	159	2,210	13.9	52	21	2
Ginn Jr., Ted	2013, 2015-2016	134	2,047	15.3	88t	19	2
Hayes, Donald	1998-2001	132	1,855	14.1	56t	7	2
Ismail, Raghib	1996-1998	117	1,657	14.2	62	10	5
Williams, DeAngelo	2006-2014	178	1,621	9.1	72t	7	1
Green, Willie	1995-1996	93	1,496	16.1	89t	9	5
Colbert, Keary	2004-2007	109	1,424	13.1	63	7	2
Mangum, Kris	1997-2006	151	1,424	9.4	35	9	0
McCaffrey, Christian	2017-2018	166	1,352	8.1	38	11	3
Proehl, Ricky	2003-2005	86	1,327	15.4	69	8	2
Stewart, Jonathan	2008-2017	162	1,295	8.0	55t	7	1
Jeffers, Patrick	1999-2001	77	1,209	15.7	88t	12	5
Cotchery, Jerricho	2014-2015	87	1,065	12.2	59	4	0
Hoover, Brad	2000-2009	145	1,046	7.2	34	6	0
Brown, Corey	2014-2016	79	1,019	12.9	47t	7	0
Foster, DeShaun	2002-2007	126	996	7.9	47	4	0
Carter, Drew	2004-2007	71	977	13.8	49	8	2
King, Jeff	2006-2010	112	923	8.2	31	9	0
Byrd, Isaac	2000-2002	73	897	12.3	42	4	0
Rosario, Dante	2007-2010	82	894	10.9	54	5	0
Goings, Nick	2001-2008	110	880	8.0	37	3	0
Johnson, Anthony	1995-1999	103	816	7.9	55	2	0
Johnson, Keyshawn	2006	70	815	11.6	40	4	1
Dickson, Ed	2014-2017	67	807	12.0	64	5	1
Carruth, Rae	1997-1999	62	804	13.0	52	4	2
Biakabutuka, Tshimanga	1996-2001	77	789	10.2	47	3	0
Tolbert, Mike	2012-2016	94	771	8.2	40	6	0
Moore, DJ	2018	47	676	14.4	82	2	1
Gettis, David	2010-2012	37	508	13.7	88	3	1
Samuel, Curtis	2017-2018	44	479	10.9	33	4	0
Naanee, Legedu	2011	44	467	10.6	28	1	0
Shockey, Jeremy	2011	37	455	12.3	29	4	0
Guliford, Eric	1995	29	444	15.3	49	1	0
Jarrett, Dwayne	2007-2010	35	428	12.2	30t	1	0
Floyd, William	1998-2000	62	416	6.7	25	2	0
Bersin, Brenton	2014-2017	32	415	13.0	30	1	0
Whittaker, Fozzy	2014-2018	47	397	8.4	28t	2	0
Wright, Jarius	2018	31	337	10.9	33	1	0
Murphy, Louis	2012	25	336	13.4	55	1	0
Gaines, Michael	2004-2006	31	335	10.8	38	2	0
Goodson, Mike	2009-2011	43	329	7.7	32	0	0
Barnidge, Gary	2008-2012	18	320	17.8	55	1	0
Griffith, Howard	1995-1996	38	286	7.5	21	2	0
Greene, Scott	1996-1997	42	284	6.8	25	2	0

Lane, Fred	1997-1999	43	275	6.4	23	0	0
Hankton, Karl	2000-2006	20	267	13.4	31	0	0
Christian, Bob	1995-1996	29	255	8.8	23	1	0
Hetherington, Chris	1999-2001	37	240	6.5	19	1	0
Davis, Stephen	2003-2005	21	236	11.2	25	0	0
Thomas, Ian	2018	25	210	8.4	27	0	0
Shepard, Russell	2017	17	202	11.9	40t	1	0
Avant, Jason	2014	21	201	9.6	22	1	0
Oliver, Winslow	1996-1998	21	191	9.1	29	0	0
Hackett, DJ	2008	13	181	13.9	37	0	0
Smith, Torrey	2018	16	171	10.7	35	2	0
Metzelaars, Pete	1995	20	171	8.6	27	3	0
Smith, Lamar	2002	20	167	8.4	58	0	0
Broughton, Luther	1997-1998; 2001	8	164	20.5	68t	1	0
Seidman, Mike	2003-2006	18	158	8.8	27	2	0
Beebe, Don	1995	14	152	10.9	24	1	0
Metcalf, Eric	1999	11	133	12.1	33	0	0
Sutton, Tyrell	2009-2010	18	132	7.3	14	0	0
Byrd, Damiere	2016-2018	12	129	10.8	21	2	Ő
Mills, Ernie	1997	11	127	11.5	37	1	0
Wiggins, Jermaine	2002-2003	16	125	7.8	23	2	0
Edwards, Armanti	2010-2013	5	123	24.2	82	0	0
Clowney, David	2010	6	102	17.0	31	0	0
Huntley, Richard	2001	21	102	4.8	23	1	0
Brown, Dee	2002	17	86	4.0 5.1	15	1	0
Gardner, Rod	2002	9	80 84	9.3	15	1	0
Workman, Vince	1995	13	74	5.7	13	0	0
Artis-Payne, Cameron	2015-2018	7	74 71	10.1	20	0	0
-	2013-2018	6	5 9	9.8	20	0	0
Moore, Kenny		5	59	9.8 11.4			
Clay, Kaelin	2017	5 5			15	0	0
Crawford, Casey	2000-2001		57	11.4	16	1	0
Hixon, Domenik	2013	7	55	7.9	14t	1	0
Kinchen, Brian	1999-2000	6	52	8.7	26t	2	0
Rasby, Walter	1995-1997	6	48	8.0	15	0	0
Uwaezuoke, Iheanyi	2000	4	46	11.5	21	0	0
Williams, Brandon	2013-2015	4	44	11.0	16	0	0
Pilares, Kealoha	2011-2012	2	42	21.0	36t	I	0
Bates, Michael	1996-2000	6	40	6.7	23	0	0
Fauria, Christian	2007	5	39	7.8	16	2	0
Biddle, Taye	2006	3	37	12.3	22	0	0
Robinson, Ryne	2007-2008	4	35	8.8	12	0	0
Fiammetta, Tony	2009-2010	5	34	6.8	11	0	0
Newton, Cam	2011-2018	1	33	33.0	27	0	0
Campbell, Matt	1995-2000	3	32	10.7	12	0	0
Jones, Mark	2008	2	32	16.0	19	0	0
Reaves, Darrin	2014	5	31	6.2	16	0	0
Hartsock, Ben	2011-2013	2	30	15.0	25	0	0
Manhertz, Chris	2016-2018	4	29	7.3	11	0	0
Brockel, Richie	2011-2015	4	25	6.3	12	0	0
Anderson, C.J.	2018	1	24	24.0	24	1	0
Felton, Jerome	2011	2	24	12.0	17	0	0
Thomas, Blair	1995	3	24	8.0	14	0	0
Tillman, Lawyer	1995	2	22	11.0	12	0	0
Webb, Joe	2014-2016	2	19	9.5	16	0	0
Stone, Dwight	1995-1998	2	18	9.0	11	0	0
Smart, Rod	2002-2005	4	16	4.0	5	0	0

Dyson, Kevin Haynes, Alex Moore, Derrick Simonson, Scott Adams, Joe Barner, Kenjon Martin, Charly Shelton, Eric Ajirotutu, Seyi Craig, Dameyune Dennis, Mark Gross, Jordan Collins, Kerry TOTAL	2003 2007 1995 2015-2017 2012 2013 2009-2010 2006 2011 1999-2001 1995-1996 2003-13 1995-1998	2 3 4 1 2 1 1 2 1 1 2 1 0 1 7,017	15 14 12 10 7 7 6 6 4 4 3 1 -11 83,512	7.5 4.7 3.0 10.0 7.0 3.5 6.0 6.0 4.0 2.0 3.0 0.0 -11.0 11.9	9 6 5 10 7 5 6 6 4 4 3 1 -11 91t	0 0 0 0 0 0 0 0 0 0 0 0 0 0 502	0 0 0 0 0 0 0 0 0 0 0 0 0 0 133
TEAM YEAR BY YEAR	1995 1996 1997 1998 1999 2000 2001 2002 2003 2004 2005 2006 2007 2008 2009 2010 2011 2012 2013 2014 2015 2016 2017 2018	263 273 289 292 345 340 314 255 270 311 269 325 285 246 264 256 312 284 292 327 300 306 293 306	3,304 3,333 3,156 3,624 4,447 3,850 3,098 2,981 3,238 3,485 3,970 2,635 4,089 3,927 3,879 3,828 3,873 3,962 3,319 3,810	12.6 12.2 10.9 12.4 12.9 11.3 9.9 11.7 12.0 12.5 13.0 10.7 10.3 13.4 11.6 10.3 13.1 13.8 11.6 11.7 12.9 12.9 11.3 10.8	89t 55 59t 72t 88t 54 48 69 67t 63 80t 72t 74t 65t 66 88t 91t 82 79t 51 74t 88t 64 82	16 22 17 25 36 19 12 15 19 29 25 19 19 25 19 19 15 16 9 21 19 24 23 35 21 22 24	7 3 5 7 11 7 2 5 9 10 7 5 9 2 1 8 6 1 6 4 4 4 3
TOTAL		7,017	83,512	11.9	91t	502	131

ALL-TIME CAREER INTERCEPTORS

INTERCEPTORS	YEARS	INTS	YDS	AVG	LONG	TDs
Gamble, Chris	2004-2012	27	326	12.1	61t	2
Davis, Eric	1996-2000	25	226	9.0	56t	2
Minter, Mike	1997-2006	17	421	24.8	62	4
Kuechly, Luke	2012-2018	16	127	7.9	32t	1
Marshall, Richard	2006-2010	14	315	22.5	73	2
Evans, Doug	1998-2001	14	162	11.6	49	1
Lucas, Ken	2005-2008	13	158	12.2	43	0
Davis, Thomas	2005-2018	13	79	6.1	31	0
Godfrey, Charles	2008-2014	11	179	16.3	38	1
Coleman, Kurt	2015-2017	11	146	13.3	37	2
Grant, Deon	2000-2003	11	137	12.5	43	0
Beason, Jon	2007-2013	9	107	11.9	44	0
Manning, Ricky	2003-2005	9	99	11.0	30	1
Munnerlyn, Captain	2009-13; 2017-18	8	232	29.0	74t	5
Norman, Josh	2012-2015	7	172	24.6	46t	2
Maxie, Brett	1995-1996	7	94	13.4	49	0
Witherspoon, Will	2002-2005	7	93	13.3	35	1
Cota, Chad	1995-1997	7	91	13.0	35	0
Mills, Sam	1995-1997	7	86	12.3	36t	1
Martin, Sherrod	2009-2012	7	85	12.1	34	0
Hitchcock, Jimmy	2000-2001	6	181	30.2	88t	1
Peppers, Julius	2002-09; 2017-18	6	177	29.5	97	2
Terrell, Pat	1995-1997	6	39	6.5	21	0
Morgan, Dan	2001-2007	5	56	11.2	22	0
Adams, Mike	2017-2018	5	53	10.6	40	0
Harris, Chris	2007-2009	5	49	9.8	30	0
Poole, Tyrone	1995-1997	5	43	8.6	35	0
Howard, Reggie	2001-2003	5	37	7.4	16	0
Wallace, Al	2002-2006	4	96	24.0	53	0
Brady, Jeff	1998	4	85	21.3	43	0
Branch, Colin	2003-2006	4	79	19.8	76	0
Mitchell, Mike	2013	4	63	15.8	38	0
Harper, Roman	2014-2015	4	43	10.8	31t	1
Bradberry, James	2016-2017	4	24	6.0	16	0
Jackson, Donte	2018	4	0	0.0	0	0
Boston, Tre	2014-2016	3	113	37.7	84t	1
McKyer, Tim	1995	3	99	33.0	96t	1
McCree, Marlon	2005	3	73	24.3	46	0
White, Melvin	2013-2014	3	32	10.7	23	0
Cook, Toi	1996-1997	3	28	9.3	22	0
Worley, Daryl	2016-2017	3	22	7.3	22	0
Cooper, Deke	2002; 2007	3	19	6.3	19	0
Anderson, James	2006-2012	3	6	2.0	5	0
Lester, Robert	2013-2014	3	5	1.7	5	0
Cason, Antoine	2014	2	81	40.5	80	0
Fields, Mark	2002-2004	2	51	25.5	30	0
Florence, Drayton	2013	2	40	20.0	38t	1
Nakamura, Haruki	2012	2	39	19.5	21	0
Buckner, Brentson	2001-2005	2	37	18.5	29	0
Alexander, Brent	1998-1999	2	18	9.0	18	0
Greene, Kevin	1996,1998-1999	2	18	9.0	18	0

Wells, Dean	1999-2001	2	15	7.5	14	0
McDaniel, Emmanuel	2002	2	13	6.5	13	0
Jones, Colin	2012-2018	2	10	5.0	10	0
Cousin, Terry	2002	2	4	2.0	4	0
Gilbert, Sean	1998-2002	2	4	2.0	4	0
Benwikere, Bené	2014-2016	2	1	0.5	1	0
Williams, Shaun	2006	2	1	0.5	1	0
Tillman, Charles	2015	2	0	0.0	0	0
Stanford, R.J.	2010-2011	1	53	53.0	53	0
Smith, Rod	1995-1996,1997-1998	1	43	43.0	43	0
Lofton, Steve	1995-1996,1998-1999	1	42	42.0	42	0
Reid, Eric	2018	1	39	39.0	39	0
DeCoud, Thomas	2014	1	35	35.0	35	0
McDowell, Bubba	1995	1	33	33.0	33	0
Kragen, Greg	1995-1997	1	29	29.0	29	0
Edwards, Dwan	2012-2015	1	27	27.0	27	0
Richardson, Damien	1998-2004	1	27	27.0	27	0
McClain, Robert	2010; 2015-2016	1	24	24.0	24	0
Veland, Tony	1998	1	24	24.0	24	0
Allen, Brian	2002-2004	1	21	21.0	21	0
Senn, Jordan	2009-2013	1	21	21.0	21	0
Nelson, Jonathan	2011	1	20	20.0	20	0
Williams, Teddy	2015-2017	1	19	19.0	19	0
Moorehead, Kindal	2003-2007	1	17	17.0	17	1
Thompson, Shaq	2015-2018	1	12	12.0	12	Ō
Barrow, Micheal	1997-1999	1	10	10.0	10	0
Burton, Shane	2002-2003	1	10	10.0	10	0
Hawkins, Artrell	2004	1	9	9.0	9	0
Kesier, Thomas	2011-2012	1	9	9.0	9	0
Klein, A.J.	2013-2015	1	8	8.0	8	0
Morton, Christian	2006	1	8	8.0	8	0
Ealy, Kony	2014-2016	1	7	7.0	7	0
McGill, Lenny	1998	1	6	6.0	6	0
Johnson, Ed	2010	1	5	5.0	5	0
Manuel, Marquand	2007	1	4	4.0	4	0
Lloyd, Greg	1998	1	3	3.0	3	0
King, Shawn	1995-1998	1	1	1.0	1	0
Lathon, Lamar	1995-1998	1	1	1.0	1	0
Anderson, Rashard	2000-2001	1	0	0.0	0	0
Brown, Everette	2009-2010	1	0	0.0	0	0
Diggs, Na'il	2006-2009	1	0	0.0	0	0
Navies, Hannibal	2000-2002	1	0	0.0	0	0
Obada, Efe	2018	1	0	0.0	0	0
Pieri, Damon	1995-1997	1	0	0.0	0	0
Robinson, Eugene	2000	1	0	0.0	0	0
Rucker, Mike	1999-2007	1	0	0.0	0	0
Thomas, Josh	2011-13	1	0	0.0	0	0
Towns, Lester	2000-2003	1	0	0.0	0	0
Williams, Jay	2000-2002	1	0	0.0	0	0
Woodall, Lee	2000	1	0	0.0	0	0
Pugh, Jordan	2010-2011	1	-2	-2.0	-2	0
TOTAL		384	5,328	13.9	97	31
			,			

ALL-TIME 300-YARD PASSING GAMES

			551				
PLAYER	DATE	OPPONENT	ATT	СМР	YDS	TD	INT
Newton, Cam	9/18/2011	Green Bay	46	28	432	1	3
Weinke, Chris	12/10/2006	New York Giants	61	34	423	1	3
Newton, Cam	9/11/2011	at Arizona	37	24	422	2	1
Newton, Cam	10/2/2011	at Chicago	46	27	374	1	1
Beuerlein, Steve	12/12/1999	at Green Bay	42	29	373	3	0
Beuerlein, Steve	12/18/1999	San Francisco	38	27	368	4	0
Delhomme, Jake	10/15/2006	at Baltimore	39	24	365	2	2
Beuerlein, Steve	9/10/2000	at San Francisco	32	24	364	3	1
Delhomme, Jake	10/19/2003	Tennessee	49	31	362	2	0
Newton, Cam	11/18/2018	at Detroit	37	25	357	3	1
Newton, Cam	10/8/2017	at Detroit	33	26	355	3	0
Newton, Cam	9/18/2016	San Francisco	40	24	353	4	1
Delhomme, Jake	10/30/2005	Minnesota	30	21	341	3	0
Newton, Cam	12/20/2015	at New York Giants	45	25	340	5	0
Delhomme, Jake	12/18/2004	at Atlanta	35	24	340	2	1
Newton, Cam	9/16/2018	at Atlanta	45	32	335	3	1
Newton, Cam†	1/24/2016	Arizona	43 28	19	335	2	1
Collins, Kerry	11/26/1995	at New Orleans	28 46	17	335	3	4
Beuerlein, Steve	10/3/1999	at Washington	40	23	334	1	1
Beuerlein, Steve	10/8/2000	Seattle	39	23	332	2	1
,	12/6/2015	at New Orleans	39 41	27	331	2 5	1
Newton, Cam		at Atlanta	41 44	20 23	329	5 2	0
Reich, Frank	9/3/1995						
Collins, Kerry	9/21/1997	Kansas City	47	24	328	1 3	4
Collins, Kerry	12/8/1996	at San Francisco	37	22	327		0
Delhomme, Jake	10/25/2009	Buffalo	44	27	325	0	3
Delhomme, Jake†	2/1/2004	New England	33	16	323	3	0
Newton, Cam	10/16/2016	at New Orleans	47	27	322	2	1
Beuerlein, Steve	1/2/2000	New Orleans	41	22	322	5	0
Delhomme, Jake†	1/15/2006	at Chicago	33	24	319	3	1
Peete, Rodney	12/8/2002	Cincinnati	29	21	319	3	1
Delhomme, Jake	11/16/2003	Washington	30	20	317	0	2
Newton, Cam	10/1/2017	at New England	29	22	316	3	1
Delhomme, Jake	9/16/2007	Houston	41	27	316	3	1
Newton, Cam	9/27/2015	New Orleans	31	20	315	2	0
Newton, Cam	10/28/2012	at Chicago	39	20	314	0	2
Weinke, Chris	12/23/2001	St. Louis	51	24	312	1	0
Peete, Rodney	11/10/2002	New Orleans	40	23	310	2	1
Peete, Rodney	9/15/2002	Detroit	32	21	310	1	0
Beuerlein, Steve	10/22/2000	San Francisco	44	28	309	3	0
Collins, Kerry	10/29/1995	at New England	45	25	309	2	1
Delhomme, Jake	10/3/2004	Atlanta	38	23	308	0	2
Delhomme, Jake	9/20/2009	at Atlanta	41	25	308	1	1
Moore, Matt	10/24/2010	San Francisco	41	28	308	2	1
Newton, Cam	10/6/2013	at Arizona	39	21	308	0	3
Delhomme, Jake	1/2/2005	New Orleans	50	24	307	2	0
Newton, Cam	11/10/2014	at Philadelphia	40	25	306	2	3
Newton, Cam	11/26/2012	at Philadelphia	28	18	306	2	0
Delhomme, Jake	11/14/2004	at San Francisco	34	19	303	3	0
Newton, Cam	9/9/2012	at Tampa Bay	33	23	303	1	2
		-					

Collins, Kerry	10/4/1998	at Atlanta	38	20	302	3	2
Newton, Cam	12/2/2018	at Tampa Bay	41	28	300	2	4
Newton, Cam	12/19/2016	at Washington	37	21	300	2	0
Beuerlein, Steve	10/17/1999	at San Francisco	36	23	300	4	3
† POSTSEASON							

ALL-TIME 100-YARD RUSHING GAMES

PLAYER	DATE	OPPONENT	RSH	YDS	TD
Williams, DeAngelo	12/30/2012	at New Orleans	21	210	2
Stewart, Jonathan	12/27/2009	at New York Giants	28	206	1
Williams, DeAngelo	12/8/2008	Tampa Bay	19	186	2
McCaffrey, Christian	9/23/2018	Cincinnati	28	184	0
Williams, DeAngelo	12/28/2008	at New Orleans	25	178	0
Davis, Stephen	10/26/2003	at New Orleans	31	178	2
Foster, DeShaun	9/19/2004	at Kansas City	32	174	1
Huntley, Richard	1/6/2002	New England	21	168	0
Foster, DeShaun	1/1/2006	at Atlanta	18	165	1
Davis, Stephen	10/5/2003	New Orleans	30	159	1
Williams, DeAngelo	11/1/2009	at Arizona	23	158	0
Stewart, Jonathan	12/7/2014	New Orleans	20	155	1
Smith, Lamar	9/22/2002	at Minnesota	30	154	2
Davis, Stephen	11/2/2003	at Houston	30	153	0
Davis, Stephen	9/28/2003	Atlanta	21	153	1
Williams, DeAngelo	10/18/2009	at Tampa Bay	30	152	2
Foster, DeShaun†	1/8/2006	at New York Giants	27	151	0
Williams, DeAngelo	11/8/2009	at New Orleans	21	149	2
Lane, Fred	11/2/1997	Oakland	28	147	3
Davis, Stephen	9/14/2003	at Tampa Bay	33	142	0
Biakabutuka, Tshimanga	10/3/1999	at Washington	12	142	3
Williams, DeAngelo	11/9/2008	at Oakland	19	140	1
Lane, Fred	12/8/1997	at Dallas	34	138	0
Stewart, Jonathan	12/19/2010	Arizona	27	137	0
Johnson, Anthony	8/31/1997	Washington	20	134	0
Stewart, Jonathan	12/12/2010	Atlanta	18	133	0
Stewart, Jonathan	12/19/2016	at Washington	25	132	0
Biakabutuka, Tshimanga	9/26/1999	Cincinnati	8	132	2
Foster, DeShaun	12/4/2005	Atlanta	24	131	1
Stewart, Jonathan	11/16/2008	Detroit	15	130	1
Goings, Nick	12/26/2004	at Tampa Bay	33	127	0
Johnson, Anthony	10/13/1996	St. Louis Seattle	22 17	126	0 1
McCaffrey, Christian	11/25/2018			125	-
Stewart, Jonathan	10/25/2015 1/3/2010	Philadelphia New Orleans	24 16	125	0 1
Stewart, Jonathan				125	
Stewart, Jonathan†	1/3/2015 10/5/2008	Arizona Kansas City	24 20	123 123	1 2
Williams, DeAngelo	11/17/1996	at St. Louis	20	123	2
Johnson, Anthony Johnson, Anthony	10/20/1996	New Orleans	27	123	0
Moore, Derrick	10/20/1990		29	123	1
Stewart, Jonathan	12/21/2014	Tampa Bay Cleveland	21	123	0
Williams, DeAngelo	11/19/2009	Miami	13	122	
Foster, DeShaun	9/23/2007	at Atlanta	20	122	0 0
Goings, Nick	9/23/2007 12/5/2004	at New Orleans	20 36	122	1
Brown, Dee	12/1/2004	at Cleveland	27	122	0
Williams, DeAngelo	12/1/2002	at Tampa Bay	20	122	2
Williams, DeAngelo	10/14/2007	at Arizona	10	121	2
Goings, Nick	11/21/2007	Arizona	22	121	1 3
Biakabutuka, Tshimanga	10/21/2004	at Washington	22	121	5 1
Williams, DeAngelo	9/22/2013	New York Giants	20	121	0
Goodson, Mike	11/21/2013	Baltimore	23	120	0
	11/21/2010	Daltimore	22	120	U

Stewart, Jonathan	12/6/2009	Tampa Bay	26	120	1
Williams, DeAngelo	11/16/2008	Detroit	14	120	2
Lane, Fred	12/14/1997	Green Bay	19	119	1
Moore, Derrick	10/29/1995	at New England	28	119	Ō
Hoover, Brad	11/27/2000	Green Bay	24	117	1
Newton, Cam	12/9/2012	Atlanta	9	116	1
Williams, DeAngelo	10/9/2011	New Orleans	9	115	1
Stewart, Jonathan	12/8/2008	Tampa Bay	15	115	2
Davis, Stephen	11/30/2003	Philadelphia	23	115	0
Williams, DeAngelo	11/19/2006	St. Louis	20	114	0
Lane, Fred	11/30/1997	New Orleans	13	112	1
Davis, Stephen	9/7/2003	Jacksonville	22	111	0
Johnson, Anthony	12/1/1996	Tampa Bay	26	111	1
Stewart, Jonathan	11/13/2017	Miami	17	110	1
Stewart, Jonathan	10/18/2009	at Tampa Bay	17	110	1
Stewart, Jonathan	12/20/2009	Minnesota	25	109	1
Biakabutuka, Tshimanga	12/27/1998	at Indianapolis	25	109	1
Williams, DeAngelo	12/21/2008	at New York Giants	24	108	4
Williams, DeAngelo	10/26/2008	Arizona	17	108	1
Goings, Nick	12/12/2004	St. Louis	31	108	1
Newton, Cam	10/13/2014	at Cincinnati	17	107	1
McCaffrey, Christian	12/2/2018	at Tampa Bay	10	106	0
Foster, DeShaun	10/8/2006	Cleveland	24	106	0
Goings, Nick	11/28/2004	Tampa Bay	23	106	0
Foster, DeShaun	10/1/2006	New Orleans	16	105	1
Davis, Stephen†	1/3/2004	Dallas	26	104	1
Biakabutuka, Tshimanga	10/26/1997	Atlanta	23	104	2
Johnson, Anthony†	1/5/1997	Dallas	26	104	0
Stewart, Jonathan	12/10/2017	Minnesota	16	103	3
Biakabutuka, Tshimanga	10/8/2000	Seattle	23	103	0
Biakabutuka, Tshimanga	12/13/1998	Washington	17	103	1
Stewart, Jonathan	11/22/2015	Washington	21	102	0
Foster, DeShaun	12/24/2006	at Atlanta	28	102	0
Johnson, Anthony	10/6/1996	at Minnesota	23	102	1
Williams, DeAngelo	11/23/2008	at Atlanta	19	101	1
Lane, Fred	11/1/1998	New Orleans	35	101	1
Whittaker, Fozzy	9/18/2016	San Francisco	16	100	0
Newton, Cam	12/20/2015	at New York Giants	8	100	0
Goodson, Mike	11/14/2010	at Tampa Bay	23	100	0
Lane, Fred	9/13/1998	at New Orleans	18	100	0

† POSTSEASON

ALL-TIME 100-YARD RECEIVING GAMES

Player	Date	Opponent	Rec	Yds	TD	
Smith, Steve†	1/15/2006	at Chicago	12	218	2	
Smith, Steve	10/30/2005	Minnesota	11	201	1	
Muhammad, Muhsin	9/13/1998	at New Orleans	9	192	1	
Smith, Steve	10/15/2006	at Baltimore	8	189	1	
Muhammad, Muhsin	11/16/2003	Washington	9	189	0	
Olsen, Greg	10/10/2016	Tampa Bay	9	181	0	
Smith, Steve	10/2/2011	at Chicago	8	181	0	
Muhammad, Muhsin	12/5/2004	at New Orleans	10	179	1	
Smith, Steve	9/11/2011	at Arizona	8	178	2	
Smith, Steve	9/25/2005	at Miami	11	170	3	
Smith, Steve	11/20/2005	at Chicago	14	169	0	
Smith, Steve	11/23/2008	at Atlanta	8	168	0	
Smith, Steve	12/14/2008	Denver	9	165	1	
Jeffers, Patrick	1/2/2000	New Orleans	7	165	2	
Smith, Steve†	1/10/2004	at St. Louis	6	163	1	
Jeffers, Patrick	12/27/1999	at Pittsburgh	5	160	2	
Moore, DJ	11/18/2018	at Detroit	7	157	1	
Smith, Steve	12/20/2009	Minnesota	9	157	1	
Green, Willie	12/8/1996	at San Francisco	7	157	1	
Green, Willie	11/12/1995	at St. Louis	6	157	1	
Smith, Steve	9/18/2011	Green Bay	6	156	0	
Smith, Steve	9/16/2007	Houston	8	153	3	
Smith, Steve	10/19/2003	Tennessee	10	151	1	
Muhammad, Muhsin	10/3/1999	at Washington	8	151	0	
Smith, Steve	11/13/2006	Tampa Bay	8	149	1	
Muhammad, Muhsin	9/28/2008	Atlanta	8	147	1	
Jeffers, Patrick	12/12/1999	at Green Bay	8	147	2	
Walls, Wesley	9/7/1997	at Atlanta	7	147	0	
Green, Willie	12/17/1995	Atlanta	4	147	1	
Carter, Drew	12/10/2006	New York Giants	8	144	1	
Smith, Steve	12/8/2002	Cincinnati	5	144	1	
Smith,Steve	10/23/2011	Washington	7	143	0	
Muhammad, Muhsin†	2/1/2004	New England	4	140	1	
Smith, Steve	9/11/2005	New Orleans	8	138	1	
Jeffers, Patrick	12/18/1999	San Francisco	8	138	1	
Smith, Steve	12/22/2007	Dallas	9	137	1	
Smith, Steve	10/14/2007	at Arizona	10	136	1	
Muhammad, Muhsin	12/18/2004	at Atlanta	10	135	1	
Smith, Steve†	1/3/2004	Dallas	5	135	1	
Olsen, Greg	9/27/2015	New Orleans	8	134	2	
Smith, Steve	12/28/2008	at New Orleans	5	134	0	
Proehl, Ricky	11/9/2003	Tampa Bay	3	133	1	
Hayes, Donald	11/28/1999	Atlanta	5	133	1	
Carter, Drew	11/18/2007	at Green Bay	5	132	1	
Muhammad, Muhsin	9/23/2001	at Atlanta	10	132	0	
Carrier, Mark	11/26/1995	at New Orleans	6	132	2	
Olsen, Greg	10/18/2015	at Seattle	7	131	1	
Smith, Steve	9/20/2009	at Atlanta	8	131	0	
Smith, Steve	1/1/2006	at Atlanta	9	131	1	
Muhammad, Muhsin	11/27/2000	Green Bay	11	131	2	
Olsen, Greg	12/6/2015	at New Orleans	9	129	0	
			-		-	

Muhammad, Muhsin	10/22/2000	San Francisco	9	127	0
Smith, Steve	10/22/2006	at Cincinnati	8	126	0
Muhammad, Muhsin	12/18/1999	San Francisco	11	126	3
Smith, Steve	12/11/2011	Atlanta	6	125	0
Gettis, David	10/24/2010	San Francisco	8	125	2
Muhammad, Muhsin	11/14/1999	at St. Louis	9	125	0
Carrier, Mark	9/26/1996	at Jacksonville	8	124	2
Smith, Steve	10/16/2005	at Detroit	6	123	1
Muhammad, Muhsin	11/14/2004	at San Francisco	6	123	3
Olsen, Greg	9/18/2016	San Francisco	5	122	1
Smith, Steve	10/19/2008	New Orleans	6	122	1
Green, Willie	9/3/1995	at Atlanta	7	121	1
Ginn, Jr., Ted	12/13/2015	Atlanta	2	120	2
Smith, Steve	12/2/2012	at Kansas City	5	120	1
Olsen, Greg	11/10/2014	at Philadelphia	6	119	0
Smith, Steve	10/9/2005	at Arizona	8	119	2
Ismail, Raghib	9/6/1998	Atlanta	6	119	1
Smith, Steve	10/28/2012	at Chicago	7	118	0
Smith, Steve	9/9/2007	at St. Louis	7	118	1
Muhammad, Muhsin	11/21/2004	Arizona	6	118	2
Muhammad, Muhsin	12/13/1998	Washington	7	118	0
Smith, Steve	12/8/2008	Tampa Bay	9	117	1
Smith, Steve	10/26/2008	Arizona	5	117	2
Muhammad, Muhsin	9/26/1999	Cincinnati	8	117	0
Ismail, Raghib	10/11/1998	at Dallas	6	117	2
Olsen, Greg	12/17/2017	Green Bay	9	116	1
Smith, Steve	9/29/2002	at Green Bay	5	116	0
Ginn, Jr., Ted	11/27/2016	at Oakland	4	115	1
Benjamin, Kelvin	9/21/2014	Pittsburgh	8	115	1
Muhammad, Muhsin	12/26/2004	at Tampa Bay	8	115	2
Colbert, Keary	10/10/2004	at Denver	4	115	1
Hayes, Donald	9/10/2000	at San Francisco	6	115	1
Muhammad, Muhsin	10/3/2004	Atlanta	7	114	0
Muhammad, Muhsin	12/24/2000	at Oakland	10	114	0
Carrier, Mark	10/8/1995	at Chicago	5	114	1
Brown, Corey†	1/24/2016	Arizona	4	113	1
Olsen, Greg†	1/24/2016	Arizona	6	113	0
McCaffrey, Christian	11/25/2018	Seattle	11	112	1
Smith, Steve	10/12/2008	at Tampa Bay	6	112	0
Smith, Steve	9/24/2006	at Tampa Bay	7	112	0
Muhammad, Muhsin	11/10/2002	New Orleans	4	112	0
Olsen, Greg	12/14/2014	Tampa Bay	10	110	0
Carruth, Rae	9/21/1997	Kansas City	8	110	0
Benjamin, Kelvin	11/16/2014	Atlanta	9	109	1
Smith, Steve	12/9/2012	Atlanta	7	109	0
Ismail, Raghib	12/27/1998	at Indianapolis	7	109	1
Funchess, Devin	11/26/2017	at New York Jets	7	108	0
Benjamin, Kelvin	9/18/2016	San Francisco	7	108	2
Muhammad, Muhsin	9/10/2000	at San Francisco	8	108	1
Ismail, Raghib	11/3/1996	at Atlanta	5	108	0
LaFell, Brandon	10/13/2013	at Minnesota	4	107	1
Muhammad, Muhsin	9/15/2002	Detroit	8	107	1
Jeffers, Patrick	12/5/1999	St. Louis	7	107	1
Carruth, Rae	10/12/1997	at Minnesota	6	107	1
Smith,Steve	9/9/2012	at Tampa Bay	7	106	0
Johnson, Keyshawn	9/17/2006	at Minnesota	5	106	0
· · · · · · · · · · · · · · · · · · ·			-		5

Smith, Steve	11/6/2005	at Tampa Bay	5	106	1
Muhammad, Muhsin	10/31/2004	at Seattle	8	106	2
Muhammad, Muhsin	12/8/2002	Cincinnati	8	106	1
Walls, Wesley	11/23/1997	at St. Louis	8	106	0
Olsen, Greg	10/19/2014	at Green Bay	8	105	0
Smith, Steve	11/30/2008	at Green Bay	4	105	0
Green, Willie	11/26/1995	at New Orleans	4	105	1
Benjamin, Kelvin	10/1/2017	at New England	4	104	0
Benjamin, Kelvin	12/14/2014	Tampa Bay	8	104	0
Ginn, Jr., Ted†	1/12/2014	San Francisco	4	104	0
Smith, Steve	9/16/2012	New Orleans	3	104	0
Proehl, Ricky	12/24/2005	Dallas	2	104	1
Muhammad, Muhsin	12/9/2001	at Buffalo	8	104	0
Muhammad, Muhsin	10/4/1998	at Atlanta	4	104	1
LaFell, Brandon	12/24/2011	Tampa Bay	3	103	1
Smith, Steve	12/11/2005	Tampa Bay	5	103	0
Muhammad, Muhsin†	1/3/2004	Dallas	4	103	0
Smith, Steve	10/12/2003	at Indianapolis	6	103	1
Muhammad, Muhsin	9/19/1999	Jacksonville	4	103	1
McCaffrey, Christian	9/16/2018	at Atlanta	14	102	0
Olsen, Greg	11/11/2012	Denver	9	102	2
Muhammad, Muhsin	12/10/2000	at Kansas City	8	102	0
Walls, Wesley	10/8/2000	Seattle	7	102	0
Ismail, Raghib	11/30/1997	New Orleans	6	102	0
McCaffrey, Christian	9/24/2017	New Orleans	9	101	0
Williams, DeAngelo	12/4/2006	at Philadelphia	7	101	1
Carrier, Mark	12/24/1995	at Washington	7	101	0
Smith, Steve	10/30/2011	Minnesota	7	100	1
Stewart, Jonathan	9/18/2011	Green Bay	8	100	0
Colbert, Keary	10/31/2004	at Seattle	4	100	0
Smith, Steve	10/26/2003	at New Orleans	9	100	0
Carrier, Mark	10/25/1998	Buffalo	5	100	1

† POSTSEASON

OPPONENTS' ALL-TIME 300-YARD PASSING GAMES

Fyan, Matt 10/2/2016 at Atlanta 37 28 50.3 4 1 Brees, Drew 10/16/2016 New Orleans 49 34 465 4 1 Green, Trent 11/5/2000 at St. Louis 42 29 336 4 1 McCown, Josh 10/9/2005 at Arizona 46 29 394 2 3 Young, Steve 12/8/1996 at Arizona 46 29 394 2 3 Brees, Drew 11/2012 at New Orleans 49 35 381 2 1 Rodgers, Aaron 11/9/2015 Green Bay 48 25 369 3 1 Winston, Jameis 12/2/42017 Tampa Bay 27 1 366 3 2 0 Winston, Jameis 12/2/42017 Tampa Bay 27 1 0 0 0 1 1 0 0 1 0 0 0 1 1	PLAYER	DATE	OPPONENT	ATT	СМР	YDS	TD	INT
Green, Trent 11/5/2000 at St. Louis 42 29 431 2 0 Brees, Drew 12/30/2012 at New Orleans 43 29 396 4 2 McCown, Josh 10/9/2005 at Arizona 46 29 394 2 3 Young, Steve 12/8/1996 at San Francisco 41 27 393 3 2 Bress, Drew 12/28/2008 at New Orleans 49 30 386 4 1 Warner, Kurt 10/26/2008 Arizona 49 35 381 2 1 Rodgers, Aaron 11/9/2015 Green Bay 48 25 369 3 1 Winston, Jameis 12/24/2017 Tampa Bay 27 1 366 3 2 Palmer, Carson 10/30/2016 Arizona 46 35 363 1 1 Culpepper, Daunte 11/19/2000 at New England 48 32 357 3 2 <td>Ryan, Matt</td> <td>10/2/2016</td> <td>at Atlanta</td> <td>37</td> <td>28</td> <td>503</td> <td>4</td> <td>1</td>	Ryan, Matt	10/2/2016	at Atlanta	37	28	503	4	1
Green, Trent 11/5/2000 at St. Louis 42 29 431 2 0 Brees, Drew 12/30/2012 at New Orleans 43 29 396 1 McCown, Josh 10/9/2005 at Arizona 46 29 394 2 3 Young, Steve 12/8/1996 at San Francisco 41 27 398 5 3 Brees, Drew 11/12012 at New Orleans 49 30 386 4 1 Warner, Kurt 10/26/2008 at New Orleans 49 30 386 4 1 Ryan, Matt 9/30/2012 at Atlanta 40 25 369 3 1 Winston, Jameis 12/24/2017 Tampa Bay 27 21 366 3 2 0 Brees, Drew 10/30/2016 Arizona 46 35 363 3 1 Culpepper, Daunte 11/19/2000 at Minnesota 29 22 357 3 2		10/16/2016	New Orleans	49	34	465	4	1
Brees, Drew 12/30/2012 at New Orleans 43 29 396 4 1 McCown, Josh 10/9/2005 at Arizona 46 29 394 2 3 Young, Steve 12/8/1996 at San Francisco 41 27 388 5 1 Favre, Brett 9/27/1998 Green Bay 45 27 388 5 3 Brees, Drew 12/28/2008 At New Orleans 49 30 386 4 1 Wangers, Aaron 11/9/2015 Green Bay 48 25 369 3 1 Wilson, Russell† 1/17/2016 Seattle 48 31 366 3 2 Palmer, Carson 10/30/2016 Arloana 46 35 363 3 1 Vilson, Russell† 1/17/2016 Seattle 48 31 361 2 0 Brees, Drew 10/30/2017 at Minnesota 29 22 357 3 0 Griese, Brian 11/19/2007 at Minnesota 29 32 354	Green, Trent	11/5/2000	at St. Louis	42	29	431	2	0
McCown, Josh 10/9/2005 at Xarona 46 29 394 2 3 Young, Steve 12/8/1996 at San Francisco 41 27 393 3 2 Brees, Drew 11/1/2012 at New Orleans 49 30 386 4 1 Warner, Kurt 10/26/2008 at New Orleans 49 30 386 4 1 Ryan, Matt 9/30/2015 Green Bay 48 25 369 4 1 Ryan, Matt 9/30/2012 at Atlanta 40 25 369 3 1 Winson, Jameis 12/24/2017 Tampa Bay 27 21 366 3 2 Palmer, Carson 10/30/2016 Arizona 46 35 363 1 Harrington, Joep 9/23/2007 at Namesta 48 32 359 2 1 Culepper, Daunte 11/19/2000 at New Creans 38 28 34 1 Datton, An		12/30/2012	at New Orleans	43	29	396	4	1
Young, Steve 12/8/1996 at San Francisco 41 27 393 3 2 Brees, Drew 1/1/2012 at New Orleans 35 28 389 5 1 Favre, Brett 9/27/1998 at New Orleans 49 30 386 4 1 Warner, Kurt 10/26/2008 Arizona 49 35 381 2 1 Rodgers, Aaron 11/9/2015 Green Bay 48 25 369 4 1 Ryan, Matt 9/30/2012 at Atlanta 40 25 369 3 1 Wilson, Russellt 11/7/2016 Seattle 48 31 366 3 2 Palmer, Carson 10/30/2016 Arizona 46 35 363 3 1 Culpepper, Daunte 11/1/2000 at New England 48 32 354 3 1 Dalton, Andy 9/23/2018 Cincinnati 46 29 32 3 1 Grees, Drew 10/1/2006 New Orleans 38 28 349		10/9/2005	at Arizona	46	29	394	2	3
Brees, Drew 1/1/2012 at New Orleans 35 28 389 5 1 Fave, Brett 9/27/1998 Green Bay 45 27 388 6 1 Brees, Drew 12/28/2008 at New Orleans 49 35 381 2 1 Rogers, Aaron 11/9/2015 Green Bay 48 25 369 3 1 Winston, Jameis 12/24/2017 Tampa Bay 27 21 367 1 0 Winston, Russell† 1/17/2016 Seattle 48 31 361 2 0 Palmer, Carson 10/30/2016 Arizona 46 35 363 3 1 Harrington, Joey 9/23/2007 at Atlanta 44 31 361 2 0 Breas, Drew 10/9/2011 New Orleans 45 32 359 2 1 Datton, Andy 9/23/2018 Cincinnati 46 29 352 2 4			at San Francisco	41	27	393		
Favre, Brett 9/27/1998 Green Bay 45 27 388 5 3 Brees, Drew 12/28/2008 at New Orleans 49 30 386 4 1 Rodgers, Aaron 11/9/2015 Green Bay 48 25 369 4 1 Ryan, Matt 9/30/2012 at Atlanta 40 25 369 3 1 Winson, Russell1 1/17/2016 Arizona 46 35 363 3 1 Harrington, Joey 9/23/2007 at Atlanta 44 31 361 2 0 Brees, Drew 10/9/2011 New Orleans 45 32 359 2 1 Culpepper, Daunte 11/19/2000 at Minnesota 29 22 357 3 0 Bress, Drew 10/1/2004 at Wen England 48 32 354 1 0 Ortnes, Firain 11/28/2004 Tampa Bay 39 27 347 2 1 Banks, Tony 10/21/2001 at Washington 30 17 346 <td>-</td> <td>1/1/2012</td> <td>at New Orleans</td> <td>35</td> <td>28</td> <td>389</td> <td>5</td> <td>1</td>	-	1/1/2012	at New Orleans	35	28	389	5	1
Brees, Drew 12/28/2008 at New Orleans 49 30 386 4 1 Warner, Kurt 10/26/2008 Arizona 49 35 381 2 1 Rodgers, Aaron 11/9/2015 Green Bay 48 25 369 3 1 Winson, Russellt 11/1/2016 Seattle 48 31 366 3 2 Palmer, Carson 10/30/2016 Arizona 46 35 363 1 Harrington, Joey 9/23/2007 at Atlanta 44 31 361 2 0 Brees, Drew 10/9/2011 New Orleans 45 32 359 2 1 Dalton, Andy 9/23/2018 cincinnati 46 29 352 2 4 Warner, Kurt 11/28/2004 Tampa Bay 39 27 347 2 1 Banks, Tony 10/21/2001 at Warbington 30 17 346 1 1 K			Green Bay		27	388	5	3
Warner, Kurt 10/26/2008 Arizona 49 35 381 2 1 Rodgers, Aaron 11/9/2015 Green Bay 48 25 369 3 1 Ryan, Matt 9/30/2012 at Atlanta 40 25 369 3 1 Winston, Jameis 12/24/2017 Tampa Bay 27 21 367 1 0 Winston, Jameis 10/30/2016 Arizona 46 35 363 3 1 Harrington, Joey 9/23/2007 at Atlanta 44 41 31 361 2 0 Brees, Drew 10/9/2011 New Orleans 45 32 354 3 1 Dalton, Andy 9/23/2018 Cincinnati 46 29 352 2 4 Warner, Kurt 12//2004 at New Orleans 38 28 349 1 2 Brees, Drew 10/1/2006 New Orleans 38 23 342 1 1 </td <td></td> <td></td> <td>•</td> <td></td> <td>30</td> <td>386</td> <td>4</td> <td>1</td>			•		30	386	4	1
Rodgers, Aaron 11/9/2015 Green Bay 48 25 369 4 1 Ryan, Matt 9/30/2012 at Atlanta 40 25 369 3 1 Winson, Jameis 12/24/2017 Tampa Bay 27 21 367 1 0 Wilson, Russell† 11/1/2016 Seattle 48 31 366 3 1 Harrington, Joey 9/23/2007 at Atlanta 44 31 361 2 0 Brees, Drew 10/9/2011 New Orleans 45 32 354 3 1 Dalton, Andy 9/23/2018 Cincinnati 46 29 352 2 4 Warner, Kurt 12/5/1999 St. Louis 31 22 351 3 2 Brees, Drew 10/1/2006 New Orleans 38 28 349 1 0 Griese, Brian 11/28/2004 Tampa Bay 39 27 347 1 Banks,	,	10/26/2008	Arizona				2	
Ryan, Matt 9/30/2012 at Atlanta 40 25 369 3 1 Winston, Jameis 12/24/2017 Tampa Bay 27 21 367 1 0 Wilson, Russell† 1/17/2016 Seattle 48 31 366 3 2 Palmer, Carson 10/30/2016 Arizona 46 35 363 3 1 Harrington, Joey 9/23/2007 at Atlanta 44 31 361 2 0 Brees, Drew 10/9/2011 New Orleans 45 32 359 2 1 Dalton, Andy 9/23/2018 Cincinnati 46 29 352 2 4 Warner, Kurt 12/5/199 St. Louis 31 22 351 3 2 Brees, Drew 10/1/2006 New Orleans 38 28 349 1 0 Griese, Brian 11/21/2004 Arizona 52 28 343 1 3 Ryan, Matt 12/9/2012 Atlanta 49 34 342 2								
Winston, Jameis 12/24/2017 Tampa Bay 27 21 367 1 0 Winston, Russelli 1/17/2016 Seattle 48 31 366 3 2 Palmer, Carson 10/30/2016 Arizona 46 35 363 3 1 Harrington, Joey 9/23/2007 at Atlanta 44 31 361 2 0 Brees, Drew 10/9/2011 New Orleans 45 32 359 2 1 Culpepper, Daunte 11/19/2000 at Minnesota 29 22 351 3 1 Dalton, Andy 9/23/2018 Cincinnati 46 32 354 3 1 Datton, Andy 9/23/2018 Cincinnati 46 29 352 2 4 Warner, Kurt 12/5/1999 St. Louis 31 22 351 3 2 1 Banks, Tony 10/21/2001 at Washington 30 17 346 1	•		,					
Wilson, Russell† 1/17/2016 Seattle 48 31 366 3 2 Palmer, Carson 10/30/2016 Arizona 46 35 363 3 1 Harrington, Joey 9/23/2007 at Atlanta 44 31 361 2 0 Brees, Drew 10/9/2011 New Orleans 45 32 359 2 1 Culpepper, Daunte 11/19/2000 at Minnesota 29 22 357 3 0 Brady, Tomt 2/1/2004 at New England 48 32 354 3 1 Dalton, Andy 9/23/2018 Cincinnati 46 29 352 2 4 Warner, Kurt 12/5/1999 St. Louis 31 22 351 3 2 Banks, Tony 10/21/2001 at Washington 30 17 346 1 1 King, Shaun 11/21/2004 Arizona 52 28 343 1 1	-							
Palmer, Carson 10/30/2016 Arizona 46 35 363 3 1 Harrington, Joey 9/23/2007 at Atlanta 44 31 361 2 0 Brees, Drew 10/9/2011 New Orleans 45 32 359 2 1 Culpepper, Daunte 11/19/2000 at Minnesota 29 22 357 3 0 Brady, Tom† 2/1/2004 at New England 48 32 354 3 1 Datton, Andy 9/23/2018 Cincinnati 46 29 352 2 4 Warner, Kurt 12/5/1999 St. Louis 31 22 351 3 2 Brees, Drew 10/12/2004 Tampa Bay 39 27 347 2 1 Banks, Tony 10/21/2001 at Washington 30 17 346 1 1 King, Shaun 11/21/2004 Arizona 52 28 343 1 1 Detmer, Ty 10/27/1996 at Philadelphia 38 23 32								
Harrington, Joey9/23/2007at Atlanta443136120Brees, Drew10/9/2011New Orleans453235921Culpepper, Daunte11/19/2000at Minesota292235730Brady, Tom†2/1/2004at New England483235431Dalton, Andy9/23/2018Cincinnati462935224Warner, Kurt12/5/1999St. Louis312235132Brees, Drew10/1/2006New Orleans382834910Griese, Brian11/28/2004Tampa Bay392734721Banks, Tony10/21/2001at Washington301734611King, Shaun11/21/2004Arizona522834313Ryan, Matt12/9/2012Atlanta493434221Detmer, Ty10/27/1996at Philadelphia382334211Wilson, Russell†11/25/2018Seattle312233920Johnson, Brad9/14/2003at Tampa Bay613433911Wilson, Russell†11/25/2018Seattle312233220Johnson, Brad10/3/1999at Washington332033740Young, Steve12/10/1995San Francisco45 <t< td=""><td></td><td></td><td></td><td></td><td></td><td></td><td></td><td></td></t<>								
Brees, Drew 10/9/2011 New Orleans 45 32 359 2 1 Culpepper, Daunte 11/19/2000 at Minnesota 29 22 357 3 0 Brady, Tom† 2/1/2004 at New England 48 32 354 3 1 Dalton, Andy 9/23/2018 Cincinnati 46 29 352 2 4 Warner, Kurt 12/5/1999 St. Louis 31 22 351 3 2 Brese, Drew 10/1/2006 New Orleans 38 28 349 1 0 Griese, Brian 11/28/2004 Tampa Bay 39 27 347 2 1 Banks, Tony 10/21/2004 Arizona 52 28 343 1 3 Ryan, Matt 12/9/2012 Atlanta 49 34 342 2 1 Detmer, Ty 10/21/2003 at Tampa Bay 61 34 339 1 1 Wilson, Russell* 11/25/2018 Seattle 31 22 337 4								
Culpepper, Daunte 11/19/2000 at Minnesota 29 22 357 3 0 Brady, Tom† 2/1/2004 at New England 48 32 354 3 1 Dalton, Andy 9/23/2018 Cincinnati 46 29 352 2 4 Warner, Kurt 12/5/1999 St. Louis 31 22 351 3 2 Brees, Drew 10/1/2006 New Orleans 38 28 349 1 0 Griese, Brian 11/28/2004 Tampa Bay 39 27 347 2 1 Banks, Tony 10/21/2001 at Washington 30 17 346 1 1 King, Shaun 11/21/2004 Arizona 52 28 343 1 3 Detmer, Ty 10/27/1996 at Philadelphia 38 23 342 1 1 Johnson, Brad 9/14/2003 at Tampa Bay 61 34 339 1 1 Voung, Steve 12/10/1995 San Francisco 45 31 336								
Brady, Tom† 2/1/2004 at New England 48 32 354 3 1 Dalton, Andy 9/23/2018 Cincinnati 46 29 352 2 4 Warner, Kurt 12/5/1999 St. Louis 31 22 351 3 2 Brees, Drew 10/1/2006 New Orleans 38 28 349 1 0 Griese, Brian 11/28/2004 Tampa Bay 39 27 347 2 1 Banks, Tony 10/21/2001 at Washington 30 17 346 1 1 King, Shaun 11/21/2004 Arizona 52 28 343 1 3 Petmer, Ty 10/27/1996 at Philadelphia 38 23 342 1 1 Johnson, Brad 9/14/2003 at Tampa Bay 61 34 339 1 1 Wilson, Russell† 11/25/2018 Seattle 31 22 339 2 0 Johnson, Brad 10/3/1999 at Washington 33 20 337	,							
Dalton, Andy 9/23/2018 Cincinnati 46 29 352 2 4 Warner, Kurt 12/5/1999 St. Louis 31 22 351 3 2 Brees, Drew 10/1/2006 New Orleans 38 28 349 1 0 Griese, Brian 11/28/2004 Tampa Bay 39 27 347 2 1 Banks, Tony 10/21/2001 at Washington 30 17 346 1 1 King, Shaun 11/21/2004 Arizona 52 28 343 1 3 Ryan, Matt 12/9/2012 Atlanta 49 34 342 2 1 Johnson, Brad 9/14/2003 at Tampa Bay 61 34 339 1 1 Young, Steve 12/10/1995 San Francisco 45 31 336 2 1 Stafford, Matthew 11/20/2011 at Detroit 36 28 335 5 2 33 </td <td></td> <td></td> <td></td> <td></td> <td></td> <td></td> <td></td> <td></td>								
Warner, Kurt 12/5/1999 St. Louis 31 22 351 3 2 Brees, Drew 10/1/2006 New Orleans 38 28 349 1 0 Griese, Brian 11/28/2004 Tampa Bay 39 27 347 2 1 Banks, Tony 10/21/2001 at Washington 30 17 346 1 1 King, Shaun 11/21/2004 Arizona 52 28 343 1 3 Ryan, Matt 12/9/2012 Atlanta 49 34 342 2 1 Detmer, Ty 10/27/1996 at Philadelphia 38 23 342 1 1 Johnson, Brad 9/14/2003 at Tampa Bay 61 34 339 1 1 Wilson, Russell† 11/25/2018 Seattle 31 32 337 4 0 Young, Steve 12/10/1995 San Francisco 45 31 336 2 1 Stafford, Mathew 11/20/2014 at Philadelphia 37 20 332	-							
Brees, Drew 10/1/2006 New Orleans 38 28 349 1 0 Griese, Brian 11/28/2004 Tampa Bay 39 27 347 2 1 Banks, Tony 10/21/2001 at Washington 30 17 346 1 1 King, Shaun 11/21/2004 Arizona 52 28 343 1 3 Ryan, Matt 12/9/2012 Atlanta 49 34 342 2 1 Johnson, Brad 9/14/2003 at Tampa Bay 61 34 339 1 1 Wilson, Russell† 11/25/2018 Seattle 31 22 337 4 0 Young, Steve 12/10/1995 San Francisco 45 31 336 2 1 Stafford, Matthew 11/20/2011 at Detroit 36 28 335 5 2 Sanchez, Mark 11/10/2014 at Philadelphia 37 20 332 2 0 Bulger, Marc† 1/10/2004 St. Louis 46 27 332	-							
Griese, Brian11/28/2004Tampa Bay392734721Banks, Tony10/21/2001at Washington301734611King, Shaun11/21/2004Arizona522834313Ryan, Matt12/9/2012Atlanta493434221Detmer, Ty10/27/1996at Philadelphia382334211Johnson, Brad9/14/2003at Tampa Bay613433911Wilson, Russell†11/25/2018Seattle312233740Young, Steve12/10/1995San Francisco453133621Stafford, Matthew11/20/2011at Detroit362833552Sanchez, Mark11/10/2004St. Louis462733203Brees, Drew11/8/2009at New Orleans352430011Brooks, Aaron12/2/2001at New Orleans402633031Roethlisberger, Ben11/8/2018at Pittsburgh252232850Flacco, Joe9/28/2014at Baltimore312222Manning, Eli10/7/2018New York Giants362222Manning, Eli10/7/2014At Cincinnati433332322Dalton, Andy10/12/2014at Cincinnati4333								
Banks, Tony10/21/2001at Washington301734611King, Shaun11/21/2004Arizona522834313Ryan, Matt12/9/2012Atlanta493434221Detmer, Ty10/27/1996at Philadelphia382334211Johnson, Brad9/14/2003at Tampa Bay613433911Wilson, Russell†11/25/2018Seattle312233920Johnson, Brad10/3/1999at Washington332033740Young, Steve12/10/1995San Francisco453133621Stafford, Matthew11/20/2011at Detroit362833552Sanchez, Mark11/10/2014at Philadelphia372033220Bulger, Marc†1/10/2004St. Louis462733203Brees, Drew11/8/2018at Phitsburgh252232850Flacco, Joe9/28/2014at Baltimore312232730Grbac, Elvis11/5/1995at San Francisco372632702Manning, Eli10/7/2018New York Giants362232622Winston, Jameis1/3/2016Tampa Bay472932502Brees, Drew9/16/2012New Orleans								
King, Shaun11/21/2004Arizona522834313Ryan, Matt12/9/2012Atlanta493434221Detmer, Ty10/27/1996at Philadelphia382334211Johnson, Brad9/14/2003at Tampa Bay613433911Wilson, Russell†11/25/2018Seattle312233920Johnson, Brad10/3/1999at Washington332033740Young, Steve12/10/1995San Francisco453133621Stafford, Matthew11/20/2011at Detroit362833552Sanchez, Mark11/10/2004St. Louis462733203Brees, Drew11/8/2009at New Orleans352433011Brooks, Aaron12/2/2001at New Orleans402633031Roethlisberger, Ben11/8/2018at Pittsburgh252232850Flacco, Joe9/28/2014at Baltimore312232730Grbac, Elvis11/5/1995at San Francisco372632702Manning, Eli10/7/2018New Orleans493132512Ditor, Jameis1/3/2016Tampa Bay472932502Brees, Drew9/16/2012New Orleans <td></td> <td></td> <td></td> <td></td> <td></td> <td></td> <td></td> <td></td>								
Ryan, Matt12/9/2012Atlanta493434221Detmer, Ty10/27/1996at Philadelphia382334211Johnson, Brad9/14/2003at Tampa Bay613433911Wilson, Russell†11/25/2018Seattle312233920Johnson, Brad10/3/1999at Washington332033740Young, Steve12/10/1995San Francisco453133621Stafford, Matthew11/20/2011at Detroit362833552Sanchez, Mark11/10/2014at Philadelphia372033220Bulger, Marc†1/10/2004St. Louis462733203Brees, Drew11/8/2009at New Orleans352433011Brooks, Aaron12/2/2001at New Orleans402633031Roethlisberger, Ben11/8/2018at Pittsburgh252232622Manning, Eli10/7/2018New York Giants362232622Winston, Jameis1/3/2016Tampa Bay472932502Brees, Drew9/16/2012New Orleans493132512Dalton, Andy10/12/2014at Cincinnati433332322Dilorer, Billy Joe11/11/98<	•		-					
Detmer, Ty 10/27/1996 at Philadelphia 38 23 342 1 1 Johnson, Brad 9/14/2003 at Tampa Bay 61 34 339 1 1 Wilson, Russell† 11/25/2018 Seattle 31 22 339 2 0 Johnson, Brad 10/3/1999 at Washington 33 20 337 4 0 Young, Steve 12/10/1995 San Francisco 45 31 336 2 1 Stafford, Matthew 11/20/2011 at Detroit 36 28 335 5 2 Sanchez, Mark 11/10/2014 at Philadelphia 37 20 332 2 0 Bulger, Marc† 1/10/2004 St. Louis 46 27 332 0 3 1 Brooks, Aaron 12/2/2010 at New Orleans 40 26 330 3 1 Roethlisberger, Ben 11/8/2018 at Pittsburgh 25 22 328 <td>-</td> <td></td> <td></td> <td></td> <td></td> <td></td> <td></td> <td></td>	-							
Johnson, Brad9/14/2003at Tampa Bay613433911Wilson, Russell†11/25/2018Seattle312233920Johnson, Brad10/3/1999at Washington332033740Young, Steve12/10/1995San Francisco453133621Stafford, Matthew11/20/2011at Detroit362833552Sanchez, Mark11/10/2014at Philadelphia372033220Bulger, Marc†1/10/2004St. Louis462733203Brees, Drew11/8/2009at New Orleans352433011Brooks, Aaron12/2/2001at New Orleans402633031Roethlisberger, Ben11/8/2018at Pittsburgh252232850Flacco, Joe9/28/2014at Baltimore312232702Manning, Eli10/7/2018New York Giants362232622Winston, Jameis1/3/2016Tampa Bay472932502Brees, Drew9/16/2012New Orleans482432522Dalton, Andy10/12/2014at Cincinnati433332322Freeman, Josh12/6/2009Tampa Bay442332105 <tr< tr="">Garcia, Jeff12/8/2008<</tr<>	-							
Wilson, Russell†11/25/2018Seattle312233920Johnson, Brad10/3/1999at Washington332033740Young, Steve12/10/1995San Francisco453133621Stafford, Matthew11/20/2011at Detroit362833552Sanchez, Mark11/10/2014at Philadelphia372033220Bulger, Marc†1/10/2004St. Louis462733203Brees, Drew11/8/2009at New Orleans352433011Brooks, Aaron12/2/2001at New Orleans402633031Roethlisberger, Ben11/8/2018at Pittsburgh252232850Flacco, Joe9/28/2014at Baltimore312232730Grbac, Elvis11/5/1995at San Francisco372632702Manning, Eli10/7/2018New York Giants362232622Winston, Jameis1/3/2016Tampa Bay472932502Joher, Billy Joe11/1/1998New Orleans482432522Jolton, Andy10/12/2014at Cincinnati433332322Freeman, Josh12/6/2009Tampa Bay442332105Garcia, Jeff12/8/2008<	-		-					
Johnson, Brad10/3/1999at Washington332033740Young, Steve12/10/1995San Francisco453133621Stafford, Matthew11/20/2011at Detroit362833552Sanchez, Mark11/10/2014at Philadelphia372033220Bulger, Marc†1/10/2004St. Louis462733203Brees, Drew11/8/2009at New Orleans352433011Brooks, Aaron12/2/2001at New Orleans402633031Roethlisberger, Ben11/8/2018at Pittsburgh252232850Flacco, Joe9/28/2014at Baltimore312232730Grbac, Elvis11/5/1995at San Francisco372632702Manning, Eli10/7/2018New York Giants362232622Winston, Jameis1/3/2016Tampa Bay472932502Brees, Drew9/16/2012New Orleans482432522Dalton, Andy10/12/2014at Cincinnati433332322Freeman, Josh12/6/2009Tampa Bay442332105Garcia, Jeff12/8/2008Tampa Bay413032132 <tr< tr="">Russell Wilson9/8/2013</tr<>								
Young, Steve12/10/1995San Francisco453133621Stafford, Matthew11/20/2011at Detroit362833552Sanchez, Mark11/10/2014at Philadelphia372033220Bulger, Marct1/10/2004St. Louis462733203Brees, Drew11/8/2009at New Orleans352433011Brooks, Aaron12/2/2001at New Orleans402633031Roethlisberger, Ben11/8/2018at Pittsburgh252232850Flacco, Joe9/28/2014at Baltimore312232730Grbac, Elvis11/5/1995at San Francisco372632702Manning, Eli10/7/2018New York Giants362232622Winston, Jameis1/3/2016Tampa Bay472932502Brees, Drew9/16/2012New Orleans493132512Dalton, Andy10/12/2014at Cincinnati433332322Freeman, Josh12/6/2009Tampa Bay442332105Garcia, Jeff12/8/2008Tampa Bay413032132Russell Wilson9/8/2013Seattle332532010Ryan, Matt12/11/2011Atlanta								
Stafford, Matthew11/20/2011at Detroit362833552Sanchez, Mark11/10/2014at Philadelphia372033220Bulger, Marc†1/10/2004St. Louis462733203Brees, Drew11/8/2009at New Orleans352433011Brooks, Aaron12/2/2001at New Orleans402633031Roethlisberger, Ben11/8/2018at Pittsburgh252232850Flacco, Joe9/28/2014at Baltimore312232730Grbac, Elvis11/5/1995at San Francisco372632702Manning, Eli10/7/2018New York Giants362232622Winston, Jameis1/3/2016Tampa Bay472932502Brees, Drew9/16/2012New Orleans493132512Dalton, Andy10/12/2014at Cincinnati433332322Dalton, Andy10/12/2014at Cincinnati433332105Garcia, Jeff12/8/2008Tampa Bay442332120Griese, Brian12/26/2004at Tampa Bay413032132Russell Wilson9/8/2013Seattle332532010Ryan, Matt12/11/2011Atl			-					
Sanchez, Mark11/10/2014at Philadelphia372033220Bulger, Marc†1/10/2004St. Louis462733203Brees, Drew11/8/2009at New Orleans352433011Brooks, Aaron12/2/2001at New Orleans402633031Roethlisberger, Ben11/8/2018at Pittsburgh252232850Flacco, Joe9/28/2014at Baltimore312232730Grbac, Elvis11/5/1995at San Francisco372632702Manning, Eli10/7/2018New York Giants362232622Winston, Jameis1/3/2016Tampa Bay472932502Brees, Drew9/16/2012New Orleans482432522Dalton, Andy10/12/2014at Cincinnati433332322Dalton, Andy10/12/2014at Tampa Bay442332105Garcia, Jeff12/8/2008Tampa Bay382432120Griese, Brian12/26/2004at Tampa Bay413032132Russell Wilson9/8/2013Seattle332532010Ryan, Matt12/11/2011Atlanta382232040Roethlisberger, Ben12/23/2010at Pi	_							
Bulger, Marc†1/10/2004St. Louis462733203Brees, Drew11/8/2009at New Orleans352433011Brooks, Aaron12/2/2001at New Orleans402633031Roethlisberger, Ben11/8/2018at Pittsburgh252232850Flacco, Joe9/28/2014at Baltimore312232730Grbac, Elvis11/5/1995at San Francisco372632702Manning, Eli10/7/2018New York Giants362232622Winston, Jameis1/3/2016Tampa Bay472932502Brees, Drew9/16/2012New Orleans493132512Dalton, Andy10/12/2014at Cincinnati433332322Dalton, Andy10/12/2014at Cincinnati433332122Garcia, Jeff12/8/2008Tampa Bay382432120Griese, Brian12/26/2004at Tampa Bay413032132Russell Wilson9/8/2013Seattle332532010Ryan, Matt12/11/2011Atlanta382232040Roethlisberger, Ben12/23/2010at Pittsburgh322232010	,							
Brees, Drew11/8/2009at New Orleans352433011Brooks, Aaron12/2/2001at New Orleans402633031Roethlisberger, Ben11/8/2018at Pittsburgh252232850Flacco, Joe9/28/2014at Baltimore312232730Grbac, Elvis11/5/1995at San Francisco372632702Manning, Eli10/7/2018New York Giants362232622Winston, Jameis1/3/2016Tampa Bay472932502Brees, Drew9/16/2012New Orleans493132512Dalton, Andy10/12/2014at Cincinnati433332322Freeman, Josh12/6/2009Tampa Bay442332105Garcia, Jeff12/8/2008Tampa Bay413032132Russell Wilson9/8/2013Seattle332532010Ryan, Matt12/11/2011Atlanta382232040Roethlisberger, Ben12/23/2010at Pittsburgh322232010								
Brooks, Aaron12/2/2001at New Orleans402633031Roethlisberger, Ben11/8/2018at Pittsburgh252232850Flacco, Joe9/28/2014at Baltimore312232730Grbac, Elvis11/5/1995at San Francisco372632702Manning, Eli10/7/2018New York Giants362232622Winston, Jameis1/3/2016Tampa Bay472932502Brees, Drew9/16/2012New Orleans493132512Dalton, Andy10/12/2014at Cincinnati433332322Freeman, Josh12/6/2009Tampa Bay442332105Garcia, Jeff12/8/2008Tampa Bay413032132Russell Wilson9/8/2013Seattle332532010Ryan, Matt12/11/2011Atlanta382232040Roethlisberger, Ben12/23/2010at Pittsburgh322232010	-							
Roethlisberger, Ben11/8/2018at Pittsburgh252232850Flacco, Joe9/28/2014at Baltimore312232730Grbac, Elvis11/5/1995at San Francisco372632702Manning, Eli10/7/2018New York Giants362232622Winston, Jameis1/3/2016Tampa Bay472932502Brees, Drew9/16/2012New Orleans493132512Dalton, Andy10/12/2014at Cincinnati433332322Freeman, Josh12/6/2009Tampa Bay442332105Garcia, Jeff12/8/2008Tampa Bay382432120Griese, Brian12/26/2004at Tampa Bay413032132Russell Wilson9/8/2013Seattle332532010Ryan, Matt12/11/2011Atlanta382232040Roethlisberger, Ben12/23/2010at Pittsburgh322232010								
Flacco, Joe9/28/2014at Baltimore312232730Grbac, Elvis11/5/1995at San Francisco372632702Manning, Eli10/7/2018New York Giants362232622Winston, Jameis1/3/2016Tampa Bay472932502Brees, Drew9/16/2012New Orleans493132512Toliver, Billy Joe11/1/1998New Orleans482432522Dalton, Andy10/12/2014at Cincinnati433332322Freeman, Josh12/6/2009Tampa Bay442332105Garcia, Jeff12/8/2008Tampa Bay382432120Griese, Brian12/26/2004at Tampa Bay413032132Russell Wilson9/8/2013Seattle332532010Ryan, Matt12/11/2011Atlanta382232040Roethlisberger, Ben12/23/2010at Pittsburgh322232010								
Grbac, Elvis11/5/1995at San Francisco372632702Manning, Eli10/7/2018New York Giants362232622Winston, Jameis1/3/2016Tampa Bay472932502Brees, Drew9/16/2012New Orleans493132512Toliver, Billy Joe11/1/1998New Orleans482432522Dalton, Andy10/12/2014at Cincinnati433332322Freeman, Josh12/6/2009Tampa Bay442332105Garcia, Jeff12/8/2008Tampa Bay382432120Griese, Brian12/26/2004at Tampa Bay413032132Russell Wilson9/8/2013Seattle332532010Ryan, Matt12/11/2011Atlanta382232040Roethlisberger, Ben12/23/2010at Pittsburgh322232010	-		0					
Manning, Eli10/7/2018New York Giants362232622Winston, Jameis1/3/2016Tampa Bay472932502Brees, Drew9/16/2012New Orleans493132512Toliver, Billy Joe11/1/1998New Orleans482432522Dalton, Andy10/12/2014at Cincinnati433332322Freeman, Josh12/6/2009Tampa Bay442332105Garcia, Jeff12/8/2008Tampa Bay382432120Griese, Brian12/26/2004at Tampa Bay413032132Russell Wilson9/8/2013Seattle332532010Ryan, Matt12/11/2011Atlanta382232040Roethlisberger, Ben12/23/2010at Pittsburgh322232010								
Winston, Jameis1/3/2016Tampa Bay472932502Brees, Drew9/16/2012New Orleans493132512Toliver, Billy Joe11/1/1998New Orleans482432522Dalton, Andy10/12/2014at Cincinnati433332322Freeman, Josh12/6/2009Tampa Bay442332105Garcia, Jeff12/8/2008Tampa Bay382432120Griese, Brian12/26/2004at Tampa Bay413032132Russell Wilson9/8/2013Seattle332532010Ryan, Matt12/11/2011Atlanta382232040Roethlisberger, Ben12/23/2010at Pittsburgh322232010								
Brees, Drew9/16/2012New Orleans493132512Toliver, Billy Joe11/1/1998New Orleans482432522Dalton, Andy10/12/2014at Cincinnati433332322Freeman, Josh12/6/2009Tampa Bay442332105Garcia, Jeff12/8/2008Tampa Bay382432120Griese, Brian12/26/2004at Tampa Bay413032132Russell Wilson9/8/2013Seattle332532010Ryan, Matt12/11/2011Atlanta382232040Roethlisberger, Ben12/23/2010at Pittsburgh322232010								
Toliver, Billy Joe11/1/1998New Orleans482432522Dalton, Andy10/12/2014at Cincinnati433332322Freeman, Josh12/6/2009Tampa Bay442332105Garcia, Jeff12/8/2008Tampa Bay382432120Griese, Brian12/26/2004at Tampa Bay413032132Russell Wilson9/8/2013Seattle332532010Ryan, Matt12/11/2011Atlanta382232040Roethlisberger, Ben12/23/2010at Pittsburgh322232010								
Dalton, Andy10/12/2014at Cincinnati433332322Freeman, Josh12/6/2009Tampa Bay442332105Garcia, Jeff12/8/2008Tampa Bay382432120Griese, Brian12/26/2004at Tampa Bay413032132Russell Wilson9/8/2013Seattle332532010Ryan, Matt12/11/2011Atlanta382232040Roethlisberger, Ben12/23/2010at Pittsburgh322232010								
Freeman, Josh12/6/2009Tampa Bay442332105Garcia, Jeff12/8/2008Tampa Bay382432120Griese, Brian12/26/2004at Tampa Bay413032132Russell Wilson9/8/2013Seattle332532010Ryan, Matt12/11/2011Atlanta382232040Roethlisberger, Ben12/23/2010at Pittsburgh322232010								
Garcia, Jeff12/8/2008Tampa Bay382432120Griese, Brian12/26/2004at Tampa Bay413032132Russell Wilson9/8/2013Seattle332532010Ryan, Matt12/11/2011Atlanta382232040Roethlisberger, Ben12/23/2010at Pittsburgh322232010								
Griese, Brian12/26/2004at Tampa Bay413032132Russell Wilson9/8/2013Seattle332532010Ryan, Matt12/11/2011Atlanta382232040Roethlisberger, Ben12/23/2010at Pittsburgh322232010								
Russell Wilson9/8/2013Seattle332532010Ryan, Matt12/11/2011Atlanta382232040Roethlisberger, Ben12/23/2010at Pittsburgh322232010								
Ryan, Matt 12/11/2011 Atlanta 38 22 320 4 0 Roethlisberger, Ben 12/23/2010 at Pittsburgh 32 22 320 1 0								
Roethlisberger, Ben12/23/2010at Pittsburgh322232010								
	•							
Ryan, Matt 12/31/2017 at Atlanta 45 28 317 1 0	-		-					
	Ryan, Matt	12/31/2017	at Atlanta	45	28	317	1	0

Coucino Kirk	12/19/2016	at Washington	47	32	315	0	1
Cousins, Kirk		at Washington				-	=
Carr, Derek	11/27/2016	at Oakland	38	26	315	2	1
Grbac, Elvis	12/10/2000	at Kansas City	44	31	315	1	2
Chandler, Chris	11/28/1999	Atlanta	42	24	315	4	0
Ryan, Matt	11/5/2017	Atlanta	38	24	313	2	1
Brees, Drew	12/8/2013	at New Orleans	42	30	313	4	0
Garcia, Jeff	12/4/2006	at Philadelphia	39	21	312	3	0
Wentz, Carson	10/21/2018	at Philadelphia	37	30	310	2	0
McCown, Luke	9/27/2015	New Orleans	38	31	310	0	1
Tannehill, Ryan	11/24/2013	at Miami	42	28	310	1	1
George, Jeff	12/17/1995	Atlanta	53	29	310	2	2
Kolb, Kevin	9/11/2011	at Arizona	27	18	309	2	0
Rodgers, Aaron	9/18/2011	Green Bay	30	19	308	2	0
Favre, Brett	9/30/2001	Green Bay	39	25	308	3	2
McCown, Josh	11/26/2017	at New York Jets	36	19	307	3	0
Brady, Tom	10/1/2017	at New England	45	32	307	2	0
Garcia, Jeff	10/22/2000	San Francisco	39	25	307	2	1
Ryan, Matt	12/27/2015	at Atlanta	30	23	306	1	0
Garcia, Jeff	11/18/2001	San Francisco	54	34	305	3	2
George, Jeff	11/2/1997	Oakland	38	24	304	2	1
Favre, Brett	10/3/2005	Green Bay	47	28	303	4	1
Garcia, Jeff	12/18/1999	San Francisco	46	29	303	2	1
Favre, Brett	12/12/1999	at Green Bay	38	26	302	2	1
Manning, Peyton	11/11/2012	Denver	38	27	301	1	0
Flacco, Joe	11/21/2010	Baltimore	33	24	301	1	0

† POSTSEASON

OPPONENTS' ALL-TIME 100-YARD RUSHING GAMES

PLAYER	DATE	OPPONENT	RSH	YDS	TD
Ward, Derrick	12/21/2008	at New York Giants	15	215	0
Forte, Matt	10/2/2011	at Chicago	25	205	1
Faulk, Marshall	12/23/2001	St. Louis	30	202	2
Alexander, Shaun	10/31/2004	at Seattle	32	195	1
Jones, Julius	12/24/2005	Dallas	34	194	2
Droughns, Reuben	10/10/2004	at Denver	30	193	0
Faulk, Marshall	11/11/2001	at St. Louis	15	183	2
Brown, Bryce	11/26/2012	at Philadelphia	19	178	2
Forte, Matt	10/10/2010	Chicago	22	166	2
Martin, Curtis	10/28/2001	New York Jets	27	159	0
Bell, Le'Veon	9/21/2014	Pittsburgh	21	147	0
Williams, Ricky	10/14/2001	New Orleans	31	147	1
Candidate, Trung	11/11/2001	at St. Louis	16	145	1
Williams, Ricky	10/15/2000	at New Orleans	38	144	2
Vick, Michael	12/7/2003	at Atlanta	14	141	1
Hearst, Garrison	9/29/1997	San Francisco	28	141	1
Allen, Terry	8/31/1997	Washington	25	141	2
Smith, Kevin	11/20/2011	at Detroit	16	140	2
McAlister, Deuce	1/2/2005	New Orleans	28	140	1
Staley, Duce	11/7/1999	Philadelphia	17	140	1
Turner, Michael	10/16/2011	at Atlanta	27	139	1
Hearst, Garrison	12/6/1998	San Francisco	20	139	1
Martin, Doug	11/18/2012	Tampa Bay	20	139	0
Bernard, Giovani	10/12/2012	at Cincinnati	24 18	138	1
Bettis, Jerome	12/26/1999	at Pittsburgh	33	137	1
Dunn, Warrick	12/18/2004	at Atlanta	28	137	1
Davis, Stephen	9/3/2000	at Washington	23	134	1
Taylor, Fred	12/9/2007	at Jacksonville	18	133	1
Parker, Willie	12/17/2006	Pittsburgh	23	132	1
Dunn, Warrick	9/10/2006	Atlanta	23 29	132	1
Alexander, Shaun†	1/22/2006	at Seattle	34	132	2
Brown, Ronnie	9/25/2005	at Miami	23	132	1
Smith, Emmitt	10/1/2000	Dallas	23	132	1
Hillis, Peyton	11/28/2010	at Cleveland	24	132	3
Johnson, Chris	11/13/2011	Tennessee	20	131	1
Charles, Jamal	12/2/2012	at Kansas City	27	130	0
Ivory, Chris	1/1/2012	at New Orleans	19	127	1
Abdul-Jabbar, Karim	11/15/1998	Miami	25	127	1
McAlister, Deuce	10/5/2003	New Orleans	23	124	0
Stewart, James	9/19/1999	Jacksonville	27	124	2
Jones-Drew, Maurice	9/25/2011	Jacksonville	24	124	0
Smith, Robert	10/12/1997	at Minnesota	24	122	1
Williams, Ricky	11/19/2009	Miami	22	119	2
Green, Ahman	9/13/2004	Green Bay	33	119	2
Blount, LeGarrette	9/21/2014	Pittsburgh	1	119	1
Faulk, Marshall	12/5/1999	St. Louis	22	118	0
Turner, Michael	11/23/2008	at Atlanta	22	118	4
McAlister, Deuce	12/29/2002	at New Orleans	24		4
Anderson, Jamal	10/4/1998	at Atlanta	28 31	117 117	1
Dunn, Warrick	10/12/2008	at Tampa Bay	22	117	1 0
Brown, Andre	9/20/2012	New York Giants	22	113	2
Taylor, Chester	9/17/2006	at Minnesota	20	113	0
rayior, onester	511112000	at withitsold	24	110	U

Dillon, Corey	9/26/1999	Cincinnati	20	113	0
Turner, Michael	12/12/2010	Atlanta	28	112	3
Smith, Kevin	11/16/2008	Detroit	24	112	0
Barber, Tiki	12/10/2006	New York Giants	20	112	0
Williams, Carnell	12/11/2005	Tampa Bay	29	112	2
Smith, Emmitt	10/11/1998	at Dallas	21	112	1
Moore, Jerald	12/20/1997	St. Louis	27	112	0
Turner, Michael	11/15/2009	Atlanta	9	111	0
Thomas, Pierre	9/16/2012	New Orleans	9	110	0
Barber, Marion	12/22/2007	Dallas	22	110	1
Martin, Curtis	11/29/1998	at New York Jets	21	110	2
Foster, Arian	12/18/2011	at Houston	16	109	1
Anderson, Jamal	11/3/1996	at Atlanta	22	109	1
Anderson, Jamal	9/1/1996	Atlanta	14	108	0
Coleman, Tevin	9/16/2018	at Atlanta	16	107	0
Jennings, Rashad	12/20/2015	at New York Giants	16	107	1
Rawls, Thomas	12/4/2016	at Seattle	15	106	2
Turner, Michael	9/20/2009	at Atlanta	28	105	1
Salaam, Rashan	10/8/1995	at Chicago	28	105	0
Betts, Ladell	11/26/2006	at Washington	24	104	0
Davis, Terrell	11/9/1997	at Denver	21	104	0
Spiller, C.J.	9/15/2013	at Buffalo	16	103	0
Turner, Michael	9/30/2012	at Atlanta	13	103	0
Smith, Robert	11/19/2000	at Minnesota	23	103	1
Gore, Frank	10/24/2010	San Francisco	19	102	0
Williams, Ricky	12/2/2001	at New Orleans	27	102	0
Stewart, Kordell	12/22/1996	Pittsburgh	7	102	1
Smith, Robert	10/6/1996	at Minnesota	27	102	0
Rodgers, Jacquizz	10/10/2016	Tampa Bay	30	101	0
Johnson, Rudi	10/22/2006	at Cincinnati	26	101	0
McAlister, Deuce	10/26/2003	at New Orleans	26	101	0
Henry, Travis	12/9/2001	at Buffalo	27	101	1
Ingram, Mark	10/30/2014	New Orleans	30	100	2
White, LenDale	11/4/2007	at Tennessee	31	100	1
Addai, Joseph	10/28/2007	Indianapolis	23	100	2
Duckett, T.J.	9/28/2003	Atlanta	14	100	0

† POSTSEASON

OPPONENTS' ALL-TIME 100-YARD RECEIVING GAMES

PLAYER	DATE	OPPONENT	REC	YDS	TD
Jones, Julio	10/2/2016	at Atlanta	12	300	1
Gardner, Rod	10/21/2001	at Washington	6	208	1
Bryant, Antonio	12/8/2008	Tampa Bay	9	200	2
Jones, Julio	12/27/2015	at Atlanta	9	178	1
Sharpe, Shannon	11/9/1997	at Denver	8	174	0
Cooks, Brandin	10/16/2016	New Orleans	7	173	1
White, Roddy	9/30/2012	at Atlanta	8	169	2
Wayne, Reggie	10/28/2007	Indianapolis	7	168	1
Fitzgerald, Larry†	1/10/2009	Arizona	8	166	1
Freeman, Antonio	12/14/1997	Green Bay	10	166	2
Brown, Tim	11/2/1997	Oakland	10	163	0
Boldin, Anquan	10/9/2005	at Arizona	10	162	1
Horn, Joe	12/5/2004	at New Orleans	8	160	2
Holt, Torry	12/12/2004	St. Louis	6	151	1
Horn, Joe	12/2/2001	at New Orleans	13	150	1
Jackson, Vincent	10/4/2015	at Tampa Bay	10	147	1
Hakim, Az-Zahir	11/5/2000	at St. Louis	8	147	1
Anderson, Robby	11/26/2017	at New York Jets	6	146	2
Irvin, Michael	10/11/1998	at Dallas	6	146	0
Colston, Marques	1/1/2012	at New Orleans	7	145	2
Moulds, Eric	10/25/1998	Buffalo	5	145	2
Branch, Deion†	2/1/2004	at New England	10	143	1
Fryar, Irving	10/27/1996	at Philadelphia	7	143	0
Graham, Jimmy	10/18/2015	at Seattle	8	140	0
Westbrook, Michael	10/3/1999	at Washington	8	140	2
Smith, Steve	9/28/2014	at Baltimore	7	139	2
Ertz, Zach	10/21/2018	at Philadelphia	9	138	0
Matthews, Jordan	11/10/2014	at Philadelphia	7	138	2
Barden, Ramses	9/20/2012	New York Giants	9	138	0
Carter, Cris	11/19/2000	at Minnesota	8	138	1
Boldin, Anquan†	1/12/2014	San Francisco	8	136	0
Fitzgerald, Larry	10/9/2005	at Arizona	9	136	1
Thomas, Demaryius	11/11/2012	Denver	9	135	0
Pittman, Michael	11/28/2004	Tampa Bay	8	134	2
Connell, Albert	10/3/1999	at Washington	5	134	2
Boyd, Tyler	9/23/2018	Cincinnati	6	132	1
Colston, Marques	10/1/2006	New Orleans	5	132	1
Beckham, Odell	10/7/2018	New York Giants	8	131	1
Holt, Torry	11/5/2000	at St. Louis	4	130	0
Graham, Jimmy	10/9/2011	New Orleans	8	129	0
Kearse, Jermaine†	1/10/2014	at Seattle	3	129	1
Rice, Jerry	12/8/1996	at San Francisco	10	129	1
Sproles, Darren	9/16/2012	New Orleans	13	128	0
White, Roddy	9/23/2007	at Atlanta	7	127	1
Wallace, Mike	11/24/2013	at Miami	5	127	1
Boston, David	12/30/2001	Arizona	7	127	2
Rice, Jerry	9/22/1996	San Francisco	10	127	0
Colston, Marques	12/8/2013	at New Orleans	9	125	2
Fitzgerald, Larry	12/19/2010	Arizona	9	125	0
Colston, Marques	12/28/2008	at New Orleans	7	123	1
Owens, Terrell	10/17/2004	at Philadelphia	4	123	0

Mathis, Terance	9/1/1996	Atlanta	4	123	0
Wayne, Reggie	11/27/2011	at Indianapolis	5	122	1
Hakim, Az-Zahir	12/5/1999	St. Louis	4	122	2
Cobb, Randall	10/19/2014	at Green Bay	6	121	1
Moore, Lance	12/30/2012	at New Orleans	4	121	0
Rice, Jerry	12/10/1995	San Francisco	6	121	0
Sanu, Mohamed	10/12/2014	at Cincinnati	10	120	1
Johnson, Andre	9/16/2007	Houston	7	120	2
Burress, Plaxico	12/15/2002	at Pittsburgh	6	120	1
Harrison, Marvin	10/12/2003	at Indianapolis	8	119	0
Jones, Julio	11/5/2017	Atlanta	6	118	0
McCardell, Keenan	11/9/2003	Tampa Bay	9	118	1
Owens, Terrell	10/7/2001	at San Francisco	8	118	2
White, Roddy	12/9/2012	Atlanta	9	117	1
· •	1/12/1997	at Green Bay	9 5	117	1
Levens, Dorsey†		•			
Celek, Brent	11/10/2014	at Philadelphia	5	116	0
Bryant, Antonio	12/6/2009	Tampa Bay	5	116	0
Bruce, Isaac†	1/10/2004	at St. Louis	7	116	0
Connell, Albert	12/13/1998	Washington	8	116	1
Graham, Jimmy	12/30/2012	at New Orleans	9	115	1
Fitzgerald, Larry	10/26/2008	Arizona	7	115	0
Smith, Jimmy	9/19/1999	Jacksonville	10	115	0
Hilliard, Ike	9/30/2007	Tampa Bay	7	114	0
Ochocinco, Chad	12/8/2002	Cincinnati	6	114	0
Golladay, Kenny	11/18/2018	at Detroit	8	113	1
Garner, Charlie	10/22/2000	San Francisco	7	112	0
Copeland, Russell	9/10/1995	at Buffalo	2	112	1
Jackson, DeSean	12/19/2016	at Washington	7	111	0
Johnson, Stevie	9/15/2013	at Buffalo	8	111	1
Stallworth, Donte'	12/4/2006	at Philadelphia	4	111	1
Bruce, Isaac	12/5/1999	St. Louis	6	111	0
Rice, Jerry	11/5/1995	at San Francisco	8	111	0
Crabtree, Michael	11/27/2016	at Oakland	8	110	0
Kearse, Jermaine†	1/17/2016	Seattle	11	110	2
Mills, Ernie	10/11/1998	at Dallas	5	110	1
Dawkins, Sean	9/13/1998	at New Orleans	5	110	1
Owens, Terrell	12/8/1996	at San Francisco	5	110	1
Bruce, Isaac	11/12/1995	at St. Louis	9	110	1
Harris, Jackie	10/1/1995	Tampa Bay	5	108	0
Lockett, Tyler	11/25/2018	Seattle	5	100	1
Evans, Mike	12/24/2017	Tampa Bay	6	107	0
Williams, Damian	11/13/2011	Tennessee	5	107	1
Owens, Terrell	10/29/2006	Dallas	9	107	0
		at New York Jets	9 7		
Chrebet, Wayne	11/29/1998			107	2
Mathis, Terance	10/26/1997	Atlanta	8	107	0
Moss, Randy	11/19/2000	at Minnesota	5	106	1
Thielen, Adam	12/10/2017	Minnesota	6	105	1
Jermaine Kearse	11/26/2017	at New York Jets	7	105	1
Forte, Matt	10/5/2014	Chicago	12	105	1
Doucet, Early	9/11/2011	at Arizona	3	105	1
Welker, Wes	12/13/2009	at New England	10	105	0
Pollard, Marcus	10/16/2005	at Detroit	3	105	0
Cooks, Brandin	12/6/2015	at New Orleans	6	104	1
White, Roddy	12/28/2014	at Atlanta	8	104	0
Jones, Julio	12/11/2011	Atlanta	3	104	2
Wallace, Mike	12/23/2010	at Pittsburgh	4	104	1

Finneran, Brian	11/24/2002	Atlanta	4	104	0
Galloway, Joey	10/13/2002	at Dallas	3	104	1
Poole, Keith	1/2/2000	New Orleans	6	104	0
Moore, David	11/25/2018	Seattle	4	103	1
Williamson, Troy	9/17/2006	at Minnesota	6	102	0
Stallworth, Donte'	12/18/2005	at New Orleans	5	102	1
Johnson, Keyshawn	9/14/2003	at Tampa Bay	9	102	0
Gadsden, Oronde	11/4/2001	at Miami	5	102	0
Dwight, Tim	11/28/1999	Atlanta	5	102	0
Dawkins, Sean	11/1/1998	New Orleans	6	102	0
Mathis, Terance	12/17/1995	Atlanta	8	102	0
Godwin, Chris	12/2/2018	at Tampa Bay	5	101	1
Henderson, Devery	10/7/2007	at New Orleans	4	101	0
Clayton, Mark	10/15/2006	at Baltimore	5	101	2
Wilson, Cedrick	11/14/2004	at San Francisco	5	101	0
Horn, Joe	11/10/2002	New Orleans	6	101	0
Bruce, Isaac	9/17/1995	St. Louis	5	100	0

† POSTSEASON

500 YARDS TOTAL OFFENSE

- By Panthers: 548 vs. Miami 11/13/17 Playoffs: Has never happened
- By Opponents: 534 at Seattle 12/4/16 Playoffs: Has never happened

400 YARDS TOTAL OFFENSE

By Panthers:444 at Tampa Bay 12/2/18Playoffs: 467 vs. Arizona 1/24/16By Opponents:457 at Pittsburgh 11/8/18

Playoffs: 410 at New Orleans 1/7/18

200 YARDS RUSHING OFFENSE

- By Panthers: 220 vs. Seattle 11/25/18 Playoffs: 223 at New York Giants 1/8/06
- By Opponents: 240 at Seattle 12/4/16 Playoffs: 201 at Green Bay 1/12/97

300 YARDS PASSING IN A GAME BY A PLAYER

- By Panthers: 300, Cam Newton at Tampa Bay 12/2/18 Playoffs: 335, Cam Newton vs. Arizona 1/24/16
- By Opponents: 328, Ben Roethlisberger at Pittsburgh 11/8/18 Playoffs: 376, Drew Brees at New Orleans 1/7/18

400 YARDS PASSING IN A GAME BY A PLAYER

- By Panthers: 432, Cam Newton vs. Green Bay 9/18/11 Playoffs: Has never happened
- By Opponents: 465, Drew Brees at New Orleans 10/16/16 Playoffs: Has never happened

3 TOUCHDOWN PASSES IN A GAME BY A PLAYER

- By Panthers: Cam Newton at Detroit 11/18/18 Playoffs: Jake Delhomme at Chicago 1/15/06
- By Opponents: Ben Roethlisberger at Pittsburgh 11/8/18 Playoffs: Russell Wilson vs. Seattle 1/17/16

4 TOUCHDOWN PASSES IN A GAME BY A PLAYER

- By Panthers: Cam Newton vs. Green Bay 12/17/17 Playoffs: Has never happened
- By Opponents: Ben Roethlisberger at Pittsburgh 11/8/18 Playoffs: Has never happened

5 TOUCHDOWN PASSES IN A GAME BY A PLAYER

- By Panthers: Cam Newton at New York Giants 12/20/15 Playoffs: Has never happened
- By Opponents: Ben Roethlisberger at Pittsburgh 11/8/18 Playoffs: Has never happened

100 YARDS RECEIVING IN A GAME BY A PLAYER

- By Panthers: 125, Christian McCaffrey vs. Seattle 11/25/18 Playoffs: 107, Greg Olsen and 101, Christian McCaffrey at New Orleans 1/7/18
- By Opponents: 101, Chris Godwin at Tampa Bay 12/2/18

200 YARDS RECEIVING IN A GAME BY A PLAYER

- By Panthers: 201, Steve Smith vs. Minnesota 10/30/05 Playoffs: 218, Steve Smith at Chicago 1/15/06
- By Opponents: 300, Julio Jones at Atlanta 10/2/16 Playoffs: Has never happened

THE LAST TIME 100 YARDS RECEIVING IN A GAME BY TWO PLAYERS

By Panthers: 122, Greg Olsen and 108, Kelvin Benjamin vs. San Francisco 9/18/16 Playoffs: 107, Greg Olsen and 101, Christian McCaffrey at New Orleans 1/7/18 By Opponents: 107, Tyler Lockett and 103, David Moore vs. Seattle 11/25/18 Playoffs: Has never happened

100 YARDS RECEIVING IN A GAME BY TWO PLAYERS AND 100 Yards Rushing by a player

By Panthers: 122, Greg Olsen and 108, Kelvin Benjamin; and 100, Fozzy Whittaker vs. San Francisco 9/18/16 Playoffs: 135, Steve Smith and 103, Muhsin Muhammad

- vs. Dallas 1/3/04 and 104, Stephen Davis
- By Opponents: Has never happened Playoffs: Has never happened

100 YARDS RECEIVING IN A GAME BY TWO Players, 100 Yards Rushing by a player and 300 Yards Passing by a player in a game

By Panthers: 122, Greg Olsen and 108, Kelvin Benjamin; 100, Fozzy Whittaker; and 353, Cam Newton vs. San Francisco 9/18/16

Playoffs: Has never happened

By Opponents: Chris Carter (138) and Randy Moss (106) receiving; Robert Smith (103) rushing; and Daunte Culpepper (357) passing at Minnesota 11/19/00 Playoffs: Has never happened

100 YARDS RECEIVING AND 100 YARDS RUSHING BY SAME PLAYER IN A GAME

By Panthers: Christian McCaffrey (125 rush, 112 receiving) vs. Seattle 11/25/18

Playoffs: Has never happened

By Opponents: Has never happened Playoffs: Has never happened

3 TOUCHDOWN RECEPTIONS IN A GAME BY A PLAYER

- By Panthers: Steve Smith vs. Houston 9/16/07 Playoffs: Has never happened
- By Opponents: Hakeem Nicks at New York Giants 9/12/10 Playoffs: Has never happened

100 YARDS RUSHING IN A GAME BY A PLAYER

- By Panthers: 106, Christian McCaffrey at Tampa Bay 12/2/18 Playoffs: 106, Jonathan Stewart vs. Seattle 1/17/16
- By Opponents: 107, Tevin Coleman at Atlanta 9/16/18 Playoffs: 132, Shaun Alexander at Seattle 1/22/06

100 YARDS RUSHING IN A GAME BY TWO PLAYERS

- By Panthers: 152, DeAngelo Williams and 110, Jonathan Stewart at Tampa Bay 10/18/09
 - Playoffs: Has never happened
- By Opponents: 147, Le'Veon Bell and 118, LeGarrette Blount vs. Pittsburgh 9/21/14 Playoffs: Has never happened

100 YARDS RUSHING IN A GAME BY TWO PLAYERS AND 100 YARDS RECEIVING BY A PLAYER

By Panthers: 186, DeAngelo Williams and 115, Jonathan Stewart and 117, Steve Smith vs. Tampa Bay 12/8/08

Playoffs: Has never happened

By Opponents: Has never happened

Playoffs: Has never happened

200 YARDS RUSHING IN A GAME BY A PLAYER

- By Panthers: 210, DeAngelo Williams at New Orleans 12/30/12 Playoffs: Has never happened
- By Opponents: 205, Matt Forte at Chicago 10/2/11 Playoffs: Has never happened

3 TOUCHDOWNS RUSHING IN A GAME BY A PLAYER

By Panthers: Jonathan Stewart vs. Minnesota 12/10/17 Playoffs: Has never happened

By Opponents: Michael Turner vs. Atlanta 12/12/10 Playoffs: Has never happened

4 TOUCHDOWNS RUSHING IN A GAME BY A PLAYER

- By Panthers: DeAngelo Williams at NY Giants 12/21/08 Playoffs: Has never happened
- By Opponents: Michael Turner at Atlanta 11/23/08 Playoffs: Has never happened

2 INTERCEPTIONS IN A GAME BY A PLAYER

- By Panthers: Donte Jackson vs. Cincinnati 9/23/18 Playoffs: Kurt Coleman vs. Arizona 1/24/16
- By Opponents: Robert Alford at Atlanta 10/2/16 Playoffs: Has never happened

3 INTERCEPTIONS IN A GAME BY A PLAYER

- By Panthers: Deon Grant at Minnesota 9/22/02 Playoffs: Ricky Manning at Philadelphia 1/18/04
- By Opponents: Andrew Adams at Tampa Bay 12/2/18 Playoffs: Has never happened

3 OR MORE SACKS IN A GAME BY A PLAYER

- By Panthers: 3, Mario Addison vs. Tampa Bay 11/4/18 Playoffs: 3, Kony Ealy vs. Denver 2/7/16
- By Opponents: 3, Everson Griffen vs. Minnesota 9/25/16 Playoffs: Has never happened

PUNT RETURNED FOR A TOUCHDOWN IN A GAME BY A PLAYER

- By Panthers: 60, Kaelin Clay at New York Jets 11/26/17 Playoffs: 59, Steve Smith at Seattle 1/22/06
- By Opponents: 54, Marcus Sherels vs. Minnesota 9/25/16 Playoffs: Has never happened

2 PUNTS RETURNED FOR A TOUCHDOWN IN A GAME BY A PLAYER

- By Panthers: 87, 61 Steve Smith vs. Cincinnati 12/8/02 Playoffs: Has never happened
- By Opponents: 82, 75 Darrien Gordon at Denver 11/9/97 Playoffs: Has never happened

KICKOFF RETURNED FOR A TOUCHDOWN IN A GAME BY A PLAYER

- By Panthers: 103, Damiere Byrd vs. Tampa Bay 12/24/17 Playoffs: Has never happened
- By Opponents: 99, Andre Roberts vs. Washington 11/22/15 Playoffs: Has never happened

INTERCEPTION RETURNED FOR A TOUCHDOWN IN A GAME BY A PLAYER

- By Panthers: 8, Kurt Coleman at Atlanta 10/2/16 Playoffs: 22, Luke Kuechly vs. Arizona 1/24/16
- By Opponents: 76, Eddie Jackson at Chicago 10/22/17 Playoffs: 90, Kam Chancellor at Seattle 1/10/15

FUMBLE RETURNED FOR A TOUCHDOWN IN A GAME BY A PLAYER

- By Panthers: Colin Jones vs. New York Giants, 10/7/18 Playoffs: Has never happened
- By Opponents: Eddie Jackson at Chicago 10/22/17 Playoffs: Malik Jackson vs. Denver 2/7/16

TWO DEFENSIVE RETURNS FOR TOUCHDOWN IN A GAME

- By Panthers: Kurt Coleman 36-yard interception return, Luke Kuechly 32-yard interception return at Dallas 11/26/15
- Playoffs: Has never happened
- By Opponents: Eddie Jackson 75-yard fumble return, Eddie Jackson 76-yard interception return at Chicago 10/22/17 Playoffs: Has never happened

PUNT BLOCKED

- By Panthers: Jason Williams blocks Ryan Quigley vs. New York Jets 12/15/13
- Playoffs: Has never happened
- By Opponents: Adam Thielen blocks Brad Nortman, returned for touchdown and Jasper Brinkley blocks Brad Nortman, returned for touchdown by Everson Griffen at Minnesota 11/30/14

Playoffs: Has never happened

PUNT BLOCKED FOR A TOUCHDOWN

- By Panthers: Michael Bates blocks Matt Turk recovered by Dwight Stone in end zone vs. Washington 12/13/98 Playoffs: Has never happened
- By Opponents: Adam Thielen blocks Brad Nortman, returned for touchdown and Jasper Brinkley blocks Brad Nortman, returned for touchdown by Everson Griffen at Minnesota 11/30/14

Playoffs: Has never happened

PUNT BLOCKED FOR A SAFETY

- By Panthers: Greg Hardy blocks Matt Dodge punt out of end zone at New York Giants 9/12/10
 - Playoffs: Has never happened
- By Opponents: Has never happened Playoffs: Has never happened

PAT KICK MISSED

- By Panthers: Graham Gano at Detroit 11/18/18 Playoffs: John Kasay at Chicago 1/15/06
- By Opponents: Greg Joseph at Cleveland 12/9/18 Playoffs: Has never happened

PAT KICK BLOCKED

- By Panthers: Julius Peppers blocks Matt Bryant kick vs. Tampa Bay 12/8/08 Playoffs: Has never happened
- By Opponents: William Gholston blocks Graham Gano kick vs. Tampa Bay 12/24/17
 - Playoffs: Has never happened

BLOCKED PAT RETURNED FOR TWO POINT CONVERSION

By Panthers: Has never happened Playoffs: Has never happened

By Opponents: Stephone Anthony returns Graham Gano PAT attempt blocked by Kevin Williams at New Orleans 12/06/15 Playoffs: Has never happened

SAFETY SCORED

By Panthers: Philip Rivers sacked in the end zone by Mario Addison vs. San Diego 12/11/16

Playoffs: Has never happened

- By Opponents: Cam Newton sacked in the end zone by Danielle Hunter vs. Minnesota 9/25/16
 - Playoffs: Brad Nortman tackled in the end zone by Justin Bethel vs. Arizona 1/3/15

FIELD GOAL BLOCKED

By Panthers: Kawann Short blocks Connor Barth's 52-yard field goal attempt at Chicago

Playoffs: Shane Burton blocks Adam Vinatieri 36-yard field goal attempt at New England 2/1/04

By Opponents: Dominique Rodgers-Cromartie blocks Graham Gano's 34-yard field goal attempt at New York Giants 12/20/15

Playoffs: Has never happened

BLOCKED FIELD GOAL RETURNED FOR TOUCHDOWN

By Panthers: Doug Evans returns John Carney 37-yard field goal 54 yards vs. San Diego 12/17/00 (kick blocked by Jay Williams)

Playoffs: Has never happened

By Opponents: Aeneas Williams returns John Kasay 37-yard field goal 72 yards vs. Arizona 11/19/95 (kick blocked by Seth Joyner)

Playoffs: Has never happened

TWO POINT ATTEMPT MADE

- By Panthers: Cam Newton pass to Jarius Wright at Philadelphia 10/21/18 Playoffs: Cam Newton pass to Mike Tolbert vs. Arizona 1/24/16
- By Opponents: Eli Manning pass to Rhett Ellison vs. New York Giants, 10/7/18

Playoffs: Peyton Manning pass to Bennie Fowler vs. Denver 1/7/16

TWO POINT ATTEMPT FAILED

By Panthers: Cam Newton pass attempt failed at Detroit 11/18/18 Playoffs: Jake Delhomme pass attempt failed vs. Arizona 1/10/08 By Opponents: Philip Rivers pass attempt failed vs. San Diego 12/11/16 Playoffs: Troy Aikman pass incomplete vs. Dallas 1/5/97

40 POINTS SCORED IN A GAME

- By Panthers: 42, vs. Tampa Bay 11/4/18 Playoffs: 49, vs. Arizona 1/24/16
- By Opponents: 52, at Pittsburgh 11/8/18 Playoffs: Has never happened

50 POINTS SCORED IN A GAME

- By Panthers: 52, vs. Cincinnati 12/8/02 Playoffs: Has never happened
- By Opponents: 52, at Pittsburgh 11/8/18 Playoffs: Has never happened

SHUTOUT SCORED IN A GAME

- By Panthers: 38-0 vs. Atlanta Falcons 12/13/15 Playoffs: 23-0 at New York Giants 1/8/06
- By Opponents: 41-0 vs. Atlanta 11/24/02 Playoffs: Has never happened



GAME SUMMARIES

GAME 1 CAROLINA 16 – DALLAS 8

After a late surge by the visiting Dallas Cowboys, the Carolina Panthers hung on for a 16-8 victory in their season opener Sunday at Bank of America Stadium. Dallas running back Ezekiel Elliott scored on a 4-yard run with 8:51 left to cut the Panthers' 16-0 lead in half, and then the Carolina defense was once again called upon to make a big play - something the unit had done all game. With 1:39 remaining in the contest, defensive end Mario Addison crunched quarterback Dak Prescott, forcing a fumble that cornerback Captain Munnerlyn recovered to allow Carolina to run out the clock. The defense dominated most of the game, holding the Cowboys to 60 yards, zero third-down conversions and no scoring drives in the first half. Linebacker Shaq Thompson was a major piece to the defense's game-winning puzzle, totaling nine tackles and a sack that eventually helped set up the Panthers' first touchdown after a quick Dallas three-and-out. While the defense made the big play to seal the win, the offense put all of Carolina's points on the board. Quarterback Cam Newton finished the night 17-of-26 for 161 yards and led the team with 58 rushing yards, including a touchdown in the second quarter. After Newton's touchdown run, the Panthers' next score came by way of a field goal from kicker Graham Gano to close the first half. Their final score of the night came early in the fourth when fullback Alex Armah punched in his first career TD on a 1-yard plunge.

		FINAL IN	DIVIDUA	and TEAM STATI	STICS						
D Rushing Att	allas Cowboys YDS	AVG	LG TD	RUSHING			Carolina Panth YDS		/G	LG	TD
Elliott 15	69	4.6	17 1	Newton		13	58		.5	29	1
Prescott 5 R. Smith 1	19 5	3.8 5.0	9 0 5 0	McCaffrey Anderson		10 7	50 35		i.0 i.0	15 9	0 0
Austin 1	1	1.0	1 0	Moore Armah		1 1	3 1		.0 0	3 1	0 1
Total 22	94	4.3	17 1	Total		32	147		 1.6	29	2
PASSING ATT CMP	YDS SK/YD	TD LG	IN Rtg.	PASSING	ATT	CMP		/YD TD	LG	IN	Rtg.
Prescott 29 19	170 6/32	2 20	0 81.1	Newton	26	17	161 3	/15 0	19	0	82.4
Total 29 19	170 6/32	2 20	0 81.1	Total	26	17	161 3	/15 0	19	0	82.4
PASS RECEIVING	NO YDS	AVG	LG TD	PASS RECEIVING			NO	YDS	AVG	LG	TD
Beasley Thompson	7 73 3 27	10.4 9.0	17 0 13 0	McCaffrey Funchess			6 3	45 41	7.5 13.7	14 15	0
Swaim	3 18	6.0	11 C	Wright			3	23	7.7	10	Ő
Elliott	3 18	5.7	13 0 20 0	Olsen Thomas			2	33 4	16.5	19 7	0
Hurns Gallup	1 20 1 9	20.0 9.0	20 0 9 0	T. Smith			2 1	4	2.0 15.0	15	0 0
Williams	1 6	6.0	6 0								
Total	19 170	8.9	20 0	Total			17	161	9.5	19	0
INTERCEPTIONS NO Total O		AVG	LG TD 0	INTERCEPTIONS Total		NO O	YDS O	A	VG 	LG 	TD O
	YDS AVG	TB	IN20 LG	PUNTING		NO	YDS	AVG	TB	IN20	LG
	293 48.8 293 48.8	0 0	2 56 2 56	Palardy Total		6 6	287 287	47.8 47.8	1 1	3 3	52 52
PUNT RETURNS NO	YDS AVG	FC	LG TD	PUNT RETURNS		NO	YDS	AVG	FC	LG	TD
Austin 2 Beasley 0	13 6.5 0	2	15 0 0	Byrd Moore		3 1	47 15	15.7 15.0	1	30 15	0
[TOUCHBACK] 1	0	0	0	MODIE		1	15	13.0	1	15	U
Total 2	13 6.5	3	15 0	Total		4	62	15.5	2	30	0
KICKOFF RETURNS NO [Touchback] 4 Total 0	YDS AV 0 0. 0 0.	.0 0	LG TD 0 0 0 0	KICKOFF RETURNS [Touchback] Total		NO 2 0	0	AVG 0.0 0.0	FC 0 0	LG 0 0	TD 0 0
Own			Out	10141	Own	·	Ū		· ·	•	Out
FUMBLES Fum Rec. Yds TD	Op FF Re		TD Bnds	FUMBLES Fum	Rec.	Yds TD	FF	Opp. Rec.	Yds	TD	Bnds
Prescott 1 0 0 0 Ross 0 0 0 0	0	0 0	0 0	Wright 1	1	0 0		0	0	0	0
Ross 0 0 0 0 Awuzie 0 0 0 0	1	0 0 0	0 0 0 0	McCaffrey 1 Addison 0	0	0 0		0	0 0	0 0	0
Lawrence 0 0 0 0	0	1 0	0 0	Munnerlyn 0	0	0 0	0	1	0	0	0
Total 1 0 0 0	2	1 0	0 0	Total 1	0	0 0	1	1	0	0	0
TOTAL FIRST DOWNS		Cowboys 17	PANTHER 20	PUNTS Number and A	verage				Cowboys 6-48.8		NTHERS 6-47.8
By Rushing		4		Had Blocked	-				0		0
By Passing By Penalty		10 3		Net Punting Aver FGs - PATs Had Block					38.5 0-0		42.3 0-0
THIRD DOWN EFFICIENCY		2-11-18%	4-12-33%	TOTAL RETURN YARDA		ncluding Kicl	koffs)		13		62
FOURTH DOWN EFFICIENCY		0-1-0%		No. and Yards Pu	int Returns	S	,		2-13		4-62
TOTAL NET YARDS Total Offensive Plays (inc. times thrown	nassing)	232 57		No. and Yards Ki No. and Yards Ini					0-0 0-0		0-0 0-0
Average gain per offensive play	passing,	4.1		PENALTIES Number ar		liotanio			10-85		9-80
NET YARDS RUSHING		94		FUMBLES Number and					1-1		2-1
Total Rushing Plays Average gain per rushing play		22 4.3		TOUCHDOWNS					1		2
Tackles for a loss-number and yards		2-2		Rushing Passing					1 0		2 0
NET YARDS PASSING		138		EXTRA POINTS Made-	Attempts				1-1		1-2
Times thrown - yards lost attempting to Gross yards passing	hass	6-32 170		Kicking Made-Att	tempts				0-0		1-1
PASS ATTEMPTS-COMPLETIONS-HAD INTERCE		29-19-0		Rushing Made-A FIELD GOALS Made-A	ttempts tempts				1-1 0-1		0-1 1-1
Avg gain per pass play (inc.# thrown pa	issing)	3.9		RED ZONE EFFICIENC					1-1-100%		2-5-40%
KICKOFFS Number-In End Zone-Touchbacks		2-2-2	4-4-4	GOAL TO GO EFFICIEN SAFETIES					0-0-0%	2-	2-100% 0
				FINAL SCORE TIME OF POSSESSION					8		16 30:36

GAME 2 ATLANTA 31 – CAROLINA 24

The Falcons scored 21 unanswered points and held on to hand the Panthers their first loss of the season, 31-24, at Mercedes-Benz Stadium. The Panthers took an early 10-3 lead before Atlanta quarterback Matt Ryan put his stamp on three touchdown drives to seize control for the Falcons. Carolina threatened to rally when quarterback Cam Newton used his arm to help lead an 11-play, 80-yard drive that ended with a 3-yard touchdown pass to wide receiver Torrey Smith early in the fourth quarter. That brought the Panthers within 24-17, but then Ryan responded with an 8-yard touchdown run, increasing the Falcons lead back to 14. A Newton interception on a pass that bounced off running back C.J. Anderson on the ensuing drive appeared to ice the game, but the Panthers managed to make it interesting. Rookie wide receiver DJ Moore turned his first career catch into a 51-yard touchdown with 2:20 left to pull the Panthers within seven, and Carolina got the ball back with 1:48 left and moved into Atlanta territory but ran out of time. Newton finished the game 32-of-45 for 335 yards with three touchdown passes while Ryan completed 23 of his 28 passes for 272 yards and four touchdowns. For the second straight week, Newton led the team with 42 rushing yards while running back Christian McCaffrey also led the team again with 102 receiving yards on 14 catches - matching the franchise record.

			Carolina Par		FINAL I	NDIVI	DUAL a	nd TEAM STATI	STICS		Ada				
DUQUUNA							-	DUQUUNO			Atlanta Fal				-
RUSHING		ATT	YD		AVG	LG	TD	RUSHING		ATT	YD		/G	LG	TD
Newton		5	4		8.4	16	0	Coleman		16	10		.7	36	0
McCaffrey		8	3		4.6	11	0	Smith		9	4		.1	18	0
Anderson		3	3		10.3	22	0	Ryan		4	1		.5	8	2
Moore		1		7	7.0	7	0	Ridley		1			.0	3	0
Armah		1		4	4.0	4	0	Schaub		1			0.0	0	0
								Sanu		1	-4	4 -4	.0	-4	0
Total		18	12	1	6.7	22	0	Total		32	17	D 5	i.3	36	2
PASSING	ATT	CMP	YDS	SK/YD	TD LG	IN	Rtg.	PASSING	ATT	CMP	YDS	SK/YD TD	LG	IN	Rtg.
Newton	45	32	335	2/17	3 51	1	105.3	Ryan	28	23	272	0/0 2	30	1	116.1
Total	45	32	335	2/17	3 51	1	105.3	Total	28	23	272	0/0 2	30	1	116.1
PASS RECEIVING			NO	YDS	AVG	LG	TD	PASS RECEIVING			NO	YDS	AVG	LG	TD
McCaffrey			14	102	7.3	18	0	Jones			5	64	12.8	30	0
Funchess			7	77	11.0	27	0	Hooper			5	59	11.8	30	1
Wright			5	62	12.4	22	1	Ridley			4	64	16.0	22	1
T. Smith			3	33	11.0	26	1	Coleman			4	18	4.5	9	0
Thomas			2	10	5.0	8	0	Sanu			2	19	9.5	12	0
Moore			1	51	51.0	51	1	Hall			1	30	30.0	30	0
								Paulsen			1	10	10.0	10	0
								Smith			1	8	8.0	8	0
Total			32	335	10.5	51	3	Total			23	272	11.8	30	2
INTERCEPTIONS			NO	YDS	AVG	LG	TD	INTERCEPTIONS		NO	Y	DS A'	VG	LG	TD
Jackson			1	0	0.0	0	0	Allen		1	1	28 28	3.0	28	0
Total			1	0	0.0	0	0	Total		1	:	28 28	8.0	28	0
PUNTING		NO	YDS	AVG	ТВ	IN20	LG	PUNTING		NO	YDS	AVG	ТВ	IN20	LG
Palardy		4	191	47.8	0	2	53	Bosher		4	179	44.8	1	2	54
Total		4	191	47.8	0	2	53	Total		4	179	44.8	1	2	54
PUNT RETURNS		NO	YDS	AVG	FC	LG	TD	PUNT RETURNS		NO	YDS	AVG	FC	LG	TD
					0	5	0	للمعطب			3	3.0	2	3	0
Moore		2	9	4.5	0			Hardy		1					0
		2 1	9 0		0	0				1	0	0.0	0	0	0
Moore [DOWNED] [TOUCHBACK]		1	0	0.0	0	0	0	[DOWNED]						0	U
[DOWNED] [TOUCHBACK]														0 3	0
[DOWNED] (Touchback] Total		1 1 2	0 0 9	0.0 0 4.5	0 0 0	0 0 5	0 0 0	[DOWNED] Total		1 1	0 3	0.0 3.0	0 2	3	0
[DOWNED] [TOUCHBACK] Total Kickoff Returns		1 1 2	0 0 9 10 YDS	0.0 0 4.5 S AVG	0 0 0 1 5	0 0 5 LG	0 0 0 TD	[DOWNED] Total Kickoff returns		1 1 No	0 3 Yd	0.0 3.0 S AVG	0 2 FC	3 LG	0 TD
[DOWNED] (TOUCHBACK] Total KICKOFF RETURNS Moore		1 1 2	0 0 9 10 YDS 1 26	0.0 0 4.5 5 AVG 5 26.0	0 0 0 5 6 7 7 7 7 0	0 0 5 LG 26	0 0 0 TD 0	(DOWNED) Total KICKOFF RETURNS Ridley		1 1 NO 2	0 3 YD 5	0.0 3.0 5 AVG 0 50.0	0 2 FC 0	3 LG 32	0 TD 0
(DOWNED) (TOUCHBACK) Total KICKOFF RETURNS Moore (TOUCHBACK)		1 1 2	0 0 9 10 YDS 1 26 5 0	0.0 0 4.5 5 AVG 6 26.0 0 0.0	0 0 0 5 7 6 7 7 7 7 0 0 0	0 0 5 1 6 26 0	0 0 0 TD 0 0	(DOWNED) Total Kickoff Returns Ridley (Touchback)		1 1 NO 2 2	0 3 YD 5	0.0 3.0 5 AVG 0 50.0 0 0.0	0 2 FC 0 0	3 LG 32 0	0 TD 0 0
(DOWNED) (TOUCHBACK) Total KICKOFF RETURNS Moore (TOUCHBACK)		1 1 2	0 0 9 10 YDS 1 26	0.0 0 4.5 5 AVG 6 26.0 0 0.0	0 0 0 5 7 6 7 7 7 7 0 0 0	0 0 5 LG 26	0 0 0 TD 0	(DOWNED) Total KICKOFF RETURNS Ridley		1 1 NO 2	0 3 YD 5	0.0 3.0 5 AVG 0 50.0	0 2 FC 0	3 LG 32	0 TD 0
(DOWNED) (TOUCHBACK) Total KICKOFF RETURNS Moore (TOUCHBACK) Total	Own	1 1 2	0 9 9 1 26 5 0 1 26	0.0 0 4.5 5 AVG 5 26.0 0 0.0 5 26.0 0 0pp	0 0 0 1 0 0 0 0 0 0 0	0 0 5 26 0 26	0 0 0 7D 0 0 0 0 0	(DOWNED) Total KiCKOFF RETURNS Ridley (TOUCHBACK) Total	Own	1 1 NO 2 2 0	0 3 YD 5	0.0 3.0 5 AVG 0 50.0 0 0.0 0 0.0 0 0.0 0 0.0	0 2 FC 0 0 0	3 LG 32 0 0	0 TD 0 0 0 0
(DOWNED) (TOUCHBACK) Total KICKOFF RETURNS Moore (TOUCHBACK) Total FUMBLES Fum	Rec.	1 2 N	0 0 9 1 26 5 0 1 26	0.0 0 4.5 5 AVG 5 26.0 0 0.0 6 26.0 0 6 26.0 0 0 0 7 8 7 8 8 8 8 9 9 9 9 9 9 9 9 9 9 9 9 9	0 0 0 0 0 0 0 0 0 0 0 0 0 0 0 0 0 0 0	0 0 5 26 0 26 7 5	0 0 0 0 0 0 0 0 0 0 0 0 0 0 0 0 0 0 0	(DOWNED) Total KICKOFF RETURNS Ridley (TOUCHBACK) Total FUMBLES Fum	Rec.	1 1 NO 2 2 0 Yds TD	0 3 7D 5	0.0 3.0 5 AVG 0 50.0 0 0.0 0 0.0 0 0.0 0 0.0 0 0.0 F Rec.	0 2 FC 0 0 0 Vds	3 LG 32 0 0 0	0 TD 0 0 Out Bnds
(DOWNED) (TOUCHBACK) Total KICKOFF RETURNS Moore (TOUCHBACK) Total FUMBLES Fum		1 2 8 9 9	0 0 9 1 26 5 0 1 26 1 26 70 FF 0 1	0.0 0 4.5 5 AVG 5 26.0 0 0.0 6 26.0 6 26.0 7 Rec 1 0	0 0 0 0 0 0 0 0 0 0 0 0 0 0 0 0 0 0 0	0 0 5 26 0 26	0 0 0 0 0 0 0 0 0 0 0 0 0 0 0 0 0 0 0	(DOWNED) Total KiCKOFF RETURNS Ridley (TOUCHBACK) Total		1 1 NO 2 2 0	0 3 7D 5	0.0 3.0 5 AVG 0 50.0 0 0.0 0 0.0 0 0.0 0 0.0	0 2 FC 0 0 0	3 LG 32 0 0	0 TD 0 0 0
[DOWNED] [TOUCHBACK] Total KICKOFF RETURNS Moore [TOUCHBACK] Total FUMBLES Fum Jackson 0	Rec.	1 2 8 Yds 1 0	0 0 9 1 26 5 0 1 26	0.0 0 4.5 5 AVG 5 26.0 0 0.0 6 26.0 6 26.0 7 Rec 1 0	0 0 0 0 0 0 0 0 0 0 0 0 0 0 0 0 0 0 0	0 0 5 26 0 26 7 5	0 0 0 0 0 0 0 0 0 0 0 0 0 0 0 0 0 0 0	(DOWNED) Total KICKOFF RETURNS Ridley (TOUCHBACK) Total FUMBLES Fum	Rec.	1 1 NO 2 2 0 Yds TD	0 3 70 5	0.0 3.0 5 AVG 0 50.0 0 0.0 0 0.0 0 0.0 0 0.0 0 0.0 F Rec.	0 2 FC 0 0 0 Vds	3 LG 32 0 0 0	0 TD 0 0 Out Bnds
[DOWNED] [TOUCHBACK] Total KICKOFF RETURNS Moore [TOUCHBACK] Total FUMBLES Fum Jackson 0 Short 0	Rec. 0	1 1 2 N Yds 1 0 0	0 0 9 1 26 5 0 1 26 1 26 7 0 FF 0 1	0.0 0 4.5 5 26.0 5 26.0 6 26.0 6 26.0 F Rec 1 0	0 0 0 0 0 0 0 0 0 0 0 0 0 0 0 0 0 0 0	0 0 5 26 0 26 70 26	0 0 0 0 0 0 0 0 0 0 0 0 0 0 0 0 0 0 0	[DOWNED] Total KICKOFF RETURNS Ridley [TOUCHBACK] Total FUMBLES Fum Schaub 1	Rec. 1	1 1 2 2 0 Yds TD -8 0	0 3 70 5	0.0 3.0 5 AVG 0 50.0 0 0.0 0 0.0 7 Rec. 0 0 0 0 0 0	0 2 FC 0 0 0 0 Vds 0	3 LG 32 0 0 0 7 0	0 TD 0 0 0 0 0 0 0 0 0 0 0 0 0
[DOWNED] [TOUCHBACK] Total KICKOFF RETURNS Moore [TOUCHBACK] Total FUMBLES Fum Jackson 0 Short 0	Rec. 0 0	1 1 2 N Yds 1 0 0	0 0 9 1 26 5 0 1 26 1 26 1 26 1 26 1 26 1 26 1 26 1 26	0.0 0 4.5 5 26.0 5 26.0 6 26.0 6 26.0 F Rec 1 0	0 0 0 0 0 0 0 0 0 0 0 0 0 0 0 0 0 0 0	0 0 5 26 0 26 TD 0 0	0 0 0 0 0 0 0 0 0 0 0 0 0 0 0 0 0 0	[DOWNED] Total KICKOFF RETURNS Ridley [TOUCHBACK] Total FUMBLES Fum Schaub 1 Coleman 1	Rec. 1 0	1 1 800 2 2 0 9 9 9 9 9 9 9 9 9 9 9 9 9 9 9 9	0 3 7D 5 Fi	0.0 3.0 5 AVG 0 50.0 0 0.0 0 0.0 7 Rec. 0 0 0 0 0 0	0 2 FC 0 0 0 0 Vds 0 0	3 LG 32 0 0 0 7 D	0 0 0 0 0 0 0 0 0 0 0 0 0 1

TOTAL FIRST DOWNS By Rushing By Passing By Penalty THIRD DOWN EFFICIENCY FOURTH DOWN EFFICIENCY TOTAL NET YARDS Total Offensive Plays (inc. times thrown passing) Average gain per offensive play NET YARDS RUSHING Total Rushing Plays Average gain per rushing play	Panthers 27 6 20 1 5-11-45% 1-100% 439 65 6.8 121 18 6.7	FALCONS 23 10 12 1 6-11-55% 0-0-0% 442 60 7.4 170 32 5.3	PUNTS Number and Average Had Blocked Net Punting Average FGs - PATs Had Blocked TOTAL RETURN YARDAGE (Not Including Kickoffs) No. and Yards Punt Returns No. and Yards Kickoff Returns No. and Yards Interception Returns PENALTIES Number and Yards FUMBLES Number and Lost TOUCHDOWNS Rushing	Panthers 4-47.8 0 47.0 0-0 9 2-9 1-26 1-0 7-49 0-0 3 0	FALCONS 4-44.8 0 37.5 0-0 31 1-3 2-50 1-28 2-26 3-0 4 2
Tackles for a loss-number and yards NET YARDS PASSING Times thrown - yards lost attempting to pass Gross yards passing PASS ATTEMPTS-COMPLETIONS-HAD INTERCEPTED Avg gain per pass play (inc.# thrown passing) KICKOFFS Number-In End Zone-Touchbacks	0-0 318 2-17 335 45-32-1 6.8 5-5-3	5-20 272 0-0 272 28-23-1 9.7 6-6-5	Passing EXTRA POINTS Made-Attempts Kicking Made-Attempts Rushing Made-Attempts FIELD GOALS Made-Attempts RED ZONE EFFICIENCY GOAL TO GO EFFICIENCY SAFETIES FINAL SCORE TIME OF POSSESSION	3 3-3 3-3 0-0 1-1 2-2-100% 2-2-100% 0 24 30:18	2 4-4 4-4 0-0 1-1 4-4-100% 1-1-100% 0 31 29:42

GAME 3 CAROLINA 31-CINCINNATI 21

September 23, 2018 Bank of America Stadium • Charlotte.

Running back Christian McCaffrey ran for 184 yards as he earned his first career 100-yard rushing game while quarterback Cam Newton accounted for four touchdowns to help propel the Panthers past the Bengals 31-21 Sunday at Bank of America Stadium. An interception of Bengals quarterback Andy Dalton by defensive end Efe Obada - in his first career game - late in the third quarter set up a 5-yard charge up the middle by Newton for his second rushing touchdown of the contest, putting the Panthers up 28-14. On the ensuing drive, Dalton would find wide receiver Tyler Boyd in the endzone to pull Cincinnati within seven heading into the fourth quarter. After a devastating sack on Dalton by Obada with under four minutes remaining, rookie cornerback Donte Jackson nabbed his third career interception - his second of the game - to give Carolina the ball. A 40-yard Graham Gano field goal would put away the visiting team and secure a Carolina victory heading into the by week. Newton finished 15-of-24 for 150 passing yards with two passing touchdowns and two rushing touchdowns. After leading the team in receiving yards the first two games, and tying a single-game franchise record with 14 receptions against Atlanta, McCaffrey dominated a Bengals defense that had been stopping the run well through two games. He ended his career day with 184 rushing yards on 28 carries, and two receptions for 10 yards.

			Cincinnati									Carolina				
RUSHING		ATT		DS	AVG		LG	TD	RUSHING		ATT		YDS	AVG	LG	1
Bernard		12		61	5.1		23	1	McCaffrey		28		184	6.6	45	
Boyd		1		5	5.0		5	0	Newton		10		36	3.6	12	
									Anderson		2		9	4.5	6	
									Armah		1		1	1.0	1	
fotal		13		66	5.1		23	1	Total		41		230	5.6	45	
PASSING	ATT	CMP	YDS	SK/YD	TD	LG	IN	Rtg.	PASSING	ATT	CMP	YDS	SK/YD	TD LG	IN	Rt
alton	46	29	352	2/22	2	49	4	64.8	Newton	24	15	150	1/3	2 27	0	108
otal	46	29	352	2/22	2	49	4	64.8	Total	24	15	150	1/3	2 27	0	108
ASS RECEIVING			NO	YDS		AVG	LG	TD	PASS RECEIVING			NO	YDS	AVG	LG	
byd			6	132		2.0	49	1	Funchess			4	67	16.8	27	
ifert			6	74		.2.3	20	0	Thomas			3	20	6.7	18	
reen			5	58		1.6	31	0	T. Smith			3	19	6.3	8	
ernard			5	25		5.0	8	0	McCaffrey			2	10	5.0	11	
OSS			3	16		5.3	9	0	Anderson			1	24	24.0	24	
zomah			2	19		9.5	18	1	Wright			1	7	7.0	7	
roft			1	16		.6.0	16	0	Moore			1	3	3.0	3	
lalone			1	12		.2.0	12	0								
otal			29	352	1	2.1	49	2	Total			15	150	10.0	27	
TERCEPTIONS			NO	YDS	AVG		LG	TD	INTERCEPTIONS		NC		YDS	AVG	LG	
otal			0	0				0	Jackson		2		0	0.0	0	
									Obada		1	1	4	4.0	4	
									Kuechly		1	1	0	0.0	0	
									Total		4	4	4	1.0	4	
UNTING		NO	YDS	AVG		ТВ	IN20	LG	PUNTING		NO	YDS	AVG	ТВ	IN20	
luber		3	132	44.0		0	2	48	Palardy		4	165	41.3	0	3	!
otal		3	132	44.0		0	2	48	Total		4	165	41.3	0	3	
UNT RETURNS		NO	YDS	AVE		FC	LG	TD	PUNT RETURNS		NO	YDS			LG	
rickson		1	9	9.0)	3	9	0	Moore		1				4	
									[DOWNED]		1				0	
otal		1	9	9.0	ן	3	9	0	Total		1	4	4.0	1	4	
Jiai			NO YE	10 A	VG	FC	LG	TD	KICKOFF RETURNS		N	n	YDS A	VG FC	LG	
			ιυ ΤΙ		VG).0	РС 0	0	0	TOUCHBACK			U 4		NG FG D.0 0	LG 0	
ICKOFF RETURNS		I	6		J.U		0	0	Total			4 0		D.O O	0	
ICKOFF RETURNS Touchback]					חח											
CKOFF RETURNS OUCHBACK]		1).0	0	U		Iotai			U	U	J.U U	U	
CKOFF RETURNS OUCHBACK] Ital	Own		0	0 (0	pp.			Out		Own			0	op.		
			O TD I	0 (0		U Yds O	TD 0		FUMBLES Fum Newton 1		Yds Ti		0		т 0	I

TOTAL FIRST DOWNS By Rushing By Penalty	Bengals 25 6 18 1	PANTHERS 23 11 10 2	PUNTS Number and Average Had Blocked Net Punting Average FGs - PATs Had Blocked	Bengals 3-44.0 0 42.7 0-0	PANTHERS 4-41.3 0 39.0 0-0
THIRD DOWN EFFICIENCY	4-10-40%	6-13-46%	TOTAL RETURN YARDAGE (Not Including Kickoffs)	9	8
FOURTH DOWN EFFICIENCY	0-0-0%	0-1-0%	No. and Yards Punt Returns	1-9	1-4
TOTAL NET YARDS	396	377	No. and Yards Kickoff Returns	0-0	0-0
Total Offensive Plays (inc. times thrown passing)	61	66	No. and Yards Interception Returns	0-0	4-4
Average gain per offensive play	6.5	5.7	PENALTIES Number and Yards	4-36	3-17
NET YARDS RUSHING	66	230	FUMBLES Number and Lost	0-0	1-0
Total Rushing Plays	13	41	TOUCHDOWNS	3	4
Average gain per rushing play	5.1	5.6	Rushing	1	2
Tackles for a loss-number and yards	2-11	1-1	Passing	2	2
NET YARDS PASSING	330	147	EXTRA POINTS Made-Attempts	3-3	4-4
Times thrown - yards lost attempting to pass	2-22	1-3	Kicking Made-Attempts	3-3	4-4
Gross yards passing	352	150	FIELD GOALS Made-Attempts	0-1	1-1
PASS ATTEMPTS-COMPLETIONS-HAD INTERCEPTED	46-29-4	24-15-0	RED ZONE EFFICIENCY	2-2-100%	3-3-100%
Avg gain per pass play (inc.# thrown passing)	6.9	5.9	GOAL TO GO EFFICIENCY	2-2-100%	3-3-100%
KICKOFFS Number-In End Zone-Touchbacks	4-4-4	6-6-6	SAFETIES	0	0
		500	FINAL SCORE TIME OF POSSESSION	21 26:05	31 33:55

GAME 4 CAROLINA 33-NEW YORK GIANTS 31

October 7, 2018 Bank of America Stadium • Charlotte.

In a game loaded with ups and downs, the Panthers - behind the leg of kicker Graham Gano - escaped Bank of America Stadium with a dramatic 33-31 victory over the Giants on Sunday. Gano's 63-yard conversion - his fourth successful attempt of the game - as time expired marked both a franchise and career long for the veteran, who won the game in similar fashion for the Panthers in the teams' last meeting in 2015. Down 31-30, Carolina's offense took the field with a 1:08 left in regulation. Quarterback Cam Newton connected on two of his four pass attempts to place the Panthers on the New York 45 with 30 seconds left. A 1-yard rush by running back Christian McCaffrey and a Newton spike eventually set the stage for Gano's heroics. Newton finished 21-of-35 for 237 yards, with two touchdowns and two interceptions to go along with 29 rushing yards. McCaffrey, who hauled in his first touchdown of the season late in the game, ended the night with 58 yards on 17 rushes, and five receptions for 35 yards. Despite trailing for most of the afternoon, New York hung around throughout the second half. A 33-yard touchdown pass from quarterback Eli Manning to wide receiver Odell Beckham Jr. early in the fourth quarter pulled New York within three. Following McCaffrey's score after a pick of Manning by Carolina safety Mike Adams - his second of the game - the Giants answered with a 15-yard Manning pass to rookie running back Saquon Barkley to go up by one. But it would prove to not be enough. Manning went 22-of-36 for 326 yards, with two touchdowns and two interceptions while Beckham finished with 131 receiving yards and one touchdown, and a passing touchdown.

					FIN	AL II	NDIVI	DUAL a	nd TEAM S ⁻	TATIS	STICS							
			New York										Carolina	Panthers				
RUSHING		ATT	1	YDS	AVG		LG	TD	RUSHING			ATT		YDS	AV		LG	TD
arkley		15		48	3.2		30	0	McCaffrey			17		58	3.		14	0
lanning		1		2	2.0		2	0	Newton			8		29	3.		9	0
									Moore			1		18	18.		18	0
									Anderson			4		9	2.		5	0
otal		16		50	3.1		30	0	Armah Total			1 31		4 118	4. 3.		4 18	0 0
ASSING	ATT	CMP	YDS	SK/YD	TD	LG	IN	Rtg.	PASSING		ATT	CMP	YDS	SK/YD	TD	LG	IN	Rtg
anning	36	22	326	1/1	2	40	2	86.1	Newton		35	21	237	1/5	2	27	2	75.5
eckham	1	1	57	0/0	1	57	0	158.3	Newton		55	21	237	1/5	2	21	2	70.0
otal	37	23	383	1/1	3	57	2	101.5	Total		35	21	237	1/5	2	27	2	75.5
ASS RECEIVING			NO	YDS		AVG	LG	TD	PASS RECEIVI	NC			NO	v	DS	AVG	LG	TC
eckham			8	131		.6.4	33	1	McCaffrey	nu			5		35	7.0	18	1
irkley			4	81		0.4	57	2	Funchess				4		53	13.3	21	(
Shepard			4	75	-	.8.8	28	0	Moore				4		49	12.3	20	(
Shepard			4	52		.0.0	40	0	Thomas				4		49 38	12.5	20	(
avis			2	27		.7.5	22	0	Wright				3		25	8.3	27	(
				17		8.5			0				2		37		27	
lison			2	17		8.5	12	0	Samuel				Z		37	18.5	25	1
otal			23	383	1	6.7	57	3	Total				15	1	50	10.0	27	2
ITERCEPTIONS			NO	YDS	AVG	i	LG	TD	INTERCEPTION	IS			NO	YDS	AV	G	LG	TC
enkins			1	29	29.0		29	0	Adams				2	18	9.	0	18	0
iley			1	12	12.0		12	0	Total				2	18	9.	0	18	(
otal			2	41	20.5		29	Ů	Iotai				-			•		
UNTING		NO	YDS	AVG		тв	IN20	LG	PUNTING			NO	YDS		AVG	ТВ	IN20	LG
Dixon			99	49.5		0		51				NU 3	153		а ус 51.0	0		55
otal		2 2	99 99	49.5 49.5		0	1 1	51 51	Palardy Total			3 3	153 153		51.0 51.0	0	2 2	55 55
UNT RETURNS		NO	YDS	AV	c 1	C	LG	TD	PUNT RETURN	¢			IO YD	¢	AVG	FC	LG	TD
eckham		3	15	5.		0	15	0	Byrd	3				3	3.0	1	-3	0
otal		3	15	5.		0	15	0	Total					3	3.0 3.0	1	-3	0
														-				
CKOFF RETURNS					WG	FC	LG	TD	KICKOFF RETU				NO	YDS	AVG	FC	LG	TC
avis					3.5	0	29	0	[OUT OF BOUN	IDS]			1	0	0.0	0	0	(
eckham					6.0	0	26	0	[TOUCHBACK]				6	0	0.0	0	0	(
Shepard					0.0	0	27	0										
iley			0		0.0	0	-3	0										
OUCHBACK]			5		0.0	0	0	0										
otal			3 1	03 3	4.3	0	29	0	Total				0	0	0.0	0	0	(
	Own)pp.			Out			Own				Opp.			Out
JMBLES Fum	Rec.	Yds	TD	FF F	lec.	Yds	TD	Bnds	FUMBLES	Fum	Rec.	Yds	TD	FF	Rec.	Yds	TD	Bn
	0	0	0	0	0	0	0	0	Newton	1	0	0	0	0	0	0	0	1
eckham 1				•	0	0	0	0	C. Jones	0	0	0	0	0	1	0	1	
eckham 1 Shepard 1	0	0	0	0				•	0. 301103	U	U	U	U	0	1	U	-	
eckham 1	0 0	0 0	0 0	0 1	0	0	0	1	0. 10103	U	U	U	U	U	1	U	1	

TOTAL FIRST DOWNS By Rushing By Passing By Penalty THRD DOWN EFFICIENCY FOURTH DOWN EFFICIENCY	Giants 18 3 15 0 0-7-0% 1-2-50%	PANTHERS 21 6 12 3 4-13-31% 1-1-100%
TOTAL NET YARDS	432	350
Total Offensive Plays (inc. times thrown passing)	54	66
Average gain per offensive play	8.0	5.2
NET YARDS RUSHING	50	118
Total Rushing Plays	16	31
Average gain per rushing play	3.1	3.8
Tackles for a loss-number and yards	6-15	5-6
NET YARDS PASSING	382	232
Times thrown - yards lost attempting to pass	1-1	1-5
Gross yards passing	383	237
PASS ATTEMPTS-COMPLETIONS-HAD INTERCEPTED	37-23-2	35-21-2
Avg gain per pass play (inc.# thrown passing)	10.1	6.4
KICKOFFS Number-In End Zone-Touchbacks	7-6-6	8-7-5

PUNTS Number and Average Had Blocked Net Punting Average FGs - PATS Had Blocked	Giants 2-49.5 0 51.0 0-0	PANTHERS 3-51.0 0 46.0 0-0
TOTAL RETURN YARDAGE (Not Including Kickoffs)	56	15
No. and Yards Punt Returns	3-15	1-3
No. and Yards Kickoff Returns	3-103	0-0
No. and Yards Interception Returns	2-41	2-18
PENALTIES Number and Yards	8-62	4-22
FUMBLES Number and Lost	2-1	1-0
TOUCHDOWNS	3	3
Rushing	0	0
Passing	3	2
Fumbles	0	1
EXTRA POINTS Made-Attempts	3-3	3-3
Kicking Made-Attempts	2-2	3-3
Passing Made-Attempts	1-1	0-0
FIELD GOALS Made-Attempts	3-3	4-4
RED ZONE EFFICIENCY	1-2-50%	1-3-33%
GOAL TO GO EFFICIENCY	0-0-0%	0-0-0%
SAFETIES	0	0
FINAL SCORE	31	33
TIME OF POSSESSION	24:33	35:27

GAME 5 WASHINGTON 23 - CAROLINA 17

LANDOVER, Md. -- Turnovers defined the game early, and the miscues ended up costing the Panthers as they fell 23-17 to the Redskins at FedEX Field on Sunday afternoon. Down 17-0 in the first half, Carolina threatened to pull it out late after quarterback Cam Newton found wide receiver Torrey Smith for a 3-yard touchdown pass with under nine minutes remaining. Smith would follow up by hauling in the two-point conversion to put Carolina within three. On the subsequent drive, Washington ate away at the clock with a 10-play, 64-yard series that ended with a 29-yard field goal by kicker Dustin Hopkins to extend the lead to 23-17. The Panthers had one last chance and drove into the red zone, but a pair of incomplete passes from the 16-yard-line ended the threat and allowed Washington to run out the final seconds after holding on downs. Newton completed 27 of his 40 pass attempts for 275 yards, two touchdowns and one interception, and added 43 yards on nine rushes. Tight end Greg Olsen made a few big plays in his first game back from injury, finishing with four receptions for 48 yards. Wide receiver Devin Funchess led the team with 74 receiving yards and a touchdown while Smith caught all five of his targets for 43 yards and a score. Washington quarterback Alex Smith went 21-for-36 for 163 yards and two touchdowns, and running back Adrian Peterson earned 97 yards on 17 carries. In a bright spot for the defense, linebacker Thomas Davis made his 2018 debut and finished with six tackles and two deflections. Three different players earned a sack in the loss, including defensive end Julius Peppers as he inches closer to becoming third all-time in that category.

							FINAL I	NDIVI	DUAL a	nd TEAM STAT	ISTICS							
RUSHING				ATT	Carolina P	anthers DS	AVG	LG	TD	RUSHING		ATT	Washingto	n Redskins YDS	S AV	'G	LG	TD
Newton				9		43	4.8	15	0	Peterson		17		97	5.	.7	19	0
McCaffrey Moore				8 1		20 18	2.5 18.0	9 18	0 0	Smith Bibbs		6 2		13 11	2. 5.		5 8	0 0
				-					-	Harris		1		6	6.	.0	6	0
										Perine Richardson		1 1		3 2	3. 2.		3 2	0 0
Total				18		81	4.5	18	0	Total		28		132	4.	.7	19	0
PASSING		ATT	1	CMP	YDS	SK/YD	TD LG	IN	Rtg.	PASSING	ATT	CMP	YDS	SK/YD	TD	LG	IN	Rtg.
Newton Total		40 40		27 27	275 275	1/6 1/6	2 23 2 23	1 1	93.2 93.2	A. Smith Total	36 36	21 21	163 163	3/7 3/7	2 2	22 22	0 0	88.1 88.1
PASS RECEIV	/ING				NO	YDS	AVG	LG	TD	PASS RECEIVING			NO		DS	AVG	LG	TD
McCaffrey Funchess					7 5	46 74	6.6 14.8	15 23	0 1	Reed Davis			5 3		36 48	7.2 16.0	10 22	0 1
T. Smith					5	43	8.6	12	1	Richardson			3		31	10.3	21	1
Moore Olsen					4 4	59 48	14.8 12.0	18 18	0	Doctson Harris			3 3		20 13	6.7 4.3	8 13	0 0
Wright					1	3	3.0	3	0	Quick			2	:	12	6.0	6	0
Manhertz					1	2	2.0	2	0	Bibbs Perine			1		6 -3	6.0 -3.0	6 -3	0 0
Total					27	275	10.2	23	2	Total			21	11	63	7.8	2	2
INTERCEPTIO Total	INS				NO O	YDS O	AVG	LG 	TD O	INTERCEPTIONS Norman			1 0 1	YDS 7	AV 7.	.0	LG 7	TD 0
										Total			1	7	7.		7	0
PUNTING Palardy			NO 3 3		YDS 133	AVG 44.3	TB 1	IN20 0	LG 53	PUNTING Way Total		NO 4 4	YDS 164	4	AVG 1.0	TB 0	IN20 2 2	LG 51
Total PUNT RETURI	NC		3	NO	133 YDS	44.3 AVG	1 FC	0 Lg	53 TD	Total PUNT RETURNS		4 N	164 0 YDS		1.0 AVG	0 FC	LG	51 TD
Moore	NS			1	0	0.0	1	0	0	Stroman			1 10)	AVG 10.0	1	10	0
[DOWNED] Total				2 1	0 0	0.0 0.0	0 1	0 0	0 0	[TOUCHBACK] Total			1 (1 1(0.0 1 0.0	0 1	0 10	0 0
KICKOFF RET Samuel [TOUCHBACK] Total				,	2 3 4	DS AVO 37 18.5 0 0.0 87 18.5	5 0 D 0	LG 20 0 20	TD 0 0	KICKOFF RETURNS Bibbs Sprinkle [TOUCHBACK] Total		I	1 1 2 2 2	YDS 18 6 0 24	AVG 18.0 6.0 0.0 12.0	FC 0 0 0 0	LG 18 6 0 18	TD 0 0 0 0
		Own				Op	p.		Out		Own				Opp.			Out
FUMBLES Moore	Fum 2	Rec. 0	Yds 0	1	1 D 0	F F Re	c. Yds 0 0	TD 0	Bnds 0	FUMBLES Fum A.Smith 1	Rec. 0	Yds 0	D 0	FF 0	Rec. 0	Yds 0	TD 0	Bnds 0
Newton	1	0	0		0	0	0 0	0	0	T. Williams 0	1	2	0	0	0	0	0	1
Van Roten Peppers	0	1 0	0 0		0	-	0 0	0	0 0	Hamilton 0 Norman 0		0	0	1 1	0 0	0 0	0 0	0 0
Total	3	1	0		0		0 0	0	0	Swearinger 0		0	0	1	0	0	0	0
										Foster 0 Sprinkle 0		0 0	0 0	0 0	1 1	0 -1	0 0	0 0
										Total 1	1	2	0	3	2	-1	0	0
TOTAL FIRST	T DOWNS						Panthe	's R 12	EDSKINS 18	PUNTS Number and	Average					Panthers 3-44.3	REI	DSKINS 4-41.0
By Rus	hing							7	7	Had Blocked Net Punting Ave	-					0 34.3		0 41.0
By Pas: By Pen;]	.5 0	10 1	FGs - PATs Had Bloc						0-0		41.0
THIRD DOWN							3-9-33° 0-1-0°		-16-44% 1-2-50%	TOTAL RETURN YARI			ickoffs)			0		17
TOTAL NET		ILINGT					0-1-0		288	No. and Yards F No. and Yards F	Kickoff Retu	rns				1-0 2-37		1-10 2-24
Total O					wn passing	g)		9	67 4.3	No. and Yards I		Returns				0-0		1-7
Average			ve piaj	у				.9 11	4.3 132	PENALTIES Number FUMBLES Number a						8-55 3-2		5-43 1-0
Total R	ushing Pl	ays					1	.8	28	TOUCHDOWNS						2		2
	e gain pe s for a los			yards			4 2-		4.7 1-1	Rushing Passing						0 2		0 2
NET YARDS Times t	PASSING thrown - y	/ards los			to pass		26 1-	-6	156 3-7	EXTRA POINTS Made Kicking Made-A						1-2 0-1		2-2 2-2
Gross y	ards pas	sing					27		163	Passing Made-	Attempts					1-1		0-0
PASS ATTEN Avg ga	IPTS-COM in per pas						40-27- 6		36-21-0 4.0	FIELD GOALS Made-	Attempts					1-1		3-3
KICKOFFS N							4-2-		6-5-4	RED ZONE EFFICIEN GOAL TO GO EFFICIE SAFETIES						1-3-33% 1-1-100% 0		-2-50% 1-100% 0
										FINAL SCORE						17		23
										TIME OF POSSESSIO	N					24:36		35:24

GAME 6 CAROLINA 21-PHILADELPHIA 17

October 21, 2018 Lincoln Financial Field • Philadelphia, Pa.

PHILADELPHIA -- Carolina earned its first road win of the season in highly dramatic fashion Sunday, completing the largest fourth-quarter comeback in franchise history to beat the reigning Super Bowl champion Eagles 21-17. In addition to a few timely defensive plays, quarterback Cam Newton provided the spark that surged the Panthers late. After completing just 8 of 15 passes for 59 yards to start, Newton completed 17 of his final 24 attempts for 210 yards and two TDs, including a 1-yard pass to tight end Greg Olsen - his first score of the year - to give Carolina its lone lead. Down 17-0, Carolina's offense came alive early in the fourth quarter with a 14-yard rushing touchdown by wide receiver Curtis Samuel to end an 11-play, 80-yard series. A sack by linebacker Luke Kuechly on quarterback Carson Wentz resulted in third-and-18 on the Eagles' subsequent drive and a punt soon after, giving Newton and Co. another scoring chance. Five straight Newton completions - the biggest a 28-yarder to receiver Jarius Wright - set up Newton for a 18-yard connection to wideout Devin Funchess for Carolina's second score of the quarter. Wright secured the two-point conversion to put the Panthers within three. After cornerback James Bradberry came up with a huge pass break-up on third-and-10 on a pass intended for receiver Alshon Jeffrey, the offense was gifted one final shot to complete the unlikely comeback. The threat was in jeopardy after three incompletions, but Newton hit wideout Torrey Smith for a 35-yard catch and run to give Carolina life approaching the two-minute warning. A few chunk plays allowed Newton to find Olsen in the end zone with 1:22 to go. A strip-sack by defensive end Julius Peppers ended the Eagles' last-gasp effort on fourth-and-2 at the Panthers' 14-yard line and gave Carolina the shocking victory.

FINAL INDIVIDUAL and TEAM STATISTICS

		Car	olina Panthers						Р	hiladelphia Eag	gles			
RUSHING Newton Wright McCaffrey Samuel Total		ATT 7 1 7 2 17	YDS 49 34 29 9 121	AVG 7.0 24.0 4.1 4.5 7.1	LG 14 34 15 14 34	TD 0 0 1 1 1	RUSHING Smallwood J. Adams Clement Wentz Total		ATT 9 4 8 3 24	YDS 32 17 6 3 58	AVG 3.6 4.3 0.8 1.0 2.4		LG 10 9 4 2 10	TD 0 0 0 0 0 0
PASSING Newton Total	ATT 39 39	25 25	YDS SK/YD 269 2/19 269 2/19	TD LG 2 35 2 35 2 35	IN 0 0	Rtg. 101.3 101.3	PASSING Wentz Total	ATT 37 37	CMP 30 30		YD TD (26 2 (26 2	LG 29 29	IN 0 0	Rtg. 119.6 119.6
PASS RECEIVING Funchess McCaffrey T. Smith Moore Wright Olsen Samuel Byrd			NO YDS 6 62 6 51 4 61 3 29 2 37 2 5 1 16 1 8 21 163	AVG 10.3 8.5 15.3 9.7 18.5 2.5 16.0 8.0 7.8	LG 18 22 35 16 28 4 16 8 2	TD 1 0 0 0 1 0 0 2	PASS RECEIVING Ertz Jeffery Agholor Goedert Clement Smallwood			NO 9 7 6 4 2 2 30	YDS 138 88 20 43 16 5 310	AVG 15.3 12.6 3.3 10.8 8.0 2.5 10.3	LG 27 29 13 21 11 7 29	TD 0 1 0 1 0 0
Total INTERCEPTIONS Total		NO O	21 163 YDS 0	AVG 	2 LG 	TD 0	Total INTERCEPTIONS Total		NO O	3U YDS O	310 AVG 		29 LG 	2 TD 0
PUNTING Palardy Total	NO 5 5	2	/DS AVE 209 41.8 209 41.8	1	IN20 3 3	LG 54 54	PUNTING Johnston Total		NO 3 3	YDS 135 135	AVG 45.0 45.0	TB 0 0	1N20 1 1	LG 53 53
PUNT RETURNS Byrd Moore [OUT OF BOUNDS] Total		NO 1 1 1 2	9 9 3 3 0 0	/G FC 1.0 0 1.0 0 1.0 0 1.0 0	LG 9 3 0 9	TD 0 0 0 0	PUNT RETURNS Carter [DOWNED] [TOUCHBACK] Total		NO 2 2 1 2	YDS 14 0 14	AVG 7.0 0.0 0.0 7.0	FC 0 0 0 0	LG 13 0 13	TD 0 0 0 0
KICKOFF RETURNS Samuel Moore [TOUCHBACK] Total		NO 2 1 1 3	51 18 0	AVG FC 25.5 0 18.0 0 0.0 0 23.0 0	LG 32 18 0 32	TD 0 0 0	KICKOFF RETURNS Carter [TOUCHBACK] Total		NO 3 1 3	73 0	AVG 24.3 0.0 24.3	FC 0 0	LG 30 0 30	TD 0 0
FUMBLESFumLove0Peppers0Total3	Own Rec. Yds 0 0 0 0 1 0	TD 0 0 0		Opp. Rec. Yds 1 0 0 0 1 0	TD 0 0 0	Out Bnds 0 0 0	FUMBLESFumWentz2Clement1Total3	0wn Rec. 2 0 2	Yds TD 0 0 0 0 0 0	FF 0 0 0	Opp. Rec. 0 0 0	Yds 0 0 0	TD 0 0 0	Out Bnds 0 0 0

	Panthers	EAGLES
TOTAL FIRST DOWNS	19	21
By Rushing	6	6
By Passing By Penalty	13	14
THIRD DOWN EFFICIENCY	5-11-45%	3-12-25%
FOURTH DOWN EFFICIENCY	1-1-100%	3-4-75%
TOTAL NET YARDS	371	342
Total Offensive Plays (inc. times thrown passing)	58	65
Average gain per offensive play	6.4	5.3
NET YARDS RUSHING	121	58
Total Rushing Plays	17	24
Average gain per rushing play Tackles for a loss-number and yards	7.1 2-12	2.4 4-10
,		
NET YARDS PASSING Times thrown - yards lost attempting to pass	250 2-19	284 4-26
Gross vards passing	269	310
PASS ATTEMPTS-COMPLETIONS-HAD INTERCEPTED	39-25-0	37-30-0
Avg gain per pass play (inc.# thrown passing)	6.1	6.9
KICKOFFS Number-In End Zone-Touchbacks	4-2-1	4-1-1

PUNTS Number and Average Had Blocked Net Punting Average FGs - PATs Had Blocked	Panthers 5-41.8 0 35.0 0-0	EAGLES 3-45.0 0 41.0 0-0
TOTAL RETURN YARDAGE (Not Including Kickoffs)	12	14
No. and Yards Punt Returns	2-12	2-14
No. and Yards Kickoff Returns	3-69	3-73
No. and Yards Interception Returns	0-0	0-0
PENALTIES Number and Yards	5-78	4-35
FUMBLES Number and Lost	0-0	3-1
TOUCHDOWNS	3	2
Rushing	1	0
Passing	2	2
EXTRA POINTS Made-Attempts	2-3	2-2
Kicking Made-Attempts	1-2	2-2
Passing Made-Attempts	1-1	0-0
FIELD GOALS Made-Attempts	0-0	0-0
RED ZONE EFFICIENCY	3-3-33%	2-4-50%
GOAL TO GO EFFICIENCY	1-1-100%	2-2-100%
SAFETIES	0	0
FINAL SCORE	21	17
TIME OF POSSESSION	24:43	35:17

GAME 7 CAROLINA 36-BALTIMORE 21

October 28, 2018 Bank of America Stadium • Charlotte.

After two consecutive weeks of slow starts, the Panthers hung 24 first-half points on the Ravens and their No. 1-ranked defense en route to a 36-21 victory at Bank of America Stadium on Sunday. After trailing 7-0 early, Carolina began the second half with a 17-point lead after scoring touchdowns on three of their five first-half drives. Quarterback Joe Flacco looked to get Baltimore back in it after halftime, but nickel cornerback Captain Munnerlyn would end a Ravens drive with his first interception since 2015. Carolina took over at the Baltimore 49, and kicker Graham Gano eventually drilled a 44-yard field goal to increase the lead to 20. Flacco responded with a 9-yard TD pass to close the third quarter, but a 12-yard rushing TD by Panthers quarterback Cam Newton early in the fourth effectively iced a dominant Carolina performance. Newton finished 21-of-29 for 219 yards and two touchdowns, and one rushing touchdown. Rookie wide receiver DJ Moore had his best game of the season, tallying 90 yards on five receptions and 39 rushing yards on two carries. The offensive line allowed zero sacks while the defense added two sacks, seven QB hits and two interceptions. For the Ravens, Flacco went 22-of-39 for 192 yards, one touchdown and two interceptions while running back Alex Collins was limited to 49 yards on 11 carries. Rookie quarterback Lamar Jackson contributed 26 yards on three carries and went 4-of-5 for 46 passing yards and a touchdown.

			Deltimore		FINAL	INDIV	IDUAL	and TEAM STATI	STICS	5	Caralin	Douthor-				
			Baltimore				-	BUOUUNA			Carolina	Panthers				-
RUSHING		ATT		DS 49	AVG 4.5	LG 15	TD	RUSHING		ATT 10		YDS 52	AVG 5.2		LG 12	TD
Collins		11		49 26	4.5 8.7	15 17	1	Newton		10		52 45	5.2 3.2		12	1
L. Jackson Flacco		2		20 14	8.7 7.0	17	0	McCaffrey		14		45 39	3.2 19.5		28	0
Flacco Edwards		2		14	6.0	13	0	Moore Anderson		5		39 20	4.0		28	0
Euwarus		2		12	0.0	0	0	Heinicke		2		-2	-1.0		-1	0
Total		18	1	01	5.6	17	1	Total		33		154	4.7		28	2
PASSING	ATT	CMP	YDS	SK/YD	TD I	LG IN	Rtg.	PASSING	ATT	CMP	YDS	SK/YD	TD	LG	IN	Rtg.
Flacco	39	22	192	2/14	1	19 2	56.8	Newton	29	21	219	0/0	2	33	0	116.9
. Jackson	5	4	46	0/0	1 1	26 0	144.6	Heinicke	1	1	13	0/0	0	13	0	118.8
Total	44	26	238	2/14	2	26 2	70.1	Total	30	22	232	0/0	2	33	0	117.6
PASS RECEIVING			NO	YDS	AVG	LG	TD	PASS RECEIVING			NO	YD	s	AVG	LG	TD
Snead IV			5	54	10.8	19	0	Moore			5		0	18.0	33	0
Andrews			4	31	7.8	10	0	Olsen			4		6	14.0	17	1
Crabtree			3	31	10.3	13	0	McCaffrey			4	1		2.8	8	1
. Brown			3	28	9.3	14	0	Samuel			3		8	9.3	11	0
llen			3	18	6.0	9	1	Funchess			3	2		9.0	18	0
lurst			2	29	14.5	26	1	Wright			2		5	2.5	7	0
. Moore			2	19	9.5	12	0	Thomas			1	1	5	15.0	15	0
Collins			2	14	7.0	10	0									
loyle			1	7	7.0	7	0									
Edwards			1	7	7.0	7	0									
lotal 🛛			26	238	9.2	26	2	Total			22	23	2	10.5	33	2
NTERCEPTIONS			NO	YDS	AVG	LG	TD	INTERCEPTIONS			NO	YDS	AVG		LG	TD
otal			0	0			0	Munnerlyn			1	2	2.0		2	0
								Adams			1	-7	-7.0		-7	0
								Total			2	-5	-2.5	i	2	0
PUNTING		NO	YDS	AVG	TB	IN20	LG	PUNTING		NO	YDS		VG	TB	IN20	LG
S. Koch		3	153	51.0	0	1	57	Palardy		3	137		5.7	0	2	51
lotal 🛛		3	153	51.0	0	1	57	Total		3	137	45	i.7	0	2	51
PUNT RETURNS		NO	YDS	AVG		LG	TD	PUNT RETURNS		I	NO YD		AVG	FC	LG	TD
C. Jones DOWNED1		1	23 0	23.0		23 0	0 0	Byrd			1 -	3	3.0	1	-3	0
OUT OF BOUNDS]		1	0	0.0 0.0		0	0									
iotal		3	15	5.0		15	0	Total			1 -	3	3.0	1	-3	0
KICKOFF RETURNS			NO Y	DS AV	G FO	C LG	TD	KICKOFF RETURNS			NO	YDS	AVG	FC	LG	TD
C.Moore								Byrd			2	21	10.5	0	17	0
								[DOWNED]			1	0	0.0	0	0	0
otal			1	23 34	.3 (23	0	Total			2	21	10.5	Ō	Ō	Ō
	Own				op.		Out		Own				Opp.			Out
UMBLES Fum		Yds	TD		ec. Yd	s TD	Bnds	FUMBLES Fum	Rec.	Yds	TD	FF	Rec.	Yds	TD	Bnd
	0	0	0	0		0 0	0	Newton 1	0	0	0	0	0	0	0	0
						Ö Ö	ů	Moore 0	1	-		ů	ů 0	Ő	ů	0
Collins 1	ů	0	0	0	U					0	0	0	0	0		
Collins 1	-	0	0	0	U	U U	Ű	Love 0	0	0	0	1	0	0	0	0
Collins 1	-	0	0	0	U	U U	0									

TOTAL FIRST DOWNS	Ravens	PANTHERS
By Rushing	20	22
By Passing	8	7
By Penalty	11	14
THIRD DOWN EFFICIENCY	6-12-50%	6-12-50%
FOURTH DOWN EFFICIENCY	1-2-50%	1-1-100%
TOTAL NET YARDS	325	386
Total Offensive Plays (inc. times thrown passing)	64	63
Average gain per offensive play	5.1	6.1
NET YARDS RUSHING	101	154
Total Rushing Plays	18	33
Average gain per rushing play	5.6	4.7
Tackles for a loss-number and yards	2-15	2-6
NET YARDS PASSING	224	232
Times thrown - yards lost attempting to pass	2-14	0-0
Gross yards passing	238	232
PASS ATTEMPTS-COMPLETIONS-HAD INTERCEPTED	44-262	30-22-0
Avg gain per pass play (inc.# thrown passing)	4.9	7.7
KICKOFFS Number-In End Zone-Touchbacks	4-2-2	7-7-6

PUNTS Number and Average Had Blocked Net Punting Average FGs - PATs Had Blocked	Ravens 3-51.0 0 44.0 0-0	PANTHERS 3-45.7 0 38.0 0-0
TOTAL RETURN YARDAGE (Not Including Kickoffs)	23	16
No. and Yards Punt Returns	1-23	2-21
No. and Yards Kickoff Returns	1-39	1-14
No. and Yards Interception Returns	0-0	25
PENALTIES Number and Yards	9-68	4-30
FUMBLES Number and Lost	1-1	1-0
TOUCHDOWNS	3	4
Rushing	1	2
Passing	2	2
Fumbles	1	1
EXTRA POINTS Made-Attempts	3-3	3-4
Kicking Made-Attempts	3-3	3-3
Passing Made-Attempts	0-0	0-1
FIELD GOALS Made-Attempts	0-0	3-3
RED ZONE EFFICIENCY	2-2-100%	4-5-80%
GOAL TO GO EFFICIENCY	0-0-0%	1-1-100%
SAFETIES	0	0
FINAL SCORE	21	36
TIME OF POSSESSION	25:59	34:01

GAME 8 CAROLINA 42-TAMPA BAY 28

November 4, 2018 Bank of America Stadium • Charlotte.

D.....

DANTUEDO

A productive first half - five touchdowns on five straight possessions - catapulted the Panthers to a 42-28 victory over the Buccaneers at Bank of America Stadium on Sunday. On the second play of the Buccaneers' second drive of the game, Panthers safety Eric Reid intercepted quarterback Ryan Fitzpatrick on a pass intended for wide receiver Mike Evans and returned it for 39 yards to the Tampa 10. Reid's first pick as a Panther set the table for a quick Carolina scoring drive, capped by fullback Alex Armah scoring on a 1-yard rush. After cornerback James Bradberry's pass breakup ended the Bucs' next series, the offense put together another scoring drive. Back-to-back explosive 32-yard runs by running back Christian McCaffrey and wideout DJ Moore paved the way for a short McCaffrey rushing touchdown, giving Carolina a 14-0 lead. Fitzpatrick responded with a 4-yard touchdown pass to tight end 0.J. Howard to start the second. Curtis Samuel answered right back with an absurd 33-yard rushing touchdown to increase the lead back to 14. The Panthers' defense would prove huge again with defensive end Mario Addison nabbing two sacks in three plays to bring out the Bucs' punting unit. Another short McCaffrey run and a difficult 17-yard grab by tight end Greg Olsen would give Carolina their fourth and fifth scores of the half on consecutive drives to go up 35-7. After the dominant first half, Carolina's first two drives of the second half were each stifled by a sack, giving the Buccaneers' high-powered offense early scoring opportunities. Midway through the third quarter, Fitzpatrick narrowed Carolina's 35-21 lead with a 5-yard touchdown to wide receiver Adam Humphries. The Buccaneers scored a 30-yard catch-and-run Humphries touchdown, inching the Buccaneers within seven. On the ensuing drive, Panthers quarterback Cam Newton led enlar-G-Payar series that ended with Newton finding wideout Curtis Samuel for a 19-yard touchdown, putting Carolina up 42-28. An interception by rookie cornerback Donte Jackson ended a last-ditch Buc

						FINA	L INDI	VIDUAL	and TEAM	STATI	STICS							
				a Bay Buc									Carolin	a Panthers				
RUSHING			IT	YDS		AVG	LG	TD	RUSHING			ATT		YDS	AV		LG	TD
Barber			1	31		2.8	18	0	McCaffre	/		17		79	4		35	2
Fitzpatrick			5 2	23 14		4.6 7.0	10 15	0	Newton			11		33 33	3. 33.		12 33	0
Rodgers Wilson			2	14		7.0 3.5	15	0	Samuel Moore			1		33 32	33. 32.		33 32	1
Humphries			1	7		3.5 7.0	5	0	Armah			1		1	3Z. 1.		32	1
numprines			1			7.0	/	0	Anderson			1		1	1.		1	0
Total		2	21	82	2	3.9	18	0	Total			32		179	5.		35	4
PASSING	ATT	CM	Р	YDS	SK/YD	TD	LG IN	Rtg.	PASSING		ATT	CMP	YDS	SK/YD	TD	LG	IN	Rtg.
Fitzpatrick	40	2		243	3/24	4	31 2	89.9	Newton		25	19	247	2/19	2	32	0	133.2
Anger	1		0	0	0/0	0	0 0	39.6										
Total	41	2	4	243	3/24	4	31 2	87.8	Total		25	19	247	2/19	2	32	0	133.2
PASS RECEIVING				NO	YDS	AVO			PASS REG	EIVING			NO		DS	AVG	LG	TD
Humphries				8	82	10.3			Olsen				6		76	12.7	23	1
Howard				4	53	13.3			McCaffre				5		78	15.6	32	0
Brate				3	15	5.0			Funchess				4		44	11.0	23	0
Godwin				2	40	20.0			Samuel				2		25	12.5	19	1
D. Jackson				2	32	16.0			Moore				1		16	16.0	16	0
Barber				2	9	4.			Wright				1		8	8.0	8	0
Rodgers				2	-4	-2.0		-										
Evans				1	16	16.0												
Total				24	243	10.1	1 31	4	Total				19	2	47	13.0	32	2
INTERCEPTIONS			NO		YDS	AVG	LG	TD	INTERCE	PTIONS		I	NO	YDS	AV		LG	TD
Total			0		0			0	Reid				1	39	39	.0	39	0
									Jackson				1	0	0	.0	0	0
									Total				2	39	19	.5	39	0
PUNTING		NO		YDS	AVG	TB			PUNTING			NO	YDS		AVG	TB	IN20	LG
Anger		5		231	46.2	0		2 52	Palardy			4	200		6.0	0	1	59
Total		5		231	46.2	0		2 52	Total			4	200) {	6.0	0	1	59
PUNT RETURNS		N		YDS	AVG	FC	LG	TD	PUNT RET	URNS			IO YE		AVG	FC	LG	TD
Humphries			2	15	7.5	1	8	0	Byrd						12.0	2	12	0
[DOWNED]			1	0	0.0	0	0	0	[DOWNED					0	0.0	0	0	0
Total		:	2	15	7.5	1	8	0	[OUT OF I Total	SOOMD2]				0 12	0.0 12.0	0 2	0 12	0 0
KICKOFF RETURNS			NO	YDS	AV		-c 1	G TD	KICKOFF	DETIIDNO			NO	YDS	AVG	FC	LG	TD
Wilson			1	25				1 6 10	TOUCHB				NU 5	0	AVG 0.0	г. 0	0	0
[TOUCHBACK]			1	25			0 .	0 0	LIOOCHD	HUNJ			5	U	0.0	U	0	U
Total			1	25				5 O	Total				0	0	0.0	0	0	0
	Own				Op	n		Out			Own				Opp.			Out
	•	Yds	TD	FF			ds 1	D Bnds	FUMBLES	Fum	Rec.	Yds	TD	FF	Rec.	Yds	TD	Bnds
FUMBLES Fum	Rec.	rus																
	Rec. 0	0	0	0		0	0	0 0	Moore		0	0	0	0	0	0	0	I
Fitzpatrick 1	0	0	0	0						1		0 0	0 0	0 1	0 0	0 0	0 0	1
						0 0 0		0 0 0 0 0 0	Moore Addison	1 0	0 0	0 0	0 0	0 1		0 0	0 0	1 0

TOTAL FIRST DOWNS By Rushing By Passing By Penalty	Buccaneers 23 3 17 3	PANTHERS 22 8 11 3	PUNTS Number and Average Had Blocked Net Punting Average FGs - PATs Had Blocked	Buccaneers 5-46.2 0 43.8 0-0	PANTHERS 4-50.0 0 46.3 0-0
THIRD DOWN EFFICIENCY FOURTH DOWN EFFICIENCY TOTAL NET YARDS Total Offensive Plays (inc. times thrown passing)	5-12-42% 1-2-50% 301 65	4-10-40% 0-1-0% 407 59	TOTAL RETURN YARDAGE (Not Including Kickoffs) No. and Yards Punt Returns No. and Yards Kickoff Returns No. and Yards Interception Returns	15 2-15 1-25 0-0	51 1-12 0-0 2-39
Average gain per offensive play NET YARDS RUSHING Total Rushing Plays Average gain per rushing play Tackles for a loss-number and yards	4.6 82 21 3.9 3-11	6.9 179 32 5.6 1-1	PENALTIES Number and Yards FUMBLES Number and Lost TOUCHDOWNS Rushing Passing	8-49 1-0 4 0	9-84 1-0 6 4
Times thrown - yards lost attempting to pass Times thrown - yards lost attempting to pass Gross yards passing PASS ATTEMPTS-COMPLETIONS-HAD INTERCEPTED	219 3-24 243 41-24-2	228 2-19 247 25-19-0	EXTRA POINTS Made-Attempts Kicking Made-Attempts Passing Made-Attempts FIELD GOALS Made-Attempts	4-4 4-4 0-0 0-0	6-6 6-6 0-1 3-3
Avg gain per pass play (inc.# thrown passing) KICKOFFS Number-In End Zone-Touchbacks	5-5-5	8.4 7-7-6	RED ZONE EFFICIENCY GOAL TO GO EFFICIENCY SAFETIES	3-3-100% 2-2-100% 0	5-5-100% 4-4-100% 0
			FINAL SCORE TIME OF POSSESSION	28 29:00	42 31:00

GAME 9 PITTSBURGH 52 - CAROLINA 21

Constant defensive pressure and a blazing Steelers' offense gave the Panthers fits throughout their 52-21 loss on Thursday Night Football. Carolina began the game with a nine-play, 75-yard scoring drive for their first points on an opening series since Week 2. Running back Christian McCaffrey continued to produce, compiling 40 rushing yards and hauling in a 20-yard touchdown pass from quarterback Cam Newton to put Carolina up 7-0. The lead would be short-lived as the Steelers would need just two plays to score two touchdowns. Quarterback Ben Roethlisberger started and finished the offense's first drive with a 75-yard touchdown pass to wideout Julu Smith-Schuster, and then linebacker Vince Williams followed that with a pick-six on the first play of Carolina's next drive. Running back lames Conner capped the Steelers' second offensive drive with a 2-yard touchdown, but kicker Chris Boswell nailed a 50-yard field goal to make it 24-7.After the Panthers gained a first down on a reversed call, Newton hit McCaffrey for a 25-yard cach-and-run touchdown to cut into the 17-point deficit. A few plays later, wide receiver Antonio Brown caught a 53-yard touchdown pass over Panthers rookie cornerback Donte Jackson to give Pittsburgh a 31-14 lead heading into halftime. Newton finished 23-of-29 for 193 yards, two touchdowns and an interception. McCaffrey ended with 77 yards and a score on 14 carries, and 61 receiving yards and two scores. Conner added 55 rushing yards and a two scores. Conner added 55

FINAL INDIVIDUAL Carolina Panthers	and TEAM STATISTICS Pittsburgh Steelers
RUSHING ATT YDS AVG LG TD	RUSHING ATT YDS AVG LG TD
McCaffrey 14 77 5.0 21 1	Conner 13 65 5.0 15 1
Newton 2 10 5.0 8 0	Roethlisberger 3 27 9.0 18 0
Moore 1 5 5.0 5 0	S. Ridley 8 26 3.3 9 0
Armah 2 3 1.5 3 0	Smith-Schuster 1 13 13.0 13 0
Samuel 1 1 1.0 1 0	Samules 5 7 1.4 5 0
Anderson 2 -1 -0.5 3 0	
Total 22 95 4.3 21 1	Total 30 138 4.6 18 1
PASSING ATT CMP YDS SK/YD TD LG IN Rtg.	PASSING ATT CMP YDS SK/YD TD LG IN Rtg
Newton 29 23 193 5/46 2 25 1 103.0	Roethlisberger 25 22 328 1/6 5 75 0 158.3 Dobbs 2 1 -3 0/0 0 -3 0 56.2
Total 29 23 193 5/46 2 25 1 103.0	Total 27 23 325 1/6 5 75 0 156.4
PASS RECEIVING NO YDS AVG LG TD	PASS RECEIVING NO YDS AVG LG TD
McCaffrey 5 61 12.2 25 2	A. Brown 6 96 16.0 53 1
Olsen 4 40 10.0 14 0	McDonald 4 44 11.0 19 1
Moore 4 20 5.0 11 0	Smith-Schuster 3 90 30.0 75 1
Samuel 4 18 4.5 11 0	Samuels 3 22 7.3 14 1
Funchess 3 32 10.7 15 0	Switzer 2 31 15.5 18 0
Wright 3 22 7.3 9 0	Nix 2 17 8.5 11 0
	Heyward-Bey 1 9 9.0 9 0
	Conner 1 8 8.0 8 0
	James 1 8 8.0 0 1
Total 23 193 8.4 25 2	Total 23 325 14.1 75 5
INTERCEPTIONS NO YDS AVG LG TD	INTERCEPTIONS NO YDS AVG LG TD V. Williams 1 17 17.0 17 1
Total 0 0 0	Total 1 17 17.0 17 1
PUNTING NO YDS AVG TB IN20 LG	PUNTING NO YDS AVG TB IN20 LG
Palardy 5 205 41.0 0 2 46	Berry 2 80 40.0 0 1 52
Total 5 205 41.0 0 2 46	Total 2 80 40.0 0 1 52
PUNT RETURNS NO YDS AVG FC LG TD	PUNT RETURNS NO YDS AVG FC LG TD
[DOWNED] 2 0 0.0 0 0 0	Switzer 1 10 10.0 3 10 0
	[DOWNED] 1 0 0.0 0 0
Total 0 0 0.0 0 0	Total 1 10 10.0 3 10 0
KICKOFF RETURNS NO YDS AVG FC LG TD	KICKOFF RETURNS NO YDS AVG FC LG TD
Samuel 5 107 21.4 0 31 0	Switzer 1 10 10.0 0 10 0
[TOUCHBACK] 4 0 0.0 0 0 0 Total 5 107 21.4 0 31 0	[TOUCHBACK] 3 0 0.0 0 0 0 Total 1 10 10.0 0 10 0
Total 5 107 21.4 0 31 0	Total 1 10 10.0 0 10 0
Own Opp. Out FUMBLES Fum Rec. Yds TD FF Rec. Yds TD Bnds	Own Opp. Out FUMBLES Fum Rec. Yds TD FF Rec. Yds TD Bnc
Newton 1 0 0 0 0 0 0 0 0	Roethlisberger 1 1 0 0 0 0 0 0 0
Samuel 1 0 0 0 0 0 0 0	Nix 0 0 0 0 1 0 0 0
McCaffrey 0 1 0	Watt 0 0 0 1 0
Total 2 1 0 0 0 0 0 0	$\begin{array}{cccccccccccccccccccccccccccccccccccc$

TOTAL FIRST DOWNS By Rushing By Penaity THIRD DOWN EFFICIENCY	Panthers 18 5 12 1 4-11-36%	STEELERS 25 10 14 1 8-11-73%	PUN
FOURTH DOWN EFFICIENCY	1-1-100%	0-0-0%	
TOTAL NET YARDS Total Offensive Plays (inc. times thrown passing) Average gain per offensive play	242 56 4.3	457 58 7.9	PEN
NET YARDS RUSHING Total Rushing Plays Average gain per rushing play Tackles for a loss-number and yards	95 22 4.3 1-4	138 30 4.6 4-4	FUM TOU
NET YARDS PASSING Times thrown - yards lost attempting to pass Gross yards passing	147 5-46 193	319 1-6 325	EXTI
PASS ATTEMPTS-COMPLETIONS-HAD INTERCEPTED Avg gain per pass play (inc.# thrown passing)	29-23-1 4.3	27-23-0 11.4	FIEL
KICKOFFS Number-In End Zone-Touchbacks	4-3-3	9-6-4	GOA

PUNTS Number and Average Had Blocked Net Punting Average F6s - PATs Had Blocked	Panthers 5-41.0 0 39.0 0-0	STEELERS 2-40.0 0 40.0 0-0
TOTAL RETURN YARDAGE (Not Including Kickoffs)	0	27
No. and Yards Punt Returns	0-0	1-10
No. and Yards Kickoff Returns	5-107	1-10
No. and Yards Interception Returns	0-0	1-17
PENALTIES Number and Yards	5-42	1-24
FUMBLES Number and Lost	2-1	1-0
TOUCHDOWNS	3	7
Rushing	1	1
Passing	2	5
EXTRA POINTS Made-Attempts	3-3	7-7
Kicking Made-Attempts	3-3	7-7
Rushing Made-Attempts	0-0	0-0
FIELD GOALS Made-Attempts	0-0	1-1
RED ZONE EFFICIENCY	1-1-100%	4-4-100%
GOAL TO GO EFFICIENCY	1-1-100%	3-3-100%
SAFETIES	0	0
FINAL SCORE	21	52
TIME OF POSSESSION	29:25	30:35

GAME 10 DETROIT 20 - CAROLINA 19

It was nearly another fourth-quarter comeback for the ages, but a failed two-point conversion sealed Carolina's fate as the Panthers fell 20-19 against Detroit at Ford Field on Sunday. Down 13-7, Carolina's comeback hopes were almost dashed near the end of the third quarter when quarterback Cam Newton's left leg buckled after a Lions defender landed on him on secondand-8. Newton stayed down for couple of minutes, but would only miss one snap before returning at the start of the fourth quarter. A Lions' three-and-out brought Newton and Co. back on the field, and the Panthers rallied with a 10-play, 92-yard scoring drive ended by a Newton pass to wide receiver Curtis Samuel from 12 yards out. The lead was within reach, but the score remained 13-13 after kicker Graham Gano missed the extra point. Stafford responded by hitting Kenny Golladay for a 19-yard go-ahead touchdown. A short Panthers drive gave Detroit a chance to ice the game, but linebacker Luke Kuechly came up with a big stop on second-and-6 that led to a Lions punt. A 34-yard bomb from Newton to running back Christian McCaffrey set the table for an exciting final two minutes of regulation. Four plays later, rookie wideout DJ Moore secured an 8-yard Newton pass deep in the right corner of the endzone to cut the deficit to one point. With the game on the line, Carolina opted to go for two, but Newton's pass to receiver Jarius Wright was incomplete. Gano would attempt an onside kick but the Panthers failed to recover, allowing Stafford to kneel and close the door on Carolina's comeback dreams. Newton completed 13 of his 18 fourth-quarter passes for 163 yards and two touchdowns. He finished with 357 yards, three scores and an interception on 25-of-37 completions. Tight end Greg Olsen had just 8 yards on two receptions, but Newton connected with him for the duo's 35th TD the third most among active QB-TE combos. Moore led all receivers with a career-high 157 receiving yards and a TD, the most receiving yards by a rookie wide receiver in franchise history.

					FIN	AL IN	IDIVI	DUAL a	nd TEAM S [®]	TATIS	TICS							
			Carolina P											t Lions				
RUSHING		ATT		DS	AVG		LG	TD	RUSHING			ATT		YDS	AVe		LG	TD
McCaffrey		13		53	4.1		10	0	Johnson			15		87	5.8		24	1
Newton		2		2	1.0		2	0	Stafford			3		6	2.0		9	0
Artis-Payne		1		1	1.0		1	0	Blount			7		1	0.1		4	0
									Riddick			1		0	0.0		0	0
Total		16		56	3.5		10	1	Total			26		94	3.0	i	24	1
PASSING	ATT	CMP	YDS	SK/YD	TD	LG	IN	Rtg.	PASSING		ATT	CMP	YDS	SK/YD	TD	LG	IN	Rtg.
Newton	37	25	357	3/26	3	82	1	114.4	Stafford		37	23	220	1/5	1	36	0	87.7
leinicke	1	0	0	0/0	0	0	0	39.6										
Total	38	25	357	3/26	3	82	1	111.4	Total		37	23	220	1/5	1	36	0	87.8
PASS RECEIVING			NO	YDS	A	VG	LG	TD	PASS RECEIVI	NG			NO	YD	S	AVG	LG	TD
Noore			7	157	22	2.4	82	1	Golladay				8	11	3	14.1	36	1
McCaffrey			6	57	9	9.5	34	0	Ellington				6	5	2	8.7	21	0
Samuel			5	55	11	1.0	17	1	Riddick				5	3	D	6.0	18	0
Wright			3	40	13	3.3	21	0	Johnson				2	1	D	5.0	7	0
unchess			2	39	19	9.5	23	0	Toilolo				1	1	3	13.0	13	0
Disen			2	9	4	4.5	8	1	Jones				1		2	2.0	2	0
Total			25	357	14	4.3	82	3	Total				23	22	D	9.6	36	1
INTERCEPTIONS			NO	YDS	AVG		LG	TD	INTERCEPTION	IS		N)	YDS	AV	6	LG	TD
									Walker					0	0.0		0	0
Total			0	0				0	Total					0	0.1)	0	0
PUNTING		NO	YDS	AVG	T	в	IN20	LG	PUNTING			NO	YDS	A	/G	TB	IN20	LG
Palardy		5	222	44.4		0	1	52	Martin			6	281	46	.8	1	3	55
Total		5	222	44.4		0	1	52	Total			6	281	46	.8	1	3	55
PUNT RETURNS		NO	YDS	AVG	F	C	LG	TD	PUNT RETURN	s		NC	YDS	5 I	VG	FC	LG	TD
Byrd		1	-1	-1.0		1	-1	0	Jones			1			0.0	1	10	0
[DOWNED]		2	0	0.0		0	0	0	Ellington			C	()	0.0	3	0	0
OUT OF BOUNDS]		1	0	0.0		0	0	0										
TOUCHBACK]		1	0	0.0		0	0	0										
lotal		1	-1	-1.0		1	0	0	Total			1	10) 1	0.0	4	10	0
KICKOFF RETURNS			NO YI	DS AV	G	FC	LG	TD	KICKOFF RETU	RNS		N	0	YDS	AVG	FC	LG	TD
Byrd			2	34 17.	0	0	22	0	Wilson				1	20	20.0	0	20	0
TOUCHBACK]			3	0 0.	0	0	0	0	[TOUCHBACK]				2	0	0.0	0	0	0
lotal				34 17.		0	22	0	Total				1	20	20.0	0	20	0
	Own			Op				Out			Own				Opp.			Out
						Yds	TD	Bnds	FUMBLES	Fum	Rec.	Yds T	n .	FF	D	V.I.	TD	Bnds
FUMBLES Fum	Rec.	Yds	TD	FF Re	С.	Yas	10	DIIUS	FUMDLES	ruill	Kec.	Yds T	U	rr	Rec.	Yds	10	Difus

GAME 11 SEATTLE 30-CAROLINA 27

November 25, 2018 Bank of America Stadium • Charlotte.

0-0

2 - 3

0

27

29:34

3-7-43%

2-3-67%

0-0

3-3

0

30

30:26

2-5-40%

1-2-50%

It came down to the wire, but kicker Sebastian Janikowski won it for Seattle with a 31-yard field goal to hand the Panthers their third straight loss - their first at Bank of America Stadium this season. Early in the fourth quarter, a Carolina face mask penalty, along with a crucial reversed fumble ruling, helped position Janikowski for a 30-yard field goal to tie the game 20-20. On the ensuing drive, running back Christian McCaffrey was unstoppable, bursting up the middle for a 59-yard gain before following it with a 15-yard run. On third-and-2, quarterback Cam Newton found McCaffrey for an unimpeded 2-yard touchdown catch to retake the lead. After completing four straight passes to get to the Carolina 35, Seahawks quarterback Russell Wilson tied the game 27-all after connecting with wide receiver David Moore for a deep 35-yard touchdown pass. Moore was being covered by cornerback Corn Elder, who replaced rookie Donte Jackson after he was injured in the first quarter. With under two minutes remaining, the Panthers' offense would get to the Seattle 34 to give kicker Graham Gano a chance at a 52-yarder, but the attempt sailed wide right. A 43-yard Wilson bomb to receiver Tyler Lockett set the table for the Janikowski kick and the Seahawks victory. Lost in the defeat were the performances of McCaffrey and Newton. With his 125 rushing yards and 112 receiving yards, McCaffrey became the first Panther to post over 100 yards in both categories in one game. He also scored two touchdowns. Newton, who finished the first half 14-of-14 for 159 yards and a score, ended the game 25-of-30 for 256 yards and two touchdowns, and contributed 63 rushing yards. He also posted his sixth straight game with a passer rating of 100 or higher. Wilson finished with 339 passing yards and two touchdowns on 22-of-31 completions. Lockett and Moore each had 100-plus receiving yards and a TD while running back Chris Carson added 55 rushing yards and a score.

									וועוח		nd TEAM S	тлті	20172								
				S	Seattle Sea		FINA		וויוע	DUAL a	INU TEAW 5		21162		C	arolina Pa	nthers				
RUSHING				ATT		DS	AVG		LG	TD	RUSHING			AT		YD		AVG		LG	TI
arson				16		55	3.4		16	1	McCaffrey			17	7	12	5	7.4		59	
avis				4		14	3.5		10	0	Newton			8	8	6		7.9		26	
enny				4		4	1.0		2	0	Samuel				1	2		25.0		25	
Vilson				3		4	1.3		7	0	Moore				1		7	7.0		7	
.ockett 'otal				1 28		-2 75	-2.0 2.7		-2 16	0 1	Total			2	7	22	D	5.6		35	
										Dia											
PASSING Vilson		ATT 31		22 22	YDS 339	SK/YD 2/17	TD 2	LG 54	IN 0	Rtg. 128.3	PASSING Newton		ATT 30	CMP 25		YDS 256	SK/YD 0/0	TD 2	LG 38	IN 1	Rtg 110.
lotal		31		22	339	2/17	2	54	0	128.3	Total		30	25		256	0/0	2	38	1	110.
PASS RECEIV	ING				NO	YDS	AV	G	LG	TD	PASS RECEIV	'ING				NO	YDS		AVG	LG	Т
ockett					5	107	21.4		43	1	McCaffrey					11	112		10.2	38	
aldwin					5	39	7.		16	0	Moore					9	91		11.4	28	
loore					4	103	25.		54	1	Wright					2	25		12.5	25	
annett					2 2	22 13	11. 6.		13 9	0 0	Samuel					2	17 11		8.5 5.5	10 6	
ickson arson					2	8	4.0		6	0	Olsen					4	11		0.0	0	
ladden					1	28	28.		28	0											
Irner					1	19	19.0		19	Ő											
otal					22	339	15.4		54	2	Total					25	256		10.2	38	
ITERCEPTIO	NS			N	0	YDS	AVG		LG	TD	INTERCEPTIO	INS			NO	Y	DS	AVG		LG	1
lcDougald					1	0	0.0		0	0	Total				0		0				
otal					1	0	0.0		0	0											
UNTING			NO		YDS	AVG	ТВ		IN20	LG	PUNTING			NO		YDS	AVG		TB	IN20	L
I. Dickson			3		158	52.7	0		0	62	Palardy			1		55	55.0		0	1	5
otal			3		158	52.7	0		0	62	Total			1		55	55.0		0	1	ţ
UNT RETURN	IS			NO	YDS	AVG	FC		LG	TD	PUNT RETUR	NS			NO	YDS	AV	G	FC	LG	Т
ockett				0	0	0.0	1		0	0	Byrd				2	19	9.		0	14	
otal				0	0	0.0	1		0	0	[DOWNED] Total				1 2	0 19	0. 9.		0 0	0 14	
ulai				U	U	0.0	'		U	U	TULAI				2	13	J.	J	U	14	
ICKOFF RET				NO 5		DS AV 0 0.		F C 0	LG 0	TD 0	KICKOFF RET	URNS			NO 3	YD 7		AVG 5.0	FC 0	LG 32	Т
TOUCHBACK	I			3	,	0 0.	J	U	0	U	Moore [TOUCHBACK	1			3			0.0	0	0	
otal				0)	0 0.	D	0	0	0	Total	1			3	7		5.0	Ů	32	
		Own				Op	n			Out			Own				n	pp.			Ou
UMBLES	Fum	Rec.	Yds	TD		FF Re	c. Y	ds	TD	Bnds	FUMBLES	Fum	Rec.	Yds	TD	F	F R	ec.	Yds	TD	Br
arson	1	0	0	0		0	0	0	0	1	McCaffrey	3	0	0	0		0	0	0	0	
owers	0	0	0	0		2	0	0	0	0	Wright	1	1	0	0		0	0	0	0	
lingo /agner	0	0 0	0 0	0		1	0	0 0	0	0 0	Newton Clark	1	0 1	0	0		0 N	0	0 0	0 0	
agiici	0	U	0	U	,	1	0	0	0	U	Kalil	0	1	0	0		0	0	0	0	
											Olsen	0	1	0	0		0	0	0	0	
											Thompson	0	0	0	0		1	0	0	0	
tal	1	0	0	0)	4	0	0	0	1	Total	5	4	0	0		1	0	0	0	
							Seah	owko	DA	TUEDS								Se	eahawks	PAN	THER
OTAL FIRST	DOWNS						969U	awks 21	PAN	THERS 26	PUNTS Number		verage						3-52.7		1-55
By Rush	ing							7		10	Had Bloc								0		E.
By Passi	ing							13		13	Net Punt FGs - PATs Ha								46.3 0-0		55 0
By Pena HIRD DOWN		ICV					6 14	1 -43%	2	3 8-38%						- ((-)			0		
OURTH DOWN								100%		0-38%)-1-0%	TOTAL RETUR No. and '				, NICK	0115)			0-0		2-
		2.1101									No. and								0-0		3-
OTAL NET YA Total Off		lavs (inc	time	s thrown	nassin <i>a</i>)		397 61		476 57	No. and				6				1-0		Ŭ
Average					- pussing	r		6.5		8.4	PENALTIES NU	imber an	id Yards						4-36		3-
ET YARDS R								75		220	FUMBLES Nur								1-0		Ę
Total Ru		avs						28		220	TOUCHDOWNS								3		
Average			play					2.7		8.1	Rushing								1		
Tackles				yards				6-14		2-4	Passing								2		
ET YARDS P	ASSING							322		256	EXTRA POINTS	S Made-A	Attempts						3-3		3
Times th	irown - ya		atten	npting to	o pass			2-17		0-0	Kicking M								3-3		3
Gross va	rds nass	inσ						339		256											

--Gross yards passing

PASS ATTEMPTS-COMPLETIONS-HAD INTERCEPTED	31-22-0	30-25-1	FIELD GOALS Made-Attempts
Avg gain per pass play (inc.# thrown passing)	9.8	8.5	RED ZONE EFFICIENCY
KICKOFFS Number-In End Zone-Touchbacks	6-4-3	5-5-5	GOAL TO GO EFFICIENCY SAFETIES
			FINAL SCORE

--Passing Made-Attempts

TIME OF POSSESSION

GAME 12 TAMPA BAY 24 - CAROLINA 17

December 2, 2018 Raymond James Stadium • Tampa, FL.

Four interceptions, including a pair in the fourth quarter when the Panthers were driving to possibly tie the game, proved too much for Carolina to overcome in a 24-17 loss to Tampa Bay. The Buccaneers had just three interceptions entering the game but more than doubled the team's season output to send Cam Newton and Co. to a fourth consecutive defeat. Once 6-2, the Panthers fell to 6-6. Tampa led 17-7 at the half before Carolina closed the gap early in the second half. After an offensive holding call nullified a 9-yard touchdown pass from Newton to Funchess, kicker Graham Gano converted from 37 yards out to cut the deficit to 17-10. Soon after, running back Peyton Barber ended a lengthy Bucs drive – marred by penalties on both teams - with a 1-yard punch into the end zone to jump the lead to 14. Carolina followed with an impressive 10-play, 92-yard scoring drive. An 18-yard Christian McCaffrey rush complemented an efficient Newton, who hit five different targets for 63 yards. Funchess ended the series with a 10-yard catch, inching Carolina within 24-17 near the end of the third. Newton finished 28-of-41 for 300 yards and two touchdowns, but his four interceptions tied a career high he set in 2011. McCaffrey added 106 yards on 10 carries, and nine receptions for 55 yards and a score. Tight end Greg Olsen left early in the second quarter after re-injuring his foot and didn't return. For the Buccaneers, quarterback Jameis Winston threw for 249 yards and two touchdowns on 20-of-30 completions, adding 48 rushing yards. Barber ran for 45 rushing yards and a score while wideout Chris Godwin - starting in place of the injured DeSean Jackson - finished with 101 receiving yards and caught one of Winston's touchdown passes.

					FIN	AL II	DIVI	DUAL a	nd TEAM STAT	ISTICS							
			Carolina Pa	anthers							1	ampa Bay	Buccaneers				
RUSHING		ATT	YE	SC	AVG		LG	TD	RUSHING		ATT		YDS	AVG	i	LG	T
AcCaffrey		10	10	06	10.6		53	0	Winston		5		48	9.6	ì	18	
lewton		6	3	33	5.5		15	0	Barber		16		45	2.8	3	17	
loore		2	2	21	10.5		13	0	Jones II		4		2	0.5		3	
Samuel		1		8	8.0		8	0									
fotal		19	10	68	8.8		53	0	Total		25		95	3.8	8	18	
ASSING	ATT	CMP	YDS	SK/YD	TD	LG	IN	Rtg.	PASSING	ATT	CMP	YDS	SK/YD	TD	LG	IN	Rt
ewton	41	28	300	4/24	2	33	4	66.2	Winston	30	20	249	4/29	2	48	0	114
einicke	1	0	0	0/0	0	0	0	39.6									
otal	42	28	300	4/24	2	33	4	63.7	Total	30	20	249	4/29	2	48	0	114
ASS RECEIVING			NO	YDS		AVG	LG	TD	PASS RECEIVING			NO	YDS		AVG	LG	1
Caffrey			9	55		6.1	15	1	Golladay			8	113		14.1	36	
imuel			6	88		14.7	31	Ō	Ellington			6	52		8.7	21	
omas			5	46		9.2	20	0	Riddick			5	30		6.0	18	
ore			4	40		11.0	16	0	Johnson			2	10		5.0	7	
right			2	44		22.0	33	0	Toilolo			1	13		13.0	13	
sen			1	13		13.0	13	0	Jones			1	2		2.0	2	
inchess			1	10		10.0	10	1	101162			1	2		2.0	2	
			28	357			33	2	Tatal			23	220		9.6	36	
otal			28	357	1	10.7	33	Z	Total			23	221		9.6	30	
TERCEPTIONS			NO	YDS	AVG	ì	LG	TD	INTERCEPTIONS Walker			1 0 1	YDS 0	AVG 0.0		LG	
otal			0	0		-		0	Total			1	Ů	0.0		Ő	
UNTING		NO	YDS	AVG		TB	IN20	LG	PUNTING		NO	YDS	AV	G	TB	IN20	I
alardy		5	222	44.4		0	1	52	Martin		6	281	46		1	3	
ital		5	222	44.4		Ō	1	52	Total		6	281	46.		1	3	
INT RETURNS		NO	YDS	AVG	,	FC	LG	TD	PUNT RETURNS		N	O YD:	s N	VG	FC	LG	
rd		1	-1	-1.0		1	-1	0	Jones			1 1).0	1	10	
OWNED1		2	-1	-1.0		0	0	0	Ellington).0	3	0	
JT OF BOUNDS]		1	0	0.0		0	0	0	Lilligton			0	0 (1.0	5	U	
DUCHBACK1		1	0	0.0		0	0	0									
tal		1	-1	-1.0		1	0	0	Total			1 1	0 10	0.0	4	10	
CKOFF RETURNS			NO YD	IS AV	ic.	FC	LG	TD	KICKOFF RETURNS			10	YDS	AVG	FC	LG	
rd			2 3			г с 0	22	0	Wilson		1	1		20.0	г с 0	20	
OUCHBACK]				4 17. 0 0.		0	22	0				2	20	20.0	0	20	
						0		0	[TOUCHBACK]			1			0		
tal			2 3	4 17.	.U	U	22	U	Total			1	20	20.0	U	20	
JMBLES Fum	Own Rec.	Yds	TD F	Op F Re		Yds	TD	Out Bnds	FUMBLES Fum	Own Rec.	Yds	ſD		Opp. Rec.	Yds	TD	0 B
		0	0	0	0	0	0	0	Total 0	0	0	0	0	0	0	0	
ital O	0								Total 0								

		BUCCANEERS
TOTAL FIRST DOWNS	20	20
By Rushing	4	9
By Passing	16	11
By Penalty	0	0
THIRD DOWN EFFICIENCY	5-11-45%	4-12-33%
FOURTH DOWN EFFICIENCY	0-0-0%	0-0-0%
TOTAL NET YARDS	387	309
Total Offensive Plays (inc. times thrown passing)	57	64
Average gain per offensive play	6.8	4.8
NET YARDS RUSHING	56	94
Total Rushing Plays	16	26
Average gain per rushing play	3.5	3.6
Tackles for a loss-number and yards	0-0	6-12
NET YARDS PASSING	331	215
Times thrown - yards lost attempting to pass	3-26	1-5
Gross yards passing	357	220
PASS ATTEMPTS-COMPLETIONS-HAD INTERCEPTED	38-25-1	37-23-0
Avg gain per pass play (inc.# thrown passing)	8.1	5.7
KICKOFFS Number-In End Zone-Touchbacks	4-2-2	5-4-3

PUNTS Number and Average Had Blocked Net Punting Average FGs - PATs Had Blocked	Panthers B 5-44.4 0 42.4 0-0	UCCANEERS 6-46.8 0 43.7 0-0
TOTAL RETURN YARDAGE (Not Including Kickoffs)	-1	10
No. and Yards Punt Returns	11	1-10
No. and Yards Kickoff Returns	2-34	1-20
No. and Yards Interception Returns	0-0	1-0
PENALTIES Number and Yards	2-15	1-5
FUMBLES Number and Lost	0-0	0-0
TOUCHDOWNS	3	2
Rushing	0	1
Passing	3	1
EXTRA POINTS Made-Attempts	1-3	2-2
Kicking Made-Attempts	1-2	2-2
Rushing Made-Attempts	0-1	0-0
FIELD GOALS Made-Attempts	0-1	2-2
red zone efficiency	3-4-75%	2-3-67%
Goal to go efficiency	2-2-100%	1-1-100%
Safeties	0	0
FINAL SCORE	19	20
TIME OF POSSESSION	28:20	31:40

GAME 13 CLEVELAND 26 - CAROLINA 20

The Panthers sought to get back on track in Cleveland after four straight defeats, but a costly turn of events in the final minutes gave the Browns a 26-20 victory and Carolina its fifth consecutive loss. With under nine minutes to go, quarterback Cam Newton and the offense ate away at the game clock and got into the red zone after a 24-yard Newton completion to wide receiver Jarius Wright. But the Panthers couldn't punch it in despite three chances from the 3. The defense forced a punt with 1:04 to go, but Browns safety Damarious Randall intercepted a pass intended for wideout Devin Funchess to end the game. Newton finished 26-of-42 for 265 yards and one interception but wasn't responsible for a touchdown for the first time since Week 1. Running back Christian McCaffrey's 16 carries gave him 63 rushing yards and both of the Panthers touchdowns. After Greg Olsen was lost for the rest of the year in Week 13, rookie tight end lan Thomas got his first start since Week 5 and caught nine passes for 77 yards. For the defense, linebacker Luke Kuechly led the team with 11 tackles and forced two fumbles - both recovered by fellow linebacker Thomas Davis. Cornerback Captain Munnerlyn earned his first sack of the season; it was the first sack Cleveland had given up since Week 9. Browns rookie quarterback Baker Mayfield tallied 238 passing yards and a touchdown, completing 18 of his 22 attempts. Wide receiver Jarvis Landry added 57 receiving yards and a touchdown to go along with 54 rushing yards and a score. Rookie running back Nick Chubb continued his solid season, rushing for 66 yards and a touchdown on 13 carries. Defensive end Myles Garrett chipped in a sack and five tackles for the defense.

						INA	LI	NDIVI	DUAL	and TEAM STATI	STICS							
RUSHING			Ca Att	arolina Pan YDS		AVG		LG	TD	RUSHING		ATT		eland Brow YDS		AVG	LG	тп
McCaffrey			16	63		3.9		25	2	Chubb		13		66		5.1	29	TD 1
Newton			5	23		4.6		11	0	Landry		2		54		7.0	51	1
Artis-Payne			1	5		5.0		5	0	Mayfield		4		2		0.5	3	0
Wright			1	5		5.0		5	0	Johnson		2		-6		3.0	0	0
Armah			1	C		0.0		0	0	501113011		-		0		5.0	0	0
Moore			1	C		0.0		Ő	ů									
Total			25	96		3.8		25	2	Total		21		116		5.5	51	2
PASSING	ATT	CI	ИP	YDS	SK/YD	TD	LG	IN	Rtg.	PASSING	ATT	CMP	YE)s sk/	YD TO		IN	Rtg.
Newton	42		26	265	1/1	0	40	1	70.0	Mayfield	22	18	23	38 1	l/6 1	L 66	0	126.9
Heinicke	1		1	33	0/0	0	33	0	118.8	Landry	1	0)/0 (0	39.6
Total	43		27	298	1/1	0	40	1	73.6	Total	23	18	23	38 1	1/6 1	66	0	124.3
PASS RECEIVING				NO	YDS	AV		LG	TD	PASS RECEIVING				NO	YDS	AVG	LG	TD
Thomas				9	77	8		16	0	Chubb				4	17	4.3	8	0
McCaffrey				6	38	6		20	0	Landry				3	57	19.0	51	1
Moore				5	67	14		31	0	Njoku				3	35	11.7	28	0
Samuel				4	80	9		20	0	Perriman				2	81	40.5	66	0
Wright				3	36	22	.0	33	0	Hilliard				2	20	10.0	12 15	0
										Higgins Charles				2	19 9	9.5 9.0	15 9.0	0 0
										Callaway				1	9	9.0 0.0	9.0	0
Total				27	298	11	n	40	0	Total				18	238	13.2	66	1
lotai				21	230		.0	40	U	Iotai				10	230	13.2	00	
INTERCEPTIONS			NC)	YDS	AVG		LG	TD	INTERCEPTIONS Randall			NO 1	YDS 7		AVG 7.0	LG 7	TD 0
Total			C)	0				0	Total			1	7		7.0	7	0
PUNTING		NO		YDS	AVG	TI	В	IN20	LG	PUNTING		NO	,	YDS	AVG	TB	IN20	LG
Palardy		4		158	39.5		0	2	54	Colquitt		3		143	47.7	0	0	49
Total		4		158	39.5	I	D	2	54	Total		3		143	47.7	0	0	49
PUNT RETURNS			10	YDS	AVG	FC		LG	TD	PUNT RETURNS			NO	YDS	AVG	FC	LG	TD
Barner			1	6	6.0	2		6	0	Peppers			1	19	19.0	2	19	0
										[OUT OF BOUNDS]			1	0	0.0	0	0	0
Total			1	6	6.0	2		6	0	Total			1	19	19.0	2	19	0
KICKOFF RETURNS			NO	YDS			FC	LG	TD	KICKOFF RETURNS			NO	YDS	AVG		LG	TD
Barner			2	50			0	31	0	Vallejo			1	2	2.0		2	0
[TOUCHBACK] Total			4 2	0 50			0 0	0 31	0 0	[TOUCHBACK]			4 1	0 2	0.0 2.0		0 2	0 0
IULAI			2	90	23.0		U	31	U	Total			1	2	2.0	U	2	U
FUMBLES Fum	Own Rec.	Yds	TD	FF	Opp Rec		Yds	TD	Out Bnds	FUMBLES Fum	Own Rec.	Yds	TD	FF	Opp. Rec.		TD	Out Bnds
Kuechly 0	0	0	0	2			0	0	0	Mayfield 1	1	0	0	0	0		0	0
	-	0	0	0			0	0	0	Higgins 1	0	0	0	0	0		0	0
	0	0																
Davis O Total O	0 0	0	0	2			0	Ō	Ō	Landry 1	0	0	0	0	0	Ő	0	0

TOTAL FIRST DOWNS By Rushing By Passing By Penalty THRD DOWN EFFICIENCY FOURTH DOWN EFFICIENCY	Panthers 22 6 14 2 5-14-36% 2-3-67%	BROWNS 12 6 5 1 4-9-44% 0-0-0%
TOTAL NET YARDS	393	348
Total Offensive Plays (inc. times thrown passing)	69	45
Average gain per offensive play	5.7	7.7
NET YARDS RUSHING	96	116
Total Rushing Plays	25	21
Average gain per rushing play	3.8	5.5
Tackles for a loss-number and yards	2-3	2-7
NET YARDS PASSING	297	232
Times thrown - yards lost attempting to pass	1-1	1-6
Gross yards passing	298	238
PASS ATTEMPTS-COMPLETIONS-HAD INTERCEPTED	43-27-1	23-18-0
Avg gain per pass play (inc.# thrown passing)	6.8	9.7
KICKOFFS Number-In End Zone-Touchbacks	5-4-4	6-5-4

PUNTS Number and Average Had Blocked Net Punting Average FGs - PATs Had Blocked	Panthers 4-39.5 0 34.8 0-0	BROWNS 3-47.7 0 45.7 0-0
TOTAL RETURN YARDAGE (Not Including Kickoffs)	6	26
No. and Yards Punt Returns	1-6	1-19
No. and Yards Kickoff Returns	2-50	1-2
No. and Yards Interception Returns	0-0	1-7
PENALTIES Number and Yards	10-68	7-52
FUMBLES Number and Lost	0-0	3-2
TOUCHDOWNS	2	3
Rushing	2	2
Passing	0	1
EXTRA POINTS Made-Attempts	2-2	2-3
Kicking Made-Attempts	2-2	2-3
Rushing Made-Attempts	0-0	0-0
FIELD GOALS Made-Attempts	2-2	2-2
RED ZONE EFFICIENCY	2-5-40%	2-2-100%
GOAL TO GO EFFICIENCY	2-4-50%	2-2-100%
SAFETIES	0	0
FINAL SCORE	20	26
TIME OF POSSESSION	33:50	26:10



LAST WEEK'S Play-by-play

National Football League Game Summary

NFL Copyright © 2018 by The National Football League. All rights reserved. This summary and play-by-play is for the express purpose of assisting media in their coverage of the game; any other use of this material is prohibited without the written permission of the National Football League. Updated: 12/9/2018

Date: Sun	day, 12/9/20)18		Ca	arolina Panther at FirstEner	s at Clevela gy, Cleveland,Oh	-	Browns		St	tart Time: 1:02	PM EST
					——— Game Da	ay Weather —						
	ather: Sunny Itdoor on Tui							Temp:	28° F (-2.2° C) Hur Outdoor We		y: 60%, Wind: r: Sunny, Wind	
					O	fficials ———						
Line	Referee: An e Judge: Bo k Judge: Fre	ston, Byr	on (18)		Umpire: Pag Field Judge: Bro Replay Official: Sm)		Down Judge: Ste Side Judge: Pat			
					L	ineups ———						
		C	arolina Panthers					C	eveland Browns			
	Offens	e		I	Defense			Offense			Defense	
WR	17 D.Funct	hess	DE	97 N	1.Addison	TE	87	S.DeValve	DI	9	5 M.Garrett	
LT	74 C.Clark		DT	99 k	(.Short	TE	85	D.Njoku	D	6	5 L.Ogunjobi	
LG	73 G.Van F	Roten	DT	95 E).Poe	LT	78	G.Robinson	DI	9	0 E.Ogbah	
С	67 R.Kalil		DE	96 V	V.Horton	LG	75	J.Bitonio	WIL	. 5	5 G.Avery	
RG	70 T.Turne	er	SLB	54 S	5.Thompson	C	64	J.Tretter	MIKE	5	3 J.Schobert	
RT	72 T.Motor	n	MLB	59 L	.Kuechly	RG	70	K.Zeitler	SAM	15	1 J.Collins Sr.	
TE	80 I.Thom	as	WLB	58 1	.Davis	RT	74	C.Hubbard	DE	32	0 B.Boddy-Calh	noun
WR	12 D.Moor	e	LCB	24 J	.Bradberry	TE	88	D.Fells	CE	3	9 T.Mitchell	
QB	1 C.Newt	on	RCB	26 E).Jackson	WR	19	B.Perriman	CE	3	8 T.Carrie	
RB	22 C.McCa	ffrey	SS	25 E	Reid	QB	6	B.Mayfield	9	52	3 D.Randall	
WR	10 C.Samu	iel	FS	29 M	1.Adams	RB	24	N.Chubb	9	52	2 J.Peppers	
			A 1 11 11			•						
J.Wright, I FB 40 A.A B.Jacobs, M.Newhou	RB 23 K.Barr rmah, CB 41 LB 55 D.May use, TE 82 C	ner, S 28 C.Munne o, LB 56	erlyn, S 42 C.Jones, J.Carter, G 62 T.He	C.Artis , LS 44 earn, (-Payne, CB 35 C.Elde	r, D.Hilliard, D J.Burris, DB R.Armstrong e, WR 80 J.Lar	B [°] 26 35 J. I, LB Idry,	D.Kindred, DE Whitehead, L9 54 T.Vallejo, L WR 81 R.Higg	- Substitutions — ay, K 17 G.Joseph, 3 27 T.Thomas, RB 5 47 C.Hughlett, DL .B 59 D.Hines, G 68 ins, TE 82 O.Charle	29 D 50 (K.K	Johnson, DB 3 C.Smith, LB 52 alis, OL 71 E.W	1 atford,
J.Wright, I FB 40 A.A B.Jacobs, M.Newhou	RB 23 K.Barr rmah, CB 41 LB 55 D.May use, TE 82 C	ner, S 28 C.Munne o, LB 56	, QB 6 T.Heinicke, R.Gaulden, RB 34 (erlyn, S 42 C.Jones, J.Carter, G 62 T.Ho z, DE 90 J.Peppers,	C.Artis , LS 44 earn, (, DE 93	-Payne, CB 35 C.Elde I J.Jansen, LB 53 C 69 T.Larsen, T 71	r, D.Hilliard, D J.Burris, DB R.Armstrong	B [°] 26 35 J. I, LB Idry,	D.Kindred, DE Whitehead, L9 54 T.Vallejo, L WR 81 R.Higg	ay, K 17 G.Joseph, 3 27 T.Thomas, RB 5 47 C.Hughlett, DL LB 59 D.Hines, G 68 ins, TE 82 O.Charle	29 D 50 (K.K s, Dl	D.Johnson, DB 3 C.Smith, LB 52 alis, OL 71 E.W. L 91 B.Price, DL	1 atford, _ 93
J.Wright, I FB 40 A.A B.Jacobs, M.Newhou	RB 23 K.Barr rmah, CB 41 LB 55 D.May use, TE 82 C	ner, S 28 C.Munne o, LB 56	, QB 6 T.Heinicke, R.Gaulden, RB 34 (erlyn, S 42 C.Jones, J.Carter, G 62 T.He	C.Artis , LS 44 earn, (, DE 93	-Payne, CB 35 C.Elde I J.Jansen, LB 53 C 69 T.Larsen, T 71	er, D.Hilliard, D J.Burris, DB R.Armstrong e, WR 80 J.Lar T.Coley, DL	B 26 35 J. J, LB Idry, 97 A	D.Kindred, DE Whitehead, L9 54 T.Vallejo, L WR 81 R.Higg	ay, K 17 G.Joseph, 3 27 T.Thomas, RB 5 47 C.Hughlett, DL .B 59 D.Hines, G 68	29 D 50 (K.K s, Dl	D.Johnson, DB 3 C.Smith, LB 52 alis, OL 71 E.W. L 91 B.Price, DL	1 atford, _ 93
J.Wright, I FB 40 A.A B.Jacobs, M.Newhou	RB 23 K.Barr rmah, CB 41 LB 55 D.May use, TE 82 C	ner, S 28 C.Munne o, LB 56	, QB 6 T.Heinicke, R.Gaulden, RB 34 (erlyn, S 42 C.Jones, J.Carter, G 62 T.Ho z, DE 90 J.Peppers,	C.Artis , LS 44 earn, (, DE 93	-Payne, CB 35 C.Elde I J.Jansen, LB 53 C 69 T.Larsen, T 71	r, D.Hilliard, D J.Burris, DB R.Armstrong e, WR 80 J.Lar	B 26 35 J. J, LB Idry, 97 A	D.Kindred, DE Whitehead, L9 54 T.Vallejo, L WR 81 R.Higg	ay, K 17 G.Joseph, 3 27 T.Thomas, RB 5 47 C.Hughlett, DL LB 59 D.Hines, G 68 ins, TE 82 O.Charle - Did Not Play —	29 D 50 (K.K s, Dl	D.Johnson, DB 3 C.Smith, LB 52 alis, OL 71 E.W. L 91 B.Price, DL	1 atford, _ 93
J.Wright, FB 40 A.A B.Jacobs, M.Newhou DE 94 E.C	RB 23 K.Barr rmah, CB 41 LB 55 D.May use, TE 82 C ubada	ner, S 28 C.Munna o, LB 56 Manhert	, QB 6 T.Heinicke, R.Gaulden, RB 34 (erlyn, S 42 C.Jones, J.Carter, G 62 T.H z, DE 90 J.Peppers, - Did Not Play — - Not Active —	C.Artis , LS 44 earn, (, DE 9	-Payne, CB 35 C.Elde J.Jansen, LB 53 C 69 T.Larsen, T 71 I B.Cox, DT 93 K.Lov	er, D.Hilliard, D J.Burris, DB R.Armstrong e, WR 80 J.Lar T.Coley, DL QB 5 T.Tayle	B 26 35 J. I, LB Idry, 97 A	D.Kindred, DE Whitehead, LS 54 T.Vallejo, I WR 81 R.Higg .Zettel	ay, K 17 G.Joseph, 3 27 T.Thomas, RB 5 47 C.Hughlett, DL B 59 D.Hines, G 68 ins, TE 82 O.Charle - Did Not Play — - Not Active —	29 D 50 (K.K. s, Dl	DJohnson, DB 3 C.Smith, LB 52 alis, OL 71 E.W. L 91 B.Price, DL	1 atford, _ 93
J.Wright, FB 40 A.A B.Jacobs, M.Newhou DE 94 E.C K 9 G.Gan	RB 23 K.Barr rmah, CB 41 LB 55 D.May use, TE 82 C ubada	ner, S 28 C.Munna o, LB 56 Manhert Frazier,	, QB 6 T.Heinicke, R.Gaulden, RB 34 (erlyn, S 42 C.Jones, J.Carter, G 62 T.H z, DE 90 J.Peppers, - Did Not Play — - Not Active — DB 31 L.Doss, RB 3	C.Artis , LS 44 earn, (, DE 9	-Payne, CB 35 C.Elde I J.Jansen, LB 53 C 69 T.Larsen, T 71	er, D.Hilliard, D J.Burris, DB R.Armstrong e, WR 80 J.Lar T.Coley, DL QB 5 T.Tayle QB 9 D.Stan	B 26 35 J. J, LB dry, 97 A or ton,	D.Kindred, DE Whitehead, LS 54 T.Vallejo, I WR 81 R.Higg .Zettel	ay, K 17 G.Joseph, 3 27 T.Thomas, RB 5 47 C.Hughlett, DL B 59 D.Hines, G 68 ins, TE 82 O.Charle - Did Not Play — - Not Active — I, DB 33 P.Gaines, C	29 D 50 (K.K. s, Dl	DJohnson, DB 3 C.Smith, LB 52 alis, OL 71 E.W. L 91 B.Price, DL	1 atford, _ 93
J.Wright, FB 40 A.A B.Jacobs, M.Newhou DE 94 E.C 	RB 23 K.Barr rmah, CB 41 LB 55 D.May use, TE 82 C obada	ner, S 28 C.Munna o, LB 56 Manhert Frazier,	, QB 6 T.Heinicke, R.Gaulden, RB 34 (erlyn, S 42 C.Jones, J.Carter, G 62 T.H z, DE 90 J.Peppers, - Did Not Play — - Not Active — DB 31 L.Doss, RB 3	C.Artis , LS 44 earn, (, DE 9	-Payne, CB 35 C.Elde J.Jansen, LB 53 C 69 T.Larsen, T 71 I B.Cox, DT 93 K.Lov	er, D.Hilliard, D J.Burris, DB R.Armstrong e, WR 80 J.Lar T.Coley, DL QB 5 T.Tayle QB 9 D.Stan	B 26 35 J. J, LB Idry, 97 A 07 Dr ton, DL 9	D.Kindred, DE Whitehead, LS 54 T.Vallejo, I WR 81 R.Higg .Zettel DB 21 D.Ward 2 C.Thomas, D	ay, K 17 G.Joseph, 3 27 T.Thomas, RB 5 47 C.Hughlett, DL B 59 D.Hines, G 68 ins, TE 82 O.Charle - Did Not Play — - Not Active — I, DB 33 P.Gaines, C	29 D 50 (K.K. s, Dl	DJohnson, DB 3 C.Smith, LB 52 alis, OL 71 E.W. L 91 B.Price, DL	1 atford, _ 93
J.Wright, FB 40 A.A B.Jacobs, M.Newhou DE 94 E.C K 9 G.Gan DT 92 V.B	RB 23 K.Barr rmah, CB 41 LB 55 D.May use, TE 82 C bbada no, WR 14 M. sutler, DE 98	ner, S 28 C.Munna o, LB 56 Manhert Frazier,	, QB 6 T.Heinicke, R.Gaulden, RB 34 (erlyn, S 42 C.Jones, J.Carter, G 62 T.H z, DE 90 J.Peppers, - Did Not Play — - Not Active — DB 31 L.Doss, RB 3	C.Artis , LS 44 earn, (, DE 9 8 T.Ca	-Payne, CB 35 C.Elde J.Jansen, LB 53 C 69 T.Larsen, T 71 I B.Cox, DT 93 K.Lov	er, D.Hilliard, D J.Burris, DB R.Armstrong e, WR 80 J.Lar T.Coley, DL QB 5 T.Tayle QB 9 D.Stan D.Harrison,	B 26 35 J. J, LB Idry, 97 A 07 Dr ton, DL 9	D.Kindred, DE Whitehead, LS 54 T.Vallejo, I WR 81 R.Higg .Zettel DB 21 D.Ward 2 C.Thomas, D	ay, K 17 G.Joseph, 3 27 T.Thomas, RB 5 47 C.Hughlett, DL B 59 D.Hines, G 68 ins, TE 82 O.Charle - Did Not Play — - Not Active — I, DB 33 P.Gaines, C	29 D 50 (K.K. s, Dl	DJohnson, DB 3 C.Smith, LB 52 alis, OL 71 E.W. L 91 B.Price, DL	1 atford, - 93
J.Wright, FB 40 A.A B.Jacobs, M.Newhou DE 94 E.C K 9 G.Gan	RB 23 K.Barr rmah, CB 41 LB 55 D.May use, TE 82 C bbada no, WR 14 M. sutler, DE 98	ner, S 28 C.Munna o, LB 56 Manhert Frazier,	, QB 6 T.Heinicke, R.Gaulden, RB 34 (erlyn, S 42 C.Jones, J.Carter, G 62 T.H z, DE 90 J.Peppers, - Did Not Play — - Not Active — DB 31 L.Doss, RB 3	C.Artis , LS 44 earn, (, DE 9 8 T.Ca	-Payne, CB 35 C.Elde J.Jansen, LB 53 C 69 T.Larsen, T 71 I B.Cox, DT 93 K.Lov	er, D.Hilliard, D J.Burris, DB R.Armstrong e, WR 80 J.Lar T.Coley, DL QB 5 T.Tayle QB 9 D.Stan D.Harrison, nade () & miss	B 26 35 J. J, LB Idry, 97 A 07 Dr ton, DL 9	D.Kindred, DE Whitehead, LS 54 T.Vallejo, I WR 81 R.Higg .Zettel DB 21 D.Ward 2 C.Thomas, D	ay, K 17 G.Joseph, 3 27 T.Thomas, RB 5 47 C.Hughlett, DL B 59 D.Hines, G 68 ins, TE 82 O.Charle - Did Not Play — - Not Active — I, DB 33 P.Gaines, C DL 94 C.Davis	29 D 50 (K.K. s, Dl	DJohnson, DB 3 C.Smith, LB 52 alis, OL 71 E.W. L 91 B.Price, DL	1 atford, - 93
J.Wright, FB 40 A.A B.Jacobs, M.Newhou DE 94 E.C K 9 G.Gan DT 92 V.B	RB 23 K.Barr rmah, CB 41 LB 55 D.May use, TE 82 C bbada no, WR 14 M. Butler, DE 98 ro	ner, S 28 C.Munna o, LB 56 Manhert Frazier,	, QB 6 T.Heinicke, J R.Gaulden, RB 34 (erlyn, S 42 C.Jones, J.Carter, G 62 T.Ho z, DE 90 J.Peppers, - Did Not Play — - Not Active — DB 31 L.Doss, RB 3 25 (30) (34	C.Artis , LS 44 earn, (, DE 9 8 T.Ca	-Payne, CB 35 C.Elde J.Jansen, LB 53 C 69 T.Larsen, T 71 I B.Cox, DT 93 K.Lov	r, D.Hilliard, D. J.Burris, DB R.Armstrong e, WR 80 J.Lar T.Coley, DL QB 5 T.Tayle QB 9 D.Stan D.Harrison, nade () & miss G.Joseph	B 26 35 J. J, LB Idry, 97 A 07 Dr ton, DL 9	D.Kindred, DE Whitehead, LS 54 T.Vallejo, I WR 81 R.Higg .Zettel DB 21 D.Ward 2 C.Thomas, D	ay, K 17 G.Joseph, 3 27 T.Thomas, RB 5 47 C.Hughlett, DL B 59 D.Hines, G 68 ins, TE 82 O.Charle - Did Not Play — - Not Active — I, DB 33 P.Gaines, C DL 94 C.Davis (49) (41)	29 D 50 (K.K. s, Dl	9. Johnson, DB 3 C.Smith, LB 52 alis, OL 71 E.W. L 91 B.Price, DL	1 atford, 93 69
J.Wright, FB 40 A.A B.Jacobs, M.Newhou DE 94 E.C K 9 G.Gan DT 92 V.B C.Catanza	RB 23 K.Barr rmah, CB 41 LB 55 D.May use, TE 82 C bbada no, WR 14 M. Butler, DE 98 ro	ner, S 28 C.Munna vo, LB 56 .Manhert .Frazier, I M.Hayne	, QB 6 T.Heinicke, J R.Gaulden, RB 34 (erlyn, S 42 C.Jones, J.Carter, G 62 T.Ho z, DE 90 J.Peppers, - Did Not Play — - Not Active — DB 31 L.Doss, RB 3 es (30) (34 nthers	C.Artis , LS 44 earn, (, DE 9 8 T.Ca	-Payne, CB 35 C.Elde J.Jansen, LB 53 C 69 T.Larsen, T 71 I B.Cox, DT 93 K.Lov Idet, LB 57 A.Smith, Field Goals (r	r, D.Hilliard, D J.Burris, DB R.Armstrong e, WR 80 J.Lar T.Coley, DL QB 5 T.Tayle QB 9 D.Stan D.Harrison, made () & miss G.Joseph 1 7 7	B 26 35 J. J, LB Idry, 97 A 07 Dr ton, DL 9	D.Kindred, DE Whitehead, LS 54 T.Vallejo, I WR 81 R.Higg .Zettel DB 21 D.Ward 2 C.Thomas, D	ay, K 17 G.Joseph, 3 27 T.Thomas, RB 5 47 C.Hughlett, DL B 59 D.Hines, G 68 ins, TE 82 O.Charle - Did Not Play — - Not Active — I, DB 33 P.Gaines, C DL 94 C.Davis (49) (41) 3 4	29 D 50 (K.K. s, Dl	D.Johnson, DB 3 C.Smith, LB 52 alis, OL 71 E.W. L 91 B.Price, DL 3 A.Corbett, OL	1 atford, 93 69 Total
J.Wright, I FB 40 A.A B.Jacobs, M.Newhou DE 94 E.C K 9 G.Gan DT 92 V.B C.Catanza VISITOR: HOME:	RB 23 K.Barr rmah, CB 41 LB 55 D.May use, TE 82 C bbada no, WR 14 M. butler, DE 98 ro Ca Cle	ner, S 28 C.Munna vo, LB 56 Manhert Frazier, I M.Hayne rolina Pa eveland E	, QB 6 T.Heinicke, J R.Gaulden, RB 34 (erlyn, S 42 C.Jones, J.Carter, G 62 T.Ho z, DE 90 J.Peppers, - Did Not Play — - Not Active — DB 31 L.Doss, RB 3 es (30) (34 nthers irowns	C.Artis , LS 44 earn, (, DE 9 8 T.Ca	-Payne, CB 35 C.Elde I J.Jansen, LB 53 C 69 T.Larsen, T 71 I B.Cox, DT 93 K.Lov adet, LB 57 A.Smith, Field Goals (r	rr, D.Hilliard, D J.Burris, DB R.Armstrong e, WR 80 J.Lar T.Coley, DL QB 5 T.Tayle QB 9 D.Stan D.Harrison, nade () & miss G.Joseph 1 7 7 ring Plays	B 26 35 J. J, LB Idry, 97 A 07 Dr ton, DL 9	D.Kindred, DE Whitehead, LS 54 T.Vallejo, I WR 81 R.Higg .Zettel DB 21 D.Ward 2 C.Thomas, D 2 10	ay, K 17 G.Joseph, 3 27 T.Thomas, RB 5 47 C.Hughlett, DL B 59 D.Hines, G 68 ins, TE 82 O.Charle - Did Not Play — - Not Active — I, DB 33 P.Gaines, C DL 94 C.Davis (49) (41) 3 4 3 0	29 D 50 (K.K. s, Dl	D. Johnson, DB 3 C. Smith, LB 52 alis, OL 71 E.W. L 91 B.Price, DL 3 A.Corbett, OL 0 0	1 atford, 93 69 Total 20 26
J.Wright, I FB 40 A.A B.Jacobs, M.Newhou DE 94 E.C K 9 G.Gan DT 92 V.B C.Catanza VISITOR: HOME:	RB 23 K.Barr rmah, CB 41 LB 55 D.May use, TE 82 C bbada no, WR 14 M. Butler, DE 98 ro Ca Cle Qtr	ner, S 28 C.Munna vo, LB 56 Manhert Frazier, M.Hayne rolina Pa eveland E Time	, QB 6 T.Heinicke, / R.Gaulden, RB 34 (erlyn, S 42 C.Jones, J.Carter, G 62 T.Ho z, DE 90 J.Peppers, - Did Not Play — - Not Active — DB 31 L.Doss, RB 3 (30) (34) (34) nthers frowns	C.Artis , LS 44 earn, (, DE 9 8 T.Ca)	-Payne, CB 35 C.Elde J.Jansen, LB 53 C 69 T.Larsen, T 71 I B.Cox, DT 93 K.Lov Idet, LB 57 A.Smith, Field Goals (r Sco ra Point) (Drive In	rr, D.Hilliard, D J.Burris, DB R.Armstrong e, WR 80 J.Lar T.Coley, DL QB 5 T.Tayle QB 9 D.Stan D.Harrison, made () & miss G.Joseph 1 7 7 ring Plays	B 26 35 J. J, LB Idry, 97 A 07 Dr ton, DL 9	D.Kindred, DE Whitehead, LS 54 T.Vallejo, I WR 81 R.Higg .Zettel DB 21 D.Ward 2 C.Thomas, D 2 10	ay, K 17 G.Joseph, 3 27 T.Thomas, RB 5 47 C.Hughlett, DL B 59 D.Hines, G 68 ins, TE 82 O.Charle - Did Not Play — - Not Active — I, DB 33 P.Gaines, C DL 94 C.Davis (49) (41) 3 4 3 0	29 D 50 (K.K. s, Dl	D. Johnson, DB 3 C. Smith, LB 52 alis, OL 71 E.W. L 91 B.Price, DL 3 A.Corbett, OL 0 0 Visitor	1 atford, 93 69 Total 20 26 Home
J.Wright, I FB 40 A.A B.Jacobs, M.Newhou DE 94 E.C K 9 G.Gan DT 92 V.B C.Catanza VISITOR: HOME:	RB 23 K.Barr rmah, CB 41 LB 55 D.May use, TE 82 C bbada no, WR 14 M. Butler, DE 98 ro Ca Cle Qtr 1	ner, S 28 C.Munno (o, LB 56 Manhert Frazier, I M.Hayne rolina Pa eveland E eveland E Time 9:17	, QB 6 T.Heinicke, / R.Gaulden, RB 34 (2) Carter, G 62 T.He z, DE 90 J.Peppers, - Did Not Play — - Not Active — DB 31 L.Doss, RB 3 (30) (34) - (30) (34) - (34	C.Artis , LS 44 earn, (, DE 9 8 T.Ca))) n (Ext run ((-Payne, CB 35 C.Elde I J.Jansen, LB 53 C 69 T.Larsen, T 71 I B.Cox, DT 93 K.Lov Idet, LB 57 A.Smith, Field Goals (r Sco ra Point) (Drive In C.Catanzaro kick) (10	rr, D.Hilliard, D J.Burris, DB R.Armstrong e, WR 80 J.Lar T.Coley, DL QB 5 T.Tayle QB 9 D.Stan D.Harrison, made () & miss G.Joseph 1 7 7 ring Plays fo) -65, 5:43)	B 26 35 J. J, LB Idry, 97 A 07 Dr ton, DL 9	D.Kindred, DE Whitehead, LS 54 T.Vallejo, I WR 81 R.Higg .Zettel DB 21 D.Ward 2 C.Thomas, D 2 10	ay, K 17 G.Joseph, 3 27 T.Thomas, RB 5 47 C.Hughlett, DL B 59 D.Hines, G 68 ins, TE 82 O.Charle - Did Not Play — - Not Active — I, DB 33 P.Gaines, C DL 94 C.Davis (49) (41) 3 4 3 0	29 D 50 (K.K. s, Dl	D. Johnson, DB 3 C. Smith, LB 52 alis, OL 71 E.W. L 91 B.Price, DL 3 A.Corbett, OL 0 0 Visitor 7	1 atford, 93 69 Total 20 26 Home
J.Wright, I FB 40 A.A B.Jacobs, M.Newhou DE 94 E.C K 9 G.Gan DT 92 V.B C.Catanza VISITOR: HOME: 'eam 'anthers Browns	RB 23 K.Barr rmah, CB 41 LB 55 D.May use, TE 82 C bbada no, WR 14 M. butler, DE 98 ro Ca Cle Qtr 1 1	ner, S 28 C.Munno (o, LB 56 Manhert Frazier, I M.Hayne rolina Pa eveland E eveland E 9:17 7:41	, QB 6 T.Heinicke, / R.Gaulden, RB 34 (2) Carter, G 62 T.He z, DE 90 J.Peppers, - Did Not Play — - Not Active — DB 31 L.Doss, RB 3 (30) (34) (30) (34) - Not Play Description C.McCaffrey 4 yd. J.Landry 3 yd. rur	C.Artis , LS 44 earn, (, DE 9 8 T.Ca 8 T.Ca)) n (Ext run ((n (G.Jo	-Payne, CB 35 C.Elde I J.Jansen, LB 53 C 69 T.Larsen, T 71 I B.Cox, DT 93 K.Lov adet, LB 57 A.Smith, Field Goals (r Sco ra Point) (Drive In C.Catanzaro kick) (10 iseph kick) (3-75, 1:3	rr, D.Hilliard, D J.Burris, DB R.Armstrong e, WR 80 J.Lar T.Coley, DL QB 5 T.Tayle QB 9 D.Stan D.Harrison, nade () & miss G.Joseph 1 7 7 ring Plays -65, 5:43) 6)	B 26 35 J. J, LB Idry, 97 A 07 Dr ton, DL 9	D.Kindred, DE Whitehead, LS 54 T.Vallejo, I WR 81 R.Higg .Zettel DB 21 D.Ward 2 C.Thomas, D 2 10	ay, K 17 G.Joseph, 3 27 T.Thomas, RB 5 47 C.Hughlett, DL B 59 D.Hines, G 68 ins, TE 82 O.Charle - Did Not Play — - Not Active — I, DB 33 P.Gaines, C DL 94 C.Davis (49) (41) 3 4 3 0	29 D 50 (K.K. s, Dl	D. Johnson, DB 3 C.Smith, LB 52 alis, OL 71 E.W. L 91 B.Price, DL 3 A.Corbett, OL 0 0 Visitor 7 7	1 atford, 93 69 Total 20 26 Home (
J.Wright, I FB 40 A.A B.Jacobs, M.Newhou DE 94 E.C K 9 G.Gan DT 92 V.B C.Catanza VISITOR: HOME: Feam Panthers Panthers Panthers	RB 23 K.Barr rmah, CB 41 LB 55 D.May use, TE 82 C bbada no, WR 14 M. butler, DE 98 ro Ca Cle Qtr 1 1 2	rolina Pa eveland E 9:17 7:41 14:13	, QB 6 T.Heinicke, Y R.Gaulden, RB 34 (erlyn, S 42 C.Jones, J.Carter, G 62 T.Ho z, DE 90 J.Peppers, - Did Not Play — - Not Active — DB 31 L.Doss, RB 3 25 (30) (34 hthers frowns Play Description C.McCaffrey 4 yd. J.Landry 3 yd. rur C.McCaffrey 1 yd.	C.Artis , LS 44 earn, (, DE 9 8 T.Ca 8 T.Ca) h (Ext run ((run ((-Payne, CB 35 C.Elde J.Jansen, LB 53 C 69 T.Larsen, T 71 B.Cox, DT 93 K.Lov adet, LB 57 A.Smith, Field Goals (r Sco ra Point) (Drive In C.Catanzaro kick) (10 pseph kick) (3-75, 1:3 C.Catanzaro kick) (5-3	rr, D.Hilliard, D J.Burris, DB R.Armstrong e, WR 80 J.Lar T.Coley, DL QB 5 T.Tayle QB 9 D.Stan D.Harrison, made () & miss G.Joseph 1 7 7 ring Plays 	B 26 35 J. J, LB idry, 97 A or ton, DL 9 ed) -	D.Kindred, DE Whitehead, LS 54 T.Vallejo, I WR 81 R.Higg .Zettel DB 21 D.Ward 2 C.Thomas, D 2 10	ay, K 17 G.Joseph, 3 27 T.Thomas, RB 5 47 C.Hughlett, DL B 59 D.Hines, G 68 ins, TE 82 O.Charle - Did Not Play — - Not Active — I, DB 33 P.Gaines, C DL 94 C.Davis (49) (41) 3 4 3 0	29 D 50 (K.K. s, Dl	D. Johnson, DB 3 C.Smith, LB 52 alis, OL 71 E.W. L 91 B.Price, DL 3 A.Corbett, OL 0 0 Visitor 7 7 14	1 atford, 93 69 Total 20 26 Home
J.Wright, I FB 40 A.A B.Jacobs, M.Newhou DE 94 E.C K 9 G.Gan DT 92 V.B C.Catanza VISITOR: HOME: Feam anthers rowns anthers rowns	RB 23 K.Barr rmah, CB 41 LB 55 D.May use, TE 82 C bbada bo, WR 14 M. butler, DE 98 ro Ca Cle Qtr 1 1 2 2	rolina Pa eveland E 9:17 7:41 14:13 8:27	, QB 6 T.Heinicke, Y R.Gaulden, RB 34 0 erlyn, S 42 C.Jones, J.Carter, G 62 T.Ho z, DE 90 J.Peppers, - Did Not Play — - Not Active — DB 31 L.Doss, RB 3 es (30) (34 nthers irrowns - Play Descriptior C.McCaffrey 4 yd. J.Landry 3 yd. rur C.McCaffrey 1 yd. J.Landry 51 yd. pa	C.Artis , LS 44 earn, (, DE 9 8 T.Ca 8 T.Ca) n (Ext run ((ass fro	-Payne, CB 35 C.Elde J.Jansen, LB 53 C 69 T.Larsen, T 71 B.Cox, DT 93 K.Lov adet, LB 57 A.Smith, Field Goals (r Sco ra Point) (Drive In C.Catanzaro kick) (10 seph kick) (3-75, 1:3 C.Catanzaro kick) (5-3 m B.Mayfield (G.Jose	rr, D.Hilliard, D J.Burris, DB R.Armstrong e, WR 80 J.Lar T.Coley, DL QB 5 T.Tayle QB 9 D.Stan D.Harrison, made () & miss G.Joseph 1 7 7 ring Plays 	B 26 35 J. J, LB idry, 97 A or ton, DL 9 ed) -	D.Kindred, DE Whitehead, LS 54 T.Vallejo, I WR 81 R.Higg .Zettel DB 21 D.Ward 2 C.Thomas, D 2 10	ay, K 17 G.Joseph, 3 27 T.Thomas, RB 5 47 C.Hughlett, DL B 59 D.Hines, G 68 ins, TE 82 O.Charle - Did Not Play — - Not Active — I, DB 33 P.Gaines, C DL 94 C.Davis (49) (41) 3 4 3 0	29 D 50 (K.K. s, Dl	D. Johnson, DB 3 C.Smith, LB 52 alis, OL 71 E.W. L 91 B.Price, DL 3 A.Corbett, OL 0 0 Visitor 7 14 14	1 atford, 93 69 Total 20 26 Hom 1.
J.Wright, I FB 40 A.A B.Jacobs, M.Newhou DE 94 E.C K 9 G.Gan DT 92 V.B C.Catanza VISITOR: HOME: Feam ranthers frowns ranthers frowns ranthers	RB 23 K.Barr rmah, CB 41 LB 55 D.May use, TE 82 C. bbada to, WR 14 M. Butler, DE 98 ro Ca Cle Qtr 1 1 2 2 2 2 2	rolina Pa eveland E 9:17 7:41 14:13 8:27 4:03	 , QB 6 T.Heinicke, / R.Gaulden, RB 34 (erlyn, S 42 C.Jones, J.Carter, G 62 T.He z, DE 90 J.Peppers, Did Not Play — Not Active — DB 31 L.Doss, RB 3 (30) (34 nthers irowns Play Description C.McCaffrey 4 yd. J.Landry 3 yd. rur C.McCaffrey 1 yd. J.Landry 51 yd. pa C.Catanzaro 30 yd. 	C.Artis , LS 44 earn, (, DE 9 8 T.Ca 8 T.Ca) n (Ext run ((ass fro d. Field	-Payne, CB 35 C.Elde J.Jansen, LB 53 C 69 T.Larsen, T 71 B.Cox, DT 93 K.Lov adet, LB 57 A.Smith, Field Goals (r Sco ra Point) (Drive In C.Catanzaro kick) (10 seph kick) (3-75, 1:3 C.Catanzaro kick) (5-1 m B.Mayfield (G.Jose d Goal (8-70, 4:24)	rr, D.Hilliard, D J.Burris, DB R.Armstrong e, WR 80 J.Lar T.Coley, DL QB 5 T.Tayle QB 9 D.Stan D.Harrison, made () & miss G.Joseph 1 7 7 ring Plays 	B 26 35 J. J, LB idry, 97 A or ton, DL 9 ed) -	D.Kindred, DE Whitehead, LS 54 T.Vallejo, I WR 81 R.Higg .Zettel DB 21 D.Ward 2 C.Thomas, D 2 10	ay, K 17 G.Joseph, 3 27 T.Thomas, RB 5 47 C.Hughlett, DL B 59 D.Hines, G 68 ins, TE 82 O.Charle - Did Not Play — - Not Active — I, DB 33 P.Gaines, C DL 94 C.Davis (49) (41) 3 4 3 0	29 D 50 (K.K. s, Dl	D. Johnson, DB 3 C.Smith, LB 52 alis, OL 71 E.W. L 91 B.Price, DL 3 A.Corbett, OL 0 0 Visitor 7 7 14 14 14	1 atford, 93 69 Total 20 26 Home
J.Wright, I FB 40 A.A B.Jacobs, M.Newhou DE 94 E.C K 9 G.Gan DT 92 V.B C.Catanza VISITOR: HOME: Feam Panthers Browns Panthers Browns Panthers Browns Browns	RB 23 K.Barr rmah, CB 41 LB 55 D.May use, TE 82 C. bbada to, WR 14 M. butler, DE 98 ro Ca Cle Qtr 1 1 2 2 2 2 2 2	rolina Pa eveland E 9:17 7:41 14:13 8:27 4:03 0:59	 , QB 6 T.Heinicke, / R.Gaulden, RB 34 (erlyn, S 42 C.Jones, J.Carter, G 62 T.He z, DE 90 J.Peppers, Did Not Play — Not Active — DB 31 L.Doss, RB 3 (30) (34) (30) (34) 	C.Artis , LS 44 earn, (, DE 9 8 T.Ca 8 T.Ca) n (Ext run (0 ass fro d. Field Gield G	-Payne, CB 35 C.Elde J.Jansen, LB 53 C 69 T.Larsen, T 71 B.Cox, DT 93 K.Lov adet, LB 57 A.Smith, Field Goals (r Field Goals (r Sco ra Point) (Drive In C.Catanzaro kick) (10 seph kick) (3-75, 1:3 C.Catanzaro kick) (5-3 m B.Mayfield (G.Jose d Goal (8-70, 4:24) pal (8-44, 3:04)	rr, D.Hilliard, D J.Burris, DB R.Armstrong e, WR 80 J.Lar T.Coley, DL QB 5 T.Tayle QB 9 D.Stan D.Harrison, made () & miss G.Joseph 1 7 7 ring Plays 	B 26 35 J. J, LB idry, 97 A or ton, DL 9 ed) -	D.Kindred, DE Whitehead, LS 54 T.Vallejo, I WR 81 R.Higg .Zettel DB 21 D.Ward 2 C.Thomas, D 2 10	ay, K 17 G.Joseph, 3 27 T.Thomas, RB 5 47 C.Hughlett, DL B 59 D.Hines, G 68 ins, TE 82 O.Charle - Did Not Play — - Not Active — I, DB 33 P.Gaines, C DL 94 C.Davis (49) (41) 3 4 3 0	29 D 50 (K.K. s, Dl	D. Johnson, DB 3 C.Smith, LB 52 alis, OL 71 E.W. L 91 B.Price, DL 3 A.Corbett, OL 0 0 Visitor 7 7 14 14 14 17 17	1 atford, 93 69 Total 20 26 Home (14 14
J. Wright, I FB 40 A.A B. Jacobs, M. Newhou DE 94 E.C K 9 G.Gan DT 92 V.B C.Catanza VISITOR: HOME: Panthers Browns Panthers Browns Panthers Browns Panthers Browns Panthers Browns Panthers Panthers Browns Panthers Panthers	RB 23 K.Barr rmah, CB 41 LB 55 D.May use, TE 82 C. bbada no, WR 14 M. Butler, DE 98 ro Ca Cle Qtr 1 1 2 2 2 2 2 3	rolina Pa eveland E 9:17 7:41 14:13 8:27 4:03 0:59 7:11	 , QB 6 T.Heinicke, Y R.Gaulden, RB 34 (2) erlyn, S 42 C.Jones, J.Carter, G 62 T.He z, DE 90 J.Peppers, Did Not Play — Not Active — DB 31 L.Doss, RB 3 (30) (34) nthers (30) (34) nthers rowns Play Description C.McCaffrey 1 yd. J.Landry 51 yd. pa C.Catanzaro 30 yc G.Joseph 49 yd. F C.Catanzaro 34 yc 	C.Artis , LS 44 earn, (, DE 9 8 T.Ca 8 T.Ca) n (Ext run ((ass fro d. Field G. Field G. Field	-Payne, CB 35 C.Elde J.Jansen, LB 53 C 69 T.Larsen, T 71 B.Cox, DT 93 K.Lov adet, LB 57 A.Smith, Field Goals (r Field Goals (r Sco ra Point) (Drive In C.Catanzaro kick) (10 seph kick) (3-75, 1:3 C.Catanzaro kick) (5-: m B.Mayfield (G.Jose d Goal (8-70, 4:24) oal (8-44, 3:04) d Goal (10-38, 4:26)	r, D.Hilliard, D J.Burris, DB R.Armstrong e, WR 80 J.Lar T.Coley, DL QB 5 T.Tayle QB 9 D.Stan D.Harrison, nade () & miss G.Joseph 1 7 7 ring Plays 6 (5, 5:43) (6) 17, 2:18) ph kick) (8-75, 5	B 26 35 J. J, LB idry, 97 A or ton, DL 9 ed) -	D.Kindred, DE Whitehead, LS 54 T.Vallejo, I WR 81 R.Higg .Zettel DB 21 D.Ward 2 C.Thomas, D 2 10	ay, K 17 G.Joseph, 3 27 T.Thomas, RB 5 47 C.Hughlett, DL B 59 D.Hines, G 68 ins, TE 82 O.Charle - Did Not Play — - Not Active — I, DB 33 P.Gaines, C DL 94 C.Davis (49) (41) 3 4 3 0	29 D 50 (K.K. s, Dl	D. Johnson, DB 3 C.Smith, LB 52 alis, OL 71 E.W. L 91 B.Price, DL 3 A.Corbett, OL 0 0 Visitor 7 7 14 14 14 17 17 20	1 atford, 93 69 Total 20 26 Home (14 12 12
J.Wright, I FB 40 A.A B.Jacobs, M.Newhou DE 94 E.C K 9 G.Gan DT 92 V.B C.Catanza VISITOR: HOME: Panthers Browns Panthers Browns Panthers Browns Panthers	RB 23 K.Barr rmah, CB 41 LB 55 D.May use, TE 82 C. bbada to, WR 14 M. butler, DE 98 ro Ca Cle Qtr 1 1 2 2 2 2 2 2	rolina Pa eveland E 9:17 7:41 14:13 8:27 4:03 0:59 7:11 13:05	 , QB 6 T.Heinicke, Y R.Gaulden, RB 34 (2) erlyn, S 42 C.Jones, J.Carter, G 62 T.He z, DE 90 J.Peppers, Did Not Play — Not Active — DB 31 L.Doss, RB 3 (30) (34) nthers (30) (34) nthers rowns Play Description C.McCaffrey 1 yd. J.Landry 51 yd. pa C.Catanzaro 30 yc G.Joseph 49 yd. F C.Catanzaro 34 yc 	C.Artis , LS 44 earn, (, DE 9 8 T.Ca 8 T.Ca) n (Ext run ((ass fro d. Field G. Field G. Field n (kick	-Payne, CB 35 C.Elde J.Jansen, LB 53 C 69 T.Larsen, T 71 B.Cox, DT 93 K.Lov adet, LB 57 A.Smith, Field Goals (r Field Goals (r Sco ra Point) (Drive In C.Catanzaro kick) (10 useph kick) (3-75, 1:3 C.Catanzaro kick) (5-3 m B.Mayfield (G.Jose d Goal (8-70, 4:24) oal (8-44, 3:04) d Goal (10-38, 4:26) failed, hlu) (6-75, 3:	r, D.Hilliard, D J.Burris, DB R.Armstrong e, WR 80 J.Lar T.Coley, DL QB 5 T.Tayle QB 9 D.Stan D.Harrison, nade () & miss G.Joseph 1 7 7 ring Plays 6 (5, 5:43) (6) 17, 2:18) ph kick) (8-75, 5	B 26 35 J. J, LB idry, 97 A or ton, DL 9 ed) -	D.Kindred, DE Whitehead, LS 54 T.Vallejo, I WR 81 R.Higg .Zettel DB 21 D.Ward 2 C.Thomas, D 2 10	ay, K 17 G.Joseph, 3 27 T.Thomas, RB 5 47 C.Hughlett, DL B 59 D.Hines, G 68 ins, TE 82 O.Charle - Did Not Play — - Not Active — I, DB 33 P.Gaines, C DL 94 C.Davis (49) (41) 3 4 3 0	29 D 50 (K.K. s, Dl	D. Johnson, DB 3 C.Smith, LB 52 alis, OL 71 E.W. L 91 B.Price, DL 3 A.Corbett, OL 0 0 Visitor 7 7 14 14 14 17 17	1 atford, 93 69 Total 20 26 Home (14 14

National Football League Game Summary

NFL Copyright © 2018 by The National Football League. All rights reserved. This summary and play-by-play is for the express purpose of assisting media in their coverage of the game; any other use of this material is prohibited without the written permission of the National Football League. Updated: 12/9/2018

Paid Attendance: 59,392

Time: 3:10

Final Individual Statistics

	Car	olina	Panth	ners								Cle	velan	d Bro	wns			
RUSHING			ATT	YDS	AVC	G	LG	TD	RUSH	ING				ATT	YDS	AVG	LG	TD
C.McCaffrey			16	63	3.	9	25	2	N.Chu	bb				13	66	5.1	29	1
C.Newton			5	23	4.	6	11	0	J.Land	ry				2	54	27.0	51	1
C.Artis-Payne			1	5	5.	0	5	0	B.May	field				4	2	0.5	3	0
J.Wright			1	5	5.	0	5	0	D.Johr	nson				2	-6	-3.0	0	0
A.Armah			1	0	0.	0	0	0										
D.Moore			1	0	0.		0	0										
Total			25	96	3.	8	25	2	Total					21	116	5.5	51	2
PASSING	ATT	СМР	YDS	SK/YD	TD	LG	IN	RT	PASS	ING		ATT	СМР	YDS	SK/YD	TD	LG IN	RT
C.Newton	42	26	265	1/1	0	40	1	70.0	B.May	field		22	18	238	1/6	1	66 0	126.9
T.Heinicke	1	1	33	0/0	0	33	0	118.8	J.Land	ry		1	0	0	0/0	0	0 0	39.6
Total	43	27	298	1/1	0	40	1	73.6	Total			23	18	238	1/6	1	66 0	124.3
PASS RECEIVING		TAR	REC	YDS	AVG	G	LG	TD	PASS	RECE	IVING		TAR	REC	YDS	AVG	LG	TD
I.Thomas		11	9	77	8.	6	16	0	N.Chu	bb			6	4	17	4.3	8	0
C.McCaffrey		7	6	38	6.	3	20	0	J.Land	ry			4	3	57	19.0	51	1
D.Moore		8	5	67	13.4	4	40	0	D.Njok	ĸu			4	3	35	11.7	28	0
C.Samuel		8	4	80	20.	0	33	0	B.Perr	iman			2	2	81	40.5	66	0
J.Wright		5	3	36	12.	0	24	0	D.Hillia	ard			2	2	20	10.0	12	0
D.Funchess		3	0	0	0.0	0	0	0	R.Higg				3	2	19	9.5	15	0
									O.Cha				1	1	9	9.0	9	0
									A.Calla	away			1	1	0	0.0	0	0
Total		42	27	298	11.	0	40	0	Total				23	18	238	13.2	66	1
INTERCEPTIONS			NO	YDS	AVC	G	LG	TD			TIONS			NO	YDS	AVG	LG	TD
T-1-1			0	0		<u> </u>	0	0	D.Ran	dall				1	7	7.0	7	0
Total			0	0		0	0	0	Total					1	7	7.0	7	0
PUNTING	NO	YDS	AVG	NET	TI		N20	LG	PUNT			NO	YDS	AVG	NET	ТВ	IN20	LG
M.Palardy	4	158	39.5	34.8		0	2	54	B.Colq	uitt		3	143	47.7		0	0	49
Total	4	158	39.5	34.8		0	2	54	Total			3	143	47.7	45.7	0	0	49
PUNT RETURNS		NO	YDS	AVG	F	С	LG	TD	PUNT	RETU	JRNS		NO	YDS	AVG	FC	LG	TD
K.Barner		1	6	6.0		2	6	0	J.Pepp				1	19	19.0	2	19	0
									-	OF BO	UNDS]		1	0	0.0	0	0	0
Total		1	6	6.0		2	6	0	Total				1	19	19.0	2	19	0
KICKOFF RETURNS		NO	YDS	AVG	F	С	LG	TD			ETURNS		NO	YDS	AVG	FC	LG	TD
K.Barner		2	50	25.0		0	31	0	T.Valle	-			1	2	2.0	0	2	0
[TOUCHBACK]		4	0	0.0		0	0	0	[TOUC	HBAC	K]		4	0	0.0	0	0	0
Total		2	50	25.0		0	31	0	Total				1	2	2.0	0	2	0
Carolina Par	thers																	
FUMBLES				FUM			OV	WN-REC		TD	FORCED	OPP	-REC	YDS	TD	OUT		
L.Kuechly				0		0		0		0	2		0	0	0		0	
T.Davis				0		0		0	0	0	0		2	0	0		0	
Total				0		0		0	0	0	2		2	0	0		0	
Cleveland Bi FUMBLES	rowns			FUM	LO	ST	ov	NN-REC	YDS	TD	FORCED	OPP	-REC	YDS	TD	OUT	BDS	
B.Mayfield				1		0		1	_	0	0		0	0	0		0	
R.Higgins				1		1		0	0	0	0		0	0	0		0	
J.Landry				1		1		0	0	0	0		0	0	0		0	
Total				3		2		1	0	0	0		0	0	0		0	
1000				5		-		1	0	U	0		0	0	0		0	

Final Team Statistics

	Visitor	Home
	Panthers	Browns
TOTAL FIRST DOWNS	22	12
By Rushing	6	6
By Passing	14	5
By Penalty	2	1
THIRD DOWN EFFICIENCY	5-14-36%	4-9-44%
FOURTH DOWN EFFICIENCY	2-3-67%	0-0-0%
TOTAL NET YARDS	393	348
Total Offensive Plays (inc. times thrown passing)	69	45
Average gain per offensive play	5.7	7.7
NET YARDS RUSHING	96	116
Total Rushing Plays	25	21
Average gain per rushing play	3.8	5.5
Tackles for a loss-number and yards	2-3	2-7
NET YARDS PASSING	297	232
Times thrown - yards lost attempting to pass	1-1	1-6
Gross yards passing	298	238
PASS ATTEMPTS-COMPLETIONS-HAD INTERCEPTED	43-27-1	23-18-0
Avg gain per pass play (inc.# thrown passing)	6.8	9.7
KICKOFFS Number-In End Zone-Touchbacks	5-4-4	6-5-4
PUNTS Number and Average	4-39.5	3-47.7
Had Blocked	0	0
FGs - PATs Had Blocked	0-0	0-0
Net Punting Average	34.8	45.7
TOTAL RETURN YARDAGE (Not Including Kickoffs)	6	26
No. and Yards Punt Returns	1-6	1-19
No. and Yards Kickoff Returns	2-50	1-2
No. and Yards Interception Returns	0-0	1-7
PENALTIES Number and Yards	10-68	7-52
FUMBLES Number and Lost	0-0	3-2
TOUCHDOWNS	2	3
Rushing	2	2
Passing	0	1
EXTRA POINTS Made-Attempts	2-2	2-3
Kicking Made-Attempts	 2-2	2-3
FIELD GOALS Made-Attempts	2-2	2-2
RED ZONE EFFICIENCY	2-5-40%	2-2-100%
GOAL TO GO EFFICIENCY	2-4-50%	2-2-100%
SAFETIES	0	0
FINAL SCORE	20	26
	20	20

Ball Possession And Drive Chart

Carolina Panthers

#	Time Recd	Time Lost		How Ball Obtained	Drive Began	# Play	Yds Gain	Yds Pen	Net Yds	1st Down	Last Scrm	How Given Up
1	15:00	9:17	5:43	Kickoff	CAR 35	10	70	-5	65	4	* CLV 4	Touchdown
2	7:41	2:40		Kickoff	CAR 25	8	34	-10	24	2	CAR 49	Punt
3	1:31	14:13		Fumble	CLV 17	5	17	0	17	2	* CLV 1	Touchdown
4	8:27	4:03	4:24	Kickoff	CAR 18	8	75	-5	70	3	* CLV 12	Field Goal
5	0:59	0:00	0:59	Kickoff	CAR 25	6	60	0	60	2	CLV 48	End of Half
6	14:52	13:15	1:37	Fumble	CLV 32	3	-3	-5	-8	0	CLV 40	Punt
7	11:37	7:11	4:26	Punt	CAR 46	10	63	-25	38	4	* CLV 16	Field Goal
8	4:16	1:36		Punt	CAR 25	5	5	10	15	1	CAR 40	Punt
9	13:05	12:41		Kickoff	CAR 25	3	0	0	0	0	CAR 25	Punt
10	8:46	2:35	6:11	Kickoff	CAR 25	12	72	0	72	4	* CLV 3	Downs
11	1:04	0:57	0:07	Punt	CAR 35	1	0	0	0	0	CAR 35	Interception

(410) Average CAR 37

Cl	eveland	Browns										
#	Time Recd	Time Lost		How Ball Obtained	Drive Began	# Play	Yds Gain	Yds Pen	Net Yds	1st Down	Last Scrm	How Given Up
1	9:17	7:41	1:36	Kickoff	CLV 25	3	72	3	75	2	* CAR 3	Touchdown
2	2:40	1:31	1:09	Punt	CLV 14	2	7	-5	2	0	CLV 12	Fumble
3	14:13	8:27	5:46	Kickoff	CLV 25	8	85	-10	75	3	CLV 49	Touchdown
4	4:03	0:59	3:04	Kickoff	CLV 25	8	44	0	44	2	CAR 31	Field Goal
5	15:00	14:52	0:08	Kickoff	CLV 35	1	-3	0	-3	0	CLV 35	Fumble
6	13:15	11:37	1:38	Punt	CLV 11	3	-6	0	-6	0	CLV 5	Punt
7	7:11	4:16	2:55	Kickoff	CLV 25	3	20	-17	3	0	CLV 28	Punt
8	1:36	13:05	3:31	Punt	CLV 25	6	70	5	75	3	* CAR 4	Touchdown
9	12:41	8:46	3:55	Punt	CLV 37	6	40	0	40	1	CAR 23	Field Goal
10	2:35	1:04	1:31	Downs	CLV 3	5	21	0	21	1	CLV 24	Punt
11	0:57	0:00	0:57	Interception	CAR 48	2	-2	0	-2	0	CAR 49	End of Game

(277) Average CLV 25

* inside opponent's 20

Time of	Possession by Quarter	1st	2nd	3rd	4th	от	Total
Visitor	Carolina Panthers	12:15	6:10	8:43	6:42		33:50
Home	Cleveland Browns	2:45	8:50	6:17	8:18		26:10
Kickoff I	Drive NoStart Average	Panthers: 6 -	CAR 26	E	Browns: 5 -	CLV 27	

Final Defensive Statistics

Carolina Panthers		Regular Defensive Plays											Special Teams						Misc			
	TKL	AST	СОМВ	SK	/ YDS	TFL	Q	IN	PD	FF	FR	TKL	AST	FF	FR	BL	TKL	AST	FF	FR		
L.Kuechly	6	5	11	0	0	1	0	0	0	2	0	0	0	0	0	0	0	0	0	0		
D.Jackson	8	2	10	0	0	0	0	0	1	0	0	0	0	0	0	0	0	0	0	0		
T.Davis	3	3	6	0	0	0	0	0	0	0	2	0	0	0	0	0	0	0	0	0		
E.Reid	2	2	4	0	0	1	0	0	0	0	0	0	0	0	0	0	0	0	0	0		
J.Bradberry	2	1	3	0	0	0	0	0	0	0	0	0	0	0	0	0	0	0	0	0		
C.Munnerlyn	2	0	2	1	6	1	1	0	0	0	0	0	0	0	0	0	0	0	0	0		
S.Thompson	1	0	1	0	0	0	0	0	0	0	0	1	0	0	0	0	0	0	0	0		
K.Short	1	0	1	0	0	0	0	0	0	0	0	0	0	0	0	0	0	0	0	0		
D.Poe	1	0	1	0	0	0	0	0	0	0	0	0	0	0	0	0	0	0	0	0		
M.Adams	0	1	1	0	0	0	0	0	0	0	0	0	0	0	0	0	0	0	0	0		
E.Obada	0	1	1	0	0	0	0	0	0	0	0	0	0	0	0	0	0	0	0	0		
K.Love	0	1	1	0	0	0	0	0	0	0	0	0	0	0	0	0	0	0	0	0		
Total	26	16	42	1	6	3	1	0	1	2	2	1	0	0	0	0	0	0	0	0		

TKL = Tackle AST = Assist COMB = Combined QH=QB Hit IN = Interception PD = Pass Defense FF = Forced Fumble FR = Fumble Recovery

Cleveland Browns			R	egular	Defensi	ive Pl	ays					S	pecial ⁻	Team	S			Misc		
	TKL	AST	СОМВ	SK	/ YDS	TFL	QH	IN	PD	FF	FR	TKL	AST	FF	FR	BL	TKL	AST	FF	FR
D.Randall	8	1	9	0	0	0	0	1	1	0	0	0	0	0	0	0	0	0	0	0
J.Collins Sr.	6	1	7	0	0	1	0	0	0	0	0	0	0	0	0	0	0	0	0	0
J.Schobert	6	1	7	0	0	0	0	0	0	0	0	0	0	0	0	0	0	0	0	0
M.Garrett	4	1	5	1	1	2	3	0	0	0	0	0	0	0	0	0	0	0	0	0
B.Boddy-Calhoun	4	1	5	0	0	0	1	0	0	0	0	0	0	0	0	0	0	0	0	0
T.Mitchell	4	1	5	0	0	0	0	0	0	0	0	0	0	0	0	0	0	0	0	0
T.Carrie	3	1	4	0	0	0	0	0	2	0	0	0	0	0	0	0	0	0	0	0
G.Avery	2	2	4	0	0	0	0	0	1	0	0	0	0	0	0	0	0	0	0	0
L.Ogunjobi	0	4	4	0	0	0	0	0	0	0	0	0	0	0	0	0	0	0	0	0
J.Peppers	2	0	2	0	0	0	0	0	0	0	0	0	0	0	0	0	0	0	0	0
T.Vallejo	1	1	2	0	0	0	0	0	0	0	0	1	0	0	0	0	0	0	0	0
C.Smith	1	1	2	0	0	0	0	0	0	0	0	0	0	0	0	0	0	0	0	0
D.Kindred	1	1	2	0	0	0	0	0	0	0	0	0	0	0	0	0	0	0	0	0
E.Ogbah	1	1	2	0	0	0	0	0	0	0	0	0	0	0	0	0	0	0	0	0
T.Coley	0	1	1	0	0	0	0	0	0	0	0	0	0	0	0	0	0	0	0	0
G.Joseph	0	0	0	0	0	0	0	0	0	0	0	1	0	0	0	0	0	0	0	0
T.Thomas	0	0	0	0	0	0	0	0	0	0	0	0	1	0	0	0	0	0	0	0
D.Hines	0	0	0	0	0	0	0	0	0	0	0	0	1	0	0	0	0	0	0	0
B.Mayfield	0	0	0	0	0	0	0	0	0	0	0	0	0	0	0	0	0	0	0	1
Total	43	18	61	1	1	3	4	1	4	0	0	2	2	0	0	0	0	0	0	1

Carolina Panthers vs Cleveland Browns

12/9/2018 at FirstEnergy

First Half Summary

		Р	ERIOD SCORES		TIME OF POSSESSION		
Panthers			7 10 = 17	Panthers	18:25		
Browns			7 10 = 17	Browns	11:35		
				Scoring Plays			
Team	Qtr	Time	Play Description (Extra P	oint) (Drive Info)		Visitor	Home
Panthers	1	9:17	C.McCaffrey 4 yd. run (C.Ca	tanzaro kick) (10-65, 5:43)		7	0
Browns	1	7:41	J.Landry 3 yd. run (G.Joseph	n kick) (3-75, 1:36)		7	7
Panthers	2		14	7			
Browns	2	8:27	J.Landry 51 yd. pass from B	.Mayfield (G.Joseph kick) (8-75,	5:46)	14	14
Panthers	2	4:03	C.Catanzaro 30 yd. Field Go	al (8-70, 4:24)		17	14
Browns	2	0:59	G.Joseph 49 yd. Field Goal (8-44, 3:04)		17	17
					Carolina Panthers	Cleveland B	rowns
TOTAL FIRS	T DOWN	S			13		7
First Do	owns Rus	hing-Pass	ing-by Penalty		4 - 9 - 0	3	- 4 - 0

		-
First Downs Rushing-Passing-by Penalty	4 - 9 - 0	3 - 4 - 0
THIRD DOWN EFFICIENCY	4-7-57%	3-4-75%
TOTAL NET YARDS	256	208
Total Offensive Plays	36	20
NET YARDS RUSHING	38	32
NET YARDS PASSING	218	176
Gross Yards Passing	218	176
Times thrown-yards lost attempting to pass	0-0	0-0
Pass Attempts-Completions-Had Intercepted	21 - 16 - 0	11 - 8 - 0
Punts-Number and Average	1 - 37	0 - 0
Penalties-Number and Yards	4 - 23	3 - 20
Fumbles-Number and Lost	0 - 0	1 - 1
Red Zone Efficiency	2-3-67%	1-1-100%
Average Drive Start	CAR 37	CLV 22

Carolina Panthers								Cleveland Browns															
RUSHING			ATT	YDS	AV	G	LG	т	D	RI	USHI	NG					ATT	YD	s	AVC	G	LG	TD
C.McCaffrey			10	23	2.	3	7		2	N.	Chub	b					7	2	9	4.	1	13	0
C.Newton			2	5	2.	5	3		0	J.l	andr	у					1		3	3.0	0	3	1
C.Artis-Payne			1	5	5.	0	5		0	D.	Johns	son					1		0	0.0	0	0	0
J.Wright			1	5	5.	0	5		0														
A.Armah			1	0	0.	0	0		0														
Total			15	38	2.	5	7		2	Тс	otal						9	3	2	3.0	6	13	1
PASSING	ATT	СМР	YDS	SK/YD	TD	LG	IN	F	RT	P	ASSI	NG			ATT	СМР	YDS	SK/\	/D	TD	LG	IN	RT
C.Newton	20	15	185	0/0	0	40	0	103	.1	Β.	Mayfi	eld			10	8	176	0)/0	1	66	0	152.1
T.Heinicke	1	1	33	0/0	0	33	0	118	.8	J.l	andr	у			1	0	0	0	0/0	0	0	0	39.6
Total	21	16	218	0/0	0	40	0	108	.8	Тс	otal				11	8	176	0)/0	1	66	0	145.1
PASS RECEIVING		TAR	REC	YDS	AV	G	LG	Т	D	P/	ASS F	RECE	IVING	G		TAR	REC	YD	s	AVC	G	LG	TD
I.Thomas		6	5	42	8.	4	12		0	J.L	andr	у				2	2	6	0	30.0	0	51	1
C.Samuel		4	3	77	25.	7	33		0	D.	Njokı	L				2	2	2	8	14.0	0	28	0
D.Moore		4	3	57	19.	0	40		0	R.	Higgi	ns				3	2	1	9	9.	5	15	0
C.McCaffrey		4	3	30	10.	0	20		0	Β.	Perrir	nan				1	1	6	6	66.0	0	66	0
J.Wright		2	2	12	6.	0	6		0	N.	Chub	b				3	1		3	3.0	0	3	0
Total		20	16	218	13.	6	40		0	Тс	otal					11	8	17	6	22.0	0	66	1
Carolina Panthers				Regu	lar D	efen	sive	Play	s					Sp	ecial	Teams	;			Ν	1isc		
	ТК	L AST	CON	4B S	5К /	YDS	5 TF	LQ) I	N	PD	FF	FR	TKL	AS	T FF	FR	BL	тκ	LA	ST	FF	FR
D.Jackson		3 2	2	5	0	(D	0	0	0	1	0	0	0		0 0) ()	0		0	0	0	0
L.Kuechly		1 3	3	4	0	(0	0	0	0	0	1	0	0		0 0) 0	0		0	0	0	0
E.Reid		1 2	2	3	0	(0	0	0	0	0	0	0	0		0 0) 0	0		0	0	0	0
J.Bradberry		1	1	2	0	(0	0	0	0	0	0	0	0		0 0) 0	0		0	0	0	0
Total		6 8	3	14	0	(כ	0	0	0	1	1	0	0		0 0) ()	0		0	0	0	0

First Half Summary

Cleveland Browns			R	egular	Defensi	ive Pl	ays					S	pecial [•]	Team	IS			Misc		
	TKL	AST	СОМВ	SK	/ YDS	TFL	QH	IN	PD	FF	FR	TKL	AST	FF	FR	BL	TKL	AST	FF	FR
J.Collins Sr.	4	1	5	0	0	1	0	0	0	0	0	0	0	0	0	0	0	0	0	0
D.Randall	4	1	5	0	0	0	0	0	0	0	0	0	0	0	0	0	0	0	0	0
J.Schobert	4	0	4	0	0	0	0	0	0	0	0	0	0	0	0	0	0	0	0	0
T.Carrie	3	1	4	0	0	0	0	0	0	0	0	0	0	0	0	0	0	0	0	0
Total	15	3	18	0	0	1	0	0	0	0	0	0	0	0	0	0	0	0	0	0

Carolina Panthers vs	Cleveland Browns	s at FirstEnergy
----------------------	-------------------------	------------------

	Carolina Panthers vs Cleveland Browns at FirstEnergy	
Play By Play	First Quarter	12/9/2018
	toss and elects to defer. CAR elects to Receive, and CLV elects to defend the east goal.	, _,
G.Joseph kicks 61 y	ards from CLV 35 to CAR 4. K.Barner ran ob at CAR 35 for 31 yards (G.Joseph).	
Carolina Panthers	at 15:00, (1st play from scrimmage 14:54)	
1-10-CAR 35	(14:54) (Shotgun) C.McCaffrey left tackle to CAR 40 for 5 yards (M.Garrett).	
2-5-CAR 40	(14:20) (Shotgun) C.Newton pass deep left to C.Samuel to CLV 35 for 25 yards (T.Carrie).	P1
1-10-CLV 35	(13:39) (Shotgun) C.McCaffrey left guard to CLV 33 for 2 yards (M.Garrett).	
2-8-CLV 33	(13:06) (Shotgun) C.Newton pass short right to C.McCaffrey ran ob at CLV 29 for 4 yards (D.Randall).	
3-4-CLV 29	(12:38) (Shotgun) C.Newton pass short middle to I.Thomas to CLV 25 for 4 yards (D.Randall).	P2
1-10-CLV 25	(11:53) (Shotgun) PENALTY on CAR-D.Moore, False Start, 5 yards, enforced at CLV 25 - No Play.	
1-15-CLV 30	(11:31) C.McCaffrey left end to CLV 30 for no gain (G.Avery; T.Carrie).	
2-15-CLV 30	(10:44) (Shotgun) C.Newton pass short left to C.McCaffrey to CLV 24 for 6 yards (J.Collins Sr.) [M.Garrett].	
3-9-CLV 24	(10:07) (Shotgun) C.Newton pass short left to C.McCaffrey to CLV 4 for 20 yards (J.Peppers).	P3
<u>1-4-CLV 4</u>	(9:25) (Shotgun) C.Newton pass incomplete short left to D.Moore.	
2-4-CLV 4	(9:21) (Shotgun) C.McCaffrey left guard for 4 yards, TOUCHDOWN.	R4
	C.Catanzaro extra point is GOOD, Center-J.Jansen, Holder-M.Palardy.	
	CAR 7 CLV 0, 10 plays, 65 yards, 5:43 drive, 5:43 elapsed	
C.Catanzaro kicks 6	5 yards from CAR 35 to end zone, Touchback.	1
Cleveland Browns	at 9:17	
1-10-CLV 25	(9:17) B.Mayfield pass deep left to B.Perriman to CAR 9 for 66 yards (D.Jackson).	P1
<u>1-9-CAR 9</u>	(8:29) (Shotgun) N.Chubb right guard to CAR 6 for 3 yards (J.Bradberry; E.Reid).	
2-6-CAR 6	(7:48) (Shotgun) B.Mayfield pass incomplete short middle to J.Landry.	
	PENALTY on CAR-M.Addison, Defensive Offside, 3 yards, enforced at CAR 6 - No Play.	
2-3-CAR 3	(7:44) J.Landry right tackle for 3 yards, TOUCHDOWN.	R2
	G.Joseph extra point is GOOD, Center-C.Hughlett, Holder-B.Colquitt.	
	CAR 7 CLV 7, 3 plays, 75 yards, 1 penalty, 1:36 drive, 7:19 elapsed	
G.Joseph kicks 65 y	ards from CLV 35 to end zone, Touchback.	
Carolina Panthers	at 7:41, (1st play from scrimmage 7:40)	
1-10-CAR 25	(7:40) (Shotgun) C.McCaffrey left guard to CAR 23 for -2 yards (C.Smith; T.Coley).	
2-12-CAR 23	(7:40) (Shotgun) C.Newton pass short left to D.Moore to CAR 34 for 11 yards (T.Carrie).	
3-1-CAR 34	(6:21) (Shotgun) C.Newton left tackle to CAR 37 for 3 yards (C.Smith).	R5
<u>1-10-CAR 37</u>	(5:41) (Shotgun) C.Newton pass short middle to J.Wright to CAR 43 for 6 yards (J.Collins Sr.).	
2-4-CAR 43	(5:04) (Shotgun) C.Artis-Payne left guard to CAR 48 for 5 yards (D.Kindred; J.Collins Sr.).	R6
<u>1-10-CAR 48</u>	(4:24) (Shotgun) C.Newton pass incomplete short right to C.Samuel.	
2-10-CAR 48	(4:19) (Shotgun) C.McCaffrey left guard to CAR 47 for -1 yards (J.Collins Sr.).	
3-11-CAR 47	(3:53) (Shotgun) C.Newton pass short right to C.McCaffrey to CLV 45 for 8 yards (J.Collins Sr.).	
	PENALTY on CAR-I.Thomas, Illegal Block Above the Waist, 10 yards, enforced at CAR 47 - No Play.	
3-21-CAR 37	(3:29) (Shotgun) C.Newton pass short middle to I.Thomas to CAR 49 for 12 yards (D.Randall).	
4-9-CAR 49	(2:46) (Punt formation) M.Palardy punts 37 yards to CLV 14, Center-J.Jansen, out of bounds.	
Cleveland Browns		
1-10-CLV 14	(2:40) N.Chubb right guard to CLV 17 for 3 yards (L.Kuechly; E.Reid).	
2-7-CLV 17	(2:03) (Shotgun) B.Mayfield pass deep right to J.Landry to CLV 35 for 18 yards (E.Reid). PENALTY on CLV-J.Bitonio, Ineligible Downfield Pass, 5 yards, enforced at CLV 17 - No Play.	
2-12-CLV 12	(1:39) (Shotgun) B.Mayfield pass short left to R.Higgins to CLV 16 for 4 yards (L.Kuechly). FUMBLES (L.Kuechly), RECOVERED by CAR T.Davis at CLV 17.	
Carolina Panthers		
1-10-CLV 17	(1:31) (Shotgun) C.McCaffrey right guard to CLV 10 for 7 yards (J.Schobert).	
2-3-CLV 10	(:54) (Shotgun) C.Newton scrambles right end to CLV 8 for 2 yards (J.Collins Sr.).	
3-1-CLV 8	(:18) C.Newton pass short right to I.Thomas to CLV 1 for 7 yards (T.Vallejo).	P7
END OF QUARTE	ER Time First Downs Efficiencies Score ^{Poss} R P X T 3 Down 4 Down	
Carolina Panthers	$\begin{array}{cccccccccccccccccccccccccccccccccccc$	
Cleveland Browns	7 2:45 1 1 0 2 0/0 0/0	

Diav Ry Diav	Second Quarter	12/9/20
Play By Play Carolina Panthers co		12/9/20
<u>1-1-CLV 1</u>	(15:00) A.Armah right guard to CLV 1 for no gain (L.Ogunjobi; E.Ogbah).	
<u>110111</u>	Timeout #1 by CAR at 14:16.	
2-1-CLV 1	(14:16) C.McCaffrey right guard for 1 yard, TOUCHDOWN.	F
	C.Catanzaro extra point is GOOD, Center-J.Jansen, Holder-M.Palardy.	
	PENALTY on CLV-E.Ogbah, Illegal Formation, 5 yards, enforced between downs.	
	CAR 14 CLV 7, 5 plays, 17 yards, 2:18 drive, 0:47 elapsed	
.Catanzaro kicks 6	0 yards from CAR 40 to end zone, Touchback.	
leveland Browns	at 14:13, (1st play from scrimmage 14:12)	
1-10-CLV 25	(14:12) N.Chubb left tackle to CLV 25 for no gain (K.Short).	
2-10-CLV 25	(13:32) (Shotgun) B.Mayfield pass short right to J.Landry ran ob at CLV 34 for 9 yards.	
3-1-CLV 34	(12:55) (Shotgun) N.Chubb right guard to CLV 36 for 2 yards (D.Poe).	R
<u>1-10-CLV 36</u>	(12:12) N.Chubb left end to CLV 36 for no gain (W.Horton).	
1-10-CLV 36	Penalty on CAR-C.Munnerlyn, Unsportsmanlike Conduct, offsetting, enforced at CLV 36 - No Play. Penalty on CLV-G.Robinson, Face Mask (15 Yards), offsetting. (11:55) (Shotgun) N.Chubb left tackle to CLV 43 for 7 yards (D.Jackson; L.Kuechly).	
2-3-CLV 43	(11:15) (Shotgun) N.Chubb left guard to CAR 44 for 13 yards (D.Jackson; T.Davis).	R
<u>1-10-CAR 44</u>	(10:35) B.Mayfield pass short left to D.Fells to CAR 43 for 1 yard (K.Love).	
	PENALTY on CLV-G.Robinson, Offensive Holding, 10 yards, enforced at CAR 44 - No Play.	
1-20-CLV 46	(9:54) (Shotgun) B.Mayfield pass short right to D.Njoku to CLV 46 for no gain (J.Bradberry).	
2-20-CLV 46	(9:12) (Shotgun) B.Mayfield pass short left to N.Chubb to CLV 49 for 3 yards (D.Jackson).	
3-17-CLV 49	(8:35) (Shotgun) B.Mayfield pass deep left to J.Landry for 51 yards, TOUCHDOWN.	I
	G.Joseph extra point is GOOD, Center-C.Hughlett, Holder-B.Colquitt.	
	CAR 14 CLV 14, 8 plays, 75 yards, 5:46 drive, 6:33 elapsed	
Joseph kicks 66 y	ards from CLV 35 to CAR -1. K.Barner to CAR 18 for 19 yards (T.Vallejo).	
	acobs, Offensive Holding, offsetting, enforced at CAR 18.	
	/hitehead, Unnecessary Roughness, offsetting. at 8:27, (1st play from scrimmage 8:22)	
		F
arolina Panthers	at 8:27, (1st play from scrimmage 8:22)	I
arolina Panthers 1-10-CAR 18	at 8:27, (1st play from scrimmage 8:22) (8:22) (Shotgun) C.Newton pass short middle to D.Moore to CLV 42 for 40 yards (D.Randall; T.Mitchell).	
arolina Panthers 1-10-CAR 18 <u>1-10-CLV 42</u>	 at 8:27, (1st play from scrimmage 8:22) (8:22) (Shotgun) C.Newton pass short middle to D.Moore to CLV 42 for 40 yards (D.Randall; T.Mitchell). (7:48) (No Huddle, Shotgun) J.Wright left end ran ob at CLV 37 for 5 yards (D.Randall). Handoff to 22 C.McCaffery pitch to 13 J.Wright 	P
arolina Panthers 1-10-CAR 18 <u>1-10-CLV 42</u> 2-5-CLV 37	 at 8:27, (1st play from scrimmage 8:22) (8:22) (Shotgun) C.Newton pass short middle to D.Moore to CLV 42 for 40 yards (D.Randall; T.Mitchell). (7:48) (No Huddle, Shotgun) J.Wright left end ran ob at CLV 37 for 5 yards (D.Randall). Handoff to 22 C.McCaffery pitch to 13 J.Wright (7:20) (No Huddle, Shotgun) C.Newton pass short middle to I.Thomas to CLV 30 for 7 yards (J.Schobert). 	P1
arolina Panthers 1-10-CAR 18 <u>1-10-CLV 42</u> 2-5-CLV 37 <u>1-10-CLV 30</u>	 at 8:27, (1st play from scrimmage 8:22) (8:22) (Shotgun) C.Newton pass short middle to D.Moore to CLV 42 for 40 yards (D.Randall; T.Mitchell). (7:48) (No Huddle, Shotgun) J.Wright left end ran ob at CLV 37 for 5 yards (D.Randall). Handoff to 22 C.McCaffery pitch to 13 J.Wright (7:20) (No Huddle, Shotgun) C.Newton pass short middle to I.Thomas to CLV 30 for 7 yards (J.Schobert). (6:43) C.Newton pass short right to I.Thomas to CLV 18 for 12 yards (D.Kindred). 	P1
Carolina Panthers 1-10-CAR 18 <u>1-10-CLV 42</u> 2-5-CLV 37 <u>1-10-CLV 30</u> <u>1-10-CLV 18</u>	 at 8:27, (1st play from scrimmage 8:22) (8:22) (Shotgun) C.Newton pass short middle to D.Moore to CLV 42 for 40 yards (D.Randall; T.Mitchell). (7:48) (No Huddle, Shotgun) J.Wright left end ran ob at CLV 37 for 5 yards (D.Randall). Handoff to 22 C.McCaffery pitch to 13 J.Wright (7:20) (No Huddle, Shotgun) C.Newton pass short middle to I.Thomas to CLV 30 for 7 yards (J.Schobert). (6:43) C.Newton pass short right to I.Thomas to CLV 18 for 12 yards (D.Kindred). (6:00) (Shotgun) C.McCaffrey right guard to CLV 13 for 5 yards (J.Schobert). 	P1
Carolina Panthers 1-10-CAR 18 <u>1-10-CLV 42</u> 2-5-CLV 37 <u>1-10-CLV 30</u> <u>1-10-CLV 18</u> 2-5-CLV 13	 at 8:27, (1st play from scrimmage 8:22) (8:22) (Shotgun) C.Newton pass short middle to D.Moore to CLV 42 for 40 yards (D.Randall; T.Mitchell). (7:48) (No Huddle, Shotgun) J.Wright left end ran ob at CLV 37 for 5 yards (D.Randall). Handoff to 22 C.McCaffery pitch to 13 J.Wright (7:20) (No Huddle, Shotgun) C.Newton pass short middle to I.Thomas to CLV 30 for 7 yards (J.Schobert). (6:43) C.Newton pass short right to I.Thomas to CLV 18 for 12 yards (D.Kindred). (6:00) (Shotgun) C.McCaffrey right guard to CLV 13 for 5 yards (J.Schobert). (5:20) (Shotgun) PENALTY on CAR-C.Clark, False Start, 5 yards, enforced at CLV 13 - No Play. 	P1
Carolina Panthers 1-10-CAR 18 <u>1-10-CLV 42</u> 2-5-CLV 37 <u>1-10-CLV 30</u> <u>1-10-CLV 18</u> 2-5-CLV 13 2-10-CLV 18	 at 8:27, (1st play from scrimmage 8:22) (8:22) (Shotgun) C.Newton pass short middle to D.Moore to CLV 42 for 40 yards (D.Randall; T.Mitchell). (7:48) (No Huddle, Shotgun) J.Wright left end ran ob at CLV 37 for 5 yards (D.Randall). Handoff to 22 C.McCaffery pitch to 13 J.Wright (7:20) (No Huddle, Shotgun) C.Newton pass short middle to I.Thomas to CLV 30 for 7 yards (J.Schobert). (6:43) C.Newton pass short right to I.Thomas to CLV 18 for 12 yards (D.Kindred). (6:00) (Shotgun) C.McCaffrey right guard to CLV 13 for 5 yards (J.Schobert). (5:20) (Shotgun) PENALTY on CAR-C.Clark, False Start, 5 yards, enforced at CLV 13 - No Play. (5:00) (Shotgun) C.Newton pass incomplete short right to I.Thomas. 	P P1 P1
Carolina Panthers 1-10-CAR 18 <u>1-10-CLV 42</u> 2-5-CLV 37 <u>1-10-CLV 30</u> <u>1-10-CLV 18</u> 2-5-CLV 13 2-10-CLV 18 3-10-CLV 18	 at 8:27, (1st play from scrimmage 8:22) (8:22) (Shotgun) C.Newton pass short middle to D.Moore to CLV 42 for 40 yards (D.Randall; T.Mitchell). (7:48) (No Huddle, Shotgun) J.Wright left end ran ob at CLV 37 for 5 yards (D.Randall). Handoff to 22 C.McCaffery pitch to 13 J.Wright (7:20) (No Huddle, Shotgun) C.Newton pass short middle to I.Thomas to CLV 30 for 7 yards (J.Schobert). (6:43) C.Newton pass short right to I.Thomas to CLV 18 for 12 yards (D.Kindred). (6:00) (Shotgun) C.McCaffrey right guard to CLV 13 for 5 yards (J.Schobert). (5:20) (Shotgun) PENALTY on CAR-C.Clark, False Start, 5 yards, enforced at CLV 13 - No Play. (5:00) (Shotgun) C.Newton pass incomplete short right to I.Thomas. (4:56) (Shotgun) C.Newton pass short left to D.Moore to CLV 12 for 6 yards (T.Carrie). 	P1
Parolina Panthers 1-10-CAR 18 1-10-CLV 42 2-5-CLV 37 1-10-CLV 30 1-10-CLV 18 2-5-CLV 13 2-10-CLV 18 3-10-CLV 18 4-4-CLV 12	 at 8:27, (1st play from scrimmage 8:22) (8:22) (Shotgun) C.Newton pass short middle to D.Moore to CLV 42 for 40 yards (D.Randall; T.Mitchell). (7:48) (No Huddle, Shotgun) J.Wright left end ran ob at CLV 37 for 5 yards (D.Randall). Handoff to 22 C.McCaffery pitch to 13 J.Wright (7:20) (No Huddle, Shotgun) C.Newton pass short middle to I.Thomas to CLV 30 for 7 yards (J.Schobert). (6:43) C.Newton pass short right to I.Thomas to CLV 18 for 12 yards (D.Kindred). (6:00) (Shotgun) C.McCaffrey right guard to CLV 13 for 5 yards (J.Schobert). (5:20) (Shotgun) PENALTY on CAR-C.Clark, False Start, 5 yards, enforced at CLV 13 - No Play. (5:00) (Shotgun) C.Newton pass short left to D.Moore to CLV 12 for 6 yards (T.Carrie). (4:07) (Field Goal formation) C.Catanzaro 30 yard field goal is GOOD, Center-J.Jansen, Holder-M.Palardy. 	P1
Parolina Panthers 1-10-CAR 18 1-10-CLV 42 2-5-CLV 37 1-10-CLV 30 1-10-CLV 18 2-5-CLV 13 2-10-CLV 18 3-10-CLV 18 3-10-CLV 18 4-4-CLV 12	at 8:27, (1st play from scrimmage 8:22) (8:22) (Shotgun) C.Newton pass short middle to D.Moore to CLV 42 for 40 yards (D.Randall; T.Mitchell). (7:48) (No Huddle, Shotgun) J.Wright left end ran ob at CLV 37 for 5 yards (D.Randall). Handoff to 22 C.McCaffery pitch to 13 J.Wright (7:20) (No Huddle, Shotgun) C.Newton pass short middle to I.Thomas to CLV 30 for 7 yards (J.Schobert). (6:43) C.Newton pass short right to I.Thomas to CLV 18 for 12 yards (D.Kindred). (6:00) (Shotgun) C.McCaffrey right guard to CLV 13 for 5 yards (J.Schobert). (5:20) (Shotgun) PENALTY on CAR-C.Clark, False Start, 5 yards, enforced at CLV 13 - No Play. (5:00) (Shotgun) C.Newton pass incomplete short right to I.Thomas. (4:56) (Shotgun) C.Newton pass short left to D.Moore to CLV 12 for 6 yards (T.Carrie). (4:07) (Field Goal formation) C.Catanzaro 30 yard field goal is GOOD, Center-J.Jansen, Holder-M.Palardy. CAR 17 CLV 14, 8 plays, 70 yards, 4:24 drive, 10:57 elapsed	P1
arolina Panthers 1-10-CAR 18 <u>1-10-CLV 42</u> 2-5-CLV 37 <u>1-10-CLV 30</u> <u>1-10-CLV 18</u> 2-5-CLV 13 2-10-CLV 18 3-10-CLV 18 4-4-CLV 12 Catanzaro kicks 6	at 8:27, (1st play from scrimmage 8:22) (8:22) (Shotgun) C.Newton pass short middle to D.Moore to CLV 42 for 40 yards (D.Randall; T.Mitchell). (7:48) (No Huddle, Shotgun) J.Wright left end ran ob at CLV 37 for 5 yards (D.Randall). Handoff to 22 C.McCaffery pitch to 13 J.Wright (7:20) (No Huddle, Shotgun) C.Newton pass short middle to I.Thomas to CLV 30 for 7 yards (J.Schobert). (6:43) C.Newton pass short right to I.Thomas to CLV 18 for 12 yards (D.Kindred). (6:00) (Shotgun) C.McCaffrey right guard to CLV 13 for 5 yards (J.Schobert). (5:20) (Shotgun) PENALTY on CAR-C.Clark, False Start, 5 yards, enforced at CLV 13 - No Play. (5:00) (Shotgun) C.Newton pass incomplete short right to I.Thomas. (4:56) (Shotgun) C.Newton pass short left to D.Moore to CLV 12 for 6 yards (T.Carrie). (4:07) (Field Goal formation) C.Catanzaro 30 yard field goal is GOOD, Center-J.Jansen, Holder-M.Palardy. CAR 17 CLV 14, 8 plays, 70 yards, 4:24 drive, 10:57 elapsed	P
arolina Panthers 1-10-CAR 18 <u>1-10-CLV 42</u> 2-5-CLV 37 <u>1-10-CLV 30</u> <u>1-10-CLV 18</u> 2-5-CLV 13 2-10-CLV 18 3-10-CLV 18 4-4-CLV 12 Catanzaro kicks 6 leveland Browns	at 8:27, (1st play from scrimmage 8:22) (8:22) (Shotgun) C.Newton pass short middle to D.Moore to CLV 42 for 40 yards (D.Randall; T.Mitchell). (7:48) (No Huddle, Shotgun) J.Wright left end ran ob at CLV 37 for 5 yards (D.Randall). Handoff to 22 C.McCaffery pitch to 13 J.Wright (7:20) (No Huddle, Shotgun) C.Newton pass short middle to I.Thomas to CLV 30 for 7 yards (J.Schobert). (6:43) C.Newton pass short right to I.Thomas to CLV 18 for 12 yards (D.Kindred). (6:00) (Shotgun) C.McCaffrey right guard to CLV 13 for 5 yards (J.Schobert). (5:20) (Shotgun) PENALTY on CAR-C.Clark, False Start, 5 yards, enforced at CLV 13 - No Play. (5:00) (Shotgun) C.Newton pass short right to I.Thomas. (4:56) (Shotgun) C.Newton pass short left to D.Moore to CLV 12 for 6 yards (T.Carrie). (4:07) (Field Goal formation) C.Catanzaro 30 yard field goal is GOOD, Center-J.Jansen, Holder-M.Palardy. CAR 17 CLV 14, 8 plays, 70 yards, 4:24 drive, 10:57 elapsed 5 yards from CAR 35 to end zone, Touchback. at 4:03	P1
arolina Panthers 1-10-CAR 18 <u>1-10-CLV 42</u> 2-5-CLV 37 <u>1-10-CLV 30</u> <u>1-10-CLV 18</u> 2-5-CLV 13 2-10-CLV 18 3-10-CLV 18 4-4-CLV 12 Catanzaro kicks 6 leveland Browns 1-10-CLV 25	at 8:27, (1st play from scrimmage 8:22) (8:22) (Shotgun) C.Newton pass short middle to D.Moore to CLV 42 for 40 yards (D.Randall; T.Mitchell). (7:48) (No Huddle, Shotgun) J.Wright left end ran ob at CLV 37 for 5 yards (D.Randall). Handoff to 22 C.McCaffery pitch to 13 J.Wright (7:20) (No Huddle, Shotgun) C.Newton pass short middle to I.Thomas to CLV 30 for 7 yards (J.Schobert). (6:43) C.Newton pass short right to I.Thomas to CLV 18 for 12 yards (D.Kindred). (6:00) (Shotgun) C.McCaffrey right guard to CLV 13 for 5 yards (J.Schobert). (5:20) (Shotgun) PENALTY on CAR-C.Clark, False Start, 5 yards, enforced at CLV 13 - No Play. (5:00) (Shotgun) C.Newton pass short right to I.Thomas. (4:56) (Shotgun) C.Newton pass short left to D.Moore to CLV 12 for 6 yards (T.Carrie). (4:07) (Field Goal formation) C.Catanzaro 30 yard field goal is GOOD, Center-J.Jansen, Holder-M.Palardy. CAR 17 CLV 14, 8 plays, 70 yards, 4:24 drive, 10:57 elapsed 5 yards from CAR 35 to end zone, Touchback. at 4:03 (4:03) B.Mayfield pass deep left to D.Njoku to CAR 47 for 28 yards (T.Davis).	P1
arolina Panthers 1-10-CAR 18 <u>1-10-CLV 42</u> 2-5-CLV 37 <u>1-10-CLV 30</u> <u>1-10-CLV 18</u> 2-5-CLV 13 2-10-CLV 18 3-10-CLV 18 4-4-CLV 12 Catanzaro kicks 6 leveland Browns 1-10-CLV 25 <u>1-10-CAR 47</u>	at 8:27, (1st play from scrimmage 8:22) (8:22) (Shotgun) C.Newton pass short middle to D.Moore to CLV 42 for 40 yards (D.Randall; T.Mitchell). (7:48) (No Huddle, Shotgun) J.Wright left end ran ob at CLV 37 for 5 yards (D.Randall). Handoff to 22 C.McCaffery pitch to 13 J.Wright (7:20) (No Huddle, Shotgun) C.Newton pass short middle to I.Thomas to CLV 30 for 7 yards (J.Schobert). (6:43) C.Newton pass short right to I.Thomas to CLV 18 for 12 yards (D.Kindred). (6:00) (Shotgun) C.McCaffrey right guard to CLV 13 for 5 yards (J.Schobert). (5:20) (Shotgun) PENALTY on CAR-C.Clark, False Start, 5 yards, enforced at CLV 13 - No Play. (5:00) (Shotgun) C.Newton pass short left to D.Moore to CLV 12 for 6 yards (T.Carrie). (4:07) (Field Goal formation) C.Catanzaro 30 yard field goal is GOOD, Center-J.Jansen, Holder-M.Palardy. CAR 17 CLV 14, 8 plays, 70 yards, 4:24 drive, 10:57 elapsed 5 yards from CAR 35 to end zone, Touchback. at 4:03 (4:03) B.Mayfield pass deep left to D.Njoku to CAR 47 for 28 yards (T.Davis). (3:20) N.Chubb left guard to CAR 46 for 1 yard (E.Reid).	P) P)
arolina Panthers 1-10-CAR 18 <u>1-10-CLV 42</u> 2-5-CLV 37 <u>1-10-CLV 30</u> <u>1-10-CLV 18</u> 2-5-CLV 13 2-10-CLV 18 3-10-CLV 18 4-4-CLV 12 Catanzaro kicks 6 leveland Browns 1-10-CLV 25 <u>1-10-CLV 25</u> <u>1-10-CAR 47</u> 2-9-CAR 46 3-9-CAR 46	at 8:27, (1st play from scrimmage 8:22) (8:22) (Shotgun) C.Newton pass short middle to D.Moore to CLV 42 for 40 yards (D.Randall; T.Mitchell). (7:48) (No Huddle, Shotgun) J.Wright left end ran ob at CLV 37 for 5 yards (D.Randall). Handoff to 22 C.McCaffery pitch to 13 J.Wright (7:20) (No Huddle, Shotgun) C.Newton pass short middle to I.Thomas to CLV 30 for 7 yards (J.Schobert). (6:43) C.Newton pass short right to I.Thomas to CLV 18 for 12 yards (D.Kindred). (6:00) (Shotgun) C.McCaffrey right guard to CLV 13 for 5 yards (J.Schobert). (5:20) (Shotgun) PENALTY on CAR-C.Clark, False Start, 5 yards, enforced at CLV 13 - No Play. (5:00) (Shotgun) C.Newton pass short right to I.Thomas. (4:56) (Shotgun) C.Newton pass short left to D.Moore to CLV 12 for 6 yards (T.Carrie). (4:07) (Field Goal formation) C.Catanzaro 30 yard field goal is GOOD, Center-J.Jansen, Holder-M.Palardy. CAR 17 CLV 14, 8 plays, 70 yards, 4:24 drive, 10:57 elapsed 5 yards from CAR 35 to end zone, Touchback. (4:03) B.Mayfield pass deep left to D.Njoku to CAR 47 for 28 yards (T.Davis). (3:20) N.Chubb left guard to CAR 46 for 1 yard (E.Reid). (2:37) (Shotgun) B.Mayfield pass deep left to R.Higgins to CAR 31 for 15 yards (D.Jackson).	P. P.
Carolina Panthers 1-10-CAR 18 1-10-CLV 42 2-5-CLV 37 1-10-CLV 30 1-10-CLV 18 2-5-CLV 13 2-5-CLV 13 2-10-CLV 18 3-10-CLV 18 3-10-CLV 18 4-4-CLV 12 Catanzaro kicks 6 Ieveland Browns 1-10-CLV 25 1-10-CLR 47 2-9-CAR 46 3-9-CAR 46	at 8:27, (1st play from scrimmage 8:22) (8:22) (Shotgun) C.Newton pass short middle to D.Moore to CLV 42 for 40 yards (D.Randall; T.Mitchell). (7:48) (No Huddle, Shotgun) J.Wright left end ran ob at CLV 37 for 5 yards (D.Randall). Handoff to 22 C.McCaffery pitch to 13 J.Wright (7:20) (No Huddle, Shotgun) C.Newton pass short middle to I.Thomas to CLV 30 for 7 yards (J.Schobert). (6:43) C.Newton pass short right to I.Thomas to CLV 18 for 12 yards (D.Kindred). (6:00) (Shotgun) C.McCaffrey right guard to CLV 13 for 5 yards (J.Schobert). (5:20) (Shotgun) PENALTY on CAR-C.Clark, False Start, 5 yards, enforced at CLV 13 - No Play. (5:00) (Shotgun) C.Newton pass short right to I.Thomas. (4:56) (Shotgun) C.Newton pass short left to D.Moore to CLV 12 for 6 yards (T.Carrie). (4:07) (Field Goal formation) C.Catanzaro 30 yard field goal is GOOD, Center-J.Jansen, Holder-M.Palardy. CAR 17 CLV 14, 8 plays, 70 yards, 4:24 drive, 10:57 elapsed 5 yards from CAR 35 to end zone, Touchback. (4:03) B.Mayfield pass deep left to D.Njoku to CAR 47 for 28 yards (T.Davis). (3:20) N.Chubb left guard to CAR 46 for 1 yard (E.Reid). (2:37) (Shotgun) B.Mayfield pass deep left to R.Higgins to CAR 31 for 15 yards (D.Jackson).	P: P:
Carolina Panthers 1-10-CAR 18 1-10-CLV 42 2-5-CLV 37 1-10-CLV 30 1-10-CLV 18 2-5-CLV 13 2-10-CLV 18 3-10-CLV 18 4-4-CLV 12 Catanzaro kicks 6 Ceteland Browns 1-10-CLV 25 1-10-CAR 47 2-9-CAR 46 3-9-CAR 46 wo-Minute Warning	at 8:27, (1st play from scrimmage 8:22) (8:22) (Shotgun) C.Newton pass short middle to D.Moore to CLV 42 for 40 yards (D.Randall; T.Mitchell). (7:48) (No Huddle, Shotgun) J.Wright left end ran ob at CLV 37 for 5 yards (D.Randall). Handoff to 22 C.McCaffery pitch to 13 J.Wright (7:20) (No Huddle, Shotgun) C.Newton pass short middle to I.Thomas to CLV 30 for 7 yards (J.Schobert). (6:43) C.Newton pass short right to I.Thomas to CLV 18 for 12 yards (D.Kindred). (6:00) (Shotgun) C.McCaffrey right guard to CLV 18 for 12 yards (D.Kindred). (5:20) (Shotgun) PENALTY on CAR-C.Clark, False Start, 5 yards, enforced at CLV 13 - No Play. (5:00) (Shotgun) C.Newton pass incomplete short right to I.Thomas. (4:56) (Shotgun) C.Newton pass short left to D.Moore to CLV 12 for 6 yards (T.Carrie). (4:07) (Field Goal formation) C.Catanzaro 30 yard field goal is GOOD, Center-J.Jansen, Holder-M.Palardy. CAR 17 CLV 14, 8 plays, 70 yards, 4:24 drive, 10:57 elapsed 5 yards from CAR 35 to end zone, Touchback. (4:03) B.Mayfield pass deep left to D.Njoku to CAR 47 for 28 yards (T.Davis). (3:20) N.Chubb left guard to CAR 46 for 1 yard (E.Reid). (2:37) (Shotgun) B.Mayfield pass deep left to R.Higgins to CAR 31 for 15 yards (D.Jackson).	P1
arolina Panthers 1-10-CAR 18 1-10-CLV 42 2-5-CLV 37 1-10-CLV 30 1-10-CLV 18 2-5-CLV 13 2-5-CLV 18 3-10-CLV 18 3-10-CLV 18 4-4-CLV 12 Catanzaro kicks 6 leveland Browns 1-10-CLV 25 1-10-CLV 42 2-9-CAR 46 3-9-CAR 46 wo-Minute Warning 1-10-CAR 31	at 8:27, (1st play from scrimmage 8:22) (8:22) (Shotgun) C.Newton pass short middle to D.Moore to CLV 42 for 40 yards (D.Randall; T.Mitchell). (7:48) (No Huddle, Shotgun) J.Wright left end ran ob at CLV 37 for 5 yards (D.Randall). Handoff to 22 C.McCaffery pitch to 13 J.Wright (7:20) (No Huddle, Shotgun) C.Newton pass short middle to I.Thomas to CLV 30 for 7 yards (J.Schobert). (6:43) C.Newton pass short right to I.Thomas to CLV 18 for 12 yards (D.Kindred). (6:00) (Shotgun) C.McCaffrey right guard to CLV 13 for 5 yards, (J.Schobert). (5:20) (Shotgun) PENALTY on CAR-C.Clark, False Start, 5 yards, enforced at CLV 13 - No Play. (5:00) (Shotgun) C.Newton pass incomplete short right to I.Thomas. (4:56) (Shotgun) C.Newton pass short left to D.Moore to CLV 12 for 6 yards (T.Carrie). (4:07) (Field Goal formation) C.Catanzaro 30 yard field goal is GOOD, Center-J.Jansen, Holder-M.Palardy. CAR 17 CLV 14, 8 plays, 70 yards, 4:24 drive, 10:57 elapsed 5 yards from CAR 35 to end zone, Touchback. at 4:03 (4:03) B.Mayfield pass deep left to D.Njoku to CAR 47 for 28 yards (T.Davis). (3:20) N.Chubb left guard to CAR 46 for 1 yard (E.Reid). (2:37) (Shotgun) B.Mayfield pass incomplete short middle to N.Chubb. (2:33) (Shotgun) B.Mayfield pass deep left to R.Higgins to CAR 31 for 15 yards (D.Jackson). (2:00) J.Landry pass incomplete deep left to N.Chubb (D.Jackson). Lateral Pass from 6 B.Mayfield to 80 J.Landry	P) P)

G.Joseph kicks 65 yards from CLV 35 to end zone, Touchback.

Carolina Panthers at 0:59, (1st play from scrimmage 0:58)

		Cu	unia i	anunc	10 10	CIUN	ciana browns	at I instillier	5J	
1-10-CAR 25	(:58) (Shotgun) C.McCaffrey	left guard	o CAR	27 for	2 yar	ds (J.	Schobert).			
2-8-CAR 27	(:37) (No Huddle, Shotgun) G	C.Newton p	ass deep	o right	to C.S	Samue	el to CAR 46 f	or 19 yards (1	ſ.Mitchell).	P12
	Timeout #2 by CAR at 00:29									
<u>1-10-CAR 46</u> 2-10-CAR 46	(:29) (Shotgun) C.Newton sa RECOVERED by CLV-E.Og The Replay Official reviewed (Shotgun) C.Newton pass ind (:25) (Shotgun) C.Newton pa	gbah at CAH I the fumble complete sh	R 36. e ruling, ort right	and th [M.Ga	ne play arrett]	y was	REVERSED.		ery). FUMBLES (M.Garrett) [M.Garrett],	
3-4-CLV 48	(:08) (No Huddle, Shotgun) (C.Newton p	ass inco	mplete	e shor	t left i	to C.McCaffre	V.		
		1		•						D10
4-4-CLV 48	(:05) (Shotgun) T.Heinicke p	ass deep rig	ht to C.	Samue	el to C	LVI	5 for 33 yards	(T.Mitchell)	[B.Boddy-Calhoun].	P13
END OF QUARTER	L	Time	Fir	rst Dov	wns		Effici	encies		
	Score	Poss	R	Р	Х	Т	3 Down	4 Down		
Carolina Panthers	17	6:10	1	5	0	6	0/2	1/1		

5

0

17

8:50

2 3

Cleveland Browns

3/4

0/0

12/9/2018

P14

X15

P16 R17

	Carolina Pantners vs Cleveland Browns at FirstEnergy	
Play By Play	Third Quarter	12/9
CLV elects to Recei	eive, and CAR elects to defend the West goal.	
C.Catanzaro kicks 3	32 yards from CAR 35 to CLV 33. T.Vallejo ran ob at CLV 35 for 2 yards.	
Cleveland Browns	s at 15:00, (1st play from scrimmage 14:58)	
<u>1-10-CLV 35</u>	(14:58) B.Mayfield pass short right to J.Landry to CLV 34 for -1 yards (L.Kuechly). FUMBLES (L.Kuechly), RECOVERED by CA CLV 32.	R-T.Davis at
Carolina Panthers		
1-10-CLV 32	(14:52) (Shotgun) C.Newton pass short middle to C.McCaffrey to CLV 40 for -8 yards (M.Garrett).	
2-18-CLV 40	(14:11) (Shotgun) C.Newton scrambles right end to CLV 35 for 5 yards (J.Schobert).	
3-13-CLV 35	(13:25) (Shotgun) C.Newton pass incomplete short left to D.Funchess.	
4-13-CLV 35	(13:22) (Field Goal formation) PENALTY on CAR, Delay of Game, 5 yards, enforced at CLV 35 - No Play.	
4-18-CLV 40	(13:22) (Punt formation) M.Palardy punts 29 yards to CLV 11, Center-J.Jansen, fair catch by J.Peppers.	
Cleveland Browns	s at 13:15	
1-10-CLV 11	(13:15) N.Chubb left guard to CLV 11 for no gain (T.Davis).	
2-10-CLV 11	(12:34) (Shotgun) B.Mayfield pass incomplete deep right to J.Landry.	
3-10-CLV 11	(12:27) (Shotgun) B.Mayfield sacked at CLV 5 for -6 yards (C.Munnerlyn).	
4-16-CLV 5	(11:44) (Punt formation) B.Colquitt punts 49 yards to CAR 46, Center-C.Hughlett, fair catch by K.Barner.	
Carolina Panthers	s at 11:37	
1-10-CAR 46	(11:37) (Shotgun) C.Newton right end to CAR 48 for 2 yards (T.Vallejo; J.Schobert).	
2-8-CAR 48	(11:01) (Shotgun) C.Newton pass incomplete short left to J.Wright (G.Avery).	
3-8-CAR 48 4-1-CLV 45	 (10:57) (Shotgun) C.Newton pass short right to I.Thomas to CLV 44 for 8 yards (D.Randall). Cleveland challenged the first down ruling, and the play was REVERSED. (Shotgun) C.Newton pass short right to I.Thomas ran ob at CLV 45 for 7 yards (D.Randall). (10:41) C.Newton pass short left to I.Thomas to CLV 36 for 9 yards (D.Randall). 	
	PENALTY on CAR-I.Thomas, Unsportsmanlike Conduct, 15 yards, enforced between downs.	
<u>1-10-CAR 49</u>	(10:18) (Shotgun) C.Newton pass short left intended for D.Moore INTERCEPTED by T.Carrie at CLV 41. T.Carrie to CLV 37 for (G.Van Roten). PENALTY on CLV-T.Carrie, Defensive Holding, 5 yards, enforced at CAR 49 - No Play.	4 yards
1-10-CLV 46	(10:12) (Shotgun) C.Newton pass short middle to I.Thomas to CLV 30 for 16 yards (D.Randall).	
1-10-CLV 30	(9:33) (Shotgun) C.McCaffrey left guard to CLV 5 for 25 yards (J.Collins Sr.).	
1-5-CLV 5	(8:58) (No Huddle, Shotgun) C.McCaffrey left guard to CLV 3 for 2 yards (M.Garrett; L.Ogunjobi).	
2-3-CLV 3	(8:30) (Shotgun) C.McCaffrey left tackle for 3 yards, TOUCHDOWN NULLIFIED by Penalty.	
	PENALTY on CAR-T.Moton, Offensive Holding, 10 yards, enforced at CLV 3 - No Play.	
2-13-CLV 13	(8:27) (Shotgun) C.Newton pass incomplete short left to D.Moore.	
3-13-CLV 13	(8:22) (Shotgun) C.Newton scrambles right end to CLV 6 for 7 yards (E.Ogbah).	
	PENALTY on CAR-C.Newton, Illegal Motion, 5 yards, enforced at CLV 13 - No Play.	
3-18-CLV 18	(7:56) (Shotgun) C.McCaffrey right guard to CLV 16 for 2 yards (J.Collins Sr.).	
4-16-CLV 16	(7:15) C.Catanzaro 34 yard field goal is GOOD, Center-J.Jansen, Holder-M.Palardy.	
	CAR 20 CLV 17, 10 plays, 38 yards, 1 penalty, 4:26 drive, 7:49 elapsed	
C.Catanzaro kicks 6	65 yards from CAR 35 to end zone, Touchback.	
Cleveland Browns	-	
1-10-CLV 25	(7:11) (Shotgun) B.Mayfield pass incomplete deep right to J.Landry.	
	PENALTY on CLV-K.Zeitler, Offensive Holding, 10 yards, enforced at CLV 25 - No Play.	
1-20-CLV 15	(7:02) B.Mayfield pass short left to A.Callaway to CLV 15 for no gain (D.Jackson).	
2-20-CLV 15	(6:22) (Shotgun) B.Mayfield pass short middle to J.Landry to CLV 31 for 16 yards (D.Jackson).	
	PENALTY on CLV-K.Zeitler, Offensive Holding, 7 yards, enforced at CLV 15 - No Play.	

- 2-27-CLV 8 (5:52) (Shotgun) B.Mayfield pass short left to D.Hilliard to CLV 16 for 8 yards (D.Jackson).
- 3-19-CLV 16 (5:03) (Shotgun) B.Mayfield FUMBLES (Aborted) at CLV 10, and recovers at CLV 8. B.Mayfield pass short right to D.Hilliard to CLV 28 for 12 yards (C.Munnerlyn).
- 4-7-CLV 28 (4:23) B.Colquitt punts 47 yards to CAR 25, Center-C.Hughlett, fair catch by K.Barner.

Carolina Panthers at 4:16

- (4:16) (Shotgun) C.Newton pass short right to D.Moore to CAR 28 for 3 yards (J.Peppers). 1-10-CAR 25
- 2-7-CAR 28 (3:35) (Shotgun) C.Newton sacked at CAR 27 for -1 yards (M.Garrett).
- 3-8-CAR 27 (2:49) (Shotgun) C.Newton pass incomplete short left to D.Moore.

1

1

0/2

0/0

	PENALTY on CLV-T.Carrie, Defensive Pass Interference, 10 yards, enforced at CAR 27 - No Play.
<u>1-10-CAR 37</u>	(2:46) C.Newton pass incomplete short left to D.Moore (T.Carrie).
2-10-CAR 37	(2:43) (Shotgun) C.Newton pass short right to I.Thomas to CAR 40 for 3 yards (G.Avery).
	Timeout #1 by CAR at 01:56.
3-7-CAR 40	(1:55) (Shotgun) C.Newton pass incomplete deep right to D.Funchess.
	Penalty on CAR-C.Clark, Offensive Holding, declined.
4-7-CAR 40	(1:49) M.Palardy punts 54 yards to CLV 6, Center-J.Jansen. J.Peppers to CLV 25 for 19 yards (S.Thompson).
Cleveland Browns at	t 1:36
1-10-CLV 25	(1:36) (Shotgun) B.Mayfield pass short right to N.Chubb to CLV 32 for 7 yards (J.Bradberry).
2-3-CLV 32	(:52) (Shotgun) B.Mayfield pass incomplete deep right to D.Njoku.
3-3-CLV 32	(:47) (Shotgun) B.Mayfield sacked at CLV 24 for -8 yards (T.Davis).
	PENALTY on CAR-C.Munnerlyn, Defensive Holding, 5 yards, enforced at CLV 32 - No Play.
<u>1-10-CLV 37</u>	(:30) (Shotgun) N.Chubb right guard to CLV 37 for no gain (L.Kuechly).
END OF QUARTER	
	Score Poss R P X T 3 Down 4 Down
Carolina Panthers	20 8:43 1 2 2 5 0/4 1/1

0 0

6:17

17

Cleveland Browns

X18

Play By Play	Fourth Quarter	12/9/2018
Cleveland Browns co	ontinued.	
2-10-CLV 37	(15:00) (Shotgun) B.Mayfield pass short right to N.Chubb to CLV 45 for 8 yards (T.Davis; E.Obada).	
3-2-CLV 45	(14:13) J.Landry right guard to CAR 4 for 51 yards (L.Kuechly).	R9
<u>1-4-CAR 4</u>	(13:10) (Shotgun) N.Chubb right guard for 4 yards, TOUCHDOWN.	R10
	(Kick formation) G.Joseph extra point is GOOD, Center-C.Hughlett, Holder-B.Colquitt.	
	PENALTY on CAR-D.Jackson, Defensive Offside, 5 yards, enforced at CAR 15 - No Play.	
	G.Joseph extra point is No Good, Hit Left Upright, Center-C.Hughlett, Holder-B.Colquitt.	
	CAR 20 CLV 23, 6 plays, 75 yards, 1 penalty, 3:31 drive, 1:55 elapsed	
G.Joseph kicks 65 ya	ards from CLV 35 to end zone, Touchback.	
Carolina Panthers	at 13:05	
1-10-CAR 25	(13:05) (Shotgun) C.Newton pass incomplete short left to C.Samuel.	
2-10-CAR 25	(13:01) (Shotgun) C.Newton pass incomplete short middle to I.Thomas.	
3-10-CAR 25	(12:56) (Shotgun) C.Newton pass incomplete deep left to C.Samuel (T.Carrie).	
4-10-CAR 25	(12:48) (Punt formation) M.Palardy punts 38 yards to CLV 37, Center-J.Jansen, fair catch by J.Peppers.	
Cleveland Browns	at 12:41	
1-10-CLV 37	(12:41) B.Mayfield pass short right to O.Charles to CLV 46 for 9 yards (L.Kuechly).	
2-1-CLV 46	(11:55) N.Chubb right guard to CAR 25 for 29 yards (D.Jackson).	R11
<u>1-10-CAR 25</u>	(11:07) D.Johnson left tackle to CAR 31 for -6 yards (T.Davis; L.Kuechly).	
2-16-CAR 31	(10:19) (Shotgun) B.Mayfield scrambles left end to CAR 30 for 1 yard (T.Davis).	
3-15-CAR 30	(9:38) (Shotgun) B.Mayfield pass short middle to D.Njoku to CAR 23 for 7 yards (S.Thompson).	
4-8-CAR 23	(8:51) (Field Goal formation) G.Joseph 41 yard field goal is GOOD, Center-C.Hughlett, Holder-B.Colquitt.	
	CAR 20 CLV 26, 6 plays, 40 yards, 3:55 drive, 6:14 elapsed	
G.Joseph kicks 65 ya	ards from CLV 35 to end zone, Touchback.	
Carolina Panthers	at 8:46	
1-10-CAR 25	(8:46) (Shotgun) C.McCaffrey right guard to CAR 29 for 4 yards (G.Avery, L.Ogunjobi).	
2-6-CAR 29	(8:14) (No Huddle, Shotgun) C.Newton pass short right to C.McCaffrey to CAR 41 for 12 yards (J.Schobert).	P19
<u>1-10-CAR 41</u>	(7:44) (No Huddle, Shotgun) C.Newton pass short right to C.McCaffrey to CAR 45 for 4 yards (T.Mitchell).	
2-6-CAR 45	(7:12) (No Huddle, Shotgun) C.Newton pass short right to D.Moore to CLV 48 for 7 yards (T.Mitchell).	P20
<u>1-10-CLV 48</u>	(6:37) (Shotgun) C.McCaffrey right guard to CLV 47 for 1 yard (E.Ogbah, L.Ogunjobi).	
2-9-CLV 47	(5:58) (Shotgun) C.Newton pass short left to C.Samuel to CLV 44 for 3 yards (B.Boddy-Calhoun).	
3-6-CLV 44	(5:16) (Shotgun) C.Newton up the middle to CLV 33 for 11 yards (B.Boddy-Calhoun).	R21
1-10-CLV 33	(4:37) (Shotgun) C.Newton pass deep right to J.Wright to CLV 9 for 24 yards (B.Boddy-Calhoun).	P22
<u>1-9-CLV 9</u>	(4:07) (No Huddle, Shotgun) C.McCaffrey right tackle to CLV 3 for 6 yards (D.Randall).	
2-3-CLV 3	(3:25) (Shotgun) D.Moore right tackle to CLV 3 for no gain (G.Avery; B.Boddy-Calhoun).	
3-3-CLV 3	(2:42) (Shotgun) C.Newton pass incomplete short right to C.Samuel.	
4-3-CLV 3	(2:39) (Shotgun) C.Newton pass incomplete short left to J.Wright.	
Cleveland Browns	at 2:35	
1-10-CLV 3	(2:35) N.Chubb right guard to CLV 2 for -1 yards (E.Reid).	
	Timeout #2 by CAR at 02:31.	
2-11-CLV 2	(2:31) B.Mayfield pass short right to B.Perriman to CLV 17 for 15 yards (D.Jackson).	P12
1-10-CLV 17	(2:24) N.Chubb left tackle to CLV 22 for 5 yards (D.Jackson).	
	Timeout #3 by CAR at 02:17.	
2-5-CLV 22	(2:17) B.Mayfield pass short right to N.Chubb to CLV 21 for -1 yards (L.Kuechly).	
Two-Minute Warnin	g	
3-6-CLV 21	(2:00) (Shotgun) B.Mayfield right guard to CLV 24 for 3 yards (L.Kuechly; K.Love).	
4-3-CLV 24	(1:15) B.Colquitt punts 47 yards to CAR 29, Center-C.Hughlett. K.Barner to CAR 35 for 6 yards (T.Thomas; D.Hines).	
Carolina Panthers	at 1:04	
1-10-CAR 35	(1:04) (Shotgun) C.Newton pass deep left intended for D.Funchess INTERCEPTED by D.Randall at CLV 45. D.Randall to CAR 48 for 7 yards.	
Cleveland Browns a	at 0:57	

1-10-CAR 48 (:57) B.Mayfield kneels to CAR 49 for -1 yards.

2-11-CAR 49	(:31) B.Mayfield kneels to 50 for -1 yards.												
END OF QUARTER		Time	Fi	irst D	owns		Effici	ncies					
	Score	Poss	R	Р	Х	Т	3 Down	4 Down					
Carolina Panthers	20	6:42	1	3	0	4	1/3	0/1					
Cleveland Browns	26	8:18	3	1	0	4	1/3	0/0					

Miscellaneous Statistics Report

Carolina Panthers vs Cleveland Browns 12/9/2018 at FirstEnergy

Ten Longest Plays for Carolina Panthers

Yards	Qtr	Play Start	Play Description
40	2	1-10-CAR 18	(8:22) (Shotgun) C.Newton pass short middle to D.Moore to CLV 42 for 40 yards (D.Randall; T.Mitchell).
33	2	4-4-CLV 48	(:05) (Shotgun) T.Heinicke pass deep right to C.Samuel to CLV 15 for 33 yards (T.Mitchell) [B.Boddy-Calhoun].
25	1	2-5-CAR 40	(14:20) (Shotgun) C.Newton pass deep left to C.Samuel to CLV 35 for 25 yards (T.Carrie).
25	3	1-10-CLV 30	(9:33) (Shotgun) C.McCaffrey left guard to CLV 5 for 25 yards (J.Collins Sr.).
24	4	1-10-CLV 33	(4:37) (Shotgun) C.Newton pass deep right to J.Wright to CLV 9 for 24 yards (B.Boddy-Calhoun).
20	1	3-9-CLV 24	(10:07) (Shotgun) C.Newton pass short left to C.McCaffrey to CLV 4 for 20 yards (J.Peppers).
19	2	2-8-CAR 27	(:37) (No Huddle, Shotgun) C.Newton pass deep right to C.Samuel to CAR 46 for 19 yards (T.Mitchell).
16	3	1-10-CLV 46	(10:12) (Shotgun) C.Newton pass short middle to I.Thomas to CLV 30 for 16 yards (D.Randall).
12	1	3-21-CAR 37	(3:29) (Shotgun) C.Newton pass short middle to I.Thomas to CAR 49 for 12 yards (D.Randall).
12	2	1-10-CLV 30	(6:43) C.Newton pass short right to I.Thomas to CLV 18 for 12 yards (D.Kindred).

Ten Longest Plays for Cleveland Browns

Yards	Qtr	Play Start	Play Description
66	1	1-10-CLV 25	(9:17) B.Mayfield pass deep left to B.Perriman to CAR 9 for 66 yards (D.Jackson).
51	2	3-17-CLV 49	(8:35) (Shotgun) B.Mayfield pass deep left to J.Landry for 51 yards, TOUCHDOWN.
51	4	3-2-CLV 45	(14:13) J.Landry right guard to CAR 4 for 51 yards (L.Kuechly).
29	4	2-1-CLV 46	(11:55) N.Chubb right guard to CAR 25 for 29 yards (D.Jackson).
28	2	1-10-CLV 25	(4:03) B.Mayfield pass deep left to D.Njoku to CAR 47 for 28 yards (T.Davis).
15	2	3-9-CAR 46	(2:33) (Shotgun) B.Mayfield pass deep left to R.Higgins to CAR 31 for 15 yards (D.Jackson).
15	4	2-11-CLV 2	(2:31) B.Mayfield pass short right to B.Perriman to CLV 17 for 15 yards (D.Jackson).
13	2	2-3-CLV 43	(11:15) (Shotgun) N.Chubb left guard to CAR 44 for 13 yards (D.Jackson; T.Davis).
12	3	3-19-CLV 16	(5:03) (Shotgun) B.Mayfield FUMBLES (Aborted) at CLV 10, and recovers at CLV 8. B.Mayfield pass short right to D.Hilliard to
9	2	2-10-CLV 25	(13:32) (Shotgun) B.Mayfield pass short right to J.Landry ran ob at CLV 34 for 9 yards.

Touchdown S	Scoring Information			O	ffense	Defense	Special Teams	
VISITOR	Carolina Panthers				2	0	0	
HOME	Cleveland Browns				3	0	0	
Player Scorin	ng Information		_					

Club	Player	TD	Rush TD	Rec K TD	O TD	Punt In TD	t TD	Fum TD	Misc TD	FG	ХР	2Pt Rush	2Pt Rec	Sfty	Points
CAR	C.McCaffrey	0	2	0	0	0	0	0	0	0	0	0	0	0	12
CAR	C.Catanzaro	0	0	0	0	0	0	0	0	2	2	0	0	0	8
CLV	J.Landry	0	1	1	0	0	0	0	0	0	0	0	0	0	12
CLV	G.Joseph	0	0	0	0	0	0	0	0	2	2	0	0	0	8
CLV	N.Chubb	0	1	0	0	0	0	0	0	0	0	0	0	0	6

Possession Detail	First H	alf	Second I	Half	Game			
	Visitor	Home	Visitor	Home	Visitor	Home		
Largest Lead	7	0	3	6	7	6		
Drives Leading	0	0	1	3	1	3		
Time of Possession Leading	0:00	0:00	2:40	6:23	2:40	6:23		
Largest Deficit	0	-7	-6	-3	-6	-7		
Drives Trailing	0	3	3	2	3	5		
Time of Possession Trailing	0:00	10:26	6:42	6:26	6:42	16:52		
Times Score Tied Up		3		0		3		
Lead Changes		3		2		5		

Playtime Percentage

Percent of playtime per player on offense, defense and special teams

Carolina Panthers Offense De

Defense Special Teams

Cleveland Browns

Offense Defense Special Teams



UPDATED PLAYER BIOGRAPHIES

QUARTERBACKS





 Ht: 6-1
 Wt: 210
 Exp: 3

 Old Dominion
 Aqd: WV '18 (Hou)

 Career GP/GS: (6/0) [0/0]

HEINICKE CAREER STATISTICS

YR	Team	GP/GS	ATT	CMP	PCT	YDS	TD	INT	LNG	RSH	YDS	TD	RTG	SK/YDS	1
2017	Houston	1/0	1	1	100.0	10	0	0	10	1	2	0	108.3	1/16	2
2018	Carolina	5/0	4	2	50.0	46	0	0	33	2	-2	0	91.7	0/0	2
Total		6/0	5	3	60.0	56	0	0	33	3	0	0	98.8	1/16	2

2018 GAME-BY-GAME

	_													
	P/S	ATT	COMP	YDS	PCT	TD	INT	LG	SACK (YDS)	RATING	RUSH	YDS	TD	
09-09 DALLAS				DID NOT	PLAY									
09-16 at Atlanta				DID NOT	PLAY									
09-23 CINCINNATI				DID NOT	PLAY									1
10-07 NEW YORK GIANTS				DID NOT	PLAY									
10-14 at Washington				DID NOT	PLAY									
10-21 at Philadelphia				DID NOT	PLAY									
10-28 BALTIMORE	Р	1	1	13	100.0	0	0	13	0 (0)	118.8	0	0	0	
11-04 TAMPA BAY				DID NOT	PLAY									
11-08 at Pittsburgh	Р	0	0	0	-	0	0	0	0 (0)	-	0	0	0	
11-18 at Detroit	Р	1	0	0	0.0	0	0	0	0 (0)	39.6	0	0	0	
11-25 SEATTLE				DID NOT	PLAY									
12-2 at Tampa Bay	Р	1	0	0	0.0	0	0	0	0 (0)	39.6	0	0	0	
12-9 at Cleveland	Р	1	1	33	100.0	0	0	33	0 (0)	118.8	0	0	0	
TOTALS	5/0	4	2	46	50.0	0	0	33	0 (0)	91.7	0	0	0	



Ht: 6-5 Wt: 245 Exp: 8 Auburn Aqd: D1 '11 Career GP/GS: (122/121) [7/7]

NEWTON CAREER STATISTICS

YR	Team	GP/GS	ATT	CMP	PCT	YDS	TD	INT	LNG	RSH	YDS	TD	RTG	SK/YDS
2011	Carolina	16/16	517	310	60.0	4051	21	17	91	126	706	14	84.5	35/260
2012	Carolina	16/16	485	280	57.7	3869	19	12	82	127	741	8	86.2	36/244
2013	Carolina	16/16	473	292	61.7	3379	24	13	79	111	585	6	88.8	43/336
2014	Carolina	14/14	448	262	58.5	3127	18	12	51	103	539	5	82.1	38/300
2015	Carolina	16/16	495	296	59.8	3837	35	10	74	132	636	10	99.4	33/284
2016	Carolina	15/14	510	270	52.9	3509	19	14	88	90	359	5	75.8	36/277
2017	Carolina	16/16	492	291	59.1	3302	22	16	64	139	754	6	80.7	35/242
2018	Carolina	13/13	442	304	3264	68.8	24	12	82	96	473	4	97.0	25/181
Total		122/121	3862	2305	28338	59.7	182	106	91	924	4793	58	86.7	281/2124

JAM

ADDITIONAL STATISTICS

RECEIVING: 2011 (1 rec-27 yds); 2012 (0 rec-6 yds).

SINGLE-GAME CAREER HIGHS

PASS ATTEMPTS	52	vs. Philadelphia (10/12/17)	
PASS COMPLETIONS	32	at Atlanta (9/16/18)	
COMPLETION PCT (min 20)	84.0	at Tennessee (11/15/15)	
PASSING YARDS	432	vs. Green Bay (9/18/11)	
PASSING TDS	5	3x, last at New York Giants (12/20/15)	
INTERCEPTIONS	4	2x, last at Tampa Bay (12/2/18)	
LONG PASS	91t	vs. Tampa Bay (12/24/11)	
RUSH ATTEMPTS	17	at Cincinnati (10/12/14)	
RUSHING YARDS	116	vs. Atlanta (12/9/12)	
RUSHING TDS	3	at Tampa Bay (12/4/11)	
LONG RUSH	72t	vs. Atlanta (12/19/12)	
TOTAL RUSH/PASS YARDS	440	2x, last at New York Giants (12/20/15)	
TOTAL RUSH/PASS TDS	5	3x, last at New York Giants (12/20/15)	

2018 GAME-BY-GAME

	P/S	ATT	COMP	YDS	PCT	TD	INT	LG	SACK (YDS)	RATING	ATT	YDS	TD
09-09 DALLAS	1/1	26	17	161	65.4	0	0	19	3 (15)	82.4	13	58	1
09-16 at Atlanta	1/1	45	32	335	71.1	3	1	51	2 (17)	105.3	5	42	0
09-23 CINCINNATI	1/1	24	15	150	62.5	2	0	27	1 (3)	108.0	10	36	2
10-07 NEW YORK GIANTS	1/1	35	21	237	60.0	2	2	27	1 (5)	75.5	8	29	0
10-14 at Washington	1/1	40	27	275	67.5	2	1	23	1 (6)	93.2	9	43	0
10-21 at Philadelphia	1/1	39	25	269	64.1	2	0	35	2 (19)	101.3	7	49	0
10-28 BALTIMORE	1/1	29	21	219	72.4	2	0	33	0 (0)	116.9	10	52	1
11-04 TAMPA BAY	1/1	25	19	247	76.0	2	0	32	2 (19)	133.3	11	33	0
11-08 at Pittsburgh	1/1	29	23	193	79.3	2	1	25	5 (46)	103.0	2	10	0
11-18 at Detroit	1/1	37	25	357	67.6	3	1	82	3 (26)	114.4	2	2	0
11-25 SEATTLE	1/1	30	25	83.3	256	2	1	38	0(0)	110.6	8	63	0
12-2 at Tampa Bay	1/1	41	28	300	68.3	2	4	33	4 (24)	66.2	6	33	0
12-9 at Cleveland	1/1	42	26	265	61.9	0	1	40	1(1)	70.0	5	23	0
TOTALS	13/13	442	304	3264	68.8	24	12	82	25 (181)	97.0	96	4793	4

2018 NOTES

at ATLANTA (9/16/18): Completed a career-high 32 passes on 45 attempts, tallying 335 passing yards, three touchdowns and one interception.

vs CINCINNATI (9/23/18): Recorded four total touchdowns, two passing and two rushing, marking his 16th career four-touchdown game and sixth career game with two rushing touchdowns...Third career regular season game with two rushing/two passing TDs, ranking second in NFL history.

vs NEW YORK GIANTS (10/7/18): Rushed for 29 yards, bringing career total to 4,485 career rushing yards, the most ever by a quarterback with a single franchise.

at PHILADELPHIA (10/21/18): Led 17th career game-winning drive to cap 21-point fourth quarter comeback.

vs BALTIMORE (10/28/18): Rushed for a team-high 52 yards and one touchdown, tying Jonathan Stewart (58) for second in franchise history in total touchdowns scored (rushing, receiving, returns).

at PITTSBURGH (11/8/18): Marked eighth consecutive game with at least two passing touchdowns, breaking the franchise record of seven games set by Steve Beuerlein in 1999.

at DETROIT (11/18/18): Fifth-straight game with a passer rating of 100 or better, setting a new franchise record.

vs SEATTLE (11/25/18): Went 14-14 in passing in the first half, marking the most completions without an incompletion in a first half in franchise history...Set franchise record with 16 straight completions dating back to Detroit game...Marked sixth-straight game with a passer rating of 100 or better, extending his franchise record.

NFL RANKINGS

• 58 rushing touchdowns are the most by a quarterback since the 1970 NFL-AFL merger.

• Only active player to lead an NFL franchise in both career touchdown passes (182) and rushing touchdowns (58).

• Ranks third all-time in rushing yards by a quarterback in NFL history with

4,793 yards, trailing only Michael Vick (6,109) and Randall Cunningham (4,928).His 4,770 rushing yards are the most by a quarterback with a single franchise all-time.

• 58 rushing touchdowns are the second-most by any player in the NFL since entering the league in 2011.

• Holds NFL record for rushing first downs by a quarterback (356), previously held by Michael Vick (343).

• First player in NFL history to have at least 25,000 passing yards and 4,000 rushing yards in first seven seasons.

• Only player in NFL history to have at least six seasons with 3,000 or more passing yards and 500 or more rushing yards at any point in a career.

• One of three players in NFL history, along with Peyton Manning (Indianapolis Colts, 1998-2004) and Andy Dalton (Cincinnati Bengals, 2011-17) to have at least 3,000 passing yards in each of the first seven seasons.

• In 2015, became the first player in NFL history with at least 30 passing touchdowns (35) and 10 rushing touchdowns (10) in a single season.

• Became the first player in NFL history with 300 or more passing yards, five or more passing touchdowns and 100 or more rushing yards in a single game at New York Giants (12/20/15).

• One of two quarterbacks (Michael Vick) in NFL history with three 700-yard rushing seasons in a career.

• Established a single-season NFL record for rushing touchdowns by a quarterback with 14 in 2011.

• Holds NFL record for most career games with at least one passing touchdown and one rushing touchdown with 39 games.

• Has recorded six games with at least three passing touchdowns and one rushing touchdown, tied for most in NFL history.

• Has recorded three regular season games and one playoff game with at least two passing touchdowns and two rushing touchdowns, ranking second in NFL history behind Steve Young's four games.

• Holds NFL record with four career games with at least 200 passing yards, multiple touchdown passes, 80 rushing yards and a touchdown run.

• 35 combined touchdowns (21 passing, 14 rushing) in 2011 were the most by a rookie quarterback in NFL history.

• In 2011, became the first player in NFL history to pass for 4,000 yards and rush for at least 500 yards in a single season.

FRANCHISE RANKINGS

• Panthers' all-time leader in passing yards (28,338), passing touchdowns (182), pass attempts (3,862), pass completions (2,305), 300-yard passing games (19) and wins by a quarterback (68).

• 58 rushing touchdowns are the most in franchise history.

• Became first player in Panthers history to be selected as AP NFL Most Valuable Player in 2015.

• Holds franchise single-game records for passing yards with 432 (vs. Green Bay 9/18/11)...Passer rating with 153.3 (vs. Atlanta 12/13/15)...Longest completion with a 91-yard touchdown to wide receiver Brandon LaFell (vs. Tampa Bay 12/24/11).

• 181 consecutive passes without an interception are the most in team history, breaking the previous record of 176 attempts, also set by Newton...Streak began in first quarter at New Orleans (12/6/15) and ended in the fourth quarter at Denver (9/8/16).

• Set a team record with a 7.98-yard average passing gain in 2012, surpassing the previous mark of 7.94 yards by Jake Delhomme in 2008.

• Set the team record for the lowest interception percentage of 2.02 percent in 2015.

• Holds every franchise single-game, season and career rushing record for a quarterback, including yards, rushing average, touchdowns and longest rush.

• His 61.73 completion percentage in 2013 ranks as the second-highest completion percentage in team history behind Steve Beuerlein's record 62.97 in 1998.

• Ranks third in franchise history with 4,793 rushing yards.

POSTSEASON FRANCHISE RANKINGS

• Set the franchise postseason record for most passing yards in a single-game with 349 yards at New Orleans (1/7/18)...Completed 24 passes in that same game, tying Jake Delhomme (at Chicago, 1/15/06) for the most completions in a single game.

• Holds Panthers' record for most completions in postseason history with 134.

HONORS

- AP NFL MVP (2015)
- AP Offensive Player of the Year (2015)
- AP First-Team All-Pro (2015)
- 3x Pro Bowl (2015, 2013, 2011)

• 8x NFC Offensive Player of the Week (2018: 7; 2017: 10; 2015: 9, 11, 13, 15, 17; 2011: 13)

- PFWA MVP (2015)
- PFWA Offensive Player of the Year (2015)
- PFWA AII-NFL (2015)
- PFWA All-NFC (2015)
- Sporting News Offensive Player of the Year (2015)
- Sporting News All-Pro (2015)
- Sports Illustrated MVP (2015)
- Maxwell Club Player of the Year (2015)
- AP Offensive Rookie of the Year (2011)
- Pepsi NFL Rookie of the Year (2011)
- NFL 101 NFC Offensive Player of the Year (2011)
- Pro Football Weekly/PFWA All-Rookie (2011)
- Pro Football Weekly/PFWA Rookie of the Year (2011)
- Sporting News Rookie of the Year (2011)
- Sports Illustrated Offensive Rookie of the Year (2011)
- NFC Offensive Rookie of the Month (2011 September)

RUNNING BACKS



AI FX

Ht: 6-2 Wt: 255 Exp: 2 Aqd: D6 '17 West Georgia Career GP/GS: (22/1) [1/0]

ARMAH CAREER STATISTICS

YR	Team	G/GS	RSH	YDS	AVG	LNG	TD	REC	YDS	AVG	LNG	TD
2017	Carolina	9/0	0	0	-	-	0	0	0	-	-	0
2018	Carolina	13/1	8	14	1.8	4	2	0	0	-	-	0
Total		22/1	8	14	1.8	4	2	0	0	-	-	0

SINGLE-GAME CAREER HIGHS

RUSH ATTEMPTS	2	at Pittsburgh (11/8/18)
RUSHING YARDS	4	vs. New York Giants (10/7/18)
LONG RUSH	4	vs. New York Giants (10/7/18)
RUSHING TDS	1	2x, last vs. Tampa Bay (11/4/18)

2018 GAME-BY-GAME

	RUSHING							RECEIVING				
	P/S	NO	YDS	AVG	LG	TD	NO	YDS	AVG	LG	TD	
09-09 DALLAS	Р	1	1	1.0	1	1	0	0	-	-	0	
09-16 at Atlanta	Р	1	4	4.0	4	0	0	0	-	-	0	
09-23 CINCINNATI	Р	1	1	1.0	1	0	0	0	-	-	0	
10-07 NEW YORK GIANTS	S	1	4	4.0	4	0	0	0	-	-	0	
10-14 at Washington	Р	0	0	-	-	0	0	0	-	-	0	
10-21 at Philadelphia	Р	0	0	-	-	0	0	0	-	-	0	
10-28 BALTIMORE	Р	0	0	-	-	0	0	0	-	-	0	
11-04 TAMPA BAY	Р	1	1	1.0	1	1	0	0	-	-	0	
11-08 at Pittsburgh	Р	2	3	1.5	3	0	0	0	-	-	0	
11-18 at Detroit	Р	0	0	-	-	0	0	0	-	-	0	
11-25 SEATTLE	Р	0	0	-	-	0	0	0	-	-	0	
12-2 at Tampa Bay	Р	0	0	-	-	0	0	0	-	-	0	
12-9 at Cleveland	Р	1	0	0.0	0	0	0	0	-	-	0	
TOTALS	13/1	8	14	1.8	4	2	0	0	0	0	0	

2018 NOTES

vs DALLAS (9/9/18): Recorded first career rushing attempt in the fourth quarter and scored on a one-yard run, becoming just second Panther in franchise history to score TD on first career rush (Richie Brockel, 2011).

vs TAMPA BAY (11/4/18): Rushed one time for a one-yard touchdown, his second score of the season.





Career GP/GS: (52/1) [4/0]

BARNER CAREER STATISTICS

YR	Team	GP/GS	RSH	YDS	AVG	LNG	TD	REC	YDS	AVG	LNG	TD
2013	Carolina	9/0	6	7	1.2	2	0	2	7	3.5	5	0
2015	Philadelphia	10/0	28	124	4.4	19	0	9	22	2.4	12	0
2016	Philadelphia	13/0	27	129	4.8	19	2	5	42	8.4	15	0
2017	Philadelphia	13/1	16	57	3.6	18	1	5	56	11.2	22	0
2018	New England	5/0	19	71	3.7	11	0	0	0	-	-	0
2018	Carolina	2/0	0	0	-	-	0	0	0	-	-	0
Totals		52/1	77	317	4.1	58	3	21	127	6.1	54	0





Career GP/GS: (29/3) [2/0]

ARTIS-PAYNE CAREER STATISTICS

YR	Team	GP/GS	RSH	YDS	AVG	LNG	TD	REC	YDS	AVG	LNG	TD
2015	Carolina	7/0	45	183	4.1	31	1	5	58	11.6	20	0
2016	Carolina	3/3	36	144	4.0	14	2	1	11	11.0	11	0
2017	Carolina	13/0	18	95	5.3	43	1	1	2	2.0	2	0
2018	Carolina	6/0	2	6	3.0	5	0	0	0	-	-	0
Total		29/3	101	428	4.2	43	4	7	71	10.1	20	0

SINGLE-GAME CAREER HIGHS

•••••••••••••••••••••••••••••••••••••••		
RUSH ATTEMPTS	18	vs. Tampa Bay (10/10/16)
RUSHING YARDS	85	vs. Tampa Bay (10/10/16)
LONG RUSH	43	vs. Miami (11/13/17)
RUSHING TDS	2	vs. Tampa Bay (10/10/16)
RECEPTIONS	2	2x, last vs. Tampa Bay (1/3/15)
RECEIVING YARDS	34	at New York Giants (12/20/15)

2018 GAME-BY-GAME

RUSHING		IG					
P/S NO YDS AVG	LG	TD	NO	YDS	AVG	LG	TD
09-09 DALLAS INAC	TIVE						
09-16 at Atlanta P 0 0 -	-	0	0	0	-	-	0
09-23 CINCINNATI P 0 0 -	-	0	0	0	-	-	0
10-07 NEW YORK GIANTS INAG	TIVE						
10-14 at Washington INAC	TIVE						
10-21 at Philadelphia INAC	TIVE						
10-28 BALTIMORE INAC	TIVE						
11-04 TAMPA BAY INAC	TIVE						
11-08 at Pittsburgh INAC	TIVE						
11-18 at Detroit P 1 1 1.0	1	0	0	0	-	-	0
11-25 SEATTLE P 0 0 -	-	0	0	0	-	-	0
12-2 at Tampa Bay P O O -	-	0	0	0	-	-	0
12-9 at Cleveland P 1 5 5.0	5	0	0	0	-	-	0
TOTALS 6/0 2 6 3.0	5	0	0	0	0	0	0

SINGLE-GAME CAREER HIGHS

RUSHING YARDS	42	2x, last vs. Pittsburgh (9/25/16)
RUSHING TDS	1	2x, last at New York Giants (11/6/16)
LONG RUSH	19	2x, last vs. Cleveland (9/11/16)
RECEPTIONS	5	at New York Giants (1/3/16)
RECEIVING YARDS	25	at Baltimore (12/18/16)
LONG RECEPTION	22	at Dallas (11/19/17)

2018 GAME-BY-GAME

	RUSHING					RECEIVING					
	P/S	NO	YDS	AVG	LG	TD	NO	YDS	AVG	LG	TD
11-18 at Detroit	Р				INA	CTIVE					
11-25 SEATTLE	Р				INA	CTIVE					
12-2 at Tampa Bay	Р	0	0	-	-	0	0	0	-	-	0
12-9 at Cleveland	Р	0	0	-	-	0	0	0	-	-	0
TOTALS	1/0	0	0	0	0	0	0	0	0	0	0



CHRISTIAN MCCAFFREY Ht: 5-11 Wt: 205 Exp: 2 Stanford Aqd: D1 '17 Career GP/GS: (29/23) [1/1]

McCAFFREY CAREER STATISTICS

YR	Team	G/GS	RSH	YDS	AVG	LNG	TD	REC	YDS	AVG	LNG	TD
2017	Carolina	16/10	117	435	3.7	40	2	80	651	8.1	37	5
2018	Carolina	13/13	179	926	5.2	59	7	86	701	8.2	38	6
Total		29/23	296	1361	4.6	45	9	166	1352	8.1	37	11

Punt Return Stats

YR	Team	No.	Yds.	Avg.	FC	Long	TD
2017	Carolina	22	162	7.4	9	25	0
2018	Carolina	0	0	-	-	-	0
Total		22	162	7.4	9	25	0

SINGLE-GAME CAREER HIGHS

TOTAL SCRIMMAGE YARDS	237	vs. Seattle (11/25/18)
RUSH ATTEMPTS	28	vs. Cincinnati (9/23/18)
RUSHING YARDS	184	vs. Cincinnati (9/23/18)
LONG RUSH	59	vs. Seattle (11/25/18)
RUSHING TDS	2	vs. Tampa Bay (11/4/18)
RECEPTIONS	14	at Atlanta (9/16/18)
RECEIVING YARDS	112	vs. Seattle (11/25/18)
LONG RECEPTION	38	vs. Seattle (11/25/18)
RECEIVING TDS	2	at Pittsburgh (11/8/18)
PUNT RETURN LONG	25	vs. Philadelphia (10/12/17)
KICKOFF RETURN LONG	21	at New England (10/1/17)

2018 GAME-BY-GAME

		RUS		RECEIVING							
	P/S	NO	YDS	AVG	LG	TD	NO	YDS	AVG	LG	TD
09-09 DALLAS	S	10	50	5.0	15	0	6	45	7.5	14	0
09-16 at Atlanta	S	8	37	4.6	11	0	14	102	7.3	28	0
09-23 CINCINNATI	S	28	184	6.6	45	0	2	10	5.0	11	0
10-07 NEW YORK GIANTS	S	17	58	3.4	14	0	5	35	7.0	18	1
10-14 at Washington	S	8	20	2.5	9	0	7	46	6.6	15	0
10-21 at Philadelphia	S	7	29	4.1	15	0	6	51	8.5	22	0
10-28 BALTIMORE	S	14	45	3.2	12	1	4	11	2.8	8	1
11-04 TAMPA BAY	S	17	79	4.6	35	2	5	78	15.6	23	0
11-08 at Pittsburgh	S	14	77	5.5	21	1	5	61	12.2	25	2
11-18 at Detroit	S	13	53	4.1	10	0	6	57	9.5	34	0
11-25 SEATTLE	S	17	125	7.4	59	1	11	112	10.2	38	1
12-2 at Tampa Bay	S	10	106	10.6	53	0	9	55	6.1	15	1
12-9 at Cleveland	S	16	63	3.9	25	2	6	38	6.3	20	0
TOTALS	13/13	179	926	5.2	59	7	86	701	8.2	38	6

2018 NOTES

at ATLANTA (9/16/18): Recorded 14 receptions for 102 yards, tying Steve Smith for the most receptions in a single game in franchise history, and setting the record for most receiving yards in a game by running back in Panthers history.

vs CINCINNATI (9/23/18): Rushed for 184 yards on 28 attempts, both career highs...His 184 rushing yards rank fourth all-time in franchise history for a single game...After 104 receiving yards in the previous week, he became the first player in Panthers history with 100 yards receiving and 100 yards rushing in consecutive weeks.

vs BALTIMORE (10/28/18): Tallied four receptions for 11 yards and one touchdown, tying Jonathan Stewart and DeAngelo Williams for the most receiving touchdowns by a running back in franchise history.

at PITTSBURGH (11/8/18): Eclipsed 1,000 career rushing yards after rushing 14 times for 77 yards (5.5 avg) and one touchdown...Added five receptions for 61 yards and two touchdowns...Became one of seven players in NFL history with over 1,000 yards rushing and 1,000 yards receiving in his first 25 career games...Scored seven touchdowns in the previous three games, tying for the most in a three-game stretch since DeAngelo Williams scored seven in Weeks 10-12 of 2008.

vs SEATTLE (11/25): Finished with 237 scrimmage yards (125 rush, 112 receiving), besting the previous franchise record for scrimmage yards held by Jonathan Stewart (222)...Became the first Panthers player to ever tally over 100 yards rushing and 100 yards receiving in a game. It marked his third career 100-yard receiving game, the most ever by a Panthers running back. at TAMPA BAY (12/4): Surpassed his own franchise record for receiving yards by a running back in a single season (651), set in 2017...Finished with 161 scrimmage yards, his fifth-straight game with at least 100 scrimmage yards...Became the first player in NFL history to record 50+ rushing yards and 50+ receiving yards in five consecutive games.

NFL RANKINGS

• First player in NFL history to record 50+ rushing yards and 50+ receiving yards in five consecutive games (2018, Weeks 9-13).

• His 14 receptions at Atlanta (9/16/18) tied for the fourth-most by a running back in NFL history.

• Became first rookie running back in NFL history with at least 70 receptions and five receiving touchdowns in Week 15.

• His 80 receptions in 2017 ranked fourth in NFL history among rookie running backs.

• Finished second in NFL in 2017 for receptions (80) and receiving yards (651) by a rookie running back, earning a nod as a finalist for the NFL Rookie of the Year award.

• One of seven players in NFL history with over 1,000 yards rushing and 1,000 yards receiving in his first 25 career games.

FRANCHISE RANKINGS

• Tied franchise record with 14 receptions at Atlanta (9/16/18) to tie Steve Smith's previous record for catches in a game.

• His 112-yard receiving game vs Seattle (11/25/18) set the single-game franchise record for most receiving yards by a running back.

• Set Panthers single-season records for most receptions (80), receiving yards (663) and receiving touchdowns (6) by a running back in a single season.

• Set Panthers rookie single-season records for most receptions (80), scrimmage yards (1,086), yards after catch (593) and first downs (57).

• Finished third in franchise history for all-purpose yards (1,306) in a rookie season and third in receiving yards (651) in a rookie season.

• Set franchise records for most scrimmage yards (117), receiving yards (101) and longest reception (56) by a rookie in a playoff game (at New Orleans 1/7/18), while receiving yards and TD reception were most by any franchise running back in a playoff game.

• His 184-yard rushing game vs. Cincinnati (9/23/18) ranked fourth all-time in team history for a single game.

• First player in franchise history to record 100 rushing yards and 100 receiving yards in a single game (vs Seattle, 11/25/18)...His 237 total scrimmage yards in the game are also a single-game franchise record.

WIDE RECEIVERS



DEVIN FUNCHESS Ht: 6-4 Wt: 225 Exp: 4

Michigan Aqd: D2 '15 Career GP/GS: (59/40) [4/4]

FUNCHESS CAREER STATISTICS

YR	Team	G/GS	REC	YDS	AVG	LNG	TD
2015	Carolina	16/5	31	473	15.3	52	5
2016	Carolina	15/7	23	371	16.1	48	4
2017	Carolina	16/16	63	840	24.0	44	8
2018	Carolina	12/12	42	526	12.5	27	4
Totals		59/40	159	2210	13.9	52	21

SINGLE-GAME CAREER HIGHS

RECEPTIONS	7	5x, last at Atlanta (9/16/18)
RECEIVING YARDS	120	vs. Tampa Bay (1/3/16)
LONG RECEPTION	52	vs. Green Bay (11/8/15)
RECEIVING TDS	2	2x, last vs. Miami (11/13/17)
LONG TD RECEPTION	38	vs. Kansas City (11/13/16)

2018 GAME-BY-GAME

	P/S	NO	YDS	AVG	LG	TD
09-09 DALLAS	S	3	41	13.7	15	0
09-16 at Atlanta	S	7	77	11.0	27	0
09-23 CINCINNATI	S	4	67	16.8	27	1
10-07 NEW YORK GIANTS	S	4	53	13.3	21	0
10-14 at Washington	S	5	74	14.8	23	1
10-21 at Philadelphia	S	6	62	10.3	18	1
10-28 BALTIMORE	S	3	27	9.0	18	0
11-04 TAMPA BAY	S	4	44	11.0	23	0
11-08 at Pittsburgh	S	3	32	10.7	15	0
11-18 at Detroit	S	2	39	19.5	23	0
11-25 SEATTLE		INAC	TIVE - B	ACK		
12-2 at Tampa Bay	S	1	10	10.0	10	1
12-9 at Cleveland	S	0	0	0.0	0	0
2018 TOTALS	12/12	42	526	12.5	27	4

2018 NOTES

at ATLANTA (9/16/18): Started and tied career-high seven receptions for 77 yards, averaging 11.0 yards per catch.

at WASHINGTON (10/14/18): Recorded a team-high 74 receiving yards on five receptions...Caught a 23-yard touchdown in the second quarter.

at PHILADELPHIA (10/21/18): Led the team with 62 receiving yards on six receptions...Recorded third touchdown reception of the season in the fourth quarter.



MOORE

Ht: 6-0 Wt: 210 Exp: R Maryland Aqd: D1 '18 Career GP/GS: (13/7) [0/0]

MOORE CAREER STATISTICS

YR	Team	G/GS	REC	YDS	AVG	LNG	TD	RSH	YDS	AVG	LNG	TD
2018	Carolina	12/6	42	609	14.5	82	2	11	150	13.6	32	0
Total		12/6	42	609	14.5	82	2	11	150	13.6	32	0

Punt Return Stats

YR	Team	No.	Yds.	Avg.	Long	TD
2018	Carolina	6	31	5.2	15	0
Total		6	31	5.2	15	0

Kick Return Stats											
YR	Team	No.	Yds.	Avg.	Long	TD					
2018	Carolina	5	119	23.8	32	0					
Total		5	119	23.8	32	0					

SINGLE-GAME CAREER HIGHS

RECEPTIONS	8	vs. Seattle (11/25/18)
RECEIVING YARDS	157	at Detroit (11/18/18)
RECEIVING TDS	1	2x, last at Detroit (11/18/18)
LONGEST RECEPTION	82	at Detroit (11/18/18)
RUSHING YARDS	39	vs. Baltimore (10/28/18)
RUSHING LONG	32	vs. Tampa Bay (11/4/18)
LONG PUNT RETURN	15	vs. Dallas (9/9/18)
LONG KICK RETURN	32	vs. Seattle (11/25/18)

2018 GAME-BY-GAME

		RECEIVING				RUSHING					
	P/S	NO	YDS	AVG	LG	TD	NO	YDS	AVG	LG	TD
09-09 DALLAS	Р	0	0	-	-	0	1	3	3.0	3	0
09-16 at Atlanta	Р	1	51	51.0	51	1	1	7	7.0	7	0
09-23 CINCINNATI	Р	1	3	3.0	3	0	0	0	0.0	0	0
10-07 N.Y. GIANTS	Р	4	49	12.3	20	0	1	18	18.0	18	0
10-14 at Washington	Р	4	59	14.8	18	0	1	18	18.0	18	0
10-21 at Philadelphia	Р	3	29	9.7	16	0	0	0	0.0	0	0
10-28 BALTIMORE	S	5	90	18.0	33	0	2	39	19.5	28	0
11-04 TAMPA BAY	S	1	16	16.0	16	0	1	32	32.0	32	0
11-08 at Pittsburgh	S	4	20	5.0	11	0	1	5	5.0	5	0
11-18 at Detroit	S	7	157	22.4	82	1	0	0	-	-	0
11-25 SEATTLE	S	8	91	11.4	28	0	1	7	7.0	7	0
12-2 at Tampa Bay	S	4	44	11.0	16	0	2	21	10.5	13	0
12-9 at Cleveland	S	5	67	13.4	40	0	1	0	0.0	0	0
2018 TOTALS	13/7	47	676	14.4	82	2	12	150	12.5	32	0

2018 NOTES

at ATLANTA (9/16/18): Became the fourth player in franchise history to score a touchdown on his first career catch.

vs TAMPA BAY (11/4/18): Rushed one time for 32 yards, passing Ted Ginn (98) for the most rushing yards by a Panthers wide receiver in a single season.

at DETROIT (11/18/18): Posted the most receiving yards in a single game by a rookie in franchise history...Tallied an 82-yard catch and run, the longest pass play for the Panthers since Ted Ginn's 88-yard catch at Oakland in Week 12 of 2016.

vs SEATTLE (11/25/18): Has totaled 248 receiving yards in the last two games, marking the most receiving yards by a rookie wide receiver over a two game stretch in franchise history.



CURTIS SAMUEL Ht: 5-11 Wt: 195 Exp: 2

Ohio State Aqd: D2 '17 Career GP/GS: (19/9) [0/0]

SAMUEL CAREER STATISTICS

YR	Team	G/GS	REC	YDS	AVG	LNG	TD	RSH	YDS	AVG	LNG	TD
2017	Carolina	9/4	15	115	7.7	23	0	4	64	16.0	31	0
2018	Carolina	10/5	29	364	12.6	33	4	6	76	12.7	33	2
Total		19/9	44	479	10.9	25	4	10	140	14.0	33	2

Kickoff Return Stats

YR	Team	No.	Yds.	Avg.	Long	TD
2017	Carolina	10	221	22.1	33	0
2018	Carolina	10	209	20.9	32	0
Total		20	430	21.5	33	0

SINGLE-GAME CAREER HIGHS

RECEPTIONS	6	at Tampa Bay (12/2/18)
RECEIVING YARDS	88	at Tampa Bay (12/2/18)
LONG RECEPTION	31	at Tampa Bay (12/2/18)
RECEIVING TDS	1	4x, last vs. Seattle (11/25/18)
RUSH ATTEMPTS	2	at Philadelphia (10/21/18)
RUSHING YARDS	33	vs. Tampa Bay (11/4/18)
RUSHING LONG	33	vs. Tampa Bay (11/4/18)
RECEIVING TDS	1	2x, last vs. Tampa Bay (11/4/18)
LONG KICKOFF RETURN	33	vs. Philadelphia (10/12/17)

2018 GAME-BY-GAME

		RECI	EIVING				RUS	HING			
	P/S	NO	YDS	AVG	LG	TD	NO	YDS	AVG	LG	TD
09-09 DALLAS				INACT	IVE						
09-16 at Atlanta				INACT	IVE						
09-23 CINCINNATI				INACT	IVE						
10-07 NEW YORK GIANTS	Р	2	37	18.5	25	1	0	0	-	-	0
10-14 at Washington	Р	0	0	-	-	0	0	0	-	-	0
10-21 at Philadelphia	Р	1	16	16.0	16	0	2	9	4.5	14	1
10-28 BALTIMORE	S	3	28	9.3	11	0	0	0	-	-	0
11-04 TAMPA BAY	S	2	25	12.5	19	1	1	33	33.0	33	1
11-08 at Pittsburgh	Р	4	18	4.5	11	0	1	1	1.0	1	0
11-18 at Detroit	Р	5	55	11.0	17	1	0	0	-	-	0
11-25 SEATTLE	S	2	17	8.5	10	1	1	25	25.0	25	0
12-2 at Tampa Bay	S	6	88	14.7	31	0	1	8	8.0	8	0
12-9 at Cleveland	S	4	80	20.0	33	0	0	0	-	-	0
TOTALS	10/5	29	364	12.6	33	4	6	76	12.7	33	2

2018 NOTES

vs NEW YORK GIANTS (10/7/18): Scored first career touchdown on a 25yard screen pass...Finished the game with two receptions for 37 yards and one touchdown.

vs TAMPA BAY (11/4/18): Finished with 58 all-purpose yards and two scores on three offensive touches (two receptions, 25 yards; one rush, 33 yards)...Ran for a 33-yard touchdown on his lone carry of the game...Add-ed a 19-yard receiving touchdown for his first multi-touchdown game of his career.

at DETROIT (11/18/18): Set a new career high with 55 receiving yards on five receptions...Added one touchdown on a 12-yard reception in the fourth quarter.



TORREY SMITH

Ht: 6-0 Wt: 205 Exp: 8 Maryland Aqd: TR '18 (PHI) Career GP/GS: (117/105) [11/10]

SMITH CAREER STATISTICS

RECE	IVING						
Year	Team	GP/GS	No	Yds	Avg	Lg	TD
2011	Baltimore	16/14	50	841	16.8	74	7
2012	Baltimore	16/16	49	855	17.4	54	8
2013	Baltimore	16/16	65	1,128	17.4	74	4
2014	Baltimore	16/16	49	767	15.7	53	11
2015	San Francisco	16/12	33	663	11.9	76	4
2016	San Francisco	12/12	20	267	13.4	53	3
2017	Philadelphia	16/14	36	430	11.9	59	2
2018	Carolina	9/6	16	171	10.7	35	2
Totals		117/106	318	5122	16.1	76	41
RUSH	ING						
Year	Team	Att	Yds	Avg	Lg	TD	
2011	Baltimore	4	39	9.8	16	0	
2012	Baltimore	3	9	3.0	13	0	
2017	Philadelphia	1	-3	-3.0	0	0	
Totals		8	45	5.6	16	0	
кіско	FF RETURNS						
Year	Team	No	Yds	Avg	Lg	TD	
2011	Baltimore	1	24	24.0	24	0	
2016	San Francisco	1	13	13.0	13	0	
Totals		2	37	18.5	24	0	

NFL RANKINGS

• Ranks third among active players in the NFL in yards per reception (min. 200 receptions) since 2011, averaging 16.1 yards per catch.

• Ranks fourth in the NFL in third-down receiving average (min. 50 receptions) since 2011, averaging 17.3 yards per catch on third down.

HONORS

• Three-time Walter Payton NFL Man of the Year nominee (2013, 2014, 2016).

• Two-time Super Bowl Champion (2012 Baltimore, 2017 Philadelphia).

SINGLE-GAME CAREER HIGHS

RECEPTIONS	7	2x, last vs. Cleveland (9/15/13)
RECEIVING YARDS	166	at Buffalo (9/29/13)
LONG RECEPTION	76	vs. Baltimore (10/18/15)
RECEIVING TDS	3	at St. Louis Rams (9/25/11)
LONG TD RECEPTION	76	vs. Baltimore (10/18/15)

	P/S	NO	YDS	AVG	LG	TD		
09-09 DALLAS	S	1	15	15.0	15	0		
09-16 at Atlanta	S	3	33	11.0	26	1		
09-23 CINCINNATI	S	3	19	6.3	8	0		
10-07 NEW YORK GIANTS	Р	0	0	-	-	0		
10-14 at Washington	S	5	43	8.6	18	1		
10-21 at Philadelphia	S	4	61	15.3	35	0		
10-28 BALTIMORE			INACTI	VE				
11-04 TAMPA BAY			INACTI	VE				
11-08 at Pittsburgh			INACTIVE					
11-18 at Detroit			INACTI	VE				
11-25 SEATTLE	S	0	0	-	-	0		
12-2 at Tampa Bay	Р	0	0	-	-	0		
12-9 at Cleveland	S	0	0	0.0	0	0		
TOTALS	9/7	16	171	10.7	35	2		



JARIUS WRIGHT

 Ht: 5-10
 Wt: 190
 Exp: 7

 Arkansas
 Aqd: FA '18

 Career GP/GS: (92/20) [4/0]

WRIGHT CAREER STATISTICS

ILULI	vinu –						
Year	Team	GP/GS	No	Yds	Avg	Lg	TD
2012	Minnesota	7/1	22	310	14.1	65	2
2013	Minnesota	16/3	26	434	16.7	42	3
2014	Minnesota	16/7	42	588	14.0	87	2
2015	Minnesota	16/3	34	442	13.0	52	0
2016	Minnesota	8/1	11	67	6.1	11	1
2017	Minnesota	16/0	18	198	11.0	30	2
2018	Carolina	13/5	31	337	10.9	33	1
Totals		92/20	184	2376	12.9	87	11
RUSHI	NG						
Year	Team	Att	Yds	Avg	Lg	TD	
2012	Minnesota	2	11	5.5	8	0	
2014	Minnesota	5	71	14.2	27	0	

Totals		10	150	15.0	34	0
2018	Carolina	2	39	19.5	34	0
2015	Minnesota	1	29	29.0	29	0
2014	Minnesota	5	71	14.2	27	0
2012	WIIIIIESULA	2	11	J.J	0	0

SINGLE-GAME CAREER HIGHS

RECEPTIONS	8	vs. Atlanta (9/28/14)
RECEIVING YARDS	132	vs. Atlanta (9/28/14)
LONG RECEPTION	87	vs. New York Jets (12/7/14)
RECEIVING TDS	2	at Seattle (11/17/13)
LONG TD RECEPTION	87	vs. New York Jets (12/7/14)

....

	P/S	NO	YDS	AVG	LG	TD
09-09 DALLAS	S	3	23	7.7	10	0
09-16 at Atlanta	Р	5	62	12.4	22	1
09-23 CINCINNATI	S	1	7	7.0	7	0
10-07 NEW YORK GIANTS	Р	3	25	8.3	27	0
10-14 at Washington	S	1	3	3.0	3	0
10-21 at Philadelphia	S	2	37	18.5	28	0
10-28 BALTIMORE	Р	2	5	2.5	7	0
11-04 TAMPA BAY	Р	1	8	8.0	8	0
11-08 at Pittsburgh	Р	3	22	7.3	9	0
11-18 at Detroit	S	3	40	13.3	21	0
11-25 SEATTLE	Р	2	25	12.5	25	0
12-2 at Tampa Bay	Р	2	44	22.0	33	0
12-9 at Cleveland	Р	3	36	12.0	24	0
2018 TOTALS	13/5	31	337	10.9	33	1

TIGHT ENDS



CHRIS MANHERTZ Ht: 6-6 Wt: 255 Exp: 3

Canisius Aqd: WV '16 (NO) Career GP/GS: (36/8) [0/0]

MANHERTZ CAREER STATISTICS

TD	
ID	
0	
0	
0	
0	
	0 0

SINGLE-GAME CAREER HIGHS

RECEPTIONS	1	4x, last at Washington (10/14/18)
RECEIVING YARDS	11	at Chicago (10/22/17)
LONG RECEPTION	11	at Chicago (10/22/17)

2018 GAME-BY-GAME

	P/S	NO	YDS	AVG	LG	TD
09-09 DALLAS	Р	0	0	-	-	0
09-16 at Atlanta	Р	0	0	-	-	0
09-23 CINCINNATI	Р	0	0	-	-	0
10-07 NEW YORK GIANTS	S	0	0	-	-	0
10-14 at Washington	Р	1	2	2.0	2	0
10-21 at Philadelphia	Р	0	0	-	-	0
10-28 BALTIMORE	Р	0	0	-	-	0
11-04 TAMPA BAY	Р	0	0	-	-	0
11-08 at Pittsburgh	S	0	0	-	-	0
11-18 at Detroit	Р	0	0	-	-	0
11-25 SEATTLE	Р	0	0	-	-	0
12-2 at Tampa Bay	Р	0	0	-	-	0
12-9 at Cleveland	Р	0	0	-	-	0
TOTALS	13/2	1	2	2.0	2	0



IAN THOMAS

Ht: 6-4 Wt: 260 Exp: R Indiana Aqd: D4a '18 Career GP/GS: (13/4) [0/0]

THOMAS CAREER STATISTICS

YR	Team	GP/GS	No	Yds	Avg	Lg	TD
2018	Carolina	13/4	25	210	8.4	27	0
Totals		13/4	25	210	8.4	27	0

SINGLE-GAME CAREER HIGHS

RECEPTIONS	9	at Cleveland (12/9/18)
RECEIVING YARDS	77	at Cleveland (12/9/18)
LONG RECEPTION	27	vs. New York Giants (10/7/18)

2018 GAME-BY-GAME

	P/S	NO	YDS	AVG	LG	TD
09-09 DALLAS	P	2	4	2.0	7	0
09-16 at Atlanta	S	2	10	5.0	8	0
09-23 CINCINNATI	S	3	20	6.7	18	0
10-07 NEW YORK GIANTS	S	3	38	12.7	27	0
10-14 at Washington	Р	0	0	-	-	0
10-21 at Philadelphia	Р	0	0	-	-	0
10-28 BALTIMORE	Р	1	15	15	15	0
11-04 TAMPA BAY	Р	0	0	-	-	0
11-08 at Pittsburgh	Р	0	0	-	-	0
11-18 at Detroit	Р	0	0	-	-	0
11-25 SEATTLE	Р	0	0	-	-	0
12-2 at Tampa Bay	Р	5	46	9.2	20	0
12-9 at Cleveland	S	9	77	8.6	16	0
2018 TOTALS	13/4	25	210	8.4	27	0

2018 NOTES

vs DALLAS (9/9/18): Made NFL debut...Caught two passes for four yards. at TAMPA BAY (12/2/18): Stepped in for an injured Greg Olsen...Tallied five receptions for 46 receiving yards.

at **CLEVELAND (12/9/18):** Posted career highs in receptions (nine) and receiving yards (77).

OFFENSIVE LINE



CHRIS CLARK Ht: 6-4 Wt: 305 Exp: 9 Southern Mississippi Aqd: FA '18 Career GP/GS: (118/65) [10/7]

2018 GAME-BY-GAME

at ATLANTA (9/16/18): Started at left tackle after being signed as a free agent on 9/12...Provided protection for guarterback Cam Newton to tally a career-high 32 completions...vs CINCINNATI (9/23/18): Started at left tackle...Part of a unit that allowed just one sack on the day and cleared running lanes for Christian McCaffrey to post 184 yards on the ground, fourth most in a single game in franchise history...vs NEW **YORK GIANTS (10/7/18):** Started at left tackle...Helped a Carolina offense produce 350 total net yards...at WASHINGTON (10/14/18): Started at left tackle...Helped the Carolina offense to 350 total yards...at PHILADELPHIA (10/21/18): Started at left tackle...Part of an offensive line that helped the Panther record 371 total net yards...vs BALTIMORE (10/28/18): Started at left tackle...Part of an offensive line that helped the Panthers rush for 154 net yards, Carolina's sixth game this year with at least 100 yards on the ground...vs TAMPA BAY (11/4/18): Started at left tackle...Helped a Carolina offense produce 407 total net yards...at PITTSBURGH (11/8/18): Started at left tackle...at DETROIT (11/18/18): Started at left tackle...Helped the offense tally 387 total net yards...vs SEATTLE (11/25): Started at left tackle...Provided protection for an offense that tallied 220 rushing yards and a season-high 476 total net yards...at TAMPA BAY (12/2): Started at left tackle...Provided protection for an offense to produce 444 total yards, the unit's second-highest output of the season...at CLEVELAND (12/9): Started at left tackle...Part of an offense that allowed just one sack on the day.

GP/GS/DNP/IA: (12/12/0/0)



RYAN KALIL Ht: 6-2 Wt: 300 Exp: 12 USC Aqd: D2b '07 Career GP/GS: (145/142) [8/8]

2018 GAME-BY-GAME

vs DALLAS (9/9/18): Started at center...Helped anchor an offensive line that cleared holes for the Panthers to rush for 147 yards...at ATLANTA (9/16/18): Started at center...Provided protection for guarterback Cam Newton to record a career-high 32 completions...vs CINCINNATI (9/23/18): Started at center...Part of a unit that allowed just one sack on the day and cleared running lanes for Christian McCaffrey to post 184 yards on the ground, fourth most in a single game in franchise history...vs NEW YORK GIANTS (10/7/18): Started at center...Helped a Carolina offense produce 350 total net yards... at WASHINGTON (10/14/18): Started at center...Helped the Carolina offense to 350 total yards...at PHILADELPHIA (10/21/18): Started at center...Part of an offensive line that helped the Panther record 371 total net yards... vs BALTIMORE (10/28/18): Started at center...Part of an offensive line that helped the Panthers rush for 154 net yards, Carolina's sixth game this year with at least 100 yards on the ground ... vs TAMPA BAY (11/4/18): Started at center...Helped a Carolina offense produce 407 total net yards...at PITTSBURGH (11/8/18): Started at center...at DETROIT (11/18/18): Started at center...Helped the offense tally 387 total net yards...vs SEATTLE (11/25): Started at center...Provided protection for an offense that tallied 220 rushing yards and 476 total net yards...at TAMPA BAY (12/2): Started at center... Provided protection for an offense to produce 444 total yards, the unit's second-highest output of the season...at CLEVELAND (12/9): Started at center...Part of an offense that allowed just one sack on the day.

GP/GS/DNP/IA: (13/13/0/0)

HONORS

- 5x Pro Bowl (2015, 2013, 2011, 2010, 2009)
- 2x PFWA AII-NFL (2015)
- 2x AP First-team All-Pro (2015, 2013)
- 2x Sporting News All-Pro (2015, 2013)
- AP Second-team All-Pro (2011)
- PFWA AII-NFC (2013)

FRANCHISE RANKINGS

- 142 career starts are the second-most by an offensive lineman in team history (Jordan Gross 167).
- Earned fifth career Pro Bowl selection in 2015, tied with Luke Kuechly, Michael Bates, Julius Peppers, Steve Smith and Wesley Walls for the most in franchise history.



AYLOR HEARN Ht: 6-4 Wt: 315 Exp: R Clemson Aqd: FA '18 Career GP/GS: (1/0) [0/0]

2018 GAME-BY-GAME

(12/6): Signed to the active roster from the practice squad...at CLEVELAND (12/9): Saw action on special teams.

GP/GS/DNP/IA: (1/0/0/0)



TYLER LARSEN Ht: 6-4 Wt: 325 Exp: 3 Utah State Aqd: FA '16 Career GP/GS: (35/18) [1/0]

2018 GAME-BY-GAME

vs DALLAS (9/9/18): Served as a reserve offensive lineman and saw action on special teams...at ATLANTA (9/16/18): Started at right guard...Provided protection for quarterback Cam Newton to tally a career-high 32 completions... vs CINCINNATI (9/23/18): Started at right guard in place of an injured Trai Turner...Part of a unit that allowed just one sack on the day and cleared running lanes for Christian McCaffrey to post 184 yards on the ground, fourth most in a single game in franchise history...vs NEW YORK GIANTS (10/7/18): Served as a reserve lineman...Saw action on special teams...at WASHINGTON (10/14/18): Saw action on special teams...at PHILADELPHIA (10/21/18): Saw action on special teams...vs BALTIMORE (10/28/18): Served as a reserve offensive lineman...vs TAMPA BAY (11/4/18): Saw action on special teams...at PITTSBURGH (11/8/18): Served as a reserve offensive lineman...at DETROIT (11/18/18): Served as a reserve offensive lineman...vs SEATTLE (11/25): Served as a reserve offensive lineman...at TAMPA BAY (12/2): Stepped in for an injured Trai Turner at right guard...Provided protection for an offense to produce 444 total yards, the unit's second-highest output of the season...at **CLEVELAND** (12/9): Served as a reserve offensive lineman.

GP/GS/DNP/IA: (13/2/0/0)



Ht: 6-5 Wt: 325 Exp: 2 Western Michigan Aqd: D2b '17 Career GP/GS: (29/13) [1/0]

2018 GAME-BY-GAME

vs DALLAS (9/9/18): Started at left tackle...Key part of an offensive line that cleared holes for the Panthers to rush for 147 yards...at ATLANTA (9/16/18): Started at right tackle...Provided protection for quarterback Cam Newton to record a career-high 32 completions...vs CINCINNATI (9/23/18): Started at right tackle...Part of a unit that allowed just one sack on the day and cleared running lanes for Christian McCaffrey to post 184 yards on the ground, fourth most in a single game in franchise history...vs NEW YORK GIANTS (10/7/18): Started at right tackle... at WASHINGTON (10/14/18): Started at right tackle...at PHILADELPHIA (10/21/18): Started at right tackle...Part of an offensive line that helped the Panther record 371 total net yards...vs BALTIMORE (10/28/18): Started at right tackle...Part of an offensive line that helped the Panthers rush for 154 net yards, Carolina's sixth game this year with at least 100 yards on the ground...vs TAMPA BAY (11/4/18): Started at right tackle... Helped a Carolina offense produce 407 total net yards...at PITTSBURGH (11/8/18): Started at right tackle...at DETROIT (11/18/18): Started at right tackle...Helped the offense tally 387 total net yards...vs SEATTLE (11/25): Started at right tackle...Provided protection for an offense that tallied 220 rushing yards and 476 total net yards...at TAMPA BAY (12/2): Started at right tackle...Provided protection for an offense to produce 444 total yards, the unit's second-highest output of the season...at CLEVE-LAND (12/9): Started at right tackle...Part of an offense that allowed just one sack on the day.

TAYLOR

GP/GS/DNP/IA: (13/13/0/0)



MARSHALL **NEWHOUSE** Ht: 6-4 Wt: 330 Exp: 9 Texas Christian Aqd: TR '18 (BUF) Career GP/GS: (138/70) [1/1]

2018 GAME-BY-GAME

(9/25/18): Acquired via trade with Buffalo in exchange for a future, conditional draft choice...vs NEW YORK GIANTS (10/7/18): Active but did not see any action...at WASHINGTON (10/14/18): Did not see game action... at PHILADELPHIA (10/21/18): Served as a reserve offensive lineman...vs BALTIMORE (10/28/18): Served as a reserve offensive lineman...vs TAMPA BAY (11/4/18): Saw action on special teams...at PITTSBURGH (11/8/18): Served as a reserve offensive lineman...us DETROIT (11/18/18): Served as a reserve offensive lineman...vs SEATTLE (11/25): Served as an extra offensive lineman in jumbo packages...at TAMPA BAY (12/2): Saw action on special teams and served as an extra lineman in jumbo packages...at CLEVELAND (12/9): Saw action on special teams.

GP/GS/DNP/IA: (8/0/2/0)





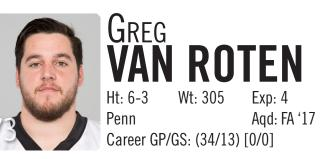
2018 GAME-BY-GAME

vs DALLAS (9/9/18): Started at right guard...Key part of an offensive line that cleared holes for the Panthers to rush for 147 yards...at ATLANTA (9/16/18): Inactive...vs CINCINNATI (9/23/18): Inactive...vs NEW YORK GIANTS (10/7/18): Started at right guard...Helped a Carolina offense produce 350 total net yards...at WASHINGTON (10/14/18): Started at right guard...Helped the Carolina offense to 350 total yards...at PHILADELPHIA (10/21/18): Started at right guard...Part of an offensive line that helped the Panther record 371 total net yards...vs BALTIMORE (10/28/18): Started at right guard...Part of an offensive line that helped the Panthers rush for 154 net yards, Carolina's sixth game this year with at least 100 yards on the ground...vs TAMPA BAY (11/4/18): Started at right guard...Helped a Carolina offense produce 407 total net yards...at PITTSBURGH (11/8/18): Started at left guard...at DETROIT (11/18/18): Started at right tackle...Helped the offense tally 387 total net yards...vs SEATTLE (11/25): Started at right guard...Provided protection for an offense that tallied 220 rushing yards and 476 total net yards...at TAMPA BAY (12/2): Started at right guard...Provided protection for an offense to produce 444 total vards, the unit's second-highest output of the season...at CLEVELAND (12/9): Started at right guard...Part of an offense that allowed just one sack on the day.

GP/GS/DNP/IA: (11/11/0/2)

HONORS

• 3x Pro Bowl (2017, 2016, 2015)



2018 GAME-BY-GAME

vs DALLAS (9/9/18): Started at left guard, posting first career NFL start... Part of an offensive line that cleared holes for the Panthers to rush for 147 yards...at ATLANTA (9/16/18): Started at left guard...Part of an offensive line that allowed just two sacks in the game ... Provided protection for quarterback Cam Newton to tally a career-high 32 completions...vs CINCINNATI (9/23/18): Started at left guard...Part of a unit that allowed just one sack on the day and cleared running lanes for Christian McCaffrey to post 184 yards on the ground, fourth most in a single game in franchise history... vs NEW YORK GIANTS (10/7/18): Started at left guard...Helped a Carolina offense produce 350 total net yards...at WASHINGTON (10/14/18): Started at left guard...Helped the Carolina offense to 350 total yards...at PHILADELPHIA (10/21/18): Started at left guard...Part of an offensive line that helped the Panther record 371 total net yards...vs BALTIMORE (10/28/18): Started at left guard...Part of an offensive line that helped the Panthers rush for 154 net yards, Carolina's sixth game this year with at least 100 yards on the ground...vs TAMPA BAY (11/4/18): Started at left guard...Helped a Carolina offense produce 407 total net yards...at PITTSBURGH (11/8/18): Started at left guard...at DETROIT (11/18/18): Started at left guard...Helped the offense tally 387 total net yards...vs SEATTLE (11/25): Started at left guard...Provided protection for an offense that tallied 220 rushing vards and 476 total net yards...at TAMPA BAY (12/2): Started at left guard...Provided protection for an offense to produce 444 total yards, the unit's second-highest output of the season...at CLEVELAND (12/9): Started at left guard...Part of an offense that allowed just one sack on the day.

GP/GS/DNP/IA: (13/13/0/0)

SPECIALISTS



CHANDLER CATANZARO Ht: 6-3 Wt: 200 Exp: 5 Clemson Aqd: FA '18 Career GP/GS: (74/0) [3/0]

2018 GAME-BY-GAME (with Carolina)

	PTS	PAT	FG	1-19	20-29	30-39	40-49	50+	Long	Kicks
12-9 at Cleveland	8	2-2	2-2	0-0	0-0	2-2	0-0	0-0	34	30, 34
TOTALS	8	2-2	2-2	0-0	0-0	2-2	0-0	0-0	34	30, 34

2018 NOTES

(12/7): Signed as a free agent to the active roster...at CLEVELAND (12/9): Converted every field goal and PAT attempt in debut game for Carolina.

CATANZARO CAREER STATISTICS

Year	Team	GP	FG	FGA	Pct	Lg	Blk	XP	XPA	Pct	Blk	Points
2014	Arizona	16	29	33	87.9	51	0	27	27	100	0	114
2015	Arizona	16	28	31	90.3	47	0	53	58	91.4	0	137
2016	Arizona	16	21	28	75	60	1	43	47	91.5	1	106
2017	New York Jets	16	25	30	83.3	57	1	29	29	100	0	104
2018	Tampa Bay	9	11	15	73.3	59	0	23	27	85.2	0	56
2018	Carolina	1	2	2	100	34	0	2	2	100	0	8
Totals		74	116	139	83.5	60	2	177	190	93.2	1	525

SINGLE-GAME CAREER HIGHS

FG ATTEMPTS	5	2x, last vs. St. Louis (10/4/15)
FG MADE	5	vs. St. Louis (10/4/15)
LONG FG MADE	60	vs. Buffalo (9/25/16)
PAT ATTEMPTS	7	vs. Chicago (9/20/15)
PAT MADE	6	4x, last vs. New Orleans (9/9/18)
POINTS	16	vs. St. Louis (10/4/15)

HONORS

• Two-time NFC Special Teams Player of the Week.





2018 GAME-BY-GAME

	PTS	PAT	FG	1-19	20-29	30-39	40-49	50+	Long	Kicks
09-09 DALLAS	4	1-1	1-1	0-0	1-1	0-0	0-0	0-0	27	27
09-16 at Atlanta	6	3-3	1-1	0-0	0-0	0-0	0-0	1-1	54	54
09-23 CINCINNATI	7	4-4	1-1	0-0	0-0	0-0	1-1	0-0	40	40
10-07 NEW YORK GIANTS	15	3-3	4-4	0-0	0-0	1-1	2-2	1-1	63	47, 47, 39, 63
10-14 at Washington	3	0-1	1-1	0-0	0-0	1-1	0-0	0-0	32	32
10-21 at Philadelphia	1	1-2	0-0	0-0	0-0	0-0	0-0	0-0	-	-
10-28 BALTIMORE	12	3-3	3-3	0-0	0-0	1-1	1-1	1-1	54	54, 44, 30
11-04 TAMPA BAY	6	6-6	0-0	0-0	0-0	0-0	0-0	0-0	-	-
11-08 at Pittsburgh	3	3-3	0-0	0-0	0-0	0-0	0-0	0-0	-	-
11-18 at Detroit	1	1-2	0-1	0-0	0-0	0-1	0-0	0-0	-	34N
11-26 SEATTLE	9	3-3	2-3	0-0	2-2	0-0	0-0	0-1	26	26, 25, 52WR
12-2 at Tampa Bay	5	2-2	1-1	0-0	0-0	1-1	0-0	0-0	37	37
12-9 at Cleveland				INACTI	VE					
TOTALS	72	30-33	14-16	0-0	3-3	4-5	4-4	3-4	63	

Graham

2018 NOTES

vs NEW YORK GIANTS (10/7/18): Nailed a 63-yard field goal with 0:01 remaining to win the game...It marked a franchise record and tied for the second-longest field goal in NFL history...Marked his sixth career game-winning field goal...Finished the game 4-for-4 on field goals and 3-for-3 on PATs.

NFL RANKINGS

• Nailed a 63-yard field goal vs. New York Giants (10/7/18), tying for the second-longest field goal in NFL history.

• Led the NFL with a 96.7 field goal percentage in 2017, converting 29-of-30 attempts.

• In 2017, led the league in touchback percentage with 84.8, turning 70-of-83 kickoffs into touchbacks.

• Tied NFL record for longest field goal in the postseason after nailing a 58-yard attempt in a Wild Card Playoff at New Orleans (1/7/18).

 \bullet In 2010, tied NFL record for the most overtime field goals in a season with three.

FRANCHISE RANKINGS

• Set a franchise record with his 63-yard field goal vs. New York Giants (10/7/18).

• Broke the franchise record of 21 consecutive field goal makes set by John Kasay. Currently sports a 24-kick streak that is the longest active streak in the NFL.

 In 2017, set a franchise record and led the NFL in field goal percentage, hitting on 29-of-30 tries for 96.7 percent.

• Set a franchise record with a league-best 84.8 percent touchback percentage in 2017, booming 70-of-83 kickoffs into the endzone.

• Hit a 58-yard field goal in a Wild Card Playoff at New Orleans (1/7/18), setting a franchise record and tied the NFL record for the longest field goal in postseason history.

• In 2013, set a franchise record and tied for the NFL lead for the most made field goals of 50 yards or more with six.

• Set single-season franchise record in 2015 with a career-high 146 points.

• Ranks second in franchise history with 742 points (165 field goals, 247 PATs).

GANO CAREER STATISTICS

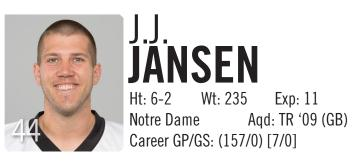
Year	Team	GP	FG	FGA	Pct	Lg	Blk	XP	XPA	Pct	Blk	Points
2009	Washington	4	4	4	100	46	0	6	7	85.7	1	18
2010	Washington	16	24	35	68.6	49	1	28	28	100.0	0	100
2011	Washington	16	31	41	75.6	59	5	25	26	96.2	1	118
2012	Carolina	6	9	11	81.8	51	0	20	21	95.2	0	47
2013	Carolina	16	24	27	88.9	55	1	42	42	100.0	0	114
2014	Carolina	16	29	35	82.9	53	1	34	34	100.0	0	121
2015	Carolina	16	30	36	83.3	52	4	56	59	94.9	1	146
2016	Carolina	16	30	38	78.9	54	0	31	34	91.2	2	121
2017	Carolina	16	29	30	96.7	48	0	34	37	91.9	1	121
2018	Carolina	11	14	16	87.5	37	0	28	31	90.3	0	72
Totals		134	227	276	82.2	63	12	306	321	95.3	6	978

SINGLE-GAME CAREER HIGHS

FG ATTEMPTS	6	at Tennessee (11/21/10)
FG MADE	4	8x, last at Washington (12/19/16)
LONG FG ATTEMPT	63	2x, last vs. New York Giants (10/7/18)
LONG FG MADE	63	vs. New York Giants (10/7/18)
PAT ATTEMPTS	6	2x, last vs. Tampa Bay (11/4/18)
PAT MADE	6	vs. Tampa Bay (11/4/18)
POINTS	16	vs. San Francisco (9/18/16)

HONORS

- Pro Bowl (2017)
- Ed Block Courage Award Winner (2017)
- 2x NFC Special Teams Player of the Month (October, 2018; November, 2015)
- 2x NFC Special Teams Player of the Week (2018, Week 5; 2010, Week 16)



2018 GAME-BY-GAME

vs DALLAS (9/9/18): Saw action on special teams...Served as the long snapper on punts and placekicks...at ATLANTA (9/16/18): Saw action on special teams...Served as the long snapper on punts and placekicks...vs CINCINNA-TI (9/23/18): Served as the long snapper on punts and placekicks...vs NEW YORK GIANTS (10/7/18): Served as the long snapper on punts and placekicks...Recorded one special teams tackle...at WASHINGTON (10/14/18): Served as the long snapper on punts and placekicks...vs BAL-TIMORE (10/28/18): Served as the long snapper on punts and placekicks...vs BAL-TIMORE (10/28/18): Served as the long snapper on punts and placekicks... vs TAMPA BAY (11/4/18): Served as the long snapper on punts and placekicks...at PITTSBURGH (11/8/18): Served as the long snapper on punts and placekicks...at TAMPA BAY (12/2): Served as the long snapper on punts and placekicks...at CLEVELAND (12/9): Served as the long snapper on punts and placekicks...

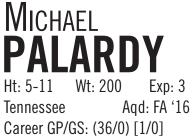
FRANCHISE RANKINGS

•157 regular season games played are the most by a long snapper in franchise history and sixth-most among all-time Panthers.

HONORS

• Pro Bowl (2013)





PALARDY CAREER STATISTICS

Year	Team	GP	No	Yds	Avg	Net	TB	ln 20	Lg	Blk	
2016	Carolina	7	36	1531	42.5	37.9	2	13	56	0	
2017	Carolina	16	71	3269	46.0	42.4	4	25	63	0	
2018	Carolina	12	45	2070	46.0	41.3	4	20	59	0	
Totals		36/0	156	7028	45.1	41.0	10	60	63	0	

SINGLE-GAME CAREER HIGHS

PUNTS	7	2x, last at Atlanta (12/31/17)
PUNTING YARDS	353	at Tampa Bay (10/29/17)
GROSS PUNTING AVERAGE	56.5	at Tampa Bay (12/2/18)
NET PUNTING AVERAGE	55.0	vs. Seattle (11/25/18)
LONG PUNT	63	at New York Jets (11/26/17)
PUNTS INSIDE THE 20	4	at Tampa Bay (10/29/17)

NFL RANKINGS

• Ranked fifth in the NFL in net punting average (42.4) in 2017.

FRANCHISE RANKINGS

• Set franchise record for highest net punting average (42.4) in single season in 2017.

• Tied for third-fewest touchbacks (four) among qualifying punters in 2017.

	P/S	NO	YDS	AVG	TB	IN20	LG	BLK	NET
09-09 DALLAS	1/0	6	287	47.8	1	3	52	0	42.3
09-16 at Atlanta	1/0	4	191	47.8	0	2	53	0	47.0
09-23 CINCINNATI	1/0	4	165	41.3	0	3	59	0	39.0
10-07 NEW YORK GIANTS	1/0	3	153	51.0	0	2	55	0	46.0
10-14 at Washington	1/0	3	133	44.3	1	0	53	0	34.3
10-21 at Philadelphia	1/0	5	209	41.8	1	3	54	0	35.0
10-28 BALTIMORE	1/0	3	137	45.7	0	2	51	0	38.0
11-04 TAMPA BAY	1/0	4	200	50.0	0	1	59	0	46.3
11-08 at Pittsburgh	1/0	5	205	41.0	0	2	46	0	39.0
11-18 at Detroit	1/0	5	222	44.4	0	1	52	0	42.4
11-25 SEATTLE	1/0	1	55	55.0	0	1	55	0	55.0
12-2 at Tampa Bay	1/0	2	113	56.5	1	0	59	0	46.5
12-9 at Cleveland	1/0	4	158	39.5	0	2	54	0	34.8
TOTALS	13/0	49	2228	45.5	4	22	59	0	41.3

DEFENSIVE LINE -



MARIO ADDISON Ht: 6-3 Wt: 260 Exp: 8 Troy Aqd: FA '12 Career GP/GS: (108/33) [7/1]

ADDISON CAREER STATISTICS

YR	Team	G/GS	TOT	T	A	SACK	YDS	INT	LG	TD	PD	FF	FR	Yds	TD
2011	Chi./Ind	6/0	5	1	4	0.0	0.0	0	0	0	0	0	0	0	0
2012	Ind./Was./Car.	12/1	4	4	0	1.0	5.0	0	0	0	0	1	1	0	0
2013	Carolina	16/2	14	8	6	2.5	20.5	0	0	0	0	1	1	0	0
2014	Carolina	16/0	21	13	8	6.5	59.5	0	0	0	0	1	2	0	0
2015	Carolina	14/0	19	11	8	6.0	27.0	0	0	0	1	0	0	0	0
2016	Carolina	14/1	26	21	5	9.5	49.5	0	0	0	1	2	1	0	0
2017	Carolina	16/16	50	35	15	11.0	70.5	0	0	0	0	2	0	0	0
2018	Carolina	13/13	33	24	9	8.0	28.0	0	0	0	0	2	0	0	0
Total		108/33	172	119	55	44.5	268.0	0	0	0	2	9	5	0	0

SINGLE-GAME CAREER HIGHS

TACKLES	6	vs. New Orleans (9/24/17)
SACKS	3.0	vs. Tampa Bay (11/4/18)
FORCED FUMBLES	1	9x, last vs. Tampa Bay (11/4/18)
FUMBLE RECOVERIES	1	5x, last vs. New Orleans (11/17/16)

NFL RANKINGS

 \bullet Recorded 27.0 sacks over his previous 36 games, dating back to a 2016 game at the Los Angeles Rams (11/6/16). He is tied for third in the NFL in sacks over that span.

FRANCHISE RANKINGS

• Ranks fifth all-time in sacks in franchise history with 44.5 career sacks.

2018 GAME-BY-GAME

	P/S	TOT	SOLO	ASST	SACK	QBP	FR	FF	PD	TD	INT	YDS	TD
09-09 DALLAS	S	4	2	2	1.5	0	0	1	0	0	0	0	0
09-16 at Atlanta	S	5	4	1	0.0	0	0	0	0	0	0	0	0
09-23 CINCINNATI	S	3	2	1	1.0	1	0	0	0	0	0	0	0
10-07 NEW YORK GIANTS	S	1	1	0	0.0	0	0	0	0	0	0	0	0
10-14 at Washington	S	4	4	0	1.0	3	0	0	0	0	0	0	0
10-21 at Philadelphia	S	2	2	0	1.0	0	0	0	0	0	0	0	0
10-28 BALTIMORE	S	0	0	0	0.0	0	0	0	0	0	0	0	0
11-04 TAMPA BAY	S	4	4	0	3.0	1	0	1	0	0	0	0	0
11-08 at Pittsburgh	S	0	0	0	0.0	0	0	0	0	0	0	0	0
11-18 at Detroit	S	5	4	1	0.0	1	0	0	0	0	0	0	0
11-25 SEATTLE	S	4	1	3	0.0	1	0	0	0	0	0	0	0
12-2 at Tampa Bay	S	1	0	1	0.5	0	0	0	0	0	0	0	0
12-9 at Cleveland	S	0	0	0	0.0	2	0	0	0	0	0	0	0
TOTALS	13/13	33	24	9	8.0	7	0	2	0	0	0	0	0

2018 NOTES

vs DALLAS (9/9/18): Recorded a strip-sack on Dallas' final offensive play of the game, knocking the ball out of quarterback Dak Prescott's hands.

vs CINCINNATI (9/23/18): Key contributor on a defensive line that held Cincinnati to 66 rushing yards and forced four interceptions.

vs TAMPA BAY (11/4/18): Set a career high with 3.0 sacks in a single game.



VERNON BUTLER

Ht: 6-4 Wt: 330 Exp: 3 Louisiana Tech Aqd: D1 '16 Career GP/GS: (35/0) [1/0]

BUTLER CAREER STATISTICS

	Team						YDS	INT	LG	TD	PD	FF	FR	Yds	TD
2016	Carolina	10/0	11	8	3	1.5	11.0	0	0	0	2	0	1	0	0
2017	Carolina	14/0	14	10	4	0.0	0.0	0	0	0	1	0	0	0	0
2018	Carolina	11/0	18	9	9	0.0	0.0	0	0	0	0	0	1	0	0
Total		35/0	43	27	16	1.5	11.0	0	0	0	3	0	2	0	0

SINGLE-GAME CAREER HIGHS

TACKLES	3
SACKS	1.0
PASSES DEFENSED	1
FUMBLE RECOVERIES	1

3x, last vs. Tampa Bay (11/4/18) at Denver (9/8/16) 3x, last at New York Jets (11/26/17) 2x, last vs Baltimore (10/28/18)

FRANCHISE RANKINGS

• Blocked two field goals in 2016, tying defensive end Julius Peppers for the most blocked field goals in a single season in team history.

	P/S	TOT	SOLO	ASST	SACK	QBP	FR	FF	PD	TD	INT	YDS	TD
09-09 DALLAS	Р	2	1	1	0.0	0	0	0	0	0	0	0	0
09-16 at Atlanta	Р	1	1	0	0.0	0	0	0	0	0	0	0	0
09-23 CINCINNATI	Р	1	0	1	0.0	1	0	0	0	0	0	0	0
10-07 NEW YORK GIANTS	Р	2	1	1	0.0	0	0	0	0	0	0	0	0
10-14 at Washington	Р	0	0	0	0.0	4	0	0	0	0	0	0	0
10-21 at Philadelphia	Р	3	0	3	0.0	0	0	0	0	0	0	0	0
10-28 BALTIMORE	Р	2	2	0	0.0	0	1	0	0	0	0	0	0
11-04 TAMPA BAY	Р	1	1	0	0.0	4	0	0	0	0	0	0	0
11-08 at Pittsburgh	Р	3	2	1	0.0	0	0	0	0	0	0	0	0
11-18 at Detroit	Р	1	0	1	0.0	0	0	0	0	0	0	0	0
11-25 SEATTLE	Р	2	1	1	0.0	0	0	0	0	0	0	0	0
12-2 at Tampa Bay					INACTI	VE							
12-9 at Cleveland					INACTI	VE							
TOTALS	11/0	18	9	9	0.0	9	1	0	0	0	0	0	0





Ht: 6-3 Wt: 270 Exp: 2 Florida Aqd: FA '17 Career GP/GS: (15/0) [1/0]

COX JR. CAREER STATISTICS

YR	Team	G/GS	TOT	T	Α	SACK	YDS	INT	LG	TD	PD	FF	FR	Yds
2017	Carolina	7/0	5	4	1	0.0	0.0	0	0	0	0	0	1	15
2018	Carolina	8/0	9	5	4	0.0	0.0	0	0	0	0	0	0	0
Total		15/0	14	9	5	0.0	0.0	0	0	0	0	0	1	15

SINGLE-GAME CAREER HIGHS

TACKLES	4	at Detroit (11/18/18)
FUMBLE RECOVERIES	1	vs. Tampa Bay (12/24/17)

2018 GAME-BY-GAME

	P/S	TOT	SOLO	ASST	SACK	QBP	FR	FF	PD	TD	INT	YDS	TD
09-09 DALLAS	Р	2	1	1	0.0	1	0	0	0	0	0	0	0
09-16 at Atlanta					INACTI	VE							
09-23 CINCINNATI	Р	1	1	0	0.0	0	0	0	0	0	0	0	0
10-07 NEW YORK GIANTS					INACTI	VE							
10-14 at Washington					INACTI	VE							
10-21 at Philadelphia					INACTI	VE							
10-28 BALTIMORE	Р	0	0	0	0.0	0	0	0	0	0	0	0	0
11-04 TAMPA BAY	Р	0	0	0	0.0	0	0	0	0	0	0	0	0
11-08 at Pittsburgh					INACTI	VE							
11-18 at Detroit	Р	4	2	2	0.0	0	0	0	0	0	0	0	0
11-25 SEATTLE	Р	1	0	1	0.0	1	0	0	0	0	0	0	0
12-2 at Tampa Bay	Р	1	1	0	0.0	0	0	0	0	0	0	0	0
12-9 at Cleveland	Р	0	0	0	0.0	0	0	0	0	0	0	0	0
TOTALS	8/0	9	5	4	0.0	2	0	0	0	0	0	0	0





Ht: 6-2 Wt: 235 Exp: R Mississippi Aqd: D4b '18 Career GP/GS: (3/0) [0/0]

HAYNES CAREER STATISTICS

YR	Team	G/GS	TOT	Т	Α	SACK	YDS	INT	LG	TD	PD	FF	FR	Yds	
2018	Carolina	3/0	1	1	0	0.0	0.0	0	0	0	0	0	0	0	
Total		3/0	1	1	n	0.0	0 0	Π	Π	Π	n	Π	n	n	

SINGLE-GAME CAREER HIGHS

TACKLES



2018 GAME-BY-GAME

	P/S	TOT	SOLO	ASST	SACK	QBP	FR	FF	PD	TD	INT	YDS	TD
09-09 DALLAS					INACTI	VE							
09-16 at Atlanta	Р	0	0	0	0.0	0	0	0	0	0	0	0	0
09-23 CINCINNATI					INACTI	VE							
10-07 NEW YORK GIANTS					INACTI	VE							
10-14 at Washington					INACTI	VE							
10-21 at Philadelphia					INACTI	VE							
10-28 BALTIMORE					INACTI	VE							
11-04 TAMPA BAY					INACTI	VE							
11-08 at Pittsburgh					INACTI	VE							
11-18 at Detroit	Р	1	1	0	0.0	0	0	0	0	0	0	0	0
11-25 SEATTLE	Р	0	0	0	0.0	0	0	0	0	0	0	0	0
12-2 at Tampa Bay					INACTI	VE							
12-9 at Cleveland					INACTI	VE							
TOTALS	3/0	1	1	0	0.0	0	0	0	0	0	0	0	0



WES HORTON Ht: 6-5 Wt: 265 Exp: 6 Southern California Aqd: FA '16 Career GP/GS: (74/35) [3/2]

HORTON CAREER STATISTICS

YR	Team	G/GS	TOT	Т	Α	SACK	YDS	INT	LG	TD	PD	FF	FR	Yds
2013	Carolina	10/0	8	7	1	2.0	9.0	0	0	0	0	0	0	0
2014	Carolina	16/15	26	17	9	3.0	17.0	0	0	0	1	1	0	0
2015	Carolina	8/2	8	6	2	1.0	3.0	0	0	0	0	0	0	0
2016	Carolina	11/10	13	8	5	2.5	11.5	0	0	0	0	2	2	4
2017	Carolina	16/0	17	13	4	5.5	35.5	0	0	0	0	3	0	0
2018	Carolina	13/5	17	12	5	1.5	5.5	0	0	0	0	0	0	0
Total		74/35	89	63	26	15.5	81.5	0	0	0	1	6	2	4

SINGLE-GAME CAREER HIGHS

TACKLES 4	3x, last at New York Jets (11/26/17)
SACKS 2.0	vs. Tampa Bay (12/1/13)
FORCED FUMBLES 1	6x, last vs. Tampa Bay (12/24/17)

	D/C	TOT	0100	ACCT	CAOK	000	-			тп	INT	VDC	TD
	P/S	TOT	SOLO	4221	SACK	QBP	FR	FF	PD	TD	INT	YDS	TD
09-09 DALLAS	S	3	2	1	1.5	1	0	0	0	0	0	0	0
09-16 at Atlanta	S	2	2	0	0.0	0	0	0	0	0	0	0	0
09-23 CINCINNATI	S	0	0	0	0.0	0	0	0	0	0	0	0	0
10-07 NEW YORK GIANTS	Р	0	0	0	0.0	1	0	0	0	0	0	0	0
10-14 at Washington	Р	3	2	1	0.0	2	0	0	0	0	0	0	0
10-21 at Philadelphia	Р	4	3	1	0.0	0	0	0	0	0	0	0	0
10-28 BALTIMORE	Р	2	2	0	0.0	0	0	0	0	0	0	0	0
11-04 TAMPA BAY	Р	0	0	0	0.0	0	0	0	0	0	0	0	0
11-08 at Pittsburgh	Р	0	0	0	0.0	0	0	0	0	0	0	0	0
11-18 at Detroit	Р	0	0	0	0.0	0	0	0	0	0	0	0	0
11-25 SEATTLE	Р	1	1	0	0.0	0	0	0	0	0	0	0	0
12-2 at Tampa Bay	S	1	0	1	0.0	0	0	0	0	0	0	0	0
12-9 at Cleveland	S	1	0	1	0.0	0	0	0	0	0	0	0	0
TOTALS	13/5	17	12	5	1.5	4	0	0	0	0	0	0	0



KYLE LOVE Ht: 6-1 Wt: 310 Mississippi State

Ht: 6-1 Wt: 310 Exp: 7 Mississippi State Aqd: FA '16 Career GP/GS: (97/28) [11/4]

LOVE CAREER STATISTICS

YR	Team	G/GS	TOT	T	Α	SACK	YDS	INT	LG	TD	PD	FF	FR	Yds
2010	N.E.	9/1	7	5	2	1.0	4.0	0	0	0	1	0	0	0
2011	N.E	16/13	33	20	13	3.0	14.0	0	0	0	0	0	1	0
2012	N.E.	16/11	25	11	14	1.5	4.0	0	0	0	0	0	0	0
2013	K.C./Jac.	2/0	4	1	3	0.0	0.0	0	0	0	0	0	0	0
2014	Carolina	0/0	0	0	0	0.0	0.0	0	0	0	0	0	0	0
2015	Carolina	15/2	19	13	6	3.0	23.0	0	0	0	0	0	1	0
2016	Carolina	10/1	19	11	8	1.5	11.0	0	0	0	0	1	1	0
2017	Carolina	16/0	16	10	6	3.5	26.5	0	0	0	0	0	0	0
2018	Carolina	13/0	20	14	6	0.5	2.5	0	0	0	1	2	1	0
Total		97/28	143	85	58	14.0	85.0	0	0	0	2	3	4	0

SINGLE-GAME CAREER HIGHS

TACKLES	4	8x, last at Tampa Bay (1/1/17)
SACKS	1.0	11x, last vs. Minnesota (12/10/17)
FUMBLE RECOVERIES	1	4x, last at Philadelphia (10/21/18)
FORCED FUMBLES	1	3x, last vs Baltimore (10/28/18)

2018 GAME-BY-GAME

	P/S	TOT	SOLO	ASST	SACK	QBP	FR	FF	PD	TD	INT	YDS	TD
09-09 DALLAS	Р	3	3	0	0.0	0	0	0	0	0	0	0	0
09-16 at Atlanta	Р	1	1	0	0.0	0	0	0	0	0	0	0	0
09-23 CINCINNATI	Р	1	0	1	0.0	0	0	0	0	0	0	0	0
10-07 NEW YORK GIANTS	Р	0	0	0	0.0	0	0	0	1	0	0	0	0
10-14 at Washington	Р	0	0	0	0.0	5	0	0	0	0	0	0	0
10-21 at Philadelphia	Р	3	3	0	0.0	2	1	1	0	0	0	0	0
10-28 BALTIMORE	Р	3	3	0	0.0	2	0	1	0	0	0	0	0
11-04 TAMPA BAY	Р	2	1	1	0.0	1	0	0	0	0	0	0	0
11-08 at Pittsburgh	Р	0	0	0	0.0	0	0	0	0	0	0	0	0
11-18 at Detroit	Р	0	0	0	0.0	0	0	0	0	0	0	0	0
11-25 SEATTLE	Р	2	1	1	0.0	1	0	0	0	0	0	0	0
12-2 at Tampa Bay	Р	4	1	3	0.5	0	0	0	0	0	0	0	0
12-9 at Cleveland	Р	1	1	0	0.0	0	0	0	0	0	0	0	0
TOTALS	13/0	20	14	6	0.5	11	1	2	1	0	0	0	0

2018 NOTES

at PHILADELPHIA (10/21/18): Tallied three tackles, two quarterback pressures, one forced fumble and one fumble recovery as a reserve defensive tackle.

vs BALTIMORE (10/28/18): Recorded three tackles, two quarterback pressures and one forced fumble.



Ht: 6-6 Wt: 265 Exp: 1 no college Aqd: FA '17 Career GP/GS: (9/0) [0/0]

OBADA CAREER STATISTICS

	Team					SACK	YDS	INT	LG	TD	PD	FF	FR	Yds
2018	Carolina	9/0	8	6	2	2.0	18.0	1	0	0	3	0	0	0
Total		9/0	8	6	2	2.0	18.0	1	0	0	3	0	0	0

SINGLE-GAME CAREER HIGHS

TACKLES	2	vs. Cincinnati (9/23/18)
SACKS	1.0	2x, last at Tampa Bay (12/2/18)
INTERCEPTIONS	1	vs. Cincinnati (9/23/18)

<u>Efe</u>

BADA

HONORS

• NFC Defensive Player of the Week (2018, Week 3)

2018 GAME-BY-GAME

	P/S	TOT	SOLO	ASST	SACK	QBP	FR	FF	PD	TD	INT	YDS	TD
09-09 DALLAS					INACTI	٧E							
09-16 at Atlanta					INACTI	٧E							
09-23 CINCINNATI	Р	2	2	0	1.0	1	0	0	1	0	1	0	0
10-07 NEW YORK GIANTS	Р	0	0	0	0.0	0	0	0	1	0	0	0	0
10-14 at Washington	Р	1	1	0	0.0	1	0	0	0	0	0	0	0
10-21 at Philadelphia	Р	0	0	0	0.0	1	0	0	0	0	0	0	0
10-28 BALTIMORE	Р	1	0	1	0.0	1	0	0	0	0	0	0	0
11-04 TAMPA BAY	Р	0	0	0	0.0	0	0	0	0	0	0	0	0
11-08 at Pittsburgh	Р	1	1	0	0.0	0	0	0	0	0	0	0	0
11-18 at Detroit					INACTI	٧E							
11-25 SEATTLE					INACTI	٧E							
12-2 at Tampa Bay	Р	2	2	0	1.0	2	0	0	1	0	0	0	0
12-9 at Cleveland	Р	1	0	1	0.0	0	0	0	0	0	0	0	0
TOTALS	9/0	8	6	2	2.0	6	0	0	3	0	0	0	0

2018 NOTES

vs CINCINNATI (9/23/18): Made NFL debut and earned NFC Defensive Player of the Week honors...Recorded one interception, one sack, one pass defense and two tackles.



JULIUS **PEPPERS** Ht: 6-7 Wt: 295 Exp:

Ht: 6-7 Wt: 295 Exp: 17 North Carolina Aqd: UFA '17 (GB) Career GP/GS: (263/240) [18/18]

2018 GAME-BY-GAME

	P/S	TOT	SOLO	ASST	SACK	QBP	FR	FF	PD	TD	INT	YDS	TD
09-09 DALLAS	Р	2	2	0	0.0	1	0	0	0	0	0	0	0
09-16 at Atlanta	Р	1	1	0	0.0	0	0	0	0	0	0	0	0
09-23 CINCINNATI	Р	0	0	0	0.0	0	0	0	1	0	0	0	0
10-07 NEW YORK GIANTS	S	4	4	0	0.0	0	0	0	0	0	0	0	0
10-14 at Washington	S	3	2	1	1.0	0	0	1	0	0	0	0	0
10-21 at Philadelphia	S	1	1	0	1.0	1	0	1	0	0	0	0	0
10-28 BALTIMORE	S	1	1	0	0.0	3	0	0	0	0	0	0	0
11-04 TAMPA BAY	S	0	0	0	0.0	1	0	0	3	0	0	0	0
11-08 at Pittsburgh	S	1	1	0	1.0	0	0	0	1	0	0	0	0
11-18 at Detroit	S	3	1	2	1.0	0	0	0	0	0	0	0	0
11-25 SEATTLE	S	0	0	0	0.0	2	0	0	0	0	0	0	0
12-2 at Tampa Bay	Р	3	1	2	0.0	0	0	0	0	0	0	0	0
12-9 at Cleveland	Р	0	0	0	0.0	0	0	0	0	0	0	0	0
TOTALS	13/8	19	14	5	4.0	8	0	2	5	0	0	0	0

2018 NOTES

at WASHINGTON (10/14/18): Started at defensive end and recorded three tackles, one sack and one forced fumble.

at PHILADELPHIA (10/21/18): Tallied one tackle, one sack and one forced fumble...Recorded a strip-sack of Eagles quarterback Carson Wentz on Philadelphia's final offensive play of the game.

at PITTSBURGH (11/8/18): Started and recorded one tackle, one sack and one pass defensed.

NFL RANKINGS

• Ranks fourth in NFL history with 158.5 career sacks, the most sacks by any active NFL player.

• Only player in NFL history with at least 150 sacks and 10 or more interceptions.

• Has 20 career opponent fumble recoveries, the most among active players and tied for second-most since 2000.

- Has 51 career forced fumbles, ranking second in the NFL in that category since 2000.
- 11 career interceptions ranks second all-time for defensive ends.
- Produced 10 seasons with double-digit sacks which ranks fourth all-time in NFL history.

• First in the NFL among active players with 13 blocked kicks (12 field goals, one extra point).

• Has six career defensive touchdowns (4 INT, 2 FR) which ties for first in the NFL among active defensive linemen and linebackers.

• Played in 263 career games, sixth all-time among defensive players and sixth among all active NFL players.

• Has played in 170 consecutive regular season games, the second-longest active streak in the NFL among position players.

• Named to nine Pro Bowls, tied for sixth-most among all active players.

NFL POSTSEASON RANKINGS

• Has played in 18 career postseason games, tied for fifth-most among active NFL players.

• Has 6.5 career sacks in postseason, tying for seventh among active players.

PEPPERS CAREER STATISTICS

YR	Team	G/GS	TOT	T	Α	SACK	YDS	INT	LG	TD	PD	FF	FR	YDS
2002	Carolina	12/12	54	37	17	12.0	78	1	21	0	4	5	0	0
2003	Carolina	16/16	65	48	17	7.0	39	0	0	0	6	3	0	0
2004	Carolina	16/16	85	63	22	11.0	71	2	97	1	6	4	1	60
2005	Carolina	16/16	70	46	24	10.5	61.5	0	0	0	4	2	1	10
2006	Carolina	16/16	75	61	14	13.0	89	0	0	0	6	3	2	0
2007	Carolina	14/14	55	37	18	2.5	22.5	1	0	0	3	3	2	0
2008	Carolina	16/16	63	41	22	14.5	82.5	0	0	0	7	5	0	0
2009	Carolina	16/14	56	35	21	10.5	52.5	2	13t	1	4	5	1	0
2010	Chicago	16/16	64	47	17	8.0	54	2	1	0	7	3	0	0
2011	Chicago	16/16	43	31	12	11.0	60	0	0	0	1	3	2	0
2012	Chicago	16/16	43	33	10	11.5	73.5	0	0	0	0	1	4	6
2013	Chicago	16/16	47	35	12	7.0	44	1	14	0	4	2	1	42
2014	Green Bay	16/16	45	33	12	7.0	41.5	2	52t	2	11	4	3	2
2015	Green Bay	16/16	42	31	11	10.5	57	0	0	0	0	2	0	0
2016	Green Bay	16/11	30	22	8	7.5	47.5	0	0	0	3	2	1	0
2017	Carolina	16/5	33	27	6	11.0	61.0	0	0	0	0	2	2	0
2018	Carolina	13/8	19	14	5	4.0	13.0	0	0	0	5	2	0	0
Total		263/240	889	641	248	158.5	947.5	11	97	4	71	51	20	120

SINGLE-GAME CAREER HIGHS

TACKLES	12	vs. Baltimore (11/17/13)
SACKS	3.0	9x, last at Arizona (12/23/12)
INTERCEPTIONS	1	11x, last vs. Philadelphia (11/16/14)
FORCED FUMBLES	2	2x, last at Oakland (11/9/08)
FUMBLE RECOVERIES	2	vs. Tampa Bay (12/24/17)

FRANCHISE RANKINGS

- All-time leader in sacks (96.0).
- All-time leader in forced fumbles (33).
- All-time leader in blocked field goals (8).
- Tied for second in franchise history in opponent fumble recoveries (9).
- Tied for third all-time in defensive touchdowns (3 total: 2 INT, 1 FR).
- Posted the second-most interception return yards for one season (143) in 2004.

• Holds record for longest interception return in a game in franchise history with a 97-yard return at Denver (10/10/04).

FRANCHISE POSTSEASON RANKINGS

• Tied for most career postseason starts (nine) in franchise history, and tied for third in most career postseason games (nine) played.

HONORS

- 9x Pro Bowl (2015, 2012, 2011, 2010, 2009, 2008, 2006, 2005, 2004)
- 3x AP First Team All-Pro (2010, 2006, 2004)
- AP Second Team All-Pro (2009)
- NFL Defensive Player of the Year (2002)
- NFL All-Decade Team (2000s)
- 4x NFC Defensive Player of the Month
- 5x NFC Defensive Player of the Week





Ht: 6-3 Wt: 346 Exp: 7 Memphis Aqd: UFA '18 (Atl) Career GP/GS: (107/105) [6/6]

POE CAREER STATISTICS

Year	Team	GP/GS	Tot	Т	Α	Sack	Yds	INT	Lg	TD	PD	FF	FR	Yds	TD	
2012	Kansas City	16/16	38	28	10	0.0	0.0	0	0	0	4	0	0	0	0	
2013	Kansas City	15/15	51	43	8	4.5	30.5	0	0	0	4	0	0	0	0	
2014	Kansas City	16/16	45	37	8	6.0	30.5	0	0	0	1	0	0	0	0	
2015	Kansas City	15/13	39	29	10	1.0	2.0	0	0	0	0	1	1	0	0	
2016	Kansas City	16/16	27	18	9	1.5	2.5	0	0	0	3	1	0	0	0	
2017	Atlanta	16/16	39	23	16	2.5	17.5	0	0	0	2	0	0	0	0	
2018	Carolina	13/13	30	14	16	1.0	6.0	0	0	0	0	0	0	0	0	
Totals		107/105	269	192	77	16 5	89 N	n	Π	n	14	2	1	n	n	

SINGLE-GAME CAREER HIGHS

TACKLES	9	at Buffalo (11/3/13)
SACKS	2.0	vs. Dallas (9/15/13)
PASSES DEFENSED	2	vs. Miami (12/15/17)
FORCED FUMBLES	1	2x, last vs. Tennessee (12/18/16)
FUMBLE RECOVERIES	1	2x, last vs. Houston (1/9/15)

HONORS

• 2x Pro Bowl (2014, 2013)

• AP Second Team All-Pro (2013)

2018 GAME-BY-GAME

	P/S	TOT	SOLO	ASST	SACK	QBP	FR	FF	PD	TD	INT	YDS	TD	
09-09 DALLAS	S	1	0	1	0.0	0	0	0	0	0	0	0	0	
09-16 at Atlanta	S	1	1	0	0.0	0	0	0	0	0	0	0	0	
09-23 CINCINNATI	S	4	1	3	0.0	0	0	0	0	0	0	0	0	
10-07 NEW YORK GIANTS	S	3	1	2	0.0	0	0	0	0	0	0	0	0	
10-14 at Washington	S	1	1	0	0.0	1	0	0	0	0	0	0	0	
10-21 at Philadelphia	S	1	0	1	0.0	0	0	0	0	0	0	0	0	
10-28 BALTIMORE	S	1	0	1	0.0	3	0	0	0	0	0	0	0	
11-04 TAMPA BAY	S	2	0	2	0.0	3	0	0	0	0	0	0	0	
11-08 at Pittsburgh	S	4	3	1	0.0	0	0	0	0	0	0	0	0	
11-18 at Detroit	S	1	0	1	0.0	0	0	0	0	0	0	0	0	
11-25 SEATTLE	S	2	1	1	0.0	0	0	0	0	0	0	0	0	
12-2 at Tampa Bay	S	6	5	1	1.0	0	0	0	0	0	0	0	0	
12-9 at Cleveland	S	3	1	2	0.0	0	0	0	0	0	0	0	0	
TOTALS	13/13	30	14	16	1.0	7	0	0	0	0	0	0	0	



Ht: 6-3 Wt: 315 Exp: 6 Purdue Aqd: D2 '13 Career GP/GS: (93/90) [7/6]

SHORT CAREER STATISTICS

YR	Team	G/GS	TOT	Т	Α	SACK	YDS	INT	LG	TD	PD	FF	FR	YDS
2013	Carolina	16/0	33	21	12	1.5	9.0	0	0	0	0	1	1	0
2014	Carolina	16/9	38	28	10	3.5	19.5	0	0	0	3	1	2	0
2015	Carolina	16/16	51	40	11	11.0	91.0	0	0	0	6	3	2	0
2016	Carolina	16/16	54	41	13	6.0	31.0	0	0	0	4	1	0	0
2017	Carolina	16/16	53	40	13	7.5	35.5	0	0	0	1	2	1	0
2018	Carolina	12/12	45	33	12	3.0	20.0	0	0	0	0	1	0	0
Totals		92/89	274	203	71	32.5	206.0	0	0	0	14	9	6	0

Kawann

SINGLE-GAME CAREER HIGHS

TACKLES	7	2x, last at Atlanta (12/27/15)
SACKS	3.0	vs. Philadelphia (10/25/15)
FORCED FUMBLES	2	vs. Atlanta (12/13/15)
FUMBLE RECOVERIES	1	6x, last vs. Philadelphia (10/12/17)

HONORS

- •Pro Bowl (2015)
- •AP All-Pro Second Team (2015)
- •PFWA AII-NFC (2015)
- •NFC Defensive Player of the Month (2015 October, December)
- •NFC Defensive Player of the Week (2015 Week 6)
- •PFWA All-Rookie (2013)

NFL RANKINGS

• Recorded 11.0 sacks in 2015, tied for the NFL lead among defensive tack-les...Had four games with two or more sacks in 2015, second-most in the NFL.

• Since the start of 2015, has 27.5 sacks, tied for the third-most in the NFL by a defensive tackle in that span.

FRANCHISE RANKINGS

• Led the Panthers with a career-high 11.0 sacks in 2015, most by a defensive tackle in team history.

• Named NFC Defensive Player of the Month for October and December to become the first player in franchise history to win multiple Player of the Month Awards in a single season.

• Became first defensive tackle in team history to be named Defensive Player of the Month (October, December)...Became first defensive tackle in team history to be named Player of the Week (Week 6).

	P/S	TOT	SOLO	ACCT	SACK	OBP	FR	FF	PD	TD	INT	YDS	TD
	P/3	101	SOLO	4221	SACK	UDP	гк	rr	۳IJ	ID	INT	102	ID
09-09 DALLAS	S	2	2	0	2.0	0	0	0	0	0	0	0	0
09-16 at Atlanta	S	4	2	2	0.0	0	0	1	0	0	0	0	0
09-23 CINCINNATI	S	4	3	1	0.0	0	0	0	0	0	0	0	0
10-07 NEW YORK GIANTS	S	2	1	1	0.0	0	0	0	0	0	0	0	0
10-14 at Washington	S	3	1	2	0.0	4	0	0	0	0	0	0	0
10-21 at Philadelphia	S	6	4	2	0.0	0	0	0	0	0	0	0	0
10-28 BALTIMORE	S	1	1	0	0.0	4	0	0	0	0	0	0	0
11-04 TAMPA BAY	S	6	4	2	0.0	2	0	0	0	0	0	0	0
11-08 at Pittsburgh	S	3	2	1	0.0	1	0	0	0	0	0	0	0
11-18 at Detroit	S	3	2	1	0.0	2	0	0	0	0	0	0	0
11-25 SEATTLE	S	6	6	0	0.0	3	0	0	0	0	0	0	0
12-2 at Tampa Bay	S	5	5	0	1.0	0	0	0	0	0	0	0	0
12-9 at Cleveland	S	1	1	0	0.0	3	0	0	0	0	0	0	0
TOTALS	13/13	46	34	12	3.0	19	0	1	0	0	0	0	0

LINEBACKERS



Jermaine **CARTER Jr.**

Ht: 6-1 Wt: 225 Exp: R Maryland Aqd: D5 '18 Career GP/GS: (13/0) [0/0]

CARTER CAREER STATISTICS

GP/GS 13/0 Tot T A 4 2 2 Sack Yds INT Yds Year Team Lg TD PD FF FR Yds 2018 Carolina 0 0 0 0 0 0 0 0 Totals 4 2 2 0.0 0.0 Ő Ő Ő 13/0 0 0

SINGLE-GAME CAREER HIGHS

```
TACKLES2at Pittsburgh (11/8/18)
```

2018 GAME-BY-GAME

	P/S	TOT	SOLO	ASST	SACK	QBP	FR	FF	PD	TD	INT	YDS	TD
09-09 DALLAS	Р	0	0	0	0.0	0	0	0	0	0	0	0	0
09-16 at Atlanta	Р	0	0	0	0.0	0	0	0	0	0	0	0	0
09-23 CINCINNATI	Р	0	0	0	0.0	0	0	0	0	0	0	0	0
10-07 NEW YORK GIANTS	Р	1	1	0	0.0	1	0	0	0	0	0	0	0
10-14 at Washington	Р	0	0	0	0.0	0	0	0	0	0	0	0	0
10-21 at Philadelphia	Р	0	0	0	0.0	0	0	0	0	0	0	0	0
10-28 BALTIMORE	Р	1	1	0	0.0	0	0	0	0	0	0	0	0
11-04 TAMPA BAY	Р	0	0	0	0.0	0	0	0	0	0	0	0	0
11-08 at Pittsburgh	Р	2	0	2	0.0	0	0	0	0	0	0	0	0
11-18 at Detroit	Р	0	0	0	0.0	0	0	0	0	0	0	0	0
11-25 SEATTLE	Р	0	0	0	0.0	0	0	0	0	0	0	0	0
12-2 at Tampa Bay	Р	0	0	0	0.0	0	0	0	0	0	0	0	0
12-9 at Cleveland	Р	0	0	0	0.0	0	0	0	0	0	0	0	0
TOTALS	13/0	4	2	2	0.0	1	0	0	0	0	0	0	0



Ht: 6-1 Wt: 235 Exp: 13 Georgia Aqd: D1 '05 Career GP/GS: (173/155) [11/8]

DAVIS CAREER STATISTICS

Year	Team	GP/GS	Tot	T	Α	Sack	Yds	INT	Yds	Lg	TD	PD	FF	FR	Yds
2005	Carolina	16/1	28	18	10	1.5	13.0	0	0	0	0	0	1	0	0
2006	Carolina	14/14	96	73	23	1.5	10.0	0	0	0	0	4	1	0	0
2007	Carolina	16/16	85	68	17	3.0	22.0	1	0	0	0	6	2	1	0
2008	Carolina	16/16	136	94	42	3.5	24.5	0	0	0	0	5	2	1	0
2009	Carolina	7/7	71	53	18	1.5	15.0	2	24	24	0	3	0	0	0
2010	Carolina			PHYSIC	ALLY UN	IABLE TO	PERFO	RM/R	ight k	NEE					
2011	Carolina	2/2	17	8	9	0.0	0.0	0	0	0	0	0	0	1	0
2012	Carolina	15/12	118	85	33	0.0	0.0	1	0	0	0	2	2	1	0
2013	Carolina	16/16	151	111	40	4.0	36.0	2	-2	0	0	8	1	0	0
2014	Carolina	15/15	129	92	37	2.5	12.5	0	0	0	0	6	2	1	33
2015	Carolina	16/16	123	92	31	5.5	44.0	4	22	22	0	7	4	2	0
2016	Carolina	16/16	132	92	40	2.5	16.5	3	35	31	1	2	1	2	46
2017	Carolina	15/15	88	66	23	2.5	17.5	0	0	0	0	0	0	1	0
2018	Carolina	9/9	60	33	27	0.0	0.0	0	0	0	0	5	0	2	0
Total		173/155	1234	877	350	28.0	206.5	13	79	31	1	48	16	12	79

THOMAS

SINGLE-GAME CAREER HIGHS

TACKLES	18	2x, last vs. Tampa Bay (11/18/12)
SACKS	2.0	at Minnesota (10/13/13)
INTERCEPTIONS	1	13x, last at Oakland (11/27/16)
FORCED FUMBLES	1	16x, last at Los Angeles Rams (11/6/15)
FUMBLE RECOVERIES	2	at Cleveland (12/9/18)

NFL RANKINGS

• Ranks third among active NFL defenders with 1,055 career tackles (according to press box statistics).

• Since 2012, Thomas Davis has tallied 10 interceptions, tied for second-most among NFL linebackers during that time behind only teammate Luke Kuechly (16).

FRANCHISE RANKINGS

- Ranks first in franchise history with 1,234 tackles.
- 173 regular season games played are the most by a linebacker in franchise history and fourth-most among all-time Panthers.
- 155 regular season games started are the third-most in team history.

• Carolina's all-time leader in playoff experience, playing in 11 career postseason contests.

HONORS

- 3x Pro Bowl (2017, 2016, 2015)
- AP All-Pro First Team (2015)
- PFWA AII-NFC Team (2015)
- Walter Payton NFL Man of the Year (2014)
- NFC Defensive Player of the Month (2013, November)
- NFC Defensive Player of the Week (2013, Week 6)

	P/S	TOT	SOLO	ASST	SACK	QBP	FR	FF	PD	TD	INT	YDS	TD
09-09 DALLAS					SUSPE	NDED							
09-16 at Atlanta					SUSPE	NDED							
09-23 CINCINNATI					SUSPE	NDED							
10-07 NEW YORK GIANTS					SUSPE	NDED							
10-14 at Washington	S	6	4	2	0.0	2	0	0	2	0	0	0	0
10-21 at Philadelphia	S	7	6	1	0.0	1	0	0	0	0	0	0	0
10-28 BALTIMORE	S	4	1	3	0.0	1	0	0	1	0	0	0	0
11-04 TAMPA BAY	S	8	2	6	0.0	3	0	0	1	0	0	0	0
11-08 at Pittsburgh	S	7	3	4	0.0	0	0	0	0	0	0	0	0
11-18 at Detroit	S	7	5	2	0.0	1	0	0	0	0	0	0	0
11-25 SEATTLE	S	7	4	3	0.0	0	0	0	1	0	0	0	0
12-2 at Tampa Bay	S	8	4	4	0.0	2	0	0	0	0	0	0	0
12-9 at Cleveland	S	6	4	2	0.0	1	2	0	0	0	0	0	0
TOTALS	9/9	60	33	27	0.0	11	2	0	5	0	0	0	0



JACOBS

Ht: 6-4 Wt: 240 Exp: 4 Fresno State Aqd: FA '16 Career GP/GS: (70/0) [6/0]

JACOBS CAREER STATISTICS

Year	Team	GP/GS	Tot	Т	Α	Sack	Yds	INT	Yds	Lg	TD	PD	FF	FR	Yds	
2011	Cleveland	5/0	0	0	0	0.0	0.0	0	0	0	0	0	0	0	0	
2013	Carolina	0/0	0	0	0	0.0	0.0	0	0	0	0	0	0	0	0	
2014	Carolina	16/0	1	1	0	0.0	0.0	0	0	0	0	0	0	0	0	
2015	Carolina	16/0	7	6	1	0.0	0.0	0	0	0	0	0	0	0	0	
2016	Carolina	4/0	0	0	0	0.0	0.0	0	0	0	0	0	0	0	0	
2017	Carolina	16/0	0	0	0	0.0	0.0	0	0	0	0	0	0	0	0	
2018	Carolina	13/0	0	0	0	0.0	0.0	0	0	0	0	0	0	0	0	
Totals		70/0	8	7	1	0.0	0.0	0	0	0	0	0	0	0	0	

2018 GAME-BY-GAME

	P/S	TOT	SOLO	ASST	SACK	QBP	FR	FF	PD	TD	INT	YDS	TD
09-09 DALLAS	Р	0	0	0	0.0	0	0	0	0	0	0	0	0
09-16 at Atlanta	Р	0	0	0	0.0	0	0	0	0	0	0	0	0
09-23 CINCINNATI	Р	0	0	0	0.0	0	0	0	0	0	0	0	0
10-07 NEW YORK GIANTS	Р	0	0	0	0.0	0	0	0	0	0	0	0	0
10-14 at Washington	Р	0	0	0	0.0	0	0	0	0	0	0	0	0
10-21 at Philadelphia	Р	0	0	0	0.0	0	0	0	0	0	0	0	0
10-28 BALTIMORE	Р	0	0	0	0.0	0	0	0	0	0	0	0	0
11-04 TAMPA BAY	Р	0	0	0	0.0	0	0	0	0	0	0	0	0
11-08 at Pittsburgh	Р	0	0	0	0.0	0	0	0	0	0	0	0	0
11-18 at Detroit	Р	0	0	0	0.0	0	0	0	0	0	0	0	0
11-26 SEATTLE	Р	0	0	0	0.0	0	0	0	0	0	0	0	0
12-2 at Tampa Bay	Р	0	0	0	0.0	0	0	0	0	0	0	0	0
12-9 at Cleveland	Р	0	0	0	0.0	0	0	0	0	0	0	0	0
TOTALS	13/0	Π	n	n	0 0	Π	Λ	Π	Π	Λ	n	n	Π



LUKE KUECHLY

Ht: 6-3 Wt: 238 Exp: 7 Boston College Aqd: D1 '12 Career GP/GS: (99/99) [7/7]

KUECHLY CAREER STATISTICS

Year	Team	GP/GS	Tot	Т	Α	Sack	Yds	INT	Yds	Lg	TD	PD	FF	FR	Yds	TD
2012	Carolina	16/16	205	135	70	1.0	4.0	2	22	25	0	5	0	3	9	0
2013	Carolina	16/16	176	115	61	2.0	15.0	4	33	30	0	5	0	0	0	0
2014	Carolina	16/16	166	124	42	3.0	19.0	1	0	0	0	12	1	1	0	0
2015	Carolina	13/13	137	110	27	1.0	5.0	4	48	32t	1	5	2	1	0	0
2016	Carolina	10/10	112	88	24	2.0	16.0	1	1	1	0	6	1	0	0	0
2017	Carolina	15/15	134	108	26	1.5	6.0	3	23	23	1	4	1	3	34	1
2018	Carolina	13/13	132	103	29	2.0	8.0	1	0	0	0	4	2	1	0	0
Totals		99/99	1062	783	279	12.5	73.0	16	127	32t	2	41	7	9	43	1

SINGLE-GAME CAREER HIGHS

26	vs. New Orleans (12/22/13)
2.0	at Minnesota (11/30/14)
2	vs Dallas (11/26/15)
2	5x, last at Tampa Bay (12/2/18)
2	at Cleveland (12/9/18)
1	9x, last at Tampa Bay (12/2/18)
	2.0 2 2 2

HONORS

- 4x AP All-Pro First-Team (2017, 2015, 2014, 2013)
- 5x Pro Bowl (2017, 2016, 2015, 2014, 2013)
- 5x Sporting News All-Pro (2017, 2016, 2015, 2014, 2013
- NFL Art Rooney Sportsmanship Award Winner (2017)
- AP All-Pro Second-Team (2016)
- 4x PFWA AII-NFC (2017, 2015, 2014, 2013)
- 2x Sports Illustrated All-Pro (2014, 2013)
- AP Defensive Player of the Year (2013)
- NFL 101 NFC Defensive Player of the Year (2013)
- Sporting News Defensive Player of the Year (2013)
- AP Defensive Rookie of the Year (2012)
- PFWA Defensive Rookie of the Year (2012)
- 5x NFC Defensive Player of the Week (2017, Week 12; 2015, Week 12; 2013, Weeks 10 and 16; 2012, Week 14)
- NFL Defensive Rookie of the Month (2012, December)

NFL RANKINGS

• Leads the NFL with 929 tackles (based on press box statistics) since entering the league in 2012.

• Led the NFL in tackles in 2012 and 2014...In 2012, he became the first rookie since San Francisco's Patrick Willis (2007) to lead the NFL in tackles.

• Tied NFL single-game record with 24 tackles (based on press box statistics) vs. New Orleans (12/22/13), previously accomplished by David Harris for the New York Jets (11/4/07).

 \bullet Recorded 16 interceptions since entering the league in 2012, the most among NFL linebackers.

• Leads all NFL linebackers with 24 total takeaways (16 interceptions, eight opponent fumble recoveries) since 2012.

FRANCHISE RANKINGS

- Set Panthers single-season record with 205 tackles (coaches film) in 2012.
- Second in franchise history with 1,051 career tackles (coaches film).
- Owns three of the top five single-season tackle totals in team history.
- Only player in franchise history with more than 100 tackles in each of his first seven seasons as a Panther.
- Amassed a team-record 26 tackles in Panthers' 17-13 playoff-clinching win vs. New Orleans (12/22/13).

• Ranks fourth all-time with 16 interceptions and tied for fourth with 24 takeaways.

(KUECHLY CONTINUED) 2018 GAME-BY-GAME

	P/S	TOT	SOLO	ASST	SACK	QBP	FR	FF	PD	TD	INT	YDS	TD
09-09 DALLAS	S	13	9	4	0.0	1	0	0	0	0	0	0	0
09-16 at Atlanta	S	10	10	0	0.0	0	0	0	0	0	0	0	0
09-23 CINCINNATI	S	6	6	0	0.0	0	0	0	0	0	1	0	0
10-07 NEW YORK GIANTS	S	5	3	2	1.0	1	0	0	0	0	0	0	0
10-14 at Washington	S	13	10	3	0.0	0	0	0	0	0	0	0	0
10-21 at Philadelphia	S	18	18	0	1.0	0	0	0	0	0	0	0	0
10-28 BALTIMORE	S	7	5	2	0.0	2	0	0	1	0	0	0	0
11-04 TAMPA BAY	S	8	6	2	0.0	2	0	0	0	0	0	0	0
11-08 at Pittsburgh	S	9	7	2	0.0	0	0	0	0	0	0	0	0
11-18 at Detroit	S	12	7	5	0.0	0	0	0	0	0	0	0	0
11-25 SEATTLE	S	13	9	4	0.0	0	0	0	0	0	0	0	0
12-2 at Tampa Bay	S	7	5	2	0.0	0	1	0	2	0	0	0	0
12-9 at Cleveland	S	11	8	3	0.0	1	0	2	1	0	0	0	0
TOTALS	13/13	132	103	29	2.0	7	1	2	4	0	0	0	0

2018 NOTES

vs DALLAS (9/9/18): Recorded a team-high 13 tackles.

vs CINCINNATI (9/23/18): Key contributor on a defense that allowed just 66 rushing yards and recorded four interceptions.

at WASHINGTON (10/14/18): Recorded a team-high 13 tackles in the game. at PHILADELPHIA (10/21/18): Recorded a season-high 18 tackles...Added one sack. at CLEVELAND (12/9/18): Set a single game career high with two forced fumbles.

			.		5	"()						
			Ht: 6	5-2		Wt	: 2	45		Ex	p: 4	ŀ	
EE (and the second s		Теха	s St	ate)				Aq	d: [D5a	'15
			Care	er (GP/	GS:	(56	6/4) [4	./0]			
MAYO CA	REERS	STA	FISTI	CS									
2015 Carolina 1	BP/GS Tot 2/0 0 5/0 9	T A 0 0 7 2	Sack 0.0 0.0	Yds 0.0 0.0	INT 0 0	Yds O O	Lg 0 0	TD 0 0	PD 0 0	FF 0 0	FR 0 0	Yds O O	

0 0 0

0 0 0 0

0

0 0 0

0.0

0.0

0

0

0

29 SINGLE-GAME CAREER HIGHS

16 10 6 2 0.0 0.0

SINGLE-GAME GARLER IIIGIIS										
TACKLES	7	at Tampa Bay (1/1/17)								
PASSES DEFENSED	1	vs. Philadelphia (10/12/17)								

0.0

19 10 0.0

2018 GAME-BY-GAME

16/1

13/3 4 2

56/4

2017 Carolina

2018 Carolina

Totals

	P/S	TOT	SOLO	ASST	SACK	QBP	FR	FF	PD	TD	INT	YDS	TD
09-09 DALLAS	S	1	1	0	0.0	1	0	0	0	0	0	0	0
09-16 at Atlanta	S	1	1	0	0.0	0	0	0	0	0	0	0	0
09-23 CINCINNATI	Р	2	0	2	0.0	0	0	0	0	0	0	0	0
10-07 NEW YORK GIANTS	S	0	0	0	0.0	1	0	0	0	0	0	0	0
10-14 at Washington	Р	0	0	0	0.0	0	0	0	0	0	0	0	0
10-21 at Philadelphia	Р	0	0	0	0.0	0	0	0	0	0	0	0	0
10-28 BALTIMORE	Р	0	0	0	0.0	0	0	0	0	0	0	0	0
11-04 TAMPA BAY	Р	0	0	0	0.0	0	0	0	0	0	0	0	0
11-08 at Pittsburgh	Р	0	0	0	0.0	0	0	0	0	0	0	0	0
11-18 at Detroit	Р	0	0	0	0.0	0	0	0	0	0	0	0	0
11-25 SEATTLE	Р	0	0	0	0.0	0	0	0	0	0	0	0	0
12-2 at Tampa Bay	Р	0	0	0	0.0	0	0	0	0	0	0	0	0
12-9 at Cleveland	Р	0	0	0	0.0	0	0	0	0	0	0	0	0
TOTALS	13/3	4	2	2	0.0	2	0	0	0	0	0	0	0



Andre

Ht: 6-0 Wt: 240 Exp: R Aqd: D7a '18 North Carolina Career GP/GS: (1/0) [0/0]

SMITH CAREER STATISTICS

Year	Team	GP/GS	Tot	Т	Α	Sack	Yds	INT	Yds	Lg	TD	PD	FF	FR	Yds
2018	Carolina	1/0	0	0	0	0.0	0.0	0	0	0	0	0	0	0	0
Totals		1/0	0	0	0	0.0	0.0	0	0	0	0	0	0	0	0

2018 GAME-BY-GAME

	P/S	TOT	SOLO	ASST	SACK	QBP	FR	FF	PD	TD	INT	YDS	TD
09-09 DALLAS					INACTI	VE							
09-16 at Atlanta					INACTI	VE							
09-23 CINCINNATI					INACTI	VE							
10-07 NEW YORK GIANTS	Р	0	0	0	0.0	0	0	0	0	0	0	0	0
10-14 at Washington					INACTI	VE							
10-21 at Philadelphia					INACTI	VE							
10-28 BALTIMORE					INACTI	VE							
11-04 TAMPA BAY					INACTI	VE							
11-08 at Pittsburgh					INACTI	VE							
11-18 at Detroit					INACTI	VE							
11-25 SEATTLE					INACTI	VE							
12-2 at Tampa Bay					INACTI	VE							
12-9 at Cleveland					INACTI	VE							
TOTALS	1/0	0	0	0	0.0	0	0	0	0	0	0	0	0



Shaq TH(MP	SON
Ht: 6-0	Wt: 230	Exp: 4
Washingt	on	Aqd: D1 '15
Career GF	P/GS: (55/46)) [4/4]

THOMPSON CAREER STATISTICS

			Unit			, I M			•							
Year	Team	GP/GS	Tot	T	Α	Sack	Yds	INT	Yds	Lg	TD	PD	FF	FR	Yds	TD
2015	Carolina	14/10	61	42	19	1.0	0.0	0	0	0	0	4	0	0	0	0
2016	Carolina	14/12	70	56	14	0.0	0.0	1	12	12	0	3	0	2	9	1
2017	Carolina	14/14	75	56	19	2.0	15.0	0	0	0	0	1	0	0	0	0
2018	Carolina	13/10	79	51	28	3.0	19.0	0	0	0	0	1	1	0	0	0
Totals		55/46	285	205	80	6.0	34.0	1	12	12	0	9	1	2	9	1

SINGLE-GAME CAREER HIGHS

TACKLES	13	vs. Baltimore (10/28/18)
SACKS	1.0	6x, last vs Seattle (11/25/18)
INTERCEPTIONS	1	vs. San Diego (12/11/16)
FUMBLE RECOVERIES 1	2x, la	st vs. San Francisco (9/18/16)

2018 GAME-BY-GAME

ZUIU UAML-DI	-uni												
	P/S	TOT	SOLO	ASST	SACK	QBP	FR	FF	PD	TD	INT	YDS	TD
09-09 DALLAS	S	9	5	4	1.0	0	0	0	0	0	0	0	0
09-16 at Atlanta	S	5	2	3	0.0	2	0	0	0	0	0	0	0
09-23 CINCINNATI	S	8	6	2	0.0	2	0	0	0	0	0	0	0
10-07 NEW YORK GIANTS	S	4	2	2	0.0	0	0	0	0	0	0	0	0
10-14 at Washington	S	5	4	1	1.0	0	0	0	0	0	0	0	0
10-21 at Philadelphia	S	9	9	0	0.0	0	0	0	0	0	0	0	0
10-28 BALTIMORE	S	13	7	6	0.0	0	0	0	0	0	0	0	0
11-04 TAMPA BAY	Р	3	2	1	0.0	2	0	0	0	0	0	0	0
11-08 at Pittsburgh	Р	3	2	1	0.0	1	0	0	0	0	0	0	0
11-18 at Detroit	Р	6	3	3	0.0	0	0	0	0	0	0	0	0
11-25 SEATTLE	S	7	4	3	1.0	0	0	1	0	0	0	0	0
12-2 at Tampa Bay	Р	6	4	2	0.0	1	0	0	1	0	0	0	0
12-9 at Cleveland	S	1	1	0	0	1	0	0	0	0	0	0	0
TOTALS	13/10	79	51	28	3.0	9	0	1	1	0	0	0	0

2018 NOTES

vs CINCINNATI (9/23/18): Key contributor on a defense that allowed just 66 rushing yards and forced four interceptions.

vs BALTIMORE (10/28/18): Recorded a career-high 13 tackles.

DEFENSIVE BACKS



ADAMS Ht: 5-11 Wt: 205 Exp: 15 Delaware Aqd: UFA '17 (Ind) Career GP/GS: (219/146) [7/7]

ADAMS CAREER STATISTICS

Team	GP/GS	Tot	T	Α	Sack	Yds	INT	Yds	Lg	TD	PD	FF	FR	Yds
San Francisco	8/0	4	2	2	0.0	0.0	1	0	0	0	1	0	1	0
San Francisco	14/10	68	55	13	1.0	5.0	4	36	40t	1	10	1	1	0
San Francisco	16/8	67	53	14	0.0	0.0	0	0	0	0	3	0	0	0
Cleveland	15/0	11	9	2	1.0	7.0	0	0	0	0	2	0	1	0
Cleveland	14/5	42	20	22	0.0	0.0	2	18	18	0	2	0	1	0
Cleveland	16/9	61	52	9	1.0	6.0	0	0	0	0	8	0	1	1
Cleveland	15/2	34	31	3	1.0	10.0	2	51	26	0	6	0	0	0
Cleveland	16/16	61	41	20	0.0	0.0	3	33	29	0	6	1	1	0
Denver	16/16	80	60	20	1.0	2.0	0	0	0	0	11	2	2	0
Denver	16/7	60	45	15	0.0	0.0	1	3	3	0	6	0	1	0
Indianapolis	16/16	93	71	22	0.0	0.0	5	24	10	0	11	2	2	0
Indianapolis	13/13	76	54	22	1.0	8.0	5	63	38	1	6	3	1	0
Indianapolis	15/15	80	65	15	0.0	0.0	2	56	56	0	2	2	2	0
Carolina	16/16	75	68	7	0.0	0.0	2	42	40	0	10	1	2	0
Carolina	13/13	68	58	10	0.0	0.0	3	11	18	0	4	0	0	0
	219/146	880	684	196	6.0	38.0	30	337	56	2	88	12	16	1
	Team San Francisco San Francisco San Francisco Cleveland Cleveland Cleveland Cleveland Denver Denver Indianapolis Indianapolis Carolina	Team GP/GS San Francisco 8/0 San Francisco 14/10 San Francisco 14/10 San Francisco 16/8 Cleveland 15/0 Cleveland 14/5 Cleveland 16/9 Cleveland 15/2 Cleveland 16/16 Denver 16/16 Indianapolis 13/13 Indianapolis 15/15 Carolina 16/16	Team GP/GS Tot San Francisco 8/0 4 San Francisco 14/10 68 San Francisco 16/8 67 Cleveland 15/0 11 Cleveland 14/5 42 Cleveland 16/9 61 Cleveland 15/2 34 Cleveland 16/16 61 Denver 16/16 80 Denver 16/16 63 Indianapolis 13/13 76 Indianapolis 15/15 80 Carolina 16/16 75	Team GP/GS Tot T San Francisco 8/0 4 2 San Francisco 14/10 68 55 San Francisco 16/8 67 53 Cleveland 15/0 11 9 Cleveland 14/5 42 20 Cleveland 16/9 61 52 Cleveland 15/2 34 31 Cleveland 16/16 61 41 Denver 16/16 80 60 Denver 16/16 83 71 Indianapolis 13/13 76 54 Indianapolis 15/15 80 65 Carolina 16/16 75 68	Team GP/GS Tot T A San Francisco 8/0 4 2 2 San Francisco 14/10 68 55 13 San Francisco 16/8 67 53 14 Cleveland 15/0 11 9 2 Cleveland 14/15 42 20 22 Cleveland 16/9 61 52 9 Cleveland 16/9 61 52 9 Cleveland 16/16 61 41 20 Denver 16/16 61 41 20 Denver 16/16 61 41 20 Denver 16/16 80 60 20 Denver 16/16 93 71 22 Indianapolis 13/13 76 54 22 Indianapolis 15/15 80 65 15 Carolina 16/16 75 68 7 <	Team GP/GS Tot T A Sack San Francisco 8/0 4 2 2 0.0 San Francisco 14/10 68 55 13 1.0 San Francisco 16/8 67 53 14 0.0 Cleveland 15/0 11 9 2 1.0 Cleveland 14/5 42 20 22 0.0 Cleveland 15/0 11 9 2 1.0 Cleveland 16/9 61 52 9 1.0 Cleveland 16/16 61 41 20 0.0 Denver 16/16 61 41 20 0.0 Denver 16/16 63 71 22 0.0 Indianapolis 13/13 76 54 22 1.0 Indianapolis 15/15 80 65 15 0.0 Indianapolis 15/15 80 55	Team GP/GS Tot T A Sack Yds San Francisco 8/0 4 2 2 0.0 0.0 San Francisco 14/10 68 55 13 1.0 5.0 San Francisco 16/8 67 53 14 0.0 0.0 Cleveland 15/0 11 9 2 1.0 7.0 Cleveland 16/9 61 52 9 1.0 6.0 Cleveland 16/9 61 52 9 1.0 6.0 Cleveland 16/16 61 41 20 0.0 0.0 Cleveland 16/16 61 41 20 0.0 0.0 Denver 16/16 61 41 20 0.0 0.0 Indianapolis 16/16 93 71 22 0.0 0.0 Indianapolis 15/15 80 65 15 0.0 0.0 <	Team GP/GS Tot T A Sack HX San Francisco 8/0 4 2 2 0.0 0.0 1 San Francisco 14/10 68 55 13 1.0 5.0 4 San Francisco 16/8 67 53 14 0.0 0.0 0 Cleveland 15/0 11 9 2 1.0 7.0 0 Cleveland 16/9 61 52 9 1.0 6.0 0 Cleveland 16/9 61 52 9 1.0 0.0 2 Cleveland 16/16 61 41 20 0.0 0.0 3 Denver 16/16 61 41 20 0.0 0.0 3 Denver 16/16 61 41 20 0.0 0.0 1 Indianapolis 15/15 80 62 15 0.0 0.0	Team GP/GS Tot T A Sack Yds INT Yds San Francisco 8/0 4 2 2 0.0 0.0 1 0 San Francisco 14/10 68 55 13 1.0 5.0 4 36 San Francisco 16/8 67 53 14 0.0 0.0 0 0 Cleveland 15/0 11 9 2 1.0 7.0 0 0 Cleveland 14/5 42 20 22 0.0 0.0 2 18 Cleveland 16/9 61 52 9 1.0 6.0 0 0 Cleveland 16/9 61 52 9 1.0 6.0 0 0 Cleveland 16/16 61 41 20 0.0 0.0 3 33 Denver 16/16 80 60 20 1.0 0.0	Team GP/GS Tot T A Sack Vds INT Vds Lg San Francisco 8/0 4 2 2 0.0 0.0 1 0 0 San Francisco 14/10 68 55 13 1.0 5.0 4 36 40t San Francisco 16/8 67 53 14 0.0 0.0 0	Team GP/GS Tot T A Sack Yds INT Yds Lg TD San Francisco 8/0 4 2 2 0.0 0.0 1 0 0 0 San Francisco 14/10 68 55 13 1.0 5.0 4 36 40t 1 San Francisco 16/8 67 53 14 0.0 0.0 0 <td< th=""><th>Team GP/GS Tot T A Sack Vds INT Vds Lg TD PD San Francisco 8/0 4 2 2 0.0 0.0 1 0 0 0 1 San Francisco 14/10 68 55 13 1.0 5.0 4 36 40t 1 10 San Francisco 16/8 67 53 14 0.0 0.0 0 0 0 2 2 Cleveland 15/0 11 9 2 1.0 7.0 0 0 0 0 2 2 Cleveland 16/9 61 52 9 1.0 6.0 0 0 0 0 0 2 2 Cleveland 15/2 34 31 3 1.0 10.0 2 51 26 0 6 Cleveland 16/16 61 41 20</th></td<> <th>Team GP/GS Tot T A Sack Yds INT Yds Lg TD PD FF San Francisco 8/0 4 2 2 0.0 0.0 1 0 0 0 1 0 San Francisco 14/10 68 55 13 1.0 5.0 4 36 40t 1 10 1 San Francisco 16/8 67 53 14 0.0 0.0 0 0 0 0 0 2 0 Cleveland 15/0 11 9 2 1.0 7.0 0 0 0 0 2 0 Cleveland 16/9 61 52 9 1.0 6.0 0 0 0 0 0 8 0 Cleveland 16/7 61 52 9 1.0 6.0 0 0 0 0 0 0 0<!--</th--><th>Team GP/GS Tot T A Sack Yds INT Yds Lg TD PD FF FR San Francisco 8/0 4 2 2 0.0 0.0 1 0 0 0 1 0 1 0 1 0 1 0 1 0 1 0 1 0 1 0 1 0 1 0 1 0 1 0 1</th></th>	Team GP/GS Tot T A Sack Vds INT Vds Lg TD PD San Francisco 8/0 4 2 2 0.0 0.0 1 0 0 0 1 San Francisco 14/10 68 55 13 1.0 5.0 4 36 40t 1 10 San Francisco 16/8 67 53 14 0.0 0.0 0 0 0 2 2 Cleveland 15/0 11 9 2 1.0 7.0 0 0 0 0 2 2 Cleveland 16/9 61 52 9 1.0 6.0 0 0 0 0 0 2 2 Cleveland 15/2 34 31 3 1.0 10.0 2 51 26 0 6 Cleveland 16/16 61 41 20	Team GP/GS Tot T A Sack Yds INT Yds Lg TD PD FF San Francisco 8/0 4 2 2 0.0 0.0 1 0 0 0 1 0 San Francisco 14/10 68 55 13 1.0 5.0 4 36 40t 1 10 1 San Francisco 16/8 67 53 14 0.0 0.0 0 0 0 0 0 2 0 Cleveland 15/0 11 9 2 1.0 7.0 0 0 0 0 2 0 Cleveland 16/9 61 52 9 1.0 6.0 0 0 0 0 0 8 0 Cleveland 16/7 61 52 9 1.0 6.0 0 0 0 0 0 0 0 </th <th>Team GP/GS Tot T A Sack Yds INT Yds Lg TD PD FF FR San Francisco 8/0 4 2 2 0.0 0.0 1 0 0 0 1 0 1 0 1 0 1 0 1 0 1 0 1 0 1 0 1 0 1 0 1 0 1 0 1</th>	Team GP/GS Tot T A Sack Yds INT Yds Lg TD PD FF FR San Francisco 8/0 4 2 2 0.0 0.0 1 0 0 0 1 0 1 0 1 0 1 0 1 0 1 0 1 0 1 0 1 0 1 0 1 0 1 0 1

MIKE

SINGLE-GAME CAREER HIGHS

TACKLES	12	2x, last at Dallas (12/21/14)
SACKS	1.0	6x, last at Jacksonville (12/13/15)
FORCED FUMBLES	1	12x, last at New Orleans (12/3/17)
FUMBLE RECOVERIES	1	16x, last vs. Green Bay (12/17/17)
INTERCEPTIONS	2	5x, last vs. New York Giants (10/7/18)
PASSES DEFENSED	3	4x, last vs. Tennessee (9/28/14)

NFL RANKINGS

• His 46 takeaways are the most among all active players.

• Has 17 interceptions since 2014, third-most interceptions in the NFL over that span.

HONORS

• 2x Pro Bowl (2014, 2015)

• AFC Defensive Player of the Week (2015, Week 5)

2018 GAME-BY-GAME

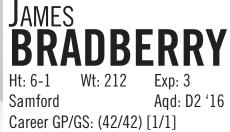
	P/S	TOT	SOLO	ASST	SACK	QBP	FR	FF	PD	TD	INT	YDS	TD
09-09 DALLAS	S	5	4	1	0.0	0	0	0	0	0	0	0	0
09-16 at Atlanta	S	5	5	0	0.0	0	0	0	0	0	0	0	0
09-23 CINCINNATI	S	7	7	0	0.0	0	0	0	0	0	0	0	0
10-07 NEW YORK GIANTS	S	7	7	0	0.0	0	0	0	0	0	2	18	0
10-14 at Washington	S	7	6	1	0.0	1	0	0	1	0	0	0	0
10-21 at Philadelphia	S	5	2	3	0.0	1	0	0	2	0	0	0	0
10-28 BALTIMORE	S	3	3	0	0.0	0	0	0	0	0	1	-7	0
11-04 TAMPA BAY	S	6	5	1	0.0	1	0	0	1	0	0	0	0
11-08 at Pittsburgh	S	5	4	1	0.0	0	0	0	0	0	0	0	0
11-18 at Detroit	S	8	8	0	0.0	0	0	0	0	0	0	0	0
11-25 SEATTLE	S	4	4	0	0.0	0	0	0	0	0	0	0	0
12-2 at Tampa Bay	S	5	2	3	0.0	0	0	0	0	0	0	0	0
12-9 at Cleveland	S	1	1	0	0.0	0	0	0	0	0	0	0	0
TOTALS	13/13	68	58	10	0.0	3	0	0	4	0	3	11	0

2018 NOTES

vs NEW YORK GIANTS (10/7/18): Started at safety...Recorded two interceptions, the fifth multi-interception game of his career...Added seven tackles, tying his season high.

vs BALTIMORE (10/28/18): Tallied three tackles and one interception, his 30th career pick.





BRADBERRY CAREER STATISTICS

Year	Team	GP/GS	Tot	Т	A	Sack	Yds	INT	Yds	Lg	TD	PD	FF	FR	Yds
2016	Carolina	13/13	60	55	5	0.0	0.0	2	21	16	0	11	0	0	0
2017	Carolina	16/16	74	66	8	1.0	7.0	2	3	0	0	12	2	0	0
2018	Carolina	13/13	58	46	12	1.0	9.0	0	0	0	0	15	0	0	0
Totals		42/42	192	167	25	2.0	16.0	4	24	16	0	38	2	0	0

SINGLE-GAME CAREER HIGHS

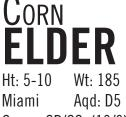
TACKLES	8	3x, last vs. Atlanta (11/5/17)
INTERCEPTIONS	1	4x, last vs. Green Bay (12/17/17)
PASSES DEFENSED	4	2x, last vs. Tampa Bay (11/4/18)
Forced fumbles	1	2x, last vs. Green Bay (12/17/17)
SACKS	1	vs. Seattle (11/25/18)

NFL RANKINGS

• Led all NFL cornerbacks with 85 tackles (press box statistics) in 2017 season.

	P/S	TOT	SOLO	ASST	SACK	QBP	FR	FF	PD	TD	INT	YDS	TD
09-09 DALLAS	S	1	1	0	0.0	1	0	0	1	0	0	0	0
09-16 at Atlanta	S	7	5	2	0.0	0	0	0	1	0	0	0	0
09-23 CINCINNATI	S	4	4	0	0.0	0	0	0	4	0	0	0	0
10-07 NEW YORK GIANTS	S	7	6	1	0.0	0	0	0	2	0	0	0	0
10-14 at Washington	S	5	4	1	0.0	0	0	0	1	0	0	0	0
10-21 at Philadelphia	S	4	4	0	0.0	0	0	0	1	0	0	0	0
10-28 BALTIMORE	S	6	5	1	0.0	0	0	0	0	0	0	0	0
11-04 TAMPA BAY	S	4	2	2	0.0	0	0	0	4	0	0	0	0
11-08 at Pittsburgh	S	4	3	1	0.0	0	0	0	0	0	0	0	0
11-18 at Detroit	S	3	3	0	0.0	0	0	0	0	0	0	0	0
11-25 SEATTLE	S	7	5	2	1.0	0	0	0	1	0	0	0	0
12-2 at Tampa Bay	S	3	1	2	0.0	0	0	0	0	0	0	0	0
12-9 at Cleveland	S	3	3	0	0.0	0	0	0	0	0	0	0	0
TOTALS	13/13	58	46	12	1.0	1	0	0	15	0	0	0	0





Aqd: D5 '17 Career GP/GS: (10/0) [0/0]

Exp: 2

ELDER CAREER STATISTICS

Year	Team	GP/GS	Tot	Т	Α	Sack	Yds	INT	Yds	Lg	TD	PD	FF	FR	Yds
2017	Carolina	0/0	0	0	0	0.0	0	0	0	0	0	0	0	0	0
2018	Carolina	10/0	4	2	2	0.0	0	0	0	0	0	0	0	0	0
Totals		10/0	4	2	2	0.0	0	0	0	0	0	0	0	0	0

2018 GAME-BY-GAME

	P/S	TOT	SOLO	ASST	SACK	QBP	FR	FF	PD	TD	INT	YDS	TD
09-09 DALLAS	Р	0	0	0	0.0	0	0	0	0	0	0	0	0
09-16 at Atlanta	Р	3	1	2	0.0	0	0	0	0	0	0	0	0
09-23 CINCINNATI	Р	0	0	0	0.0	0	0	0	0	0	0	0	0
10-07 NEW YORK GIANTS					INACTI	VE							
10-14 at Washington					INACTI	VE							
10-21 at Philadelphia					INACTI	VE							
10-28 BALTIMORE	Р	0	0	0	0.0	0	0	0	0	0	0	0	0
11-04 TAMPA BAY	Р	0	0	0	0.0	0	0	0	0	0	0	0	0
11-08 at Pittsburgh	Р	0	0	0	0.0	0	0	0	0	0	0	0	0
11-18 at Detroit	Р	0	0	0	0.0	0	0	0	0	0	0	0	0
11-25 SEATTLE	Р	1	1	0	0.0	0	0	0	0	0	0	0	0
12-2 at Tampa Bay	Р	0	0	0	0.0	0	0	0	0	0	0	0	0
12-9 at Cleveland	Р	0	0	0	0.0	0	0	0	0	0	0	0	0
TOTALS	10/0	4	2	2	0.0	0	0	0	0	0	0	0	0



Rashaan Ht: 6-1 Wt: 200 Exp: R Aqd: D3 '18 Tennessee

Career GP/GS: (12/0) [0/0]

GAULDEN CAREER STATISTICS

Year	Team	GP/GS	Tot	Т	Α	Sack	Yds	INT	Yds	Lg	TD	PD	FF	FR	Yds
2018	Carolina	12/0	10	8	2	0.0	0	0	0	0	0	0	0	0	0
Totals		12/0	10	8	2	0.0	0	0	0	0	0	0	0	0	0

SINGLE-GAME CAREER HIGHS

TACKLES 3 vs. New York Giants (10/7/18)

2018 GAME-BY-GAME

	P/S	TOT	SOLO	ASST	SACK	QBP	FR	FF	PD	TD	INT	YDS	TD
09-09 DALLAS	Р	0	0	0	0.0	0	0	0	0	0	0	0	0
09-16 at Atlanta	Р	1	1	0	0.0	0	0	0	0	0	0	0	0
09-23 CINCINNATI	Р	0	0	0	0.0	0	0	0	0	0	0	0	0
10-07 NEW YORK GIANTS	Р	3	2	1	0.0	0	0	0	0	0	0	0	0
10-14 at Washington	Р	1	1	0	0.0	0	0	0	0	0	0	0	0
10-21 at Philadelphia	Р	2	2	0	0.0	0	0	0	0	0	0	0	0
10-28 BALTIMORE					INACTI	VE							
11-04 TAMPA BAY	Р	1	0	1	0.0	0	0	0	0	0	0	0	0
11-08 at Pittsburgh	Р	2	2	0	0.0	0	0	0	0	0	0	0	0
11-18 at Detroit	Р	0	0	0	0.0	0	0	0	0	0	0	0	0
11-25 SEATTLE	Р	0	0	0	0.0	0	0	0	0	0	0	0	0
12-2 at Tampa Bay	Р	0	0	0	0.0	0	0	0	0	0	0	0	0
12-9 at Cleveland	Р	0	0	0	0.0	0	0	0	0	0	0	0	0
TOTALS	12/0	10	8	2	0.0	0	0	0	0	0	0	0	0



KSON Wt: 180 Ht: 5 - 10Exp: R Agd: D2 '18 LSU Career GP/GS: (13/13) [0/0]

JACKSON CAREER STATISTICS

Year	Team	GP/GS	Tot	Т	Α	Sack	Yds	INT	Yds	Lg	TD	PD	FF	FR	Yds
2018	Carolina	13/13	66	60	6	1.0	8.0	4	0	0	0	5	1	0	0
Totals		13/13	66	60	6	1.0	8.0	4	0	0	0	5	1	0	0

ONTE

SINGLE-GAME CAREER HIGHS

TACKLES	8	3x, last at Cleveland (12/9/18)
FORCED FUMBLES	1	at Atlanta (9/16/18)
INTERCEPTIONS	2	vs. Cincinnati (9/23/18)
PASSES DEFENSED	2	at Washington (10/14/18)

2018 GAME-BY-GAME

	P/S	TOT	SOLO	ASST	SACK	QBP	FR	FF	PD	TD	INT	YDS	TD
09-09 DALLAS	S	5	4	1	0.0	0	0	0	1	0	0	0	0
09-16 at Atlanta	S	6	6	0	0.0	0	0	1	0	0	1	0	0
09-23 CINCINNATI	S	8	8	0	0.0	0	0	0	0	0	2	0	0
10-07 NEW YORK GIANTS	S	7	7	0	0.0	0	0	0	0	0	0	0	0
10-14 at Washington	S	2	2	0	0.0	0	0	0	2	0	0	0	0
10-21 at Philadelphia	S	5	1	4	0.0	0	0	0	0	0	0	0	0
10-28 BALTIMORE	S	3	3	0	1.0	0	0	0	1	0	0	0	0
11-04 TAMPA BAY	S	7	7	0	0.0	0	0	0	0	0	1	0	0
11-08 at Pittsburgh	S	4	4	0	0.0	0	0	0	0	0	0	0	0
11-18 at Detroit	S	2	2	0	0.0	0	0	0	0	0	0	0	0
11-25 SEATTLE	S	1	1	0	0.0	0	0	0	0	0	0	0	0
12-2 at Tampa Bay	S	8	7	1	0.0	0	0	0	0	0	0	0	0
12-9 at Cleveland	S	8	8	0	0.0	0	0	0	1	0	0	0	0
TOTALS	13/13	66	60	6	1.0	0	0	1	5	0	4	0	0

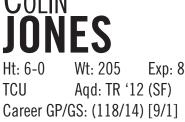
2018 NOTES

at ATLANTA (9/16/18): Recorded an interception and forced fumble...Tied for fastest interception in a career with James Bradberry and Chris Gamble (Week 2, rookie year).

vs CINCINNATI (9/23/18): Started at cornerback and recorded two interceptions and eight tackles...Became one of eight players in NFL history to record three interceptions in his first three career games...Key contributor on a defense that allowed just 66 rushing yards and recorded four interceptions.

vs TAMPA BAY (11/4/18): Recorded fourth interception of the season...Added seven tackles.





JONES CAREER STATISTICS

Year	Team	GP/GS	Tot	Т	A	Sack	Yds	INT	Yds	Lg	TD	PD	FF	FR	Yds
2011	San Francisco	13/0	0	0	0	0.0	0.0	0	0	0	0	0	0	0	0
2012	Carolina	15/0	3	2	1	0.0	0.0	0	0	0	0	0	0	0	0
2013	Carolina	16/0	1	1	0	0.0	0.0	0	0	0	0	0	0	0	0
2014	Carolina	16/2	20	19	1	1.0	6.0	0	0	0	0	4	1	0	0
2015	Carolina	15/3	17	14	3	0.0	0.0	1	0	0	0	0	0	0	0
2016	Carolina	14/1	2	1	1	0.0	0.0	0	0	0	0	0	0	0	0
2017	Carolina	16/7	21	14	7	0.0	0.0	1	10	0	0	2	0	0	0
2018	Carolina	13/1	13	11	2	0.0	0.0	0	0	0	1	0	0	1	0
Totals		118/14	77	62	9	1.0	6.0	2	10	0	1	6	1	1	0

SINGLE-GAME CAREER HIGHS

TACKLES	8	vs. Cincinnati (9/23/18)
INTERCEPTIONS	1	2x, last vs. Green Bay (12/17/17)
FORCED FUMBLES	1	at Tampa Bay (12/14/14)
PASSES DEFENSED	2	at Tampa Bay (12/14/14)

2018 GAME-BY-GAME

	P/S	TOT	SOLO	ASST	SACK	QBP	FR	FF	PD	TD	INT	YDS	TD	
09-09 DALLAS	Р	2	1	1	0.0	0	0	0	0	0	0	0	0	
09-16 at Atlanta	Р	1	1	0	0.0	0	0	0	0	0	0	0	0	
09-23 CINCINNATI	S	8	7	1	0.0	0	0	0	0	0	0	0	0	
10-07 NEW YORK GIANTS	Р	0	0	0	0.0	0	1	0	0	1	0	0	0	
10-14 at Washington	Р	0	0	0	0.0	0	0	0	0	0	0	0	0	
10-21 at Philadelphia	Р	0	0	0	0.0	0	0	0	0	0	0	0	0	
10-28 BALTIMORE	Р	1	1	0	0.0	0	0	0	0	0	0	0	0	
11-04 TAMPA BAY	Р	0	0	0	0.0	0	0	0	0	0	0	0	0	
11-08 at Pittsburgh	Р	1	1	0	0.0	0	0	0	0	0	0	0	0	
11-18 at Detroit	Р	0	0	0	0.0	0	0	0	0	0	0	0	0	
11-25 SEATTLE	Р	0	0	0	0.0	0	0	0	0	0	0	0	0	
12-2 at Tampa Bay	Р	0	0	0	0.0	0	0	0	0	0	0	0	0	
12-9 at Cleveland	Р	0	0	0	0.0	0	0	0	0	0	0	0	0	
TOTALS	12/1	13	11	2	0.0	0	1	0	0	1	0	0	0	

2018 NOTES

vs NEW YORK GIANTS (10/7/18): Scored first-career touchdown on a fumble recovery in the end zone on a muffed punt by the Giants.



Ht: 5-9 Wt: 195 Exp: 10 South Carolina Aqd: UFA '17 (MIN) Career GP/GS: (151/84) [3/1]

MUNNERLYN CAREER STATISTICS

Year	Team	GP/GS	Tot	Т	Α	Sack	Yds	INT	Yds	Lg	TD	PD	FF	FR	Yds
2009	Carolina	15/4	43	35	8	0.0	0.0	0	0	0	0	2	1	1	0
2010	Carolina	16/5	47	41	6	0.0	0.0	3	37	37t	1	10	1	0	0
2011	Carolina	14/14	55	36	19	2.0	7.0	0	0	0	0	7	1	1	0
2012	Carolina	16/11	66	51	15	0.0	0.0	2	107	74t	2	6	0	0	0
2013	Carolina	16/16	86	60	26	3.5	22.5	2	86	45t	2	13	1	1	0
2014	Minnesota	16/16	69	54	15	0.0	0.0	2	1	1	0	7	0	1	0
2015	Minnesota	16/5	56	48	8	1.0	9.0	2	30	32	0	7	1	2	55
2016	Minnesota	15/9	51	38	13	0.0	0.0	0	0	0	0	3	1	0	0
2017	Carolina	14/0	30	24	6	2.0	18.0	0	0	0	0	5	0	0	0
2018	Carolina	13/4	39	32	7	1.0	6.0	1	2	0	0	6	0	1	0
Totals		151/84	542	419	123	9.5	62.5	12	263	74t	5	66	6	7	55

CAPTAIN

SINGLE-GAME CAREER HIGHS

TACKLES	9	4x, last Carolina (9/25/16)
INTERCEPTIONS	1	12x, last vs. Baltimore (10/28/18)
PASSES DEFENSED	3	at Seattle (12/5/10)
FORCED FUMBLES	1	6x, last vs. Arizona (11/6/16)
FUMBLE RECOVERIES	1	7x, last vs Dallas (9/9/18)
SACKS	2.0	vs. New York Jets (12/15/13)
LONG INT RETURN	74t	vs. Tampa Bay (11/18/12)
LONG KICKOFF RETURN	64	vs. Baltimore (11/21/10)
LONG PUNT RETURN	37	2x, last at Tampa Bay (11/14/10)

FRANCHISE RANKINGS

• Ranks first all-time in franchise history with five career interception returns for touchdowns.

• Tied for first in franchise history with two interception returns for touchdowns in same season (2012, 2013).

• Ranks second in franchise history among defensive backs with 8.5 sacks as a Panther.

2018 GAME-BY-GAME

	P/S	TOT	SOLO	ASST	SACK	QBP	FR	FF	PD	TD	INT	YDS	TD
09-09 DALLAS	Р	2	2	0	0.0	0	1	0	0	0	0	0	0
09-16 at Atlanta	Р	1	1	0	0.0	0	0	0	0	0	0	0	0
09-23 CINCINNATI	S	1	0	1	0.0	2	0	0	1	0	0	0	0
10-07 NEW YORK GIANTS	Р	3	2	1	0.0	1	0	0	1	0	0	0	0
10-14 at Washington	Р	3	3	0	0.0	0	0	0	1	0	0	0	0
10-21 at Philadelphia	Р	2	1	1	0.0	0	0	0	0	0	0	0	0
10-28 BALTIMORE	Р	4	3	1	0.0	0	0	0	0	0	1	2	0
11-04 TAMPA BAY	S	9	9	0	0.0	2	0	0	0	0	0	0	0
11-08 at Pittsburgh	S	2	1	1	0.0	0	0	0	1	0	0	0	0
11-18 at Detroit	Р	1	1	0	0.0	0	0	0	0	0	0	0	0
11-25 SEATTLE	Р	5	3	2	0.0	0	0	0	0	0	0	0	0
12-2 at Tampa Bay	S	3	3	0	0.0	0	0	0	2	0	0	0	0
12-9 at Cleveland	Р	3	3	0	1.0	0	0	0	0	0	0	0	0
TOTALS	13/4	39	32	7	1.0	5	1	0	6	0	1	2	0

2018 NOTES

vs BALTIMORE (10/28/18): Tallied four tackles and one interception, his first since 2015 vs. New York Giants (12/27/15).

vs TAMPA BAY (11/4/18): Started and served as the primary nickelback...Tallied season-high nine tackles and two quarterback pressures.



Ht: 6-1 Wt: 215 Exp: 5 LSU Aqd: FA '18 Career GP/GS: (80/79) [3/3]

REID CAREER STATISTICS

Year	Team	GP/GS	Tot	Т	Α	Sack	Yds	INT	Yds	Lg	TD	PD	FF	FR	Yds
2013	San Francisco	16/16	92	69	23	0.0	0.0	4	54	53	0	11	0	1	0
2014	San Francisco	15/15	55	39	16	0.0	0.0	3	138	73	0	7	0	0	0
2015	San Francisco	16/16	81	59	22	1.0	3.0	0	0	0	0	7	1	0	0
2016	San Francisco	10/10	81	55	26	0.0	0.0	1	13	13	0	5	1	0	0
2017	San Francisco	13/12	66	52	14	0.0	0.0	2	0	0	0	4	0	1	0
2018	Carolina	10/10	62	57	5	1.0	6.0	1	39	39	0	3	0	0	0
Totals		80/79	364	302	62	2.0	9.0	11	244	73	0	37	2	2	0

SINGLE-GAME CAREER HIGHS

TACKLES	13	2x, last at Seattle (9/25/16)
SACKS	1.0	2x, last vs. Baltimore (10/28/18)
INTERCEPTIONS	1	11x, last vs. Tampa Bay (11/4/18)
LONG INT RETURN	73	at Seattle (12/14/14)
FORCED FUMBLES	1	2x, last vs Arizona (10/6/16)
FUMBLE RECOVERIES	1	vs. Arizona (10/13/13)
PASSES DEFENSED	2	4x, last at Tampa Bay (12/2/18)

HONORS

• Pro Bowl (2013)

• PFWA All-Rookie Team (2013)

2018 GAME-BY-GAME

	P/S	TOT	SOLO	ASST	SACK	QBP	FR	FF	PD	TD	INT	YDS	TD
09-09 DALLAS					not on	roster							
09-16 at Atlanta					not on	roster							
09-23 CINCINNATI					not on	roster							
10-07 NEW YORK GIANTS	S	3	3	0	0.0	0	0	0	0	0	0	0	0
10-14 at Washington	S	7	7	0	0.0	0	0	0	0	0	0	0	0
10-21 at Philadelphia	S	8	7	1	0.0	0	0	0	0	0	0	0	0
10-28 BALTIMORE	S	9	8	1	1.0	0	0	0	0	0	0	0	0
11-04 TAMPA BAY	S	3	3	0	0.0	1	0	0	0	0	1	39	0
11-08 at Pittsburgh	S	7	6	1	0.0	0	0	0	0	0	0	0	0
11-18 at Detroit	S	6	6	0	0.0	1	0	0	1	0	0	0	0
11-25 SEATTLE	S	9	9	0	0.0	0	0	0	0	0	0	0	0
12-2 at Tampa Bay	S	5	4	1	0.0	0	0	0	2	0	0	0	0
12-9 at Cleveland	S	5	4	1	0.0	0	0	0	0	0	0	0	0
TOTALS	10/10	62	57	5	1.0	2	0	0	3	0	1	39	0

2018 NOTES

vs NEW YORK GIANTS (10/7/18): Started at safety in his debut with Carolina...Recorded three tackles.

vs BALTIMORE (10/28/18): Recorded a season-high nine tackles and one sack. vs TAMPA BAY (11/4/18): Started and recorded three tackles, one interception and one quarterback pressure...Returned the interception 39 yards on the run back.