


**BYE WEEK** 



Packers Communications • Lambeau Field Atrium • 1265 Lombardi Avenue • Green Bay, WI 54304 920/569-7500 • 920/569-7201 fax

Jason Wahlers, Sarah Quick, Tom Fanning, Nathan LoCascio

## VOL. XXV; NO. 10

## PACKERS HEAD INTO THE BYE

The Green Bay Packers (2-3) have reached the bye week, marking the first Week 6 bye for the Packers since 2006.

- ► The Packers fell to 4-1 under Head Coach Matt LaFleur in the game heading into the bye.
- ► The last time Green Bay played a road game heading into the bye and coming out of the bye was 2011, winning at the Minnesota Vikings in Week 7 and at the San Diego Chargers in Week 9.

#### **AFTER THE BYE**

- ▶ Green Bay will be looking to win the week following the bye for the third consecutive year, having beaten the Los Angeles Rams at home last year, 24-12. In 2021, the Packers beat the Chicago Bears at home, 45-30, after the bye to snap a four-game losing streak in games following the bye week.
- ▶ In games immediately following its bye week, Green Bay has won 18 of its last 27 (.667), including wins in nine of the last 14.
- ▶ Green Bay played at Denver following the bye week during the 2007 and 2015 seasons. The Packers won an overtime thriller, 19-13, on an 82-yard touchdown pass from Brett Favre to Greg Jennings in OT in 2007, and lost the matchup in 2015.
- Green Bay will face an AFC opponent (Denver) after the bye for the first time since playing the Broncos in 2015. Dating back to 2000, the Packers played an AFC opponent following the bye seven times and hold a 4-3 record in those contests (2015, L at DEN / 2011, W at SD / 2008, L at TEN / 2007, W at DEN / 2006, W at MIA / 2002, W vs. MIA / 2000, L at MIA).
- ► Since 2009, Green Bay is 77-44-1 (.635) overall after the bye.
- Under LaFleur (since 2019), the Packers are 21-6 in games played after the bye (3-1 in 2022, 4-1 in 2021, 9-3 in 2020 and 5-1 in 2019.
- ► Green Bay has the second-best regular-season afterthe-bye win percentage since 2019 (21-6, .778). Kansas City is first (25-3, .893).
- ► The Packers play on the road following the bye for the first time since 2020. Dating back to 2000, below are the 13 road games for Green Bay following the bye week:

2020 - Week 6, at TB, L, 10-38 2019 - Week 12, at SF, L, 8-37 2018 - Week 8, at LAR, L, 27-29 2015 - Week 8, at DEN, L, 10-29

BYE WEEK

2012 - Week 11, at DET, W, 24-20

2011 - Week 9, at SD, W, 45-38

2010 - Week 11, at MIN, W, 31-3

2008 - Week 9, at TEN, L, 16-19

2007 - Week 8, at DEN, W, 19-13

2006 - Week 7, at MIA, W, 34-24 2005 - Week 7, at MIN, L, 20-23

2003 - Week 9, at MIN, W, 30-27

2000 - Week 8, at MIA, L, 20-28

- Green Bay will play six home games and six road games after the bye with four scheduled prime-time contests during the 12-game stretch.
- ► This is the first time the Packers have played games on Thanksgiving, Christmas Eve and New Year's Eve in the same regular season. The Packers have played games in the same year on those days (1994), but the New Year's Eve contest was a playoff game:

Thanksgiving: N24, L at Dallas, 34-31 Christmas Eve: D24, W at Tampa Bay, 34-19 New Year's Eve: D31, NFC Wild Card, W vs. Detroit, 16-12

| REGULAR SEASON  |                                  |            |        |  |
|---|----------------------------------|------------|--------|--|
| Date  | Opponent                         | Time (CT)  | TV     |  |
| Sun., Sept. 10  | at Chicago Bears                 | W, 38-20   | 62,456 |  |
| Sun., Sept. 17  | at Atlanta Falcons               | L, 24-25   | 69,251 |  |
| Sun., Sept. 24  | NEW ORLEANS SAINTS               | W, 18-17   | 78,043 |  |
| Thu., Sept. 28  | DETROIT LIONS (Gold Pkg.)        | L, 20-34   | 78,052 |  |
| Mon., Oct. 9  | at Las Vegas Raiders             | L, 13-17   | 62,572 |  |
| Sun., Oct. 15   | BYE                              |            |        |  |
| Sun., Oct. 22   | at Denver Broncos                | *3:25 p.m. | CBS    |  |
| Sun., Oct. 29   | MINNESOTA VIKINGS                | *12 p.m.   | FOX    |  |
| Sun., Nov. 5  | LOS ANGELES RAMS                 | *12 p.m.   | FOX    |  |
| Sun., Nov. 12   | at Pittsburgh Steelers           | *12 p.m.   | CBS    |  |
| Sun., Nov. 19   | LOS ANGELES CHARGERS (Gold Pkg.) | *12 p.m.   | FOX    |  |
| Thu., Nov. 23   | at Detroit Lions                 | 11:30 a.m. | FOX    |  |
| Sun., Dec. 3  | KANSAS CITY CHIEFS               | *7:20 p.m. | NBC    |  |
| Mon., Dec. 11   | at New York Giants               | *7:15 p.m. | ABC    |  |
| Sun., Dec. 17   | TAMPA BAY BUCCANEERS             | *12 p.m.   | FOX    |  |
| Sun., Dec. 24   | at Carolina Panthers             | *12 p.m.   | FOX    |  |
| Sun., Dec. 31   | at Minnesota Vikings             | *7:20 p.m. | NBC    |  |
| Sat./Sun., Jan. 6/7   | CHICAGO BEARS                    | TBD        | TBD    |  |
| *—Start time and broadcast may shift due to NFL flexible scheduling |                                  |            |        |  |

#### **NFL POSTSEASON DATES**

| Jan. 13-14 | AFC and NFC Wild Card Playoffs                       |
|------------|--|
| Jan. 20-21 | AFC and NFC Divisional Playoffs                      |
| Jan. 28    | AFC and NFC Championship Games                       |
| Feb 11     | Super Bowl LVII. State Farm Stadium, Glendale, Ariz. |



#### **HEAD COACH MATT LAFLEUR**

## LAFLEUR LEADS THE PACK

Head Coach Matt LaFleur (la-flew-er) led the Packers to three straight NFC North titles, is the only coach in franchise history to post 10-plus wins in each of his first three seasons with the team and is the only coach in NFL history to win at least 12 games (13) in each of his first three seasons as an NFL head coach (Elias Sports Bureau).

Dating back to 2019, the Packers have the **third-best** regular-season record in the NFL and the best in the NFC:

|                           | Regular-Season      |
|---------------------------|---------------------|
| <u>Team</u>               | Record (Since 2019) |
| 1. Kansas City            | 56-15 (.789)        |
| <ol><li>Buffalo</li></ol> | 50-20 (.714)        |
| 3. Green Bay              | 49-22 (.690)        |
| 4. San Francisco          | 47-24 (.662)        |
| 5. Baltimore              | 46-25 (.648)        |

Per Elias, LaFleur recorded the second-most wins in NFL history by a head coach in his first four seasons in the league:

| Head Coach                         | Wins In First Four Seasons |
|------------------------------------|----------------------------|
| <ol> <li>George Seifert</li> </ol> | 52 (1989-92)               |
| 2. Matt LaFleur                    | 47 (2019-22)               |

- ► LaFleur has guided the Packers to a 28-7 record at home (.800) in the regular season, the top home mark in the NFL since 2019.
- ► The Packers are 23-13 in one-score games under LaFleur, a .639 winning percentage that ranks No. 3 in the NFL since 2019 (Kansas City is No. 1 at 28-12, .700; pittchurgh is No. 2 at 21.14 (SS).
- Pittsburgh is No. 2 at 31-14, .685).

  ▶ LaFleur (23-2) tied Guy Chamberlin (23-1-1) for the most wins in NFL history by a head coach in his first 25 regular-season home games (Elias).
- 2019-21 was the first time Green Bay won seven-plus games in three straight seasons at Lambeau Field since
- doing it in three straight years from 2010-12.

  Green Bay is 15-0 in the month of December under LaFleur, marking the longest winning streak by a head coach at the start of his career in the month of December (Elias).
- ► The Packers are 18-2 during the regular season in December/January under LaFleur, a .900 winning percntage that ranks No. 1 in the NFL since 2019 (Kansas City is No. 2 at 19-3, 864)
- City is No. 2 at 19-3, .864).

  From Week 14 of 2019 to Week 17 of 2022, Green Bay won 10 straight at Lambeau Field in December/ January, the longest home winning streak in those months by the Packers since 2008-13 (13 games).
- ► LaFleur (39-10, .796, 2019-21) passed Seifert (38-10, .791, 1989-91) for the most wins by an NFL head coach in his first three seasons in the league (per Flias).
- ► LaFleur's 39 wins from 2019-21 tied for the second most by a coach over any three-season span in league history behind Mike Ditka's 40 wins with Chicago from 1985-87 and Andy Reid's 40 with Kansas City from 2020-22 (Elias).
- LaFleur is the only head coach in NFL history to post 13-plus wins in three straight seasons (Elias).
- LaFleur tied Seifert for the third fastest to 40 wins by a head coach in NFL history (51 games) behind only Paul Brown (47) and Chuck Knox (50).
- LaFleur (33) tied for the second-most wins by a head coach in his first 40 regular-season games (Chamberlin, 34; Brown, 33).
- Lafleur reached 30 wins in his first 37 games as a head coach, tied for the third fastest in NFL history (Brown, 37) to reach the 30-win mark (Elias), trailing Seifert (36) and Chamberlin (35).
- ▶ LaFleur led Green Bay to a 20-5 record in his first 25 regular-season games, which tied for No. 4 in NFL history for the most wins by a head coach in his first 25 regular-season games (Elias).
- According to Elias, LaFleur was the sixth head coach since 1970 to lead his team to the conference champi-

- onship game in both of his first two seasons as a head coach (2019-20), joining Jim Harbaugh (2011-12), Rex Ryan (2009-10), Barry Switzer (1994-95), Seifert (1989-90) and Don McCafferty (1970-71)
- 90) and Don McCafferty (1970-71).
   LaFleur became just the second NFL head coach since the league went to a divisional format in 1967 to win 13-plus games and a division title in both of his first two seasons (2019-20), joining Seifert (1989-90).
- ► LaFleur (26) posted the second-most wins in NFL history by a coach in his first two seasons (2019-20) behind only Seifert (28 in 1989-90).
- ▶ LaFleur guided the Packers to 26 wins in 2019-20 after the Packers won 13 games in 2017-18. That was the biggest two-season win improvement by a head coach in franchise history from the two seasons prior to him taking over, eclipsing the previous mark held by Vince Lombardi (15 victories in 1959-60 after the Packers won four games in 1957-58).
- ► LaFleur led the biggest one-year win improvement in franchise history in 2019:

| <u>Seasons</u>            | Win Improvement |
|---------------------------|-----------------|
| 1. 2018 (6) to 2019 (13)  | +7              |
| 2t. 1928 (6) to 1929 (12) | +6              |
| 2t. 1958 (1) to 1959 (7)  | +6              |
| 2t. 1971 (4) to 1972 (10) | +6              |
| 2t. 1988 (4) to 1989 (10) | +6              |

► LaFleur is 19-7 (.731) against the NFC North, giving him the best record in the NFC North/Central (min. 10 games) according to Elias:

| Coach  1. Matt LaFleur | NFC North/Central Record<br>19-7 (.731) |
|------------------------|---|
| 2. Mike Ditka          | 58-25 (.699)                            |
| 3. Bud Grant           | 80-36-3 (.688)                          |
| 4. Mike McCarthy       | 51-23-2 (.684)                          |
| 5. Jim Caldwell        | 16-8 (.667)                             |

- The Packers' .731 winning percentage in division games is **tied for No. 2 in the NFL** (Buffalo) since 2019 (Kansas City, 21-3, .875).
- Green Bay is 10-3 (.769) in division games at home, tied for No. 2 in the NFL (Buffalo) since 2019 (Dallas, 11-1, .917).
- LaFleur's winning percentage of .917 (11-1) against division opponents in 2019-20 tied for the second best by a coach in his first two seasons as head coach, dating back to 1970 (Mike Tomlin, 11-1, .917 in 2007-08 / Mariucci, 15-1, .938 in 1997-98).
- Among head coaches who began their career since 1970, LaFleur was the first one to win his first seven road divisional games (Elias).
- ▶ LaFleur is the only coach in NFL history (Elias) to win his first nine games against the Bears (Dennis Green won his first six for Minnesota in 1992-94).
- Under LaFleur, Green Bay is 43-9 when forcing at least one turnover, an .827 winning percentage that ranks No. 2 in the NFL since 2019 (TruMedia):

|                                 | Record When Forcing At Least |
|---------------------------------|------------------------------|
| <u>Team</u>                     | One Turnover (Since 2019)    |
| <ol> <li>Kansas City</li> </ol> | 47-9 (.839)                  |
| 2. Green Bay                    | 43-9 (.827)                  |
| <ol><li>San Francisco</li></ol> | 41-13 (.759)                 |
| 4. Buffalo                      | 43-14 (.754)                 |

- The Packers posted at least one takeaway in 10 consecutive games last season (Weeks 7-13, 15-17), the longest single-season streak by Green Bay since 2015 (10).
- Under LaFleur, Green Bay is 19-0 when finishing with a turnover margin of plus-2 or better.



Two years after he co-founded the Packers with Curly Lambeau, George Calhoun began writing a piece called The Dope Sheet, which served as the official press release from 1921-24.

# HE DOPE SH

#### NOTES AFTER WEEK 5

- ▶ The Packers are tied for No. 7 in the NFL with two zero-turnover games this season (six teams are tied for the league lead with three games).
- ► Green Bay also ranks in the top 10 in the following categories this season:

Kickoff return average: 25.0 - t-No. 8

Field Goal Pct.: 100.0 - t-No. 1

Red-Zone Scoring (TD Eff.): 62.50 - t-No. 9

Goal-To-Go Pct.: 90.0 - t-No. 6

Yards Allowed Per Play: 4.90 - No. 9

Passing Yards Allowed/Game: 194.4 - No. 9 Passing Yards Allowed/Play: 6.0 - No. 9

Defense - Third-Down Pct.: 34.72 - No. 7

Defense - Red-Zone Pct.: 50.0 - t-No. 10

Defense - Goal-To-Go Pct.: 54.55 - No. 5

- ► Green Bay has held three of its opponents to 20 points or less this season, tied for No. 4 in the NFL (Stathead). San Francisco, New Orleans and Kansas City lead the league with four games.
- This season, the Packers are tied for No. 1 in the NFL in opponent drives started inside the 20-yard line after kickoffs (five) and rank No. 3 in the NFL in opponent average starting field position after kickoffs (23.7), according to Stats Pass.
- ► Green Bay won after trailing, 17-0, at the end of the third quarter in Week 3, marking only the second time in the history of the franchise (per the Elias Sports Bureau) that the Packers won a game after trailing by 17-plus points entering the fourth quarter. The Packers beat the Chicago Bears, 24-23, on Sept. 9, 2018, after trailing, 20-3, after three quarters.
- Per Elias, it marked the first time a team won a game after being down by 17-plus points and not scoring in the first three quarters since the Carolina Panthers beat the Philadelphia Eagles, 21-17, on Oct. 21, 2018, after trailing, 17-0, through three quarters.
- ► The Packers had two 80-yard TD drives in the fourth quarter of Week 3 (seven plays for 80 yards, nine plays for 80 yards), the first time they had two TD drives of 80-plus yards in a fourth quarter since Dec. 23, 2018, at the N.Y. Jets.
- ► Green Bay is **tied for No. 10 in the NFL** in sacks allowed this season (10).
- ► The Packers have allowed one sack in three games this season. Green Bay is tied for No. 3 in the NFL in games allowing one or fewer sacks.
- ► The Packers rank at or near the top of the league in a few second-half stats this season:

| Team Second-Half Scoring Diff./Game (2023) |            |  |
|--|------------|--|
| 1. San Francisco                           | plus-10.00 |  |
| 2. Green Bay plus-8.60                     |            |  |
| 3. Buffalo                                 | plus-7.00  |  |

| Team Second-l | Half Points Per Game (2023) |
|---------------|-----------------------------|
| 1. Green Bay  | 17.40                       |
| 2. Miami      | 15.60                       |
| 3. Seattle    | 14.75                       |

| Team Second-Half Passing Yards/Game (2023) |       |  |
|--|-------|--|
| 1. Green Bay 147.4                         |       |  |
| 2. L.A. Chargers                           | 145.0 |  |
| 3. Houston                                 | 137.4 |  |

- ▶ QB Jordan Love leads the NFL in second-half passing yards (753) this season and is tied for No. 2 in the NFL in second-half passing TDs this season (six).
- Love leads the NFL in third-quarter passer rating this season:

| Player Third-Quart                   | er Passer Rating (2023) |
|--------------------------------------|-------------------------|
| 1. Jordan Love, GB                   | 137.2                   |
| <ol><li>Baker Mayfield, TB</li></ol> | 126.8                   |
| 3. Brock Purdy, SF                   | 126.1                   |

- Love is tied for No. 6 in the NFL with two fourthquarter passing touchdowns this season.
- ▶ In Week 5, Love connected with WR Christian Watson on a 77-yard pass and also recorded a 26-yard run. Dating back to 1978, Love is the only Green Bay QB to post a pass of 75-plus yards and a run of 25-plus yards in the same game (Elias).
- Love leads the NFL with 10 completions of 30-plus yards this season, the most by a Green Bay quarterback in the first five games of the season since Aaron Rodgers (15) in 2013.
- Love also ranks in the top 10 of the NFL this season in: Passing TDs: 8 - No. 9

TD Percentage: 4.9 - No. 10

Average Pass Length: 9.88 - No. 1 Avg. Pass Length, Completions: 6.7 - No. 7

Love is the only QB in team history to throw at least one TD pass in each of his first five career starts (per STATS, since QB starts were tracked in 1950).

- Love posted both a passing TD and a rushing TD in both Weeks 3-4, becoming only the third Packer quarterback since the 1970 AFL-NFL merger to accomplish that feat in back-to-back games (Rodgers, four times; Lynn Dickey, twice).
- Love, in his third career start, recorded three touchdown passes with no interceptions for a 113.5 rating in Week 2. Love, who posted three TD passes and no interceptions in his second career start in Week 1, was the fourth player ever with at least three TD passes and no interceptions in two of his first three career starts, joining Case Keenum (2013), Patrick Mahomes (2017-18) and Kurt Warner (1999).
- Love joined QB Brett Favre (1996) as the only Packers to register three-plus passing TDs and zero interceptions in both of the first two games of a season.
- In Week 5, T Yosh Nijman blocked a 53-yard field-goal attempt by Raiders K Daniel Carlson, becoming the first Packers offensive lineman to block a field goal since G/C Rich Moran on Oct. 27, 1985, at Indianapolis (Elias). Nijman is the first NFL offensive lineman to block a field since Eagles T King Dunlap vs. San Francisco on Oct. 2, 2011.
- LB Rashan Gary, who has been on 74 pass-rush snaps according to TruMedia, is tied for No. 10 in the NFL with 4.5 sacks this season.
- According to TruMedia, Gary also leads the Packers in QB hits (seven) and NexGenStat QB pressures (20) this season. DL Kenny Clark and Devonte Wyatt are tied for No. 2 on the team with 13 NGS QB pressures.
- ▶ Dating back to Week 4 of 2021, Gary has registered 15 sacks in his last 12 games played at Lambeau Field. He has recorded at least one sack in 10 of those 12 games and has registered two-plus sacks four times.
- ▶ LB Quay Walker registered a career-high 19 tackles (10 solo) in Week 4, topping his previous high of 17 tackles this season at Atlanta in Week 2. Walker is tied for No. 6 in the NFL with 51 total tackles (25 solo).
- S Rudy Ford is tied for No. 5 in the NFL with two interceptions this season.
- TE Luke Musgrave ranks No. 2 this season among NFL rookie tight ends in receptions (18) and receiving yards (159)
- WR Jayden Reed ranks No. 8 among NFL rookies with 210 receiving yards this season.

# THE DOPE SHEET ()

#### A LOOK AT THE SCHEDULE

The Green Bay Packers' 2023 NFL schedule will feature 17 regular-season games and three preseason games. It is highlighted by five prime-time contests (subject to flexible scheduling) on the original schedule for the 10th straight year (2014-23).

- ▶ With the three-game preseason schedule implemented for the 2021 season, the Packers will alternate between hosting one and two preseason games each year. This year, Green Bay opened at the Cincinnati Bengals before returning home to face the New England Patriots and then the Seattle Seahawks. Both home games had a charitable aspect to them, with the first contest designated as the Play Football Game and the second game as the Packers Give Back Game.
- ▶ The Packers opened the regular season at the Chicago Bears, marking the fifth straight year and the ninth time in the last 11 seasons that Green Bay has started the season on the road. Green Bay is the only team in the NFL to open the season on the road each of the last five years (2019-23). It was also the fourth time in the last five years that the Packers have opened the season on the road against a division opponent.
- ▶ Week 2 saw Green Bay travel to take on the Atlanta Falcons, marking the first time since 2016 that the Packers opened the season with back-to-back road contests.
- ► Green Bay had its home opener at Lambeau Field in Week 3 against the New Orleans Saints.
- ► The Packers stayed at home for a short week to host the Detroit Lions on a Thursday for the first time.
- Week 5 had the Packers visiting Las Vegas for the first time to play the Raiders on Monday Night Football. It marked the 31st straight season (1993-2023) that Green Bay will play on MNF.
- ► The Packers are on the bye in Week 6, marking the first Week 6 bye for Green Bay since 2006.
- After the bye week, the Packers travel back out west to face the Denver Broncos. It is the first time since 2011 that Green Bay will play road games on each side of the bye week.
- ▶ In Week 8, the Packers will host Minnesota in the first of four scheduled noon (CT) games in a row, with three of them at home.
- ▶ In Week 9, Lambeau Field will welcome the Los Angeles Rams, marking the first time the Rams have played in Green Bay in three consecutive seasons.
- ▶ After a trip to play the Pittsburgh Steelers in Week 10, the Packers return home to take on the Los Angeles Chargers in Week 11. Including Super Bowl XLV, six of the last eight games between the Packers and Steelers have been decided by seven points or less. Green Bay holds a 10-2 (.833) record against the Chargers, including a 4-1 mark at home
- ▶ Week 12 will be another short week for the Packers as they will play at the Lions on Thanksgiving. It is the first time Green Bay has played on the holiday since they hosted the Bears in 2015 and the first time at Detroit since 2013. According to the Elias Sports Bureau, the two Thursday games against Detroit mark just the

- second time that two teams have squared off multiple times on a Thursday in the same season (1926 Chicago Bears/Chicago Cardinals).
- ▶ The month of December starts with the first of three prime-time matchups for Green Bay, which would be the most played by the Packers in a single season in the month of December. After the Packers host the Kansas City Chiefs on Sunday night in Week 13, they will travel to take on the New York Giants on MNF in Week 14. It is just the second time (2019) that Green Bay has multiple Thursday games and multiple Monday games.
- ▶ In Week 15, the Packers return to Lambeau to play Tampa Bay in what is the second-latest visit by the Buccaneers (Week 17 in 2000).
- ▶ After two straight seasons of playing on Christmas, Green Bay visits the Carolina Panthers in Week 16 on Christmas Eve. Each of the last four games and six of the last seven games between the two have been decided by eight points or less.
- ► For the third straight season and the fourth time in the last five, the Packers will finish the regular season with back-to-back NFC North contests. They will travel a state over to take on the Vikings in a prime-time matchup on New Year's Eve in Week 17 and then return home to face the Bears in the season finale on either Jan. 6 or 7.

#### A CLOSER LOOK AT THE 2023 OPPONENTS:

|            |            | Last Overall       | Last Lambeau Field |
|------------|------------|--------------------|--------------------|
| Home Games | '22 Record | Meeting/Result     | Meeting/Result     |
| Saints     | 7-10       | 9/12/21, L, 38-3   | 10/22/17, L, 26-17 |
| Lions      | 9-8        | 1/8/23, L, 20-16   | 1/8/23, L, 20-16   |
| Vikings    | 13-4       | 1/1/23, W, 41-17   | 1/1/23, W, 41-17   |
| Rams       | 5-12       | 12/19/22, W, 24-12 | 12/19/22, W, 24-12 |
| Chargers   | 10-7       | 11/3/19, L, 26-11  | 10/18/15, W, 27-20 |
| Chiefs     | 14-3       | 11/7/21, L, 13-7   | 9/28/15, W, 38-28  |
| Buccaneers | 8-9        | 9/25/22, W, 14-12  | *1/24/21, L, 31-26 |
| Bears      | 3-14       | 12/4/22, W, 28-19  | 9/18/22, W, 27-10  |
| Totals     | 69-67      | (.507)             |                    |

|            |            | Last Overall       | Last Meeting       |
|------------|------------|--------------------|--------------------|
| Road Games | '22 Record | Meeting/Result     | at Site/Result     |
| Bears      | 3-14       | 12/4/22, W, 28-19  | 12/4/22, W, 28-19  |
| Falcons    | 7-10       | 10/5/20, W, 30-16  | 9/17/17, L, 34-23  |
| Raiders    | 6-11       | 10/20/19, W, 42-24 | 12/20/15, W, 30-20 |
| Broncos    | 5-12       | 9/22/19, W, 27-16  | 11/1/15, L, 29-10  |
| Steelers   | 9-8        | 10/3/21, W, 27-17  | 11/26/17, L, 31-28 |
| Lions      | 9-8        | 1/8/23, L, 20-16   | 11/6/22, L, 15-9   |
| Giants     | 9-7        | 10/9/22, L, 27-22  | 12/1/19, W, 31-13  |
| Panthers   | 7-10       | 12/19/20, W, 24-16 | 12/17/17, L, 31-24 |
| Vikings    | 13-4       | 1/1/23, W, 41-17   | 9/11/22, L, 23-7   |
| Totals     | 68-84      | (.447)             |                    |
| Overall    | 137-151    | (.476)             |                    |

- + NFC Wild Card Playoff
- ^ NFC Divisional Playoff
- \* NFC Championship

## **CONSECUTIVE-SELLOUT STREAK**

Due to health-and-safety concerns, the Packers made the decision to first not have fans at home games and then to sell a limited number tickets to a few home games in 2020 due to the pandemic, which put a pause to the franchise's sellout streak. The Packers were happy to welcome back full crowds for the 2021 season and after Week 4 against the Detroit Lions in 2023, the sellout streak moved to 367 regular-season games at Lambeau Field (not including replacement games).

- ▶ The league's longest-tenured stadium, Lambeau Field is hosting its 66th season of football in 2022. For the victory over Seattle in the Divisional round of the 2019 playoffs, 78,998 Packers fans filled Lambeau Field for the second-highest paid attendance in stadium history (79,704 in the Divisional round of the 2014 playoffs versus Dallas).
- Across American professional sports, only Boston's Fenway Park (1912) and Chicago's Wrigley Field (1914) have longer tenures.

#### **BREAKING DOWN THE ROSTER**

The Packers have a 53-man roster that is composed of 24 offensive players, 26 defensive players and three specialists.

- ▶ Of the 53 players on Green Bay's roster, 39 of them (73.6 percent) were draft picks, including 34 selected by the Packers (64.2 percent).
- ► Green Bay has eight players that were drafted in the first round and all were selected by the Packers.
- ► Green Bay has 14 players on the roster that began their careers as undrafted free agents, including five who originally signed with Green Bay.
- ▶ 43.4 percent of the players (23 of 53) on Green Bay's roster entered the league as a sixth-round or seventh-round pick or as an undrafted player.
- ▶ Of the 53 players on the roster, 48 of them (90.6 percent) are 28 years old or younger (as of Oct. 15) and 24 players (45.3 percent) are 24 years old or younger.
- ▶ Of the 53 players on the roster, 42 of them (79.2

percent) played collegiately in the "Power Five" conferences (ACC, Big 10, Big 12, Pac-12 and SEC).

► The conference most represented on the roster is the SEC with 15 players while the Big Ten ranks No. 2 with 12 players.

## GREEN BAY'S ROSTER ...

| BY AGE (as of Oct. 15) |            |
|------------------------|------------|
| 21-24                  | 24 players |
| 25-28                  | 24 players |
| 29-32                  | 5 players  |
| 33-plus                | 0 players  |
|                        |            |

#### **BY EXPERIENCE**

| R-1     | 17 players |
|---------|------------|
| 2-3     | 14 players |
| 4-5     | 14 players |
| 6-9     | 8 players  |
| 10-plus | 0 players  |
|         |            |

### BY DRAFT ROUND

| 1st       | 8 players  |
|-----------|------------|
| 2nd/3rd   | 11 players |
| 4th/5th   | 11 players |
| 6th/7th   | 9 players  |
| Undrafted | 12 players |
|           |            |

## BY COLLEGIATE CONFERENCE

| DI COLLEGIATE CONFERENCE |            |
|--------------------------|------------|
| SEC                      | 15 players |
| Big Ten                  | 12 players |
| ACC                      | 6 players  |
| Big 12                   | 6 players  |
| Mountain West            | 3 players  |
| NCAA Division I FCS      | 3 players  |
| NCAA Division II/III     | 3 players  |
| Pac-12                   | 3 players  |
| Conference USA           | 1 players  |
| MAC                      | 1 players  |
| American                 | 0 players  |
| Independents             | 0 players  |
| Sun Belt                 | 0 players  |

\*players credited with last college they played for

## **PRONUNCIATION GUIDE**

**PLAYERS** 

## Jaire Alexander. . . . . . . . . . . . . . . . ii-air David Bakhtiari.....bock-tee-R-ee Corey Ballentine . . . . . . . . . . . . . . BAL-en-tine Keshawn Banks. . . . . . . . . . . . . . . . . KEY-shawn De'Vondre Campbell......duh-VONN-dray Anders Carlson . . . . . . ON-ders Josiah Deguara ..... duh-gwa-ruh Romeo Doubs......DOBBS Rasul Douglas. . . . . . rah-sool Kingsley Enagbare . . . . . . . . . ee-nag-BAR-ee Dallin Leavitt . . . . . . . . . . . . . . . DAL-in LEV-it Alex McGough.....ma-goo Tarvarius Moore .....tuh-VAIR-ee-us Yosh Nijman . . . . . . . . . . (rhymes with Josh) NY-man Keisean Nixon.....KEY-shawn Kenneth Odumegwu . . . . . . . . . . . . . . . . . oh-doo-MAY-goo

Matt Orzech ......OR-zick

| Luke Tenuta          | tuh-N00-tuh         |
|----------------------|---------------------|
| Kiondre Thomas       | kee-ON-dray         |
| Samori Toure         | suh-MORE-ee too-ray |
| Carrington Valentine | CAIR-ing-ton        |
| Daniel Whelan        | WEE-lan             |
| Dontayvion Wicks     | don-TAY-vee-in      |

## COACHES/FRONT OFFICE

| Rich Bisaccia    | .bis-SOTCH-ee-uh  |
|------------------|-------------------|
| Tom Clements     | KLEMM-ints        |
| Wendel Davis     | WEN-del           |
| Ryan Downard     | DOWN-erd          |
| Ramsen Golpashin | GOAL-passion      |
| Rob Grosso       | GROW-so           |
| Matt LaFleur     | la-flew-er        |
| Mark Lovat       | luh-VOTT          |
| Ryan Mahaffey    | muh-HAFF-ee       |
| Kirk Olivadotti  | ah-luh-vuh-DOT-ee |
| Jason Rebrovich  | reb-row-vitch     |
| Adam Stenavich   | STEN-uh-vitch     |

# THE DOPE SHEET (Y

#### **BRIAN GUTEKUNST INTERVIEWS**

► One-on-one interviews with Gutekunst should be arranged through Jason Wahlers (920-569-7210).

#### MATT LaFLEUR PRESS CONFERENCES

- During the regular season, LaFleur generally will be available in-person to media in the media auditorium on Monday, Wednesday, Thursday, Friday and after games.
- ▶ One-on-one interviews with LaFleur should be arranged through Jason Wahlers (920-569-7210).

#### PLAYER INTERVIEWS

- During the regular season, players on the active roster will be availble in-person to media in the locker room generally on Monday, Wednesday, Thursday, Friday and following games.
- ▶ All interviews with players on the practice squad or injured reserve need to be requested and approved through the communications department.
- At the conclusion of all games, players will be made available following the NFL's standard "cooling-off" period.
- ➤ Any requests to interview players other than on the aforementioned days should be directed to a member of the Packers' communications department.

#### ASSISTANT COACH AVAILABILITY

- Coordinators Adam Stenavich (offense), Joe Barry (defense) and Rich Bisaccia (special teams) – will continue to serve as primary spokesmen in their respective areas.
- During the regular season, coordinators will be available in-person to a limited number of media in the media auditorium once a week. Offensive and defensive position coaches generally will be available inperson. Specific availability will be included in our weekly advisory.
- Following games, LaFleur will be the only coach available to the media.
- ▶ Position coaches are available for questions on specific players and their position group only. Broader interview topics need to be directed to the respective coordinators.
- No assistant coach should be contacted directly by telephone (at his desk, home or on his cell phone), or by email. All interviews must be arranged through the communications department.
- Sarah Quick (920-569-7213) serves as the primary contact for assistant coaches. In her absence, feel free to contact another member of the communications staff.

## PRACTICE ACCESS, PHOTOGRAPHY AND SOCIAL-MEDIA GUIDELINES

- During the regular season, practices will be open to local media who regularly cover the team for designated periods during the beginning of each session. Also as in prior years, photo/video opportunities will be limited to the beginning portions of practice.
- ► The team reserves the right to limit photography/ video to certain periods for competitive reasons. This restriction applies to both training-camp and regularseason practices.
- During practice periods in which B-roll and still photography are NOT permitted, the media may not utilize camera phones, either. The communications staff will alert the media of the permissible "shooting" periods before and during each practice.
- ► Video of practice or press conferences by an individual

- or media outlet can be posted on social-media sites in compliance with the NFL online-content policy.
- ▶ No live-streaming or live broadcast of practice or press conferences or open locker room is permitted by an individual or media outlet at any time on any platform.
- NO entries about specific schemes, personnel groupings or anything that might be related in any way to game planning. If you have ANY questions about this, please ask a member of the Packers' communications staff before posting.
- ▶ NO entries regarding "football communications," including specific exchanges between coaches and players that might be overheard. Acknowledgement that the conversation occurred is acceptable, but we ask that the details of the conversation be withheld.
- ▶ NO detailed speculation as to the potential nature or severity of an injury. Once again, acknowledging that an injury occurred and providing general details (i.e., "right leg ..." or "left wrist ...") is permitted, but anything beyond that would be purely speculative and possibly inaccurate.
- Media are NOT permitted to photograph or shoot b-roll of injured players rehabbing on the practice field.
- Photographers (video and still) are asked to avoid filming, photographing, printing and/or airing any shots of any injury situation, while the injury occurs, while trainers attend to/treat the injured player, and while the player is leaving the field, either on his own or with aid. This includes minor injuries.
- ▶ Tripods are not allowed to be used while filming from the sideline.

#### **NFL ONLINE-CONTENT POLICY**

Accredited Organizations may supplement its traditional media distribution platform (e.g., newspaper, television, radio) with other new media distribution platforms that it controls (e.g., websites, official social media accounts, applications, podcasts), provided that, with respect to such new media distribution platforms: (i) any use of film or video or digital still images is limited to a reasonable amount or number (as applicable), and used only to illustrate or support news and editorial coverage of the Game or Event (as opposed to use in connection with or on commercial products (e.g., apparel, posters, commemorative programs, or other types of souvenir or other merchandise, or sponsored content) purposes; (ii) any use of film or video or digital still images is not used to create Simulated Video of game action; (iii) no video of game action is used (except that, if the Accredited Organization is a television broadcaster, Game or Event highlights may be shown as part of a single, non-archived, online "simulcast" of any regularly scheduled television news programming the Accredited Organization may broadcast, provided it adheres to the limits on such broadcasts set forth below); and (iv) use of non-game audio and video content obtained as a result of credentialed card access (e.g., press conferences, training camp, practice and/or interviews at NFL venues or events): (1) must be limited to 90 seconds maximum per day (180 seconds maximum -- 90 seconds per Member Club -- in two-Member Club markets), (2) may not be posted or streamed "live" or in real time in any form or medium and may not be archived (i.e., made available for on-demand public access for more than 24 hours after posting, etc.), (3) may appear only in an editorial context (i.e., no sponsorship, merchandising or advertising integrated with or around the content, including digital advertising, etc.), and (4) must be accompanied by links back to NFL.com and to the applicable Member Club's web site.

# THE DOPE SHEET

#### INJURY INFORMATION

All injury information will be issued by Head Coach Matt LaFleur. Please do not address injury questions to another coach or staff member.

#### CELL PHONES

► The team does not tolerate cell-phone distractions at practice. Please set all phones to off or vibrate. Phone conversations are strongly discouraged, but if necessary, should be conducted well away from the field.

#### POOL REPORTER

As assigned by the Professional Football Writers of America (PFWA), the Green Bay pool reporter for this season is Rob Demovsky of ESPN.com.

## MISCELLANEOUS

- All items brought to practice (cameras, bags, tripods, equipment, etc.) should be stored against the wall, away from the field, for safety reasons.
- ► Food is not allowed during practice.
- Any equipment not stored should be held at all times; when avoiding oncoming action, it is important that anything in your possession moves as you move.
- ▶ No players or coaches may be actively engaged in conversation or interviewed while practice is in progress.

## **CREDENTIALS**

▶ All credential requests may be requested through Sarah Quick, assistant director of communications, via email: quicks@packers.com. Credentials will not be mailed, unless the requesting outlet provides a FedEx or UPS number, and if scheduled in advance, should be picked up in person at the Packers' corporate offices, located in the Lambeau Field Atrium. Credentials not obtained prior to gameday will be left at Media Will Call on the south side of the stadium near the Invisalign Gate. Media Will Call opens three hours prior to kickoff.

#### PHOTO CREDENTIALS

▶ Photo credentials will not be issued to freelance photographers unless on a specific assignment from an accredited organization. Credentials are not provided to "grips" due to space limitations.

#### STADIUM ACCESS

▶ Please enter through the loading dock/security entrance with your 2023 non-gameday credential. Those with a simplex card can enter through the media workroom entrance. Please email Sarah Quick (quicks@packers.com) if a day pass is needed.

#### GAME-CREDENTIAL DEADLINES

- ► Following are credential application deadlines for the Packers' regular-season games. All written requests should be directed to Sarah Quick via email at quicks@ packers.com.
- ▶ at Denver Broncos Monday, Oct. 16 by 10 a.m.
- ▶ vs. Minnesota Vikings Wednesday, Oct. 25 by 5 p.m.
- vs. Los Angeles Rams Wednesday, Nov. 1 by 5 p.m.
- ▶ at Pittsburgh Steelers Monday, Nov. 6 by 10 a.m.
- vs. Los Angeles Chargers Wednesday, Nov. 15 by 5 p.m.
- ▶ at Detroit Lions Friday, Nov. 17 by noon.
- vs. Kansas City Chiefs Wednesday, Nov. 29 by 5 p.m.
- ▶ at New York Giants Monday, Dec. 4 by 10 a.m.
- vs. Tampa Bay Buccaneers Wednesday, Dec. 13 by 5 p.m.
- ▶ at Carolina Panthers Monday, Dec. 18 by 10 a.m.
- ▶ at Minnesota Vikings Monday, Dec. 25 by 10 a.m.
- vs. Chicago Bears Wednesday, Dec. 3 by 5 p.m.

## ROSTER/ALPHABETICAL

| NO.      | NAME                                   | POS      |             | WT         | DOB                    | EXP    | COLLEGE               | HOMETOWN                                  | HOW ACQ            |
|----------|--|----------|-------------|------------|------------------------|--------|-----------------------|---|--------------------|
| 23       | Alexander, Jaire                       | CB       | 5-10        |            | 2/9/1997               | 6      | Louisville            | Mint Hill, N.C.                           | D1-18              |
| 39<br>94 | Anderson, Zayne                        | S        | 6-2         | 206        | 1/3/1997               | 1      | Brigham Young         | Stansbury Park, Utah                      | W-23 (Buf.)        |
|          | Brooks, Karl                           | DL       | 6-3         | 296        | 5/8/2000               | R      | Bowling Green         | Lansing, Mich.                            | D6a-23             |
| 59       | Campbell, De'Vondre                    | LB       | 6-4<br>6-5  | 232<br>219 | 7/1/1993               | 8<br>R | Minnesota<br>Auburn   | Fort Myers, Fla.                          | FA-21<br>D6b-23    |
| 17<br>97 | Carlson, Anders<br>Clark, Kenny        | K<br>DL  | 6-3         | 314        | 6/16/1998<br>10/4/1995 | n<br>8 | UCLA                  | Colorado Springs, Colo.<br>Rialto, Calif. | D1-16              |
| 8        | Clifford, Sean                         | QB       | 6-2         | 218        | 7/14/1998              | R      | Penn State            | Cincinnati, Ohio                          | D5a-23             |
| o<br>57  | Cox Jr., Brenton                       | LB       | 6-4         | 250        | 1/30/2000              | n<br>R | Florida               | Stockbridge, Ga.                          | FA-23              |
| 81       | Deguara, Josiah                        | TE       | 6-2         |            | 2/14/1997              | 4      | Cincinnati            | Folsom, Calif.                            | D3-20              |
| 28       | Dillon, AJ                             | RB       | 6-0         |            | 5/2/1998               | 4      | Boston College        | Groton, Mass.                             | D2-20              |
| 87       | Doubs, Romeo                           | WR       | 6-2         | 204        | 4/13/2000              | 2      | Nevada                | Los Angeles, Calif.                       | D4a-22             |
| 29       | Douglas, Rasul                         | CB       | 6-2         | 209        | 8/29/1994              | 7      | West Virginia         | East Orange, N.J.                         | FA-21 (PS-Ari.)    |
| 55       | Enagbare, Kingsley                     | LB       | 6-4         | 258        | 1/18/2000              | 2      | South Carolina        | Atlanta, Ga.                              | D5-22              |
| 20       | Ford, Rudy                             | S        | 6-0         |            | 11/1/1994              | 7      | Auburn                | New Hope, Ala.                            | FA-22              |
| 52       | Gary, Rashan                           | LB       | 6-5         |            | 12/3/1997              | 5      | Michigan              | Paramus, N.J.                             | D1a-19             |
| 18       | Heath, Malik                           | WR       | 6-2         | 213        | 3/31/2000              | Ř      | Mississippi           | Jackson, Miss.                            | FA-23              |
| 47       | Hollins, Justin                        | LB       | 6-5         |            | 1/15/1996              | 5      | Oregon                | Arlington, Texas                          | W-22 (LAR)         |
| 74       | Jenkins, Elgton                        | G/T      | 6-5         |            | 12/26/1995             | 5      | Mississippi State     | Clarksdale, Miss.                         | D2-19              |
| 36       | Johnson Jr., Anthony                   | S        | 6-0         |            | 12/2/1999              | Ř      | Iowa State            | St. Petersburg, Fla.                      | D7c-23             |
| 33       | Jones, Aaron                           | RB       | 5-9         |            | 12/2/1994              | 7      | Texas-El Paso         | El Paso, Texas                            | D5b-17             |
| 72       | Jones, Caleb                           | T        | 6-9         | 370        | 2/10/1999              | 2      | Indiana               | Indianapolis, Ind.                        | FA-22              |
| 85       | Kraft, Tucker                          | TE       | 6-5         | 259        | 11/3/2000              | R      | South Dakota State    | Timber Lake, S.D.                         | D3-23              |
| 6        | Leavitt, Dallin                        | S        | 5-10        | 195        | 8/8/1994               | 5      | Utah State            | Portland, Ore.                            | FA-22              |
| 10       | Love, Jordan                           | QB       | 6-4         | 219        | 11/2/1998              | 4      | Utah State            | Bakersfield, Calif.                       | D1-20              |
| 58       | McDuffie, Isaiah                       | LB       | 6-1         | 227        | 7/21/1999              | 3      | Boston College        | Buffalo, N.Y.                             | D6b-21             |
| 88       | Musgrave, Luke                         | TE       | 6-6         |            | 9/2/2000               | R      | Oregon State          | Bend, Ore.                                | D2a-23             |
| 71       | Myers, Josh                            | C/G      | 6-5         |            | 7/16/1998              | 3      | Ohio State            | Miamisburg, Ohio                          | D2-21              |
| 70       | Newman, Royce                          | G/T      | 6-5         |            | 8/17/1997              | 3      | Mississippi           | Nashville, III.                           | D4-21              |
| 73       | Nijman, Yosh                           | T        | 6-7         |            | 1/2/1996               | 4      | Virginia Tech         | Maplewood, N.J.                           | FA-19              |
| 25       | Nixon, Keisean                         | CB       |             | 200        | 6/22/1997              | 5      | South Carolina        | Los Angeles, Calif.                       | FA-22              |
| 42       | Orzech, Matt                           | LS       |             | 245        | 4/12/1995              | 4      | Azusa Pacific         | Menifee, Calif.                           | UFA (LAR)-23       |
| 34       | Owens, Jonathan                        | S        |             | 210        | 7/22/1995              | 5      | Missouri Western      | St. Louis, Mo.                            | FA-23              |
| 11       | Reed, Jayden                           |          | 5-11        | 187        | 4/28/2000              | R      | Michigan State        | Naperville, III.                          | D2b-23             |
| 75       | Rhyan, Sean                            | G        | 6-5         |            | 9/13/2000              | 2      | UCLA                  | San Juan Capistrano, Calif.               | D3-22              |
| 76       | Runyan, Jon                            | G        | 6-4         |            | 8/8/1997               | 4      | Michigan              | Philadelphia, Pa.                         | D6a-20             |
| 26       | Savage, Darnell                        | S        |             | 198        | 7/30/1997              | 5      | Maryland              | Bear, Del.                                | D1b-19             |
| 89       | Sims, Ben                              | TE       | 6-5         |            | 5/16/2000              | R      | Baylor                | San Antonio, Texas                        | W-23 (Min.)        |
| 93<br>91 | Slaton, T.J.                           | DL       | 6-4<br>6-5  | 330<br>265 | 10/3/1997              | 3<br>9 | Florida               | Plantation, Fla.                          | D5a-21             |
|          | Smith, Preston                         | LB<br>OL | 6-5         | 304        | 11/17/1992             |        | Mississippi State     | Stone Mountain, Ga.                       | UFA (Was.)-19      |
| 50       | Tom, Zach                              |          |             |            | 3/26/1999              | 2      | Wake Forest           | Baton Rouge, La.                          | D4b-22             |
| 83<br>37 | Toure, Samori<br>Valentine, Carrington | WR<br>CB | 6-1<br>6-0  | 191<br>189 | 3/24/1998<br>9/9/2001  | 2<br>R | Nebraska<br>Kentucky  | Portland, Ore.<br>Cincinnati, Ohio        | D7d-22<br>D7a-23   |
| 90       |  | LB       | 6-5         |            | 7/6/2001               | R      | lowa                  |   | D7a-23<br>D1-23    |
| 7        | Van Ness, Lukas<br>Walker, Quay        | LB       | 6-4         |            | 5/8/2000               | 2      | Georgia               | Barrington, III.<br>Cordele, Ga.          | D1-23              |
| 63       | Walker, Rasheed                        | T        | 6-6         | 324        | 2/13/2000              | 2      | Penn State            | Waldorf, Md.                              | D7c-22             |
| 9        | Watson, Christian                      | WR       | 6-4         |            | 5/12/1999              | 2      | North Dakota State    | Tampa, Fla.                               | D2-22              |
| 54       | Welch, Kristian                        | LB       | 6-3         |            | 5/24/1998              | 4      | lowa                  | Iola, Wis.                                | FA-23              |
| 19       | Whelan, Daniel                         | P        | 6-5         |            | 2/10/1999              | 1      | UC Davis              | Rancho Mirage, Calif.                     | FA-23              |
| 13       | Wicks, Dontayvion                      | WR       | 6-1         |            | 6/16/2001              | Ŕ      | Virginia              | Plaguemine, La.                           | D5b-23             |
| 31       | Wilson, Emanuel                        | RB       |             |            | 5/8/1999               | R      | Fort Valley State     | Huntersville, N.C.                        | FA-23              |
| 45       | Wilson, Eric                           | LB       | 6-1         |            | 9/26/1994              | 7      | Cincinnati            | Redford, Mich.                            | FA-22 (PS-NO)      |
| 96       | Wooden, Colby                          | DI       | 6-4         | 273        | 12/21/2000             | Ř      | Auburn                | Lawrenceville, Ga.                        | D4-23              |
| 95       | Wyatt, Devonte                         | DL       |             | 304        | 3/31/1998              | 2      | Georgia               | Decatur, Ga.                              | D1b-22             |
|          | ,,                                     |          |             |            |                        | _      |                       |   |                    |
|          |  |          |             |            |                        |        | •                     |   |                    |
|          | Reserve (3)                            | -        |             | 040        | 0/00/400               |        | 0-1                   | 0 M-t 0 ""                                | <b>5.</b>          |
| 69       | Bakhtiari, David                       | T        | 6-4         | 310        | 9/30/1991              | 11     | Colorado              | San Mateo, Calif.                         | D4a-13             |
| 84<br>78 | Davis, Tyler                           | TE<br>T  | 6-4         | 252<br>314 | 4/2/1997<br>9/1/1999   | 4      | Georgia Tech          | Bellmore, N.Y.                            | FA-21 (PS-Ind.)    |
| 10       | Tenuta, Luke                           | ı        | ი-გ         | 314        | 9/1/1999               | 2      | Virginia Tech         | Crozet, Va.                               | W-22 (Ind.)        |
|          |  |          |             |            |                        |        |                       |   |                    |
|          | e Squad (16)                           |          |             |            |                        |        |                       |   |                    |
| 35       | Ballentine, Corey                      |          | 5-11        |            | 4/13/1996              | 5      | Washburn              | Tecumseh, Kan.                            | FA-22              |
| 51       | Banks, Keshawn                         | LB       |             | 251        | 12/21/1999             | R      | San Diego State       | Rio Rancho, N.M.                          | FA-23              |
| 86       | DuBose, Grant                          | WR       | 6-2         | 201        | 6/20/2001              | R      | Charlotte             | Montgomery, Ala.                          | D7d-23             |
| 99       | Ford, Jonathan                         | DL       | 6-5         |            | 9/29/1998              | 2      | Miami (Fla.)          | Fort Lauderdale, Fla.                     | D7b-22             |
| 38       | Gaines, Innis                          | S        | 6-1         |            | 8/29/1998              | 2      | TCU                   | Beaumont, Texas                           | FA-21              |
| 79       | Jordan, Michael                        | 0L       | 6-6         | 315        | 1/25/1998              | 5      | Ohio State            | Canton, Mich.                             | FA-23              |
| 2        | McGough, Alex                          | QB       | 6-3         |            |                        | 1      | Florida International | Tampa, Fla.                               | FA-23              |
| 80       | Melton, Bo                             | WR       | 5-11        |            | 5/18/1999              | 1      | Rutgers               | Egg Harbor City, N.J.                     | FA-22 (PS-Sea.)    |
| 53       | Mosby, Arron                           | LB       |             | 250        | 4/13/1999              | 2      | Fresno State          | Sanger, Calif.                            | W-23 (Car.)        |
| 56       | Odumegwu, Kenneth                      | LB       | 6-6         |            | 11/29/2000             | R      | NFL International     | Lagos, Nigeria                            | FA-23              |
| 44<br>48 | Pearson, Henry                         | FB<br>S  | b-2         | 249<br>200 | 11/23/1999             | R<br>R | Appalachian State     | Paramus, N.J.                             | FA-23              |
|          | Sapp III, Benny<br>Slayton, Chris      | DL.      | 5-11<br>6-4 | 307        | 6/27/2000<br>8/6/1996  |        | Northern Iowa         | Eden Prairie, Minn.                       | FA-23<br>W-22 (SF) |
| 98<br>77 |  | DL<br>T  | 6-4         | 307        |                        | 1      | Syracuse<br>UAB       | Crete, III.                               |                    |
| 43       | Telfort, Kadeem<br>Thomas, Kiondre     | CB       | 6-7         | 185        | 11/10/1998<br>2/7/1998 | R<br>1 | VAB<br>Kansas State   | Miami, Fla.<br>Fort Smith. Ark.           | FA-23<br>FA-22     |
| 43<br>46 | Young, Christian                       | LB       | 6-1         |            | 7/18/2000              | R      | Arizona               | Richmond, Texas                           | FA-22<br>FA-23     |
| 40       | roung, omisuan                         | LD       | 0-1         | 221        | 1/10/2000              | n      | AI IZUIId             | monitoriu, rexas                          | FA-23              |
| _        |  |          |             |            |                        |        | •                     |   |                    |
|          | e/PUP (1)                              |          |             |            | 044:                   |        |                       | 0   | =:                 |
| 21       | Stokes, Eric                           | CB       | 6-1         | 194        | 3/1/1999               | 3      | Georgia               | Covington, Ga.                            | D1-21              |
|          |  |          |             |            |                        |        |                       |   |                    |

## ROSTER/NUMERICAL

| NO.           | NAME  | POS      | HT          | WT         | DOB                      | EXP    | COLLEGE                            | HOMETOWN                                  | HOW ACQ                        |
|---------------|---|----------|-------------|------------|--------------------------|--------|------------------------------------|---|--------------------------------|
| 6<br>7        | Dallin Leavitt<br>Quay Walker               | S<br>LB  | 5-10<br>6-4 |            | 8/8/1994<br>5/8/2000     | 5<br>2 | Utah State<br>Georgia              | Portland, Ore.<br>Cordele, Ga.            | FA-22<br>D1a-22                |
| 8             | Sean Clifford                               | QB       | 6-2         | 218        | 7/14/1998                | R      | Penn State                         | Cincinnati, Ohio                          | D5a-23                         |
| 9             | Christian Watson                            | WR       | 6-4         | 208        | 5/12/1999                | 2      | North Dakota State                 | Tampa, Fla.                               | D2-22                          |
| 10            | Jordan Love                                 | QB       | 6-4         |            | 11/2/1998                | 4      | Utah State                         | Bakersfield, Calif.                       | D1-20                          |
| 11            | Jayden Reed                                 |          | 5-11        |            | 4/28/2000                | R      | Michigan State                     | Naperville, III.                          | D2b-23                         |
| 13            | Dontayvion Wicks                            |          | 6-1         | 206        | 6/16/2001                | R      | Virginia                           | Plaquemine, La.                           | D5b-23                         |
| 17<br>18      | Anders Carlson<br>Malik Heath               | K<br>WR  | 6-5<br>6-2  | 219<br>213 | 6/16/1998<br>3/31/2000   | R<br>R | Auburn<br>Mississippi              | Colorado Springs, Colo.<br>Jackson, Miss. | D6b-23<br>FA-23                |
| 19            | Daniel Whelan                               | P        | 6-5         | 216        | 2/10/1999                | 1      | UC Davis                           | Rancho Mirage, Calif.                     | FA-23                          |
| 20            | Rudy Ford                                   | S        | 6-0         | 210        | 11/1/1994                | 7      | Auburn                             | New Hope, Ala.                            | FA-22                          |
| 23            | Jaire Alexander                             | CB       | 5-10        |            | 2/9/1997                 | 6      | Louisville                         | Mint Hill, N.C.                           | D1-18                          |
| 25            | Keisean Nixon                               | CB       | 5-10        |            | 6/22/1997                | 5      | South Carolina                     | Los Angeles, Calif.                       | FA-22                          |
| 26<br>28      | Darnell Savage<br>AJ Dillon                 | S<br>RB  | 5-11        | 198        | 7/30/1997<br>5/2/1998    | 5<br>4 | Maryland<br>Boston College         | Bear, Del.<br>Groton, Mass.               | D1b-19<br>D2-20                |
| 29            | Rasul Douglas                               | CB       |             | 209        | 8/29/1994                | 7      | West Virginia                      | East Orange, N.J.                         | FA-21 (PS-Ari.)                |
| 31            | Emanuel Wilson                              | RB       | 5-10        | 226        | 5/8/1999                 | Ř      | Fort Valley State                  | Huntersville, N.C.                        | FA-23                          |
| 33            | Aaron Jones                                 | RB       | 5-9         |            | 12/2/1994                | 7      | Texas-El Paso                      | El Paso, Texas                            | D5b-17                         |
| 34            | Jonathan Owens                              | S        |             | 210        | 7/22/1995                | 5      | Missouri Western                   | St. Louis, Mo.                            | FA-23                          |
| 36<br>37      | Anthony Johnson Jr.<br>Carrington Valentine | S<br>CB  | 6-0         | 205<br>189 | 12/2/1999<br>9/9/2001    | R<br>R | Iowa State<br>Kentucky             | St. Petersburg, Fla.<br>Cincinnati, Ohio  | D7c-23<br>D7a-23               |
| 39            | Zayne Anderson                              | S        | 6-2         | 206        | 1/3/1997                 | 1      | Brigham Young                      | Stansbury Park, Utah                      | W-23 (Buf.)                    |
| 42            | Matt Orzech                                 | LS       | 6-3         | 245        | 4/12/1995                | 4      | Azusa Pacific                      | Menifee, Calif.                           | UFA (LAR)-23                   |
| 45            | Eric Wilson                                 | LB       | 6-1         | 230        | 9/26/1994                | 7      | Cincinnati                         | Redford, Mich.                            | FA-22 (PS-NO)                  |
| 47            | Justin Hollins                              | LB       | 6-5         | 248        | 1/15/1996                | 5      | Oregon                             | Arlington, Texas                          | W-22 (LAR)                     |
| 50<br>52      | Zach Tom<br>Rashan Gary                     | OL<br>LB | 6-4<br>6-5  | 304<br>277 | 3/26/1999<br>12/3/1997   | 2<br>5 | Wake Forest<br>Michigan            | Baton Rouge, La.<br>Paramus, N.J.         | D4b-22<br>D1a-19               |
| 54            | Kristian Welch                              | I B      | 6-3         | 240        | 5/24/1998                | 4      | lowa                               | Iola, Wis.                                | FA-23                          |
| 55            | Kingsley Enagbare                           | LB       | 6-4         | 258        | 1/18/2000                | 2      | South Carolina                     | Atlanta, Ga.                              | D5-22                          |
| 57            | Brenton Cox Jr.                             | LB       | 6-4         | 250        | 1/30/2000                | R      | Florida                            | Stockbridge, Ga.                          | FA-23                          |
| 58<br>59      | Isaiah McDuffie                             | LB<br>LB | 6-1<br>6-4  | 227<br>232 | 7/21/1999                | 3<br>8 | Boston College                     | Buffalo, N.Y.                             | D6b-21                         |
| 63            | De'Vondre Campbell<br>Rasheed Walker        | T        | 6-6         | 324        | 7/1/1993<br>2/13/2000    | 2      | Minnesota<br>Penn State            | Fort Myers, Fla.<br>Waldorf, Md.          | FA-21<br>D7c-22                |
| 70            | Royce Newman                                | G/T      | 6-5         | 310        | 8/17/1997                | 3      | Mississippi                        | Nashville, III.                           | D4-21                          |
| 71            | Josh Myers                                  | C/G      | 6-5         | 310        | 7/16/1998                | 3      | Ohio State                         | Miamisburg, Ohio                          | D2-21                          |
| 72            | Caleb Jones                                 | T        | 6-9         | 370        | 2/10/1999                | 2      | Indiana                            | Indianapolis, Ind.                        | FA-22                          |
| 73<br>74      | Yosh Nijman<br>Elgton Jenkins               | T<br>G/T | 6-7<br>6-5  | 314<br>311 | 1/2/1996<br>12/26/1995   | 4<br>5 | Virginia Tech<br>Mississippi State | Maplewood, N.J.<br>Clarksdale, Miss.      | FA-19<br>D2-19                 |
| 75            | Sean Rhyan                                  | G        | 6-5         | 321        | 9/13/2000                | 2      | UCLA                               | San Juan Capistrano, Calif.               | D3-22                          |
| 76            | Jon Runyan                                  | Ğ        | 6-4         | 307        | 8/8/1997                 | 4      | Michigan                           | Philadelphia, Pa.                         | D6a-20                         |
| 81            | Josiah Deguara                              | TE       | 6-2         | 238        | 2/14/1997                | 4      | Cincinnati                         | Folsom, Calif.                            | D3-20                          |
| 83            | Samori Toure                                | WR       | 6-1         | 191        | 3/24/1998                | 2      | Nebraska                           | Portland, Ore.                            | D7d-22                         |
| 85<br>87      | Tucker Kraft<br>Romeo Doubs                 | TE<br>WR | 6-5<br>6-2  | 259<br>204 | 11/3/2000<br>4/13/2000   | R<br>2 | South Dakota State<br>Nevada       | Timber Lake, S.D.<br>Los Angeles, Calif.  | D3-23<br>D4a-22                |
| 88            | Luke Musgrave                               | TE       | 6-6         | 253        | 9/2/2000                 | R      | Oregon State                       | Bend, Ore.                                | D2a-23                         |
| 89            | Ben Sims                                    | TE       | 6-5         | 250        | 5/16/2000                | R      | Baylor                             | San Antonio, Texas                        | W-23 (Min.)                    |
| 90            | Lukas Van Ness                              | LB       | 6-5         | 272        | 7/6/2001                 | R      | Iowa                               | Barrington, III.                          | D1-23                          |
| 91<br>93      | Preston Smith<br>T.J. Slaton                | LB<br>DL | 6-5<br>6-4  | 265<br>330 | 11/17/1992<br>10/3/1997  | 9      | Mississippi State<br>Florida       | Stone Mountain, Ga.<br>Plantation, Fla.   | UFA (Was.)-19<br>D5a-21        |
| 93            | Karl Brooks                                 | DL       | 6-3         | 296        | 5/8/2000                 | R      | Bowling Green                      | Lansing, Mich.                            | D6a-23                         |
| 95            | Devonte Wyatt                               | DL       | 6-3         | 304        | 3/31/1998                | 2      | Georgia                            | Decatur, Ga.                              | D1b-22                         |
| 96            | Colby Wooden                                | DL       | 6-4         | 273        | 12/21/2000               | R      | Auburn                             | Lawrenceville, Ga.                        | D4-23                          |
| 97            | Kenny Clark                                 | DL       | 6-3         | 314        | 10/4/1995                | 8      | UCLA                               | Rialto, Calif.                            | D1-16                          |
|               |   |          |             |            |                          |        |                                    |   |                                |
|               | Reserve (3)                                 |          |             |            |                          |        |                                    |   |                                |
| 69            | David Bakhtiari                             | T        |             | 310        | 9/30/1991                | 11     | Colorado<br>Viscinio Took          | San Mateo, Calif.                         | D4a-13                         |
| 78<br>84      | Luke Tenuta<br>Tyler Davis                  | T<br>TE  | 6-8         | 314<br>252 | 9/1/1999<br>4/2/1997     | 2      | Virginia Tech<br>Georgia Tech      | Crozet, Va.<br>Bellmore, N.Y.             | W-22 (Ind.)<br>FA-21 (PS-Ind.) |
| 04            | Tylei Davis                                 | 12       | 0-4         | 202        | 4/2/1331                 | 7      | deorgia recii                      | Delililore, N. I.                         | 1A-21 (1 3-111u.)              |
| Practice      | e Squad (16)                                |          |             |            |                          |        | -                                  |   |                                |
| 2             | Alex McGough                                | QB       | 6-3         | 214        | 11/19/1995               | 1      | Florida International              | Tampa, Fla.                               | FA-23                          |
| 35            | Corey Ballentine                            | CB       | 5-11        | 196        | 4/13/1996                | 5      | Washburn                           | Tecumseh, Kan.                            | FA-22                          |
| 38            | Innis Gaines                                | S        | 6-1         | 202        | 8/29/1998                | 2      | TCU                                | Beaumont, Texas                           | FA-21                          |
| 43<br>44      | Kiondre Thomas<br>Henry Pearson             | CB<br>FB |             | 185<br>249 | 2/7/1998<br>11/23/1999   | 1<br>R | Kansas State<br>Appalachian State  | Fort Smith, Ark.                          | FA-22<br>FA-23                 |
| 44            | Christian Young                             | LB       | 6-1         |            | 7/18/2000                | n<br>R | Arizona                            | Paramus, N.J.<br>Richmond, Texas          | FA-23                          |
| 48            | Benny Sapp III                              | S        | 5-11        | 200        | 6/27/2000                | R      | Northern Iowa                      | Eden Prairie, Minn.                       | FA-23                          |
| 51            | Keshawn Banks                               | LB       | 6-3         | 251        | 12/21/1999               | R      | San Diego State                    | Rio Rancho, N.M.                          | FA-23                          |
| 53            | Arron Mosby                                 | LB       | 6-3         | 250        | 4/13/1999                | 2      | Fresno State                       | Sanger, Calif.                            | W-23 (Car.)                    |
| 56<br>77      | Kenneth Odumegwu<br>Kadeem Telfort          | LB<br>T  | 6-6<br>6-7  | 259<br>322 | 11/29/2000<br>11/10/1998 | R<br>R | NFL International                  | Lagos, Nigeria<br>Miami, Fla.             | FA-23<br>FA-23                 |
| 77<br>79      | Michael Jordan                              | OL       | 6-6         | 315        | 1/25/1998                | К<br>5 | Ohio State                         | Miami, Fia.<br>Canton, Mich.              | FA-23<br>FA-23                 |
| 80            | Bo Melton                                   |          | 5-11        |            | 5/18/1999                | 1      | Rutgers                            | Egg Harbor City, N.J.                     | FA-22 (PS-Sea.)                |
| 86            | Grant DuBose                                | WR       | 6-2         | 201        | 6/20/2001                | R      | Charlotte                          | Montgomery, Ala.                          | D7d-23                         |
| 98            | Chris Slayton                               | DL       | 6-4         | 307        | 8/6/1996                 | 1      | Syracuse                           | Crete, III.                               | W-22 (SF)                      |
| 99            | Jonathan Ford                               | DL       | 6-5         | 338        | 9/29/1998                | 2      | Miami (Fla.)                       | Fort Lauderdale, Fla.                     | D7b-22                         |
| ъ.            | - (DUD (4)                                  |          |             |            |                          |        | -                                  |   |                                |
| Reserve<br>21 | e/PUP (1)<br>Eric Stokes                    | CB       | 6-1         | 10/        | 3/1/1999                 | 3      | Georgia                            | Covington, Ga.                            | D1-21                          |
|               | 2 010103                                    | 00       | 0 1         | 134        | 3/1/1000                 | U      | acorgiu                            | covington, du.                            | 51-21                          |

10

## ROSTER/POSITIONAL

|          |                                  |          | -           |            |          |        |                          |  |                  |
|----------|----------------------------------|----------|-------------|------------|----------|--------|--------------------------|--|------------------|
| NO.      | NAME                             | POS.     | HT.         | WT.        | AGE      | EXP.   | COLLEGE                  | HOMETOWN                               | HOW ACQ.         |
|          |                                  |          |             |            | OII      | ADTE   | RBACKS (2)               |  |                  |
| 8        | Sean Clifford                    | QB       | 6-2         | 218        | 25       | R      | Penn State               | Cincinnati, Ohio                       | D5a-23           |
| 10       | Jordan Love                      | QB       | 6-4         | 219        | 24       | 4      | Utah State               | Bakersfield, Calif.                    | D1-20            |
|          |                                  |          |             |            | RIII     | MINI   | G BACKS (3)              |  |                  |
| 28       | AJ Dillon                        | RB       | 6-0         | 247        | 25       | 4      | Boston College           | Groton, Mass.                          | D2-20            |
| 31       | Emanuel Wilson                   | RB       | 5-10        | 226        | 24       | R      | Fort Valley State        | Huntersville, N.C.                     | FA-23            |
| 33       | Aaron Jones                      | RB       | 5-9         | 208        | 28       | 7      | Texas-El Paso            | El Paso, Texas                         | D5b-17           |
|          |                                  |          |             |            | WID      | E RE   | CEIVERS (6)              |  |                  |
| 9        | Christian Watson                 | WR       | 6-4         | 208        | 24       | 2      | North Dakota State       | Tampa, Fla.                            | D2-22            |
| 11       | Jayden Reed                      | WR       | 5-11        | 187        | 23       | R      | Michigan State           | Naperville, III.                       | D2b-23           |
| 13       | Dontayvion Wicks                 | WR       | 6-1         | 206        | 22       | R      | Virginia                 | Plaquemine, La.                        | D5b-23           |
| 18<br>83 | Malik Heath<br>Samori Toure      | WR<br>WR | 6-2<br>6-1  | 213<br>191 | 23<br>25 | R<br>2 | Mississippi<br>Nebraska  | Jackson, Miss.<br>Portland, Ore.       | FA-23<br>D7d-22  |
| 87       | Romeo Doubs                      | WR       | 6-2         | 204        | 23       | 2      | Nevada                   | Los Angeles, Calif.                    | D4a-22           |
| 01       | Hollico Doubs                    | ****     | 0 2         | 204        |          |        | ENDS (4)                 | Los Angeles, Gain.                     | D40 22           |
| 81       | Josiah Deguara                   | TE       | 6-2         | 238        | 26       | 4      | Cincinnati               | Folsom, Calif.                         | D3-20            |
| 85       | Tucker Kraft                     | TE       | 6-5         | 259        | 22       | R      | South Dakota State       | Timber Lake, S.D.                      | D3-23            |
| 88       | Luke Musgrave                    | TE       | 6-6         | 253        | 23       | R      | Oregon State             | Bend, Ore.                             | D2a-23           |
| 89       | Ben Sims                         | TE       | 6-5         | 250        | 23       | R      | Baylor                   | San Antonio, Texas                     | W-23 (Min.)      |
|          |                                  |          |             |            | OFF      | ENSI   | VE LINE (9)              |  |                  |
| 50       | Zach Tom                         | 0L       | 6-4         | 304        | 24       | 2      | Wake Forest              | Baton Rouge, La.                       | D4b-22           |
| 63       | Rasheed Walker                   | T        | 6-6         | 324        | 23       | 2      | Penn State               | Waldorf, Md.                           | D7c-22           |
| 70       | Royce Newman                     | G/T      | 6-5         | 310        | 26       | 3      | Mississippi              | Nashville, III.                        | D4-21            |
| 71       | Josh Myers                       | C/G<br>T | 6-5<br>6-9  | 310<br>370 | 25<br>24 | 3      | Ohio State               | Miamisburg, Ohio                       | D2-21<br>FA-22   |
| 72<br>73 | Caleb Jones<br>Yosh Nijman       | T        | 6-7         | 314        | 27       | 4      | Indiana<br>Virginia Tech | Indianapolis, Ind.<br>Maplewood, N.J.  | FA-22<br>FA-19   |
| 74       | Elaton Jenkins                   | G/T      | 6-5         | 311        | 27       | 5      | Mississippi State        | Clarksdale, Miss.                      | D2-19            |
| 75       | Sean Rhyan                       | G.       | 6-5         | 321        | 23       | 2      | UCLA                     | San Juan Capistrano, Calif.            | D3-22            |
| 76       | Jon Runyan                       | G        | 6-4         | 307        | 26       | 4      | Michigan                 | Philadelphia, Pa.                      | D6a-20           |
|          |                                  |          |             |            | LIN      | IEBA   | CKERS (11)               |  |                  |
| 7        | Quay Walker                      | LB       | 6-4         | 241        | 23       | 2      | Georgia                  | Cordele, Ga.                           | D1a-22           |
| 45       | Eric Wilson                      | LB       | 6-1         | 230        | 29       | 7      | Cincinnati               | Redford, Mich.                         | FA-22 (PS-NO)    |
| 47       | Justin Hollins                   | LB<br>LB | 6-5<br>6-5  | 248<br>277 | 27<br>25 | 5<br>5 | Oregon                   | Arlington, Texas                       | W-22 (LAR)       |
| 52<br>54 | Rashan Gary<br>Kristian Welch    | LB       | 6-3         | 240        | 25       | 4      | Michigan<br>Iowa         | Paramus, N.J.<br>Iola, Wis.            | D1a-19<br>FA-23  |
| 55       | Kingsley Enagbare                | LB       | 6-4         | 258        | 23       | 2      | South Carolina           | Atlanta, Ga.                           | D5-22            |
| 57       | Brenton Cox Jr.                  | LB       | 6-4         | 250        | 23       | R      | Florida                  | Stockbridge, Ga.                       | FA-23            |
| 58       | Isaiah McDuffie                  | LB       | 6-1         | 227        | 24       | 3      | Boston College           | Buffalo, N.Y.                          | D6b-21           |
| 59       | De'Vondre Campbell               | LB       | 6-4         | 232        | 30       | 8      | Minnesota                | Fort Myers, Fla.                       | FA-21            |
| 90       | Lukas Van Ness                   | LB       | 6-5         | 272        | 22       | R      | Iowa                     | Barrington, III.                       | D1-23            |
| 91       | Preston Smith                    | LB       | 6-5         | 265        | 30       | 9      | Mississippi State        | Stone Mountain, Ga.                    | UFA (Was.)-19    |
|          |                                  |          | - 40        |            |          |        | E BACKS (10)             |  |                  |
| 6        | Dallin Leavitt                   | S<br>S   | 5-10<br>6-0 | 195<br>210 | 29<br>28 | 5<br>7 | Utah State               | Portland, Ore.                         | FA-22            |
| 20<br>23 | Rudy Ford                        | CB       | 5-10        | 196        | 28<br>26 | 6      | Auburn<br>Louisville     | New Hope, Ala.                         | FA-22<br>D1-18   |
| 25       | Jaire Alexander<br>Keisean Nixon | CB       | 5-10        | 200        | 26       | 5      | South Carolina           | Mint Hill, N.C.<br>Los Angeles, Calif. | FA-22            |
| 26       | Darnell Savage                   | S        | 5-11        | 198        | 26       | 5      | Maryland                 | Bear, Del.                             | D1b-19           |
| 29       | Rasul Douglas                    | CB       | 6-2         | 209        | 29       | 7      | West Virginia            | East Orange, N.J.                      | FA-21 (PS-Ari.)  |
| 34       | Jonathan Owens                   | S        | 5-11        | 210        | 28       | 5      | Missouri Western         | St. Louis, Mo.                         | FA-23            |
| 36       | Anthony Johnson Jr.              | S        | 6-0         | 205        | 23       | R      | Iowa State               | St. Petersburg, Fla.                   | D7c-23           |
| 37       | Carrington Valentine             | CB       | 6-0         | 189        | 22       | R      | Kentucky                 | Cincinnati, Ohio                       | D7a-23           |
| 39       | Zayne Anderson                   | S        | 6-2         | 206        | 26       | 1      | Brigham Young            | Stansbury Park, Utah                   | W-23 (Buf.)      |
|          |                                  |          |             |            |          |        | VE LINE (5)              |  |                  |
| 93       | T.J. Slaton                      | DL       | 6-4         | 330        | 26       | 3      | Florida                  | Plantation, Fla.                       | D5a-21           |
| 94<br>95 | Karl Brooks                      | DL<br>DL | 6-3<br>6-3  | 296<br>304 | 23<br>25 | R<br>2 | Bowling Green            | Lansing, Mich.                         | D6a-23<br>D1b-22 |
| 95<br>96 | Devonte Wyatt<br>Colby Wooden    | DL       | 6-4         | 273        | 25<br>22 | R      | Georgia<br>Auburn        | Decatur, Ga.<br>Lawrenceville, Ga.     | D16-22<br>D4-23  |
| 97       | Kenny Clark                      | DL       | 6-3         | 314        | 28       | 8      | UCLA                     | Rialto, Calif.                         | D4-23<br>D1-16   |
|          | y olum                           |          |             |            |          | _      | LISTS (3)                |  | 31 10            |
| 17       | Anders Carlson                   | К        | 6-5         | 219        | 25       | R      | Auburn                   | Colorado Springs, Colo.                | D6b-23           |
| 19       | Daniel Whelan                    | P        | 6-5         | 216        | 24       | 1      | UC Davis                 | Rancho Mirage, Calif.                  | FA-23            |
| 42       | Matt Orzech                      | LS       | 6-3         | 245        | 28       | 4      | Azusa Pacific            | Menifee, Calif.                        | UFA (LAR)-23     |
|          |                                  |          |             |            |          |        |                          |  |                  |

## **ROSTER/HOW BUILT**

| ROSTER/HOW BOIL! |   |   |                         |   |                                   |  |  |  |  |  |
|------------------|---|---|-------------------------|---|-----------------------------------|--|--|--|--|--|
| YEAR             | DRAFTEES (34)   | FREE AGENTS (11)  | COLLEGE FREE AGENTS (2) | TRADES/WAIVERS (3)                                  | PRACTICE SQUAD (2)                |  |  |  |  |  |
| 2016             | DL K. Clark (1)   |   |                         |   |                                   |  |  |  |  |  |
| 2017             | RB A. Jones (5b)  |   |                         |   |                                   |  |  |  |  |  |
| 2018             | CB J. Alexander (1)   |   |                         |   |                                   |  |  |  |  |  |
| 2019             | LB R. Gary (1a)<br>S D. Savage (1b)<br>G/T E. Jenkins (2)   | LB P. Smith (UFA Was19)   | T Y. Nijman (FA-19)     |   |                                   |  |  |  |  |  |
| 2020             | QB J. Love (1)<br>RB A. Dillon (2)<br>TE J. Deguara (3)<br>G J. Runyan (6a)   |   |                         |   |                                   |  |  |  |  |  |
| 2021             | C/G J. Myers (2)<br>G/T R. Newman (4)<br>DL T. Slaton (5a)<br>LB I. McDuffie (6b)   | LB D. Campbell (FA-21)  |                         |   | CB R. Douglas (FA-21 PS-<br>Ari.) |  |  |  |  |  |
| 2022             | LB Q. Walker (1a) DL D. Wyatt (1b) WR C. Watson (2) G S. Rhyan (3) WR R. Doubs (4a) OL Z. Tom (4b) LB K. Enagbare (5) T R. Walker (7c) WR S. Toure (7d)   | S R. Ford (FA-22)<br>S D. Leavitt (FA-22)<br>CB K. Nixon (FA-22)  | T C. Jones (FA-22)      | LB J. Hollins (W-22 LAR)                            | LB E. Wilson (FA-22 PS-NO)        |  |  |  |  |  |
| 2023             | LB L. Van Ness (1) TE L. Musgrave (2a) WR J. Reed (2b) TE T. Kraft (3) DL C. Wooden (4) OB S. Clifford (5a) WR D. Wicks (5b) DL K. Brooks (6a) K A. Carlson (6b) CB C. Valentine (7a) S A. Johnson Jr. (7c) | LB B. Cox Jr. (FA-23)<br>WR M. Heath (FA-23)<br>LS M. Orzech (UFA LAR -23)<br>S J. Owens (FA-23)<br>P D. Whelan (FA-23)<br>RB E. Wilson (FA-23) |                         | S Z. Anderson (W-23 Buf.)<br>TE B. Sims (W-23 Min.) |                                   |  |  |  |  |  |

ROSTER/HOW BUILT

## **DEPTH CHART**

Unofficial, Oct. 11, 2023

| О |  |  |  |
|---|--|--|--|
|   |  |  |  |

| WR:  | 9         | Christian Watson   | <u>18</u> | Malik Heath             |           |                     |
|------|-----------|--------------------|-----------|-------------------------|-----------|---------------------|
| WR:  | 87        | Romeo Doubs        | <u>13</u> | <b>Dontayvion Wicks</b> |           |                     |
| LT:  | 63        | Rasheed Walker     | 73        | Yosh Nijman             |           |                     |
| LG:  | 74        | Elgton Jenkins     | 75        | Sean Rhyan              |           |                     |
| C:   | 71        | Josh Myers         | 76        | Jon Runyan              |           |                     |
| RG:  | 76        | Jon Runyan         | 70        | Royce Newman            |           |                     |
| RT:  | 50        | Zach Tom           | 72        | Caleb Jones             |           |                     |
| TE:  | <u>88</u> | Luke Musgrave      | 81        | Josiah Deguara          | <u>85</u> | <u>Tucker Kraft</u> |
|      |           |                    |           |                         | <u>89</u> | Ben Sims            |
| WR:  | <u>11</u> | Jayden Reed        | 83        | Samori Toure            |           |                     |
| QB:  | 10        | Jordan Love        | <u>8</u>  | Sean Clifford           |           |                     |
| RB:  | 33        | Aaron Jones        | 28        | AJ Dillon               | <u>31</u> | Emanuel Wilson      |
|      |           |                    |           |                         |           |                     |
|      |           |                    |           | DEFENSE                 |           |                     |
| DE:  | 97        | Kenny Clark        | <u>96</u> | Colby Wooden            |           |                     |
| NT:  | 93        | T.J. Slaton        | 94        | Karl Brooks             |           |                     |
| DE:  | 95        | Devonte Wyatt      | 94        | Karl Brooks             |           |                     |
| OLB: | 91        | Preston Smith      | <u>90</u> | Lukas Van Ness          | 47        | Justin Hollins      |
| ILB: | 59        | De'Vondre Campbell | 58        | Isaiah McDuffie         | 54        | Kristian Welch      |
| ILB: | 7         | Quay Walker        | 45        | Eric Wilson             |           |                     |
| OLB: | 52        | Rashan Gary        | 55        | Kingsley Enagbare       | <u>57</u> | Brenton Cox Jr.     |
| CB:  | 23        | Jaire Alexander    | 25        | Keisean Nixon           |           |                     |
| CB:  | 29        | Rasul Douglas      | <u>37</u> | Carrington Valentine    |           |                     |
| S:   | 26        | Darnell Savage     | 34        | Jonathan Owens          | 6         | Dallin Leavitt      |
| S:   | 20        | Rudy Ford          | <u>36</u> | Anthony Johnson Jr.     | 39        | Zayne Anderson      |
|      |           |                    |           |                         |           |                     |
|      |           |                    |           |                         |           |                     |

#### **SPECIAL TEAMS**

| K: | <u>17</u> | Anders Carlson |
|----|-----------|----------------|
| P: | 19        | Daniel Whelan  |
| H: | 19        | Daniel Whelan  |

 PR:
 25
 Keisean Nixon
 11
 Jayden Reed

 KR:
 25
 Keisean Nixon
 11
 Jayden Reed

LS: 42 Matt Orzech
## Rookies are underlined ##

## **COACH LOCATIONS AT LAMBEAU FIELD**

- ▶ Coaches' Box: Joe Barry (defensive coordinator), Ryan Downard (defensive backs), Ryan Mahaffey (assistant offensive line), Connor Lewis (assistant quarterbacks), Tim Lester (senior analyst), Wendel Davis (defensive quality control), Ramsen Golpashin (offensive quality control), Rob Grosso (offensive quality control), Justin Hood (defensive quality control) and Quinshon Odom (coaching assistant minority fellowship).
- ▶ Sideline: Rich Bisaccia (assistant head coach/special teams coordinator), Adam Stenavich (offensive coordinator), Chris Gizzi (strength & conditioning coordinator), Greg Williams (passing game coordinator defense), Jerry Montgomery (defensive line/running game coordinator), Jason Vrable (wide receivers/passing game coordinator), Luke Butkus (offensive line), Tom Clements (quarterbacks), John Dunn (tight ends), Kirk Olivadotti (inside linebackers), Jason Rebrovich (pass rush specialist), Ben Sirmans (running backs), Byron Storer (assistant special teams), Kyle Wilber (special teams quality control), Thadeus Jackson (strength & conditioning assistant), Mark Lovat (strength & conditioning assistant) and Grant Thorne (strength & conditioning assistant).

<sup>\*</sup>Locations may vary in away stadiums

# **GAME-BY-GAME STARTERS**

|       |                |           |          |              | 2023       | REGULAR SE | ASON      |        |             |            |         |         |           |
|-------|----------------|-----------|----------|--------------|------------|------------|-----------|--------|-------------|------------|---------|---------|-----------|
|       |                |           |          |              |            | OFFENSE    |           |        |             |            |         |         |           |
| DATE  | OPPONENT       | WR        | WR       | LT           | LG         | С          | RG        | RT     | TE          | TE         | WR      | QB      | RB        |
| 9/10  | at Chicago     | M. Heath  | J. Reed  | D. Bakhtiari | E. Jenkins | J. Myers   | J. Runyan | Z. Tom | L. Musgrave | J. Deguara |         | J. Love | A. Jones  |
| 9/17  | at Atlanta     | R. Doubs  | D. Wicks | R. Walker    | E. Jenkins | J. Myers   | J. Runyan | Z. Tom | L. Musgrave | J. Deguara |         | J. Love | A. Dillon |
| 9/24  | New Orleans    | R. Doubs  | D. Wicks | R. Walker    | R. Newman  | J. Myers   | J. Runyan | Z. Tom | J. Deguara  |            | J. Reed | J. Love | A. Dillon |
| 9/28  | Detroit        | C. Watson | R. Doubs | R. Walker    | R. Newman  | J. Myers   | J. Runyan | Z. Tom | L. Musgrave |            | J. Reed | J. Love | A. Jones  |
| 10/9  | at Las Vegas   | C. Watson | R. Doubs | R. Walker    | E. Jenkins | J. Myers   | J. Runyan | Z. Tom | L. Musgrave |            | J. Reed | J. Love | A. Dillon |
| 10/22 | at Denver      |           |          |              |            |            |           |        |             |            |         |         |           |
| 10/29 | Minnesota      |           |          |              |            |            |           |        |             |            |         |         |           |
| 11/5  | L.A. Rams      |           | -        |              | -          | -          |           |        |             | -          |         |         |           |
| 11/12 | at Pittsburgh  |           | -        |              | -          |            |           |        |             |            |         |         |           |
| 11/19 | L.A. Chargers  |           |          |              | -          |            |           |        |             |            |         |         |           |
| 11/23 | at Detroit     |           |          |              |            |            |           |        |             |            |         |         |           |
| 12/3  | Kansas City    |           |          |              |            |            |           |        |             |            |         |         |           |
| 12/11 | at N.Y. Giants |           | -        |              | -          |            |           |        |             |            |         |         |           |
| 12/17 | Tampa Bay      |           |          |              | -          |            |           |        |             |            |         |         |           |
| 12/24 | at Carolina    |           | -        |              | -          |            |           |        |             | -          |         |         |           |
| 12/31 | at Minnesota   |           |          |              |            |            |           |        |             |            |         |         |           |
| 1/7   | Chicago        |           |          |              | -          |            |           |        |             |            |         |         |           |

|       |   |          |           |          |          | 2023 REGU   | LAR SEASON |             |              |            |            |           |         |  |  |
|-------|---|----------|-----------|----------|----------|-------------|------------|-------------|--------------|------------|------------|-----------|---------|--|--|
|       | DEFENSE  ATE OPPONENT DE NT DE OLB ILB ILB OLB CB CB CB S S |          |           |          |          |             |            |             |              |            |            |           |         |  |  |
| DATE  | OPPONENT  | DE       | NT        | DE       | OLB      | ILB         | ILB        | OLB         | СВ           | СВ         | СВ         | s         | s       |  |  |
| 9/10  | at Chicago  | K. Clark | T. Slaton | -        | P. Smith | D. Campbell | Q. Walker  | K. Enagbare | J. Alexander | K. Nixon   | R. Douglas | D. Savage | R. Ford |  |  |
| 9/17  | at Atlanta  | K. Clark | T. Slaton | -        | P. Smith | D. Campbell | Q. Walker  | K. Enagbare | J. Alexander | R. Douglas | K. Nixon   | D. Savage | R. Ford |  |  |
| 9/24  | New Orleans   | K. Clark | T. Slaton | D. Wyatt | P. Smith | D. Campbell | Q. Walker  | K. Enagbare | C. Valentine | R. Douglas | -          | D. Savage | R. Ford |  |  |
| 9/28  | Detroit   | K. Clark | T. Slaton | D. Wyatt | P. Smith | I. McDuffie | Q. Walker  | K. Enagbare | C. Valentine | R. Douglas | -          | D. Savage | R. Ford |  |  |
| 10/9  | at Las Vegas  | K. Clark | T. Slaton | -        | P. Smith | I. McDuffie | Q. Walker  | R. Gary     | J. Alexander | R. Douglas | K. Nixon   | D. Savage | R. Ford |  |  |
| 10/22 | at Denver   |          | -         | -        | -        | -           | -          |             | -            |            | -          | -         |         |  |  |
| 10/29 | Minnesota   |          | -         | -        | -        | -           | -          | -           | -            |            | -          | -         | -       |  |  |
| 11/5  | L.A. Rams   |          | -         | -        | -        |             | -          |             | -            |            | -          | -         | -       |  |  |
| 11/12 | at Pittsburgh   |          | -         | -        | -        | -           | -          |             | -            |            | -          | -         | -       |  |  |
| 11/19 | L.A. Chargers   |          | -         | -        | -        |             | -          |             | -            |            | -          | -         |         |  |  |
| 11/23 | at Detroit  |          | -         | -        | -        |             | -          |             | -            |            | -          | -         | -       |  |  |
| 12/3  | Kansas City   |          | -         | -        | -        | -           | -          |             | -            |            | -          | -         |         |  |  |
| 12/11 | at N.Y. Giants  |          | -         | -        | -        | -           | -          |             | -            |            | -          | -         | -       |  |  |
| 12/17 | Татра Вау   |          | -         | -        | -        |             | -          |             | -            | -          | -          | -         | -       |  |  |
| 12/24 | at Carolina   |          | -         | -        | -        | -           | -          |             | -            | -          | -          | -         | -       |  |  |
| 12/31 | at Minnesota  |          | -         | -        | -        |             |            |             | -            | -          | -          | -         | -       |  |  |
| 1/7   | Chicago   |          | -         | -        | -        | -           | -          |             | -            |            | -          | -         | -       |  |  |

Rookies <u>underlined</u>.

## **PLAYER PARTICIPATION**


|                         |          |          | 0     | 000 DE0 | UII AD O  | FACON | ODEEN | DAV D | AOVEDO | DIAVE | D DADT | IOIDA | TION  |       |       |       |     |    |    |     |    |
|-------------------------|----------|----------|-------|---------|-----------|-------|-------|-------|--------|-------|--------|-------|-------|-------|-------|-------|-----|----|----|-----|----|
|                         | AT CHI   | AT ATL   | NO 2  | DET     | ULAR S    | EASUN | UREEN | BAT P | AUKERS | PLATE | K PAKI | IUIPA | IIUN  |       |       |       |     |    |    |     |    |
| PLAYERS                 | 9/10     | 9/17     | 9/24  | 9/28    | 10/9      | 10/22 | 10/29 | 11/5  | 11/12  | 11/19 | 11/23  | 12/3  | 12/11 | 12/17 | 12/24 | 12/31 | 1/7 | GP | GS | DNP | IN |
| J. Alexander            | СВ       | СВ       | GXGI  | GXGI    | СВ        | -     | -     | -     | -      | -     | -      | -     | -     | -     | -     | -     | -   | 3  | 3  | 0   | 2  |
| A. Allen                | PS       | NOT      | NOT   | NOT     | NOT       | -     | -     | -     | -      | -     | -      | -     | -     | -     | -     | -     | -   | 0  | 0  | 0   | 0  |
| Z. Anderson             | N        | N        | N     | N       | N         | -     | -     | -     | -      | -     | -      | -     | -     | -     | -     | -     | -   | 0  | 0  | 0   | 5  |
| D. Bakhtiari            | LT       | N        | N     | IR      | IR        | -     | -     | -     | -      | -     | -      | -     | -     | -     | -     | -     | -   | 1  | 1  | 0   | 2  |
| C. Ballentine           | PS       | PS       | Р     | Р       | Р         | -     | -     | -     | -      | -     | -      | -     | -     | -     | -     | -     | -   | 3  | 0  | 0   | 0  |
| K. Banks                | PS       | PS       | PS    | PS      | PS        | -     | -     | -     | -      | -     | -      | -     | -     | -     | -     | -     | -   | 0  | 0  | 0   | 0  |
| K. Brooks               | P        | Р        | Р     | Р       | Р         | -     | -     | -     | -      | -     | -      | -     | -     | -     | -     | -     | -   | 5  | 0  | 0   | 0  |
| D. Campbell             | ILB      | ILB      | ILB   | GXGI    | N         | -     | -     | -     | -      | -     | -      | -     | -     | -     | -     | -     | -   | 3  | 3  | 0   | 2  |
| A. Carlson              | P        | Р        | Р     | Р       | Р         | -     | -     | -     | -      | -     | -      | -     | -     | -     | -     | -     | -   | 5  | 0  | 0   | 0  |
| K. Clark                | DE       | DE       | DE    | DE      | DE        | -     | -     | -     | -      | -     | -      | -     | -     | -     | -     | -     | -   | 5  | 5  | 0   | 0  |
| S. Clifford             | Р        | Х        | Х     | Х       | Х         | -     | -     | -     | -      | -     | -      | -     | -     | -     | -     | -     | -   | 1  | 0  | 4   | 0  |
| B. Cox Jr.              | N        | N        | P     | N       | Р         | -     | -     | -     | -      | -     | -      | -     | -     | -     | -     | -     | -   | 2  | 0  | 0   | 3  |
| T. Davis                | IR       | IR       | IR    | IR      | IR        | -     | -     | -     | -      | -     | -      | -     | -     | -     | -     | -     | -   | 0  | 0  | 0   | 0  |
| J. Deguara              | TE       | TE       | TE    | Р       | Р         | -     | -     | -     | -      | -     | -      | -     | -     | -     | -     | -     | -   | 5  | 3  | 0   | 0  |
| A. Dillon               | Р        | RB       | RB    | Р       | RB        | -     | -     | -     | -      | -     | -      | -     | -     | -     | -     | -     | -   | 5  | 3  | 0   | 0  |
| R. Doubs                | P        | WR       | WR    | WR      | WR        | -     | -     | -     | -      | -     | -      | -     | -     | -     | -     | -     | -   | 5  | 4  | 0   | 0  |
| R. Douglas              | СВ       | CB       | СВ    | СВ      | СВ        | -     | -     | -     | -      | -     | -      | -     | -     | -     | -     | -     | -   | 5  | 5  | 0   | 0  |
| G. DuBose               | PS       | PS       | PS    | PS      | PS        | -     | -     | -     | -      | -     | -      | -     | -     | -     | -     | -     | -   | 0  | 0  | 0   | 0  |
| K. Enagbare             | OLB      | OLB      | OLB   | OLB     | P         | -     | -     | -     | -      | -     | -      | -     | -     | -     | -     | -     | -   | 5  | 4  | 0   | 0  |
| J. Ford                 | PS       | PS       | PS    | PS      | PS        | -     |       | -     |        | -     | -      | -     | -     | -     |       | -     | -   | 0  | 0  | 0   | 0  |
| R. Ford                 | S        | S        | S     | S       | S         | -     | -     | -     | -      | -     | -      | -     | -     | -     | -     | -     | -   | 5  | 5  | 0   | 0  |
| I. Gaines               | P        | P        | PS    | PS      | PS        | -     | -     | -     |        | -     | -      | -     | -     | -     |       | -     | -   | 2  | 0  | 0   | 0  |
| R. Gary                 | P        | P        | P     | P       | OLB       | -     | -     | -     | -      | -     | -      | -     | -     | -     | -     | -     | -   | 5  | 1  | 0   | 0  |
| M. Heath                | WR       | P        | P     | N       | N         | -     | -     | -     | -      | -     | -      | -     | -     | -     | -     | -     | -   | 3  | 1  | 0   | 2  |
| J. Hollins              | P        | P        | P     | P       | Active    | -     | -     | -     | -      | -     | -      | -     | -     | -     | -     | -     | -   | 4  | 0  | 0   | 0  |
| E. Jenkins              | LG       | LG       | N     | N       | LG        | -     | -     | -     | -      | -     | -      | -     | -     | -     |       | -     |     | 3  | 3  | 0   | 2  |
| A. Johnson Jr.          | N        | N        | N     | N       | N         | -     | -     | -     | -      | -     |        | -     | -     | -     | -     | -     | -   | 0  | 0  | 0   | 5  |
| A. Jones                | RB       | N        | N     | RB      | N         | -     | -     | -     | -      | -     |        | -     | -     | -     |       | -     |     | 2  | 2  | 0   | 3  |
| C. Jones                | N        | N        | X     | P       | N         |       | -     | -     | -      |       |        |       | -     |       |       | -     | -   | 1  | 0  | 1   | 3  |
| T. Kraft                | P        | P        | P     | P       | P         | -     | -     | -     | -      | -     | -      | -     | -     | -     |       |       |     | 5  | 0  | 0   | 0  |
| D. Leavitt              | P        | P        | P     | P       | P         |       |       |       |        |       |        | -     |       |       |       |       | -   | 5  | 0  | 0   | 0  |
| J. Love                 | QB       | QB       | QB    | QB      | QB        |       |       |       |        | -     |        | -     |       | -     |       | -     |     | 5  | 5  | 0   | 0  |
| I. McDuffie             | P        | P        | P     | ILB     |           | -     | -     | -     | -      | -     | -      | -     | -     | -     | -     | -     | -   |    |    | 0   | 0  |
|                         | PS       | PS       | PS    | PS      | ILB<br>PS | -     | -     | -     |        | -     |        | -     | -     | -     |       | -     | -   | 5  | 0  | 0   | 0  |
| A. McGough<br>B. Melton |          | _        | _     | _       |           | -     | -     | -     | -      | -     | i i    | _     | -     | -     |       | -     | -   | 0  | _  |     | -  |
|                         | PS<br>PS | PS<br>PS | PS    | PS      | PS        |       | -     | -     | -      | -     | -      | -     | -     | -     |       | -     | -   | 0  | 0  | 0   | 0  |
| A. Mosby                |          |          | PS    | PS      | PS        | -     | -     | -     | -      | -     | -      | -     | -     | -     | -     | -     | _   |    |    | _   | 0  |
| L. Musgrave             | TE       | TE       | P     | TE      | TE        | -     | -     | -     | -      | -     | -      | -     | -     | -     | -     | -     | -   | 5  | 4  | 0   |    |
| J. Myers                | C        | C        | C     | C       | C         | -     |       | -     | -      | -     | -      | -     | -     | -     |       | -     | -   | 5  | 5  | 0   | 0  |
| R. Newman               | P        | P        | LG    | LG      | P         | -     | -     | -     | -      | -     | -      | -     | -     | -     |       | -     | -   | 5  | 2  | 0   | 0  |
| Y. Nijman               | P        | P        | P     | P       | P         | -     | -     | -     |        | -     |        | -     |       | -     | _     |       |     | 5  | 0  | 0   | 0  |
| K. Nixon                | CB       | CB       | P     | P       | CB        | -     | -     | -     | -      | -     | -      | -     | -     | -     | -     | -     | -   | 5  | 3  | 0   | 0  |
| K. Odumegwu             | PS       | PS       | PS    | PS      | PS        | -     | -     | -     | -      | -     | -      | -     | -     | -     | -     | -     | -   | 0  | 0  | 0   | 0  |
| M. Orzech               | P        | P        | P     | P<br>P  | P         | -     | -     | -     | -      | -     | -      | -     | -     | -     | -     | -     | -   | 5  | 0  | 0   | 0  |
| J. Owens                | P        | P        |       |         | P         | -     | -     | -     | -      | -     | -      | -     | -     | -     | -     | -     | -   | 5  | 0  | 0   | 0  |
| H. Pearson              | PS       | PS       | PS    | PS      | PS        | -     | -     | -     | -      | -     | -      | -     | -     | -     | -     | -     | -   | 0  | 0  | 0   | 0  |
| J. Reed                 | WR       | P        | WR    | WR      | WR        | -     | -     | -     | -      | -     | -      | -     | -     | -     | -     | -     | -   | 5  | 4  | 0   | 0  |
| S. Rhyan                | N        | X        | X     | P       | X         | -     | -     | -     | -      | -     | -      | -     | -     | -     | -     | -     | -   | 1  | 0  | 3   | 1  |
| J. Runyan               | RG       | RG       | RG    | RG      | RG        | -     | -     | -     | -      | -     | -      | -     | -     | -     | -     | -     | -   | 5  | 5  | 0   | 0  |
| B. Sapp III             | PS       | PS       | PS    | PS      | PS        | -     | -     | -     | -      | -     | -      | -     | -     | -     | -     | -     | -   | 0  | 0  | 0   | 0  |
| D. Savage               | S        | S        | S     | S       | S         | -     | -     | -     | -      | -     | -      | -     | -     | -     | -     | -     | -   | 5  | 5  | 0   | 0  |
| B. Sims                 | P        | Р        | Р     | Р       | P         | -     | -     | -     | -      | -     | -      | -     | -     | -     | -     | -     | -   | 5  | 0  | 0   | 0  |
| T. Slaton               | NT       | NT       | NT    | NT      | NT        | -     | -     | -     | -      | -     | -      | -     | -     | -     | -     | -     | -   | 5  | 5  | 0   | 0  |
| C. Slayton              | PS       | PS       | PS    | PS      | PS        | -     | -     | -     | -      | -     | -      | -     | -     | -     | -     | -     | -   | 0  | 0  | 0   | 0  |
| P. Smith                | OLB      | OLB      | OLB   | OLB     | OLB       | -     | -     | -     | -      | -     | -      | -     | -     | -     | -     | -     | -   | 5  | 5  | 0   | 0  |
| E. Stokes               | R/PUP    | R/PUP    | R/PUP | R/PUP   | R/PUP     | -     | -     | -     | -      | -     | -      | -     | -     | -     | -     | -     | -   | 0  | 0  | 0   | 0  |
| P. Taylor               | P        | P        | P     | PS      | P         | -     | -     | -     | -      | -     | -      | -     | -     | -     | -     | -     | -   | 4  | 0  | 0   | 0  |
| K. Telfort              | PS       | PS       | PS    | PS      | PS        | -     | -     | -     | -      | -     | -      | -     | -     | -     | -     | -     | -   | 0  | 0  | 0   | 0  |
| L. Tenuta               | IR       | IR       | IR    | IR      | IR        | -     | -     | -     | -      | -     | -      | -     | -     | -     | -     | -     | -   | 0  | 0  | 0   | 0  |
| K. Thomas               | PS       | PS       | PS    | Р       | PS        | -     | -     | -     | -      | -     | -      | -     | -     | -     | -     | -     | -   | 1  | 0  | 0   | 0  |
| Z. Tom                  | RT       | RT       | RT    | RT      | RT        | -     | -     | -     | -      | -     | -      | -     | -     | -     | -     | -     | -   | 5  | 5  | 0   | 0  |
| S. Toure                | P        | Р        | P     | Р       | P         | -     | -     | -     | -      | -     | -      | -     | -     | -     | -     | -     | -   | 5  | 0  | 0   | 0  |
| C. Valentine            | P        | P        | CB    | CB      | P         | -     | -     | -     | -      | -     | -      | -     | -     | -     | -     | -     | -   | 5  | 2  | 0   | 0  |
| L. Van Ness             | P        | P        | P     | P       | P         | -     | -     | -     | -      | -     | -      | -     | -     | -     | -     | -     | -   | 5  | 0  | 0   | 0  |
| Q. Walker               | ILB      | ILB      | ILB   | ILB     | ILB       | -     | -     | -     | -      | -     | -      | -     | -     | -     | -     | -     | -   | 5  | 5  | 0   | 0  |
| R. Walker               | P        | LT       | LT    | LT      | LT        | -     | -     | -     | -      | -     | -      | -     | -     | -     | -     | -     | -   | 5  | 4  | 0   | 0  |
| C. Watson               | N        | N        | N     | WR      | WR        | -     | -     | -     | -      | -     | -      | -     | -     | -     | -     | -     | -   | 2  | 2  | 0   | 3  |
| K. Welch                | PS       | PS       | PS    | Р       | Р         | -     | -     | -     | -      | -     | -      | -     | -     | -     | -     | -     | -   | 2  | 0  | 0   | 0  |
| D. Whelan               | P        | Р        | Р     | Р       | Р         | -     | -     | -     | -      | -     | -      | -     | -     | -     | -     | -     | -   | 5  | 0  | 0   | 0  |
| D. Wicks                | Р        | WR       | WR    | Р       | Р         | -     | -     | -     | -      | -     | -      | -     | -     | -     | -     | -     | -   | 5  | 2  | 0   | 0  |
| Emanuel Wilson          | N        | Р        | Р     | Х       | Р         | -     | -     | -     | -      | -     | -      | -     | -     | -     | -     | -     | -   | 3  | 0  | 1   | 1  |
| Eric Wilson             | P        | Р        | Р     | Р       | Р         | -     | -     | -     | -      | -     | -      | -     | -     | -     | -     | -     | -   | 5  | 0  | 0   | 0  |
| C. Wooden               | P        | Р        | P     | Р       | Р         | -     | -     | -     | -      | -     | -      | -     | -     | -     | -     | -     | -   | 5  | 0  | 0   | 0  |
| D. Wyatt                | P        | P        | DE    | DE      | P         | -     | -     | -     | -      | -     | -      | -     | -     | -     | -     | -     | -   | 5  | 2  | 0   | 0  |
| C. Young                | NOT      | NOT      | NOT   | NOT     | PS        | -     | -     | -     | -      | -     | -      | -     | -     | -     | -     | -     | -   | 0  | 0  | 0   | 0  |
|                         |          |          |       |         |           | _     |       | _     |        |       |        |       |       |       | _     |       | _   | _  | -  | _   | _  |

CAPS=Starter, P=Player was a substitution, N=On Inactive List, X=DID NOT PLAY, GXGI=INACTIVE/INJURY, NOT=Not on Roster, PS=Practice Squad, R/PUP=Reserve/PUP, IR=Injured Reserve

## **WEEKLY INACTIVES**

9/10/23 Chicago: Z. Anderson, B. Cox Jr., A. Johnson Jr., C. Jones, S. Rhyan, at C. Watson, Em. Wilson 9/17/23 Atlanta: Z. Anderson, D. Bakhtiari, B. Cox Jr., A. Johnson Jr., A. Jones, at C. Jones, C. Watson 9/24/23 New Orleans: J. Alexander, Z. Anderson, D. Bakhtiari, E. Jenkins, A. Johnson Jr., VS. A. Jones, C. Watson J. Alexander, Z. Anderson, D. Campbell, B. Cox Jr., E. Jenkins, 9/28/23 VS. Detroit: A. Johnson Jr., M. Heath 10/9/23 M. Heath, A. Jones, A. Johnson Jr., Z. Anderson, D. Campbell, at Las Vegas: C. Jones

SEASON TOTALS: J. Alexander (2), Z. Anderson (5), D. Bakhtiari (2), D. Campbell (2), B. Cox Jr. (3), E. Jenkins (2), A. Johnson Jr. (5), A. Jones (3), C. Jones (3), M. Heath (2), S. Rhyan (1), C. Watson (3), Em. Wilson (1)



# **Supplemental Stats**



## **TEAM STATS**

| GREEN BAY PA     | ACKERS                  | / REGU     | LAR     | SEA  | SON V    | VEEK 5  | / THRO | UGH   | MON | NDAY,        | OCTOBER 9, 2023                         |           |                    |            |             |               |     |
|------------------|-------------------------|------------|---------|------|----------|---------|--------|-------|-----|--------------|---|-----------|--------------------|------------|-------------|---------------|-----|
| WON 2, LOST 3    |                         |            |         |      |          |         |        |       |     |              | RUSHING                                 | NO.       | . YDS              | S A        | VG          | LONG          | TD  |
| 09/10            | W                       | 38-20      |         |      | at Chica | an      |        |       | 67  | 2,456        | AJ Dillon                               | 64        | 194                |            | 3.0         | 14            | 1   |
| 09/17            | Ë                       | 24-25      |         |      | at Atlan |         |        |       |     | 9.251        | Jordan Love                             | 18        | 109                |            | 6.1         | 26            | 2   |
| 09/24            | w                       | 18-17      |         |      | New Or   |         |        |       |     | 3.043        | Aaron Jones                             | 14        | 59                 |            | 4.2         | 9             | 1   |
| 09/28            | Ĺ                       | 20-34      |         |      | Detroit  | iourio  |        |       |     | 3.052        | Patrick Taylor                          | 11        | 31                 |            | 2.8         | 10            | 0   |
| 10/09            | Ē                       | 13-17      |         |      | at Las \ | enas    |        |       |     | 2.572        | Keisean Nixon                           | 1         | 11                 |            | 1.0         | 11            | 0   |
|                  |                         |            |         |      |          | -       |        |       |     | ,            | Emanuel Wilson                          | 5         | 11                 |            | 2.2         | 7             | 0   |
|                  |                         | 202        | 23 TE   | AM S | TATIST   | ICS     |        |       |     |              | Sean Clifford                           | 1         | 0                  |            | 0.0         | 0             | 0   |
| FIRST BOUND      |                         |            |         |      |          |         |        | GB    | (   | PP.          | Jayden Reed                             | 1         | -2                 |            | 2.0         | -2            | 0   |
| FIRST DOWNS      |                         |            |         |      |          |         |        | 86    |     | 108          | Christian Watson                        | 1         | -5                 |            | 5.0         | -5            | 0   |
|                  | Rushing                 |            |         |      |          |         |        | 25    |     | 47           | TEAM                                    | 116       | 6 408              | ;          | 3.5         | 26            | 4   |
|                  | assing                  |            |         |      |          |         |        | 49    |     | 55           | OPPONENTS                               | 168       | 717                | ' '        | 1.3         | 40            | 6   |
|                  | enalty                  |            |         |      |          |         |        | 12    | _   | - 6          | RECEIVING                               |           |                    |            |             |               | TD  |
|                  | hird Dow                |            |         |      |          |         |        | 7/66  |     | 5/72         | Romeo Doubs                             | TAR<br>37 | NO.<br>21          | YDS<br>228 | AVG<br>10.9 | LONG<br>30    | 3   |
|                  | hird Dow                |            |         |      |          |         | 40     | .9%   |     | 1.7%         | Javden Reed                             | 27        | 13                 | 210        | 16.2        | 44            |     |
|                  | ourth Do                |            |         |      |          |         |        | 4/8   |     | 8/10         |   | 23        | 18                 | 159        | 8.8         | 37            | 2   |
|                  | ourth Do                | wn Effici  | ency    |      |          |         |        | .0%   |     | 0.0%         | Luke Musgrave                           | 14        | 7                  | 95         | 13.6        | 32t           | 1   |
| TOTAL NET YAR    |                         |            |         |      |          |         |        | 408   |     | ,689         | Dontayvion Wicks                        | 11        | 5                  | 116        | 23.2        | 77            | 1   |
|                  | lvg. Per G              |            |         |      |          |         |        | 81.6  | 3   | 37.8         | Christian Watson<br>Patrick Taylor      | 10        | 5<br>5             | 28         | 5.6         | 12            | 0   |
|                  | otal Play               |            |         |      |          |         |        | 288   |     | 345          | Samori Toure                            | 9         | 4                  | 59         | 14.8        | 35            | 0   |
|                  | lvg. Per F              | riay       |         |      |          |         |        | 4.9   |     | 4.9          | Josiah Deguara                          | 7         | 7                  | 58         | 8.3         | 35<br>19      | 0   |
| NET YARDS RUS    |                         |            |         |      |          |         |        | 408   |     | 717          | Aaron Jones                             | 6         | 3                  | 82         | 27.3        | 51            | 1   |
|                  | lvg. Per (              |            |         |      |          |         |        | 116   | 1-  | 43.4<br>168  | Aaron Jones<br>AJ Dillon                | 6         | 3                  | 25         | 8.3         | 12            | 0   |
|                  | otal Rusi<br>Iva. Per F |            |         |      |          |         |        | 3.5   |     | 168          | Malik Heath                             | 4         | 0                  | 0          | 0.0         | 0             | 0   |
| NET YARDS PAS    |                         | Rusn       |         |      |          |         |        | 000   |     | 972          | Tucker Kraft                            | 2         | 2                  | 5          | 2.5         | 6             | 0   |
|                  |                         |            |         |      |          |         |        | 0.00  |     |              | Ben Sims                                | 1         | 1                  | 12         | 12.0        | 12            | 0   |
|                  | lvg. Per 6<br>Sacked/Ya |            |         |      |          |         |        | 0/83  |     | 94.4<br>/103 | Emanuel Wilson                          | i         | i                  | 6          | 6.0         | 6             | 0   |
|                  | ackeu/ ra<br>Gross Yar  |            |         |      |          |         |        | 083   |     | ,075         | TEAM                                    | 158       | 90                 | 1.083      | 12.0        | 77            | 8   |
|                  | Attempts/               |            | 000     |      |          |         |        | 2/90  | 162 |              | OPPONENTS                               | 156       | 107                | 1.075      | 10.0        | 45            | 5   |
|                  | ct. of Co               |            |         |      |          |         |        | .6%   |     | 5.0%         |   |           |                    |            | 10.0        |               |     |
|                  | lad Interd              |            |         |      |          |         | 33     | .0 /6 | UU  | Δ            | INTERCEPTIONS                           | NO.       | . YDS              |            | VG          | LONG          | TD  |
| PUNTS/AVERAG     |                         | chica      |         |      |          |         | 22//   | 17.5  | 20/ | 46.0         | Rudy Ford                               | 2         | 30                 |            | 5.0         | 21            | 0   |
|                  | let Puntir              | nn Averan  | ne      |      |          |         |        | 38.1  |     | 41.3         | Quay Walker                             | 1         | 37                 |            | 7.0         | 37t           | 1   |
| PUNT RETURN/     |                         | ig /iroids | 90      |      |          |         |        | 10.4  |     | 16.1         | Rasul Douglas                           | 1         | -2                 |            | 2.0         | -2            | 0   |
| KICKOFF RETUR    |                         |            |         |      |          |         | 10/2   |       |     | 21.3         | TEAM                                    | 4         | 65                 |            | 6.3         | 37t           | 1   |
| INTERCEPTION     |                         | /AVG       |         |      |          |         |        | 16.3  |     | 10.3         | OPPONENTS                               | 6         | 62                 | 1          | 0.3         | 24            | 0   |
| PENALTIES/YAR    |                         | ,,,,,,     |         |      |          |         |        | 269   |     | /371         | FUMBLES                                 | FUN       | VI LS1             | г          | FF          | REC           | TD  |
| FUMBLES/BALL     |                         |            |         |      |          |         |        | 5/0   |     | 1/1          | Kiondre Thomas                          | 0         | . 0                |            | 0           | 1             | 0   |
| TOUCHDOWNS       |                         |            |         |      |          |         |        | 13    |     | 12           | Emanuel Wilson                          | 1         | Ó                  |            | Ó           | 0             | ō   |
|                  | Rushina                 |            |         |      |          |         |        | 4     |     | 6            | Jordan Love                             | 2         | 0                  |            | 0           | 2             | Ö   |
| P                | assing                  |            |         |      |          |         |        | 8     |     | 5            | Jayden Reed                             | 1         | 0                  |            | 0           | 0             | 0   |
| R                | Returns                 |            |         |      |          |         |        | 1     |     | 1            | Sean Clifford                           | 1         | 0                  |            | 0           | 1             | 0   |
| EXTRA POINTS/    | ATTEMP                  | TS         |         |      |          |         | 10     | 0/10  |     | 9/10         | TEAM                                    | 5         | 0                  |            | 0           | 4             | 0   |
| TWO POINT CO     | NVERSIO                 | N/ATT.     |         |      |          |         |        | 2/3   |     | 1/2          | OPPONENTS                               | - 1       | - 1                |            | 0           | 0             | 0   |
| FIELD GOALS/A    | TTEMPTS                 | S          |         |      |          |         |        | 7/7   | 1   | 0/13         | PUNTING                                 |           | VD0 411            | 0 1157     |             |               |     |
| AVG. TIME OF P   | POSSESS                 | ION        |         |      |          |         | 27     | 7:01  | 3   | 2:59         |   | NO.<br>22 | YDS AV<br>1.044 47 |            | <b>TB</b> 3 | IN LG<br>4 68 |     |
| SCORE BY PERI    | nns                     |            | 01      |      | 02       | Q3      | 04     |       | OT  | PTS          | Daniel Whelan                           | 22        | 1,044 47           |            |             | 4 68          |     |
| TEAM             |                         |            | 13      |      | 13       | 46      | 41     |       | 0   | 113          | TEAM<br>OPPONENTS                       | 20        | 919 46             |            |             | 8 55          |     |
| OPPONENTS        |                         |            | 27      |      | 42       | 11      | 33     |       | Ö   | 113          | *************************************** | 20        | 519 40.            | .0 41.3    |             |               |     |
|                  |                         |            |         |      |          |         |        |       |     |              | PUNT RETURNS                            | RET       | FC                 | YDS        | AVG         | LONG          | TD  |
| SCORING          |                         | TD         | RU      | PA   |          | K-PAT   |        | 2PT   | S   | PTS          | Jayden Reed                             | 6         | 4                  | 58         | 9.7         | 35            | 0   |
| Anders Carlson   |                         | 0          | 0       | 0    | 0        | 10/10   | 7/7    | 0     | 0   | 31           | Keisean Nixon                           | 3         | 0                  | 36         | 12.0        | 34            | 0   |
| Romeo Doubs      |                         | 3          | 0       | 3    | 0        | 0/0     | 0/0    | 0     | 0   | 18           | TEAM                                    | 9         | 4                  | 94         | 10.4        | 35            | 0   |
| Jayden Reed      |                         |            | 1       | 1    | 0        | 0/0     | 0/0    | 1     | 0   | 14           | OPPONENTS                               | 9         | 9                  | 145        | 16.1        | 76t           | 1   |
| Aaron Jones      |                         | 2          | 2       | 0    | 0        | 0/0     | 0/0    |       | 0   | 12           | KICKOFF RETURNS                         | NO.       | . YDS              |            | VG          | LONG          | TD  |
| Jordan Love      |                         | 1          |         |      |          | 0/0     | 0/0    | 0     | 0   | 12           | Keisean Nixon                           | 10        | 250                |            | 5.0         | 30            | 0   |
| AJ Dillon        |                         |            | 1       | 0    | 0        | 0/0     | 0/0    | 0     | 0   | 6            | TEAM                                    | 10        | 250                |            | 5.0         | 30            | 0   |
| Quay Walker      | _                       | 1          | 0       | 1    | 0        | 0/0     | 0/0    | 0     | 0   | 6            |   | 9         | 192                |            | อ.บ<br>1.3  | 33            | 0   |
| Christian Watson |                         | 1          | 0       |      | 0        | 0/0     | 0/0    | 0     | 0   | 6            | OPPONENTS                               | 9         | 192                | . 2        | 1.0         | 33            | -   |
| Dontayvion Wick  | KS                      | 0          | 0       | 1    | 0        | 0/0     | 0/0    | 1     | 0   | 6            | FIELD GOALS                             | 1-19      |                    |            | )-39        | 40-49         | 50+ |
| Samori Toure     |                         | 13         | 4       | 8    | 1        | 0/0     | 0/0    | 2     | 0   | 2            | Anders Carlson                          | 0/0       | 1/1                |            | 1/4         | 0/0           | 2/2 |
| TEAM             |                         | 13         | 6       | 5    | 1        | 10/10   | 7/7    |       | 0   | 113          | TEAM                                    | 0/0       |                    |            | 1/4         | 0/0           | 2/2 |
| OPPONENTS        |                         | 12         | D       | ð    | - 1      | 9/10    | 10/13  | 1     | U   | 113          | OPPONENTS                               | 0/0       | 5/5                |            | 1/4         | 1/2           | 0/2 |
| 2-Pt Conv. Javda | on Dood                 | 1 Camor    | ri Tour | ro 1 | lordon   | Ι ονο Ο | TM 2-3 | NPP   | 1-2 |              |   |           |                    |            |             |               | -   |

2-Pt Conv: Jayden Reed 1, Samori Toure 1, Jordan Love 0, TM 2-3, OPP 1-2 SACKS: Rashan Gary 4.5, Kenry Clark 3.0, Devonte Wyatt 2.5, Karl Brooks 2.0, Kingsley Enaplare 1.0, Lukas Van Ness 1.0, Preston Smith 1.0, TM 15.0, OPP 10.0 FUM/LDST: Jordan Love 2/0, Sean Clifford 1/0, Jayden Reed 1/0, Emanuel Wilson 1/0, TM 5/0, OPP 1/1

Anders Carlson: (526) (336) (386) (34G, 506) (37G, 226) **OPP:** (47G, 29G) (24G, 33G, 39G, 25G) (25G, 46WR) (33G, 37G) (26G, 53B, 52RU)

| PASSING     | ATT | CMP | YDS   | CMP% | YDS/ATT | TD | TD% | INT | INT% | LONG | SACK | LOST | RATING |
|-------------|-----|-----|-------|------|---------|----|-----|-----|------|------|------|------|--------|
| Jordan Love | 162 | 90  | 1,083 | 55.6 | 6.7     | 8  | 4.9 | 6   | 3.7  | 77   | 10   | 83   | 77.3   |
| TEAM        | 162 | 90  | 1,083 | 55.6 | 6.7     | 8  | 4.9 | 6   | 3.7  | 77   | 10   | 83   | 77.3   |
| OPPONENTS   | 162 | 107 | 1,075 | 66.0 | 6.6     | 5  | 3.1 | 4   | 2.5  | 45   | 15   | 103  | 84.8   |

## **DEFENSIVE STATS**

|               | 202  | 23 REGUL | AR SEASO |     | I BAY PACKERS DEFE<br>GH WEEK 5) | NSIVE ST | ATS |    |           |    |
|---------------|------|----------|----------|-----|----------------------------------|----------|-----|----|-----------|----|
| PLAYER        | TKL. | AST.     | СОМВ     | TFL | SACKS/SK. YDS.                   | QBH      | FR  | FF | INT./YDS. | PD |
| Q. Walker     | 25   | 26       | 51       | 3   | 0.0/0.0                          | 1        | 0   | 0  | 1/37      | 2  |
| R. Ford       | 24   | 11       | 35       | 0   | 0.0/0.0                          | 0        | 0   | 0  | 2/30      | 4  |
| D. Savage     | 20   | 12       | 32       | 1   | 0.0/0.0                          | 0        | 0   | 0  | 0/0       | 0  |
| I. McDuffie   | 16   | 10       | 26       | 1   | 0.0/0.0                          | 1        | 0   | 0  | 0/0       | 0  |
| R. Douglas    | 20   | 2        | 22       | 1   | 0.0/0.0                          | 0        | 1   | 0  | 1/-2      | 6  |
| D. Campbell   | 12   | 10       | 22       | 0   | 0.0/0.0                          | 0        | 0   | 0  | 0/0       | 0  |
| K. Nixon      | 15   | 5        | 20       | 1   | 0.0/0.0                          | 0        | 0   | 0  | 0/0       | 1  |
| P. Smith      | 14   | 6        | 20       | 1   | 1.0/7.0                          | 4        | 0   | 0  | 0/0       | 1  |
| K. Clark      | 6    | 12       | 18       | 2   | 3.0/19.0                         | 6        | 0   | 1  | 0/0       | 0  |
| K. Enagbare   | 12   | 4        | 16       | 3   | 1.0/4.0                          | 2        | 0   | 0  | 0/0       | 1  |
| E. Wilson     | 6    | 7        | 13       | 0   | 0.0/0.0                          | 1        | 0   | 0  | 0/0       | 0  |
| D. Wyatt      | 6    | 7        | 13       | 4   | 2.5/21.0                         | 3        | 0   | 0  | 0/0       | 0  |
| T. Slaton     | 5    | 8        | 13       | 0   | 0.0/0.0                          | 1        | 0   | 0  | 0/0       | 1  |
| J. Alexander  | 9    | 2        | 11       | 0   | 0.0/0.0                          | 0        | 0   | 0  | 0/0       | 2  |
| R. Gary       | 5    | 4        | 9        | 4   | 4.5/26.0                         | 7        | 0   | 0  | 0/0       | 1  |
| J. Hollins    | 5    | 4        | 9        | 0   | 0.0/0.0                          | 0        | 0   | 0  | 0/0       | 0  |
| L. Van Ness   | 6    | 2        | 8        | 2   | 1.0/7.0                          | 1        | 0   | 0  | 0/0       | 0  |
| K. Brooks     | 4    | 2        | 6        | 3   | 2.0/19.0                         | 2        | 0   | 0  | 0/0       | 2  |
| C. Wooden     | 3    | 3        | 6        | 1   | 0.0/0.0                          | 1        | 0   | 0  | 0/0       | 0  |
| C. Ballentine | 4    | 0        | 4        | 0   | 0.0/0.0                          | 0        | 0   | 0  | 0/0       | 1  |
| J. Owens      | 3    | 0        | 3        | 1   | 0.0/0.0                          | 0        | 0   | 0  | 0/0       | 0  |
| C. Valentine  | 3    | 0        | 3        | 0   | 0.0/0.0                          | 0        | 0   | 0  | 0/0       | 0  |
| I. Gaines     | 1    | 0        | 1        | 0   | 0.0/0.0                          | 0        | 0   | 0  | 0/0       | 0  |
| D. Leavitt    | 1    | 0        | 1        | 0   | 0.0/0.0                          | 0        | 0   | 0  | 0/0       | 0  |
| TOTALS        | 225  | 137      | 362      | 28  | 15.0/103.0                       | 30       | 1   | 1  | 4/65      | 22 |

#### **DEFENSIVE SCORES**

INT (1) (12:53) (Shotgun) J.Fields pass short middle intended for D.Mooney INTERCEPTED by Q.Walker [K.Clark] at CHI 37. Q.Walker for 37 yards. PENALTY on GB-R.Douglas, Unsportsmanlike Conduct, 15 yards, enforced between downs. @ CHI (09/10/23)

FR (0) Safety (0)

## SPECIAL TEAMS BIG PLAYS

FR (0)

REGULAR SEASON DEFENSIVE AND SPECIAL TEAMS STATISTICS ARE BASED ON PRESS BOX STATISTICS.

## **SPECIAL TEAMS STATS**

|                   |         |      | 2023 REGL | ILAR SEASON SPECIAL T | AMS STATS  |         |          |           |
|-------------------|---------|------|-----------|-----------------------|------------|---------|----------|-----------|
| PLAYER            | TACKLES | SOLO | ASSISTS   | FOR FUMBLES           | FUMBLE REC | BLKD FG | BLKD PAT | BLKD PUNT |
| Jonathan Owens    | 4       | 3    | 1         | 0                     | 0          | 0       | 0        | 0         |
| Eric Wilson       | 4       | 3    | 1         | 0                     | 0          | 0       | 0        | 0         |
| Isaiah McDuffie   | 3       | 3    | 0         | 0                     | 0          | 0       | 0        | 0         |
| Josiah Deguara    | 2       | 2    | 0         | 0                     | 0          | 0       | 0        | 0         |
| Innis Gaines      | 2       | 1    | 1         | 0                     | 0          | 0       | 0        | 0         |
| Kingsley Enagbare | 1       | 1    | 0         | 0                     | 0          | 0       | 0        | 0         |
| Keisean Nixon     | 1       | 1    | 0         | 0                     | 0          | 0       | 0        | 0         |
| Darnell Savage    | 1       | 1    | 0         | 0                     | 0          | 0       | 0        | 0         |
| Corey Ballentine  | 1       | 0    | 1         | 0                     | 0          | 0       | 0        | 0         |
| Tucker Kraft      | 1       | 0    | 1         | 0                     | 0          | 0       | 0        | 0         |
| Yosh Nijman       | 0       | 0    | 0         | 0                     | 0          | 1       | 0        | 0         |
| Kiondre Thomas    | 0       | 0    | 0         | 0                     | 1          | 0       | 0        | 0         |
| 2023 TOTALS       | 20      | 15   | 5         | 0                     | 1          | 1       | 0        | 0         |
| OPPONENTS         | 23      | 16   | 7         | 0                     | 0          | 0       | 0        | 0         |

20

## **WEEK-BY-WEEK NFL RANKINGS**

|       | 2023 REGULAR SEASON |       |      |      |                   |       |      |      |                   |  |  |  |  |  |  |
|-------|---------------------|-------|------|------|-------------------|-------|------|------|-------------------|--|--|--|--|--|--|
|       |                     |       | OFF  | ENSE |                   |       | DEF  | ENSE |                   |  |  |  |  |  |  |
| DATE  | OPPONENT            | TOTAL | RUSH | PASS | *POINTS<br>Scored | TOTAL | RUSH | PASS | *POINTS<br>Scored |  |  |  |  |  |  |
| 09/10 | at Chicago          | 11    | T-18 | T-7  | 2                 | 19    | T-25 | 16   | T-13              |  |  |  |  |  |  |
| 09/17 | at Atlanta          | 26    | 25   | 23   | 2                 | 27    | 30   | 17   | 14                |  |  |  |  |  |  |
| 09/24 | New Orleans         | 22    | T-23 | T-18 | 8                 | 15    | T-27 | 10   | T-13              |  |  |  |  |  |  |
| 09/28 | Detroit             | 27    | 30   | 19   | T-10              | T-21  | 30   | 11   | 20                |  |  |  |  |  |  |
| 10/09 | at Las Vegas        | 28    | 28   | 21   | 14                | 17    | 27   | 9    | 18                |  |  |  |  |  |  |

<sup>\*</sup>Points per game

## **OPPONENT STATS**

| ION 1, LOST                             | 4           |           |        |      |        |       |     |                   |     |          | RUSHING  | NO.          |        | YDS    | A۱       | JG .    | LONG     |    |
|---|-------------|-----------|--------|------|--------|-------|-----|-------------------|-----|----------|--|--------------|--------|--------|----------|---------|----------|----|
| 9/10                                    | L           | 16-17     |        | La   | as Vec | as    |     |                   | 7   | 6.299    | J. McLaughlin                                    | 22           |        | 160    | 7.       |         | 38       |    |
| /17                                     | L           | 33-35     |        |      | /ashin |       |     |                   |     | 6.108    | J. Williams                                      | 38           |        | 138    | 3.       |         | 16       |    |
| /24                                     | L           | 20-70     |        |      | Mian   |       |     |                   |     | 5.522    | R. Wilson  | 18           |        | 119    | 6.       |         | 21       |    |
| 01                                      | W           | 31-28     |        | at   | Chica  | iao   |     |                   | 6   | 2.220    | S. Perine  | 24           |        | 88     | 3.       | .7      | 12       |    |
| /08                                     | L           | 21-31     |        |      | Y. Jet |       |     |                   |     | 6,387    | M. Mims Jr.                                      | 3            |        | 13     | 4.       | .3      | 8        |    |
|   |             |           |        |      |        |       |     |                   |     | 0,001    | M. Burton  | 1            |        | 3      | 3.       | .0      | 3        |    |
|   |             | 202       | 23 TEA | M ST | ATIST  | ICS   |     |                   |     |          | TEAM   | 106          |        | 521    | 4.       | .9      | 38       |    |
|   |             |           |        |      |        |       |     | DEN               |     | OPP.     | OPPONENTS  | 158          |        | 938    | 5.       | .9      | 72t      |    |
| ST DOWNS                                |             |           |        |      |        |       |     | 94                |     | 122      |  |              |        |        |          | _       |          |    |
|   | Rushing     |           |        |      |        |       |     | 28                |     | 43       | RECEIVING  | TAR          | NO     |        | YDS      | AVG     | LONG     | i  |
|   | Passing     |           |        |      |        |       |     | 51                |     | 65       | C. Sutton  | 31           | 21     |        | 229      | 10.9    | 25       |    |
|   | Penalty     |           |        |      |        |       |     | 15                |     | 14       | J. Jeudy   | 24           | 17     |        | 208      | 12.2    | 46       |    |
|   | Third Down  | n-Made/   | Att    |      |        |       |     | 22/56             | 2   | 2/54     | S. Perine  | 18           | 15     |        | 168      | 11.2    | 29       |    |
|   | Third Down  | n Efficie | ncv    |      |        |       | 3   | 9.3%              | 4   | 0.7%     | J. Williams                                      | 15           | 11     |        | 51       | 4.6     | 17       |    |
|   | Fourth Dov  | n-Mad     | e/Att  |      |        |       |     | 2/3               |     | 4/8      | A. Trautman                                      | 14           | 9      |        | 60       | 6.7     | 15       |    |
|   | Fourth Dov  |           |        |      |        |       | 6   | 6.7%              | 5   | 0.0%     | M. Mims Jr.                                      | 12           | 10     | )      | 246      | 24.6    | 60t      |    |
| TAL NET Y                               |             | ב         | only   |      |        |       |     | 1.641             |     | .253     | B. Johnson                                       | 11           | 8      |        | 122      | 15.3    | 50t      |    |
| .,,,,,,,,,,,,,,,,,,,,,,,,,,,,,,,,,,,,,, | Ava. Per G  | ame       |        |      |        |       |     | 273.5             |     | 375.5    | J. McLaughlin                                    | 8            | 7      |        | 46       | 6.6     | 22t      |    |
|   | Total Plays |           |        |      |        |       |     | 284               |     | 324      | L. Humphrey                                      | 5            | 4      |        | 26       | 6.5     | 11       |    |
|   | Avg. Per Pl | 21/       |        |      |        |       |     | 5.8               |     | 7.0      | N. Adkins  | 4            | 3      |        | 19       | 6.3     | 11       |    |
| TVADDO                                  |             | ay        |        |      |        |       |     | 5.8<br><b>521</b> |     | 938      | G. Dulcich                                       | 2            | 2      |        | 22       | 11.0    | 13       |    |
| T YARDS R                               |             |           |        |      |        |       |     |                   |     |          | C. Manhertz                                      | 2            | 1      |        | 10       | 10.0    | 10       |    |
|   | Avg. Per G  |           |        |      |        |       |     | 86.8              | 1   | 56.3     | G. Mannertz<br>M. Burton                         | 1            | i      |        | 3        | 3.0     | 3        |    |
|   | Total Rush  |           |        |      |        |       |     | 106               |     | 158      |  | 1            | 0      |        | 0        | 0.0     | 0        |    |
|   | Avg. Per Ri | ush       |        |      |        |       |     | 4.9               |     | 5.9      | P. Dorsett II                                    | 148          | 10     |        |          |         | 60t      |    |
| ET YARDS P                              |             |           |        |      |        |       |     | 1,120             |     | ,315     | TEAM   |              |        |        | 1,210    | 11.1    |          |    |
|   | Avg. Per G  |           |        |      |        |       |     | 186.7             |     | 219.2    | OPPONENTS  | 146          | 11     | 9 .    | 1,409    | 11.8    | 68t      |    |
|   | Sacked/Yar  |           |        |      |        |       |     | 15/90             |     | 2/94     | INTERCEPTIONS                                    | NO.          |        | YDS    | A۱       | IC.     | LONG     | -  |
|   | Gross Yard  | S         |        |      |        |       |     | 1,210             | - 1 | ,409     | K. Jackson                                       | 2            |        | 5      | 2.       |         | 5        |    |
|   | Attempts/C  | ompleti   | ons    |      |        |       | 16  | 3/109             | 154 | /119     | P. Surtain II                                    | 1            |        | 0      | 0.       |         | 0        |    |
|   | Pct. of Con | npletion  |        |      |        |       | 6   | 6.9%              | 7   | 7.3%     |  | 3            |        | 5      | 1.       |         | 5        |    |
|   | Had Interce | ented     |        |      |        |       |     | 2                 |     | 3        | TEAM   |              |        |        |          |         |          |    |
| UNTS/AVERA                              |             |           |        |      |        |       | 18  | /44.0             | 10  | 51.1     | OPPONENTS  | 2            |        | 8      | 4.       | .U      | 5        |    |
|   | Net Punting | Avera     | oe o   |      |        |       |     | 40.6              |     | 44.1     | FUMBLES  | FUN          | 1      | LST    | F        | F       | REC      |    |
| UNT RETURI                              |             | ,         | ,-     |      |        |       | 3   | /23.3             |     | B/7.6    | R. Wilson  | 3            |        | 2      |          | 0       | 0        |    |
| ICKOFF RET                              |             |           |        |      |        |       |     | /35.2             |     | 20.0     | C. Sutton  | 2            |        | 2      |          | 0       | ō        |    |
| ITERCEPTIO                              |             | MC        |        |      |        |       |     | 3/1.7             |     | 2/4.0    | S. Perine  | 1            |        | 1      | Č        |         | ő        |    |
| ENALTIES/Y                              |             | AVU.      |        |      |        |       |     | 3/1.7<br>7/257    |     | 2/4.0    |  | i            |        | i      | Ò        |         | 0        |    |
| UMBLES/BAI                              |             |           |        |      |        |       | 3   | 8/6               | 40  | 8/2      | M. Mims Jr.                                      | - 1          |        | 0      |          | 0       | 0        |    |
|   |             |           |        |      |        |       |     |                   |     |          | J. Jeudy   |              |        |        |          |         |          |    |
| OUCHDOWN                                |             |           |        |      |        |       |     | 14                |     | 22       | TEAM   | 8            |        | 6      | (        |         | 0        |    |
|   | Rushing     |           |        |      |        |       |     | 1                 |     | 8        | OPPONENTS  | 8            |        | 2      | (        | J       | 2        |    |
|   | Passing     |           |        |      |        |       |     | 11                |     | 13       | PUNTING  | NO.          | YDS    | AVG    | NET      | TB      | IN I     | LG |
|   | Returns     |           |        |      |        |       |     | 2                 |     | 1        | R. Dixon   | 18           | 792    | 44.0   | 40.6     | 0       |          | 61 |
| XTRA POINT                              | S/ATTEMPT   | S         |        |      |        |       |     | 11/12             | 2   | 1/21     |  | 18           | 792    | 44.0   | 40.6     | 0       |          | 61 |
| WO POINT C                              | ONVERSION   | I/ATT.    |        |      |        |       |     | 1/2               |     | 1/1      | TEAM   |              |        |        |          |         |          |    |
| IELD GOALS                              | ATTEMPTS    |           |        |      |        |       |     | 8/9               |     | 8/10     | OPPONENTS  | 10           | 511    | 51.1   | 44.1     | 0       | 4        | 66 |
| VG. TIME OF                             | POSSESSI    | ON        |        |      |        |       |     | 22:46             | 3   | 7:14     | PUNT RETURNS                                     | RET          | FC     | ,      | YDS      | AVG     | LONG     |    |
|   |             |           | 0.4    |      |        | 00    |     |                   |     |          | M. Mims Jr.                                      | 3            | 4      |        | 70       | 23.3    | 45       |    |
| CORE BY PE                              | MIUDS       |           | Q1     |      | 12     | Q3    | Q4  |                   | OT  | PTS      | TEAM   | 3            | 4      |        | 70       | 23.3    | 45       |    |
| EAM                                     |             |           | 41     |      | 26     | 10    | 44  |                   | 0   | 121      |  | 8            | 7      |        | 7U<br>61 | 7.6     | 45<br>15 |    |
| PPONENTS                                |             |           | 29     | 5    | 59     | 38    | 55  |                   | 0   | 181      | OPPONENTS  | ď            | 1      |        | 01       | 7.0     | 10       |    |
| CORING                                  |             | TD        | RU     | PA   | RT     | K-PAT | FG  | 2PT               | S   | PTS      | KICKOFF RETURNS                                  | NO.          |        | YDS    | A۱       | /G      | LONG     |    |
| . Lutz                                  |             | 0         | 0      | 0    | 0      | 11/12 | 8/9 | 0                 | 0   | 35       | M. Mims Jr.                                      | 5            |        | 176    | 35       |         | 99t      |    |
| . Luiz<br>. Johnson                     |             | 3         | 0      | 3    | 0      | 0/0   | 0/0 | 0                 | 0   | 35<br>18 | TEAM   | 5            |        | 176    | 35       |         | 99t      |    |
|   |             | 3         | 1      | 2    | 0      |       |     | 0                 | 0   |          | OPPONENTS  | 1            |        | 20     | 20       |         | 20       |    |
| McLaughlin                              |             |           |        |      |        | 0/0   | 0/0 |                   |     | 18       |  |              |        | 20     | 20       |         | 20       |    |
| Sutton                                  |             | 3         | 0      | 3    | 0      | 0/0   | 0/0 | 0                 | 0   | 18       | FIELD GOALS                                      | 1-19         | 1 2    | 20-29  | 30-      | 39      | 40-49    |    |
| . Mims Jr.                              |             | 2         | 0      | 1    | 1      | 0/0   | 0/0 | 0                 | 0   | 12       | W. Lutz  | 0/0          |        | 4/4    | 3/       |         | 0/0      |    |
| Cooper                                  |             | 1         | 0      | 0    | 1      | 0/0   | 0/0 | 0                 | 0   | 6        | TEAM   | 0/0          |        | 4/4    | 3/       |         | 0/0      |    |
| . Humphrey                              |             | 1         | 0      | 1    | 0      | 0/0   | 0/0 | 0                 | 0   | 6        | OPPONENTS  | 0/0          |        | 4/4    | 1/       |         | 3/4      |    |
|   |             | - 1       | 0      | 1    | 0      | 0/0   | 0/0 | 0                 | 0   | 6        |  |              |        |        |          |         |          |    |
| . Trautman                              |             |           |        |      |        |       |     |                   |     |          |  |              |        |        |          |         |          |    |
|   |             | 0         | 0      | 0    | 0      | 0/0   | 0/0 | 1                 | 0   | 2        | W. Lutz: (55WR, 24G) (<br>OPP: (24G) (49WR, 44G) | 31G. 32G) (3 | 1G. 25 | G) (51 | G) (236  | i. 22G) | (-)      |    |

2-Pt Conv: M. Burton 1, TM 1-2, OPP 1-1 SACKS: N. Bonitto 5.5, J. Cooper 3.0, Z. Allen 1.5, R. Gregory 1.0, E. Garcia 1.0, TM 120, OPP 150-PUMIA,0517: R. Wisson 3/2, C. Sutton 2/2, S. Perine 1/1, M. Mirns Jr. 1/1, J. Jeudy 1/0, TM 8/6, OPP 8/2

| PASSING   | ATT | CMP | YDS   | CMP% | YDS/ATT | TD   | TD% | INT | INT% | LONG | SACK | LOST | RATING |
|-----------|-----|-----|-------|------|---------|------|-----|-----|------|------|------|------|--------|
| R. Wilson | 163 | 109 | 1,210 | 66.9 | 7.4     | 11   | 6.7 | 2   | 1.2  | 60t  | 15   | 90   | 106.1  |
| TEAM      | 163 | 109 | 1,210 | 66.9 | 7.4     | - 11 | 6.7 | 2   | 1.2  | 60t  | 15   | 90   | 106.1  |
| OPPONENTS | 154 | 119 | 1.409 | 77.3 | 9.1     | 13   | 8.4 | 3   | 1.9  | 68t  | 12   | 94   | 124.6  |

## STATS MATCH-UP: PLAYERS

| GREE                     | EN BAY   |                      | DE                       | NVER                                |                    |
|--------------------------|--|----------------------|--------------------------|-------------------------------------|--------------------|
|                          | PLAYER   | STAT                 |                          | PLAYER                              | STAT               |
| OFFENSIVE                |  |                      | OFFENSIVE                |                                     |                    |
| Passing Yards            | Jordan Love                                      | 1,083                | Passing Yards            | Russell Wilson                      | 1,210              |
| Passing Attempts         | Jordan Love                                      | 162                  | Passing Attempts         | Russell Wilson                      | 163                |
| Passing Completions      | Jordan Love                                      | 90                   | Passing Completions      | Russell Wilson                      | 109                |
| Completion Pct.          | Jordan Love                                      | 55.6%                | Completion Pct.          | Russell Wilson                      | 66.9%              |
| Passing TDs              | Jordan Love                                      | 8                    | Passing TDs              | Russell Wilson                      | 11                 |
| Rushing Yards            | AJ Dillon  | 194                  | Rushing Yards            | Jaleel McLaughlin                   | 160                |
| Rushing Avg.             | Jordan Love                                      | 12                   | Rushing Avg.             | Javonte Williams                    | 4                  |
| Rushing TDs              | Jordan Love                                      | 2                    | Rushing TDs              | Jaleel McLaughlin                   | 1                  |
| Receptions               | Romeo Doubs                                      | 21                   | Receptions               | Courtland Sutton                    | 21                 |
| Receiving Yards          | Romeo Doubs                                      | 228                  | Receiving Yards          | Marvin Mims Jr.                     | 246                |
| Avg. Yards-Per-Rec       | Aaron Jones                                      | 27.3                 | Avg. Yards-Per-Rec       | Marvin Mims Jr.                     | 24.6               |
| Receiving TDs            | Romeo Doubs                                      | 3                    | Receiving TDs            | Brandon Johnson<br>Courtland Sutton | 3                  |
| Points                   | Anders Carlson                                   | 31                   | Points                   | Wil Lutz                            | 35                 |
| DEFENSIVE                |  |                      | DEFENSIVE                |                                     |                    |
| Sacks/Yards              | Rashan Gary                                      | 4.5/26.0             | Sacks/Yards              | Nik Bonitto                         | 5.5/43.0           |
| Int/Yards/Longest        | Quay Walker<br>Rudy Ford<br>Rasul Douglas        | 1/37/37T             | Int/Yards/Longest        | Kareem Jackson                      | 2/5/5              |
| Solo/Assists/Tackles     | Quay Walker                                      | 25/26/51             | Solo/Assists/Tackles     | Damarri Mathis                      | 25/5/30            |
| FF/FR                    | Rasul Douglas                                    | 1/0                  | FF/FR                    | Jonathon Cooper                     | 1/1                |
| Quarterback Hits         | Rashan Gary                                      | 7                    | Quarterback Hits         | Zach Allen                          | 8                  |
| Passes Defensed          | Rasul Douglas                                    | 6                    | Passes Defensed          | Pat Surtain II                      | 6                  |
| Tackles for Loss         | Rashan Gary<br>Devonte Wyatt                     | 4                    | Tackles for Loss         | Nik Bonitto                         | 8                  |
| SPECIAL TEAMS            |  |                      | SPECIAL TEAMS            |                                     |                    |
| ST Tackles               | Isaiah McDuffie<br>Jonathan Owens<br>Eric Wilson | 3                    | ST Tackles               | Delarrin Turner-<br>Yell            | 3                  |
| KO Returns               | Keisean Nixon                                    | 10                   | KO Returns               | Marvin Mims Jr.                     | 5                  |
| KO Returns Yards (avg)   | Keisean Nixon                                    | 250 (25.0)           | KO Returns Yards (avg)   | Marvin Mims Jr.                     | 176 (35.2)         |
| Punt Returns             | Jayden Reed                                      | 6                    | Punt Returns             | Marvin Mims Jr.                     | 3                  |
| Punt Returns Yards (avg) | Jayden Reed                                      | 58 (9.7)             | Punt Returns Yards (avg) | Marvin Mims Jr.                     | 70 (23.3)          |
| Field Goals Made/Att     | Anders Carlson                                   | 7/7<br>(100.0%)      | Field Goals Made/Att     | Wil Lutz                            | 8/9 (88.9%)        |
| Punts                    | Daniel Whelan                                    | 22                   | Punts                    | Riley Dixon                         | 18                 |
| Punt Yards (Avg/Net Avg) | Daniel Whelan                                    | 1,044<br>(47.5/38.1) | Punt Yards (Avg/Net Avg) | Riley Dixon                         | 792<br>(44.0/40.6) |

## **OFFENSE - TEAM STATS - GAME-BY-GAME**

| CHI   STATE    |                      |
|--|----------------------|
| CHI   ATL   NO   DET   LV   DEN   MIN   LAR   PIT   LAC   DET   KC   NYG   TB   CAR   MIN   CHI  | 86<br>25<br>49<br>12 |
| CHI   ATL   NO   DET   LV   DEN   MIN   LAR   PIT   LAC   DET   KC   NYG   TB   CAR   MIN   CHI  | 86<br>25<br>49<br>12 |
| FIRST DOWNS           Total         15         17         21         15         18           Rushing         5         4         5         2         9           Passing         10         10         13         9         7           Penalty         0         3         3         4         2           THIRD DOWNS  | 86<br>25<br>49<br>12 |
| Total  | 25<br>49<br>12       |
| Rushing 5 4 5 2 9 Passing 10 10 13 9 7 Penalty 0 3 3 4 2  THIRD DOWNS  | 25<br>49<br>12       |
| Passing 10 10 13 9 7 Penalty 0 3 3 4 2  THIRD DOWNS  | 49<br>12             |
| Penalty 0 3 3 4 2  THIRD DOWNS   | 12                   |
| THIRD DOWNS  | 66                   |
|  | cc                   |
|  | 00                   |
| Converted 9 3 8 3 4  | 27                   |
| Percentage 56.3% 33.3% 44.4% 27.3% 33.3%   | 40.9%                |
| FOURTH DOWNS   |                      |
| Attempts 2 1 3 1 1   | 8                    |
| Converted 1 0 1 1 1  | 4                    |
| Percentage 50.0% 0.0% 33.3% 100.0% 100.0%  | 50.0%                |
| TOT. OFFENSE   |                      |
| Net Yards 329 224 340 230 285  | 1,408                |
| Plays 60 47 71 53 57   | 288                  |
| Avg./Play 5.5 4.8 4.8 4.3 5.0  | 4.9                  |
| RUSHING  |                      |
| Net Yards 92 84 95 27 110  | 408                  |
| Rush. Att. 32 21 26 12 25  | 116                  |
| Avg./Att. 2.9 4.0 3.7 2.3 4.4  | 3.5                  |
| PASSING 007 440 045 000 475  | 4                    |
| Net Yards 237 140 245 203 175  | 1,000                |
| Attempts 27 25 44 36 30  | 162                  |
| Completions 15 14 22 23 16 Intercepted 0 0 1 2 3   | 90<br>6              |
| Intercepted  | 1,083                |
| Sacked 1.0 1.0 1.0 5.0 2.0   | 10.0                 |
| Yards Lost 8 11 14 43 7  | 83                   |
| ADVANCES   |                      |
| Rushes 32 21 26 12 25  | 116                  |
| Completions 15 14 22 23 16   | 90                   |
| Totals 47 35 48 35 41  | 206                  |
| Total Drives 11 10 12 12 11  | 56                   |
| PENALTIES  |                      |
| Number 9 7 11 4 3  | 34                   |
| Yards 90 40 90 31 18   | 269                  |
| FUMBLES  |                      |
| Number 2 0 1 2 0   | 5                    |
| Lost 0 0 0 0 0   | 0                    |
| PUNTING  |                      |
| Yards 249 199 153 259 184  | 1,044                |
| Punts 5 4 4 5 4  | 22                   |
| Net Avg. 38.6 39.8 19.3 46.4 44.5  | 38.1                 |
| Gross Avg. 49.8 49.8 38.3 51.8 46.0  | 47.5                 |
| <u>SCORING</u>   |                      |
| Points 38 24 18 20 13  | 113                  |
| 01 7 0 0 3 3   | 13                   |
| 02 3 10 0 0 0  | 13                   |
| 03 14 14 0 8 10  | 46                   |
| Q4 14 0 18 9 0<br>OT 0 0 0 0 0   | 41<br>0              |
| Ti and the second secon | 4                    |
| TD Rushing 1 0 1 1 1 1 TD Passing 3 3 1 1 0  | 8                    |
| TD KO Returns 0 0 0 0 0  | ů                    |
| TD Punt Returns 0 0 0 0 0  | Ö                    |
| TD Sp. Teams   | Ö                    |
| TD Def. Returns 1 0 0 0 0  | 1                    |
| FG Attempts 1 1 1 2 2  | 7                    |
| FG Made 1 1 1 2 2  | 7                    |
| Safety 0 0 0 0 0   | 0                    |
| 2-Pt Attempts 0 0 1 2 0  | 3                    |
| 2-Pt Made 0 0 1 1 0  | 2                    |
| TOP 29:17 23:45 32:35 22:02 27:26  | 27:01                |

## **DEFENSE - TEAM STATS - GAME-BY-GAME**

|                           |        |          |         |         | SEASON  |     |       |       |    |       |     |       |       |       |     |     |       |          |
|---------------------------|--------|----------|---------|---------|---------|-----|-------|-------|----|-------|-----|-------|-------|-------|-----|-----|-------|----------|
|                           | 09/10  | 09/17    | 09/24   | 09/28   | 10/09   |     | 10/29 | 11/05 |    | 11/19 |     | 12/03 | 12/11 | 12/17 |     |     | 01/07 |          |
|                           | @      | @        |         |         | @       | @   |       |       | @  |       | @   |       | @     |       | @   | @   |       |          |
|                           | CHI    | ATL      | NO      | DET     | LV      | DEN | MIN   | LAR   | PH | LAC   | DET | KC    | NYG   | IB    | CAR | MIN | CHI   | Totals   |
| FIRST DOWNS               | 22     | 27       | 15      | 25      | 19      |     |       |       |    |       |     |       |       |       |     |     |       | 108      |
| Total                     | 8      | 15       | 5       | 13      | 6       |     |       |       |    |       |     |       |       |       |     |     |       | 47       |
| Rushing                   | 12     | 10       | 9       | 11      | 13      |     |       |       |    |       |     |       |       |       |     |     |       | 47<br>55 |
| Passing<br>Penalty        | 2      | 2        | 1       | 1       | 0       |     |       |       |    |       |     |       |       |       |     |     |       | 6        |
|                           |        |          | '       | '       | 0       |     |       |       |    |       |     |       |       |       |     |     |       | -        |
| THIRD DOWNS               | 13     | 15       | 14      | 17      | 13      |     |       |       |    |       |     |       |       |       |     |     |       | 72       |
| Attempts<br>Converted     | 3      | 6        | 4       | 7       | 5       |     |       |       |    |       |     |       |       |       |     |     |       | 25       |
|                           |        | 40.0%    |         | 41.2%   | 38.5%   |     |       |       |    |       |     |       |       |       |     |     |       | 34.7%    |
| Percentage                | 20.170 | 40.070   | 20.070  | 71.270  | 00.070  |     |       |       |    |       |     |       |       |       |     |     |       | 04.770   |
| Attempts                  | 2      | 4        | 1       | 2       | 1       |     |       |       |    |       |     |       |       |       |     |     |       | 10       |
| Converted                 | 1      | 3        | i       | 2       | 1       |     |       |       |    |       |     |       |       |       |     |     |       | 8        |
| Percentage                |        |          |         | 100.0%  |         |     |       |       |    |       |     |       |       |       |     |     |       | 80.0%    |
|                           | 00.070 | 70.070   | 100.070 | 100.070 | 100.070 |     |       |       |    |       |     |       |       |       |     |     |       | 00.070   |
| TOT. OFFENSE<br>Net Yards | 311    | 446      | 252     | 401     | 279     |     |       |       |    |       |     |       |       |       |     |     |       | 1,689    |
| Plays                     | 70     | 78       | 60      | 73      | 64      |     |       |       |    |       |     |       |       |       |     |     |       | 345      |
| Avg./Play                 | 4.4    | 5.7      | 4.2     | 5.5     | 4.4     |     |       |       |    |       |     |       |       |       |     |     |       | 4.9      |
| RUSHING                   | 1.7    | 0.7      | 1.2     | 0.0     | 1.7     |     |       |       |    |       |     |       |       |       |     |     |       | 7.0      |
| Net Yards                 | 122    | 211      | 77      | 211     | 96      |     |       |       |    |       |     |       |       |       |     |     |       | 717      |
| Rush. Att.                | 29     | 45       | 22      | 43      | 29      |     |       |       |    |       |     |       |       |       |     |     |       | 168      |
| Avg./Att.                 | 4.2    | 4.7      | 3.5     | 4.9     | 3.3     |     |       |       |    |       |     |       |       |       |     |     |       | 4.3      |
| PASSING                   | 1.2    | 1.7      | 0.0     | 1.0     | 0.0     |     |       |       |    |       |     |       |       |       |     |     |       | 7.0      |
| Net Yards                 | 189    | 235      | 175     | 190     | 183     |     |       |       |    |       |     |       |       |       |     |     |       | 972      |
| Attempts                  | 37     | 32       | 34      | 28      | 31      |     |       |       |    |       |     |       |       |       |     |     |       | 162      |
| Completions               | 24     | 19       | 23      | 19      | 22      |     |       |       |    |       |     |       |       |       |     |     |       | 107      |
| Intercepted               | 1      | 1        | 0       | 1       | 1       |     |       |       |    |       |     |       |       |       |     |     |       | 4        |
| Gross Yards               | 216    | 237      | 204     | 210     | 208     |     |       |       |    |       |     |       |       |       |     |     |       | 1.075    |
| Sacked                    | 4.0    | 1.0      | 4.0     | 2.0     | 4.0     |     |       |       |    |       |     |       |       |       |     |     |       | 15.0     |
| Yards Lost                | 27     | 2        | 29      | 20      | 25      |     |       |       |    |       |     |       |       |       |     |     |       | 103      |
| ADVANCES                  |        |          |         | _       |         |     |       |       |    |       |     |       |       |       |     |     |       |          |
| Rushes                    | 29     | 45       | 22      | 43      | 29      |     |       |       |    |       |     |       |       |       |     |     |       | 168      |
| Completions               | 24     | 19       | 23      | 19      | 22      |     |       |       |    |       |     |       |       |       |     |     |       | 107      |
| Totals                    | 53     | 64       | 45      | 62      | 51      |     |       |       |    |       |     |       |       |       |     |     |       | 275      |
| Total Drives              | 12     | 10       | 10      | 12      | 11      |     |       |       |    |       |     |       |       |       |     |     |       | 55       |
| PENALTIES                 |        |          |         |         |         |     |       |       |    |       |     |       |       |       |     |     |       |          |
| Number                    | 7      | 6        | 7       | 8       | 4       |     |       |       |    |       |     |       |       |       |     |     |       | 32       |
| Yards                     | 61     | 110      | 102     | 70      | 28      |     |       |       |    |       |     |       |       |       |     |     |       | 371      |
| FUMBLES                   |        |          |         |         |         |     |       |       |    |       |     |       |       |       |     |     |       |          |
| Number                    | 1      | 0        | 0       | 0       | 0       |     |       |       |    |       |     |       |       |       |     |     |       | 1        |
| Lost                      | 1      | 0        | 0       | 0       | 0       |     |       |       |    |       |     |       |       |       |     |     |       | 1        |
| PUNTING                   |        | <u> </u> |         | -       |         |     |       |       |    |       |     |       |       |       |     |     |       |          |
| Yards                     | 212    | 45       | 293     | 180     | 189     |     |       |       |    |       |     |       |       |       |     |     |       | 919      |
| Punts                     | 4      | 1        | 7       | 4       | 4       |     |       |       |    |       |     |       |       |       |     |     |       | 20       |
| Net Avg.                  | 39.5   | 45.0     | 41.3    | 36.5    | 46.8    |     |       |       |    |       |     |       |       |       |     |     |       | 41.3     |
| Gross Avg.                | 53.0   | 45.0     | 41.9    | 45.0    | 47.3    |     |       |       |    |       |     |       |       |       |     |     |       | 46.0     |
| SCORING                   |        |          |         |         |         |     |       |       |    |       |     |       |       |       |     |     |       |          |
| Points                    | 20     | 25       | 17      | 34      | 17      |     |       |       |    |       |     |       |       |       |     |     |       | 113      |
| Q1                        | 3      | 3        | 7       | 14      | 0       |     |       |       |    |       |     |       |       |       |     |     |       | 27       |
| Q2                        | 3      | 6        | 10      | 13      | 10      |     |       |       |    |       |     |       |       |       |     |     |       | 42       |
| Q3                        | 8      | 3        | 0       | 0       | 0       |     |       |       |    |       |     |       |       |       |     |     |       | 11       |
| Q4                        | 6      | 13       | 0       | 7       | 7       |     |       |       |    |       |     |       |       |       |     |     |       | 33       |
| OT                        | 0      | 0        | 0       | 0       | 0       |     |       |       |    |       |     |       |       |       |     |     |       | 0        |
| TD Rushing                | 1      | 1        | 0       | 3       | 1       |     |       |       |    |       |     |       |       |       |     |     |       | 6        |
| TD Passing                | 1      | 1        | 1       | 1       | 1       |     |       |       |    |       |     |       |       |       |     |     |       | 5        |
| TD KO Returns             | 0      | 0        | 0       | 0       | 0       |     |       |       |    |       |     |       |       |       |     |     |       | 0        |
| TD Punt Returns           | 0      | 0        | 1       | 0       | 0       |     |       |       |    |       |     |       |       |       |     |     |       | 1        |
| TD Sp. Teams              | 0      | 0        | 0       | 0       | 0       |     |       |       |    |       |     |       |       |       |     |     |       | 0        |
| TD Def. Returns           | 0      | 0        | 0       | 0       | 0       |     |       |       |    |       |     |       |       |       |     |     |       | 0        |
| FG Attempts               | 2      | 4        | 2       | 2       | 3       |     |       |       |    |       |     |       |       |       |     |     |       | 13       |
| FG Made                   | 2      | 4        | 1       | 2       | 1       |     |       |       |    |       |     |       |       |       |     |     |       | 10       |
| Safety                    | 0      | 0        | 0       | 0       | 0       |     |       |       |    |       |     |       |       |       |     |     |       | 0        |
| 2-Pt Attempts             | 2      | 0        | 0       | 0       | 0       |     |       |       |    |       |     |       |       |       |     |     |       | 2        |
| 2-Pt Made                 | 1      | 0        | 0       | 0       | 0       |     |       |       |    |       |     |       |       |       |     |     |       | 1        |
| TOP                       | 30:43  | 36:15    | 27:25   | 37:58   | 32:34   |     |       |       |    |       |     |       |       |       |     |     |       | 32:59    |

## SACKS / QB HITS / PASSES DEFENSED

|       |                |       |       | 2023 REGULAR SEASON  |
|-------|----------------|-------|-------|--|
|       |                |       |       | QUARTERBACK SACKS  |
| DATE  | OPPONENT       | SACKS | YARDS | PLAYERS  |
| 09/10 | at Chicago     | 4.0   | 27    | Devonte Wyatt 1.5-11.0, Karl Brooks 1.0-9.0, Lukas Van Ness 1.0-7.0, Kenny Clark 0.5-0.0   |
| 09/17 | at Atlanta     | 1.0   | 2     | Kenny Clark 0.5-1.0, Rashan Gary 0.5-1.0   |
| 09/24 | New Orleans    | 4.0   | 29    | Rashan Gary 3.0-20.0, Kenny Clark 1.0-9.0  |
| 09/28 | Detroit        | 2.0   | 20    | Karl Brooks 1.0-10.0, Devonte Wyatt 1.0-10.0   |
| 10/09 | at Las Vegas   | 4.0   | 25    | Kenny Clark 1.0-9.0, Kingsley Enagbare 1.0-4.0, Rashan Gary 1.0-5.0, Preston Smith 1.0-7.0   |
| 10/22 | at Denver      |       |       |  |
| 10/29 | Minnesota      |       |       |  |
| 11/05 | L.A. Rams      |       |       |  |
| 11/12 | at Pittsburgh  |       |       |  |
| 11/19 | L.A. Chargers  |       |       |  |
| 11/23 | at Detroit     |       |       |  |
| 12/03 | Kansas City    |       |       |  |
| 12/11 | at N.Y. Giants |       |       |  |
| 12/17 | Tampa Bay      |       |       |  |
| 12/24 | at Carolina    |       |       |  |
| 12/31 | at Minnesota   |       |       |  |
| 01/07 | Chicago        |       |       |  |
| TOTAL | S              | 15.0  | 103   | RASHAN GARY 4.5-26.0, KENNY CLARK 3.0-19.0, DEVONTE WYATT 2.5-21.0, KARL BROOKS 2.0-19.0, KINGSLEY ENAGBARE 1.0-4.0, PRESTON SMITH 1.0-7.0, LUKAS VAN NESS 1.0-7.0 |

|       | QUARTERBACK HITS |     |  |  |  |  |  |  |  |  |  |  |
|-------|------------------|-----|--|--|--|--|--|--|--|--|--|--|
| DATE  | OPPONENT         | QBH | PLAYERS  |  |  |  |  |  |  |  |  |  |
| 09/10 | at Chicago       | 6   | Kenny Clark 2, Devonte Wyatt 2, Karl Brooks 1, Lukas Van Ness 1  |  |  |  |  |  |  |  |  |  |
| 09/17 | at Atlanta       | 6   | Kenny Clark 2, Rashan Gary 1, T.J. Slaton 1, Preston Smith 1, Quay Walker 1  |  |  |  |  |  |  |  |  |  |
| 09/24 | New Orleans      | 6   | Rashan Gary 4, Kenny Clark 1, Kingsley Enagbare 1  |  |  |  |  |  |  |  |  |  |
| 09/28 | Detroit          | 6   | Karl Brooks 1, Rashan Gary 1, Isaiah McDuffie 1, Preston Smith 1, Colby Wooden 1, Devonte Wyatt 1  |  |  |  |  |  |  |  |  |  |
| 10/09 | at Las Vegas     | 6   | Preston Smith 2, Kenny Clark 1, Kingsley Enagbare 1, Rashan Gary 1, Eric Wilson 1  |  |  |  |  |  |  |  |  |  |
| 10/22 | at Denver        |     |  |  |  |  |  |  |  |  |  |  |
| 10/29 | Minnesota        |     |  |  |  |  |  |  |  |  |  |  |
| 11/05 | L.A. Rams        |     |  |  |  |  |  |  |  |  |  |  |
| 11/12 | at Pittsburgh    |     |  |  |  |  |  |  |  |  |  |  |
| 11/19 | L.A. Chargers    |     |  |  |  |  |  |  |  |  |  |  |
| 11/23 | at Detroit       |     |  |  |  |  |  |  |  |  |  |  |
| 12/03 | Kansas City      |     |  |  |  |  |  |  |  |  |  |  |
| 12/11 | at N.Y. Giants   |     |  |  |  |  |  |  |  |  |  |  |
| 12/17 | Tampa Bay        |     |  |  |  |  |  |  |  |  |  |  |
| 12/24 | at Carolina      |     |  |  |  |  |  |  |  |  |  |  |
| 12/31 | at Minnesota     |     |  |  |  |  |  |  |  |  |  |  |
| 01/07 | Chicago          |     | -  |  |  |  |  |  |  |  |  |  |
| TOTAL | S                | 30  | RASHAN GARY 7, KENNY CLARK 6, PRESTON SMITH 4, DEVONTE WYATT 3, KARL BROOKS 2, KINGSLEY<br>Enagbare 2, Isaiah McDuffie 1, t.J. Slaton 1, Lukas van Ness 1, Quay Walker 1, Eric Wilson 1,<br>Colby Wooden 1 |  |  |  |  |  |  |  |  |  |

|       |                |    | PASSES DEFENSED  |
|-------|----------------|----|--|
| DATE  | OPPONENT       | PD | PLAYERS  |
| 09/10 | at Chicago     | 6  | Jaire Alexander 1, Rasul Douglas 1, Kingsley Enagbare 1, Rashan Gary 1, T.J. Slaton 1, Quay Walker 1   |
| 09/17 | at Atlanta     | 4  | Rasul Douglas 2, Jaire Alexander 1, Quay Walker 1  |
| 09/24 | New Orleans    | 6  | Rudy Ford 2, Corey Ballentine 1, Karl Brooks 1, Rasul Douglas 1, Keisean Nixon 1   |
| 09/28 | Detroit        | 2  | Karl Brooks 1, Rudy Ford 1   |
| 10/09 | at Las Vegas   | 4  | Rasul Douglas 2, Rudy Ford 1, Preston Smith 1  |
| 10/22 | at Denver      |    |  |
| 10/29 | Minnesota      |    |  |
| 11/05 | L.A. Rams      |    |  |
| 11/12 | at Pittsburgh  |    |  |
| 11/19 | L.A. Chargers  |    |  |
| 11/23 | at Detroit     |    |  |
| 12/03 | Kansas City    |    |  |
| 12/11 | at N.Y. Giants |    |  |
| 12/17 | Tampa Bay      |    |  |
| 12/24 | at Carolina    |    |  |
| 12/31 | at Minnesota   |    |  |
| 01/07 | Chicago        |    |  |
| TOTAL | S              | 22 | RASUL DOUGLAS 6, RUDY FORD 4, JAIRE ALEXANDER 2, KARL BROOKS 2, QUAY WALKER 2, COREY BALLENTINE 1, KINGSLEY ENAGBARE 1, RASHAN GARY 1, KEISEAN NIXON 1, T.J. SLATON 1, PRESTON SMITH 1 |

## **INTERCEPTIONS - FUMBLES**

| INTERCEPTIONS         |       | (AS OF OCT 11, 2023, 2:08 AM CDT)           | 2023 : REGULAR SEASON |
|-----------------------|-------|---|-----------------------|
| PACKERS INTERCEPTIONS |       |   |                       |
| PLAYERS               | TIMES | WHERE/WHEN                                  |                       |
| Rudy Ford             | 2     | 1 Detroit - (9/28); 1 at Las Vegas - (10/9) |                       |
| Quay Walker           | 1     | 1 at Chicago - (9/10)                       |                       |
| Rasul Douglas         | 1     | 1 at Atlanta - (9/17)                       |                       |
| 2023 TOTALS           | 4     |   |                       |

|                |         | (AS  | OF OCT 11, 20 | 23, 2:08 AM CD | T) 2023 : REGULAR SEASO  |  |  |  |  |
|----------------|---------|------|---------------|----------------|--|--|--|--|--|
| PLAYER         | FUMBLES | LOST | OWN RECOVERED | OWN REC YARDS  | FUMBLED GAMES  |  |  |  |  |
| Sean Clifford  | 1       | 0    | 1             | -1             | 0 - at Chicago (9/10);   |  |  |  |  |
| Jordan Love    | 2       | 0    | 2             | 0              | 0 - at Chicago (9/10); 0 - vs New Orleans (9/24); 0 - vs Detroit (9/28); |  |  |  |  |
| Kiondre Thomas | 0       | 0    | 1             | 0              | 0 - vs Detroit (9/28);   |  |  |  |  |
| Jayden Reed    | 1       | 0    | 0             | 0              | 0 - vs Detroit (9/28);   |  |  |  |  |
| Emanuel Wilson | 1       | 0    | 0             | 0              | 0 - vs New Orleans (9/24);   |  |  |  |  |
| 2023 TOTALS    | 5       | 0    | 4             | -1             |  |  |  |  |  |

## **INDIVIDUAL GXG STATS: PASSING**

|                      |     | 2023 | REGUL | AR SEAS | ON IND | IVIDUAL ( | GAME-  | BY-GAME S | STATS |       |     |        |       |
|----------------------|-----|------|-------|---------|--------|-----------|--------|-----------|-------|-------|-----|--------|-------|
| PASSING:             |     |      |       |         |        | JOF       | RDAN L | .OVE      |       |       |     |        |       |
| DATE OPP.            | ATT | CMP  | YDS   | CMP%    | Y/A    | Y/C       | TD     | TD%       | INT   | INT%  | LG  | SK/YD  | RATE  |
| 09/10 at Chicago     | 27  | 15   | 245   | 55.6%   | 9.1    | 16.3      | 3      | 11.1%     | 0     | 0.0%  | 51  | 1/8    | 123.2 |
| 09/17 at Atlanta     | 25  | 14   | 151   | 56.0%   | 6.0    | 10.8      | 3      | 12.0%     | 0     | 0.0%  | 32t | 1/11   | 113.5 |
| 09/24 New Orleans    | 44  | 22   | 259   | 50.0%   | 5.9    | 11.8      | 1      | 2.3%      | 1     | 2.3%  | 30  | 1/14   | 66.4  |
| 09/28 Detroit        | 36  | 23   | 246   | 63.9%   | 6.8    | 10.7      | 1      | 2.8%      | 2     | 5.6%  | 44  | 5/43   | 69.9  |
| 10/09 at Las Vegas   | 30  | 16   | 182   | 53.3%   | 6.1    | 11.4      | 0      | 0.0%      | 3     | 10.0% | 77  | 2/7    | 32.2  |
| 10/22 at Denver      |     |      |       |         |        |           |        |           |       |       |     |        |       |
| 10/29 Minnesota      |     |      |       |         |        |           |        |           |       |       |     |        |       |
| 11/05 L.A. Rams      |     |      |       |         |        |           |        |           |       |       |     |        |       |
| 11/12 at Pittsburgh  |     |      |       |         |        |           |        |           |       |       |     |        |       |
| 11/19 L.A. Chargers  |     |      |       |         |        |           |        |           |       |       |     |        |       |
| 11/23 at Detroit     |     |      |       |         |        |           |        |           |       |       |     |        |       |
| 12/03 Kansas City    |     |      |       |         |        |           |        |           |       |       |     |        |       |
| 12/11 at N.Y. Giants |     |      |       |         |        |           |        |           |       |       |     |        |       |
| 12/17 Tampa Bay      |     |      |       |         |        |           |        |           |       |       |     |        |       |
| 12/24 at Carolina    |     |      |       |         |        |           |        |           |       |       |     |        |       |
| 12/31 at Minnesota   |     |      |       |         |        |           |        |           |       |       |     |        |       |
| 01/07 Chicago        |     |      |       |         |        |           |        |           |       |       |     |        |       |
| TOTALS               | 162 | 90   | 1,083 | 55.6%   | 6.7    | 12.0      | 8      | 4.9%      | 6     | 3.7%  | 77  | 10/83  | 77.3  |
| CAREER TOTALS        | 245 | 140  | 1.689 | 57.1%   | 6.9    | 0.0       | 11     | 4.5%      | 9     | 3.7%  | 77  | 13/106 | 78.1  |

# INDIVIDUAL GXG STATS: RUSHING

| 2023 REGULAR SEASON INDIVIDUAL GAME-BY-GAME STATS |     |       |       |    |    |       |       |            |      |    |     |     |        |     |    |
|---|-----|-------|-------|----|----|-------|-------|------------|------|----|-----|-----|--------|-----|----|
| RUSHING:  |     | A.    | DILLO | ON |    |       | AAR   | ON JO      | NES  |    |     | JOF | RDAN L | OVE |    |
| DATE OPP.   | NO. | YDS   | AVG   | LG | TD | NO.   | YDS   | AVG        | LG   | TD | NO. | YDS | AVG    | LG  | TD |
| 09/10 at Chicago                                  | 13  | 19    | 1.5   | 7  | 0  | 9     | 41    | 4.6        | 9    | 1  | 3   | 12  | 4.0    | 9   | 0  |
| 09/17 at Atlanta                                  | 15  | 55    | 3.7   | 8  | 0  |       | ON    | INACTIVE I | LIST |    | 2   | 23  | 11.5   | 24  | 0  |
| 09/24 New Orleans                                 | 11  | 33    | 3.0   | 14 | 0  |       | ON    | INACTIVE I | LIST |    | 9   | 39  | 4.3    | 24  | 1  |
| 09/28 Detroit                                     | 5   | 11    | 2.2   | 6  | 0  | 5     | 18    | 3.6        | 9    | 0  | 2   | -2  | -1.0   | 9t  | 1  |
| 10/09 at Las Vegas                                | 20  | 76    | 3.8   | 11 | 1  |       | ON    | INACTIVE I | LIST |    | 2   | 37  | 18.5   | 26  | 0  |
| 10/22 at Denver                                   |     |       |       |    |    |       |       |            |      |    |     |     |        |     |    |
| 10/29 Minnesota                                   |     |       |       |    |    |       |       |            |      |    |     |     |        |     |    |
| 11/05 L.A. Rams                                   |     |       |       |    |    |       |       |            |      |    |     |     |        |     |    |
| 11/12 at Pittsburgh                               |     |       |       |    |    |       |       |            |      |    |     |     |        |     |    |
| 11/19 L.A. Chargers                               |     |       |       |    |    |       |       |            |      |    |     |     |        |     |    |
| 11/23 at Detroit                                  |     |       |       |    |    |       |       |            |      |    |     |     |        |     |    |
| 12/03 Kansas City                                 |     |       |       |    |    |       |       |            |      |    |     |     |        |     |    |
| 12/11 at N.Y. Giants                              |     |       |       |    |    |       |       |            |      |    |     |     |        |     |    |
| 12/17 Tampa Bay                                   |     |       |       |    |    |       |       |            |      |    |     |     |        |     |    |
| 12/24 at Carolina                                 |     |       |       |    |    |       |       |            |      |    |     |     |        |     |    |
| 12/31 at Minnesota                                |     |       |       |    |    |       |       |            |      |    |     |     |        |     |    |
| 01/07 Chicago                                     |     |       |       |    |    |       |       |            |      |    |     |     |        |     |    |
| TOTALS  | 64  | 194   | 3.0   | 14 | 1  | 14    | 59    | 4.2        | 9    | 1  | 18  | 109 | 6.1    | 26  | 2  |
| CAREER TOTALS                                     | 483 | 2,009 | 4.2   | 36 | 15 | 1,049 | 5,343 | 5.1        | 77t  | 44 | 31  | 135 | 4.4    | 26  | 2  |

| RUSHING:            |    |     | KEIS | EAN NI | XON |    |     | JAY | DEN R | EED |    | PATRICK TAYLOR |     |           |                 |    |  |  |
|---------------------|----|-----|------|--------|-----|----|-----|-----|-------|-----|----|----------------|-----|-----------|-----------------|----|--|--|
| DATE OPP.           |    | NO. | YDS  | AVG    | LG  | TD | NO. | YDS | AVG   | LG  | TD | NO.            | YDS | AVG       | LG              | TD |  |  |
| 09/10 at Chicago    |    | 0   | 0    | 0.0    |     | 0  | 1   | -2  | -2.0  | -2  | 0  | 5              | 22  | 4.4       | 10              | 0  |  |  |
| 09/17 at Atlanta    |    | 0   | 0    | 0.0    |     | 0  | 0   | 0   | 0.0   |     | 0  | 1              | 1   | 1.0       | 1               | 0  |  |  |
| 09/24 New Orlean    | s  | 1   | 11   | 11.0   | 11  | 0  | 0   | 0   | 0.0   |     | 0  | 3              | 6   | 2.0       | 4               | 0  |  |  |
| 09/28 Detroit       |    | 0   | 0    | 0.0    |     | 0  | 0   | 0   | 0.0   |     | 0  |                | PR  | ACTICE SQ | UAD             |    |  |  |
| 10/09 at Las Vega   | s  | 0   | 0    | 0.0    |     | 0  | 0   | 0   | 0.0   |     | 0  | 2              | 2   | 1.0       | 5               | 0  |  |  |
| 10/22 at Denver     |    |     |      |        |     |    |     |     |       |     |    |                |     |           |                 |    |  |  |
| 10/29 Minnesota     |    |     |      |        |     |    |     |     |       |     |    |                |     |           |                 |    |  |  |
| 11/05 L.A. Rams     |    |     |      |        |     |    |     |     |       |     |    |                |     |           |                 |    |  |  |
| 11/12 at Pittsburg  | h  |     |      |        |     |    |     |     |       |     |    |                |     |           |                 |    |  |  |
| 11/19 L.A. Charge   | rs |     |      |        |     |    |     |     |       |     |    |                |     |           |                 |    |  |  |
| 11/23 at Detroit    |    |     |      |        |     |    |     |     |       |     |    |                |     |           |                 |    |  |  |
| 12/03 Kansas City   |    |     |      |        |     |    |     |     |       |     |    |                |     |           |                 |    |  |  |
| 12/11 at N.Y. Gian  | ts |     |      |        |     |    |     |     |       |     |    |                |     |           |                 |    |  |  |
| 12/17 Tampa Bay     |    |     |      |        |     |    |     |     |       |     |    |                |     |           |                 |    |  |  |
| 12/24 at Carolina   |    |     |      |        |     |    |     |     |       |     |    |                |     |           |                 |    |  |  |
| 12/31 at Minnesot   | a  |     |      |        |     |    |     |     |       |     |    |                |     |           |                 |    |  |  |
| 01/07 Chicago       |    |     |      |        |     |    |     |     |       |     |    |                |     |           |                 |    |  |  |
| TOTALS              |    | 1   | 11   | 11.0   | 11  | 0  | 1   | -2  | -2.0  | -2  | 0  |                |     |           | 0               |    |  |  |
| <b>CAREER TOTAL</b> | .S | 1   | 11   | 11.0   | 11  | 0  | 1   | -2  | -2.0  | 0   | 0  | 44             | 151 | 3.4       | 44 151 3.4 12 1 |    |  |  |

| RUSI  | HING:          |     | CHRIS                             | TIAN W     | ATSO | V  | EMANUEL WILSON |     |            |    |    |  |  |
|-------|----------------|-----|-----------------------------------|------------|------|----|----------------|-----|------------|----|----|--|--|
| DATE  | OPP.           | NO. | YDS                               | AVG        | LG   | TD | NO.            | YDS | AVG        | LG | TD |  |  |
| 09/10 | at Chicago     |     | ON INACTIVE LIST ON INACTIVE LIST |            |      |    |                |     |            |    |    |  |  |
| 09/17 | at Atlanta     |     | ON                                | INACTIVE I | .IST |    | 3              | 5   | 1.7        | 7  | 0  |  |  |
| 09/24 | New Orleans    |     | ON                                | INACTIVE I | .IST |    | 2              | 6   | 3.0        | 4  | 0  |  |  |
| 09/28 | Detroit        | 0   | 0                                 | 0.0        |      | 0  |                | D   | ID NOT PLA | IY |    |  |  |
| 10/09 | at Las Vegas   | 1   | -5                                | -5.0       | -5   | 0  | 0              | 0   | 0.0        |    | 0  |  |  |
| 10/22 | at Denver      |     |                                   |            |      |    |                |     |            |    |    |  |  |
| 10/29 | Minnesota      |     |                                   |            |      |    |                |     |            |    |    |  |  |
| 11/05 | L.A. Rams      |     |                                   |            |      |    |                |     |            |    |    |  |  |
| 11/12 | at Pittsburgh  |     |                                   |            |      |    |                |     |            |    |    |  |  |
| 11/19 | L.A. Chargers  |     |                                   |            |      |    |                |     |            |    |    |  |  |
| 11/23 | at Detroit     |     |                                   |            |      |    |                |     |            |    |    |  |  |
| 12/03 | Kansas City    |     |                                   |            |      |    |                |     |            |    |    |  |  |
| 12/11 | at N.Y. Giants |     |                                   |            |      |    |                |     |            |    |    |  |  |
| 12/17 | Tampa Bay      |     |                                   |            |      |    |                |     |            |    |    |  |  |
| 12/24 | at Carolina    |     |                                   |            |      |    |                |     |            |    |    |  |  |
| 12/31 | at Minnesota   |     |                                   |            |      |    |                |     |            |    |    |  |  |
| 01/07 | Chicago        |     |                                   |            |      |    |                |     |            |    |    |  |  |
| TOTA  | LS             | 1   | -5                                | -5.0       | -5   | 0  | 5              | 11  | 2.2        | 7  | 0  |  |  |
| CARE  | ER TOTALS      | 8   | 75                                | 9.4        | 46t  | 2  | 5              | 11  | 2.2        | 7  | 0  |  |  |

# INDIVIDUAL GXG STATS: RECEIVING

|                      |     | 20    | 23 REG | ULAR S | SEASON | INDIV | IDUAL ( | GAME-E  | Y-GAM | E STAT | S   |     |         |     |    |
|----------------------|-----|-------|--------|--------|--------|-------|---------|---------|-------|--------|-----|-----|---------|-----|----|
| RECEIVING:           |     | JOSI/ | AH DEG | UARA   |        |       | A       | J DILLO | N     |        |     | ROI | /IEO DO | UBS |    |
| DATE OPP.            | NO. | YDS   | AVG    | LG     | TD     | NO.   | YDS     | AVG     | LG    | TD     | NO. | YDS | AVG     | LG  | TD |
| 09/10 at Chicago     | 0   | 0     | 0.0    |        | 0      | 2     | 17      | 8.5     | 12    | 0      | 4   | 26  | 6.5     | 13  | 2  |
| 09/17 at Atlanta     | 2   | 5     | 2.5    | 4      | 0      | 1     | 8       | 8.0     | 8     | 0      | 2   | 30  | 15.0    | 15  | 0  |
| 09/24 New Orleans    | 0   | 0     | 0.0    |        | 0      | 0     | 0       | 0.0     |       | 0      | 5   | 73  | 14.6    | 30  | 1  |
| 09/28 Detroit        | 4   | 34    | 8.5    | 13     | 0      | 0     | 0       | 0.0     |       | 0      | 9   | 95  | 10.6    | 16  | 0  |
| 10/09 at Las Vegas   | 1   | 19    | 19.0   | 19     | 0      | 0     | 0       | 0.0     |       | 0      | 1   | 4   | 4.0     | 4   | 0  |
| 10/22 at Denver      |     |       |        |        |        |       |         |         |       |        |     |     |         |     |    |
| 10/29 Minnesota      |     |       |        |        |        |       |         |         |       |        |     |     |         |     |    |
| 11/05 L.A. Rams      |     |       |        |        |        |       |         |         |       |        |     |     |         |     |    |
| 11/12 at Pittsburgh  |     |       |        |        |        |       |         |         |       |        |     |     |         |     |    |
| 11/19 L.A. Chargers  |     |       |        |        |        |       |         |         |       |        |     |     |         |     |    |
| 11/23 at Detroit     |     |       |        |        |        |       |         |         |       |        |     |     |         |     |    |
| 12/03 Kansas City    |     |       |        |        |        |       |         |         |       |        |     |     |         |     |    |
| 12/11 at N.Y. Giants |     |       |        |        |        |       |         |         |       |        |     |     |         |     |    |
| 12/17 Tampa Bay      |     |       |        |        |        |       |         |         |       |        |     |     |         |     |    |
| 12/24 at Carolina    |     |       |        |        |        |       |         |         |       |        |     |     |         |     |    |
| 12/31 at Minnesota   |     |       |        |        |        |       |         |         |       |        |     |     |         |     |    |
| 01/07 Chicago        |     |       |        |        |        |       |         |         |       |        |     |     |         |     |    |
| TOTALS               | 7   | 58    | 8.3    | 19     | 0      | 3     | 25      | 8.3     | 12    | 0      | 21  | 228 | 10.9    | 30  | 3  |
| CAREER TOTALS        | 46  | 429   | 9.3    | 62t    | 2      | 67    | 565     | 8.4     | 50    | 2      | 63  | 653 | 10.4    | 30  | 6  |

| RECEIVING:           |     | AAF   | RON JO   | NES  |     |     | TUC | KER KE | AFT |    |     | LUKE | MUSG | RAVE |    |
|----------------------|-----|-------|----------|------|-----|-----|-----|--------|-----|----|-----|------|------|------|----|
| DATE OPP.            | NO. | YDS   | AVG      | LG   | TD  | NO. | YDS | AVG    | LG  | TD | NO. | YDS  | AVG  | LG   | TD |
| 09/10 at Chicago     | 2   | 86    | 43.0     | 51   | 1   | 0   | 0   | 0.0    |     | 0  | 3   | 50   | 16.7 | 37   | 0  |
| 09/17 at Atlanta     |     | ON    | INACTIVE | LIST |     | 0   | 0   | 0.0    |     | 0  | 2   | 25   | 12.5 | 17   | 0  |
| 09/24 New Orleans    |     | ON    | INACTIVE | LIST |     | 0   | 0   | 0.0    |     | 0  | 6   | 49   | 8.2  | 12   | 0  |
| 09/28 Detroit        | 1   | -4    | -4.0     | -4   | 0   | 2   | 5   | 2.5    | 6   | 0  | 1   | 1    | 1.0  | 1    | 0  |
| 10/09 at Las Vegas   |     | ON    | INACTIVE | LIST |     | 0   | 0   | 0.0    |     | 0  | 6   | 34   | 5.7  | 8    | 0  |
| 10/22 at Denver      |     |       |          |      |     |     |     |        |     |    |     |      |      |      |    |
| 10/29 Minnesota      |     |       |          |      |     |     |     |        |     |    |     |      |      |      |    |
| 11/05 L.A. Rams      |     |       |          |      |     |     |     |        |     |    |     |      |      |      |    |
| 11/12 at Pittsburgh  |     |       |          |      |     |     |     |        |     |    |     |      |      |      |    |
| 11/19 L.A. Chargers  |     |       |          |      |     |     |     |        |     |    |     |      |      |      |    |
| 11/23 at Detroit     |     |       |          |      |     |     |     |        |     |    |     |      |      |      |    |
| 12/03 Kansas City    |     |       |          |      |     |     |     |        |     |    |     |      |      |      |    |
| 12/11 at N.Y. Giants |     |       |          |      |     |     |     |        |     |    |     |      |      |      |    |
| 12/17 Tampa Bay      |     |       |          |      |     |     |     |        |     |    |     |      |      |      |    |
| 12/24 at Carolina    |     |       |          |      |     |     |     |        |     |    |     |      |      |      |    |
| 12/31 at Minnesota   |     |       |          |      |     |     |     |        |     |    |     |      |      |      |    |
| 01/07 Chicago        |     |       |          |      |     |     |     |        |     |    |     |      |      |      |    |
| TOTALS               | 3   | 82    | 27.3     | 51   | _ 1 | 2   | 5   | 2.5    | 6   | 0  | 18  | 159  | 8.8  | 37   | 0  |
| CAREER TOTALS        | 245 | 1,925 | 7.9      | 67t  | 18  | 2   | 5   | 2.5    | 6   | 0  | 18  | 159  | 8.8  | 37   | 0  |

| RECEIVING:           |     | JAY | DEN RE | ED  |    |     | В   | EN SIM | S  |    |     | PATR | ICK TA    | YLOR  |    |
|----------------------|-----|-----|--------|-----|----|-----|-----|--------|----|----|-----|------|-----------|-------|----|
| DATE OPP.            | NO. | YDS | AVG    | LG  | TD | NO. | YDS | AVG    | LG | TD | NO. | YDS  | AVG       | LG    | TD |
| 09/10 at Chicago     | 2   | 48  | 24.0   | 30  | 0  | 0   | 0   | 0.0    |    | 0  | 0   | 0    | 0.0       |       | 0  |
| 09/17 at Atlanta     | 4   | 37  | 9.3    | 10t | 2  | 0   | 0   | 0.0    |    | 0  | 0   | 0    | 0.0       |       | 0  |
| 09/24 New Orleans    | 3   | 63  | 21.0   | 30  | 0  | 0   | 0   | 0.0    |    | 0  | 3   | 23   | 7.7       | 12    | 0  |
| 09/28 Detroit        | 3   | 55  | 18.3   | 44  | 0  | 0   | 0   | 0.0    |    | 0  |     | PR.  | ACTICE SQ | JAD . |    |
| 10/09 at Las Vegas   | 1   | 7   | 7.0    | 7   | 0  | 1   | 12  | 12.0   | 12 | 0  | 2   | 5    | 2.5       | 3     | 0  |
| 10/22 at Denver      |     |     |        |     |    |     |     |        |    |    |     |      |           |       |    |
| 10/29 Minnesota      |     |     |        |     |    |     |     |        |    |    |     |      |           |       |    |
| 11/05 L.A. Rams      |     |     |        |     |    |     |     |        |    |    |     |      |           |       |    |
| 11/12 at Pittsburgh  |     |     |        |     |    |     |     |        |    |    |     |      |           |       |    |
| 11/19 L.A. Chargers  |     |     |        |     |    |     |     |        |    |    |     |      |           |       |    |
| 11/23 at Detroit     |     |     |        |     |    |     |     |        |    |    |     |      |           |       |    |
| 12/03 Kansas City    |     |     |        |     |    |     |     |        |    |    |     |      |           |       |    |
| 12/11 at N.Y. Giants |     |     |        |     |    |     |     |        |    |    |     |      |           |       |    |
| 12/17 Tampa Bay      |     |     |        |     |    |     |     |        |    |    |     |      |           |       |    |
| 12/24 at Carolina    |     |     |        |     |    |     |     |        |    |    |     |      |           |       |    |
| 12/31 at Minnesota   |     |     |        |     |    |     |     |        |    |    |     |      |           |       |    |
| 01/07 Chicago        |     |     |        |     |    |     |     |        |    |    |     |      |           |       |    |
| TOTALS               | 13  | 210 | 16.2   | 44  | 2  | 1   | 12  | 12.0   | 12 | 0  | 5   | 28   | 5.6       | 12    | 0  |
| CAREER TOTALS        | 13  | 210 | 16.2   | 44  | 2  | 1   | 12  | 12.0   | 12 | 0  | 8   | 48   | 6.0       | 17    | 0  |

# INDIVIDUAL GXG STATS: RECEIVING

| RECEIVING:           |     | SAN | 10RI TO | URE |    |     | CHRIS | TIAN W     | ATSON |    |     | DONTA | AYVION | WICKS |    |
|----------------------|-----|-----|---------|-----|----|-----|-------|------------|-------|----|-----|-------|--------|-------|----|
| DATE OPP.            | NO. | YDS | AVG     | LG  | TD | NO. | YDS   | AVG        | LG    | TD | NO. | YDS   | AVG    | LG    | TD |
| 09/10 at Chicago     | 2   | 18  | 9.0     | 16  | 0  |     | ON    | INACTIVE I | LIST  |    | 0   | 0     | 0.0    |       | 0  |
| 09/17 at Atlanta     | 1   | 6   | 6.0     | 6   | 0  |     | ON    | INACTIVE I | LIST  |    | 2   | 40    | 20.0   | 32t   | 1  |
| 09/24 New Orleans    | 0   | 0   | 0.0     |     | 0  |     | ON    | INACTIVE I | LIST  |    | 4   | 45    | 11.3   | 18    | 0  |
| 09/28 Detroit        | 1   | 35  | 35.0    | 35  | 0  | 2   | 25    | 12.5       | 24    | 1  | 0   | 0     | 0.0    |       | 0  |
| 10/09 at Las Vegas   | 0   | 0   | 0.0     |     | 0  | 3   | 91    | 30.3       | 77    | 0  | 1   | 10    | 10.0   | 10    | 0  |
| 10/22 at Denver      |     |     |         |     |    |     |       |            |       |    |     |       |        |       |    |
| 10/29 Minnesota      |     |     |         |     |    |     |       |            |       |    |     |       |        |       |    |
| 11/05 L.A. Rams      |     |     |         |     |    |     |       |            |       |    |     |       |        |       |    |
| 11/12 at Pittsburgh  |     |     |         |     |    |     |       |            |       |    |     |       |        |       |    |
| 11/19 L.A. Chargers  |     |     |         |     |    |     |       |            |       |    |     |       |        |       |    |
| 11/23 at Detroit     |     |     |         |     |    |     |       |            |       |    |     |       |        |       |    |
| 12/03 Kansas City    |     |     |         |     |    |     |       |            |       |    |     |       |        |       |    |
| 12/11 at N.Y. Giants |     |     |         |     |    |     |       |            |       |    |     |       |        |       |    |
| 12/17 Tampa Bay      |     |     |         |     |    |     |       |            |       |    |     |       |        |       |    |
| 12/24 at Carolina    |     |     |         |     |    |     |       |            |       |    |     |       |        |       |    |
| 12/31 at Minnesota   |     |     |         |     |    |     |       |            |       |    |     |       |        |       |    |
| 01/07 Chicago        |     |     |         |     |    |     |       |            |       |    |     |       |        |       |    |
| TOTALS               | 4   | 59  | 14.8    | 35  | 0  | 5   | 116   | 23.2       | 77    | 1  | 7   | 95    | 13.6   | 32t   | 1  |
| CAREER TOTALS        | 9   | 141 | 15.7    | 37t | 1  | 46  | 727   | 15.8       | 77    | 8  | 7   | 95    | 13.6   | 32t   | 1  |

| RECEI | VING:          |     | EMAN | UEL WI     | LSON |    |
|-------|----------------|-----|------|------------|------|----|
| DATE  | OPP.           | NO. | YDS  | AVG        | LG   | TD |
| 09/10 | at Chicago     |     | ON   | INACTIVE L | IST  |    |
| 09/17 | at Atlanta     | 0   | 0    | 0.0        |      | 0  |
| 09/24 | New Orleans    | 1   | 6    | 6.0        | 6    | 0  |
| 09/28 | Detroit        |     | D    | ID NOT PLA | ΙΥ   |    |
| 10/09 | at Las Vegas   | 0   | 0    | 0.0        |      | 0  |
| 10/22 | at Denver      |     |      |            |      |    |
| 10/29 | Minnesota      |     |      |            |      |    |
| 11/05 | L.A. Rams      |     |      |            |      |    |
| 11/12 | at Pittsburgh  |     |      |            |      |    |
| 11/19 | L.A. Chargers  |     |      |            |      |    |
| 11/23 | at Detroit     |     |      |            |      |    |
| 12/03 | Kansas City    |     |      |            |      |    |
| 12/11 | at N.Y. Giants |     |      |            |      |    |
| 12/17 | Tampa Bay      |     |      |            |      |    |
| 12/24 | at Carolina    |     |      |            |      |    |
| 12/31 | at Minnesota   |     |      |            |      |    |
| 01/07 | Chicago        |     |      |            |      |    |
| TOTAL | .S             | 1   | 6    | 6.0        | 6    | 0  |
| CARE  | R TOTALS       | 1   | 6    | 6.0        | 6    | 0  |

# INDIVIDUAL GXG STATS: DEFENSIVE

|       |                |     |    |     |     |      |      | 0.0   | 202 | DEC |     | n c  | FAC | ONL | MDI      | MID | 101 | DEL | ENC    | IF I | 200 | IF D | v c | A B 4 F | СТ  | ATO |   |    |     |      |     |      |     |    |    |    | Ξ  |
|-------|----------------|-----|----|-----|-----|------|------|-------|-----|-----|-----|------|-----|-----|----------|-----|-----|-----|--------|------|-----|------|-----|---------|-----|-----|---|----|-----|------|-----|------|-----|----|----|----|----|
|       |                |     |    |     | -   | AIDI | - 41 |       |     |     | ULF | In S | EHS | UNI | MUI      | VIU |     |     | ENSI   |      |     |      | T-U | AIVI    | ٥I. | AIS |   |    |     | 1/ 0 | D   | 2000 |     |    |    |    |    |
|       |                |     |    |     |     |      |      | EXA   |     |     |     |      |     |     |          |     |     |     | Y BAI  |      |     |      |     |         |     |     |   |    |     |      |     | 3R00 |     |    |    |    |    |
| DATE  | OPP.           | 8   | A  | TK  | TFL | TFLY |      | SKY   |     | FR  | FF  | PR   | PD  | S   | <u> </u> | TK  | TFL |     | / SK : |      |     | FR   | FF  | PR      | PD  | S   | A | TK | TFL | TFLY | SK  | SKY  | INT | FR | FF | PR | PD |
| 09/10 | at Chicago     | 3   | 0  | 3   | 0   | 0    | 0.0  | 0.0   | 0   | 0   | 0   | 0    | 1   |     |          |     |     |     | ACTICE |      |     |      |     |         |     | 1   | 0 | 1  | 1   | 9    | 1.0 | 9.0  | 0   | 0  | 0  | 1  | 0  |
| 09/17 | at Atlanta     | 5   | 0  | 5   | 0   | 0    | 0.0  | 0.0   | 0   | 0   | 0   | 0    | 1   |     |          |     |     | PR  | ACTICE | saı  | JAD |      |     |         |     | 1   | 0 | 1  | 1   | 0    | 0.0 | 0.0  | 0   | 0  | 0  | 0  | 0  |
| 09/24 | New Orleans    |     |    |     |     | INA  | ĊTIV | E/INJ | ÜRY |     |     |      |     | 4   | 0        | 4   | 0   | 0   | 0.0    | 0.0  | 0   | 0    | 0   | 0       | 1   | 0   | 0 | 0  | 0   | 0    | 0.0 | 0.0  | 0   | 0  | 0  | 0  | 1  |
| 09/28 | Detroit        |     |    |     |     | INA  | CTIV | E/INJ | URY |     |     |      |     | 0   | 0        | 0   | 0   | 0   | 0.0    | 0.0  | 0   | 0    | 0   | 0       | 0   | 2   | 0 | 2  | 1   | 10   | 1.0 | 10.0 | 0   | 0  | 0  | 1  | 1  |
| 10/09 | at Las Vegas   | 1   | 2  | 3   | 0   | 0    | 0.0  | 0.0   | 0   | 0   | 0   | 0    | 0   | 0   | 0        | 0   | 0   | 0   | 0.0    | 0.0  | 0   | 0    | 0   | 0       | 0   | 0   | 2 | 2  | 0   | 0    | 0.0 | 0.0  | 0   | 0  | 0  | 0  | 0  |
| 10/22 | at Denver      |     |    |     |     |      |      |       |     |     |     |      |     |     |          |     |     |     |        |      |     |      |     |         |     |     |   |    |     |      |     |      |     |    |    |    |    |
| 10/29 | Minnesota      |     |    |     |     |      |      |       |     |     |     |      |     |     |          |     |     |     |        |      |     |      |     |         |     |     |   |    |     |      |     |      |     |    |    |    |    |
| 11/05 | L.A. Rams      |     |    |     |     |      |      |       |     |     |     |      |     |     |          |     |     |     |        |      |     |      |     |         |     |     |   |    |     |      |     |      |     |    |    |    |    |
| 11/12 | at Pittsburgh  |     |    |     |     |      |      |       |     |     |     |      |     |     |          |     |     |     |        |      |     |      |     |         |     |     |   |    |     |      |     |      |     |    |    |    |    |
| 11/19 | L.A. Chargers  |     |    |     |     |      |      |       |     |     |     |      |     |     |          |     |     |     |        |      |     |      |     |         |     |     |   |    |     |      |     |      |     |    |    |    |    |
| 11/23 | at Detroit     |     |    |     |     |      |      |       |     |     |     |      |     |     |          |     |     |     |        |      |     |      |     |         |     |     |   |    |     |      |     |      |     |    |    |    |    |
| 12/03 | Kansas City    |     |    |     |     |      |      |       |     |     |     |      |     |     |          |     |     |     |        |      |     |      |     |         |     |     |   |    |     |      |     |      |     |    |    |    |    |
| 12/11 | at N.Y. Giants |     |    |     |     |      |      |       |     |     |     |      |     |     |          |     |     |     |        |      |     |      |     |         |     |     |   |    |     |      |     |      |     |    |    |    |    |
| 12/17 | Tampa Bay      |     |    |     |     |      |      |       |     |     |     |      |     |     |          |     |     |     |        |      |     |      |     |         |     |     |   |    |     |      |     |      |     |    |    |    |    |
| 12/24 | at Carolina    |     |    |     |     |      |      |       |     |     |     |      |     |     |          |     |     |     |        |      |     |      |     |         |     |     |   |    |     |      |     |      |     |    |    |    |    |
| 12/31 | at Minnesota   |     |    |     |     |      |      |       |     |     |     |      |     |     |          |     |     |     |        |      |     |      |     |         |     |     |   |    |     |      |     |      |     |    |    |    |    |
| 01/07 | Chicago        |     |    |     |     |      |      |       |     |     |     |      |     |     |          |     |     |     |        |      |     |      |     |         |     |     |   |    |     |      |     |      |     |    |    |    |    |
| TOTAL |                | 9   | 2  | 11  | 0   | 0    |      | 0.0   |     | 0   | 0   | 0    | 2   | 4   | 0        | 4   | 0   | 0   | 0.0    |      | 0   | 0    | 0   | 0       | 1   | 4   | 2 | 6  | 3   | 19   |     | 19.0 |     | 0  | 0  |    | 2  |
| CAREE | R TOTALS       | 203 | 67 | 270 | 11  | 48   | 1.5  | 7.0   | 10  | 1   | 2   | 2    | 70  | 32  | 8        | 40  | 0   | 0   | 0.0    | 0.0  | 0   | 0    | 0   | 1       | 3   | 4   | 2 | 6  | 3   | 19   | 2.0 | 19.0 | 0   | 0  | 0  | 2  | 2  |

|       |                |     |     |     | DE  | 10V' | IDRI  | E CAN  | лрві | ELL |    |    |    |     |     |     |     | KE   | NNY  | CLAR  | K   |    |    |    |    |     |    |     |     | RAS  | UL DOU  | GLA | S  |    |    |        |
|-------|----------------|-----|-----|-----|-----|------|-------|--------|------|-----|----|----|----|-----|-----|-----|-----|------|------|-------|-----|----|----|----|----|-----|----|-----|-----|------|---------|-----|----|----|----|--------|
| DATE  | OPP.           | S   | A   | TK  | TFL | TFLY | SK    | SKY    | INT  | FR  | FF | PR | PD | 8   | Α   | TK  | TFL | TFLY | SK   | SKY   | INT | FR | FF | PR | PD | S   | A  | TK  | TFL | TFLY | SK SK   | INT | FR | FF | PR | PD     |
| 09/10 | at Chicago     | 4   | 3   | 7   | 0   | 0    | 0.0   | 0.0    | 0    | 0   | 0  | 0  | 0  | 0   | 2   | 2   | 0   | 0    | 0.5  | 0.0   | 0   | 0  | 1  | 2  | 0  | 6   | 2  | 8   | 0   | 0    | 0.0 0.0 | 0   | 1  | 0  | 0  | 1      |
| 09/17 | at Atlanta     | 7   | 7   | 14  | 0   | 0    | 0.0   | 0.0    | 0    | 0   | 0  | 0  | 0  | 1   | 5   | 6   | 0   | 0    | 0.5  | 1.0   | 0   | 0  | 0  | 2  | 0  | 4   | 0  | 4   | 0   | 0    | 0.0 0.0 | 1   | 0  | 0  | 0  | 2      |
| 09/24 | New Orleans    | 1   | 0   | 1   | 0   | 0    | 0.0   | 0.0    | 0    | 0   | 0  | 0  | 0  | 3   | 1   | 4   | 1   | 9    | 1.0  | 9.0   | 0   | 0  | 0  | 1  | 0  | 2   | 0  | 2   | 0   | 0    | 0.0 0.0 | 0   | 0  | 0  | 0  | 1      |
| 09/28 | Detroit        |     |     |     | _   | IN   | 4CT/V | E/INJL | İRY  |     |    |    |    | 0   | 1   | 1   | 0   | 0    | 0.0  | 0.0   | 0   | 0  | 0  | 0  | 0  | 4   | 0  | 4   | 1   | 2    | 0.0 0.0 | 0   | 0  | 0  | 0  | 0      |
| 10/09 | at Las Vegas   |     |     |     |     | ON   | INAC  | TIVE L | IST  |     |    |    |    | 2   | 3   | 5   | 1   | 9    | 1.0  | 9.0   | 0   | 0  | 0  | 1  | 0  | 4   | 0  | 4   | 0   | 0    | 0.0 0.0 | 0   | 0  | 0  | 0  | 2      |
| 10/22 | at Denver      |     |     |     |     |      |       |        |      |     |    |    |    |     |     |     |     |      |      |       |     |    |    |    |    |     |    |     |     |      |         |     |    |    |    | $\neg$ |
| 10/29 | Minnesota      |     |     |     |     |      |       |        |      |     |    |    |    |     |     |     |     |      |      |       |     |    |    |    |    |     |    |     |     |      |         |     |    |    |    | $\neg$ |
| 11/05 | L.A. Rams      |     |     |     |     |      |       |        |      |     |    |    |    |     |     |     |     |      |      |       |     |    |    |    |    |     |    |     |     |      |         |     |    |    |    |        |
| 11/12 | at Pittsburgh  |     |     |     |     |      |       |        |      |     |    |    |    |     |     |     |     |      |      |       |     |    |    |    |    |     |    |     |     |      |         |     |    |    |    |        |
| 11/19 | L.A. Chargers  |     |     |     |     |      |       |        |      |     |    |    |    |     |     |     |     |      |      |       |     |    |    |    |    |     |    |     |     |      |         |     |    |    |    |        |
| 11/23 | at Detroit     |     |     |     |     |      |       |        |      |     |    |    |    |     |     |     |     |      |      |       |     |    |    |    |    |     |    |     |     |      |         |     |    |    |    |        |
| 12/03 | Kansas City    |     |     |     |     |      |       |        |      |     |    |    |    |     |     |     |     |      |      |       |     |    |    |    |    |     |    |     |     |      |         |     |    |    |    |        |
| 12/11 | at N.Y. Giants |     |     |     |     |      |       |        |      |     |    |    |    |     |     |     |     |      |      |       |     |    |    |    |    |     |    |     |     |      |         |     |    |    |    |        |
| 12/17 | Tampa Bay      |     |     |     |     |      |       |        |      |     |    |    |    |     |     |     |     |      |      |       |     |    |    |    |    |     |    |     |     |      |         |     |    |    |    |        |
| 12/24 | at Carolina    |     |     |     |     |      |       |        |      |     |    |    |    |     |     |     |     |      |      |       |     |    |    |    |    |     |    |     |     |      |         |     |    |    |    |        |
| 12/31 | at Minnesota   |     |     |     |     |      |       |        |      |     |    |    |    |     |     |     |     |      |      |       |     |    |    |    |    |     |    |     |     |      |         |     |    |    |    |        |
| 01/07 | Chicago        |     |     |     |     |      |       |        |      |     |    |    |    |     |     |     |     |      |      |       |     |    |    |    |    |     |    |     |     |      |         |     |    |    |    |        |
| TOTAL | .S             | 12  | 10  | 22  | 0   | 0    | 0.0   | 0.0    | 0    | 0   | 0  | 0  | 0  | 6   | 12  | 18  | 2   | 18   | 3.0  | 19.0  | 0   | 0  | 1  | 6  | 0  | 20  | 2  | 22  | 1   | 2    | 0.0 0.0 | 1   | 1  | 0  | 0  | 6      |
| CAREE | R TOTALS       | 472 | 253 | 725 | 37  | 131  | 9.5   | 69.5   | 7    | 2   | 8  | 20 | 27 | 239 | 195 | 434 | 45  | 190  | 29.5 | 207.0 | 0   | 6  | 6  | 80 | 6  | 275 | 53 | 328 | 16  | 33   | 1.0 0.0 | 15  | 1  | 2  | 2  | 66     |

|       |                | _  |    |    |     |      |     |      |     |    |    |    |    | _  |    |     |     |      |         |     |    |    |    |    | _ |   |    |     |      |             |       |     |    |    |    |    |
|-------|----------------|----|----|----|-----|------|-----|------|-----|----|----|----|----|----|----|-----|-----|------|---------|-----|----|----|----|----|---|---|----|-----|------|-------------|-------|-----|----|----|----|----|
|       |                |    |    |    |     |      |     | ENA  |     |    |    |    |    |    |    |     |     |      | JDY FOR |     |    |    |    |    |   |   |    |     |      |             | GAIN  |     |    |    |    |    |
| DATE  | OPP.           | S  | Α  | TK | TFL | TFLY | SK  | SKY  | INT | FR | FF | PR | PD | S  | Α  | TK  | TFL | TFLY | SK SKY  | INT | FR | FF | PR | PD | S | Α | TK | TFL | TFLY |             |       |     | FR | FF | PR | PD |
| 09/10 | at Chicago     | 1  | 0  | 1  | 0   | 0    | 0.0 | 0.0  | 0   | 0  | 0  | 0  | 1  | 1  | 3  | 4   | 0   | 0    | 0.0 0.0 | 0   | 0  | 0  | 0  | 0  | 1 | 0 | 1  | 0   | 0    | 0.          | 0.0   | 0   | 0  | 0  | 0  | 0  |
| 09/17 | at Atlanta     | 2  | 1  | 3  | 0   | 0    | 0.0 | 0.0  | 0   | 0  | 0  | 0  | 0  | 5  | 2  | 7   | 0   | 0    | 0.0 0.0 | 0   | 0  | 0  | 0  | 0  | 0 | 0 | 0  | 0   | 0    | 0.          | 0.0   | 0   | 0  | 0  | 0  | 0  |
| 09/24 | New Orleans    | 3  | 1  | 4  | 1   | 1    | 0.0 | 0.0  | 0   | 0  | 0  | 1  | 0  | 6  | 1  | 7   | 0   | 0    | 0.0 0.0 | 0   | 0  | 0  | 0  | 2  |   |   |    |     | PR   | ACTI        | CE SQ | ÜAD |    |    |    |    |
| 09/28 | Detroit        | 4  | 1  | 5  | 0   | 0    | 0.0 | 0.0  | 0   | 0  | 0  | 0  | 0  | 7  | 1  | 8   | 0   | 0    | 0.0 0.0 | 1   | 0  | 0  | 0  | 1  |   |   |    |     | PR/  | ACTI        | CE SQ | UAD |    |    |    |    |
| 10/09 | at Las Vegas   | 2  | 1  | 3  | 2   | 7    | 1.0 | 4.0  | 0   | 0  | 0  | 1  | 0  | 5  | 4  | 9   | 0   | 0    | 0.0 0.0 | 1   | 0  | 0  | 0  | 1  |   |   |    |     | PR   | <i>ACTI</i> | CE SQ | UAD |    |    |    |    |
| 10/22 | at Denver      |    |    |    |     |      |     |      |     |    |    | _  |    |    |    |     |     |      |         |     |    |    |    |    |   |   |    |     |      |             |       |     |    |    |    |    |
| 10/29 | Minnesota      |    |    |    |     |      |     |      |     |    |    |    |    |    |    |     |     |      |         |     |    |    |    |    |   |   |    |     |      |             |       |     |    |    |    |    |
| 11/05 | L.A. Rams      |    |    |    |     |      |     |      |     |    |    |    |    |    |    |     |     |      |         |     |    |    |    |    |   |   |    |     |      |             |       |     |    |    |    |    |
| 11/12 | at Pittsburgh  |    |    |    |     |      |     |      |     |    |    |    |    |    |    |     |     |      |         |     |    |    |    |    |   |   |    |     |      |             |       |     |    |    |    |    |
| 11/19 | L.A. Chargers  |    |    |    |     |      |     |      |     |    |    |    |    |    |    |     |     |      |         |     |    |    |    |    |   |   |    |     |      |             |       |     |    |    |    |    |
| 11/23 | at Detroit     |    |    |    |     |      |     |      |     |    |    |    |    |    |    |     |     |      |         |     |    |    |    |    |   |   |    |     |      |             |       |     |    |    |    |    |
| 12/03 | Kansas City    |    |    |    |     |      |     |      |     |    |    |    |    |    |    |     |     |      |         |     |    |    |    |    |   |   |    |     |      |             |       |     |    |    |    |    |
| 12/11 | at N.Y. Giants |    |    |    |     |      |     |      |     |    |    |    |    |    |    |     |     |      |         |     |    |    |    |    |   |   |    |     |      |             |       |     |    |    |    |    |
| 12/17 | Tampa Bay      |    |    |    |     |      |     |      |     |    |    |    |    |    |    |     |     |      |         |     |    |    |    |    |   |   |    |     |      |             |       |     |    |    |    |    |
| 12/24 | at Carolina    |    |    |    |     |      |     |      |     |    |    |    |    |    |    |     |     |      |         |     |    |    |    |    |   |   |    |     |      |             |       |     |    |    |    |    |
| 12/31 | at Minnesota   |    |    |    |     |      |     |      |     |    |    |    |    |    |    |     |     |      |         |     |    |    |    |    |   |   |    |     |      |             |       |     |    |    |    |    |
| 01/07 | Chicago        |    |    |    |     |      |     |      |     |    |    |    |    |    |    |     |     |      |         |     |    |    |    |    |   |   |    |     |      |             |       |     |    |    |    |    |
| TOTAL | S              | 12 | 4  | 16 | 3   | 8    | 1.0 | 4.0  | 0   | 0  | 0  | 2  | 1  | 24 | 11 | 35  | 0   | 0    | 0.0 0.0 | 2   | 0  | 0  | 0  | 4  | 1 | 0 | 1  | 0   | 0    | 0.          | 0.0   | 0   | 0  | 0  | 0  | 0  |
| CAREE | R TOTALS       | 30 | 17 | 47 | 8   | 25   | 4.0 | 12.0 | 0   | 0  | 0  | 10 | 4  | 95 | 39 | 134 | 2   | 2    | 0.5 2.5 | 6   | 1  | 1  | 2  | 10 | 4 | 0 | 4  | 0   | 0    | 0.          | 0.0   | 0   | 0  | 0  | 0  | 0  |

|       |                |    |    |     |     | R/   | SHA  | N GAF | RY  |    |    |    |    |    |    |     |     | JUS  | TIN   | HOLL  | INS |    |    |    |    |    |    |    |     | DAL | LIN | .EA | /ITT |    |    |    |    |
|-------|----------------|----|----|-----|-----|------|------|-------|-----|----|----|----|----|----|----|-----|-----|------|-------|-------|-----|----|----|----|----|----|----|----|-----|-----|-----|-----|------|----|----|----|----|
| DATE  | OPP.           | S  | Α  | TK  | TFL | TFLY | SK   | SKY   | INT | FR | FF | PR | PD | S  | Α  | TK  | TFL | TFLY |       | SKY   | INT | FR | FF | PR | PD | S  | Α  | TK | TFL |     |     |     |      | FR | FF | PR | PD |
| 09/10 | at Chicago     | 0  | 0  | 0   | 0   | 0    | 0.0  | 0.0   | 0   | 0  | 0  | 0  | 1  | 0  | 2  | 2   | 0   | 0    | 0.0   | 0.0   | 0   | 0  | 0  | 0  | 0  | 1  | 0  | 1  | 0   | 0   | 0.0 | 0.0 | 0    | 0  | 0  | 0  | 0  |
| 09/17 | at Atlanta     | 0  | 2  | 2   | 0   | 0    | 0.5  | 1.0   | 0   | 0  | 0  | 1  | 0  | 3  | 0  | 3   | 0   | 0    | 0.0   | 0.0   | 0   | 0  | 0  | 0  | 0  | 0  | 0  | 0  | 0   | 0   | 0.0 | 0.0 | 0    | 0  | 0  | 0  | 0  |
| 09/24 | New Orleans    | 3  | 0  | 3   | 3   | 20   | 3.0  | 20.0  | 0   | 0  | 0  | 4  | 0  | 0  | 2  | 2   | 0   | 0    | 0.0   | 0.0   | 0   | 0  | 0  | 0  | 0  | 0  | 0  | 0  | 0   | 0   | 0.0 | 0.0 | 0    | 0  | 0  | 0  | 0  |
| 09/28 | Detroit        | 0  | 0  | 0   | 0   | 0    | 0.0  | 0.0   | 0   | 0  | 0  | 1  | 0  | 2  | 0  | 2   | 0   | 0    | 0.0   | 0.0   | 0   | 0  | 0  | 0  | 0  | 0  | 0  | 0  | 0   | 0   | 0.0 | 0.0 | 0    | 0  | 0  | 0  | 0  |
| 10/09 | at Las Vegas   | 2  | 2  | 4   | 1   | 5    | 1.0  | 5.0   | 0   | 0  | 0  | 1  | 0  |    |    |     |     | D    | ID NO | T PLA | Υ   |    |    |    |    | 0  | 0  | 0  | 0   | 0   | 0.0 | 0.0 | 0    | 0  | 0  | 0  | 0  |
| 10/22 | at Denver      |    |    |     |     |      |      |       |     |    |    |    |    |    |    |     |     |      |       |       |     |    |    |    |    |    |    |    |     |     |     |     |      |    |    |    |    |
| 10/29 | Minnesota      |    |    |     |     |      |      |       |     |    |    |    |    |    |    |     |     |      |       |       |     |    |    |    |    |    |    |    |     |     |     |     |      |    |    |    |    |
| 11/05 | L.A. Rams      |    |    |     |     |      |      |       |     |    |    |    |    |    |    |     |     |      |       |       |     |    |    |    |    |    |    |    |     |     |     |     |      |    |    |    |    |
| 11/12 | at Pittsburgh  |    |    |     |     |      |      |       |     |    |    |    |    |    |    |     |     |      |       |       |     |    |    |    |    |    |    |    |     |     |     |     |      |    |    |    |    |
| 11/19 | L.A. Chargers  |    |    |     |     |      |      |       |     |    |    |    |    |    |    |     |     |      |       |       |     |    |    |    |    |    |    |    |     |     |     |     |      |    |    |    |    |
| 11/23 | at Detroit     |    |    |     |     |      |      |       |     |    |    |    |    |    |    |     |     |      |       |       |     |    |    |    |    |    |    |    |     |     |     |     |      |    |    |    |    |
| 12/03 | Kansas City    |    |    |     |     |      |      |       |     |    |    |    |    |    |    |     |     |      |       |       |     |    |    |    |    |    |    |    |     |     |     |     |      |    |    |    |    |
| 12/11 | at N.Y. Giants |    |    |     |     |      |      |       |     |    |    |    |    |    |    |     |     |      |       |       |     |    |    |    |    |    |    |    |     |     |     |     |      |    |    |    |    |
| 12/17 | Tampa Bay      |    |    |     |     |      |      |       |     |    |    |    |    |    |    |     |     |      |       |       |     |    |    |    |    |    |    |    |     |     |     |     |      |    |    |    |    |
| 12/24 | at Carolina    |    |    |     |     |      |      |       |     |    |    |    |    |    |    |     |     |      |       |       |     |    |    |    |    |    |    |    |     |     |     |     |      |    |    |    |    |
| 12/31 | at Minnesota   |    |    |     |     |      |      |       |     |    |    |    |    |    |    |     |     |      |       |       |     |    |    |    |    |    |    |    |     |     |     |     |      |    |    |    |    |
| 01/07 | Chicago        |    |    |     | _   |      |      |       |     |    |    |    |    |    |    |     | _   |      |       |       | _   |    |    | _  |    |    |    |    |     |     |     |     |      |    |    |    |    |
| TOTAL |                | 5  | 4  | 9   | 4   | 25   |      | 26.0  | 0   | 0  | 0  | 7  | 1  | 5  | 4  | 9   | 0   | 0    |       | 0.0   | 0   | 0  | 0  | 0  | 0  | 1  | 0  | 1  | 0   |     | 0.0 |     |      | 0  | 0  | _  | 0  |
| CAREE | R TOTALS       | 86 | 67 | 153 | 27  | 161  | 27.0 | 186.0 | 0   | 4  | 3  | 65 | 3  | 65 | 45 | 110 | 9   | 55   | 9.5   | 89.5  | 0   | 1  | 3  | 15 | 3  | 17 | 16 | 33 | 0   | 0   | 0.0 | 0.0 | 0    | 1  | 0  | 0  | 4  |

## **INDIVIDUAL GXG STATS: DEFENSIVE**

|       |                |    |    |    |   | SAIA | AH I | NCDL | IFFI | E |   |    |    |    |    |    |   | KEIS | SEAN NI | KON |   |   |    |    |    |    |     | J | ONA  | THAN O  | WEN | S |    |   |    |
|-------|----------------|----|----|----|---|------|------|------|------|---|---|----|----|----|----|----|---|------|---------|-----|---|---|----|----|----|----|-----|---|------|---------|-----|---|----|---|----|
| DATE  | OPP.           | S  |    |    |   | TFLY | / SI | SKY  | INT  |   |   | PR | PD | S  |    |    |   | TFLY | SK SKY  | INT |   |   | PR | PD | S  |    |     |   | TFLY | SK SKY  | INT |   | FF |   | PD |
| 09/10 | at Chicago     | 2  | 1  | 3  | 0 | 0    | 0.0  | 0.0  | 0    | 0 | 0 | 0  | 0  | 6  | 1  | 7  | 1 | 4    | 0.0 0.0 | 0   | 0 | 0 | 0  | 0  | 2  | 0  | 2   | 0 | 0    | 0.0 0.0 | 0   | 0 | 0  | 0 | 0  |
| 09/17 | at Atlanta     | 0  | 0  | 0  | 0 | 0    | 0.0  | 0.0  | 0    | 0 | 0 | 0  | 0  | 0  | 2  | 2  | 0 | 0    | 0.0 0.0 | 0   | 0 | 0 | 0  | 0  | 0  | 0  | 0   | 0 | 0    | 0.0 0.0 | 0   | 0 | 0  | 0 | 0  |
| 09/24 | New Orleans    | 5  | 1  | 6  | 0 | 0    | 0.0  | 0.0  | 0    | 0 | 0 | 0  | 0  | 3  | 0  | 3  | 0 | 0    | 0.0 0.0 | 0   | 0 | 0 | 0  | 1  | 0  | 0  | 0   | 0 | 0    | 0.0 0.0 | 0   | 0 | 0  | 0 | 0  |
| 09/28 | Detroit        | 3  | 4  | 7  | 0 | 0    | 0.0  | 0.0  | 0    | 0 | 0 | 1  | 0  | 1  | 1  | 2  | 0 | 0    | 0.0 0.0 | 0   | 0 | 0 | 0  | 0  | 0  | 0  | 0   | 0 | 0    | 0.0 0.0 | 0   | 0 | 0  | 0 | 0  |
| 10/09 | at Las Vegas   | 6  | 4  | 10 | 1 | 0    | 0.0  | 0.0  | 0    | 0 | 0 | 0  | 0  | 5  | 1  | 6  | 0 | 0    | 0.0 0.0 | 0   | 0 | 0 | 0  | 0  | 1  | 0  | 1   | 1 | 0    | 0.0 0.0 | 0   | 0 | 0  | 0 | 0  |
| 10/22 | at Denver      |    |    |    |   |      |      |      |      |   |   |    |    |    |    |    |   |      |         |     |   |   |    |    |    |    |     |   |      |         |     |   |    |   |    |
| 10/29 | Minnesota      |    |    |    |   |      |      |      |      |   |   |    |    |    |    |    |   |      |         |     |   |   |    |    |    |    |     |   |      |         |     |   |    |   |    |
| 11/05 | L.A. Rams      |    |    |    |   |      |      |      |      |   |   |    |    |    |    |    |   |      |         |     |   |   |    |    |    |    |     |   |      |         |     |   |    |   |    |
| 11/12 | at Pittsburgh  |    |    |    |   |      |      |      |      |   |   |    |    |    |    |    |   |      |         |     |   |   |    |    |    |    |     |   |      |         |     |   |    |   |    |
| 11/19 | L.A. Chargers  |    |    |    |   |      |      |      |      |   |   |    |    |    |    |    |   |      |         |     |   |   |    |    |    |    |     |   |      |         |     |   |    |   |    |
| 11/23 | at Detroit     |    |    |    |   |      |      |      |      |   |   |    |    |    |    |    |   |      |         |     |   |   |    |    |    |    |     |   |      |         |     |   |    |   |    |
| 12/03 | Kansas City    |    |    |    |   |      |      |      |      |   |   |    |    |    |    |    |   |      |         |     |   |   |    |    |    |    |     |   |      |         |     |   |    |   |    |
| 12/11 | at N.Y. Giants |    |    |    |   |      |      |      |      |   |   |    |    |    |    |    |   |      |         |     |   |   |    |    |    |    |     |   |      |         |     |   |    |   |    |
| 12/17 | Tampa Bay      |    |    |    |   |      |      |      |      |   |   |    |    |    |    |    |   |      |         |     |   |   |    |    |    |    |     |   |      |         |     |   |    |   |    |
| 12/24 | at Carolina    |    |    |    |   |      |      |      |      |   |   |    |    |    |    |    |   |      |         |     |   |   |    |    |    |    |     |   |      |         |     |   |    |   |    |
| 12/31 | at Minnesota   |    |    |    |   |      |      |      |      |   |   |    |    |    |    |    |   |      |         |     |   |   |    |    |    |    |     |   |      |         |     |   |    |   |    |
| 01/07 | Chicago        |    |    |    |   |      |      |      |      |   |   |    |    |    |    |    |   |      |         |     |   |   |    |    |    |    |     |   |      |         |     |   |    |   |    |
| TOTAL |                | 16 |    | 26 | 1 | 0    |      | 0.0  | 0    | 0 | 0 | 1  | 0  | 15 | 5  | 20 | 1 | 4    | 0.0 0.0 |     | 0 | 0 | 0  | 1  | 3  | 0  | 3   | 1 | 0    | 0.0 0.0 | 0   | 0 | 0  | 0 | 0  |
| CAREE | R TOTALS       | 35 | 21 | 56 | 1 | 0    | 0.   | 0.0  | 0    | 0 | 0 | 1  | 0  | 44 | 13 | 57 | 2 | 6    | 0.0 0.0 | 1   | 0 | 1 | 2  | 4  | 95 | 49 | 144 | 1 | 0    | 1.0 0.0 | 1   | 1 | 0  | 1 | 5  |

|       |                |     | _  | _   | _   | DAR | RNF | 11   | SAV  | AGE | - | _  | _  | _  |    | _  | _  | _   | Τ.  | J. SLAT | ПN |   | _  | _  | _  |     | _   |     | _   | PRE | STO  | N SM | ITH | _  | _  |     | _  |
|-------|----------------|-----|----|-----|-----|-----|-----|------|------|-----|---|----|----|----|----|----|----|-----|-----|---------|----|---|----|----|----|-----|-----|-----|-----|-----|------|------|-----|----|----|-----|----|
| DATE  | OPP.           | s   | A  | TK  | TFI | TFL |     |      |      | INT |   | FF | PR | PD | s  | A  | TK | TFL | TFL |         |    |   | FF | PR | PD | s   | A   | TK  | TFL | TFL |      |      |     | FR | FF | PR  | PD |
| 09/10 | at Chicago     | 5   | 4  | 9   | 1   | 7   | 0   | .0   | 0.0  | 0   | 0 | 0  | 0  | 0  | 0  | 1  | 1  | 0   | 0   | 0.0 0.0 | 0  | 0 | 0  | 0  | 1  | 4   | 1   | 5   | 0   | 0   | 0.0  | 0.0  | 0   | 0  | 0  | 0   | 0  |
| 09/17 | at Atlanta     | 6   | 2  | 8   | 0   | 0   | 0   | .0   | 0.0  | 0   | 0 | 0  | 0  | 0  | 1  | 3  | 4  | 0   | 0   | 0.0 0.0 | 0  | 0 | 0  | 1  | 0  | 4   | 2   | 6   | 0   | 0   | 0.0  | 0.0  | 0   | 0  | 0  | 1   | 0  |
| 09/24 | New Orleans    | 5   | 1  | 6   | 0   | 0   | 0   | .0   | 0.0  | 0   | 0 | 0  | 0  | 0  | 1  | 1  | 2  | 0   | 0   | 0.0 0.0 | 0  | 0 | 0  | 0  | 0  | 0   | 1   | 1   | 0   | 0   | 0.0  | 0.0  | 0   | 0  | 0  | 0   | 0  |
| 09/28 | Detroit        | 3   | 2  | 5   | 0   | 0   | 0   | .0   | 0.0  | 0   | 0 | 0  | 0  | 0  | 2  | 2  | 4  | 0   | 0   | 0.0 0.0 | 0  | 0 | 0  | 0  | 0  | 4   | 1   | 5   | 0   | 0   | 0.0  | 0.0  | 0   | 0  | 0  | 1   | 0  |
| 10/09 | at Las Vegas   | 1   | 3  | 4   | 0   | 0   | 0   | .0   | 0.0  | 0   | 0 | 0  | 0  | 0  | 1  | 1  | 2  | 0   | 0   | 0.0 0.0 | 0  | 0 | 0  | 0  | 0  | 2   | 1   | 3   | 1   | 7   | 1.0  | 7.0  | 0   | 0  | 0  | 2   | 1  |
| 10/22 | at Denver      | П   |    |     |     |     |     |      |      |     |   |    | _  |    | П  |    |    |     |     |         | _  |   |    | _  |    |     | _   |     | _   |     |      |      | _   |    |    |     |    |
| 10/29 | Minnesota      |     |    |     |     |     |     |      |      |     |   |    |    |    |    |    |    |     |     |         |    |   |    |    |    |     |     |     |     |     |      |      |     |    |    |     |    |
| 11/05 | L.A. Rams      |     |    |     |     |     |     |      |      |     |   |    |    |    |    |    |    |     |     |         |    |   |    |    |    |     |     |     |     |     |      |      |     |    |    |     |    |
| 11/12 | at Pittsburgh  |     |    |     |     |     |     |      |      |     |   |    |    |    |    |    |    |     |     |         |    |   |    |    |    |     |     |     |     |     |      |      |     |    |    |     |    |
| 11/19 | L.A. Chargers  |     |    |     |     |     |     |      |      |     |   |    |    |    |    |    |    |     |     |         |    |   |    |    |    |     |     |     |     |     |      |      |     |    |    |     |    |
| 11/23 | at Detroit     |     |    |     |     |     |     |      |      |     |   |    |    |    |    |    |    |     |     |         |    |   |    |    |    |     |     |     |     |     |      |      |     |    |    |     |    |
| 12/03 | Kansas City    |     |    |     |     |     |     |      |      |     |   |    |    |    |    |    |    |     |     |         |    |   |    |    |    |     |     |     |     |     |      |      |     |    |    |     |    |
| 12/11 | at N.Y. Giants |     |    |     |     |     |     |      |      |     |   |    |    |    |    |    |    |     |     |         |    |   |    |    |    |     |     |     |     |     |      |      |     |    |    |     |    |
| 12/17 | Tampa Bay      |     |    |     |     |     |     |      |      |     |   |    |    |    |    |    |    |     |     |         |    |   |    |    |    |     |     |     |     |     |      |      |     |    |    |     |    |
| 12/24 | at Carolina    |     |    |     |     |     |     |      |      |     |   |    |    |    |    |    |    |     |     |         |    |   |    |    |    |     |     |     |     |     |      |      |     |    |    |     |    |
| 12/31 | at Minnesota   |     |    |     |     |     |     |      |      |     |   |    |    |    |    |    |    |     |     |         |    |   |    |    |    |     |     |     |     |     |      |      |     |    |    |     |    |
| 01/07 | Chicago        |     |    |     |     |     |     |      |      |     |   |    |    |    |    |    |    |     |     |         |    |   |    |    |    |     |     |     |     |     |      |      |     |    |    |     |    |
| TOTAL | S              | 20  | 12 | 32  | 1   | 7   | 0   | .0   | 0.0  | 0   | 0 | 0  | 0  | 0  | 5  | 8  | 13 | 0   | 0   | 0.0 0.0 | 0  | 0 | 0  | 1  | 1  | 14  | 6   | 20  | 1   | 7   | 1.0  | 7.0  | 0   | 0  | 0  | 4   | 1  |
| CAREE | R TOTALS       | 207 | 81 | 288 | 9   | 30  | 1   | .0 1 | 10.0 | 9   | 2 | 2  | 3  | 33 | 34 | 33 | 67 | 2   | 0   | 1.0 4.5 | 0  | 0 | 0  | 3  | 3  | 251 | 146 | 397 | 66  | 355 | 59.0 | 429. | 5   | 5  | 7  | 140 | 23 |

| _     |                |   |   | _  |   |   |     |      |   |   | _  |    |    | _ |   |    | -   |   |          |   | _ |   |    |    | _  |    |     |     |      |      |      |     |   |   |    | _  |
|-------|----------------|---|---|----|---|---|-----|------|---|---|----|----|----|---|---|----|-----|---|----------|---|---|---|----|----|----|----|-----|-----|------|------|------|-----|---|---|----|----|
|       |                | _ |   |    |   |   |     | N VA |   |   |    | _  |    |   |   |    |     |   | IS VAN I |   |   |   | _  |    |    |    |     | _   |      | AY V |      |     |   | _ |    | _  |
| DATE  | OPP.           | S | A | TK | _ | - |     | SKY  | - |   | FF | PR | PD | S | A | TK | TFL | - | SK SKY   | - |   |   | PR | PD | S  | A  | TK  | TFL | TFLY | -    | UIC. | INT |   |   | PR | PD |
| 09/10 | at Chicago     | 2 | 0 | 2  | 0 | 0 | 0.0 | 0.0  | 0 | 0 | 0  | 0  | 0  | 2 | 0 | 2  | 1   | 7 | 1.0 7.0  | 0 | 0 | 0 | 1  | 0  | 1  | 3  | 4   | 1   | 0    | 0.0  | 0.0  | 1   | 0 | 0 | 0  | 1  |
| 09/17 | at Atlanta     | 0 | 0 | 0  | 0 | 0 | 0.0 | 0.0  | 0 | 0 | 0  | 0  | 0  | 1 | 1 | 2  | 1   | 1 | 0.0 0.0  | 0 | 0 | 0 | 0  | 0  | 8  | 9  | 17  | 0   | 0    | 0.0  | 0.0  | 0   | 0 | 0 | 1  | 1  |
| 09/24 | New Orleans    | 0 | 0 | 0  | 0 | 0 | 0.0 | 0.0  | 0 | 0 | 0  | 0  | 0  | 1 | 0 | 1  | 0   | 0 | 0.0 0.0  | 0 | 0 | 0 | 0  | 0  | 3  | 4  | 7   | 0   | 0    | 0.0  | 0.0  | 0   | 0 | 0 | 0  | 0  |
| 09/28 | Detroit        | 1 | 0 | 1  | 0 | 0 | 0.0 | 0.0  | 0 | 0 | 0  | 0  | 0  | 1 | 0 | 1  | 0   | 0 | 0.0 0.0  | 0 | 0 | 0 | 0  | 0  | 10 | 9  | 19  | 1   | 5    | 0.0  | 0.0  | 0   | 0 | 0 | 0  | 0  |
| 10/09 | at Las Vegas   | 0 | 0 | 0  | 0 | 0 | 0.0 | 0.0  | 0 | 0 | 0  | 0  | 0  | 1 | 1 | 2  | 0   | 0 | 0.0 0.0  | 0 | 0 | 0 | 0  | 0  | 3  | 1  | 4   | 1   | 2    | 0.0  | 0.0  | 0   | 0 | 0 | 0  | 0  |
| 10/22 | at Denver      |   |   |    |   |   |     |      |   |   |    |    |    |   |   |    |     |   |          |   |   |   |    |    |    |    |     |     |      |      |      |     |   |   |    |    |
| 10/29 | Minnesota      |   |   |    |   |   |     |      |   |   |    |    |    |   |   |    |     |   |          |   |   |   |    |    |    |    |     |     |      |      |      |     |   |   |    | П  |
| 11/05 | L.A. Rams      |   |   |    |   |   |     |      |   |   |    |    |    |   |   |    |     |   |          |   |   |   |    |    |    |    |     |     |      |      |      |     |   |   |    |    |
| 11/12 | at Pittsburgh  |   |   |    |   |   |     |      |   |   |    |    |    |   |   |    |     |   |          |   |   |   |    |    |    |    |     |     |      |      |      |     |   |   |    |    |
| 11/19 | L.A. Chargers  |   |   |    |   |   |     |      |   |   |    |    |    |   |   |    |     |   |          |   |   |   |    |    |    |    |     |     |      |      |      |     |   |   |    |    |
| 11/23 | at Detroit     |   |   |    |   |   |     |      |   |   |    |    |    |   |   |    |     |   |          |   |   |   |    |    |    |    |     |     |      |      |      |     |   |   |    | П  |
| 12/03 | Kansas City    |   |   |    |   |   |     |      |   |   |    |    |    |   |   |    |     |   |          |   |   |   |    |    |    |    |     |     |      |      |      |     |   |   |    |    |
| 12/11 | at N.Y. Giants |   |   |    |   |   |     |      |   |   |    |    |    |   |   |    |     |   |          |   |   |   |    |    |    |    |     |     |      |      |      |     |   |   |    | П  |
| 12/17 | Tampa Bay      |   |   |    |   |   |     |      |   |   |    |    |    |   |   |    |     |   |          |   |   |   |    |    |    |    |     |     |      |      |      |     |   |   |    | П  |
| 12/24 | at Carolina    |   |   |    |   |   |     |      |   |   |    |    |    |   |   |    |     |   |          |   |   |   |    |    |    |    |     |     |      |      |      |     |   |   |    |    |
| 12/31 | at Minnesota   |   |   |    |   |   |     |      |   |   |    |    |    |   |   |    |     |   |          |   |   |   |    |    |    |    |     |     |      |      |      |     |   |   |    | П  |
| 01/07 | Chicago        |   |   |    |   |   |     |      |   |   |    |    |    |   |   |    |     |   |          |   |   |   |    |    |    |    |     |     |      |      |      |     |   |   |    |    |
| TOTAL | S              | 3 | 0 | 3  | 0 | 0 | 0.0 | 0.0  | 0 | 0 | 0  | 0  | 0  | 6 | 2 | 8  | 2   | 8 | 1.0 7.0  | 0 | 0 | 0 | 1  | 0  | 25 | 26 | 51  | 3   | 7    | 0.0  | 0.0  | 1   | 0 | 0 | 1  | 2  |
| CAREE | R TOTALS       | 3 | 0 | 3  | 0 | 0 | 0.0 | 0.0  | 0 | 0 | 0  | 0  | 0  | 6 | 2 | 8  | 2   | 8 | 1.0 7.0  | 0 | 0 | 0 | 1  | 0  | 98 | 72 | 170 | 8   | 15   | 1.5  | 13.5 | 1   | 1 | 3 | 5  | 9  |

|       |                | ERIC WILSON |     |     |     |      |     | COLBY WOODEN |     |    |    |    |    |   |   | DEVONTE WYATT |     |      |         |     |    |    |    |    |    |    |    |     |      |     |      |     |    |    |    |    |
|-------|----------------|-------------|-----|-----|-----|------|-----|--------------|-----|----|----|----|----|---|---|---------------|-----|------|---------|-----|----|----|----|----|----|----|----|-----|------|-----|------|-----|----|----|----|----|
| DATE  | OPP.           | S           | A   | TK  | TFL | TFLY | SK  | SKY          | INT | FR | FF | PR | PD | S | Α | TK            | TFL | TFLY | SK SKY  | INT | FR | FF | PR | PD | S  | A  | TK | TFL | TFLY | SK  | SKY  | INT | FR | FF | PR | PD |
| 09/10 | at Chicago     | 0           | 2   | 2   | 0   | 0    | 0.0 | 0.0          | 0   | 0  | 0  | 0  | 0  | 1 | 0 | 1             | 0   | 0    | 0.0 0.0 | 0   | 0  | 0  | 0  | 0  | 2  | 1  | 3  | 2   | 12   | 1.5 | 11.0 | 0   | 0  | 0  | 2  | 0  |
| 09/17 | at Atlanta     | 0           | 0   | 0   | 0   | 0    |     | 0.0          | 0   | 0  | 0  | 0  | 0  | 0 | 0 | 0             | 0   | 0    | 0.0 0.0 | 0   | 0  | 0  | 0  | 0  | 0  | 3  | 3  | 0   | 0    | 0.0 | 0.0  | 0   | 0  | 0  | 0  | 0  |
| 09/24 | New Orleans    | 1           | 0   | 1   | 0   | 0    | 0.0 | 0.0          | 0   | 0  | 0  | 0  | 0  | 0 | 0 | 0             | 0   | 0    | 0.0 0.0 | 0   | 0  | 0  | 0  | 0  | 1  | 1  | 2  | 0   | 0    | 0.0 | 0.0  | 0   | 0  | 0  | 0  | 0  |
| 09/28 | Detroit        | 2           | 1   | 3   | 0   | 0    | 0.0 | 0.0          | 0   | 0  | 0  | 0  | 0  | 2 | 2 | 4             | 1   | 2    | 0.0 0.0 | 0   | 0  | 0  | 1  | 0  | 3  | 1  | 4  | 2   | 14   | 1.0 | 10.0 | 0   | 0  | 0  | 1  | 0  |
| 10/09 | at Las Vegas   | 3           | 4   | 7   | 0   | 0    | 0.0 | 0.0          | 0   | 0  | 0  | 1  | 0  | 0 | 1 | 1             | 0   | 0    | 0.0 0.0 | 0   | 0  | 0  | 0  | 0  | 0  | 1  | 1  | 0   | 0    | 0.0 | 0.0  | 0   | 0  | 0  | 0  | 0  |
| 10/22 | at Denver      |             |     |     |     |      |     |              |     |    |    |    |    |   |   |               |     |      |         |     |    |    |    |    |    |    |    |     |      |     |      |     |    |    |    |    |
| 10/29 | Minnesota      |             |     |     |     |      |     |              |     |    |    |    |    |   |   |               |     |      |         |     |    |    |    |    |    |    |    |     |      |     |      |     |    |    |    |    |
| 11/05 | L.A. Rams      |             |     |     |     |      |     |              |     |    |    |    |    |   |   |               |     |      |         |     |    |    |    |    |    |    |    |     |      |     |      |     |    |    |    |    |
| 11/12 | at Pittsburgh  |             |     |     |     |      |     |              |     |    |    |    |    |   |   |               |     |      |         |     |    |    |    |    |    |    |    |     |      |     |      |     |    |    |    |    |
| 11/19 | L.A. Chargers  |             |     |     |     |      |     |              |     |    |    |    |    |   |   |               |     |      |         |     |    |    |    |    |    |    |    |     |      |     |      |     |    |    |    |    |
| 11/23 | at Detroit     |             |     |     |     |      |     |              |     |    |    |    |    |   |   |               |     |      |         |     |    |    |    |    |    |    |    |     |      |     |      |     |    |    |    |    |
| 12/03 | Kansas City    |             |     |     |     |      |     |              |     |    |    |    |    |   |   |               |     |      |         |     |    |    |    |    |    |    |    |     |      |     |      |     |    |    |    |    |
| 12/11 | at N.Y. Giants |             |     |     |     |      |     |              |     |    |    |    |    |   |   |               |     |      |         |     |    |    |    |    |    |    |    |     |      |     |      |     |    |    |    |    |
| 12/17 | Tampa Bay      |             |     |     |     |      |     |              |     |    |    |    |    |   |   |               |     |      |         |     |    |    |    |    |    |    |    |     |      |     |      |     |    |    |    |    |
| 12/24 | at Carolina    |             |     |     |     |      |     |              |     |    |    |    |    |   |   |               |     |      |         |     |    |    |    |    |    |    |    |     |      |     |      |     |    |    |    |    |
| 12/31 | at Minnesota   |             |     |     |     |      |     |              |     |    |    |    |    |   |   |               |     |      |         |     |    |    |    |    |    |    |    |     |      |     |      |     |    |    |    |    |
| 01/07 | Chicago        |             |     |     |     |      |     |              |     |    |    |    |    |   |   |               | _   |      |         | _   |    |    |    |    |    |    |    |     |      |     |      |     |    | _  |    |    |
| TOTAL |                | 6           | 7   | 13  | 0   | 0    |     | 0.0          | 0   | 0  | 0  | 1  | 0  | 3 | 3 | 6             | 1   | 2    | 0.0 0.0 | 0   | 0  | 0  | 1  | 0  | 6  | 7  | 13 | 4   |      |     | 21.0 |     | 0  | 0  | 3  | 0  |
| CAREE | R TOTALS       | 144         | 127 | 271 | 20  | 87   | 9.0 | 53.5         | 4   | 2  | 1  | 21 | 9  | 3 | 3 | 6             | 1   | 2    | 0.0 0.0 | 0   | 0  | 0  | 1  | 0  | 14 | 14 | 28 | 4   | 26   | 4.0 | 27.5 | 0   | 0  | 1  | 6  | 1  |

## INDIVIDUAL GXG STATS: FIELD GOALS

|       |                |      | 2023  | REGULAR SE | ASON INDIVI | DUAL GAME | -BY-GAME ST | ATS |     |        |    |
|-------|----------------|------|-------|------------|-------------|-----------|-------------|-----|-----|--------|----|
| FIELD | GOALS:         |      |       |            |             | ANDERS    | CARLSON     |     |     |        |    |
| DATE  | OPP.           | 0-19 | 20-29 | 30-39      | 40-49       | 50+       | TOTAL       | FGM | FGA | PCT    | LG |
| 09/10 | at Chicago     | 0/0  | 0/0   | 0/0        | 0/0         | 1/1       | 1/1         | 1   | 1   | 100.0% | 52 |
| 09/17 | at Atlanta     | 0/0  | 0/0   | 1/1        | 0/0         | 0/0       | 1/1         | 1   | 1   | 100.0% | 33 |
| 09/24 | New Orleans    | 0/0  | 0/0   | 1/1        | 0/0         | 0/0       | 1/1         | 1   | 1   | 100.0% | 38 |
| 09/28 | Detroit        | 0/0  | 0/0   | 1/1        | 0/0         | 1/1       | 2/2         | 2   | 2   | 100.0% | 50 |
| 10/09 | at Las Vegas   | 0/0  | 1/1   | 1/1        | 0/0         | 0/0       | 2/2         | 2   | 2   | 100.0% | 37 |
| 10/22 | at Denver      |      |       |            |             |           |             |     |     |        |    |
| 10/29 | Minnesota      |      |       |            |             |           |             |     |     |        |    |
| 11/05 | L.A. Rams      |      |       |            |             |           |             |     |     |        |    |
| 11/12 | at Pittsburgh  |      |       |            |             |           |             |     |     |        |    |
| 11/19 | L.A. Chargers  |      |       |            |             |           |             |     |     |        |    |
| 11/23 | at Detroit     |      |       |            |             |           |             |     |     |        |    |
| 12/03 | Kansas City    |      |       |            |             |           |             |     |     |        |    |
| 12/11 | at N.Y. Giants |      |       |            |             |           |             |     |     |        |    |
| 12/17 | Tampa Bay      |      |       |            |             |           |             |     |     |        |    |
| 12/24 | at Carolina    |      |       |            |             |           |             |     |     |        |    |
| 12/31 | at Minnesota   |      |       |            |             |           |             |     |     |        |    |
| 01/07 | Chicago        |      |       |            |             |           |             |     |     |        |    |
| TOTAL | S              | 0/0  | 1/1   | 4/4        | 0/0         | 2/2       | 7/7         | 7   | 7   | 100.0% | 52 |

## **INDIVIDUAL GXG STATS: PUNTING**

|       |                |               | 2023 REGUL | AR SEASON IND | VIDUAL GAME | -BY-GAME STATS | 1  |      |     |  |  |  |
|-------|----------------|---------------|------------|---------------|-------------|----------------|----|------|-----|--|--|--|
| PUNTI | NG:            | DANIEL WHELAN |            |               |             |                |    |      |     |  |  |  |
| DATE  | OPP.           | NO.           | YDS        | AVG           | TB          | IN 20          | LG | NET  | BLK |  |  |  |
| 09/10 | at Chicago     | 5             | 249        | 49.8          | 2           | 1              | 68 | 38.6 | 0   |  |  |  |
| 09/17 | at Atlanta     | 4             | 199        | 49.8          | 1           | 0              | 59 | 39.8 | 0   |  |  |  |
| 09/24 | New Orleans    | 4             | 153        | 38.3          | 0           | 2              | 45 | 19.3 | 0   |  |  |  |
| 09/28 | Detroit        | 5             | 259        | 51.8          | 0           | 0              | 57 | 46.4 | 0   |  |  |  |
| 10/09 | at Las Vegas   | 4             | 184        | 46.0          | 0           | 1              | 54 | 44.5 | 0   |  |  |  |
| 10/22 | at Denver      |               |            |               |             |                |    |      |     |  |  |  |
| 10/29 | Minnesota      |               |            |               |             |                |    |      |     |  |  |  |
| 11/05 | L.A. Rams      |               |            |               |             |                |    |      |     |  |  |  |
| 11/12 | at Pittsburgh  |               |            |               |             |                |    |      |     |  |  |  |
| 11/19 | L.A. Chargers  |               |            |               |             |                |    |      |     |  |  |  |
| 11/23 | at Detroit     |               |            |               |             |                |    |      |     |  |  |  |
| 12/03 | Kansas City    |               |            |               |             |                |    |      |     |  |  |  |
| 12/11 | at N.Y. Giants |               |            |               |             |                |    |      |     |  |  |  |
| 12/17 | Tampa Bay      |               |            |               |             |                |    |      |     |  |  |  |
| 12/24 | at Carolina    |               |            |               |             |                |    |      |     |  |  |  |
| 12/31 | at Minnesota   |               |            |               |             |                |    |      |     |  |  |  |
| 01/07 | Chicago        |               |            |               |             |                |    |      |     |  |  |  |
| TOTAL | S              | 22            | 1,044      | 47.5          | 3           | 4              | 68 | 38.1 | 0   |  |  |  |

# INDIVIDUAL GXG STATS: KICKOFF RETURNS

|       |                |               | 2023 REGULAR SEASO | N INDIVIDUAL GAME- | BY-GAME STATS |    |    |  |  |  |  |  |  |
|-------|----------------|---------------|--------------------|--------------------|---------------|----|----|--|--|--|--|--|--|
| KICKO | FF RETURNS:    | KEISEAN NIXON |                    |                    |               |    |    |  |  |  |  |  |  |
| DATE  | OPP.           | NO.           | YDS                | AVG                | LG            | FC | TD |  |  |  |  |  |  |
| 09/10 | at Chicago     | 2             | 55                 | 27.5               | 28            | 0  | 0  |  |  |  |  |  |  |
| 09/17 | at Atlanta     | 2             | 55                 | 27.5               | 30            | 0  | 0  |  |  |  |  |  |  |
| 09/24 | New Orleans    | 1             | 24                 | 24.0               | 24            | 0  | 0  |  |  |  |  |  |  |
| 09/28 | Detroit        | 5             | 116                | 23.2               | 26            | 0  | 0  |  |  |  |  |  |  |
| 10/09 | at Las Vegas   | 0             | 0                  | 0.0                | 0             | 0  | 0  |  |  |  |  |  |  |
| 10/22 | at Denver      |               |                    |                    |               |    |    |  |  |  |  |  |  |
| 10/29 | Minnesota      |               |                    |                    |               |    |    |  |  |  |  |  |  |
| 11/05 | L.A. Rams      |               |                    |                    |               |    |    |  |  |  |  |  |  |
| 11/12 | at Pittsburgh  |               |                    |                    |               |    |    |  |  |  |  |  |  |
| 11/19 | L.A. Chargers  |               |                    |                    |               |    |    |  |  |  |  |  |  |
| 11/23 | at Detroit     |               |                    |                    |               |    |    |  |  |  |  |  |  |
| 12/03 | Kansas City    |               |                    |                    |               |    |    |  |  |  |  |  |  |
| 12/11 | at N.Y. Giants |               |                    |                    |               |    |    |  |  |  |  |  |  |
| 12/17 | Tampa Bay      |               |                    |                    |               |    |    |  |  |  |  |  |  |
| 12/24 | at Carolina    |               |                    |                    |               |    |    |  |  |  |  |  |  |
| 12/31 | at Minnesota   |               |                    |                    |               |    |    |  |  |  |  |  |  |
| 01/07 | Chicago        |               |                    |                    |               |    |    |  |  |  |  |  |  |
| TOTAL | S              | 10            | 250                | 25.0               | 30            | 0  | 0  |  |  |  |  |  |  |

# INDIVIDUAL GXG STATS: PUNT RETURNS

|       |                |     | 2   | 023 REGUL | AR SEASO | N INDIVIDI | JAL GAME | -BY-GAME | STATS |       |        |    |    |
|-------|----------------|-----|-----|-----------|----------|------------|----------|----------|-------|-------|--------|----|----|
| PUNT  | RETURNS:       |     |     | KEISEAN   | INIXON   |            |          |          |       | JAYDE | N REED |    |    |
| DATE  | OPP.           | NO. | YDS | AVG       | LG       | FC         | TD       | NO.      | YDS   | AVG   | LG     | FC | TD |
| 09/10 | at Chicago     | 0   | 0   | 0.0       | 0        | 0          | 0        | 3        | 54    | 18.0  | 35     | 0  | 0  |
| 09/17 | at Atlanta     | 0   | 0   | 0.0       | 0        | 0          | 0        | 0        | 0     | 0.0   | 0      | 1  | 0  |
| 09/24 | New Orleans    | 1   | 0   | 0.0       | 0        | 0          | 0        | 2        | 4     | 2.0   | 2      | 0  | 0  |
| 09/28 | Detroit        | 1   | 34  | 34.0      | 34       | 0          | 0        | 1        | 0     | 0.0   | 0      | 1  | 0  |
| 10/09 | at Las Vegas   | 1   | 2   | 2.0       | 2        | 0          | 0        | 0        | 0     | 0.0   | 0      | 2  | 0  |
| 10/22 | at Denver      |     |     |           |          |            |          |          |       |       |        |    |    |
| 10/29 | Minnesota      |     |     |           |          |            |          |          |       |       |        |    |    |
| 11/05 | L.A. Rams      |     |     |           |          |            |          |          |       |       |        |    |    |
| 11/12 | at Pittsburgh  |     |     |           |          |            |          |          |       |       |        |    |    |
| 11/19 | L.A. Chargers  |     |     |           |          |            |          |          |       |       |        |    |    |
| 11/23 | at Detroit     |     |     |           |          |            |          |          |       |       |        |    |    |
| 12/03 | Kansas City    |     |     |           |          |            |          |          |       |       |        |    |    |
| 12/11 | at N.Y. Giants |     |     |           |          |            |          |          |       |       |        |    |    |
| 12/17 | Tampa Bay      |     |     |           |          |            |          |          |       |       |        |    |    |
| 12/24 | at Carolina    |     |     |           |          |            |          |          |       |       |        |    |    |
| 12/31 | at Minnesota   |     |     |           |          |            |          |          |       |       |        |    |    |
| 01/07 | Chicago        |     |     |           |          |            |          |          |       |       |        |    |    |
| TOTAL | S              | 3   | 36  | 12.0      | 34       | 0          | 0        | 6        | 58    | 9.7   | 35     | 4  | 0  |

### INDIVIDUAL SINGLE-GAME HIGHS

| 2023 REGULAR SEASON PACKERS I  |                   |                                  |                        |     |
|--|-------------------|----------------------------------|------------------------|-----|
| Touchdowns   | 2                 | Jayden Reed                      | at Falcons             | 09/ |
|  |                   | Romeo Doubs                      | at Bears               | 09/ |
|  |                   | Aaron Jones                      | at Bears               | 09/ |
| asses Attempted  | 44                | Jordan Love                      | vs. Saints             | 09/ |
| asses Completed  | 23                | Jordan Love                      | vs. Lions              | 09/ |
| Completion Percentage  | 63.8              | Jordan Love                      | vs. Lions              | 09/ |
| assing Yards   | 259               | Jordan Love                      | vs. Saints             | 09/ |
| ards Per Attempt   | 9.1               | Jordan Love                      | at Bears               | 09/ |
| ouchdown Passes  | 3                 | Jordan Love                      | at Falcons             | 09/ |
|  |                   | Jordan Love                      | at Bears               | 09/ |
| ass Receptions   | 9                 | Romeo Doubs                      | vs. Lions              | 09/ |
| eceiving Yards   | 95                | Romeo Doubs                      | vs. Lions              | 09/ |
| ouchdown Receptions  | 2                 | Jayden Reed                      | at Falcons             | 09/ |
|  |                   | Romeo Doubs                      | at Bears               | 09/ |
| lushing Yards  | 76                | AJ Dillon                        | at Raiders             | 10/ |
| ushing Attempts  | 20                | AJ Dillon                        | at Raiders             | 10/ |
| ushing Average   | 4.6               | Aaron Jones                      | at Bears               | 09/ |
| ushing Touchdowns  | 1                 | AJ Dillon                        | at Raiders             | 10/ |
|  |                   | Jordan Love                      | vs. Lions              | 09/ |
|  |                   | Jordan Love                      | vs. Saints             | 09/ |
|  | 407               | Aaron Jones                      | at Bears               | 09/ |
| ards From Scrimmage  | 127<br>150        | Aaron Jones                      | at Bears               | 09/ |
| ombined Net Yards  |                   | Keisean Nixon                    | vs. Lions              | 09/ |
| iterceptions Made  | 1                 | Rudy Ford                        | at Raiders             | 10/ |
|  |                   | Rudy Ford                        | vs. Lions              | 09/ |
|  |                   | Rasul Douglas                    | at Falcons             | 09/ |
|  |                   | Quay Walker                      | at Bears               | 09/ |
| nterceptions Thrown  | 3                 | Jordan Love                      | at Raiders             | 10/ |
| IT Return Yards  | 37                | Quay Walker                      | at Bears               | 09/ |
| ackles   | 19                | Quay Walker                      | vs. Lions              | 09/ |
| acks   | 3.0               | Rashan Gary                      | vs. Saints             | 09/ |
| unts   | 5                 | Daniel Whelan                    | vs. Lions              | 09/ |
|  |                   | Daniel Whelan                    | at Bears               | 09/ |
| unts Inside the 20   | 2                 | Daniel Whelan                    | vs. Saints             | 09/ |
| unting Average   | 51.8              | Daniel Whelan                    | vs. Lions              | 09/ |
| unt Returns  | 3                 | Jayden Reed                      | at Bears               | 09/ |
| unt Return Yards   | 54                | Jayden Reed                      | at Bears               | 09/ |
| ickoff Returns   | 5                 | Keisean Nixon                    | vs. Lions              | 09/ |
| ickoff Return Yards  | 116               | Keisean Nixon                    | vs. Lions              | 09/ |
| ield Goals Attempted   | 2                 | Anders Carlson                   | at Raiders             | 10/ |
| Internal Control of the Intern |                   | Anders Carlson                   | vs. Lions              | 09/ |
| ield Goals Made  | 2                 | Anders Carlson                   | at Raiders             | 10/ |
|  |                   | Anders Carlson                   | vs. Lions              | 09/ |
| 023 REGULAR SEASON GREEN BAY   | A DVCREBS I UNICE | PVA IQ TS                        |                        |     |
| uzo negulan seasun uncen bat<br>un From Scrimmage  | 26                | Jordan Love                      | at Raiders             | 10/ |
| ouchdown Run   | 9                 | Jordan Love<br>Jordan Love       | vs. Lions              | 09/ |
| assing Long  | 77                | Jordan Love<br>Jordan Love       | at Raiders             | 10/ |
| assing Long<br>ouchdown Pass Long  | 35                | Jordan Love<br>Jordan Love       | at Halders<br>at Bears | 09/ |
| ass Reception  | 77                | Christian Watson                 | at Raiders             | 10/ |
| ass Reception<br>ouchdown Reception  | 35                | Aaron Jones                      | at Halders<br>at Bears | 09/ |
|  | 37                |                                  | at Bears               | 09/ |
| terception Return  |                   | Quay Walker                      |                        |     |
| ongest INT Return for TD   | 37                | Quay Walker                      | at Bears               | 09  |
| unt Return   | 35                | Jayden Reed                      | at Bears               | 09  |
| ickoff Return  | 30                | Keisean Nixon                    | at Falcons             | 09/ |
| Punt   | 68                | Daniel Whelan                    | at Bears               | 09/ |
| ield Goal  | 52                | Anders Carlson<br>Anders Carlson | at Bears<br>at Bears   | 09/ |
| ield Goal Attempt  | 52                |                                  |                        |     |

### **SCORING DRIVES**

| 12/03  |       |              |              | PACKER | RS 2023 | REGULA | R SEASON SC | ORING DRIV | /ES                                |    |     |
|--|-------|--------------|--------------|--------|---------|--------|-------------|------------|------------------------------------|----|-----|
| Downs  |       |              |              | DRIVE  |         |        |             | FIRST      |                                    |    |     |
| Punt   GB 34   6   22   C2  112   1   A   Carlson: \$2-yard FG   10   6   6   6   6   6   6   6   7   6   6  | ATE   | OPPONENT     | ACQUIRED     | START  | PLAYS   | YARDS  | Q TIME      | DOWNS      | SCORING PLAY                       | GB | 0PI |
| Kickoff   GB 25   8   75   O3 44-1   3   A. Jones: 1-yard run   17   6   Kickoff   GB 39   5   61   O3 2-29   3   O4-R. Doubs: 4-yard pass from J. Love   24   6   O3 1-39   O2-P   O2 | 09/10 | at Chicago   |              |        |         |        |             |            |                                    |    |     |
| Punt   CHI 42   4   42   O3 1:39   1   A. Jones: 35-yard pass from J. Love   24   6   Call 50   Call 7   Call |       |              |              |        |         |        |             |            |                                    |    |     |
|  |       |              |              |        |         |        |             |            |                                    |    |     |
| Description    |       |              |              |        |         |        |             |            |                                    |    |     |
| Downs   GB 41   10   44   02 5:45   3   Love   10   3   Number   10   3   Number   10   3   Number   10   3   Number   10   Nu |       |              | Kickoff      | GB 39  | 5       | 61     | Q3 2:29     | 3          |                                    | 31 | 14  |
| Punt   GB 35   6   65   03 3:58   4   A. Carlson: 33-yard F6   17   9  | 09/17 | at Atlanta   | Kickoff      | GB 16  | 11      | 84     | Q1 5:17     | 5          | Q2: J. Reed: 9-yard pass from J.   | 7  | 3   |
| Kickoff   GB 22  |       |              | Downs        | GB 41  | 10      | 44     | Q2 5:45     | 3          |                                    | 10 | 3   |
| J. Reed: 10-yard pass from J. Love   J. Reed: 10-yard pass from J. Love   J. Carison: 36-yard FG   3   17   11   17   17   17   17   17  |       |              | Punt         | GB 35  | 6       | 65     | Q3 3:58     | 4          | A. Carlson: 33-yard FG             | 17 | 9   |
| Punt   GB 20   7   80   Q4  1:29   4   J. Love: 1-yard run   11   11   17  |       |              | Kickoff      | GB 22  | 4       | 78     | Q3 2:11     | 4          |                                    | 24 | 12  |
| Punt   GB 20   9   80   Q4 2:27   4   R. Doubs: 8-yard pass from J. Love   18   17   | 09/24 | New Orleans  | Punt         | GB 34  | 7       | 46     | Q4 1:50     | 2          | A. Carlson: 38-yard FG             | 3  | 17  |
| Defroit   Interception   DET   4   0   0   0   11:35   0   A. Carlson: 34-yard FG   3   0   0   0   0   0   0   0   0   0  |       |              | Punt         | GB 20  | 7       | 80     | Q4 1:29     | 4          | J. Love: 1-yard run                | 11 | 17  |
| Interception   DET   4   0   0   0.0   0 |       |              | Punt         | GB 20  | 9       | 80     | Q4 2:27     | 4          | R. Doubs: 8-yard pass from J. Love | 18 | 17  |
| Kickoff   16   | 09/28 | Detroit      | Interception | DET    | 4       | 0      |             | 0          | A. Carlson: 34-vard FG             | 3  | 0   |
| Punt   GB 14   5   66   03 1:02   3   04:01   0   0   0   0   0   0   0   0   0  |       |              |              |        |         |        |             |            |                                    |    |     |
| Punt   GB 34   4   3   Q4 0:40   0   A. Carlson: 50-yard FG   20   34  |       |              |              |        |         |        |             |            |                                    |    |     |
| DEF   35   |       |              |              |        |         |        |             |            |                                    |    |     |
| Interception   |       |              |              | DET    |         | -      |             | -          | ,, ,                               |    |     |
| Interception   | 10/09 | at Las Vegas | Punt         | GB 7   | 8       | 75     | Q1 3:52     | 4          | A. Carlson: 37-yard FG             | 3  | 0   |
| Punt 6B 17 5 79 Q3 1:59 2 A. Carlson: 22-yard FG 13 10 10/22 11/22 11/19 11/19 11/23   |       |              | Interception | LV 37  | 8       | 37     |             | 3          |                                    | 10 | 10  |
| 10/29  |       |              | Punt .       | GB 17  | 5       | 79     | Q3 1:59     | 2          |                                    | 13 | 10  |
| 11/05  | 10/22 |              |              |        |         |        |             |            |                                    |    |     |
| 11/12  | 10/29 |              |              |        |         |        |             |            |                                    |    |     |
| 11/19  | 11/05 |              |              |        |         |        |             |            |                                    |    | -   |
| 11/23  | 11/12 |              |              |        |         |        |             |            |                                    |    |     |
| 12/03  | 11/19 |              |              |        |         |        |             |            |                                    |    |     |
| 12/11  | 11/23 |              |              |        |         |        |             |            |                                    |    |     |
| 12/17  | 12/03 |              |              |        |         |        |             |            |                                    |    |     |
| 12/24  | 12/11 |              |              |        |         |        | -           |            |                                    |    |     |
| 12/31  | 12/17 |              |              |        |         |        |             |            |                                    |    |     |
| 01/07  | 12/24 |              |              |        |         |        |             |            |                                    |    |     |
| AVG 7.1 55.9 3:04 2.9  | 12/31 |              |              |        |         |        | -           |            |                                    |    |     |
| AVG 7.1 55.9 3:04 2.9  |       |              |              |        |         |        |             |            |                                    |    |     |
|  |       | AVG          |              |        | 7 1     | 55.0.3 | 2-04        | 2.0        |                                    |    |     |
|  |       | AVU          |              |        | 7.1     | JJ.9 3 | J.U4        | 2.3        |                                    |    |     |

### **DRIVE CHARTS - OPENING DRIVES**

|       | 2023 REGULAR SEASON |       |      |        |        |       |      |        |        |       |      |        |        |       |      |        |        |
|-------|---------------------|-------|------|--------|--------|-------|------|--------|--------|-------|------|--------|--------|-------|------|--------|--------|
|       | PACKERS             |       |      |        |        |       |      |        |        |       |      | OPP0   | NENT   |       |      |        |        |
|       |                     |       | FIRS | T HALF |        |       | SECO | ND HAL | F      |       | FIRS | T HALF |        |       | SECO | ND HAL | F      |
| DATE  | OPPONENT            | PLAYS | YDS  | TIME   | RESULT |
| 09/10 | at Chicago          | 11    | 40   | 5:23   | TD     | 8     | 75   | 4:41   | TD     | 6     | 28   | 3:29   | Downs  | 3     | -2   | 2:14   | Punt   |
| 09/17 | at Atlanta          | 3     | 37   | 1:06   | Punt   | 6     | 65   | 3:58   | TD     | 3     | 16   | 1:24   | INT    | 3     | -5   | 0:31   | Punt   |
| 09/24 | New Orleans         | 4     | 8    | 2:57   | Downs  | 3     | -4   | 1:43   | INT    | 3     | -9   | 1:19   | Punt   | 5     | 5    | 3:00   | Punt   |
| 09/28 | Detroit             | 4     | 0    | 1:35   | FG     | 12    | 86   | 6:43   | TD     | 3     | -2   | 1:26   | INT    | 3     | 1    | 2:01   | Punt   |
| 10/09 | at Las Vegas        | 8     | 23   | 4:39   | Punt   | 8     | 37   | 4:22   | TD     | 6     | 25   | 3:51   | Punt   | 4     | 12   | 2:11   | INT    |

## **DRIVE EFFICIENCY - GAME-BY-GAME**

|        |                |        | 2023  | REGULA | R SEASON | I GREEN B |          |     | S ENDED | ВҮ  |     |        |         |       |
|--------|----------------|--------|-------|--------|----------|-----------|----------|-----|---------|-----|-----|--------|---------|-------|
|        |                |        |       |        |          | (THROUG   | H WEEK 5 | )   |         |     |     |        |         |       |
| DATE   | TEAMS          | DRIVES | 3/0UT | TD     | FGA      | FGM       | PNT      | DWN | TRN     | SAF | CLK | POINTS | PTS/DRV | EFF   |
| 9/10   | Green Bay      | 11     | 3     | 4      | 1        | 1         | 5        | 1   | 0       | 0   | 0   | 31     | 2.82    | 0.455 |
|        | at Chicago     | 12     | 4     | 2      | 2        | 2         | 4        | 1   | 2       | 0   | 1   | 20     | 1.67    | 0.333 |
| 9/17   | Green Bay      | 10     | 5     | 3      | 1        | 1         | 4        | 1   | 0       | 0   | 1   | 24     | 2.40    | 0.400 |
|        | at Atlanta     | 10     | 2     | 2      | 4        | 4         | 1        | 1   | 1       | 0   | 1   | 25     | 2.50    | 0.600 |
| 9/24   | Green Bay      | 12     | 5     | 2      | 1        | 1         | 4        | 2   | 1       | 0   | 2   | 18     | 1.50    | 0.250 |
|        | New Orleans    | 10     | 3     | 1      | 2        | 1         | 7        | 0   | 0       | 0   | 0   | 10     | 1.00    | 0.200 |
| 9/28   | Green Bay      | 12     | 5     | 2      | 2        | 2         | 5        | 0   | 2       | 0   | 1   | 20     | 1.67    | 0.333 |
|        | Detroit        | 12     | 2     | 4      | 2        | 2         | 4        | 0   | 1       | 0   | 1   | 34     | 2.83    | 0.500 |
| 10/9   | Green Bay      | 11     | 3     | 1      | 2        | 2         | 4        | 0   | 3       | 0   | 1   | 13     | 1.18    | 0.273 |
|        | at Las Vegas   | 11     | 3     | 2      | 3        | 1         | 4        | 0   | 1       | 0   | 1   | 17     | 1.55    | 0.273 |
| 10/22  | Green Bay      |        |       |        |          |           |          |     |         |     |     |        |         |       |
|        | at Denver      |        |       |        |          |           |          |     |         |     |     |        |         |       |
| 10/29  | Green Bay      |        |       |        |          |           |          |     |         |     |     |        |         |       |
|        | Minnesota      |        |       |        |          |           |          |     |         |     |     |        |         |       |
| 11/5   | Green Bay      |        |       |        |          |           |          |     |         |     |     |        |         |       |
|        | L.A. Rams      |        |       |        |          |           |          |     |         |     |     |        |         |       |
| 11/12  | Green Bay      |        |       |        |          |           |          |     |         |     |     |        |         |       |
|        | at Pittsburgh  |        |       |        |          |           |          |     |         |     |     |        |         |       |
| 11/19  | Green Bay      |        |       |        |          |           |          |     |         |     |     |        |         |       |
|        | L.A. Chargers  |        |       |        |          |           |          |     |         |     |     |        |         |       |
| 11/23  | Green Bay      |        |       |        |          |           |          |     |         |     |     |        |         |       |
|        | at Detroit     |        |       |        |          |           |          |     |         |     |     |        |         |       |
| 12/3   | Green Bay      |        |       |        |          |           |          |     |         |     |     |        |         |       |
|        | Kansas City    |        |       |        |          |           |          |     |         |     |     |        |         |       |
| 12/11  | Green Bay      |        |       |        |          |           |          |     |         |     |     |        |         |       |
|        | at N.Y. Giants |        |       |        |          |           |          |     |         |     |     |        |         |       |
| 12/17  | Green Bay      |        |       |        |          |           |          |     |         |     |     |        |         |       |
|        | Tampa Bay      |        |       |        |          |           |          |     |         |     |     |        |         |       |
| 12/24  | Green Bay      |        |       |        |          |           |          |     |         |     |     |        |         |       |
|        | at Carolina    |        |       |        |          |           |          |     |         |     |     |        |         |       |
| 12/31  | Green Bay      |        |       |        |          |           |          |     |         |     |     |        |         |       |
|        | at Minnesota   |        |       |        |          |           |          |     |         |     |     |        |         |       |
| 1/7    | Green Bay      |        |       |        |          |           |          |     |         |     |     |        |         |       |
|        | Chicago        |        |       |        |          |           |          |     |         |     |     |        |         |       |
| TOTALS | PACKERS        | 56     | 21    | 12     | 7        | 7         | 22       | 4   | 6       | 0   | 5   | 106    | 1.89    | 0.339 |
|        | OPPONENTS      | 55     | 14    | 11     | 13       | 10        | 20       | 2   | 5       | 0   | 4   | 106    | 1.93    | 0.382 |

### YARDS GAINED BY DOWN

|       |                |     |       |     | 4   | H.O.  |      |    |       | Z.m.  |       | _     |       |      |      | A.A. | a K |      |      |    |       |     |     |       |     |
|-------|----------------|-----|-------|-----|-----|-------|------|----|-------|-------|-------|-------|-------|------|------|------|-----|------|------|----|-------|-----|-----|-------|-----|
|       |                |     |       |     |     | PA    |      |    |       | GULAF | R SEA | ASON  | YARDS | GAIN | ED B | DOW  | N   |      |      |    |       |     |     |       |     |
|       |                |     |       |     |     |       | PACI |    |       |       |       |       |       |      |      |      |     |      | OPPO |    |       |     |     |       |     |
|       |                |     | ST DO |     |     | ID DO |      |    | RD DO |       |       | TH DC |       |      | T DO |      |     | D DO |      |    | RD DO |     |     | TH DO |     |
| Date  | Opponent       | Att | Yds   |     | Att |       | Avg  |    |       | Avg   |       |       | Avg   | Att  | Yds  | Avg  | Att | Yds  |      |    | Yds   |     | Att | Yds   |     |
| 09/10 | at Chicago     | 23  | 102   | 4.4 | 19  | 65    | 3.4  | 16 | 131   | 8.2   | 2     | 40    | 20.0  | 31   | 134  | 4.3  | 24  | 137  | 5.7  | 13 | 40    | 3.1 | 2   | 6     | 3.0 |
| 09/17 | at Atlanta     | 22  | 132   | 6.0 | 15  | 60    | 4.0  | 9  | 32    | 3.6   | 0     | 0     | 0.0   | 35   | 196  | 5.6  | 24  | 107  | 4.5  | 15 | 117   | 7.8 | 4   | 26    | 6.5 |
| 09/24 | New Orleans    | 29  | 173   | 6.0 | 21  | 93    | 4.4  | 18 | 73    | 4.1   | 3     | 1     | 0.3   | 25   | 108  | 4.3  | 20  | 134  | 6.7  | 14 | 16    | 1.1 | 1   | 2     | 2.0 |
| 09/28 | Detroit        | 23  | 98    | 4.3 | 18  | 47    | 2.6  | 11 | 70    | 6.4   | 1     | 15    | 15.0  | 33   | 263  | 8.0  | 21  | 16   | 0.8  | 17 | 116   | 6.8 | 2   | 6     | 3.0 |
| 10/09 | at Las Vegas   | 25  | 201   | 8.0 | 19  | 50    | 2.6  | 12 | 31    | 2.6   | 1     | 3     | 3.0   | 28   | 152  | 5.4  | 22  | 87   | 4.0  | 13 | 37    | 2.8 | 1   | 3     | 3.0 |
| 10/22 | at Denver      |     |       |     |     |       |      |    |       |       |       |       |       |      |      |      |     |      |      |    |       |     |     |       |     |
| 10/29 | Minnesota      |     |       |     |     |       |      |    |       |       |       |       |       |      |      |      |     |      |      |    |       |     |     |       |     |
| 11/05 | L.A. Rams      |     |       |     |     |       |      |    |       |       |       |       |       |      |      |      |     |      |      |    |       |     |     |       |     |
| 11/12 | at Pittsburgh  |     |       |     |     |       |      |    |       |       |       |       |       |      |      |      |     |      |      |    |       |     |     |       |     |
| 11/19 | L.A. Chargers  |     | -     |     |     | -     |      |    | -     |       |       |       |       |      | -    |      |     | -    |      |    | -     |     |     |       |     |
| 11/23 | at Detroit     |     |       |     |     |       |      |    |       |       |       |       |       |      |      |      |     |      |      |    |       |     |     |       |     |
| 12/03 | Kansas City    |     |       |     |     | -     |      |    |       |       |       |       |       |      |      |      |     |      |      |    |       |     |     |       |     |
| 12/11 | at N.Y. Giants |     |       |     |     |       |      |    |       |       |       |       |       |      |      |      |     |      |      |    |       |     |     |       |     |
| 12/17 | Tampa Bay      |     |       |     |     |       |      |    |       |       |       |       |       |      |      |      |     |      |      |    |       |     |     |       |     |
| 12/24 | at Carolina    |     |       |     |     |       |      |    |       |       |       |       |       |      |      |      |     |      |      |    |       |     |     |       |     |
| 12/31 | at Minnesota   |     | -     |     |     | -     |      |    | -     |       |       |       |       |      | -    |      |     | -    |      |    |       |     |     |       |     |
| 01/07 | Chicago        |     |       |     |     |       |      |    |       |       |       |       |       |      |      |      |     |      |      |    |       |     |     |       |     |
|       | TOTALS         | 122 | 706   | 5.8 | 92  | 315   | 3.4  | 66 | 337   | 5.1   | 7     | 59    | 8.4   | 152  | 853  | 5.6  | 111 | 481  | 4.3  | 72 | 326   | 4.5 | 10  | 43    | 4.3 |

## THIRD-DOWN EFFICIENCY

|       |                |         | PACK        | ERS 2023 R |                           |         | D-DOWN E | FFICIENCY |                             |         |           |         |
|-------|----------------|---------|-------------|------------|---------------------------|---------|----------|-----------|-----------------------------|---------|-----------|---------|
|       |                |         |             |            |                           | CKERS   |          |           |                             |         |           |         |
| Date  | Opponent       | 3rd & 1 | 3rd & 2     | 3rd & 3    | 3rd & 4                   | 3rd & 5 | 3rd & 6  | 3rd & 7   | 3rd & 8                     | 3rd & 9 | 3rd & 10+ | Total   |
| 09/10 | at Chicago     | 2/2     | 1/2         | 0/0        | 0/0                       | 1/1     | 1/2      | 0/0       | 2/4                         | 0/0     | 2/5       | 9/16    |
| 09/17 | at Atlanta     | 1/2     | 1/1         | 0/0        | 0/0                       | 0/0     | 0/1      | 0/0       | 0/1                         | 0/0     | 1/4       | 3/9     |
| 09/24 | New Orleans    | 1/1     | 0/1         | 1/1        | 2/2                       | 0/1     | 1/1      | 0/2       | 0/1                         | 0/1     | 3/7       | 8 / 18  |
| 09/28 | Detroit        | 2/2     | 0/0         | 0/1        | 1/1                       | 0/0     | 0/0      | 0/2       | 0/0                         | 0/0     | 0/5       | 3 / 11  |
| 10/09 | at Las Vegas   | 0/0     | 2/2         | 0/1        | 1/2                       | 0/1     | 0/0      | 1/1       | 0/1                         | 0/0     | 0/4       | 4 / 12  |
| 10/22 | at Denver      |         |             |            |                           |         |          |           |                             |         |           |         |
| 10/29 | Minnesota      |         |             |            |                           |         |          |           |                             |         |           |         |
| 11/05 | L.A. Rams      |         |             |            |                           |         |          |           |                             |         |           |         |
| 11/12 | at Pittsburgh  |         |             |            |                           |         |          |           |                             |         |           |         |
| 11/19 | L.A. Chargers  |         |             |            |                           |         |          |           |                             |         |           |         |
| 11/23 | at Detroit     |         |             |            |                           |         |          |           |                             |         |           |         |
| 12/03 | Kansas City    |         |             |            |                           |         |          |           |                             |         |           |         |
| 12/11 | at N.Y. Giants |         |             |            |                           |         |          |           |                             |         |           |         |
| 12/17 | Tampa Bay      |         |             |            |                           |         |          |           |                             |         |           |         |
| 12/24 | at Carolina    |         |             |            |                           |         |          |           |                             |         |           |         |
| 12/31 | at Minnesota   |         |             |            |                           |         |          |           |                             |         |           |         |
| 01/07 | Chicago        |         |             |            |                           |         |          |           |                             |         |           |         |
|       | TOTALS         | 6/7     | 4/6         | 1/3        | 4/5                       | 1/3     | 2/4      | 1/5       | 2/7                         | 0/1     | 6 / 25    | 27 / 66 |
|       |                | 85.7%   | 66.7%       | 33.3%      | 80.0%                     | 33.3%   | 50.0%    | 20.0%     | 28.6%                       | 0.0%    | 24.0%     | 40.9%   |
|       |                | 3RD & 1 | -3: 11 / 16 | = 68.8%    | 3RD & 4-6: 7 / 12 = 58.3% |         |          |           | 3RD & 7-10+: 9 / 38 = 23.7% |         |           |         |

|       |                            |         | OPP0    | NENT 2023 |               |         | RD-DOWN E                   | FFICIENCY |         |         |           |         |
|-------|----------------------------|---------|---------|-----------|---------------|---------|-----------------------------|-----------|---------|---------|-----------|---------|
|       |                            |         |         |           |               | PONENT  |                             |           |         |         |           |         |
| Date  | Opponent                   | 3rd & 1 | 3rd & 2 | 3rd & 3   | 3rd & 4       | 3rd & 5 | 3rd & 6                     | 3rd & 7   | 3rd & 8 | 3rd & 9 | 3rd & 10+ | Total   |
| 09/10 | at Chicago                 | 0/1     | 1/1     | 0/1       | 0/0           | 1/2     | 0/0                         | 1/2       | 0/0     | 0/1     | 0/5       | 3 / 13  |
| 09/17 | at Atlanta                 | 0/2     | 1/1     | 3/4       | 0/0           | 0/0     | 0/1                         | 1/2       | 0/1     | 0/1     | 1/3       | 6 / 15  |
| 09/24 | New Orleans                | 1/2     | 0/0     | 1/2       | 0/1           | 1/1     | 1/2                         | 0/1       | 0/1     | 0/3     | 0/1       | 4 / 14  |
| 09/28 | Detroit                    | 2/2     | 2/2     | 1/1       | 0/0           | 1/2     | 0/1                         | 0/1       | 0/0     | 0/2     | 1/6       | 7 / 17  |
| 10/09 | at Las Vegas               | 0/1     | 0/0     | 1/3       | 1/1           | 1/2     | 0/3                         | 0/0       | 0/1     | 0/0     | 2/2       | 5 / 13  |
| 10/22 | at Denver                  |         |         |           |               |         |                             |           |         |         |           |         |
| 10/29 | Minnesota                  |         |         |           |               |         |                             |           |         |         |           |         |
| 11/05 | L.A. Rams                  |         |         |           |               |         |                             |           |         |         |           |         |
| 11/12 | at Pittsburgh              |         |         |           |               |         |                             |           |         |         |           |         |
| 11/19 | L.A. Chargers              |         |         |           |               |         |                             |           |         |         |           |         |
| 11/23 | at Detroit                 |         |         |           |               |         |                             |           |         |         |           |         |
| 12/03 | Kansas City                |         |         |           |               |         |                             |           |         |         |           |         |
| 12/11 | at N.Y. Giants             |         |         |           |               |         |                             |           |         |         |           |         |
| 12/17 | Tampa Bay                  |         |         |           |               |         |                             |           |         |         |           |         |
| 12/24 | at Carolina                |         |         |           |               |         |                             |           |         |         |           |         |
| 12/31 | at Minnesota               |         |         |           |               |         |                             |           |         |         |           |         |
| 01/07 | Chicago                    |         |         |           |               |         |                             |           |         |         |           |         |
|       | TOTALS                     | 3/8     | 4/4     | 6 / 11    | 1/2           | 4/7     | 1/7                         | 2/6       | 0/3     | 0/7     | 4 / 17    | 25 / 72 |
|       |                            | 37.5%   | 100.0%  | 54.5%     | 50.0%         | 57.1%   | 14.3%                       | 33.3%     | 0.0%    | 0.0%    | 23.5%     | 34.7%   |
|       | 3RD & 1-3: 13 / 23 = 56.5% |         |         | 3RD &     | 4-6: 6 / 16 = | 37.5%   | 3RD & 7-10+: 6 / 33 = 18.2% |           |         |         |           |         |

# FOURTH-DOWN EFFICIENCY

|       |                |         |         | 2023 RI | GULAR SE | ASON FOU | RTH-DOW | N EFFICIEN | CY      |         |         |          |        |
|-------|----------------|---------|---------|---------|----------|----------|---------|------------|---------|---------|---------|----------|--------|
|       |                |         |         | PACE    |          |          |         |            | -       | OPPO    | NENT    |          |        |
| Date  | Opponent       | 4th & 1 | 4th & 2 | 4th & 3 | 4th & 4  | 4th & 5+ | Total   | 4th & 1    | 4th & 2 | 4th & 3 | 4th & 4 | 4th & 5+ | Total  |
| 09/10 | at Chicago     | 0/0     | 0/0     | 1/1     | 0/0      | 0/1      | 1/2     | 0/1        | 0/0     | 0/0     | 0/0     | 1/1      | 1/2    |
| 09/17 | at Atlanta     | 0/0     | 0/0     | 0/0     | 0/0      | 0/1      | 0/1     | 2/2        | 0/0     | 0/0     | 1/2     | 0/0      | 3/4    |
| 09/24 | New Orleans    | 1/1     | 0/2     | 0/0     | 0/0      | 0/0      | 1/3     | 1/1        | 0/0     | 0/0     | 0/0     | 0/0      | 1/1    |
| 09/28 | Detroit        | 0/0     | 0/0     | 0/0     | 0/0      | 1/1      | 1/1     | 1/1        | 0/0     | 1/1     | 0/0     | 0/0      | 2/2    |
| 10/09 | at Las Vegas   | 0/0     | 1/1     | 0/0     | 0/0      | 0/0      | 1/1     | 1/1        | 0/0     | 0/0     | 0/0     | 0/0      | 1/1    |
| 10/22 | at Denver      |         |         |         |          |          |         |            |         |         |         |          |        |
| 10/29 | Minnesota      |         |         |         |          |          |         |            |         |         |         |          |        |
| 11/05 | L.A. Rams      |         |         |         |          |          |         |            |         |         |         |          |        |
| 11/12 | at Pittsburgh  |         |         |         |          |          |         |            |         |         |         |          |        |
| 11/19 | L.A. Chargers  |         |         |         |          |          |         |            |         |         |         |          |        |
| 11/23 | at Detroit     |         |         |         |          |          |         |            |         |         |         |          |        |
| 12/03 | Kansas City    |         |         |         |          |          |         |            |         |         |         |          |        |
| 12/11 | at N.Y. Giants |         |         |         |          |          |         |            |         |         |         |          |        |
| 12/17 | Tampa Bay      |         |         |         |          |          |         |            |         |         |         |          |        |
| 12/24 | at Carolina    |         |         |         |          |          |         |            |         |         |         |          |        |
| 12/31 | at Minnesota   |         |         |         |          |          |         |            |         |         |         |          |        |
| 01/07 | Chicago        |         |         |         |          |          |         |            |         |         |         |          |        |
|       | TOTALS         | 1/1     | 1/3     | 1/1     | 0/0      | 1/3      | 4/8     | 5/6        | 0/0     | 1/1     | 1/2     | 1/1      | 8 / 10 |
|       |                | 100.0%  | 33.3%   | 100.0%  | 0.0%     | 33.3%    | 50.0%   | 83.3%      | 0.0%    | 100.0%  | 50.0%   | 100.0%   | 80.0%  |

### INSIDE THE 20

| DATE  | OPPONENT       | OFFENSE  | DEFENSE   |
|-------|----------------|--|---|
| 09/10 | at Chicago     | TD - Pass<br>TD - Run<br>TD - Pass                     | FG - 29 yards<br>TD - Run   |
| 09/17 | at Atlanta     | TD - Pass<br>FG - 33 yards<br>TD - Pass                | FG - 24 yards<br>TD - Pass<br>FG - 33 yards<br>TD - Run<br>FG - 25 yards          |
| 09/24 | New Orleans    | Downs<br>TD - Run<br>TD - Pass                         | TD - Pass<br>FG - 25 yards  |
| 09/28 | Detroit        | FG - 34 yards<br>TD - Pass<br>TD - Run<br>Interception | TD - Run<br>FG - 33 yards<br>TD - Run<br>FG - 37 yards<br>TD - Run<br>End of Game |
| 10/09 | at Las Vegas   | FG - 37 yards<br>TD - Run<br>FG - 22 yards             | TD - Pass<br>FG - 26 yards<br>TD - Run  |
| 10/22 | at Denver      |  |   |
| 10/29 | Minnesota      |  |   |
| 11/05 | L.A. Rams      |  |   |
| 11/12 | at Pittsburgh  |  |   |
| 11/19 | L.A. Chargers  |  |   |
| 11/23 | at Detroit     |  |   |
| 12/03 | Kansas City    |  |   |
| 12/11 | at N.Y. Giants |  |   |
| 12/17 | Tampa Bay      |  |   |
| 12/24 | at Carolina    |  |   |
| 12/31 | at Minnesota   |  |   |
| 01/07 | Chicago        |  |   |

45

|                     | <b>OFFENSE</b> | <b>DEFENSE</b> |
|---------------------|----------------|----------------|
| Inside the 20       | 16             | 18             |
| Scores              | 14             | 17             |
| Touchdowns          | 10             | 9              |
| Field Goals         | 4              | 8              |
| Total Points in 20  | 83             | 85             |
| Fumbles             | 0              | 0              |
| Interceptions       | 1              | 0              |
| Missed Field Goals  | 0              | 0              |
| Lost on Downs       | 1              | 0              |
| End of Half/Game    | 0              | 1              |
| TDs Outside         | 2              | 2              |
| Red-Zone Percentage | 62.5           | 50.0           |

# GOAL-TO-GO SITUATIONS

| DATE  | OPPONENT       | OFFENSE               | DEFENSE               |  |  |
|-------|----------------|-----------------------|-----------------------|--|--|
| 09/10 | at Chicago     | TD - Pass             | Field Goal - 29 yards |  |  |
|       | -              | TD - Run              | TD - Run              |  |  |
|       |                | TD - Pass             |                       |  |  |
| 09/17 | at Atlanta     | TD - Pass             | Field Goal - 24 yards |  |  |
|       |                | TD - Pass             | TD - Pass             |  |  |
| 09/24 | New Orleans    | TD - Run              | Field Goal - 25 yards |  |  |
| 09/28 | Detroit        | TD - Pass             | TD - Run              |  |  |
|       |                | TD - Run              | Field Goal - 33 yards |  |  |
|       |                |                       | TD - Run              |  |  |
|       |                |                       | TD - Run              |  |  |
| 10/09 | at Las Vegas   | TD - Run              | Field Goal - 26 yards |  |  |
|       |                | Field Goal - 22 yards | TD - Run              |  |  |
| 10/22 | at Denver      |                       |                       |  |  |
| 10/29 | Minnesota      |                       |                       |  |  |
| 11/05 | L.A. Rams      |                       |                       |  |  |
| 11/12 | at Pittsburgh  |                       |                       |  |  |
| 11/19 | L.A. Chargers  |                       |                       |  |  |
| 11/23 | at Detroit     |                       |                       |  |  |
| 12/03 | Kansas City    |                       |                       |  |  |
| 12/11 | at N.Y. Giants |                       |                       |  |  |
| 12/17 | Tampa Bay      |                       |                       |  |  |
| 12/24 | at Carolina    |                       |                       |  |  |
| 12/31 | at Minnesota   |                       |                       |  |  |
| 01/07 | Chicago        |                       |                       |  |  |

|                          | OFFENSE | DEFENSE |
|--------------------------|---------|---------|
| Goal-To-Go Situations    | 10      | 11      |
| Scores                   | 10      | 11      |
| Touchdowns               | 9       | 6       |
| Field Goals              | 1       | 5       |
| Total Points             | 67      | 55      |
| Fumbles                  | 0       | 0       |
| Interceptions            | 0       | 0       |
| Missed Field Goals       | 0       | 0       |
| Missed Field Goals (G2G) | 0       | 0       |
| Lost on Downs            | 0       | 0       |
| End of Half/Game         | 0       | 0       |
| Goal-to-Go Percentage    | 90.0    | 54.5    |

# **BIG PLAYS OF 20+ YARDS**

| DATE  | OPPONENT     | QTR | PACKERS PLAYER                  | RUN | PASS | DOWN        | RESULT | QTR | OPP. PLAYER                      | RUN | PASS | DOWN        | RESUL  |
|-------|--------------|-----|---------------------------------|-----|------|-------------|--------|-----|----------------------------------|-----|------|-------------|--------|
| 09/10 | at Chicago   | 2   | Jordan Love -> Jayden Reed      |     | 30   | 3-10-GB 44  | FG     | 1   | Justin Fields -> Darnell Mooney  |     | 23   | 1-10-CHI 34 | FG     |
|       |              | 3   | Jordan Love -> Aaron Jones      |     | 51   | 2-3-GB 42   | TD     | 3   | Justin Fields -> Darnell Mooney  |     | 20t  | 2-9-GB 20   | TD     |
|       |              | 3   | Jordan Love -> Aaron Jones      |     | 35t  | 4-3-CHI 35  | TD     |     |                                  |     |      |             |        |
|       |              | 4   | Jordan Love -> Luke Musgrave    |     | 37   | 1-10-CHI 41 | TD     |     |                                  |     |      |             |        |
| 09/17 | at Atlanta   | 1   | Jordan Love run                 | 24  |      | 3-10-ATL 43 | TD     | 2   | Desmond Ridder -> Drake London   |     | 22   | 3-15-ATL 12 | Down   |
|       |              | 3   | Jordan Love -> Dontayvion Wicks |     | 32t  | 1-10-ATL 32 | TD     | 4   | Desmond Ridder -> Mack Hollins   |     | 45   | 3-3-ATL 43  | TD     |
|       |              |     |                                 |     |      |             |        | 4   | Desmond Ridder -> Bijan Robinson |     | 29   | 1-10-ATL 47 | FG     |
|       |              |     |                                 |     |      |             |        | 4   | Desmond Ridder -> Drake London   |     | 24   | 1-10-ATL 27 | FG     |
| 09/24 | New Orleans  | 3   | Jordan Love -> Romeo Doubs      |     | 30   | 1-10-GB 49  | Downs  | 2   | Derek Carr -> Chris Olave        |     | 27   | 1-10-GB 34  | FG     |
|       |              | 4   | Jordan Love -> Jayden Reed      |     | 22   | 2-6-GB 38   | FG     | 4   | Jameis Winston -> Chris Olave    |     | 28   | 2-5-NO 30   | Miss F |
|       |              | 4   | Jordan Love run                 | 24  |      | 1-10-GB 31  | TD     |     |                                  |     |      |             |        |
|       |              | 4   | Jordan Love -> Jayden Reed      |     | 30   | 2-10-NO 45  | TD     |     |                                  |     |      |             |        |
| 09/28 | Detroit      | 3   | Jordan Love -> Christian Watson |     | 24   | 1-10-GB 28  | TD     | 1   | Jared Goff -> Sam LaPorta        |     | 35   | 3-5-DET 41  | TD     |
|       |              | 3   | Jordan Love -> Jayden Reed      |     | 44   | 1-10-GB 47  | TD     | 1   | Jared Goff -> Amon-Ra St. Brown  |     | 24t  | 1-10-GB 24  | TD     |
|       |              | 4   | Jordan Love -> Samori Toure     |     | 35   | 1-10-GB 46  | INT    | 1   | Jared Goff -> Josh Reynolds      |     | 23   | 3-3-GB 48   | TD     |
|       |              |     |                                 |     |      |             |        | 1   | Jared Goff -> Josh Reynolds      |     | 26   | 1-10-DET 25 | FG     |
|       |              |     |                                 |     |      |             |        | 1   | Kalif Raymond run                | 40  |      | 1-10-GB 49  | FG     |
|       |              |     |                                 |     |      |             |        | 4   | Jared Goff -> Josh Reynolds      |     | 20   | 1-10-GB 39  | TD     |
| 10/09 | at Las Vegas | 1   | Jordan Love run                 | 26  |      | 1-10-GB 35  | FG     | 1   | Jimmy Garoppolo -> Michael Mayer |     | 20   | 1-10-LV 13  | Punt   |
|       |              | 3   | Jordan Love -> Christian Watson |     | 77   | 1-10-GB 17  | FG     | 3   | Josh Jacobs run                  | 24  |      | 1-10-LV 25  | TD     |
|       |              |     |                                 |     |      |             |        | 3   | Jimmy Garoppolo -> Davante Adams |     | 21   | 2-10-GB 37  | TD     |
| 10/22 |              |     |                                 |     |      |             |        |     | -                                |     |      |             |        |
| 10/29 |              |     | -                               |     |      |             |        |     | -                                |     |      |             |        |
| 11/05 |              |     | -                               |     |      |             | -      |     | -                                |     |      |             |        |
| 11/12 |              |     | -                               |     |      |             |        |     | -                                |     |      |             |        |
| 11/19 |              |     | -                               |     |      |             |        |     | -                                |     |      |             |        |
| 11/23 |              |     |                                 |     |      |             |        |     | -                                |     |      |             |        |
| 12/03 |              |     | -                               |     |      | -           |        |     | -                                |     |      |             | -      |
| 12/11 |              |     |                                 |     |      |             | -      |     |                                  |     |      |             | -      |
| 12/17 |              | -   |                                 |     |      |             |        |     | _                                |     |      |             |        |
| 12/24 |              |     |                                 |     |      | -           | -      |     | -                                |     |      |             | -      |
| 12/31 |              | -   |                                 |     | -    |             |        |     |                                  |     |      |             |        |
| 01/07 |              | -   |                                 |     | -    |             | -      |     | -                                |     | -    |             | -      |

17 - 451 (26.5), 2 TDS (2 RUNS, 0 TDS, 15 PASSES, 2 TDS)

# BIG PLAYS: RUSH 10+, RECEPTIONS 20+, RETURNS 30+

|       |                |      | RUSHES         |     |        |      | RECEPTIONS       |     |        | RETURNS |                    |     |        |  |
|-------|----------------|------|----------------|-----|--------|------|------------------|-----|--------|---------|--------------------|-----|--------|--|
| DATE  | OPPONENT       | GAIN | PLAYER         | QTR | RESULT | GAIN | PLAYER           | QTR | RESULT | GAIN    | PLAYER             | QTR | RESULT |  |
| 09/10 | at Chicago     | 10   | Patrick Taylor | 4   | Downs  | 30   | Jayden Reed      | 2   | FG     | 35      | Jayden Reed (PR)   | 3   | Punt   |  |
|       |                |      |                |     |        | 51   | Aaron Jones      | 3   | TD     | 37t     | Quay Walker (INT)  | 4   | INT    |  |
|       |                |      |                |     |        | 35t  | Aaron Jones      | 3   | TD     |         |                    |     |        |  |
|       |                |      |                |     |        | 37   | Luke Musgrave    | 4   | TD     |         |                    |     |        |  |
| 09/17 | at Atlanta     | 24   | Jordan Love    | 1   | TD     | 32t  | Dontayvion Wicks | 3   | TD     | 30      | Keisean Nixon (KR) | 3   | TD     |  |
| 09/24 | New Orleans    | 14   | AJ Dillon      | 1   | Punt   | 30   | Romeo Doubs      | 3   | Downs  |         |                    |     |        |  |
|       |                | 11   | Keisean Nixon  | 2   | Punt   | 22   | Jayden Reed      | 4   | FG     |         |                    |     |        |  |
|       |                | 24   | Jordan Love    | 4   | TD     | 30   | Jayden Reed      | 4   | TD     |         |                    |     |        |  |
| 09/28 | Detroit        |      |                |     |        | 24   | Christian Watson | 3   | TD     | 34      | Keisean Nixon (PR) | 4   | Punt   |  |
|       |                |      |                |     |        | 44   | Jayden Reed      | 3   | TD     |         |                    |     |        |  |
|       |                |      |                |     |        | 35   | Samori Toure     | 4   | INT    |         |                    |     |        |  |
| 10/09 | at Las Vegas   | 26   | Jordan Love    | 1   | FG     | 77   | Christian Watson | 3   | FG     |         |                    |     |        |  |
|       |                | 11   | Jordan Love    | 2   | Half   |      |                  |     |        |         |                    |     |        |  |
|       |                | 11   | AJ Dillon      | 3   | TD     |      |                  |     |        |         |                    |     |        |  |
| 10/22 | at Denver      |      |                |     |        |      |                  |     |        |         |                    |     |        |  |
| 10/29 | Minnesota      |      |                |     |        |      |                  |     |        |         |                    |     |        |  |
| 11/05 | L.A. Rams      |      |                |     |        |      |                  |     |        |         |                    |     |        |  |
| 11/12 | at Pittsburgh  |      |                |     |        |      |                  |     |        |         |                    |     |        |  |
| 11/19 | L.A. Chargers  |      |                |     |        |      |                  |     |        |         |                    |     |        |  |
| 11/23 | at Detroit     |      |                |     |        |      |                  |     |        |         |                    |     |        |  |
| 12/03 | Kansas City    |      |                |     |        |      |                  |     |        |         |                    |     |        |  |
| 12/11 | at N.Y. Giants |      |                |     |        |      |                  |     |        |         |                    |     |        |  |
| TBD   | Tampa Bay      |      |                |     |        |      |                  |     |        |         |                    |     |        |  |
| 12/24 | at Carolina    |      |                |     |        |      |                  |     |        |         |                    |     |        |  |
| 12/31 | at Minnesota   |      |                |     |        |      |                  |     |        |         |                    |     |        |  |
| TBD   | Chicago        |      |                |     |        |      |                  |     |        |         |                    |     |        |  |

TBD Chicago

'- result within the same drive

## **BIG-YARDAGE GAMES**

# 2023 REGULAR SEASON BIG-YARDAGE GAMES [none]

### 2023 OPPONENTS BIG-YARDAGE GAMES

|      |                 | 100-YARD PASS RECEIVERS |      |      |      |    |    |
|------|-----------------|-------------------------|------|------|------|----|----|
| DATE | OPPONENT        | PLAYER                  | REC. | YDS. | AVG. | LG | TD |
| 9/24 | vs. New Orleans | Chris Olave             | 8    | 104  | 13.0 | 28 | 0  |

|      |             | 100-YARD RUSHERS |      |      |      |    |    |
|------|-------------|------------------|------|------|------|----|----|
| DATE | OPPONENT    | PLAYER           | ATT. | YDS. | AVG. | LG | TD |
| 9/17 | at Atlanta  | Bijan Robinson   | 19   | 124  | 6.5  | 19 | 0  |
| 9/28 | vs. Detroit | David Montgomery | 32   | 121  | 3.8  | 16 | 3  |

# COMPLETIONS BY DISTANCE

|       | 2023 REGULAR SEASON |             |      |        |        |       |       |       |     |  |  |  |  |  |
|-------|---------------------|-------------|------|--------|--------|-------|-------|-------|-----|--|--|--|--|--|
| DATE  | OPPONENT            | QUARTERBACK | LOSS | 0-9    | 10-19  | 20-29 | 30-39 | 40-49 | 50+ |  |  |  |  |  |
| 09/10 | at Chicago          | Love        |      | 7 (2)  | 4      |       | 3 (1) |       | 1   |  |  |  |  |  |
| 09/17 | at Atlanta          | Love        |      | 8 (1)  | 5 (1)  |       | 1 (1) |       |     |  |  |  |  |  |
| 09/24 | New Orleans         | Love        |      | 10 (1) | 9      | 1     | 2     |       |     |  |  |  |  |  |
| 09/28 | Detroit             | Love        | 2    | 12 (1) | 6      | 1     | 1     | 1     |     |  |  |  |  |  |
| 10/09 | at Las Vegas        | Love        |      | 12     | 3      |       |       |       | 1   |  |  |  |  |  |
| 10/22 | at Denver           |             |      |        |        |       |       |       |     |  |  |  |  |  |
| 10/29 | Minnesota           |             |      |        |        |       |       |       |     |  |  |  |  |  |
| 11/05 | L.A. Rams           |             |      |        |        |       |       |       |     |  |  |  |  |  |
| 11/12 | at Pittsburgh       |             |      |        |        |       |       |       |     |  |  |  |  |  |
| 11/19 | L.A. Chargers       |             |      |        |        |       |       |       |     |  |  |  |  |  |
| 11/23 | at Detroit          |             |      |        |        |       |       |       |     |  |  |  |  |  |
| 12/03 | Kansas City         |             |      |        |        |       |       |       |     |  |  |  |  |  |
| 12/11 | at N.Y. Giants      |             |      |        |        |       |       |       |     |  |  |  |  |  |
| 12/17 | Tampa Bay           |             |      |        |        |       |       |       |     |  |  |  |  |  |
| 12/24 | at Carolina         |             |      |        |        |       |       |       |     |  |  |  |  |  |
| 12/31 | at Minnesota        |             |      |        |        |       |       |       |     |  |  |  |  |  |
| 01/07 | Chicago             |             |      |        |        |       |       |       |     |  |  |  |  |  |
| PI    | LAYER TOTALS        | Love        | 2    | 49 (5) | 27 (1) | 2     | 7 (2) | 1     | 2   |  |  |  |  |  |
|       |                     | TEAM TOTALS | 2    | 49 (5) | 27 (1) | 2     | 7 (2) | 1     | 2   |  |  |  |  |  |

## WEEKLY INDIVIDUAL STATISTICAL LEADERS

|          |             |                         | 2023 REG    | BULA | AR SEASON             | GR  | EEN BAY PACKER          | IS WE | EEK-BY-WEEK LEADI       | ERS (THROUGH WEEK 5) |                        |                          |  |        |
|----------|-------------|-------------------------|-------------|------|-----------------------|-----|-------------------------|-------|-------------------------|----------------------|------------------------|--------------------------|--|--------|
|          |             | SCORING                 | PASSING YAR | DS   | CARRIES               | ;   | RUSHING YARDS           | S     | RECEPTIONS              | RECEIVING YARDS      | TACKLES                | SOLO TACKLES             | SACKS  |        |
| DATE     | OPPONENT    | PLAYER NO               | PLAYER N    | 0.   | PLAYER                | NO. | PLAYER NO.              | , PL  | LAYER NO.               | PLAYER NO.           | PLAYER NO              | PLAYER NO.               | PLAYER   | NO.    |
| 09/10    |             | A. Jones 12<br>R. Doubs | J. Love 24  | 45   | A. Dillon             | 13  | A. Jones 41             | R.    | . Doubs 4               | A. Jones 86          | D. Savage 9            | R. Douglas 6<br>K. Nixon | D. Wyatt                                       | 1.5    |
| 09/17    | at Falcons  | J. Reed 12              | J. Love 15  | 51   | A. Dillon             | 15  | A. Dillon 55            | J.    | Reed 4                  | D. Wicks 40          | Q. Walker 17           |                          | K. Clark<br>R. Gary                            | 0.5    |
| 09/24    | Saints      | J. Love 8               | J. Love 25  | 59   | A. Dillon             | 11  | J. Love 39              | L.    | Musgrave 6              | R. Doubs 73          | R. Ford 7<br>Q. Walker | R. Ford 6                | R. Gary  | 3.0    |
| 09/28    | Lions       | J. Love 8               | J. Love 24  |      | A. Dillon<br>A. Jones | 5   | A. Jones 18             | R.    | . Doubs 9               | R. Doubs 95          | Q. Walker 19           |                          | D. Wyatt<br>K. Brooks                          | 1.0    |
| 10/09    | at Raiders  | A. Carlson 7            | J. Love 18  | 32   | A. Dillon             | 20  | A. Dillon 76            | L.    | Musgrave 6              | C. Watson 91         | I. McDuffie 10         |                          | K. Clark<br>R. Gary<br>K. Enagbare<br>P. Smith | 1.0    |
| 10/22    | at Broncos  |                         |             |      |                       |     | -                       |       |                         | -                    |                        |                          | -  |        |
| 10/29    | Vikings     |                         |             |      |                       |     | -                       |       |                         | -                    |                        |                          | -  |        |
| 11/05    | Rams        |                         |             |      |                       |     | -                       |       |                         | -                    |                        |                          | -  |        |
| 11/12    | at Steelers |                         |             |      |                       |     |                         |       |                         | -                    |                        |                          |  |        |
| 11/19    | Chargers    |                         |             |      |                       |     | -                       |       |                         | -                    |                        |                          | -  |        |
| 11/23    | at Lions    |                         |             |      |                       |     |                         |       |                         | -                    |                        |                          | -  |        |
| 12/03    | Chiefs      |                         |             |      |                       |     | -                       |       |                         | -                    |                        |                          | -  |        |
| 12/11    | at Giants   |                         |             |      |                       |     |                         |       |                         | -                    |                        |                          | -  |        |
| 12/17    | Buccaneers  |                         |             |      |                       |     | -                       |       |                         | -                    |                        |                          | -  | П      |
| 12/24    | at Panthers |                         |             |      |                       |     | -                       |       |                         | -                    |                        |                          | -  |        |
| 12/31    | at Vikings  |                         |             |      |                       |     |                         |       |                         |                      |                        |                          |  | $\neg$ |
| 01/07    | Bears       |                         |             |      |                       |     | -                       |       |                         | -                    |                        |                          | -  |        |
| MOST TIM |             | J. LOVE 2               | J. LOVE     | 5    | A. DILLON             |     | A. DILLON 2<br>A. JONES |       | . DOUBS 2<br>. MUSGRAVE | R. DOUBS 2           | Q. WALKER 3            | Q. WALKER 2              | R. GARY  | 3      |

| <b>DATE</b><br>09/10 | OPPONENT at Bears | SCORING<br>PLAYER                    |    | PASSING YA   |     |                         |    | OPPONEN'         |     |                |   |                 |            |    |                          |     |                        |     |
|----------------------|-------------------|--------------------------------------|----|--------------|-----|-------------------------|----|------------------|-----|----------------|---|-----------------|------------|----|--------------------------|-----|------------------------|-----|
|                      |                   |                                      |    | DASSING VA   |     |                         |    |                  |     |                |   |                 |            |    |                          |     |                        |     |
|                      |                   | PLAYER                               |    |              | _   | CARRIES                 |    |                  |     |                |   | RECEIVING YARDS |            |    | SOLO TACKLE              | _   | SACKS                  |     |
| 09/10                | at Bears          |                                      | -  | PLAYER       | _   | PLAYER                  |    | PLAYER           | _   |                |   |                 |            | -  |                          |     | LAYER                  | NO. |
|                      |                   | R. Johnson<br>D. Mooney<br>C. Santos | 6  | J. Fields    |     | K. Herbert<br>J. Fields | 9  | J. Fields        | 59  | R. Johnson 6   |   | D. Mooney 53    | T. Edwards | 14 | T. Edmunds 7             | 7 Y | '. Ngakoue             | 1.0 |
| 09/17                | at Falcons        | Y. Koo                               | 13 | D. Ridder    | 237 | B. Robinson             | 19 | B. Robinson      | 124 | D. London 6    | ı | D. London 67    | K. Elliss  | 6  | K. Elliss 6              | S K | C. Elliss              | 1.0 |
| 09/24                | Saints            | J. Graham<br>R. Shaheed              | 6  | D. Carr      | 103 | K. Miller               | 9  | K. Miller        | 34  | C. Olave 8     |   | C. Olave 104    | P. Werner  | 11 | P. Werner 7              | 7 A | l. Taylor              | 1.0 |
| 09/28                | Lions             | D.<br>Montgomery                     | 18 | J. Goff      | 210 | D.<br>Montgomery        | 32 | D.<br>Montgomery | 121 | A. St. Brown 5 |   | J. Reynolds 69  | B. Branch  |    | B. Branch 5<br>J. Jacobs | 5 A | l. Hutchinson          | 1.5 |
| 10/09                | at Raiders        | J. Jacobs<br>J. Meyers               | 6  | J. Garoppolo | 208 | J. Jacobs               | 20 | J. Jacobs        | 69  | J. Meyers 7    |   | J. Meyers 75    | D. Deablo  | 10 | D. Deablo 6              |     | M. Crosby<br>. Moehrig | 1.0 |
| 10/22                | at Broncos        |                                      |    |              |     |                         |    |                  |     |                | ŀ |                 |            |    | -                        | Τ-  | -                      |     |
| 10/29                | Vikings           |                                      |    |              |     |                         |    |                  |     |                | ŀ |                 |            |    |                          | -   | -                      |     |
| 11/05                | Rams              |                                      |    |              |     |                         |    |                  |     |                | ŀ |                 |            |    |                          | Τ-  | -                      |     |
| 11/12                | at Steelers       |                                      |    |              |     |                         |    |                  |     |                | ŀ |                 |            |    |                          | -   | -                      |     |
| 11/19                | Chargers          |                                      |    |              |     |                         |    |                  |     |                | ŀ |                 |            |    |                          | -   | -                      |     |
| 11/23                | at Lions          |                                      |    |              |     |                         |    |                  |     |                | ŀ |                 |            |    |                          | -   | -                      |     |
| 12/03                | Chiefs            |                                      |    |              |     |                         |    |                  |     |                | ŀ |                 |            |    |                          | -   | -                      |     |
| 12/11                | at Giants         |                                      |    |              |     |                         |    |                  |     |                | ŀ |                 |            |    |                          | -   | -                      |     |
| 12/17                | Buccaneers        |                                      |    |              |     |                         |    |                  |     |                | ŀ |                 |            |    |                          | -   | -                      |     |
| 12/24                | at Panthers       |                                      |    |              |     |                         |    |                  |     |                | ŀ | -               |            |    | -                        | -   | -                      |     |
| 12/31                | at Vikings        |                                      |    |              |     |                         |    |                  |     |                | ŀ |                 |            |    | -                        | -   | -                      |     |
| 01/07                | Bears             |                                      |    | -            |     | -                       |    |                  |     |                | ŀ |                 | -          |    | -                        | -   |                        |     |

# TURNOVER CHART

|       |              | 2023 REGULAR SEASON - DEFENSIVE TAKEAWAYS |      |       |         |        |
|-------|--------------|---|------|-------|---------|--------|
| DATE  | OPPONENT     | TAKEAWAY                                  | QTR. | SCORE | YD-LINE | RESULT |
| 09/10 | at Chicago   | R. Douglas FR (K. Clark FF)               | 3    | 24-6  | CHI-28  | Punt   |
|       |              | Q. Walker INT (J. Fields)                 | 4    | 38-14 | CHI-37  | TD     |
| 09/17 | at Atlanta   | R. Douglas INT (D. Ridder)                | 1    | 0-0   | GB-42   | Punt   |
| 09/24 | New Orleans  | None                                      |      |       |         |        |
| 09/28 | Detroit      | R. Ford INT (J. Goff)                     | 1    | 0-0   | DET-37  | FG     |
| 10/09 | at Las Vegas | R. Ford INT (J. Garoppolo)                | 3    | 3-10  | LV-46   | TD     |
| 10/22 |              |   |      |       |         |        |
| 10/29 |              |   |      |       |         |        |
| 11/05 |              |   |      |       |         |        |
| 11/12 |              |   |      |       |         |        |
| 11/19 |              |   |      |       |         |        |
| 11/23 |              |   |      |       |         |        |
| 12/03 |              |   |      |       |         |        |
| 12/11 |              |   |      |       |         |        |
| 12/17 |              |   |      |       |         |        |
| 12/24 |              |   |      |       |         |        |
| 12/31 |              |   |      |       |         |        |
| 01/07 |              |   |      |       |         |        |

|            |            | 2023 REGULAR SEASON - OFFENSIVE GIVEAWAYS   |             |                       |                           |                   |
|------------|------------|---|-------------|-----------------------|---------------------------|-------------------|
| DATE OP    | PPONENT    | TAKEAWAY  | QTR.        | SCORE                 | YD-LINE                   | RESULT            |
| 09/10 at 0 |            | None  |             |                       |                           |                   |
| 09/17 at a | Atlanta    | None  |             |                       |                           |                   |
| 09/24 Ne   | ew Orleans | J. Love INT (L. Johnson Jr.)  | 3           | 0-17                  | NO-38                     | Punt              |
| 09/28 De   | etroit     | J. Love INT (J. Jacobs)<br>J. Love INT (J. Jacobs)  | 2<br>4      | 3-17<br>17-34         | GB-27<br>DET-4            | TD<br>Punt        |
| 10/09 at l | •          | J. Love INT (R. Spillane)<br>J. Love INT (R. Spillane)<br>J. Love INT (A. Robertson: touchback) | 2<br>4<br>4 | 3-7<br>13-17<br>13-17 | GB-31<br>LV-38<br>LV-(-6) | FG<br>Punt<br>EOG |
| 10/22      |            |   |             |                       |                           |                   |
| 10/29      |            |   |             |                       |                           |                   |
| 11/05      |            |   |             |                       |                           |                   |
| 11/12      |            |   |             |                       |                           |                   |
| 11/19      |            |   |             |                       |                           |                   |
| 11/23      |            |   |             |                       |                           |                   |
| 12/03      |            |   |             |                       |                           |                   |
| 12/11      |            |   |             |                       |                           |                   |
| 12/17      |            |   |             |                       |                           |                   |
| 12/24      |            |   |             |                       |                           |                   |
| 12/31      |            |   |             |                       |                           |                   |
| 01/07      |            |   |             |                       |                           |                   |

|                   | 2023 REGULAR SEASON - TURNOVERS  |  |  |  |  |  |  |  |  |  |  |  |
|-------------------|--|--|--|--|--|--|--|--|--|--|--|--|
| Offense:          | 6 Giveaways<br>10 Points (1 TD, 1 FG)  | Ratio  |  |  |  |  |  |  |  |  |  |  |
| Defense:          | 5 Takeaways<br>17 Points (2 TD, 1 FG)  | -1 (5 takes, 6 gives)                                    |  |  |  |  |  |  |  |  |  |  |
| Special<br>Teams: | 0 Giveaways<br>0 Points (0 TD, 0 FG)<br>0 Takeaways<br>0 Points (0 TD, 0 FG) | Points Off Turnovers Ratio<br>+7 (17 scored, 10 allowed) |  |  |  |  |  |  |  |  |  |  |

# TAKEAWAY/GIVEAWAY CHART

|       |              | GB +/- | GB               | POINTS OFF | GB               | POINTS OFF | POINTS OFF |
|-------|--------------|--------|------------------|------------|------------------|------------|------------|
| DATE  | OPPONENT     | RATIO  | TAKES            | TAKES      | GIVES            | GIVES      | TO RATIO   |
| 09/10 | at Chicago   | +2     | 2 (1 FUM, 1 INT) | 7          | 0 (0 FUM, 0 INT) | 0          | +7         |
| 09/17 | at Atlanta   | +1     | 1 (0 FUM, 1 INT) | 0          | 0 (0 FUM, 0 INT) | 0          | 0          |
| 09/24 | New Orleans  | -1     | 0 (0 FUM, 0 INT) | 0          | 1 (0 FUM, 1 INT) | 0          | 0          |
| 09/28 | Detroit      | -1     | 1 (0 FUM, 1 INT) | 3          | 2 (0 FUM, 2 INT) | 7          | -4         |
| 10/09 | at Las Vegas | -2     | 1 (0 FUM, 1 INT) | 7          | 3 (0 FUM, 3 INT) | 3          | +4         |
| 10/22 |              |        |                  |            |                  |            |            |
| 10/29 |              |        |                  |            |                  |            |            |
| 11/05 |              |        |                  |            |                  |            |            |
| 11/12 |              |        |                  |            |                  |            |            |
| 11/19 |              |        |                  |            |                  |            |            |
| 11/23 |              |        |                  |            |                  |            |            |
| 12/03 |              |        |                  |            |                  |            |            |
| 12/11 |              |        |                  |            |                  |            |            |
| TBD   |              |        |                  |            |                  |            |            |
| 12/24 |              |        |                  |            |                  |            |            |
| 12/31 |              |        |                  |            |                  |            |            |
| TBD   |              |        |                  |            |                  |            |            |
|       | TOTALS       | -1     | 5 (1 FUM, 4 INT) | 17         | 6 (0 FUM, 6 INT) | 10         | +7         |

# **INDIVIDUAL SINGLE-GAME HIGHS**

|                                    |             | S INDIVIDUAL SINGLE-G      |                         | 00/17 | 10   | David Mantageners             | un Linns                | 00  |
|------------------------------------|-------------|----------------------------|-------------------------|-------|------|-------------------------------|-------------------------|-----|
| ouchdowns                          | 2           | Jayden Reed                | at Falcons              | 09/17 | 3    | David Montgomery              | vs. Lions               | 09/ |
|                                    |             | Romeo Doubs<br>Aaron Jones | at Bears                | 09/10 |      |                               |                         |     |
| asses Attempted                    | 44          | Jordan Love                | at Bears<br>vs. Saints  | 09/10 | 37   | Justin Fields                 | at Bears                | 09/ |
| asses Attempted<br>asses Completed | 23          | Jordan Love<br>Jordan Love | vs. Saints<br>vs. Lions | 09/24 | 24   | Justin Fields Justin Fields   | at Bears                | 09/ |
| ompletion Percentage               | 63.8        | Jordan Love                | vs. Lions               | 09/28 | 72.2 | Derek Carr                    | vs. Saints              | 09/ |
| assing Yards                       | 259         | Jordan Love                | vs. Lions<br>vs. Saints | 09/24 | 237  | Desmond Ridder                | at Falcons              | 09/ |
| ards Per Attempt                   | 9.1         |                            | at Bears                | 09/24 | 7.5  | Jared Goff                    |                         | 09/ |
| ouchdown Passes                    | 3           | Jordan Love<br>Jordan Love | at Falcons              | 09/10 | 1.5  |                               | vs. Lions<br>at Raiders | 10  |
| OUCHUOWII PASSES                   | 3           |                            |                         |       | 1    | Jimmy Garoppolo<br>Jared Goff |                         | 09  |
|                                    |             | Jordan Love                | at Bears                | 09/10 | -    | Derek Carr                    | vs. Lions               | 09  |
|                                    |             |                            |                         |       | -    |                               | vs. Saints              |     |
|                                    |             |                            |                         |       | -    | Desmond Ridder                | at Falcons              | 09  |
| B                                  | _           | Dames Damba                | Hear                    | 00/00 | 0    | Justin Fields                 | at Bears                | 09  |
| ass Receptions                     | 9           | Romeo Doubs                | vs. Lions               | 09/28 | 8    | Chris Olave                   | vs. Saints              | 09  |
| eceiving Yards                     | 95          | Romeo Doubs                | vs. Lions               | 09/28 | 104  | Chris Olave                   | vs. Saints              | 09  |
| ouchdown Receptions                | 2           | Jayden Reed                | at Falcons              | 09/17 | 1    | Jakobi Meyers                 | at Raiders              | 10  |
|                                    |             | Romeo Doubs                | at Bears                | 09/10 |      | Amon-Ra St. Brown             | vs. Lions               | 09  |
|                                    |             |                            |                         |       |      | Jimmy Graham                  | vs. Saints              | 09  |
|                                    |             |                            |                         |       | -    | Drake London                  | at Falcons              | 09  |
|                                    |             |                            |                         |       |      | Darnell Mooney                | at Bears                | 09  |
| ıshing Yards                       | 76          | AJ Dillon                  | at Raiders              | 10/09 | 124  | Bijan Robinson                | at Falcons              | 09  |
| ushing Attempts                    | 20          | AJ Dillon                  | at Raiders              | 10/09 | 32   | David Montgomery              | vs. Lions               | 09  |
| ushing Average                     | 4.6         | Aaron Jones                | at Bears                | 09/10 | 6.6  | Justin Fields                 | at Bears                | 09  |
| ushing Touchdowns                  | 1           | AJ Dillon                  | at Raiders              | 10/09 | 3    | David Montgomery              | vs. Lions               | 09  |
|                                    |             | Jordan Love                | vs. Lions               | 09/28 |      |                               |                         |     |
|                                    |             | Jordan Love                | vs. Saints              | 09/24 |      |                               |                         |     |
|                                    |             | Aaron Jones                | at Bears                | 09/10 |      |                               |                         |     |
| ards From Scrimmage                | 127         | Aaron Jones                | at Bears                | 09/10 | 172  | Bijan Robinson                | at Falcons              | 09  |
| ombined Net Yards                  | 150         | Keisean Nixon              | vs. Lions               | 09/28 | 172  | Bijan Robinson                | at Falcons              | 09  |
| terceptions Made                   | 1           | Rudy Ford                  | at Raiders              | 10/09 | 2    | Robert Spillane               | at Raiders              | 10  |
| •                                  |             | Rudy Ford                  | vs. Lions               | 09/28 |      | Jerry Jacobs                  | vs. Lions               | 09  |
|                                    |             | Rasul Douglas              | at Falcons              | 09/17 |      |                               |                         |     |
|                                    |             | Quay Walker                | at Bears                | 09/10 |      |                               |                         |     |
| terceptions Thrown                 | 3           | Jordan Love                | at Raiders              | 10/09 | 1    | Jimmy Garoppolo               | at Raiders              | 10  |
|                                    |             |                            |                         |       |      | Jared Goff                    | vs. Lions               | 09  |
|                                    |             |                            |                         |       |      | Desmond Ridder                | at Falcons              | 09  |
|                                    |             |                            |                         |       |      | Justin Fields                 | at Bears                | 09  |
| IT Return Yards                    | 37          | Quay Walker                | at Bears                | 09/10 | 34   | Jerry Jacobs                  | vs. Lions               | 09  |
| ackles                             | 19          | Quay Walker                | vs. Lions               | 09/28 | 14   | T.J. Edwards                  | at Bears                | 09  |
| acks                               | 3.0         | Rashan Gary                | vs. Saints              | 09/24 | 1.5  | Aidan Hutchinson              | vs. Lions               | 09  |
| unts                               | 5           | Daniel Whelan              | vs. Lions               | 09/28 | 7    | Lou Hedley                    | vs. Saints              | 09  |
|                                    |             | Daniel Whelan              | at Bears                | 09/10 |      |                               |                         |     |
| unts Inside the 20                 | 2           | Daniel Whelan              | vs. Saints              | 09/24 | 4    | AJ Cole                       | at Raiders              | 10  |
| unting Average                     | 51.8        | Daniel Whelan              | vs. Lions               | 09/28 | 53.0 | Trenton Gill                  | at Bears                | 09  |
| unt Returns                        | 3           | Jayden Reed                | at Bears                | 09/10 | 3    | Kalif Raymond                 | vs. Lions               | 09  |
| unt Return Yards                   | 54          | Jayden Reed                | at Bears                | 09/10 | 76   | Rashid Shaheed                | vs. Saints              | 09  |
| ckoff Returns                      | 5           | Keisean Nixon              | vs. Lions               | 09/10 | 4    | Tyler Scott                   | at Bears                | 09  |
|                                    | 116         |                            |                         | 09/28 | 84   |                               |                         |     |
| ckoff Return Yards                 |             | Keisean Nixon              | vs. Lions               |       | 4    | Tyler Scott                   | at Bears                | 09  |
| eld Goals Attempted                | 2           | Anders Carlson             | at Raiders              | 10/09 | 4    | Younghoe Koo                  | at Falcons              | 09  |
|                                    | _           | Anders Carlson             | vs. Lions               | 09/28 |      |                               |                         |     |
| ield Goals Made                    | 2           | Anders Carlson             | at Raiders              | 10/09 | 4    | Younghoe Koo                  | at Falcons              | 09  |
|                                    |             | Anders Carlson             | vs. Lions               | 09/28 |      |                               |                         |     |
| 200 DECILI AD OF - 200             | 00554       | DAY DAOVEDO LONGEOT        | DI AVO                  |       |      |                               |                         |     |
|                                    |             | BAY PACKERS LONGEST        |                         | 40/00 | 40   | Kelik Dayman d                | and Disease             |     |
| ın From Scrimmage                  | 26          | Jordan Love                | at Raiders              | 10/09 | 40   | Kalif Raymond                 | vs. Lions               | 09  |
| ouchdown Run                       | 9           | Jordan Love                | vs. Lions               | 09/28 | 6    | Desmond Ridder                | at Falcons              | 09  |
| issing Long                        | 77          | Jordan Love                | at Raiders              | 10/09 | 45   | Desmond Ridder                | at Falcons              | 09  |
| uchdown Pass Long                  | 35          | Jordan Love                | at Bears                | 09/10 | 24   | Jared Goff                    | vs. Lions               | 09  |
| iss Reception                      | 77          | Christian Watson           | at Raiders              | 10/09 | 45   | Mack Hollins                  | at Falcons              | 09  |
| uchdown Reception                  | 35          | Aaron Jones                | at Bears                | 09/10 | 24   | Amon-Ra St. Brown             | vs. Lions               | 09  |
| terception Return                  | 37          | Quay Walker                | at Bears                | 09/10 | 24   | Robert Spillane               | at Raiders              | 1   |
| ongest INT Return for T            | <b>D</b> 37 | Quay Walker                | at Bears                | 09/10 |      |                               |                         |     |
| unt Return                         | 35          | Jayden Reed                | at Bears                | 09/10 | 76   | Rashid Shaheed                | vs. Saints              | 09  |
| ickoff Return                      | 30          | Keisean Nixon              | at Falcons              | 09/17 | 33   | Tyler Scott                   | at Bears                | 09  |
|                                    | 68          | Daniel Whelan              | at Bears                | 09/10 | 55   | AJ Cole                       | at Raiders              | 10  |
| unt                                |             |                            |                         |       |      |                               |                         |     |
| unt<br>ield Goal                   | 52          | Anders Carlson             | at Bears                | 09/10 | 47   | Cairo Santos                  | at Bears                | 09  |

# TEAM RECORD WHEN...

| PACKERS REGULAR SEASON RECORD WHEN |        |           |                                    |        |           |  |  |  |  |
|------------------------------------|--------|-----------|------------------------------------|--------|-----------|--|--|--|--|
|                                    | 2023   |           |                                    | 2023   |           |  |  |  |  |
|                                    | SEASON | FROM 1992 |                                    | SEASON | FROM 1992 |  |  |  |  |
| CATEGORY                           | W-L-T  | W-L-T     | CATEGORY                           | W-L-T  | W-L-T     |  |  |  |  |
| PACKERS AT HOME                    | 1-1    | 189-60-2  | ON SUNDAY NIGHT                    | 0-0    | 34-18     |  |  |  |  |
| PACKERS ON THE ROAD                | 1-2    | 127-125   | ON THURSDAY NIGHT                  | 0-1    | 14-12     |  |  |  |  |
| PACKERS ON GRASS                   | 2-2    | 261-109-2 | ON MONDAY NIGHT                    | 0-1    | 30-23     |  |  |  |  |
| PACKERS ON ARTIFICIAL TURF         | 0-1    | 55-76     | ON SATURDAY                        | 0-0    | 6-1       |  |  |  |  |
| PACKERS IN DOMES                   | 0-0    | 44-45     |                                    |        |           |  |  |  |  |
| PACKERS OUTDOORS                   | 2-1    | 261-134-2 | KICKOFF AT 12:00 CDT               | 1-1    | 162-90-2  |  |  |  |  |
|                                    |        |           | KICKOFF AT 3:00/3:05/3:15/3:35 CDT | 1-0    | 70-40     |  |  |  |  |
| PACKERS SCORE FIRST                | 1-2    | 201-72-2  |                                    |        |           |  |  |  |  |
| OPPONENT SCORES FIRST              | 1-1    | 113-113   | VS. NFC                            | 2-2    | 240-134-2 |  |  |  |  |
|                                    |        |           | VS. OWN DIVISION OVERALL           | 1-1    | 137-69-2  |  |  |  |  |
| PACKERS LEAD AFTER 1ST QUARTER     | 1-1    | 174-49-1  | VS. OWN DIVISION AT HOME           | 0-1    | 79-23-2   |  |  |  |  |
| PACKERS TRAIL AFTER 1ST QUARTER    | 1-2    | 67-88     | VS. OWN DIVISION ON THE ROAD       | 1-0    | 58-46     |  |  |  |  |
| PACKERS LEAD AT HALFTIME           | 1-1    | 241-46-2  | VS. AFC                            | 0-1    | 76-51     |  |  |  |  |
| PACKERS TRAIL AT HALFTIME          | 1-2    | 59-119-1  |                                    |        |           |  |  |  |  |
| SCORE TIED AT HALFTIME             | 0-0    | 16-19     | OPPONENTS HAVE 100-YARD RUSHER     | 0-2    | 55-60-1   |  |  |  |  |
| PACKERS LEAD AFTER 3RD QUARTER     | 1-2    | 264-33-2  | WITH A 300-YARD PASSER             | 0-0    | 85-41     |  |  |  |  |
| PACKERS TRAIL AFTER 3RD QUARTER    | 1-1    | 34-144-1  | VERSUS A 100-YARD RECEIVER         | 1-0    | 97-69-2   |  |  |  |  |
| GAME GOES TO OVERTIME              | 0-0    | 13-9-2    | VERSUS A 300-YARD PASSER           | 0-0    | 49-34-2   |  |  |  |  |
|                                    |        |           | WITH A 100-YARD RECEIVER           | 0-0    | 65-43     |  |  |  |  |
| PACKERS HAVE 100-YARD RUSHER       | 0-0    | 87-21-1   |                                    |        |           |  |  |  |  |
| PACKERS HAVE 300 NET PASSING YARDS | 0-0    | 85-41     |                                    |        |           |  |  |  |  |
| PACKERS HAVE 100-YARD RECEIVER     | 0-0    | 147-60    |                                    |        |           |  |  |  |  |

## THE LAST TIME

| BY PACKERS  |                                   | BY OPPONENT  |
|---|-----------------------------------|--|
|   | PASSING                           |  |
| * Never Has Happened *  | 500+ YARDS PASSING                | 503 yards, Philip Rivers vs. San Diego, 10/18/15                                       |
| 44 att., Jordan Love vs. New Orleans, 09/24/23  | 40+ PASS ATTEMPTS                 | 46 att., Dak Prescott vs. Dallas, 11/13/22   |
| 55 att., Aaron Rodgers @ Detroit, 12/29/19  | 50+ PASS ATTEMPTS                 | 53 att., Mitchell Trubisky vs. Chicago, 12/15/19                                       |
| 129 yards, Aaron Rodgers vs. Oakland, 10/20/19  | 400+ YARDS PASSING                | 463 yards, Dak Prescott @ Dallas, 10/06/19   |
| 841 yards, Aaron Rodgers vs. Chicago, 12/12/21  | 300+ YARDS PASSING                | 310 yards, Tua Tagovailoa @ Miami, 12/25/22  |
| * Never Has Happened *  | SEVEN TOUCHDOWN PASSES            | * Never Has Happened *   |
| 6 tds, Aaron Rodgers (1, 4, 73, 40, 56, 18) vs. Chicago,<br>11/09/14                    | SIX TOUCHDOWN PASSES              | 6 tds, Tommy Kramer (23, 13, 36, 2, 17, 7) @<br>Minnesota, 09/28/86                    |
| 5 tds, Aaron Rodgers vs. Oakland, 10/20/19  | FIVE TOUCHDOWN PASSES             | 5 tds, Jameis Winston @ New Orleans, 09/12/21  |
| 4 tds, Aaron Rodgers: (2, 38, 23, 3) vs. Chicago,<br>12/12/21                           | FOUR TOUCHDOWN PASSES             | 4 tds, Kirk Cousins: (14, 3, 75, 22) vs. Minnesota 09/16/18                            |
| 3 tds, Jordan Love: (9, 32, 10) @ Atlanta, 09/17/23                                     | THREE TOUCHDOWN PASSES            | 3 tds, Dak Prescott: (3, 5, 35) vs. Dallas, 11/13/22                                   |
| * Never Has Happened *  | SEVEN INTERCEPTIONS THROWN        | * Never Has Happened *   |
| 5, Tom O'Malley vs. Detroit, 09/17/50   | SIX INTERCEPTIONS THROWN          | 6, Don Horn vs. Denver, 09/26/71   |
| 5 ints, Brett Favre @ Cincinnati, 10/30/05  | FIVE INTERCEPTIONS THROWN         | 5 ints, Russell Wilson vs. Seattle, 12/11/16   |
| 4 ints, Brett Favre vs. Chicago, 12/25/05   | FOUR INTERCEPTIONS THROWN         | 4 ints, Baker Mayfield vs. Cleveland, 12/25/21   |
| 3 ints, Jordan Love @ Las Vegas, 10/09/23   | THREE INTERCEPTIONS THROWN        | 3 ints, Kirk Cousins vs. Minnesota, 01/01/23   |
| 2 ints, Jordan Love vs. Detroit, 09/28/23   | TWO INTERCEPTIONS THROWN          | 2 ints, Justin Fields @ Chicago, 12/04/22  |
|   | RUSHING                           |  |
| * Never Has Happened *  | 300+ YARDS RUSHING                | * Never Has Happened *   |
| 218 yards, Ahman Green vs. Denver, 12/28/03   | 200+ YARDS RUSHING                | 210 yards, Adrian Peterson vs. Minnesota, 12/02/12                                     |
| 68 yards, Aaron Jones vs. Detroit, 09/20/20   | 150-199 YARDS RUSHING             | 157 yards, Jalen Hurts @ Philadelphia, 11/27/22  |
| 11 yards, Aaron Jones vs. Minnesota, 01/01/23   | 100+ YARDS RUSHING                | 121 yards, David Montgomery vs. Detroit, 09/28/23                                      |
| 11 yards, Aaron Jones vs. Minnesota, 01/01/23   | 100-149 YARDS RUSHING             | 121 yards, David Montgomery vs. Detroit, 09/28/23                                      |
| 106 yards/106 yards, DeShawn Wynn/Ryan Grant<br>vs. Detroit, 12/28/08                   | TWO 100-YARD RUSHERS              | 157 yards/143 yards, Jalen Hurts/Miles Sanders @<br>Philadelphia, 11/27/22             |
| 76 yards, AJ Dillon @ Las Vegas, 10/09/23   | 75+ YARDS RUSHING                 | 121 yards, David Montgomery vs. Detroit, 09/28/23                                      |
| 55 yards, AJ Dillon @ Atlanta, 09/17/23   | 50-74 YARDS RUSHING               | 69 yards, Josh Jacobs @ Las Vegas, 10/09/23  |
| Never Has Happened *  | FIVE TOUCHDOWNS RUSHING           | * Never Has Happened '   |
| 4 tds, Aaron Jones: (18, 3, 5, 1) @ Dallas, 10/06/19                                    | FOUR TOUCHDOWNS RUSHING           | 4 tds, DeAngelo Williams: (1, 1, 1, 1) vs. Carolina<br>11/30/08                        |
| 3 tds, Aaron Jones: (5, 1, 13) vs. Carolina, 11/10/19                                   | THREE TOUCHDOWNS RUSHING          | 3 tds, David Montgomery: (3, 2, 1) vs. Detroit<br>09/28/23                             |
| 2 tds, AJ Dillon: (8, 1) vs. L.A. Rams, 12/19/22  | TWO TOUCHDOWNS RUSHING            | 2 tds, Jamaal Williams: (1, 1) vs. Detroit, 01/08/23                                   |
| Brandon Jackson: (6, 4)/Ryan Grant: (3, 56) vs.<br>Geattle, 12/27/09                    | TWO PLAYERS WITH TWO TDS RUSHING  | Tony Dorsett (9, 33)/Robert Newhouse (14, 3) vs<br>Dallas, 11/12/78                    |
| 1 td, Edgar Bennett (3, 1, 13)/Reggie Cobb (9)/ Brett<br>Favre (36) @ Chicago, 10/31/94 | THREE PLAYERS WITH ONE TD RUSHING | 1 td, Alfred Anderson (8)/Ted Brown (12)/Darrin<br>Nelson (12) vs. Minnesota, 12/07/86 |
| 31 att., Ryan Grant vs. Indianapolis, 10/19/08  | 30+ RUSHING ATTEMPTS              | 32 att., David Montgomery vs. Detroit, 09/28/23  |
| * Never Has Happened *  | 40+ RUSHING ATTEMPTS              | 40 att., Shaun Alexander @ Seattle, 11/27/06   |
| * Never Has Happened *  | 400+ YARDS RUSHING (TEAM)         | * Never Has Happened *   |
| 303 yards, Green Bay 37, Baltimore Colts 14 @<br>Green Bay, 10/18/53                    | 300+ YARDS RUSHING (TEAM)         | 363 yards, Philadelphia 40, Green Bay 33 @<br>Philadelphia, 11/27/22                   |
| 207 yards, Green Bay 31, Dallas 28 vs. Dallas,<br>11/13/22                              | 200+ YARDS RUSHING (TEAM)         | 363 yards, Philadelphia 40, Green Bay 33 @<br>Philadelphia, 11/27/22                   |
|   | RECEIVING                         |  |
| 123 yards/115 yards, Marquez Valdes-<br>Scantling/Davante Adams @ Minnesota, 11/21/21   | TWO 100-YARD RECEIVERS            | 143 yards/103 yards, Jaylen Waddle/Tyreek Hill @<br>Miami, 12/25/22                    |
| 104 yards, Christian Watson vs. Detroit, 01/08/23                                       | 100+ YARDS RECEIVING              | 104 yards, Chris Olave vs. New Orleans, 09/24/23                                       |
| 206 yards, Davante Adams @ Cincinnati, 10/10/21   | 200+ YARDS RECEIVING              | 226 yards, Amari Cooper @ Dallas, 10/06/19   |
| * Never Has Happened *  | 300+ YARDS RECEIVING              | * Never Has Happened *   |
| * Never Has Happened *  | FIVE TOUCHDOWN RECEPTIONS         | * Never Has Happened *   |
| 4 tds, Sterling Sharpe (1, 36, 30, 5) @ Dallas, 11/24/94                                | FOUR TOUCHDOWN RECEPTIONS         | * Never Has Happened *   |

56

|  | THE LAST TIME  |  |
|--|--|--|
| 3 tds, Christian Watson: (58, 39, 7) vs. Dallas, 11/13/22  | THREE TOUCHDOWN RECEPTIONS                             | 3 tds, Vincent Jackson: (23, 5, 29) @ San Diego, 11/06/11  |
| 2 tds, Jayden Reed: (9, 10) @ Atlanta, 09/17/23  | TWO TOUCHDOWN RECEPTIONS                               | 2 tds, Austin Hooper: (3, 16) vs. Tennessee, 11/17/22  |
| Randall Cobb: (22, 3)/Jordy Nelson: (3, 11) @ Chicago, $09/28/14$  | TWO PLAYERS WITH TWO TD RECEPTIONS                     | Hassan Jones (36, 17)/Steven Jordan (23, 2) @ Minnesota, 09/28/86  |
| 206 yards, Davante Adams @ Cincinnati, 10/10/21  | 150+ YARDS RECEIVING                                   | 150 yards, CeeDee Lamb vs. Dallas, 11/13/22  |
| 10 , Robert Tonyan vs. N.Y. Jets, 10/16/22   | 10 OR MORE RECEPTIONS  COMBINED YARDS                  | 11 , GeeDee Lamb vs. Dallas, 11/13/22  |
| 103 yards/344 yards, Aaron Jones/Aaron Rodgers @ Cincinnati, 10/10/21  | 100-YARD RUSHER AND 300-YARD PASSER                    | 108 yards/307 yards, Christian McCaffrey/Kyle Allen<br>vs. Carolina, 11/10/19  |
| 121 yards/341 yards, Davante Adams/Aaron<br>Rodgers vs. Chicago, 12/12/21  | 100-YARD RECEIVER AND 300-YARD PASSER                  | 143/103 yards/310 yards, Jaylen Waddle/Tyreek<br>Hill/Tua Tagovailoa @ Miami, 12/25/22   |
| 138 yards/107 yards, Aaron Jones/Christian Watson<br>vs. Dallas, 11/13/22  | 100-YARD RUSHER AND 100-YARD RECEIVER                  | 115 yards/150 yards, Tony Pollard/CeeDee Lamb vs.<br>Dallas, 11/13/22  |
| 103 yards/344 yards/206 yards, Aaron Jones/Aaron<br>Rodgers<br>Davante Adams @ Cincinnati, 10/10/21  | 100-YARD RUSHER, 300-YARD PASSER, 100-YARD<br>RECEIVER | 108 yards/307 yards/120 yards, Christian<br>McCaffrey/Kyle Allen<br>DJ Moore vs. Carolina, 11/10/19  |
| 132 yards/178/128 yards, James Starks/James<br>Jones/Randall Cobb vs. Washington, 09/15/13   | 100-YARD RUSHER/TWO 100-YARD RECEIVERS                 | 137 yards/116/102 yards, Rob Kelley/Pierre<br>Garcon/Jamison Crowder @ Washington, 11/20/16  |
| 123/115 yards/385 yards, Marquez Valdes-<br>Scantling/Davante Adams/Aaron Rodgers @<br>Minnesota, 11/21/21   | TWO 100-YARD RECEIVERS/300-YARD PASSER                 | 143/103 yards/310 yards, Jaylen Waddle/Tyreek<br>Hill/Tua Tagovailoa @ Miami, 12/25/22   |
|  | DEFENSE  |  |
| 37 yards, Quay Walker: (12:53) (Shotgun) 1-J.Fields pass short middle intended for 11-0 Mooney, INTERCEPTED by 7-O. Walker [97.4 Charls at CHI 87.7 - Walker for 37 yards, TOUCHDOWN, PENALTY on GB-29-R. Douglas. Unsportsmanilike Conduct. 15 yards, enforced between downs. @ Chicago, 09/10/23 | INTERCEPTED PASS RETURNED FOR A TOUCHDOWN              | 40 yards, Jack Jones: (-22) (No Huddle, Shotgun) 12-<br>A Rodgers pass short right intended for 13-A Lazard<br>INTERCEPTED by 13-Ja.Jones at 68 40. 13-3. Jones for 40<br>yards, TOUCHDOWN. vs. New England, 10/02/22  |
| 14 yards, Preston Smith: (3:20) (Shotgun) 10-M.Trubisky sacked at CHI 11 for -7 yards (55-2 Smith), FUMBLES (55-2 Smith), FECVERO by G8-91-9 Smith at CHI 14. 91-P Smith for 14 yards, TOUCHDOWN. Vs. Chicago, 11/29/20  | FUMBLE RETURNED FOR A TOUCHDOWN                        | 15 yards, Desmond Trufant: (14:17) (Shotgun) 12-<br>A Rodgers sacked at 68 21 for -9 yards (44-VBeasley), FUMBLES:<br>(44-VBeasley), FUMBLES:<br>(44-VBeasley), FUMBLES: (24-VBeasley), FUMBLES:<br>at 68 15. 21-D. Trufant for 15 yards, TOUCHDOWN. The Replay<br>Official reviewed the backward pass ruling, and the play was<br>Upheld. The ruling on the field stands. @ Atlanta, 09/17/17 |
| Josiah Deguara: (:15) (Punt formation) 6-J.Gillan left end ran ob in End Zone for -3 yards, SAFETY (81-J. Deguara). Penalty on NYG-27-J. Pinnock, Offensive Holding, declined. VS. N.Y. Giants, 10/09/22   | SAFETY SCORED  | Mark Barron: (2:54) 33-A-Jones up the middle tackled in End<br>Zone for -1 yards, SAFETY (26-M.Barron). @ L.A. Rams,<br>10/28/18   |
| Green Bay 17, Seattle 0 VS. Seattle, 11/14/21  | SHUTOUT  | Detroit 31, Green Bay 0 vs. Detroit, 12/30/18  |
| * Never Has Happened *   | SIX-SACK GAME  | * Never Has Happened *   |
| 5.0 sk, Vonnie Holliday vs. Buffalo, 12/22/02  | FIVE-SACK GAME   | 5.0 sk, Antwan Odom vs. Cincinnati, 09/20/09   |
| 4.0 sk, Kabeer Gbaja-Biamila @ Chicago, 01/02/05   | FOUR-SACK GAME   | 4.0 sk, Chris Clemons @ Seattle, 09/24/12  |
| 3.0 sk, Rashan Gary vs. New Orleans, 09/24/23  | THREE-SACK GAME  | 3.0 sk, Ezekiel Ansah @ Detroit, 12/31/17  |
| 2.0 sk, Preston Smith vs. L.A. Rams, 12/19/22  | TWO-SACK GAME  | 2.0 sk, Aidan Hutchinson vs. Detroit, 01/08/23   |
| * Never Has Happened *   | TWO INTERCEPTIONS BY TEAMMATES                         | Deltha O'Neal: (0, 21)/Odell Thurman: (0, 10) @<br>Cincinnati, 10/30/05  |
| 2 fr, Morgan Burnett @ Detroit, 11/28/13   | TWO OPPONENT FUMBLE RECOVERIES                         | 2 fr, Eric Kendricks @ Minnesota, 12/23/19   |
| 75t yards, Darnell Savage vs. Minnesota, 01/01/23  | 70+ YARD INTERCEPTION RETURN                           | 75t yards, William Jackson III vs. Cincinnati,<br>09/24/17   |
| 2 ints, Rudy Ford vs. Dallas, 11/13/22   | TWO INTERCEPTIONS                                      | 2 ints, Robert Spillane @ Las Vegas, 10/09/23  |
| 3 ints, Tom Flynn vs. Detroit, 10/28/84  | THREE INTERCEPTIONS                                    | 3 ints, Vencie Glenn @ Minnesota, 12/27/92   |
| 4 ints, Willie Buchanon @ San Diego, 09/24/78  | FOUR INTERCEPTIONS                                     | * Never Has Happened *   |
| 24 yards, Detroit 40, Green Bay 10 @ Detroit, 11/28/13   | LESS THAN 25 RUSHING YARDS                             | 16 yards, Green Bay 20, Tampa Bay 3 @ Tampa Bay, 12/21/14  |
| 27 yards, Detroit 34, Green Bay 20 vs. Detroit, 09/28/23   | LESS THAN 50 RUSHING YARDS                             | 34 yards, Green Bay 14, Tampa Bay 12 @ Tampa<br>Bay, 09/25/22  |
| 96 yards, Las Vegas 17, Green Bay 13 @ Las Vegas, 10/09/23   | LESS THAN 100 RUSHING YARDS                            | 27 yards, Detroit 34, Green Bay 20 vs. Detroit, 09/28/23   |
| * Never Has Happened *   | LESS THAN 50 NET PASSING YARDS                         | 48 yards, Green Bay 27, Chicago 10 vs. Chicago, 09/18/22   |
| 96 yards, Green Bay 24, Carolina 16 vs. Carolina, 12/19/20   | LESS THAN 100 NET PASSING YARDS                        | 84 yards, Green Bay 24, L.A. Rams 12 vs. L.A.<br>Rams, 12/19/22  |
| 140 yards, Atlanta 25, Green Bay 24 @ Atlanta, 09/17/23  | LESS THAN 150 NET PASSING YARDS                        | 84 yards, Green Bay 24, L.A. Rams 12 vs. L.A.<br>Rams, 12/19/22  |
| 139 yards, Green Bay 23, Minnesota 10 @<br>Minnesota, 12/23/19   | LESS THAN 150 YARDS NET OFFENSE                        | 140 yards, Denver 29, Green Bay 10 @ Denver,<br>11/01/15   |

|   |   | LAST   |        |   |
|---|---|--------|--------|---|
| _ | _ | A 6    | DV4 1- | 4 |
|   |   | - VO H |        |   |
|   |   |        |        |   |

| 156 yards, Green Bay 24, L.A. Rams 12 vs. L.A.<br>Rams, 12/19/22   | LESS THAN 200 YARDS NET OFFENSE             | 198 yards, San Francisco 37, Green Bay 8 @ San<br>Francisco, 11/24/19  |
|--|---|--|
| 279 yards, Las Vegas 17, Green Bay 13 @ Las<br>Vegas, 10/09/23   | LESS THAN 300 YARDS NET OFFENSE             | 285 yards, Las Vegas 17, Green Bay 13 @ Las<br>Vegas, 10/09/23   |
| 4 to, Green Bay 41, Minnesota 17 vs. Minnesota, 01/01/23   | FORCED THREE-PLUS TURNOVERS                 | 3 to, Las Vegas 17, Green Bay 13 @ Las Vegas,<br>10/09/23  |
| 4 to, Indianapolis 34, Green Bay 31 @ Indianapolis, 11/22/20   | FORCED FOUR-PLUS TURNOVERS                  | 4 to, Green Bay 41, Minnesota 17 vs. Minnesota, 01/01/23   |
| 5 to, Baltimore 23, Green Bay 0 vs. Baltimore,<br>11/19/17   | FORCED FIVE-PLUS TURNOVERS                  | 6 to, Green Bay 38, Seattle 10 vs. Seattle, 12/11/16   |
| 3 to, Las Vegas 17, Green Bay 13 @ Las Vegas,<br>10/09/23  | AT LEAST ONE TURNOVER                       | 1 to, Las Vegas 17, Green Bay 13 @ Las Vegas,<br>10/09/23  |
|  | SPECIAL TEAMS                               |  |
| 105 yards, Keisean Nixon: 1-G.Joseph kicks 70 yards from<br>MIN 35 to GB -5. 25-K.Nixon for 105 yards, TOUCHDOWN. vs.<br>Minnesota, 01/01/23   | KICKOFF RETURNED FOR A TOUCHDOWN            | 99 yards, Andre Roberts: 2-M.Crosby kicks 64 yards from<br>GB 35 to NYJ 1. 19-A.Roberts for 99 yards, TOUCHDOWN. @<br>N.Y. Jets, 12/23/18  |
| 55 yards, Micah Hyde: (5:04) 6-S.Martin punts 45 yards to<br>GB 45, Center-48-D.Muhlbach. 33-M.Hyde for 55 yards,<br>TOUCHDOWN. vs. Detroit, 12/28/14  | PUNT RETURNED FOR A TOUCHDOWN               | 76 yards, Rashid Shaheed: (10:47) 19-D.Whelan punts 40 yards to NO 24, Center-42-M.Orzech. 22-R.Shaheed for 76 yards, TOUCHDOWN. vs. New Orleans, 09/24/23   |
| 57 yards, Willie Buchanon (Chester Marcol, Kicker) @<br>New Orleans, 12/17/72  | BLOCKED FIELD GOAL RETURNED FOR A TOUCHDOWN | Quinnen Williams: (15:00) 2-M.Crosby 47 yard field goal is<br>BLOCKED (95-Q.Williams), Center-56-J.Coco, Holder-16-<br>P.O'Donnell. VS. N.Y. Jets, 10/16/22  |
| Geronimo Allison: (7:33) 6-M.Wile punt is BLOCKED by 81-<br>6.Allison, Center-47-K.McDermott, RECOVERED by GB-37-<br>J.Jackson at MIN -1. TOUCHDOWN. vs. Minnesota,<br>09/16/18                                | BLOCKED PUNT RETURNED FOR A TOUCHDOWN       | Micheal Clemons: (5.52) 16-P.0' Donnell punt is BLOCKED by 72-M.Clemons, Center-56-J.Coco, RECOVERED by NYJ-39-W.Parks at GB 20. 39-W.Parks for 20 yards, TOUCHDOWN. VS. N.Y. Jets, 10/16/22   |
| 50 yards, Anders Carlson: (2:56) 17-A.Carlson 50 yard field<br>goal is G000, Center-42-M.Orzech, Holder-19-D.Whelan. VS.<br>Detroit, 09/28/23  | MADE FIELD GOAL OF 50 YARDS OR LONGER       | 55 yards, Matt Gay: (:51) 8-M.Gay 55 yard field goal is<br>GOOD, Center-42-M.Orzech, Holder-11-R.Dixon. VS. L.A.<br>Rams, 12/19/22   |
| 47 yards, Mason Crosby: (15:00) 2-M.Crosby 47 yard field goal is BLOCKED (95-0.Williams), Center-56-J.Coco, Holder-16-P.O'Donnell. VS. N.Y. Jets, 10/16/22   | BLOCKED FIELD GOAL                          | 53 yards, Daniel Carlson: (:12) 2-D.Carlson 53 yard field<br>goal is BLOCKED (73-Y.Mijman), Center-50-J.Bobenmoyer,<br>Holder-6-A.Cole. @ Las Vegas, 10/09/23  |
| Pat O'Donnell: (11:59) 16-P.O'Donnell punt is BLOCKED by<br>44-J.Metellus, Center-56-J.Coco, recovered by GB-6-D.Leavitt at<br>GB 4. 6-D.Leavitt to GB 1 for -3 yards (91-P.Jones). VS.<br>Minnesota, 01/01/23 | BLOCKED PUNT                                | Matt Wile: (7:33) 6-M.Wile punt is BLOCKED by 81-6.Allison,<br>Center-47-K.McDermott, RECOVERED by GB-37-J.Jackson at MIN<br>-1. TOUCHDOWN. vs. Minnesota, 09/16/18  |
| Green Bay 40, Tennessee 14 vs. Tennessee, 12/27/20   | NO PUNTS                                    | Green Bay 24, Washington 10 vs. Washington, 10/24/21   |
| Mason Crosby: 2-M.Crosby extra point is No Good, Wide<br>Right, Center-56-J.Coco, Holder-16-P.O'Donnell. @<br>Philadelphia, 11/27/22   | MISSED POINT AFTER TOUCHDOWN ATTEMPT        | Younghoe Koo: 6-Y.Koo extra point is No Good, Wide Left,<br>Center-49-L.McCullough, Holder-13-B.Pinion. @ Atlanta,<br>09/17/23   |
| Dan Bailey [Tony Brown blocked]: 5-D.Bailey extra point is Blocked (28-T.Brown), Center-58-A.Cutting, Holder-2-B.Colquitt. Vs. Minnesota, 09/15/19   | POINT AFTER TOUCHDOWN ATTEMPT BLOCKED       | Mason Crosby [Denico Autry blocked]: 2-M.Crosby extra<br>point is Blocked (96-D Autry), Center-56-J.Coco, Holder-16-<br>P.O'Donnell. DEFENSIVE TWO-POINT ATTEMPT. 53-D.Cole<br>recovered the blocked kick. ATTEMPT FAILS. VS. Tennessee,<br>11/17/22 |
| Jermaine Whitehead: 2-M.Crosby kicks onside 14 yards from<br>GB 35 to GB 49. RECOVERED by GB-35-J.Whitehead. @<br>Detroit, 12/31/17  | SUCCESSFUL ONSIDE KICK                      | Khalil Herbert: 2-c.Santos kicks onside 19 yards from CHI 35<br>to GB 46. RECOVERED by CHI-24-K.Herbert. vs. Chicago,<br>12/12/21  |
| 4 fg, Mason Crosby: (36, 46, 28, 26) @ Miami,<br>12/25/22  | FOUR FIELD GOALS                            | 4 fg, Younghoe Koo: (24, 33, 39, 25) @ Atlanta, 09/17/23   |
| 5 fg, Mason Crosby: (37, 40, 31, 48, 36) vs. Minnesota, 09/16/18   | FIVE FIELD GOALS                            | 5 fg, Matt Prater: (26, 22, 41, 51, 54) vs. Detroit, 10/14/19  |
| * Never Has Happened *   | SIX FIELD GOALS                             | * Never Has Happened *   |
| 50 yards, Anders Carlson: (2:56) 17-A.Carlson 50 yard field<br>goal is GOOD, Center-42-M.Orzech, Holder-19-D.Whelan. VS.<br>Detroit, 09/28/23  | 50-59 YARD FIELD GOAL                       | 55 yards, Matt Gay: (:51) 8-M.Gay 55 yard field goal is<br>GOOD, Center-42-M.Orzech, Holder-11-R.Dixon. VS. L.A.<br>Rams, 12/19/22   |
| * Never Has Happened *   | 60+ YARD FIELD GOAL                         | 63 yards, David Akers: (:02) 2-D.Akers 63 yard field goal is<br>GOOD, Center-86-B.Jennings, Holder-4-A.Lee. vs. San<br>Francisco, 09/09/12   |
| 3 fg, Mason Crosby: (22, 49, 48) vs. Detroit, 01/08/23   | THREE FIELD GOALS                           | 3 fg, Joey Slye: (22, 31, 19) @ Washington, 10/23/22   |
| 65 yards, Trevor Davis @ Cleveland, 12/10/17   | 50-69 YARD PUNT RETURN                      | 62t yards, Devin Hester @ Chicago, 09/27/10  |
| 75t yards, Micah Hyde vs. Philadelphia, 11/16/14   | 70-89 YARD PUNT RETURN                      | 76t yards, Rashid Shaheed vs. New Orleans,<br>09/24/23   |
| 93t yards, Micah Hyde @ Minnesota, 10/27/13  | 90+ YARD PUNT RETURN                        | 97t yards, Jakeem Grant Sr. vs. Chicago, 12/12/21  |
| 68 yds, Daniel Whelan @ Chicago, 09/10/23  | 60-69 YARD PUNT                             | 68 yds, Tress Way @ Washington, 10/23/22   |
| 72 yds, Pat O'Donnell vs. Chicago, 09/18/22  | 70+ YARD PUNT                               | 73 yds, Jon Ryan @ Seattle, 09/24/12   |
| 10 punts, Jon Ryan vs. New England, 11/19/06   | PUNTED 10+ TIMES                            | 10 punts, Chris Kluwe vs. Minnesota, 12/21/06  |
| 52 yards, Keisean Nixon vs. L.A. Rams, 12/19/22  | 50-69 YARD KICKOFF RETURN                   | 68 yards, Trenton Cannon @ San Francisco,<br>09/26/21  |
| 70 yards, Jeff Janis @ Minnesota, 11/22/15   | 70-89 YARD KICKOFF RETURN                   | 71 yards, Jamal Agnew @ Detroit, 12/13/20  |

## THE LAST TIME

| 05t yards, Keisean Nixon vs. Minnesota, 01/01/23   | 90+ YARD KICKOFF RETURN                           | 99t yards, Andre Roberts @ N.Y. Jets, 12/23/18  |
|--|---|---|
|  | TEAM/MISCELLANEOUS                                | ,   |
| 115 yards, Dallas 421, Green Bay 415 vs. Dallas,<br>1/13/22  | 400+ TOTAL YARDS OF OFFENSE                       | 401 yards, Detroit 401, Green Bay 230 vs. Detroit, 09/28/23   |
| 522 yards, Green Bay 522, Minnesota 382 @<br>Minnesota, 09/13/20   | 500+ TOTAL YARDS OF OFFENSE                       | 500 yards, Philadelphia 500, Green Bay 342 @<br>Philadelphia, 11/27/22  |
| IT: (5.33) (Shotgun) K.Cousins pass short middle intended for chockenson INTERCEPTED by D. Savage (F. Douglas) at GB 25. Savage for 75 yards, TOUCHODWID EF: (248) (Shotgun) .Rodgers pass deep right to R. Tonyan for 21 yards, OUCHDOWN.DEF: (15.00) A.Dillon left tackle for 2 yards, TOUCHDOWN.DEF: (15.00) A.Dillon like's Toyards from MIN 35 of 88 - 5. K.Nixon for 105 yards, TOUCHDOWN.DEF: Gloseph kide's Toyards from MIN 35 of 88 - 5. K.Nixon for 105 yards, TOUCHDOWN. VS. | OUCHDOWN ON OFFENSE, DEFENSE AND SPECIAL<br>TEAMS | ST: (8-52) (Shotgun) J.Freeman pass short right to D.Ward for 6 yards, TUUCHDOWN ST: (11-44) (Shotgun) J.Freeman pass left to K.Winsiow for 7 yards, TUUCHDOWN ST: (420) (Shotgun) J.Freeman pass short right to S.Stroughter for 7 yards, TUUCHDOWN DF: (52) (Shotgun) A.Rodgers pass deep left intended for D.Driver INTERCEPTED by T.Jackson at 68 35. T.Jackson for 35 yards, TUUCHDOWN DF: (1209) (Punt formation) J.Kapinos punt is BLOCKED by G.Hayes, Center-B. Goode, RECOVERED by TRA-Barber at G8 31. Raber for 63 yards, TUUCHDOWN. @ Tampa Bay, 11/08/09 yards, TUUCHDOWN. @ Tampa Bay, 11/08/09 |
| ordan Love: TWO-POINT CONVERSION ATTEMPT. 10-J.Love<br>lass to 11-J.Reed is complete. ATTEMPT SUCCEEDS. VS.<br>Detroit, 09/28/23   | MADE TWO-POINT CONVERSION                         | Khalil Herbert: TWO-POINT CONVERSION ATTEMPT. 24-<br>K.Herbert rushes right guard. ATTEMPT SUCCEEDS. @<br>Chicago, 09/10/23   |
| Ordan Love: TWO-POINT CONVERSION ATTEMPT. 10-J.Love ushes right end. ATTEMPT FAILS. vs. Detroit, 09/28/23  | FAILED TWO-POINT CONVERSION                       | Justin Fields: TWO-POINT CONVERSION ATTEMPT. 1-J.Fields pass to 2-D.Moore is incomplete. ATTEMPT FAILS. @ Chicago, 09/10/23   |
| Green Bay 53, Philadelphia 20 vs. Philadelphia, 11/16/14   | 50+ POINTS  | New Orleans 51, Green Bay 29 @ New Orleans, 11/24/08  |
| Green Bay 41, Minnesota 17 vs. Minnesota, 01/01/23   | 40+ POINTS  | Philadelphia 40, Green Bay 33 @ Philadelphia, 11/27/22  |
| Green Bay 31, Dallas 28 VS. Dallas, 11/13/22   | OVERTIME WIN                                      | Indianapolis 34, Green Bay 31 @ Indianapolis, 11/22/20  |
| ndianapolis 34, Green Bay 31 @ Indianapolis, 11/22/20  | OVERTIME LOSS                                     | Green Bay 31, Dallas 28 vs. Dallas, 11/13/22  |
| Minnesota 29, Green Bay 29 vs. Minnesota, 09/16/18   | OVERTIME TIE                                      | Minnesota 29, Green Bay 29 vs. Minnesota, 09/16/18  |
| reen Bay 21, Carolina 0 vs. Carolina, 10/19/14   | 20 FIRST-QUARTER POINTS                           | Tennessee 21, Green Bay 0 @ Tennessee, 11/13/16   |
| reen Bay 21, Chicago 0 VS. Chicago, 09/18/22   | 20 SECOND-QUARTER POINTS                          | Chicago 24, Green Bay 21 vs. Chicago, 12/12/21  |
| Green Bay 20, Minnesota 0 @ Minnesota, 10/23/11  | 20 THIRD-QUARTER POINTS                           | Arizona 21, Green Bay 8 @ Arizona, 12/27/15   |
| Green Bay 21, Chicago 3 vs. Chicago, 09/09/18  | 20 FOURTH-QUARTER POINTS                          | Minnesota 24, Green Bay 14 @ Minnesota, 09/13/20  |
| Green Bay 17, Seattle 0 VS. Seattle, 11/14/21  | SHUTOUT AT HOME                                   | Detroit 31, Green Bay 0 vs. Detroit, 12/30/18   |
| Green Bay 9, N.Y. Jets 0 @ N.Y. Jets, 10/31/10   | SHUTOUT ON THE ROAD                               | * Never Has Happened *  |
| Green Bay 31, Dallas 28 VS. Dallas, 11/13/22   | OVERTIME WIN AT HOME                              | Miami 23, Green Bay 20 vs. Miami, 10/17/10  |
| Green Bay 25, Cincinnati 22 @ Cincinnati, 10/10/21   | OVERTIME WIN ON THE ROAD                          | Indianapolis 34, Green Bay 31 @ Indianapolis, 11/22/20  |
| 1 pen, Green Bay 18, New Orleans 17 vs. New<br>Orleans, 09/24/23   | 10 PENALTIES                                      | 11 pen, Green Bay 34, Dallas 24 @ Dallas, 10/06/19  |
| pen, Detroit 37, Green Bay 30 @ Detroit, 01/09/22  | NO PENALTIES                                      | 0 pen, Tampa Bay 38, Green Bay 10 @ Tampa Bay,<br>10/18/20  |
| to, Atlanta 25, Green Bay 24 @ Atlanta, 09/17/23   | NO TURNOVERS                                      | 0 to, Green Bay 18, New Orleans 17 vs. New Orleans, 09/24/23  |
| std, Atlanta 25, Green Bay 24 13:40) (Shotgun) J.Love pass short middle to Reed for 9 yards, TOUCHDOWN. 10:39) (Shotgun) J.Love pass short middle to )Wirks for 32 yards. TOUCHDOWN. 1:01) R.Walker reported in as eligible. J.Love pass hort right to J.Reed for 10 yards, TOUCHDOWN. @ tlanta, 09/1725   | THREE TOTAL TOUCHDOWNS                            | 3 td, Buffalo 27, Green Bay 17 (3:40) J.Allen pass short left to D.Knox for 1 yard, (15:00) (Shotgun) J.Allen pass deep right to S.Digos for 26 yards, TOUCHDOWN, I.Reed), (2:00) I.McKenzie left end for 7 yards, TOUCHDOWN. @ Buffalo, 10/30/22   |
| td, Philadelphia 40, Green Bay 33<br>6:51) A. Dillon left guard for 20 yards,<br>0UcHDOWN.<br>3:16) A. Rodgers pass short middle to R. Cobb for 11<br>ards. TOUCHDOWN.<br>7:50) (Shotquin) A. Rodgers pass deep middle to<br>Jones for 23 yards, TOUCHDOWN.<br>9:10) J. Love pass short middle to C. Watson for 63<br>ards, TOUCHDOWN. @ Philadelphia, 11/27/22  | FOUR TOTAL TOUCHDOWNS                             | 4 td, Detroit 34, Green Bay 20<br>(8:22) (Shotgun) J.Goff pass deep left to A.S. Brown<br>(2:58) D.Montgomery left tackle for 3 yards,<br>TOUCHDOWN.<br>(13:22) (No Huddle) D.Montgomery up the middle<br>for 2 yards, TOUCHDOWN.<br>(6:03) D.Montgomery right guard for 1 yard,<br>TOUCHDOWN. vs. Detroit, 09/28/23  |
| 11:16 TOP, Green Bay 43, Minnesota 34 @<br>Minnesota, 09/13/20   | OVER 40:00 TIME OF POSSESSION (NON-OT)            | 40:26 TOP, Detroit 40, Green Bay 10 @ Detroit, 11/28/13   |
| © Chicago, 12/04/22  | NO SACKS/NO INTERCEPTIONS ALLOWED                 | @ New Orleans, 09/12/21   |
| 7, 7, 14, 7 Points), Green Bay 35, Detroit 17 vs.<br>Detroit, 09/20/21   | SCORE TOUCHDOWN IN EACH QUARTER                   | (7, 7, 6, 7 Points), Tennessee 27, Green Bay 17 vs.<br>Tennessee, 11/17/22  |
| 81 (first half), Green Bay 34, Detroit 27 vs. Detroit,   | 30 ONE-HALF POINTS                                | 35 (first half), Tennessee 47, Green Bay 25 @   |
| 9/25/16  | OU ONE TIME! I OINTO                              | Tennessee, 11/13/16   |

### TRANSACTIONS BY DATE

| DATE       | POS      | . PLAYER                           | TRANSACTION   | 8/29         | CB       | Kiondre Thomas                      | Released  |
|------------|----------|------------------------------------|---|--------------|----------|-------------------------------------|---|
| 0/10       | LB       | Justin Hollins                     | Signed  | 8/29         | WR       | Duece Watts                         | Released  |
| 0/10       | RB       | Patrick Taylor                     | Released  | 8/28         | Р        | Pat O'Donnell                       | Released  |
| 0/9        | CB       | Corey Ballentine                   | Elevated from the practice squad to the                               | 8/22         | CB       | Elijah Hamilton                     | Signed  |
|            |          |                                    | active roster for gameday   | 8/22         | C/G      | Jake Hanson                         | Waived/injured                                    |
| 0/9        | LB       | Justin Hollins                     | Released  | 8/21         | TE       | Tyler Davis                         | Placed on injured reserve                         |
| 0/9        | RB       | Patrick Taylor                     | Signed to active roster from practice squad                           | 8/21         | LB       | Marvin Pierre                       | Signed  |
| 0/3<br>/28 | LB<br>T  | Christian Young<br>David Bakhtiari | Signed to practice squad  Placed on injured reserve                   | 8/7          | RB       | Nate McCrary                        | Signed  |
| /28        | CB       | Corey Ballentine                   | Elevated from the practice squad to the                               | 8/6<br>8/3   | QB<br>LB | Danny Etling<br>Arron Mosby         | Released<br>Claimed off waivers from the Carolina |
|            |          |                                    | active roster for gameday   |              | LU       | All oll Woody                       | Panthers  |
| 28         | CB       | Kiondre Thomas                     | Elevated from the practice squad to the                               | 8/2          | LB       | La'Darius Hamilton                  | Released  |
| /28        | LB       | Kristian Welch                     | active roster for gameday Signed to active roster from practice squad | 8/2          | С        | Cole Schneider                      | Signed  |
| /23        | CB       | Corey Ballentine                   | Elevated from the practice squad to the                               | 8/1          | G        | Chuck Filiaga                       | Released  |
| 20         | OD       | Gorcy Bullettillo                  | active roster for gameday   | 8/1          | TE       | Camren McDonald                     | Released  |
| /23        | RB       | Patrick Taylor                     | Elevated from the practice squad to the                               | 8/1<br>7/31  | WR<br>C  | Dre Miller<br>James Empey           | Signed Claimed off waivers from the Tennessee     |
| /16        | S        | Innis Gaines                       | active roster for gameday Elevated from the practice squad to the     |              |          | ounics Empcy                        | Titans  |
| 10         | 0        | IIIIIo Gailleo                     | active roster for gameday   | 7/28         | LB       | Jonathan Garvin                     | Released  |
| /16        | RB       | Patrick Taylor                     | Elevated from the practice squad to the                               | 7/26         | WR       | Cody Chrest                         | Signed  |
|            |          |                                    | active roster for gameday   | 7/26         | WR       | Jeff Cotton                         | Waived/injured                                    |
| /12        | TE       | Austin Allen                       | Released from practice squad  | 7/20<br>7/19 | WR<br>QB | Jayden Reed                         | Signed Signed                                     |
| /12<br>/9  | OL<br>S  | Michael Jordan<br>Innis Gaines     | Signed to practice squad  Elevated from the practice squad to the     | 7/19         | TE       | Alex McGough<br>Luke Musgrave       | Signed  |
| IJ         | 0        | IIIIIS Gailles                     | active roster for gameday   | 7/19         | C        | DJ Scaife                           | Released  |
| /9         | RB       | Patrick Taylor                     | Elevated from the practice squad to the                               | 6/27         | LB       | Lukas Van Ness                      | Signed  |
|            |          |                                    | active roster for gameday   | 5/23         | TE       | Nick Guggemos                       | Released  |
| /1         | С        | James Empey                        | Released from practice squad  | 5/23         | WR       | Jadakis Bonds                       | Signed  |
| /1         | DL       | Jonathan Ford                      | Signed to practice squad  | 5/22         | K        | Parker White                        | Released  |
| /31        | S        | Zayne Anderson                     | Claimed off waivers from the Buffalo Bills                            | 5/22         | RB       | Emanuel Wilson                      | Signed  |
| /31        | LS       | Matt Orzech                        | Signed  | 5/17         | CB       | Benjie Franklin                     | Released  |
| /31        | TE       | Ben Sims                           | Claimed off waivers from the Minnesota<br>Vikings                     | 5/17         | TE       | Tucker Kraft                        | Signed  |
| /31        | T        | Luke Tenuta                        | Placed on injured reserve   | 5/17         | С        | DJ Scaife                           | Claimed off waivers from the Miami                |
| /31        | LB       | Kristian Welch                     | Signed to practice squad  | F /4 7       |          | Devial Mississ                      | Dolphins  |
| /30        | TE       | Austin Allen                       | Signed to practice squad  | 5/17         | P        | Daniel Whelan                       | Signed<br>Released                                |
| /30        | CB       | Corey Ballentine                   | Signed to practice squad  | 5/12         | S        | James Wiggins<br>Jonathan Owens     | Signed  |
| /30        | LB       | Keshawn Banks                      | Signed to practice squad  | 5/8          | LS       | Jack Coco                           | Released  |
| /30        | LB       | Tariq Carpenter                    | Released  | 5/8          | WR       | Grant DuBose                        | Signed  |
| /30        | WR       | Grant DuBose                       | Signed to practice squad  | 5/8          | LS       | Broughton Hatcher                   | Signed  |
| /30        | С        | James Empey                        | Signed to practice squad  | 5/8          | CB       | William Hooper                      | Signed  |
| /30        | DL       | Jonathan Ford                      | Released  | 5/8          | DL       | Antonio Moultrie                    | Signed  |
| /30        | S        | Innis Gaines                       | Signed to practice squad  | 5/5          | LB       | Keshawn Banks                       | Signed  |
| /30        | QB       | Alex McGough                       | Signed to practice squad  | 5/5          | DL       | Karl Brooks                         | Signed  |
| /30<br>/30 | WR       | Bo Melton<br>Arron Mosby           | Signed to practice squad  | 5/5          | K        | Anders Carlson                      | Signed  |
| /30        | LB<br>LB |                                    | Signed to practice squad Signed to practice squad                     | 5/5          | QB       | Sean Clifford                       | Signed  |
| /30        | FB       | Henry Pearson                      | Signed to practice squad  | 5/5          | LB       | Brenton Cox Jr.                     | Signed  |
| /30        | S        | Benny Sapp III                     | Signed to practice squad  | 5/5          | G        | Chuck Filiaga                       | Signed  |
| /30        | DL       | Chris Slayton                      | Signed to practice squad  | 5/5<br>5/5   | WR<br>S  | Malik Heath                         | Signed  |
| /30        | RB       | Patrick Taylor                     | Signed to practice squad  | 5/5          | DL       | Anthony Johnson Jr.<br>Jason Lewan  | Signed  |
| /30        | T        | Kadeem Telfort                     | Signed to practice squad  | 5/5          | TE       | Camren McDonald                     | Signed  |
| /30        | CB       | Kiondre Thomas                     | Signed to practice squad  | 5/5          | RB       | Lew Nichols                         | Signed  |
| /29        | TE       | Austin Allen                       | Released  | 5/5          | LB       | Kenneth Odumegwu                    | Allocated as part of the NFL International        |
| /29        | CB       | Corey Ballentine                   | Released  |              |          |                                     | Player Pathway program                            |
| /29        | LB       | Keshawn Banks                      | Released  | 5/5          | FB       | Henry Pearson                       | Signed  |
| /29        | WR       | Jadakis Bonds                      | Released  | 5/5          | LB       | Jimmy Phillips Jr.                  | Signed  |
| /29<br>/29 | WR       | Jean Delance                       | Released<br>Released  | 5/5          | S        | Benny Sapp III                      | Signed  |
| /29        | WR       | Grant DuBose                       | Released  | 5/5          | T        | Kadeem Telfort                      | Signed  |
| /29        | C        | James Empey                        | Released  | 5/5<br>5/5   | CB<br>WR | Carrington Valentine<br>Duece Watts | Signed  |
| /29        | CB       | Tyrell Ford                        | Released  | 5/5          | WR       | Dontavvion Wicks                    | Signed<br>Signed                                  |
| /29        | S        | Innis Gaines                       | Released  | 5/5          | DL       | Colby Wooden                        | Signed  |
| /29        | RB       | Tyler Goodson                      | Waived/injured  | 5/3          | QB       | Jordan Love                         | Signed contract extension                         |
| /29        | CB       | Elijah Hamilton                    | Released  | 4/26         | QB       | Aaron Rodgers                       | Traded to the New York Jets                       |
| /29        | LS       | Broughton Hatcher                  | Waived/injured  | 4/4          | S        | Dallin Leavitt                      | Re-signed   |
| /29        | CB       | William Hooper                     | Released  | 3/27         | LB       | Eric Wilson                         | Re-signed   |
| /29        | CB       | Shemar Jean-Charles                | Released  | 3/23         | LB       | Justin Hollins                      | Re-signed   |
| /29        | DL       | Jason Lewan                        | Released  | 3/20         | CB       | Corey Ballentine                    | Re-signed   |
| /29        | RB       | Nate McCrary                       | Released  | 3/20         | S        | Rudy Ford                           | Re-signed   |
| /29        | QB       | Alex McGough                       | Released  | 3/17         | S        | Tarvarius Moore                     | Signed  |
| /29        | WR       | Bo Melton                          | Released  | 3/17         | LS       | Matt Orzech                         | Signed  |
| /29        | WR       | Dre Miller                         | Released  | 3/15         | TE       | Tyler Davis                         | Re-signed   |
| /29<br>/29 | S<br>LB  | Tarvarius Moore<br>Arron Mosby     | Placed on injured reserve Released                                    | 3/15         | CB       | Keisean Nixon                       | Re-signed<br>Signed                               |
| /29        | DL       | Antonio Moultrie                   | Released  | 1/10         | TE<br>WR | Austin Allen<br>Jeff Cotton         | Signed  |
| /29        | RB       | Lew Nichols                        | Waived/injured  | 1/10<br>1/10 | T        | Jean Delance                        | Signed<br>Signed                                  |
| /29        | LB       |                                    | Released  | 1/10         | QB       | Danny Etling                        | Signed  |
| /29        | LS       | Matt Orzech                        | Released  | 1/10         | CB       | Benjie Franklin                     | Signed  |
| /29        | FB       | Henry Pearson                      | Released  | 1/10         | RB       | Tyler Goodson                       | Signed  |
| /29        | LB       | Jimmy Phillips Jr.                 | Released  | 1/10         | TE       | Nick Guggemos                       | Signed  |
| /29        | LB       | Marvin Pierre                      | Released  | 1/10         | LB       | La'Darius Hamilton                  | Signed  |
| /29        | S        | Benny Sapp III                     | Released  | 1/10         | DL       | Chris Slayton                       | Signed  |
| /29        | С        | Cole Schneider                     | Released  | 1/10         | CB       | Kiondre Thomas                      | Signed  |
| /29        | DL       | Chris Slayton                      | Released  | 1/10         | S        | James Wiggins                       | Signed  |
| /29        | CB       | Eric Stokes                        | Placed on reserve/physically unable to                                | 1/10         | CB       | Tyrell Ford                         | Signed  |
|            |          |                                    | perform   | 1/10         | K        | Parker White                        | Signed  |
| /29        | RB       | Patrick Taylor                     | Released  |              |          |                                     |   |

### TRANSACTIONS BY PLAYER

Allen, Austin - TE
1/10/23 Signed
8/29/23 Released
8/30/23 Signed to practice
squad
9/12/23 Released from practice
squad

Anderson, Zayne - S 8/31/23 Claimed off waivers from the Buffalo Bills

Bakhtiari, David - T 9/28/23 Placed on injured reserve

Ballentine, Corey - CB
3/20/23 Re-signed
8/29/23 Released
8/30/23 Signed to practice
squad
9/23/23 Elevated from the practice squad to the active
roster for gameday
9/28/23 Elevated from the practice squad to the active
roster for gameday
10/9/23 Elevated from the practice squad to the active
roster for gameday

10/9/23 Elevated from the practice squad to the active roster for gameday

Banks, Keshawn - LB

8/30/23 Signed to practice squad

Bonds, Jadakis - WR
5/23/23 Signed
8/29/23 Released

5/5/23 Signed 8/29/23 Released

Brooks, Karl - DL

5/5/23 Signed

Carlson, Anders - K
5/5/23 Signed

Carpenter, Tariq - LB 8/30/23 Released

Chrest, Cody - WR 7/26/23 Signed 8/29/23 Released

Clifford, Sean - QB 5/5/23 Signed

Coco, Jack - LS 5/8/23 Released

Cotton, Jeff - WR 1/10/23 Signed 7/26/23 Waived/injured

Cox Jr., Brenton - LB 5/5/23 Signed

Davis, Tyler - TE 3/15/23 Re-signed 8/21/23 Placed on injured reserve

**Delance, Jean - T** 1/10/23 Signed 8/29/23 Released DuBose, Grant - WR 5/8/23 Signed 8/29/23 Released 8/30/23 Signed to practice squad

7/31/23 Signed 8/29/23 Released 8/30/23 Signed to practice squad

9/1/23 Released from practice squad

Etling, Danny - QB 1/10/23 Signed 8/6/23 Released

Empey, James - C

Filiaga, Chuck - G 5/5/23 Signed 8/1/23 Released

Ford, Jonathan - DL 8/30/23 Released 9/1/23 Signed to practice

Ford, Rudy - S 3/20/23 Re-signed

Ford, Tyrell - CB 1/10/23 Signed 8/29/23 Released

Franklin, Benjie - CB 1/10/23 Signed 5/17/23 Released

Gaines, Innis - S
8/29/23 Released
8/30/23 Signed to practice squad
9/9/23 Elevated from the practice squad to the active

9/16/23 Elevated from the practice squad to the active roster for gameday

Garvin, Jonathan - LB 7/28/23 Released

Goodson, Tyler - RB 1/10/23 Signed 8/29/23 Waived/injured

**Guggemos, Nick - TE** 1/10/23 Signed 5/23/23 Released

Hamilton, Elijah - CB 8/22/23 Signed 8/29/23 Released

Hamilton, La'Darius - LB 1/10/23 Signed 8/2/23 Released

Hanson, Jake - C/G 8/22/23 Waived/injured

Hatcher, Broughton - LS 5/8/23 Signed 8/29/23 Waived/injured

Heath, Malik - WR 5/5/23 Signed Hollins, Justin - LB 3/23/23 Re-signed 10/9/23 Released 10/10/23 Signed

Hooper, William - CB 5/8/23 Signed 8/29/23 Released

Jean-Charles, Shemar - CB 8/29/23 Released

Johnson Jr., Anthony - S 5/5/23 Signed

Jordan, Michael - OL 9/12/23 Signed to practice squad

Kraft, Tucker - TE 5/17/23 Signed

Leavitt, Dallin - S 4/4/23 Re-signed

Lewan, Jason - DL 5/5/23 Signed 8/29/23 Released

Love, Jordan - QB 5/3/23 Signed contract extension

McCrary, Nate - RB 8/7/23 Signed 8/29/23 Released

McDonald, Camren - TE 5/5/23 Signed 8/1/23 Released

McGough, Alex - QB 7/19/23 Signed 8/29/23 Released 8/30/23 Signed to practice squad

Melton, Bo - WR 8/29/23 Released 8/30/23 Signed to practice squad

Miller, Dre - WR 8/1/23 Signed 8/29/23 Released

Moore, Tarvarius - S 3/17/23 Signed 8/29/23 Placed on injured reserve

Mosby, Arron - LB 8/3/23 Claimed off waivers from the Carolina Panthers 8/29/23 Released 8/30/23 Signed to practice

Moultrie, Antonio - DL 5/8/23 Signed 8/29/23 Released

squad

Musgrave, Luke - TE 7/19/23 Signed Nichols, Lew - RB 5/5/23 Signed 8/29/23 Waived/injured

Nixon, Keisean - CB 3/15/23 Re-signed

O'Donnell, Pat - P 8/28/23 Released

Odumegwu, Kenneth - LB 5/5/23 Allocated as part of the NFL International Player Pathway program

8/29/23 Released 8/30/23 Signed to practice squad

Orzech, Matt - LS 3/17/23 Signed 8/29/23 Released 8/31/23 Signed

Pearson, Henry - FB 5/5/23 Signed

8/29/23 Released 8/30/23 Signed to practice squad

Phillips Jr., Jimmy - LB 5/5/23 Signed 8/29/23 Released

Pierre, Marvin - LB 8/21/23 Signed 8/29/23 Released

Reed, Jayden - WR 7/20/23 Signed

Rodgers, Aaron - QB 4/26/23 Traded to the New York Jets

Sapp III, Benny - S 5/5/23 Signed 8/29/23 Released 8/30/23 Signed to practice squad

Scaife, DJ - C 5/17/23 Claimed off waivers from the Miami Dolphins 7/19/23 Released

Schneider, Cole - C 8/2/23 Signed 8/29/23 Released

Sims, Ben - TE 8/31/23 Claimed off waivers

8/31/23 Claimed off waivers from the Minnesota Vikings

Slayton, Chris - DL 1/10/23 Signed 8/29/23 Released 8/30/23 Signed to practice squad

Stokes, Eric - CB 8/29/23 Placed on reserve/physically unable to perform

Taylor, Patrick - RB 8/29/23 Released 8/30/23 Signed to practice squad
9/9/23 Elevated from the practice squad to the active roster for gameday
9/16/23 Elevated from the practice squad to the active roster for gameday
9/23/23 Elevated from the practice squad to the active roster for gameday
10/9/23 Signed to active roster

from practice squad

Telfort, Kadeem - T 5/5/23 Signed 8/29/23 Released 8/30/23 Signed to practice squad

10/10/23 Released

Tenuta, Luke - T 8/31/23 Placed on injured reserve

Thomas, Kiondre - CB
1/10/23 Signed
8/29/23 Released
8/30/23 Signed to practice
squad
9/28/23 Elevated from the practice squad to the active
roster for gameday

Valentine, Carrington - CB 5/5/23 Signed

Van Ness, Lukas - LB 6/27/23 Signed

Watts, Duece - WR 5/5/23 Signed 8/29/23 Released

Welch, Kristian - LB 8/31/23 Signed to practice squad 9/28/23 Signed to active roster from practice squad

Whelan, Daniel - P 5/17/23 Signed

White, Parker - K 1/10/23 Signed 5/22/23 Released

Wicks, Dontayvion - WR 5/5/23 Signed

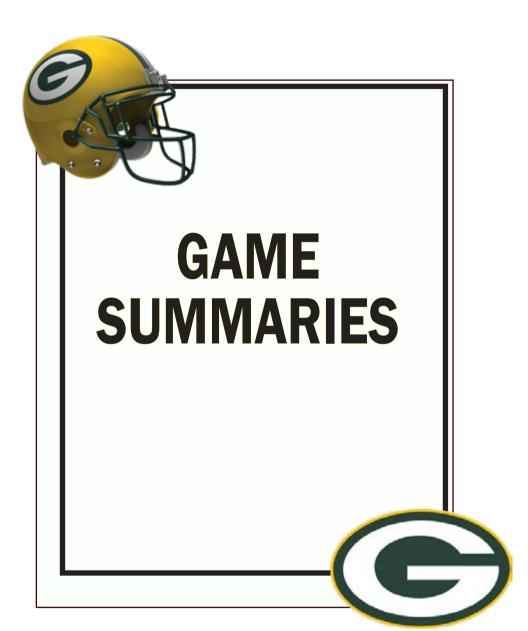
Wiggins, James - S 1/10/23 Signed 5/15/23 Released

Wilson, Emanuel - RB 5/22/23 Signed

Wilson, Eric - LB 3/23/23 Re-signed

Wooden, Colby - DL 5/5/23 Signed

Young, Christian - LB 10/3/23 Signed to practice squad





#### 2019 WEEK 3

Green Bay Packers 27, Denver Broncos 16 78,078 Lambeau Field Sep 22, 2019



Denver Broncos 0
Green Bay Packers 7

| De   | Denver Broncos Starters Green Bay Packers Starters |             |       |    |               |      |     |                     |     |      |              |
|------|--|-------------|-------|----|---------------|------|-----|---------------------|-----|------|--------------|
| OFFE | NSE  |             | DEFEN | SE |               | OFFE | NSE |                     | DEF | ENSE |              |
| WR   | 10   | E. Sanders  | DE    | 99 | A. Gotsis     | WR   | 17  | D. Adams            | LB  | 93   | B. Goodson   |
| WR   | 14   | C. Sutton   | DE    | 95 | D. Wolfe      | WR   | 83  | M. Valdes-Scantling | LB  | 50   | B. Martinez  |
| G    | 65   | R. Leary    | NT    | 96 | S. Harris     | TE   | 89  | M. Lewis            | LB  | 91   | P. Smith     |
| С    | 60   | C. McGovern | OLB   | 55 | B. Chubb      | LG   | 74  | E. Jenkins          | LB  | 55   | Z. Smith     |
| TE   | 82   | J. Heuerman | OLB   | 58 | V. Miller     | C    | 63  | C. Linsley          | CB  | 23   | J. Alexander |
| T    | 72   | G. Bolles   | ILB   | 51 | T. Davis      | RT   | 69  | D. Bakhtiari        | CB  | 20   | K. King      |
| QB   | 5  | J. Flacco   | ILB   | 47 | J. Jewell     | RT   | 75  | B. Bulaga           | S   | 31   | A. Amos      |
| RB   | 30   | P. Lindsay  | CB    | 25 | C. Harris Jr. | QB   | 12  | A. Rodgers          | S   | 26   | D. Savage    |
|      |  |             | CB    | 26 | I. Yiadom     | RB   | 33  | A. Jones            |     |      |              |
|      |  |             | S     | 31 | J. Simmons    | FB   | 45  | D. Vitale           |     |      |              |

#### **SCORING DRIVES**

| QTR | TIME                            | SCORING PLAY   | DFN   | GB  |
|-----|---------------------------------|--|---|---|
| 1   | 12:16                           | M.Valdes-Scantling 40 vd. pass from A.Rodgers (M.Crosby kick) (5-75, 2:44) | 0   | 7   |
| 2   | 14:18                           |  | 7   | 7   |
| 2   | 11:19                           | M.Crosby 42 vd. Field Goal (7-51, 2:59)                                    | 7   | 10  |
| 2   | 03:50                           | B.McManus 30 yd. Field Goàl (15-63, 7:29)                                  |   | 10  |
| 2   | 01:56                           | A.Jones 7 vd. run (M.Crosby kick) (2-5. 0:21)                              | 10  | 17  |
| 3   | 12:09                           |  | 10  | 24  |
| 3   | 05:59                           |  | 16  | 24  |
| 4   | 05:49                           | M.Crosby 41 yd. Field Goal (11-51, 7:41)                                   | 16  | 27  |
|     | 1<br>2<br>2<br>2<br>2<br>2<br>3 | 1 12:16<br>2 14:18<br>2 11:19<br>2 03:50<br>2 01:56<br>3 12:09<br>3 05:59  | 1 12:16 M. Valdes-Scantling 40 yd. pass from A. Rodgers (M. Crosby kick) (5-75, 2:44) 2 14:18 P. Lindsay 1 yd. run (B. McManus kick) (15-77, 8:35) 2 11:19 M. Crosby 42 yd. Field Goal (7-51, 2:99) 2 03:50 B. McManus 30 yd. Field Goal (15-63, 7:29) 2 01:56 A. Jones 7 yd. run (M. Crosby kick) (2-5, 0:21) 3 12:09 A. Jones 1 yd. run (M. Crosby kick) (4-37, 1:35) 3 05:59 P. Lindsay 1 yd. run (kick failed, hlu) (12-75, 6:10) | 1     12:16     M.Valdes-Scantling 40 yd. pass from A.Rodgers (M.Crosby kick) (5-75, 2:44)     0       2     14:18     P.Lindsay 1 yd. run (B.McManus kick) (15-77, 8:35)     7       2     11:19     M.Crosby 42 yd. Field Goal (7-51, 2:59)     7       2     03:50     B.McManus 30 yd. Field Goal (15-63, 7:29)     10       2     01:56     A.Jones 7 yd. run (M.Crosby kick) (2-5, 0:21)     10       3     12:09     A.Jones 1 yd. run (M.Crosby kick) (4-37, 1:35)     10       3     05:59     P.Lindsay 1 yd. run (kick failed, hlu) (12-75, 6:10)     16 |

| Packers 4 05:49   | M.Crosby 41 yd. Field Goal (11-51, 7:41)  | 16 27   |
|---|---|---|
| DENVE   | R BRONCOS   | GREEN BAY PACKERS   |
| PASSING<br>Joe Flacco<br>TOTAL  | ATT CP YDS SK/YD TD LG INT RTG<br>29 20 213 6/52 0 52 1 75.8<br>29 20 213 6/52 0 52 1 75.8                              | PASSING         ATT CP YDS SK/YD TD LG INT RTG           Aaron Rodgers         29 17 235 0/0 1 40t 0 96.2           TOTAL         29 17 235 0/0 1 40t 0 96.2  |
| RUSHING<br>Phillip Lindsay<br>Royce Freeman<br>Joe Flacco<br>TOTAL                                      | ATT YDS AVG LG TD 21 81 3.9 9 2 15 63 4.2 13 0 2 5 2.5 3 0 38 149 3.9 13 2  | RUSHING         ATT         VDS         AVG         LG         TD           Jamaal Williams         12         59         4.9         12         0           Aaron Jones         10         19         1.9         7t         2           Aaron Rodgers         1         -1         -1.0         -1         0           TOTAL         23         77         3.3         12         2 |
| RECEIVING Courtland Sutton Phillip Lindsay Royce Freeman Noah Fant Jeff Heuerman Emmanuel Sanders TOTAL | NO YDS AVG LG TD 5 87 17.4 52 0 4 49 12.3 36 0 4 10 2.5 9 0 3 37 12.3 17 0 2 20 10.0 10 0 2 10 5.0 6 0 20 213 10.7 52 0 | RECEIVING   |
| TOP DEFENSE<br>Josey Jewell<br>Bradley Chubb<br>Shelby Harris   | TOT SOLO AST SCK YDS INT 7  | TOP DEFENSE         TOT         SOLO         AST         SCK         YDS         INT           Blake Martinez         12         8         4         0.0         0.0         0           Adrian Armos         10         7         3         0.0         0.0         0           Dean Lowry         9         5         4         0.0         0.0         0.0                         |
| FIELD GOALS<br>Brandon McManus<br>TOTAL   | FGM/FGA PERCENT RESULTS<br>1-1 100.0 (30)<br>1-1 100.0  | FIELD GOALS         FGM/FGA PERCENT         RESULTS           Mason Crosby         2-3         66.7         (42, 41, 45)           TOTAL         2-3         66.0         66.0  |

| Team Statistics              | Broncos  | Packers |
|------------------------------|----------|---------|
| First Downs                  | 20       | 16      |
| 3rd-Down Eff. (Made/Att/Pct) | 8/15/53% | 2/9/22% |
| 4th-Down Eff. (Made/Att/Pct) | 1/2/50%  | 0/0/0%  |
| Total Net Yards              | 310      | 312     |
| Total Plays                  | 73       | 52      |
| Yards Per Play               | 4.2      | 6.0     |
| Rushes/Net Yards             | 38/149   | 23/77   |
| Net Passing                  | 161      | 235     |
| Pass Attempts/Completions    | 29/20    | 29/17   |
| Had Intercepted              | 1        | 0       |
| Sacked/Yards Lost            | 6/52     | 0/0     |
| Punts/Average                | 3/49.3   | 4/53.0  |
| Penalties/Yards              | 3/27     | 7/53    |
| Fumbles/Lost                 | 2/2      | 0/0     |
| Possession Time              | 35:34    | 24:26   |



OTR TIME

06:08

02:04

09:00

00:00

SCORING PLAY

#### WEEK 1 Green Bay Packers 38, Chicago Bears 20 62,456 C Soldier Field C Sep 10, 2023



CHI

0

10 6

Green Bay Packers Chicago Bears

TEΔM

Rears

Rears

Packers

TOP DEFENSE

Darnell Savage

Rasul Douglas

Keisean Nixon

FIELD GOALS

TOTAL

Anders Carlson

Packers

| 01-1    | D     | 644      |
|---------|-------|----------|
| Cnicago | bears | Starters |

| Chi     | cag | jo Bears Star | ters   | 5  |               | Gre    | een | Bay Packers  | Sta     | rter | S            |
|---------|-----|---------------|--------|----|---------------|--------|-----|--------------|---------|------|--------------|
| OFFENSE |     |               | DEFENS | E  |               | OFFENS | E   |              | DEFENSE |      |              |
| WR      | 10  | C. Claypool   | DE     | 91 | Y. Ngakoue    | WR     | 18  | M. Heath     | DE      | 97   | K. Clark     |
| WR      | 11  | D. Mooney     | DL     | 99 | G. Dexter Sr. | WR     | 11  | J. Reed      | NT      | 93   | T. Slaton    |
| WR      | 2   | D. Moore      | DL     | 97 | A. Billings   | LT     | 69  | D. Bakhtiari | OLB     | 91   | P. Smith     |
| LT      | 70  | B. Jones      | DL     | 93 | J. Jones      | LG     | 74  | E. Jenkins   | ILB     | 59   | D. Campbell  |
| LG      | 65  | C. Whitehair  | DL     | 95 | D. Walker     | C      | 71  | J. Myers     | ILB     | 7    | Q. Walker    |
| C       | 62  | L. Patrick    | LB     | 53 | T. Edwards    | RG     | 76  | J. Runyan    | OLB     | 55   | K. Enagbare  |
| RG      | 64  | N. Davis      | LB     | 49 | T. Edmunds    | RT     | 50  | Z. Tom       | CB      | 23   | J. Alexander |
| RT      | 58  | D. Wright     | CB     | 33 | J. Johnson    | TE     | 88  | L. Musgrave  | CB      | 25   | K. Nixon     |
| TE      | 85  | C. Kmet       | CB     | 29 | T. Stevenson  | TE     | 81  | J. Deguara   | CB      | 29   | R. Douglas   |
| QB      | 1   | J. Fields     | S      | 4  | E. Jackson    | QB     | 10  | J. Love      | S       | 26   | D. Savage    |
| RB      | 24  | K. Herbert    | S      | 9  | J. Brisker    | RB     | 33  | A. Jones     | S       | 20   | R. Ford      |

OFFICIALS: Referee: Craig Wrolstad (4), Umpire: Steven Woods (54), Down Judge: Jim Mello (48), Line Judge: Tripp Sutter (37), Field Judge: Jeff Shears (60), Side Judge: Frank Steratore (132), Back Judge: Grantis Bell (27), Replay Official: Kevin Stine, Replay Assistant: Gavin Anderson

#### **SCORING DRIVES**

R.Doubs 8 yd. pass from J.Love (A.Carlson kick) (11-40, 5:23)

C.Santos 47 yd. Field Goal (7-38, 4:04)

C.Santos 29 yd. Field Goal (12-52, 6:32)

A.Carlson 52 yd. Field Goal (6-22, 1:12)

| Packers        | 3   | 10:19 | A.Jo | nes 1 | 1 yd. ri | un (A.Ca   | rlso  | n kic | k) (8- | 75, 4:41)   |                   |         |     |     |       |      | - 1 | 7   | 6    |
|----------------|-----|-------|------|-------|----------|------------|-------|-------|--------|-------------|-------------------|---------|-----|-----|-------|------|-----|-----|------|
| Packers        | 3   | 06:26 | A.Jo | nes 3 | 35 yd.   | pass fro   | m J.  | Love  | (A.C   | arlson kic  | k) (4-42, 1:39)   |         |     |     |       |      | 2   | 4   | 6    |
| Bears          | 3   | 00:59 | D.M  | oone  | y 20 y   | d. pass t  | rom   | J.Fie | elds ( | K.Herbert   | run) (6-65, 2:23) |         |     |     |       |      | 2   | 4   | 14   |
| Packers        | 4   | 13:30 | R.Do | oubs  | 4 vd. r  | oass froi  | m J.I | Love  | (A.C   | arlson kick | () (5-61, 2:29)   |         |     |     |       |      | 3   | 1   | 14   |
| Packers        | 4   | 12:36 |      |       |          |            |       |       |        | A.Carlson I |                   |         |     |     |       |      | 3   | 18  | 14   |
| Bears          | 4   | 02:54 | R.Jo | hnso  | n 2 yd   | l. run (pa | ass f | ailed | ) (14  | -69, 3:24)  | ,                 |         |     |     |       |      | 3   | 18  | 20   |
|                | GRI | EEN E | BAY  | P     | AC       | KER        | S     |       |        |             |                   | CHICAGO | В   | EAF | RS    |      |     |     |      |
| PASSING        |     |       | ATT  | CP    | YDS      | SK/YD      | TD    | LG    | INT    | RTG         | PASSING           | ATT     | CP  | YDS | SK/YD | TD   | LG  | INT | RTG  |
| Jordan Love    |     |       | 27   | 15    | 245      | 1/8        | 3     | 51    | 0      | 123.2       | Justin Fields     | 37      | 24  | 216 | 4/27  | - 1  | 23  | 1   | 78.2 |
| TOTAL          |     |       | 27   | 15    | 245      | 1/8        | 3     | 51    | 0      | 123.2       | TOTAL             | 37      | 24  | 216 | 4/27  | 1    | 23  | 1   | 78.2 |
| RUSHING        |     |       |      | ATT   | YI       | DS         | AVG   | i     | LG     | TD          | RUSHING           | ,       | ΙTΤ | YD  | S     | AVG  | ı   | LG  | TD   |
| Aaron Jones    |     |       |      | 9     |          | 41         | 4.6   | ;     | 9      | 1           | Justin Fields     |         | 9   | 5   | 9     | 6.6  |     | 10  | 0    |
| Patrick Taylor |     |       |      | 5     |          | 22         | 4.4   | ļ     | 10     | 0           | Khalil Herbert    |         | 9   | 2   | 7     | 3.0  |     | 12  | 0    |
| AJ Dillon      |     |       |      | 13    |          | 19         | 1.5   | ,     | 7      | 0           | Roschon Johnson   |         | 5   | 2   | 0     | 4.0  |     | 11  | 1    |
| Jordan Love    |     |       |      | 3     |          | 12         | 4.0   | )     | 9      | 0           | D'Onta Foreman    |         | 5   | 1   | 6     | 3.2  |     | 11  | 0    |
| Sean Clifford  |     |       |      | 1     |          | 0          | 0.0   | )     | 0      | 0           | Cole Kmet         |         | 1   |     | 0     | 0.0  |     | 0   | 0    |
| Jayden Reed    |     |       |      | 1     |          | -2         | -2.0  | )     | -2     | 0           | TOTAL             |         | 29  | 12  | 2     | 4.2  | 1   | 12  | 1    |
| TOTAL          |     |       |      | 32    |          | 92         | 2.9   | 1     | 10     | 1           |                   |         |     |     |       |      |     |     |      |
| RECEIVING      |     |       |      | NO    | YD       | S          | AVG   |       | LG     | TD          | RECEIVING         | 1       | 10  | YD  | S I   | AVG  | ı   | .G  | TD   |
| Romeo Doubs    |     |       |      | 4     | 2        | 26         | 6.5   |       | 13     | 2           | Roschon Johnson   |         | 6   | 3   | 5     | 5.8  |     | 8   | 0    |
| Luke Musgrave  |     |       |      | 3     | 5        | 50         | 16.7  |       | 37     | 0           | Cole Kmet         |         | 5   | 4   | 4     | 8.8  | - 1 | 15  | 0    |
| Aaron Jones    |     |       |      | 2     | 8        | 36         | 43.0  | 1     | 51     | 1           | Darnell Mooney    |         | 4   | 5   | 3 .   | 13.3 | 2   | 23  | 1    |
| Jayden Reed    |     |       |      | 2     | 4        | 18         | 24.0  | 1     | 30     | 0           | Khalil Herbert    |         | 3   | 3   | 7 '   | 12.3 | - 1 | 19  | 0    |
| Samori Toure   |     |       |      | 2     | - 1      | 18         | 9.0   | 1     | 16     | 0           | DJ Moore          |         | 2   | 2   | 5 '   | 12.5 | - 1 | 14  | 0    |
| AJ Dillon      |     |       |      | 2     | - 1      | 17         | 8.5   |       | 12     | 0           | Tyler Scott       |         | 2   | 1-  | 4     | 7.0  |     | 9   | 0    |
| TOTAL          |     |       |      | 15    | 24       | 15         | 16.3  |       | 51     | 3           | D'Onta Foreman    |         | 2   |     | В     | 4.0  |     | 5   | 0    |

- Jordan Love thew for three touchdowns to lead the Green Bay Packers to a 38-20 season-opening victory over the Chicago Bears on Sunday. Love completed 15 of 27 passes for 245 yards and posted a 123.2 rating. Aaron Jones set up a TD on the opening drive of the third when he took a screen from Love and turned it into a 51-yard gain to the 7. Jones ran it in from the 1. The Packers' Jayden Reed returned a punt 35 yards to the Chicago 42, leading to another score. Love hit Jones on a slant for a 35-yard TD, making it 24-6. The Bears pulled within 10 with about a minute left in the third when Darnell Mooney caught a 20-yard TD pass from Justin Fields and Khalil Herbert converted the two-point run. But the Packers quickly quieted the crowd with a 61-yard touchdown drive. Love found a wide-open Luke Musgrave for a 37-yard pass to the 4 after fumbling the snap and threw a TD to Doubs on the next play, making it 31-14 with 13:30 remaining. Quay Walker returned an interception 37 yards for a TD, and the Packers won for the 13th time in 14 games at Soldier Field.

TOT SOLO AST SCK YNS INT

8

FGM/FGA

1-1

4 0.0 0.0 0

2 0.0 0.0 0

PERCENT

100.0

100.0

0.0 0.0 0

RESULTS

52G

TOTAL

TOP DEFENSE

T.J. Edwards

Jaquan Brisker

FIELD GOALS

Cairo Santos

TOTAL

Tremaine Edmunds

| Team Statistics              | Packers  | Bears    |
|------------------------------|----------|----------|
| First Downs                  | 15       | 22       |
| 3rd-Down Eff. (Made/Att/Pct) | 9/16/56% | 3/13/23% |
| 4th-Down Eff. (Made/Att/Pct) | 1/2/50%  | 1/2/50%  |
| Total Net Yards              | 329      | 311      |
| Total Plays                  | 60       | 70       |
| Yards Per Play               | 5.5      | 4.4      |
| Rushes/Net Yards             | 32/92    | 29/122   |
| Net Passing                  | 237      | 189      |
| Pass Attempts/Completions    | 27/15    | 37/24    |
| Had Intercepted              | 0        | 1        |
| Sacked/Yards Lost            | 1/8      | 4/27     |
| Punts/Average                | 5/49.8   | 4/53.0   |
| Penalties/Yards              | 9/90     | 7/61     |
| Fumbles/Lost                 | 2/0      | 1/1      |
| Possession Time              | 29:17    | 30:43    |

24

TOT SOLO AST SCK YNS INT

14 6 8 0.0 0.0 0

8

FGM/FGA

2-2

3

9.0 23

> 0.0 0.0 0

> 0.0 0.0 0

> > RESULTS

47G, 29G

PERCENT

100.0

100.0



OTR TIME

03:50

SCORING PLAY

Y.Koo 24 vd. Field Goal (15-67, 6:43)

#### WEEK 2

Atlanta Falcons 25, Green Bay Packers 24 69,251 T Mercedes-Benz Stadium T Sep 17, 2023



Green Bay Packers

TEΔM

Falcone

13 Atlanta Falcons .

| At    | lan | ita Falco   | ns Star | ters | ;           | Gı   | reen | ı Bay Pacl  | cers Sta | ırte | rs           |
|-------|-----|-------------|---------|------|-------------|------|------|-------------|----------|------|--------------|
| OFFEN | ISE |             | DEFENSE | E    |             | OFFE | ISE  |             | DEFENS   | E    |              |
| WR    | 18  | M. Hollins  | OLB     | 48   | B. Dupree   | WR   | 87   | R. Doubs    | DE       | 97   | K. Clark     |
| WR    | 5   | D. London   | OLB     | 17   | A. Ebiketie | WR   | 13   | D. Wicks    | NT       | 93   | T. Slaton    |
| TE    | 8   | K. Pitts    | DL      | 93   | C. Campbell | LT   | 63   | R. Walker   | OLB      | 91   | P. Smith     |
| QB    | 9   | D. Ridder   | DL      | 90   | D. Onyemata | LG   | 74   | E. Jenkins  | ILB      | 59   | D. Campbell  |
| RB    | 7   | B. Robinson | DL      | 97   | G. Jarrett  | C    | 71   | J. Myers    | ILB      | 7    | Q. Walker    |
| RB    | 25  | T. Allgeier | ILB     | 55   | K. Elliss   | RG   | 76   | J. Runyan   | OLB      | 55   | K. Enagbare  |
|       |     |             | ILB     | 53   | N. Landman  | RT   | 50   | Z. Tom      | CB       | 23   | J. Alexander |
|       |     |             | CB      | 33   | T. Flowers  | TE   | 88   | L. Musgrave | CB       | 29   | R. Douglas   |
|       |     |             | CB      | 24   | A. Terrell  | TE   | 81   | J. Deguara  | CB       | 25   | K. Nixon     |
|       |     |             |         |      |             | QB   | 10   | J. Love     | S        | 26   | D. Savage    |
|       |     |             |         |      |             | DD.  | 20   | A Dillon    | e        | 20   | P Ford       |

OFFICIALS: Referee: Tra Blake (3), Umpire: Tony Michalek (115), Down Judge: Patrick Turner (13), Line Judge: Daniel Gallagher (85), Field Judge: Tom Hill (97), Side Judge: Don Willard (58), Back Judge: Tod Prutop (30), Replay Official: Andrew Lambert, Replay Assistant: Larry Hanson

**SCORING DRIVES** 

| Faicons          |      | 03.30 |         |           | rield Go  |          |           |             |  |        |             |        | U         | 3       |
|------------------|------|-------|---------|-----------|-----------|----------|-----------|-------------|--|--------|-------------|--------|-----------|---------|
| Packers          | 2    | 13:33 | J.Reed  | d 9 yd. p | ass fror  | n J.Lov  | ve (A.Ca  | rlson kic   | k) (11-84, 5:17)                       |        |             |        | 7         | 3       |
| Packers          | 2    | 03:06 | A.Carl: | son 33 y  | d. Field  | Goal (   | 10-44,    | 5:45)       |  |        |             |        | 10        | 3       |
| Falcons          | 2    | 00:12 | D.Lone  | don 3 vo  | d. pass t | rom D.   | .Ridder   | (kick faile | ed, wl) (11-75, 2:54)                  |        |             |        | 10        | 9       |
| Packers          | 3    | 10:31 |         |           |           |          |           |             | kick) (6-65, 3:58)                     |        |             |        | 17        | 9       |
| Falcons          | 3    | 03:07 |         |           | ield Go   |          |           |             | , (, , , , , , , , , , , , , , , , , , |        |             |        | 17        | 12      |
| Packers          | 3    | 00:56 |         |           |           |          |           |             | ck) (4-78, 2:11)                       |        |             |        | 24        | 12      |
| Falcons          | 4    | 11:48 |         |           |           |          |           | 5, 4:08)    | on) (170, E.11)                        |        |             |        | 24        | 19      |
| Falcons          | 4    | 08:10 |         |           | ield Go   |          |           |             |  |        |             |        | 24        | 22      |
| Falcons          | 4    | 00:57 |         |           | ield Go   |          |           |             |  |        |             |        | 24        | 25      |
| I dicollo        | -    | 00.01 | 1.100   | 23 yu. i  | iciu do   | ai (12-1 | 00, J. IC | ,           |  |        |             |        | 2.4       | 20      |
|                  | GRI  | EEN B | AY F    | PAC       | KEF       | RS       |           |             | ATLA                                   | NTA F  | <b>ALCO</b> | NS     |           |         |
| PASSING          |      |       | ATT C   | P YDS     | SK/YD     | TD I     | LG INT    | RTG         | PASSING                                | ATT C  | P YDS S     | K/YD T | LG IN     | T RTG   |
| Jordan Love      |      |       |         | 4 151     | 1/11      | 3 3      |           | 113.5       | Desmond Ridder                         | 32 1   |             |        | 1 45      | 1 79.8  |
| TOTAL            |      |       | 25 1    | 4 151     | 1/11      |          |           | 113.5       | TOTAL                                  | 32 1   | 9 237       |        | 1 45      | 1 79.8  |
|                  |      |       | 20 .    |           | .,        |          |           |             |  | 02 1   |             | .,_    |           |         |
| RUSHING          |      |       | ATT     | ΓΥ        | DS        | AVG      | LG        | TD          | RUSHING                                | ATT    | YDS         | AV     | a LG      | TD      |
| AJ Dillon        |      |       | 15      | 5         | 55        | 3.7      | 8         | 0           | Bijan Robinson                         | 19     | 124         | 6.     | 5 19      | 0       |
| Jordan Love      |      |       | 2       | 2         | 23        | 11.5     | 24        | 0           | Tyler Allgeier                         | 16     | 6 48        | 3.     | ) 10      | 0       |
| Emanuel Wilson   |      |       | 3       | 3         | 5         | 1.7      | 7         | 0           | Desmond Ridder                         | 10     | ) 39        | 3      | 9 9       |         |
| Patrick Taylor   |      |       | 1       |           | 1         | 1.0      | 1         | 0           | TOTAL                                  | 45     | 211         | 4.     | 7 19      |         |
| TOTAL            |      |       | 21      |           | 84        | 4.0      | 24        | Ō           |  |        |             |        |           |         |
|                  |      |       |         |           | •         | 1.0      |           | •           |  |        |             |        |           |         |
| RECEIVING        |      |       | NO      | YE        | S         | AVG      | LG        | TD          | RECEIVING                              | NO     | YDS         | AVO    | L LG      | TD      |
| Jayden Reed      |      |       | 4       |           | 37        | 9.3      | 10t       | 2           | Drake London                           | 6      | 67          | 11.3   | 24        | 1       |
| Dontavvion Wicks |      |       | 2       |           | 40        | 20.0     | 32t       | 1           | Bijan Robinson                         | 4      | 48          | 12.0   | ) 29      | 0       |
| Romeo Doubs      |      |       | 2       |           | 30        | 15.0     | 15        | 0           | Jonnu Smith                            | 4      | 47          | 11.3   | 3 17      | 0       |
| Luke Musgrave    |      |       | 2       |           | 25        | 12.5     | 17        | 0           | Mack Hollins                           | 3      | 60          | 20.0   | ) 45      | 0       |
| Josiah Deguara   |      |       | 2       |           | 5         | 2.5      | 4         | 0           | Kyle Pitts                             | 2      | 15          | 7.     | 5 9       | 0       |
| A.I Dillon       |      |       | 1       |           | 8         | 8.0      | 8         | ō           | TOTAL                                  | 19     | 237         | 12.    |           | 1       |
| Samori Toure     |      |       | 1       |           | 6         | 6.0      | 6         | 0           |  |        |             |        |           | -       |
| TOTAL            |      |       | 14      |           |           | 10.8     | 32t       | 3           |  |        |             |        |           |         |
| TOTAL            |      |       |         |           | ,,        | 10.0     | 021       |             |  |        |             |        |           |         |
| TOP DEFENSE      |      |       | TOT     | SOLO      | AST       | SCI      | ( YD      | S INT       | TOP DEFENSE                            | TOT    | SOLO        | AST S  | CK YD     | S INT   |
| Quay Walker      |      |       | 17      | 8         | 9         | 0.0      | 0.0       | 0 0         | Kaden Elliss                           | 6      | 6           | 0      | 1.0 11.   | 0 0     |
| De'Vondre Campb  | oell |       | 14      | 7         | 7         | 0.0      | 0.0       | 0 (         | Richie Grant                           | 4      | 3           | 1      | 0.0       | 0 0     |
| Darnell Savage   |      |       | 8       | 6         | 2         | 0.0      | 0.0       | 0           | Nate Landman                           | 4      | 3           | 1      | 0.0       | 0 0     |
|                  |      |       |         |           |           |          |           |             |  |        |             |        |           |         |
| FIELD GOALS      |      |       | FGI     | M/FGA     | PE        | RCENT    | R         | ESULTS      | FIELD GOALS                            | FGM/FG | A PERCEN    | г      | В         | ESULTS  |
| Anders Carlson   |      |       |         | 1-1       |           | 100.0    |           | 33G         | Younghoe Koo                           | 4-     | 4 100.      | ) 24   | G. 33G. 3 | 9G. 25G |
| TOTAL            |      |       |         | 1-1       |           | 100.0    |           |             | TOTAL                                  | 4-     |             |        |           | ,       |
|                  |      |       |         |           |           |          |           |             |  | -      |             |        |           |         |

ATLANTA (AP) — Atlanta's running back Bijan Robinson ripped off a 7-yard run on fourth-and-1 to set up Younghoe Koo's 25-yard field goal with 57 seconds remaining as the Falcons rallied for a 25-24 victory over Green Bay on Sunday. The Packers squandered a 24-12 lead and three more touchdown passes from Jordan Love. Love completed 14 of 25 passes for 151 yards and hooked up with a pair of rookies on his three TDs. Love connected with second-green size. Landa Green for trunchages of 110 and 9. 131 yards ann onoxed up wint a pair or rookies on his tirree 10st. Love connected with second-round pick Jayden Reed for touchdowns of 10 and 9 yards — the first scores of the receiver's young career. Love also found Dontayvion Wicks for a 32-yard touchdown that gave the fifth-round draft choice his first TD as a pro. Atlanta's young quarterback, Desmond Ridder, sparked the comeback by bootlegging for a 6-yard touchdown on fourth-and-4 with just under 12 minutes remaining. Ridder finished 19 of 32 for 237 yards passing, including a 3-yard touchdown to Drake London with 12 seconds remaining in the first half. Robinson rushed for 124 yards on 19 carries and hauled in four catches for another 48 yards.

| Team Statistics              | Packers | Falcons  |
|------------------------------|---------|----------|
| First Downs                  | 17      | 27       |
| 3rd-Down Eff. (Made/Att/Pct) | 3/9/33% | 6/15/40% |
| 4th-Down Eff. (Made/Att/Pct) | 0/1/0%  | 3/4/75%  |
| Total Net Yards              | 224     | 446      |
| Total Plays                  | 47      | 78       |
| Yards Per Play               | 4.8     | 5.7      |
| Rushes/Net Yards             | 21/84   | 45/211   |
| Net Passing                  | 140     | 235      |
| Pass Attempts/Completions    | 25/14   | 32/19    |
| Had Intercepted              | 0       | 1        |
| Sacked/Yards Lost            | 1/11    | 1/2      |
| Punts/Average                | 4/49.8  | 1/45.0   |
| Penalties/Yards              | 7/40    | 6/110    |
| Fumbles/Lost                 | 0/0     | 0/0      |
| Possession Time              | 23:45   | 36:15    |



OTR

TIME

06:40

10:30

00:06

SCORING PLAY

#### WEEK 3

Green Bay Packers 18, New Orleans Saints 17 78,043 Lambeau Field Sep 24, 2023



GB 0

14 0

17

New Orleans Saints

TEΔM

Saints

Saints

Saints

Green Bay Packers

| Ne    | :w ( | Orleans Sain | ıts St  | art | ers           | Gr     | een | Bay Packe  | rs Sta | ırte | rs           |
|-------|------|--------------|---------|-----|---------------|--------|-----|------------|--------|------|--------------|
| OFFEN | SE   |              | DEFENSE |     |               | OFFENS | E   |            | DEFENS | E    |              |
| WR    | 18   | K. Kirkwood  | RDE     | 96  | C. Granderson | WR     | 87  | R. Doubs   | DE     | 97   | K. Clark     |
| TE    | 83   | J. Johnson   | DT      | 99  | K. Saunders   | WR     | 13  | D. Wicks   | NT     | 93   | T. Slaton    |
| LT    | 70   | T. Penning   | DT      | 93  | N. Shepherd   | LT     | 63  | R. Walker  | DE     | 95   | D. Wyatt     |
| LG    | 74   | J. Hurst     | LDE     | 94  | C. Jordan     | LG     | 70  | R. Newman  | OLB    | 91   | P. Smith     |
| C     | 78   | E. McCoy     | WILL    | 20  | P. Werner     | C      | 71  | J. Myers   | ILB    | 59   | D. Campbell  |
| RG    | 51   | C. Ruiz      | MLB     | 56  | D. Davis      | RG     | 76  | J. Runyan  | ILB    | 7    | Q. Walker    |
| RT    | 71   | R. Ramczyk   | LCB     | 27  | I. Yiadom     | RT     | 50  | Z. Tom     | OLB    | 55   | K. Enagbare  |
| WR    | 22   | R. Shaheed   | CB      | 1   | A. Taylor     | TE     | 81  | J. Deguara | CB     | 37   | C. Valentine |
| QB    | 4    | D. Carr      | SS      | 31  | J. Howden     | WR     | 11  | J. Reed    | CB     | 29   | R. Douglas   |
| FB    | 46   | A. Prentice  | FS      | 32  | T. Mathieu    | QB     | 10  | J. Love    | S      | 26   | D. Savage    |
| RB    | 34   | T. Jones Jr. | RCB     | 23  | M. Lattimore  | RB     | 28  | A. Dillon  | S      | 20   | R. Ford      |

OFFICIALS: Referee: Brad Rogers (125), Umpire: Ramon George (128), Down Judge: Kent Payne (79), Line Judge: Kevin Codey (16), Field Judge: Aaron Santi (50), Side Judge: Anthony Jeffries (36), Back Judge: Tyree Walton (2), Replay Official: Durwood Manley, Replay Assistant: Chad Walefold **SCORING DRIVES** 

J.Graham 8 yd. pass from D.Carr (B.Grupe kick) (9-56, 4:04) R.Shaheed 76 yd. punt return (B.Grupe kick)

B.Grupe 25 yd. Field Goal (14-82, 4:24)

| Packers         | 4          | 11:00 | Α.0       | Carls     | on 38 y | /d. Field | I Goa     | I (7- | 46, 1:   | 50)       |                   |       |        |            |           | 17       | 3     |
|-----------------|------------|-------|-----------|-----------|---------|-----------|-----------|-------|----------|-----------|-------------------|-------|--------|------------|-----------|----------|-------|
| Packers         | 4          | 06:58 | J.L       | ove       | 1 yd. r | un (J.Lo  | ve-S      | .Tou  | re pa    | ss) (7-80 | , 1:29)           |       |        |            |           | 17       | 11    |
| Packers         | 4          | 02:56 | R.        | Dout      | s 8 yd. | pass fi   | om .      | J.Lov | re (A.   | Carlson k | ick) (9-80, 2:27) |       |        |            |           | 17       | 18    |
|                 |            |       |           |           |         |           |           |       |          |           |                   |       |        |            | _         |          |       |
|                 | <b>NEW</b> | ORL   | <u>EA</u> | <u>NS</u> | 5 SA    | VIN.      | <u>гs</u> |       |          |           | GREEN             | BAY I | PACE   | <u>(ER</u> | <u>S_</u> |          |       |
| PASSING         |            |       | ATT       | CP        | YDS     | SK/YD     | TD        | LG    | INT      | RTG       | PASSING           | ATT ( | CP YDS | SK/YD      | TD        | LG INT   | RTG   |
| Derek Carr      |            |       | 18        | 13        | 103     | 3/21      | 1         | 27    | 0        | 104.6     | Jordan Love       | 44    | 22 259 | 1/14       | 1         | 30 1     | 66.4  |
| Jameis Winston  |            |       | 16        | 10        | 101     | 1/8       | 0         | 28    | 0        | 80.5      | TOTAL             | 44    | 22 259 | 1/14       | - 1       | 30 1     | 66.4  |
| TOTAL           |            |       | 34        | 23        | 204     | 4/29      | 1         | 28    | 0        | 93.3      |                   |       |        |            |           |          |       |
|                 |            |       |           |           |         |           |           |       |          |           |                   |       |        |            |           |          |       |
| RUSHING         |            |       | 1         | ATT       | YE      |           | AVG       |       | LG       | TD        | RUSHING           | AT    |        |            | AVG       | LG       | TD    |
| Kendre Miller   |            |       |           | 9         |         | 34        | 3.8       |       | 10       | 0         | Jordan Love       |       |        | 9          | 4.3       | 24       | 1     |
| Tony Jones Jr.  |            |       |           | 8         |         | 31        | 3.9       |       | 19       | 0         | AJ Dillon         | 1     |        | 3          | 3.0       | 14       | 0     |
| Taysom Hill     |            |       |           | 4         |         | 12        | 3.0       |       | 6        | 0         | Keisean Nixon     |       | 1 1    |            | 11.0      | 11       | 0     |
| Rashid Shaheed  |            |       |           | - 1       |         | 0         | 0.0       |       | 0        | 0         | Patrick Taylor    |       |        | 6          | 2.0       | 4        | 0     |
| TOTAL           |            |       |           | 22        | 7       | 77        | 3.5       |       | 19       | 0         | Emanuel Wilson    |       |        | 6          | 3.0       | 4        | 0     |
|                 |            |       |           |           |         |           |           |       |          |           | TOTAL             | 2     | 6 9    | 5          | 3.7       | 24       | 1     |
| RECEIVING       |            |       |           |           | ve      |           |           |       |          |           | BE05111110        |       |        |            |           |          |       |
|                 |            |       |           | NO        | YD      |           | AVG       |       | LG<br>28 | TD        | RECEIVING         | NO    |        |            | 8.2       | LG<br>12 | TD    |
| Chris Olave     |            |       |           | 8         | 10      |           | 13.0      |       |          | 0         | Luke Musgrave     | 6     |        |            |           | 30       | 0     |
| Michael Thomas  |            |       |           | 6         | _       | 0         |           |       | 18       | 0         | Romeo Doubs       |       |        |            | 4.6       |          | 1     |
| Tony Jones Jr.  |            |       |           | 4         |         | 1         | 5.3       |       | 10       | 0         | Dontayvion Wicks  | 4     |        |            | 1.3       | 18       | 0     |
| Juwan Johnson   |            |       |           | 2         |         | 2         | 6.0       |       | 7        | 0         | Jayden Reed       | 3     |        |            | 1.0       | 30       | 0     |
| Taysom Hill     |            |       |           | 1         |         | 9         | 9.0       |       | 9        | 0         | Patrick Taylor    |       |        | -          | 7.7       | 12       | 0     |
| Jimmy Graham    |            |       |           | 1         |         | 8         | 8.0       |       | 8t       | 1         | Emanuel Wilson    |       |        |            | 6.0       | 6        | 0     |
| Kendre Miller   |            |       |           | 1         |         | 0         | 0.0       |       | 0        | 0         | TOTAL             | 22    | 2 259  | 9 1        | 1.8       | 30       | 1     |
| TOTAL           |            |       |           | 23        | 20      | 14        | 8.9       |       | 28       | 1         |                   |       |        |            |           |          |       |
| TOP DEFENSE     |            |       | то        | т         | SOLO    | AST       | SC        | :K    | YDS      | INT       | TOP DEFENSE       | тот   | SOLO   | AST        | SCI       | ( YDS    | INT   |
| Pete Werner     |            |       | 1         |           | 7       | 4         |           | .0    | 0.0      |           | Rudy Ford         | 7     | 6      | 1          | 0.0       |          | 0     |
| Marshon Lattimo | ore        |       |           | 7         | 4       | 3         |           | .0    | 0.0      | 0         | Quay Walker       | 7     | 3      | 4          | 0.0       |          | Ö     |
| Alontae Taylor  |            |       |           | 5         | 5       | ō         |           | .0    | 14.0     | 0         | Isaiah McDuffie   | 6     | 5      | 1          | 0.0       |          | Ō     |
|                 |            |       |           |           |         |           |           |       |          |           |                   |       |        |            |           |          |       |
| FIELD GOALS     |            |       | F         | GM/       |         | PER(      |           |       |          | SULTS     | FIELD GOALS       | FG    | M/FGA  |            | CENT      |          | SULTS |
| Blake Grupe     |            |       |           |           | 1-2     |           | 50.0      |       | 25G,     | 46WR      | Anders Carlson    |       | 1-1    |            | 100.0     |          | 38G   |
| TOTAL           |            |       |           |           | 1-2     |           | 50.0      |       |          |           | TOTAL             |       | 1-1    | 1          | 100.0     |          |       |

GREEN BAY, Wis. (AP) — Jordan Love rallied Green Bay from a 17-point fourth-quarter deficit in his first career home start and the Packers stunned the Saints, 18-17, on Sunday. The Packers (2-1) scored 18 points in the final 11 minutes to win their 11th consecutive home opener, the NFL's longest active streak. They took the lead on Love's 8-yard pass to Romeo Doubs in the right corner of the end zone with 2:56 left. Love was 22 of 44 for 259 yards with one touchdown pass, a TD run and an interception. New Orleans led, 17-0, when Derek Carr left with a shoulder injury in the third quarter after one of Rashan Gary's career-high three sacks. Carr's backup, Jameis Winston, drove the Saints (2-1) into scoring position, but Blake Grupe's 46yard field-goal attempt with just over a minute left sailed wide right. Anders Carlson's 38-yard field goal with 11 minutes left began Green Bay's combatack. Green Bay became the third team in the past 30 years to win after being shut out 17-0 or worse through three quarters. The others were Carolina against Philadelphia on Oct. 21, 2018, and Tennessee against the New York Giants on Nov. 26, 2006.

| Team Statistics              | Saints<br>15 | Packers  |
|------------------------------|--------------|----------|
| 3rd-Down Eff. (Made/Att/Pct) | 4/14/29%     | 8/18/44% |
| 4th-Down Eff. (Made/Att/Pct) | 1/1/100%     | 1/3/33%  |
| Total Net Yards              | 252          | 340      |
| Total Plays                  | 60           | 71       |
| Yards Per Play               | 4.2          | 4.8      |
| Rushes/Net Yards             | 22/77        | 26/95    |
| Net Passing                  | 175          | 245      |
| Pass Attempts/Completions    | 34/23        | 44/22    |
| Had Intercepted              | 0            | 1        |
| Sacked/Yards Lost            | 4/29         | 1/14     |
| Punts/Average                | 7/41.9       | 4/38.3   |
| Penalties/Yards              | 7/102        | 11/90    |
| Fumbles/Lost                 | 0/0          | 1/0      |
| Possession Time              | 27:25        | 32:35    |



#### WEEK 4 Detroit Lions 34, Green Bay Packers 20



Detroit Lions Green Bay Packers

| De    | tro | it Lions St   | arters |     |               |   | Gre    | en | <b>Bay Packer</b> | s Sta   | rte | rs           |
|-------|-----|---------------|--------|-----|---------------|---|--------|----|-------------------|---------|-----|--------------|
| OFFEN | SE  |               | DEFEN  | (SE |               |   | OFFENS |    |                   | DEFENSI |     |              |
| WR    | 14  | A. St. Brown  | DL     | 53  | C. Harris     | 1 | WR     | 9  | C. Watson         | DE      | 97  | K. Clark     |
| WR    | 8   | J. Reynolds   | DL     | 54  | A. McNeill    | 1 | WR     | 87 | R. Doubs          | NT      | 93  | T. Slaton    |
| LT    | 68  | T. Decker     | DL     | 94  | B. Jones      |   | LT     | 63 | R. Walker         | DE      | 95  | D. Wyatt     |
| LG    | 73  | J. Jackson    | DL     | 97  | A. Hutchinson | 1 | LG     | 70 | R. Newman         | OLB     | 91  | P. Smith     |
| C     | 77  | F. Ragnow     | LB     | 55  | D. Barnes     |   | С      | 71 | J. Myers          | ILB     | 58  | I. McDuffie  |
| RG    | 60  | G. Glasgow    | LB     | 34  | A. Anzalone   | 1 | RG     | 76 | J. Runyan         | ILB     | 7   | Q. Walker    |
| RT    | 58  | P. Sewell     | CB     | 1   | C. Sutton     |   | RT     | 50 | Z. Tom            | OLB     | 55  | K. Enagbare  |
| TE    | 87  | S. LaPorta    | CB     | 23  | J. Jacobs     |   | TE     | 88 | L. Musgrave       | CB      | 37  | C. Valentine |
| TE    | 89  | B. Wright     | CB     | 32  | B. Branch     | 1 | WR     | 11 | J. Reed           | CB      | 29  | R. Douglas   |
| QB    | 16  | J. Goff       | S      | 21  | T. Walker     |   | QB     | 10 | J. Love           | S       | 26  | D. Savage    |
| RB    | 5   | D. Montgomery | S      | 6   | I. Melifonwu  |   | RB     | 33 | A. Jones          | S       | 20  | R. Ford      |
| T     | 67  | M Nelson      |        |     |               |   |        |    |                   |         |     |              |

OFFICIALS: Referee: Alan Eck (76), Umpire: Tab Slaughter (110), Down Judge: Fred Bryan (11), Line Judge: Robin DeLorenzo (134), Field Judge: John Jenkins (117), Side Judge: Dale Shaw (104), Back Judge: Greg Meyer (78), Replay Official: Denise Crudup, Replay Assistant-Gerald Frye

|         |     |       | SCORING DRIVES  |                   |     |    |
|---------|-----|-------|---|-------------------|-----|----|
| TEAM    | QTR | TIME  | SCORING PLAY  |                   | DET | GB |
| Packers | 1   | 11:59 | A.Carlson 34 yd. Field Goal (4-0, 1:35)                             |                   | 0   | 3  |
| Lions   | 1   | 08:16 | A.St. Brown 24 yd. pass from J.Goff (R.Patterson kick) (7-75, 3:43) |                   | 7   | 3  |
| Lions   | 1   | 02:54 | D.Montgomery 3 yd. run (R.Patterson kick) (8-55, 4:16)              |                   | 14  | 3  |
| Lions   | 2   | 14:07 | R.Patterson 33 yd. Field Goal (6-61, 2:13)                          |                   | 17  | 3  |
| Lions   | 2   | 13:19 | D.Montgomery 2 yd. run (R.Patterson kick) (2-7, 0:32)               |                   | 24  | 3  |
| Lions   | 2   | 00:34 | R.Patterson 37 yd. Field Goal (12-57, 5:00)                         |                   | 27  | 3  |
| Packers | 3   | 08:17 | C.Watson 1 yd. pass from J.Love (J.Love-J.Reed pass) (12-86, 6:43)  |                   | 27  | 11 |
| Packers | 4   | 14:52 | J.Love 9 yd. run (run failed) (5-66, 1:02)                          |                   | 27  | 17 |
| Lions   | 4   | 06:00 | D.Montgomery 1 yd. run (R.Patterson kick) (14-75, 8:52)             |                   | 34  | 17 |
| Packers | 4   | 02:52 | A.Carlson 50 yd. Field Goal (4-3, 0:40)                             |                   | 34  | 20 |
|         |     | DET   | POIT LIONS  | GPEEN BAY DACKEDS |     |    |

|   | <b>DETROIT</b> | L   | ION               | IS    |               |     |     |                 | GREEN                                  | BAY | P    | ACK               | ER    | S             |    |     |                 |
|---|----------------|-----|-------------------|-------|---------------|-----|-----|-----------------|--|-----|------|-------------------|-------|---------------|----|-----|-----------------|
| PASSING                                 | ATT            | CP  | YDS               | SK/YD | TD            | LG  | INT | RTG             | PASSING                                | ATT | CP   | YDS :             | SK/YD | TD            | LG | INT | RTG             |
| Jared Goff                              | 28             | 19  | 210               | 2/20  | - 1           | 35  | - 1 | 86.9            | Jordan Love                            | 36  | 23   | 246               | 5/43  | 1             | 44 | 2   | 69.9            |
| TOTAL                                   | 28             | 19  | 210               | 2/20  | 1             | 35  | 1   | 86.9            | TOTAL                                  | 36  | 23   | 246               | 5/43  | 1             | 44 | 2   | 69.9            |
| RUSHING                                 |                | TT  | YD                |       | AVG           |     | LG  | TD              | RUSHING                                |     | ATT  | YDS               |       | AVG           |    | LG  | TD              |
| David Montgomery                        |                | 32  | 12                |       | 3.8           |     | 16  | 3               | Aaron Jones                            |     | 5    | 18                |       | 3.6           |    | 9   | 0               |
| Jahmyr Gibbs                            |                | 8   | 4                 | 0     | 5.0           |     | 9   | 0               | AJ Dillon                              |     | 5    | 11                |       | 2.2           |    | 6   | 0               |
| Kalif Raymond                           |                | 1   | 4                 | 0 -   | 40.0          |     | 40  | 0               | Jordan Love                            |     | 2    | -2                | 2     | -1.0          |    | 9t  | 1               |
| Jared Goff                              |                | 2   | 1                 | 0     | 5.0           |     | 11  | 0               | TOTAL                                  |     | 12   | 2                 | 7     | 2.3           |    | 9t  | 1               |
| TOTAL                                   |                | 43  | 21                | 1     | 4.9           |     | 40  | 3               |  |     |      |                   |       |               |    |     |                 |
| RECEIVING                               | N              | 10  | YDS               | s /   | AVG           |     | LG  | TD              | RECEIVING                              |     | NO   | YDS               |       | AVG           |    | LG  | TD              |
| Amon-Ra St. Brown                       |                | 5   | 56                | 6 1   | 1.2           | 2   | 24t | 1               | Romeo Doubs                            |     | 9    | 95                | 1     | 0.6           |    | 16  | 0               |
| Sam LaPorta                             |                | 4   | 56                | 6 1   | 4.0           |     | 35  | 0               | Josiah Deguara                         |     | 4    | 34                |       | 8.5           |    | 13  | 0               |
| Jahmyr Gibbs                            |                | 4   | 11                | 1     | 2.8           |     | 9   | 0               | Jayden Reed                            |     | 3    | 55                | 1     | 8.3           |    | 44  | 0               |
| Josh Reynolds                           |                | 3   | 69                | 9 2   | 23.0          |     | 26  | 0               | Christian Watson                       |     | 2    | 25                | 1     | 2.5           |    | 24  | 1               |
| David Montgomery                        |                | 2   | 20                | ) 1   | 0.0           |     | 12  | 0               | Tucker Kraft                           |     | 2    | 5                 |       | 2.5           |    | 6   | 0               |
| Kalif Raymond                           |                | 1   | -2                | 2 .   | -2.0          |     | -2  | 0               | Samori Toure                           |     | 1    | 35                | 3     | 35.0          |    | 35  | 0               |
| TOTAL                                   | 1              | 19  | 210               | ) 1   | 1.1           |     | 35  | 1               | Luke Musgrave                          |     | 1    | 1                 |       | 1.0           |    | 1   | 0               |
|   |                |     |                   |       |               |     |     |                 | Aaron Jones                            |     | 1    | -4                |       | 4.0           |    | -4  | 0               |
|   |                |     |                   |       |               |     |     |                 | TOTAL                                  |     | 23   | 246               | 1     | 0.7           |    | 44  | 1               |
| TOP DEFENSE                             | TO1            | т : | SOLO              | AST   | SC            | K ' | YDS | INT             | TOP DEFENSE                            | T0  | Т    | SOLO              | AST   | SC            | K  | YDS | INT             |
| Brian Branch                            | 7              | 7   | 5                 | 2     | 0.            | 0   | 0.0 | 0               | Quay Walker                            | 1   | 9    | 10                | 9     | 0.            | 0  | 0.0 | 0               |
| Derrick Barnes                          | 6              | 6   | 2                 | 4     | 0.            | 0   | 0.0 | 0               | Rudy Ford                              |     | 8    | 7                 | - 1   | 0.            | 0  | 0.0 | 1               |
| Jerry Jacobs                            | 5              | 5   | 5                 | 0     | 0.            | 0   | 0.0 | 2               | Isaiah McDuffie                        |     | 7    | 3                 | 4     | 0.            | 0  | 0.0 | 0               |
| FIELD GOALS<br>Riley Patterson<br>TOTAL | F              | GM/ | FGA<br>2-2<br>2-2 |       | CENT<br>100.0 | 1   |     | SULTS<br>6, 37G | FIELD GOALS<br>Anders Carlson<br>TOTAL | ı   | FGM, | FGA<br>2-2<br>2-2 |       | CENT<br>100.0 | )  |     | SULTS<br>6, 50G |
|   |                |     |                   |       |               |     |     |                 |  |     |      |                   |       |               |    |     |                 |

GREEN BAY, Wis. (AP) — The Detroit Lions took an early command of the division with a 34-20 victory at Lambeau Field on Thursday night. Jordan Love threw for a touchdown and ran for another as he tried to rally the Packers in the second half. He finished 23 of 36 for 246 yards and had two Packers in the second half. He finished 23 of 36 for 246 yards and had two passes intercepted by Lions CB Jerry Jacobs. Love had a 1-yard touchdown pass to Christian Watson, capping off a season-long 86-yard drive to open the second half. Jayden Reed ended the third quarter with a 44-yard catch that set up Love's 9-yard touchdown run with 14:52 left in the game to make it 27-17. Detroit responded with a 14-play 7-yard drive, capped by David Montgomery's 1-yard touchdown run on fourth-and-goal. Montgomery ran the ball 32 times for 121 yards and three touchdowns. Jared Goff connected on 19 of 28 passes for 210 yards, a touchdown and an interception. Rudy Ford intercepted Goff on the third play from scrimmage to set up a 34-yard field goal by Anders Carlson. Carlson also made a 50-yard attempt in the fourth quarter.

| Team Statistics              | Lions    | <b>Packers</b> |
|------------------------------|----------|----------------|
| First Downs                  | 25       | 15             |
| 3rd-Down Eff. (Made/Att/Pct) | 7/17/41% | 3/11/27%       |
| 4th-Down Eff. (Made/Att/Pct) | 2/2/100% | 1/1/100%       |
| Total Net Yards              | 401      | 230            |
| Total Plays                  | 73       | 53             |
| Yards Per Play               | 5.5      | 4.3            |
| Rushes/Net Yards             | 43/211   | 12/27          |
| Net Passing                  | 190      | 203            |
| Pass Attempts/Completions    | 28/19    | 36/23          |
| Had Intercepted              | 1        | 2              |
| Sacked/Yards Lost            | 2/20     | 5/43           |
| Punts/Average                | 4/45.0   | 5/51.8         |
| Penalties/Yards              | 8/70     | 4/31           |
| Fumbles/Lost                 | 0/0      | 2/0            |
| Possession Time              | 37:58    | 22:02          |



OTR

TIME

02:38

SCORING PLAY

A.Carlson 37 yd. Field Goal (8-75, 3:52)

#### WEEK 5

Las Vegas Raiders 17, Green Bay Packers 13 62,572 V Allegiant Stadium V Oct 9, 2023



0

TEΔM

Packers

Green Bay Packers Las Vegas Raiders

| Las Vegas Raiders Starters |    |              |       |     |              |       | Green Bay Packers Starters |             |        |    |              |  |  |  |  |
|----------------------------|----|--------------|-------|-----|--------------|-------|----------------------------|-------------|--------|----|--------------|--|--|--|--|
| OFFEN                      | SE |              | DEFEN | ISE |              | OFFEN | SE                         |             | DEFENS | SE |              |  |  |  |  |
| WR                         | 16 | J. Meyers    | DE    | 98  | M. Crosby    | WR    | 9                          | C. Watson   | DE     | 97 | K. Clark     |  |  |  |  |
| LT                         | 74 | K. Miller    | DT    | 91  | B. Nichols   | WR    | 87                         | R. Doubs    | NT     | 93 | T. Slaton    |  |  |  |  |
| LG                         | 66 | D. Parham    | DT    | 95  | J. Jenkins   | LT    | 63                         | R. Walker   | OLB    | 91 | P. Smith     |  |  |  |  |
| C                          | 68 | A. James     | DE    | 51  | M. Koonce    | LG    | 74                         | E. Jenkins  | ILB    | 58 | I. McDuffie  |  |  |  |  |
| RG                         | 70 | G. Van Roten | LB    | 5   | D. Deablo    | C     | 71                         | J. Myers    | ILB    | 7  | Q. Walker    |  |  |  |  |
| RT                         | 72 | J. Eluemunor | LB    | 41  | R. Spillane  | RG    | 76                         | J. Runyan   | OLB    | 52 | R. Gary      |  |  |  |  |
| WR                         | 17 | D. Adams     | CB    | 21  | A. Robertson | RT    | 50                         | Z. Tom      | CB     | 23 | J. Alexander |  |  |  |  |
| QB                         | 10 | J. Garoppolo | CB    | 24  | M. Peters    | TE    | 88                         | L. Musgrave | CB     | 29 | R. Douglas   |  |  |  |  |
| RB                         | 8  | J. Jacobs    | CB    | 37  | T. Hall      | WR    | 11                         | J. Reed     | CB     | 25 | K. Nixon     |  |  |  |  |
| TE                         | 87 | M. Mayer     | S     | 25  | T. Moehrig   | QB    | 10                         | J. Love     | S      | 26 | D. Savage    |  |  |  |  |
| WD                         | 12 | U Panfrow    | e     | 1   | M Enne       | DD    | 20                         | A Dillon    | e      | 20 | D Ford       |  |  |  |  |

OFFICIALS: Referee: Brad Allen (122), Umpire: Duane Heydt (42), Down Judge: Sarah Thomas (53), Line Judge: Walter Flowers (32), Field Judge: Rick Patterson (15), Side Judge: Boris Cheek (41), Back Judge: Greg Yette (36), Replay Assistant: Kirl Shay, Replay Assistant: Aris Shay, Aris Sh **SCORING DRIVES** 

| Packers<br>Raiders | 2   | 04:09 |      |       |       | ı. Field            |        |       |        |       |        | Li-Li (4.4.00 0.00) |     |     |     |      |      |       |      |        | 3       | 7    |
|--------------------|-----|-------|------|-------|-------|---------------------|--------|-------|--------|-------|--------|---------------------|-----|-----|-----|------|------|-------|------|--------|---------|------|
| Raiders<br>Raiders | 2   | 02:32 |      |       |       | pass tr<br>d. Field |        |       |        |       | ırıson | kick) (14-62, 8:28) |     |     |     |      |      |       |      |        | ა<br>ვ  | 10   |
| Packers            | 3   | 02.32 |      |       |       |                     |        |       |        |       | 101    |                     |     |     |     |      |      |       |      |        | ა<br>10 | 10   |
| Packers<br>Packers | 3   | 05:16 |      |       |       | un (A.C<br>1. Field |        |       |        |       | (2)    |                     |     |     |     |      |      |       |      |        | 13      | 10   |
| Raiders            | 4   | 14:56 |      |       |       | run (D.             |        |       |        |       | E-00\  |                     |     |     |     |      |      |       |      |        | 13      | 17   |
| Raiders            | 4   | 14.30 | J.Jö | acobs | z yu. | run (D.             | Cariso | on Ki | CK) (I | U-75, | 5:20)  |                     |     |     |     |      |      |       |      |        | 13      | 17   |
|                    | GRE | EN B  | ΑY   | P/    | ACK   | (ER                 | S      |       |        |       |        |                     | LAS | VEG | AS  | R    | AID  | ER    | S    |        |         |      |
| PASSING            |     |       | ATT  | CP    | YDS   | SK/YD               | TD     | LG    | INT    | RTG   |        | PASSING             |     |     | ATT | CP   | YDS  | SK/YD | TD   | LG     | INT     | RTG  |
| Jordan Love        |     |       | 30   | 16    | 182   | 2/7                 | 0      | 77    | 3      | 32.2  |        | Jimmy Garoppolo     |     |     | 31  | 22   | 208  | 3/21  | - 1  | 21     | - 1     | 86.5 |
| TOTAL              |     |       | 30   | 16    | 182   | 2/7                 | 0      | 77    | 3      | 32.2  |        | Josh Jacobs         |     |     | 0   | 0    | 0    | 1/4   |      | 0      | 0       | 0.0  |
|                    |     |       |      |       |       |                     |        |       |        |       |        | TOTAL               |     |     | 31  | 22   | 208  | 4/25  | 1    | 21     | 1       | 86.5 |
| RUSHING            |     |       | ,    | ATT   | YD    | s .                 | AVG    |       | LG     | TD    |        | RUSHING             |     |     |     | ATT  | YD   | S     | AVG  | ı      | .G      | TD   |
| AJ Dillon          |     |       |      | 20    | 7     | 6                   | 3.8    |       | 11     | 1     |        | Josh Jacobs         |     |     |     | 20   | 6    | 9     | 3.5  | - 1    | 24      | 1    |
| Jordan Love        |     |       |      | 2     | 3     | 7                   | 18.5   |       | 26     | 0     |        | Tre Tucker          |     |     |     | 1    | 1    | 6     | 16.0 |        | 16      | 0    |
| Patrick Taylor     |     |       |      | 2     |       | 2                   | 1.0    |       | 5      | 0     |        | Jimmy Garoppolo     |     |     |     | 4    |      | 4     | 1.0  |        | 3       | 0    |
| Christian Watsor   | n   |       |      | 1     | -     | 5                   | -5.0   |       | -5     | 0     |        | Ameer Abdullah      |     |     |     | 1    |      | 4     | 4.0  |        | 4       | 0    |
| TOTAL              |     |       |      | 25    | 11    | 0                   | 4.4    |       | 26     | 1     |        | DeAndre Carter      |     |     |     | 2    |      | 3     | 1.5  |        | 3       | 0    |
|                    |     |       |      |       |       |                     |        |       |        |       |        | Jakobi Meyers       |     |     |     | 1    |      | 0     | 0.0  |        | 0       | 0    |
|                    |     |       |      |       |       |                     |        |       |        |       |        | TOTAL               |     |     |     | 29   | 9    | 6     | 3.3  | 2      | 24      | 1    |
| RECEIVING          |     |       |      | 00    | YDS   |                     | AVG    |       | LG     | TD    |        | RECEIVING           |     |     |     | NO   | YD   | 3     | AVG  | L      | .G      | TD   |
| Luke Musgrave      |     |       |      | 6     | 34    |                     | 5.7    |       | 8      | 0     |        | Jakobi Meyers       |     |     |     | 7    | 7    | 5     | 10.7 | 1      | 18      | 1    |
| Christian Watson   | n   |       |      | 3     | 91    | . :                 | 30.3   |       | 77     | 0     |        | Josh Jacobs         |     |     |     | 5    | 2    | )     | 4.0  | 1      | 11      | 0    |
| Patrick Taylor     |     |       |      | 2     | 5     | 5                   | 2.5    |       | 3      | 0     |        | Davante Adams       |     |     |     | 4    | 4    | 5     | 11.3 | 2      | 21      | 0    |
| Josiah Deguara     |     |       |      | 1     | 19    | )                   | 19.0   |       | 19     | 0     |        | Michael Mayer       |     |     |     | 2    | 3    | 9     | 19.5 | 2      | 20      | 0    |
| Ben Sims           |     |       |      | 1     | 12    | 2                   | 12.0   |       | 12     | 0     |        | Austin Hooper       |     |     |     | 2    | - 1  | 1     | 5.5  |        | 7       | 0    |
| Dontayvion Wick    | (S  |       |      | 1     | 10    | ) .                 | 10.0   |       | 10     | 0     |        | Ameer Abdullah      |     |     |     | 1    | - 1  | 1     | 11.0 | - 1    | 11      | 0    |
| Jayden Reed        |     |       |      | 1     | 7     | 7                   | 7.0    |       | 7      | 0     |        | Hunter Renfrow      |     |     |     | 1    |      | 7     | 7.0  |        | 7       | 0    |
| Romeo Doubs        |     |       |      | 1     | 4     | ļ                   | 4.0    |       | 4      | 0     |        | TOTAL               |     |     |     | 22   | 20   | 3     | 9.5  | 2      | 21      | - 1  |
| TOTAL              |     |       |      | 16    | 182   | 2 1                 | 11.4   |       | 77     | 0     |        |                     |     |     |     |      |      |       |      |        |         |      |
| TOP DEFENSE        |     |       | TO   | т 8   | SOLO  | AST                 | SCI    | K     | YDS    | INT   |        | TOP DEFENSE         |     |     | то  | т :  | SOLO | AST   | SC   | Κì     | /DS     | INT  |
| Isaiah McDuffie    |     |       | 10   | 0     | 6     | 4                   | 0.0    | 0     | 0.0    | 0     |        | Divine Deablo       |     |     | 1   | 0    | 6    | 4     | 0.   | 0      | 0.0     | 0    |
| Rudy Ford          |     |       |      | 9     | 5     | 4                   | 0.0    | 0     | 0.0    | 1     |        | Robert Spillane     |     |     |     | 9    | 2    | 7     | 0.   | 0      | 0.0     | 2    |
| Eric Wilson        |     |       |      | 7     | 3     | 4                   | 0.0    | 0     | 0.0    | 0     |        | Marcus Peters       |     |     |     | 5    | 5    | 0     | 0.   | 0      | 0.0     | 0    |
| FIELD GOALS        |     |       | F    | GM/   | FGA   | PER                 | CENT   |       | RES    | ULTS  |        | FIELD GOALS         |     |     | FG  | M/F0 | GA P | ERCEN | IT   |        | RES     | ULTS |
| Anders Carlson     |     |       |      |       | 2-2   |                     | 100.0  |       | 370    | , 22G |        | Daniel Carlson      |     |     |     | 1    | -3   | 33    | .3   | 26G. 5 | 53B.    | 52RU |
| TOTAL              |     |       |      |       | 2-2   |                     | 100.0  |       |        |       |        | TOTAL               |     |     |     | 1    | -3   | 33    | .0   |        |         |      |

LAS VEGAS (AP) - The Las Vegas Raiders' offense did just enough to get LAS VEGAS (AP) — The Las Vegas Raiders' offense did just enough to get the 17-13 victory over the Green Bay Packers. Linebacker Robert Spillane intercepted Green Bay's Jordan Love twice, and CB Amik Robertson made the game-sealing pick in the end zone to stop a three-game skid. Jimmy Garoppolo completed 22 of 31 passes for 208 yards and a touchdown while throwing his NFL-high seventh interception. Jakobi Meyers caught seven passes for 75 yards and a TD, and former Packer Davante Adams had four catches for 45 yards. Love was 16 of 30 for 182 yards and three picks. The Raiders (2-3) gained 279 yards and the Packers (2-3) finished with 285. Las Vegas endef an anight-name skid naainst the Packers. The franchise last heat Vegas endef an anight-name skid naainst the Packers. The franchise last heat in the packers. Vegas ended an eight-game skid against the Packers. The franchise last beat Green Bay in 1987 when it played in Los Angeles.

| Toom Otatiotics              | Deekere  | Daidana  |
|------------------------------|----------|----------|
| Team Statistics              | Packers  | Raiders  |
| First Downs                  | 18       | 19       |
| 3rd-Down Eff. (Made/Att/Pct) | 4/12/33% | 5/13/38% |
| 4th-Down Eff. (Made/Att/Pct) | 1/1/100% | 1/1/100% |
| Total Net Yards              | 285      | 279      |
| Total Plays                  | 57       | 64       |
| Yards Per Play               | 5.0      | 4.4      |
| Rushes/Net Yards             | 25/110   | 29/96    |
| Net Passing                  | 175      | 183      |
| Pass Attempts/Completions    | 30/16    | 31/22    |
| Had Intercepted              | 3        | 1        |
| Sacked/Yards Lost            | 2/7      | 4/25     |
| Punts/Average                | 4/46.0   | 4/47.3   |
| Penalties/Yards              | 3/18     | 4/28     |
| Fumbles/Lost                 | 0/0      | 0/0      |
| Possession Time              | 27:26    | 32:34    |

### **National Football League Game Summary**

NFL Copyright © 2023 by The National Football League, All rights reserved. This summary and play-by-play is for the express purpose of assisting media in their coverage of the game; any other use of this material is prohibited without the written permission of the National Football League. **Green Bay Packers at Las Vegas Raiders** 

> at Allegiant Stadium, Las Vegas, NV Game Day Weather -

Closed Stadium on Natural Grass Outdoor Weather: Sunny Officials Referee: Allen, Brad (122) Umpire: Heydt, Duane (42) Down Judge: Thomas, Sarah (53) Line Judge: Flowers, Walter (32) Field Judge: Patterson, Rick (15) Side Judge: Cheek, Boris (41) Replay Official: Shay, Kirt (0) Back Judge: Yette, Greg (38) Lineups **Green Bay Packers** Las Vegas Raiders Offense Offense Defense Defense DE WR 9 C.Watson DL 97 K Clark WR 13 H,Renfrow 98 M.Crosby TE 88 L.Musgrave NT 93 T Slaton WR 16 J.Meyers DT 91 B.Nichols LT 63 R Walker IR 52 R Gary TF 87 M.Mayer DT 95 1 lenkins LG 74 F.Jenkins OLB 91 P.Smith LT 74 K.Miller DF 51 M.Koonce C/G 71 J.Mvers ΠR 58 I.McDuffie LG 66 D.Parham OLB 41 R.Spillane 76 J.Runvan ILB 7 O.Walker MLB 5 D.Deablo RG C 68 A.James RT 50 7.Tom CB 25 K.Nixon RG 70 G.Van Roten FS 25 T.Moehrig CB 29 R Douglas WR 87 R Doubs RT 72 J.Eluemunor SS 1 M.Epps OB 10 11 ove CB 23 1 Alexander WR 17 D Adams CB 24 M Peters WR 11 J.Reed S 26 D.Savage OB 10 J.Garoppolo CB 37 T.Hall RB 28 A.Dillon S 20 R.Ford RB 8 J.Jacobs 21 A.Robertson Substitutions Substitutions S 6 D Leavitt, WR 13 D Wicks, K 17 A Carlson, P 19 D Whelan, RB 27 P Taylor, K 2 D Carlson, WR 3 D Carter, P 6 A Cole, DE 9 T Wilson, WR 11 T Tucker, S RB 31 Em Wilson, S 34 J.Owens, CB 35 C.Ballentine, CB 37 C.Valentine, LS 42 20 I Pola-Mao, RB 22 A Abdullah, CB 23 D Long, CB 27 T Pride, S 33 R Teamer, RB 34 B Bolden, RB 35 Z White, LB 43 K Mauga, FB 45 M.Orzech, LB 45 Er. Wilson, LB 54 K.Welch, LB 55 K.Enagbare, LB 57 B.Cox, G/T 70 R Newman, T 73 Y Nijman, TE 81 J Deguara, WR 83 S Toure, TE 85 Jak Johnson, LS 50 J Bobenmoyer, LB 59 L Masterson, G 61 J Meredith, DT 69 T.Kraft, TE 89 B.Sims, LB 90 L.Van Ness, DL 94 K.Brooks, DL 95 D.Wyatt, DL A.Butler, T 71 J.Herron, T 77 T.Munford, TE 80 J.Horsted, TE 81 A.Hooper, DT 96 C.Wooden 90 J.Tillery, DT 93 B.Young, DE 96 I.Rochell

QB 8 S.Clifford, G 75 S.Rhyan QB 7 B Hoyer Not Active

WR 18 M. Heath, RB 33 A. Jones, S 36 A. Johnson, S 39 Z. Anderson, LB 59 D.Campbell, T 72 C.Jones

Did Not Play

Date: Monday, 10/9/2023

Game Weather: Sunny

Not Active CB 0 J.Bennett, 3QB 4 A.O'Connell, S 29 C.Smith, CB 39 N.Hobbs, LB 56 A.Burney, WR 83 K.Wilkerson, DT 99 N.Silvera

Did Not Play

Start Time: 5:15 PM PDT

Temp: 92° F (33,3° C) Humidity: 11%, Wind: SW 12 mph

Field Goals (made ( ) & missed) .

(26) 53B 52RU A.Carlson (37)(22)D Carlson 1 2 3 4 ОΤ Total VISITOR: Green Bay Packers 3 0 10 0 O 13 HOME: Las Vegas Raiders 10 n 17

|              |            |       | Scoring Plays —   |         |          |
|--------------|------------|-------|---|---------|----------|
| Team         | Qtr        | Time  | Play Description (Extra Point) (Drive Info)                         | Visitor | Home     |
| Packers      | 1          | 2:38  | A.Carlson 37 yd. Field Goal (8-75, 3:52)                            | 3       | 0        |
| Raiders      | 2          | 4:09  | J.Meyers 9 yd. pass from J.Garoppolo (D.Carlson kick) (14-62, 8:28) | 3       | 7        |
| Raiders      | 2          | 2:32  | D.Carlson 26 yd. Field Goal (41, 1:28)                              | 3       | 10       |
| Packers      | 3          | 8:27  | A.Dillon 5 yd. run (A.Carlson kick) (8-37, 4:22)                    | 10      | 10       |
| Packers      | 3          | 5:16  | A.Carlson 22 yd. Field Goal (5-79, 1:59)                            | 13      | 10       |
| Raiders      | 4          | 14:56 | J.Jacobs 2 yd. run (D.Carlson kick) (10-75, 5:20)                   | 13      | 17       |
| Paid Attenda | nce: 62.57 | 72    |   | Tir     | me: 2:55 |

### Green Bay Packers vs Las Vegas Raiders 10/9/2023 at Allegiant Stadium

### **Final Individual Statistics**

|                 |        |       |       | ГІ         | Пd   | ΙT  | nu  | ivia | iuai Statisti   | CS  |      |       |       |      |       |      |
|-----------------|--------|-------|-------|------------|------|-----|-----|------|-----------------|-----|------|-------|-------|------|-------|------|
|                 | Gree   | en Ba | y Pac | kers       |      |     |     |      |                 | Las | Vega | s Rai | ders  |      |       |      |
| RUSHING         |        |       | ATT   | YDS        | AVO  | 3   | LG  | TD   | RUSHING         |     | •    | ATT   | YDS   | AVG  | LG    | TD   |
| A.Dillon        |        |       | 20    | 76         | 3.8  | 3   | 11  | 1    | J.Jacobs        |     |      | 20    | 69    | 3.5  | 24    | 1    |
| J.Love          |        |       | 2     | 37         | 18.  | 5   | 26  | 0    | T.Tucker        |     |      | 1     | 16    | 16.0 | 16    | 0    |
| P.Taylor        |        |       | 2     | 2          | 1.0  | )   | 5   | 0    | J.Garoppolo     |     |      | 4     | 4     | 1.0  | 3     | 0    |
| C.Watson        |        |       | 1     | <b>-</b> 5 | -5.0 | )   | -5  | 0    | A.Abdullah      |     |      | 1     | 4     | 4.0  | 4     | 0    |
|                 |        |       |       |            |      |     |     |      | D.Carter        |     |      | 2     | 3     | 1.5  | 3     | 0    |
|                 |        |       |       |            |      |     |     |      | J.Meyers        |     |      | 1     | 0     | 0.0  | 0     | 0    |
| Total           |        |       | 25    | 110        | 4.4  | 1   | 26  | 1    | Total           |     |      | 29    | 96    | 3.3  | 24    | 1    |
| PASSING         | ATT    | СМР   | YDS   | SK/YD      | TD   | LG  | IN  | RT   | PASSING         | ATT | СМР  | YDS   | SK/YD | TD   | LG IN | RT   |
| J.Love          | 30     | 16    | 182   | 2/7        | 0    | 77  | 3   | 32.2 | J.Garoppolo     | 31  | 22   | 208   | 3/21  |      | 21 1  | 86.5 |
|                 |        |       |       |            |      |     |     |      | J.Jacobs        | 0   | 0    | 0     | 1/4   | 0    | 0 0   | 0.0  |
| Total           | 30     | 16    | 182   | 2/7        | 0    | 77  | 3   | 32.2 | Total           | 31  | 22   | 208   | 4/25  | 1    | 21 1  | 86.5 |
| PASS RECEIVING  |        | TAR   | REC   | YDS        | AVC  | à   | LG  | TD   | PASS RECEIVING  |     | TAR  | REC   | YDS   | AVG  | LG    | TD   |
| L.Musgrave      |        | 7     | 6     | 34         | 5.   | 7   | 8   | 0    | J.Meyers        |     | 10   | 7     | 75    | 10.7 | 18    | 1    |
| C.Watson        |        | 7     | 3     | 91         | 30.3 | 3   | 77  | 0    | J.Jacobs        |     | 5    | 5     | 20    | 4.0  | 11    | 0    |
| P.Taylor        |        | 5     | 2     | 5          | 2.   | 5   | 3   | 0    | D.Adams         |     | 4    | 4     | 45    | 11.3 | 21    | 0    |
| J.Deguara       |        | 1     | 1     | 19         | 19.0 | )   | 19  | 0    | M.Mayer         |     | 3    | 2     | 39    | 19.5 | 20    | 0    |
| B.Sims          |        | 1     | 1     | 12         | 12.0 | )   | 12  | 0    | A.Hooper        |     | 2    | 2     | 11    | 5.5  | 7     | 0    |
| D.Wicks         |        | 1     | 1     | 10         | 10.0 | )   | 10  | 0    | A.Abdullah      |     | 1    | 1     | 11    | 11.0 | 11    | 0    |
| J.Reed          |        | 2     | 1     | 7          | 7.0  | )   | 7   | 0    | H.Renfrow       |     | 2    | 1     | 7     | 7.0  | 7     | 0    |
| R.Doubs         |        | 4     | 1     | 4          | 4.0  | )   | 4   | 0    | D.Carter        |     | 1    | 0     | 0     | 0.0  | 0     | 0    |
| A.Dillon        |        | 1     | 0     | 0          | 0.0  | )   | 0   | 0    | T.Tucker        |     | 1    | 0     | 0     | 0.0  | 0     | 0    |
| Total           |        | 29    | 16    | 182        | 11.4 | 4   | 77  | 0    | Total           |     | 29   | 22    | 208   | 9.5  | 21    | 1    |
| INTERCEPTIONS   |        |       | NO    | YDS        | AVC  | 3   | LG  | TD   | INTERCEPTIONS   |     |      | NO    | YDS   | AVG  | LG    | TD   |
| R.Ford          |        |       | 1     | 9          | 9.0  | )   | 9   | 0    | R.Spillane      |     |      | 2     | 28    | 14.0 | 24    | C    |
|                 |        |       |       |            |      |     |     |      | A.Robertson     |     |      | 1     | 0     | 0.0  | 0     | C    |
| Total           |        |       | 1     | 9          | 9.0  | )   | 9   | 0    | Total           |     |      | 3     | 28    | 9.3  | 24    | C    |
| PUNTING         | NO     | YDS   | AVG   | NET        | TE   | 3 I | N20 | LG   | PUNTING         | NO  | YDS  | AVG   | NET   | ТВ   | IN20  | LG   |
| D.Whelan        | 4      | 184   | 46.0  | 44.5       | (    | )   | 1   | 54   | A.Cole          | 4   | 189  | 47.3  | 46.8  | 0    | 4     | 55   |
| Total           | 4      | 184   | 46.0  | 44.5       | (    | )   | 1   | 54   | Total           | 4   | 189  | 47.3  | 46.8  | 0    | 4     | 55   |
| PUNT RETURNS    |        | NO    | YDS   | AVG        | F    | 2   | LG  | TD   | PUNT RETURNS    |     | NO   | YDS   | AVG   | FC   | LG    | TD   |
| K.Nixon         |        | 1     | 2     | 2.0        |      | )   | 2   | 0    | D.Carter        |     | 1    | 6     | 6.0   | 2    | 6     | C    |
| J.Reed          |        | 0     | 0     | 0.0        |      | 2   | 0   | 0    | [DOWNED]        |     | 1    | 0     | 0.0   | 0    | 0     | C    |
| [OUT OF BOUNDS] |        | 1     | 0     | 0.0        |      | )   | 0   | 0    |                 |     |      |       |       |      |       |      |
| Total           |        | 1     | 2     | 2.0        | :    | 2   | 2   | 0    | Total           |     | 1    | 6     | 6.0   | 2    | 6     | C    |
| KICKOFF RETURNS |        | NO    | YDS   | AVG        | F    | 2   | LG  | TD   | KICKOFF RETURNS |     | NO   | YDS   | AVG   | FC   | LG    | TD   |
| [TOUCHBACK]     |        | 4     | 0     | 0.0        | (    | )   | 0   | 0    | D.Carter        |     | 1    | 29    | 29.0  | 0    | 29    | C    |
|                 |        |       |       |            |      |     |     |      | [TOUCHBACK]     |     | 3    | 0     | 0.0   | 0    | 0     | C    |
| Total           |        | 0     | 0     | 0.0        | (    | )   | 0   | 0    | Total           |     | 1    | 29    | 29.0  | 0    | 29    | C    |
| Green Bay P     | ackers |       |       |            |      |     |     |      |                 |     |      |       |       |      |       |      |

| Green Bay Packers<br>FUMBLES | FUM | LOST | OWN-REC | YDS | TD | FORCED | OPP-REC | YDS | TD | OUT-BDS |
|------------------------------|-----|------|---------|-----|----|--------|---------|-----|----|---------|
| Total                        | 0   | 0    | 0       | 0   | 0  | 0      | 0       | 0   | 0  | 0       |
| Las Vegas Raiders<br>FUMBLES | FUM | LOST | OWN-REC | YDS | TD | FORCED | OPP-REC | YDS | TD | OUT-BDS |
| Total                        | 0   | 0    | 0       | 0   | 0  | 0      | 0       | 0   | 0  | 0       |

### Green Bay Packers vs Las Vegas Raiders 10/9/2023 at Allegiant Stadium

### **Final Team Statistics**

|   | Visitor<br>Packers | Home<br>Raiders |
|---|--------------------|-----------------|
| TOTAL FIRST DOWNS                                 | 18                 | 19              |
| By Rushing  | 9                  | 6               |
| By Passing  | 7                  | 13              |
| By Penalty  | 2                  | 0               |
| THIRD DOWN EFFICIENCY                             | 4-12-33.3%         | 5-13-38.5%      |
| FOURTH DOWN EFFICIENCY                            | 1-1-100.0%         | 1-1-100.0%      |
| TOTAL NET YARDS                                   | 285                | 279             |
| Total Offensive Plays (inc. times thrown passing) | 57                 | 64              |
| Average gain per offensive play                   | 5.0                | 4.4             |
| NET YARDS RUSHING                                 | 110                | 96              |
| Total Rushing Plays                               | 25                 | 29              |
| Average gain per rushing play                     | 4.4                | 3.3             |
| Tackles for a loss-number and yards               | 4-11               | 4 <b>-</b> 7    |
| NET YARDS PASSING                                 | 175                | 183             |
| Times thrown - yards lost attempting to pass      | 2-7                | 4-25            |
| Gross yards passing                               | 182                | 208             |
| PASS ATTEMPTS-COMPLETIONS-HAD INTERCEPTED         | 30-16-3            | 31-22-1         |
| Avg gain per pass play (inc.# thrown passing)     | 5.5                | 5.2             |
| KICKOFFS Number-In End Zone-Touchbacks            | 4-4-3              | 4-4-4           |
| PUNTS Number and Average                          | 4-46.0             | 4-47.3          |
| Had Blocked                                       | 0                  | 0               |
| FGs - PATs Had Blocked                            | 0-0                | 1-0             |
| Net Punting Average                               | 44.5               | 46.8            |
| TOTAL RETURN YARDAGE (Not Including Kickoffs)     | 11                 | 34              |
| No. and Yards Punt Returns                        | 1-2                | 1-6             |
| No. and Yards Kickoff Returns                     | 0-0                | 1-29            |
| No. and Yards Interception Returns                | 1-9                | 3-28            |
| PENALTIES Number and Yards                        | 3-18               | 4-28            |
| FUMBLES Number and Lost                           | 0-0                | 0-0             |
| TOUCHDOWNS  | 1                  | 2               |
| Rushing   | 1                  | 1               |
| Passing   | 0                  | 1               |
| EXTRA POINTS Made-Attempts                        | 1-1                | 2-2             |
| Kicking Made-Attempts                             | 1-1                | 2-2             |
| FIELD GOALS Made-Attempts                         | 2-2                | 1-3             |
| RED ZONE EFFICIENCY                               | 1-3-33%            | 2-3-67%         |
| GOAL TO GO EFFICIENCY                             | 1-2-50%            | 1-2-50%         |
| SAFETIES  | 0                  | 0               |
| FINAL SCORE                                       | 13                 | 17              |
| TIME OF POSSESSION                                | 27:26              | 32:34           |
| 5 5552531011                                      | 21.20              | 32.34           |

# Green Bay Packers vs Las Vegas Raiders

10/9/2023 at Allegiant Stadium

## **Ball Possession And Drive Chart**

| Green | Bay | Pac | ker |
|-------|-----|-----|-----|
|-------|-----|-----|-----|

| #  | Time<br>Recd | Time<br>Lost |      | How Ball<br>Obtained | Drive<br>Began | #<br>Play | Yds<br>Gain | Yds<br>Pen | Net<br>Yds | 1st<br>Down | Last<br>Scrm | How Given<br>Up      |
|----|--------------|--------------|------|----------------------|----------------|-----------|-------------|------------|------------|-------------|--------------|----------------------|
| 1  | 15:00        | 10:21        | 4:39 | Kickoff              | GB 25          | 8         | 28          | -5         | 23         | 2           | GB 48        | Punt                 |
| 2  | 6:30         | 2:38         |      | Punt                 | GB 7           | 8         | 60          | 15         | 75         | 4           | * LV 18      | Field Goal           |
| 3  | 14:53        | 12:37        |      | Punt                 | GB 10          | 4         | 11          | 0          | 11         | 1           | GB 21        | Punt                 |
| 4  | 4:09         | 4:00         | 0:09 | Kickoff              | GB 25          | 1         | 0           | 0          | 0          | 0           | GB 25        | Interception         |
| 5  | 2:32         | 0:55         | 1:37 | Kickoff              | GB 25          | 3         | 3           | 0          | 3          | 0           | GB 28        | Punt                 |
| 6  | 0:07         | 0:00         | 0:07 | Missed FG            | GB 43          | 1         | 11          | 0          | 11         | 1           | GB 43        | End of Ha <b>l</b> f |
| 7  | 12:49        | 8:27         | 4:22 | Interception         | LV 37          | 8         | 37          | 0          | 37         | 3           | * LV 5       | Touchdown            |
| 8  | 7:15         | 5:16         | 1:59 | Punt                 | GB 17          | 5         | 76          | 3          | 79         | 2           | * LV 4       | Field Goal           |
| 9  | 14:56        | 9:11         | 5:45 | Kickoff              | GB 25          | 10        | 28          | 0          | 28         | 3           | LV 47        | Interception         |
| 10 | 7:03         | 5:35         | 1:28 | Punt                 | GB 17          | 3         | 8           | -8         | 0          | 0           | GB 17        | Punt                 |
| 11 | 1:56         | 0:44         | 1:12 | Missed FG            | GB 42          | 8         | 23          | 0          | 23         | 2           | LV 35        | Interception         |

(299) Average GB 27

| Las Vegas | Raiders |
|-----------|---------|
|-----------|---------|

| Lč | is vegas     | Raiders      | •    |                      |                |           |             |                |                |             |              |                 |
|----|--------------|--------------|------|----------------------|----------------|-----------|-------------|----------------|----------------|-------------|--------------|-----------------|
| #  | Time<br>Recd | Time<br>Lost |      | How Ball<br>Obtained | Drive<br>Began | #<br>Play | Yds<br>Gain | Yds<br>Pen     | Net<br>Yds     | 1st<br>Down | Last<br>Scrm | How Given<br>Up |
| 1  | 10:21        | 6:30         | 3:51 | Punt                 | LV 13          | 6         | 25          | 0              | 25             | 2           | LV 38        | Punt            |
| 2  | 2:38         | 14:53        | 2:45 | Kickoff              | LV 25          | 5         | 33          | <b>-</b> 5     | 28             | 2           | GB 47        | Punt            |
| 3  | 12:37        | 4:09         | 8:28 | Punt                 | LV 38          | 14        | 57          | 5              | 62             | 5           | * GB 9       | Touchdown       |
| 4  | 4:00         | 2:32         | 1:28 | Interception         | GB 7           | 4         | -1          | 0              | -1             | 0           | * GB 8       | Field Goal      |
| 5  | 0:55         | 0:07         | 0:48 | Punt                 | LV 24          | 8         | 41          | 0              | 41             | 2           | GB 35        | Missed FG       |
| 6  | 15:00        | 12:49        | 2:11 | Kickoff              | LV 25          | 4         | 12          | 0              | 12             | 1           | LV 37        | Interception    |
| 7  | 8:27         | 7:15         | 1:12 | Kickoff              | LV 28          | 3         | 4           | 0              | 4              | 0           | LV 32        | Punt            |
| 8  | 5:16         | 14:56        | 5:20 | Kickoff              | LV 25          | 10        | 75          | 0              | 75             | 5           | * GB 2       | Touchdown       |
| 9  | 9:11         | 7:03         | 2:08 | Interception         | LV 42          | 3         | 2           | <del>-</del> 5 | <del>-</del> 3 | 0           | LV 39        | Punt            |
| 10 | 5:35         | 1:56         | 3:39 | Punt                 | LV 33          | 8         | 33          | 0              | 33             | 2           | GB 34        | Missed FG       |
| 11 | 0:44         | 0:00         | 0:44 | Interception         | LV 20          | 2         | -2          | 0              | <del>-</del> 2 | 0           | LV 19        | End of Game     |
|    |              |              |      |                      |                |           |             |                |                |             |              |                 |

(366) Average LV 33

## \* inside opponent's 20

| Time of | Possession by Quarter | 1st  | 2nd   | 3rd  | 4th  | ОТ | Total |
|---------|-----------------------|------|-------|------|------|----|-------|
| Visitor | Green Bay Packers     | 8:31 | 4:09  | 6:21 | 8:25 |    | 27:26 |
| Home    | Las Vegas Raiders     | 6:29 | 10:51 | 8:39 | 6:35 |    | 32:34 |

Packers: 4 - GB 25

Raiders: 4 - LV 26

Kickoff Drive No.-Start Average

# **Final Defensive Statistics**

| Green Bay Packers |     |     | Re   | egular | Defensi | ve Pl | ays |    |    |    |    | 5   | pecial ' | Team | ıs |    |     | Misc |    |    |
|-------------------|-----|-----|------|--------|---------|-------|-----|----|----|----|----|-----|----------|------|----|----|-----|------|----|----|
|                   | TKL | AST | сомв | SK     | / YDS   | TFL   | Q   | IN | PD | FF | FR | TKL | AST      | FF   | FR | BL | TKL | AST  | FF | FR |
| I.McDuffie        | 6   | 4   | 10   | 0      | 0       | 1     | 0   | 0  | 0  | 0  | 0  | 0   | 0        | 0    | 0  | 0  | 0   | 0    | 0  | 0  |
| R.Ford            | 5   | 4   | 9    | 0      | 0       | 0     | 0   | 1  | 1  | 0  | 0  | 0   | 0        | 0    | 0  | 0  | 0   | 0    | 0  | 0  |
| Er Wilson         | 3   | 4   | 7    | 0      | 0       | 0     | 1   | 0  | 0  | 0  | 0  | 0   | 1        | 0    | 0  | 0  | 0   | 0    | 0  | 0  |
| K.Nixon           | 5   | 1   | 6    | 0      | 0       | 0     | 0   | 0  | 0  | 0  | 0  | 0   | 0        | 0    | 0  | 0  | 0   | 0    | 0  | 0  |
| K,Clark           | 2   | 3   | 5    | 1      | 9       | 1     | 1   | 0  | 0  | 0  | 0  | 0   | 0        | 0    | 0  | 0  | 0   | 0    | 0  | 0  |
| R.Douglas         | 4   | 0   | 4    | 0      | 0       | 0     | 0   | 0  | 2  | 0  | 0  | 0   | 0        | 0    | 0  | 0  | 0   | 0    | 0  | 0  |
| Q.Walker          | 3   | 1   | 4    | 0      | 0       | 1     | 0   | 0  | 0  | 0  | 0  | 0   | 0        | 0    | 0  | 0  | 0   | 0    | 0  | 0  |
| R.Gary            | 2   | 2   | 4    | 1      | 5       | 1     | 1   | 0  | 0  | 0  | 0  | 0   | 0        | 0    | 0  | 0  | 0   | 0    | 0  | 0  |
| D.Savage          | 1   | 3   | 4    | 0      | 0       | 0     | 0   | 0  | 0  | 0  | 0  | 0   | 0        | 0    | 0  | 0  | 0   | 0    | 0  | 0  |
| P.Smith           | 2   | 1   | 3    | 1      | 7       | 1     | 2   | 0  | 1  | 0  | 0  | 0   | 0        | 0    | 0  | 0  | 0   | 0    | 0  | 0  |
| K,Enagbare        | 2   | 1   | 3    | 1      | 4       | 2     | 1   | 0  | 0  | 0  | 0  | 0   | 0        | 0    | 0  | 0  | 0   | 0    | 0  | 0  |
| J.Alexander       | 1   | 2   | 3    | 0      | 0       | 0     | 0   | 0  | 0  | 0  | 0  | 0   | 0        | 0    | 0  | 0  | 0   | 0    | 0  | 0  |
| L.Van Ness        | 1   | 1   | 2    | 0      | 0       | 0     | 0   | 0  | 0  | 0  | 0  | 0   | 0        | 0    | 0  | 0  | 0   | 0    | 0  | 0  |
| T.Slaton          | 1   | 1   | 2    | 0      | 0       | 0     | 0   | 0  | 0  | 0  | 0  | 0   | 0        | 0    | 0  | 0  | 0   | 0    | 0  | 0  |
| K.Brooks          | 0   | 2   | 2    | 0      | 0       | 0     | 0   | 0  | 0  | 0  | 0  | 0   | 0        | 0    | 0  | 0  | 0   | 0    | 0  | 0  |
| J.Owens           | 1   | 0   | 1    | 0      | 0       | 1     | 0   | 0  | 0  | 0  | 0  | 0   | 1        | 0    | 0  | 0  | 0   | 0    | 0  | 0  |
| C.Wooden          | 0   | 1   | 1    | 0      | 0       | 0     | 0   | 0  | 0  | 0  | 0  | 0   | 0        | 0    | 0  | 0  | 0   | 0    | 0  | 0  |
| D.Wyatt           | 0   | 1   | 1    | 0      | 0       | 0     | 0   | 0  | 0  | 0  | 0  | 0   | 0        | 0    | 0  | 0  | 0   | 0    | 0  | 0  |
| T.Kraft           | 0   | 0   | 0    | 0      | 0       | 0     | 0   | 0  | 0  | 0  | 0  | 0   | 1        | 0    | 0  | 0  | 0   | 0    | 0  | 0  |
| C.Ballentine      | 0   | 0   | 0    | 0      | 0       | 0     | 0   | 0  | 0  | 0  | 0  | 0   | 1        | 0    | 0  | 0  | 0   | 0    | 0  | 0  |
| Y,Nijman          | 0   | 0   | 0    | 0      | 0       | 0     | 0   | 0  | 0  | 0  | 0  | 0   | 0        | 0    | 0  | 1  | 0   | 0    | 0  | 0  |
| J.Reed            | 0   | 0   | 0    | 0      | 0       | 0     | 0   | 0  | 0  | 0  | 0  | 0   | 0        | 0    | 0  | 0  | 1   | 0    | 0  | 0  |
| P.Taylor          | 0   | 0   | 0    | 0      | 0       | 0     | 0   | 0  | 0  | 0  | 0  | 0   | 0        | 0    | 0  | 0  | 1   | 0    | 0  | 0  |
| Total             | 39  | 32  | 71   | 4      | 25      | 8     | 6   | 1  | 4  | 0  | 0  | 0   | 4        | 0    | 0  | 1  | 2   | 0    | 0  | 0  |

TKL = Tackle AST = Assist COMB = Combined QH=QB Hit IN = Interception PD = Pass Defense FF = Forced Fumble FR = Fumble Recovery

| Las Vegas Raiders |     |     | R    | egular | Defens | ive Pla | ays |    |    |    |    | 5   | Special ' | Team | IS |    |     | Misc |    |    |
|-------------------|-----|-----|------|--------|--------|---------|-----|----|----|----|----|-----|-----------|------|----|----|-----|------|----|----|
|                   | TKL | AST | сомв | SK     | / YDS  | TFL     | QН  | IN | PD | FF | FR | TKL | AST       | FF   | FR | BL | TKL | AST  | FF | FR |
| D.Deablo          | 6   | 4   | 10   | 0      | 0      | 1       | 0   | 0  | 0  | 0  | 0  | 0   | 0         | 0    | 0  | 0  | 0   | 0    | 0  | 0  |
| R.Spillane        | 2   | 7   | 9    | 0      | 0      | 0       | 0   | 2  | 2  | 0  | 0  | 0   | 0         | 0    | 0  | 0  | 0   | 0    | 0  | 0  |
| M.Peters          | 5   | 0   | 5    | 0      | 0      | 0       | 0   | 0  | 1  | 0  | 0  | 0   | 0         | 0    | 0  | 0  | 0   | 0    | 0  | 0  |
| M.Crosby          | 4   | 1   | 5    | 1      | 7      | 4       | 1   | 0  | 0  | 0  | 0  | 0   | 0         | 0    | 0  | 0  | 0   | 0    | 0  | 0  |
| T.Moehrig         | 3   | 2   | 5    | 1      | 0      | 0       | 1   | 0  | 0  | 0  | 0  | 0   | 0         | 0    | 0  | 0  | 0   | 0    | 0  | 0  |
| T,Hall            | 3   | 1   | 4    | 0      | 0      | 0       | 0   | 0  | 0  | 0  | 0  | 0   | 0         | 0    | 0  | 0  | 0   | 0    | 0  | 0  |
| B.Nichols         | 2   | 2   | 4    | 0      | 0      | 0       | 0   | 0  | 0  | 0  | 0  | 0   | 0         | 0    | 0  | 0  | 0   | 0    | 0  | 0  |
| M,Koonce          | 0   | 3   | 3    | 0      | 0      | 0       | 0   | 0  | 0  | 0  | 0  | 0   | 0         | 0    | 0  | 0  | 0   | 0    | 0  | 0  |
| J.Jenkins         | 0   | 3   | 3    | 0      | 0      | 0       | 0   | 0  | 0  | 0  | 0  | 0   | 0         | 0    | 0  | 0  | 0   | 0    | 0  | 0  |
| A.Robertson       | 1   | 1   | 2    | 0      | 0      | 0       | 0   | 1  | 1  | 0  | 0  | 0   | 0         | 0    | 0  | 0  | 0   | 0    | 0  | 0  |
| R.Teamer          | 1   | 1   | 2    | 0      | 0      | 0       | 0   | 0  | 0  | 0  | 0  | 0   | 0         | 0    | 0  | 0  | 0   | 0    | 0  | 0  |
| A.Butler          | 1   | 1   | 2    | 0      | 0      | 0       | 0   | 0  | 0  | 0  | 0  | 0   | 0         | 0    | 0  | 0  | 0   | 0    | 0  | 0  |
| M.Epps            | 1   | 0   | 1    | 0      | 0      | 0       | 0   | 0  | 0  | 0  | 0  | 0   | 0         | 0    | 0  | 0  | 0   | 0    | 0  | 0  |
| B.Young           | 1   | 0   | 1    | 0      | 0      | 0       | 0   | 0  | 0  | 0  | 0  | 0   | 0         | 0    | 0  | 0  | 0   | 0    | 0  | 0  |
| J.Tillery         | 0   | 1   | 1    | 0      | 0      | 0       | 0   | 0  | 0  | 0  | 0  | 0   | 0         | 0    | 0  | 0  | 0   | 0    | 0  | 0  |
| T.Wilson          | 0   | 1   | 1    | 0      | 0      | 0       | 0   | 0  | 0  | 0  | 0  | 0   | 0         | 0    | 0  | 0  | 0   | 0    | 0  | 0  |
| A.Abdullah        | 0   | 0   | 0    | 0      | 0      | 0       | 0   | 0  | 0  | 0  | 0  | 1   | 0         | 0    | 0  | 0  | 0   | 0    | 0  | 0  |
| A.Hooper          | 0   | 0   | 0    | 0      | 0      | 0       | 0   | 0  | 0  | 0  | 0  | 0   | 0         | 0    | 0  | 0  | 1   | 0    | 0  | 0  |
| Total             | 30  | 28  | 58   | 2      | 7      | 5       | 2   | 3  | 4  | 0  | 0  | 1   | 0         | 0    | 0  | 0  | 1   | 0    | 0  | 0  |

# **First Half Summary**

PERIOD SCORES

TIME OF POSSESSION

|         |           | ———— Scoring Plays — |       |
|---------|-----------|----------------------|-------|
| Raiders | 0 10 = 10 | Raiders              | 17:20 |
| Packers | 3 0 = 3   | Packers              | 12:40 |

| 3.38 |   |   |   |
|------|---|---|---|
| 2.50 | A.Carlson 37 yd. Field Goal (8-75, 3:52)                            | 3   | 0                                       |
| 4:09 | J.Meyers 9 yd. pass from J.Garoppolo (D.Carlson kick) (14-62, 8:28) | 3   | 7                                       |
| 2:32 | D.Carlson 26 yd. Field Goal (41, 1:28)                              | 3   | 10                                      |
|      |   | 4:09 J.Meyers 9 yd. pass from J.Garoppolo (D.Carlson kick) (14-62, 8:28)<br>2:32 D.Carlson 26 yd. Field Goal (41, 1:28) | , |

|  | Green Bay Packers | Las Vegas Raiders |
|--|-------------------|-------------------|
| TOTAL FIRST DOWNS                          | . 8               | 11                |
| First Downs Rushing-Passing-by Penalty     | 5 - 2 - 1         | 3-8-0             |
| THIRD DOWN EFFICIENCY                      | 1-5-20.0%         | 3-8-37.5%         |
| TOTAL NET YARDS                            | 113               | 155               |
| Total Offensive Plays                      | 24                | 35                |
| NET YARDS RUSHING                          | 57                | 49                |
| NET YARDS PASSING                          | 56                | 106               |
| Gross Yards Passing                        | 56                | 126               |
| Times thrown-yards lost attempting to pass | 0-0               | 3-20              |
| Pass Attempts-Completions-Had Intercepted  | 12 - 7 - 1        | 17 - 12 - 0       |
| Punts-Number and Average                   | 3 - 44.7          | 2 - 46.0          |
| Penalties-Number and Yards                 | 2 - 10            | 2 - 20            |
| Fumbles-Number and Lost                    | 0 - 0             | 0 - 0             |
| Red Zone Efficiency                        | 0-1-0%            | 1-2-50%           |
| Average Drive Start                        | GB 22             | LV 39             |

|                | Gr  | een Ba | y Pack | ers            |      |    |                |      |                | Las | Vegas | Raide | rs    |      |    |    |       |
|----------------|-----|--------|--------|----------------|------|----|----------------|------|----------------|-----|-------|-------|-------|------|----|----|-------|
| RUSHING        |     |        | ATT    | YDS            | AVG  | ;  | LG             | TD   | RUSHING        |     |       | ATT   | YDS   | AVC  | 3  | LG | TD    |
| J.Love         |     |        | 2      | 37             | 18.5 | 5  | 26             | 0    | J.Jacobs       |     |       | 9     | 24    | 2.   | 7  | 9  | C     |
| A,Dillon       |     |        | 8      | 28             | 3,5  | 5  | 8              | 0    | T.Tucker       |     |       | 1     | 16    | 16.  | )  | 16 | (     |
| P.Taylor       |     |        | 1      | <del>-</del> 3 | 3.0  | )  | <del>-</del> 3 | 0    | J.Garoppolo    |     |       | 2     | 6     | 3.0  | 0  | 3  | C     |
| C.Watson       |     |        | 1      | <b>-</b> 5     | -5.0 | )  | -5             | 0    | D.Carter       |     |       | 2     | 3     | 1.5  | 5  | 3  | C     |
|                |     |        |        |                |      |    |                |      | J.Meyers       |     |       | 1     | 0     | 0.0  | 0  | 0  | C     |
| Total          |     |        | 12     | 57             | 4.8  | 3  | 26             | 0    | Total          |     |       | 15    | 49    | 3.   | 3  | 16 | C     |
| PASSING        | ATT | СМР    | YDS    | SK/YD          | TD   | LG | IN             | RT   | PASSING        | ATT | СМР   | YDS   | SK/YD | TD   | LG | IN | RT    |
| J.Love         | 12  | 7      | 56     | 0/0            | 0    | 19 | 1              | 35.4 | J.Garoppolo    | 17  | 12    | 126   | 2/16  | 1    | 20 | 0  | 111.4 |
|                |     |        |        |                |      |    |                |      | J.Jacobs       | 0   | 0     | 0     | 1/4   | 0    | 0  | 0  | 0.0   |
| Total          | 12  | 7      | 56     | 0/0            | 0    | 19 | 1              | 35.4 | Total          | 17  | 12    | 126   | 3/20  | 1    | 20 | 0  | 111.4 |
| PASS RECEIVING |     | TAR    | REC    | YDS            | AVG  | ì  | LG             | TD   | PASS RECEIVING |     | TAR   | REC   | YDS   | AVC  | 3  | LG | TD    |
| L.Musgrave     |     | 2      | 2      | 10             | 5.0  | )  | 6              | 0    | J.Meyers       |     | 5     | 4     | 53    | 13.  | 3  | 18 | 1     |
| J.Deguara      |     | 1      | 1      | 19             | 19.0 | )  | 19             | 0    | M.Mayer        |     | 2     | 2     | 39    | 19.  | 5  | 20 | (     |
| B.Sims         |     | 1      | 1      | 12             | 12.0 | )  | 12             | 0    | J.Jacobs       |     | 2     | 2     | 0     | 0.0  | 0  | 0  | C     |
| J.Reed         |     | 2      | 1      | 7              | 7.0  | )  | 7              | 0    | D.Adams        |     | 1     | 1     | 12    | 12.  | 0  | 12 | (     |
| C.Watson       |     | 1      | 1      | 6              | 6.0  | )  | 6              | 0    | A. Abdullah    |     | 1     | 1     | 11    | 11.0 | 0  | 11 | (     |
| P.Taylor       |     | 3      | 1      | 2              | 2.0  | )  | 2              | 0    | H.Renfrow      |     | 2     | 1     | 7     | 7.0  | 0  | 7  | (     |
| R.Doubs        |     | 1      | 0      | 0              | 0.0  | )  | 0              | 0    | A.Hooper       |     | 1     | 1     | 4     | 4.0  | 0  | 4  | C     |
|                |     |        |        |                |      |    |                |      | D.Carter       |     | 1     | 0     | 0     | 0.0  | 0  | 0  | C     |
| Total          |     | 11     | 7      | 56             | 8.0  | )  | 19             | 0    | Total          |     | 15    | 12    | 126   | 10.  | 5  | 20 | 1     |

| Green Bay Packers |     |     | K    | egular | Detens | ive Pi | ays |    |    |    |    | Spe | eciai i e | ams |    |    |     | MISC |    |    |
|-------------------|-----|-----|------|--------|--------|--------|-----|----|----|----|----|-----|-----------|-----|----|----|-----|------|----|----|
|                   | TKL | AST | сомв | SK     | / YDS  | TFL    | Q   | IN | PD | FF | FR | TKL | AST       | FF  | FR | BL | TKL | AST  | FF | FR |
| K.Nixon           | 4   | 0   | 4    | 0      | 0      | 0      | 0   | 0  | 0  | 0  | 0  | 0   | 0         | 0   | 0  | 0  | 0   | 0    | 0  | 0  |
| I.McDuffie        | 3   | 1   | 4    | 0      | 0      | 1      | 0   | 0  | 0  | 0  | 0  | 0   | 0         | 0   | 0  | 0  | 0   | 0    | 0  | 0  |
| Q.Walker          | 3   | 1   | 4    | 0      | 0      | 1      | 0   | 0  | 0  | 0  | 0  | 0   | 0         | 0   | 0  | 0  | 0   | 0    | 0  | 0  |
| R.Ford            | 2   | 2   | 4    | 0      | 0      | 0      | 0   | 0  | 0  | 0  | 0  | 0   | 0         | 0   | 0  | 0  | 0   | 0    | 0  | 0  |
| Total             | 12  | 4   | 16   | 0      | 0      | 2      | 0   | 0  | 0  | 0  | 0  | 0   | 0         | 0   | 0  | 0  | 0   | 0    | 0  | 0  |

# **First Half Summary**

| Las Vegas Raiders |     | Regular Defensive Plays |      |    |       |       | Special Teams |    |    |    | Misc |     |     |    |    |    |     |     |    |    |
|-------------------|-----|-------------------------|------|----|-------|-------|---------------|----|----|----|------|-----|-----|----|----|----|-----|-----|----|----|
|                   | TKL | AST                     | сомв | SK | / YDS | TFL ( | QН            | IN | PD | FF | FR   | TKL | AST | FF | FR | BL | TKL | AST | FF | FR |
| D.Deablo          | 5   | 1                       | 6    | 0  | 0     | 1     | 0             | 0  | 0  | 0  | 0    | 0   | 0   | 0  | 0  | 0  | 0   | 0   | 0  | 0  |
| R.Spillane        | 2   | 3                       | 5    | 0  | 0     | 0     | 0             | 1  | 1  | 0  | 0    | 0   | 0   | 0  | 0  | 0  | 0   | 0   | 0  | 0  |
| T.Hall            | 3   | 0                       | 3    | 0  | 0     | 0     | 0             | 0  | 0  | 0  | 0    | 0   | 0   | 0  | 0  | 0  | 0   | 0   | 0  | 0  |
| M.Crosby          | 2   | 0                       | 2    | 0  | 0     | 2     | 0             | 0  | 0  | 0  | 0    | 0   | 0   | 0  | 0  | 0  | 0   | 0   | 0  | 0  |
| Total             | 12  | 4                       | 16   | 0  | 0     | 3     | 0             | 1  | 1  | 0  | 0    | 0   | 0   | 0  | 0  | 0  | 0   | 0   | 0  | 0  |

10/9/2023

First Quarter

Play By Play

| LV wins the coin tos | s and elects to defer. GB elects t | Receive,                | and LV  | elect:           | s to de  | fend th    | e south goal.  |        |                     | , | ,  |
|----------------------|------------------------------------|-------------------------|---------|------------------|----------|------------|----------------|--------|---------------------|---|----|
|                      | ards from LV 35 to end zone, To    |                         |         |                  |          |            | Ü              |        |                     |   |    |
| Green Bay Packers    |                                    |                         |         |                  |          |            |                |        |                     |   |    |
| 1-10-GB 25           | (15:00) A.Dillon up the middle     | e to GB 29              | for 4   | ards (           | T.Hall   | , R.Spi    | llane).        |        |                     |   |    |
| 2-6-GB 29            | (14:22) A.Dillon up the middl      |                         |         |                  |          |            |                |        |                     |   |    |
| 3-2-GB 33            | (13:40) (Shotgun) A.Dillon le      | ft guard to             | GB 36   | for 3            | vards (  | R.Spill    | ane).          |        |                     |   | R1 |
| 1-10-GB 36           | (13:02) J.Love pass short left     | to L.Musgr              | ave to  | GB 42            | for 6    | yards (    | R.Spillane).   |        |                     |   |    |
| 2-4-GB 42            | (12:34) (Shotgun) A.Dillon ri      | ght guard to            | GB 4    | 6 for 4          | yards    | (J.Tille   | ery; D.Deablo  | o).    |                     |   | R2 |
| 1-10-GB 46           | (11:50) (Shotgun) J.Love pass      | short right             | to C.V  | Vatsor           | push     | ed ob at   | t LV 48 for 6  | yards  | s (M.Peters).       |   |    |
| 2-4-LV 48            | (11:13) (Shotgun) A.Dillon le      | ft guard to             | LV 47   | for 1 y          | ard (1   | ſ.Moeh     | rig; R.Spillan | 1e).   |                     |   |    |
| 3-3-LV 47            | (10:33) (Shotgun) J.Love pass      | incomplet               | e deep  | middl            | e to J.l | Reed.      |                |        |                     |   |    |
| 4-3-LV 47            | (10:28) (Shotgun) PENALTY          | on GB, Del              | ay of C | iame, .          | 5 yard   | s, enfor   | rced at LV 47  | - No   | Play.               |   |    |
| 4-8-GB 48            | (10:28) D.Whelan punts 39 ya       | rds to LV               | 13, Cei | nter-M           | .Orzec   | h, fair    | catch by D.C.  | arter. |                     |   |    |
| Timeout at 10:21.    |                                    |                         |         |                  |          |            |                |        |                     |   |    |
| Las Vegas Raiders    | at 10:21                           |                         |         |                  |          |            |                |        |                     |   |    |
| 1-10-LV 13           | (10:21) J.Garoppolo pass shor      | t right to M            | I.Maye  | r push           | ed ob    | at LV 3    | 33 for 20 yard | ds (R. | Douglas, D.Savage). |   | P1 |
| 1-10-LV 33           | (9:52) J.Jacobs right tackle to    | LV 31 for               | 2 yard  | ls (Q.V          | Valker   | ).         |                |        |                     |   |    |
| 2-12-LV 31           | (9:08) J.Garoppolo pass short      | left to D.A             | dams į  | ushed            | ob at    | LV 43      | for 12 yards ( | (Q.W   | alker).             |   | P2 |
|                      | Timeout #1 by LV at 08:35.         |                         |         |                  |          |            |                |        |                     |   |    |
| 1-10-LV 43           | (8:35) J.Jacobs up the middle      | to LV 43 fo             | or no g | ain (D           | .Savag   | ge, I.Mc   | Duffie).       |        |                     |   |    |
| 2-10-LV 43           | (7:59) J.Garoppolo pass short      | right to A.l            | Нооре   | to LV            | 47 fc    | r 4 yar    | ds (K.Nixon).  |        |                     |   |    |
| 3-6-LV 47            | (7:18) (Shotgun) J.Garoppolo       | sacked at I             | V 38    | for <b>-</b> 9 y | ards (   | K.Clarl    | k).            |        |                     |   |    |
| 4-15-LV 38           | (6:37) A.Cole punts 55 yards       | to GB 7, Ce             | enter-J | Bober            | moye     | r, out o   | f bounds.      |        |                     |   |    |
| Timeout at 06:30.    |                                    |                         |         |                  |          |            |                |        |                     |   |    |
| Green Bay Packers    | at 6:30                            |                         |         |                  |          |            |                |        |                     |   |    |
| 1-10-GB 7            | (6:30) A.Dillon right guard to     | GB 15 for               | 8 yard  | s (D.D           | eablo)   | ١.         |                |        |                     |   |    |
| 2-2-GB 15            | (5:50) A.Dillon left tackle to     | 3B 20 for 5             | yards   | (R.Sp            | illane;  | T.Wils     | ion).          |        |                     |   | R3 |
|                      | PENALTY on LV-M.Crosby, b          | Jnnecessar <sub>:</sub> | y Roug  | hness,           | 15 ya    | rds, enj   | forced at GB   | 20.    |                     |   | X4 |
| 1-10-GB 35           | (5:28) J.Love scrambles left to    | ickle to LV             | 39 for  | 26 ya            | rds (M   | I.Epps)    |                |        |                     |   | R5 |
| 1-10-LV 39           | (4:46) (Shotgun) J.Love pass       | short right t           | to J.De | guara            | pushe    | d ob at    | LV 20 for 19   | yards  | s (R.Teamer).       |   | P6 |
| 1-10-LV 20           | (4:07) (Shotgun) C.Watson le       | ft end to LV            | / 25 fc | r -5 ya          | ırds (E  | Deabl      | o).            |        |                     |   |    |
| 2-15-LV 25           | (3:26) (Shotgun) J.Love pass       | short left to           | J.Ree   | d to L           | √ 18 fe  | or 7 yar   | ds (D.Deablo   | , M.F  | Koonce).            |   |    |
| 3-8-LV 18            | (2:45) (Shotgun) J.Love pass       | incomplete              | short i | niddle           |          |            |                |        |                     |   |    |
|                      | Penalty on GB-J.Myers, Inelig      | gible Down,             | field P | ass, de          | clinea   | <i>!</i> . |                |        |                     |   |    |
| 4-8-LV 18            | (2:41) A.Carlson 37 yard fie       | ld goal is C            | GOOD    | , Cent           | er-M.    | Orzech     | , Holder-D.V   | Whel   | an.                 |   |    |
| Timeout at 02:38.    |                                    |                         |         |                  |          |            |                |        |                     |   |    |
|                      | GI                                 | 3 LV 0, 8               | 3 plays | , 75 ya          | ırds, 1  | penal      | ty, 3:52 driv  | e, 12  | :22 elapsed         |   | ]  |
| A.Carlson kicks 65 y | ards from GB 35 to end zone, To    | ouchback.               |         |                  |          |            |                |        |                     |   |    |
| Las Vegas Raiders    | at 2:38                            |                         |         |                  |          |            |                |        |                     |   |    |
| 1-10-LV 25           | (2:38) J.Garoppolo pass short      | right to M.             | Mayer   | to LV            | 44 fo    | r 19 yaı   | rds (R.Ford; I | D.Sav  | /age).              |   | P3 |
| 1-10-LV 44           | (1:57) PENALTY on LV-T.Tu          | cker, False             | Start,  | 5 yard.          | s, enfo  | rced at    | LV 44 - No F   | Play.  |                     |   |    |
| 1-15-LV 39           | (1:35) T.Tucker left end to GI     | 3 45 for 16             | yards   | R.For            | d).      |            |                |        |                     |   | R4 |
| 1-10-GB 45           | (:58) (Shotgun) J.Jacobs right     | guard to G              | B 40 f  | or 5 ya          | rds (R   | Gary).     |                |        |                     |   |    |
| 2-5-GB 40            | (:19) J.Garoppolo pass incom       |                         |         |                  |          |            |                |        |                     |   |    |
| 3-5-GB 40            | (:15) (Shotgun) J.Garoppolo s      | acked at Gl             | B 47 fc | or -7 ya         | ards (F  | Smith.     | ).             |        |                     |   |    |
| END OF QUARTE        |                                    | Time                    |         | rst Do           |          | _          | Effici         |        |                     |   |    |
| Green Bay Packers    | Score<br>3                         | Poss<br>8:31            | R<br>4  | P<br>1           | X<br>1   | T<br>6     | 3 Down<br>1/3  |        | Down<br>0/0         |   |    |
| Las Vegas Raiders    | 0                                  | 6:29                    | 1       | 3                | 0        | 4          | 0/2            |        | 0/0                 |   |    |
| g                    | -                                  |                         |         |                  |          |            |                |        |                     |   |    |
|                      |                                    |                         |         |                  |          |            |                |        |                     |   |    |

|                                 | Green Bay Packers vs Las Vegas Raiders at Allegiant Stadium   |          |
|---------------------------------|---|----------|
| Play By Play                    |   | 0/9/2023 |
| Las Vegas Raiders co            | ntinued.  |          |
| 4-12-GB 47                      | (15:00) A.Cole punts 37 yards to GB 10, Center-J.Bobenmoyer, fair catch by J.Reed.  |          |
| Green Bay Packers               | at 14:53  |          |
| 1-10-GB 10                      | (14:53) J.Love pass short right to B.Sims pushed ob at GB 22 for 12 yards (D.Deablo).   | P7       |
| 1-10-GB 22                      | (14:13) (Shotgun) P.Taylor left guard to GB 19 for -3 yards (M.Crosby).   |          |
| 2-13-GB 19                      | (13:34) (Shotgun) J.Love pass short middle to P.Taylor to GB 21 for 2 yards (D.Deablo).   |          |
| 3-11-GB 21                      | (12:49) (Shotgun) J.Love pass incomplete short right to P.Taylor.   |          |
| 4-11-GB 21                      | (12:45) D.Whelan punts 41 yards to LV 38, Center-M.Orzech, downed by GB-J.Owens.  |          |
| Timeout at 12:37.               |   |          |
| Las Vegas Raiders a             | rt 12:37  |          |
| 1-10-LV 38                      | (12:37) J.Jacobs up the middle to LV 47 for 9 yards (R.Ford, D.Savage).   |          |
| 2-1-LV 47                       | (12:03) J.Garoppolo up the middle to 50 for 3 yards (Q.Walker).   | R5       |
| <u>1-10-50</u>                  | (11:24) J.Jacobs sacked at LV 46 for -4 yards (K.Enagbare).   |          |
| 2-14-LV 46                      | (10:43) J.Garoppolo scrambles up the middle to LV 49 for 3 yards (P.Smith).   |          |
| 3-11-LV 49                      | (10:02) J.Garoppolo pass short left to A.Abdullah to GB 41 for 10 yards (R.Ford: Q.Walker).<br>Las Vegas challenged the short of the line to gain ruling, and the play was REVERSED.<br>J.Garoppolo pass short left to A.Abdullah to GB 40 for 11 yards (R.Ford; Q.Walker). | P6       |
| 1-10-GB 40                      | (9:41) J.Jacobs left guard to GB 35 for 5 yards (L.Van Ness; C.Wooden).   |          |
| 2-5-GB 35                       | (9:07) (Shotgun) J.Garoppolo pass short left to J.Jacobs to GB 35 for no gain (L.Van Ness).   |          |
| 3-5-GB 35                       | (8:28) (Shotgun) J.Garoppolo pass short right to J.Meyers to GB 25 for 10 yards (Er.Wilson).  | P7       |
| 1-10-GB 25                      | (7:44) (Shotgun) PENALTY on GB-K.Clark, Neutral Zone Infraction, 5 yards, enforced at GB 25 - No Play.  |          |
| 1-5-GB 20                       | (7:26) (Shotgun) J.Jacobs right guard to GB 17 for 3 yards (K.Brooks; R.Gary).  |          |
| 2-2-GB 17                       | (6:47) J.Jacobs right guard to GB 16 for 1 yard (K.Brooks; Er.Wilson).  |          |
| 3-1-GB 16                       | (6:08) J.Meyers left end to GB 16 for no gain (R.Douglas).  |          |
| 4-1-GB 16                       | (5:24) D.Carter left end to GB 13 for 3 yards (K.Nixon).  | R8       |
| 1-10-GB 13                      | (4:51) J.Jacobs right guard to GB 9 for 4 yards (T.Slaton, K.Enagbare).   |          |
| 2-6-GB 9                        | (4:13) (Shotgun) J.Garoppolo pass short left to J.Meyers for 9 yards, TOUCHDOWN.  | P9       |
|                                 | D.Carlson extra point is GOOD, Center-J.Bobenmoyer, Holder-A.Cole.  |          |
| Timeout at 04:09.               |   |          |
|                                 | GB 3 LV 7, 14 plays, 62 yards, 1 penalty, 8:28 drive, 10:51 elapsed   |          |
| D.Carlson kicks 65 ya           | ards from LV 35 to end zone, Touchback.   |          |
| Green Bay Packers               | at 4:09   |          |
| 1-10-GB 25                      | (4:09) (Shotgun) J.Love pass short left intended for R.Doubs INTERCEPTED by R.Spillane at GB 31. R.Spillane pushed ob at GB 7 for 24 yard (J.Reed).   | s        |
| Las Vegas Raiders a<br>1-7-GB 7 | (4:00) JJacobs up the middle to GB 8 for -1 yards (LMcDuffie, P.Smith).   |          |
|                                 |   |          |
| 2-8-GB 8                        | (3:20) (Shotgun) J.Garoppolo pass short left to J.Jacobs to GB 8 for no gain (K.Nixon).   |          |
| 3-8-GB 8                        | (2:38) J.Garoppolo pass incomplete short left to D.Carter (P.Smith).  |          |
| 4-8-GB 8                        | (2:35) D.Carlson 26 yard field goal is GOOD, Center-J.Bobenmoyer, Holder-A.Cole.  |          |
| Timeout at 02:32.               |   | _        |
| D.C. I 1511 - 22                | GB 3 LV 10, 4 plays, -1 yards, 1:28 drive, 12:28 elapsed  |          |
| ·-                              | ards from LV 35 to end zone, Touchback.   |          |
| Green Bay Packers               |   |          |
| 1-10-GB 25                      | (2:32) A.Dillon left guard to GB 24 for -1 yards (M.Crosby, A.Butler).  |          |
| Two-Minute Warning              |   |          |
| 2-11-GB 24                      | (2:00) (Shotgun) J.Love pass incomplete short right to P.Taylor.  |          |
| 3-11-GB 24                      | (1:53) (Shotgun) J.Love pass short right to L.Musgrave to GB 28 for 4 yards (T.Hall).   |          |

(1:07) D.Whelan punts 54 yards to LV 18, Center-M.Orzech. D.Carter to LV 24 for 6 yards (J.Owens; T.Kraft).

#### Las Vegas Raiders at 0:55

4-7-GB 28

Timeout at 00:55.

1-10-LV 24 (:55) D.Carter right end to LV 24 for no gain (I.McDuffie).

Timeout #1 by GB at 00:47.

# Green Bay Packers vs Las Vegas Raiders at Allegiant Stadium is incomplete short left to H Renfrow

|                   | Green Bay Packers vs Las Vegas Raiders at Allegiant Stadium  |     |
|-------------------|--|-----|
| 2-10-LV 24        | (:47) (Shotgun) J.Garoppolo pass incomplete short left to H.Renfrow.                                     |     |
| 3-10-LV 24        | (:42) (Shotgun) J.Garoppolo pass deep middle to J.Meyers to LV 42 for 18 yards (I.McDuffie).             | P10 |
|                   | Timeout #2 by LV at 00:35.   |     |
| 1-10-LV 42        | (:35) (Shotgun) J.Garoppolo pass short right to J.Meyers to GB 42 for 16 yards (J.Alexander; Er.Wilson). | P11 |
|                   | Timeout #3 by LV at 00:26.   |     |
| 1-10-GB 42        | (:26) (Shotgun) J.Garoppolo pass short middle to H.Renfrow to GB 35 for 7 yards (K.Nixon).               |     |
| 2-3-GB 35         | (:16) (No Huddle) J.Garoppolo spiked the ball to stop the clock.   |     |
|                   | Timeout #2 by GB at 00:15.   |     |
| 3-3-GB 35         | (:15) (Shotgun) J.Garoppolo pass incomplete short right.   |     |
|                   | Timeout #3 by GB at 00:12.   |     |
| 4-3-GB 35         | (:12) D.Carlson 53 yard field goal is BLOCKED (Y.Nijman), Center-J.Bobenmoyer, Holder-A.Cole.            |     |
| Green Bay Packers | at 0:07  |     |
| 1-10-GB 43        | (:07) (Shotgun) J.Love scrambles right end ran ob at LV 46 for 11 yards (T.Hall).                        | R8  |
|                   |  |     |

| GICCH | Day | 1 ackers | aı | 0.07 |  |
|-------|-----|----------|----|------|--|
|       |     |          |    |      |  |

| END OF QUARTER    |       | F     | irst D | owns |   | Efficiencies |        |        |  |
|-------------------|-------|-------|--------|------|---|--------------|--------|--------|--|
|                   | Score | Poss  | R      | P    | X | T            | 3 Down | 4 Down |  |
| Green Bay Packers | 3     | 4:09  | 1      | 1    | 0 | 2            | 0/2    | 0/0    |  |
| Las Vegas Raiders | 10    | 10:51 | 2      | 5    | 0 | 7            | 3/6    | 1/1    |  |

|                      | Green Bay Packers vs Las Vegas Raiders at Allegrant Stadium   |           |
|----------------------|---|-----------|
| Play By Play         | Third Quarter   | 10/9/2023 |
| LV elects to Receive | e, and GB elects to defend the South goal.  |           |
| A.Carlson kicks 65   | vards from GB 35 to end zone, Touchback.  |           |
| Las Vegas Raiders    | at 15:00  |           |
| 1-10-LV 25           | (15:00) J.Garoppolo pass short right to A.Hooper to LV 32 for 7 yards (I.McDuffie; R.Ford).                                       |           |
| 2-3-LV 32            | (14:16) (Shotgun) J.Garoppolo pass short middle to J.Meyers to LV 40 for 8 yards (Er.Wilson).                                     | P12       |
| 1-10-LV 40           | (13:32) J.Jacobs left tackle to LV 37 for -3 yards (K.Enagbare).  |           |
| 2-13-LV 37           | (12:57) J.Garoppolo pass short left intended for J.Meyers INTERCEPTED by R.Ford at LV 46. R.Ford to LV 37 for 9 yards (A.Hooper). |           |
| Green Bay Packers    | at 12:49  |           |
| 1-10-LV 37           | (12:49) A.Dillon left tackle to LV 32 for 5 yards (M.Koonce; A.Robertson). LV-M.Koonce was injured during the play.               |           |
| Timeout at 12:39.    |   |           |
| 2-5-LV 32            | (12:27) (Shotgun) J.Love sacked at LV 32 for 0 yards (T.Moehrig).   |           |
| 3-5-LV 32            | (11:43) (Shotgun) J.Love pass short right to L.Musgrave pushed ob at LV 29 for 3 yards (T.Moehrig).                               |           |
| 4-2-LV 29            | (11:12) A.Dillon up the middle to LV 26 for 3 yards (B.Nichols; M.Crosby).  | R9        |
| 1-10-LV 26           | (10:33) A.Dillon left guard to LV 20 for 6 yards (R.Spillane; T.Moehrig).   |           |
| 2-4-LV 20            | (9:51) A.Dillon left tackle to LV 9 for 11 yards (T.Moehrig).   | R10       |
| 1-9-LV 9             | (9:10) (Shotgun) A.Dillon up the middle to LV 5 for 4 yards (B.Young).  |           |
| 2-5-LV 5             | (8:32) (Shotgun) A.Dillon up the middle for 5 yards, TOUCHDOWN.   | R11       |
|                      | A.Carlson extra point is GOOD, Center-M.Orzech, Holder-D.Whelan.  |           |
| Timeout at 08:27.    |   |           |
|                      | GB 10 LV 10, 8 plays, 37 yards, 4:22 drive, 6:33 elapsed  |           |
| A.Carlson kicks 66   | vards from GB 35 to LV -1. D.Carter to LV 28 for 29 yards (C.Ballentine; Er.Wilson).  | ı         |
| Las Vegas Raiders    | at 8:27, (1st play from scrimmage 8:21)   |           |
| 1-10-LV 28           | (8:21) (Shotgun) J.Garoppolo pass incomplete short right to M.Mayer [P.Smith].  |           |
| 2-10-LV 28           | (8:14) (Shotgun) J.Garoppolo pass short left to J.Jacobs to LV 32 for 4 yards (R.Ford).   |           |
| 3-6-LV 32            | (7:34) (Shotgun) J.Garoppolo pass incomplete short left to T.Tucker [Er.Wilson].  |           |
| 4-6-LV 32            | (7:27) A.Cole punts 53 yards to GB 15, Center-J.Bobenmoyer. K.Nixon to GB 17 for 2 yards (A.Abdullah).                            |           |
| Timeout at 07:15.    |   |           |
| Green Bay Packers    | at 7:15   |           |
| 1-10-GB 17           | (7:15) J.Love pass deep left to C.Watson to LV 6 for 77 yards (M.Peters).   | P12       |
|                      | PENALTY on LV-M.Peters, Horse Collar Tackle, 3 yards, enforced at LV 6.   | X13       |
| 1-3-LV 3             | (6:45) (Shotgun) A.Dillon right guard to LV 5 for -2 yards (M.Crosby).  |           |
| 2-5-LV 5             | (6:05) (Shotgun) A.Dillon up the middle to LV 4 for 1 yard (B.Nichols; J.Jenkins).  |           |
| 3-4-LV 4             | (5:24) (Shotgun) J.Love pass incomplete short left to R.Doubs.  |           |
| 4-4-LV 4             | (5:19) A.Carlson 22 yard field goal is GOOD, Center-M.Orzech, Holder-D.Whelan.  |           |
| Timeout at 05:16.    |   |           |
|                      | GB 13 LV 10, 5 plays, 79 yards, 1 penalty, 1:59 drive, 9:44 clapsed   |           |
| A.Carlson kicks 65   | vards from GB 35 to end zone, Touchback.  |           |
| Las Vegas Raiders    | at 5:16   |           |
| 1-10-LV 25           | (5:16) J.Jacobs right tackle to LV 49 for 24 yards (J.Alexander; R.Ford).   | R13       |
| 1-10-LV 49           | (4:38) J.Jacobs right guard to GB 45 for 6 yards (Er.Wilson, R.Gary).   |           |
| 2-4-GB 45            | (4:01) J.Jacobs right end to GB 45 for no gain (R.Ford, I.McDuffie).  |           |
| 3-4-GB 45            | (3:23) (Shotgun) J.Garoppolo pass short left to J.Meyers to GB 37 for 8 yards (K.Nixon).  | P14       |
| 1-10-GB 37           | (2:44) T.Munford reported in as eligible. J.Garoppolo pass incomplete short left to J.Meyers (R.Douglas).                         |           |
| 2-10-GB 37           | (2:38) (Shotgun) J.Garoppolo pass short middle to D.Adams to GB 16 for 21 yards (I.McDuffie).                                     | P15       |
| 1-10-GB 16           | (1:57) J.Garoppolo pass short left to D.Adams to GB 11 for 5 yards (R.Douglas).   |           |
| 2-5-GB 11            | (1:17) J.Jacobs right guard to GB 9 for 2 yards (K.Clark; T.Slaton).  |           |
| 2 3 3 5 11           | Timeout #1 by LV at 00:35.  |           |
| 3-3-GB 9             | (:35) (Shotgun) J.Garoppolo pass short left to D.Adams to GB 2 for 7 yards (I.McDuffie).  | P16       |
| ,,,,,,               | () (  | 110       |
|                      |   |           |

| END OF QUARTER    |       | Time | First Downs |   |   |   | Efficiencies |        |  |
|-------------------|-------|------|-------------|---|---|---|--------------|--------|--|
|                   | Score | Poss | R           | P | X | T | 3 Down       | 4 Down |  |
| Green Bay Packers | 13    | 6:21 | 3           | 1 | 1 | 5 | 0/2          | 1/1    |  |
| Las Vegas Raiders | 10    | 8:39 | 1           | 4 | 0 | 5 | 2/3          | 0/0    |  |

|                    | Green Bay Packers vs Las Vegas Raiders at Allegiant Stadium  |           |
|--------------------|--|-----------|
| Play By Play       | Fourth Quarter   | 10/9/2023 |
| Las Vegas Raiders  | · ·  | ,-,       |
| 1-2-GB 2           | (15:00) J.Jacobs up the middle for 2 yards, TOUCHDOWN.   | R17       |
|                    | D.Carlson extra point is GOOD, Center-J.Bobenmoyer, Holder-A.Cole.   |           |
| Timeout at 14:56.  |  |           |
|                    | GB 13 LV 17, 10 plays, 75 yards, 5:20 drive, 0:04 elapsed  |           |
| D.Carlson kicks 65 | yards from LV 35 to end zone, Touchback.   |           |
| Green Bay Packers  | s at 14:56   |           |
| 1-10-GB 25         | (14:56) A.Dillon left tackle to GB 28 for 3 yards (A.Butler).  |           |
| 2-7-GB 28          | (14:20) J.Love pass incomplete deep middle to C.Watson.  |           |
| 3-7-GB 28          | (14:13) (Shotgun) J.Love pass short right to D.Wicks pushed ob at GB 38 for 10 yards (M.Peters).   | P14       |
| 1-10-GB 38         | (13:37) A.Dillon left tackle to GB 44 for 6 yards (R.Spillane; D.Deablo).  |           |
| 2-4-GB 44          | (12:54) J.Love pass short left to R.Doubs to GB 48 for 4 yards (A.Robertson).  | P15       |
| 1-10-GB 48         | (12:11) (Shotgun) A.Dillon up the middle to LV 49 for 3 yards (D.Deablo; J.Jenkins).   |           |
| 2-7-LV 49          | (11:26) (Shotgun) A.Dillon right guard to LV 46 for 3 yards (D.Deablo; J.Jenkins).   |           |
| 3-4-LV 46          | (10:43) (Shotgun) J.Love pass short right to L.Musgrave to LV 40 for 6 yards (D.Deablo).   | P16       |
| 1-10-LV 40         | (10:04) (Shotgun) J.Love sacked at LV 47 for -7 yards (M.Crosby).  |           |
| 2-17-LV 47         | (9:19) J.Love pass short right intended for C.Watson INTERCEPTED by R.Spillane (M.Peters) at LV 38. R.Spillane to LV 42 for 4 yards  |           |
| Timeout at 09:11.  | (P.Taylor).  |           |
| Las Vegas Raiders  | at 0-11  |           |
| 1-10-LV 42         | (9:11) (Shotgun) J.Garoppolo pass short left to J.Meyers pushed ob at LV 48 for 6 yards (R.Douglas).   |           |
| 2-4-LV 48          | (8.38) J.Jacobs left guard to LV 49 for 1 yard (R.Ford).   |           |
| 3-3-LV 49          | (7:57) (Shotgun) J.Garoppolo sacked at LV 44 for -5 yards (R.Gary).  |           |
| 4-8-LV 44          | (7:10) (Punt formation) PENALTY on LV, Delay of Game, 5 yards, enforced at LV 44 - No Play.  |           |
| 4-13-LV 39         | (7:10) A.Cole punts 44 yards to GB 17, Center-J.Bobenmoyer, fair catch by J.Reed.  |           |
| Timeout at 07:03.  | (1719) Theore pains 17 July 10 02 17, Callet Viscoemino, V. Kail Callet Oy Vicedia   |           |
| Green Bay Packers  | s at 7·03  |           |
| 1-10-GB 17         | (7:03) J.Love scrambles left end ran ob at GB 28 for 11 yards (R.Spillane).  |           |
| 110 00 17          | PENALTY on GB-T.Kraft, Offensive Holding, 8 yards, enforced at GB 17 - No Play.  |           |
| 1-18-GB 9          | (6:33) (Shotgun) J.Love pass short left to C.Watson to GB 17 for 8 yards (R.Spillane; R.Teamer).   |           |
| 2-10-GB 17         | (5:53) J.Love pass incomplete short left to A.Dillon.  |           |
| 3-10-GB 17         | (5:50) (No Huddle, Shotgun) J.Love pass incomplete deep middle to C.Watson.  |           |
| 4-10-GB 17         | (5:43) D.Whelan punts 50 yards to LV 33, Center-M.Orzech, fair catch by D.Carter.  |           |
| Las Vegas Raiders  |  |           |
| 1-10-LV 33         | (5:35) J.Jacobs right guard to LV 35 for 2 yards (I.McDuffie; Er.Wilson).  |           |
| 2-8-LV 35          | (4:52) (Shotgun) J.Garoppolo pass short middle to J.Jacobs to LV 46 for 11 yards (K.Nixon; Er.Wilson).   | P18       |
| 1-10-LV 46         | (4:09) J.Jacobs up the middle to GB 46 for 8 yards (J.Alexander).  |           |
| 2-2-GB 46          | (3:29) J.Jacobs left tackle to GB 42 for 4 yards (I.McDuffie).   | R19       |
|                    | Timeout #1 by GB at 03:23.   |           |
| 1-10-GB 42         | (3:23) (Shotgun) J.Jacobs right guard to GB 43 for -1 yards (J.Owens, K.Clark).  |           |
| 2-11-GB 43         | (2:42) (Shotgun) J.Garoppolo pass short left to J.Jacobs to GB 38 for 5 yards (K.Clark).   |           |
|                    | Timeout #2 by GB at 02:35.   |           |
| 3-6-GB 38          | (2:35) (Shotgun) A.Abdullah up the middle to GB 34 for 4 yards (D.Wyatt; K.Clark).   |           |
| Two-Minute Warnin  |  |           |
| 4-2-GB 34          | (2:00) D.Carlson 52 yard field goal is No Good, Hit Right Upright, Center-J.Bobenmoyer, Holder-A.Cole.   |           |
| Green Bay Packers  |  |           |
| 1-10-GB 42         | (1:56) (Shotgun) J.Love pass short right to L.Musgrave pushed ob at GB 49 for 7 yards (M.Peters).  |           |
| 2-3-GB 49          | (1:51) (Shotgun) J.Love pass short right to P.Taylor pushed ob at LV 49 for 2 yards (M.Peters).  | P17       |
|                    | The Replay Official reviewed the short of the line to gain ruling, and the play was REVERSED.  |           |
| 1-10-LV 48         | (Shotgun) J.Love pass short right to P.Taylor pushed ob at LV 48 for 3 yards (M.Peters).  (1:47) (Shotgun) J.Love pass short left to L.Musgrave to LV 40 for 8 yards (T.Hall; R.Spillane). |           |
| 2-2-LV 40          | (1:27) (No Huddle, Shotgun) J.Love pass incomplete short left to P.Taylor.   |           |
|                    | •  |           |

| 3-2-LV 40  | (1:22) (Shotgun) P.1 aylor up the middle to LV 35 for 5 yards (B.Nichols).                                  | RI |
|------------|---|----|
| 1-10-LV 35 | (:59) (No Huddle, Shotgun) J.Love pass incomplete short right to R.Doubs.                                   |    |
| 2-10-LV 35 | (:55) (Shotgun) J.Love pass incomplete short middle to L.Musgrave.  |    |
| 3-10-LV 35 | (:51) (Shotgun) J.Love pass deep left intended for C.Watson INTERCEPTED by A.Robertson at LV -6. Touchback. |    |

#### Las Vegas Raiders at 0:44

1-10-LV 20 (:44) J.Garoppolo kneels to LV 19 for -1 yards.
2-11-LV 19 (:12) J.Garoppolo kneels to LV 18 for -1 yards.

| END OF QUARTER    | Time  |      | F | irst D | owns |   | Efficiencies |        |  |
|-------------------|-------|------|---|--------|------|---|--------------|--------|--|
|                   | Score | Poss | R | P      | X    | T | 3 Down       | 4 Down |  |
| Green Bay Packers | 13    | 8:25 | 1 | 4      | 0    | 5 | 3/5          | 0/0    |  |
| Las Vegas Raiders | 17    | 6:35 | 2 | 1      | 0    | 3 | 0/2          | 0/0    |  |

R18

# **Miscellaneous Statistics Report**

## Green Bay Packers vs Las Vegas Raiders 10/9/2023 at Allegiant Stadium

## Ten Longest Plays for Green Bay Packers

| Yards  | Qtr   | Play Start    | Play Description   |
|--------|-------|---------------|--|
| 80     | 3     | 1-10-GB 17    | (7:15) J.Love pass deep left to C.Watson to LV 6 for 77 yards (M.Peters). PENALTY on LV-M.Peters, Horse Collar Tackle, 3 yards, enforced at LV 6.    |
| 26     | 1     | 1-10-GB 35    | (5:28) J.Love scrambles left tackle to LV 39 for 26 yards (M.Epps).  |
| 20     | 1     | 2-2-GB 15     | (5:50) A Dillon left tackle to GB 20 for 5 yards (R.Spillane; T.Wilson). PENALTY on LV-M.Crosby, Unnecessary Roughness, 15 yards, enforced at GB 20. |
| 19     | 1     | 1-10-LV 39    | (4:46) (Shotgun) J.Love pass short right to J.Deguara pushed ob at LV 20 for 19 yards (R.Teamer).  |
| 12     | 2     | 1-10-GB 10    | (14:53) J.Love pass short right to B.Sims pushed ob at GB 22 for 12 yards (D.Deablo).  |
| 11     | 2     | 1-10-GB 43    | (:07) (Shotgun) J Love scrambles right end ran ob at LV 46 for 11 yards (T.Hall).  |
| 11     | 3     | 2-4-LV 20     | (9:51) A Dillon left tackle to LV 9 for 11 yards (T Moehrig).  |
| 10     | 4     | 3-7-GB 28     | (14:13) (Shotgun) J.Love pass short right to D.Wicks pushed ob at GB 38 for 10 yards (M.Peters).   |
| 8      | 1     | 1-10-GB 7     | (6:30) A Dillon right guard to GB 15 for 8 yards (D Deablo).   |
| 8      | 4     | 1-18-GB 9     | (6:33) (Shotgun) J.Love pass short left to C.Watson to GB 17 for 8 yards (R.Spillane; R.Teamer).   |
| Ten Lo | ngest | Plays for Las | <u>Vegas Raiders</u>   |
| Yards  | Qtr   | Play Start    | Play Description   |

**Touchdown Scoring Information** 

| en Lo | ngest | Plays for Las V | <u>'egas Raiders</u>   |
|-------|-------|-----------------|--|
| 'ards | Qtr   | Play Start      | Play Description   |
| 24    | 3     | 1-10-LV 25      | (5:16) J.Jacobs right tackle to LV 49 for 24 yards (J.Alexander; R.Ford).                                |
| 21    | 3     | 2-10-GB 37      | (2:38) (Shotgun) J.Garoppolo pass short middle to D.Adams to GB 16 for 21 yards (I.McDuffie).            |
| 20    | 1     | 1-10-LV 13      | (10:21) J.Garoppolo pass short right to M.Mayer pushed ob at LV 33 for 20 yards (R.Douglas, D.Savage).   |
| 19    | 1     | 1-10-LV 25      | (2:38) J.Garoppolo pass short right to M.Mayer to LV 44 for 19 yards (R.Ford; D.Savage).                 |
| 18    | 2     | 3-10-LV 24      | (:42) (Shotgun) J.Garoppolo pass deep middle to J.Meyers to LV 42 for 18 yards (I.McDuffie).             |
| 16    | 1     | 1-15-LV 39      | (1:35) T Tucker left end to GB 45 for 16 yards (R Ford).   |
| 16    | 2     | 1-10-LV 42      | (:35) (Shotgun) J.Garoppolo pass short right to J.Meyers to GB 42 for 16 yards (J.Alexander; Er.Wilson). |
| 12    | 1     | 2-12-LV 31      | (9:08) J.Garoppolo pass short left to D.Adams pushed ob at LV 43 for 12 yards (Q.Walker).                |
| 11    | 2     | 3-11-LV 49      | (10:02) J.Garoppolo pass short left to A.Abdullah to GB 41 for 10 yards (R.Ford; Q.Walker).              |
| 11    | 4     | 2-8-LV 35       | (4:52) (Shotgun) J.Garoppolo pass short middle to J.Jacobs to LV 46 for 11 yards (K.Nixon; Er.Wilson).   |
|       |       |                 |  |

| VISI | TOR          | Green Bay Packers |    |            |        |      | 1       |      | 0         |            | 0  |    |             |            |      |        |
|------|--------------|-------------------|----|------------|--------|------|---------|------|-----------|------------|----|----|-------------|------------|------|--------|
| ном  | ΙE           | Las Vegas Raiders |    |            |        |      | 2       |      | 0         |            | 0  |    |             |            |      |        |
| Play | er Scoring I | Information       |    |            |        |      |         |      |           |            |    |    |             |            |      |        |
| Club | Player       |                   | TD | Rush<br>TD | Rec Ke | O TD | Punt In | t TD | Fum<br>TD | Misc<br>TD | FG | ХP | 2Pt<br>Rush | 2Pt<br>Rec | Sfty | Points |
| GB   | A.Carlson    |                   | 0  | 0          | 0      | 0    | 0       | 0    | 0         | 0          | 2  | 1  | 0           | 0          | 0    | 7      |
| GB   | A.Dillon     |                   | 0  | 1          | 0      | 0    | 0       | 0    | 0         | 0          | 0  | 0  | 0           | 0          | 0    | 6      |
| LV   | J.Jacobs     |                   | 0  | 1          | 0      | 0    | 0       | 0    | 0         | 0          | 0  | 0  | 0           | 0          | 0    | 6      |
| LV   | J.Meyers     |                   | 0  | 0          | 1      | 0    | 0       | 0    | 0         | 0          | 0  | 0  | 0           | 0          | 0    | 6      |
| LV   | D. Carlson   |                   | 0  | 0          | 0      | 0    | 0       | 0    | 0         | 0          | 1  | 2  | 0           | 0          | 0    | 5      |

Defense Special Teams

| Possession Detail           | First H        | alf   | Second  | Half           | Game           | •          |
|-----------------------------|----------------|-------|---------|----------------|----------------|------------|
|                             | Visitor        | Home  | Visitor | Home           | Visitor        | Home       |
| Largest Lead                | 3              | 7     | 3       | 4              | 3              | 7          |
| Drives Leading              | 1              | 2     | 0       | 4              | 1              | 6          |
| Time of Possession Leading  | 2:16           | 2:16  | 0:00    | 8:42           | 2:16           | 10:58      |
| Largest Deficit             | <del>-</del> 7 | -3    | -4      | <del>-</del> 3 | <del>-</del> 7 | <b>-</b> 3 |
| Drives Trailing             | 3              | 2     | 4       | 1              | 7              | 3          |
| Time of Possession Trailing | 1:53           | 11:13 | 12:47   | 5:20           | 14:40          | 16:33      |
| Times Score Tied Up         |                | 0     |         | 1              |                | 1          |
| Lead Changes                |                | 2     |         | 2              |                | 4          |

# **Playtime Percentage**

Las Vegas Raiders

Percent of playtime per player on offense, defense and special teams (Unofficial)

Green Bay Packers

|              | 0.00 |      | ,    |     |      |           | _     |              |    |    |      |     |       |         | _     |
|--------------|------|------|------|-----|------|-----------|-------|--------------|----|----|------|-----|-------|---------|-------|
|              |      | Offe |      | Det | ense | Special ' | Teams |              |    |    | ense | Def | ense  | Special |       |
| J Runyan     | G    |      | 100% |     |      | 3         | 12%   | D Parham     | G  |    | 100% |     |       | 5       | 21%   |
| J Myers      | С    |      | 100% |     |      | 3         | 12%   | G Van Roten  | G  | 64 | 100% |     |       | 5       | 21%   |
| R Walker     | Т    |      | 100% |     |      | 3         | 12%   | K Miller     | Т  | 64 | 100% |     |       | 5       | 21%   |
| J Love       | QB   |      | 100% |     |      |           |       | J Garoppolo  | QB | 64 | 100% |     |       |         |       |
| E Jenkins    | G    |      | 100% |     |      |           |       | A James      | С  | 64 | 100% |     |       |         |       |
| Z Tom        | Т    |      | 100% |     |      |           |       | J Meyers     | WR | 61 | 95%  |     |       |         |       |
| R Doubs      | WR   | 50   | 86%  |     |      |           |       | D Adams      | WR | 60 | 94%  |     |       |         |       |
| C Watson     | WR   | 49   | 84%  |     |      |           |       | J Jacobs     | RB | 54 | 84%  |     |       |         |       |
| L Musgrave   | TE   | 40   | 69%  |     |      | 7         | 29%   | T Munford    | Т  | 50 | 78%  |     |       | 5       | 21%   |
| A Dillon     | RB   | 37   | 64%  |     |      |           |       | M Mayer      | TE | 42 | 66%  |     |       | 5       | 21%   |
| J Reed       | WR   | 29   | 50%  |     |      | 4         | 17%   | A Hooper     | TE | 36 | 56%  |     |       |         |       |
| T Kraft      | TE   | 23   | 40%  |     |      | 9         | 38%   | H Renfrow    | WR | 19 | 30%  |     |       |         |       |
| P Taylor     | RB   | 21   | 36%  |     |      | 3         | 12%   | D Carter     | WR | 18 | 28%  |     |       | 9       | 38%   |
| J Deguara    | TE   | 15   | 26%  |     |      | 18        | 75%   | J Eluemunor  | Т  | 16 | 25%  |     |       | 3       | 12%   |
| D Wicks      | WR   | 13   | 22%  |     |      |           |       | A Abdullah   | RB | 11 | 17%  |     |       | 12      | 50%   |
| B Sims       | TE   | 9    | 16%  |     |      | 4         | 17%   | J Johnson    | FB | 10 | 16%  |     |       | 8       | 33%   |
| S Toure      | WR   | 3    | 5%   |     |      |           |       | T Tucker     | WR | 7  | 11%  |     |       | 2       | 8%    |
| E Wilson     | RB   | 1    | 2%   |     |      |           |       | R Spillane   | LB |    |      | 58  | 100%  | 4       | 17%   |
| R Douglas    | CB   |      |      |     | 100% | 10        | 42%   | A Robertson  | СВ |    |      | 58  | 100%  | 3       | 12%   |
| J Alexander  | CB   |      |      |     | 100% |           |       | M Epps       | SS |    |      | 58  | 100%  |         |       |
| R Ford       | FS   |      |      | 64  | 100% |           |       | M Peters     | СВ |    |      | 58  | 100%  |         |       |
| I McDuffie   | LB   |      |      | 61  | 95%  | 15        | 62%   | M Crosby     | DE |    |      | 58  | 100%  |         |       |
| K Clark      | DE   |      |      | 47  | 73%  | 6         | 25%   | T Moehrig    | FS |    |      |     | 100%  |         |       |
| E Wilson     | LB   |      |      | 43  | 67%  | 20        | 83%   | D Deablo     | LB |    |      | 49  | 84%   | 3       | 12%   |
| P Smith      | LB   |      |      | 43  | 67%  | 1         | 4%    | B Nichols    | DT |    |      | 37  | 64%   | 4       | 17%   |
| K Nixon      | CB   |      |      | 42  | 66%  | 14        | 58%   | A Butler     | DT |    |      | 34  | 59%   | 5       | 21%   |
| T Slaton     | NT   |      |      | 37  | 58%  | 9         | 38%   | T Hall       | СВ |    |      | 30  | 52%   | 8       | 33%   |
| D Savage     | SS   |      |      | 36  | 56%  | 4         | 17%   | J Jenkins    | DT |    |      | 26  | 45%   | 4       | 17%   |
| D Wyatt      | DE   |      |      | 33  | 52%  | 1         | 4%    | T Wilson     | DE |    |      | 24  | 41%   | 4       | 17%   |
| J Owens      | SS   |      |      | 31  | 48%  | 16        | 67%   | M Koonce     | DE |    |      | 22  | 38%   | 16      | 67%   |
| R Gary       | LB   |      |      | 30  | 47%  |           |       | R Teamer     | SS |    |      | 21  | 36%   | 18      | 75%   |
| K Enagbare   | LB   |      |      | 29  | 45%  | 13        | 54%   | J Tillery    | DT |    |      | 20  | 34%   | 3       | 12%   |
| L Van Ness   | LB   |      |      | 26  | 41%  | 2         | 8%    | I Rochell    | DE |    |      | 12  | 21%   | 4       | 17%   |
| K Brooks     | NT   |      |      | 19  | 30%  | 5         | 21%   | B Young      | DT |    |      | 8   | 14%   | •       | 17 70 |
| Q Walker     | LB   |      |      | 17  | 27%  | 1         | 4%    | L Masterson  | LB |    |      | 7   | 12%   | 19      | 79%   |
| C Wooden     | DE   |      |      | 16  | 25%  |           |       | I Pola-Mao   | FS |    |      | ,   | 12 /0 | 19      | 79%   |
| D Leavitt    | SS   |      |      | 2   | 3%   | 20        | 83%   | B Bolden     | RB |    |      |     |       | 18      | 75%   |
| K Welch      | LB   |      |      |     |      | 15        | 62%   | J Horsted    | TE |    |      |     |       | 15      | 62%   |
| C Ballentine | CB   |      |      |     |      | 12        | 50%   |              |    |    |      |     |       |         |       |
| C Valentine  | CB   |      |      |     |      | 11        | 46%   | K Mauga      | LB |    |      |     |       | 13      | 54%   |
| Y Nijman     | Т    |      |      |     |      | 8         | 33%   | A Cole       | P  |    |      |     |       | 9       | 38%   |
| D Whelan     | Р    |      |      |     |      | 7         | 29%   | J Bobenmoyer | LS |    |      |     |       | 9       | 38%   |
| A Carlson    | K    |      |      |     |      | 7         | 29%   | D Carlson    | K  |    |      |     |       | 9       | 38%   |
| M Orzech     | LS   |      |      |     |      | 7         | 29%   | Z White      | RB |    |      |     |       | 8       | 33%   |
| B Cox        | LB   |      |      |     |      | 3         | 12%   | J Meredith   | G  |    |      |     |       | 5       | 21%   |
|              |      |      |      |     |      |           |       |              |    |    |      |     |       |         |       |

| R Newman | G | 3 | 12% | J Herron | Т  | 2 | 8% |
|----------|---|---|-----|----------|----|---|----|
|          |   |   |     | D Long   | СВ | 2 | 8% |
|          |   |   |     | T Pride  | СВ | 1 | 4% |



# UPDATED BIOGRAPHIES



#### AT A GLANC

- Earned second-team All-Pro Honors from The Associated Press in 2022 for the second time (2020), joining Charles Woodson
- (four) and Herb Adderley (seven) as the only Packers cornerbacks to be named to multiple AP All-Pro teams.

  Named to his second career Pro Bowl in 2022, becoming the 13th defensive back in franchise history to be named to multiple
- According to Stathead.com, became the sixth Packers defensive back to earn multiple Pro Bowl honors in the first five years of his career and the first since S Nick Collins (2008-09).

  Named to the All-NFC team by the Pro Football Writers of America in 2020 and 2022.

  Has led the team in passes defensed four times (14 in 2022, 13 in 2020, career-high 23 in 2019, 15 in 2018).

  Was named to the PFWA's All-Rookie team in 2018, becoming just the second Packers CB to be honored since 1974 (CB

- Casey Hayward, 2012)
- Casey Hayward, 2012).
  Earned second-team All-Atlantic Coast Conference recognition as a sophomore in 2016 after posting a team-high five INTs (tied for No. 11 in the country) along with a career-best 39 tackles (31 solo) and 14 passes defensed.

2023 SEASON: Has started three games and has registered 11 tackles (nine solo) and two passes defensed (tied for No. 3 on the team)...Missed Weeks 3-4 with a back injury...At Chicago (Sept. 10): Played 56 snaps on defense, posting three tackles (all solo) and a pass defensed early in the fourth quarter when he hit WR Chase Claypool as he extended on a crossing route on second-and-11. Also played three snaps on special teams...At Atlanta (Sept. 17): One of five Packers to play all 82 defensive snaps, posting five tackles (all solo) and a pass defensed when he stepped in front of a pass on fourth-and-4 in the second quarter. On the first play of the fourth quarter, forced RB Tyler Allgeier out of bounds for no gain on second-and-3...Vs. New Orleans (Sept. 24): Inactive (back)...Vs. Detroit (Sept. 28): Inactive (back)...At Las Vegas (Oct. 9): Was one of three Packers to play all 64 defensive snaps and posted three tackles (one scho). posted three tackles (one solo).

#### REGULAR-SEASON COMPARISON: DEFENSIVE - DENVER BRONCOS

|         |            |     |       | 1   | ACKLES |      |      |      |     |     |    |     | - 1 | MISC |    |
|---------|------------|-----|-------|-----|--------|------|------|------|-----|-----|----|-----|-----|------|----|
| DATE    | OPP        | W/L | GP/GS | TOT | SOLO   | ASST | SACK | YDS. | INT | TFL | PD | QBH | TD  | FF   | FR |
| 9/22/19 | GB vs. DEN | W   | S     | 6   | 6      | 0    | 0.0  | 0.0  | 0   | 0   | 2  | 0   | 0   | 1    | 1  |
| TOTALS  |            | 1/0 | 1/1   | 6   | 6      | 0    | 0.0  | 0.0  | 0   | 0   | 2  | 0   | 0   | - 1  | 1  |

| JAIR   | E ALEXAN | NDER'S NFL F | EGU  | LAR | -SE | EAS | ON I | DEF | ENS | IVE: | ST/ | ATIS | TIC | S   |    |    |    |    |     |    |   |    |    |    |    |    |
|--------|----------|--------------|------|-----|-----|-----|------|-----|-----|------|-----|------|-----|-----|----|----|----|----|-----|----|---|----|----|----|----|----|
|        |          |              |      |     |     | TAC | CKLE | S   |     |      | IN  | TERO | EPT | 101 | IS |    |    |    |     |    |   | ST |    |    | MI | SC |
| YEAR   | TEAM     | GP G         | S TI | S   | Α   | TFL | YDS  | SK  | YDS | QBH  | NO  | YDS  | LG  | TD  | PD | FF | FR | TD | YDS | ΤK | S | ΑI | FF | FR | S  | A  |
| 2018   | Packers  | 13 1         | 1 70 | 61  | 15  | 3   | 27   | 0.5 | 3.0 | 1    | 1   | 27   | 27  | 0   | 15 | 0  | 0  | 0  | 0   | 2  | 2 | 0  | 0  | 2  | 0  | 0  |
| 2019   | Packers  | 16           | 6 6  | 41  | 22  | 2   | 4    | 0.0 | 0.0 | 0    | 2   | 37   | 37  | 0   | 23 | 1  | 1  | 0  | 0   | 0  | 0 | 0  | 0  | 0  | 0  | 0  |
| 2020   | Packers  | 15 1         | 5 5  | 40  | 11  | 2   | 6    | 1.0 | 4.0 | 1    | 1   | -4   | 0   | 0   | 13 | 1  | 0  | 0  | 0   | 0  | 0 | 0  | 0  | 0  | 0  | 0  |
| 2021   | Packers  | 4            | 4 13 | 9   | 4   | 0   | 0    | 0.0 | 0.0 | 0    | 1   | 30   | 30  | 0   | 3  | 0  | 0  | 0  | 0   | 0  | 0 | 0  | 0  | 0  | 0  | 0  |
| 2022   | Packers  | 16           | 6 50 | 43  | 13  | 4   | 11   | 0.0 | 0.0 | 0    | 5   | 59   | 29  | 0   | 14 | 0  | 0  | 0  | 0   | 0  | 0 | 0  | 0  | 0  | 0  | 0  |
| 2023   | Packers  | 3            | 3 1  | 9   | 2   | 0   | 0    | 0.0 | 0.0 | 0    | 0   | 0    | 0   | 0   | 2  | 0  | 0  | 0  | 0   | 0  | 0 | 0  | 0  | 0  | 0  | 0  |
| NFL TO | OTALS    | 67 6         | 5 27 | 203 | 67  | 11  | 48   | 1.5 | 7.0 | 2    | 10  | 149  | 37  | 0   | 70 | 2  | 1  | 0  | 0   | 2  | 2 | 0  | 0  | 2  | 0  | 0  |

| JAIR   | E ALEXAI | NDER'S NFL | PO | ST | SE | AS | SON | DEF  | EN  | SIVE | ST  | ATIS | STIC | S   |      |    |    |    |    |     |    |   |    |    |   |      |   |
|--------|----------|------------|----|----|----|----|-----|------|-----|------|-----|------|------|-----|------|----|----|----|----|-----|----|---|----|----|---|------|---|
|        |          |            |    |    |    |    | T   | ACKL | ES  |      |     | IN   | TERC | EPT | TION | S  |    |    |    |     |    |   | ST |    | N | VIIS | C |
| YEAR   | TEAM     | GP         | GS | TK | S  | Α  | TFL | YDS  | SK  | YDS  | QBH | NO   | YDS  | LG  | TD   | PD | FF | FR | TD | YDS | TK | S | ٩F | FF | R | S    | Α |
| 2019   | Packers  | 2          | 2  | 13 | 10 | 3  | 0   | 0    | 0.0 | 0.0  | 0   | 0    | 0    | 0   | 0    | 1  | 0  | 0  | 0  | 0   | 0  | 0 | וכ | 0  | 0 | 0    | 0 |
| 2020   | Packers  | 2          | 2  | 4  | 3  | 1  | 1   | 3    | 0.0 | 0.0  | 0   | 2    | 16   | 16  | 0    | 3  | 0  | 0  | 0  | 0   | 0  | 0 | וכ | 0  | 0 | 0    | 0 |
| 2021   | Packers  | 1          | 0  | 0  | 0  | 0  | 0   | 0    | 0.0 | 0.0  | 0   | 0    | 0    | 0   | 0    | 0  | 0  | 0  | 0  | 0   | 0  | 0 | וכ | 0  | 0 | 0    | 0 |
| NFL TO | OTALS    | 5          | 4  | 17 | 13 | 4  | 1   | 3    | 0.0 | 0.0  | 0   | 2    | 16   | 16  | 0    | 4  | 0  | 0  | 0  | 0   | 0  | 0 | D  | 0  | 0 | 0    | 0 |

Interceptions

Safeties

#### SINGLE-GAME HIGHS: DEEENSIVE

| HIGHS: DEFENSIVE                       |
|--|
| 12 vs. Atlanta Falcons, Dec 09, 2018   |
| 10 vs. Minnesota Vikings, Sep 16, 2018 |
| 10 vs. Atlanta Falcons, Dec 09, 2018   |
| 7 vs. Dallas Cowboys, Nov 13, 2022     |
| 2 more at 7.                           |
| 1.0 at Minnesota Vikings, Sep 13, 2020 |
|  |

0.5 vs. Minnesota Vikings, Sep 16, 2018 Passes Defensed 5 at Los Angeles Rams, Oct 28, 2018 4 at Buffalo Bills, Oct 30, 2022

1 more at 4

Forced Fumbles 1 at Chicago Bears, Jan 03, 2021

1 vs. Denver Broncos, Sep 22, 2019

**Fumble Recoveries** 1 vs. Denver Broncos, Sep 22, 2019 Tackles For Loss 2 at Chicago Bears, Dec 04, 2022

> ..8 more at 1. 1 at Miami Dolphins, Dec 25, 2022 1 at Chicago Bears, Dec 04, 2022

.8 more at 1. Interception Return Yards 37 at Dallas Cowboys, Oct 06, 2019 30 at San Francisco 49ers, Sep 26, 2021

1 at Minnesota Vikings, Sep 13, 2020

1 vs. New York Giants, Oct 09, 2022

2023 GREEN BAY PACKERS

| DATE OPPONENT    | P/S | TK S A SK YDS INT PD FF FR |
|------------------|-----|----------------------------|
|                  | F/0 |                            |
| 09/10 at Bears   | S   | 3 3 0 0.0 0.0 0 1 0 0      |
| 09/17 at Falcons | S   | 5 5 0 0.0 0.0 0 1 0 0      |
| 09/24 Saints     |     | INACTIVE/INJURY            |
| 09/28 Lions      |     | INACTIVE/INJURY            |
| 10/09 at Raiders | S   | 3 1 2 0.0 0.0 0 0 0 0      |
| 2023 TOTALS      | 3-3 | 11 9 2 0.0 0.0 0 2 0 0     |

Ht: 6-2 | Wt: 206 | Born: January 3, 1997 | NFL Games Played/Started: 7/0 | Acquired: W-23 (Buf.)

- » First-year player out of BYU.
- First-year player out of BYU.
   Originally signed as an undrafted free agent in 2021 by the Kansas City Chiefs.
   Spent time on the Chiefs' practice squad in 2021-22, appearing in seven games and posting a tackle on special teams during the regular season. Anderson also played in three postseason contests for Kansas City and recorded a special teams tackle.
   This past offseason, he signed with the Buffalo Bills back in February.

2023 SEASON: Has been inactive all five games...At Chicago (Sept. 10): Inactive (healthy scratch)...At Atlanta (Sept. 17): Inactive (healthy scratch)...Vs. New Orleans (Sept. 24): Inactive (hamstring)...Vs. Detroit (Sept. 28): Inactive (hamstring)...At Las Vegas (Oct. 9): Inactive (hamstring)...

#### REGULAR-SEASON COMPARISON: DEFENSIVE - DENVER BRONCOS

|        |          |     |       | 1   | ACKLES |      |      |      |     |     |    |     |    | MISC |    |
|--------|----------|-----|-------|-----|--------|------|------|------|-----|-----|----|-----|----|------|----|
| DATE   | OPP      | W/L | GP/GS | TOT | SOLO   | ASST | SACK | YDS. | INT | TFL | PD | QBH | TD | FF   | FR |
| 1/8/22 | KC @ DEN | W   | Р     | 0   | 0      | 0    | 0.0  | 0.0  | 0   | 0   | 0  | 0   | 0  | 0    | 0  |
| ZIATOT |          | 1/0 | 1/0   | n   | n      | n    | 0.0  | 0.0  | n   | n   | n  | n   | n  | Π    | Π  |

| ZAYN   | IE ANDE | RSON'S NI | FL RE | GU | L | ٩R | R-SE | ASO  | N D | EFE | NSIV | E S | TAT  | IST | ICS | 5  |    |    |    |     |    |   |    |    |    |    |    |
|--------|---------|-----------|-------|----|---|----|------|------|-----|-----|------|-----|------|-----|-----|----|----|----|----|-----|----|---|----|----|----|----|----|
|        |         |           |       |    |   |    | T    | ACKL | .ES |     |      | IN  | TERC | EPT | 101 | IS |    |    |    |     |    |   | ST |    |    | MI | SC |
| YEAR   | TEAM    | GP        | GS    | TK | S | Α  | TFL  | YDS  | SK  | YDS | QBH  | NO  | YDS  | LG  | TD  | PD | FF | FR | TD | YDS | ΤK | S | Α  | FF | FR | S  | Α  |
| 2021   | Chiefs  | 4         | 0     | 0  | 0 | 0  | 0    | 0    | 0.0 | 0.0 | 0    | 0   | 0    | 0   | 0   | 0  | 0  | 0  | 0  | 0   | 1  | 1 | 0  | 0  | 0  | 0  | 0  |
| 2022   | Chiefs  | 3         | 0     | 0  | 0 | 0  | 0    | 0    | 0.0 | 0.0 | 0    | 0   | 0    | 0   | 0   | 0  | 0  | 0  | 0  | 0   | 0  | 0 | 0  | 0  | 0  | 0  | 0  |
| NFL TO | OTALS   | 7         | 0     | 0  | 0 | 0  | 0    | 0    | 0.0 | 0.0 | 0    | 0   | 0    | 0   | 0   | 0  | 0  | 0  | 0  | 0   | 1  | 1 | 0  | 0  | 0  | 0  | 0  |

| ZAYN   | IE ANDI | ERSON'S N | IFL PO | ST | SE | A | SON | I DE | FEN | ISIV | E ST. | ATI | STIC | S   |      |    |    |    |    |     |    |   |    |    |    |    |    |
|--------|---------|-----------|--------|----|----|---|-----|------|-----|------|-------|-----|------|-----|------|----|----|----|----|-----|----|---|----|----|----|----|----|
|        |         |           |        |    |    |   | T   | ACKL | .ES |      |       | IN  | TERC | EPT | TION | IS |    |    |    |     |    |   | ST |    |    | MI | SC |
| YEAR   | TEAM    | GP        | GS     | TK | S  | Α | TFL | YDS  | SK  | YDS  | QBH   | NO  | YDS  | LG  | TD   | PD | FF | FR | TD | YDS | ΤK | S | Α  | FF | FR | S  | Α  |
| 2021   | Chiefs  | 3         | 0      | 0  | 0  | 0 | 0   | 0    | 0.0 | 0.0  | 0     | 0   | 0    | 0   | 0    | 0  | 0  | 0  | 0  | 0   | 1  | 1 | 0  | 0  | 0  | 0  | 0  |
| NFL TO | OTALS   | 3         | 0      | 0  | 0  | 0 | 0   | 0    | 0.0 | 0.0  | 0     | 0   | 0    | 0   | 0    | 0  | 0  | 0  | 0  | 0   | 1  | 1 | 0  | 0  | 0  | 0  | 0  |

#### SINGLE-GAME HIGHS: DEFENSIVE

Special Teams Tackles 1 vs. Pittsburgh Steelers, Dec 26, 2021

#### SINGLE-GAME HIGHS - POSTSEASON: DEFENSIVE

Special Teams Tackles 1 vs. Pittsburgh Steelers, Jan 16, 2022

| 2023 GXG REG     | ULAR SEAS | SON (PACKERS)              |
|------------------|-----------|----------------------------|
| DATE OPPONENT    | P/S       | TK S A SK YDS INT PD FF FR |
| 09/10 at Bears   |           | ON INACTIVE LIST           |
| 09/17 at Falcons |           | ON INACTIVE LIST           |
| 09/24 Saints     |           | ON INACTIVE LIST           |
| 09/28 Lions      |           | ON INACTIVE LIST           |
| 10/09 at Raiders |           | ON INACTIVE LIST           |
| 2023 TOTALS      |           |                            |

Ht: 6-4 | Wt: 310 | Born: September 30, 1991 | NFL Games Played/Started: 131/131 | Acquired: D4a-13

- Last name is pronounced bock-tee-R-ee.
   Earned first-team All-Pro honors from The Associated Press in 2020 as he became the only tackle in the league to earn firstteam or second-team recognition each season from 2016 to 2020.
- Is one of just two Green Bay offensive tackles in team history (Forrest Gregg, 1962-67) to earn AP All-Pro recognition in fiveplus consecutive seasons.

- pius consecutive seasoins.

  Was named to his third career Pro Bowl in 2020 (also 2016 and 2019), his second straight year as an original selection.

  In 2018, became the first Packers offensive tackle to earn first-team AP All-Pro recognition since Gregg in 1967.

  Has started all 131 regular-season games he has appeared in at LT since entering the league in 2013.

  In 2013, became the first rookie to start every game at LT for Green Bay since the league went to a 16-game schedule in 1978.

2023 SEASON: Started the one game he appeared in and was inactive (knee) for two contests (Weeks 2-3)...Was placed on injured reserve (knee) on Sept. 28...At Chicago (Sept. 10): Started at LT and played 55 of 60 snaps, coming out of the game for the final series with the Packers leading, 38-20. Part of a line that allowed just one sack of OB Jordan Love on the afternoon as he posted a 123.2 passer rating (15 of 27, 245 yards, three TDs, no INTS)...At Atlanta (Sept. 17): Inactive (knee)...Vs. New Orleans (Sept. 24): Inactive (knee).

| DAVI   | D BAKHTI | ARI'S NFI | L REGI |
|--------|----------|-----------|--------|
| DATE   | TEAM     | GP        | GS     |
| 2013   | Packers  | 16        | 16     |
| 2014   | Packers  | 16        | 16     |
| 2015   | Packers  | 14        | 14     |
| 2016   | Packers  | 16        | 16     |
| 2017   | Packers  | 12        | 12     |
| 2018   | Packers  | 16        | 16     |
| 2019   | Packers  | 16        | 16     |
| 2020   | Packers  | 12        | 12     |
| 2021   | Packers  | 1         | 1      |
| 2022   | Packers  | 11        | 11     |
| 2023   | Packers  | 1         | 1      |
| NFL TO | OTALS    | 131       | 131    |

| DAVI  | D BAKHT | IARI'S NFL | POST | SEASON STATISTICS |
|-------|---------|------------|------|-------------------|
| DATE  | TEAM    | GP         | GS   |                   |
| 2013  | Packers | 1          | 1    |                   |
| 2014  | Packers | 2          | 2    |                   |
| 2015  | Packers | 1          | 1    |                   |
| 2016  | Packers | 3          | 3    |                   |
| 2019  | Packers | 2          | 2    |                   |
| NFL T | OTALS   | 9          | 9    |                   |

Ht: 6-3 | Wt: 296 | Born: May 8, 2000 | NFL Games Played/Started: 5/0 | Acquired: D6a-23

AT A GLANC

Finished with 27½ career sacks to rank No. 3 all-time in program history. Dating back to 2005, ranks No. 6 in the Mid-

American Conference in sacks (www.sports-reference.com).
Started all 52 games he played in over five seasons (2018-22), recording 167 tackles (77 solo), 46 tackles for a loss, an nterception, six passes defensed, six forced fumbles and a fumble recovery.

Served as a team captain for his final two seasons.

Served as a team captain for his ninal two seasons.
 Ranked No. 3 in the conference and tied for No. 10 in the country in 2022 with a career-best 10 sacks and posted a career-best 18 tackles for a loss that ranked No. 3 in the MAC and tied for No. 9 in the nation.
 Selected first-team All-American by Pro Football Focus, honorable mention All-American by Pro Football Network and first-team All-MAC (PFF, PFN) in 2022 and earned third-team All-MAC honors and honorable mention All-MAC (PFF) in 2021.
 Earned second-team all-state honors from the Detroit News and was a first-team all-conference selection while also being named to the Lansing State Journal "Dream Team" at Lansing (Mich.) Sexton High School.

2023 SEASON: Has played in all five games, recording six tackles (four solo) on defense, two sacks, three tackles for a loss, two passes defensed and two quarterback hits... At Chicago (Sept. 10): Appeared on 29 snaps on defense and two on special teams in his NFL debut. Recorded a solo tackle and his first career sack when he dropped QB Justin Fields for a loss of 9 yards on third down in the fourth quarter, forcing Chicago to punt... At Atlanta (Sept. 17): Played 23 snaps on defense and six on special teams, recording a solo tackle and a tackle for a loss when he brought down Falcons RB Bijan Robinson for a loss of 2 yards... Vs. New Orleans (Sept. 24): Played 28 defensive snaps and five special teams snaps, recording his first career pass defensed. Vs. Detroit (Sept. 28): Appeared on 31 defensive snaps, recording two tackles (both solo), a sack, a tackle for a loss, a quarterback hit and a pass defensed. Sacked QB Jared Goff for a loss of 10 yards on second down to force a third-and-long situation that led to a punt late in the third quarter. Also played seven special teams snaps... At Las Vegas (Oct. 9): Appeared on 19 snaps on defense and five on special teams, recording two tackles (both assisted) on defense. recording two tackles (both assisted) on defense.

| KARL   | . BROOK | S' NFL RE | GULA | R- | SEA | SON | I DEF | FEN | SIVE | ST  | ATIS | TIC  | S   |      |    |    |    |    |     |    |   |    |    |    |    |    |
|--------|---------|-----------|------|----|-----|-----|-------|-----|------|-----|------|------|-----|------|----|----|----|----|-----|----|---|----|----|----|----|----|
|        |         |           |      |    |     |     | TACKI | LES |      |     | IN   | TERO | EPT | TION | S  |    |    |    |     |    | _ | ST |    |    | MI | SC |
| YEAR   | TEAM    | GP        | GS   | TK | S   | TFL | YDS   | SK  | YDS  | QBH | NO   | YDS  | LG  | TD   | PD | FF | FR | TD | YDS | TK | S | Α  | FF | FR | S  | Α  |
| 2023   | Packers | 5         | 0    | 6  | 4 2 | 2 3 | 19    | 2.0 | 19.0 | 2   | 0    | 0    | 0   | 0    | 2  | 0  | 0  | 0  | 0   | 0  | 0 | 0  | 0  | 0  | 0  | 0  |
| NFL TO | OTALS   | 5         | 0    | 6  | 4 2 | 2 3 | 19    | 2.0 | 19.0 | 2   | 0    | 0    | 0   | 0    | 2  | 0  | 0  | 0  | 0   | 0  | 0 | 0  | 0  | 0  | 0  | 0  |

## SINGLE-GAME HIGHS: DEFENSIVE

2 at Las Vegas Raiders, Oct 09, 2023 Total Tackles 2 vs. Detroit Lions, Sep 28, 2023 2 vs. Detroit Lions, Sep 28, 2023 Solo Tackles 1 at Atlanta Falcons, Sep 17, 2023

...1 more at 1.

Sacks 1.0 vs. Detroit Lions, Sep 28, 2023 1.0 at Chicago Bears, Sep 10, 2023

1 vs. Detroit Lions, Sep 28, 2023 Passes Defensed

1 vs. New Orleans Saints, Sep 24, 2023 Tackles For Loss 1 vs. Detroit Lions, Sep 28, 2023

1 at Atlanta Falcons, Sep 17, 2023

1 more at 1

| DATE OPPONENT    | P/S | TK S A | SK  | YDS  | INT | PD | FF | FR |
|------------------|-----|--------|-----|------|-----|----|----|----|
| 09/10 at Bears   | Р   | 1 1 0  | 1.0 | 9.0  | 0   | 0  | 0  | 0  |
| 09/17 at Falcons | Р   | 110    | 0.0 | 0.0  | 0   | 0  | 0  | 0  |
| 09/24 Saints     | Р   | 000    | 0.0 | 0.0  | 0   | 1  | 0  | 0  |
| 09/28 Lions      | P   | 2 2 0  | 1.0 | 10.0 | 0   | 1  | 0  | 0  |
| 10/09 at Raiders | Р   | 202    | 0.0 | 0.0  | 0   | 0  | 0  | 0  |
| 2023 TOTALS      | 5-0 | 6 4 2  | 2.0 | 19.0 | 0   | 2  | 0  | 0  |

Ht: 6-4 | Wt: 232 | Born: July 1, 1993 | NFL Games Played/Started: 107/102 | Acquired: FA-21

First name is pronounced duh-VONN-dray.

» Played in 104 regular-season games with 99 starts over his first seven seasons, starting 13-plus games and posting 90-plus tackles in all but his rookie year.

» According to Stathead.com, was the only NFL linebacker and one of four players overall to post 95-plus tackles and multiple interceptions both of the last two seasons (2021-22).
» Named first-team AII-Pro by The Associated Press in 2021, becoming the first Green Bay inside linebacker to earn first-team AP AII-Pro honors since Ray Nitschke in 1966.

Prior to joining Green Bay in 2021, played four seasons for the Atlanta Falcons (2016-19), who originally drafted him in the fourth round, and a season for the Arizona Cardinals (2020).

After a season (2012) at Hutchinson (Kan.) Community College, played in 39 games with 27 starts during his three years (2013-15) at the University of Minnesota, earning All-Big Ten honorable mention as a senior.

2023 SEASON: Has started three contests, recording 22 tackles (12 solo)...Missed most of Week 3 and all of Weeks 4-5 due to an ankle injury...At Chicago (Sept. 10): Led the linebackers with 55 snaps played on defense and tied for No. 3 on the team with seven tackles (four solo)...Al Atlanta (Sept. 17): Played 68 snaps on defense and finished No. 2 on the team with 14 tackles (seven solo), including teaming with CB Keisean Nixon to stuff QB Desmond Ridder for no gain on third-and-1 late in the second quarter. Teamed with LB Quay Walker in the fourth quarter to stack up RB Bijan Robinson for a gain of a yard...Vs. New Orleans (Sept. 24): Started and posted a tackle (solo) before leaving the game after 11 defensive snaps played due to an ankle injury...Vs. Detroit (Sept. 28): Inactive (ankle)...At Las Vegas (Oct. 9): Inactive (ankle).

| DE'V   | ONDRE CA  | MPBELL'S | S NF | L RI | EGU | LAI | R-SE | ASC  | ) N | DEF  | ENSI | VE | STA  | TIS | TI  | cs |    |    |    |     |    |   |    |    |    |     |    |
|--------|-----------|----------|------|------|-----|-----|------|------|-----|------|------|----|------|-----|-----|----|----|----|----|-----|----|---|----|----|----|-----|----|
|        |           |          |      |      |     |     | TAC  | KLES |     |      |      | IN | TERC | EPT | ION | S  |    |    |    |     |    |   | ST |    | ŀ  | MIS | SC |
| YEAR   | TEAM      | GP       | GS   | TK   | S   | Α   | TFL  | YDS  | SK  | YDS  | QBH  | NO | YDS  | LG  | TD  | PD | FF | FR | TD | YDS | TK | S | Α  | FF | FR | S   | Α  |
| 2016   | Falcons   | 11       | 10   | 48   | 35  | 13  | 5    | 19   | 0.0 | 0.0  | 0    | 1  | 7    | 7   | 0   | 7  | 1  | 0  | 0  | 0   | 0  | 0 | 0  | 0  | 0  | 0   | 0  |
| 2017   | Falcons   | 16       | 16   | 92   | 61  | 31  | 3    | 17   | 2.0 | 15.0 | 6    | 0  | 0    | 0   | 0   | 4  | 1  | 0  | 0  | 0   | 0  | 0 | 0  | 0  | 0  | 0   | 0  |
| 2018   | Falcons   | 16       | 13   | 94   | 63  | 31  | 4    | 11   | 1.5 | 13.5 | 3    | 0  | 0    | 0   | 0   | 0  | 0  | 0  | 0  | 0   | 0  | 0 | 0  | 0  | 0  | 0   | 0  |
| 2019   | Falcons   | 16       | 15   | 129  | 75  | 54  | 6    | 38   | 2.0 | 18.0 | 2    | 2  | -5   | 0   | 0   | 5  | 3  | 1  | 0  | 0   | 0  | 0 | 0  | 0  | 0  | 0   | 0  |
| 2020   | Cardinals | 16       | 16   | 99   | 69  | 30  | 7    | 23   | 2.0 | 15.0 | 2    | 0  | 0    | 0   | 0   | 3  | 1  | 0  | 0  | 0   | 0  | 0 | 0  | 0  | 0  | 0   | 0  |
| 2021   | Packers   | 16       | 16   | 145  | 101 | 44  | 6    | 16   | 2.0 | 8.0  | 6    | 2  | 15   | 13  | 0   | 5  | 2  | 1  | 0  | 3   | 1  | 1 | 0  | 0  | 0  | 0   | 0  |
| 2022   | Packers   | 13       | 13   | 96   | 56  | 40  | 6    | 7    | 0.0 | 0.0  | 1    | 2  | 77   | 63t | 1   | 3  | 0  | 0  | 0  | 0   | 0  | 0 | 0  | 0  | 0  | 0   | 0  |
| 2023   | Packers   | 3        | 3    | 22   | 12  | 10  | 0    | 0    | 0.0 | 0.0  | 0    | 0  | 0    | 0   | 0   | 0  | 0  | 0  | 0  | 0   | 0  | 0 | 0  | 0  | 0  | 0   | 0  |
| NFL TO | OTALS     | 107      | 102  | 725  | 472 | 253 | 37   | 131  | 9.5 | 69.5 | 20   | 7  | 94   | 63t | 1   | 27 | 8  | 2  | 0  | 3   | 1  | 1 | 0  | 0  | 0  | 0   | 0  |

| DE'V   | ONDRE C | AMPBELL'S | NFL | . P | os | T | SEA | SON  | DE  | FEN | SIVE | ST | ATI  | STI | cs  |    |    |    |    |     |    |   |      |     |   |     |
|--------|---------|-----------|-----|-----|----|---|-----|------|-----|-----|------|----|------|-----|-----|----|----|----|----|-----|----|---|------|-----|---|-----|
|        |         |           |     |     |    |   | T   | ACKL | ES  |     |      | IN | TERC | EPT | ION | S  |    |    |    |     |    |   | ST   |     | М | ISC |
| YEAR   | TEAM    | GP        | GS  | ГΚ  | S  | Α | TFL | YDS  | SK  | YDS | QBH  | NO | YDS  | LG  | TD  | PD | FF | FR | TD | YDS | TK | s | A FI | FR  | S | Α   |
| 2016   | Falcons | 3         | 3   | 11  | 8  | 3 | 0   | 0    | 0.0 | 0.0 | 1    | 0  | 0    | 0   | 0   | 0  | 0  | 0  | 0  | 0   | 0  | 0 | 0 0  | 0 ( | 0 | 0   |
| 2017   | Falcons | 2         | 2   | 8   | 8  | 0 | 2   | 14   | 1.0 | 7.0 | 2    | 0  | 0    | 0   | 0   | 0  | 0  | 0  | 0  | 0   | 0  | 0 | 0 0  | 0 ( | 0 | 0   |
| 2021   | Packers | 1         | 1   | 7   | 6  | 1 | 0   | 0    | 0.0 | 0.0 | 0    | 0  | 0    | 0   | 0   | 1  | 0  | 0  | 0  | 0   | 0  | 0 | 0 (  | 0   | 0 | 0   |
| NFL TO | OTALS   | 6         | 6   | 26  | 22 | 4 | 2   | 14   | 1.0 | 7.0 | 3    | 0  | 0    | 0   | 0   | 1  | 0  | 0  | 0  | 0   | 0  | 0 | 0 (  | 0   | 0 | 0   |

#### SINGLE-GAME HIGHS: DEFENSIVE

| Total Tackles   | 17 vs. Tennessee Titans, Sep 29, 2019         | Fumble Recoveries         | 1 at San Francisco 49ers, Sep 26, 2021    |
|-----------------|---|---------------------------|---|
|                 | 16 vs. Chicago Bears, Dec 12, 2021            |                           | 1 at San Francisco 49ers, Dec 15, 2019    |
| Solo Tackles    | 12 vs. Cleveland Browns, Dec 25, 2021         | Tackles For Loss          | 3 at Washington Commanders, Oct 23, 2022  |
|                 | 11 vs. Washington Football Team, Oct 24, 2021 |                           | 2 at Arizona Cardinals, Oct 28, 2021      |
|                 | 1 more at 11.                                 |                           | 4 more at 2.                              |
| Sacks           | 1.0 at Baltimore Ravens, Dec 19, 2021         | Interceptions             | 1 at Miami Dolphins, Dec 25, 2022         |
|                 | 1.0 at Arizona Cardinals, Oct 28, 2021        |                           | 1 at Washington Commanders, Oct 23, 2022  |
|                 | 7 more at 1.0.                                |                           | 5 more at 1.                              |
| Passes Defensed | 3 vs. Arizona Cardinals, Nov 27, 2016         | Interception Return Yards | 63 at Washington Commanders, Oct 23, 2022 |
|                 | 2 vs. Washington Football Team, Sep 20, 2020  |                           | 14 at Miami Dolphins, Dec 25, 2022        |

.2 more at 2. Forced Fumbles 2 vs. Washington Football Team, Oct 24, 2021

2 vs. Tennessee Titans, Sep 29, 2019

2023 GREEN BAY PACKERS

| DATE OPPONENT    | P/S | TK | S  | Α  | SK   | YDS           | INT   | PD | FF | FR |
|------------------|-----|----|----|----|------|---------------|-------|----|----|----|
| 09/10 at Bears   | S   | 7  | 4  | 3  | 0.0  | 0.0           | 0     | 0  | 0  | 0  |
| 09/17 at Falcons | S   | 14 | 7  | 7  | 0.0  | 0.0           | 0     | 0  | 0  | 0  |
| 09/24 Saints     | S   | 1  | 1  | 0  | 0.0  | 0.0           | 0     | 0  | 0  | 0  |
| 09/28 Lions      |     |    |    | IN | IACT | IVE/I         | NJUF  | RΥ |    |    |
| 10/09 at Raiders |     |    |    | 10 | V IN | <b>ACTI</b> \ | /E LI | ST |    |    |
| 2023 TOTALS      | 3-3 | 22 | 12 | 10 | 0.0  | 0.0           | 0     | 0  | 0  | 0  |

First name is pronounced ON-ders

33 Finished his collegiate career at Auburn ranked No. 2 in school history in scoring (410) and field goals made (79) and No. 3 in extra points made (173)

extra points made (173).

Appeared in 56 games in his five seasons with the Tigers (2018-22), connecting on 79 of 110 field goals (71.8 pct.) and 173 of 176 extra points (98.3 pct.) with 184 touchbacks on 312 kickoffs (59.0 pct.)

Earned first-team All-Southeastern Conference honors from The Associated Press in 2020 after connecting on 20 of 22 field goals, a 90.9 percentage that ranks No. 2 in school single-season history (min. 10 FGs made).

Selected by the Packers with the second of two picks in the sixth round (No. 207 overall) of the 2023 NFL Draft, becoming the first kicker drafted by the Packers since Mason Crosby in 2007 (sixth round).

Was the nation's highest-rated kicker in 2016 and was named to the Under Armour All-America Game as a senior at The Classical Academy (Colorado Springs, Colo.).

His older brother, Daniel, who is the all-time leading scorer in SEC history, earned first-team All-Pro recognition at kicker for the Las Vegas Raiders last season.

2023 SEASON: Has played in all five games, going a perfect 7 for 7 on field-goal attempts and making all 10 extra points... Of his 23 kickoffs, 14 (60.9 pct.) have resulted in a touchback... Has helped the Packers rank No. 3 in the NFL in average starting field position after kickoffs (23.7)... At Chicago (Sept. 10): Made all five extra points and recorded his first career field goal from 52 yards out in his NFL debut. Posted two touchbacks on six kickoffs...At Atlanta (Sept. 17): Made all three tran points and connected on a 33-yard field goal. Recorded four touchbacks on five kickoffs...Vs. New Orleans (Sept. 24): Connected on a 38-yard field goal to give Green Bay its first points of the game, then finished the game by making his lone extra point of the day that proved to be the winning point in a come-from-behind 18-17 victory for the Packers. Also posted two touchbacks on four kickoffs...Vs. Detroit (Sept. 28): Made a career-nigh two field goals (38, 50). Three of his four kickoffs were touchbacks...At Las Vegas (Oct. 9): Made his lone extra point and tied bie career kink by expressing on two field onals (37, 20). Three of his four kickoffs and tied his career high by connecting on two field goals (37, 22). Three of his four kickoffs went for a touchback.

| AND   | RS CARLSON'S | NFL REGI | JLAR-SEA | SON KI | CKING ST | ATIST | rics |     |       |     |     |
|-------|--------------|----------|----------|--------|----------|-------|------|-----|-------|-----|-----|
| DATE  | TEAM         | GP       | FGM      | FGA    | PCT.     | LG    | ХР   | XPA | PCT.  | BLK | PTS |
| 2023  | Packers      | 5        | 7        | 7      | 100.0    | 52    | 10   | 10  | 100.0 | 0   | 31  |
| NFL T | DTALS        | 5        | 7        | 7      | 100.0    | 52    | 10   | 10  | 100.0 | 0   | 31  |

| AND   | ERS CARLS | ON'S NFL I | REGULA | R-SEASOI | N FIELD-C | OAL ACC | URACY | STATISTIC | cs   |     |       |
|-------|-----------|------------|--------|----------|-----------|---------|-------|-----------|------|-----|-------|
| DATE  | TEAM      | 1-19       | PCT.   | 20-29    | PCT.      | 30-39   | PCT.  | 40-49     | PCT. | 50+ | PCT.  |
| 2023  | Packers   | 0-0        | 0.0    | 1-1      | 100.0     | 4-4     | 100.0 | 0-0       | 0.0  | 2-2 | 100.0 |
| NFL T | OTALS     | 0-0        | 0.0    | 1-1      | 100.0     | 4-4     | 100.0 | 0-0       | 0.0  | 2-2 | 100.0 |

#### SINGLE-GAME HIGHS: KICKER

Field Goals Made 2 at Las Vegas Raiders, Oct 09, 2023 **Points** 8 at Chicago Bears, Sep 10, 2023 2 vs. Detroit Lions, Sep 28, 2023 7 at Las Vegas Raiders, Oct 09, 2023 Field Goal Attempts 2 at Las Vegas Raiders, Oct 09, 2023 **Kickoff Average** 65.4 at Atlanta Falcons, Sep 17, 2023 65.2 at Chicago Bears, Sep 10, 2023 100.0 at Chicago Bears, Sep 10, 2023 2 vs. Detroit Lions, Sep 28, 2023 52 at Chicago Bears, Sep 10, 2023 50 vs. Detroit Lions, Sep 28, 2023 Longest Field Goals Made Extra Point Attempt Percentage 4 at Atlanta Falcons, Sep 17, 2023 Touchhacks 5 at Chicago Bears, Sep 10, 2023 3 at Atlanta Falcons, Sep 17, 2023 PATs Made 3 at Las Vegas Raiders, Oct 09, 2023 ...1 more at 3. PAT Attempts 5 at Chicago Bears, Sep 10, 2023

AND OVE BECUI AD SEASON (BACKERS)

3 at Atlanta Falcons, Sep 17, 2023

| 2023 ( | GAG REGULAR SEASON (FACRERS) |   |     |          |       |    |    |     |           |     |     |
|--------|------------------------------|---|-----|----------|-------|----|----|-----|-----------|-----|-----|
|        |                              |   |     | FIELD GO | ALS   |    |    | EXT | RA POINTS |     |     |
| DATE   | OPPONENT                     |   | FGM | FGA      | PCT   | LG | XP | XPA | PCT       | BLK | PTS |
| 09/10  | at Bears                     | Р | 1   | 1        | 100.0 | 52 | 5  | 5   | 100.0     | 0   | 8   |
| 09/17  | at Falcons                   | Р | 1   | 1        | 100.0 | 33 | 3  | 3   | 100.0     | 0   | 6   |
| 09/24  | Saints                       | Р | 1   | 1        | 100.0 | 38 | 1  | 1   | 100.0     | 0   | 4   |
| 09/28  | Lions                        | Р | 2   | 2        | 100.0 | 50 | 0  | 0   | 0.0       | 0   | 6   |
| 10/09  | at Raiders                   | Р | 2   | 2        | 100.0 | 37 | 1  | 1   | 100.0     | 0   | 7   |
| 2023 T | OTALS                        | 5 | 7   | 7        | 100.0 | 52 | 10 | 10  | 100.0     | 0   | 31  |

Has earned two trips to the Pro Bowl (2019, 2021), joining Henry Jordan (1960-61, 1963, 1966) and Dave Hanner (1953-54)

- as the only Packers defensive tackles to make multiple Pro Bowls Has led or tied for the lead on the defensive line in tackles (53, 48, 41, 89, 72, 78, 33) in each of his first seven years with the
- » Among those listed as a DL or DT by Stathead.com, is one of only five players to post 40-plus tackles and multiple sacks in
- each of the last six seasons (2017-22). His 26½ sacks from 2017-22 rank No. 2 on the team over that span (LB Preston Smith, 33½) and his five forced fumbles are tied for No. 1 on the Packers (LB Za'Darius Smith).
- Has 4½ career postseason sacks, tied for No. 4 in team history (since 1982) and tied for No. 5 in the NFL from 2019-21.

  Earned third-team All-America honors from *The Associated Press* and first-team All-Pacific-12 recognition from the coaches and media as a junior at UCLA in 2015.

2023 SEASON: Has started all five games, recording 18 tackles (six solo), three sacks (No. 2 on the team), two tackles for a loss, a forced fumble and six OB hits (No. 2 on the team)...Has registered at least a half-sack in four games this season, tied for the league lead...Recorded at least a half-sack in the first three games of the season for the first time in his career...It was only the second time in his career he has posted at least a half-sack in three straight games (2019, Games 13-15)...At Chicago (Sept. 10): Played 38 snaps on defense and registered two tackles (both assists), two OB hits and a half-sack when he teamed with DL Devonte Wyatt to bring down OB Justin Fields while forcing a fumble that was recovered by CB Rasul Douglas...At Atlanta (Sept. 17): Led the defensive line with 61 snaps played, recording six tackles (five solo), a half-sack and two OB hits. Bull rushed and hit OB Desmond Ridder as he threw to alter the ball that was intercepted by CB Rasul Douglas early in the first quarter. After LB Preston Smith hit OB Desmond Ridder, he teamed with LB Rashan Gary to take Ridder down for a loss of 2 yards at the Green Bay 15 on third-and-11 late in the third quarter...Vs. New Orleans (Sept. 24): Played 51 snaps on defense, recording four tackles (three solo), a tackle for a loss, a OB hit and sacked OB Derek Carr on the first possession of the game for a loss of 9 yards on third down to force a punt...Vs. Detroit (Sept. 28): Led the defensive line with 50 snaps played and posted one tackle (assist)...At Las Vegas (Oct. 9): Played 47 defensives inaps, recording five tackles (two solo), a tackle for a loss, a OB hit and sacked OB Derek Carr on the respective snaps, recording five tackles (two solo), a tackle for a loss, a OB hit and sacked OB Jimmy Garoppolo for a loss of 9 yards on a third-and-7 in the first quarter to force a punt. Teamed with S Jonathan Owens with 3:23 left in the fourth quarter to stop RB Josh Jacobs for the loss of a yard to the Green Bay 43. loss of a vard to the Green Bay 43.

#### **REGULAR-SEASON COMPARISON: DEFENSIVE - DENVER BRONCOS**

|         |            |     |       | 1   | ACKLES |      |      |      |     |     |    |     | - 1 | VIISC |    |
|---------|------------|-----|-------|-----|--------|------|------|------|-----|-----|----|-----|-----|-------|----|
| DATE    | OPP        | W/L | GP/GS | TOT | SOLO   | ASST | SACK | YDS. | INT | TFL | PD | QBH | TD  | FF    | FR |
| 9/22/19 | GB vs. DEN | W   | S     | 6   | 3      | 3    | 0.0  | 0.0  | 0   | 0   | 0  | 1   | 0   | 0     | 0  |
| TOTALS  |            | 1/0 | 1/1   | 6   | 3      | 3    | 0.0  | 0.0  | 0   | 0   | 0  | 1   | 0   | 0     | 0  |

| KENN   | KENNY CLARK'S NFL REGULAR-SEASON DEFENSIVE STATISTICS |     |    |     |     |     |     |       |      |       |     |    |       |      |     |    |    |    |    |     |
|--------|---|-----|----|-----|-----|-----|-----|-------|------|-------|-----|----|-------|------|-----|----|----|----|----|-----|
|        |   |     |    |     |     |     | TA  | CKLES |      |       |     | ı  | NTERC | EPTI | ONS |    |    |    |    |     |
| YEAR   | TEAM  | GP  | GS | TK  | S   | Α   | TFL | YDS   | SK   | YDS   | QBH | NO | YDS   | LG   | TD  | PD | FF | FR | TD | YDS |
| 2016   | Packers   | 16  | 2  | 33  | 14  | 19  | 1   | 1     | 0.0  | 0.0   | 2   | 0  | 0     | 0    | 0   | 2  | 0  | 2  | 0  | 2   |
| 2017   | Packers   | 15  | 15 | 78  | 39  | 39  | 6   | 24    | 4.5  | 26.5  | 6   | 0  | 0     | 0    | 0   | 1  | 2  | 0  | 0  | 0   |
| 2018   | Packers   | 13  | 13 | 73  | 46  | 27  | 11  | 48    | 6.0  | 43.0  | 9   | 0  | 0     | 0    | 0   | 3  | 1  | 2  | 0  | 0   |
| 2019   | Packers   | 16  | 16 | 89  | 52  | 37  | 11  | 34    | 6.0  | 36.5  | 28  | 0  | 0     | 0    | 0   | 0  | 1  | 0  | 0  | 0   |
| 2020   | Packers   | 13  | 13 | 42  | 28  | 14  | 3   | 14    | 2.0  | 12.0  | 6   | 0  | 0     | 0    | 0   | 0  | 0  | 0  | 0  | 0   |
| 2021   | Packers   | 16  | 16 | 48  | 27  | 21  | 6   | 34    | 4.0  | 46.0  | 13  | 0  | 0     | 0    | 0   | 0  | 0  | 1  | 0  | 0   |
| 2022   | Packers   | 17  | 17 | 53  | 27  | 26  | 5   | 17    | 4.0  | 24.0  | 10  | 0  | 0     | 0    | 0   | 0  | 1  | 1  | 0  | 0   |
| 2023   | Packers   | 5   | 5  | 18  | 6   | 12  | 2   | 18    | 3.0  | 19.0  | 6   | 0  | 0     | 0    | 0   | 0  | 1  | 0  | 0  | 0   |
| NFL TO | DTALS   | 111 | 97 | 434 | 239 | 195 | 45  | 190   | 29.5 | 207.0 | 80  | 0  | 0     | 0    | 0   | 6  | 6  | 6  | 0  | 2   |

| KENN   | IY CLARI | K'S NFL PO | STS | EAS | ON | DEF | ENSI | VE S  | TATI | STICS | 3   |    |       |     |     |    |    |    |    |     |
|--------|----------|------------|-----|-----|----|-----|------|-------|------|-------|-----|----|-------|-----|-----|----|----|----|----|-----|
|        |          |            |     |     |    |     | TA   | CKLES |      |       |     | ı  | NTERO | EPT | ONS |    |    |    |    |     |
| YEAR   | TEAM     | GP         | GS  | TK  | S  | Α   | TFL  | YDS   | SK   | YDS   | QBH | NO | YDS   | LG  | TD  | PD | FF | FR | TD | YDS |
| 2016   | Packers  | 3          | 0   | 9   | 5  | 4   | 1    | 2     | 0.0  | 0.0   | 0   | 0  | 0     | 0   | 0   | 0  | 0  | 0  | 0  | 0   |
| 2019   | Packers  | 2          | 2   | 7   | 5  | 2   | 1    | 2     | 1.0  | 2.0   | 3   | 0  | 0     | 0   | 0   | 0  | 0  | 0  | 0  | 0   |
| 2020   | Packers  | 2          | 2   | 11  | 6  | 5   | 2    | 11    | 2.5  | 15.5  | 3   | 0  | 0     | 0   | 0   | 0  | 0  | 0  | 0  | 0   |
| 2021   | Packers  | 1          | 1   | 6   | 4  | 2   | 1    | 6     | 1.0  | 6.0   | 2   | 0  | 0     | 0   | 0   | 0  | 0  | 0  | 0  | 0   |
| NFL TO | DTALS    | 8          | 5   | 33  | 20 | 13  | 5    | 21    | 4.5  | 23.5  | 8   | 0  | 0     | 0   | 0   | 0  | 0  | 0  | 0  | 0   |

#### SINGLE-GAME HIGHS: DEFENSIVE

10 at Washington Redskins, Sep 23, 2018 10 at Minnesota Vikings, Oct 15, 2017

Solo Tackles 7 vs. Arizona Cardinals, Dec 02, 2018 7 at Washington Redskins, Sep 23, 2018

...1 more at 7.
2.0 at Tampa Bay Buccaneers, Sep 25, 2022
2.0 at Chicago Bears, Oct 17, 2021
...3 more at 2.0.

Sacks

Passes Defensed 1 vs. Arizona Cardinals, Dec 02, 2018

1 at Washington Redskins, Sep 23, 2018

...4 more at 1.

#### 2023 GXG REGULAR SEASON (PACKERS)

| DATE OPPONENT    | P/S | TK S | A SK   | YDS  | INT | PD | FF | FR |
|------------------|-----|------|--------|------|-----|----|----|----|
| 09/10 at Bears   | S   | 2 0  | 2 0.5  | 0.0  | 0   | 0  | 1  | 0  |
| 09/17 at Falcons | S   | 6 1  | 5 0.5  | 1.0  | 0   | 0  | 0  | 0  |
| 09/24 Saints     | S   | 4 3  | 1 1.0  | 9.0  | 0   | 0  | 0  | 0  |
| 09/28 Lions      | S   | 1 0  | 1 0.0  | 0.0  | 0   | 0  | 0  | 0  |
| 10/09 at Raiders | S   | 5 2  | 3 1.0  | 9.0  | 0   | 0  | 0  | 0  |
| 2023 TOTALS      | 5-5 | 18 6 | 12 3.0 | 19.0 | 0   | 0  | 1  | 0  |

Forced Fumbles 1 at Chicago Bears, Sep 10, 2023

1 vs. Minnesota Vikings, Jan 01, 2023

...4 more at 1.

Fumble Recoveries 1 vs. Minnesota Vikings, Jan 01, 2023 1 vs. Pittsburgh Steelers, Oct 03, 2021

...4 more at 1. 4 at Los Angeles Rams, Oct 28, 2018 Tackles For Loss 3 vs. Chicago Bears, Dec 15, 2019

Longest Opp Fumble Return 2 vs. New York Giants, Oct 09, 2016

| DATE UPPUNENT    | P/8 | I K | 5 | Α  | SK  | YD2  | INI | עץ | FF | FK |  |
|------------------|-----|-----|---|----|-----|------|-----|----|----|----|--|
| 09/10 at Bears   | S   | 2   | 0 | 2  | 0.5 | 0.0  | 0   | 0  | 1  | 0  |  |
| 09/17 at Falcons | S   | 6   | 1 | 5  | 0.5 | 1.0  | 0   | 0  | 0  | 0  |  |
| 09/24 Saints     | S   | 4   | 3 | 1  | 1.0 | 9.0  | 0   | 0  | 0  | 0  |  |
| 09/28 Lions      | S   | 1   | 0 | 1  | 0.0 | 0.0  | 0   | 0  | 0  | 0  |  |
| 10/09 at Raiders | S   | 5   | 2 | 3  | 1.0 | 9.0  | 0   | 0  | 0  | 0  |  |
| 2023 TOTALS      | 5-5 | 18  | 6 | 12 | 3.0 | 19.0 | 0   | 0  | 1  | 0  |  |
|                  |     |     |   |    |     |      |     |    |    |    |  |

Ht: 6-2 | Wt: 218 | Born: July 14, 1998 | NFL Games Played/Started: 1/0 | Acquired: D5a-23

- Played in 51 games with 46 starts in five seasons (2018-22) and finished as Penn State's all-time leader in completion percentage (61.4), completions (833), passing yards (10,661), total yards (11,734), passing touchdowns (86), pass attempts 1,356) and wins as a starting quarterback (32)
- Is one of only two four-time captains in school history (LB Jonathan Sutherland)
- » One of two Nittany Lions to reach 11,000 yards of total offense (11,758) and was the only QB in school history to eclipse 10,000 passing yards.

- 10,000 passing yards.
   Finished his career ranked No. 3 in school history in passing efficiency (143.8) and 300-yard games (eight), No. 2 in TDs responsible for (100) and 200-yard passing games (27) and tied for No. 6 in yards per passing attempt (7.9).
   Among Penn State QBs, ranks No. 3 all-time in rushing yardage (1,073) and No. 4 in rushing TDs (15).
   Finished No. 4 in Big Ten history in career TD passes, No. 5 in passing yards and No. 7 in both completions and attempts.
   Was the first player to be a two-year team captain at St. Xavier High School (Cincinnati, Ohio), finishing his career ranked No. 4 in school history with 4,004 career passing yards.

2023 SEASON: Has appeared in one game and has been active but has not played in the other four contests... At Chicago (Sept. 10): Made his NFL debut, taking over at quarterback for Jordan Love for the final series (five snaps) with under the contests...nc emilang in the game and the Packers leading, 38-20...At Atlanta (Sept. 17): Was the No. 2 QB, but did not see any action...Vs. New Orleans (Sept. 24): Served as the No. 2 QB, but did not see any action. Served as the No. 2 QB, but did not see any action...Vs. Detroit (Sept. 28): Was the No. 2 QB, but did not play...At Las Vegas (Oct. 9): Served as the No. 2 QB, but did not see any action.

| SEAN  | CLIFFORD | )'S NFL F | REGUL | .AR-SE | SON PA | SSING | STATIS | STICS |    |      |    |    |     |      |
|-------|----------|-----------|-------|--------|--------|-------|--------|-------|----|------|----|----|-----|------|
| DATE  | TEAM     | GP        | GS    | ATT.   | CMP.   | PCT.  | YDS    | AVG.  | TD | INT. | LG | SK | LST | RATE |
| 2023  | Packers  | 1         | 0     | 0      | 0      | 0.0   | 0      | 0.0   | 0  | 0    | 0  | 0  | 0   | 0.0  |
| TOTAL | .S       | 1         | 0     | 0      | 0      | 0.0   | 0      | 0.0   | 0  | 0    | 0  | 0  | 0   | 0.0  |

| SEAN  | CLIFFOR | D'S NFL | REGUL | AR-SEASON RUSHING STATISTICS |    |    |
|-------|---------|---------|-------|------------------------------|----|----|
| DATE  | TEAM    | NO.     | YDS.  | AVG.                         | LG | TD |
| 2023  | Packers | 1       | 0     | 0.0                          | 0  | 0  |
| TOTAL | .S      | 1       | 0     | 0.0                          | 0  | 0  |

| SEAN  | I CLIFFORI | D'S NFL R | EGU | LAR- | SEASC | ON PA | SSIN | IG/RU | SHI | NG S | TAT | ΓIST | ICS |      |     |      |       |    |    |
|-------|------------|-----------|-----|------|-------|-------|------|-------|-----|------|-----|------|-----|------|-----|------|-------|----|----|
|       |            |           |     |      |       |       |      | PASS  | ING |      |     |      |     |      |     | RUS  | SHING |    |    |
| DATE  | TEAM       | GP        | GS  | ATT. | CMP.  | PCT.  | YDS  | AVG.  | TD  | INT. | LG  | SK   | LST | RATE | NO. | YDS. | AVG.  | LG | TD |
| 2023  | Packers    | 1         | 0   | 0    | 0     | 0.0   | 0    | 0.0   | 0   | 0    | 0   | 0    | 0   | 0.0  | - 1 | 0    | 0.0   | 0  | 0  |
| TOTAL | S          | 1         | Π   | Ο    | Ω     | 0.0   | Π    | 0.0   | Π   | Λ    | Ω   | 0    | Π   | 0.0  | 1   | Ω    | 0.0   | Π  | Π  |

| 2023   | GXG REGULAR | R SEASO | N (PA | CKER | S)  |     |     |       |     |       |     |       |      |     |       |    |    |
|--------|-------------|---------|-------|------|-----|-----|-----|-------|-----|-------|-----|-------|------|-----|-------|----|----|
|        |             |         |       |      |     |     | P/  | ASSIN | G   |       |     |       |      |     | RUSHI | NG |    |
| DATE   | OPPONENT    | P/S     | ATT   | CMP  | YDS | PCT | Y/A | Y/C   | TD  | INT   | LG  | SK/YD | RATE | ATT | YDS   | LG | TD |
| 09/10  | at Bears    | Р       | 0     | 0    | 0   | 0.0 | 0.0 | 0.0   | 0   | 0     | 0   | 0/0   | 0.0  | 1   | 0     | 0  | 0  |
| 09/17  | at Falcons  |         |       |      |     |     |     |       | DID | NOT P | LAY |       |      |     |       |    |    |
| 09/24  | Saints      |         |       |      |     |     |     |       | DID | NOT P | LAY |       |      |     |       |    |    |
| 09/28  | Lions       |         |       |      |     |     |     |       | DID | NOT P | LAY |       |      |     |       |    |    |
| 10/09  | at Raiders  |         |       |      |     |     |     |       | DID | NOT P | LAY |       |      |     |       |    |    |
| 2023 T | OTALS       | 1-0     | Π     | Π    | Π   | 0.0 | 0.0 | 0.0   | Π   | Π     | Π   | 0/0   | 0.0  | 1   | Π     | Π  | Π  |

- Signed by Green Bay as an undrafted free agent on May 5, 2023.
   Spent one season at Georgia (2018) and three seasons at Florida (2020-22).
   Appeared in 46 games with 34 starts during his collegiate career.
   Registered 137 tackles (69 solo), 34 tackles for a loss, 15½ sacks, 40 QB hurries, 10 passes defensed, a forced fumble and a fumble recovery.
- \*\* Earned second-team All-SEC honors from The Associated Press after posting 41 tackles (21 solo), 9½ tackles for a loss, four sacks and a team-high 18 OB hurries in his first season at Florida (2020).

2023 SEASON: Has played in one game and has been inactive (healthy scratch) for three contests...At Chicago (Sept. 10): Inactive (healthy scratch)...Vs. New Orleans (Sept. 24): Made his NFL debut, playing one snap on defense...Vs. Detroit (Sept. 28): Inactive (healthy scratch)...At Las Vegas (Oct. 9): Played three snaps on special teams.

| BRE   | NTON CO | K JR.'S NFL | . RE | GU | LA | ۱R | -SE | ASO  | N D | EFEI | NSIV | E S | TAT   | IST | ICS  | •  |    |    |    |     |    |   |    |    |    |     |    |
|-------|---------|-------------|------|----|----|----|-----|------|-----|------|------|-----|-------|-----|------|----|----|----|----|-----|----|---|----|----|----|-----|----|
|       |         |             |      |    |    |    | 1   | ACKL | .ES |      |      | IN  | ITERO | EPT | TION | S  |    |    |    |     |    |   | ST |    |    | MIS | SC |
| YEAR  | TEAM    | GP          | GS   | ΤK | S  | Α  | TFL | YDS  | SK  | YDS  | QBH  | NO  | YDS   | LG  | TD   | PD | FF | FR | TD | YDS | TK | S | Α  | FF | FR | S   | Α  |
| 2023  | Packers | 2           | 0    | 0  | 0  | 0  | 0   | 0    | 0.0 | 0.0  | 0    | 0   | 0     | 0   | 0    | 0  | 0  | 0  | 0  | 0   | 0  | 0 | 0  | 0  | 0  | 0   | 0  |
| NFL T | OTALS   | 2           | 0    | 0  | 0  | 0  | 0   | 0    | 0.0 | 0.0  | 0    | 0   | 0     | 0   | 0    | 0  | 0  | 0  | 0  | 0   | 0  | 0 | 0  | 0  | 0  | 0   | 0  |

| ZUZJ GAG REGU    | LAK SEA | JUN (PACKERS)              |
|------------------|---------|----------------------------|
| DATE OPPONENT    | P/S     | TK S A SK YDS INT PD FF FR |
| 09/10 at Bears   |         | ON INACTIVE LIST           |
| 09/17 at Falcons |         | ON INACTIVE LIST           |
| 09/24 Saints     | P       | 0 0 0 0.0 0.0 0 0 0 0      |
| 09/28 Lions      |         | INACTIVE                   |
| 10/09 at Raiders | Р       | 0 0 0 0.0 0.0 0 0 0 0      |
| 2023 TOTALS      | 2-0     | 0000000000000              |

- Played in all 17 games with one start last season, appearing on a team-high 342 plays on special teams and ranking No. 4 on
- the club with a career-high 10 tackles on special teams.

  Appeared in 14 games for the Packers in 2021, recording four catches for 35 yards (8.8 avg.) along with five tackles on special

- Ranked No. 1 on the Packers with 15 tackles on special teams over the past two seasons (2021-22).
   Played in eight games as a rookie for the Jacksonville Jaguars in 2020, seeing time primarily on special teams.
   Appeared in 48 games with 26 starts during his collegiate career (Connecticut, 2016-18; Georgia Tech, 2019), posting 64 catches for 648 yards (10.1 avg.) and eight TDs.
   Posted six TD receptions as a junior at Connecticut in 2018, tied for the second most in a season in school history by a tight

2023 SEASON: Placed on injured reserve on Aug. 21.

#### **TYLER DAVIS' NFL REGULAR-SEASON RECEIVING STATISTIC** TEAM YDS LG AVG 2020 Jaguars 8 n n n 0.0 n 0 0 0 2021 Packers 14 4 35 8.8 22 2022 **Packers** 17 1 4 26 6.5 23 0 NFL TOTALS 8 61 23 0 39 1 7.6

| TYLE  | R DAVIS' I | NFL POST | <b>ISEAS</b> | ON RECEIVING S | TATISTICS |           |    |    |
|-------|------------|----------|--------------|----------------|-----------|-----------|----|----|
|       |            |          |              |                |           | RECEIVING |    |    |
| DATE  | TEAM       | GP       | GS           | NO.            | YDS.      | AVG.      | LG | TD |
| 2021  | Packers    | 1        | 0            | 0              | 0         | 0.0       | 0  | 0  |
| NFL T | OTALS      | 1        | 0            | 0              | 0         | 0.0       | 0  | 0  |

#### SINGLE-GAME HIGHS: DECEIVING

| Receptions      | 2 at Tampa Bay Buccaneers, Sep 25, 2022  |
|-----------------|--|
|                 | 2 vs. Minnesota Vikings, Jan 02, 2022    |
| Receiving Yards | 26 at Tampa Bay Buccaneers, Sep 25, 2022 |
|                 | 22 at Baltimore Ravens, Dec 19, 2021     |

Longest Receptions Special Teams Tackles

23 at Tampa Bay Buccaneers, Sep 25, 2022 22 at Baltimore Ravens, Dec 19, 2021 2 vs. Minnesota Vikings, Jan 01, 2023 2 vs. Los Angeles Rams, Dec 19, 2022

...1 more at 2.

Ht: 6-2 | Wt: 238 | Born: February 14, 1997 | NFL Games Played/Started: 40/9 | Acquired: D3-20

Last name is pronounced duh-gwa-ruh.

Appeared in 33 games with five starts over the last two seasons and caught 38 passes for 359 yards (9.4 avg.) and two TDs.

Posted a career-long 62-yard TD catch in the 2021 season finale at Detroit, the longest TD catch by a Green Bay TE since Tom Crabtree's 72-yard score vs. Arizona on Nov. 4, 2012

Played in two games with one start as a rookle in 2020 and had one reception for 12 yards before sustaining a season-ending knee injury in Week 4 vs. Atlanta.

knee injury in Week 4 vs. Atlanta.

Became just the second rookie TE to start for the Packers in Week 1 since the 1970 AFL-NFL merger (Richard Rodgers, 2014).

Posted 1,117 receiving yards at the University of Cincinnati, joining Brent Celek (1,135 yards) as the only tight ends in school history to post 1,000-plus receiving yards, and 92 career receptions, the most by a TE in school annals.

Was selected by the Packers in the third round (No. 94 overall) in 2020, becoming the highest-drafted player from the University of Cincinnati since Chiefs TE Travis Kelce in 2013 (No. 61 overall).

2023 SEASON: Has appeared in all five games with three starts and has posted seven receptions for 58 yards (8.3 avg.) and two tackles on special teams...At Chicago (Sept. 10): Started as the Packers opened with two tight ends, appearing on 19 snaps on offense and 14 on special teams. Registered a tackle on special teams...At Atlanta (Sept. 17): Started and played 19 snaps on offense and 20 snaps on special teams, finishing with two receptions for 5 yards (2.5 avg.)...Vs. New Orleans (Sept. 24): Started and played 17 snaps on offense. Also appeared on 20 plays on special teams and registered a tackle...Vs. Detroit (Sept. 28): Played 36 snaps and posted a season-high four catches for 34 yards (8.5 avg.)...At Las Vegas (Oct. 9): Appeared on 15 plays on offense and registered a 10-yard repention. Also played 18 snaps on special teams and registered a 19-yard reception. Also played 18 snaps on special teams.

| JOSI  | AH DEGUA | RA'S NFL | . REGI | ULAR-SEASON RE | CEIVING STA | TISTICS   |     |    |
|-------|----------|----------|--------|----------------|-------------|-----------|-----|----|
|       |          |          |        |                |             | RECEIVING |     |    |
| DATE  | TEAM     | GP       | GS     | NO.            | YDS.        | AVG.      | LG  | TD |
| 2020  | Packers  | 2        | 1      | 1              | 12          | 12.0      | 12  | 0  |
| 2021  | Packers  | 16       | 2      | 25             | 245         | 9.8       | 62t | 2  |
| 2022  | Packers  | 17       | 3      | 3 13 114 8.8   |             | 25        | 0   |    |
| 2023  | Packers  | 5        | 3      | 7              | 58          | 8.3       | 19  | 0  |
| NFL T | OTALS    | 40       | 9      | 46             | 429         | 9.3       | 62t | 2  |

| JOSI  | AH DEGU <i>A</i> | RA'S NFL | . POST | SEASON RECEIVIN | IG STATISTICS |        |    |    |
|-------|------------------|----------|--------|-----------------|---------------|--------|----|----|
|       |                  |          |        |                 | REC           | EIVING |    |    |
| DATE  | TEAM             | GP       | GS     | NO.             | YDS.          | AVG.   | LG | TD |
| 2021  | Packers          | 1        | 0      | 0               | 0             | 0.0    | 0  | 0  |
| NFL T | OTALS            | 1        | 0      | 0               | 0             | 0.0    | 0  | 0  |

## SINGLE-GAME HIGHS: RECEIVING

Receptions 5 at Detroit Lions, Nov 06, 2022 4 vs. Detroit Lions, Sep 28, 2023 Receiving Yards 66 at Detroit Lions, Jan 09, 2022

44 vs. Chicago Bears, Dec 12, 2021 22.0 at Detroit Lions, Jan 09, 2022

Receiving Average 14.7 vs. Chicago Bears, Dec 12, 2021

62t at Detroit Lions, Jan 09, 2022 **Longest Receptions** 

25 at Detroit Lions, Nov 06, 2022 ...2 more at 25.

1 at Detroit Lions, Jan 09, 2022 1 at Minnesota Vikings, Nov 21, 2021

.....

| 2023 6   | SXG REGULAR S | EASON (PACI | (EKS) |      |        |    |    |     |      |       |    |    |
|----------|---------------|-------------|-------|------|--------|----|----|-----|------|-------|----|----|
|          |               |             |       | REC  | EIVING |    |    |     | RU   | SHING |    |    |
| DATE     | OPPONENT      | P/S         | NO.   | YDS. | AVG.   | LG | TD | NO. | YDS. | AVG.  | LG | TD |
| 09/10    | at Bears      | S           | 0     | 0    | 0.0    | 0  | 0  | 0   | 0    | 0.0   | 0  | 0  |
| 09/17    | at Falcons    | S           | 2     | 5    | 2.5    | 4  | 0  | 0   | 0    | 0.0   | 0  | 0  |
| 09/24    | Saints        | S           | 0     | 0    | 0.0    | 0  | 0  | 0   | 0    | 0.0   | 0  | 0  |
| 09/28    | Lions         | P           | 4     | 34   | 8.5    | 13 | 0  | 0   | 0    | 0.0   | 0  | 0  |
| 10/09    | at Raiders    | P           | 1     | 19   | 19.0   | 19 | 0  | 0   | 0    | 0.0   | 0  | 0  |
| 2023 TOT | ALS           | 5-3         | 7     | 58   | 8.3    | 19 | 0  | 0   | 0    | 0.0   | 0  | 0  |

Receiving TDs

» Was one of only two running backs in the league (Steelers RB Najee Harris) to rush for 750-plus yards and play in all 17 games each of the last two seasons (2021-22).

Ľed the team with a career-best sevèn rushing TDs last season despite starting only three games, the most rushing TDs by a

Green Bay player with three or fewer starts since RB Vince Workman in 1991 (seven rushing TDs, zero starts).

Posted at least one rushing TD in five consecutive games last season (Weeks 12-13, 15-17), tied for the fourth-longest streak n franchise history

Annked No. 3 on the team with a career-high 1,116 yards from scrimmage in 2021, teaming with RB Aaron Jones (1,190) to become just the second RB duo in franchise history to both eclipse 1,100 yards from scrimmage in the same season (John Brockington/MacArthur Lane in 1972).

Posted a career-best 124 yards rushing and a career-high two TDs on 21 carries (5.9 avg.) in 2020 vs. Tennessee in Week 16, becoming the first rooke in franchise history to rush for 120-plus yards and two TDs in a game.

Was a three-time All-Atlantic Coast Conference first-team selection and finished his career as Boston College's all-time leader

in rushing yards (4,238), rushing TDs (38) and all-purpose yards (4,618).

2023 SEASON: Has appeared in all five games with three starts and has posted a team-high 194 rushing yards and a TD on 64 carries (3.0 avg.) along with three receptions for 25 yards (8.3 avg.)...At Chicago (Sept. 10): Played 29 snaps and rushed for 19 yards on 13 carries (1.5 avg.) while adding two receptions for 17 yards (8.5 avg.)...At Atlanta (Sept. 17): Started in place of an injured Aaron Jones (hamstring), posting 55 yards on 15 carries (3.7 avg.) along with an 8-yard reception...Vs. New Orleans (Sept. 24): Started for the second straight week in place of an injured Jones, rushing for 33 yards on 11 carries (3.0 avg.)...Vs. Detroit (Sept. 28): Rushed for 11 yards on five carries (2.2 avg.)...At Las Vegas (Otc. 19: Started and rushed ra team-high 76 yards and a TD on 20 carries (3.8 avg.). Scored from 5 yards out midway through the third quarter on a run up the middle.

#### AJ DILLON'S NFL REGULAR-SEASON RUSHING/RECEIVING STATISTICS DATE TEAM NO AVG NO AVG 0 2020 Packers 11 0 46 242 5.3 30t 2 2 21 10.5 16 2 5 2021 **Packers** 17 187 803 4.3 36 34 313 9.2 50 2 3 4.1 2022 Packers 17 186 770 27 7 28 206 7.4 17 0 2023 **Packers** 5 3 64 194 3.0 14 3 25 8.3 12 0 NEL TOTALS 50 8 483 2.009 4.2 8.4 50 2 36 15 67 565

| AJ DI  | ILLON'S N | L POSTS | EASO | N RUSH | ING/REC | EIVING | STATIS | STICS |     |      |      |    |    |
|--------|-----------|---------|------|--------|---------|--------|--------|-------|-----|------|------|----|----|
|        |           |         |      |        |         | REC    | EIVING |       |     |      |      |    |    |
| DATE   | TEAM      | GP      | GS   | NO.    | YDS.    | AVG.   | LG     | TD    | NO. | YDS. | AVG. | LG | TD |
| 2020   |           |         | 9    | 44     | 4.9     | 9      | 0      | 1     | 13  | 13.0 | 13   | 0  |    |
| 2021   | Packers   | 1       | 0    | 7      | 25      | 3.6    | 6t     | 1     | 0   | 0    | 0.0  | 0  | 0  |
| NFL TO | OTALS     | 3       | 0    | 16     | 69      | 4.3    | 9      | 1     | 1   | 13   | 13.0 | 13 | 0  |

#### SINGLE-GAME HIGHS: RUSHING/RECEIVING

| OIITOLL OAIII   | E INCHOL ROOMING/RECEIVING   |                    |   |
|-----------------|--|--------------------|---|
| Rush Attempts   | 21 vs. Seattle Seahawks, Nov 14, 2021<br>21 vs. Tennessee Titans, Dec 27, 2020               | Receiving Yards    | 62 vs. Seattle Seahawks, Nov 14, 2021<br>49 at Cincinnati Bengals, Oct 10, 2021     |
| Rushing Yards   | 124 vs. Tennessee Titans, Dec 27, 2020<br>93 at Chicago Bears, Dec 04, 2022                  | Receiving Average  | 12.3 at Cincinnati Bengals, Oct 10, 2021<br>11.7 vs. Los Angeles Rams, Dec 19, 2022 |
| Rushing Average | 8.0 at Philadelphia Eagles, Nov 27, 2022<br>5.9 vs. Tennessee Titans. Dec 27, 2020           | Longest Receptions | 50 vs. Seattle Seahawks, Nov 14, 2021<br>24 at Cincinnati Bengals, Oct 10, 2021     |
| Longest Runs    | 36 at Chicago Bears, Oct 17, 2021<br>30t vs. Tennessee Titans, Dec 27, 2020                  | Receiving TDs      | 1 vs. Los Angeles Rams, Nov 28, 2021<br>1 at Cincinnati Bengals, Oct 10, 2021       |
| Rushing TDs     | 2 vs. Los Angeles Rams, Dec 19, 2022<br>2 vs. Minnesota Vikings, Jan 02, 2022                | All-Purpose Yards  | 129 vs. Tennessee Titans, Dec 27, 2020<br>128 vs. Seattle Seahawks, Nov 14, 2021    |
|                 | 2 more at 2.   | Most TDs           | 2 vs. Los Angeles Rams, Dec 19, 2022  |
| Receptions      | 6 at Minnesota Vikings, Nov 21, 2021<br>5 at Minnesota Vikings, Sep 11, 2022<br>1 more at 5. |                    | 2 vs. Minnesota Vikings, Jan 02, 20222 more at 2.                                   |

|          |            |     | HUSHING |      |      |    |    |     | KECEIVING |      |    |    |  |  |  |
|----------|------------|-----|---------|------|------|----|----|-----|-----------|------|----|----|--|--|--|
| DATE     | OPPONENT   | P/S | NO.     | YDS. | AVG. | LG | TD | NO. | YDS.      | AVG. | LG | TD |  |  |  |
| 09/10    | at Bears   | P   | 13      | 19   | 1.5  | 7  | 0  | 2   | 17        | 8.5  | 12 | 0  |  |  |  |
| 09/17    | at Falcons | S   | 15      | 55   | 3.7  | 8  | 0  | 1   | 8         | 8.0  | 8  | 0  |  |  |  |
| 09/24    | Saints     | S   | 11      | 33   | 3.0  | 14 | 0  | 0   | 0         | 0.0  | 0  | 0  |  |  |  |
| 09/28    | Lions      | P   | 5       | 11   | 2.2  | 6  | 0  | 0   | 0         | 0.0  | 0  | 0  |  |  |  |
| 10/09    | at Raiders | S   | 20      | 76   | 3.8  | 11 | 1  | 0   | 0         | 0.0  | 0  | 0  |  |  |  |
| 2023 TOT | ALS        | 5-3 | 64      | 194  | 3.0  | 14 | 1  | 3   | 25        | 8.3  | 12 | 0  |  |  |  |
|          |            |     |         |      |      |    |    |     |           |      |    |    |  |  |  |

Ht: 6-2 | Wt: 204 | Born: April 13, 2000 | NFL Games Played/Started: 18/11 | Acquired: D4a-22

ast name is pronounced DOBBS

» Played in 13 games with seven starts as a rookie last season and ranked No. 4 on the team with 42 catches for 425 yards (10.1 avg.) and three TDs (No. 4 on the team).

Posted 26 catches in the first six games last season, the most in franchise history by a rookie in the team's opening six games. Made his first NFL start at Tampa Bay in Week 3 and had a career-high eight catches, tied for the second most by a Green Bay rookie in a game behind only Max McGee's nine receptions at the L.A. Rams on Dec. 12, 1954

Appeared in 45 games with 41 starts in four seasons at Nevada, finishing his career with 225 receptions for 3,322 yards (14.8 avg.) and 26 TDs

arg.), and 20 103. Earned first-team All-Mountain West honors as a senior in 2021 after tying for the conference lead with 11 receiving TDs and ranking No. 2 in receiving yards per game (100.8). Led the Mountain West in receiving yards (1,002) as a junior in 2020 and was tied for the conference lead with nine TD catches. Among players with 50-plus catches, ranked No. 3 in the nation in yards per catch (17.3).

2023 SEASON: Has started all five games and leads the team with 21 receptions for 228 yards (10.9 avg.) and a team-high three TDs (tied for No. 5 in the NFL)...Has picked up first downs on 14 of his 21 catches (66.7 pct.)...At Chicago (Sept. 10): Played 29 snaps and posted a career-high two receiving TDs, hauling in an 8-yard TD pass from QB Jordan Love on Green Bay's opening drive and a 4-yard score early in the fourth quarter. Finished with a team-high four catches for 26 yards (6.5 avg)...At Atlanta (Sept. 17): Started and played 38 snaps, hauling in two passes for 30 yards (15.0 avg.)...Vs. New Orleans (Sept. 24): Started and played 68 snaps, posting a season-high five receptions for a team-high 73 yards (14.6 avg.) and a TD. Hauled in a game-winning 8-yard TD pass from Love with 2:56 remaining, making the back-shoulder catch over Saints CB Isaac Viadom...Vs. Detroit (Sept. 28): Started and played 50 of 59 snaps, leading the team with a career-high nine receptions for a career-best 95 yards (10.6 avg.)...At Las Vegas (Oct. 9): Started and played 50 of 58 snaps, posting a 4-yard reception.

| ROME   | EO DOUBS              | NFL RE | GULAF | R-SEASO | N RUSH | ING/REC | EIVING | STA | TISTICS |      |       |    |    |
|--------|-----------------------|--------|-------|---------|--------|---------|--------|-----|---------|------|-------|----|----|
|        |                       |        |       |         | REC    | EIVING  |        |     |         | RUS  | SHING |    |    |
| DATE   | E TEAM GP GS NO. YDS. |        |       |         |        |         | LG     | TD  | NO.     | YDS. | AVG.  | LG | TD |
| 2022   |                       |        | 42    | 425     | 10.1   | 26      | 3      | 1   | 11      | 11.0 | 11    | 0  |    |
| 2023   | Packers               | 5      | 4     | 21      | 228    | 10.9    | 30     | 3   | 0       | 0    | 0.0   | 0  | 0  |
| NFL TO | NFL TOTALS 18 11      |        | 11    | 63      | 653    | 10.4    | 30     | 6   | 1       | 11   | 11.0  | 11 | 0  |

#### SINGLE-GAME HIGHS: RECEIVING

Receptions 9 vs. Detroit Lions, Sep 28, 2023 8 at Tampa Bay Buccaneers, Sep 25, 2022 95 vs. Detroit Lions, Sep 28, 2023 Receiving Yards

73 vs. New Orleans Saints, Sep 24, 2023

...1 more at 73. 15.5 at Buffalo Bills, Oct 30, 2022 Receiving Average 14.6 vs. New Orleans Saints, Sep 24, 2023

30 vs. New Orleans Saints, Sep 24, 2023 Longest Receptions 26 at Buffalo Bills, Oct 30, 2022

2 at Chicago Bears, Sep 10, 2023 1 vs. New Orleans Saints, Sep 24, 2023

...3 more at 1.

95 vs. Detroit Lions, Sep 28, 2023 All-Purpose Yards 75 at Miami Dolphins, Dec 25, 2022

#### 2023 GYG PEGILI AP SEASON (DACKEPS)

|          |            |     |     | REC  | EIVING |    |    | RUSHING |      |      |    |    |  |  |  |  |
|----------|------------|-----|-----|------|--------|----|----|---------|------|------|----|----|--|--|--|--|
| DATE     | OPPONENT   | P/S | NO. | YDS. | AVG.   | LG | TD | NO.     | YDS. | AVG. | LG | TD |  |  |  |  |
| 09/10    | at Bears   | P   | 4   | 26   | 6.5    | 13 | 2  | 0       | 0    | 0.0  | 0  | 0  |  |  |  |  |
| 09/17    | at Falcons | S   | 2   | 30   | 15.0   | 15 | 0  | 0       | 0    | 0.0  | 0  | 0  |  |  |  |  |
| 09/24    | Saints     | S   | 5   | 73   | 14.6   | 30 | 1  | 0       | 0    | 0.0  | 0  | 0  |  |  |  |  |
| 09/28    | Lions      | S   | 9   | 95   | 10.6   | 16 | 0  | 0       | 0    | 0.0  | 0  | 0  |  |  |  |  |
| 10/09    | at Raiders | S   | 1   | 4    | 4.0    | 4  | 0  | 0       | 0    | 0.0  | 0  | 0  |  |  |  |  |
| 2023 TOT | ALS        | 5-4 | 21  | 228  | 10.9   | 30 | 3  | 0       | 0    | 0.0  | 0  | 0  |  |  |  |  |

Receiving TDs

Ht; 6-2 | Wt; 209 | Born; August 29, 1994 | NFL Games Played/Started; 94/55 | Acquired; FA-21 [PS-Ari.]

- First name is pronounced rah-sool

- First name is pronounced rah-sool. Registered four-plus interceptions in both of the last two seasons (2021-22), becoming the first Packer to accomplish the feat since CB Tramon Williams in 2010-11. Is tied for No. 3 in the NFL with nine INTs since 2021. Finished the 2022 season ranked No. 2 in the secondary (No. 4 on the team) with a career-high 76 tackles (career-best 63 solo) and was No. 2 on the team in both INTs (four) and passes defensed (career-high-tying 13). Named a Pro Bowl alternate in his first season with Green Bay (2021) after leading the team in interceptions (career-high five) and finishing No. 2 in passes defensed (13). Started 11 of 14 games played for the Carolina Panthers in 2020, posting 62 tackles (50 solo). Played for Philadelphia for three seasons after being selected by the Eagles in the third round (No. 99 overall) of the 2017 NFL Draft out of West Virginia University, where he earned first-team All-Big 12 honors as a senior when he tied for the NCAA lead with eight INTs. with eight INTs.

2023 SEASON: Has started all five contests, recording 22 tackles (20 solo, tied for No. 3 on the team), an interception, a fumble recovery, a tackle for a loss and a team-high six passes defensed (tied for No. 5 in the NFL)...Is one of two NFL players (Buffalo DL A.J. Epenesa) with an interception, a fumble recovery and five-plus passes defensed this season...Is tied for No. 3 in the NFL with four games with at least one pass defensed this season (Stathead)...At Chicago (Sept. 10): Was the only Packer to play all 74 defensive snaps and finished No. 2 on the team with eight tackles (six solo), including taking down RB Khalil Herbert for no gain as he tried to bounce a run to the outside in the second quarter. Also posted a pass defensed, knocked the ball away from QB Justin Fields with just over five minutes to play in the third quarter. Also played 10 snaps on special teams...At Atlanta (Sept. 17): One of five Packers to play all 82 defensive snaps. Posted four tackles (all solo), a team-best two passes defensed and rose up to pick off QB Desmond Ridder after DL Kenny Clark hit Ridder as he was throwing, forcing the ball to float...Vs. New Orleans (Sept. 24): One of four Packers that saw action on all 61 defensive snaps, recording two tackles (blos olo) and a pass defensed. Early in the third quarter, brought RB Kender Miller down for no gain on a pass to the left...Vs. Detroit (Sept. 28): One of four Packers to play all 64 defensive snaps, posting four tackles (all solo), including a tackle for a loss when he brought WR Kalif Raymond down for a loss of 2 yards on the first drive of the game...At Las Vegas (Oct. 9): One of three Packers to play all 64 defensive snaps, posting four tackles (all solo) and own MR Akalobi Meyers for no gain on third-and-1 in the second tackles (áll solo) and a team-best two passes defensed. Tòok down WR Jakobi Meyers for no gain on third-and-1 in the second

## **REGULAR-SEASON COMPARISON: DEFENSIVE - DENVER BRONCOS**

|   |         |             |     |       | - 1 | TACKLES |      |      |      |     |     |    |     |    | AISC . |    |
|---|---------|-------------|-----|-------|-----|---------|------|------|------|-----|-----|----|-----|----|--------|----|
| D | ATE     | OPP         | W/L | GP/GS | TOT | SOLO    | ASST | SACK | YDS. | INT | TFL | PD | QBH | TD | FF     | FR |
| 1 | 1/5/17  | PHI vs. DEN | W   | Р     | 2   | 2       | 0    | 0.0  | 0.0  | 0   | 0   | 2  | 0   | 0  | 0      | 0  |
| 1 | 2/13/20 | CAR vs. DEN | L   | Р     | 1   | 1       | 0    | 0.0  | 0.0  | 0   | 0   | 0  | 0   | 0  | 0      | 0  |
| Т | OTALS   |             | 1/1 | 2/0   | 3   | 3       | 0    | 0.0  | 0.0  | 0   | 0   | 2  | 0   | 0  | 0      | 0  |

| DACI   | IL DOUGL | AC' NEL DI | ECII | LAE | CE    | AC | ON  | DEE  | EM  | e IV/E | e T | A T. | eti/ |     |     |    |    |    |    |     |    |    |    |    |    |    |    |
|--------|----------|------------|------|-----|-------|----|-----|------|-----|--------|-----|------|------|-----|-----|----|----|----|----|-----|----|----|----|----|----|----|----|
| KASU   | IL DOUGL | 45 NFL K   | EGU  | LAF | (-5)E | AS | UN  | DEF  | EN  | SIVE   | 31. | AII  | 3110 | ,3  |     |    |    |    |    |     |    |    |    |    |    |    |    |
|        |          |            |      |     |       |    | TAC | KLES | 3   |        |     | IN   | TERC | EPT | 101 | IS |    |    |    |     |    |    | ST | Ī  |    | MI | SC |
| YEAR   | TEAM     | GP         | GS   | TK  | S     | Α  | TFL | YDS  | SK  | YDS    | QBH | NO   | YDS  | LG  | TD  | PD | FF | FR | TD | YDS | TK | S  | Α  | FF | FR | S  | A  |
| 2017   | Eagles   | 14         | 5    | 24  | 22    | 2  | 0   | 0    | 0.0 | 0.0    | 0   | 2    | 7    | 7   | 0   | 11 | 0  | 0  | 0  | 0   | 1  | 1  | 0  | 0  | 0  | 0  | 0  |
| 2018   | Eagles   | 16         | 7    | 57  | 48    | 9  | 6   | 14   | 0.0 | 0.0    | 0   | 3    | 14   | 17  | 0   | 4  | 0  | 0  | 0  | 0   | 1  | 0  | 1  | 0  | 0  | 0  | 0  |
| 2019   | Eagles   | 16         | 6    | 35  | 24    | 11 | 3   | 5    | 0.0 | 0.0    | 1   | 0    | 0    | 0   | 0   | 10 | 0  | 0  | 0  | 0   | 0  | 0  | 0  | 0  | 0  | 0  | 0  |
| 2020   | Panthers | 14         | 11   | 62  | 50    | 12 | 1   | 1    | 0.0 | 0.0    | 0   | 0    | 0    | 0   | 0   | 9  | 0  | 0  | 0  | 0   | 0  | 0  | 0  | 0  | 0  | 0  | 0  |
| 2021   | Packers  | 12         | 9    | 52  | 48    | 4  | 1   | 4    | 0.0 | 0.0    | 0   | 5    | 105  | 55t | 2   | 13 | 1  | 0  | 0  | 0   | 5  | 4  | 1  | 0  | 0  | 0  | 0  |
| 2022   | Packers  | 17         | 12   | 76  | 63    | 13 | 4   | 7    | 1.0 | 0.0    | 1   | 4    | 26   | 22  | 0   | 13 | 1  | 0  | 0  | 0   | 9  | 6  | 3  | 0  | 0  | 0  | 0  |
| 2023   | Packers  | 5          | 5    | 22  | 20    | 2  | 1   | 2    | 0.0 | 0.0    | 0   | 1    | -2   | 0   | 0   | 6  | 0  | 1  | 0  | 0   | 0  | 0  | 0  | 0  | 0  | 0  | 0  |
| NFL TO | OTALS    | 94         | 55   | 328 | 275   | 53 | 16  | 33   | 1.0 | 0.0    | 2   | 15   | 150  | 55t | 2   | 66 | 2  | 1  | 0  | 0   | 16 | 11 | 5  | 0  | 0  | 0  | 0  |

| RASU   | IL DOUG | LAS' NFL PO | OSTS | E/ | ASC | 10 | I DE | FEN  | SIV | E ST | ATI | STI | cs   |     |     |    |    |    |    |     |    |   |            |    |    |    |    |
|--------|---------|-------------|------|----|-----|----|------|------|-----|------|-----|-----|------|-----|-----|----|----|----|----|-----|----|---|------------|----|----|----|----|
|        |         |             |      |    |     |    | T    | ACKL | ES  |      |     | IN  | TERC | EPT | 101 | IS |    |    |    |     |    |   | <b>S</b> 1 |    |    | MI | SC |
| YEAR   | TEAM    | GP          | GS T | K  | S   | Α  | TFL  | YDS  | SK  | YDS  | QBH | NO  | YDS  | LG  | TD  | PD | FF | FR | TD | YDS | TK | S | Α          | FF | FR | S  | Α  |
| 2017   | Eagles  | 3           | 0    | 0  | 0   | 0  | 0    | 0    | 0.0 | 0.0  | 0   | 0   | 0    | 0   | 0   | 0  | 0  | 0  | 0  | 0   | 0  | 0 | 0          | 0  | 0  | 0  | 0  |
| 2018   | Eagles  | 2           | 2 1  | 0  | 10  | 0  | 0    | 0    | 0.0 | 0.0  | 0   | 0   | 0    | 0   | 0   | 1  | 0  | 0  | 0  | 0   | 0  | 0 | 0          | 0  | 0  | 0  | 0  |
| 2019   | Eagles  | 1           | 0    | 0  | 0   | 0  | 0    | 0    | 0.0 | 0.0  | 0   | 0   | 0    | 0   | 0   | 0  | 0  | 0  | 0  | 0   | 0  | 0 | 0          | 0  | 0  | 0  | 0  |
| 2021   | Packers | 1           | 1    | 4  | 2   | 2  | 0    | 0    | 0.0 | 0.0  | 0   | 0   | 0    | 0   | 0   | 1  | 0  | 0  | 0  | 0   | 1  | 1 | 0          | 0  | 0  | 0  | 0  |
| NFL TO | OTALS   | 7           | 3 1  | 4  | 12  | 2  | 0    | 0    | 0.0 | 0.0  | 0   | 0   | 0    | 0   | 0   | 2  | 0  | 0  | 0  | 0   | 1  | 1 | 0          | 0  | 0  | 0  | 0  |

#### SINGLE-GAME HIGHS: DEFENSIVE

**Total Tackles** 14 at Los Angeles Rams, Dec 16, 2018 10 at Washington Commanders, Oct 23, 2022 Solo Tackles 11 at Los Angeles Rams, Dec 16, 2018

9 at Arizona Cardinals, Oct 28, 2021

...1 more at 9.

Sacks Passes Defensed

1.0 at Buffalo Bills, Oct 30, 2022 4 vs. Los Angeles Rams, Nov 28, 2021 3 at Washington Commanders, Oct 23, 2022 ...3 more at 3.

Forced Fumbles 1 at Chicago Bears, Dec 04, 2022

1 vs. Washington Football Team, Oct 24, 2021

Fumble Recoveries 1 at Chicago Bears, Sep 10, 2023 Tackles For Loss 2 vs. Detroit Lions, Sep 22, 2019 1 at Chicago Bears, Dec 04, 2022

...12 more at 1.

2 vs. Cleveland Browns, Dec 25, 2021 Interceptions 1 at Miami Dolphins, Dec 25, 2022

..11 more at 1.

Interception Return Yards 55 vs. Chicago Bears, Dec 12, 2021 33 vs. Los Angeles Rams, Nov 28, 2021 Special Teams Tackles

2 vs. Los Angeles Rams, Dec 19, 2022 2 vs. Cleveland Browns, Dec 25, 2021

| DATE OPPONENT    | P/S | TK | S A  | SK  | YDS | INT | PD | FF | FR |
|------------------|-----|----|------|-----|-----|-----|----|----|----|
| 09/10 at Bears   | S   | 8  | 6 2  | 0.0 | 0.0 | 0   | 1  | 0  | 1  |
| 09/17 at Falcons | S   | 4  | 4 0  | 0.0 | 0.0 | 1   | 2  | 0  | 0  |
| 09/24 Saints     | S   | 2  | 2 0  | 0.0 | 0.0 | 0   | 1  | 0  | 0  |
| 09/28 Lions      | S   | 4  | 4 0  | 0.0 | 0.0 | 0   | 0  | 0  | 0  |
| 10/09 at Raiders | S   | 4  | 4 0  | 0.0 | 0.0 | 0   | 2  | 0  | 0  |
| 2023 TOTALS      | 5-5 | 22 | 20 2 | 0.0 | 0.0 | 1   | 6  | 0  | 1  |

ast name is pronounced ee-nag-BAR-ee.

Played in all 17 games with seven starts as a rookie in 2022, registering 31 tackles (18 solo), three sacks, five tackles for a loss, eight QB hits and three passes defensed.

Earned first-team All-Southeastern Conference honors and third-team All-America recognition from Pro Football Focus as a senior in 2021 after leading the team in tackles for a loss (seven), sacks (4½) and QB hurries (11)

Finished his junior season (2020) with a career-high six sacks on his way to earning first-team All-SEC honors from the coaches and second-team recognition from The Associated Press.

Was named the Class AA Defensive Player of the Year and earned first-team all-state honors as a senior at Hapeville Charter Academy (Atlanta, Ga.).

2023 SEASON: Has played in all five games, making four starts and recording 16 tackles (12 solo) on defense, a sack, three tackles for a loss, two quarterback hits, a pass defensed and a special teams tackle...At Chicago (Sept. 10): Started and played 41 defensive snaps, recording a solo tackle. Added a pass defensed on third down to hold Chicago to a field goal in the first quarter. Also saw action on eight special teams plays...At Atlanta (Sept. 17): Started and played 40 snaps on defense and eight snaps on special teams, recording three tackles (two solo) on defense and a tackle on special teams. Stopped RB Tyler Allgeier after a 1-yard gain to force a third-and-long in the second quarter that led to a turnover on downs by Atlanta...Vs. New Orleans (Sept. 24): Started and played 23 snaps on defense, recording four tackles (three solo), a tackle for a loss and a QB hit. Tackled Saints QB Taysom Hill for a loss of a yard in the first quarter. Also played 11 special teams snaps...Vs. Detroit (Sept. 28): Started and played 30 defensive snaps, recording five tackles (career-high four solo). Also appeared on 18 special teams snaps...At Las Vegas (Oct. 9): Played 29 snaps on defense, recording three tackles (two solo), a sack, two tackles for a loss of 3 yards on the first drive of the second half. Also saw action on 13 special teams snaps. on 13 special teams snaps.

| KING   | SLEY EN | AGBARE'S | NFL  | RE | GL | IL/ | AR-S | EAS  | ON  | DEF  | ENS | IVE | ST   | ۱TI | STI  | CS |    |    |    |     |    |   |    |    |    |    |    |
|--------|---------|----------|------|----|----|-----|------|------|-----|------|-----|-----|------|-----|------|----|----|----|----|-----|----|---|----|----|----|----|----|
|        |         |          |      |    |    |     | TA   | CKLE | S   |      |     | IN  | TERC | EPT | TION | IS |    |    |    |     |    |   | ST |    |    | MI | SC |
| YEAR   | TEAM    | GP       | GS 1 | ГК | S  | Α   | TFL  | YDS  | SK  | YDS  | QBH | NO  | YDS  | LG  | TD   | PD | FF | FR | TD | YDS | ΤK | S | Α  | FF | FR | S  | Α  |
| 2022   | Packers | 17       | 7 3  | 31 | 18 | 13  | 5    | 17   | 3.0 | 8.0  | 8   | 0   | 0    | 0   | 0    | 3  | 0  | 0  | 0  | 0   | 0  | 0 | 0  | 0  | 0  | 0  | 0  |
| 2023   | Packers | 5        | 4    | 16 | 12 | 4   | 3    | 8    | 1.0 | 4.0  | 2   | 0   | 0    | 0   | 0    | 1  | 0  | 0  | 0  | 0   | 1  | 1 | 0  | 0  | 0  | 0  | 0  |
| NFL TO | OTALS   | 22       | 11 4 | 47 | 30 | 17  | 8    | 25   | 4.0 | 12.0 | 10  | 0   | 0    | 0   | 0    | 4  | 0  | 0  | 0  | 0   | 1  | 1 | 0  | 0  | 0  | 0  | 0  |

#### SINGLE-GAME HIGHS: DEFENSIVE

Total Tackles 7 at Philadelphia Eagles, Nov 27, 2022 5 vs. Detroit Lions, Sep 28, 2023

..1 more at 5. Solo Tackles 4 vs. Detroit Lions, Sep 28, 2023

3 vs. New Orleans Saints, Sep 24, 2023

..2 more at 3.

Sacks 1.0 at Las Vegas Raiders, Oct 09, 2023

1.0 vs. Los Angeles Rams, Dec 19, 2022

...2 more at 1.0.

#### 2023 GYG PEGILI AP SEASON (PACKEPS)

| DATE OPPONENT    | P/S | TK | S A  | SK  | YDS | INT | PD | FF | FR |
|------------------|-----|----|------|-----|-----|-----|----|----|----|
| 09/10 at Bears   | S   | 1  | 1 0  | 0.0 | 0.0 | 0   | 1  | 0  | 0  |
| 09/17 at Falcons | S   | 3  | 2 1  | 0.0 | 0.0 | 0   | 0  | 0  | 0  |
| 09/24 Saints     | S   | 4  | 3 1  | 0.0 | 0.0 | 0   | 0  | 0  | 0  |
| 09/28 Lions      | S   | 5  | 4 1  | 0.0 | 0.0 | 0   | 0  | 0  | 0  |
| 10/09 at Raiders | P   | 3  | 2 1  | 1.0 | 4.0 | 0   | 0  | 0  | 0  |
| 2023 TOTALS      | 5-4 | 16 | 12 4 | 1.0 | 4.0 | 0   | 1  | 0  | 0  |

Passes Defensed 1 at Chicago Bears, Sep 10, 2023

1 at Miami Dolphins, Dec 25, 2022

..2 more at 1.

2 at Las Vegas Raiders, Oct 09, 2023 Tackles For Loss

2 at Buffalo Bills, Oct 30, 2022 **Special Teams Tackles** 

1 at Atlanta Falcons, Sep 17, 2023

Ht: 6-0 | Wt: 210 | Born: November 1, 1994 | NFL Games Played/Started: 78/17 | Acquired: FA-22

- Appeared in all 17 games with a career-best six starts in his first season with the Packers, recording 40 tackles (29 solo), a career-high three interceptions (No. 3 on the team), a forced fumble, a fumble recovery, a career-high-tying three passes defensed and four special teams tackles.
- Prior to joining Green Bay, played for the Arizona Cardinals (2017-18), Philadelphia Eagles (2019-20) and Jacksonville Jaguars (2021) and recorded 60 tackles (43 solo), two tackles for a loss, a half-sack, two QB hits, an INT, three passes defensed and 31 special teams tackles.
- Appeared in 14 games with four starts for Jacksonville in 2021, setting career highs in tackles (50) and solo tackles (37), while
- Appeared III 14 gaines with four states for Jacksonwine III 20c1, Setting categoring and learning Gor) and sold tackets of posting his first career INT, a tackle for a loss and a half-sack. Played in 52 games with 34 starts in his four seasons at Auburn, finishing with 275 tackles, 1½ sacks, 11½ tackles for loss, five INTs, three forced fumbles and a tumble recovery, leading the Tigers in tackles in both 2014 (93) and 2015 (118). Earned third-team All-SEC honors from Phil Steele's College Football as a senior and third-team All-SEC recognition from the
- conference's coaches and media as a iunior.

2023 SEASON: Has started all five games, playing all but five snaps on defense and recording 39 tackles (24 solo)...Leads the team with two interceptions...At Chicago (Sept. 10): Started and played 69 of 74 defensive snaps (second most on team) while recording four tackles (one solo)...At Atlanta (Sept. 17): Was one of five players to play every snap on defense and finished fourth on the team with seven tackles (five solo)...Vs. New Orleans (Sept. 24): Was one of four players to play every snap on defense, tying LB Quay Walker with a team-high seven tackles (six solo) and leading the team with two passes defensed...Vs. Detroit (Sept. 28): Was one of four players to player every snap on defense, recording eight tackles (career-high seven solo), an interception and a pass defensed. Picked off QB Jared Goff on the third play from scrimmage and returned the ball 21 yards to the Detroit 16, which led to a Green Bay field goal...At Las Vegas (Oct. 9): Was one of three players to play every snap on defense, tying his career high with nine tackles (five solo) while adding an interception and a pass defensed. Intercepted QB Jimmy Garoppolo on the Raiders' first drive of the second balf returning it 9 vards to the Las Vegas 37 and setting un Green Bay's Offense for a game-bring touchdown second half, returning it 9 yards to the Las Vegas 37 and setting up Green Bay's offense for a game-tying touchdown.

#### REGULAR-SEASON COMPARISON: DEFENSIVE - DENVER BRONCOS

|          |             |     |       | 1   | <b>TACKLES</b> |      |      |      |     |     |    |     | I  | /IISC |    |
|----------|-------------|-----|-------|-----|----------------|------|------|------|-----|-----|----|-----|----|-------|----|
| DATE     | OPP         | W/L | GP/GS | TOT | SOLO           | ASST | SACK | YDS. | INT | TFL | PD | QBH | TD | FF    | FR |
| 10/18/18 | ARZ vs. DEN | Ĺ   | S     | 2   | 0              | 2    | 0.0  | 0.0  | 0   | 0   | 0  | 0   | 0  | 0     | 0  |
| 9/19/21  | JAX vs. DEN | L   | Р     | 3   | 3              | 0    | 0.0  | 0.0  | 0   | 0   | 0  | 0   | 0  | 0     | 0  |
| ZIATOT   |             | 0/2 | 2/1   | 5   | 3              | 2    | 0.0  | 0.0  | Π   | n   | n  | n   | n  | Π     | n  |

| RUDY   | FORD'S N  | IFL REGUL | AR- | SE  | 45 | ON | DE  | FEN  | SIV | E ST | ATI | STI | cs   |     |      |    |    |    |    |     |    |    |    |    |    |    |    |
|--------|-----------|-----------|-----|-----|----|----|-----|------|-----|------|-----|-----|------|-----|------|----|----|----|----|-----|----|----|----|----|----|----|----|
|        |           |           |     |     |    |    | TA  | CKLE | S   |      |     | IN  | TERC | EPT | TION | S  |    |    |    |     |    |    | ST |    |    | MI | SC |
| YEAR   | TEAM      | GP        | GS  | TK  | S  | Α  | TFL | YDS  | SK  | YDS  | QBH | NO  | YDS  | LG  | TD   | PD | FF | FR | TD | YDS | TK | S  | Α  | FF | FR | S  | Α  |
| 2017   | Cardinals | 10        | 0   | 0   | 0  | 0  | 0   | 0    | 0.0 | 0.0  | 0   | 0   | 0    | 0   | 0    | 0  | 0  | 0  | 0  | 0   | 5  | 5  | 0  | 0  | 0  | 0  | 0  |
| 2018   | Cardinals | 13        | 1   | 3   | 1  | 2  | 0   | 0    | 0.0 | 0.0  | 0   | 0   | 0    | 0   | 0    | 0  | 0  | 0  | 0  | 0   | 6  | 6  | 0  | 0  | 0  | 0  | 0  |
| 2019   | Eagles    | 10        | 0   | 2   | 1  | 1  | 0   | 0    | 0.0 | 0.0  | 0   | 0   | 0    | 0   | 0    | 0  | 0  | 0  | 0  | 0   | 4  | 2  | 2  | 0  | 0  | 0  | 0  |
| 2020   | Eagles    | 8         | 1   | 4   | 3  | 1  | 1   | 1    | 0.0 | 0.0  | 0   | 0   | 0    | 0   | 0    | 0  | 0  | 0  | 0  | 0   | 11 | 10 | 1  | 0  | 0  | 0  | 0  |
| 2021   | Jaguars   | 15        | 4   | 50  | 37 | 13 | 1   | 1    | 0.5 | 2.5  | 2   | 1   | 8    | 8   | 0    | 3  | 0  | 0  | 0  | 0   | 3  | 2  | 1  | 0  | 0  | 0  | 0  |
| 2022   | Packers   | 17        | 6   | 40  | 29 | 11 | 0   | 0    | 0.0 | 0.0  | 0   | 3   | 87   | 34  | 0    | 3  | 1  | 1  | 0  | 1   | 4  | 2  | 2  | 0  | 0  | 0  | 0  |
| 2023   | Packers   | 5         | 5   | 35  | 24 | 11 | 0   | 0    | 0.0 | 0.0  | 0   | 2   | 30   | 21  | 0    | 4  | 0  | 0  | 0  | 0   | 0  | 0  | 0  | 0  | 0  | 0  | 0  |
| NFL TO | OTALS     | 78        | 17  | 134 | 95 | 39 | 2   | 2    | 0.5 | 2.5  | 2   | 6   | 125  | 34  | 0    | 10 | 1  | 1  | 0  | 1   | 33 | 27 | 6  | 0  | 0  | 0  | 0  |

## SINGLE-GAME HIGHS: DEFENSIVE

9 at Las Vegas Raiders, Oct 09, 2023 Total Tackles 9 at Philadelphia Eagles, Nov 27, 2022 7 vs. Detroit Lions, Sep 28, 2023 6 vs. New Orleans Saints, Sep 24, 2023 Solo Tackles

.3 more at 6.

0.5 at Los Angeles Rams, Dec 05, 2021 Passes Defensed 3 vs. Buffalo Bills, Nov 07, 2021 2 vs. New Orleans Saints, Sep 24, 2023 .1 more at 2.

Forced Fumbles 1 at Philadelphia Eagles, Nov 27, 2022 Fumble Recoveries

Tackles For Loss 1 at Los Angeles Rams, Dec 05, 2021 1 at Dallas Cowboys, Dec 27, 2020 2 vs. Dallas Cowboys, Nov 13, 2022 1 at Las Vegas Raiders, Oct 09, 2023 Interceptions

..3 more at 1. 68 vs. Dallas Cowboys, Nov 13, 2022 Interception Return Yards 21 vs. Detroit Lions, Sep 28, 2023 Special Teams Tackles 3 at Washington Football Team, Sep 13, 2020 2 at New York Giants, Nov 15, 2020

..3 more at 2.

1 at Chicago Bears, Dec 04, 2022 Longest Opp Fumble Return 1 at Chicago Bears, Dec 04, 2022

| DATE OPPONENT    | P/S | TK | S  | Α  | SK  | YDS | INT | PD | FF | FR |
|------------------|-----|----|----|----|-----|-----|-----|----|----|----|
| 09/10 at Bears   | S   | 4  | 1  | 3  | 0.0 | 0.0 | 0   | 0  | 0  | 0  |
| 09/17 at Falcons | S   | 7  | 5  | 2  | 0.0 | 0.0 | 0   | 0  | 0  | 0  |
| 09/24 Saints     | S   | 7  | 6  | 1  | 0.0 | 0.0 | 0   | 2  | 0  | 0  |
| 09/28 Lions      | S   | 8  | 7  | 1  | 0.0 | 0.0 | - 1 | 1  | 0  | 0  |
| 10/09 at Raiders | S   | 9  | 5  | 4  | 0.0 | 0.0 | 1   | 1  | 0  | 0  |
| 2023 TOTALS      | 5-5 | 35 | 24 | 11 | n n | n n | 2   | 4  | N  | Π  |

- From 2020-22, ranked in the top 10 among NFL linebackers in QB hits per game (1.27, No. 5), sacks per game (0.51, No. 8) and Next Gen Stats pressures per game (2.77, t-No. 8) according to TruMedia.

  Started nine contests in 2022 before a knee injury ended his season. From Weeks 1-9, ranked in the top 10 among NFL linebackers in QB hits (12, t-No. 6), sacks (six, t-No. 8) and pressures (27, No. 9) according to TruMedia.

  Among NFL linebackers, ranked No. 3 in QB hits (39), No. 6 in pressures (84) and No. 8 in sacks (14½) in the 2020-21
- seasons (TruMedia). Led the team in both sacks (91/2) and QB hits (28, No. 7 in the NFL) in 2021 and finished No. 5 among NFL LBs with 53 QB
- Led the team in both sacks (9½) and UB hits (28, No. 7 in the NFL) in 2021 and finished No. 5 among NFL LBs with 53 UB pressures according to NFL Next Gen Stats. Finished No. 2 on the team with five sacks and tied for No. 2 on the team with 11 UB hits in 2020. Also appeared in both postseason contests, finishing with 1½ sacks (No. 2 on the team) and three UB hits (tied for No. 1 on the team). Earned first-team All-Big Ten recognition from the league's coaches as a sophomore and a junior at the University of Michigan, also earning second-team honors from *The Associated Press* in both of those seasons.

2023 SEASON: Has played 107 defensive snaps in five games (one start) and has recorded nine tackles (five solo), a team-best 4.5 sacks (tied for No. 10 in the NFL), a team-high four tackles for a loss, a team-leading seven QB hits and a pass defensed...Dating back to Week 4 of 2021, has registered 15 sacks in his last 13 games played at Lambeau Field...Has recorded at least one sack in 10 of those 13 games and has registered two-plus sacks four times...At Chicago (Sept. 10): Played 12 defensive snaps in his first game back from a season-ending knee injury. Posted a pass defensed and four pressures on eight pass rushes, according to Next Generation Stats (TruMedia). All four pressures came on third downs that were not converted...At Atlanta (Sept. 17): Saw action on 22 defensive snaps and finished with two tackles (both assists), a QB hit and after LB Preston Smith hit QB Desmond Ridder he recorded a half sack when he teamed with DL Kenny Clark to take Ridder down for a loss of 2 yards at the 68 15-yard line on third-and-11 late in the third quarter. Registered three pressures on 14 pass rush snaps according to Next Generation Stats (TruMedia)...Vs. New Orleans (Sept. 24): Played 23 defensive snaps, posting three tackles (all solo), four OB hits, a career-high three sacks and three tackles for a loss. It was the first three-sack game by a Packer since LB Za'Darius Smith (vs. Atlanta, Oct. 5, 2020). Two of the three sacks came on third downs, forcing punts, and the third was on first-and-14 early in the fourth quarter and the Saints punted three plays later...Vs. Detroit (Sept. 28): Logged 20 snaps on defense and recorded a OB hit...At Lax Vegas (Ct. 9): Made his first start of the season and played 30 snaps on defense, posting four tackles (two solo), a sack, a tackle for a loss of 5 yards, forcing a punt. 2023 SEASON: Has played 107 defensive snaps in five games (one start) and has recorded nine tackles (five solo), a team-best 4.5

#### **REGULAR-SEASON COMPARISON: DEFENSIVE - DENVER BRONCOS**

|         |            |     |       |     | ACKLES |      |      |      |     |     |    |     |    | /IIOU |     |
|---------|------------|-----|-------|-----|--------|------|------|------|-----|-----|----|-----|----|-------|-----|
| DATE    | OPP        | W/L | GP/GS | TOT | SOLO   | ASST | SACK | YDS. | INT | TFL | PD | QBH | TD | FF    | FR  |
| 9/22/19 | GB vs. DEN | Ŵ   | Р     | 6   | 1      | 5    | 1.0  | 7.0  | 0   | 1   | 0  | 1   | 0  | 0     | 1   |
| TOTALS  |            | 1/0 | 1/0   | 6   | 1      | 5    | 1.0  | 7.0  | 0   | 1   | 0  | 1   | 0  | 0     | - 1 |

| RASH   | IAN GARY | 'S NFL REC | GUL | AR- | SE | AS | ON  | DEF  | ENS  | IVE S | TAT | IST | rics |     |     |    |    |    |    |     |    |   |            |    |    |    |    |
|--------|----------|------------|-----|-----|----|----|-----|------|------|-------|-----|-----|------|-----|-----|----|----|----|----|-----|----|---|------------|----|----|----|----|
|        |          |            |     |     |    |    | T   | ACKL | .ES  |       |     | IN  | TERC | EPT | 101 | IS |    |    |    |     |    |   | <b>S</b> 1 |    |    | MI | SC |
| YEAR   | TEAM     | GP         | GS  | TK  | S  | Α  | TFL | YDS  | SK   | YDS   | QBH | NO  | YDS  | LG  | TD  | PD | FF | FR | TD | YDS | TK | S | Α          | FF | FR | S  | A  |
| 2019   | Packers  | 16         | 0   | 30  | 14 | 16 | 3   | 16   | 2.0  | 13.0  | 7   | 0   | 0    | 0   | 0   | 0  | 0  | 1  | 0  | 0   | 0  | 0 | 0          | 0  | 0  | 0  | 0  |
| 2020   | Packers  | 15         | 4   | 35  | 19 | 16 | 5   | 27   | 5.0  | 31.0  | 11  | 0   | 0    | 0   | 0   | 1  | 0  | 1  | 0  | 1   | 0  | 0 | 0          | 0  | 0  | 0  | 0  |
| 2021   | Packers  | 16         | 16  | 47  | 27 | 20 | 8   | 52   | 9.5  | 71.0  | 28  | 0   | 0    | 0   | 0   | 0  | 2  | 1  | 0  | 0   | 0  | 0 | 0          | 0  | 0  | 0  | 0  |
| 2022   | Packers  | 9          | 9   | 32  | 21 | 11 | 7   | 41   | 6.0  | 45.0  | 12  | 0   | 0    | 0   | 0   | 1  | 1  | 1  | 0  | 0   | 0  | 0 | 0          | 0  | 0  | 0  | 0  |
| 2023   | Packers  | 5          | 1   | 9   | 5  | 4  | 4   | 25   | 4.5  | 26.0  | 7   | 0   | 0    | 0   | 0   | 1  | 0  | 0  | 0  | 0   | 0  | 0 | 0          | 0  | 0  | 0  | 0  |
| NFL TO | OTALS    | 61         | 30  | 153 | 86 | 67 | 27  | 161  | 27.0 | 186.0 | 65  | 0   | 0    | 0   | 0   | 3  | 3  | 4  | 0  | 1   | 0  | 0 | 0          | 0  | 0  | 0  | 0  |

| RASH   | IAN GAR | Y'S NFL PO | STS | EΑ | SC | N | DE  | FEN  | SIV | E ST. | ATIS | TIC | S     |     |     |    |    |    |    |     |    |   |    |    |    |    |    |
|--------|---------|------------|-----|----|----|---|-----|------|-----|-------|------|-----|-------|-----|-----|----|----|----|----|-----|----|---|----|----|----|----|----|
|        |         |            |     |    |    |   | T   | ACKL | E\$ |       |      | IN  | ITERC | EPT | ION | IS |    |    |    |     |    |   | ST |    |    | MI | SC |
| YEAR   | TEAM    | GP         | GS  | TK | S  | Α | TFL | YDS  | SK  | YDS   | QBH  | NO  | YDS   | LG  | TD  | PD | FF | FR | TD | YDS | TK | S | Α  | FF | FR | S  | Α  |
| 2019   | Packers | 2          | 0   | 2  | 0  | 2 | 0   | 0    | 0.0 | 0.0   | 0    | 0   | 0     | 0   | 0   | 0  | 0  | 0  | 0  | 0   | 0  | 0 | 0  | 0  | 0  | 0  | 0  |
| 2020   | Packers | 2          | 0   | 5  | 3  | 2 | 1   | 4    | 1.5 | 8.5   | 3    | 0   | 0     | 0   | 0   | 0  | 0  | 0  | 0  | 0   | 0  | 0 | 0  | 0  | 0  | 0  | 0  |
| 2021   | Packers | 1          | 1   | 4  | 4  | 0 | 3   | 10   | 2.0 | 10.0  | 3    | 0   | 0     | 0   | 0   | 0  | 0  | 0  | 0  | 0   | 0  | 0 | 0  | 0  | 0  | 0  | 0  |
| NFL TO | OTALS   | 5          | 1   | 11 | 7  | 4 | 4   | 14   | 3.5 | 18.5  | 6    | 0   | 0     | 0   | 0   | 0  | 0  | 0  | 0  | 0   | 0  | 0 | 0  | 0  | 0  | 0  | 0  |

### SINGLE-GAME HIGHS: DEFENSIVE

7 vs. New England Patriots, Oct 02, 2022

7 at Minnesota Vikings, Sep 11, 2022

...1 more at 7.

Solo Tackles 4 vs. New York Jets, Oct 16, 2022

4 vs. New England Patriots, Oct 02, 2022 ...1 more at 4. 3.0 vs. New Orleans Saints, Sep 24, 2023

2.0 vs. New England Patriots, Oct 02, 2022

Sacks

..2 more at 2.0.

Passes Defensed 1 at Indianapolis Colts, Nov 22, 2020 Forced Fumbles 1 vs. New England Patriots, Oct 02, 2022

1 vs. Los Angeles Rams, Nov 28, 2021 ...1 more at 1.

1 vs. New England Patriots, Oct 02, 2022 1 vs. Chicago Bears, Dec 12, 2021

...2 more at 1. 3 vs. New Orleans Saints, Sep 24, 2023 2 vs. New York Jets, Oct 16, 2022 Tackles For Loss

...3 more at 2.

Longest Opp Fumble Return 1 at Chicago Bears, Jan 03, 2021

**Fumble Recoveries** 

## 2023 GXG REGULAR SEASON (PACKERS)

| DATE OPPONENT    | P/S | TK S A SK YDS INT PD FF FR |  |
|------------------|-----|----------------------------|--|
| 09/10 at Bears   | Р   | 0 0 0 0.0 0.0 0 1 0 0      |  |
| 09/17 at Falcons | Р   | 2 0 2 0.5 1.0 0 0 0 0      |  |
| 09/24 Saints     | Р   | 3 3 0 3.0 20.0 0 0 0 0     |  |
| 09/28 Lions      | P   | 0 0 0 0.0 0.0 0 0 0 0      |  |
| 10/09 at Raiders | S   | 4 2 2 1.0 5.0 0 0 0 0      |  |
| 2023 TOTALS      | 5-1 | 9 5 4 4.5 26.0 0 1 0 0     |  |
|                  |     |                            |  |

**PLAYERS** 

Ht: 6-2 | Wt: 213 | Born: March 31, 2000 | NFL Games Played/Started: 3/1 | Acquired: FA-23

- Signed by Green Bay as an undrafted free agent on May 5, 2023. Spent one season at Mississippi (2022), two at Mississippi State (2020-21) and two at Copiah-Lincoln Community College (2018-19)
- Played in 34 games with 21 starts during his three seasons in the Southeastern Conference, posting 131 receptions for 1,720 yards (13.1 avg.) and 13 TDs.

  Appeared in all 13 games with 12 starts for the Rebels in 2022, earning third-team All-Southeastern Conference honors from
- Pro Football Focus after posting a team-high 60 receptions for a team-leading 971 yards (16.2 avg.) and five TDs.

2023 SEASON: Has appeared in three games with one start, seeing time on offense and special teams...Has been inactive for two contests...At Chicago (Sept. 10): Started and played 29 snaps as he became the first underd rookle to start at WR for the Packers in Week 1 since the 1970 AFL-NFL merger. Also appeared on four plays on special teams...At Atlanta (Sept. 17): Played on 10 snaps on offense and seven on special teams...Vs. Detroit (Sept. 28): Inactive (healthy scratch)...At Las Vegas (Oct. 9): Inactive (healthy scratch)...

| MALI  | K HEATH'S | NFL RE | GULA | R-SEASO | ON RUSH | IING/REC | EIVIN | G STA | TISTICS |      |      |    |    |
|-------|-----------|--------|------|---------|---------|----------|-------|-------|---------|------|------|----|----|
|       |           |        |      | RUSHING |         |          |       |       |         |      |      |    |    |
| DATE  | TEAM      | GP     | GS   | NO.     | YDS.    | AVG.     | LG    | TD    | NO.     | YDS. | AVG. | LG | TD |
| 2023  | Packers   | 3      | 1    | 0       | 0       | 0.0      | 0     | 0     | 0       | 0    | 0.0  | 0  | 0  |
| NFL T | OTALS     | 3      | 1    | 0       | 0       | 0.0      | 0     | 0     | 0       | 0    | 0.0  | 0  | 0  |

| MALI  | K HEATH'S | NFL REGU | LAR-SEA | SON RET | URN S | TATIS | TICS |    |           |      |    |    |
|-------|-----------|----------|---------|---------|-------|-------|------|----|-----------|------|----|----|
|       |           |          | KICKOFF | RETURNS |       |       |      |    | PUNT RETU | JRNS |    |    |
| DATE  | TEAM      | RET.     | YDS.    | AVG.    | LG    | TD    | NO.  | FC | YDS.      | AVG. | LG | TD |
| 2023  | Packers   | 0        | 0       | 0.0     | 0     | 0     | 0    | 0  | 0         | 0.0  | 0  | 0  |
| NFL T | OTALS     | 0        | 0       | 0.0     | 0     | 0     | 0    | 0  | 0         | 0.0  | 0  | 0  |

| 2023 GYG | DECIII AD | SEASON | (PACKERS) |
|----------|-----------|--------|-----------|

| 2023     | 1023 GAG REGULAR SEASON (PACKERS) |     |     |      |        |         |        |         |      |      |    |    |  |  |  |
|----------|-----------------------------------|-----|-----|------|--------|---------|--------|---------|------|------|----|----|--|--|--|
|          |                                   |     |     | REC  | EIVING | RUSHING |        |         |      |      |    |    |  |  |  |
| DATE     | OPPONENT                          | P/S | NO. | YDS. | AVG.   | LG      | TD     | NO.     | YDS. | AVG. | LG | TD |  |  |  |
| 09/10    | at Bears                          | S   | 0   | 0    | 0.0    | 0       | 0      | 0       | 0    | 0.0  | 0  | 0  |  |  |  |
| 09/17    | at Falcons                        | P   | 0   | 0    | 0.0    | 0       | 0      | 0       | 0    | 0.0  | 0  | 0  |  |  |  |
| 09/24    | Saints                            | P   | 0   | 0    | 0.0    | 0       | 0      | 0       | 0    | 0.0  | 0  | 0  |  |  |  |
| 09/28    | Lions                             |     |     |      |        |         | INACT  | IVE     |      |      |    |    |  |  |  |
| 10/09    | at Raiders                        |     |     |      |        | 10      | INACTI | VE LIST |      |      |    |    |  |  |  |
| 2023 TOT | ALS                               | 3-1 | 0   | 0    | 0.0    | 0       | 0      | 0       | 0    | 0.0  | 0  | 0  |  |  |  |

- » Appeared in 10 games with five starts for the Los Angeles Rams last season before playing in six games for the Packers and
- set single-season career highs in tackles (33), solo tackles (18), tackles for a loss (four), sacks (3½) and OB hits (seven).

  Prior to joining Green Bay, played for the Denver Broncos (2019) and the Rams (2020-22), recording 92 tackles (56 solo), seven sacks, three passes defensed and three forced fumbles.
- » Played in six postseason contests (2020-21) with the Rams, including two NFC title games and a Super Bowl (LVI), and posted eight tackles (five solo) and two QB hits.
- Started 37 games at Oregon and was tied for No. 1 in the country with eight forced fumbles from 2017-18.

  As a senior in 2018, was the only player in the country to register at least five sacks, five forced fumbles and an interception on the season

2023 SEASON: Has played in four games, recording nine tackles (five solo) on defense...Was released on Oct. 9 and then re-signed on Oct. 10...At Chicago (Sept. 10): Appeared on 25 plays on defense and five on special teams while recording two tackles (both assisted) on defense...At Atlanta (Sept. 17): Played 26 snaps on defense and four snaps on special teams, recording three tackles (all solo) on defense...Vs. New Orleans (Sept. 24): Played 20 snaps on defense and six on special teams, recording two tackles (both assisted) on defense...Vs. Detroit (Sept. 28): Played 13 snaps on defense and five on special teams, recording two tackles (both solo) on defense.

| JUST   | IN HOLLIN | IS' NFL RE | GU | LAR | -SI | EAS | SON | DEI  | FEN | SIVE | ST  | ATI | STIC | S   |     |    |    |    |    |     |    |     |    |    |    |    |
|--------|-----------|------------|----|-----|-----|-----|-----|------|-----|------|-----|-----|------|-----|-----|----|----|----|----|-----|----|-----|----|----|----|----|
|        |           |            |    |     |     |     | TA  | CKLE | S   |      |     | IN  | TERC | EPT | 101 | IS |    |    |    |     |    | S   | Ţ  |    | MI | SC |
| YEAR   | TEAM      | GP         | GS | TK  | S   | Α   | TFL | YDS  | SK  | YDS  | QBH | NO  | YDS  | LG  | TD  | PD | FF | FR | TD | YDS | TK | SA  | FF | FR | S  | I  |
| 2019   | Broncos   | 15         | 0  | 21  | 12  | 9   | 1   | 7    | 1.0 | 7.0  | 2   | 0   | 0    | 0   | 0   | 2  | 0  | 0  | 0  | 0   | 0  | 0 0 | 0  | 0  | 0  | (  |
| 2020   | Rams      | 16         | 0  | 25  | 16  | 9   | 3   | 15   | 3.0 | 37.0 | 5   | 0   | 0    | 0   | 0   | 1  | 1  | 0  | 0  | 0   | 3  | 2 1 | 0  | 0  | 0  | (  |
| 2021   | Rams      | 8          | 2  | 22  | 14  | 8   | 1   | 15   | 2.0 | 19.0 | 1   | 0   | 0    | 0   | 0   | 0  | 1  | 0  | 0  | 0   | 0  | 0 0 | 0  | 0  | 0  | (  |
| 2022   | Rams      | 10         | 5  | 24  | 14  | 10  | 1   | 4    | 1.0 | 11.0 | 3   | 0   | 0    | 0   | 0   | 0  | 1  | 1  | 0  | 0   | 2  | 1 1 | 0  | 0  | 0  | (  |
| 2022   | Packers   | 6          | 0  | 9   | 4   | 5   | 3   | 14   | 2.5 | 15.5 | 4   | 0   | 0    | 0   | 0   | 0  | 0  | 0  | 0  | 0   | 0  | 0 0 | 0  | 0  | 0  | (  |
| 2022   | TOTAL     | 16         | 5  | 33  | 18  | 15  | 4   | 18   | 3.5 | 26.5 | 7   | 0   | 0    | 0   | 0   | 0  | 1  | 1  | 0  | 0   | 2  | 1 1 | 0  | 0  | 0  | (  |
| 2023   | Packers   | 4          | 0  | 9   | 5   | 4   | 0   | 0    | 0.0 | 0.0  | 0   | 0   | 0    | 0   | 0   | 0  | 0  | 0  | 0  | 0   | 0  | 0 0 | 0  | 0  | 0  | (  |
| NFL TO | OTALS     | 59         | 7  | 110 | 65  | 45  | 9   | 55   | 9.5 | 89.5 | 15  | 0   | 0    | 0   | 0   | 3  | 3  | 1  | 0  | 0   | 5  | 3 2 | 0  | 0  | 0  | ſ  |

| JUST   | IN HOL | LINS' NFL I | POST | SE | AS | 0 | N DI | EFEN | NSI\ | /ES | TATI | STI | CS    |     |     |    |    |    |    |     |    |   |    |    |    |    |    |
|--------|--------|-------------|------|----|----|---|------|------|------|-----|------|-----|-------|-----|-----|----|----|----|----|-----|----|---|----|----|----|----|----|
|        |        |             |      |    |    |   | T    | ACKL | .ES  |     |      | IN  | ITERC | EPT | ION | IS |    |    |    |     |    |   | ST |    |    | MI | SC |
| YEAR   | TEAM   | GP          | GS   | TK | S  | Α | TFL  | YDS  | SK   | YDS | QBH  | NO  | YDS   | LG  | TD  | PD | FF | FR | TD | YDS | TK | S | Α  | FF | FR | S  | Α  |
| 2020   | Rams   | 2           | 0    | 6  | 4  | 2 | 0    | 0    | 0.0  | 0.0 | - 1  | 0   | 0     | 0   | 0   | 0  | 0  | 0  | 0  | 0   | 0  | 0 | 0  | 0  | 0  | 0  | 0  |
| 2021   | Rams   | 4           | 0    | 2  | 1  | 1 | 0    | 0    | 0.0  | 0.0 | 1    | 0   | 0     | 0   | 0   | 0  | 0  | 0  | 0  | 0   | 0  | 0 | 0  | 0  | 0  | 0  | 0  |
| NFL TO | DTALS  | 6           | 0    | 8  | 5  | 3 | 0    | 0    | 0.0  | 0.0 | 2    | 0   | 0     | 0   | 0   | 0  | 0  | 0  | 0  | 0   | 0  | 0 | 0  | 0  | 0  | 0  | 0  |

## SINGLE-GAME HIGHS: DEFENSIVE

| Total Tackles | 8 vs. Chicago Bears, Sep 12, 2021        | Forced Fumbles        |
|---------------|--|-----------------------|
|               | 6 vs. Jacksonville Jaguars, Sep 29, 2019 |                       |
| Solo Tackles  | 6 vs. Chicago Bears, Sep 12, 2021        | Tackles For Loss      |
|               | 4 vs. Atlanta Falcons, Sep 18, 2022      |                       |
|               | 1 more at 4.                             |                       |
| Sacks         | 2.0 vs. Chicago Bears, Sep 12, 2021      | Special Teams Tackles |
|               | 1.0 vs. Minnesota Vikings, Jan 01, 2023  |                       |

.6 more at 1.0. Passes Defensed 1 at Seattle Seahawks, Dec 27, 2020 1 vs. Oakland Raiders, Dec 29, 2019

...1 more at 1.

# 2023 GXG REGULAR SEASON (PACKERS)

| DATE OPPONENT    | P/S | TK S A SK YDS INT PD FF FR |  |
|------------------|-----|----------------------------|--|
| 09/10 at Bears   | Р   | 2 0 2 0.0 0.0 0 0 0 0      |  |
| 09/17 at Falcons | P   | 3 3 0 0.0 0.0 0 0 0 0      |  |
| 09/24 Saints     | Р   | 2020.0 0.0 0 0 0 0         |  |
| 09/28 Lions      | P   | 2200.0000000000            |  |
| 10/09 at Raiders |     | DID NOT PLAY               |  |
| 2023 TOTALS      | 4-0 | 9540.0 0.0 0 0 0           |  |

2023 GREEN BAY PACKERS

1 vs. Chicago Bears, Sep 12, 2021 1 at Arizona Cardinals, Dec 06, 2020 2 at Philadelphia Eagles, Nov 27, 2022 1 vs. Minnesota Vikings, Jan 01, 2023

2 vs. New England Patriots, Dec 10, 2020

1 vs. San Francisco 49ers, Nov 29, 2020

.6 more at 1.

Ht: 6-5 | Wt: 311 | Born: December 26, 1995 | NFL Games Played/Started: 58/56 | Acquired: D2-19

- Appeared in 55 games with 53 starts in his first four seasons and started games at four different positions on the line (36 at LG, eight at LT, six at RT, three at C).

- Started all 15 games he appeared in last season (10 at LG and five at RT), earning Pro Bowl recognition for the second time in the last three seasons (replacement for Eagles G Landon Dickerson).

  Was selected to his first career Pro Bowl in 2020, becoming just the third offensive lineman in team history to be named to the Pro Bowl within his first two seasons in the NFL (Deral Teteak, 1952; Charley Brock, 1940).

  Started games at three different positions in 2020 (12 at LG, three at C, one at RT), becoming the first Green Bay offensive lineman to start a game at guard, center and tackle in the same season since the 1970 AFL-NFL merger.

  Was part of a line that allowed one sack or zero sacks in a league-best 13 games in 2020, tied for the most in a season in team
- history (2004).
  Was named to the PFWA All-Rookie team in 2019, only the second Packers guard to be selected since 1974 (Daryn Colledge, 2006), after appearing in all 16 games with 14 starts at LG. Selected by the Packers in the second round (No. 44 overall) of the 2019 NFL Draft out of Mississippi State, where he opened

games at four different spots on the line (26 at C, five at LT, two at LG, one at RT). 2023 SEASON: Has started all three games he has appeared in at LG and was been inactive (knee) for the other two contests (Weeks

2023 SEASUN: Has started all three games he has appeared in at LG and was been inactive (knee) for the other two contests (Weeks 3-4). At Chicago (Sept. 10): Started at LG and played 55 of 60 snaps, coming out of the game for the final series with the Packers leading, 38-20. Part of a line that allowed just one sack of QB Jordan Love on the afternoon as he posted a 123.2 passer rating (15 of 27, 245 yards, three TDs, no INTs)...At Atlanta (Sept. 17): Started at LG and played 18 snaps, but sustained a knee injury in the second quarter and did not return...Vs. New Orleans (Sept. 24): Inactive (knee)...Vs. Detroit (Sept. 28): Inactive (knee)...Vs. Vew Orleans (Sept. 24): Inactive (knee)...Vs. Detroit (Sept. 28): Inactive (knee)...Vs. Orleans (Sept. 24): Inactive (sept. 28): Inac

## **ELGTON JENKINS' NFL REGULAR-SEASON STATISTICS**

| DATE   | TEAM    | GP | GS |
|--------|---------|----|----|
| 2019   | Packers | 16 | 14 |
| 2020   | Packers | 16 | 16 |
| 2021   | Packers | 8  | 8  |
| 2022   | Packers | 15 | 15 |
| 2023   | Packers | 3  | 3  |
| NFL TO | OTALS   | 58 | 56 |

### **ELGTON JENKINS' NFL POSTSEASON STATISTICS**

| DATE   | TEAM    | GP | GS |
|--------|---------|----|----|
| 2019   | Packers | 2  | 2  |
| 2020   | Packers | 2  | 2  |
| NFL TO | OTALS   | 4  | 4  |

Ht: 6-0 | Wt: 205 | Born: December 2, 1999 | Acquired: D7c-23

- Played in 62 games, the second most in school history (Jake Hummel, 63, 2017-21), and set Iowa State and Big 12 records with 54 career starts
- Finished his collegiate career starting the final 53 games.
- Spent his first four seasons at cornerback before switching to safety for his final season.
- Earned second-team All-Big 12 honors from the league's coaches in 2022 after earning honorable mention accolades from 2019-2021. Also earned first-team All-Big 12 honors from Phil Steele's College Football and honorable mention All-Big 12 from the Pro Football Network in 2022.
- In five seasons, posted 243 tackles (164 solo), 14 tackles for a loss, three sacks, 28 passes defensed, two interceptions and five forced fumbles.
- Was a three-year starter and twice earned all-state honors at St. Petersburg (Fla.) High School.

2023 SEASON: Has been inactive all five games...At Chicago (Sept. 10): Inactive (healthy scratch)...At Atlanta (Sept. 17): Inactive (healthy scratch)...Vs. New Orleans (Sept. 24): Inactive (healthy scratch)...Vs. Detroit (Sept. 28): Inactive (healthy scratch)...At Las Vegas (Oct. 9): Inactive (healthy scratch)...

#### 2023 GYG REGIII AR SEASON (PACKERS)

| 2023 GAG REGU    | LAR SEA | JUN (PACKERS)              |
|------------------|---------|----------------------------|
| DATE OPPONENT    | P/S     | TK S A SK YDS INT PD FF FR |
| 09/10 at Bears   |         | ON INACTIVE LIST           |
| 09/17 at Falcons |         | ON INACTIVE LIST           |
| 09/24 Saints     |         | ON INACTIVE LIST           |
| 09/28 Lions      |         | ON INACTIVE LIST           |
| 10/09 at Raiders |         | ON INACTIVE LIST           |
| 2023 TOTALS      |         | 0 0 0 0.0 0.0 0 0 0        |

Ht: 5-9 | Wt: 208 | Born: December 2, 1994 | NFL Games Played/Started: 88/76 | Acquired: D5b-17

- Is one of only three players in NFL history to post 5,000-plus rushing yards and 60-plus scrimmage TDs and average 5.0-plus yards per carry in their first six seasons (2017-22), joining RB Jim Brown (1957-62) and RB Adrian Peterson (2007-12).
   Among RBs with 850-plus career carries, ranks No. 4 in league history with an average of 5.09 yards per carry.
   Is one of only six players in NFL history to post 5,000-plus rushing yards (5,284), 40-plus rushing TDs (43), 200-plus receptions (242) and 15-plus receiving TDs (17) in his first six seasons in the league (Marcus Allen, Roger Craig, Chuck Foreman, Alvin Kamara, Thurman Thomas).

Was one of only three players in the NFL (Nick Chubb, Josh Jacobs) to post 1,150-plus yards from scrimmage and seven-plus scrimmage TDs each of the last four seasons (2019-22).

- » Ranks No. 3 in franchise history in both rushing yards (5,343) and 100-yard rushing games (17) and No. 4 in rushing TDs
- Ranked No. 4 in the league with 1,104 rushing yards and nine TDs on 201 carries (5.49 avg.) in 2020, setting a single-season franchise mark for yards per carry (min. 200 att.) as he surpassed FB Jim Taylor's mark of 5.42 yards per carry in 1962 (272-1,474)
- Was tied for the NFL lead in rushing TDs (16) in 2019, the second most in team history behind only Taylor (19 in 1962), and was tied for the league lead with 19 total TDs, which tied for the second most in franchise annals behind only RB Ahman Green (20 in 2003).

2023 SEASON: Has started both games he has appeared in and has posted 59 rushing yards and a TD on 14 carries (4.2 avg.) along with three receptions for 82 yards (27.3 avg.) and a TD...Was inactive (hamstring) for the other three contests (Weeks 2-3, 5)...At Chicago (Sept. 10): Rushed for 41 yards and a TD on nine carries (4.6 avg.) and added a pair of receptions for 86 yards (43.0 avg.) and a TD. It marked the third straight season he posted a rushing TD and a receiving TD in a game against Chicago as he became only the second player in NFL history (Eagles RB Timmy Brown, 1962-64, vs. Washington) to do so against a single opponent in three straight seasons. His 86 receiving yards were his second most in a game, with his 51-yard catch early in the third quarter down to the Chicago 7 on a screen marking the second-longest reception of his career. On the next series, caught a pass over the middle on fourth down from QB Jordan Love and took it 35 yards for the score. Left the game (hamstring) after the TD grab and did not return...At Atlanta (Sept. 17): Inactive (hamstring)...Vs. New Orleans (Sept. 24): Inactive (hamstring)...Vs. Detroit (Sept. 28): Returned after missing two games, appearing on 20 snaps and rushing for 18 yards on five carries (3.6 avg.)...At Las Vegas (Oct. 9): Inactive (hamstring).

### REGULAR-SEASON COMPARISON: RECEIVING/RUSHING - DENVER BRONCOS

|         |            |     |       |     | RU   | SHING |    |    |     |      | RECI | EIVING |    |      |     |
|---------|------------|-----|-------|-----|------|-------|----|----|-----|------|------|--------|----|------|-----|
| DATE    | OPP        | W/L | GP/GS | NO. | YDS. | AVG.  | LG | TD | NO. | YDS. | AVG. | LG     | TD | TGTS | YAC |
| 9/22/19 | GB vs. DEN | W   | S     | 10  | 19   | 1.9   | 7t | 2  | 1   | 4    | 4.0  | 4      | 0  | 1    | 2   |
| TOTALS  |            | 1/0 | 1/1   | 10  | 19   | 1.9   | 7t | 2  | 1   | 4    | 4.0  | 4      | 0  | 1    | 2   |

| AARO   | N JONES' | NFL REG | ULAR | -SEASON | RUSHIN | IG/RECE | IVING | STATI | STICS |       |        |     |     |
|--------|----------|---------|------|---------|--------|---------|-------|-------|-------|-------|--------|-----|-----|
|        |          |         |      |         | RUS    | HING    |       |       |       | REC   | EIVING |     |     |
| DATE   | TEAM     | GP      | GS   | NO.     | YDS.   | AVG.    | LG    | TD    | NO.   | YDS.  | AVG.   | LG  | TD  |
| 2017   | Packers  | 12      | 4    | 81      | 448    | 5.5     | 46t   | 4     | 9     | 22    | 2.4    | 9   | 0   |
| 2018   | Packers  | 12      | 8    | 133     | 728    | 5.5     | 67    | 8     | 26    | 206   | 7.9    | 24t | 1   |
| 2019   | Packers  | 16      | 16   | 236     | 1,084  | 4.6     | 56t   | 16    | 49    | 474   | 9.7    | 67t | 3   |
| 2020   | Packers  | 14      | 14   | 201     | 1,104  | 5.5     | 77t   | 9     | 47    | 355   | 7.6    | 30  | 2   |
| 2021   | Packers  | 15      | 15   | 171     | 799    | 4.7     | 57    | 4     | 52    | 391   | 7.5    | 26  | 6   |
| 2022   | Packers  | 17      | 17   | 213     | 1,121  | 5.3     | 36    | 2     | 59    | 395   | 6.7    | 30  | 5   |
| 2023   | Packers  | 2       | 2    | 14      | 59     | 4.2     | 9     | 1     | 3     | 82    | 27.3   | 51  | - 1 |
| NFL TO | OTALS    | 88      | 76   | 1,049   | 5,343  | 5.1     | 77t   | 44    | 245   | 1,925 | 7.9    | 67t | 18  |

| AARC   | ON JONES | NFL POS | TSEA | SON RU | SHING/R | ECEIVIN | IG STA | TISTIC | cs  |      |        |    |    |
|--------|----------|---------|------|--------|---------|---------|--------|--------|-----|------|--------|----|----|
|        |          |         |      |        | RUS     | SHING   |        |        |     | REC  | EIVING |    |    |
| DATE   | TEAM     | GP      | GS   | NO.    | YDS.    | AVG.    | LG     | TD     | NO. | YDS. | AVG.   | LG | TD |
| 2019   | Packers  | 2       | 2    | 33     | 118     | 3.6     | 23     | 3      | 6   | 31   | 5.2    | 9t | 1  |
| 2020   | Packers  | 2       | 2    | 20     | 126     | 6.3     | 60     | 1      | 5   | 21   | 4.2    | 14 | 0  |
| 2021   | Packers  | 1       | 1    | 12     | 41      | 3.4     | 14     | 0      | 9   | 129  | 14.3   | 75 | 0  |
| NFL TO | OTALS    | 5       | 5    | 65     | 285     | 4.4     | 60     | 4      | 20  | 181  | 9.1    | 75 | 1  |

### SINGLE-GAME HIGHS: RUSHING/RECEIVING

25 at Detroit Lions, Dec 29, 2019

24 vs. Dallas Cowboys, Nov 13, 2022 **Rushing Yards** 168 vs. Detroit Lions, Sep 20, 2020

154 at Minnesota Vikings, Dec 23, 2019 77t vs. Philadelphia Eagles, Dec 06, 2020 Longest Runs 75t vs. Detroit Lions, Sep 20, 2020 4 at Dallas Cowboys, Oct 06, 2019 Rushing TDs

3 vs. Carolina Panthers, Nov 10, 2019 Receptions 9 at Washington Commanders, Oct 23, 2022

7 at Arizona Cardinals, Oct 28, 2021

159 at Kansas City Chiefs, Oct 27, 2019 **Receiving Yards** 86 at Chicago Bears, Sep 10, 2023

Longest Receptions

Receiving Average 22.7 at Kansas City Chiefs, Oct 27, 2019 18.7 at Philadelphia Eagles, Nov 27, 2022 67t at Kansas City Chiefs, Oct 27, 2019 51 at Chicago Bears, Sep 10, 2023

Receiving TDs 3 vs. Detroit Lions, Sep 20, 2021

2 at Washington Commanders, Oct 23, 2022

...1 more at 2.

All-Purpose Yards 236 vs. Detroit Lions, Sep 20, 2020 226 at Kansas City Chiefs, Oct 27, 2019 Most TDs 4 vs. Detroit Lions, Sep 20, 2021

4 at Dallas Cowboys, Oct 06, 2019

|          |            |     |     | RU   | SHING |    |         |        | REC  | EIVING |    |    |
|----------|------------|-----|-----|------|-------|----|---------|--------|------|--------|----|----|
| DATE     | OPPONENT   | P/S | NO. | YDS. | AVG.  | LG | TD      | NO.    | YDS. | AVG.   | LG | TD |
| 09/10    | at Bears   | S   | 9   | 41   | 4.6   | 9  | 1       | 2      | 86   | 43.0   | 51 | 1  |
| 09/17    | at Falcons |     |     |      |       | ON | INACTIV | E LIST |      |        |    |    |
| 09/24    | Saints     |     |     |      |       | ON | INACTIV | E LIST |      |        |    |    |
| 09/28    | Lions      | S   | 5   | 18   | 3.6   | 9  | 0       | 1      | -4   | -4.0   | -4 | 0  |
| 10/09    | at Raiders |     |     |      |       | ON | INACTIV | E LIST |      |        |    |    |
| 2023 TOT | ALS        | 2-2 | 14  | 59   | 4.2   | 9  | 1       | 3      | 82   | 27.3   | 51 | 1  |

Ht: 6-9 | Wt: 370 | Born: February 10, 1999 | NFL Games Played/Started: 1/0 | Acquired: FA-22

- Was inactive (healthy scratch) for six games as a rookie in 2022 (Weeks 2-3, 15-18). Was signed to the Packers' active roster from the practice squad on Sept. 13.
- Entered the league with Green Bay as an undrafted free agent on May 6, 2022.
   Appeared in 41 games for the Hoosiers and started the final 30 contests, making 24 starts at right tackle and six at left tackle. Started all 12 games at RT as a senior in 2021.

2023 SEASON: Has played in one game, seeing limited action on special teams...Has also been active for one other contest (did not play) and has been inactive (healthy scratch) for the other three games (Weeks 1-2, 5)...At Chicago (Sept. 10): Inactive (healthy scratch)...Vs. New Orleans (Sept. 24): Was active, but did not see any action...Vs. Detroit (Sept. 28): Made his season debut, appearing on one snap on special teams...At Las Vegas (Oct. 9): Inactive (healthy scratch).

| CALE   | B JONES' | NFL REG | ULAR-S | SEASON STATISTICS |
|--------|----------|---------|--------|-------------------|
| DATE   | TEAM     | GP      | GS     |                   |
| 2023   | Packers  | 1       | 0      |                   |
| NFL TO | OTALS    | 1       | 0      |                   |

His 0-5 | We 257 | But his November 5, 2000 | NFE Oames Frayed/Started: 5/0 | Acquired: 55-2

#### AT A GLANCE

- Earned numerous All-America honors (third-team recognition in 2022; first- and second-team honors in 2021) and was a first-team All-Missouri Valley Football Conference (MVFC) selection in each of his last two seasons.
- Played in 32 games with 21 starts for South Dakota State, recording 99 receptions for 1,218 yards (12.3 avg.) and nine touchdowns in his four seasons (2019-22).
- \*\* Ranked in the top 10 among FCS tight ends in receptions (92, No. 4), receiving yards (1,128, No. 5) and receiving TDs (nine, t-No. 7) in 2021-22 (Stats Pass).
- Part of teams that brought the Jackrabbits to the first two FCS national championship games (2021-22) in school history,
- including winning their first title in 2022.

  Lettered for four years in football, basketball and track at Timber Lake (S.D.) High School. Primarily played running back, middle linebacker and punter while seeing limited action at quarterback.

2023 SEASON: Has appeared in all four games, seeing time on offense and special teams...Has posted two receptions for 5 yards (2.5 avg.) and a tackle on special teams...At Chicago (Sept. 10): Appeared on 13 plays on offense and four on special teams in his NFL debut...At Atlanta (Sept. 17): Played on two snaps on offense and seven on special teams...Vs. New Orleans (Sept. 24): Appeared on 10 plays on offense and 10 on special teams...Vs. Detroit (Sept. 28): Appeared on 13 plays on offense and 16 on special teams, finishing with two receptions for 5 yards (2.5 avg.). Made his first NFL catch when he hauled in a 6-yard pass from QB Jordan Love in the third quarter...At Las Vegas (Oct. 9): Appeared on 23 plays on offense and eight on special teams, posting a tackle

| TUCK   | ER KRAFT | 'S NFL R | EGUL | AR-SEAS | SON RUS | HING/RI | ECEIVI | NG ST | ATISTIC | S    |       |    |    |
|--------|----------|----------|------|---------|---------|---------|--------|-------|---------|------|-------|----|----|
|        |          |          |      |         | REC     | EIVING  |        |       |         | RUS  | SHING |    |    |
| DATE   | TEAM     | GP       | GS   | NO.     | YDS.    | AVG.    | LG     | TD    | NO.     | YDS. | AVG.  | LG | TD |
| 2023   | Packers  | 5        | 0    | 2       | 5       | 2.5     | 6      | 0     | 0       | 0    | 0.0   | 0  | 0  |
| NFL TO | OTALS    | 5        | 0    | 2       | 5       | 2.5     | 6      | 0     | 0       | 0    | 0.0   | 0  | 0  |

| TUCK  | CER KRAFT | 'S NFL REG | ULAR-SE | ASON R  | ETURN | STATI | ISTICS |    |           |      |    |    |
|-------|-----------|------------|---------|---------|-------|-------|--------|----|-----------|------|----|----|
|       |           |            | KICKOFF | RETURNS |       |       |        |    | PUNT RETU | JRNS |    |    |
| DATE  | TEAM      | RET.       | YDS.    | AVG.    | LG    | TD    | NO.    | FC | YDS.      | AVG. | LG | TD |
| 2023  | Packers   | 0          | 0       | 0.0     | 0     | 0     | 0      | 0  | 0         | 0.0  | 0  | 0  |
| NFL T | OTALS     | 0          | 0       | 0.0     | 0     | 0     | 0      | 0  | 0         | 0.0  | 0  | 0  |

## SINGLE-GAME HIGHS: RECEIVING

 Receptions
 2 vs. Detroit Lions, Sep 28, 2023
 Longest Receptions
 6 vs. Detroit Lions, Sep 28, 2023

 Receiving Yards
 5 vs. Detroit Lions, Sep 28, 2023
 All-Purpose Yards
 5 vs. Detroit Lions, Sep 28, 2023

| 2023     | NO KLOULAK S | LAGOIN (FAG | KLKO) |      |        |    |    |     |      |       |    |    |
|----------|--------------|-------------|-------|------|--------|----|----|-----|------|-------|----|----|
|          |              |             |       | REC  | EIVING |    |    |     | RUS  | SHING |    | J  |
| DATE     | OPPONENT     | P/S         | NO.   | YDS. | AVG.   | LG | TD | NO. | YDS. | AVG.  | LG | TD |
| 09/10    | at Bears     | P           | 0     | 0    | 0.0    | 0  | 0  | 0   | 0    | 0.0   | 0  | 0  |
| 09/17    | at Falcons   | P           | 0     | 0    | 0.0    | 0  | 0  | 0   | 0    | 0.0   | 0  | 0  |
| 09/24    | Saints       | P           | 0     | 0    | 0.0    | 0  | 0  | 0   | 0    | 0.0   | 0  | 0  |
| 09/28    | Lions        | P           | 2     | 5    | 2.5    | 6  | 0  | 0   | 0    | 0.0   | 0  | 0  |
| 10/09    | at Raiders   | P           | 0     | 0    | 0.0    | 0  | 0  | 0   | 0    | 0.0   | 0  | 0  |
| 2023 TOT | ALS          | 5-0         | 2     | 5    | 2.5    | 6  | n  | n   | n    | 0.0   | Π  | Π  |

Ht: 5-10 | Wt: 195 | Born: August 8, 1994 | NFL Games Played/Started: 64/1 | Acquired: FA-22

#### AT A GLANCE

- Name is pronounced DAL-in LEV-it.
- In five NFL seasons (2018-22), has played in 59 games with one start and has registered 32 tackles (16 solo), four passes defensed and a fumble recovery along with 37 tackles and a fumble recovery on special teams. Also has appeared in one

- Joined the Packers in 2022 and set career highs in games played (17) and special teams tackles (13, tied for the team lead).
   Posted 25 tackles on special teams in 2021-22, good for No. 5 in the NFL over that span.
   Prior to joining Green Bay, played four seasons for the Oakland/Las Vegas Raiders (2018-21) after originally signing with them
- as an undrafted rookie free agent in May 2018.
   In 2021, appeared in 16 games for the Raiders with one start, finishing with a career-high 23 tackles (12 solo) on defense, two passes defensed and a fumble recovery. Added a team-high 12 tackles and a fumble recovery on special teams.
   Played two years at Utah State after two years at Brigham Young, finishing with 211 tackles (121 solo), seven INTs, six tackles for a loss, 1½ sacks and eight passes defensed in 45 collegiate games.

2023 SEASON: Has played in all five games, primarily seeing action on special teams and recording a solo tackle on defense...Leads the team in special teams snaps (114)...At Chicago (Sept. 10): Played a team-high 22 snaps on special teams while recording a solo tackle on five defensive snaps...At Atlanta (Sept. 17): Played a team-high 22 special teams snaps...Vs. New Orleans (Sept. 24): Appeared on a team-high 22 special teams snaps...Vs. Detroit (Sept. 28): Played a team-high 28 special teams snaps...At Las Vegas (Oct. 9): Played 20 snaps on special teams (tied for team high) and two on defense.

## REGULAR-SEASON COMPARISON: DEFENSIVE - DENVER BRONCOS

|          |             |     |       | 1   | ACKLES |      |      |      |     |     |    |     | I  | <b>AISC</b> |    |
|----------|-------------|-----|-------|-----|--------|------|------|------|-----|-----|----|-----|----|-------------|----|
| DATE     | OPP         | W/L | GP/GS | TOT | SOLO   | ASST | SACK | YDS. | INT | TFL | PD | QBH | TD | FF          | FR |
| 12/24/18 | OAK vs. DEN | Ŵ   | Р     | 0   | 0      | 0    | 0.0  | 0.0  | 0   | 0   | 0  | 0   | 0  | 0           | 0  |
| 12/29/19 | OAK @ DEN   | L   | Р     | 0   | 0      | 0    | 0.0  | 0.0  | 0   | 0   | 0  | 0   | 0  | 0           | 0  |
| 11/15/20 | LV vs. DEN  | W   | Р     | 0   | 0      | 0    | 0.0  | 0.0  | 0   | 0   | 0  | 0   | 0  | 0           | 0  |
| 1/3/21   | LV @ DEN    | W   | Р     | 0   | 0      | 0    | 0.0  | 0.0  | 0   | 0   | 0  | 0   | 0  | 0           | 0  |
| 10/17/21 | LV @ DEN    | W   | Р     | 1   | 0      | 1    | 0.0  | 0.0  | 0   | 0   | 0  | 0   | 0  | 0           | 0  |
| 12/26/21 | LV vs. DEN  | W   | S     | 1   | 0      | 1    | 0.0  | 0.0  | 0   | 0   | 0  | 0   | 0  | 0           | 0  |
| TOTALS   |             | 5/1 | 6/1   | 2   | 0      | 2    | 0.0  | 0.0  | 0   | 0   | 0  | 0   | 0  | 0           | 0  |

## **DALLIN LEAVITT'S NFL REGULAR-SEASON DEFENSIVE STATISTICS**

|        |         |    |      |      |    |    | TA  | CKLE | S   |     |     | IN | TERC | EPT | 101 | S  |    |    |    |     |    |    | ST |    |    | MI | SC |
|--------|---------|----|------|------|----|----|-----|------|-----|-----|-----|----|------|-----|-----|----|----|----|----|-----|----|----|----|----|----|----|----|
| YEAR   | TEAM    | GP | GS 1 | ΓK   | S  | Α  | TFL | YDS  | SK  | YDS | QBH | NO | YDS  | LG  | TD  | PD | FF | FR | TD | YDS | ΤK | S  | Α  | FF | FR | S  | Α  |
| 2018   | Raiders | 2  | 0    | 0    | 0  | 0  | 0   | 0    | 0.0 | 0.0 | 0   | 0  | 0    | 0   | 0   | 0  | 0  | 0  | 0  | 0   | 1  | 0  | 1  | 0  | 0  | 0  | 0  |
| 2019   | Raiders | 15 | 0    | 2    | 2  | 0  | 0   | 0    | 0.0 | 0.0 | 0   | 0  | 0    | 0   | 0   | 0  | 0  | 0  | 0  | 0   | 8  | 4  | 4  | 0  | 0  | 0  | 0  |
| 2020   | Raiders | 9  | 0    | 7    | 2  | 5  | 0   | 0    | 0.0 | 0.0 | 0   | 0  | 0    | 0   | 0   | 2  | 0  | 0  | 0  | 0   | 3  | 2  | 1  | 0  | 0  | 0  | 0  |
| 2021   | Raiders | 16 | 1 2  | 23 1 | 12 | 11 | 0   | 0    | 0.0 | 0.0 | 0   | 0  | 0    | 0   | 0   | 2  | 0  | 1  | 0  | 30  | 12 | 5  | 7  | 0  | 1  | 0  | 0  |
| 2022   | Packers | 17 | 0    | 0    | 0  | 0  | 0   | 0    | 0.0 | 0.0 | 0   | 0  | 0    | 0   | 0   | 0  | 0  | 0  | 0  | 0   | 13 | 7  | 6  | 0  | 0  | 0  | 0  |
| 2023   | Packers | 5  | 0    | 1    | 1  | 0  | 0   | 0    | 0.0 | 0.0 | 0   | 0  | 0    | 0   | 0   | 0  | 0  | 0  | 0  | 0   | 0  | 0  | 0  | 0  | 0  | 0  | 0  |
| NFL TO | OTALS   | 64 | 1 3  | 33 1 | 17 | 16 | 0   | 0    | 0.0 | 0.0 | 0   | 0  | 0    | 0   | 0   | 4  | 0  | 1  | 0  | 30  | 37 | 18 | 19 | 0  | 1  | 0  | 0  |

## DALLIN LEAVITT'S NFL POSTSEASON DEFENSIVE STATISTICS

|        |         |    |    |    |   |   | T   | ACKL | .ES |     |     | IN | ITERC | EPT | ION | S  |    |    |    |     |    |   | ST |    |    | MI | SC |
|--------|---------|----|----|----|---|---|-----|------|-----|-----|-----|----|-------|-----|-----|----|----|----|----|-----|----|---|----|----|----|----|----|
| YEAR   | TEAM    | GP | GS | TK | S | Α | TFL | YDS  | SK  | YDS | QBH | NO | YDS   | LG  | TD  | PD | FF | FR | TD | YDS | TK | S | Α  | FF | FR | S  | Α  |
| 2021   | Raiders | 1  | 0  | 2  | 1 | 1 | 0   | 0    | 0.0 | 0.0 | 0   | 0  | 0     | 0   | 0   | 0  | 0  | 0  | 0  | 0   | 0  | 0 | 0  | 0  | 0  | 0  | 0  |
| NFL TO | OTALS   | 1  | 0  | 2  | 1 | 1 | 0   | 0    | 0.0 | 0.0 | 0   | 0  | 0     | 0   | 0   | 0  | 0  | 0  | 0  | 0   | 0  | 0 | 0  | 0  | 0  | 0  | 0  |

#### 9

...2 more at 1

1 vs. Cincinnati Bengals, Nov 21, 2021

| HIGHS: DEFENSIVE                        |   |  |
|---|---|--|
| 5 vs. Kansas City Chiefs, Nov 14, 2021  | Special Teams Tackles   | 3 vs. Chicago Bears, Sep 18, 2022  |
| 5 vs. Philadelphia Eagles, Oct 24, 2021 |   | 3 at Denver Broncos, Oct 17, 2021  |
| 5 vs. Kansas City Chiefs, Nov 14, 2021  | Special Teams Fumble Recoveries   | 1 at New York Giants, Nov 07, 2021   |
| 3 vs. Philadelphia Eagles, Oct 24, 2021 | Longest Opp Fumble Return   | 30 vs. Cincinnati Bengals, Nov 21, 2021  |
| 1 at Cleveland Browns, Dec 20, 2021     |   |  |
| 1 at Pittsburgh Steelers, Sep 19, 2021  |   |  |
|   | 5 vs. Kansas City Chiefs, Nov 14, 2021<br>5 vs. Philadelphia Eagles, Oct 24, 2021<br>5 vs. Kansas City Chiefs, Nov 14, 2021<br>3 vs. Philadelphia Eagles, Oct 24, 2021<br>1 at Cleveland Browns, Dec 20, 2021 | 5 vs. Kansas City Chiefs, Nov 14, 2021 5 vs. Philadelphia Eagles, Oct 24, 2021 5 vs. Romass City Chiefs, Nov 14, 2021 3 vs. Philadelphia Eagles, Oct 24, 2021 1 at Cleveland Browns, Dec 20, 2021  Special Teams Fumble Recoveries Longest Opp Fumble Return |

**Fumble Recoveries** 

| TOTO ONO ILLOOP  |     | 0011 (1 A011E110)         |   |
|------------------|-----|---------------------------|---|
| DATE OPPONENT    | P/S | TK S A SK YDS INT PD FF F | R |
| 09/10 at Bears   | Р   | 1 1 0 0.0 0.0 0 0 0       | 0 |
| 09/17 at Falcons | P   | 0 0 0 0.0 0.0 0 0 0       | 0 |
| 09/24 Saints     | P   | 0 0 0 0.0 0.0 0 0 0       | 0 |
| 09/28 Lions      | P   | 0 0 0 0.0 0.0 0 0 0       | 0 |
| 10/09 at Raiders | P   | 0 0 0 0.0 0.0 0 0 0       | 0 |
| 2023 TOTALS      | 5-0 | 1 1 0 0.0 0.0 0 0 0       | 0 |

Ht: 6-4 | Wt: 219 | Born: November 2, 1998 | NFL Games Played/Started: 15/6 | Acquired: D1-20

nassing games (seven)

- Appeared in four games last season and completed 14 of 21 passes (66.7 pct.) for 195 yards and a TD with no INTs for a 112.2 rating
- Played in six games with one start in 2021, completing 36 of 62 passes (58.1 pct.) for 411 yards with two TDs and three INTs (68.7 rating)
- Was inactive (third QB) for all 16 games and both postseason contests as a rookie in 2020
- Became just the fifth Utah State player in school history to be selected in the first round of the NFL draft, joining Bill Munson
- Became just the firm Otan state player in school nistory to be selected in the first round of the MPL draft, joining bill Mullson (L.A. Rams, 1964, No. 7 overall) as the only QBs in school history to be picked in the first round.
  Finished his career at Utah State ranked No. 2 in school history in passing yards (8,600), completions (689) and attempts (1,125), tied for No. 2 in TD passes (60), and No. 3 in completion percentage (61.2) despite playing just three seasons.
  Earned honorable mention All-Mountain West recognition as a junior in 2019 after setting a single-season school record with 293 completions and posting 3,402 passing yards, the second most in a season in school history.
  As a sophomore in 2018, set Utah State single-season records for TD passes (32), passing yards (3,567) and 300-yard

2023 SEASON: Has started all five games, connecting on 90 of 162 passes (55.6 pct.) for 1,083 yards and eight TDs with six INTs for a 77.3 passer rating...Ranks No. 9 in the league in TD passes and No. 5 in yards per completion (12.03)...Leads the NFL with 10 completions of 30-plus yards, including two TDs (tied for No. 6)...Leads the NFL with a third-quarter passer rating of 137.2, connecting on 32 of 40 passes (80.0 pct.) for a league-best 457 yards and four TDs (tied for No. 1 in the NFL) with one INT...Also has rushed for 109 yards on 18 carries (6.1 avg.)...At Chicago (Sept. 10): Threw for 245 yards and three TDs with no INTs on 15-of-27 passing (55.6 pct.) for a 123.2 rating. On third/fourth down, connected on 8 of 10 passes for 153 yards and two TDs with no INTs for a perfect 158.3 rating, the first Packers QB to register a perfect passer rating on third/fourth down since QB Aaron Rodgers at Minnesota on Oct. 27, 2013. Posted four completions of 30-plus yards (51, 37, 35t, 30), tied for the most in the league in Week 1 and the most by a Green Bay QB since Rodgers posted four at San Francisco on Nov. 5, 2020... At Atlanta (Sept. 17): Completed 14 of 25 passes (56.0 pct.) for 151 yards and three TDs with no INTs, becoming just the second QB in franchise history to throw three-plus TD nasses and zero INTs in plant of the first two games of the season (Rrett Fayre 1996). Became just the fourth NFL and the flost by a Green Bay to Britce Hooglers posted four at Sain Francisco on Nov. 5, 2020...Al Allanda (Sept. 17); Collipleted 14 of 25 passes (56.0 pct.) for 151 yards and three TDs with no INTs, becoming just the second Bi in franchise history to throw three-plus TD passes and zero INTs in both of the first two games of the season (Brett Favre, 1996). Became just the fourth NFL quarterback with at least three TD passes and no INTs in two of his first three career starts, joining Kurt Warner (1999). Case Keenum (2013) and Patrick Mahomes (2017-18). Connected on TD passes of 9 and 10 yards to rookie WR layden Reed and a 32-yarder to rookie WR Dontayvion Wicks. Rushed for 23 yards on two carries (11.5 avg.), highlighted by a career-long 24-yard run to the Atlanta 19 late in the first quarter... Vs. New Orleans (Sept. 24): Threw for a career-ligh 259 yards on 22-0f-44 passing (50.0 pct.) with a TD and an INT as he helped the Packers match the biggest fourth-quarter comeback in franchise history (down 17-0 through three quarters). Led two TD drives of 80 yards each in the fourth quarter, capping the first one off with his first career TD run, a 1-yard score on fourth down that cut the Saints' lead to 17-11 following his two-point conversion pass to WR Samori Toure. Guided the Packers on a nine-play, 80-yard drive that included his career-long 24-yard run down the fisideline and was capped off by an 8-yard back-shoulder TD pass to WR Romeo Doubs. Finished with a career-best 39 rushing yards on a career-high nine attempts (4.3 avg.)...Vs. Detroit (Sept. 28): Completed 23 of 36 passes (pct.) for 246 yards and a TD with two INTs (69.9 rating). Became the first OB in team history (since 1950) to throw at least one TD pass in each of his first five career starts. Also scored on a 9-yard TD run early in the fourth quarter, giving him a passing TD and a rushing TD in back-to-back games for the first time in his career. Became just the third Green Bay QB since the 1970 AFL-NFL merger to accomplish that fat at (Rodgers,

| JORE  | AN LOVE | S NFL REG | GUL | AR-SI | EASON | I PAS | SING/ | RUSH | IINC | ST   | ATIS | TIC | S   |       |     |      |       |    |    |
|-------|---------|-----------|-----|-------|-------|-------|-------|------|------|------|------|-----|-----|-------|-----|------|-------|----|----|
|       |         |           |     |       |       |       |       | PASS | NG   |      |      |     |     |       |     | RUS  | SHING |    |    |
| DATE  | TEAM    | GP        | GS  | ATT.  | CMP.  | PCT.  | YDS   | AVG. | TD   | INT. | LG   | SK  | LST | RATE  | NO. | YDS. | AVG.  | LG | TD |
| 2021  | Packers | 6         | 1   | 62    | 36    | 58.1  | 411   | 6.6  | 2    | 3    | 62t  | 3   | 23  | 68.7  | 12  | 27   | 2.3   | 10 | 0  |
| 2022  | Packers | 4         | 0   | 21    | 14    | 66.7  | 195   | 9.3  | 1    | 0    | 63t  | 0   | 0   | 112.2 | 1   | -1   | -1.0  | 0  | 0  |
| 2023  | Packers | 5         | 5   | 162   | 90    | 55.6  | 1,083 | 6.7  | 8    | 6    | 77   | 10  | 83  | 77.3  | 18  | 109  | 6.1   | 26 | 2  |
| TOTAL | .S      | 15        | 6   | 245   | 140   | 57.1  | 1.689 | 6.9  | 11   | 9    | 77   | 13  | 106 | 78.1  | 31  | 135  | 4.4   | 26 | 2  |

#### SINGLE GAME HIGHS, OLLARTERRACK

| SINGLE-GA      | ME HIGHS: QUARTERBACK                        |                 |  |
|----------------|--|-----------------|--|
| Pass Attempts  | 44 vs. New Orleans Saints, Sep 24, 2023      | Passer Rating   | 123.2 at Chicago Bears, Sep 10, 2023     |
|                | 36 vs. Detroit Lions, Sep 28, 2023           |                 | 113.5 at Atlanta Falcons, Sep 17, 2023   |
| Pass Completio |  | Rush Attempts   | 9 vs. New Orleans Saints, Sep 24, 2023   |
|                | 22 vs. New Orleans Saints, Sep 24, 2023      |                 | 5 at Kansas City Chiefs, Nov 07, 2021    |
| Yards Passing  | 259 vs. New Orleans Saints, Sep 24, 2023     | Rushing Yards   | 39 vs. New Orleans Saints, Sep 24, 2023  |
|                | 246 vs. Detroit Lions, Sep 28, 2023          |                 | 37 at Las Vegas Raiders, Oct 09, 2023    |
| TD Passes      | 3 at Atlanta Falcons, Sep 17, 2023           | Rushing Average | 4.3 vs. New Orleans Saints, Sep 24, 2023 |
|                | 3 at Chicago Bears, Sep 10, 2023             | Longest Runs    | 26 at Las Vegas Raiders, Oct 09, 2023    |
| Long Passes    | 77 at Las Vegas Raiders, Oct 09, 2023        | •               | 24 vs. New Orleans Saints, Sep 24, 2023  |
|                | 63t at Philadelphia Eagles, Nov 27, 2022     |                 | 1 more at 24.                            |
| Completion Per | centage 63.9 vs. Detroit Lions, Sep 28, 2023 | Rushing TDs     | 1 vs. Detroit Lions, Sep 28, 2023        |
|                | 58.8 at Detroit Lions, Jan 09, 2022          |                 | 1 vs. New Orleans Saints, Sep 24, 2023   |
|                |  |                 |  |

| 2023   | OVO WEGGE  | AIL OFFOR | )14 (FF | CILLI | 10)   |      |     |       |    |     |     |       |       |     |       |    |    |
|--------|------------|-----------|---------|-------|-------|------|-----|-------|----|-----|-----|-------|-------|-----|-------|----|----|
|        |            |           |         |       |       |      | PA  | SSING |    |     |     |       |       |     | RUSHI | NG |    |
| DATE   | OPPONENT   | P/S       | ATT     | CMP   | YDS   | PCT  | Y/A | Y/C   | TD | INT | LG  | SK/YD | RATE  | ATT | YDS   | LG | TD |
| 09/10  | at Bears   | S         | 27      | 15    | 245   | 55.6 | 9.1 | 16.3  | 3  | 0   | 51  | 1/8   | 123.2 | 3   | 12    | 9  | 0  |
| 09/17  | at Falcons | S         | 25      | 14    | 151   | 56.0 | 6.0 | 10.8  | 3  | 0   | 32t | 1/11  | 113.5 | 2   | 23    | 24 | 0  |
| 09/24  | Saints     | S         | 44      | 22    | 259   | 50.0 | 5.9 | 11.8  | 1  | 1   | 30  | 1/14  | 66.4  | 9   | 39    | 24 | 1  |
| 09/28  | Lions      | S         | 36      | 23    | 246   | 63.9 | 6.8 | 10.7  | 1  | 2   | 44  | 5/43  | 69.9  | 2   | -2    | 9t | 1  |
| 10/09  | at Raiders | S         | 30      | 16    | 182   | 53.3 | 6.1 | 11.4  | 0  | 3   | 77  | 2/7   | 32.2  | 2   | 37    | 26 | 0  |
| 2023 T | OTALS      | 5-5       | 162     | 90    | 1,083 | 55.6 | 6.7 | 12.0  | 8  | 6   | 77  | 10/83 | 77.3  | 18  | 109   | 26 | 2  |

Ht: 6-1 | Wt: 227 | Born: July 21, 1999 | NFL Games Played/Started: 35/3 | Acquired: D6b-21

#### AT A GLANCE

- Saw action in all 17 games in 2022 and made his first career start. Posted 30 tackles (19 solo) on defense and was tied for the team lead with a career-high 13 special teams tackles.
- » Played in 13 games as a rookie and registered two tackles on special teams while also appearing in the postseason contest, where he recorded a special teams tackle.
- Earned second-team All-Atlantic Coast Conference honors in 2020 after ranking No. 5 in the nation and No. 2 in the ACC with a career-best 107 tackles (54 solo).
- \*\* According to Stathead.com, was one of three players in the FBS to post at least 100 tackles (107), three sacks (three) and six tackles for a loss (6½) in 2020.
- A two-way performer at linebacker and running back who played for his dad, head coach Stevenson McDuffie, at Bennett High School in Buffalo, N.Y. Was a three-time captain and finished with school records for single-season tackles (161), single-game tackles (29), career touchdowns (70) and career rushing yards (5,529).

2023 SEASON: Has played in all five games, making two starts and recording 26 tackles (16 solo), a tackle for a loss and a quarterback hit on defense...Has logged 91 snaps and three tackles on special teams...At Chicago (Sept. 10): Appeared on 19 snaps on both defense and one stakle on special teams...At Atlanta (Sept. 17): Played 19 special teams snaps and two defensive snaps...Vs. New Orleans (Sept. 24): Appeared on 37 snaps on defense and 21 on special teams, recording six tackles (five solo) on defense...Vs. Detroit (Sept. 28): Made his first start of the season in place of injured LB De'Vondre Campbell (ankle), playing 46 snaps on defense and recording seven tackles (three solo) and a quarterback hit. Also appeared on 17 special teams snaps and posted a team-high (tied) two tackles...At Las Vegas (Oct. 9): Started in place of an injured Campbell (ankle), playing 61 of 64 defensive snaps and recording a team-high 16 steals (six solo). Notched a tackle for a loss when he stopped RB Josh Jacobs for a loss of a yard in the second quarter. Also logged 15 special teams snaps.

| ISAIA  | H MCDU  | FFIE'S NFL | REG | UL | LAF | <b>?-S</b> | EAS | ON   | DEF | ENS | SIVE | ST | ATIS | TI  | cs   |    |    |    |    |     |    |    |    |    |    |     |    |
|--------|---------|------------|-----|----|-----|------------|-----|------|-----|-----|------|----|------|-----|------|----|----|----|----|-----|----|----|----|----|----|-----|----|
|        |         |            |     |    |     |            | TA  | CKLE | S   |     |      | IN | TERC | EPT | TION | IS |    |    |    |     |    |    | ST |    |    | MIS | SC |
| YEAR   | TEAM    | GP         | GS  | TK | S   | Α          | TFL | YDS  | SK  | YDS | QBH  | NO | YDS  | LG  | TD   | PD | FF | FR | TD | YDS | ΤK | S  | Α  | FF | FR | S   | Α  |
| 2021   | Packers | 13         | 0   | 0  | 0   | 0          | 0   | 0    | 0.0 | 0.0 | 0    | 0  | 0    | 0   | 0    | 0  | 0  | 0  | 0  | 0   | 2  | 0  | 2  | 0  | 0  | 0   | 0  |
| 2022   | Packers | 17         | 1   | 30 | 19  | 11         | 0   | 0    | 0.0 | 0.0 | 0    | 0  | 0    | 0   | 0    | 0  | 0  | 0  | 0  | 0   | 13 | 8  | 5  | 0  | 1  | 0   | 0  |
| 2023   | Packers | 5          | 2   | 26 | 16  | 10         | 1   | 0    | 0.0 | 0.0 | 1    | 0  | 0    | 0   | 0    | 0  | 0  | 0  | 0  | 0   | 3  | 3  | 0  | 0  | 0  | 0   | 0  |
| NFL TO | OTALS   | 35         | 3   | 56 | 35  | 21         | 1   | 0    | 0.0 | 0.0 | 1    | 0  | 0    | 0   | 0    | 0  | 0  | 0  | 0  | 0   | 18 | 11 | 7  | 0  | 1  | 0   | 0  |

| ISAIA  | H MCDU  | FFIE'S NFL | POS' | TS | E/ | S   | ON  | DEF  | EN: | SIVE | STA | TIS | TICS | 5   |     |    |    |    |    |     |    |   |    |    |    |    |    |
|--------|---------|------------|------|----|----|-----|-----|------|-----|------|-----|-----|------|-----|-----|----|----|----|----|-----|----|---|----|----|----|----|----|
|        |         |            |      |    |    |     | T   | ACKL | .ES |      |     | IN  | TERC | ЕРТ | ION | S  |    |    |    |     |    |   | ST |    |    | MI | SC |
| YEAR   | TEAM    | GP         | GS 1 | ΤK | S  | A 1 | TFL | YDS  | SK  | YDS  | QBH | NO  | YDS  | LG  | TD  | PD | FF | FR | TD | YDS | TK | S | Α  | FF | FR | S  | Α  |
| 2021   | Packers | 1          | 0    | 0  | 0  | 0   | 0   | 0    | 0.0 | 0.0  | 0   | 0   | 0    | 0   | 0   | 0  | 0  | 0  | 0  | 0   | 1  | 1 | 0  | 0  | 0  | 0  | 0  |
| NFL TO | OTALS   | 1          | 0    | 0  | 0  | 0   | 0   | 0    | 0.0 | 0.0  | 0   | 0   | 0    | 0   | 0   | 0  | 0  | 0  | 0  | 0   | 1  | 1 | 0  | 0  | 0  | 0  | 0  |

## SINGLE-GAME HIGHS: DEFENSIVE

Total Tackles 12 vs. Dallas Cowboys, Nov 13, 2022 10 at Las Vegas Raiders, Oct 09, 2023 7 vs. Dallas Cowboys, Nov 13, 2022 6 at Las Vegas Raiders, Oct 09, 2023

Tackles For Loss Special Teams Tackles

1 at Las Vegas Raiders, Oct 09, 2023 2 vs. Detroit Lions, Sep 28, 2023 2 vs. Detroit Lions, Jan 08, 2023 1 more at 2

| TOTO ONO KEOOL   |     |    | . / |    |     |     | -,  |    |    |    |
|------------------|-----|----|-----|----|-----|-----|-----|----|----|----|
| DATE OPPONENT    | P/S | TK | S   | Α  | SK  | YDS | INT | PD | FF | FR |
| 09/10 at Bears   | Р   | 3  | 2   | 1  | 0.0 | 0.0 | 0   | 0  | 0  | 0  |
| 09/17 at Falcons | Р   | 0  | 0   | 0  | 0.0 | 0.0 | 0   | 0  | 0  | 0  |
| 09/24 Saints     | Р   | 6  | 5   | 1  | 0.0 | 0.0 | 0   | 0  | 0  | 0  |
| 09/28 Lions      | S   | 7  | 3   | 4  | 0.0 | 0.0 | 0   | 0  | 0  | 0  |
| 10/09 at Raiders | S   | 10 | 6   | 4  | 0.0 | 0.0 | 0   | 0  | 0  | 0  |
| 2023 TOTALS      | 5-2 | 26 | 16  | 10 | 0.0 | 0.0 | 0   | 0  | 0  | 0  |

Ht: 6-6 | Wt: 253 | Born: September 2, 2000 | NFL Games Played/Started: 5/4 | Acquired: D2a-23

- Played in 34 games with 15 starts over four seasons (2019-22) at Oregon State, recording 47 receptions for 633 yards (13.5 avg.) and two touchdowns
- From 2021-22, ranked No. 2 among Pacific-12 tight ends and No. 8 among tight ends in the Power Five in yards per reception 14.3) according to Stats Pass.

Posted 80-plus receiving yards in each of the first two games in 2022 before a knee injury ended his season

 "Yosted ou-plus receiving yards in each of the first two games in 2022 before a knee injury ended his season.
 Set career highs in 2021 in games played (13), games started (nine), receptions (22) and receiving yards (304). Also blocked a punt and returned it 27 yards for a TD.
 Was the highest-drafted tight end out of Oregon State in school history and was the highest-drafted TE by Green Bay since Bubba Franks (first round, No. 14 overall) in 2000.
 Earned first-team all-league recognition at both tight end and defensive end and earned Team MVP honors at Bend (Ore.) High School. Also was a first-team all-league selection in lacrosse as a sophomore and junior and was a champion in giant slalom and earned recompliance. and super giant slalom alpine ski racing.

2023 SEASON: Has appeared in all five games with four starts and ranks No. 2 on the team with 18 receptions for 159 yards (8.8 2023 SEASON: Has appeared in all five games with four starts and ranks No. 2 on the team with 18 receptions for 159 yards (8.8 avg.)...His 18 receptions are the most in team history by a rookie in the team's first five games...Ranks No. 2 in the NFL among rookie tight ends in receptions and receiving yards...At Chicago (Sept. 10): Started and played 45 snaps, becoming just the fourth rookie tight end to start for the Packers in Week 1 since the 1970 AFL-NFL merger (Josiah Deguara, 2020; Richard Rodgers, 2014; Jackie Harris, 1990). Posted three catches for 50 yards (16.7 avg.), highlighted by a 7-yard reception down to the Chicago 4 early in the fourth quarter. His 50 receiving yards were the most in team history by a tight end in his first NFL game. Also played 11 snaps on special teams... At Allianta (Sept. 17): Started and played 44 of 50 snaps, hauling in two passes for 25 yards (12.5 avg.). Also appeared on 11 plays on special teams... Vs. New Orleans (Sept. 24): Played 68 of 79 snaps and led the team with a careerhigh six catches for 49 yards (8.2 avg.), the most receptions by a Packers rookie TE dating back to 1960... Vs. Detroit (Sept. 28): Started and caught a 1-yard pass, but was limited to just 14 snaps on the evening after sustaining a concussion in the second quarter...At Las Vegas (Oct. 9): Started and played 40 snaps, leading the team with six receptions for 34 yards (5.7 avg.) as he matched his own single-game team mark (since 1960) for the most catches by a rookie TE in a game.

| LUKE   | MUSGRA  | /E'S NFL | REGU | JLAR-SE | ASON RI | JSHING/ | RECEI | VING : | STATIST | ICS  |       |    |    |
|--------|---------|----------|------|---------|---------|---------|-------|--------|---------|------|-------|----|----|
|        |         |          |      |         | REC     | EIVING  |       |        |         | RUS  | SHING |    |    |
| DATE   | TEAM    | GP       | GS   | NO.     | YDS.    | AVG.    | LG    | TD     | NO.     | YDS. | AVG.  | LG | TD |
| 2023   | Packers | 5        | 4    | 18      | 159     | 8.8     | 37    | 0      | 0       | 0    | 0.0   | 0  | 0  |
| NFL TO | OTALS   | 5        | 4    | 18      | 159     | 8.8     | 37    | 0      | 0       | 0    | 0.0   | 0  | 0  |

| LUKE   | MUSGRA\ | /E'S NFL RE | GULAR-  | SEASON  | RETUR | N STA | TISTICS |    |           |      |    |    |
|--------|---------|-------------|---------|---------|-------|-------|---------|----|-----------|------|----|----|
|        |         |             | KICKOFF | RETURNS |       |       |         |    | PUNT RETU | JRNS |    |    |
| DATE   | TEAM    | RET.        | YDS.    | AVG.    | LG    | TD    | NO.     | FC | YDS.      | AVG. | LG | TD |
| 2023   | Packers | 0           | 0       | 0.0     | 0     | 0     | 0       | 0  | 0         | 0.0  | 0  | 0  |
| NFL TO | OTALS   | 0           | 0       | 0.0     | 0     | 0     | 0       | 0  | 0         | 0.0  | 0  | 0  |

## SINGLE-GAME HIGHS: RECEIVING

Receptions 6 at Las Vegas Raiders, Oct 09, 2023 6 vs. New Orleans Saints, Sep 24, 2023 50 at Chicago Bears, Sep 10, 2023 Receiving Yards 49 vs. New Orleans Saints, Sep 24, 2023

16.7 at Chicago Bears, Sep 10, 2023

Receiving Average 8.2 vs. New Orleans Saints, Sep 24, 2023

**Longest Receptions** 37 at Chicago Bears, Sep 10, 2023 17 at Atlanta Falcons, Sep 17, 2023 All-Purpose Yards

50 at Chicago Bears, Sep 10, 2023

49 vs. New Orleans Saints, Sep 24, 2023

|          |            |     |     | REC  | EIVING |    |    |     | RUS  | SHING |    |    |
|----------|------------|-----|-----|------|--------|----|----|-----|------|-------|----|----|
| DATE     | OPPONENT   | P/S | NO. | YDS. | AVG.   | LG | TD | NO. | YDS. | AVG.  | LG | TD |
| 09/10    | at Bears   | S   | 3   | 50   | 16.7   | 37 | 0  | 0   | 0    | 0.0   | 0  | 0  |
| 09/17    | at Falcons | S   | 2   | 25   | 12.5   | 17 | 0  | 0   | 0    | 0.0   | 0  | 0  |
| 09/24    | Saints     | P   | 6   | 49   | 8.2    | 12 | 0  | 0   | 0    | 0.0   | 0  | 0  |
| 09/28    | Lions      | S   | 1   | 1    | 1.0    | 1  | 0  | 0   | 0    | 0.0   | 0  | 0  |
| 10/09    | at Raiders | S   | 6   | 34   | 5.7    | 8  | 0  | 0   | 0    | 0.0   | 0  | 0  |
| 2023 TOT | ALS        | 5-4 | 18  | 159  | 8.8    | 37 | 0  | 0   | 0    | 0.0   | 0  | 0  |

Ht: 6-5 | Wt: 310 | Born: July 16, 1998 | NFL Games Played/Started: 28/28 | Acquired: D2-21

Started all 17 games at center last season, one of only two offensive linemen (G Jon Runyan) to open every game for the Packers in 2022. Appeared on a team-high 1,047 offensive snaps.

Was part of a line that helped the Packers rank No. 7 in the NFL in sacks allowed (32) last season, including just 17 in Weeks 7-18, tied for the third fewest in the league over that span.

Started at C in all six games he appeared in as a rookie in 2021, missing 10 contests due to a knee injury and one due to a

Joined Corey Linsley (2014) as the only rookies to start at center for the Packers in the season opener since the 1970 AFL-NFL

Played in 31 games in three years (2018-20) at Ohio State and started his final 21 contests at center for the Buckeyes.

Was a part of teams that only lost one game each season he played, won three Big Ten titles with an overall record of 23-1, appeared in back-to-back College Football Playoffs for the first time in school history (2019-20), finished in the top three in the final poll by The Associated Press all three years and won a Rose Bowl (2018) and a Sugar Bowl (2020).

In 2020, was a team captain, was named second-team All-American by Sporting News and first-team All-Big Ten by the

coaches, and was a Rimington Trophy finalist, an award given to the nation's best center.

2023 SEASON: Has started all five games at C...At Chicago (Sept. 10): Started at C and played all 60 snaps. Part of a line that allowed just one sack of QB Jordan Love on the afternoon as he posted a 123.2 passer rating (15 of 27, 245 yards, three TDs, no INTs)...At Atlanta (Sept. 17): Started at C and played all 50 snaps, helping to protect Love as he was sacked just once on the afternoon and as he threw three TD passes for the second straight game...Vs. New Orleans (Sept. 24): Started at C and played all 79 snaps as the line allowed just one sack to a New Orleans defense that had posted seven sacks in the first two games...Vs. Detroit (Sept. 28): Started at C and played all 57 snaps...At Las Vegas (Oct. 9): Started at C and played all 58 snaps.

| JOSH   | MYERS' N | FL REGU | JLAR-SI | EASON STATISTICS |
|--------|----------|---------|---------|------------------|
| DATE   | TEAM     | GP      | GS      |                  |
| 2021   | Packers  | 6       | 6       |                  |
| 2022   | Packers  | 17      | 17      |                  |
| 2023   | Packers  | 5       | 5       |                  |
| NFL TO | TALS     | 28      | 28      |                  |

| JOSH  | I MYERS' N | IFL POST | SEASC | ON STATISTICS |
|-------|------------|----------|-------|---------------|
| DATE  | TEAM       | GP       | GS    |               |
| 2021  | Packers    | 1        | 1     |               |
| NFL T | OTALS      | 1        | 1     |               |

Ht: 6-5 | Wt: 310 | Born: August 17, 1997 | NFL Games Played/Started: 39/24 | Acquired: D4-21

- Appeared in all 34 games with 22 starts in his first two seasons, starting 21 games at right guard and one at right tackle. Played in all 17 games with six starts last season, opening five contests at RG (Weeks 2-6) and one at RT (Week 1). Appeared in all 17 games with 16 starts at RG in 2021, the most starts by a rookie guard for the Packers since the 1970 AFL-33
- Note the United Branch Started in the season opener at New Orleans in 2021, becoming just the third Green Bay rookie to start at RG in Week 1 since the 1970 AFL-NFL merger (William Whitticker, 2005; Tony Moll, 2006). Played in 43 games over four seasons at Mississippi, starting the final 22 games in his last two seasons. Started all 10 games at RT in 2020 and helped Mississippi reach the Outback Bowl, its first bowl appearance since the 2015
- season

2023 SEASON: Has appeared in all five games with two starts (at LG), seeing time on offense and special teams...At Chicago (Sept. 10): Took over at LG for Elgton Jenkins for the final series (five snaps) with the Packers leading, 38-20. Also appeared on six plays on special teams...At Atlanta (Sept. 17): Took over at LG for Jenkins (knee) in the second quarter and played the final 32 offensive snaps. Helped protect QB Jordan Love as he was sacked just once on the afternoon and as he threw three TD passes for the second straight game...Vs. New Orleans (Sept. 24): Made his first career start at LG, opening in place of an injured Jenkins (knee) and appearing on all 79 snaps. Was part of a line that allowed just one sack to a New Orleans defense that had posted seven sacks in the first two games...Vs. Detroit (Sept. 28): Started at LG for the second straight game in place of an injured Jenkins and played all 57 snaps. At La Venas (Oct. 9): Appeared on three plays on special teams. snaps...At Las Vegas (Oct. 9): Appeared on three plays on special teams.

| ROYC   | ROYCE NEWMAN'S NFL REGULAR-SEASON STATISTICS |    |    |  |  |  |  |  |  |  |  |
|--------|--|----|----|--|--|--|--|--|--|--|--|
| DATE   | TEAM   | GP | GS |  |  |  |  |  |  |  |  |
| 2021   | Packers                                      | 17 | 16 |  |  |  |  |  |  |  |  |
| 2022   | Packers                                      | 17 | 6  |  |  |  |  |  |  |  |  |
| 2023   | Packers                                      | 5  | 2  |  |  |  |  |  |  |  |  |
| NFL TO | NFL TOTALS                                   |    | 24 |  |  |  |  |  |  |  |  |

| ROYCE NEWMAN'S NFL POSTSEASON STATISTICS |         |    |    |  |  |  |  |  |  |  |
|--|---------|----|----|--|--|--|--|--|--|--|
| DATE                                     | TEAM    | GP | GS |  |  |  |  |  |  |  |
| 2021                                     | Packers | 1  | 0  |  |  |  |  |  |  |  |
| NFL TO                                   | OTALS   | 1  | 0  |  |  |  |  |  |  |  |

Ht: 6-7 | Wt: 314 | Born: January 2, 1996 | NFL Games Played/Started: 55/21 | Acquired: FA-19

First name rhymes with Josh and last name is pronounced NY-man.

- First name rhymes with Josh and last name is pronounced NY-man.
   Played in all 50 games from 2020-22 with 21 starts, opening 11 games at right tackle and 10 at left tackle.
   Appeared in all 17 contests last season with a career-high 13 starts, opening 11 games at RT and two at LT.
   Played in all 17 games with eight starts at LT in 2021 (Weeks 3-5, 12, 14-17), helping the Packers go 8-0 in the games he started as Green Bay averaged 395.3 yards per game and 31-9 points per game in those eight contests.
   Appeared in all 16 regular-season games and both playoff contests in 2020, seeing limited action on offense and special

- Was inactive for three games (Weeks 13-15) as a rookie in 2019 before being placed on injured reserve (elbow) on Dec. 21. Spent the first 11 games of the season on Green Bay's practice squad. Played in 45 games with 32 starts over four seasons at Virginia Tech, lining up as a starter at left tackle for two seasons (2016-17) before moving to right tackle for his senior season in 2018.

2023 SEASON: Has appeared in all five games, seeing time on offense and special teams...At Chicago (Sept. 10): Took over at RT for Zach Tom for the final series (five snaps) with the Packers leading, 38-20. Also appeared on seven plays on special teams...At Allanta (Sept. 17): Appeared on 12 plays on offense, rotating in at LT on 11 plays for Rasheed Walker as well as one snap at RT for Tom. Also played 10 snaps on special teams...Vs. New Orleans (Sept. 24): Took over at RT for the final three offensive snaps in place of Tom (knee)...Vs. Detroit (Sept. 28): Appeared on nine snaps on special teams...At Las Vegas (Oct. 9): Played on eight snaps on special teams and blocked a 53-yard Daniel Carlson field goal late in the first half, becoming the first NFL offensive lineman to block a FG since Rich Moran (at Indianapolis on Oct. 27, 1985).

| YOSH   | OSH NIJMAN'S NFL REGULAR-SEASON STATISTICS |    |    |  |  |  |  |  |  |  |  |
|--------|--|----|----|--|--|--|--|--|--|--|--|
| DATE   | TEAM                                       | GP | GS |  |  |  |  |  |  |  |  |
| 2020   | Packers                                    | 16 | 0  |  |  |  |  |  |  |  |  |
| 2021   | Packers                                    | 17 | 8  |  |  |  |  |  |  |  |  |
| 2022   | Packers                                    | 17 | 13 |  |  |  |  |  |  |  |  |
| 2023   | Packers                                    | 5  | 0  |  |  |  |  |  |  |  |  |
| NFL TO | OTALS                                      | 55 | 21 |  |  |  |  |  |  |  |  |

| YOSH   | YOSH NIJMAN'S NFL POSTSEASON STATISTICS |    |    |  |  |  |  |  |  |  |  |  |
|--------|---|----|----|--|--|--|--|--|--|--|--|--|
|        |   |    |    |  |  |  |  |  |  |  |  |  |
| DATE   | TEAM                                    | GP | GS |  |  |  |  |  |  |  |  |  |
| 2020   | Packers                                 | 2  | 0  |  |  |  |  |  |  |  |  |  |
| 2021   | Packers                                 | 1  | 0  |  |  |  |  |  |  |  |  |  |
| NFL TO | OTALS                                   | 3  | 0  |  |  |  |  |  |  |  |  |  |

Ht: 5-10 | Wt: 200 | Born: June 22, 1997 | NFL Games Played/Started: 62/9 | Acquired: FA-22

- First name is pronounced KEY-shawn.
- In his first year with the Packers in 2022, earned first-team All-Pro honors at kick returner from The Associated Press, becoming the first Packer to earn a spot on the AP All-Pro team at KR since the position was added in 1976.
- Ranked No. 2 in the NFL with an average of 28.83 yards per kickoff return, the best single-season mark in franchise history among players with 30-plus kickoff returns
- among players with 30-plus kickoff returns.

  Finished the season with a league-leading 1,009 yards on kickoff returns, becoming just the third player in team history to lead the NFL in the category (Al Carmichael in 1956 and 1957, Dave Hampton in 1971).

  Led the league last season in kickoff returns of 50-plus yards (five) and 30-plus yards (11), the most by a Packer in both categories dating back to 2000.
- Spent the first three years of his career (2019-21) with the Oakland/Las Vegas Raiders, appearing in 40 games with two starts. Played two years at the University of South Carolina after transferring from Arizona Western College (Yuma, Ariz.), where he
- earned second-team All-America honors.

2023 SEASON: Has played in all five games, making three starts and recording 20 tackles (15 solo) and a tackle for a loss on defense...Also has one carry for 11 yards...On special teams, has returned 10 kickoffs for 250 yards (25.0-yard average) and three punts for 36 yards (12.0-yard average)...Has recorded a solo tackle on special teams...Ranks No. 1 in the NFL in kickoff return yardage (25.0)...At Chicago (Sept. 10): Started and played 57 defensive snaps while recording a career-high seven tackles (six solo) and a tackle for loss when he brought down WR Darnell Mooney for a loss of 4 yards to force a third-and-long that led to a Chicago punt. On special teams, returned two kickoffs for 55 yards (27.5-yard average) and made one tackle... At Alianta (Sept. 17): Started and played 38 snaps on defense and 12 on special teams, recording two tackles (both assisted) on defense. His tackles came on back-to-back plays in the second quarter, the second of which he combined with LB De'Vondre Campbell to force a fourth-and-1 situation for Atlanta. Also returned two kickoffs for 55 yards (27.5 avg.) with a long of 30 yards...Vs. New Orleans (Sept. 24): Played 45 snaps on defense. 13 on special teams and one on offense recording three tackles. vards...Vs. New Orleans (Sept. 24): Played 45 snaps on defense, 13 on special teams and one on offense, recording three tackles (all assisted), a pass defensed and an 11-yard rush for his first career rushing attempt. Appeared on his first career snap on offense and ran 11 yards to pick up a first down in the second quarter. Returned a punt and a kickoff, picking up 24 yards on the kickoff return. Became the first Packer to post a rushing attempt, a kickoff return, a punt return and a tackle on defense since Allen Rossum on Nov. 12, 2000 (Stathead)...Vs. Detroit (Sept. 28): Played 48 snaps on defense and 21 on special teams, recording two tackles (one solo) on defense. Returned five kickoffs for 116 yards (23.2 average) with a long of 26 yards and one punt for a career-long 34 yards...At Las Vegas (Oct. 9): Started and played 42 snaps on defense, recording six tackles (five solo). On special teams, logged 14 snaps with one punt return for 2 yards.

#### REGULAR-SEASON COMPARISON: DEFENSIVE - DENVER BRONCOS

|          |             |     |       | - 1 | ACKLES |      |      |      |     |     |    |     | l l | /1186 |    |
|----------|-------------|-----|-------|-----|--------|------|------|------|-----|-----|----|-----|-----|-------|----|
| DATE     | OPP         | W/L | GP/GS | TOT | SOLO   | ASST | SACK | YDS. | INT | TFL | PD | QBH | TD  | FF    | FR |
| 9/9/19   | OAK vs. DEN | W   | Р     | 0   | 0      | 0    | 0.0  | 0.0  | 0   | 0   | 0  | 0   | 0   | 0     | 0  |
| 12/29/19 | OAK @ DEN   | L   | Р     | 0   | 0      | 0    | 0.0  | 0.0  | 0   | 0   | 0  | 0   | 0   | 0     | 0  |
| 11/15/20 | LV vs. DEN  | W   | Р     | 0   | 0      | 0    | 0.0  | 0.0  | 0   | 0   | 0  | 0   | 0   | 0     | 0  |
| 1/3/21   | LV @ DEN    | W   | Р     | 1   | 0      | 1    | 0.0  | 0.0  | 0   | 0   | 0  | 0   | 0   | 0     | 0  |
| 10/17/21 | LV @ DEN    | W   | Р     | 1   | 0      | 1    | 0.0  | 0.0  | 0   | 0   | 0  | 0   | 0   | 0     | 0  |
| 12/26/21 | LV vs. DEN  | W   | Р     | 3   | 3      | 0    | 0.0  | 0.0  | 0   | 0   | 0  | 0   | 0   | 0     | 0  |
| TOTALS   |             | 5/1 | 6/0   | 5   | 3      | 2    | 0.0  | 0.0  | 0   | 0   | 0  | 0   | 0   | 0     | 0  |

| KEISI  | EAN NIXO | N'S NFL RE | GUI | LA | R-S | SE/ | 450 | N DI | EFE | NSI | /ES | TAT | TIST | ICS |     |    |    |    |    |     |    |    |    |    |    |    |    |
|--------|----------|------------|-----|----|-----|-----|-----|------|-----|-----|-----|-----|------|-----|-----|----|----|----|----|-----|----|----|----|----|----|----|----|
|        |          |            |     |    |     |     | TA  | CKLE | S   |     |     | IN  | TERC | EPT | ION | S  |    |    |    |     |    |    | ST |    |    | MI | SC |
| YEAR   | TEAM     | GP         | GS  | TK | S   | Α   | TFL | YDS  | SK  | YDS | QBH | NO  | YDS  | LG  | TD  | PD | FF | FR | TD | YDS | TK | S  | Α  | FF | FR | S  | Α  |
| 2019   | Raiders  | 14         | 0   | 3  | 3   | 0   | 0   | 0    | 0.0 | 0.0 | 0   | 0   | 0    | 0   | 0   | 1  | 0  | 0  | 0  | 0   | 9  | 9  | 0  | 0  | 0  | 0  | 0  |
| 2020   | Raiders  | 15         | 1   | 9  | 6   | 3   | 0   | 0    | 0.0 | 0.0 | 1   | 0   | 0    | 0   | 0   | 0  | 0  | 0  | 0  | 0   | 5  | 3  | 2  | 0  | 0  | 0  | 0  |
| 2021   | Raiders  | 11         | 1   | 8  | 6   | 2   | 0   | 0    | 0.0 | 0.0 | 1   | 0   | 0    | 0   | 0   | 0  | 0  | 0  | 0  | 0   | 4  | 1  | 3  | 0  | 0  | 0  | 0  |
| 2022   | Packers  | 17         | 4   | 17 | 14  | 3   | 1   | 2    | 0.0 | 0.0 | 0   | 1   | 1    | 1   | 0   | 2  | 1  | 0  | 0  | 0   | 6  | 4  | 2  | 0  | 0  | 0  | 0  |
| 2023   | Packers  | 5          | 3 2 | 20 | 15  | 5   | 1   | 4    | 0.0 | 0.0 | 0   | 0   | 0    | 0   | 0   | 1  | 0  | 0  | 0  | 0   | 1  | 1  | 0  | 0  | 0  | 0  | 0  |
| NFL TO | OTALS    | 62         | 9 ! | 57 | 44  | 13  | 2   | 6    | 0.0 | 0.0 | 2   | 1   | - 1  | 1   | 0   | 4  | 1  | 0  | 0  | 0   | 25 | 18 | 7  | 0  | 0  | 0  | 0  |

| KEIS  | KEISEAN NIXON'S NFL POSTSEASON DEFENSIVE STATISTICS |    |    |    |   |   |     |      |     |     |     |    |       |     |     |    |    |    |    |     |    |   |            |    |    |    |    |
|-------|---|----|----|----|---|---|-----|------|-----|-----|-----|----|-------|-----|-----|----|----|----|----|-----|----|---|------------|----|----|----|----|
|       |   |    |    |    |   |   | T   | ACKL | .ES |     |     | IN | ITERO | EPT | 101 | IS |    |    |    |     |    |   | <b>S</b> 1 |    |    | MI | SC |
| YEAR  | TEAM  | GP | GS | TK | S | Α | TFL | YDS  | SK  | YDS | QBH | NO | YDS   | LG  | TD  | PD | FF | FR | TD | YDS | TK | S | Α          | FF | FR | S  | Α  |
| 2021  | Raiders   | 1  | 0  | 0  | 0 | 0 | 0   | 0    | 0.0 | 0.0 | 0   | 0  | 0     | 0   | 0   | 0  | 0  | 0  | 0  | 0   | 2  | 0 | 2          | 0  | 0  | 0  | 0  |
| NFL T | OTALS   | 1  | 0  | 0  | 0 | 0 | 0   | 0    | 0.0 | 0.0 | 0   | 0  | 0     | 0   | 0   | 0  | 0  | 0  | 0  | 0   | 2  | 0 | 2          | 0  | 0  | 0  | 0  |

| KEISI  | KEISEAN NIXON'S NFL REGULAR-SEASON RETURN STATISTICS |      |        |          |      |    |     |    |           |      |    |    |
|--------|--|------|--------|----------|------|----|-----|----|-----------|------|----|----|
|        |  |      | KICKOF | F RETURN | \$   |    |     |    | PUNT RETI | JRNS |    |    |
| DATE   | TEAM   | RET. | YDS.   | AVG.     | LG   | TD | NO. | FC | YDS.      | AVG. | LG | TD |
| 2019   | Raiders  | 3    | 63     | 21.0     | 26   | 0  | 0   | 0  | 0         | 0.0  | 0  | 0  |
| 2020   | Raiders  | 3    | 21     | 7.0      | 18   | 0  | 0   | 0  | 0         | 0.0  | 0  | 0  |
| 2021   | Raiders  | 0    | 0      | 0.0      | 0    | 0  | 0   | 0  | 0         | 0.0  | 0  | 0  |
| 2022   | Packers  | 35   | 1,009  | 28.8     | 105t | 1  | 11  | 0  | 140       | 12.7 | 24 | 0  |
| 2023   | Packers  | 10   | 250    | 25.0     | 30   | 0  | 3   | 0  | 36        | 12.0 | 34 | 0  |
| NFL TO | OTALS  | 51   | 1,343  | 26.3     | 105t | 1  | 14  | 0  | 176       | 12.6 | 34 | 0  |

### SINGLE-GAME HIGHS: DEFENSIVE

Total Tackles 7 at Chicago Bears, Sep 10, 2023 6 at Las Vegas Raiders, Oct 09, 2023 ..1 more at 6.

Solo Tackles

6 at Chicago Bears, Sep 10, 2023 5 at Las Vegas Raiders, Oct 09, 2023

1 more at 5

Passes Defensed 1 vs. New Orleans Saints, Sep 24, 2023 1 at Chicago Bears, Dec 04, 2022

...2 more at 1.

### SINGLE-GAME HIGHS: SPECIAL TEAMS

Kickoff Returns 5 vs. Detroit Lions, Sep 28, 2023 5 at Philadelphia Eagles, Nov 27, 2022

.2 more at 5.

**Kickoff Return Yards** 172 at Philadelphia Eagles, Nov 27, 2022 116 vs. Detroit Lions, Sep 28, 2023 105t vs. Minnesota Vikings, Jan 01, 2023 Longest Kickoff Return

93 at Miami Dolphins, Dec 25, 2022 38 vs. Detroit Lions. Jan 08. 2023 **Punt Return Yards** 

37 vs. Tennessee Titans, Nov 17, 2022 Longest Punt Return 34 vs. Detroit Lions, Sep 28, 2023 24 vs. Tennessee Titans, Nov 17, 2022

Forced Fumbles 1 at Tampa Bay Buccaneers, Sep 25, 2022 **Tackles For Loss** 

1 at Chicago Bears, Sep 10, 2023 1 at Philadelphia Eagles, Nov 27, 2022 Interceptions 1 at Chicago Bears, Dec 04, 2022

Punt Returns 4 vs. Detroit Lions, Jan 08, 2023 2 vs. Los Angeles Rams, Dec 19, 2022

..2 more at 2. 9.5 vs. Detroit Lions, Jan 08, 2023 **Punt Return Average** 

3.3 vs. betion Loins, vair v6, 2023 34.4 at Philadelphia Eagles, Nov 27, 2022 25.5 at Chicago Bears, Dec 04, 2022 3 at Los Angeles Chargers, Dec 22, 2019 2 at Washington Commanders, Oct 23, 2022 Kickoff Return Average Special Teams Tackles

...3 more at 2.

## 2023 GXG REGULAR SEASON (PACKERS)

| DATE OPPONENT    | P/S | TK | S  | A | SK  | YDS | INT | PD | FF | FR |  |
|------------------|-----|----|----|---|-----|-----|-----|----|----|----|--|
| 09/10 at Bears   | S   | 7  | 6  | 1 | 0.0 | 0.0 | 0   | 0  | 0  | 0  |  |
| 09/17 at Falcons | S   | 2  | 0  | 2 | 0.0 | 0.0 | 0   | 0  | 0  | 0  |  |
| 09/24 Saints     | Р   | 3  | 3  | 0 | 0.0 | 0.0 | 0   | 1  | 0  | 0  |  |
| 09/28 Lions      | Р   | 2  | 1  | 1 | 0.0 | 0.0 | 0   | 0  | 0  | 0  |  |
| 10/09 at Raiders | S   | 6  | 5  | 1 | 0.0 | 0.0 | 0   | 0  | 0  | 0  |  |
| 2023 TOTALS      | 5-3 | 20 | 15 | 5 | 0.0 | 0.0 | 0   | 1  | 0  | 0  |  |
|                  |     |    |    |   |     |     |     |    |    |    |  |

2022 CVC DECILI AD SEASON (DACKEDS)

| 2023   | 2025 GAG REGULAR SEASON (FACRERS) |     |     |         |       |    |    |    |    |        |       |    |    |     |       |
|--------|-----------------------------------|-----|-----|---------|-------|----|----|----|----|--------|-------|----|----|-----|-------|
|        |                                   |     | I   | KICKOFF | RETUR | NS |    |    | P  | UNT RE | TURNS |    |    |     |       |
| DATE   | OPPONENT                          | P/S | RET | YDS     | AVG   | LG | TD | NO | FC | YDS    | AVG   | LG | TD | W/L | SCORE |
| 09/10  | at Bears                          | S   | 2   | 55      | 27.5  | 28 | 0  | 0  | 0  | 0      | 0.0   | 0  | 0  | W   | 38-20 |
| 09/17  | at Falcons                        | S   | 2   | 55      | 27.5  | 30 | 0  | 0  | 0  | 0      | 0.0   | 0  | 0  | L   | 24-25 |
| 09/24  | Saints                            | Р   | 1   | 24      | 24.0  | 24 | 0  | 1  | 0  | 0      | 0.0   | 0  | 0  | W   | 18-17 |
| 09/28  | Lions                             | Р   | 5   | 116     | 23.2  | 26 | 0  | 1  | 0  | 34     | 34.0  | 34 | 0  | L   | 20-34 |
| 10/09  | at Raiders                        | S   | 0   | 0       | 0.0   | 0  | 0  | 1  | 0  | 2      | 2.0   | 2  | 0  | L   | 13-17 |
| 2023 1 | OTALS                             | 5-3 | 10  | 250     | 25.0  | 30 | 0  | 3  | 0  | 36     | 12.0  | 34 | 0  | 2-3 |       |

Ht: 6-3 | Wt: 245 | Born: April 12, 1995 | NFL Games Played/Started: 55/0 | Acquired: UFA (LAR)-23

- Last name is pronounced OR-zick.
- Appeared in 50 regular-season games during his first three seasons in the league, handling snapping duties for all 34 contests for the Los Angeles Rams in 2021-22 and all 16 games for the Jacksonville Jaguars in 2019.

  Helped Rams K Matt Gay connect on 60 of 64 field goals in 2021-22, a 93.8 percentage that ranked No. 2 in the NFL over that >>
- \*\* Handled snapping duties for the Rams for all four of their postseason contests in 2021 as the team captured a world title with a win over the Cincinnati Bengals in Super Bowl LVI.
- As a rookie with Jacksonville in 2019, helped K Josh Lambo set a single-season team record for field goals made (33) and P Logan Cooke lead the NFL with a franchise-record net punting average of 44.5 yards. Played in 46 games with eight starts during his five seasons at Azusa Pacific (2013-15, 2017-18), seeing time at tight end and
- long snapper.

2023 SEASON: Has played in all five games, handling snapping duties for all punts and placements...At Chicago (Sept. 10): Appeared on 11 special teams snaps in his Packers debut, handling snapping duties for all punts and placements...Vs. New Orleans (Sept. 17): Appeared on eight special teams snaps, handling snapping duties for all punts and placements...Vs. New Orleans (Sept. 24): Appeared on six special teams snaps, handling snapping duties for all punts and placements...Vs. Detroit (Sept. 28): Appeared on seven special teams snaps, handling snapping duties for all punts and placements...At Las Vegas (Oct. 9): Appeared on seven special teams snaps, handling snapping duties for all punts and placements...At Las Vegas (Oct. 9): Appeared on seven special teams snaps, handling snapping duties for all punts and placements...

**REGULAR-SEASON COMPARISON: RECEIVING - DENVER BRONCOS** 

| DATE    | OPP       | W/L | GP/GS | REC | YDS. | AVG. | TD | LG | TGTS | YAC |
|---------|-----------|-----|-------|-----|------|------|----|----|------|-----|
| 9/29/19 | JAX @ DEN | Ŵ   | Р     | 0   | 0    | 0    | 0  | 0  | 0    | 0   |
| TOTALS  |           | 1/0 | 1/0   | 0   | 0    | 0    | 0  | 0  | 0    | 0   |

| MATI   | MATT ORZECH'S NFL REGULAR-SEASON STATISTICS |    |  |  |  |  |  |  |  |  |
|--------|---|----|--|--|--|--|--|--|--|--|
| DATE   | TEAM  | GP |  |  |  |  |  |  |  |  |
| 2019   | Jaguars                                     | 16 |  |  |  |  |  |  |  |  |
| 2021   | Rams  | 17 |  |  |  |  |  |  |  |  |
| 2022   | Rams  | 17 |  |  |  |  |  |  |  |  |
| 2023   | Packers                                     | 5  |  |  |  |  |  |  |  |  |
| NFL TO | OTALS                                       | 55 |  |  |  |  |  |  |  |  |

| MATI   | ORZEC | H'S NFL POSTS | EASON STATISTICS |
|--------|-------|---------------|------------------|
| DATE   | TEAM  | GP            |                  |
| 2021   | Rams  | 4             |                  |
| NFL TO | OTALS | 4             |                  |

#### 2023 GXG REGULAR SEASON (PACKERS) OPPONENT 09/10 at Bears 09/17 at Falcons P 09/24 Saints P Lions at Raiders 09/28 2023 TOTALS

- Was signed by the Packers as a free agent on May 12, 2023.
   Appeared in 31 games with 19 starts for the Houston Texans in 2019-22, recording 141 tackles (92 solo), a sack, an nterception, five passes defensed and a fumble recovery.
- Started all 17 games for the Texans in 2022 and registered career highs with 125 tackles (84 solo), a sack, four passes defensed and a QB hit.
- Among defensive backs, ranked No. 2 in the NFL in tackles last season behind only Texans S Jalen Pitre (147).
   Played in seven contests with two starts for Houston in 2021, posting his first career INT when he picked off Chargers QB Justin Herbert in Week 16.
- Entered the league with the Arizona Cardinals as an undrafted free agent in April 2018 and spent his entire rookie season with the Cardinals on injured reserve.
- Appeared in 43 games with 33 starts at Missouri Western (2014-17), finishing his career with 259 tackles (155 solo), 2½ sacks, seven INTs, 23 passes defensed, four forced fumbles and two fumble recoveries.

2023 SEASON: Has played in all five games, recording three tackles (all solo) on defense...Is tied for the team lead with four special teams tackles...At Chicago (Sept. 10): Appeared on 14 snaps on defense and 20 on special teams, recording two tackles (both solo) on defense and one on special teams in his Packers debut...At Atlanta (Sept. 17): Played 17 special teams snaps and led the team with two tackles...Vs. New Orleans (Sept. 24): Appeared on 18 special teams snaps...Vs. Detroit (Sept. 28): Played 21 special teams snaps and two defensive snaps...At Las Vegas (Oct. 9): Stepped in for an injured Darnell Savage in the second half, playing 31 snaps on defense and recording a solo tackle and a tackle for a loss. Dropped RB Josh Josobs for a loss of a yard on a first-down play of a drive that resulted in a missed field goal by the Raiders. Also logged 16 snaps and an assisted tackle on special teams.

### **REGULAR-SEASON COMPARISON: DEFENSIVE - DENVER BRONCOS**

|         | TACKLES   |     |       |     |      |      |      |      |     |     |    |     |    |    |    |
|---------|-----------|-----|-------|-----|------|------|------|------|-----|-----|----|-----|----|----|----|
| DATE    | OPP       | W/L | GP/GS | TOT | SOLO | ASST | SACK | YDS. | INT | TFL | PD | QBH | TD | FF | FR |
| 9/18/22 | HST @ DEN | Ĺ   | S     | 10  | 6    | 4    | 0.0  | 0.0  | 0   | 0   | 0  | 0   | 0  | 0  | 0  |
| TOTALS  |           | 0/1 | 1/1   | 10  | 6    | 4    | 0.0  | 0.0  | 0   | 0   | 0  | 0   | 0  | 0  | 0  |

| JONA   | ATHAN OV | WENS' NFL | REG | UL  | AR | -SE | EAS | ON E | EFI | ENSI | VE S | STA | TIS  | ГІС | S   |    |    |    |    |     |    |     |    |    |    |    |
|--------|----------|-----------|-----|-----|----|-----|-----|------|-----|------|------|-----|------|-----|-----|----|----|----|----|-----|----|-----|----|----|----|----|
|        |          |           |     |     |    |     | TA  | CKLE | S   |      |      | IN  | TERC | EPT | 101 | IS |    |    |    |     |    | S   | Т  |    | MI | SC |
| YEAR   | TEAM     | GP        | GS  | TK  | S  | Α   | TFL | YDS  | SK  | YDS  | QBH  | NO  | YDS  | LG  | TD  | PD | FF | FR | TD | YDS | TK | S   | FF | FR | S  | Α  |
| 2019   | Texans   | 1         | 0   | 0   | 0  | 0   | 0   | 0    | 0.0 | 0.0  | 0    | 0   | 0    | 0   | 0   | 0  | 0  | 0  | 0  | 0   | 0  | 0 0 | 0  | 0  | 0  | 0  |
| 2020   | Texans   | 6         | 0   | 0   | 0  | 0   | 0   | 0    | 0.0 | 0.0  | 0    | 0   | 0    | 0   | 0   | 0  | 0  | 0  | 0  | 0   | 0  | 0 0 | 0  | 0  | 0  | 0  |
| 2021   | Texans   | 7         | 2   | 16  | 8  | 8   | 0   | 0    | 0.0 | 0.0  | 0    | 1   | 7    | 7   | 0   | 1  | 0  | 1  | 0  | 6   | 2  | 2 0 | 0  | 0  | 0  | 0  |
| 2022   | Texans   | 17        | 17  | 125 | 84 | 41  | 0   | 0    | 1.0 | 0.0  | 1    | 0   | 0    | 0   | 0   | 4  | 0  | 0  | 0  | 0   | 0  | 0 0 | 0  | 0  | 0  | 0  |
| 2023   | Packers  | 5         | 0   | 3   | 3  | 0   | 1   | 0    | 0.0 | 0.0  | 0    | 0   | 0    | 0   | 0   | 0  | 0  | 0  | 0  | 0   | 4  | 3 1 | 0  | 0  | 0  | 0  |
| NFL TO | OTALS    | 36        | 19  | 144 | 95 | 49  | 1   | 0    | 1.0 | 0.0  | 1    | 1   | 7    | 7   | 0   | 5  | 0  | 1  | 0  | 6   | 6  | 5 1 | 0  | 0  | 0  | 0  |

Tackles For Loss

Intercention Return Yards

Interceptions

## SINGLE-GAME HIGHS: DEFENSIVE

15 vs. Indianapolis Colts, Sep 11, 2022 Total Tackles 12 at New York Giants, Nov 13, 2022 Solo Tackles 11 vs. Indiananolis Colts. Sen 11, 2022

10 at New York Giants, Nov 13, 2022 Sacks 1.0 at Tennessee Titans, Dec 24, 2022

Passes Defensed 2 at Dallas Cowboys, Dec 11, 2022 1 vs. Los Angeles Chargers, Oct 02, 2022

..2 more at 1.

Fumble Recoveries 1 vs. Los Angeles Chargers, Dec 26, 2021 Special Teams Tackles

2 at Atlanta Falcons, Sep 17, 2023 1 at Chicago Bears, Sep 10, 2023

1 at Las Vegas Raiders, Oct 09, 2023

1 vs. Los Angeles Chargers, Dec 26, 2021

7 vs. Los Angeles Chargers, Dec 26, 2021

..2 more at 1.

Longest Opp Fumble Return 6 vs. Los Angeles Chargers, Dec 26, 2021

### 2023 GYG REGIII AR SEASON (PACKERS)

| DATE OPPONENT    | P/S | TK S A SK YDS INT PD FF FI | R |
|------------------|-----|----------------------------|---|
| 09/10 at Bears   | Р   | 2 2 0 0.0 0.0 0 0 0        | 0 |
| 09/17 at Falcons | P   | 0 0 0 0.0 0.0 0 0 0        | 0 |
| 09/24 Saints     | P   | 0 0 0 0.0 0.0 0 0 0        | 0 |
| 09/28 Lions      | P   | 0 0 0 0.0 0.0 0 0 0        | 0 |
| 10/09 at Raiders | P   | 1 1 0 0.0 0.0 0 0 0        | 0 |
| 2023 TOTALS      | 5-0 | 3 3 0 0.0 0.0 0 0 0        | 0 |
|                  |     |                            |   |

Ht: 5-11 | Wt: 187 | Born: April 28, 2000 | NFL Games Played/Started: 5/4 | Acquired: D2b-23

- Played three seasons at Michigan State (2020-22), finishing his career ranked No. 6 in school history in receptions (147) and tied for No. 7 in TD catches (18)
- Earned second-team All-Big Ten honors from the coaches as a receiver and third-team recognition as a kick/punt returner from the media in 2022
- Earned first-team All-America honors from the American Football Coaches Association as a junior in 2021 as an all-purpose
- player after leading the Big Ten in punt return TDs (two) and ranking No. 2 in the conference in all-purpose yards (128.8 ypg).
  Posted 10 TD catches, two TDs on punt returns and a rushing TD in 2021, the only FBS player with 10-plus receiving TDs,
- multiple TDs on punt returns and a rushing TD in the same season since 2000.

  Took home Freshman All-America honors in 2018 at Western Michigan after registering 56 receptions for 797 yards (14.2 avg.) and eight TDs.
- Played in 44 games with 43 starts during his collegiate career, catching 203 passes for 2,866 yards (14.1 avg.) and 26 TDs while adding 581 yards and three TDs on punt returns (14.9 avg.) and 841 kickoff return yards (20.0 avg.).

  Selected by the Packers in the second round (No. 50 overall) of the 2023 NFL Draft, becoming the highest-drafted wide
- receiver from Michigan State since Devin Thomas (second round, No. 34 overall) was selected by Washington in 2008.

2023 SEASON: Has played in all five games with four starts and has posted 13 catches for 210 yards (16.2 avg.) and two TDs (No. 2 2023 SEASON: Has played in all five games with four starts and has posted 13 catches for 210 yards (16.2 avg.) and two TDs (No. 2 on the team)...Is tied for No. 3 in the NFL among rookies in TD catches...Joined WR James Lofton (three in 1978) and WR Billy Howton (two in 1952) as the only Green Bay rookies with multiple TD catches in the first two games of the season...At Chicago (Sept. 10): Started in his NFL debut, appearing on 32 offensive snaps and posting two receptions for 48 yards (24.0 avg.) along with three punt returns for 54 yards (18.0 avg.). Registered a 30-yard catch and a 35-punt return, becoming just the third NFL player since 2000 (Eagles WR DeSean Jackson, 2008; Seahawks WR Golden Tate, 2010) to record a catch of 30-plus yards and a punt return of 35-plus yards in their NFL debut. His 35-yard punt return was the longest by a Green Bay rookie in Week 1 over the past 45 seasons...At Atlanta (Sept. 17): Played 28 snaps and led the team with four catches for 37 yards (9.3 avg.), including the first two TD receptions of his career. Caught a 9-yard TD pass from QB Jordan Love early in the second quarter and then added a 10-yard social gard from Love late in the third quarter. Inside Lefton (Sept. 10.1078) as the poly Packers to have multiple receiping TDs in the late of the packers to have multiple receiping TDs in the second quarter and then added a 10-yard social garder. scoring grab from Love late in the third quarter. Joined Lofton (Sept. 10, 1978) as the only Packers to have multiple receiving TDs in a game within his first two NFL games... Vs. New Orleans (Sept. 24): Started and posted three catches for 63 yards (21.0 avg.), including a 30-yard reception down to the New Orleans 15 on Green Bay's game-winning TD drive... Vs. Detroit (Sept. 28): Started and played 38 snaps, posting three receptions for 55 yards (18.3 avg.), highlighted by a career-long 44-yard catch down to the Detroit 9 on the final play of the third quarter that set up a TD two plays later. Joined WR James Jones (2007) as the only rookies in team history to have multiple games with three-plus receptions/50-plus receiving yards in the team's first four games of the season...At Las Vegas (Oct. 9): Started and played 29 snaps, posting a 7-yard reception.

| JAYD   | JAYDEN REED'S NFL REGULAR-SEASON RUSHING/RECEIVING STATISTICS |    |    |     |      |      |    |    |     |      |      |    |    |  |  |
|--------|---|----|----|-----|------|------|----|----|-----|------|------|----|----|--|--|
|        | RECEIVING RUSHING   |    |    |     |      |      |    |    |     |      |      |    |    |  |  |
| DATE   | TEAM  | GP | GS | NO. | YDS. | AVG. | LG | TD | NO. | YDS. | AVG. | LG | TD |  |  |
| 2023   | Packers   | 5  | 4  | 13  | 210  | 16.2 | 44 | 2  | 1   | -2   | -2.0 | -2 | 0  |  |  |
| NFL TO | OTALS   | 5  | 4  | 13  | 210  | 16.2 | 44 | 2  | 1   | -2   | -2.0 | 0  | 0  |  |  |

| JAYE  | JAYDEN REED'S NFL REGULAR-SEASON RETURN STATISTICS |      |         |              |    |    |     |    |      |      |    |    |  |  |  |
|-------|--|------|---------|--------------|----|----|-----|----|------|------|----|----|--|--|--|
|       |  |      | KICKOFF | PUNT RETURNS |    |    |     |    |      |      |    |    |  |  |  |
| DATE  | TEAM   | RET. | YDS.    | AVG.         | LG | TD | NO. | FC | YDS. | AVG. | LG | TD |  |  |  |
| 2023  | Packers  | 0    | 0       | 0.0          | 0  | 0  | 6   | 4  | 58   | 9.7  | 35 | 0  |  |  |  |
| NFL T | OTALS  | 0    | 0       | 0.0          | 0  | 0  | 6   | 4  | 58   | 9.7  | 35 | 0  |  |  |  |

## SINGLE-GAME HIGHS: RUSHING/RECEIVING

4 at Atlanta Falcons, Sep 17, 2023 2 at Las Vegas Raiders, Oct 09, 2023 Receptions Fair Catches 3 vs. Detroit Lions, Sep 28, 2023 1 vs. Detroit Lions, Sep 28, 2023 .1 more at 3. .1 more at 1. 63 vs. New Orleans Saints, Sep 24, 2023 54 at Chicago Bears, Sep 10, 2023 Receiving Yards **Punt Return Yards** 55 vs. Detroit Lions, Sep 28, 2023 4 vs. New Orleans Saints, Sep 24, 2023 Receiving Average 21.0 vs. New Orleans Saints, Sep 24, 2023 Longest Punt Return 35 at Chicago Bears, Sep 10, 2023 18.3 vs. Detroit Lions, Sep 28, 2023 15 at Chicago Bears, Sep 10, 2023 Longest Receptions 44 vs. Detroit Lions, Sep 28, 2023 **Punt Returns** 3 at Chicago Bears, Sep 10, 2023 30 vs. New Orleans Saints, Sep 24, 2023 2 vs. New Orleans Saints, Sep 24, 2023 2 at Atlanta Falcons, Sep 17, 2023 .1 more at 30. Most TDs Receiving TDs 2 at Atlanta Falcons, Sep 17, 2023 All-Purpose Yards 100 at Chicago Bears, Sep 10, 2023

#### 2023 GXG REGULAR SEASON (PACKERS)

67 vs. New Orleans Saints, Sep 24, 2023

|       |            |     |     | REC  | EIVING |     |    | RUSHING |      |      |    |    |  |
|-------|------------|-----|-----|------|--------|-----|----|---------|------|------|----|----|--|
| DATE  | OPPONENT   | P/S | NO. | YDS. | AVG.   | LG  | TD | NO.     | YDS. | AVG. | LG | TD |  |
| 09/10 | at Bears   | S   | 2   | 48   | 24.0   | 30  | 0  | 1       | -2   | -2.0 | -2 | 0  |  |
| 09/17 | at Falcons | P   | 4   | 37   | 9.3    | 10t | 2  | 0       | 0    | 0.0  | 0  | 0  |  |
| 09/24 | Saints     | S   | 3   | 63   | 21.0   | 30  | 0  | 0       | 0    | 0.0  | 0  | 0  |  |
| 09/28 | Lions      | S   | 3   | 55   | 18.3   | 44  | 0  | 0       | 0    | 0.0  | 0  | 0  |  |
| 10/09 | at Raiders | S   | 1   | 7    | 7.0    | 7   | 0  | 0       | 0    | 0.0  | 0  | 0  |  |

2023 TOTALS 5-4 13 210 16.2 44 2 1 -2 -2.0 -2 0

2023 GXG REGULAR SEASON (PACKERS)

|        |            |     | KICKOFF RETURNS |     |     |    |    | PUNT RETURNS |    |     |      |    |    |     |       |
|--------|------------|-----|-----------------|-----|-----|----|----|--------------|----|-----|------|----|----|-----|-------|
| DATE   | OPPONENT   | P/S | RET             | YDS | AVG | LG | TD | NO           | FC | YDS | AVG  | LG | TD | W/L | SCORE |
| 09/10  | at Bears   | S   | 0               | 0   | 0.0 | 0  | 0  | 3            | 0  | 54  | 18.0 | 35 | 0  | W   | 38-20 |
| 09/17  | at Falcons | P   | 0               | 0   | 0.0 | 0  | 0  | 0            | 1  | 0   | 0.0  | 0  | 0  | L   | 24-25 |
| 09/24  | Saints     | S   | 0               | 0   | 0.0 | 0  | 0  | 2            | 0  | 4   | 2.0  | 2  | 0  | W   | 18-17 |
| 09/28  | Lions      | S   | 0               | 0   | 0.0 | 0  | 0  | 1            | 1  | 0   | 0.0  | 0  | 0  | L   | 20-34 |
| 10/09  | at Raiders | S   | 0               | 0   | 0.0 | 0  | 0  | 0            | 2  | 0   | 0.0  | 0  | 0  | L   | 13-17 |
| 2023 T | OTALS      | 5-4 | 0               | 0   | 0.0 | 0  | 0  | 6            | 4  | 58  | 9.7  | 35 | 0  | 2-3 |       |

45

Ht: 6-5 | Wt: 321 | Born: September 13, 2000 | NFL Games Played/Started: 2/0 | Acquired: D3-22

- Appeared in one contest for the Packers as a rookie in 2022, playing one snap on special teams at Detroit (Nov. 6) in his NFL debut. Dressed, but did not play in five contests (Week 1, Weeks 7-8, 11-12) and was inactive (healthy scratch) for five games

- (No. 92 overall) of the 2022 NFL Draft, becoming the first UCLA offensive lineman to be drafted by Green Bay since C Mike Flanagan (third round) in 1996.

  Started all 31 games he appeared in at left tackle during his three years at UCLA.

  Started all 12 games at LT and earned first-team All-Pac-12 honors as a junior in 2021 from the league's coaches and *Phil Steele's College Football* and second-team recognition from *The Associated Press* and Pro Football Focus. Part of a line that paved the way for the Bruins to average over 200 yards per game on the ground for the second straight season (215.1).

2023 SEASON: Has been active for four games and has played in one contest...Was inactive for the other game...At Chicago (Sept. 10): Inactive (healthy scratch)...At Atlanta (Sept. 17): Was active, but did not play...Vs. New Orleans (Sept. 24): Was active, but did not play...Vs. Detroit (Sept. 28): Made his season debut, appearing on one play on special teams...At Las Vegas (Oct. 9): Was active, but did not play.

| SEAN   | RHYAN'S | NFL REG | ULAR- | SEASON STATISTICS |
|--------|---------|---------|-------|-------------------|
| DATE   | TEAM    | GP      | GS    |                   |
| 2022   | Packers | 1       | 0     |                   |
| 2023   | Packers | 1       | 0     |                   |
| NFL TO | TALS    | 2       | 0     |                   |

Started 33 games over the past two seasons (22 at left guard, 11 at right guard), the most among Green Bay offensive linemen over that span.

In his 38 career starts, has been penalized just twice (holding penalty vs. Minnesota in Week 17 last season, holding penalty vs. New Orleans in Week 3 this season). Had the fewest penalties among NFL offensive linemen that made 30-plus starts in

Started all 17 games last season, opening 11 at RG and six at LG, and was part of a line that helped the Packers rank No. 7 in the NFL in sacks allowed (32).

Appeared in all 17 games with 16 starts at LG in 2021, one of only two Green Bay offensive linemen (G/T Royce Newman) to

start 16-plus games that season.

Played in all 16 contests in 2020, the only Green Bay rookie to appear in every game, seeing time at both guard spots.

Earned first-team All-Big Ten honors from the conference's coaches as both a junior and a senior, also taking home first-team recognition from the media as a senior in 2019

» Appeared in 32 career games with 25 starts for the Wolverines, opening 24 contests at left tackle and one at right tackle.

2023 SEASON: Has started all five games at RG...At Chicago (Sept. 10): Started at RG and played all 60 snaps. Part of a line that allowed just one sack of QB Jordan Love on the afternoon as he posted a 123.2 passer rating (15 of 27, 245 yards, three TDs, no INTs)...At Atlanta (Sept. 17): Started at RG and played all 50 snaps, helping to protect Love as he was sacked just once on the afternoon and as he threw three TD passes for the second straight game...Vs. New Orleans (Sept. 24): Started at RG and played all 79 snaps as the line allowed just one sack to a New Orleans defense that had posted seven sacks in the first two games...Vs. Detroit (Sept. 28): Started at RG and played all 57 snaps...At Las Vegas (Oct. 9): Started at RG and played all 58 snaps.

| JON F  | RUNYAN'S | NFL REC | GULAR | SEASON STATISTICS |
|--------|----------|---------|-------|-------------------|
| DATE   | TEAM     | GP      | GS    |                   |
| 2020   | Packers  | 16      | 0     |                   |
| 2021   | Packers  | 17      | 16    |                   |
| 2022   | Packers  | 17      | 17    |                   |
| 2023   | Packers  | 5       | 5     |                   |
| NFL TO | TALS     | 55      | 38    |                   |

| JON I  | RUNYAN'S | NFL POS | TSEAS | SON STATISTICS |
|--------|----------|---------|-------|----------------|
|        |          |         |       |                |
| DATE   | TEAM     | GP      | GS    |                |
| 2020   | Packers  | 2       | 0     |                |
| 2021   | Packers  | 1       | 1     |                |
| NFL TO | OTALS    | 3       | 1     |                |

- » Was one of eight NFL safeties who posted 55-plus tackles, five-plus passes defensed and an interception each season from
- 2019-22 (Stathead.com).

  Was one of six NFL safeties with five-plus INTs (nine), 30-plus passes defensed (33), multiple fumble recoveries (two) and multiple forced fumbles (two) from 2019-22 (Stathead.com).

  Was tied with CBs Jaire Alexander and Rasul Douglas for the most INTs (nine) on the team from 2019-22
- "According to stathead.com, played on 3,861 defensive snaps from 2019-22, the second most on the Packers over that span (S Adrian Amos, 4,330).
- Registered multiple INTs in each of his first three seasons in the NFL (2019-21), the only Green Bay safety to do so since 1970.
- Earned All-Big Ten honors from media and coaches in each of his final two seasons at Maryland, being named honorable mention in 2017 and second team in 2018.

2023 SEASON: Has started all five games, recording 32 tackles (20 solo) and a tackle for a loss on defense... Has appeared on 48 special teams snaps and recorded one tackle... At Chicago (Sept. 10): Started and played 66 snaps on defense while leading the team with nine tackles (five solo) and a tackle for a loss (tied career high). Brought down RB D'Onta Foreman for a loss of 7 yards to record a TFL. Played 12 snaps on special teams... At Atlanta (Sept. 17): Was one of five players to play every snap on defense, recording eight tackles (six solo). Also played 11 snaps on special teams... Vs. New Orleans (Sept. 24): One of four players to play every snap on defense, recording six tackles (five solo). Combined with LB Quay Walker for an assisted tackle that went for no gain and forced a third-and-long that helped hold New Orleans to a field goal at the end of the first half. Also appeared on nine special teams snaps, recording a tackle that pinned the Saints at their own 17... Vs. Detroit (Sept. 28): Was one of four players to play every snap on defense, recording five tackles (three solo). Also appeared on 12 special teams snaps... At Las Vegas (Oct. 4): Started and played 36 snaps on defense and four on special teams before he was sidelined after the first drive of the third quarter due to a calf injury suffered in the second quarter. Recorded four tackles (one solo). suffered in the second quarter. Recorded four tackles (one solo).

### REGULAR-SEASON COMPARISON: DEFENSIVE - DENVER BRONCOS

|         | TACKLES    |     |       |     |      |      |      |      |     |     |    |     |    |    |    |
|---------|------------|-----|-------|-----|------|------|------|------|-----|-----|----|-----|----|----|----|
| DATE    | OPP        | W/L | GP/GS | TOT | SOLO | ASST | SACK | YDS. | INT | TFL | PD | QBH | TD | FF | FR |
| 9/22/19 | GB vs. DEN | Ŵ   | S     | 7   | 5    | 2    | 0.0  | 0.0  | 1   | 0   | 1  | 0   | 0  | 0  | 0  |
| TOTALS  |            | 1/0 | 1/1   | 7   | 5    | 2    | 0.0  | 0.0  | 1   | 0   | 1  | 0   | 0  | 0  | 0  |

| DARN   | IELL SAVA | AGE'S NFL | REG | JUL | AR- | SE | ASC | N D  | EF  | ENSI | VE S | TA | TIST | TIC: | 5   |    |    |    |    |     |    |   |            |    |    |     |    |
|--------|-----------|-----------|-----|-----|-----|----|-----|------|-----|------|------|----|------|------|-----|----|----|----|----|-----|----|---|------------|----|----|-----|----|
|        |           |           |     |     |     |    | TAC | CKLE | S   |      |      | IN | TERC | EPT  | ION | S  |    |    |    |     |    |   | <b>S</b> 1 |    |    | MIS | SC |
| YEAR   | TEAM      | GP        | GS  | TK  | S   | Α  | TFL | YDS  | SK  | YDS  | QBH  | NO | YDS  | LG   | TD  | PD | FF | FR | TD | YDS | ΤK | S | Α          | FF | FR | S   | Α  |
| 2019   | Packers   | 14        | 14  | 61  | 41  | 20 | 1   | 2    | 0.0 | 0.0  | 1    | 2  | 37   | 28   | 0   | 7  | 2  | 0  | 0  | 0   | 0  | 0 | 0          | 0  | 0  | 0   | 0  |
| 2020   | Packers   | 15        | 15  | 75  | 56  | 19 | 3   | 14   | 1.0 | 10.0 | 2    | 4  | 13   | 9    | 0   | 12 | 0  | 1  | 0  | 0   | 0  | 0 | 0          | 0  | 0  | 0   | 0  |
| 2021   | Packers   | 17        | 17  | 63  | 48  | 15 | 2   | 1    | 0.0 | 0.0  | 0    | 2  | 0    | 0    | 0   | 9  | 0  | 0  | 0  | 0   | 0  | 0 | 0          | 0  | 0  | 0   | 0  |
| 2022   | Packers   | 16        | 13  | 57  | 42  | 15 | 2   | 6    | 0.0 | 0.0  | 0    | 1  | 75   | 75t  | 1   | 5  | 0  | 1  | 0  | 2   | 1  | 1 | 0          | 0  | 0  | 0   | 0  |
| 2023   | Packers   | 5         | 5   | 32  | 20  | 12 | 1   | 7    | 0.0 | 0.0  | 0    | 0  | 0    | 0    | 0   | 0  | 0  | 0  | 0  | 0   | 1  | 1 | 0          | 0  | 0  | 0   | 0  |
| NFL TO | OTALS     | 67        | 64  | 288 | 207 | 81 | 9   | 30   | 1.0 | 10.0 | 3    | 9  | 125  | 75t  | 1   | 33 | 2  | 2  | 0  | 2   | 2  | 2 | 0          | 0  | 0  | 0   | 0  |

| DARN   | IELL SAV | AGE'S NFL | POS | ST | SEA | ۱S | ON  | DEF  | ENS | IVE | STA | TIS | TICS | •   |     |    |    |    |    |     |    |   |    |    |    |     |    |
|--------|----------|-----------|-----|----|-----|----|-----|------|-----|-----|-----|-----|------|-----|-----|----|----|----|----|-----|----|---|----|----|----|-----|----|
|        |          |           |     |    |     |    | T   | ACKL | ES  |     |     | IN  | TERC | EPT | ION | S  |    |    |    |     |    |   | ST |    |    | MIS | SC |
| YEAR   | TEAM     | GP        | GS  | TK | S   | Α  | TFL | YDS  | SK  | YDS | QBH | NO  | YDS  | LG  | TD  | PD | FF | FR | TD | YDS | TK | S | Α  | FF | FR | S   | Α  |
| 2019   | Packers  | 2         | 2   | 12 | 9   | 3  | 1   | 4    | 0.0 | 0.0 | 0   | 0   | 0    | 0   | 0   | 0  | 0  | 0  | 0  | 0   | 0  | 0 | 0  | 0  | 0  | 0   | 0  |
| 2020   | Packers  | 2         | 2   | 4  | 3   | 1  | 0   | 0    | 0.0 | 0.0 | 1   | 0   | 0    | 0   | 0   | 0  | 0  | 0  | 0  | 0   | 0  | 0 | 0  | 0  | 0  | 0   | 0  |
| 2021   | Packers  | 1         | 1   | 0  | 0   | 0  | 0   | 0    | 0.0 | 0.0 | 0   | 0   | 0    | 0   | 0   | 0  | 0  | 0  | 0  | 0   | 0  | 0 | 0  | 0  | 0  | 0   | 0  |
| NFL TO | OTALS    | 5         | 5   | 16 | 12  | 4  | - 1 | 4    | 0.0 | 0.0 | 1   | 0   | 0    | 0   | 0   | 0  | 0  | 0  | 0  | 0   | 0  | 0 | 0  | 0  | 0  | 0   | 0  |

#### SINGLE CAME HIGHS, RECENSIVE

| Total Tackles | 11 vs. Detroit Lions, Jan 08, 2023 |  |
|---------------|------------------------------------|--|
|               | 10 at Chicago Bears, Jan 03, 2021  |  |
| Solo Tackles  | 8 at Chicago Bears, Jan 03, 2021   |  |
|               | 8 at Detroit Lions, Dec 13, 2020   |  |
| Sacks         | 1.0 at Detroit Lions, Dec 13, 2020 |  |

3 vs. Tennessee Titans, Dec 27, 2020 2 vs. Detroit Lions, Jan 08, 2023 ...5 more at 2.

Forced Fumbles 1 vs. Washington Redskins, Dec 08, 2019 1 vs. Minnesota Vikings, Sep 15, 2019

Interception Return Yards

**Fumble Recoveries** 1 at Indianapolis Colts, Nov 22, 2020 Tackles For Loss 1 at Chicago Bears, Sep 10, 2023 1 vs. Detroit Lions, Jan 08, 2023

..7 more at 1 2 vs. Chicago Bears, Nov 29, 2020

1 vs. Cleveland Browns, Dec 25, 2021 .5 more at 1 28 at New York Giants, Dec 01, 2019

9 vs. Tennessee Titans, Dec 27, 2020

...1 more at 9.

Passes Defensed

Interceptions

| DATE OPPONENT    | P/S | TK | S  | Α  | SK  | YDS | INT | PD | FF | FR |
|------------------|-----|----|----|----|-----|-----|-----|----|----|----|
| 09/10 at Bears   | S   | 9  | 5  | 4  | 0.0 | 0.0 | 0   | 0  | 0  | 0  |
| 09/17 at Falcons | S   | 8  | 6  | 2  | 0.0 | 0.0 | 0   | 0  | 0  | 0  |
| 09/24 Saints     | S   | 6  | 5  | 1  | 0.0 | 0.0 | 0   | 0  | 0  | 0  |
| 09/28 Lions      | S   | 5  | 3  | 2  | 0.0 | 0.0 | 0   | 0  | 0  | 0  |
| 10/09 at Raiders | S   | 4  | 1  | 3  | 0.0 | 0.0 | 0   | 0  | 0  | 0  |
| 2023 TOTALS      | 5-5 | 32 | 20 | 12 | 0.0 | 0.0 | 0   | 0  | 0  | 0  |

AT A GLANCE

- Was claimed by Green Bay off waivers from the Minnesota Vikings on Aug. 31, 2023. Was originally signed by the Vikings as an undrafted free agent on May 12, 2023.
- Ended his collegiate career ranked in the top five among the school's tight ends in career touchdowns (No. 1, 12), receptions (No. 2, 78) and receiving yards (No. 4, 785).
- » After appearing in 11 games over his first two seasons, played in 26 games with 24 starts over his final two years at Baylor.

2023 SEASON: Has played in all five games, seeing action on offense and special teams, and has one catch for 12 yards (12.0 avg.)...At Chicago (Sept. 10): Appeared on nine plays on offense in his NFL debut...At Atlanta (Sept. 17): Played on five snaps on offense...Vs. New Orleans (Sept. 24): Appeared on three offensive snaps and three snaps on special teams...Vs. Detroit (Sept. 28): Played on six snaps on offense and seven on special teams...At Las Vegas (Oct. 9): Appeared on nine snaps on offense and four on special teams. Posted his first reception as a pro, hauling in a 12-yard pass from QB Jordan Love early in the second quarter.

| BEN:  | SIMS' NFL | REGULA | R-SEAS | ON RECEIVING | STATISTICS |           |    |    |
|-------|-----------|--------|--------|--------------|------------|-----------|----|----|
|       |           |        |        |              |            | RECEIVING |    |    |
| DATE  | TEAM      | GP     | GS     | NO.          | YDS.       | AVG.      | LG | TD |
| 2023  | Packers   | 5      | 0      | 1            | 12         | 12.0      | 12 | 0  |
| NFL T | OTALS     | 5      | 0      | 1            | 12         | 12.0      | 12 | 0  |

### SINGLE-GAME HIGHS: RECEIVING

Longest Receptions 12 at Las Vegas Raiders, Oct 09, 2023

| 2023 GAG REGI    | JLAK . | SEASUR | (PACI | NEKS)  |    |    |
|------------------|--------|--------|-------|--------|----|----|
|                  |        |        | REC   | EIVING |    |    |
| DATE OPPONENT    | P/S    | NO.    | YDS.  | AVG.   | LG | TD |
| 09/10 at Bears   | Р      | 0      | 0     | 0.0    | 0  | 0  |
| 09/17 at Falcons | P      | 0      | 0     | 0.0    | 0  | 0  |
| 09/24 Saints     | P      | 0      | 0     | 0.0    | 0  | 0  |
| 09/28 Lions      | P      | 0      | 0     | 0.0    | 0  | 0  |
| 10/09 at Raiders | P      | 1      | 12    | 12.0   | 12 | 0  |
| 2023 TOTALS      | 5-0    | 1      | 12    | 12.0   | 12 | 0  |

- Joined S Adrian Amos as the only two Packers defenders to play all 35 games (including postseason) over the last two
- In his first two seasons, has recorded 54 tackles (29 solo), two tackles for a loss, a sack, two QB hits, two passes defensed
- and a blocked FG. Also appeared in the 2021 Divisional Playoff and registered a tackle for a loss.
  Played in 45 games with 14 starts in four seasons at Florida (2017-20), recording 98 tackles (34 solo), 3½ sacks, 10 tackles
- for a loss, nine QB hurries, a pass defensed and a fumble recovery.

  Was selected to the 2017 U.S. Army All-American Bowl as an offensive lineman following his senior season at American
  Heritage School (Plantation, Fla.), where he was coached by former NFL cornerback Patrick Surtain Sr.

2023 SEASON: Has started all five games, recording 13 tackles (five solo), a quarterback hit and a pass defensed...At Chicago (Sept. 10): Started and played 40 defensive snaps while appearing on eight special teams plays. Recorded an assisted tackle and a pass defensed...At Allanta (Sept. 17): Started and played 50 snaps on defense and 10 on special teams, tying a career high with four tackles (one solo) on defense and a quarterback hit...vs. New Orleans (Sept. 24): Started and played 26 snaps on defense and seven on special teams, recording two tackles (one solo) on defense...vs. Defroit (Sept. 28): Started and played 49 defensive snaps, recording four tackles (two solo). Also appeared on nine special teams plays...At Las Vegas (Oct. 9): Started and appeared on 37. defensive snaps, recording two tackles (one solo). Also saw action on nine special teams plays.

| T.J. 8 | SLATON'S | NFL REGUL | AR-S | EΑ | SO | N D | EFEI | NSI | VE S | TAT | IST | ICS  |     |     |    |    |    |    |     |    |     |      |     |   |    |
|--------|----------|-----------|------|----|----|-----|------|-----|------|-----|-----|------|-----|-----|----|----|----|----|-----|----|-----|------|-----|---|----|
|        |          |           |      |    |    | T/  | CKLE | S   |      |     | IN  | TERC | EP1 | 101 | IS |    |    |    |     |    | 5   | ST   |     | M | SC |
| YEAR   | TEAM     | GP (      | S TK | S  | Α  | TFL | YDS  | SK  | YDS  | QBH | NO  | YDS  | LG  | TD  | PD | FF | FR | TD | YDS | TK | S   | A FF | FR  | S | Α  |
| 2021   | Packers  | 17        | 0 23 | 14 | 9  | 0   | 0    | 1.0 | 4.5  | 2   | 0   | 0    | 0   | 0   | 0  | 0  | 0  | 0  | 0   | 0  | 0 0 | 0 0  | ) ( | 0 | 0  |
| 2022   | Packers  | 17        | 2 31 | 15 | 16 | 2   | 0    | 0.0 | 0.0  | 0   | 0   | 0    | 0   | 0   | 2  | 0  | 0  | 0  | 0   | 0  | 0 0 | 0 0  | ) ( | 0 | 0  |
| 2023   | Packers  | 5         | 5 13 | 5  | 8  | 0   | 0    | 0.0 | 0.0  | 1   | 0   | 0    | 0   | 0   | 1  | 0  | 0  | 0  | 0   | 0  | 0   | ) (  | ) ( | 0 | 0  |
| NFL TO | OTALS    | 39        | 7 67 | 34 | 33 | 2   | 0    | 1.0 | 4.5  | 3   | 0   | 0    | 0   | 0   | 3  | 0  | 0  | 0  | 0   | 0  | 0 ( | ) (  | ) ( | 0 | 0  |

| T.J. 5 | SLATON'S | NFL POS | STSEA | SC | N | D | EFE | NSI | /E S | STAT | IST | CS |     |    |    |    |    |    |    |     |    |   |    |    |    |   |   |
|--------|----------|---------|-------|----|---|---|-----|-----|------|------|-----|----|-----|----|----|----|----|----|----|-----|----|---|----|----|----|---|---|
|        |          |         |       |    |   |   |     |     |      |      |     |    |     |    |    |    |    |    |    | ST  |    |   | MI | SC |    |   |   |
| YEAR   | TEAM     | GP      | GS    | TK | S | Α | TFL | YDS | SK   | YDS  | QBH | NO | YDS | LG | TD | PD | FF | FR | TD | YDS | TK | S | Α  | FF | FR | S | Α |
| 2021   | Packers  | 1       | 0     | 1  | 1 | 0 | 1   | 2   | 0.0  | 0.0  | 0   | 0  | 0   | 0  | 0  | 0  | 0  | 0  | 0  | 0   | 0  | 0 | 0  | 0  | 0  | 0 | 0 |
| NFL T  | OTALS    | 1       | 0     | 1  | 1 | 0 | 1   | 2   | 0.0  | 0.0  | 0   | 0  | 0   | 0  | 0  | 0  | 0  | 0  | 0  | 0   | 0  | 0 | 0  | 0  | 0  | 0 | 0 |

Passes Defensed

Tackles For Loss

### SINGLE-GAME HIGHS: DEFENSIVE

4 vs. Detroit Lions, Sep 28, 2023 Total Tackles 4 at Atlanta Falcons, Sep 17, 2023 4 more at 4

3 at Kansas City Chiefs, Nov 07, 2021 Solo Tackles 2 vs. Detroit Lions, Sep 28, 2023

..8 more at 2. Sacks 0.5 at Cincinnati Bengals, Oct 10, 2021

0.5 at San Francisco 49ers, Sep 26, 2021

### 2023 GVG DEGILI AD SEASON (DACKEDS)

| 2023 GAG REGUI   | AK SEA | SUN (PACKERS)              |   |
|------------------|--------|----------------------------|---|
| DATE OPPONENT    | P/S    | TK S A SK YDS INT PD FF FF | ł |
| 09/10 at Bears   | S      | 1 0 1 0.0 0.0 0 1 0 0      | ) |
| 09/17 at Falcons | S      | 4 1 3 0.0 0.0 0 0 0        | ) |
| 09/24 Saints     | S      | 2 1 1 0.0 0.0 0 0 0 0      | ) |
| 09/28 Lions      | S      | 4 2 2 0.0 0.0 0 0 0        | ) |
| 10/09 at Raiders | S      | 2 1 1 0.0 0.0 0 0 0 0      | ) |
| 2023 TOTALS      | 5-5    | 13 5 8 0.0 0.0 0 1 0 0     | ) |

2 vs. Minnesota Vikings, Jan 01, 2023

1 at Chicago Bears, Sep 10, 2023

1 at Miami Dolphins, Dec 25, 2022

Was one of only two NFL players (T.J. Watt) with 50-plus sacks (58), five-plus interceptions (five) and five-plus forced fumbles (eight) from 2015-22.

Ht: 6-5 | Wt: 265 | Born: November 17, 1992 | NFL Games Played/Started: 134/117 | Acquired: UFA (Was.)-19

- Was one of four players in the league (Cameron Jordan, Aaron Donald, Carlos Dunlap) with 30-plus tackles and four-plus sacks in each of the last eight seasons (2015-22).
- In 2022, posted his fifth season with eight-plus sacks, tied for No. 7 in the NFL since 2015.
- Was named a Pro Bowl alternate in 2019 in his first season with the Packers after ranking No. 8 in the NFL with a career-best 12 sacks and finishing No. 2 on the team with 29 QB hits and 43 QB pressures.

  Played in 64 games with 50 starts for the Washington Redskins (2015-18), including starts in all 48 games over his final three
- seasons with the team
- As a senior at Mississippi State in 2014, earned first-team All-Southeastern Conference honors from the league's coaches and became the first player in conference history to be named SEC Defensive Lineman of the Week for three consecutive weeks.

2023 SEASON: Has started all five games and has posted 20 tackles (14 solo), a sack, four OB hits, a tackle for a loss and a pass defensed...At Chicago (Sept. 10): Posted five tackles (four solo) on 35 defensive snaps and registered one pressure (Next Generation Stats). Recorded three tackles for no gain, including stopping TE Cole Kmet and QB Justin Fields on back-to-back plays to force a turnover on downs at the Chicago 40-yard line early in the first quarter...At Haltanta (Sept. 17): Played 58 defensive snaps, recording six tackles (four solo) and a QB hit. Also posted two pressures (Next Generation Stats), including a hit on QB Desmond Ridder, who was then sacked a couple steps later by DL Kenny Clark and LB Rashan Gary for a loss of 2 yards at the Green Bay 15 on third-and-11 late in the third quarter...Vs. New Orleans (Sept. 24): Played on 43 defensive snaps and finished with a tackle (assist)...Vs. Detroit (Sept. 28): Played 50 snaps on defense, posting five tackles (four solo, ide for No. 3 on the team) and a QB hit. Three of his four solo tackles were within 2 yards of the line of scrimmage...At Las Vegas (Oct. 9): Played 43 defensive snaps, recording three tackles (two solo), a team-best two QB hits, a tackle for a loss and a pass defensed, and with the Raiders at the Green Bay 40 late in the first quarter, sacked QB Jimmy Garoppolo for a loss of 7 yards to force a punt. Late in the second quarter, came of the edge and leaped to knock down a Garoppolo pass on a third-and-8 at the Green Bay 8, forcing a field goal.

#### REGULAR-SEASON COMPARISON: DEFENSIVE - DENVER BRONCOS

|          |             |     |       | 1   | TACKLES |      |      |      |     |     |    |     | - 1 | VIISC |    |
|----------|-------------|-----|-------|-----|---------|------|------|------|-----|-----|----|-----|-----|-------|----|
| DATE     | OPP         | W/L | GP/GS | TOT | SOLO    | ASST | SACK | YDS. | INT | TFL | PD | QBH | TD  | FF    | FR |
| 12/24/17 | WAS vs. DEN | Ŵ   | S     | 5   | 5       | 0    | 2.0  | 5.0  | 0   | 2   | 0  | 1   | 0   | 1     | 0  |
| 9/22/19  | GB vs. DEN  | W   | S     | 6   | 4       | 2    | 3.0  | 23.0 | 0   | 2   | 0  | 1   | 0   | 1     | 0  |
| TOTALS   |             | 2/0 | 2/2   | 11  | 9       | 2    | 5.0  | 28.0 | 0   | 4   | 0  | 2   | 0   | 2     | 0  |

| PRES   | TON SMITE | H'S NFL I | REGL | JLA | R-S | EAS | ON  | DEF  | ENS  | IVE S | STAT | ΓIS | TICS | •   |     |    |    |    |    |     |    |   |     |   |    |     |    |
|--------|-----------|-----------|------|-----|-----|-----|-----|------|------|-------|------|-----|------|-----|-----|----|----|----|----|-----|----|---|-----|---|----|-----|----|
|        |           |           |      |     |     |     | TA  | CKLE | S    |       |      | IN. | TERC | EPT | ION | IS |    |    |    |     |    |   | ST  |   | ļ  | MIS | SC |
| YEAR   | TEAM      | GP        | GS   | TK  | S   | Α   | TFL | YDS  | SK   | YDS   | QBH  | NO  | YDS  | LG  | TD  | PD | FF | FR | TD | YDS | TK | S | A F | F | FR | S   | Α  |
| 2015   | Redskins  | 16        | 2    | 30  | 20  | 10  | 6   | 39   | 8.0  | 77.0  | 10   | 0   | 0    | 0   | 0   | 4  | 2  | 1  | 0  | 0   | 5  | 4 | 1   | 1 | 0  | 0   | 0  |
| 2016   | Redskins  | 16        | 16   | 38  | 22  | 16  | 8   | 37   | 4.5  | 31.5  | 12   | 1   | 22   | 22  | 0   | 3  | 0  | 0  | 0  | 0   | 0  | 0 | 0   | 0 | 0  | 0   | 0  |
| 2017   | Redskins  | 16        | 16   | 42  | 31  | 11  | 10  | 48   | 8.0  | 40.5  | 21   | 2   | 26   | 18  | 0   | 3  | 1  | 1  | 0  | 12  | 0  | 0 | 0   | 0 | 0  | 0   | 0  |
| 2018   | Redskins  | 16        | 16   | 53  | 30  | 23  | 5   | 26   | 4.0  | 32.5  | 16   | 1   | 3    | 3   | 0   | 3  | 0  | 1  | 1  | 1   | 0  | 0 | 0   | 0 | 0  | 0   | 0  |
| 2019   | Packers   | 16        | 16   | 75  | 42  | 33  | 11  | 69   | 12.0 | 88.0  | 29   | 1   | 5    | 5   | 0   | 3  | 1  | 0  | 0  | 0   | 0  | 0 | 0   | 0 | 0  | 0   | 0  |
| 2020   | Packers   | 16        | 13   | 42  | 29  | 13  | 7   | 25   | 4.0  | 24.0  | 11   | 0   | 0    | 0   | 0   | 3  | 0  | 1  | 1  | 14  | 0  | 0 | 0   | 0 | 0  | 0   | 0  |
| 2021   | Packers   | 16        | 16   | 38  | 25  | 13  | 9   | 55   | 9.0  | 65.0  | 17   | 0   | 0    | 0   | 0   | 2  | 2  | 1  | 0  | 6   | 0  | 0 | 0   | 0 | 0  | 0   | 0  |
| 2022   | Packers   | 17        | 17   | 59  | 38  | 21  | 9   | 49   | 8.5  | 64.0  | 20   | 0   | 0    | 0   | 0   | 1  | 1  | 0  | 0  | 0   | 0  | 0 | 0   | 0 | 0  | 0   | 0  |
| 2023   | Packers   | 5         | 5    | 20  | 14  | 6   | 1   | 7    | 1.0  | 7.0   | 4    | 0   | 0    | 0   | 0   | 1  | 0  | 0  | 0  | 0   | 0  | 0 | 0   | 0 | 0  | 0   | 0  |
| NFL TO | OTALS     | 134       | 117  | 397 | 251 | 146 | 66  | 355  | 59.0 | 429.5 | 140  | 5   | 56   | 22  | 0   | 23 | 7  | 5  | 2  | 33  | 5  | 4 | 1   | 1 | 0  | 0   | 0  |

| PRES   | TON SMIT | H'S NFL P | OST | SE | AS | 0 | N D | EFEI | NSI' | VE S | TATI | ST | ICS  |     |      |    |    |    |    |     |    |   |     |    |    |    |    |
|--------|----------|-----------|-----|----|----|---|-----|------|------|------|------|----|------|-----|------|----|----|----|----|-----|----|---|-----|----|----|----|----|
|        |          |           |     |    |    |   | T   | ACKL | ES   |      |      | IN | TERC | EPT | TION | IS |    |    |    |     |    |   | ST  |    |    | MI | SC |
| YEAR   | TEAM     | GP        | GS  | TK | S  | Α | TFL | YDS  | SK   | YDS  | QBH  | NO | YDS  | LG  | TD   | PD | FF | FR | TD | YDS | TK | S | A I | FF | FR | S  | Α  |
| 2015   | Redskins | 1         | 0   | 3  | 2  | 1 | 1   | 5    | 1.0  | 5.0  | 1    | 0  | 0    | 0   | 0    | 0  | 0  | 0  | 0  | 0   | 0  | 0 | 0   | 0  | 0  | 0  | 0  |
| 2019   | Packers  | 2         | 2   | 7  | 4  | 3 | 1   | 6    | 2.0  | 6.0  | 3    | 0  | 0    | 0   | 0    | 0  | 0  | 0  | 0  | 0   | 0  | 0 | 0   | 0  | 0  | 0  | 0  |
| 2020   | Packers  | 2         | 2   | 6  | 4  | 2 | 0   | 0    | 0.0  | 0.0  | 2    | 0  | 0    | 0   | 0    | 2  | 0  | 0  | 0  | 0   | 0  | 0 | 0   | 0  | 0  | 0  | 0  |
| 2021   | Packers  | 1         | 1   | 9  | 6  | 3 | 0   | 0    | 0.0  | 0.0  | 0    | 0  | 0    | 0   | 0    | 0  | 0  | 0  | 0  | 0   | 0  | 0 | 0   | 0  | 0  | 0  | 0  |
| NFL TO | DTALS    | 6         | 5   | 25 | 16 | 9 | 2   | 11   | 3.0  | 11.0 | 6    | 0  | 0    | 0   | 0    | 2  | 0  | 0  | 0  | 0   | 0  | 0 | 0   | 0  | 0  | 0  | 0  |

### SINGLE-GAME HIGHS: DEFENSIVE

**Total Tackles** 9 vs. Carolina Panthers, Nov 10, 2019 9 at Los Angeles Chargers, Nov 03, 2019 Solo Tackles 7 vs. Carolina Panthers, Nov 10, 2019

6 at Los Angeles Chargers, Nov 03, 2019

...1 more at 6.
3.0 vs. Denver Broncos, Sep 22, 2019
3.0 at Philadelphia Eagles, Dec 26, 2015
1 at Las Vegas Raiders, Oct 09, 2023 Sacks Passes Defensed

1 at Detroit Lions, Nov 06, 2022

...21 more at 1.

1 at Miami Dolphins, Dec 25, 2022 Forced Fumbles 1 vs. Chicago Bears, Dec 12, 2021

...5 more at 1.

# 2023 GXG REGULAR SEASON (PACKERS)

| DATE OPPONENT    | P/S | TK | S  | Α | SK  | YDS | INT | PD | FF | FR |
|------------------|-----|----|----|---|-----|-----|-----|----|----|----|
| 09/10 at Bears   | S   | 5  | 4  | 1 | 0.0 | 0.0 | 0   | 0  | 0  | 0  |
| 09/17 at Falcons | S   | 6  | 4  | 2 | 0.0 | 0.0 | 0   | 0  | 0  | 0  |
| 09/24 Saints     | S   | 1  | 0  | 1 | 0.0 | 0.0 | 0   | 0  | 0  | 0  |
| 09/28 Lions      | S   | 5  | 4  | 1 | 0.0 | 0.0 | 0   | 0  | 0  | 0  |
| 10/09 at Raiders | S   | 3  | 2  | 1 | 1.0 | 7.0 | 0   | 1  | 0  | 0  |
| 2023 TOTALS      | 5-5 | 20 | 14 | 6 | 1.0 | 7.0 | 0   | 1  | 0  | 0  |

**Fumble Recoveries** 1 vs. Los Angeles Rams, Nov 28, 2021

1 vs. Chicago Bears, Nov 29, 2020

...3 more at 1.

**Tackles For Loss** 2 vs. Los Angeles Rams, Dec 19, 2022 2 vs. Chicago Bears, Sep 18, 2022

...12 more at 2. 1 vs. Minnesota Vikings, Sep 15, 2019 Intercentions

1 vs. Houston Texans, Nov 18, 2018

...3 more at 1.

22 vs. Minnesota Vikings, Nov 13, 2016 18 vs. Arizona Cardinals, Dec 17, 2017 Interception Return Yards

- Started the first nine games of the 2022 season before ankle/knee injuries ended his season.
- » Played in 16 games with 14 starts as a rookie and recorded a team-high 14 passes defensed, tied for No. 11 in the NFL and tied for No. 1 among NFL rookies in 2021
- For all NFL defensive backs targeted over 45 times in 2021, ranked No. 4 in the league in lowest completion percentage (49.5) when targeted (Stathead.com).
- Started at CB in all nine regular-season games as a junior at Georgia in 2020, earning first-team All-Southeastern Conference honors from The Associated Press after finishing tied for No. 2 in the conference and tied for No. 8 in the nation with four nterceptions.
- Was tied for No. 2 in the country in 2020 with two INT returns for TDs, posting a 30-yard TD at Arkansas and a 37-yard TD vs. Florida
- Earned Class 4A honorable mention from the Atlanta Journal-Constitution as a senior at Eastside High School (Covington, Ga.) in 2016 after posting 20 tackles, two INTs and five passes defensed.

2023 SEASON: Placed on reserve/physically unable to perform on Aug. 29.

#### **ERIC STOKES' NFL REGULAR-SEASON DEFENSIVE STATISTICS** YEAR TEAM GP GS TK S A TFL YDS SK YDS QBH NO YDS LG TD PD FF FR TD YDS TK S A FF FR S A 16 14 55 43 12 0 0.0 0.0 0 0 0 0 14 0 0 0 0 000 0 0 0 0 2021 Packers 1 9 25 20 5 0 0.0 0.0 0 0 0 0 ol 0 0 0 0 0 1 1 0 0 0 0 0 9 2022 Packers 0 23 80 63 17 0 0.0 0.0 0 0 0 0 14 0 0 0 1 1 0 0 0 0 0 **NFL TOTALS** 25

| ERIC   | ERIC STOKES' NFL POSTSEASON DEFENSIVE STATISTICS |    |    |    |   |   |     |      |     |     |     |    |       |     |      |    |    |    |    |     |    |   |    |    |    |    |    |
|--------|--|----|----|----|---|---|-----|------|-----|-----|-----|----|-------|-----|------|----|----|----|----|-----|----|---|----|----|----|----|----|
|        |  |    |    |    |   |   | T   | ACKL | .ES |     |     | IN | ITERC | EPT | TION | IS |    |    |    |     |    |   | ST |    |    | MI | SC |
| YEAR   | TEAM   | GP | GS | TK | S | Α | TFL | YDS  | SK  | YDS | QBH | NO | YDS   | LG  | TD   | PD | FF | FR | TD | YDS | TK | S | Α  | FF | FR | S  | Α  |
| 2021   | Packers  | 1  | 1  | 4  | 3 | 1 | 0   | 0    | 0.0 | 0.0 | 0   | 0  | 0     | 0   | 0    | 0  | 0  | 0  | 0  | 0   | 0  | 0 | 0  | 0  | 0  | 0  | 0  |
| NFL TO | OTALS  | 1  | 1  | 4  | 3 | 1 | 0   | 0    | 0.0 | 0.0 | 0   | 0  | 0     | 0   | 0    | 0  | 0  | 0  | 0  | 0   | 0  | 0 | 0  | 0  | 0  | 0  | 0  |

## SINGLE-GAME HIGHS: DEFENSIVE

| Total Tackles | 8 vs. Pittsburgh Steelers, Oct 03, 2021 | Passes Defensed | 2 vs. Los Angeles Rams, Nov 28, 2021    |
|---------------|---|-----------------|---|
|               | 7 at Baltimore Ravens, Dec 19, 2021     |                 | 2 vs. Pittsburgh Steelers, Oct 03, 2021 |
| Solo Tackles  | 8 vs. Pittsburgh Steelers, Oct 03, 2021 |                 | 1 more at 2.                            |
|               | 7 at Baltimore Bayens, Dec 19, 2021     | Interceptions   | 1 vs. Pittsburgh Steelers, Oct 03, 2021 |

Ht: 6-8 | Wt: 314 | Born: September 1, 1999 | NFL Games Played/Started: 3/0 | Acquired: W-22 (Ind.)

- Last name is pronounced tuh-N00-tuh.
   Appeared in three games for the Packers as a rookie in 2022, seeing limited action on offense and special teams. Was active but did not dress in three contests and was inactive for five games (healthy scratch).
   Drafted by the Buffalo Bills with the third of their three picks in the sixth round (No. 209 overall) of the 2022 NFL Draft.
   Played in 34 games with 26 starts at Virginia Tech (2019-21), opening 15 games at RT and 11 at LT.
   Started 12 games as a junior in 2021, opening 11 at LT and one at RT as he earned All-Atlantic Coast Conference honorable reportion. mention.

2023 SEASON: Placed on injured reserve on Aug. 31.

| LUKE   | TENUTA' | S NFL RE | GULAF | R-SEASON STATISTICS |
|--------|---------|----------|-------|---------------------|
|        |         |          |       |                     |
| DATE   | TEAM    | GP       | GS    |                     |
| 2022   | Packers | 3        | 0     |                     |
| NFL TO | OTALS   | 3        | 0     |                     |

Ht: 6-4 | Wt: 304 | Born: March 26, 1999 | NFL Games Played/Started: 14/10 | Acquired: D4b-22

- Played in nine games with five starts as a rookie last season, opening four contests at left tackle and one at left guard.
- Was part of a line that gave up a total of seven sacks in the five games he started in 2022.

  Made his first NFL start at Washington in Week 7, opening at LT in place of an injured David Bakhtiari, becoming the first Green Bay rookie to start a game at LT since Bakhtiari in 2013.
- Appeared in 48 games with 37 starts (23 at left tackle, 14 at center) over the course of four seasons at Wake Forest (2018-21),
- Appealed III 40 gaines with 7 statist (25 at left Busher, 17 at center) over the dest three seasons. Played on 3,107 snaps over the course of his collegiate career and gave up just two sacks. Played on 3,107 snaps over the course of his collegiate career and gave up just two sacks. Played on 3,107 snaps over the course of his collegiate career and gave up just two sacks. Played on 3,107 snaps over the course of his collegiate career and gave up just two sacks. Played on 3,107 snaps over the course of his collegiate career and gave up just two sacks. Played on 3,107 snaps over the last three seasons. Played on 3,107 snaps over the last three seasons. Played on 3,107 snaps over the last three seasons.

2023 SEASON: Has started all five games at RT...At Chicago (Sept. 10): Started at RT and played 55 of 60 snaps, coming out of the game for the final series with the Packers leading, 38-20. Part of a line that allowed just one sack of 08 Jordan Love on the afternoon as he posted a 123.2 passer rating (15 of 27, 248 yards, three TDs, no INTS)...At Altanta (Sept. 17): Started at RT and played 49 of 50 snaps, helping to protect Love as he was sacked just once on the afternoon and as he threw three TD passes for the second straight game...Vs. New Orleans (Sept. 24): Started at RT and played 76 of 79 snaps as the line allowed just one sack to a New Orleans defense that had posted seven sacks in the first two games. Did not play the final three snaps (kneel-downs) after sustaining a knee injury...Vs. Detroit (Sept. 28): Started at RT and played all 57 snaps...At Las Vegas (Oct. 9): Started at RT and played all 58 snaps. snans

| ZACH   | I TOM'S N | FL REGUL | AR-SE | ASON STATISTICS |
|--------|-----------|----------|-------|-----------------|
| DATE   | TEAM      | GP       | GS    |                 |
| 2022   | Packers   | 9        | 5     |                 |
| 2023   | Packers   | 5        | 5     |                 |
| NFL TO | OTALS     | 14       | 10    |                 |

Name is pronounced suh-MORE-ee too-ray.

Appeared in 11 games with two starts as a rookie in 2022 and posted five catches for 82 yards (16.4 avg.) and a TD.

Posted his first NFL touchdown in Week 8 at Buffalo, hauling in a 37-yard TD pass from QB Aaron Rodgers in the fourth >>

As a senior at Nebraska in 2021, led the Big Ten in yards per reception (19.5 avg), the second-best single-season mark (min. 40 rec.) in school history, and matched the single-season school record with five 100-yard receiving games.

As a junior at Montana in 2019, ranked No. 2 in the FCS with a school-record 1,495 receiving yards and 13 TDs on a school-record 1,495 receiving yards and 14 TDs on a school-record 1,495 receiving yards and 14 TDs on a school-record 1,495 receiving yar

record 87 receptions (17.2 avg.)

Set a single-game school record with 303 receiving yards vs. Southeast Louisiana in 2019, also topping the mark set by Marshall WR Randy Moss (288 yards vs. Delaware in 1996) for the most receiving yards in an FCS playoff game.

2023 SEASON: Has appeared in all five games and has posted four receptions for 59 yards (14.8 avg.)...At Chicago (Sept. 10): Played 21 seasons has appeared in all live galmes and has posted rour receptions for 99 yards (14.a wg.)...At chicago (sept. 10): Played 21 snaps and caught two passes for 18 yards (9.0 avg.), including a 16-yard grab over the middle in the second quarter on third-and-6 to pick up a first down...At Atlanta (Sept. 17): Appeared on 23 offensive plays and recorded a 6-yard reception...Vs. New Orleans (Sept. 24): Played on 33 offensive snaps and caught a two-point conversion pass from QB Jordan Love midway through the fourth quarter to cut the Saints' lead to 17-11...Vs. Detroit (Sept. 28): Appeared on 11 snaps on offense and posted a 35-yard reception to the Detroit 19 late in the fourth quarter...At Las Vegas (Oct. 9): Appeared on three plays on offense.

#### SAMORI TOURE'S NFL REGULAR-SEASON RECEIVING STATISTICS TEAM GP GS NΠ YDS AVG LG ΤN DATE 2022 Packers 2 5 82 16.4 37t 11 1 2023 5 4 59 14.8 35 0 **Packers** 2 **NFL TOTALS** 16 9 141 15.7 37t 1

### SINGLE-GAME HIGHS: RECEIVING

Receptions 2 at Chicago Bears, Sep 10, 2023 2 at Detroit Lions, Nov 06, 2022 Receiving Yards 37 at Buffalo Bills, Oct 30, 2022 34 at Detroit Lions, Nov 06, 2022 Longest Receptions 37t at Buffalo Bills, Oct 30, 2022

35 vs. Detroit Lions, Sep 28, 2023

Receiving TDs All-Purpose Yards

Most TDs

1 at Buffalo Bills, Oct 30, 2022 37 at Buffalo Bills, Oct 30, 2022 34 at Detroit Lions, Nov 06, 2022 1 at Buffalo Bills, Oct 30, 2022

|                  | RECEIVING |     |      |      |    |    |  |  |  |  |  |  |
|------------------|-----------|-----|------|------|----|----|--|--|--|--|--|--|
| DATE OPPONENT    | P/S       | NO. | YDS. | AVG. | LG | TD |  |  |  |  |  |  |
| 09/10 at Bears   | Р         | 2   | 18   | 9.0  | 16 | 0  |  |  |  |  |  |  |
| 09/17 at Falcons | P         | 1   | 6    | 6.0  | 6  | 0  |  |  |  |  |  |  |
| 09/24 Saints     | P         | 0   | 0    | 0.0  | 0  | 0  |  |  |  |  |  |  |
| 09/28 Lions      | P         | 1   | 35   | 35.0 | 35 | 0  |  |  |  |  |  |  |
| 10/09 at Raiders | P         | 0   | 0    | 0.0  | 0  | 0  |  |  |  |  |  |  |
| 2023 TOTALS      | 5-0       | 4   | 59   | 14.8 | 35 | 0  |  |  |  |  |  |  |

Ht: 6-0 | Wt: 189 | Born: September 9, 2001 | NFL Games Played/Started: 5/2 | Acquired: D7a-23

#### AT A GLANCE

- » Played in 35 career games with 25 straight starts to finish his career at Kentucky (2020-22).
- » Posted 119 career tackles (87 solo), three tackles for a loss, two sacks, 16 passes defensed, an interception, a forced fumble and a fumble recovery.
- In 2022, led the Wildcats and ranked No. 9 in the Southeastern Conference in passes defensed with 11
- Ranked No. 4 on the team in 2021 with a career-best 61 tackles and was tied for No. 9 among SEC defensive backs with 46 solo tackles
- Lettered four years in football at Archbishop Moeller High School in Cincinnati, Ohio, and earned first-team All-Southwest Ohio honors as a senior from area coaches. Also lettered three years in basketball and helped Moeller win a state championship in 2019.

2023 SEASON: Has played in all five games, making two starts and recording three tackles (all solo) on defense...At Chicago (Sept. 10): Saw action on 20 defensive snaps and 11 special teams snaps while recording two tackles (both solo) on defense in his NFL debut...At Atlanta (Sept. 17): Appeared on seven special teams snaps and two defensive snaps...Vs. New Orleans (Sept. 24): Made his first career start in place of injured CB Jaire Alexander (back), playing 32 snaps on defense and nine on special teams before a bicep injury in the second quarter sidelined him for the second half...Vs. Detroit (Sept. 28): Started and played 26 snaps on defense and seven on special teams, recording a solo tackle on defense...At Las Vegas (Oct. 9): Appeared on 11 special teams snaps.

#### **CARRINGTON VALENTINE'S NFL REGULA** YEAR TEAM GS TK S A TFL YDS SK YDS QBH NO YDS LG TD PD FF FR TD YDS TK S A FF FR S A 3 3 0 0 0 0 0 0 0 0 0 2023 Packers 5 2 0 0.0 0.0 0 0 0 0 0 0 0 0 5 3 3 0 0 0 0.0 0.0 n 0 0 0 0 0 0 0 0 0 0 0 0 0 0 0 0 NEL TOTALS

#### SINGLE-GAME HIGHS: DEFENSIVE

Total Tackles 2 at Chicago Bears, Sep 10, 2023

Solo Tackles 2 at Chicago Bears, Sep 10, 2023

| ZUZU UNU ILLU    | OLAN SLA | 301 | ٠, |   | ~~  |     | σ,  |    |    |    |
|------------------|----------|-----|----|---|-----|-----|-----|----|----|----|
| DATE OPPONENT    | P/S      | TK  | S  | Α | SK  | YDS | INT | PD | FF | FR |
| 09/10 at Bears   | Р        | 2   | 2  | 0 | 0.0 | 0.0 | 0   | 0  | 0  | 0  |
| 09/17 at Falcons | P        | 0   | 0  | 0 | 0.0 | 0.0 | 0   | 0  | 0  | 0  |
| 09/24 Saints     | S        | 0   | 0  | 0 | 0.0 | 0.0 | 0   | 0  | 0  | 0  |
| 09/28 Lions      | S        | 1   | 1  | 0 | 0.0 | 0.0 | 0   | 0  | 0  | 0  |
| 10/09 at Raiders | P        | 0   | 0  | 0 | 0.0 | 0.0 | 0   | 0  | 0  | 0  |
| 2023 TOTALS      | 5-2      | 3   | 3  | 0 | 0.0 | 0.0 | 0   | 0  | 0  | 0  |

#### AT A GLANCE

Earned second-team All-Big Ten honors from the conference's coaches and media as a redshirt sophomore in 2022, playing both end and tackle and recording 38 tackles (17 solo), a team-high 11 tackles for a loss and 6% cacks (field for team lead).

both end and tackle and recording 38 tackles (17 solo), a team-high 11 tackles for a loss and 6½ sacks (tied for team lead).

Was part of an lowa defense that ranked No. 2 in the country in 2022 in points allowed (13.3 ppg), No. 6 in passing defense (169 5 you) and No. 12 in usbing defense (101 3 you).

(169.5 ypg) and No. 12 in rushing defense (101.3 ypg).

Earned Freshman All-America recognition from the Football Writers Association of America and the Maxwell Football Club in 2021 after finishing with 33 tackles (17 solo), 8½ tackles for a loss and seven sacks.

Selected by the Packers in the first round (No. 13 overall) of the 2023 NFL Draft, a pick obtained from the N.Y. Jets as part of the QB Aaron Rodgers trade.

Became the first defensive player from the University of Iowa to be selected by the Packers in the first round. Was the highest-drafted defensive player out of Iowa since DB Tom Knight was selected by the Arizona Cardinals with the No. 9 overall pick in 1007

Earned first-team all-state honors from the Champaign News Gazette as a senior in 2019 at Barrington (III.) High School after posting 67 tackles, eight tackles for a loss, 17 QB pressures, five sacks, a forced fumble and a blocked punt.

2023 SEASON: Has played in all five games, recording eight tackles (six solo), two tackles for a loss, a sack and a quarterback hit...At Chicago (Sept. 10): Played 35 snaps on defense and 11 on special teams, posting two tackles (both solo) and a sack in his NFL debut. Recorded his first career sack when he brought down 0B Justin Fields for a loss of 7 yards to force a third-and-long and help hold Chicago to a field goal...At Atlanta (Sept. 17): Played 18 snaps on defense and six on special teams before an elbow injury in the fourth quarter ended his day. Recorded two tackles (one solo) on defense, including a tackle are loss... Vs. New Orleans (Sept. 24): Played 12 defensive snaps, recording a solo tackle... Vs. Detroit (Sept. 28): Played 37 defensive snaps, recording a solo tackle when he stopped RB Jahmyr Gibbs for no gain to bring up third-and-short...At Las Vegas (Oct. 9): Played 26 defensive snaps, recording two tackles (one solo). Also appeared on two special teams plays.

# LUKAS VAN NESS' NFL REGULAR-SEASON DEFENSIVE STATISTICS

|        |         |    |    |    |   |   | Т   | ACKL | .ES |     |     | IN | ITERC | EPT | TION | S  |    |    |    |     |    |   | ST |    |    | МІ | SC |
|--------|---------|----|----|----|---|---|-----|------|-----|-----|-----|----|-------|-----|------|----|----|----|----|-----|----|---|----|----|----|----|----|
| YEAR   | TEAM    | GP | GS | TK | S | Α | TFL | YDS  | SK  | YDS | QBH | NO | YDS   | LG  | TD   | PD | FF | FR | TD | YDS | TK | S | Α  | FF | FR | S  | Α  |
| 2023   | Packers | 5  | 0  | 8  | 6 | 2 | 2   | 8    | 1.0 | 7.0 | 1   | 0  | 0     | 0   | 0    | 0  | 0  | 0  | 0  | 0   | 0  | 0 | 0  | 0  | 0  | 0  | 0  |
| NFL TO | OTALS   | 5  | 0  | 8  | 6 | 2 | 2   | 8    | 1.0 | 7.0 | 1   | 0  | 0     | 0   | 0    | 0  | 0  | 0  | 0  | 0   | 0  | 0 | 0  | 0  | 0  | 0  | 0  |

#### **SINGLE-GAME HIGHS: DEFENSIVE**

Total Tackles 2 at Las Vegas Raiders, Oct 09, 2023 2 at Atlanta Falcons, Sep 17, 2023

...1 more at 2.

Solo Tackles 2 at Chicago Bears, Sep 10, 2023

1 at Las Vegas Raiders, Oct 09, 2023

...3 more at 1.

| DATE OPPONENT    | P/S | TK S A SK | YDS | INT | PD | FF | FR |
|------------------|-----|-----------|-----|-----|----|----|----|
| 09/10 at Bears   | Р   | 2 2 0 1.0 | 7.0 | 0   | 0  | 0  | 0  |
| 09/17 at Falcons | Р   | 2 1 1 0.0 | 0.0 | 0   | 0  | 0  | 0  |
| 09/24 Saints     | Р   | 1 1 0 0.0 | 0.0 | 0   | 0  | 0  | 0  |
| 09/28 Lions      | Р   | 1 1 0 0.0 | 0.0 | 0   | 0  | 0  | 0  |
| 10/09 at Raiders | Р   | 2 1 1 0.0 | 0.0 | 0   | 0  | 0  | 0  |
| 2023 TOTALS      | 5-0 | 8 6 2 1.0 | 7.0 | 0   | 0  | 0  | 0  |

Led the Packers and ranked No. 2 among NFL rookies with 119 total tackles in 2022, the fifth most by a Green Bay rookie since 1975 (Johnnie Gray, 123 in 1975 / Nick Barnett, 134 in 2003 / A.J. Hawk, 155 in 2006 / Rich Wingo, 166 in 1979). Led the team, ranked No. 2 among rookies and was tied for No. 6 in the NFL in 2022 with three forced fumbles. It was the most by a Green Bay rookie (per the Elias Sports Bureau) since RB Basil Mitchell in 1999 (Hree). Earned All-Rookie team honors from the Pro Football Writers of America, the first Green Bay inside LB to be selected to the

Earnieur All-Houste learn Hollotte Fro Football Writer's Dr. Alliena, the first Geel Bay linsue EB to be selected to the team since Hawk in 2006.

Started at LB in all 15 games as a senior in 2021, tying for No. 3 on the team with a career-high 67 tackles (39 solo) while adding 5½ tackles for a loss, 1½ sacks and 25 OB pressures. Was part of a Georgia defense that ranked No. 1 in the country in 2021 in points allowed (10.2 ppg), the top mark posted since Alabama (8.2 ppg) in 2011, and helped the Bulldogs win their first national championship since 1980.

Earned Class 3A first-team all-state honors from the *Atlanta Journal-Constitution* as a senior at Crisp County High School (Cordele, Ga.) in 2017 after posting 76 tackles, 10 tackles for a loss and five passes defensed.

2023 SEASON: Has started all five contests and is tied for No. 6 in the NFL with a team-high 51 tackles (26 solo) to go with an interception, three tackles for a loss (tied for No. 3 on the team), a QB hit and two passes defensed...Is the only player in the NFL with 40-plus tackles and an interception this season (Stathead)...At Chicago (Sept. 10): Played 49 snaps on defense and six on special teams before leaving the game with a concussion in the fourth quarter. Finished with four tackles (three solo), a tackle for a loss, a pass defensed and his first career interception when he picked off QB Justin Fields over the middle and broke tackles on the 37-yard return to post his first career rouchdown and put the Packers up, 38-14, in the fourth quarter. All Atlanta (Sept. 17): One of five Packers to play all 82 defensive snaps, finishing with 17 tackles (eight solo), a QB hit and a pass defensed. Also posted four pressures (Next Generation Stats), two of which came on incompletions...Vs. New Orleans (Sept. 24): One of four Packers to play all 61 defensive snaps and tied for the team lead with seven tackles (three solo), including a stop for 1 yard and one for no gain...Vs. Detroit (Sept. 28): Posted career bests with 19 tackles and 10 solo tackles, including a tackle for a loss when he took down RB Jahmyr Gibbs for a loss of 5 yards on a pass to the flat midway through the third quarter. Nine of his tackles cancer within 3 yards of the line of scrimmage...At Las Vegas QCt. 9): Played 17 defensive snaps and registered four tackles (heree solo) and a tackle for a the line of scrimmage...At Las Vegas (Oct. 9): Played 17 defensive snaps and registered four tackles (three solo) and a tackle for a loss before a knee injury ended his night in the second quarter.

#### QUAY WALKER'S NFL REGULAR-SEASON DEFENSIVE STATISTICS INTERCEPTIONS TFAM GP S A TFL YDS SK YDS QBH NO YDS LG TD PD FF FR TD YDS TK S A FF FR YFAR 16 119 73 46 8 1.5 13.5 0 7 1 2 2 0 0 17 5 0 0 0 3 0 0 0 **Packers** 4 0 63 7 0 0 0 0 000 0 0 0 51 25 26 3 37 37t 2 0 2023 Packers 5 5 0.0 0.0 1 1 1 21 170 98 72 8 15 1.5 13.5 1 37 37t 1 9 3 1 0 63 2 2 0 0 0 0 0 **NFL TOTALS** 22 5

### SINGLE-GAME HIGHS: DEFENSIVE

Total Tackles 19 vs. Detroit Lions. Sep 28, 2023 17 at Atlanta Falcons, Sep 17, 2023 10 vs. Detroit Lions, Sep 28, 2023 Solo Tackles 8 at Atlanta Falcons, Sep 17, 2023 1.0 vs. Los Angeles Rams, Dec 19, 2022 Sacks 0.5 vs. Tennessee Titans, Nov 17, 2022 Passes Defensed 2 vs. Los Angeles Rams, Dec 19, 2022 1 at Atlanta Falcons, Sep 17, 2023 .6 more at 1. Forced Fumbles

1 vs. Los Angeles Rams, Dec 19, 2022 1 at Buffalo Bills, Oct 30, 2022

...1 more at 1.

2023 GXG REGULAR SEASON (PACKERS)

| DATE OPPONENT    | P/S | TK | S  | Α  | SK  | YDS | ÍNT | PD | FF | FR |
|------------------|-----|----|----|----|-----|-----|-----|----|----|----|
| 09/10 at Bears   | S   | 4  | 1  | 3  | 0.0 | 0.0 | 1   | 1  | 0  | 0  |
| 09/17 at Falcons | S   | 17 | 8  | 9  | 0.0 | 0.0 | 0   | 1  | 0  | 0  |
| 09/24 Saints     | S   | 7  | 3  | 4  | 0.0 | 0.0 | 0   | 0  | 0  | 0  |
| 09/28 Lions      | S   | 19 | 10 | 9  | 0.0 | 0.0 | 0   | 0  | 0  | 0  |
| 10/09 at Raiders | S   | 4  | 3  | 1  | 0.0 | 0.0 | 0   | 0  | 0  | 0  |
| 2023 TOTALS      | 5-5 | 51 | 25 | 26 | 0.0 | 0.0 | 1   | 2  | 0  | 0  |

Fumble Recoveries Tackles For Loss

Interceptions Interception Return Yards Special Teams Tackles

1 at Philadelphia Eagles, Nov 27, 2022 1 vs. Detroit Lions, Sep 28, 2023 1 at Chicago Bears, Sep 10, 2023 .5 more at 1.

1 at Chicago Bears, Sep 10, 2023 37 at Chicago Bears, Sep 10, 2023 1 vs. Tennessee Titans, Nov 17, 2022 1 vs. New England Patriots, Oct 02, 2022 Ht: 6-6 | Wt: 324 | Born: February 13, 2000 | NFL Games Played/Started: 6/4 | Acquired: D7c-22

- Appeared in one game for the Packers as a rookie in 2022, playing four snaps on special teams at Miami (Dec. 25) in his NFL debut. Was active for six other games (Weeks 1-2, 7-8, 13, 15), but did not see any action. Selected by the Packers with the third of four picks in the seventh round (No. 249 overall) of the 2022 NFL Draft, becoming the
- first offensive lineman drafted by Green Bay out of Penn State since G Marco Rivera in 1996
- Played in 36 games over four seasons at Penn State, starting the final 32 contests at left tackle.

  Was voted a team captain and started all 10 games he played in at LT as a senior in 2021, earning third-team All-Big Ten recognition from the media and honorable mention from the coaches.

2023 SEASON: Has appeared in all five games with four starts at LT...At Chicago (Sept. 10): Appeared on seven offensive snaps, coming into the game as an extra lineman on two plays and then taking over at LT for David Bakhtiari for the final series (five snaps) with the Packers leading, 38-20. Also appeared on six plays on special teams...At Atlanta (Sept. 17): Made his first NFL start, opening at LT in place of an injured Bakhtiari (knee) and playing 45 of 50 snaps. Played 39 snaps at LT and six as an extra lineman, helping to protect QB Jordan Love as he was sacked just once on the afternoon and as he threw three TD passes for the second straight game...Vs. New Orleans (Sept. 24): Started at LT and played all 79 snaps as the line allowed just one sack to a New Orleans defense that had posted seven sacks in the first two games...Vs. Detroit (Sept. 28): Started at LT and played all 57 snaps...At Las Vegas (Oct. 9): Started at LT and played all 58 snaps.

| RASH   | IEED WALI | KER'S NF | L REGI | ULAR-SEASON STATISTICS |
|--------|-----------|----------|--------|------------------------|
| DATE   | TEAM      | GP       | GS     |                        |
| 2022   | Packers   | 1        | 0      |                        |
| 2023   | Packers   | 5        | 4      |                        |
| NFL TO | OTALS     | 6        | 4      |                        |

Led the team with seven TD catches last season, the third most in team history by a rookie behind only Billy Howton (13 in 1952) and Max McGee (nine in 1954).

Became only the third player in franchise history to post seven-plus receiving TDs and multiple rushing TDs in a season, joining Johnny "Blood" McNally (1931) and Don Hutson (1941). Joined Steelers WR Chase Claypool (2020) as the only rookie WRs in NFL history to accomplish that feat.

Posted eight TDs from scrimmage in Weeks 10-13 last season, tied for the most over a four-game span by a rookie WR in league history (Vikings WR Randy Moss, 1998).

league history (Vikings WR Handy Moss, 1998). Finished his career at North Dakota State ranked No. 2 in school history (min. 50 rec.) in yards per reception (20.4 avg.) and yards per kickoff return (26.4 avg.), No. 8 in receiving yards (2,140) and No. 10 in receptions (105). Earned second-team All-America honors at wide receiver from The Associated Press as a senior in 2021 after leading the Bison with a career-high 43 catches for a career-best 801 yards (18.6 avg.) and seven TDs. Earned first-team AP All-America recognition at kickoff returner as a junior in 2020 after averaging 33.8 yards on 10 kickoff returns. Was the only FCS player to register two kickoff return TDs (100, 94 yards) in 2020 as he tied the NDSU single-season and career records.

2023 SEASON: Has started both games he has played in and has five receptions for 116 yards (23.2 avg.) and a TD...Was inactive for the first three games (hamstring)...At Chicago (Sept. 10): Inactive (hamstring)...At Atlanta (Sept. 17): Inactive (hamstring)...Vs. New Orleans (Sept. 24): Inactive (hamstring)...Vs. Detroit (Sept. 28): Started and played 26 snaps, posting two receptions for 25 yards (12.5 avg.), including a 1-yard TD grab midway through the third quarter...At Las Vegas (Oct. 9): Started and played 49 of 58 snaps, finishing with a team-high 91 yards on three receptions (30.3 avg.), highlighted by a career-long 77-yard catch down to the Las Vegas 6 midway through the third guarter.

#### CHRISTIAN WATSON'S NFL REGULAR-S DATE TEAM NO AVG LG NO AVG 2022 Packers 14 11 41 611 14.9 63t 7 80 11.4 46t 2 2 0 2023 Packers 2 5 116 23 2 77 1 -5 -5.0 -5 8 2 NFL TOTALS 16 13 46 727 15.8 77 8 75 9.4 46t

| CHRI   | STIAN WA | TSON'S NF | L REGUL | AR-SEAS  | ON RE | TURN: | STATIST | ICS |          |      |    |    |
|--------|----------|-----------|---------|----------|-------|-------|---------|-----|----------|------|----|----|
|        |          |           | KICKOF  | F RETURN | S     |       |         |     | PUNT RET | URNS |    |    |
| DATE   | TEAM     | RET.      | YDS.    | AVG.     | LG    | TD    | NO.     | FC  | YDS.     | AVG. | LG | TD |
| 2022   | Packers  | 2         | 35      | 17.5     | 18    | 0     | 0       | 0   | 0        | 0.0  | 0  | 0  |
| 2023   | Packers  | 0         | 0       | 0.0      | 0     | 0     | 0       | 0   | 0        | 0.0  | 0  | 0  |
| NFL TO | OTALS    | 2         | 35      | 17.5     | 18    | 0     | 0       | 0   | 0        | 0.0  | 0  | 0  |

## SINGLE-GAME HIGHS: RUSHING/RECEIVING

**Rush Attempts** 2 vs. Detroit Lions, Jan 08, 2023 Receiving Average 30.3 at Las Vegas Raiders, Oct 09, 2023 1 at Chicago Bears, Dec 04, 2022 27.5 at Philadelphia Eagles, Nov 27, 2022 77 at Las Vegas Raiders, Oct 09, 2023 Longest Recentions 4 more at 1 46 at Chicago Bears, Dec 04, 2022 63t at Philadelphia Eagles, Nov 27, 2022 Rushing Yards 15 vs. New England Patriots, Oct 02, 2022 Receiving TDs 3 vs. Dallas Cowbovs, Nov 13, 2022 Longest Runs 46t at Chicago Bears, Dec 04, 2022 2 vs. Tennessee Titans, Nov 17, 2022 15t vs. New England Patriots, Oct 02, 2022 All-Purpose Yards 116 vs. Detroit Lions, Jan 08, 2023 Receptions 6 at Miami Dolphins, Dec 25, 2022 110 at Philadelphia Eagles, Nov 27, 2022 5 vs. Detroit Lions, Jan 08, 2023 **Receiving Yards** 110 at Philadelphia Eagles, Nov 27, 2022

### 2023 GXG REGULAR SEASON (PACKERS)

107 vs. Dallas Cowbovs, Nov 13, 2022

|          |            | ,   |     | REC  | EIVING |    |          |      | RUS  | HING |    |    |
|----------|------------|-----|-----|------|--------|----|----------|------|------|------|----|----|
| DATE     | OPPONENT   | P/S | NO. | YDS. | AVG.   | LG | TD       | NO.  | YDS. | AVG. | LG | TD |
| 09/10    | at Bears   |     |     |      |        | ON | INACTIVE | LIST |      |      |    |    |
| 09/17    | at Falcons |     |     |      |        | ON | INACTIVE | LIST |      |      |    |    |
| 09/24    | Saints     |     |     |      |        | ON | INACTIVE | LIST |      |      |    |    |
| 09/28    | Lions      | S   | 2   | 25   | 12.5   | 24 | 1        | 0    | 0    | 0.0  | 0  | 0  |
| 10/09    | at Raiders | S   | 3   | 91   | 30.3   | 77 | 0        | 1    | -5   | -5.0 | -5 | 0  |
| 2023 TOT | ALS        | 2-2 | 5   | 116  | 23.2   | 77 | 1        | 1    | -5   | -5.0 | -5 | 0  |

#### AT A GLANCE

- >> Fourth-year player out of the University of Iowa
- Originally signed by the Baltimore Ravens as an undrafted free agent in 2020.
- In three seasons, he played in 43 regular-season games and three postseason contests for the Ravens. Posted five tackles (four solo) on detense and 16 tackles on special teams during the regular season and two tackles on special teams during the postseason.
- » In 2021, he tied for No. 2 on the team with a career-best nine special teams tackles and helped Baltimore's unit rank No. 1 in Football Outsiders' DVOA rating.

2023 SEASON: Has appeared in two games after being signed to the active roster from the practice squad on Sept. 28...Vs. Detroit (Sept. 28): Played 20 snaps on special teams in his Green Bay debut...At Las Vegas (Oct. 9): Appeared on 15 special teams snaps.

| KRIS   | TIAN WEI | LCH'S NFL R | REG | UL | A | R- | SEA | SON  | DE  | FEN | SIVE | ST | ATIS  | TI  | cs  |    |    |    |    |     |    |   |    |    |    |    |    |
|--------|----------|-------------|-----|----|---|----|-----|------|-----|-----|------|----|-------|-----|-----|----|----|----|----|-----|----|---|----|----|----|----|----|
|        |          |             |     |    |   |    | Ţ   | ACKL | .ES |     |      | IN | ITERC | EPT | ION | S  |    |    |    |     |    |   | ST |    |    | MI | SC |
| YEAR   | TEAM     | GP          | GS  | TK | S | A  | TFL | YDS  | SK  | YDS | QBH  | NO | YDS   | LG  | TD  | PD | FF | FR | TD | YDS | ΤK | S | Α  | FF | FR | S  | Α  |
| 2020   | Ravens   | 10          | 0   | 0  | 0 | 0  | 0   | 0    | 0.0 | 0.0 | 0    | 0  | 0     | 0   | 0   | 0  | 0  | 0  | 0  | 0   | 5  | 3 | 2  | 0  | 0  | 0  | 0  |
| 2021   | Ravens   | 16          | 0   | 4  | 0 | 4  | 0   | 0    | 0.0 | 0.0 | 0    | 0  | 0     | 0   | 0   | 0  | 0  | 0  | 0  | 0   | 9  | 3 | 6  | 0  | 0  | 0  | 0  |
| 2022   | Ravens   | 17          | 0   | 1  | 1 | 0  | 0   | 0    | 0.0 | 0.0 | 0    | 0  | 0     | 0   | 0   | 0  | 0  | 0  | 0  | 0   | 2  | 2 | 0  | 0  | 0  | 0  | 0  |
| 2023   | Packers  | 2           | 0   | 0  | 0 | 0  | 0   | 0    | 0.0 | 0.0 | 0    | 0  | 0     | 0   | 0   | 0  | 0  | 0  | 0  | 0   | 0  | 0 | 0  | 0  | 0  | 0  | 0  |
| NFL TO | OTALS    | 45          | 0   | 5  | 1 | 4  | 0   | 0    | 0.0 | 0.0 | 0    | 0  | 0     | 0   | 0   | 0  | 0  | 0  | 0  | 0   | 16 | 8 | 8  | 0  | 0  | 0  | 0  |

| KRIS   | TIAN WE | LCH'S NFL | POS | TS | E/ | S | ON  | DEF  | ENS | IVE | STA | TIS | TICS | •   |     |    |    |    |    |     |    |   |    |    |    |    |    |
|--------|---------|-----------|-----|----|----|---|-----|------|-----|-----|-----|-----|------|-----|-----|----|----|----|----|-----|----|---|----|----|----|----|----|
|        |         |           |     |    |    |   | T   | ACKL | ES. |     |     | IN  | TERC | EPT | ION | S  |    |    |    |     |    |   | ST |    |    | MI | SC |
| YEAR   | TEAM    | GP        | GS  | TK | S  | Α | TFL | YDS  | SK  | YDS | QBH | NO  | YDS  | LG  | TD  | PD | FF | FR | TD | YDS | TK | S | Α  | FF | FR | S  | Α  |
| 2020   | Ravens  | 2         | 0   | 0  | 0  | 0 | 0   | 0    | 0.0 | 0.0 | 0   | 0   | 0    | 0   | 0   | 0  | 0  | 0  | 0  | 0   | 1  | 0 | 1  | 0  | 0  | 0  | 0  |
| 2022   | Ravens  | 1         | 0   | 0  | 0  | 0 | 0   | 0    | 0.0 | 0.0 | 0   | 0   | 0    | 0   | 0   | 0  | 0  | 0  | 0  | 0   | 1  | 1 | 0  | 0  | 0  | 0  | 0  |
| NFL TO | OTALS   | 3         | 0   | 0  | 0  | 0 | 0   | 0    | 0.0 | 0.0 | 0   | 0   | 0    | 0   | 0   | 0  | 0  | 0  | 0  | 0   | 2  | 1 | 1  | 0  | 0  | 0  | 0  |

# SINGLE-GAME HIGHS: DEFENSIVE

Total Tackles 2 at Cleveland Browns, Dec 12, 2021

1 vs. Green Bay Packers, Dec 19, 2021 ...1 more at 1. Special Teams Tackles

2 at Cleveland Browns, Dec 12, 2021 2 at Chicago Bears, Nov 21, 2021

## SINGLE-GAME HIGHS - POSTSEASON: DEFENSIVE

Special Teams Tackles 1 at Buffalo Bills, Jan 16, 2021

| DATE OPPONENT    | P/S | TK S A SK YDS INT PD FF FR |
|------------------|-----|----------------------------|
| 09/10 at Bears   |     | PRACTICE SQUAD             |
| 09/17 at Falcons |     | PRACTICE SQUAD             |
| 09/24 Saints     |     | PRACTICE SQUAD             |
| 09/28 Lions      | Р   | 0 0 0 0.0 0.0 0 0 0 0      |
| 10/09 at Raiders | Р   | 0 0 0 0.0 0.0 0 0 0        |
| 2023 TOTALS      | 2-0 | 0 0 0 0.0 0.0 0 0 0        |

#### AT A GLANCE

- » First-year player out of the University of California, Davis.
- Entered the NFL as an undrafted free agent with the New Orleans Saints in May 2022 before being released by the Saints in late
- Played for the D.C. Defenders in 2023, earning All-XFL honors after ranking No. 3 in the league in both punting average (45.6)
- and punts inside the 20 (11).

  Finished his career at UC Davis (2017-21) ranked No. 1 in school history in punting average (44.0) and punts inside the 20 (86).

2023 SEASON: Has played in all five games, punting 22 times for 1,044 yards (47.5-yard gross average, 38.1-yard net average) with four punts inside the 20...His longest punt of 68 yards ranks No. 8 in the NFL...At Chicago (Sept. 10): Made his NFL debut and became the first Irish-born player to play in the NFL since 1985 (K Neil O'Donoghue). Punted five times for 249 yards (49.8-yard gross average, 38.6-yard net average), placing one inside the 20. His longest punt went for 68 yards, which was the longest by a player in his NFL debut since Seahawks P Michael Dickson posted a 69-yarder at Denver on Sept. 9, 2018...At Altanta (Sept. 17): Punted four times for 199 yards, averaging 49.8 yards (39.8-yard net average) with a long of Syards...Vs. New Orleans (Sept. 24): Punted four times for 153 yards (38.3-yard average), landing two punts inside the 20 and recording a long of 45 yards...Vs. Detroit (Sept. 28): Punted five times for 259 yards, averaging a carreer-high 51.8 yards (carreer-best 46.4-yard net average) and recording a long of 57 yards...At 28 yeags (0ct. 9): Punted four times for 184 yards, averaging 46.0 yards (44.5-yard net average), recording a long of 54 yards and placing one punt inside the 20.

| DANI   | EL WHELA | N'S NFL | . REGUI | LAR-SEA | SON PU | NTING S      | TATIST | TICS        |      |    |      |    |    |
|--------|----------|---------|---------|---------|--------|--------------|--------|-------------|------|----|------|----|----|
| DATE   | TEAM     | GP      | NO.     | YDS.    | AVG.   | OPP.<br>RET. | YDS.   | NET<br>YDS. | AVG. | ТВ | IN20 | LG | ВК |
| 2023   | Packers  | 5       | 22      | 1,044   | 47.5   | 9            | 145    | 839         | 38.1 | 3  | 4    | 68 | 0  |
| NFL TO | DTALS    | 5       | 22      | 1,044   | 47.5   | 9            | 145    | 839         | 38.1 | 3  | 4    | 68 | 0  |

### SINGLE-GAME HIGHS: PUNTER

 Punts
 5 vs. Detroit Lions, Sep 28, 2023

 5 at Chicago Bears, Sep 10, 2023

 Gross Punting Yards
 259 vs. Detroit Lions, Sep 28, 2023

249 at Chicago Bears, Sep 10, 2023 49. at Chicago Bears, Sep 10, 2023 51.8 vs. Detroit Lions, Sep 28, 2023 49.8 at Atlanta Falcons, Sep 17, 2023 ...1 more at 49.8.

Net Punting Yards 232 vs. Detroit Lions, Sep 28, 2023 193 at Chicago Bears, Sep 10, 2023 Net Punting Avg Longest Punts

Inside the 20

46.4 vs. Detroit Lions, Sep 28, 2023 44.5 at Las Vegas Raiders, Oct 09, 2023 68 at Chicago Bears, Sep 10, 2023 59 at Atlanta Falcons, Sep 17, 2023 2 vs. New Orleans Saints, Sep 24, 2023 1 at Chicago Rears, Sep 10, 2023

|        |            |   |     |       |      | OPP. |      | NET  |      |    |      |    |    |
|--------|------------|---|-----|-------|------|------|------|------|------|----|------|----|----|
| DATE   | OPPONENT   |   | NO. | YDS.  | AVG. | RET. | YDS. | YDS. | AVG  | TB | IN20 | LG | BK |
| 09/10  | at Bears   | Р | 5   | 249   | 49.8 | 2    | 16   | 193  | 38.6 | 2  | 1    | 68 | 0  |
| 09/17  | at Falcons | Р | 4   | 199   | 49.8 | 2    | 20   | 159  | 39.8 | 1  | 0    | 59 | 0  |
| 09/24  | Saints     | Р | 4   | 153   | 38.3 | 1    | 76   | 77   | 19.3 | 0  | 2    | 45 | 0  |
| 09/28  | Lions      | Р | 5   | 259   | 51.8 | 3    | 27   | 232  | 46.4 | 0  | 0    | 57 | 0  |
| 10/09  | at Raiders | Р | 4   | 184   | 46.0 | 1    | 6    | 178  | 44.5 | 0  | 1    | 54 | 0  |
| 2023 T | OTALS      | 5 | 22  | 1.044 | 47.5 | 9    | 145  | 839  | 38.1 | 3  | 4    | 68 | 0  |

Set the University of Virginia single-season school record for receiving yards with 1,203 yards on 57 catches (21.1 avg.) in 2021, surpassing WR Herman Moore's mark of 1,190 yards in 1990.

His average of 21.1 yards per reception in 2021 led the Atlantic Coast Conference and ranked No. 5 in the country

Registered six 100-yard receiving games in 2021, tying WR Germane Crowell (1997) for the most in a season in school

» Appeared in 30 games with 19 starts in three seasons (2019, 2021-22) with the Cavaliers, finishing his career with 90 receptions for 1,694 yards (18.8 avg.) and 12 TDs.

Posted 34 careor receptions of 20-plus yards, the most by a Cavalier since 2000.

Selected by the Packers with the second of two choices in the fifth round (No. 159 overall), the first WR drafted by Green Bay out of the University of Virginia in franchise history.

Earned second-team all-district honors as a senior at Plaquemine (La.) High School, where he played WR and QB.

2023 SEASON: Has played in all five games with two starts and has posted seven receptions for 95 yards (13.6 avg.) and a TD. At Chicago (Sept. 10): Appeared on 37 snaps on offense in his NFL debut...At Atlanta (Sept. 17): Made his first NFL start and appeared on 25 snaps, finishing with a pair of receptions for 40 yards (20.0 avg.) and a TD. Posted his first scareer TD reception with 10.31 remaining in the third quarter, catching a pass from OB Jordan Love over the middle near the Atlanta 15 and then taking it the rest of the way for the 32-yard score. Also drew a 44-yard pass-interference penalty on CB A.J. Terrell on the opening play from scrimmage... Vs. New Orleans (Sept. 24): Started and played 52 snaps, hauling in four passes for 45 yards (11.3 avg.). Also drew a 45-yard pass-interference penalty on CB Alontae Taylor midway through the fourth quarter that gave Green Bay the ball at the New Orleans 35...Vs. Detroit (Sept. 28): Appeared on 33 snaps on offense... At Las Vegas (Oct. 9): Played 13 snaps on offensive and posted a 10-yard reception. posted a 10-yard reception.

#### DONTAYVION WICKS' NFL REGULA TEAM NO YDS AVG DATE 2023 Packers 5 2 95 13.6 32t 1 2 NFL TOTALS 5 7 95 13.6 32t

### SINGLE-GAME HIGHS: RECEIVING

4 vs. New Orleans Saints, Sep 24, 2023 Receptions 2 at Atlanta Falcons, Sep 17, 2023 **Receiving Yards** 45 vs. New Orleans Saints, Sep 24, 2023 40 at Atlanta Falcons, Sep 17, 2023 11.3 vs. New Orleans Saints, Sep 24, 2023 32t at Atlanta Falcons, Sep 17, 2023 **Receiving Average** Lonnest Recentions

18 vs. New Orleans Saints, Sep 24, 2023

1 at Atlanta Falcons, Sep 17, 2023 Receiving TDs All-Purpose Yards 45 vs. New Orleans Saints, Sep 24, 2023 40 at Atlanta Falcons, Sep 17, 2023 Most TDs 1 at Atlanta Falcons, Sep 17, 2023

|                  |     |     | REC  | CEIVING |     |    |
|------------------|-----|-----|------|---------|-----|----|
| DATE OPPONENT    | P/S | NO. | YDS. | AVG.    | LG  | TD |
| 09/10 at Bears   | Р   | 0   | 0    | 0.0     | 0   | 0  |
| 09/17 at Falcons | S   | 2   | 40   | 20.0    | 32t | 1  |
| 09/24 Saints     | S   | 4   | 45   | 11.3    | 18  | 0  |
| 09/28 Lions      | P   | 0   | 0    | 0.0     | 0   | 0  |
| 10/09 at Raiders | P   | 1   | 10   | 10.0    | 10  | 0  |
| 2023 TOTALS      | 5-2 | 7   | 95   | 13.6    | 32t | 1  |

- Signed by the Packers as a free agent on May 22, 2023. Signed with the Denver Broncos as an undrafted free agent on May
- 12, 2023, and was released on May 15.

  Started all 17 games he appeared in at Fort Valley State (2021-22), rushing for 2,206 yards and 24 TDs on 356 carries (6.2 avg.) along with 35 receptions for 330 yards (9.4 avg.) and two TDs after beginning his career at Johnson C. Smith University
- Started all 10 games in 2022, leading the Wildcats with 1,371 rushing yards and 17 TDs on 209 carries (6.6 avg.) on his way to earning second-team Division II All-America honors from the American Football Coaches Association.
  Was named the Southern Intercollegiate Athletic Conference Player of the Year and the conference's Offensive Player of the
- Year and earned first-team All-SIAC honors.

2023 SEASON: Has played in three games and has posted 11 rushing yards on five carries (2.2 avg.)...Was active for one other game, but did not see any action, and was inactive for one contest...At Chicago (Sept. 10): Inactive (healthy scratch)...At Atlanta (Sept. 17): Made his NFL debut, carrying the ball three times for 5 yards (1.7 avg.)...Vs. New Orleans (Sept. 24): Rushed for 6 yards on two carries (3.0 avg.) and posted a 6-yard reception, the first catch of his NFL career...Vs. Detroit (Sept. 28): Was active, but did not see any action...At Las Vegas (Oct. 9): Appeared on one play on offense.

| EMAI  | NUEL WIL:         | SON'S NF | L REG | ULAR-SI | EASON R | USHING | /RECE | VING | STATIST | TICS |      |    |    |  |  |
|-------|-------------------|----------|-------|---------|---------|--------|-------|------|---------|------|------|----|----|--|--|
|       | RUSHING RECEIVING |          |       |         |         |        |       |      |         |      |      |    |    |  |  |
| DATE  | TEAM              | GP       | GS    | NO.     | YDS.    | AVG.   | LG    | TD   | NO.     | YDS. | AVG. | LG | TD |  |  |
| 2023  | Packers           | 3        | 0     | 5       | 11      | 2.2    | 7     | 0    | 1       | 6    | 6.0  | 6  | 0  |  |  |
| NFL T | OTALS             | 3        | 0     | 5       | 11      | 2.2    | 7     | 0    | 1       | 6    | 6.0  | 6  | 0  |  |  |

| EMA   | NUEL WILS                      | ON'S NFL R | EGULAR- | SEASON  | RETUR | RN STA | ATISTICS |           |      |      |    |    |
|-------|--------------------------------|------------|---------|---------|-------|--------|----------|-----------|------|------|----|----|
|       |                                |            | KICKOFF | RETURNS |       |        |          | PUNT RETU | JRNS |      |    |    |
| DATE  | TEAM                           | RET.       | YDS.    | AVG.    | LG    | TD     | NO.      | FC        | YDS. | AVG. | LG | TD |
| 2023  | Packers                        | 0          | 0       | 0.0     | 0     | 0      | 0        | 0         | 0    | 0.0  | 0  | 0  |
| NFL T | 2023 Packers 0<br>NFL TOTALS 0 |            |         | 0.0     | 0     | 0      | 0        | 0         | 0    | 0.0  | 0  | 0  |

Longest Receptions

All-Purpose Yards

#### SINGLE-GAME HIGHS: RUSHING/RECEIVING

3 at Atlanta Falcons, Sep 17, 2023 **Rush Attempts** 2 vs. New Orleans Saints, Sep 24, 2023 6 vs. New Orleans Saints, Sep 24, 2023 **Rushing Yards** 

5 at Atlanta Falcons, Sep 17, 2023 Longest Runs 7 at Atlanta Falcons, Sep 17, 2023

4 vs. New Orleans Saints, Sep 24, 2023

# AND CHE DECILIAD CEACON (DACKEDS)

| 2023     | JAG REGULAR S | EASUN (PACF | (EKS) |      |       |    |           |        |      |        |    |    |
|----------|---------------|-------------|-------|------|-------|----|-----------|--------|------|--------|----|----|
|          |               |             |       | RU   | SHING |    |           |        | REC  | EIVING |    | J  |
| DATE     | OPPONENT      | P/S         | NO.   | YDS. | AVG.  | LG | TD        | NO.    | YDS. | AVG.   | LG | TD |
| 09/10    | at Bears      |             |       |      |       | 01 | INACTIV   | E LIST |      |        |    |    |
| 09/17    | at Falcons    | P           | 3     | 5    | 1.7   | 7  | 0         | 0      | 0    | 0.0    | 0  | 0  |
| 09/24    | Saints        | P           | 2     | 6    | 3.0   | 4  | 0         | 1      | 6    | 6.0    | 6  | 0  |
| 09/28    | Lions         |             |       |      |       | [  | DID NOT F | PLAY   |      |        |    |    |
| 10/09    | at Raiders    | P           | 0     | 0    | 0.0   | 0  | 0         | 0      | 0    | 0.0    | 0  | 0  |
| 2023 TOT | PAI S         | 3-0         | 5     | 11   | 2.2   | 7  | n         | - 1    | 6    | 6.0    | 6  | Π  |

6 vs. New Orleans Saints, Sep 24, 2023

6 vs. New Orleans Saints, Sep 24, 2023

5 at Atlanta Falcons, Sep 17, 2023

Was signed by Green Bay off the New Orleans Saints' practice squad on Oct. 4, 2022, and went on to tie for the team lead with a career-high 13 tackles on special teams in 13 games played.
In his first six seasons in the NFL, appeared in 91 regular-season games with 27 starts for the Minnesota Vikings (2017-20), Philadelphia Eagles (2021), Houston Texans (2021) and Packers (2022), recording 258 tackles (138 solo), nine sacks, four interceptions, nine passes defensed, two forced fumbles and three fumble recoveries.
Packed (30 regist) tacked by the control of the control

Posted 39 special teams tackles from 2017-22, good for No. 11 in the NFL among linebackers over that span.

According to TruMedia, was one of only four players in the NFL to post 250-plus tackles on defense and 35-plus tackles on

According to Humella, was one of only four players in an In Ear post as pass and stress place as special teams from 2017-22.

Started a career-high 15 games for the Vikings in 2020 and posted career bests in tackles (121), sacks (three) and INTs (three), the only player in the NFL to register 100-plus tackles, three-plus sacks and three-plus INTs in 2020.

Played in 38 games with 24 starts in his three seasons at the University of Cincinnati, earning first-team All-American Athletic Conference honors as a senior and recording 265 tackles (129 solo), 14½ tackles for loss, three sacks, four passes defensed, three forced fumbles and seven fumble recoveries during his career.

2023 SEASON: Has played in all five games, recording 13 tackles (six solo) on defense...Is tied for the team lead with four special teams tackles...At Chicago (Sept. 10): Played 10 snaps on defense and 19 on special teams. Recorded two tackles on defense (both assisted) and one tackle on special teams that pinned Chicago at its 11-yard line on a kickoff...At Atlanta (Sept. 17): Played 18 special teams snaps...Vs. New Orleans (Sept. 24): Played 19 special teams snaps and eight defensive snaps, recording one solo tackle on defense...Vs. Detroit (Sept. 28): Appeared on 10 defensive snaps and 21 special teams snaps, recording three tackles (two solo) on defense and two tackles on special teams...At Las Vegas (Oct. 9): Played 43 snaps on defense, replacing injured LB Quay Walker (knee) who got hurt in the second quarter. Recorded seven tackles (three solo) and a quarterback hit. The QB hit came on a third-and-long play that resulted in an incomplete pass and forced Las Vegas to punt. Also logged 20 snaps on special teams, recording an assisted text. recording an assisted tackle.

| ERIC   | WILSON'S | S NFL REGI | ULA | R-S | EAS | ON  | DE  | FEN  | SIV | E S1 | ATI | ST  | ICS  |     |     |    |    |    |    |     |    |    |    |    |    |    |    |
|--------|----------|------------|-----|-----|-----|-----|-----|------|-----|------|-----|-----|------|-----|-----|----|----|----|----|-----|----|----|----|----|----|----|----|
|        |          |            |     |     |     |     | TAC | KLES |     |      |     | IN. | TERC | EPT | 101 | IS |    |    |    |     |    |    | ST |    |    | MI | SC |
| YEAR   | TEAM     | GP         | GS  | TK  | S   | Α   | TFL | YDS  | SK  | YDS  | QBH | NO  | YDS  | LG  | TD  | PD | FF | FR | TD | YDS | ΤK | S  | Α  | FF | FR | S  | Α  |
| 2017   | Vikings  | 16         | 0   | 0   | 0   | 0   | 0   | 0    | 0.0 | 0.0  | 0   | 0   | 0    | 0   | 0   | 0  | 0  | 0  | 0  | 0   | 8  | 5  | 3  | 1  | 0  | 0  | 0  |
| 2018   | Vikings  | 16         | 4   | 32  | 23  | 9   | 4   | 18   | 2.0 | 13.0 | 5   | 0   | 0    | 0   | 0   | 0  | 0  | 0  | 0  | 0   | 10 | 8  | 2  | 0  | 0  | 0  | 0  |
| 2019   | Vikings  | 16         | 6   | 57  | 32  | 25  | 6   | 28   | 3.0 | 24.0 | 5   | 0   | 0    | 0   | 0   | 0  | 0  | 0  | 0  | 0   | 5  | 4  | 1  | 0  | 1  | 0  | 0  |
| 2020   | Vikings  | 16         | 15  | 121 | 62  | 59  | 8   | 36   | 3.0 | 14.5 | 9   | 3   | 23   | 16  | 0   | 8  | 1  | 2  | 0  | 7   | 1  | 0  | 1  | 0  | 0  | 0  | 0  |
| 2021   | Eagles   | 7          | 2   | 43  | 18  | 25  | 1   | 3    | 0.0 | 0.0  | 1   | 1   | 7    | 7   | 0   | 1  | 0  | 0  | 0  | 0   | 0  | 0  | 0  | 0  | 0  | 0  | 0  |
| 2021   | Texans   | 7          | 0   | 1   | 1   | 0   | 0   | 0    | 0.0 | 0.0  | 0   | 0   | 0    | 0   | 0   | 0  | 0  | 0  | 0  | 0   | 2  | 1  | 1  | 0  | 0  | 0  | 0  |
| 2021   | TOTAL    | 14         | 2   | 44  | 19  | 25  | 1   | 3    | 0.0 | 0.0  | 1   | 1   | 7    | 7   | 0   | 1  | 0  | 0  | 0  | 0   | 2  | 1  | 1  | 0  | 0  | 0  | 0  |
| 2022   | Packers  | 13         | 0   | 4   | 2   | 2   | 1   | 2    | 1.0 | 2.0  | 0   | 0   | 0    | 0   | 0   | 0  | 0  | 0  | 0  | 0   | 13 | 7  | 6  | 0  | 0  | 0  | 0  |
| 2023   | Packers  | 5          | 0   | 13  | 6   | 7   | 0   | 0    | 0.0 | 0.0  | 1   | 0   | 0    | 0   | 0   | 0  | 0  | 0  | 0  | 0   | 4  | 3  | 1  | 0  | 0  | 0  | 0  |
| NFL TO | OTALS    | 96         | 27  | 271 | 144 | 127 | 20  | 87   | 9.0 | 53.5 | 21  | 4   | 30   | 16  | 0   | 9  | 1  | 2  | 0  | 7   | 43 | 28 | 15 | 1  | 1  | 0  | 0  |

| ERIC   | WILSON' | S NFL POS | TSE. | AS | ON | D  | EFE   | NSI  | VE  | STA | TIST | ICS | 5    |     |      |    |    |    |    |     |    |   |    |    |    |    |    |
|--------|---------|-----------|------|----|----|----|-------|------|-----|-----|------|-----|------|-----|------|----|----|----|----|-----|----|---|----|----|----|----|----|
|        |         |           |      |    |    |    | TA    | ACKL | ES. |     |      | IN  | TERC | EPT | TION | IS |    |    |    |     |    |   | ST |    |    | MI | SC |
| YEAR   | TEAM    | GP        | GS   | TK | S  | Α. | TFL 1 | YDS  | SK  | YDS | QBH  | NO  | YDS  | LG  | TD   | PD | FF | FR | TD | YDS | TK | S | Α  | FF | FR | S  | Α  |
| 2017   | Vikings | 2         | 0    | 0  | 0  | 0  | 0     | 0    | 0.0 | 0.0 | 0    | 0   | 0    | 0   | 0    | 0  | 0  | 0  | 0  | 0   | 1  | 0 | 1  | 0  | 0  | 0  | 0  |
| 2019   | Vikings | 2         | 2    | 13 | 9  | 4  | 0     | 0    | 0.0 | 0.0 | 1    | 0   | 0    | 0   | 0    | 0  | 0  | 0  | 0  | 0   | 0  | 0 | 0  | 0  | 0  | 0  | 0  |
| NFL TO | OTALS   | 4         | 2    | 13 | 9  | 4  | 0     | 0    | 0.0 | 0.0 | 1    | 0   | 0    | 0   | 0    | 0  | 0  | 0  | 0  | 0   | 1  | 0 | 1  | 0  | 0  | 0  | 0  |

#### S

3 at Detroit Lions, Dec 23, 2018 2 at Detroit Lions, Jan 03, 2021 ...3 more at 2

|                   | HIGHS: DEFENSIVE   | Intervention.                   | 4 Kanasa Olta Oblista Ost 00, 0004  |
|-------------------|--|---------------------------------|---|
| Total Tackles     | 13 vs. Detroit Lions, Nov 08, 2020<br>12 vs. Chicago Bears, Dec 29, 2019 | Interceptions                   | 1 vs. Kansas City Chiefs, Oct 03, 2021<br>1 vs. Detroit Lions, Nov 08, 2020 |
| Solo Tackles      | 8 vs. Detroit Lions, Nov 08, 2020  |                                 | 2 more at 1.  |
|                   | 7 vs. Chicago Bears, Dec 29, 2019  | Interception Return Yards       | 16 vs. Detroit Lions, Nov 08, 2020  |
|                   | 1 more at 7.   |                                 | 7 vs. Kansas City Chiefs, Oct 03, 2021                                      |
| Sacks             | 2.0 vs. Oakland Raiders, Sep 22, 2019                                    |                                 | 1 more at 7.  |
|                   | 1.0 at Buffalo Bills, Oct 30, 2022                                       | Special Teams Tackles           | 3 at Detroit Lions, Nov 06, 2022  |
|                   | 5 more at 1.0.   | ·                               | 2 vs. Detroit Lions, Sep 28, 2023   |
| Passes Defensed   | 2 at New Orleans Saints, Dec 25, 2020                                    |                                 | 7 more at 2.  |
|                   | 1 vs. Kansas City Chiefs, Oct 03, 2021                                   | Special Teams Forced Fumbles    | 1 vs. Cincinnati Bengals, Dec 17, 2017                                      |
|                   | 6 more at 1.   | Special Teams Fumble Recoveries | 1 vs. Denver Broncos, Nov 17, 2019  |
| Forced Fumbles    | 1 vs. Green Bay Packers, Sep 13, 2020                                    | Longest Opp Fumble Return       | 4 at Green Bay Packers, Nov 01, 2020  |
| Fumble Recoveries | 1 at Green Bay Packers, Nov 01, 2020                                     | 3                               | 3 vs. Atlanta Falcons, Oct 18, 2020   |
|                   | 1 vs. Atlanta Falcons, Oct 18, 2020                                      |                                 |   |

Tackles For Loss

| DATE OPPONENT    | P/S | TK | S | A | SK  | YDS | INT | PD | FF | FR |  |
|------------------|-----|----|---|---|-----|-----|-----|----|----|----|--|
| 09/10 at Bears   | Р   | 2  | 0 | 2 | 0.0 | 0.0 | 0   | 0  | 0  | 0  |  |
| 09/17 at Falcons | Р   | 0  | 0 | 0 | 0.0 | 0.0 | 0   | 0  | 0  | 0  |  |
| 09/24 Saints     | P   | 1  | 1 | 0 | 0.0 | 0.0 | 0   | 0  | 0  | 0  |  |
| 09/28 Lions      | Р   | 3  | 2 | 1 | 0.0 | 0.0 | 0   | 0  | 0  | 0  |  |
| 10/09 at Raiders | P   | 7  | 3 | 4 | 0.0 | 0.0 | 0   | 0  | 0  | 0  |  |
| 2023 TOTALS      | 5-0 | 13 | 6 | 7 | 0.0 | 0.0 | 0   | 0  | 0  | 0  |  |
|                  |     |    |   |   |     |     |     |    |    |    |  |

- Appeared in 40 games with 36 starts in four seasons with the Tigers, finishing his career with 152 tackles (91 solo), 30 tackles for a loss, 15 sacks, 23 QB hurries, six passes defensed, three forced fumbles and three fumble recoveries.
   Earned third-team All-Southeastern Conference honors from Phil Steele's College Football as a senior in 2022 after recording career highs in sacks (six), tackles for a loss (11½) and QB hits (10).
   Started all 13 games as a junior in 2021 and earned All-SEC honorable mention from Pro Football Focus after posting a career-high Started all 13 games as a junior in 2021 and earned All-SEC honorable mention from Pro Football Focus after posting a career-high Started all 13 games as a junior in 2021 and earned All-SEC honorable mention from Pro Football Focus after posting a career-high Started all 13 games as a junior in 2021 and earned All-SEC honorable mention from Pro Football Focus after posting a career-high Started all 13 games as a junior in 2021 and earned All-SEC honorable mention from Pro Football Focus after posting a career-high Started all 13 games as a junior in 2021 and earned All-SEC honorable mention from Pro Football Focus after posting a career-high Started all 13 games as a junior in 2021 and earned All-SEC honorable mention from Pro Football Focus after posting a career-high Started all 13 games as a junior in 2021 and earned All-SEC honorable mention from Pro Football Focus after posting and SEC for the Property All SEC honorable mention from Pro Football Focus after posting and Property All SEC for the Prop

- high 61 tackles (34 solo) along with five sacks and 8½ tackles for a loss.

  Was named to the SEC All-Freshman team in 2020, finishing the season with 42 tackles (19 solo) and a team-high 9½ tackles for a loss (No. 3 in the conference).
- Selected by the Packers in the fourth round (No. 116 overall) of the 2023 NFL Draft, the fifth defensive lineman to be drafted by
- Green Bay out of Auburn in team history.

  Earned first-team all-state honors at Archer High School (Lawrenceville, Ga.), where he helped the Tigers advance to the Class 7A state semifinals

2023 SEASON: Has played in all five games, recording six tackles (three solo), a tackle for a loss and a quarterback hit...At Chicago (Sept. 10): Played 36 snaps on defense and recorded a solo tackle in his NFL debut...At Atlanta (Sept. 17): Played 36 defensive snaps...Vs. New Orleans (Sept. 24): Played 10 snaps on defense, recording a career-high four tackles (two solo), his first career tackle for a loss and his first career quarterback hit. Tackled RB David Montgomery for a loss of 2 yards, forcing third-and-long and a timeout by Detroit in the fourth quarter...At Las Vegas (Oct. 9): Appeared on 16 defensive snaps, recording an assisted tackle.

#### **COLBY WOODEN'S NFL REGULAR-SEASON** YFAR TEAM GP GS TK S A TFL YDS SK YDS QBH NO YDS LG TD PD FF FR TD YDS TK S A FF FR 2023 Packers 5 0 6 3 3 1 2 0.0 0.0 1 0 0 0 0 0 0 0 0 0 0 0 0 0 0 0 0 5 6 3 3 2 0.0 0.0 0 0 0 0 0 0 0 0 0 0 0 0 0 0 0 0 NEL TOTALS 1 1

### SINGLE-GAME HIGHS: DEFENSIVE

Total Tackles 4 vs. Detroit Lions, Sep 28, 2023 Tackles For Loss 1 vs. Detroit Lions, Sep 28, 2023 1 at Chicago Bears, Sep 10, 2023

Solo Tackles 2 vs. Detroit Lions, Sep 28, 2023 1 at Chicago Bears, Sep 10, 2023

#### 2002 CVC DECILI AD CEACON (DACKEDS)

| 2023 GAG REGU    | LAK SEA | SUN (PACKERS)             |   |
|------------------|---------|---------------------------|---|
| DATE OPPONENT    | P/S     | TK S A SK YDS INT PD FF F | R |
| 09/10 at Bears   | Р       | 1 1 0 0.0 0.0 0 0 0       | 0 |
| 09/17 at Falcons | P       | 0 0 0 0.0 0.0 0 0 0       | 0 |
| 09/24 Saints     | Р       | 0 0 0 0.0 0.0 0 0 0       | 0 |
| 09/28 Lions      | Р       | 4 2 2 0.0 0.0 0 0 0       | 0 |
| 10/09 at Raiders | P       | 1 0 1 0.0 0.0 0 0 0       | 0 |
| 2023 TOTALS      | 5-0     | 6330000 0 0               | N |

- Appeared in 16 games as a rookie and recorded 15 tackles (eight solo), 1½ sacks, three QB hits, a pass defensed and a forced
- Was one of two rookie defensive linemen (Dallas DE Sam Williams) to record at least one sack, one forced fumble and three QB hits in 2022 (Stathead.com).
- » Earned second-team All-America honors from The Associated Press, first-team All-SEC recognition from the coaches and second-team AP All-SEC honors in 2021
- Was part of a Georgia defense that ranked No. 1 in the country in 2021 in points allowed (10.2 ppg) and helped the Bulldogs
- win their first national championship since 1980.

  Mattended Towers High School (Decatur, Ga.) and earned Class 3A all-state honors as a senior in 2016 from the Atlanta Journal-Constitution and the Georgia Sportswriters Association.

2023 SEASON: Has played in all five games, making two starts and recording 13 tackles (six solo), 2.5 sacks, four tackles for a loss 2023 SEASON: Has played in all five games, making two starts and recording 13 tackles (six solo), 2.5 sacks, four tackles for a loss and three quarterback hits...At Chicago (Sept. 10): Played 30 defensive snaps while recording three tackles (two solo), 1.5 sacks (career high) and two tackles for a loss (career high). Sacked OB Justin Fields for an 11-yard loss on first down that led to a three-and-out by Chicago. Split another sack with DL Kenny Clark, who forced a fumble by Fields on the play that was recovered by CB Rasul Douglas. Collected his second TFL when he brought down Fields for a 1-yard loss on a first-down rush in the fourth quarter...At Atlanta (Sept. 17): Played 48 snaps on defense, recording three tackles (all assisted)...Vs. New Orleans (Sept. 24): Started and played 27 snaps on defense, recording two tackles (one solo) ...Vs. Detroit (Sept. 28): Started and played 44 defensive snaps, recording a career-high four tackles (career-high three solo), a sack, two tackles for a loss (tied career high) and a quarterback hit. Sacked OB Jared Goff for a loss of 10 yards on third-and-long to force the Lions to punt in the fourth quarter. Also tackled RB David Montgomery for a loss of 4 yards on a second-and-goal play...At Las Vegas (CP). Phopeared on 33 defensive snaps, recording an assisted tackle. Teamed up with DL Kenny Clark on third-and-long to stop RB Ameer Abdullah short of the first down and las Venas missed the field noal on fourth down. Also saw action on one special teams pencial teams and Las Vegas missed the field goal on fourth down. Also saw action on one special teams play.

| DEVO   | NTE WY  | TT'S NFL | REGU | LAI  | <b>R-S</b> I | EAS | ON I  | DEF | ENS  | VE S | STA | TIS  | ГІС | <b>S</b> |    |    |    |    |     |    |   |    |    |    |    |    |
|--------|---------|----------|------|------|--------------|-----|-------|-----|------|------|-----|------|-----|----------|----|----|----|----|-----|----|---|----|----|----|----|----|
|        |         |          |      |      |              | T/  | ACKLI | S   |      |      | IN  | TERC | EPT | TION     | IS |    |    |    |     |    |   | ST |    |    | MI | SC |
| YEAR   | TEAM    | GP       | GS T | ( 8  | Α            | TFL | YDS   | SK  | YDS  | QBH  | NO  | YDS  | LG  | TD       | PD | FF | FR | TD | YDS | TK | S | Α  | FF | FR | S  | Α  |
| 2022   | Packers | 16       | 0 1  | 5 8  | 7            | 0   | 0     | 1.5 | 6.5  | 3    | 0   | 0    | 0   | 0        | 1  | 1  | 0  | 0  | 0   | 0  | 0 | 0  | 0  | 0  | 0  | 0  |
| 2023   | Packers | 5        | 2 1  | 3 6  | 7            | 4   | 26    | 2.5 | 21.0 | 3    | 0   | 0    | 0   | 0        | 0  | 0  | 0  | 0  | 0   | 0  | 0 | 0  | 0  | 0  | 0  | 0  |
| NFL TO | OTALS   | 21       | 2 2  | B 14 | 14           | 4   | 26    | 4.0 | 27.5 | 6    | 0   | 0    | 0   | 0        | 1  | 1  | 0  | 0  | 0   | 0  | 0 | 0  | 0  | 0  | 0  | 0  |

# SINGLE-GAME HIGHS: DEFENSIVE

Total Tackles 4 vs. Detroit Lions, Sep 28, 2023 Sacks 1.5 at Chicago Bears, Sep 10, 2023 1.0 vs. Detroit Lions, Sep 28, 2023 3 at Atlanta Falcons, Sep 17, 2023

..1 more at 1.0. ...1 more at 3.

Tackles For Loss

Solo Tackles 3 vs. Detroit Lions, Sep 28, 2023 2 vs. Detroit Lions, Sep 28, 2023 2 at Chicago Bears, Sep 10, 2023 2 at Chicago Bears, Sep 10, 2023

...1 more at 2.

| DATE OPPONENT    | P/S | TK S A | SK YDS   | INT I | PD | FF | FR |
|------------------|-----|--------|----------|-------|----|----|----|
| 09/10 at Bears   | Р   | 3 2 1  | 1.5 11.0 | 0     | 0  | 0  | 0  |
| 09/17 at Falcons | Р   | 3 0 3  | 0.0 0.0  | 0     | 0  | 0  | 0  |
| 09/24 Saints     | S   | 2 1 1  | 0.0 0.0  | 0     | 0  | 0  | 0  |
| 09/28 Lions      | S   | 4 3 1  | 1.0 10.0 | 0     | 0  | 0  | 0  |
| 10/09 at Raiders | Р   | 101    | 0.0 0.0  | 0     | 0  | 0  | 0  |
| 2023 TOTALS      | 5-2 | 13 6 7 | 2.5 21.0 | 0     | 0  | 0  | 0  |