

WEEKLY MEDIA INFORMATION PACKET

GREEN BAY PACKERS AT PHILADELPHIA EAGLES

WILD CARD PLAYOFF

SUNDAY, JANUARY 12, 2025 3:30 P.M. CT LINCOLN FINANCIAL FIELD



Packers Communications • Lambeau Field Atrium • 1265 Lombardi Avenue • Green Bay, WI 54304 920/569-7500 • 920/569-7201 fax Jason Wahlers, Sarah Quick, Tom Fanning, Nathan LoCascio

VOL. XXVI; NO. 24

7 GREEN BAY PACKERS (11-6) AT 2 PHILADELPHIA EAGLES (14-3)



Sunday, Jan. 12 | Lincoln Financial Field | 3:30 p.m. CT

PACKERS OPEN POSTSEASON IN PHILADELPHIA

The Green Bay Packers travel east to take on the Philadephia Eagles in the Wild Card Playoff.

- It is a rematch of the season opener that saw the Packers and Eagles play in Brazil. It is the sixth time (2002, Atlanta Falcons / 2010, Philadelphia / 2012 and 2013, San Francisco 49ers / 2014, Seattle Seahawks) that Green Bay will face the team they opened the regular season against in the playoffs.
- This will be the fourth postseason meeting between Green Bay and Philadelphia, with the Eagles holding a 2-1 (.667) advantage (1960, 2003, 2010). The previous three postseason matchups were all played in Philadelphia and decided by four points, three points (OT) and five points.
- The Packers lead the regular-season searies 27-17 (.614).
- This will be just the second time that the Packers have faced a team in the playoffs that won 14-plus games in the regular season (2001 St. Louis Rams went 14-2).
- Per the Elias Sports Bureau, the Packers are the second-youngest team (25.72) by weighted age to make the playoffs over the last 45 seasons (1980-2024), behind the 2023 Packers (25.58).
- The Packers have won their last three Wild Card road games (Philadelphia in 2010, Washington in 2015 and Dallas in 2023), tied with the Ravens for the longest road Wild Card streak over that span.
- The Packers are 11-5 (.688) in the Wild Card Playoffs, including a 4-2 (.667) mark on the road.
- S Xavier McKinney has played against the Eagles six times (including the postseason), posting 42 tackles (24 solo), seven passes defensed, 1.5 sacks, a forced fumble and four interceptions, including three in the last two games he has played against Philadelphia.
- LB Rashan Gary has recorded 2.5 sacks, two tackles for a loss and four QB hits in his last two games against the Eagles.
- RB Josh Jacobs has 27 touches for 172 yards (6.4 avg.) with a rushing TD in two games against Philadelphia.
- WR Jayden Reed hauled in four passes for 138 yards (34.5 avg.) and a TD in the Week 1 game against the Eagles, including a career-long 70-yard TD catch.

WITH THE CALL

FOX Sports, now in its 31st season as an NFL network television partner, will broadcast the game.

Play-by-play man Kevin Burkhardt joins analyst Tom Brady and sideline reporters Erin Andrews and Tom Rinaldi.

WILD CARD PLAYOFF All Packers games can be heard on the Packers Radio Network, which is made up of 54 stations in Wisconsin,

- Network, which is made up of 54 stations in Wisconsin, Michigan, Minnesota, Illinois and North and South Dakota. 97.3 The Game - WRNW-Milwaukee begins its third season as the flagship station of the Packers Radio Network. For a map and full listing of radio affiliates, go to packers.com/video/radio-network. Wayne Larrivee (play-by-play) and two-time Packers Pro Bowler Larry McCarren (analyst) call the action. McCarren first joined the team's broadcasts in 1995 and enters his 30th season calling Packers games. After originally being paired together in 1999, McCarren and Larrivee enter their 26th season of broadcasts together. They surpassed Jim Irwin and Max McGee for the most regular-season and postseason games broadcast for the Packers with 313 at the 2018 season opener against Chicago.
- The broadcast is also available on Sirius Satellite Radio on channel 82 or 226 or through the app (Packers Radio Network feed).
- Westwood One will be broadcasting on radio to a national audience with **Tom McCarthy** (play-by-play), **Ross Tucker** (analyst) and **Amber Theoharis** (sideline) on the call and **Scott Graham** hosting pregame and halftime shows.

REGULAR SEASON

Date	Opponent	Time (CT)	TV
Fri., Sept. 6	at Philadelphia Eagles (São Paulo) L, 29-34 47,236		
Sun., Sept. 15	INDIANAPOLIS COLTS	W, 16-10	77,827
Sun., Sept. 22	at Tennessee Titans	W, 30-14	67,322
Sun., Sept. 29	MINNESOTA VIKINGS (Gold Pkg.) L, 29-31	78,335
Sun., Oct. 6	at Los Angeles Rams	W, 24-19	72,842
Sun., Oct. 13	ARIZONA CARDINALS	W, 34-13	77,773
Sun., Oct. 20	HOUSTON TEXANS	W, 24-22	78,197
Sun., Oct. 27	at Jacksonville Jaguars	W, 30-27	65,618
Sun., Nov. 3	DETROIT LIONS (Gold Pkg.)	L, 14-24	78,330
Sun., Nov. 10	BYE		
Sun., Nov. 17	at Chicago Bears	W, 20-19	59,419
Sun., Nov. 24	SAN FRANCISCO 49ERS	W, 38-10	78,222
Thu., Nov. 28	MIAMI DOLPHINS	W, 30-17	77,599
Thu., Dec. 5	at Detroit Lions	L, 31-34	63,987
Sun., Dec. 15	at Seattle Seahawks	W, 30-13	68,766
Mon., Dec. 23	NEW ORLEANS SAINTS	W, 34-0	77,885
Sun., Dec. 29	at Minnesota Vikings	L, 25-27	67,031
Sun., Jan. 5	CHICAGO BEARS (Gold Pkg.)	L, 22-24	77,862
*-Start time and broadcast may shift due to NFL flexible scheduling			

NFL POSTSEASON DATES

Sun., Jan. 12	at Philadelphia Eagles	3:30 p.m.	FOX
Jan. 18-19	AFC and NFC Divisional Playoffs		
Jan. 26	AFC and NFC Championship Games		
Feb. 9	Super Bowl LIX, Caesars Superdo	me, New Orleans	



THE DOPE SHEET

HEAD COACH MATT LAFLEUR

LAFLEUR LEADS THE PACK

Head Coach **Matt LaFleur** (la-flew-er) led the Packers to three straight NFC North titles, is the only coach in franchise history to post 10-plus wins in each of his first three seasons with the team and is the only coach in NFL history to win at least 12 games (13) in each of his first three seasons (2019-21) as an NFL head coach (Elias Sports Bureau).

- LaFleur has led Green Bay to the playoffs in five of his six seasons (2019-21, 2023-24). The Packers had three postseason wins from 2019-23, No. 7 in the NFL over that span.
- Green Bay has four 11-plus-win seasons under LaFleur (2019-21, 2024), the most in the NFC and tied for No. 3 in the NFL since 2019 (Kansas City, six / Buffalo, five / Baltimore, four).
- LaFleur's 67 career regular-season wins are the second-most wins by a head coach in his first six NFL seasons behind only George Seifert (75), per Elias.
- LaFleur tied John Harbaugh, Mike Holmgren, Mike McCarthy and Andy Reid for the sixth-most wins (66) by a head coach in the first 100 games (regular and postseason, since 1970).
- LaFleur has gone 67-33 in his career as Packers head coach. Only Vince Lombardi (73) and Holmgren (68) had more wins in their first 100 games as a head coach in Packers history.
- LaFleur tied Holmgren, Bill Cowher and Reid (67 each) for the second-most regular-season wins by any NFL head coach in their first 100 games in the last 40 seasons (Seifert, 78).
- Among active NFL head coaches, LaFleur is the second fastest (89 games) to reach 60 wins behind only Pittsburgh's Mike Tomlin (88 games). Among Green Bay head coaches, LaFleur is the second fastest to 60 wins behind only Lombardi (82 games).
- LaFleur has the third-highest regular-season winning percentage among active head coaches (min. 50 games):

Head Coach	Winning Percentage
 Nick Sirianni, PHI 	.706 (48-20-0)
2. Jim Harbaugh, SF/L	AC .685 (55-25-1)
3. Matt LaFleur, GB	.670 (67-33-0)
4. Kevin O'Connell, M	IN .667 (34-17-0)
5. Sean McDermott, E	3UF .656 (86-45-0)

Dating back to 2019, the Packers have the fourth-best regular-season record in the NFL and have the top mark in the NFC:

	Regular-Season
Team	Record (Since 2019)
 Kansas City 	78-22 (.780)
2. Buffalo	71-28 (.717)
Baltimore	68-32 (.680)
4. Green Bay	67-33 (.670)
5. Philadelphia	61-38-1 (.615)

- The Packers have had at least one winning streak of three-plus games in every season under LaFleur (2019-24).
- LaFleur has guided the Packers to a 38-12 record at home (.760) in the regular season, tied for No. 2 in the NFL (Kansas City) since 2019 (Buffalo, 39-11, .780).
- Since 2019, Green Bay is 29-21 on the road in the regular season, a .580 winning percentage that is tied for No. 7 in the NFL over that span.
- The Packers' six wins in one-score games tied for No. 4 in the NFL during the 2023 regular season. Green Bay was 5-5 (.500) in 2024 and 33-21 in one-score games under LaFleur, a. 611 winning percentage that ranks No. 6 in the NFL since 2019.

- Green Bay is 24-7 (.800) in regular-season games played in December or later under LaFleur, tied for No. 2 in the NFL since 2019. Green Bay ranks No. 2 in the league over that span in point margin (plus-276).
- LaFleur (23-2) tied Guy Chamberlin (23-1-1) for the most wins in NFL history by a head coach in his first 25 regular-season home games (Elias).
- LaFleur (39-10, .796, 2019-21) passed Seifert (38-10, .791, 1989-91) for the most wins by an NFL head coach in his first three seasons in the league (per Elias).
- LaFleur's 39 wins from 2019-21 tied for the second most by a coach over any three-season span in league history behind Mike Ditka's 40 wins with Chicago from 1985-87 and Reid's 40 with Kansas City from 2020-22 (Elias).
- LaFleur is the only head coach in NFL history to post 13-plus wins in three straight seasons (Elias).
- LaFleur tied Seifert for the third fastest to 40 wins by a head coach in NFL history (51 games) behind only Paul Brown (47) and Chuck Knox (50).
- According to Elias, LaFleur was the sixth head coach since 1970 to lead his team to the conference championship game in both of his first two seasons as a head coach (2019-20), joining Jim Harbaugh (2011-12), Rex Ryan (2009-10), Barry Switzer (1994-95), Seifert (1989-90) and Don McCafferty (1970-71).
- LaFleur (26) posted the second-most wins in NFL history by a coach in his first two seasons (2019-20) behind only Seifert (28 in 1989-90).
- LaFleur led the biggest one-year win improvement in franchise history in 2019:

Seasons	Win Improvement
1. 2018 (6) to 2019 (13)	+7
2t. 1928 (6) to 1929 (12)	+6
2t. 1958 (1) to 1959 (7)	+6
2t. 1971 (4) to 1972 (10)	+6
2t. 1988 (4) to 1989 (10)	+6

Under LaFleur, the Packers are 23-13 against the NFC North. The .639 winning percentage in division games is tied for No. 4 in the NFL since 2019:

Team Record in	n Division Games (Since 2019)
 Kansas City 	30-6 (.833)
Buffalo	27-9 (.750)
Dallas	25-11 (.694)
4t. Green Bay	23-13 (.639)
4t. New Orleans	23-13 (.639)
4t. Philadelphia	23-13 (.639)

- Green Bay is 11-7 (.611) in division games at home, tied for No. 9 in the NFL since 2019.
- The Packers are 12-6 in road division contests, a .667 winning percentage that is tied for No. 4 in the NFL since 2019.
- LaFleur's winning percentage of .917 (11-1) against division opponents in 2019-20 tied for the second best by a coach in his first two seasons as head coach, dating back to 1970 (Mike Tomlin, 11-1, .917 in 2007-08 / Mariucci, 15-1, .938 in 1997-98).
- Among head coaches who began their career since 1970, LaFleur was the first one to win his first seven road divisional games (Elias).

► LaFleur is the only coach in NFL history (Elias) to win his first 11 games against the Bears (Dennis Green won his first six for Minnesota in 1992-94). The 11-game win streak over Chicago (2019-24) was the longest by either team in the history of the series (10 straight by the Packers from 1994-98).

Two years after he co-founded the Packers with Curly Lambeau, George Calhoun began writing a piece called The Dope Sheet, which served as the official press release from 1921-24.

POSTSEASON NOTES

- The Packers have made the postseason for the 37th time, the most by a team in NFL history (Dallas, 36).
- It is the 13th playoff appearance for Green Bay in 16 years, the most in the NFL over that span.
- Green Bay (37) is tied with New England for the second-most postseason wins in league history (San Francisco, 38).
- Dating back to realignment (2002), Green Bay leads the NFC with 16 playoff appearances.
- It is the franchise's 24th playoff appearance in the last 32 seasons (1993-2024).
- Green Bay (four) is one of five NFL teams to make it to the postseason five-plus times from 2019-24 (Buffalo and Kansas City, six times / Philadelphia and Tampa Bay, five times).
- The Packers have 13 wins in playoff road games, No. 1 in the NFL (Baltimore and Tennessee rank No. 2 with 11).
- Green Bay (one) and Kansas City (two) were the only teams to win on the road in the 2023 playoffs. It was the first time since 2017 that only one NFC team won a road playoff game.
- Green Bay has played 31 road playoff games, the most in the NFL (Dallas and L.A. Rams are tied for No. 2 with 27).
- The Wild Card win at Dallas in the 2023 postseason was the first time in franchise history (regular season or playoffs) that the Packers posted 48-plus points, 400-plus total yards, zero giveaways and zero sacks allowed in a game. Green Bay also became the first NFL team in postseason history to hit those marks in a game.
- The Packers (four) were one of four teams to play in the Divisional Playoffs four-plus times from 2019-23 (Kansas City, five times / Buffalo and San Francisco, four times).
- QB Jordan Love led the Packers to the playoffs in his first year as a starter (2023) and posted a passer rating of 108.6 in the playoffs, the fourth-highest single-postseason mark in franchise history, (min. 30 pass att.), trailing Bart Starr (135.6, 1966) and Aaron Rodgers (121.4 in 2009 and 109.8 in 2010).
- Love and Houston Texans QB C.J. Stroud tied for the top passer rating (157.2) in a quarterback's first playoff start (min. 15 pass att.), according to the Elias Sports Bureau.
- Overall, Love and Stroud (157.2) tied for the thirdhighest QB rating (min. 20 pass att.) in a playoff game in NFL history behind Josh Allen (157.6 in the 2021 Wild Card playoff vs. New England) and Peyton Manning (158.3 in 2003 Wild Card vs. Denver).
- In 2023, Green Bay became the youngest team to win a playoff game since the merger (1970).
- Per Elias, the 2023 Packers were the fourth-youngest team to make the playoffs since the 1970 AFL-NFL merger. With a weighted age of 25.58, Green Bay was the youngest playoff team since the 1974 Buffalo Bills (25.56). The other two younger teams were the 1970 Bengals (25.22) and the 1970 Dolphins (25.44).
- Green Bay entered the 2023 postseason with a combined 74 games of playoff experience, the fewest for the Packers since the 1993 team that had 67 games of postseason experience entering the playoffs (Elias).

- WR Romeo Doubs posted 234 receiving yards in the 2023 postseason, No. 7 in franchise history in a single postseason and the second most by a player with only one or two playoff games behind only WR Davante Adams (298 yards in two games in 2019).
- The Packers have a 37-26 all-time record in the postseason, a .587 winning percentage that ranks No. 3 in the NFL:

Team	Postseason Winning Pct.
1. New England	.627 (37-22)
2. San Francisco	.610 (37-23)
3. Green Bay	.587 (37-26)
4. Baltimore	.567 (17-13)
5. Pittsburgh	.563 (36-28)

 Green Bay has played the third-most postseason games in league history:

Team	Postseason Games
1. Dallas	67
2. Pittsburgh	64
3. Green Bay	63
4. San Francisco	61
5. New England	59

- The Packers are one of five NFL teams to score 1,100plus points in the postseason.
- Green Bay has scored 1,592 points in the postseason, No. 1 in NFL history (STATS):

Team	Points Scored
1. Green Bay	1,592
2. Dallas	1,569
3. San Francisco	1,526
4. Pittsburgh	1,516
5. New England	1,433

The Packers rank No. 1 in postseason history in points per game (TruMedia):

Team	Points Per Game
1. Green Bay	25.27
2. San Francisco	25.02
3. New Orleans	24.52
4. New England	24.29
5. Jacksonville	24.25

Prior to missing the playoffs in 2017-18, Green Bay made the postseason in a franchise-record eight consecutive seasons:

	Consecutive
Seasons	Playoff Berths
1. 2009-16	8
2. 1993-98	6
3. 2001-04	4

The Packers rank No. 5 in the NFL in winning percentage in road playoff games (TruMedia):

Team	Road Playoff Winning Pct.
1. Baltimore	.579 (11-8)
2. Carolina	.500 (4-4)
3. Kansas City	.444 (8-10)
4. Tennessee	.423 (11-15)
5. Green Bay	.419 (13-18)

2025 OPPONENTS

 HOME: Chicago, Detroit, Minnesota, Baltimore, Cincinnati, Philadelphia, Washington, Carolina.
 AWAY: Chicago, Detroit, Minnesota, Cleveland, Dallas, N.Y. Giants, Pittsburgh, Denver, Arizona. Green Bay ranks in the top 10 in the NFL in a few Wild Card categories (TruMedia):

Team	Wild Card Wins
1. Green Bay	11
2t. Seattle	9
2t. Tennessee	9
4t. Baltimore	8
4t. Philadelphia	8
4t. Dallas	8
Team	Wild Card Games
1. Philadelphia	19
2t. Green Bay	16
2t. Seattle	16
Team	Wild Card Winning Pct.
1+ Carolina	
1t. Carolina	.750 (3-1)
1t. Carolina 1t. San Francisco	.750 (3-1) .750 (6-2)
1t. San Francisco	.750 (6-2)
1t. San Francisco 3. Baltimore	.750 (6-2) .727 (8-3)
1t. San Francisco 3. Baltimore 4t. Houston	.750 (6-2) .727 (8-3) .714 (5-2)
1t. San Francisco 3. Baltimore 4t. Houston 4t. Jacksonville	.750 (6-2) .727 (8-3) .714 (5-2) .714 (5-2)
1t. San Francisco 3. Baltimore 4t. Houston 4t. Jacksonville 6. Green Bay	.750 (6-2) .727 (8-3) .714 (5-2) .714 (5-2) .688 (11-5)
1t. San Francisco 3. Baltimore 4t. Houston 4t. Jacksonville 6. Green Bay Team	.750 (6-2) .727 (8-3) .714 (5-2) .714 (5-2) .688 (11-5) Wild Card Road Winning Pct.
11. San Francisco 3. Baltimore 4t. Houston 4t. Jacksonville 6. Green Bay Team 1. Baltimore	.750 (6-2) .727 (8-3) .714 (5-2) .714 (5-2) .688 (11-5) <u>Wild Card Road Winning Pct.</u> .857 (6-1)

HOW THEY HAVE FARED

From 1990-2019, the NFL had a 12-team playoff format and the Packers made postseason appearances as all six seeds. The league expanded to a 14-team playoff in 2020, and 2024 is the second time time that Green Bay is the No. 7 seed (2023).

- Last season, Green Bay became the first No. 7 seed to win after defeating the Dallas Cowboys, 48-32, in the Wild Card round.
- Dating back to 1990, Green Bay has been the No. 6 seed in the NFC two times (2010, 1993) and has a 5-1 record.
- Since 1990, the Packers have earned the No. 1 seed four times (2021, 2020, 2011, 1996).
- In 2019, the Packers were the No. 2 seed in the NFC for the fourth time and for the first time since 2014.
- A breakdown of the Packers' playoff seeds, and their postseason record as that seed, from 1990-2023:

PLAYO	FF SEED		
No. 1	5 times (4-3)	No. 5	3 times (1-3)
No. 2	4 times (5-4)	No. 6	2 times (5-1)
No. 3	4 times (3-4)	No. 7	1 time (1-1)
No. 4	5 times (5-4)		

PRO BOWL

Last week, the NFL announced that Green Bay Packers DL Rashan Gary, RB Josh Jacobs and S Xavier McKinney (starter) were named to the Pro Bowl roster and G Elgton Jenkins was named first alternate. Other alternates included CB Jaire Alexander, DL Kenny Clark, TE Tucker Kraft, QB Jordan Love, C Josh Myers and CB Keisean Nixon (kick return specialist).

- It was the first Pro Bowl selection for Gary, who moved into No. 8 on the Packers' all-time sack list (since 1982) this season. It is the sixth consecutive year (2019-24) the Packers have had a defensive player make the Pro Bowl.
- Jacobs earned his third Pro Bowl selection (2020, 2022) and first as a member of the Packers. He is the fourth Green Bay running back to make a Pro Bowl in the last

25 years (2000-24), joining Ahman Green (2001-04), Eddie Lacy (2013) and Aaron Jones (2020).

McKinney earned the first Pro Bowl selection of his career in his first season with Green Bay. He became the first Packers safety to make the Pro Bowl since Ha Ha Clinton-Dix in 2016.

WALTER PAYTON MAN OF THE YEAR

In early December, the Green Bay Packers announced that DL Kenny Clark has been named the team's nominee for the NFL's Walter Payton Man of the Year Award. The award is the league's most prestigious honor and acknowledges NFL players that excel on the field and demonstrate a steadfast commitment to creating a positive impact beyond the game. This was the second time Clark has been nominated for the award, having been previously nominated in 2018. All 32 nominees will be recognized for their achievements during the week leading up to Super Bowl LIX in New Orleans. The winner of the 2024 Walter Payton NFL Man of the Year Award will be announced during NFL Honors, a primetime awards special to air nationally on FOX and the NFL Network on Thursday, Feb. 6.

As soon as he entered the league in 2016. Clark began to use his platform to make a difference for kids, families and those in need across Wisconsin and his native Southern California. Clark's foundation - The Clark Family Dreams Do Come True Foundation – focuses on empowering youth with resources and mentorship to succeed no matter their upbringing. Last summer, the foundation hosted its eighth annual Kenny Clark Dreams Do Come True Football Camp in California, providing hundreds of kids the opportunity to learn and play the game with NFL players and coaches at no cost. Clark has assembled food packages for Wisconsin families, provided 250 families in Riverside, Calif., with a full Thanksgiving dinner, and donated celebrity dinners to the Boys & Girls Club of Greater Green Bay. He has also hosted coat and toy drives so kids can stay warm and experience the joy of the holidays. Clark has also been involved in a wide variety of Packers community outreach efforts during his time with the team. Perhaps closest to Clark's heart is the work he does to support children with incarcerated parents. Knowing first-hand the challenges of having an incarcerated parent, Clark works to provide hope and encouragement to kids in similar situations.

NFL SALUTE TO SERVICE AWARD

In early November, the Green Bay Packers nominated DL Lukas Van Ness as their 2024 Salute to Service Award nominee. Each year, the award recognizes NFL players, coaches, staff and alumni who have demonstrated a commitment to honoring and supporting military and veteran communities.

Growing up with several family members that served in the military, including his grandfather who earned the rank of Lieutenant Colonel in the U.S. Army during his 27-year career, the importance of honoring and thanking servicemembers was instilled in Van Ness at a young age. Van Ness began to make an impact on the military community soon after the Packers selected him in the first round of the 2023 NFL Draft. During his rookie season, he connected with local veterans through a "Huddle for Heroes" event, answering questions and spending time with the veterans to personally thank them for their service. He also wrote letters to be sent to active-duty military members to encourage and empower them while on deployment. During the Packers' 2024 Military Appreciation Week, Van Ness assisted a family grieving the loss of a loved one who served. He joined them to assemble and paint a flag to honor their fallen soldier.

HE DOPE SHEET

REGULAR-SEASON NOTES

- This is the fourth time in six seasons (2019-21, 2024) under Head Coach Matt LaFleur that the Packers have won 11-plus regular-season games.
- It is the 33rd time Green Bay has reached 10 wins in a season, marking the most double-digit-win seasons of all-time (Dallas, 32).
- Green Bay was one of nine teams to finish with 11-plus wins in 2024. The .647 winning percentage (11-6) ranked No. 5 in the NFC and tied for No. 8 in the NFL.
- The Packers finished No. 5 in the NFL in total offense and total defense for the 2024 regular season. Green Bay was the only team in the NFL to have a top-five offense and defense this season and it was the first time the Packers finished in the top five in both categories since 1998 (No. 5 offense, No. 4 defense).
- The NFC North was the only division to have three teams with 11-plus wins. It is also the only division in the NFC and one of only three in the NFL (AFC North and West) to have three teams over .500.
- Dating back to 2002, the 2024 NFC North ranked No. 1 in winning percentage (.662, 45-23), points scored (1,766), point differential (plus-384) and turnover differential (plus-41).
- In the regular season, Green Bay had an average margin of defeat of 4.00, No. 1 in the NFL this season (Baltimore was No. 2, 4.40). The Packers' 4.00 margin of defeat in 2024 was their lowest season mark since 2010 (3.33, also No. 1 in the NFL).
- The Packers finished the season with 460 points, the fifth most in a season in franchise history.
- The Packers scored 24-plus points in 13 games in the regular season, tied for No. 3 in the NFL behind Detroit (14) and Tampa Bay (14).
- Green Bay tied for No. 4 in the NFL in 30-pluspoint games this season (eight), trailing Detroit (10), Baltimore (11) and Buffalo (12).
- Green Bay had five straight games with 30-plus points (Weeks 12-16), the second-longest streak in team history (seven in 1963).
- In their final seven games (Weeks 12-18), the Packers outscored their opponents, 58-17, in the opening quarter. Green Bay ranked No. 3 in the NFL in first-quarter points scored this season (118).
- The Packers had four players with 25-plus receptions, 600-plus receiving yards and multiple receiving TDs (WR Romeo Doubs, TE Tucker Kraft, WR Jayden Reed, and WR Christian Watson), marking just the fourth time in team history that Green Bay has accomplished this feat:

1983 (Paul Coffman, Gerry Ellis, John Jefferson, James Lofton)

2011 (Jermichael Finley, Greg Jennings, James Jones, Jordy Nelson)

2012 (Randall Cobb, Jermichael Finley, James Jones, Jordy Nelson)

- Green Bay (New Orleans, Week 16) was one of two teams (Denver, Week 18) to record a shutout in the NFL during the 2024 regular season. It was the Packers' first shutout since a 17-0 win vs. Seattle on Nov. 14, 2021. It was Green Bay's largest shutout victory since a 34-0 win vs. Minnesota on Nov. 11, 2007. It was the largest by an NFL team on *Monday Night Football* since Seattle's 42-0 victory over Philadelphia on Dec. 5, 2005.
- Week 16 saw Green Bay become the second team in NFL history to record a shutout, score 34-plus points, register 175-plus rushing yards, have 35-plus minutes in time of possession, allow zero sacks and have zero giveaways in a single game (New England, 38-0 vs. Indianapolis on Dec. 26, 1993).
- Green Bay posted 6,303 total yards on the season, the fourth most in a season in team annals.
- The Packers tied for No. 6 in the NFL this season with six games of 400-plus yards (Baltimore and Tampa Bay led with 10). The six 400-plus-yard games were the second most by the Packers in a season under LaFleur (eight in 2020).

Green Bay recorded the second-most rushing yards and tied for the second-most rushing first downs in a season in franchise history:

	Most Rushing Yards
Season	By The Packers In A Season
1. 2003	2,558
2. 2024	2,496
3. 1962	2,460
4. 1961	2,350
r	
	Most Rushing First Downs
Season	By The Packers In A Season
Season 1. 1962	By The Packers In A Season 145
1. 1962	145

- The Packers had 526 rushing attempts on the season, the fifth most in a season in team history and the most since 1978 (550).
- With RB Josh Jacobs (1,329) and RB Emanuel Wilson (502), it marked the fifth consecutive year that the Packers had two running backs post 500-plus rushing yards each (2020-24), the longest streak in team history. The Packers and the Lions are the only teams in the NFL to have two RBs post 500-plus yards rushing in each of the last five seasons.
- Green Bay posted 375-plus yards in nine games this season (Weeks 1-4, 6, 8-9, 13, 16), No. 5 in the league (Baltimore led with 15), via Stathead.com.
- ▶ The Packers posted 160-plus rushing yards in eight games in the regular season, No. 3 in the league behind Philadelphia (11) and Baltimore (12).
- Green Bay recorded 1,480 first-half rushing yards in the regular season, No. 1 in the NFL Jacobs led the league with 846 first-half rushing yards this season (Atlanta RB Bijan Robinson was No. 2 with 781).
- The Packers had four games in 2024 with 100-plus rushing yards in the first half. Green Bay accomplished that feat four times total in the previous five seasons (2019-23). The four on the season tied for the most (2003) by the Packers since 2000.
- Green Bay allowed 22.0 sacks during the 2024 regular season, tied for the fifth fewest in team history in seasons with 16-plus games.
- The Packers did not allow a sack in six games this season, No. 3 in the NFL for the 2024 season and their most since 2004 (eight).
- ▶ The Packers were **No. 1 in the league** this season with three games with 175-plus rushing yards and zero sacks allowed (Weeks 2, 6 and 16).
- The Packers finished in the top 10 of the NFL in the following offensive categories for the 2024 regular season:

Total Yards Per Game: 370.8 (No. 5) Yards Per Play: 6.14 (No. 5) Rushing Yards Per Game: 146.8 (No. 5) Rushing Yards Per Play: 4.75 (No. 6) Passing Yards Per Play: 7.95 (No. 3) Sacks Allowed Per Pass Att.: 4.59 pct. (No. 3) Red Zone: 59.42 pct. (No. 10) Points Per Game: 27.1 (No. 8) Sacks Allowed: 22 (No. 2)

- Green Bay joined the Ravens as the only teams in the league this season to rank in the top five in sacks allowed (No. 2, 22), total offense (No. 5, 370.8 ypg), rushing offense (No. 5, 146.8 ypg) and yards per play (No. 5, 6.14). It is the first time Green Bay has finished with a top-five league ranking in all four of those categories since 2003.
- From Weeks 12-16, the Packers allowed three sacks and turned the ball over twice. It was the first time since the merger that Green Bay allowed three or fewer sacks and turned the ball over two or fewer times over a five-game span.

5

THE DOPE SHEET

- Green Bay posted 136 explosive plays (run of 12-plus yards or pass of 16-plus yards), its second most in a season dating back to 2000 behind only 2011 (141).
- The Packers' 55 explosive runs were their most in a season dating back to 2000.
- The Packers ranked in the top five in the NFL in explosive plays and explosive runs this season:

Team	Explosive Plays (2024)
1. Baltimore	160
2. Detroit	151
3. Tampa Bay	143
4. Green Bay	136
5. Atlanta	135
Team	Explosive Runs (2024)
<u>Team</u> 1. Baltimore	Explosive Runs (2024) 68
	· · · · · · · · · · · · · · · · · · ·
1. Baltimore	68
1. Baltimore 2. Arizona	68 58
1. Baltimore 2. Arizona 3. Philadelphia	68 58 56

- The Packers also ranked near the top of the league in: Offensive Plays of 20-Plus Yards: 74 (t-No. 4) Runs of 10-Plus Yards: 70 (No. 5) Runs of 20-Plus Yards: 15 (t-No. 6) Completions of 20-Plus Yards: 59 (No. 4) Completions of 50-Plus Yards: 7 (t-No. 2)
- Green Bay registered multiple completions of 50-plus yards in two games this season (two in Weeks 5 and 8). The Packers were one of nine NFL teams to record muliple 50-yard completions in multiple games this season (Indianapolis, three / Cincinnati, Detroit, Jacksonville, Miami, New Orleans, Tennessee and Washington, two) and were the only team to do it in multiple games (TruMedia).
- The Packers led the league in points scored on the first possession of the second half in two of the previous three seasons (56 in 2023 and 72 in 2021). Green Bay (58) finished No. 5 in the NFL in points scored on the first possession of the second half this season.
- Green Bay ranked No. 2 in the NFL in points off turnovers in the regular season:

Team	Points Off Turnovers (2024)
1. Buffalo	128
2. Green Bay	117
Philadelphia	104
Minnesota	101
5. Houston	100

- It was the most points off turnovers by the Packers since 2011 (118).
- The Packers finished No. 8 in the NFL in points per takeaway (3.77) and No. 2 in percentage of points scored off takeaways (25.4).
- Green Bay tied for No. 2 in the NFL in games with multiple takeaways in the regular season:

Team Games Wit	n Multiple Takeaways (2024)
1. Pittsburgh	12
2t. Green Bay	11
2t. Minnesota	11
4. Buffalo	10
5t. Denver	8
5t. Houston	8
5t. Indianapolis	8

- Green Bay finished No. 2 in the league with six games with three-plus takeaways in the regular season (Pittsburgh, seven). It was the most in a season for the Packers since 2011 (six). Green Bay is 18-2 (.900) under LaFleur when it forces three-plus turnovers.
- The Packers finished the year with 45.0 sacks and 31 takeaways, just the fourth time in team history (2001, 2006, 2010) that they registered 45.0-plus sacks and 30-plus takeaways in a season.
- Green Bay ranked among the best in the NFL in takeaways, interceptions and takeaways by fumble in the regular season:

Team 1t. Minnesota 1t. Pittsburgh 3. Buffalo 4. Green Bay 5. Houston	<u>Takeaways (2024)</u> 33 33 32 31 29
Team	Interceptions (2024)
1. Minnesota	24
2. Houston	19
3t. Green Bay	17
3t. Pittsburgh	17
5t. Three teams	16
Team	Takeaways by Fumble (2024)
1t. Buffalo	16
1t. Pittsburgh	16
3t. Green Bay	14
4t. Chicago	13
4t. Philadelphia	13

- The 31 takeaways were the most by the Packers since 2011 (38).
- The Packers ranked No. 3 in the NFL in interception rate in the regular season (3.01 pct.).
- The Packers finished tied for No. 3 in the league in turnover differential this season:

Team	Turnover Differential (2024)
1. Buffalo	plus-24
2. Pittsburgh	plus-16
3t. Green Bay	plus-12
3t. L.A. Chargers	plus-12
3t. Minnesota	plus-12

- Since 2019, the Packers are No. 2 in the NFL in turnover differential (plus-46).
- Green Bay won the turnover differential in 10 regularseason games, tied for No. 3 in the league:

Team	Games Winning The Turnover Differential (2024)
1. Buffalo	13
2. Pittsburgh	12
3t. Green Bay	10
3t. Houston	10

- Green Bay was 9-1 this season (.900) and is 47-4 (.922) under LaFleur when winning the turnover margin.
- The Packers tied for No. 7 in the NFL with two wins in games they lost the turnover differential this season.
- The Packers allowed 24 or fewer points in each of their last seven games at home, the longest single-season home streak since 2005 (seven).
- Green Bay held five of its last eight opponents to under 20 points.
- The Packers were tied for No. 5 in the league in games allowing fewer than 20 points in the regular season (nine). Green Bay was 9-0 when allowing less than 20 points in a game this season and 39-4 (.907) under LaFleur (since 2019). The Packers are tied for No. 4 in the NFL (Philadelphia) in winning percentage when holding tagms under 20 points tigne 2019.
- holding teams under 20 points since 2019.

6

THE DOPE SHEET (

- The Packers finished in the top 10 of the NFL in the following defensive categories this season: Points Per Game Allowed: 19.9 (No. 6) Total Yards Per Game Allowed: 314.5 (No. 5) Yards Per Play Allowed: 5.16 (No. 5) Rushing Yards Per Game Allowed: 9.9.4 (No. 7) Rushing Yards Per Play Allowed: 3.96 (No. 3)
- Sacks Per Pass Attempt: 7.96 pct. (No. 10) The Packers finished the regular season No. 5 in the NFL in point differential per game (plus-7.2).
- Green Bay led the league in points allowed in the fourth quarter (65) and was No. 2 in scoring differential in the fourth quarter (plus-64) in the regular season.
- Opposing quarterbacks averaged 3.5 yards per carry against Green Bay in the regular season, No. 4 in the NFL.
- QB Jordan Love (2023-24) became the fourth Packers QB in franchise history to throw for 25-plus touchdowns in consecutive seasons (Aaron Rodgers, Brett Favre, Lynn Dickey).
- Over the last two seasons, Love ranked No. 2 in the NFL in passer rating (110.7) in games played Week 11-18, connecting on 317 of 464 passes (68.3 pct.) for 3,719 yards and 28 TDs with just two INTs.
- Love did not throw an INT in seven straight games (Weeks 12-18), the longest streak of his career.
- Love has thrown 173 straight pass attempts since his last interception. Only Patrick Mahomes (237) has a longer active streak among current starting quarterbacks.
- For the first time in his career, Love posted a 100-plus passer rating in five straight games (Weeks 11-15). It tied for the third-longest streak by a Packer since 1950 (Aaron Rodgers, 12 games in 2011 and eight games in 2020).
- Despite missing two full games due to injury and parts of two others, Love finished in the top 10 in TD passes in the regular season:

<u>Player</u>	TD Passes (2024)
1. Joe Burrow, CIN	43
2t. Lamar Jackson, BAL	41
2t. Baker Mayfield, TB	41
4. Jared Goff, DET	37
5. Sam Darnold, MIN	35
6. Bo Nix, DEN	29
7t. Josh Allen, BUF	28
7t. Aaron Rodgers, NYJ	28
9. Patrick Mahomes, KC	26
10t. Jordan Love, GB	25
10t. Jayden Daniels, WAS	25

- Love finished No. 6 in the NFL in TD percentage (5.9 pct.) and No. 7 in passing TDs per game (1.67).
- Since the start of the 2023 season, Love has thrown multiple TD passes in 19 games, tied for No. 3 in the NFL (Josh Allen, Joe Burrow, Lamar Jackson) over that span (Baker Mayfield, 22 / Jared Goff, 21).
- Love posted 16 straight games with 200-plus passing yards and at least one passing TD (2023: Week 8 - 2024: Weeks 1, 4-7), which was the second-longest streak in franchise history behind only Rodgers' 19-game streak from 2010-12.
- Love became the fifth NFL QB since 1950 to have multiple TD passes in at least 16 of their first 23 career regular-season starts (16th such game in 23rd career start). Love joined Dan Marino (19), Kurt Warner (19), Patrick Mahomes (18) and Tony Romo (17).
- ► Love threw multiple TD passes in nine consecutive games (2023: Weeks 15-18 - 2024: Weeks 1, 4-7), the third-longest streak in team history behind only Rodgers' 13-game streak in 2011 and Brett Favre's 12-game streak in 1994-95. Love (25 years old) is the fourth quarterback aged 25 or younger with at least two touchdown passes in nine-plus consecutive games

(nine games), joining Mahomes (14 consecutive games in 2018-19), Favre (12 in 1994-95) and Marino (10 games in 1984 and nine games in 1986-87).

- Including the postseason, Love had multiple passing TDs in 11 consecutive games played (2023: Weeks 15-20 - 2024: Weeks 1, 4-7). He is the **10th QB since 1970** to have multiple passing TDs in 11 straight games (including postseason).
- Love was the first Packers QB to throw three-plus TD passes in three straight home games (2024: Weeks 4, 6-7) in a single season since Rodgers in 2014.
- In Week 6, Love tied his career high (Week 4 this season vs. Minnesota) with four TD passes. He became the first Green Bay QB to throw four-plus TD passes in back-to-back home games in a single season since Favre (1995). The performance earned Love FedEx Air NFL Player of the Week honors via a fan vote.
- Love posted career highs for passing yards (389), passing TDs (four) and completions (32) in Week 4 vs. Minnesota. It marked just the third time in franchise history that a Packers QB has posted 375-plus passing yards, four-plus TD passes and 30-plus completions in a game as he joins Matt Flynn (vs. Detroit on Jan. 1, 2012) and Rodgers (vs. Washington on Sept. 15, 2013).
- S Xavier McKinney finished the regular season No. 2 in the league in interceptions:

<u>Player</u>	Interceptions (2024)
1. Kerby Joseph, DET	9
2. Xavier McKinney, GB	8
3t. C.J. Gardner-Johnson, P	HI 6
3t. Marlon Humphrey, BAL	6
3t. Byron Murphy, MIN	6

- McKinney tied for the league lead with nine takeaways in the regular season (eight INTs, one opponent fumble recovery).
- McKinney has the most INTs by a Packer since CB Charles Woodson (nine in 2009).
- McKinney's eight games with an INT this season (tied for the league lead) tied for the most ever by a Packer:

Mark Lee, 1986 Bobby Dillon, 1957 John Symank, 1957

- McKinney became the first player in team history to record six games with an INT in the first eight games of a season. Since the 1970 AFL-NFL merger, it tied for the second-most games with an INT in the first eight contests behind only Washington DB Lemar Parrish (seven games in 1979).
- With 85 tackles in the regular season, McKinney became the first NFL player with 85-plus tackles and nine-plus takeaways in a season since Titans S Kevin Byard in 2017.
- McKinney was the first Packer since CB Willie Buchanon in 1978 to post six interceptions in the team's first eight games of the season.
- McKinney became the first player in team history to register an INT in each of his first five games in a Green Bay uniform. He was also the first NFL player since the 1970 merger with an INT in each of his first five games with a team.
- McKinney's streak of five straight games with an INT (Week 1-5) tied for the longest streak in franchise history (Irv Comp in 1943).
- McKinney was the fourth NFL player since 1970 with a takeaway in each of his team's first five games of a season, joining Trevon Diggs (2021), Brian Russell (2003) and Lemar Parrish (1979).
- Dating back to last season, McKinney had at least one INT in six straight games (Week 18 of 2023 / Week 1-5, 2024). It tied with eight other players for the longest INT streak since the 1970 merger. It tied for the sixthlongest streak in NFL history behind only Tom Morrow (eight in 1962-63) and four players with seven.

- McKinney's seven INTs over six games (Week 18 of 2023 / Weeks 1-5, 2024) tied for the most in the NFL since 2010 over a six-game span with Cowboys CB Trevon Diggs (2021) and Chiefs CB Marcus Peters (2015-16).
- RB Josh Jacobs became the fourth NFL player since 2000 with at least 800 rushing yards and six rushing TDs in each of his first six career seasons, joining Ezekiel Elliott, Adrian Peterson and Pro Football Hall of Famer LaDainian Tomlinson.
- Jacobs, Detroit RB Jahmyr Gibbs and Baltimore RB Derrick Henry were the only NFL players this season with 1,500-plus scrimmage yards and 15-plus rushing TDs.
- Jacobs had seven straight games (Weeks 11-17) with one-plus rushing TD and 65-plus scrimmage yards. The only players since 1970 with longer single-season streaks were: John Riggins (eight), Terrell Davis (eight), LaDainian Tomlinson (eight), DeAngelo Williams (eight), Emmitt Smith (11) and Jonathan Taylor (11)
- Jacobs finished No. 6 in the NFL in rushing yards during the regular season:

<u>Player</u>	Rushing Yards (2024)
1. Saquon Barkley, PHI	2,005
2. Derrick Henry, BAL	1,921
3. Bijan Robinson, ATL	1,456
4. Jonathan Taylor, IND	1,431
5. Jahmyr Gibbs, DET	1,412
6. Josh Jacobs, GB	1,329

- Jacobs (1,329) recorded the most rushing yards by a player in their first season with the Packers, passing Eddie Lacy (1,178 in 2013).
- Jacobs registered the fourth 1,000-yard rushing season of his career, tied for the the second most in the NFL since he entered the league in 2019 (Henry, five).
- Jacobs became just the fourth player in team history to clear the 1,300-yard rushing mark (Ahman Green, 2001 and 2003; Jim Taylor, 1961 and 1962; Dorsey Levens, 1997). His 1,329 yards on the season rank No. 5 in single-season team history.
- Jacobs finished No. 4 in the NFL this season with 15 rushing TDs (tied for No. 3 in team history), passing his single-season career high of 12 set in 2020 and 2022.
- Overall, Jacobs had 16 TDs in the regular season, the most by a Packer in his first season with the team (Green, 13 in 2000; WR Billy Howton, 13 in 1952) and tied for No. 7 in team history.
- Jacobs tied his single-game career high with three rushing TDs in both Week 12 and 14. His two games with three-plus rushing TDs tied for the second most by a Packer in a single season (Taylor, three in 1962).
- Jacobs posted a rushing TD in eight straight games (Weeks 11-18), the longest streak of his career and the longest streak in team history. It also tied the franchise mark (WR Davante Adams, 2020) for the most consecutive games (eight) with a TD.
- Jacobs had 12 rushing TDs in the last eight regularseason games.
- Jacobs rushed for a league-high 279 yards on opening drives this season, the top single-season mark by a Packer dating back to 2000 (Green, 233 in 2003). It is also the second-highest single-season mark in the NFL since 2020 (Christian McCaffrey, 331 in 2023).
- Jacobs has three seasons with 1,000-plus rushing yards and 12-plus rushing TDs (2020, 2022, 2024), tied for the seventh most by an NFL player in their first six seasons.
- Jacobs is one of seven players in NFL history to post 1,100-plus yards from scrimmage and six-plus rushing TDs in each of his first six seasons in the league (Emmitt Smith, Ricky Watters, Peterson, Tomlinson, Eric Dickerson, Elliott).
- Jacobs registered 90-plus scrimmage yards in 12 games during the regular season, tied for No. 4 in the NFL.
- Jacobs has posted 50-plus yards from scrimmage 21 times in his last 23 games.

- Jacobs finished No. 6 in the NFL this season and No. 6 in single-season franchise history with 1,671 yards from scrimmage.
- Jacobs finished No. 10 in the NFL this season in explosive runs (23) and ranked No. 7 in runs of 10-plus yards (33), per TruMedia.
- Jacobs finished No. 3 among NFL running backs with five receptions of 20-plus yards in the regular season (TruMedia).
- Jacobs has eight career games with 100-plus rushing yards and two-plus rushing TDs, No. 3 in the NFL since he entered the league in 2019. He tied for No. 4 in the NFL with two games this season.
- In Week 7, Jacobs posted the first TD catch of his career on his 212th career reception. Only RB Thomas Jones (242) had more receptions prior to his first receiving TD.
- WR Jayden Reed is the only player in NFL history to post the following numbers in both of his first two NFL seasons and is just the third to do it in back-to-back seasons (Marshall Faulk, 2000-01, and Bobby Mitchell, 1966-67):

55-plus receptions 750-plus receiving yards Six-plus receiving TDs 100-plus rushing yards At least one rushing TD

- Reed went over the 1,000-yard mark for yards from scrimmage during the 2024 regular season, finishing with 1,020.
- Reed is the first WR in team history to register 900plus yards from scrimmage in both of his first two seasons.
- Reed has 119 career catches, moving past RB Gerry Ellis (1980-81) for the second most by a Packer in his first two NFL seasons behind only WR Sterling Sharpe (145 in 1988-89).
- Reed became the first player in team history with 700-plus receiving yards and 150-plus rushing yards in a season.
- Reed (14) tied WR Don Hutson for the third-most TD receptions by a Packer in his first two NFL seasons behind only Howton (17) and WR Greg Jennings (15). Reed and Hutson are the only Packers with six-plus receiving TDs in both of their first two NFL seasons.
- Reed was the first NFL wide receiver to post a TD run of 30-plus yards in back-to-back seasons (2023-24) since Eagles WR DeSean Jackson and Jets WR Brad Smith did so in 2009-10.
- WR Romeo Doubs is the third player in team history to post 40-plus receptions, 400-plus receiving yards and three-plus receiving TDs in each of his first three NFL seasons (James Lofton, Jennings).
- Among NFL tight ends, TE Tucker Kraft finished near the top of the league in the regular season in a few categories (TruMedia):

Tight End	Receiving TDs (2024) 10
1. Mark Andrews, BAL	. 10
2t. George Kittle, SF 2t. Jonnu Smith, MIA	8
4t. Tucker Kraft, GB, t	0
<u>Tight End</u> Ya	rds After the Catch (2024)
1. Brock Bowers, LV	596
2. George Kittle, SF	522
Trey McBride, ARI	513
4. Jonnu Smith, MIA	510
5. Tucker Kraft, GB	456
Tight End Yards Pe	r Rec. (min. 25 rec., 2024)
1. George Kittle, SF	14.2
2. Tucker Kraft, GB	14.1
Tight End YAC Per	Rec. (min. 25 rec., 2024)
1. Tucker Kraft, GB	9.1
2. George Kittle, SF	6.7

Kraft was one of only two tight ends in the league (George Kittle) to post 50-plus receptions, 700-plus receiving yards, seven-plus receiving TDs and an average of 14.0-plus yards per catch in the regular season. Karft became just the second Green Bay tight end since the 1970 merger to hit those marks in a season (Paul Coffman, 1983).

DOPE S

- Per TruMedia, Kraft's 9.1 yards after the catch per reception was the second-best single-season mark by an NFL tight end dating back to 2000 behind only Kittle (9.9) in 2018.
- Among players with 50-plus targets, Kraft ranked No. 6 among all players in passer rating when targeted (131.1) in 2024.
- Kraft (81 in 2023-24) passed Richard Rodgers (78 in 2014-15) for the most receptions by a Packer tight end in their first two seasons (since 1970).
- Kraft was the first Green Bay TE with 700-plus receiving yards in a season since Jermichael Finley in 2011.
- In Week 13, Kraft tied his single-game career high with six catches, and his 78 receiving yards tied his secondbest mark in a game behind only his 88 yards at the L.A. Rams in Week 5 this season.
- Kraft posted 75-plus receiving yards in three games this season, tied for the most by a Green Bay tight end in a single season since the merger (1970).
- Kraft was on a streak of 17 consecutive games with multiple receptions (Weeks 11-18 of 2023 and Weeks 1-9 of 2024), the longest streak by a Green Bay tight end in the Super Bowl era.
- Kraft has registered two of the six longest catches by a Green Bay tight end in the Super Bowl era, per the Elias Sports Bureau:
 - 10/28/1979 Paul Coffman 78
 - 12/18/193 Paul Coffman 74
 - 11/04/2012 Tom Crabtree 72
 - 10/27/2024 Tucker Kraft 67
 - 10/6/2024 Tucker Kraft 66
 - 10/10/1993 Jackie Harris 66
- Kraft became the first Packer tight end to post at least two catches of 65-plus yards (two) in a season in the Super Bowl era. Kraft is just the fourth NFL tight end to accomplish that feat since 2000, joining George Kittle (three in 2018), Mark Andrews (two in 2018) and Vance McDonald (two in 2016).
- WR Dontayvion Wicks became just the sixth player in team history to register four-plus TD catches in both of first two seasons in the league (2023-24), joining Don Hutson (1935-36), Billy Howton (1952-53), Lofton (1978-79), Christian Watson (2022-23) and Jayden Reed (2023-24).
- All five of Wicks' TD catches in the regular season came at Lambeau Field. Dating back to the 2023 season, he has posted seven TD catches in his last 10 home games.
- DL Rashan Gary (39.0) holds the No. 8 spot in franchise history in sacks and DL Kenny Clark (35.0) is No. 10 (since 1982):

Packer	Sacks (Since 1982)
1. Clay Matthews, 2009-18	83.5
2. Kabeer Gbaja-Biamila, 20	00-08 74.5
3. Reggie White, 1993-98	68.5
4. Tim Harris, 1986-90	55.0
5. Aaron Kampman, 2002-0	9 54.0
6. Preston Smith, 2019-24	44.0
7. Ezra Johnson, 1977-87	41.5
8. Rashan Gary, 2019-24	39.0
9. Tony Bennett, 1990-93	36.0
10. Kenny Clark, 2016-24	35.0

Gary finished the regular season with a sack in five of the last eight games.

- G Sean Rhyan, OL Zach Tom and T Rasheed Walker, who were drafted by the Packers in 2022, all started their 17th game of the season in Week 18. Per the Elias Sports Bureau, it is the only time since the 1970 merger that Green Bay has had three offensive linemen drafted in the same class go on to start every game for the Packers in the same season. The Kansas City Chiefs' draft class of 1974 was the last team to accomplish this feat (T Charlie Getty, T Matt Herkenhoff and Tom Condon started every game in 1981).
- QB Malik Willis became the first QB in team history to post a 100-plus rating in each of his first three games with the team in which he attempted 10-plus passes.
- CB Keisean Nixon was the first Green Bay defensive back with multiple sacks and multiple forced fumbles in a regular season since CB Tramon Williams in 2013.
- Nixon was the first Green Bay defensive back (since 2000) to post three-plus sacks and three-plus forced fumbles in a regular season.
- Nixon was one of five players and the only defensive back in the NFL this season with three-plus sacks (three), three-plus forced fumbles (three) and an interception (one), according to Stathead.com.
- LB Quay Walker averaged 5.54 solo tackles per game in the 2024 regular season, No. 5 in the NFL (min. 10 games played).
- ▶ LB Edgerrin Cooper was the only rookie in the NFL this season with three-plus sacks, an interception, a fumble recovery and a forced fumble. Cooper was the first rookie linebacker to hit those marks in a season since Ravens LB Patrick Queen in 2020. Cooper joined LB A.J. Hawk (2006) as the only Green Bay rookies to accomplish that feat since 2000.
- Per TruMedia, Cooper is the only NFL player since 2000 to post 12-plus tackles for a loss and 10-plus special teams tackles in a season.
- Cooper led the NFL in tackles for a loss (eight) in the final four weeks of the regular season (Weeks 15-18).
- In Week 17, Cooper became the first NFL rookie to register four tackles for a loss in a game since Cowboys LB Micah Parsons did so at Minnesota on Oct. 31, 2021. Dating back to 2000, Cooper is the first Green Bay rookie to record four tackles for a loss in a game.
- Since 2000, Cooper is the fourth NFL rookie with 12-plus tackles for a loss, three-plus sacks, an interception, a forced fumble and a fumble recovery (Nick Bosa, 2019 / Shaquille Leonard, 2018 / Ndamukong Suh, 2010). Cooper is one of only three NFL players to hit those marks this season (Broncos LB Nik Bonitto, Dolphins DL Zach Sieler).
- In addition to being the first Packer rookie with a sack and an interception in a game (Week 15) since DL Esera Tuaolo on Oct. 27, 1991, Cooper joined Clay Matthews (Nov. 7, 2010, vs. Dallas) as the only Packers since 2000 to post a sack, an interception, two passes defensed and two tackles for a loss in a game. Cooper is the only player in the NFL to hit those four marks in a game this season.
- In Week 8, Cooper became the first Green Bay rookie since 2000 to post eight-plus tackles (eight), a sack (one), a forced fumble (one) and a pass defensed (one) in a game.
- K Brandon McManus ended the regular season on a streak of 15 consecutive field goals made.
- McManus connected on 20 of 21 field goals in the regular season, a 95.2 percentage that ranks No. 2 in single-season team history (min. one attempt per game) and No. 1 among kickers with 20-plus FG attempts in a season.
- McManus became the first kicker in NFL history to make a game-winning field goal as time expired in both of his first two games with a team (Elias).
- P Daniel Whelan finished the regular season with a 46.1-yard gross punting average, No. 3 in single-season franchise history, and a 40.2-yard net average, No. 3 in single-season team annals.

THE DOPE SHEET

THE DOPE ON THIS WEEK'S OPPONENT:



Packers at Eagles:

All-time, regular season: 27-17

All-time, postseason: 1-2 (1-2 at Philadelphia) All-time, at Philadelphia (regular season): 9-11 Streaks: Green Bay has won three of the last four games played in Philadelphia (including playoffs). Last meeting, regular season: Sept. 6, 2024, Corinthians Arena (São Paulo), Eagles won, 34-29

COACHES CAPSULES

Matt LaFleur: 67-33-0, .670; (3-4 postseason); 6th NFL season

Nick Sirianni: 48-20-0, .706; (2-3 postseason); 4th NFL season

Head to Head: LaFleur 0-2 vs. Sirianni

vs. Opponent: LaFleur 1-3 vs. Eagles; Sirianni 2-0 vs. Packers

MATT LaFLEUR...In his sixth season as the Packers' 15th head coach.

- Is in his 16th season in the NFL, having previously served as an offensive coordinator for two seasons (Los Angeles Rams, 2017; Tennessee Titans, 2018), a quarterbacks coach for six seasons (Washington Redskins, 2010-13; Atlanta Falcons, 2015-16), and an offensive assistant for two seasons (Houston Texans, 2008-09).
- In his first six seasons leading the Packers, has authored one of the greatest starts to a head-coaching career in NFL history. Per the Elias Sports Bureau, his 67 wins are the second most in league history by a head coach in his first six seasons in the NFL, trailing only George Seifert (75 in 1989-94).
- Became the first coach in NFL history to post 13-plus wins in three straight seasons and his 39 wins from 2019-21 passed Seifert (38) for the most wins by an NFL head coach in his first three seasons in the league (Elias). His 39 wins are also tied for the second most by a coach over any three-season span in league history, trailing only Andy Reid's 40 wins with the Kansas City Chiefs from 2020-22 and Mike Ditka's 40 wins with the Chicago Bears from 1985-87 (Elias).
- In his first season leading the Packers in 2019, became the first coach in club history to lead the team to the playoffs in his debut season. Also led the largest oneyear win improvement in team history (plus-seven wins).

 $\ensuremath{\text{NICK SIRIANNI}}\xspace.$ In his fourth season as the Eagles' 24th head coach.

- Is in his 16th season as an NFL coach, having previously spent time as the offensive coordinator with the Indianapolis Colts (2018-20), as a wide receivers (2016-17), quarterbacks (2014-15) and offensive quality control coach with the Los Angeles/San Diego Chargers and as a wide receivers (2012) and offensive quality control coach (2009-11) with the Kansas City Chiefs.
- Is the franchise's only head coach to make the playoffs in each of his first four seasons (2021-24). Became the third head coach in team history to win two division titles in their first four seasons (2022, '24), joining Doug Pederson (2017, '19) and Andy Reid (2001-02).
- Has produced the second-most regular-season wins by an NFL head coach in their first four seasons, trailing only Seifert (52-12, .813).

Became just the second head coach in NFL history to win 14-plus games twice in their first four seasons, joining Seifert (1989, '90, '92).

THE PACKERS-EAGLES SERIES

- Green Bay won the first nine games played against Philadelphia and 16 of 17 regular-season contests from 1933-70.
- The Eagles beat the Packers, 17-13, in the 1960 NFL Championship, the first postseason meeting between these teams, handing Hall of Fame head coach Vince Lombardi his only postseason defeat.
- The Packers defeated the Eagles twice during the 2010 season on their way to winning Super Bowl XLV. Green Bay defeated Philadelphia, 27-20, in the season opener and again, 21-16, in the NFC Wild Card.
- Green Bay and Philadelphia have split the last six regular-season contests (2016-24). The Packers have won three of the last four games played at Lincoln Financial Field (including playoffs).

LAST MEETING, REGULAR SEASON

Sept. 6, 2024, Corinthians Arena (São Paulo), Eagles won, 34-29

- Green Bay and Philadelphia met in the 2024 season opener in the first-ever regular-season game played in South America.
- Packers QB Jordan Love completed 17 of 34 passes for 260 yards and two TDs with one INT.
- Packers WR Jayden Reed led the team with 138 yards and a TD on four catches (34.5 avg.) with a career-long reception of 70 yards (a TD).
- Eagles QB Jalen Hurts connected on 20 of 34 passes for 278 yards and two TDs with two INTs.
- Eagles RB Saquon Barkley rushed for 109 yards and two TDs on 24 carries (4.5 avg.) and WR A.J. Brown caught five passes for 119 yards (23.8 avg.) and a TD.

NOTABLE CONNECTIONS

Packers K Brandon McManus was born in Philadelphia. attended North Penn High School (Lansdale, Pa.), and played collegiately at Temple (2009-12)...Packers DL Rashan Gary attended Paramus (N.J.) Catholic High School...Packers WR Bo Melton is from Egg Harbor City, N.J., attended Cedar Creek High School and played collegiately at Rutgers...Packers defensive coordinator Jeff Hafley was born in Montvale, N.J., and coached at Rutgers in 2011...Packers LBs/running game coordinator Anthony Campanile is from Fair Lawn, N.J., played (2002-04) and coached (2005, 2012-15) at Rutgers, and also coached high school football at Fair Lawn (2006) and Don Bosco Prep (Ramsey, N.J.) (2007-11)...Packers RBs coach Ben Sirmans was born in East Orange, N.J. ... Packers T Rasheed Walker played at Penn State (2018-21)...Packers T Andre Dillard was drafted by Philadelphia in the first round (No. 22 overall) of the 2019 NFL Draft and played for the Eagles for three seasons (2019, '21-22)...Packers LB Eric Wilson played for the Eagles during the 2021 season... Packers special teams coordinator/assistant head coach Rich Bisaccia signed as a free agent with the Philadelphia Stars of the USFL in 1983...Eagles LB Zack Baun attended Brown Deer (Wis.) High School and played at the University of Wisconsin (2016-19)...Eagles head coach quality control Tyler Yelk is from Arlington, Wis. ...Eagles LB Oren Burks was drafted by Green Bay in the third round (No. 88 overall) of the 2018 NFL Draft and played four seasons

(2018-21) for the Packers...Eagles LS Rick Lovato appeared in two regular-season and two postseason games for the Packers in 2015...Eagles passing game coordinator/DBs coach Christian Parker was a defensive quality control coach for the Packers in 2019-20...Eagles VP of player personnel Charles Walls worked in the Packers' personnel department for seven seasons (2013-19)...Packers S Xavier McKinney and Eagles RB Saguon Barkley were teammates with the N.Y. Giants from 2020-23...Eagles head coach Nick Sirianni and Packers assistant special teams coach Byron Storer were on the Chargers' staff together in 2013...Hafley (2016-18), Packers offensive coordinator Adam Stenavich (2017-18), assistant DL coach Vince Oghobaase (2016-18) and strength and conditioning coordinator Aaron Hill (2019-23) coached with Eagles special teams coordinator Michael Clav (2016-20) in San Francisco...Eagles CBs coach Roy Anderson was also on the 49ers' staff in 2016 with Hafley, Oghobaase and Clay...Campanile, Eagles defensive coordinator Vic Fangio and safeties coach Joe Kasper coached together in Miami in 2023...Fangio also coached with Packers TEs coach John Dunn in Chicago in 2016-17... Fangio was the head coach for Denver when McManus played for the Broncos in 2019-21...Bisaccia and Eagles TEs coach Jason Michael were on the Chargers' staff together in 2011-12...Eagles OC Kellen Moore and Packers special teams quality control coach Kyle Wilber were teammates for the Cowboys while Bisaccia and Eagles offensive assistant Kyle Valero were on the Dallas staff in 2014-17... Bisaccia, Storer and Packers passing game coordinator (defense) Derrick Ansley were on the Raiders' staff with Eagles RBs/assistant head coach Jemal Singleton in 2018... Singleton and Packers strength and conditioning assistant Todd Hunt were part of the Bengals' staff together in 2019-20...Packers QBs coach Tom Clements coached guarterbacks for the Saints from 1997-99 when Eagles QBs coach Doug Nussmeier played quarterback for New Orleans... Ansley and Nussmeier were on the Chargers' staff together in 2023...Packers passing game coordinator Jason Vrable and Eagles passing game coordinator Kevin Patullo were both assistants for the N.Y. Jets from 2015-16...Sirmans and Eagles run game coordinator/OL were on Michigan State's coaching staff together in 2005-06...Ansley was on the staff at Alabama in 2016-17 when Eagles QB Jalen Hurts and WR Devonta Smith played for the Crimson Tide ... Packers OL coach Luke Butkus and Eagles WR coach Aaron Moorehead were teammates at Illinois from 1999-2001... Packers defensive assistant Sean Duggan was on the defensive staff at Massachusetts in 2018 when Eagles CB Isaiah Rodgers played for the Minutemen...Former college teammates include: Jacobs, McKinney, Hurts, Smith and G Landon Dickerson (Alabama); Packers DL T.J. Slaton, Eagles S C.J. Gardner-Johnson and T Fred Johnson (Florida): Packers LB Quay Walker, DL Devonte Wvatt, CB Eric Stokes. S Javon Bullard, TE John FitzPatrick, DL Brenton Cox Jr., Eagles DT Jalen Carter, DT Jordan Davis, LB Nakobe Dean, CB Kelee Ringo and OLB Nolan Smith (Georgia); Packers DL Lukas Van Ness and Eagles DB Cooper DeJean (Iowa); Packers CB Carrington Valentine and Eagles T/G Darian Kinnard (Kentucky); Packers T Rasheed Walker and Eagles WR Jahan Dotson (Penn State); Packers LB Edgerrin Cooper

and Eagles WR Ainias Smith (Texas A&M).

THE DOPE SHEET

REPLAY CHALLENGES - REGULAR SEASON Packers **Challenges Overturned** Challenges Used <u>Season</u> З ž ž Δ Opponent Challenges Used **Challenges Overturned** Season Δ 2006 **REPLAY CHALLENGES - POSTSEASON** Packers Challenge Used Season 2023 Challenge Overturned 2012 Opponent Challenge Overturned Challenge Used Season Õ 2016 2013

A LOOK AT THE SCHEDULE

DOPE SH

The Green Bay Packers' 2024 NFL schedule will feature 17 regular-season games and three preseason games. It is highlighted by five prime-time contests (subject to flexible scheduling) on the original schedule for the 11th straight year (2014-24). Of the 14 opponents on the schedule, 11 of those teams finished with a record of .500-plus last season, tied for the third most in the NFL behind the 12 that Cleveland and Baltimore face. The Packers have seven games against 2023 playoff teams.

- With the three-game preseason schedule implemented in 2021, the Packers will alternate between hosting one and two preseason games each year. This year, the Packers will start with two road games, first at the Cleveland Browns and then at the Denver Broncos. The Baltimore Ravens will come to Lambeau Field to close out the preseason. The matchup with the Ravens is designated as the Packers Give Back Game, with a benefiting charity to be highlighted through the game and surrounding activities.
- This year will be the first time that nine regular-season games will be played at Lambeau Field. As previously announced, the Gold package will receive the ninth regular-season game this year, the first year the ninth game will be hosted at Lambeau Field. Green package season ticket holders will receive their typical allotment of regular-season games (six) and will also receive this year's preseason contest. The next time Lambeau Field hosts the ninth regular-season game, the Green package will receive that game and the Gold package will receive the preseason contest.
- The Packers opened the season in São Paulo, Brazil, marking the sixth straight year and the 10th time in the last 12 seasons that Green Bay has started the season as the road team. Green Bay is the only team in the NFL to open the season as the road team each of the last six years (2019-24).
- Week 2 saw Green Bay facing the Indianapolis Colts in the home opener, marking the first time the Packers faced an AFC team in the home opener since 2014 against the New York Jets.
- Green Bay went back on the road in Week 3 as it traveled to Nashville to take on the Tennessee Titans. It was the earliest visit to Nashville to play the Titans and the second-earliest visit against the franchise (Week 1 at Houston Oilers in 1983).
- The first NFC North opponent the Packers faced was the Minnesota Vikings at home in Week 4.
- Green Bay faced a pair of NFC West teams in Weeks 5-6. First, the Packers went to Los Angeles to play the Rams, who Green Bay won its ninth game regular season game against out of the last 10 matchups against, before welcoming the Arizona Cardinals to Lambeau Field. Dating back to 1955, Green Bay improved to 9-1 against the Cardinals at home.
- Green Bay took on a couple AFC teams after that with a home game against the Houston Texans in Week 7 and a road trip to take on the Jacksonville Jaguars in Week 8. The Packers improved to 5-1 in the Texans series, including wins in the last four contests and improved to 6-2 against the Jaguars, including wins in each of the last four matchups. Both contests finished with a walk-off field goal by the Packers.
- A home game against the Detroit Lions in Week 9 preceded the bye week, which came in Week 10 for

the first time since 2012. It marked the fourth time in six seasons under Head Coach Matt LaFleur that the Packers' bye has been Week 10 or later.

- The Packers stayed in the division for a matchup at the Chicago Bears in Week 11. Including a 2010 playoff victory at Chicago, Green Bay has won 26 of the last 31 meetings between the rivals at Soldier Field, including 14 of the last 15.
- Week 12 saw Green Bay welcome the San Francisco 49ers to Lambeau Field. The Packers improved to 8-1 in their last nine regular-season home games against the 49ers.
- Week 13 was a short week for the Packers as they played at home against the Miami Dolphins on Thanksgiving night. It was the second straight year that Green Bay has played on Thanksgiving but only the second time at home on the holiday since 1923 (Chicago, 2015). It started a run of four consecutive prime-time games, which is the first time the Packers have played four straight prime-time games in a single season since the merger (Elias Sports Bureau).
- The Packers started December on a Thursday night in Week 14 at Detroit.
- The Packers went west in Week 15 to face the Seattle Seahawks on a Sunday night. Green Bay had not played at Seattle since 2018 and the Packers got their first win in Seattle since 2008.
- For the 32nd straight season (1993-2024), Green Bay played on Monday Night Football as it hosted the New Orleans Saints in Week 16.
- For the fourth straight season and the fifth time in the last six years, the Packers finished the regular season with back-to-back NFC North contests. For the second consecutive season, they traveled a state over to take on the Vikings in Week 17 and then returned home to face the Bears in the season finale.

A CLOSER LOOK AT THE 2024 OPPONENTS:

		Last Overall	Last Lambeau Field
Home Games	'23 Record	Meeting/Result	Meeting/Result
Colts	9-8	11/22/20, L, 34-31 (OT)	11/6/16, L, 31-26
Vikings	7-10	12/31/23, W, 33-10	10/29/23, L, 24-10
Cardinals	4-13	10/5/20, W, 30-16	10/5/20, W, 30-16
Texans	10-7	10/25/20, W, 35-20	12/4/16, W, 21-13
Lions	12-5	11/23/23, W, 29-22	9/28/23, L, 34-20
49ers	12-5	^1/20/24, L, 24-21	^1/22/22, L, 13-10
Dolphins	11-6	12/25/22, W, 26-20	11/11/18, W, 31-12
Saints	9-8	9/24/23, W, 18-17	9/24/23, W, 18-17
Bears	7-10	1/7/24, W, 17-9	1/7/24, W, 17-9
Totals	81-72	(.529)	
		Last Overall	Last Meeting
Road Games	23 Record	Meeting/Result	at Site/Result
Road Games Eagles	'23 Record 11-6	Meeting/Result 11/27/22, L, 40-33	at Site/Result 11/27/22, L, 40-33
		.	
Eagles	11-6	11/27/22, L, 40-33	11/27/22, L, 40-33
Eagles Titans	11-6 6-11	11/27/22, L, 40-33 11/17/22, L, 27-17	11/27/22, L, 40-33 11/13/16, L, 47-25
Eagles Titans Rams	11-6 6-11 10-7	11/27/22, L, 40-33 11/17/22, L, 27-17 11/5/23, W, 20-3	11/27/22, L, 40-33 11/13/16, L, 47-25 10/28/18, L, 29-27
Eagles Titans Rams Jaguars	11-6 6-11 10-7 9-8	11/27/22, L, 40-33 11/17/22, L, 27-17 11/5/23, W, 20-3 11/15/20, W, 24-20	11/27/22, L, 40-33 11/13/16, L, 47-25 10/28/18, L, 29-27 9/11/16, W, 27-23
Eagles Titans Rams Jaguars Bears	11-6 6-11 10-7 9-8 7-10	11/27/22, L, 40-33 11/17/22, L, 27-17 11/5/23, W, 20-3 11/15/20, W, 24-20 1/7/24, W, 17-9	11/27/22, L, 40-33 11/13/16, L, 47-25 10/28/18, L, 29-27 9/11/16, W, 27-23 9/10/23, W, 38-20
Eagles Titans Rams Jaguars Bears Lions	11-6 6-11 10-7 9-8 7-10 12-5	11/27/22, L, 40-33 11/17/22, L, 27-17 11/5/23, W, 20-3 11/15/20, W, 24-20 1/7/24, W, 17-9 11/23/23, W, 29-22	11/27/22, L, 40-33 11/13/16, L, 47-25 10/28/18, L, 29-27 9/11/16, W, 27-23 9/10/23, W, 38-20 11/23/23, W, 29-22
Eagles Titans Rams Jaguars Bears Lions Seahawks	11-6 6-11 10-7 9-8 7-10 12-5 9-8	11/27/22, L, 40-33 11/17/22, L, 27-17 11/5/23, W, 20-3 11/15/20, W, 24-20 1/7/24, W, 17-9 11/23/23, W, 29-22 11/14/21, W, 17-0	11/27/22, L, 40-33 11/13/16, L, 47-25 10/28/18, L, 29-27 9/11/16, W, 27-23 9/10/23, W, 38-20 11/23/23, W, 29-22 11/15/18, L, 27-24
Eagles Titans Rams Jaguars Bears Lions Seahawks Vikings	11-6 6-11 10-7 9-8 7-10 12-5 9-8 7-10	11/27/22, L, 40-33 11/17/22, L, 27-17 11/5/23, W, 20-3 11/15/20, W, 24-20 1/7/24, W, 17-9 11/23/23, W, 29-22 11/14/21, W, 17-0 12/31/23, W, 33-10	11/27/22, L, 40-33 11/13/16, L, 47-25 10/28/18, L, 29-27 9/11/16, W, 27-23 9/10/23, W, 38-20 11/23/23, W, 29-22 11/15/18, L, 27-24
Eagles Titans Rams Jaguars Bears Lions Seahawks Vikings Totals	11-6 6-11 10-7 9-8 7-10 12-5 9-8 7-10 71-65 152-137	11/27/22, L, 40-33 11/17/22, L, 27-17 11/5/23, W, 20-3 11/15/20, W, 24-20 1/7/24, W, 17-9 11/23/23, W, 29-22 11/14/21, W, 17-0 12/31/23, W, 33-10 (.522)	11/27/22, L, 40-33 11/13/16, L, 47-25 10/28/18, L, 29-27 9/11/16, W, 27-23 9/10/23, W, 38-20 11/23/23, W, 29-22 11/15/18, L, 27-24
Eagles Titans Rams Jaguars Bears Lions Seahawks Vikings Totals Overall	11-6 6-11 10-7 9-8 7-10 12-5 9-8 7-10 71-65 152-137 d Playoff	11/27/22, L, 40-33 11/17/22, L, 27-17 11/5/23, W, 20-3 11/15/20, W, 24-20 1/7/24, W, 17-9 11/23/23, W, 29-22 11/14/21, W, 17-0 12/31/23, W, 33-10 (.522)	11/27/22, L, 40-33 11/13/16, L, 47-25 10/28/18, L, 29-27 9/11/16, W, 27-23 9/10/23, W, 38-20 11/23/23, W, 29-22 11/15/18, L, 27-24

* - NFC Championship

AWARDS

- LB Edgerrin Cooper was named NFC Defensive Plaver of the Week for Week 8 (October 24, 27-28) and Week 15 (December 12, 15-16), becoming the first Packers rookie and the fifth rookie ever to win Defensive Player of the Week multiple times (Nick Bosa in 2019. Brian Cushing in 2009. Kamren Kinchens in 2024 and Shaquille Leonard in 2018). Cooper is the first former Texas A&M player to win Defensive Player of the Week multiple times as a rookie. In Week 15, Cooper recorded five tackles (four solo), two tackles for loss, two passes defensed, a sack and an interception. Cooper is the first rookie linebacker to record multiple tackles for loss and passes defensed since 2016 (Nick Kwiatkoski, Week 13). In Week 8, Cooper posted eight tackles (four solo), a sack, a forced fumble and a pass defensed in the 30-27 win at Jacksonville. Cooper is the first rookie with five-plus tackles, a sack and a forced fumble in a game this season. It is Cooper's first career Player of the Week Award, becoming the first Packers rookie to win Defensive Player of the Week since Clay Matthews (Week 13, 2009). He joins Von Miller (Week 11, 2011) as the only former Texas A&M players to win Defensive Player of the Week as a rookie.
- DL Karl Brooks was named NFC Special Teams Player of the Week for Week 11 after he blocked a field goal on the final play of regulation to secure the Packers' 20-19 victory over the Bears. It was the first career Special Teams Player of the Week award for Brooks, as he becomes the first Packers defensive lineman to win the award. Brooks becomes the third former Bowling Green player to win a Player of the Week award.
- S Xavier McKinney earned NFC Defensive Player of the Month honors for October (Weeks 5-8). McKinney was the only NFL player with multiple interceptions (two), a sack (one) and a fumble recovery (one) in Weeks 5-8. It is his first career Player of the Month honor and he is the third Packers defensive back to earn Defensive Player of the Month, joining Pro Football Hall of Famer Charles Woodson (three-time winner) and Atari Bigby (December 2007). McKinney is the third former University of Alabama safety to earn Player of the Month honors, joining Landon Collins (November 2016) and Eddie Jackson (November 2018).
- In Week 6, QB Jordan Love was voted FedEx Air NFL Player of the Week by the fans after he tied his career high (Week 4 this season vs. Minnesota) with four TD passes and became the first Green Bay QB to throw four-plus TD passes in back-to-back home games in a single season since Brett Favre (1995).

CONSECUTIVE-SELLOUT STREAK

Due to health-and-safety concerns, the Packers made the decision to first not have fans at home games and then to sell a limited number tickets to a few home games in 2020 due to the pandemic, which put a pause to the franchise's sellout streak. The Packers were happy to welcome back full crowds for the 2021 season and after Week 18 against the Chicago Bears this season, the sellout streak moved to 382 regular-season games at Lambeau Field (not including replacement games).

- The league's longest-tenured stadium, Lambeau Field is hosting its 68th season of football in 2024. For the victory over Seattle in the Divisional round of the 2019 playoffs, 78,998 Packers fans filled Lambeau Field for the second-highest paid attendance in stadium history (79,704 in the Divisional round of the 2014 playoffs versus Dallas).
- Across American professional sports, only Boston's Fenway Park (1912) and Chicago's Wrigley Field (1914) have longer tenures.
- Including the postseason, Green Bay is 282-140-6 (.667) at Lambeau Field (1957-2024).
- Under Head Coach Matt LaFleur, the Packers are 40-14 at home (including the postseason), a .741 winning percentage that ranks No. 3 in the NFL since 2019 (Kansas City ranks No. 1, 47-13, .783).

PACKERS DIGITAL AND SOCIAL MEDIA

Media and fans can visit www.packers.com and follow the Packers on social media for the most up-to-date information throughout the season.

- On-demand video clips of all general manager, head coach, coordinator and player interviews will be available on the website.
- Video conferences will be live streamed on packers. com, the Packers' mobile app, CTV app (Apple TV, Roku, Amazon Fire TV), Facebook, X/Twitter, and YouTube.
- Daily written stories covering practice and interviews with Head Coach Matt LaFleur, assistant coaches and players will be available on the website.
- Fun 'off-the field' videos will be shared to give fans a closer look at this year's team.
- ► Follow the Packers on social media on Instagram, TikTok, Facebook, X, Snapchat, and YouTube.

PRONUNCIATION GUIDE

PLAYERS

Jaire Alexanderji-air
Corey Ballentine BAL-en-tine
Romeo DoubsDOBBS
Kingsley Enagbareee-nag-BAR-ee
Elgton Jenkins EL-ton
Xavier McKinneyZAY-vier
Keisean Nixon KEY-shawn
Kitan Oladapokuh-TAWN oh-luh-DAPP-oh
Matt OrzechOR-zick
Robert Rochell roh-SHELL
Spencer Rolland RAH-land
Carrington Valentine CAIR-ing-ton
Daniel WhelanWEE-lan
Dontayvion Wicksdon-TAY-vee-in

COACHES/FRONT OFFICE

Rich Bisaccia	bis-SOTCH-ee-uh
Anthony Campanile	. camp-uh-nell-ee
Tom Clements	KLEMM-ints
Wendel Davis	WEN-del
Ryan Downard	DOWN-erd
Sean Duggan	DUG-an
Rob Grosso	GROW-so
Brian Gutekunst	GOO-tuh-kunst
Matt LaFleur	la-flew-er
Ryan Mahaffey	muh-HAFF-ee
Vince Oghobaase	. oh-guh-BAH-see
Jason Rebrovich	reb-row-vitch
Adam Stenavich	STEN-uh-vitch

BRIAN GUTEKUNST INTERVIEWS

HE DOPE SHE

One-on-one interviews with Gutekunst should be arranged through Jason Wahlers (wahlersj@packers. com).

MATT LaFLEUR PRESS CONFERENCES

- During the regular season, LaFleur generally will be available in-person to media in the media auditorium on Monday, Wednesday, Thursday, Friday and after games.
- One-on-one interviews with LaFleur should be arranged through Jason Wahlers (wahlersj@packers. com).

PLAYER INTERVIEWS

- During the regular season, players on the active roster will be available in-person to media in the locker room generally on Monday, Wednesday, Thursday, Friday and following games.
- All interviews with players on the practice squad or injured reserve need to be requested and approved through the communications department.
- At the conclusion of all games, players will be made available following the NFL's standard "cooling-off" period.
- Any requests to interview players other than on the aforementioned days should be directed to a member of the Packers' communications department.

ASSISTANT COACH AVAILABILITY

- Coordinators Adam Stenavich (offense), Jeff Hafley (defense) and Rich Bisaccia (special teams) – will continue to serve as primary spokesmen in their respective areas.
- During the regular season, coordinators will be available in-person to a limited number of media in the media auditorium once a week. Offensive and defensive position coaches generally will be available in-person. Specific availability will be included in our weekly advisory.
- Following games, LaFleur will be the only coach available to the media.
- Position coaches are available for questions on specific players and their position group only. Broader interview topics need to be directed to the respective coordinators.
- No assistant coach should be contacted directly by telephone (at his desk, home or on his cell phone), or by email. All interviews must be arranged through the communications department.
- Sarah Quick (quicks@packers.com) serves as the primary contact for assistant coaches. In her absence, feel free to contact another member of the communications staff.

PRACTICE ACCESS, PHOTOGRAPHY AND SOCIAL-MEDIA GUIDELINES

- During the regular season, practices will be open to local media who regularly cover the team for designated periods during the beginning of each session. Also as in prior years, photo/video opportunities will be limited to the beginning portions of practice.
- The team reserves the right to limit photography/ video to certain periods for competitive reasons. This restriction applies to both training-camp and regularseason practices.
- During practice periods in which B-roll and still photography are NOT permitted, the media may not utilize camera phones, either. The communications staff will alert the media of the permissible "shooting" periods before and during each practice.
- Video of practice or press conferences by an individual or media outlet can be posted on social-media sites in compliance with the NFL online-content policy.
- No live-streaming or live broadcast of practice or press conferences or open locker room is permitted by an individual or media outlet at any time on any platform.
- NO entries about specific schemes, personnel groupings or anything that might be related in any way to game planning. If you have ANY questions about this, please ask a member of the Packers' communications staff before posting.
- NO entries regarding "football communications," including specific exchanges between coaches and players that might be overheard. Acknowledgement that the conversation occurred is acceptable, but we ask that the details of the conversation be withheld.
- NO detailed speculation as to the potential nature or severity of an injury. Once again, acknowledging that an injury occurred and providing general details (i.e., "right leg ..." or "left wrist ...") is permitted, but anything beyond that would be purely speculative and possibly inaccurate.
- Media are NOT permitted to photograph or shoot b-roll of injured players rehabbing on the practice field.
- Photographers (video and still) are asked to avoid filming, photographing, printing and/or airing any shots of any injury situation, while the injury occurs, while trainers attend to/treat the injured player, and while the player is leaving the field, either on his own or with aid. This includes minor injuries.
- Tripods are not allowed to be used while filming from the sideline.

NFL ONLINE-CONTENT POLICY

Accredited Organizations may supplement its traditional media distribution platform (e.g., newspaper, television, radio) with other new media distribution platforms that it controls (e.g., websites, official social

THE DOPE SHEET

media accounts, applications, podcasts), provided that, with respect to such new media distribution platforms: (i) any use of film or video or digital still images is limited to a reasonable amount or number (as applicable), and used only to illustrate or support news and editorial coverage of the Game or Event (as opposed to use in connection with or on commercial products (e.g., apparel, posters, commemorative programs, or other types of souvenir or other merchandise, or sponsored content) purposes; (ii) any use of film or video or digital still images is not used to create Simulated Video of game action; (iii) no video of game action is used (except that, if the Accredited Organization is a television broadcaster, Game or Event highlights may be shown as part of a single, non-archived, online "simulcast" of any regularly scheduled television news programming the Accredited Organization may broadcast, provided it adheres to the limits on such broadcasts set forth below); and (iv) use of non-game audio and video content obtained as a result of credentialed card access (e.g., press conferences, training camp, practice and/or interviews at NFL venues or events): (1) must be limited to 90 seconds maximum per day (180 seconds maximum -- 90 seconds per Member Club -- in two-Member Club markets). (2) may not be posted or streamed "live" or in real time in any form or medium and may not be archived (i.e., made available for on-demand public access for more than 24 hours after posting, etc.), (3) may appear only in an editorial context (i.e., no sponsorship, merchandising or advertising integrated with or around the content, including digital advertising, etc.), and (4) must be accompanied by links back to NFL.com and to the applicable Member Club's web site.

INJURY INFORMATION

All injury information will be issued by Head Coach Matt LaFleur. Please do not address injury questions to another coach or staff member.

CELL PHONES

The team does not tolerate cell-phone distractions at practice. Please set all phones to off or vibrate. Phone conversations are strongly discouraged, but if necessary, should be conducted well away from the field.

POOL REPORTER

As assigned by the Professional Football Writers of America (PFWA), the Green Bay pool reporter for this season is Rob Demovsky of ESPN.com.

MISCELLANEOUS

All items brought to practice (cameras, bags, tripods, equipment, etc.) should be stored against the wall, away from the field, for safety reasons.

- Food is not allowed during practice.
- Any equipment not stored should be held at all times; when avoiding oncoming action, it is important that anything in your possession moves as you move.
- No players or coaches may be actively engaged in conversation or interviewed while practice is in progress.

CREDENTIALS

All credential requests may be requested through Sarah Quick, assistant director of communications, via email: quicks@packers.com. All media must now register in Accredit. Credentials will not be mailed. Credentials can be picked up on gameday at Media Will Call on the south side of the stadium near the Invisalign Gate. Media Will Call opens four hours prior to kickoff.

PHOTO CREDENTIALS

Photo credentials will not be issued to freelance photographers unless on a specific assignment from an accredited organization. Credentials are not provided to "grips" due to space limitations.

STADIUM ACCESS

Please enter through the loading dock/security entrance with your 2024 non-gameday credential. Those with a simplex card can enter through the media workroom entrance. Please email Sarah Quick (quicks@packers.com) if a day pass is needed.

GAME-CREDENTIAL DEADLINES

- Following are credential application deadlines for the Packers' regular-season games. All written requests should be directed to Sarah Quick via email at quicks@ packers.com.
- Philadelphia Eagles Monday, Jan. 6 by noon

	RUSHING	48	Asses Attempted, Game Aaron Rodgers, vs. TB, Jan. 24, 2021 (33 comp.)
	hammede Orange and	46	Aaron Rodgers, vs. NYG, Jan. 15, 2012 (26 comp.)
Most At 163	tempts, Career	45	Brett Favre, at DalC, Jan. 16, 1994 (28 comp.)
146	Edgar Bennett (10 games) Jim Taylor (7 games)		Aaron Rodgers, at Atl., Jan. 22, 2017 (27 comp.)
140	Dorsey Levens (14 games)	44	Brett Favre, at StLR, Jan. 20, 2002 (26 comp.)
	tempts, Game		Aaron Rodgers, at Ari., Jan. 16, 2016 (24 comp.)
31	Jim Taylor, at NYG, Dec. 30, 1962	Most V	Aaron Rodgers, at DalC, Jan. 15, 2017 (28 comp.) ards Passing, Career
27	Ryan Grant, vs. Sea., Jan. 12, 2008	5,894	Aaron Rodgers (22 games)
	Jim Taylor, vs. CleB, Jan. 2, 1966	5,311	Brett Favre (22 games)
	Dorsey Levens, at SF, Jan. 11, 1998	1,753	Bart Starr (10 games)
	Dorsey Levens, at SF, Jan. 3, 1999		ards Passing, Game
	ards Rushing, Career	423	Aaron Rodgers, at Ari., Jan. 10, 2010
647	Dorsey Levens (14 games)	366	Aaron Rodgers, at Atl., Jan. 15, 2011
561 523	Edgar Bennett (10 games) James Starks (10 games)	362	Aaron Rodgers, vs. NYG, Jan. 8, 2017
	ards Rushing, Game	355	Aaron Rodgers, at DalC, Jan. 15, 2017
201	Ryan Grant, vs. Sea., Jan. 12, 2008 (27 att.)	346	Aaron Rodgers, vs. TB, Jan. 24, 2021
156	Ahman Green, at Phi., Jan. 11, 2004 (25 att.)		ames, 300 or More Yards Passing, Career
123	James Starks, at Phi., Jan. 9, 2011 (23 att.)	8	Aaron Rodgers (22 games)
118	Aaron Jones, at DalC, Jan. 14, 2024 (21 att.)	3	Brett Favre (22 games)
116	Dorsey Levens, at SF, Jan. 3, 1999 (27 att.)	1	Lynn Dickey (2 games)
Longest	t Run From Scrimmage	· · ·	Bart Starr (10 games)
71	James Lofton, at DalC, Jan. 16, 1983 (TD)	Most C	onsecutive Games, 300 or More Yards Passing
61	Eddie Lacy, at Ari., Jan. 16, 2016	2	Aaron Rodgers, 2016
60	Aaron Jones, vs. LARm, Jan. 16, 2021		buchdown Passes, Career
	ames, 100 or More Yards Rushing, Career	45	Aaron Rodgers (22 games)
3	Dorsey Levens (14 games)	39	Brett Favre (22 games)
2	Aaron Jones (7 games)	15	
1	Paul Hornung (5 games) Eddie Lacy (5 games)		buchdown Passes, Game
	Ryan Grant (6 games)	4	Bart Starr, at DalC, Jan. 1, 1967
	Edgar Bennett (7 games)		Lynn Dickey, vs. StLC, Jan. 8, 1983
	Ahman Green (7 games)		Aaron Rodgers, at Ari., Jan. 10, 2010
	Jim Taylor (7 games)		Aaron Rodgers, vs. NYG, Jan. 8, 2017
	James Starks (10 games)	3	13 times (last: Jordan Love, at DalC, Jan. 14, 2024)
Most Co	onsec. Games, 100 or More Yards Rushing		onsecutive Games, Touchdown Pass
2	Dorsey Levens (1997)	*18	Brett Favre (1995-98, 2001-04, 2007) (*NFL record now 2
	Aaron Jones (2023)	12	Aaron Rodgers (2010-16)
1	Eight times (last: Eddie Lacy, 2014)	6	Bart Starr (1965-67)
Most Ru	ushing Touchdowns, Career	-	asses Had Intercepted, Career
7	Aaron Jones (7 games)	28	Brett Favre (22 games)
5	Edgar Bennett (10 games)	13	Aaron Rodgers (22 games)
4	Dorsey Levens (14 games)	4	Arnie Herber (3 games)
0	John Kuhn (15 games)	3	Irv Comp (1 game)
3	Paul Hornung (5 games)		Lynn Dickey (2 games)
	Ryan Grant (6 games) Ahman Green (7 games)		Bart Starr (10 games)
	Aaron Rodgers (21 games)	Most Pa	asses Had Intercepted, Game
Most Ru	ushing Touchdowns, Game	**6	Brett Favre, at StLR, Jan. 20, 2002 (44 att.)
3	Ryan Grant, vs. Sea., Jan 12, 2008	4	Brett Favre, vs. Min., Jan. 9, 2005 (33 att.)
	Aaron Jones, at DalC, Jan. 14, 2024	3	Arnie Herber, vs. NYG, Dec. 10, 1939 (8 att.)
2	Elijah Pitts, vs. KC, Jan. 15, 1967		Irv Comp, at NYG, Dec. 17, 1944 (10 att.)
	Travis Williams, vs. LARm, Dec. 23, 1967		Lynn Dickey, at DalC, Jan. 8, 1983 (36 att.)
	Edgar Bennett, vs. SF, Jan. 4, 1997	Longes	t Pass Completion
	Ahman Green, vs. Sea., Jan. 4, 2004	90	Brett Favre to Donald Driver,
	Ty Montgomery, at DalC, Jan. 15, 2017		vs. NYG, Jan. 20, 2008 (TD)
Magt	Aaron Jones, vs. Sea., Jan. 12, 2020	81	Brett Favre to Antonio Freeman,
Most Co 3	Aaron Jones (2019-20)		vs. NE, Jan. 26, 1997 (TD)
2	Paul Hornung (1965)	75	Aaron Rodgers to Aaron Jones,
2	Edgar Bennett (1994-95)		vs. SF, Jan. 22, 2022
	Edgar Bennett (1994-95)	73	Brett Favre to Robert Brooks,
	Dorsey Levens (1997)		at DalC, Jan. 14, 1996 (TD)
	DuJuan Harris (2012)	66	Cecil Isbell to Wayland Becker,
			at NYG, Dec. 11, 1938
	DACOINIO	66	Brett Favre to Dorsey Levens,
	PASSING		vs. Car., Jan. 12, 1997
		65	Aaron Rodgers to Davante Adams,
Most Pa	asses Completed, Career		at SF, Jan. 19, 2020
501	Aaron Rodgers (22 games)	•	Completion Percentage, Career (Min. 50 att.)
438	Brett Favre (22 games)	67.27%	Jordan Love (37-55)
130	Bart Starr (10 games)	64.73%	Aaron Rodgers (501-774)
	asses Completed, Game	61.03%	Bart Starr (130-213)
33	Aaron Rodgers, vs. TB., Jan. 24, 2021 (48 att.)		Completion Percentage, Game (Min. 20 att.)
31	Aaron Rodgers, at Atl., Jan. 15, 2011 (36 att.)	86.11%	Aaron Rodgers, at Atl, Jan. 15, 2011 (31-36)
00	Aaron Rodgers, at SF, Jan. 19, 2020 (39 att.)	79.49%	Aaron Rodgers, at SF, Jan. 19, 2020 (31-39)
28	Brett Favre, at DalC, Jan. 16, 1994 (45 att.)	78.26%	Brett Favre, vs. Sea., Jan. 12, 2008 (18-23)
	Aaron Rodgers, at Ari., Jan. 10, 2010 (42 att.) Aaron Rodgers, at DalC, Jan. 15, 2017 (43 att.)	76.19%	Jordan Love, at DalC, Jan. 14, 2024 (16-21)
	AAUU DUUUEIS ALUAIL JAU 15 2017 (43 ATT)		
Mont D-		75.86%	Brett Favre, vs. SF, Jan. 13, 2002 (22-29)
	asses Attempted, Career	75.00%	Brett Favre, vs. SF, Jan. 13, 2002 (22-29)
Most Pa 774 721		75.00%	* NFL record ** Shares NFL record

RECEIVING

Most Receptions, Career

- Davante Adams (11 games) 72
- 5/ Jordy Nelson (13 games)
- 50 Greg Jennings (10 games)
- 49 Donald Driver (15 games)
- 17 Randall Cobb (11 games)
- Antonio Freeman (14 games) Most Receptions, Game
- Edgar Bennett, at DalC, Jan. 16, 1994 (53 vds.) Antonio Freeman, vs. Den., Jan. 25, 1998 (126 yds.) Jordy Nelson, vs. Pit., Feb. 6, 2011 (140 vds.) Davante Adams, at SF, Jan. 19, 2020 (138 yds.) Davante Adams, vs. LARm, Jan. 16, 2021 (66 yds.) Davante Adams, vs. TB, Jan, 24, 2021 (67 vds.) Aaron Jones, vs. SF, Jan. 22, 2022 (129 yds.) Davante Adams, vs. SF, Jan. 22, 2022 (90 yds.) (10 times, last; Davante Adams vs. Sea, Jan, 12, 8

2020, 160 yds.) Most Consecutive Games, Reception

- 13 Dorsey Levens (1994-98, 2001)
- 12 Antonio Freeman (1995-98, 2001)
- Donald Driver (2002-04, 2007, 2009-11) 11 Robert Brooks (1993-95, 1997-98)
- Jordy Nelson (2010-14, 2016) Davante Adams (2014-16, 2019-21) 10 Greg Jennings (2007, 2009-12)

James Jones (2009-13, 2015)

Most Yards Receiving, Career

- 910 Davante Adams (11 games)
- 748 Antonio Freeman (14 games)
- 675 Donald Driver (15 games)
- Most Yards Receiving, Game
 - 160 Davante Adams, vs. Sea., Jan. 12, 2020 (8 rec.) 159
 - Jermichael Finley, at Ari., Jan. 10, 2010 (6 rec.) 151 Romeo Doubs, at DalC, Jan. 14, 2024 (6 rec.)
 - 148 John Jefferson, vs. StLC, Jan. 8, 1983 (6 rec.)
 - 145 Jeff Janis, at Ari., Jan. 16, 2016 (7 rec.)

Most Games, 100 or More Yards Receiving, Career

- 4 Davante Adams (11 games) 3 Greg Jennings (10 games) Robert Brooks (11 games) Antonio Freeman (14 games) 2 Sterling Sharpe (2 games) Javon Walker (4 games)
 - Carroll Dale (8 games)
- Randall Cobb (12 games)

Most Consecutive Games, 100 or More Yards Receiving Sterling Sharpe (1993) 2

Robert Brooks (1995) Antonio Freeman (1997) Javon Walker (2002-03) Greg Jennings (2010) Davante Adams (2019)

Most Touchdown Receptions, Career

- 10 Antonio Freeman (14 games)
- Davante Adams (11 games) 8
- Greg Jennings (10 games) 6
- 5 Boyd Dowler (10 games) Randall Cobb (12 games) Jordy Nelson (13 games)



Most Touchdown Receptions, Game

- *3 Sterling Sharpe, at Det., Jan. 8, 1994 Randall Cobb. vs. NYG. Jan. 8, 2017 2
- Ron Kramer, at Phi., Dec. 26, 1960 Max McGee, vs. KC, Jan. 15, 1967 Boyd Dowler, vs. DalC, Dec. 31, 1967 John Jefferson, vs. StLC, Jan. 8, 1983 Robert Brooks, at DalC, Jan. 14, 1996 Antonio Freeman, vs. Den., Jan. 25, 1998 Antonio Freeman, at SF, Jan. 3, 1999 Antonio Freeman, at StLR, Jan, 20, 2002 Robert Ferguson, at Phi., Jan. 11, 2004 Greg Jennings, vs. Sea., Jan. 12, 2008 Grea Jennings, vs. Pit., Feb. 6, 2011 Jeff Janis, at Ari., Jan. 16, 2016 Davante Adams, vs. Sea., Jan. 12, 2020

Most Consecutive Games, Touchdown Reception

- 5 Antonio Freeman (1997-98, 2001)
 - James Jones (2009-10) З Carroll Dale (1965-66) 2 Max McGee (1966) Boyd Dowler (1967) James Lofton (1982) Sterling Sharpe (1993) Mark Chmura (1995) Keith Jackson (1995) Antonio Freeman (1996) John Kuhn (2011-12) Randall Cobb (2014-15) Jared Cook (2016) Davante Adams (2020)

INTERCEPTIONS BY

Most Interceptions By, Career

- 5 Sam Shields (10 games) 4 Joe Laws (4 games) Eugene Robinson (6 games) Craig Newsome (7 games) Herb Adderley (9 games) Tramon Williams (15 games) 3 Jaire Alexander (7 games) Ha Ha Clinton-Dix (7 games) Tyrone Williams (10 games) Mike Prior (14 games) Most Interceptions By, Game Joe Laws, at NYG, Dec. 17, 1944 Charley Brock, vs. NYG, Dec. 10, 1939 2 Eugene Robinson, vs. SF, Jan. 4, 1997 Tramon Williams, at Atl., Jan. 15, 2011 Sam Shields, at ChiB, Jan. 23, 2011 Ha Ha Clinton-Dix, at Sea., Jan. 18, 2015 Jaire Alexander, vs. TB, Jan. 24, 2021 Most Consecutive Games, Interception Craig Newsome (1996) 3 2 Herb Adderley (1967) Terrell Buckley (1993)
- Eugene Robinson (1997) Tramon Williams (2010) Sam Shields (2012) Damarious Randall (2015-16)

Longest Interception Return

- George Teague, at Det., Jan. 8, 1994 (TD) *101
 - 78 Damarious Randall, vs. NYG, Jan. 8, 2017
 - Tramon Williams, at Atl, Jan. 15, 2011 (TD) Darnell Savage, at DalC, Jan. 14, 2024 (TD) 70
 - 64 60
 - Herb Adderley, vs. Oak., Jan. 14, 1968 (TD)

SCORING

Most Points, Career

- Mason Crosby (31 FG, 70 PAT) (23 games) 163
- 73 Chris Jacke (15 FG, 28 PAT) (10 games) 72 Antonio Freeman (12 TD) (14 games)

Most Points. Game

- 19 Paul Hornung, vs. NYG, Dec. 31, 1961 (1 TD, 3 FG, 4 PAT)
- Sterling Sharpe, at Det., Jan. 8, 1994 (3 TD) 18 Ryan Grant, vs. Sea., Jan. 12, 2008 (3 TD) Randall Cobb, vs. NYG, Jan. 8, 2017 (3 TD)
- 16 Mason Crosby, vs. Sea., Jan. 18, 2015 (5 FG, 1 PAT)

Most Co 23	Mason Crosby (2007, 2009-16, 2019-21)	КІС
23 10	Chris Jacke (1993-96)	RIC RIC
10	Ryan Longwell (1997-98, 2001-04)	Most Kickoff Retu
7	Don Chandler (1965-67)	20 Antonio Free
	ouchdowns, Career	12 Randall Cob
12	Antonio Freeman (14 games)	11 Corey Harris Most Kickoff Retu
8	Aaron Jones (7 games) Davante Adams (11 games)	7 Del Rodgers
7	John Kuhn (15 games)	Antonio Free
6	Greg Jennings (10 games)	Roell Presto
	Dorsey Levens (14 games)	6 Antonio Free
	ouchdowns, Game	5 Corey Harris
3	Sterling Sharpe, at Det., Jan. 8, 1994	Tramon Will Most Kickoff Retu
	Ryan Grant, vs. Sea., Jan. 12, 2008 Randall Cobb, vs. NYG, Jan. 8, 2017	413 Antonio Free
	Aaron Jones, at DalC, Jan. 14, 2024	277 Desmond He
Most Co	onsecutive Games Scoring Touchdown	253 Corey Harris
5	Antonio Freeman (1997-98, 2001)	Most Kickoff Return
3	Antonio Freeman (1996)	194 Roell Presto
0	Aaron Jones (2019-20)	154 Desmond He 148 Antonio Free
2 Most Fi	18 times (last: Davante Adams, 2020) eld Goals Attempted, Career	148 Antonio Free Highest Average, 0
35	Mason Crosby (23 games)	23.0 Corey Harris
22	Chris Jacke (10 games)	20.8 Najeh Daver
21	Ryan Longwell (10 games)	20.7 Antonio Free
	eld Goals Attempted, Game	Highest Average, C
5	Jerry Kramer, at NYG, Dec. 30, 1962	38.5 Desmond He 29.7 Corey Harris
	Mason Crosby, at Sea., Jan. 18, 2015	29.7 Corey Harris
4	Don Chandler, vs. Oak., Jan. 14, 1968 Chris Jacke, vs. Det., Dec. 31, 1994	Longest Kickoff Re
	Chris Jacke, vs. Car., Jan. 12, 1997	99 Desmond He
	Ryan Longwell, at SF, Jan. 11, 1998	73 Keisean Nix
3	10 times (last: Anders Carlson, at SF, Jan. 20, 2024)	51 Corey Harris
	eld Goals, Career	
31	Mason Crosby (23 games)	
15	Chris Jacke (10 games) Ryan Longwell (10 games)	
9	Don Chandler (7 games)	Most Punts, Game
	eld Goals, Game	8 Donny Ande
**5	Mason Crosby, at Sea., Jan. 18, 2015	Ron Widby,
##4	Don Chandler, vs. Oak., Jan. 14, 1968	Tim Mastha
3	Paul Hornung, vs. NYG, Dec. 31, 1961	Tim Mastha 7 Clarke Hinkl
	Jerry Kramer, at NYG, Dec. 30, 1962 Don Chandler, vs. CleB, Jan. 2, 1966	Craig Hentri
	Chris Jacke, vs. Det., Dec. 31, 1994	Josh Bidwel
	Chris Jacke, vs. Car., Jan. 12, 1997	6 Six times (la
	Ryan Longwell, at SF, Jan. 11, 1998	Highest Gross Pun
	onsecutive Field Goals	47.0 Tim Mastha
*23	Mason Crosby (2010-16)	Corey Bojore 45.3 Tim Mastha
5	Don Chandler (1965) Chris Jacke (1996)	Longest Punt
4	Don Chandler (1967)	66 Jacob Schu
	Jan Stenerud (1982)	65 Tim Mastha
	Chris Jacke (1994)	64 Boyd Dowle
	Chris Jacke (1995)	
	Ryan Longwell (1997-98)	
	Ryan Longwell (1998-2001) Mason Crosby (2020)	P
Longest	t Field Goal	
56	Mason Crosby, at DalC, Jan. 15, 2017	Most Punt Returns
51	Chris Jacke, vs. Det., Dec. 31, 1994	19 Willie Wood
	Mason Crosby, at DalC, Jan. 15, 2017	14 Robert Broo
50	Chris Jacke, at DalC, Jan. 8, 1995	11 Micah Hyde
48	Mason Crosby, at Sea., Jan. 18, 2015 Mason Crosby, at Sea., Jan. 18, 2015	10 Antonio Cha Antonio Free
Most (O	ne-Point) Points After Touchdown, Career	Most Punt Returns
70	Mason Crosby (23 games)	##6 Desmond He
28	Chris Jacke (10 games)	Antonio Cha
22	Don Chandler (7 games)	5 Willie Wood
	ne-Point) Points After Touchdown, Game	Micah Hyde
6	Mason Crosby, vs. Sea., Jan. 12, 2008	4 Irv Comp, at
	Mason Crosby, at Ari., Jan. 10, 2010 Mason Crosby, at Atl., Jan. 15, 2011	Willie Wood Antonio Free
	Anders Carlson, at DalC, Jan. 15, 2011	Randall Cob
5	Don Chandler, vs. KC, Jan. 15, 1967	nandan 000
-	Jan Stenerud, vs. StLC, Jan. 8, 1983	
	Chris Jacke, vs. SF, Jan. 4, 1997	
	Mason Crosby, vs. NYG, Jan. 8, 2017	
4	Nine times (last: Mason Crosby, vs. Sea., Jan. 12, 2020)	
Safeties	None	

CKOFF RETURNS

Irns. Career

- eeman (14 games)
- bb (12 games)
- is (4 games)

urns. Game

- rs, at DalC, Jan. 16, 1983 (148 yds.) eeman, at DalC, Jan. 14, 1996 (148 vds.) on, at SF, Jan. 3, 1999 (194 yds.) eeman, vs. Den., Jan. 25, 1998 (104 yds.) is, at DalC, Jan. 8, 1995 (132 vds.)
- lliams, vs. Sea., Jan. 12, 2008 (111 yds.) urn Yards, Career

eeman (14 games)

- Howard (3 games)
- is (4 games)
- urn Yards, Game

on, at SF, Jan. 3, 1999 (7 ret.)

- Howard, vs. NE, Jan. 26, 1997 (4 ret.)
- eeman, at DalC, Jan. 14, 1996 (7 ret.)
- Career (Min. 10 returns)
- is (11-253) (4 games)
- enport (10-208) (3 games)
- eeman (20-413) (14 games)

Game (Min. 3 returns)

- loward, vs. NE, Jan. 26, 1997 (4-154)
- is. at Det., Jan. 8, 1994 (3-89)
- on, at SF, Jan. 3, 1999 (7-194)

leturn

- loward, vs. NE. Jan. 26, 1997 (TD)
- xon, at SF, Jan. 20, 2024
- is. at DalC. Jan. 8, 1995

PUNTING

e

8	Donny Anderson, at DalC, Dec. 31, 1967
	Ron Widby, at Was., Dec. 24, 1972
	Tim Masthay, at ChiB, Jan. 23, 2011
	Tim Masthay, vs. Min., Jan. 5, 2013
7	Clarke Hinkle, vs. BosR, Dec. 13, 1936
	Craig Hentrich, vs. NE, Jan. 26, 1997
	Josh Bidwell, at Phi., Jan. 11, 2004
6	Six times (last: Jacob Schum, vs. NYG, Jan. 8, 2017)
lighest	Gross Punting Average, Game (Min. 4 punts)
47.0	Tim Masthay, at SF, Jan. 12, 2013 (4-188)
	Corey Bojorquez, vs. SF, Jan. 22, 2022 (5-235)
45.3	Tim Masthay, at Was., Jan. 10, 2016 (4-181)
ongest	Punt
66	Jacob Schum, at DalC, Jan. 15, 2017
65	Tim Maethay at ChiR Jan 23 2011

- ly, at Chi er. vs. NYG. Dec. 31, 1961

UNT RETURNS

s, Career

- d (10 games)
- oks (11 games)
- e (8 games)
- atman (3 games) eeman (14 games)

s, Game

- loward, vs. NE, Jan. 26, 1997 (90 yds.) atman, at Phi., Jan. 11, 2004 (27 yds.)
 - d, vs. Oak., Jan. 14, 1968 (35 yds.)
 - e, vs. NYG, Jan. 8, 2017 (50 yds.)
- at NYG, Dec. 17, 1944 (55 yds.) d. vs. DalC. Dec. 31, 1967 (21 vds.) eeman, at DalC, Jan. 14, 1996 (54 yds.) bb, vs. Min., Jan. 5, 2013 (17 yds.)

* NFL record ** Shares NFL record ## Shares Super Bowl record

INDIVIDUAL/TEAM PLAYOFF RECORDS

- Most Punt Return Yards, Career
 - 214 Robert Brooks (11 games) 210 Desmond Howard (3 games)
 - 143 Antonio Freeman (14 games)
- Most Punt Return Yards, Game
 - 117
 - Desmond Howard, vs. SF, Jan. 4, 1997 (2 ret.) Desmond Howard, vs. NE, Jan. 26, 1997 (6 ret.) #9N
 - 72 Antonio Freeman, vs. Atl., Dec. 31, 1995 (3 ret.)
- Highest Punt Return Average, Career (Min. 9 returns) Desmond Howard (9-210) (3 games) 233
 - 153 Robert Brooks (14-214) (11 games)
 - 143 Antonio Freeman (10-143) (14 games)
- Highest Punt Return Average, Game (Min. 3 returns)
- 24 0 Antonio Freeman, vs. Atl., Dec. 31, 1995 (3-72)
 - 15.7 Robert Brooks, vs. TB, Jan, 4, 1998 (3-47)
 - Desmond Howard, vs. NE. Jan. 26, 1997 (6-90) 15.0

Longest Punt Return

- Antonio Freeman, vs. Atl., Dec. 31, 1995 (TD) 76
- 71 Desmond Howard, vs. SF. Jan. 4, 1997 (TD)
- Desmond Howard, vs. SF. Jan. 4, 1997 46

MISCELLANEOUS

Most Sacks, Career (Since 1982)

- Clay Matthews (15 games) 11
- 8 Reggie White (14 games)
- Nick Perry (8 games) 7
- 5 Kenny Clark (10 games)
- Julius Peppers (7 games) 45

Most Sacks, Game (Since 1982)

- ##3 Reggie White, vs. NE, Jan. 26, 1997
- 25 Nick Perry, at Was., Jan. 10, 2016 2 Mike Butler, vs. StLC, Jan. 8, 1983 Reggie White, at Det., Jan. 8, 1994 Bryce Paup, vs. Det., Dec. 31, 1994 Sean Jones, vs. Atl., Dec. 31, 1995 Keith McKenzie, at SF, Jan. 11, 1998 Aaron Kampman, at Phi., Jan. 11, 2004 Clay Matthews, at Atl., Jan. 15, 2011 Clay Matthews, vs. Min., Jan. 5, 2013 Morgan Burnett, at Sea., Jan. 18, 2015 Mike Neal, at Was., Jan. 10, 2016 Preston Smith, vs. Sea., Jan. 12, 2020 Za'Darius Smith, vs. Sea., Jan. 12, 2020 Rashan Gary, vs. SF, Jan. 22, 2022

Blocked Kicks, Game

10

q

q

a

8

8

- Lon Evans, vs. BosR, Dec. 13, 1936 (FG, punt) Gary Lewis, vs. StLC, Jan. 8, 1983 (PAT, FG)
- Ernie Smith, vs. BosR, Dec. 13, 1936 (punt) Lee McLaughlin, at ChiB. Dec. 14, 1941 (PAT) Henry Jordan, vs. CleB, Jan. 2, 1966 (FG) Dave Robinson, vs. LARm, Dec. 23, 1967 (FG) Bernardo Harris, at DalC, Jan. 14, 1996 (punt) Bob Kuberski, vs. TB, Jan. 4, 1998 (FG) Cletidus Hunt, vs. SF, Jan. 13, 2002 (FG) Brad Jones, vs. NYG, Jan. 15, 2012 (FG) Datone Jones, vs. DalC, Jan. 11, 2015 (FG)

GAMES

- 22 Mason Crosby (2007, 2009-16, 2019-21)
- 22 Brett Favre (1993-98, 2001-04, 2007) Aaron Rodgers (2007, 2009-16, 2019-21)
- William Henderson (1995-98, 2001-04) 16 T.J. Lang (2009-16)
- Gilbert Brown (1993, 1995-98, 2001-03) 15 Earl Dotson (1993, 1995-98, 2001-02) Donald Driver (2001-04, 2007, 2009-12) John Kuhn (2007, 2009-15) Clay Matthews (2009-16) Tramon Williams (2007, 2009-14, 2019)

MOST POSTSEASON MEETINGS, OVERALL

TEAM RECORDS

all single-game records

NET YARDS GAINED

- Most Yards Gained, Game 493
 - at Arizona, Jan. 10, 2010 (89 ru., 404 pa.) 181
 - vs. Los Angeles Rams, Jan. 16, 2021 (188 ru., 296 pa.) 479
 - vs. Carolina, Jan. 12, 1997 (201 ru., 278 pa.)
 - 466 at Dallas Cowboys, Jan. 16, 1983 (158 ru., 308 pa.) 442 at Atlanta, Jan. 15, 2011 (96 ru., 346 pa.)

Fewest Yards Gained, Game

- vs. Dallas Cowboys, Dec. 31, 1967 (80 ru., 115 pa.) 195
- vs. San Francisco, Jan. 4, 1997 (139 ru., 71 pa.) 210
- 211 at Washington, Dec. 24, 1972 (78 ru., 133 pa.)



Butler

FIRST DOWNS

Most First Downs, Game

- 32 at Arizona, Jan. 10, 2010
- 28 at Atlanta, Jan. 15, 2011
 - vs. Los Angeles Rams, Jan. 16, 2021
- 27 at Dallas Cowboys, Jan. 15, 2017
- 25 vs. Seattle, Jan. 12, 2008
- vs. New York Giants, Jan. 15, 2012
- Fewest First Downs, Game
 - vs. Boston Bedskins at New York, Dec. 13, 1936 7
 - vs. New York Giants, Dec. 10, 1939 10
 - at Washington, Dec. 24, 1972
 - at New York Giants, Dec. 17, 1944

RUSHING

Most Yards Gained Rushing, Game

- vs. Seattle, Jan. 12, 2008 (35 att.) 235
- 223 at Philadelphia, Dec. 26, 1960 (42 att.)
- 210 at Philadelphia, Jan. 11, 2004 (37 att.)
- 204 vs. Cleveland Browns, Jan. 2, 1966 (47 att.)
- vs. Carolina, Jan. 12, 1997 (45 att.) 201

Fewest Yards Gained Rushing, Game

- 28 vs. New York Giants, Jan. 20, 2008 (14 att.)
- 31 at Dallas Cowboys, Jan. 16, 1994 (13 att.)
- at Chicago Bears, Dec. 14, 1941 (33 att.) 33

Super Bowl record ## Shares Super Bowl record

No. Teams Seasons No. Teams Seasons Green Bay vs. San Fran. 1995-98, 2001, 2012-13, 2019, 2021, 2023 8 Green Bay vs. N.Y. Giants 1938-39, 1944, 1961-62, 2007, 2011, 2016 Dal. Cowboys vs. L.A. Rams 1973, 1975-76, 1978-80, 1983, 1985, 2018 1970-72, 1981, 1992-94, 2021-22 Dal. Cowboys vs. San Fran. 1981, 1984-86, 1990, 1993, 2002, 2011 ins 1937, 1940, 1942-43, 1984, 1986-87 8 N.Y. Giants vs. San Fran. Chi. Bears vs. Wash./Bos. Redskins 1966-67, 1982, Green Bay vs. Dal. Cowboys 1993-95, 2014, 2016, 2023 Dal. Cowboys vs. Minnesota 1971, 1973, 1975, 1977 Chi. Bears vs. N.Y. Giants 1933-34, 1941, 1946, 1956, 1963, 1985, 1996, 1999, 2009 1969, 1974, 1976-78, 1988, 1999 1990 7 Minnesota vs. L.A./Stl. Bams 1970, 1987-89, 1997, 2019 Denver vs. Pittsburgh 1977-78, 1984, 1989, 1997, 2005, 2011, 2015 6 Minnesota vs. San Francisco Oakland/L.A. Raiders vs. Pittsburgh 6 1972-76, 1984

TEAM PLAYOFF RECORDS

- Most Rushing Attempts, Game
 - 51 vs. New York Giants, Dec. 10, 1939 (131 yds.)
 - at New York Giants, Dec. 17, 1944 (162 yds.) vs. Cleveland Browns, Jan. 2, 1966 (204 yds.) 48 47

Fewest Rushing Attempts, Game

- at Dallas Cowboys, Jan. 14, 1996 (48 yds.) 12
- at Dallas Cowboys, Jan. 16, 1994 (31 yds.) 13
 - vs. Pittsburgh, Feb. 6, 2011 (50 vds.)

PASSING

Most Passes Attempted, Game

- vs. Tampa Bay, Jan. 24, 2021 (33 comp.)
- 46 at Dallas Cowboys, Jan. 8, 1995 (21 comp.)
- vs. New York Giants, Jan. 15, 2012 (26 comp.) 45 at Dallas Cowboys, Jan. 16, 1994 (28 comp.) at Atlanta, Jan. 22, 2017 (27 comp.)

Fewest Passes Attempted, Game

- vs. New York Giants, Dec. 10, 1939 10
 - at New York Giants, Dec. 17, 1944 11
 - 15 vs. San Francisco, Jan. 4, 1997
- Most Passes Completed, Game
 - vs. Tampa Bay, Jan. 24, 2021 (48 att.) 33
 - at Atlanta, Jan. 15, 2011 (36 att.) 21
 - at San Francisco, Jan. 19, 2020 (39 att.)
 - 28 at Dallas Cowboys, Jan. 16, 1994 (45 att.)
 - at Arizona, Jan. 10, 2010 (42 att.) at Dallas Cowboys, Jan. 15, 2017 (43 att.)

Fewest Passes Completed, Game

- at New York Giants, Dec. 17, 1944 3
- 7 vs. New York Giants, Dec. 10, 1939
- at New York Giants, Dec. 11, 1938 8

Most Net Yards Gained, Passing, Game

- 404 at Arizona, Jan. 10, 2010 (42-28-1, 4 TD)
- at Atlanta, Jan. 15, 2011 (36-31-0, 3 TD) 346
- 331 vs. New York Giants, Jan. 8, 2017 (40-25-0, 4 TD)
- Fewest Net Yards Gained, Passing, Game
 - vs. San Francisco, Jan. 4, 1997 71
 - at New York Giants, Dec. 17, 1944 72
 - at New York Giants, Dec. 30, 1962 96

Most Touchdowns, Passing, Game

4 at Dallas Cowboys, Jan. 1, 1967 vs. St. Louis Cardinals, Jan. 8, 1983 at Arizona, Jan. 10, 2010 vs. New York Giants, Jan. 8, 2017

13 times (last: at Dallas Cowboys, Jan. 14, 2024)

- Most Passes Had Intercepted, Game
 - at St. Louis Rams, Jan. 20, 2002 6
 - 4 vs. Minnesota, Jan. 9, 2005
 - 3 vs. New York Giants. Dec. 10, 1939 at New York Giants, Dec. 17, 1944 at Dallas Cowboys, Jan. 8, 1983

SCORING

Most Points, Game

- 48 at Atlanta, Jan. 15, 2011 (48-21)
- at Dallas Cowboys, Jan. 14, 2024 (48-32)
- at Arizona, Jan. 10, 2010 (45-51) 45 42
- vs. Seattle, Jan. 12, 2008 (42-20)
- 41 vs. St. Louis Cardinals, Jan. 8, 1983 (41-16)

Fewest Points, Game

- 3 at Washington, Dec. 24, 1972 (16-3)
 - vs. Atlanta, Jan. 4, 2003 (27-7) 7
- q at Dallas Cowboys, Jan. 8, 1995 (35-9)

CONSECUTIVE POSTSEASON WINS, VS. ONE TEAM

Wins	Teams	Seasons
5	*Pittsburgh over Bal./Ind. Colts	1975-76, 1995-96, 2005
5		012-13, 2019, 2021, 2023
4	Dal. Cowboys over Green Bay	1982, 1993-95
4	Green Bay over N.Y. Giants	1939, 1944, 1961-62
4	Indianapolis over Kansas City	1995, 2003, 2006, 2013
4	Minnesota over L.A. Rams	1969, 1974, 1976-77
4	*Oakland over Hou. Oilers/Ten. Titans	
4	*Philadelphia over Minnesota	1980, 2004, 2008, 2017
4	*San Francisco over Minnesota	1988-89, 1997, 2019
3	Buffalo over Miami	1990, 1992, 1995
3	*Cincinnati over Buffalo	1981, 1988, 2022
3	Dal. Cowboys over San Francisco	1970-72
3	Dal. Cowboys over Minnesota	1975, 1977, 1996
3	*Dal. Cowboys over Philadelphia	1992, 1995, 2009
3	*Dal. Cowboys over Tampa Bay	1981-82, 2022
3	*Denver_over Cle. Browns	1986-87, 1989
3	*Green Bay over Dallas	2014, 2016, 2023
5 544 44444333333333333	Green Bay over San Francisco	1995-97
- 3	Hou. Oilers over L.A./S.D. Chargers	s 1960-61, 1979

vs. New York Giants. Dec. 10, 1939 (27-0) 27 at Atlanta, Jan. 15, 2011 (48-21) 25 vs. Kansas City, Jan. 15, 1967 (35-10) vs. St. Louis Cardinals, Jan. 8, 1983 (41-16) vs. New York Giants, Jan. 8, 2017 (38-13) Most Overall Touchdowns, Game at Dallas Cowboys, Jan. 14, 2024 6 vs. Seattle, Jan. 12, 2008 at Arizona, Jan. 10, 2010 at Atlanta, Jan. 15, 2011 at Dallas Cowboys, Jan. 1, 1967 5 vs. Kansas City, Jan. 15, 1967 vs. St. Louis Cardinals, Jan. 8, 1983 vs. Atlanta, Dec. 31, 1995 vs. San Francisco, Jan. 4, 1997 vs. New York Giants, Jan. 8, 2017 Most Field Goals, Game **5 at Seattle, Jan. 18, 2015 ##4 vs. Oakland, Jan. 14, 1968 3 vs. New York Giants. Dec. 31, 1961 at New York Giants, Dec. 30, 1962 vs. Detroit, Dec. 31, 1994 vs. Carolina, Jan. 12, 1997 at San Francisco, Jan. 11, 1998

vs. New York Giants, Dec. 31, 1961 (37-0)

Most (One-Point) Points After Touchdown, Game

vs. Seattle, Jan. 12, 2008 at Arizona, Jan. 10, 2010 at Atlanta, Jan. 15, 2011

Largest Margin of Victory

37

- at Dallas Cowboys, Jan. 24, 2024
- vs. Kansas City, Jan. 15, 1967 vs. St. Louis Cardinals, Jan. 8, 1983
- vs. San Francisco, Jan. 4, 1997
- vs. New York Giants, Jan. 8, 2017
- vs. New York Giants, Jan. 8, 201

Most Safeties

No individual safeties (team safety: vs. Detroit. Dec. 31, 1994)

PUNTING

Most Punts, Game

- 10 at New York Giants, Dec. 17, 1944
- vs. Boston Redskins at New York, Dec. 13, 1936 8 vs. Dallas Cowboys, Dec. 31, 1967
- at Washington, Dec. 24, 1972
- at Chicago Bears, Jan. 23, 2011
- vs. Minnesota, Jan. 5, 2013

Fewest Punts, Game

- **N at Atlanta, Jan. 15, 2011
- vs. St. Louis Cardinals, Jan. 8, 1983 1
 - vs. Atlanta, Jan. 4, 2003

- at San Francisco, Jan. 3, 1999

Highest Gross Average, Game (Min. 4 punts)

- at San Francisco, Jan. 12, 2013 (4-188) 47.0
 - 45.3 at Washington, Jan. 10, 2016 (4-181)

** Shares NFL record ## Shares Super Bowl record

Wins	Teams	Seasons
	*Indianapolis over Denver	2004-05, 2014
2	*Kansas City over Buffalo	2020, 2021, 2023
2		
3	*L.A. Rams over Dallas	1983, 1985, 2018
న	*L.A. Rams over Tampa Bay	1979, 1999, 2021
3	*Miami over Kansas City	1971, 1990, 1994
- 3	*New England over Jacksonville	2005, 2007, 2017
- 3	*New England over Pittsburgh	2001, 2004, 2016
3	*New England over L.A./S.D. Chargers	2006-07, 2018
3	New Orleans over Philadelphia	2006, 2013, 2018
3	N.Y. Giants over San Francisco	1985-86, 1990
3	*Philadelphia over Atlanta	2002, 2004, 2017
3	*Philadelphia over N.Y. Giants	2006, 2008, 2022
ž	Pittsburgh over Hou, Oilers	1978-79, 1989
ž	*San Francisco over Chi. Bears	1984, 1988, 1994
ž	*San Francisco over Dallas	1994, 2021, 2022
2	*Seattle over Washington	2005, 2007, 2012
3	*Tampa Bay over Philadelphia	2002, 2021, 2023
2		
თთთთთთთთთთთთთთთთთთ თ	*Washington over Detroit	1982, 1991, 1999
- 3	*Washington over Minnesota	1982, 1987, 1992
		*-active streak

- at Arizona, Jan. 10, 2010 at San Francisco, Jan. 20, 2024 2 vs. Carolina, Jan. 12, 1997
 - vs. New York Giants, Jan. 15, 2012 vs. Dallas Cowboys, Jan. 11, 2015
 - at Atlanta, Jan. 22, 2017
 - at Philadelphia, Dec. 26, 1960 (5-226) 45 2

PUNT RETURNS

Most Punt Returns, Game

- *8 at New York Giants, Dec. 17, 1944
- 6 vs. Baltimore Colts, Dec. 26, 1965 ##6 vs. New England, Jan. 26, 1997
 - 6 at Philadelphia, Jan. 11, 2004
 - vs. Boston Redskins at New York, Dec. 13, 1936 at Chicago Bears, Dec. 14, 1941 at Philadelphia, Dec. 26, 1960 vs. Dallas Cowboys, Dec. 31, 1967 vs. Oakland, Jan. 14, 1968 vs. New York Giants, Jan. 8, 2017

Most Yards, Punt Returns, Game

- 117 vs. San Francisco, Jan. 4, 1997 (3 returns)
- 98 at New York Giants, Dec. 17, 1944 (8 returns)
- #90 vs. New England, Jan. 26, 1997 (6 returns)

KICKOFF RETURNS

Most Kickoff Returns, Game

- 7 at Dallas Cowboys, Jan. 16, 1983 at Dallas Cowboys, Jan. 14, 1996 at San Francisco, Jan. 3, 1999 at St. Louis Rams, Jan. 20, 2002
- 6 at Dallas Cowboys, Jan. 1, 1967 at Dallas Cowboys, Jan. 16, 1994 at Dallas Cowboys, Jan. 8, 1995 vs. Denver, Jan. 25, 1998 vs. Seattle, Jan. 4, 2004 at Arizona Jan. 10, 2010

Most Yards, Kickoff Returns, Game

- 194 at San Francisco, Jan. 3, 1999 (7 returns)
- 154 vs. New England, Jan. 26, 1997 (4 returns)
- 148 at Dallas Cowboys, Jan. 16, 1983 (7 returns) at Dallas Cowboys, Jan. 14, 1996 (7 returns)

PENALTIES

Most Penalties, Game

- 11 at Dallas Cowboys, Jan. 14, 1996
- 10 vs. Dallas Cowboys, Jan. 11, 2015
- 9 at San Francisco, Jan. 11, 1998
- vs. Denver, Jan. 25, 1998

Fewest Penalties, Game

- 1 vs. 0akland, Jan. 14, 1968 vs. San Francisco, Jan. 4, 1997 at San Francisco, Jan. 20, 2024
- 2 at New York Giants, Dec. 11, 1938 vs. Cleveland Browns, Jan. 2, 1966 at Dallas Cowboys, Jan. 1, 1967 vs. Dallas Cowboys, Dec. 31, 1967 at Philadelphia, Jan. 9, 2011 vs. Minnesota, Jan. 5, 2013 vs. New York Giants, Jan. 8, 2017

DEFENSIVE RECORDS

TOTAL YARDS ALLOWED

- Fewest Net Yards Allowed, Game
 - 116 vs. Boston Redskins at New York, Dec. 13, 1936
 - vs. New York Giants, Dec. 31, 1961
 vs. Cleveland Browns, Jan. 2, 1966
 - 61 vs. Cleveland Browns, Jan. 2, 1966

Most Net Yards Allowed, Game

- 579 at San Francisco, Jan. 12, 2013
- 531 at Arizona, Jan. 10, 2010
- 510 at Dallas Cowboys, Jan. 14, 2024

FIRST DOWNS

Fewest First Downs Allowed, Game

- *6 vs. New York Giants, Dec. 31, 1961 8 vs. Bos. Bedskins at New York. Dec
 - vs. Bos. Redskins at New York, Dec. 13, 1936
 - vs. Cleveland Browns, Jan. 2, 1966 9 vs. New York Giants, Dec. 10, 1939 vs. Baltimore Colts, Dec. 26, 1965

vs. Detroit, Dec. 31, 1994 Most First Downs Allowed, Game

- 37 at Dallas Cowboys, Jan. 14, 2024
 - 30 at Arizona, Jan. 10, 2010
 - at Atlanta, Jan. 22, 2017

RUSHING

- Fewest Yards Allowed, Rushing, Game
 - * -4 vs. Detroit, Dec. 31, 1994 (15 att.)
 - 21 vs. Atlanta, Dec. 31, 1995 (10 att.)
 - 28 vs. Seattle, Jan. 12, 2008 (18 att.)
 - 31 vs. New York Giants, Dec. 31, 1961 (14 att.)

Most Yards Allowed, Rushing, Game

- 323 at San Francisco, Jan. 12, 2013 (43 att.)
- 285 at San Francisco, Jan. 19, 2020 (42 att.)
- 277 at Chicago Bears, Dec. 14, 1941 (48 att.)

PASSING

Fewest Opponent Passes Attempted, Game

- 8 at San Francisco, Jan. 19, 2020
- 12 at Chicago Bears, Dec. 14, 1941
- vs. Baltimore Colts, Dec. 26, 1965
- Most Opponent Passes Attempted, Game
 - 65 at San Francisco, Jan. 6, 1996 (32 comp.)
 - 60 at Dallas Cowboys, Jan. 14, 2024 (41 comp.)
- 54 vs. Atlanta, Dec. 31, 1995 (30 comp.)

Fewest Opponent Passes Completed, Game

- 5 at Chicago Bears, Dec. 14, 1941 vs. Baltimore Colts, Dec. 26, 1965
- 6 at San Francisco, Jan. 19, 2020
- Most Opponent Passes Completed, Game
- 41 at Dallas Cowboys, Jan. 14, 2024 (60 att.)
 - 32 vs. St. Louis Cardinals, Jan. 8, 1983 (51 att.) at San Francisco, Jan. 6, 1996 (65 att.)
- Fewest Opponent Net Yards, Passing, Game
 - 32 vs. Baltimore Colts, Dec, 26, 1965
 - 48 at Chicago Bears, Dec. 14, 1941
 - 69 at San Francisco, Jan. 19, 2020

Most Opponent Net Yards, Passing, Game

- 392 at Atlanta, Jan. 22, 2017
- 387 at Dallas Cowboys, Jan. 14, 2024
- 375 at Arizona, Jan. 10, 2010

Most Opponent Touchdown Passes, Game 5 at Arizona, Jan. 10, 2010

- 5 at Arizona, Jan. 10, 2010 4 vs. Minnesota, Jan. 9, 2005
- at Atlanta, Jan. 22, 2017

* NFL record # Super Bowl record ## Shares Super Bowl record

BEST POSTSEASON RECORDS VS. ONE TEAM (MINIMUM FOUR GAMES)

DECT											
Team	Opponent	W	L	Pct	Last Meeting	Team	Opponent	W	L	Pct	Last Meeting
Pit.	BalC/Ind.	5	0	1.000	2005 AFC Divisional	Det.	CleB	3	1	.750	1957 NFL Championship
Oak.	Hou0/TenT	4	0	1.000	2002 AFC Championship	Hou0/Ten.T	SD	3	1	.750	2007 AFC Wild Card
Phi.	Min.	4	0	1.000	2017 NFC Championship	KC	TenT/HouO	3	1	.750	2019 AFC Championship
SF	Min.	5	1	.833	2019 NFC Divisional	Mia.	KC	3	1	.750	2023 AFC Wild Card
Buf.	Mia.	4	1	.800	2022 AFC Wild Card	NE	Pit.	3	1	.750	2004 AFC Championship
Den.	NE	4	1	.800	2015 AFC Championship	NE	SD/LAC	3	1	.750	2018 AFC Divisional
Ind.	KC	4	1	.800	2018 AFC Divisional	NO	Phi.	3	1	.750	2018 NFC Divisional
Min.	NO	4	1	.800	2019 NFC Wild Card	NYG	Min.	3	1	.750	2022 NFC Wild Card
NE	Ind.	4	1	.800	2014 AFC Championship	Oak.	Mia.	3	1	.750	2000 AFC Divisional
NE	Jax.	4	1	.800	2017 AFC Championship	Phi.	Atl.	3	1	.750	2017 NFC Divisional
NE	Pit.	4	1	.800	2016 AFC Championship	Phi	ChiB	3	1	.750	2018 NFC Wild Card
DalC	Phi.	3	1	.750	2009 NFC Wild Card	Pit.	BalR	3	1	.750	2014 AFC Wild Card
GB	Sea.	3	1	.750	2019 NFC Divisional	Pit.	Hou0/TenT	3	1	.750	2002 AFC Divisional
						SF	Was.	3	1	.750	1992 NFC Divisional

TEAM PLAYOFF RECORDS

Most Opponent Passes Intercepted

- 6 vs. New York Giants, Dec. 10, 1939 Λ at New York Giants, Dec. 17, 1944 vs. New York Giants. Dec. 31, 1961 vs. New England, Jan. 26, 1997 at Seattle, Jan. 18, 2015
- 3 vs. San Francisco, Jan. 4, 1997 at Chicago Bears, Jan. 23, 2011 vs. Tampa Bay, Jan. 24, 2021

SCORING

Most Points Allowed, Game

- 51 at Arizona, Jan. 10, 2010 (51-45) 45 at St. Louis Rams, Jan. 20, 2002 (45-17) at San Francisco, Jan. 12, 2013 (45-31)
- 44 at Atlanta, Jan. 22, 2017 (44-21)

Fewest Points Allowed, Game

- **0 vs. New York Giants. Dec. 10, 1939 vs. New York Giants. Dec. 31, 1961
- 6 vs. Boston Redskins at New York, Dec. 13, 1936
- 7 at New York Giants, Dec. 17, 1944 at New York Giants, Dec. 30, 1962 vs. Los Angeles Rams, Dec. 23, 1967

vs. Tampa Bay, Jan. 4, 1998 **Opponent Largest Margin of Victory**

- 28 at St. Louis Rams, Jan. 20, 2002 (45-17)
 - 26 at Dallas Cowboys, Jan. 8, 1995 (35-9)
 - 23 at Atlanta, Jan. 22, 2017 (44-21)

Most Opponent Touchdowns Scored, Game

- at Arizona, Jan. 10, 2010 at St. Louis Rams, Jan. 20, 2002 6 at San Francisco, Jan. 12, 2013 at Atlanta, Jan. 22, 2017
- at Dallas Cowboys, Jan. 8, 1995 5 at Dallas Cowboys, Jan. 14, 1996
- 9 times (last: at Dallas Cowboys, Jan. 14, 2024)

Most Opponent Field Goals Scored, Game

3 at Washington, Dec. 24, 1972 at Dallas Cowboys, Jan. 16, 1983 at San Francisco, Jan. 3, 1999 vs. New York Giants, Jan. 20, 2008 vs. New York Giants, Jan. 15, 2012 vs. San Francisco, Jan. 5, 2014 at Dallas Cowboys, Jan. 15, 2017 at San Francisco, Jan. 19, 2020 2 13 times (last: vs. San Francisco, Jan. 22, 2022)

Most Opponent (One-Point) Points After TD, Game

- at St. Louis Rams, Jan. 20, 2002 6 at Arizona, Jan. 10, 2010 at San Francisco, Jan. 12, 2013 5 at Dallas Cowboys, Jan. 8, 1995 at Dallas Cowboys, Jan. 14, 1996
- at Atlanta, Jan. 22, 2017 4 at Dallas Cowboys, Jan. 16, 1983 vs. Denver, Jan. 25, 1998 vs. Minnesota, Jan. 9, 2005 vs. New York Giants, Jan. 15, 2012
- at San Francisco, Jan. 19, 2020 vs. Tampa Bay, Jan. 24, 2021

Most Safeties, Game

1 vs. Detroit, Dec. 31, 1994

PUNTING

Most Opponent Punts, Game

- vs. Boston Redskins at New York, Dec. 13, 1936 10 at New York Giants, Dec. 17, 1944
- at Chicago Bears, Jan. 23, 2011 9
- at New York Giants, Dec. 11, 1938 8 vs. Baltimore Colts, Dec. 26, 1965 vs. Dallas Cowboys. Dec. 31, 1967 vs. Detroit, Dec. 31, 1994 vs. New England, Jan. 26, 1997 vs. New York Giants, Jan. 8, 2017
- at New York Giants, Dec. 30, 1962 vs. Kansas City, Jan. 15, 1967 at Philadelphia, Jan. 11, 2004

Fewest Opponent Punts, Game

- **∩ vs. St. Louis Cardinals, Jan. 8, 1983
- at Arizona, Jan. 10, 2010 1 vs. New York Giants, Jan. 15, 2012 2
- vs. Dallas Cowbovs. Jan. 11, 2015 at Dallas Cowboys, Jan. 15, 2017 at Atlanta, Jan. 22, 2017
 - at San Francisco, Jan. 19, 2020 vs. Tampa Bay, Jan. 24, 2021
 - at Dallas Cowboys, Jan. 14, 2024 3 at Detroit, Jan. 8, 1994
 - at Dallas Cowboys, Jan. 16, 1994
 - at San Francisco, Jan. 3, 1999
 - vs. Pittsburgh, Feb. 6, 2011
 - at San Francisco, Jan. 12, 2013 vs. San Francisco, Jan. 5, 2014
 - at Arizona, Jan. 16, 2016
 - vs. Seattle, Jan. 12, 2020

Opponent Highest Gross Average, Game (Min. 4 Punts)

- 50.6 at Washington, Jan. 10, 2016
- 496 vs. Minnesota, Jan. 5, 2013
- 46.8 vs. San Francisco, Jan. 22, 2022

PUNT RETURNS

- Most Opponent Punt Returns, Game
 - vs. Baltimore Colts. Dec. 26, 1965 5
 - vs. Boston Redskins at New York, Dec. 13, 1936
 - vs. New England, Jan. 26, 1997
 - at Philadelphia, Jan. 11, 2004
 - vs. New York Giants, Jan. 20, 2008
 - at Chicago Bears, Jan. 23, 2011 vs. Pittsburgh, Feb. 6, 2011

Most Yards, Opponent Punt Returns, Game

at Chicago Bears, Dec. 14, 1941 (3 returns) 87

- vs. Boston Redskins at New York, Dec. 13, 1936 (5 returns) 58
- 38 at Philadelphia, Jan. 9, 2011 (4 returns)

KICKOFF RETURNS

Most Opponent Kickoff Returns, Game

- 8 at Atlanta, Jan. 15, 2011 (232 yds.) 7
 - vs. Oakland, Jan. 14, 1968 (127 yds.)
 - vs. St. Louis Cardinals, Jan. 8, 1983 (178 yds.)
 - vs. Carolina, Jan. 12, 1997 (86 yds.)
 - vs. Seattle, Jan. 4, 2004 (98 yds.)
 - vs. Seattle, Jan. 12, 2008 (105 yds.)

6 Nine times (last: vs. Pittsburgh, Feb. 6, 2011) Most Yards, Opponent Kickoff Returns, Game

232 at Atlanta, Jan. 15, 2011 (8 returns)

- vs. Detroit, Dec. 31, 1994 (5 returns) 186

 - 178 vs. St. Louis Cardinals, Jan. 8, 1983 (7 returns)

SACKS

Most Sacks, Game (Since 1963)

- at Philadelphia, Jan. 11, 2004 8 vs. Kansas City, Jan. 15, 1967 6
- at Washington, Jan. 10, 2016
- vs. Los Angeles Rams, Dec. 23, 1967 vs. St. Louis Cardinals, Jan. 8, 1983
- vs. New England, Jan. 26, 1997
- at Atlanta, Jan. 15, 2011
- at Seattle, Jan. 18, 2015
- vs. Seattle, Jan. 12, 2020

PENALTIES

Most Opponent Penalties, Game at Chicago Bears, Dec. 14, 1941 12

- at New York Giants, Dec. 17, 1944 11
 - 8 at San Francisco, Jan. 6, 1996
- at San Francisco, Jan. 12, 2013 at Seattle, Jan. 18, 2015

Fewest Opponent Penalties, Game

- at Philadelphia, Dec. 26, 1960 **0 at New York Giants, Dec. 11, 1938 2
 - vs. New England, Jan. 26, 1997
 - vs. Seattle, Jan. 4, 2004
 - vs. San Francisco, Jan. 5, 2014
 - at San Francisco, Jan. 19, 2020 vs. Tampa Bay, Jan. 24, 2021
 - 12 times (last: vs. Los Angeles Rams, Jan. 16, 2021)

PARTICIPATION – PLAYOFFS

	Care	er	Green	Bay
Player	GP	GS	GP	GŚ :
Zayne Anderson	. 5	0	2	0 :
Corey Ballentine	. 2	0	2 2	0 :
Chris Brooks		0	0	0 :
Karl Brooks	. 2	0	2	0 :
Kenny Clark	10	7	10	7 :
Andre Dillard		0	0	0 :
Romeo Doubs	. 2	2	2	2
Kingsley Enagbare	1	0	1	0 :
Rashan Gary	. 7	3	7	3 :
Josh Jacobs	1	1	0	0
Elgton Jenkins	. 6	6	6	6 :
Tucker Kraft	. 2	2	2	2 :
Jordan Love	. 2	2	2	2 :
Isaiah McDuffie		1	3	1
Xavier McKinney	. 2	2	0	0 :
Brandon McManus	. 4	0	0	0 :
Bo Melton		0	2 2 3 2 2 2 2 2 3	0
Luke Musgrave		1	2	1
Josh Myers	. 3	3	3	3 :
Keisean Nixon		1	2	1 :
Matt Orzech		0	2	0 :
Jayden Reed		1	2	1
Sean Rhyan		0	2	0 :
Robert Rochell		0	2	0 :
Ben Sims		0	2	0
T.J. Slaton		2 1	3	2
Eric Stokes			1	
Zach Tom		2 2 0	2	2 2 0
Carrington Valentine		2	2	2
Lukas Van Ness		0	2 2 2 2 2 2	
Quay Walker		2 2 0	2	2
Rasheed Walker		2	2	2
Christian Watson	. 2	0	2	0

Daniel Whelan Dontayvion Wicks Emanuel Wilson Eric Wilson Colby Wooden Devonte Wyatt Totals	2 6 2 2	0 2 0 2 0 1 48	2 2 2 2 2 2 86	0 2 0 0 1 43
Casah	Caraar	Games		
Coach Matt LaFleur	Career		Green B 7	ay
			0	
Derrick Ansley Rich Bisaccia			-	
Luke Butkus			2 7	
Anthony Campanile			0	
Tom Clements			20	
Wendel Davis			20	
Ryan Downard			7	
John Dunn			3	
Rob Grosso			2	
Aaron Hill			0	
Connor Lewis			5	
Ryan Mahaffey			3	
Jason Rebrovich	5		2	
Ben Sirmans			10	
Adam Stenavich			7	
Byron Storer				
Jason Vrable			2 7	
Kyle Wilber			2	
Totals			93	

PACKERS AMONG THE BEST IN THE POSTSEASON

Highlighted by a league-best 24 playoff appearances in the last 32 seasons, including three trips to the Super Bowl, the Packers own the third-best postseason winning percentage in National Football League history. They have won 37 of 63 playoff games, starting with their first-ever postseason contest – the 1936 NFL Championship Game, a 21-6 victory over the Boston Redskins. The standings:

Franchise	w		Pct	Pts	0nn
New England Patriots		L 22	.627	1,433	<u>Opp</u> 1.249
		24	.613	1,433	1,249
San Francisco 49ers		24 26	.013		
Green Bay Packers		13	.567	1,592 630	1,367 510
Baltimore Ravens					
Pittsburgh Steelers		28	.563	1,516	1,422
Las Vegas Raiders		20	.556	1,061	850
Denver Broncos		19	.548	906	1,044
Dallas Cowboys		31	.537	1,569	1,334
Washington Commanders		20	.535	874	797
Kansas City Chiefs		21	.533	1,017	1,006
Carolina Panthers		8	.529	389	367
Tampa Bay Buccaneers.		12	.500	480	473
Jacksonville Jaguars		8	.500	388	414
New York Giants		26	.490	916	989
Philadelphia Eagles		26	.490	1,042	963
Los Angeles Rams	26	28	.481	1,020	1,179
New York Jets		13	.480	510	508
Indianapolis Colts	23	25	.479	976	1,030
Buffalo Bills		21	.475	953	916
Seattle Seahawks		19	.472	830	803
Miami Dolphins	20	23	.465	839	965
Chicago Bears		20	.459	775	763
New Orleans Saints	10	13	.435	564	619
Tennessee Titans		23	.425	716	917
Atlanta Falcons	10	14	.417	543	592
Houston Texans	5	7	.417	249	301
Arizona Cardinals	7	10	.412	373	491
Minnesota Vikings		31	.404	1.015	1.191
Detroit Lions		14	.391	505	579
Los Angeles Chargers		19	.387	613	715
Cincinnati Bengals		16	.385	499	565
Cleveland Browns		22	.353	708	832
					002

ROSTER/ALPHABETICAL

NO.	NAME	POS		WT	DOB	EXP	COLLEGE	HOMETOWN	HOW ACQ
39 26	Anderson, Zayne	S CB	6-2 5-11		1/3/1997 4/13/1996	2 6	Brigham Young Washburn	Stansbury Park, Utah Tecumseh, Kan.	W-23 (Buf.) FA-22
30	Ballentine, Corey Brooks, Chris	RB	5-11 6-1	219	4/13/1996	2	Brigham Young	Oceanside, Calif.	FA-22 FA-24
94	Brooks, Karl	DL	6-3		5/8/2000	2	Bowling Green	Lansing, Mich.	D6a-23
20	Bullard, Javon	S		198	9/5/2002	Ř	Georgia	Milledgeville, Ga.	D2b-24
97	Clark, Kenny	DL	6-3		10/4/1995	9	UCLA	Rialto, Calif.	D1-16
56	Cooper, Edgerrin	LB	6-2	229	11/17/2001	R	Texas A&M	Covington, La.	D2a-24
57	Cox Jr., Brenton	DL	6-4	250	1/30/2000	2	Florida	Stockbridge, Ga.	FA-23
73	Dillard, Andre	Т	6-5		10/3/1995	6	Washington State	Woodinville, Wash.	FA-24
87	Doubs, Romeo	WR			4/13/2000	3	Nevada	Los Angeles, Calif.	D4a-22
55	Enagbare, Kingsley	DL	6-4		1/18/2000	3	South Carolina	Atlanta, Ga.	D5-22
86 52	FitzPatrick, John	TE DL	6-7 6-5		3/9/2000 12/3/1997	3 6	Georgia Michigan	Atlanta, Ga. Paramus, N.J.	FA-24 (PS-Atl.) D1a-19
52 79	Gary, Rashan Glover, Travis	T	6-6		8/17/2000	R	Georgia State	Vienna, Ga.	D1a-19 D6-24
18	Heath, Malik	WR		213	3/31/2000	2	Mississippi	Jackson, Miss.	FA-23
59	Hopper, Ty'Ron	LB		228	4/26/2001	Ŕ	Missouri	Roswell, Ga.	D3b-24
8	Jacobs, Josh	RB	5-10		2/11/1998	6	Alabama	Tulsa, Okla.	UFA (LV)-24
74	Jenkins, Elgton	G/T			12/26/1995	6	Mississippi State	Clarksdale, Miss.	D2-19
85	Kraft, Tucker	TE	6-5	259	11/3/2000	2	South Dakota State	Timber Lake, S.D.	D3-23
10	Love, Jordan	QB	6-4		11/2/1998	5	Utah State	Bakersfield, Calif.	D1-20
58	McDuffie, Isaiah	LB	6-1	227	7/21/1999	4	Boston College	Buffalo, N.Y.	D6b-21
29	McKinney, Xavier	S		201	8/9/1999	5	Alabama	Roswell, Ga.	UFA (NYG)-24
17	McManus, Brandon	K		201	7/25/1991	11	Temple	Lansdale, Pa.	FA-24
80	Melton, Bo	WR			5/18/1999	1	Rutgers	Egg Harbor City, N.J.	FA-22 (PS-Sea.)
62	Monk, Jacob	C/G			6/4/2001	R	Duke Freene State	Wendell, N.C. Sanger, Calif.	D5a-24
53 88	Mosby, Arron	DL TE	6-3 6-6		4/13/1999 9/2/2000	2 2	Fresno State Oregon State	Sanger, Calif. Bend, Ore.	W-23 (Car.)
88 71	Musgrave, Luke Myers, Josh	C/G			9/2/2000 7/16/1998	4	Ohio State	Miamisburg, Ohio	D2a-23 D2-21
25	Nixon, Keisean	CB		200	6/22/1997	6	South Carolina	Los Angeles, Calif.	FA-22
27	Oladapo, Kitan	S	6-2	216	10/10/2000	R	Oregon State	Portland, Ore.	D5b-24
42	Orzech, Matt	LS		245	4/12/1995	5	Azusa Pacific	Menifee, Calif.	UFA (LAR)-23
11	Reed, Jayden	WR			4/28/2000	2	Michigan State	Naperville, III.	D2b-23
75	Rhyan, Sean	G	6-5		9/15/2000	3	UCLA	San Juan Capistrano, Calif.	D3-22
22	Rochell, Robert	CB	6-0		4/26/1998	4	Central Arkansas	Shreveport, La.	FA-23 (PS-Car.)
89	Sims, Ben	TE	6-5		5/16/2000	2	Baylor	San Antonio, Texas	W-23 (Min.)
93	Slaton, T.J.	DL	6-4		10/3/1997	4	Florida	Plantation, Fla.	D5a-21
21	Stokes, Eric	CB	6-1	194 322	3/1/1999	4	Georgia	Covington, Ga.	D1-21
76 50	Telfort, Kadeem Tom, Zach	T OL	6-7 6-4	322 304	11/10/1998 3/26/1999	1 3	UAB Wake Forest	Miami, Fla. Baton Rouge, La.	FA-23 D4b-22
24	Valentine, Carrington	CB	6-4 6-0		9/9/2001	2	Kentucky	Cincinnati, Ohio	D40-22 D7a-23
24 90	Van Ness, Lukas	DI	6-5		7/6/2001	2	lowa	Barrington, III.	D1-23
7	Walker, Quay	LB	6-4		5/8/2000	3	Georgia	Cordele, Ga.	D1a-22
63	Walker, Rasheed	T	6-6		2/13/2000	3	Penn State	Waldorf, Md.	D7c-22
9	Watson, Christian	WR		208	5/12/1999	3	North Dakota State	Tampa, Fla.	D2-22
19	Whelan, Daniel	Р	6-5		2/10/1999	2	UC Davis	Rancho Mirage, Calif.	FA-23
13	Wicks, Dontayvion	WR			6/16/2001	2	Virginia	Plaquemine, La.	D5b-23
33	Williams, Evan	S	5-11		7/28/2001	R	Oregon	Mountain View, Calif.	D4-24
2	Willis, Malik	QB		225	5/25/1999	3	Liberty	Roswell, Ga.	T-24 (Ten.)
31 45	Wilson, Emanuel Wilson, Eric	LB	5-10 6-1		5/8/1999 9/26/1994	2 8	Fort Valley State Cincinnati	Huntersville, N.C. Redford, Mich.	FA-23 FA-22 (PS-NO)
45 96	Wooden, Colby	DL	6-4	230	12/21/2000	2	Auburn	Lawrenceville. Ga.	D4-23
95	Wyatt, Devonte	DL	6-3		3/31/1998	3	Georgia	Decatur, Ga.	D1b-22
	nyaa, boronto		00		0,01,1000	Ū	-	boottan, da.	010 22
Iniured	Reserve (5)								
23	Alexander, Jaire		5-10		2/9/1997	7	Louisville	Mint Hill, N.C.	D1-18
84	Davis, Tyler	TE	6-4		4/2/1997	5	Georgia Tech	Bellmore, N.Y.	FA-21 (PS-Ind.)
28	Dillon, AJ	RB	6-0		5/2/1998	5	Boston College	Groton, Mass.	D2-20
32	Lloyd, MarShawn	RB	5-9		1/5/2001	R	Southern California	Hyattsville, Md.	D3a-24
77	Morgan, Jordan	T/G	6-5	311	8/4/2001	R	Arizona	Tucson, Ariz.	D1-24
Drootics	Saund (17)								
49	e Squad (17) Alexandre, Deslin	DL	6.2	264	6/11/1998	1	Pittsburgh	Deerfield Beach, Fla.	FA-24
49 54	Barrett, Michael		5-11		12/14/1998	R	Michigan	Valdosta, Ga.	FA-24 FA-24
40	Brown, Omar	S	6-1		10/12/2000	R	Nebraska	Minneapolis, Minn.	FA-24
6	Clifford, Sean	QB	6-2		7/14/1998	2	Penn State	Cincinnati, Ohio	D5a-23
65	Ester, James	DL	6-3		8/30/2001	Ř	Northern Illinois	Detroit, Mich.	FA-24
35	Fenwick, Deshaun	RB	6-1	223	12/31/1999	R	Oregon State	Bradenton, Fla.	FA-24
36	Hadden, Kamal	CB	6-1	192	1/17/2001	R	Tennessee	River Rouge, Mich.	FA-24
16	Hale, Alex	K	6-1		3/7/1998	R	Oklahoma State	East Gosford, Australia	FA-24
78	Hayes, Marquis	G	6-5		2/14/1999	2	Oklahoma	Maryland Heights, Mo.	FA-24
81	Hicks, Julian	WR			9/29/1999	R	Albany	Mayfield, Ohio	FA-24
67 83	Jennings, Donovan Johnson, Cornelius	G/T WR			11/24/1999 11/29/2000	R R	South Florida Michigan	Tampa, Fla. Greenwich. Conn.	FA-24 FA-24
83 70	Johnson, Cornelius Jordan, Michael	0I		212 315	1/29/2000	к 5	Michigan Ohio State	Greenwich, Conn. Canton, Mich.	FA-24 FA-24
70 34	King, Kalen	CB	ь-ь 5-11		1/25/1998	э R	Penn State	Detroit, Mich.	PA-24 D7b-24
51	Martin, Jeremiah	DL	6-3		7/10/2000	1	Washington	San Bernardino, Calif.	FA-24
16	McGough, Alex	WR	6-3	214	11/19/1995	1	Florida International	Tampa, Fla.	FA-23
48	Swinson, Messiah	TE	6-7	259	4/20/2000	R	Arizona State	Brookville, N.Y.	FA-24
Practice 38	e Squad Injured (1) Merriweather, Ellis	RP	6-1	220	4/7/1999	1	Massachusetts	Alpharetta, Ga.	FA-23
50	orritoradioi, Elio	10	51	-20	.,.,1000			. nprisi orisi, od.	17-23

ROSTER/NUMERICAL

NO	NAME	000	117	WT	DOD	EVD	0011505	HOMETOWN	1000 400
NO. 2	NAME Malik Willis	POS QB	HT 6-1		DOB 5/25/1999	EXP 3	COLLEGE Liberty	HOMETOWN Roswell, Ga.	HOW ACC T-24 (Ten.)
7	Quay Walker	LB	6-4		5/8/2000	3	Georgia	Cordele, Ga.	D1a-22
8	Josh Jacobs	RB	5-10		2/11/1998	6	Alabama	Tulsa, Okla.	UFA (LV)-24
9	Christian Watson	WB	6-4		5/12/1999	3	North Dakota State	Tampa, Fla.	D2-22
10	Jordan Love	QB	6-4	219	11/2/1998	5	Utah State	Bakersfield, Calif.	D1-20
11	Jayden Reed	WR	5-11	187	4/28/2000	2	Michigan State	Naperville, III.	D2b-23
13	Dontayvion Wicks	WR	6-1		6/16/2001	2	Virginia	Plaquemine, La.	D5b-23
17	Brandon McManus	K	6-3	201	7/25/1991	11	Temple	Lansdale, Pa.	FA-24
18	Malik Heath	WR	6-2		3/31/2000	2	Mississippi	Jackson, Miss.	FA-23
19	Daniel Whelan	Р	6-5		2/10/1999	2	UC Davis	Rancho Mirage, Calif.	FA-23
20	Javon Bullard	S	5-10		9/5/2002	R	Georgia	Milledgeville, Ga.	D2b-24
21	Eric Stokes	CB	6-1		3/1/1999	4	Georgia	Covington, Ga.	D1-21
22	Robert Rochell	CB		193	4/26/1998	4	Central Arkansas	Shreveport, La.	FA-23 (PS-Car.)
24	Carrington Valentine	CB	6-0		9/9/2001	2	Kentucky	Cincinnati, Ohio	D7a-23
25	Keisean Nixon	CB		200	6/22/1997	6	South Carolina	Los Angeles, Calif.	FA-22
26 27	Corey Ballentine Kitan Oladapo	CB S	5-11	196 216	4/13/1996 10/10/2000	6 R	Washburn Oregon State	Tecumseh, Kan. Portland, Ore.	FA-22 D5b-24
29	Xavier McKinney	S	6-0		8/9/1999	5	Alabama	Roswell, Ga.	UFA (NYG)-24
30	Chris Brooks	RB	6-1		1/11/2000	2	Brigham Young	Oceanside. Calif.	FA-24
31	Emanuel Wilson	RB		219	5/8/1999	2	Fort Valley State	Huntersville, N.C.	FA-24
33	Evan Williams	S	5-11		7/28/2001	Ŕ	Oregon	Mountain View, Calif.	D4-24
39	Zayne Anderson	S	6-2		1/3/1997	2	Brigham Young	Stansbury Park, Utah	W-23 (Buf.)
42	Matt Orzech	LS	6-3		4/12/1995	5	Azusa Pacific	Menifee, Calif.	UFA (LAR)-23
45	Eric Wilson	LB	6-1		9/26/1994	8	Cincinnati	Redford, Mich.	FA-22 (PS-NO)
50	Zach Tom	OL	6-4		3/26/1999	3	Wake Forest	Baton Rouge, La.	D4b-22
52	Rashan Gary	DL	6-5		12/3/1997	6	Michigan	Paramus, N.J.	D1a-19
53	Arron Mosby	DL	6-3	250	4/13/1999	2	Fresno State	Sanger, Calif.	W-23 (Car.)
55	Kingsley Enagbare	DL	6-4	258	1/18/2000	3	South Carolina	Atlanta, Ga.	D5-22
56	Edgerrin Cooper	LB	6-2		11/17/2001	R	Texas A&M	Covington, La.	D2a-24
57	Brenton Cox Jr.	DL	6-4		1/30/2000	2	Florida	Stockbridge, Ga.	FA-23
58	Isaiah McDuffie	LB	6-1	227	7/21/1999	4	Boston College	Buffalo, N.Y.	D6b-21
59	Ty'Ron Hopper	LB	6-2	228	4/26/2001	R	Missouri	Roswell, Ga.	D3b-24
62	Jacob Monk	C/G	6-3		6/4/2001	R	Duke	Wendell, N.C.	D5a-24
63	Rasheed Walker	T	6-6		2/13/2000	3	Penn State	Waldorf, Md.	D7c-22
71	Josh Myers	C/G	6-5		7/16/1998	4	Ohio State	Miamisburg, Ohio	D2-21
73	Andre Dillard	T	6-5		10/3/1995	6	Washington State	Woodinville, Wash.	FA-24
74	Elgton Jenkins	G/T	6-5		12/26/1995	6	Mississippi State	Clarksdale, Miss.	D2-19
75	Sean Rhyan	G	6-5	321 322	9/15/2000	3 1	UCLA	San Juan Capistrano, Calif.	D3-22
76 79	Kadeem Telfort Travis Glover	T	6-7 6-6	322 317	11/10/1998 8/17/2000	B	UAB Georgia State	Miami, Fla. Vienna, Ga.	FA-23 D6-24
80	Bo Melton	WR			5/18/1999	1	Rutgers	Egg Harbor City, N.J.	FA-22 (PS-Sea.)
85	Tucker Kraft	TF	6-5	259	11/3/2000	2	South Dakota State	Timber Lake, S.D.	D3-23
86	John FitzPatrick	TE	6-7	262	3/9/2000	3	Georgia	Atlanta, Ga.	FA-24 (PS-Atl.)
87	Romeo Doubs	WR	6-2		4/13/2000	3	Nevada	Los Angeles, Calif.	D4a-22
88	Luke Musgrave	TE	6-6		9/2/2000	2	Oregon State	Bend, Ore.	D2a-23
89	Ben Sims	TE	6-5		5/16/2000	2	Bavlor	San Antonio, Texas	W-23 (Min.)
90	Lukas Van Ness	DL	6-5	272	7/6/2001	2	Iowa	Barrington, III.	D1-23
93	T.J. Slaton	DL	6-4	330	10/3/1997	4	Florida	Plantation, Fla.	D5a-21
94	Karl Brooks	DL	6-3		5/8/2000	2	Bowling Green	Lansing, Mich.	D6a-23
95	Devonte Wyatt	DL	6-3		3/31/1998	3	Georgia	Decatur, Ga.	D1b-22
96	Colby Wooden	DL	6-4		12/21/2000	2	Auburn	Lawrenceville, Ga.	D4-23
97	Kenny Clark	DL	6-3	314	10/4/1995	9	UCLA	Rialto, Calif.	D1-16
Injured	Reserve (5)						•		
23	Jaire Alexander	CB	5-10	196	2/9/1997	7	Louisville	Mint Hill, N.C.	D1-18
28	AJ Dillon	RB		247	5/2/1998	5	Boston College	Groton, Mass.	D2-20
32	MarShawn Lloyd	RB	5-9	220	1/5/2001	Ř	Southern California	Hyattsville, Md.	D3a-24
77	Jordan Morgan	T/G	6-5		8/4/2001	R	Arizona	Tucson, Ariz.	D1-24
84	Tyler Davis	TE		252	4/2/1997	5	Georgia Tech	Bellmore, N.Y.	FA-21 (PS-Ind.)
Droetic	Squad (17)								
Practice 6	e Squad (17) Sean Clifford	QB	6.0	218	7/14/1998	2	Penn State	Cincinnati, Ohio	D5a-23
ь 16	Alex McGough	WR			11/19/1998	2	Florida International	Tampa, Fla.	D5a-23 FA-23
16	Alex Hale	K	6-3 6-1		3/7/1998	R	Oklahoma State	East Gosford, Australia	FA-23
34	Kalen King	CB		203	1/28/2003	R	Penn State	Detroit, Mich.	PA-24 D7h-24
34 35	Deshaun Fenwick	RB	6-1		12/31/1999	R	Oregon State	Bradenton, Fla.	FA-24
36	Kamal Hadden	CB	6-1		1/17/2001	R	Tennessee	River Rouge, Mich.	FA-24
40	Omar Brown	S	6-1	205	10/12/2000	R	Nebraska	Minneapolis, Minn.	FA-24
48	Messiah Swinson	TE	6-7	259	4/20/2000	R	Arizona State	Brookville, N.Y.	FA-24
49	Deslin Alexandre	DL	6-3	264	6/11/1998	1	Pittsburgh	Deerfield Beach, Fla.	FA-24
51	Jeremiah Martin	DL	6-3	265	7/10/2000	1	Washington	San Bernardino, Calif.	FA-24
54	Michael Barrett	LB		232	12/14/1999	R	Michigan	Valdosta, Ga.	FA-24
65	James Ester	DL	6-3		8/30/2001	R	Northern Illinois	Detroit, Mich.	FA-24
67	Donovan Jennings	G/T	6-4		11/24/1999	R	South Florida	Tampa, Fla.	FA-24
70	Michael Jordan	0L	6-6		1/25/1998	5	Ohio State	Canton, Mich.	FA-24
78	Marquis Hayes	G	6-5		2/14/1999	2	Oklahoma	Maryland Heights, Mo.	FA-24
81	Julian Hicks	WR			9/29/1999	R	Albany	Mayfield, Ohio	FA-24
83	Cornelius Johnson	WR	6-3	212	11/29/2000	R	Michigan	Greenwich, Conn.	FA-24
	e Squad Injured (1)								
38	Ellis Merriweather	RB	6-1	220	4/7/1999	1	Massachusetts	Alpharetta, Ga.	FA-23

			-				and a strength of the		1
			R	DST	FER	R/F	POSITION	AL	
NO.	NAME	POS.	HT.	WT.	AGE	EXP.	COLLEGE	HOMETOWN	HOW ACQ.
						RTE	RBACKS (2)		
2	Malik Willis	QB	6-1	225	25	3	Liberty	Roswell, Ga.	T-24 (Ten.)
10	Jordan Love	QB	6-4	219	26	5	Utah State	Bakersfield, Calif.	D1-20
8	lash lasaha	RB	5-10	223	RUN 26	NINC 6	G BACKS (3)	Tules Olds	
8 30	Josh Jacobs Chris Brooks	RB	5-10 6-1	223	20 24	2	Alabama Brigham Young	Tulsa, Okla. Oceanside, Calif.	UFA (LV)-24 FA-24
31	Emanuel Wilson	RB	5-10	226	25	2	Fort Valley State	Huntersville, N.C.	FA-23
					WID	E RE	CEIVERS (6)		
9	Christian Watson	WR	6-4	208	25	3	North Dakota State	Tampa, Fla.	D2-22
11	Jayden Reed	WR	5-11	187	24	2	Michigan State	Naperville, III.	D2b-23
13 18	Dontayvion Wicks Malik Heath	WR WR	6-1 6-2	206 213	23 24	2 2	Virginia Mississippi	Plaquemine, La. Jackson, Miss.	D5b-23 FA-23
80	Bo Melton	WR	5-11	189	25	1	Rutgers	Egg Harbor City, N.J.	FA-22 (PS-Sea.)
87	Romeo Doubs	WR	6-2	204	24	3	Nevada	Los Angeles, Calif.	D4a-22
					TI	GHT	ENDS (4)		
85	Tucker Kraft	TE	6-5	259	24	2	South Dakota State	Timber Lake, S.D.	D3-23
86 88	John FitzPatrick Luke Musgrave	TE TE	6-7 6-6	262 253	24 24	3 2	Georgia Oregon State	Atlanta, Ga. Bend, Ore.	FA-24 (PS-Atl.) D2a-23
89	Ben Sims	TE	6-5	250	24	2	Baylor	San Antonio, Texas	W-23 (Min.)
	Son Sinte				OFF		VE LINE (9)		11 20 (11111)
50	Zach Tom	OL	6-4	304	25	3	Wake Forest	Baton Rouge, La.	D4b-22
62	Jacob Monk	C/G	6-3	308	23	R	Duke	Wendell, N.C.	D5a-24
63	Rasheed Walker	T C/G	6-6	324	24 26	3 4	Penn State	Waldorf, Md.	D7c-22
71 73	Josh Myers Andre Dillard	U/G T	6-5 6-5	310 315	20 29	4 6	Ohio State Washington State	Miamisburg, Ohio Woodinville, Wash.	D2-21 FA-24
74	Elgton Jenkins	G/T	6-5	311	29	6	Mississippi State	Clarksdale, Miss.	D2-19
75	Sean Rhyan	G	6-5	321	24	3	UCLA	San Juan Capistrano, Calif.	D3-22
76	Kadeem Telfort	T	6-7	322	26	1	UAB	Miami, Fla.	FA-23
79	Travis Glover	T	6-6	317	24	R	Georgia State	Vienna, Ga.	D6-24
7	Quay Walker	LB	6-4	241	24	IEBA 3	CKERS (5) Georgia	Cordele, Ga.	D1a-22
45	Eric Wilson	LB	6-1	230	30	8	Cincinnati	Redford, Mich.	FA-22 (PS-NO)
56	Edgerrin Cooper	LB	6-2	229	23	R	Texas A&M	Covington, La.	D2a-24
58	Isaiah McDuffie	LB	6-1	227	25	4	Boston College	Buffalo, N.Y.	D6b-21
59	Ty'Ron Hopper	LB	6-2	228	23	R	Missouri	Roswell, Ga.	D3b-24
20	Javon Bullard	S	5-10	198	22	R	E BACKS (10) Georgia	Milledgeville, Ga.	D2b-24
20	Eric Stokes	CB	6-1	194	25	4	Georgia	Covington, Ga.	D20-24 D1-21
22	Robert Rochell	CB	6-0	193	26	4	Central Arkansas	Shreveport, La.	FA-23 (PS-Car.)
24	Carrington Valentine	CB	6-0	189	23	2	Kentucky	Cincinnati, Ohio	D7a-23
25 26	Keisean Nixon	CB CB	5-10 5-11	200 196	27 28	6 6	South Carolina	Los Angeles, Calif. Tecumseh, Kan.	FA-22 FA-22
20 27	Corey Ballentine Kitan Oladapo	S	6-2	216	20 24	R	Washburn Oregon State	Portland, Ore.	D5b-24
29	Xavier McKinney	S	6-0	201	25	5	Alabama	Roswell, Ga.	UFA (NYG)-24
33	Evan Williams	S	5-11	200	23	R	Oregon	Mountain View, Calif.	D4-24
39	Zayne Anderson	S	6-2	206	28	2	Brigham Young	Stansbury Park, Utah	W-23 (Buf.)
50	Dashar Osar	DL	6-5	277			VE LINE (10)	Demonstration No. 1	D1 - 40
52 53	Rashan Gary Arron Mosby	DL	6-5 6-3	277	27 25	6 2	Michigan Fresno State	Paramus, N.J. Sanger, Calif.	D1a-19 W-23 (Car.)
55	Kingsley Enagbare	DL	6-4	258	24	3	South Carolina	Atlanta, Ga.	D5-22
57	Brenton Cox Jr.	DL	6-4	250	24	2	Florida	Stockbridge, Ga.	FA-23
90	Lukas Van Ness	DL	6-5	272	23	2 4	lowa	Barrington, III.	D1-23
93 94	T.J. Slaton Karl Brooks	DL DL	6-4 6-3	330 296	27 24	4	Florida Bowling Green	Plantation, Fla. Lansing, Mich.	D5a-21 D6a-23
94 95	Devonte Wyatt	DL	6-3	304	24	3	Georgia	Decatur, Ga.	D6a-23 D1b-22
96	Colby Wooden	DL	6-4	273	24	2	Auburn	Lawrenceville, Ga.	D4-23
97	Kenny Clark	DL	6-3	314	29	9	UCLA	Rialto, Calif.	D1-16
							LISTS (3)		
17 19	Brandon McManus Daniel Whelan	K P	6-3 6-5	201 216	33 25	11 2	Temple UC Davis	Lansdale, Pa.	FA-24
19 42	Matt Orzech	LS	6-3	245	29	2 5	OC Davis Azusa Pacific	Rancho Mirage, Calif. Menifee, Calif.	FA-23 UFA (LAR)-23
					-	-			5(1) 20

		ROSTE	R/HOW BU	ILT	
YEAR	DRAFTEES (31)	FREE AGENTS (9)	COLLEGE FREE AGENTS (4)	TRADES/WAIVERS (4)	PRACTICE SQUAD (4)
2016	DL K. Clark (1)				
2019	DL R. Gary (1a) G/T E. Jenkins (2)				
2020	QB J. Love (1)				
2021	CB E. Stokes (1) C/G J. Myers (2) DL T. Slaton (5a) LB I. McDuffie (6b)				
2022	LB Q. Walker (1a) DL D. Wyatt (1b) WR C. Watson (2) G S. Rhyan (3) WR R. Doubs (4a) OL Z. Tom (4b) DL K. Enagbare (5) T. R. Walker (7c)	CB C. Ballentine (FA-22) CB K. Nixon (FA-22)			WR B. Melton (FA-22 PS- Sea.) LB E. Wilson (FA-22 PS-NO)
2023	DL L. Van Ness (1) TE L. Musgrave (2a) WR J. Reed (2b) TE T. Kraft (3) DL C. Wooden (4) WR D. Wicks (5b) DL K. Brooks (6a) CB C. Valentine (7a)	LS M. Orzech (UFA LAR -23) P D. Whelan (FA-23)	DL B. Cox Jr. (FA-23) WR M. Heath (FA-23) T K. Telfort (FA-23) RB E. Wilson (FA-23)	S Z. Anderson (W-23 Buf.) DL A. Mosby (W-23 Car.) TE B. Sims (W-23 Min.)	CB R. Rochell (FA-23 PS- Car.)
2024	LB E. Cooper (2a) S J. Bullard (2b) LB T. Hopper (3b) S E. Williams (4) C/G J. Monk (5a) S K. Oladapo (5b) T T. Glover (6)	RB C. Brooks (FA-24) T A. Dillard (FA-24) RB J. Jacobs (UFA LV -24) S X. McKinney (UFA NYG -24) K B. McManus (FA-24)		QB M. Willis (T-24 Ten.)	TE J. FitzPatrick (FA-24 PS- Atl.)

DEPTH CHART

OFFENSE

Unofficial, Jan. 7, 2025

				OFFENSE		
WR:	13	Dontayvion Wicks	18	Malik Heath		
WR:	87	Romeo Doubs	18	Malik Heath		
LT:	63	Rasheed Walker	73	Andre Dillard		
LG:	74	Elgton Jenkins	<u>62</u>	Jacob Monk		
C:	71	Josh Myers	<u>62</u>	Jacob Monk		
RG:	75	Sean Rhyan	<u>62</u>	Jacob Monk		
RT:	50	Zach Tom	76	Kadeem Telfort	<u>79</u>	Travis Glover
TE:	85	Tucker Kraft	88	Luke Musgrave	89	Ben Sims
					86	John FitzPatrick
WR:	11	Jayden Reed	80	Bo Melton		
QB:	10	Jordan Love	2	Malik Willis		
RB:	8	Josh Jacobs	31	Emanuel Wilson	30	Chris Brooks
				DEFENSE		
DE:	55	Kingsley Enagbare	90	Lukas Van Ness	53	Arron Mosby
DT:	97	Kenny Clark	95	Devonte Wyatt	96	Colby Wooden
DT:	93	T.J. Slaton	94	Karl Brooks		
DE:	52	Rashan Gary	57	Brenton Cox Jr.		
LB:	58	Isaiah McDuffie	<u>59</u>	Ty'Ron Hopper		
LB:	7	Quay Walker	<u>56</u>	Edgerrin Cooper		
LB:	45	Eric Wilson	<u>56</u>	Edgerrin Cooper		
CB:	24	Carrington Valentine	21	Eric Stokes	22	Robert Rochell
CB:	25	Keisean Nixon	26	Corey Ballentine		
S:	29	Xavier McKinney	39	Zayne Anderson	<u>27</u>	<u>Kitan Oladapo</u>
S:	<u>20</u>	Javon Bullard	<u>33</u>	Evan Williams		
			SP	ECIAL TEAMS		
к:	17	Brandon McManus				
Р:	19	Daniel Whelan				
H:	19	Daniel Whelan				

Rookies are underlined

Jayden Reed

25 Keisean Nixon

42 Matt Orzech

COACH LOCATIONS AT LAMBEAU FIELD

Coaches' Box: Jeff Hafley (defensive coordinator), Adam Stenavich (offensive coordinator), Ryan Downard (defensive backs), Connor Lewis (assistant quarterbacks), Sean Duggan (defensive assistant), Eddie Gordon (assistant offensive line), Sean Mannion (offensive assistant), Wendel Davis (defensive quality control), Rob Grosso (offensive quality control) and Anthony Perkins (defensive quality control).

Keisean Nixon

11 Jayden Reed

25

Sideline: Rich Bisaccia (assistant head coach/special teams coordinator), Aaron Hill (strength & conditioning coordinator), Derrick Ansley (passing game coordinator/defense), Anthony Campanile (linebackers/running game coordinator), Jason Vrable (passing game coordinator), Luke Butkus (offensive line), Tom Clements (quarterbacks), John Dunn (tight ends), Ryan Mahaffey (wide receivers), Jason Rebrovich (defensive line), Ben Sirmans (running backs), Vince Oghobaase (assistant defensive line), Byron Storer (assistant special teams), Kyle Wilber (special teams quality control), Myles White (coaching assistant - minority fellowship), Todd Hunt (strength & conditioning assistant), Marcus Jones (strength & conditioning assistant) and Ben Schumacher (strength & conditioning assistant).

*Locations may vary in away stadiums

PR:

KR:

LS:

11

GAME-BY-GAME STARTERS

	2024 REQUER SEASUR																		
									OFFEN	SE									
DATE	OPPONENT	WR	WR	WR	TE	WR	LT	LG	c	RG	RT	TE	WR	WR	TE	TE	WR	QB	RB
9/6	at Philadelphia	R. Doubs	-				R. Walker	E. Jenkins	J. Myers	S. Rhyan	Z. Tom				L. Musgrave	T. Kraft	C. Watson	J. Love	J. Jacobs
9/15	Indianapolis	C. Watson	-				R. Walker	E. Jenkins	J. Myers	S. Rhyan	Z. Tom				L. Musgrave	T. Kraft	R. Doubs	M. Willis	J. Jacobs
9/22	at Tennessee	R. Doubs	-				R. Walker	E. Jenkins	J. Myers	S. Rhyan	Z. Tom		J. Reed	C. Watson	T. Kraft			M. Willis	J. Jacobs
9/29	Minnesota	C. Watson	R. Doubs				R. Walker	E. Jenkins	J. Myers	S. Rhyan	Z. Tom				T. Kraft		J. Reed	J. Love	J. Jacobs
10/6	at L.A. Rams	M. Heath	-				R. Walker	E. Jenkins	J. Myers	S. Rhyan	Z. Tom	T. Kraft	J. Reed	D. Wicks				J. Love	J. Jacobs
10/13	Arizona	C. Watson	-		T. Kraft		R. Walker	E. Jenkins	J. Myers	S. Rhyan	Z. Tom	B. Sims	J. Reed					J. Love	J. Jacobs
10/20	Houston	C. Watson	R. Doubs				R. Walker	E. Jenkins	J. Myers	S. Rhyan	Z. Tom				T. Kraft	B. Sims		J. Love	J. Jacobs
10/27	at Jacksonville	C. Watson	R. Doubs				R. Walker	E. Jenkins	J. Myers	S. Rhyan	Z. Tom				T. Kraft	B. Sims	-	J. Love	J. Jacobs
11/3	Detroit	C. Watson	-				R. Walker	<u>J. Morgan</u>	E. Jenkins	S. Rhyan	Z. Tom				T. Kraft	B. Sims	R. Doubs	J. Love	J. Jacobs
11/17	at Chicago	C. Watson	-		T. Kraft		R. Walker	E. Jenkins	J. Myers	S. Rhyan	Z. Tom		R. Doubs	J. Reed				J. Love	J. Jacobs
11/24	San Francisco	C. Watson	R. Doubs				R. Walker	E. Jenkins	J. Myers	S. Rhyan	Z. Tom	T. Kraft	J. Reed					J. Love	J. Jacobs
11/28	Miami	C. Watson	D. Wicks				R. Walker	E. Jenkins	J. Myers	S. Rhyan	Z. Tom				T. Kraft	B. Sims		J. Love	J. Jacobs
12/5	at Detroit	J. Reed	C. Watson	D. Wicks			R. Walker	E. Jenkins	J. Myers	S. Rhyan	Z. Tom	T. Kraft						J. Love	J. Jacobs
12/15	at Seattle		-		T. Kraft	C. Watson	R. Walker	E. Jenkins	J. Myers	S. Rhyan	Z. Tom		R. Doubs	J. Reed				J. Love	J. Jacobs
12/23	New Orleans	C. Watson	R. Doubs				R. Walker	E. Jenkins	J. Myers	S. Rhyan	Z. Tom	T. Kraft		J. Reed	-			J. Love	J. Jacobs
12/29	at Minnesota		-			R. Doubs	R. Walker	E. Jenkins	J. Myers	S. Rhyan	Z. Tom	T. Kraft	J. Reed	D. Wicks	-			J. Love	J. Jacobs
1/5	Chicago	C. Watson	D. Wicks				R. Walker	E. Jenkins	J. Myers	S. Rhyan	Z. Tom				T. Kraft	L. Musgrave		J. Love	J. Jacobs

2024 REGULAR SEASON														
							DEFE	ISE						
DATE	OPPONENT	DE	DT	DT	DE	LB	LB	LB	CB	CB	СВ	s	s	s
9/6	at Philadelphia	P. Smith	T. Slaton	K. Clark	R. Gary	Q. Walker	E. Wilson	I. McDuffie	E. Stokes	J. Alexander		J. Bullard	X. McKinney	
9/15	Indianapolis	P. Smith	K. Clark	T. Slaton	R. Gary	Q. Walker	I. McDuffie		J. Alexander	E. Stokes	K. Nixon	X. McKinney	J. Bullard	
9/22	at Tennessee	P. Smith	K. Clark	T. Slaton	R. Gary	Q. Walker	E. Wilson	I. McDuffie	J. Alexander	E. Stokes	-	X. McKinney	J. Bullard	
9/29	Minnesota	P. Smith	K. Clark	T. Slaton	R. Gary	I. McDuffie	Q. Walker		E. Stokes	K. Nixon	C. Ballentine	X. McKinney	J. Bullard	
10/6	at L.A. Rams	P. Smith	K. Clark	T. Slaton	R. Gary	I. McDuffie	Q. Walker		E. Stokes	K. Nixon	-	E. Williams	X. McKinney	J. Bullard
10/13	Arizona	P. Smith	K. Clark	T. Slaton	R. Gary	I. McDuffie	Q. Walker	E. Wilson	J. Alexander	K. Nixon	-	X. McKinney	J. Bullard	
10/20	Houston	P. Smith	K. Clark	T. Slaton	R. Gary	I. McDuffie	Q. Walker	E. Wilson	J. Alexander	K. Nixon	-	X. McKinney	E. Williams	
10/27	at Jacksonville	P. Smith	K. Clark	T. Slaton	R. Gary	I. McDuffie	E. Wilson	E. Cooper	J. Alexander	K. Nixon	-	X. McKinney	E. Williams	
11/3	Detroit	P. Smith	K. Clark	T. Slaton	R. Gary	I. McDuffie	Q. Walker	E. Wilson	K. Nixon	E. Stokes		X. McKinney	J. Bullard	
11/17	at Chicago	K. Enagbare	K. Clark	T. Slaton	R. Gary	I. McDuffie	Q. Walker		K. Nixon	J. Alexander	-	X. McKinney	J. Bullard	E. Williams
11/24	San Francisco	C. Wooden	K. Clark	T. Slaton	R. Gary	I. McDuffie	Q. Walker	E. Wilson	K. Nixon	C. Valentine		X. McKinney	J. Bullard	
11/28	Miami	K. Enagbare	K. Clark	T. Slaton	R. Gary	I. McDuffie	Q. Walker	E. Wilson	C. Valentine	K. Nixon	-	X. McKinney	J. Bullard	
12/5	at Detroit	R. Gary	K. Clark	T. Slaton	K. Enagbare	I. McDuffie	Q. Walker	E. Wilson	C. Valentine	K. Nixon		X. McKinney	E. Williams	
12/15	at Seattle	R. Gary	K. Clark	T. Slaton	K. Enagbare	I. McDuffie	Q. Walker		E. Stokes	C. Valentine	K. Nixon	X. McKinney	E. Williams	
12/23	New Orleans	K. Enagbare	K. Clark	T. Slaton	R. Gary	I. McDuffie	E. Cooper	E. Wilson	C. Valentine	K. Nixon		X. McKinney	Z. Anderson	
12/29	at Minnesota	R. Gary	K. Clark	T. Slaton	K. Enagbare	I. McDuffie	E. Cooper	E. Wilson	C. Valentine	K. Nixon	-	X. McKinney	Z. Anderson	
1/5	Chicago	K. Enagbare	K. Clark	T. Slaton	R. Gary	I. McDuffie	E. Cooper	E. Wilson	K. Nixon	C. Valentine		X. McKinney	J. Bullard	

Rookies <u>underlined</u>.

PLAYER PARTICIPATION

PLAYERS	AT PHI 9/6	9/15	AT TEN 9/22	9/29	AT LAR 10/6	ARI 10/13	10/20	AT JAX 10/27	11/3	AT CHI 11/17	SF 11/24	MIA 11/28	AT DET 12/5	AT SEA 12/15	12/23	AT MIN 12/29	CHI 1/5			DNP
J. Alexander	CB	CB	CB	GXGI	GXGI	CB	CB	CB	GXGI	CB	GXGI	GXGI	GXGI	GXGI	GXGI	GXGI	IR	7	7	0
D. Alexandre	PS	PS	PS	PS	PS	PS	PS	PS	PS	PS	PS	PS	PS	PS	PS	PS	PS	0	0	0
Z. Anderson	P	Р	Р	Р	Р	Р	Р	Р	Р	Р	Р	Р	Р	Р	S	S	GXGI	16	2	0
C. Ballentine	P	Р	Р	CB	Р	Р	Р	GXGI	Р	Р	Р	Р	GXGI	Р	Р	Р	P	15	1	0
A. Barrett	NOT	NOT	NOT	NOT	NOT	NOT	NOT	NOT	NOT	NOT	NOT	NOT	PS	PS	PS	PS	X	0	0	1
. Beck	PS	PS	PS	PS	P	P	Р	NOT	NOT	NOT	NOT	NOT	NOT	NOT	NOT	NOT	NOT	3	0	0
. Brooks	PS	PS	Р	Р	Р	P	Р	P	Р	Р	P	Р	P	P	Р	P	P	15	0	0
C. Brooks	Р	Р	Р	Р	Р	Р	Р	Р	Р	Р	Р	Р	Р	Р	Р	Р	Р	17	0	0
). Brown	PS	PS	PS	PS	PS	PS	PS	PS	PS	PS	PS	PS	PS	PS	Р	N	P	2	0	0
. Bullard	S	S	S	S	S	S	Р	Р	S	S	S	S	Р	GXGI	GXGI	Р	S	15	11	0
K. Clark	DT	DT	DT	DT	DT	DT	DT	DT	DT	DT	DT	DT	DT	DT	DT	DT	DT	17	17	0
S. Clifford	PS	X	Х	PS	PS	PS	PS	PS	PS	PS	PS	PS	PS	PS	PS	PS	PS	0	0	2
. Cooper	P	P	Р	P	Р	P	Р	LB	P	Р	GXGI	GXGI	GXGI	P	LB	LB	LB	14	4	0
3. Cox Jr.	N	N	N	N	N	N	N	N	N	Р	Р	Р	Р	P	Р	Р	GXGI	7	0	0
I. Davis	NOT	NOT	NOT	NOT	NOT	NOT	NOT	NOT	PS	PS	PS	NOT	NOT	NOT	NOT	NOT	NOT	0	0	0
. Davis	IB	IB	IB	IB	NOT	NOT	NOT	NOT	NOT	NOT	NOT	NOT	NOT	NOT	NOT	NOT	NOT	0	0	0
. Davis	IR	IR	IR	IR	IR	IR	IR	IR	IR	IR	IR	IR	IR	IR	IR	IR	IR	0	0	0
. Dillard	X	N	P	P	P	N	P	N	X	P	P	P	P	P	P	GXGI	GXGI	10	0	2
. Dillon	IR	IR	IR	IR	IR	IR	IR	IR	IR	IR	IR	IR	IR	IR I	IR	IR	IR	0	0	0
R. Doubs	WB	WR	WR	WR	SUS/T	P	WR	WR	WR	WR	WR	GXGI	GXGI	WR	WR	WR	GXGI	13	12	0
C. Enagbare	P	P	P	P	P	P	P	P	P	DE	P	DE	DE	DE	DE	DE	DE	17	7	0
I. Ester	PS	PS	PS	PS	PS	PS	PS	PS	PS	PS	PS	PS	PS	PS	PS	PS	PS	0	0	0
). Fenwick	NOT	NOT	NOT	NOT	NOT	NOT	NOT	NOT	NOT	NOT	NOT	NOT	NOT	NOT	NOT	PS	PS	0	0	0
. FitzPatrick	NOT	NOT	NOT	NOT	NOT	N	N	P	P	P	P	X	P	Р	Р	Р	P	9	0	1
. Ford	IRD	IRD	IRD	IRD	IRD	IRD	IRD	PS	PS	PS	PS	PS	PS	NOT	NOT	NOT	NOT	0	0	0
l. Gary	DE	DE	DE	DE	DE	DE	DE	DE	DE	DE	DE	DE	DE	DE	DE	DE	DE	17	17	0
. Glover	N	N	N	N	N	N	N	N	N	N	Р	Р	Р	Р	Р	Р	Р	7	0	0
R. Goforth	IR	IR	IR	IR	IR	IR	IR	IR	IR	NOT	NOT	NOT	NOT	NOT	NOT	NOT	NOT	0	0	0
. Hadden	PS	PS	PS	Р	PS	PS	PS	PS	Р	PS	PS	PS	PS	PS	PS	PS	PS	2	0	0
. Hale	PS	PS	PS	PS	PS	PS	PS	PS	PS	PS	PS	PS	PS	PS	PS	PS	PS	0	0	0
A. Hayes	NOT	NOT	NOT	NOT	NOT	NOT	NOT	NOT	NOT	NOT	NOT	NOT	PS	PS	PS	PS	PS	0	0	0
A. Heath	N	P	P	P	WR	P	P	P	N	P	P	P	P	N	N	P	P	13	1	0
. Hicks	PS	PS	PS	PS	PS	PS	PS	PS	PS	PS	PS	PS	PS	PS	PS	PS	PS	0	0	0
. Hopper	P	P	P	P	P	P	P	P	P	P	P	P	P	P	P	P	P	17	0	0
	RB	RB	RB	RB	RB	RB	RB	RB	RB	RB	RB	RB	RB	RB	RB	RB	RB	17	17	0
. Jacobs																				
. Jenkins	LG	LG	LG	LG	LG	LG	LG	LG	C	LG	LG	LG	LG	LG	LG	LG	LG	17	17	0
. Jennings	PS	PS	PS	PS	PS	PS	PS	PS	PS	PS	PS	PS	PS	PS	PS	PS	PS	0	0	0
. Johnson	NOT	NOT	PS	PS	PS	PS	PS	PS	PS	PS	PS	PS	PS	PS	PS	PS	PS	0	0	0
1. Jordan	NOT	NOT	NOT	NOT	NOT	NOT	NOT	NOT	NOT	NOT	NOT	NOT	NOT	PS	PS	PS	PS	0	0	0
King	PS	PS	PS	PS	PS	PS	PS	PS	PS	PS	PS	PS	Х	PS	PS	PS	PS	0	0	1
A. Knowles	NOT	NOT	NOT	NOT	NOT	NOT	PS	PS	PS	PS	PS	PS	NOT	NOT	NOT	NOT	NOT	0	0	0
. Kraft	TE	TE	TE	TE	TE	TE	TE	TE	TE	TE	TE	TE	TE	TE	TE	TE	TE	17	17	0
A. Lloyd	GXGI	P	IR	IR	IR	IR	IR	IR	IR	NFI	NFI	NFI	NFI	NFI	NFI	NFI	IR	1	0	0
. Love	QB	GXGI	GXGI	QB	QB	QB	QB	QB	QB	QB	QB	QB	QB	QB	QB	QB	QB	15	15	0
I. Lumpkin	NOT	PS	PS	NOT	NOT	NOT	NOT	NOT	NOT	NOT	NOT	NOT	NOT	NOT	NOT	NOT	NOT	0	0	0
. Luther	NOT	PS	PS	PS	PS	PS	PSI	NOT	NOT	NOT	NOT	NOT	NOT	NOT	NOT	NOT	NOT	0	0	0
I. Martin	NOT	NOT	NOT	NOT	NOT	NOT	NOT	NOT	NOT	NOT	NOT	NOT	NOT	PS	PS	PS	PS	0	0	0
. McDuffie	LB	LB	LB	LB	LB	LB	LB	LB	LB	LB	LB	LB	LB	LB	LB	LB	LB	17	17	0
A. McGough	NOT	NOT	NOT	NOT	NOT	NOT	NOT	NOT	NOT	NOT	PS	PS	PS	PS	PS	PS	PS	0	0	0
	S	S	S	S	S	S	S	S	S	S	S	S		S	S		S	17	17	0
. McKinney							P	P	P	P	P	P	S P	P	P	S P	P		0	0
3. McManus	NOT	NOT	NOT	NOT	NOT	NOT												11		
8. Melton	P	P	P	P	Р	P	Р	Р	P	Р	Р	Р	Р	Р	Р	Р	P	17	0	0
. Merriweather	X	PS	PS	PS	PS	PS	PS	PS	PS	PS	PS	PS	PS	PS	PS	PSI	PSI	0	0	1
. Monk	P	Р	Р	P	Р	P	N	Р	Р	Р	N	N	N	N	N	X	P	10	0	1
. Morgan	P	Р	GXGI	GXGI	GXGI	P	Р	Р	LG	IR	IR	IR	IR	IR	IR	IR	IR	6	1	0
. Mosby	N	P	Р	P	Р	P	P	Р	P	Р	P	P	Р	P	P	P	P	16	0	0
Musgrave	TE	TE	Р	P	Х	IR	IR	IR	IR	IR	IR	IR	IR	IR	Р	Р	TE	7	3	1
. Myers	C	C	C	C	C	C	C	C	GXGI	C	C	C	C	C	C	C	C	16	16	0
8. Narveson	P	P	P	P	P	P	NOT	NOT	NOT	NOT	NOT	NOT	NOT	NOT	NOT	NOT	NOT	6	0	0
. Nixon	P	CB	Р	CB	CB	CB	CB	CB	CB	CB	CB	CB	CB	CB	CB	CB	CB	17	15	0
C. Oladapo	P	N	N	N	P	N	N	N	P	N	N	P	P	P	P	P	P	9	0	0
A. Orzech	P	P	P	P	P	P	P	P	P	P	P	P	P	P	P	P	P	17	0	0
Perine	PS	NOT	NOT	NOT	NOT	NOT	NOT	NOT	NOT	NOT	NOT	NOT	NOT	NOT	NOT	NOT	NOT	0	0	0
. Reed	P	P	WR	WR	WR	WR	P	P	P	WR	WR	P	WR	WR	WR	WR	P	17	10	0
	RG	RG	RG		RG		RG	RG	RG	RG		RG	RG				RG	17		
. Rhyan	PS	PS	P	P RG	P	PS PS	PS	P	PS	N	RG P	P	P	P RG	RG P	RG P	P		17	0
I. Rochell																		11	0	
. Rolland	NOT	NOT	NOT	NOT	NOT	NOT	PS	PS	PS	PS	PS	PS	PS	NOT	NOT	NOT	NOT	0	0	0
. Russell	PS	PS	PS	PS	PS	PS	PS	PS	NOT	NOT	NOT	NOT	NOT	NOT	NOT	NOT	NOT	0	0	0
. Sims	P	Р	Р	P	Р	TE	TE	TE	TE	P	P	TE	Р	P	Р	P	P	17	5	0
. Slaton	DT	DT	DT	DT	DT	DT	DT	DT	DT	DT	DT	DT	DT	DT	DT	DT	DT	17	17	0
. Smith	PS	PS	PS	PS	PS	PS	NOT	NOT	NOT	NOT	NOT	NOT	NOT	NOT	NOT	NOT	NOT	0	0	0
. Smith	DE	DE	DE	DE	DE	DE	DE	DE	DE	NOT	NOT	NOT	NOT	NOT	NOT	NOT	NOT	9	9	0
. Stokes	CB	CB	CB	CB	CB	Р	Р	Р	CB	Р	P	Р	Р	CB	Р	Р	P	17	7	0
1. Swinson	NOT	NOT	NOT	PS	PS	PS	PS	PS	PS	PS	PS	PS	PS	PS	PS	PS	PS	0	0	0
. Telfort	N	P	P	P	P	P	P	P	P	P	P	P	P	P	P	P	P	16	0	0
Tom	BT	BT	BT	BT	RT	BT	BT	BT	BT	BT	BT	BT	BT	BT	BT	BT	BT	17	17	0
. Valentine	P	P	GXGI	GXGI	P	P	P	P	P	P	CB	CB	CB	CB	CB	CB	CB	15	7	0
	P	P	P	P	P	P	P	<u>Р</u>	P	P	P	P	P	P	P	P	P		0	0
. Van Ness																		17		
. Walker	LB	LB	LB	LB	LB	LB	LB	GXGI	LB	LB	LB	LB	LB	LB	GXGI	GXGI		13	13	0
. Walker	LT	LT	LT	LT	LT	LT	LT	LT	LT	LT	LT	LT	LT	LT	LT	LT	LT	17	17	0
. Watson	WR	WR	WR	WR	GXGI	WR	WR	WR	WR	WR	WR	WR	WR	WR	WR	GXGI	WR	15	15	0
. Wayne	PS	NOT	NOT	NOT	NOT	NOT	NOT	NOT	NOT	NOT	NOT	NOT	NOT	NOT	NOT	NOT	NOT	0		0
. Whelan	P	Р	Р	P	Р	P	Р	Р	Р	Р	Р	Р	Р	P	Р	Р	P	17	0	0
. Wicks	P	Р	Р	P	WR	P	Р	Р	Р	Р	Р	WR	WR	Р	Р	WR	WR	17	5	0
	Р	Р	Р	Р	S	Р	S	S	GXGI	S	Р	Р	S	S	GXGI	GXGI	GXGI	13		0
. Williams	P	QB	QB	X	X	X	X	P	X	X	P	X	X	X	P	X	P	7	2	10
			P			P	P	P	P	P	P	P	P	P	P	P	P	17	0	0
. Williams 1. Willis manuel Wilson	Р	P		P																
1. Willis manuel Wilson					P															
	P LB P	P P N	LB N	P N	P P P	LB P	LB P	LB P	LB P	P GXGI	LB	P LB P	P LB P	P P	LB P	LB P	LB P	17 13	12 1	0

LEGEND:

CARS=Starter, N=On Inactive List, P=Player was a substitution, X=DID NOT PLAY, GXGI=INACTIVE/INJURY, NOT=Not on Roster, PS=Practice Squad, IR=Injured Reserve, SUS/T=Reserve/Team Susp., IRD=Injured Reserve - Designated For Return, NFI=Non-Football Illness (NFI), PSI=Practice Squad Injured

WEEKLY INACTIVES

REGULAR SEASON

9/6/24	at	Philadelphia:	B. Cox Jr., T. Glover, M. Heath, M. Lloyd, A. Mosby, K. Telfort
9/14/24	VS.	Indianapolis:	B. Cox Jr., A. Dillard, T. Glover, J. Love, K. Oladapo, C. Wooden
9/22/24	at	Tennessee:	B. Cox Jr., T. Glover, J. Love, J. Morgan, K. Oladapo, C. Valentine,
			C. Wooden
9/29/24	vs.	Minnesota:	J. Alexander, B. Cox Jr., T. Glover, J. Morgan, K. Oladapo,
			C. Valentine, C. Wooden
10/6/24	at	L.A. Rams:	J. Alexander, B. Cox Jr., T. Glover, J. Morgan, C. Watson, D. Wyatt
10/13/24	vs.	Arizona:	B. Cox Jr., A. Dillard, J. FitzPatrick, T. Glover, K. Oladapo, D. Wyatt
10/20/24	vs.	Houston:	B. Cox Jr., J. FitzPatrick, T. Glover, J. Monk, K. Oladapo, D. Wyatt
10/27/24	at	Jacksonville:	C. Ballentine, B. Cox Jr., A. Dillard, T. Glover, K. Oladapo, Q. Walker
11/3/24	vs.	Detroit:	J. Alexander, B. Cox Jr., T. Glover, M. Heath, J. Myers, E. Williams
11/17/24	at	Chicago:	T. Glover, K. Oladapo, R. Rochell, C. Wooden
11/24/24	vs.	San Francisco:	J. Alexander, E. Cooper, J. Monk, K. Oladapo
11/28/24	vs.	Miami:	J. Alexander, E. Cooper, R. Doubs, J. Monk
12/5/24	at	Detroit:	J. Alexander, C. Ballentine, E. Cooper, R. Doubs, J. Monk
12/15/24	at	Seattle:	J. Alexander, J. Bullard, M. Heath, J. Monk
12/23/24	VS.	New Orleans:	J. Alexander, J. Bullard, M. Heath, J. Monk, Q. Walker, E. Williams
12/29/24	at	Minnesota:	J. Alexander, A. Dillard, O. Brown, Q. Walker, C. Watson, E. Williams
1/5/25	vs.	Chicago:	Z. Anderson, B. Cox Jr., A. Dillard, R. Doubs, Q. Walker, E. Williams

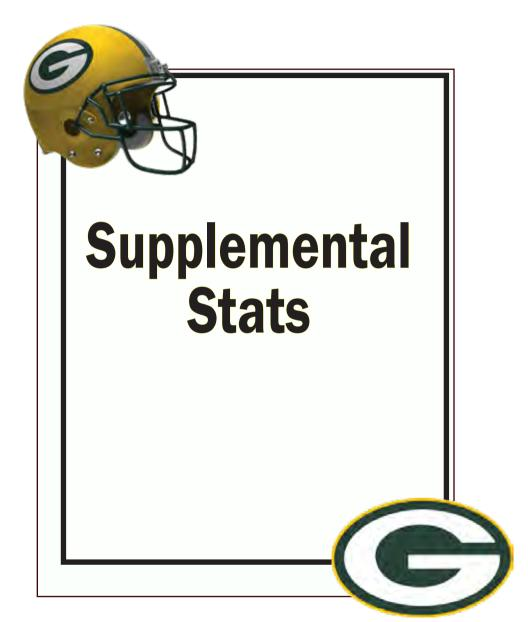
 SEASON TOTALS:
 B. Cox Jr. (10), T. Glover (10), J. Alexander (9), K. Oladapo (8), J. Monk (6), A. Dillard (5),

 M. Heath (4), Q. Walker (4), E. Williams (4), C. Wooden (4), E. Cooper (3), R. Doubs (3),

 J. Morgan (3), D. Wyatt (3), C. Ballentine (2), J. Bullard (2), J. FitzPatrick (2), J. Love (2),

 C. Valentine (2), C. Watson (2), Z. Anderson (1), O. Brown (1), M. Lloyd (1), A. Mosby (1),

 J. Myers (1), R. Rochell (1), K. Telfort (1)



STATS AM

					-	
WON 11, LOS	T 6					
09/06	L	29-34	at Philad	elphia		47,236
09/15	W	16-10	Indianap	olis		77,827
09/22	W	30-14	at Tenne	ssee		67,322
09/29	L	29-31	Minneso	ta		78.335
10/06	W	24-19	at L.A. R	ams		72.842
10/13	W	34-13	Arizona			77,773
10/20	W	24-22	Houston			78,197
10/27	W	30-27	at Jackso	onville		65.618
11/03	1	14-24	Detroit			78,330
11/17	Ŵ	20-19	at Chicac	10		59,419
11/24	Ŵ	38-10	San Fran			78.222
11/28	Ŵ	30-17	Miami	01300		77,599
12/05	ï	31-34	at Detroi	ł		63,987
12/15	w	30-13	at Seattle			68,766
12/23	ŵ	34-0	New Orle			77,885
12/29	Ë	25-27	at Minne			67.031
01/05	ĩ	22-24	Chicago	SULA		77.862
01/03	L					11,002
		2024 T	EAM STATIST	ICS		
					GB	OPP.
FIRST DOWN					343	327
	Rushing				142	104
	Passing				171	200
	Penalty				30	23
	Third Dov	wn-Made/Att			75/190	78/208
	Third Dov	wn Efficiency			39.5%	37.5%
	Fourth De	own-Made/At	t		8/16	18/30
	Fourth De	own Efficiency	y		50.0%	60.0%
TOTAL NET Y	ARDS				6,303	5,347
	Avg. Per	Game			370.8	314.5
	Total Play	/S			1.027	1.036
	Ava. Per	Play			6.1	5.2
NET YARDS R	USHING	.,			2,496	1,689
	Avg. Per	Game			146.8	99.4
	Total Rus				526	426
	Avg. Per	Rush			4.7	4.0
NET YARDS P					3.807	3.658
	Avg. Per	Game			223.9	215.2
		ards Lost			22/132	45/301
	Gross Ya				3.939	3.959
		Completions			479/308	565/381
		ompletion			64.3%	67.4%
	Had Inter				11	17
PUNTS/AVER					56/46.1	64/47.6
TONTO/AVEIN		ng Average			40.2	43.0
PUNT RETUR		ing Average			19/8.3	20/11.5
KICKOFF RET					20/28.2	49/26.9
INTERCEPTIO					17/16.9	45/20.5
PENALTIES/Y					112/836	114/940
FUMBLES/BA					18/8	26/14
TOUCHDOWN					52	20/14
	Rushing				23	13
	Passing				23	23
	Returns				20	23
EXTRA POINT		210			46/46	33/34
TWO POINT C					40/40	1/5
FIELD GOALS					32/38	23/27
AVG. TIME OF					30:35	29:25
SCORE BY PE	RIODS	01	02	03	04	OT PTS

GREEN BAY PACKERS / REGULAR SEASON WEEK 18 / THROUGH SUNDAY, JAN

SCORE DT FERIODS		u i	U U	12	ųJ	U4		01	110
TEAM		108	12	4	99	129		0	460
OPPONENTS		41	14	7	85	65		0	338
SCORING	TD	RU	PA	RT	K-PAT	FG	2PT	S	PTS
Josh Jacobs	16	15	1	0	0/0	0/0	0	0	96
Brandon McManus	0	0	0	0	30/30	20/21	0	0	90
Brayden Narveson	0	0	0	0	16/16	12/17	0	0	52
Tucker Kraft	7	0	7	0	0/0	0/0	1	0	44
Jayden Reed	7	1	6	0	0/0	0/0	0	0	42
Dontayvion Wicks	5	0	5	0	0/0	0/0	0	0	30
Emanuel Wilson	5	4	1	0	0/0	0/0	0	0	30
Romeo Doubs	4	0	4	0	0/0	0/0	1	0	26
Christian Watson	2	0	2	0	0/0	0/0	1	0	14
Malik Heath	2	0	2	0	0/0	0/0	0	0	12
Jaire Alexander	1	0	0	1	0/0	0/0	0	0	6
Chris Brooks	1	1	0	0	0/0	0/0	0	0	6
Jordan Love	1	1	0	0	0/0	0/0	0	0	6
Malik Willis	1	1	0	0	0/0	0/0	0	0	6
TEAM	52	23	28	1	46/46	32/38	3	0	460
OPPONENTS	39	13	23	3	33/34	23/27	1	0	338

UPPUNCENTS 39 13 23 3 3/3/4/3/2/1 3 33 3-6, 0PP 1-5 SACKS: Rashan Gary 7.5, Devonte Wyatt 50, Kingsley Enapbare 45, Brenton Cox X, 4.0, Edgerrin Cooper 3.5, Karl Brooks 3.5, Lukas Van Ness 3.0, Keissen Nixon 3.0, Duay Walker 2.5, Preston Smith 2.5, Eric Wilson 2.0, Kenny Clark 1.0, Xavier McKinney 1.0, T.J. Slaton 1.0, Arron Mosby 0.5, Isaiah McDuffle 0.5, TM 45.0, 0PP 2.0 FUM/L037: Josh Jacobs 47.3, Jordan Lov 44, Juyden Red 3/1, Christian Watson 1/1, Tucker Kraft 1/1, Malki Willis 1/1, Corey Ballentine 1/1, Matt Orzech 1/0, Xavier McKinney 1.0, Carringtow V dostner 10, JM 186, 0PP 20/1, Christian

IUARY 5, 2025							
RUSHING	NO.	YDS	A\	/G	LONG		TD
Josh Jacobs	301	1,32	9 4.		38t		15
Emanuel Wilson	103	502			21t		4
Chris Brooks Javden Reed	36 20	183 163			23 33t		1
Malik Willis	20	138			29		1
Jordan Love	25	83	3.	3	14		1
Bo Melton	8	54	6.		16		0
Christian Watson	4	23	5.		14		0
MarShawn Lloyd	6	15	2.		5		0
Tucker Kraft TEAM	3 526	6 2.49	2. 6 4.		2 38t		23
OPPONENTS	426	1,68			39t		13
RECEIVING	TAR	NO.	YDS	AVG	LON		TD
Jayden Reed	75	55	857	15.6	701	t	6
Tucker Kraft	70	50	707	14.1	67		7
Romeo Doubs	72	46	601	13.1	39		4
Dontayvion Wicks	76	39	415	10.6	36		5
Josh Jacobs Christian Watson	43 53	36 29	342 620	9.5 21.4	49 60		1
Christian watson Chris Brooks	13	29	69	6.3	15		2 0
Emanuel Wilson	14	11	48	4.4	30	t	1
Malik Heath	13	10	97	9.7	41		2
Bo Melton	17	8	91	11.4	28		0
Luke Musgrave	10	7	45	6.4	19		0
Ben Sims	5	4	42	10.5	28		0
John FitzPatrick	1	1	2	2.0	2		0
MarShawn Lloyd Andrew Beck	1	1	3	3.0 0.0	3		0
TEAM	464	308	3,939	12.8	70		28
OPPONENTS	534	381	3,959	10.4	67		23
INTERCEPTIONS	NO	YDS	A A	IG.	LONG		TD
Xavier McKinney	8	128			48		0
Jaire Alexander	2	52	26		35t		1
Carrington Valentine	2	51	25		31		ó
Edgerrin Cooper	1	22	22		22		ō
Zayne Anderson	1	18	18	.0	18		0
Keisean Nixon	1	16	16		16		0
Evan Williams	1	1	1.	0	1		0
Eric Wilson	1	0	0.		0 48		0
TEAM OPPONENTS	11	128	16 11		48		1
FUMBLES Josh Jacobs	FUN 4	LS1	F (REC 0		TD 0
Corey Ballentine	1	1	i	i	ō		ŏ
Tucker Kraft	1	1	(0		0
Jayden Reed	3	1	()	1		0
Christian Watson	1	1	(0		0
Malik Willis Karl Brooks	1 0	1 0	(J	0 1		0
Edgerrin Cooper	Ő	ő	-		1		0
Jordan Love	4	ő	Ċ		2		0
Xavier McKinney	1	0	()	0		ŏ
Bo Melton	0	0	()	1		0
Matt Orzech	1	0	(0		0
Carrington Valentine	1	0	1	2	0		0
Daniel Whelan	0 0	0	()	1		0
Emanuel Wilson TEAM	18	8			8		0
OPPONENTS	26	14		, I	6		0
PUNTING	NO.		G NET	TB	IN	10	B
Daniel Whelan	56	2,582 46	1 40.2	5	22	LG 74	0
TEAM		2,582 46		5	22	74	0
	64	3,049 47	6 43.0	7	29	73	0
OPPONENTS			YDS	AVG 7.9	LON	G	TD
PUNT RETURNS	RET	FC			16		0
PUNT RETURNS Jayden Reed	14	30	110	7.9			
PUNT RETURNS Jayden Reed Keisean Nixon	14 4	30 0	110 48	12.0	39		0
PUNT RETURNS Jayden Reed Keisean Nixon Corey Ballentine	14 4 1	30 0 0	110 48 0	12.0 0.0	39 0		Ő
PUNT RETURNS Jayden Reed Keisean Nixon Corey Ballentine TEAM	14 4 1 19	30 0 0 30	110 48 0 158	12.0 0.0 8.3	39 0 39		0
PUNT RETURNS Jayden Reed Keisean Nixon Corey Ballentine TEAM OPPONENTS	14 4 1 19 20	30 0 0 30 17	110 48 0 158 229	12.0 0.0 8.3 11.5	39 0 39 94	t	0 0 1
PUNT RETURNS Jayden Reed Keisean Nixon Corey Ballentine TEAM OPPONENTS KICKOFF RETURNS	14 4 1 19 20 NO.	30 0 0 30 17 YDS	110 48 0 158 229	12.0 0.0 8.3 11.5	39 0 39 94 LONG	t	0 0 1 TD
PUNT RETURNS Jayden Reed Keisean Nixon Corey Ballentine TEAM OPPONENTS KICKOFF RETURNS Keiseaan Nixon	14 4 1 19 20 <u>NO.</u> 18	30 0 0 30 17 YDS 528	110 48 0 158 229 A\ 29	12.0 0.0 8.3 11.5 /G .3	39 0 39 941 LONG 43	t	0 0 1 1 TD 0
PUNT RETURNS Jayden Reed Keisean Nixon Corey Ballentine TEAM OPPONENTS KICKOFF RETURNS Keisean Nixon Corey Ballentine	14 4 1 19 20 <u>NO.</u> 18 1	30 0 0 30 17 YDS 528 21	110 48 0 158 229 A 29 21	12.0 0.0 8.3 11.5 /G .3 .0	39 0 39 941 LONG 43 21	t	0 0 1 TD 0 0
PUNT RETURNS Jayden Reed Keisean Nixon Corey Ballentine TEAM OPPONENTS KICKOFF RETURNS Keisean Nixon Corey Ballentine Bo Melton	14 4 1 19 20 <u>NO.</u> 18	30 0 0 30 17 YDS 528	110 48 0 158 229 29 21 15	12.0 0.0 8.3 11.5 /G .3 .0 .0	39 0 39 941 LONG 43	t	0 0 1 TD 0 0
PUNT RETURNS Jayden Reed Keisean Nixon Corey Ballentine TEAM OPPONENTS KICKOFF RETURNS Keisean Nixon Corey Ballentine	14 4 19 20 NO. 18 1 1	30 0 30 17 YDS 528 21 15	110 48 0 158 229 21 29 21 15 28	12.0 0.0 8.3 11.5 (G .3 .0 .0 .0 .2	39 0 941 LONG 43 21 15	t	0 0 1 1 0 0 0
PUNT RETURNS Jayden Reed Keissan Nixon Corey Ballentine TEAM OPPONENTS OPPONENTS Corey Ballentine Bo Melton TEAM OPPONENTS	14 4 19 20 NO. 18 1 1 20 49	30 0 0 30 17 528 21 15 564 1,32	110 48 0 158 229 21 15 28 3 27	12.0 0.0 8.3 11.5 /G .3 .0 .0 .2 .0	39 0 39 944 43 21 15 43 42	t	0 0 1 1 0 0 0 0 0 0 0
PUNT RETURNS Jayden Reed Keisaan Nixon Corey Ballentine TEAM OPPONENTS KICKOFF RETURNS KickofF RETURNS Kickorf RETURNS OPONENTS FELD GOALS	14 4 1 9 20 NO. 18 1 1 20 49 49 1-19 0/0	30 0 30 17 YDS 528 21 15 564 1,32 20-2 4/4	110 48 0 158 229 21 5 29 21 15 29 21 15 28 3 3 27 9 30 3/ 3/	12.0 0.0 8.3 11.5 7 6 .3 .0 .0 .0 .2 .0 39 4	39 0 941 LONG 43 21 15 43 42 42 40-49 5/9	t	0 0 1 1 0 0 0 0 0 0 0
PUNT RETURNS Jayden Reed Keissan Nixon Corey Ballentine TEAM OPPONENTS KICKOFF RETURNS KICKOFF RETURNS KICKOFF RETURNS Corey Ballentine Bo Melton OPPONENTS FIELD GOALS Brayden Narveson Brandon McManus	14 4 1 20 NO. 18 1 1 20 49 49 1-19 0/0 0/0	30 0 0 30 17 ¥D\$ 528 21 15 554 1,32 20-2 4/4 5/5	110 48 0 158 229 21 5 29 21 15 28 3 3 27 9 30 3/ 9 3/ 9/ 3/ 9/ 9/ 9/ 9/	12.0 0.0 8.3 11.5 /G .3 .0 .0 .2 .0 39 4 9	39 0 94 43 21 15 43 42 42 40-49 5/9 3/4	t	0 0 1 1 0 0 0 0 0 0 0 0 0 0 0 0 0 0 0 0
PUNT RETURNS Jayden Reed Keisaan Nixon Corey Ballentine TEAM OPPONENTS KICKOFF RETURNS Keisaan Nixon Corey Ballentine Bo Méton TEAM OPPONENTS FIELD GOALS Brayden Narveson Brandon McManus	14 4 1 9 20 NO. 18 1 1 20 49 49 1-19 0/0 0/0	30 0 0 30 17 522 21 15 564 1,32 20-2 4/4 5/5 9/9	110 48 0 158 229 21 15 28 3 27 9 30 3/ 3/ 9 12/	12.0 0.0 8.3 11.5 .3 .0 .0 .2 .0 39 4 9 13	39 0 39 94 43 21 15 43 42 42 40-49 5/9 3/4 8/13	t	0 0 1 0 0 0 0 0 0 0 0 0 0 0 0 0 0 0 0 0
PUNT RETURNS Jayden Reed Keissan Nixon Corey Ballentine TEAM OPPONENTS KICKOFF RETURNS KICKOFF RETURNS KICKOFF RETURNS Corey Ballentine Bo Melton OPPONENTS FIELD GOALS Brayden Narveson Brandom McManus	14 4 19 20 NO. 18 8 1 1 20 49 1-19 0/0 0/0 0/0	30 0 0 30 17 522 21 15 564 1,32 20-2 4/4 5/5 9/9	110 48 0 158 229 21 15 28 3 27 9 30 9 9 9 9 9 9 9 9 9 9 9 9 9 9 9 9 9	12.0 0.0 8.3 11.5 (G .3 .0 .0 .2 .0 39 4 9 113 8	39 0 39 94: 43 21 15 43 42 40-49 5/9 3/4 8/13 6/8	• 	0 0 1 1 0 0 0 0 0 0 0 0 0 0 0 0 0 0 0 0

(466, 246, 336) (326) (396) 216, 236) (556, 466) (226) (376, 306, 556) OPP: (386, 216) (346, 50WL) (336) (386, 406) (236, 526, 356) (396, 476) (276) (536, 276, 468) (486) (336) (436, 336) (486, 456) (577R, 256, 506, 43LL) (516) PASSING RATING ATT CMF YDS CMP YDS/ATT 8.0 ΤD INT NT ONG SACK LOST 425 268 3,389 63.1 74.1 25 3 5.9 2.6 0.0 70t 14 8 95 37 96.7 124.8 Jordan Love 11 0 . 54 10.2 5.6 51 Malik Willis 40 550 479 3,939 28 5.8 11 2.3 132 308 64.3 8.2 70t 22 99.8 TEAM 565 381 3,959 67.4 7.0 23 4.1 17 3.0 67t 45 301 88.5 **OPPONENTS**

DEFENSIVE STATS

2024 REGULAR SEASON GREEN BAY PACKERS DEFENSIVE STATS

			(IHKUUU	iH WEEK 18)					
PLAYER	TKL.	AST.	COMB	TFL	SACKS/SK. YDS.	QBH	FR	FF	INT./YDS.	PD
Q. Walker	72	30	102	9	2.5/19.0	3	0	0	0/0	2
I. McDuffie	43	51	94	3	0.5/0.0	3	0	1	0/0	3
K. Nixon	61	27	88	8	3.0/19.0	6	0	3	1/16	7
X. McKinney	58	27	85	2	1.0/8.0	1	1	0	8/128	11
J. Bullard	57	28	85	2	0.0/0.0	0	1	0	0/0	1
E. Cooper	48	29	77	13	3.5/32.5	7	2	1	1/22	4
E. Wilson	32	31	63	7	2.0/17.0	4	0	1	1/0	2
E. Williams	30	17	47	1	0.0/0.0	0	0	1	1/1	3
R. Gary	26	21	47	9	7.5/42.0	15	1	1	0/0	1
E. Stokes	29	12	41	0	0.0/0.0	0	0	0	0/0	0
K. Enagbare	17	21	38	6	4.5/36.5	8	0	2	0/0	0
K. Clark	20	17	37	4	1.0/7.0	5	2	0	0/0	2
L. Van Ness	20	10	30	6	3.0/6.0	6	1	1	0/0	0
C. Valentine	16	14	30	0	0.0/0.0	0	0	2	2/51	5
T. Slaton	15	15	30	2	1.0/1.0	3	0	0	0/0	0
K. Brooks	14	10	24	4	3.5/22.5	6	3	1	0/0	2
D. Wyatt	17	6	23	9	5.0/37.0	9	2	0	0/0	0
C. Wooden	9	11	20	2	0.0/0.0	2	0	0	0/0	2
P. Smith	6	13	19	2	2.5/20.5	4	0	0	0/0	0
J. Alexander	15	1	16	0	0.0/0.0	0	1	0	2/52	7
B. Cox Jr.	8	4	12	5	4.0/29.0	7	0	1	0/0	0
A. Mosby	2	6	8	1	0.5/4.0	2	0	0	0/0	2
Z. Anderson	4	3	7	0	0.0/0.0	0	0	0	1/18	2
K. Oladapo	1	3	4	0	0.0/0.0	0	0	0	0/0	0
C. Ballentine	2	0	2	0	0.0/0.0	0	0	0	0/0	0
T. Hopper	1	1	2	0	0.0/0.0	0	0	0	0/0	0
TOTALS	623	408	1031	95	45.0/301.0	91	14	15	17/288	56

DEFENSIVE SCORES

INT (1) (:58) (Shotgun) W.Levis pass short right intended for D.Hopkins INTERCEPTED by J.Alexander at TEN 35. J.Alexander for 35 yards. @ TEN (09/22/24)

FR (0)

Safety (0)

SPECIAL TEAMS BIG PLAYS

FR (2) (13:40) D.Whelan punts 45 yards to MIA 13, Center-M.Orzech. M.Washington MUFFS catch, RECOVERED by GB-R.Rochell at MIA 9. vs. MIA (11/28/24) (:50) D.Whelan punts 59 yards to MIN 18, Center-M.Orzech. J.Nailor MUFFS catch, RECOVERED by GB-B.Melton at MIN 3. vs. MIN (09/29/24)

 BLK (2) (:03) C.Santos 46 yard field goal is BLOCKED (K.Brooks), Center-S.Daly, Holder-T.Taylor. @ CHI (11/17/24)
 J.Karty extra point is Blocked (C.Wooden), Center-A.Ward, Holder-E.Evans. @ LAR (10/06/24)
 REGULAR SEASON DEFENSIVE AND SPECIAL TEAMS STATISTICS ARE BASED ON PRESS BOX STATISTICS.

2024 GREEN BAY PACKERS

SPECIAL TEAMS STATS

2024 REGULAR SEASON SPECIAL TEAMS STATS									
PLAYER	TACKLES	SOLO	ASSISTS	FOR FUMBLES	FUMBLE REC	BLKD FG	BLKD PAT	BLKD PUNT	
Edgerrin Cooper	10	9	1	0	0	0	0	0	
Zayne Anderson	9	9	0	0	0	0	0	0	
Eric Wilson	9	6	3	0	0	0	0	0	
Ty'Ron Hopper	7	4	3	0	0	0	0	0	
Javon Bullard	5	4	1	0	0	0	0	0	
Corey Ballentine	4	4	0	1	0	0	0	0	
Arron Mosby	4	4	0	0	0	0	0	0	
Isaiah McDuffie	3	3	0	0	0	0	0	0	
Xavier McKinney	3	2	1	0	0	0	0	0	
Lukas Van Ness	3	2	1	0	0	0	0	0	
Bo Melton	3	1	2	0	1	0	0	0	
Kitan Oladapo	3	1	2	0	0	0	0	0	
Brandon McManus	2	2	0	0	0	0	0	0	
Robert Rochell	2	2	0	0	1	0	0	0	
Carrington Valentine	2	2	0	0	0	0	0	0	
Evan Williams	2	1	1	0	0	0	0	0	
Chris Brooks	2	0	2	0	0	0	0	0	
Kingsley Enagbare	1	1	0	0	0	0	0	0	
Malik Heath	1	1	0	0	0	0	0	0	
Matt Orzech	1	1	0	0	0	0	0	0	
Tucker Kraft	1	0	1	0	0	0	0	0	
Karl Brooks	0	0	0	0	0	1	0	0	
Jayden Reed	0	0	0	0	1	0	0	0	
Colby Wooden	0	0	0	0	0	0	1	0	
2024 TOTALS	77	59	18	1	3	1	1	0	
OPPONENTS	50	29	21	0	3	0	0	0	

WEEK-BY-WEEK NFL RANKINGS

	2024 REGULAR SEASON											
			OFF	ENSE		DEFENSE						
DATE	OPPONENT	TOTAL	RUSH	PASS	*POINTS SCORED	TOTAL	RUSH	PASS	*POINTS SCORED			
09/06	at Philadelphia	3	T-7	7	T-7	29	23	27	T-29			
09/15	Indianapolis	T-4	1	18	13	27	T-21	26	T-17			
09/22	at Tennessee	5	1	22	T-7	20	10	22	12			
09/29	Minnesota	3	2	7	T-6	20	11	24	20			
10/06	at L.A. Rams	4	3	10	8	21	11	23	14			
10/13	Arizona	4	2	10	T-8	18	8	25	T-9			
10/20	Houston	6	5	9	7	15	13	15	10			
10/27	at Jacksonville	5	5	9	6	15	10	19	T-11			
11/03	Detroit	4	5	8	9	11	10	13	13			
11/17	at Chicago	4	4	9	T-8	12	14	13	10			
11/24	San Francisco	5	3	11	8	11	12	11	10			
11/28	Miami	3	5	8	8	12	8	17	T-9			
12/05	at Detroit	6	5	10	7	13	9	21	9			
12/15	at Seattle	4	T-4	11	7	10	9	15	8			
12/23	New Orleans	4	4	11	7	7	7	8	6			
12/29	at Minnesota	7	5	12	8	8	6	17	6			
01/05	Chicago	5	5	12	8	5	7	13	6			

*Points per game

PACKERS IN TEAM RANKINGS - BY SEASON

		NFL O	ffense	•	NFL Defense						
Year	Total	Rush	Pass	Points	Total	Rush	Pass	Points			
GB in 2023	11	15	12	12	17	28	9	10			
GB in 2022	17	15	17	14	17	26	6	17t			
GB in 2021	10	18	8	9t	9	11	10	13t			
GB in 2020	5	8	9	1	9	13t	7	13t			
GB in 2019	18	15	17	15	18	23	14	9			
GB in 2018	12	22	9	14t	18	22	12	22			
GB in 2017	26	17	25	21	22	17	23	26			
GB in 2016	8	20	7	4	22	8	31	21			
GB in 2015	23	12	25t	15	15	21	6	12			
GB in 2014	6	11	8	1	15	23	10	13t			
GB in 2013	3	7	6	8t	25	25	24	21t			
GB in 2012	13	20	9	5	11	17	11	11			
GB in 2011	3	27	3	1	32	14	32	19			
GB in 2010	9	24	5	10	5	18	5	2			
GB in 2009	6	14	7	3	2	1	5	7			
GB in 2008	8	17	8	5	20	26	12	22t			
GB in 2007	2	21	2	4	11	14	12	6t			
GB in 2006	9	23	8	22t	12	13	17	25t			
GB in 2005	18	30	7	22	7	23	1	19t			
GB in 2004	3	10	3	5	25	14	25	23			
GB in 2003	4	3	16	4	17	10	23	11			
GB in 2002	12	12	10	6	12	21	3	12			
GB in 2001	6	21	3	5	12	16	15	4t			
GB in 2000	15	23	8	10t	15	8	19	14			
GB in 1999	9	21	7	10	19	22	18	20t			
GB in 1998	5	25	3	6	4	4	10	12			
GB in 1997	4	12	3	2	7	20	8	5			
GB in 1996	5	11	5	1	1	4	1	1			
GB in 1995	7	26	3	6	14	7	21	5			
GB in 1994	9	19	9	4	6	3	15	5t			
GB in 1993	19	22	18	6	2	8	7	8t			
GB in 1992	15	21	9	17	23	16	23	15			

OPPONENT STATS

PHILADELPHIA EAGL	ES / REGUL	AR SEASOI	WEEK	18 / THROU	GH SUNDAY	, JANUARY 5, 2025				
WON 14, LOST 3						RUSHING	NO.	YDS	AV	
09/06 W	34-29	Green B	av		47.236	S. Barkley	345	2,005	5.8	
09/16 L	21-22	Atlanta			69.879	J. Hurts	150	630	4.3	2
09/22 W	15-12	at New 1	Orloopo		70,006	K. Gainwell	75	290	3.9	9
00/11						W. Shipley	30	82	2	
09/29 L	16-33	at Tamp			64,233		9	15	1.7	
10/13 W	20-16	Clevelar			69,879	K. Pickett				
10/20 W	28-3	at N.Y. (Giants		82,779	J. Dotson	1	13	13.	
10/27 W	37-17	at Cinci	nnati		67.239	T. Davis-Price	3	7	2.3	
11/03 W	28-23	Jackson	wille		69.879	A. Smith	2	6	3.0	0
11/10 W	34-6	at Dalla			93,644	D. Smith	1	1	1.0	0
11/14 W	26-18					T. McKee	5	-1	-0.	2
		Washin			69,879		621	3.048	4.	
	37-20	at L.A. F			74,400	TEAM				
12/01 W	24-19	at Baltin			71,344	OPPONENTS	416	1,771	4.3	3
12/08 W	22-16	Carolina			69,879	RECEIVING	TAR	NO.	YDS	AVG
12/15 W	27-13	Pittsbur	ah		69.879					
12/22 L	33-36	at Wash			64,128	A. Brown	97		1,079	16.1
12/29 W	41-7		ington			D. Smith	89	68	833	12.3
12/20		Dallas			69,879	D. Goedert	52	42	496	11.8
01/05 W	20-13	N.Y. Gia	ints		69,879	S. Barkley	43	33	278	8.4
	2024 T	EAM STATIS	2017			J. Dotson	33	19	216	11.4
	2024 11	LAM STATIS	1100	PHI	OPP.	G. Calcaterra	30	24	298	12.4
								16	290	7.3
FIRST DOWNS				360	293	K. Gainwell	22			
Rushing				164	108	J. Wilson	15	5	38	7.6
Passing				168	160	A. Smith	9	7	41	5.9
Penalty				28	25	B. Covey	8	7	34	4.9
	wn-Made/Att			98/235	75/211	P. Campbell	8	6	30	5.0
							4	4	35	8.8
	wn Efficiency			41.7%	35.5%	W. Shipley	3			
Fourth D	own-Made/Att			19/27	19/30	J. Stoll		2	10	5.0
Fourth D	own Efficiency	/		70.4%	63.3%	E. Jenkins	2	1	7	7.0
TOTAL NET YARDS				6.242	4,732	J. Ross	2	1	6	6.0
Avg. Per	Camo			367.2	278.4	B. VanSumeren	1	1	0	0.0
					999	TEAM	418		3,517	11.6
Total Pla				1,114						
Avg. Per	Play			5.6	4.7	OPPONENTS	524	337	3,266	9.7
NET YARDS RUSHING				3,048	1,771	INTERCEPTIONS	NO.	YDS	AV	C
Ava. Per	Game			179.3	104.2		6	116	19.	
Total Ru:	shes			621	416	C. Gardner-Johnson				
Ava, Per				4.9	4.3	R. Blankenship	4	29	7.3	
NET YARDS PASSING	nusii			3,194	2.961	S. Brown	1	21	21.	
						Z. Baun	1	0	0.0	0
Avg. Per				187.9	174.2	N. Dean	1	0	0.0	n
Sacked/\	'ards Lost			45/323	41/305	TEAM	13	166	12.	
Gross Ya	irds			3,517	3,266		6	57	9.	
Attemnts	/Completions			448/303	542/337	OPPONENTS	6	57	9.	5
	ompletion			67.6%	62.2%	FUMBLES	FUM	LST	FF	-
					13					
Had Inte	rcepted			6		J. Hurts	9	5	0	
PUNTS/AVERAGE				54/48.8	67/45.4	C. DeJean	2	2	1	
Net Punt	ing Average			42.1	41.6	S. Barkley	2	1	0	1
PUNT RETURN/AVG.				28/9.2	24/7.5	A. Maddox	1	1	0	
KICKOFF RETURN/AVG				33/26.4	29/28.6	G. Calcaterra	0	0	Ó	
INTERCEPTION RETUR				13/12.8	6/9.5	N. Gates	1	ŏ	ő	
	N/AVG.							0		
PENALTIES/YARDS				103/793	85/694	D. Goedert	2		0	
FUMBLES/BALL LOST				19/9	30/13	F. Johnson	0	0	0	
TOUCHDOWNS				54	33	L. Johnson	0	0	0	1
Rushing				29	9	C. Jurgens	1	0	0	
Passing				24	22	T. McKee	ó	0	0	
Returns				1	2		1	ŏ	ő	
						K. Pickett				
EXTRA POINTS/ATTEM				47/48	22/25	TEAM	19	9	1	
TWO POINT CONVERSI	ON/ATT.			3/6	4/8	OPPONENTS	30	13	0	
FIELD GOALS/ATTEMP				28/36	25/32				-	
AVG. TIME OF POSSES				32:23	27:37	PUNTING	NO. 1	YDS AVG	NET	TB
						B. Mann		,633 48.8	42.1	7
SCORE BY PERIODS	Q1		Q3	Q4	OT PTS	TEAM	54 2	,633 48.8	42.1	7
TEAM	62		106	146	0 463	OPPONENTS	67 3	,043 45.4	41.6	0
OPPONENTS	76	75	64	88	0 303					-
			-			PUNT RETURNS	RET	FC	YDS	AVG
SCORING	TD RU			FG 2PT	S PTS	C. DeJean	21	21	211	10.0
J. Elliott	0 0	0 0	47/48	28/36 0	0 131	R Covey	6	5	46	77

OPPONENTS		76	7	5	64	88		Ő	303
SCORING	TD	RU	PA	RT	K-PAT	FG	2PT	S	PTS
J. Elliott	0	0	0	0	47/48	28/36	0	0	131
S. Barkley	15	13	2	0	0/0	0/0	3	0	96
J. Hurts	14	14	0	0	0/0	0/0	0	0	84
D. Smith	8	0	8	0	0/0	0/0	0	0	48
A. Brown	7	0	7	0	0/0	0/0	0	0	42
D. Goedert	2	0	2	0	0/0	0/0	0	0	12
G. Calcaterra	1	0	1	0	0/0	0/0	0	0	6
P. Campbell	1	0	1	0	0/0	0/0	0	0	6
K. Gainwell	1	1	0	0	0/0	0/0	0	0	6
C. Gardner-Johnson	1	0	0	1	0/0	0/0	0	0	6
E. Jenkins	1	0	1	0	0/0	0/0	0	0	6
K. Pickett	1	1	0	0	0/0	0/0	0	0	6
A. Smith	1	0	1	0	0/0	0/0	0	0	6
J. Wilson	1	0	1	0	0/0	0/0	0	0	6
TEAM	54	29	24	1	47/48	28/36	3	0	463
OPPONENTS	33	9	22	2	22/25	25/32	4	0	303

2-Pt Conv: S. Barkley 3, J. Hurts 0, TM 3-6, OPP 4-8

241 Colin, S. Balkey, J. Puils U. Int. 3-0, UF 4-0 SACKS: J. Sweat 80, N. Smith 65, M. Williams 50, J. Carter 4.5, B. Graham 3.5, Z. Baun 35, N. Dean 30, B. Huff 25, J. Hunt 15, J. Davis 10, T. Booker 1, 0, C. Dalean 0.5, J. Trotter 1, 06, TM 41, 0, 00 P45 6 TUMM.OBST. J. Hurts 95, C. Dalean 22, S. Barkley 27, D. Goedert 270, A. Maddox 1/1, C. Jurgens 1/0, N. Gates 1/0, K. Pickett 1/0, TM 199, 00 P5 3013

OPPONENTS 28.6 29 828 47 0 FIELD GOALS 20-2 9/9 <mark>30-39</mark> 10/11 **40-49** 8/9 50+ 1.10 J. Elliott TEAM 0/0 9/9 10/11 8/9 1/7 OPPONENTS 0/0 7/7 10/10 5/8 3/7 Lenot: (366, 216) (296, 286) (60WR) (-) (496, 578, 446) (-) (386, 496, 476) (436, 57RU) (396, 396) (44WL 51WL, 216, 316) (216, 316, 266) (356) (526) (526) (426, 416) (546, 416) (556) (426, 406) (316, 266) (39WL, 247, 326) **DPP**: (316, 236, 43RU, 266) (396, 226, 346) (346, 386) (216, 526) (436, 52WR, 496, 316) (386) (276, 54WL) (456, 326) (456) (47WR) (346, 506, 47WL, 53WR) (386) (376, 496) (61RU) (256, 536)

ŏ ň

YDS 456

173

17

4 0.0

6 5 46 7.7 10

Ô 3 0 0.0 0

28 29 257 9.2 31

24 8 179 7.5 25

<mark>NO</mark>. 18

8 225

6

ò

33 875

PASSING	ATT	CMP	YDS	CMP%	YDS/ATT	TD	TD%	INT	INT%	LONG	SACK	LOST	RATING
J. Hurts	361	248	2,903	68.7	8.0	18	5.0	5	1.4	67t	38	271	103.7
T. McKee	45	30	323	66.7	7.2	4	8.9	0	0.0	25t	2	17	117.2
K. Pickett	42	25	291	59.5	6.9	2	4.8	1	2.4	49	4	33	86.5
S. Barkley	0	0	0			0		0			1	2	
TEAM	448	303	3,517	67.6	7.9	24	5.4	6	1.3	67t	45	323	103.4
OPPONENTS	542	337	3,266	62.2	6.0	22	4.1	13	2.4	70t	41	305	82.5

C. DeJean B. Covey

J. Dotson

TEAM

J. Trotter Jr.

OPPONENTS

K. Gainwell I. Rodgers

W. Shipley

A. Smith A. Maddox

TEAM

KICKOFF RETURNS

LONG

72t 35

20 9

8

13

5 4

1

2

39

LON

67t 49

61

43 36

34 16

9

151 11

7

13

6

7t

6

0

67t

70

LONC 69t

28

21

0

ñ

69t

23

REC

2 0

2

ō i

ò ō 1

1

ò 9

IN 20 **LG** 70 1

20 70 1

23 64 0

ONC

4

0.0 0

25.3 36

28.1 51

28.8 33 17

17.0

26.5 51

72t

TD

13 14

0

1

ò ō

ō

ŏ

0

29

9

TD

8

2 2 0

0

0 1

0 0

1

0

0

24

22

TD 1

ò

Ō

0

ŏ

1

0

TD

0 0

0

0 0 0

0 0 0

0

0 0 В

TD 0

ŏ

Ō

0

0

0

TD 0

0

0

0 0

0

STATS MATCH-UP: PLAYERS

GREE	N BAY		PHILA	DELPHIA	
	PLAYER	STAT		PLAYER	STAT
FFENSIVE			OFFENSIVE		
Passing Yards	Jordan Love	3,389	Passing Yards	Jalen Hurts	2,903
Passing Attempts	Jordan Love	425	Passing Attempts	Jalen Hurts	361
Passing Completions	Jordan Love	268	Passing Completions	Jalen Hurts	248
Completion Pct.	Malik Willis	74.1%	Completion Pct.	Jalen Hurts	68.7%
Passing TDs	Jordan Love	25	Passing TDs	Jalen Hurts	18
Rushing Yards	Josh Jacobs	1,329	Rushing Yards	Saquon Barkley	2,005
Rushing Avg.	Emanuel Wilson	12	Rushing Avg.	Saquon Barkley	5
Rushing TDs	Josh Jacobs	15	Rushing TDs	Jalen Hurts	14
Receptions	Jayden Reed	55	Receptions	DeVonta Smith	68
Receiving Yards	Jayden Reed	857	Receiving Yards	A.J. Brown	1,079
Avg. Yards-Per-Rec	Christian Watson	21.4	Avg. Yards-Per-Rec	A.J. Brown	16.1
Receiving TDs	Tucker Kraft	7	Receiving TDs	DeVonta Smith	8
Points	Josh Jacobs	96	Points	Jake Elliott	131
FENSIVE			DEFENSIVE		
Sacks/Yards	Rashan Gary	7.5/42.0	Sacks/Yards	Josh Sweat	8.0/54.0
Int/Yards/Longest	Xavier McKinney	8/128/128	Int/Yards/Longest	C.J. Gardner- Johnson	6/116/116
Solo/Assists/Tackles	Quay Walker	72/30/102	Solo/Assists/Tackles	Zack Baun	92/58/150
FF/FR	Karl Brooks	3/1	FF/FR	Cooper DeJean	3/1
Quarterback Hits	Rashan Gary	15	Quarterback Hits	Jalen Carter	16
Passes Defensed	Xavier McKinney	11	Passes Defensed	Darius Slay	13
Tackles for Loss	Edgerrin Cooper	13	Tackles for Loss	Jalen Carter	12
PECIAL TEAMS			SPECIAL TEAMS		
ST Tackles	Zayne Anderson Edgerrin Cooper	9	ST Tackles	Kelee Ringo	8
KO Returns	Keisean Nixon	18	KO Returns	Kenneth Gainwell	18
KO Returns Yards (avg)	Keisean Nixon	528 (29.3)	KO Returns Yards (avg)	Kenneth Gainwell	456 (25.3)
Punt Returns	Jayden Reed	14	Punt Returns	Cooper DeJean	21
Punt Returns Yards (avg)	Jayden Reed	110 (7.9)	Punt Returns Yards (avg)	Cooper DeJean	211 (10.0)
Field Goals Made/Att	Brandon McManus	20/21 (95.2%)	Field Goals Made/Att	Jake Elliott	28/36 (77.8%)
Punts	Daniel Whelan	56	Punts	Braden Mann	54
Punt Yards (Avg/Net Avg)	Daniel Whelan	2,582 (46.1/40.2)	Punt Yards (Avg/Net Avg)	Braden Mann	2,633 (48.8/42.1)

OFFENSE - TEAM STATS - GAME-BY-GAME

				0004 D		D 0540			0.4.445	DV O								
	09/06	09/15	09/22	2024 K 09/29	10/06	R SEAS 10/13	10/20	10/27	GAME 11/03	-BY-G/ 11/17	AME U 11/24	11/28	12/05	12/15	12/23	12/29	01/05	
	@	09/15	@	09/29	@	10/13	10/20	@	11/03	@	11/24	11/20	(Q)	@	12/23	@	01/05	
	PHI	IND	TEN	MIN	LÄR	ARI	HOU	JAX	DET	CHI	SF	MIA	DET	SEA	NO	MIN	CHI	Totals
FIRST DOWNS										••••	•.							
Total	19	19	16	24	19	27	18	22	20	19	22	19	17	21	24	17	20	343
Rushing	7	13	9	3	9	9	4	8	7	8	12	7	7	8	14	4	13	142
Passing	9	6	6	19	8	15	12	11	10	10	9	11	7	10	10	11	7	171
Penalty	3	0	1	2	2	3	2	3	3	1	1	1	3	3	0	2	0	30
THIRD DOWNS																		
Attempts	11	17	14	12	8	12	10	11	12	5	13	11	5	12	13	14	10	190
Converted	3	10	5	4	1	7	4	3	3	1	6	5	1	5	6	8	3	75
Percentage	27.3%	58.8%	35.7%	33.3%	12.5%	58.3%	40.0%	27.3%	25.0%	20.0%	46.2%	45.5%	20.0%	41.7%	46.2%	57.1%	30.0%	39.5%
FOURTH DOWNS																		
Attempts	1	0	0	2	0	1	0	0	3	1	2	0	0	1	3	1	1	16
Converted	1	0	0	0	0	1	0	0	2	0	1	0	0	0	3	0	0	8
Percentage	100.0%	0	0	0.0%	0	100.0%	0	0	66.7%	0.0%	50.0%	0	0	0.0%	100.0%	0.0%	0.0%	50.0%
TOT. OFFENSE																		
Net Yards	414	383	378	465	328	437	277	422	411	366	325	388	298	369	404	271	367	6,303
Plays	58	67	59	74	58	70	56	67	62	43	67	53	45	61	69	57	61	1,027
Avg./Play	7.1	5.7	6.4	6.3	5.7	6.2	4.9	6.3	6.6	8.5	4.9	7.3	6.6	6.0	5.9	4.8	6.0	6.1
RUSHING																		
Net Yards	163	261	188	86	126	179	82	170	138	106	169	114	99	140	188	104	183	2,496
Rush. Att.	21	53	37	19	30	38	20	39	23	25	42	25	24	34	39	24	33	526
Avg./Att.	7.8	4.9	5.1	4.5	4.2	4.7	4.1	4.4	6.0	4.2	4.0	4.6	4.1	4.1	4.8	4.3	5.5	4.7
PASSING																		
Net Yards	251	122	190	379	202	258	195	252	273	260	156	274	199	229	216	167	184	3,807
Attempts	35	14	19	54	26	32	33	27	39	17	23	28	20	27	30	30	25	479
Completions	17	12	13	32	15	22	24	18	23	13	13	21	12	20	17	19	17	308
Intercepted	1	0	0	3	1	1	2	1	1	1	0	0	0	0	0	0	0	11
Gross Yards	260	122	202	389	224	258	220	252	273	261	163	274	206	229	216	185	205	3,939
Sacked	2.0	0.0	3.0	1.0	2.0	0.0	3.0	1.0	0.0	1.0	2.0	0.0	1.0	0.0	0.0	3.0	3.0	22.0
Yards Lost	9	0	12	10	22	0	25	0	0	1	7	0	7	0	0	18	21	132
ADVANCES																		
Rushes	21	53	37	19	30	38	20	39	23	25	42	25	24	34	39	24	33	526
Completions	17	12	13	32	15	22	24	18	23	13	13	21	12	20	17	19	17	308
Totals	38	65	50	51	45	60	44	57	46	38	55	46	36	54	56	43	50	834
Total Drives	11	10	10	15	11	11	11	13	9	7	11	10	10	12	9	10	12	182
PENALTIES																		
Number	10	6	10	8	7	5	8	3	10	3	5	7	7	5	6	7	5	112
Yards	71	50	75	68	39	40	55	20	67	25	40	44	59	27	60	51	45	836
FUMBLES																		
Number	1	2	0	1	1	0	1	0	3	0	0	0	1	2	0	2	4	18
Lost	0	1	0	1	0	0	1	0	0	0	0	0	1	1	0	1	2	8
PUNTING																		
Yards	74	139	244	180	186	46	284	241	84	47	195	172	125	170	93	169	133	2,582
Punts	2	3	5	3	5	1	5	5	2	1	4	4	3	4	2	4	3	56
Net Avg.	37.0	46.3	36.0	56.7	37.2	46.0	51.6	44.8	42.0	47.0	38.5	36.8	41.7	39.5	36.5	42.3	6.3	40.2
Gross Avg.	37.0	46.3	48.8	60.0	37.2	46.0	56.8	48.2	42.0	47.0	48.8	43.0	41.7	42.5	46.5	42.3	44.3	46.1
SCORING		40	0.2		.			0.2		0.2	0.0	0.2				07		
Points	29	16	30	29	24	34	24	30	14	20	38	30	31	30	34	25	22	460
Q1	6	10	17	0	7	7	0	0	3	7	10	14	0	14	7	3	3	108
02	13	0	3	7	3	17	14 7	13	0	0	7	10	7 14	6	14	0	10	124 99
Q3	7	3	7	0	14	7		7	3	7	7	3		3	3	•	0	
Q4	3 0	3 0	3 0	22 0	0 0	3 0	3 0	10 0	8 0	6 0	14 0	3 0	10 0	7 0	10 0	15 0	9 0	129 0
OT TD Duching	1	0	1	0	1	0	0	2	1	2	3	1	3	1	3	2	2	23
TD Rushing	2	1	1	4	2	4	3	2	0	2	2	2	3	2	3 1	1	2	23
TD Passing TD KO Returns	2	0	0	4	2	4	0	0	0	0	2	2	0	0	0	0	0	28
	0	0	0	0	0	0	0	0	0	0	0	0	0	0	0	0	0	Ŭ
TD Punt Returns	0	0	0	0	0	0	0	0	0	0	0	0	0	0	0	0	0	0 0
TD Sp. Teams TD Def. Returns	0	0	1	0	0	0	0	0	0	0	0	0	0	0	0	0	0	1
FG Attempts	4	4	3	2	1	3	1	3	3	0	1	3	1	3	2	1	3	38
FG Made	3	3	3	0	1	2	1	3	2	0	1	3	1	3	2	i	3	30
Safety	0	0	0	0	0	0	0	0	0	0	0	0	0	0	0	0	0	0
2-Pt Attempts	1	0	0	1	0	0	0	0	1	1	0	0	0	0	0	1	1	6
2-Pt Altempts 2-Pt Made	0	0	0	i i	0	0	0	0	1	0	0	0	0	0	0	1	0	3
TOP	-	-	-	27:45	-	-	-	-		-	-	-	-	32:58	-		-	-

DEFENSE - TEAM STATS - GAME-BY-GAME

	3. 1-1-1-4 -		0.0	04 DE	0111.01	0.054	0.011		0.0444	E DV C			0.5					
	09/06	09/15	09/22	24 KE 09/29	10/06	10/13	10/20	10/27	11/03	E-BY-0 11/17	11/24	11/28	3E 12/05	12/15	12/23	12/29	01/05	
	09/06 @	09/15	@	09/29	@	10/13	10/20	@	11/03	@	11/24	11/28	12/05 @	@	12/23	@	01/05	
	PHI	IND	TEN	MIN	LAR	ARI	HOU	JÄX	DET	CHI	SF	MIA	DET	SEA	NO	MIN	CHI	Totals
FIRST DOWNS										-				-				
Total	25	19	18	22	24	16	15	19	17	23	11	21	27	14	14	26	16	327
Rushing	8	8	3	8	12	5	9	5	8	10	3	1	7	5	3	4	5	104
Passing	14	10	14	11	11	8	6	14	8	12	8	20	18	7	9	20	10	200
Penalty	3	1	1	3	1	3	0	0	1	1	0	0	2	2	2	2	1	23
THIRD DOWNS																		
Attempts	14	9	9	11	16	10	13	9	12	16	10	14	15	13	11	12	14	208
Converted	4	2	3	4	8	4	4	1	4	9	3	4	7	4	4	6	7	78
Percentage	28.6%	22.2%	33.3%	36.4%	50.0%	40.0%	30.8%	11.1%	33.3%	56.3%	30.0%	28.6%	46.7%	30.8%	36.4%	50.0%	50.0%	37.5%
FOURTH DOWNS	1	2	1	-	4	0	0	1	2	3	2	5	5	0	2	0	1	30
Attempts Converted	1	1	0	1	2	0	0	1	2	3	0	3	4	0	0	0	1	18
Percentage	100.0%				2 50.0%	Ő	Ő		100.0%					0	0.0%			60.0%
TOT. OFFENSE	100.070	00.070	0.070	0.070	00.070			100.070	100.070	100.0 /	0.070	00.070	00.070	•	0.070	•	100.070	
Net Yards	410	338	237	374	370	303	197	390	261	391	241	375	391	208	196	441	224	5.347
Plays	74	53	53	64	76	55	58	56	55	68	47	65	76	56	53	70	57	1,036
Avg./Play	5.5	6.4	4.5	5.8	4.9	5.5	3.4	7.0	4.7	5.8	5.1	5.8	5.1	3.7	3.7	6.3	3.9	5.2
RUSHING		-								· ·						-		
Net Yards	144	140	33	120	134	89	142	91	124	179	44	39	111	80	67	69	83	1,689
Rush. Att.	38	18	11	34	28	23	33	23	32	34	16	14	34	16	20	26	26	426
Avg./Att.	3.8	7.8	3.0	3.5	4.8	3.9	4.3	4.0	3.9	5.3	2.8	2.8	3.3	5.0	3.4	2.7	3.2	4.0
PASSING																		
Net Yards	266	198	204	254	236	214	55	299	137	212	197	336	280	128	129	372	141	3,658
Attempts	34	34	34	28	45	32	21	32	22	31	29	46	41	33	30	43	30	565
Completions	20	17	26	20	29	22	10	21	18	23	17	37	32	20	15	33	21	381
Intercepted	2	3	2	1	1	0	0	1	0	0	1	0	1	2	1	1	1	17
Gross Yards	278 2.0	204 1.0	260 8.0	275 2.0	260 3.0	214 0.0	86 4.0	308 1.0	145 1.0	231 3.0	199 2.0	365 5.0	283 1.0	173 7.0	153 3.0	377 1.0	148 1.0	3,959 45.0
Sacked Yards Lost	12	6	6.0 56	2.0	3.0 24	0.0	4.0 31	9	8	3.0 19	2.0	29	3	45	3.0 24	5	7	301
	12	0	50	21	24	0	01	5	0	13	2	23	0	40	24	5		001
ADVANCES Rushes	38	18	11	34	28	23	33	23	32	34	16	14	34	16	20	26	26	426
Completions	20	17	26	20	29	22	10	21	18	23	17	37	32	20	15	33	21	381
Totals	58	35	37	54	57	45	43	44	50	57	33	51	66	36	35	59	47	807
Total Drives	11	10	11	15	9	10	12	12	8	7	12	9	10	12	9	11	11	179
PENALTIES		-																
Number	7	3	2	7	5	13	5	8	5	7	9	10	7	5	7	7	7	114
Yards	57	20	15	55	30	100	55	59	51	50	77	75	56	108	40	47	45	940
FUMBLES																		
Number	2	3	1	2	1	3	0	2	0	0	5	2	0	0	2	1	2	26
Lost	1	0	1	2	1	3	0	1	0	0	2	1	0	0	1	0	1	14
PUNTING																		
Yards	101	161	187	225	129	211	307	298	199	83	147	146	92	279	159	71	254	3,049
Punts	2	3	4	5	3	4	6	5	4	2	3	3	2	6	4	2	6	64
Net Avg.	50.5 50.5	47.0 53.7	43.0 46.8	40.8 45.0	43.0 43.0	36.0 52.8	45.7 51.2	49.0 59.6	48.0 49.8	33.5 41.5	42.3 49.0	48.7 48.7	46.0 46.0	44.8 46.5	39.8 39.8	35.5 35.5	36.3 42.3	43.0 47.6
Gross Avg.	50.5	55.7	40.8	40.0	43.0	J2.0	31.2	09.0	49.0	41.0	49.0	40./	40.0	40.0	39.0	30.0	42.3	47.0
SCORING Deinte	34	10	14	31	19	13	22	27	24	19	10	17	34	13	0	27	24	338
Points Q1	34 0	0	7	14	0	0	3	0	24	3	0	0	34 7	0	0	0	24 7	330 41
Q2	17	0	0	14	13	10	16	10	17	7	7	3	10	3	0	13	7	147
Q3	14	3	7	0	0	3	0	7	7	9	3	8	7	3	Ő	14	Ó	85
Q4	3	7	Ó	3	6	Ő	3	10	Ó	ŏ	ŏ	6	10	7	Ő	0	10	65
OT	0	0	0	Ō	Ō	Ō	0	0	Ō	0	Ō	0	0	Ö	0	Ō	0	0
TD Rushing	2	0	0	1	1	0	2	1	1	2	0	0	1	1	0	0	1	13
TD Passing	2	1	2	3	1	1	0	2	1	0	1	2	3	0	0	3	1	23
TD KO Returns	0	0	0	0	0	0	0	0	0	0	0	0	0	0	0	0	0	0
TD Punt Returns	0	0	0	0	0	0	0	0	0	0	0	0	0	0	0	0	1	1
TD Sp. Teams	0	0	0	0	0	0	0	0	0	0	0	0	0	0	0	0	0	0
TD Def. Returns	0	0	0	0	1	0	0 3	0 2	1	0	0	0	0 2	0 2	0	0	0	2 27
FG Attempts	2	2	0	1	0 0	2	3	2	1	2	1	1	2	2	0	4	1 1	27
FG Made Safety	0	ö	0	0	0	0	0	0	0	0	0	0	0	0	0	0	0	23
2-Pt Attempts	0	0	0	0	1	0	1	0	0	1	Ő	2	0	0	0	0	0	5
2-Pt Made	Ő	ŏ	Ő	Ő	Ó	Ő	Ó	Ő	ŏ	ò	ŏ	1	Ő	Ő	Ő	ŏ	Ő	1
TOP				32:15					31:11	36:21							29:04	29:24
			_		_		_		-		-		_		_			

SACKS / QB HITS / PASSES DEFENSED

2024 REGULAR SEASON

	QUARTERBACK SACKS										
DATE	OPPONENT	SACKS	YARDS	PLAYERS							
09/06	at Philadelphia	2.0	12	Rashan Gary 1.0-6.0, Keisean Nixon 1.0-6.0							
09/15	Indianapolis	1.0	6	Devonte Wyatt 1.0-6.0							
09/22	at Tennessee	8.0	56	Preston Smith 2.0-17.0, Devonte Wyatt 2.0-10.0, Kingsley Enagbare 1.5-19.5, Lukas Van Ness 1.0-4.0, Edgerrin Cooper 0.5-5.5, Isaiah McDuffie 0.5-0.0, Quay Walker 0.5-0.0							
09/29	Minnesota	2.0	21	Keisean Nixon 1.0-8.0, Quay Walker 1.0-13.0							
10/06	at L.A. Rams	3.0	24	Karl Brooks 1.5-11.5, Edgerrin Cooper 1.0-9.0, Preston Smith 0.5-3.5							
10/13	Arizona	0.0	0								
10/20	Houston	4.0	31	Eric Wilson 2.0-17.0, Rashan Gary 1.0-6.0, Xavier McKinney 1.0-8.0							
10/27	at Jacksonville	1.0	9	Edgerrin Cooper 1.0-9.0							
11/03	Detroit	1.0	8	Rashan Gary 0.5-4.0, Arron Mosby 0.5-4.0							
11/17	at Chicago	3.0	19	Brenton Cox Jr. 1.0-10.0, Rashan Gary 1.0-8.0, T.J. Slaton 1.0-1.0							
11/24	San Francisco	2.0	2	Rashan Gary 1.0-2.0, Lukas Van Ness 1.0-0.0							
11/28	Miami	5.0	29	Kenny Clark 1.0-7.0, Brenton Cox Jr. 1.0-5.0, Kingsley Enagbare 1.0-9.0, Lukas Van Ness 1.0-2.0, Quay Walker 1.0-6.0							
12/05	at Detroit	1.0	3	Rashan Gary 1.0-3.0							
12/15	at Seattle	7.0	45	Kingsley Enagbare 2.0-8.0, Karl Brooks 1.0-6.0, Edgerrin Cooper 1.0-9.0, Brenton Cox Jr. 1.0-7.0, Rashan Gary 1.0-6.0, Devonte Wyatt 1.0-9.0							
12/23	New Orleans	3.0	24	Brenton Cox Jr. 1.0-7.0, Keisean Nixon 1.0-5.0, Devonte Wyatt 1.0-12.0							
12/29	at Minnesota	1.0	5	Karl Brooks 1.0-5.0							
01/05	Chicago	1.0	7	Rashan Gary 1.0-7.0							
TOTAL	S	45.0	301	RASHAN GARY 7.5-42.0, DEVONTE WYATT 5.0-37.0, KINGSLEY ENAGBARE 4.5-36.5, BRENTON COX JR. 4.0-29.0, KARL BROOKS 3.5-22.5, EDGERRIN COOPER 3.5-32.5, KEISEAN NIXON 3.0-19.0, Lukas van Ness 3.0-6.0, preston Smith 2.5-20.5, Quay Walker 2.5-19.0, ERIC WILSON 2.0-17.0, KENNY CLARK 1.0-7.0, XAVIER MCKINNEY 1.0-8.0, T.J. SLATON 1.0-1.0, ISAIAH MCDUFFIE 0.5-0.0, ARRON MOSBY 0.5-4.0							

			QUARTERBACK HITS
DATE	OPPONENT	QBH	PLAYERS
09/06	at Philadelphia	5	Rashan Gary 2, Keisean Nixon 2, Isaiah McDuffie 1
09/15	Indianapolis	3	Devonte Wyatt 2, Isaiah McDuffie 1
09/22	at Tennessee	12	Devonte Wyatt 3, Kingsley Enagbare 2, Preston Smith 2, Karl Brooks 1, Edgerrin Cooper 1, Isaiah McDuffie 1, Lukas Van Ness 1, Quay Walker 1
09/29	Minnesota	3	Keisean Nixon 1, T.J. Slaton 1, Quay Walker 1
10/06	at L.A. Rams	10	Karl Brooks 3, Kenny Clark 2, Edgerrin Cooper 2, Kingsley Enagbare 1, T.J. Slaton 1, Preston Smith 1
10/13	Arizona	1	Rashan Gary 1
10/20	Houston	7	Rashan Gary 3, Eric Wilson 2, Xavier McKinney 1, Colby Wooden 1
10/27	at Jacksonville	4	Edgerrin Cooper 1, Rashan Gary 1, Preston Smith 1, Lukas Van Ness 1
11/03	Detroit	4	Rashan Gary 1, Arron Mosby 1, Keisean Nixon 1, Colby Wooden 1
11/17	at Chicago	6	Brenton Cox Jr. 2, Rashan Gary 2, Kingsley Enagbare 1, T.J. Slaton 1
11/24	San Francisco	3	Kenny Clark 1, Lukas Van Ness 1, Devonte Wyatt 1
11/28	Miami	6	Kenny Clark 1, Brenton Cox Jr. 1, Kingsley Enagbare 1, Rashan Gary 1, Lukas Van Ness 1, Quay Walker 1
12/05	at Detroit	3	Rashan Gary 2, Devonte Wyatt 1
12/15	at Seattle	12	Edgerrin Cooper 2, Kingsley Enagbare 2, Eric Wilson 2, Karl Brooks 1, Kenny Clark 1, Brenton Cox Jr. 1, Rashan Gary 1, Lukas Van Ness 1, Devonte Wyatt 1
12/23	New Orleans	6	Brenton Cox Jr. 2, Kingsley Enagbare 1, Keisean Nixon 1, Lukas Van Ness 1, Devonte Wyatt 1
12/29	at Minnesota	4	Karl Brooks 1, Brenton Cox Jr. 1, Arron Mosby 1, Keisean Nixon 1
01/05	Chicago	2	Edgerrin Cooper 1, Rashan Gary 1
TOTAL	S	91	RASHAN GARY 15, DEVONTE WYATT 9, KINGSLEY ENAGBARE 8, EDGERRIN COOPER 7, BRENTON COX JR. 7, Karl Brooks 6, Keisean Nixon 6, Lukas van Ness 6, Kenny Clark 5, Preston Smith 4, Eric Wilson 4, Isaiah McDuffie 3, T.J. Slaton 3, Quay Walker 3, Arron Mosby 2, Colby Wooden 2, Xavier McKinney 1

	PASSES DEFENSED									
DATE	OPPONENT	PD	PLAYERS							
09/06	at Philadelphia	6	Jaire Alexander 2, Edgerrin Cooper 1, Rashan Gary 1, Xavier McKinney 1, Keisean Nixon 1							
09/15	Indianapolis	7	Jaire Alexander 1, Javon Bullard 1, Isaiah McDuffie 1, Xavier McKinney 1, Carrington Valentine 1, Evan Williams 1, Eric Wilson 1							
09/22	at Tennessee	2	Jaire Alexander 1, Xavier McKinney 1							
09/29	Minnesota	2	Isaiah McDuffie 1, Xavier McKinney 1							
10/06	at L.A. Rams	5	Xavier McKinney 2, Evan Williams 2, Keisean Nixon 1							
10/13	Arizona	2	Jaire Alexander 1, Keisean Nixon 1							
10/20	Houston	1	Eric Wilson 1							
10/27	at Jacksonville	5	Jaire Alexander 2, Edgerrin Cooper 1, Xavier McKinney 1, Colby Wooden 1							
11/03	Detroit	0								
11/17	at Chicago	1	Quay Walker 1							
11/24	San Francisco	3	Xavier McKinney 2, Quay Walker 1							
11/28	Miami	3	Karl Brooks 1, Isaiah McDuffie 1, Keisean Nixon 1							
12/05	at Detroit	3	Keisean Nixon 2, Carrington Valentine 1							
12/15	at Seattle	6	Edgerrin Cooper 2, Carrington Valentine 2, Kenny Clark 1, Arron Mosby 1							
12/23	New Orleans	4	Zayne Anderson 2, Xavier McKinney 1, Colby Wooden 1							
12/29	at Minnesota	5	Karl Brooks 1, Kenny Clark 1, Arron Mosby 1, Keisean Nixon 1, Carrington Valentine 1							
01/05	Chicago	1	Xavier McKinney 1							

SACKS / QB HITS / PASSES DEFENSED									
TOTALS	56	XAVIER MCKINNEY 11, JAIRE ALEXANDER 7, KEISEAN NIXON 7, CARRINGTON VALENTINE 5, EDGERRIN Cooper 4, Isaiah McDuffie 3, Evan Williams 3, Zayne Anderson 2, Karl Brooks 2, Kenny Clark 2, Arron Mosey 2, Quay Wakker 2, Eric (Wilson 2, Coley Wooden 2, Javon Bullard 1, Rashan Gary 1							

INTERCEPTIONS - FUMBLES

INTERCEPTIONS		(AS OF JAN 7, 2025, 11:27 AM PST)	2024 : REGULAR SEASON
PACKERS INTERCEPTIONS			
PLAYERS	TIMES	WHERE/WHEN	
Xavier McKinney	8	1 at Philadelphia - (9/6); 1 Indianapolis - (9/15); 1 at Tennessee - (9/22); 1 Minnesota	- (9/29); 1 at L.A. Rams - (10/6); 1 at Jacksonville -
		(10/27); 1 San Francisco - (11/24); 1 Chicago - (1/5)	
Jaire Alexander	2	1 at Philadelphia - (9/6); 1 at Tennessee - (9/22)	
Carrington Valentine	2	1 at Seattle - (12/15); 1 at Minnesota - (12/29)	
Zayne Anderson	1	1 New Orleans - (12/23)	
Edgerrin Cooper	1	1 at Seattle - (12/15)	
Keisean Nixon	1	1 at Detroit - (12/5)	
Evan Williams	1	1 Indianapolis - (9/15)	
Eric Wilson	1	1 Indianapolis - (9/15)	
2024 TOTALS	17		

		(AS	OF JAN 7, 202	5, 11:27 Al	M PST) 2024 : REGULAR SEASON
PLAYER	FUMBLES	LOST	OWN RECOVERED	OWN REC Yards	FUMBLED GAMES
Josh Jacobs	4	3	0	0	0 - at Philadelphia (9/6); 1 - vs Indianapolis (9/15); 1 - at Seattle (12/15); 1 - at Minnesota (12/29);
Jordan Love	4	0	2	-7	0 - at L.A. Rams (10/6); 0 - vs Detroit (11/3);
Jayden Reed	3	1	1	0	0 - vs Indianapolis (9/15); 0 - at Seattle (12/15); 1 - vs Chicago (1/5);
Corey Ballentine	1	1	0	0	1 - vs Houston (10/20); 0 - vs San Francisco (11/24);
Tucker Kraft	1	1	0	0	1 - vs Minnesota (9/29);
Xavier McKinney	1	0	0	0	0 - at L.A. Rams (10/6); 0 - vs Chicago (1/5);
Matt Orzech	1	0	0	0	0 - vs Chicago (1/5);
Carrington Valentine	1	0	0	0	0 - vs New Orleans (12/23); 0 - at Minnesota (12/29); 0 - vs Chicago (1/5);
Christian Watson	1	1	0	0	1 - at Detroit (12/5);
Malik Willis	1	1	0	0	1 - vs Chicago (1/5);
Karl Brooks	0	0	1	0	0 - vs Arizona (10/13); 0 - vs San Francisco (11/24); 0 - at Minnesota (12/29);
Edgerrin Cooper	0	0	1	0	0 - vs Minnesota (9/29); 0 - at Jacksonville (10/27); 0 - vs Chicago (1/5);
Bo Melton	0	0	1	0	0 - at Philadelphia (9/6); 0 - vs Minnesota (9/29);
Daniel Whelan	0	0	1	0	0 - vs Chicago (1/5);
Emanuel Wilson	0	0	1	0	0 - vs Detroit (11/3);
2024 TOTALS	18	8	8	-7	

INDIVIDUAL GXG STATS: PASSING

		202/	DECIN					BY-GAME	STATS				
PASSING:	1	2024	+ NEGUL	AL 9EU9			RDAN L		SINIS				
DATE OPP.	ATT	CMP	YDS	CMP%	Y/A	Y/C	TD	TD%	INT	INT%	LG	SK/YD	RATE
09/06 at Philadelphia	34	17	260	50.0%	7.6	15.3	2	5.9%	1	2.9%	70t	1/5	83.0
09/15 Indianapolis	01		200	00.070	1.0		CTIVE/INJ		<u> </u>	2.070	701	1/0	00.0
09/22 at Tennessee						INA	CTIVE/INJ	URY					
09/29 Minnesota	54	32	389	59.3%	7.2	12.2	4	7.4%	3	5.6%	42	1/10	83.0
10/06 at L.A. Rams	26	15	224	57.7%	8.6	14.9	2	7.7%	1	3.8%	66t	2/22	95.7
10/13 Arizona	32	22	258	68.8%	8.1	11.7	4	12.5%	1	3.1%	44t	0/0	119.5
10/20 Houston	33	24	220	72.7%	6.7	9.2	3	9.1%	2	6.1%	30t	3/25	95.5
10/27 at Jacksonville	22	14	196	63.6%	8.9	14.0	0	0.0%	1	4.5%	67	0/0	73.3
11/03 Detroit	39	23	273	59.0%	7.0	11.9	0	0.0%	1	2.6%	41	0/0	69.7
11/17 at Chicago	17	13	261	76.5%	15.4	20.1	1	5.9%	1	5.9%	60	1/1	113.0
11/24 San Francisco	23	13	163	56.5%	7.1	12.5	2	8.7%	0	0.0%	29	2/7	107.7
11/28 Miami	28	21	274	75.0%	9.8	13.0	2	7.1%	0	0.0%	49	0/0	129.2
12/05 at Detroit	20	12	206	60.0%	10.3	17.2	1	5.0%	0	0.0%	59	1/7	111.7
12/15 at Seattle	27	20	229	74.1%	8.5	11.5	2	7.4%	0	0.0%	36	0/0	123.8
12/23 New Orleans	28	16	182	57.1%	6.5	11.4	1	3.6%	0	0.0%	37	0/0	88.7
12/29 at Minnesota	30	19	185	63.3%	6.2	9.7	1	3.3%	0	0.0%	35	3/18	91.7
01/05 Chicago	12	7	69	58.3%	5.8	9.9	0	0.0%	0	0.0%	19	0/0	74.7
TOTALS	425	268	3,389	63.1%	8.0	12.6	25	5.9%	11	2.6%	70t	14/95	96.7
CAREER TOTALS	1,087	690	8,154	63.5%	7.5	0.0	60	5.5%	25	2.3%	77	47/360	95.1

PASS	ING:						MA		LLIS					
DATE	OPP.	ATT	CMP	YDS	CMP%	Y/A	Y/C	TD	TD%	INT	INT%	LG	SK/YD	RATE
09/06	at Philadelphia	1	0	0	0.0%	0.0	0.0	0	0.0%	0	0.0%	0	1/4	39.6
09/15	Indianapolis	14	12	122	85.7%	8.7	10.2	1	7.1%	0	0.0%	39	0/0	126.8
09/22	at Tennessee	19	13	202	68.4%	10.6	15.5	1	5.3%	0	0.0%	37	3/12	120.9
09/29	Minnesota						D	ID NOT PL	AY					
10/06	at L.A. Rams						D	ID NOT PL	AY					
10/13	Arizona						D	ID NOT PL	AY					
10/20	Houston		DID NOT PLAY											
10/27	at Jacksonville	5	4	56 80.0% 11.2 14.0 1 20.0% 0 0.0% 51 1/0 152.										
11/03	Detroit						D	ID NOT PL	AY					
11/17	at Chicago						D	ID NOT PL	AY					
11/24	San Francisco	0	0	0	0.0%	0.0	0.0	0	0.0%	0	0.0%	0	0/0	0.0
11/28	Miami						D	ID NOT PL	AY					
12/05	at Detroit						D	ID NOT PL	AY					
12/15	at Seattle						D	ID NOT PL	AY					
12/23	New Orleans	2	1	34	50.0%	17.0	34.0	0	0.0%	0	0.0%	34	0/0	95.8
12/29	at Minnesota						D	ID NOT PL	AY					
01/05	Chicago	13	10	136	76.9%	10.5	13.6	0	0.0%	0	0.0%	41	3/21	109.8
TOTA	LS	54	40	550	74.1%	10.2	13.8	3	5.6%	0	0.0%	51	8/37	124.8
CARE	ER TOTALS	120	75	900	62.5%	7.5	0.0	3	2.5%	3	2.5%	51	22/116	83.3

INDIVIDUAL GXG STATS: RUSHING

			2024	REGU	LAR SI	EASON	INDIV	IDUAL (GAME-	BY-GA	ME ST	ATS				
RUSH	IING:		CHR	IS BRO	OKS			JOS	H JAC	OBS			TUC	KER KF	RAFT	
DATE	OPP.	NO.	YDS	AVG	LG	TD	NO.	YDS	AVG	LG	TD	NO.	YDS	AVG	LG	TD
09/06	at Philadelphia		PR	ACTICE SQI	UAD		16	84	5.3	32	0	0	0	0.0		0
09/15	Indianapolis		PR	ACTICE SQI	UAD		32	151	4.7	34	0	0	0	0.0		0
09/22	at Tennessee	3	3	1.0	3	0	14	43	3.1	10	0	0	0	0.0		0
09/29	Minnesota	0	0	0.0		0	9	51	5.7	13	0	0	0	0.0		0
10/06	at L.A. Rams	0	0	0.0		0	19	73	3.8	13	1	0	0	0.0		0
10/13	Arizona	4	21	5.3	11	0	18	62	3.4	14	0	1	2	2.0	2	0
10/20	Houston	0	0	0.0		0	12	76	6.3	27	0	0	0	0.0		0
10/27	at Jacksonville	4	16	4.0	8	0	25	127	5.1	38t	2	0	0	0.0		0
11/03	Detroit	2	13	6.5	9	0	13	95	7.3	37	0	1	2	2.0	2	0
11/17	at Chicago	0	0	0.0		0	18	76	4.2	12	1	0	0	0.0		0
11/24	San Francisco	4	11	2.8	5	0	26	106	4.1	18	3	0	0	0.0		0
11/28	Miami	3	28	9.3	18	0	19	43	2.3	11	1	0	0	0.0		0
12/05	at Detroit	1	3	3.0	3	0	18	66	3.7	19	3	0	0	0.0		0
12/15	at Seattle	1	6	6.0	6	0	26	94	3.6	19	1	0	0	0.0		0
12/23	New Orleans	6	23	3.8	8	1	13	69	5.3	20	1	1	2	2.0	2	0
12/29	at Minnesota	0	0	0.0		0	17	69	4.1	13	1	0	0	0.0		0
01/05	Chicago	8	59	7.4	23	0	6	44	7.3	12	1	0	0	0.0		0
TOTA	LS	36	183	5.1	23	1	301	1,329	4.4	38t	15	3	6	2.0	2	0
CARE	ER TOTALS	55	289	5.3	52	1	1,606	6,874	4.3	86t	61	3	6	2.0	2	0

RUSHING:			MARS	HAWN	LLOYD			JOR	DAN L	OVE			BC	MELT	ON	
DATE OPP.		NO.	YDS	AVG	LG	TD	NO.	YDS	AVG	LG	TD	NO.	YDS	AVG	LG	TD
09/06 at Philad	elphia		IN.	ACTIVE/INJL	IRY		0	0	0.0		0	0	0	0.0		0
09/15 Indianap	olis	6	15	2.5	5	0		INA	CTIVE/INU	JRY		2	8	4.0	16	0
09/22 at Tenne	ssee		/NJ	URED RESE	RVE			INA	ACTIVE/INJ	JRY		0	0	0.0		0
09/29 Minneso	ta		IN.	URED RESE	RVE		1	6	6.0	6	0	0	0	0.0		0
10/06 at L.A. R	ams		IN.	URED RESE	RVE		3	10	3.3	12	0	0	0	0.0		0
10/13 Arizona			IN.	URED RESE	RVE		5	13	2.6	6	0	2	27	13.5	16	0
10/20 Houston			IN.	URED RESE	RVE		0	0	0.0		0	1	-1	-1.0	-1	0
10/27 at Jackso	onville		IN.	URED RESE	RVE		1	-1	-1.0	-1	0	0	0	0.0		0
11/03 Detroit			IN.	URED RESE	RVE		3	0	0.0		0	0	0	0.0		0
11/17 at Chicag	10		NON-FOO	TBALL ILLN	ESS (NFI)		4	18	4.5	13	1	0	0	0.0		0
11/24 San Fran	cisco		NON-FOO	TBALL ILLN	ESS (NFI)		1	2	2.0	2	0	1	5	5.0	5	0
11/28 Miami			NON-FOO	TBALL ILLN	ESS (NFI)		0	0	0.0		0	0	0	0.0		0
12/05 at Detroi	t		NON-FOO	TBALL ILLN	ESS (NFI)		4	23	5.8	14	0	0	0	0.0		0
12/15 at Seattle			NON-FOO	TBALL ILLN	ESS (NFI)		1	4	4.0	4	0	0	0	0.0		0
12/23 New Orle	ans		NON-FOO	TBALL ILLN	ESS (NFI)		1	2	2.0	2	0	1	14	14.0	14	0
12/29 at Minne	sota		NON-FOO	TBALL ILLN	ESS (NFI)		1	6	6.0	6	0	0	0	0.0		0
01/05 Chicago			IN.	URED RESE	RVE		0	0	0.0		0	1	1	1.0	1	0
TOTALS		6	15	2.5	5	0	25	83	3.3	14	1	8	54	6.8	16	0
CAREER TOT	ALS	6	15	2.5	5	0	88	356	4.0	37	5	11	75	6.8	16	0

RUSHING:			JAY	DEN R	EED		(CHRIS	FIAN W	ATSO	N		MA	LIK WII	LIS	
DATE OPP.		NO.	YDS	AVG	LG	TD	NO.	YDS	AVG	LG	TD	NO.	YDS	AVG	LG	TD
09/06 at Phil	adelphia	1	33	33.0	33t	1	0	0	0.0		0	0	0	0.0		0
09/15 Indiana	apolis	2	37	18.5	22	0	0	0	0.0		0	6	41	6.8	19	0
09/22 at Ten	nessee	2	19	9.5	15	0	0	0	0.0		0	6	73	12.2	29	1
09/29 Minnes	sota	1	2	2.0	2	0	0	0	0.0		0		D	ID NOT PLA	1Y	
10/06 at L.A.	. Rams	2	19	9.5	11	0		INA	ACTIVE/INJU	JRY			D	ID NOT PLA	17	
10/13 Arizon	a	1	0	0.0		0	0	0	0.0		0	DID NOT PLAY DID NOT PLAY				
10/20 Housto	on	1	0	0.0		0	1	-4	-4.0	-4	0					
10/27 at Jack	ksonville	1	0	0.0		0	0	0	0.0		0	4	23	5.8	20	0
11/03 Detroit	t	0	0	0.0		0	0	0	0.0		0		D	ID NOT PLA	17	
11/17 at Chic	cago	1	-5	-5.0	-5	0	0	0	0.0		0		D	ID NOT PLA	17	
11/24 San Fr	rancisco	0	0	0.0		0	1	4	4.0	4	0	0	0	0.0		0
11/28 Miami		1	23	23.0	23	0	0	0	0.0		0		D	ID NOT PLA	1Y	
12/05 at Detr	roit	0	0	0.0		0	0	0	0.0		0		D	ID NOT PLA	1Y	
12/15 at Seat	ttle	3	27	9.0	13	0	0	0	0.0		0		D	ID NOT PLA	17	
12/23 New 0)rleans	1	5	5.0	5	0	2	23	11.5	14	0	3	-2	-0.7		0
12/29 at Min	nesota	0	0	0.0		0		INA	CTIVE/INJU	JRY		DID NOT PLAY				
01/05 Chicag	J O	3	3	1.0	4	0	0	0	0.0		0	1 3 3.0 3				0
TOTALS		20	163	8.2	33t	1	4	23	5.8	14	0	20 138 6.9 29				1
CAREER TO	DTALS	31	282	9.1	33t	3	15	114	7.6	46t	2	52	282	5.4	29	2

INDIVIDUAL GXG STATS: RUSHING

RUSH	IING:		EMAN	UEL W	LSON	
DATE	OPP.	NO.	YDS	AVG	LG	TD
09/06	at Philadelphia	4	46	11.5	18	0
09/15	Indianapolis	5	9	1.8	4	0
09/22	at Tennessee	12	50	4.2	10	0
09/29	Minnesota	8	27	3.4	8	0
10/06	at L.A. Rams	6	24	4.0	7	0
10/13	Arizona	7	54	7.7	16	0
10/20	Houston	5	11	2.2	5	0
10/27	at Jacksonville	4	5	1.3	4	0
11/03	Detroit	4	28	7.0	19	1
11/17	at Chicago	2	17	8.5	13	0
11/24	San Francisco	9	41	4.6	19	0
11/28	Miami	2	20	10.0	15	0
12/05	at Detroit	1	7	7.0	7	0
12/15	at Seattle	3	9	3.0	4	0
12/23	New Orleans	11	52	4.7	17	1
12/29	at Minnesota	6	29	4.8	14	1
01/05	Chicago	14	73	5.2	21t	1
TOTA	LS	103	502	4.9	21t	4
CARE	ER TOTALS	117	587	5.0	31	4

INDIVIDUAL GXG STATS: RECEIVING

		20	24 REGI	ULAR S	SEASON	INDIV	IDUAL (AME-B	Y-GAN	IE STAT	S				
RECEIVING:		CHF	IS BRO	OKS			RON	1EO DO	UBS			JOHN	FITZPA	TRICK	
DATE OPP.	NO.	YDS	AVG	LG	TD	NO.	YDS	AVG	LG	TD	NO.	YDS	AVG	LG	TD
09/06 at Philadelphia		PR	ACTICE SQL	IAD		4	50	12.5	19	0			Falcons		
09/15 Indianapolis		PR	ACTICE SQL	IAD		3	62	20.7	39	0			Falcons		
09/22 at Tennessee	0	0	0.0		0	1	18	18.0	18	0			Falcons		
09/29 Minnesota	0	0	0.0		0	4	39	9.8	20	0			Falcons		
10/06 at L.A. Rams	0	0	0.0		0		RESE	RVE/TEAM	SUSP.				Falcons		
10/13 Arizona	0	0	0.0		0	3	49	16.3	20t	2			INACTIVE		
10/20 Houston	0	0 0 0.0 0 8 94 11.8 23 0											INACTIVE		
10/27 at Jacksonville	1	1	1.0	1	0	3	72	24.0	29	0	0	0	0.0		0
11/03 Detroit	3	28	9.3	13	0	4	28	7.0	8	0	0	0	0.0		0
11/17 at Chicago	2	13	6.5	9	0	1	17	17.0	17	0	0	0	0.0		0
11/24 San Francisco	1	15	15.0	15	0	3	54	18.0	29	0	1	2	2.0	2	0
11/28 Miami	2	1	0.5	5	0		INA	CTIVE/INJU	URY			D	ID NOT PLA	1Y	
12/05 at Detroit	0	0	0.0		0		INA	CTIVE/INJU	URY		0	0	0.0		0
12/15 at Seattle	1	9	9.0	9	0	3	40	13.3	22t	2	0	0	0.0		0
12/23 New Orleans	1	2	2.0	2	0	2	20	10.0	15	0	0	0	0.0		0
12/29 at Minnesota	0	0	0.0		0	7	58	8.3	18	0	0	0	0.0		0
01/05 Chicago	0	0	0.0		0		INA	CTIVE/INJU	URY		0	0	0.0		0
TOTALS	11	69	6.3	15	0	46	601	13.1	39	4	1	2	2.0	2	0
CAREER TOTALS	11	69	6.3	15	0	147	1,700	11.6	39	15	2	14	7.0	12	0

RECEIVING:		MA	LIK HEA	TH			JOS	H JACO	DBS			TUC	KER KR	AFT	
DATE OPP.	NO.	YDS	AVG	LG	TD	NO.	YDS	AVG	LG	TD	NO.	YDS	AVG	LG	TD
09/06 at Philadelphia			INACTIVE			2	20	10.0	11	0	2	37	18.5	29	0
09/15 Indianapolis	0	0	0.0		0	0	0	0.0		0	2	16	8.0	17	0
09/22 at Tennessee	0	0	0.0		0	1	5	5.0	5	0	2	24	12.0	21	0
09/29 Minnesota	2	12	6.0	9	0	4	27	6.8	9	0	6	53	8.8	21	1
10/06 at L.A. Rams	2	14	7.0	7	0	1	21	21.0	21	0	4	88	22.0	66t	2
10/13 Arizona	0	0	0.0		0	3	28	9.3	14	0	2	13	6.5	8	0
10/20 Houston	0	0	0.0		0	5	16	3.2	8t	1	3	33	11.0	14t	1
10/27 at Jacksonville	0	0	0.0		0	1	-2	-2.0	-2	0	3	78	26.0	67	1
11/03 Detroit			INACTIVE			2	13	6.5	11	0	4	34	8.5	13	0
11/17 at Chicago	0	0	0.0		0	4	58	14.5	23	0	0	0	0.0		0
11/24 San Francisco	2	15	7.5	12	1	0	0	0.0		0	2	26	13.0	15	1
11/28 Miami	0	0	0.0		0	4	74	18.5	49	0	6	78	13.0	17	0
12/05 at Detroit	0	0	0.0		0	0	0	0.0		0	3	41	13.7	21	1
12/15 at Seattle			INACTIVE			4	42	10.5	21	0	2	34	17.0	26	0
12/23 New Orleans			INACTIVE			4	38	9.5	13	0	3	63	21.0	30	0
12/29 at Minnesota	1	3	3.0	3t	1	0	0	0.0		0	2	53	26.5	35	0
01/05 Chicago	3	53	17.7	41	0	1	2	2.0	2	0	4	36	9.0	20	0
TOTALS	10	97	9.7	41	2	36	342	9.5	49	1	50	707	14.1	67	7
CAREER TOTALS	25	222	8.9	41	3	233	1,790	7.7	49	1	81	1,062	13.1	67	9

RECEIVI	ING:		MARS	HAWN L	LOYD			BC) MELT	DN			0 0.0 0 1 6 6.0 6 0 1 3 3.0 3 0 0 3 13 4.3 5 0 0 0 0 0 0 0 0 0 0 0 0 0 0 0 0 0 0 0 0 0 0 0 0 0 0 0 0 0 0 0 0 0 0 0 0 0 0					
DATE O	IPP.	NO.	YDS	AVG	LG	TD	NO.	YDS	AVG	LG	TD	NO.	YDS	AVG	LG	TD		
09/06 at	t Philadelphia		INA	CTIVE/INJU	RY		0	0	0.0		0	0	0	0.0		0		
09/15 In	ndianapolis	1	3	3.0	3	0	0	0	0.0		0	1	6	6.0	6	0		
09/22 at	t Tennessee		INJU	URED RESE	RVE		0	0	0.0		0	1	3	3.0	3	0		
09/29 M	linnesota		INJU	URED RESE	RVE		1	28	28.0	28	0	3	13	4.3	5	0		
10/06 at	t L.A. Rams		INJU	URED RESE	RVE		1	12	12.0	12	0		D	ID NOT PLA	Y			
10/13 Ar	rizona		INJU	URED RESE	RVE		1	6	6.0	6	0		INJU	JRED RESE	RVE			
10/20 Ho	ouston		INJU	URED RESE	RVE		1	8	8.0	8	0		INJU	JRED RESE	RVE			
10/27 at	Jacksonville		INJU	URED RESE	RVE		0	0	0.0		0		INJU	JRED RESE	RVE			
11/03 De	etroit		INJU	URED RESE	RVE		1	19	19.0	19	0		INJU	JRED RESE	RVE			
11/17 at	t Chicago		NON-FOO	TBALL ILLN	ESS (NFI)		0	0	0.0		0		INJU	JRED RESE	RVE			
11/24 Sa	an Francisco		NON-FOO	TBALL ILLN	ESS (NFI)		0	0	0.0		0		INJU	JRED RESE	RVE			
11/28 M	liami		NON-FOO	TBALL ILLN	ESS (NFI)		0	0	0.0		0		INJU	JRED RESE	RVE			
12/05 at	t Detroit		NON-FOO	TBALL ILLN	ESS (NFI)		0	0	0.0		0		INJU	JRED RESE	RVE			
12/15 at	t Seattle		NON-FOO	TBALL ILLN	ESS (NFI)		0	0	0.0		0		INJU	JRED RESE	RVE			
12/23 No	ew Orleans		NON-FOO	TBALL ILLN	ESS (NFI)		0	0	0.0		0	0	0	0.0		0		
12/29 at	t Minnesota		NON-FOO	TBALL ILLN	ESS (NFI)		3	18	6.0	13	0	1	4	4.0	4	0		
01/05 Ch	hicago		INJU	URED RESE	RVE		0	0	0.0		0	1	19	19.0	19	0		
TOTALS	1	1	3	3.0	3	0	8	91	11.4	28	0	7	45	6.4	19	0		
CAREER	R TOTALS	1	3	3.0	3	0	24	309	12.9	37	1	41	397	9.7	37	1		

INDIVIDUAL GXG STATS: RECEIVING

RECEIVING:		JAY	DEN RE	ED			B	EN SIM	S			CHRIST	TIAN W	ATSON	
DATE OPP.	NO.	YDS	AVG	LG	TD	NO.	YDS	AVG	LG	TD	NO.	YDS	AVG	LG	TD
09/06 at Philadelphia	4	138	34.5	70t	1	0	0	0.0		0	3	13	4.3	6	1
09/15 Indianapolis	2	9	4.5	9	0	0	0	0.0		0	0	0	0.0		0
09/22 at Tennessee	4	50	12.5	30	0	0	0	0.0		0	2	67	33.5	37	0
09/29 Minnesota	7	139	19.9	42	1	0	0	0.0		0	0	0	0.0		0
10/06 at L.A. Rams	4	78	19.5	53	0	0	0	0.0		0		INA	CTIVE/INJU	JRY	
10/13 Arizona	6	28	4.7	7	1	2	38	19.0	28	0	3	68	22.7	44t	1
10/20 Houston	2	10	5.0	6	0	1	2	2.0	2	0	1	9	9.0	9	0
10/27 at Jacksonville	2	55	27.5	51	0	0	0	0.0		0	4	39	9.8	14	0
11/03 Detroit	5	113	22.6	41	0	0	0	0.0		0	3	37	12.3	19	0
11/17 at Chicago	2	23	11.5	15t	1	0	0	0.0		0	4	150	37.5	60	0
11/24 San Francisco	3	26	8.7	13	0	0	0	0.0		0	0	0	0.0		0
11/28 Miami	3	24	8.0	12t	2	0	0	0.0		0	2	67	33.5	46	0
12/05 at Detroit	0	0	0.0		0	1	2	2.0	2	0	4	114	28.5	59	0
12/15 at Seattle	5	34	6.8	12	0	0	0	0.0		0	3	56	18.7	36	0
12/23 New Orleans	3	76	25.3	37	0	0	0	0.0		0	0	0	0.0		0
12/29 at Minnesota	1	6	6.0	6	0	0	0	0.0		0		INA	CTIVE/INJU	JRY	
01/05 Chicago	2	48	24.0	31	0	0	0	0.0		0	0	0	0.0		0
TOTALS	55	857	15.6	70t	6	4	42 10.5 28 0 29 620 21.4 60					2			
CAREER TOTALS	119	1,650	13.9	70t	14	8	63	7.9	28	1	98	1,653	16.9	77	14

RECE	IVING:		DONTA	YVION	WICKS			EMAN	IUEL WI	LSON	
DATE	OPP.	NO.	YDS	AVG	LG	TD	NO.	YDS	AVG	LG	TD
09/06	at Philadelphia	0	0	0.0		0	2	2	1.0	2	0
09/15	Indianapolis	3	26	8.7	14t	1	0	0	0.0		0
09/22	at Tennessee	0	0	0.0		0	2	35	17.5	30t	1
09/29	Minnesota	5	78	15.6	36	2	0	0	0.0		0
10/06	at L.A. Rams	2	20	10.0	10	0	1	-9	-9.0	-9	0
10/13	Arizona	1	9	9.0	9	0	1	19	19.0	19	0
10/20	Houston	3	48	16.0	30t	1	0	0	0.0		0
10/27	at Jacksonville	2	11	5.5	6	0	2	-2	-1.0	1	0
11/03	Detroit	0	0	0.0		0	1	1	1.0	1	0
11/17	at Chicago	0	0	0.0		0	0	0	0.0		0
11/24	San Francisco	1	25	25.0	25	0	0	0	0.0		0
11/28	Miami	4	30	7.5	10	0	0	0	0.0		0
12/05	at Detroit	4	49	12.3	26	0	0	0	0.0		0
12/15	at Seattle	2	14	7.0	12	0	0	0	0.0		0
12/23	New Orleans	3	13	4.3	12	1	1	4	4.0	4	0
12/29	at Minnesota	4	43	10.8	18	0	0	0	0.0		0
01/05	Chicago	5	49	9.8	16	0	1	-2	-2.0	-2	0
TOTA	LS	39	415	10.6	36	5	11	48	4.4	30t	1
CARE	ER TOTALS	78	996	12.8	36	9	15	71	4.7	30t	1

INDIVIDUAL GXG STATS: DEFENSIVE

								20	24 F	REGL	JLA	R SE	ASO	II N	NDIV	IDU	IAL [DEFE	NSIVE G	AM	E-B)	-GA	ME	STA	TS										
					J	IAIR	ΕA	LEXA	NDE	R							Z	AYN	IE ANDER	RSO	Ν							C	DRE	Y BALLE	NTI	NE			
DATE	OPP.					TFL)	Y S	K SKY	INT			PR		S				TFLY	SK SKY	INT										SK SKY	INT				PD
09/06	at Philadelphia	4	0	4	0	0	0	.0 0.0	1	0	0	0	2	0	0	0	0	0	0.0 0.0	0	0	0	0	0	0	0	0	0	0	0.0 0.0	0	0	0	0	0
09/15	Indianapolis	2	0	2	0	0	0	.0 0.0	0	0	0	0	1	0	0	0	0	0	0.0 0.0	0	0	0	0	0	0	0	0	0	0	0.0 0.0	0	0	0	0	0
09/22	at Tennessee	4	1	5	0	0	0	.0 0.0	1	0	0	0	1	0	0	0	0	0	0.0 0.0	0	0	0	0	0	0	0	0	0	0	0.0 0.0	0	0	0	0	0
09/29	Minnesota		_			INA	ACTI	VE/INJ	URY					0	0	0	0	0	0.0 0.0	0	0	0	0	0	2	0	2	0	0	0.0 0.0	0	0	0	0	0
10/06	at L.A. Rams					INA	1CTI	VE/INJ	URY					0	0	0	0	0	0.0 0.0	0	0	0	0	0	0	0	0	0	0	0.0 0.0	0	0	0	0	0
10/13	Arizona	1	0	1	0	0	0	.0 0.0	0	1	0	0	1	0	0	0	0	0	0.0 0.0	0	0	0	0	0	0	0	0	0	0	0.0 0.0	0	0	0	0	0
10/20	Houston	3	0	3	0	0	0	.0 0.0	0	0	0	0	0	0	0	0	0	0	0.0 0.0	0	0	0	0	0	0	0	0	0	0	0.0 0.0	0	0	0	0	0
10/27	at Jacksonville	1	0	1	0	0	0	.0 0.0	0	0	0	0	2	0	0	0	0	0	0.0 0.0	0	0	0	0	0					INA	ĊTIVE/INJU	JRY				
11/03	Detroit		_	_		INA	ACT I	VE/INJ	ŪRY	_	_		_	0	0	0	0	0	0.0 0.0	0	0	0	0	0	0	0	0	0	0	0.0 0.0	0	0	0	0	0
11/17	at Chicago	0	0	0	0	0	0	.0 0.0	0	0	0	0	0	0	0	0	0	0	0.0 0.0	0	0	0	0	0	0	0	0	0	0	0.0 0.0	0	0	0	0	0
11/24	San Francisco		_			INA	1CTI	VE/INJ	URY					0	0	0	0	0	0.0 0.0	0	0	0	0	0	0	0	0	0	0	0.0 0.0	0	0	0	0	0
11/28	Miami					INA	ACTI	VE/INJ	URY					0	0	0	0	0	0.0 0.0	0	0	0	0	0	0	0	0	0	0	0.0 0.0	0	0	0	0	0
12/05	at Detroit					INA	ACTI	VE/INJ	URY					2	2	4	0	0	0.0 0.0	0	0	0	0	0					INA	CTIVE/INJU	JRY				
12/15	at Seattle					INA	ACTI	VE/INJ	URY					0	0	0	0	0	0.0 0.0	0	0	0	0	0	0	0	0	0	0	0.0 0.0	0	0	0	0	0
12/23	New Orleans					INA	ACTI	VE/INJ	URY					2	1	3	0	0	0.0 0.0	1	0	0	0	2	0	0	0	0	0	0.0 0.0	0	0	0	0	0
12/29	at Minnesota					INA	ACTI	VE/INJ	URY					0	0	0	0	0	0.0 0.0	0	0	0	0	0	0	0	0	0	0	0.0 0.0	0	0	0	0	0
01/05	Chicago					INJ	URE	D RESE	RVE									INA	ĊTIVE/INJU	JRY					0	0	0	0	0	0.0 0.0	0	0	0	0	0
TOTAL	S	15	1	16	0	0	0	.0 0.0	2	1	0	0	7	4	3	7	0	0	0.0 0.0	1	0	0	0	2	2	0	2	0	0	0.0 0.0	0	0	0	0	0
CAREE	R TOTALS	232	70	302	12	50	1	.5 7.0	12	2	3	2	80	4	3	7	0	0	0.0 0.0	1	0	0	0	2	57	20	77	0	0	0.0 0.0	1	0	0	1	9

						KA	RL I	BROO	KS									JAVO	ON BULL	ARE)								KE	NNY	CLAR	K				
DATE	OPP.	S	Α	TK	TFL	TFLY	SK	SKY	INT	FR	FF	PR	PD	8	A	TK	TFL	TFLY	SK SKY	INT	FR	FF	PR	PD	8	Α	TK	TFL	TFLY	SK	SKY	INT	FR	FF	PR P	D
09/06	at Philadelphia	2	2	4	0	0	0.0	0.0	0	0	0	0	0	7	4	11	0	0	0.0 0.0	0	0	0	0	0	1	1	2	0	0	0.0	0.0	0	0	0	0 (0
09/15	Indianapolis	0	0	0	0	0	0.0	0.0	0	0	0	0	0	3	2	5	0	0	0.0 0.0	0	0	0	0	1	2	1	3	0	0	0.0	0.0	0	0	0	0 (0
09/22	at Tennessee	1	0	1	0	0	0.0	0.0	0	0	0	1	0	0	0	0	0	0	0.0 0.0	0	0	0	0	0	1	0	1	0	0	0.0	0.0	0	0	0	0 (0
09/29	Minnesota	1	1	2	0	0	0.0	0.0	0	0	0	0	0	2	2	4	1	2	0.0 0.0	0	0	0	0	0	3	1	4	0	0	0.0	0.0	0	0	0	0 (0
10/06	at L.A. Rams	1	1	2	1	8	1.5	11.5	0	0	0	3	0	4	3	7	0	0	0.0 0.0	0	0	0	0	0	1	1	2	0	0	0.0	0.0	0	0	0	2 (0
10/13	Arizona	1	0	1	0	0	0.0	0.0	0	1	1	0	0	6	1	7	0	0	0.0 0.0	0	0	0	0	0	0	1	1	0	0	0.0	0.0	0	1	0	0 (0
10/20	Houston	0	0	0	0	0	0.0	0.0	0	0	0	0	0	3	1	4	0	0	0.0 0.0	0	0	0	0	0	2	2	4	2	3	0.0	0.0	0	0	0	0 (0
10/27	at Jacksonville	0	2	2	0	0	0.0	0.0	0	0	0	0	0	3	2	5	0	0	0.0 0.0	0	0	0	0	0	1	2	3	0	0	0.0	0.0	0	0	0	0 (0
11/03	Detroit	0	0	0	0	0	0.0	0.0	0	0	0	0	0	3	1	4	0	0	0.0 0.0	0	0	0	0	0	0	0	0	0	0	0.0	0.0	0	0	0	0 (0
11/17	at Chicago	2	0	2	0	0	0.0	0.0	0	0	0	0	0	6	2	8	0	0	0.0 0.0	0	0	0	0	0	0	0	0	0	0	0.0	0.0	0	0	0	0 (0
11/24	San Francisco	0	1	1	0	0	0.0	0.0	0	1	0	0	0	6	1	7	0	0	0.0 0.0	0	0	0	0	0	0	2	2	0	0	0.0	0.0	0	1	0	1 (0
11/28	Miami	0	0	0	0	0	0.0	0.0	0	0	0	0	1	2	1	3	0	0	0.0 0.0	0	0	0	0	0	1	0	1	1	7	1.0	7.0	0	0	0	1 (0
12/05	at Detroit	0	1	1	0	0	0.0	0.0	0	0	0	0	0	1	3	4	0	0	0.0 0.0	0	0	0	0	0	5	3	8	1	1	0.0	0.0	0	0	0	0 (0
12/15	at Seattle	1	0	1	1	6	1.0	6.0	0	0	0	1	0					INA	CTIVE/INJU	JRY					1	0	1	0	0	0.0	0.0	0	0	0	1 '	1
12/23	New Orleans	0	0	0	0	0	0.0	0.0	0	0	0	0	0					INA	CTIVE/INJU	JRY					1	1	2	0	0	0.0	0.0	0	0	0	0 (0
12/29	at Minnesota	2	1	3	1	5	1.0	5.0	0	1	0	1	1	9	2	11	0	0	0.0 0.0	0	0	0	0	0	0	1	1	0	0	0.0	0.0	0	0	0	0 .	1
01/05	Chicago	3	1	4	1	5	0.0	0.0	0	0	0	0	0	2	3	5	1	4	0.0 0.0	0	1	0	0	0	1	1	2	0	0	0.0	0.0	0	0	0	0 (0
TOTAL	.S	14	10	24	4	24	3.5	22.5	0	3	1	6	2	57	28	85	2	6	0.0 0.0	0	1	0	0	1	20	17	37	4	11	1.0	7.0	0	2	0	5 3	2
CAREE	R TOTALS	26	18	44	10	58	7.5	53.5	0	5	2	11	6	57	28	85	2	6	0.0 0.0	0	1	0	0	1	275	222	497	56	230	35.0	243.5	0	8	7	95 1	1

					E	DGE	RRI	N CO	OPE	R							E	BREI	ITON COX	(JR								KI	NGS	LEY	ENAG	BAF	RE			
DATE	OPP.	S	Α	TK	TFL	TFLY	SK	SKY	INT	FR	FF	PR	PD	\$	A	TK	TFL	TFLY	SK SKY	INT	FR	FF	PR	PD	S	Α	TK	TFL	TFLY	SK	SKY	INT	FR	FF	PR	PD
09/06	at Philadelphia	2	1	3	0	0	0.0	0.0	0	0	0	0	1						INACTIVE						0	0	0	0	0	0.0	0.0	0	0	0	0	0
09/15	Indianapolis	1	0	1	0	0	0.0	0.0	0	0	0	0	0						INACTIVE						0	1	1	0	0	0.0	0.0	0	0	0	0	0
09/22	at Tennessee	0	3	3	0	0	0.5	5.5	0	0	0	1	0						INACTIVE						1	3	4	1	14	1.5	19.5	0	0	1	2	0
09/29	Minnesota	4	0	4	1	5	0.0	0.0	0	1	0	0	0						INACTIVE						0	0	0	0	0	0.0	0.0	0	0	0	0	0
10/06	at L.A. Rams	3	2	5	1	9	1.0	9.0	0	0	0	2	0						INACTIVE						1	2	3	0	0	0.0	0.0	0	0	1	1	0
10/13	Arizona	5	2	7	0	0	0.0	0.0	0	0	0	0	0						INACTIVE						1	0	1	0	0	0.0	0.0	0	0	0	0	0
10/20	Houston	2	1	3	2	5	0.0	0.0	0	0	0	0	0						INACTIVE						2	2	4	0	0	0.0	0.0	0	0	0	0	0
10/27	at Jacksonville	3	5	8	1	9	1.0	9.0	0	0	1	1	1						INACTIVE						0	2	2	0	0	0.0	0.0	0	0	0	0	0
11/03	Detroit	3	3	6	0	0	0.0	0.0	0	0	0	0	0						INACTIVE						2	2	4	1	12	0.0	0.0	0	0	0	0	0
11/17	at Chicago	4	3	7	0	0	0.0	0.0	0	0	0	0	0	2	1	3	2	13	1.0 10.0	0	0	0	2	0	1	2	3	0	0	0.0	0.0	0	0	0	1	0
11/24	San Francisco					INA	CTIV	E/INJL	İRY					0	1	1	0	0	0.0 0.0	0	0	1	0	0	0	2	2	0	0	0.0	0.0	0	0	0	0	0
11/28	Miami					INA	ACTIV	'E/INJL	IRY					1	1	2	1	5	1.0 5.0	0	0	0	1	0	4	1	5	1	9	1.0	9.0	0	0	0	1	0
12/05	at Detroit					INA	ACTIV	'E/INJL	IRY					1	1	2	0	0	0.0 0.0	0	0	0	0	0	0	2	2	0	0	0.0	0.0	0	0	0	0	0
12/15	at Seattle	4	1	5	2	10	1.0	9.0	1	0	0	2	2	2	0	2	1	7	1.0 7.0	0	0	0	1	0	5	0	5	3	9	2.0	8.0	0	0	0	2	0
12/23	New Orleans	6	2	8	1	3	0.0	0.0	0	0	0	0	0	2	0	2	1	7	1.0 7.0	0	0	0	2	0	0	1	1	0	0	0.0	0.0	0	0	0	1	0
12/29	at Minnesota	7	3	10	4	10	0.0	0.0	0	0	0	0	0	0	0	0	0		0.0 0.0	0	0	0	1	0	0	1	1	0	0	0.0	0.0	0	0	0	0	0
01/05	Chicago	4	3	7	1	2	0.0	0.0	0	1	0	1	0					INA	CTIVE/INJU	RY					0	0	0	0	0	0.0	0.0	0	0	0	0	0
TOTAL	.S	48	29	77	13	53	3.5	32.5	1	2	1	7	4	8	4	12	5	32	4.0 29.0	0	0	1	7	0	17	21	38	6	44	4.5	36.5	0	0	2	8	0
CAREE	R TOTALS	48	29	77	13	53	3.5	32.5	1	2	1	7	4	8	4	12	5	32	4.0 29.0	0	0	1	7	0	60	44	104	19	76	9.5	53.5	0	1	3	22	4

						R/	SHA	N GAR	Y									TY'F	ION HOP	PER								l:	SAIA	H MCDU	IFFI	E	_		П
DATE	OPP.						SK					PR		S					SK SKY				PR		S					SK SKY			FF	PR F	PD
09/06	at Philadelphia	1	2	3	1	6	1.0	6.0	0	0	0	2	1	0	0	0	0	0	0.0 0.0	0	0	0	0	0	3	3	6	0	0	0.0 0.0	0	0	0	1	0
09/15	Indianapolis	0	0	0	0	0	0.0	0.0	0	0	0	0	0	0	0	0	0	0	0.0 0.0	0	0	0	0	0	3	1	4	0	0	0.0 0.0	0	0	0	1	1
09/22	at Tennessee	1	1	2	0	0	0.0	0.0	0	0	0	0	0	0	0	0	0	0	0.0 0.0	0	0	0	0	0	6	3	9	0	0	0.5 0.0	0	0	0	1	0
09/29	Minnesota	4	0	4	0	0	0.0	0.0	0	0	0	0	0	0	0	0	0	0	0.0 0.0	0	0	0	0	0	2	4	6	0	0	0.0 0.0	0	0	0	0	1
10/06	at L.A. Rams	1	1	2	0	0	0.0	0.0	0	0	0	0	0	0	0	0	0	0	0.0 0.0	0	0	0	0	0	3	6	9	0	0	0.0 0.0	0	0	0	0	0
10/13	Arizona	1	2	3	0	0	0.0	0.0	0	0	0	1	0	0	0	0	0	0	0.0 0.0	0	0	0	0	0	2	1	3	0	0	0.0 0.0	0	0	0	0	0
10/20	Houston	1	4	5	1	6	1.0	6.0	0	0	0	3	0	0	0	0	0	0	0.0 0.0	0	0	0	0	0	2	2	4	0	0	0.0 0.0	0	0	0	0	0
10/27	at Jacksonville	1	0	1	0	0	0.0	0.0	0	0	0	1	0	0	0	0	0	0	0.0 0.0	0	0	0	0	0	4	4	8	0	0	0.0 0.0	0	0	0	0	0
11/03	Detroit	2	2	4	1	2	0.5	4.0	0	0	0	1	0	0	0	0	0	0	0.0 0.0	0	0	0	0	0	1	4	5	1	1	0.0 0.0	0	0	0	0	0
11/17	at Chicago	3	3	6	1	8	1.0	8.0	0	0	0	2	0	0	0	0	0	0	0.0 0.0	0	0	0	0	0	1	1	2	0	0	0.0 0.0	0	0	0	0	0
11/24	San Francisco	1	1	2	0	0	1.0	2.0	0	0	1	0	0	0	0	0	0	0	0.0 0.0	0	0	0	0	0	0	3	3	0	0	0.0 0.0	0	0	0	0	0
11/28	Miami	2	0	2	0	0	0.0	0.0	0	0	0	1	0	0	0	0	0	0	0.0 0.0	0	0	0	0	0	7	3	10	1	1	0.0 0.0	0	0	1	0	1
12/05	at Detroit	1	2	3	1	3	1.0	3.0	0	0	0	2	0	0	0	0	0	0	0.0 0.0	0	0	0	0	0	4	11	15	0	0	0.0 0.0	0	0	0	0	0
12/15	at Seattle	2	0	2	1	6	1.0	6.0	0	0	0	1	0	1	0	1	0	0	0.0 0.0	0	0	0	0	0	2	1	3	0	0	0.0 0.0	0	0	0	0	0
12/23	New Orleans	1	1	2	0	0	0.0	0.0	0	1	0	0	0	0	1	1	0	0	0.0 0.0	0	0	0	0	0	0	0	0	0	0	0.0 0.0	0	0	0	0	0
12/29	at Minnesota	2	1	3	2	3	0.0	0.0	0	0	0	0	0	0	0	0	0	0	0.0 0.0	0	0	0	0	0	3	1	4	1	1	0.0 0.0	0	0	0	0	0
01/05	Chicago	2	1	3	1	7	1.0	7.0	0	0	0	1	0	0	0	0	0	0	0.0 0.0	0	0	0	0	0	0	3	3	0	0	0.0 0.0	0	0	0	0	0
TOTAL	.S	26	21	47	9	41	7.5	42.0	0	1	1	15	1	1	1	2	0	0	0.0 0.0	0	0	0	0	0	43	51	94	3	3	0.5 0.0	0	0	1	3	3
CAREE	R TOTALS	130	105	235	39	223	39.0	249.5	0	7	6	95	5	1	1	2	0	0	0.0 0.0	0	0	0	0	0	114	92	206	8	11	1.0 5.0	0	0	1	6	4

INDIVIDUAL GXG STATS: DEFENSIVE

					X	Δ		лски	INE	v								AR	RON MOS	RV									KEI	SEAN		ON				
DATE	OPP.	8	A	TK	TFL	TFLY		SKY	INT	FR	FF	PR	PD	S	A	TK			SK SKY		FR	FF	PR	PD	8	A	TK	TFL	TFLY		SKY		FR	FF	PR F	PD
09/06	at Philadelphia	3	1	4	0	0	0.0	0.0	1	0	0	0	1						INACTIVE						6	1	7	2	9	1.0	6.0	0	0	0	2	1
09/15	Indianapolis	3	1	4	1	4	0.0	0.0	1	0	0	0	1	0	0	0	0	0	0.0 0.0	0	0	0	0	0	3	0	3	0	0	0.0	0.0	0	0	0	0	0
09/22	at Tennessee	3	1	4	0	0	0.0	0.0	1	0	0	0	1	0	0	0	0	0	0.0 0.0	0	0	0	0	0	2	0	2	0	0	0.0	0.0	0	0	0	0	0
09/29	Minnesota	1	3	4	0	0	0.0	0.0	1	0	0	0	1	0	0	0	0	0	0.0 0.0	0	0	0	0	0	5	2	7	1	8	1.0	8.0	0	0	1	1	0
10/06	at L.A. Rams	2	1	3	0	0	0.0	0.0	1	1	0	0	2	0	0	0	0	0	0.0 0.0	0	0	0	0	0	4	1	5	1	5	0.0	0.0	0	0	0	0	1
10/13	Arizona	4	0	4	0	0	0.0	0.0	0	0	0	0	0	0	0	0	0	0	0.0 0.0	0	0	0	0	0	1	2	3	0	0	0.0	0.0	0	0	0	0	1
10/20	Houston	5	1	6	1	8	1.0	8.0	0	0	0	1	0	0	0	0	0	0	0.0 0.0	0	0	0	0	0	2	3	5	0	0	0.0	0.0	0	0	0	0	0
10/27	at Jacksonville	4	2	6	0	0	0.0	0.0	1	0	0	0	1	0	0	0	0	0	0.0 0.0	0	0	0	0	0	3	1	4	0	0	0.0	0.0	0	0	0	0	0
11/03	Detroit	0	5	5	0	0	0.0	0.0	0	0	0	0	0	0	1	1	0	0	0.5 4.0	0	0	0	1	0	4	2	6	0	0	0.0	0.0	0	0	0	1	0
11/17	at Chicago	6	3	9	0	0	0.0	0.0	0	0	0	0	0	0	1	1	0	0	0.0 0.0	0	0	0	0	0	3	1	4	0	0	0.0	0.0	0	0	0	0	0
11/24	San Francisco	3	0	3	0	0	0.0	0.0	1	0	0	0	2	0	0	0	0	0	0.0 0.0	0	0	0	0	0	0	3	3	0	0	0.0	0.0	0	0	1	0	0
11/28	Miami	7	2	9	0	0	0.0	0.0	0	0	0	0	0	1	0	1	1	6	0.0 0.0	0	0	0	0	0	6	0	6	0	0	0.0	0.0	0	0	0	0	1
12/05	at Detroit	4	3	7	0	0	0.0	0.0	0	0	0	0	0	1	0	1	0	0	0.0 0.0	0	0	0	0	0	3	7	10	0	0	0.0	0.0	1	0	0	0	2
12/15	at Seattle	3	1	4	0	0	0.0	0.0	0	0	0	0	0	0	1	1	0	0	0.0 0.0	0	0	0	0	1	3	2	5	1	2	0.0	0.0	0	0	0	0	0
12/23	New Orleans	2	0	2	0	0	0.0	0.0	0	0	0	0	1	0	1	1	0	0	0.0 0.0	0	0	0	0	0	3	0	3	1	5	1.0	5.0	0	0	1	1	0
12/29	at Minnesota	5	2	7	0	0	0.0	0.0	0	0	0	0	0	0	0	0	0	0	0.0 0.0	0	0	0	1	1	8	1	9	0	0	0.0	0.0	0	0	0	1	1
01/05	Chicago	3	1	4	0	0	0.0	0.0	1	0	0	0	1	0	2	2	0	0	0.0 0.0	0	0	0	0	0	5	1	6	2	5	0.0	0.0	0	0	0	0	0
TOTAL	S	58	27	85	2	12	1.0	8.0	8	1	0	1	11	2	6	8	1	6	0.5 4.0	0	0	0	2	2	61	27	88	8	34	3.0	19.0	1	0	3	6	7
CAREE	R TOTALS	237	125	362	8	27	2.5	19.0	17	3	2	3	38	3	6	9	1	6	0.5 4.0	0	0	0	2	2	148	56	204	12	44	3.5	23.0	3	0	4	9 1	16

						KIT/	AN OLAD	DAP	0								L	J. SLATO	N								_	PRE	STO	N SM	TH				
DATE	OPP.	8	Α	TK	TFL	TFL	SK SK	(IN	ΤF	R FF	P	R PD	S	A	TK	TFL	TFLY	SK SKY	INT	FR	FF	PR	PD	S	A	ТК	TFL	TFLY	SK	SKY	INT	FR	FF	PR	PD
09/06	at Philadelphia	0	0	0	0	0	0.0 0.0) () ()	0	0	1	4	5	0	0	0.0 0.0	0	0	0	0	0	1	1	2	0	0	0.0	0.0	0	0	0	0	0
09/15	Indianapolis						INACTIV	F					0	1	1	0	0	0.0 0.0	0	0	0	0	0	1	1	2	0	0	0.0	0.0	0	0	0	0	0
09/22	at Tennessee						INACTIV						0	0	0	0	0	0.0 0.0	0	0	0	0	0	3	0	3	2	17	2.0	17.0	0	0	0	2	0
09/29	Minnesota						INACTIV	F					0	2	2	0	0	0.0 0.0	0	0	0	1	0	0	2	2	0	0	0.0	0.0	0	0	0	0	0
10/06	at L.A. Rams	0	0	0	0	0	0.0 0.0) () ()	0	0	3	0	3	0	0	0.0 0.0	0	0	0	1	0	0	4	4	0	0	0.5	3.5	0	0	0	1	0
10/13	Arizona						INACTIV						0	1	1	0	0	0.0 0.0	0	0	0	0	0	1	0	1	0	0	0.0	0.0	0	0	0	0	0
10/20	Houston						INACTIV	E					0	1	1	0	0	0.0 0.0	0	0	0	0	0	0	1	1	0	0	0.0	0.0	0	0	0	0	0
10/27	at Jacksonville						INACTIV	5					0	0	0	0	0	0.0 0.0	0	0	0	0	0	0	1	1	0	0	0.0	0.0	0	0	0	1	0
11/03	Detroit	0	0	0	0	0	0.0 0.0) () () ()	0	0	2	2	4	0	0	0.0 0.0	0	0	0	0	0	0	3	3	0	0	0.0	0.0	0	0	0	0	0
11/17	at Chicago						INACTIV	E					1	0	1	1	1	1.0 1.0	0	0	0	1	0							ROSTE					
11/24	San Francisco						INACTIV	5					1	1	2	0	0	0.0 0.0	0	0	0	0	0					M	эт ол	ROSTE	R				
11/28	Miami	0	0	0	0	0	0.0 0.0) () () ()	0	0	0	0	0	0	0	0.0 0.0	0	0	0	0	0					N	OT ON	ROSTE	R				
12/05	at Detroit	0	0	0	0	0	0.0 0.0) () () ()	0	0	1	2	3	0	0	0.0 0.0	0	0	0	0	0							ROSTE					
12/15	at Seattle	0	0	0	0	0	0.0 0.0) () () ()	0	0	2	0	2	0	0	0.0 0.0	0	0	0	0	0					N	эт ол	ROSTE	R				
12/23	New Orleans	0	0	0	0	0	0.0 0.0) () () ()	0	0	0	0	0	0	0	0.0 0.0	0	0	0	0	0					M	OT ON	ROSTE	R				
12/29	at Minnesota	0	0	0	0	0	0.0 0.0) () () ()	0	0	2	0	2	0	0	0.0 0.0	0	0	0	0	0					N	OT ON	ROSTE	R				
01/05	Chicago	1	3	4	0	0	0.0 0.0) () () ()	0	0	2	1	3	1	4	0.0 0.0	0	0	0	0	0					N	OT ON	ROSTE	R				
TOTAL	S	1	3	4	0	0	0.0 0.0) (0) ()	0	0	15	15	30	2	5	1.0 1.0	0	0	0	3	0	6	13	19	2	17	2.5	20.5	0	0	0	4	0
CAREE	R TOTALS	1	3	4	0	0	0.0 0.0) () () ()	0	0	66	67	133	6	9	2.0 5.5	0	0	0	7	4	277	180	457	74	411	70.5	492.0	5	6	9	163	26

						ER	IC STOK	ES								CAR	RINO	GTON VA	LEN	TIN	E							LUK	AS VAN N	ESS				
DATE	OPP.						SK SKY				PR I	PD					TFLY	SK SKY				PR		8		TK			SK SKY				PR	PD
09/06	at Philadelphia	1	1	2	0	0	0.0 0.0	0	0	0	0	0	0	0	0	0	0	0.0 0.0	0	0	0	0	0	2	0	2	0	0	0.0 0.0	0	0	0	0	0
09/15	Indianapolis	0	1	1	0	0	0.0 0.0	0	0	0	0	0	0	2	2	0	0	0.0 0.0	0	0	0	0	1	1	0	1	1	3	0.0 0.0	0	0	0	0	0
09/22	at Tennessee	5	0	5	0	0	0.0 0.0	0	0	0	0	0					INA	CTIVE/INJ	JRY					1	0	1	1	4	1.0 4.0	0	1	0	1	0
09/29	Minnesota	6	1	7	0	0	0.0 0.0	0	0	0	0	0					INA	CTIVE/INJ	JRY					3	0	3	0	0	0.0 0.0	0	0	0	0	0
10/06	at L.A. Rams	3	4	7	0	0	0.0 0.0	0	0	0	0	0	0	1	1	0	0	0.0 0.0	0	0	0	0	0	3	2	5	0	0	0.0 0.0	0	0	0	0	0
10/13	Arizona	0	0	0	0	0	0.0 0.0	0	0	0	0	0	0	0	0	0	0	0.0 0.0	0	0	0	0	0	0	0	0	0	0	0.0 0.0	0	0	0	0	0
10/20	Houston	0	0	0	0	0	0.0 0.0	0	0	0	0	0	0	0	0	0	0	0.0 0.0	0	0	0	0	0	1	1	2	1	1	0.0 0.0	0	0	0	0	0
10/27	at Jacksonville	1	0	1	0	0	0.0 0.0	0	0	0	0	0	0	0	0	0	0	0.0 0.0	0	0	0	0	0	3	0	3	1	1	0.0 0.0	0	0	0	1	0
11/03	Detroit	3	0	3	0	0	0.0 0.0	0	0	0	0	0	1	2	3	0	0	0.0 0.0	0	0	0	0	0	0	2	2	0	0	0.0 0.0	0	0	0	0	0
11/17	at Chicago	1	0	1	0	0	0.0 0.0	0	0	0	0	0	4	5	9	0	0	0.0 0.0	0	0	0	0	0	0	0	0	0	0	0.0 0.0	0	0	0	0	0
11/24	San Francisco	1	0	1	0	0	0.0 0.0	0	0	0	0	0	1	0	1	0	0	0.0 0.0	0	0	0	0	0	1	0	1	0	0	1.0 0.0	0	0	1	1	0
11/28	Miami	2	0	2	0	0	0.0 0.0	0	0	0	0	0	1	1	2	0	0	0.0 0.0	0	0	0	0	0	2	0	2	2	20	1.0 2.0	0	0	0	1	0
12/05	at Detroit	0	3	3	0	0	0.0 0.0	0	0	0	0	0	1	0	1	0	0	0.0 0.0	0	0	0	0	1	1	2	3	0	0	0.0 0.0	0	0	0	0	0
12/15	at Seattle	2	1	3	0	0	0.0 0.0	0	0	0	0	0	1	2	3	0	0	0.0 0.0	1	0	0	0	2	0	1	1	0	0	0.0 0.0	0	0	0	1	0
12/23	New Orleans	3	1	4	0	0	0.0 0.0	0	0	0	0	0	3	0	3	0	0	0.0 0.0	0	0	1	0	0	1	0	1	0	0	0.0 0.0	0	0	0	1	0
12/29	at Minnesota	0	0	0	0	0	0.0 0.0	0	0	0	0	0	2	0	2	0	0	0.0 0.0	1	0	0	0	1	0	1	1	0	0	0.0 0.0	0	0	0	0	0
01/05	Chicago	1	0	1	0	0	0.0 0.0	0	0	0	0	0	2	1	3	0	0	0.0 0.0	0	0	1	0	0	1	1	2	0	0	0.0 0.0	0	0	0	0	0
TOTAL	S	29	12	41	0	0	0.0 0.0	0	0	0	0	0	16	14	30	0	0	0.0 0.0	2	0	2	0	5	20	10	30	6	29	3.0 6.0	0	1	1	6	0
CAREE	R TOTALS	97	30	127	1	0	0.0 0.0	1	0	0	0	14	48	24	72	0	0	0.0 0.0	2	1	2	0	14	44	18	62	14	69	7.0 37.0	0	1	1	16	1

			_			QU	AY	WAL	KER		_					_		EVA	N WILLI	AMS	;			_		_			EF	RIC W	ILSO	N				
DATE	OPP.	\$	Α	TK	TFL	TFLY	S	SK	r IN	T FF	FF	PR	PD	\$	A	TK	TFL	TFL	SK SKY	INT	FR	FF	PR	PD	S	A	TK	TFL	TFLY	SK	SKY	INT	FR	FF	PR F	D
09/06	at Philadelphia	7	4	11	1	2	0.1	0.0	1	0	0	0	0	0	0	0	0	0	0.0 0.0	0	0	0	0	0	3	1	4	2	6	0.0	0.0	0	0	0	0	0
09/15	Indianapolis	6	0	6	0	0	0.0	0.0	1	0	0	0	0	2	0	2	0	0	0.0 0.0	1	0	0	0	1	1	0	1	0	0	0.0	0.0	1	0	1	0	1
09/22	at Tennessee	3	3	6	0	0	0.	5 0.0	0	0	0	1	0	0	0	0	0	0	0.0 0.0	0	0	0	0	0	1	0	1	0	0	0.0	0.0	0	0	0	0	0
09/29	Minnesota	6	2	8	1	13	1.0) 13.	0 0	0	0	1	0	0	0	0	0	0	0.0 0.0	0	0	0	0	0	1	1	2	0	0	0.0	0.0	0	0	0	0	0
10/06	at L.A. Rams	6	3	9	1	6	0.0	0.0	0	0	0	0	0	4	6	10	0	0	0.0 0.0	0	0	0	0	2	0	1	1	0	0	0.0	0.0	0	0	0	0	0
10/13	Arizona	10	1	11	1	1	0.0	0.0	1	0	0	0	0	4	0	4	1	2	0.0 0.0	0	0	1	0	0	2	1	3	0	0	0.0	0.0	0	0	0	0	0
10/20	Houston	1	0	1	0	0	0.0	0.0	0	0	0	0	0	6	3	9	0	0	0.0 0.0	0	0	0	0	0	5	0	5	4	22	2.0	17.0	0	0	0	2	1
10/27	at Jacksonville					INA	ACTI	VE/IN.	URY					1	1	2	0	0	0.0 0.0		0	0	0	0	5	4	9	1	1	0.0	0.0	0	0	0	0	0
11/03	Detroit	7	5	12	0	0	0.0	0.0	1	0	0	0	0					INA	CTIVE/INJ	JRY					1	2	3	0	0	0.0	0.0	0	0	0	0	0
11/17	at Chicago	5	3	8	0	0	0.0	0.0	1	0	0	0	1	5	1	6	0	0	0.0 0.0	0	0	0	0	0	1	1	2	0	0	0.0	0.0	0	0	0	0	0
11/24	San Francisco	6	1	7	2	3	0.0	0.0	1	0	0	0	1	2	1	3	0	0	0.0 0.0	0	0	0	0	0	1	2	3	0	0	0.0	0.0	0	0	0	0	0
11/28	Miami	6	4	10	2	7	1.0) 6.0	1	0	0	1	0	3	4	7	0	0	0.0 0.0	0	0	0	0	0	1	2	3	0	0	0.0	0.0	0	0	0	0	0
12/05	at Detroit	6	4	10	1	1	0.0	0.0	1	0	0	0	0	0	0	0	0	0	0.0 0.0	0	0	0	0	0	1	2	3	0	0	0.0	0.0	0	0	0	0	0
12/15	at Seattle	3	0	3	0	0	0.0			0	0	0	0	3	1	4	0	0	0.0 0.0	0	0	0	0	0	0	1	1	0	0	0.0	0.0	0	0	0	2	0
12/23	New Orleans					INA	ACTI	VE/IN.	URY										CTIVE/INJ						3	5	8	0	0	0.0	0.0	0	0	0	0	0
12/29	at Minnesota							VE/IN.											CTIVE/INJ						5	4	9	0	0	0.0	0.0	0	0	0	0	0
01/05	Chicago					INA	ACTI	VE/IN.	URY									INA	CTIVE/INJ	JRY					1	4	5	0	0	0.0	0.0	0	0	0	0	0
TOTAL	S	72	30	102	9	33	2.	5 19.) (0	0	3	2	30	17	47	1	2	0.0 0.0	1	0	1	0	3	32	31	63	7	29	2.0	17.0	1	0	1	4	2
CAREE	R TOTALS	204	135	339	21	61	6.	5 49.	0 1	1	3	12	12	30	17	47	1	2	0.0 0.0	1	0	1	0	3	179	162	341	27	116	11.0	70.5	5	2	2	25 1	1

INDIVIDUAL GXG STATS: DEFENSIVE

						COL	BY WOO	DEN									DEV	ONT	E WYA	١TT				
DATE	OPP.	S	A	TK	TFL	TFLY	SK SKY	INT	FR	FF	PR	PD	S	A	ТК	TFL	TFLY	SK	SKY	INT	FR	FF	PR	PD
09/06	at Philadelph ia	0	0	0	0	0	0.0 0.0	0	0	0	0	0	1	0	1	1	3	0.0	0.0	0	1	0	0	0
09/15	Indianapolis						INACTIVE						2	0	2	2	7	1.0	6.0	0	0	0	2	0
09/22	at Tennessee						INACTIVE						3	1	4	2	10	2.0	10.0	0	0	0	3	0
09/29	Minnesota						INACTIVE						2	1	3	1	1	0.0	0.0	0	0	0	0	0
10/06	at L.A. Rams	0	3	3	0	0	0.0 0.0	0	0	0	0	0		_		_	IN	ACTIV	E/INJUF	İΥ				
10/13	Arizona	0	0	0	0	0	0.0 0.0	0	0	0	0	0					IN.	ACTIV	E/INJUF	RΥ				
10/20	Houston	1	1	2	0	0	0.0 0.0	0	0	0	1	0					IN.	ACTIV	E/INJUF	₹Y				
10/27	at Jacksonvil le	1	1	2	0	0	0.0 0.0	0	0	0	0	1	0	0	0	0	0	0.0	0.0	0	1	0	0	0
11/03	Detroit	0	1	1	0	0	0.0 0.0	0	0	0	1	0	1	1	2	0	0	0.0	0.0	0	0	0	0	0
11/17	at Chicago		_		_	INA	CTIVE/INJU	JRY	_	_	_	_	0	0	0	0	0	0.0	0.0	0	0	0	0	0
11/24	San Francisco	2	0	2	1	8	0.0 0.0	0	0	0	0	0	0	0	0	0	0	0.0	0.0	0	0	0	1	0
11/28	Miami	0	0	0	0	0	0.0 0.0	0	0	0	0	0	0	1	1	0	0	0.0	0.0	0	0	0	0	0
12/05	at Detroit	3	1	4	1	3	0.0 0.0	0	0	0	0	0	3	1	4	0	0	0.0	0.0	0	0	0	1	0
12/15	at Seattle	0	0	0	0	0	0.0 0.0	0	0	0	0	0	1	0	1	1	9	1.0	9.0	0	0	0	1	0
12/23	New Orleans	0	1	1	0	0	0.0 0.0	0	0	0	0	1	3	1	4	2	14	1.0	12.0	0	0	0	1	0
12/29	at Minnesota	0	2	2	0	0	0.0 0.0	0	0	0	0	0	0	0	0	0	0	0.0	0.0	0	0	0	0	0
01/05	Chicago	2	1	3	0	0	0.0 0.0	0	0	0	0	0	1	0	1	0	0	0.0	0.0	0	0	0	0	0
TOTAL	.S	9	11	20	2	11	0.0 0.0	0	0	0	2	2	17	6	23	9	44	5.0	37.0	0	2	0	9	0
CAREE	R TOTALS	19	18	37	3	13	0.5 5.0	0	0	0	4	2	43	31	74	15	81	12.0	79.0	0	3	1	23	1

INDIVIDUAL GXG STATS: FIELD GOALS

			2024	REGULAR SE	ASON INDIVI	DUAL GAME	-BY-GAME ST	ATS			
FIELD	GOALS:					BRANDON	MCMANUS				
DATE	OPP.	0-19	20-29	30-39	40-49	50+	TOTAL	FGM	FGA	PCT	LG
09/06	at Philadelphia					NOT ON	I ROSTER				
09/15	Indianapolis					NOT ON	I ROSTER				
09/22	at Tennessee					NOT ON	I ROSTER				
09/29	Minnesota					NOT ON	I ROSTER				
10/06	at L.A. Rams					NOT ON	I ROSTER				
10/13	Arizona					NOT ON	I ROSTER				
10/20	Houston	0/0	0/0	0/0	1/1	0/0	1/1	1	1	100.0%	45
10/27	at Jacksonville	0/0	1/1	2/2	0/0	0/0	3/3	3	3	100.0%	38
11/03	Detroit	0/0	0/0	2/2	0/1	0/0	2/3	2	3	66.7%	38
11/17	at Chicago	0/0	0/0	0/0	0/0	0/0	0/0	0	0	0.0%	0
11/24	San Francisco	0/0	0/0	0/0	0/0	1/1	1/1	1	1	100.0%	51
11/28	Miami	0/0	1/1	1/1	1/1	0/0	3/3	3	3	100.0%	46
12/05	at Detroit	0/0	0/0	1/1	0/0	0/0	1/1	1	1	100.0%	32
12/15	at Seattle	0/0	2/2	1/1	0/0	0/0	3/3	3	3	100.0%	39
12/23	New Orleans	0/0	0/0	0/0	1/1	1/1	2/2	2	2	100.0%	55
12/29	at Minnesota	0/0	1/1	0/0	0/0	0/0	1/1	1	1	100.0%	22
01/05	Chicago	0/0	0/0	2/2	0/0	1/1	3/3	3	3	100.0%	55
TOTAL	S	0/0	5/5	9/9	3/4	3/3	20/21	20	21	95.2%	55

FIELD	GOALS:					BRAYDEN	NARVESON				
DATE	OPP.	0-19	20-29	30-39	40-49	50+	TOTAL	FGM	FGA	PCT	LG
09/06	at Philadelphia	0/0	2/2	1/1	0/1	0/0	3/4	3	4	75.0%	31
09/15	Indianapolis	0/0	0/0	1/1	2/3	0/0	3/4	3	4	75.0%	46
09/22	at Tennessee	0/0	2/2	0/0	1/1	0/0	3/3	3	3	100.0%	47
09/29	Minnesota	0/0	0/0	0/1	0/1	0/0	0/2	0	2	0.0%	0
10/06	at L.A. Rams	0/0	0/0	0/0	1/1	0/0	1/1	1	1	100.0%	46
10/13	Arizona	0/0	0/0	1/1	1/2	0/0	2/3	2	3	66.7%	41
10/20	Houston					ΝΟΤ ΟΛ	ROSTER				
10/27	at Jacksonville					ΝΟΤ ΟΛ	ROSTER				
11/03	Detroit					ΝΟΤ ΟΛ	ROSTER				
11/17	at Chicago					NOT ON	ROSTER				
11/24	San Francisco					ΝΟΤ ΟΛ	ROSTER				
11/28	Miami					ΝΟΤ ΟΛ	ROSTER				
12/05	at Detroit					ΝΟΤ ΟΛ	ROSTER				
12/15	at Seattle					ΝΟΤ ΟΛ	ROSTER				
12/23	New Orleans					ΝΟΤ ΟΛ	ROSTER				
12/29	at Minnesota					NOT ON	ROSTER				
01/05	Chicago					NOT ON	ROSTER				
TOTAL	S	0/0	4/4	3/4	5/9	0/0	12/17	12	17	70.6%	47

INDIVIDUAL GXG STATS: PUNTING

			2024 REGUL	AR SEASON IND	IVIDUAL GAME	-BY-GAME STATS			
PUNTI	NG:				DANIEL	WHELAN			
DATE	OPP.	NO.	YDS	AVG	TB	IN 20	LG	NET	BLK
09/06	at Philadelphia	2	74	37.0	0	1	41	37.0	0
09/15	Indianapolis	3	139	46.3	0	3	59	46.3	0
09/22	at Tennessee	5	244	48.8	2	0	63	36.0	0
09/29	Minnesota	3	180	60.0	0	2	74	56.7	0
10/06	at L.A. Rams	5	186	37.2	0	1	41	37.2	0
10/13	Arizona	1	46	46.0	0	1	46	46.0	0
10/20	Houston	5	284	56.8	0	0	66	51.6	0
10/27	at Jacksonville	5	241	48.2	0	3	63	44.8	0
11/03	Detroit	2	84	42.0	0	2	51	42.0	0
11/17	at Chicago	1	47	47.0	0	1	47	47.0	0
11/24	San Francisco	4	195	48.8	0	1	59	38.5	0
11/28	Miami	4	172	43.0	1	3	50	36.8	0
12/05	at Detroit	3	125	41.7	0	2	43	41.7	0
12/15	at Seattle	4	170	42.5	0	1	51	39.5	0
12/23	New Orleans	2	93	46.5	1	0	60	36.5	0
12/29	at Minnesota	4	169	42.3	0	1	50	42.3	0
01/05	Chicago	3	133	44.3	1	0	60	6.3	0
TOTAL	S	56	2,582	46.1	5	22	74	40.2	0

INDIVIDUAL GXG STATS: KICKOFF RETURNS

				20	024 RE	GULAR	SEASO	N INDI	/IDUAL	GAME-	BY-GA	ME STA	TS						
KICKOF	F RETURNS:		<u>C0</u>	REY BA	LLENT	NE				BO ME	LTON				ŀ	(EISEAN	I NIXON	l	
DATE	OPP.	NO.	YDS	AVG	LG	FC	TD	NO.	YDS	AVG	LG	FC	TD	NO.	YDS	AVG	LG	FC	TD
09/06	at Philadelphia	0	0	0.0	0	0	0	0	0	0.0	0	0	0	1	24	24.0	24	0	0
09/15	Indianapolis	0	0	0.0	0	0	0	0	0	0.0	0	0	0	0	0	0.0	0	0	0
09/22	at Tennessee	0	0	0.0	0	0	0	0	0	0.0	0	0	0	0	0	0.0	0	0	0
09/29	Minnesota	0	0	0.0	0	0	0	0	0	0.0	0	0	0	0	0	0.0	0	0	0
10/06	at L.A. Rams	0	0	0.0	0	0	0	0	0	0.0	0	0	0	0	0	0.0	0	0	0
10/13	Arizona	0	0	0.0	0	0	0	0	0	0.0	0	0	0	2	60	30.0	37	0	0
10/20	Houston	0	0	0.0	0	0	0	0	0	0.0	0	0	0	2	58	29.0	32	0	0
10/27	at Jacksonville			INACTIVE	/INJURY			0	0	0.0	0	0	0	0	0	0.0	0	0	0
11/03	Detroit	0	0	0.0	0	0	0	0	0	0.0	0	0	0	2	53	26.5	29	0	0
11/17	at Chicago	0	0	0.0	0	0	0	0	0	0.0	0	0	0	2	51	25.5	26	0	0
11/24	San Francisco	1	21	21.0	21	0	0	0	0	0.0	0	0	0	0	0	0.0	0	0	0
11/28	Miami	0	0	0.0	0	0	0	0	0	0.0	0	0	0	2	73	36.5	43	0	0
12/05	at Detroit			INACTIVE	/INJURY			0	0	0.0	0	0	0	0	0	0.0	0	0	0
12/15	at Seattle	0	0	0.0	0	0	0	0	0	0.0	0	0	0	3	98	32.7	39	0	0
12/23	New Orleans	0	0	0.0	0	0	0	0	0	0.0	0	0	0	1	38	38.0	38	0	0
12/29	at Minnesota	0	0	0.0	0	0	0	0	0	0.0	0	0	0	0	0	0.0	0	0	0
01/05	Chicago	0	0	0.0	0	0	0	1	15	15.0	15	0	0	3	73	24.3	36	0	0
TOTALS	3	1	21	21.0	21	0	0	1	15	15.0	15	0	0	18	528	29.3	43	0	0

INDIVIDUAL GXG STATS: PUNT RETURNS

				20	024 RE	GULAR	SEASO	N INDI	/IDUAL	GAME-	BY-GAI	ME STA	TS						
PUNT RE	ETURNS:		CO	REY BA	LLENT	NE			1	EISEAN	I NIXOI	N				JAYDE	I REED		
DATE (OPP.	NO.	YDS	AVG	LG	FC	TD	NO.	YDS	AVG	LG	FC	TD	NO.	YDS	AVG	LG	FC	TD
09/06 a	at Philadelphia	0	0	0.0	0	0	0	0	0	0.0	0	0	0	0	0	0.0	0	2	0
09/15 I	Indianapolis	0	0	0.0	0	0	0	0	0	0.0	0	0	0	1	0	0.0	0	1	0
09/22 a	at Tennessee	0	0	0.0	0	0	0	0	0	0.0	0	0	0	2	15	7.5	12	2	0
09/29 1	Minnesota	0	0	0.0	0	0	0	1	1	1.0	1	0	0	0	0	0.0	0	1	0
10/06 a	at L.A. Rams	0	0	0.0	0	0	0	0	0	0.0	0	0	0	0	0	0.0	0	2	0
10/13	Arizona	0	0	0.0	0	0	0	2	39	19.5	39	0	0	1	8	8.0	8	0	0
10/20 H	Houston	1	0	0.0	0	0	0	1	8	8.0	8	0	0	1	5	5.0	5	2	0
10/27 a	at Jacksonville			INACTIVE	/INJURY	,		0	0	0.0	0	0	0	1	13	13.0	13	1	0
11/03 [Detroit	0	0	0.0	0	0	0	0	0	0.0	0	0	0	2	7	3.5	7	2	0
11/17 a	at Chicago	0	0	0.0	0	0	0	0	0	0.0	0	0	0	1	16	16.0	16	1	0
11/24 \$	San Francisco	0	0	0.0	0	0	0	0	0	0.0	0	0	0	2	20	10.0	13	1	0
11/28	Miami	0	0	0.0	0	0	0	0	0	0.0	0	0	0	0	0	0.0	0	2	0
12/05 a	at Detroit			INACTIVE	/INJUR	r		0	0	0.0	0	0	0	0	0	0.0	0	2	0
12/15 a	at Seattle	0	0	0.0	0	0	0	0	0	0.0	0	0	0	2	10	5.0	10	3	0
12/23	New Orleans	0	0	0.0	0	0	0	0	0	0.0	0	0	0	0	0	0.0	0	4	0
12/29 a	at Minnesota	0	0	0.0	0	0	0	0	0	0.0	0	0	0	0	0	0.0	0	1	0
01/05 (Chicago	0	0	0.0	0	0	0	0	0	0.0	0	0	0	1	16	16.0	16	3	0
TOTALS		1	0	0.0	0	0	0	4	48	12.0	39	0	0	14	110	7.9	16	30	0

INDIVIDUAL SINGLE-GAME HIGHS

2024 REGULAR SEASON PACKERS I Touchdowns	3	Josh Jacobs	at Lions	12
		Josh Jacobs	vs. 49ers	11.
asses Attempted	54	Jordan Love	vs. Vikings	09
asses Completed	32	Jordan Love	vs. Vikings	09
ompletion Percentage	85.7	Malik Willis	vs. Colts	09
assing Yards	389	Jordan Love	vs. Vikings	09
ards Per Attempt	15.4	Jordan Love	at Bears	11
ouchdown Passes	4	Jordan Love	vs. Cardinals	10
		Jordan Love	vs. Vikings	09
Pass Receptions	8	Romeo Doubs	vs. Texans	1(
Receiving Yards	150	Christian Watson	at Bears	11
ouchdown Receptions	2	Romeo Doubs	at Seahawks	12
		Jayden Reed	vs. Dolphins	11
		Romeo Doubs	vs. Cardinals	10
		Tucker Kraft	at Rams	10
		Dontayvion Wicks	vs. Vikings	09
Rushing Yards	151	Josh Jacobs	vs. Colts	09
Rushing Attempts	32	Josh Jacobs	vs. Colts	09
Rushing Average	7.7	Emanuel Wilson	vs. Cardinals	10
Rushing Touchdowns	3	Josh Jacobs	at Lions	12
		Josh Jacobs	vs. 49ers	11
Yards From Scrimmage	171	Jayden Reed	at Eagles	09
Combined Net Yards	171	Jayden Reed	at Eagles	09
nterceptions Made	1	Xavier McKinney	vs. Bears	01
		Carrington Valentine	at Vikings	12
		Zayne Anderson	vs. Saints	12
		Edgerrin Cooper	at Seahawks	12
		Carrington Valentine	at Seahawks	12
		Keisean Nixon	at Lions	12
		Xavier McKinney	vs. 49ers	11
		Xavier McKinney	at Jaguars	10
		Xavier McKinney	at Rams	10
		Xavier McKinney	vs. Vikings	09
		Jaire Alexander	at Titans	09
		Xavier McKinney	at Titans	09
		Xavier McKinney	vs. Colts	09
		Evan Williams	vs. Colts	09
		Eric Wilson	vs. Colts	09
		Jaire Alexander	at Eagles	09
		Xavier McKinney	at Eagles	09
nterceptions Thrown	3	Jordan Love	vs. Vikings	09
NT Return Yards	48	Xavier McKinney	vs. 49ers	11
Tackles	15	Isaiah McDuffie	at Lions	12
Sacks	2.0	Kingsley Enagbare	at Seahawks	12
		Eric Wilson	vs. Texans	10
		Preston Smith	at Titans	09
		Devonte Wyatt	at Titans	09
Punts	5	Daniel Whelan	at Jaguars	10
		Daniel Whelan	vs. Texans	10
		Daniel Whelan	at Rams	10
		Daniel Whelan	at Titans	09
Punts Inside the 20	3	Daniel Whelan	vs. Dolphins	11
		Daniel Whelan	at Jaguars	10
		Daniel Whelan	vs. Colts	09
Punting Average	60.0	Daniel Whelan	vs. Vikings	09
Punt Returns	2	Jayden Reed	at Seahawks	12
		Jayden Reed	vs. 49ers	11
		Jayden Reed	vs. Lions	11
		Keisean Nixon	vs. Cardinals	10
		Jayden Reed	at Titans	09
Punt Return Yards	39	Keisean Nixon	vs. Cardinals	10
Cickoff Returns	3	Keisean Nixon	vs. Bears	01
		Keisean Nixon	at Seahawks	12
Kickoff Return Yards	98	Keisean Nixon	at Seahawks	12
Field Goals Attempted	4	Brayden Narveson	vs. Colts	09
		Brayden Narveson	at Eagles	09
Field Goals Made	3	Brandon McManus	vs. Bears	01
		Brandon McManus	at Seahawks	12
		Brandon McManus	vs. Dolphins	11
		Brandon McManus	at Jaguars	10
		Brayden Narveson	at Titans	09
		Brayden Narveson	vs. Colts	09
		Brayden Narveson	at Eagles	09

RS LUNGE	STPLAYS		
38	Josh Jacobs	at Jaguars	10/27
38	Josh Jacobs	at Jaguars	10/27
70	Jordan Love	at Eagles	09/06
70	Jordan Love	at Eagles	09/06
70	Jayden Reed	at Eagles	09/06
70	Jayden Reed	at Eagles	09/06
48	Xavier McKinney	vs. 49ers	11/24
35	Jaire Alexander	at Titans	09/22
7	Xavier McKinney	at Rams	10/06
39	Keisean Nixon	vs. Cardinals	10/13
43	Keisean Nixon	vs. Dolphins	11/28
74	Daniel Whelan	vs. Vikings	09/29
	38 38 70 70 70 70 48 35 7 39 43	38 Josh Jacobs 70 Jordan Love 70 Jordan Love 70 Jayden Reed 70 Jayden Reed 8 Xavier McKinney 35 Jaire Alexander 7 Xavier McKinney 39 Keisean Nixon 43 Keisean Nixon	38 Josh Jacobs at Jaguars 38 Josh Jacobs at Jaguars 370 Jordan Love at Eagles 70 Jordan Love at Eagles 70 Jordan Love at Eagles 70 Jayden Reed at Eagles 70 Jaire Alexander at Titans 75 Jaire Alexander at Titans 77 Xavier McKinney vs. Cardinals 39 Keisean Nixon vs. Cardinals 43 Keisean Nixon vs. Dolphins

	INDIVIDU	AL SINGLE-GA	ME HIGHS	
Field Goal	55	Brandon McManus	vs. Bears	01/05
		Brandon McManus	vs. Saints	12/23
Field Goal Attempt	55	Brandon McManus	vs. Bears	01/05
		Brandon McManus	vs. Saints	12/23

SCORING DRIVES

			PACKER	IS 2024	REGULA	R SEASON SC	ORING DRIV	/ES		
			DRIVE				FIRST			
DATE	OPPONENT	ACQUIRED	START	PLAYS	YARDS	Q TIME	DOWNS	SCORING PLAY	GB	OPP
09/06	at Philadelphia	Interception Fumble	PHI 19 PHI 13	5 8	6 8	Q1 2:20 Q1 4:05	1	B. Narveson: 31-yard FG B. Narveson: 23-yard FG	3 6	0 0
		Kickoff	GB 30	5	70	Q2 2:22	3	J. Reed: 33-yard run	12	7
		Kickoff Kickoff	GB 30 GB 30	3 6	70 70	Q2 0:23 Q3 2:14	1	J. Reed: 70-yard pass from J. Love C. Watson: 2-yard pass from J. Love	19 26	14 24
		Interception	GB 13	10	79	Q4 5:01	3	B. Narveson: 26-yard FG	29	31
09/15	Indianapolis	Kickoff Punt	GB 30 GB 18	8 11	42 82	Q1 4:30 Q1 6:21	2 5	B. Narveson: 46-yard FG D. Wicks: 14-yard pass from M.	3 10	0 0
		Downs	IND	7	23	Q3 3:55	1	Willis	13	0
		Missed FG	46 GB 40	7	44	Q4 3:22	1	B. Narveson: 42-yard FG B. Narveson: 34-yard FG	16	3
09/22	at Tennessee	Kickoff	GB 30	6	70	Q1 2:35	3	M. Willis: 5-yard run	7	0
		Kickoff Punt	GB 30 GB 25	11 12	67 67	Q1 6:10	3 3	B. Narveson: 21-yard FG	10 20	7 7
		Downs	GB 25 TEN	5	36	Q2 6:02 Q3 3:13	2	B. Narveson: 26-yard FG E. Wilson: 30-yard pass from M.	20	7
		Punt	36 GB 40	8	31	Q4 3:11	2	Willis B. Narveson: 47-yard FG	30	14
09/29	Minnesota	Muffed Punt	MIN 3	2	3	Q2 0:24	1	J. Reed: 15-yard pass from J. Love	7	28
		Punt	GB 11	11	89	03 3:55	5	Q4: D. Wicks: 6-yard pass from J.	14 22	28
		Fumble Downs	MIN 20	2 5	20 96	Q4 0:27 Q4 1:22	1 4	Love T. Kraft: 13-yard pass from J. Love	22	28 31
			GB 4					D. Wicks: 17-yard pass from J. Love		
10/06	at L.A. Rams	Punt Kickoff	GB 4 GB 30	9 9	96 42	Q1 5:05 Q2 2:02	5 3	J. Jacobs: 2-yard run B. Narveson: 46-yard FG	7 10	0 13
		Fumble	GB 30	2	70	Q3 0:43	1	T. Kraft: 66-yard pass from J. Love	17	13
10/13	Arizona	Interception Punt	GB 46 ARI 44	7	54 44	Q3 4:06 Q1 2:31	4 3	T. Kraft: 7-yard pass from J. Love J. Reed: 5-yard pass from J. Love	24	13 0
10/13	Alizolia	Punt	GB 20	11	80	Q1 6:42	5	Q2: R. Doubs: 10-yard pass from J.	14	0
		Punt Punt	GB 10 ARI 44	12 1	72 44	Q2 6:48 Q2 0:07	3 1	Love B. Nankasan: 26 yard EC	17 24	0 0
		Kickoff	GB 30	9	70	Q3 5:15	5	B. Narveson: 36-yard FG C. Watson: 44-yard pass from J.	31	13
		Fumble	GB 22	12	56	Q3 5:44	4	Love R. Doubs: 20-yard pass from J. Love	34	13
								Q4: B. Narveson: 41-yard FG		
10/20	Houston	Punt Kickoff	GB 8 GB 30	13 6	92 70	Q1 6:50 Q2 3:01	6 3	Q2: T. Kraft: 14-yard pass from J. Love	7 14	3 10
		Punt	GB 29	9	71	Q3 5:22	5	D. Wicks: 30-yard pass from J. Love	21	19
		Kickoff	GB 30	8	44	Q4 1:44	3	J. Jacobs: 8-yard pass from J. Love B. McManus: 45-yard FG	24	22
10/27	at Jacksonville	Interception	JAX	3	28	Q2 1:25	2	J. Jacobs: 3-yard run	7	0
		Punt Kickoff	28 GB 20	6 10	67 51	Q2 3:21 Q2 1:43	1 3	B. McManus: 31-yard FG B. McManus: 38-yard FG	10 13	0 7
		Kickoff	GB 20	8	80	Q3 4:49	4	J. Jacobs: 38-yard run	20	17
		Fumble Kickoff	GB 20 JAX 5	2	5 64	Q4 0:40 Q4 1:48	1 2	T. Kraft: 3-yard pass from M. Willis B. McManus: 24-yard FG	27 30	17 27
		Nickon	GB 30	'	04	0411.40	2	D. Wowanus. 24-yaru ru	30	21
11/03	Detroit	Kickoff Punt	GB 25 GB 25	14 10	63 55	Q1 7:54 Q3 5:09	4 3	B. McManus: 30-yard FG B. McManus: 38-yard FG	3 6	0 24
		Punt	GB 25 GB 45	9	55	Q4 2:33	3	E. Wilson: 2-yard run	14	24
11/17	at Chicago	Kickoff Kickoff	GB 30 GB 30	8 6	70 70	Q1 3:45	5 4	J. Reed: 15-yard pass from J. Love	7 14	0 13
		Punt	GB 30 GB 22	4	70	Q3 3:43 Q4 1:18	4	J. Jacobs: 7-yard run J. Love: 1-yard run	20	19
11/24	San Francisco	Kickoff	GB 33	12	67	Q1 7:25	5	T. Kraft: 11-yard pass from J. Love	7	0
		Punt Punt	GB 19 GB 29	10 12	49 71	Q1 4:44 Q2 6:56	3 5	B. McManus: 51-yard FG J. Jacobs: 1-yard run	10 17	0 0
		Interception	SF 26	3	26	Q3 1:21	2	J. Jacobs: 1-yard run	24	7
		Fumble Fumble	SF 16 GB 44	3 10	16 56	Q4 1:31 Q4 6:37	2 4	J. Jacobs: 1-yard run M. Heath: 3-yard pass from J. Love	31 38	10 10
11/28	Miami	Muffed Punt	MIA 9	3	9	Q1 1:30	1	J. Reed: 3-yard pass from J. Love	7	0
		Punt Punt	GB 24 GB 38	12 6	76 62	Q1 6:58 Q2 1:27	5 3	J. Jacobs: 1-yard run J. Reed: 12-yard pass from J. Love	14 21	0 3
		Downs	GB 39	4	34	Q2 0:22	2	B. McManus: 46-yard FG	24	3
		Punt Downs	GB 22 GB 7	8 9	72 78	Q3 5:10 Q4 4:31	2 4	B. McManus: 24-yard FG B. McManus: 22 yard FC	27 30	3 11
12/05	at Detroit	Kickoff	GB 7 GB 30	11	70	Q2 7:26	7	B. McManus: 33-yard FG J. Jacobs: 1-yard run	7	10
		Kickoff	GB 30	5	70	Q3 1:45	2	T. Kraft: 12-yard pass from J. Love	14	17
		Interception Downs	DET 16	3 4	16 30	Q3 1:06 Q3 2:06	2 2	J. Jacobs: 6-yard run Q4: J. Jacobs: 4-yard run	21 28	17 24
		Kickoff	DET	9	56	Q4 5:01	3	B. McManus: 32-yard FG	31	31
			30 GB 30							
12/15	at Seattle	Kickoff	GB 37	10	63	Q1 5:41	5	J. Jacobs: 1-yard run	7	0
		Punt Kickoff	GB 20 GB 29	8 8	80 51	Q1 4:49 Q2 3:38	5 2	R. Doubs: 13-yard pass from J. Love B. McManus: 39-yard FG	14 17	0 3
		Interception	GB 14	7	83	Q2 2:54	3	B. McManus: 21-yard FG	20	3
		Kickoff Interception	GB 30 SEA	7 3	65 27	Q3 4:44 Q4 0:18	2 1	B. McManus: 23-yard FG R. Doubs: 22-yard pass from J. Love	23 30	6 13
			27							
12/23	New Orleans	Kickoff Punt	GB 37 GB 4	10 17	63 96	Q1 6:19 Q1 8:55	5 7	D. Wicks: 2-yard pass from J. Love Q2: J. Jacobs: 2-yard run	7 14	0 0
		Punt	GB 33	6	67	Q2 2:57	3	C. Brooks: 1-yard run	21	0
		Punt Punt	GB 16 GB 16	10 9	47 56	Q3 5:11 Q4 4:37	3 2	B. McManus: 55-yard FG B. McManus: 46-yard FG	24 27	0 0
		Downs	GB 16 NO 48	9 7	56 48	Q4 4:37 Q4 3:03	2	E. Wilson: 1-yard run	34	0
-										

			S	0	RIN	IG DRI	VES			
12/29	at Minnesota	Missed FG	GB 47 MIN	8 4	49 16	Q1 4:15 Q3 1:56	3 2	B. McManus: 22-yard FG J. Jacobs: 2-yard run	3 10	0 20
		Interception Missed FG	16	9	67	Q4 3:06	4	E. Wilson: 5-vard run	18	20
		Punt	GB 33 GB 38	9	62	Q4 2:19	4	M. Heath: 3-yard pass from J. Love	25	27
01/05	Chicago	Kickoff	GB 29	8	52	Q1 4:10	3	B. McManus: 37-yard FG	3	7
	,	Kickoff	GB 37	7	63	Q2 3:05	5	J. Jacobs: 9-yard run	10	14
		Punt	GB 20	11	68	Q2 5:28	3	B. McManus: 30-yard FG	13	14
		Punt	GB 49	4	51	Q41:30	2	E. Wilson: 21-yard run	19	21
		Fumble	CHI 43	4	6	Q4 0:55	0	B. McManus: 55-yard FG	22	21
	AVG			7.5	55.4	3:38	3.0			
	TOTALS			622	4,602	301:46	252			

DRIVE CHARTS - OPENING DRIVES

						202	24 RI	EGULA	R SEAS	SON							
					PACK	ERS							OPPO	NENT			
			FIRS	T HALF			SECO	ND HAL	F		FIR	ST HALF			SECO	ND HAL	F
DATE	OPPONENT	PLAYS	YDS	TIME	RESULT	PLAYS	YDS	TIME	RESULT	PLAYS	YDS	TIME	RESULT	PLAYS	YDS	TIME	RESULT
09/06	at Philadelphia	6	22	3:20	Punt	6	70	2:14	TD	3	-5	0:54	INT	2	70	0:51	TD
09/15	Indianapolis	8	42	4:30	FG	7	23	3:55	FG	3	3	0:51	Punt	6	16	2:40	Downs
09/22	at Tennessee	6	70	2:35	TD	5	36	3:13	TD	10	70	5:10	TD	6	22	3:22	Downs
09/29	Minnesota	10	51	5:06	Miss FG	3	6	1:07	Punt	6	73	3:07	TD	7	62	3:35	INT
10/06	at L.A. Rams	3	-5	1:43	Punt	2	70	0:43	TD	3	7	1:27	Punt	5	46	3:02	FUM
10/13	Arizona	5	16	2:02	Punt	9	70	5:15	TD	3	1	1:32	Punt	9	53	5:57	FG
10/20	Houston	4	30	2:12	INT	9	71	5:22	TD	4	6	1:00	FG	3	-3	2:13	Punt
10/27	at Jacksonville	6	16	3:29	Punt	4	20	2:48	Punt	3	8	1:37	Punt	3	8	1:29	Punt
11/03	Detroit	14	63	7:54	FG	3	7	1:28	Punt	13	70	7:10	TD	9	71	5:28	TD
11/17	at Chicago	8	70	3:45	TD	6	70	3:43	TD	8	34	3:26	FG	10	61	4:43	FG
11/24	San Francisco	12	67	7:25	TD	3	0	1:28	Punt	3	3	2:40	Punt	7	40	4:13	Downs
11/28	Miami	3	-4	1:30	Punt	8	72	5:10	FG	5	-3	4:07	Punt	3	2	2:08	Punt
12/05	at Detroit	5	19	3:03	Punt	5	70	1:45	TD	11	70	5:19	TD	2	-4	0:54	INT
12/15	at Seattle	10	63	5:41	TD	3	6	2:40	Punt	4	12	2:36	Punt	8	19	4:34	Punt
12/23	New Orleans	10	63	6:19	TD	10	47	5:11	FG	6	21	3:03	Punt	5	14	2:46	Punt
12/29	at Minnesota	5	29	2:50	FUM	3	1	1:49	Punt	5	17	2:47	Punt	9	70	5:16	TD
01/05	Chicago	5	20	3:02	Punt	5	10	2:22	FUM	3	-9	2:19	Punt	8	30	4:10	INT

DRIVE EFFICIENCY - GAME-BY-GAME

						(THROUGI	WEEK 1	B)						
DATE	TEAMS	DRIVES	3/0UT	TD	FGA	FGM	PNT	DWN	TRN	SAF	CLK	POINTS	PTS/DRV	EFF
9/6	Green Bay	11	1	3	4	3	2	0	1	0	1	29	2.64	0.545
	at Philadelphia	11	4	4	2	2	2	0	3	0	0	34	3.09	0.545
9/15	Green Bay	10	2	1	4	3	3	0	1	0	1	16	1.60	0.400
	Indianapolis	10	1	1	2	1	3	1	3	0	0	10	1.00	0.200
9/22	Green Bay	10	3	2	3	3	5	0	0	0	0	23	2.30	0.500
	at Tennessee	11	3	2	0	0	4	1	3	0	1	14	1.27	0.182
9/29	Green Bay	15	5	4	2	0	3	2	4	0	0	29	1.93	0.267
	Minnesota	15	7	4	1	1	5	1	2	0	2	31	2.07	0.333
10/6	Green Bay	11	5	3	1	1	5	0	1	0	1	24	2.18	0.364
	at L.A. Rams	9	1	2	0	0	3	2	2	0	0	13	1.44	0.222
10/13	Green Bay	11	1	4	3	2	1	0	1	0	1	34	3.09	0.545
	Arizona	10	4	1	2	2	4	0	3	0	0	13	1.30	0.300
10/20	Green Bay	11	6	3	1	1	5	0	2	0	0	24	2.18	0.364
	Houston	12	4	2	3	3	6	0	0	0	1	22	1.83	0.417
10/27	Green Bay	13	3	3	3	3	5	0	1	0	1	30	2.31	0.462
	at Jacksonville	12	7	3	2	2	5	0	2	0	0	27	2.25	0.417
11/3	Green Bay	9	2	1	3	2	2	1	1	0	1	14	1.56	0.333
	Detroit	8	2	2	1	1	4	0	0	0	1	17	2.13	0.375
11/17	Green Bay	7	1	3	0	0	1	1	1	0	1	20	2.86	0.429
	at Chicago	7	0	2	3	2	2	0	0	0	0	19	2.71	0.571
11/24	Green Bay	11	4	5	1	1	4	1	0	0	0	38	3.45	0.545
	San Francisco	12	8	1	1	1	3	2	3	0	2	10	0.83	0.167
11/28	Green Bay	10	2	3	3	3	4	0	0	0	0	30	3.00	0.600
	Miami	9	1	2	1	1	3	2	0	0	1	17	1.89	0.333
12/5	Green Bay	10	4	4	1	1	3	0	1	0	1	31	3.10	0.500
	at Detroit	10	3	4	2	2	2	1	1	0	0	34	3.40	0.600
12/15	Green Bay	12	5	3	3	3	4	1	1	0	0	30	2.50	0.500
	at Seattle	12	5	1	2	2	6	0	2	0	1	13	1.08	0.250
12/23	Green Bay	9	2	4	2	2	2	0	0	0	1	34	3.78	0.667
	New Orleans	9	2	0	0	0	4	2	2	0	1	0	0.00	0.000
12/29	Green Bay	10	3	3	1	1	4	1	1	0	0	25	2.50	0.400
	at Minnesota	11	2	3	4	2	2	0	1	0	1	27	2.45	0.455
1/5	Green Bay	12	2	2	3	3	3	1	2	0	1	22	1.83	0.417
	Chicago	11	3	2	1	1	6	0	2	0	0	17	1.55	0.273
TOTALS	PACKERS	182	51	51	38	32	56	8	18	0	10	453	2.49	0.456
	OPPONENTS	179	57	36	27	23	64	12	29	0	11	318	1.78	0.330

2024 REGULAR SEASON GREEN BAY PACKERS DRIVES ENDED BY...

YARDS GAINED BY DOWN

						PACK	ERS 20 PACK		EGULA	AR SE/	SO	N YA	RDS G	AINE	D BY D	OWN		01	PPON	ENT					
		15	ST DO	ΝN	21	ID DO	WN	3	RD DO	WN	41	CH D(OWN	15	ST DOV	WN	21				D D 0	WN	41	TH DO	JWN
Date	Opponent		Yds		Att	Yds	Avg		Yds		Att	Yds	Avg	Att	Yds	Avg	Att	Yds	Avg	Att	Yds	Avg	Att	Yds	Avg
09/06	at Philadelphia	27	219	8.1	19	74	3.9	11	119	10.8	1	2	2.0	32	128	4.0	27	219	8.1	14	56	4.0	1	7	7.0
09/15	Indianapolis	28	147	5.3	22	108	4.9	17	139	8.2	0	0	0.0	27	215	8.0	15	58	3.9	9	54	6.0	2	11	5.5
09/22	at Tennessee	25	170	6.8	20	105	5.3	14	121	8.6	0	0	0.0	26	159	6.1	17	61	3.6	9	17	1.9	1	0	0.0
09/29	Minnesota	35	261	7.5	25	171	6.8	12	54	4.5	2	0	0.0	31	216	7.0	21	66	3.1	11	92	8.4	1	0	0.0
10/06	at L.A. Rams	27	112	4.1	23	206	9.0	8	10	1.3	0	0	0.0	30	161	5.4	26	136	5.2	16	67	4.2	4	6	1.5
10/13	Arizona	31	175	5.6	26	185	7.1	12	63	5.3	1	14	14.0	25	167	6.7	20	128	6.4	10	18	1.8	0	0	0.0
10/20	Houston	26	98	3.8	20	133	6.7	10	46	4.6	0	0	0.0	25	94	3.8	20	105	5.3	13	-2	-0.2	0	0	0.0
10/27	at Jacksonville	32	212	6.6	23	190	8.3	12	32	2.7	0	0	0.0	28	238	8.5	18	137	7.6	9	13	1.4	1	2	2.0
11/03	Detroit	26	184	7.1	21	161	7.7	12	36	3.0	3	30	10.0	23	125	5.4	18	88	4.9	12	30	2.5	2	18	9.0
11/17	at Chicago	23	191	8.3	14	148	10.6	5	22	4.4	1	5	5.0	28	154	5.5	21	82	3.9	16	122	7.6	3	33	11.0
11/24	San Francisco	28	108	3.9	24	140	5.8	13	74	5.7	2	3	1.5	22	171	7.8	13	28	2.2	10	39	3.9	2	3	1.5
11/28	Miami	25	212	8.5	17	73	4.3	11	103	9.4	1	0	0.0	29	212	7.3	17	65	3.8	14	75	5.4	5	37	7.4
12/05	at Detroit	22	58	2.6	18	220	12.2	5	20	4.0	0	0	0.0	33	182	5.5	23	130	5.7	15	67	4.5	5	12	2.4
12/15	at Seattle	27	205	7.6	21	117	5.6	12	47	3.9	1	0	0.0	24	105	4.4	19	80	4.2	13	23	1.8	0	0	0.0
12/23	New Orleans	29	152	5.2	24	127	5.3	13	68	5.2	3	57	19.0	22	59	2.7	18	71	3.9	11	66	6.0	2	0	0.0
12/29	at Minnesota	23	127	5.5	19	60	3.2	14	84	6.0	1	0	0.0	32	161	5.0	26	207	8.0	12	73	6.1	0	0	0.0
01/05	Chicago	30	156	5.2	20	123	6.2	10	90	9.0	1	-2	-2.0	24	66	2.8	18	77	4.3	14	75	5.4	1	6	6.0
	TOTALS	464	2,787	6.0	356	2,341	6.6	191	1,128	5.9	17	109	6.4	461	2,613	5.7	337	1,738	5.2	208	885	4.3	30	135	4.5

THIRD-DOWN EFFICIENCY

			PAU	KEN5 2024	REGULAR S		KD-DOWN E	FFILIENCY				
						ACKERS						
Date	Opponent	3rd & 1	3rd & 2	3rd & 3	3rd & 4	3rd & 5	3rd & 6	3rd & 7	3rd & 8	3rd & 9	3rd & 10+	Total
09/06	at Philadelphia	0/1	0/0	0/0	0/0	1/3	1/3	0/0	0/0	0/0	1/4	3/11
09/15	Indianapolis	2/2	1/1	1/1	1/1	4/4	0/1	0/1	0/0	1/1	0/5	10/17
09/22	at Tennessee	0/0	1/2	0/2	0/0	0/2	1/2	1/2	0/0	0/0	2/4	5/14
09/29	Minnesota	1/1	1/1	0/1	0/1	0/0	1/2	0/1	0/0	0/0	1/5	4/12
10/06	at L.A. Rams	0/0	0/1	0/0	0/0	0/0	0/0	0/1	0/0	0/0	1/6	1/8
10/13	Arizona	1/1	0/1	1/1	2/3	3/4	0/1	0/0	0/0	0/0	0/1	7/12
10/20	Houston	0/1	1/1	1/3	1/1	1/1	0/0	0/1	0/0	0/1	0/1	4/10
10/27	at Jacksonville	1/1	0/0	0/0	1/1	1/3	0/1	0/1	0/0	0/2	0/2	3/11
11/03	Detroit	3/4	0/0	0/2	0/1	0/1	0/1	0/0	0/1	0/0	0/2	3/12
11/17	at Chicago	0/0	0/0	0/1	0/0	0/1	0/0	0/0	0/0	0/0	1/3	1/5
11/24	San Francisco	2/2	0/2	0/0	1/2	1/1	0/0	0/1	0/0	0/1	2/4	6/13
11/28	Miami	0/1	1/1	2/2	1/2	0/0	1/1	0/1	0/0	0/0	0/3	5/11
12/05	at Detroit	0/0	0/0	0/0	0/0	0/1	0/1	0/0	0/0	0/1	1/2	1/5
12/15	at Seattle	2/3	0/2	1/2	1/1	1/1	0/2	0/0	0/0	0/0	0/1	5/12
12/23	New Orleans	3/3	1/3	0/0	0/2	0/0	0/1	1/3	0/0	0/0	1/1	6/13
12/29	at Minnesota	2/2	1/1	1/1	1/2	0/1	1/1	1/2	0/0	0/1	1/3	8/14
01/05	Chicago	1/1	0/1	0/0	0/0	0/0	0/2	0/1	1/1	0/2	1/2	3/10
	TOTALS	18 / 23	7/17	7/16	9/17	12 / 23	5/19	3 / 15	1/2	1/9	12 / 49	75 / 190
		78.3%	41.2%	43.8%	52.9%	52.2%	26.3%	20.0%	50.0%	11.1%	24.5%	39.5%
		3RD & 1	-3: 32 / 56 :	= 57.1%	3RD & 4	-6: 26 / 59 :	= 44.1%	3RI) & 7-10+: 1	17 / 75 = 22	.7%	

OPPONENT 2024 REGULAR SEASON THIRD-DOWN FEEICIENCY

		0110	JINLINI 2024				LITIULINUI				
Opponent	3rd & 1	3rd & 2	3rd & 3	3rd & 4	3rd & 5	3rd & 6	3rd & 7	3rd & 8	3rd & 9	3rd & 10+	Total
at Philadelphia	2/4	0/1	0/0	0/0	0/0	0/1	1/2	1/3	0/0	0/3	4/14
Indianapolis	1/2	0/0	0/0	0/0	0/0	0/0	0/1	0/2	0/0	1/4	2/9
at Tennessee	1/1	0/0	1/2	0/0	0/0	0/0	0/1	0/1	1/1	0/3	3/9
Minnesota	1/4	0/0	0/0	0/0	0/0	0/1	0/1	0/1	0/0	3/4	4/11
at L.A. Rams	6/6	0/0	1/3	0/1	1/1	0/1	0/0	0/0	0/0	0/4	8/16
Arizona											4 / 10
Houston	2/2	1/1	0/0	0/1	0/2	0/1	0/0	0/1	0/1	1/4	4 / 13
at Jacksonville	0/1	0/2	0/1	0/1	1/1	0/0	0/1	0/1	0/0	0/1	1/9
Detroit	2/3	0/0	1/1	0/1	1/1	0/1	0/1	0/0	0/1	0/3	4 / 12
at Chicago	3/3	2/3	0/0	1/2	1/1	0/0	0/0	1/2	1/2	0/3	9/16
San Francisco	0/0	0/0	1/1	0/0	0/1	1/1	1/2	0/2	0/0	0/3	3 / 10
Miami	2/4	0/0	0/0	0/0	0/1	1/2	0/0	0/2	1/1	0/4	4/14
at Detroit	1/3	2/2	1/1	1/2	1/3	0/1	1/1	0/1	0/0	0/1	7 / 15
at Seattle	0/0	1/2	1/1	1/2	1/1	0/0	0/1	0/0	0/1	0/5	4 / 13
New Orleans	0/0	0/1	0/0	1/1	0/0	1/1	0/2	0/1	0/0	2/5	4/11
at Minnesota	0/0	2/2	1/2	1/1	0/0	1/1	0/1	1/1	0/1	0/3	6/12
Chicago	0/0	1/1	1/1	1/1	1/1	1/2	1/1	0/1	0/0	1/6	7/14
TOTALS	22 / 35	10 / 16	10 / 15	6 / 13	7/14	5 / 15	4 / 16	3 / 19	3/9	8 / 56	78 / 208
	62.9%	62.5%	66.7%	46.2%	50.0%	33.3%	25.0%	15.8%	33.3%	14.3%	37.5%
	3RD & 1	-3: 42 / 66 :	= 63.6%	3RD & 4	-6: 18 / 42 :	= 42.9%	3RD	& 7-10+: 1	8 / 100 = 18	.0%	
	at Priladelphia Indianapolis at Tennessee Minnesota at LA Rams Arizona Houston at Jacksonville Detroit at Chicago San Francisco Miami at Detroit at Seattle New Orleans at Minnesota Chicago	at Philadelphia 2 / 4 Indianapolis 1 / 2 Indianapolis 1 / 2 at Tennessee 1 / 1 Minnesota 1 / 4 at LA. Rams 6 / 6 Arizona 1 / 2 Houston 2 / 2 at LA. Rams 6 / 6 Arizona 1 / 2 Houston 2 / 2 at Jacksonville 0 / 1 Detroit 2 / 3 at Chicago 3 / 3 San Francisco 0 / 0 Miami 2 / 4 at Seattle 0 / 0 New Orleans 0 / 0 Chicago 0 / 0 TOTALS 22 / 35	Opponent 3rd & 1 3rd & 2 at Philadelphia 2/4 0/1 Indianapolis 1/2 0/0 at Tennessee 1/1 0/0 at Tennessee 1/1 0/0 at Tennessea 1/4 0/0 At Tennessea 1/4 0/0 At Tennessea 1/2 1/1 Arizona 1/2 1/1 datostonville 0/1 0/2 Detroit 2/3 0/0 at Chicago 3/3 2/3 San Francisco 0/0 0/0 at Seattie 0/0 1/2 at Seattie 0/0 1/2 at Minnesota 0/0 0/1 at Minnesota 0/0 2/2 Chicago 0/0 1/1 TOTALS 22/35 10/16	Opponent 3rd & 1 3rd & 2 3rd & 3 at Philadelphia 2 / 4 0 / 1 0 / 0 Indianapolis 1 / 2 0 / 0 0 / 0 Indianapolis 1 / 2 0 / 0 0 / 0 at Tennessee 1 / 1 0 / 0 1 / 2 Minnesota 1 / 4 0 / 0 0 / 0 at L.A. Rams 6 / 6 0 / 0 1 / 3 Arizona 1 / 2 1 / 1 2 / 2 Houston 2 / 2 1 / 1 0 / 0 at Jacksonville 0 / 1 0 / 0 1 / 1 Detroit 2 / 3 0 / 0 1 / 1 at Chicago 3 / 3 0 / 0 1 / 1 at Chicago 3 / 3 0 / 0 1 / 1 at Detroit 1 / 3 2 / 4 0 / 0 0 / 0 at Detroit 1 / 3 2 / 2 1 / 1 1 / 1 Minnesota 0 / 0 2 / 2 1 / 2 1 / 1 Chicago 0 / 0 1 / 1 1 / 1	Opponent 3rd & 1 3rd & 2 3rd & 3 3rd & 2 3rd & 3 3rd & 4 4 1 0 1 1 0 1 1 0 1 1 0 1	OPPONENT Opponent 3rd & 1 3rd & 2 3rd & 3 3rd & 4 3rd & 4 3rd & 5 at Philadelphia 2/4 0/1 0/0 0/0 0/0 0/0 Indiarapolis 1/2 0/0 0/0 0/0 0/0 0/0 at Tennessee 1/1 0/0 1/2 0/0 0/0 0/0 Minnesota 1/4 0/0 0/0 0/1 0/1 1/1 Arizona 1/2 1/1 2/2 0/0 0/1 1/1 Houston 2/2 1/1 0/0 0/1 0/1 1/1 Detroit 2/3 0/0 1/1 0/1 1/1 1/1 at Chicago 3/3 2/3 0/0 1/2 1/1 1/1 1/1 at Chicago 3/3 2/3 0/0 1/1 1/1 1/1 1/1 1/1 at Jacksonville 0/0 1/2 1/1 1/1 1/1 1/1	OPPONENT Opponent 3rd & 1 3rd & 2 3rd & 4 3rd & 5 3 3rd & 5 3rd & 5	Opponent 3rd & 1 3rd & 2 3rd & 3 3rd & 4 3rd & 6 <	OPENENT Opponent 3rd & 1 3rd & 2 3rd & 3 3rd & 4 3rd & 5 3rd & 6 3rd & 7 3rd & 8 at Philadelphia 2/4 0/1 0/0 0/0 0/0 0/1 1/2 1/3 Indianapolis 1/2 0/0 0/0 0/0 0/0 0/0 0/1 1/2 1/3 Indianapolis 1/2 0/0 0/0 0/0 0/0 0/0 0/1 0/1 0/1 0/1 at Tennessee 1/1 0/0 1/2 0/0 0/0 0/0 0/1 0/1 0/1 0/1 0/1 0/1 0/1 0/1 0/1 0/1 0/1 0/0	OPPONENT Opponent 3rd & 1 3rd & 2 3rd & 3 3rd & 4 3rd & 5 3rd & 7 3rd & 8 3rd & 9 at Philadelphia 2/4 0/1 0/0 0/0 0/0 0/1 1/2 1/3 0/0 Indiarapolis 1/2 0/0 0/0 0/0 0/0 0/0 0/1 1/2 1/3 0/0 Indiarapolis 1/2 0/0 0/0 0/0 0/0 0/0 0/1 0/1 0/1 0/1 0/1 0/1 0/1 0/1 0/1 0/1 0/1 0/1 0/1 0/1 0/1 0/1 0/1 0/1 0/0	OPPONENT Opponent 3rd & 1 3rd & 2 3rd & 3 3rd & 4 3rd & 5 3rd & 6 3rd & 7 3rd & 8 3rd & 10+ at Philadelphia 2 / 4 0 / 1 0 / 0

FOURTH-DOWN EFFICIENCY

				2024 R	EGULAR S	EASON FOU	RTH-DOW	N EFFICIEN	ICY				
				PAC						OPPO			
Date	Opponent	4th & 1	4th & 2	4th & 3	4th & 4	4th & 5+	Total	4th & 1	4th & 2	4th & 3	4th & 4	4th & 5+	Total
09/06	at Philadelphia	0/0	1/1	0/0	0/0	0/0	1/1	0/0	0/0	1/1	0/0	0/0	1/1
09/15	Indianapolis	0/0	0/0	0/0	0/0	0/0	0/0	0/0	0/0	0/0	0/1	1/1	1/2
09/22	at Tennessee	0/0	0/0	0/0	0/0	0/0	0/0	0/0	0/1	0/0	0/0	0/0	0/1
09/29	Minnesota	0/0	0/0	0/0	0/0	0/2	0/2	0/1	0/0	0/0	0/0	0/0	0/1
10/06	at L.A. Rams	0/0	0/0	0/0	0/0	0/0	0/0	2/2	0/0	0/0	0/1	0/1	2/4
10/13	Arizona	1/1	0/0	0/0	0/0	0/0	1/1	0/0	0/0	0/0	0/0	0/0	0/0
10/20	Houston	0/0	0/0	0/0	0/0	0/0	0/0	0/0	0/0	0/0	0/0	0/0	0/0
10/27	at Jacksonville	0/0	0/0	0/0	0/0	0/0	0/0	1/1	0/0	0/0	0/0	0/0	1/1
11/03	Detroit	1/2	0/0	0/0	0/0	1/1	2/3	1/1	0/0	1/1	0/0	0/0	2/2
11/17	at Chicago	0/0	0/0	0/0	0/0	0/1	0/1	1/1	1/1	1/1	0/0	0/0	3/3
11/24	San Francisco	1/1	0/1	0/0	0/0	0/0	1/2	0/0	0/1	0/0	0/0	0/1	0/2
11/28	Miami	0/0	0/0	0/0	0/0	0/0	0/0	1/2	0/0	0/0	1/1	1/2	3/5
12/05	at Detroit	0/0	0/0	0/0	0/0	0/0	0/0	2/3	1/1	1/1	0/0	0/0	4/5
12/15	at Seattle	0/0	0/1	0/0	0/0	0/0	0/1	0/0	0/0	0/0	0/0	0/0	0/0
12/23	New Orleans	1/1	2/2	0/0	0/0	0/0	3/3	0/0	0/0	0/0	0/0	0/2	0/2
12/29	at Minnesota	0/0	0/1	0/0	0/0	0/0	0/1	0/0	0/0	0/0	0/0	0/0	0/0
01/05	Chicago	0/0	0/0	0/1	0/0	0/0	0/1	0/0	0/0	0/0	0/0	1/1	1/1
	TOTALS	4/5	3/6	0/1	0 / 0	1/4	8 / 16	8/11	2/4	4/4	1/3	3/8	18 / 30
		80.0%	50.0%	0.0%	0.0%	25.0%	50.0%	72.7%	50.0%	100.0%	33.3%	37.5%	60.0%

		INSIDE THE 20)
DATE	OPPONENT	OFFENSE	DEFENSE
09/06	at Philadelphia	FG - 31 yards FG - 23 yards TD - Pass FG - 26 yards	TD - Pass TD - Run FG - 38 yards TD - Run Interception
09/15	Indianapolis	TD - Pass Fumble FG - 34 yards	FG - 21 yards FG - 34 yards TD - Pass
09/22	at Tennessee	TD - Run FG - 21 yards FG - 26 yards	TD - Pass TD - Pass
09/29	Minnesota	Missed FG TD - Pass TD - Pass TD - Pass TD - Pass TD - Pass	TD - Pass TD - Run TD - Pass FG - 33 yards Downs
10/06	at L.A. Rams	TD - Run FG - 46 yards TD - Pass	Downs TD - Run TD - Pass
10/13	Arizona	TD - Pass TD - Pass FG - 36 yards End of Game	TD - Pass FG - 38 yards Fumble
10/20	Houston	TD - Pass TD - Pass	FG - 23 yards TD - Run TD - Run FG - 35 yards
10/27	at Jacksonville	Interception TD - Run FG - 31 yards FG - 38 yards TD - Pass FG - 24 yards	TD - Run TD - Pass TD - Pass
11/03	Detroit	FG - 30 yards FG - 38 yards Downs TD - Run	TD - Pass FG - 27 yards TD - Run End of Game
11/17	at Chicago	TD - Pass Interception TD - Run Downs TD - Run	TD - Run FG - 27 yards
11/24	San Francisco	TD - Pass TD - Run TD - Run TD - Run TD - Pass	TD - Pass
11/28	Miami	TD - Pass TD - Run TD - Pass FG - 24 yards FG - 33 yards	FG - 33 yards TD - Pass Downs TD - Pass
12/05	at Detroit	TD - Run TD - Pass TD - Run TD - Run FG - 32 yards	TD - Run TD - Pass TD - Pass TD - Pass FG - 35 yards
12/15	at Seattle	TD - Run TD - Pass FG - 21 yards FG - 23 yards	Interception
12/23	New Orleans	TD - Pass TD - Run TD - Run TD - Run TD - Run	NONE
12/29	at Minnesota	FG - 22 yards TD - Run TD - Run TD - Pass	FG - 25 yards TD - Pass TD - Pass Missed FG
01/05	Chicago	FG - 37 yards TD - Run FG - 30 yards	TD - Run

	OFFENSE	DEFENSE
Inside the 20	69	50
Scores	62	42
Touchdowns	41	30
Field Goals	21	12
Total Points in 20	352	244
Fumbles	1	1
Interceptions	2	2
Missed Field Goals	1	1
Lost on Downs	2	3
End of Half/Game	1	1
TDs Outside	10	6
Red-Zone Percentage	59.4	60.0

GOAL-TO-GO SITUATIONS

DATE	OPPONENT	OFFENSE	DEFENSE
09/06	at Philadelphia	Field Goal - 23 yards TD - Pass	Field Goal - 21 yards
09/15	Indianapolis	Fumble	TD - Pass
09/22	at Tennessee	TD - Run Field Goal - 21 yards	TD - Pass
09/29	Minnesota	TD - Pass	TD - Pass TD - Run TD - Pass
10/06	at L.A. Rams	TD - Run TD - Pass	Lost on Downs TD - Run TD - Pass
10/13	Arizona	TD - Pass	TD - Pass
10/20	Houston	TD - Pass	TD - Run
10/27	at Jacksonville	TD - Run Field Goal - 31 yards TD - Pass Field Goal - 24 yards	TD - Run
11/03	Detroit	NONE	TD - Pass Field Goal - 27 yards
11/17	at Chicago	TD - Run Lost on Downs TD - Run	TD - Run
11/24	San Francisco	TD - Run TD - Run TD - Run TD - Pass	TD - Pass
11/28	Miami	TD - Pass TD - Run Field Goal - 33 yards	Field Goal - 33 yards Lost on Downs
12/05	at Detroit	TD - Run TD - Run TD - Run Field Goal - 32 yards	TD - Run TD - Pass TD - Pass TD - Pass
12/15	at Seattle	TD - Run Field Goal - 21 yards	NONE
12/23	New Orleans	TD - Pass TD - Run TD - Run TD - Run TD - Run	NONE
12/29	at Minnesota	TD - Run TD - Run TD - Pass	Field Goal - 25 yards TD - Pass
01/05	Chicago	TD - Run	TD - Run

	OFFENSE	DEFENSE
Goal-To-Go Situations	38	25
Scores	36	23
Touchdowns	29	19
Field Goals	7	4
Total Points	224	143
Fumbles	1	0
Interceptions	0	0
Missed Field Goals	0	0
Missed Field Goals (G2G)	0	0
Lost on Downs	1	2
End of Half/Game	0	0
Goal-to-Go Percentage	76.3	76.0

BIG PLAYS: RUSH 10+, RECEPTIONS 20+, RETURNS 30+

DATE	OPPONENT	GAIN	RUSHES PLAYER	QTR	RESULT	GAIN	RECEPTION PLAYER	QTR	RESULT	GAIN	RETURNS PLAYER	QTR	RESUL
09/06	at Philadelphia	14	Emanuel Wilson	2'	TD	70t	Jayden Reed	2	TD				
		18	Emanuel Wilson	2'	TD	29	Tucker Kraft	3	TD				
		33t	Jayden Reed	2'	TD	26	Jayden Reed	4	FG				
		22	Josh Jacobs	3	Miss FG	33	Jayden Reed	4	Game				
		32	Josh Jacobs	4	FG								
09/15	Indianapolis	12	Josh Jacobs	1'	FG	39	Romeo Doubs	4	FG				
		34	Josh Jacobs	1'	FG								
		22	Jayden Reed	1'	TD								
		16	Bo Melton	1'	TD								
		12	Malik Willis	1'	TD								
		15	Jayden Reed	1'	Fumble								
		19	Malik Willis	2'	Fumble								
		16	Josh Jacobs	2	Punt								
		12	Josh Jacobs	4	Miss FG								
09/22	at Tennessee	20	Malik Willis	1'	FG	30	Jayden Reed	1'	TD	35t	Jaire Alexander (INT)	1	INT
JJ/22	at rennessee	29	Malik Willis	1	FG	30	Christian Watson	1	TD	001	Salle Alexander (INT)	· · ·	
		10	Emanuel Wilson	2	Punt	21	Tucker Kraft	2	Punt				
				2	FG	37		2	FG				
		15	Jayden Reed	4			Christian Watson						
		10	Josh Jacobs		FG	30t	Emanuel Wilson	3	TD				
09/29	Minnesota	13	Josh Jacobs	1	Miss FG	24	Jayden Reed	1	Miss FG				
		11	Josh Jacobs	4	TD	20	Romeo Doubs	2	Miss FG				
						21	Tucker Kraft	2	Downs				
						28	Bo Melton	4	TD				
						36	Dontayvion Wicks	4	INT				
						21	Jayden Reed	4'	TD				
						42	Jayden Reed	4	TD				
10/06	at L.A. Rams	11	Josh Jacobs	1	TD	53	Jayden Reed	1	TD				
		11	Jayden Reed	3	TD	66t	Tucker Kraft	3	TD				
		12	Jordan Love	4	Punt	21	Josh Jacobs	3	TD				
		13	Josh Jacobs	4	Punt			1					
10/13	Arizona	14	Josh Jacobs	1'	TD	28	Ben Sims	2	FG	39	Keisean Nixon (PR)	2	Punt
10/10	Anzond	16	Bo Melton	1	TD	20 44t	Christian Watson	2	TD	39	Keisean Nixon (KR)	2	Half
				4'		20t	Romeo Doubs	3		37	Keiseali Nixoli (KK)	2	Tian
		11	Bo Melton Emanuel Wilson	4	Game Game	201	Romeo Doubs	3	TD				
		13											
		16	Emanuel Wilson	4'	Game								
		11	Chris Brooks	4	Game			<u> </u>				-	
10/20	Houston	13	Josh Jacobs	1	TD	23	Romeo Doubs	1	INT	32	Keisean Nixon (KR)	2	INT
		10	Josh Jacobs	3'	TD	30t	Dontayvion Wicks	2	TD				
		27	Josh Jacobs	3	TD								
10/27	at Jacksonville	20	Malik Willis	3'	TD	29	Romeo Doubs	1	INT				
		38t	Josh Jacobs	3'	TD	67	Tucker Kraft	2	FG				
		11	Josh Jacobs	4	Punt	25	Romeo Doubs	2	FG				
						51	Jayden Reed	4	FG				
11/03	Detroit	13	Josh Jacobs	1'	FG	41	Jayden Reed	2	Half				
		11	Josh Jacobs	1'	FG	32	Jayden Reed	3	FG				
		37	Josh Jacobs	2	Punt	28	Jayden Reed	4	Downs				
		19	Emanuel Wilson	4	TD		duyuon noou						
11/17	at Chicago	10	Josh Jacobs	1'	TD	23	Josh Jacobs	2	INT				
	at officago	13	Emanuel Wilson	1	TD	21	Josh Jacobs	3	TD				
		12		4	Downs	25		3'	TD				
			Josh Jacobs	4		48	Christian Watson	4					
		13	Jordan Love	4	TD		Christian Watson		Downs				
				-		60	Christian Watson	4	TD	17		-	
11/24	San Francisco	18	Josh Jacobs	1'	TD	29	Romeo Doubs	2	TD	48	Xavier McKinney (INT)	3	INT
		10	Josh Jacobs	1'	TD	25	Dontayvion Wicks	4	TD				
		19	Emanuel Wilson	1	FG								
		13	Josh Jacobs	2	Punt								
11/28	Miami	11	Josh Jacobs	1'	TD	21	Christian Watson	2	TD	43	Keisean Nixon (KR)	1	Punt
		15	Emanuel Wilson	1'	TD	46	Christian Watson	3	FG	30	Keisean Nixon (KR)	2	Punt
		23	Jayden Reed	2	Punt	49	Josh Jacobs	4	FG				
		18	Chris Brooks	2	TD			1					
12/05	at Detroit	19	Josh Jacobs	2'	TD	20	Christian Watson	2	Fumble				
,	at post Oit	14	Jordan Love	2	TD	59	Christian Watson	3	TD				
			Sordan LOVE	-		21	Tucker Kraft	3	TD				
						29	Christian Watson	4'	FG				
						29		4	FG				
10/15	-+ 0	10	lash lass?	-	TD		Dontayvion Wicks	-		20	Kainana Nisara (KD)		TD
12/15	at Seattle	19	Josh Jacobs	1	TD	21	Josh Jacobs	1	TD	39	Keisean Nixon (KR)	1	TD
		13	Jayden Reed	4	Downs	36	Christian Watson	2	FG	30	Keisean Nixon (KR)	2	FG
						26	Tucker Kraft	2	FG				
						22t	Romeo Doubs	4	TD				
12/23	New Orleans	20	Josh Jacobs	1	TD	21	Tucker Kraft	2	TD	38	Keisean Nixon (KR)	1	TD
		12	Josh Jacobs	2	TD	30	Tucker Kraft	2	TD				
		14	Christian Watson	2	TD	37	Jayden Reed	4	FG				
		14	Bo Melton	3	FG	34	Jayden Reed	4	TD				
		17	Emanuel Wilson	3	Punt			1					
12/29	at Minnesota	13	Josh Jacobs	2	Downs	35	Tucker Kraft	4	TD	31	Carrington Valentine (INT)	3	INT
12/23	at winnesotd	14		4	TD	00	I GONGI NIDIL	1		31	oarnigton valentille (INT)	3	1141
1/05	Ohinna		Emanuel Wilson			00	Tushas Kar (0	TD	00	Kainana Ninana (IKD)		TP
01/05	Chicago	10	Josh Jacobs	1	Punt	20	Tucker Kraft	2	TD	36	Keisean Nixon (KR)	2	TD
		12	Josh Jacobs	2	TD	31	Jayden Reed	2	FG				
		13	Chris Brooks	2	FG	41	Malik Heath	4	TD				
		10	Emanuel Wilson	3	Fumble						1		
		23	Chris Brooks	3	Downs			1					

' - result within the same drive

BIG-YARDAGE GAMES

		2024 REGULAR SEASON BIG-YARDA									
	100-YARD PASS RECEIVERS										
DATE	OPPONENT	PLAYER	REC.	YDS.	AVG.	LG	TD				
9/6	at Philadelphia	Jayden Reed	4	138	34.5	70t	1				
9/29	vs. Minnesota	Jayden Reed	7	139	19.9	42	1				
11/3	vs. Detroit	Jayden Reed	5	113	22.6	41	0				
11/17	at Chicago	Christian Watson	4	150	37.5	60	0				
12/5	at Detroit	Christian Watson	4	114	28.5	59	0				

100-YARD RUSHERS									
OPPONENT	PLAYER	ATT.	YDS.	AVG.	LG	TD			
vs. Indianapolis	Josh Jacobs	32	151	4.7	34	0			
at Jacksonville	Josh Jacobs	25	127	5.1	38t	2			
vs. San Francisco	Josh Jacobs	26	106	4.1	18	3			
	at Jacksonville	OPPONENT PLAYER vs. Indianapolis Josh Jacobs at Jacksonville Josh Jacobs	OPPONENT PLAYER ATT. vs. Indianapolis Josh Jacobs 32 at Jacksonville Josh Jacobs 25	OPPONENT PLAYER ATT. YDS. vs. Indianapolis Josh Jacobs 32 151 at Jacksonville Josh Jacobs 25 127	OPPONENT PLAYER ATT. YDS. AVG. vs. Indianapolis Josh Jacobs 32 151 4.7 at Jacksonville Josh Jacobs 25 127 5.1	OPPONENT PLAYER ATT. YOS. AVG. LG vs. Indianapolis Josh Jacobs 32 151 4.7 34 at Jacksonville Josh Jacobs 25 127 5.1 38t			

		300-YARD PASSERS					
DATE	OPPONENT	PLAYER	ATT.	YDS.	COMP.	LG	TD
9/29	vs. Minnesota	Jordan Love	54	389	32	42	4

		2024 OPPONENTS BIG-YARDAG	E GAMES				
		100-YARD PASS RECEIVE	RS				
DATE	OPPONENT	PLAYER	REC.	YDS.	AVG.	LG	TD
9/6	at Philadelphia	A.J. Brown	5	119	23.8	67t	1
11/28	vs. Miami	Jonnu Smith	10	113	11.3	16	0
		100-YARD RUSHERS					
DATE	OPPONENT	PLAYER	ATT.	YDS.	AVG.	LG	TD
9/6	at Philadelphia	Saquon Barkley	24	109	4.5	34	2
9/15	vs. Indianapolis	Jonathan Taylor	12	103	8.6	29	0
10/6	at L.A. Rams	Kyren Williams	22	102	4.6	30	1
10/20	vs. Houston	Joe Mixon	25	115	4.6	32	2
		300-YARD PASSERS					
DATE	OPPONENT	PLAYER	ATT.	YDS.	COMP.	LG	TD

DATE	OPPONENT	PLAYER	ATT.	YDS.	COMP.	LG	TD
10/27	at Jacksonville	Trevor Lawrence	32	308	21	33	2
11/28	vs. Miami	Tua Tagovailoa	46	365	37	30	2
12/29	at Minnesota	Sam Darnold	43	377	33	37	3

COMPLETIONS BY DISTANCE

				2024 RE	GULAR SE	ASON			
DATE	OPPONENT	QUARTERBACK	LOSS	0-9	10-19	20-29	30-39	40-49	50+
09/06	at Philadelphia	Love		9 (1)	4	2	1		1 (1)
09/15	Indianapolis	Willis	1	7	3 (1)		1		
09/22	at Tennessee	Willis		7	1	1	4 (1)		
09/29	Minnesota	Love	1	16 (1)	8 (3)	5	1	1	
10/06	at L.A. Rams	Love	1	6 (1)	5	1			2 (1)
10/13	Arizona	Love		12 (1)	7 (1)	2 (1)		1 (1)	
10/20	Houston	Love	2	11 (1)	8 (1)	2	1 (1)		
10/27	at Jacksonville	Love	1	7	3	2			1
10/27	at Jacksonvine	Willis	1	2 (1)					1
11/03	Detroit	Love		13	7	1	1	1	
11/17	at Chicago	Love		5	3 (1)	3		1	1
11/24	San Francisco	Love		4 (1)	7 (1)	2			
11/28	Miami	Love	2	9 (1)	7 (1)	1		2	
12/05	at Detroit	Love		5	2 (1)	4			1
12/15	at Seattle	Love		11	4 (1)	4 (1)	1		
12/23	New Orleans	Love	1	7 (1)	5	1	2		
12/23	New Orleans	Willis					1		
12/29	at Minnesota	Love		12 (1)	5	1	1		
01/05	Chicago	Willis	1	5	1	1	1	1	
01/05	Chicago	Love		4	3				
ы	AYER TOTALS	Love	8	131 (9)	78 (10)	31 (2)	8 (1)	6 (1)	6 (2)
PI	ATEN TUTALS	Willis	3	21 (1)	5 (1)	2	7 (1)	1	1
		TEAM TOTALS	11	152 (10)	83 (11)	33 (2)	15 (2)	7 (1)	7 (2)

WEEKLY INDIVIDUAL STATISTICAL LEADERS

			202	4 REGULAR	SEASO	ON GREEN E	BAY	PACKERS W	EEK-B	-WEEK LE	ADE	ERS (THROUGH WEEK 1	8)						
		SCORING		PASSING '	YARDS	CARRIE	S	RUSHING Y	ARDS	RECEPTIO	NS	RECEIVING YARDS		TACKLES		SOLO TACKI	LES	SACK	S
DATE	OPPONENT	PLAYER	NO.	PLAYER	NO.	PLAYER	NO.	PLAYER	NO.	PLAYER	NO.	PLAYER NO	. PL	LAYER	NO.	PLAYER	NO	PLAYER	NO
09/06	at Eagles	J. Reed	12	J. Love	260	J. Jacobs	16	J. Jacobs	84	R. Doubs J. Reed	4	J. Reed 13		Bullard Walker	11	J. Bullard Q. Walker	7	K. Nixon R. Gary	1.0
09/15	Colts	B. Narveson	10	M. Willis	122	J. Jacobs	32	J. Jacobs	151	R. Doubs D. Wicks	3	R. Doubs 62	Q.	Walker	6	Q. Walker	6	D. Wyatt	1.0
09/22	at Titans	B. Narveson	12	M. Willis	202	J. Jacobs	14	M. Willis	73	J. Reed	4	C. Watson 67	L	McDuffie	9	I. McDuffie	6	D. Wyatt P. Smith	2.0
09/29	Vikings	D. Wicks	12	J. Love	389	J. Jacobs	9	J. Jacobs	51	J. Reed	7	J. Reed 13	9 Q.	Walker	8	Q. Walker E. Stokes	6	Q. Walker K. Nixon	1.0
10/06	at Rams	T. Kraft	12	J. Love	224	J. Jacobs	19	J. Jacobs	73	T. Kraft J. Reed	4	T. Kraft 88	E.	Williams	10	Q. Walker	6	K. Brooks	1.5
10/13	Cardinals	R. Doubs	12	J. Love	258	J. Jacobs	18	J. Jacobs	62	J. Reed	6	C. Watson 68	I Q.	Walker	11	Q. Walker	10		
10/20	Texans	D. Wicks T. Kraft J. Jacobs B. McManus	6	J. Love	220	J. Jacobs	12	J. Jacobs	76	R. Doubs	8	R. Doubs 94	E.	Williams	9	E. Williams	6	E. Wilson	2.0
10/27	at Jaguars	J. Jacobs B. McManus	12	J. Love				J. Jacobs	127	C. Watson	4	T. Kraft 78	E.	Wilson	9	E. Wilson		E. Cooper	
11/03	Lions	E. Wilson B. McManus	6	J. Love	273	J. Jacobs	13	J. Jacobs	95	J. Reed	5					Q. Walker		R. Gary A. Mosby	0.5
11/17	at Bears	J. Love J. Jacobs J. Reed	6	J. Love	261	J. Jacobs	18	J. Jacobs	76	J. Jacobs C. Watson	4	C. Watson 15		McKinney Valentine	9	X. McKinney J. Bullard	6	R. Gary B. Cox Jr. T. Slaton	1.0
11/24	49ers	J. Jacobs		J. Love	163	J. Jacobs	26	J. Jacobs	106	R. Doubs J. Reed	3	R. Doubs 54		Bullard Walker	7	J. Bullard Q. Walker	6	R. Gary L. Van Nes	1.0 ss
11/28	Dolphins	J. Reed B. McManus	12	J. Love	274	J. Jacobs	19	J. Jacobs	43	T. Kraft	6	T. Kraft 78		McDuffie Walker	10	I. McDuffie X. McKinney	7	Q. Walker K. Enagbar L. Van Nes B. Cox Jr. K. Clark	re
12/05	at Lions	J. Jacobs	18	J. Love	206	J. Jacobs	18	J. Jacobs	66	C. Watson D. Wicks	4	C. Watson 11-	4 1.1	McDuffie	15	Q. Walker	6	R. Gary	1.0
12/15	at Seahawks	R. Doubs B. McManus	12	J. Love	229	J. Jacobs	26	J. Jacobs	94	J. Reed	5	C. Watson 56	E.	Enagbare Cooper Nixon	5	K. Enagbare	5	K. Enagbar	e 2.0
12/23	Saints	B. McManus	10	J. Love	182	J. Jacobs	13	J. Jacobs	69	J. Jacobs	4	J. Reed 76		Cooper Wilson	8	E. Cooper	6	D. Wyatt K. Nixon B. Cox Jr.	1.0
12/29	at Vikings	E. Wilson J. Jacobs M. Heath	6	J. Love		J. Jacobs			69	R. Doubs	7	R. Doubs 58	i J.	Bullard	11	J. Bullard	9	K. Brooks	1.0
01/05	Bears	B. McManus	10	M. Willis	136	E. Wilson	14	E. Wilson	73	D. Wicks	5	M. Heath 53		Cooper		K. Nixon		R. Gary	1.0
MOST TIN (INCLUDI		B. MCMANUS	7	J. LOVE	14	J. JACOBS	16	J. JACOBS	15	J. REED	8	C. WATSON 5	Q.	WALKER	7	Q. WALKER	8	R. GARY	6

								OPPONE	NTS										
		SCORING		PASSING YA	RDS	CARRIES		RUSHING YAR	RDS	RECEPTION	NS	RECEIVIN	G	TACKLES		SOLO TACK	LES	SACKS	
DATE	OPPONENT	PLAYER	NO.	PLAYER	NO.	PLAYER	NO.	PLAYER	NO.	PLAYER	NO	PLAYER	NO.	PLAYER	NO.	PLAYER	NO	PLAYER	NO.
09/06	at Eagles	S. Barkley	18	J. Hurts	278	S. Barkley	24	S. Barkley	109	D. Smith		A. Brown	119	Z. Baun		Z. Baun		Z. Baun	2.0
09/15	Colts	A. Pierce	6	A. Richardsor	204	J. Taylor	12	J. Taylor	103	A. Pierce	5	A. Pierce	56	N. Cross	15	N. Cross	10		
09/22	at Titans	D. Hopkins N. Vannett	6	W. Levis	260	F. Pollard	6	T. Pollard	14	D. Hopkins	6	D. Hopkins	73	E. Jones IV	12	E. Jones IV	10	K. Murray Jr.	. 2.0
09/29	Vikings	J. Addison	12	S. Darnold	275	A. Jones Sr.	22	A. Jones Sr.	93	J. Jefferson	6	J. Jefferson		B. Cashman		C. Bynum	6	P. Jones II	1.0
10/06	at Rams	K. Williams D. Robinson J. McCollough	6	M. Stafford	260	K. Williams	22	K. Williams	102	C. Parkinson J. Whittingtor		J. Whittington	89	K. Curl C. Rozeboom		Q. Lake K. Turner	5	K. Turner	2.0
10/13	Cardinals	C. Ryland	7	K. Murray		K. Murray J. Conner	7	T. Benson	26	T. McBride	8	T. McBride	96	K. Barnes	10	K. Barnes	8		
10/20	Texans	J. Mixon	12	C. Stroud	86 .	J. Mixon	25	J. Mixon	115	S. Diggs	5	D. Schultz	28	N. Hewitt	9	D. Ross	7	T. Settle Jr. D. Hunter W. Anderson Jr.	
10/27	at Jaguars	C. Little	9	T. Lawrence	308	r. Bigsby	18	T. Bigsby	78	B. Strange	5	B. Thomas Jr.	60	F. Oluokun	9	V. Miller	5	J. Hines- Allen T. Walker	0.5
11/03	Lions	J. Gibbs A. St. Brown K. Joseph J. Bates	6	J. Goff	145 (). Montgomery	17	D. Montgomery	73	A. St. Brown	7	A. St. Brown	56	J. Campbell	10	B. Joseph	6		
11/17	at Bears	C. Santos	7	C. Williams	231	D. Swift	14	D. Swift	71	D. Moore	7	R. Odunze	65	K. Byard III	9	T. Edwards	5	D. Walker	1.0
11/24	49ers	G. Kittle	6	B. Allen	199(C. McCaffrey	11	C. McCaffrey	31	G. Kittle	6	G. Kittle		I. Yiadom M. Mustapha		I. Yiadom	6	L. Floyd	2.0
11/28	Dolphins	T. Hill D. Achane	6	T. Tagovailoa	365 (D. Achane	7	R. Mostert	19	J. Smith	10	J. Smith	113	T. Dodson	10	T. Dodson J. Brooks	5		
12/05	at Lions	T. Patrick	12	J. Goff	283	J. Gibbs	15	D. Montgomery		J. Gibbs T. Patrick	6	J. Williams	80	J. Campbell		J. Campbell K. Joseph A. Muhammad B. Branch	3	Z. Smith	1.0
12/15	at Seahawks	J. Myers	7	G. Smith	1492	Z. Charbonnet	8	Z. Charbonnet	54	J. Smith- Njigba	10	J. Smith- Njigba	83	E. Jones IV	9	C. Bryant	7		
12/23	Saints			S. Rattler	153	K. Miller	8	S. Rattler	28	J. Mims	5	F. Moreau	33	D. Davis	10	D. Davis W. Harris	6		
12/29	at Vikings	W. Reichard	9	S. Darnold	377	A. Jones Sr.	12	A. Jones Sr.	47	J. Jefferson	8	J. Jefferson	92	B. Cashman	11	B. Cashman	6	B. Cashman	1.5
01/05	Bears	D. Swift D. Moore J. Blackwell C. Santos	6	C. Williams	148	D. Swift	20	D. Swift	65	D. Moore	9	D. Moore	86	K. Byard III	14	K. Byard III	9	K. Byard III T. Edwards B. Cowart	1.0

TURNOVER CHART

		2024 REGULAR SEASON - DEFENSIVE TAKEAWAYS				
	OPPONENT	TAKEAWAY	QTR.	SCORE	YD-LINE	RESULT
09/06	at Philadelphia	X. McKinney INT (J. Hurts)	1	0-0	PHI-36	FG
		D. Wyatt FR (J. Hurts fumble)	1	3-0	PHI-13	FG
		J. Aléxander INT (J. Hurts)	4	26-31	GB-(-4)	FG
09/15	Indianapolis	X. McKinney INT (A. Richardson)	1	10-0	GB-13	Fumble
		E. Wilson INT (A. Richardson)	4	16-3	GB-25	Missed FG
0.0 /0.0		E. Williams INT (A. Richardson)	4	16-10	GB-7	EOG
09/22	at Tennessee	J. Alexander INT (W. Levis) L. Van Ness FR (K. Enaobare FF)	1	17-7 27-14	TEN-35 GB-47	TD Punt
		X. McKinney INT (W. Levis)	4	30-14	GB-18	Punt
00/20	Minnesota	X. McKinney INT (W. Levis)	3	7-28	GB-2	Punt
09/29	WIIIIIesola	E. Cooper FR (K. Nixon FF)	4	14-28	MIN-24	TD
10/06	at L.A. Rams	X. McKinney FR (K. Enagbare FF)	3	10-13	GB-23	TD
10/00	at L.A. Hailis	X. McKinney INT (M. Stafford)	3	17-13	GB-18	TD
10/13	Arizona	K. Brooks FR (K. Brooks FF)	3	31-13	ARZ-30	Missed FG
10,10	/ III LONG	J. Alexander FR (E. Williams FF)	3	31-13	GB-22	FG
		K. Clark FR (K. Murray fumble)	4	34-13	GB-21	EOG
10/20	Houston	None				
10/27	at Jacksonville	X. McKinney INT (T. Lawrence)	2	0-0	JAX-28	TD
		D. Wyatt FR (E. Cooper FF)	4	20-17	JAX-5	TD
11/03	Detroit	None				
11/17	at Chicago	None				
11/24	San Francisco	X. McKinney INT (B. Allen)	3	17-7	GB-26	TD
		K. Clark FR (L. Van Ness FF)	4	24-10	SF-16	TD
		K. Brooks FR (K. Nixon FF)	4	31-10	GB-44	TD
	Miami	None				
	at Detroit	K. Nixon INT (J. Goff)	3	14-17	DET-32	TD
12/15	at Seattle	C. Valentine INT (G. Smith)	2	17-3	GB-(-6)	FG
		E. Cooper INT (S. Howell)	4	23-13	SEA-49	TD
12/23	New Orleans	R. Gary FR (K. Nixon FF)	2	21-0	GB-34	Punt
		Z. Anderson INT (S. Rattler)	3	24-0	GB-2	Punt
	at Minnesota	C. Valentine INT (S. Darnold)	3	3-20	MIN-16	TD
01/05	Chicago	X. McKinney INT (K. Allen)	3	13-14	GB-44	Fumble
		J. Bullard FŘ (C. Valentiné FF)	4	19-21	CHI-46	FG

		2024 REGULAR SEASON - OFFENSIVE GIVEAWAYS				
DATE	OPPONENT	TAKEAWAY	QTR.	SCORE	YD-LINE	RESULT
09/06	at Philadelphia	J. Love INT (R. Blankenship)	3	26-24	GB-25	TD
09/15	Indianapolis	J. Jacobs fumble (Z. Franklin FF; L. Latu FR: touchback)	2	10-0	IND-(-3)	Punt
09/22	at Tennessee	None				
09/29	Minnesota	J. Love INT (K. Grugier-Hill)	1	0-14	GB-46	TD
		J. Love INT (S. Griffin)	2	0-21	GB-32	TD
		J. Love INT (B. Murphy Jr.: touchback)	4	22-31	MIN-(-4)	Punt
		T. Kraft fumble (B. Murphy Jr. FF; C. Bynum FR)	4	22-31	GB-42	Downs
10/06	at L.A. Rams	J. Love INT (J. McCollough)	2	7-13	GB-4	TD
10/13	Arizona	J. Love INT (S. Murphy-Bunting)	2	24-7	GB-45	FG
10/20	Houston	J. Love INT (N. Hewitt)	1	0-0	HST-44	FG
		J. Love INT (C. Bullock)	2	14-13	HST-45	TD
10/27	at Jacksonville	J. Love INT (J. Jones)	2	0-0	JAX-6	INT
11/03	Detroit	J. Love INT (K. Joseph)	2	3-17	GB-27	TD
11/17	at Chicago	J. Love INT (T. Smith)	2	7-3	CHI-1	TD
11/24	San Francisco	None				
11/28	Miami	None				
12/05	at Detroit	C. Watson fumble (C. Davis III FF; D. Long Jr. FR)	2	0-7	DET-46	FG
12/15	at Seattle	J. Jacobs fumble (E. Jones IV FF; J. Love FR)	4	23-6	SEA-49	TD
12/23	New Orleans	None				
12/29	at Minnesota	J. Jacobs fumble (J. Tillery FF; C. Bynum FR)	1	0-0	MIN-38	Punt
01/05	Chicago	J. Reed fumble (J. Johnson FF; J. Owens FR)	1	3-7	GB-34	TD
	-	M. Willis fumble (K. Byard III FF; T. Edwards FR)	3	13-14	CHI-46	Punt

		2024 REGULAR SEASON - SPECIAL TEAMS/MISC TAKE/	WAYS			
DATE	OPPONENT	TAKEAWAY	QTR.	SCORE	YD-LINE	RESULT
09/29	Minnesota	B. Melton FR (J. Nailor fumble)	2	0-28	MIN-3	TD
11/28	Miami	R. Rochell FR (M. Washington fumble)	1	0-0	MIA-9	TD
		2024 REGULAR SEASON - SPECIAL TEAMS/MISC GIVE	WAYS			
DATE	OPPONENT	TAKEAWAY	QTR.	SCORE	YD-LINE	RESULT
10/20	Houston	C. Ballentine; M. Stewart FR	2	7-3	GB-11	TD

	2024 REGULAR SEAS	ON - TURNOVERS
Offense:	18 Giveaways 70 Points (9 TD, 3 FG)	Ratio
Defense:	29 Takeaways 103 Points (12 TD, 6 FG)	+12 (31 takes, 19 gives)
Special Teams:	1 Giveaway 7 Points (1 TD, 0 FG) 2 Takeaways 14 Points (2 TD, 0 FG)	Points Off Turnovers Ratio +40 (117 scored, 77 allowed)

TEAM HIGHS AND LOWS

	2024 REGULAR SEASON GREEN BAY PACKERS OFFENSIVE HIGHS AND LOWS					
HIGH	DATE	OPPONENT	(THROUGH WEEK 18) CATEGORY	OPPONENT	DATE	LOW
38 22	11/24 9/29	vs. San Francisco vs. Minnesota	Points Points in a Quarter	vs. Detroit vs. Indianapolis	11/3 9/15	14 0
22	5/25	vs. minicoota		vs. Minnesota	9/29	
				at L.A. Rams vs. Houston	10/6 10/20	
				at Jacksonville	10/27	
				vs. Detroit 4 more at 0.	11/3	
24	10/13	vs. Arizona	Points in a Half	vs. Detroit	11/3	3
5	11/24	vs. San Francisco	Total Touchdowns	at Minnesota vs. Indianapolis	12/29 9/15	1
				vs. Detroit	11/3	
74 465	9/29 9/29	vs. Minnesota vs. Minnesota	Total Plays Total Net Yards	at Chicago at Minnesota	11/17 12/29	43 271
27	10/13	vs. Arizona	Total First Downs	at Tennessee	9/22	16
14 19	12/23 9/29	vs. New Orleans vs. Minnesota	First Downs Rushing First Downs Passing	vs. Minnesota vs. Indianapolis	9/29 9/15	3
				at Tennessee	9/22	
3	9/6	at Philadelphia	First-Down Penalties	vs. Indianapolis vs. New Orleans vs. Chicago	9/15 12/23 1/5	0
58.8%	9/15	vs. Indianapolis	Third-Down Efficiency	at L.A. Rams	10/6	12.5%
8.5	11/17	at Chicago	Average Yards Per Play	at Minnesota	12/29	4.8
261 53	9/15 9/15	vs. Indianapolis vs. Indianapolis	Total Net Yards Rushing Rushing Attempts	vs. Houston vs. Minnesota	10/20 9/29	82
7.8	9/6	at Philadelphia	Rushing Average Yards	vs. San Francisco	11/24	4
3	11/24	vs. San Francisco	Rushing Touchdowns	vs. Indianapolis vs. Minnesota	9/15 9/29	0
				vs. Arizona vs. Houston	10/13 10/20	
379	9/29	vs. Minnesota	Total Net Yards Passing	vs. Indianapolis	9/15	122
54 32	9/29 9/29	vs. Minnesota vs. Minnesota	Passing Attempts Passing Completions	vs. Indianapolis vs. Indianapolis	9/15 9/15	14 12
				at Detroit	12/5	
4	9/29	vs. Minnesota	Passing Touchdowns	vs. Detroit vs. Chicago	11/3	0
14.4	11/17	at Chicago	Passing Yards Average	at Minnesota	12/29	5.1
3	9/29	vs. Minnesota	Passes Thrown for Interception	vs. Indianapolis at Tennessee	9/15 9/22	0
				vs. San Francisco	11/24	
				vs. Miami at Detroit	11/28 12/5	
				at Seattle	12/15	
3	9/22	at Tennessee	Times Sacked	3 more at 0.	9/15	0
3	9/22	at rennessee	Times Sackeu	vs. Indianapolis vs. Arizona	10/13	
				vs. Detroit	11/3	
				vs. Miami at Seattle	11/28 12/15	
3	9/22	at Tannaaaa	QB Sacks	vs. New Orleans	12/23	0
3	9/22	at Tennessee	UB SACKS	vs. Indianapolis vs. Arizona	9/15 10/13	0
				vs. Detroit	11/3	
				vs. Miami at Seattle	11/28 12/15	
05	40/00		On de Manda I ant	vs. New Orleans	12/23	
25	10/20	vs. Houston	Sack Yards Lost	vs. Indianapolis vs. Arizona	9/15 10/13	0
				at Jacksonville	10/27	
				vs. Detroit vs. Miami	11/3 11/28	
				at Seattle	12/15	
5	9/22	at Tennessee	Total Punts	1 more at 0. vs. Arizona	10/13	1
				at Chicago	11/17	
284 60	10/20 9/29	vs. Houston vs. Minnesota	Total Punt Yards Punt Gross Average Yards	vs. Arizona at Philadelphia	10/13 9/6	46 37
56.7	9/29	vs. Minnesota	Punt Net Average Yards	vs. Chicago	1/5	6.3
3	10/13	vs. Arizona	Punt Returns	at Philadelphia at L.A. Rams	9/6	0
				vs. Miami	11/28	
				at Detroit vs. New Orleans	12/5 12/23	
				at Minnesota	12/29	
47	10/13	vs. Arizona	Punt Return Yards	at Philadelphia vs. Indianapolis	9/6 9/15	0
				at L.A. Rams	10/6	
				vs. Miami at Detroit	11/28 12/5	
				vs. New Orleans	12/5	
16.0	11/17	at Chicago	Punt Return Yards Average	1 more at 0. at Philadelphia	9/6	0.0
10.0	10/17	at onicayo	i uni neium ratus Average	vs. Indianapolis	9/15	0.0
				at L.A. Rams vs. Miami	10/6	
				at Detroit	11/28 12/5	
				vs. New Orleans	12/23	
4	1/5	vs. Chicago	Kickoff Returns	1 more at 0.0. vs. Indianapolis	9/15	0
				at Tennessee	9/22	
				vs. Minnesota at L.A. Rams	9/29 10/6	
				at Jacksonville	10/27	
				at Detroit 1 more at 0.	12/5	
98	12/15	at Seattle	Kickoff Return Yards	vs. Indianapolis	9/15	0
				at Tennessee vs. Minnesota	9/22 9/29	
				at L.A. Rams	10/6	
				at Jacksonville	10/27	
				at Detroit 1 more at 0.	12/5	
10	9/6	at Philadelphia	Total Penalties	at Jacksonville	10/27	3
10	0,0			at Chicago	11/17	

	TEAM HIGHS AND LOWS							
4	1/5	vs. Chicago	Total Fumbles	at Tennessee vs. Arizona at Jacksonville at Chicago vs. San Francisco vs. Miami 1 more at 0.	9/22 10/13 10/27 11/17 11/24 11/28	0		
2	1/5	vs. Chicago	Fumbles Lost	at Philadelphia at Tennessee at L.A. Rams vs. Arizona at Jacksonville vs. Detroit 4 more at 0.	9/6 9/22 10/6 10/13 10/27 11/3	0		
40:11	9/15	vs. Indianapolis	Time of Possession	at Chicago	11/17	23:39		
4	9/29	vs. Minnesota	Turnovers	at Tennessee vs. San Francisco vs. Miami vs. New Orleans	9/22 11/24 11/28 12/23	0		
78,335	9/29	vs. Minnesota	Attendance	at Philadelphia	9/6	47,236		

TEAM HIGHS AND LOWS

		2024 RE	GULAR SEASON GREEN BAY PACKERS DEFENSIVE HIGHS AN (Through week 18)	ID LOWS		
HIGH	DATE	OPPONENT	CATEGORY	OPPONENT	DATE	LOW
34 17	9/6 9/6	at Philadelphia at Philadelphia	Points Points in a Quarter	vs. New Orleans at Philadelphia vs. Indianapolis at Tennessee vs. Minnesota at L.A. Rams vs. Arizona	DATE 12/23 9/6 9/15 9/22 9/29 10/6 10/13	0
28	9/29	vs. Minnesota	Points in a Half	10 more at 0. vs. Indianapolis	9/15	0
				vs. New Orleans vs. New Orleans	12/23 12/23 11/24	0
4 76	9/6 10/6	at Philadelphia at L.A. Rams	Total Touchdowns Total Plays	vs. New Orleans vs. San Francisco	12/23	47
441 27	12/29	at Minnesota	Total Net Yards Total First Downs	vs. New Orleans vs. San Francisco	12/23 11/24	196
12	12/5 10/6	at Detroit at L.A. Rams	First Downs Rushing	vs. Miami	11/28	11
20 3	11/28 9/6	vs. Miami at Philadelphia	First Downs Passing First-Down Penalties	vs. Houston vs. Houston	10/20 10/20	6
				at Jacksonville vs. San Francisco vs. Miami	10/20 10/27 11/24 11/28 10/27	
56.3% 7	11/17 10/27	at Chicago at Jacksonville	Third-Down Efficiency	at Jacksonville vs. Houston	10/27 10/20	11.1%
179	11/17	at Chicago	Average Yards Per Play Total Net Yards Rushing	at Tennessee	9/22 9/22	3.4 33 11
38 7.8 2	9/6 9/15	at Philadelphia vs. Indianapolis	Rushing Attempts Rushing Average Yards	at Tennessee at Minnesota	9/22	11 2.7
2	9/6	at Philadelphia	Rushing Touchdowns	vs. Indianapolis at Tennessee vs. Arizona vs. San Francisco vs. New Orleans 1 more at 0.	12/29 9/15 9/22 10/13 11/24 11/28 12/23	0
372	12/29	at Minnesota	Total Net Yards Passing	vs. Houston	10/20	55
46 37	11/28 11/28	vs. Miami vs. Miami	Passing Attempts Passing Completions Passing Touchdowns	vs. Houston vs. Houston	10/20 10/20	21 10
3	9/29	vs. Minnesota		vs. Houston at Chicago at Seattle vs. New Orleans	10/20 11/17 12/15 12/23	0
9.1 3	10/27 9/15	at Jacksonville vs. Indianapolis	Passing Yards Average Passes Thrown for Interception	vs. Houston vs. Arizona	10/20 10/13	2.2
Ū				vs. Houston vs. Detroit at Chicago vs. Miami	10/20 11/3 11/17 11/28	
8	9/22	at Tennessee at Tennessee	Times Sacked OB Sacks Sack Yards Lost	vs. Arizona vs. Arizona	10/13 10/13	0
8 56	9/22 9/22	at Tennessee	Sack Yards Lost	vs Arizona	10/13	0
6	10/20	vs. Houston	Total Punts	at Philadelphia at Chicago at Detroit at Minnesota	11/17 12/5 12/29	
307 59.6	10/20 10/27	vs. Houston at Jacksonville	Total Punt Yards Punt Gross Average Yards Punt Net Average Yards	at Minnesota at Minnesota	12/29 12/29	71 35.5 33.5 0
50.5 4	9/6 10/20	at Philadelphia vs. Houston	Punt Net Average Yards	at Chicago at Philadelphia	12/29 11/17	33.5
4	10/20	vs. nousion	Punt Returns	vs. Indianapolis vs. Arizona vs. Detroit at Chicago at Detroit 1 more at 0.	9/6 9/15 10/13 11/3 11/17 12/5	
94	1/5	vs. Chicago	Punt Return Yards	at Philadelphia vs. Indianapolis at L.A. Rams vs. Arizona vs. Detroit at Chicago 3 more at 0.	9/6 9/15 10/6 10/13 11/3 11/17	0
94.0	1/5	vs. Chicago	Punt Return Yards Average	at Philadelphia vs. Indianapolis at L.A. Rams vs. Arizona vs. Detroit at Chicago 3 more at 0.0.	9/6 9/15 10/6 10/13 11/3 11/17	0.0
6	10/13	vs. Arizona	Kickoff Returns	vs. Indianapolis at Detroit	9/15 12/5	0
172 13	12/15 10/13	at Seattle	Kickoff Return Yards	vs. Indianapolis at Detroit	12/5 9/15 12/5	0
13 108 5	10/13 12/15 11/24	vs. Arizona at Seattle	Total Penalties Penalty Yards Total Fumbles	at Tennessee at Tennessee	9/22 9/22	15
		vs. San Francisco		vs. Houston vs. Detroit at Chicago at Detroit at Seattle	10/20 11/3 11/17 12/5 12/15	0
3	10/13	vs. Arizona	Fumbles Lost	vs. Indianapolis vs. Houston vs. Detroit at Chicago at Detroit at Seattle 1 more at 0.	9/15 10/20 11/3 11/17 12/5 12/15	0
36:21 3	11/17 9/6	at Chicago at Philadelphia	Time of Possession Turnovers	vs. Indianapolis vs. Houston	9/15 10/20	19:49
3 78,335	9/6	vs. Minnesota	Attendance	vs. Houston vs. Detroit at Chicago at Philadelphia	11/20 11/3 11/17 9/6	47,236

INDIVIDUAL SINGLE-GAME HIGHS

Touchdowns	3	Josh Jacobs	at Lions	12/05	3	Saquon Barkley	at Eagles	09/
		Josh Jacobs	vs. 49ers	11/24				
Passes Attempted	54	Jordan Love	vs. Vikings	09/29	46	Tua Tagovailoa	vs. Dolphins	11/
asses Completed	32	Jordan Love	vs. Vikings	09/29	37	Tua Tagovailoa	vs. Dolphins	11/
ompletion Percentage	85.7	Malik Willis	vs. Colts	09/15	81.8	Jared Goff	vs. Lions	11
assing Yards	389	Jordan Love	vs. Vikings	09/29	377	Sam Darnold	at Vikings	12
ards Per Attempt	15.4	Jordan Love	at Bears	11/17	9.8	Sam Darnold	vs. Vikings	09
ouchdown Passes	4	Jordan Love	vs. Cardinals	10/13	3	Sam Darnold	at Vikings	12
		Jordan Love	vs. Vikings	09/29		Jared Goff	at Lions	12
						Sam Darnold	vs. Vikings	09
Pass Receptions	8	Romeo Doubs	vs. Texans	10/20	10	Jaxon Smith-Njigba	at Seahawks	12
						Jonnu Smith	vs. Dolphins	11
Receiving Yards	150	Christian Watson	at Bears	11/17	119	A.J. Brown	at Eagles	09
ouchdown Receptions	2	Romeo Doubs	at Seahawks	12/15	2	Tim Patrick	at Lions	12
•		Jayden Reed	vs. Dolphins	11/28				
		Romeo Doubs	vs. Cardinals	10/13				
		Tucker Kraft	at Rams	10/06				
		Dontayvion Wicks	vs. Vikings	09/29				
Rushing Yards	151	Josh Jacobs	vs. Colts	09/15	115	Joe Mixon	vs. Texans	10
Rushing Attempts	32	Josh Jacobs	vs. Colts	09/15	25	Joe Mixon	vs. Texans	10
lushing Average	7.7	Emanuel Wilson	vs. Cardinals	10/13	8.6	Jonathan Taylor	vs. Colts	09
lushing Touchdowns	3	Josh Jacobs	at Lions	12/05	2	Joe Mixon	vs. Texans	10
lushing rouchuowns	3				2			09
	474	Josh Jacobs	vs. 49ers	11/24	100	Saquon Barkley	at Eagles	
ards From Scrimmage	171	Jayden Reed	at Eagles	09/06	139	Aaron Jones Sr.	vs. Vikings	09
ombined Net Yards	171	Jayden Reed	at Eagles	09/06	184	Jaelon Darden	at Seahawks	12
nterceptions Made	1	Xavier McKinney	vs. Bears	01/05	1	Terell Smith	at Bears	11
		Carrington Valentine	at Vikings	12/29		Kerby Joseph	vs. Lions	11
		Zayne Anderson	vs. Saints	12/23		Jarrian Jones	at Jaguars	10
		Edgerrin Cooper	at Seahawks	12/15		Calen Bullock	vs. Texans	10
		Carrington Valentine	at Seahawks	12/15		Neville Hewitt	vs. Texans	10
		Keisean Nixon	at Lions	12/05		Sean Murphy-Bunting	vs. Cardinals	10
		Xavier McKinney	vs. 49ers	11/24		Jaylen McCollough	at Rams	10
		Xavier McKinney	at Jaguars	10/27		Shaq Griffin	vs. Vikings	09
		Xavier McKinney	at Rams	10/06		Kamu Grugier-Hill	vs. Vikings	09
		Xavier McKinney	vs. Vikings	09/29		Byron Murphy Jr.	vs. Vikings	09
	_	Jaire Alexander	at Titans	09/22		Reed Blankenship	at Eagles	09
		Xavier McKinney	at Titans	09/22	-	ricou Blankonomp	ut Lugioo	
		Xavier McKinney	vs. Colts	09/15				
		Evan Williams	vs. Colts	09/15	-			
		Eric Wilson	vs. Colts	09/15				
		Jaire Alexander	at Eagles	09/06				
	0	Xavier McKinney	at Eagles	09/06	0	A III D'III I	0.1	
nterceptions Thrown	3	Jordan Love	vs. Vikings	09/29	3	Anthony Richardson	vs. Colts	09
NT Return Yards	48	Xavier McKinney	vs. 49ers	11/24	45	Neville Hewitt	vs. Texans	10
fackles	15	Isaiah McDuffie	at Lions	12/05	15	Nick Cross	vs. Colts	09
						Zack Baun	at Eagles	09
lacks	2.0	Kingsley Enagbare	at Seahawks	12/15	2.0	Leonard Floyd	vs. 49ers	11
		Eric Wilson	vs. Texans	10/20		Kobie Turner	at Rams	10
		Preston Smith	at Titans	09/22		Kenneth Murray Jr.	at Titans	09
		Devonte Wyatt	at Titans	09/22		Zack Baun	at Eagles	09
unts	5	Daniel Whelan	at Jaguars	10/27	6	Tory Taylor	vs. Bears	01
		Daniel Whelan	vs. Texans	10/20	-	Michael Dickson	at Seahawks	12
		Daniel Whelan	at Rams	10/06		Tommy Townsend	vs. Texans	10
		Daniel Whelan	at Titans	09/22		Torning Tornibolia	vo. ronano	
Punts Inside the 20	3	Daniel Whelan	vs. Dolphins	11/28	4	Tommy Townsend	vs. Texans	10
	3	Daniel Whelan	at Jaguars	10/27	4	Tominy Townsend	V3. 16Adil3	10
		Daniel Whelan		09/15				
	00.0		vs. Colts		50.0			10
unting Average	60.0	Daniel Whelan	vs. Vikings	09/29	59.6	Logan Cooke	at Jaguars	10
unt Returns	2	Jayden Reed	at Seahawks	12/15	3	Ricky Pearsall	vs. 49ers	11
		Jayden Reed	vs. 49ers	11/24				
		Jayden Reed	vs. Lions	11/03				
		Keisean Nixon	vs. Cardinals	10/13				
		Jayden Reed	at Titans	09/22				
Punt Return Yards	39	Keisean Nixon	vs. Cardinals	10/13	94	Josh Blackwell	vs. Bears	01
ickoff Returns	3	Keisean Nixon	vs. Bears	01/05	6	Jaelon Darden	at Seahawks	12
		Keisean Nixon	at Seahawks	12/15				
lickoff Return Yards	98	Keisean Nixon	at Seahawks	12/15	172	Jaelon Darden	at Seahawks	12
ield Goals Attempted	4	Bravden Narveson	vs. Colts	09/15	4	Will Reichard	at Vikings	12
Soulo micinpicu		Bravden Narveson	at Eagles	09/06	· ·		at mingo	12
ield Goals Made	3	Brandon McManus	vs. Bears	01/05	3	Ka'imi Fairbairn	vs. Texans	10
ielu doals made	3				5	Ka IIII I ali bali li	V3. 16Adil3	
		Brandon McManus Brandon McManus	at Seahawks	12/15				
		Brandon McManus	vs. Dolphins	11/28	-			
		Brandon McManus	at Jaguars	10/27	-			
		Desudes New 1		09/22				
		Brayden Narveson	at Titans					
		Brayden Narveson	vs. Colts	09/15				
		Brayden Narveson Brayden Narveson	vs. Colts	09/15				
		Brayden Narveson Brayden Narveson ERS LONGEST PLAYS	vs. Colts at Eagles	09/15 09/06				
un From Scrimmage	38	Brayden Narveson Brayden Narveson ERS LONGEST PLAYS Josh Jacobs	vs. Colts	09/15 09/06 10/27	39	D'Andre Swift	at Bears	11
lun From Scrimmage		Brayden Narveson Brayden Narveson ERS LONGEST PLAYS Josh Jacobs Josh Jacobs	vs. Colts at Eagles	09/15 09/06	39 39	D'Andre Swift D'Andre Swift	at Bears at Bears	11
un From Scrimmage ouchdown Run	38 38	Brayden Narveson Brayden Narveson ERS LONGEST PLAYS Josh Jacobs	vs. Colts at Eagles at Jaguars at Jaguars	09/15 09/06 10/27 10/27		D'Andre Swift	at Bears	11
un From Scrimmage ouchdown Run assing Long	38 38 70	Brayden Narveson Brayden Narveson ERS LONGEST PLAYS Josh Jacobs Josh Jacobs Jordan Love	vs. Colts at Eagles at Jaguars at Jaguars at Eagles	09/15 09/06 10/27 10/27 09/06	39 67	D'Andre Swift Jalen Hurts	at Bears at Eagles	11
un From Scrimmage ouchdown Run assing Long ouchdown Pass Long	38 38 70 70	Brayden Narveson Brayden Narveson ERS LONGEST PLAYS Josh Jacobs Josh Jacobs Jordan Love Jordan Love	vs. Colts at Eagles at Jaguars at Jaguars at Eagles at Eagles	09/15 09/06 10/27 10/27 09/06 09/06	39 67 67	D'Andre Swift Jalen Hurts Jalen Hurts	at Bears at Eagles at Eagles	11 09 09
un From Scrimmage ouchdown Run assing Long ouchdown Pass Long ass Reception	38 38 70 70 70 70	Brayden Narveson Brayden Narveson ERS LONGEST PLAYS Josh Jacobs Jordan Love Jordan Love Jayden Reed	vs. Colts at Eagles at Jaguars at Jaguars at Eagles at Eagles at Eagles	09/15 09/06 10/27 10/27 09/06 09/06 09/06	39 67 67 67	D'Andre Swift Jalen Hurts Jalen Hurts A.J. Brown	at Bears at Eagles at Eagles at Eagles	11 09 09 09
un From Scrimmage ouchdown Run assing Long ouchdown Pass Long ass Reception ouchdown Reception	38 38 70 70 70 70 70	Brayden Narveson Brayden Narveson ERS LONGEST PLAYS Josh Jacobs Jordan Love Jordan Love Jayden Reed Jayden Reed	vs. Colts at Eagles at Jaguars at Jaguars at Eagles at Eagles at Eagles at Eagles	09/15 09/06 10/27 10/27 09/06 09/06 09/06 09/06	39 67 67 67 67	D'Andre Swift Jalen Hurts Jalen Hurts A.J. Brown A.J. Brown	at Bears at Eagles at Eagles at Eagles at Eagles	11 09 09 09
un From Scrimmage ouchdown Run assing Long ouchdown Pass Long ass Reception ouchdown Reception terception Return	38 38 70 70 70 70 70 48	Brayden Narveson Brayden Narveson ERS LONGEST PLAYS Josh Jacobs Josh Jacobs Jordan Love Jayden Reed Jayden Reed Xavier McKinney	vs. Colts at Eagles at Jaguars at Jaguars at Eagles at Eagles at Eagles vs. 49ers	09/15 09/06 10/27 10/27 09/06 09/06 09/06 09/06 11/24	39 67 67 67 67 45	D'Andre Swift Jalen Hurts Jalen Hurts A.J. Brown A.J. Brown Neville Hewitt	at Bears at Eagles at Eagles at Eagles at Eagles vs. Texans	11 09 09 09 09 10
un From Scrimmage ouchdown Run sasing Long ouchdown Pass Long ass Reception ouchdown Reception terception Return ongest INT Return for TD	38 38 70 70 70 70 70 48 35	Brayden Narveson Brayden Narveson ERS LONGEST PLAYS Josh Jacobs Josh Jacobs Jordan Love Jordan Love Jayden Reed Jayden Reed Jayden Meximey Jaire Alexander	vs. Colts at Eagles at Jaguars at Jaguars at Eagles at Eagles at Eagles at Eagles vs. 49ers at Ttans	09/15 09/06 10/27 10/27 09/06 09/06 09/06 09/06 11/24 09/22	39 67 67 67 67	D'Andre Swift Jalen Hurts Jalen Hurts A.J. Brown A.J. Brown	at Bears at Eagles at Eagles at Eagles at Eagles	11 09 09
un From Scrimmage ouchdown Run assing Long ouchdown Pass Long ass Reception ouchdown Reception terception Return ongest INT Return for TO ongest Opponent's Fumble Return	38 38 70 70 70 70 48 35 17	Brayden Narveson Brayden Narveson ERS LONGEST PLAYS Josh Jacobs Josh Jacobs Jordan Love Jordan Love Jordan Love Jayden Reed Xavier McKinney Jaire Alexander Xavier McKinney	vs. Colts at Eagles at Jaguars at Jaguars at Eagles at Eagles at Eagles at Eagles vs. 49ers at Titans at Rams	09/15 09/06 10/27 10/27 09/06 09/06 09/06 09/06 11/24 09/22 10/06	39 67 67 67 67 45 27	D'Andre Swift Jalen Hurts A.J. Brown A.J. Brown Neville Hewitt Kerby Joseph	at Bears at Eagles at Eagles at Eagles at Eagles vs. Texans vs. Lions	11 09 09 09 09 10 11
un From Scrimmage ouchdown Run assing Long assing Long ass Reception ouchdown Reception tierception Refurn ongest INT Return for TD ongest Opponent's Fumble Returr un Return	38 38 70 70 70 70 48 35 17 39	Brayden Narveson Brayden Narveson ERS LONGEST PLAYS Josh Jacobs Jordan Love Jordan Love Jordan Love Jayden Reed Jayden Reed Xavier McKinney Xavier McKinney Xavier McKinney Keisean Nixon	vs. Colts at Eagles at Jaguars at Jaguars at Eagles at Eagles at Eagles vs. 49ers at Titans at Rams vs. Cardinals	09/15 09/06 10/27 10/27 09/06 09/06 09/06 09/06 11/24 09/22 10/06 10/13	39 67 67 67 45 27 94	D'Andre Swift Jalen Hurts Jalen Hurts A.J. Brown A.J. Brown Neville Hewitt Kerby Joseph Josh Blackwell	at Bears at Eagles at Eagles at Eagles vs. Texans vs. Lions vs. Bears	11 09 09 09 09 10 11
tun From Scrimmage ouchdown Run assing Long ouchdown Pass Long ass Reception ouchdown Reception neteroeption Return ongest INT Return for TD ongest NT Return for TD ongest Opponent's Fumble Return tunt Return	38 38 70 70 70 70 70 48 35 17 39 43	Brayden Narveson Brayden Narveson ERS LONGEST PLAYS Josh Jacobs Josh Jacobs Jordan Love Jordan Love Jordan Reed Jayden Reed Xavier McKinney Xavier McKinney Keisean Nixon	vs. Colts at Eagles at Jaguars at Jaguars at Eagles at Eagles at Eagles at Eagles at Eagles at Eagles at Eagles at Fanges vs. 49ers at Titans at Rams vs. Cardinals vs. Dolphins	09/15 09/06 10/27 10/27 09/06 09/06 09/06 09/06 11/24 09/22 10/06 10/13 11/28	39 67 67 67 67 45 27 94 42	D'Andre Swift Jalen Hurts Jalen Hurts A.J. Brown A.J. Brown Neville Hewitt Kerby Joseph Josh Blackwell Dameon Pierce	at Bears at Eagles at Eagles at Eagles vs. Texans vs. Lions vs. Bears vs. Texans	11 09 09 09 10 11 11
1024 REGULAR SEASON GREEN BJ ouchdown Run assing Long ouchdown Pass Long ouchdown Pass Long ouchdown Pass Long ouchdown Reception nerception Return ouchdown Reception nerception Return for TD ongest IN Theturn for TD ongest IN Theturn for TD isogest Dyponent's Fumble Return fuckoff Return funt field Goal	38 38 70 70 70 70 48 35 17 39	Brayden Narveson Brayden Narveson ERS LONGEST PLAYS Josh Jacobs Jordan Love Jordan Love Jordan Love Jayden Reed Jayden Reed Xavier McKinney Xavier McKinney Xavier McKinney Keisean Nixon	vs. Colts at Eagles at Jaguars at Jaguars at Eagles at Eagles at Eagles vs. 49ers at Titans at Rams vs. Cardinals	09/15 09/06 10/27 10/27 09/06 09/06 09/06 09/06 11/24 09/22 10/06 10/13	39 67 67 67 45 27 94	D'Andre Swift Jalen Hurts Jalen Hurts A.J. Brown A.J. Brown Neville Hewitt Kerby Joseph Josh Blackwell	at Bears at Eagles at Eagles at Eagles vs. Texans vs. Lions vs. Bears	11 09 09 09 09 10 11

	IN	DIVIDUAL	SINGL	E-GAM	E HIGHS		
Field Goal Attempt	55	Brandon McManus	vs. Bears	01/05 57	Will Reichard	at Vikings	12/29
		Brandon McManus	vs. Saints	12/23			

TEAM RECORD WHEN...

	2024			2024	
	SEASON	FROM 1992		SEASON	FROM 199
CATEGORY	W-L-T	W-L-T	CATEGORY	W-L-T	W-L-T
PACKERS AT HOME	6-3	199-65-2	ON SUNDAY NIGHT	1-0	37-18
PACKERS ON THE ROAD	5-3	135-131	ON THURSDAY NIGHT	1-1	15-13
PACKERS ON GRASS	8-4	273-117-2	ON MONDAY NIGHT	1-0	31-24
PACKERS ON ARTIFICIAL TURF	3-2	61-79	ON SATURDAY	0-0	6-1
PACKERS IN DOMES	0-2	44-47			
PACKERS OUTDOORS	10-3	276-142-2	KICKOFF AT 12:00 CST	6-2	171-95-2
			KICKOFF AT 3:00/3:05/3:15/3:35 CST	2-2	73-43
PACKERS SCORE FIRST	10-4	216-77-2			
OPPONENT SCORES FIRST	1-2	116-119	VS. NFC	6-6	251-143-2
			VS. OWN DIVISION OVERALL	1-5	141-75-2
PACKERS LEAD AFTER 1ST QUARTER	9-3	187-54-1	VS. OWN DIVISION AT HOME	0-3	80-27-2
PACKERS TRAIL AFTER 1ST QUARTER	1-3	70-93	VS. OWN DIVISION ON THE ROAD	1-2	61-48
PACKERS LEAD AT HALFTIME	8-1	255-48-2	VS. AFC	5-0	83-53
PACKERS TRAIL AT HALFTIME	3-5	62-128-1			
SCORE TIED AT HALFTIME	0-0	17-19	OPPONENTS HAVE 100-YARD RUSHER	3-1	59-62-1
PACKERS LEAD AFTER 3RD QUARTER	10-0	281-33-2	WITH A 300-YARD PASSER	0-1	87-42
PACKERS TRAIL AFTER 3RD QUARTER	1-6	35-155-1	VERSUS A 100-YARD RECEIVER	1-1	99-71-2
GAME GOES TO OVERTIME	0-0	13-9-2	VERSUS A 300-YARD PASSER	2-1	53-36-2
			WITH A 100-YARD RECEIVER	1-4	68-47
PACKERS HAVE 100-YARD RUSHER	3-0	93-21-1			
PACKERS HAVE 300 NET PASSING YARDS	0-1	86-42			
PACKERS HAVE 100-YARD RECEIVER	1-4	150-64			

BY PACKERS

BY OPPONENT

BY PAUKERS	DASSING	BY UPPUNENT
* Never Lee Leepened *		502 yerde Bhilip Biyara ya San Diago 10/19/15
* Never Has Happened * 54 att., Jordan Love vs. Minnesota, 09/29/24	500+ YARDS PASSING	503 yards, Philip Rivers vs. San Diego, 10/18/15
54 att., Jordan Love vs. Minnesota, 09/29/24	40+ PASS ATTEMPTS 50+ PASS ATTEMPTS	43 att., Sam Darnold @ Minnesota, 12/29/24 53 att., Mitchell Trubisky vs. Chicago, 12/15/19
429 yards, Aaron Rodgers vs. Oakland, 10/20/19	400+ YARDS PASSING	463 yards, Dak Prescott @ Dallas, 10/06/19
389 yards, Jordan Love vs. Minnesota, 09/29/24	300+ YARDS PASSING	377 yards, Sam Darnold @ Minnesota, 12/29/24
* Never Has Happened *	SEVEN TOUCHDOWN PASSES	* Never Has Happened *
6 tds, Aaron Rodgers (1, 4, 73, 40, 56, 18) vs. Chicago,		
11/09/14	SIX TOUCHDOWN PASSES	6 tds, Tommy Kramer (23, 13, 36, 2, 17, 7) @ Minnesota, 09/28/86
5 tds, Aaron Rodgers vs. Oakland, 10/20/19	FIVE TOUCHDOWN PASSES	5 tds, Jameis Winston @ New Orleans, 09/12/21
4 tds, Jordan Love: (5, 10, 44, 20) vs. Arizona, 10/13/24	FOUR TOUCHDOWN PASSES	4 tds, Baker Mayfield: (19, 26, 2, 52) vs. Tampa Bay, 12/17/23
3 tds, Jordan Love: (14, 30, 8) vs. Houston, 10/20/24	THREE TOUCHDOWN PASSES	3 tds, Sam Darnold: (31, 18, 9) @ Minnesota, 12/29/24
* Never Has Happened *	SEVEN INTERCEPTIONS THROWN	* Never Has Happened *
6, Tom O'Malley vs. Detroit, 09/17/50	SIX INTERCEPTIONS THROWN	6, Don Horn vs. Denver, 09/26/71
5 ints, Brett Favre @ Cincinnati, 10/30/05	FIVE INTERCEPTIONS THROWN	5 ints, Russell Wilson vs. Seattle, 12/11/16
4 ints, Brett Favre vs. Chicago, 12/25/05	FOUR INTERCEPTIONS THROWN	4 ints, Baker Mayfield vs. Cleveland, 12/25/21
3 ints, Jordan Love vs. Minnesota, 09/29/24	THREE INTERCEPTIONS THROWN	3 ints, Anthony Richardson vs. Indianapolis, 09/15/24
2 ints, Jordan Love vs. Houston, 10/20/24	TWO INTERCEPTIONS THROWN	2 ints, Will Levis @ Tennessee, 09/22/24
	RUSHING	
* Never Has Happened *	300+ YARDS RUSHING	* Never Has Happened *
218 yards, Ahman Green vs. Denver, 12/28/03	200+ YARDS RUSHING	210 yards, Adrian Peterson vs. Minnesota, 12/02/12
151 yards, Josh Jacobs vs. Indianapolis, 09/15/24	150-199 YARDS RUSHING	157 yards, Jalen Hurts @ Philadelphia, 11/27/22
106 yards, Josh Jacobs vs. San Francisco, 11/24/24	100+ YARDS RUSHING	115 yards, Joe Mixon vs. Houston, 10/20/24
106 yards, Josh Jacobs vs. San Francisco, 11/24/24	100-149 YARDS RUSHING	115 yards, Joe Mixon vs. Houston, 10/20/24
106 yards/106 yards, DeShawn Wynn/Ryan Grant vs. Detroit, 12/28/08	TWO 100-YARD RUSHERS	157 yards/143 yards, Jalen Hurts/Miles Sanders @ Philadelphia, 11/27/22
94 yards, Josh Jacobs @ Seattle, 12/15/24	75+ YARDS RUSHING	78 yards, Tank Bigsby @ Jacksonville, 10/27/24
73 yards/59 yards, Emanuel Wilson/Chris Brooks vs. Chicago, 01/05/25	50-74 YARDS RUSHING	65 yards, D'Andre Swift vs. Chicago, 01/05/25
* Never Has Happened *	FIVE TOUCHDOWNS RUSHING	* Never Has Happened *
4 tds, Aaron Jones: (18, 3, 5, 1) @ Dallas, 10/06/19	FOUR TOUCHDOWNS RUSHING	4 tds, DeAngelo Williams: (1, 1, 1, 1) vs. Carolina, 11/30/08
3 tds, Josh Jacobs: (1, 6, 4) @ Detroit, 12/05/24	THREE TOUCHDOWNS RUSHING	3 tds, David Montgomery: (3, 2, 1) vs. Detroit, 09/28/23
2 tds, Josh Jacobs: (3, 38) @ Jacksonville, 10/27/24	TWO TOUCHDOWNS RUSHING	2 tds, Joe Mixon: (2, 4) vs. Houston, 10/20/24
Brandon Jackson: (6, 4)/Ryan Grant: (3, 56) vs. Seattle, 12/27/09	TWO PLAYERS WITH TWO TDS RUSHING	Tony Dorsett (9, 33)/Robert Newhouse (14, 3) vs. Dallas, 11/12/78
1 td, Edgar Bennett (3, 1, 13)/Reggie Cobb (9)/ Brett Favre (36) @ Chicago, 10/31/94	THREE PLAYERS WITH ONE TD RUSHING	1 td, Alfred Anderson (8)/Ted Brown (12)/Darrin Nelson (12) vs. Minnesota, 12/07/86
32 att., Josh Jacobs vs. Indianapolis, 09/15/24	30+ RUSHING ATTEMPTS	32 att., David Montgomery vs. Detroit, 09/28/23
* Never Has Happened *	40+ RUSHING ATTEMPTS	40 att., Shaun Alexander @ Seattle, 11/27/06
* Never Has Happened *	400+ YARDS RUSHING (TEAM)	* Never Has Happened *
303 yards, Green Bay 37, Baltimore Colts 14 @ Green Bay, 10/18/53	300+ YARDS RUSHING (TEAM)	363 yards, Philadelphia 40, Green Bay 33 @ Philadelphia, 11/27/22
261 yards, Green Bay 16, Indianapolis 10 vs. Indianapolis, 09/15/24	200+ YARDS RUSHING (TEAM)	363 yards, Philadelphia 40, Green Bay 33 @ Philadelphia, 11/27/22
123 yards/115 yards Marguez Valdes-	RECEIVING	143 yards/103 yards Jaylen Waddle/Tyreek Hill @
123 yards/115 yards, Marquez Valdes- Scantling/Davante Adams @ Minnesota, 11/21/21	TWO 100-YARD RECEIVERS	143 yards/103 yards, Jaylen Waddle/Tyreek Hill @ Miami, 12/25/22
114 yards, Christian Watson @ Detroit, 12/05/24	100+ YARDS RECEIVING	113 yards, Jonnu Smith vs. Miami, 11/28/24
206 yards, Davante Adams @ Cincinnati, 10/10/21	200+ YARDS RECEIVING	226 yards, Amari Cooper @ Dallas, 10/06/19
* Never Has Happened *	300+ YARDS RECEIVING	* Never Has Happened *
* Never Has Happened *	FIVE TOUCHDOWN RECEPTIONS	* Never Has Happened *
4 tds, Sterling Sharpe (1, 36, 30, 5) @ Dallas, 11/24/94	FOUR TOUCHDOWN RECEPTIONS	* Never Has Happened *
3 tds, Christian Watson: (58, 39, 7) vs. Dallas, 11/13/22	THREE TOUCHDOWN RECEPTIONS	3 tds, Vincent Jackson: (23, 5, 29) @ San Diego, 11/06/11

	THE LAST TIME	
2 tds, Romeo Doubs: (13, 22) @ Seattle, 12/15/24	TWO TOUCHDOWN RECEPTIONS	2 tds, Tim Patrick: (3, 1) @ Detroit, 12/05/24
Randall Cobb: (22, 3)/Jordy Nelson: (3, 11) @ Chicago, 09/28/14	TWO PLAYERS WITH TWO TD RECEPTIONS	Hassan Jones (36, 17)/Steven Jordan (23, 2) @ Minnesota, 09/28/8
150 yards, Christian Watson @ Chicago, 11/17/24	150+ YARDS RECEIVING	155 yards, Chris Godwin vs. Tampa Bay, 12/17/2
10 , Robert Tonyan vs. N.Y. Jets, 10/16/22	10 OR MORE RECEPTIONS COMBINED YARDS	10 , Jaxon Smith-Njigba @ Seattle, 12/15/24
111 yards/316 yards, Aaron Jones/Jordan Love vs. Chicago, 01/07/24	100-YARD RUSHER AND 300-YARD PASSER	108 yards/307 yards, Christian McCaffrey/Kyle Aller vs. Carolina, 11/10/19
139 yards/389 yards, Jayden Reed/Jordan Love vs. Minnesota, 09/29/24	100-YARD RECEIVER AND 300-YARD PASSER	113 yards/365 yards, Jonnu Smith/Tua Tagovailoa vs. Miami, 11/28/24
11 yards/112 yards, Aaron Jones/Jayden Reed vs. Chicago, 01/07/24	100-YARD RUSHER AND 100-YARD RECEIVER	109 yards/119 yards, Saquon Barkley/A.J. Brown @ Philadelphia, 09/06/24
111 yards/316 yards/112 yards, Aaron Jones/Jordan ove layden Reed vs. Chicago, 01/07/24	100-YARD RUSHER, 300-YARD PASSER, 100-YARD RECEIVER	108 yards/307 yards/120 yards, Christia McCaffrey/Kyle Alle DJ Moore vs. Carolina, 11/10/1
132 yards/178/128 yards, James Starks/James Jones/Randall Cobb vs. Washington, 09/15/13	100-YARD RUSHER/TWO 100-YARD RECEIVERS	137 yards/116/102 yards, Rob Kelley/Pierre Garcon/Jamison Crowder @ Washington, 11/20/16
123/115 yards/385 yards, Marquez Valdes- Scantling/Davante Adams/Aaron Rodgers @ Minnesota, 11/21/21	TWO 100-YARD RECEIVERS/300-YARD PASSER	143/103 yards/310 yards, Jaylen Waddle/Tyreel Hill/Tua Tagovailoa @ Miami, 12/25/22
	DEFENSE	
35 yards, Jaire Alexander: (:58) (Shotgun) 8-W.Levis pass short right intended for 10-D.Hopkins INTERCEPTED by 23- J.Jakzander at 187 yards, TOUCHDOWN. @ Tennessee, 09/22/24	INTERCEPTED PASS RETURNED FOR A TOUCHDOWN	27 yards, Kerby Joseph: (:42) (No Huddle, Shotgun) 10 J.Love pass short right intended for 8-J.Jacobs INTERCEPTED by 31-K.Joseph [34-A.Anzalone] at G8 27. 31-K.Joseph for 27 yards TOUCHDOWN. vs. Detroit, 11/03/24
27 yards, Jonathan Owens: (2:23) (Shotgun) 16-J.Goff acked at DET 19 for - 4 yards (52-R.Gary), FUMRLES (52-R.Gary), EX-Rary, RECOVERED to (83-4) owens at DET 27. 34- Jowens for 27 yards, TOUCHDOWN. The Replay Official reviewed he fumble ruling, and the play was Upheld. The ruling on the field tands. @ Detroit, 11/23/23	FUMBLE RETURNED FOR A TOUCHDOWN	15 yards, Desmond Trufant: (14:17) (Shotgun) 12 ARodgers sacked at GB 21 for -9 yards (44: V Beasiley), FUMBLES (44: V Beasiley), FAUBLES, FOCOVERD by A1:2-10-Trufan at GB 15.21:D Trufant for 15 yards, TOUCHDOWN. The Replay Official reviewed the backward pass ruling, and the play war Upheid. The ruling on the field stands. @ Atlanta, 09/17/17
Josiah Deguara: (:15) (Punt formation) 6-J.Gillan lett end ran bi in End Zone for -3 yards, SAFETY (81-J.Deguara). Penalty on 1Y6-27-J Pinnock, Offensive Holding, declined. VS. N.Y. Siants, 10/09/22	SAFETY SCORED	Mark Barron: (2:54) 33-A Jones up the middle tackled in En Zone for -1 yards, SAFETY (26-M.Barron). @ L.A. Rams 10/28/18
Green Bay 34, New Orleans 0 vs. New Orleans, 12/23/24	SHUTOUT	Detroit 31, Green Bay 0 vs. Detroit, 12/30/18
Never Has Happened *	SIX-SACK GAME	* Never Has Happened *
5.0 sk, Vonnie Holliday vs. Buffalo, 12/22/02	FIVE-SACK GAME	5.0 sk, Antwan Odom vs. Cincinnati, 09/20/0
4.0 sk, Kabeer Gbaja-Biamila @ Chicago, 01/02/05	FOUR-SACK GAME	4.0 sk, Chris Clemons @ Seattle, 09/24/1
3.0 sk, Rashan Gary @ Detroit, 11/23/23	THREE-SACK GAME TWO-SACK GAME	3.0 sk, Ezekiel Ansah @ Detroit, 12/31/1
2.0 sk, Kingsley Enagbare @ Seattle, 12/15/24 * Never Has Happened *		2.0 sk, Leonard Floyd vs. San Francisco, 11/24/2 Deltha O'Neal: (0. 21)/Odell Thurman: (0. 10) @
	TWO INTERCEPTIONS BY TEAMMATES	Deltha O'Neal: (0, 21)/Odell Thurman: (0, 10) @ Cincinnati, 10/30/0
2 fr, Morgan Burnett @ Detroit, 11/28/13	TWO OPPONENT FUMBLE RECOVERIES	2 fr, Eric Kendricks @ Minnesota, 12/23/1
75t yards, Darnell Savage vs. Minnesota, 01/01/23	70+ YARD INTERCEPTION RETURN	75t yards, William Jackson III vs. Cincinnat 09/24/1
2 ints, Rudy Ford vs. Dallas, 11/13/22	TWO INTERCEPTIONS	2 ints, Robert Spillane @ Las Vegas, 10/09/2
8 ints, Tom Flynn vs. Detroit, 10/28/84	THREE INTERCEPTIONS	3 ints, Vencie Glenn @ Minnesota, 12/27/9
l ints, Willie Buchanon @ San Diego, 09/24/78	FOUR INTERCEPTIONS	* Never Has Happened
24 yards, Detroit 40, Green Bay 10 @ Detroit, 1/28/13	LESS THAN 25 RUSHING YARDS	16 yards, Green Bay 20, Tampa Bay 3 @ Tampa Bay 12/21/1
27 yards, Detroit 34, Green Bay 20 vs. Detroit, 19/28/23	LESS THAN 50 RUSHING YARDS	39 yards, Green Bay 30, Miami 17 vs. Miami 11/28/2·
33 yards, Chicago 24, Green Bay 22 vs. Chicago, 11/05/25	LESS THAN 100 RUSHING YARDS	99 yards, Detroit 34, Green Bay 31 @ Detroi 12/05/2
Never Has Happened *	LESS THAN 50 NET PASSING YARDS	48 yards, Green Bay 27, Chicago 10 vs. Chicago 09/18/2
6 yards, Green Bay 24, Carolina 16 vs. Carolina, 2/19/20	LESS THAN 100 NET PASSING YARDS	55 yards, Green Bay 24, Houston 22 vs. Houstor 10/20/2
22 yards, Green Bay 16, Indianapolis 10 vs. ndianapolis, 09/15/24	LESS THAN 150 NET PASSING YARDS	141 yards, Chicago 24, Green Bay 22 vs. Chicago 01/05/2
39 yards, Green Bay 23, Minnesota 10 @ /innesota, 12/23/19	LESS THAN 150 YARDS NET OFFENSE	140 yards, Denver 29, Green Bay 10 @ Denver 11/01/1
96 yards, Green Bay 34, New Orleans 0 vs. New Orleans, 12/23/24	LESS THAN 200 YARDS NET OFFENSE	198 yards, San Francisco 37, Green Bay 8 @ Sa Francisco, 11/24/1
224 yards, Chicago 24, Green Bay 22 vs. Chicago, 11/05/25	LESS THAN 300 YARDS NET OFFENSE	271 yards, Minnesota 27, Green Bay 25 @ Minnesota, 12/29/2
to, Green Bay 38, San Francisco 10 vs. San rancisco, 11/24/24	FORCED THREE-PLUS TURNOVERS	3 to, Green Bay 24, Houston 22 vs. Houston 10/20/24
4 to, Minnesota 31, Green Bay 29 vs. Minnesota,)9/29/24	FORCED FOUR-PLUS TURNOVERS	4 to, Green Bay 41, Minnesota 17 vs. Minnesota 01/01/2:
		01/01/23

5 to, Baltimore 23, Green Bay 0 vs. Baltimore, 11/19/17	FORCED FIVE-PLUS TURNOVERS	6 to, Green Bay 38, Seattle 10 vs. Seattle, 12/11/16
2 to, Chicago 24, Green Bay 22 vs. Chicago, 01/05/25	AT LEAST ONE TURNOVER	2 to, Chicago 24, Green Bay 22 vs. Chicago, 01/05/25
	SPECIAL TEAMS	
105 yards, Keisean Nixon: 1-G.Joseph kicks 70 yards from MIN 35 to GB -5. 25-K.Nixon for 105 yards, TOUCHDOWN. VS. Minnesota, 01/01/23	KICKOFF RETURNED FOR A TOUCHDOWN	99 yards, Andre Roberts: 2-M.Crosby kicks 64 yards from GB 35 to NYJ 1. 19-A.Roberts for 99 yards, TOUCHDOWN. @ N.Y. Jets, 12/23/18
55 yards, Micah Hyde: (5:04) 6-S.Martin punts 45 yards to GB 45, Center-48-D.Muhlbach. 33-M.Hyde for 55 yards, TOUCHDOWN. vs. Detroit, 12/28/14	PUNT RETURNED FOR A TOUCHDOWN	94 yards, Josh Blackwell: (6:52) 19-D.Whelan punts 38 yards to CHI 6, Center-42-M.Orzech. 39-J.Blackwell for 94 yards, TOUCHDOWN. vs. Chicago, 01/05/25
57 yards, Willie Buchanon (Chester Marcol, Kicker) @ New Orleans, 12/17/72	BLOCKED FIELD GOAL RETURNED FOR A TOUCHDOWN	61 yards, Shawn Springs: (8:10) R.Longwell 50 yard field goal is BLOCKED (LKing), Center-R.Davis, Holder-M.Hasebleck, RECOVERED by SEA-S.Springs at SEA 39. S.Springs for 61 yards, TOUCHDOWN, vs. Seattle, 11/01/99
Geronimo Allison: (7:33) 6-M.Wile punt is BLOCKED by 81- G.Allison, Center-47-K.McDermott, RECOVERED by GB-37- J.Jackson at MIN -1. TOUCHDOWN. vs. Minnesota, 09/16/18	BLOCKED PUNT RETURNED FOR A TOUCHDOWN	Micheal Clemons: (5:52) 16-P.0'Donnell punt is BLOCKED by 72-M.Clemons, Center-56-J.Coco, RECOVERED by WY.39- W.Parks at GB 20. 39-W.Parks for 20 yards, TOUCHDOWN, VS. N.Y. Jets, 10/16/22
55 yards, Brandon McManus: (:58) 17-B.McManus 55 yard field goal is GODD, Center-42-M.Orzech, Holder-19-D.Whelan. vs. Chicago, 01/05/25	MADE FIELD GOAL OF 50 YARDS OR LONGER	51 yards, Cairo Santos: (02) 8-C.Santos 51 yard field goal is GOOD, Center-46-S.Daly, Holder-19-T.Taylor. VS. Chicago, 01/05/25
47 yards, Mason Crosby: (15:00) 2-M.Crosby 47 yard field goal is BLOCKED (95-0.Williams), Center-56-J.Coco, Holder-16- P.O'Donnell. vs. N.Y. Jets, 10/16/22	BLOCKED FIELD GOAL	46 yards, Cairo Santos: (:03) 8-C.Santos 46 yard field goal is BLOCKED (94-K.Brooks), Center-46-S.Daly, Holder-19-T.Taylor. @ Chicago, 11/17/24
Pat O'Donnell: (11:59) 16-P.O'Donnell punt is BLOCKED by 44-J.Metellus, Center-S6-J.Coco, recovered by GB-6-D.Leavitt at GB 4. 6-D.Leavitt to GB 1 for -3 yards (91-P.Jones), VS. Minnesota, 01/01/23	BLOCKED PUNT	Matt Wile: (7:33) 6-M Wile punt is BLOCKED by 81-G.Allison, Center-47-K.McDermott, RECOVERED by GB-37-J.Jackson at MIN -1. TOUCHDOWN. vs. Minnesota, 09/16/18
Green Bay 17, Chicago 9 vs. Chicago, 01/07/24	NO PUNTS	Green Bay 24, Washington 10 vs. Washington, 10/24/21
Anders Carlson: 17-A Carlson extra point is No Good, Wide Left, Center-42-M.Orzech, Holder-19-D.Whelan. @ Minnesota, 12/31/23	MISSED POINT AFTER TOUCHDOWN ATTEMPT	Eddy Piñeiro/Eddy Piñeiro: 4-E Pineiro extra point is No Good, Wide Left, Center-44-J.Jansen, Holder-10-J.Hekker. 4 E.Pineiro extra point is No Good, Wide Left, Center-44-J.Jansen, Holder-10-J.Hekker. @ Carolina, 12/24/23
Joshua Karty [Colby Wooden blocked]: 16-J.Karty extra point is Blocked (96-C.Wooden), Center-47-A.Ward, Holder-42- E.Evans. @ L.A. Rams, 10/06/24	POINT AFTER TOUCHDOWN ATTEMPT BLOCKED	Anders Carlson [Patrick Peterson blocked]: 17- A.Carlson extra point is Blocked (20-P.Peterson), Center-42- M.Orzech, Holder-19-D.Whelan. @ Pittsburgh, 11/12/23
Jermaine Whitehead: 2-M.Crosby kicks onside 14 yards from GB 35 to GB 49. RECOVERED by GB-35-J.Whitehead. @ Detroit, 12/31/17	SUCCESSFUL ONSIDE KICK	Khalil Herbert: 2-C.Santos kicks onside 19 yards from CHI 35 to GB 46. RECOVERED by CHI-24-K.Herbert. VS. Chicago, 12/12/21
4 fg, Mason Crosby: (36, 46, 28, 26) @ Miami, 12/25/22	FOUR FIELD GOALS	4 fg, Wil Lutz: (32, 29, 35, 52) @ Denver, 10/22/23
5 fg, Mason Crosby: (37, 40, 31, 48, 36) vs. Minnesota, 09/16/18	FIVE FIELD GOALS	5 fg, Matt Prater: (26, 22, 41, 51, 54) vs. Detroit, 10/14/19
* Never Has Happened *	SIX FIELD GOALS	* Never Has Happened *
55 yards, Brandon McManus: (:58) 17-B.McManus 55 yard field goal is GOOD, Center-42-M.Orzech, Holder-19-D.Whelan. vs. Chicago, 01/05/25	50-59 YARD FIELD GOAL	51 yards, Cairo Santos: (:02) 8-C.Santos 51 yard field goal is GOOD, Center-46-S.Daly, Holder-19-T.Taylor. VS. Chicago, 01/05/25
* Never Has Happened *	60+ YARD FIELD GOAL	63 yards, David Akers: (:02) 2-D.Akers 63 yard field goal is GOOD, Center-86-B.Jennings, Holder-4-A.Lee. VS. San Francisco, 09/09/12
3 fg, Brandon McManus: (37, 30, 55) vs. Chicago, 01/05/25	THREE FIELD GOALS	3 fg, Ka'imi Fairbairn: (23, 52, 35) vs. Houston, 10/20/24
65 yards, Trevor Davis @ Cleveland, 12/10/17	50-69 YARD PUNT RETURN	62t yards, Devin Hester @ Chicago, 09/27/10
75t yards, Micah Hyde vs. Philadelphia, 11/16/14	70-89 YARD PUNT RETURN	76t yards, Rashid Shaheed vs. New Orleans, 09/24/23
93t yards, Micah Hyde @ Minnesota, 10/27/13	90+ YARD PUNT RETURN	94t yards, Josh Blackwell vs. Chicago, 01/05/25
60 yds, Daniel Whelan vs. Chicago, 01/05/25	60-69 YARD PUNT	60 yds, Jack Fox vs. Detroit, 11/03/24
74 yds, Daniel Whelan vs. Minnesota, 09/29/24	70+ YARD PUNT	73 yds, Logan Cooke @ Jacksonville, 10/27/24
10 punts, Jon Ryan vs. New England, 11/19/06	PUNTED 10+ TIMES	10 punts, Chris Kluwe vs. Minnesota, 12/21/06
51 yards, Keisean Nixon vs. L.A. Rams, 11/05/23	50-69 YARD KICKOFF RETURN	68 yards, Trenton Cannon @ San Francisco, 09/26/21
70 yards, Jeff Janis @ Minnesota, 11/22/15	70-89 YARD KICKOFF RETURN	71 yards, Jamal Agnew @ Detroit, 12/13/20
105t yards, Keisean Nixon vs. Minnesota, 01/01/23	90+ YARD KICKOFF RETURN	99t yards, Andre Roberts @ N.Y. Jets, 12/23/18
	TEAM/MISCELLANEOUS	
404 yards, Green Bay 404, New Orleans 196 vs. New Orleans, 12/23/24	400+ TOTAL YARDS OF OFFENSE	441 yards, Minnesota 441, Green Bay 271 @ Minnesota, 12/29/24
522 yards, Green Bay 522, Minnesota 382 @ Minnesota, 09/13/20	500+ TOTAL YARDS OF OFFENSE	500 yards, Philadelphia 500, Green Bay 342 @ Philadelphia, 11/27/22

ST: (5.33) (Shotgun) K.Cousins pass short middle intended for T.Hockenson INTERCEPTED by D.Savage (R.Douglas) at 68 25. D.Savage for 75 yards, TOUCHDOWNUEF: (1500) A.Dillon left tackle for 2 yards, TOUCHDOWNUEF: (1500) A.Dillon left tackle for 2 yards, TOUCHDOWNUEF: (1500) A.Dillon left tackle for 2 yards, TOUCHDOWNUEF: (1500) A.Dillon left tackle for 2 yards, TOUCHDOWNUEF: (1500) A.Dillon left tackle for 2 yards, TOUCHDOWNUEF: (1500) A.Dillon left tackle for 2 yards, TOUCHDOWNUEF: (1500) A.Dillon left tackle for 2 yards, TOUCHDOWNUEF: (1500) A.Dillon left tackle for 2 yards, TOUCHDOWNUEF: (1500) A.Dillon left tackle for 2 yards, TOUCHDOWNUEF: (1500) A.Dillon left Minnesota, 01/01/23	OUCHDOWN ON OFFENSE, DEFENSE AND SPECIAL TEAMS	ST: (4.20) (Shotgun) J.Freeman pass short right to S.Stroughter for 7 yards, TOUCHOOWNST: (8:52) (Shotgun) J.Freeman pass short right to D.Ward for 6 yards, TOUCHOOWN ST: (11:4) (Shotgun) J.Freeman pass short life to K.Minslov et al. 7 yards, TOUCHOOWN DEP: (52) (Shotgun) A Rodgers pass deep left T.Jackoon to S3 yards, TOUCHOOWN OF: (12:09) (Point formation) J.Kapinos punt Is BLOCKED by G. Hayes, Center- formation) J.Kapinos punt Is BLOCKED by G. Hayes, Touchoown at 63 yards, TOUCHOOWN C@ Tampa Bay, 11/08/09
Jordan Love: TWO-POINT CONVERSION ATTEMPT. 10-J.Love pass to 87-R.Doubs is complete. ATTEMPT SUCCEEDS. @ Minnesota, 12/29/24	MADE TWO-POINT CONVERSION	Tua Tagovailoa: TWO-POINT CONVERSION ATTEMPT. 1- T.Tagovailoa pass to 17-J.Waddle is complete. ATTEMPT SUCCEEDS. vs. Miami, 11/28/24
Malik Willis: TWO-POINT CONVERSION ATTEMPT. 2-M Willis pass to 11-J. Reed is incomplete. ATTEMPT FAILS. vs. Chicago, $01/05/25$	FAILED TWO-POINT CONVERSION	Tua Tagovailoa: TWO-POINT CONVERSION ATTEMPT. 1- T.Tagovailoa pass to 31-R.Mostert is incomplete. ATTEMPT FAILS. vs. Miami, 11/28/24
Green Bay 53, Philadelphia 20 vs. Philadelphia, 11/16/14	50+ POINTS	New Orleans 51, Green Bay 29 @ New Orleans, 11/24/08
Green Bay 41, Minnesota 17 vs. Minnesota, 01/01/23	40+ POINTS	Philadelphia 40, Green Bay 33 @ Philadelphia, 11/27/22
Green Bay 31, Dallas 28 VS. Dallas, 11/13/22	OVERTIME WIN	Indianapolis 34, Green Bay 31 @ Indianapolis, 11/22/20
Indianapolis 34, Green Bay 31 @ Indianapolis, 11/22/20	OVERTIME LOSS	Green Bay 31, Dallas 28 vs. Dallas, 11/13/22
Minnesota 29, Green Bay 29 vs. Minnesota, 09/16/18	OVERTIME TIE	Minnesota 29, Green Bay 29 vs. Minnesota, 09/16/18
Green Bay 20, Detroit 6 @ Detroit, 11/23/23	20 FIRST-QUARTER POINTS	Tennessee 21, Green Bay 0 @ Tennessee, 11/13/16
Green Bay 21, Chicago 0 vs. Chicago, 09/18/22	20 SECOND-QUARTER POINTS	Chicago 24, Green Bay 21 vs. Chicago, 12/12/21
Green Bay 20, Minnesota 0 @ Minnesota, 10/23/11	20 THIRD-QUARTER POINTS	Arizona 21, Green Bay 8 @ Arizona, 12/27/15
Green Bay 22, Minnesota 3 vs. Minnesota, 09/29/24	20 FOURTH-QUARTER POINTS	Minnesota 24, Green Bay 14 @ Minnesota, 09/13/20
Green Bay 34, New Orleans 0 vs. New Orleans, 12/23/24	SHUTOUT AT HOME	Detroit 31, Green Bay 0 vs. Detroit, 12/30/18
Green Bay 9, N.Y. Jets 0 @ N.Y. Jets, 10/31/10	SHUTOUT ON THE ROAD	* Never Has Happened *
Green Bay 31, Dallas 28 VS. Dallas, 11/13/22	OVERTIME WIN AT HOME	Miami 23, Green Bay 20 vs. Miami, 10/17/10
Green Bay 25, Cincinnati 22 @ Cincinnati, 10/10/21	OVERTIME WIN ON THE ROAD	Indianapolis 34, Green Bay 31 @ Indianapolis, 11/22/20
10 pen, Detroit 24, Green Bay 14 vs. Detroit, 11/03/24	10 PENALTIES	10 pen, Green Bay 30, Miami 17 vs. Miami, 11/28/24
0 pen, Detroit 37, Green Bay 30 @ Detroit, 01/09/22	NO PENALTIES	0 pen, Tampa Bay 38, Green Bay 10 @ Tampa Bay, 10/18/20
0 to, Green Bay 34, New Orleans 0 vs. New Orleans, 12/23/24	NO TURNOVERS	0 to, Green Bay 20, Chicago 19 @ Chicago, 11/17/24
3 td, Minnesota 27, Green Bay 25 (5:11) (No Huddle) JJacobs left tackle for 2 yards, TOUCHDOW, (6:15) (No Huddle, Shotgun) Em.Wilson left guard for 5 yards. TOUCHDOWN, (2:20) (No Huddle) J Love pass short left to M.Heath for 3 yards. TOUCHDOWN, Penalty on MIN, Defersive Too Many Men on Field, declined. @ Minnesota, 12/28/24	THREE TOTAL TOUCHDOWNS	3 td. Chicago 24, Green Bay 22 (6:52) D. Whelan punts 38 yards to CHI 6, Center- M.Orzech. J.Blackwell for 94 yards, TOUCHDOWN. (14:20) D.Swift up the middle for 4 yards, (10:11) C. Williams pass short right to D.Moore for 32 yards, TOUCHDOWN. vs. Chicago, 01/05/25
4 td. Green Bay 34. New Orleans 0 (8:45) (Shotgun) J.Love pass short middle to DWicks for 2 yards, TOUCHOOWN [D.Davis]. (11:47) [No Huddle) J.Jacobs left tackle for 2 yards, TOUCHOOWN. (3:27) [DWICHIE] C.Brooks up the middle for 1 (2:50) Em Wilson up the middle for 1 yard, TOUCHOOWN. vs. New Orleans, 12/23/24	FOUR TOTAL TOUCHDOWNS	(9:44) D.Montgomer yr ight end for 3 yards, (9:44) D.Montgomer yr ight end for 3 yards, short middel ballen (1000 M) (14) (Shotgun) J.Goff pass short middel ballen (1000 M) (5:05) (Shotgun) J.Goff yards, TOUCHDIN (1000 M) (6:43) J.Goff pass short niddle to T.Patrick (8:43) J.Goff pass short niddle to T.Patrick for 1 yard, TOUCHDOWN. @ Detroit, 12/05/24
40:11 TOP, Green Bay 16, Indianapolis 10 vs. Indianapolis, 09/15/24	OVER 40:00 TIME OF POSSESSION (NON-OT)	40:26 TOP, Detroit 40, Green Bay 10 @ Detroit, 11/28/13
vs. New Orleans, 12/23/24	NO SACKS/NO INTERCEPTIONS ALLOWED	vs. Arizona, 10/13/24
(10, 7, 7, 14 Points), Green Bay 38, San Francisco 10 vs. San Francisco, 11/24/24	SCORE TOUCHDOWN IN EACH QUARTER	(7, 10, 7, 10 Points), Detroit 34, Green Bay 31 @ Detroit, 12/05/24
31 (first half), Green Bay 34, Detroit 27 vs. Detroit, 09/25/16	30 ONE-HALF POINTS	35 (first half), Tennessee 47, Green Bay 25 @ Tennessee, 11/13/16
Green Bay 34, New Orleans 0 vs. New Orleans, 12/23/24	WON GAME BY 20+ POINTS	New Orleans 38, Green Bay 3 @ New Orleans, 09/12/21

C 2024 GREEN BAY PACKERS

THE LAST TIME (POSTSEASON)

BY PACKERS

BY OPPONENT

BY PAUKERS	PAGOINO	BY UPPUNENT
* Never lies liespaged *	PASSING	* Never Lee Leenend *
* Never Has Happened *	500+ YARDS PASSING 40+ PASS ATTEMPTS	* Never Has Happened *
48 att., Aaron Rodgers vs. Tampa Bay, 01/24/21		60 att., Dak Prescott @ Dallas, 01/14/24
* Never Has Happened *	50+ PASS ATTEMPTS	60 att., Dak Prescott @ Dallas, 01/14/24
423 yards, Aaron Rodgers @ Arizona, 01/10/10	400+ YARDS PASSING	403 yards, Dak Prescott @ Dallas, 01/14/24
346 yards, Aaron Rodgers vs. Tampa Bay, 01/24/21	300+ YARDS PASSING	392 yards, Matt Ryan @ Atlanta, 01/22/17
* Never Has Happened *	SEVEN TOUCHDOWN PASSES	* Never Has Happened *
* Never Has Happened *	SIX TOUCHDOWN PASSES	* Never Has Happened *
* Never Has Happened *	FIVE TOUCHDOWN PASSES	5 tds, Kurt Warner @ Arizona, 01/10/10
4 tds, Aaron Rodgers: (5, 42, 30, 16) vs. N.Y. Giants, 01/08/17	FOUR TOUCHDOWN PASSES	4 tds, Matt Ryan: (2, 5, 73, 4) @ Atlanta, 01/22/17
3 tds, Jordan Love: (20, 38, 3) @ Dallas, 01/14/24	THREE TOUCHDOWN PASSES	3 tds, Dak Prescott: (1, 7, 14) @ Dallas, 01/14/24
* Never Has Happened *	SEVEN INTERCEPTIONS THROWN	* Never Has Happened *
6 ints, Brett Favre @ St. Louis, 01/20/02	SIX INTERCEPTIONS THROWN	* Never Has Happened *
* Never Has Happened *	FIVE INTERCEPTIONS THROWN	* Never Has Happened *
4 ints, Brett Favre vs. Minnesota, 01/09/05	FOUR INTERCEPTIONS THROWN	4 ints, Russell Wilson @ Seattle, 01/18/15
* Never Has Happened *	THREE INTERCEPTIONS THROWN	3 ints, Tom Brady vs. Tampa Bay, 01/24/21
2 ints, Jordan Love @ San Francisco, 01/20/24	TWO INTERCEPTIONS THROWN	2 ints, Dak Prescott @ Dallas, 01/14/24
	RUSHING	
* Never Has Happened *	300+ YARDS RUSHING	* Never Has Happened *
201 yards, Ryan Grant vs. Seattle, 01/12/08	200+ YARDS RUSHING	220 yards, Raheem Mostert @ San Francisco, 01/19/20
156 yards, Ahman Green @ Philadelphia, 01/11/04	150-199 YARDS RUSHING	157 yards, Marshawn Lynch @ Seattle, 01/18/15
108 yards, Aaron Jones @ San Francisco, 01/20/24	100+ YARDS RUSHING	125 yards, Ezekiel Elliott @ Dallas, 01/15/17
108 yards, Aaron Jones @ San Francisco, 01/20/24	100-149 YARDS RUSHING	125 yards, Ezekiel Elliott @ Dallas, 01/15/17
* Never Has Happened *	TWO 100-YARD RUSHERS	181 yards/119 yards, Colin Kaepernick/Frank Gore @ San Francisco, 01/12/13
108 yards, Aaron Jones @ San Francisco, 01/20/24	75+ YARDS RUSHING	98 yards, Christian McCaffrey @ San Francisco, 01/20/24
65 yards, Jamaal Williams vs. L.A. Rams, 01/16/21	50-74 YARDS RUSHING	56 yards, Tony Pollard @ Dallas, 01/14/24
* Never Has Happened *	FIVE TOUCHDOWNS RUSHING	* Never Has Happened *
* Never Has Happened *	FOUR TOUCHDOWNS RUSHING	4 tds, Raheem Mostert: (36, 9, 18, 22) @ San Francisco, 01/19/20
3 tds, Aaron Jones: (3, 1, 9) @ Dallas, 01/14/24	THREE TOUCHDOWNS RUSHING	3 tds, Shaun Alexander: (1, 1, 1) vs. Seattle, 01/04/04
2 tds, Aaron Jones: (1, 1) vs. Seattle, 01/12/20	TWO TOUCHDOWNS RUSHING	2 tds, Christian McCaffrey: (39, 6) @ San Francisco, 01/20/24
* Never Has Happened *	TWO PLAYERS WITH TWO TDS RUSHING	* Never Has Happened *
* Never Has Happened *	THREE PLAYERS WITH ONE TD RUSHING	* Never Has Happened *
* Never Has Happened *	30+ RUSHING ATTEMPTS	* Never Has Happened *
* Never Has Happened *	40+ RUSHING ATTEMPTS	* Never Has Happened *
* Never Has Happened *	400+ YARDS RUSHING (TEAM)	* Never Has Happened *
* Never Has Happened *	300+ YARDS RUSHING (TEAM)	323 yards, San Francisco 45, Green Bay 31 @ San Francisco, 01/12/13
235 yards, Green Bay 42, Seattle 20 vs. Seattle, 01/12/08	200+ YARDS RUSHING (TEAM)	285 yards, San Francisco 37, Green Bay 20 @ San Francisco, 01/19/20
	RECEIVING	
125 yards/116 yards, Davante Adams/Randall Cobb vs. N.Y. Giants, 01/08/17	TWO 100-YARD RECEIVERS	110 yards/103 yards, CeeDee Lamb/Michael Gallup @ Dallas, 01/14/24
151 yards, Romeo Doubs @ Dallas, 01/14/24	100+ YARDS RECEIVING	110 yards/103 yards, CeeDee Lamb/Michael Gallup @ Dallas, 01/14/24
* Never Has Happened *	200+ YARDS RECEIVING	* Never Has Happened *
* Never Has Happened *	300+ YARDS RECEIVING	* Never Has Happened *
* Never Has Happened *	FIVE TOUCHDOWN RECEPTIONS	* Never Has Happened *
* Never Has Happened *	FOUR TOUCHDOWN RECEPTIONS	* Never Has Happened *

3 tds, Randall Cobb: (42, 30, 16) vs. N.Y. Giants, D1/08/17	THREE TOUCHDOWN RECEPTIONS	3 tds, Jake Ferguson: (1, 7, 14) @ Dallas, 01/14/24
2 tds, Davante Adams: (20, 40) vs. Seattle, 01/12/20	TWO TOUCHDOWN RECEPTIONS	2 tds, Julio Jones: (5, 73) @ Atlanta, 01/22/1
Never Has Happened *	TWO PLAYERS WITH TWO TD RECEPTIONS	Larry Fitzgerald: (33, 11)/Early Doucet: (15, 15) @ Arizona, 01/10/1
51 yards, Romeo Doubs @ Dallas, 01/14/24	150+ YARDS RECEIVING	180 yards, Julio Jones @ Atlanta, 01/22/1
Never Has Happened *	10 OR MORE RECEPTIONS	10 , Jake Ferguson @ Dallas, 01/14/2
	COMBINED YARDS	···,·····,····,···
01 yards/316 yards, Eddie Lacy/Aaron Rodgers vs. allas, 01/11/15	100-YARD RUSHER AND 300-YARD PASSER	124 yards/302 yards, Ezekiel Elliott/Dak Prescott @ Dallas, 01/15/1
5 yards/346 yards, Marquez Valdes- cantling/Aaron Rodgers vs. Tampa Bay, 01/24/21	100-YARD RECEIVER AND 300-YARD PASSER	110/103 yards/403 yards, CeeDee Lamb/Michae Gallup/Dak Prescott @ Dallas, 01/14/2
8 yards/151 yards, Aaron Jones/Romeo Doubs @ allas, 01/14/24	100-YARD RUSHER AND 100-YARD RECEIVER	124 yards/132 yards, Ezekiel Elliott/Dez Bryant @ Dallas, 01/15/1
11 yards/316 yards/116 yards, Eddie Lacy/Aaron odgers andall Cobb vs. Dallas, 01/11/15	100-YARD RUSHER, 300-YARD PASSER, 100-YARD RECEIVER	124 yards/302 yards/132 yards, Ezekiel Elliott/Da Prescol Dez Bryant @ Dallas, 01/15/1
01 yards/116/117 yards, Eddie Lacy/Randall obb/Davante Adams vs. Dallas, 01/11/15	100-YARD RUSHER/TWO 100-YARD RECEIVERS	* Never Has Happened
25/116 yards/362 yards, Davante Adams/Randall bbb/Aaron Rodgers vs. N.Y. Giants, 01/08/17	TW0 100-YARD RECEIVERS/300-YARD PASSER	110/103 yards/403 yards, CeeDee Lamb/Michae Gallup/Dak Prescott @ Dallas, 01/14/24
	DEFENSE	
4 yards, Darnell Savage: (2:00) (Shotgun) 4-D.Prescott ss short left intended for 88-C.Lamb INTERCEPTED by 26- Savage at GB 36. 26-D.Savage for 64 yards, TOUCHDOWN. @ allas, 01/14/24	INTERCEPTED PASS RETURNED FOR A TOUCHDOWN	* Never Has Happened
Never Has Happened *	FUMBLE RETURNED FOR A TOUCHDOWN	 Yards, Karlos Dansby: (13:50) (Shotgun) 12-A.Rodger sacked at GB 17 for -7 yards (27-M.Adams), FUMBLES (27 M.Adams) [27-M.Adams], RECOVERED by ARZ-58-K.Dansby GB 17. 58-K.Dansby for 17 yards, TOUCHDOWN. @ Artizona 01/10/11
Never Has Happened *	SAFETY SCORED	Preston Smith: (10:33) (Shotgun) 12-A.Rodgers sacked in En Zone for -5 yards, SAFETY (94-P.Smith). @ Washingtor 01/10/1
Never Has Happened *	SHUTOUT	* Never Has Happened
Never Has Happened *	SIX-SACK GAME	* Never Has Happened
Never Has Happened *	FIVE-SACK GAME	* Never Has Happened
Never Has Happened *	FOUR-SACK GAME	* Never Has Happened
Never Has Happened *	THREE-SACK GAME	3.0 sk, Shaquil Barrett vs. Tampa Bay, 01/24/2
0 sk, Rashan Gary vs. San Francisco, 01/22/22	TWO-SACK GAME	2.0 sk/2.0 sk, Arik Armstead/Nick Bosa vs. Sa Francisco, 01/22/2
Never Has Happened *	TWO INTERCEPTIONS BY TEAMMATES	Tommy Polley/Aeneas Williams @ St. Louis 01/20/0
Never Has Happened *	TWO OPPONENT FUMBLE RECOVERIES	* Never Has Happened
3 yards, Damarious Randall vs. N.Y. Giants, /08/17	70+ YARD INTERCEPTION RETURN	* Never Has Happened
ints, Jaire Alexander vs. Tampa Bay, 01/24/21	TWO INTERCEPTIONS	2 ints, Dre Greenlaw @ San Francisco, 01/20/2
Never Has Happened *	THREE INTERCEPTIONS	* Never Has Happened
Never Has Happened *	FOUR INTERCEPTIONS	* Never Has Happened
Never Has Happened *	LESS THAN 25 RUSHING YARDS	* Never Has Happened
3 yards, N.Y. Giants 23, Green Bay 20 vs. N.Y. ants, 01/20/08	LESS THAN 50 RUSHING YARDS	40 yards, Arizona 26, Green Bay 20 @ Arizona 01/16/1
6 yards, Tampa Bay 31, Green Bay 26 vs. Tampa ay, 01/24/21	LESS THAN 100 RUSHING YARDS	67 yards, San Francisco 13, Green Bay 10 vs. Sa Francisco, 01/22/2
Never Has Happened *	LESS THAN 50 NET PASSING YARDS	* Never Has Happened
Never Has Happened *	LESS THAN 100 NET PASSING YARDS	69 yards, San Francisco 37, Green Bay 20 @ Sa Francisco, 01/19/2
Never Has Happened *	LESS THAN 150 NET PASSING YARDS	106 yards, San Francisco 13, Green Bay 10 vs. San Francisco, 01/22/2
Never Has Happened *	LESS THAN 150 YARDS NET OFFENSE	* Never Has Happened
94 yards, Green Bay 48, Atlanta 21 @ Atlanta, 1/15/11	LESS THAN 200 YARDS NET OFFENSE	* Never Has Happened
12 yards, San Francisco 13, Green Bay 10 vs. San rancisco, 01/22/22	LESS THAN 300 YARDS NET OFFENSE	263 yards, San Francisco 13, Green Bay 10 vs. Sa Francisco, 01/22/2

THEL	AST TIME (POSTSE	ASON)
3 to, Tampa Bay 31, Green Bay 26 vs. Tampa Bay, 01/24/21	FORCED THREE-PLUS TURNOVERS	3 to, San Francisco 37, Green Bay 20 @ Sar Francisco, 01/19/20
4 to, N.Y. Giants 37, Green Bay 20 vs. N.Y. Giants, 01/15/12	FORCED FOUR-PLUS TURNOVERS	4 to, Green Bay 48, Atlanta 21 @ Atlanta, 01/15/1
5 to, Atlanta 27, Green Bay 7 vs. Atlanta, 01/04/03	FORCED FIVE-PLUS TURNOVERS	5 to, Seattle 28, Green Bay 22 @ Seattle, 01/18/1
2 to, San Francisco 24, Green Bay 21 @ San Francisco, 01/20/24	AT LEAST ONE TURNOVER	2 to, Green Bay 48, Dallas 32 @ Dallas, 01/14/24
	SPECIAL TEAMS	
* Never Has Happened *	KICKOFF RETURNED FOR A TOUCHDOWN	102 yards, Eric Weems: 2-M.Crosby kicks 72 yards from Gi 30 to ATL -2. 14-E.Weems for 102 yards, TOUCHDOWN. @ Atlanta, 01/15/1
* Never Has Happened *	PUNT RETURNED FOR A TOUCHDOWN	* Never Has Happened
* Never Has Happened *	BLOCKED FIELD GOAL RETURNED FOR A TOUCHDOWN	* Never Has Happened
* Never Has Happened *	BLOCKED PUNT RETURNED FOR A TOUCHDOWN	Jordan Willis: (4:50) 7-C.Bojorquez punt is BLOCKED by 94 J.Willis, Center-46-S.Wirtel, RECOVERED by SF-29-T.Hufanga GB 6. 29-T.Hufanga for 6 yards, TOUCHDOWN. vs. Sar Francisco, 01/22/22
56 yards, Mason Crosby: (1:38) (Field Goal formation) 2- M.Crosby 56 yard field goal is GOOD, Center-61-8.Goode, Holder-10-J.Schum. @ Dallas, 01/15/17	MADE FIELD GOAL OF 50 YARDS OR LONGER	52 yards, Jake Moody: (15:00) 4-J.Moody 52 yard field goa is GOOD, Center-46-T.Pepper, Holder-18-M.Wishnowsky. @ Sat Francisco, 01/20/24
39 yards, Mason Crosby: (103) 2-M.Crosby 39 yard field goal is BLOCKED (1-J.Ward), Center-46-S.Wirtel, Holder-7- C.Bojorquez, recovered by GB-7-C.Bojorquez at SF 29. vS. San Francisco, 01/22/22	BLOCKED FIELD GOAL	48 yards, Jake Moody: (:10) 4-J.Moody 48 yard field goal is BLOCKED (96-C.Wooden), Center-46-T.Pepper, Holder-18 M.Wishnowsky. @ San Francisco, 01/20/24
Corey Bojorquez: (4:50) 7-C.Bojorquez punt is BLOCKED by 94-J.Willis, Center-46-S.Wirtel, RECOVERED by SF-29-T.Hufanga at G6 6.29-T.Hufanga for 6 yards, TOUCHDOWN. vs. San Francisco, 01/22/22	BLOCKED PUNT	* Never Has Happened *
Green Bay 48, Atlanta 21 @ Atlanta, 01/15/11	NO PUNTS	* Never Has Happened
Anders Carlson: 17-A.Carlson extra point is No Good, Hit Right Upright, Center-42-M.Orzech, Holder-19-D.Whelan. @ Dallas, 01/14/24	MISSED POINT AFTER TOUCHDOWN ATTEMPT	Brandon Aubrey: 17-B.Aubrey extra point is No Good, Hi Right Upright, Center-44-T.Sieg, Holder-5-B.Anger. @ Dallas 01/14/24
* Never Has Happened *	POINT AFTER TOUCHDOWN ATTEMPT BLOCKED	Ryan Longwell [Dana Stubblefield blocked] vs. Sa Francisco, 01/13/0
Brandon Underwood: 2-M.Crosby kicks onside 13 yards from GB 30 to GB 43. RECOVERED by GB-33-B.Underwood. @ Arizona, 01/10/10	SUCCESSFUL ONSIDE KICK	Chris Matthews: (Onside Kick formation) 4-S.Hauschka kick onside 15 yards from SEA 35 to 50, impetus ends at SEA 48 RECOVERED by SEA-13-C.Matthews. @ Seattle, 01/18/15
* Never Has Happened *	FOUR FIELD GOALS	* Never Has Happened
5 fg, Mason Crosby: (18, 19, 40, 48, 48) @ Seattle, 01/18/15	FIVE FIELD GOALS	* Never Has Happened
* Never Has Happened *	SIX FIELD GOALS	* Never Has Happened
56 yards, Mason Crosby: (:03) (Field Goal formation) 2- M.Crosby 51 yard field goal is GOOD, Center-61-B.Goode, Holder-10-J.Schum. @ Dallas, 01/15/17	50-59 YARD FIELD GOAL	52 yards, Jake Moody: (15:00) 4-J.Moody 52 yard field goa is GOOD, Center-46-T.Pepper, Holder-18-M.Wishnowsky. @ Sat Francisco, 01/20/24
* Never Has Happened *	60+ YARD FIELD GOAL	* Never Has Happened
* Never Has Happened *	THREE FIELD GOALS	3 fg, Robbie Gould: (54, 27, 42) @ San Francisco 01/19/20
* Never Has Happened *	50-69 YARD PUNT RETURN	* Never Has Happened
* Never Has Happened *	70-89 YARD PUNT RETURN	* Never Has Happened
* Never Has Happened *	90+ YARD PUNT RETURN	* Never Has Happened
62 yds, JK Scott @ San Francisco, 01/19/20	60-69 YARD PUNT	64 yds, Johnny Hekker vs. L.A. Rams, 01/16/2
* Never Has Happened *	70+ YARD PUNT	* Never Has Happened
* Never Has Happened *	PUNTED 10+ TIMES	* Never Has Happened
* Never Has Happened *	50-69 YARD KICKOFF RETURN	* Never Has Happened
73 yards, Keisean Nixon @ San Francisco, 01/20/24	70-89 YARD KICKOFF RETURN	* Never Has Happened
* Never Has Happened *	90+ YARD KICKOFF RETURN	102t yards, Eric Weems @ Atlanta, 01/15/1
	TEAM/MISCELLANEOUS	
415 yards, Dallas 510, Green Bay 415 @ Dallas, 01/14/24	400+ TOTAL YARDS OF OFFENSE	493 yards, Atlanta 493, Green Bay 367 @ Atlanta 01/22/1
* Never Has Happened *	500+ TOTAL YARDS OF OFFENSE	510 yards, Dallas 510, Green Bay 415 @ Dallas 01/14/2·
* Never Has Happened *	TOUCHDOWN ON OFFENSE, DEFENSE AND SPECIAL TEAMS	* Never Has Happened
Jordan Love: TWO-POINT CONVERSION ATTEMPT. 10-J.Love pass to 33-A.Jones is complete. ATTEMPT SUCCEEDS. @ San Francisco, 01/20/24	MADE TWO-POINT CONVERSION	Rico Dowdle/Dak Prescott: TWO-POINT CONVERSION ATTEMPT. 23-R.Dowdle rushes left guard. ATTEMPT SUCCEEDS.TWO-POINT CONVERSION ATTEMPT. 4-D.Prescot rushes left end. ATTEMPT SUCCEEDS. @ Dallas, 01/14/24

THE LAST TIME (POSTSEASON)

	A CONTRACTOR OF A CONTRACTOR O	1 1 1 1 1 1 1 1 1 1 1 1 1 1 1 1 1 1 1
Aaron Rodgers: TWO-POINT CONVERSION ATTEMPT. 12- A Rodgers pass to 19-E.St. Brown is incomplete. ATTEMPT FAILS. vs. Tampa Bay, 01/24/21	FAILED TWO-POINT CONVERSION	Russell Wilson: two-point conversion attempt. 3- R.Wilson is sacked. ATTEMPT FAILS. vs. Seattle, $01/12/20$
* Never Has Happened *	50+ POINTS	Arizona 51, Green Bay 45 @ Arizona, 01/10/10
Green Bay 48, Dallas 32 @ Dallas, 01/14/24	40+ POINTS	Atlanta 44, Green Bay 21 @ Atlanta, 01/22/17
Green Bay 33, Seattle 27 vs. Seattle, 01/04/04	OVERTIME WIN	Arizona 26, Green Bay 20 @ Arizona, 01/16/16
Arizona 26, Green Bay 20 @ Arizona, 01/16/16	OVERTIME LOSS	Green Bay 33, Seattle 27 vs. Seattle, 01/04/04
* Never Has Happened *	OVERTIME TIE	* Never Has Happened *
* Never Has Happened *	20 FIRST-QUARTER POINTS	* Never Has Happened *
Green Bay 20, Dallas 7 @ Dallas, 01/14/24	20 SECOND-QUARTER POINTS	San Francisco 20, Green Bay 0 @ San Francisco, 01/19/20
* Never Has Happened *	20 THIRD-QUARTER POINTS	* Never Has Happened *
Green Bay 21, Arizona 7 @ Arizona, 01/10/10	20 FOURTH-QUARTER POINTS	* Never Has Happened *
* Never Has Happened *	SHUTOUT AT HOME	* Never Has Happened *
* Never Has Happened *	SHUTOUT ON THE ROAD	* Never Has Happened *
Green Bay 33, Seattle 27 VS. Seattle, 01/04/04	OVERTIME WIN AT HOME	N.Y. Giants 23, Green Bay 20 vs. N.Y. Giants, 01/20/08
* Never Has Happened *	OVERTIME WIN ON THE ROAD	Arizona 26, Green Bay 20 @ Arizona, 01/16/16
10 pen, Green Bay 26, Dallas 21 vs. Dallas, 01/11/15	10 PENALTIES	* Never Has Happened *
* Never Has Happened *	NO PENALTIES	* Never Has Happened *
0 to, Green Bay 48, Dallas 32 @ Dallas, 01/14/24	NO TURNOVERS	0 to, San Francisco 24, Green Bay 21 @ San Francisco, 01/20/24
3 td, Tampa Bay 31, Green Bay 26 (14:15) (Shotgun) A.Rodgers pass deep right to Waldes-Scantling for 50 yards. TOUCHDOWN. (9:33) (Shotgun) A.Rodgers pass short middle to R. Tomyan for 8 yards. TOUCHDOWN. (26) (Shotgun) A.Rodgers pass short middle to D.Adams for 2 yards, TOUCHDOWN. vs. Tampa Bay, 01/24/21	THREE TOTAL TOUCHDOWNS	3 td, San Francisco 24, Green Bay 21 (8:48) (Shotgun) B.Purdy pass deep right to G. Kittle for 32 yards, TOUCHDOWN. (7:47) C.McCaffrey right guard for 39 yards. TOUCHDOWN. (1:11) C.McCaffrey right guard for 6 yards. TOUCHDOWN. @ San Francisco, 01/20/24
4 td, Green Bay 32, L.A. Rams 18 (11:40) (Shotgun) A.Rodgers pass short right to D.Adams for 1 yard, TOUCHODWN. (3:36) (Shotgun) A.Rodgers scrambles right end for 1 yard, TOUCHODWN. (12:14) A.Jones left guard for 1 yard, TOUCHDOWN. (12:14) A.Jones left guard for 1 yard, TOUCHDOWN. (7:00) A.Rodgers pass deep middle to A.Lazard for 58 yards, TOUCHDOWN. vs. L.A. Rams, 01/16/21	FOUR TOTAL TOUCHDOWNS	4 td, Green Bay 48, Dallas 32 (:02) (Shotgun) D.Prescott pass short right to J.Ferguson for 1 yard, TOUCHOOWN. (3:07) (Shotgun) T.Pollard up the middle for 1 yard, TOUCHOOWN. (5:58) (No Huddle, Shotgun) D.Prescott pass short middle to J.Ferguson for 7 yards, TOUCHODWN. (3:30) (Shotgun) D.Prescott pass short middle to J.Ferguson for 14 yards, TOUCHOOWN. @ Dallas, 01/14/24
* Never Has Happened *	OVER 40:00 TIME OF POSSESSION (NON-OT)	* Never Has Happened *
@ Dallas, 01/14/24	NO SACKS/NO INTERCEPTIONS ALLOWED	@ Atlanta, 01/22/17
(7, 20, 14, 7 Points), Green Bay 48, Dallas 32 @ Dallas, 01/14/24	SCORE TOUCHDOWN IN EACH QUARTER	(10, 14, 13, 7 Points), Atlanta 44, Green Bay 21 @ Atlanta, 01/22/17
35 (second half), Arizona 51, Green Bay 45 @ Arizona, 01/10/10	30 ONE-HALF POINTS	* Never Has Happened *
Green Bay 38, N.Y. Giants 13 vs. N.Y. Giants, 01/08/17	WON GAME BY 20+ POINTS	Atlanta 44, Green Bay 21 @ Atlanta, 01/22/17

TRANSACTIONS BY DATE

			TRANSACTI
		PLAYER	TRANSACTION
12/28	S	Omar Brown	Elevated from the practice squad to the
12/24	RB	Deshaun Fenwick	active roster for gameday Signed to practice squad
12/24		Ellis Merriweather	Signed to practice squad Placed on practice squad; injured
12/23		Omar Brown	Elevated from the practice squad to the
			active roster for gameday
12/23		Luke Musgrave	Activated off injured reserve
12/11		Jonathan Ford	Contract terminated by player
		Jeremiah Martin	Signed to practice squad
12/9 12/9	OL T	Michael Jordan Spencer Rolland	Signed to practice squad Released from practice squad
12/5	CB	Kalen King	Elevated from the practice squad to the
12/0	00	Raion Ring	active roster for gameday
11/30	LB	Michael Barrett	Signed to practice squad
11/30		Marquis Hayes	Signed to practice squad
11/30		Malik Knowles	Released from practice squad
11/26		Jamin Davis	Contract terminated by player
11/20 11/20		MarShawn Lloyd	Placed on reserve/non-football illness
11/20		Alex McGough MarShawn Lloyd	Signed to practice squad Activated off injured reserve
11/16		Jordan Morgan	Placed on injured reserve
11/16		Robert Rochell	Signed to active roster from practice squad
11/5	DL	Preston Smith	Traded to the Pittsburgh Steelers
11/2	CB	Kamal Hadden	Elevated from the practice squad to the
			active roster for gameday
10/29		Jamin Davis	Signed to practice squad
10/29		Chris Russell	Released from practice squad
10/26	CB	Robert Rochell	Elevated from the practice squad to the
10/25	DI	Jonathan Ford	active roster for gameday Signed to practice squad
10/25		Jonathan Ford	Released
10/23		Matt Orzech	Signed
10/22		Andrew Beck	Released from practice squad
10/21	DL	Jonathan Ford	Activated off injured reserve/designated to
			return
10/21		Matt Orzech	Released
10/19	FB	Andrew Beck	Elevated from the practice squad to the active roster for gameday
10/16	WP	Malik Knowles	
10/16		Brandon McManus	Signed to practice squad Signed
10/16		Brayden Narveson	Released
10/15	T	Spencer Rolland	Signed to practice squad
10/15		Lecitus Smith	Contract terminated by player
10/14		TJ Luther	Placed on practice squad; injured
10/12	FB	Andrew Beck	Elevated from the practice squad to the
			active roster for gameday
10/11	TE	John FitzPatrick	Signed to the active roster from the Atlanta Falcons' practice squad
10/11	TE	Luke Musgrave	Placed on injured reserve
10/9	CB	Robert Rochell	Signed to practice squad
10/7	CB	Robert Rochell	Released
10/5	FB	Andrew Beck	Elevated from the practice squad to the
			active roster for gameday
10/5	WR	Romeo Doubs	Placed on the reserve/suspended list by the
10/5	CB	Robert Rochell	club for one game Signed to active roster from practice squad
9/28	CB	Kamal Hadden	Elevated from the practice squad to the
5/20	00	Ramarnadoon	active roster for gameday
9/28	CB	Robert Rochell	Elevated from the practice squad to the
			active roster for gameday
9/26	TE	Messiah Swinson	Signed to practice squad
9/24	TE	Johnny Lumpkin	Released from practice squad
9/21	QB	Sean Clifford	Elevated from the practice squad to the active roster for gameday
9/21	CB	Robert Rochell	active roster for gameday Elevated from the practice squad to the
			active roster for gameday
9/18	WR	Cornelius Johnson	Signed to practice squad
9/17	RB	Chris Brooks	Signed to active roster from practice squad
9/17	RB	MarShawn Lloyd	Placed on injured reserve
9/14	QB	Sean Clifford	Elevated from the practice squad to the
9/10	TE	Johnny Lumpkin	active roster for gameday Signed to practice squad
9/10 9/10	WR	TJ Luther	Signed to practice squad Signed to practice squad
9/10 9/10	RB	La'Mical Perine	Released from practice squad
		Jalen Wayne	Released from practice squad
	WR		
9/10	WR RB	Ellis Merriweather	Elevated from the practice squad to the
9/10 9/6	RB	Ellis Merriweather	Elevated from the practice squad to the active roster for gameday
9/10 9/6 9/3	RB RB	Ellis Merriweather Chris Brooks	active roster for gameday Signed to practice squad
9/10 9/6 9/3 9/3	RB RB TE	Ellis Merriweather Chris Brooks Messiah Swinson	active roster for gameday Signed to practice squad Contract terminated by player
9/10 9/6 9/3 9/3 8/30	RB RB TE FB	Ellis Merriweather Chris Brooks Messiah Swinson Andrew Beck	active roster for gameday Signed to practice squad Contract terminated by player Signed to practice squad
9/10 9/6 9/3 9/3 8/30 8/30	RB RB TE FB CB	Ellis Merriweather Chris Brooks Messiah Swinson Andrew Beck Kamal Hadden	active roster for gameday Signed to practice squad Contract terminated by player Signed to practice squad Signed to practice squad
9/10 9/6 9/3 9/3 8/30 8/30 8/30	RB TE FB CB RB	Ellis Merriweather Chris Brooks Messiah Swinson Andrew Beck Kamal Hadden Nate McCrary	active roster for gameday Signed to practice squad Contract terminated by player Signed to practice squad Signed to practice squad/injured reserve Placed on practice squad/injured reserve
9/10 9/6 9/3 9/3 8/30 8/30 8/30 8/30	RB TE FB CB RB RB	Ellis Merriweather Chris Brooks Messiah Swinson Andrew Beck Kamal Hadden Nate McCrary La'Mical Perine	active roster for gameday Signed to practice squad Contract terminated by player Signed to practice squad Signed to practice squad/injured reserve Signed to practice squad
9/10 9/6 9/3 9/3 8/30 8/30 8/30 8/30 8/30	RB TE FB CB RB RB S	Ellis Merriweather Chris Brooks Messiah Swinson Andrew Beck Kamal Hadden Nate McCrary La'Mical Perine Omar Brown	active roster for gameday Signed to practice squad Contract terminated by player Signed to practice squad Signed to practice squad Placed on practice squad/injured reserve Signed to practice squad Signed to practice squad
9/10 9/6 9/3 9/3 8/30 8/30 8/30 8/30 8/30	RB TE FB CB RB RB	Ellis Merriweather Chris Brooks Messiah Swinson Andrew Beck Kamal Hadden Nate McCrary La'Mical Perine	active roster for gameday Signed to practice squad Contract terminated by player Signed to practice squad Signed to practice squad/injured reserve Placed on practice squad/injured reserve Signed to practice squad Signed to practice squad Claimed off waivers from the Tennessee
9/10 9/6 9/3 9/3 8/30 8/30 8/30 8/30 8/30 8/29 8/29	RB TE FB CB RB RB S	Ellis Merriweather Chris Brooks Messiah Swinson Andrew Beck Kamal Hadden Nate McCrary La'Mical Perine Omar Brown	active roster for gameday Signed to practice squad Contract terminated by player Signed to practice squad Signed to practice squad/ Placed on practice squad/ Signed to practice squad Claimed off waivers from the Tennessee Titans
9/10 9/6 9/3 9/3 8/30 8/30 8/30 8/30 8/29 8/29 8/29	RB TE FB CB RB RB S K	Ellis Merriweather Chris Brooks Messiah Swinson Andrew Beck Kamal Hadden Nate McCrary La'Mical Perine Omar Brown Brayden Narveson Chris Russell	active roster for gameday Signed to practice squad Contract terminated by player Signed to practice squad Signed to practice squad Placed on practice squad/injured reserve Signed to practice squad Claimed off waivers from the Tennessee Titans Signed to practice squad
9/10 9/6 9/3 9/3 8/30 8/30 8/30 8/30 8/29 8/29 8/29 8/28 8/28	RB TE FB CB RB RB S K LB	Ellis Merriweather Chris Brooks Messiah Swinson Andrew Beck Kamal Hadden Nate McCrary La'Mical Perine Omar Brown Brayden Narveson	active roster for gameday Signed to practice squad Contract terminated by player Signed to practice squad Signed to practice squad/ Placed on practice squad/ Signed to practice squad Claimed off waivers from the Tennessee Titans

0.15.5			
8/28 8/28	DL	James Ester Alex Hale	Signed to practice squad Signed to practice squad
8/28	WR	Julian Hicks	Signed to practice squad
8/28	G/T	Donovan Jennings	Signed to practice squad
8/28	K	Greg Joseph	Released
8/28 8/28	CB RB	Kalen King Nate McCrary	Signed to practice squad Signed to practice squad
8/28	RB	Ellis Merriweather	Signed to practice squad
8/28	CB	Robert Rochell	Signed to practice squad
8/28 8/28	G/C TE	Lecitus Smith Messiah Swinson	Signed to practice squad Signed to practice squad
8/27	DL	Deslin Alexandre	Released
8/27	DL	Brevin Allen	Released
8/27	DL	Keshawn Banks	Released
8/27 8/27	K QB	Anders Carlson Sean Clifford	Released
8/27	CB	LJ Davis	Waived/injured
8/27	TE	Tyler Davis	Placed on injured reserve
8/27 8/27	RB WR	AJ Dillon Grant DuBose	Placed on injured reserve
8/27	DL	James Ester	Released
8/27	DL	Jonathan Ford	Placed on injured reserve/designated for return
8/27	LB	Ralen Goforth	Waived/injured
8/27 8/27	CB K	Gemon Green Alex Hale	Released
8/27	WR	Julian Hicks	Released
8/27	G/T	Donovan Jennings	Released
8/27	S	Anthony Johnson Jr.	
8/27 8/27	T CB	Caleb Jones Kalen King	Released
8/27	RB	Nate McCrary	Released
8/27	RB	Ellis Merriweather	Released
8/27	DL	Zach Morton	Released
8/27 8/27	G/T TE	Royce Newman Henry Pearson	Released
8/27	QB	Michael Pratt	Released
8/27	CB	Robert Rochell	Released
8/27	LB	Chris Russell	Released
8/27 8/27	S DL	Benny Sapp III Keonte Schad	Released Released
8/27	G/C	Lecitus Smith	Released
8/27	WR	Dimitri Stanley	Released
8/27 8/27	TE	Messiah Swinson	Released
8/27	WR	Luke Tenuta Samori Toure	Released
8/27	DL	Spencer Waege	Released
8/27	WR	Jalen Wayne	Released
8/27 8/27	LB TE	Kristian Welch Joel Wilson	Released
8/27	LB	Christian Young	Released
8/22	DL	Keonte Schad	Signed
8/21	DL	Kenneth Odumegwu	Released
8/20 8/20	RB FB	Jarveon Howard Henry Pearson	Waived/injured Signed
8/14	LS	Peter Bowden	Released
8/14	S	Tyler Coyle	Released
8/14 8/14	RB LB	Nate McCrary Chris Bussell	Signed
8/7	DL	Chris Russell Brevin Allen	Signed Signed
8/7	CB	Don Callis	Waived/injured
8/7	DL	Zach Morton	Signed Weiwerd
8/7 8/5	WR QB	Rory Starkey Jacob Eason	Waived/injured Released
7/30	LS	Peter Bowden	Signed
7/30	CB	Don Callis	Signed
7/30	CB	LJ Davis	Signed
7/30 7/30	CB FB	Zyon Gilbert Henry Pearson	Released Released
7/30	K	James Turner	Released
7/27	QB	Jordan Love	Signed contract extension
7/23 7/23	LS QB	Peter Bowden Jacob Eason	Released
7/21	DL	Kenny Clark	Signed Contract extension
7/19	WR	Alex McGough	Waived/injured
7/19	WR	Rory Starkey	Signed
7/19 6/24	WR K	Jalen Wayne James Turner	Signed Claimed off waivers from the Detroit Lions
6/19	K	Jack Podlesny	Released
6/13	T/G	Jordan Morgan	Signed
6/3	S	Javon Bullard	Signed
5/23 5/14	LB OL	Edgerrin Cooper Travis Glover	Signed Signed
5/14	LB	Ty'Ron Hopper	Signed
5/14	RB	MarShawn Lloyd	Signed
5/14 5/14	OL S	Jacob Monk Kitan Oladapo	Signed Signed
5/14	S	Evan Williams	Signed

TRANSACTIONS BY DATE

5/13	DL	Spencer Waege	Claimed off waivers from the San Francisco 49ers
5/6	WR	Julian Hicks	Signed
5/6	CB	Anthony Johnson	Released
5/6	DL	Deandre Johnson	Released
5/6	WR	Thyrick Pitts	Waived/injured
5/6	0L	Lecitus Smith	Signed
5/6	WR	Dimitri Stanley	Signed
5/3	LS	Peter Bowden	Signed
5/3	DL	James Ester	Signed
5/3	LB	Ralen Goforth	Signed
5/3	RB	Jarveon Howard	Signed
5/3	OL	Donovan Jennings	Signed
5/3	CB	Kalen King	Signed
5/3	QB	Michael Pratt	Signed
5/3	TE	Messiah Swinson	Signed
4/18	Т	Andre Dillard	Signed
4/10	CB	Gemon Green	Signed
3/28	Κ	Greg Joseph	Signed
3/23	LB	Eric Wilson	Re-signed
3/19	CB	Robert Rochell	Re-signed
3/15	RB	AJ Dillon	Re-signed
3/15	CB	Keisean Nixon	Re-signed
3/14	RB	Josh Jacobs	Signed

3/14	S	Xavier McKinney	Signed
3/14	LB	Kristian Welch	Re-signed
3/13	LB	De'Vondre Campbell	Released
3/12	CB	Corey Ballentine	Re-signed
3/12	TE	Tyler Davis	Re-signed
3/11	Т	David Bakhtiari	Released
3/11	RB	Aaron Jones	Released
1/24	Κ	Jack Podlesny	Signed
1/22	LB	Keshawn Banks	Signed
1/22	S	Tyler Coyle	Signed
1/22	WR	Grant DuBose	Signed
1/22	DL	Jonathan Ford	Signed
1/22	CB	Zyon Gilbert	Signed
1/22	CB	Anthony Johnson	Signed
1/22	QB	Alex McGough	Signed
1/22	RB	Ellis Merriweather	Signed
1/22	LB	Arron Mosby	Signed
1/22	LB	Kenneth Odumegwu	Signed
1/22	FB	Henry Pearson	Signed
1/22	WR	Thyrick Pitts	Signed
1/22	Т	Kadeem Telfort	Signed
1/22	TE	Joel Wilson	Signed

TRANSACTIONS BY PLAYER

Alexander, Jaire - CB 1/4/25 Placed on injured reserve

Alexandre, Deslin - DL

8/27/24 Released 8/28/24 Signed to practice squad

Allen, Brevin - DL

8/7/24 Signed 8/27/24 Released

Bakhtiari, David - T 3/11/24 Released

Ballentine, Corey - CB 3/12/24 Re-signed

Banks, Keshawn - DL

1/22/24 Signed 8/27/24 Released

Barrett, Michael - LB

11/30/24 Signed to practice squad 1/4/25 Elevated from the practice squad to the active roster for gameday

Beck, Andrew - FB

	Signed to practice squad
10/5/24	Elevated from the prac-
	tice squad to the active
	roster for gameday
10/12/24	Elevated from the prac-
	tice squad to the active
	roster for gameday
10/19/24	Elevated from the prac-
	tice squad to the active
	roster for gameday
10/22/24	Released from practice
	squad

Bowden, Peter - LS

5/3/24	Signed
	Released
7/30/24	Signed
8/14/24	Released

Brooks. Chris - RB

9/3/24 Signed to practice squad 9/17/24 Signed to active roster from practice squad

Brown, Omar - S

8/29/24	Signed to practice squad
12/23/24	Elevated from the prac-
	tice squad to the active
	roster for gameday
12/28/24	Elevated from the prac-
	tice squad to the active
	roster for gameday
1/4/25	Elevated from the prac-
	tice squad to the active
	roster for gameday

Bullard, Javon - S 6/3/24 Signed

Callis, Don - CB

7/30/24 Signed 8/7/24 Waived/injured

Campbell, De'Vondre - LB 3/13/24 Released

Carlson, Anders - K 8/27/24 Released

Clark, Kenny - DL

7/21/24 Signed contract extension

Clifford, Sean - QB

- 8/27/24 Released 8/28/24 Signed to practice squad 9/14/24 Elevated from the prac-
- tice squad to the active roster for gameday 9/21/24 Elevated from the prac-
- tice squad to the active roster for gameday

Cooper, Edgerrin - LB 5/23/24 Signed

Coyle, Tyler - S 1/22/24 Signed 8/14/24 Released

Davis, Jamin - LB

10/29/24 Signed to practice squad 11/26/24 Contract terminated by player

Davis, LJ - CB 7/30/24 Signed 8/27/24 Waived/injured

Davis, Tyler - TE 3/12/24 Re-signed 8/27/24 Placed on injured reserve

Dillard, Andre - T 4/18/24 Signed

Dillon, AJ - RB 3/15/24 Re-signed 8/27/24 Placed on injured reserve

Doubs, Romeo - WR 10/5/24 Placed on the reserve/ suspended list by the club for one game

DuBose, Grant - WR 1/22/24 Signed 8/27/24 Released

Ester, James - DL 5/3/24 Signed 8/27/24 Released 8/28/24 Signed to practice squad

Eason, Jacob - QB 7/23/24 Signed 8/5/24 Released

Fenwick, Deshaun - RB 12/24/24 Signed to practice squad

FitzPatrick, John - TE 10/11/24 Signed to the active roster from the Atlanta Falcons' practice squad

Ford, Jonathan - DL

- 1/22/24 Signed 8/27/24 Placed on injured reserve/designated for return
- 10/21/24 Activated off injured reserve/designated for return

10/23/24 Released 10/25/24 Signed to practice squad 12/11/24 Contract terminated by player

Gilbert, Zyon - CB

1/22/24 Signed 7/30/24 Released

Glover, Travis - T 5/14/24 Signed

Goforth, Ralen - LB 5/3/24 Signed 8/27/24 Waived/injured

Green, Gemon - CB 4/10/24 Signed 8/27/24 Released

Hadden, Kamal - CB

 8/30/24 Signed to practice squad
 9/28/24 Elevated from the practice squad to the active roster for gameday
 11/2/24 Elevated from the practice squad to the active

roster for gameday

Hale, Alex - K

8/7/24 Signed 8/27/24 Released 8/28/24 Signed to practice squad

Hayes, Marquis - G

11/30/24 Signed to practice squad

Hicks, Julian - WR

5/6/24 Signed 8/27/24 Released 8/28/24 Signed to practice squad

Hopper, Ty'Ron - LB 5/14/24 Signed

Howard, Jarveon - RB 5/3/24 Signed 8/20/24 Waived/injured

Jacobs, Josh - RB 3/14/24 Signed

Jennings, Donovan - G/T

5/3/24 Signed 8/27/24 Released 8/28/24 Signed to practice squad

Johnson, Anthony - CB 1/22/24 Signed 5/6/24 Released

Johnson, Cornelius - WR 9/18/24 Signed to practice squad

Johnson Jr., Anthony - S 8/27/24 Released

Johnson, Deandre - DL 5/6/24 Released

Jones, Aaron - RB 3/11/24 Released

Jones, Caleb - T 8/27/24 Released Jones, Trente - OL 5/3/24 Signed 5/13/24 Placed on reserve/ retired list

Jordan, Michael - OL 12/9/24 Signed to practice squad

Joseph, Greg - K 3/28/24 Signed 8/28/24 Released

King, Kalen - CB

5/3/24 Signed 8/27/24 Released 8/28/24 Signed to practice squad 12/5/24 Elevated from the practice squad to the active roster for gameday

Knowles, Malik - WR

10/16/24 Signed to practice squad 11/30/24 Released from practice squad

Lloyd, MarShawn - RB 5/14/24 Signed 9/17/24 Placed on injured reserve 11/18/24 Activated off injured reserve 11/20/24 Placed on reserve/ non-football illness 1/3/25 Placed on injured reserve

Love, Jordan - QB 7/27/24 Signed contract extension

Lumpkin, Johnny - TE 9/10/24 Signed to practice squad 9/24/24 Released from practice squad

Luther, TJ - WR 9/10/24 Signed to practice squad 10/14/24 Placed on practice squad; injured

Martin, Jeremiah - DL 12/11/24 Signed to practice squad

Mathews, Rodney - DL 5/3/24 Signed 5/9/24 Released

McCrary, Nate - RB

8/14/24 Signed 8/27/24 Released 8/28/24 Signed to practice squad 8/30/24 Placed on practice squad/injured reserve

McGough, Alex - WR

1/22/24 Signed 7/19/24 Waived/injured 11/20/24 Signed to practice squad

McKinney, Xavier - S 3/14/24 Signed

McManus, Brandon - K 10/16/24 Signed Merriweather, Ellis - RB

1/22/24 Signed 8/27/24 Released 8/28/24 Signed to practice squad 9/6/24 Elevated from the practice squad to the active roster for gameday 12/24/24 Placed on practice squad; injured

Monk, Jacob - C/G 5/14/24 Signed

Morgan, Jordan - T/G 6/13/24 Signed 11/16/24 Placed on injured reserve

Mosby, Arron - DL 1/22/24 Signed

Morton, Zach - DL 8/7/24 Signed 8/27/24 Released

Musgrave, Luke - TE 10/11/24 Placed on injured reserve 12/23/24 Activated off injured reserve

Narveson, Brayden - K 8/29/24 Claimed off waivers from Tennessee Titans 10/16/24 Released

Newman, Royce - G/T 8/27/24 Released

Nixon, Keisean - CB 3/15/24 Re-signed

Odumegwu, Kenneth - DL 1/22/24 Signed 8/21/24 Released

Oladapo, Kitan - S 5/14/24 Signed

Orzech, Matt - LS 10/21/24 Released 10/23/24 Signed

Pearson, Henry - TE

1/22/24 Signed 7/30/24 Released 8/20/24 Signed 8/27/24 Released

Perine, La'Mical - RB 8/30/24 Signed to practice squad 9/10/24 Released from practice squad

Pitts, Thyrick - WR 1/22/24 Signed 5/6/24 Waived/injured

Podlesny, Jack - K 1/24/24 Signed 6/19/24 Released

Pratt, Michael - QB 5/3/24 Signed 8/27/24 Released Rochell, Robert - CB

- 3/19/24 Re-signed
- 8/27/24 Released
- 8/28/24 Signed to practice squad 9/21/24 Elevated from the prac-
- tice squad to the active roster for gameday
- 9/28/24 Elevated from the practice squad to the active roster for gameday
- 10/5/24 Signed to the active roster from practice squad 10/7/24 Released
- 10/7/24 Released
- 10/9/24 Signed to practice squad 10/26/24 Elevated from the prac-
- tice squad to the active roster for gameday
- 11/16/24 Signed to the active roster from practice squad

Rolland, Spencer - T

10/15/24 Signed to practice squad 12/9/24 Released from practice squad

Russell, Chris - LB 8/14/24 Signed

8/27/24 Released 8/29/24 Signed to practice squad 10/29/24 Released from practice squad

Sapp III, Benny - S 8/27/24 Released

Schad, Keonte - DL 8/22/24 Signed 8/27/24 Released

- Smith, Lecitus G/C 5/6/24 Signed 8/27/24 Released 8/28/24 Signed to practice squad 10/15/24 Contract terminated by player
- Smith, Preston DL 11/5/24 Traded to the Pittsburgh Steelers

Stanley, Dimitri - WR 5/6/24 Signed 8/27/24 Released

Starkey, Rory - WR 7/19/24 Signed 8/7/24 Waived/injured

Swinson, Messiah - TE 5/3/24 Signed 8/27/24 Released 8/28/24 Signed to practice squad 9/3/24 Contract terminated by player 9/26/24 Signed to practice squad

Telfort, Kadeem - T 1/22/24 Signed

Tenuta, Luke - T 8/27/24 Released

Toure, Samori - WR 8/27/24 Released

Turner, James - K

6/24/24 Claimed off waivers from Detroit Lions 7/30/24 Released

Waege, Spencer - DL 5/13/24 Claimed off waivers from San Francisco 49ers 8/27/24 Released

Wayne, Jalen - WR

7/19/24 Signed 8/27/24 Released

8/28/24 Signed to practice squad 9/10/24 Released from practice squad

Welch, Kristian - LB

3/14/24 Re-signed 8/27/24 Released

Williams, Evan - S 5/14/24 Signed

Willis, Malik - QB

8/27/24 Acquired via trade from Tennessee Titans

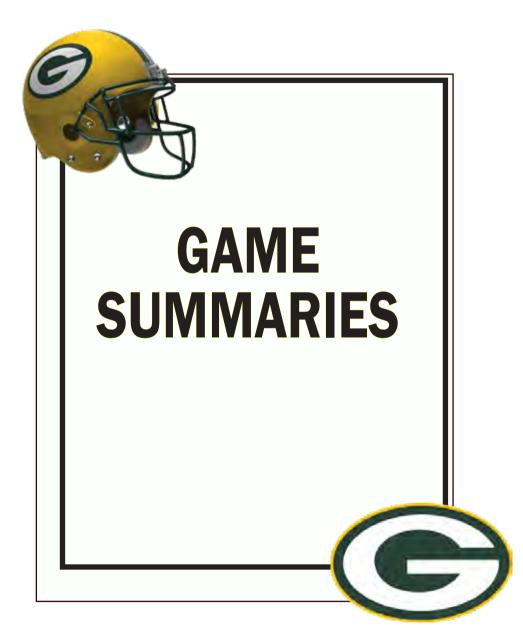
Wilson, Eric - LB

3/23/24 Re-signed

Wilson, Joel - TE

1/22/24 Signed 8/27/24 Released

Young, Christian - LB 8/27/24 Released





WEEK 1 Philadelphia Eagles 34, Green Bay Packers 29 47,236 🕔 Corinthians Arena 📣 Sep 6, 2024

13

17

7

14

3

3



Green Bay Packers 6 Philadelphia Eagles n Philadelphia Eagles Starters Green Bay Packers Starters

			agios e		1010			Dayiao			10
OFFEN	SE		DEFEN	SE		OFFEN	SE		DEFE	ISE	
WR	11	A. Brown	DE	0	B. Huff	WR	87	R. Doubs	DE	91	P. Smith
TE	81	G. Calcaterra	DT	98	J. Carter	LT	63	R. Walker	DT	93	T. Slaton
TE	88	D. Goedert	DT	90	J. Davis	LG	74	E. Jenkins	DT	97	K. Clark
LT	68	J. Mailata	DT	93	M. Williams	C	71	J. Myers	DE	52	R. Gary
LG	69	L. Dickerson	OLB	19	J. Sweat	RG	75	S. Rhyan	LB	7	Q. Walker
С	51	C. Jurgens	LB	53	Z. Baun	RT	50	Z. Tom	LB	45	E. Wilson
RG	77	M. Becton	LB	17	N. Dean	TE	88	L. Musgrave	LB	58	I. McDuffie
RT	65	L. Johnson	CB	27	Q. Mitchell	TE	85	T. Kraft	CB	21	E. Stokes
WR	6	D. Smith	CB	2	D. Slay	WR	9	C. Watson	CB	23	J. Alexander
QB	1	J. Hurts	S	8	C. Gardner-Johnson	QB	10	J. Love	S	20	J. Bullard
RB	26	S. Barkley	S	32	R. Blankenship	RB	8	J. Jacobs	S	29	X. McKinney

OFFICIALS: Referee: Ronald Torbert (62), Umpire: Barry Anderson (20), Down Judge: Frank LeBlanc (44), Line Judge: Brian Bolinger (40), Field Judge: Ryan Dickson (25), Side Judge: Keith Washington (7), Back Judge: Tony Josselyn (67), Replay Official: Mile Chase, Replay Assistant: Jamie Allent-Tuss

			SCORING DRIVES		
TEAM	QTR	TIME	SCORING PLAY	GB	PHI
Packers	1	08:26	B.Narveson 31 yd. Field Goal (5-6, 2:20)	3	0
Packers	1	03:01	B.Narveson 23 yd. Field Goal (8-8, 4:05)	6	0
Eagles	2	12:38	S.Barkley 18 yd. pass from J.Hurts (J.Elliott kick) (11-70, 5:23)	6	7
Packers	2	10:16	J.Reed 33 yd. run (run failed) (5-70, 2:22)	12	7
Eagles	2	05:34	S.Barkley 11 yd. run (J.Elliott kick) (9-70, 4:42)	12	14
Packers	2	05:11	J.Reed 70 yd. pass from J.Love (B.Narveson kick) (3-70, 0:23)	19	14
Eagles	2	00:00	J.Elliott 38 yd. Field Goal (15-57, 5:11)	19	17
Eagles	3	14:09	A.Brown 67 yd. pass from J.Hurts (J.Elliott kick) (2-70, 0:51)	19	24
Packers	3	11:55	C.Watson 2 yd. pass from J.Love (B.Narveson kick) (6-70, 2:14)	26	24
Eagles	3	04:26	S.Barkley 2 vd. run (J.Elliott kick) (4-24, 1:42)	26	31
Packers	4	07:52	B.Narveson 26 yd. Field Goal (10-79, 5:01)	29	31
Eagles	4	00:27	J.Elliott 21 yd. Field Goal (16-67, 7:25)	29	34
	GRI	EEN B	AY PACKERS PHILADELPHIA EAGLES		
PASSING			ATT CP YDS SK/YD TD LG INT RTG PASSING ATT CP YDS SK/YD TD	LG INT	RTG

ATT C	P YDS	SK/YD	TD LG	i INT	RTG	PASSING	ATT	CP YDS	SK/YD	TD	LG INT	r rtg
34 1	17 260	1/5	2 70	t 1	83.0	Jalen Hurts	34	20 278	2/12	2	67t 2	2 80.3
1	0 0	1/4	0 0) ()	39.6	TOTAL	34	20 278	2/12	2	67t 2	2 80.3
35 1	17 260	2/9	2 70	t 1	80.7							
AT	T YD:	S A	VG	LG	TD	RUSHING	A	тт ү	DS	AVG	LG	TD
10	6 8	4 !	5.3	32	0	Saquon Barkley		24 1	09	4.5	34	2
4	4 4	6 1	1.5	18	0	Jalen Hurts		13	33	2.5	8	0
	1 3	3 33	3.0	33t	1	Kenneth Gainwell		1	2	2.0	2	0
2	1 16	3 7	7.8	33t	1	TOTAL		38 1	44	3.8	34	2
NO	YDS	S AV	/G	LG	TD	RECEIVING	N	0 YC	s i	AVG	LG	TD
4	138	3 34	1.5	70t	1	DeVonta Smith		7 8	4 .	12.0	25	0
4	50) 12	2.5	19	0	A.J. Brown		5 11	9 2	23.8	67t	1
3	13	3 4	1.3	6	1	Dallas Goedert		4 3	1	7.8	21	0
			3.5	29	0	Saquon Barkley		2 2	3	11.5	18t	1
2	20) 10	0.0	11	0	Grant Calcaterra		1 1	1 '	11.0	11	0
2	2	2 1	0.1	2	0	Kenneth Gainwell		1 1	0 .	10.0	10	0
17	260) 15	i.3	70t	2	TOTAL	1	0 27	8 1	13.9	67t	2
TOT	SOLO	AST	SCK	YDS	INT	TOP DEFENSE	TO	SOLO	AST	SCK	YDS	INT
11	7	4	0.0	0.0	0	Zack Baun	15	i 11	4	2.0	9.0) ()
11	7	4	0.0	0.0	0	Reed Blankenship	8	4	4	0.0	0.0) 1
7	6	1	1.0	6.0	0	Quinyon Mitchell		4	1	0.0	0.0) ()
FGM/FG	A PERCEN	т		RE	SULTS	FIELD GOALS	F	GM/FGA	PER	CENT	RE	SULTS
3-	4 75	.0 31	IG, 23G	, 43RI	J, 26G	Jake Elliott		2-2		100.0	38	3G, 21G
3.	.4 75	n				TOTAL		2-2		100.0		
	34 1 1 35 1 AT 2 NO 4 4 3 2 2 2 2 2 17 TOT 11 11 7 FGM/FG 3	34 17 260 1 0 0 35 17 260 ATT YD 16 8 4 4 1 3 21 16 NO YDS 4 133 4 133 4 133 4 133 4 3 2 11 7 260 10 7 17 260 11 7 11 7 11 7 11 7 11 7 11 7 16 F6M/FGA PERCEI 3-4 75	34 17 260 1/5 1 0 0 1/4 35 17 260 2/9 ATT YDS A 16 84 9 4 46 11 1 33 32 1 163 3 21 163 3 3 13 4 4 50 12 3 13 3 2 4 50 12 3 2 37 11 2 2 2 11 17 20 17 200 15 11 7 11 7 4 11 7 11 7 4 1 7 11 7 4 1 7 34 75.0 3 3	34 17 260 1/5 2 70 1 0 0 1/4 0 0 1/4 0 0 1/4 0 0 1/4 0 0 1/4 0 0 1/4 0 0 1/4 0 0 1/4 0 0 1/4 0 0 1/4 0 0 1/4 0 0 1/4 0 1 1 3 3 0 1 1 1 3 3 0 2 10 1 3 3 3 0 21 1 163 7.8 MG 4 138 34.5 3 1 3 4 4 50 12.5 3 1 3 3 2 2 10.0 2 2 10.0 2 2 10.0 2 2 1.0 1 7 4 0.0 1 7 6 1 1.0 0 <td>34 17 260 1/5 2 70t 1 1 0 0 1/4 0 0 0 35 17 260 2/9 2 70t 1 ATT YDS AVG LG 16 84 5.3 32 4 46 11.5 18 313 32 31 21 163 7.8 331 21 163 7.8 334 50 12.5 19 3 13 4.3 6 2 37 18.5 29 2.0 10.0 111 2 2 10.0 111 2 2 10.0 111 2 2 10.0 111 2 2 10.0 0.0 111 7 4 0.0 0.0 11 7 4 0.0 0.0 11 7 4 0.0 0.0 11 7 4 0.0 0.0 11 7</td> <td>34 17 260 1/5 2 70t 1 83.0 1 0 0 1/4 0 0 0 33.6 35 17 260 2/9 2 10t 1 80.0 16 84 5.3 32 0 4 46 1.5 18 0 13 33.0 33.1 1 1 1 1 0 1<td>34 17 260 1/5 2 70t 1 83.0 Jalen Hurts 1 0 0 1/4 0 0 9.9.6 TOTAL 35 17 260 2/9 2 70t 1 80.7 TOTAL ATT YDS AVG LG TD RUSHING 16 84 5.3 32 0 Saquon Barkley 4 46 1.5 18 0 Jalen Hurts 1 33 33.0 33t 1 Kenneth Gainwell 21 163 7.8 33t 1 TOTAL NO YDS AVG LG TD RECEIVING 4 138 3.45 70t 1 DeVonta Smith 4 50 12.5 710 A.J. Brown 3 13 4.3 6 1 Dalas Goedert 2 20 10.0 Conta Calazterra Calazterra<</td><td>34 17 260 1/5 2 70t 1 83.0 Jalen Hurts 34 1 0 0 1/4 0 0 9.9.6 TOTAL 34 35 17 260 2/9 2 70t 1 80.7 ATT YDS AVG LG TD RUSHING A 16 84 5.3 32 0 Saquon Barkley 4 4 6 11.5 18 0 Jalen Hurts 1 33 33.0 331 1 Kenneth Gainwell 1 1 33 33.0 331 1 TOTAL NO YDS AVG LG TD RECEIVING N 4 138 34.5 70t 1 DeVonta Smith 4 17 28 29 0 AL Rown 3 13 4.3 6 1 Dalas Goedert 2 2 1.0 2 0 Kenneth Gainwell 17<td>34 17 260 1/5 2 701 1 83.0 Jalen Hurts 34 20 278 1 0 0 1/4 0 0 99.6 TOTAL 34 20 278 35 17 260 2/9 2 701 1 80.7 707.4 34 20 278 ATT YDS AVG LG TD RUSHING ATT YU 4 46 1.1.5 18 0 Jalen Hurts 13 33 33 1 Kenneth Gaiwell 1 21 163 7.8 331 1 TOTAL 38 1 21 163 7.8 331 1 TOTAL 38 1 31 34.5 701 1 DeVotat Smith 7 8 1 38 1 31 34.3 6 1 Dalas Goodert 4 3 2 2</td><td>34 17 260 1/5 2 70t 1 83.0 Jalen Hurts 34 20 278 2/12 1 0 0 1/4 0 0 39.6 TOTAL 34 20 278 2/12 35 17 260 2/9 2 70t 1 80.7 TOTAL 34 20 278 2/12 ATT YDS AVG LG TD RUSHING ATT YDS 4/4 109 4 46 1.1.5 18 0 Jalen Hurts 13 33 1 3 33.0 33.1 1 2 1 3 3.0 33.1 1 1 2 2 1 3 3.0 3.1 1 1 2 1 1 2 1 1 2 1 1 2 1 1 2 1 1 2 1 1 2 1 1<</td><td>34 17 260 1/5 2 70t 1 83.0 Jalen Hurts 34 20 278 2/12 2 1 0 0 1/4 0 0 38.6 TOTAL 34 20 278 2/12 2 1 ATT YDS AVG LG TD RUSHING ATT YDS AVG LG TD RUG LG TD RUG RUS XUG LG TD RUG LG TD RUG XUG XUG</td><td>34 17 260 1/5 2 701 1 83.0 Jalen Hurts 34 20 27.8 2/12 2 67.1 2 1 0 0 1/4 0 0 39.6 TOTAL 34 20 27.8 2/12 2 67.1 2 57.1 2 57.1 2 67.1 2 57.1 2 67.1 2 57.1 2 67.1 2 67.1 2 67.1 2 67.1 2 67.1 2 67.1 2 67.1 2 67.1 2 67.1 2 67.1 2 67.1 2 67.1 2 67.1 2 67.1 3 3 33.0 33.1 1 TOTAL 38 144 3.8 34 NO YDS AVG LG TD RECEIVING NO YDS AVG LG 4 13 33 34.3 4 12.0 25.4</td></td></td>	34 17 260 1/5 2 70t 1 1 0 0 1/4 0 0 0 35 17 260 2/9 2 70t 1 ATT YDS AVG LG 16 84 5.3 32 4 46 11.5 18 313 32 31 21 163 7.8 331 21 163 7.8 334 50 12.5 19 3 13 4.3 6 2 37 18.5 29 2.0 10.0 111 2 2 10.0 111 2 2 10.0 111 2 2 10.0 111 2 2 10.0 0.0 111 7 4 0.0 0.0 11 7 4 0.0 0.0 11 7 4 0.0 0.0 11 7 4 0.0 0.0 11 7	34 17 260 1/5 2 70t 1 83.0 1 0 0 1/4 0 0 0 33.6 35 17 260 2/9 2 10t 1 80.0 16 84 5.3 32 0 4 46 1.5 18 0 13 33.0 33.1 1 1 1 1 0 1 <td>34 17 260 1/5 2 70t 1 83.0 Jalen Hurts 1 0 0 1/4 0 0 9.9.6 TOTAL 35 17 260 2/9 2 70t 1 80.7 TOTAL ATT YDS AVG LG TD RUSHING 16 84 5.3 32 0 Saquon Barkley 4 46 1.5 18 0 Jalen Hurts 1 33 33.0 33t 1 Kenneth Gainwell 21 163 7.8 33t 1 TOTAL NO YDS AVG LG TD RECEIVING 4 138 3.45 70t 1 DeVonta Smith 4 50 12.5 710 A.J. Brown 3 13 4.3 6 1 Dalas Goedert 2 20 10.0 Conta Calazterra Calazterra<</td> <td>34 17 260 1/5 2 70t 1 83.0 Jalen Hurts 34 1 0 0 1/4 0 0 9.9.6 TOTAL 34 35 17 260 2/9 2 70t 1 80.7 ATT YDS AVG LG TD RUSHING A 16 84 5.3 32 0 Saquon Barkley 4 4 6 11.5 18 0 Jalen Hurts 1 33 33.0 331 1 Kenneth Gainwell 1 1 33 33.0 331 1 TOTAL NO YDS AVG LG TD RECEIVING N 4 138 34.5 70t 1 DeVonta Smith 4 17 28 29 0 AL Rown 3 13 4.3 6 1 Dalas Goedert 2 2 1.0 2 0 Kenneth Gainwell 17<td>34 17 260 1/5 2 701 1 83.0 Jalen Hurts 34 20 278 1 0 0 1/4 0 0 99.6 TOTAL 34 20 278 35 17 260 2/9 2 701 1 80.7 707.4 34 20 278 ATT YDS AVG LG TD RUSHING ATT YU 4 46 1.1.5 18 0 Jalen Hurts 13 33 33 1 Kenneth Gaiwell 1 21 163 7.8 331 1 TOTAL 38 1 21 163 7.8 331 1 TOTAL 38 1 31 34.5 701 1 DeVotat Smith 7 8 1 38 1 31 34.3 6 1 Dalas Goodert 4 3 2 2</td><td>34 17 260 1/5 2 70t 1 83.0 Jalen Hurts 34 20 278 2/12 1 0 0 1/4 0 0 39.6 TOTAL 34 20 278 2/12 35 17 260 2/9 2 70t 1 80.7 TOTAL 34 20 278 2/12 ATT YDS AVG LG TD RUSHING ATT YDS 4/4 109 4 46 1.1.5 18 0 Jalen Hurts 13 33 1 3 33.0 33.1 1 2 1 3 3.0 33.1 1 1 2 2 1 3 3.0 3.1 1 1 2 1 1 2 1 1 2 1 1 2 1 1 2 1 1 2 1 1 2 1 1<</td><td>34 17 260 1/5 2 70t 1 83.0 Jalen Hurts 34 20 278 2/12 2 1 0 0 1/4 0 0 38.6 TOTAL 34 20 278 2/12 2 1 ATT YDS AVG LG TD RUSHING ATT YDS AVG LG TD RUG LG TD RUG RUS XUG LG TD RUG LG TD RUG XUG XUG</td><td>34 17 260 1/5 2 701 1 83.0 Jalen Hurts 34 20 27.8 2/12 2 67.1 2 1 0 0 1/4 0 0 39.6 TOTAL 34 20 27.8 2/12 2 67.1 2 57.1 2 57.1 2 67.1 2 57.1 2 67.1 2 57.1 2 67.1 2 67.1 2 67.1 2 67.1 2 67.1 2 67.1 2 67.1 2 67.1 2 67.1 2 67.1 2 67.1 2 67.1 2 67.1 2 67.1 3 3 33.0 33.1 1 TOTAL 38 144 3.8 34 NO YDS AVG LG TD RECEIVING NO YDS AVG LG 4 13 33 34.3 4 12.0 25.4</td></td>	34 17 260 1/5 2 70t 1 83.0 Jalen Hurts 1 0 0 1/4 0 0 9.9.6 TOTAL 35 17 260 2/9 2 70t 1 80.7 TOTAL ATT YDS AVG LG TD RUSHING 16 84 5.3 32 0 Saquon Barkley 4 46 1.5 18 0 Jalen Hurts 1 33 33.0 33t 1 Kenneth Gainwell 21 163 7.8 33t 1 TOTAL NO YDS AVG LG TD RECEIVING 4 138 3.45 70t 1 DeVonta Smith 4 50 12.5 710 A.J. Brown 3 13 4.3 6 1 Dalas Goedert 2 20 10.0 Conta Calazterra Calazterra<	34 17 260 1/5 2 70t 1 83.0 Jalen Hurts 34 1 0 0 1/4 0 0 9.9.6 TOTAL 34 35 17 260 2/9 2 70t 1 80.7 ATT YDS AVG LG TD RUSHING A 16 84 5.3 32 0 Saquon Barkley 4 4 6 11.5 18 0 Jalen Hurts 1 33 33.0 331 1 Kenneth Gainwell 1 1 33 33.0 331 1 TOTAL NO YDS AVG LG TD RECEIVING N 4 138 34.5 70t 1 DeVonta Smith 4 17 28 29 0 AL Rown 3 13 4.3 6 1 Dalas Goedert 2 2 1.0 2 0 Kenneth Gainwell 17 <td>34 17 260 1/5 2 701 1 83.0 Jalen Hurts 34 20 278 1 0 0 1/4 0 0 99.6 TOTAL 34 20 278 35 17 260 2/9 2 701 1 80.7 707.4 34 20 278 ATT YDS AVG LG TD RUSHING ATT YU 4 46 1.1.5 18 0 Jalen Hurts 13 33 33 1 Kenneth Gaiwell 1 21 163 7.8 331 1 TOTAL 38 1 21 163 7.8 331 1 TOTAL 38 1 31 34.5 701 1 DeVotat Smith 7 8 1 38 1 31 34.3 6 1 Dalas Goodert 4 3 2 2</td> <td>34 17 260 1/5 2 70t 1 83.0 Jalen Hurts 34 20 278 2/12 1 0 0 1/4 0 0 39.6 TOTAL 34 20 278 2/12 35 17 260 2/9 2 70t 1 80.7 TOTAL 34 20 278 2/12 ATT YDS AVG LG TD RUSHING ATT YDS 4/4 109 4 46 1.1.5 18 0 Jalen Hurts 13 33 1 3 33.0 33.1 1 2 1 3 3.0 33.1 1 1 2 2 1 3 3.0 3.1 1 1 2 1 1 2 1 1 2 1 1 2 1 1 2 1 1 2 1 1 2 1 1<</td> <td>34 17 260 1/5 2 70t 1 83.0 Jalen Hurts 34 20 278 2/12 2 1 0 0 1/4 0 0 38.6 TOTAL 34 20 278 2/12 2 1 ATT YDS AVG LG TD RUSHING ATT YDS AVG LG TD RUG LG TD RUG RUS XUG LG TD RUG LG TD RUG XUG XUG</td> <td>34 17 260 1/5 2 701 1 83.0 Jalen Hurts 34 20 27.8 2/12 2 67.1 2 1 0 0 1/4 0 0 39.6 TOTAL 34 20 27.8 2/12 2 67.1 2 57.1 2 57.1 2 67.1 2 57.1 2 67.1 2 57.1 2 67.1 2 67.1 2 67.1 2 67.1 2 67.1 2 67.1 2 67.1 2 67.1 2 67.1 2 67.1 2 67.1 2 67.1 2 67.1 2 67.1 3 3 33.0 33.1 1 TOTAL 38 144 3.8 34 NO YDS AVG LG TD RECEIVING NO YDS AVG LG 4 13 33 34.3 4 12.0 25.4</td>	34 17 260 1/5 2 701 1 83.0 Jalen Hurts 34 20 278 1 0 0 1/4 0 0 99.6 TOTAL 34 20 278 35 17 260 2/9 2 701 1 80.7 707.4 34 20 278 ATT YDS AVG LG TD RUSHING ATT YU 4 46 1.1.5 18 0 Jalen Hurts 13 33 33 1 Kenneth Gaiwell 1 21 163 7.8 331 1 TOTAL 38 1 21 163 7.8 331 1 TOTAL 38 1 31 34.5 701 1 DeVotat Smith 7 8 1 38 1 31 34.3 6 1 Dalas Goodert 4 3 2 2	34 17 260 1/5 2 70t 1 83.0 Jalen Hurts 34 20 278 2/12 1 0 0 1/4 0 0 39.6 TOTAL 34 20 278 2/12 35 17 260 2/9 2 70t 1 80.7 TOTAL 34 20 278 2/12 ATT YDS AVG LG TD RUSHING ATT YDS 4/4 109 4 46 1.1.5 18 0 Jalen Hurts 13 33 1 3 33.0 33.1 1 2 1 3 3.0 33.1 1 1 2 2 1 3 3.0 3.1 1 1 2 1 1 2 1 1 2 1 1 2 1 1 2 1 1 2 1 1 2 1 1<	34 17 260 1/5 2 70t 1 83.0 Jalen Hurts 34 20 278 2/12 2 1 0 0 1/4 0 0 38.6 TOTAL 34 20 278 2/12 2 1 ATT YDS AVG LG TD RUSHING ATT YDS AVG LG TD RUG LG TD RUG RUS XUG LG TD RUG LG TD RUG XUG XUG	34 17 260 1/5 2 701 1 83.0 Jalen Hurts 34 20 27.8 2/12 2 67.1 2 1 0 0 1/4 0 0 39.6 TOTAL 34 20 27.8 2/12 2 67.1 2 57.1 2 57.1 2 67.1 2 57.1 2 67.1 2 57.1 2 67.1 2 67.1 2 67.1 2 67.1 2 67.1 2 67.1 2 67.1 2 67.1 2 67.1 2 67.1 2 67.1 2 67.1 2 67.1 2 67.1 3 3 33.0 33.1 1 TOTAL 38 144 3.8 34 NO YDS AVG LG TD RECEIVING NO YDS AVG LG 4 13 33 34.3 4 12.0 25.4

SAO PAULO (AP) - Saguon Barkley scored three touchdowns Friday night in the first NFL game in South America and led the Eagles to a 34-29 victory over the Green Bay Packers, who lost quarterback Jordan Love to an injury in the closing seconds. Barkley rushed for 109 yards and scored on an 18-yard catch and runs of 11 and 2 yards. Jalen Hurts was 20 of 34 for 278 yards with two touchdowns and two interceptions for the Eagles. Green Bay's Jayden Reed scored on a 33-yard jet sweep and a 70-yard reception, which was the longest touchdown completion of Love's career. Reed became the first player to have a touchdown catch of 30-plus yards and a touchdown run of 30-plus yards in a season opener since Hall of Famer Jim Brown of the Cleveland Browns against Washington in 1963. Love went 17 of 34 for 260 yards with two touchdowns and an interception. Philadelphia committed turnovers on each of its first two series, enabling Green Bay to start back-to-back drives in the red zone, but the Packers settled for field goals both times. The offenses took over in the second and third quarters. Six of seven possessions resulted in touchdowns.

Team Statistics First Downs 3rd-Down Eff. (Made/Att/Pct) 4th-Down Eff. (Made/Att/Pct)	Packers 19 3/11/27% 1/1/100%	Eagles 25 4/14/29% 1/1/100%
Total Net Yards	414	410
Total Plays	58	74
Yards Per Play	7.1	5.5
Rushes/Net Yards	21/163	38/144
Net Passing	251	266
Pass Attempts/Completions	35/17	34/20
Had Intercepted	1	2
Sacked/Yards Lost	2/9	2/12
Punts/Average	2/37.0	2/50.5
Penalties/Yards	10/71	7/57
Fumbles/Lost	1/0	2/1
Possession Time	27:13	32:47



Ī Р Р P c P С

WEEK 2 Green Bay Packers 16, Indianapolis Colts 10 77,827 💿 Lambeau Field 💿 Sep 15, 2024



rs

P. Smit K Clark

Ind	ianapo	lis Colts				(0	3		7	
Gre	en Bay	Packers						0	3		3	
Ind	liar	napolis Co	lts Star	ter	5	Gre	een	Bay Pa	ckers	Sta	artei	
OFFEN	SE		DEFENS	E		OFFENS	E			DEFEN	SE	
.T	79	B. Raimann	DE	94	T. Lewis	WR	9	C. Watson		DE	91	
G	56	Q. Nelson	DT	96	T. Bryan	LT	63	R. Walker		DT	97	
2	78	R. Kelly	NT	90	G. Stewart	LG	74	E. Jenkins		DT	93	

С	78	R. Kelly	NT	90	G. Stewart	LG	74	E. Jenkins	DT	93	T. Slaton
RG	75	W. Fries	DE	51	K. Paye	C	71	J. Myers	DE	52	R. Gary
RT	72	B. Smith	WLB	45	E. Speed	RG	75	S. Rhyan	LB	7	Q. Walker
TE	85	D. Ogletree	MLB	44	Z. Franklin	RT	50	Z. Tom	LB	58	I. McDuffie
WR	10	A. Mitchell	CB	40	J. Jones	TE	88	L. Musgrave	CB	23	J. Alexander
WR	14	A. Pierce	CB	23	K. Moore II	TE	85	T. Kraft	CB	21	E. Stokes
WR	11	M. Pittman Jr.	CB	33	S. Womack III	WR	87	R. Doubs	CB	25	K. Nixon
QB	5	A. Richardson	FS	25	R. Thomas II	QB	2	M. Willis	S	29	X. McKinney
RB	28	J. Taylor	SS	20	N. Cross	RB	8	J. Jacobs	S	20	J. Bullard

OFFICIALS: Referee: Shawn Hochuli (83), Umpire: Terry Killens Jr. (77), Down Judge: Patrick Holt (106), Line Judge: Tim Podraza (47), Field Judge: Jason Ledet (72), Side Judge: Jim Quirk (5), Back Judge: Jimmy Russell (82), Reglay Official: James Nicholson. Reglay Assistant: Adam Choale

SCORING DRIVES

TEAM	QTR	TIME	SCORING PLAY	IND	GB
Packers	1	10:30	B.Narveson 46 yd. Field Goal (8-42, 4:30)	0	3
Packers	1	03:18	D.Wicks 14 yd. pass from M.Willis (B.Narveson kick) (11-82, 6:21)	0	10
Packers	3	08:25	B.Narveson 42 yd. Field Goal (7-23, 3:55)	0	13
Colts	3	04:32	M.Gay 34 yd. Field Goal (7-54, 3:53)	3	13
Packers	4	10:50	B.Narveson 34 yd. Field Goal (7-44, 3:22)	3	16
Colts	4	01:47	A.Pierce 4 yd. pass from A.Richardson (M.Gay kick) (12-65, 2:23)	10	16

INDIANA	POLIS	COLT	6	GREEN	BAY P	ACKE	RS			
PASSING		DS SK/YD			PASSING		YDS SK/			RTG
Anthony Richardson		204 1/6		3 41.8	Malik Willis				39 0	
TOTAL	34 17 2	204 1/6	1 30	3 41.8	TOTAL	14 12	122	0/0 1	39 0	126.8
RUSHING	ATT	YDS A	VG LG	TD	RUSHING	ATT	YDS	AVG	LG	TD
Jonathan Taylor	12		3.6 29	0	Josh Jacobs	32	151	4.7	34	0
Anthony Richardson	4		9.3 21	0	Malik Willis	6	41	6.8	19	0
Trey Sermon	2		0.0 4	0	Jayden Reed	2	37	18.5	22	0
TOTAL	18	140	.8 29	0	MarShawn Lloyd	6	15	2.5	5	0
					Emanuel Wilson	5	9	1.8	4	0
					Bo Melton	2	8	4.0	16	0
					TOTAL	53	261	4.9	34	0
RECEIVING	NO	YDS A	/G LG	TD	RECEIVING	NO	YDS	AVG	LG	TD
Alec Pierce	5	56 1	.2 18	1	Romeo Doubs	3	62	20.7	39	0
Michael Pittman Jr.	3	21	.0 11	0	Dontayvion Wicks	3	26	8.7	14t	1
Jonathan Taylor	2	32 10	6.0 18	0	Tucker Kraft	2	16	8.0	17	0
Adonai Mitchell	1		0.0 30	0	Jayden Reed	2	9	4.5	9	0
Mo Alie-Cox	1		22 1.0	0	Luke Musgrave	1	6	6.0	6	0
Ashton Dulin	1		1.0 13	0	MarShawn Lloyd	1	3	3.0	3	0
Drew Ogletree	1		.0 12	0	TOTAL	12	122	10.2	39	1
Kylen Granson	1		0.0 9	0						
Trey Sermon	1		.0 7	0						
Tyler Goodson	1		2.0 2	0						
TOTAL	17	204 12	.0 30	1						
TOP DEFENSE	TOT SO	LO AST	SCK YDS	S INT	TOP DEFENSE	тот	SOLO A	ST SC	K YDS	S INT
Nick Cross	15	10 5	0.0 0.0	0 C	Quay Walker	6	6	0 0.	0 0.0) ()
E.J. Speed	12	8 4	0.0 0.0	D 0	Javon Bullard	5	3	2 0.	0 0.0) ()
Zaire Franklin	10	5 5	0.0 0.0	0 0	Isaiah McDuffie	4	3	1 0.	0 0.0) ()
FIELD GOALS	FGM/FG	A PERCE	NT RI	ESULTS	FIELD GOALS	FGM/FGA	PERCENT		RE	SULTS
Matt Gay	1-	2 5	0.0 340	6, 50WL	Brayden Narveson	3-4	75.0	46G. 4	2G, 34G	, 45WR
TOTAL	1-	2 5	0.0		TOTAL	3-4	75.0			

GREEN BAY, Wis. (AP) — With plenty of help from his new teammates, Malik Willis went out and led the Packers to a victory over the Indianapolis Main while went out and the the Packer's to a vicing your the initializations cotts, 16-10, on Sunday, Acquired by Green Baycon Aug, 27 in a trade from Tennessee, Willis threw his first career touchdown pass to help the Packers withstand the absence of the injured Jordan Love. Willis played efficiently and went 12 of 14 for 122 yards, including a 14-yard touchdown pass to Dontayvion Wicks. Brayden Narveson went 3 of 4 on field-goal attempts to account for Green Bay's other points. Josh Jacobs ran for 151 yards on 32 carries to lead Green Bay's 261-yard rushing attack. The Packers gained 164 yards rushing in the first quarter alone, the highest first-quarter total for any NFL team since the Denver Broncos had 167 in the opening period of a 41-23 loss to the New England Patriots on Dec. 18, 2011. By halftime, the Packers had 237 yards rushing on 34 carries. The defense hounded Anthony Richardson into three interceptions. Indianapolis' Jonathan Taylor rushed for 103 yards on 12 carries, but didn't touch the ball in the fourth quarter. Richardson was 17 of 34 for 204 yards with one touchdown to go along with his three interceptions. Richardson also ran for 37 yards on four carries. Packers rookie Evan Williams intercepted a Hail Mary attempt from the Indianapolis 41 to end the game.

Team Statistics First Downs 3rd-Down Eff. (Made/Att/Pct) 4th-Down Eff. (Made/Att/Pct)	Colts 19 2/9/22% 1/2/50%	Packers 19 10/17/59% 0/0/0%
Total Net Yards	338	383
Total Plays	53	67
Yards Per Play	6.4	5.7
Rushes/Net Yards	18/140	53/261
Net Passing	198	122
Pass Attempts/Completions	34/17	14/12
Had Intercepted	3	0
Sacked/Yards Lost	1/6	0/0
Punts/Average	3/53.7	3/46.3
Penalties/Yards	3/20	6/50
Fumbles/Lost	3/0	2/1
Possession Time	19:49	40:11



TE 84 8 N. Vannet W. Levis

RB 20 T. Pollard

Р Ti Р Р P P Ti Р

WEEK 3 Green Bay Packers 30, Tennessee Titans 14 67,322 🐚 Nissan Stadium 🐚 Sep 22, 2024



CB S 21 29 E. Stokes X. McKin

s 20 J. Bullard

14

		y Packers e Titans					7 7	3 0	7 7	3 0	_	3 1
Τe	enne	essee Titan	s Start	ers		Gr	een	Bay Pa	ckers S	itart	ers	
OFFEI	ISE		DEFEN	SE		OFFENS	SE		DE	FENSE		
WR	16	T. Burks	NT	93	T. Sweat	WR	87	R. Doubs	DE	91	P. Smith	
TE	81	J. Whyle	DT	98	J. Simmons	LT	63	R. Walker	DT	97	K. Clark	
LT	55	J. Latham	OLB	49	A. Key	LG	74	E. Jenkins	DT	93	T. Slaton	
LG	77	P. Skoronski	ILB	56	K. Murray Jr.	C	71	J. Myers	DE	52	R. Gary	
С	79	L. Cushenberry III	OLB	58	H. Landry III	RG	75	S. Rhyan	LB	7	Q. Walker	
RG	75	D. Radunz	LB	53	E. Jones IV	RT	50	Z. Tom	LB	45	E. Wilson	
RT	78	N. Petit-Frere	CB	13	C. Awuzie	WR	11	J. Reed	LB	58	I. McDuffie	
OL	71	J. Duncan	CB	38	L. Sneed	WR	9	C. Watson	CB	23	J. Alexande	r

OFFICIALS: B e: Clay Martin (19). Umpire: James Carter II (73), Down Judge: Jerod Phillips (6), Line Judge: Brian Perry (170), Field Judge: Dave Hawkshaw (107), Side Judge: Alonzo Ramsey III (80), Back Judg Destein Officient Davia Materies (119) 8 Official

тс 85 2 T. Kraft M. Willis

QB

RB 8 J. Jacobs

SCORING DRIVES

TEAM	QTR	TIME	SCORING PLAY	G	ΒT	TEN
Packers	1	12:25	M.Willis 5 yd. run (B.Narveson kick) (6-70, 2:35)	7		0
Titans	1	07:15	N.Vannett 1 yd. pass from W.Levis (N.Folk kick) (10-70, 5:10)	7		7
Packers	1	01:05	B.Narveson 21 yd. Field Goal (11-67, 6:10)	10	0	7
Packers	1	00:51	J.Alexander 35 vd. interception return (B.Narveson kick)	1	7	7
Packers	2	00:00	B.Narveson 26 yd. Field Goal (12-67, 6:02)	20	0	7
Packers	3	08:25	Em.Wilson 30 yd. pass from M.Willis (B.Narveson kick) (5-36, 3:13)	2	7	7
Titans	3	04:55	D.Hopkins 11 vd. pass from W.Levis (N.Folk kick) (7-68, 3:30)	2	7 .	14
Packers	4	03:29	B Narveson 47 vd Field Goal (8-31, 3:11)	3	0.	14

28 33 Q. Diggs J. Adams

S S

s 37 A. Hooker

GREEN	BAY F	ACK	(ER	5			TENNESSEE TITANS						
PASSING	ATT CI	YDS :	SK/YD	TD LO	G INT	RTG	PASSING	ATT C	P YDS S	K/YD TD	LG INT	RTG	
Malik Willis	19 13	3 202	3/12	1 3	70	120.9	Will Levis	34 2	6 260	8/56 2	29 2	92.8	
TOTAL	19 1	3 202	3/12	1 3	7 0	120.9	TOTAL	34 2	6 260	8/56 2	29 2	92.8	
RUSHING	ATT	YD	s A	VG	LG	TD	RUSHING	ATT	YDS	AVG	LG	TD	
Malik Willis	6			2.2	29	1	Tony Pollard	6			4	0	
Emanuel Wilson	12			4.2	10	0	Will Levis	3			8	0	
Josh Jacobs	14	4		3.1	10	0	Tyjae Spears	2			6	0	
Jayden Reed	2			9.5	15	0	TOTAL	11	33	3.0	8	0	
Chris Brooks	3			1.0	3	0							
TOTAL	37	18	8	5.1	29	1							
RECEIVING	NO	YDS	S A	VG	LG	TD	RECEIVING	NO	YDS	AVG	LG	TD	
Jayden Reed	4	50) 1:	2.5	30	0	DeAndre Hopkins	6	73	12.2	20	1	
Christian Watson	2	67	7 3	3.5	37	0	Tyjae Spears	4	54	13.5	29	0	
Emanuel Wilson	2	35		7.5	30t	1	Josh Whyle	4	43	10.8	23	0	
Tucker Kraft	2	24	F 1:	2.0	21	0	Tyler Boyd	3	33	11.0	20	0	
Romeo Doubs	1	18	3 1	8.0	18	0	Tony Pollard	3	15	5.0	12	0	
Josh Jacobs	1	5		5.0	5	0	Chig Okonkwo	2	15	7.5	8	0	
Luke Musgrave	1	3		3.0	3	0	Nick Vannett	2	9	4.5	8	1	
TOTAL	13	202	2 1	5.5	37	1	Treylon Burks	1	9	9.0	9	0	
							Calvin Ridley	1	9	9.0	9	0	
							TOTAL	26	260	10.0	29	2	
TOP DEFENSE	тот	SOLO	AST	SCK	YDS	INT	TOP DEFENSE	тот	SOLO	AST SC	K YDS	INT	
Isaiah McDuffie	9	6	3	0.5	0.0) ()	Ernest Jones IV	12	10	2 0	0.0	0	
Quay Walker	6	3	3	0.5	0.0) ()	Quandre Diggs	8	7	1 0.	0.0	0	
Eric Stokes	5	5	0	0.0	0.0	0 0	Kenneth Murray Jr.	8	5	3 2	0 10.0	0	
FIELD GOALS	FGM/	FGA I	PERCEN	т	RE	SULTS	FIELD GOALS	FGI	//FGA	PERCEN	r re	SULTS	
Brayden Narveson		3-3	100.	0 2	1G, 26	6G, 47G		No Field Goa	als				
TOTAL		3-3	100.	0									

NASHVILLE, Tenn. (AP) - Malik Willis ran for a touchdown and threw for a NASHVILLE, Felmi, (AP) — Main Winis fail to a touchown and time with a score, leading the Packers to a 30-14 rout of the Tennessee Titans on Sunday. Willis accounted for 134 of the Packers' 137 yards in the first quarter. He finished with 202 yards passing and 73 rushing. Two-time Pro Bowl correback Jaire Alexander scored a touchdown on his first career bow Contentiates Jaine Attexative Societée à loucindiwit on riss instructeure pick-6 late in the first quarter, helping Green Bay lead, 17-7, after 15 minutes and 20-7 at halftime. The Packers had eight sacks, their most since getting nine at Chicago on Jan. 2, 2005. They also forced three turnovers. Will Levis threw two TD passes, one to Nick Vannett and the other to DeAndre Hopkins. Tennessee's defense forced its first three-and-out after Hopkins' TD pulled the Titans within 27-14. Levis drove the Titans to the Green Bay 31, but the retailed the titans within 28-14. was sacked two plays later by Kingsley Enagbare. Lukas Van Ness recovered the fumble near midfield. Green Bay came in leading the NFL with five interceptions and six takeaways. Now the Packers have seven picks through three games, matching their total from all of 2023. Xavier McKinney got the other interception in the final minutes.

Team Statistics First Downs 3rd-Down Eff. (Madei/Att/Pct) 4th-Down Eff. (Madei/Att/Pct) Total Net Yards Total Plays Wards Per Play Rushes/Net Yards Net Passing Pass Attempts/Completions Had Intercepted Sacked/Yards Lost Punts/Average Penalties/Yards	Packers 16 5/1/4/8%; 0/00%; 3/78 5/4 190 19/13 0 3/12 5/48.8 10/75	Titans 18 3/9/33% 0/1/0% 237 53 4.5 11/33 204 34/26 2 8/56 4/46.8 2/15



WEEK 4 Minnesota Vikings 31, Green Bay Packers 29 78,335 💿 Lambeau Field 💿 Sep 29, 2024



0

n

3

22

Minnesota Vikinos 14 14 Green Bay Packers n **Minnesota Vikings Starters Green Bay Packers Starters**

WR	18	J. Jefferson	OLB	58	J. Greenard	WR	9	C. Watson	DE	91	P. Smith
WR	84	J. Oliver	DL	99	J. Tillery	WR	87	R. Doubs	DT	97	K. Clark
TE	71	C. Darrisaw	DL	97	H. Phillips	LT	63	R. Walker	DT	93	T. Slaton
TE	64	B. Brandel	DL	90	J. Bullard	LG	74	E. Jenkins	DE	52	R. Gary
LT	56	G. Bradbury	OLB	43	A. Van Ginkel	C	71	J. Myers	LB	58	I. McDuffie
LT	67	E. Ingram	LB	51	B. Cashman	RG	75	S. Rhyan	LB	7	Q. Walker
LG	75	B. O'Neill	CB	2	S. Gilmore	RT	50	Z. Tom	CB	21	E. Stokes
LG	3	J. Addison	CB	7	B. Murphy Jr.	TE	85	T. Kraft	CB	25	K. Nixon
LG	4	B. Powell	S	22	H. Smith	WR	11	J. Reed	CB	26	C. Ballentine
QB	14	S. Darnold	S	24	C. Bynum	QB	10	J. Love	S	29	X. McKinney
RB	33	A. Jones Sr.	S	44	J. Metellus	RB	8	J. Jacobs	S	20	J. Bullard

OFFICIALS: Referee: Bill Vinovich (52), Umpire: Scott Walker (11), Down Judge: Dale Keller (129), Line Judge: Tim Podraza (47), Field Judge: Aaron Santi (50), Side Judge: Jimmy Buchanan (86), Back Judge: Todd Prukop (70), Reglay Official: Denise Crudue, Reglay Assistant: Chad Wakefield

SCORING DRIVES

TEAM	QTR	TIME	SCORING PLAY	MIN	GB
Vikings	1	11:53	J.Addison 29 yd. pass from S.Darnold (W.Reichard kick) (6-73, 3:07)	7	0
Vikings	1	01:37	J.Oliver 2 yd. pass from S.Darnold (W.Reichard kick) (8-73, 5:10)	14	0
Vikings	2	11:50	J.Addison 7 yd. run (W.Reichard kick) (7-46, 3:30)	21	0
Vikings	2	05:28	J.Jefferson 14 yd. pass from S.Darnold (W.Reichard kick) (1-4, 0:27)	28	0
Packers	2	00:15	J.Reed 15 yd. pass from J.Love (B.Narveson kick) (2-3, 0:24)	28	7
Packers	4	11:38	D.Wicks 6 yd. pass from J.Love (B.Narveson kick) (11-89, 3:55)	28	14
Packers	4	10:16	T.Kraft 13 yd. pass from J.Love (J.Love-T.Kraft pass) (2-20, 0:27)	28	22
Vikings	4	06:50	W.Reichard 33 yd. Field Goal (7-55, 3:26)	31	22
Packers	4	00:56	D.Wicks 17 yd. pass from J.Love (B.Narveson kick) (5-96, 1:22)	31	29

MINNEGOTA VIVINCE

MINN	IESOTA V	/IKING	S			GRE	EN BAY		ERS		
PASSING	ATT CP	YDS SK/YD			RTG	PASSING	ATT (CP YDS	SK/YD TD	LG INT	
Sam Darnold	28 20	275 2/21	3 31		123.4	Jordan Love		32 389	1/10 4		
TOTAL	28 20	275 2/21	3 31	1	123.4	TOTAL	54 3	32 389	1/10 4	42 3	83.0
RUSHING	ATT	YDS	AVG	LG	TD	RUSHING	AT			LG	TD
Aaron Jones Sr.	22	93	4.2	17	0	Josh Jacobs		95	1 5.7	13	0
Sam Darnold	7	15	2.1	12	0	Emanuel Wilson		8 2	7 3.4	8	0
Jordan Addison	1	7	7.0	7t	1	Jordan Love		1	6 6.0	6	0
Ty Chandler	3	5	1.7	3	0	Jayden Reed			2 2.0	2	0
Jalen Nailor	1	0	0.0	0	0	TOTAL	1	98	6 4.5	13	0
TOTAL	34	120	3.5	17	1						
RECEIVING	NO	YDS	AVG	LG	TD	RECEIVING	NC) YDS	S AVG	LG	TD
Justin Jefferson	6	85	14.2	27	1	Jayden Reed	1	7 139	9 19.9	42	1
Aaron Jones Sr.	4	46	11.5	14	0	Tucker Kraft	6	5 50	8.8	21	1
Jordan Addison	3	72	24.0	29t	1	Dontayvion Wicks	5	5 71	3 15.6	36	2
Johnny Mundt	2	15	7.5	9	0	Romeo Doubs	4	1 39	9.8	20	0
Josh Oliver	2	10	5.0	8	1	Josh Jacobs	4	4 2	6.8	9	0
Jalen Nailor	1	31	31.0	31	0	Luke Musgrave		3 13		5	0
Ty Chandler	1	8	8.0	8	0	Malik Heath	2	2 12		9	0
Trent Sherfield Sr.	1	8	8.0	8	0	Bo Melton	1			28	0
TOTAL	20	275	13.8	31	3	TOTAL	32	2 38	12.2	42	4
TOP DEFENSE	тот	SOLO AST	SCK	YDS	INT	TOP DEFENSE	тот	SOLO	AST SC	K YDS	INT
Blake Cashman	11	6 5	0.0	0.0	0	Quay Walker	8	6	2 1	.0 13.0	0
Camryn Bynum	7	6 1	0.0	0.0	0	Eric Stokes	7	6	1 0	.0 0.0	0
Byron Murphy Jr.	7	5 2	0.0	0.0	1	Keisean Nixon	7	5	2 1	.0 8.0	0
FIELD GOALS	FGM/	FGA PE	RCENT	RE	SULTS	FIELD GOALS	FGI	//FGA	PERCENT	RE	SULTS
Will Reichard		1-1	100.0		33G	Brayden Narveson		0-2	0.0	37RU,	49WR
TOTAL		1-1	100.0			TOTAL		0-2	0.0		

GREEN BAY, Wis, (AP) - Sam Darnold threw three touchdown passes and Jordan Addison scored twice as the undefeated Vikings built an early 28point lead and hung on down the stretch to beat the Green Bay Packers, 31-29, on Sunday. Jordan Love, who returned after missing two games with an injured left medial collateral ligament, threw for 389 yards and four touchdowns, both career highs. But he also matched a career high with three interceptions while going 32 of 54. Darnold was 20 of 28 for 275 yards with touchdown passes of 29 yards to Addison, 2 yards to Josh Oliver and 14 yards to Justin Jefferson. He also threw an interception and lost a fumble. Former Packers running back Aaron Jones had 22 carries for 93 yards and four catches for 46 yards in his return to Lambeau Field. Jayden Reed had seven receptions for a career-high 139 yards and a touchdown for the Packers. The Vikings led 28-7 and had second-and-1 from the Green Bay 20 in the third quarter when Xavier McKinney picked off Darnold, becoming the first Packer to intercept a pass in each of his first four games with the team. Green Bay got within 31-29 on Dontayvion Wicks' second fourth-quarter touchdown catch — a 17-yarder with 56 seconds left. Oliver recovered Daniel Whelan's ensuing onside kick — it actually was a drop kick - to secure the victory.

Team Statistics First Downs	Vikings	Packers 24
3rd-Down Eff. (Made/Att/Pct)	4/11/36%	4/12/33%
4th-Down Eff. (Made/Att/Pct)	0/1/0%	0/2/0%
Total Net Yards	374	465
Total Plays	64	74
Yards Per Play	5.8	6.3
Rushes/Net Yards	34/120	19/86
Net Passing	254	379
Pass Attempts/Completions	28/20	54/32
Had Intercepted	1	3
Sacked/Yards Lost	2/21	1/10
Punts/Average	5/45.0	3/60.0
Penalties/Yards	7/55	8/68
Fumbles/Lost	2/2	1/1
Possession Time	32:15	27:45



WEEK 5 Green Bay Packers 24, Los Angeles Rams 19 72,842 @ SoFi Stadium @ Oct 6, 2024



OFFEN						OFFENSE			DEFENSE		
WR	88	J. Whittington	NT	95	B. Brown III	WR	18	M. Heath	DE	91	P. Smith
TE	86	C. Parkinson	DE	91	K. Turner	LT	63	R. Walker	DT	97	K. Clark
WR	5	T. Atwell	OLB	0	B. Young	LG	74	E. Jenkins	DT	93	T. Slaton
LT	77	A. Jackson	OLB	8	J. Verse	C	71	J. Myers	DE	52	R. Gary
LG	60	L. Bruss	ILB	51	T. Reeder	RG	75	S. Rhyan	LB	58	I. McDuffie
С	50	B. Limmer	ILB	56	C. Rozeboom	RT	50	Z. Tom	LB	7	Q. Walker
RG	69	K. Dotson	CB	4	A. Witherspoon	TE	85	T. Kraft	CB	21	E. Stokes
RT	79	R. Havenstein	CB	14	C. Durant	WR	11	J. Reed	CB	25	K. Nixon
WR	15	D. Robinson	CB	30	J. Wallace	WR	13	D. Wicks	S	33	E. Williams
QB	9	M. Stafford	S	37	Q. Lake	QB	10	J. Love	S	29	X. McKinney
RB	23	K. Williams	S	3	K. Curl	RB	8	J. Jacobs	S	20	J. Bullard

OFFICIALS: Referee: Bnd Alten (122), Umpire: Duane Heydt (42), Down Judge: Sarah Thomas (53), Line Judge: Walter Flowers (32), Field Judge: Rick Patterson (15), Side Judge: Chad Hill (125), Back Judge: Tyree Walton (2), Raptary Official: Kevin Brown

SCORING DRIVES

TEAM	QTR	TIME	SCORING PLAY	GB	LAR
Packers	1	06:45	J.Jacobs 2 yd. run (B.Narveson kick) (9-96, 5:05)	7	0
Rams	2	09:47	K.Williams 1 yd. run (J.Karty kick) (13-55, 7:10)	7	7
Rams	2	02:02	J.McCollough 4 yd. interception return (kick blocked)	7	13
Packers	2	00:00	B.Narveson 46 yd. Field Goal (9-42, 2:02)	10	13
Packers	3	11:15	T.Kraft 66 yd. pass from J.Love (B.Narveson kick) (2-70, 0:43)	17	13
Packers	3	03:55	T.Kraft 7 yd. pass from J.Love (B.Narveson kick) (7-54, 4:06)	24	13
Rams	4	03:30	D.Robinson 1 yd. pass from M.Stafford (run failed) (11-91, 2:32)	24	19

GREEN	BAY P	ACK	(ER	S			LOS ANGELES RAMS						
PASSING	ATT CI	YDS	SK/YD	TD	LG INT	RTG	PASSING	ATT CI	YDS S	SK/YD TO	LG IN	T RTG	
Jordan Love	26 1	5 224	2/22	2	66t 1	95.7	Matthew Stafford	45 2	260	3/24 1	31	1 78.0	
TOTAL	26 1	5 224	2/22	2	66t 1	95.7	TOTAL	45 2	9 260	3/24 1	31	1 78.0	
RUSHING	ATT	YD	s i	AVG	LG	TD	RUSHING	ATT	YDS	AVG	LG	TD	
Josh Jacobs	19	7	3	3.8	13	1	Kyren Williams	22	102	4.6	30	1	
Emanuel Wilson	6	2	4	4.0	7	0	Blake Corum	5	25	i 5.0	12	0	
Jayden Reed	2	1	9	9.5	11	0	Tutu Atwell	1	7	7.0	7	0	
Jordan Love	3	1	0	3.3	12	0	TOTAL	28	134	4.8	30	1	
TOTAL	30	12	6	4.2	13	1							
RECEIVING	NO	YDS		WG	LG	TD	RECEIVING	NO	YDS	AVG	LG	TD	
Tucker Kraft	4	88	1 2	2.0	66t	2	Jordan Whittington	7	89	12.7	31	0	
Jayden Reed	4	78	1 1	9.5	53	0	Colby Parkinson	7	52	7.4	9	0	
Dontayvion Wicks	2	20) 1	0.0	10	0	Tutu Atwell	6	58	9.7	24	0	
Malik Heath	2	14	Ļ	7.0	7	0	Demarcus Robinson	3	28	9.3	16	1	
Josh Jacobs	1	21	2	1.0	21	0	Hunter Long	2	16	8.0	9	0	
Bo Melton	1	12	: 1	2.0	12	0	Xavier Smith	2	6	3.0	11	0	
Emanuel Wilson	1	-9) -	9.0	-9	0	Blake Corum	1	8	8.0	8	0	
TOTAL	15	224	1	4.9	66t	2	Kyren Williams	1	3	3.0	3	0	
							TOTAL	29	260	9.0	31	1	
TOP DEFENSE	тот	SOLO	AST	SCK	YDS	INT	TOP DEFENSE	TOT	SOLO	AST S	СК УД	S INT	
Evan Williams	10	4	6	0.0	0.0	0	Kam Curl	8	4	4 (0.0 0.0	0 (
Quay Walker	9	6	3	0.0	0.0	0	Christian Rozeboom	8	3	5 (0.0 0.0	0 (
Isaiah McDuffie	9	3	6	0.0	0.0	0	Quentin Lake	6	5	1 ().0 0.	0 0	
FIELD GOALS Bravden Narveson	FGN	1/FGA 1-1		CENT 100.0	RE	SULTS 46G	FIELD GOALS	FGI No Field Goa	I/FGA Ils	PERCEN	IT R	ESULTS	
TOTAL		1-1		100.0		.50							

INGLEWOOD, Calif. (AP) — Green Bay's Jordan Love completed nine straight passes after his first career pick-six, including a pair of touchdown passes to Tucker Kraft in the second half as the Packers rallied for a 24-19 victory Sunday. The Packers trailed 13-7 late in the second quarter after Javien McCollough intercepted Love's off-balance attempt to throw the ball away and ran it in from 4 yards. But Love, who completed 15 of 26 passes for 224 yards, led Green Bay to points on its next three drives and benefited from a pair of turnovers as the Packers beat the Rams for the ninth time in their last 10 regular-season meetings. Josh Jacobs had 19 carries for 73 yards and scored his first TD with the Packers in the first quarter on a 2-yard run around right end. Kraft had four receptions for a career-best 88 yards. Two plays after Xavier McKinney recovered a fumble by Rams running back Kyren Williams and returned it 7 yards to the Green Bay 30, Love connected with Kraft for a 66-yard touchdown to give the Packers a 17-13 lead. After McKinney became the first player since the 1970 merger with an interception in each of his first five games with a team, Kraft completed a seven-play drive when he scored from 7 yards out for the first two-TD game of his career. Matthew Stafford's 1-yard touchdown pass to Demarcus Robinson — the two-point conversion attempt failed — with 3:30 remaining pulled the Rams within 24-19. Los Angeles forced Green Bay to punt on the ensuing possession and took over on its own 29 with 2:57 remaining. The Rams drove to the Packers' 38, but Stafford was unable to connect with Colby Parkinson on fourth-and-5 with 1:01 remaining.

Packers **Team Statistics** Rams First Downs 19 24 1/8/13% 8/16/50% 3rd-Down Eff. (Made/Att/Pct) 4th-Down Eff. (Made/Att/Pct) 0/0/0% 2/4/50% 370 Total Net Yards 328 Total Plays 58 76 5.7 30/126 Yards Per Play 10 Rushes/Net Yards 28/134 Net Passing 202 236 Pass Attempts/Completions 26/15 45/29 Had Intercepted Sacked/Yards Lost 2/22 3/24 Punts/Average 5/37.2 3/43.0 Penalties/Yards 7/39 5/30 Fumbles/Lost 1/0 1/1 27:19 Possession Time 32:41



WEEK 6 Green Bay Packers 34, Arizona Cardinals 13 77,773 🕞 Lambeau Field 💽 Oct 13, 2024



P. Smith

K Clark

n

Arizona Cardinals 0 10 3 Green Bay Packers 17 **Arizona Cardinals Starters Green Bay Packers Starters** WF M. Harrison Jr L. Coll WF C. Watsor DE DT T Kraft iт 70 P Johnson Ir NТ 0.0 P Loner тс 95

LG	62	E. Brown	DT	92	B. Nichols	LT	63	R. Walker	DT	93	T. Slaton
С	72	H. Froholdt	OLB	25	Z. Collins	LG	74	E. Jenkins	DE	52	R. Gary
RG	63	T. Colon	ILB	7	K. White	C	71	J. Myers	LB	58	I. McDuffie
RT	68	K. Beachum	ILB	2	M. Wilson Sr.	RG	75	S. Rhyan	LB	7	Q. Walker
TE	85	T. McBride	OLB	45	D. Gardeck	RT	50	Z. Tom	LB	45	E. Wilson
TE	87	T. Reiman	CB	23	S. Murphy-Bunting	TE	89	B. Sims	CB	23	J. Alexander
TE	84	E. Higgins	CB	24	S. Thomas V	WR	11	J. Reed	CB	25	K. Nixon
QB	1	K. Murray	S	3	B. Baker	QB	10	J. Love	S	29	X. McKinney
RB	6	J. Conner	S	34	J. Thompson	RB	8	J. Jacobs	S	20	J. Bullard

OFFICIALS: Refere: Alex Kemp (55), Umpire: Mike Monton (89), Down Judge: Robert Richeson (168), Line Judge: Rusty Baynes (59), Field Judge: Sean Petty (28), Side Judge: Lo van Pham (99), Back Judge: Scott Helverson (33), Replay Assistant: Gerald Frye. Replay Assistant: Julie Johnson

SCORING DRIVES

TEAM	QTR	TIME	SCORING PLAY	ARI	GB
Packers	1	08:55	J.Reed 5 yd. pass from J.Love (B.Narveson kick) (5-44, 2:31)	0	7
Packers	2	14:55	R.Doubs 10 yd. pass from J.Love (B.Narveson kick) (11-80, 6:42)	0	14
Packers	2	06:32	B.Narveson 36 yd. Field Goal (12-72, 6:48)	0	17
Packers	2	04:32	C.Watson 44 yd. pass from J.Love (B.Narveson kick) (1-44, 0:07)	0	24
Cardinals	2	01:56	Mi.Wilson 18 yd. pass from K.Murray (C.Ryland kick) (6-70, 2:36)	7	24
Cardinals	2	00:04	C.Ryland 38 yd. Field Goal (9-25, 1:00)	10	24
Cardinals	3	09:03	C.Ryland 40 yd. Field Goal (9-53, 5:57)	13	24
Packers	3	03:48	R.Doubs 20 yd. pass from J.Love (B.Narveson kick) (9-70, 5:15)	13	31
Packers	4	09:28	B.Narveson 41 yd. Field Goal (12-56, 5:44)	13	34

ARIZOI	NA CARD	INALS			GREE	N BAY P	АСК	ERS		
PASSING	ATT CP Y	DS SK/YD T	D LG IN	T RTG	PASSING	ATT CP	YDS SP	(/YD TD	LG INT	RTG
Kyler Murray		14 0/0		0 97.7	Jordan Love	32 22	258			119.5
TOTAL	32 22 2	14 0/0	1 27	0 97.7	TOTAL	32 22	258	0/0 4	44t 1	119.5
RUSHING	ATT	YDS AV		TD	RUSHING	ATT	YDS	AVG	LG	TD
Trey Benson	5	26 5		0	Josh Jacobs	18	62	3.4	14	0
Emari Demercado	4	25 6		0	Emanuel Wilson	7	54	7.7	16	0
James Conner	7	24 3		0	Bo Melton	2	27	13.5	16	0
Kyler Murray	7	14 2		0	Chris Brooks	4	21	5.3	11	0
TOTAL	23	89 3.	9 20	0	Jordan Love	5	13		6	0
					Tucker Kraft	1	2	2.0	2	0
					Jayden Reed	1	0	0.0	0	0
					TOTAL	38	179	4.7	16	0
RECEIVING	NO	YDS AV		TD	RECEIVING	NO	YDS	AVG	LG	TD
Trey McBride	8	96 12.	D 27	0	Jayden Reed	6	28	4.7	7	1
Emari Demercado	5	39 7.	8 13	0	Christian Watson	3	68	22.7	44t	1
James Conner	4	22 5.	59	0	Romeo Doubs	3	49	16.3	20t	2
Greg Dortch	3	36 12.	D 16	0	Josh Jacobs	3	28	9.3	14	0
Michael Wilson	2	21 10.	5 18t	1	Ben Sims	2	38	19.0	28	0
TOTAL	22	214 9.	7 27	1	Tucker Kraft	2	13	6.5	8	0
					Emanuel Wilson	1	19	19.0	19	0
					Dontayvion Wicks	1	9	9.0	9	0
					Bo Melton	1	6	6.0	6	0
					TOTAL	22	258	11.7	44t	4
TOP DEFENSE	TOT SO	LO AST	SCK YD	S INT	TOP DEFENSE	тот	SOLO	AST SC	K YDS	S INT
Krys Barnes	10	8 2	0.0 0.	0 0	Quay Walker	11	10	1 0.	0 0.0) ()
Budda Baker	7	4 3	0.0 0.	0 0	Javon Bullard	7	6	1 0.	0.0) ()
Mack Wilson Sr.	7	3 4	0.0 0.	0 0	Edgerrin Cooper	7	5	2 0.	0 0.0) 0
FIELD GOALS	FGM/FG	A PERCE	NT R	ESULTS	FIELD GOALS	FGM/FGA	PERCENT	r	RE	SULTS
Chad Ryland	2-	2 10	D.O 3	8G, 40G	Brayden Narveson	2-3	66.7	7 3	86G, 44W	/R, 41G
TOTAL	2-	2 10).0		TOTAL	2-3	66.0)		

GREEN BAY, Wis. (AP) - Romeo Doubs caught two of Jordan Love's four touchdown passes in the Packers' 34-13 victory over the Arizona Cardinals on Sunday. Doubs' first two touchdowns of the season included a 10-yard score to open the second quarter and a 20-yard reception in the The function of the state of t touchdown passes in the first 25½ minutes as the Packers took a 24-0 lead. The Cardinals got back into it by scoring 13 straight points – 10 in the final two Cardinals got back into in by scoring 1.3 straight points – 10 in the final two minutes of the first half and a field goal on the opening drive of the second half. The Cardinals had been averaging a league-low 3.8 penalties per game, but they were penalized 13 times for 100 yards on Sunday. They also committed three turnovers. Kyler Murray went 22 of 32 yards for 214 yards, including an 18-yard touchdown to Michael Wilson. Arizona's James Conner gained uits 24 yards on seven carries as the Packers outurshed the Conner gained just 24 yards on seven carries as the Packers outrushed the Cardinals, 179-89.

Team Statistics	Cardinals	Packers
First Downs	16	27
3rd-Down Eff. (Made/Att/Pct)	4/10/40%	7/12/58%
4th-Down Eff. (Made/Att/Pct)	0/0/0%	1/1/100%
Total Net Yards	303	437
Total Plays	55	70
Yards Per Play	5.5	6.2
Rushes/Net Yards	23/89	38/179
Net Passing	214	258
Pass Attempts/Completions	32/22	32/22
Had Intercepted	0	1
Sacked/Yards Lost	0/0	0/0
Punts/Average	4/52.8	1/46.0
Penalties/Yards	13/100	5/40
Fumbles/Lost	3/3	0/0
Possession Time	23:25	36:35



WEEK 7 Green Bay Packers 24, Houston Texans 22 78,197 💿 Lambeau Field 💿 Oct 20, 2024



0

7

3

3

Houston Texans 3 16 Green Bay Packers 0 14 **Houston Texans Starters Green Bay Packers Starters**

OFFENS					OFFENSE			DEFE			
WR	3	T. Dell	DE	51	W. Anderson Jr.	WR	9	C. Watson	DE	91	P. Smith
WR	1	S. Diggs	DE	55	D. Hunter	WR	87	R. Doubs	DT	97	K. Clark
WR	85	T. Quitoriano	DT	98	T. Settle Jr.	LT	63	R. Walker	DT	93	T. Slaton
WR	87	C. Stover	DT	91	F. Fatukasi	LG	74	E. Jenkins	DE	52	R. Gary
TE	78	L. Tunsil	LB	35	J. Hansen	C	71	J. Myers	LB	58	I. McDuffie
TE	76	K. Green	LB	43	N. Hewitt	RG	75	S. Rhyan	LB	7	Q. Walker
LT	70	J. Scruggs	CB	37	D. Ross	RT	50	Z. Tom	LB	45	E. Wilson
LT	69	S. Mason	CB	24	D. Stingley Jr.	TE	85	T. Kraft	CB	23	J. Alexander
LG	71	T. Howard	S	21	C. Bullock	TE	89	B. Sims	CB	25	K. Nixon
С	7	C. Stroud	S	23	E. Murray	QB	10	J. Love	S	29	X. McKinney
RG	28	J. Mixon	S	5	J. Pitre	RB	8	J. Jacobs	S	33	E. Williams

OFFICIALS: Referee: Scott Novak (1), Umpire: Mark Pellis (131), Down Judge: Brian Sakowski (112), Line Judge: Mark Stewart (75), Field Judge: Terry Brown (43), Side Judge: Dave Meslow (118), Back Judge: Terrence Mise (111), Replay Official: Mail Sumstine: Replay Assistant: Tim Enpland SCODING DDIVES

								5	CU	KIN	G DRIVES								
TEAM	QTR	TIME	SCO	RING	i PLAY												HO		GB
Texans	1	11:48	K.Fai	irbair	'n 23 y	d. Field	Goal	(4-6	6, 1:00	D)							3		0
Packers	2	13:16	T.Kra	aft 14	4 yd. p	ass fror	n J.L	ove	B.Mc	Manus	kick) (13-92, 6:50)						3		7
Texans	2	11:52	J.Mi	xon 2	2 yd. ru	un (K.Fa	irbaiı	rn ki	ck) (2	-11, 0:3	7)						10	0	7
Packers	2	08:51	D.Wi	icks :	30 yd.	pass fro	om J.	Love	e (B.N	IcManu:	kick) (6-70, 3:01)						10		14
Texans	2	04:30	K.Fai	irbair	'n 52 y	d. Field	Goal	(9-2	3, 4:2	21)							13	3	14
Texans	2	01:13	J.Mi:	xon 4	1 yd. rι	ın (run	failed	l) (5·	55, 3	:05)							- 19	9	14
Packers	3	07:25	J.Jac	cobs	8 yd. p	bass fro	m J.l	ove	(B.M	cManus	kick) (9-71, 5:22)						- 19	9	21
Texans	4	01:44	K.Fai	irbair	'n 35 y	d. Field	Goal	(13-	45, 6	:27)							23		21
Packers	4	00:00	B.Mo	cMan	us 45	yd. Fiel	d Goa	al (8-	44, 1	:44)							23	2	24
	н	DUST	ON	TE	EXA	NS					GREEN	BAY	P/		KER	S			
PASSING			ATT	CP	YDS	SK/YD	TD	LG	INT	RTG	PASSING	ATT	CP	YDS	SK/YD	TD	LG	INT	RTG
C.J. Stroud			21	10	86	4/31	0	28	0	58.8	Jordan Love	33	24	220	3/25	3	30t	2	95.5
TOTAL			21	10	86	4/31	0	28	0	58.8	TOTAL	33	24	220	3/25	3	30t	2	95.5
BUSHING			4	TT	YD	s	AVG		LG	TD	RUSHING		ATT	Y	DS	AVG		LG	TD
Joe Mixon				25	11		4.6		32	2	Josh Jacobs		12		76	6.3		27	0
C.J. Stroud				5	1	9	3.8		10	0	Emanuel Wilson		5		11	2.2		5	0
Dare Ogunbowa	ile			1		6	6.0		6	0	Javden Reed		1		0	0.0		0	0
Dameon Pierce				2		2	1.0		2	ō	Bo Melton		1		-1	-1.0		-1	ō
TOTAL				33	14	12	4.3		32	2	Christian Watson		1		-4	-4.0		-4	0
											TOTAL		20		82	4.1	:	27	0
RECEIVING			N	10	YD	s	AVG		LG	TD	RECEIVING		Ю	YE	IS	AVG		LG	TD
Stefon Diggs				5	2		4.6		17	0	Bomeo Doubs		8			11.8		23	0

Dameon Pierce	2	2	1.0	2	0	Bo Melton	1	-1	-1.0	-1	0
TOTAL	33	142	4.3	32	2	Christian Watson	1	-4	-4.0	-4	0
						TOTAL	20	82	4.1	27	0
RECEIVING	NO	YDS	AVG	LG	TD	RECEIVING	NO	YDS	AVG	LG	TD
Stefon Diggs	5	23	4.6	17	0	Romeo Doubs	8	94	11.8	23	0
Joe Mixon	2	9	4.5	11	0	Josh Jacobs	5	16	3.2	8t	1
Dalton Schultz	1	28	28.0	28	0	Dontayvion Wicks	3	48	16.0	30t	1
Cade Stover	1	15	15.0	15	0	Tucker Kraft	3	33	11.0	14t	1
Xavier Hutchinson	1	11	11.0	11	0	Jayden Reed	2	10	5.0	6	0
TOTAL	10	86	8.6	28	0	Christian Watson	1	9	9.0	9	0
						Bo Melton	1	8	8.0	8	0
						Ben Sims	1	2	2.0	2	0
						TOTAL	24	220	9.2	30t	3
TOP DEFENSE	тот	SOLO	AST SCI	K YDS	INT	TOP DEFENSE	тот	SOLO	AST SCK	YDS	INT
Neville Hewitt	9	6	3 0.0	0.0	1	Evan Williams	9	6	3 0.0	0.0	0
D'Angelo Ross	8	7	1 0.0	0.0	0	Xavier McKinney	6	5	1 1.0	8.0	0
Jake Hansen	7	4	3 0.0	0.0	0	Eric Wilson	5	5	0 2.0	17.0	0
FIELD GOALS	FGM/	FGA PI	ERCENT	RES	ULTS	FIELD GOALS	FGI	M/FGA	PERCENT	RES	SULTS
Ka'imi Fairbairn		3-3	100.0	23G, 52G	. 35G	Brandon McManus		1-1	100.0		45G
TOTAL		3-3	100.0	,		TOTAL		1-1	100.0		

GREEN BAY, Wis. (AP) — Brandon McManus insisted he hadn't planned to do a "Lambeau leap" if he made a winning field goal in his Green Bay Packers debut. But when he kicked a 45-yard field goal as time expired to give Green Bay 24-22 victory over Houston on Sunday, McManus couldn't help himself. C.J. Stroud was just 10 of 21 for a career-low 86 yards and was needed four times in a career the had eaven clad phoneoe was sacked four times in a game that had seven lead changes. Houston's Joe Mixon rushed for 115 yards and two touchdowns on 25 carries. Ka'imi Fairbaim was 3 of 3 on field-goal attempts and put the Texans ahead by making a 35-yarder with 1:44 left. Josh Jacobs put the Packers ahead by making a 35-yarder with 1:44 left. Josh Jacobs put the Packers ahead midway through the third quarter when he got his first career touchdown catch — on the sixth-year pro's 212th overall reception. Jacobs had the NFL record for most career catches without a touchdown reception. But the Packers went three-and-out on their next three possessions, allowing the Texans to come back again on Fairbairn's last field goal. Green Bay trailed, 22-21, when it got the ball at its own 30 with one timeout remaining. The Packers were at midfield when Love hit Romeo Doubs for a 13-yard gain. An offside penalty on Houston's Will Anderson brought the Packers 5 yards closer. After a 6-yard completion from Love to Doubs got Green Bay to Houston's 26, the Packers called a timeout with three seconds left to set things up for McManus.

Team Statistics	Texans	Packers
3rd-Down Eff. (Made/Att/Pct)	4/13/31%	4/10/40%
4th-Down Eff. (Made/Att/Pct)	0/0/0%	0/0/0%
Total Net Yards	197	277
Total Plays	58	56
Yards Per Play	3.4	4.9
Rushes/Net Yards	33/142	20/82
Net Passing	55	195
Pass Attempts/Completions	21/10	33/24
Had Intercepted	0	2
Sacked/Yards Lost	4/31	3/25
Punts/Average	6/51.2	5/56.8
Penalties/Yards	5/55	8/55
Fumbles/Lost	0/0	1/1
Possession Time	31:17	28:43



WEEK 8 Green Bay Packers 30, Jacksonville Jaguars 27

65,618 🐨 EverBank Stadium 🐨 Oct 27, 2024



10

Green Bay Packers .		U	13	7	10	_
Jacksonville Jaguars	s	0	10	7	10	-
Jacksonvi	ille Jaguars Starters	Green	Bay Pa	ackers	Start	ers
OFFENSE	DEFENSE	OFFENSE		0	EFENSE	

WR	13	C. Kirk	DT	52	D. Hamilton	WR	9	C. Watson	DE	91	P. Smith
LT	72	W. Little	DT	93	T. Lacy	WR	87	R. Doubs	DT	97	K. Clark
LG	76	E. Cleveland	DE	41	J. Hines-Allen	LT	63	R. Walker	DT	93	T. Slaton
С	65	M. Morse	DE	44	T. Walker	LG	74	E. Jenkins	DE	52	R. Gary
RG	68	B. Scherff	LB	23	F. Oluokun	C	71	J. Myers	LB	58	I. McDuffie
RT	77	A. Harrison	LB	33	D. Lloyd	RG	75	S. Rhyan	LB	45	E. Wilson
TE	89	L. Farrell	CB	25	R. Darby	RT	50	Z. Tom	LB	56	E. Cooper
TE	17	E. Engram	CB	3	T. Campbell	TE	85	T. Kraft	CB	23	J. Alexander
QB	16	T. Lawrence	S	5	A. Cisco	TE	89	B. Sims	CB	25	K. Nixon
RB	4	T. Bigsby	S	6	D. Savage	QB	10	J. Love	S	29	X. McKinney
WR	7	B. Thomas Jr.	CB	22	J. Jones	RB	8	J. Jacobs	S	33	E. Williams

OFFICIALS: Referee: Land Clark (130), Umpire: Paul King (121), Field Judge: Jabir Walker (26), Down Judge: Tom Stephan (68), Side Judge: Dominique Pender (114), Line Judge: Jeff Hutcheon (46), Back Judge: Brad Freeman (88), Reolar Official: Bob Hubbell: Reolar Assistant, Jim Van Gefen

								S	CC	RIN	IG DRIVES							
TEAM	QTR	TIME			G PLAY											GB		JAX
Packers	2	11:31			3 yd. rui						:25)					7		0
Packers	2	06:03			nus 31 yc											10		0
Jaguars	2	02:37			ce 6 yd.						6)					10		7
Packers	2	00:54			nus 38 yc					1:43)						13		7
Jaguars	2	00:03			9 yd. Fiel											13		10
Jaguars	3	05:10									tle kick) (10-93, 5:33)					13		17
Packers	3	00:21			38 yd. ri											20		17
Packers	4 4	14:06								Manus	kick) (2-5, 0:40)					27		17
Jaguars		05:36			7 yd. Fiel											27		20
Jaguars	4	01:48									tle kick) (8-87, 2:02)					27 30		27 27
Packers	4	00:00	B.Mc	Man	nus 24 yc	I. Field	Goa	al (7-	64, 1	:48)						30		27
GREEN BAY PACKERS JACKSONVILLE JAGUARS																		
PASSING			ATT	CP	YDS S	K/YD	TD	LG	INT	RTG	PASSING	ATT (P YDS	SK/YD	TD TD	LG IN	IT	RTG
Jordan Love			22	14	196	0/0	0	67	1	73.3	Trevor Lawrence	32 3	21 308	1/9	2	33	1	104.7
Malik Willis			5	4	56	1/0	1	51	0	152.9	TOTAL	32	21 308	1/9	2	33	1 1	104.7
TOTAL			27	18	252	1/0	1	67	1	93.4								
											500000							
RUSHING			P	25	YDS 127		VG 5.1		LG 38t	TD	RUSHING	AT		JS 78	AVG 4.3	LI 1		TD 0
Josh Jacobs Malik Willis				25 4	127		5.1 5.8		38t 20	2 0	Tank Bigsby Trevor Lawrence			78 10	4.3	F		1
Chris Brooks				4	23		5.8 4.0		20	0	D'Ernest Johnson		4	3	2.5		ы З	0
					5				8 4	0				3 91		1		1
Emanuel Wilson				4	о 0		1.3		4	0	TOTAL	4	3	91	4.0		D	
Jayden Reed Jordan Love				1	-1		0.0		-1	0								
TOTAL				39	170		4.4		-1 38t	2								
TUTAL				29	170		4.4		301	2								
RECEIVING				10	YDS	A	VG		LG	TD	RECEIVING	NC) YD	S	AVG	L	G	TD
Christian Watsor	ı			4	39		9.8		14	0	Brenton Strange	1	5 5	9	11.8	2	1	0
Tucker Kraft				3	78	2	6.0		67	1	Evan Engram	4		6	9.0	14	łt	1
Romeo Doubs				3	72		4.0		29	0	Brian Thomas Jr.	1			20.0	2		1
Jayden Reed				2	55		7.5		51	0	Parker Washington	1		6	15.3	2		0
Dontayvion Wick	S			2	11		5.5		6	0	Christian Kirk	2		9	29.5	3		0
Emanuel Wilson				2	-2		1.0		1	0	Tank Bigsby	2		8	4.0		6	0
Chris Brooks				1	1		1.0		1	0	D'Ernest Johnson				20.0	2		0
Josh Jacobs				1	-2		2.0		-2	0	Tim Jones			0	20.0	2		0
TOTAL				18	252	1	4.0		67	1	TOTAL	21	30	8	14.7	3	3	2
TOP DEFENSE			TO	г	SOLO	AST	sc	ж	YDS	INT	TOP DEFENSE	тот	SOLO	AST	s	к у	DS	INT
Eric Wilson				9	5	4		0	0.0		Foyesade Oluokun	9	4	5			0.0	0
Isaiah McDuffie				B	4	4	-	.0	0.0		DaVon Hamilton	7	3	4			0.0	Ő
Edgerrin Cooper				B	3	5		.0	9.0		Ventrell Miller	6	5	1			0.0	Ő
				B.B. (77)			-			0111 T C			14/507		D05	-	DEC	
FIELD GOALS			FG	iM/F		ERCEN				SULTS	FIELD GOALS	Ft	M/FGA	PE	RCEN	-		ULTS
Brandon McMan TOTAL	us				3-3 3-3	100. 100.		31	u, 38	G, 24G	Cam Little TOTAL		2-2 2-2		100.		39G	i, 47G
TUTAL					o-0	100.	U				IUTAL		2-2		100.	U		

JACKSONVILLE, Fla. (AP) — Jordan Love injured his left groin on the opening possession against Jacksonville, left the game for good in the third guarter and then had a fornt-row seat as backup Malik Willis rallied the Packers to a 30-27 victory. Willis completed a 51-yard pass to Jayden Reed that set up Brandom McManus' second winning kick in as many weeks. Willis completed 4 of 5 passes for 56 yards and a touchdown. Josh Jacobs ran for 127 yards and two touchdowns for Green Bay. Tucker Kraft led the team with 78 yards and a touchdown on three receptions, including a career-long 67-yard catch in the second quarter. Trevor Lawrence, who completed 21 of 32 passes to 730 yards, rallied Jacksonville from a 10-point deficit in the fourth quarter and tied the game at 27 with a 14-yard touchdown pass to Evan Engram. Jacksonville tried to let the Packers score bound own pass to Evan Engram. Jacksonville fried to let the Packers score with a minute left to play, but Chris Brooks dropped to the ground to help set up McManus' game-winning 24-yarder.

Team Statistics	Packers	Jaguars
3rd-Down Eff. (Made/Att/Pct)	3/11/27%	1/9/11%
4th-Down Eff. (Made/Att/Pct)	0/0/0%	1/1/100%
Total Net Yards	422	390
Total Plays	67	56
Yards Per Play	6.3	7.0
Rushes/Net Yards	39/170	23/91
Net Passing	252	299
Pass Attempts/Completions	27/18	32/21
Had Intercepted	1	1
Sacked/Yards Lost	1/0	1/9
Punts/Average	5/48.2	5/59.6
Penalties/Yards	3/20	8/59
Fumbles/Lost	0/0	2/1
Possession Time	34:09	25:51



LB

CB 0 T. Arnold

CB S 23 31 C. Davis III K. Joseph

s 32 B. Branch

T. Nowaske

71 87 K. Zeitler

58

RB

QB 16 J. Goff

S. LaPorta

D Monto

WEEK 9 Detroit Lions 24, Green Bay Packers 14 78,330 💿 Lambeau Field 💿 Nov 3, 2024



, 45 25

CB 21 29 E. Stokes X. McKinr

s 20 J. Bullard

E. Wilson

K. Nixon

14

Detroit Lions 0 17 7 0 3 Green Bay Packers 3 0 8 **Detroit Lions Starters Green Bay Packers Starters** WF K. Raymond DL 98 D. Reade WF C. Watsor DE P. Sr WR WR LT 14 A. St. Brown DI 54 A McMaill IТ 62 B Walker пт 07 K Clark A. St. Bro
 T. Patrick
 T. Decker T. Slaton R. Gary DL 91 69 L. Onwuzurike A. Muhammad LG J. Morgan DT 17 77 74 93 52 68 С E. Jenkins IG 60 77 G Glasow LB LB 34 46 53 A Antoion DC. 75 S. Rhyan 7 Tom 58 I McDuffie LB LB LB CB LG C RG TE F. Ragno J. Campbell 50 Q. Walker RT TE TE

OFFICIALS- D e- Clata Pl ın (34), **U**ı e (120), Replay Official: Chad A

WR QB 87 10 B Doub

RB 8 J. Jacobs

85 T. Kraft

89 B. Sims

J. Love

SCORING DRIVES

TEAM	QTR	TIME	SCORING PLAY	DET	GB
Packers	1	07:06	B.McManus 30 yd. Field Goal (14-63, 7:54)	0	3
Lions	2	14:56	A.St. Brown 3 yd. pass from J.Goff (J.Bates kick) (13-70, 7:10)	7	3
Lions	2	00:58	J.Bates 27 yd. Field Goal (10-55, 4:25)	10	3
Lions	2	00:32	K.Joseph 27 vd. interception return (J.Bates kick)	17	3
Lions	3	09:32	J.Gibbs 15 yd. run (J.Bates kick) (9-71, 5:28)	24	3
Packers	3	00:48	B.McManus 38 yd. Field Goal (10-55, 5:09)	24	6
Packers	4	03:49	Em.Wilson 2 yd. run (J.Love-C.Watson pass) (9-55, 2:33)	24	14

	DETROIT L						GREEN	BAY	P/	ACK	ERS			
PASSING	ATT CF	YDS S	K/YD	TD I	LG INT	RTG	PASSING	ATT	CP	YDS S	K/YD 1	DL	G INT	RTG
Jared Goff	22 18	3 145	1/8	1	26 0	109.3	Jordan Love	39	23	273	0/0	0 4	11 1	69.7
TOTAL	22 18	3 145	1/8	1	26 0	109.3	TOTAL	39	23	273	0/0	0 4	11 1	69.7
RUSHING	ATT	YDS	A	VG	LG	TD	RUSHING	A	TT	YDS	AV	G	LG	TD
David Montgomery	17	73		4.3	12	0	Josh Jacobs		13	95	7	3	37	0
Jahmyr Gibbs	11	65		5.9	18	1	Emanuel Wilson		4	28	7		19	1
Jared Goff	3	-2	-	0.7	0	0	Chris Brooks		2	13	6	5	9	0
Kalif Raymond	1	-12	-1	2.0	-12	0	Tucker Kraft		1	2	2	0	2	0
TOTAL	32	124		3.9	18	1	Jordan Love		3	0	0	0	0	0
							TOTAL		23	138	6	0	37	1
RECEIVING	NO	YDS	А	VG	LG	TD	RECEIVING	h	10	YDS	AV	G	LG	TD
Amon-Ra St. Brown	7	56	;	3.0	26	1	Jayden Reed		5	113	22	6	41	0
David Montgomery	3	23		7.7	14	0	Tucker Kraft		4	34	8	5	13	0
Sam LaPorta	2	28	14	4.0	19	0	Romeo Doubs		4	28	7	0	8	0
Tim Patrick	2	12		5.0	9	0	Christian Watson		3	37	12	3	19	0
Kalif Raymond	1	12	13	2.0	12	0	Chris Brooks		3	28	9	3	13	0
Jahmyr Gibbs	1	11	1	1.0	11	0	Josh Jacobs		2	13	6	5	11	0
Allen Robinson II	1	2	:	2.0	2	0	Bo Melton		1	19	19	0	19	0
Brock Wright	1	1		1.0	1	0	Emanuel Wilson		1	1	1		1	0
TOTAL	18	145	1	3.1	26	1	TOTAL	:	23	273	11	9	41	0
TOP DEFENSE	тот	SOLO	AST	SCI	K YDS	S INT	TOP DEFENSE	TO	r	SOLO	AST	SCK	YDS	INT
Jack Campbell	10	5	5	0.0	D 0.0	D 0	Quay Walker	12	2	7	5	0.0	0.0	0
Carlton Davis III	7	5	2	0.0	D 0.0	D 0	Keisean Nixon	6	6	4	2	0.0	0.0	0
Brandon Joseph	6	6	0	0.0	D 0.0	0 0	Edgerrin Cooper	(6	3	3	0.0	0.0	0
FIELD GOALS	FGI	//FGA	PERC	ENT	R	ESULTS	FIELD GOALS	FGM/F	GAI	PERCENT			RE	SULTS
Jake Bates		1-1	1	00.0		27G	Brandon McManus		2-3	66.7	,	30	G, 46W	L, 38G
TOTAL		1-1	1	00.0			TOTAL		2-3	66.0	1			

GREEN BAY, Wis. (AP) - Kerby Joseph scored on a 27-yard interception return, and the Lions converted two fourth downs into touchdowns as they continued one of the best starts in franchise history by beating the Green Bay Packers, 24-14, on a rainy and windy Sunday. Jared Goff completed his first 11 passes and finished 18 of 22 for 145 yards and a touchdown. Detroit took the lead for good on the first play of the second quarter when Goff hit Amon-Ra St. Brown for a 3-yard touchdown on fourth-and-goal. Jahmyr Gibbs capped the opening drive of the second half by rushing for a 15-yard touchdown on fourth-and-1 to extend the Lions' lead to 24-3. Green Bay's Jordan Love went 23 of 39 for 273 yards with an interception, one week after he left in the third quarter of a 30-27 victory at Jacksonville with a groin strain. Jayden Reed had five catches for 113 yards and Josh Jacobs rushed for 95 yards. The Packers outgained the Lions, 411 yards to 261, but wasted several opportunities. Green Bay drove inside Detroit's 35-yard line on three possessions without scoring. The Packers' four trips to the red zone resulted in one touchdown and two field goals.

Team Statistics	Lions	Packers
3rd-Down Eff. (Made/Att/Pct) 4th-Down Eff. (Made/Att/Pct)	4/12/33% 2/2/100%	3/12/25% 2/3/67%
Total Net Yards Total Plays	261	411
Yards Per Play Bushes/Net Yards	4.7 32/124	6.6 23/138
Net Passing Pass Attempts/Completions	137	23/130 273 39/23
Had Intercepted Sacked/Yards Lost	0	1
Punts/Average Penalties/Yards	1/8 4/49.8 5/51	0/0 2/42.0 10/67
Fumbles/Lost Possession Time	0/0 31:11	3/0 28:49



WEEK 11 Green Bay Packers 20, Chicago Bears 19 59,419 💗 Soldier Field 💗 Nov 17, 2024



n

Green Bay Packers 7 0 Chicago Bears . 3 7 q Chicago Bears Starters Green Bay Packers Starters

		go Doalo									
OFFEN	SE		DEFEN	SE		OFFEN	E		DEFEN	SE	
WR	2	D. Moore	DL	98	M. Sweat	WR	9	C. Watson	DE	55	K. Enagbare
WR	13	K. Allen	DL	99	G. Dexter Sr.	TE	85	T. Kraft	DT	97	K. Clark
WR	15	R. Odunze	DL	93	B. Cowart	LT	63	R. Walker	DT	93	T. Slaton
LT	70	B. Jones	DE	95	D. Walker	LG	74	E. Jenkins	DE	52	R. Gary
LG	71	R. Bates	LB	53	T. Edwards	C	71	J. Myers	LB	58	I. McDuffie
С	65	C. Shelton	LB	49	T. Edmunds	RG	75	S. Rhyan	LB	7	Q. Walker
RG	79	M. Pryor	DB	6	K. Gordon	RT	50	Z. Tom	CB	25	K. Nixon
RT	58	D. Wright	CB	1	J. Johnson	WR	87	R. Doubs	CB	23	J. Alexander
TE	85	C. Kmet	CB	29	T. Stevenson	WR	11	J. Reed	S	29	X. McKinney
QB	18	C. Williams	S	31	K. Byard III	QB	10	J. Love	S	20	J. Bullard
RB	4	D. Swift	S	22	E. Hicks	RB	8	J. Jacobs	S	33	E. Williams

OFFICIALS: Referee: Bill Vinovich (S2), Umpire: Scott Walker (11), Down Judge: Dale Keller (9), Line Judge: Tripp Sutter (37), Field Judge: Aaron Santi (50), Side Judge: Jimmy Buchanan (86), Back Judge: Todd Prukop (30), Replay Official: Denice Crudup, Replay Assistant: Chad Wakefield

SCORING DRIVES

TEAM	QTR	TIME	SCORING PLAY	GB	CHI
Packers	1	11:15	J.Reed 15 vd. pass from J.Love (B.McManus kick) (8-70, 3:45)	7	0
Bears	1	07:49	C.Santos 53 yd. Field Goal (8-34, 3:26)	7	3
Bears	2	00:07	R.Johnson 1 yd. run (C.Santos kick) (13-76, 5:42)	7	10
Bears	3	10:17	C.Santos 27 yd. Field Goal (10-61, 4:43)	7	13
Packers	3	06:34	J.Jacobs 7 yd. run (B.McManus kick) (6-70, 3:43)	14	13
Bears	3	00:31	D.Swift 39 yd. run (pass failed) (11-78, 6:03)	14	19
Packers	4	02:59	J.Love 1 vd. run (run failed) (4-78, 1:18)	20	19

GRE	EN BAY P	ACK	ERS	5			CHICAGO BEARS							
PASSING	ATT CP	YDS S	SK/YD T	DLC	i INT	RTG	PASSING	ATT C	P YDS	SK/YD T	D LG	INT	RT	
Jordan Love	17 13	261	1/1	1 60) 1	113.0	Caleb Williams	31 2	23 231	3/19	0 25	0	95.	
TOTAL	17 13	261	1/1	1 60) 1	113.0	TOTAL	31 2	3 231	3/19	0 25	0	95.0	
RUSHING	ATT	YDS	5 A1	/G	LG	TD	RUSHING	AT	T YD:	S AV	3	LG	Т	
Josh Jacobs	18	76	5 4	.2	12	1	D'Andre Swift	14	4 7	1 5.	1	39t		
Jordan Love	4	18	3 4	.5	13	1	Caleb Williams		97	0 7.	В	16		
Emanuel Wilson	2	17	78	1.5	13	0	Roschon Johnson	10	D 3	3 3.	3	7		
Jayden Reed	1	-{	5 -5	i.0	-5	0	DJ Moore		1	5 5.	D	5		
TOTAL	25	100	6 4	.2	13	2	TOTAL	34	4 17	9 5.	3	39t		
RECEIVING	NO	YDS	AV	G	LG	TD	RECEIVING	NO	YDS	S AV	3	LG	Т	
Christian Watson	4	150	37	.5	60	0	DJ Moore	7	62	2 8.	9	16		
Josh Jacobs	4	58	14	.5	23	0	Rome Odunze	6	65	5 10.	В	21		
Jayden Reed	2	23	11	.5	15t	1	Keenan Allen	4	41	10.	3	17		
Chris Brooks	2	13	6	.5	9	0	Cole Kmet	3	42	2 14.	D	25		
Romeo Doubs	1	17	17		17	0	D'Andre Swift	2	13	B 6.	5	8		
TOTAL	13	261	20	.1	60	1	Roschon Johnson	1	8		D	8	1	
							TOTAL	23	231	1 10.	D	25	1	
TOP DEFENSE	тот	SOLO	AST	SCK	YDS	INT	TOP DEFENSE	тот	SOLO	AST S	СК	YDS	IN	
Xavier McKinney	9	6	3	0.0	0.0	0	Kevin Byard III	9	4	5	0.0	0.0		
Carrington Valentine	9	4	5	0.0	0.0	0	Tremaine Edmunds	7	1	6	0.0	0.0		
Javon Bullard	8	6	2	0.0	0.0	0	T.J. Edwards	6	5	1	0.0	0.0		
FIELD GOALS		I/FGA	PERC	ENT	RE	SULTS	FIELD GOALS	FGM	/FGA	PERCENT		RE	SULT	
	No Field Goa	ls					Cairo Santos		2-3	66.7	53	G, 27	G, 46I	

TOTAL

CHICAGO (AP) - Jordan Love and the Green Bay Packers made just enough plays to squeeze out yet another win over the Chicago Bears. Love ran for a go-ahead score in the closing minutes, and Green Bay hung on to beat Chicago, 20-19, on Sunday when Karl Brooks blocked Cairo Santos' kick from 46 yards as time expired. Christian Watson set a career high with 150 yards on just four catches, including a 60-yarder that set up Love's touchdown run. Caleb Williams threw for 231 yards and ran for 70 while D'Andre Swith ad 14 carries for 71 yards. His 39-yard score near the end of the third quarter gave the Bears a 19-14 lead. Love put Green Bay on top, 20-19, when he scored from the 1 with 2:59 left, but the two-point conversion failed. Green Bay sacked Williams on the first two plays of the next possession. But facing third-and-19, Williams regrouped. The No. 1 draft pick hit fellow rookie Rome Odunze with passes on back-to-back plays to put the ball in Packers territory. The Bears drove all the way to the 28, only to end a chaotic week with their fourth straight loss when Brooks got through the center of the line and reached up with his left hand to block Santos' kick. Green Bay beat the last-place Bears for the 11th straight time, the longest streak by either team in the storied rivalry.

Team Statistics First Downs 3rd-Down Eff. (Made/Att/Pct) 4th-Down Eff. (Made/Att/Pct) Total Net Yards Total Plays Yards Par Play Rushes/Net Yards Net Passing Pass Attempts/Completions Had Intercepted Sacked/Yards Lost Punts/Average Penatites/Yards	Packers 19 10/1/0% 0/1/0% 366 280 17/18 11 1/1 1/1 1/47.0 3/25	Bears 23 9/16/56% 3/3/100% 381 68 5.8 34/179 212 31/23 0 3/19 2/41.5 7/50
	3/25 0/0 23:39	7/50 0/0 36:21
	20.00	00.21

2-3

66.0



WEEK 12 Green Bay Packers 38, San Francisco 49ers 10 78,222 🔄 Lambeau Field 💽 Nov 24, 2024



n

14

GREEN BAY PACKERS

San Francisco 49ers Π 7 3 Green Bay Packers 10 7 San Francisco 49ers Starters Green Ray Packers Starters

	101101000							noon bay i ao		
NSE		DEFENSE			OFFENS		E	E	E DEFENS	E DEFENSE
15	J. Jennings	LDE	56	L. Floyd	WR		9	9 C. Watson	9 C. Watson DE	9 C. Watson DE 96
76	J. Moore	LDT	99	M. Collins	WR		87	87 R. Doubs	87 R. Doubs DT	87 R. Doubs DT 97
65	A. Banks	RDT	92	J. Elliott	LT	F	53	63 R. Walker	63 R. Walker DT	63 R. Walker DT 93
64	J. Brendel	RDE	91	S. Okuayinonu	LG	74		E. Jenkins	E. Jenkins DE	E. Jenkins DE 52
77	D. Puni	MIKE	54	F. Warner	C	71		J. Myers	J. Myers LB	J. Myers LB 58
68	C. McKivitz	WILL	59	D. Campbell Sr.	RG	75		S. Rhyan	S. Rhyan LB	S. Rhyan LB 7
85	G. Kittle	LCB	22	I. Yiadom	RT	50		Z. Tom	Z. Tom LB	Z. Tom LB 45
1	D. Samuel Sr.	RCB	2	D. Lenoir	TE	85	Т	. Kraft	Kraft CB	Kraft CB 25
23	C. McCaffrey	NCB	0	R. Green	WR	11	J	i. Reed	I. Reed CB	I. Reed CB 24
44	K. Juszczyk	FS	27	J. Brown	QB	10		J. Love	J. Love S	J. Love S 29
17	B. Allen	SS	6	M. Mustapha	RB	8		J. Jacobs	J. Jacobs S	J. Jacobs S 20
	NSE 15 65 64 77 68 85 1 23 44	NSE J. Jennings 15 J. Moore 65 A. Banks 64 J. Brendel 77 D. Puni 68 C. McKvitz 55 G. Kittle 1 D. Samuel Sr. 23 C. McCaffrey 44 K. Juszczyk	NSE DFENSE 15 J. Jennings LDF 76 J. Moore LDT 65 A. Banks RDT 65 F. Mondel RDT 77 D. Puni MKE 88 C. McKvitz WILL 85 G. Kittle LCB 1 D. Samual Sr. RCB 23 C. McGaftrey NCB 44 K. Jaszzyk FS	NSE DFENSE 15 J. Jonnings LDT 56 76 J. Moore LDT 99 65 A. Banks RDT 92 64 J. Brindel RDE 91 77 D. Puni MICE 54 68 C. McXntz WILL 59 95 G. Kittle LCB 22 1 D. Samual SC. RCB 2 23 C. McZaftrey NCB 0 44 K. Jaszzyk FS 27	15 J.Jennings LDE 56 L.Foyd 76 J.Moore LDT 99 M.Collins 65 A. Banks RDT 92 J. Elliott 64 J.Brindel RDE 91 S.Dkaayinomu 77 D.Puni MIKE 54 F. Warner 68 C.McKvitz WILL 59 D.Campbel Sr. 85 G. Kittle LCB 22 L Yadom 1 D.Samuel Sr. RGB 2 L Jadom 23 C.McGaffrey NCB 0 R. Green 44 K.Jazzzyk FS 27 J.Brown	NSE DEFENSE DEFENSE DEFENSE 15 J. Jannings LDE 56 L. Floyd VMR 15 J. Moore LDT 99 M. Collins VMR 65 A. Barks RDT 92 J. Eliodt LT 66 A. Barks RDT 92 J. Eliodt LG 77 D. Punit MIKE DS 15 S. Okasyinotru LG 87 D. Punit MIKE D4 F. Warner C G 86 C. McGritz WILL 59 D. Campbel Sr. RG 85 G. Kittle LDB 22 L. Yadom RT 23 C. McGaffrey NCB 0 R. Green VMR 44 K. Jasczyk FS 27 Jerown OB	NSE D FENSE OFFENSE OFFENSE 15 J. Junnings LDE 6 L. Floyd WR 9 76 J. Moore LDT 99 M. Collins WR 87 65 A. Banks RDT 92 J. Eliotit LT 63 64 J. Brindel RDE 91 S. Gauyinonu LG 74 77 D. Puni MKE 54 F. Warner C 71 68 C. McKvitz WILL 59 D. Campbel Sr. RG 75 68 G. Kittle LCB 22 L. Yadom RT 50 71 D. Samuel Sr. RG 75 D. Longint TE 85 62 M.Kokitz WILL 59 D. Lenoir TE 85 73 D. Samuel Sr. RG 75 D. Lenoir TE 85 74 K. Jaszczyk FS 27 J. Brown OB 10 </td <td>NSE DFENSE OFFENSE 15 J. Jannings LDF 56 L. Foyd WR 9 C. Watson 55 J. Moore LDT 99 M. Collins WR 97 R. Doubs 56 A. Banks RDT 92 J. Elloit LT 63 R. Walkers 65 A. Banks RDT 92 J. Elloit LT 63 R. Walkers 67 J. Sindaritonu LG 74 E-Jankins 64 J. Brendel RDE 91 S. Oluayinonu LG 74 E-Jankins 77 D. Puni MKE 54 F. Warner C 71 J. Mors 68 C. McKvitz WILL 59 D. Campbel Sr. RG 75 S. Rhyan 71 D. Samuel Sr. RG 75 S. Infarit 2. Tom 71 D. Samuel Sr. RG 75 S. Tom 70 Z. Tom 72 D. Samuel Sr. RG</td> <td>NSE DEFEnsion DEFEnsin DEFENSion DEFEn</td> <td>NSE DFENSE DFENSE DFENSE DEFENSE DEFENSE 15 J. Jonon LDT 56 L. Foyd VH 9 C. Watson DE 95 76 J. Moore LDT 99 M. Collins VH 9 C. Watson DE 96 65 A. Banks RDT 92 J. Elloit LT G3 R. Waiker DT 93 64 J. Brindel RDE 91 S. Okuayinornu LG 74 Leinkins DE 95 77 D. Puni MIKE 54 F. Wanner C 71 J. Myers LB 58 68 C. McKvitz WILL 59 C. Campbel'Sr. RG 75 S. Rhyan LB 78 68 G. Kittle LCB 22 L Yadom RT E S. Twint CB 2.1 More 2.1 45 1 D. Samual Sr. RGB D. Lenoro TE</td>	NSE DFENSE OFFENSE 15 J. Jannings LDF 56 L. Foyd WR 9 C. Watson 55 J. Moore LDT 99 M. Collins WR 97 R. Doubs 56 A. Banks RDT 92 J. Elloit LT 63 R. Walkers 65 A. Banks RDT 92 J. Elloit LT 63 R. Walkers 67 J. Sindaritonu LG 74 E-Jankins 64 J. Brendel RDE 91 S. Oluayinonu LG 74 E-Jankins 77 D. Puni MKE 54 F. Warner C 71 J. Mors 68 C. McKvitz WILL 59 D. Campbel Sr. RG 75 S. Rhyan 71 D. Samuel Sr. RG 75 S. Infarit 2. Tom 71 D. Samuel Sr. RG 75 S. Tom 70 Z. Tom 72 D. Samuel Sr. RG	NSE DEFEnsion DEFEnsin DEFENSion DEFEn	NSE DFENSE DFENSE DFENSE DEFENSE DEFENSE 15 J. Jonon LDT 56 L. Foyd VH 9 C. Watson DE 95 76 J. Moore LDT 99 M. Collins VH 9 C. Watson DE 96 65 A. Banks RDT 92 J. Elloit LT G3 R. Waiker DT 93 64 J. Brindel RDE 91 S. Okuayinornu LG 74 Leinkins DE 95 77 D. Puni MIKE 54 F. Wanner C 71 J. Myers LB 58 68 C. McKvitz WILL 59 C. Campbel'Sr. RG 75 S. Rhyan LB 78 68 G. Kittle LCB 22 L Yadom RT E S. Twint CB 2.1 More 2.1 45 1 D. Samual Sr. RGB D. Lenoro TE

OFFICIALS: Referee: Craig Wrolstad (4), Umpire: Steven Woods (54), Down Judge: Danny Short (113), Line Judge: Daniel Gallagher (85), Field Judge: Jeff Shears (60), Side Judge: Frank Steratore (132), Back Judge: Rich Martinez (39), Replay Official: Gavin Anderson. Replay Assistant: Ken Hall

SCORING DRIVES

TEAM	QTR	TIME	SCORING PLAY	SF	GB
Packers	1	07:35	T.Kraft 11 yd. pass from J.Love (B.McManus kick) (12-67, 7:25)	0	7
Packers	1	00:11	B.McManus 51 yd. Field Goal (10-49, 4:44)	0	10
Packers	2	06:33	J.Jacobs 1 yd. run (B.McManus kick) (12-71, 6:56)	0	17
49ers	2	01:02	G.Kittle 3 yd. pass from B.Allen (J.Moody kick) (11-65, 5:31)	7	17
Packers	3	04:28	J.Jacobs 1 yd. run (B.McManus kick) (3-26, 1:21)	7	24
49ers	3	02:12	J.Moody 48 yd. Field Goal (6-44, 2:16)	10	24
Packers	4	10:59	J.Jacobs 1 yd. run (B.McManus kick) (3-16, 1:31)	10	31
Packers	4	04:14	M.Heath 3 vd. pass from J.Love (B.McManus kick) (10-56, 6:37)	10	38

SAN FRANCISCO 49E	٢S
-------------------	----

ATT CI	P YDS	SK/YD	TD	LG IN	r rtg	PASSING	ATT	CP	YDS S	K/YD	TD L	.G INT	RTG
29 1	7 199	2/2	1	31	1 76.7	Jordan Love	23	13	163	2/7	2 2	29 0	107.7
29 1	7 199	2/2	1	31	76.7	TOTAL	23	13	163	2/7	2 2	29 0	107.7
ATT	YD	S	AVG	LG	TD	RUSHING		ATT	YDS		VG	LG	TD
11	3	1	2.8	9	0	Josh Jacobs		26				18	3
		8	2.7	16	0	Emanuel Wilson		9	41				0
2		5	2.5	6	0	Chris Brooks		4	11		2.8	5	0
16	4	4	2.8	16	0	Bo Melton		1	5	i	5.0	5	0
						Christian Watson		1	4	Ļ	4.0	4	0
						Jordan Love		1	2	2	2.0	2	0
						TOTAL		42	169)	4.0	19	3
NO	YD	s i	AVG	LG	TD	RECEIVING	1	NO	YDS	A	VG	LG	TD
6	8	2 .	13.7	31	1	Romeo Doubs		3	54	1	8.0	29	0
5	4	D	8.0	20	0	Jayden Reed		3	26		8.7	13	0
3	3	7.	12.3	23	0	Tucker Kraft		2	26	1	3.0	15	1
1	2	1 1	21.0	21	0	Malik Heath		2	15		7.5	12	1
1	1-	4 .	14.0	14	0	Dontayvion Wicks		1	25	2	5.0	25	0
1	1	5	5.0	5	0	Chris Brooks		1	15	1	5.0	15	0
17	19	9 1	11.7	31	1	John FitzPatrick		1	2		2.0	2	0
						TOTAL		13	163	1	2.5	29	2
тот	SOLO	AST	SCK	(YD	INT	TOP DEFENSE	то	т	SOLO	AST	SCK		INT
9	6	3	0.0) 0.0) ()	Javon Bullard		7	6	1	0.0	0.0) ()
9	3	6	0.0	0.0) ()	Quay Walker		7	6	1	0.0	0.0) ()
8	4	4	0.0	0.0	0 0	Xavier McKinney		3	3	0	0.0	0.0) 1
FGI	//FGA	PER	CENT	R	SULTS	FIELD GOALS	1	FGM/	/FGA	PER	ENT	RE	SULTS
	1-1		100.0		48G	Brandon McManus			1-1	1	00.0		51G
	1-1		100.0			TOTAL			1-1	1	00.0		
	29 1 29 1 ATT 11 3 2 16 5 3 3 1 1 1 1 1 1 7 7 07 9 9 8	29 17 199 29 17 199 ATT 10 11 3 2 16 4 5 4 5 4 3 3 1 2 1 1 1 1 1 1 1 1 1 1 1 1 1 1 1 1 1 1	29 17 199 2/2 29 17 199 2/2 ATT YDS 11 31 3 8 2 5 16 44 NO YDS 6 2 5 40 3 37 1 21 1 14 1 5 17 199 TOT SOLO AST 9 3 6 8 4 4 FGM/FGA PEF	29 17 199 2/2 1 29 17 199 2/2 1 ATT YDS AVG 11 31 2.8 3 8 2.7 2 5 2.5 16 16 44 2.8 16 44 2.8 NO YDS AVG 6 82 13.7 5 40 8.0 3 37 12.3 1 14 10.0 1 14 14.0 1 1 15 5.0 17 199 11.7 TOT SOLO AST SCM 9 6 0.0 9 3 6 0.0 8 4 4 0.0 FGM/FGA PERCENT 1-1 100.0 100.1 100.1 100.1	29 17 199 2/2 1 31 29 17 199 2/2 1 31 ATT YDS AVG LG 1 31 ATT YDS AVG LG 6 13 8 2.7 16 2 5 2.5 6 16 44 2.8 16 16 44 2.8 16 15 40 8.0 20 3 37 12.3 23 1 21 21.0 21 1 14 14.0 14 1 5 5.0 5 17 199 11.7 31 TOT SOL0 AST SCK YDS 9 6 3 0.0 0.0 9 3 6 0.0 0.0 8 4 4 0.0 0.0 8	29 17 199 2/2 1 31 1 76.7 29 17 199 2/2 1 31 1 76.7 ATT YDS AVG LG TD 11 176.7 ATT YDS AVG LG TD 11 176.7 3 8 2.7 16 0 2 5 6 0 1 3 2.8 9 0 16 44 2.8 16 0 16 44 2.8 16 0 17 19 1 5 40 8.0 20 0 3 37 12.3 23 0 1 14 14.0 14.4 14.0 14 10 1 1 17 199 11.7 31 1 1 1 1 9 6 3 0.0 0.0 0 9 3	29 17 199 2/2 1 1 76.7 Jordan Love 29 17 199 2/2 1 31 1 76.7 TOTAL ATT YDS AVG LG TD RUSHING 11 31 2.8 9 0 Josh Jacobs 3 8 2.7 16 0 Emanuel Wison 2 5 2.5 6 0 Chris Brooks 16 44 2.8 16 0 Bo Metion Christian Walson Jordan Love TOTAL No YDS AVG LG TD RECEIVING 6 82 13.7 31 1 Romeo Doubs Jayden Reed 3 37 12.3 23 0 Tucker Kraft Tucker Kraft 1 14 14.0 21 21.0 Malk Hearth TOTAL 17 199 11.7 31 1 John FitzPatrick	29 17 199 2/2 1 1 76.7 Jordan Love 23 29 17 199 2/2 1 31 1 76.7 TOTAL 23 ATT YDS AVG LG TD RUSHING Jordan Love 23 ATT YDS AVG LG TD RUSHING Jordan Love 23 3 8 2.7 16 0 Emanuel Wilson 2 5 2.5 6 0 Chris Brooks 1 1 2.8 0 Del Metion Christan Watson Jordan Love TOTAL 1	29 17 199 2/2 1 31 1 76.7 Jordan Love 23 13 13 23 13 14 13 14 14 15 6 0 Chris Brooks 14 14 14 14 14 13 13 13 13 13 13 13 13 13 13 13 13 13 13 13 13 </td <td>29 17 199 2/2 1 1 76.7 Jordan Love 23 13 16.3 29 17 199 2/2 1 31 1 76.7 TOTAL 23 13 16.3 29 17 199 2/2 1 31 1 76.7 TOTAL 23 13 16.3 ATT YDS AVG LG TD RUSHING ATT YDS 11 31 2.8 9 Josh Jacobs 26 100 3 8 2.7 16 0 Emanuel Wison 9 41 2 5 2.5 6 0 Christan Watson 1 42 16 44 2.8 16 0 Boleton 13 2.8 16 44 2.8 16 0 Boleton 16 17 16 44 2.8 16 D Boleton Christan Wat</td> <td>29 17 199 2/2 1 1 7/6.7 Jordan Love 23 13 163 2/7 29 17 199 2/2 1 31 1 7/6.7 TOTAL 23 13 163 2/7 ATT YDS AVG LG TD RUSHING ATT YDS 2/6 106 3 8 2.7 16 0 Emanuel Wilson 9 41 2 5 2.5 6 0 Christian Watson 1 4 2 5 2.5 6 0 Christian Watson 1 4 16 44 2.8 16 0 Bo Metion 1 2 NO YDS AVG LG TD RECEIVING NO YDS AVG LG TO ROE 10 YDS AVG 13 12.1 21.0 21 10 Jayden Red 3</td> <td>29 17 199 2/2 1 1 76.7 Jordan Love 23 13 163 2/7 2 29 17 199 2/2 1 31 1 76.7 TOTAL 23 13 163 2/7 2 2 ATT YDS AVG LG TO RUSHING ATT YDS AVG 13 3 8 2.7 16 0 Enanuel Wilson 9 41 4.6 2 5 2.5 6 0 Chris Broks 4 11 2.8 16 44 2.8 16 D Bedleton 1 5 5.0 Christian Watson 1 4 4.0 Jordan Love 1 2 2.0 NO YDS AVG LG TD RECEIVING NO YDS AVG 6 82 13.7 31 1 Romeo Doubs 3 54</td> <td>29 17 199 2/2 1 1 7/6.7 Jordan Love 23 13 163 2/7 2 29 0 29 17 199 2/2 1 31 1 76.7 TOTAL 23 13 163 2/7 2 29 0 ATT YDS AVG LG TD RUSHING ATT YDS AVG LG 11 31 2.8 9 0 Josh Jacobs 26 106 4.1 18 3 8 2.7 16 0 Emanuel Wilson 9 41 4.6 19 2 5 2.5 6 0 Chris Broks 4 11 2.8 5 16 44 2.8 16 0 Bo Meton 1 2 20 2 10 42 169 4.0 19 1 2 20 2 10</td>	29 17 199 2/2 1 1 76.7 Jordan Love 23 13 16.3 29 17 199 2/2 1 31 1 76.7 TOTAL 23 13 16.3 29 17 199 2/2 1 31 1 76.7 TOTAL 23 13 16.3 ATT YDS AVG LG TD RUSHING ATT YDS 11 31 2.8 9 Josh Jacobs 26 100 3 8 2.7 16 0 Emanuel Wison 9 41 2 5 2.5 6 0 Christan Watson 1 42 16 44 2.8 16 0 Boleton 13 2.8 16 44 2.8 16 0 Boleton 16 17 16 44 2.8 16 D Boleton Christan Wat	29 17 199 2/2 1 1 7/6.7 Jordan Love 23 13 163 2/7 29 17 199 2/2 1 31 1 7/6.7 TOTAL 23 13 163 2/7 ATT YDS AVG LG TD RUSHING ATT YDS 2/6 106 3 8 2.7 16 0 Emanuel Wilson 9 41 2 5 2.5 6 0 Christian Watson 1 4 2 5 2.5 6 0 Christian Watson 1 4 16 44 2.8 16 0 Bo Metion 1 2 NO YDS AVG LG TD RECEIVING NO YDS AVG LG TO ROE 10 YDS AVG 13 12.1 21.0 21 10 Jayden Red 3	29 17 199 2/2 1 1 76.7 Jordan Love 23 13 163 2/7 2 29 17 199 2/2 1 31 1 76.7 TOTAL 23 13 163 2/7 2 2 ATT YDS AVG LG TO RUSHING ATT YDS AVG 13 3 8 2.7 16 0 Enanuel Wilson 9 41 4.6 2 5 2.5 6 0 Chris Broks 4 11 2.8 16 44 2.8 16 D Bedleton 1 5 5.0 Christian Watson 1 4 4.0 Jordan Love 1 2 2.0 NO YDS AVG LG TD RECEIVING NO YDS AVG 6 82 13.7 31 1 Romeo Doubs 3 54	29 17 199 2/2 1 1 7/6.7 Jordan Love 23 13 163 2/7 2 29 0 29 17 199 2/2 1 31 1 76.7 TOTAL 23 13 163 2/7 2 29 0 ATT YDS AVG LG TD RUSHING ATT YDS AVG LG 11 31 2.8 9 0 Josh Jacobs 26 106 4.1 18 3 8 2.7 16 0 Emanuel Wilson 9 41 4.6 19 2 5 2.5 6 0 Chris Broks 4 11 2.8 5 16 44 2.8 16 0 Bo Meton 1 2 20 2 10 42 169 4.0 19 1 2 20 2 10

GREEN BAY, Wis. (AP) — The Green Bay Packers earned a measure of revenge against the team that ended their season last year. Josh Jacobs rushed for 106 yards and matched a career high with three rushing touchdowns for the Packers, becoming the first player in the past 55 regular-season games to rush for 100 yards against the 49ers. It was the longest a team had gone without allowing a 100-yard rusher since 1955. It was the rules to who went 13 of 23 for 163 yards and two touchdowns, threw touchdown passes to Tucker Kraft and Malik Heath as the Packers had their highest point total since beating the Chicago Bears, 38-20, in their 2023 opener. Brock Purdy's shoulder injury prompted the 49ers to turn to 32-year-old Brandon Allen to make his 10th career start and first since the 2021 regular-season finale when he was with Cincinnati. Allen went 17 of 29 for Highan seasoff market when ne was wind Gruchillad, and the went if 7 of 25 for 199 yards with ate buchdown paes, an interception and a lost fumble. The Packers scored on each of their first three series. With 6 1/2 minutes left in the second quarter, the 49ers trailed, 17-0, and had run just is offensive plays. San Francisco cut the lead to 17-7 on Allen's 3-yard touchdown pass to George Kittle with 1:02 Left in the second quarter. The 49ers' only other points came on Jake Moody's 48-yard field goal. Xavier McKinney broke up a second secon fourth-down pass to end one 49ers scoring threat and had a 48-yard interception return. Green Bay converted the interception into a touchdown that extended its lead to 24-7. The Packers poured it on from there.

Team Statistics	49ers	Packers
First Downs	11	22
3rd-Down Eff. (Made/Att/Pct)	3/10/30%	6/13/46%
4th-Down Eff. (Made/Att/Pct)	0/2/0%	1/2/50%
Total Net Yards	241	325
Total Plays	47	67
Yards Per Play	5.1	4.9
Rushes/Net Yards	16/44	42/169
Net Passing	197	156
Pass Attempts/Completions	29/17	23/13
Had Intercepted	1	0
Sacked/Yards Lost	2/2	2/7
Punts/Average	3/49.0	4/48.8
Penalties/Yards	9/77	5/40
Fumbles/Lost	5/2	0/0
Possession Time	23:17	36:43



> RB 28 1 D. Achane T. Tagova

17 WR

J. Waddle

WEEK 13 Green Bay Packers 30, Miami Dolphins 17 77,599 🐑 Lambeau Field 💿 Nov 28, 2024



CB S 25 29 K. Nixon X. McKir

s 20 J. Bullard 30

	iami Dol	·····•					0	3	8	6	- 1
G	reen Bay	Packers		•••••			4	10	3	3	- :
Mi	iami	i Dolphins	Starter	5		Gr	een	Bay Pa	ckers S	itart	ers
OFFEI	ISE		DEFENS	E		OFFENS	SE		DEI	ENSE	
WR	10	T. Hill	DT	92	Z. Sieler	WR	9	C. Watson	DE	55	K. Enagbare
LT	72	T. Armstead	DT	95	B. Jones	WR	13	D. Wicks	DT	97	K. Clark
LG	65	R. Jones	DT	93	C. Campbell	LT	63	R. Walker	DT	93	T. Slaton
С	55	A. Brewer	OLB	56	Q. Bell	LG	74	E. Jenkins	DE	52	R. Gary
RG	74	L. Eichenberg	LB	0	T. Dodson	C	71	J. Myers	LB	58	I. McDuffie
RT	70	K. Lamm	LB	20	J. Brooks	RG	75	S. Rhyan	LB	7	Q. Walker
F	9	J. Smith	OLB	91	E. Ogbah	RT	50	Z. Tom	LB	45	E. Wilson
TE	89	J. Hill	CB	5	J. Ramsey	TE	85	T. Kraft	CB	24	C. Valentine

OFFICIALS- D h (14), U re: Terry Killens Jr. (77), Down Judge: Patrick Holt (106), Line Judge: Greg Bradley (98), Field Judge: Eugene Hall (103), Side Judge: Boris Cheek (41), Back Judge: Terrenci (111) Replay Galaly Miles V

TE TF 85 T. Kraft

QB

RB 8 J. Jacob

89 10 B. Sims J. Love

SCORING DRIVES

TEAM	QTR	TIME	SCORING PLAY	MIA	GB
Packers	1	12:00	J.Reed 3 yd. pass from J.Love (B.McManus kick) (3-9, 1:30)	0	7
Packers	1	00:55	J.Jacobs 1 yd. run (B.McManus kick) (12-76, 6:58)	0	14
Dolphins	2	08:44	J.Sanders 33 yd. Field Goal (12-55, 7:11)	3	14
Packers	2	01:36	J.Reed 12 yd. pass from J.Love (B.McManus kick) (6-62, 1:27)	3	21
Packers	2	00:00	B.McManus 46 yd. Field Goal (4-34, 0:22)	3	24
Packers	3	07:42	B.McManus 24 yd. Field Goal (8-72, 5:10)	3	27
Dolphins	3	02:43	D.Achane 14 yd. pass from T.Tagovailoa (T.Tagovailoa-J.Waddle pass) (8-70, 4:59)	11	27
Packers	4	05:02	B.McManus 33 yd. Field Goal (9-78, 4:31)	11	30
Dolphins	4	03:04	T.Hill 12 yd. pass from T.Tagovailoa (pass failed) (7-67, 1:58)	17	30

MIAMI DOL DUING

NCB

21 J. Pover

K. Koho

PASSING ATT CP VDS SK/VD TD LG INT RTE PASSING ATT CP VDS SK/VD TD LG INT RTE PASSING ATT CP VDS SK/VD TD LG INT Andan Love 28 21 274 00 2 40 TOTAL 46 37 365 5/29 2 30 0 114.2 Jordan Love 28 21 274 00 2 49 Rubern Mostert 5 19 3.8 12 0 Jordan Love 2.8 12 274 00 2 49 Rubern Mostert 5 19 3.8 12 0 Jordan Red 19 43 2.3 12 10 Jordan Red 1 23 23.0 13 12 13 0 Emanuel Wilson 2 20 10.0 TOTAL 14 39 2.8 13 0 Tucker Kratt 6 78 13.0 </th <th>0 129. 0 129. LG T 11 18 23 15 23 LG T 17 49 10</th> <th>19 0 19 0 11 11 18 23 15 23 15 23 15 15 17 49</th> <th>0/0 2 4 0/0 2 4 AVG 2.3 9.3 23.0 10.0 4.6 AVG 13.0 18.5</th> <th>274 0/0 274 0/0 YDS 43 28 23 20 114 YDS 78</th> <th>28 21 274 28 21 274 19 4 3 22 2 25 11 NO YDS</th> <th>28 21 28 21 19 3 1 2 25</th> <th>Jordan Love TOTAL RUSHING Josh Jacobs Chris Brooks Jayden Reed Emanuel Wilson TOTAL</th> <th>114.2 114.2 TD 0 0 0</th> <th>0 0 0 0 12 13 9</th> <th>2 2 AVG 3.8 2.0 3.0</th> <th>5/29 5/29 19 14 6</th> <th>365 365 YD 1</th> <th>46 37 46 37 ATT 5 7</th> <th>iua Tagovailoa 46 IOTAL 46 IUSHING / Iaheem Mostert Je'Von Achane</th>	0 129. 0 129. LG T 11 18 23 15 23 LG T 17 49 10	19 0 19 0 11 11 18 23 15 23 15 23 15 15 17 49	0/0 2 4 0/0 2 4 AVG 2.3 9.3 23.0 10.0 4.6 AVG 13.0 18.5	274 0/0 274 0/0 YDS 43 28 23 20 114 YDS 78	28 21 274 28 21 274 19 4 3 22 2 25 11 NO YDS	28 21 28 21 19 3 1 2 25	Jordan Love TOTAL RUSHING Josh Jacobs Chris Brooks Jayden Reed Emanuel Wilson TOTAL	114.2 114.2 TD 0 0 0	0 0 0 0 12 13 9	2 2 AVG 3.8 2.0 3.0	5/29 5/29 19 14 6	365 365 YD 1	46 37 46 37 ATT 5 7	iua Tagovailoa 46 IOTAL 46 IUSHING / Iaheem Mostert Je'Von Achane
TOTAL 46 37 365 5/29 2 30 0 114.2 TOTAL 28 21 274 0/0 2 49 RUSHING Raheem Mostert 5 19 3.8 12 0 Josh Jacobs 19 43 2.3 De Von Achane 7 14 2.0 13 0 Chris Brooks 3 28 9.3 2.3 12 2.3 13 0 Chris Brooks 3 2.8 9.3 12 2.0 10.0 12.2 2.0 10.0 TOTAL 14 39 2.8 13 0 Emanuel Wilson 2 2.0 11.0 TOTAL 14 39 2.8 13 0 Emanuel Wilson 2 10.0 7074 2.5 11.4 4.6 3 3.2 9.3 13.0 10.0 10.0 10.0 10.0 10.0 13.0 10.0 10.0 13.0 10.0 13.0 10.0 1	0 129. LG T 11 18 23 15 23 LG T 17 49 10	LG 11 18 23 15 23 LG 17 49	AVG 2.3 9.3 23.0 10.0 4.6 AVG 13.0 18.5	274 0/0 YDS 43 28 23 20 114 YDS 78	28 21 274 ATT YD3 19 4 3 2 1 2 2 2 25 11 NO YDS	28 21 ATT 19 3 1 2 25	TOTAL RUSHING Josh Jacobs Chris Brooks Jayden Reed Emanuel Wilson TOTAL	114.2 TD 0 0	LG 12 13 9	2 AVG 3.8 2.0 3.0	5/29 5/29 19 14 6	365 YD 1	46 37 ATT 5 7	TOTAL 46 RUSHING / Itaheem Mostert be Von Achane
RUSHING Raheem Mostert ATT YDS AVG LG TD BUSHING ATT YDS AVG De'Von Achane 7 14 2.0 13 0 Chris Brooks 3 2.8 9.3 De'Von Achane 7 14 2.0 13 0 Chris Brooks 3 2.8 9.3 TOTAL 14 39 2.8 13 0 Emanuel Wilson 2 2.0 10.0 TOTAL 14 39 2.8 13 0 Emanuel Wilson 2 2.0 10.0 TOTAL 10 113 11.3 16 0 Tucker Kratt 6 7.8 13.0 7.6 13.0 7.6 13.0 7.6 13.0 7.6 13.0 7.6 14.1 1.0sh.Jacobs 4 7.4 14.5 7.6 13.0 7.5 13.0 0.1sketKratt 6 7.8 13.0 7.6 13.3 16 0 Jayden Reed 3	LG T 11 18 23 15 23 LG T 17 49 10	LG 11 18 23 15 23 LG 17 49	AVG 2.3 9.3 23.0 10.0 4.6 AVG 13.0 18.5	YDS 43 28 23 20 114 YDS 78	ATT YD3 19 44 3 22 1 22 2 20 25 11 NO YDS	ATT 19 3 1 2 25	RUSHING Josh Jacobs Chris Brooks Jayden Reed Emanuel Wilson TOTAL	TD 0 0 0	LG 12 13 9	AVG 3.8 2.0 3.0	0 S 19 14 6	YD 1 1	ATT 5 7	IUSHING Iaheem Mostert Je'Von Achane
Baheem Mostert 5 19 3.8 12 0 Josh Jacobs 19 4.3 2.3 De'Von Achane 7 14 2.0 13 0 Chris Brooks 3 2.8 9.3 Tua Tagovalioa 2 6 3.0 9 0 Jayden Reed 1 2 2.3 2.0 10.0 TOTAL 14 39 2.8 13 0 Emanuel Wilson 2 2 2.0 10.0 TOTAL 14 39 2.8 13 0 Emanuel Wilson 2 2 2.0 10.0 Jonnu Smith 10 113 11.3 16 0 Tucker Kraft 6 7.8 13.0 De'Von Achane 8 56 7.0 14t 1 Josh Jacobs 4 7.4 18.5 Jaylen Waddle 4 53 13.3 16 0 Jayden Reed 3 2.4 8.0 Alee Ingold 2	11 18 23 15 23 LG T 17 49 10	11 18 23 15 23 LG 17 49	2.3 9.3 23.0 10.0 4.6 AVG 13.0 18.5	43 28 23 20 114 YDS 78	19 4: 3 2: 1 2: 2 2: 25 11: NO YDS	19 3 1 2 25	Josh Jacobs Chris Brooks Jayden Reed Emanuel Wilson TOTAL	0 0 0	12 13 9	3.8 2.0 3.0	19 14 6	1	5	taheem Mostert Je'Von Achane
De Von Achane 7 14 2.0 13 0 Chris Brooks 3 28 9.3 Tua Tagovalioa 2 6 3.0 9 0 Jayden Reed 1 23 23.0 TOTAL 14 39 2.8 13 0 Emanuel Wilson 2 20 10.0 TOTAL 11 14 39 2.8 13 0 Emanuel Wilson 2 20 10.0 TOTAL 11 13 16 0 TUCKer Kraft 6 78 13.0 De Von Achane 8 56 7.0 14t 1 Josh Jacobs 4 74 18.5 Tyreek Hill 6 83 13.3 16 0 Javden Reed 3 24 8.0 Alec Ingold 2 15 7.5 13 0 Christa Brooks 2 1 0.5 Alec Ingold 2 15 7.5 14 0 C	18 23 15 23 LG T 17 49 10	18 23 15 23 LG 17 49	9.3 23.0 10.0 4.6 AVG 13.0 18.5	28 23 20 114 YDS 78	3 2 1 2 2 2 25 11	3 1 2 25	Chris Brooks Jayden Reed Emanuel Wilson TOTAL	0	13 9	2.0 3.0	14 6	1	7	le'Von Achane
Tua Tagovalica 2 6 3.0 9 0 Jayden Reed 1 2.3 23.0 TOTAL 14 39 2.8 13 0 Emanuel Wilson 2 2 20 10.0 TOTAL 14 39 2.8 13 0 Emanuel Wilson 2 2 20 10.0 RECEIVING NO YDS AVG LG TO RECEIVING NO YDS AVG Jonnu Smith 10 113 1.3 16 0 Tucker Kraft 6 78 13.0 De Yon Achane 8 56 7.0 14 1 Josh Jacobs 4 74 18.5 Tyreek Hil 6 83 13.3 16 0 Jayden Reed 3 2.4 7.5 Jake Maddle 4 53 13.3 16 0 Dortayrion Wicks 4 30 7.5 Aleo Iogold 2 15 7.5	23 15 23 LG T 17 49 10	23 15 23 LG 17 49	23.0 10.0 4.6 AVG 13.0 18.5	23 20 114 YDS 78	1 2: 2 2: 25 11: NO YDS	1 2 25	Jayden Reed Emanuel Wilson TOTAL	Ō	9	3.0	6			
TOTAL 14 39 2.8 13 0 Emanuel Wilson TOTAL 2 20 10.0 25 114 4.6 RECEIVING NO YDS AVG LG TO TOTAL 25 114 4.6 RECEIVING NO YDS AVG LG TO RECEIVING NO YDS AVG Jonnu Smith 10 113 11.3 16 O Tucker Kraft 6 7.8 13.0 P'On Achane 8 56 7.0 14t 1 Josh Jacobs 4 7.4 18.5 Jyreek Hill 6 83 13.8 30 1 Dontayrion Wicks 4 30 7.5 Jaylen Waddle 4 53 13.3 16 0 Jayden Reed 3 24 8.0 Alec Ingold 2 15 7.5 13 0 Christan Watson 2 67 33.5 Malik Washington 2 8	15 23 LG T 17 49 10	15 23 LG 17 49	10.0 4.6 AVG 13.0 18.5	20 114 YDS 78	2 20 25 11 NO YDS	2 25	Emanuel Wilson TOTAL						2	ua Tanovailoa
Non-Lit No YDS AVG LG TOTAL Z5 T14 4.6 RECEIVING NO YDS AVG LG TD RECEIVING NO YDS AVG Jonnu Smith 10 113 113 16 0 Tucker Kraft 6 78 13.0 De Von Achane 8 56 7.0 14t 1 Josh Jacobs 4 74 18.5 Tyreek Hill 6 83 13.8 10 Dontayion Wicks 4 8.0 7.5 134 Ochristian Watson 2 67 73.5 Rahee Ingold 2 15 7.5 14 0 Christian Watson 2 2 1 0.5 Malk Washington 2 8 4.0 8 0 7.0 14 1.3 0 0 0 0 0 0 1.3 0 0 0 0 0 0 0 1.3 0	23 LG T 17 49 10	23 LG 17 49	4.6 AVG 13.0 18.5	114 YDS 78	25 11 NO YDS	25	TOTAL	0	13	28				ua ragovanoa
RECEIVING NO YDS AVG LG TD RECEIVING NO YDS AVG Jonnu Smith 10 113 11.3 16 0 Tucker Kraft 6 7.8 13.0 De Yon Achane 8 56 7.0 14t 1 Josh Jacobs 4 7.4 18.5 Tyreek Hill 6 83 13.8 30 1 Dontayion Wicks 4 30 7.5 Jayien Waddle 4 53 13.3 16 0 Jayden Reed 3 2.4 8.0 Alec Ingold 2 15 7.5 13 0 Christian Watson 2 67 33.5 Raheem Modert 2 15 7.5 14 0 Christian Watson 2 1 0.5 Malk Washington 2 8 4.0 8 0 TOTAL 21 27.4 13.0 Odell Beckham Jr. 1 9 9.0 0	LG T 17 49 10	LG 17 49	AVG 13.0 18.5	YDS 78	NO YDS						39	3	14	OTAL
Jonnu Smith 10 113 11.3 16 0 Tucker Kraft 6 78 13.0 De Yon Achane 8 56 7.0 14t 1 Josh Jacobs 4 74 18.5 Tyreek Hill 6 83 13.8 30 1 Dontayion Wicks 4 30 7.5 Jaylen Waddle 4 53 13.3 16 0 Jayden Reed 3 2.4 8.0 Alec Ingold 2 15 7.5 14 0 Christian Watson 2 67 33.5 Raheem Mostert 2 15 7.5 14 0 Christian Watson 2 13.0 Odell Beckham Jr. 1 9 9.0 9 0 O Odell Beckham Jr. 1 8 8.0 30 2 14 13.0 Julian Hill 1 5 5.0 5 0 D TOTAL 21 274 13.0 <td< td=""><td>17 49 10</td><td>17 49</td><td>13.0 18.5</td><td>78</td><td></td><td>NO</td><td></td><td></td><td></td><td></td><td></td><td></td><td></td><td></td></td<>	17 49 10	17 49	13.0 18.5	78		NO								
De Von Achane 8 56 7.0 14t 1 Josh Jacobs 4 74 18.5 Tyreek Hill 6 83 13.8 30 1 Dontayvion Wicks 4 30 7.5 Jaylen Wadle 4 53 13.3 16 0 Jaylen Reed 3 24 8.0 Alec Ingold 2 15 7.5 13 0 Christian Watson 2 67 33.5 Raheem Mostert 2 15 7.5 14 0 Christian Watson 2 12 7.4 18.5 Malik Washington 2 8 4.0 8 0 TOTAL 21 27.4 13.0 Durham Smythe 1 8 8.0 8 0 Julian Hill 1 5 5.0 0 TOTAL 21 27.4 13.0 Julian Hill 1 5 5.0 5 0 TOTAL 37 365 9.9 30 <td>49 10</td> <td>49</td> <td>18.5</td> <td></td> <td>6 79</td> <td></td> <td>RECEIVING</td> <td>TD</td> <td>LG</td> <td>VG</td> <td>s a</td> <td>YDS</td> <td>NO</td> <td>ECEIVING</td>	49 10	49	18.5		6 79		RECEIVING	TD	LG	VG	s a	YDS	NO	ECEIVING
Tyreek Hill 6 83 13.8 30 1 Dontayvion Wicks 4 30 7.5 Jayien Waddle 4 53 13.3 16 0 Jayden Reed 3 24 8.0 Alec Ingold 2 15 7.5 13 0 Christian Watson 2 67 33.5 Raheem Mostert 2 15 7.5 14 0 Christian Watson 2 67 33.5 Malk Washington 2 8 40 8 0 TOTAL 21 274 13.0 Odell Beckham Jr. 1 9 9.0 9 0 0 0 0 0 0 1 13.0 0 0 0 1 30 7.5 14 0 1.0 1.0 0 0 0 0 0 0 0 0 0 0 0 0 0 0 0 0 0 0 0	10					6	Tucker Kraft	0	16	1.3	3 1	113	10	onnu Smith
Jaylen Waddle 4 53 13.3 16 0 Jayden Reed 3 24 8.0 Alec Ingold 2 15 7.5 13 0 Christian Watson 2 67 33.5 Raheem Mostert 2 15 7.5 14 0 Christian Watson 2 67 33.5 Malk Washington 2 8 4.0 8 0 TOTAL 21 274 13.0 Odell Beckham Jr. 1 9 9.0 9 0 Julian Hill 1 5 5 0 TOTAL 21 274 13.0 Julian Hill 1 5 5 5 0 TOTAL 21 274 13.0 Julian Hill 1 5 5 5 0 TOTAL 21 274 13.0 TOP DEFENSE TOT SOLO AST SCK YD NT TOP DEFENSE TOT SOLO AST SCK		10		74	4 74	4	Josh Jacobs	1	14t	7.0	6	56	8	le'Von Achane
Alec Ingold 2 15 7.5 13 0 Christian Watson 2 67 33.5 Raheem Mostert 2 15 7.5 14 0 Christian Watson 2 67 33.5 Raheem Mostert 2 15 7.5 14 0 Christian Watson 2 67 33.5 Malk Washington 2 8 4.0 8 0 70TAL 21 274 13.0 Odell Beckham Jr. 1 9 9.0 9 0	19+		7.5	30	4 30	s 4	Dontayvion Wicks	1	30	3.8	3 1	83	6	yreek Hill
Raheem Mostert 2 15 7.5 14 0 Chris Brooks 2 1 0.5 Mail Washington 2 8 4.0 8 0 TOTAL 21 274 13.0 Odell Beckham Jr. 1 9 9.0 9 0 Durham Smythe 1 8 8.0 8 Julian Hill 1 5 5.0 5 0 TOTAL 37 365 9.9 30 2 TOP DEFENSE TOT SOLO AST SCK YDS INT TOP DEFENSE TOT SOLO AST SCK YDS INT TOP DEFENSE TOT SOLO AST SCK YDS INT TOP DEFENSE TOT SOLO AST SCK YDS INT TOP DEFENSE TOT SOLO AST SCK YDS INT TOP DEFENSE TOT SOLO AST SCK YDS INT TOP DEFENSE YDS SOLO AST SCK	121	12t	8.0	24	3 24	3	Jayden Reed	0	16	3.3	3 1	53	4	aylen Waddle
Malk Washington 2 8 4.0 8 0 TOTAL 21 274 13.0 Odell Beckham Jr. 1 9 9.0 9.0 0	46	46	33.5	67	2 67	2	Christian Watson	0	13	7.5	5	15	2	lec Ingold
Odell Beckham Jr. 1 9 9 0 Durham Smythe 1 8 8.0 8 0 Julian Hill 1 5 5.0 0 TOTAL 37 365 9.9 30 2 TOP DEFENSE TOT SOLO AST SCK YDS INT TOP DEFENSE TOT SOLO AST SCK	5	5	0.5	1	2 1	2	Chris Brooks	0	14	7.5	5	15	2	laheem Mostert
Durham Smythe 1 8 8 0 Julian Hill 1 5 5 0 TOTAL 37 365 9.9 30 2 TOP DEFENSE TOT SOLO AST SCK YDS INT TOP DEFENSE TOT SOLO AST SCK	49	49	13.0	274	21 274	21	TOTAL	0	8	4.0	8	8	2	Alik Washington
Julian Hill 1 5 5.0 5 0 TOTAL 37 365 9.9 30 2 TOP DEFENSE TOT SOLO AST SCK YDS INT TOP DEFENSE TOT SOLO AST SCK								0	9	9.0	9	9	1	Idell Beckham Jr.
TOTAL 37 365 9.9 30 2 TOP DEFENSE TOT SOLO AST SCK YDS INT TOP DEFENSE TOT SOLO AST SCK								0	8	8.0	8	8	1	Jurham Smythe
TOP DEFENSE TOT SOLO AST SCK YDS INT TOP DEFENSE TOT SOLO AST SCK								0	5	5.0	5	5	1	ulian Hill
								2	30	9.9	5	365	37	OTAL
	YDS IN	YDS	ST SCK	OLO AST	TOT SOLO	тот	TOP DEFENSE	INT	YDS	SCI	AST	SOLO	тот	OP DEFENSE TO
Tyrel Dodson 10 5 5 0.0 0.0 0 Isaiah McDuffie 10 7 3 0.0	0.0	0.0	3 0.0	7 3	10 7	10	Isaiah McDuffie	0	0.0	0.	5	5	10	yrel Dodson 1
Jordyn Brooks 9 5 4 0.0 0.0 0 Quay Walker 10 6 4 1.0	6.0	6.0	4 1.0	6 4	10 6	10	Quay Walker	0	0.0	0.	4	5	9	ordyn Brooks
Jordan Poyer 9 2 7 0.0 0.0 Xavier McKinney 9 7 2 0.0	0.0	0.0	2 0.0	7 2	9 7	9	Xavier McKinney	0	0.0	0.	7	2	9	ordan Poyer
FIELD GOALS FGM/FGA PERCENT RESULTS FIELD GOALS FGM/FGA PERCENT	RESULT	RE	CENT	A PERCE	FGM/FGA F	FGM/	FIELD GOALS	SULTS	RE	CENT	PER	I/FGA	FGM	IELD GOALS
Jason Sanders 1-1 100.0 33G Brandon McManus 3-3 100.0 46	G, 24G, 33	46G, 24	100.0	-3 10	3-3	US	Brandon McManus	33G		100.0		1-1		ason Sanders
TOTAL 1-1 100.0 TOTAL 3-3 100.0	., .,			-3 100	3-3		TOTAL			100.0	1	1-1		OTAL

GREEN BAY, Wis. (AP) - Jordan Love celebrated the Green Bay Packers' victory on Thanksgiving by taking a bite out of a turkey leg and raising it in the air, and he earned it by throwing two touchdown passes to Jayden Reed in a 30-17 win over the Miami Dolphins on Thursday night. The Packers, who have won seven of their last eight games, built a 27-3 lead and rackets, with lave work seven of mast eight games, built 27-s tead and made a goal-ine stand to thwart a comeback attempt. After forcing a three-and-out on the opening possession, the Dolphins gave Green Bay a first-and-goal opportunity when Malik Washington muffed a punt and Robert Rochell recovered at the 9. Love and Reed connected on touchdown completions of 3 and 12 yards, Josh Jacobs scored from 1 yard out and Brandon McManus kicked two field goals as Green Bay Ied, 27-3, midway through the third quarter. Tua Tagovalioa's 14-yard pass to DeVon Achane – and a two-point conversion pass to Jaylen Waddle – cut Green Bay's lead to 27-11 with 2:43 left in third. A 49-yard completion from Love to Jacobs then set up McManus' 33-yard field goal with 5:02 left. Miami completed the scoring on a deflected 12-yard touchdown pass from Tagovailoa, who was 37 of 46 for 365 yards with two touchdowns, to Tyreek Hill with 3:04 remaining. The Dolphins have lost their past 12 regular-season or postseason games in which the temperature at kickoff has been below 40 degrees.

Team Statistics	Dolphins	Packers
3rd-Down Eff. (Made/Att/Pct)	4/14/29%	5/11/45%
4th-Down Eff. (Made/Att/Pct)	3/5/60%	0/0/0%
Total Net Yards	375	388
Total Plays	65	53
Yards Per Play	5.8	7.3
Rushes/Net Yards	14/39	25/114
Net Passing	336	274
Pass Attempts/Completions	46/37	28/21
Had Intercepted	0	0
Sacked/Yards Lost	5/29	0/0
Punts/Average	3/48.7	4/43.0
Penalties/Yards	10/75	7/44
Fumbles/Lost	2/1	0/0
Possession Time	33:04	26:56



WEEK 14 Detroit Lions 34, Green Bay Packers 31 63.987 📌 Ford Field 📌 Dec 5. 2024



34

14 7 Green Bay Packers 0 7 10 Detroit Lions 7 10 10 **Detroit Lions Starters Green Bay Packers Starters**

WR	14	A. St. Brown	DL	96	B. Martin	WR	11	J. Reed	DE	52	R. Gary
WR	17	T. Patrick	DL	54	A. McNeill	WR	9	C. Watson	DT	97	K. Clark
LT	70	D. Skipper	DL	99	Z. Smith	WR	13	D. Wicks	DT	93	T. Slaton
LG	60	G. Glasgow	DL	78	J. Williams	LT	63	R. Walker	DE	55	K. Enagbare
С	77	F. Ragnow	LB	46	J. Campbell	LG	74	E. Jenkins	LB	58	I. McDuffie
RG	71	K. Zeitler	LB	10	K. Alexander	C	71	J. Myers	LB	7	Q. Walker
TE	89	B. Wright	CB	0	T. Arnold	RG	75	S. Rhyan	LB	45	E. Wilson
TE	87	S. LaPorta	CB	23	C. Davis III	RT	50	Z. Tom	CB	24	C. Valentine
RB	5	D. Montgomery	S	31	K. Joseph	TE	85	T. Kraft	CB	25	K. Nixon
RT	58	P. Sewell	S	25	J. Adams	QB	10	J. Love	S	29	X. McKinney
QB	16	J. Goff	S	32	B. Branch	RB	8	J. Jacobs	S	33	E. Williams

OFFICIALS: Referee: John Hussey (35), Umpire: Tony Michalek (115), Dewn Judge: Max Causey (21), Line Judge: Carl Johnson (101), Field Judge: Anthony Flemming (90), Side Judge: Allen Baynes (56), Back Judge: Matt Edwards (96), Replay Official: Andrew Lambert

SCORING DRIVES

TEAM	QTR	TIME	SCORING PLAY	GB	DET
Lions	1	09:41	D.Montgomery 3 yd. run (J.Bates kick) (11-70, 5:19)	0	7
Lions	2	13:01	J.Bates 43 yd. Field Goal (6-29, 1:49)	0	10
Packers	2	05:35	J.Jacobs 1 yd. run (B.McManus kick) (11-70, 7:26)	7	10
Lions	2	00:11	J.Gibbs 2 yd. pass from J.Goff (J.Bates kick) (12-70, 5:24)	7	17
Packers	3	13:15	T.Kraft 12 yd. pass from J.Love (B.McManus kick) (5-70, 1:45)	14	17
Packers	3	11:15	J.Jacobs 6 yd. run (B.McManus kick) (3-16, 1:06)	21	17
Lions	3	05:02	T.Patrick 3 yd. pass from J.Goff (J.Bates kick) (13-70, 6:13)	21	24
Packers	4	14:20	J.Jacobs 4 yd. run (B.McManus kick) (4-30, 2:06)	28	24
Lions	4	08:39	T.Patrick 1 yd. pass from J.Goff (J.Bates kick) (10-70, 5:41)	28	31
Packers	4	03:38	B.McManus 32 yd. Field Goal (9-56, 5:01)	31	31
Lions	4	00:00	J.Bates 35 yd. Field Goal (11-53, 3:38)	31	34

RUSHING ATT YDS AVG LG TD RUSHING ATT YDS AVG LI Josh Jacobs 18 66 3.7 19 3 David Montgomery 14 51 3.6 11 Jordan Love 4 23 5.8 14 0 Jahmyr Gibbs 15 43 2.9 22 Emanuel Wilson 1 7 7.0 7 0 Amor-Ra St. Brown 1 100 10.0 1 Chris Brooks 1 3 3.0 3 0 Jared Gotf 4 7 1.8 9 TOTAL 24 99 4.1 19 3 TOTAL 34 111 3.3 20 RECEIVING NO YDS AVG LG TD RECEIVING NO YDS AVG LG					ION:												GREEN
TOTAL 20 12 20 17 1 59 0 111.7 TOTAL 41 32 283 1/3 3 28 RUSHING ATT YDS AVG LG TD RUSHING ATT YDS AVG LI Josh Jacobs 18 66 3.7 19 3 David Montgomery 14 51 3.6 17 Jordan Love 4 23 5.8 14 0 Jahnyr Gibbs 15 43 2.9 2.9 2 2.9	IT RTG	i INT	D LG	(/YD TO	YDS SI	CP	ATT	PASSING	RTG	INT	LG	YD TD	SK/	YDS	CP	ATT	PASSING
RUSHING ATT YDS AVG LG TD RUSHING ATT YDS AVG LI Josh Jacobs 18 66 3.7 19 3 David Montgomery 14 51 3.6 11 Jordan Love 4 23 5.8 14 0 Jahmyr Gibbs 15 43 2.9 22 Emanuel Wilson 1 7 7.0 7 0 Amor-Ra St. Brown 1 10 10.0 11 Chris Brooks 1 3 3.0 3 0 Jared Gotf 4 7 1.8 9 TOTAL 24 99 4.1 19 3 TOTAL 34 111 3.3 20 RECEIVING NO YDS AVG LG TD RECEIVING NO YDS AVG LC	1 109.7	3 1	3 28	1/3 3	283	32	41	Jared Goff	111.7	0	59	/7 1	1	206	12	20	Jordan Love
Josh Jacobs 18 66 3.7 19 3 David Montgomery 14 51 3.6 11 Jordan Love 4 23 5.8 14 0 Jahnyr Gibbs 15 43 2.9 Amore AS LBrown 1 10.0 10.0 11 0.0 11 0.0 11 1.8 2.9 1.0 1.0 10.0 11 3.3 2.0 1.0 1.0 1.0 11.0 1.0 1.0 1.0 1.0 <t< td=""><td>1 109.7</td><td>1</td><td>3 28</td><td>1/3</td><td>283</td><td>32</td><td>41</td><td>TOTAL</td><td>111.7</td><td>0</td><td>59</td><td>/7 1</td><td>1</td><td>206</td><td>12</td><td>20</td><td>TOTAL</td></t<>	1 109.7	1	3 28	1/3	283	32	41	TOTAL	111.7	0	59	/7 1	1	206	12	20	TOTAL
Jordan Love 4 23 5.8 14 0 Jahmyr Gibbs 15 43 2.9 2 Emanuel Wilson 1 7 7.0 7 0 Amor-Ra St. Brown 1 10 10.0 1 Chris Brooks 1 3 3.0 3 0 Jared Goff 4 7 1.8 9 TOTAL 24 99 4.1 19 3 TOTAL 34 111 3.3 2 RECEIVING NO YDS AVG LG TD RECEIVING NO YDS AVG LG	G TD	LG	G	AV	YDS	ATT	,	RUSHING	TD	LG		AVG	DS	Y	ATT		RUSHING
Emanuel Wilson 1 7 7.0 7 0 Amor-Ra St. Brown 1 10 10.0 1 Chris Brooks 1 3 3.0 3 0 Jared Goff 4 7 1.8 9 TOTAL 24 99 4.1 19 3 TOTAL 34 111 3.3 2 RECEIVING NO YDS AVG LG TD RECEIVING NO YDS AVG LG	3 1	13	.6	3.	51	14		David Montgomery	3	19		3.7	66		18		Josh Jacobs
Chris Brooks 1 3 3.0 3 0 Jared Goff 4 7 1.8 1 TOTAL 24 99 4.1 19 3 TOTAL 34 111 3.3 2 RECEIVING NO YDS AVG LG TD RECEIVING NO YDS AVG LG		20	.9	2		15		Jahmyr Gibbs	0	14		5.8			4		Jordan Love
TOTAL 24 99 4.1 19 3 TOTAL 34 111 3.3 2/ RECEIVING NO YDS AVG LG TD RECEIVING NO YDS AVG LC	0 0	10	.0	10	10	1		Amon-Ra St. Brown	0	7		7.0	7		1		Emanuel Wilson
RECEIVING NO YDS AVG LG TD RECEIVING NO YDS AVG LG	9 0	9	.8	1.	7	4		Jared Goff	0	3		3.0	3		1		Chris Brooks
	:0 1	20	.3	3.	111	34		TOTAL	3	19		4.1	99		24		TOTAL
Christian Watson 4 114 28.5 59 0 Tim Patrick 6 43 7.2 18	G TD	LG	G	AV	YDS	00	1	RECEIVING	TD	LG		AVG	JS	YE	NO		RECEIVING
	8 2	18	.2	7.	43	6		Tim Patrick	0	59		28.5	14	11	4		Christian Watson
Dontayvion Wicks 4 49 12.3 26 0 Jahmyr Gibbs 6 30 5.0 5	71	7	.0	5.	30	6		Jahmyr Gibbs	0	26		12.3	19	4	4		Dontayvion Wicks
Tucker Kraft 3 41 13.7 21 1 Jameson Williams 5 80 16.0 24	8 0	28	.0	16.	80	5		Jameson Williams	1	21		13.7	41	4	3		Tucker Kraft
Ben Sims 1 2 2.0 2 0 Sam LaPorta 5 54 10.8 14	4 0	14	.8	10.	54	5		Sam LaPorta	0	2		2.0	2		1		Ben Sims
		16						Amon-Ra St. Brown	1	59		17.2	J6	20	12		TOTAL
David Montgomery 5 33 6.6 1	3 0	13	.6	6.	33	5		David Montgomery									
TOTAL 32 283 8.8 20	8 3	28	.8	8.	283	32		TOTAL									
TOP DEFENSE TOT SOLO AST SCK YDS INT TOP DEFENSE TOT SOLO AST SCK YD	DS INT	YD	SCK	AST :	SOLO	т	TO	TOP DEFENSE	INT	YDS	CK	ST SF	A	SOLO	т	то	TOP DEFENSE
Isaiah McDuffie 15 4 11 0.0 0.0 0 Jack Campbell 8 3 5 0.0 0	0.0 0.0	0.	0.0	5	3	8	;	Jack Campbell	0	0.0	J.O	11 0		4	5	1	Isaiah McDuffie
Quay Walker 10 6 4 0.0 0.0 0 Kerby Joseph 4 3 1 0.0 0	0.0 0	0.	0.0	1	3	4		Kerby Joseph	0	0.0	J.O	4 0		6	0	1	Quay Walker
Keisean Nixon 10 3 7 0.0 0.0 1 Al-Quadin Muhammad 4 3 1 0.0 0	0.0 0	0.	0.0	1	3	4		Al-Quadin Muhammad	1	0.0	0.0	7 0		3	0	1	Keisean Nixon
FIELD GOALS FGM/FGA PERCENT RESULTS FIELD GOALS FGM/FGA PERCENT	RESULTS	R	NT	PERCE	FGA	FGM/	I	FIELD GOALS	SULTS	RE	Т	PERCEN	ſ	/FGA	FGM,		FIELD GOALS
Brandon McManus 1-1 100.0 32G Jake Bates 2-2 100.0	43G, 35G	4	0.0	10	2-2			Jake Bates	32G		.0	100.		1-1			Brandon McManus
TOTAL 1-1 100.0 TOTAL 2-2 100.0			0.0	10	2-2			TOTAL			0	100.		1-1			TOTAL

DETROIT (AP) - Detroit went for it on fourth down for a fifth time to set up Jake Bates' 35-yard field goal as time expired, Jared Goff threw three up Jake Bates' 35-yard field goal as time expired, Jared Goft threw three touchdown passes and the Lions clinched a playoff spot with a 34-31 victory over the Green Bay Packers on Thursday night. Goft finished 32 of 41 for 283 yards, and six Lions had at least five receptions, the first time that's happened in NFL history, according to OptaSTATS. He also threw an interception in the third quarter to set up one of Josh Jacobs' career-high-matching three TD runs. Brandon McManus made a 32-yard field goal with 3:38 left to pull the Packers into a 31-all tie in a game that had four lead 3:36 left to puil fer the second half. Dan Campbell kept his offense on the field on a fourth-and-1 at the Green Bay 21 with 43 seconds left. David Montgomery ran for 7 yards, barely getting a handoff from Goff after the quarterback got his feet tangled up and was falling toward the turf. The play ensured the Lions could try a field goal without giving Green Bay the ball back, and Bates hit his third game-winning kick this season. Jordan Love was 12 of 20 for 206 yards with a touchdown pass to Tucker Kraft early in the third quarter.

Team Statistics	Packers	Lions
First Downs	17	27
3rd-Down Eff. (Made/Att/Pct)	1/5/20%	7/15/47%
4th-Down Eff. (Made/Att/Pct)	0/0/0%	4/5/80%
Total Net Yards	298	391
Total Plays	45	76
Yards Per Play	6.6	5.1
Rushes/Net Yards	24/99	34/111
Net Passing	199	280
Pass Attempts/Completions	20/12	41/32
Had Intercepted	0	1
Sacked/Yards Lost	1/7	1/3
Punts/Average	3/41.7	2/46.0
Penalties/Yards	7/59	7/56
Fumbles/Lost	1/1	0/0
Possession Time	23:54	36:06



WEEK 15 Green Bay Packers 30, Seattle Seahawks 13 68,766 🛲 Lumen Field 🛲 Dec 15, 2024



 Green Bay Packers
 14
 6
 3
 7
 -

 Seattle Seahawks
 0
 3
 3
 7
 -

 Seattle Seahawks
 Green Bay Packers Starters
 Green Bay Packers Starters
 Breakers
1411	1.4	D. Woldan	DL	33	L. Williams	16	00	I. Kidit	DL	32	n. uary
LT	67	C. Cross	NT	91	B. Murphy II	WR	9	C. Watson	DT	97	K. Clark
LG	70	L. Tomlinson	RUSH	10	U. Nwosu	LT	63	R. Walker	DT	93	T. Slaton
С	51	O. Oluwatimi	MLB	13	E. Jones IV	LG	74	E. Jenkins	DE	55	K. Enagbare
RG	63	S. Laumea	WLB	48	T. Knight	C	71	J. Myers	LB	58	I. McDuffie
ROT	72	A. Lucas	SLB	58	D. Hall	RG	75	S. Rhyan	LB	7	Q. Walker
TE	87	N. Fant	CB	21	D. Witherspoon	RT	50	Z. Tom	CB	21	E. Stokes
WR	16	T. Lockett	CB	29	J. Jobe	WR	87	R. Doubs	CB	24	C. Valentine
WR	11	J. Smith-Njigba	CB		R. Woolen	WR	11	J. Reed	CB	25	K. Nixon
QB	7	G. Smith	S	8	C. Bryant	QB	10	J. Love	S	29	X. McKinney
RB	26	Z. Charbonnet	S	20	J. Love	RB	8	J. Jacobs	S	33	E. Williams

OFFICIALS: Referenc: Clete Blakeman (34), Umpire: Scott Campbell (127), Down Judge: Dana McKenzie (3), Line Judge: Julian Mapp (10), Field Judge: Karina Tovar (91), Side Judge: James Coleman (95), Back Judge: Jamas Morror (120), Replay Official: Chiud Adams, Replay Assistant: Amber Cornell

SCORING DRIVES

							3		JRIN	G DRIVES								
TEAM	QTR	TIME		ORING P												GB	SE	
Packers	1	09:19							ck) (10-6							7	0	
Packers	1	01:54								nus kick) (8-80, 4:49)						14	0	
Seahawks	2	12:59		lyers 48												14	3	
Packers	2	09:21		AcManus												17	3	
Packers	2	00:00		AcManus												20	3	
Seahawks	3	06:20		lyers 45												20	6	
Packers	3	01:36		AcManus												23	6	
Seahawks	4	11:16							kick) (5-4							23	13	
Packers	4	04:59	R.C	oubs 22	yd. pa	iss fro	om J.	Love	(B.McMa	nus kick) (3-27, 0:18)						30	13	3
	GREE	IN B		PAC	KE	RS				SEATT	LE SE	A	IAV	vks				
PASSING			ATT C	P YDS	SK/Y	D TD	LG	INT	RTG	PASSING	ATT	CP ۱	/DS S	SK/YD T	D	LG IN	IT R	TG
Jordan Love				20 229	0/		36		123.8	Geno Smith	19	15	149	3/24	0	25	1 77	7.4
TOTAL			27 2	20 229	0/	0 2	36	0	123.8	Sam Howell	14	5	24	4/21	0	12	1 14	4.6
										TOTAL	33	20	173	7/45	0	25	2 49	1.2
RUSHING			AT	тү	DS	AVO	3	LG	TD	RUSHING	A	тт	YDS	AV	G	LG		TD
Josh Jacobs			2	6	94	3.0	5	19	1	Zach Charbonnet		8	54	6	8	24t		1
Jayden Reed				3	27	9.0	5	13	0	George Holani		3	10	3.	3	8		0
Emanuel Wilson				3	9	3.0	5	4	0	Kenny McIntosh		3	g	3.	0	5		0
Chris Brooks				1	6	6.0	5	6	0	Geno Smith		1	5	5.	0	5		0
Jordan Love				1	4	4.0	0	4	0	Sam Howell		1	2	2	0	2		0
TOTAL			3	4 1	40	4.1	1	19	1	TOTAL		16	80	5.	0	24t		1
RECEIVING			NO) YE	s	AVG		LG	TD	RECEIVING	N	0	YDS	AV	G	LG		TD
Javden Reed			5		4	6.8		12	0	Jaxon Smith-Niigba		0	83			25		0
Josh Jacobs			4		2	10.5		21	0	DK Metcalf		3	28			15		C
Christian Watson			3		6	18.7		36	0	Noah Fant		3	15	5.	0	5		C
Romeo Doubs			3	3	0	13.3		22t	2	Tyler Lockett		1	22	22	0	22		C
Tucker Kraft			2	: :	4	17.0)	26	0	Zach Charbonnet		1	12	12.	0	12		0
Dontayvion Wicks			2		4	7.0)	12	0	Jake Bobo		1	8	8.	0	8		0
Chris Brooks			1		9	9.0)	9	0	AJ Barner		1	5	5.	0	5		0
TOTAL			20	2	9	11.5	i	36	2	TOTAL	2	20	173	8.	7	25		0
TOP DEFENSE			тот	SOLO	AS	T S	СК	YDS	INT	TOP DEFENSE	тот	. 81	DLO	AST	SCK	YD	IS I	INT
Kingsley Enagbare			5	5			2.0	8.0		Frnest Jones IV	9		6	3	0.0			C
Edgerrin Cooper			5	4			1.0	9.0		Coby Bryant	8		7	1	0.0			C
Keisean Nixon			5	3	1		0.0	0.0		Jarran Reed	7		4	3	0.0			C
FIELD GOALS			FGM	1/FGA	PERC	ENT		RF	SULTS	FIELD GOALS	F	GM/F	GA	PERCE	NT	R	ESUL	TS
Brandon McManus				3-3		00.0	30		G. 23G	Jason Myers			2-2		0.0		18G. 4	
TOTAL				3-3		00.0	0.	, c, c i	u, 200	TOTAL			2-2		0.0	-	53, 4	u
IVIAL				0-0		0.00				IVIAL		4		10	0.0			

SEATLE (AP) — Romeo Doubs improbably pulled in his second touchdown catch of the night from Jordan Love, sealing a decisive victory for the Packers and moving them closer to the postseason. Love linished 20 of 27 for 229 yards and two TDs to Doubs, who missed the last two games in the concussion protocol, and Green Bay ended the Seattle Seahawks' four-game winning streak with a 30-13 victory on Sunday night. Josh Jacobs ran for 94 yards and a touchdown for the Packers, who have won eight of 10. Brandom McManus kicked three field goals. The Seahawks lost quarterback Geno Smith to a knee injury in the third quarter. He was replaced by Sam Howell, who had just one previous snap for Seattle. Smith completed 15 of 19 passes for 149 yards with an interception, and Howell went 5 of 14 for 24 yards and a buck. Smith was intercepted in the end zone in the first half by Carrington Valentine and the Seahawks trailed, 20-3, at halftime. Green Bay socred on all four of 1ts first-half possessions. The Seahawks showed life early in the fourth quarter to Zach Charbonnet's 24-yard touchdown run that made it 23-13. Three plays later, Love put it away with his pretty 22-yard throw to Doubs, who got his elbow down in the back of the end zone. fired Bay, making its first trip to Lumen Field since 2018, had not won a Seattle

Team Statistics First Downs	Packers	Seahawks
3rd-Down Eff. (Made/Att/Pct) 4th-Down Eff. (Made/Att/Pct)	5/12/42% 0/1/0%	4/13/31% 0/0/0%
Total Net Yards	369	208
Total Plays	61	56
Yards Per Play	6.0	3.7
Rushes/Net Yards	34/140	16/80
Net Passing	229	128
Pass Attempts/Completions	27/20	33/20
Had Intercepted	0	2
Sacked/Yards Lost	0/0	7/45
Punts/Average	4/42.5	6/46.5
Penalties/Yards	5/27	5/108
Fumbles/Lost	2/1	0/0
Possession Time	32:58	27:02



WEEK 16 Green Bay Packers 34, New Orleans Saints 0 77,885 💿 Lambeau Field 💿 Dec 23, 2024



		v Dookoro					U 7	0 14	0 3	0 10	_	0 34
N	ew	Orleans S	aints St	art	ers	Gr	een	Bay Pa	ckers \$	Start	ers	
OFFE	NSE		DEFENSE			OFFENS	SE		DEI	FENSE		
LT	75	T. Fuaga	DE	96	C. Granderson	WR	9	C. Watson	DE	55	K. Enagbare	8
LG	62	L. Patrick	DT	50	K. Saunders	WR	87	R. Doubs	DT	97	K. Clark	
С	78	E. McCoy	DT	90	B. Bresee	LT	63	R. Walker	DT	93	T. Slaton	
RG	51	C. Ruiz	LDE	94	C. Jordan	LG	74	E. Jenkins	DE	52	R. Gary	
RT	70	T. Penning	WILL	20	P. Werner	C	71	J. Myers	LB	58	I. McDuffie	
TE	87	F. Moreau	MLB	56	D. Davis	RG	75	S. Rhyan	LB	56	E. Cooper	
TE	85	D. Holker	LCB	1	A. Taylor	RT	50	Z. Tom	LB	45	E. Wilson	
TE	83	J. Johnson	SS	5	W. Harris	TE	85	T. Kraft	CB	24	C. Valentine	В
WR	11	C. Wilson Jr.	FS	32	T. Mathieu	WR	11	J. Reed	CB	25	K. Nixon	
QB	18	S. Rattler	RCB	14	K. McKinstry	QB	10	J. Love	S	29	X. McKinne	зy
RB	25	K. Miller	NCB	0	U. Amadi	RB	8	J. Jacobs	S	39	Z. Anderson	n

OFFICIALS- P Alex Ke (55) Ur ire- Mike M nn (89) Dor n Judge: Robert Richeson (168), Line Judge: Rusty Baynes (59), Field Judge: Sean Petty (28), Side Judge: Lo van Pham (99), Back Judge: Scott n (93) Renlay Assistant: G Id Com Des av A

SCORING DRIVES

NO	GB
0	7
0	14
0	21
0	24
0	27
0	34
	-

NEW O	RLEAN	S SA	INT	S				GREEN BAY PACKERS							
PASSING	ATT C	P YDS	SK/YD	TD	LG	INT	RTG	PASSING	ATT	CP	YDS S	SK/YD	TD	LG IN	r RTG
Spencer Rattler	30 1	5 153	3/24	0	21	1	51.1	Jordan Love	28	16	182	0/0	1	37	88.7
TOTAL	30 1	5 153	3/24	0	21	1	51.1	Malik Willis	2	1	34	0/0		34	95.8
								TOTAL	30	17	216	0/0	1	37	90.4
RUSHING	ATT	T YD	s I	AVG		LG	TD	RUSHING	A	TT	YDS	A	VG	LG	TD
Spencer Rattler	5			5.6		9	0	Josh Jacobs		13	69		5.3	20	1
Jordan Mims	4			4.0		9	0	Emanuel Wilson		11	52		4.7	17	1
Kendre Miller	8	3 1	5	1.9		10	0	Chris Brooks		6	23	: :	3.8	8	1
Jamaal Williams	3	3	8	2.7		4	0	Christian Watson		2	23	1	1.5	14	0
TOTAL	20) 6	7	3.4		10	0	Bo Melton		1	14	1	4.0	14	0
								Jayden Reed		1	5		5.0	5	0
								Tucker Kraft		1	2	2	2.0	2	0
								Jordan Love		1	2	2	2.0	2	0
								Malik Willis		3	-2	- 1	0.7	0	0
								TOTAL		39	188		4.8	20	3
RECEIVING	NO	YDS	s A	WG		LG	TD	RECEIVING	N	10	YDS	A	VG	LG	TD
Jordan Mims	5	16		3.2		6	0	Josh Jacobs		4	38		9.5	13	0
Foster Moreau	2	33	31	6.5		21	0	Jayden Reed		3	76	2	5.3	37	0
Dante Pettis	2	3	1 1	5.5		20	0	Tucker Kraft		3	63	2	1.0	30	0
Juwan Johnson	2	27		3.5		17	0	Dontayvion Wicks		3	13		4.3	12	1
Kendre Miller	2	16	6	8.0		8	0	Romeo Doubs		2	20	10	D.O	15	0
Kevin Austin Jr.	1	17	71	7.0		17	0	Emanuel Wilson		1	4		4.0	4	0
Cedrick Wilson Jr.	1	13		3.0		13	0	Chris Brooks		1	2		2.0	2	0
TOTAL	15	153	31	0.2		21	0	TOTAL		17	216	12	2.7	37	1
TOP DEFENSE	тот	SOLO	AST	SCI		YDS	INT	TOP DEFENSE	TO	г	SOLO	AST	SCK	YD	S INT
Demario Davis	10	6	4	0.0	0	0.0	0	Edgerrin Cooper	8	В	6	2	0.0	0.0) ()
Pete Werner	9	2	7	0.0	D	0.0	0	Eric Wilson	8	В	3	5	0.0	0.0) ()
Will Harris	8	6	2	0.0	D	0.0	0	Eric Stokes	4	4	3	1	0.0	0.0	0 0
FIELD GOALS	FGI No Field Go	M/FGA als	PER	CENT		RES	ULTS	FIELD GOALS Brandon McManus	F	GM/	/FGA 2-2		00.0		SULTS 56, 466
								TOTAL			2-2	1	00.0		

GREEN BAY, Wis. (AP) -- With a dominant defense leading the way, GREEN DAY, WIS, (AP) — With a dominant derivate reading the way, the Green Bay Packers clinched a playoff berth by producing their most lopsided win in a decade. Josh Jacobs gained 107 yards from scrimmage and scored a touchdown for a sixth straight game as the Packers recorded the first shutout of the NFL season, 34-0, over the New Orleans Saints on Monday night. New Orleans played without injured quarterback Derek Carr and running back Alvin Kamara. Rookie Spencer Rattler started at quarterback and went 15 of 30 for 153 yards with an interception and a fumble. The Packers scored touchdowns on each of their first three possessions. Jordan Love, who went 16 of 28 for 182 yards and a touchdown, found Dontayvion Wicks on third-and-goal to cap the game's opening drive. Jacobs' touchdown capped all 7-play, 96-yard drive that lasted 8:55. It was the Packers' longest possession of the season in terms of plays and time. Chris Brocks' first career touchdown made it 2-10 with 6:28 left in the second quarter. Emanuel Wilson capped the scoring with 2:41 left on a drive engineered by backup quarterback Malik Willis. Green Bay secured its fifth postseason appearance in six years with its first shutout since beating Seattle, 17-0, on Nov. 14, 2021.

Team Statistics	Saints	Packers
First Downs	14	24
3rd-Down Eff. (Made/Att/Pct)	4/11/36%	6/13/46%
4th-Down Eff. (Made/Att/Pct)	0/2/0%	3/3/100%
Total Net Yards	196	404
Total Plays	53	69
Yards Per Play	3.7	5.9
Rushes/Net Yards	20/67	39/188
Net Passing	129	216
Pass Attempts/Completions	30/15	30/17
Had Intercepted	1	0
Sacked/Yards Lost	3/24	0/0
Punts/Average	4/39.8	2/46.5
Panatise/Yards	7/40	6/60
Penalties/Vards Fumbles/Lost Possession Time	4/39.8 7/40 2/1 22:47	2/46.5 6/60 0/0 37:13
Yards Pier Play	3.7	5.9
Rushes/Net Yards	20/67	39/188
Net Passing	129	216
Pass Attempts/Completions	30/15	30/17
Had Intercepted	1	0
Sacked/Yards Lost	3/24	0/0
Punts/Average	4/39.8	2/46.5
Penalites/Yards	7/40	6/60
Fumbles/Lost	2/1	0/0



WEEK 17 Minnesota Vikings 27, Green Bay Packers 25

 $67,031 \gg U.S.$ Bank Stadium \gg Dec 29, 2024



 Green Bay Packers
 3
 0
 7
 15
 -

 Minnesota Vikings
 0
 13
 14
 0
 -

 Minnesota Vikings
 EFENSE
 Green Bay Packers Starters
 Green Bay Packers Starters

 DFENSE
 DFENSE
 BFENSE
 BFENSE
 BFENSE
 BFENSE

 Win
 97
 7
 I lockencon
 0.0
 53
 J. Greenation

WR	87	T. Hockenson	OLB	58	J. Greenard	WR	87	R. Doubs	DE	52	R. Gary
WR	84	J. Oliver	DL	90	J. Bullard	LT	63	R. Walker	DT	97	K. Clark
TE	74	C. Robinson	DL	97	H. Phillips	LG	74	E. Jenkins	DT	93	T. Slaton
TE	64	B. Brandel	OLB	43	A. Van Ginkel	С	71	J. Myers	DE	55	K. Enagbare
LT	56	G. Bradbury	LB	51	B. Cashman	RG	75	S. Rhyan	LB	58	I. McDuffie
LT	66	D. Risner	LB	0	I. Pace Jr.	RT	50	Z. Tom	LB	56	E. Cooper
LG	75	B. O'Neill	CB	7	B. Murphy Jr.	TE	85	T. Kraft	LB	45	E. Wilson
LG	18	J. Jefferson	CB	1	S. Griffin	WR	11	J. Reed	CB	24	C. Valentine
LG	3	J. Addison	CB	2	S. Gilmore	WR	13	D. Wicks	CB	25	K. Nixon
QB	14	S. Darnold	S	24	C. Bynum	QB	10	J. Love	S	29	X. McKinney
RB	33	A. Jones Sr.	S	22	H. Smith	RB	8	J. Jacobs	S	39	Z. Anderson

OFFICIALS: Referent: Carl Cheffers (51), Umpire: Brandon Cruse (22), Down Judge: Mike Carr (63), Line Judge: Jeff Seeman (45), Field Judge: Eugene Hall (103), Side Judge: Nathan Jones (33), Back Judge: Martin Hankins (133), Replay Official: Kirl Shay, Replay Assistant: Brian Davies

SCORING DRIVES

TEAM	QTR	TIME	SCORING PLAY	GB	MIN
Packers	1	01:47	B.McManus 22 yd. Field Goal (8-49, 4:15)	3	0
Vikings	2	11:52	J.Nailor 31 yd. pass from S.Darnold (W.Reichard kick) (9-77, 4:55)	3	7
Vikings	2	02:16	W.Reichard 25 yd. Field Goal (10-69, 5:13)	3	10
Vikings	2	00:00	W.Reichard 50 yd. Field Goal (6-52, 1:16)	3	13
Vikings	3	09:44	J.Addison 18 yd. pass from S.Darnold (W.Reichard kick) (9-70, 5:16)	3	20
Packers	3	05:07	J.Jacobs 2 yd. run (B.McManus kick) (4-16, 1:56)	10	20
Vikings	3	00:51	C.Akers 9 yd. pass from S.Darnold (W.Reichard kick) (8-70, 4:16)	10	27
Packers	4	06:12	Em.Wilson 5 yd. run (J.Love-R.Doubs pass) (9-67, 3:06)	18	27
Packers	4	02:18	M.Heath 3 yd. pass from J.Love (B.McManus kick) (9-62, 2:19)	25	27

GREEN BAY PACKERS

GREEN	<u>BAY F</u>	PACI	KER	S			MINNESOTA VIKINGS							
PASSING	ATT C	P YDS	SK/YD	TD	LG IN	T RTG	PASSING	ATT CP	YDS S	K/YD TD	LG INT	RTG		
Jordan Love	30 1	9 185	3/18	1	35	0 91.7	Sam Darnold	43 33	377	1/5 3	37 1	116.1		
TOTAL	30 1	9 185	3/18	1	35	0 91.7	TOTAL	43 33	377	1/5 3	37 1	116.1		
RUSHING	AT	T YC)S	AVG	LG	TD	RUSHING	ATT	YDS	S AVG		TD		
Josh Jacobs	17	76	59	4.1	13	1	Aaron Jones Sr.	12	47	7 3.9	13	0		
Emanuel Wilson	6	6 2	29	4.8	14	1	Cam Akers	6	18	3 3.0	16	0		
Jordan Love	1	1	6	6.0	6	0	Ty Chandler	5	7	7 1.4	7	0		
TOTAL	24	4 10	14	4.3	14	2	Sam Darnold	3	-3		-1	0		
							TOTAL	26	69	2.7	16	0		
RECEIVING	NO	YD	s i	AVG	LG	TD	RECEIVING	NO	YDS	AVG	LG	TD		
Romeo Doubs	7	5	8	8.3	18	0	Justin Jefferson	8	92	11.5	37	0		
Dontayvion Wicks	4	- 4	3 .	10.8	18	0	Jordan Addison	6	69	11.5	20	1		
Bo Melton	3	1	8	6.0	13	0	Jalen Nailor	5	81	16.2	31t	1		
Tucker Kraft	2	5	3 2	26.5	35	0	T.J. Hockenson	5	68	13.6	28	0		
Jayden Reed	1		6	6.0	6	0	Aaron Jones Sr.	4	30	7.5	13			
Luke Musgrave	1		4	4.0	4	0	Cam Akers	2	15	7.5	9t			
Malik Heath	1		3	3.0	3t	1	C.J. Ham	2	15	7.5	13			
TOTAL	19	18	5	9.7	35	1	Johnny Mundt	1	7	7.0	7	0		
							TOTAL	33	377	11.4	37	3		
TOP DEFENSE	тот	SOLO	AST	SCK	(YD	S INT	TOP DEFENSE	тот	SOLO	AST S	CK YD	S INT		
Javon Bullard	11	9	2	0.0) 0.0	0 (Blake Cashman	11	6	5 1	.5 5.			
Edgerrin Cooper	10	7	3	0.0			Harrison Phillips	6	1	5 C	0.0			
Keisean Nixon	9	8	1	0.0	0.0	0 0	Stephon Gilmore	5	5	0 0	0.0 0.0	0 0		
FIELD GOALS	FG	M/FGA	PER	CENT	R	ESULTS	FIELD GOALS	FGM/FGA	PERCEN	т	R	ESULTS		
Brandon McManus		1-1		100.0		22G	Will Reichard	2-4	50.	0 57CR	25G, 50	G, 43LU		
TOTAL		1-1		100.0			TOTAL	2-4	50.	0				

MINNEAPOLIS (AP) — Sam Darnold added another exploit to his careeraltering season, passing for a personal-best 377 yards and three touchdowns as the Vikings humg on to beat the Green Bay Packers, 27-25, on Sunday and moved tantalizingly close to the NFC's top seed for the playoffs. Darnold, who went 33 for 43 with one interception, hit Jalen Nailor, Jordan Addison and Cam Akers for scores to raise his passingtouchdown total to 35, Josh Jacobs and Emanuel Wilson rushed for secondhalf touchdowns to fuel the late surge by the Packers after Will Reichard's second missed field goal of the game for the Vikings with 9-18 remaining. Jordan Love's only touchdown pass for the Packers care with 1-21 lieft, a 3yard toss to Malik Heatt that trimmed their deficit to two points. But with the score too close for comfort and the Packers holding all their timeouts before the two-minute warning. Kevin O Connell didn't hesitate to trust Darnold to win it. Darnold ran bootlegs for completions for two vital first downs and forced the Packers to use their final timeout.

Team Statistics	Packers	Vikings
3rd-Down Eff. (Made/Att/Pct)	8/14/57%	6/12/50%
4th-Down Eff. (Made/Att/Pct)	0/1/0%	0/0/0%
Total Net Yards	271	441
Total Plays	57	70
Yards Per Play	4.8	6.3
Rushes/Net Yards	24/104	26/69
Net Passing	167	372
Pass Attempts/Completions	30/19	43/33
Had Intercepted	0	1
Sacked/Yards Lost	3/18	1/5
Punts/Average	4/42.3	2/35.5
Penalties/Yards	7/51	7/47
Fumbles/Lost	2/1	1/0
Possession Time	24:30	35:30

MINNECOTA VIVINCE

GAME SUMMARIES



WEEK 18 Chicago Bears 24, Green Bay Packers 22 77,862 © Lambeau Field © Jan 5, 2025



		X Allen DL 91 C. Williams 15 R. Oduraz DL 99 G. Dexter Sr. 75 L. Borom DL 93 B. Cowart 73 J. Curban DE 95 D. Walker 65 C. Shelton LB 53 T. Edwards 79 M. Pryor LB 57 J. Sandorn			3	10	0	9	_	24 22		
Cł	nica	go Bears	Starte	rs		Gr	een	Bay Pa	ckers S	tart	ers	
OFFEN	ISE		DEFEN	SE		OFFENS	SE		DE	ENSE		
WR	2	D. Moore	DL	98	M. Sweat	WR	9	C. Watson	DE	55	K. Enagba	re
WR	13	K. Allen	DL	91	C. Williams	WR	13	D. Wicks	DT	97	K. Clark	
WR	15	R. Odunze	DL	99	G. Dexter Sr.	LT	63	R. Walker	DT	93	T. Slaton	
LT	75	L. Borom	DL	93	B. Cowart	LG	74	E. Jenkins	DE	52	R. Gary	
LG	73	J. Curhan	DE	95	D. Walker	C	71	J. Myers	LB	58	I. McDuffi	e
С	65	C. Shelton	LB	53	T. Edwards	RG	75	S. Rhyan	LB	56	E. Cooper	
RG	79	M. Pryor	LB	57	J. Sanborn	RT	50	Z. Tom	LB	45	E. Wilson	
RT	58	D. Wright	LB	49	T. Edmunds	TE	85	T. Kraft	CB	25	K. Nixon	
TE	85	C. Kmet	DB	29	T. Stevenson	TE	88	L. Musgrave	CB	24	C. Valentii	ne
QB	18	C. Williams	CB	1	J. Johnson	QB	10	J. Love	S	29	X. McKinr	iey
RB	4	D. Swift	S	31	K. Byard III	RB	8	J. Jacobs	S	20	J. Bullard	
			S	36	J. Owens							

OFFICIALS: Referee: Clay Martin (19), Umpire: James Carter II (73), Down Judge: Jerod Phillips (6), Line Judge: Brian Perry (97), Field Judge: Dave Hawkshaw (107), Side Judge: Alonzo Ramsey III (80), Back Judge: Greg Wilson (119), Replay Official: Cavin Anderson, Replay Assistant: Bryant Thompson

							S	co	RIN	IG DRIVES									
TEAM	QTR	TIME		ING PLA													CI		GB
Bears	1	06:34		kwell 94)							7		0
Packers	1	02:24		1anus 37													7		3
Bears	2	14:17		't 4 yd. rι													1		3
Packers	2	11:12		bs 9 yd.						3:05)							1		10
Packers	2	01:57		1anus 30													1		13
Bears	4	10:02								tos kick) (8-61, 4:53)							2		13
Packers	4	04:28		ilson 21 y						0)							2		19
Packers	4	00:54		1anus 55													2		22
Bears	4	00:00	C.Sant	ios 51 yd	. Field	Goal (6-47,	0:54)								2	4	22
	C	ніса	GO	BEA	RS						GREEN B	AY	PA	Cł	(ER	S			
PASSING			ATT C	P YDS	SK/YD) TD	LG	INT	RTG	PASSING		ATT	CP)	DS	SK/YD	TD	LG I	NT	RTG
Caleb Williams			29 2	1 148	1/7	7 1	32t	0	95.2	Malik Willis		13	10	136	3/21	0	41	0	109.8
Keenan Allen			1	0 0	0/0) ()	0	1	0.0	Jordan Love		12	7	69	0/0	0	19	0	74.7
TOTAL			30 2	1 148	1/7	1	32t	1	78.2	TOTAL		25	17	205	3/21	0	41	0	92.9
RUSHING			AT	r yr	os	AVG		LG	TD	RUSHING		А	тт	YD	s	AVG		G	TD
D'Andre Swift			2	 D	65	3.3		14	1	Emanuel Wilson			14	7		5.2	2	11	1
Caleb Williams			-	3	10	3.3		4	Ó	Chris Brooks			8	5	9	7.4		23	Ó
DJ Moore				1	5	5.0		5	0	Josh Jacobs			6	4	4	7.3		12	1
Roschon Johnso	n			2	3	1.5		7	0	Jayden Reed			3		3	1.0		4	0
TOTAL			2	6	83	3.2		14	1	Malik Willis			1		3	3.0		3	0
										Bo Melton			1		1	1.0		1	0
										TOTAL			33	18	3	5.5		23	2
RECEIVING			NO	YD	s	AVG		G	TD	RECEIVING		N	0	YDS	s	AVG		.G	TD
DJ Moore			9		6	9.6	3	2t	1	Dontavvion Wick	ks		5	4		9.8		16	0
Boschon Johnso	n		5		6	3.2		7	Ó	Tucker Kraft			4	30		9.0		20	ŏ
Keenan Allen			3		5	8.3		13	ō	Malik Heath			3	5		17.7		41	0
Rome Odunze			2		8	9.0		15	ō	Jayden Reed			2	4		24.0		31	0
Cole Kmet			2		3	1.5		7	ō	Luke Musgrave			1	19		19.0		19	0
TOTAL			21			7.0	3	2t	1	Josh Jacobs			1		2	2.0		2	ō
					-				-	Emanuel Wilson			1	-		-2.0		-2	0
										TOTAL		1	17	20		12.1		¥1	0
TOP DEFENSE			тот	SOLO	AST	sc	ж.	rds	INT	TOP DEFENSE		TOT	r s	01.0	AST	sc	ĸ	/DS	INT
Kevin Byard III			14	9	5	1		14.0	0	Edgerrin Cooper			-	4	3	0		0.0	0
Tremaine Edmun	shr		9	4	5		.0	0.0	ŏ	Keisean Nixon		é		5	1	0		0.0	Ő
Tyrique Stevenso			8	4	4		.0	0.0	0	Javon Bullard		5		2	3	0		0.0	Ő
FIELD GOALS			FG	M/FGA	PF	RCEN	т	RES	SULTS	FIELD GOALS		FG	M/FG	Δ	PERCE	NT		RES	ULTS
Cairo Santos			10	1-1		100.			51G	Brandon McMan	uis	10	3-		10		37G		G. 55G
TOTAL				1-1		100.			510	TOTAL	103		3-		100		0/0	, 500	, 550
TUTAL				1-1		100.	U			TOTAL			3-	5	100				

GREEN BAY, Wis. (AP) — Caleb Williams drove Chicago to Cairo Santos' 51yard field goal as time expired in a 24-22 victory over the Packers, who lost quarterback Jordan Love and wide receiver Chirstian Watson to injuries on Sunday. The Bears took a lead in the first quarter by utilizing some trickery on a punt return. As DJ Moore acted as though he was preparing to catch a punt near Green Bay's sideline, Josh Blackwell actually got the ball while his back was toward the line of scrimmage near Chicago's sideline. Most of the Packers in coverage converged on Moore and other Bears, creating a clear lane for Blackwell on a 94-yard touchdown. Maik Willis took over for Love in the second quarter and went 10 of 13 for 136 yards with a fumble while heiping Green Bay rally from an early 14-3 deficit. Brandon McManus put Green Bay ahead, 22-21, by making a 55-yard field goal with 54 seconds left. Williams, who was 21 of 29 for 148 yards, got the Bears into field-goal range by throwing an 15-yard completion to Moore, whose fumble had set up the McManus kick. Green Bay is the No. 7 seed in the NFC playoffs and will play at Philadelphin in the wild-card round on Sunday.

Team Statistics	Bears	Packers
First Downs	16	20
3rd-Down Eff. (Made/Att/Pct)	7/14/50%	3/10/30%
4th-Down Eff. (Made/Att/Pct)	1/1/100%	0/1/0%
Total Net Yards	224	367
Total Plays	57	61
Yards Per Play	3.9	6.0
Rushes/Net Yards	26/83	33/183
Net Passing	141	184
Pass Attempts/Completions	30/21	25/17
Had Intercepted	1	0
Sacked/Yards Lost	1/7	3/21
Punts/Average	6/42.3	3/44.3
Penalties/Yards	7/45	5/45
Fumbles/Lost	2/1	4/2
Possession Time	29:04	30:56

National Football League Game Summary

NFL Copyright © 2024 by The National Football League. All rights reserved. This summary and play-by-play is for the express purpose of assisting media in their coverage of the game; any other use of this material is prohibited without the written permission of the National Football League.

	ay, 1/5/202	5			Chicago Bears at Lambeau	at Green Bay, Field, Green Bay,		ickers			Start Time:	12:02	PM CST
					Game D	ay Weather —							
Game Weat Open Stadii						-		Temp: 16	° F (-8.9°	C) Humidit	y: 68%, Wir		13 mpł I Chill: 2
					c	officials							
R	eferee: Mai	rtin, Clay	(19)		Umpire: Ca	arter II, James (7	3)		Down J	udge: Philli	ps, Jerod (6	5)	
Line	Judge: Per	ry, Brian	(97)		Field Judge: Ha	awkshaw, Dave (1	.07)		Side J	udge: Ram	sey III, A l o	nzo (80)
Back	Judge: Wil	son, Gre	g (119)		Replay Official: Ar	nderson, Gavin (0)						
						Lineups							
			Chicago Bears					Gi	reen Bay	Packers			
	Offens				Defense			Offense	,		Defei	ıse	
WR	2 D.Moore		DE	98	M.Sweat	WR	9	C.Watson		DE	55 K.Enag	abare	
LT	75 L.Borom		DL		G.Dexter	WR		D.Wicks		DT	97 K.Clar		
	73 J.Curha		DL	93	B.Cowart	LT	63	R.Walker		DT	93 T.Slate		
С	65 C.Shelto	n	DE	95	D.Walker	LG	74	E.Jenkins		DE	52 R.Gary	/	
RG	79 M.Pryor		LB	53	T.Edwards	с	71	J.Myers		LB	58 I.McD	uffie	
	58 D Wrigh		LB	49	T.Edmunds	RG		S.Rhyan		LB	56 E.Coo	ber	
TE	85 C.Kmet		LB	57	J.Sanborn	RT	50	Z.Tom		LB	45 Er Wil	son	
WR	13 K.Allen		S	31	K.Byard	TE	85	T.Kraft		CB	25 K.Nixo	n	
WR	15 R.Oduna	ze	DB		J.Owens	TE	88	L.Musgrave		CB	24 C.Vale	ntine	
OB	18 C.Williar	ns	CB	29	T.Stevenson	QB		J.Love		S	29 X.McK	inney	
RB	4 D.Swift		CB	1	J.Johnson	RB	8	J.Jacobs		S	20 J.Bulla	rd	
RB 23 R Jol T Smith, DE	nnson, DB 2 3 39 J.B l ack	4 A.Colb well, LB	ert, RB 25 D Evans 45 A Ogbongbemig	i, DB a, L		D.Whelan, C K.Oladapo,	CB 21 RB 3	R 11 J.Reed, K E.Stokes, CB D.C.Brooks, RE LB 59 T.Hoppe	22 R.Rock 3 31 Em.W	Manus, WR nell, CB 26 /i l son, S 40	C.Ballentine O.Brown, L	, S 27 S 42 M	.Orzech
RB 23 R Jol T Smith, DE D Taylor, D 80 C Johnso	nnson, DB 2 3 39 J.Black L 55 J.Marti on, TE 84 M	24 A.Colb well, LB in, OL 63 I.Lewis, E ter	VR 10 T.Scott, TE 1 ert, RB 25 D.Evans 45 A.Ogbongbemig C.Glaser, DL 64 J. DL 90 D.Robinson,	s, DB Ja, LS Ford	30 T.Moore, DB 32	D. Whelan, C K. Oladapo, I DL 53 A. Mos WR 80 B. Me	B 21 RB 3 sby, ton,	E Stokes, CB	C 17 B.Mcl 22 R.Rock 31 Em W er, C/G 62 atrick, TE 6 C.Wood	Manus, WR hell, CB 26 /ilson, S 40 J.Monk, T 89 B.Sims, len	C Ballentine O Brown, L 76 K Telfort	, S 27 S 42 M , T 79 1	Glover
RB 23 R.Jol T.Smith, DE D.Taylor, D 80 C.Johnse D.Hardy, D	nnson, DB 2 3 39 J.Black L 55 J.Marti on, TE 84 M L 94 A.Book	24 A.Colb well, LB in, OL 63 I.Lewis, I ter	VR 10 T.Scott, TE 1 ert, RB 25 D.Evans 45 A.Ogbongbemig C.Glaser, DL 64 J. DL 90 D.Robinson, Did Not Play —	s, DB Ja, LS Ford	30 T Moore, DB 32 5 46 S Daly, DL 52 , OL 68 D Kramer, WF	D.Whelan, C K.Oladapo, I DL 53 A.Mos WR 80 B.Me K.Brooks, D	21 21 28 30 28 30 28 30 29 30 20 20 20 20 20 20 20 20 20 20 20 20 20	E Stokes, CB C Brooks, RE LB 59 T Hoppe TE 86 J FitzPa	(17 B.Mcl 22 R.Roch 31 Em W er, C/G 62 atrick, TE	Manus, WR hell, CB 26 /ilson, S 40 J.Monk, T 89 B.Sims, len	C Ballentine O Brown, L 76 K Telfort	, S 27 S 42 M , T 79 1	Glover
RB 23 R.Jol T.Smith, DE D.Taylor, D 80 C.Johnse D.Hardy, D	nnson, DB 2 3 39 J.Black L 55 J.Marti on, TE 84 M L 94 A.Book	24 A.Colb well, LB in, OL 63 I.Lewis, I ter	VR 10 T.Scott, TE 1 ert, RB 25 D.Evans 45 A.Ogbongbemig C.Glaser, DL 64 J. DL 90 D.Robinson, Did Not Play — adjie	s, DB Ja, LS Ford	30 T Moore, DB 32 5 46 S Daly, DL 52 , OL 68 D Kramer, WF	D. Whelan, C K. Oladapo, I DL 53 A. Mos WR 80 B. Me	21 21 28 30 28 30 28 30 29 30 20 20 20 20 20 20 20 20 20 20 20 20 20	E Stokes, CB C Brooks, RE LB 59 T Hoppe TE 86 J FitzPa	(17 B.Mcl 22 R.Roch 3 31 Em W er, C/G 62 atrick, TE 6 C.Wood - Did No	Manus, WR hell, CB 26 ' /ilson, S 40 J.Monk, T 89 B.Sims, len t Play —	C Ballentine O Brown, L 76 K Telfort	, S 27 S 42 M , T 79 1	Glover
RB 23 R.Joi T.Smith, DE D.Taylor, D 80 C.Johnse D.Hardy, D QB 17 T.Ba	nnson, DB 2 3 39 J.Black L 55 J.Marti on, TE 84 M L 94 A.Book gent, OL 72	24 A.Colb well, LB in, OL 63 I.Lewis, I er ? K.Ameg	VR 10 T.Scott, TE 1 ert, RB 25 D.Evans 45 A.Ogbongbemig C.Glaser, DL 64 J. DL 90 D.Robinson, Did Not Play — adjie Not Active —	s, DB Ja, LS Ford DL 9	30 T.Moore, DB 32 5 46 S.Daly, DL 52 0 L 68 D.Kramer, Wi 1 Ch.Williams, DL 92	D.Whelan, C K.Oladapo, J DL 53 A.Mo: WR 80 B.Me K.Brooks, D LB 54 M.Bar	E 21 RB 30 sby, 1 ton, L 95 rett	E Stokes, CB 0 C.Brooks, RE LB 59 T.Hoppe TE 86 J.FitzPa D.Wyatt, DL 9	 17 B.Mcl 22 R.Roch 31 Em W 31 Fm W atrick, TE 6 C.Wood Did No Not A 	Manus, WR hell, CB 26 ' /ilson, S 40 J.Monk, T S9 B.Sims, len t Play — ctive —	C.Ballentine O.Brown, L 76 K.Telfort DL 90 L.Var	, S 27 S 42 M. , T 79 1 n Ness,	ſ.Glover DL 94
RB 23 R.Joi T.Smith, DE D.Taylor, D 80 C.Johnse D.Hardy, D QB 17 T.Ba	nnson, DB 2 3 39 J.Black L 55 J.Marti on, TE 84 M L 94 A.Book gent, OL 72 mer, DB 22	24 A.Colb well, LB in, OL 63 Lewis, I er ? K.Ameg E.Hicks,	VR 10 T.Scott, TE 1 ert, RB 25 D.Evans 45 A.Ogbongbemig C.Glaser, DL 64 J. DL 90 D.Robinson, Did Not Play — adjie	s, DB Ja, LS Ford DL 9	30 T.Moore, DB 32 5 46 S.Daly, DL 52 0 L 68 D.Kramer, Wi 1 Ch.Williams, DL 92	D.Whelan, C K.Oladapo, J DL 53 A.Mo: WR 80 B.Me K.Brooks, D LB 54 M.Bar	28 21 RB 30 sby, 1 Iton, 1 95 rett	E Stokes, CB C Brooks, RE LB 59 T Hoppe TE 86 J FitzPa	 17 B.Mcl 22 R.Roch 31 Em W 31 Fm W atrick, TE 6 C.Wood Did No Not A 	Manus, WR hell, CB 26 ' /ilson, S 40 J.Monk, T S9 B.Sims, len t Play — ctive —	C.Ballentine O.Brown, L 76 K.Telfort DL 90 L.Var	, S 27 S 42 M. , T 79 1 n Ness,	Г.Glover DL 94
RB 23 R.Joi T.Smith, DE D.Taylor, D 80 C.Johnse D.Hardy, D QB 17 T.Ba RB 20 T.Ho	nnson, DB 2 3 39 J.Black L 55 J.Marti on, TE 84 M L 94 A.Book gent, OL 72 mer, DB 22	24 A.Colb well, LB in, OL 63 Lewis, I er ? K.Ameg E.Hicks,	VR 10 T.Scott, TE 1 ert, RB 25 D.Evans 45 A.Ogbongbemig C.Glaser, DL 64 J. DL 90 D.Robinson, Did Not Play — adjie Not Active —	s, DB Ja, LS Ford DL 9	30 T.Moore, DB 32 5 46 S.Daly, DL 52 0 L 6B D.Kramer, Wf 1 Ch.Williams, DL 92	D.Whelan, C K.Oladapo, J DL 53 A.Mo WR 80 B.Me K.Brooks, D LB 54 M.Bar LB 54 M.Bar LB 7 Q.Walk WR 87 R.Dc imade () & miss	illiton, L 95 rett	E Stokes, CB 0 C.Brooks, RE LB 59 T.Hoppe TE 86 J.FitzPa D.Wyatt, DL 9	 17 B.Mcl 22 R.Roch 31 Em W 31 Fm W atrick, TE 6 C.Wood Did No Not A 	Manus, WR hell, CB 26 ' /ilson, S 40 J.Monk, T S9 B.Sims, len t Play — ctive —	C.Ballentine O.Brown, L 76 K.Telfort DL 90 L.Var	, S 27 S 42 M. , T 79 1 n Ness,	「.Glover DL 94
RB 23 R.Joi T.Smith, DE D.Taylor, D 80 C.Johnse D.Hardy, D QB 17 T.Ba RB 20 T.Ho	nnson, DB 2 3 39 J.Black L 55 J.Marti on, TE 84 M L 94 A.Book gent, OL 72 mer, DB 22	24 A.Colb well, LB in, OL 63 Lewis, I er ? K.Ameg E.Hicks,	VR 10 T.Scott, TE 1 ert, RB 25 D.Evans 45 A.Ogbongbemig C.Glaser, DL 64 J. DL 90 D.Robinson, Did Not Play — adjie Not Active —	s, DB Ja, LS Ford DL 9	30 T.Moore, DB 32 5 46 S.Daly, DL 52 0 L 6B D.Kramer, Wf 1 Ch.Williams, DL 92	D. Whelan, C K. Oladan, C K. Olada, C WR 80 B.Me K. Brooks, D LB 54 M.Bar LB 54 M.Bar LB 7 Q.Walk WR 87 R.Dc made () & miss B.McManus	illiton, L 95 rett	, E.Stokes, CB 0 C.Brooks, RE B 59 T.Hoppe TE 86 J.FitZP: D.Wyatt, DL 9	(17 B.Mcl 22 R.Rocl 3 31 Em.W r, C/G 62 atrick, TE 6 C.Wood - Did No - Not A ; S 39 Z.A	Manus, WR nell, CB 26 (<i>il</i> ison, S 40 J.Monk, T 89 B.Sims, len t Play ctive (37) (30) (C.Ballentine O.Brown, L 76 K.Telfort DL 90 L.Var	, S 27 S 42 M. , T 79 1 Ness,	.Dillard,
RB 23 R.Jol T.Smith, DE D.Taylor, D 80 C.Johnson D.Hardy, Di QB 17 T.Ba RB 20 T.Ho T.Jenkins, I C.Santos	nnson, DB 2 3 39 J.Black L 55 J.Marti L 54 A.Book gent, OL 72 mer, DB 22 DL 96 Z.Pick	24 A.Colb well, LB in, OL 63 I.Lewis, I ter ? K.Ameg E.Hicks, cens	IR 10 T.Scott, TE 1 reft, R8 25 D.Evans 5 A.Ogbongbernig C.Glaser, DL 64 J. Jul 90 D.Robinson, Did Not Play — adjie Not Active — DB 38 A.Speed, LB (51)	s, DB Ja, LS Ford DL 9	30 T.Moore, DB 32 5 46 S.Daly, DL 52 0 L 6B D.Kramer, Wf 1 Ch.Williams, DL 92	D. Whelan, C K. Oladapo, DL 53 A.Mo WR 80 B.Me K.Brooks, D LB 54 M.Bar LB 54 M.Bar LB 7 Q.Walk WR 87 R.Dc made () & misse B.McManus	illiton, L 95 rett	E.Stokes, CB 0 C.Brooks, RE B 59 T.Hoppe TE 86 J.FitZP; D.Wyatt, DL 9	(17 B.Mcl 22 R.Rock 3 31 Em.W rr, C/G 62 atrick, TE 6 C.Wood - Did No - Did No - Not A - S 39 Z.A	Manus, WR hell, CB 26 i /ilson, S 40 J.Monk, T 89 B.Sims, len t Play ctive underson, D (37) (30) (4	C.Ballentine O.Brown, L 76 K.Telfort DL 90 L.Var L 57 B.Cox, 55)	, S 27 S 42 M. , T 79 1 Ness, T 73 A	.Dillard,
RB 23 R.Joi T.Smith, DE D.Taylor, D. 80 C.Johnst D.Hardy, DI QB 17 T.Ba RB 20 T.Ho T.Jenkins, I C.Santos	nnson, DB 2 3 39 J.Black L 55 J.Marti L 55 J.Marti L 94 A.Book gent, OL 72 mer, DB 22 DL 96 Z.Pick Chi	24 A.Colb well, LB in, OL 63 I.Lewis, I eer ? K.Ameg ? K.Ameg E.Hicks, kens cago Bea	VR 10 T.Scott, TE 1 tert, RB 25 D.Evans S A.Ogbongbernig C.Glaser, DL 64 J. obl 90 D.Robinson, Did Not Play — adjie Not Active — DB 38 A.Speed, LE (51) rs	s, DB Ja, LS Ford DL 9	30 T.Moore, DB 32 5 46 S.Daly, DL 52 0 L 6B D.Kramer, Wf 1 Ch.Williams, DL 92	LWhelan, C K.Oladapo, J K.Oladapo, J LJ 53 A.Mo: WR 80 B.Me K.Brooks, D LB 54 M.Bar LB 74 Q.Walk WR 87 R.Do made () & miss B.McManus 1 7	illiton, L 95 rett	E. Stokkes, CB 0 C.Brooks, RE B 59 T.Hopp TE 86 J.Fit2P. D.Wyatt, DL 9 3 33 E.Williams 2 7	(17 B.Mcl 22 R.Rock 3 31 Em.W rr, C/G 62 atrick, TE 6 C.Wood - Did No - Did No - Not A - S 39 Z.4 - 3 0	Manus, WR hell, CB 26 //Ison, S 40 J.Monk, T 89 B.Sims, len t Play — totive — (37) (30) (4 10	C.Ballentine O.Brown, L O.Brown, L O.Brown, L Var L 57 B.Cox, 55)	, S 27 S 42 M. , T 79 1 Ness, T 73 A T 73 A	.Dillard, Total
RB 23 R.Jol T.Smith, DE D.Taylor, D 80 C.Johnson D.Hardy, Di QB 17 T.Ba RB 20 T.Ho T.Jenkins, I C.Santos	nnson, DB 2 3 39 J.Black L 55 J.Marti L 55 J.Marti L 94 A.Book gent, OL 72 mer, DB 22 DL 96 Z.Pick Chi	24 A.Colb well, LB in, OL 63 I.Lewis, I ter ? K.Ameg E.Hicks, cens	VR 10 T.Scott, TE 1 tert, RB 25 D.Evans S A.Ogbongbernig C.Glaser, DL 64 J. obl 90 D.Robinson, Did Not Play — adjie Not Active — DB 38 A.Speed, LE (51) rs	s, DB Ja, LS Ford DL 9	30 T.Moore, DB 32 5 46 S.Daly, DL 52 , OL 68 D.Kramer, Wi 1 Ch.Williams, DL 92 N.Sewell, OL 76 Field Goals (LWhelan, C K.Oladapo, J K.Oladapo, J LJ 53 A.Mo: WR 80 B.Me K.Brooks, D LB 54 M.Bar LB 7 Q.Walk WR 87 R.Do made () & misss B.McManus 1 7 3	illiton, L 95 rett	E.Stokes, CB 0 C.Brooks, RE B 59 T.Hoppe TE 86 J.FitZP; D.Wyatt, DL 9	(17 B.Mcl 22 R.Rock 3 31 Em.W rr, C/G 62 atrick, TE 6 C.Wood - Did No - Did No - Not A - S 39 Z.A	Manus, WR hell, CB 26 i /ilson, S 40 J.Monk, T 89 B.Sims, len t Play ctive underson, D (37) (30) (4	C.Ballentine O.Brown, L O.Brown, L O.Brown, L Var L 57 B.Cox, 55)	, S 27 S 42 M. , T 79 1 Ness, T 73 A	.Dillard,
RB 23 R.Joi T.Smith, DE D.Taylor, D. 80 C.Johnst D.Hardy, DI QB 17 T.Ba RB 20 T.Ho T.Jenkins, I C.Santos	nnson, DB 2 3 39 J.Black L 55 J.Marti L 55 J.Marti L 94 A.Book gent, OL 72 mer, DB 22 DL 96 Z.Pick Chi	24 A.Colb well, LB in, OL 63 I.Lewis, I eer ? K.Ameg ? K.Ameg E.Hicks, kens cago Bea cago Bea cago Bea	VR 10 T.Scott, TE 1 retr, R8 25 D.Evans S.A.Ogbongbernig C.Glaser, DL 64 J. obl 90 D.Robinson, Did Not Play — adjie Not Active — DB 38 A.Speed, LE (51) rs tackers	s, DB ja, LS Ford DL 9	30 T.Moore, DB 32 5 46 S.Daly, DL 52 , OL 68 D.Kramer, Wi 1 Ch.Williams, DL 92 N.Sewell, OL 76 Field Goals (LWhelan, C K.Oladapo, J. K.Oladapo, J. LB 53 A.Mo: WR 80 B.Me K.Brooks, D LB 54 M.Bar LB 7 Q.Walk WR 87 R.Do made () & miss B.McManus 1 7 3 Dring Plays	illiton, L 95 rett	E. Stokkes, CB 0 C.Brooks, RE B 59 T.Hopp TE 86 J.Fit2P. D.Wyatt, DL 9 3 33 E.Williams 2 7	(17 B.Mcl 22 R.Rock 3 31 Em.W rr, C/G 62 atrick, TE 6 C.Wood - Did No - Did No - Not A - S 39 Z.4 - 3 0	Manus, WR hell, CB 26 //Ison, S 40 J.Monk, T 89 B.Sims, len t Play — totive — (37) (30) (4 10	C.Ballentine O.Brown, L O.Brown, L O. K.Telfort JL 90 L.Var L 57 B.Cox, 55)	, S 27 S 42 M. , T 79 1 Ness, T 73 A T 73 A	.Dillard, Total 24 22
RB 23 R.Jol T.Smith, DF D.Taylor, D 80 C.Johns D.Hardy, DJ 80 C.Johns D.Hardy, DJ 80 D.T.Ba RB 20 T.Ho T.Jenkins, I C.Santos VISITOR: HOME:	nnson, DB 2 3 39 J.Black L 55 J.Martk L 94 A.Book gent, OL 72 mer, DB 22 DL 96 Z.Pick Chi Gre	24 A.Colb well, LB in, OL 63 I.Lewis, I eer 2 K.Ameg 2 K.	VR 10 T.Scott, TE 1 tert, R8 25 D.Evans S A.Ogbongbernig C.Glaser, DL 64 J. Jul 90 D.Robinson, Did Not Play — adjie Not Active — DB 38 A.Speed, LE (51) rs tackers Play Descriptior	s, DB ia, LS Ford DL 9 3 44	30 T.Moore, DB 32 46 S.Daly, DL 52 , OL 68 D.Kramer, Wi 1 Ch.Williams, DL 92 N.Sewell, OL 76 Field Goals (D. Whelan, C K. Oladapo, J. K. Oladapo, J. LB 53 A.Mo: WR 80 B.Me K.Brooks, D LB 54 M.Bar LB 54 M.Bar LB 7 Q.Walk WR 87 R.Do made () & miss B.McManus 1 7 3 oring Plays	illiton, L 95 rett	E. Stokkes, CB 0 C.Brooks, RE B 59 T.Hopp TE 86 J.Fit2P. D.Wyatt, DL 9 3 33 E.Williams 2 7	(17 B.Mcl 22 R.Rock 3 31 Em.W rr, C/G 62 atrick, TE 6 C.Wood - Did No - Did No - Not A - S 39 Z.4 - 3 0	Manus, WR hell, CB 26 //Ison, S 40 J.Monk, T 89 B.Sims, len t Play — totive — (37) (30) (4 10	C.Ballentine O.Brown, L O.Brown, L O. K.Telfort JL 90 L.Var L 57 B.Cox, 55)	, S 27 S 42 M. , T 79 1 n Ness, T 73 A	.Dillard, DL 94 .Dillard, 24 22 Home
RB 23 R.Jol T.Smith, DE D.Taylor, D 80 C.Johns D.Hardy, D U.Hardy, D QB 17 T.Ba QB 17 T.Ba RB 20 T.Ho T.Jenkins, I C.Santos VISITOR: HOME: Team Bears	nnson, DB 2 3 99 J.Black L 55 J.Martk L 55 J.Martk L 94 A.Book gent, OL 72 mer, DB 22 DL 96 Z.Pick Chi Gree Qtr	44 A.Colb well, LB - in, OL 63 I.Lewis, I ter E.Hicks, tens cago Bea een Bay F Time 6:34	VR 10 T.Scott, TE J tert, RB 25 D.Evans S.A.Ogbongbernig C.Glaser, DL 64 J JL 90 D.Robinson, Did Not Play — addjie Not Active — DB 38 A.Speed, LE (51) vrs rackers Play Descriptior J.Blackwell 94 yd.	s, DB ia, LS Ford DL 9 3 44 3 44 1 (E) pun	30 T.Moore, DB 32 5 4 G.Daly, DL 52 5 (OL 68 D.Kramer, Wi 1 Ch.Williams, DL 92 N.Sewell, OL 76 Field Goals (Field Goals (Gra Point) (Drive Integration (Contegration))	D. Whelan, C K. Oladapo, J. K. Oladapo, J. LB 53 A.Mo: WR 80 B.Me K.Brooks, D LB 54 M.Bar LB 54 M.Bar LB 7 Q.Walk WR 87 R.Do made () & miss B.McManus 1 7 3 oring Plays	illiton, L 95 rett	E. Stokkes, CB 0 C.Brooks, RE B 59 T.Hopp TE 86 J.Fit2P. D.Wyatt, DL 9 3 33 E.Williams 2 7	(17 B.Mcl 22 R.Rock 3 31 Em.W rr, C/G 62 atrick, TE 6 C.Wood - Did No - Did No - Not A - S 39 Z.4 - 3 0	Manus, WR hell, CB 26 //Ison, S 40 J.Monk, T 89 B.Sims, len t Play — totive — (37) (30) (4 10	C.Ballentine O.Brown, L O.Brown, L O. K.Telfort JL 90 L.Var L 57 B.Cox, 55)	, S 27 S 42 M. , T 79 T n Ness, T 73 A T 73 A	.Dillard, DL 94 .Dillard, 24 22 Home
RB 23 R.Jol RB 23 R.Jol D.Taylor, D 80 C.Johns D.Hardy, D U.Hardy, D QB 17 T.Ba RB 20 T.Ho T.Jenkins, I C.Santos VISITOR: HOME: Feam Sears Packers	nnson, DB 2 3 93 J.Black L 55 J.Marti N, TE 84 M L 94 A.Book gent, OL 72 mer, DB 22 DL 96 Z.Pick Chi Gre Qtr 1	24 A.Colb well, LB - in, OL 63 I.Lewis, I ter 2: K.Ameg E.Hicks, tens 2: Cago Bea ten Bay F Time 6:34 2:24	VR 10 T.Scott, TE 1 tert, RB 25 D.Evans S.A.Ogbongbernig C.Glaser, DL 64 J. Jol 90 D.Robinson, Did Not Play — adjie Not Active — DB 38 A.Speed, LE (51) rs ackers Play Descriptior J.Blackwell 94 yd, B.McManus 37 yd,	s, DB la, LS Ford DL 9 3 44 3 44 pt (E) pun . Fiel	30 T.Moore, DB 32 46 S.Daly, DL 52 , OL 68 D.Kramer, WK 1 Ch.Williams, DL 92 N.Sewell, OL 76 Field Goals (Field Goals (Cara Point) (Drive In t return (C.Santos kid)	D. Whelan, C K.Oladapo, J. K.Oladapo, J. K.Oladapo, J. UL 53 A.Mo: WR 80 B.Me K. Brooks, D LB 54 M.Bar LB 7 Q.Walk WR 87 R.Do made () & miss B.McManus 1 7 3 bring Plays 	illiton, L 95 rett	E. Stokkes, CB 0 C.Brooks, RE B 59 T.Hopp TE 86 J.Fit2P. D.Wyatt, DL 9 3 33 E.Williams 2 7	(17 B.Mcl 22 R.Rock 3 31 Em.W rr, C/G 62 atrick, TE 6 C.Wood - Did No - Did No - Not A - S 39 Z.4 - 3 0	Manus, WR hell, CB 26 //Ison, S 40 J.Monk, T 89 B.Sims, len t Play — totive — (37) (30) (4 10	C.Ballentine O.Brown, L O.Brown, L O. K.Telfort JL 90 L.Var L 57 B.Cox, 55)	, S 27 S 42 M. , T 79 T N Ness, T 73 A T 73 A T 0 0 0	.Dillard, .Dilla
RB 23 R.Jol T.Smith, DF D.Taylor, D 80 C.Johnso D.Hardy, DJ QB 17 T.Ba RB 20 T.Ho T.Jenkins, I C.Santos VISITOR: HOME:	nnson, DB 2 3 93 J.Black L 55 J.Marti J. 94 A.Book gent, OL 72 mer, DB 22 DL 96 Z.Pick Chi Gre Qtr 1	24 A.Colb well, LB. in, OL 63 Lewis, I er 2 K.Ameg E.Hicks, cago Bea en Bay F Time 6:34 2:24 14:17	VR 10 T.Scott, TE 1 tert, R8 25 D.Evans S A.Ogbongbernig C.Glaser, DL 64 J. obl 90 D.Robinson, Did Not Play — adjie Not Active — DB 38 A.Speed, LE (51) rs rackers Play Descriptior J.Blackwell 94 yd. D.Swift 4 yd. run	s, DB la, LS Ford DL 9 3 44 3 44 (C.Sa (C.Sa	30 T.Moore, DB 32 46 S.Daly, DL 52 , OL 68 D.Kramer, Wi 1 Ch.Williams, DL 92 N.Sewell, OL 76 Field Goals (Field Goals (Ctra Point) (Drive In t return (C.Santos kidd d Goal (8-52, 4:10)	D. Whelan, C K. Oladapo, J. K. Oladapo, J. LB 53 A.Mo: WR 80 B.Me LB 54 M.Bar LB 7 Q. Walk WR 87 R.Do B.McManus 1 7 3 5 5	illiton, L 95 rett	E. Stokkes, CB 0 C.Brooks, RE B 59 T.Hopp TE 86 J.Fit2P. D.Wyatt, DL 9 3 33 E.Williams 2 7	(17 B.Mcl 22 R.Rock 3 31 Em.W rr, C/G 62 atrick, TE 6 C.Wood - Did No - Did No - Not A - S 39 Z.4 - 3 0	Manus, WR hell, CB 26 //Ison, S 40 J.Monk, T 89 B.Sims, len t Play — totive — (37) (30) (4 10	C.Ballentine O.Brown, L O.Brown, L O. K.Telfort JL 90 L.Var L 57 B.Cox, 55)	, S 27 S 42 M, , T 79 T N Ness, T 73 A T 73 A I I isitor 7 7 7	Total 24 22 Home (2 2 2 2 2 2 2 2 2 2 2 2 2 2 2 2 2 2
RB 23 R.Joln RB 23 R.Jolns D.Taylor, D 80 C.Johns D.Hardy, Di QB 17 T.Ba QB 17 T.Ba RB 20 T.Ho T.Jenkins, I C.Santos VISITOR: HOME: VISITOR: HOME: Vackers Vackers Vackers	nnson, DB 2 3 9) JBack L 55 J.Marti L 94 A.Book gent, OL 72 mer, DB 22 DL 96 Z.Pick Chi Gree Qtr 1 1	44 A.Colb well, LB	IR 10 T.Scott, TE J tert, RB 25 D.Evans S A.Ogbongbernig C.Glaser, DL 64 J. Jul 90 D.Robinson, Did Not Play — adjie Not Active — DB 38 A.Speed, LE (51) rs rackers Play Description J.Blackwell 94 yd, B.McManus 37 yd, run J.Jacobs 9 yd. run	s, DB a, LS Ford DL 9 3 44 3 44 pun Fiel (C.Sa i (B.I	30 T.Moore, DB 32 4 G.Day, DL 52 , OL 68 D.Kramer, Wf 1 Ch.Williams, DL 92 N.Sewell, OL 76 Field Goals (Field Goals (Cra Point) (Drive II t return (C.Santos Kick) (3-21, 0:4)	D. Whelan, C K. Oladapo, J. K. Oladapo, J. LB 53 A.Mo: WR 80 B.Me LB 54 M.Bar LB 7 Q. Walk WR 87 R.Do B.McManus 1 7 3 5 5	illiton, L 95 rett	E. Stokkes, CB 0 C.Brooks, RE B 59 T.Hopp TE 86 J.Fit2P. D.Wyatt, DL 9 3 33 E.Williams 2 7	(17 B.Mcl 22 R.Rock 3 31 Em.W rr, C/G 62 atrick, TE 6 C.Wood - Did No - Did No - Not A - S 39 Z.4 - 3 0	Manus, WR hell, CB 26 //Ison, S 40 J.Monk, T 89 B.Sims, len t Play — totive — (37) (30) (4 10	C.Ballentine O.Brown, L O.Brown, L O. K.Telfort JL 90 L.Var L 57 B.Cox, 55)	, S 27 S 42 M, , T 79 T Ness, T 73 A T 0 0 1 isitor 7 7 14	Total 24 22 Home (3 3 1(
RB 23 R.Jol RB 23 R.Jol D.Taylor, D 80 C.Johnss D.Hardy, D U.B.Hardy, D QB 17 T.Ba QB 17 T.Ba RB 20 T.Ho T.Jankins, I C.Santos VISITOR: HOME:	nnson, DB 2 3 9) JBlack L 55 J.Marti L 94 A.Book gent, OL 72 mer, DB 22 DL 96 Z.Pick Chi Gree Qtr 1 1 2 2	44 A.Colb well, LB -in , OL 63 LLewis, L Lewis, L Lewis, L K.Amegg E.Hicks, exens cago Beæ ene Bay F Time 6:34 2:24 14:17 11:12	VR 10 T.Scott, TE 1 Fert, R8 25 D.Evans S.A.Ogbongbenig C.Glaser, DL 64 J. Jul 90 D.Robinson, Did Not Play — adjie Not Active — DB 38 A.Speed, LE (51) Vackers Play Description J.Blackwell 94 yd, B.McManus 37 yd, D.Swirk 4yd. run, B.McManus 30 yd.	s, DB Ford DL 9 3 44 9 1 (E) pun Fiel (C.Sa 1 (B.I	30 T.Moore, DB 32 54 G.S.Daly, DL 52 , OL 68 D.Kramer, Wf 1 Ch.Williams, DL 92 N.Sewell, OL 76 Field Goals (Field Goals (Goal (8-52, 4:10) antos kick) (7-63, 0:4)	D. Whelan, C K. Oladapo, J. K. Oladapo, J. K. Barton, S. Mor WR 80 B.Me WR 80 B.Me LB 54 M.Bar LB 54 M.Bar LB 54 M.Bar LB 54 M.Bar LB 54 M.Bar LB 7 Q.Wali WR 87 R.Dc imade () & miss B.McManus 1 7 3 3 5 image Plays () 5) 3:05)	28 21 RB 30 sby, 1 lton, L 95 rett er, 5 ubs ed).	E. Stokkes, CB 0 C.Brooks, RE B 59 T.Hopp TE 86 J.Fit2P. D.Wyatt, DL 9 3 33 E.Williams 2 7	(17 B.Mcl 22 R.Rock 3 31 Em.W rr, C/G 62 atrick, TE 6 C.Wood - Did No - Did No - Not A - S 39 Z.4 - 3 0	Manus, WR hell, CB 26 //Ison, S 40 J.Monk, T 89 B.Sims, len t Play — totive — (37) (30) (4 10	C.Ballentine O.Brown, L O.Brown, L O. K.Telfort JL 90 L.Var L 57 B.Cox, 55)	, S 27 S 42 M, T 79 J Ness, T 73 A T 73 A T 0 0 0 5 5 5 5 7 7 14 14	.Dillard, DL 94 .Dillard, 24 22 Home (3 3 1(13
RB 23 R.Jol RB 23 R.Jol D.Taylor, D 80 C.Johns D.Hardy, D U.Hardy, D QB 17 T.Ba RB 20 T.Ho T.Jenkins, I C.Santos VISITOR: HOME: VISITOR: HOME: Team Bears Bears Bears Bears Bears Bears Bears Bears	nnson, DB 2 3 93 J.Black L 55 J.Marti L 94 A.Book gent, OL 72 mer, DB 22 DL 96 Z.Pick Chi Gre Qtr 1 1 2 2 2	24 A.Colb well, LB. well, LB. m, OL 63 LLewis, L K.Ameg E.Hicks, kens	VR 10 T.Scott, TE J tert, RB 25 D.Evans S A.Ogbongbenig C.Glaser, DL 64 J. Jol 90 D.Robinson, Did Not Play — adjie Not Active — DB 38 A.Speed, LE (51) US ackers Play Description J.Blackwell 94 yd, B.McManus 37 yd, D.Swift 4 yd. run 1 J.Jacobs 9 yd. run 1 J.Stachs 9 yd.	s, DB a, LS Ford DL 9 3 44 3 44 9 0 0 0 0 0 0 0 0 0 0 0 0 0 0 0 0 0 0	30 T.Moore, DB 32 4 6 S.Daly, DL 52 , OL 68 D.Kramer, Wi 1 Ch.Williams, DL 92 N.Sewell, OL 76 Field Goals (Field Goals (Carta Point) (Drive In t return (C.Santos kid d Goal (8-52, 4:10) antos kick) (7-33, d Goal (11-68, 5:28)	D. Whelan, C K. Oladapo, J. K. Oladapo, J. K. Oladapo, J. K. Oladapo, J. K. Oladapo, J. K. Oladapo, J. K. Oladapo, J. LB 54 M.Bar LB 54 M.Bar LB 54 M.Bar LB 54 M.Bar LB 7 Q. Walk WR 87 R.Do B. McManus 1 7 3 3 bring Plays 	28 21 RB 30 sby, 1 lton, L 95 rett er, 5 ubs ed).	E. Stokkes, CB 0 C.Brooks, RE B 59 T.Hopp TE 86 J.Fit2P. D.Wyatt, DL 9 3 33 E.Williams 2 7	(17 B.Mcl 22 R.Rock 3 31 Em.W rr, C/G 62 atrick, TE 6 C.Wood - Did No - Did No - Not A - S 39 Z.4 - 3 0	Manus, WR hell, CB 26 //Ison, S 40 J.Monk, T 89 B.Sims, len t Play — totive — (37) (30) (4 10	C.Ballentine O.Brown, L O.Brown, L O. K.Telfort JL 90 L.Var L 57 B.Cox, 55)	, S 27 S 42 M, T 79 J Ness, T 73 A T 73 A T 0 0 0 0 1 isitor 7 7 7 14 14	Total 24 22 Home (11 11 12
RB 23 R.Jol RB 23 R.Jol D.Taylor, D 80 C.Johns D.Hardy, D U.Hardy, D QB 17 T.Ba RB 20 T.Ho T.Jenkins, I C.Santos VISITOR: HOME: Feam Bears Bears Bears	nnson, DB 2 3 93 J.Black L 55 J.Marti L 94 A.Book gent, OL 72 mer, DB 22 DL 96 Z.Pick Chi Gree Qtr 1 1 2 2 4	24 A.Colb well, LB. well, LB. I.Lewis, L K.Ameg E.Hicks, reers E.Hicks, reens Cago Bee Reen Bay F Cago Bee Cago Cago Cago Cago Cago Cago Cago Cago	VR 10 T.Scott, TE J tert, RB 25 D.Evans S A.Ogbongbenig C.Glaser, DL 64 J. Jol 90 D.Robinson, Did Not Play — adjie Not Active — DB 38 A.Speed, LE (51) US ackers Play Description J.Blackwell 94 yd, B.McManus 37 yd, D.Swift 4 yd. run 1 J.Jacobs 9 yd. run 1 J.Stachs 9 yd.	s, DB a, LS Ford DL 9 3 44 a (E) pun Fiel (C.Sa i (B.I Fiel ass fi run	30 T.Moore, DB 32 46 S.Daly, DL 52 , OL 68 D.Kramer, Wf 1 Ch.Williams, DL 92 N.Sewell, OL 76 Field Goals (Field Goals (Ctra Point) (Drive II t return (C.Santos kid d Goal (8-52, 4:10) antos kick) (7-63, d Goal (11-68, 7:24) (C.Sar (pass failed) (4-51, 1:	D. Whelan, C K. Oladapo, J. K. Oladapo, J. K. Oladapo, J. K. Oladapo, J. K. Oladapo, J. K. Oladapo, J. K. Oladapo, J. LB 54 M.Bar LB 54 M.Bar LB 54 M.Bar LB 54 M.Bar LB 7 Q. Walk WR 87 R.Do B. McManus 1 7 3 3 bring Plays 	28 21 RB 30 sby, 1 lton, L 95 rett er, 5 ubs ed).	E. Stokkes, CB 0 C.Brooks, RE B 59 T.Hopp TE 86 J.Fit2P. D.Wyatt, DL 9 3 33 E.Williams 2 7	(17 B.Mcl 22 R.Rock 3 31 Em.W rr, C/G 62 atrick, TE 6 C.Wood - Did No - Did No - Not A - S 39 Z.4 - 3 0	Manus, WR hell, CB 26 //Ison, S 40 J.Monk, T 89 B.Sims, len t Play — totive — (37) (30) (4 10	C.Ballentine O.Brown, L O.Brown, L O. K.Telfort JL 90 L.Var L 57 B.Cox, 55)	, S 27 M. S 42 M. T 79 D N Ness, T 73 A T 73 A T 0 0 0 1 1 1 4 14 14 14 21	.Dillard, Total

National Football League Game Summary

NFL Copyright © 2024 by The National Football League. All rights reserved. This summary and play-by-play is for the express purpose of assisting media in their coverage of the game; any other use of this material is prohibited without the written permission of the National Football League.

Paid Attendance: 77,862

Time: 3:03

Final Individual Statistics

	u	nicago										Gre	еп ва	y Pac				
RUSHING			ATT	YDS	AVG		LG	TD	RUSH	IING				ATT	YDS	AVG	LG	TD
D.Swift			20	65	3.3		14	1	Em.W	ilson				14	73	5.2	21	1
C.Williams			3	10	3.3		4	0	C.Broc					8	59	7.4	23	0
D.Moore			1	5	5.0		5	0	J.Jaco	bs				6	44	7.3	12	1
R.Johnson			2	3	1.5		7	0	J.Reed	t				3	3	1.0	4	0
									M.Will	is				1	3	3.0	3	0
									B.Melt	on				1	1	1.0	1	0
Total			26	83	3.2		14	1	Tota					33	183	5.5	23	2
PASSING	ATT	СМР	YDS	SK/YD	TD	LG	IN	RT	PASS	ING		ATT	СМР	YDS	SK/YD	TD L	G IN	RT
C.Williams	29	21	148	1/7	1 .	32	0	95.2	M.Will	is		13	10	136	3/21	0 4	ł1 0	109.8
K.Allen	1	0	0	0/0	0	0	1	0.0	J.Love			12	7	69	0/0	0	19 0	74.7
Total	30	21	148	1/7	1	32	1	78.2	Total			25	17	205	3/21	0 4	1 0	92.9
PASS RECEIVING		TAR	REC	YDS	AVG		LG	TD	PASS	RECE	IVING		TAR	REC	YDS	AVG	LG	TD
D.Moore		10	9	86	9.6		32	1	D.Wic	ks			6	5	49	9.8	16	0
R.Johnson			5	16	3.2		7	0	T.Kraf				7	4	36	9.0	20	0
K.Allen		3	3	25	8.3		13	Ó	M.Hea	th			5	3	53	17.7	41	0
R.Odunze		2	2	18	9.0		15	Ő	J.Reed				2	2	48	24.0	31	0
C.Kmet		2	2	3	1.5		7	ő	L.Mus				1	1	19	19.0	19	ő
D.Swift		2	0	0	0.0		0	0	J.Jaco	-			1	1	2	2.0	2	0
Distinc		-	Ŭ	0	0.0		Ŭ	Ŭ	Em Wi				1	1	-2	-2.0	-2	Ő
									C.Wat				1	0	0	0.0	0	0
									C.Broc				1	Ő	0	0.0	0	0 0
Total		24	21	148	7.0		32	1	Total				25	17	205	12.1	41	0
INTERCEPTIONS			NO	YDS	AVG		LG	TD	INTE	RCEP	TIONS			NO	YDS	AVG	LG	TD
									X.McK	innev				1	17	17.0	17	0
Total			0	0	0		0	0	Tota	,				1	17	17.0	17	0
PUNTING	NO	YDS	AVG	NET	тв	IN	120	LG	PUNT	ING		NO	YDS	AVG	NET	тв	IN20	LG
T Taylor	6	254	42.3	36.3	1		2	55	D.Whe	elan		3	133	44.3	6.3	1	0	60
Total	6	254	42.3	36.3	1		2	55	Total			3	133	44.3	6.3	1	0	60
PUNT RETURNS		NO	YDS	AVG	FC		LG	TD	PUNT	RET	JRNS		NO	YDS	AVG	FC	LG	TD
J.Blackwell		1	94	94.0	0		94	1	J.Reed	t			1	16	16.0	3	16	0
[DOWNED]		1	0	0.0	0		0	0	[DOW	NED]			1	0	0.0	0	0	0
[TOUCHBACK]		1	0	0.0	0		0	0	[TOUC	HBAC			1	0	0.0	0	0	0
Total		1	94	94.0	0		94	1	Total				1	16	16.0	3	16	0
KICKOFF RETURNS		NO	YDS	AVG	FC		LG	TD	кіск	OFF R	ETURNS		NO	YDS	AVG	FC	LG	TD
T.Scott		4	113	28.3	0		36	0	K.Nixo	n			3	73	24.3	0	36	0
J.Blackwell		0	3	0.0	0		3	0	B.Melt	on			1	15	15.0	0	15	0
[TOUCHBACK]		2	0	0.0	0		0	0										
Total		4	116	29.0	0		36	0	Tota				4	88	22.0	0	36	0
Chicago Bea	rs																	
FUMBLES				FUM	LOS	т	ov	VN-REC	YDS	TD	FORCED	OPP	-REC	YDS	TD	OUT-	BDS	
C.Williams				1		0		1	0	0	0		0	0	0		0	
D.Moore				1		1		0	0	0	0		0	0	0		0	
K.Byard				0		0		0	0	0	1		0	0	0		0	
J.Johnson				0		0		0	0	0	1		0	0	0		0	
D.Wright				0		0		0	0	0	1		0	0	0		0	
T.Edwards				0		0		0	0	0	0		1	0	0		0	
J.Owens				0		0		0	0	0	0		1	13	0		0	
Total				2		1		1	Ő	0	3		2	13	0		0	
	ackora			-				-	5	5	5		-		-			
Green Bay P FUMBLES	ackers			FUM	LOS	т	٥w	VN-REC	YDS	TD	FORCED	OPP	-REC	YDS	TD	OUT-	BDS	
				100	-03		24											

Final Individual Statistics

X.McKinney	1	0	0	0	0	0	0	0	0	0
M.Orzech	1	0	0	0	0	0	0	0	0	0
J.Reed	1	1	0	0	0	0	0	0	0	0
M.Willis	1	1	0	0	0	0	0	0	0	0
E.Cooper	0	0	1	0	0	0	0	0	0	0
D.Whelan	0	0	1	0	0	0	0	0	0	0
C.Valentine	0	0	0	0	0	1	0	0	0	0
J.Bullard	0	0	0	0	0	0	1	3	0	0
Tota	4	2	2	0	0	1	1	3	0	0

Final Team Statistics

	Visitor	Home
	Bears	Packers
TOTAL FIRST DOWNS	16	20
By Rushing	5	13
By Passing	10	7
By Penalty	1	0
THIRD DOWN EFFICIENCY	7-14-50.0%	3-10-30.0%
FOURTH DOWN EFFICIENCY	1-1-100.0%	0-1-0.0%
TOTAL NET YARDS	224	367
Total Offensive Plays (inc. times thrown passing)	57	61
Average gain per offensive play	3.9	6.0
NET YARDS RUSHING	83	183
Total Rushing Plays	26	33
Average gain per rushing play	3.2	5.5
Tackles for a loss-number and yards	3-9	2-4
NET YARDS PASSING	141	184
Times thrown - yards lost attempting to pass	1-7	3-21
Gross yards passing	148	205
PASS ATTEMPTS-COMPLETIONS-HAD INTERCEPTED	30-21-1	25-17-0
Avg gain per pass play (inc.# thrown passing)	4.5	6.6
KICKOFFS Number-In End Zone-Touchbacks	4-0-0	6-4-2
PUNTS Number and Average	6-42.3	3-44.3
Had Blocked	0	0
FGs - PATs Had Blocked	0-0	0-0
Net Punting Average	36.3	6.3
TOTAL RETURN YARDAGE (Not Including Kickoffs)	94	33
No. and Yards Punt Returns	1-94	1-16
No. and Yards Kickoff Returns	4-116	4-88
No. and Yards Interception Returns	0-0	1-17
PENALTIES Number and Yards	7-45	5-45
FUMBLES Number and Lost	2-1	4 - 2
TOUCHDOWNS	3	2
Rushing	1	2
Passing	1	0
Punt Returns	1	0
EXTRA POINTS Made-Attempts	3-3	1-2
Kicking Made-Attempts	3-3	1-1
Passing Made-Attempts	0-0	0-1
FIELD GOALS Made-Attempts	1-1	3-3
RED ZONE EFFICIENCY	1-1-100%	1-3-33%
GOAL TO GO EFFICIENCY	1-1-100%	1-1-100%
SAFETIES	0	0
FINAL SCORE	24	- 22
TIME OF POSSESSION	29:04	30:56

Ball Possession And Drive Chart

#	Time Recd	Time Lost		How Ball Obtained	Drive Began	# Play	Yds Gain	Yds Pen	Net Yds	1st Down	Last Scrm	How Given Up
1	11:58	9:39	2:19	Punt	CHI 30	3	-9	0	-9	0	CHI 21	Punt
2	2:24	0:10		Kickoff	CHI 26	3	3	-5	-2	0	CHI 24	Punt
3	0:02	14:17	0:45	Fumble	GB 21	3	21	0	21	2	* GB 4	Touchdown
4	11:12	7:25	3:47	Kickoff	CHI 20	6	27	0	27	2	CHI 47	Punt
5	1:57	0:30	1:27	Kickoff	CHI 45	6	15	-5	10	1	GB 45	Punt
6	15:00	10:50	4:10	Kickoff	CHI 30	8	30	0	30	2	GB 40	Interception
7	8:28	4:08		Fumble	CHI 46	6	21	-10	11	1	GB 43	Punt
8	14:55	10:02		Downs	CHI 39	8	61	0	61	3	GB 32	Touchdown
9	7:34	5:58	1:36	Punt	CHI 20	3	-5	0	-5	0	CHI 15	Punt
10	4:28	1:49	2:39	Kickoff	CHI 33	6	23	-10	13	2	CHI 47	Fumble
11	0:54	0:00	0:54	Kickoff	CHI 20	6	37	10	47	3	GB 33	Field Goa

(388) Average CHI 35

#	Time Recd	Time Lost		How Ball Obtained	Drive Began	# Play	Yds Gain	Yds Pen	Net Yds	1st Down	Last Scrm	How Given Up
1	15:00	11:58	3:02	Kickoff	GB 15	5	20	0	20	1	GB 35	Punt
2	9:39	6:34	3:05	Punt	GB 40	6	16	0	16	1	CHI 44	Punt
3	6:34	2:24	4:10	Kickoff	GB 29	8	47	5	52	3	* CHI 19	Field Goal
4	0:10	0:02	0:08	Punt	GB 27	1	4	0	4	0	GB 27	Fumble
5	14:17	11:12		Kickoff	GB 37	7	63	0	63	5	* CHI 9	Touchdown
6	7:25	1:57	5:28	Punt	GB 20	11	68	0	68	3	* CHI 12	Field Goal
7	0:30	0:00	0:30	Punt	GB 11	1	4	0	4	0	GB 11	End of Half
8	10:50	8:28	2:22	Interception	GB 44	5	10	0	10	2	CHI 32	Fumble
9	4:08	14:55	4:13	Punt	GB 16	8	45	0	45	2	CHI 37	Downs
10	10:02	7:34	2:28	Kickoff	GB 17	4	23	0	23	1	GB 40	Punt
11	5:58	4:28	1:30	Punt	GB 49	4	61	-10	51	2	CHI 21	Touchdown
12	1:49	0:54	0:55	Fumble	CHI 43	4	6	0	6	0	CHI 37	Field Goal

(362) Average GB 30

* inside opponent's 20

Time of	Possession by Quarter	1st	2nd	3rd	4th	от	Total
Visitor	Chicago Bears	4:35	5:57	8:30	10:02		29:04
Home	Green Bay Packers	10:25	9:03	6:30	4:58		30:56
Kickoff I	Drive NoStart Average	Bears: 6	- CHI 29		Packers: 4 - 0	GB 24	

Final Defensive Statistics

Chicago Bears			Re	egular	Defens	ive Pl	lays					S	pecial ⁻	Team	s			Misc		
	TKL	AST	сомв	SK	/ YDS	TFL	Q	IN	PD	FF	FR	TKL	AST	FF	FR	BL	TKL	AST	FF	FR
K.Byard	9	5	14	1	14	1	1	0	0	1	0	0	0	0	0	0	0	0	0	0
T.Edmunds	4	5	9	0	0	0	0	0	1	0	0	0	0	0	0	0	0	0	0	0
T.Stevenson	4	4	8	0	0	0	0	0	1	0	0	0	0	0	0	0	0	0	0	0
J.Johnson	4	1	5	0	0	0	0	0	1	1	0	0	0	0	0	0	0	0	0	0
J.Owens	3	2	5	0	0	0	0	0	0	0	1	0	0	0	0	0	0	0	0	0
G.Dexter	0	5	5	0	0	0	1	0	0	0	0	0	0	0	0	0	0	0	0	0
K.Gordon	4	0	4	0	0	1	0	0	0	0	0	0	0	0	0	0	0	0	0	0
T.Edwards	2	2	4	1	6	1	1	0	0	0	1	0	0	0	0	0	0	0	0	0
D.Taylor	0	4	4	0	0	0	0	0	0	0	0	0	0	0	0	0	0	0	0	0
Ch.Williams	1	2	3	0	0	0	1	0	0	0	0	0	0	0	0	0	0	0	0	0
B.Cowart	1	1	2	1	1	1	1	0	0	0	0	0	0	0	0	0	0	0	0	0
D.Walker	1	1	2	0	0	1	1	0	0	0	0	0	0	0	0	0	0	0	0	0
J.Ford	1	1	2	0	0	0	0	0	0	0	0	0	0	0	0	0	0	0	0	0
T.Smith	1	0	1	0	0	1	0	0	1	0	0	0	1	0	0	0	0	0	0	0
J.Sanborn	0	1	1	0	0	0	0	0	0	0	0	0	0	0	0	0	0	0	0	0
A.Booker	0	1	1	0	0	0	0	0	0	0	0	0	0	0	0	0	0	0	0	0
M.Sweat	0	1	1	0	0	0	0	0	0	0	0	0	0	0	0	0	0	0	0	0
J.Martin	0	0	0	0	0	0	1	0	0	0	0	0	0	0	0	0	0	0	0	0
A.Colbert	0	0	0	0	0	0	0	0	0	0	0	1	1	0	0	0	0	0	0	0
S.Daly	0	0	0	0	0	0	0	0	0	0	0	1	0	0	0	0	0	0	0	0
C.Johnson	0	0	0	0	0	0	0	0	0	0	0	1	0	0	0	0	0	0	0	0
J.Blackwell	0	0	0	0	0	0	0	0	0	0	0	0	1	0	0	0	0	0	0	0
D.Hardy	0	0	0	0	0	0	0	0	0	0	0	0	1	0	0	0	0	0	0	0
D.Wright	0	0	0	0	0	0	0	0	0	0	0	0	0	0	0	0	1	0	1	0
L.Borom	0	0	0	0	0	0	0	0	0	0	0	0	0	0	0	0	1	0	0	0
C.Williams	0	0	0	0	0	0	0	0	0	0	0	0	0	0	0	0	0	0	0	1
Total	35	36	71	3	21	6	7	0	4	2	2	3	4	0	0	0	2	0	1	1

TKL = Tackle AST = Assist COMB = Combined QH=QB Hit IN = Interception PD = Pass Defense FF = Forced Fumble FR = Fumble Recovery

Final Defensive Statistics

Green Bay Packers			R	egular	Defens	ive Pla	ays					S	pecial	Team	s			Misc		
	TKL	AST	СОМВ	SK	/ YDS	TFL	QH	IN	PD	FF	FR	TKL	AST	FF	FR	BL	TKL	AST	FF	FR
E.Cooper	4	3	7	0	0	1	1	0	0	0	1	0	0	0	0	0	0	0	0	0
K.Nixon	5	1	6	0	0	2	0	0	0	0	0	0	0	0	0	0	0	0	0	0
J.Bullard	2	3	5	0	0	1	0	0	0	0	1	0	0	0	0	0	0	0	0	0
Er Wilson	1	4	5	0	0	0	0	0	0	0	0	1	1	0	0	0	0	0	0	0
X.McKinney	3	1	4	0	0	0	0	1	1	0	0	0	0	0	0	0	0	0	0	0
K.Brooks	3	1	4	0	0	1	0	0	0	0	0	0	0	0	0	0	0	0	0	0
K.Oladapo	1	3	4	0	0	0	0	0	0	0	0	1	0	0	0	0	0	0	0	0
R.Gary	2	1	3	1	7	1	1	0	0	0	0	0	0	0	0	0	0	0	0	0
C.Valentine	2	1	3	0	0	0	0	0	0	1	0	1	0	0	0	0	0	0	0	0
T.Slaton	2	1	3	0	0	1	0	0	0	0	0	0	0	0	0	0	0	0	0	0
C.Wooden	2	1	3	0	0	0	0	0	0	0	0	0	0	0	0	0	0	0	0	0
I.McDuffie	0	3	3	0	0	0	0	0	0	0	0	0	0	0	0	0	0	0	0	0
 L.Van Ness	1	1	2	0	0	0	0	0	0	0	0	0	0	0	0	0	0	0	0	0
K.Clark	1	1	2	0	0	0	0	0	0	0	0	0	0	0	0	0	0	0	0	0
A.Mosby	0	2	2	0	0	0	0	0	0	0	0	0	0	0	0	0	0	0	0	0
D.Wyatt	1	0	1	0	0	0	0	0	0	0	0	0	0	0	0	0	0	0	0	0
E.Stokes	1	0	1	0	0	0	0	0	0	0	0	0	0	0	0	0	0	0	0	0
T.Hopper	0	0	0	0	0	0	0	0	0	0	0	0	1	0	0	0	0	0	0	0
D.Wicks	0	0	0	0	0	0	0	0	0	0	0	0	0	0	0	0	1	0	0	0
D.Whelan	0	0	0	0	0	0	0	0	0	0	0	0	0	0	0	0	0	0	0	1
Total	31	27	58	1	7	7	2	1	1	1	2	3	2	0	0	0	1	0	0	1

First Half Summary

				oc man bann			
		Р	ERIOD SCORES		TIME OF POSSESSION		
Bears			7 7 = 14	Bears	10:32		
Packers			3 10 = 13	Packers	19:28		
				Scoring Plays			
Team	Qtr	Time	Play Description (Extra P	oint) (Drive Info)		Visitor	Home
Bears	1	6:34	J.Blackwell 94 yd. punt retu	n (C.Santos kick)		7	0
Packers	1	2:24	B.McManus 37 yd. Field Goa	(8-52, 4:10)		7	3
Bears	2	14:17	D.Swift 4 yd. run (C.Santos	kick) (3-21, 0:45)		14	3
Packers	2	11:12	J.Jacobs 9 yd. run (B.McMar	nus kick) (7 - 63, 3:05)		14	10
Packers	2	1:57	B.McManus 30 yd. Field Goa	(11-68, 5:28)		14	13
					Chicago Bears	Green Bay Pa	ackers
TOTAL FIR	ST DOWN	IS			5		13
First [Downs Rus	shing-Pas	sing-by Penalty		3 - 2 - 0	8 -	- 5 - 0
THIRD DO	WN EFFIC	IENCY			1-5-20.0%	2-6-3	33.3%
TOTAL NE	T YARDS				57		222
Tota	Offensive	Plays			21		37
NET YARD	S RUSHIN	1G			31		97
NET YARD	S PASSIN	IG			26		125
Gross	SYards Pa	ssing			33		125
Times	s thrown-ya	ards lost a	attempting to pass		1-7		0-0

12 - 8 - 0

4 - 47.8

1-1-100%

CHI 40

4 - 20

1-0

17 - 10 - 0

2 - 36.5

1-3-33%

GB 26

2 - 15

2 - 1

Times thrown-yards lost attempting to pass Pass Attempts-Completions-Had Intercepted Punts-Number and Average Penalties-Number and Yards Fumbles-Number and Lost Red Zone Efficiency Average Drive Start

Chicago Bears Green Bay Packers RUSHING YDS AVG RUSHING YDS ATT LG TD ATT AVG LG тD D.Swift 7 35 5.0 14 1 J.Jacobs 6 44 73 12 1 R.Johnson 1 -4 -4.0 0 Em Wilson 6 22 3.7 7 0 -4 C.Brooks 4 22 5.5 13 0 J.Reed 2 5 2.5 4 0 M.Willis 1 3 3.0 3 0 B Melton 10 0 1 1 1 Total 8 31 3.9 14 1 Tota 20 97 4.9 13 1 PASSING YDS SK/YD TD LG IN RT PASSING ΑΤΤ СМР YDS SK/YD RT ATT СМР TD LG IN C.Williams 12 33 0 15 70,1 1.Love 12 7 69 0/0 0 19 0 74.7 8 1/7 0 M.Willis 5 3 56 0/0 0 31 0 98.8 12 8 0 0 70.1 Total 17 10 125 31 81.7 Total 33 1/7 15 0/0 0 0 PASS RECEIVING TAR REC YDS AVG LG TD PASS RECEIVING TAR REC YDS AVG LG TD D.Moore 2 2 13 6.5 15 0 D.Wicks 4 4 43 10.8 16 0 K.Allen 2 2 12 6.0 8 0 T.Kraft 6 3 30 10.0 20 0 R.Johnson J.Reed 2 2 9 4.5 7 0 31 31.0 31 0 1 1 R.Odunze 1 1 3 3.0 3 0 L.Musgrave 1 1 19 19.0 19 0 -4 J.Jacobs 0 C.Kmet 1 1 -4.0 -4 0 2 2.0 2 1 1 D.Swift 1 0 0 0.0 0 0 M.Heath 2 0 0 0.0 0 0 0.0 C.Watson 1 0 0 0 0 C.Brooks 0.0 1 0 0 0 0 Total 9 8 33 4.1 15 0 Tota 17 10 125 12.5 31 0 Chicago Bears **Regular Defensive Plays** Special Teams Misc

First Half Summary

	TKL	AST	сомв	SK	/ YDS	TFL	Q	IN	PD	FF	FR	TKL	AST	FF	FR	BL	TKL	AST	FF	FR
K.Byard	5	4	9	0	0	0	0	0	0	0	0	0	0	0	0	0	0	0	0	0
T.Edmunds	3	4	7	0	0	0	0	0	1	0	0	0	0	0	0	0	0	0	0	0
T.Stevenson	3	3	6	0	0	0	0	0	1	0	0	0	0	0	0	0	0	0	0	0
J.Owens	2	1	3	0	0	0	0	0	0	0	1	0	0	0	0	0	0	0	0	0
Total	13	12	25	0	0	0	0	0	2	0	1	0	0	0	0	0	0	0	0	0

Green Bay Packers		Regular Defensive Plays					Special Teams					Misc								
	TKL	AST	СОМВ	SK	/ YDS	TFL	QН	IN	PD	FF	FR	TKL	AST	FF	FR	BL	TKL	AST	FF	FR
J.Bullard	2	1	3	0	0	1	0	0	0	0	0	0	0	0	0	0	0	0	0	0
K.Brooks	2	0	2	0	0	0	0	0	0	0	0	0	0	0	0	0	0	0	0	0
K.Nixon	2	0	2	0	0	1	0	0	0	0	0	0	0	0	0	0	0	0	0	0
R.Gary	1	1	2	1	7	1	1	0	0	0	0	0	0	0	0	0	0	0	0	0
Total	7	2	9	1	7	3	1	0	0	0	0	0	0	0	0	0	0	0	0	0

Chicago Bears vs Green Bay Packers at Lambeau Field **First Ouarter** Play By Play GB wins toss, elects to Receive, and CHI elects to defend the South goal. C.Santos kicks 55 yards from CHI 35 to GB 10. B.Melton to GB 27 for 17 yards (J.Blackwell; A.Colbert). PENALTY on GB-C.Brooks, Offensive Holding, 10 yards, enforced at GB 25. Green Bay Packers at 15:00, (1st play from scrimmage 14:54) 1-10-GB 15 (14:54) (Shotgun) J.Love pass short left to D.Wicks pushed ob at GB 22 for 7 yards (T.Stevenson). 2-3-GB 22 (14:20) (Shotgun) J.Jacobs up the middle to GB 32 for 10 vards (T.Edmunds). 1-10-GB 32 (13:38) (Shotgun) J.Jacobs up the middle to GB 33 for 1 yard (K.Byard, J.Sanborn). 2-9-GB 33 (12:57) J.Love pass short left to J.Jacobs to GB 35 for 2 yards (T.Edmunds). 3-7-GB 35 (12:17) (Shotgun) J.Love pass incomplete short right to T.Kraft [J.Martin]. 4-7-GB 35 (12:10) M.Orzech to GB 18 for -17 yards. FUMBLES, recovered by GB-D.Whelan at GB 18. D.Whelan punts 35 yards to CHI 30, downed by GB -R.Rochell Timeout at 11:58. Chicago Bears at 11:58 1-10-CHI 30 (11:58) (Shotgun) C.Williams to CHI 25 for -5 yards. FUMBLES, and recovers at CHI 22. C.Williams sacked at CHI 23 for -7 yards (R.Gary). 2-17-CHI 23 (11:22) (Shotgun) C.Williams pass short right to C.Kmet to CHI 19 for -4 vards (J.Bullard) 3-21-CHI 19 (10:37) (Shotgun) C.Williams pass short right to R.Johnson to CHI 21 for 2 yards (K.Nixon, E.Cooper). 4-19-CHI 21 (9:51) T.Taylor punts 55 yards to GB 24, Center-S.Daly. J.Reed to GB 40 for 16 yards (S.Daly). Timeout at 09:39. Green Bay Packers at 9:39 1-10-GB 40 (9:39) Em.Wilson right end to GB 42 for 2 yards (T.Edwards, D.Taylor). 2-8-GB 42 (9:00) (Shotgun) J.Love pass short right to T.Kraft to GB 49 for 7 yards (T.Edmunds). 3-1-GB 49 (8:22) Em, Wilson right tackle to CHI 48 for 3 vards (T.Stevenson; K.Bvard). (7:39) Em.Wilson left end to CHI 44 for 4 yards (T.Edmunds; A.Booker) 1-10-CHI 48 2-6-CHI 44 (7:00) (Shotgun) J.Love pass incomplete short left to C.Watson. 3-6-CHI 44 (6:56) (Shotgun) J.Love pass incomplete short left to C.Brooks. 4-6-CHI 44 (6:52) D.Whelan punts 38 yards to CHI 6, Center-M.Orzech. J.Blackwell for 94 yards, TOUCHDOWN. Chicago Bears at 6:34 C.Santos extra point is GOOD, Center-S.Daly, Holder-T.Taylor. Timeout at 06:34. CHI 7 GB 0, 0 plays, 94 yards, 0:00 drive, 8:26 elapsed C.Santos kicks 62 yards from CHI 35 to GB 3, K.Nixon to GB 29 for 26 yards (C.Johnson). Green Bay Packers at 6:34, (1st play from scrimmage 6:29) 1-10-GB 29 (6:29) (Shotgun) J.Love pass short middle to D.Wicks to GB 44 for 15 yards (T.Edwards; K.Byard). 1-10-GB 44 (5:50) (Shotgun) PENALTY on CHI-J.Ford, Encroachment, 5 yards, enforced at GB 44 - No Play. 1-5-GB 49 (5:31) M.Willis up the middle to CHI 48 for 3 yards (J.Owens). 2-2-CHI 48 (4:55) J.Jacobs up the middle to CHI 42 for 6 yards (Ch.Williams). 1-10-CHI 42 (4:12) J.Love pass incomplete deep middle to L.Musgrave [D.Walker]. Green Bay challenged the incomplete pass ruling, and the play was REVERSED. J.Love pass deep middle to L.Musgrave to CHI 23 for 19 yards (J.Johnson) [D.Walker]. 1-10-CHI 23 (4:00) (Shotgun) B.Melton right end to CHI 22 for 1 vard (T.Stevenson). 2-9-CHI 22 (3:15) (Shotgun) J.Love pass incomplete short right to M.Heath (T.Stevenson).

1/5/2025

R1

R2

P3

R4

P5

4-6-CHI 19 (2:28) B.McManus 37 yard field goal is GOOD, Center-M.Orzech, Holder-D.Whelan.
 Timeout at 02:24

CHI 7 GB 3, 8 plays, 52 yards, 1 penalty, 4:10 drive, 12:36 elapsed

B.McManus kicks 68 yards from GB 35 to CHI -3. T.Scott to CHI 26 for 29 yards (T.Hopper; Er.Wilson).

Chicago Bears at 2:24, (1st play from scrimmage 2:16)

1-10-CHI 26	(2:16) R.Johnson up the middle to CHI 22 for -4 yards (T.Slaton).
2-14-CHI 22	(1:31) C.Williams pass incomplete deep right.
3-14-CHI 22	(1:24) (Shotgun) C.Williams pass short right to R.Johnson to CHI 29 for 7 yards (K.Brooks).
4-7-CHI 29	(:41) (Punt formation) PENALTY on CHI-S.Daly, False Start, 5 yards, enforced at CHI 29 - No Play.
4-12-CHI 24	(:18) T.Taylor punts 49 yards to GB 27, Center-S.Daly, fair catch by J.Reed.

1-10-GB 27 (:10) J.Reed left end to GB 31 for 4 yards (J.Johnson). FUMBLES (J.Johnson), RECOVERED by CHI-J.Owens at GB 34. J.Owens pushed ob at GB 21 for 13 yards (D.Wicks). Chicago Bears at 0:02

1-10-GB 21 (:02) D.Swift up the middle to GB 19 for 2 yards (C.Wooden).

END OF QUARTER		Time	F	irst D	owns		Efficiencies		
	Score	Poss	R	Р	Х	Т	3 Down	4 Down	
Chicago Bears	7	4:35	0	0	0	0	0/2	0/0	
Green Bay Packers	3	10:25	3	2	0	5	1/4	0/0	

	Second Quarter	1/5/00
Play By Play Chicago Bears cont	e e	1/5/20
2-8-GB 19	(15:00) C.Williams pass short left to D.Moore to GB 4 for 15 yards (J.Bullard).	1
2-8-0B 19 <u>1-4-GB 4</u>	(13:00) C. winnams pass short left to D. violete to GB 4 101 13 yatos (J. Burnard). (14:20) D.Swift up the middle for 4 yards, TOUCHDOWN.	I
<u>1-4-08-4</u>	C.Santos extra point is GOOD, Center-S.Daly, Holder-T.Taylor.	1
	CHI 14 GB 3, 3 plays, 21 yards, 0:45 drive, 0:43 elapsed	
7 Santos kicks 64 v	ards from CHI 35 to GB 1. K.Nixon to GB 37 for 36 yards (D.Hardy; T.Smith).	
-	s at 14:17, (1st play from scrimmage 14:11)	
1-10-GB 37	(14:11) J.Love pass deep right to D.Wicks to CHI 47 for 16 yards (K.Byard). GB-C.Watson was injured during the play.	I
Timeout at 14:02.	(,,,,,,,,,,,,,,,,,,,,,,,,,,,,,,,,,,,,,	
1-10-CHI 47	(13:47) J.Love pass incomplete deep left to T.Kraft (J.Johnson, T.Edmunds).	
2-10-CHI 47	(13:40) (Shotgun) J.Jacobs right guard to CHI 35 for 12 yards (T.Stevenson).	R
1-10-CHI 35	(13:23) (No Huddle) J.Love pass short right to J.Jacobs to CHI 27 for 8 yards (T.Edwards; A.Booker) [G.Dexter].	
	PENALTY on CHI, Defensive Too Many Men on Field, 5 yards, enforced at CHI 35 - No Play.	
1-5-CHI 30	(12:41) (Shotgun) J.Jacobs up the middle to CHI 24 for 6 yards (G.Dexter; Ch.Williams).	R
1-10-CHI 24	(12:19) (No Huddle, Shotgun) M.Willis pass short right to T.Kraft pushed ob at CHI 13 for 11 yards (T.Stevenson).	
	PENALTY on GB-E.Jenkins, Ineligible Downfield Pass, 5 yards, enforced at CHI 24 - No Play.	
1-15-CHI 29	(11:49) (Shotgun) M.Willis pass incomplete short right to T.Kraft.	
2-15-CHI 29	(11:46) (Shotgun) M.Willis pass deep right to T.Kraft to CHI 9 for 20 yards (K.Byard).	F
<u>1-9-CHI 9</u>	(11:17) (No Huddle, Shotgun) J.Jacobs up the middle for 9 yards, TOUCHDOWN.	RI
	B.McManus extra point is GOOD, Center-M.Orzech, Holder-D.Whelan.	
Timeout at 11:12.		
	CHI 14 GB 10, 7 plays, 63 yards, 1 penalty, 3:05 drive, 3:48 elapsed	
3.McManus kicks (55 yards from GB 35 to landing zone to end zone, Touchback to the CHI 20.	
Chicago Bears at 1	1:12	
1-10-CHI 20	(11:12) (Shotgun) D.Swift right end to CHI 26 for 6 yards (K.Oladapo).	
	** Injury Update: GB-C.Watson return is Questionable.	
2-4-CHI 26	(10:49) (No Huddle) D.Swift up the middle to CHI 31 for 5 yards (K.Brooks).	F
	** Injury Update: GB-J.Love return is Questionable.	
1-10-CHI 31	(10:16) (Shotgun) D.Swift left end to CHI 45 for 14 yards (K.Oladapo; X.McKinney).	F
<u>1-10-CHI 45</u>	(9:28) (Shotgun) D.Swift left end to CHI 46 for 1 yard (C.Valentine; R.Gary).	
2-9-CHI 46	(8:52) C.Williams pass short middle to R.Odunze to CHI 49 for 3 yards (Er.Wilson; J.Bullard).	
3-6-CHI 49	(8:14) (Shotgun) C.Williams pass short right to D.Moore to CHI 47 for -2 yards (K.Nixon).	
4-8-CHI 47	(7:33) T.Taylor punts 53 yards to end zone, Center-S.Daly, Touchback.	
Fimeout at 07:25.		
Green Bay Packer	s at 7:25	
1-10-GB 20	(7:25) (Shotgun) Em.Wilson up the middle to GB 24 for 4 yards (K.Byard; J.Ford).	
2-6-GB 24	(6:47) Em. Wilson right end to GB 31 for 7 yards (K.Gordon).	R
1-10-GB 31	(6:07) Em.Wilson right guard to GB 33 for 2 yards (J.Ford, T.Edmunds).	
2-8-GB 33	(5:26) (Shotgun) M.Willis pass incomplete short right to M.Heath.	
3-8-GB 33	(5:23) (Shotgun) M.Willis pass deep left to J.Reed to CHI 36 for 31 yards (J.Owens) [G.Dexter].	Р
1-10-CHI 36	(4:52) (No Huddle, Shotgun) C.Brooks up the middle to CHI 31 for 5 yards (J.Owens; G.Dexter).	
2-5-CHI 31	(4:16) (Shotgun) C.Brooks up the middle to CHI 18 for 13 yards (T.Edmunds; K.Byard).	R
<u>1-10-CHI 18</u>	(3:39) (Shotgun) C.Brooks right end to CHI 18 for no gain (M.Sweat; T.Stevenson).	
2-10-CHI 18	(3:00) (Shotgun) J.Reed right end pushed ob at CHI 17 for 1 yard (K.Byard).	
3-9-CHI 17	(2:30) (No Huddle, Shotgun) M.Willis pass short right to D.Wicks to CHI 12 for 5 yards (T.Stevenson; G.Dexter).	
[wo-Minute Warni	ng	
	(2:00) B.McManus 30 yard field goal is GOOD, Center-M.Orzech, Holder-D.Whelan.	
4-4-CHI 12	(2.00) D.MCManus 50 yaru neu goaris GOOD, Center-M.Orzech, Holder-D.Whetan.	

Chicago Bears at 1:57, (1st play from scrimmage 1:50)

Chicago Bears vs Green Bay Packers at Lambeau Field 1 (1 1) 1 CIII 40 C 2

	Chicago Bears vs Green Bay Packers at Lambeau Field
1-10-CHI 45	(1:50) (Shotgun) D.Swift left end to CHI 48 for 3 yards (L.Van Ness).
2-7-CHI 48	(1:25) (No Huddle, Shotgun) C.Williams pass incomplete short left to D.Swift.
3-7-CHI 48	(1:18) (Shotgun) C.Williams pass short right to K.Allen to GB 44 for 8 yards (X.McKinney).
1-10-GB 44	(:54) (No Huddle, Shotgun) C.Williams pass short left to K.Allen ran ob at GB 40 for 4 yards.
2-6-GB 40	(:50) (Shotgun) PENALTY on CHI-D.Wright, False Start, 5 yards, enforced at GB 40 - No Play.
2-11-GB 45	(:50) (Shotgun) C.Williams pass incomplete short right.
	Timeout #1 by CHI at 00:42.
3-11-GB 45	(:42) (Shotgun) C.Williams pass incomplete deep right.
4-11-GB 45	(:37) T.Taylor punts 34 yards to GB 11, Center-S.Daly, fair catch by J.Reed.

Green Bay Packers at 0:30

1-10-GB 11 (:30) (Shotgun) C.Brooks left end to GB 15 for 4 yards (D.Taylor; T.Edmunds).

END OF QUARTER		Time	F	irst D	owns		Efficiencies		
	Score	Poss	R	Р	х	т	3 Down	4 Down	
Chicago Bears	14	5:57	3	2	0	5	1/3	0/0	
Green Bay Packers	13	9:03	5	3	0	8	1/2	0/0	

Chicago	Bears vs	Green	Bay	Packers	at	Lambeau	Field
---------	----------	-------	-----	---------	----	---------	-------

	Chicago Bears vs Green Bay Packers at Lambeau Field	
Play By Play	Third Quarter	1/5/2025
	e, and GB elects to defend the North goal.	1,0,2020
	yards from GB 35 to end zone, Touchback to the CHI 30.	
Chicago Bears at 15	:00	
1-10-CHI 30	(15:00) D.Swift right end to CHI 33 for 3 yards (E.Cooper).	
2-7-CHI 33	(14:33) (No Huddle) D.Swift up the middle to CHI 36 for 3 yards (D.Wyatt).	
3-4-CHI 36	(14:06) (No Huddle, Shotgun) C.Williams pass short right to K.Allen pushed ob at CHI 49 for 13 yards (K.Nixon).	P6
	** Injury Update: GB-C.Watson is Out of the game.	
1-10-CHI 49	(13:20) C.Williams pass incomplete short right.	
2-10-CHI 49	(13:10) (No Huddle, Shotgun) D.Swift left guard to GB 49 for 2 yards (E.Cooper).	
3-8-GB 49	(12:30) (Shotgun) C. Williams scrambles right end to GB 46 for 3 yards (K.Oladapo; I.McDuffie).	
4-5-GB 46	(11:46) (Shotgun) C.Williams pass short middle to R.Johnson to GB 40 for 6 yards (X.McKinney).	P7
<u>1-10-GB 40</u>	(11:03) K.Allen pass short right intended for D.Swift INTERCEPTED by X.McKinney at GB 26. X.McKinney to GB 43 for 17 yards (D.Wright FUMBLES (D.Wright), recovered by GB-E: Cooper at GB 44.	t).
Timeout at 10:50.		
Green Bay Packers	at 10:50	
1-10-GB 44	(10:50) Em.Wilson up the middle to GB 47 for 3 yards (J.Owens; G.Dexter).	
2-7-GB 47	(10:15) (Shotgun) Em.Wilson right guard to CHI 43 for 10 yards (J.Johnson).	R14
1-10-CHI 43	(9:53) (No Huddle, Shotgun) Em.Wilson up the middle to CHI 40 for 3 yards (K.Byard; G.Dexter).	
2-7-CHI 40	(9:18) (Shotgun) Em.Wilson right guard to CHI 32 for 8 yards (K.Byard).	R15
1-10-CHI 32	(8:37) (Shotgun) M.Willis sacked at CHI 40 for -8 yards (K.Byard). FUMBLES (K.Byard) [K.Byard], RECOVERED by CHI-T.Edwards at CHI 46.	I
Timeout at 08:28.	то,	
Chicago Bears at 8:	28	
1-10-CHI 46	(8:28) (Shotgun) D.Swift right tackle to GB 49 for 5 yards (C.Wooden).	
2-5-GB 49	(7:59) (No Huddle, Shotgun) D.Swift up the middle to GB 46 for 3 yards (K.Clark).	
3-2-GB 46	(7:34) (No Huddle, Shotgun) C.Williams right end ran ob at GB 43 for 3 yards (X.McKinney).	R8
1-10-GB 43	(6:57) D.Swift left guard to GB 35 for 8 yards (I.McDuffie; C.Valentine).	
	PENALTY on CHI-M.Lewis, Offensive Holding, 10 yards, enforced at GB 43 - No Play.	
1-20-CHI 47	(6:28) D.Swift up the middle to CHI 49 for 2 yards (R.Gary).	
2-18-CHI 49	(5:44) (Shotgun) C.Williams pass short right to D.Moore to GB 49 for 2 yards (J.Bullard; K.Brooks).	
3-16-GB 49	(5:04) (No Huddle, Shotgun) C.Williams pass short middle to R.Johnson to GB 43 for 6 yards (E.Cooper).	
4-10-GB 43	(4:15) T.Taylor punts 27 yards to GB 16, Center-S.Daly, fair catch by J.Reed.	
Timeout at 04:08.		
Green Bay Packers	at 4:08	
1-10-GB 16	(4:08) C.Brooks up the middle to GB 24 for 8 yards (J.Johnson; D.Taylor).	
2-2-GB 24	(3:36) C.Brooks up the middle to GB 27 for 3 yards (D.Taylor; Ch.Williams).	R16
1-10-GB 27	(2:47) M.Willis pass short left to M.Heath pushed ob at GB 33 for 6 yards (J.Johnson).	
2-4-GB 33	(2:16) (Shotgun) C.Brooks left tackle to CHI 44 for 23 yards (J.Owens).	R17
<u>1-10-CHI 44</u>	(1:32) (Shotgun) M.Willis pass short right to Em.Wilson to CHI 46 for -2 yards (K.Gordon). CHI-J.Johnson was injured during the play.	
Timeout at 01:19.		
2-12-CHI 46	(1:10) (Shotgun) M.Willis pass short right to D.Wicks to CHI 40 for 6 yards (T.Stevenson; T.Edwards).	
3-6-CHI 40	(:25) (Shotgun) C.Brooks up the middle to CHI 37 for 3 yards (T.Edmunds).	
END OF QUARTE	R Time First Downs Efficiencies	

					Efficiencies		
Poss	R	Р	Х	Т	3 Down	4 Down	
8:30	1	2	0	3	2/4	1/1	
6:30	4	0	0	4	0/1	0/0	
	8:30	8:30 1	8:30 1 2	8:30 1 2 0	8:30 1 2 0 3	8:30 1 2 0 3 2/4	

	Chicago Bears vs Green Bay Packers at Lambeau Field	
Play By Play	Fourth Quarter	1/5/2025
Green Bay Packers	continued.	
4-3-CHI 37	(15:00) J.Reed left end pushed ob at CHI 39 for -2 yards (T.Smith).	
Chicago Bears at	14:55	
1-10-CHI 39	(14:55) D.Swift right guard to CHI 36 for -3 yards (K.Nixon).	
2-13-CHI 36	(14:13) (Shotgun) C.Williams pass short right to C.Kmet to CHI 43 for 7 yards (E.Cooper; K.Nixon).	
	Timeout #1 by CHI at 13:29.	
3-6-CHI 43	(13:29) (Shotgun) C.Williams pass short left to D.Moore to 50 for 7 yards (E.Stokes).	P9
<u>1-10-50</u>	(12:52) (No Huddle) R.Johnson up the middle to GB 43 for 7 yards (J.Bullard; E.Cooper).	
2-3-GB 43	(12:15) (Shotgun) D.Swift right end to GB 45 for -2 yards (E.Cooper).	
3-5-GB 45	(11:30) (Shotgun) C.Williams pass short left to D.Moore to GB 36 for 9 yards (K.Nixon).	P10
<u>1-10-GB 36</u>	(10:51) D.Swift left guard to GB 32 for 4 yards (L.Van Ness; Er.Wilson).	
2-6-GB 32	(10:11) C.Williams pass short right to D.Moore for 32 yards, TOUCHDOWN.	P11
	TWO-POINT CONVERSION ATTEMPT. K.Allen is sacked. ATTEMPT FAILS.	
	PENALTY on GB-C. Valentine, Defensive Holding, 1 yard, enforced at GB 2 - No Play.	
	C.Santos extra point is GOOD, Center-S.Daly, Holder-T.Taylor.	
Timeout at 10:02.		
	CHI 21 GB 13, 8 plays, 61 yards, 4:53 drive, 4:58 elapsed	
	vards from CHI 35 to GB 6. K.Nixon to GB 17 for 11 yards (A.Colbert).	
	s at 10:02, (1st play from scrimmage 9:58)	
1-10-GB 17	(9:58) (Shotgun) M.Willis pass deep left to J.Reed to GB 34 for 17 yards (K.Byard) [Ch.Williams].	P18
1-10-GB 34	(9:35) (No Huddle, Shotgun) Em.Wilson left end to GB 40 for 6 yards (T.Stevenson).	
2-4-GB 40	(9:13) (No Huddle, Shotgun) M.Willis sacked at GB 34 for -6 yards (T.Edwards).	
3-10-GB 34	(8:24) (Shotgun) M.Willis pass short right to T.Kraft to GB 40 for 6 yards (K.Gordon).	
4-4-GB 40	(7:42) D.Whelan punts 60 yards to end zone, Center-M.Orzech, Touchback.	
Timeout at 07:34.		
Chicago Bears at '		
1-10-CHI 20	(7:34) (Shotgun) D.Swift left end to CHI 20 for no gain (T.Slaton).	
2-10-CHI 20	(6:53) (Shotgun) C. Williams pass incomplete short right to D.Moore.	
	Timeout #2 by CHI at 06:49.	
3-10-CHI 20	(6:49) (Shotgun) C.Williams pass short left to R.Johnson to CHI 15 for -5 yards (K.Brooks).	
4-15-CHI 15	(6:06) T.Taylor punts 36 yards to GB 49, Center-S.Daly, downed by CHI-J.Blackwell.	
Green Bay Packer		
1-10-GB 49	(5:58) M.Willis pass incomplete deep right to D.Wicks (T.Smith).	
2-10-GB 49	(5:53) (Shotgun) M.Willis scrambles left end to CHI 39 for 12 yards (J.Owens; A.Booker).	
	PENALTY on GB-R.Walker, Offensive Holding, 10 yards, enforced at GB 49 - No Play.	
2-20-GB 39	(5:19) (Shotgun) M.Willis sacked at GB 38 for -1 yards (B.Cowart).	
3-21-GB 38	(4:44) (No Huddle, Shotgun) M.Willis pass deep right to M.Heath pushed ob at CHI 21 for 41 yards (K.Byard).	P19
1-10-CHI 21	(4:35) (No Huddle, Shotgun) Em.Wilson right guard for 21 yards, TOUCHDOWN.	R20
	TWO-POINT CONVERSION ATTEMPT. M.Willis pass to J.Reed is incomplete. ATTEMPT FAILS.	
	CHI 21 GB 19, 4 plays, 51 yards, 1:30 drive, 10:32 elapsed	
Chicago Bears		
DMM	** Injury Update: CHI-J.Johnson return is Doubtful.	
	63 yards from GB 35 to CHI 2. T.Scott to CHI 33 for 31 yards (K.Oladapo).	
-	4:28, (1st play from scrimmage 4:22)	
1-10-CHI 33	(4:22) D.Swift right end to CHI 35 for 2 yards (I.McDuffie; A.Mosby).	
2-8-CHI 35	(3:40) (Shotgun) D.Moore left end pushed ob at CHI 40 for 5 yards (K.Oladapo; Er.Wilson).	
3-3-CHI 40	(3:33) (Shotgun) C.Williams pass short middle to D.Moore to CHI 46 for 6 yards (Er.Wilson).	P12
<u>1-10-CHI 46</u> 2-5-GB 49	(2:53) D.Swift right end to GB 49 for 5 yards (A.Mosby; T.Slaton). (2:10) D.Swift up the middle to GB 43 for 6 yards (I.McDuffie; Er.Wilson).	R13
2-5-GB 49 Two-Minute Warni		R13
i wo-ivinnute warni	112	

Two-Minute Warning

	Chicago Bears vs Green Bay Packers at Lambeau Field	
1-10-GB 43	(2:00) D.Swift left end to GB 39 for 4 yards (I.McDuffie, Er.Wilson).	
	PENALTY on CHI-G.Everett, Offensive Holding, 10 yards, enforced at GB 43 - No Play.	
1-20-CHI 47	(1:55) C.Williams pass short left to D.Moore to CHI 47 for no gain (C.Valentine). FUMBLES (C.Valentine), RECOVERED by GB-J.Bullard at CHI 46. J.Bullard to CHI 43 for 3 yards (L.Borom).	
Green Bay Packers	at 1:49	
1-10-CHI 43	(1:49) (Shotgun) M.Willis pass short left to M.Heath to CHI 37 for 6 yards (K.Gordon).	
2-4-CHI 37	(1:31) (No Huddle, Shotgun) Em.Wilson up the middle to CHI 35 for 2 yards (D.Walker; B.Cowart).	
3-2-CHI 35	(1:05) (No Huddle) Em.Wilson up the middle to CHI 37 for -2 yards (D.Walker, T.Edmunds).	
	Timeout #1 by GB at 00:58.	
4-4-CHI 37	(:58) B.McManus 55 yard field goal is GOOD, Center-M.Orzech, Holder-D.Whelan.	
	CHI 21 GB 22, 4 plays, 6 yards, 0:55 drive, 14:06 elapsed	
B.McManus kicks 65	yards from GB 35 to CHI 0. T.Scott to CHI 17 for 17 yards. Lateral to J.Blackwell to CHI 20 for 3 yards (C.Valentine).	
Chicago Bears at 0:	54, (1st play from scrimmage 0:48)	
1-10-CHI 20	(:48) (Shotgun) C.Williams sacked at CHI 13 for -7 yards (K.Enagbare).	
	PENALTY on GB-K.Enagbare, Horse Collar Tackle, 15 yards, enforced at CHI 20 - No Play.	X14
1-10-CHI 35	(:40) (Shotgun) C.Williams pass short right to R.Odunze ran ob at 50 for 15 yards.	P15
<u>1-10-50</u>	(:34) (No Huddle, Shotgun) C.Williams scrambles up the middle to GB 46 for 4 yards (C.Wooden; K.Clark).	
	Timeout #3 by CHI at 00:28.	
2-6-GB 46	(:28) (Shotgun) C.Williams pass incomplete short left [E.Cooper].	
3-6-GB 46	(:20) (Shotgun) C.Williams pass short right to D.Moore to GB 34 for 12 yards (K.Nixon).	
	PENALTY on CHI-D.Moore, Illegal Shift, 5 yards, enforced at GB 46 - No Play.	
	Timeout #2 by GB at 00:15.	
3-11-CHI 49	(:15) (Shotgun) C.Williams pass short middle to D.Moore to GB 33 for 18 yards (C.Valentine).	P16
1-10-GB 33	(:03) C.Williams spiked the ball to stop the clock.	
2-10-GB 33	(:02) C.Santos 51 yard field goal is GOOD, Center-S.Daly, Holder-T.Taylor.	
	CHI 24 GB 22, 6 plays, 47 yards, 1 penalty, 0:54 drive, 15:00 elapsed	1
END OF QUARTE		
	Score Poss R P X T 3 Down 4 Down	
Chicago Bears	24 10:02 1 6 1 8 4/5 0/0	
Green Bay Packers	22 4:58 1 2 0 3 1/3 0/1	

Miscellaneous Statistics Report

Chicago Bears vs Green Bay Packers

1/5/2025 at Lambeau Field

Ten Longest Plays for Chicago Bears

Yards	Qtr	Play Start	
32	4	2-6-GB 32	(10:11) C.Williams pass short right to D.Moore for 32 yards, TOUCHDOWN.
18	4	3-11-CHI 49	(:15) (Shotgun) C.Williams pass short middle to D.Moore to GB 33 for 18 yards (C.Valentine).
15	2	2-8-GB 19	(15:00) C.Williams pass short left to D.Moore to GB 4 for 15 yards (J.Bullard).
15	4	1-10-CHI 35	(:40) (Shotgun) C.Williams pass short right to R.Odunze ran ob at 50 for 15 yards.
14	2	1-10-CHI 31	(10:16) (Shotgun) D.Swift left end to CHI 45 for 14 yards (K.Oladapo; X.McKinney).
13	3	3-4-CHI 36	(14:06) (No Huddle, Shotgun) C.Williams pass short right to K.Allen pushed ob at CHI 49 for 13 yards (K.Nixon).
9	4	3-5-GB 45	(11:30) (Shotgun) C.Williams pass short left to D.Moore to GB 36 for 9 yards (K.Nixon).
8	2	3-7-CHI 48	(1:18) (Shotgun) C.Williams pass short right to K.Allen to GB 44 for 8 yards (X.McKinney).
7	1	3-14-CHI 22	(1:24) (Shotgun) C.Williams pass short right to R.Johnson to CHI 29 for 7 yards (K.Brooks).
7	4	2-13-CHI 36	(14:13) (Shotgun) C.Williams pass short right to C.Kmet to CHI 43 for 7 yards (E.Cooper; K.Nixon).
<u>Ten Lo</u>	ngest	Plays for Green	I Bay Packers
Yards	Qtr	Play Start	Play Description
41	4	3-21-GB 38	(4:44) (No Huddle, Shotgun) M.Willis pass deep right to M.Heath pushed ob at CHI 21 for 41 yards (K.Byard).
31	2	3-8-GB 33	(5:23) (Shotgun) M.Willis pass deep left to J.Reed to CHI 36 for 31 yards (J.Owens) [G.Dexter].
23	3	2-4-GB 33	(2:16) (Shotgun) C.Brooks left tackle to CHI 44 for 23 yards (J.Owens).
21	4	1-10-CHI 21	(4:35) (No Huddle, Shotgun) Em Wilson right guard for 21 yards, TOUCHDOWN.
20	2	2-15-CHI 29	(11:46) (Shotgun) M Willis pass deep right to T Kraft to CHI 9 for 20 yards (K Byard).
19	1	1-10-CHI 42	(4:12) J.Love pass incomplete deep middle to L.Musgrave [D.Walker].
17	4	1-10-GB 17	(9:58) (Shotgun) M.Willis pass deep left to J.Reed to GB 34 for 17 yards (K.Byard) [Ch.Williams].

(9:58) (Shotgun) M Willis pass deep left to J Reed to GB 34 for 17 yards (K Byard) [Ch Williams].

- 16
 2
 1-10-GB 37
 (41:11) JLove pass deep right to J.Nicks to CHI 47 for 16 yards (K.Byard). GB-C.Watson was injured during the play.

 15
 1
 1-10-GB 29
 (6:29) (Shotgun) JLove pass short middle to D.Wicks to GB 44 for 15 yards (T.Edwards; K.Byard).

 13
 2
 2-5-CHI 31
 (4:16) (Shotgun) C.Brooks up the middle to CHI 18 for 13 yards (T.Edwards; K.Byard).

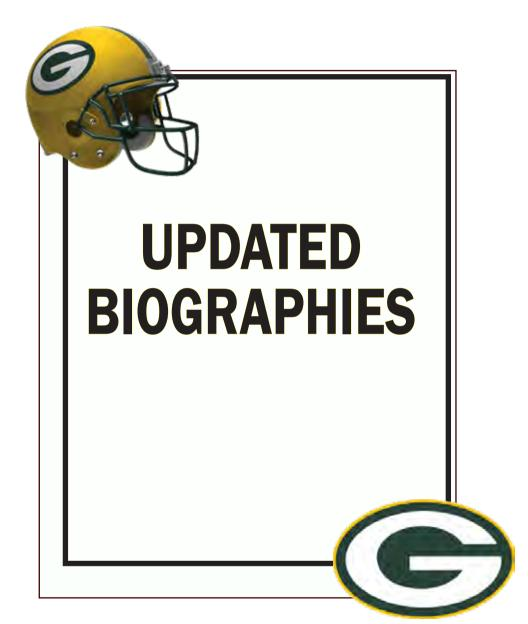
Touc	hdown Sco	oring Information				0	ffense	Def	ense	Special	Teams					
VISI	TOR	Chicago Bears					2		0		1					
ном	E	Green Bay Packers					2		0		0					
Playe	er Scoring I	Information														
Club	Player		TD	Rush	Rec K	O TD	Punt In	nt TD	Fum		FG	ХР	2Pt	2Pt	Sfty	Points
				TD	TD		TD		TD	TD			Rush	Rec		
CHI	D.Swift		0	1	0	0	0	0	0	0	0	0	0	0	0	6
CHI	D.Moore		0	0	1	0	0	0	0	0	0	0	0	0	0	6
CHI	J.Blackwel	I	0	0	0	0	1	0	0	0	0	0	0	0	0	6
CHI	C.Santos		0	0	0	0	0	0	0	0	1	3	0	0	0	6
GB	B.McManu	IS	0	0	0	0	0	0	0	0	3	1	0	0	0	10
GB	Em.Wilson	ı	0	1	0	0	0	0	0	0	0	0	0	0	0	6
GB	J.Jacobs		0	1	0	0	0	0	0	0	0	0	0	0	0	6

Possession Detail	First H	alf	Second	Half	Game	e
	Visitor	Home	Visitor	Home	Visitor	Home
Largest Lead	11	0	8	1	11	1
Drives Leading	4	0	5	0	9	0
Time of Possession Leading	8:13	0:00	17:38	0:00	25:51	0:00
Largest Deficit	0	-11	-1	-8	-1	-11
Drives Trailing	0	5	1	5	1	10
Time of Possession Trailing	0:00	13:21	0:54	11:28	0:54	24:49
Times Score Tied Up		0		0		0
Lead Changes		1		2		3

Playtime Percentage Percent of playtime per player on offense, defense and special teams (Unofficial)

	c	Percent c Chicago Bea		er player of	n offens	se, defense and spe		<i>Inofficial)</i> en Bay Pack	ers		
		Offense	Defense	Special	Teams			Offense	Defense	Special '	Teams
C.Shelton	с	62 100%		4	15%	R.Walker	т	65 100%		4	15%
D.Wright	т	62 100%		4	15%	S.Rhyan	G	65 100%		4	15%
J.Curhan	т	62 100%		4	15%	Z.Tom	т	65 100%		4	15%
M.Pryor	т	62 100%		4	15%	E.Jenkins	G	65 100%			
L.Borom	т	62 100%				J.Myers	с	65 100%			
C.Williams	QB	62 100%				T.Kraft	TE	62 95%		4	15%
C.Kmet	TE	61 98%		4	15%	D.Wicks	WR	48 74%			
D.Moore	WR	61 98%		1	4%	J.Reed	WR	45 69%		6	22%
R.Odunze	WR	55 89%				M.Willis	QB	43 66%			
K.Allen	WR	54 87%				M.Heath	WR	39 60%		4	15%
D.Swift	RB	49 79%				Em Wilson	RB	27 42%			
R.Johnson	RB	13 21%		16	59%	B.Melton	WR	26 40%		7	26%
M.Lewis	TE	12 19%		4	15%	J.Love	QB	23 35%			
G.Everett	TE	4 6%				J.Jacobs	RB	20 31%			
C.Johnson	WR	1 2%		18	67%	C.Brooks	RB	18 28%		6	22%
J.Owens	SS		65 100%	11	41%	L.Musgrave	TE	17 26%		5	19%
T.Stevenson	CB		65 100%	6	22%	C.Watson	WR	10 15%			
T.Edmunds	LB		65 100%	1	4%	B.Sims	TE	7 11%		4	15%
T.Edwards	LB		65 100%	1	4%	J.FitzPatrick	TE	5 8%		12	44%
K.Byard	FS		65 100%			X.McKinney	FS		62 100%	11	41%
K Gordon	CB		50 77%	1	4%	K.Nixon	CB		62 100%	9	33%
J.Johnson	СВ		49 75%	_		C.Valentine	CB		62 100%	7	26%
G.Dexter	DT		42 65%	5	19%	J.Bullard	SS		59 95%	6	22%
M.Sweat	DE		34 52%	1	4%	E.Cooper	LB		58 94%	6	22%
D.Walker B.Cowart	DE DT		33 51% 32 49%	1 4	4%	K.Oladapo	FS		50 81%	15	56%
Ch.Williams	DT		32 49% 30 46%	4	15%	Er Wilson	LB		48 77%	19	70%
J.Martin	DE		22 34%	15	56%	K.Enagbare	DE		35 56%	7	26%
D Taylor	DE		22 34%	15	50%	A.Mosby	DE		33 53%	19	70%
T.Smith	CB		16 25%	13	48%	D.Wyatt	DT		31 50%	5	19%
A.Booker	DE		16 25%	4	15%	I.McDuffie	LB		28 45%	19	70%
J.Ford	DT		16 25%		1570	K.Clark	DT		28 45%		
J.Sanborn	LB		15 23%	22	81%	R.Gary	DE		28 45%		
D.Robinson	DE		11 17%	7	26%	L.Van Ness	DE		27 44%	12	44%
D.Hardy	DE		2 3%	22	81%	K.Brooks	DT		25 40%	10	37%
A.Ogbongberniga	LB			22	81%	C.Wooden	DT		19 31%	4	15%
J.Blackwell	CB			17	63%	T.Slaton	DT		17 27%	8	30%
A.Colbert	FS			16	59%	C.Ballentine	CB		5 8%	12	44%
T.Moore	SS			14	52%	E.Stokes	CB		5 8%		
T.Scott	WR			11	41%	T.Hopper	LB			15	56%
T.Taylor	Ρ			10	37%	B.McManus	к			10	37%
S.Daly	LS			10	37%	O.Brown	FS			10	37%
C.Santos	к			8	30%	M.Orzech	LS			7	26%
D.Evans	RB			8	30%	D.Whelan	Р			7	26%
D.Kramer	С			4	15%	R.Rochell	CB			7	26%

C.Glaser	G	4	15%	T.Glover	т	4	15%
				K.Telfort	т	4	15%
				J.Monk	с	4	15%





Ht: 5-10 | Wt: 196 | Born: February 9, 1997 | NFL Games Played/Started: 78/76 | Acquired: D1-18

AT A GLANC

- Dating back to the start of his career (2018), is tied for No. 1 in the NFL in postseason interceptions (three in seven games). Earned second-team All-Pro Honors from *The Associated Press* in 2022 for the second time (2020), joining Charles Woodson (four) and Herb Adderley (seven) as the only Packers cornerbacks to be named to multiple *AP* All-Pro teams. Named to his second career Pro Bowl in 2022, becoming the 13th defensive back in franchise history to be named to multiple 33
- 33 Pro Bowls
- According to Stathead.com, became the sixth Packers defensive back to earn multiple Pro Bowl honors in the first five years of his career and the first since S Nick Collins (2008-09). 33

- Named to the All-NFC team by the Pro Football Writers of America in 2020 and 2022. Has led the team in passes defensed four times (14 in 2022, 13 in 2020, career-high 23 in 2019, 15 in 2018). Was named to the PFWA's All-Rookie team in 2018, becoming just the second Packers CB to be honored since 1974 (CB » Casey Hayward. 2012)

» Earned second-team All-Atlantic Coast Conference recognition as a sophomore in 2016 after posting a team-high five INTs (tied for No. 11 in the country) along with a career-best 39 tackles (31 solo) and 14 passes defensed.

2024 SEASON: Started all seven contests he played in before being placed on injured reserve Jan. 4 (missed Weeks 4-5 due to quadricep/groin injuries and missed Weeks 9, 12-18 with a knee injury)...Finished with 16 tackles (15 solo), two interceptions (tied for No. 2 on the team)...Became the first Packer with multiple interceptions, an interception return for a TD and four-plus passes defensed (tied for No. 2 on the team)...Became the first Packer with multiple interceptions, an interception return for a TD and four-plus passes defensed in the first three games of the season since S Nick Collins and CB Charles Woodson both did it no 2008...**At Philadelphia (Sept. 6)**: Played all 76 defensive snaps, posting four tackles (all solo) and a team-best two passes defensed, and picked off OB Jalen Hurts early in the fourth quarter in the end zone. It was the second time in his career he registered an interception in Week 1 (2020)...Vs._Indianapolis (Sept. 15): Was one of three defenders to play all 56 snaps, posting two tackles (both solo) and a pass defensed...At Tennessee (Sept. 12): Saw action on 53 of 54 defensive snaps, recording five tackles (four solo), a pass defensed and jumped a route to pick off (Beylin 22). Saw action on 35 of defensive snaps, recording the tackes (roth solo), a pass defensive and jungled a route to pick of (QB Will Levis late in the first quarter and returned it 35 yards for his first career TD...Vs. Minnesstal (Sept. 29): inactive (guadricep/groin)...At L.A. Rams (Oct. 6): Inactive (groin)...Vs. Arizona (Oct. 13): Played 46 defensive snaps, recording a tackle (solo), a pass defensed and a fumble recovery when he jumped on a WR Greg Dortch fumble at the Green Bay 22 that was punched out by S Evan Williams late in the third quarter...Vs. Houston (Oct. 20): Played 63 of 64 defensive snaps, posting three tackles (all Solo and helping to limit to B C.J. Stroud to a career-low 86 passing yards on 10-of-21 passing for a 58 a rating...41 Jacksonville (Oct. 27): One of three Packers to play all 57 defensive snaps, registering a tackle (solo) and leading the team with two passes defensed that both came with Jacksonville driving with less than three minutes left in the game...Vs. Detroit (Nov. 3): Inactive (knee)...At Chicago (Nov. 17): Played on 10 defensive snaps before a knee injury ended his day...Vs. San Francisco (Nov. 24): Inactive (knee)...At New Delazer (Dec. 25): Inactive (knee)...At Detroit (Dec. 5): Inactive (knee)...At Seattle (Dec. 15): Inactiv (knee)...Vs. New Orleans (Dec. 23): Inactive (knee)...At Minnesota (Dec. 29): Inactive (knee).

REGULAR-SEASON COMPARISON: DEFENSIVE - PHILADELPHIA EAGLES

				1	ACKLES								Ν	AISC	
DATE	OPP	W/L	GP/GS	TOT	SOLO	ASST	SACK	YDS.	INT	TFL	PD	QBH	TD	FF	FR
9/26/19	GB vs. PHI	Ĺ	S	2	1	1	0.0	0.0	0	0	0	0	0	0	0
12/6/20	GB vs. PHI	W	S	1	1	0	0.0	0.0	0	0	2	0	0	0	0
11/27/22		L	S	6	4	2	0.0	0.0	0	0	1	0	0	0	0
9/6/24	GB @ PHI	L	S	4	4	0	0.0	0.0	1	0	2	0	0	0	0
TOTALS		1/3	4/4	13	10	3	0.0	0.0	1	0	5	0	0	0	0

JAIR	E ALEXAI	NDER'S NFL	RE	GUI	LAR	-SE	AS	DN I	DEF	ENS	IVE	ST/	ATIS	тіс	S												
							TAC	KLE	8			IN	TERO	EPT	ION	S						5	Т		I	MIS	C
YEAR	TEAM	GP	GS	ΤK	S	A	TFL	YDS	SK	YDS	QBH	NO	YDS	LG	TD	PD	FF	FR	TD	YDS	TK	S /	\ FI	FF	R	S	A
2018	Packers	13	11	76	61	15	3	27	0.5	3.0	1	1	27	27	0	15	0	0	0	0	2	2) ()	2	0	0
2019	Packers	16	16	63	41	22	2	4	0.0	0.0	0	2	37	37	0	23	1	1	0	0	0	0 0) (ו	0	0	0
2020	Packers	15	15	51	40	11	2	6	1.0	4.0	1	1	-4	0	0	13	1	0	0	0	0	0 0) (ו	0	0	0
2021	Packers	4	4	13	9	4	0	0	0.0	0.0	0	1	30	30	0	3	0	0	0	0	0	0 0) (ו	0	0	0
2022	Packers	16	16	56	43	13	4	11	0.0	0.0	0	5	59	29	0	14	0	0	0	0	0	0 0) (ו	0	0	0
2023	Packers	7	7	27	23	4	1	2	0.0	0.0	0	0	0	0	0	5	1	0	0	0	0	0 0) (D	0	0	0
2024	Packers	7	7	16	15	1	0	0	0.0	0.0	0	2	52	35t	1	7	0	1	0	0	0	0 0) (ן	0	0	0
NFL TO	DTALS	78	76	302	232	70	12	50	1.5	7.0	2	12	201	37	1	80	3	2	0	0	2	2 0	וו	D	2	0	0

JAIRE ALEXANDER'S NFL POSTSEASON DEFENSIVE STATISTICS

							T	ACKL	ES			IN	TERC	EPT	TION	S							S 1	1		MI	SC
YEAR	TEAM	GP	GS	ΤK	S	A	TFL	YDS	SK	YDS	QBH	NO	YDS	LG	TD	PD	FF	FR	TD	YDS	ТΚ	S	A	FF	FR	S	Α
2019	Packers	2	2	13	10	3	0	0	0.0	0.0	0	0	0	0	0	1	0	0	0	0	0	0	0	0	0	0	0
2020	Packers	2	2	4	3	1	1	3	0.0	0.0	0	2	16	16	0	3	0	0	0	0	0	0	0	0	0	0	0
2021	Packers	1	0	0	0	0	0	0	0.0	0.0	0	0	0	0	0	0	0	0	0	0	0	0	0	0	0	0	0
2023	Packers	2	2	12	7	5	0	0	0.0	0.0	0	1	0	0	0	1	0	0	0	0	0	0	0	0	0	0	0
NFL TO	DTALS	7	6	29	20	9	1	3	0.0	0.0	0	3	16	16	0	5	0	0	0	0	0	0	0	0	0	0	0

SINGLE-GAME HIGHS: DEFENSIVE

Total Tackles	12 vs. Atlanta Falcons, Dec 09, 2018	
Total Tuokico	10 vs. Minnesota Vikings, Sep 16, 2018	
Solo Tackles	10 vs. Atlanta Falcons, Dec 09, 2018	
	7 vs. Dallas Cowboys, Nov 13, 2022	
	2 more at 7.	
Sacks	1.0 at Minnesota Vikings, Sep 13, 2020	1
	0.5 vs. Minnesota Vikings, Sep 16, 2018	
Passes Defensed	5 at Los Angeles Rams, Oct 28, 2018	
	4 at Buffalo Bills, Oct 30, 2022	I
	1 more at 4.	
Forced Fumbles	1 at Carolina Panthers, Dec 24, 2023	:
	1 at Chicago Bears, Jan 03, 2021	
	1 more at 1.	

1 vs. Arizona Cardinals, Oct 13, 2024
1 vs. Denver Broncos, Sep 22, 2019
2 at Chicago Bears, Dec 04, 2022
1 vs. New York Giants, Oct 09, 2022
8 more at 1.
1 at Tennessee Titans, Sep 22, 2024
1 at Philadelphia Eagles, Sep 06, 2024
10 more at 1.
37 at Dallas Cowboys, Oct 06, 2019
35 at Tennessee Titans, Sep 22, 2024
1 at Minnesota Vikings, Sep 13, 2020

2024 GXG REGULAR SEASON (PACKERS)

DATE OPPONENT	P/S	TK	S A	SK	YDS	ÍNT	PD	FF	FR
09/06 at Eagles	S	4	40	0.0	0.0	1	2	0	0
09/15 Colts	S	2	20	0.0	0.0	0	1	0	0
09/22 at Titans	S	5	41	0.0	0.0	1	1	0	0
09/29 Vikings			1	NAC	TIVE/I	NJU	RY		
10/06 at Rams			1	NAC	TIVE/	NJU	RY		
10/13 Cardinals	S	1	10	0.0	0.0		1	0	1
10/20 Texans	S	3	30	0.0	0.0	0	0	0	0
10/27 at Jaguars	S	1		0.0	0.0		2	0	0
11/03 Lions			1		TIVE/		· · · ·		
11/17 at Bears	S	0			0.0		0	0	0
11/24 49ers					TIVE/I				
11/28 Dolphins					TIVE/I				
12/05 at Lions			1	NAC	TIVE/I	NJU	RY		
12/15 at Seahawks			1	NAC	TIVE/I	NJU	RY		
12/23 Saints					TIVE/I				
12/29 at Vikings					TIVE/I				
01/05 Bears			11	JUR	ED R		RVE		
2024 TOTALS	7-7	16	15 1	0.0	0.0	2	7	0	1



AT A GLANC

- Claimed off waivers by the Green Bay Packers from the Buffalo Bills after the 2023 training camp and set career highs in games played (10) and special teams tackles (four, tied for No. 4 on the team). Originally signed as an undrafted free agent in 2021 by the Kansas City Chiefs and spent time on the Chiefs' practice squad in
- 33 2021-22, appearing in seven games and posting a tackle on special teams during the regular season.
- Has also played in five postseason contests (two for the Packers and three for the Chiefs), totaling two tackles on special 33 teams and one (solo) on defense.
- Appeared in 50 games as a linebacker/defensive back at Brigham Young (2015-20), recording 162 tackles. Redshirted in 2018 and medically redshirted in 2019, serving as a team captain both seasons. 33

2024 SEASON: Played in a career-high 16 games with two starts, recording seven tackles (four solo), two passes defensed and an interception...Was tied for No. 2 on the team with a career-high nine special teams tackles...Was inactive for one game (Week 18) due to a concussion...At Philadelphia (Sept. 6): Appeared on 18 special teams snaps, recording one tackle on kickoff coverage...Vs. due to a concussion ... At Philadelphia (Sept. 6): Appeared on 18 special teams snaps, recording one tackle on kickoff coverage... vs. Indianapolis (Sept. 15): Played 14 snaps on special teams, recording tackle on kickoff coverage... vs. Minnesota (Sept. 29): Played 17 snaps on special teams, recording one tackle on kickoff coverage... At L.A. Rams (Oct. 6): Appeared on 16 special teams snaps, recording a tackle on kickoff coverage... Second (Oct. 13): Played 16 snaps on special teams, recording one tackle on kickoff coverage... Vs. Houston (Oct. 20): Appeared on 20 special teams snaps, or special teams, recording one tackle on kickoff coverage... Vs. Houston (Oct. 20): Appeared on 20 special teams, recording a tackle on punt coverage... At Jacksonville (Oct. 27): Played two snaps on defense and 21 on special teams, recording a tackle on punt coverage... Vs. Sectorit (Nov. 3): Appeared on 15 special teams snaps... At Chicago (Nov. 17): Played 12 snaps on special teams... Vs. San Francisco (Nov. 24): Appeared on six defensive snaps and 17 special teams snaps... Vs. Minimi (Nov. 28): Played 17 snaps on special teams, recording two tackles on kickoff coverage... At Detroit (Dec. 5): Saw extended time on defense in place of injured S Evan Williams (concussion), playing 53 snaps on defense and recording a career-high four tackles (two solo). Posted his first career tackle on defense when he helped LB Eric Wilson chase down OB Jared Goff on a scramble. Logged his first career solo tackle when he brought down WB Amon-Ba St. Brown on a ruis in the fourth outarter. Also angeared on 19 special teams snaps. Tackle when he brought down WR Amon-Ra St. Brown on a rush in the fourth quarter. Also appeared on 19 special teams snaps...At Seattle (Dec. 15): Played three snaps on defense and 22 on special teams...Vs. New Orleans (Dec. 23): Made his first career start and snagged his first career INT while recording three tackles (two solo) and two passes defensed on 48 defensive snaps. Picked off QB Spencer Rattler on a pass that was intended for TE Foster Moreau in the red zone and returned it 18 yards. Posted another pass defensed when he broke up a deep shot intended for WR Dante Pettis on fourth-and-7 in the fourth quarter. Also appeared on 10 special teams snaps... At Minnesota (Dec. 29): Started and played 11 snaps on defense and four on special teams, recording a tackle on kickoff coverage. Sustained a concussion in the first quarter and did not return... Vs. Chicago (Jan. 5): Inactive (concussion).

REGULAR-SEASON COMPARISON: DEFENSIVE - PHILADELPHIA EAGLES

				1	FACKLES								N	AISC	
DATE	OPP	W/L	GP/GS	TOT	SOLO	ASST	SACK	YDS.	INT	TFL	PD	QBH	TD	FF	FR
9/6/24	GB @ PHI	Ĺ	Р	0	0	0	0.0	0.0	0	0	0	0	0	0	0
TOTALS		0/1	1/0	0	0	0	0.0	0.0	0	0	0	0	0	0	0

ZAYNE ANDERSON'S NFL REGULAR-SEASON DEFENSIVE STATISTICS

_													_									_				
							ACKL	.ES				TERC	EPT	ION	<u>s</u>						_	ST	_		MI	SC
YEAR	TEAM	GP	GS	TK	SA	TFL	YDS	SK	YDS	QBH	NO	YDS	LG	TD	PD	FF	FR	TD	YDS	TK	S	A	FF	FR	S	Α
2021	Chiefs	4	0	0	0 0	0 0	0	0.0	0.0	0	0	0	0	0	0	0	0	0	0	1	1	0	0	0	0	0
2022	Chiefs	3	0	0	0	0 0	0	0.0	0.0	0	0	0	0	0	0	0	0	0	0	0	0	0	0	0	0	0
2023	Packers	10	0	0	0	0 0	0	0.0	0.0	0	0	0	0	0	0	0	0	0	0	4	3	1	0	0	0	0
2024	Packers	16	2	7	43	0	0	0.0	0.0	0	1	18	18	0	2	0	0	0	0	9	9	0	0	0	0	0
NFL TO	OTALS	33	2	7	4 3	0	0	0.0	0.0	0	1	18	18	0	2	0	0	0	0	14	13	1	0	0	0	0

2 AYNE ANDERSON'S NFL POSTSEASON DEFENSIVE STATISTICS

						1	ACKL	.ES			IN	ITERC	EPT		S							S 1			MI	SC
YEAR	TEAM	GP	GS	ΤK	S A	TFL	YDS	SK	YDS	QBH	NO	YDS	LG	TD	PD	FF	FR	TD	YDS	TK	S	Α	FF	FR	S	Α
2021	Chiefs	3	0	0	0 0	0 0	0	0.0	0.0	0	0	0	0	0	0	0	0	0	0	1	1	0	0	0	0	0
2023	Packers	2	0	1	1 (0 0	0	0.0	0.0	0	0	0	0	0	0	0	0	0	0	1	1	0	0	0	0	0
NFL T	OTALS	5	0	1	1 () 0	0	0.0	0.0	0	0	0	0	0	0	0	0	0	0	2	2	0	0	0	0	0

SINGLE-GAME HIGHS: SPECIAL TEAMS

4 at Detroit Lions, Dec 05, 2024
3 vs. New Orleans Saints, Dec 23, 2024
2 vs. New Orleans Saints, Dec 23, 2024
2 at Detroit Lions, Dec 05, 2024
2 vs. New Orleans Saints, Dec 23, 2024

Interceptions Special Teams Tackles

Special Teams Tackles

1 vs. New Orleans Saints, Dec 23, 2024 2 vs. Miami Dolphins, Nov 28, 2024 1 at Jacksonville Jaguars, Oct 27, 2024 1 vs. Houston Texans, Oct 20, 2024 1 vs. Arizona Cardinals, Oct 13, 2024 1 at Los Angeles Rams, Oct 06, 2024 ...7 more at 1.

SINGLE-GAME HIGHS - POSTSEASON: SPECIAL TEAMS Cowboys, Jan 14, 2024

otal Tackles	1 at Dallas Cowboys, Jan 14, 2024
olo Tackles	1 at Dallas Cowboys, Jan 14, 2024

Тс

S

1 at Dallas Cowboys, Jan 14, 2024 1 vs. Pittsburgh Steelers, Jan 16, 2022

2024 GXG REGULAR SEASON (PACKERS)

			,		_
DATE OPPONENT	P/S	K S A SK YDS	INT PI) FF	FR
09/06 at Eagles	Р	0 0 0 0 0 0 0 0	0	0 0	0
09/15 Colts	Р	0 0 0 0 0 0 0 0	0 0	0 0	0
09/22 at Titans	Р	0 0 0 0 0 0 0 0	0	0 0	0
09/29 Vikings	Р	0 0 0 0 0 0 0 0	0 0	0 0	0
10/06 at Rams	Р	0 0 0 0 0.0 0.0	0	0 0	0
10/13 Cardinals	Р	0 0 0 0 0 0 0 0	0 0	0 0	0
10/20 Texans	Р	0 0 0 0 0.0 0.0	0	0 0	0
10/27 at Jaguars	Р	0 0 0 0 0 0 0 0	0	0 0	0
11/03 Lions	Р	0 0 0 0 0.0 0.0	0	0 0	0
11/17 at Bears	Р	0 0 0 0 0.0 0.0	0	0 0	0
11/24 49ers	Р	0 0 0 0 0 0 0 0	0	0 0	0
11/28 Dolphins	Р	0 0 0 0 0.0 0.0	0	0 0	0
12/05 at Lions	Р	4 2 2 0.0 0.0	0 0	0 0	0
12/15 at Seahawks	Р	0 0 0 0 0.0 0.0	0	0 0	0
12/23 Saints	S	3 2 1 0.0 0.0	1 1	2 0	0
12/29 at Vikings	S	0 0 0 0 0 0 0 0	0 0	0 0	0
01/05 Bears		INACTIVE	/INJURY		
2024 TOTALS	16-2	7430.00.0	1 1	2 0	0



AT A GLANC

- ast name is pronounced bal-en-tine.
- 33 Started each of the last two seasons on the Packers' practice squad and finished on the active roster, playing in eight games in 2022 and seeing action in 14 games with a career-best six starts in 2023 as well as playing in both 2023 postseason contests. Prior to joining the Packers, the former sixth-round pick played for the N.Y. Giants (2019-20), N.Y. Jets (2020) and Detroit 33
- From to joining the Packers, the former sixth-round pick played for the N.Y. Glains (2019-20), N.Y. Jets (2020) and Detroit Lions (2021) while spending the 2022 offseason and training camp with the Atlanta Falcons. In his first four NFL seasons, recorded 36 tackles (28 solo), two passes defensed and a QB hit as well as 15 tackles and a forced fumble on special teams. Also returned 36 kickoffs for 855 yards (23.8 avg.) with a long of 66 yards. Was one of only six players in the league to register a kickoff return of 50-plus yards in both 2019 and 2020. Named the Cliff Harris Award winner as the small-college defensive player of the year as a senior and was the first player from Washburn and one of only three NCAA Division II players to be selected for the 2019 Reese's Senior Bowl. >>
- »

2024 SEASON: Played in 15 games, making one start and recording two tackles (both solo)...Posted four tackles and a forced fumble on special teams...Returned one kickoff for 21 yards (21.0 avg.)...Was inactive for two games due to an ankle injury (Week 8) and a knee injury (Week 14)...At Philadelphia (Sept. 6): Appeared on 18 special teams snaps...Vs. Indianapolis (Sept. 15): Played 13 snaps on special teams...At Tennessee (Sept. 22): Played one snap on defense and 18 on special teams...Vs. Minnesota (Sept. 29): Started in place of injured CB Jaire Alexander (quadricep/groin), playing 37 snaps on special teams...Vs. Minnesota (Sept. 29): Started in place of injured CB Jaire Alexander (quadricep/groin), playing 37 snaps on defense and recording two tackles (both solo). Also played seven snaps on special teams...Vs. Minnesota (Sept. 29): Started in place of injured CB Jaire Alexander (quadricep/groin), playing 37 snaps on defense and recording two tackles (both solo). Also played seven snaps on special teams...At L.A. Rams (Oct. 6): Played two snaps on defense and a team-high 20 special teams snaps and one defensive snap...Vs. Houston (Oct. 20): Played two snaps on defense and 20 on special teams, posting a special teams tackle on kickoff coverage...J. At Chicago (Nov. 17): Appeared on one defensive snap and 12 special teams snaps, recording one tackle on kickoff coverage and downing the Packers' ione punt at Chicago's 5...Vs. San Francisco (Nov. 24): Played two snaps on special teams, high Pacetar Started on kickoff coverage...J. Sabetial (Loc. 5): Inactive (knee)...At Seattle (Dec. 15): Played two snaps on special teams...Vs. Wordreans (Dec. 25): Played 23 snaps on special teams...At Minnesota (Dec. 29): Played 13 snaps on special teams...Sifering a difference on defense. Since and a team-high 19 special teams snaps, returning one sheckoff for 21 yards (21.0 avg.) and recording a tackle and a forced fumble on kickoff coverage...Vs. Miami (Nov. 28): Played to snaps on special teams....S. Norteam (Data Startege). defense...Vs. Chicago (Jan. 5): Played five snaps on defense and 12 on special teams

REGULAR-SEASON COMPARISON: DEFENSIVE - PHILADELPHIA EAGLES

				1	ACKLES								N	AISC	
DATE	OPP	W/L	GP/GS	TOT	SOLO	ASST	SACK	YDS.	INT	TFL	PD	QBH	TD	FF	FR
12/29/19	NYG vs. PHI	Ĺ	Р	0	0	0	0.0	0.0	0	0	0	0	0	0	0
10/22/20	NYG @ PHI	L	Р	0	0	0	0.0	0.0	0	0	0	0	0	0	0
11/27/22	GB @ PHI	L	Р	0	0	0	0.0	0.0	0	0	0	0	0	0	0
9/6/24	GB @ PHI	L	Р	0	0	0	0.0	0.0	0	0	0	0	0	0	0
TOTALS		0/4	4/0	0	0	0	0.0	0.0	0	0	0	0	0	0	0

COREY BALLENTINE'S NFL REGULAR-SEASON DEFENSIVE STATISTICS

							TA	CKLE	S			IN	TERC	EPT	101	IS							ST			MIS	SC
YEAR	TEAM	GP	GS	TK	S	A	TFL	YDS	SK	YDS	QBH	NO	YDS	LG	TD	PD	FF	FR	TD	YDS	TK	S	Α	FF	FR	S	A
2019	Giants	13	2	25	20	5	0	0	0.0	0.0	1	0	0	0	0	2	0	0	0	0	1	1	0	0	0	0	0
2020	Giants	9	2	10	8	2	0	0	0.0	0.0	0	0	0	0	0	0	0	0	0	0	6	5	1	0	0	0	0
2020	Jets	6	0	0	0	0	0	0	0.0	0.0	0	0	0	0	0	0	0	0	0	0	4	4	0	0	0	0	0
2020	TOTAL	15	2	10	8	2	0	0	0.0	0.0	0	0	0	0	0	0	0	0	0	0	10	9	1	0	0	0	0
2021	Lions	4	0	0	0	0	0	0	0.0	0.0	0	0	0	0	0	0	0	0	0	0	0	0	0	0	0	0	0
2022	Packers	8	0	1	0	1	0	0	0.0	0.0	0	0	0	0	0	0	0	0	0	0	4	4	0	1	0	0	0
2023	Packers	14	6	39	27	12	0	0	0.0	0.0	0	1	0	0	0	7	0	0	0	0	4	1	3	0	0	0	0
2024	Packers	15	1	2	2	0	0	0	0.0	0.0	0	0	0	0	0	0	0	0	0	0	4	4	0	1	0	0	0
NFL TO	DTALS	69	11	77	57	20	0	0	0.0	0.0	1	1	0	0	0	9	0	0	0	0	23	19	4	2	0	0	0

CORE	EY BALLE	ENTINE'S	NFL P	os	TS	EAS	on d	EFE	INSI	VE S	TA	TIST	ICS	;												
						1	FACKL	.ES			IN	ITERC	EPT	101	IS							S 1			MI	SC
YEAR	TEAM	GP	GS	ΤK	SI	\ TFL	YDS	SK	YDS	QBH	NO	YDS	LG	TD	PD	FF	FR	TD	YDS	TK	S	Α	FF	FR	S	Α
2023	Packers	2	0	5	4	1 0	0	0.0	0.0	0	0	0	0	0	0	0	0	0	0	0	0	0	0	0	0	0
NFL TO	OTALS	2	0	5	4	1 0	0	0.0	0.0	0	0	0	0	0	0	0	0	0	0	0	0	0	0	0	0	0

COREY BALLENTINE'S NFL REGULAR-SEASON RETURN STATISTICS

			KICKOFI	F RETURNS					PUNT RETU	IRNS		
DATE	TEAM	RET.	YDS.	AVG.	LG	TD	NO.	FC	YDS.	AVG.	LG	TD
2019	Giants	10	256	25.6	52	0	0	0	0	0.0	0	0
2020	Giants	9	191	21.2	28	0	0	0	0	0.0	0	0
2020	Jets	12	314	26.2	66	0	0	0	0	0.0	0	0
2020	TOTAL	21	505	24.0	66	0	0	0	0	0.0	0	0
2021	Lions	4	94	23.5	26	0	0	0	0	0.0	0	0
2022	Packers	1	0	0.0	0	0	0	0	0	0.0	0	0
2023	Packers	0	0	0.0	0	0	0	0	0	0.0	0	0
2024	Packers	1	21	21.0	21	0	1	0	0	0.0	0	0
NFL TO	DTALS	37	876	23.7	66	0	1	0	0	0.0	0	0

SINGLE-GAME HIGHS: DEFENSIVE

Total Tackles	10 vs. Kansas City Chiefs, Dec 03, 2023 9 vs. Pittsburgh Steelers, Sep 14, 2020 1 more at 9.
Solo Tackles	8 at Chicago Bears, Nov 24, 2019
	7 vs. Pittsburgh Steelers, Sep 14, 2020
Passes Defensed	3 at Minnesota Vikings, Dec 31, 2023
	2 at Pittsburgh Steelers, Nov 12, 2023

SINGLE-GAME HIGHS - POSTSEASON: DEFENSIVE 5 at Dallas Cowboys, Jan 14, 2024

Total Tackles

SINGLE-GAME HIGHS: RETURNS

All-Purpose Yards	100 at Seattle Seahawks, Dec 13, 2020
	94 at Chicago Bears, Oct 03, 2021
Kickoff Returns	4 at Chicago Bears, Oct 03, 2021
	3 at Seattle Seahawks, Dec 13, 2020
	1 more at 3.
Kickoff Return Yards	100 at Seattle Seahawks, Dec 13, 2020

94 at Chicago Bears, Oct 03, 2021

2024 GXG REGULAR SEASON (PACKERS)

DATE OPPONENT	P/S	TK S A SK YDS INT PD FF	FR
09/06 at Eagles	Р	0 0 0 0.0 0.0 0 0 0	0
09/15 Colts	Р	0 0 0 0.0 0.0 0 0	0
09/22 at Titans	Р	0 0 0 0.0 0.0 0 0 0	0
09/29 Vikings	S	2 2 0 0.0 0.0 0 0 0	0
10/06 at Rams	Р	0 0 0 0.0 0.0 0 0 0	0
10/13 Cardinals	Р	0 0 0 0.0 0.0 0 0	0
10/20 Texans	Р	0 0 0 0.0 0.0 0 0 0	0
10/27 at Jaguars		INACTIVE/INJURY	
11/03 Lions	Р	0 0 0 0.0 0.0 0 0 0	0
11/17 at Bears	Р	0 0 0 0.0 0.0 0 0	0
11/24 49ers	Р	0 0 0 0.0 0.0 0 0	0
11/28 Dolphins	Р	0 0 0 0.0 0.0 0 0 0	0
12/05 at Lions		INACTIVE/INJURY	
12/15 at Seahawks	Р	0 0 0 0.0 0.0 0 0 0	0
12/23 Saints	Р	0 0 0 0.0 0.0 0 0	0
12/29 at Vikings	Р	0 0 0 0.0 0.0 0 0	0
01/05 Bears	Р	0 0 0 0.0 0.0 0 0 0	0
2024 TOTALS	15-1	2 2 0 0.0 0.0 0 0 0	0

Interceptions 1 at Minnesota Vikings, Dec 31, 2023 Special Teams Tackles 3 vs. Cleveland Browns, Dec 27, 2020 3 vs. Washington Football Team, Oct 18, 2020 Special Teams Forced Fumbles 1 vs. Dallas Cowboys, Nov 13, 2022

Solo Tackles 4 at Dallas Cowboys, Jan 14, 2024

Longest Kickoff Return 66 at Seattle Seahawks, Dec 13, 2020 52 vs. Minnesota Vikings, Oct 06, 2019 Kickoff Return Average 23.5 at Chicago Bears, Oct 03, 2021 Special Teams Tackles 3 vs. Cleveland Browns, Dec 27, 2020 3 vs. Washington Football Team, Oct 18, 2020



Ht: 6-1 | Wt: 219 | Born: January 11, 2000 | NFL Games Played/Started: 24/0 | Acquired: FA-24

AT A GLANC

- Originally signed by the Miami Dolphins as an undrafted free agent on May 12, 2023. Played in nine games for the Dolphins as
- so roking recording 19 carries for 106 yards (5.6 avg.), and appeared in a postseason contest. Spent four years at the University of California-Berkeley (2018-21) before spending one season at BYU (2022), where he registered 130 carries for 817 yards (6.3 avg.) and six TDs. His rushing average ranked No. 4 in single-season school history. 33

2024 SEASON: Appeared in 15 games, seeing time on offense and special teams...Rushed for 183 yards and a TD on 36 carries (5.1 arg.), and had 11 receptions for 69 yards (6.3 arg.)...Posted two tackles on special teams...Was signed to the Packers' practice squad on Sept. 3 and then was signed to the active roster on Sept. 17...At Tennessee (Sept. 22): Played four snaps on offense and three on special teams...Is and there on special teams...Is on offense and four on special teams...Is Anizona (Oct. 13): Appeared on six plays on special teams...At L.A. Rams (Oct. 6): Played eight snaps on special teams...Is. Anizona (Oct. 13): Appeared on 10 plays on offense and four on special teams...Is. Jacksonville (Oct. 27): Played 19 four snaps on four carries (5.3 avg.), including an 11-yard run with just under two minutes remaining to close out the win...Is. Houston (Oct. 20): Played eight snaps on offense and 14 on special teams...Is. Jacksonville (Oct. 27): Played 17 played 19 plays on special teams...Is. Detroit (Nov. 3): Appeared on 17 snaps on offense and four on special teams, carrying the ball two times for 13 yards (6.5 avg.)...Is. Setter (Nov. 3): Appeared on 17 snaps on offense and our on special teams...Is. Miami (Nov. 28): Played 15 snaps on offense, rushing for a Setter so there carries (2.3 avg.)....At Chicago (Nov. 17): Played 10 snaps and caught two passes for 13 yards (6.5 avg.)....IS. San Francisco (Nov. 24): Appeared on 25 offensive snaps, posting 11 rushing yards on four carries (2.8 avg.)....Where and there explores on special teams.....K. Miami (Nov. 28): Played 15 snaps on offense, rushing for a season-high 28 yards on three carries (9.3) along with two receptions for 1 yard (0.5 avg.)....K. San Francisco (10 or snaps on offense and 3-yard fereption.....K. Meared on 22 snaps on offense, rushing for a season-high 28 yards on three carries (3.3 avg.)....At Chicago (Nov. 17): Played 10 snaps and caught two passes for 13 yards (6.5 avg.)......K. San Francisco (10 c. 5): Appeared on 14 snaps on offense an 2024 SEASON: Appeared in 15 games, seeing time on offense and special teams...Rushed for 183 yards and a TD on 36 carries (5.1 rushing yards on eight carries (7.4 avg.).

CHRIS BROOKS' NFL REGULAR-SEASON RUSHING/RECEIVING STATISTICS

					RUS	SHING				REC	EIVING		
DATE	TEAM	GP	GS	NO.	YDS.	AVG.	LG	TD	NO.	YDS.	AVG.	LG	TD
2023	Dolphins	9	0	19	106	5.6	52	0	0	0	0.0	0	0
2024	Packers	15	0	36	183	5.1	23	1	11	69	6.3	15	0
NFL T	OTALS	24	0	55	289	5.3	52	1	11	69	6.3	15	0

CHRIS BROOKS' NFL POSTSEASON RUSHING/RECEIVING STATISTICS

					RU	SHING				REC	EIVING		
DATE	TEAM	GP	GS	NO.	YDS.	AVG.	LG	TD	NO.	YDS.	AVG.	LG	TD
2023	Dolphins	1	0	0	0	0.0	0	0	0	0	0.0	0	0
NFL T	DTALS	1	0	0	0	0.0	0	0	0	0	0.0	0	0

SINGLE-GAME HIGHS: RUSHING/RECEIVING

Rush Attempts	9 vs. Denver Broncos, Sep 24, 2023	Receiving Average	9.3 vs. Detroit Lions, Nov 03, 2024
	8 vs. Chicago Bears, Jan 05, 2025	Longest Receptions	15 vs. San Francisco 49ers, Nov 24, 2024
Rushing Yards	66 vs. Denver Broncos, Sep 24, 2023		13 vs. Detroit Lions, Nov 03, 2024
	59 vs. Chicago Bears, Jan 05, 2025	All-Purpose Yards	66 vs. Denver Broncos, Sep 24, 2023
Rushing Average	7.4 vs. Chicago Bears, Jan 05, 2025		59 vs. Chicago Bears, Jan 05, 2025
	7.3 vs. Denver Broncos, Sep 24, 2023	Most TDs	1 vs. New Orleans Saints, Dec 23, 2024
Longest Runs	52 vs. Denver Broncos, Sep 24, 2023	Scrimmage Yards	66 vs. Denver Broncos, Sep 24, 2023
	28 vs. Carolina Panthers, Oct 15, 2023		59 vs. Chicago Bears, Jan 05, 2025
Receptions	3 vs. Detroit Lions, Nov 03, 2024		
	2 vs. Miami Dolphins, Nov 28, 2024		
	1 more at 2.		
Receiving Yards	28 vs. Detroit Lions, Nov 03, 2024		
	15 vs. San Francisco 49ers, Nov 24, 2024		

2024 GXG REGULAR SEASON (PACKERS)

	NO RECOLAR O	,		RUS	SHING				REC	EIVING		
DATE	OPPONENT	P/S	NO.	YDS.	AVG.	LG	TD	NO.	YDS.	AVG.	LG	TD
09/06	at Eagles					PF	RACTICE S	QUAD				
09/15	Colts					PF	RACTICE S	QUAD				
09/22	at Titans	Р	3	3	1.0	3	0	0	0	0.0	0	0
09/29	Vikings	Р	0	0	0.0	0	0	0	0	0.0	0	0
10/06	at Rams	Р	0	0	0.0	0	0	0	0	0.0	0	0
10/13	Cardinals	Р	4	21	5.3	11	0	0	0	0.0	0	0
10/20	Texans	Р	0	0	0.0	0	0	0	0	0.0	0	0
10/27	at Jaguars	Р	4	16	4.0	8	0	1	1	1.0	1	0
11/03	Lions	Р	2	13	6.5	9	0	3	28	9.3	13	0
11/17	at Bears	Р	0	0	0.0	0	0	2	13	6.5	9	0
11/24	49ers	Р	4	11	2.8	5	0	1	15	15.0	15	0
11/28	Dolphins	Р	3	28	9.3	18	0	2	1	0.5	5	0
12/05	at Lions	Р	1	3	3.0	3	0	0	0	0.0	0	0
12/15	at Seahawks	Р	1	6	6.0	6	0	1	9	9.0	9	0
12/23	Saints	Р	6	23	3.8	8	1	1	2	2.0	2	0
12/29	at Vikings	Р	0	0	0.0	0	0	0	0	0.0	0	0
01/05	Bears	Р	8	59	7.4	23	0	0	0	0.0	0	0
2024 TOT	ALS	15-0	36	183	5.1	23	1	11	69	6.3	15	0



Ht: 6-3 | Wt: 296 | Born: May 8, 2000 | NFL Games Played/Started: 34/0 | Acquired: D6a-23

AT A GLANC

- Became the first Packers rookie to register four-plus sacks (four) and multiple fumble recoveries (two) in a season since LB Clay Matthews in 2009 and was one of only two NFL rookies to accomplish that feat during the 2023 season, joining Buccaneers LB YaYa Diaby,
- Became the first Green Bay rookie with two fumble recoveries in a season since CB Jaire Alexander in 2018. Finished his Bowling Green career with 27½ career sacks to rank No. 3 all-time in program history.
- 33
- 33
- Started all 52 games he played in over five seasons (2018-22) and served as a team captain for his final two seasons. Selected first-team All-American by Pro Football Focus, honorable mention All-American by Pro Football Network and first-team All-MAC (PFF, PFN) in 2022 and earned third-team All-MAC honors and honorable mention All-MAC (PFF) in 2021. »

2024 SEASON: Played in all 17 games, recording a career-high 24 tackles (14 solo), 3.5 sacks, four tackles for a loss, a career-best six quarterback hits, two passes defensed, a forced fumble and a career-high and team-leading three fumble recoveries...On special teams, blocked a field goal...Was the only player in the NFL with multiple fumble recoveries, a forced fumble and a blocked kick...Was the first NFL player to record those stats in back-to-back seasons since Texans DL J.J. Watt (2013-14)...Dating back to 2000, is one of only two Packers (S Marques Anderson) to post multiple fumble recoveries in both of his first two NFL seasons...At **Philadelphia (Sept. 6)**: Played 20 snaps on defense, recording a career-high four tackles (two solo). Also appeared on eight special teams snaps...**Vs. Indianapolis (Sept. 15)**: Played 23 snaps on defense and three on special teams...**At Tennessee (Sept. 22)**: Posted a solo tackle and a QB hit on 26 defensive snaps. Also played two special teams snaps...**Vs. Minnesota (Sept. 29)**: Played 27 snaps on defense, recording two tackles (one solo)...**At** LA. **Ams (Oct. 6)**: Played 46 snaps on defense, posting two tackles (one solo)...**At** LO ansmotor (15): Played 27 snaps on defense, recording two tackles (one solo)...**At** LA **Ams (Oct. 6)**: Played 46 snaps on defense, posting two tackles (one solo) a career-high 1.5 sacks, a tackle for a loss and three OB hits. Recorded a full sack of OB Matthew Stafford for a loss of 8 yards on third-and-6, forcing the Rams to punt early in the fourth quarter. Split a sack of Stafford with DL Preston Smith for a loss of was action on two special teams plays...**Vs. Arizona (Oct. 13)**: Appeared on 29 defensive snaps, snosting a solo tackle, a forced timble recover... The toplay... **At** Kerner and the recover in the ball at the Arizona 30 in the third on the recover ing the ball at the Arizona 30 in the third on the snaps on the cover ing the ball at the Arizona 30 in the third on the snaps on the snaps on the snaps on the snaps on the snaps on the snaps on the snaps on the snaps on the snaps on the snaps on the snaps on the snaps on the snaps on the snaps on the snaps on the s six quarterback hits, two passes defensed, a forced fumble and a career-high and team-leading three fumble recoveries... On special action on two special teams plays...Vs. Arizona (Oct. 13): Appeared on 29 defensive snaps, posting a solo tackle, a forced fumble and a fumble recovery. Tackled QB Kyler Murray and forced him to fumble, recovering the ball at the Arizona 30 in the third quarter...Vs. Houston (Oct. 20): Played 22 snaps on defense and five on special teams...At Jacksonville (Oct. 27): Recorded two tackles (both assists) on 23 defensive snaps. Also saw action on five special teams snaps...Vs. Detroit (Nov. 3): Played 15 snaps on defense and eight on special teams...At Chicago (Nov. 17): Played 29 snaps on defense, recording two tackles (both assists) on 23 defensive snaps. Also saw action on five special teams snaps...Vs. Detroit (Nov. 3): Played 15 snaps on defense and eight on special teams...At Chicago (Nov. 17): Played 29 snaps on defense, recording two tackles (both solo). On special teams, blocked the Bears' game-winning field-goal attempt to seal the victory for Green Bay. Named the NFC Special Teams Player of the Week for Week 11...Vs. San Francisco (Nov. 24): Appeared on 20 defensive snaps, recording an assisted tackle and a fumble recovery. Recovered a fumble in the fourth quarter when CB Keisean Nixon knocked the ball loose from RB Christian MCCaffrey. Also saw action on five special teams snaps...Vs. Miami (Nov. 28): Played 26 defensive snaps, necording a pass defensed. Broke up a pass intended for WR Tyreek Hill on second-and-15. Also appeared on four special teams snaps....At Detroit (Dec. 5): Appeared on 20. defensive snaps....At Detroit defensed. Broke up a pass intended for WR Tyreek Hill on second-and-15. Also appeared on four special teams snaps...At Detroit (Dec. 5): Appeared on 25 defensive snaps, recording an assisted tackle when he helped DL Devonte Wyatt stop RB David Montgomery after a gain of only a yard to bring up third-and-long. Also played eight special teams snaps...At Seattle (Dec. 15): Played 27 snaps on defense and recorded a sack of QB Sam Howell for a loss of 6 yards in the fourth quarter. Also saw action on nine special teams snaps...Xe. New Orleans (Dec. 23): Played 29 snaps on defense, helping secure the first shutcut in the NFL this season and Green Bay's first since a 17-0 win vs. Seattle on Nov. 14, 2021. Also appeared on four special teams snaps...At Minnesota (Dec. 29): Played 30 snaps on defense, recording three tackles (two solo), a sack, a tackle for a loss, a QB hit, a pass defensed and a fumble recovery. Sacked QB Sam Darnold for a loss of 5 yards late in the second quarter. Broke up a pass intended for RB Aaron Jones on the Vikings' first drive of the second half. Later in the third quarter, recovered a fumble recovery. Sacked QB Sam Darnold for a loss of 5 yards later. Also saw action on 10 special teams snaps...Vs. Chicago (Jam. 5): Played 25 snaps on defense, necording tour tackles (three solo) and a tackle for a loss. Tackled RB Roschon Johnson for a loss of 5 yards on a pass play on third down, forcing the Bears to punt in the fourth quarter. Also appeared on 10 special teams plays. 10 special teams plays.

REGULAR-SEASON COMPARISON: DEFENSIVE - PHILADELPHIA EAGLES

				1	ACKLES								N	AISC	
DATE	OPP	W/L	GP/GS	TOT	SOLO	ASST	SACK	YDS.	INT	TFL	PD	QBH	TD	FF	FR
9/6/24	GB @ PHI	Ĺ	Р	4	2	2	0.0	0.0	0	0	0	0	0	0	0
TOTALS		0/1	1/0	4	2	2	0.0	0.0	0	0	0	0	0	0	0

KARL	BROOK	S' NFL REGI	ULAR-	SE	ASC	DN E	DEFE	NS	IVE S	STAT	ris1	rics														
						T/	CKL	ES			IN	TERC	EPT		IS		_					ST			MI	SC
YEAR	TEAM	GP	GS TK	S	Α	TFL	YDS	SK	YDS	QBH	NO	YDS	LG	TD	PD	FF	FR	TD	YDS	TK	S	Α	FF	FR	S	Α
2023	Packers	17	0 20	12	8	6	34	4.0	31.0	5	0	0	0	0	4	1	2	0	0	0	0	0	0	0	0	0
2024	Packers	17	0 24	14	10	4	24	3.5	22.5	6	0	0	0	0	2	1	3	0	0	0	0	0	0	0	0	0
NFL T	DTALS	34	0 44	26	18	10	58	7.5	53.5	11	0	0	0	0	6	2	5	0	0	0	0	0	0	0	0	0

KARL BROOKS' NFL POSTSEASON DEFENSIVE STATISTICS

							TACKI	ES			IN	ITERC	EPT	101	S							S 1	Γ		MI	SC
YEAR	TEAM	GP	GS	ΤK	S	A TF	L YDS	SK	YDS	QBH	NO	YDS	LG	TD	PD	FF	FR	TD	YDS	TK	S	Α	FF	FR	S	Α
2023	Packers	2	0	3	0	3	0 0	0.0	0.0	1	0	0	0	0	0	0	0	0	0	0	0	0	0	0	0	0
NFL T	DTALS	2	0	3	0	3	0 0	0.0	0.0	1	0	0	0	0	0	0	0	0	0	0	0	0	0	0	0	0

SINGLE-GAME HIGHS: DEFENSIVE

Total Tackles	4 vs. Chicago Bears, Jan 05, 2025
	4 at Philadelphia Eagles, Sep 06, 2024
Solo Tackles	3 vs. Chicago Bears, Jan 05, 2025
	2 at Minnesota Vikings, Dec 29, 2024
	5 more at 2.
Sacks	1.5 at Los Angeles Rams, Oct 06, 2024
	1.0 at Minnesota Vikings, Dec 29, 2024
	5 more at 1.0.
Passes Defensed	2 vs. Los Angeles Rams, Nov 05, 2023
	1 at Minnesota Vikings, Dec 29, 2024
	3 more at 1.

SINGLE-GAME HIGHS - POSTSEASON: DEFENSIVE

Total Tackles

2 at Dallas Cowboys, Jan 14, 2024

0004	CVC	DECH	A 10	CE A	CON	(DA	OVED	C)

2024 GXG REGU	AR SEA	50	N (PP	CR	EKS	5)			
DATE OPPONENT	P/S	TK	S	Α	SK	YDS	INT	PD	FF	FR
09/06 at Eagles	Р	4	2	2	0.0	0.0	0	0	0	0
09/15 Colts	Р	0	0	0	0.0	0.0	0	0	0	0
09/22 at Titans	Р	1	1	0	0.0	0.0	0	0	0	0
09/29 Vikings	Р	2	1	1	0.0	0.0	0	0	0	0
10/06 at Rams	Р	2	1	1	1.5	11.5	0	0	0	0
10/13 Cardinals	Р	1	1	0	0.0	0.0	0	0	1	1
10/20 Texans	Р	0	0	0	0.0	0.0	0	0	0	0
10/27 at Jaguars	Р	2	0	2	0.0	0.0	0	0	0	0
11/03 Lions	Р	0	0	0	0.0	0.0	0	0	0	0
11/17 at Bears	Р	2	2	0	0.0	0.0	0	0	0	0
11/24 49ers	Р	1	0	1	0.0	0.0	0	0	0	1
11/28 Dolphins	Р	0	0	0	0.0	0.0	0	1	0	0
12/05 at Lions	Р	1	0	1	0.0	0.0	0	0	0	0
12/15 at Seahawks	Р	1	1	0	1.0	6.0	0	0	0	0
12/23 Saints	Р	0	0	0	0.0	0.0	0	0	0	0
12/29 at Vikings	Р	3	2	1	1.0	5.0	0	1	0	1
01/05 Bears	Р	4	3	1	0.0	0.0	0	0	0	0
2024 TOTALS	17-0	24	14	10	3.5	22.5	0	2	1	3

Forced Fumbles

Fumble Recoveries

Tackles For Loss

1 vs. Arizona Cardinals, Oct 13, 2024 1 at Detroit Lions, Nov 23, 2023 1 at Minnesota Vikings, Dec 29, 2024 1 vs. San Francisco 49ers, Nov 24, 2024

1 vs. San Francisco 496rs, Nov 24, ...3 more at 1. 2 vs. Chicago Bears, Jan 07, 2024 1 vs. Chicago Bears, Jan 05, 2025 ...7 more at 1.



Ht: 5-10 | Wt: 198 | Born: September 5, 2002 | NFL Games Played/Started: 15/11 | Acquired: D2b-24

AT A GLANC

- » Appeared in 40 games with 22 starts at defensive back for the Bulldogs, finishing his career with 114 tackles (80 solo), eight tackles for a loss, 3½ sacks, four interceptions, 12 passes defensed and a fumble recovery. Earned second-team All-Southeastern Conference honors from *The Associated Press* in 2023 after ranking No. 3 on the team
- 33 with a career-high 56 tackles (39 solo) while adding two INTs and seven passes defensed. Was named the Defensive MVP of the 2022 College Football Playoff national title game after posting two INTs and a fumble
- recovery against TCU.
- Appeared in 14 contests with 10 starts in 2022, posting 46 tackles (33 solo), a career-high 31/2 sacks, a career-best seven
- Appealed In 14 contests with 10 starts in 2022, pushing 40 dates (35 stud), a careering 5/2 starts, a
- » tackles for a loss. 10 passes defensed and two sacks as a senior in 2020.

tackles for a loss, 10 passes defensed and two sacks as a senior in 2020.
2024 SEASON: Played in 15 games, making 11 starts and recording 85 tackles (57 solo), two tackles for a loss, a pass defensed and a fumble recovery...Was tied for No. 4 on the team in tackles...Finished No. 4 on the team with five special teams tackles...Was inactive for two games (Week 15-16) due to an ankle injury... Af Philadelphia (Sept. 6): Started and played 17 6 snaps on defense in the NFL debut, finishing tied for the team lead with 11 tackles (seven solo). His 11 tackles were the most by a rookie defensive back in the NFL debut, finishing tied for the team lead with 11 tackles (seven solo). His 11 tackles were the most by a rookie defensive back in the NFL in a season opener since Dolphins CB Xavien Howard (11) in 2016. Also saw action on 15 special teams snaps. Became just the sixth rookie safety to start in Week 1 for the Packers since the 1970 merger and the first since S Darnell Savage at Chicago in 2019...Vs. Indianapolis (Sept. 15): Started and played 42 snaps on defense, posting five tackles (three solo) and his first career tackle for a loss. Chased down RB Aaron Jones and played 57 snaps on defense, necording seven tackles (two solo) and his first career tackle for a loss. Chased down RB Aaron Jones and recorded a tackle on kickoff coverage...Vs. Houston (Oct. 20): Played 29 snaps on defense, recording seven tackles (two solo) and his first career tackle for a loss. Chased down RB Aaron Jones and recorded a tackle on kickoff coverage...Vs. Houston (Oct. 20): Played 29 snaps on defense and 12 on special teams on kickoff coverage...Vs. Atizona (Oct. 13): Started and played 54 snaps on defense, posting a tackle on kickoff coverage...Vs. Houston (Oct. 20): Played 29 snaps on defense and 12 on special teams, recording four tackles (three solo). Also save action on eight second and kees (six sol). Also save action on eight special teams snaps...Vs. San Francisco (Nov. 24): Started and played 45 snaps on defense, reco game. Also appeared on six special teams snaps.

REGULAR-SEASON COMPARISON: DEFENSIVE - PHILADELPHIA EAGLES

				1	ACKLES								N	AISC	
DATE	OPP	W/L	GP/GS	TOT	SOLO	ASST	SACK	YDS.	INT	TFL	PD	QBH	TD	FF	FR
9/6/24	GB @ PHI	Ĺ	S	11	7	4	0.0	0.0	0	0	0	0	0	0	0
TOTALS		0/1	1/1	11	7	4	0.0	0.0	0	0	0	0	0	0	0

JAVON BULLARD'S NFL REGULAR-SEASON DEFENSIVE STATISTICS

	TACKLES INTERCEPTIONS															ST			MI	SC							
YEAR	TEAM	GP	GS	ΤK	S	Α	TFL	YDS	SK	YDS	QBH	NO	YDS	LG	TD	PD	FF	FR	TD	YDS	TK	S	Α	FF	FR	S	Α
2024	Packers	15	11	85	57	28	2	6	0.0	0.0	0	0	0	0	0	1	0	1	0	3	5	4	1	0	0	0	0
NFL TO	DTALS	15	11	85	57	28	2	6	0.0	0.0	0	0	0	0	0	1	0	1	0	3	5	4	1	0	0	0	0

SINGLE-GAME HIGHS: DEFENSIVE

Total Tackles	11 at Minnesota Vikings, Dec 29, 2024
	11 at Philadelphia Eagles, Sep 06, 2024
Solo Tackles	9 at Minnesota Vikings, Dec 29, 2024
	7 at Philadelphia Eagles, Sep 06, 2024
Passes Defensed	1 vs. Indianapolis Colts, Sep 15, 2024

Fumble Recoveries Tackles For Loss

Special Teams Tackles

1 vs. Chicago Bears, Jan 05, 2025 1 vs. Chicago Bears, Jan 05, 2025 1 vs. Minnesota Vikings, Sep 29, 2024 1 vs. Miami Dolphins, Nov 28, 2024 1 vs. Detroit Lions, Nov 03, 2024 ...3 more at 1.

2024 GXG REGULAR SEASON (PACKERS)

2024 GAG REGOLAR SEASON (PACKERS)												
DATE OPPONENT	P/S	TK	S	Α	SK	YDS	INT	PD	FF	FR		
09/06 at Eagles	S	11	7	4	0.0	0.0	0	0	0	0		
09/15 Colts	S	5	3	2	0.0	0.0	0	1	0	0		
09/22 at Titans	S	0	0	0	0.0	0.0	0	0	0	0		
09/29 Vikings	S	4	2	2	0.0	0.0	0	0	0	0		
10/06 at Rams	S	7	4	3	0.0	0.0	0	0	0	0		
10/13 Cardinals	S	7	6	1	0.0	0.0	0	0	0	0		
10/20 Texans	Р	4	3	1	0.0	0.0	0	0	0	0		
10/27 at Jaguars	Р	5	3		0.0	0.0	0	0	0	0		
11/03 Lions	S	4	3	1	0.0	0.0	0	0	0	0		
11/17 at Bears	S	8	6	2	0.0	0.0	0	0	0	0		
11/24 49ers	S	7	6	1	0.0	0.0	0	0	0	0		
11/28 Dolphins	S	3	2	1	0.0	0.0	0	0	0	0		
12/05 at Lions	Р	4	1		0.0	0.0	0	0	0	0		
12/15 at Seahawks				IN	IACT	IVE/I	NJUI	RY				
12/23 Saints		INACTIVE/INJURY										
12/29 at Vikings	Р	11	9	2	0.0	0.0	0	0	0	0		
01/05 Bears	S	5	2	3	0.0	0.0	0	0	0	1		
2024 TOTALS	15-11	85	57	28	0.0	0.0	0	1	0	1		



Ht: 6-3 | Wt: 314 | Born: October 4, 1995 | NFL Games Played/Started: 140/126 | Acquired: D1-16

AT A GLAI

- 33 Has earned three trips to the Pro Bowl (2019, 2021, 2023), joining Henry Jordan (1960-61, 1963, 1966) as the only Packers defensive tackles to make three-plus Pro Bowls
- 33 With 35 career sacks, passed LB Bryce Paup (321/2) for No. 10 on Green Bay's all-time list (since 1982). Trails LB Tony Bennett (36) for the No. 9 spot on the list.
- Has five career postseason sacks, No. 4 in team history (since 1982) and No. 6 in the NFL from 2019-23
- 33 Has led or tied for the lead on the defensive line in tackles in seven of his eight years with the Packers. His 34 sacks from 2017-23 ranked No. 2 on the team over that span (LB Preston Smith, 41½) and his seven forced fumbles
- 33 led the Packers
- Earned third-team All-America honors from The Associated Press and first-team All-Pacific-12 recognition from the coaches and media as a junior at UCLA in 2015.

2024 SEASON: Started all 17 contests for the third straight season, posting 37 tackles (20 solo), a sack, two fumble recoveries (tied 2024 SEASON: Started all 17 contests for the third straight season, posting 37 tackles (20 solo), a sack, two fumble recoveries (tied career high from 2016 and 2018), four tackles for a loss, two passes defensed and five QB hits, and tied for No. 2 on the team with 27 NextGenStat QB pressures (TruMedia)...Posted nine games with multiple QB pressures this season, including four with three pressures...With eight career fumble recoveries, is tied for No. 2 among defensive linemen since 2016 (Stathead.com)...At Philadelphia (Sept. 6): Led the defensive line with 55 snaps played, recording two tackles (one solo) and tied for the team lead with three NGS QB pressures (No. 2 on the team)...At Tennessee (Sept. 22): Saw action on 34 defensive snaps, recording a tackle (solo) and a NGS QB pressures...Vs. Indianapolis (Sept. 15): Played 35 defensive snaps, registering three tackles (two solo) and three NGS QB pressures (No. 2 on the team)...At Tennessee (Sept. 22): Saw action on 34 defensive snaps, recording a tackle (solo) and a NGS QB pressure...Vs. Minnesota (Sept. 29): Led the defensive line with 55 snaps played, posting a season-high four tackles (three solo), two of which were for no gain and one for a gain of a yard. Also posted two NGS QB pressures...At L.A. Rams (Oct. 6): Led the defensive line with 55 snaps played, necording thos CB pressures. Both QB hits resulted in incompletions...Vs. Arizona (Oct. 13): Played 44 defensive snaps to lead the defensive line, registering a tackle (assist), two NGS QB pressures. (Ide to the inside to map hayed, recording two tackles (one no he he heat the tackle to the inside to the mode to map hayed, recording two tackles (one no NB twee MUrray fumble). QB pressures (tied for the team lead) and a fumble recovery when he beat the tackle to the inside to jump on QB Kyler Murray fumble (Oct. 20): Led the defensive line with 47 snaps played, recording four tackles (vision), two tackles for a loss and a NGS QB pressure when he beat the guard inside on a stothed exchange with guard tackles (two solo), two tackles for a loss and a NGS QB pressure when he beat the guard inside on a stoth and made QB CJ. Stroud side-step before he was sacked by LB Eric Wilson early in the third quarter. Both TFLs came on first downs and totaled a loss of 3 yards...**At Jacksonville (Qct. 27)**: Played 35 defensive in the third quarter. Both TFLs came on first downs and totaled a loss of 3 yards...Åt Jacksonville (Oct. 27): Played 35 defensivé snaps and posted three tackles (one solo). Beat the left guard and chased down the line to combine with DL Lukas Van Ness to tackle RB Tank Bigsby for a loss of a yard...Vs. Detroit (Nov. 3): Led the defensive line with 37 snaps played, recording an NGS OB pressure when he pushed the guard straight back on the play where DL Arron Mosby and DL Rashan Gary came from each edge to sack QB Jared Goff...At Chicago (Nov. 10): Led the defensive line with 48 snaps played...Vs. San Francisco (Nov. 24): Played 32 defensive snaps, recording two tackles (both assists), a QB hit, two NGS QB pressures and recovered a fumble early in the fourth quarter at the San Francisco 16, setting up a TD by the Packers a few plays later to go up, 31-10...VS. Niami (Nov. 28): Led the defensive line with 45 snaps played, registering a tackle (solo), a sack, a QB hit, a tackle for a loss and three NGS OB pressures. With just under five minutes to play in the game, beat the guard and used one hand to sack OB Tua Tagovailoa for a loss of 7 yards...At Detroit (Dec. 5): Led the defensive line with 52 snaps played and finished No. 4 on the team with a scaon-high eight tackles (five solo), a tackle for a loss and a NGS OB pressure. With Detroit on the GB 1 late in the second quarter, sliced trough the line to the left and teamed with DL Rashan Gary to take down RB David Montgomery for a loss of a yard on third-and-goal...At Seattle (Dec. 15): Led the defensive snaps, recording two tackles (one solo), and third, apass defensed and a NGS OB pressure...Vs. New Orleans (Dec. 29): Saw action on 20 defensive snaps, recording two tackles (one solo) and two NGS OB pressures...At Minnesota (Dec. 29): Led the defensive line with 44 snaps played, recording to tackle (sone solo). and third snaps defensed and three NGS OB pressure...Vs. Chicago (Jan. 5): Saw action on 28 defensive snaps, recording two tackles (one solo). 5): Saw action on 28 defensive snaps, recording two tackles (one solo).

REGULAR-SEASON COMPARISON: DEFENSIVE - PHILADELPHIA EAGLES

				1	ACKLES								Ν	AISC	
DATE	OPP	W/L	GP/GS	TOT	SOLO	ASST	SACK	YDS.	INT	TFL	PD	QBH	TD	FF	FR
11/28/16	GB @ PHI	Ŵ	Р	0	0	0	0.0	0.0	0	0	0	0	0	0	0
9/26/19	GB vs. PHI	L	S	7	3	4	0.0	0.0	0	1	0	0	0	0	0
12/6/20	GB vs. PHI	W	S	3	2	1	0.0	0.0	0	0	0	0	0	0	0
11/27/22	GB @ PHI	L	S	1	1	0	0.0	0.0	0	0	0	0	0	0	0
9/6/24	GB @ PHI	L	S	2	1	1	0.0	0.0	0	0	0	0	0	0	0
TOTALS		2/3	5/4	13	7	6	0.0	0.0	0	1	0	0	0	0	0

KENN	IY CLARK	('S NFL RE	GUL	AR-S	EAS	ON E	EFE	NSIV	E ST/	ATISTI	CS												
	TACKLES												INTERCEPTIONS										
YEAR	TEAM	GP	GS	TK	S	Α	TFL	YDS	SK	YDS	QBH	NO	YDS	LG	TD	PD	FF	FR	TD	YDS			
2016	Packers	16	2	33	14	19	1	1	0.0	0.0	2	0	0	0	0	2	0	2	0	2			
2017	Packers	15	15	78	39	39	6	24	4.5	26.5	6	0	0	0	0	1	2	0	0	0			
2018	Packers	13	13	73	46	27	11	48	6.0	43.0	9	0	0	0	0	3	1	2	0	0			
2019	Packers	16	16	89	52	37	11	34	6.0	36.5	28	0	0	0	0	0	1	0	0	0			
2020	Packers	13	13	42	28	14	3	14	2.0	12.0	6	0	0	0	0	0	0	0	0	0			
2021	Packers	16	16	48	27	21	6	34	4.0	46.0	13	0	0	0	0	0	0	1	0	0			
2022	Packers	17	17	53	27	26	5	17	4.0	24.0	10	0	0	0	0	0	1	1	0	0			
2023	Packers	17	17	44	22	22	9	47	7.5	48.5	16	0	0	0	0	3	2	0	0	0			
2024	Packers	17	17	37	20	17	4	11	1.0	7.0	5	0	0	0	0	2	0	2	0	0			
NFL T	OTALS	140	126	497	275	222	56	230	35.0	243.5	95	0	0	0	0	11	7	8	0	2			

POSTSEASON DEFENSIVE STATISTICS

	TACKLES INTERCEPTIONS																			
YEAR	TEAM	GP	GS	TK	S	Α	TFL	YDS	SK	YDS	QBH	NO	YDS	LG	TD	PD	FF	FR	TD	YDS
2016	Packers	3	0	9	5	4	1	2	0.0	0.0	0	0	0	0	0	0	0	0	0	0
2019	Packers	2	2	7	5	2	1	2	1.0	2.0	3	0	0	0	0	0	0	0	0	0
2020	Packers	2	2	11	6	5	2	11	2.5	15.5	3	0	0	0	0	0	0	0	0	0
2021	Packers	1	1	6	4	2	1	6	1.0	6.0	2	0	0	0	0	0	0	0	0	0
2023	Packers	2	2	7	4	3	1	1	0.5	3.5	2	0	0	0	0	0	0	0	0	0
NFL T	OTALS	10	7	40	24	16	6	22	5.0	27.0	10	0	0	0	0	0	0	0	0	0

SINGLE-GAME HIGHS: DEFENSIVE

Total Tackles Solo Tackles	10 at Washington Redskins, Sep 23, 2018 10 at Minnesota Vikings, Oct 15, 2017 7 vs. Arizona Cardinals. Dec 02, 2018	Forced Fumbles	1 at Chicago Bears, Sep 10, 2023 1 vs. Minnesota Vikings, Jan 01, 2023 4 more at 1.
SUIU TAURIUS	7 at Washington Redskins, Sep 23, 2018 1 more at 7.	Fumble Recoveries	1 vs. Arizona Cardinals, Oct 13, 2024 1 vs. Minnesota Vikings, Jan 01, 2023
Sacks	2.0 vs. Tampa Bay Buccaneers, Dec 17, 2023		5 more at 1.
	2.0 at Tampa Bay Buccaneers, Sep 25, 2022 4 more at 2.0.	Tackles For Loss	4 at Los Angeles Rams, Oct 28, 2018 3 vs. Chicago Bears, Dec 15, 2019
Passes Defensed	1 at Minnesota Vikings, Dec 29, 2024 1 at Seattle Seahawks, Dec 15, 2024 9 more at 1.	Longest Opp Fumble Return	2 vs. New York Giants, Oct 09, 2016
SINGLE-GAM	IE HIGHS - POSTSEASON: DEFENSIVE		

Total Tackles	8 vs. Tampa Bay Buccaneers, Jan 24, 2021
	6 vs. San Francisco 49ers, Jan 22, 2022
Solo Tackles	5 vs. Tampa Bay Buccaneers, Jan 24, 2021
	4 vs. San Francisco 49ers, Jan 22, 2022

Sacks	1.5 vs. Los Angeles Rams, Jan 16, 2021 1.0 vs. San Francisco 49ers, Jan 22, 2022 2 more at 1.0.
Tackles For Loss	1 vs. San Francisco 49ers, Jan 22, 2022 1 vs. Tampa Bay Buccaneers, Jan 24, 2021 3 more at 1.

2024 GXG REGULAR SEASON (PACKERS)

DATE OPPONENT	P/S	TK	S	A	SK	YDS	ÍNT	PD	FF	FR
09/06 at Eagles	S	2	1	1	0.0	0.0	0	0	0	0
09/15 Colts	S	3	2	1	0.0	0.0	0	0	0	0
09/22 at Titans	S	1	1	0	0.0	0.0	0	0	0	0
09/29 Vikings	S	4	3	1	0.0	0.0	0	0	0	0
10/06 at Rams	S	2	1	1	0.0	0.0	0	0	0	0
10/13 Cardinals	S	1	0	1	0.0	0.0	0	0	0	1
10/20 Texans	S	4	2	2	0.0	0.0	0	0	0	0
10/27 at Jaguars	S	3	1	2	0.0	0.0	0	0	0	0
11/03 Lions	S	0	0	0	0.0	0.0	0	0	0	0
11/17 at Bears	S	0	0	0	0.0	0.0	0	0	0	0
11/24 49ers	S	2	0	2	0.0	0.0	0	0	0	1
11/28 Dolphins	S	1	1	0	1.0	7.0	0	0	0	0
12/05 at Lions	S	8	5	3	0.0	0.0	0	0	0	0
12/15 at Seahawks	S	1	1	0	0.0	0.0	0	1	0	0
12/23 Saints	S	2	1	1	0.0	0.0	0	0	0	0
12/29 at Vikings	S	1	0	1	0.0	0.0	0	1	0	0
01/05 Bears	S	2	1	1	0.0	0.0	0	0	0	0
2024 TOTALS	17-17	37	20	17	1.0	7.0	0	2	0	2



Ht: 6-2 | Wt: 229 | Born: November 17, 2001 | NFL Games Plaved/Started: 14/4 | Acquired: D2a-24

AT A GLANC

- Saw action in 45 games with 21 starts in four seasons (2020-23) at Texas A&M, recording 205 tackles (111 solo), 30½ tackles for a loss, 8½ sacks, 17 OB hurries, two interceptions, eight passes defensed, three forced fumbles and two fumble recoveries. Received first-team All-America honors from the Walter Camp Football Foundation, *The Associated Press* and the American Football Coaches Association to become a consensus All-America selection in 2023. Also earned first-team All-America 33 accolades from The Athletic, ESPN and CBS Sports.
- 33 Earned first-team All-SEC honors from the league's coaches in 2023 and was named the Defensive MVP at the annual team hanquet
- Played in 23 total games in 2021-22, making nine starts and finishing No. 4 on the team in tackles in each of those seasons with 58 in 2021 and 61 in 2022.
- Selected by the Packers with the first of two picks in the second round (No. 45 overall) of the 2024 NFL Draft, becoming just the second Texas A&M linebacker to be drafted by Green Bay (Johnny Holland, second round, No. 41 overall, 1987). Was a three-year letterwinner at Covington (La.) High School, where he played running back and linebacker.
- »

2024 SEASON: Played in 14 games with four starts, recording 77 tackles (48 solo), 3.5 sacks, 13 tackles for a loss, seven quarterback hits, four passes defensed, an interception, a forced fumble and two fumble recoveries...Was one of four players in the NFL this season with 13-plus tackles for a loss, three-plus sacks, an INT, a fumble recovery and a forced fumble...Became the first rookie to hit those marks in a season since 49ers DL Nick Bosa in 2019...Is the only Green Bay rookie and the third NFL rookie to accomplish that feat since 2000...Posted the most tackles for a loss by a Green Bay rookie since LB Clay Matthews (17) in 2009...Led the team with 10 special teams tackles...Is the only NFL player since 2000 with 13-plus tackles for a loss and 10-plus special teams tackles in a season (TruMedia)...Led the team in tackles for a loss...Ranked No. 5 on the team in tackles, No. 4 in passes defensed, tied for No. 4 in QB hits and tied for No. 5 in sacks...Was inactive for three games (Week 12-14) with a hamstring pluyer. **All Playden bits Res** for a loss of the determine tackles for solo accomplish that solve to season (Yande bits NEL debut claying 11 snaps on defense and recording three tackles (Veek 12-14) with a hamstring solve that the season (TruMedia)... injury...At Philadelphia (Sept. 6): Made his NFL debut, playing 11 snaps on defense and recording three tackles (two solo) and a pass defensed. Broke up a pass intended for WR A.J. Brown on the first play of the fourth quarter. Also saw action on seven special teams snaps and made a tackle on kickoff coverage that pinned Philadelphia inside its own 20...Vs. Indianapolis (Sept. 12): teams snaps and made a tackle on kickoff coverage that pinned Philadelphia inside its own 20...Vs. Indianapolis (Sept. 15): Appeared on seven defensive snaps, recording a solo tackle. Also played five snaps on special teams...At Tennessee (Sept. 22): Played 18 snaps on defense, recording three tackles (all assist), a QB hit and his first career shared sack. Combined with DL Kingsley Enagbare to sack QB Will Levis for a loss of 11 yards on third-and-long, forcing Tennessee to punt in the fourth quarter. Also played six snaps on special teams, recording a tackle on kickoff coverage...Vs. Minnesota (Sept. 29): Recorded his first career tackle for a loss and fumble recovery and posted four tackles (all solo) on 21 defensive snaps. In the fourth quarter, recovered QB Sam Darnold's fumble that was forced by CB Keisean Nixon and returned it 4 yards to set up the Packers' offense to score two plays later, making it a one-score game with 10:16 left. On Minnesota's next drive, tackle Darnold for a loss of 5 yards and helped hold the Vikings to just a field goal. Also saw action on five special teams plays...At L.A. Rams (Oct. 6): Played 30 snaps on defense, recording five tackles (three solo), his first career full sack, a tackle tor a loss and two QB hits. Sacked QB Matthew Stafford for a loss of 9 yards on third-and-long in the second quarter, forcing the Rams to punt. Pressured Stafford on the Rams' final offensive play of the game, a pass on fourth-and-5 that fell incomplete and forced a turnover on downs to seal the game...Vs. Arizona (Oct. 13): Recorded a career-high seven tackles (five solo) on 38 defensive snaps. Also played seven naps on special teams, posting a tackle on kickoff coverage...Vs. Houston (Oct. 20): Played 41 snaps on defense, recording three tackles (two solo) and a career-high two tackles for a loss. Tackled RB Joe Mixon for a loss on back-to-back plays on the Texars' final drive of the game to help hold Houston to a field goal. Also saw action on four special teams plays....At Jacksonvillie (Oct to a field goal. Also saw action on four special teams plays...**At Jacksonville (Oct. 27)**: Made his first career start with LB Quay Walker (concussion) sidelined, playing 34 defensive snaps and recording a career-best eight tackles (three solo), a sack, a tackle for a loss, a QB hit, a pass defensed and his first career forced fumble. Became the first Green Bay rookie since 2000 to post eight-plus tackles, a sack, a forced fumble and a pass defensed in a game. In the fourth quarter, forced QB Trevor Lawrence to fumble when he sacked him, and the ball was recovered by DL Devonte Wyatt at the Jacksonville 5, leading to a Green Bay touchdown two plays later. On the Jaguars' next series, broke up a pass intended for WR Christian Kirk on third-and-long and Jacksonville had to punt. Also saw action on seven special teams plays, recording a tackle on kickoff coverage. Earned NFC Defensive Player of the Week for Week 8 for action on seven special teams plays, recording a tackle on kickoff coverage. Earned NFC Defensive Player of the Week for Week 8 for his performance... Vs. Detroit (Nov. 3): Played 38 snaps on defense, recording six tackles (three solo). Also saw action on five special teams plays... At Chicago (Nov. 17): Played 51 snaps on defense, recording seven tackles (four solo). Also apaered on eight special teams snaps, recording a tackle on kickoff coverage... Vs. San Francisco (Nov. 24): Inactive (hamstring)... Vs. Miami (Nov. 28): Inactive (hamstring)... At Detroit (Dec. 5): Haved 54 snaps on defense, recording seven tackles (four solo). Also apaered on eight cakles (four solo). At Detroit (Dec. 5): Inactive (hamstring)... At Seattle (Dec. 15): Played 34 snaps on defense, recording five tackles (four solo). As ack, two tackles for a loss, two 0B hits, a career-high two passes defensed and his first career INT. Became the first Green Bay rookie with a sack and an INT in a game since DL Esera Tuaolo on Oct. 27, 1991. Joined Matthews (Nov. 7, 2010, vs. Dallas) as the only Packers since 2000 to post a sack, an INT, two passes defensed and how tackles for a loss, in a game, and is the solandws to punt on their first possession of the game. In the fourth quarter, broke up a pass intended for WR Jaxon Smith-Nijoba and made his first career pick on a pass intended for TE Noah Fant, returning it 22 yards. Also posted a tackle for a loss on the final play of the game, tackling RB George Holani for a loss of a yard. Appeared on eight special teams snaps, recording eight tackles (six solo) and a tackle for a loss. New Orleans (Dec. 23): Started and played 39 snaps on defense, recording eight tackles (six solo) and a tackle for a loss. Memosta 29: Started and played 39 snaps on defense, recording eight tackles (six solo) and a tackle for a loss. Memosta 29: Started and played 39 snaps on defense, recording eight tackles (six solo) and a tackle for a loss... 43: Started and played 39 snaps on defenses, recording eight tackles (six the second quarter. Also saw action on four special teams snaps, leading the team with two tackles... At Minnesota (Dec. 29): Started and played 71 of 72 snaps on defense, recording a career-high 10 tackles (seven solo) and a career-best four tackles for a loss. and played 71 of 72 snaps on defense, recording a career-high 10 tackles (seven solo) and a career-best four tackles for a loss. Became the first Green Bay rookie to record four tackles for a loss in a game since 2000. Became the first rookie in the NFL to register four tackles for a loss in a game since Cowboys LB Micah Parsons did so at Minnesota on Oct. 31, 2021 (TruMedia). Joins Matthews (seven tackles for a loss in Weeks 13-15 in 2009) as the only Green Bay rookies to post seven tackles for a loss over a three-game span (Weeks 15-17). Is the first NFL rookie to accomplish that feat since Parsons (eight tackles for a loss over a three-game span (Weeks 15-17). Is the first NFL rookie to accomplish that feat since Parsons (eight tackles for a loss over a three-game rackled RB Ty Chandler for a loss of 4 yards on second-and-12, leading to third-and-long that was not converted and a missed FG on fourth down. Also appeared on 12 special teams snaps, posting a tackle on kickoff coverage...**Vs. Chicago (Jan. 5)**: Started and played 58 maps on defense, recording a team-high seven tackles (four solo), a tackle for a loss, a 0B hit and a fumble recovery. Recovered a fumble by S Xavier McKinney after he intercepted OB Caleb Williams and OL Darnell Wright forced a fumble on the return. Stopped RB Roschon Johnson short of the line to gain on third down, forcing Chicago to punt. Tackled RB D'Andre Swift for a loss of 2 wards in the fourth quarter. Also saw accling on gains spans. a loss of 2 yards in the fourth quarter. Also saw action on six special teams snaps.

REGULAR-SEASON COMPARISON: DEFENSIVE - PHILADELPHIA EAGLES

				1	FACKLES									AISC	
DATE	OPP	W/L	GP/GS	TOT	SOLO	ASST	SACK	YDS.	INT	TFL	PD	QBH	TD	FF	FR
9/6/24	GB @ PHI	Ĺ	Р	3	2	1	0.0	0.0	0	0	1	0	0	0	0
TOTALS		0/1	1/0	3	2	1	0.0	0.0	0	0	1	0	0	0	0

EDGE	RRIN CO	OPER'S NFL	. REG	UL.	AR-	SE/	SON	D	EFEN	ISIVI	s.	ΤΑΤΙ	ST	ICS												
						T/	ACKLI	ES			IN	TERC	EPT	TION	S		_					ST			MIS	SC
YEAR	TEAM	GP	GS TK	S	Α	TFL	YDS	SK	YDS	QBH	NO	YDS	LG	TD	PD	FF	FR	TD	YDS	TK	S	Α	FF	FR	S	Α
2024	Packers	14	4 77	48	29	13	53	3.5	32.5	7	1	22	22	0	4	1	2	0	4	10	9	1	0	0	0	0
NFL TO	DTALS	14	4 77	48	29	13	53	3.5	32.5	7	1	22	22	0	4	1	2	0	4	10	9	1	0	0	0	0

SINGLE-GAME HIGHS: DEFENSIVE

Total Tackles	10 at Minnesota Vikings, Dec 29, 2024 8 vs. New Orleans Saints, Dec 23, 2024 1 more at 8.
Solo Tackles	7 at Minnesota Vikings, Dec 29, 2024 6 vs. New Orleans Saints, Dec 23, 2024
Sacks	1.0 at Seattle Seahawks, Dec 15, 2024 1.0 at Jacksonville Jaguars, Oct 27, 2024 1 more at 1.0.
Passes Defensed	2 at Seattle Seahawks, Dec 15, 2024 1 at Jacksonville Jaguars, Oct 27, 2024 1 more at 1.
Forced Fumbles	1 at Jacksonville Jaguars, Oct 27, 2024

Fumble Recoveries Tackles For Loss

1 vs. Chicago Bears, Jan 05, 2025

Interceptions Special Teams Tackles

1 vs. Chincago Bears, Jan 05, 2025 1 vs. Minnesota Vikings, Sep 29, 2024 4 at Minnesota Vikings, De 29, 2024 2 at Seattle Seahawks, Dec 15, 2024 ... Timore at 2 vs. New Orleans Saints, Dec 23, 2024 2 vs. New Orleans Saints, Dec 23, 2024 2 at Seattle Seahawks, Dec 15, 2024

2024 GXG REGUL	AR SEA	50	N (PA	CK	ERS	5)			
DATE OPPONENT	P/S	TK	S	Α	SK	YDS	INT	PD	FF	FR
09/06 at Eagles	Р	3	2	1	0.0	0.0	0	1	0	0
09/15 Colts	Р	1	1	0	0.0	0.0	0	0	0	0
09/22 at Titans	Р	3	0	3	0.5	5.5	0	0	0	0
09/29 Vikings	Р	4	4	0	0.0	0.0	0	0	0	1
10/06 at Rams	Р	5	3	2	1.0	9.0	0	0	0	0
10/13 Cardinals	Р	7	5	2	0.0	0.0	0	0	0	0
10/20 Texans	Р	3	2	1	0.0	0.0	0	0	0	0
10/27 at Jaguars	S	8	3	5	1.0	9.0	0	1	1	0
11/03 Lions	Р	6	3	3	0.0	0.0	0	0	0	0
11/17 at Bears	Р	7	4	3	0.0	0.0	0	0	0	0
11/24 49ers						IVE/II				
11/28 Dolphins				IN	IACT	IVE/II	NJUE	RY		
12/05 at Lions				IN	IACT	IVE/I	NUU	RY		
12/15 at Seahawks	Р	5	4	1	1.0	9.0	1	2	0	0
12/23 Saints	S	8	6	2	0.0	0.0	0	0	0	0
12/29 at Vikings	S	10	7	3	0.0	0.0	0	0	0	0
01/05 Bears	S	7	4	3	0.0	0.0	0	0	0	1
2024 TOTALS	14-4	77	48	29	3.5	32.5	1	4	1	2



AT A GLANC

- 33 Was active for five games, playing in four contests, and was inactive (healthy scratch) for the other 12 regular-season games as a rookie in 2023
- 33 Originally signed by Green Bay as an undrafted free agent on May 5, 2023

- Spent one season at Georgia (2018) and three seasons at Florida (2020-22).
 Appeared in 46 games with 34 starts during his collegiate career.
 Registered 137 tackles (69 solo). 34 tackles for a loss, 15% sacks, 40 QB hurries, 10 passes defensed, a forced fumble and a fumble recovery
- » Earned second-team All-SEC honors from *The Associated Press* after posting 41 tackles (21 solo), 9½ tackles for a loss, four sacks and a team-high 18 QB hurries in his first season at Florida (2020).

2024 SEASON: Played in seven games, recording 12 tackles (eight solo), four sacks, five tackles for a loss, seven quarterback hits and a forced fumble. ...Ranked No. 4 on the team in sacks and was tied for No. 4 in QB hits...Was inactive (healthy scratch) for the first nine games and for the season finale (foot)...At Chicago (Nov. 17): Made his season debut, playing a career-high 22 snaps on defense, and a recording a career-best three tackles (five solo), his first career sack, who tackles for a loss and two QB hits. Posted his first career sack when he took down QB Caleb Williams for a loss of 3 yards on second down to force third-and-20. Also saw action on two special teams snaps... **Vs. Sam Francisco (Nov. 24)**: Played 22 snaps on defense, recording an assisted tackle and his first career forced fumble. On the final snap of the game, helped DL Colby Wooden tackle RB Jordan Mason and forced him to fumble. Also saw actike tacks and a QB hit. Sacked QB Tua Tagovalica for a loss of 5 yards on the second-to-last play of the game to bring up third-and-long. Also saw actike (one solo) on defense, recording two tackles (one solo) on defense... **Also Sam (Nov. 28)**: Played 20 snaps on defense, recording two tackles (one solo) on defense... **Also Sam (Nov. 26)**: Played 21 snaps on defense, recording two tackles (one solo) on defense... **Also Sam (Nov. 16)**: Played 21 snaps on defense, recording two tackles (one solo) on defense... **Also Sam (Nov. 16)**: Played 21 snaps on defense, recording two tackles (both solo), a sack, a tackle for a loss and a QB hit. Sacked QB Sam Howell for a loss of 7 yards on third-and-7, forcing Seattle to punt. Became the first Packer with three-plus sacks in his first inin NFL games since DE Datone Jones in 2013. Also played 10 snaps on special teams... **Suck 10** BS Spencer Ratter for a loss of 7 yards on a first-down play in the third quarter. Also helped force an incompletion on a QB hit in the fourth quarter.... **At Minnesota** (Dec. 29): Played 29 snaps on defense, recording a QB hit. A

BRENTON COX JR.'S NFL REGULAR-SEASON DEFENSIVE STATISTICS

							FACKL	.ES			IN	TERC	EPT	101	S							S 1			MI	SC
YEAR	TEAM	GP	GS	TK	S	A TFL	YDS	SK	YDS	QBH	NO	YDS	LG	TD	PD	FF	FR	TD	YDS	TK	S	Α	FF	FR	S	Α
2023	Packers	4	0	0	0	0 0	0	0.0	0.0	0	0	0	0	0	0	0	0	0	0	0	0	0	0	0	0	0
2024	Packers	7	0	12	8	4 5	32	4.0	29.0	7	0	0	0	0	0	1	0	0	0	0	0	0	0	0	0	0
NFL T	DTALS	11	0	12	8	4 5	32	4.0	29.0	7	0	0	0	0	0	1	0	0	0	0	0	0	0	0	0	0

SINGLE-GAME HIGHS: DEFENSIVE

Total Tackles	3 at Chicago Bears, Nov 17, 2024 2 vs. New Orleans Saints, Dec 23, 2024	Sacks	1.0 vs. New Orleans Saints, Dec 23, 2024 1.0 at Seattle Seahawks, Dec 15, 2024
	3 more at 2.		2 more at 1.0.
Solo Tackles	2 vs. New Orleans Saints, Dec 23, 2024	Tackles For Loss	2 at Chicago Bears, Nov 17, 2024
	2 at Seattle Seahawks, Dec 15, 2024		1 vs. New Orleans Saints, Dec 23, 2024
	1 more at 2.		2 more at 1.

DATE OPPONENT	P/S	TK S A SK YDS INT PD FF FR
	F/ð	
09/06 at Eagles		INACTIVE
09/15 Colts		INACTIVE
09/22 at Titans		INACTIVE
09/29 Vikings		INACTIVE
10/06 at Rams		INACTIVE
10/13 Cardinals		INACTIVE
10/20 Texans		INACTIVE
10/27 at Jaguars		INACTIVE
11/03 Lions		INACTIVE
11/17 at Bears	Р	3 2 1 1.0 10.0 0 0 0 0
11/24 49ers	Р	1010.0 0.0 0 0 1 0
11/28 Dolphins	Р	2 1 1 1.0 5.0 0 0 0 0
12/05 at Lions	Р	2110.0 0.0 0 0 0 0
12/15 at Seahawks	Р	2201.07.00000
12/23 Saints	Р	2201.07.00000
12/29 at Vikings	Р	0 0 0 0.0 0.0 0 0 0 0
01/05 Bears		INACTIVE/INJURY
2024 TOTALS	7-0	12 8 4 4.0 29.0 0 0 1 0



AT A GLANC

Ht: 6-4 | Wt: 252 | Born: April 2, 1997 | NFL Games Played/Started: 39/1 | Acquired: FA-21 (PS-Ind.)

» Played in all 17 games with one start in 2022, appearing on a team-high 342 plays on special teams and ranking No. 4 on the club with a career-high 10 tackles on special teams.

- 33 Appeared in 14 games for the Packers in 2021, recording four catches for 35 yards (8.8 avg.) along with five tackles on special teams. »
- Ranked No. 1 on the Packers in 2021-22 with 15 tackles on special teams over those two seasons.
- Played in eight games as a rookie for the Jackson/le Jaques on special teams used in use casons.
 Popeared in 48 games with 26 starts during his collegiate career (Connecticut, 2016-18; Georgia Tech, 2019), posting 64 catches for 648 yards (10.1 avg.) and eight TDs.
 Posted six TD receptions as a junior at Connecticut in 2018, tied for the second most in a season in school history by a tight
- end

2024 SEASON: Placed on injured injured reserve on Aug. 27.

TYLER DAVIS' NFL REGULAR-SEASON RECEIVING STATISTICS

						RECEIVING		
DATE	TEAM	GP	GS	NO.	YDS.	AVG.	LG	TD
2020	Jaguars	8	0	0	0	0.0	0	0
2021	Packers	14	0	4	35	8.8	22	0
2022	Packers	17	1	4	26	6.5	23	0
NFL TO	DTALS	39	1	8	61	7.6	23	0

TYLER DAVIS' NFL POSTSEASON RECEIVING STATISTICS

					RECEIVING		
DATE	TEAM	GP GS	NO.	YDS.	AVG.	LG	TD
2021	Packers	1 0	0	0	0.0	0	0
NFL T	OTALS	1 0	0	0	0.0	0	0

SINGLE-GAME HIGHS: RECEIVING

Receptions Receiving Yards

2 at Tampa Bay Buccaneers, Sep 25, 2022 2 vs. Minnesota Vikings, Jan 02, 2022 26 at Tampa Bay Buccaneers, Sep 25, 2022 22 at Baltimore Ravens, Dec 19, 2021

Longest Receptions

Special Teams Tackles

23 at Tampa Bay Buccaneers, Sep 25, 2022 22 at Baltimore Ravens, Dec 19, 2021 2 vs. Minnesota Vikings, Jan 01, 2023 2 vs. Los Angeles Rams, Dec 19, 2022 ...1 more at 2.



AT A GLANCE

Ht: 6-5 | Wt: 315 | Born: October 3, 1995 | NFL Games Played/Started: 69/19 | Acquired: FA-24

» Appeared in 16 games with a career-high 10 starts for the Tennessee Titans in 2023, with all 10 starts coming at left tackle. » Played in 59 games with 19 starts (18 at LT, one at RT) from 2019-23, spending his first four seasons in the NFL with the

- Philadelphia Eagles (2019-22). Was selected by the Eagles in the first round (No. 22 overall) of the 2019 NFL Draft, becoming the first-ever Washington State offensive lineman to be drafted in the first round.
- Berned first-team All-Pacific-12 honors as a senior in 2018 and was part of a line that helped the Cougars rank No. 8 in the nation in sacks allowed (13.0 in 13 games).
- Helped Washington State rank in the top three in the country in passing yards in each of his final three seasons (No. 1 in 2018, No. 2 in 2017, No. 3 in 2016) as the Cougars ranked No. 1 in the nation in passing yards from 2016-18.

AND		RD'S NFL F	REGUL	AR-SEASON STATISTICS
DATE	TEAM	GP	GS	
2019	Eagles	16	4	
2021	Eagles	15	5	
2022	Eagles	12	0	
2023	Titans	16	10	
2024	Packers	10	0	
NFL T	OTALS	69	19	

DATE TEAM GP GS 2019 Eagles 1 0 2021 Eagles 1 0 2022 Eagles 3 0 NFL TOTALS 5 0	AND		ARD'S NFL	POSTSE	ASON STATISTICS	S
2021 Eagles 1 0 2022 Eagles 3 0	DATE	TEAM	GP	GS		
2022 Eagles 3 0	2019	Eagles	1	0		
	2021	Eagles	1	0		
NFL TOTALS 5 0	2022	Eagles	3	0		
	NFL T	OTALS	5	0		



AT A GLANCE

- Ranked No. 2 on the team with 2,928 yards from scrimmage over the last three seasons (2021-23).
 Was one of only two running backs in the league (Steelers RB Najee Harris) to rush for 750-plus yards and play in all 17 games in both 2021 and 2022.
- ³⁹ Led the team with a career-best seven rushing TDs in 2022 despite starting only three games, the most rushing TDs by a green Bay player with three or fewer starts since RB Vince Workman in 1991 (seven rushing TDs, zero starts).
 ³⁰ Posted at least one rushing TD in five straight games in 2022 (Weeks 12-13, 15-17), tied for the fourth-longest streak in
- franchise history.
- Prosted a career-best 124 yards rushing and a career-high two TDs on 21 carries (5.9 avg.) in 2020 vs. Tennessee in Week 16, becoming the first rookie in franchise history to rush for 120-plus yards and two TDs in a game. Was a three-time All-Atlantic Coast Conference first-team selection and finished his career as Boston College's all-time leader in rushing yards (4,238), rushing touchdowns (38) and all-purpose yards (4,618). »
- »

2024 SEASON: Placed on injured injured reserve on Aug. 27.

AJ DILLON'S NFL REGULAR-SEASON RUSHING/RECEIVING STATISTICS

					RU	SHING				REC	EIVING		
DATE	TEAM	GP	GS	NO.	YDS.	AVG.	LG	TD	NO.	YDS.	AVG.	LG	TD
2020	Packers	11	0	46	242	5.3	30t	2	2	21	10.5	16	0
2021	Packers	17	2	187	803	4.3	36	5	34	313	9.2	50	2
2022	Packers	17	3	186	770	4.1	27	7	28	206	7.4	17	0
2023	Packers	15	6	178	613	3.4	40	2	22	223	10.1	35	0
NFL T	DTALS	60	11	597	2,428	4.1	40	16	86	763	8.9	50	2

AJ DILLON'S NFL POSTSEASON RUSHING/RECEIVING STATISTICS

					RUS	SHING				REC	EIVING		
DATE	TEAM	GP G	iS	NO.	YDS.	AVG.	LG	TD	NO.	YDS.	AVG.	LG	TD
2020	Packers	2	0	9	44	4.9	9	0	1	13	13.0	13	0
2021	Packers	1	0	7	25	3.6	6t	1	0	0	0.0	0	0
NFL T	DTALS	3	0	16	69	4.3	9	1	1	13	13.0	13	0

SINGLE-GAME HIGHS: RUSHING/RECEIVING

Rush Attempts	21 vs. Seattle Seahawks, Nov 14, 2021 21 vs. Tennessee Titans, Dec 27, 2020	Receiving Yards	62 vs. Seattle Seahawks, Nov 14, 2021 49 at Cincinnati Bengals, Oct 10, 2021
Rushing Yards	124 vs. Tennessee Titans, Dec 27, 2020 93 at Chicago Bears, Dec 04, 2022	Receiving Average	12.7 at Detroit Lions, Nov 23, 2023 12.3 at Cincinnati Bengals, Oct 10, 2021
Rushing Average	8.0 at Philadelphia Eagles, Nov 27, 2022 7.8 at Pittsburgh Steelers, Nov 12, 2023	Longest Receptions	50 vs. Seattle Seahawks, Nov 14, 2021 35 at New York Giants, Dec 11, 2023
Longest Runs	40 at Pittsburgh Steelers, Nov 12, 2023 36 at Chicago Bears, Oct 17, 2021	Receiving TDs	1 vs. Los Angeles Rams, Nov 28, 2021 1 at Cincinnati Bengals, Oct 10, 2021
Rushing TDs	2 vs. Los Angeles Rams, Dec 19, 2022 2 vs. Minnesota Vikings, Jan 02, 2022 2 more at 2.	Most TDs	2 vs. Los Angeles Rams, Dec 19, 2022 2 vs. Minnesota Vikings, Jan 02, 2022 2 more at 2.
Receptions	6 at Minnesota Vikings, Nov 21, 2021 5 vs. Minnesota Vikings, Oct 29, 2023 2 more at 5.	Scrimmage Yards	129 vs. Tennessee Titans, Dec 27, 2020 128 vs. Seattle Seahawks, Nov 14, 2021



Ht: 6-2 | Wt: 204 | Born: April 13, 2000 | NFL Games Played/Started: 43/35 | Acquired: D4a-22

AT A GLANC

- Last name is pronounced DOBBS
- » Is one of only three players in franchise history to register 40-plus receptions, 400-plus receiving yards and three-plus receiving TDs in each of his first three NFL seasons, joining WR James Lofton (1978-80) and Greg Jennings (2006-08). Has posted 15 receiving TDs since entering the NFL tied for No. 1 in the NFL among plavers drafted in 2022 (Falcons WR
- Drake London) » Was tied for the team lead and tied for No. 8 in the NFL with eight receiving TDs in 2023, including seven receiving TDs in the red zone (No. 4 in the league).
- Played in 13 games with seven starts as a rookie in 2022 and ranked No. 4 on the team with 42 catches for 425 yards (10.1 avg.) and three TDs (No. 4 on the team).
- Posted 26 catches in the first six games in 2022, the most in franchise history by a rookie in the team's opening six contests. Earned first-team All-Mountain West honors as a senior at Nevada in 2021 after tying for the conference lead with 11 receiving TDs and ranking No. 2 in receiving yards per game (100.8).

2024 SEASON: Appeared in 13 games with 12 starts and ranked No. 3 on the team with 46 receptions for 601 yards (13.1 avg.) and four TDs (No. 4 on the team), with 33 of his catches going for first downs (71.7 ppt.)...Was inactive for two games due to a concussion (Weeks 13-14) and one due to illness (Week 18)...Was placed on reserve/suspended by the club on Oct. 5 and did not play in Week 5 at the L.A. Rams...At Philadelphia (Sept. 6): Started and played 58 of 67 snaps, tying for the team lead with four receiptions for 50 yards (12.5 avg.)...Vs. Indianapolis (Sept. 15): Started and played 55 of 70 snaps, pacing the team with 62 receiving yards on three catches (20.7 avg.), highlighted by a 39-yard grab on third down over CB Jaylon Jones early in the fourth quarter down to the Indianapolis 16...At Tennessee (Sept. 22): Started and played 56 of 73 snaps, pacing the team with 62 receiving yards on three catches (20.7 avg.). Aighlighted by a 39-yard grab on third down over CB Jaylon Jones early in the fourth quarter down to the Indianapolis 16...At Tennessee (Sept. 22): Started and played 46 of 63 snaps, posting an 18-yard receiving yards on three catches (20.2 Started and played 65 of 76 snaps, laading the team with a season-high eight chicago on Sept. 10, 2023). Hauled in a 10-yard TD catch early in the second quarter and added another late in the third quarter when he made a 20-yard grat. Vs. Houston (Oct. 20): Started and played 48 of 58 snaps, leading the team with a season-high eight catches for a season-best 94 yards (11.8 avg.). Posted a career-high six receiving first downs, including a pair of key catches (12, 6 snaps, catching four passes for 28 yards (7.0 avg.)...At Chicago (Nov. 17): Started and played 48 of 46 snaps, hauling in three passes for snaps, catching four passes for 28 yards (7.0 avg.)...At Chicago (Nov. 17): Started and played 48 of 46 snaps, hauling in a 17-yard pass on Green Bay's ogening drive....X san Francisco (Nov. 24): Started and played 43 of 46 snaps, hauling in the team with 54 rec 2024 SEASON: Appeared in 13 games with 12 starts and ranked No. 3 on the team with 46 receptions for 601 yards (13.1 avg.) and

REGULAR-SEASON COMPARISON: RECEIVING - PHILADELPHIA EAGLES

DATE	OPP	W/L	GP/GS	REC	YDS.	AVG.	TD	LG	TGTS	YAC
9/6/24	GB @ PHI	Ĺ	S	4	50	12.5	0	19	7	14
TOTALS		0/1	1/1	4	50	12.5	0	19	7	14

ROM	ROMEO DOUBS' NFL REGULAR-SEASON RUSHING/RECEIVING STATISTICS												
					RECI	EIVING				RU	SHING		
DATE	TEAM	GP	GS	NO.	YDS.	AVG.	LG	TD	NO.	YDS.	AVG.	LG	TD
2022	Packers	13	7	42	425	10.1	26	3	1	11	11.0	11	0
2023	Packers	17	16	59	674	11.4	36	8	0	0	0.0	0	0
2024	Packers	13	12	46	601	13.1	39	4	0	0	0.0	0	0
NFL T	OTALS	43	35	147	1,700	11.6	39	15	1	11	11.0	11	0

ROMEO DOUBS' NEL POSTSEASON RUSHING/RECEIVING STATISTIC

				REC	EIVING				RU	SHING		
DATE TEAM	GP	GS	NO.	YDS.	AVG.	LG	TD	NO.	YDS.	AVG.	LG	TD
2023 Packers	2	2	10	234	23.4	46	1	0	0	0.0	0	0
NFL TOTALS	2	2	10	234	23.4	46	1	0	0	0.0	0	0

SINGLE-GAME HIGHS: RECEIVING

Receptions	9 vs. Detroit Lions, Sep 28, 2023 8 vs. Houston Texans, Oct 20, 2024	Longest Receptions	39 vs. Indianapolis Colts, Sep 15, 2024 36 at Carolina Panthers, Dec 24, 2023
	1 more at 8.	Receiving TDs	2 at Seattle Seahawks, Dec 15, 2024
Receiving Yards	95 vs. Detroit Lions, Sep 28, 2023		2 vs. Arizona Cardinals, Oct 13, 2024
	94 vs. Houston Texans, Oct 20, 2024		1 more at 2.
Receiving Average	24.0 at Jacksonville Jaguars, Oct 27, 2024	Scrimmage Yards	95 vs. Detroit Lions, Sep 28, 2023
	20.7 vs. Indianapolis Colts, Sep 15, 2024		94 vs. Houston Texans, Oct 20, 2024

SINGLE-GAME HIGHS - POSTSEASON: RECEIVING

Receptions	6 at Dallas Cowboys, Jan 14, 2024	Receiving TDs	1 at Dallas Cowboys, Jan 14, 2024
Receiving Yards	4 at San Francisco 49ers, Jan 20, 2024 151 at Dallas Cowboys, Jan 14, 2024	All-Purpose Yards	151 at Dallas Cowboys, Jan 14, 2024 83 at San Francisco 49ers, Jan 20, 2024
	83 at San Francisco 49ers, Jan 20, 2024	Most TDs	1 at Dallas Cowboys, Jan 14, 2024
Receiving Average	25.2 at Dallas Cowboys, Jan 14, 2024	Scrimmage Yards	151 at Dallas Cowboys, Jan 14, 2024
	20.8 at San Francisco 49ers, Jan 20, 2024		83 at San Francisco 49ers, Jan 20, 2024
Longest Receptions	46 at Dallas Cowboys, Jan 14, 2024		
	39 at Dallas Cowboys, Jan 14, 2024		

			, í	REC	EIVING				RU	SHING		
DATE	OPPONENT	P/S	NO.	YDS.	AVG.	LG	TD	NO.	YDS.	AVG.	LG	TD
09/06	at Eagles	S	4	50	12.5	19	0	0	0	0.0	0	0
09/15	Colts	S	3	62	20.7	39	0	0	0	0.0	0	0
09/22	at Titans	S	1	18	18.0	18	0	0	0	0.0	0	0
09/29	Vikings	S	4	39	9.8	20	0	0	0	0.0	0	0
10/06	at Rams					RESE	A SUSP.					
10/13	Cardinals	Р	3	49	16.3	20t	2	0	0	0.0	0	0
10/20	Texans	S	8	94	11.8	23	0	0	0	0.0	0	0
10/27	at Jaguars	S	3	72	24.0	29	0	0	0	0.0	0	0
11/03	Lions	S	4	28	7.0	8	0	0	0	0.0	0	0
11/17	at Bears	S	1	17	17.0	17	0	0	0	0.0	0	0
11/24	49ers	S	3	54	18.0	29	0	0	0	0.0	0	0
11/28	Dolphins					INA	ACTIVĖ/IN	JURY				
12/05	at Lions					IN/	ACTIVE/IN	JURY				
12/15	at Seahawks	S	3	40	13.3	22t	2	0	0	0.0	0	0
12/23	Saints	S	2	20	10.0	15	0	0	0	0.0	0	0
12/29	at Vikings	S	7	58	8.3	18	0	0	0	0.0	0	0
01/05	Bears					INA	ACTIVĖ/IN	JURY				
2024 TOT	ALS	13-12	46	601	13.1	39	4	0	0	0.0	0	0



Ht: 6-4 | Wt: 258 | Born: January 18, 2000 | NFL Games Played/Started: 51/18 | Acquired: D5-22

AT A GLANCE

- » Last name is pronounced ee-nag-BAR-ee.
- » One of five players on Green Bay's defense to play in all 34 regular-season games in 2022-23.
- Saw action in all 17 games with four starts in his second season (2023) and recorded a career-high 35 tackles (25 solo), two sacks, eight tackles for a loss (tied for No. 2 on the team), six quarterback hits, a pass defensed, a forced fumble and a fumble recovery.
- Played in all 17 games with seven starts as a rookie in 2022, registering 31 tackles (18 solo), three sacks, five tackles for a loss, eight QB hits and three passes defensed.
- Earned first-team All-Southeastern Conference honors and third-team All-America recognition from Pro Football Focus as a senior in 2021 after leading the team in tackles for a loss (seven), sacks (4½) and QB hurries (11).
- » Finished his junior season (2020) with a career-high six sacks on his way to earning first-team All-SEC honors from the coaches and second-team recognition from The Associated Press.

2024 SEASON: Played in all 17 games, making seven starts and recording a career-best 38 tackles (17 solo), six tackles for a loss, a career-high 4.5 sacks, eight quarterback hits and a career-high two forced fumbles...Ranked No. 3 on the team in sacks and was tied for No. 5 in tackles for a loss...Posted one tackle on special teams...At Philadelphia (Sept. 6): Played 30 snaps on defense and 17 on special teams...Sus....S. Indianapolis (Sept. 15): Appeared on 31 defensive snaps, recording an assisted tackle when he helped CB Carrington Valentine take down RB Jonathan Taylor after a gain of only 2 yards...At Tennessee (Sept. 22): Posted a season-high four tackles (one solo), a career-high 1.5 sacks, a tackle for a loss, two QB hits and a forced fumble on 22 defensive snaps. Sacked QB Will Levis and forced a fumble late in the third quarter, which was recovered by DL Lukas Van Ness. Split a sack of Levis with LB Edgerrin Cooper for a loss of 11 yards on third-and-long, forcing the Titans to punt midway through the fourth quarter. Also saw action on 11 special teams snaps...Vs. Minnesota (Sept. 29): Played 23 snaps on defense and 12 on special teams....At L.A. Rams (Oct. 6): Played 28 defensive snaps, posting three tackles (one solo), a QB hit and a forced fumble...Forced RB Kyren Williams to furmble on a solo tackle on defense......Vs. Bouston (Oct. 20): Played 23 snaps on defense and nine on special teams, recording a solo tackle on defense......Vs. Detroit (Nov. 3): Played 27 snaps on defense and nine on special teams, at Lak. Rams action on 15 special teams plays....Vs. Detroit (Nov. 3): Played 22 snaps on defense, recording two tackles (two solo). Also saw action on 20 Bhit. Also appeared on a loss of 12 yards on a double-reverse play in the fourth quarter. Also saw action on 10 special teams, never special teams, snaps....Vs. Bar Francisco (Nov. 24): Played 19 snaps on defense, recording two tackles (both assists). Also saw action on eight special teams snaps..... At Detroit (Nov. 31): Played 27 snaps on defe

REGULAR-SEASON COMPARISON: DEFENSIVE - PHILADELPHIA EAGLES

				1	ACKLES								N	AISC	
DATE	OPP	W/L	GP/GS	TOT	SOLO	ASST	SACK	YDS.	INT	TFL	PD	QBH	TD	FF	FR
11/27/22	GB @ PHI	Ĺ	S	7	3	4	0.0	0.0	0	0	1	0	0	0	0
9/6/24	GB @ PHI	L	Р	0	0	0	0.0	0.0	0	0	0	0	0	0	0
TOTALS		0/2	2/1	7	3	4	0.0	0.0	0	0	1	0	0	0	0

KINGSLEY ENAGBARE'S NFL REGULAR-SEASON DEFENSIVE STATISTICS

	TACKLES											IN	TERC	EPT	101	S							ST			MI	SC
YEAR	TEAM	GP	GS	TK	S	A	TFL	YDS	SK	YDS	QBH	NO	YDS	LG	TD	PD	FF	FR	TD	YDS	TK	S	Α	FF	FR	S	A
2022	Packers	17	7	31	18	13	5	17	3.0	8.0	8	0	0	0	0	3	0	0	0	0	0	0	0	0	0	0	0
2023	Packers	17	4	35	25	10	8	15	2.0	9.0	6	0	0	0	0	1	1	1	0	0	2	2	0	0	0	0	0
2024	Packers	17	7	38	17	21	6	44	4.5	36.5	8	0	0	0	0	0	2	0	0	0	1	1	0	0	0	0	0
NFL TO	OTALS	51	18	104	60	44	19	76	9.5	53.5	22	0	0	0	0	4	3	1	0	0	3	3	0	0	0	0	0

KINGSLEY ENAGBARE'S NFL POSTSEASON DEFENSIVE STATISTICS

	TACKLES INTERCEPTIONS											S 1	1		MI	SC											
YEAR	TEAM	GF	GS	TK	S	A	TFL	YDS	SK	YDS	QBH	NO	YDS	LG	TD	PD	FF	FR	TD	YDS	TK	S	A	FF	FR	S	Α
2023	Packers	1	0	1	1	0	0	0	0.0	0.0	2	0	0	0	0	0	0	0	0	0	0	0	0	0	0	0	0
NFL T	DTALS	1	0	1	1	0	0	0	0.0	0.0	2	0	0	0	0	0	0	0	0	0	0	0	0	0	0	0	0

SINGLE-GAM	E HIGHS: DEFENSIVE		
Total Tackles	7 at Philadelphia Eagles, Nov 27, 2022 5 at Seattle Seahawks, Dec 15, 2024 3 more at 5.	Forced Fumbles	1 at Los Angeles Rams, Oct 06, 2024 1 at Tennessee Titans, Sep 22, 2024 1 more at 1.
Solo Tackles	5 at Seattle Seahawks, Dec 15, 2024 4 vs. Miami Dolphins, Nov 28, 2024 1 more at 4.	Fumble Recoveries Tackles For Loss	1 vs. Tampa Bay Buccaneers, Dec 17, 2023 3 at Seattle Seahawks, Dec 15, 2024 2 vs. Chicago Bears, Jan 07, 2024
Sacks	2.0 at Seattle Seahawks, Dec 15, 2024 1.5 at Tennessee Titans, Sep 22, 2024 1.0 vs. Miami Dolphins, Nov 28, 2024 5 more at 1.0.	Special Teams Tackles	2 more at 2. 1 at Denver Broncos, Oct 22, 2023 1 at Atlanta Falcons, Sep 17, 2023
Passes Defensed	1 at Chicago Bears, Sep 10, 2023 1 at Miami Dolphins, Dec 25, 2022 2 more at 1.		

SINGLE-GAME HIGHS - POSTSEASON: DEFENSIVE

Total Tackles 1 at Dallas Cowboys, Jan 14, 2024

DATE OPPONENT	P/S	TK	S	Α	SK	YDS	INT	PD	FF	FR
09/06 at Eagles	Р	0	0	0	0.0	0.0	0	0	0	0
09/15 Colts	Р	1	0	1	0.0	0.0	0	0	0	0
09/22 at Titans	Р	4	1	3	1.5	19.5	0	0	1	0
09/29 Vikings	Р	0	0	0	0.0	0.0	0	0	0	0
10/06 at Rams	Р	3	1	2	0.0	0.0	0	0	1	0
10/13 Cardinals	Р	1	1	0	0.0	0.0	0	0	0	0
10/20 Texans	Р	4	2	2	0.0	0.0	0	0	0	0
10/27 at Jaguars	Р	2	0	2	0.0	0.0	0	0	0	0
11/03 Lions	Р	4	2	2	0.0	0.0	0	0	0	0
11/17 at Bears	S	3	1	2	0.0	0.0	0	0	0	0
11/24 49ers	Р	2	0	2	0.0	0.0	0	0	0	0
11/28 Dolphins	S	5	4	1	1.0	9.0	0	0	0	0
12/05 at Lions	S	2	0	2	0.0	0.0	0	0	0	0
12/15 at Seahawks	S	5	5	0	2.0	8.0	0	0	0	0
12/23 Saints	S	1	0	1	0.0	0.0	0	0	0	0
12/29 at Vikings	S	1	0	1	0.0	0.0	0	0	0	0
01/05 Bears	S	0	0	0	0.0	0.0	0	0	0	0
2024 TOTALS	17-7	38	17	21	4.5	36.5	0	0	2	0



AT A GLANCE

- » Appeared in nine games for the Altanta Falcons in 2023, posting a 12-yard reception.
 » Spent his entire rookie season (2022) on injured reserve after being drafted by the Falcons in the sixth round (No. 213 overall) of the 2022 NFL Draft.
- Played in 38 games with 13 starts in three seasons at Georgia (2019-21) after redshirting in 2018, recording 17 catches for 200 yards (11.8 avg.) and a TD.

2024 SEASON: Played in nine games, dressed but did not play in one game and was inactive (healthy scratch) for two contests...Posted a 2-yard reception...Was signed to Green Bay's active roster from the Atlanta Falcons' practice squad on Oct. 11...Vs. Arizona (Oct. 13): Inactive (healthy scratch)...Vs. Houston (Oct. 20): Inactive (healthy scratch)...At Jacksonville (Oct. 27): Made his Green Bay debut, appearing on six plays on offense and six plays on special teams...Vs. Detroit (Nov. 3): Played one snap on offense and five on special teams...At Chicago (Nov. 17): Appeared on three plays on offense and five on special teams...S. San Francisco (Nov. 24): Played 14 snaps on offense and four on special teams recording his first catch as a Packer when he hauled in a 2-yard pass in the first quarter...Vs. Miami (Nov. 28): Was active, but did not play...At Detroit (Dec. 5): Appeared on six plays on offense and five on special teams....Ks. New Orleans (Dec. 23): Appeared on a season-high 26 snaps on offense and one on special teams....Ks. New Orleans on offense and eight on special teams....Ks. Chicago (Jan. 5): Played five snaps on offense and 12 on special teams....Ks. New Orleans

JOHN FITZPATRICK'S NFL REGULAR-SEASON RUSHING/RECEIVING STATISTICS

					REC	EIVING				RUS	SHING		
DATE	TEAM	GP	GS	NO.	YDS.	AVG.	LG	TD	NO.	YDS.	AVG.	LG	TD
2023	Falcons	9	0	1	12	12.0	12	0	0	0	0.0	0	0
2024	Packers	9	0	1	2	2.0	2	0	0	0	0.0	0	0
NFL T	DTALS	18	0	2	14	7.0	12	0	0	0	0.0	0	0

SINGLE-GAME HIGHS: RECEIVING

Receptions	1 at New Orleans Saints, Jan 07, 2024
Receiving Yards	12 at New Orleans Saints, Jan 07, 2024
Longest Receptions	12 at New Orleans Saints, Jan 07, 2024
	2 vs. San Francisco 49ers, Nov 24, 2024
All-Purpose Yards	12 at New Orleans Saints, Jan 07, 2024

Special Teams Tackles Miscellaneous Tackles Scrimmage Yards 2 at Tennessee Titans, Oct 29, 2023 1 at Detroit Lions, Sep 24, 2023 1 at New Orleans Saints, Jan 07, 2024 12 at New Orleans Saints, Jan 07, 2024

2024 GXG REGULAR SEASON (FALCONS/PACKERS)

				REC	EIVING				RUS	SHING		
DATE	OPPONENT	P/S	NO.	YDS.	AVG.	LG	TD	NO.	YDS.	AVG.	LG	TD
09/08	Steelers					PI	RACTICE SO	QUAD				
09/16	at Eagles					PI	RACTICE SC	QUAD				
09/22	Chiefs					PF	RACTICE SO	QUAD				
09/29	Saints					PF	RACTICE SO	QUAD				
10/03	Buccaneers					PI	RACTICE SC	QUAD				
						Went fro	om Falcons		S .			
10/13	Cardinals						INACTIV					
10/20	Texans						INACTIV	E				
10/27	at Jaguars	Р	0	0	0.0	0	0	0	0	0.0	0	0
11/03	Lions	Р	0	0	0.0	0	0	0	0	0.0	0	0
11/17	at Bears	Р	0	0	0.0	0	0	0	0	0.0	0	0
11/24	49ers	Р	1	2	2.0	2	0	0	0	0.0	0	0
11/28	Dolphins						DID NOT PL	AY				
12/05	at Lions	Р	0	0	0.0	0	0	0	0	0.0	0	0
12/15	at Seahawks	Р	0	0	0.0	0	0	0	0	0.0	0	0
12/23	Saints	Р	0	0	0.0	0	0	0	0	0.0	0	0
12/29	at Vikings	Р	0	0	0.0	0	0	0	0	0.0	0	0
01/05	Bears	Р	0	0	0.0	0	0	0	0	0.0	0	0
2024 TOT	ALS	9-0	1	2	2.0	2	0	0	0	0.0	0	0



Ht: 6-5 | Wt: 277 | Born: December 3, 1997 | NFL Games Played/Started: 90/59 | Acquired: D1a-19

AT A GLAN

- Named to his first career Pro Bowl in 2024
- 33 In 2023, was one of four NFL players with nine-plus sacks (nine), two-plus forced fumbles (two) and two-plus fumble recoveries (two) during the regular season.
- From 2020-23, ranked in the top 10 among NFL linebackers in fumble recoveries (five, t-No. 4), QB hits per game (1.28, No. 5), QB hits (73, No. 7), sacks (29.5, t-No. 9), sacks per game (0.52, No. 9) and NextGenStats QB pressures (73, No. 10), , according to TruMedia
- Started nine contests in 2022 before a knee injury ended his season. From Weeks 1-9, ranked in the top 10 among NFL linebackers in QB hits (12, t-No. 6), sacks (six, t-No. 8) and pressures (27, No. 9) according to TruMedia. Led the team in both sacks (9½) and QB hits (28, No. 7 in the NFL) in 2021 and finished No. 5 among NFL LBs with 53 QB pressures according to NFL Next Gen Stats. Finished No. 2 on the team with five sacks and tied for No. 2 on the team with 11 QB hits in 2020. Also appeared in both postseason contests, finishing with 1½ sacks (No. 2 on the team) and three QB hits (ited for No. 1 on the team). Earned first-team All-Big Ten recognition from the league's coaches as a sophomore and as a junior at the University of
- » Michigan, also earning second-team honors from *The Associated Press* in both of those seasons.

2024 SEASON: Started all 17 contests, recording 47 tackles (26 solo), nine tackles for a loss (tied for No. 2 on the team), 7.5 sacks 2024 SEASON: Started all 17 contests, recording 47 tackles (26 solo), nine tackles for a loss (tied tor No. 2 on the team), /.b. sacks. (No. 1 on the team), 15 DB hits (No. 1 on the team) and a pass defensed...Led the team with 52 NextGenStat OB pressures. (TruMedia)...Posted an NGS pressure in every regular season game and multiple pressures in all but one game...At Philadelphia (Sept. 6): Played 49 defensive snaps, contributing three tackles (one solo), two QB hits, three NGS QB pressures, a tackle for a loss, a pass defensed and beat T Lane Johnson around the corner to sack QB Jalen Hurts for a loss of 6 yards on a third-and-8 early in the third quarter to force a punt...Vs. Indianapolis (Sept. 15): Led the defensive line with 37 snaps played and finished No. 3 on the team with two NGS QB pressures...At Tennessee (Sept. 22): Led the defensive line with 37 snaps played and posted two tackles (one solo) and tied for the team lead with four NGS QB pressures. On three of his four pressures, the Packers recorded a sack and the other led to an incompletion...Vs. Minnesota (Sept. 29): Saw action on 45 defensive plays, recording four tackles (all solo) and tying for No. 2 on the team with two NGS QB pressures. All threakles were within 3 yarris of the line of the stormaps played and posted two tackles (all solo) and tying for No. 2 on the team with two NGS QB pressures. All four tackles were stording four tackles (all solo) and tying for No. 2 on the team with two NGS QB pressures. All four tackles were within 3 yards of the line of scrimmage, including chasing down RB on the team with two NGS OB pressures. All four tackles were within 3 yards of the line of scrimmage, including chasing down RB Aaron Jones outside for no gain on a third-and-1 at the Green Bay 4-yard line with just over three minutes to play in the game. The Packers stopped the Vikings on the ensuing play for a turnover on downs...**At L.A. Rams (Oct. 6)**: Played 49 detensive snaps, registering two tackles (one solo) and tying for the team lead with three NGS QB pressures, which resulted in two incompletions, one on a third down and one on a fourth down, and a third-down sack by DL Karl Brooks...**Vs. Arizona (Oct. 13)**: Saw action on 38 defensive snaps, and finished with three tackles (one solo), a QB hit and two NGS QB pressures...**Vs. Houston (Oct. 20)**: Played 38 defensive snaps, nosting a season-high twic tackles (two solo), three QB hits, seven NGS QB pressures and a sack. Two of the pressures came in the first quarter with Houston in the red zone and both resulted in incompletions on second and third down, forcing a field goal. The seven NGS DB pressures, two of the three pressures resulted in gains of 2 yards and the other was an incompletion on a third-and-11 early in the fourth quarter...**Vs. Detroit (Nov. 3)**: Saw action on 38 defensive snaps, neglistering a tackle for a loss and two NGS QB pressures. Bull-rushed from the edge and met DL Arron Mosby to solit a sake of OB Jared Goff on a third and & with just over 10 minutes to play in the sequer doff or a loss and two NGS Bur on a differensive and quarter. *Other* pressures is united in the origina on a 3 defensive snaps, neglistering the substance of the other shows and show NGS CB pressures. Bull-rushed from the edge and met DL Arron Mosby to solit a sake of OB Jared Goff on a third-and-9 with third-and-8 with third-and-8 with there there are shown on a short of a united for the ressures in the pressures to solo, a half-sack, a OB hit, a tackle for a loss and two NGS CB pressures. Bull-rushed from the edge and met DL Arron Mosby to soli Arron Mosty to split a sack of QB Jared Goff on a third-and-8 with just over 10 minutes to play in the second guarter. Other pressure came on third-and-9 with over a minute in the second quarter and the play resulted in an incompletion, forcing a field goal...At Chicago (Nov. 17): Played 46 defensive snaps, recording a season-high six tackles (three solo), two QB hits, three NGS QB pressures, a tackle for a loss and a sack, bringing QB Caleb Williams down for an 8-yard loss with two and a half minutes left in the fourth quarter. Registered a pressure on the play before when he bull rushed and forced Williams to step up and get sacked by DL T.J. Slaton for a loss of a vard...**vs.** San Francisco (Nov. 24): Saw action on 26 defensive snaps, recording two tackles (one solo), a team-best four NGS QB pressures and a sack/forced fumble that QB Brandon Allen recovered on a third down in the first quarter, forcing a punt...**vs.** Miami (Nov. 28): Played 43 snaps on defense and registered two tackles (both solo), a QB hit and tied for the team lead with four NGS QB pressures. Three of his four QB pressures came on plays where a teammate recorded a sack... At Detroit team lead with four NGS OB pressures. Three of his four OB pressures came on plays where a teammate recorded a sack...At Detroit (Dec. 5): Posted three tackles (one solo), a sack, a tackle for a loss and two OB hits on 41 defensive snaps. Went outside and then inside to beat the right tackle and sack Goff for a loss of 3 yards on a third-and-5 in the first quarter...At Seattle (Dec. 15): Played 29 defensive snaps, posting two tackles (both solo), a sack, a tackle for a loss, a OB hit and three NGS OB pressures. On third-and-2 at the GB 24 early in the second quarter, buill rushed the tackle to sack OB Gene Smith for a loss of 6 yards, forcing a field goal. All three of his pressures resulted in sacks for the Packers...Vs. New Orleans (Dec. 23): Saw action on 24 defensive plays, recording two tackles (one solo), four MGS OB pressures and with just under three minutes to play in the second quarter, recovered OB Spencer Rattler fumble at the GB 34 that was forced by CB Keisean Nixon on a sack. Two OB pressures came on plays that resulted in incompletions on third and fourth down...At Minnesota (Dec. 29): Played 37 defensive snaps and finished with three tackles (two solo), two tackles for a loss and two NGS OB pressures. Both pressures came on third downs that were not converted...Vs. Chicago (Jan. 5): Finished with three tackles (two solo), a sack, a OB hit, a tackle for a loss and two RS OB pressures.

REGULAR-SEASON COMPARISON: DEFENSIVE - PHILADELPHIA EAGLES

				1	ACKLES									AISC	
DATE	OPP	W/L	GP/GS	TOT	SOLO	ASST	SACK	YDS.	INT	TFL	PD	QBH	TD	FF	FR
9/26/19	GB vs. PHI	Ĺ	Р	2	0	2	0.0	0.0	0	0	0	0	0	0	0
12/6/20	GB vs. PHI	W	S	4	2	2	1.5	5.5	0	1	0	2	0	0	0
9/6/24	GB @ PHI	L	S	3	1	2	1.0	6.0	0	1	1	2	0	0	0
TOTALS		1/2	3/2	9	3	6	2.5	11.5	0	2	1	4	0	0	0

RASHAN GARY'S NFL REGULAR-SEASON DEFENSIVE STATISTICS

			-	-							-			_		_			_				_	_
						TA	CKLE	S			IN	TERC	EPT	ION	S					5	T		M	ISC
YEAR	TEAM	GP	GS TI	(S	A	TFL	YDS	SK	YDS	QBH	NO	YDS	LG	TD	PD	FFF	RT) YDS	TK	S /	FF	FR	S	Α
2019	Packers	16	0 3) 14	16	3	16	2.0	13.0	7	0	0	0	0	0	0	1	0 0	0	00) (0 0	0 0	0
2020	Packers	15	4 3	5 19	16	5	27	5.0	31.0	11	0	0	0	0	1	0	1	ן 1	0	0) () o	0	0
2021	Packers	16	16 4	27	20	8	52	9.5	71.0	28	0	0	0	0	0	2	1	0 0	0	0) (0 0	0	0
2022	Packers	9	9 3	2 21	11	7	41	6.0	45.0	12	0	0	0	0	1	1	1	0 0	0	0) (0 0	0	0
2023	Packers	17	13 4	1 23	21	7	46	9.0	47.5	22	0	0	0	0	2	2	2	0 0	0	0) (0 0	0	0
2024	Packers	17	17 4	26	21	9	41	7.5	42.0	15	0	0	0	0	1	1	1	0 0	0	0) (0 0	0	0
NFL TO	DTALS	90	59 23	5 130	105	39	223	39.0	249.5	95	0	0	0	0	5	6	7	0 1	0	00) () 0	0	0

RASHAN GARY'S NFL POSTSEASON DEFENSIVE STATISTICS

							Т	ACKL	.ES			IN	ITERC	EPT		S							ST			MI	SC
YEAR	TEAM	GP	GS	TK	S	A	TFL	YDS	SK	YDS	QBH	NO	YDS	LG	TD	PD	FF	FR	TD	YDS	TK	S	Α	FF	FR	S	Α
2019	Packers	2	0	2	0	2	0	0	0.0	0.0	0	0	0	0	0	0	0	0	0	0	0	0	0	0	0	0	0
2020	Packers	2	0	5	3	2	1	4	1.5	8.5	3	0	0	0	0	0	0	0	0	0	0	0	0	0	0	0	0
2021	Packers	1	1	4	4	0	3	10	2.0	10.0	3	0	0	0	0	0	0	0	0	0	0	0	0	0	0	0	0
2023	Packers	2	2	5	1	4	0	0	0.0	0.0	2	0	0	0	0	0	0	0	0	0	0	0	0	0	0	0	0
NFL TO	DTALS	7	3	16	8	8	4	14	3.5	18.5	8	0	0	0	0	0	0	0	0	0	0	0	0	0	0	0	0

SINGLE-GAME HIGHS: DEFENSIVE

Total Tackles	7 at Detroit Lions, Nov 23, 2023	Force
	7 vs. New England Patriots, Oct 02, 2022	
Solo Tackles	5 at Detroit Lions, Nov 23, 2023	Fumb
	4 vs. Minnesota Vikings, Sep 29, 2024	
	3 more at 4.	
Sacks	3.0 at Detroit Lions, Nov 23, 2023	Tackl
	3.0 vs. New Orleans Saints, Sep 24, 2023	
Passes Defensed	1 at Philadelphia Eagles, Sep 06, 2024	
	1 vs. Chicago Bears, Jan 07, 2024	Longe
	3 more at 1.	

SINGLE-GAME HIGHS - POSTSEASON: DEFENSIVE

Total Tackles	4 at San Francisco 49ers, Jan 20, 2024
	4 vs. San Francisco 49ers, Jan 22, 2022
Solo Tackles	4 vs. San Francisco 49ers, Jan 22, 2022
	2 vs. Los Angeles Rams, Jan 16, 2021

DATE OPPONENT	P/S	TK	S	A	SK	YDS	INT	PD	FF	FR
09/06 at Eagles	S	3	1	2	1.0	6.0	0	1	0	0
09/15 Colts	S	0	0	0	0.0	0.0	0	0	0	0
09/22 at Titans	S	2	1	1	0.0	0.0	0	0	0	0
09/29 Vikings	S	4	4	0	0.0	0.0	0	0	0	0
10/06 at Rams	S	2	1	1	0.0	0.0	0	0	0	0
10/13 Cardinals	S	3	1		0.0	0.0	0	0	0	0
10/20 Texans	S	5	1	4	1.0	6.0	0	0	0	0
10/27 at Jaguars	S	1	1	0	0.0	0.0	0	0	0	0
11/03 Lions	S	4	2	2	0.5	4.0	0	0	0	0
11/17 at Bears	S	6	3	3	1.0	8.0	0	0	0	0
11/24 49ers	S	2	1	1	1.0	2.0	0	0	1	0
11/28 Dolphins	S	2	2	0	0.0	0.0	0	0	0	0
12/05 at Lions	S	3	1	2	1.0	3.0	0	0	0	0
12/15 at Seahawks	S	2	2	0	1.0	6.0	0	0	0	0
12/23 Saints	S	2	1	1	0.0	0.0	0	0	0	1
12/29 at Vikings	S	3	2	1	0.0	0.0	0	0	0	0
01/05 Bears	S	3	2	1	1.0	7.0	0	0	0	0
2024 TOTALS	17-17	47	26	21	7.5	42.0	0	1	1	1

Forced Fumbles	2 at Detroit Lions, Nov 23, 2023 1 vs. New England Patriots, Oct 02, 2022 2 more at 1.
Fumble Recoveries	1 vs. New Orleans Saints, Dec 23, 2024 1 at Detroit Lions, Nov 23, 2023 5 more at 1.
Tackles For Loss	3 vs. New Orleans Saints, Sep 24, 2023 2 at Minnesota Vikings, Dec 29, 2024 4 more at 2.
Longest Opp Fumble Return	1 at Chicago Bears, Jan 03, 2021

Sacks	2.0 vs. San Francisco 49ers, Jan 22, 2022
Tackles For Loss	1.5 vs. Los Angeles Rams, Jan 16, 2021 3 vs. San Francisco 49ers, Jan 22, 2022 1 vs. Los Angeles Rams, Jan 16, 2021



- » Played in 59 games with 57 starts (35 at left tackle, 18 at right tackle and four at left guard) in five seasons at Georgia State (2019-23)
- 33 Made 45 consecutive starts to begin his career at Georgia State from 2019-2022 before missing a game due to injury late in the 2022 season.
- Earned first-team All-Sun Belt Conference honors from the coaches and media as a senior in 2023.
- » Was named to the FWAA-Shaun Alexander Freshman All-America team in 2019, joining WR Penny Hart (2015) as the only honorees in program history

- Helped the Panthers to four bowl games in five seasons while being part of an offense that set single-season program records in multiple categories during his career.
 Helped Georgia State rank No. 8 in the nation in rushing (209.2 ypg) from 2021-23.
 Earned first-team all-state honors from the *Atlanta Journal-Constitution* and the Georgia Sportswriters Association and first-team All-Region 4-A recognition after helping Dooly County reach the state playoffs as a senior.

2024 SEASON: Played in seven games and was inactive (healthy scratch) for the other 10 contests... Vs. San Francisco (Nov. 24): Made his NFL debut, appearing on four snaps on offense and six on special teams. Took over at RG for Sean Rhyan for the final four snaps of the game with Rhyan moving to C as the Packers held a 38-10 lead... Vs. Miami (Nov. 28): Played six snaps on special teams...At Detroit (Dec. 5): Appeared on five plays on special teams...At Seattle (Dec. 15): Played six snaps on special teams...Vs. New Orleans (Dec. 25): Played the final nine snaps of the game at RT in place of Zach Tom with the Packers holding a 27-0 lead. Also appeared on six plays on special teams...At Minnesota (Dec. 29): Appeared on three plays on special teams...Vs. Chicago (Uae, 50): Played four one one one of teams...Vs. Chicago (Dec. 29): Appeared on three plays on special teams...Vs. Chicago (Dec. 29): Appeared on three plays on special teams...Vs. Chicago (Dec. 29): Appeared on three plays on special teams...Vs. Chicago (Dec. 29): Appeared on three plays on special teams...Vs. Chicago (Dec. 29): Appeared on three plays on special teams...Vs. Chicago (Dec. 29): Appeared on three plays on special teams...Vs. Chicago (Dec. 29): Appeared on three plays on special teams...Vs. Chicago (Dec. 29): Appeared on three plays on special teams...Vs. Chicago (Dec. 29): Appeared on three plays on special teams...Vs. Chicago (Dec. 29): Appeared on three plays on special teams...Vs. Chicago (Dec. 29): Appeared on three plays on special teams...Vs. Chicago (Dec. 29): Appeared on three plays on special teams...Vs. Chicago (Dec. 29): Appeared on three plays on special teams...Vs. Chicago (Dec. 29): Appeared on three plays on special teams...Vs. Chicago (Dec. 29): Appeared on three plays on special teams...Vs. Chicago (Dec. 29): Appeared on three plays on special teams...Vs. Chicago (Dec. 29): Appeared on three plays on special teams...Vs. Chicago (Dec. 29): Appeared on three plays on special teams...Vs. Chicago (Dec. 29): Appeared on three plays on special teams...Vs. Chicago (Dec. 29): Appeared on three plays on special teams...Vs. Chicago (Dec. 20): Appeared (Dec. (Jan. 5): Played four snaps on special teams.

TRAV	IS GLOVE	ER'S NFL R	EGUL	AR-SEASON STATISTICS
DAIE	TEAM	GP	GS	
2024	Packers	7	0	
NFL TO	DTALS	7	0	



Ht: 6-2 | Wt: 213 | Born: March 31, 2000 | NFL Games Played/Started: 26/2 | Acquired: FA-23

AT A GLANC

- Started in the season opener last season at Chicago, becoming the first undrafted rookie to start at WR for the Packers in Week 1 since the 1970 AFL-NFL merger.
- 33 Appeared in 13 games as a rookie last season, posting 15 catches for 125 yards (8.3 avg.) and a TD along with two tackles on special teams.
- Posted a career-high four catches for a career-best 46 yards (11.5 avg.) in just 11 snaps of work at Detroit in Week 12, 33 including a career-long 16-yard grab. Earned third-team All-SEC honors from Pro Football Focus in 2022 after leading Ole Miss with 60 receptions for a team-high
- Partice time relation to the processor of the procesor of the processor of the procesor of the processor of the

2024 SEASON: Appeared in 13 games with one start, seeing action on offense and special teams... Posted 10 catches for 97 yards (9.7 avg.) and two TDs along with a tackle on special teams...Was inactive (healthy scratch) for four contests...At Philadelphia (Sept. 6): Inactive (healthy scratch)...Vs. Indianapolis (Sept. 15): Appeared on one play on special teams...At Pennessee (Sept. 22): Played 11 snaps on offense and four on special teams...Vs. Minnesota (Sept. 29): Played 10 snaps on offense, posting two catches for 12 yards (6.0 avg.), and registered a tackle on special teams in 10 snaps of action...At L.A. Rams (Oct. 6): Made his first start of the season and appeared on a season-high 45 snaps, hauling in two passes for 14 yards (7.0 avg.)...Vs. Arizona (Oct. 13): Played and TS snaps on offense and four on special teams...Vs. Moison (Oct. 20): Appeared on one play on sea and six on special teams...At Jacksonville (Oct. 27): Played one snap on offense and six on special teams...Vs. Detroit (Nov. 3): Inactive (healthy scratch)...At Chicago (Nov. 17): Played three snaps on offense and five on special teams...Vs. San Francisco (Nov. 24): Appeared on 15 snaps on offense and three on special teams, sosting two receptions for 15 yards (7.5 avg.), including a 3-yard TD grab with just over four minutes remaining in the game...Vs. Miami (Nov. 28): Appeared on one snap on offense and six on special teams...At Detroit (Dec. 51): Inactive (healthy scratch)...At Seattle (Dec. 15): Inactive (healthy scratch).... Su New Orleans (Dec. 23): Apas on son on special teams...Ys chicago (Jan. 5): Played 39 snaps on offense and six on special teams, and yeard on 5 snaps on offense and six on special teams.... At Seattle (Dec. 51): Inactive (healthy scratch).....At Seattle (Dec. 51): Inactive (healthy scratch)..... 2024 SEASON: Appeared in 13 games with one start, seeing action on offense and special teams...Posted 10 catches for 97 yards

MALIK HEATH'S NFL REGULAR-SEASON RECEIVING STATISTICS

					RECEIVING		
DATE	TEAM	GP GS	NO.	YDS.	AVG.	LG	TD
2023	Packers	13 1	15	125	8.3	16	1
2024	Packers	13 1	10	97	9.7	41	2
NFL T	OTALS	26 2	25	222	8.9	41	3

MALIK HEATH'S NFL REGULAR-SEASON RETURN STATISTICS

			KICKOFF	RETURNS					PUNT RETU	JRNS		
DATE	TEAM	RET.	YDS.	AVG.	LG	TD	NO.	FC	YDS.	AVG.	LG	TD
2023	Packers	1	1	1.0	1	0	0	0	0	0.0	0	0
2024	Packers	0	0	0.0	0	0	0	0	0	0.0	0	0
NFL T	OTALS	1	1	1.0	1	0	0	0	0	0.0	0	0

SINGLE-GAME HIGHS: RUSHING/RECEIVING

Receptions	4 at Detroit Lions, Nov 23, 2023 3 vs. Chicago Bears, Jan 05, 2025 2 more at 3.
Receiving Yards	53 vs. Chicago Bears, Jan 05, 2025
	46 at Detroit Lions, Nov 23, 2023
Receiving Average	17.7 vs. Chicago Bears, Jan 05, 2025
	11.5 at Detroit Lions, Nov 23, 2023
Longest Receptions	41 vs. Chicago Bears, Jan 05, 2025
	16 at Detroit Lions, Nov 23, 2023
Receiving TDs	1 vs. San Francisco 49ers, Nov 24, 2024
-	1 at New York Giants, Dec 11, 2023

Longest Kickoff Return Special Teams Tackles Most TDs

1 vs. Los Angeles Chargers, Nov 19, 2023 2 vs. Los Angeles Chargers, Nov 19, 2023 1 at Minnesota Vikings, Dec 29, 2024

1 vs. San Francisco 49ers, Nov 24, 2024 .1 more at 1.

Scrimmage Yards

53 vs. Chicago Bears, Jan 05, 2025 46 at Detroit Lions, Nov 23, 2023

				REC	EIVING				RU	SHING		
DATE	OPPONENT	P/S	NO.	YDS.	AVG.	LG	TD	NO.	YDS.	AVG.	LG	TD
09/06	at Eagles						INACTIV	E				
09/15	Colts	Р	0	0	0.0	0	0	0	0	0.0	0	0
09/22	at Titans	Р	0	0	0.0	0	0	0	0	0.0	0	0
09/29	Vikings	Р	2	12	6.0	9	0	0	0	0.0	0	0
10/06	at Rams	S	2	14	7.0	7	0	0	0	0.0	0	0
10/13	Cardinals	Р	0	0	0.0	0	0	0	0	0.0	0	0
10/20	Texans	Р	0	0	0.0	0	0	0	0	0.0	0	0
10/27	at Jaguars	Р	0	0	0.0	0	0	0	0	0.0	0	0
11/03	Lions						INACTIV	E				
11/17	at Bears	Р	0	0	0.0	0	0	0	0	0.0	0	0
11/24	49ers	Р	2	15	7.5	12	1	0	0	0.0	0	0
11/28	Dolphins	Р	0	0	0.0	0	0	0	0	0.0	0	0
12/05	at Lions	Р	0	0	0.0	0	0	0	0	0.0	0	0
12/15	at Seahawks						INACTIV	E				
12/23	Saints						INACTIV	E				
12/29	at Vikings	Р	1	3	3.0	3t	1	0	0	0.0	0	0
01/05	Bears	Р	3	53	17.7	41	0	0	0	0.0	0	0
2024 TOT	ALS	13-1	10	97	9.7	41	2	0	0	0.0	0	0



Ht: 6-2 | Wt: 228 | Born: April 26, 2001 | NFL Games Played/Started: 17/0 | Acquired: D3b-24

AT A GLANC

- Appeared in 51 games with 26 starts during his five seasons in the Southeastern Conference (Florida, 2019-21; Missouri, 2022-23), posting 214 tackles (135 solo), 31½ tackles for a loss, 9½ sacks, 13 QB hurries, an interception, 10 passes defensed and two forced fumbles.
- Earned second-team All-Southeastern Conference honors from the coaches in 2023, posting a team-high 55 tackles (36 solo), six tackles for a loss and three sacks through 10 games before an injury sidelined him for the final two contests of the regular season
- Was named one of five finalists for the Butkus Award in 2023, which honors the nation's most outstanding linebacker, as he became just the third Missouri player to be selected as a finalist (Sean Weatherspoon, 2008-09; Nick Bolton, 2020).
 Led the team with 14 tackles for a loss and ranked No. 2 on the Tigers with a career-high 77 tackles (59 solo) in his first
- season at Missouri in 2022
- Selected by the Packers with the second of two picks in the third round (No. 91 overall) of the 2024 NFL Draft, just the second
- linebacker out of Missouri to be drafted by Green Bay (Bill Powell, seventh round in 1967). As a senior at Roswell (Ga.) High School, posted 74 tackles, five interceptions, a forced fumble and a fumble recovery and was selected to play in the 2019 All-American Bowl. 33

special teams, recording his first career tackle (solo) on defense late in the fourth quarter... Vs. New Orleans (Dec. 23): Played eight snaps on defense, recording an assisted tackle. Also saw action on nine special teams snaps... At Minnesota (Dec. 29): Appeared on five special teams plays...Vs. Chicago (Jan. 5): Played 15 snaps on special teams, recording a tackle on kickoff coverage.

REGULAR-SEASON COMPARISON: DEFENSIVE - PHILADELPHIA EAGLES

				1	TACKLES								N	AISC	
DATE	OPP	W/L	GP/GS	TOT	SOLO	ASST	SACK	YDS.	INT	TFL	PD	QBH	TD	FF	FR
9/6/24	GB @ PHI	Ĺ	Р	0	0	0	0.0	0.0	0	0	0	0	0	0	0
TOTALS		0/1	1/0	0	0	0	0.0	0.0	0	0	0	0	0	0	0

TY'RON HOPPER'S NFL REGULAR-SEASON DEFENSIVE STATISTICS

					_		Т	ACKL	.ES			IN	ITERC	EPT		S							S 1			MI	SC
YEAR	TEAM	GF	° GS	TK	S	A	TFL	YDS	SK	YDS	QBH	NO	YDS	LG	TD	PD	FF	FR	TD	YDS	TK	S	Α	FF	FR	S	Α
2024	Packers	17	' 0	2	1	1	0	0	0.0	0.0	0	0	0	0	0	0	0	0	0	0	7	4	3	0	0	0	0
NFL T	DTALS	17	′ O	2	1	1	0	0	0.0	0.0	0	0	0	0	0	0	0	0	0	0	7	4	3	0	0	0	0

SINGLE-GAME HIGHS: DEFENSIVE

Total Tackles	1 vs. New Orleans Saints, Dec 23, 2024
	1 at Seattle Seahawks, Dec 15, 2024
Solo Tackles	1 at Seattle Seahawks, Dec 15, 2024

2024 GXG REGULAR SEASON (PACKERS)

DATE OPPONENT	P/S	TK	S	А	SK	YDS	INT	PD	FF	FR
09/06 at Eagles	Р	0	0	0	0.0	0.0	0	0	0	0
09/15 Colts	Р	0	0	0	0.0	0.0	0	0	0	0
09/22 at Titans	Р	0	0	0	0.0	0.0	0	0	0	0
09/29 Vikings	Р	0	0	0	0.0	0.0	0	0	0	0
10/06 at Rams	Р	0	0	0	0.0	0.0	0	0	0	0
10/13 Cardinals	Р	0	0	0	0.0	0.0	0	0	0	0
10/20 Texans	Р	0	0	0	0.0	0.0	0	0	0	0
10/27 at Jaguars	Р	0	0	0	0.0	0.0	0	0	0	0
11/03 Lions	Р	0	0	0	0.0	0.0	0	0	0	0
11/17 at Bears	Р	0	0	0	0.0	0.0	0	0	0	0
11/24 49ers	Р	0	0	0	0.0	0.0	0	0	0	0
11/28 Dolphins	Р	0	0	0	0.0	0.0	0	0	0	0
12/05 at Lions	Р	0	0	0	0.0	0.0	0	0	0	0
12/15 at Seahawks	Р	1	1	0	0.0	0.0	0	0	0	0
12/23 Saints	Р	1	0	1	0.0	0.0	0	0	0	0
12/29 at Vikings	Р	0	0	0	0.0	0.0	0	0	0	0
01/05 Bears	Р	0	0	0	0.0	0.0	0	0	0	0
2024 TOTALS	17-0	2	1	1	0.0	0.0	0	0	0	0

Special Teams Tackles

3 vs. Arizona Cardinals, Oct 13, 2024 1 vs. Chicago Bears, Jan 05, 20253 more at 1.





Ht: 5-10 | Wt: 223 | Born: February 11, 1998 | NFL Games Played/Started: 90/89 | Acquired: UFA (LV)-24

AT A GLA

- Ranks No. 2 in the NFL in rushing yards (6,874), rushing TDs (61) and rushing first downs (359) and No. 2 in yards from scrimmage (8,664) since entering the league in 2019. »
- scriminage (3,064) since entering the league in 2013. Is one of seven players in NFL history to post 1,100-plus yards from scrimmage and six-plus rushing TDs in each of his first six seasons in the league (Emmitt Smith, Ricky Watters, Adrian Peterson, LaDainian Tomlinson, Eric Dickerson, Ezekiel Elliott). Is one of four players in league history to post 6,800-plus rushing yards, 60-plus rushing TDs, 225-plus receptions and 1,750-plus receiving yards in his first six NFL seasons (Smith, Tomlinson, Maurice Jones-Drew). Is the only player in the league to register 1,100-plus yards from scrimmage and six-plus scrimmage TDs in each of the last 33
- 33
- Is the only player in the reduce to register 1, too pus years non-commande the day become the second
- 33
- Was selected to his first career Pro Bowl in 2020 after rushing for 1,065 yards and 12 TDs on 273 attempts (3.9 avg.). Was named the 2019 PFWA Offensive Rookie of the Year after setting a franchise rookie record with 1,150 rushing yards and seven TDs on 242 carries (4.8 avg.), including five 100-yard games, the most by a rookie in team history. Played in 42 games during his three seasons at Albabama (2016–18), rushing for 1,491 yards and 16 TDs on 251 carries (5.9 avg.), while adding 18 kickoff returns for 514 yards and a TD as he finished his career ranked No. 3 in school history with an average of 28.6 yards per return.

2024 SEASON: Started all 17 games and posted a team-high 1,329 rushing yards and a career-best 15 TDs on 301 carries (4.4 avg.)...Was named to his third career Pro Bowl...Posted the most rushing yards, rushing TDs and total TDs (16) by a Packer in his first season with the team...Ranks tied for No. 3 in single-season team history with the 15 rushing TDs. ranked No. 6 in yards from scrimmage (1,671)...Became just the fourth player in team history to clear the 1,300-yard rushing mark (RB Ahman Green, 2001 and 2003; FB Jim Taylor, 1961 and 1962; RB Dorsey Levens, 1997)...Posted 14 rushing TDs over the final 10 games, the second most in team history over a 10-game span in a single season behind only Taylor's 17 in 1962 (Sept. 30-Dec. 2)...Became just the second payer in franchise history to register 1,600-plus scrimmage TDs in a season (firen, 2003)...Led the league in first-half rushing yards with 846, the most by a Packer in a season forem scrimmage in 12 games on the season, tied for No. 4 in the NFL in the 400-plus yards from scrimmage in 12 games on the season, tied for No. 4 in the NFL and the most by a Packer form scrimmage in 12 games on the season, tied for No. 4 in the NFL and the most by a Packer since Green (14) in 2003...Per truMedia, ranked No. 3 in the league in rushing yards with 1.080...Ranked No. 10 in the NFL in explosive runs (12) in 2014...Added 36 receptions for 342 yards (9.5 avg.) and a TD...Among players with 35-plus catches, ranked No. 4 in the NFL in yards after the catch per reception (11.2)...**AI Philadelphia (Sept. 6)**: Started and led the team with 84 yards on the ground were the most by a Packer in a Season. High day ards on the carele (33 avg.) in his Green Bay debut dating back to 1950. Posted a 32-yard run early in the fourth quarter and added a pair of receptions for 20 yards (10.0 avg.)...**vs. Indianapolis (Sept. 15)**: Started and led the team with 84 yards on the ground were the most by a Packer in a Season fire RB E dide Lacy (20). In Cluding 128 rushing yards with 1, 80 rushi on 26 carries (3.6 avg.), marking the first time in his career that he posted a 'ushing TD in five straight games. The score gave him nine rushing TDs in his last five games as he joined Taylor (1962) as the only players in team history to post nine-plus rushing TDs over a five-game span in a single season. Added 42 vards receiving on four catches (10.5 avg.) as he finished with 136 vards from scrimmage. Racked up 111 of the scrimmage yards in the first half, his third game on the season with 100-plus yards from scrimmage in the first half. **.Vs. New Orleans (Dec. 23)**: Statted and led the team with 69 yards rushing and a TD on 13 carries (5.3 avg.) while adding a team-high four catches for 38 yards (9.5 avg.) to finish with 107 yards from scrimmage, his seventh game with 100-plus yards from scrimmage in the last eight contests. **... At Minnesota (Dec. 29)**: Started and posted a team-high 69 yards rushing and a TD on 17 carries (4.1 avg.), tying RB Paul Hornung's franchise record set in 1960 for the most consecutive games with a rushing TD with seven. **... Vs. Chicago (Jan. 5)**: Started and played 20 snaps, carrying the ball six times for 44 yards (7.3 avg.) and a TD. Scored on a 9-yard run early in the second quarter, setting a franchise record with a rushing TD in the sighth consecutive game and tying WR Davante Adams' franchise mark (eight straight in 2020) for the most consecutive games with a TD.

REGULAR-SEASON COMPARISON: RECEIVING/RUSHING - PHILADELPHIA EAGLES

					RU	SHING			RECEIVING								
DATE	OPP	W/L	GP/GS	NO.	YDS.	AVG.	LG	TD	NO.	YDS.	AVG.	LG	TD	TGTS	YAC		
10/24/21	LV vs. PHI	Ŵ	S	6	29	4.8	9	1	3	39	13.0	20	0	3	43		
9/6/24	GB @ PHI	L	S	16	84	5.3	32	0	2	20	10.0	11	0	3	29		
TOTALS		1/1	2/2	22	113	5.1	32	1	5	59	11.8	20	0	6	72		

JOSH JACOBS' NFL REGULAR-SEASON RUSHING/RECEIVING STATISTICS

					DUR	HING				DECI	IVING		
DATE	TEAM	GP	GS	NO.	YDS.	AVG.	LG	TD	NO.	YDS.	AVG.	LG	TD
2019	Raiders	13	13	242	1,150	4.8	51	7	20	166	8.3	28	0
2020	Raiders	15	15	273	1,065	3.9	28t	12	33	238	7.2	29	0
2021	Raiders	15	14	217	872	4.0	28	9	54	348	6.4	29	0
2022	Raiders	17	17	340	1,653	4.9	86t	12	53	400	7.5	43	0
2023	Raiders	13	13	233	805	3.5	63t	6	37	296	8.0	21	0
2024	Packers	17	17	301	1,329	4.4	38t	15	36	342	9.5	49	1
NFL TO	NFL TOTALS 90 89			1,606	6,874	4.3	86t	61	233	1,790	7.7	49	1

JOSH JACOBS' NFL POSTSEASON RUSHING/RECEIVING STATISTICS

					RU	SHING				REC	EIVING		
DATE	TEAM	GP	GS	NO.	YDS.	AVG.	LG	TD	NO.	YDS.	AVG.	LG	TD
2021	Raiders	1	1	13	83	6.4	35	0	4	44	11.0	15	0
NFL T	DTALS	1	1	13	83	6.4	35	0	4	44	11.0	15	0

SINGLE-GAME HIGHS: RUSHING/RECEIVING

Rush Attempts	33 at Seattle Seahawks, Nov 27, 2022	Receiving Yards	81 at Los Angeles Chargers, Oct 01, 2023
	32 vs. Indianapolis Colts, Sep 15, 2024		74 vs. Miami Dolphins, Nov 28, 2024
Rushing Yards	229 at Seattle Seahawks, Nov 27, 2022		1 more at 74.
	154 at Kansas City Chiefs, Oct 10, 2022	Receiving Average	18.5 vs. Miami Dolphins, Nov 28, 2024
Rushing Average	8.3 vs. Kansas City Chiefs, Sep 15, 2019		17.0 at Denver Broncos, Nov 20, 2022
	7.3 at Kansas City Chiefs, Oct 10, 2022	Longest Receptions	49 vs. Miami Dolphins, Nov 28, 2024
	1 more at 7.3.		43 at Denver Broncos, Nov 20, 2022
Longest Runs	86t at Seattle Seahawks, Nov 27, 2022	Receiving TDs	1 vs. Houston Texans, Oct 20, 2024
	63t vs. Kansas City Chiefs, Nov 26, 2023	Most TDs	3 at Detroit Lions, Dec 05, 2024
Rushing TDs	3 at Detroit Lions, Dec 05, 2024		3 vs. San Francisco 49ers, Nov 24, 2024
	3 vs. San Francisco 49ers, Nov 24, 2024		2 more at 3.
	2 more at 3.	Scrimmage Yards	303 at Seattle Seahawks, Nov 27, 2022
Receptions	9 vs. Washington Football Team, Dec 05, 2021		193 at Kansas City Chiefs, Oct 10, 2022
	8 at Los Angeles Chargers, Oct 01, 2023		
SINGLE-GAN	E HIGHS - POSTSEASON PUSHING	PECEIVING	

SINGLE-GAME HIGHS - POSTSEASON: RUSHING/RECEIVING

Rush Attempts	13 at Cincinnati Bengals, Jan 15, 2022	Receiving Yards	44 at Cincinnati Bengals, Jan 15, 2022
Rushing Yards	83 at Cincinnati Bengals, Jan 15, 2022	Receiving Average	11.0 at Cincinnati Bengals, Jan 15, 2022
Rushing Average	6.4 at Cincinnati Bengals, Jan 15, 2022	Longest Receptions	15 at Cincinnati Bengals, Jan 15, 2022
Longest Runs	35 at Cincinnati Bengals, Jan 15, 2022		13 at Cincinnati Bengals, Jan 15, 2022
	14 at Cincinnati Bengals, Jan 15, 2022	All-Purpose Yards	127 at Cincinnati Bengals, Jan 15, 2022
Receptions	4 at Cincinnati Bengals, Jan 15, 2022	Scrimmage Yards	127 at Cincinnati Bengals, Jan 15, 2022

RUSH									REC	EIVING		
DATE	OPPONENT	P/S	NO.	YDS.	AVG.	LG	TD	NO.	YDS.	AVG.	LG	TD
09/06	at Eagles	S	16	84	5.3	32	0	2	20	10.0	11	0
09/15	Colts	S	32	151	4.7	34	0	0	0	0.0	0	0
09/22	at Titans	S	14	43	3.1	10	0	1	5	5.0	5	0
09/29	Vikings	S	9	51	5.7	13	0	4	27	6.8	9	0
10/06	at Rams	S	19	73	3.8	13	1	1	21	21.0	21	0
10/13	Cardinals	S	18	62	3.4	14	0	3	28	9.3	14	0
10/20	Texans	S	12	76	6.3	27	0	5	16	3.2	8t	1
10/27	at Jaguars	S	25	127	5.1	38t	2	1	-2	-2.0	-2	0
11/03	Lions	S	13	95	7.3	37	0	2	13	6.5	11	0
11/17	at Bears	S	18	76	4.2	12	1	4	58	14.5	23	0
11/24	49ers	S	26	106	4.1	18	3	0	0	0.0	0	0
11/28	Dolphins	S	19	43	2.3	11	1	4	74	18.5	49	0
12/05	at Lions	S	18	66	3.7	19	3	0	0	0.0	0	0
12/15	at Seahawks	S	26	94	3.6	19	1	4	42	10.5	21	0
12/23	Saints	S	13	69	5.3	20	1	4	38	9.5	13	0
12/29	at Vikings	S	17	69	4.1	13	1	0	0	0.0	0	0
01/05	Bears	S	6	44	7.3	12	1	1	2	2.0	2	0
2024 TOT	ALS	17-17	301	1,329	4.4	38t	15	36	342	9.5	49	1



Ht: 6-5 | Wt: 311 | Born: December 26, 1995 | NFL Games Played/Started: 87/85 | Acquired: D2-19

AT A GLANC

- Has appeared in 87 career games with 85 starts and has started games at four different positions on the line (67 at LG, eight at LT, six at RT, four at C).
- 33 helped the Packers rank No. 3 in sacks allowed (174) since entering the league in 2019
- In 2022, started all 15 games he appeared in (10 at LG and five at RT) and earned Pro Bowl recognition for the second time (replacement for Eagles G Landon Dickerson). 33 33
- (replacement in 2 radies 6 Landon Dickerson), Was selected to his first career Pro Bowl in 2020, becoming just the third offensive lineman in team history to be named to the Pro Bowl within his first two seasons in the NFL (Deral Teteak, 1952; Charley Brock, 1940). Started games at three different positions in 2020 (12 at LG, three at C, one at RT), becoming the first Green Bay offensive lineman to start a game at guard, center and tackle in the same season since the 1970 AFL-NFL merger. Was named to the PFWA All-Rookie team in 2019, only the second Packers guard to be selected since 1974 (Daryn Colledge, 2006), after appearing in all 16 games with 14 starts at LG.

- Selected by the Packers in the second round (No. 44 overall) of the 2019 NFL Draft out of Mississippi State, where he opened games at four different spots on the line (26 at C, five at LT, two at LG, one at RT). »

games at four different spots on the line (26 at C, five at LT, fwo at LG, one at RT). **2024 SEASON**: Started all 17 games (16 at LG, one at C) and helped the offense rank No. 2 in sacks allowed (22) and No. 5 in total offense (370.8 yng), rushing offense (146.8 yng) and yards per play (6.14), one of only two teams in the league (Battimore) to rank in the top five in the NFL in all four of those categories and the Packers' first time doing so since 2003. ...Was named a first alternate for the Pro Bowl... Also helped the offense rank No. 8 in points per game (27.1), No. 6 in yards per carry (4.75) and No. 4 in explosive plays (136) and explosive runs (65)... Part of an offense that posted 2,496 rushing yards, the second most in a season in team history (2,558 in 2003), and 142 rushing first downs, tied for the second most in franchise history (145 in 1962)... Part of an ine that allowed zero sacks in six games this season, good for No. 3 in the NFL and the team's most since 2004 (eipht)... Helped clear the way for the Packers to rush for 160-plus yards in eight games on the season. the team's most since 2004 (eipht)... af Philadelphia (591. 6): Started at LG and played all 67 snaps, taking over at center for the final two plays of the game for an injured Josh Myers. Helped protect OB Jordan Love as he was sacked just once on the evening and cleared holes for Green Bay to register 163 rushing yards on just 21 carries (7.8 avg)... **Vs. Indianapolis (Sep1. 6)**: Started at LG and played all 70 snaps. Was part of a line that did not allow a sack of OB Malik Willis and cleared the way for the Packers' season-high 261 rushing yards on 3 ratempts (5.1 avg), bringing their total over their past two games to 449 rushing yards (589), passing TDs (four) and completions (32)... **At L.A.** Rams (**Oct. 6)**: Started at LG and played all 69 snaps, helping to clear the way for the Packers' 168 rushing yards and a TD on 30 carries (4.2 avg)... **Vs.** Arizona (**Oct. 13**): Started at LG and played all 73 snaps, sliding over to center 27-0 lead. Part of a line that did not allow a sack for the second straight game and for the third time in four ortests. Helped clear the way for the team's 188 rushing yards and three TDs on 39 carries (4.8 avg.)...At Minnesota (Dec. 29): Started at LG and played all 63 snaps...Vs. Chicago (Jan. 5): Started at LG and played all 65 snaps, helping to clear the way for the Packers' 183 rushing yards and two TDs on 33 carries (5.5 avg.).

ELGT	ON JENK	INS' NFL R	EGUL	AR-SEASON STATISTICS	
DATE	TEAM	GP	GS		
2019	Packers	16	14		
2020	Packers	16	16		
2021	Packers	8	8		
2022	Packers	15	15		
2023	Packers	15	15		
2024	Packers	17	17		
NFL T	DTALS	87	85		

	ELGT	ON JENKI	NS' NFL F	POSTSE	ASON STATISTICS				
	DATE	TEAM	GP	GS					
	2019	Packers	2	2					
1	2020	Packers	2	2					
1	2023	Packers	2	2					
Ī	NFL TO	DTALS	6	6					



Ht: 6-5 | Wt: 259 | Born: November 3, 2000 | NFL Games Played/Started: 34/25 | Acquired: D3-23

AT A GLANC

- » In 2023-24, posted the most receptions (81) and the most receiving yards (1,062) by a Packers tight end in his first two seasons (since 1970)
- 33 Became just the fourth tight end in the NFL since 2000 to post 80-plus catches, 1,000-plus receiving yards, nine-plus receiving TDs and an average of 13,0-plus yards per catch in his first two seasons, joining Mark Andrews (2018-19), Hunter Henry (2016-17) and Rob Gronkowski (2010-11).
- 33 Posted the second-most receiving yards (355) and the third-most receptions (31) by a rookie tight end in team history in 2023
- »
- Registered 55 receptions in his first 25 NFL games, the most by a Green Bay TE in the Super Bowl era. Ranked No. 3 in the NFL in receiving yards and No. 4 in receptions among rookie TEs in 2023, and among TEs with 20-plus catches, ranked No. 1 among rookies and No. 8 in the league in yards per catch (11.5 avg.). In Weeks 14-17 last season, became the first Green Bay tight end since the 1970 merger to register four-plus receptions and »
- 45-plus receiving yards in four straight games in a single season. Selected by the Packers in the third round (No. 78 overall) of the 2023 NFL Draft, becoming the fourth-highest pick in South
- » Dakota State history. Was the first Jackrabbit drafted by the Packers since G Adam Timmerman (seventh round, No. 230 overall) in 1995.
- 33 Earned numerous All-America honors (third-team recognition in 2022; first- and second-team honors in 2021) and was a firstteam All-Missouri Valley Football Conference selection in each of his last two seasons at South Dakota State.

2024 SEASON: Started all 17 games and ranked No. 2 on the team with 50 receptions for 707 yards (14.1 avg.) and a team-high seven TDS...Was named a Pro Bowl alternate...Was one of only two tight ends in the league (George Kittle) to post 50-plus receptions, 700-plus receiving yards, seven-plus receiving TDs and an average of 14.0-plus yards per catch this season...Became just the second Green Bay tight end since the 1970 merger to hit those marks in a season (Paul Coffman, 1983)...His 707 receiving targeted (131.1)...Of his 50 catches, seven resulted in TDs, a 14.0 percentage that ranked No. 4 in the NFL among TEs with 30-plus catches...Is the only Green Bay tight end in the SLper Bowl era to record two receptions of 65-plus yards in a season and was the only light end in the NFL to do so this season...Was tied for No. 3 in the league among TEs in receptions of 25-plus yards (six)...Also had three carries for 6 yards (2.0 avg.), picking up first downs on all three rushes...Al Philadelphia (Sept. 6): Started and played 64 of 67 snaps, thalling in two passes for 37 yards (18.5 avg.) and helping to clear the way for the Packers' 163 rushing yards on 21 carries (7.8 avg.)...**Vs. Indianapolis (Sept. 15)**: Started and played 65 of 70 snaps, catching two passes for 16 yards (8.0 avg.) and helping to block for the Packers' 2.8 2003, vs. Denver (262 yards)...**Al Tennessee (Sept. 22**): Started and played 54 of 53 snaps, matching his career-high 82 for 159 snaps, tartes (1.4 9 avg.), the highest rushing-yardage total in a game by Green Bay since Sept. 28, 2003, vs. Denver (262 yards)...**Al Tennessee (Sept. 22**): Started and played 55 of 54 snaps, matching his career-high 84 this x receptions for 53 yards (8.8 avg.), including a 13-yard TD grab with 10:16 remaining in the game...**Al L.A. Rams (Oct. 6)**: Started and played 50 of 59 snaps, thishing with a career-high 84 receiving yards and a career-best two TDs on four catches (22.0 avg.). Scored on a 66-yard catch early in the third quarter, tied for the third-longest TD catch by a Green Bay TE in the Super Bowl era behind only Coffman's 78-yarder (Oct. 28). 1799) and Tom Crabtree's 72-yarder (Nov. 4, 2012). Added a 7-yard TD grab later in the third quarter, tied for the middle of a 14-yard TD...**Al Jacksonville (Oct. 27)**: Started and played 65 of 73 snaps, catching two passes for 13 yards (6.5 avg.). Posted his first career rushing attempt, going under center on third-and-1 early in the fourth quarter and picking up the first down with a 2-yard snaps, finishing with catches...Is the only Green Bay tight end in the Super Bowl era to record two receptions of 65-plus yards in a season and was the posting four receptions for 36 yards (9.0 avg.).

REGULAR-SEASON COMPARISON: RECEIVING - PHILADELPHIA EAGLES

DATE	OPP	W/L	GP/GS	REC	YDS.	AVG.	TD	LG	TGTS	YAC
9/6/24	GB @ PHI	Ĺ	S	2	37	18.5	0	29	3	30
TOTALS		0/1	1/1	2	37	18.5	0	29	3	30

TUCKER KRAFT'S NFL REGULAR-SEASON RECEIVING STATISTICS

			RECEIVING								
DATE	TEAM	GP GS	NO.	YDS.	AVG.	LG	TD				
2023	Packers	17 8	31	355	11.5	43	2				
2024	Packers	17 17	50	707	14.1	67	7				
NFL T	OTALS	34 25	81	1,062	13.1	67	9				

			RECEIVING									
DATE	TEAM	GP GS	NO.	YDS.	AVG.	LG	TD					
2023	Packers	2 2	5	24	4.8	10	1					
NFL TO	DTALS	2 2	5	24	4.8	10	1					

SINGLE-GAME HIGHS: RUSHING/RECEIVING

Longest Runs	2 vs. New Orleans Saints, Dec 23, 2024 2 vs. Detroit Lions, Nov 03, 2024 1 more at 2.	Receiving TDs	2 at Los Angeles Rams, Oct 06, 2024 1 at Detroit Lions, Dec 05, 2024 6 more at 1.
Receptions	6 vs. Miami Dolphins, Nov 28, 2024 6 vs. Minnesota Vikings, Sep 29, 2024 1 more at 6.	Special Teams Tackles	 1 vs. Los Angeles Rams, Nov 05, 2023 1 vs. Minnesota Vikings, Oct 29, 2023 1 more at 1.
Receiving Yards	88 at Los Angeles Rams, Oct 06, 2024 78 vs. Miami Dolphins, Nov 28, 2024 1 more at 78.	Most TDs	2 at Los Angeles Rams, Oct 06, 2024 1 at Detroit Lions, Dec 05, 2024 6 more at 1.
Receiving Average	26.0 at Jacksonville Jaguars, Oct 27, 2024 22.0 at Los Angeles Rams, Oct 06, 2024	Scrimmage Yards	88 at Los Angeles Rams, Oct 06, 2024 78 vs. Miami Dolphins, Nov 28, 2024
Longest Receptions	67 at Jacksonville Jaguars, Oct 27, 2024 66t at Los Angeles Rams, Oct 06, 2024		1 more at 78.
SINGLE-GAME	HIGHS - POSTSEASON: RECEIVING		
Receptions	3 at San Francisco 49ers, Jan 20, 2024 2 at Dallas Cowboys, Jan 14, 2024	Receiving TDs All-Purpose Yards	1 at San Francisco 49ers, Jan 20, 2024 15 at Dallas Cowboys, Jan 14, 2024
Receiving Yards	15 at Dallas Cowboys, Jan 14, 2024 9 at San Francisco 49ers, Jan 20, 2024	Most TDs	9 at San Francisco 49ers, Jan 20, 2024 1 at San Francisco 49ers, Jan 20, 2024
Receiving Average Longest Receptions	3.0 at San Francisco 49ers, Jan 20, 2024 10 at Dallas Cowboys, Jan 14, 2024 7 at San Francisco 49ers, Jan 20, 2024		

			- /	REC	EIVING				RUS	SHING		
DATE	OPPONENT	P/S	NO.	YDS.	AVG.	LG	TD	NO.	YDS.	AVG.	LG	TD
09/06	at Eagles	S	2	37	18.5	29	0	0	0	0.0	0	0
09/15	Colts	S	2	16	8.0	17	0	0	0	0.0	0	0
09/22	at Titans	S	2	24	12.0	21	0	0	0	0.0	0	0
09/29	Vikings	S	6	53	8.8	21	1	0	0	0.0	0	0
10/06	at Rams	S	4	88	22.0	66t	2	0	0	0.0	0	0
10/13	Cardinals	S	2	13	6.5	8	o	1	2	2.0	2	0
10/20	Texans	S	3	33	11.0	14t	1	0	0	0.0	0	0
10/27	at Jaguars	S	3	78	26.0	67	1	0	0	0.0	0	0
11/03	Lions	S	4	34	8.5	13	0	1	2	2.0	2	0
11/17	at Bears	S	0	0	0.0	0	0	0	0	0.0	0	0
11/24	49ers	S	2	26	13.0	15	1	0	0	0.0	0	0
11/28	Dolphins	S	6	78	13.0	17	0	0	0	0.0	0	0
12/05	at Lions	S	3	41	13.7	21	1	0	0	0.0	0	0
12/15	at Seahawks	S	2	34	17.0	26	0	0	0	0.0	0	0
12/23	Saints	S	3	63	21.0	30	0	1	2	2.0	2	0
12/29	at Vikings	S	2	53	26.5	35	0	0	0	0.0	0	0
01/05	Bears	S	4	36	9.0	20	0	0	0	0.0	0	0
2024 TOT	ALS	17-17	50	707	14.1	67	7	3	6	2.0	2	0



AT A GLANC

- » Spent three years at the University of South Carolina (2020-22) before transferring to the University of Southern California for a season (2023).
- Appeared in 32 games with 14 starts during his three collegiate seasons, registering 1,621 rushing yards and 19 TDs on 291 carries (5.6 avg.) along with 34 receptions for 452 yards (13.3 avg.) and two TDs. Earned All-Pacific-12 honorable mention in 2023 after recording 820 rushing yards and nine TDs on 116 carries, an average of 33 33
- 33
- 7.07 yards per carry that ranked No. 11 in the nation. Selected by the Packers with the first of two picks in the third round (No. 88 overall) of the 2024 NFL Draft, becoming just the second running back from the University of Southern California to be drafted by Green Bay (Al Carmichael, No. 7 overall in 1953).
- Armour All-American Bowl and the Polynesian Bowl. »

2024 SEASON: Played in one game and rushed for 15 yards on six carries (2.5 avg.)...Was placed on injured reserve (ankle) on Sept. 17...Was activated from injured reserve on Nov. 18 and was placed on reserve/non-football illness on Nov. 20...Was placed on injured reserve on Jan. 3...At Philadelphia (Sept. 6): Inactive (hamstring)...Vs. Indianapolis (Sept. 15): Made his NFL debut, appearing on 10 snaps and rushing for 15 yards on six carries (2.5 avg.).

MARSHAWN LLOYD'S NFL REGULAR-SEASON RUSHING/RECEIVING STATISTICS

			RU	SHING			RECEIVING				
DATE TEAM	GP GS	NO.	YDS.	AVG.	LG	TD	NO.	YDS.	AVG.	LG	TD
2024 Packers	1 0	6	15	2.5	5	0	1	3	3.0	3	0
NFL TOTALS	1 0	6	15	2.5	5	0	1	3	3.0	3	0

SINGLE-GAME HIGHS: RUSHING/RECEIVING

Rush Attempts 6 vs. Indianapolis Colts. Sep 15, 2024 15 vs. Indianapolis Colts, Sep 15, 2024 **Rushing Yards** 5 vs. Indianapolis Colts, Sep 15, 2024 Longest Runs 4 vs. Indianapolis Colts, Sep 15, 2024

Longest Receptions All-Purpose Yards Scrimmage Yards

3 vs. Indianapolis Colts. Sep 15, 2024 15 vs. Indianapolis Colts, Sep 15, 2024 15 vs. Indianapolis Colts, Sep 15, 2024

				RU	SHING				REC	EIVING		
DATE	OPPONENT	P/S	NO.	YDS.	AVG.	LG	TD	NO.	YDS.	AVG.	LG	TD
09/06	at Eagles					IN/	ACTIVE/IN	JURY				
09/15	Colts	Р	6	15	2.5	5	0	1	3	3.0	3	0
09/22	at Titans					INJ	URED RES	SERVE				
09/29	Vikings					INJ	URED RES	SERVE				
10/06	at Rams					INJ	URED RES	SERVE				
10/13	Cardinals					INJ	URED RES	SERVE				
10/20	Texans					INJ	URED RES	SERVE				
10/27	at Jaguars					INJ	URED RES	SERVE				
11/03	Lions					INJ	URED RES	SERVE				
11/17	at Bears					NON-FOO	TBALL IL	LNESS (NF	-I)			
11/24	49ers					NON-FOO	TBALL IL	LNESS (NF	I)			
11/28	Dolphins					NON-FOO	TBALL IL	LNESS (NF	I)			
12/05	at Lions					NON-FOO	TBALL IL	LNESS (NF	I)			
12/15	at Seahawks					NON-FOO	TBALL IL	LNESS (NF	I)			
12/23	Saints					NON-FOO	TBALL IL	LNESS (NF	I)			
12/29	at Vikings					NON-FOO	TBALL IL	LNESS (NF	-I)			
01/05	Bears					INJ	URED RES	SERVE				
2024 TOT	ALS	1-0	6	15	2.5	5	0	1	3	3.0	3	0



Ht: 6-4 | Wt: 219 | Born: November 2, 1998 | NFL Games Played/Started: 42/33 | Acquired: D1-20

AT A GLANC

- Ranks tied for No. 5 in the league in TD passes (57) and No. 6 in passing-TD percentage (5.7) since 2023. Has posted multiple TD passes in 19 games since 2023, tied for No. 3 in the NFL over that span.
- Became just the third quarterback in NFL history to post 4,000-plus passing yards (4,159) and 32-plus passing TDs (32) in his first season (2023) with multiple starts, joining Kurt Warner (1999) and Patrick Mahomes (2018). 33
- 33 Became the first QB to help lead the Packers to the postseason in his first full year as a starter since at least 1950, when the
- 33
- »
- Became the first UB to help lead the Packers to the postseason in his first full year as a starter since at least 1950, when the league began recording starts for every player. Was one of four QBs (Dak Prescott, Brock Purdy, Baker Mayfield) to rank in the top 10 in the league in passing TDs (No. 2), passing yards (No. 7) and TD/INT ratio (No. 7, 2.91) in 2023. His 32 passing TDs were the fourth most by a QB in his first season with multiple starts, trailing only Mahomes (50 in 2018), Warner (41 in 1999) and Daunte Culpepper (33 in 2000). Over the final eight games in 2023, completed 196 of 279 passes (70.3 pct.) for 2,150 yards and 18 TDs with one INT for a 112.7 rating, joining Aaron Rodgers (Nov. 14, 2021-Jaar. 9, 2022) as the only Green Bay QBs to post 2,150-plus passing yards, 18-plus passing TDs, one/zero interceptions and a completion percentage of 70-plus over an eight-game span in a single season.
- 33 33
- season. Finished his career at Utah State ranked No. 2 in school history in passing yards (8,600), completions (689) and attempts (1,125), tied for No. 2 in TD passes (60), and No. 3 in completion percentage (61.2) despite playing just three seasons. Earned honorable mention Ali-Mountain West recognition as a junior in 2019 after setting a single-season school record with 293 completions and posting 3,402 passing yards, the second most in a season in school history. As a sophomore in 2018, set Utah State single-season records for TD passes (32), passing yards (3,567) and 300-yard passing games (seven).

2024 SEASON: Started all 15 games he appeared in and threw for 3,389 yards and 25 TDs with 11 INTs on 268-of-425 passing (63.1 2024 SEASUN: Started and 5 games he appeared in and thew for 3,369 yards and 25 of US with 11 hirs on 265-01-425 passing (05.1 percentage (5.9) and tied for No. 10 in TD passes...Finished tied for No. 6 in the NFL in passing TDs per game (1.67), No. 6 in TD percentage (5.9) and tied for No. 10 in TD passes...Finished tied for No. 6 in the league in completions of 25-plus yards (33)...Ranked No. 4 in the NFL in yards/completion (12.65) and No. 5 in yards/attempt (7.97)...Rushed for 83 yards and a TD on 25 carries (3.3 avg)...Was sidelined for two games (Weeks 2-3) due to a knee injury...At Philadelphia (Sept. 6): Threw for 260 yards and two TDs on 17-of-34 passing (50.0 pct), with one INT for an 83.0 rating. Connected with WR Jayden Reed on a 70-yard TD pass with just over five minutes remaining in the third quarter, the longest TD pass of his career and the second-longest completion of his career. Went over the 5,000-yard passing mark for his career on his 33-yard completion to Reed late in the fourth quarter. Sustained a knee injury with six seconds remaining in the game and was sidelined for the final two plays of the game. **Vs. Indianapolis (Sept. 15):** Inactive (knee), the first game he had missed due to injury in his career. **AIT Tennessee (Sept. 22):** Inactive (knee), with first game he had missed due to injury in his career. **AIT Size Sept. 22):** Inactive (knee), with the 32 completions being a single-game career high. Became just the third QB in team history to post 375-plus passing yards, four-plus TD pass and 30-plus completions in a game (Matt Flynn, Jan. 1, 2012; Aaron Rodgers, Sept. 15, 2013). Posted 271 passing yards, in the second half, the most in his career in either haff, along with three TD passes and one INT for a 114.7 rating. Posted a career-high nine explosive completions (16-plus yards) on the afternoon... **At L.A. Rams (Oct. 6):** Connected on 15 of 26 passes (57.7 pct.) for 224 yards and two TDs with one INT for a 95.7 rating, the 11th time in his last 12 games that he has thrown multiple TD passes. Threw a 66-yard TD pass to TE Tucker Kraft in the third quarter and found Reed on a 53-yard completion in the first green Bay QB since Brett Favre in 1995 to throw four-plus TD passes in back-to-back games at Lambeau Field in the same season. **Vs. Houston** (**Oct**. 20): Threw for 220 yards and three TDs on 24-0-53 passing (72.7 pct.) with two INTs for a 30.5 rating, becoming the first Green Bay QB B to throw three-plus TD passes in three straight home games in a single season since Rodgers in 2014. Posted multiple TD passes in his inith straight game, the third-longest streak in team history behind only Rodgers' 3-game streak in 2011 and Favre's 12-game streak in 194-95. His final TD pass of the atternoon, an 8-yarder to RB Jacob midw with just over five minutes remaining in the third quarter, the longest TD pass of his career and the second-longest completion of his streak in 1994-95. His final TD pass of the afternoon, an 8-yarder to RB Josh Jacobs midway through the third quarter, was the 50th TD pass of his career...At Jacksonville (Oct. 27): Connected on 14 of 22 passes (63.6 pct.) for 196 yards with an INT for a 73.3 Stream 1994-93. Instinan D pass of the entropy of the total of actors introvey intrevey introvey intreve introvey introv sidelined him for the remainder of the game

REGULAR-SEASON COMPARISON: PASSING - PHILADELPHIA EAGLES

DATE	OPP	W/L	GP/GS	С	ATT	YDS.	AVG.	TD	LG	INT	SK	SKYD	RTG
11/27/22	GB @ PHI	Ĺ	Р	6	9	113	12.6	1	63	0	0	0	146.8
9/6/24	GB @ PHI	L	S	17	34	260	7.6	2	70	1	1	5	83.0
TOTALS		0/2	2/1	23	43	373	8.7	3	70	1	1	5	

JORD	AN LOVE	'S NFL REC	GUL/	AR-SE	ASON	PAS	SING/	RUSH	ING	STA	TIS	тіс	S						
								PASSI	NG							RUS	SHING		
DATE	TEAM	GP	GS	ATT.	CMP.	PCT.	YDS	AVG.	TD	INT.	LG	SK	LST	RATE	NO.	YDS.	AVG.	LG	TD
2021	Packers	6	1	62	36	58.1	411	6.6	2	3	62t	3	23	68.7	12	27	2.3	10	0
2022	Packers	4	0	21	14	66.7	195	9.3	1	0	63t	0	0	112.2	1	-1	-1.0	0	0
2023	Packers	17	17	579	372	64.2	4,159	7.2	32	11	77	30	242	96.1	50	247	4.9	37	4
2024	Packers	15	15	425	268	63.1	3,389	8.0	25	11	70t	14	95	96.7	25	83	3.3	14	1
TOTAL	S	42	33	1,087	690	63.5	8,154	7.5	60	25	77	47	360	95.1	88	356	4.0	37	5

JORD	AN LOVE	'S NFL PO	STSI	EASO	N PAS	SING	/RUS	HING	ST	ATIS	TIC	5							
								PASS	ING							RU	SHING		
DATE	TEAM	GP	GS	ATT.	CMP.	PCT.	YDS	AVG.	TD	INT.	LG	SK	LST	RATE	NO.	YDS.	AVG.	LG	TD
2023	Packers	2	2	55	37	67.3	466	8.5	5	2	46	0	0	108.6	6	2	0.3	3	0
TOTAL	S	2	2	55	37	67.3	466	8.5	5	2	46	0	0	108.6	6	2	0.3	3	0

SINGLE-GAME HIGHS: QUARTERBACK

Pass Attempts	54 vs. Minnesota Vikings, Sep 29, 2024 44 vs. New Orleans Saints, Sep 24, 2023	Passer Rating	129.2 vs. Miami Dolphins, Nov 28, 2024 128.6 vs. Chicago Bears, Jan 07, 2024
Pass Completions	32 vs. Minnesota Vikings, Sep 29, 2024 29 vs. Tampa Bay Buccaneers, Dec 17, 2023	Rush Attempts	9 vs. New Orleans Saints, Sep 24, 2023 5 vs. Arizona Cardinals, Oct 13, 2024
Yards Passing	389 vs. Minnesota Vikings, Sep 29, 2024		1 more at 5.
	322 vs. Los Angeles Chargers, Nov 19, 2023	Rushing Yards	39 at Detroit Lions, Nov 23, 2023
TD Passes	4 vs. Arizona Cardinals, Oct 13, 2024		39 vs. New Orleans Saints, Sep 24, 2023
	4 vs. Minnesota Vikings, Sep 29, 2024	Rushing Average	4.3 vs. New Orleans Saints, Sep 24, 2023
Long Passes	77 at Las Vegas Raiders, Oct 09, 2023	Longest Runs	37 at Detroit Lions, Nov 23, 2023
	70t at Philadelphia Eagles, Sep 06, 2024		26 at Las Vegas Raiders, Oct 09, 2023
Completion Percentage	84.4 vs. Chicago Bears, Jan 07, 2024	Rushing TDs	1 at Chicago Bears, Nov 17, 2024
	76.9 vs. Los Angeles Rams, Nov 05, 2023		1 at Minnesota Vikings, Dec 31, 2023 3 more at 1.

SINGLE-GAME HIGHS - POSTSEASON: QUARTERBACK

Pass Attempts	34 at San Francisco 49ers, Jan 20, 2024	Completion Percentage	76.2 at Dallas Cowboys, Jan 14, 2024
	21 at Dallas Cowboys, Jan 14, 2024		61.8 at San Francisco 49ers, Jan 20, 2024
Pass Completions	21 at San Francisco 49ers, Jan 20, 2024	Passer Rating	157.2 at Dallas Cowboys, Jan 14, 2024
	16 at Dallas Cowboys, Jan 14, 2024		72.4 at San Francisco 49ers, Jan 20, 2024
Yards Passing	272 at Dallas Cowboys, Jan 14, 2024	Rush Attempts	5 at San Francisco 49ers, Jan 20, 2024
	194 at San Francisco 49ers, Jan 20, 2024		1 at Dallas Cowboys, Jan 14, 2024
TD Passes	3 at Dallas Cowboys, Jan 14, 2024	Rushing Yards	3 at San Francisco 49ers, Jan 20, 2024
	2 at San Francisco 49ers, Jan 20, 2024	Longest Runs	3 at San Francisco 49ers, Jan 20, 2024
Long Passes	46 at Dallas Cowboys, Jan 14, 2024		1 at San Francisco 49ers, Jan 20, 2024
	39 at Dallas Cowboys, Jan 14, 2024		

							PA	SSING							RUSHI	NG	
DATE	OPPONENT	P/S	ATT	CMP	YDS	PCT	Y/A	Y/C	TD	INT	LG	SK/YD	RATE	ATT	YDS	LG	TD
09/06	at Eagles	S	34	17	260	50.0	7.6	15.3	2	1	70t	1/5	83.0	0	0	0	0
09/15	Colts							IN	ACTIV	/E/IN	IURY						
09/22	at Titans							IN	ACTIV	/E/IN.	JURY						
09/29	Vikings	S	54	32	389	59.3	7.2	12.2	4	3	42	1/10	83.0	1	6	6	0
10/06	at Rams	S	26	15	224	57.7	8.6	14.9	2	1	66t	2/22	95.7	3	10	12	0
10/13	Cardinals	S	32	22	258	68.8	8.1	11.7	4	1	44t	0/0	119.5	5	13	6	0
10/20	Texans	S	33	24	220	72.7	6.7	9.2	3	2	30t	3/25	95.5	0	0	0	0
10/27	at Jaguars	S	22	14	196	63.6	8.9	14.0	0	1	67	0/0	73.3	1	-1	-1	0
11/03	Lions	S	39	23	273	59.0	7.0	11.9	0	1	41	0/0	69.7	3	0	0	0
11/17	at Bears	S	17	13	261	76.5	15.4	20.1	1	1	60	1/1	113.0	4	18	13	1
11/24	49ers	S	23	13	163	56.5	7.1	12.5	2	0	29	2/7	107.7	1	2	2	0
11/28	Dolphins	S	28	21	274	75.0	9.8	13.0	2	0	49	0/0	129.2	0	0	0	0
12/05	at Lions	S	20	12	206	60.0	10.3	17.2	1	0	59	1/7	111.7	4	23	14	0
12/15	at Seahawks	S	27	20	229	74.1	8.5	11.5	2	0	36	0/0	123.8	1	4	4	0
12/23	Saints	S	28	16	182	57.1	6.5	11.4	1	0	37	0/0	88.7	1	2	2	0
12/29	at Vikings	S	30	19	185	63.3	6.2	9.7	1	0	35	3/18	91.7	1	6	6	0
01/05	Bears	S	12	7	69	58.3	5.8	9.9	0	0	19	0/0	74.7	0	0	0	0
2024 T	OTALS	15-15	425	268	3,389	63.1	8.0	12.6	25	11	70t	14/95	96.7	25	83	14	1



Ht: 6-1 | Wt: 227 | Born: July 21, 1999 | NFL Games Played/Started: 63/26 | Acquired: D6b-21

AT A GLANCE

- Played in 16 games in 2023 and set career highs in games started (eight), tackles (82, No. 2 on the team), solo tackles (52, tied for No. 3 on the team), tackles for a loss (five) and OB hits (three), and recorded the first half-sack and pass defensed of his career. Also appeared in both postseason contests and made his first career playoff start.
- » Saw action in all 17 games in 2022 and made his first career start. Posted 30 tackles (19 solo) on defense and was tied for the team lead with a career-high 13 special teams tackles.
- » Played in 13 games as a rookie and registered two tackles on special teams while also appearing in the postseason contest, where he recorded a special teams tackle.
- Earned second-team All-Atlantic Coast Conference honors in 2020 after ranking No. 5 in the nation and No. 2 in the ACC with a career-best 107 tackles (54 solo).
- Carteer-best for tackies (34 solut).
 A two-way performer at linebacker and running back who played for his dad, head coach Stevenson McDuffie, at Bennett High School in Buffalo, N.Y. Was a three-time captain and finished with school records for single-season tackles (161), single-game tackles (29), career touchdowns (70) and career rushing yards (5,529).

2024 SEASON: Started all 17 games, recording a career-high 94 tackles (43 solo), a shared sack, three tackles for a loss, three quarterback hits, a career-best three passes defensed and a forced fumble...Ranked No. 2 on the team in tackles...Posted three tackles on special teams. **AI Philadelphia (Sept. 6)**: Started and played 74 of 76 snaps on defense, recording six tackles (three solo) and a QB hit. Also saw action on nise special teams snaps...**Vs. Indianapolis (Sept. 15)**: Started and played 50 of 56 snaps on defense, recording four tackles (three solo), a QB hit and a pass defensed. Broke up a pass intended for RB Jonathan Taylor on third down on the Colts' first drive of the game, forcing Indianapolis to punt. Hit QB Anthony Richardson, forcing an incompletion to WR Michael Pittman Jr. on the Colts' first drive of the second half...**AI Tennessee (Sept. 22)**: Started and played 42 snaps on defense, leading the team with a season-high nine tackles (six solo), a shared sack and a QB hit. Helped LB Quay Walker sack QB Will Levis on fourth-and-2 to force a turnover on downs and give the Packers' offense the ball at the Tennessee 36...**VS. Minnesota (Sept. 29)**: Started and played 52 snaps on defense, recording six tackles (two solo) and a pass defensed. Deflected a pass intended for WR Justin Jefferson on the Vikings' first drive of the game. Also appeared on 10 special teams snaps, sosting a tackle on punt coverage...**At LA. Rams (Oct. 6)**: Started and played 48 snaps on defense, finishing with nine tackles (three solo) to the his season high. Also saw action on seven special teams snaps...**VS. Houston (Oct. 20)**: Started and played 44 snaps on defense, recording eight tackles (one solo). Also appeared on 11 special teams snaps, ...**VS. Barted** and played 41 of 43 snaps on defense, recording the tackles (one solo). Also appeared on five special teams snaps...**XS. Anticago (Nov.** 71): Started and played 38 snaps on defense, recording the tackles (our solo). Also appeared on five special teams snaps...**XS. Bart**

REGULAR-SEASON COMPARISON: DEFENSIVE - PHILADELPHIA EAGLES

				1	FACKLES								Ν	AISC	
DATE	OPP	W/L	GP/GS	TOT	SOLO	ASST	SACK	YDS.	INT	TFL	PD	QBH	TD	FF	FR
11/27/22	GB @ PHI	Ĺ	Р	3	2	1	0.0	0.0	0	0	0	0	0	0	0
9/6/24	GB @ PHI	L	S	6	3	3	0.0	0.0	0	0	0	1	0	0	0
TOTALS		0/2	2/1	9	5	4	0.0	0.0	0	0	0	1	0	0	0

ISAIAH MCDUFFIE'S NFL REGULAR-SEASON DEFENSIVE STATISTICS

							TAC	CKLE	s			IN	TERC	EPT	[0]	IS	_						ST			MIS	SC
YEAR	TEAM	GP	GS	TK	S	A	TFL	YDS	SK	YDS	QBH	NO	YDS	LG	TD	PD	FF	FR	TD	YDS	TK	S	A	FF	FR	_	A
2021	Packers	13	0	0	0	0	0	0	0.0	0.0	0	0	0	0	0	0	0	0	0	0	2	0	2	0	0	0	0
2022	Packers	17	1	30	19	11	0	0	0.0	0.0	0	0	0	0	0	0	0	0	0	0	13	8	5	0	1	0	0
2023	Packers	16	8	82	52	30	5	8	0.5	5.0	3	0	0	0	0	1	0	0	0	0	4	4	0	0	0	0	0
2024	Packers	17	17	94	43	51	3	3	0.5	0.0	3	0	0	0	0	3	1	0	0	0	3	3	0	0	0	0	0
NFL T	DTALS	63	26	206	114	92	8	11	1.0	5.0	6	0	0	0	0	4	1	0	0	0	22	15	7	0	1	0	0

						1	ACKL	.ES			IN	ITERC	EPT		S							S 1	ſ		MI	SC
YEAR	TEAM	GP	GS	TK	S A	TFL	YDS	SK	YDS	QBH	NO	YDS	LG	TD	PD	FF	FR	TD	YDS	TK	S	A	FF	FR	S	A
2021	Packers	1	0	0	0 0	0 0	0	0.0	0.0	0	0	0	0	0	0	0	0	0	0	1	1	0	0	0	0	0
2023	Packers	2	1	4	3 1	0	0	0.0	0.0	0	0	0	0	0	0	0	0	0	0	2	2	0	0	0	0	0
NFL T	DTALS	3	1	4	3 1	0	0	0.0	0.0	0	0	0	0	0	0	0	0	0	0	3	3	0	0	0	0	0

SINGLE-GAME HIGHS: DEFENSIVE

Total Tackles	15 at Detroit Lions, Dec 05, 2024	Forced Fumbles	1 vs. Miami Dolphins, Nov 28, 2024
	12 vs. Dallas Cowboys, Nov 13, 2022	Tackles For Loss	2 vs. Los Angeles Rams, Nov 05, 2023
Solo Tackles	7 vs. Miami Dolphins, Nov 28, 2024		1 at Minnesota Vikings, Dec 29, 2024
	7 at Pittsburgh Steelers, Nov 12, 2023		5 more at 1.
	2 more at 7.	Special Teams Tackles	2 vs. Detroit Lions, Sep 28, 2023
Sacks	0.5 at Tennessee Titans, Sep 22, 2024		2 vs. Detroit Lions, Jan 08, 2023
	0.5 at Minnesota Vikings, Dec 31, 2023		1 more at 2.
Passes Defensed	1 vs. Miami Dolphins, Nov 28, 2024		
	1 vs. Minnesota Vikings, Sep 29, 2024		
	2 more at 1.		

SINGLE-GAME HIGHS - POSTSEASON: DEFENSIVE

Total Tackles	4 at Dallas Cowboys, Jan 14, 2024
Solo Tackles	3 at Dallas Cowboys, Jan 14, 2024

2024 GXG REGULAR SEASON (PACKERS)

DATE OPPONENT	P/S	TK	S	A	SK	YDS	ÍNT	PD	FF	FR
09/06 at Eagles	S	6	3	3	0.0	0.0	0	0	0	0
09/15 Colts	S	4	3	1	0.0	0.0	0	1	0	0
09/22 at Titans	S	9	6	3	0.5	0.0	0	0	0	0
09/29 Vikings	S	6	2	4	0.0	0.0	0	1	0	0
10/06 at Rams	S	9	3	6	0.0	0.0	0	0	0	0
10/13 Cardinals	S	3	2	1	0.0	0.0	0	0	0	0
10/20 Texans	S	4	2	2	0.0	0.0	0	0	0	0
10/27 at Jaguars	S	8	4	4	0.0	0.0	0	0	0	0
11/03 Lions	S	5	1	4	0.0	0.0	0	0	0	0
11/17 at Bears	S	2	1	1	0.0	0.0	0	0	0	0
11/24 49ers	S	3	0	3	0.0	0.0	0	0	0	0
11/28 Dolphins	S	10	7	3	0.0	0.0	0	1	1	0
12/05 at Lions	S	15	4	11	0.0	0.0	0	0	0	0
12/15 at Seahawks	S	3	2	1	0.0	0.0	0	0	0	0
12/23 Saints	S	0	0	0	0.0	0.0	0	0	0	0
12/29 at Vikings	S	4	3	1	0.0	0.0	0	0	0	0
01/05 Bears	S	3	0	3	0.0	0.0	0	0	0	0
2024 TOTALS	17-17	94	43	51	0.5	0.0	0	3	1	0

Special Teams Tackles 2 at Dallas Cowboys, Jan 14, 2024 1 vs. San Francisco 49ers, Jan 22, 2022



Ht: 6-0 | Wt: 201 | Born: August 9, 1999 | NFL Games Played/Started: 66/63 | Acguired: UFA (NYG)-24

AT A GLANC

- First name is pronounced ZAY-vier
- 33 Named to his first career Pro Bowl in 2024.
- 33 Is tied for No. 3 in the NFL in interceptions since 2021 (16)
- 33
- Is tied for No. 3 in the NFL in interceptions since 2021 (16). Was the only NFL player to register 325-plus tackles (338), 15-plus interceptions (16) and 35-plus passes defensed (37) over the past four seasons (2021-24). Ranked No. 1 in the NFL (per STATS) among NFL safeties in passes defensed (37) over the past four seasons (2021-24). In 2023, was one of only four players in the league (Antoine Winfield Jr., Julian Love, Quincy Williams) to post 100-plus tackles (116), 10-plus passes defensed (11), a forced fumble (one) and a fumble recovery (two). Was the first Giant to hit those marks in a season since DB Terrell Thomas in 2010. Was tied for the league lead among safeties with a career-high five INTs in 2021. During his four seasons with the Giants, helped the defense rank No. 10 in the NFL over that span in opponent passer rating (89.0) and tied for No. 7 in TD passes allowed (91). As a junior at Alabama in 2019, earned first-team All-Southeastern Conference honors from the coaches and media and was named a semifinalist for the Jim Thorpe Award, presented annually to the nation's top defensive back. 33

- »

2024 SEASON: Started all 17 contests and posted 85 tackles (58 solo), a sack, two tackles for a loss, 11 passes defensed (No. 1 on the team), a QB bit, a fumble recovery, four NGS QB pressures and eight interceptions (No. 2 in the NFL)...Ranked No. 2 in the NFL in INT return yards with 128, the most by a Packer since S Charlie Peprah (147) in 2011...Recorded the most INTs by a Packer since S Charlie Peprah (147) in 2011...Recorded the most INTs by a Packer since S Charlie Peprah (147) in 2011...Recorded the most INTs by a Packer since S Charlie Peprah (147) in 2011...Recorded the most INTs by a Packer since S Charlie Peprah (147) in 2011...Recorded the most INTs by a Packer since CB Wille Buchanon in 1978 to contexts behind only Washington DB Lemar Parrish (seven games in 1979)...Is the first Packer since CB Wille Buchanon in 1978 to post six interceptions in the team's first eight games of a season...Became the first player in team history to register an INT in each of his first five games in a Green Bay uniform...Is the first NFL player since the 1970 merger with an INT in each of his first five games in a Green Bay uniform...Is the first Packer since 1970 merger with an INT in six straight games (Week 18 of 2023 and Weeks 1-5 of 2024), tied with eight other players for the longest INT streak since the 1970 merger...Tied for the sixth-longest streak in NFL history behind only com Morrow (eight in 1962-63) and four players with seven...His seven INTs over six games tied for the most in the NFL since 2010 over a six-game span with Cowboys CB Trevon Diggs (2021) and Chiefs CB Marcus Peters (2015-16)...At Philadelphia (Sept. 6). minutes to play in the game...Vs. Minnesota (Sept. 29): One of two Packers to see action on all 68 defensive snaps, posting four tackles (two solo), an interception and a pass defensed. With 10:24 left in the third quarter and the Vikings on the Green Bay 20-yard line, intercepted a pass to the sideline at the Green Bay 2 when he jumped to cut in front of RB Aaron Jones...At L.A. Rams (Oct. 6): One of four Packers to play on all 78 defensive snaps, recording three tackles (two solo), an interception, two passes defensed and a fumble recovery. Both takeaways came in the third quarter on back-to-back drives and each led to a TD on the Packers' ensuing and a funder befirst Packer to have an INT and an opponent fumble recovery in a quarter since Charles Wordson (third quarter) at Carolina in Week 2 of 2011...Vs. Arizona (Oct. 13): One of three Packers to play all 64 defensive snaps, recording four tackles (all solo for a season high)...Vs. Houston (Oct. 20): One of three Packers to play all 64 defensive snaps, registering six tackles (five solo), a tackle for a loss and a OB hit, and registered the first sack as a Packer (second of his career) when he blitzed off the edge to blindside OB C.J. Stroud for as loss of 8 yards on third-and-6. Part of a defense that held Stroud to a career-low 86 passing yards on 10-of-21 passing for a 58.8 rating...At Jacksonville (Oct. 27): One of three Packer defenders to play all 57 snaps, recording six tackles (four solo), a pass defensed and an interception of OB Trevor Lawrence on a deep pass that set up Green Bay at the Jacksonville 28. The Packers scored four plays later to go up, 7-0...Vs. Detroit (Nov. 3): One of four Packers to play all 57 defensive snaps and posted five tackles (all assist)...At Chicago (Nov. 17): One of two players to play all 72 defensive snaps for the Packers and tied for the team lead in tackles (nine) and solo tackles (six)...Vs. San Francisco (Nov. 24): Tied for the team lead on defense with 43 snaps played, posting three tackles (all solo), two passes defensed and an interception when he caught a pass off the hands of WR Deebo Samuel Sr. and returned it a career-long 48 yards to the 49ers' 26, setting up a TD four plays later that put Green Bay up, 24-7, in the third quarter...Vs. Miami (Nov. 28): One of three Packers to play all 71 defensive snaps, finishing No. 3 on the team with nine tackles (low solo) and pass defensed...At Minnesota (Dec. 29): One for upcakers to play all 2 defensive snaps, recording two tackles (both solo) and a pass defensed...At Minnesota (Dec. 29): One for the reakers to play all 71 defensive snaps, finishing Ni. 3 on the team with nine tackles (both solo) and a pass def drive. Became the first Packer to have an INT and an opponent fumble recovery in a quarter since Charles Woodson (third quarter) at defensive snaps, recording four tackles (three solo), a pass defensed and with the Bears on the GB 40, picked off a pass from WR Keenan Allen on a reverse, returning it 17 yards early in the third quarter.

				1	ACKLES								Ν	AISC	
DATE	OPP	W/L	GP/GS	TOT	SOLO	ASST	SACK	YDS.	INT	TFL	PD	QBH	TD	FF	FR
11/28/21	NYG vs. PHI	Ŵ	S	8	4	4	0.0	0.0	1	0	2	0	0	0	0
12/26/21	NYG @ PHI	L	S	6	4	2	0.0	0.0	0	0	0	0	0	0	0
12/25/23	NYG @ PHI	L	S	10	7	3	0.5	3.0	0	0	0	1	0	0	0
1/7/24	NYG vs. PHI	W	S	6	2	4	0.0	0.0	2	0	3	0	0	0	0
9/6/24	GB @ PHI	L	S	4	3	1	0.0	0.0	1	0	1	0	0	0	0
TOTALS		2/3	5/5	34	20	14	0.5	3.0	4	0	6	1	0	0	0

POSTSEASON COMPARISON: DEFENSIVE - PHILADELPHIA EAGLES

				1	FACKLES								- I	MISC	
DATE	OPP	W/L	GP/GS	TOT	SOLO	ASST	SACK	YDS.	INT	TFL	PD	QBH	TD	FF	FR
1/21/23	NYG @ PHI	Ĺ	S	8	4	4	1.0	6.0	0	1	1	0	0	1	0
TOTALS		0/1	1/1	8	4	4	1.0	6.0	0	1	1	0	0	1	0

XAVIER MCKINNEY'S NFL REGULAR-SEASON DEFENSIVE STATISTICS																										
							TAC	KLES				IN	TERO	FPT	101	IS						\$			MI	SC
YEAR	TEAM	GP	GS	TK	S	Α	TFL		SK	YDS	QBH	NO	YDS	LG		PD	FF	FR	TD	YDS	TK	SA		FR	_	A
2020	Giants	6	4	24	14	10	1	3	0.0	0.0	0	1	0	0	0	1	0	0	0	0	1	01	0	0	0	0
2021	Giants	17	16	93	59	34	1	2	0.0	0.0	0	5	64	41t	1	10	0	0	0	0	0	00	0	0	0	0
2022	Giants	9	9	44	28	16	2	8	1.0	8.0	1	0	0	0	0	5	1	0	0	0	1	10	0	0	0	0
2023	Giants	17	17	116	78	38	2	2	0.5	3.0	1	3	22	18	0	11	1	2	0	0	0	00	0	0	0	0
2024	Packers	17	17	85	58	27	2	12	1.0	8.0	1	8	128	48	0	11	0	1	0	7	3	2 1	0	0	0	0
NFL TO	DTALS	66	63	362	237	125	8	27	2.5	19.0	3	17	214	48	1	38	2	3	0	7	5	3 2	0	0	0	0

XAVIER MCKINNEY'S NFL POSTSEASON DEFENSIVE STATISTICS

					1	ACKL	.ES			IN	ITERC	EPT	TION	S							ST			MI	SC
YEAR TEAM	GP	GS	ΤK	S A	TFL	YDS	SK	YDS	QBH	NO	YDS	LG	TD	PD	FF	FR	TD	YDS	ΤK	S	Α	FF	FR	S	Α
2022 Giants	2	2	16	88	8 1	1	1.0	6.0	0	0	0	0	0	2	1	0	0	0	0	0	0	0	0	0	0
NFL TOTALS	2	2	16	88	1	1	1.0	6.0	0	0	0	0	0	2	1	0	0	0	0	0	0	0	0	0	0

SINGLE-GAME HIGHS: DEFENSIVE

Total Tackles	13 at Washington Commanders, Nov 19, 2023 10 at Philadelphia Eagles, Dec 25, 2023 3 more at 10.	Tackles For Loss	1 vs. Indianapolis Colts, Sep 15, 2024 1 vs. Los Angeles Rams, Dec 31, 2023 5 more at 1.
Solo Tackles	8 at Washington Commanders, Nov 19, 2023 8 at Dallas Cowboys, Nov 12, 2023	Interceptions	2 vs. Philadelphia Eagles, Jan 07, 2024 2 vs. Las Vegas Raiders, Nov 07, 2021
Sacks	1.0 at Seattle Seahawks, Oct 30, 2022		1 more at 2.
	0.5 at Philadelphia Eagles, Dec 25, 2023	Interception Return Yards	41 vs. Las Vegas Raiders, Nov 07, 2021
Passes Defensed	3 vs. Philadelphia Eagles, Jan 07, 2024		28 at Los Angeles Rams, Oct 06, 2024
	2 vs. San Francisco 49ers, Nov 24, 2024 9 more at 2.	Special Teams Tackles	1 at Seattle Seahawks, Dec 15, 2024 1 vs. Detroit Lions, Nov 03, 2024
Forced Fumbles	1 at Miami Dolphins, Oct 08, 2023		3 more at 1.
	1 at Jacksonville Jaguars, Oct 23, 2022	Longest Opp Fumble Return	7 at Los Angeles Rams, Oct 06, 2024
Fumble Recoveries	1 at Los Angeles Rams, Oct 06, 2024 1 vs. Green Bay Packers, Dec 11, 2023 1 more at 1.		

SINGLE-GAME HIGHS - POSTSEASON: DEFENSIVE

Total Tackles	8 at Philadelphia Eagles, Jan 21, 2023	Passes Defensed	1 at Minnesota Vikings, Jan 15, 2023
	8 at Minnesota Vikings, Jan 15, 2023	Forced Fumbles	1 at Philadelphia Eagles, Jan 21, 2023
Solo Tackles	4 at Philadelphia Eagles, Jan 21, 2023	Tackles For Loss	1 at Philadelphia Eagles, Jan 21, 2023
	4 at Minnesota Vikings, Jan 15, 2023		
Sacks	1.0 at Philadelphia Eagles, Jan 21, 2023		

DATE OPPONENT	P/S	TK	S	Α	SK	YDS	INT	PD	FF	FR
09/06 at Eagles	S	4	3	1	0.0	0.0	1	1	0	0
09/15 Colts	S	4	3	1	0.0	0.0	1	1	0	0
09/22 at Titans	S	4	3	1	0.0	0.0	1	1	0	0
09/29 Vikings	S	4	1	3	0.0	0.0	1	1	0	0
10/06 at Rams	S	3	2	1	0.0	0.0	1	2	0	1
10/13 Cardinals	S	4	4	0	0.0	0.0	0	0	0	0
10/20 Texans	S	6	5	1	1.0	8.0	0	0	0	0
10/27 at Jaguars	S	6	4	2	0.0	0.0	1	1	0	0
11/03 Lions	S	5	0	5	0.0	0.0	0	0	0	0
11/17 at Bears	S	9	6	3	0.0	0.0	0	0	0	0
11/24 49ers	S	3	3	0	0.0	0.0	1	2	0	0
11/28 Dolphins	S	9	7	2	0.0	0.0	0	0	0	0
12/05 at Lions	S	7	4	3	0.0	0.0	0	0	0	0
12/15 at Seahawks	S	4	3	1	0.0	0.0	0	0	0	0
12/23 Saints	S	2	2	0	0.0	0.0	0	1	0	0
12/29 at Vikings	S	7	5	2	0.0	0.0	0	0	0	0
01/05 Bears	S	4	3	1	0.0	0.0	1	1	0	0
2024 TOTALS	17-17	85	58	27	1.0	8.0	8	11	0	1



Ht: 6-3 | Wt: 201 | Born: July 25, 1991 | NFL Games Played/Started: 172/0 | Acquired: FA-24

AT A GLAI

- Ranks No. 3 in the NFL in field goals (273) and points scored (1,161) since 2014 and ranks No. 3 in the league over that span in field goals of 50-plus yards (478. Ranked No. 3 in the NFL with 31 field goals of 50-plus yards over the last five seasons (2020-24)
- In the regular season, has made 273 of 332 field goals (82.2 pct.) with a long of 61 yards and has connected on 342 of 351 extra points (97.4 pct.). Has made all 10 field goals and all three extra points in the postseason.
- 33 Appeared in all 17 games for the Jacksonville Jaguars in 2023, connecting on 30 of 37 field goals (81.1 pct.) and all 35 extra noints
- Has spent time with the New York Giants (2014), Denver Broncos (2014-22), Jacksonville Jaguars (2023) and Washington Commanders (2024), appearing in 161 regular-season games and four postseason contests. Was originally signed by the Indianapolis Colts as an undrafted free agent in 2013. Of his 810 kickoffs, 570 have resulted in touchbacks (70.4 pct.) in the regular season and 16 of 21 postseason kickoffs went
- for touchbacks (76.2 pct.).

2024 SEASON: Played in 11 games, connecting on 20 of 21 field-goal attempts (95.2 pct.) and all 30 extra points (100.0 pct.)...Finished the season ranked No. 2 in the NFL in FG percentage...Ranks No. 2 in FG percentage in single-season team history (min. one attempt per game) and No. 1 among kickers with 20-plus FG attempts in a season...Of his 61 kickoffs, 27 resulted in a touchback (44.3 pct.)...Is one of only two kickers (Cardinals K Matt Prater) in the NFL to make a FG of 53-plus yards in each of the last 10 seasons (2015-24)...Posted two tackles on special teams...Was signed on Oct. 16...Vs. Houston (Oct. 20): Connected on a game-winning 45-yard FG as time expired in his Packers debut. Made all three extra points. Posted three touchbacks on four kickoffs...At Jacksonville (Oct. 27): Connected on a season-high three FGs (31, 38, 24), including a game-winning 45-yard FG as time expired. Became first kicker in NFL history to make a game-winning FG as time expired in both of his first two games with a team. Made all three extra points. Posted four touchbacks on four kickoffs...Vs. Detroit (Nov. 3): Connected on 2 of 3 FGs (30, 38) and posted one touchback on four kickoffs...At Chicago (Nov. 17): Made both extra points. and posted two touchbacks on four kickoffs...Vs. San Francisco (Nov. 24): Made a season-hong 51-yard FG and all five extra points. Recorded three touchbacks on six kickoffs...At Seattle (Dec. 5): Tied the game with his lone FG attempt 3.2-yarder with 3.38 left in the fourth quarter. Made all four extra points. Recorded three touchbacks on six kickoffs...At Seattle (Dec. 15): Connected on all three of his FGs (39, 21, 23) and all three extra points. Bosted two touchbacks on six kickoffs...At Seattle (Dec. 5): Tied the game with his lone FG attempt 3.2-yarder with 3.38 left in the fourth quarter. Made all four extra points. Roosted on both his first tackle of the season-long 55-yarder in the third quarter, the longest by a Packers since K Mason Crosby's 56-yarder vs. Minnesota on Jan. 1, 2023. Mad 29): Made a 22-yard FG in the first quarter and connected on both of his extra points. Posted three touchbacks on five kickoffs...Vs. Chicago (Jan. 5): Made all three field goals (37, 30, 55) and his lone extra point. Tied his season long with a 55-yarder in the fourth guarter to give the Packers the lead with 54 seconds left. Recorded two touchbacks on six kickoffs.

REGUL	REGULAR-SEASON COMPARISON: KICKING - PHILADELPHIA EAGLES																
DATE	OPP	W/L	GP/GS	FGM	FGA	PCT	LONG	XPM	XPA	PTS	1-19	20-29	30-39	40-49	50+	KO	TB
11/5/17	DEN @ PHI	Ĺ	Р	3	3	100%	53	2	2	11	0-0	1-1	0-0	0-0	0-0	6	3
11/14/21	PHI @ DEN	L	Р	2	3	66.7%	28	1	1	7	0-0	0-1	0-0	0-0	0-0	4	4
TOTALS		0/2	2/0	5	6	83.3%	53	3	3	18	0-0	1-2	0-0	0-0	0-0	10	7

BRANDON MCMANUS' NFL REGULAR-SEASON KICKING STATISTICS														
DATE	TEAM	GP	FGM	FGA	PCT.	LG	ХР	XPA	PCT.	BLK	PTS			
2014	Broncos	15	9	13	69.2	44	41	41	100.0	0	68			
2015	Broncos	16	30	35	85.7	57	35	36	97.2	0	125			
2016	Broncos	16	29	34	85.3	55	32	33	97.0	0	119			
2017	Broncos	16	24	32	75.0	53	27	27	100.0	2	99			
2018	Broncos	16	20	25	80.0	53	35	35	100.0	0	95			
2019	Broncos	16	29	34	85.3	53	25	26	96.2	0	112			
2020	Broncos	15	28	34	82.4	58	24	27	88.9	2	108			
2021	Broncos	17	26	31	83.9	61	33	34	97.1	1	111			
2022	Broncos	17	28	36	77.8	55	25	27	92.6	2	109			
2023	Jaguars	17	30	37	81.1	56	35	35	100.0	1	125			
2024	Packers	11	20	21	95.2	55	30	30	100.0	0	90			
NFL TO	DTALS	172	273	332	82.2	61	342	351	97.4	8	1,161			

BRANDON MCMANUS' NFL POSTSEASON KICKING STATISTICS											
DATE	TEAM	GP	FGM	FGA	PCT.	LG	ХР	XPA	PCT.	BLK	PTS
2014	Broncos	1	0	0	0.0	0	0	0	0.0	0	0
2015	Broncos	3	10	10	100.0	52	3	3	100.0	0	33
NFL T	OTALS	4	10	10	100.0	52	3	3	100.0	0	33

BRAN	BRANDON MCMANUS' NFL REGULAR-SEASON FIELD-GOAL ACCURACY STATISTICS											
DATE	TEAM	1-19	PCT.	20-29	PCT.	30-39	PCT.	40-49	PCT.	50+	PCT.	
2014	Broncos	0-0	0.0	5-5	100.0	2-3	66.7	2-3	66.7	0-2	0.0	
2015	Broncos	0-0	0.0	12-12	100.0	8-8	100.0	5-8	62.5	5-7	71.4	
2016	Broncos	0-0	0.0	9-9	100.0	10-10	100.0	7-9	77.8	3-6	50.0	
2017	Broncos	0-0	0.0	6-8	75.0	11-12	91.7	4-6	66.7	3-6	50.0	
2018	Broncos	0-0	0.0	5-5	100.0	6-6	100.0	7-7	100.0	2-7	28.6	
2019	Broncos	0-0	0.0	6-6	100.0	9-9	100.0	10-12	83.3	4-7	57.1	
2020	Broncos	0-0	0.0	6-6	100.0	4-5	80.0	8-8	100.0	10-15	66.7	
2021	Broncos	0-0	0.0	7-8	87.5	6-6	100.0	8-8	100.0	5-9	55.6	
2022	Broncos	0-0	0.0	6-7	85.7	4-6	66.7	10-10	100.0	8-13	61.5	
2023	Jaguars	0-0	0.0	4-4	100.0	10-10	100.0	11-13	84.6	5-10	50.0	
2024	Packers	0-0	0.0	5-5	100.0	9-9	100.0	3-4	75.0	3-3	100.0	
NFL TO	DTALS	0-0	0.0	71-75	94.7	79-84	94.0	75-88	85.2	48-85	56.5	

PRANDON MOMANUSI NEL RECULAR SEASON FIELD COAL ACOURACY STATISTIC

BRANDON MCMANUS' NFL POSTSEASON FIELD-GOAL ACCURACY STATISTICS DATE TEAM 1-19 PCT. 20-29 PCT. 30-39 PCT. 40-49 PCT. 50+ PCT. 2014 Broncos 0-0 0-0 0-0 0.0 0-0 0.0 0.0 0.0 0-0 0.0 2015 Broncos 0-0 0.0 1-1 100.0 4-4 100.0 3-3 100.0 2-2 100.0 NFL TOTALS 0-0 0.0 1-1 100.0 4-4 100.0 3-3 100.0 2-2 100.0

SINGLE-GAME HIGHS: KICKER

Field Goals Made	4 vs. Carolina Panthers, Dec 31, 2023 4 at Pittsburgh Steelers, Oct 29, 2023 5 more at 4.	Points	14 vs. Carolina Panthers, Dec 31, 2023 14 vs. New York Jets, Sep 26, 2021 2 more at 14.					
Field Goal Attempts	6 vs. Las Vegas Raiders, Jan 03, 2021 5 vs. Indianapolis Colts, Sep 18, 2016 2 more at 5.	Special Teams Tackles	1 vs. Cincinnati Bengals, Dec 04, 2023 1 at Los Angeles Chargers, Jan 02, 2022 8 more at 1.					
Longest Field Goals Made	61 at Los Angeles Chargers, Jan 02, 2022 58 vs. New Orleans Saints, Nov 29, 2020	Kickoff Average	67.6 at Cincinnati Bengals, Dec 22, 2014 67.3 vs. Green Bay Packers, Nov 01, 2015					
Longest Field Goal Attempts	70 vs. Las Vegas Raiders, Jan 03, 2021 64 at Seattle Seahawks, Sep 12, 2022 1 more at 64.	Extra Point Attempt Percer	ntage 100.0 vs. San Francisco 49ers, Nov 24, 2024 100.0 vs. Detroit Lions, Dec 12, 2021 7 more at 100.0.					
PATs Made	6 at Arizona Cardinals, Oct 18, 2018 6 vs. Dallas Cowboys, Sep 17, 2017 1 more at 6.	Field Goal Percentage	100.0 vs. Carolina Panthers, Dec 31, 2023 100.0 at Pittsburgh Steelers, Oct 29, 2023 2 more at 100.0.					
PAT Attempts	6 at Arizona Cardinals, Oct 18, 2018 6 vs. Dallas Cowboys, Sep 17, 2017 1 more at 6.	Touchbacks	8 at New York Jets, Oct 01, 2020 8 vs. Arizona Cardinals, Oct 05, 2014					
58 vs. New Örleans Saints, Nov 29, 2020 67.3 vs. Green Bay Packers, Nov 01, 2015 Longest Field Goal Attempts 70 vs. Las Vegas Raiders, Jan 03, 2021 67.3 vs. Green Bay Packers, Nov 01, 2015 PATs Made 6 at Arizona Cardinals, Oct 18, 2018 100.0 vs. Detroit Jongs, Det 18, 2018 PAT Attempts 6 at Arizona Cardinals, Oct 18, 2018 5 vs. Dialas Cowboys, Sep 17, 2017 PAT Attempts 6 at Arizona Cardinals, Oct 18, 2018 5 vs. Dialas Cowboys, Sep 17, 2017 PAT Attempts 6 at Arizona Cardinals, Oct 18, 2018 8 at New York Jets, Oct 02, 2023 SINGLE-GAME HIGHS - POSTSEASON: KICKER Touchbacks 8 at New York Jets, Oct 02, 2016 Field Goal Attempts 5 vs. Pittsburgh Steelers, Jan 17, 2016 PAT Attempts 2 vs. New England Patriots, Jan 24, 2016 Field Goal Attempts 5 vs. Pittsburgh Steelers, Jan 17, 2016 PAT Attempts 2 vs. New England Patriots, Jan 24, 2016 Sincle-Game Hielders 5 vs. Pittsburgh Steelers, Jan 17, 2016 Points 15 vs. Pittsburgh Steelers, Jan 17, 2016 Sus Carolina Panthers, Feb 07, 2016 10 vs. Carolina Panthers, Feb 07, 2016 10 vs. Carolina Panthers, Feb 07, 2016 Sive. Field Goal Stade 5 vs. New England Patriots, Jan 24, 2016 10 vs. Carolina Panthers, Feb 07, 2016 Sive. Field Goal Attempts 5 vs. New England Patriots, Jan 24, 2016 10 vs. Carolina Panthers, Feb 07, 2016 Sive. New England Patriots, Jan								
Field Goals Made								
Field Goal Attempts								
Longest Field Goals Made								
Longest Field Goal Attempts	52 vs. New England Patriots, Jan 24, 2016 51 vs. Pittsburgh Steelers, Jan 17, 2016		00.0 vs. Pittsburgh Steelers, Jan 17, 2016 vs. Pittsburgh Steelers, Jan 17, 2016					
PATs Made	2 vs. New England Patriots, Jan 24, 2016 1 vs. Carolina Panthers, Feb 07, 2016		vs. Carolina Panthers, Feb 07, 2016 .1 more at 4.					

	OXO RECOL		,		EXT	EXTRA POINTS							
DATE	OPPONENT		FGM	FGA	PCT	LG	ХР	XPA	PCT	BLK	PTS		
09/06	at Eagles					NOT	ON ROSTER	1					
09/15	Colts					NOT	ON ROSTER	1					
09/22	at Titans					NOT	ON ROSTER	1					
09/29	Vikings			NOT ON ROSTER									
10/06	706 at Rams NOT ON ROSTER												
10/13	Cardinals		1										
10/20	Texans	Р	1	1	100.0	45	3	3	100.0	0	6		
10/27	at Jaguars	Р	3	3	100.0	38	3	3	100.0	0	12		
11/03	Lions	Р	2	3	66.7	38	0	0	0.0	0	6		
11/17	at Bears	Р	0	0	0.0	0	2	2	100.0	0	2		
11/24	49ers	Р	1	1	100.0	51	5	5	100.0	0	8		
11/28	Dolphins	Р	3	3	100.0	46	3	3	100.0	0	12		
12/05	at Lions	Р	1	1	100.0	32	4	4	100.0	0	7		
12/15	at Seahawks	Р	3	3	100.0	39	3	3	100.0	0	12		
12/23	Saints	Р	2	2	100.0	55	4	4	100.0	0	10		
12/29	at Vikings	Р	1	1	100.0	22	2	2	100.0	0	5		
01/05	Bears	Р	3	3	100.0	55	1	1	100.0	0	10		
2024 T	OTALS	11	20	21	95.2	55	30	30	100.0	0	90		



AT A GLANC

- Appeared in five games with one start for the Packers last season, posting 16 receptions for 218 yards (13.6 avg.) and a TD along with three carries for 21 yards (70 avg.). Made his first NFL start at Minnesota in Week 17 and posted a career-high six catches for a career-best 105 yards (17.5 avg.)
- 33 and a TD, becoming the first Packer to post 100-plus receiving vards and a receiving TD in his first NFL start since WR Jarrett Boykin in 2013
- Was signed to Green Bay's active roster from Seattle's practice squad on Dec. 27, 2022. Was selected by the Seahawks in the seventh round (No. 229 overall) of the 2022 NFL Draft, the first WR from Rutgers to be drafted since Leonte Carroo (third round) by the Miami Dolphins in 2016. Appeared in 56 games with 42 starts in five seasons at Rutgers (2017-21), finishing his career ranked No. 3 in school history
- in games played, No. 6 in receptions (164), tied for No. 8 in 100-yard receiving games (five) and No. 10 in receiving yards (2.011).

(Dec. 5): Appeared on nine plays on offense and nine on special teams... At Seattle (Dec. 15): Appeared on two plays on offense and 10 on special teams... Vs. New Orleans (Dec. 23): Played 22 snaps on offense, posting a 14-yard run, and added a tackle on 11 snaps of work on special teams... At Minnesota (Dec. 29): Played 15 snaps on offense and six on special teams, hauling in a seasonhigh three passes for 18 yards (6.0 avg.)... Vs. Chicago (Jan. 5): Appeared on 26 plays on offense and seven on special teams, posting a 1-yard carry.

REGULAR-SEASON COMPARISON: RECEIVING - PHILADELPHIA EAGLES

DATE	OPP	W/L	GP/GS	REC	YDS.	AVG.	TD	LG	TGTS	YAC
9/6/24	GB @ PHI	Ĺ	Р	0	0	0	0	0	0	0
TOTALS		0/1	1/0	0	0	0	0	0	0	0

30 MELTON'S NEL REGULAR-SEASON RECEIVING STATISTICS

				RECEIVING									
DATE	TEAM	GP	GS	NO.	YDS.	AVG.	LG	TD					
2023	Packers	5	1	16	218	13.6	37	1					
2024	Packers	17	0	8	91	11.4	28	0					
NFL TOTALS		22	1	24	309	12.9	37	1					

10 MELTON'S NFL POSTSEASON RECEIVING STATISTICS

			RECEIVING										
DATE	TEAM	GP G	S NO.	YDS.	AVG.	LG	TD						
2023	Packers	2	0 2	26	13.0	19t	1						
NFL TOTALS		2	0 2	26	13.0	19t	1						

SINGLE-GAME HIGHS: RUSHING/RECEIVING

Rush Attempts	2 vs. Arizona Cardinals, Oct 13, 2024 2 vs. Indianapolis Colts, Sep 15, 2024 1 more at 2.
Rushing Yards	27 vs. Arizona Cardinals, Oct 13, 2024 14 vs. Chicago Bears, Jan 07, 2024
Longest Runs	16 vs. Arizona Cardinals, Oct 13, 2024 16 vs. Indianapolis Colts, Sep 15, 2024
Receptions	6 at Minnesota Vikings, Dec 31, 2023 5 vs. Chicago Bears, Jan 07, 2024
Receiving Yards	105 at Minnesota Vikings, Dec 31, 2023 62 vs. Chicago Bears, Jan 07, 2024
Receiving Average	17.5 at Minnesota Vikings, Dec 31, 2023 12.4 vs. Chicago Bears, Jan 07, 2024

Longest Receptions

Receiving TDs Longest Kickoff Beturn Special Teams Tackles . Most TDs Scrimmage Yards

37 at Minnesota Vikings, Dec 31, 2023 28 vs. Minnesota Vikings, Sep 29, 2024 ...1 more at 28. 1 at Minnesota Vikings, Dec 31, 2023 15 vs. Chicago Bears, Jan 05, 2025 1 at Minnesota Vikings, Dec 31, 2023 1 at Minnesota Vikings, Dec 31, 2023 105 at Minnesota Vikings, Dec 31, 2023

76 vs. Chicago Bears, Jan 07, 2024

SINGLE-GAME HIGHS - POSTSEASON: RECEIVING

Receptions	1 at San Francisco 49ers, Jan 20, 2024	Receiving TDs
	1 at Dallas Cowboys, Jan 14, 2024	All-Purpose Yards
Receiving Yards	19 at San Francisco 49ers, Jan 20, 2024	
	7 at Dallas Cowboys, Jan 14, 2024	Most TDs
Longest Receptions	19t at San Francisco 49ers, Jan 20, 2024	
	7 at Dallas Cowboys, Jan 14, 2024	

1 at San Francisco 49ers, Jan 20, 2024 19 at San Francisco 49ers, Jan 20, 2024 7 at Dallas Cowboys, Jan 14, 2024 1 at San Francisco 49ers, Jan 20, 2024

				REC	EIVING				RU	SHING		
DATE	OPPONENT	P/S	NO.	YDS.	AVG.	LG	TD	NO.	YDS.	AVG.	LG	TD
09/06	at Eagles	Р	0	0	0.0	0	0	0	0	0.0	0	0
09/15	Colts	Р	0	0	0.0	0	0	2	8	4.0	16	0
09/22	at Titans	Р	0	0	0.0	0	0	0	0	0.0	0	0
09/29	Vikings	Р	1	28	28.0	28	0	0	0	0.0	0	0
10/06	at Rams	Р	1	12	12.0	12	0	0	0	0.0	0	0
10/13	Cardinals	Р	1	6	6.0	6	0	2	27	13.5	16	0
10/20	Texans	Р	1	8	8.0	8	0	1	-1	-1.0	-1	0
10/27	at Jaguars	Р	0	0	0.0	0	0	0	0	0.0	0	0
11/03	Lions	Р	1	19	19.0	19	0	0	0	0.0	0	0
11/17	at Bears	Р	0	0	0.0	0	0	0	0	0.0	0	0
11/24	49ers	Р	0	0	0.0	0	0	1	5	5.0	5	0
11/28	Dolphins	Р	0	0	0.0	0	0	0	0	0.0	0	0
12/05	at Lions	Р	0	0	0.0	0	0	0	0	0.0	0	0
12/15	at Seahawks	Р	0	0	0.0	0	0	0	0	0.0	0	0
12/23	Saints	Р	0	0	0.0	0	0	1	14	14.0	14	0
12/29	at Vikings	Р	3	18	6.0	13	0	0	0	0.0	0	0
01/05	Bears	Р	0	0	0.0	0	0	1	1	1.0	1	0
2024 TOTALS		17-0	8	91	11.4	28	0	8	54	6.8	16	0



AT A GLA

- » Appeared in 59 games with 58 starts in his five seasons at Duke, opening games at three different spots on the offensive line (34 at right guard, 12 at center, 12 at right tackle).
- Earned second-team All-Atlantic Coast honors in 2023 and twice earned All-ACC honorable mention (2021-22) while also 33 being a two-time team captain (2022-23)
- » Anchored an offensive line that helped the Blue Devils rank tied for No. 24 in the nation in sacks allowed per game in 2023 (1.31, 17 sacks in 13 games). In 2022, helped clear the way for Duke to register a school-record 31 rushing TDs as the Blue Devils also ranked No. 1 in the
- 33 ACC in sacks allowed (17)
- In 2019, became the first true freshman to start a season opener on the offensive line for Duke since Bryan Morgan in 2007. Selected by the Packers with the first of two picks in the fifth round (No. 163 overall) of the 2024 NFL Draft, becoming the first offensive lineman from Duke to be drafted by Green Bay. »
- Was a three-year team captain and a three-time all-conference selection at Corinth Holders High School in Wendell, N.C. »

2024 SEASON: Appeared in 10 games, seeing time on special teams...Dressed, but did not play in one contest and was inactive (healthy scratch) for six contests... At Philadelphia (Sept. 6): Appeared on seven plays on special teams in his NFL debut...Vs. Indianapolis (Sept. 15): Played five snaps on special teams... At Tennessee (Sept. 22): Appeared on seven plays on special teams...Vs. Minnesota (Sept. 29): Played five snaps on special teams... At LA. Rams (Oct. 6): Played four snaps on special teams...Vs. Arizona (Oct. 13): Appeared on two snaps on special teams...Vs. Houston (Oct. 20): Inactive (healthy scratch)...At Jacksonville (Oct. 27): Played furve snaps on special teams...Vs. Butorit (Nov. 3): Appeared on three snaps on special teams... 28): Inactive (healthy scratch)....Vs. Miami (Nov. 28): Inactive (healthy scratch)...., Vs. Sincetive (healthy scratch)...., Vs. Miami (Nov. 28): Inactive (healthy scratch)...., Ms Startch)...., At Senter (Dec. 15): Inactive (healthy scratch)..., Vs. New Orleans (Dec. 23): Inactive (healthy scratch)...., At Senter (Dec. 15): Inactive (healthy scratch)..., Vs. New Orleans (Dec. 23): Inactive (healthy scratch)..., At Senter (Dec. 15): Inactive (healthy scratch)..., Vs. New Orleans (Dec. 23): Inactive (healthy scratch)..., At Senter (Dec. 15): Inactive (healthy scratch)..., Vs. New Scratch)..., Vs. Chicarde (Nov. 29): Was active, but did not see any action..., Vs. Chicago (Jan. 5): Appeared on four plays on special teams.

JACO	B MONK	S NFL REG	ULAR	R-SEASON STATISTICS	
DATE	TEAM	GP	GS		
2024	Packers	10	0		
NFL T	OTALS	10	0		



AT A GLA

- 33 Appeared in 41 games with 37 starts at left tackle during his five seasons at the University of Arizona, starting all 33 games he played in over his final three seasons
- 33 Earned first-team All-Pacific-12 honors from The Associated Press and from the coaches in 2023, helping the Wildcats rank No. 20 in the nation in total offense (448.0 ypg), No. 8 in passing offense (308.3 ypg) and No. 18 in scoring offense (34.6
- Allowed only two sacks in 787 snaps of work in 2023 as he led the Arizona offensive line in total blocking grade (84.3), run-blocking grade (77.0) and pass-blocking grade (87.3), per Pro Football Focus. Helped the Wildcats post a 10-3 record in 2023, a nine-win improvement from 2021, the largest win improvement over two years in the history of the program. »
- Started all 10 games he played in at LT during the 2022 season, taking home first-team *AP* All-Pac-12 recognition after allowing just one sack in 670 snaps of action and helping Arizona rank No. 6 in the nation in passing offense (318.4 ypg). Selected by the Packers in the first round (No. 25 overall) of the 2024 NFL Draft, the first offensive lineman from the University of Arizona to be picked in the first round since John Fina (No. 27 overall) by Buffalo in 1992. Earned all-state honors at Marana High School (Tucson, Ariz.), helping lead the team to three consecutive appearances in the
- » state playoffs (2016-18).

2024 SEASON: Played in six games with one start (at LG), seeing action on offense and special teams...Was sidelined for three games (Weeks 3-5) due to a shoulder injury...Was placed on injured reserve (shoulder) on Nov. 16...At Philadelphia (Sept. 6): Rotated with Sean Rhyan at RG, appearing on 28 of 67 snaps as he played one out of every three series...Vs. Indianapolis (Sept. 15): Rotated with Rhyan at RG in the first haf, playing two series (20 snaps) before sustaining a shoulder injury that sidelined him for the second half...At Tennessee (Sept. 22): Inactive (shoulder)...Vs. Minnesota (Sept. 29): Inactive (shoulder)...Vs. Arizona (Oct. 13): Returned to action, appearing on 38 snaps on offense as he rotated with Rhyan at RG. Helped protect OB Jordan Love as he was not sacked on the afternoon and as he tied his career high with four TD passes...Vs. Houston (Oct. 20): Played 13 snaps at RG, coming in for Ryan for the Packers' third series...At Jacksonville (Oct. 27): Played 22 snaps at RG as he rotated in for Rhyan, helping to clear the way for the Packers' 170 rushing yards and two TDs on 39 carries (4.4 avg.). as the line allowed just one sack on the afternoon...Vs. Detroit (Nov. 3): Made his first NFL start, opening at LG in place of Elgton Jenkins with Jenkins sliding over to C in place of an injured, Josh Mvers (wirit). Anneared on all 65 snaps as the line did not allow a sock and cleared the way for 138 in place of an injured Josh Myers (wrist). Appeared on all 65 snaps as the line did not allow a sack and cleared the way for 138 rushing vards on 23 attempts (6.0 avg.).

JORD	AN MORG	AN'S NFL	REGU	LAR-SEASON STATISTICS
DATE	TEAM	GP	GS	
2024	Packers	6	1	
NFL TO	OTALS	6	1	



- AT A GLANC
- 33 Second-year player out of Fresno State, originally signed with the Carolina Panthers as an undrafted free agent in 2022.
- 33
- He spent his rookie season on the Panthers' practice squad and active roster, appearing in three games. In college, Mosby played in 58 games over five seasons with the Bulldogs (2017-21). As a senior, he led the team with 15.5 33 tackles for a loss, tied for the sixth most in a season in program history.

2024 SEASON: Played in 16 games, recording eight tackles (two solo), a shared sack, a tackle for a loss, two guarterback hits and team-high 26 snaps on special teams...Vs. Detroit (Nov. 3): Recorded his first career sack and OB hit when he combined with DL Rashan Gary to bring down OB Jared Goff or a loss of 8 yards on third down, forcing Detroit to punt. Also appeared on 12 special teams plays...At Chicago (Nov. 17): Played 10 snaps on defense, recording an assisted tackle. Also appeared on nine special teams snaps...Vs. San Francisco (Nov. 24): Played 11 snaps on defense, recording his first career tackle for a loss when he brought down RB De Von Achane for a loss of 6 yards on first-and-goal in the second quarter. Also saw action on 12 special teams plays, recording a tackle on kickoff coverage...At Detroit (Dec. 5): Played 21 Snaps on defense, recording a substant on 18 special teams plays...At Seattle (Dec. 15): Recorded an assisted tackle and his first career task defor a loss of 18 yards on pass on second-and-10 that was intended for TE Noah Fant in the fourth quarter. Also saw action on 19 special teams plays...Vs. New Orleans (Dec. 23): Played 19 snaps on defense, recording a solo tackle. Also appeared on 18 special teams plays...At Seattle (Dec. 15): Recorded an assisted tackle and his first career pass defensed on 22 defensive snaps. Broke up a pass on second-and-10 that was intended for TE Noah Fant in the fourth quarter. Also saw action on 19 special teams snaps, posting a tackle on kickoff coverage... At Minnesota (Dec. 29): Recorded a OB hit and a pass defensed when he pressured OB Sam Darnold and broke up a pass intended for W Justin Jefferson in the fourth quarter. Played 19 snaps on defense, recording to up a pass intended dor 5 special teams snaps, posting a tackle on kickoff coverage... At Minnesota (Dec. 29): Recorded a OB hit and a pass defensed when he pressured OB Sam Darnold and broke up a pass intended for W Justin Jefferson in the fourth quarter. Played 19 snaps on defense and 19 on special teams...Vs. Chicago (Jan. 5): Played 33 snaps on defense, recording two tackles (both assists). Was one of three players to on a team-high 19 special teams snaps.

"S NFL REGULAR-SE	

							TACK	ES			IN	ITERC	EPT		S							S 1			MI	SC
YEAR	TEAM	GP	GS	ΤK	S	A TF	L YDS	SK	YDS	QBH	NO	YDS	LG	TD	PD	FF	FR	TD	YDS	ТΚ	S	Α	FF	FR	S	Α
2022	Panthers	3	0	1	1	0	0 0	0.0	0.0	0	0	0	0	0	0	0	0	0	0	0	0	0	0	0	0	0
2024	Packers	16	0	8	2	6	1 6	0.5	4.0	2	0	0	0	0	2	0	0	0	0	4	4	0	0	0	0	0
NFL TO	DTALS	19	0	9	3	6	1 6	0.5	4.0	2	0	0	0	0	2	0	0	0	0	4	4	0	0	0	0	0

Passes Defensed

Special Teams Tackles

1 at Minnesota Vikings, Dec 29, 2024 1 at Seattle Seahawks, Dec 15, 2024 1 vs. Miami Dolphins, Nov 28, 2024

1 vs. San Francisco 49ers, Nov 24, 2024

...1 more at 1.

SINGLE-GAME HIGHS: DEFENSIVE

Total Tackles	2 vs. Chicago Bears, Jan 05, 2025
	1 vs. New Orleans Saints, Dec 23, 2024
	6 more at 1.
Solo Tackles	1 at Detroit Lions, Dec 05, 2024
	1 vs. Miami Dolphins, Nov 28, 2024
	1 more at 1.
Sacks	0.5 vs. Detroit Lions, Nov 03, 2024

2024 GXG REGU	LAR SEA	
DATE OPPONENT	P/S	TK S A SK YDS INT PD FF FR
09/06 at Eagles		INACTIVE
09/15 Colts	Р	0 0 0 0.0 0.0 0 0 0 0
09/22 at Titans	Р	0 0 0 0.0 0.0 0 0 0 0
09/29 Vikings	Р	0 0 0 0.0 0.0 0 0 0 0
10/06 at Rams	Р	0 0 0 0.0 0.0 0 0 0 0
10/13 Cardinals	Р	0 0 0 0.0 0.0 0 0 0 0
10/20 Texans	Р	0 0 0 0.0 0.0 0 0 0 0
10/27 at Jaguars	Р	0 0 0 0.0 0.0 0 0 0 0
11/03 Lions	Р	1010.5 4.0 0 0 0 0
11/17 at Bears	Р	1010.00.00000
11/24 49ers	Р	0 0 0 0.0 0.0 0 0 0 0
11/28 Dolphins	Р	1 1 0 0.0 0.0 0 0 0 0
12/05 at Lions	Р	1 1 0 0.0 0.0 0 0 0 0
12/15 at Seahawks	Р	1010.00.0100
12/23 Saints	Р	1010.00.00000
12/29 at Vikings	Р	0 0 0 0.0 0.0 0 1 0 0
01/05 Bears	Р	2 0 2 0.0 0.0 0 0 0 0
2024 TOTALS	16-0	8 2 6 0.5 4.0 0 2 0 0

2024 GVC REGULAR SEASON (BACKERS)



AT A GLANC

>> Tied the franchise rookie record (Bubba Franks, 2000) for the most receptions by a tight end with 34 despite missing six contests due to injury last season. 33

- Finished with 352 receiving yards last season, good for No. 3 among rookie TEs in team history behind only Franks (363 in 2000) and Tucker Kraft (355 in 2023). » Ranked No. 3 in the NFL among rookie tight ends in receptions and yards per reception (min. 20 rec.) and No. 4 in receiving
- yards in 2023. Ranked No. 2 among Pacific-12 tight ends and No. 8 among tight ends in the Power Five in yards per reception (14.3) in 33
- 2021-22
- » Set career highs in games played (13), games started (nine), receptions (22) and receiving yards (304) in 2021. Also blocked a punt and returned it 27 yards for a TD.
 » Became the highest-drafted tight end out of Oregon State in school history and was the highest-drafted TE by Green Bay since
- Franks (first round, No. 14 overall) in 2000.

2024 SEASON: Appeared in seven games with three starts and posted seven catches for 45 yards (6.4 avg.)...Dressed for the Week 5 2024 SEASUN: Appeared in seven games with three starts and posted seven catches for 45 yards (6.4 avg.)...Dressed for the Week 5 contest, but did not play...Was placed on injured reserve (ankle) on Oct. 11 and was activated on Dec. 23...At Philadelphia (Sept. 6): Appeared on 17 plays on offense...Vs. Indianapolis (Sept. 15): Started and played 31 of 70 snaps, posting a 6-yard catch and helping to block for the Packers' 261 rushing yards on 53 carries (4.9 avg.), the highest rushing-yardage total in a game by Green Bay since Sept. 28, 2003, vs. Denver (262 yards)...At Tennessee (Sept. 22): Appeared on 35 of 63 offensive: snaps and recorded a 3-yard catch...Vs. Minnesota (Sept. 29): Played 25 snaps and caught three passes for 13 yards (4.3 avg.)...At L.A. Rams (Oct. 6): Was active, but did not see any action after dealing with an ankle injury during the week...Vs. New Orleans (Dec. 23): Appeared on eight snaps on offense ...At Minnesota (Dec. 29): Played 12 snaps on offense and five on special teams, posting a 4-yard reception...Vs. Chicago (Jan. 5): Started, appearing on 17 plays on offense and five on special teams, and registered a 19-yard reception...Vs. Chicago (Jan. 5): Started, appearing on 17 plays on offense and five on special teams, not regestered a 19-yard reception...Vs. Chicago (Jan. 5): Started, appearing on 17 plays on offense and five on special teams, posting a 4-yard reception...Vs. Chicago (Jan. 5): Started, appearing on 17 plays on offense and five on special teams, posting a 4-yard reception...Vs. Chicago (Jan. 5): Started, appearing on 17 plays on offense and five on special teams, posting a 4-yard reception...Vs. Chicago (Jan. 5): Started, appearing on 17 plays on offense and five on special teams, posting a 4-yard reception...Vs. Chicago (Jan. 5): Started, appearing on 17 plays on offense and five on special teams, posting a 4-yard reception...Vs. Chicago (Jan. 5): Started, appearing on 17 plays on offense and five on special teams, posting 4. reception.

LUKE MUSGRAVE'S NFL REGULAR-SEASON RECEIVING STATISTICS

					RECEIVING		
DATE	TEAM	GP GS	NO.	YDS.	AVG.	LG	TD
2023	Packers	11 9	34	352	10.4	37	1
2024	Packers	7 3	7	45	6.4	19	0
NFL T	OTALS	18 12	41	397	9.7	37	1

LUKE MUSGRAVE'S NFL POSTSEASON RECEIVING STATISTICS

					REC	EIVING		
DATE	TEAM	GP	S	NO.	YDS.	AVG.	LG	TD
2023	Packers	2	1	6	66	11.0	38t	1
NFL TO	DTALS	2	1	6	66	11.0	38t	1

SINGLE-GAME HIGHS: RECEIVING

Receptions Receiving Yards Receiving Average Longest Receptions	6 at Las Vegas Raiders, Oct 09, 2023 6 vs. New Orleans Saints, Sep 24, 2023 64 at Pittsburgh Steelers, Nov 12, 2023 51 vs. Los Angeles Rams, Nov 05, 2023 17.0 vs. Los Angeles Rams, Nov 05, 2023 16.7 at Chicago Bears, Sep 10, 2023 37 at Chicago Bears, Sep 10, 2023 66 at Pittsburgh Steelers, Nov 12, 2023	Receiving TDs Most TDs Scrimmage Yards	1 vs. Los Angeles Rams, Nov 05, 2023 1 vs. Los Angeles Rams, Nov 05, 2023 64 at Pittsburgh Steelers, Nov 12, 2023 51 vs. Los Angeles Rams, Nov 05, 2023
SINGLE-GAME	HIGHS - POSTSEASON: RECEIVING		
Receptions	3 at San Francisco 49ers, Jan 20, 2024 3 at Dallas Cowboys, Jan 14, 2024	Receiving TDs All-Purpose Yards	1 at Dallas Cowboys, Jan 14, 2024 52 at Dallas Cowboys, Jan 14, 2024
Receiving Yards	52 at Dallas Cowboys, Jan 14, 2024		14 at San Francisco 49ers, Jan 20, 2024
	14 at San Francisco 49ers, Jan 20, 2024	Most TDs	1 at Dallas Cowboys, Jan 14, 2024
Receiving Average	17.3 at Dallas Cowboys, Jan 14, 2024		
	4.7 at San Francisco 49ers, Jan 20, 2024		
Longest Receptions	38t at Dallas Cowboys, Jan 14, 2024		

2024 GXG REGULAR SEASON (PACKERS)

8 at Dallas Cowboys, Jan 14, 2024

				REC	EIVING				RU	SHING		
DATE	OPPONENT	P/S	NO.	YDS.	AVG.	LG	TD	NO.	YDS.	AVG.	LG	TD
09/06	at Eagles	S	0	0	0.0	0	0	0	0	0.0	0	0
09/15	Colts	S	1	6	6.0	6	0	0	0	0.0	0	0
09/22	at Titans	Р	1	3	3.0	3	0	0	0	0.0	0	0
09/29	Vikings	Р	3	13	4.3	5	0	0	0	0.0	0	0
10/06	at Rams					[DID NOT F	PLAY				
10/13	Cardinals					INJ	URED RE	SERVE				
10/20	Texans					INJ	URED RE	SERVE				
10/27	at Jaguars					INJ	URED RE	SERVE				

11/03	Lions					INJ	URED RES	ERVE				
11/17	at Bears					INJ	URED RES	ERVE				
11/24	49ers					INJ	URED RES	ERVE				
11/28	Dolphins					INJ	URED RES	ERVE				
12/05	at Lions					INJ	URED RES	ERVE				
12/15	at Seahawks					INJ	URED RES	ERVE				
12/23	Saints	Р	0	0	0.0	0	0	0	0	0.0	0	0
12/29	at Vikings	Р	1	4	4.0	4	0	0	0	0.0	0	0
01/05	Bears	S	1	19	19.0	19	0	0	0	0.0	0	0
2024 TOT	ALS	7-3	7	45	6.4	19	0	0	0	0.0	0	0



5

Ht: 6-5 | Wt: 310 | Born: July 16, 1998 | NFL Games Played/Started: 56/56 | Acquired: D2-21

AT A GLANCE

- » Has started 50 games since 2022, the most on the offensive side of the ball and the second most on the team behind only DL Kenny Clark (51).
- Was one of only six centers in the NFL (Jake Brendel, Mason Cole, Jason Kelce, Robert Hainsey, Luke Fortner) to start all 34 regular-season games in 2022-23.
- Part of a line that has allowed just 84 sacks since 2022, No. 2 in the NFL over that span.
- » Started all 17 games at center in 2022 and appeared on a team-high 1,047 offensive snaps.
- In 2021, joined Corey Linsley (2014) as the only rookies to start at center for the Packers in the season opener since the 1970 AFL-NFL merger.
- Played in 31 games in three years (2018-20) at Ohio State and started his final 21 contests at center for the Buckeyes. Was a part of teams that only lost one game each season he played, won three Big Ten titles and appeared in back-to-back College Football Playoffs (2019-20).
- In 2020, earned second-team All-America honors from Sporting News and first-team All-Big Ten recognition from the coaches.

2024 SEASON: Started all 16 games he appeared in at C and helped the offense rank No. 2 in sacks allowed (22) and No. 5 in total offense (370.8 ypg), rushing offense (146.8 ypg) and yards per play (6.14), one of only two teams in the league (Baltimore) to rank in the top tive in the NFL in all four of those categories and the Packers' first time doing so since 2003...Was named a Pro Bowl alternate...Also helped the offense rank No. 8 in points per game (27.1), No. 6 in yards per carry (4.75) and No. 4 in explosive plays (136) and explosive runs (55)...Part of an offense that posted 2.496 rushing yards, the second most in a season in team history (2,558 in 2003), and 142 rushing first downs, tied for the second most in franchise history (145 in 1962)...Part of a line that allowed zero sacks in six games this season, good for No. 3 in the NFL and the team's most since 2004 (eight)...Helped clear the way for the Packers to rush for 160-plus yards in eight games on the season, the team's most since 2003 (eight)...Was sidelined in Week 14 (wrist)...All Philadelphia (Sept. 15): Started at C and played 17 os naps. Was part of a line that did not allow a sack of OB Malik Willis and cleared the way for the Packers' season-high 261 rushing yards on 53 carries (4.9 avg.). ws. Indianapolis (Sept. 15): Started at C and played all 70 snaps. Nelping the (5.1 avg.). Ws. Indianapolis (Sept. 12): Started at C and played all 70 snaps. helping the offense register a season-high 465 total yards as Love posted single-game career highs to passing yards (38), passing TDS (four) and completions (32)...At L.A. Rams (Oct. 6): Started at C and played 66 of 73 snaps, missing five playe and 16 rushing yards and TD on 30 carries (4.2 avg.)...Vs. Aintensota (Sept. 29): Started at C and played all 58 snaps, helping to offense register a season-high 465 total yards. and two TD passes....Vs. Houston (Oct. 20): Started at C and played all 58 snaps, helping to clear the way for the Packers' 47 total yards and was part of a line that did not allowa

DATE TEAM GP GS 2021 Packers 6 6 2022 Packers 17 17 2023 Packers 17 17 2024 Packers 16 16 NFL TOTALS 56 56	JOSH	MYERS	NFL REG	ULAR-S	EASON STATISTICS			
2022 Packers 17 17 2023 Packers 17 17 2024 Packers 16 16	DATE	TEAM	GP	GS				
2023 Packers 17 17 2024 Packers 16 16	2021	Packers	6	6				
2024 Packers 16 16	2022	Packers	17	17				
	2023	Packers	17	17				
NFL TOTALS 56 56	2024	Packers	16	16				
	NFL TO	DTALS	56	56				

JOSH	MYERS'	NFL POST	SEASC	DN STATISTICS
DATE	TEAM	GP	GS	
2021	Packers	1	1	
2023	Packers	2	2	
NFL TO	DTALS	3	3	



Ht: 5-10 | Wt: 200 | Born: June 22, 1997 | NFL Games Played/Started: 91/34 | Acquired: FA-22

AT A GLANC

- First name is pronounced KEY-shawn.
- Became the fourth kick returner to be named first-team All-Pro by *The Associated Press* in back-to-back years (2022-23), joining Cordarrelle Patterson (2019-20), Devin Hester (2006-07) and Mel Gray (1990-91). Was the first Packer to earn a spot 33
- or the AP AI-Pro team at KR since the position was added in 1976. Was also named to the AII-NFL teams as a kick returner by the Pro Football Writers of America in both 2022 and 2023, and in 2023 he was selected to the NFLPA Player's AII-Pro team as a kick returner. Became just the second kick returner in franchise history to be selected to the AII-NFL team by the PFWA (KR Roell Preston in 1998).
- In fraichise history to be selected to the An-th-L team by the PrwA (KK Roden Presion in 1995). In 2022-23, joined AI Carmichael (1956-57) as the only players in team history to lead the NFL in kickoff return yards in back-to-back seasons (min. 20 att.). Ranked No. 2 in the NFL with an average of 28.83 yards per kickoff return in 2022, the best single-season mark in franchise history among players with 30-plus kickoff returns. Spent the first three years of his career (2019-21) with the Raiders, appearing in 40 games with two starts. Played two years at the University of South Carolina after transferring from Arizona Western College (Yuma, Ariz.), where he »
- » earned second-team All-America honors.

2024 SEASON: Played in all 17 games, making 15 starts and recording a career-best 88 tackles (61 solo), a career-high eight tackles 2024 SEASON: Played in all 17 games, making 15 starts and recording a career-best 88 tackles (61 solo), a career-high eight tackles for a loss, a career-bigh three sacks, a career-high six quarterback hits, a career-best seven passes defensed, an interception and a career-high and team-leading three forced fumbles...Became the first Green Bay defensive back to post three-plus sacks and three-plus forced fumbles in a season since 2000...Was the only defensive back and one of five players in the NFL this season with three-plus sacks, three-plus forced fumbles and an interception...Returned 18 kickoffs for 528 yards (29.3 avg.) and four punts for 48 yards (12.0 avg.)...Ranked No. 3 on the team in tackles, No. 2 in solo tackles, No. 3 in tackles **for** a loss, and stied for No. 2 in passes defensed...AP Hiladelphia (Bept. 6): Saw action on 52 defensive back up aps, recording six tackles (one solo), his first career full sack, two tackles for a loss, two quarterback hits and a pass defensed. Brought down DB Jalen Hurts for a loss of 6 yards on first down near the end of the high hold the Eagles to a field goal. Broke up a pass intended for WR Jahan Dotson early in the fourth quarter. Also appeared on 12 special teams snaps, returning one kickoff for 24 yards (24.0 avg.), in the fourth quarter...Vs. but in the end of the first hand to help inductive Lagies to a neuro goal. Broke up a pass interfact on wir datian to be of a mark of the state of t snaps on defense, recording six tackies (four solo) and a UB hit. Posted a UB hit in the fourth quarter that forced UB Jared Gott to throw an incompletion, which brought up third-and-22 and Detroit could not convert. Also returned two kickoffs for 53 yards (26.5 average) with a long of 29 yards...**At Chicago (Nov. 17)**: Started and played 71 of 72 snaps on defense, posting four tackles (three solo). Tackled WR Rome Odunze short of the line to gain on third-and-8 in the fourth quarter, forcing Chicago to punt. Also returned two kickoffs for 51 yards (25.5 avg.) with a long of 26 yards...**Vs. San Francisco (Nov. 24)**: Started and played all 43 snaps on defense, recording three tackles (all assists) and a forced fumble. Forced RB Christian McCaffrey to fumble on a catch-and-run in the fourth quarter and DL Karl Brooks recovered it. Also appeared on five special teams snaps...**Vs. Miami (Nov. 28)**: Started and played 11 of the end defense. fourth guarter and DL Karl Brook's recovered it. Also appeared on five special teams snaps...Vs. Miami (Nov. 28): Started and played all 71 snaps on defense, recording giv tackles (all solo) and a pass defensed. Defended a pass intended for TE Jonnu Smith on third-and-1 and Miami turned it over on downs after a failed fourth-down attempt. On special teams, returned two kickoffs for 73 yards (36.5 avg.) with a season-long 43-yarder...Al Detroit (Dec. 5): Started and played 79 of 80 snaps on defense, recording a season-high 10 tackles (three solo), an INT and two passes defensed. Posted his first INT of the season when he intercepted OB Jared Goff on the Lions' first drive of the second half and returned it 16 yards to the Detroit 16, helping Green Bay take the lead with a TD three plays later. Also saw action on 12 special teams plays...**41** Seattle (Dec. 15): Started and played 50 of 59 snaps on defense, recording five tackles (three solo) and a tackle for a loss. Tackled WR Jaxon Smith-Nigh three kickoffs for a seaon-best 98 yards (32.7 avg.) with a long of 39 yards...**Vs. New Orleans (Dec. 23)**: Started and played 56 of 59 snaps cond-and-10 to help hold Seattle to a field goal in the third quarter. On special teams, returned a season-high three kickoffs (all solo), a sack, a tackle for a loss. a QB hit and a forced fumble. Stripped the ball from QB Spencer Rattler on a sack for a (38.0 avg.)...**At Minnesota (Dec. 29)**: Started and played 34. On special teams, returned on kickoff for 38 yards (38.0 avg.)...**At Minnesota (Dec. 29)**: Started and played 34. On special teams, returned on kickoff for 38 yards (38.0 avg.)...**At Minnesota (Dec. 29)**: Started and played and played avg. On special teams, returned on kickoff for 38 yards (38.0 avg.)...**At Minnesota (Dec. 29)**: Started and played and 72 snaps on defense, recording nine tackles (eight solo), a QB hit and a pass defensed. Broke up a pass to Jordan Addison in the end zone to save a TD on second down. The next play, pressured QB Sam (36.0 avg)...At miniesula (Dec. 29). Started and played an 72 shaps on defining tackies (right solid), a do int and a pass definised. Broke up a pass to Jordan Addison in the end zone to save a TD on second down. The next play, pressured DB Sam Darnold and forced him to throw it away on third-and-3, leading to a 57-yard FG attempt by Minnesota that was missed. Also appeared on 13 special teams plays...Vs. Chicago (Jan. 5): Started and played all 62 snaps on defense, recording six tackles (five solo) and two tackles for a loss (tied career high). Stopped WR DJ More behind the line of scrimmage for a loss of 24 ared so third down and forced Chicago to punt. Also took down RB D'Andre Swift for a loss of 3 yards in the fourth quarter. On special teams, a storem of the original of 20 mere down and solo solo and two tackles for 20 mere (d) a very with a long of 00 work. returned three kickoffs for 73 yards (24.3 avg.) with a long of 36 yards.

				1	FACKLES									AISC	
DATE	OPP	W/L	GP/GS	TOT	SOLO	ASST	SACK	YDS.	INT	TFL	PD	QBH	TD	FF	FR
10/24/21	LV vs. PHI	Ŵ	Р	0	0	0	0.0	0.0	0	0	0	0	0	0	0
11/27/22	GB @ PHI	L	S	3	3	0	0.0	0.0	0	1	0	0	0	0	0
9/6/24	GB @ PHI	L	Р	7	6	1	1.0	6.0	0	2	1	2	0	0	0
TOTALS		1/2	3/1	10	9	1	1.0	6.0	0	3	1	2	0	0	0

REGUL	AR-SEASON	COMP	PARISON	: KICK RETURNS -	PHILADELPHIA	EAGLES		
DATE	OPP	W/L	GP/GS	NO.	YDS.	AVG.	LG	TD
10/24/21	LV vs. PHI	W	Р	0	0	0	0	0
11/27/22	GB @ PHI	L	S	5	172	34.4	53	0
9/6/24	GB @ PHI	L	Р	1	24	24.0	24	0
TOTALS		1/2	3/1	6	196	32.7	53	0

REGUL	AR-SEASON		ARISON	: PUNT RETURNS -	PHILADELPHIA	EAGLES		
DATE	OPP	W/L	GP/GS	NO.	YDS.	AVG.	LG	TD
10/24/21	LV vs. PHI	W	Р	0	0	0	0	0
11/27/22	GB @ PHI	L	S	0	0	0	0	0
9/6/24	GB @ PHI	L	Р	0	0	0	0	0
TOTALS		1/2	3/1	0	0	0	0	0

KEIS	EAN NIXO	ON'S NFL RI	EGU	ILAI	R-SI	A	SON	DE	FEN	SIVI	E ST.	ATI	STI	CS													
							TAC	KLE	8			IN	TERC	EPT	101	IS						5	Т			MIS	SC
YEAR	TEAM	GP	GS	TK	S	A	TFL	YDS	SK	YDS	QBH	NO	YDS	LG	TD	PD	FF	FR	TD	YDS	TK	S	AF	FF	FR	S	Α
2019	Raiders	14	0	3	3	0	0	0	0.0	0.0	0	0	0	0	0	1	0	0	0	0	9	9	0	0	0	0	0
2020	Raiders	15	1	9	6	3	0	0	0.0	0.0	1	0	0	0	0	0	0	0	0	0	5	3	2	0	0	0	0
2021	Raiders	11	1	8	6	2	0	0	0.0	0.0	1	0	0	0	0	0	0	0	0	0	4	1	3	0	0	0	0
2022	Packers	17	4	17	14	3	1	2	0.0	0.0	0	1	1	1	0	2	1	0	0	0	6	4	2	0	0	0	0
2023	Packers	17	13	79	58	21	3	8	0.5	4.0	1	1	2	2	0	6	0	0	0	0	1	1	0	0	2	0	0
2024	Packers	17	15	88	61	27	8	34	3.0	19.0	6	1	16	16	0	7	3	0	0	0	0	0	0	0	0	0	0
NFL T	OTALS	91	34	204	148	56	12	44	3.5	23.0	9	3	19	16	0	16	4	0	0	0	25	18	7	0	2	0	0

KEISEAN NIXON'S NFL POSTSEASON DEFENSIVE STATISTICS

						_	T	ACKL	ES			IN	TERC	EPT	TION	S						_	ST	ī.		MI	SC
YEAR	TEAM	GP	GS	TK	S	A	TFL	YDS	SK	YDS	QBH	NO	YDS	LG	TD	PD	FF	FR	TD	YDS	ΤK	S	A	FF	FR	S	Α
2021	Raiders	1	0	0	0	0	0	0	0.0	0.0	0	0	0	0	0	0	0	0	0	0	2	0	2	0	0	0	0
2023	Packers	2	1	16	10	6	1	6	1.0	6.0	1	0	0	0	0	2	0	0	0	0	0	0	0	0	0	0	0
NFL T	DTALS	3	1	16	10	6	1	6	1.0	6.0	1	0	0	0	0	2	0	0	0	0	2	0	2	0	0	0	0

KEISEAN NIXON'S NFL REGULAR-SEASON RETURN STATISTICS

			KICKOF	F RETURN	S				PUNT RETI	JRNS		
DATE	TEAM	RET.	YDS.	AVG.	LG	TD	NO.	FC	YDS.	AVG.	LG	TD
2019	Raiders	3	63	21.0	26	0	0	0	0	0.0	0	0
2020	Raiders	3	21	7.0	18	0	0	0	0	0.0	0	0
2021	Raiders	0	0	0.0	0	0	0	0	0	0.0	0	0
2022	Packers	35	1,009	28.8	105t	1	11	0	140	12.7	24	0
2023	Packers	30	782	26.1	51	0	14	1	95	6.8	34	0
2024	Packers	18	528	29.3	43	0	4	0	48	12.0	39	0
NFL TO	DTALS	89	2,403	27.0	105t	1	29	1	283	9.8	39	0

KEISEAN NIXON'S NFL POSTSEASON RETURN STATISTICS

			KICKOFF	RETURNS					PUNT RETI	JRNS		
DATE	TEAM	RET.	YDS.	AVG.	LG	TD	NO.	FC	YDS.	AVG.	LG	TD
2021	Raiders	0	0	0.0	0	0	0	0	0	0.0	0	0
2023	Packers	2	97	48.5	73	0	0	0	0	0.0	0	0
NFL T	DTALS	2	97	48.5	73	0	0	0	0	0.0	0	0

SINGLE-GAME HIGHS: DEFENSIVE

Total Tackles	11 at Minnesota Vikings, Dec 31, 2023 10 at Detroit Lions, Dec 05, 2024	Forced Fumbles	1 vs. San Francisco 49ers, Nov 24, 2024 1 vs. Minnesota Vikings, Sep 29, 2024
Solo Tackles	8 at Minnesota Vikings, Dec 29, 2024		1 more at 1.
	7 at Minnesota Vikings, Dec 31, 2023	Tackles For Loss	2 vs. Chicago Bears, Jan 05, 2025
Sacks	1.0 vs. Minnesota Vikings, Sep 29, 2024		2 at Philadelphia Eagles, Sep 06, 2024
	1.0 at Philadelphia Eagles, Sep 06, 2024	Interceptions	1 at Detroit Lions, Dec 05, 2024
Passes Defensed	1 2 at Detroit Lions, Dec 05, 2024		1 vs. Kansas City Chiefs, Dec 03, 2023
	2 vs. Minnesota Vikings, Oct 29, 2023		1 more at 1.
	• • •	Special Teams Fumble Re	coveries 1 at New York Giants, Dec 11, 2023
			1 vs. Los Angeles Chargers, Nov 19, 2023
SINGLE-GA	ME HIGHS - POSTSEASON: DEFENSIVE		
Total Tackles	11 at Dallas Cowboys, Jan 14, 2024	Passes Defensed	2 at Dallas Cowboys, Jan 14, 2024
	5 at San Francisco 49ers, Jan 20, 2024	Tackles For Loss	1 at Dallas Cowboys, Jan 14, 2024
Solo Tackles	7 at Dallas Cowboys, Jan 14, 2024	Special Teams Tackles	2 at Cincinnati Bengals, Jan 15, 2022
	0 -+ 0 5 40 1 00 0004		9

TULAT TACKIES	11 di Ddiids 60WD0ys, Jdii 14, 2024
	5 at San Francisco 49ers, Jan 20, 2024
Solo Tackles	7 at Dallas Cowboys, Jan 14, 2024
	3 at San Francisco 49ers, Jan 20, 2024
Sacks	1.0 at Dallas Cowboys, Jan 14, 2024

SINGLE-GAME HIGHS: SPECIAL TEAMS

Kickoff Returns	5 at Pittsburgh Steelers, Nov 12, 2023	Punt Returns	4 vs. Detroit Lions, Jan 08, 2023
	5 vs. Detroit Lions, Sep 28, 2023		2 vs. Arizona Cardinals, Oct 13, 2024
	3 more at 5.		6 more at 2.
Kickoff Return Yards	172 at Philadelphia Eagles, Nov 27, 2022	Punt Return Average	9.5 vs. Detroit Lions, Jan 08, 2023
	139 at Pittsburgh Steelers, Nov 12, 2023	Kickoff Return Average	34.4 at Philadelphia Eagles, Nov 27, 2022
Longest Kickoff Return	105t vs. Minnesota Vikings, Jan 01, 2023		27.8 at Pittsburgh Steelers, Nov 12, 2023
	93 at Miami Dolphins, Dec 25, 2022	Special Teams Tackles	3 at Los Angeles Chargers, Dec 22, 2019
Punt Return Yards	39 vs. Arizona Cardinals, Oct 13, 2024		2 at Washington Commanders, Oct 23, 2022
	38 vs. Detroit Lions, Jan 08, 2023		3 more at 2.
Longest Punt Return	39 vs. Arizona Cardinals, Oct 13, 2024		
	34 vs. Detroit Lions, Sep 28, 2023		

Special Teams Tackles

73 at San Francisco 49ers, Jan 20, 2024 24 at San Francisco 49ers, Jan 20, 2024 2 at Cincinnati Bengals, Jan 15, 2022

SINGLE-GAME HIGHS - POSTSEASON: SPECIAL TEAMS All-Purpose Yards 97 at San Francisco 49ers, Jan 20, 2024 Longest Kickoff Return

All-Purpose Yards	97 at San Francisco 49ers, Jan 20, 2024
Kickoff Returns	2 at San Francisco 49ers, Jan 20, 2024
Kickoff Return Yards	97 at San Francisco 49ers, Jan 20, 2024

2024 GXG REGULAR SEASON (PACKERS)

	D (0	-	-		0.14	VDO		-		
DATE OPPONENT	P/S	TK	S	A	SK	YDS	INI	PD	FF	FR
09/06 at Eagles	Р	7	6	1	1.0	6.0	0	1	0	0
09/15 Colts	S	3	3	0	0.0	0.0	0	0	0	0
09/22 at Titans	Р	2	2	0	0.0	0.0	0	0	0	0
09/29 Vikings	S	7	5	2	1.0	8.0	0	0	1	0
10/06 at Rams	S	5	4	1	0.0	0.0	0	1	0	0
10/13 Cardinals	S	3	1	2	0.0	0.0	0	1	0	0
10/20 Texans	S	5	2	3	0.0	0.0	0	0	0	0
10/27 at Jaguars	S	4	3	1	0.0	0.0	0	0	0	0
11/03 Lions	S	6	4	2	0.0	0.0	0	0	0	0
11/17 at Bears	S	4	3	1	0.0	0.0	0	0	0	0
11/24 49ers	S	3	0	3	0.0	0.0	0	0	1	0
11/28 Dolphins	S	6	6	0	0.0	0.0	0	1	0	0
12/05 at Lions	S	10	3	7	0.0	0.0	1	2	0	0
12/15 at Seahawks	S	5	3	2	0.0	0.0	0	0	0	0
12/23 Saints	S	3	3	0	1.0	5.0	0	0	1	0
12/29 at Vikings	S	9	8	1	0.0	0.0	0	1	0	0
01/05 Bears	S	6	5	1	0.0	0.0	0	0	0	0
2024 TOTALS	17-15	88	61	27	3.0	19.0	1	7	3	0

2024	GAG REGUL														
				KICKOFF	RETUR	NS			P	UNT RE	TURNS				
DATE	OPPONENT	P/S	RET	YDS	AVG	LG	TD	NO	FC	YDS	AVG	LG	TD	W/L	SCORE
09/06	at Eagles	Р	1	24	24.0	24	0	0	0	0	0.0	0	0	L	29-34
09/15	Colts	S	0	0	0.0	0	0	0	0	0	0.0	0	0	W	16-10
09/22	at Titans	Р	0	0	0.0	0	0	0	0	0	0.0	0	0	W	30-14
09/29	Vikings	S	0	0	0.0	0	0	1	0	1	1.0	1	0	L	29-31
10/06	at Rams	S	0	0	0.0	0	0	0	0	0	0.0	0	0	W	24-19
10/13	Cardinals	S	2	60	30.0	37	0	2	0	39	19.5	39	0	W	34-13
10/20	Texans	S	2	58	29.0	32	0	1	0	8	8.0	8	0	W	24-22
10/27	at Jaguars	S	0	0	0.0	0	0	0	0	0	0.0	0	0	W	30-27
11/03	Lions	S	2	53	26.5	29	0	0	0	0	0.0	0	0	L	14-24
11/17	at Bears	S	2	51	25.5	26	0	0	0	0	0.0	0	0	W	20-19
11/24	49ers	S	0	0	0.0	0	0	0	0	0	0.0	0	0	W	38-10
11/28	Dolphins	S	2	73	36.5	43	0	0	0	0	0.0	0	0	W	30-17
12/05	at Lions	S	0	0	0.0	0	0	0	0	0	0.0	0	0	L	31-34
12/15	at Seahawks	S	3	98	32.7	39	0	0	0	0	0.0	0	0	W	30-13
12/23	Saints	S	1	38	38.0	38	0	0	0	0	0.0	0	0	W	34-0
12/29	at Vikings	S	0	0	0.0	0	0	0	0	0	0.0	0	0	L	25-27
01/05	Bears	S	3	73	24.3	36	0	0	0	0	0.0	0	0	L	22-24
2024 T	OTALS	17-15	18	528	29.3	43	0	4	0	48	12.0	39	0	11-6	



Ht: 6-2 | Wt: 216 | Born: October 10, 2000 | NFL Games Played/Started: 9/0 | Acquired: D5b-24

AT A GLANCE

- Name is pronounced kuh-TAWN oh-luh-DAPP-oh
- Played in 46 games with 38 starts in five seasons (2019-23) at Oregon State, recording 248 tackles (145 solo), 15½ tackles for a loss, 6½ sacks, five QB hurries, three INTs, 27 passes defensed, two forced fumbles and a fumble recovery. Earned first-team All-America honors from Pro Football Focus and first-team All-Pacific-12 recognition from *The Associated* 33
- Press in 2023
- Press in 2023.
 Started all 26 games over his final two seasons and finished No. 2 on the team in tackles in both of those seasons, including a career-best 80 tackles in 2022 on his way to earning first-team *AP* All-Pac-12 recognition.
 Selected by the Packers with the second of two picks in the fifth round (No. 169 overall) of the 2024 NFL Draft, becoming just the second of regon State defensive back to be drafted by the Packers (DB Tim Smith, eighth round in 1980).
 Earned first-team all-state honors at Central Catholic High School (Portland Ore.), helping the Rams win a state title in 2017.

2024 SEASON: Apepared in nine games, recording four tackles (one solo)...Posted three tackles on special teams...Was inactive (healthy scratch) for eight games...At Philadelphia (Sept. 6): Made his NFL debut, appearing on six special teams snaps...Vs. Indianapolis (Sept. 15): Inactive (healthy scratch)...At Tennessee (Sept. 22): Inactive (healthy scratch)...Xe. Minnesota (Sept. 29): Inactive (healthy scratch)...Xe. Mams (Oct. 6): Appeared on three special teams snaps...Vs. Arizona (Oct. 13): Inactive (healthy scratch)...Vs. Detroit (Nov. 3): Played nine snaps on special teams, recording plis first career tackle on kickoff coverage in the hird quarter...At Chicago (Nov. 17): Inactive (healthy scratch)...Vs. San Francisco (Nov. 24): Inactive (healthy scratch)...Vs. Miami (Nov. 28): Played seven snaps on special teams...At Detroit (Dec. 5): Appeared on five special teams (Dec. 23): Played 15 snaps on defense with three snaps and played four snaps on special teams. (New Groverage in the fourd quarter...At Chicago (Nov. Special teams, recording a tackle on kickoff coverage in the song out a career-tackle on kickoff coverage in the special teams...At Special teams (Dec. 5): Appeared on five special teams (Dec. 23): Played 15 snaps on defense and five on special teams and a career-tackle on kickoff coverage in the song Out of the special teams (Dec. 29): Appeared on 11 special teams snaps...At Special teams (Dec. 20): Appeared on 11 special teams snaps... snaps...Vs. Chicago (Jan. 5): Played a career-high 50 snaps on defense, recording a career-best four tackles (one solo). Helped LB Isajah McDuffie stop QB Caleb Williams on a scramble on third-and-8 to force fourth down. Also appeared on 15 special teams snaps. posting a tackle on kickoff coverage.

REGULAR-SEASON COMPARISON: DEFENSIVE - PHILADELPHIA EAGLES

				1	FACKLES								Ν	AISC	
DATE	OPP	W/L	GP/GS	TOT	SOLO	ASST	SACK	YDS.	INT	TFL	PD	QBH	TD	FF	FR
9/6/24	GB @ PHI	Ĺ	Р	0	0	0	0.0	0.0	0	0	0	0	0	0	0
TOTALS		0/1	1/0	0	0	0	0.0	0.0	0	0	0	0	0	0	0

KITA	N OLADAI	PO'S NFL F	REGU	L	R-	SEA	SON	DEF	ENS	IVE	ST/	ATIS	тіс	S												
							TACKI	ES			IN	ITERC	EPT	TION	S							ST			MIS	SC
YEAR	TEAM	GP	GS	TK	S	A TF	L YDS	SK	YDS	QBH	NO	YDS	LG	TD	PD	FF	FR	TD	YDS	ΤK	S	Α	FF	FR	S	Α
2024	Packers	9	0	4	1	3	0 0	0.0	0.0	0	0	0	0	0	0	0	0	0	0	3	1	2	0	0	0	0
NFL T	OTALS	9	0	4	1	3	0 0	0.0	0.0	0	0	0	0	0	0	0	0	0	0	3	1	2	0	0	0	0

SINGLE-GAME HIGHS: DEFENSIVE

Total Tackles 4 vs. Chicago Bears, Jan 05, 2025 Solo Tackles 1 vs. Chicago Bears, Jan 05, 2025 **Special Teams Tackles**

1 vs. Chicago Bears, Jan 05, 2025 1 vs. New Orleans Saints, Dec 23, 2024 ...1 more at 1.

DATE OPPONENT	P/S	TK S A SK YI	DS INT	PD	FF	FR
09/06 at Eagles	Р	0 0 0 0.0 0	0.0	0	0	0
09/15 Colts		INA	CTIVE			
09/22 at Titans		INA	CTIVE			
09/29 Vikings		INA	CTIVE			
10/06 at Rams	Р	0000.00	0.0	0	0	0
10/13 Cardinals		INA	CTIVE			
10/20 Texans		INA	ACTIVE			
10/27 at Jaguars			CTIVE			
11/03 Lions	Р	0000.00	0.0	0	0	0
11/17 at Bears		INA	ACTIVE			
11/24 49ers			ACTIVE			
11/28 Dolphins	Р	0000.00	0.0	0	0	0
12/05 at Lions	Р	0000.00	0.0	0	0	0
12/15 at Seahawks	Р	0000.00	0.0	0	0	0
12/23 Saints	Р	0000.00	0.0	0	0	0
12/29 at Vikings	Р		0.0	0	0	0
01/05 Bears	Р	4 1 3 0.0 0	0.0	0	0	0
2024 TOTALS	9-0	4 1 3 0.0 0	0.0	0	0	0





Ht: 6-3 | Wt: 245 | Born: April 12, 1995 | NFL Games Played/Started: 84/0 | Acquired: UFA (LAR)-23

AT A GLA

- Last name is pronounced OR-zick
- 33 Appeared in 67 regular-season games during his first four seasons in the league, handling snapping duties for all 17 contests for the Packers last season, for all 34 games for the Los Angeles Rams in 2021-22 and all 16 games for the Jacksonville Jaquars in 2019
- Helped Rams K Matt Gay connect on 60 of 64 field goals in 2021-22, a 93.8 percentage that ranked No. 2 in the NFL over that 33 span. 33
- Handled snapping duties for the Packers during both 2023 playoff contests and for the Rams for all four of their postseason games in 2021 as the team captured a world title with a win over the Cincinnati Bengals in Super Bowl LVI. As a rookie with Jacksonville in 2019, helped K Josh Lambo set a single-season team record for field goals made (33) and P
- Logan Cooke lead the NFL with a franchise-record net punting average of 44.5 yards. Played in 46 games with eight starts during his five seasons at Azusa Pacific (2013-15, 2017-18), seeing time at tight end and
- long snapper.

2024 SEASON: Appeared in all 17 games, handling the snapping duties for all punts and placements...Posted one tackle on special teams...At Philadelphia (Sept. 6): Played 10 special teams snaps, handling the snapping duties for all punts and placements. Helped rookie K Brayden Narveson connect on three field goals (31, 23, 26) and two extra points in his NFL debut...Vs. Indianapolis (Sept. 15): Appeared on eight special teams snaps, handling the snapping duties for all punts and placements. Helped Narveson make three FGs (46, 42, 34) and his lone extra point. Also snapped for P Daniel Whelan, who placed a season-high three punts inside the 20...At Tennessee (Sept. 22): Played 13 special teams snaps, handling the snapping duties for all punts and placements. Helped Narveson connect on all three eited goals (21, 26, 47) and all three extra points, including a career-long 47-yard FG in the fourth guarter. Also snapped for Whelan, who recorded a season-long punt of 63 yards...Vs. Minnesota (Sept. 29): Played eight special teams snaps, handling the snapping duties for all punts and placements. Helped Narveson connect on all three eited points including the snapping duties for all punts and placements. Helped Narveson connect on all three eiter a points...At L.A. Rams (Oct. 6): Appeared on nine special teams snaps, handling the snapping duties for all punts and placements. Helped Narveson connect on a 46-yard FG and all three extra points...Vs. Arizona (Oct. 13): Plaved eight special teams snaps, handling the snapping duties for all punts and placements. Helped Narveson connect on a 46-yard FG and all three extra points...Vs. Arizona (Oct. 13): Plaved eight special teams snaps, handling the snapping duties for all punts and placements. Helped Narveson connect on a 46-yard FG and all three extra points...Vs. Arizona (Oct. 13): Plaved eight special teams snaps, handling the snapping duties for all punts and placements. Played eight special teams snaps, handling the snapping duties for all punts and placements. Snapped for Narveson who connected on two FGs (36, 41) and all four extra points. Helped Whelan place his lone punt of the game inside the 20...Vs. Houston (Oct. 20): The toget sign spectra teams and all four extra points. Helped Whelan place his lone punt of the game inside the 20...Vs. Houston (Oct. 20): Appeared on nine special teams snaps, handling the snapping duties for all punts and placements. Recorded a tackle on punt coverage. Snapped for Whelan, who set career highs in gross punting yards, gross punting yards and an et punting yards. Also snapped for K Brandon McManus, who made his Packers debut and drilled a 45-yard, game-winning FG as time expired...At Jacksonville (Oct. 27): Played 11 snaps on special teams, handling the snapping duties for all punts and placements. Snapped for McManus as he connected on all three of his field-goal attempts, including a 24-yard game winning FG as time expired...At Jacksonville (Oct. 27): Played 11 snaps on special teams, handling the snapping duties for all punts and placements. Snapped for McManus as he connected on all three of his field-goal attempts, including a 24-yard game winner for the second week in a row, and all three of his extra points. Helped Whelan tie his season high with three punts inside the 20...Vs. Detroit (Nov. 3): Appeared on five special teams snaps, handling the snapping duties for all punts and placements. Snapped for McManus, who made both his extra points, and for Whelan, who placed his lone punt inside the 20...Vs. San Francisco (Nov. 24): Appeared on 10 special teams snaps, handling the snapping duties for all punts and placements. Helped McManus connect on a season-long 51-yard FG and all five extra points. Snapped for Whelan, who placed one punt inside the 20...Vs. San Francisco (Nov. 24): Appeared on 10 special teams snaps, handling the snapping duties for all punts and placements. Helped McManus connect on a season-long 51-yard FG and all five extra points. Snapped for Whelan, who placed one punt inside the 20 and recorded two punts of 50-plus yards....Whamilam (Nov. 26): Played 10 snaps on special teams, handling the snapping duties for all punts and placements. Helped McManus connect on all t his extra points and a 32-yard FG to tie the game in the fourth guarter. Also helped Whelan place two punts inside the 20... At Seattle (Dec. 15): Played 10 shaps on special teams, handling the snapping duties for all punts and placements. Helped McManus connect on all three of his FGs and all three extra points. Snapped for Whelan, who placed one punt inside the 20 and recorded a long of 51 Or an infere of this Pos and an infere exit a points. Snapped for writefail, who placed one point inside the 20 and recorded a long of 51 yards...Vs. New Orleans (Dec. 23): Appeared on nine special teams snaps, handling the snapping duties for all punts and placements. Helped McManus, who connected on a 22-yard FG and both his extra points. Also helped Whelan place one punt inside the 20 with a long of 50 yards...Vs. Dickago (Jan. 25): Appeared on seven special teams snaps, handling the snapping duties for all punts and placements. Snapped for McManus, who connected on a 22-yard FG and both his extra points. Also helped Whelan place one punt inside the 20 with a long of 50 yards...Vs. Dickago (Jan. 5): Appeared on seven special teams snaps, handling the snapping duties for all punts and placements. Helped McManus connect on all three of bits COs indexing the load in his FGs, including a 55-yarder to take the lead in the fourth guarter.

MATT	ORZECH	'S NFL REGUL	AR-SEASON STATIST	CS	
DATE	TEAM	GP			
2019	Jaguars	16			
2021	Rams	17			
2022	Rams	17			
2023	Packers	17			
2024	Packers	17			
NFL TO	DTALS	84			

MATT	ORZECH'	S NFL POSTS	EASON STATISTICS
DATE	TEAM	GP	
2021	Rams	4	
2023	Packers	2	
NFL TO	DTALS	6	



Ht: 5-11 | Wt: 187 | Born: April 28, 2000 | NFL Games Played/Started: 33/23 | Acquired: D2b-23

AT A GLANC

- Is the only player in league history to post 750-plus receiving yards, 55-plus receptions, six-plus receiving TDs, 100-plus rushing yards and a rushing TD in each of his first two NFL seasons. Is just the third NFL player to hit those marks in back-to-back seasons (WR Bobby Mitchell, 1966-67; RB Marshall Faulk, 2000-01). Is the only WR in franchise history to post 900-plus yards from scrimmage in both of his first two seasons. Has posted 14 career receiving TDs, tied with WR Don Hutson for the third most by a Packer in his first two NFL seasons beind carly WR Pitk heaten 1273 and WR Creat heating TDs.
- » behind only WR Billy Howton (17) and WR Greg Jennings (15). Joins Hutson as the only Packers with six-plus receiving TDs both of their first two seasons.

- In both of their instructive seasons. Ranks No. 2 in the NFL with 21 receptions of 30-plus yards since 2023. Set a franchise rookie record with 64 receptions in 2023, eclipsing WR Sterling Sharpe's mark of 55 catches in 1988. Tied for the team lead with eight receiving Tbs last season, the third most by a rookie in team history, and posted a team-best 793 receiving yards as he became the first rookie to lead the Packers in catches and receiving yards since Sharpe in 1988. » »
- »
- /93 receiving yards as he became the first rookie to lead the Packers in catches and receiving yards since Sharpe in 1988. Became the first rookie in NFL history to post 100-plus rushing yards (119), multiple rushing TDs (two), 60-plus receiving, 750-plus receiving yards and eight-plus receiving TDs. Was one of only three players in the NFL last season (Cowboys WR CeeDee Lamb, Raiders WR Jakobi Myers) to post eight-plus receiving TDs and multiple rushing TDs and was just the third rookie WR in NFL history to hit those marks in a season (Ray Ramsey, 1947; Chase Claypool, 2020).
- 33 Played three seasons at Michigan State (2020-22), finishing his career ranked No. 6 in school history in receptions (147) and tied for No. 7 in TD catches (18).
- 33 Earned first-team All-America honors from the American Football Coaches Association as a junior in 2021 as an all-purpose player after leading the Big Ten in punt return TDs (two) and ranking No. 2 in the conference in all-purpose yards (128.8 ypg).

2024 SEASON: Played in all 17 games with 10 starts and posted a team-high 55 catches for a team-best 857 yards (15.6 avg.) and six TDs (No. 2 on the team)...Among players with 50-plus targets, ranked No. 2 in the league in passer rating when targeted (137.5), the top single-season mark by a Packer since TE Robert Tonyan in 2020 (147.6)...Among the 79 players with 50-plus catches this season, ranked No. 4 in the league in yards per catch...Ranked No. 5 in the NFL in receptions of 25-plus yards (13) and No. 3 in the league in receptions of 30-plus yards (11)...Led all NFL wide receivers with 160 rubing yards on 20 carries (8.2 avg.), with seven of his attempts going for 10-plus yards...Was the only player in the league with 800-plus receiving yards and 150-plus rushing yards this season and is the first player to hit those marks in a season in franchise history...Ranked No. 2 on the team with 1.020 yards from scrimmage. At Philadelphia (Sant A): Played 48 sonses and led the team with 134 words on four recentions (34.5 aw) (34.5 aw). his attempts going for 10-plus yards. "Was the only player in the league with 800-plus receiving yards and 150-plus runce with 1,020 yards from scrimmage. **At** Philadelphia (Sept. 6): Played 48 snaps and led the team with 138 yards on four receptions (34.5 avg.), highlighted by a career-long 30-yard TD run early in the second quarter, becoming the first Packer since the 1970 AFL-NFL merger and just the first NFL player is nice 1970 to register a TD catch of 70-plus yards and at TD run of 30-plus yards in the same game. Became the first NFL player since 1970 to register a TD catch of 70-plus yards and a TD run of 30-plus yards in the same game. Became the first NFL with FL wide receiver to record a TD run of 30-plus yards in back-to-back seasons since Eagles WR DeSean Jackson and Jets WR Brad Smith in 2009-10. Became the first STE were yards in back-to-back seasons since Eagles WR DeSean Jackson and Jets WR Brad Smith in 2009-10. Became the first NFL wide receiver with 170-plus yards and 30-plus yards in back-to-back seasons since Eagles WR DeSean Jackson and Jets WR Brad Smith in 2009-10. Became the first Green Bay WR to register 135-plus receiving yards and 30-plus yards in back-to-back seasons since Max McGee at Philadelphia on Nov. 11, 1962. Became the first NFL wide receiver with 170-plus yards on two attempts (18.5 avg.), becoming the first Green Bay WR to receptions for 9 yards (4.5 avg.), and 37 rushing yards on two attempts (18.5 avg.), becoming the first Green Bay WR to receptions for 9 yards (4.5 avg.), and 37 rushing yards on two carries (9.5 avg.), withinesotal (Sept. 29): Started and played 59 of 76 snaps, leading the team with a career-high 139 yards receiving and a TD on seven catches (19.9 avg.). Caught a 15-yard TD pass with 15 seconds remaining in the gave 439 of 55 snaps, leading the team with a career-high 139 yards receiving and a TD on seven catches (19.9 avg.). Caught a 15-yard TD pass with 15 seconds remaining in the first quarter that set up a TD on the next play. Added 19 rushing yards receptions for 48 yards (24.0 avg.), including a leaping 31-yard grab from Willis on a third-and-8 in the second guarter. Added three carries for 3 yards (1.0 avg.).

REGULAR-SEASON COMPARISON: RECEIVING - PHILADELPHIA EAGLES

DATE	OPP	W/L	GP/GS	REC	YDS.	AVG.	TD	LG	TGTS	YAC
9/6/24	GB @ PHI	Ĺ	Р	4	138	34.5	1	70t	6	55
TOTALS		0/1	1/0	4	138	34.5	1	70t	6	55

JAYD	JAYDEN REED'S NFL REGULAR-SEASON RUSHING/RECEIVING STATISTICS													
	RECEIVING RUSHING													
DATE	TEAM	GP	GS	NO.	YDS.	AVG.	LG	TD	NO.	YDS.	AVG.	LG	TD	
2023	Packers	16	13	64	793	12.4	59	8	11	119	10.8	32t	2	
2024	Packers	17	10	55	857	15.6	70t	6	20	163	8.2	33t	1	
NFL TO	DTALS	33	23	119	1,650	13.9	70t	14	31	282	9.1	33t	3	

JAYD	EN REED'S I	NFL POSTSEA	SON	RUSHIN	IG/RECE		TATIS	STICS					
					REC	EIVING				RU	SHING		
DATE	TEAM	GP	GS	NO.	YDS.	AVG.	LG	TD	NO.	YDS.	AVG.	LG	TD
2023	Packers	2	1	4	35	8.8	27	0	1	9	9.0	9	0
NFL T	DTALS	2	1	4	35	8.8	27	0	1	9	9.0	9	0

JAYDEN REED'S NFL REGULAR-SEASON RETURN STATISTICS PUNT RETURNS DATE TEAM NO. FC YDS. AVG. LG TD 14 94 35 2023 Packers 11 8.5 0 0 2024 Packers 14 30 110 7.9 16 NFL TOTALS 25 44 204 8.2 35 0

JAYDEN REED'S NFL POSTSEASON RETURN STATISTICS

				PUNT RE	TURNS		
DATE	TEAM	NO.	FC	YDS.	AVG.	LG	TD
2023	Packers	2	4	16	8.0	12	0
NFL T	OTALS	2	4	16	8.0	12	0

SINGLE-GAME HIGHS: RUSHING/RECEIVING/RETURNS

Rush Attempts	4 at New York Giants, Dec 11, 2023 3 vs. Chicago Bears, Jan 05, 2025	Longest Receptions	70t at Philadelphia Eagles, Sep 06, 2024 59 vs. Chicago Bears, Jan 07, 2024
	2 more at 3.	Receiving TDs	2 vs. Miami Dolphins, Nov 28, 2024
Rushing Yards	46 vs. Los Angeles Chargers, Nov 19, 2023		2 at Minnesota Vikings, Dec 31, 2023
	38 at New York Giants, Dec 11, 2023		1 more at 2.
Longest Runs	33t at Philadelphia Eagles, Sep 06, 2024	Punt Return Yards	54 at Chicago Bears, Sep 10, 2023
	32t vs. Los Angeles Chargers, Nov 19, 2023		22 vs. Los Angeles Rams, Nov 05, 2023
Rushing TDs	1 at New York Giants, Dec 11, 2023	Longest Punt Return	35 at Chicago Bears, Sep 10, 2023
	1 vs. Los Angeles Chargers, Nov 19, 2023		22 vs. Los Angeles Rams, Nov 05, 2023
Receptions	8 at New York Giants, Dec 11, 2023	Punt Returns	3 at Chicago Bears, Sep 10, 2023
	7 vs. Minnesota Vikings, Sep 29, 2024		2 at Seattle Seahawks, Dec 15, 2024
Receiving Yards	139 vs. Minnesota Vikings, Sep 29, 2024		5 more at 2.
÷	138 at Philadelphia Eagles, Sep 06, 2024	Most TDs	2 vs. Miami Dolphins, Nov 28, 2024
Receiving Average	34.5 at Philadelphia Eagles, Sep 06, 2024		2 at Philadelphia Eagles, Sep 06, 2024
J	28.0 vs. Chicago Bears, Jan 07, 2024		2 more at 2.
	•	Scrimmage Yards	171 at Philadelphia Eagles, Sep 06, 2024
			141 vs. Minnesota Vikings, Sep 29, 2024
Receptions Receiving Yards	1 at New York Člants, Deč 11, 2023 1 vs. Los Angeles Chargers, Nov 19, 2023 8 at New York Glants, Dec 11, 2023 7 vs. Minnesota Vikings, Sep 29, 2024 139 vs. Minnesota Vikings, Sep 29, 2024 138 at Philadelphia Eagles, Sep 06, 2024 34.5 at Philadelphia Eagles, Sep 06, 2024	Punt Returns Most TDs	35 at Chicago Bears, Sep 10, 2023 22 vs. Los Angeles Rams, Nov 05, 2023 3 at Chicago Bears, Sep 10, 2023 2 at Seattle Seahawks, Dec 15, 2024 2 vs. Miami Dolphins, Nov 28, 2024 2 at Philadelphia Eagles, Sep 06, 2024 2 more at 2.

SINGLE-GAME HIGHS - POSTSEASON: RUSHING/RECEIVING/RETURNS

Rush Attempts	1 at San Francisco 49ers, Jan 20, 2024	All-Purpose Yards	60 at San Francisco 49ers, Jan 20, 2024
Rushing Yards	9 at San Francisco 49ers, Jan 20, 2024	Fair Catches	2 at San Francisco 49ers, Jan 20, 2024
Longest Runs	9 at San Francisco 49ers, Jan 20, 2024		2 at Dallas Cowboys, Jan 14, 2024
Receptions	4 at San Francisco 49ers, Jan 20, 2024	Punt Return Yards	16 at San Francisco 49ers, Jan 20, 2024
Receiving Yards	35 at San Francisco 49ers, Jan 20, 2024	Longest Punt Return	12 at San Francisco 49ers, Jan 20, 2024
Receiving Average	8.8 at San Francisco 49ers, Jan 20, 2024		4 at San Francisco 49ers, Jan 20, 2024
Longest Receptions	27 at San Francisco 49ers, Jan 20, 2024	Punt Returns	2 at San Francisco 49ers, Jan 20, 2024
	6 at San Francisco 49ers, Jan 20, 2024	Miscellaneous Tackles	1 at San Francisco 49ers, Jan 20, 2024

				REC	EIVING				RU	SHING		
DATE	OPPONENT	P/S	NO.	YDS.	AVG.	LG	TD	NO.	YDS.	AVG.	LG	TD
09/06	at Eagles	Р	4	138	34.5	70t	1	1	33	33.0	33t	1
09/15	Colts	Р	2	9	4.5	9	0	2	37	18.5	22	0
09/22	at Titans	S	4	50	12.5	30	0	2	19	9.5	15	0
09/29	Vikings	S	7	139	19.9	42	1	1	2	2.0	2	0
10/06	at Rams	S	4	78	19.5	53	0	2	19	9.5	11	0
10/13	Cardinals	S	6	28	4.7	7	1	1	0	0.0	0	0
10/20	Texans	Р	2	10	5.0	6	0	1	0	0.0	0	0
10/27	at Jaguars	Р	2	55	27.5	51	0	1	0	0.0	0	0
11/03	Lions	Р	5	113	22.6	41	0	0	0	0.0	0	0
11/17	at Bears	S	2	23	11.5	15t	1	1	-5	-5.0	-5	0
11/24	49ers	S	3	26	8.7	13	0	0	0	0.0	0	0
11/28	Dolphins	Р	3	24	8.0	12t	2	1	23	23.0	23	0
12/05	at Lions	S	0	0	0.0	0	0	0	0	0.0	0	0
12/15	at Seahawks	S	5	34	6.8	12	0	3	27	9.0	13	0
12/23	Saints	S	3	76	25.3	37	0	1	5	5.0	5	0
12/29	at Vikings	S	1	6	6.0	6	0	0	0	0.0	0	0
01/05	Bears	Р	2	48	24.0	31	0	3	3	1.0	4	0
2024 TOT	ALS	17-10	55	857	15.6	70t	6	20	163	8.2	33t	1



Ht: 6-5 | Wt: 321 | Born: September 15, 2000 | NFL Games Played/Started: 30/17 | Acquired: D3-22

AT A GLA

- » Played in 12 contests for the Packers in 2023, splitting time at right guard with Jon Runyan for the final four regular-season games and both playoff contests
- 33 Part of a line that did not allow a sack in the playoffs, the first time in franchise history that the Packers did not give up a sack
- Fair to a fine that we have a save in the provide, the matching in manner the matching in sectory and the group an 33
- Starties and a gallies in appeared in a LF during in a more started to be the started started and the started started and the started started started and the started
- ranked No. 14 in the nation in rushing offense (215.1 ypg).

2024 SEASON: Started all 17 games at RG and helped the offense rank No. 2 in sacks allowed (22) and No. 5 in total offense (370.8 ypg), rushing offense (146.8 ypg) and yards per play (6.14), one of only two teams in the league (Baltimore) to rank in the top five in the NFL in all four of those categories and the Packers' first time doing so since 2003...Also helped the offense rank No. 8 in points the NFL in all four of those categories and the Packers' first time doing so since 2003...Also helped the offense rank No. 8 in points per game (27.1), No. 6 in yards per carry (4.75) and No. 4 in explosive plays (136) and explosive runs (55)...Part of an orfense that posted 2,496 rushing yards, the second most in a season in team history (2,558 in 2003), and 142 rushing first downs, tied for the second most in franchise history (145 in 1962)...Part of a line that allowed zero sacks in six games this season, good for No. 3 in the NFL and the team's most since 2004 (eight)....Helped clear the way for the Packers to rush for 160-plus yards in eight games on the season, the team's most since 2004 (eight).....**At Philadelphia (Sept. 6)**: Started at RG and played 42 of 67 snaps, rotating with Jordan Morgan at RG. Moved over to LG for the final two plays of the game after G Elgton Jenkins slid over to center in place of an injured Josh Myers. Helped protect QB Jordan Love as he was sacked just once on the evening and cleared holes for Green Bay to register 163 rushing yards on just 21 carries (7.8 avg)....Vs. Indianapolis (Sept. 15): Started at RG dn played 50 of 70 snaps, appearing on offense on eight of 10 drives with Morgan rotating in for two in the first half. Was part of a line that did not allow a sack of DB Malik Willis and cleared the way for the Packer's eason-histing varies (0.9 avg.)...the share at a rushing varies (0.9 avg.)...the share at the season of the did not allow a sack of DB Malik Willis and cleared the vary of the packer's eason-histing varies (0.9 avg.)...the share at the season of a line that did not allow a sack appearing on other so in the first of the arrows with morgan rotating in for two in the first nation was part of a line that due to allow a sack of OB Malik Willis and cleared the way for the Packers' season-high 261 rushing yards on 53 carries (4, 9 avg.), the highest rushing-yardage total in a game by Green Bay since Sept. 28, 2003, vs. Denver (262 yards)...**At Tennessee (Sept. 22)**: Started at RG and played all 63 snaps, helping to clear the way for the Packers' 188 rushing yards on 53 carries (4, 9 avg.), the highest rushing-their past two games to 449 rushing yards, the most over a two-game span by Green Bay in a single season since Nov. 2-10, 2003 (502 yards)...**vs. Minnesota (Sept. 29)**: Started at RG and helped the offense register a season-high 465 total yards as Love posted Their past two garlies to 449 rushing vards, the ribos over a two-garlie span by Green Bay in a single season since Nov. 2-10, 2003 (502 yards). "Vs. Minesotal Sept. 29): Started at RG and helped the offness register a season-high 465 total yards as Love posted and played all 59 snaps, helping to clear the way for the Packers' 126 rushing yards and a TD on 30 carries (4.2 avg.). "Vs. Arizona (Oct. 13): Started at RG and helped the offness register a season-high 465 total yards as Love posted was part of a line that did not allow a sack of Love as he tied his career high with four TD passes...Vs. Houston (Oct. 20): Started at RG and played all 59 snaps. Helping to clear the way for the Packers' 126 rushing yards and a TD on 30 carries (4.2 avg.). "Vs. Arizona (Oct. 13): Started at RG and played 40 of 73 snaps as he rotated with Morgan at RG. Played his Moved over to LG for five snaps early in the fourth quarter with Jenkins sliding over to C for an injured Myers. Helped to clear the way for the Packers' 437 total yards and yas pasting... Af Jacksonville (Oct. 27): Started at RG and played 48 of 70 snaps as he rotated with Morgan, helping to clear the way for the Packers' 137 total yards and yas and two TDs on 39 carries (4.4 avg.) as the line allowed just one sack on the afternoon... Vs. Detroit (Nov. 31): Started at RG and played all 65 snaps as the line did not allow a sack do to ras as caked just one sack and cleared the way for 138 rushing yards on 23 attempts (6.0 avg)... At Chicago (Nov. 17): Started at RG and played all 46 snaps, helping to protect Love as he was sacked just once on the afternoon and as he posted a career-best average of 15.35 yards per passing attempt (13 of 17 for 261 yards), the fourth-best mark inteam history (min. 15 att.) and the top mark since OB Lynn Dickey (17.80) vs. Tampa Bay on 04.2, 1983...Vs. San Francisco (Nov. 24): Started at RG and played all 72 snaps, helping to clear the way for the Packers for the snaps, helping to clear the way for the Packers for the final four offen Helped to protect Love as ne was sacked just one time on the evening and as ne posted a 111. *P* passer rating (12 of 20 for 20 by ards and a TD)... **At Seattle (Dec. 15)**: Started at RG and played all 64 snaps as the line did not allow a sack, bringing the total number of sacks allowed to five in the last seven games, the fewest by Green Bay over a seven-game span since 2007...**Vs. New Orleans (Dec. 23)**: Started at RG and played all 69 snaps as part of a line that did not allow a sack for the second straight game and for the third time in four contests. Helped clear the way for the team's 188 rushing yards and three TDs on 39 carries (4.8 avg.)...**At Minnesota** (**Dec. 29**): Started at RG and played all 65 snaps...**Vs. Chicago (Jan. 5**): Started at RG and played all 65 snaps, helping to clear the way for the Packers' 183 rushing yards and two TDs on 33 carries (5.5 avg.).

SEAN	RHYAN'S	NFL REG	ULAR-	-SEASON STATISTICS
DATE	TEAM	GP	GS	
2022	Packers	1	0	
2023	Packers	12	0	
2024	Packers	17	17	
NFL TO	DTALS	30	17	

SEAN	RHYAN'S	NFL POS	TSEAS	SON STATISTICS
DATE	TFAM	GP	GS	
2023	Packers	2	0	
NFL T		2	0	



Ht: 6-0 | Wt: 193 | Born: April 26, 1998 | NFL Games Played/Started: 48/5 | Acquired: FA-23 (PS-Car.)

AT A GLANC

- 33 Last name pronounced roh-SHELL
- 33 Has played in 37 regular-season games with five starts for the Los Angeles Rams (2021-22) and Green Bay Packers (2023).
- » Saw action in nine regular-season games for the Packers in 2023, contributing four tackles on special teams (tied for No. 4 on Saw the first postseason action of his career last season, appearing in two contests for Green Bay in the 2023 playoffs.
- In two seasons with the Rams (2021-22), played in 28 games with five starts, recording 15 tackles (12 solo), an interception and four passes defensed. Also registered four tackles and two fumble recoveries on special teams.
- Named first-team All-American by the American Football Coaches Association (AFCS), second-team All-American by STATS FCS and first-team All-Southland Conference honors as a junior at Central Arkansas (2019).

2024 SEASON: Played in 11 games, recording two special teams tackles and recovering a muffed punt...Was inactive (healthy scratch) for one game (Week 11)...Was elevated from the practice squad to the active roster for gameday in Weeks 3-4 and 8...Was signed to the active roster from the practice squad on Oct. 5, released on Oct. 7 and re-signed to the practice squad on Oct. 9...Was signed to the active roster from the practice squad on Oct. 5, released on Oct. 7 and re-signed to the practice squad on Oct. 9... Was signed to the active roster from the practice squad on Nov. 16...At Tennessee (Sept. 22): Played 12 snaps on special teams, recording a tackle on punt coverage... Vs. Minnesota (Sept. 29): Appeared on 11 special teams plays...At L.A. Rams (Oct. 6): Played 11 snaps on special teams...At Jacksonville (Oct. 27): Appeared on a season-high 15 snaps on special teams...At Chicago (Nov. 17): Inactive (healthy scratch)...Vs. San Francisco (Nov. 24): Played 11 snaps on special teams...Vs. Miami (Nov. 24): Appeared on 13 special teams...Vs. Miami (Nov. 24): Played 11 snaps on special teams...Vs. Miami (Nov. 25): Appeared on 13 special teams is naps, recovering a mulfed punt by WR Malik Washington at the Miami 9 to set up a Green Bay TD in the first quarter...At Detroit (Dec. 5): Played 11 snaps on special teams...Vs. Miami (Nov. 26): (Ote. 23): Appeared on nine special teams plays...At Minnesota (Dec. 29): Played 13 snaps on special teams...Vs. New Orleans (Ote...23): Appeared on nine special teams plays...At Minnesota (Dec. 29): Played 13 snaps on special teams...Vs. Chicago (Jan. 5): Played 15 snaps on special teams...Vs. Chicago (Jan. 5): Played 15 snaps on special teams...Vs. Chicago (Jan. 5): Played 15 snaps on special teams...Vs. Chicago (Jan. 5): Played 15 snaps on special teams...Vs. Chicago (Jan. 5): Played 15 snaps on special teams and downed a punt on punt coverage.

ROBERT ROCHELL'S NFL REGULAR-SEASON DEFENSIVE STATISTICS

							T	ACKL	ES			IN	ITERC	EPT	ION	S							ST			MI	SC
YEAR	TEAM	GP	GS	TK	S	A	TFL	YDS	SK	YDS	QBH	NO	YDS	LG	TD	PD	FF	FR	TD	YDS	TK	S	A	FF	FR	S	Α
2021	Rams	11	5	14	11	3	0	0	0.0	0.0	0	1	1	1	0	4	0	0	0	0	0	0	0	0	1	0	0
2022	Rams	17	0	1	1	0	0	0	0.0	0.0	0	0	0	0	0	0	0	0	0	0	4	4	0	0	1	0	0
2023	Packers	9	0	0	0	0	0	0	0.0	0.0	0	0	0	0	0	0	0	0	0	0	4	4	0	0	0	0	0
2024	Packers	11	0	0	0	0	0	0	0.0	0.0	0	0	0	0	0	0	0	0	0	0	2	2	0	0	1	0	0
NFL T	DTALS	48	5	15	12	3	0	0	0.0	0.0	0	1	1	1	0	4	0	0	0	0	10	10	0	0	3	0	0

ROBERT ROCHELL'S NFL POSTSEASON DEFENSIVE STATISTICS

								T	ACKL	.ES			IN	ITERC	EPT	101	S							S 1			MI	SC
YEAR	TEAM	(GP	GS	ΤK	S	A	TFL	YDS	SK	YDS	QBH	NO	YDS	LG	TD	PD	FF	FR	TD	YDS	TK	S	Α	FF	FR	S	Α
2023	Packers		2	0	0	0	0	0	0	0.0	0.0	0	0	0	0	0	0	0	0	0	0	0	0	0	0	0	0	0
NFL T	DTALS		2	0	0	0	0	0	0	0.0	0.0	0	0	0	0	0	0	0	0	0	0	0	0	0	0	0	0	0

SINGLE-GAME HIGHS: DEFENSIVE

Total Tackles	5 at New York Giants, Oct 17, 2021 2 vs. Tennessee Titans, Nov 07, 2021 2 more at 2.
Solo Tackles	4 at New York Giants, Oct 17, 2021 2 vs. Tennessee Titans, Nov 07, 2021 1 more at 2.
Passes Defensed	1 vs. Detroit Lions, Oct 24, 2021 1 at New York Giants, Oct 17, 2021 2 more at 1.

Interceptions Interception Return Yards

1 at New York Giants, Oct 17, 2021 1 at New York Giants, Oct 17, 2021 Special Teams Fumble Recoveries 1 at Green Bay Packers, Nov 28, 2021

2024 GXG REGULAR SEASON (PACKERS)													
DATE OPPONENT	P/S	TK S A SK YDS INT PD FF FF											
09/06 at Eagles		PRACTICE SQUAD											
09/15 Colts		PRACTICE SQUAD											
09/22 at Titans	Р	0 0 0 0.0 0.0 0 0 0 0											
09/29 Vikings	Р	0 0 0 0.0 0.0 0 0 0 0											
10/06 at Rams	Р	0000.00000000000											
10/13 Cardinals		PRACTICE SQUAD											
10/20 Texans		PRACTICE SQUAD											
10/27 at Jaguars	Р	0 0 0 0.0 0.0 0 0 0 0											
11/03 Lions		PRACTICE SQUAD											
11/17 at Bears		INACTIVE											
11/24 49ers	Р	0 0 0 0.0 0.0 0 0 0 0											
11/28 Dolphins	Р	0 0 0 0.0 0.0 0 0 0 0											
12/05 at Lions	Р	0 0 0 0.0 0.0 0 0 0 0											
12/15 at Seahawks	Р	0 0 0 0.0 0.0 0 0 0 0											
12/23 Saints	Р	0 0 0 0.0 0.0 0 0 0 0											
12/29 at Vikings	Р	0 0 0 0.0 0.0 0 0 0 0											
01/05 Bears	Р	0 0 0 0.0 0.0 0 0 0											
2024 TOTALS	11-0	0000.00.000000											



5

Ht: 6-5 | Wt: 250 | Born: May 16, 2000 | NFL Games Played/Started: 34/6 | Acquired: W-23 (Min.)

AT A GLANCE

- Played in all 17 games with one start for Green Bay as a rookie last season, posting four catches for 21 yards (5.3 avg.) and a TD.
- Registered his first NFL touchdown catch vs. Kansas City in Week 13, capping off Green Bay's opening drive with a 1-yard TD grab from QB Jordan Love.
 Signed with the Minnesota Vikings as an undrafted free agent in May 2023 and was claimed off waivers by the Packers on Aug.
- Signed with the Minnesota Vikings as an undrafted free agent in May 2023 and was claimed off waivers by the Packers on Aug. 31, 2023.
- Among tight ends at Baylor, finished No. 1 in school history in receiving TDs (12), No. 2 in receptions (78) and No. 4 in receiving yards (785).
 Earned All-Big 12 honorable mention from the conference's coaches in 2022 after catching 31 passes for 255 yards (8.2 avg.)
- Same All-Big 12 honorable mention from the conference's coaches in 2022 after catching 31 passes for 255 yards (8.2 avg.) and three TDs.
- Caught nine TD passes in 2021, the most by a tight end in a season in school history.

REGULAR-SEASON COMPARISON: RECEIVING - PHILADELPHIA EAGLES

DATE	OPP	W/L	GP/GS	REC	YDS.	AVG.	TD	LG	TGTS	YAC
9/6/24	GB @ PHI	Ĺ	Р	0	0	0	0	0	0	0
TOTALS		0/1	1/0	0	0	0	0	0	0	0

BEN SIMS' NFL REGULAR-SEASON RECEIVING STATISTICS

					RECEIVING		
DATE	TEAM	GP GS	NO.	YDS.	AVG.	LG	TD
2023	Packers	17 1	4	21	5.3	12	1
2024	Packers	17 5	4	42	10.5	28	0
NFL T	OTALS	34 6	8	63	7.9	28	1

BEN SIMS' NFL POSTSEASON RECEIVING STATISTICS

				RECI	EIVING		
DATE TEAM	GP	GS	NO.	YDS.	AVG.	LG	TD
2023 Packers	2	0	1	4	4.0	4	0
NFL TOTALS	2	0	1	4	4.0	4	0

SINGLE-GAME HIGHS: RECEIVING

Receptions	2 vs. Arizona Cardinals, Oct 13, 2024 1 at Minnesota Vikings, Dec 31, 2023 3 more at 1.	Receiving TDs All-Purpose Yards	1 vs. Kansas City Chiefs, Dec 03, 2023 38 vs. Arizona Cardinals, Oct 13, 2024 12 at Las Vegas Raiders, Oct 09, 2023
Receiving Yards	38 vs. Arizona Cardinals, Oct 13, 2024 12 at Las Vegas Raiders, Oct 09, 2023	Most TDs	1 vs. Kansas City Chiefs, Dec 03, 2023
Longest Receptions	28 vs. Arizona Cardinals, Oct 13, 2024 12 at Las Vegas Raiders, Oct 09, 2023		
SINGLE-GAME	HIGHS - POSTSEASON: RECEIVING		
Receptions Receiving Yards	1 at San Francisco 49ers, Jan 20, 2024 4 at San Francisco 49ers, Jan 20, 2024	Longest Receptions All-Purpose Yards	4 at San Francisco 49ers, Jan 20, 2024 4 at San Francisco 49ers, Jan 20, 2024

			- /	REC	EIVING				RUS	SHING		
DATE	OPPONENT	P/S	NO.	YDS.	AVG.	LG	TD	NO.	YDS.	AVG.	LG	TD
09/06	at Eagles	Р	0	0	0.0	0	0	0	0	0.0	0	0
09/15	Colts	Р	0	0	0.0	0	0	0	0	0.0	0	0
09/22	at Titans	Р	0	0	0.0	0	0	0	0	0.0	0	0
09/29	Vikings	Р	0	0	0.0	0	0	0	0	0.0	0	0
10/06	at Rams	Р	0	0	0.0	0	0	0	0	0.0	0	0
10/13	Cardinals	S	2	38	19.0	28	0	0	0	0.0	0	0
10/20	Texans	S	1	2	2.0	2	0	0	0	0.0	0	0
10/27	at Jaguars	S	0	0	0.0	0	0	0	0	0.0	0	0
11/03	Lions	S	0	0	0.0	0	0	0	0	0.0	0	0
11/17	at Bears	Р	0	0	0.0	0	0	0	0	0.0	0	0
11/24	49ers	Р	0	0	0.0	0	0	0	0	0.0	0	0
11/28	Dolphins	S	0	0	0.0	0	0	0	0	0.0	0	0
12/05	at Lions	Р	1	2	2.0	2	0	0	0	0.0	0	0
12/15	at Seahawks	Р	0	0	0.0	0	0	0	0	0.0	0	0
12/23	Saints	Р	0	0	0.0	0	0	0	0	0.0	0	0
12/29	at Vikings	Р	0	0	0.0	0	0	0	0	0.0	0	0
01/05	Bears	Р	0	0	0.0	0	0	0	0	0.0	0	0
2024 TOT	ALS	17-5	4	42	10.5	28	0	0	0	0.0	0	0



Ht: 6-4 | Wt: 330 | Born: October 3, 1997 | NFL Games Played/Started: 68/36 | Acquired: D5a-21

AT A GLANC

- Was the only defensive player to appear in all 54 games for the Packers (including postseason) from 2021-23.
 In his first three seasons, recorded 103 tackles (51 solo), four tackles for a loss, a sack, four QB hits, four passes defensed and a blocked FG
- 33
- Has appeared in three postseason contests with two starts. Set career highs in 2023 in games started (17), tackles (49) and solo tackles (22) while tying his career-best mark in tackles » for a loss (two), QB hits (two) and passes defensed (two)
- Played in 45 games with 14 starts in four seasons at Florida (2017-20), recording 98 tackles (34 solo), 3½ sacks, 10 tackles for a loss, nine QB hurries, a pass defensed and a fumble recovery.

2024 SEASON: Started all 17 games, recording 30 tackles (15 solo), a sack, two tackles for a loss and three quarterback hits...At Philadelphia (Sept. 6): Started and played 40 snaps on defense, leading the defensive line with five tackles (one solo). Also appeared on 12 special teams snaps... Vs. Indianapolis (Sept. 15): Started and played 19 snaps on defense, recording an assisted tackle when he helped DL Kenny Clark stop RB Jonathan Taylor after a gain of only a yard on a run up the middle. Also appeared on eight special he helped DL Kenny Clark stop RB Jonathan Taylor after a gain of only a yard on a run up the middle. Also appeared on eight special teams snaps...At Tennessee (Sept. 22): Started and played 15 snaps on defense and nine on special teams...Vs. Minnesota (Sept. 29): Started and played 33 snaps on defense, recording two tackles (both assists) and a QB hit. Also saw action on 11 special teams snaps...At L.A. Rams (Oct. 6): Started and played 27 snaps on defense, posting three tackles (all solo) and a QB hit. Made back-to-back tackles on RB Blake Corum on first- and second-and-goal to keep Corum from scoring in the second quarter. Helped force an incompletion when he pressured QB Matthew Stafford on a deep pass intended for WR Tutu Atwell in the third quarter. Also saw action on six special teams plays...Vs. Arizona (Oct. 13): Started and appeared on 18 defensive snaps, posting an assisted tackle when he helped DL Kenny Clark take down RB Trey Benson after a short gain. Also played 10 special teams snaps....S. Houston (Oct. 20): Started and played 30 snaps on defense and nine on special teams....Vs. Detroit (Nov. 3): Started and played 31 snaps on defense, not defense and 12 on special teams.....S. Detroit (Nov. 3): Started and played 34 snaps on defense, recording a sack when he took down 0B Caleb Williams for a loss of a yard on the first play of the Bears' final drive of the game. Also appaered on six special teams snaps....V2. Also fand played 19 snaps on defense, recording two tackles (nov solo). Also aswaction on eight special teams snaps....V2. Played 26 snaps on defense, recording two tackles (no solo). Also saw action on eight special teams snaps....V. Also and played 29 snaps on defense, recording two tackles (one solo). Also saw action on eight special teams snaps....S. Miami (Nov. 28): Played 26 snaps on defense, encording two tackles (one solo). Also saw action on eight special teams snaps.....S. Miami (Nov. 28): Played 26 snaps on defense, encording two tackles (one solo). Also saw action o 5): Started and played 43 snaps on defense, recording three tackles (one solo). Also appeared on 11 special teams snaps... At Seattle 5): Started and played 43 snaps on defense, recording three tackles (one solo). Also appeared on 11 special teams snaps...At Seattle (Dec. 15): Started and played 13 snaps on defense, recording two tackles (both solo). Also saw action on nine special teams snaps...At Seattle (Dec. 15): Started and played 13 snaps on defense, recording two tackles (both solo). Also saw action on nine special teams snaps...At Seattle on Also saw action on nine special teams (Dec. 23): Started and played 17 snaps on defense, helping secure the first shutout in the NFL this season and Green Bay's first since a 17-0 win vs. Seattle on Nov. 14, 2021. Also appeared on six special teams snaps...At Minnesota (Dec. 29): Started and played 29 snaps on defense, recording two tackles (both solo). Stopped RB Aron Jones after a gain of only a yard at the end of the first quarter and only 2 yards in the third quarter. Also saw action on 11 special teams plays...Vs. Chicago (Jan. 5): Started and played 17 snaps on defense, recording three tackles (two solo) and a tackle for a loss. Tackled RB Roschon Johnson behind the line of scrimmage for a loss of 4 yards. Also stopped RB D'Andre Swift for no gain. Appeared on eight special teams snaps... snaps

REGULAR-SEASON COMPARISON: DEFENSIVE - PHILADEL PHIA EAGLES

				1	TACKLES								N	AISC	
DATE	OPP	W/L	GP/GS	TOT	SOLO	ASST	SACK	YDS.	INT	TFL	PD	QBH	TD	FF	FR
11/27/22	GB @ PHI	Ĺ	Р	3	1	2	0.0	0.0	0	0	0	0	0	0	0
9/6/24	GB @ PHI	L	S	5	1	4	0.0	0.0	0	0	0	0	0	0	0
TOTALS		0/2	2/1	8	2	6	0.0	0.0	0	0	0	0	0	0	0

T.J. S	SLATON'S	NFL REGU	LAR	R-SE	AS	10	I DE	FEN	SIV	/E S1	ΓΑΤΙ	STI	CS														
							TA	CKLE	S			IN	TERC	EPT		IS							ST			MI	SC
YEAR	TEAM	GP	GS	ΤK	S	Α	TFL	YDS	SK	YDS	QBH	NO	YDS	LG	TD	PD	FF	FR	TD	YDS	TK	S	A	FF	FR	S	A
2021	Packers	17	0	23	14	9	0	0	1.0	4.5	2	0	0	0	0	0	0	0	0	0	0	0	0	0	0	0	0
2022	Packers	17	2	31	15	16	2	0	0.0	0.0	0	0	0	0	0	2	0	0	0	0	0	0	0	0	0	0	0
2023	Packers	17	17	49	22	27	2	4	0.0	0.0	2	0	0	0	0	2	0	0	0	0	1	1	0	0	0	0	0
2024	Packers	17	17	30	15	15	2	5	1.0	1.0	3	0	0	0	0	0	0	0	0	0	0	0	0	0	0	0	0
NFL TO	OTALS	68	36	133	66	67	6	9	2.0	5.5	7	0	0	0	0	4	0	0	0	0	1	1	0	0	0	0	0

T.J. S	SLATON'S	S NFL POST	TSEA	SC	N	DEF	FENSI	VES	STAT	IST	CS															
							TACKI	ES			IN	ITERC	EPT	ION	S							S T			MI	SC
YEAR	TEAM	GP	GS	TK	S	A TI	FL YDS	SK	YDS	QBH	NO	YDS	LG	TD	PD	FF	FR	TD	YDS	ТΚ	S	Α	FF	FR	S	Α
2021	Packers	1	0	1	1	0	1 2	0.0	0.0	0	0	0	0	0	0	0	0	0	0	0	0	0	0	0	0	0
2023	Packers	2	2	6	4	2	0 0	0.0	0.0	0	0	0	0	0	0	0	0	0	0	0	0	0	0	0	0	0
NFL T	OTALS	3	2	7	5	2	1 2	0.0	0.0	0	0	0	0	0	0	0	0	0	0	0	0	0	0	0	0	0

SINGLE-GAME HIGHS: DEFENSIVE

Total Tackles	9 vs. Minnesota Vikings, Oct 29, 2023
	8 at Pittsburgh Steelers, Nov 12, 2023
Solo Tackles	4 at Pittsburgh Steelers, Nov 12, 2023
	4 vs. Minnesota Vikings, Oct 29, 2023
Sacks	0.5 at Cincinnati Bengals, Oct 10, 2021
	0.5 at San Francisco 49ers, Sep 26, 2021

SINGLE-GAME HIGHS - POSTSEASON: DEFENSIVE

Total Tackles	4 at San Francisco 49ers, Jan 20, 2024
	2 at Dallas Cowboys, Jan 14, 2024
Solo Tackles	3 at San Francisco 49ers, Jan 20, 2024
	1 at Dallas Cowboys, Jan 14, 2024
	1 more at 1.

2024 GXG REGULAR SEASON (PACKERS)

2024 GXG REGUL	AR SEA	soi	N (PA	CK	ERS	5)			
DATE OPPONENT	P/S	ΤK	S	Α	SK	YDS	INT	PD	FF	FR
09/06 at Eagles	S	5	1	4	0.0	0.0	0	0	0	0
09/15 Colts	S	1	0	1	0.0	0.0	0	0	0	0
09/22 at Titans	S	0	0	0	0.0	0.0	0	0	0	0
09/29 Vikings	S	2	0	2	0.0	0.0	0	0	0	0
10/06 at Rams	S	3	3	0	0.0	0.0	0	0	0	0
10/13 Cardinals	S	1	0	1	0.0	0.0	0	0	0	0
10/20 Texans	S	1	0	1	0.0	0.0	0	0	0	0
10/27 at Jaguars	S	0	0	0	0.0	0.0	0	0	0	0
11/03 Lions	S	4	2	2	0.0	0.0	0	0	0	0
11/17 at Bears	S	1	1	0	1.0	1.0	0	0	0	0
11/24 49ers	S	2	1	1	0.0	0.0	0	0	0	0
11/28 Dolphins	S	0	0	0	0.0	0.0	0	0	0	0
12/05 at Lions	S	3	1	2	0.0	0.0	0	0	0	0
12/15 at Seahawks	S	2	2	0	0.0	0.0	0	0	0	0
12/23 Saints	S	0	0	0	0.0	0.0	0	0	0	0
12/29 at Vikings	S	2	2	0	0.0	0.0	0	0	0	0
01/05 Bears	S	3	2	1	0.0	0.0	0	0	0	0
2024 TOTALS	17-17	30	15	15	1.0	1.0	0	0	0	0

Passes Defensed	2 vs. Minnesota Vikings, Jan 01, 2023 1 vs. Kansas City Chiefs, Dec 03, 2023 1 more at 1.
Tackles For Loss	2 vs. Minnesota Vikings, Oct 29, 2023 1 vs. Minnesota Vikings, Jan 01, 2023 1 more at 1.

Tackles For Loss 1 vs. San Francisco 49ers, Jan 22, 2022



AT A GLANCE

- Was limited to three games with two starts last season as he recovered from ankle/knee injuries from the 2022 season and a hamstring injury suffered in Week 7 of the 2023 season.
- » Started the first nine games of the 2022 season before ankle/knee injuries ended his season.
- Played in 16 games with 14 starts as a rookie and recorded a team-high 14 passes defensed, tied for No. 11 in the NFL and tied for No. 1 among NFL rookies in 2021.
- » For all NFL defensive backs targeted over 45 times in 2021, ranked No. 4 in the league in lowest completion percentage (49.5) when targeted (Stathead.com).
- Started at CB in all nine regular-season games as a junior at Georgia in 2020, earning first-team All-Southeastern Conference honors from *The Associated Press* after finishing tied for No. 2 in the conference and tied for No. 8 in the nation with four interceptions.
- Earned Class 4A honorable mention from the Atlanta Journal-Constitution as a senior at Eastside High School (Covington, Ga.) in 2016 after posting 20 tackles, two INTs and five passes defensed.

2024 SEASON: Played in all 17 contests with eight starts, recording 41 tackles (29 solo)...At Philadelphia (Sept. 6): Played 67 defensive snaps, posting two tackles (one solo)...Vs. Indianapolis (Sept. 15): Saw action on 24 defensive snaps, recording a tackle (asist)...At Tennessee (Sept. 22): Played 53 of 54 defensive snaps and finished No. 3 on the team with five tackles (all solo). On second-and-15, came up on a screen play and tackled RB Tony Pollard for a 1-yard gain on a series that would result in a turnover on downs early in the third quarter, giving the Packers the ball at the Tennessee 36...Vs. Minnesota (Sept. 22): Saw action on 66 of 68 defensive snaps and field for No. 2 on the team with a season-best seven tackles and tied for the team lead with six solo tackles. Took WR Jalen Nailor down for no gain on an end around on fourth-and-1 at the Green Bay 4 with just over two minutes to play in the game...At L.A. Rams (Oct. 6): Played 55 defensive snaps and tied this season bigh with seven tackles (three solo), including a solo stop on TE Colby Parkinson on third-and-12 with just over minute to play to force a fourth-and-5 that was not converted...Vs. Arizona (Oct. 13): Saw action on 16 defensive snaps. Came up on a short crossing route to tackle WR Amon-Ra St. Brown for a gain of a yard...At Chicago (Nov. 17): Saw action on Gu defensive snaps, recording a tackle (solo), and two snaps on special teams...Ns. San Francisco (Nov. 24): Played 26 defensive snaps and posted a tackle (sal) solo)...S. Net only Caker, Signer snaps...At Seattle (Dec. 5): Posted three tackles (all sale)...Ns. Brown for a gain or a 2-yard gain....At Detroit (Dec. 5): Posted three tackle (sal)....S. Miami (Nov. 28): Saw action on 36 defensive snaps and posted a tackle (sal)....S. Miami (Sude Edensive snaps and tig defensive snaps snaps....At Seattle (Dec. 29): Played 50 defensive snaps and tackle (three solo)....S. Devend The starke (Dec. 29): Played 50 defensive snaps and stare tackles (the solo)....S. Miami (Nov. 28): Saw action o

REGULAR-SEASON COMPARISON: DEFENSIVE - PHILADELPHIA EAGLES

				1	FACKLES									AISC	
DATE	OPP	W/L	GP/GS	TOT	SOLO	ASST	SACK	YDS.	INT	TFL	PD	QBH	TD	FF	FR
9/6/24	GB @ PHI	Ĺ	S	2	1	1	0.0	0.0	0	0	0	0	0	0	0
TOTALS		0/1	1/1	2	1	1	0.0	0.0	0	0	0	0	0	0	0

ERIC STOKES' NFL REGULAR-SEASON DEFENSIVE STATISTICS

							_	.						_								_					
								CKLE	s			IN	TERC	_	_	S		_			_	_	ST			MI	
YEAR	TEAM	GP	GS	TK	S	A	TFL	YDS	SK	YDS	QBH	NO	YDS	LG	TD	PD	FF	FR	TD	YDS	TK	S	A	FF	FR	S	Α
2021	Packers	16	14	55	43	12	0	0	0.0	0.0	0	1	0	0	0	14	0	0	0	0	0	0	0	0	0	0	0
2022	Packers	9	9	25	20	5	0	0	0.0	0.0	0	0	0	0	0	0	0	0	0	0	1	1	0	0	0	0	0
2023	Packers	3	2	6	5	1	1	0	0.0	0.0	0	0	0	0	0	0	0	0	0	0	0	0	0	0	0	0	0
2024	Packers	17	7	41	29	12	0	0	0.0	0.0	0	0	0	0	0	0	0	0	0	0	0	0	0	0	0	0	0
NFL T	OTALS	45	32	127	97	30	1	0	0.0	0.0	0	1	0	0	0	14	0	0	0	0	1	1	0	0	0	0	0

ERIC STOKES' NFL POSTSEASON DEFENSIVE STATISTICS

							Т	ACKL	.ES			IN	ITERC	EPT	101	S							S 1	Г		MI	SC
YEAR	TEAM	GP	GS	ΤK	S	A	TFL	YDS	SK	YDS	QBH	NO	YDS	LG	TD	PD	FF	FR	TD	YDS	ΤK	S	Α	FF	FR	S	Α
2021	Packers	1	1	4	3	1	0	0	0.0	0.0	0	0	0	0	0	0	0	0	0	0	0	0	0	0	0	0	0
NFL TO	TALS	1	1	4	3	1	0	0	0.0	0.0	0	0	0	0	0	0	0	0	0	0	0	0	0	0	0	0	0

SINGLE-GA	ME HIGHS: DEFENSIVE		
Total Tackles	8 vs. Pittsburgh Steelers, Oct 03, 2021 7 at Los Angeles Rams, Oct 06, 2024 2 more at 7.	Passes Defensed	2 vs. Los Angeles Rams, Nov 28, 2021 2 vs. Pittsburgh Steelers, Oct 03, 2021 1 more at 2.
Solo Tackles	8 vs. Pittsburgh Steelers, Oct 03, 2021 7 at Baltimore Ravens, Dec 19, 2021	Interceptions	1 vs. Pittsburgh Steelers, Oct 03, 2021
SINGLE-GA	ME HIGHS - POSTSEASON: DEFENSIVE		
Total Tackles	4 vs. San Francisco 49ers, Jan 22, 2022	Solo Tackles	3 vs. San Francisco 49ers, Jan 22, 2022

2024 GXG REGULAR SEASON (PACKERS)

DATE OPPONENT	P/S	TK	S	A	SK	YDS	ÍNT	PD	FF	FR
09/06 at Eagles	S	2	1	1	0.0	0.0	0	0	0	0
09/15 Colts	S	1	0	1	0.0	0.0	0	0	0	0
09/22 at Titans	S	5	5	0	0.0	0.0	0	0	0	0
09/29 Vikings	S	7	6	1	0.0	0.0	0	0	0	0
10/06 at Rams	S	7	3	4	0.0	0.0	0	0	0	0
10/13 Cardinals	Р	0	0	0	0.0	0.0	0	0	0	0
10/20 Texans	Р	0	0	0	0.0	0.0	0	0	0	0
10/27 at Jaguars	Р	1	1	0	0.0	0.0	0	0	0	0
11/03 Lions	S	3	3	0	0.0	0.0	0	0	0	0
11/17 at Bears	Р	1	1	0	0.0	0.0	0	0	0	0
11/24 49ers	Р	1	1	0	0.0	0.0	0	0	0	0
11/28 Dolphins	Р	2	2	0	0.0	0.0	0	0	0	0
12/05 at Lions	Р	3	0	3	0.0	0.0	0	0	0	0
12/15 at Seahawks	S	3	2	1	0.0	0.0	0	0	0	0
12/23 Saints	Р	4	3	1	0.0	0.0	0	0	0	0
12/29 at Vikings	Р	0	0	0	0.0	0.0	0	0	0	0
01/05 Bears	Р	1	1	0	0.0	0.0	0	0	0	0
2024 TOTALS	17-7	41	29	12	0.0	0.0	0	0	0	0



Ht: 6-7 | Wt: 322 | Born: November 10, 1998 | NFL Games Played/Started: 16/0 | Acquired: FA-23

AT A GLA

- 33 Spent the entire 2023 season on Green Bay's practice squad.
- 33
- Originally signed by the Packers as an undrafted free agent on May 5, 2023. Appeared in 31 games with 28 starts in three seasons at UAB (2020-22), earning first-team All-Conference USA honors in his 33 final season as he helped the Blazers rank No. 8 in the country in rushing offense with an average of 235.6 yards per game. 33
- Began his college career at the University of Florida (2017) and later went on to attend Garden City (Kan.) Community College in 2018 and Highland Community College (Freeport, III.) in 2019. Attended Booker T. Washington High School (Miami, Fla.) as a senior, where he helped the Tornadoes to a semifinal appearance in the 2016 FHSAA Class 4A state playoffs. 33

2024 SEASON: Appeared in 16 games, seeing time primarily on special teams...Was inactive (healthy scratch) for one contest (Week

KADE	EM TELFO	ORT'S NFL	. REGU	ILAR-SEASON STATISTICS
DATE	TEAM	GP	GS	
2024	Packers	16	0	
NFL T		16	Û	



Ht: 6-4 | Wt: 304 | Born: March 26, 1999 | NFL Games Played/Started: 43/39 | Acquired: D4b-22

AT A GLANC

- Has appeared in 43 games with 39 starts in his first three NFL seasons, opening games at three different spots on the offensive line (34 at RT, four at LT, one at LG). »
- 33 Part of a line that has allowed 59 total sacks in the 39 games he has started, including 19 contests with one sack/zero sacks. 33 Started all 17 games at RT in 2023 and helped the Packers rank No. 3 in the NFL in sacks allowed (30) and No. 4 in sacks
- Started at 17 games at R1 in 2023 and helped the Packers rank No. 3 in the NFL in sacks allowed (30) and No. 4 in sacks allowed per passing play (4.9 oct.). Played in nine games with five starts as a rookie in 2022, opening four contests at LT and one at LG. Made his first NFL start at Washington in Week 7, becoming the first Green Bay rookie to start a game at LT since David Bakhtari in 2013. Appeared in 48 games with 37 starts (23 at LT, 14 at C) over the course of four seasons at Wake Forest (2018-21), giving up just two sacks in 3,107 collegiate snaps. In 2021, earned second-team All-America honors from Phil Stele's College Football, The Athletic and the Football Writers Association of America and earned first-team All-Atlantic Coast Conference recognition from the coaches and media. 33

»

2024 SEASON: Started all 17 games at RT and helped the offense rank No. 2 in sacks allowed (22) and No. 5 in total offense (370.8 ypg), rushing offense (146.8 ypg) and yards per play (6.14), one of only two teams in the league (Battimore) to rank in the top five in the NFL in all four of those categories and the Packers' first time doing so since 2003... Also helped the offense rank No. 8 in points per game (27.1), No. 6 in yards per carry (4.75) and No. 4 in explosive plays (136) and explosive runs (55)...Part of an offense that allowed zero sacks in six games this season, good for No. 3 in the NFL and the team's most since 2004 (eight)....Helped clear the way for the Packers to rush for 160-plus yards in eight games on the season, the team's most since 2003 (eight)....Helped clear the way for the Packers to rush for 160-plus yards in eight games on the season, the team's most since 2003 (eight)....Helped clear the way for the Packers to rush for 160-plus yards in eight games on the season, the team's most since 2003 (eight)....Helped clear the way for the Packers is carried at RT and played all 67 sushing yards on just 21 carries (7.8 arg),...Vs. Indiamapolis (Sept. 6): Started at RT and played all 70 snaps. Was part of a line that did not allow a sack of OB Malik Willis and cleared the way for the Packers' 188 rushing yards on 37 attempts (5.1 arg), bringing their total over their past two games to 449 rushing yards. the most over a two-game span by Green Bay in a single season since Nov. 2-10, 2003 (s02 yards),...**X**. Indiamesta (Sept. 15): Started at RT and played all 65 snaps, helping to clear the way for the Packers' 126 rushing yards and a TD on 30 carries (4.2 arg),... Vs. **Arizona** (Oct. 3): Started at RT and played all 67 snaps. helping to clear the way for the Packers' 126 rushing yards and a TD on 30 carries (4.2 arg),... Vs. **Arizona** (Oct. 3): Started at RT and played all 65 snaps, helping to clear the way for the Packers' 126 rushing yards and a TD on 30 carries (4.2 arg),... Vs. **Arizona** (Oct. 2024 SEASON: Started all 17 games at RT and helped the offense rank No. 2 in sacks allowed (22) and No. 5 in total offense (370.8 afternoon and as he posted a career-best average of 15.35 yards per passing attempt (13 of 17 for 261 yards), the fourth-best mark in team history (min. 15 att.) and the top mark since QB Lynn Dickey (17.80) vs. Tampa Bay on Oct. 2, 1983...Vs. San Francisco (Nov. 24): Started at RT and played 68 of 72 snaps, helping to clear the way for the Packers' 169 rushing yards on 42 carries (4. 0 avg.) as RB Josh Jacobs rushed for 106 yards and three TDs on 26 carries (4.1 avg.). Came out of the game for the final four offensive snaps with the Packers holding a 38-10 lead...Vs. **Miaimi (Nov.** 28): Started at RT and played all 54 snaps, part of a line that did not allow a sack of Love as he posted a season-high 129.2 passer rating (21 of 28 for 274 yards and two TDs with no INT)... **At Detroit (Dec. 5**): Started at RT and played all 50 snaps, protecting Love as he was sacked just one time on the evening and as he posted a 111.7 passer rating (12 of 20 for 206 yards and a TD)...**At Seattle (Dec. 15)**: Started at RT and played all 64 snaps as the line did not allow a sack, bringing the total number of sacks allowed to five in the last seven games, the fewest by Green Bay over a seven-game span since 2007... **Vs. New Ofteans** (Dec. 23): Started at RT and played 60 of 69 snaps, coming out of the game in the fourth quarter with the Packers holding a 27-0 lead. Part of a line that did not allow a sack for the second straight game and for the third time in four contests. Helped clear the way for the team's 188 rushing vards and three TDs on 39 carries (4.4 avg.)... **At** Hourn quarter with the rackets houng a 2 rolead. Fait of a me faid to the and the and the active statistic during and and to the fait of the team's team's the fait of the team's team's team's team's team's the fait of the team's

ZACH	I TOM'S N	IFL REGUL	AR-SI	EASON STATISTICS	
DATE	TEAM	GP	GS		
2022	Packers	9	5		
2023	Packers	17	17		
2024	Packers	17	17		
NFL T	DTALS	43	39		

ZACH	TOM'S N	FL POSTS	EASO	N STATISTICS
DATE	TFAM	GP	GS	
2023	Packers	2	2	
NFL TO	DTALS	2	2	



Ht: 6-0 | Wt: 189 | Born: September 9, 2001 | NFL Games Played/Started: 32/19 | Acquired: D7a-23

AT A GLANCE

- » Led the team and ranked No. 7 among NFL rookies with nine passes defensed last season. Dating back to 2000, became the sixth Packer rookie to post nine-plus passes defensed and the first since CB Eric Stokes (14) in 2021.
- Played in all 17 games with 12 starts and recorded 42 tackles (32 solo), nine passes defensed and a fumble recovery as a rookie. Also started both postseason contests and was tied for No. 4 on the team with 12 tackles (nine solo).
- » Became the first Green Bay rookie to register two games (Weeks 9 and 11) with three-plus passes defensed since CB Casey Hayward (2012).
- Played in 35 career games with 25 straight starts to finish his career at Kentucky (2020-22). In 2022, led the Wildcats and ranked No. 9 in the Southeastern Conference in passes defensed with 11.

2024 SEASON: Played in 15 games with seven starts, recording 30 tackles (16 solo), five passes defensed, a career-high two interceptions and a career-best two forced fumbles...Ranked No. 30 on the team in passes defensed...Posted two tackles on special teams...Ws. Indianapolis (Sept. 15): Played 32 snaps on defense, recording two tackles (but hassists) and a pass defensed. Broke up a deep pass intended for WR Michael Pittman Jr, in the fourth guarter...At Tennessee (Sept. 22): Inactive (ankle)...Ks. Minnesota (Sept. 3): Nature (ankle)...Ks. Humesota (Sept. 3): Inactive (ankle)...Ks. Humesota (Sept. 3): Inactive (ankle)...Ks. Humesota (Sept. 3): Played 30 snaps on defense, recording an assisted tackle...Vs. Arizona (Oct. 3): Appeared on 12 snaps on defense and 19 on special teams...Vs. Detroit (Nov. 3): Played 33 snaps on defense, recording three tackles (one solo). Also saw action on three special teams...Vs. Detroit (Nov. 3): Played 30 snaps on defense, recording as one defense, recording a tackle on kickoff coverage...Vs. Miami (Nov. 28): Started and played 35 snaps on defense, recording a solo tackle on kickoff coverage...Vs. Miami (Nov. 28): Started and played 35 snaps on defense, recording a solo tackle on special teams snaps...At Detroit (Nov. 3): Started and played 35 for 59 snaps on defense, recording a solo tackle and pass defensed. Broke up a pass intended for VR Jameson Williams on the Lions' first drive of the game. Also appeared on seven special teams snaps...At Certing there tackles (one solo), kto apases defensed. Broke up a pass intended for VR Jameson Williams on the Lions' first drive of the game. Also appeared on seven special teams snaps...At Detroit (Dec. 5): Started and played 36 f59 snaps on defense, recording there tackles (one solo), two passes defensed on the starter are pick on a pass intended for VR Jameson Williams on the Lions' first drive of the game. Also appeared on seven special teams snaps....At career lNT. Also saw action on four special teams snaps....At Cancels (One solo),

REGULAR-SEASON COMPARISON: DEFENSIVE - PHILADELPHIA EAGLES

				1	ACKLES								N	AISC	
DATE	OPP	W/L	GP/GS	TOT	SOLO	ASST	SACK	YDS.	INT	TFL	PD	QBH	TD	FF	FR
9/6/24	GB @ PHI	Ĺ	Р	0	0	0	0.0	0.0	0	0	0	0	0	0	0
TOTALS		0/1	1/0	0	0	0	0.0	0.0	0	0	0	0	0	0	0

CARRINGTON VALENTINE'S NFL REGULAR-SEASON DEFENSIVE STATISTICS

							T/	CKLE	S			IN	TERC	EPT		IS							SI	Г		MI	SC
YEAR	TEAM	GP	GS	TK	S	A	TFL	YDS	SK	YDS	QBH	NO	YDS	LG	TD	PD	FF	FR	TD	YDS	TK	S	A	FF	FR	S	Α
2023	Packers	17	12	42	32	10	0	0	0.0	0.0	0	0	0	0	0	9	0	1	0	50	2	1	1	0	0	0	0
2024	Packers	15	7	30	16	14	0	0	0.0	0.0	0	2	51	31	0	5	2	0	0						0		
NFL T	DTALS	32	19	72	48	24	0	0	0.0	0.0	0	2	51	31	0	14	2	1	0	50	4	3	1	0	0	0	0

CARRINGTON VALENTINE'S NFL POSTSEASON DEFENSIVE STATISTICS

	TACKLES INTERCEPTIONS																ST				MISC						
YEAR	TEAM	G	° GS	TK	S	A	TFL	YDS	SK	YDS	QBH	NO	YDS	LG	TD	PD	FF	FR	TD	YDS	TK	S	A	FF	FR	S	Α
2023	Packers	:	2 2	12	9	3	0	0	0.0	0.0	0	0	0	0	0	0	0	0		0							
NFL TO	DTALS		2 2	12	9	3	0	0	0.0	0.0	0	0	0	0	0	0	0	0	0	0	0	0	0	0	0	0	0

SINGLE-GAME HIGHS: DEFENSIVE

9 at Chicago Bears, Nov 17, 2024
8 at Denver Broncos, Oct 22, 2023
7 at Denver Broncos, Oct 22, 2023
4 at Chicago Bears, Nov 17, 2024
3 more at 4.
3 vs. Los Angeles Chargers, Nov 19, 2023
3 vs. Los Angeles Rams, Nov 05, 2023
1 vs. Chicago Bears, Jan 05, 2025
1 vs. New Orleans Saints, Dec 23, 2024

1 at New York Giants, Dec 11, 2023 1 at Minnesota Vikings, Dec 29, 2024 1 at Seattle Seahawks, Dec 15, 2024 31 at Minnesota Vikings, Dec 29, 2024 20 at Seattle Seahawks, Dec 15, 2024 20 vs. Minnesota Vikings, Oct 29, 2023 1 vs. Chicago Bears, Jan 05, 2025 ... 1 more at 1.

SINGLE-GAME HIGHS - POSTSEASON: DEFENSIVE

Total Tackles 8 at Dallas Cowboys, Jan 14, 2024 4 at San Francisco 49ers, Jan 20, 2024

Solo Tackles 6 at Dallas Cowboys, Jan 14, 2024 3 at San Francisco 49ers, Jan 20, 2024

DATE OPPONENT	P/S	TK	S	Α	SK	YDS	INT	PD	FF	FR	
09/06 at Eagles	Р	0	0	0	0.0	0.0	0	0	0	0	
09/15 Colts	Р	2	0	2	0.0	0.0	0	1	0	0	
09/22 at Titans				IN	IACT	IVE/I	NJUF	RY			
09/29 Vikings				IN	IACT	IVE/I	NJUF	RΥ			
10/06 at Rams	Р	1	0	1	0.0	0.0	0	0	0	0	
10/13 Cardinals	Р	0	0	0	0.0	0.0	0	0	0	0	
10/20 Texans	Р	0	0	0	0.0	0.0	0	0	0	0	
10/27 at Jaguars	Р	0	0	0	0.0	0.0	0	0	0	0	
11/03 Lions	Р	3	1	2	0.0	0.0	0	0	0	0	
11/17 at Bears	Р	9	4	5	0.0	0.0	0	0	0	0	
11/24 49ers	S	1	1	0	0.0	0.0	0	0	0	0	
11/28 Dolphins	S	2	1	1	0.0	0.0	0	0	0	0	
12/05 at Lions	S	1	1	0	0.0	0.0	0	1	0	0	
12/15 at Seahawks	S	3	1	2	0.0	0.0	1	2	0	0	
12/23 Saints	S	3	3	0	0.0	0.0	0	0	1	0	
12/29 at Vikings	S	2	2	0	0.0	0.0	1	1	0	0	
01/05 Bears	S	3	2	1	0.0	0.0	0	0	1	0	
2024 TOTALS	15-7	30	16	14	0.0	0.0	2	5	2	0	



Ht: 6-5 | Wt: 272 | Born: July 6, 2001 | NFL Games Played/Started: 34/0 | Acquired: D1-23

AT A GLA

- Saw action in all 17 games as a rookie, registering 32 tackles (24 solo), eight tackles for a loss (tied for No. 2 on the team), a pass defensed, four sacks and 10 quarterback hits (No. 5 on the team).
- Became the first Packers rookie to post four-plus sacks and eight-plus tackles for a loss since LB Clay Matthews in 2009. 33
- 33 Appeared in both postseason contests, recording five tackles (four solo), a sack, a tackle for a loss and a QB hit. »
- Earned second-team All-Big Ten honors from the conference's coaches and media as a redshirt sophomore in 2022, playing both end and tackle and recording 38 tackles (17 solo), a team-high 11 tackles for a loss and 6½ sacks (tied for team lead). Earned first-team all-state honors from the *Champaign News Gazette* as a sensitivit sophomore in 2021, playing posting 67 tackles, eight tackles for a loss, 17 QB pressures, five sacks, a forced fumble and a blocked purt.

2024 SEASON: Played in all 17 contests, recording 30 tackles (20 solo), three sacks, six QB hits, six tackles for a loss, a forced fumble and a fumble recovery, and tied for No. 2 on the team with 27 NextGenStat QB pressures (TruMedia)...At Philadelphia (Sept. 6): Recorded two tackles (both solo) on 19 defensive snaps...Vs. Indianapolis (Sept. 15): Posted a tackle (solo), a tackle for a loss and a NGS OB pressure. With just over six minutes to play in the third quarter, worked down the line to drop RB Jonathan Taylor for a 3-yard loss on second-and-5. The Colts did not convert the ensuing third down and settled for a field goal...At Tennessee (Sept. 22): Played 22 defensive snaps and recorded a tackle (solo), a tackle for a loss, a QB hit, a sack and recovered a fumble on a sack by DL Kingsley Enagbare to give the Packers the ball at their own 47-yard line late in the third quarter. Sacked QB Will Levis for a loss of 4 yards on a third-and-3 to force a punt in the second quarter...Vs. Minnesota (Sept. 29): Saw action on 24 plays on defensive snaps and registered a career-high five tackles (three solo, tied career high). Three of his five stops were for 2 yard gains...Vs. Arizona (Oct. 13): Saw action on 26 defensive snaps and tied for the team lead with two NGS OB pressures...S. Budston (Oct. 20): Played 40 on 35 defensive snaps Read A time to tackles (one solo) a tackle for a loss of DB pressures... Substress... Ys. Houston (Oct. 20): Played and two NGS OB pressures... Read A find the tackles for a loss of DB pressures... Substress... Ys. Houston (Oct. 20): Played and two NGS OB pressures... Read A find the tackles for a loss of DB pressures... Read A find the solo and two NGS OB pressures... Read A find the tackles for a loss and two NGS OB pressures... Read A find the tackles for a loss and two NGS OB pressures... Read A find two tackles (on a 35 defensive snaps Read A find two tackles (on a sole for the pack Read K) the tackles for a loss and two NGS OB pressures... Read A find two tackles (on a sole for Re Arizona (Oct. 13): Saw action on 26 defensive shaps and tied for the team iead with two NGS OB Pressures...Vs. Houston (Oct. 20): Played on 35 defensive snaps, finishing with two tackles (one solo), a tackle for a loss and two NGS OB pressures. Beat a tight end and pulling guard to take RB Joe Mixon down for a loss of a yard in the fourth quarter...**At Jacksonville (Oct. 27)**: Saw action on 21 defensive snaps, recording three tackles (all solo), a OB hit and a tackle for a loss when he chased RB Tank Bigsby all the way down the line and combined with DL Kenny Clark for a loss of a yard in the fourth quarter...**At Jacksonville (Oct. 27)**: Saw action on 21 defensive snaps, recording three tackles (all solo), a OB hit and a tackle for a loss of swhen he chased RB Tank Bigsby all the way down the line and combined with DL Kenny Clark for a loss of a yard ently in the fourth quarter...**At Jacksonville (Oct. 27)**: Saw action on 21 defensive snaps, necording three tackles (all solo), a OB hit and a tackle for a loss of a yard in the chart dwarter...**Vs. Detroit (Nov. 3)**: Played 24 snaps on defense and posted one NGS OB pressure and two tackles (both assits). Helped bring down RB David Montgomery for no gain and a loss of a yard on the loss of a yard on the song or 25 defensive snaps, recording a NGS OB pressure and two tackles (or a loss of a yard in the fourth quarter on a sack of OB Brandon Allen that was recovered by DL Kenny Clark at the San Francisco (Nov. 24): Played 18 snaps on defense, registering a tackle (solo), a OB hit, two NGS OB pressures and forced a fumble early in the fourth quarter on a sack of OB Brandon Allen that was recovered by DL Kenny Clark at the San Francisco to a loss of a yard on alve and way in the second quarter. Joss Edwe (solt solo), a sack, a OB hit, two tackles for a loss and four NGS OB pressures on 22 defensive snaps. Worked his way back inside and sacked OB Tua Tanovailoa for a loss of a yard by alve day in the second quarter. Sakwere registered by teammates on two Int, two tackles for a loss and four NGS ub pressures on 22 detensive snaps. Worked nis way back inside and sacked ub 1 ua Tagovaila of ra loss of 2 yards with just over four minutes to play in the second quarter. Sacks were registered by teammates on two of his other OB pressures...At Detroit (Dec. 5): Posted three tackles (one solo) and an NGS OB pressure on 35 defensive snaps. All three tackles were within 2 yards of the line of scrimmage...At Seattle (Dec. 15): Saw action on 25 defensive snaps, recording a tackle (assist), a QB hit and two NGS OB pressures...Vs. New Orleans (Dec. 23): Played 18 defensive snaps, posting a tackle (assist), a 0 a DB hit and a season best five NGS QB pressures...The play resulted in an incompletion on three of his five pressure...At Minnesota (Dec. 29): Saw action on 25 defensive snaps, posting a tackle (assist), and a NGS QB pressure...Vs. Chicago (Jan. 5): Played on 27 defensive snaps, recording two tackles (one solo) and a NGS QB pressure.

REGULAR-SEASON COMPARISON: DEFENSIVE - PHILADELPHIA EAGLES

				1	ACKLES								N	AISC	
DATE	OPP	W/L	GP/GS	TOT	SOLO	ASST	SACK	YDS.	INT	TFL	PD	QBH	TD	FF	FR
9/6/24	GB @ PHI	Ĺ	Р	2	2	0	0.0	0.0	0	0	0	0	0	0	0
TOTALS		0/1	1/0	2	2	0	0.0	0.0	0	0	0	0	0	0	0

LUKA	S VAN NI	ESS' NFL R	EGUL	AR-	SE.	ASO	N DI	EFE	NSI	/E S	TAT	IST	ICS	;												
						T/	CKLE	S			IN	TERC	EPT	101	S							S 1	ſ		MI	SC
YEAR	TEAM	GP	GS TK	S	Α	TFL	YDS	SK	YDS	QBH	NO	YDS	LG	TD	PD	FF	FR	TD	YDS	TK	S	Α	FF	FR	S	Α
2023	Packers	17	0 32	224	8	8	40	4.0	31.0	10	0	0	0	0	1	0	0	0	0	0	0	0	0	0	0	0
2024	Packers	17	0 30	20	10	6	29	3.0	6.0	6	0	0	0	0	0	1	1	0	0	3	2	1	0	0	0	0
NFL T	OTALS	34	0 62	2 44	18	14	69	7.0	37.0	16	0	0	0	0	1	1	1	0	0	3	2	1	0	0	0	0

LUKA	S VAN N	ESS' NFL	POST	SE	AS	ON E	EFE	NSI	VE S	STAT	IST	ICS														
						1	ACKL	.ES			IN	TERC	EPT	101	S							S T			MIS	SC
YEAR	TEAM	GP	GS	TK	S A	TFL	YDS	SK	YDS	QBH	NO	YDS	LG	TD	PD	FF	FR	TD	YDS	TK	S	Α	FF	FR	S	Α
2023	Packers	2	0	5	4 1	1	5	1.0	5.0	1	0	0	0	0	0	0	0	0	0	0	0	0	0	0	0	0
NFL T	DTALS	2	0	5	4 1	1	5	1.0	5.0	1	0	0	0	0	0	0	0	0	0	0	0	0	0	0	0	0

SINGLE-GAME HIGHS: DEFENSIVE

Total Tackles	5 at Los Angeles Rams, Oct 06, 2024 4 vs. Tampa Bay Buccaneers, Dec 17, 2023	Forced Fumbles Fumble Recoveries	1 vs. San Francisco 49ers, Nov 24, 2024 1 at Tennessee Titans, Sep 22, 2024
Solo Tackles	3 at Jacksonville Jaguars, Oct 27, 2024 3 at Los Angeles Rams, Oct 06, 2024 3 more at 3.	Tackles For Loss	2 vs. Miami Dolphins, Nov 28, 2024 1 at Jacksonville Jaguars, Oct 27, 2024 11 more at 1.
Sacks	1.0 vs. Miami Dolphins, Nov 28, 2024 1.0 vs. San Francisco 49ers, Nov 24, 2024 5 more at 1.0.	Special Teams Tackles	1 vs. San Francisco 49ers, Nov 24, 2024 1 at Tennessee Titans, Sep 22, 2024

Sacks 1.0 at Dallas Cowboys, Jan 14, 2024 Tackles For Loss 1 at Dallas Cowboys, Jan 14, 2024

Passes Defensed 1 vs. Minnesota Vikings, Oct 29, 2023

SINGLE-GAME HIGHS - POSTSEASON: DEFENSIVE

Total Tackles	3 at Dallas Cowboys, Jan 14, 2024
	2 at San Francisco 49ers, Jan 20, 2024
Solo Tackles	2 at San Francisco 49ers, Jan 20, 2024
	2 at Dallas Cowboys, Jan 14, 2024

DATE OPPONENT	P/S	IK	S	A	SK	YDS	INI	۲D	FF	FK	
09/06 at Eagles	Р	2	2	0	0.0	0.0	0	0	0	0	
09/15 Colts	Р	1	1	0	0.0	0.0	0	0	0	0	
09/22 at Titans	Р	1	1	0	1.0	4.0	0	0	0	1	
09/29 Vikings	Р	3	3	0	0.0	0.0	0	0	0	0	
10/06 at Rams	Р	5	3	2	0.0	0.0	0	0	0	0	
10/13 Cardinals	Р	0	0	0	0.0	0.0	0	0	0	0	
10/20 Texans	Р	2	1	1	0.0	0.0	0	0	0	0	
10/27 at Jaguars	Р	3	3	0	0.0	0.0	0	0	0	0	
11/03 Lions	Р	2	0	2	0.0	0.0	0	0	0	0	
11/17 at Bears	Р	0	0	0	0.0	0.0	0	0	0	0	
11/24 49ers	Р	1	1	0	1.0	0.0	0	0	1	0	
11/28 Dolphins	Р	2	2	0	1.0	2.0	0	0	0	0	
12/05 at Lions	Р	3	1	2	0.0	0.0	0	0	0	0	
12/15 at Seahawks	Р	1	0	1	0.0	0.0	0	0	0	0	
12/23 Saints	Р	1	1	0	0.0	0.0	0	0	0	0	
12/29 at Vikings	Р	1	0	1	0.0	0.0	0	0	0	0	
01/05 Bears	Р	2	1	1	0.0	0.0	0	0	0	0	
2024 TOTALS	17-0	30	20	10	3.0	6.0	0	0	1	1	



Ht: 6-4 | Wt: 241 | Born: May 8, 2000 | NFL Games Played/Started: 44/43 | Acquired: D1a-22

AT A GLANC

- According to Stathead.com, became just the second Packer to record 100-plus tackles in each of his first three seasons (LB Nick Barnett, 2003-05)
- 33 Is one of six NFL players with 325-plus tackles, six-plus sacks, 20-plus tackles for a loss, 10-plus passes defensed and threeplus forced fumbles since 2022
- Has led Green Bay in tackles for two straight seasons, tying for the third-longest streak for the Packers since 1975 (Nick Barnett, 2003-05; Blake Martinez, 2017-19).
- Ranked No. 2 among NFL rookies with a leam-best 119 total tackles in 2022, the fifth most by a Green Bay rookie since 1975 (Johnnie Gray, 123 in 1975 / Nick Barnett, 134 in 2003 / A.J. Hawk, 155 in 2006 / Rich Wingo, 166 in 1979). Earned All-Rookie team honors from the Pro Football Writers of America, the first Green Bay inside LB to be selected to the
- team since Hawk in 2006
- Started at LB in all 15 games as a senior in 2021, tying for No. 3 on the team with a career-high 67 tackles (39 solo) while adding 5½ tackles for a loss, 1½ sacks and 25 OB pressures. Was part of a Georgia defense that ranked No. 1 in the country in 2021 in points allowed (10.2 ppg), the top mark posted since Alabama (8.2 ppg) in 2011, and helped the Bulldogs win their first national championship since 1980.

2024 SEASON: Started all 13 contests he played in (missed Week 8 with a concussion and Weeks 16-18 with an ankle injury), posting 2024 SEASON: Started all 13 contests he played in (missed Week 8 with a concussion and Weeks 16-18 with an ankle injury), posting a team-high 102 tackles (72 solo), 2.5 sacks, three OB hits, nine tackles for a loss (tied for No. 2 on the team), two passes defensed and 12 NextGenStat QB pressures...Averaged 5.54 solo tackles per game, No. 5 in the NFL this season (min. 10 games played)...Posted six-plus tackles in 11 regular-season games...At Philadelphia (Sept. 6): Played all 76 defensive snaps and tied for the team lead in tackles (11) and solo tackles (sever or gains of 3 yards or less, including bringing down RB Saquan Barkley for a loss of 2 yards with just under eight minutes to play in the fourth quarter...Vs. Indianapolis (Sept. 15): Was one of three defenders to play all 56 snaps, leading the team with six tackles (three solo) and a QB hit, and registered a half-sack when he teamed with LB Isaiah McDuffie to chase down QB Will Levis on a fourth-and-2, giving Green Bay the ball at the Tennessee 36-yard line early in the third quarter. The ensuing drive resulted in a touchdown to put the Packers to p. 27-7...Vs. Minnesota (Sept. 29): One of two Green Bay defenders to play all 68 snaps, leading the team with sight tackles (six solo), a tackle for a loss, a QB hit, a NGS QB pressure and biltzed un the middle.solition the munion back and quard to sack QB Samold for a loss, of 13 yards in the birth or the defenders to play all 68 snaps, leading the team with sight tackles (Samold for a loss, of B sol the sol f 3 yards in the birth or sole sol f 3 yards in the birth or the middle solition the munion back and quard to sack QB Samold for a loss of 13 yards in the birth of two Green Bay defenders to play all 68 snaps, leading the team of an quard to sack QB Sam Darould for a loss of 13 yards in the birth or solition the middle sniptimon the runnion back and quard to sack QB Sam Darould for a loss of 13 yards in the birth or solition the middle sniptin the bindle snip the bard the team of the bindle snip the birth pressure and blitzed up the middle, splitting the running back and guard to sack QB Sam Darnold for a loss of 13 yards in the third quarter. Dating back to last season, has four sacks in the last seven regular-season games. **At L.A. Rams (Qct. 6)**: One of four Packers to play all 78 defensive snaps, tying for No. 2 on the team with nine tackles (six solo), a tackle for a loss and two NGS QB pressures. Worked down the line and then slashed through to team up with S Evan Williams and tackle RB Kyren Williams for a loss of 6 yards in the second quarter. **.vs. Arizona (Oct. 13)**: One of three Packers to play all 58 defensive snaps, leading the team with nine tackles (six solo), a tackle for a loss and two NGS QB ressures. Worked down the line and then slashed through to team up with S Evan Williams and tackle RB Kyren Williams for a loss of 6 yards in the second quarter. **.vs. Arizona (Oct. 13)**: Ohe of three Packers to play all 58 defensive snaps, leading the team with 11 tackles (10 solo, tied career high) and a tackle for a loss. **.vs. Houston (Oct. 20)**: Played on 13 defensive snaps and registered a tackle (solo) before suffering a concussion. **.At Jacksonville (Oct. 27)**: Inactive (concussion). **..vs. Detroit (Nov. 3)**: One of four Packers to play all 72 defensive snaps for the Packers and posted eight tackles (ive solo), a pass defensed and a NGS QB pressure. **..Vs. San Francisco (Nov. 24)**: Saw action on 43 defensive snaps and tied for the team lead in tackles (seven) and solo tackles (six) while leading the team with two tackles for a loss to go with two NGS QB pressures and a pass defensed. **..Vs. Niami (Nov. 28)**: One of three Packers to play all 71 defensive snaps and tied for the team lead with 10 tackles (six solo), four NGS QB pressures and two tackles for a loss to go with a sack and a QB bit. On fourth-and-goal with just under 10 minutes to play and Miami at the 1-yard line, blitzed up the middle, beat the running back and sacked OB Tua Tongovailoa for a loss of 6 yards...**.At Detroit (Dec. 5)**: Pla pressure and blitzed up the middle, splitting the running back and guard to sack QB Sam Darnold for a loss of 13 yards in the third a yard on fourth-and-1 late in the third quarter. It gave the Packers the ball at the Detroit 30 and Green Bay scored four plays later to a yai on four mainer har in the finite time quarter in gave the fackets the ban at the benut to ban at the benut of a lab store four pays later to go up, 28-24. It marked the 12th 10-plus tackle game of his career during the regular season...At Seattle (Dec. 15): Played 22 defensive snaps and recorded three tackles (all solo) before an ankle injury ended his night...Vs. New Orleans (Dec. 23): Inactive (ankle)...At Minnesota (Dec. 29): Inactive (ankle)...Vs. Chicago (Jan. 5): Inactive (ankle).

REGULAR-SEASON COMPARISON: DEFENSIVE - PHILADELPHIA EAGLES

				1	FACKLES								N	AISC	
DATE	OPP	W/L	GP/GS	TOT	SOLO	ASST	SACK	YDS.	INT	TFL	PD	QBH	TD	FF	FR
11/27/22	GB @ PHI	Ĺ	S	11	4	7	0.0	0.0	0	0	0	0	0	0	1
9/6/24	GB @ PHI	L	S	11	7	4	0.0	0.0	0	1	0	0	0	0	0
TOTALS		0/2	2/2	22	11	11	0.0	0.0	0	1	0	0	0	0	1

QUAY WALKER'S NFL REGULAR-SEASON DEFENSIVE STATISTICS

							TAC	KLES	5			IN	TERC	CEPT	101	IS						្ទ	Ţ		MI	SC
YEAR	TEAM	GP	GS	TK	S	A	TFL	YDS	SK	YDS	QBH	NO	YDS	LG	TD	PD	FF	FR	TD	YDS	ТΚ	S A	FF	FR	S	Α
2022	Packers	17	16	119	73	46	5	8	1.5	13.5	4	0	0	0	0	7	3	1	0	63	2	20	0	0	0	0
2023	Packers	14	14	118	59	59	7	20	2.5	16.5	5	1	37	37t	1	3	0	0	0	0	0	0 0	0	0	0	0
2024	Packers	13	13	102	72	30	9	33	2.5	19.0	3	0	0	0	0	2	0	0	0	0	0	0 0	0	0	0	0
NFL TO	DTALS	44	43	339	204	135	21	61	6.5	49.0	12	1	37	37t	1	12	3	1	0	63	2	2 0	0	0	0	0

QUAY WALKER'S NFL POSTSEASON DEFENSIVE STATISTICS

							T	ACKL	ES			IN	TERC	EPT	TION	S						S 1	Г		MI	SC
YEAR	TEAM	GP	GS	TK	S	А	TFL	YDS	SK	YDS	QBH	NO	YDS	LG	TD	PD	FF	FR	D YD	S TI	(S	A	FF	FR	S	Α
2023	Packers	2	2	20	9	11	1	0	0.0	0.0	0	0	0	0	0	0	0	0	0	0 (0	0	0	0	0	0
NFL TO	DTALS	2	2	20	9	11	1	0	0.0	0.0	0	0	0	0	0	0	0	0	0	0 1	0 0	0	0	0	0	0

SINGLE-GAME HIGHS: DEFENSIVE

Total Tackles	19 vs. Detroit Lions, Sep 28, 2023 17 at Atlanta Falcons, Sep 17, 2023
Solo Tackles	10 vs. Arizona Cardinals, Oct 13, 2024 10 vs. Detroit Lions, Sep 28, 2023
Sacks	1.0 vs. Miami Dolphins, Nov 28, 2024 1.0 vs. Minnesota Vikings, Sep 29, 2024 3 more at 1.0.
Passes Defensed	2 vs. Los Angeles Rams, Dec 19, 2022 1 vs. San Francisco 49ers, Nov 24, 2024 9 more at 1.
Forced Fumbles	1 vs. Los Angeles Rams, Dec 19, 2022 1 at Buffalo Bills, Oct 30, 2022 1 more at 1.

SINGLE-GAME HIGHS - POSTSEASON: DEFENSIVE

Total Tackles	11 at Dallas Cowboys, Jan 14, 2024
	9 at San Francisco 49ers, Jan 20, 2024
Solo Tackles	5 at San Francisco 49ers, Jan 20, 2024
	4 at Dallas Cowboys, Jan 14, 2024

2024 GXG REGULAR SEASON (PACKERS)

DATE OPPONENT	P/S	TK	Ś	A SK	YDS	ÍNT	PD	FF	FR
09/06 at Eagles	S	11	7	4 0.0	0.0	0	0	0	0
09/15 Colts	S	6	6	0.0	0.0	0	0	0	0
09/22 at Titans	S	6	3	3 0.5	0.0	0	0	0	0
09/29 Vikings	S	8	6	2 1.0	13.0	0	0	0	0
10/06 at Rams	S	9	6	3 0.0	0.0	0	0	0	0
10/13 Cardinals	S	11 -	10	1 0.0	0.0	0	0	0	0
10/20 Texans	S	1	1	0.0 0	0.0	0	0	0	0
10/27 at Jaguars				INACT	IVE/IN	JUF	ΙY		
11/03 Lions	S	12	7	5 0.0	0.0	0	0	0	0
11/17 at Bears	S	8	5	3 0.0	0.0		1	0	0
11/24 49ers	S	7	6	1 0.0	0.0	0	1	0	0
11/28 Dolphins	S	10	6	4 1.0	6.0		0	0	0
12/05 at Lions	S	10	6	4 0.0	0.0	0	0	0	0
12/15 at Seahawks	S	3	3	0.0 0	0.0	0	0	0	0
12/23 Saints				INACT					
12/29 at Vikings				INACT					
01/05 Bears				INACT			IY		
2024 TOTALS	13-13	102	72 3	30 2.5	19.0	0	2	0	0

 Fumble Recoveries
 1 at Philadelphia Eagles, Nov 27, 2022

 Tackles For Loss
 2 vs. Mami Dolphins, Nov 28, 2024

 2 vs. San Francisco 49ers, Nov 24, 2024

 Interceptions
 1 at Chicago Bears, Sep 10, 2023

 Interception Return Yards
 37 at Chicago Bears, Sep 10, 2023

 Special Teams Tackles
 1 vs. New Endand Patriots, Ot 02, 2022

Tackles For Loss

1 at San Francisco 49ers, Jan 20, 2024



Ht: 6-6 | Wt: 324 | Born: February 13, 2000 | NFL Games Played/Started: 35/32 | Acquired: D7c-22

AT A GLAI

- Appeared in all 17 games with 15 starts at LT in 2023 and was part of a line that helped the Packers rank No. 3 in the NFL in sacks allowed (30) and No. 4 in sacks allowed per passing play (4.9 pct.). His 15 starts last season were the most by a Green Bay offensive lineman selected in the seventh round within his first two
- 33
- Fils 15 starts last season were the most by a creen bay orientsive internal selected in the seventh round within his lifet two NFL seasons since T Mark Tauscher started all 16 games in his second season (2001). Selected by the Packers with the third of four picks in the seventh round (No. 249 overall) of the 2022 NFL Draft, becoming the first offensive lineman drafted by Green Bay out of Penn State since G Marco Rivera in 1996. Appeared in 36 games over four seasons at Penn State (2018-21), starting the final 32 contests at LT. Earned third-team All-Big Ten honors as a senior in 2021, helping the Nittany Lions feature a 3,000-yard passer (QB Sean Clifford, 3,107) and a 1,000-yard receiver (WR Jahan Dotson, 1,182) for only the second time in school history.

2024 SEASON: Started all 17 games at LT and helped the offense rank No. 2 in sacks allowed (22) and No. 5 in total offense (370.8 ypg), rushing offense (146.8 ypg) and yards per play (6.14), one of only two teams in the league (Baltimore) to rank in the top five in the NFL in all four of those categories and the Packers' first time doing so since 2003...Also helped the offense rank No. 8 in points the NFL in all four of those categories and the Packers' first time doing's o since 2003. Also helped the offense rank No. 8 in points per game (27.1), No. 6 in yards per carry (4.75) and No. 4 in explosive plays (136) and explosive runs (55)...Part of an offense that posted 2,496 rushing yards, the second most in a season in team history (2.558 in 2003), and 142 rushing first downs, tied for the second most in franchise history (145 in 1962)...Part of a line that allowed zero sacks in six games this season, good for No. 3 in the NFL and the team's most since 2004 (eight)...Hepde clear the way for the Packers to rush for 160-plus yards in eight games on the season, the team's most since 2003 (eight)...**At Philadelphia (Sept. 6**): Started at LT and played all 67 snaps. Helped protect QB Jordan Love as he was sacked just once on the evening and cleared holes for Green Bay to register 163 rushing yards on just 21 carries (7.8 avg)...VS. Indianapolis (Sept. 15): Started at LT and played all 70 snaps. Was part of a line that did not allow a sack of OB Malik Willis and cleared the way for the Packers' 261 rushing yards on 53 carrise (4.8 avg.)., the highest rushing-yardage total in a game by Green Bay since Sept. 28, 2003, vs. Denver (262 yards)...**At Tennessee (Sept. 2**): Started at LT and played all 63 snaps, helping to clear the way for the Packers' 188 rushing yards on 37 attempts (5.1 avg.), bringing their total over their past two games to 449 rushing yards, the most over a two-game span by Green Bay in a single season since Nov. 2-10, 2003 (502 yards)...Vs. **Minnesotal CSent 79**): Started at LT and helped the offense renzo-high 65 total yards as Love nosted single-pame career helping to clear the way for the Packers' 188 rushing yards on 37 attempts (5.1 avg.), bringing their total over their past two games to 449 rushing yards, the most over a two-game span by Green Bay in a single season since Nov. 2-10, 2003 (502 yards). J.Ys. Minnesota (Sept. 29): Started at LT and helped the offense register a season-high 465 total yards as Love posted single-game career highs for passing yards (389), passing TDs (four) and completions (32)...At L.A. Rams (Oct. 6): Started at LT and played all 59 snaps, helping to clear the way for the Packers' 126 rushing yards and a TD on 30 carries (4.2 avg.)...Vs. Arizona (Oct. 13): Started at LT and played all 59 snaps, helping to clear the way for the Packers' 126 rushing yards and a TD on 30 Carries (4.2 avg.)...Vs. Arizona (Oct. 13): Started at LT and played all 70 snaps, helping to clear the way for the Packers' 437 total yards and was part of a line that did not allow a sack of Love as he threw for 220 yards and three TDs on 24-of-33 passing...At LackSomulle (Oct. 27): Started at LT and played all 70 snaps, helping to clear the way for the Packers' 170 rushing yards and two TDs on 39 carries (4.4 avg.) as the line allowed just one sack on the afternoon...Vs. Detroit (Nov. 3): Started at LT and played all 65 snaps as the line did not allow a sack and cleared the way for 138 rushing yards us once on the afternoon and as he posted a career-best average of 15.35 yards per passing attermpt (13 of 17 for 261 yards), the fourth-best mark in team history (min. 15 att.) and the top mark since OB Lynn Dickey (17.80) vs. Tampa Bay on Oct. 2, 1983...Vs. San Francisco (Nov. 24): Started at LT and played all 50 snaps, protect Love as he was sacked just once on the afternoon bow thin on 10 rushing avards on 42 carries (4.1 avg.)...Vs. Miami (Nov. 28): Started at LT and played all 50 snaps, protect 11, and played all 50 snaps, protect 11, and played all 50 snaps, protect 11, and played all 50 snaps, protect 11, and played all 50 snaps, protect 11, and played all 50 s 33 carries (5.5 avg.).

RASH	IEED WAL	KER'S NFL	L REG	ULAR-SEASON STATISTICS
DATE	TEAM	GP	GS	
2022	Packers	1	0	
2023	Packers	17	15	
2024	Packers	17	17	
NFL TO	DTALS	35	32	

RASHEED WALKER'S NFL POSTSEASON STATISTICS										
DATE	TEAM	GP	GS							
2023	Packers	2	2							
NFL TO	DTALS	2	2							



Ht: 6-4 | Wt: 208 | Born: May 12, 1999 | NFL Games Played/Started: 38/35 | Acquired: D2-22

AT A GLANC

- » Among players with 75-plus receptions, ranks No. 3 in the NFL since entering the league in 2022 with an average of 16.9 yards per catch
- 33 Has four 100-yard receiving games on four or fewer receptions since entering the NFL in 2022, the most in the league over that span
- 33 Posted a team-high 12 TD receptions in 2022-23, the fifth most by a Packer in his first two NFL seasons to that point behind
- only Billy Howton (17), Greg Jennings (15), Don Hutson (14) and Sterling Sharpe (13). Led the team with seven TD catches in 2022, the fourth most in team history by a rookie behind only Howton (13 in 1952), Max McGee (nine in 1954) and Jayden Reed (eight in 2023).
- In 2022, became only the third player in franchise history to that point to post seven-plus receiving TDs and multiple rushing TDs in a season, joining Johnny "Blood" McNally (1931) and Don Hutson (1941). Posted eight TDs from scrimmage in Weeks 10-13 in 2022, tied for the most over a four-game span by a rookie WR in league
- Posted eight TDs from schemage in weeks to is in 2022, use for the inds to real root game spar by a rook of the history (Kikings WR Randy Moss, 1998). Finished his career at North Dakota State ranked No. 2 in school history (min. 50 rec.) in yards per reception (20.4 avg.) and yards per kickoff return (26.4 avg.), No. 8 in receiving yards (2,140) and No. 10 in receptions (105). Earned second-team All-America honors at wide receiver from *The Associated Press* as a senior in 2021 after leading the Bison »
- 33 with a career-high 43 catches for a career-best 801 yards (18.6 avg.) and seven TDs. Earned first-team AP All-America recognition at kickoff returner as a junior in 2020 after averaging 33.8 yards on 10 kickoff returns.

2024 SEASON: Started all 15 games he appeared in and posted 29 catches for a career-high 620 yards (21.4 avg.) and two TDS...Ranked No. 2 in the league in yards per catch among players with 25-plus receptions... His average of 21.4 yards per catch was the top mark by a Packer (min. 25 rec.) since WR James Lotfon's 22.0-yard average in 1984...Of his 29 catches, 14 were explosive gains (16-plus yards), a 48.3 percentage that ranked No. 2 in the NEL this season among players with 25-plus catches...At **Philadelphia** (Sept. 6): Started and played 24 of 67 snaps, posting three catches for 13 yards (4.3 avg.), highlighted by a 2-yard TD catch early in the second half...Vs. Indianapolis (Sept. 15): Started and playeed 40 f 63 snaps, leading the team with 67 yards receiving on two catches (33.5 avg.), posting a 37-yard grab down to the Tennessee 10 at the the third and -18 and a 30-yard leaping grab to the Tennessee 6 on third-and-6 on Green Bay's opening drive that helped set up a OB Malik Wills. To run two plays later first parter two third-forwn catches set in a player to the Tennessee 10 and halk Mills. to the remessee is also in the mist half on find-and-is and a 30-yard leaping grab to the lennessee 6 on find-and-6 on Green Bay's opening drive that helped set up a OB Malik Willis TD run two plays later. Became the first Packer to register two third-down catches of 30-plus yards each since WR Davante Adams did so at San Francisco on Nov. 5, 2020...Vs. Minnesota (Sept. 29): Started and played nine snaps before sustaining an ankle injury late in the first quarter that sidelined him for the remainder of the game...At LA. **Rams (Oct. 6):** Inactive (ankle)...Vs. Arizona (Oct. 13): Started and played 44 snaps, leading the team with 68 yards receiving on three catches (22.7 avg.). Posted a 44-yard TD reception on a long pass from OB Jordan Love with 4.32 remaining in the first half to give the Packers a 24-0 lead...Vs. Houston (Oct. 20): Started and played 31 snaps, posting a 9-yard reception...At Jacksonville (Oct. 27): Started and played 52 of 70 snaps, finishing with a season-high four catches for 39 yards (9.8 avg.) with three of the receptions picking up first downs...Vs. Detroit (Nov. 3): Started and played 37 snaps, hauling in three passes for 37 yards (12.3 avg.)...At Chicago (Nov. 17): Started and played 31 of 46 snaps, leading the team with a career-high 150 receiving yards on four catches, a 37.5-yard average that was the top mark posted by a Packer with four-plus reception since WR Carroll Dale on Sept. 27, 1970 (46.5 avg, four catches for 186 yards). Posted a season-long 60-yard reception down to the Chicago 14 late in the fourth quarter to set up the Packer's game-winning TD. Added a 48-yard catch earlier in the fourth quarter, becoming the first Packer dating back to 2000 to register two receptions of 45-plus yards in a fourth quarter...Ws. San Francisco (Nov. 24): Started and played 45 of 50 snaps, leading the team with 14 yards on four catches (28.5 avg.). Became the first Packer since the 1970 merger to average 33.0-plus yards per catch over a four-game span (min. 10 rec.) with 10 ca opening drive that helped set up a QB Malik Willis TD run two plays later. Became the first Packer to register two third-down catches

REGULAR-SEASON COMPARISON: RECEIVING/RUSHING - PHILADELPHIA EAGLES

	RECEIVING										RUSHING				
DATE	OPP	W/L	GP/GS	NO.	YDS.	AVG.	LG	TD	TGTS	YAC	NO.	YDS.	AVG.	LG	TD
11/27/22	GB @ PHI	Ĺ	S	4	110	27.5	63t	1	6	65	0	0	0	0	0
9/6/24	GB @ PHI	L	S	3	13	4.3	6	1	5	3	0	0	0	0	0
TOTALS		0/2	2/2	7	123	17.6	63t	2	11	68	0	0	0	0	0

HRISTIAN WATSON'S NFL REGULAR-SEASON RUSHING/RECEIVING STATISTICS

				BEC	EIVING				BU	SHING		
DATE TEAM	GP	GS	NO.	YDS.	AVG.	LG	TD	NO.	YDS.	AVG.	LG	TD
2022 Packe	s 14	11	41	611	14.9	63t	7	7	80	11.4	46t	2
2023 Packe	s 9	9	28	422	15.1	77	5	4	11	2.8	13	0
2024 Packe	s 15	15	29	620	21.4	60	2	4	23	5.8	14	0
NFL TOTALS	38	35	98	1,653	16.9	77	14	15	114	7.6	46t	2

CHRISTIAN WATSON'S NFL POSTSEASON RUSHING/RECEIVING STATISTICS													
					REC	EIVING				RUS	SHING		
DATE	TEAM	GP	GS	NO.	YDS.	AVG.	LG	TD	NO.	YDS.	AVG.	LG	TD
2023	Packers	2	0	2	20	10.0	11	0	0	0	0.0	0	0
NFL TO	DTALS	2	0	2	20	10.0	11	0	0	0	0.0	0	0

KICKOFF RETURNS											
DATE TEAM	RET.	YDS.	AVG.	LG	TD						
2022 Packers	2	35	17.5	18	0						
2023 Packers	0	0	0.0	0	0						
2024 Packers	0	0	0.0	0	0						
NFL TOTALS	2	35	17.5	18	0						

SINGLE-GAME HIGHS: RUSHING/RECEIVING

Rush Attempts	2 vs. New Orleans Saints, Dec 23, 2024 2 vs. Kansas City Chiefs, Dec 03, 2023	Receiving Yards	150 at Chicago Bears, Nov 17, 2024 114 at Detroit Lions, Dec 05, 2024
	1 more at 2.	Receiving Average	37.5 at Chicago Bears, Nov 17, 2024
Rushing Yards	46 at Chicago Bears, Dec 04, 2022		30.3 at Las Vegas Raiders, Oct 09, 2023
	23 vs. New Orleans Saints, Dec 23, 2024	Longest Receptions	77 at Las Vegas Raiders, Oct 09, 2023
Longest Runs	46t at Chicago Bears, Dec 04, 2022		63t at Philadelphia Eagles, Nov 27, 2022
	15t vs. New England Patriots, Oct 02, 2022	Receiving TDs	3 vs. Dallas Cowboys, Nov 13, 2022
Rushing TDs	1 at Chicago Bears, Dec 04, 2022		2 vs. Kansas City Chiefs, Dec 03, 2023
	1 vs. New England Patriots, Oct 02, 2022		1 more at 2.
Receptions	7 vs. Kansas City Chiefs, Dec 03, 2023	Scrimmage Yards	150 at Chicago Bears, Nov 17, 2024
	6 at Miami Dolphins, Dec 25, 2022	•	116 vs. Detroit Lions, Jan 08, 2023
SINGLE-GA	ME HIGHS - POSTSEASON: RECEIVING		
Receptions	1 at San Francisco 49ers, Jan 20, 2024	Longest Receptions	11 at San Francisco 49ers, Jan 20, 2024
	1 at Dallas Cowboys, Jan 14, 2024	• •	9 at Dallas Cowboys, Jan 14, 2024
Receiving Yards	11 at San Francisco 49ers, Jan 20, 2024	All-Purpose Yards	11 at San Francisco 49ers, Jan 20, 2024
	9 at Dallas Cowboys, Jan 14, 2024		9 at Dallas Cowboys, Jan 14, 2024

20240	XG REGULAR 3	LASON (FAO	KERO)									_
				REC	EIVING				KU	SHING		
DATE	OPPONENT	P/S	NO.	YDS.	AVG.	LG	TD	NO.	YDS.	AVG.	LG	TD
09/06	at Eagles	S	3	13	4.3	6	1	0	0	0.0	0	0
09/15	Colts	S	0	0	0.0	0	0	0	0	0.0	0	0
09/22	at Titans	S	2	67	33.5	37	0	0	0	0.0	0	0
09/29	Vikings	S	0	0	0.0	0	0	0	0	0.0	0	0
10/06	at Rams					IN	ACTIVĖ/IN	JURY				
10/13	Cardinals	S	3	68	22.7	44t	1	0	0	0.0	0	0
10/20	Texans	S	1	9	9.0	9	0	1	-4	-4.0	-4	0
10/27	at Jaguars	S	4	39	9.8	14	0	0	0	0.0	0	0
11/03	Lions	S	3	37	12.3	19	0	0	0	0.0	0	0
11/17	at Bears	S	4	150	37.5	60	0	0	0	0.0	0	0
11/24	49ers	S	0	0	0.0	0	0	1	4	4.0	4	0
11/28	Dolphins	S	2	67	33.5	46	0	0	0	0.0	0	0
12/05	at Lions	S	4	114	28.5	59	0	0	0	0.0	0	0
12/15	at Seahawks	S	3	56	18.7	36	0	0	0	0.0	0	0
12/23	Saints	S	0	0	0.0	0	0	2	23	11.5	14	0
12/29	at Vikings					IN	ACTIVE/IN	JURY				
01/05	Bears	S	0	0	0.0	0	0	0	0	0.0	0	0
2024 TOT	ALS	15-15	29	620	21.4	60	2	4	23	5.8	14	0



Ht: 6-5 | Wt: 216 | Born: February 10, 1999 | NFL Games Played/Started: 34/0 | Acquired: FA-23

AT A GLANC

- 33 Averaged 46.2 yards per punt in 2023 in his first season with the Packers, the second-best single-season mark in team history behind only Corey Bojorquez (46.5 avg. in 2021). Posted 22 punts of 50-plus yards last season, tied for the third most in a season by a Green Bay punter since 2000 behind only
- 33 Jon Ryan (24 in 2006) and Justin Vogel (23 in 2017). Became the first Irish-born player to play in the NFL since 1985 (Cardinals K Neil O'Donoghue).
- » Played for the D.C. Defenders in 2023, earning All-XFL honors after ranking No. 3 in the league in both punting average (45.6)
- and punts inside the 20 (11). Played in 47 games in five seasons (2017-21) at UC-Davis, finishing his career ranked No. 1 in school history in punting average (44.0) and punts inside the 20 (86).
- Moved to California with his mother when he was 13 years old and earned All-Southern Section and All-DeAnza League honors in both of his final two years at Rancho Mirage (Calif.) High School.

2024 SEASON: Played in all 17 games, punting 56 times for 2,582 yards (46.1-yard gross average, 40.2-yard net average)...Finished the season No. 3 in single-season franchise history in gross punting average and net punting average...Posted 20 punts of 50-plus yards...Placed a career-high 22 punts inside the 20...Recorded a long of 74 yards, which was tied for the sixth-longest punt in the NFL this season...Alt Philadelphia (Sept. 6): Punted twice for a total of 74 yards (37.0-yard gross and net average)...Ising one punt inside the 20 and recording a long of 41 yards...Vs. Indianapolis (Sept. 15): Punted three times for 139 yards (46.3-yard gross and net average) with a long of 59 yards in the third quarter that pinned the Colts at their own 16. Placed a season-high three punts hiside the 20...Rt **Cept. 22**): Punted a season-high five times for 244 yards, averaging 48.8 yards (36.0-yard net average). Recorded a long of 63 yards in the fourth quarter, the third-longest punt of his career...Vs. Minnesota (Sept. 29): Punted three times for 180 yards, registering a 60.0-yard average, which was the top mark by a Green Bay punter (min. three punts) since Boyd Dowler recorded a 62.0-yard average on three punts vs. San Francisco on Oct. 21, 1962. Posted a 56.7-yard net average, which was the top mark by a Packers punter (since 1976) with three-plus punts in a game, topping Tim Masthay's mark of 55.3 yards on three punts at Minnesota on Oct. 23. 2011. His 56.7-yard net average was be too mark by a NFL punter (min. three punts) since Seahawks P recorded a 62.0-yard average on three punts vs. San Francisco on Oct. 21, 1962. Posted a 56.7-yard net average, which was the top mark by a Packer spunter (since 1976) with three-plus punts in a game, topping Tim Masthay's mark of 53 syards on three punts at Minnesota on Oct. 23, 2011. His 56.7-yard net average was also the top mark by a NFL punter (min. three punts) since Seahawks P Michael Dickson averaged 57.5 yards on six punts at Denver on Sept. 9, 2018. Recorded a career-long 74-yard punt, which is the second-longest punt by a Packer (since 2000) behind only Corey Bojorquez's 28-yarder at Chicago on Oct. 7, 2021. Two of his three punts landed inside the 20...At L.A. Rams (Oct. 6): Matched his season high with five punts for 186 yards (37.2-yard gross and net average). ecording a long of 41 yards and placing one punt inside the 20. Pinned the Rams are their own 9 on his 41-yard punt in the fourth quarter...Vs. Arizona (Oct. 13): Punted one time for 46 yards (46.0-yard gross and net average) in the first quarter and pinned the Cardinals at their own 8...Vs. Houston (Oct. 20): Punted five times for 284 yards, a 56.4-yard gross average that is the second-best single-game career high with two punts of 60-plus yards (66, 61). Became the first NFL punter to punt five-plus times and post a gross average of 56-plus yards and a teat average is 11-plus yards (66, 61). Became the first NFL punter to punt five-plus times and post a gross and net average), placing both punts inside the 20 and recording a long of 51 yards. - Al Cole vs. Indianapolis on Nov. 13, 2022...Al Jacksonwille (Oct. 27): Punted five times for 241 yards (48.2-yard gross average, 44.8-net yard average on the wards), placing both punts inside the 20... At Laverage), placing both punts inside the 20. and recording a long of 51 yards.... At Chicago (Nov. 17): Punted one time for 47 yards (48.8-yard gross average), planing the Bears at their own 50...Vs. San Francisco (Nov. 24): Punted one time for 47 yards (48.8-yard gross average) and 38.5-yard net a

REGULAR-SEASON COMPARISON: PUNTING - PHILADELPHIA EAGLES

DATE	OPP	W/L	GP/GS	NO.	YDS.	AVG.	TB	120	LG
9/6/24	GB @ PHI	Ĺ	Р	2	74	37.0	0	1	41
TOTALS		0/1	1/0	2	74	37.0	0	1	41

DANI	DANIEL WHELAN'S NFL REGULAR-SEASON PUNTING STATISTICS												
DATE	TEAM	GP	NO.	YDS.	AVG.	OPP. Ret.	YDS.	NET Yds.	AVG.	тв	IN20	LG	вк
2023	Packers	17	57	2,634	46.2	23	270	2,264	39.7	5	18	68	0
2024	Packers	17	56	2,582	46.1	20	229	2,253	40.2	5	22	74	0
NFL T	DTALS	34	113	5,216	46.2	43	499	4,517	40.0	10	40	74	0

DANIEL WHELAN'S NFL POSTSEASON PUNTING STATISTICS

DATE	TEAM	GP	NO.	YDS.	AVG.	OPP. Ret.	YDS.	NET Yds.	AVG.	тв	IN20	LG	вк
2023	Packers	2	4	155	38.8	0	0	155	38.8	0	3	42	0
NFL T	OTALS	2	4	155	38.8	0	0	155	38.8	0	3	42	0

SINGLE-GAME HIGHS: PUNTER

Punts	5 at Jacksonville Jaguars, Oct 27, 2024 5 vs. Houston Texans, Oct 20, 2024	Net Punting Avg	56.7 vs. Minnesota Vikings, Sep 29, 2024 51.6 vs. Houston Texans, Oct 20, 2024
	4 more at 5.	Longest Punts	74 vs. Minnesota Vikings, Sep 29, 2024
Gross Punting Yards	284 vs. Houston Texans, Oct 20, 2024		68 at Chicago Bears, Sep 10, 2023
	259 vs. Detroit Lions, Sep 28, 2023	Inside the 20	4 at Detroit Lions, Nov 23, 2023
Gross Punting Avg	60.0 vs. Minnesota Vikings, Sep 29, 2024 56.8 vs. Houston Texans, Oct 20, 2024		3 vs. Miami Dolphins, Nov 28, 2024 2 more at 3.
Net Punting Yards	258 vs. Houston Texans, Oct 20, 2024 232 vs. Detroit Lions, Sep 28, 2023		

SINGLE-GAME HIGHS - POSTSEASON: PUNTER

Punts	3 at Dallas Cowboys, Jan 14, 2024
	1 at San Francisco 49ers, Jan 20, 2024
Gross Punting Yards	113 at Dallas Cowboys, Jan 14, 2024
	42 at San Francisco 49ers, Jan 20, 2024
Net Punting Yards	113 at Dallas Cowboys, Jan 14, 2024
	42 at San Francisco 49ers, Jan 20, 2024

Longest Punts	42 at San Francisco 49ers, Jan 20, 2024
	40 at Dallas Cowboys, Jan 14, 2024
Inside the 20	3 at Dallas Cowboys, Jan 14, 2024

				-,		OPP.		NET					
DATE	OPPONENT		NO.	YDS.	AVG.	RET.	YDS.	YDS.	AVG	TB	IN20	LG	BK
09/06	at Eagles	Р	2	74	37.0	0	0	74	37.0	0	1	41	0
09/15	Colts	Р	3	139	46.3	0	0	139	46.3	0	3	59	0
09/22	at Titans	Р	5	244	48.8	2	24	180	36.0	2	0	63	0
09/29	Vikings	Р	3	180	60.0	2	10	170	56.7	0	2	74	0
10/06	at Rams	Р	5	186	37.2	1	0	186	37.2	0	1	41	0
10/13	Cardinals	Р	1	46	46.0	0	0	46	46.0	0	1	46	0
10/20	Texans	Р	5	284	56.8	4	26	258	51.6	0	0	66	0
10/27	at Jaguars	Р	5	241	48.2	2	17	224	44.8	0	3	63	0
11/03	Lions	Р	2	84	42.0	0	0	84	42.0	0	2	51	0
11/17	at Bears	Р	1	47	47.0	0	0	47	47.0	0	1	47	0
11/24	49ers	Р	4	195	48.8	3	41	154	38.5	0	1	59	0
11/28	Dolphins	Р	4	172	43.0	2	5	147	36.8	1	3	50	0
12/05	at Lions	Р	3	125	41.7	0	0	125	41.7	0	2	43	0
12/15	at Seahawks	Р	4	170	42.5	2	12	158	39.5	0	1	51	0
12/23	Saints	Р	2	93	46.5	0	0	73	36.5	1	0	60	0
12/29	at Vikings	Р	4	169	42.3	1	0	169	42.3	0	1	50	0
01/05	Bears	Р	3	133	44.3	1	94	19	6.3	1	0	60	0
2024 T	OTALS	17	56	2,582	46.1	20	229	2,253	40.2	5	22	74	0



Ht: 6-1 | Wt: 206 | Born: June 16, 2001 | NFL Games Played/Started: 32/11 | Acquired: D5b-23

AT A GLANC

- Is one of just six players in team history to register four-plus TD catches in both of first two seasons in the league, joining Don Hutson (1935-36), Billy Howton (1952-53), James Lofton (1978-79), Christian Watson (2022-23) and Jayden Reed (2023-24). » Ranked No. 3 on the team with 39 receptions for 581 yards (14.9 avg.) and four TDs in 2023, finishing No. 2 in the league in
- yards per catch among rookies. Posted a team-high 18 explosive receptions (16-plus yards), the most by a Packers rookie dating back to 2000 and tied for No. 33
- Posted a team-ingin to explosive receptions (16-pius yards), the most by a Packers rooke dating back to 2000 and the for No. 4 among NFL rookies last season.
 Of his 39 receptions, 18 went for 16-plus yards, a 46.2 percentage that ranked No. 4 in the NFL among players with two-plus catches a game. Dating back to 2000, his 46.2 mark was the top percentage posted by a Packer with 30-plus receptions.
 Se the University of Virginia single-season school record for receiving yards with 1,203 yards on 57 catches (21.1 avg.) in 2021, surpassing WR Herman Moore's mark of 1,190 yards in 1990.
 His average of 21.1 yards per reception in 2021 led the Atlantic Coast Conference and ranked No. 5 in the country.

REGUL	AR-SEASON	COMPA	RISON:	RECEIVING	PHILAD	ELPHIA EAG	LES	
DATE	ODD			DEO	VDO	4110	TD	

DATE	OPP	W/L	GP/GS	REC	YDS.	AVG.	TD	LG	TGTS	YAC
9/6/24	GB @ PHI	Ĺ	Р	0	0	0	0	0	3	0
TOTALS		0/1	1/0	0	0	0	0	0	3	0

DONTAYVION WICKS' NFL REGULAR-SEASON RECEIVING STATISTICS

			RECEIVING					
DATE	TEAM	GP GS	NO.	YDS.	AVG.	LG	TD	
2023	Packers	15 6	39	581	14.9	35	4	
2024	Packers	17 5	39	415	10.6	36	5	
NFL T	OTALS	32 11	78	996	12.8	36	9	

DONTAYVION WICKS' NFL POSTSEASON RECEIVING STATISTICS

				REC	EIVING		
DATE TEAM	GP	GS	NO.	YDS.	AVG.	LG	TD
2023 Packers	2	2	2	25	12.5	20t	1
NFL TOTALS	2	2	2	25	12.5	20t	1

SINGLE-GAME HIGHS: RUSHING/RECEIVING

Longest Runs	1 at Denver Broncos, Oct 22, 2023	Longest Receptions	36 vs. Minnesota Vikings, Sep 29, 2024					
Receptions	6 vs. Chicago Bears, Jan 07, 2024		35 vs. Los Angeles Chargers, Nov 19, 2023					
	6 vs. Tampa Bay Buccaneers, Dec 17, 2023	Receiving TDs	2 vs. Minnesota Vikings, Sep 29, 2024					
Receiving Yards	97 vs. Tampa Bay Buccaneers, Dec 17, 2023		2 vs. Chicago Bears, Jan 07, 2024					
	91 vs. Los Angeles Chargers, Nov 19, 2023	Most TDs	2 vs. Minnesota Vikings, Sep 29, 2024					
Receiving Average	30.3 vs. Los Angeles Chargers, Nov 19, 2023		2 vs. Chicago Bears, Jan 07, 2024					
	17.0 at Pittsburgh Steelers, Nov 12, 2023	Scrimmage Yards	97 vs. Tampa Bay Buccaneers, Dec 17, 2023					
			91 vs. Los Angeles Chargers, Nov 19, 2023					
SINGLE-GAME HIGHS - POSTSEASON: RECEIVING								
Receptions	2 at Dallas Cowboys, Jan 14, 2024	Receiving TDs	1 at Dallas Cowboys, Jan 14, 2024					

Receptions	2 at Dallas Cowboys, Jan 14, 2024	Receiving TDs
Receiving Yards	25 at Dallas Cowboys, Jan 14, 2024	All-Purpose Yards
Longest Receptions	20t at Dallas Cowboys, Jan 14, 2024	Most TDs
	5 at Dallas Cowhovs, Jan 14, 2024	

25 at Dallas Cowboys, Jan 14, 2024 1 at Dallas Cowboys, Jan 14, 2024

		,		REC	EIVING				RUS	SHING		
DATE	OPPONENT	P/S	NO.	YDS.	AVG.	LG	TD	NO.	YDS.	AVG.	LG	TD
09/06	at Eagles	Р	0	0	0.0	0	0	0	0	0.0	0	0
09/15	Colts	Р	3	26	8.7	14t	1	0	0	0.0	0	0
09/22	at Titans	Р	0	0	0.0	0	0	0	0	0.0	0	0
09/29	Vikings	Р	5	78	15.6	36	2	0	0	0.0	0	0
10/06	at Rams	S	2	20	10.0	10	0	0	0	0.0	0	0
10/13	Cardinals	Р	1	9	9.0	9	0	0	0	0.0	0	0
10/20	Texans	Р	3	48	16.0	30t	1	0	0	0.0	0	0
10/27	at Jaguars	Р	2	11	5.5	6	0	0	0	0.0	0	0
11/03	Lions	Р	0	0	0.0	0	0	0	0	0.0	0	0
11/17	at Bears	Р	0	0	0.0	0	0	0	0	0.0	0	0
11/24	49ers	Р	1	25	25.0	25	0	0	0	0.0	0	0
11/28	Dolphins	S	4	30	7.5	10	0	0	0	0.0	0	0
12/05	at Lions	S	4	49	12.3	26	0	0	0	0.0	0	0
12/15	at Seahawks	Р	2	14	7.0	12	0	0	0	0.0	0	0
12/23	Saints	Р	3	13	4.3	12	1	0	0	0.0	0	0
12/29	at Vikings	S	4	43	10.8	18	0	0	0	0.0	0	0
01/05	Bears	S	5	49	9.8	16	0	0	0	0.0	0	0
2024 TOT	ALS	17-5	39	415	10.6	36	5	0	0	0.0	0	0



Ht: 5-11 | Wt: 200 | Born: July 28, 2001 | NFL Games Played/Started: 13/6 | Acquired: D4-24

AT A GLANCE

- Played four seasons at Fresno State (2019-22) and one season at Oregon (2023). Overall, saw action in 52 games with 45 starts in five seasons (2019-23), recording 307 tackles (214 solo), 16 tackles for a loss, 5½ sacks, four QB hurries, four interceptions, 16 passes defensed, four forced fumbles and five fumble recoveries. 33 33
- Was selected to an all-conference team in each of his final four seasons in college. Earned second-team All-Pacific-12 honors from the coaches and third-team All-Pac-12 recognition from Phil Steele's College Football in 2023 after leading the Ducks with 82 tackles (49 solo) and recording a career-high 4½ sacks (No. 2 on the team
- rootoan in 2023 after leading the Ducks with 82 tackies (49 solo) and recording a career-inigh 4½ sacks (No. 2 of the team and No. 1 among Pac-12 defensive backs). Selected by the Packers in the fourth round (No. 111 overall) of the 2024 NFL Draft, becoming the first University of Oregon defensive player to be drafted by Green Bay since DE Emery Barnes (18th round, No. 207 overall) in 1954. Was named the CIF-Central Coast Section All-Around Player of the Year and the West Catholic Athletic League Player of the Year in 2018 at St. Francis High School (Mountain View, Calif.).

2024 SEASON: Played in 13 games with six starts, recording 47 tackles (30 solo), a tackle for a loss, an interception, three passes 2024 SEASON: Played in 13 games with six starts, recording 47 tackles (30 solo), a tackle for a loss, an interception, three passes defensed and a forced fumble...On special teams, posted two tackles and recovered an onside kick...Was inactive for four games due to a harmstring injury (Week 9) and a quadricep injury (Weeks 16-18)... At Philadelphia (Sept. 6): Made his NFL debut, seeing action on 16 special teams snaps...Vs. Indianapolis (Sept. 15): Played 20 snaps on defense, recording two tackles (both solo), an interception and a pass defensed. Anaged his first career interception on Hail Mary attempt by 0B Anthony Richardson to seal the victory for Green Bay. Became the first Packer to register an INT within his first two NFL games since S Jerron McMillian in 2012. Also contributed on special teams, playing 11 snaps and recovering an onside-kick attempt by the Cotts late in the fourth quarter...At Tennessee (Sept. 22): Played 13 special teams snaps, posting a tackle on kickoff coverage. Also saw action on four defense in teading the team with a career-hist fuels (slot) and o interception on a dense of defensed on defense and 15 on special teams...At L.A. Rams (Oct. 6): Made his first career interception on a tackle four solo) and a career-best two passes defensed. Recorded his first pass defensed on a deep pass to WR Tutu Atwell in the third quarter. Broke up his second pass of the aname. As the on a short pass ower the middle intended for TE. Lordan Whittington on the Barms' final drive of the same. Saw action on saw action on saw action on saw action on saw action on special teams and a care high a WH Tutu Atwell in the third quarter. Broke up his second pass of the aname. Also case were the middle intended to the pase taken with the same and so as as store as sower the middle intended to the tack WH time to on the Barms' final drive of the same. Also saw action on saw action and same same store as the same sower the middle intended to the tacken on the Barms' final drive of the same. the game on a short pass over the middle intended for TE Jordan Whittington on the Rams' final drive of the game. Also saw action The game on a short pass over the initiate intendee for 12 Jordan Winklington on the Hams final drive of the game. Also saw action on 11 special teams plays. Became the first Green Bay rookie with 10-plus tackles and multiple passes defensed in a game since S Nick Collins (11/21/05)...Vs. Arizona (Oct. 13): Recorded his first career tackle for a loss and forced fumble to go along with four tackles (all solo) on 38 defensive snaps. Tackled OB Kyler Murray for a loss of 2 yards on third down to force Arizona to punt. In the third quarter, punched the ball loose from WR Greg Dorch, which was recovered by CB Jaire Alexa Advert. Also saw action on 11 special teams snaps...Vs. Houston (Oct. 20): Started and played all 64 snaps on defense, recording a team-high nine tackles (six cole). Stored BP, los Mison chort of the and rome on a hum onit convention themet in the second number. Also saw special teams snaps...Vs. Houston (Oct. 20): Started and played all 64 snaps on defense, recording a team-high nine tackles (six solo). Stopped RB Joe Mixon short of the end zone on a two-point conversion attempt in the second quarter. Also saw action on 16 special teams plays...At Jacksonville (Oct. 27): Started and played 18 snaps on defense before sustaining a hamstring injury in the second quarter that sidelined him for the remainder of the game. Recorded two tackles (one solo)...Vs. Detroit (Nov. 3): Inactive (hamstring)...At Chicago (Nov. 17): Started and played 71 of 72 snaps on defense, posting six tackles (five solo)...Vs. San Francisco (Nov. 24): Played 36 snaps on defense, recording three tackles (two solo). Tackled WR Jauan Jennings short of the line to gain on fourth-and-5, forcing a turnover on downs in the fourth quarter. Also appeared on seven special teams snaps, posting a tackle so kinker (a course a Winger (Wing 20). Dhaw 150 and 150 gain on fourn-and-s, forcing a furnover on downs in the fourn quarter. Also appeared on seven special teams snaps, posting a tackie on kickoff coverage...Vs. Miami (Nov. 28): Played 52 snaps on defense, recording seven tackies (three solo). Also appeared on seven special teams plays...At Detroit (Dec. 5): Started and played 27 snaps on defense and two on special teams. Sustained a concussion in the second quarter and did not return...At Seattle (Dec. 15): Started and played 56 of 59 snaps on defense, recording four tackies (three solo). Also appeared on six special teams plays...Vs. New Orleans (Dec. 23): Inactive (quadricep)...At Minnesota (Dec. 29): Inactive (quadricep)...Vs. Chicago (Jan. 5): Inactive (quadricep).

REGULAR-SEASON COMPARISON: DEFENSIVE - PHILADELPHIA EAGLES

				1	ACKLES								Ν	AISC	
DATE	OPP	W/L	GP/GS	TOT	SOLO	ASST	SACK	YDS.	INT	TFL	PD	QBH	TD	FF	FR
9/6/24	GB @ PHI	Ĺ	Р	0	0	0	0.0	0.0	0	0	0	0	0	0	0
TOTALS		0/1	1/0	0	0	0	0.0	0.0	0	0	0	0	0	0	0

EVAN WILLIAMS' NFL REGULAR-SEASON DEFENSIVE STATISTICS

						T	ACKLE	E S			IN	TERC	EPT	rion	IS						S	Т		MI	SC
YEAR	TEAM	GP	GS	ГК	S	A TFL	YDS	SK	YDS	QBH	NO	YDS	LG	TD	PD	FF	FR 1	DYD	S	K	S A	FF	FR	S	Α
2024	Packers	13	6	47 3	30 1	7 1	2	0.0	0.0	0	1	1	1	0	3	1	0	0	0	2	1 1	0	0	0	0
NFL TO	DTALS	13	6	47 3	30 1	7 1	2	0.0	0.0	0	1	1	1	0	3	1	0	0	0	2	1 1	0	0	0	0

SINGLE-GAME HIGHS: DEFENSIVE

Total Tackles	10 at Los Angeles Rams, Oct 06, 2024
	9 vs. Houston Texans, Oct 20, 2024
Solo Tackles	6 vs. Houston Texans, Oct 20, 2024
	5 at Chicago Bears, Nov 17, 2024
Passes Defensed	2 at Los Angeles Rams, Oct 06, 2024
	1 vs. Indianapolis Colts, Sep 15, 2024

Forced Fumbles Interceptions Special Teams Tackles 1 vs. Arizona Cardinals, Oct 13, 2024 1 vs. Indianapolis Colts, Sep 15, 2024 1 vs. San Francisco 49ers, Nov 24, 2024

1 at Tennessee Titans, Sep 22, 2024

DATE OPPONENT	P/S	TK	S	Α	SK	YDS	INT	PD	FF	FR
09/06 at Eagles	Р	0	0	0	0.0	0.0	0	0	0	0
09/15 Colts	Р	2	2	0	0.0	0.0	1	1	0	0
09/22 at Titans	Р	0	0	0	0.0	0.0	0	0	0	0
09/29 Vikings	Р	0	0	0	0.0	0.0	0	0	0	0
10/06 at Rams	S	10	4	6	0.0	0.0	0	2	0	0
10/13 Cardinals	Р	4	4	0	0.0	0.0	0	0	1	0
10/20 Texans	S	9	6	3	0.0	0.0	0	0	0	0
10/27 at Jaguars	S	2	1	1	0.0	0.0	0	0	0	0
11/03 Lions				IN	ACT	IVE/I	NJUI	RY		
11/17 at Bears	S	6	5	1	0.0	0.0	0	0	0	0
11/24 49ers	Р	3	2	1	0.0	0.0	0	0	0	0
11/28 Dolphins	Р	7	3	4	0.0	0.0	0	0	0	0
12/05 at Lions	S	0	0	0	0.0	0.0	0	0	0	0
12/15 at Seahawks	S	4	3	1	0.0	0.0	0	0	0	0
12/23 Saints				IN	ACT	IVE/I	NJUI	RY		
12/29 at Vikings				IN	ACT	IVE/I	NJUI	RY		
01/05 Bears				IN	ACT	IVE/I	NJUI	RY		
2024 TOTALS	13-6	47	30	17	0.0	0.0	1	3	1	0



Ht: 6-1 | Wt: 225 | Born: May 25, 1999 | NFL Games Played/Started: 18/5 | Acquired: T-24 (Ten.)

AT A GLAN

- Appeared in 11 regular-season games with three starts for the Tennessee Titans in 2022-23 Originally selected by the Titans in the third round (No. 86 overall) of the 2022 NFL Draft. 33
- 33 Appeared in 38 games with 23 starts in four total collegiate seasons, playing two seasons at Liberty University (2020-21) after starting his collegiate career at Auburn (2017-18)
- starting his collegiate career at Auburn (2017-18). In his four collegiate seasons, completed 388 of 618 passes (62.8 pct.) for 5,191 yards and 48 TDs with 18 interceptions. He also rushed for 2,131 yards and 29 TDs on 366 career rushing attempts (5.8 avg.). His 74 total passing and rushing TDs in 2020-21 ranked No. 1 among all FBS players. In his final season at Liberty University in 2021, completed 207 of 339 passes (61.1 pct.) for 2,862 yards and 27 touchdowns to go along with 197 rushing attempts for 878 yards (4.5 avg.) and 13 TDs. Named the 2021 Bobby Bowden Trophy winner, which is presented annually to "a college football player who epitomizes a student-athlete of faith and conducts himself as an exemplary model in the classroom, on the field, on the campus and in the compression.
- community

2024 SEASON: Played in seven games with two starts, connecting on 40 of 54 passes (74.1 pct.) for 550 yards and three TDs with no INTs for a 124.8 rating...Among QBs with 50-plus passing attempts in a season, his passer rating of 124.8 is the top single-season mark by an NFL guarterback (min. 50 att.) since Vikings QB Gues Frerotte (10.6 2 in 2003)...Ranked No. 5 on the team with 138 rushing yards and a TD on 20 carries (6.9 avg.)...Posted a 126.2 passer rating on third down (18 of 24 for 275 yards and a TD) with an average of 11.46 yards per attempt. Excame the first DB since the 1970 merger to post a 120-plus passer rating and 40-plus rushing yards in both of his first two starts with a team...Became only the fifth OB since the merger with a 120-plus passer rating and 40-plus rushing yards in both of his first two starts with a team...Became the first DB since the 1970 merger to post a 120-plus passer rating and 40-plus for ho fh is first two starts with a team (ining Brad Johnson (1999 with Washington). Jeff George (1994 with Hatha), Jim Plunkett (1980 with the Oakland Raiders) and John Hadl (1973 with the Los Angeles Rams)...**At Philadelphia (Sept. 6**): Took over for an injured Jordan Love (knee) for the final two plays of the game in his Green Bay debut and had one passing attempt. **Vs.** Indianapolis (Sept. 15): Made his first start in a Green Bay uniform with Love (knee) sidelined, connecting on 12 of 14 passes (pct.) for 122 yards and a TD with no INTs for a 126.8 rating. Late in the first quarter, threw his first TD pass in the NFL when he found WR Dontayvion Wicks for a 14-yard score. Completed or 04 pass at cares (12, avg.). Became (Sept. 22): Started for the second straight week in place of an injured Love (knee), posting a career-high 202 passing yards and a TD on 13-of-19 passing (68.4 pct.) along with a careire olds and a TD on six caries (12, avg.). Became just the fourth QB in NFL history to post 200-plus passer rating along with 70-plus yasts, a rushing TD and an average of 12-plus yards per 2024 SEASON: Played in seven games with two starts, connecting on 40 of 54 passes (74.1 pct.) for 550 yards and three TDs with no pct.) for 56 yards and a TD for a 152.9 rating. Added four carries for 23 yards (5.8 avg.), highlighted by a 20-yard run up the middle to the Jacksonville 38 late in the third guarter that set up RB Josh Jacobs' 38-yard TD run on the next play. Found TE Tucker Kraft for a 3-yard TD pass with 14:06 remaining. With the game tied at 27 and less than two minutes remaining, found Reed on a career-long 51-yard pass down the left sideline to the Jacksonville 12 to help set up a game-winning 24-yard FG as time expired from K Brandon McManus. Became the first Green Bay QB since the merger to post a 120-plus rating (min. five att.), a TD pass, no INTs and an average of 8.5 yards per attempt in three straight games in a single season. Became the first NFL quarterback to accomplish that feat average of 8.5 yards per attempt in three straight games in a single season. Became the first NFL quarterback to accomplish that feat in bis first three games with a team (min. five att.) since Hadl with the Rams (first four games) in 1973...Vs. Detroit (Nov. 3): Served as the No. 2 QB, but did not see any action...At Chicago (Nov. 17): Was the No. 2 QB, but did not play...Vs. San Francisco (Nov. 24): Played four snaps, taking over for Love on the final series with the Packers leading, 38-10...Vs. Miami (Nov. 26): Served as the No. 2 QB, but did not play...At Obstroit (Dec. 5): Was the No. 2 QB, but did not see any action...At Seattle (Dec. 15): Was the No. 2 QB, but did not see any action...At Seattle (Dec. 15): Was the No. 2 QB, but did not see any action...At Seattle (Dec. 15): Was the No. 2 QB, but did not see any action...At Seattle (Dec. 15): Was the No. 2 QB, but did not see any action...At Seattle (Dec. 15): Was the No. 2 QB, but did not see any action...At Seattle (Dec. 15): Was the No. 2 QB, but did not see any action...At Seattle (Dec. 15): Was the No. 2 QB, but did not see any action...At Seattle (Dec. 15): Was the No. 2 QB, but did not see any action...At Seattle (Dec. 15): Was the No. 2 QB, but did not see any action...S. Chicago (Jan. 5): Took over for an injured Love (right elbow) in the second quarter on the fifth drive of the game, completing 10 of 13 passes for 136 yards for a 109.8 rating. Became the first QB in team history to post a 100-plus passer rating in each of his first three games with the team in which he attempted 10-plus passes.

REGULAR-SEASON COMPARISON: PASSING - PHILADEL PHILA EAGLES

DATE	OPP	W/L	GP/GS	С	ATT	YDS.	AVG.	TD	LG	INT	SK	SKYD	RTG
12/4/22	TEN @ PHI	Ĺ	Р	2	4	16	4.0	0	10	0	0	0	60.4
9/6/24	GB @ PHI	L	Р	0	1	0	0.0	0	0	0	1	4	39.6
TOTALS		0/2	2/0	2	5	16	3.2	0	10	0	1	4	

MALIK WILLIS' NFL REGULAR-SEASON PASSING/RUSHING STATISTICS

								PASS	ING							RUS	SHING		
DATE	TEAM	GP	GS	ATT.	CMP.	PCT.	YDS	AVG.	TD	INT.	LG	SK	LST	RATE	NO.	YDS.	AVG.	LG	TD
2022	Titans	8	3	61	31	50.8	276	4.5	0	3	48	10	49	42.8	27	123	4.6	17	1
2023	Titans	3	0	5	4	80.0	74	14.8	0	0	48	4	30	118.8	5	21	4.2	11	0
2024	Packers	7	2	54	40	74.1	550	10.2	3	0	51	8	37	124.8	20	138	6.9	29	1
TOTAL	S	18	5	120	75	62.5	900	7.5	3	3	51	22	116	83.3	52	282	5.4	29	2

SINGLE-GAME HIGHS: QUARTERBACK

SINGLE-GAME HI	GHJ: QUARTERBACK		
Pass Attempts	23 vs. Houston Texans, Dec 24, 2022	Passer Rating	120.9 at Tennessee Titans, Sep 22, 2024
	19 at Tennessee Titans, Sep 22, 2024		49.0 at Kansas City Chiefs, Nov 06, 2022
Pass Completions	14 vs. Houston Texans, Dec 24, 2022	Rush Attempts	8 at Kansas City Chiefs, Nov 06, 2022
	13 at Tennessee Titans, Sep 22, 2024		7 vs. Houston Texans, Dec 24, 2022
Yards Passing	202 at Tennessee Titans, Sep 22, 2024	Rushing Yards	73 at Tennessee Titans, Sep 22, 2024
	136 vs. Chicago Bears, Jan 05, 2025		43 vs. Houston Texans, Dec 24, 2022
TD Passes	1 at Jacksonville Jaguars, Oct 27, 2024	Rushing Average	6.1 vs. Houston Texans, Dec 24, 2022
	1 at Tennessee Titans, Sep 22, 2024		5.0 at Kansas City Chiefs, Nov 06, 2022
	1 more at 1.	Longest Runs	29 at Tennessee Titans, Sep 22, 2024
Long Passes	51 at Jacksonville Jaguars, Oct 27, 2024	•	20 at Jacksonville Jaguars, Oct 27, 2024
	48 vs. Baltimore Ravens, Oct 15, 2023		1 more at 20.
	1 more at 48.	Rushing TDs	1 vs. Houston Texans, Dec 24, 2022
Completion Percentage	68.4 at Tennessee Titans, Sep 22, 2024		
	60.9 vs. Houston Texans, Dec 24, 2022		

							PA	SSING						l	RUSHI	NG	
DATE	OPPONENT	P/S	ATT	CMP	YDS	PCT	Y/A	Y/C	TD	INT	LG	SK/YD	RATE	ATT	YDS	LG	TD
09/06	at Eagles	Р	1	0	0	0.0	0.0	0.0	0	0	0	1/4	39.6	0	0	0	0
09/15	Colts	S	14	12	122	85.7	8.7	10.2	1	0	39	0/0	126.8	6	41	19	0
09/22	at Titans	S	19	13	202	68.4	10.6	15.5	1	0	37	3/12	120.9	6	73	29	1
09/29	Vikings								DID I	NOT P	LAY						
10/06	at Rams								DID I	IOT P	LAY						
10/13	Cardinals								DID I	IOT P	LAY						
10/20	Texans								DID I	IOT P	LAY						
10/27	at Jaguars	Р	5	4	56	80.0	11.2	14.0	1	0	51	1/0	152.9	4	23	20	0
11/03	Lions								DID I	IOT P	LAY						
11/17	at Bears								DID I	NOT P	LAY						
11/24	49ers	Р	0	0	0	0.0	0.0	0.0	0	0	0	0/0	0.0	0	0	0	0
11/28	Dolphins								DID I	NOT P	LAY						
12/05	at Lions								DID I	IOT P	LAY						
12/15	at Seahawks								DID I	IOT P	LAY						
12/23	Saints	Р	2	1	34	50.0	17.0	34.0	0	0	34	0/0	95.8	3	-2	0	0
12/29	at Vikings		DID NOT PLAY														
01/05	Bears	Р	13	10	136	76.9	10.5	13.6	0	0	41	3/21	109.8	1	3	3	0
2024 T	OTALS	7-2	54	40	550	74.1	10.2	13.8	3	0	51	8/37	124.8	20	138	29	1



Ht: 5-10 | Wt: 226 | Born: May 8, 1999 | NFL Games Played/Started: 24/0 | Acquired: FA-23

AT A GLANC

- Played in seven games for the Packers as a rookie last season, posting 85 rushing yards on 14 carries (6.1 avg.) while adding four receptions for 23 yards (5.8 avg.)
- Rushed for a career-best 43 yards on four carries (10.8 avg.) vs. the L.A. Rams in Week 9, including a career-long 31-yard run late in the fourth guarter, the longest run by a rookie RB for the Packers since Aaron Jones' 46-yarder vs. New Orleans on Oct. 33 22 2017
- Let Fort Valley State with 1,371 rushing yards and 17 TDs on 209 carries (6.6 avg.) in 2022 on his way to being named the Southern Intercollegiate Athletic Conference Player of the Year and the conference's Offensive Player of the Year. Started all 17 games he appeared in at Fort Valley State (2021-22), rushing for 2,206 yards and 24 TDs on 356 carries (6.2 avg.) along with 35 receptions for 330 yards (9.4 avg.) and two TDs after beginning his career at Johnson C. Smith University 33
- n 2019
- Was named the CIAA Freshman of the Year at Johnson C. Smith in 2019 after leading the team with 1.040 yards and 13 TDs on 159 carries (6.5 avg.).

2024 SEASON: Appeared in all 17 games and ranked No. 2 on the team with a career-high 502 rushing yards and a career-best four rushing TDs (No. 2 on the team) on 103 carries (4.9 avg.)...Among NFL running backs with 100-plus carries this season, ranked No. 8 in the NFL in yards per carry...Posted four games with 50-plus rushing yards on faver than 15 attempts, tied for the fourth most in the NFL this season...Added 11 catches for 48 yards (4.4 avg.) and a 1D...**At Philadelphia** (Sept. 6); Rushed for 46 yards on just four carries (11.5 avg.), posting runs of 14 and 18 yards on Green Bay's second-guarter drive that was capped off with WR Jayden Reed's 33-yard TD run. Added two catches for 2 yards (10 avg.)...Vs. Indianapolis (Sept. 15): Played 13 snaps and posted 9 rushing yards on five carries (1.8 avg.)...At Tennessee (Sept. 22): Appeared on a career-high 26 offensive plays, rushing for 50 yards on 12 carries (4.5 avg.) while adding a career-best 35 receiving yards on two catches (17.5 avg.), highlighted by a 30-yard TD catch on a screen pass on the opening drive of the second half for his first career NFL touchdown. His 85 yards from scrimmage on the afternoon were a career high...Vs. Minnesota (Sept. 29): Played 30 snaps and rushed for 27 yards on eight carries (3.4 avg.)...At La. Rams (Oct. 6): Played 15 snaps and posted 24 yards rushing on six carries (4.0 avg.)...S. Houston (Oct. 20): Played 12 snaps and rushed for 11 yards on five carries (2.2 avg.)...At Jacksonville (Oct. 27): Played 12 snaps and posted 5 rushing yards on two carries (10.0 avg.)...At Detroit (Now. 3): Appeared on the carries (8.5 avg.)...Ys. San Francisco (Nov. 24): Appeared on 15 snaps, and rushed for 7.2 ward carry... At Seattle (Dec. 15): Played tor snaps and rushed for 7 yards carries (4.5 avg.). Will adding a 1-yard reception... Scored on yards. So apps and rushed for 10.2 yards carries (4.5 avg.)... 41 La. Played there snaps and rushed for 10.2 yard carry... 41 Playet three snaps and rushed for 7 yard carry... 41 Seattle (Dec. 15): 2024 SEASON: Appeared in all 17 games and ranked No. 2 on the team with a career-high 502 rushing yards and a career-best four

REGULAR-SEASON COMPARISON: RECEIVING - PHILADELPHIA EAGLES

DATE	OPP	W/L	GP/GS	REC	YDS.	AVG.	TD	LG	TGTS	YAC
9/6/24	GB @ PHI	Ĺ	Р	2	2	1.0	0	2	3	7
TOTALS		0/1	1/0	2	2	1.0	0	2	3	7

EMANUEL WILSON'S	NFL REG	ULAR-	SEASO	N RUSH	ING/RE	CEIVIN	IG ST/	TISTIC	s						
	RUSHING RECEIVING														
DATE TEAM	GP	GS	NO.	YDS.	AVG.	LG	TD	NO.	YDS.	AVG.	LG	TD			
2023 Packers	7	0	14	85	6.1	31	0	4	23	5.8	9	0			
2024 Packers	17	0	103	502	4.9	21t	4	11	48	4.4	30t	1			
NFL TOTALS	24	0	117	587	5.0	31	4	15	71	4.7	30t	1			

EMAN	NUEL WILSON	I'S NFL POST	SEA	SON RU	SHING/I	RECEIVI	NG ST	ATIS	rics						
	RUSHING RECEIVING														
DATE	TEAM	GP	GS	NO.	YDS.	AVG.	LG	TD	NO.	YDS.	AVG.	LG	TD		
2023	Packers	2	0	12	36	3.0	8	0	1	11	11.0	11	0		
NFL TO	DTALS	2	0	12	36	3.0	8	0	1	11	11.0	11	0		

SINGLE-GAME HIGHS: RUSHING/RECEIVING

SINGLE-GAN			
Rush Attempts	14 vs. Chicago Bears, Jan 05, 2025	Receiving Yards	35 at Tennessee Titans, Sep 22, 2024
	12 at Tennessee Titans, Sep 22, 2024		19 vs. Arizona Cardinals, Oct 13, 2024
Rushing Yards	73 vs. Chicago Bears, Jan 05, 2025	Longest Receptions	30t at Tennessee Titans, Sep 22, 2024
	54 vs. Arizona Cardinals, Oct 13, 2024		19 vs. Arizona Cardinals, Oct 13, 2024
Rushing Average	7.7 vs. Arizona Cardinals, Oct 13, 2024	Receiving TDs	1 at Tennessee Titans, Sep 22, 2024
	5.2 vs. Chicago Bears, Jan 05, 2025	Most TDs	1 vs. Chicago Bears, Jan 05, 2025
Longest Runs	31 vs. Los Angeles Rams, Nov 05, 2023		1 at Minnesota Vikings, Dec 29, 2024
•	21t vs. Chicago Bears, Jan 05, 2025		3 more at 1.
Rushing TDs	1 vs. Chicago Bears, Jan 05, 2025	Scrimmage Yards	85 at Tennessee Titans, Sep 22, 2024
•	1 at Minnesota Vikings, Dec 29, 2024	•	73 vs. Arizona Cardinals, Oct 13, 2024
	2 more at 1.		
Receptions	2 at Jacksonville Jaguars, Oct 27, 2024		
	2 at Tennessee Titans, Sep 22, 2024		

SINGLE-GAME HIGHS - POSTSEASON: RUSHING/RECEIVING

Rush Attempts	8 at Dallas Cowboys, Jan 14, 2024	Receiving Yards	11 at San Francisco 49ers, Jan 20, 2024
	4 at San Francisco 49ers, Jan 20, 2024	Longest Receptions	11 at San Francisco 49ers, Jan 20, 2024
Rushing Yards	20 at Dallas Cowboys, Jan 14, 2024	All-Purpose Yards	27 at San Francisco 49ers, Jan 20, 2024
	16 at San Francisco 49ers, Jan 20, 2024		20 at Dallas Cowboys, Jan 14, 2024
Rushing Average	2.5 at Dallas Cowboys, Jan 14, 2024	Scrimmage Yards	27 at San Francisco 49ers, Jan 20, 2024
Longest Runs	8 at San Francisco 49ers, Jan 20, 2024		20 at Dallas Cowboys, Jan 14, 2024
	7 at Dallas Cowboys, Jan 14, 2024		
Receptions	1 at San Francisco 49ers, Jan 20, 2024		

				RU	SHING				REC	EIVING		
DATE	OPPONENT	P/S	NO.	YDS.	AVG.	LG	TD	NO.	YDS.	AVG.	LG	TD
09/06	at Eagles	Р	4	46	11.5	18	0	2	2	1.0	2	0
09/15	Colts	Р	5	9	1.8	4	0	0	0	0.0	0	0
09/22	at Titans	Р	12	50	4.2	10	0	2	35	17.5	30t	1
09/29	Vikings	Р	8	27	3.4	8	0	0	0	0.0	0	0
10/06	at Rams	Р	6	24	4.0	7	0	1	-9	-9.0	-9	0
10/13	Cardinals	Р	7	54	7.7	16	0	1	19	19.0	19	0
10/20	Texans	Р	5	11	2.2	5	0	0	0	0.0	0	0
10/27	at Jaguars	Р	4	5	1.3	4	0	2	-2	-1.0	1	0
11/03	Lions	Р	4	28	7.0	19	1	1	1	1.0	1	0
11/17	at Bears	Р	2	17	8.5	13	0	0	0	0.0	0	0
11/24	49ers	Р	9	41	4.6	19	0	0	0	0.0	0	0
11/28	Dolphins	Р	2	20	10.0	15	0	0	0	0.0	0	0
12/05	at Lions	Р	1	7	7.0	7	0	0	0	0.0	0	0
12/15	at Seahawks	Р	3	9	3.0	4	0	0	0	0.0	0	0
12/23	Saints	Р	11	52	4.7	17	1	1	4	4.0	4	0
12/29	at Vikings	Р	6	29	4.8	14	1	0	0	0.0	0	0
01/05	Bears	Р	14	73	5.2	21t	1	1	-2	-2.0	-2	0
2024 TOT	ALS	17-0	103	502	4.9	21t	4	11	48	4.4	30t	1



Ht: 6-1 | Wt: 230 | Born: September 26, 1994 | NFL Games Played/Started: 125/39 | Acquired: FA-22 (PS-N0)

AT A GLANC

- In his first seven seasons in the NFL, appeared in 108 regular-season games with 27 starts for the Minnesota Vikings (2017-20), Philadelphia Eagles (2021), Houston Texans (2021) and Packers (2022-23), recording 278 tackles (147 solo), nine sacks, four interceptions, nine passes defensed, two forced fumbles and three fumble recoveries.
- 33
- 33
- As played in six postseason contests with two starts, recording 13 tackles (five solo), a OB hit and two special teams tackles. Ranks No. 4 in the NFL with 24 special teams tackles over the past two seasons (2022-23), per TruMedia. Posted 50 special teams tackles from 2017-23, tied for No. 7 in the NFL among linebackers over that sppan (TruMedia). Started a career-high 15 games for the Vikings in 2020 and posted career bests in tackles (121), sacks (three) and INTs (three), the only player in the NFL to register 100-plus tackles, three-plus sacks and three-plus INTs in 2020. »

2024 SEASON: Played in all 17 games with 12 starts, recording 63 tackles (32 solo), two sacks, seven tackles for a loss, four quarterback hits, an interception, two passes defensed and a forced fumble...Ranked No. 4 on the team in tackles for a loss...Was tied for No. 2 on the team with nine special teams tackles...**At Philadelphia (Sept. 6)**: Made his first start as a Packer and played 15 snaps on defense, recording four tackles (three solo) and two tackles for a loss. Brought down RB Saquon Barkley for a loss of 5 snaps on defense, recording four tackles (three solo) and two tackles for a loss. Brought down RB Saquon Barkley for a loss of 5 yards on the Eagles' first play from scrimmage. Tackled Barkley again for a loss of a yard on a run up the middle in the second quarter. Also played a team-high 24 special teams snaps. ...W. Indianapolis (Sept. 15): Played eight snaps on defense, recording a solo tackle, an interception, a pass defensed and a forced fumble. Forced RB Jonathan Taylor to fumble the ball out of bounds after a catch-and-run late in the third quarter. No n the Colts' next drive early in the fourth quarter, intercepted QB Anthony Richardson's pass intended for WR Michael Pittman Jr. over the middle for his first INT as a Packer. Also played a team-high 17 special teams snaps. ...**At Tennessee (Sept. 22)**: Started and played eight snaps on defense, posting a solo tackle. Also appeared on a team-high 12 special teams snaps...**At La. Rams (Oct. 6)**: Recorded an assisted tackle on en or kort for coverage and one on punt coverage...**Vs. Minnesota (Sept. 29)**: Played 26 snaps on defense, posting a wat otion on 16 special teams snaps...**Vs. Arizona (Oct. 1**): Started and played 14 snaps on defense, posting three tackles (two solo). Also splayed a team-high 20 snaps on special teams...**Vs. Houston (Oct. 20)**: Started and played 57 snaps on defense, taking over for LB Quay Walker (concussion), who got injured in the second quarter and did not return. Recorded a season-high five tackles (all solo), how sask (ticd career best), a career-high four tackles for a loss, two QB hits and a pass defensed QC 20 yass on defense, taking over for LB Quay Walker (concussion), who got might four tackles for a loss, two QB hits and a pass defensed. Helped hold the Texans to a long field goal when he tackled RB Joe Mixon for a loss of 2 yards on a second-down play. Sacked QB C.J. Structe third quarter, both on third downs, forcing the Texans to punt both times. His pass defensed also came on third down he bediffected a pass intended Texans to punt both times. His pass defensed also came on third down when he deflected a pass intended for TE Dalton Schultz to bring up fourth-and-5, forcing another punt by Houston. Tackled Mixon again for a loss of 3 yards in the fourth quarter to bring up The point and by the plass declined and can be the other many mean of a loss of 3 yards in the fourth quarter to bring up third-and-long, which Houston was unable to convert and the Texans had to purt. Also played a team-high 24 snaps on special teams, recording a tackle on purt coverage in the fourth quarter. At Jacksonville (Oct. 27): Started and played al 57 snaps on defense, leading the team with a season-high nine tackles (five solo) and a tackle for a loss. Tackled RB Tank Bigsby for a loss of 4 yard on third-and-2 to force the Jaguars to purt in the second quarter. At Jacksonville (Oct. 27): Started and played al 57 snaps on defense, leading the team with a season-high nine tackles (five solo) and a tackle for a loss. Tackled RB Tank Bigsby for a loss of 4 yard on third-and-2 to force the Jaguars to purt in the second quarter. Also appeared on 10 special teams pages. .W. Detroit (Nov. 3): Started and played 42 snaps on defense, recording three tackles (one solo). Also appeared on 12 special teams snaps. .W.S. San Francisco (Nov. 42): Started and played 26 snaps on defense, recording three tackles (one solo). Also appeared on 12 special teams snaps, recording a tackle on kickoff coverage...V.S. Miami (Nov. 28): Started and played 32 snaps on defense, recording three tackles (one solo). Also appeared on a team-high 18 special teams snaps, sosting a tackle on punt coverage... At Defit (Dec. 5): Started and played 34 snaps on defense, recording three tackles (one solo). Appeared on a team-high 23 special teams snaps...At Seattle (Dec. 15): Played 37 snaps on defense, recording an assisted tackle and two OB hits. Posted his first OB hit in the second quarter and CB Carrington Valentine snaged his first career INT on the same play. His second OB hit helped force an incompletion by OB Sam Howell that was intended for TE Noah Fant on second-and-long. Also appeared on a team-high 23 special teams snaps and made a tackle on kickoff coverage... Vs. New Orleans (Dec. 29): Started and played all 56 snaps on defense, Jan. 5): Started and played 48 snaps on defense, recording five tackles (one solo). Was one of three players to appear on team-high 19 special teams snaps, posting two tackles on kickoff coverage.

REGULAR-SEASON COMPARISON: DEFENSIVE - PHILADELPHIA EAGLES

	TACKLES													MISC			
DATE	OPP	W/L	GP/GS	TOT	SOLO	ASST	SACK	YDS.	INT	TFL	PD	QBH	TD	FF	FR		
10/7/18	MIN @ PHI	Ŵ	Р	0	0	0	0.0	0.0	0	0	0	0	0	0	0		
10/13/19	MIN vs. PHI	W	Р	1	1	0	0.0	0.0	0	0	0	0	0	0	0		
11/27/22	GB @ PHI	L	Р	0	0	0	0.0	0.0	0	0	0	0	0	0	0		
1/1/23	NO @ PHI	W	0	0	0	0	0.0	0.0	0	0	0	0	0	0	0		
9/6/24	GB @ PHI	L	S	4	3	1	0.0	0.0	0	2	0	0	0	0	0		
TOTALS		3/2	5/2	5	4	1	0.0	0.0	0	2	0	0	0	0	0		

POSTSEASON COMPARISON: DEFENSIVE - PHILADELPHIA EAGLES

				1	ACKLES								Ν	AISC	
DATE	OPP	W/L	GP/GS	TOT	SOLO	ASST	SACK	YDS.	INT	TFL	PD	QBH	TD	FF	FR
1/21/18	MIN @ PHI	Ĺ	Р	0	0	0	0.0	0.0	0	0	0	0	0	0	0
TOTALS		0/1	1/0	0	0	0	0.0	0.0	0	0	0	0	0	0	0

ERIC WILSON'S NFL REGULAR-SEASON DEFENSIVE STATISTICS

TACKLES INTERCEPTIONS												ST		MIS C												
YEAR	TEAM	GP	GS	тк	S	A	TF L	YD S	SK	YDS	QB H	N O	YD S	L G	T D	P D	F F	F R	T D	YD S	T K	s	A	F	F R	S A
2017	Vikings	16	0	0	0	0	0	0	0.0	0.0	0	0	0	0	0	0	0	0	0	0	8	5	3	1	0	0 0
2018	Vikings	16	4	32	23	9	4	18	2.0	13.0	5	0	0	0	0	0	0	0	0	0	10	8	2	0	0	0 0
2019	Vikings	16	6	57	32	25	6	28	3.0	24.0	5	0	0	0	0	0	0	0	0	0	5	4	1	0	1	0 0
2020	Vikings	16	15	12 1	62	59	8	36	3.0	14.5	9	3	23	16	0	8	1	2	0	7	1	0	1	0	0	0 0
2021	Eagles	7	2	43	18	25	1	3	0.0	0.0	1	1	7	7	0	1	0	0	0	0	0	0	0	0	0	0 0
2021	Texans	7	0	1	1	0	0	0	0.0	0.0	0	0	0	0	0	0	0	0	0	0	2	1	1	0	0	0 0
2021	TOTAL	14	2	44	19	25	1	3	0.0	0.0	1	1	7	7	0	1	0	0	0	0	2	1	1	0	0	0 0
2022	Packers	13	0	4	2	2	1	2	1.0	2.0	0	0	0	0	0	0	0	0	0	0	13	7	6	0	0	0 0
2023	Packers	17	0	20	9	11	0	0	0.0	0.0	1	0	0	0	0	0	0	0	0	0	11	7	4	0	0	0 0
2024	Packers	17	12	63	32	31	7	29	2.0	17.0	4	1	0	0	0	2	1	0	0	0	9	6	3	0	0	0 0
NFL T	DTALS	125	39	34 1	17 9	16 2	27	116	11. 0	70. 5	25	5	30	16	0	11	2	2	0	7	59	3 8	2 1	1	1	0 0

ERIC	WILSON'	S NFL POST	TSE.	AS	ON	D	EFE	NSI	VE :	STAT	risti	ICS															
							T	ACKL	ES			IN	TERC	EPT	ION	IS							ST			MI	SC
YEAR	TEAM	GP	GS	TK	S	A	TFL	YDS	SK	YDS	QBH	NO	YDS	LG	TD	PD	FF	FR	TD	YDS	TK	S	Α	FF	FR	S	Α
2017	Vikings	2	0	0	0	0	0	0	0.0	0.0	0	0	0	0	0	0	0	0	0	0	1	0	1	0	0	0	0
2019	Vikings	2	2	13	9	4	0	0	0.0	0.0	1	0	0	0	0	0	0	0	0	0	0	0	0	0	0	0	0
2023	Packers	2	0	5	4	1	0	0	0.0	0.0	0	0	0	0	0	0	0	0	0	0	1	1	0	0	1	0	0
NFL TO	OTALS	6	2	18	13	5	0	0	0.0	0.0	1	0	0	0	0	0	0	0	0	0	2	1	1	0	1	0	0

SINGLE-GAME HIGHS: DEFENSIVE

Total Tackles	13 vs. Detroit Lions, Nov 08, 2020 12 vs. Chicago Bears, Dec 29, 2019	Interceptions	1 vs. Indianapolis Colts, Sep 15, 2024 1 vs. Kansas City Chiefs. Oct 03, 2021
Solo Tackles	8 vs. Detroit Lions, Nov 08, 2020		3 more at 1.
	7 vs. Chicago Bears, Dec 29, 2019	Interception Return Yards	16 vs. Detroit Lions, Nov 08, 2020 7 vs. Kansas City Chiefs. Oct 03, 2021
Sacks	2.0 vs. Houston Texans, Oct 20, 2024		1 more at 7.
	2.0 vs. Oakland Raiders, Sep 22, 2019	Special Teams Tackles	3 at Detroit Lions, Nov 06, 2022
Passes Defensed	2 at New Orleans Saints, Dec 25, 2020		2 vs. Chicago Bears, Jan 05, 2025
	1 vs. Houston Texans, Oct 20, 2024		10 more at 2.
	8 more at 1.	Special Teams Forced Fumbles	1 vs. Cincinnati Bengals, Dec 17, 2017
Forced Fumbles	1 vs. Indianapolis Colts, Sep 15, 2024		1 vs. Denver Broncos, Nov 17, 2019
	1 vs. Green Bay Packers, Sep 13, 2020	Longest Opp Fumble Return	4 at Green Bay Packers, Nov 01, 2020
Fumble Recoveries	1 at Green Bay Packers, Nov 01, 2020		3 vs. Atlanta Falcons, Oct 18, 2020
	1 vs. Atlanta Falcons, Oct 18, 2020		
Tackles For Loss	4 vs. Houston Texans, Oct 20, 2024		
	3 at Detroit Lions, Dec 23, 2018		
SINGLE-GAME	HIGHS - POSTSEASON: DEFENSIVE		

Total Tackles	10 at San Francisco 49ers, Jan 11, 2020
Solo Tackles	5 at Dallas Cowboys, Jan 14, 2024 7 at San Francisco 49ers, Jan 11, 2020 4 at Dallas Cowboys, Jan 14, 2024

DATE OPPONENT	P/S	TK	S	Α	SK	YDS	INT	PD	FF	FR
09/06 at Eagles	S	4	3	1	0.0	0.0	0	0	0	0
09/15 Colts	Р	1	1	0	0.0	0.0	1	1	1	0
09/22 at Titans	S	1	1	0	0.0	0.0	0	0	0	0
09/29 Vikings	Р	2	1	1	0.0	0.0	0	0	0	0
10/06 at Rams	Р	1	0	1	0.0	0.0	0	0	0	0
10/13 Cardinals	S	3	2	1	0.0	0.0	0	0	0	0
10/20 Texans	S	5	5	0	2.0	17.0	0	1	0	0
10/27 at Jaguars	S	9	5	4	0.0	0.0	0	0	0	0
11/03 Lions	S	3	1	2	0.0	0.0	0	0	0	0
11/17 at Bears	Р	2	1	1	0.0	0.0	0	0	0	0
11/24 49ers	S	3	1	2	0.0	0.0	0	0	0	0
11/28 Dolphins	S	3	1	2	0.0	0.0	0	0	0	0
12/05 at Lions	S	3	1	2	0.0	0.0	0	0	0	0
12/15 at Seahawks	Р	1	0	1	0.0	0.0	0	0	0	0
12/23 Saints	S	8	3	5	0.0	0.0	0	0	0	0
12/29 at Vikings	S	9	5	4	0.0	0.0	0	0	0	0
01/05 Bears	S	5	1	4	0.0	0.0	0	0	0	0
2024 TOTALS	17-12	63	32	31	2.0	17.0	1	2	1	0

Special Teams Tackles	1 at Dallas Cowboys, Jan 14, 2024
	1 vs. New Orleans Saints, Jan 14, 2018
Special Teams Fumble Recoveries	1 at San Francisco 49ers, Jan 20, 2024



AT A GLANCE

- » Played in all 17 regular-season games as a rookie and registered 17 tackles (10 solo), a half-sack, a tackle for a loss and two **OB** hits
- 33 Appeared in both 2023 postseason contests, recording three tackles (one solo) and a QB hit on defense and adding a blocked field goal on special teams.
- Appeared in 40 games with 36 starts in four seasons with Auburn, finishing his career with 152 tackles (91 solo), 30 tackles for a loss, 15 sacks, 23 QB hurries, six passes defensed, three forced fumbles and three fumble recoveries.
- Earned first-team all-state honors at Archer High School (Lawrenceville, Ga.), where he helped the Tigers advance to the Class 7A state semifinals.

2024 SEASON: Played in 13 games with one start, recording a career-high 20 tackles (nine solo), two quarterback hits, a career-high two tackles for a loss and two passes defensed...Blocked an extra point on special teams...Was inactive (healthy scratch) for three 29): Played 29 snaps on defense, recording two tackles (both assists). Also appeared on eight special teams snaps... Vs. Chicago (Jan. 5): Played 19 snaps on defense, recording three tackles (two solo). Also appeared on four special teams snaps.

REGULAR-SEASON COMPARISON: DEFENSIVE - PHILADELPHIA EAGLES

	TACKLES														
DATE	OPP	W/L	GP/GS	TOT	SOLO	ASST	SACK	YDS.	INT	TFL	PD	QBH	TD	FF	FR
9/6/24	GB @ PHI	Ĺ	Р	0	0	0	0.0	0.0	0	0	0	0	0	0	0
TOTALS		0/1	1/0	0	0	0	0.0	0.0	0	0	0	0	0	0	0

COLBY WOODEN'S NFL REGULAR-SEASON DEFENSIVE STATISTICS

						T	ACKLI	ES			IN	TERC	EP1	TION	S							ST	í.		MI	SC
YEAR	TEAM	GP	GS 1	K	S	A TFI	YDS	SK	YDS	QBH	NO	YDS	LG	TD	PD	FF	FR	TD	YDS	TK	S	A	FF	FR	S	A
2023	Packers	17	0 1	71	10	7 1	2	0.5	5.0	2	0	0	0	0	0	0	0	0	0	0	0	0	0	0	0	0
2024	Packers	13	1 2	0	91	1 2	2 11	0.0	0.0	2	0	0	0	0	2	0	0	0	0	0	0	0	0	0	0	0
NFL T	DTALS	30	13	7 1	19	8 3	13	0.5	5.0	4	0	0	0	0	2	0	0	0	0	0	0	0	0	0	0	0

COLBY WOODEN'S NFL POSTSEASON DEFENSIVE STATISTICS

							Т	ACKL	.ES			IN	ITERC	EPT		S		_			_		S 1	[MI	SC
YEAR	TEAM	GP	GS	ΤK	S	A	TFL	YDS	SK	YDS	QBH																
2023	Packers	2	0	3	1	2	0	0	0.0	0.0	1	0	0	0	0	0	0	0	0	0	0	0	0	0	0	0	0
NFL TO	DTALS	2	0	3	1	2	0	0	0.0	0.0	1	0	0	0	0	0	0	0	0	0	0	0	0	0	0	0	0

SINGLE-GAME HIGHS: DEFENSIVE

Total Tackles	4 at Detroit Lions, Dec 05, 2024 4 vs. Detroit Lions, Sep 28, 2023	Passes Defensed	1 vs. New Orleans Saints, Dec 23, 2024 1 at Jacksonville Jaguars, Oct 27, 2024
Solo Tackles	3 at Detroit Lions, Dec 05, 2024 2 vs. Chicago Bears, Jan 05, 2025 4 more at 2.	Tackles For Loss	1 vs. San Francisco 49ers, Nov 24, 2024 1 vs. Detroit Lions, Sep 28, 2023

SINGLE-GAME HIGHS - POSTSEASON: DEFENSIVE

Total Tackles

3 at Dallas Cowboys, Jan 14, 2024

2024 GXG REGU	LAR SEA	SON	N	(P/	ACK	ER	5)			
DATE OPPONENT	P/S	TK	S	Α	SK	YDS	INT	PD	FF	FR
09/06 at Eagles	Р	0	0	0	0.0	0.0	0	0	0	0
09/15 Colts					11	IACT	IVE			
09/22 at Titans					- 11	IACT	VE			
09/29 Vikings					11	IACT	IVE			
10/06 at Rams	Р	3	0	3	0.0	0.0	0	0	0	0
10/13 Cardinals	Р	0	0	0	0.0	0.0	0	0	0	0
10/20 Texans	Р	2	1	1	0.0	0.0	0	0	0	0
10/27 at Jaguars	Р	2	1	1	0.0	0.0	0	1	0	0
11/03 Lions	Р	1	0	1	0.0	0.0	0	0	0	0
11/17 at Bears				11	VAC	IVE/I	NJU	RY		
11/24 49ers	S	2	2	0	0.0	0.0	0	0	0	0
11/28 Dolphins	Р	0	0	0	0.0	0.0	0	0	0	0
12/05 at Lions	Р	4	3	1	0.0	0.0	0	0	0	0
12/15 at Seahawks	Р	0	0	0	0.0	0.0	0	0	0	0
12/23 Saints	Р	1	0	1	0.0	0.0	0	1	0	0
12/29 at Vikings	Р	2	0	2	0.0	0.0	0	0	0	0
01/05 Bears	Р	3	2	1	0.0	0.0	0	0	0	0
2024 TOTALS	13-1	20	9	11	0.0	0.0	0	2	0	0



Ht: 6-3 | Wt: 304 | Born: March 31, 1998 | NFL Games Played/Started: 47/5 | Acquired: D1b-22

AT A GLANC

- Set career marks for games played (17), games started (five), tackles (36), solo tackles (18), tackles for a loss (six, tied for No. 4 on the team), sacks (5½, No. 4 on the team) and OB hits (11, No. 4 on the team), and registered his first career fumble recovery in 20
- Appeared in 16 games as a rookie in 2022 and recorded 15 tackles (eight solo), 11/2 sacks, three QB hits, a pass defensed and a forced fumble
- Was one of only two rookie defensive linemen (Dallas DE Sam Williams) to record at least one sack, one forced fumble and three QB hits in 2022 (Stathead.com). 33
- Earned second-team All-America honors from The Associated Press, first-team All-SEC recognition from the coaches and
- Earlied Second-team AIP All-SEC honors in 2021. Attended Towers High School (Decatur, Ga.) and earned Class 3A all-state honors as a senior in 2016 from the *Atlanta Journal-Constitution* and the Georgia Sportswriters Association.

2024 SEASON: Appeared in 14 games, recording 23 tackles (17 solo), a career-high nine tackles for a loss, five sacks, nine quarterback hits and two fumble recoveries...Ranked No. 2 on the team in sacks and QB hits and was tied for No. 2 in tackles for a loss. ..Was one of only five players in the NFL with five-plus sacks, nine-plus tackles for a loss and multiple fumble recoveries...Recover the first Green Bay defensive lineman since 2008 to register three-plus sacks and size for a loss and multiple fumble recoveries...Reanked No. 2 on the team in sacks and size sacks and size for a loss and multiple fumble recoveries...Recover the first Green Bay defensive lineman since 2008 to register three-plus sacks and size for a loss and a fumbled snape by QB Jalen 4. The first four games of a season...Was sidelined for three games (Weeks 5-7) due to an ankle injury...At Philadelphia (Sept. 6): Played 36 snaps on defense, recording a solo tackle, a tackle for a loss and a fumble recovery. Recovered a fumbled snape by QB Jalen Hurts in the first quarter that gave Green Bay the ball at the Philadelphia 13 and the drive resulted in a field goal to extend the lead. Brought down RB Saquon Barkley for a loss of 3 yards on a run up the middle in the fourth quarter...Vs. Indianapolis (Sept. 15): Appeared on 25 defensive snaps, recording two tackles (both solo), two tackles for a loss, a sack and two QB hits. Tackled RB Jonathan Taylor for a loss of a yard on a run up the middle in the second quarter. Sacked QB Anthony Richardson for a loss of a yards on second-and-10 and the Colts turned i tover on downs two plays later...At Tennessee (Sept. 22): Played 26 defensive snaps, tying his career high in total tackles (four) and tackles for a loss (two) and set new career highs in sacks (two) and QB hits (three). Became the first Green Bay defensive lineman with two-olus sacks and three-olus QB hits in a dame since DL Kenny Clark the LA. Became the first Green Bay defensive lineman with two-plus sacks and three-plus QB hits in a game since DL Kenny Clark at the L.A Became the first Green Bay defensive linerinan with two-plus sacks and three-plus QB hits in a "game since DL Kenny Clark at the L Á. Rams on Oct. 28, 2018. Sacked OB Will Levis for a loss of 5 yards on a first-down play in the third quarter, leading to a Tennessee punt three plays later. Brought down Levis again for a loss of 5 yards on second-and-8 in the fourth quarter, another drive that ended in a punt two plays later. Brought down Levis again for a loss of 5 yards on second-and-8 in the fourth quarter, another drive that ended in a punt two plays later. Ws. Minnesota (Sept. 29): Played 25 snaps on defense, recording three tackles (two solo) and a tackle for a loss before exiting in the fourth quarter with an injury. Tackled RB Aaron Jones for a loss of 1 yard in the first quarter...At LA. Rams (Oct. 6): Inactive (ankle)...Vs. Arizona (Oct. 13): Inactive (ankle)...Vs. Houston (Oct. 20): Inactive (ankle)...At Jacksonville (Oct. 27): Played 23 snaps on defense, recovering a fumble at the Jacksonville 5 that was forced by LB Edgerrin Cooper early in the fourth quarter that helped set up a Green Bay touchdown two plays later...Vs. Deutori (Nov. 3): Appeared on 17 defensive snaps, recording two tackles (one solo)...At Chicago (Nov. 17): Played 35 snaps on defense and four on special teams...Vs. Sams on defense, recording tour tackles (three solo) and a OB hit. Made back-to-back plays to help hold the Lions to a field goal in the second quarter, stopping RB Jahmyr Gibbs for no gain on second-and-10 and forcring an assked to AB hit on third down. Also played que snaps... At Seattle (Dec. 15): Appeared on a geno Shit was a sole of the four of the ranks in the asske of the four hold the Lions to raise for the raises of played 26 snaps on defense, recording to the third down. Also played 26 snaps on defense, anoting the third the Lions to raise a the field of the Lions to raise the raise of the played 26 snaps on defense, recording to raise solo) and a OB hit. Made back-to-back plays to help hold the Lions to a f quarter, stopping His dampy clobes for ho gain on second-and-to and forcing an incompetion on a use into it find down. Also played one snap on special teams...Als Seattle (Dec. 15): Appeared on 27 defensive snaps, posting a sack of DB Geno Smith for a loss of 9 yards in the third quarter...Vs. New Orleans (Dec. 23): Recorded four tackles (three solo), a sack, two tackles for a loss of a Bh it on 22 defensive snaps. Sacked QB Spencer Rattler for a loss of 12 yards with 15 seconds left in the first half. Tackled RB Jordan Mims for a loss of 2 yards on first down from the 50 in the third quarter...Al Minnesota (Dec. 29): Played 12 snaps on defense and five on special teams. Sustained a concussion in the second quarter and did not return...Vs. Chicago (Jan. 5): Posted a solo tackle on 31 defensive snaps. Also appeared on five special teams snaps.

REGULAR-SEASON COMPARISON: DEFENSIVE - PHILADELPHIA EAGLES

				1	ACKLES								Ν	AISC	
DATE	OPP	W/L	GP/GS	TOT	SOLO	ASST	SACK	YDS.	INT	TFL	PD	QBH	TD	FF	FR
11/27/22	GB @ PHI	Ĺ	Р	1	1	0	0.0	0.0	0	0	0	0	0	0	0
9/6/24	GB @ PHI	L	Р	1	1	0	0.0	0.0	0	1	0	0	0	0	1
TOTALS		0/2	2/0	2	2	0	0.0	0.0	0	1	0	0	0	0	1

DEVONTE WYATT'S NFL REGULAR-SEASON DEFENSIVE STATISTICS

						T	ACKL	ES			IN	TERC	EPT	101	IS							ST			MI	SC
YEAR	TEAM	GP	GS TI	(S	Α	TFL	YDS	SK	YDS	QBH	NO	YDS	LG	TD	PD	FF	FR	TD	YDS	TK	S	Α	FF	FR	S	A
2022	Packers	16	0 15	5 8	7	0	0	1.5	6.5	3	0	0	0	0	1	1	0	0	0	0	0	0	0	0	0	0
2023	Packers	17	5 36	6 18	18	6	37	5.5	35.5	11	0	0	0	0	0	0	1	0	0	0	0	0	0	0	0	0
2024	Packers	14	0 23	3 17	6	9	44	5.0	37.0	9	0	0	0	0	0	0	2	0	0	0	0	0	0	0	0	0
NFL T	OTALS	47	5 74	43	31	15	81	12.0	79.0	23	0	0	0	0	1	1	3	0	0	0	0	0	0	0	0	0

DEVONTE WYATT'S NFL POSTSEASON DEFENSIVE STATISTICS

							T	ACKL	.ES			IN	ITERC	EPT	101	S							S 1	1		MI	SC
YEAR	TEAM	GF	° GS	TK	S	A	TFL	YDS	SK	YDS	QBH	NO	YDS	LG	TD	PD	FF	FR	TD	YDS	ΤK	S	A	FF	FR	S	Α
2023	Packers	2	2 1	2	2	0	0	0	0.0	0.0	0	0	0	0	0	0	0	0	0	0	0	0	0	0	0	0	0
NFL TO	DTALS	2	2 1	2	2	0	0	0	0.0	0.0	0	0	0	0	0	0	0	0	0	0	0	0	0	0	0	0	0

SINGLE-GAME HIGHS: DEFENSIVE

Total Tackles	4 vs. New Orleans Saints, Dec 23, 2024 4 at Detroit Lions, Dec 05, 2024 3 more at 4.
Solo Tackles	4 at New York Giants, Dec 11, 2023 3 vs. New Orleans Saints, Dec 23, 2024 4 more at 3.
Sacks	2.0 at Tennessee Titans, Sep 22, 2024 1.5 at Chicago Bears, Sep 10, 2023
Passes Defensed	1 at Detroit Lions, Nov 06, 2022

SINGLE-GAME HIGHS - POSTSEASON: DEFENSIVE

Total Tackles 1 at San Francisco 49ers, Jan 20, 2024 1 at Dallas Cowboys, Jan 14, 2024

2024 GXG REGULAR SEASON (PACKERS)

DATE OPPONENT	P/S	TK	S	A	SK	YDS	ÍNT	PD	FF	FR
09/06 at Eagles	Р	1	1	0	0.0	0.0	0	0	0	1
09/15 Colts	Р	2	2	0	1.0	6.0	0	0	0	0
09/22 at Titans	Р	4	3	1	2.0	10.0	0	0	0	0
09/29 Vikings	Р	3	2		0.0	0.0	0	0	0	0
10/06 at Rams						TIVE/I				
10/13 Cardinals				П	VAC	TIVE/I	NJU	RY		
10/20 Texans				П	VAC	TIVE/I		RY		
10/27 at Jaguars	Р	0	0	0	0.0	0.0	0	0	0	1
11/03 Lions	Р	2	1	1	0.0	0.0	0	0	0	0
11/17 at Bears	Р	0	0	0	0.0	0.0	0	0	0	0
11/24 49ers	Р	0	0	0	0.0	0.0	0	0	0	0
11/28 Dolphins	Р	1	0	1	0.0	0.0	0	0	0	0
12/05 at Lions	Р	4	3	1	0.0	0.0	0	0	0	0
12/15 at Seahawks	Р	1	1	0	1.0	9.0	0	0	0	0
12/23 Saints	Р	4	3	1	1.0	12.0	0	0	0	0
12/29 at Vikings	Р	0	0	0	0.0	0.0	0	0	0	0
01/05 Bears	Р	1	1	0	0.0	0.0	0	0	0	0
2024 TOTALS	14-0	23	17	6	5.0	37.0	0	0	0	2

Forced Fumbles	1 vs. Detroit Lions, Jan 08, 2023
Fumble Recoveries	1 at Jacksonville Jaguars, Oct 27, 2024
	1 at Philadelphia Eagles, Sep 06, 2024
	1 more at 1.
Tackles For Loss	2 vs. New Orleans Saints, Dec 23, 2024
	2 at Tennessee Titans, Sep 22, 2024
	3 more at 2.

Solo Tackles