

WEEKLY MEDIA INFORMATION PACKET

GREEN BAY PACKERS VS. CHICAGO BEARS

WEEK 2 SUNDAY, SEPT. 18, 2022 7:20 P.M. CT LAMBEAU FIELD



Packers Communications • Lambeau Field Atrium • 1265 Lombardi Avenue • Green Bay, WI 54304 920/569-7500 • 920/569-7201 fax

Jason Wahlers, Sarah Quick, Tom Fanning, Nate LoCascio

VOL. XXIV; NO. 7

PACKERS AND BEARS PLAY IN PRIME TIME

The Green Bay Packers will take on longtime rival the Chicago Bears in the home opener at

Lambeau Fleld.

- It is the second straight year the home opener is in prime time and the 17th consecutive regular season that the Packers and Bears have squared off in a prime-time game.
- Tonight will mark Game No. 205 in the NFL's oldest rivalry. The Packers hold a 103-95-6 edge in the series, which includes two playoff games (1-1).
- Green Bay has won 12 of the last 14 meetings against the Bears at Lambeau Field, including a 45-30 victory last season.
- The Packers have outscored Chicago, 406-215, in the last 14 home games, scoring 20-plus points in 12 of those contests.
- It is the third straight season and the 11th time in the last 12 years that the Packers-Bears game at Lambeau Field will be played in prime time.
- It is the Bears' first visit to Lambeau Field in September since 2018.
- The Packers have scored 40-plus points in each of the last two meetings against the Bears at Lambeau Field, their only time doing so vs. Chicago at home in series history.
- The Packers have won 20 of the last 23 regularseason meetings against the Bears and have outscored Chicago, 637-405, in those contests. In those 23 meetings, the Packers have a plus-26 turnover differential (19 giveaways, 45 takeaways).
- Green Bay's current winning streak of six games against Chicago is the fourth longest by the Packers in series history (10 straight from 1994-98, seven-game streaks in 1928-30 and 2000-03).
- In six games against the Bears under Head Coach Matt LaFleur, the Packers have turned the ball over one time (plus-12 turnover differential with 13 takeaways). It is the fewest giveaways ever for Green Bay over a three-season span against an NFC North opponent (since 2002).
- It is the fifth consecutive year that Green Bay will face a division opponent at home in Week 2.

RODGERS AND THE BEARS

- With Aaron Rodgers as the starting quarterback, Green Bay is 23-5 (including playoffs) against the Bears, with one loss coming in 2013 after Rodgers left the game with an injury after the first series.
- In the 28 games against Chicago, Rodgers has an overall passer rating of 107.4.
- Of the starters that have attempted 300-plus passes against the Bears (including playoffs), Rodgers' 107.4 passer rating is No. 1 in league history (No. 2 - Drew Brees, 98.2) according to Stats Pass.
- Brees, 98.2) according to Stats Pass.
 Rodgers has posted a 100-plus passer rating in 14 matchups (min. 15 pass att.) and the Packers are 14-0 in those contests. Rodgers has the most 100-plus passer-rating games (min. 15 pass att.) against the Bears since 1950 (stathead.com), passing Brett Favre (11) in Week 17 of the 2020 season.
- Rodgers has registered passer ratings of 128.0, 132.2, 147.9 and 141.1 against the Bears in his last four outings, giving him 10 games with a passer rating of 125-plus against the Bears (min. 15 att.), the most by a QB against a single opponent.

REGULAR SEASON WEEK 2

- Rodgers has posted a 125-plus passer rating and multiple TD passes in each of his last four games against Chicago. It is tied for the longest streak in league history against a single opponent (Brees' four-game streak against the Raiders from 2005-16).
- Rodgers has posted six consecutive zero-INT games against Chicago (min. 15 att.), the longest streak by a QB against the Bears.
- Overall, Rodgers has thrown 61 TDs against Chicago, passing Favre (60) for the most in NFL history vs. the Bears.

WITH THE CALL

The game will air across the country on NBC. Play-by-play man **Mike Tirico** joins analyst **Cris Collinsworth** with **Melissa Stark** reporting from the sidelines.

- Westwood One Sports will be broadcasting on radio to a national audience with Ryan Radtke (play-by-play) and Mike Golic (analyst) on the call and Scott Graham hosting pregame and halftime shows.
- ► All Packers games can be heard on the Packers Radio Network, which is made up of 49 stations in Wisconsin, Michigan, Minnesota, Illinois and South Dakota. This year, the Packers transitioned to a new flagship station in Milwaukee, iHeartRadio Milwaukee's 97.3 The Game WRNW. For a full listing of radio affiliates, go to packers.com/video/radio-network. Wayne Larrivee (play-by-play) and two-time Packers Pro Bowler Larry McCarren (analyst) call the action. McCarren first joined the team's broadcasts in 1995 and enters his 28th season calling Packers games. After originally being paired together in 1999, McCarren and Larrivee enter their 24th season of broadcasts together. They surpassed Jim Irwin and Max McGee for the most regular-season and postseason games broadcast for the Packers with 313 at the 2018 season opener against Chicago.
- The broadcast is also available on Sirius Satellite Radio (WTMJ feed).

REGULAR SEASON

REGULAR SEASON				
Date	Opponent	Time (CT)	TV/Att.	
Sun., Sept. 11	at Minnesota Vikings	L, 23-7	66,959	
Sun., Sept. 18	CHICAGO BEARS	7:20 p.m.	NBC	
Sun., Sept. 25	at Tampa Bay Buccaneers	3:25 p.m.	FOX	
Sun., Oct. 2	NEW ENGLAND PATRIOTS (Gold Pkg.)	3:25 p.m.	CBS	
Sun., Oct. 9	vs. NEW YORK GIANTS (Tottenham)	8:30 a.m.	NFLN	
Sun., Oct. 16	NEW YORK JETS	*12 p.m.	FOX	
Sun., Oct. 23	at Washington Commanders	*12 p.m.	FOX	
Sun., Oct. 30	at Buffalo Bills	*7:20 p.m.	NBC	
Sun., Nov. 6	at Detroit Lions	*12 p.m.	FOX	
Sun., Nov. 13	DALLAS COWBOYS	*3:25 p.m.	FOX	
Thu., Nov. 17	TENNESSEE TITANS (Gold Pkg.)	7:15 p.m. Pi	rime Video	
Sun., Nov. 27	at Philadelphia Eagles	*7:20 p.m.	NBC	
Sun., Dec. 4	at Chicago Bears	*12 p.m.	FOX	
Sun., Dec. 11	BYE			
Mon., Dec. 19	LOS ANGELES RAMS	*7:15 p.m.	ESPN/ABC	
Sun., Dec. 25	at Miami Dolphins	12 p.m.	FOX	
Sun., Jan. 1	MINNESOTA VIKINGS	*3:25 p.m.	CBS	
Sat./Sun., Jan. 7/8	DETROIT LIONS	TBD	TBD	
*—Start time and broadcast may shift due to NEL flexible scheduling				

-Start time and broadcast may shift due to NFL flexible scheduling

NFL POSTSEASON DATES

Jan. 14-16	AFC and NFC Wild Card Playoffs
Jan. 21-22	AFC and NFC Divisional Playoffs
Jan. 29	AFC and NFC Championship Games
Feb. 12	Super Bowl LVII, State Farm Stadium, Glendale, AZ

THE DOPE SHEET

HEAD COACH MATT LAFLEUR

LAFLEUR LEADS THE PACK

Head Coach Matt LaFleur (la-flew-er) has led the Packers to three straight NFC North titles, is the only coach in franchise history to post 10-plus wins in each of his first three seasons with the team and is the only coach in NFL history to win at least 12 games (13) in each of his first three seasons as an NFL head coach (Elias Sports Bureau).

- LaFleur (39-10, .796, 2019-21) passed George Seifert (38-10, .791, 1989-91) for the most wins by an NFL head coach in his first three seasons in the league (per the Elias Sports Bureau).
- LaFleur's 39 wins from 2019-21 are tied for the second most by a coach over any three-season span in league history behind only Mike Ditka's 40 wins with Chicago from 1985-87 (Elias).
- LaFleur is the only head coach to in NFL history to post 13-plus wins in three straight seasons (Elias).
- LaFleur has guided the Packers to a 22-2 record (.917) in the regular season at Lambeau Field, the top home mark in the NFL since 2019 (Pittsburgh is No. 2 at .740, 18-6-1).
- ► LaFleur posted the most wins by a coach at home in his first three seasons (22, 2019-21) in NFL history.
- ▶ LaFleur recorded the best home winning percentage by a Packers head coach in his first three seasons since 1921 (22-2, .916 in 2019-21).
- 2019-21 was the first time Green Bay won seven-plus games in three straight seasons at Lambeau Field since doing it in three straight years from 2010-12.
- Dating back to 2019, the Packers are tied for the best regular-season record in the NFL:

	Regular-Season
Team	Record (Since 2019)
1t. Green Bay	39-11 (.780)
1t. Kansas City	39-11 (.780)
3t. Buffalo	35-15 (.700)
3t. New Orleans	35-15 (.700)
5. Baltimore	34-16 (.680)

- The Packers are 14-1 (.933) in the regular season in December/January under LaFleur, ranking No. 1 in the NFL in Dec./Jan. since 2019. Green Bay's 14-game winning streak (Week 13 of 2019 - Week 17 of 2021) was the second-longest winning streak in regular-season games played in December/January in NFL history behind only the 2006-09 Chargers (19 games).
- ▶ LaFleur (33) tied for the second-most wins by a head coach in his first 40 regular-season games (Guy Chamberlin, 34; Paul Brown, 33).
- LaFleur reached 30 wins in his first 37 games as a head coach, tied for the third fastest in NFL history (Brown, 37) to reach the 30-win mark (Elias), trailing Seifert (36) and Chamberlin (35).
- LaFleur led Green Bay to a 20-5 record in his first 25 regular-season games, which tied for No. 4 in NFL history for the most wins by a head coach in his first 25 regular-season games (Elias).
- According to Elias, LaFleur was the sixth head coach since 1970 to lead his team to the conference championship game in both of his first two seasons as a head coach (2019-20), joining Jim Harbaugh (2011-12), Rex Ryan (2009-10), Barry Switzer (1994-95), Seifert (1989-90) and Don McCafferty (1970-71).
- ▶ LaFleur is just the second NFL head coach since the league went to a divisional format in 1967 to win 13-plus games and a division title in both of his first two seasons (2019-20), joining Seifert (1989-90).

- ► LaFleur (26) posted the second-most wins in NFL history by a coach in his first two seasons (2019-20) behind only Seifert (28 in 1989-90).
- LaFleur guided the Packers to 26 wins in 2019-20 after the Packers won 13 games in 2017-18. That was the biggest two-season win improvement by a head coach in franchise history from the two seasons prior to him taking over, eclipsing the previous mark held by Vince Lombardi (15 victories in 1959-60 after the Packers won four games in 1957-58).
- LaFleur led the biggest one-year win improvement in franchise history in 2019:

Seasons	Win Improvement
1. 2018 (6) to 2019 (13)	+7
2t. 1928 (6) to 1929 (12)	+6
2t. 1958 (1) to 1959 (7)	+6
2t. 1971 (4) to 1972 (10)	+6
2t. 1988 (4) to 1989 (10)	+6

 LaFleur is 15-4 (.789) against the NFC North, giving him the best record in the NFC North/Central (min. 10 games) according to Elias:

Coach	NFC North/Central Record
1. Matt LaFleur	15-4 (.789)
2. Mike Ditka	58-25 (.699)
3. Bud Grant	80-36-3 (.688)
4. Mike McCarthy	51-23-2 (.684)
5. Jim Caldwell	16-8 (.667)

- LaFleur's winning percentage of .917 (11-1) against division opponents in 2019-20 tied for the second best by a coach in his first two seasons as head coach, dating back to 1970 (Mike Tomlin, 11-1, .917 in 2007-08 / Mariucci, 15-1, .938 in 1997-98).
- Among head coaches who began their career since 1970, LaFleur was the first one to win their first seven road divisional games (Elias).
- LaFleur is one of only two coaches in NFL history to win his first six games against the Bears (Dennis Green, 1992-94), according to Elias.
- Dating back to 2019 (including playoffs), LaFleur has led the Packers to a 20-7 record (.741) in games decided by single digits.
- Under LaFleur, the Packers are 21-1 (.955) when posting two-plus takeaways in a game and have a plus-43 turnover margin (56/13) in those contests.
- The Packers are 30-0 under LaFleur when they win the takeaway battle. In those wins, Green Bay has turned the ball over a total of nine times and created 63 turnovers for a turnover differential of plus-54. The Packers have scored 913 points in those wins (30.4 ppg) while allowing 567 points (18.9 ppg), and have scored 30-plus points in 17 of those games.
- Green Bay's 30 games with a positive turnover differential led the NFL from 2019-21 and are the second most in team history over a three-season span (31 in 2009-11).
- Under LaFleur, Green Bay is 34-1 when forcing at least one turnover, a .971 winning percentage that ranks No. 1 in the NFL since 2019.
- Green Bay is 10-0 under LaFleur when forcing three-plus turnovers. The Packers have won 12 straight games when posting three-plus takeaways.



Two years after he co-founded the Packers with Curly Lambeau, George Calhoun began writing a piece called The Dope Sheet, which served as the official press release from 1921-24.

HOME SWEET HOME

Green Bay has a long tradition of playing well at Lambeau Field, and it has continued under Head Coach Matt LaFleur.

- Green Bay (8-0) was the only NFL team to be undefeated at home last season. The Packers finished with an 8-0 regular season record at Lambeau Field for the sixth time (1996-97, 2002, 2011, 2014).
- The Packers have won seven-plus home games in three straight seasons (2019-21), tied for the secondlongest streak in team history (2010-12) behind only a five-season stretch from 1994-98. They are the first NFL team to do it since the 2013-15 Patriots.
- Green Bay has won 13 straight regular-season home games, the longest active streak in the NFL and the fourth-longest home winning streak in team history.
- Dating back to 2020, the Packers have held their opponents to 17 or fewer points in eight of the last 11 regular-season games at Lambeau Field.
- Since 2019, the Packers have the best record in the NFL at home:

Team Reco	rd At Home (Since 2019)	Pct.	
1. Green Bay	22-2	.917	L
Pittsburgh	18-6-1	.740	L
3. Kansas City	18-7	.720	L
4t. Baltimore	17-8	.680	L
4t. Buffalo	17-8	.680	l
 2. Pittsburgh 3. Kansas City 4t. Baltimore 	18-6-1 18-7 17-8	.740 .720 .680	

- Green Bay has 248 victories at Lambeau Field during the regular season, the most home wins by any franchise at one stadium in NFL history.
- The Packers have won 19 of the last 22 games it has played against an AFC team at Lambeau Field (2011-21).
- Green Bay finished the 2021 regular season No. 3 in the NFL in points-per-game differential at home (plus-13.9), No. 5 in the league in points per game scored at home (30.6) and No. 2 in the NFL in points per game allowed at home (16.8).
- Green Bay ranks in the top five in the NFL in points per game scored, points per game allowed and point differential at home in the regular season since 2019:

Team 1. Dallas 2. Green Bay 3. Tampa Bay 4. Baltimore	Points Per Game Scored <u>At Home (Since 2019)</u> 31.6 29.3 29.0 28.1
Team 1. New England 2. Pittsburgh 3. Green Bay 4. Buffalo	Points Per Game Allowed At Home (Since 2019) 18.52 18.56 18.58 18.84
Poi <u>Team</u> 1. Green Bay 2. Baltimore 3. New England 4. Kansas City	ints Differential Per Game <u>At Home (Since 2019)</u> plus-10.7 plus-7.8 plus-7.0 plus-6.7

Green Bay forced multiple takeaways in eight straight regular-season games at Lambeau Field (Week 16 of 2020 - Week 16 of 2021), the team's longest home streak since a nine-game streak in 1992-93.

- The Packers registered a positive turnover differential in 11 straight regular-season games at Lambeau Field (Week 12 of 2020 - Week 16 of 2021), tied for the longest streak at home in NFL history with the 2008-10 Packers and the 1981-83 Kansas City Chiefs.
- Green Bay has finished with a record of .500 or better at home for 15 straight regular seasons (2007-21):

Season	Home Record
2021	8-0
2020	7-1
2019	7-1
2018	5-2-1
2017	4-4
2016	6-2
2015	5-3
2014	8-0
2013	4-3-1
2012	7-1
2011	8-0
2010	7-1
2009	6-2
2008	4-4
2007	7-1

- Since 2007, Green Bay (93-25-2, .783) ranks No. 2 in the NFL at home during the regular season (New England, 99-22, .818).
- In his last 20 regular-season starts at Lambeau, QB Aaron Rodgers has thrown 50 TD passes and three INTs.
- Rodgers led the NFL in passer rating (122.4) at home in 2020 and finished No. 2 in the league for the 2021 regular season (min. 6.25 pass att./team game):

	Passer Rating
<u>Player</u>	<u>At Home (2021)</u>
1. Dak Prescott, DAL	116.2
2. Aaron Rodgers, GB	113.8
3. Joe Burrow, CIN	111.7
4. Russell Wilson, SEA	109.8

Rodgers ranks No. 1 in the NFL since 1950 in passer rating at home (min. 670 pass att.), according to Stats Pass:

Player At Hor	sser Rating ne (Since 1950)
1. Aaron Rodgers, GB	109.0
2. Deshaun Watson, HOU/CLE	106.8
3. Russell Wilson, SEA/DEN	105.2

- In his last 16 regular-season home starts, Rodgers has thrown for 43 TDs with three INTs (117.8 rating, No. 1 in the NFL since 2020, min. 100 pass att.). He has thrown multiple TD passes in 14 of those games and posted a 100-plus rating in 13 of those contests.
- When Rodgers has started at QB, the Packers are 50-1 (.980) at Lambeau Field when allowing 17 or fewer points. The lone loss was a 17-13 defeat to Chicago on Nov. 26, 2015.
- RB Aaron Jones has played in 34 home games in his career and has scored 31 touchdowns (24 rushing and seven receiving), including a four-TD game in Week 2 of 2021 to tie the single-game Lambeau Field record (last by Panthers RB DeAngelo Williams in 2008). Jones' 31 TDs are the most by a Packer (since 1950) at home in his first five seasons (2017-21).
- Jones is tied for No. 4 in the NFL in rushing TDs (24) and No. 2 in the league in total TDs (31) at home since 2017.

THE DOPE SHEET

PRIME TIME

- The Packers were one of five teams to be undefeated in night games during the 2021 regular season (5-0) and the only one of those to have more than three wins.
- Green Bay went 6-0 in prime-time games during the 2020 regular season, the first time Green Bay has ever gone undefeated in a season that they played five-plus games in prime time (previous best was 4-2 in both 2016 and 2019).
- The Packers have won 12 consecutive prime-time games during the regular season, tied for the longest winning streak by an NFL team since 2000 with the 2004-07 Colts and the 2007-09 Steelers.
- In those 12 games, QB Aaron Rodgers has completed 286 of 391 passes (73.1 pct.) for 3,045 yards and 34 TDs with two INTs for a 122.3 rating. He has thrown multiple TD passes with no INTs in nine of those contests.
- The Packers have turned the ball over four times in those 12 games and have 20 takeaways for a plus-16 turnover differential. In 10 of the 12 games, Green Bay did not commit a turnover.
- Also in the 12-games, Green Bay has averaged 33.3 points per game and scored 30-plus points in nine of the 12 contests.
- Among teams to play at least five prime-time games, the Packers have the **best record in the NFL** since 2020 (11-0, 1.00).
- In 2021, Green Bay was in the top five in points per prime-time game and point differential per prime-time game:

	Prime-Time
<u>Team</u>	Points Per Game (2021)
1. Dallas	37.3
2. Green Bay	34.2
3. L.A. Chargers	32.3
4. N.Y. Jets	30.0
5. Indianapolis	29.8
	Prime-Time Points-Per-
Team	Prime-Time Points-Per- Game Differential (2021)
<u>Team</u> 1. Dallas	
	Game Differential (2021)
1. Dallas	Game Differential (2021) plus-16.5
1. Dallas 2. Carolina	Game Differential (2021) plus-16.5 plus-15.0

- In the 2021 regular season, Rodgers led the NFL in passer rating (122.0) and pass TD/INT ratio (14/0) among players that played multiple prime-time games.
- Rodgers tied for No. 2 in the NFL with 14 TD passes in prime-time games in 2021 (Patrick Mahomes, 14 / Dak Prescott, 16).
- Over the 2020-21 seasons, Rodgers led the league with a passer rating of 128.5 in prime-time games (min. 50 pass att.) according to Stathead.com.

- Rodgers has thrown four TDs in six of the last 10 primetime games he has played in. During the 2020-21 regular seasons, Rodgers threw 32 TDs and one INT in prime-time contests.
- In 2020-21, Rodgers registered a passer rating of 110plus in nine of 11 prime-time contests (124.9, 147.5, 147.2, 132.3, 91.6, 128.1, 145.6, 113.3, 90.4, 141.1, 114.8).
- From 2000-21, Rodgers owns four of the top 10 singleseason passer ratings in prime-time games (min. 100 pass att.) in the NFL (Stathead.com):

	Prime-Time
Player, Season	Passer Rating
1. Aaron Rodgers, GB, 2011	136.8
2. Aaron Rodgers, GB, 2020	134.8
3. Philip Rivers, SD, 2008	132.9
4. Tony Romo, DAL, 2014	131.1
5. Drew Brees, NO, 2011	124.7
6. Tom Brady, NE, 2010	123.3
7. Aaron Rodgers, GB, 2021	122.0
8. Ben Roethlisberger, PIT, 20	07 121.9
9. Drew Brees, NO, 2013	121.8
10. Aaron Rodgers, GB, 2014	120.6

Dating back to 1950, Rodgers ranks No. 1 in the NFL (min. 500 pass att.) in passer rating in prime-time games:

	Prime-Time
<u>Player</u> Pa	asser Rating (Since 1950)
1. Aaron Rodgers, Gl	B 106.3
2. Drew Brees, SD/N	D 105.5
3. Patrick Mahomes,	KC 103.7
4. Russell Wilison, SE	A/DEN 102.9
5. Steve Young, TB/S	F 102.0
6. Peyton Manning, I	ND/DEN 101.0
7. Tony Romo, DAL	96.3

- In Week 2 (2021), RB Aaron Jones (three receiving, one rushing) became the first player to record four touchdowns on Monday Night Football since RB Marshall Faulk did it against the Tampa Bay Buccaneers in 2000 (ESPN).
- Jones was No. 2 in the NFL with eight TDs (four rushing, four receiving) in prime-time games in 2021.

<u>Player</u>	Prime-Time Touchdowns (2021)
1. Austin Ekeler, LAC	9
2. Aaron Jones, GB	8
3t. Najee Harris, PIT	6
3t. Jonathan Taylor, IN	D 6
5. Dalton Shultz, DAL	5

THE FIRST MONTH

Green Bay has been one of the most successful teams in the league early in the season.

From 2008-21, the Packers finished the month of September with a record at or above .500 in 12 of 13 seasons, including each of the last seven:

Season	September Record	Winning Pct.
2022	0-1	.000
2021	2-1	.667
2020	3-0	1.000
2019	3-1	.750
2018	2-1-1	.625
2017	3-1	.750
2016	2-1	.667
2015	3-0	1.000
2014	2-2	.500
2013	1-2	.333
2012	2-2	.500
2011	3-0	1.000
2010	2-1	.667
2009	2-1	.667
2008	2-2	.500

Since 2008, the Packers have the most September wins in the NFC and the second most in the NFL:

Team	September Wins (Since 2008)
1. New England	33
2t. Green Bay	32
2t. Baltimore	32
4t. Buffalo	29
4t. Dallas	29
4t. Denver	29
4t. Kansas City	29

- Dating back to 2008, the previous four times the Packers have lost the season opener, they won in Week 2 (2012, 2013, 2014, 2021)
- The Packers led the NFL with an average of 40.0 points per game in 2020 in the month of September. Green Bay ranks No. 3 in the NFL in points per game in the month of September since 2008:

Team	Points Scored in Sept. (2008-21)
1. New Orle	ans 27.2
2. New Engl	and 26.5
3. Green Ba	26.3
4. Baltimore	25.9
5. Atlanta	25.8
6. Denver	25.5
7. Kansas Ci	у 25.4

Dating back to 1970, QB Aaron Rodgers ranks No. 4 among NFL quarterbacks in passer rating in the month of September (min. 335 pass attempts):

Player	Passer Rating in Sept.
1. Patrick Mahomes, KC	123.4
2. Russell Wilson, SEA/D	EN 103.9
3. Jimmy Garoppolo, SF	103.6
4. Aaron Rodgers, GB	102.8
5. Jared Goff, LAR/DET	102.5

- Rodgers recorded a passer rating of 100-plus for the month of September seven times from 2011-21.
- Rodgers has registered 25 September games with a passer rating of 100-plus since 2008 (min. 15 pass att.),
 No. 1 in the NFL over that span. Additionally, Green Bay has posted a nearly perfect 24-1 record (.960) in those games.

9	September Games With 100-Plus		100-Plus
<u>Player</u>	Passer I	Rating (Since	2008)
1. Aaron Rodge	rs, GB	25	
2. Philip Rivers,	LAC	24	
3t. Matt Ryan, ATL/IND		23	
3t. Drew Brees, NO		23	
5. Tom Brady, NE/TB		23	
6. Matthew Stafford, DET/LAR 20			

Dating back to 1948, Rodgers ranks in the top 10 in passing touchdowns thrown in the month of September (Stathead):

Р	assing TDs	
<u>Quarterback</u>	in Sept.	<u>GP</u>
 Brett Favre, GB/NYJ/MIN 	136	69
2. Tom Brady, NE/TB	128	64
3. Peyton Manning, IND/DEN	120	56
4. Drew Brees, SD/NO	110	62
5. Dan Marino, MIA	103	57
6. Aaron Rodgers, GB	102	49
7. Philip Rivers, SD/LAC/IND	92	51
8. Matt Ryan, ATL/IND	92	49
9t. John Elway, DEN	80	62
9t. Eli Manning, NYG	80	50

Below are Rodgers' touchdown, interception and passer-rating numbers for each season he has been a starter in the month of September:

			Passer
Season	Passing TDs	Ints	Rating
2022	0	1	67.6
2021	6	2	102.9
2020	9	0	121.1
2019	6	1	95.4
2018	7	1	97.4
2017	10	3	100.7
2016	7	1	98.6
2015	10	0	135.4
2014	9	1	109.1
2013	8	3	105.1
2012	7	3	95.7
2011	8	1	120.9
2010	5	3	93.3
2009	4	0	97.2
2008	6	3	91.4

In 2015, QB Aaron Rodgers recorded a passer rating of 135.4 in the month of September. Dating back to 1948, it ranks No. 8 among NFL quarterbacks in the month of September (min. 40 pass attempts).

THE DOPE ON THIS WEEK'S **OPPONENT:** Packers vs Bears:



Regular season, all-time: 102-94-6 All-time, postseason: 1-1 All-time, at home (regular season): 51-42-4 Streaks: Green Bay has won the last six matchups. Last meeting, regular season: Dec. 12, 2021, Lambeau Field, Packers won, 45-30

COACHES CAPSULES

Matt LaFleur: 41-14-0, .780; (2-3 postseason); 4th NFL season

Matt Eberflus: 1-0-0, 1.000; (0-0 postseason); 1st NFL season

Head to Head: LaFleur 0-0 vs. Eberflus

vs. Opponent: LaFleur 6-0 vs. Bears; Eberflus 0-0 vs. Packers

MATT LaFLEUR...In his fourth season as the Packers' 15th head coach.

- In his 14th season in the NFL, having previously served as an offensive coordinator for two seasons (L.A. Rams, 2017; Tennessee, 2018), a quarterbacks coach for six seasons (Washington, 2010-13; Atlanta, 2015-16), and an offensive assistant for two seasons (Houston, 2008-
- In his first three seasons leading the Packers, has authored one of the greatest starts to a head-coaching career in NFL history. With a 13-4 record in 2021, he led the Packers to a third straight NFC North crown while also earning the No. 1 seed in the NFC for the second consecutive season.
- Became the first coach in NFL history to post 13-plus wins in three straight seasons and his 39 wins from 2019-21 passed George Seifert (38) for the most wins by an NFL head coach in his first three seasons in the league (Elias Sports Bureau). His 39 wins are also tied
- league (Elias Sports Bureau). His 39 wins are also tied for the second most by a coach over any three-season span in league history, trailing only Mike Ditka's 40 wins with the Chicago Bears from 1985-87 (Elias).
 Has guided the Packers to a 22-2 record (.917) in the regular season at Lambeau Field, the top home mark in the NFL from 2019-21 and the best home winning percentage by a Packers head coach in his first three seasons. His 22 wins at home are also the most in NFL history by a coach in his first three seasons.
 In 2019, became the first coach in club history to lead the learnet of the playoffs in his debut season. Also led the learnet win imgrovement in team history.
- the largest one-year win improvement in team history (plus-seven wins).

MATT EBERFLUS...In his first season as the Bears' 17th head coach

- Comes to Chicago with 30 years of coaching experi-ence, including 13 in the NFL, and completed his fourth season as defensive coordinator for the Indianapolis Colts in 2021
- Under him, the Colts were the only NFL defensive unit Under him, the Colts were the only NFL defensive unit to be ranked in the top 10 in scoring, run defense and takeaways in each of the past two seasons. The Colts finished in the top 10 in the NFL in run defense and takeaways in all four of his years, top 10 in scoring defense in three of the four and were the least-penal-ized defense in the league in 2019 and 2021. After inheriting a Colts defense that finished 30th in the NFL in both scoring and total yards in 2017, he helped the unit improve to 10th in scoring and 11th in yards in his first year in 2018. After finishing with a 4-12 record in 2017, the Colts rebounded to earn a Wild Card berth with a 10-6 mark in 2018, beating the
- Wild Card berth with a 10-6 mark in 2018, beating the Texans in the first round of the playoffs before losing to the Chiefs in the divisional round

THE PACKERS-BEARS SERIES

- One of the most storied rivalries in professional sports,
- the two franchises have met 203 times (regular season and playoffs), which is the most in NFL history. Starting in 1923, the clubs met for 59 straight years until both games in 1982 were canceled as part of a strike-shortened season.
- Have only met in the postseason twice, with the last meeting coming following the 2010 season. With a berth in Super Bowl XLV on the line, the Packers emerged victorious, 21-14, at Soldier Field. With two wins over the Bears in 2017, Green Bay took
- and maintained the advantage in the series for the first
- time since leading 11-10-4 following the 1932 season. Green Bay is 23-5 against Chicago with QB Aaron Rodgers as the starter (including playoffs).

► Chicago (first; 784) and Green Bay (second; 782) are the two winningest teams in the NFL (regular season).

THE DOPE SH

LAST MEETING, REGULAR SEASON

Dec. 12, 2021, Lambeau Field, Packers won, 45-30

- Packers QB Aaron Rodgers completed 29 of 37 passes for 341 yards and four touchdowns for a rating of 141.1 - his third highest in 2021.
- WR Davante Adams recorded 10 receptions for 121 yards and two touchdowns.
- CB Rasul Douglas posted a 55-yard INT return for a TD in the second quarter as he became only the second Packer in team history to post an INT return for a TD in back-to-back games (CB Herb Adderley, Sept. 19-26, 1965). Douglas also became the first Green Bay defensive back with two in a season since CB Charles Woodson (three) in 2009.
- LB Preston Smith registered four tackles (three solo), a team-best two sacks, a forced fumble and a tackle for a loss and tied for the team lead with three QB hits.

NOTABLE CONNECTIONS

Packers S Adrian Amos was drafted by Chicago in 2015 and played with the Bears for four seasons (2015-18)...P Pat O'Donnell was drafted by Chicago in 2014 and played with the Bears for eight seasons (2014-2021)...Packers players with connections to llinois include: DL Dean Lowry (Rockford, Northwestern), G/T Royce Newman (Nashville) and TE Robert Tonyan (McHenry)...Bears OL Lucas Patrick played for the Packers for six seasons (2016-21)...Bears LB Jack Sanborn attended the University of Wisconsin from 2018-2021...Bears WR Equanimeous St. Brown was drafted by the Packers in the sixth round in 2018 and played for the team in 2018 and 2020-21...Bears DL Mike Pennel Jr. played for the Packers from 2014-16... Packers offensive line coach Luke Butkus served as an offensive assistant/assistant offensive line coach for the Bears from 2007-09 and was an offensive line coach at the University of Illinois in 2012 and from 2016-18...Butkus, who attended Bloom Trail High School (Chicago Heights, III.), also was signed as a rookie free agent by the Bears in 2002 and is the nephew of Hall of Fame linebacker Dick Butkus...Packers defensive coordinator Joe Barry was born in Murphysboro, III. ...Packers tight ends coach John Dunn was a football assistant for the Bears in 2016 and an offensive assistant for the team in 2017...Packers defensive quality control coach Justin Hood was a graduate assistant for the University of Illinois from 2013-14...Bears offensive coordinator Luke Getsy was with the Packers as an offensive quality control coach from 2014-15, wide receivers coach from 2016-17, a quarterbacks coach in 2019 and the pass game coordinator/quarterbacks coach from 2020-21...Bears assistant tight ends coach Tim Zetts was an offensive quality control coach for Green Bay in 2021...Bears offensive quality control coach Omar Young was an offensive quality control coach for Green Bay from 2017-18...Packers head coach Matt LaFleur and Bears offensive line coach Chris Morgan coached on the staff together in Washington from 2011-13 and Atlanta from 2015-16...LaFleur also coached with Bears special teams coordinator Richard Hightower in Houston in 2008 and in Washington from 2010-13...Packers special teams coordinator Rich Bisaccia and Bears head coach Matt Eberflus coached together on the staff in Dallas from 2013-17...Packers defensive coordinator Joe Barry and Bears defensive coordinator Alan Williams were on the staff together in Tampa Bay in 2001...Packers defensive quality control coach Wendel Davis coached Bears LB Roquan Smith while serving as a defensive graduate assistant at Georgia during the 2016-17 seasons...Packers player personnel executive Lee Gissendaner played wide receiver at Northwestern from 1990-93...Packers president/CEO Mark Murphy was the athletic director at Northwestern from 2003-07...Bears DE Robert Quinn and Packers WR Randall Cobb played together in Dallas in 2019...Quinn also played with Packers WR Sammy Watkins for the Rams in 2017 when LaFleur was also with the Rams... Former college teammates include: Bears DB Eddie Jackson and Packers DL Jarran Reed (Alabama); Bears DL Angelo Blackson and Packers S Rudy Ford (Auburn); Bears BR David Montroanian John Statistics (Auburn); Bears RB David Montgomery and Packers WR Allen Lazard (Iowa State); Bears DB Jaylon Jones and Packers G/T Royce Newman (Mississippi); Bears QB Trevor Siemian and Packers DL Dean Lowry (Northwestern); Bears QB Justin Fields and Packers C/G Josh Myers (Ohio State); Bears DB Jaquan Brisker and Packers T Rasheed Walker (Penn State); Bears TE Trevon Wesco and Packers CB Rasul Douglas (West Virginia).

A LOOK AT THE SCHEDULE

DOPE SH

The Green Bay Packers' 2022 NFL schedule will feature 17 regular-season games and three preseason games. It is highlighted by five prime-time contests (subject to flexible scheduling) on the original schedule for the ninth straight year (2014-22), seven games against 2021 playoff teams and five contests versus division winners from last year.

- With the three-game preseason schedule implemented last season, the Packers will alternate between hosting one and two preseason games each year. This year, the Packers hosted only one preseason game and it was designated as the Packers Give Back Game, with a benefiting charity to be highlighted through the game and surrounding activities.
- The Packers opened the season at the Minnesota Vikings, marking the fourth straight year and the eighth time in the last 10 seasons that Green Bay has started the season on the road. It was also just the second time ever that Green Bay played at Minnesota in Week 1 (2020).
- Week 2 brings a division opponent at home for the fifth consecutive season when the Packers and Chicago Bears face off. The game will be played on Sunday night, marking the second straight year the home opener is in prime time and the 17th consecutive regular season that the Packers and Bears have squared off in a prime-time game.
- It is the third time in the last four seasons that Green Bay has opened up with two division opponents (2019-20).
- The Packers go back on the road in Week 3 as they travel to face the Tampa Bay Buccaneers, marking the third straight year that Green Bay opens the season with two of the first three games on the road.
- Week 4 brings the Packers back to Lambeau Field for a matchup with the New England Patriots. They have split the last two matchups (2014, 2018), with both teams winning at home.
- For the first time in franchise history, Green Bay will travel to London, where it will face off against the New York Giants in Week 5.
- The Packers return to the states to host the New York Jets in Week 6, marking the first time since 2010 that Green Bay plays both New York teams in the same season.
- The Packers finish October and start November with three straight road games, marking just the third time this century (2012 and 2016) that Green Bay plays three straight contests on the road. The Packers travel to play the Washington Commanders in Week 7, the Buffalo Bills in Week 8 and the Detroit Lions in Week 9. The Week 8 matchup is the first prime-time game between the Packers and Bills.
- Green Bay will return to Lambeau for back-to-back home games in Weeks 10-11, first hosting the Dallas Cowboys and then playing on Thursday night against the Tennessee Titans. It is the first time Green Bay will play an AFC opponent in a Thursday night contest.
- Weeks 12 and 13 will be on the road to end a run of a five road trips in seven games.

- The Packers first go east to play the Philadelphia Eagles in the first Sunday night matchup between the two teams and then travel to Chicago to take on the Bears.
- For the first time since 2014, Green Bay enters its bye (Week 14) after a road game. It is the latest bye ever for Green Bay, and it is just the fifth time since 1990 that the Packers have had a bye in Week 10 or later (Week 13 in 2021, Week 11 in 2019, Week 10 in 2012 and 2010).
- ▶ Green Bay will end the regular season with three of its last four at home for the first time since 2011.
- In Week 15, the Packers host the Los Angeles Rams on Monday Night Football, marking the latest MNF contest ever at Lambeau Field.
- For the second straight year and for the fourth time in franchise history, the Packers will play on Christmas. It will be the first time Green Bay will play on the road on the holiday, as it travels to Florida to face the Miami Dolphins.
- The Packers will finish the regular season the same way they started it, against two division opponents. Green Bay will end the regular season with back-toback NFC North games for the fifth time in the last seven seasons. It is the first time ever that Green Bay will play two regular-season home games in January.
- In Week 17, the Minnesota Vikings come to town and the regular season will end on either Saturday or Sunday with a visit from the Detroit Lions in Week 18.

A closer look at the 2022 opponents:

		Last Overall	Last Lambeau Field
Home Games	'21 Record	Meeting/Result	Meeting/Result
Bears	6-11	12/12/21, W, 45-30	12/12/21, W, 45-30
Patriots	10-7	11/4/18, L, 31-17	11/30/14, W, 26-21
New York Jets	4-13	12/23/18, W, 44-380T	9/14/14, W, 31-24
Cowboys	12-5	10/6/19, W, 34-24	10/16/16, L, 30-16
Titans	12-5	12/27/20, W, 40-14	12/27/20, W, 40-14
Los Angeles Rams	12-5	11/28/21, W, 36-28	11/28/21, W, 36-28
Vikings	8-9	1/2/22, W, 37-10	1/2/22, W, 37-10
Lions	3-13	1/9/22, L, 37-30	9/20/21, W, 35-17
Totals	67-68	(.496)	

		Last Overall		
Road Games	'21 Record	Meeting/Result		
Vikings	8-9	1/2/22, W, 37-10		
Buccaneers	13-4	1/24/21, L, 31-26		
New York Giants	4-13	12/1/19, W, 31-13		
Commanders	7-10	10/24/21, W, 24-10		
Bills	11-6	9/30/18, W, 22-0		
Lions	3-13	1/9/22, L, 37-30		
Eagles	9-8	12/6/20, W, 30-16		
Bears	6-11	12/12/21, W, 45-30		
Dolphins	9-8	11/11/18, W, 31-12		
Totals	70-82	(.519)		
Overall	137-150	(.477)		
+ – NFC Wild Card Playoff				
^ – NFC Divisional Playoff				
* – NFC Championship				

Last Meeting at Site/Result

11/21/21, L, 34-31 10/18/20, L, 38-10 12/1/19, W, 31-13 9/23/18, L, 31-17 12/14/14, L, 21-13 1/9/22, L, 37-30 11/28/16, W, 27-13 10/17/21, W 24-14 10/12/14, W, 27-14

CONSECUTIVE-SELLOUT STREAK

Due to health-and-safety concerns, the Packers made the decision to first not have fans at home games and then to sell a limited number tickets to a few home games in 2020 due to the pandemic, which put a pause to the franchise's sellout streak. The Packers were happy to welcome back full crowds for the 2021 season and after Week 17 against the Minnesota Vikings, the sellout streak moved to 357 regular-season games (not including replacement games).

- The league's longest-tenured stadium, Lambeau Field is hosting its 66th season of football in 2022. For the victory over Seattle in the Divisional round of the 2019 playoffs, 78,998 Packers fans filled Lambeau Field for the second-highest paid attendance in stadium history (79,704 in the Divisional round of the 2014 playoffs versus Dallas).
- Across American professional sports, only Boston's Fenway Park (1912) and Chicago's Wrigley Field (1914) have longer tenures.

BREAKING DOWN THE ROSTER

The Packers enter Week 2 with a 53-man roster that is composed of 26 offensive players, 24 defensive players and three specialists.

- Of the 53 players on Green Bay's roster, 33 of them (62.3 percent) were draft picks of the Packers. Green Bay has 11 players that were drafted in the first round, including 10 that were selected by the Packers.
- Of the 11 first round draft picks on the roster, six (54.5 percent) of them went to school in Carolina or Georgia.
- Green Bay has eight players on the roster that began their careers as undrafted free agents.
- 37.7 percent of the players (20 of 53) on Green Bay's roster entered the league as a sixth-round or seventhround pick or as an undrafted player.
- Of the 53 players on the roster, 43 of them (81.1 percent) are 28 years old or younger (as of Sept 11) and 24 players (45.3 percent) are 24 years old or younger.
- Of the 53 players on the roster, nine of them (17.0

PRONUNCIATION GUIDE

PLAYERS

Ramiz Ahmed	ruh-MEEZ ah-med
Jaire Alexander	ji-air
Adrian Amos	AY-miss
David Bakhtiari	bock-tee-R-ee
De'Vondre Campbell	duh-VONN-dray
Josiah Deguara	duh-gwa-rah
Romeo Doubs	DOBBS
Rasul Douglas	rah-sool
Kingsley Enagbare	ee-nag-BAR-ee
Travis Fulgham	full-gum
Tipa Galeai	tee-puh nah-lee-eye
La'Darius Hamilton	luh-DAIR-ee-us
Shemar Jean-Charles	john charles
Elgton Jenkins	EL-ton
Allen Lazard	luh-ZARD
Yosh Nijman	rhymes with Josh NY-man
Keisean Nixon	KEY-shawn

percent) played collegiately outside of the "Power Five" conferences (ACC, Big 10, Big 12, Pac-12 and SEC).

Georgia has the most players (six) from the same state with California (five) slightly behind it.

GREEN BAY'S ROSTER	
BY AGE (as of Sept. 11) 21-24 25-28 29-32	24 players 19 players 7 players
33-plus	3 players
<u>BY EXPERIENCE</u> R-1 2-3 4-5 6-9 10-plus	13 players 16 players 8 players 11 players 5 players
<u>BY DRAFT ROUND</u> 1st 2nd/3rd 4th/5th 6th/7th Undrafted	11 players 10 players 12 players 12 players 8 players
BY COLLEGIATE CONFERENCE ACC SEC Big Ten Pac-12 Mountain West Big 12 NCAA Division I FCS Conference USA America Sun Belt	13 players 12 players 10 players 7 players 4 players 2 players 2 players 1 player 1 player 1 player

arran ReedJAIR-in
Kiondre Thomaskee-ON-dray
Robert TonyanTUN-yin
Samori ToureSamori Toure
uwann Winfree juh-wann

COACHES/FRONT OFFICE

Rich Bisaccia bis-SOTCH-ee-uh
Tom Clements KLEMM-ints
Wendel Davis WEN-del
Ryan Downard DOWN-erd
Brian Gutekunst
Matt LaFleur la-flew-er
Mark Lovatluh-VOTT
Ryan Mahaffeymuh-HAFF-ee
Kirk Olivadottiah-luh-vuh-DOT-ee
Jason Rebrovichreb-row-vitch
Adam StenavichSTEN-uh-vitch

BRIAN GUTEKUNST INTERVIEWS

 One-on-one interviews with Gutekunst should be arranged through Jason Wahlers (920-569-7210).

MATT LaFLEUR PRESS CONFERENCES

- During the regular season, LaFleur generally will be available in-person to media in the media auditorium on Monday, Wednesday, Thursday, Friday and after games.
- ▶ One-on-one interviews with LaFleur should be arranged through Jason Wahlers (920-569-7210).

PLAYER INTERVIEWS

HE DOPE SH

- During the regular season, players on the active roster will be availble in-person to media in the locker room generally on Monday, Wednesday, Thursday, Friday and following games.
- All interviews with players on the practice squad or injured reserve need to be requested and approved through the communications department.
- At the conclusion of all games, players will be made available following the NFL's standard "cooling-off" period.
- Any requests to interview players other than on the aforementioned days should be directed to a member of the Packers' communications department.

ASSISTANT COACH AVAILABILITY

- Coordinators Adam Stenavich (offense), Joe Barry (defense) and Rich Bisaccia (special teams) – will continue to serve as primary spokesmen in their respective areas.
- During the regular season, coordinators will be available in-person to a limited number of media in the media auditorium once a week. Offensive and defensive position coaches generally will be available inperson. Specific availability will be included in our weekly advisory.
- Following games, LaFleur will be the only coach available to the media.
- Position coaches are available for questions on specific players and their position group only. Broader interview topics need to be directed to the respective coordinators.
- No assistant coach should be contacted directly by telephone (at his desk, home or on his cell phone), or by email. All interviews must be arranged through the communications department.
- Sarah Quick (920-569-7213) serves as the primary contact for assistant coaches. In her absence, feel free to contact another member of the communications staff.

PRACTICE ACCESS, PHOTOGRAPHY AND SOCIAL-MEDIA GUIDELINES

- During the regular season, practices will be open to local media who regularly cover the team for designated periods during the beginning of each session. Also as in prior years, photo/video opportunities will be limited to the beginning portions of practice.
- The team reserves the right to limit photography/ video to certain periods for competitive reasons. This restriction applies to both training-camp and regularseason practices.
- During practice periods in which B-roll and still photography are NOT permitted, the media may not utilize camera phones, either. The communications staff will alert the media of the permissible "shooting" periods before and during each practice.
- Video of practice or press conferences by an individual

or media outlet can be posted on social-media sites in compliance with the NFL online-content policy.

- No live-streaming or live broadcast of practice or press conferences or open locker room is permitted by an individual or media outlet at any time on any platform.
- NO entries about specific schemes, personnel groupings or anything that might be related in any way to game planning. If you have ANY questions about this, please ask a member of the Packers' communications staff before posting.
- NO entries regarding "football communications," including specific exchanges between coaches and players that might be overheard. Acknowledgement that the conversation occurred is acceptable, but we ask that the details of the conversation be withheld.
- NO detailed speculation as to the potential nature or severity of an injury. Once again, acknowledging that an injury occurred and providing general details (i.e., "right leg ..." or "left wrist ...") is permitted, but anything beyond that would be purely speculative and possibly inaccurate.
- Media are NOT permitted to photograph or shoot b-roll of injured players rehabbing on the practice field.
- Photographers (video and still) are asked to avoid filming, photographing, printing and/or airing any shots of any injury situation, while the injury occurs, while trainers attend to/treat the injured player, and while the player is leaving the field, either on his own or with aid. This includes minor injuries.

ONLINE-CONTENT POLICY

Accredited Organizations may supplement its traditional media distribution platform (e.g., newspaper, television, radio) with other new media distribution platforms that it controls (e.g., websites, official social media accounts, applications, podcasts), provided that, with respect to such new media distribution platforms: (i) any use of film or video or digital still images is limited to a reasonable amount or number (as applicable), and used only to illustrate or support news and editorial coverage of the Game or Event (as opposed to use in connection with or on commercial products (e.g., apparel, posters, commemorative programs, or other types of souvenir or other merchandise, or sponsored content) purposes; (ii) any use of film or video or digital still images is not used to create Simulated Video of game action; (iii) no video of game action is used (except that, if the Accredited Organization is a television broadcaster. Game or Event highlights may be shown as part of a single, non-archived, online "simulcast" of any regularly scheduled television news programming the Accredited Organization may broadcast, provided it adheres to the limits on such broadcasts set forth below); and (iv) use of non-game audio and video content obtained as a result of credentialed card access (e.g., press conferences, training camp, practice and/or interviews at NFL venues or events): (1) must be limited to 90 seconds maximum per day (180 seconds maximum -- 90 seconds per Member Club -- in two-Member Club markets), (2) may not be posted or streamed "live" or in real time in any form or medium and may not be archived (i.e., made available for on-demand public access for more than 24 hours after posting, etc.), (3) may appear only in an editorial context (i.e., no sponsorship, merchandising or advertising integrated with or around the content. including digital advertising, etc.), and (4) must be accompanied by links back to NFL.com and to the applicable Member Club's web site.

THE DOPE SHEET

INJURY INFORMATION

All injury information will be issued by Head Coach Matt LaFleur. Please do not address injury questions to another coach or staff member.

CELL PHONES

The team does not tolerate cell-phone distractions at practice. Please set all phones to off or vibrate. Phone conversations are strongly discouraged, but if necessary, should be conducted well away from the field.

POOL REPORTER

As assigned by the Professional Football Writers of America (PFWA), the Green Bay pool reporter for the 2021 season is Rob Demovsky of ESPN.com. Pete Dougherty of the Green Bay Press-Gazette is the alternate.

MISCELLANEOUS

- All items brought to practice (cameras, bags, tripods, equipment, etc.) should be stored against the wall, away from the field, for safety reasons.
- Food is not allowed during practice.
- Any equipment not stored should be held at all times; when avoiding oncoming action, it is important that anything in your possession moves as you move.
- No players or coaches may be actively engaged in conversation or interviewed while practice is in progress.

CREDENTIALS

All credential requests may be requested through Sarah Quick, assistant director of communications, via email: quicks@packers.com. Credentials will not be mailed, unless the requesting outlet provides a Federal Express or UPS number, and if scheduled in advance, should be picked up in person at the Packers' corporate offices, located in the Lambeau Field Atrium. Credentials not obtained prior to gameday will be left at Media Will Call on the south side of the stadium near the Invisalign Gate. Media Will Call opens three hours prior to kickoff.

PHOTO CREDENTIALS

Photo credentials will not be issued to freelance photographers unless on a specific assignment from an accredited organization. Credentials are not provided to "grips" due to space limitations.

GAME-CREDENTIAL DEADLINES

- Following are credential application deadlines for the Packers' regular-season games. All written requests should be directed to Sarah Quick via email at quicks@ packers.com.
- vs. Chicago Bears Wednesday, Sept. 14 by 5 p.m.
- ▶ at Tampa Bay Bucs Monday, Sept. 19 by 10 a.m.
- ▶ vs. New England Patriots Wednesday, Sept. 28 by 5 p.m.
- vs. New York Giants (London) apply through NFLcommunications.com.
- vs. New York Jets Wednesday, Oct. 12 by 5 p.m.
- ▶ at Washington Commanders Monday, Oct. 17 by 10 a.m.
- ▶ at Buffalo Bills Monday, Oct. 24 by 10 a.m.
- ▶ at Detroit Lions Monday, Oct. 31 by 10 a.m.
- vs. Dallas Cowboys Wednesday, Nov. 9 by 5 p.m.
- vs. Tennessee Titans Monday, Nov. 14 by 5 p.m.
- ▶ at Philadelphia Eagles Monday, Nov. 21 by 10 a.m.
- ▶ at Chicago Bears Monday, Nov. 28 by 10 a.m.
- ▶ vs. Los Angeles Rams Wednesday, Dec. 14 by 5 p.m.
- ▶ at Miami Dolphins Monday, Dec. 19 by 10 a.m.
- ▶ vs. Minnesota Vikings Wednesday, Dec. 28 by 5 p.m.
- vs. Detroit Lions Tuesday, Jan. 3 by 5 p.m.

PACKERS IN WEEKLY 2022 TEAM RANKINGS

ROSTER/ALPHABETICAL

						in a start st Start start sta			
NO.	NAME	POS		WT	DOB	EXP	COLLEGE	HOMETOWN	HOW ACQ
23 31	Alexander, Jaire Amos, Adrian	CB S	5-10	196 214	2/9/1997 4/29/1993	5 8	Louisville Penn State	Charlotte, N.C. Baltimore, Md.	D1-18 UFA (Chi.)-19
69	Bakhtiari, David	ъ Т	6-4	310	4/29/1993 9/30/1991	0 10	Colorado	San Mateo, Calif.	D4a-13
59	Campbell, De'Vondre	LB	6-3	232	7/1/1993	7	Minnesota	Fort Myers, Fla.	FA-21
24	Carpenter, Tariq	S	6-3	230	12/28/1998	R	Georgia Tech	Ludowici, Ga.	D7a-22
97	Clark, Kenny	DL	6-3	314	10/4/1995	7	UCLA	Rialto, Calif.	D1-16
18	Cobb, Randall		5-10		8/22/1990	12	Kentucky	Alcoa, Tenn.	T-21 (Hou.)
56 2	Coco, Jack Crosby, Mason	LS K	6-1	248 207	10/9/1998 9/3/1984	R 16	Georgia Tech Colorado	Johns Creek, Ga. Georgetown, Texas	FA-22 D6c-07
84	Davis, Tyler	TE	6-4	252	4/2/1997	3	Georgia Tech	North Bellmore, N.Y.	FA-21 (PS-Ind.)
81	Deguara, Josiah	TE	6-2	238	2/14/1997	3	Cincinnati	Folsom, Calif.	D3-20
28	Dillon, AJ	RB	6-0	247	5/2/1998	3	Boston College	Groton, Mass.	D2-20
87	Doubs, Romeo	WR		204	4/13/2000	R	Nevada	Los Angeles, Calif.	D4a-22
29 55	Douglas, Rasul Enagbare, Kingsley	CB LB	6-2 6-4	209 258	8/29/1994 1/18/2000	6 R	West Virginia South Carolina	East Orange, N.J. Atlanta, Ga.	FA-21 (PS-Ari.) D5-22
99	Ford, Jonathan	DI	6-5	338	9/29/1998	R	Miami (Fla.)	Fort Lauderdale, Fla.	D3-22 D7h-22
20	Ford, Rudy	S	6-0	210	1/11/1994	6	Auburn	New Hope, Ala.	FA-22
40	Galeai, Tipa	LB	6-5	229	2/26/1997	2	Utah State	Euless, Texas	FA-20
53	Garvin, Jonathan	LB	6-4	257	7/28/1999	3	Miami (Fla.)	Lake Worth, Fla.	D7b-20
52	Gary, Rashan	LB	6-5	277	12/3/1997	4	Michigan	Paramus, N.J.	D1a-19
67 22	Hanson, Jake Jean-Charles, Shemar	C CB	6-4 5-10		4/29/1997 6/20/1998	2 2	Oregon Appalachian State	Eureka, Calif. Miramar, Fla.	D6b-20 D5b-21
74	Jenkins, Elaton	G/T	6-5	311	12/26/1995	4	Mississippi State	Clarksdale. Miss.	D2-19
33	Jones, Aaron	RB	5-9	208	12/2/1994	6	Texas-El Paso	El Paso, Texas	D5b-17
72	Jones, Caleb	Т	6-9	370	2/10/1999	R	Indiana	Indianapolis, Ind.	FA-22
13	Lazard, Allen	WR		227	12/11/1995	4	Iowa State	Urbandale, Iowa	FA-18 (PS-Jax.)
6	Leavitt, Dallin	S	5-10	195 267	8/8/1994	4	Utah State	Portland, Ore.	FA-22
89 10	Lewis, Marcedes Love, Jordan	TE QB	6-6 6-4	267	5/19/1984 11/2/1998	17 3	ULLA Utah State	Long Beach, Calif. Bakersfield, Calif.	FA-18 D1-20
94	Lowry, Dean	DL	6-6	296	6/9/1994	7	Northwestern	Rockford, III.	D4b-16
58	McDuffie, Isaiah	LB	6-1	227	7/21/1999	2	Boston College	Buffalo, N.Y.	D6b-21
71	Myers, Josh	C/G	6-5	310	7/16/1998	2	Ohio State	Miamisburg, Ohio	D2-21
70	Newman, Royce	G/T		310	8/17/1997	2	Mississippi	Nashville, III.	D4-21
73 25	Nijman, Yosh Nixon, Keisean	T CB	6-7 5-10	314	1/2/1996 6/22/1997	3 4	Virginia Tech South Carolina	Maplewood, N.J. Compton, Calif.	FA-19 FA-22
16	O'Donnell, Pat	P	6-4	200	2/22/1991	9	Miami (Fla.)	Lake Worth, Fla.	UFA (Chi.)-22
90	Reed, Jarran	DL	6-3	307	12/16/1992	7	Alabama	Goldsboro, N.C.	UFA (KC)-22
75	Rhyan, Sean	T/G		321	9/15/2000	R	UCLA	San Juan Capistrano, Calif.	D3-22
12	Rodgers, Aaron	QB	6-2	225	12/2/1983	18	California	Chico, Calif.	D1-05
8 76	Rodgers, Amari	WR G	5-9 6-4	212 307	9/23/1999	2 3	Clemson	Knoxville, Tenn.	D3-21
26	Runyan, Jon Savage, Darnell	S	5-11		8/8/1997 7/30/1997	3 4	Michigan Maryland	Philadelphia, Pa. Bear. Del.	D6a-20 D1b-19
93	Slaton, T.J.	DL	6-4	330	10/3/1997	2	Florida	Plantation, Fla.	D5a-21
91	Smith, Preston	LB	6-5	265	11/17/1992	8	Mississippi State	Stone Mountain, Ga.	UFA (Was.)-19
21	Stokes, Eric	CB	6-0	194	3/1/1999	2	Georgia	Covington, Ga.	D1-21
50 85	Tom, Zach	OL TF	6-4 6-5	304 240	3/26/1999 4/30/1994	R 5	Wake Forest Indiana State	Baton Rouge, La.	D4b-22 FA-17
83	Tonyan, Robert Toure, Samori	WR		240 191	3/24/1998	B	Nebraska	McHenry, III. Portland, Ore.	D7d-22
7	Walker, Quay	LB	6-4	241	5/8/2000	R	Georgia	Cordele, Ga.	D1a-22
63	Walker, Rasheed	T	6-6	324	2/13/2000	R	Penn State	Waldorf, Md.	D7c-22
11	Watkins, Sammy	WR	•••	211	6/14/1993	9	Clemson	Fort Myers, Fla.	UFA (Bal.)-22
9	Watson, Christian	WR		208	5/12/1999	R	North Dakota State	Tampa, Fla.	D2-22
95	Wyatt, Devonte	DL	6-3	304	3/31/1998	R	Georgia	Decatur, Ga.	D1b-22
Injured 51	Reserve (1) Barnes, Krys	LB	6.0	229	4/2/1998	3	UCLA	Bakersfield, Calif.	FA-20
51	Dailles, Kiys	LD	0-2	229	4/2/1990	3		bakershelu, Galli.	FA=20
Drastia	e Squad (15)						-		
34	Abernathy, Micah	S	6-0	195	2/10/1997	1	Tennessee	Norcross, Ga.	FA-22
45	Ahmed, Ramiz	ĸ		182	7/27/1995	1	Nevada	Las Vegas, Nv.	FA-22
80	Beyer, Shaun	TE	6-5	250	11/11/1996	R	Iowa	Cedar Rapids, Iowa	FA-22
19	Etling, Danny	QB	6-3	220	7/22/1994	1	Louisiana State	Terre Haute, Ind.	FA-21
41 86	Franklin, Benjie	CB WR	6-0 6-2	172 211	10/22/1996 9/13/1995	R 3	Tarleton State Old Dominion	Houston, Texas Ashburn, Va.	FA-22
86 39	Fulgham, Travis Goodson, Tyler	RB	6-2 5-9	211 197	9/13/1995	3 R	lowa	Asnburn, va. Suwanee, Ga.	W-22 (Den.) FA-22
54	Hamilton, La'Darius	LB	6-2		1/18/1998	2	North Texas	Corrigan, Texas	FA-22 (PS-TB)
96	Heflin, Jack	DL	6-3	304	3/8/1998	2	Iowa	Prophetstown, III.	FA-21
49	Jones, Kobe	LB	6-3	255	5/10/1998	1	Mississippi State	Starkville, Miss.	FA-22
98	Slayton, Chris	DL	6-4	307	8/6/1996	1	Syracuse	Crete, III.	W-21 (SF)
27 43	Taylor, Patrick	RB	6-2 6-0	217 185	4/29/1998 2/7/1998	2	Memphis Kansas State	Humble, Texas	FA-20
43 57	Thomas, Kiondre Wilborn, Ray	CB LB	6-0 6-3	230	2/7/1998 4/1/1997	1	Ball State	Fort Smith, Ark. Lansing, Mich.	FA-22 FA-21
88	Winfree, Juwann	WR		210	9/4/1996	3	Colorado	Englewood, N.J.	FA-20
							_	• · ·	
	e/PUP (1)						-		
32	Hill, Kylin	RB	5-10	214	8/18/1998	2	Mississippi State	Columbus, Miss.	D7-21

ROSTER/NUMERICAL

						1991) - I			
<mark>NO.</mark> 2	NAME Mason Crosby	POS K	HT 6-1	WT 207	DOB 9/3/1984	EXP 16	COLLEGE Colorado	HOMETOWN Georgetown, Texas	HOW ACQ D6c-07
6	Dallin Leavitt	S		195	9/3/1964 8/8/1994	4	Utah State	Portland, Ore.	FA-22
7	Quay Walker	LB	6-4	241	5/8/2000	Ŕ	Georgia	Cordele, Ga.	D1a-22
8	Amari Rodgers	WR	5-9	212	9/23/1999	2	Clemson	Knoxville, Tenn.	D3-21
9	Christian Watson	WR	6-4	208	5/12/1999	R	North Dakota State	Tampa, Fla.	D2-22
10 11	Jordan Love Sammy Watkins	QB WB	6-4 6-1	219 211	11/2/1998 6/14/1993	3	Utah State Clemson	Bakersfield, Calif. Fort Myers, Fla.	D1-20 UFA (Bal.)-22
12	Aaron Rodgers	QB	6-2	225	12/2/1983	18	California	Chico, Calif.	D1-05
13	Allen Lazard	ŴŔ	6-5	227	12/11/1995	4	Iowa State	Urbandale, Iowa	FA-18 (PS-Jax.)
16	Pat O'Donnell	Р	6-4		2/22/1991	9	Miami (Fla.)	Lake Worth, Fla.	UFA (Chi.)-22
18	Randall Cobb	WR			8/22/1990	12	Kentucky	Alcoa, Tenn.	T-21 (Hou.)
20 21	Rudy Ford Eric Stokes	S CB		210 194	1/11/1994 3/1/1999	6 2	Auburn Georgia	New Hope, Ala. Covington, Ga.	FA-22 D1-21
22	Shemar Jean-Charles	CB	5-10		6/20/1998	2	Appalachian State	Miramar. Fla.	D5b-21
23	Jaire Alexander		5-10		2/9/1997	5	Louisville	Charlotte, N.C.	D1-18
24	Tariq Carpenter	S		230	12/28/1998	R	Georgia Tech	Ludowici, Ga.	D7a-22
25 26	Keisean Nixon	CB S	5-10 5-11		6/22/1997 7/30/1997	4 4	South Carolina	Compton, Calif.	FA-22 D1b-19
26	Darnell Savage AJ Dillon	RB		247	5/2/1997	4 3	Maryland Boston College	Bear, Del. Groton, Mass.	D10-19 D2-20
29	Rasul Douglas	CB	6-2	209	8/29/1994	6	West Virginia	East Orange, N.J.	FA-21 (PS-Ari.)
31	Adrian Amos	S	6-0	214	4/29/1993	8	Penn State	Baltimore, Md.	UFA (Chi.)-19
33	Aaron Jones	RB	5-9	208	12/2/1994	6	Texas-El Paso	El Paso, Texas	D5b-17
40	Tipa Galeai	LB	6-5	229	2/26/1997	2	Utah State	Euless, Texas	FA-20
50 52	Zach Tom Rashan Gary	OL LB	6-4 6-5	304 277	3/26/1999 12/3/1997	R 4	Wake Forest Michigan	Baton Rouge, La. Paramus, N.J.	D4b-22 D1a-19
52	Jonathan Garvin	LB	6-3 6-4	257	7/28/1997	4	Miami (Fla.)	Lake Worth. Fla.	D7b-20
55	Kingsley Enagbare	LB	6-4	258	1/18/2000	Ř	South Carolina	Atlanta, Ga.	D5-22
56	Jack Coco	LS	6-2	248	10/9/1998	R	Georgia Tech	Johns Creek, Ga.	FA-22
58	Isaiah McDuffie	LB	6-1	227 232	7/21/1999	2	Boston College	Buffalo, N.Y.	D6b-21
59 63	De'Vondre Campbell Rasheed Walker	LB T	6-3 6-6	232 324	7/1/1993 2/13/2000	7 R	Minnesota Penn State	Fort Myers, Fla. Waldorf, Md.	FA-21 D7c-22
67	Jake Hanson	ċ	6-4	296	4/29/1997	2	Oregon	Eureka, Calif.	D70-22 D6b-20
69	David Bakhtiari	Ť	6-4	310	9/30/1991	10	Colorado	San Mateo, Calif.	D4a-13
70	Royce Newman	G/T	6-5	310	8/17/1997	2	Mississippi	Nashville, III.	D4-21
71	Josh Myers	C/G	6-5	310	7/16/1998	2	Ohio State	Miamisburg, Ohio	D2-21
72 73	Caleb Jones Yosh Nijman	T	6-9 6-7	370 314	2/10/1999 1/2/1996	R 3	Indiana Virginia Tech	Indianapolis, Ind. Maplewood, N.J.	FA-22 FA-19
74	Elgton Jenkins	G/T	6-5	311		4	Mississippi State	Clarksdale, Miss.	D2-19
75	Sean Rhyan	T/G	6-5	321	9/15/2000	R	UCLA	San Juan Capistrano, Calif.	D3-22
76	Jon Runyan	G	6-4	307	8/8/1997	3	Michigan	Philadelphia, Pa.	D6a-20
81	Josiah Deguara	TE	6-2	238	2/14/1997	3	Cincinnati	Folsom, Calif.	D3-20
83 84	Samori Toure Tyler Davis	WR TE	6-1 6-4	191 252	3/24/1998 4/2/1997	R 3	Nebraska Georgia Tech	Portland, Ore. North Bellmore, N.Y.	D7d-22 FA-21 (PS-Ind.)
85	Robert Tonyan	TE	6-5	240	4/2/199/ 4/30/1994	5	Indiana State	McHenry, III.	FA-21 (F3-IIIU.) FA-17
87	Romeo Doubs	WR	6-2	204	4/13/2000	Ř	Nevada	Los Angeles, Calif.	D4a-22
89	Marcedes Lewis	TE	6-6	267	5/19/1984	17	UCLA	Long Beach, Calif.	FA-18
90 91	Jarran Reed	DL	6-3 6-5	307 265	12/16/1992	7 8	Alabama	Goldsboro, N.C.	UFA (KC)-22
93	Preston Smith T.J. Slaton	DL	6-5 6-4	265 330	11/17/1992 10/3/1997	8 2	Mississippi State Florida	Stone Mountain, Ga. Plantation, Fla.	UFA (Was.)-19 D5a-21
94	Dean Lowry	DL	6-6	296	6/9/1994	7	Northwestern	Rockford, III.	D4b-16
95	Devonte Wyatt	DL	6-3	304	3/31/1998	R	Georgia	Decatur, Ga.	D1b-22
97	Kenny Clark	DL	6-3	314	10/4/1995	7	UCLĂ	Rialto, Calif.	D1-16
99	Jonathan Ford	DL	6-5	338	9/29/1998	R	Miami (Fla.)	Fort Lauderdale, Fla.	D7b-22
Injured F	Reserve (1)						-		
51	Krys Barnes	LB	6-2	229	4/2/1998	3	UCLA	Bakersfield, Calif.	FA-20
	Squad (15)	OP	6.0	220	7/00/1004	4	Louisiana Stata	Terre Haute Ind	E4 04
19 27	Danny Etling Patrick Taylor		6-3 6-2		7/22/1994 4/29/1998	1 2	Louisiana State Memphis	Terre Haute, Ind. Humble, Texas	FA-21 FA-20
34	Micah Abernathy	S	6-0	195	2/10/1997	1	Tennessee	Norcross, Ga.	FA-20
39	Tyler Goodson	RB	5-9	197	11/10/2000	R	Iowa	Suwanee, Ga.	FA-22
41	Benjie Franklin	CB		172	10/22/1996	R	Tarleton State	Houston, Texas	FA-22
43 45	Kiondre Thomas	CB K		185 182	2/7/1998 7/27/1995	1	Kansas State Nevada	Fort Smith, Ark.	FA-22
45 49	Ramiz Ahmed Kobe Jones	K LB	5-11 6-3	182 255	7/27/1995 5/10/1998	1	Nevada Mississippi State	Las Vegas, Nv. Starkville, Miss.	FA-22 FA-22
49 54	La'Darius Hamilton	LB	6-2	261	1/18/1998	2	North Texas	Corrigan, Texas	FA-21 (PS-TB)
57	Ray Wilborn	LB	6-3	230	4/1/1997	1	Ball State	Lansing, Mich.	FA-21
80	Shaun Beyer	TE	6-5	250	11/11/1996	R	Iowa	Cedar Rapids, Iowa	FA-22
86	Travis Fulgham	WR	6-2	211	9/13/1995	3	Old Dominion	Ashburn, Va.	W-22 (Den.)
88 96	Juwann Winfree Jack Heflin	WR DL	6-1 6-3	210 304	9/4/1996 3/8/1998	3 2	Colorado Iowa	Englewood, N.J. Prophetstown, III.	FA-20 FA-21
98	Chris Slayton	DL	6-4	304	8/6/1996	1	Syracuse	Crete, III.	W-21 (SF)
Reserve, 32	/PUP (1) Kylin Hill	RB	5-10	214	8/18/1998	2	Mississippi State	Columbus, Miss.	D7-21
52		110	0.10	214	3/10/1330	-	moorooppi orare	Joiumbus, 19155.	01-21

					- 4055		State Hart		
			R	DSI	FEF	R/F	POSITION	AL	
NO.	NAME	POS.	HT.	WT.	AGE	EXP.	COLLEGE	HOMETOWN	HOW ACQ.
					QUA	RTE	RBACKS (2)		
10	Jordan Love	QB	6-4	219	23	3	Utah State	Bakersfield, Calif.	D1-20
12	Aaron Rodgers	QB	6-2	225	38	18	California	Chico, Calif.	D1-05
28	AJ Dillon	RB	6-0	247	24	ININC 3	BACKS (2) Boston College	Croton Maga	D2-20
28 33	AJ Dillon Aaron Jones	RB	5-9	247	24 27	6	Texas-El Paso	Groton, Mass. El Paso, Texas	D2-20 D5b-17
							CEIVERS (7)		
8	Amari Rodgers	WR	5-9	212	22	2	Clemson	Knoxville, Tenn.	D3-21
9	Christian Watson	WR	6-4	208	23	R	North Dakota State	Tampa, Fla.	D2-22
11 13	Sammy Watkins Allen Lazard	WR WR	6-1 6-5	211 227	29 26	9 4	Clemson Iowa State	Fort Myers, Fla. Urbandale, Iowa	UFA (Bal.)-22
18	Randall Cobb	WR	5-10	192	32	12	Kentucky	Alcoa, Tenn.	FA-18 (PS-Jax.) T-21 (Hou.)
83	Samori Toure	WR	6-1	191	24	R	Nebraska	Portland, Ore.	D7d-22
87	Romeo Doubs	WR	6-2	204	22	R	Nevada	Los Angeles, Calif.	D4a-22
							ENDS (4)		
81	Josiah Deguara	TE	6-2	238	25	3	Cincinnati	Folsom, Calif.	D3-20
84 85	Tyler Davis Robert Tonyan	TE TE	6-4 6-5	252 240	25 28	3 5	Georgia Tech Indiana State	North Bellmore, N.Y. McHenry, III.	FA-21 (PS-Ind.) FA-17
89	Marcedes Lewis	TE	6-6	267	38	17	UCLA	Long Beach, Calif.	FA-18
					OFF	ENSI	/E LINE (11)		
50	Zach Tom	OL	6-4	304	23	R	Wake Forest	Baton Rouge, La.	D4b-22
63	Rasheed Walker	T	6-6	324	22	R	Penn State	Waldorf, Md.	D7c-22
67 69	Jake Hanson David Bakhtiari	C T	6-4 6-4	296 310	25 30	2 10	Oregon Colorado	Eureka, Calif. San Mateo, Calif.	D6b-20 D4a-13
70	Royce Newman	G/T	6-5	310	25	2	Mississippi	Nashville, III.	D4a-13 D4-21
71	Josh Myers	C/G	6-5	310	24	2	Ohio State	Miamisburg, Ohio	D2-21
72	Caleb Jones	Т	6-9	370	23	R	Indiana	Indianapolis, Ind.	FA-22
73 74	Yosh Nijman	Т G/Т	6-7 6-5	314 311	26 26	3 4	Virginia Tech	Maplewood, N.J.	FA-19
74 75	Elgton Jenkins Sean Rhyan	T/G	6-5	321	20	4 R	Mississippi State UCLA	Clarksdale, Miss. San Juan Capistrano, Calif.	D2-19 D3-22
76	Jon Runyan	G	6-4	307	25	3	Michigan	Philadelphia, Pa.	D6a-20
					LI	IEBA	CKERS (8)		
7	Quay Walker	LB	6-4	241	22	R	Georgia	Cordele, Ga.	D1a-22
40 52	Tipa Galeai	LB LB	6-5 6-5	229 277	25 24	2 4	Utah State	Euless, Texas	FA-20
52 53	Rashan Gary Jonathan Garvin	LB	6-4	257	24	4	Michigan Miami (Fla.)	Paramus, N.J. Lake Worth, Fla.	D1a-19 D7b-20
55	Kingsley Enagbare	LB	6-4	258	22	R	South Carolina	Atlanta, Ga.	D5-22
58	Isaiah McDuffie	LB	6-1	227	23	2	Boston College	Buffalo, N.Y.	D6b-21
59	De'Vondre Campbell	LB LB	6-3 6-5	232 265	29 29	7 8	Minnesota	Fort Myers, Fla.	FA-21
91	Preston Smith	LB	0-0				Mississippi State	Stone Mountain, Ga.	UFA (Was.)-19
6	Dallin Leavitt	S	5-10	195	28	4	E BACKS (10) Utah State	Portland, Ore,	FA-22
20	Rudy Ford	S	6-0	210	28	6	Auburn	New Hope, Ala.	FA-22
21	Eric Stokes	CB	6-0	194	23	2	Georgia	Covington, Ga.	D1-21
22	Shemar Jean-Charles	CB	5-10 5-10	184	24 25	2	Appalachian State	Miramar, Fla.	D5b-21
23 24	Jaire Alexander Tarig Carpenter	CB S	5-10 6-3	196 230	25 23	5 R	Louisville Georgia Tech	Charlotte, N.C. Ludowici, Ga.	D1-18 D7a-22
24 25	Keisean Nixon	CB	5-10	200	25	4	South Carolina	Compton, Calif.	FA-22
26	Darnell Savage	S	5-11	198	25	4	Maryland	Bear, Del.	D1b-19
29	Rasul Douglas	CB	6-2	209	28	6	West Virginia	East Orange, N.J.	FA-21 (PS-Ari.)
31	Adrian Amos	S	6-0	214	29	8	Penn State	Baltimore, Md.	UFA (Chi.)-19
90	Jarran Reed	DL	6-3	307	29	ENSI 7	VE LINE (6) Alabama	Goldsboro, N.C.	UFA (KC)-22
90 93	T.J. Slaton	DL	6-4	330	24	2	Florida	Plantation, Fla.	D5a-21
94	Dean Lowry	DL	6-6	296	28	7	Northwestern	Rockford, III.	D4b-16
95	Devonte Wyatt	DL	6-3	304	24	R	Georgia	Decatur, Ga.	D1b-22
97 99	Kenny Clark Jonathan Ford	DL DL	6-3 6-5	314 338	26 23	7 R	UCLA Miami (Fla.)	Rialto, Calif. Fort Lauderdale, Fla.	D1-16 D7b-22
33	Jonaman i Ulu	DL	00	000			LISTS (3)	i oit Laudorudic, Ha.	010-22
2	Mason Crosby	К	6-1	207	38	16	Colorado	Georgetown, Texas	D6c-07
16	Pat O'Donnell	Р	6-4	220	31	9	Miami (Fla.)	Lake Worth, Fla.	UFA (Chi.)-22
56	Jack Coco	LS	6-2	248	23	R	Georgia Tech	Johns Creek, Ga.	FA-22

ROSTER/HOW BUILT

			COLLEGE FREE AGENTS			
YEAR	DRAFTEES (34)	FREE AGENTS (11)	(4)	TRADES/WAIVERS (1)	PRACTICE SQUAD (3)	SUP. DRAFT (0)
2005	QB A. Rodgers (1)					
2007 2013	K M. Crosby (6c)					
	T D. Bakhtiari (4a)					
2016	DL K. Clark (1) DL D. Lowry (4b)					
2017	RB A. Jones (5b)	TE R. Tonyan (FA-17)				
2018	CB J. Alexander (1)	TE M. Lewis (FA-18)			WR A. Lazard (FA-18 PS-Jax.)	
2019	LB R. Gary (1a) S D. Savage (1b) G/T E. Jenkins (2)	S A. Amos (UFA Chi. -19) LB P. Smith (UFA Was. -19)	T Y. Nijman (FA-19)			
2020	QB J. Love (1) RB A. Dillon (2) TE J. Deguara (3) G J. Runyan (6a) C J. Hanson (6b) LB J. Garvin (7b)		LB T. Galeai (FA-20)			
2021	CB E. Stokes (1) C/G J. Myers (2) WR A. Rodgers (3) G/T R. Newman (4) DL T. Slaton (5a) CB S. Jean-Charles (5b) LB I. McDuffie (6b)	LB D. Campbell (FA-21)		WR R. Cobb (T-21 Hou.)	TE T. Davis (FA-21 PS- Ind.) CB R. Douglas (FA-21 PS-Ari.)	
2022	LB Q. Walker (1a) DL D. Wyatt (1b) WR C. Watson (2) T/G S. Rhyan (3) WR R. Doubs (4a) OL Z. Tom (4b) LB K. Enagbare (5) S T. Carpenter (7a) DL J. Ford (7b) T R. Walker (7c) WR S. Toure (7d)	S R. Ford (FA-22) S D. Leavitt (FA-22) CB K. Nixon (FA-22) P P. O'Donnell (UFA Chi. -22) DL J. Reed (UFA KC -22) WR S. Watkins (UFA Bal22)	LS J. Coco (FA-22) T C. Jones (FA-22)			

DEPTH CHART

Unofficial, Sept. 13, 2022

				OFFENSE		
WR:	13	Allen Lazard	<u>87</u>	Romeo Doubs		
WR:	11	Sammy Watkins	<u>9</u>	Christian Watson		
LT:	69	David Bakhtiari	73	Yosh Nijman	<u>72</u>	Caleb Jones
LG:	76	Jon Runyan	<u>50</u>	Zach Tom		
C:	71	Josh Myers	67	Jake Hanson		
RG:	70	Royce Newman	<u>75</u>	Sean Rhyan		
RT:	74	Elgton Jenkins	<u>63</u>	Rasheed Walker		
TE:	89	Marcedes Lewis	85	Robert Tonyan	81	Josiah Deguara
					84	Tyler Davis
WR:	18	Randall Cobb	8	Amari Rodgers	<u>83</u>	Samori Toure
QB:	12	Aaron Rodgers	10	Jordan Love		
RB:	33	Aaron Jones	28	AJ Dillon		
				DEFENSE		
DE:	94	Dean Lowry	<u>95</u>	Devonte Wyatt		
NT:	97	Kenny Clark	93	T.J. Slaton	<u>99</u>	Jonathan Ford
DE:	90	Jarran Reed	<u>95</u>	Devonte Wyatt		
OLB:	91	Preston Smith	53	Jonathan Garvin	40	Tipa Galeai
ILB:	59	De'Vondre Campbell	58	Isaiah McDuffie		
ILB:	<u>7</u>	Quay Walker	58	Isaiah McDuffie		
OLB:	52	Rashan Gary	<u>55</u>	Kingsley Enagbare		
CB:	23	Jaire Alexander	29	Rasul Douglas	22	Shemar Jean-Charles
CB:	21	Eric Stokes	25	Keisean Nixon		
S:	31	Adrian Amos	6	Dallin Leavitt	<u>24</u>	Tariq Carpenter
S:	26	Darnell Savage	20	Rudy Ford		
			SP	ECIAL TEAMS		
К:	2	Mason Crosby				
P:	16	Pat O'Donnell				
H:	16	Pat O'Donnell				
PR:	8	Amari Rodgers	18	Randall Cobb	<u>87</u>	Romeo Doubs
KR:	8	Amari Rodgers	25	Keisean Nixon		

56 Jack Coco ## Rookies are underlined ##

LS:

COACH LOCATIONS AT LAMBEAU FIELD

Coaches' Box: Ryan Downard (safeties), Ryan Mahaffey (assistant offensive line), Wendel Davis (defensive quality control), John Donovan (senior analyst), Ramsen Golpashin (offensive quality control), Justin Hood (defensive quality control), Connor Lewis (assistant quarterbacks) and Quinshon Odom (coaching assistant - minority fellowship).

Sideline: Joe Barry (defensive coordinator), Rich Bisaccia (special teams coordinator), Adam Stenavich (offensive coordinator), Chris Gizzi (strength & conditioning coordinator), Jerry Gray (defensive backs/ passing game coordinator), Jerry Montgomery (defensive line/running game coordinator), Jason Vrable (wide receivers/passing game coordinator), Luke Butkus (offensive line), Tom Clements (quarterbacks), John Dunn (tight ends), Kirk Olivadotti (inside linebackers), Jason Rebrovich (outside linebackers), Ben Sirmans (running backs), Byron Storer (assistant special teams) and Micheal Spurlock (special teams quality control).

GAME-BY-GAME STARTERS

					2022 F	REGULAR SEA	SON					
						OFFENSE						
DATE	OPPONENT	WR	LT	LG	C	RG	RT	TE	WR	QB	RB	TE
9/11	at Minnesota	S. Watkins	Y. Nijman	J. Runyan	J. Myers	J. Hanson	R. Newman	R. Tonyan	C. Watson	A. Rodgers	A. Jones	M. Lewis
9/18	Chicago											
9/25	at Tampa Bay											
10/2	New England											
10/9	N.Y. Giants											
10/16	N.Y. Jets											
10/23	at Washington											
10/30	at Buffalo											
11/6	at Detroit											
11/13	Dallas											
11/17	Tennessee											
11/27	at Philadelphia											
12/4	at Chicago											
12/19	L.A. Rams											
12/25	at Miami											
1/1	Minnesota											
1/8	Detroit											

					202	22 REGULA	R SEASON					
						DEFEN	SE					
DATE	OPPONENT	DE	NT	DE	OLB	OLB	ILB	ILB	CB	CB	s	s
9/11	at Minnesota	D. Lowry	K. Clark	J. Reed	P. Smith	R. Gary	D. Campbell	Q. Walker	J. Alexander	E. Stokes	A. Amos	D. Savage
9/18	Chicago											
9/25	at Tampa Bay											
10/2	New England											
10/9	N.Y. Giants											
10/16	N.Y. Jets											
10/23	at Washington											
10/30	at Buffalo											
11/6	at Detroit											
11/13	Dallas											
11/17	Tennessee											
11/27	at Philadelphia											
12/4	at Chicago											
12/19	L.A. Rams											
12/25	at Miami											
1/1	Minnesota											
1/8	Detroit											

Rookies underlined.

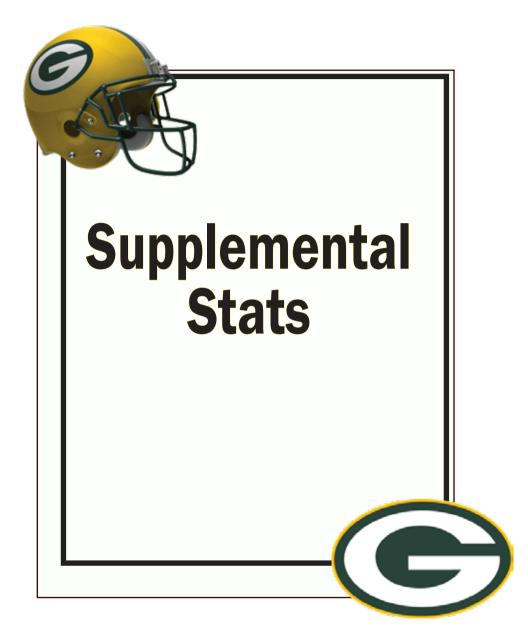
PLAYER PARTICIPATION

	@ MIN	CHI					ASON GR								@ MIA	MIN	DET				
PLAYERS		CHI 9/18			NYG		@ WAS					@ PHI		LAK 12/19	@ MIA 12/25		DE I 1/8		20	DNP	
	9/11 P	9/18	9/25	10/2	10/9	10/16	10/23	10/30	11/6	- 11/13	11/17	11/27	12/4	12/19	12/25	1/1	1/8				
M. Abernathy		•	-	-	-	-	-	-	-	-	-	-	-	-	-	-	-	1	0	0	0
R. Ahmed	PS							-										0	0	0	0
J. Alexander	CB	-	-	-	-	-	-	-	-	-	-	-	-	-	-	-	-	1	1	0	0
A. Amos	S	-	-	-	-	-	-	-	-	-	•	-	-	-	-	-	-	1	1	0	0
D. Bakhtiari	N	-	-	-	-	-	-	-	-	-	-	-	-	-	-	-	-	0	0	0	1
K. Barnes	P	-	-	-	-	-	-	-	-	-	-	-	-	-	-	-	-	1	0	0	C
D. Campbell	LB	-	-	-	-	-	-	-	-	-	-	-	-	-	-	-	-	1	1	0	0
T. Carpenter	N	-	-	-	-	-	-	-	-	-	-	-	-	-	-	-	-	0	0	0	1
K. Clark	DL	-	-	-	-	-	-	-	-	-	•	-	-	-	-	-	-	1	1	0	C
R. Cobb	Р		-	-	-	-	-	-	-	-		-	-		-	-	-	1	0	0	C
J. Coco	Р	-	-	-	-	-	-	-	-	-		-	-	-	-	-	-	1	0	0	C
M. Crosby	P			-	-		-		-	-		-	-			-	-	1	0	0	C
T. Davis	P	-	-	-	-	-	-	-	-	-		-	-	-	-	-	-	1	0	0	C
J. Deguara	P		-	-	-	-		-	-	-		-	-		-	-		1	0	0	0
A. Dillon	Р		-	-	-	-			-	-		-				-		1		0	
				-		-				•		-							0		C
R. Doubs	P	•	-		-		-	-	-		-		-	-	•	-	-	1	0	0	0
R. Douglas	P	•	-	-	-	-	-	-	-	-	-	-	-	-	-	-	-	1	0	0	C
K. Enagbare	Р	-	-	-	-	-	-	-	-	-	-	-	-	-	-	-	-	1	0	0	C
D. Etling	PS	-	-	-	-	-	-	-	-	-	-	-	-	-	-	-	-	0	0	0	C
J. Ford	N	-	-	-	-	-	-	-	-	-	-	-	-	-	-	-	-	0	0	0	1
R. Ford	Р	-	-	-	-	-	-	-	-	-	-	-	-	-	-	-	-	1	0	0	0
T. Galeai	Р	-	-	-	-	-	-	-	-	-	-	-	-	-	-	-	-	1	0	0	0
J. Garvin	Р	-	-	-	-	-	-	-	-	-	-	-	-	-	-	-	-	1	0	0	C
R. Gary	OLB		-	-	-	-	-	-		-		-				-	-	1	1	0	C
T. Goodson	PS		-	-	-	-	-	-	-	-		-	-	-	-	-	-	0	0	0	C
L. Hamilton	PS		-	-	-	-	-		-	-		-	-	-	-	-		0	0	0	0
	RG		-	-		-				-		-	-					-	1	0	C
J. Hanson		•			-			-	-				-			-		1			
J. Heflin	PS	•	-	-	-	-	-	-	-	-	-	-	-	-	•	-	-	0	0	0	0
K. Hill	R/PUP	-	-	-	-	-	-	-	-	-	-	-	-	-	-	-	-	0	0	0	0
S. Jean-Charles	N	-	-	-	-	-	-	-	-	-	-	-	-	-	-	-	-	0	0	0	1
E. Jenkins	N	-	-	-	-	-	-	-	-	-	-	-	-	-	-	-	-	0	0	0	1
A. Jones	RB	-	-	-	-	-	-	-	-	-	-	-	-	-	-	-	-	1	1	0	0
C. Jones	PS	-	-	-	-	-	-	-	-	-	-	-	-	-	-	-	-	0	0	0	0
K. Jones	PS	-	-	-	-	-	-	-	-	-	-	-	-	-	-	-	-	0	0	0	0
A. Lazard	N	-	-	-	-	-	-	-	-	-		-	-	-	-	-	-	0	0	0	1
D. Leavitt	Р		-	-	-	-	-	-	-	-		-	-		-	-	-	1	0	0	C
M. Lewis	TE	-	-	-	-	-	-	-	-	-		-	-	-	-	-	-	1	1	0	C
J. Love	P		-	-	-	-	-			-		-				-		1	0	0	0
	DE	-	-	-	-	-	-	-	-	-	-	-	-	-	-	-	-	1	1	0	0
D. Lowry																					
I. McDuffie	P	•	-	-	-	-	-	-	-	-	•	-	-	-	-	-	-	1	0	0	0
J. Myers	C	-	-	-	-	-	-	-	-	-	-	-	-	-	-	-	-	1	1	0	C
R. Newman	RT	-	-	-	-	-	-	-	-	-	-	-	-	-	-	-	-	1	1	0	C
Y. Nijman	LT	-	-	-	-	-	-	-	-	-	-	-	-	-	-	-	-	1	1	0	C
K. Nixon	Р	-	-	-	-	-	-	-	-	-	-	-	-	-	-	-	-	1	0	0	C
P. O'Donnell	P	-	-	-	-	-	-	-	-	-	-	-	-	-	-	-	-	1	0	0	C
J. Reed	DL	-	-	-	-	-	-	-	-	-	-	-	-	-	-	-	-	1	1	0	C
S. Rhyan	Х	-	-	-	-	-	-	-	-	-	-	-	-	-	-	-	-	0	0	1	C
Aaron Rodgers	QB	•			-	-	-	-		-						-	-	1	1	0	0
Amari Rodgers	P		-	-	-	-	-		-	-		-	-	-	-	-	-	1	0	0	0
J. Runyan	LG		-	-						-								1		0	0
			-	-		-				-		-	-						1		
D. Savage	S	•			-		-	-	-		-			-	-	-	-	1	1	0	0
T. Slaton	P	•	-	-	-	-	•	-	-	-	•	-	-	-	-	-	-	1	0	0	C
C. Slayton	PS	-	-	-	-	-	-	-	-	-	-	-	-	-	-	-	-	0	0	0	C
P. Smith	LB	-	-	-	-	-	-	-	-	-	-	-	-	-	-	-	-	1	1	0	C
E. Stokes	CB	-	-	-	-	-	-	-	-	-	-	-	-	-	-	-	-	1	1	0	0
P. Taylor	PS	-	-	-	-	-	-	-	-	-	-	-	-	-	-	-	-	0	0	0	0
K. Thomas	PS	-	-	-	-	-	-	-	-	-	-	-	-	-	-	-	-	0	0	0	0
Z. Tom	P	-	-	-	-	-	-	-		-		-		-	-	-	-	1	0	0	0
R. Tonyan	TE		-	-	-	-	-	-		-		-		-	-	-	-	1	1	0	0
S. Toure	N				-	-												0	0	0	
			-			-	-														
Q. Walker	ILB		-	-	-	-	-	-	-	-	-	-	-	-	-	-	-	1	1	0	(
R. Walker	X	-	-	-	-	-	-	-	-	-	-	-	•	-	-	-	-	0	0	1	(
S. Watkins	WR	-	-	-	-	-	-	-	-	-	-	-	-	-	-	-	-	1	1	0	0
C. Watson	WR	-	-	-	-	-	-	-	-	-	-	-	-	-	-	-	-	1	1	0	0
	PS	-	-	-	-	-	-	-	-	-	-	-	-	-	-	-	-	0	0	0	C
R. Wilborn			_	_	_											_	_				
R. Wilborn J. Winfree	Р	-	-	-	-	-	-	-	-	-	-	-	-	-	-	-	-	1	0	0	0

CAPS=Starter, P=Player was a substitution, N=On Inactive List, X=Did Not Play (Non-injury), R/PUP=Reserve/PUP, NOT=Not on Roster, PS=Practice Squad

WEEKLY INACTIVES 9/11/22 at Minnesota: D. Bakhtiari, T. Carpenter, J. Ford, S. Jean-Charles, E. Jenkins, A. Lazard, S. Toure SEASON TOTALS: D. Bakhtiari (1), T. Carpenter(1), J. Ford (1), S. Jean-Charles (1), E. Jenkins (1),

A. Lazard (1), S. Toure (1)



TEAM STATS

GREEN BAY P	ACKERS	/ REGU	LAR	SEAS	ON W	EEK 1	THR	OUGH	SUND	AY.
WON 0. LOST 1			_							
09/11	1	7-23		at N	Ainnes	ota			66,9	50
03/11	-								00,5	55
		202	2 TEA	M ST/	ATISTI	CS		0.0	0.01	
								GB	OPI	
FIRST DOWNS								21 8		9 7
	tushing 'assing							13		2
	enalty							0		0
	hird Dow	/ohcM_n	Δtt					3/9	4/1	
	hird Dow						3	3.3%	30.8	
	ourth Dov						0	0/2	1/	
	ourth Dov							0.0%	100.0	
TOTAL NET YAR			01103					338	39	
	va. Per G	ame					2	338.0	395	ō
	otal Plavs							61		1
	va. Per P							5.5	6	
NET YARDS RU		,						111	12	
	va. Per G	ame					1	111.0	126	.0
Т	otal Rush	es						18	2	8
A	vg. Per R	ush						6.2	4	.5
NET YARDS PAS								227	26	
	vg. Per G						2	227.0	269	
	acked/Ya							4/33	1/	
	ross Yard							260	27	
	ttempts/0		ons					39/26	32/2	
	ct. of Cor						6	6.7%	71.9	
	lad Interc	eptea						. 1		0
PUNTS/AVERAG	let Puntin						4)	44.8 43.0	5/46. 44	
		g Averaç	je							
PUNT RETURN/								/12.0 /14.0	1/7. 1/25.	
INTERCEPTION		AVC						0/0.0	1/25	
PENALTIES/YAF		AVG.						2/10	3/2	
FUMBLES/BALL								1/1	0,2	
TOUCHDOWNS	LUUI							″i		2
	lushing							- i		ō
	assing							ó		ž
	leturns							ō		ō
EXTRA POINTS/	ATTEMPT	S						1/1	2	2
TWO POINT CO	VVERSIOI	V/ATT.						0/0	0	0
FIELD GOALS/A								0/0	3	
AVG. TIME OF F	POSSESSI	ON					2	28:37	31:2	3
	ODS		01	0	2	03	04		OT	PTS
SCORE BY PERI			0		0	7	0		0	7
					0 0	3	3		ŏ	23
TEAM			7							
TEAM Opponents			7		-	W DAT	50			
SCORE BY PERI TEAM OPPONENTS SCORING		TD	RU	PA	RT	K-PAT	FG	2PT	S	PTS
TEAM OPPONENTS SCORING AJ Dillon		1	RU 1	PA 0	RT 0	0/0	0/0	0	0	PTS
TEAM OPPONENTS SCORING AJ Dillon Mason Crosby		1 0	RU 1 0	PA 0 0	- RT 0 0	0/0 1/1	0/0 0/0	0 0	0 0	PTS 6
TEAM OPPONENTS SCORING AJ Dillon		1	RU 1	PA 0	RT 0	0/0	0/0	0	0	PTS

TEMBER 11, 2022								
RUSHING	NO.	Y	DS		AVG	LONG		TD
Aaron Jones	5		49		9.8	29		0
AJ Dillon	10		45		4.5	14		1
Romeo Doubs	1		11		11.0	11		0
Christian Watson	1		7		7.0	7		0
Aaron Rodgers	1		-1		-1.0	-1		0
TEAM	18		11		6.2	29		1
OPPONENTS	28	1	26		4.5	16		0
RECEIVING	TAR	NO.		YDS	AVG		NG	TD
AJ Dillon	6	5		46	9.0	1		0
Romeo Doubs	5	4		37	9.0	2		0
Robert Tonyan	5	3		36	12.0			0
Aaron Jones	5	3		27	9.0	2		0
Christian Watson	4	2		34	17.0			0
Sammy Watkins	3	3		18	6.0	9		0
Randall Cobb	3	2		14	7.0	8		0
Josiah Deguara	2	2		28	14.0			0
Juwann Winfree	1	1		17	17.0			0
Tyler Davis	1	1		3	3.0	3		0
TEAM	35	26		260	10.0			0
OPPONENTS	31	23		277	12.0	6	4	2
INTERCEPTIONS	NO.	Y	DS		AVG	LONG		TD
OPPONENTS	1		0		0.0	0		0
FUMBLES	FUM	L	ST.		FF	REC		TD
Aaron Rodgers	1		1		0	0		0
TEAM	1		1		0	0		0
PUNTING	NO.		AVG	NET		IN	LG	В
Pat O'Donnell	4		44.8	43.0		3	53	0
TEAM	4		44.8	43.		3	53	0
OPPONENTS	5	232	46.4	44.	0 0	3	56	0
PUNT RETURNS	RET	FC		YDS	AVG		NG	TD
Amari Rodgers	1	4		12	12.0			0
TEAM	1	4			12.0			0
OPPONENTS	1	2		7	7.0	7		0
KICKOFF RETURNS	NO.		DS		AVG	LONG		TD
Amari Rodgers	1		14		14.0	14		0
TEAM	1		14		14.0	14		0
OPPONENTS	1	1	25		25.0	25		0
FIELD GOALS	1-19)-29		0-39	40-49		50+
Mason Crosby	0/0		0/0		0/0	0/0		0/0
TEAM	0/0		0/0		0/0	0/0		0/0
OPPONENTS	0/0	2	2/2		0/0	0/0		1/1

Mason Crosby: (-) OPP: (28G, 56G, 29G)

2-Pt Conv: TM 0-0, OPP 0-0 SACKS: Rashan Gary 1.0, TM 1.0, OPP 4.0 FUM/LOST: Aaron Rodgers 1/1, TM 1/1, OPP 0/0

PASSING	ATT	CMP	YDS	CMP%	YDS/ATT	TD	TD%	INT	INT%	LONG	SACK	LOST	RATING
Aaron Rodgers	34	22	195	64.7	5.7	0	0.0	1	2.9	23	4	33	67.6
Jordan Love	5	4	65	80.0	13.0	0	0.0	0	0.0	25	0	0	118.8
TEAM	39	26	260	66.7	6.7	0	0.0	1	2.6	25	4	33	74.7
OPPONENTS	32	23	277	71.9	8.7	2	6.3	0	0.0	64	1	8	118.9

DEFENSIVE STATS

2022 REGULAR SEASON GREEN BAY PACKERS DEFENSIVE STATS (THROUGH WEEK 1)

PLAYER	TKL.	AST.	COMB	TFL	SACKS/SK. YDS.	QBH	FR	FF	INT./YDS.	PD
D. Campbell	5	6	11	1	0.0/0.0	0	0	0	0/0	0
Q. Walker	7	1	8	0	0.0/0.0	0	0	0	0/0	0
R. Gary	3	4	7	1	1.0/8.0	2	0	0	0/0	0
J. Alexander	4	1	5	0	0.0/0.0	0	0	0	0/0	0
R. Douglas	4	0	4	0	0.0/0.0	0	0	0	0/0	0
K. Clark	3	1	4	1	0.0/0.0	2	0	0	0/0	0
J. Reed	3	1	4	1	0.0/0.0	0	0	0	0/0	0
E. Stokes	3	1	4	0	0.0/0.0	0	0	0	0/0	0
A. Amos	2	1	3	0	0.0/0.0	0	0	0	0/0	1
D. Lowry	2	1	3	0	0.0/0.0	2	0	0	0/0	0
P. Smith	2	1	3	0	0.0/0.0	2	0	0	0/0	0
K. Enagbare	2	0	2	0	0.0/0.0	0	0	0	0/0	0
D. Savage	2	0	2	0	0.0/0.0	0	0	0	0/0	0
T. Slaton	0	2	2	0	0.0/0.0	0	0	0	0/0	0
I. McDuffie	1	0	1	0	0.0/0.0	0	0	0	0/0	0
K. Nixon	1	0	1	0	0.0/0.0	0	0	0	0/0	0
D. Wyatt	0	1	1	0	0.0/0.0	0	0	0	0/0	0
TOTALS	44	21	65	4	1.0/8.0	8	0	0	0/0	1

DEFENSIVE SCORES
INT (0)
FR (0)
INT (0) FR (0) Safety (0)
SDECIAL TEAMS BIG DLAVS

FR (0)

REGULAR SEASON DEFENSIVE AND SPECIAL TEAMS STATISTICS ARE BASED ON PRESS BOX STATISTICS.

SPECIAL TEAMS STATS

	2022 REGULAR SEASON SPECIAL TEAMS STATS									
PLAYER	- I	TACKLES	SOLO	ASSISTS	FOR FUMBLES	FUMBLE REC	BLKD FG	BLKD PAT	BLKD PUNT	
Tipa Galeai		1	1	0	0	0	0	0	0	
Eric Stokes		1	1	0	0	0	0	0	0	
20	22 TOTALS	2	2	0	0	0	0	0	0	
0	PPONENTS	3	1	2	0	0	0	0	0	

OPPONENT STATS

WON 1. LO	STO						RUSHING	NO		DS	AV		LONG	
09/11	W 19-	10	San Franc	icco		62.159	K. Herbert	9		45	5.		12	
03/11	15					02,139	J. Fields	11		28	2.		12	
		2022 TEA	M STATISTI	CS			D. Montgomery	17		26	1.		6	
					CHI	OPP.	TEAM	37		99	2.		12	
FIRST DOW					15	17	OPPONENTS	37	1	76	4.	.8	27	
	Rushing				6	11	RECEIVING	TAR	NO.		YDS	AVG	LONG	
	Passing				4	5	D. Montgomery	4	3		24	8.0	16	
	Penalty				5	1	F. St. Brown	3	1		18	18.0	18t	
	Third Down-Ma				5/14	8/17	D. Mooney	3	1		8	8.0	8	
	Third Down Eff				35.7%	47.1%	B. Pringle	2	1		22	22.0	22	
	Fourth Down-N				0/0	0/2	R. Griffin	2	Ó		0	0.0	0	
	Fourth Down Et	fficiency			0.0%	0.0%	D. Pettis	1	1		51	51.0	51t	
TOTAL NET					204	331	C. Kmet	1	Ó		0	0.0	0	
	Avg. Per Game				204.0	331.0	K. Herbert	1	1		-2	-2.0	-2	
	Total Plays				56	67	TEAM	17	8		121	15.1	51t	
	Avg. Per Play				3.6	4.9	OPPONENTS	26	13		164	12.6	44	
NET YARDS	RUSHING				99	176		20	15		104	12.0	44	
	Avg. Per Game				99.0	176.0	INTERCEPTIONS	NO		DS	AV		LONG	
	Total Rushes				37	37	E. Jackson	1	:	26	26	i.0	26	
	Avg. Per Rush				2.7	4.8	TEAM	1		26	26	.0	26	
NET YARDS	PASSING				105	155	OPPONENTS	1		1	1.	.0	1	
	Avg. Per Game				105.0	155.0	FUMBLES	FUI		ST	F	-	REC	
	Sacked/Yards L	.ost			2/16	2/9		2		1	F		1	
	Gross Yards				121	164	OPPONENTS	2			, i	,		
	Attempts/Comp	oletions			17/8	28/13	PUNTING	NO.	YDS /	AVG	NET	TB	IN L	G
	Pct. of Complet	tion			47.1%	46.4%	T. Gill	6	277 4	16.2	39.0	1	1 5	8
	Had Intercepted	t			1	1	TEAM	6	277 4	6.2	39.0	1	1 5	i8
PUNTS/AVE	RAGE				6/46.2	4/40.3	OPPONENTS	4	161 4	10.3	40.3	0	3 5	i1
	Net Punting Av	erage			39.0	40.3	PUNT RETURNS		50		100			
PUNT RETU	RN/AVG.				1/0.0	2/11.5		RET 1	FC 2		YDS 0	AVG 0.0	LONG	
KICKOFF RE	TURN/AVG.				2/24.0	2/21.0	D. Pettis	1	2		0	0.0	0	
INTERCEPT	ION RETURN/AVG				1/26.0	1/1.0	TEAM	2	2		23	11.5	16	
PENALTIES	YARDS				3/24	12/99	OPPONENTS	2	2		23	11.5	10	
FUMBLES/B	ALL LOST				0/0	2/1	KICKOFF RETURNS	NO	. Y	DS	AV	/G	LONG	
TOUCHDOW	INS				3	1	T. Ebner	2	4	48	24	.0	30	
	Rushing				1	1	TEAM	2		48	24	.0	30	
	Passing				2	0	OPPONENTS	2		12	21	.0	21	
	Returns				ō	0		-						
EXTRA POI	TS/ATTEMPTS				1/3	1/1	FIELD GOALS	1-1		-29	30-		40-49	
	CONVERSION/AT	т.			0/0	0/0	C. Santos	0/0)/0	0/		0/0	
	S/ATTEMPTS				0/0	1/1	TEAM	0/0		0/0	0/		0/0	
	OF POSSESSION				26:32	33:28	OPPONENTS	0/0	1	/1	0/	'n	0/0	

OPP: (25G)

SUUNE DI FENIUDS		U.	u	2	u o	u	•	01	FIS
TEAM		0		0	7	12	2	0	19
OPPONENTS		0		7	3	()	0	10
SCORING	TD	RU	PA	RT	K-PAT	FG	2PT	S	PTS
K. Herbert	1	1	0	0	0/0	0/0	0	0	6
D. Pettis	1	0	1	0	0/0	0/0	0	0	6
E. St. Brown	1	0	1	0	0/0	0/0	0	0	6
C. Santos	0	0	0	0	1/3	0/0	0	0	1
TEAM	3	1	2	0	1/3	0/0	0	0	19
OPPONENTS	1	1	0	0	1/1	1/1	0	0	10

2-PI Conv: TM 0-0, OPP 0-0 SACKS: D. Robinson 1.5, R. Smith 0.5, TM 2.0, OPP 2.0 FUM/LOST: TM 0/0, OPP 2/1

PASSING	ATT	CMP	YDS	CMP%	YDS/ATT	TD	TD%	INT	INT%	LONG	SACK	LOST	RATING
J. Fields	17	8	121	47.1	7.1	2	11.8	1	5.9	51t	2	16	85.7
TEAM	17	8	121	47.1	7.1	2	11.8	1	5.9	51t	2	16	85.7
OPPONENTS	28	13	164	46.4	5.9	0	0.0	1	3.6	44	2	9	50.3

OFFENSE - TEAM STATS - GAME-BY-GAME

VERFULAR SEASON PACKERS GAME-BY-GAME OPERASE 0011 0018 0025 1002 1008 008 100 1018 VERS 00100 0010 0010 00100 00100
min CHI TB NE NYU WAS BUF DET DAL TEN PH CHI LAR MIA MIN DET Totals FIRS DOWNS 21 Rishing 8 <
MN CH TB NYG NYG NYG BUT DAL TEN DAL TEN DAL LAP LAP MIA MIA MIN DET Totals FIRST DOWNS 21 A S <t< td=""></t<>
FIRST DOWNS 11 Rushing 8 Passing 13 Penalty 0 THUE DOWNS 9 Attempts 9 Converted 3.3% Percentage 3.3% Percentage 0.0% Converted 0 Percentage 0.0% Porcentage 0.0% Porcentage 0.0% Porcentage 0.0% TOT OFFINSE 38 Plays 61 Ang-Play 5.5 Rush Att. 18 Aug-Play 5.5 Rush Att. 18 Aug-Play 6.2 PassinG 11 Net Yards 11 Rush Att. 18 Aug-Play 22 PassinG 26 Saked 4.0 Aug-Play 25 Attemptis 39 Completions 26 Saked 33 Aug 33 Aug 36
Total 21 21 Rushing 8 8 Passing 13 3 Penatry 0 0 TIRD DOWNS 9 9 Attempts 9 33.3% Porcentage 33.3% 33.3% FOURTI DOWNS 33.3% 33.3% Percentage 0 0 Percentage 0.0% 0 Percentage 0.0% 0 TOT. OFFENSE 0.0% 0.0% Total 11 111 Aug.Play 5.5 5.5 Parcentage 338 81 Aug.Play 5.5 5.5 Plays 61 61 Aug.Play 5.5 5.5 Net Yards 111 111 Rush Att 18 6.2 PASSING 82 22 Net Yards 27 39 39 Groupletions 26 26 10
Bushing 8 8 8 8 9 9 13 14 11 11 </td
Passing 13 13 Penalty 0 0 THRD OUWNS 9 9 Attempts 9 33 Converted 3 33.3% FOURTH DOWNS 33.3% 33.3% Percentage 33.3% 33.3% FOURTH DOWNS 2 2 Attempts 2 0 Percentage 0.0% 0.0% TOT. OFFENSE 33 33.38 Net Yards 33.38 33.38 Plays 61 33 Arg./Play 5.5 5.5 RUSHING 111 111 Rush Att. 18 6.2 PASSING 26 26 Intercepted 1 1 Completions 26 1 Intercepted 1 1 Completions 26 260 Sacked 4.0 4.0 Sacked 4.0 4.0 Sacked 10 10 PENATIES 1 1 <t< td=""></t<>
THRD DOWNS Attempts 9 9 Converted 3 33.3% Percentage 33.3% 33.3% FOURTH DOWNS Attempts 2 2 Converted 0 0 Percentage 0.0% 0.0% TOT. OFFENSE Net Yards 338 338 Plays 61 0.0% Aug./Play 5.5 5.5 RUSHING Net Yards 111 111 Rush Att. 18 6.2 PASSING 26 26 Net Yards 27 227 Attempts 39 29 Completions 26 1 Intercepted 1 1 1 Gross Yards 260 260 260 Sacked 4.0 4.0 4.0 4.0 Yards Lost 33 33 33 33 DVanDer 26 10 11 11 PENATIES 1 2 2 2
Artempts 9 9 3<
Converted 3 33.3% <td< td=""></td<>
Percentage 33.3% 33.3% 33.3% FUERTH DOWNS Attempts 2 Converted 0 2 0 0 0.0% 2 0.0% 0 0.0%
FOURTH ODWNS Attempts 2 Converted 2 0 2 0 Converted 0 0.0%
Attempts 2 2 0<
Converted Percentage 0 0.0% 0 0.0% 0 0.0% DI. OFFENSE Net Yards 338 138 61 338 61 62 77 Attempts 338 61 338 61 38 61 62 77 Attempts 11 18 39 267 260 260 260 260 260 260 260 260 260 260
Percentage0.0%0.0%IDI_OFFENSE Net Yards338Plays61Avg_Play5.5HUSHING Net Yards111Rush.Att.18Avg_Att.6.2PASSING Completions227Attempts39Completions26Intercepted1Gross Avg.44.8Husher1Percentage260Sacked4.04.04.0Yards11111111Percentage11 <td< td=""></td<>
TOT. OFFNSE Net Yards 338 Plays 61 Avg./Play 5.5 Rush, Att. 11 Rush, Att. 6.2 PASSING 111 Rush, Att. 6.2 PASSING 227 Attempts 39 Completions 26 Intercepted 1 Gross Yards 260 Sacked 4.0 Yards 33 ADVANCES 26 Rushes 18 Completions 26 Intercepted 1 Gross Yards 2600 Sacked 4.0 Yards 33 ADVANCES 18 Completions 26 Totals 44 Total Drives 11 PENALTIES 1 Number 1 Vards 100 PUNTING 1 Yards 179 Puntis 4 <t< td=""></t<>
Net Yards 338 338 338 Plays 61 61 Arg,/Play 5.5 61 RUSHING 111 111 Net Yards 111 18 Arg,/Att. 6.2 227 PASSING 227 Attempts 39 260 Completions 26 260 Sacked 4.0 1 Gross Yards 220 260 Sacked 4.0 33 ADVANCES 18 33 Rushes 18 26 Totals 14 11 PENALTIES 26 26 Totals 44 26 Totals 11 21 PENALTIES 20 20 Yards 10 21 PUMTING 1 1 Vards 1 1 PUMTING 1 1 Yards 179 1 Punts 4 4 Net Avg. 43.0
Plays 61 61 Arg./Play 5.5 5.5 HUSHING 111 Rush.Att. 18 Arg./Play 6.2 PASSING 111 Rush.Att. 18 Arg./Play 6.2 PASSING 227 Att. 6.2 PASSING 227 Attempts 39 Completions 26 Intercepted 1 Gross Yards 260 Sacked 4.0 Yards Lost 33 ADVANCES 260 Rushes 18 Completions 26 Totals 44 Total Drives 11 PLMINER 2 Number 2 Yards 10 FUMBLES 1 Number 1 Lost 1 PUMTING 1 Yards 179 Punts 4 Yards 43.0 Gross Avg. 44.8
Arg./Play 5.5 5.5 5.5 RUSHING Net Yards 111 Rush. Att. 18 111 Rush. Att. 111 Rush. Att. 18 Arg./Att. 6.2 26 6.2 PASSING Net Yards 227 227 39 26 Intercepted 1 1 1 1 Gross Yards 260 260 260 260 260 Sacked 4.0 33 33 33 33 33 AVMANCES 4.0 33 33 33 33 33 33 33 33 33 34 33 34 33 34 33 34 33 34 33 34 33 34 33 34 33 34 33 34 33 34 33 34 33 34 33 34 33 34 33 34
Net Yards 111 Rush. Att. 18 Avg./Att. 6.2 PASSINE 227 Net Yards 227 Attempts 39 Completions 26 Intercepted 1 Gross Yards 260 Sacked 4.0 Yards Lost 33 ADVANCES 18 Rushes 18 Completions 26 Totals 44 Yards 10 PUNING 1 PUNING 1 Yards 179 Punts 4 Net Avg. 43.0 Gross Avg. 44.8
Net Yards 111 Rush. Att. 18 Avg./Att. 6.2 PASSINE 227 Net Yards 227 Attempts 39 Completions 26 Intercepted 1 Gross Yards 260 Sacked 4.0 Yards Lost 33 ADVANCES 18 Rushes 18 Completions 26 Totals 44 Yards 10 PUNING 1 PUNING 1 Yards 179 Punts 4 Net Avg. 43.0 Gross Avg. 44.8
Avg./Att. 6.2 6.2 PASSING Net Yards 227 227 Attempts 39 227 Attempts 39 227 Attempts 39 26 Completions 26 26 Intercepted 1 260 Sacked 4.0 260 Sacked 4.0 33 ADVANCES 18 260 Rushes 18 260 Completions 26 26 Totals 14 26 Totals 24 24 Number 2 2 Yards 10 11 Dustins 4 4
Passing Passing <t< td=""></t<>
Net Yards 227 Attempts 39 Completions 26 Intercepted 1 Gross Yards 260 Sacked 4.0 Yards Lost 33 ADVANCES 33 Rushes 18 Completions 26 Totals 44 Total Drives 11 PENALTIES 2 Number 2 Yards 10 FUMBLES 11 PUNTING 1 Yards 179 Punts 4 VatAg 43.0 Gross Avg. 44.8
Attempts 39 39 Completions 26 26 Intercepted 1 1 Gross Yards 260 260 Sacked 4.0 4.0 Yards Lost 33 33 ADVANCES 8 Rushes 18 Completions 26 Totals 24 Totals 24 Total Drives 11 PENALTIES 22 Number 2 Yards 10 FUMBLES 1 Number 1 Lost 1 1 1 PUNTING 1 Yards 179 Punts 4 Net Avg. 43.0 Gross Avg. 44.8
Completions 26 26 1 Intercepted 1 1 1 Gross Yards 260 260 260 Sacked 4.0 4.0 33 ADVANCES Rushes 18 33 Completions 26 26 26 Totals 244 24 24 Totals 44 24 24 Totals 44 21 11 PENALTIES 20 20 20 Yards 10 21 11 PUMS 1 1 1 11 PUNTING 1 1 1 PUNTING 1 1 1 Yards 179 179 179 Punts 4 43.0 43.0 Gross Avg. 44.8 44.8
Intercepted 1 1 Gross Yards 260 260 Sacked 4.0 4.0 Yards Lost 33 33 ADVANCES Rushes 18 Completions 26 26 Totals 44 44 Total Drives 11 11 PENALTIES Number 2 Number 2 2 Vards 10 11 PUNELES 1 1 Number 1 1 PUNTING 1 1 Yards 179 1 Punts 4 4 Net Avg. 43.0 43.0 Gross Avg. 44.8 44.8
Gross Yards 260 260 Sacked 4.0 4.0 Yards Lost 33 33 ADVANCES 8 18 Rushes 18 26 Completions 26 26 Totals 44 26 Totals 11 PENALTIES 2 Number 2 Yards 10 FUMBLES 1 Number 1 Lost 1 PUNTING 1 Yards 179 Punts 4 Net Avg. 43.0 Gross Avg. 44.8
Sacked 4.0 Yards 33 ADVANCES 8 Rushes 18 Completions 26 Totals 44 Total Drives 11 PENALTIES 2 Number 2 Yards 10 FUMBLES 1 Pumting 4 Yards 179 Puntis 4 Vet Avg. 43.0 Gross Avg. 44.8
ADVANCES Rushes 18 Completions 26 26 Completions 26 26 Totals 44 44 Total Drives 11 11 PENALTIES Number 2 2 Yards 10 10 FUMBLES Number 1 1 PUNTING Yards 179 179 Punts 4 4 Net Avg. 43.0 43.0 Gross Avg. 44.8 44.8
Pushes 18 18 Completions 26 26 Totals 44 44 Total Drives 11 PENALTIES 2 Number 2 Yards 10 FUMBLES 1 Number 1 Lost 1 PUNTING 1 Yards 179 Punts 4 Net Avg. 43.0 Gross Avg. 44.8
Completions 26 26 Totals 44 44 Total Drives 11 11 PENALTIES 2 2 Number 2 2 Yards 10 10 PUMBLES 1 1 PUMTING 1 1 PUMTING 1 1 PUMTING 4 4 Net Avg. 43.0 43.0 Gross Avg. 44.8 44.8
Totals 44 Totals 44 Total Drives 11 PENALTIES Number 10 2 Yards 10 FUMBLES 1 Number 1 Lost 1 PUNTING 1 Yards 179 Punts 4 Net Avg. 43.0 Gross Avg. 44.8
Tota Drives 11 11 PENALTIES Number 2 2 Yards 10 10 FUMBLES Number 1 1 Lost 1 1 PUNTING Yards 179 179 Punts 4 4 Net Avg. 43.0 43.0 Gross Avg. 44.8 44.8
PENALTIES Number 2 Number 2 Yards 10 FUMBLES 1 Number 1 Lost 1 PUNTING 1 Yards 179 Punts 4 Net Avg. 43.0 Gross Avg. 44.8
Number 2 2 Yards 10 10 FUMBLES 1 1 Number 1 1 Lost 1 1 PUNTING 1 1 Yards 179 1 Punts 4 4 Net Avg. 43.0 43.0 Gross Avg. 44.8 44.8
Yards1010FUMBLES Number1Lost1PUNTING Yards179Punts4Net Avg.43.0Gross Avg.44.8
FUMBLES Number 1 Lost 1 PUNTING Yards 179 Punts 4 Net Avg. 43.0 Gross Avg. 44.8
Number 1 1 Lost 1 1 PUMTING Yards 179 179 Punts 4 4 Net Avg. 43.0 43.0 Gross Avg. 44.8 44.8
Lost 1 1 PUNTING Yards 179 179 Punts 4 4 Net Avg. 43.0 43.0 Gross Avg. 44.8 44.8
Yards 179 179 Punts 4 4 Net Avg. 43.0 43.0 Gross Avg. 44.8 44.8
Yards 179 179 Punts 4 4 Net Avg. 43.0 43.0 Gross Avg. 44.8 44.8
Net Avg. 43.0 43.0 Gross Avg. 44.8 44.8
Gross Avg. 44.8 44.8 44.8
SCOBING
Points 7 7 Q1 0 0
02 0 0 0 0 0 0 0 0 0 0 0 0 0 0 0 0 0 0
Q4 0 0
OT 0 0
TD Rushing 1 1
TD Passing 0 0
TD KO Returns 0 0 TD Punt Returns 0 0
TD Punt Returns 0 0 TD Sp. Teams 0 0
TD Def. Returns 0 0
FG Attempts 0 0
FG Made 0 0
Safety 0 0
2-Pt Attempts 0 0
2-Pt Made 0 0 TOP 28:37 28:37 28:37

l.	DEFE	EN S	5E	- T	ΈA	Μ	ST	ÅΤ	<mark>S</mark> -	G	AM	E-	BY	-G	AM	E		
			2022	REGU	LAR S	EASO	N PAC	KERS	GAM	E-BY-(GAME	DEFE	NSE					
	09/11	09/18		10/02	10/09	10/16	10/23			11/13	11/17			12/19		01/01	01/08	
	@ MIN	СНІ	@ TB	МГ	NIVO	NIV I	@	@ DUE	@ DET	DAL	TEN	@	@		@	MIN	DET	Totals
FIRST DOWNS	IVIIIN	СПІ	ID	INE	NIG	NYJ	WAS	БОГ	DEI	DAL	TEN	PHI	UTI	LAR	IVIIA	IVIIIN	DET	TULAIS
Total	19																	19
Rushing	7																	7
Passing	12 0																	12 0
Penalty THIRD DOWNS	0																	U
Attempts	13																	13
Converted	4																	4
Percentage	30.8%																	30.8%
FOURTH DOWNS																		
Attempts	1																	1
Converted Percentage	100.0%																	100.0%
TOT. OFFENSE	100.070			-												-		
Net Yards	395																	395
Plays	61																	61
Avg./Play	6.5																	6.5
RUSHING	126																	126
Net Yards Rush. Att.	28																	28
Avg./Att.	4.5																	4.5
PASSING				-												-		
Net Yards	269																	269
Attempts	32																	32
Completions	23 0																	23 0
Intercepted Gross Yards	277																	277
Sacked	1.0																	1.0
Yards Lost	8																	8
ADVANCES																		
Rushes	28 23																	28 23
Completions Totals	51																	51
Total Drives	10																	10
PENALTIES																		
Number	3																	3
Yards	20																	20
FUMBLES Number	0																	0
Lost	0																	0
PUNTING	Ŭ			-												-		-
Yards	232																	232
Punts	5																	5
Net Avg.	44.0																	44.0
Gross Avg.	46.4																	46.4
SCORING Points	23																	23
Q1	7																	7
Q2	10																	10
Q3	3																	3
Q4 OT	3 0																	3 0
TD Rushing	0																	0
TD Passing	2																	2
TD KO Returns	0																	0
TD Punt Returns	0																	0
TD Sp. Teams TD Def. Returns	0 0																	0 0
FG Attempts	3																	3
FG Made	3																	3
Safety	0																	0
2-Pt Attempts	0																	0
2-Pt Made TOP	0 31:23																	U 31:23
101	01.20																	01.20

SACKS / QB HITS / PASSES DEFENSED

2022 REGULAR SEASON

				QUARTERBACK SACKS
DATE	OPPONENT	SACKS	YARDS	PLAYERS
09/11	at Minnesota	1.0	8	Rashan Gary 1.0-8.0
09/18	Chicago			
09/25	at Tampa Bay			-
10/02	New England			
10/09	N.Y. Giants			
10/16	N.Y. Jets			-
10/23	at Washington			
10/30	at Buffalo			
11/06	at Detroit			
11/13	Dallas			
11/17	Tennessee			
11/27	at Philadelphia			
12/04	at Chicago			
12/19	L.A. Rams			
12/25	at Miami			
01/01	Minnesota			
01/08	Detroit			••
TOTAL	S	1.0	8	RASHAN GARY 1.0-8.0

			QUARTERBACK HITS
DATE	OPPONENT	QBH	PLAYERS
09/11	at Minnesota	8	Kenny Clark 2, Rashan Gary 2, Dean Lowry 2, Preston Smith 2
09/18	Chicago		
09/25	at Tampa Bay		
10/02	New England		
10/09	N.Y. Giants		
10/16	N.Y. Jets		
10/23	at Washington		
10/30	at Buffalo		
11/06	at Detroit		
11/13	Dallas		
11/17	Tennessee		
11/27	at Philadelphia		
12/04	at Chicago		••
12/19	L.A. Rams		
12/25	at Miami		
01/01	Minnesota		
01/08	Detroit		••
TOTAL	S	8	DEAN LOWRY 2, KENNY CLARK 2, PRESTON SMITH 2, RASHAN GARY 2

			PASSES DEFENSED
DATE	OPPONENT	PD	PLAYERS
09/11	at Minnesota	1	Adrian Amos 1
09/18	Chicago		
09/25	at Tampa Bay		
10/02	New England		
10/09	N.Y. Giants		
10/16	N.Y. Jets		
10/23	at Washington		
10/30	at Buffalo		••
11/06	at Detroit		
11/13	Dallas		
11/17	Tennessee		
11/27	at Philadelphia		
12/04	at Chicago		
12/19	L.A. Rams		
12/25	at Miami		••
01/01	Minnesota		••
01/08	Detroit		
TOTAL	S	1	ADRIAN AMOS 1

INTERCEPTIONS - FUMBLES

INTERCEPTIONS	(AS	OF SEP 13, 2	022, 2:49 PM CDT)	203	22 : REGULAR SEASON
PACKERS INTERCEPTIONS					
PLAYERS	TIMES WHERE/WHEN				
	(AS	OF SEP 13, 2	022, 2:49 PM CDT)	203	22 : REGULAR SEASON
PLAYER	FUMBLES	LOST	OWN RECOVERED	OWN REC YARDS	FUMBLED GAMES
Aaron Rodgers	1	1	0	0	1 - at Minnesota (9/11);
2022 TOTALS	1	1	0	0	

INDIVIDUAL GXG STATS: PASSING

			2022	REGUL	AR SEAS	<u>on indi</u>	VIDUAL (GAME-E	BY-GAME	STATS				
PASS	ING:						JOF	RDAN L	OVE					
DATE	OPP.	ATT	CMP	YDS	CMP%	Y/A	Y/C	TD	TD%	INT	INT%	LG	SK/YD	RATE
09/11	at Minnesota	5	4	65	80.0%	13.0	16.3	0	0.0%	0	0.0%	25	0/0	118.8
09/18	Chicago													
09/25	at Tampa Bay													
10/02	New England													
10/09	N.Y. Giants													
10/16	N.Y. Jets													
10/23	at Washington													
10/30	at Buffalo													
11/06	at Detroit													
11/13	Dallas													
11/17	Tennessee													
11/27	at Philadelphia													
12/04	at Chicago													
12/19	L.A. Rams													
12/25	at Miami													
01/01	Minnesota													
01/08	Detroit													
TOTA	LS	5	4	65	80.0%	13.0	16.3	0	0.0%	0	0.0%	25	0/0	118.8
CARE	ER TOTALS	67	40	476	59.7%	7.1	0.0	2	3.0%	3	4.5%	62t	3/23	72.7

PASS	ING:						AAF	RON RO	DGERS					
DATE	OPP.	ATT	CMP	YDS	CMP%	Y/A	Y/C	TD	TD%	INT	INT%	LG	SK/YD	RATE
09/11	at Minnesota	34	22	195	64.7%	5.7	8.9	0	0.0%	1	2.9%	23	4/33	67.6
09/18	Chicago													
09/25	at Tampa Bay													
10/02	New England													
10/09	N.Y. Giants													
10/16	N.Y. Jets													
10/23	at Washington													
10/30	at Buffalo													
11/06	at Detroit													
11/13	Dallas													
11/17	Tennessee													
11/27	at Philadelphia													
12/04	at Chicago													
12/19	L.A. Rams													
12/25	at Miami													
01/01	Minnesota													
01/08	Detroit													
TOTA	LS	34	22	195	64.7%	5.7	8.9	0	0.0%	1	2.9%	23	4/33	67.6
CARE	ER TOTALS	7,152	4,673	55,555	65.3%	7.8	0.0	449	6.3%	94	1.3%	93t	502/3,371	104.3

INDIVIDUAL GXG STATS: RUSHING

			2022	REGU		ASON			GAME-	RY-GA	ME ST	ATS				
RUSHING:				J DILL(AUUN			IEO DO				AAR	ON JO	NFS	
DATE OPP.		NO.	YDS	AVG	LG	TD	NO.	YDS	AVG	LG	TD	NO.	YDS	AVG	LG	TD
09/11 at Minnes	ota	10	45	4.5	14	1	1	11	11.0	11	0	5	49	9.8	29	0
09/18 Chicago																
09/25 at Tampa	Bay															
10/02 New Engl	and															
10/09 N.Y. Gian	ts															
10/16 N.Y. Jets																
10/23 at Washir	gton															
10/30 at Buffalo																
11/06 at Detroit																
11/13 Dallas																
11/17 Tennesse	е															
11/27 at Philade	Iphia															
12/04 at Chicag	0															
12/19 L.A. Ram	6															
12/25 at Miami																
01/01 Minnesot	3															
01/08 Detroit																
TOTALS		10	45	4.5	14	1	1	11	11.0	11	0	5	49	9.8	29	0
CAREER TOT	ALS	243	1,090	4.5	36	8	1	11	11.0	11	0	827	4,212	5.1	77t	41

RUSH	HING:		AARO	N ROD	GERS		(CHRIST	TIAN W	ATSON	1
DATE	OPP.	NO.	YDS	AVG	LG	TD	NO.	YDS	AVG	LG	TD
09/11	at Minnesota	1	-1	-1.0	-1	0	1	7	7.0	7	0
09/18	Chicago										
09/25	at Tampa Bay										
10/02	New England										
10/09	N.Y. Giants										
10/16	N.Y. Jets										
10/23	at Washington										
10/30	at Buffalo										
11/06	at Detroit										
11/13	Dallas										
11/17	Tennessee										
11/27	at Philadelphia										
12/04	at Chicago										
12/19	L.A. Rams										
12/25	at Miami										
01/01	Minnesota										
01/08	Detroit										
TOTA		1	-1	-1.0	-1	0	1	7	7.0	7	0
CARE	ER TOTALS	686	3,371	4.9	35	34	1	7	7.0	7	0

INDIVIDUAL GXG STATS: RECEIVING

								10. I							
		20	22 REG	ULAR	SEASON	INDIV	IDUAL (GAME-B	Y-GAN	IE STAT	S				
RECEIVING:		RAN	IDALL C	OBB			TY	LER DA	VIS			JOSI	AH DEG	UARA	
DATE OPP.	NO.	YDS	AVG	LG	TD	NO.	YDS	AVG	LG	TD	NO.	YDS	AVG	LG	TD
09/11 at Minnesota	2	14	7.0	8	0	1	3	3.0	3	0	2	28	14.0	15	0
09/18 Chicago															
09/25 at Tampa Bay															
10/02 New England															
10/09 N.Y. Giants															
10/16 N.Y. Jets															
10/23 at Washington															
10/30 at Buffalo															
11/06 at Detroit															
11/13 Dallas															
11/17 Tennessee															
11/27 at Philadelphia															
12/04 at Chicago															
12/19 L.A. Rams															
12/25 at Miami															
01/01 Minnesota															
01/08 Detroit															
TOTALS	2	14	7.0	8	0	1	3	3.0	3	0	2	28	14.0	15	0
CAREER TOTALS	593	7,182	12.1	75t	52	5	38	7.6	22	0	28	285	10.2	62t	2

RECE	IVING:		A	J DILLO	N			RON	IEO DO	UBS			AAR	ON JOI	NES	
DATE	OPP.	NO.	YDS	AVG	LG	TD	NO.	YDS	AVG	LG	TD	NO.	YDS	AVG	LG	TD
09/11	at Minnesota	5	46	9.2	12	0	4	37	9.3	23	0	3	27	9.0	22	0
09/18	Chicago															
09/25	at Tampa Bay															
10/02	New England															
10/09	N.Y. Giants															
10/16	N.Y. Jets															
10/23	at Washington															
10/30	at Buffalo															
11/06	at Detroit															
11/13	Dallas															
11/17	Tennessee															
11/27	at Philadelphia															
12/04	at Chicago															
12/19	L.A. Rams															
12/25	at Miami															
01/01	Minnesota															
01/08	Detroit															
TOTA	LS	5	46	9.2	12	0	4	37	9.3	23	0	3	27	9.0	22	0
CARE	ER TOTALS	41	380	9.3	50	2	4	37	9.3	23	0	186	1,475	7.9	67t	12

RECEIVING:		ROBI	ERT TOM	IYAN			SAM	NY WAT	KINS			CHRIS	TIAN W	ATSON	
DATE OPP.	NO.	YDS	AVG	LG	TD	NO.	YDS	AVG	LG	TD	NO.	YDS	AVG	LG	TD
09/11 at Minnesota	3	36	12.0	23	0	3	18	6.0	9	0	2	34	17.0	25	0
09/18 Chicago															
09/25 at Tampa Bay															
10/02 New England															
10/09 N.Y. Giants															
10/16 N.Y. Jets															
10/23 at Washington															
10/30 at Buffalo															
11/06 at Detroit															
11/13 Dallas															
11/17 Tennessee															
11/27 at Philadelphia															
12/04 at Chicago															
12/19 L.A. Rams															
12/25 at Miami															
01/01 Minnesota															
01/08 Detroit															
TOTALS	3	36	12.0	23	0	3	18	6.0	9	0	2	34	17.0	25	0
CAREER TOTALS	87	1,003	11.5	54t	15	351	5,077	14.5	84	34	2	34	17.0	25	0

INDIVIDUAL GXG STATS: DEFENSIVE

								20	22 DI	ECIU	AR	SEAS	20N		VIDI		EEE	ISIVE	CAM	E-RV	GAN	AE ST	ATS													_	-
						JAIF	E AL	EXAN		Luoi		JLA			VIDC	AL D				AMO			AIG	_					D	F'VO	NDBI	E CAN	IPBF			_	-
DATE	OPP.	S	A	TK	TFL			SKY		FR	FF	PR	PD	S	A	TK	TFL					FR	FF	PR	PD	s	A	TK				SKY			FF	PR	PD
09/11	at Minnesota	4	1	5	0	0	0.0	0.0	0	0	0	0	0	2	1	3	0	0	0.0	0.0	0	0	0	0	1	5	6	11	1	0	0.0	0.0	0	0	0	0	0
09/18	Chicago								-						-						_		_						-								_
09/25	at Tampa Bay																																				_
10/02	New England																																				_
10/09	N.Y. Giants																																				_
10/16	N.Y. Jets																																				_
10/23	at Washington																																				
10/30	at Buffalo																																				_
11/06	at Detroit																																				
11/13	Dallas																																			_	_
11/17	Tennessee																																				_
11/27	at Philadelphia																																				_
12/04	at Chicago																																				_
12/19	L.A. Rams																																				_
12/25	at Miami																																				_
01/01	Minnesota																																				_
01/08	Detroit																																				_
TOTALS		4	1	5	0	0	0.0	0.0	0	0	0	0	0	2	1	3	0	0	0.0	0.0	0	0	0	0	1	5	6	11	1	0	0.0	0.0	0	0	0	0	0
CAREER	TOTALS	155	53	208	7	37	1.5	i 7.0	5	1	2	2	54	450	121	571	23	56	5.0	25.0	9	4	3	6	43	409	209	618	32	124	9.5	69.5	5	2	8	19	24

			_				KENI	IY CI	LARK			_					_		RAS	UL D	OUG	LAS		_	_			_		ł	CINGS	SLEY	ENAG	BAR	E		_	
DATE	OPP.	S	A	TK	TFL	TFL	Y S	KS	KY	INT	FR	FF	PR	PD	S	A	TK	TFL	TFLY	SK	SKY	INT	FR	FF	PR	PD	S	A	TK	TFL	TFL	í SK	SKY	INT	FR	FF	PR	PD
09/11	at Minnesota	3	1	4	1	0	0.	.0 (0.0	0	0	0	2	0	4	0	4	0	0	0.0	0.0	0	0	0	0	0	2	0	2	0	0	0.0	0.0	0	0	0	0	0
09/18	Chicago																																					
09/25	at Tampa Bay																																					
10/02	New England																																					
10/09	N.Y. Giants																																					
10/16	N.Y. Jets																																					
10/23	at Washington																																					
10/30	at Buffalo																																					
11/06	at Detroit																																					
11/13	Dallas																																					
11/17	Tennessee																																					
11/27	at Philadelphia																																					
12/04	at Chicago																																					
12/19	L.A. Rams																																					
12/25	at Miami																																					
01/01	Minnesota																																					
01/08	Detroit																																					
TOTALS		3	1	4	1	0	0.	.0 0).0	0	0	0	2	0	4	0	4	0	0	0.0	0.0	0	0	0	0	0	2	0	2	0	0	0.0	0.0	0	0	0	0	0
CAREER	TOTALS	209	158	367	39	155	5 22	.5 16	64.0	0	5	4	66	6	196	38 2	234	11	24	0.0	0.0	10	0	1	1	47	2	0	2	0	0	0.0	0.0	0	0	0	0	0

						_	RASH	AN GA	RY										D	EAN L	OWR	Y									ISA	IAH	исрі	IFFIE				
DATE	OPP.	S	A	TK	TFL	. TFL	Y SI	SK	1	NTI	FR	FF	PR	PD	\$	Α	TK	TFL 1	FLY	SK	SKY	INT	FR	FF	PR	PD	S	А	TK	TFL	TFL	Y SI	(SK)	(INT	FR	FF	PR	PD
09/11	at Minnesota	3	4	7	1	8	1.0	8.0		0	0	0	2	0	2	1	3	0	0	0.0	0.0	0	0	0	2	0	1	0	1	0	0	0.	0.0	0	0	0	0	0
09/18	Chicago																																					
09/25	at Tampa Bay																																					
10/02	New England																																					
10/09	N.Y. Giants																																					
10/16	N.Y. Jets																																					
10/23	at Washington																																					
10/30	at Buffalo																																					
11/06	at Detroit																																					
11/13	Dallas																																					
11/17	Tennessee																																					
11/27	at Philadelphia																																					
12/04	at Chicago																																					
12/19	L.A. Rams																																					
12/25	at Miami																																					
01/01	Minnesota																																					
01/08	Detroit																																					
TOTALS		3	4	7	1	8	1.	3.8.0		0	0	0	2	0	2	1	3	0	0	0.0	0.0	0	0	0	2	0	1	0	1	0	0	0.	0.0	0	0	0	0	0
CAREER	TOTALS	63	56	119	17	103	3 17.	5 123	0	0	3	2	48	1	142	106 :	248	26	136	15.0	124.0	1	4	1	35	15	1	0	1	0	0	0.	0.0	0	0	0	0	0

						1	KEIS	SEA	N ND	KON											J	ARRA	N RE	ED										P	JAR	NELI	. SAV	AGE				
DATE	OPP.	S	A	TK	TF	LTF				í IN					PD	S	A	T	K 1	IFL	TFLY	SK	SK	1	NT	FR	FF	PR	PD	S	A	TK	TF	LT	FLY	SK	SKY	INT	FR	FF	PR	PD
09/11	at Minnesota	1	0	1	0)	0	0.0	0.0	0	1	0	0	0	0	3	1	4	1	1	0	0.0	0.0	1	0	0	0	0	0	2	0	2	0	J	0	0.0	0.0	0	0	0	0	0
09/18	Chicago																																									
09/25	at Tampa Bay																																									
10/02	New England																																		_							
10/09	N.Y. Giants																																									
10/16	N.Y. Jets																																									
10/23	at Washington																																									
10/30	at Buffalo																																									
11/06	at Detroit																																									
11/13	Dallas																																									
11/17	Tennessee																																									
11/27	at Philadelphia																																									
12/04	at Chicago																																									
12/19	L.A. Rams																																									
12/25	at Miami																																									
01/01	Minnesota																																									
01/08	Detroit																																									
TOTALS	1	1	0	1	0		0	0.0	0.0	0 0	1	0	0	0	0	3	1	4	1	1	0	0.0	0.0		0	0	0	0	0	2	0	2	0	1	0	0.0	0.0	0	0	0	0	0
CAREER	TOTALS	16	5	21	0		0	0.0	0.0	0 0	1	0	0	2	1	126	5 11	5 24	11	25	125	24.5	5 155.	0	0	3	5	70	7	14	54	201	1 6	j 1	17	1.0	10.0	8	1	2	3	28

INDIVIDUAL GXG STATS: DEFENSIVE

						I	.J.	SLAT	DN									PR	ESTO	I SMI	TH									El	RIC S	TOKE	S				٦
DATE	OPP.	S	A	TK	TFL	TFL)	ſS	K SKI	/ INT	FR	FF	PR	PD	S	A	TK	TFL	TFLY	SK	SKY	INT	FR	FF	PR	PD	S	A	TK	TFL	TFLY	SK	SKY	INT	FR	FF	PR P	D
09/11	at Minnesota	0	2	2	0	0	0.	0 0.0	0	0	0	0	0	2	1	3	0	0	0.0	0.0	0	0	0	2	0	3	1	4	0	0	0.0	0.0	0	0	0	0	J
09/18	Chicago																																				
09/25	at Tampa Bay																																				
10/02	New England																																				
10/09	N.Y. Giants																																				
10/16	N.Y. Jets																																				
10/23	at Washington																																				
10/30	at Buffalo																																				
11/06	at Detroit																																				
11/13	Dallas																																				
11/17	Tennessee																																				
11/27	at Philadelphia																																				
12/04	at Chicago																																				
12/19	L.A. Rams																																				
12/25	at Miami																																				Т
01/01	Minnesota																																				٦
01/08	Detroit																																				
TOTALS		0	2	2	0	0	0.	0.0	0	0	0	0	0	2	1	3	0	0	0.0	0.0	0	0	0	2	0	3	1	4	0	0	0.0	0.0	0	0	0	0	υŢ
CAREER	TOTALS	14	11	25	0	0	1.	0 4.5	i 0	0	0	2	0	201	120	321	56	299	49.5	358.5	5	5	6	118	21	46	13	59	0	0	0.0	0.0	1	0	0	0 1	4

		_												-											
_							AYV	VALK	EK										INU	E WY	ALL				
DATE	OPP.					TFL Y		SKY	INT			PR	PD	s				TFL Y		SKY	INT			PR	PD
09/11	at Minnesota	7	1	8	0	0	0.0	0.0	0	0	0	0	0	0	1	1	0	0	0.0	0.0	0	0	0	0	0
09/18	Chicago																								
09/25	at Tampa Bay																								
10/02	New England																								
10/09	N.Y. Giants																								
10/16	N.Y. Jets																								
10/23	at Washington																								
10/30	at Buffalo																								
11/06	at Detroit																								
11/13	Dallas																								
11/17	Tennessee																								
11/27	at Philadelphia																								
12/04	at Chicago																								
12/19	L.A. Rams																								
12/25	at Miami																								
01/01	Minnesota																								
01/08	Detroit																								
TOTALS		7	1	8	0	0	0.0	0.0	0	0	0	0	0	0	1	1	0	0	0.0	0.0	0	0	0	0	0
CAREER	TOTALS	7	1	8	0	0	0.0	0.0	0	0	0	0	0	0	1	1	0	0	0.0	0.0	0	0	0	0	0

INDIVIDUAL GXG STATS: PUNTING

				5.201 - El - C	2 SS []-				
			2022 REGUL	AR SEASON IND	IVIDUAL GAME	-BY-GAME STATS	6		
PUNTI	NG:				PAT O'E	ONNELL			
DATE	OPP.	NO.	YDS	AVG	TB	IN 20	LG	NET	BLK
09/11	at Minnesota	4	179	44.8	0	3	53	43.0	0
09/18	Chicago								
09/25	at Tampa Bay								
10/02	New England								
10/09	N.Y. Giants								
10/16	N.Y. Jets								
10/23	at Washington								
10/30	at Buffalo								
11/06	at Detroit								
11/13	Dallas								
11/17	Tennessee								
11/27	at Philadelphia								
12/04	at Chicago								
12/19	L.A. Rams								
12/25	at Miami								
01/01	Minnesota								
01/08	Detroit								
TOTAL	S	4	179	44.8	0	3	53	43.0	0

INDIVIDUAL GXG STATS: KICKOFF RETURNS

_							
		2	2022 REGULAR SEASO				
	FF RETURNS:			AMARI R			
DATE	OPP.	NO.	YDS	AVG	LG	FC	TD
09/11	at Minnesota	1	14	14.0	14	0	0
09/18	Chicago						
09/25	at Tampa Bay						
10/02	New England						
10/09	N.Y. Giants						
10/16	N.Y. Jets						
10/23	at Washington						
10/30	at Buffalo						
11/06	at Detroit						
11/13	Dallas						
11/17	Tennessee						
11/27	at Philadelphia						
12/04	at Chicago						
12/19	L.A. Rams						
12/25	at Miami						
01/01	Minnesota						
01/08	Detroit						
TOTA	.S	1	14	14.0	14	0	0

INDIVIDUAL GXG STATS: PUNT RETURNS

-			2 10 PE				
		2	022 REGULAR SEASO	N INDIVIDUAL GAME-	BY-GAME STATS		
PUNT	RETURNS:			AMARI R	ODGERS		
DATE	OPP.	NO.	YDS	AVG	LG	FC	TD
09/11	at Minnesota	1	12	12.0	12	4	0
09/18	Chicago						
09/25	at Tampa Bay						
10/02	New England						
10/09	N.Y. Giants						
10/16	N.Y. Jets						
10/23	at Washington						
10/30	at Buffalo						
11/06	at Detroit						
11/13	Dallas						
11/17	Tennessee						
11/27	at Philadelphia						
12/04	at Chicago						
12/19	L.A. Rams						
12/25	at Miami						
01/01	Minnesota						
01/08	Detroit						
TOTA	LS	1	12	12.0	12	4	0

SCORING DRIVES

			PACKE	RS 2022	REGUL	AR SEASON SC	ORING DRIV	/ES		
			DRIVE				FIRST			
DATE	OPPONENT	ACQUIRED	START	PLAYS	YARDS	Q TIME	DOWNS	SCORING PLAY	GB	OPP
09/11	at Minnesota	Kickoff	GB 25	7	75	Q3 4:30	4	A. Dillon: 2-yard run	7	20
09/18	Chicago									
09/25	at Tampa Bay									
10/02	New England									
10/09	N.Y. Giants									
10/16	N.Y. Jets									
10/23	at Washington									
10/30	at Buffalo									
11/06	at Detroit									
11/13	Dallas									
11/17	Tennessee									
11/27	at Philadelphia									
12/04	at Chicago									
12/19	L.A. Rams									
12/25	at Miami									
01/01	Minnesota									
01/08	Detroit									
	AVG			7.0	75.0	4:30	4.0			
	TOTALS			7	75	4:30	4			

DRIVE CHARTS - OPENING DRIVES

						20	22 RI	EGULA	R SEA	SON							
	PACKERS OPPONENT																
			FIRS	T HALF			SECO	ID HAL	F		FIRS	T HALF			SECO	ID HAL	F
DATE	OPPONENT	PLAYS	YDS	TIME	RESULT	PLAYS	YDS	TIME	RESULT	PLAYS	YDS	TIME	RESULT	PLAYS	YDS	TIME	RESULT
09/11	at Minnesota	1 5 13 1:49 Punt 5 15 2:54 FUM 10 78 5:43 TD 4 -5 2:20 FG											FG				

DRIVE EFFICIENCY - GAME-BY-GAME

						(THROUG	H WEEK 1)						
DATE	TEAMS	DRIVES	3/0UT	TD	FGA	FGM	PNT	DWN	TRN	SAF	CLK	POINTS	PTS/DRV	EFF
9/11	Green Bay	11	3	1	0	0	4	2	2	0	2	7	0.64	0.091
	at Minnesota	10	2	2	3	3	5	0	0	0	0	23	2.30	0.500
9/18	Green Bay													
	Chicago													
9/25	Green Bay													
	at Tampa Bay													
10/2	Green Bay													
	New England													
10/9	Green Bay													
	N.Y. Giants													
10/16	Green Bay													
	N.Y. Jets													
10/23	Green Bay													
	at Washington													
10/30	Green Bay													
	at Buffalo													
11/6	Green Bay													
	at Detroit													
11/13	Green Bay													
	Dallas													
11/17	Green Bay													
	Tennessee													
11/27	Green Bay													
	at Philadelphia													
12/4	Green Bay													
	at Chicago													
12/19	Green Bay													
	L.A. Rams													
12/25	Green Bay													
	at Miami													
1/1	Green Bay													
[Minnesota													
1/8	Green Bay													
	Detroit													
TOTALS	PACKERS	11	3	1	0	0	4	2	2	0	2	7	0.64	0.091
	OPPONENTS	10	2	2	3	3	5	0	0	0	0	23	2.30	0.500
	OFFONEN13	10		- 2	J	J J	J	9	3	3	0		2.00	0.000

2022 REGULAR SEASON GREEN BAY PACKERS DRIVES ENDED BY...

YARDS GAINED BY DOWN

	PACKERS 2022 REGULAR SEASO PACKERS													GAI	NED B	Y DOV	VN		OPPO	NEN.	т				
		19	ST DO	WN	21	ID DO				WN	41	H DO	WN	1	ST DO	WN	21	ID DO			RD D0	WN	41	'H DO	WN
Date	Opponent		Yds			Yds			Yds			Yds			Yds				Avg			Avg			Avg
09/11	at Minnesota		146	4.9	20	173	8.7	9	19	2.1	2	0	0.0		232			100		13	58	4.5	1	5	5.0
09/18	Chicago																								
09/25	at Tampa Bay																								
10/02	New England																								
10/09	N.Y. Giants																								
10/16	N.Y. Jets																								
10/23	at Washingto n																								
10/30	at Buffalo																								
11/06	at Detroit																								
11/13	Dallas																								
11/17	Tennessee																								
11/27	at Philadelphi a																								
12/04	at Chicago																								
12/19	L.A. Rams																								
12/25	at Miami																								
01/01	Minnesota																								
01/08	Detroit																								
	TOTALS	30	146	4.9	20	173	8.7	9	19	2.1	2	0	0.0	27	232	8.6	20	100	5.0	13	58	4.5	1	5	5.0

THIRD-DOWN EFFICIENCY

	PACKERS 2022 REGULAR SEASON THIRD-DOWN EFFICIENCY													
						CKERS								
Date	Opponent	3rd & 1	3rd & 2	3rd & 3	3rd & 4	3rd & 5	3rd & 6	3rd & 7	3rd & 8	3rd & 9	3rd & 10+	Total		
09/11	at Minnesota	1/2	0/0	0/0	1/1	1/1	0/0	0/4	0/1	0/0	0/0	3/9		
09/18	Chicago													
09/25	at Tampa Bay													
10/02	New England													
10/09	N.Y. Giants													
10/16	N.Y. Jets													
10/23	at Washington													
10/30	at Buffalo													
11/06	at Detroit													
11/13	Dallas													
11/17	Tennessee													
11/27	at Philadelphia													
12/04	at Chicago													
12/19	L.A. Rams													
12/25	at Miami													
01/01	Minnesota													
01/08	Detroit													
	TOTALS	1/2	0 / 0	0 / 0	1/1	1/1	0 / 0	0/4	0/1	0/0	0 / 0	3/9		
		50.0%	0.0%	0.0%	100.0%	100.0%	0.0%	0.0%	0.0%	0.0%	0.0%	33.3%		
		3RD &	1-3:1/2=	50.0%	3RD &	4-6:2/2=	100.0%	3	RD & 7-10+	:0/5=0.0	1%			

OPPONENT 2022 REGULAR SEASON THIRD-DOWN EFFICIENCY

OPPONENT														
Date	Opponent	3rd & 1	3rd & 2	3rd & 3	3rd & 4	3rd & 5	3rd & 6	3rd & 7	3rd & 8	3rd & 9	3rd & 10+	Total		
09/11	at Minnesota	2/2	0/2	0/0	0/0	1/1	0/1	1/2	0/1	0/1	0/3	4 / 13		
09/18	Chicago													
09/25	at Tampa Bay													
10/02	New England													
10/09	N.Y. Giants													
10/16	N.Y. Jets													
10/23	at Washington													
10/30	at Buffalo													
11/06	at Detroit													
11/13	Dallas													
11/17	Tennessee													
11/27	at Philadelphia													
12/04	at Chicago													
12/19	L.A. Rams													
12/25	at Miami													
01/01	Minnesota													
01/08	Detroit													
	TOTALS	2/2	0 / 2	0 / 0	0 / 0	1/1	0/1	1/2	0/1	0/1	0/3	4 / 13		
		100.0%	0.0%	0.0%	0.0%	100.0%	0.0%	50.0%	0.0%	0.0%	0.0%	30.8%		
		3RD &	1-3:2/4=	50.0%	3RD &	4-6:1/2=	50.0%	3F	D & 7-10+:	1/7=14.	3%			

FOURTH-DOWN EFFICIENCY

2022 REGULAR SEASON FOURTH-DOWN EFFICIENCY													
				PAC							NENT		
Date	Opponent	4th & 1	4th & 2	4th & 3	4th & 4	4th & 5+	Total	4th & 1	4th & 2	4th & 3	4th & 4	4th & 5+	Total
09/11	at Minnesota	0/2	0/0	0/0	0/0	0/0	0/2	1/1	0/0	0/0	0/0	0/0	1/1
09/18	Chicago												
09/25	at Tampa Bay												
10/02	New England												
10/09	N.Y. Giants												
10/16	N.Y. Jets												
10/23	at Washington												
10/30	at Buffalo												
11/06	at Detroit												
11/13	Dallas												
11/17	Tennessee												
11/27	at Philadelphia												
12/04	at Chicago												
12/19	L.A. Rams												
12/25	at Miami												
01/01	Minnesota												
01/08	Detroit												
	TOTALS	0/2	0 / 0	0/0	0/0	0/0	0 / 2	1/1	0 / 0	0 / 0	0 / 0	0 / 0	1/1
		0.0%	0.0%	0.0%	0.0%	100.0%	0.0%	0.0%	0.0%	0.0%	100.0%		

INSIDE THE 20

DATE	OPPONENT	OFFENSE	DEFENSE
09/11	at Minnesota	Downs TD - Run Downs	TD - Pass FG - 28 yards FG - 29 yards
09/18	Chicago		
09/25	at Tampa Bay		
10/02	New England		
10/09	N.Y. Giants		
10/16	N.Y. Jets		
10/23	at Washington		
10/30	at Buffalo		
11/06	at Detroit		
11/13	Dallas		
11/17	Tennessee		
11/27	at Philadelphia		
12/04	at Chicago		
12/19	L.A. Rams		
12/25	at Miami		
01/01	Minnesota		
01/08	Detroit		

	OFFENSE	DEFENSE
Inside the 20	3	3
Scores	1	3
Touchdowns	1	1
Field Goals	0	2
Total Points in 20	7	13
Fumbles	0	0
Interceptions	0	0
Missed Field Goals	0	0
Lost on Downs	2	0
End of Half/Game	0	0
TDs Outside	0	1
Red-Zone Percentage	33.3	33.3

GOAL-TO-GO SITUATIONS

DATE	OPPONENT	OFFENSE	DEFENSE
09/11	at Minnesota	Lost on Downs	Field Goal - 29 yards
09/18	Chicago		
09/25	at Tampa Bay		
10/02	New England		
10/09	N.Y. Giants		
10/16	N.Y. Jets		
10/23	at Washington		
10/30	at Buffalo		
11/06	at Detroit		
11/13	Dallas		
11/17	Tennessee		
11/27	at Philadelphia		
12/04	at Chicago		
12/19	L.A. Rams		
12/25	at Miami		
01/01	Minnesota		
01/08	Detroit		

OFFENSE DEFENSE Goal-To-Go Situations 1 1 Scores 0 1 Touchdowns 0 0 **Field Goals** 0 1 Total Points 0 3 0 0 Fumbles 0 0 Interceptions Missed Field Goals 0 0 Lost on Downs 1 0 End of Half/Game 0 0 Goal-to-Go Percentage 0.0 0.0

BIG PLAYS OF 20+ YARDS

2022 REG	ULAR SEASON -	BIG	PLAYS OF 20+ YARDS										
DATE	OPPONENT	QTR	PACKERS PLAYER	RUI	I PASS	DOWN	RESULT	QTR	OPP. PLAYER	RUI	I PASS	DOWN	RESULT
09/11	at Minnesota	2	Aaron Rodgers -> Robert Tonyan		23	1-10-GB 20	Downs	1	Kirk Cousins -> Justin Jefferson		20	3-5-MIN 39	TD
		2	Aaron Rodgers -> Aaron Jones		22	2-7-GB 46	Downs	1	Kirk Cousins -> Justin Jefferson		22	2-5-GB 36	TD
		3	Aaron Jones run	29		2-6-GB 29	TD	2	Kirk Cousins -> Justin Jefferson		64	1-10-MIN 23	FG
		4	Aaron Rodgers -> Romeo Doubs		23	2-19-GB 22	Punt	2	Kirk Cousins -> Justin Jefferson		36t	1-10-GB 36	TD
		4	Jordan Love -> Christian Watson		25	2-10-GB 48	Game	4	Kirk Cousins -> Adam Thielen		22	1-10-MIN 16	FG
								4	Kirk Cousins -> Justin Jefferson		21	3-7-MIN 41	FG
09/18	Chicago												
09/25	at Tampa Bay		-						-				
10/02	New England								**				
10/09	N.Y. Giants		-						-				
10/16	N.Y. Jets												
10/23	at Washington		-						-				
10/30	at Buffalo												
11/06	at Detroit		-						-				
11/13	Dallas												
11/17	Tennessee		-						-				
11/27	at Philadelphia												
12/04	at Chicago		**						**				
12/19	L.A. Rams												
12/25	at Miami												
01/01	Minnesota												
01/08	Detroit												
TOTALS			5 - 122 (24.4), 0 TDS (1 RUN, 0	TDS,	4 PASSE	S, O TDS)			6 - 185 (30.8), 1 TDS (0 RUNS,	O TDS	6, 6 PASS	SES, 1 TD)	

BIG PLAYS: RUSH 10+, RECEPTIONS 20+, RETURNS 30+

			RUSHES				RECEPTIONS				RETURNS		
DATE	OPPONENT	GAIN	PLAYER	QTR	RESULT	GAIN	PLAYER	QTR	RESULT	GAIN	PLAYER	QTR	RESULT
09/11	at Minnesota	10	Aaron Jones	1	Punt	23	Robert Tonyan	2'	Downs				
		14	AJ Dillon	3	Fumble	22	Aaron Jones	2'	Downs				
		29	Aaron Jones	3'	TD	23	Romeo Doubs	4	Punt				
		11	AJ Dillon	3'	TD	25	Christian Watson	4	Game				
		11	Romeo Doubs	3	TD								
09/18	Chicago												
09/25	at Tampa Bay												
10/02	New England												
10/09	N.Y. Giants												
10/16	N.Y. Jets												
10/23	at Washington												
10/30	at Buffalo												
11/06	at Detroit												
11/13	Dallas												
11/17	Tennessee												
11/27	at Philadelphia												
12/04	at Chicago												
12/19	L.A. Rams												
12/25	at Miami												
01/01	Minnesota												
01/08	Detroit												

- result within the same drive

BIG-YARDAGE GAMES

2022 REGULAR SEASON BIG-YARDAGE GAMES [none]

2022 OPPONENTS BIG-YARDAGE GAMES								
	100-YARD PASS RECEIVERS							
DATE	OPPONENT	PLAYER	REC.	YDS.	AVG.	LG	TD	
9/11	at Minnesota	Justin Jefferson	9	184	20.4	64	2	

COMPLETIONS BY DISTANCE

	2022 REGULAR SEASON								
DATE	OPPONENT	QUARTERBACK	LOSS	0-9	10-19	20-29	30-39	40-49	50+
09/11	at Minnesota	Love			3	1			
		Rodgers		17	2	3			
09/18	Chicago								
09/25	at Tampa Bay								
10/02	New England								
10/09	N.Y. Giants								
10/16	N.Y. Jets								
10/23	at Washington								
10/30	at Buffalo								
11/06	at Detroit								
11/13	Dallas								
11/17	Tennessee								
11/27	at Philadelphia								
12/04	at Chicago								
12/19	L.A. Rams								
12/25	at Miami								
01/01	Minnesota								
01/08	Detroit								
DI	LAYER TOTALS	Love			3	1			
F1	LATEN TOTALS	Rodgers		17	2	3			
		TEAM TOTALS		17	5	4			

WEEKLY INDIVIDUAL STATISTICAL LEADERS

			2022 REGULAR	SEASON GREE	N BAY PACKERS WE	EK-BY-WEEK LI	ADERS (THROUGH WEEK	1)		
	_	SCORING	PASSING YARDS	CARRIES	RUSHING YARDS	RECEPTIONS	RECEIVING YARDS	TACKLES	SOLO TACKLES	SACKS
DATE	OPPONENT	PLAYER NO.	PLAYER NO.	PLAYER NO.	PLAYER NO.	PLAYER NO.	PLAYER NO.	PLAYER NO.	PLAYER NO.	PLAYER NO.
09/11	at Vikings	A. Dillon 6	A. Rodgers 195	A. Dillon 10	A. Jones 49	A. Dillon 5	A. Dillon 46	D. Campbell 11	Q. Walker 7	R. Gary 1.0
09/18	Bears						-	-		
09/25	at Buccaneers						-			
10/02	Patriots									
10/09	Giants						-			
10/16	Jets									
10/23	at Commanders									
10/30	at Bills									
11/06	at Lions									
11/13	Cowboys									
11/17	Titans									
11/27	at Eagles									
12/04	at Bears									
12/19	Rams									
12/25	at Dolphins									
01/01	Vikings									
01/08	Lions									
MOST TIM (INCLUDIN		A. DILLON 1	A. RODGERS 1	A. DILLON 1	A. JONES 1	A. DILLON 1	A. DILLON 1	D. CAMPBELL 1	Q. WALKER 1	R. GARY 1

					OPPONEN	TS				
		SCORING	PASSING YARDS	CARRIES	RUSHING YARDS	RECEPTIONS	RECEIVING YARDS	TACKLES	SOLO TACKLES	SACKS
DATE	OPPONENT	PLAYER NO.	PLAYER NO.	PLAYER NO.	PLAYER NO.	PLAYER NO.	PLAYER NO.	PLAYER NO.	PLAYER NO.	PLAYER NO.
09/11	at Vikings	J. Jefferson 12	K. Cousins 277	D. Cook 20	D. Cook 90	J. Jefferson 9	J. Jefferson 184	J. Hicks 14		J. Hicks 1.0 D. Hunter Z. Smith D. Wonnum
09/18	Bears									
09/25	at Buccaneers									
10/02	Patriots									
10/09	Giants		-							
10/16	Jets									
10/23	at Commanders									
10/30	at Bills									
11/06	at Lions									
11/13	Cowboys									
11/17	Titans									
11/27	at Eagles		-							
12/04	at Bears									
12/19	Rams									
12/25	at Dolphins									
01/01	Vikings									
01/08	Lions		-							

TURNOVER CHART

			2022 REGULAR SEASON - DEF	ENSIVE TAKEAWAYS				
DATE	OPPONENT	TAKEAWAY			QTR.	SCORE	YD-LINE	RESULT
09/11	at Minnesota	None						
09/18	Chicago							
	at Tampa Bay							
10/02	New England							
10/09	N.Y. Giants							
10/16	N.Y. Jets							
10/23	at Washington							
10/30	at Buffalo							
11/06	at Detroit							
11/13	Dallas							
11/17	Tennessee							
11/27	at Philadelphia							
12/04	at Chicago							
12/19	L.A. Rams							
12/25	at Miami							
01/01	Minnesota							
01/08	Detroit							

		2022 REGULAR SEASON - OFFENSIVE GIVEAWAYS				
DATE	OPPONENT	TAKEAWAY	QTR.	SCORE	YD-LINE	RESULT
09/11	at Minnesota	A. Rodgers INT (H. Smith)	2	0-17	MIN-30	Punt
		A. Rodgers fumble (J. Hicks FF; D. Tomlinson FR)	3	0-17	GB-33	FG
09/18	Chicago					
09/25	at Tampa Bay					
10/02	New England					
10/09	N.Y. Giants					
10/16	N.Y. Jets					
	at Washington					
10/30	at Buffalo					
11/06	at Detroit					
11/13	Dallas					
11/17	Tennessee					
	at Philadelphia					
12/04	at Chicago					
12/19	L.A. Rams					
12/25	at Miami					
01/01	Minnesota					
01/08	Detroit					

	2022 REGULAR SEASON - TURNOVERS								
Offense:	2 Giveaways 3 Points (0 TD, 1 FG)	Ratio							
Defense:	0 Takeaways 0 Points (0 TD, 0 FG)	-2 (0 takes, 2 gives)							
Special Teams:	0 Giveaways 0 Points (0 TD, 0 FG)	Points Off Turnovers Ratio							
	0 Takeaways 0 Points (0 TD, 0 FG)	-3 (0 scored, 3 allowed)							

TAKEAWAY/GIVEAWAY CHART

			5.93 T				
		GB +/-	GB	POINTS OFF	GB	POINTS OFF	POINTS OFF
DATE	OPPONENT	RATIO	TAKES	TAKES	GIVES	GIVES	TO RATIO
09/11	at Minnesota	-2	0 (0 FUM, 0 INT)	0	2 (1 FUM, 1 INT)	3	-3
09/18	Chicago						
09/25	at Tampa Bay						
10/02	New England						
10/09	N.Y. Giants						
10/16	N.Y. Jets						
10/23	at Washington						
10/30	at Buffalo						
11/06	at Detroit						
11/13	Dallas						
11/17	Tennessee						
11/27	at Philadelphia						
12/04	at Chicago						
12/19	L.A. Rams						
12/25	at Miami						
01/01	Minnesota						
01/08	Detroit						
	TOTALS	-2	0 (0 FUM, 0 INT)	0	2 (1 FUM, 1 INT)	3	-3

INDIVIDUAL SINGLE-GAME HIGHS

	DACKER	RS INDIVIDUAL SINGLE-GA						
				09/11	2	In the lefters are	at Millio an	00/44
Touchdowns	1 34	AJ Dillon	at Vikings		32	Justin Jefferson	at Vikings	09/11
Passes Attempted		Aaron Rodgers	at Vikings	09/11		Kirk Cousins	at Vikings	09/11
Passes Completed	22	Aaron Rodgers	at Vikings	09/11	23	Kirk Cousins	at Vikings	09/11
Completion Percentage	105			00/11/	71.8	Kirk Cousins	at Vikings	09/11
Passing Yards	195	Aaron Rodgers	at Vikings	09/11	277	Kirk Cousins	at Vikings	09/11
Yards Per Attempt	13.0	Jordan Love	at Vikings	09/11	8.7	Kirk Cousins	at Vikings	09/11
Touchdown Passes	-			00/11/	2	Kirk Cousins	at Vikings	09/11
Pass Receptions	5	AJ Dillon	at Vikings	09/11	9	Justin Jefferson	at Vikings	09/11
Receiving Yards	46	AJ Dillon	at Vikings	09/11	184	Justin Jefferson	at Vikings	09/11
Touchdown Receptions				00/11/	2	Justin Jefferson	at Vikings	09/11
Rushing Yards	49	Aaron Jones	at Vikings	09/11	90	Dalvin Cook	at Vikings	09/11
Rushing Attempts	10	AJ Dillon	at Vikings	09/11	20	Dalvin Cook	at Vikings	09/11
Rushing Average	4.5	AJ Dillon	at Vikings	09/11	4.5	Dalvin Cook	at Vikings	09/11
		A 1 B 11		00/14		Alexander Mattison	at Vikings	09/11
Rushing Touchdowns	1	AJ Dillon	at Vikings	09/11				00/11
Yards From Scrimmage	91	AJ Dillon	at Vikings	09/11	184	Justin Jefferson	at Vikings	09/11
Combined Net Yards	91	AJ Dillon	at Vikings	09/11	184	Justin Jefferson	at Vikings	09/11
Interceptions Made					1	Harrison Smith	at Vikings	09/11
Interceptions Thrown	1	Aaron Rodgers	at Vikings	09/11				
Tackles	11	De'Vondre Campbell	at Vikings	09/11	14	Jordan Hicks	at Vikings	09/11
Sacks	1.0	Rashan Gary	at Vikings	09/11	1.0	Jordan Hicks	at Vikings	09/11
						Danielle Hunter	at Vikings	09/11
						Za'Darius Smith	at Vikings	09/11
					-	D.J. Wonnum	at Vikings	09/11
Punts	4	Pat O'Donnell	at Vikings	09/11	5	Ryan Wright	at Vikings	09/11
Punts Inside the 20	3	Pat O'Donnell	at Vikings	09/11	3	Ryan Wright	at Vikings	09/11
Punting Average	44.8	Pat O'Donnell	at Vikings	09/11	46.4	Ryan Wright	at Vikings	09/11
Punt Returns	1	Amari Rodgers	at Vikings	09/11	1	Jalen Reagor	at Vikings	09/11
Punt Return Yards	12	Amari Rodgers	at Vikings	09/11	7	Jalen Reagor	at Vikings	09/11
Kickoff Returns	1	Amari Rodgers	at Vikings	09/11	1	Kene Nwangwu	at Vikings	09/11
Kickoff Return Yards	14	Amari Rodgers	at Vikings	09/11	25	Kene Nwangwu	at Vikings	09/11
Field Goals Attempted					3	Greg Joseph	at Vikings	09/11
Field Goals Made					3	Greg Joseph	at Vikings	09/11
2022 DECILLAD SEASON	ODEEN	BAY PACKERS LONGEST P	LAVO					
Run From Scrimmage	29	Aaron Jones	at Vikings	09/11	16	Dalvin Cook	at Vikings	09/11
Touchdown Run	29	AJ Dillon	at Vikings	09/11	10	Daivin GOOK	at vikiliys	09/11
Passing Long	25	Jordan Love	at Vikings	09/11	64	Kirk Cousins	at Vikings	09/11
Touchdown Pass Long	20	Jordan Love	at vikiliys	09/11	36	Kirk Cousins	at Vikings	09/11
Pass Reception	25	Christian Watson	at Vikings	09/11	64	Justin Jefferson	at Vikings	09/11
Touchdown Reception	20	Uninstidii Watsuli	at vinitys	03/11	36	Justin Jefferson	at Vikings	09/11
Punt Return	12	Amari Rodgers	at Vikings	09/11	7	Jalen Reagor	at Vikings	09/11
Kickoff Return	14	Amari Rodgers	at Vikings	09/11	25	Kene Nwangwu	at Vikings	09/11
Punt	53	Pat O'Donnell	at Vikings	09/11	56	Rvan Wright	at Vikings	09/11
Funt Field Goal	55	Fat U DUIIIIIII	at vikiliys	09/11	56	Grea Joseph	at Vikings	09/11
Field Goal Attempt					56	Greg Joseph Greg Joseph		09/11
rielu Goal Attempt					00	Grey Joseph	at Vikings	09/11

TEAM RECORD WHEN...

	2022			2022	
	SEASON	FROM 1992		SEASON	FROM 199
CATEGORY	W-L-T	W-I-T	CATEGOBY	W-I-T	W-I-T
PACKEBS AT HOME	0-0	183-55-2		0-0	33-15
PACKERS ON THE BOAD	0-1	123-119	ON THUBSDAY NIGHT	0-0	14-10
PACKERS ON GBASS	0-0	251-102-2	ON MONDAY NIGHT	0-0	29-22
PACKERS ON ARTIFICIAL TURF	0-1	55-72	ON SATURDAY	0-0	6-1
PACKERS IN DOMES	0-0	44-43			
PACKERS OUTDOORS	0-0	251-126-2	KICKOFF AT 12:00 CDT	0-0	159-86-2
			KICKOFF AT 3:00/3:05/3:15/3:35 CDT	0-1	65-40
PACKERS SCORE FIRST	0-0	198-67-2			
OPPONENT SCORES FIRST	0-1	106-107	VS. NFC	0-1	232-127-2
			VS. OWN DIVISION OVERALL	0-1	133-66-2
PACKERS LEAD AFTER 1ST QUARTER	0-0	170-44-1	VS. OWN DIVISION AT HOME	0-0	77-21-2
PACKERS TRAIL AFTER 1ST QUARTER	0-1	63-84	VS. OWN DIVISION ON THE ROAD	0-1	56-45
PACKERS LEAD AT HALFTIME	0-0	236-42-2	VS. AFC	0-0	74-47
PACKERS TRAIL AT HALFTIME	0-1	55-113-1			
SCORE TIED AT HALFTIME	0-0	15-18	OPPONENTS HAVE 100-YARD RUSHER	0-0	53-56-1
PACKERS LEAD AFTER 3RD QUARTER	0-0	259-29-2	WITH A 300-YARD PASSER	0-0	85-41
PACKERS TRAIL AFTER 3RD QUARTER	0-1	31-137-1	VERSUS A 100-YARD RECEIVER	0-1	94-67-2
GAME GOES TO OVERTIME	0-0	11-9-2	VERSUS A 300-YARD PASSER	0-0	48-33-2
			WITH A 100-YARD RECEIVER	0-0	63-41
PACKERS HAVE 100-YARD RUSHER	0-0	83-20-1	OPPONENTS HAVE 100-YARD RECEIVER	0-1	39-47
PACKERS HAVE 300 NET PASSING YARDS	0-0	85-41			
PACKERS HAVE 100-YARD RECEIVER	0-0	145-58			

BY OPPONENT

	PASSING	
* Never Has Happened *	500 YARDS PASSING	503 yards, Philip Rivers vs. San Diego, 10/18/15
45 att., Aaron Rodgers vs. L.A. Rams, 11/28/21	40+ PASS ATTEMPTS	40 att., Tyler Huntley @ Baltimore, 12/19/21
55 att., Aaron Rodgers @ Detroit, 12/29/19	50+ PASS ATTEMPTS	53 att., Mitchell Trubisky vs. Chicago, 12/15/19
429 yards, Aaron Rodgers vs. Oakland, 10/20/19	400 YARDS PASSING	463 yards, Dak Prescott @ Dallas, 10/06/19
341 yards, Aaron Rodgers vs. Chicago, 12/12/21	300 YARDS PASSING	302 yards, Matthew Stafford vs. L.A. Rams, 11/28/21
* Never Has Happened *	SEVEN TOUCHDOWN PASSES	* Never Has Happened *
6 tds, Aaron Rodgers (1, 4, 73, 40, 56, 18) vs. Chicago, 11/09/14	SIX TOUCHDOWN PASSES	6 tds, Tommy Kramer (23, 13, 36, 2, 17, 7) @ Minnesota, 09/28/86
5 tds, Aaron Rodgers vs. Oakland, 10/20/19	FIVE+ TOUCHDOWN PASSES	5 tds, Jameis Winston @ New Orleans, 09/12/21
5 tds, Aaron Rodgers: (21, 2, 37, 3, 74) vs. Oakland, 10/20/19	FIVE TOUCHDOWN PASSES	5 tds, Jameis Winston: (3, 1, 10, 8, 55) @ New Orleans, 09/12/21
4 tds, Aaron Rodgers: (2, 38, 23, 3) vs. Chicago, 12/12/21	FOUR TOUCHDOWN PASSES	4 tds, Kirk Cousins: (14, 3, 75, 22) vs. Minnesota, 09/16/18
3 tds, Aaron Rodgers: (11, 9, 1) vs. Cleveland, 12/25/21	THREE TOUCHDOWN PASSES	3 tds, Matthew Stafford: (79, 6, 54) vs. L.A. Rams, 11/28/21
* Never Has Happened *	SEVEN+ INTERCEPTIONS THROWN	* Never Has Happened *
6, Tom O'Malley vs. Detroit, 09/17/50	SIX INTERCEPTIONS THROWN	6, Don Horn vs. Denver, 09/26/71
5 ints, Brett Favre @ Cincinnati, 10/30/05	FIVE INTERCEPTIONS THROWN	5 ints, Russell Wilson vs. Seattle, 12/11/16
4 ints, Brett Favre vs. Chicago, 12/25/05	FOUR INTERCEPTIONS THROWN	4 ints, Baker Mayfield vs. Cleveland, 12/25/21
3 ints, Aaron Rodgers @ Carolina, 12/17/17	THREE INTERCEPTIONS THROWN	3 ints, Daniel Jones @ N.Y. Giants, 12/01/19
2 ints, Jordan Love @ Detroit, 01/09/22	TWO INTERCEPTIONS THROWN	2 ints, Justin Fields vs. Chicago, 12/12/21
	RUSHING	
* Never Has Happened *	300 YARDS RUSHING	* Never Has Happened *
218 yards, Ahman Green vs. Denver, 12/28/03	200+ YARDS RUSHING	210 yards, Adrian Peterson vs. Minnesota, 12/02/12
218 yards, Ahman Green vs. Denver, 12/28/03	200 YARDS RUSHING	210 yards, Adrian Peterson vs. Minnesota, 12/02/12
168 yards, Aaron Jones vs. Detroit, 09/20/20	150-199 YARDS RUSHING	163 yards, Dalvin Cook vs. Minnesota, 11/01/20
103 yards, Aaron Jones @ Cincinnati, 10/10/21	100 YARDS RUSHING	126 yards, Nick Chubb vs. Cleveland, 12/25/21
103 yards, Aaron Jones @ Cincinnati, 10/10/21	100-149 YARDS RUSHING	126 yards, Nick Chubb vs. Cleveland, 12/25/21
106 yards/106 yards, DeShawn Wynn/Ryan Grant vs. Detroit, 12/28/08	TWO 100-YARD RUSHERS	149 yards/101 yards, Tony Dorsett/Robert Newhouse vs. Dallas, 11/12/78
* Never Has Happened *	FIVE TOUCHDOWNS RUSHING	* Never Has Happened *
4 tds, Aaron Jones: (18, 3, 5, 1) @ Dallas, 10/06/19	FOUR TOUCHDOWNS RUSHING	4 tds, DeAngelo Williams: (1, 1, 1, 1) vs. Carolina, 11/30/08
3 tds, Aaron Jones: (5, 1, 13) vs. Carolina, 11/10/19	THREE TOUCHDOWNS RUSHING	3 tds, Dalvin Cook: (21, 1, 1) vs. Minnesota, 11/01/20
2 tds, AJ Dillon: (4, 7) vs. Minnesota, 01/02/22	TWO TOUCHDOWNS RUSHING	2 tds, Tyler Huntley: (3, 8) @ Baltimore, 12/19/21
Ryan Grant: (3, 56)/Brandon Jackson: (6, 4) vs. Seattle, 12/27/09	TWO PLAYERS WITH TWO TD RUSHING	Tony Dorsett (9, 33)/Robert Newhouse (14, 3) vs. Dallas, 11/12/78
1 td, Edgar Bennett (3, 1, 13)/Reggie Cobb (9)/ Brett Favre (36) @ Chicago, 10/31/94	THREE PLAYERS WITH ONE TD RUSHING	1 td, Alfred Anderson (8)/Ted Brown (12)/Darrin Nelson (12) vs. Minnesota, 12/07/86
168 yards, Aaron Jones vs. Detroit, 09/20/20	150 YARDS RUSHING	163 yards, Dalvin Cook vs. Minnesota, 11/01/20
31 att., Ryan Grant vs. Indianapolis, 10/19/08	30+ RUSHING ATTEMPTS	30 att., Dalvin Cook vs. Minnesota, 11/01/20
63 yards/53 yards, AJ Dillon/Patrick Taylor @ Detroit, 01/09/22	50-74 YARDS RUSHING	58 yards, D'Ernest Johnson vs. Cleveland, 12/25/21
76 yards, Aaron Jones vs. Minnesota, 01/02/22	75+ YARDS RUSHING	90 yards, Dalvin Cook @ Minnesota, 09/11/22
31 att., Ryan Grant vs. Indianapolis, 10/19/08	30-39 RUSHING ATTEMPTS	30 att., Dalvin Cook vs. Minnesota, 11/01/20
* Never Has Happened *	40+ RUSHING ATTEMPTS	40 att., Shaun Alexander @ Seattle, 11/27/06
* Never Has Happened *	400 YARDS RUSHING (TEAM)	* Never Has Happened *
303 yards, Green Bay 37, Baltimore Colts 14 @ Green Bay, 10/18/53	300 YARDS RUSHING (TEAM)	313 yards, Dallas 42, Green Bay 14 @ Milwaukee, 11/12/78
234 yards, Green Bay 40, Tennessee 14 vs. Tennessee, 12/27/20	200 YARDS RUSHING (TEAM)	219 yards, Green Bay 24, Cleveland 22 vs. Cleveland, 12/25/21
234 yards, Green Bay 40, Tennessee 14 vs. Tennessee, 12/27/20	200-299 YARDS RUSHING (TEAM)	219 yards, Green Bay 24, Cleveland 22 vs. Cleveland, 12/25/21

BY PACKERS

	THE LAST TIME	
234 yards, Green Bay 40, Tennessee 14 vs. Tennessee, 12/27/20	200+ YARDS RUSHING (TEAM)	219 yards, Green Bay 24, Cleveland 22 vs. Cleveland, 12/25/21
* Never Has Happened *	300+ YARDS RUSHING (TEAM) RECEIVING	* Never Has Happened *
123 yards/115 yards, Marquez Valdes- Scantling/Davante Adams @ Minnesota, 11/21/21	TWO 100-YARD RECEIVERS	109 yards/101 yards, Amon-Ra St. Brown/Kalif Raymond @ Detroit, 01/09/22
* Never Has Happened *	FIVE TOUCHDOWN RECEPTIONS	* Never Has Happened *
4 tds, Sterling Sharpe (1, 36, 30, 5) @ Dallas, 11/24/94	FOUR TOUCHDOWN RECEPTIONS	* Never Has Happened *
3 tds, Aaron Jones: (4, 1, 11) vs. Detroit, 09/20/21	THREE TOUCHDOWN RECEPTIONS	3 tds, Vincent Jackson: (23, 5, 29) @ San Diego, 11/06/11
2 tds, Allen Lazard: (1, 29) @ Detroit, 01/09/22	TWO TOUCHDOWN RECEPTIONS	2 tds, Justin Jefferson: (5, 36) @ Minnesota, 09/11/22
Randall Cobb: (22, 3)/Jordy Nelson: (3, 11) @ Chicago, 09/28/14	TWO PLAYERS WITH TWO TD RECEPTIONS	Hassan Jones (36, 17)/Steven Jordan (23, 2) @ Minnesota, 09/28/86
206 yards, Davante Adams @ Cincinnati, 10/10/21	150 YARDS RECEIVING	184 yards, Justin Jefferson @ Minnesota, 09/11/22
11 , Davante Adams vs. Minnesota, 01/02/22	10 OR MORE RECEPTIONS	10 /10 , Marquise Brown/Mark Andrews @ Baltimore, 12/19/21
136 yards, Davante Adams vs. Minnesota, 01/02/22	100-149 YARDS RECEIVING	109 yards/101 yards, Amon-Ra St. Brown/Kalif Raymond @ Detroit, 01/09/22
173 yards, Davante Adams @ San Francisco, 11/05/20	150-199 YARDS RECEIVING	184 yards, Justin Jefferson @ Minnesota, 09/11/22
206 yards, Davante Adams @ Cincinnati, 10/10/21	200-299 YARDS RECEIVING	226 yards, Amari Cooper @ Dallas, 10/06/19
* Never Has Happened *	300+ YARDS RECEIVING	* Never Has Happened *
	COMBINED YARDS	
103 yards/344 yards, Aaron Jones/Aaron Rodgers @ Cincinnati, 10/10/21	100-YARD RUSHER AND 300-YARD PASSER	108 yards/307 yards, Christian McCaffrey/Kyle Allen vs. Carolina, 11/10/19
121 yards/341 yards, Davante Adams/Aaron Rodgers vs. Chicago, 12/12/21	100-YARD RECEIVER AND 300-YARD PASSER	169 yards/341 yards, Justin Jefferson/Kirk Cousins @ Minnesota, 11/21/21
103 yards/206 yards, Aaron Jones/Davante Adams @ Cincinnati, 10/10/21	100-YARD RUSHER AND 100-YARD RECEIVER	108 yards/120 yards, Christian McCaffrey/DJ Moore vs. Carolina, 11/10/19
103 yards/344 yards/206 yards, Aaron Jones/Aaron Rodgers Davante Adams @ Cincinnati, 10/10/21	100-YARD RUSHER, 300-YARD PASSER, 100-YARD RECEIVER	108 yards/307 yards/120 yards, Christian McCaffrey/Kyle Allen DJ Moore vs. Carolina, 11/10/19
132 yards/178/128 yards, James Starks/James Jones/Randall Cobb vs. Washington, 09/15/13	100-YARD RUSHER/TWO 100-YARD RECEIVERS	137 yards/116/102 yards, Rob Kelley/Pierre Garcon/Jamison Crowder @ Washington, 11/20/16
123/115 yards/385 yards, Marquez Valdes- Scantling/Davante Adams/Aaron Rodgers @ Minnesota, 11/21/21	TWO 100-YARD RECEIVERS/300-YARD PASSER	125/118 yards/334 yards, Allen Robinson II/Anthony Miller/Mitchell Trubisky vs. Chicago, 12/15/19
	DEFENSE	
55 yards, Rasul Douglas: (5:09) (Shotgun) 1-J.Fields pass short left intended for 11-D.Mooney INTERCEPTED by 29- R.Douglas at GB 45: 29-R.Douglas for 55 yards, TOUCHDOWN. vs. Chicago, 12/12/21	INTERCEPTED PASS RETURNED FOR A TOUCHDOWN	32 yards, Jamel Dean: (12:50) (Shotgun) 12-A.Rodgers pass short left intended for 17-D.Adams INTERCEPTED by 35-J.Dean at GB 32. 35-J.Dean for 32 yards, TOUCHDOWN. @ Tampa Bay, 10/18/20
14 yards, Preston Smith: (3:20) (Shotgun) 10-M.Trubisky sacked at CHI 11 for -7 yards (55-25mith), FUMBLES (55- Z5mith) (55-Z5mith), RECOVERD by G8-91-75mith at CHI 4. 91-P.Smith for 14 yards, TOUCHDOWN, VS. Chicago, 11/29/20	FUMBLE RETURNED FOR A TOUCHDOWN	15 yards, Desmond Trufant: (14:17) (Shotgun) 12- ARodgers sacked at GB 21 for -9 yards (44-V.Beasley), FUMBLES (44-V.Beasley), FOVMELD yAT-12-D. Trufant at GB 15. 21-D. Trufant for 15 yards, TOUCHDOWN. The Replay Official reviewed the backward pass ruling, and the play was Upheld. The ruling on the field stands. @ Atlanta, 09/17/17
Jaire Alexander: (11:43) 8-K.Cousins sacked in End Zone for -4 yards, SAFETY (23-J.Alexander). @ Minnesota, 09/13/20	SAFETY SCORED	Mark Barron: (2:54) 33-A.Jones up the middle tackled in End Zone for -1 yards, SAFETY (26-M.Barron). @ L.A. Rams, 10/28/18
Green Bay 17, Seattle 0 VS. Seattle, 11/14/21	SHUTOUT	Detroit 31, Green Bay 0 vs. Detroit, 12/30/18
5.0 sk, Vonnie Holliday vs. Buffalo, 12/22/02	FIVE+ SACK GAME	5.0 sk, Antwan Odom vs. Cincinnati, 09/20/09
* Never Has Happened *	SIX+ SACK GAME	* Never Has Happened *
5.0 sk, Vonnie Holliday vs. Buffalo, 12/22/02	FIVE-SACK GAME	5.0 sk, Antwan Odom vs. Cincinnati, 09/20/09
4.0 sk, Kabeer Gbaja-Biamila @ Chicago, 01/02/05	FOUR-SACK GAME	4.0 sk, Chris Clemons @ Seattle, 09/24/12
3.0 sk, Za'Darius Smith vs. Atlanta, 10/05/20	THREE-SACK GAME	3.0 sk, Ezekiel Ansah @ Detroit, 12/31/17
2.0 sk, Rashan Gary vs. Cleveland, 12/25/21	TWO-SACK GAME	2.0 sk, Julian Okwara @ Detroit, 01/09/22
* Never Has Happened *	TWO INTERCEPTIONS BY TEAMMATES	Odell Thurman: (0, 10)/Deltha O'Neal: (0, 21) @ Cincinnati, 10/30/05
2 fr, Morgan Burnett @ Detroit, 11/28/13	TWO OPPONENT FUMBLE RECOVERIES	2 fr, Eric Kendricks @ Minnesota, 12/23/19
82t yards, Casey Hayward vs. Chicago, 11/09/14	70+ YARD INTERCEPTION RETURN	75t yards, William Jackson III vs. Cincinnati, 09/24/17
2 ints, Rasul Douglas vs. Cleveland, 12/25/21	TWO INTERCEPTIONS	2 ints, Harrison Smith vs. Minnesota, 12/23/17
3 ints, Tom Flynn vs. Detroit, 10/28/84	THREE INTERCEPTIONS	3 ints, Vencie Glenn @ Minnesota, 12/27/92

	THE LAST TIME	
4 ints, Willie Buchanon @ San Diego, 09/24/78	FOUR INTERCEPTIONS	* Never Has Happened *
24 yards, Detroit 40, Green Bay 10 @ Detroit, 11/28/13	LESS THAN 25 RUSHING YARDS	16 yards, Green Bay 20, Tampa Bay 3 @ Tampa Bay, 12/21/14
43 yards, New Orleans 38, Green Bay 3 @ New Orleans, 09/12/21	LESS THAN 50 RUSHING YARDS	27 yards, Green Bay 37, Minnesota 10 vs. Minnesota, 01/02/22
99 yards, Detroit 37, Green Bay 30 @ Detroit, 01/09/22	LESS THAN 100 RUSHING YARDS	96 yards, Green Bay 31, Baltimore 30 @ Baltimore, 12/19/21
* Never Has Happened *	LESS THAN 50 NET PASSING YARDS	27 yards, Green Bay 9, Minnesota 7 vs. Minnesota, 12/21/06
96 yards, Green Bay 24, Carolina 16 vs. Carolina, 12/19/20	LESS THAN 100 NET PASSING YARDS	82 yards, Green Bay 23, Minnesota 10 @ Minnesota, 12/23/19
133 yards, Green Bay 17, Seattle 0 vs. Seattle, 11/14/21	LESS THAN 150 NET PASSING YARDS	96 yards, Green Bay 24, Carolina 16 vs. Carolina, 12/19/20
139 yards, Green Bay 23, Minnesota 10 @ Minnesota, 12/23/19	LESS THAN 150 YARDS NET OFFENSE	140 yards, Denver 29, Green Bay 10 @ Denver, 11/01/15
139 yards, Green Bay 23, Minnesota 10 @ Minnesota, 12/23/19	LESS THAN 200 YARDS NET OFFENSE	198 yards, San Francisco 37, Green Bay 8 @ San Francisco, 11/24/19
206 yards, Green Bay 37, Minnesota 10 vs. Minnesota, 01/02/22	LESS THAN 300 YARDS NET OFFENSE	229 yards, New Orleans 38, Green Bay 3 @ New Orleans, 09/12/21
4 to, Green Bay 24, Cleveland 22 vs. Cleveland, 12/25/21	FORCED THREE+ TURNOVERS	3 to, Detroit 37, Green Bay 30 @ Detroit, 01/09/22
4 to, Indianapolis 34, Green Bay 31 @ Indianapolis, 11/22/20	FORCED FOUR TURNOVERS	4 to, Green Bay 24, Cleveland 22 vs. Cleveland, 12/25/21
5 to, Baltimore 23, Green Bay 0 vs. Baltimore, 11/19/17	FORCED FIVE+ TURNOVERS	6 to, Green Bay 38, Seattle 10 vs. Seattle, 12/11/16
2 to, Minnesota 23, Green Bay 7 @ Minnesota, 09/11/22	AT LEAST ONE TURNOVER	4 to, Green Bay 24, Cleveland 22 vs. Cleveland, 12/25/21
	SPECIAL TEAMS	
108 yards, Randall Cobb: 6-T.Morstead kicks 73 yards from NO 35 to 68 -8. 18-R.Cobb for 108 yards, TOUCHDOWN. VS. New Orleans, 09/08/11	KICKOFF RETURNED FOR A TOUCHDOWN	99 yards, Andre Roberts: 2-M.Crosby kicks 64 yards from GB 35 to NYJ 1. 19-A.Roberts for 99 yards, TOUCHDOWN. @ N.Y. Jets, 12/23/18
55 yards, Micah Hyde: (5:04) 6-S.Martin punts 45 yards to B8 45, Center-48-D.Muhlbach. 33-M.Hyde for 55 yards, TOUCHDOWN. vs. Detroit, 12/28/14	PUNT RETURNED FOR A TOUCHDOWN	97 yards, Jakeem Grant Sr.: (1:54) 7-C.Bojorquez punts 47 yards to CHI 3, Center-46-S.Wirtel. 17-J.Grant for 97 yards, TOUCHDOWN. vs. Chicago, 12/12/21
57 yards, Willie Buchanon (Chester Marcol, Kicker) @ New Orleans, 12/17/72	BLOCKED FIELD GOAL RETURNED FOR A TOUCHDOWN	Lamar King: (8:10) 8-R.Longwell 50 yard field goal is BLOXED (92-L.King), Center-60-R.Davis, Holder-11-M.Hasselbeck, RECOVERED by 82A-24-S.Spring as T64 39. 24-S Spring for 61 yards, TOUCHDOWN. PENALTY on 68-11-M.Hasselbeck, Unsportsmanike Conduct, 15 yards, enforced between downs, vs. Seattle, 11/01/39
Geronimo Allison: (7:33) 6-M.Wile punt is BLOCKED by 81- 3 Allison, Center-47-K.McDermott, RECOVENED by GB-37- Jackson at NIN -1. TOUCHDOWN. vs. Minnesota, J9/16/18	BLOCKED PUNT RETURNED FOR A TOUCHDOWN	Bryan Braman: (5:35) 8-T.Masthay punt is BLOCKED by 50- B.Braman, Center-61-B.Goode, RECOVERED by HST-11-D.Posey at GB 0. TOUCHDOWN. @ Houston, 10/14/12
54 yards, Mason Crosby: (13:22) 2-M.Crosby 54 yard field goal is GOOD, Center-46-S.Wirtel, Holder-7-C.Bojorquez. @ Winnesota, 11/21/21	MADE FIELD GOAL OF 50 YARDS OR LONGER	56 yards, Greg Joseph: (9:51) 1-G.Joseph 56 yard field goal is GOOD, Center-42-A.DePaola, Holder 14-R.Wright. @ Minnesota, 09/11/22
37 yards, Mason Crosby: (10:48) 2-M.Crosby 37 yard field goal is BLOCKED (97-A.Okafor), Center-46-S Wirlel, Holder-7- C.Bojorquez, RECOVERED by KC-91-D.Nnadi at KC 19. @ Kansas City, 11/07/21	BLOCKED FIELD GOAL	42 yards, Chris Blewitt: (11:26) 12-C.Blewitt 42 yard field goal is BLOCKED (93-T.Slaton), Center-54-C.Cheeseman, Holder-5-T.Way. VS. Washington, 10/24/21
JK Scott: (12:17) 6-J.Scott punt is BLOCKED by 38-B.Howell, Center-43-H.Bradley, RECOVERED by HST-51-D.Cole at GB 32. PENLTY on GB-29-K.Hollman, Illegal Use of Hands, 10 yards, enforced at GB 32. @ Houston, 10/25/20	BLOCKED PUNT	Matt Wile: (7:33) 6-M.Wile punt is BLOCKED by 81-G.Allison, Center-47-K.McDermott, RECOVERED by GB-37-J.Jackson at MIN -1. TOUCHDOWN. vs. Minnesota, 09/16/18
Mason Crosby: 2-M.Crosby extra point is No Good, Wide Right, Center-46-S.Wirtel, Holder-7-C.Bojorquez. @ Detroit, 01/09/22	MISSED POINT AFTER TOUCHDOWN ATTEMPT	Chris Naggar: 8-C.Naggar extra point is No Good, Wide Right, Center-47-C.Hughlett, Holder-2-D.Colquitt. vs. Cleveland, 12/25/21
Dan Bailey [Tony Brown blocked]: 5-D.Bailey extra point s Blocked (28-T.Brown), Center-58-A.Cutting, Holder-2- 3.Colquitt. VS. Minnesota, 09/15/19	POINT AFTER TOUCHDOWN ATTEMPT BLOCKED	Mason Crosby [Ra'Shede Hageman blocked]: 2- M.Crosby extra point is Blocked (77-R.Hageman), Center-61- B.Goode, Holder-8-T.Masthay. vs. Atlanta, 12/08/14
Jermaine Whitehead: 2-M.Crosby kicks onside 14 yards from 3B 35 to GB 49. RECOVERED by GB-35-J.Whitehead. @ Detroit, 12/31/17	SUCCESSFUL ONSIDE KICK	Khalil Herbert: 2-C.Santos kicks onside 19 yards from CHI 35 to GB 46. RECOVERED by CHI-24-K.Herbert. VS. Chicago, 12/12/21
5 fg, Mason Crosby: (37, 40, 31, 48, 36) vs. Minnesota, J9/16/18	FIVE FIELD GOALS	5 fg, Matt Prater: (26, 22, 41, 51, 54) vs. Detroit, 10/14/19
* Never Has Happened *	SIX FIELD GOALS	* Never Has Happened *
54 yards, Mason Crosby: (13:22) 2-M.Crosby 54 yard field goal is GOOD, Center-46-S.Wirtel, Holder-7-C.Bojorquez. @ Minnesota, 11/21/21	50-59 YARD FIELD GOAL	56 yards, Greg Joseph: (6:52) 1-6.Joseph 29 yard field goal is GOOD, Center-42-A.DePaola, Holder-14-R.Wright. @ Minnesota, 09/11/22
4 fg, Mason Crosby: (44, 44, 22, 49) @ Cincinnati, 10/10/21	FOUR FIELD GOALS	4 fg, Rodrigo Blankenship: (37, 32, 43, 39) @ Indianapolis, 11/22/20

* Never Has Happened *	60+ YARD FIELD GOAL	63 yards, David Akers: (:02) 2-D.Akers 63 yard field goal is GOOD, Center-86-B.Jennings, Holder-4-A.Lee. VS. San Francisco, 09/09/12
3 fg, Mason Crosby: (35, 36, 37) vs. Minnesota, 01/02/22	THREE FIELD GOALS	3 fg, Greg Joseph: (28, 56, 29) @ Minnesota, 09/11/22
65 yards, Trevor Davis @ Cleveland, 12/10/17	50-69 YARD PUNT RETURN	62t yards, Devin Hester @ Chicago, 09/27/10
75t yards, Micah Hyde vs. Philadelphia, 11/16/14	70-89 YARD PUNT RETURN	73t yards, Jalen Reagor vs. Philadelphia, 12/06/20
61 yds, Corey Bojorquez vs. L.A. Rams, 11/28/21	60-69 YARD PUNT	67 yds, Jack Fox @ Detroit, 01/09/22
93t yards, Micah Hyde @ Minnesota, 10/27/13	90+ YARD PUNT RETURN	97t yards, Jakeem Grant Sr. vs. Chicago, 12/12/21
82 yds, Corey Bojorquez @ Chicago, 10/17/21	70+ YARD PUNT	73 yds, Jon Ryan @ Seattle, 09/24/12
64 yards, Jeff Janis vs. Chicago, 11/26/15	50-69 YARD KICKOFF RETURN	68 yards, Trenton Cannon @ San Francisco, 09/26/21
10 punts, Jon Ryan vs. New England, 11/19/06	PUNTED 10+ TIMES	10 punts, Chris Kluwe vs. Minnesota, 12/21/06
70 yards, Jeff Janis @ Minnesota, 11/22/15	70-89 YARD KICKOFF RETURN	71 yards, Jamal Agnew @ Detroit, 12/13/20
108t yards, Randall Cobb vs. New Orleans, 09/08/11	90+ YARD KICKOFF RETURN	99t yards, Andre Roberts @ N.Y. Jets, 12/23/18
	TEAM/MISCELLANEOUS	
522 yards, Green Bay 522, Minnesota 382 @ Minnesota, 09/13/20	500 TOTAL YARDS OF OFFENSE	563 yards, Dallas 563, Green Bay 335 @ Dallas, 10/06/19
481 yards, Green Bay 481, Minnesota 206 vs. Minnesota, 01/02/22	400 TOTAL YARDS OF OFFENSE	404 yards, Detroit 404, Green Bay 378 @ Detroit, 01/09/22
ST: 6.67) (No Huddle, Shotgun) M Sanchez pass short right intended for 8 Celek NTERCEPTED by J Peppers at 68 48. J Peppers to 52 yards, TOUCHOWN, PENALTY on PHI- M Sanchez, Low Block, 15 yards, enforced between downs.ST: (10-9) (No Huddle, Shotgun) M Sanchez FUMBLES (Hohret) at 68 39, RECOVERED by GeC-Hayward at PHI 49. C. Hayward top 49 yards, TOUCHOWNUDEF; (236) (Shotgun) A Rodgers pass short right to D.Adams for 6 yards, TOUCHOOWN DEF: (10-45) (No Huddle, Shotgun) M Sandser sass deen right to J Nelson for 27 yards, TOUCHOOWN DEF; (23-0) L. Taylor and J. Tretter reported in as elipible. L.Bary right Lackde for 1 yard, TOUCHOOWN DEF: (14-52) (Shotgun) A Rodgers pass short left to E.Lary tor 22 yards, TOUCHOOWN OFF: (216) Dones punts 50 yards to 68 25, Center-J Dorenbos, M.Hyde for 75 yards, JOUCHOOWN, PENLTY on 68, Lungsortsmanike Conduct, 15 yards, enforced between downs. vs. Philadelphia, 11/16/14	TOUCHDOWN ON OFFENSE, DEFENSE AND SPECIAL TEAMS	ST: (852) (Shotgun) J.Freeman pass short right to D.Ward for G yards, TOUCHBOWN ST: (11:44) (Shotgun) J.Freeman pass short filt to K.Winsow for 7 yards, TOUCHDOWN ST: (420) (Shotgun) J.Freeman pass abort right to S.Stroughter for 7 yards, TOUCHDOWN DF: (52) (Shotgun) A Rodgres pass deep left intended for D.Drivet INTERCEPTED by T.Jackson at (8 35). T.Jackson for S5 yards, TOUCHOWN OFT. (12:09) (Shotgun) A Rodgres pass deep left intended for D.Drivet INTERCEPTED by G.Fakysc, Center-B.B.Goode, RECOVERED by G.Fakyser at G8 31. Raher for 31 yards, TOUCHOWN NC: @ Tampa Bay, 11/08/09
Jordan Love: TWO-POINT CONVERSION ATTEMPT. 10-J.Love rushes right end. ATTEMPT SUCCEEDS. @ Detroit, 01/09/22	MADE TWO-POINT CONVERSION	Matthew Stafford: TWO-POINT CONVERSION ATTEMPT. 9- M.Stafford pass to 10-C.Kupp is complete. ATTEMPT SUCCEEDS. vs. L.A. Rams, 11/28/21
Jordan Love: (Pass formation) TWO-POINT CONVERSION ATTEMPT. 10-J.Love pass to 8-Am.Rodgers is incomplete. ATTEMPT FAILS. @ Detroit, 01/09/22	FAILED TWO-POINT CONVERSION	Baker Mayfield: TWO-POINT CONVERSION ATTEMPT. 6- B.Mayfield pass to 11-D.Peoples-Jones is incomplete. ATTEMPT FAILS. vs. Cleveland, 12/25/21
Green Bay 53, Philadelphia 20 vs. Philadelphia, 11/16/14	50 POINTS	New Orleans 51, Green Bay 29 @ New Orleans, 11/24/08
Green Bay 45, Chicago 30 vs. Chicago, 12/12/21	40 POINTS	Washington 42, Green Bay 24 @ Washington, 11/20/16
Green Bay 25, Cincinnati 22 @ Cincinnati, 10/10/21	OVERTIME WIN	Indianapolis 34, Green Bay 31 @ Indianapolis, 11/22/20
Indianapolis 34, Green Bay 31 @ Indianapolis, 11/22/20	OVERTIME LOSS	Green Bay 25, Cincinnati 22 @ Cincinnati, 10/10/21
Minnesota 29, Green Bay 29 vs. Minnesota, 09/16/18	OVERTIME TIE	Minnesota 29, Green Bay 29 vs. Minnesota, 09/16/18
Green Bay 21, Carolina 0 vs. Carolina, 10/19/14	20 FIRST-QUARTER POINTS	Tennessee 21, Green Bay 0 @ Tennessee, 11/13/16
Chicago 24, Green Bay 21 VS. Chicago, 12/12/21	20 SECOND-QUARTER POINTS	Chicago 24, Green Bay 21 vs. Chicago, 12/12/21
Green Bay 20, Minnesota 0 @ Minnesota, 10/23/11	20 THIRD-QUARTER POINTS	Arizona 21, Green Bay 8 @ Arizona, 12/27/15
Green Bay 21, Chicago 3 vs. Chicago, 09/09/18	20 FOURTH-QUARTER POINTS	Minnesota 24, Green Bay 14 @ Minnesota, 09/13/20
Green Bay 17, Seattle 0 vs. Seattle, 11/14/21	SHUTOUT AT HOME	Detroit 31, Green Bay 0 vs. Detroit, 12/30/18
Green Bay 9, N.Y. Jets 0 @ N.Y. Jets, 10/31/10	SHUTOUT ON THE ROAD	* Never Has Happened *
Green Bay 26, Tampa Bay 20 vs. Tampa Bay, 12/03/17	OVERTIME WIN AT HOME	Miami 23, Green Bay 20 vs. Miami, 10/17/10
Green Bay 25, Cincinnati 22 @ Cincinnati, 10/10/21	OVERTIME WIN ON THE ROAD	Indianapolis 34, Green Bay 31 @ Indianapolis, 11/22/20
12 pen, Green Bay 31, Detroit 24 @ Detroit, 12/13/20	10 PENALTIES	11 pen, Green Bay 34, Dallas 24 @ Dallas, 10/06/19
3 td, Green Bay 24, Cleveland 22 (5.19) (Shotgun) A.Rodgers pass short right to A.Lazard for 11 yards, TOUCHDOWN. (10:50) (Shotgun) A.Rodgers pass short middle to D.Adams for 9 yards, TOUCHDOWN [S.Takitaki]. (:16) (Shotgun) A.Rodgers pass short left to D.Adams for 1 yard, TOUCHDOWN. Ponatly on CLV- D.Ward, Defensive Offside, declined. vs. Cleveland, 12/25/21	THREE TOTAL TOUCHDOWNS	3 td, Green Bay 24, Cleveland 22 (12:27) N.Chubb left guard for 1 yard TOUCHDOWN (7:08) B.Mayfield pass short right to H.Bryant for 1 yard, TOUCHDOWN (4:36) (No Huddle, Shotgun) B.Mayfield pass shor left to A.Schwartz for 5 yards, TOUCHDOWN, vs Cleveland, 12/25/21
0 pen, Detroit 37, Green Bay 30 @ Detroit, 01/09/22	NO PENALTIES	0 pen, Tampa Bay 38, Green Bay 10 @ Tampa Bay, 10/18/20
0 to, Green Bay 37, Minnesota 10 vs. Minnesota, 01/02/22	NO TURNOVERS	0 to, Minnesota 23, Green Bay 7 @ Minnesota, 09/11/22

4 td. Detroit 37. Green Bay 30 (746) (Shotgun) A. Rodgers pass short right to A.Lazard for 1 yard, TOUCHDOWN. (241) A. Rodgers pass deep left to A.Lazard for 29 yards, TOUCHDOWN. (14:16) (Shotgun) P.Taylor right tackle for 1 yard, TOUCHDOWN. (5:01) (Shotgun) J.Love pass short left to J.Deguara for 62 yards, TOUCHDOWN. @ Detroit, 01/09/22	FOUR TOTAL TOUCHDOWNS	4 td, Detroit 37, Green Bay 30 (1:41) T.Kennedy pass deer right to K. Raymond for 75 yards, TOUCHDOWN. (7:03) (Shotgun) J.Goff pass short right to A St. (7:03) (Shotgun) J.Goff pass short right to (12:59) (Shotgun) J.Goff pass short right to B.Wright for 36 yards, TOUCHDOWN. (2:00) D.Swift left tackie for 14 yards, TOUCHDOWN. @ Detroit, 01/09/22
41:16 TOP, Green Bay 43, Minnesota 34 @ Minnesota, 09/13/20	OVER 40:00 TIME OF POSSESSION (NON-OT)	40:26 TOP, Detroit 40, Green Bay 10 @ Detroit, 11/28/13
vs. Minnesota, 01/02/22	NO SACKS/NO INTERCEPTIONS ALLOWED	@ New Orleans, 09/12/21
(7, 7, 14, 7 Points), Green Bay 35, Detroit 17 vs. Detroit, 09/20/21	SCORE TOUCHDOWN IN EACH QUARTER	(7, 10, 7, 13 Points), Detroit 37, Green Bay 30 @ Detroit, 01/09/22
31 (first half), Green Bay 34, Detroit 27 vs. Detroit, 09/25/16	30 ONE-HALF POINTS	35 (first half), Tennessee 47, Green Bay 25 @ Tennessee, 11/13/16
Green Bay 37, Minnesota 10 vs. Minnesota, 01/02/22	WON GAME BY 20+ POINTS	New Orleans 38, Green Bay 3 @ New Orleans, 09/12/21

TRANSACTIONS BY DATE

date 9/13		PLAYER	TRANSACTION	7/
9/13 9/13	LB	Krys Barnes	Placed on injured reserve	7
9/13 9/11	S	Caleb Jones Micah Abernathy	Signed to active roster from practice squad Elevated from the practice squad to the	7/
2/11	3	WIIGHT ADEITIALITY	active roster for gameday	7
9/11	WR	Juwann Winfree	Elevated from the practice squad to the	7/
.,			active roster for gameday	7
9/5	Κ	Ramiz Ahmed	Signed to practice squad	7
9/2	S	Micah Abernathy	Signed to practice squad	6
9/2	CB	Rico Gafford	Released from practice squad	6
9/1	TE	Shaun Beyer	Signed to practice squad	0,
9/1	CB	Benjie Franklin	Signed to practice squad	6
9/1	WR	Juwann Winfree	Signed to practice squad	6
3/31	S	Micah Abernathy	Released	5
3/31	QB	Danny Etling	Signed to practice squad	5
3/31	S	Rudy Ford	Signed	5
3/31	WR	Travis Fulgham	Signed to practice squad	5
3/31	RB	Tyler Goodson	Signed to practice squad	5
3/31	LB	La'Darius Hamilton	Signed to practice squad	5
3/31	DL	Jack Heflin	Signed to practice squad	5
3/31	Т	Caleb Jones	Signed to practice squad	5
3/31	I B	Kobe Jones	Signed to practice squad	5
/31	DL	Chris Slayton	Signed to practice squad	5
3/31	RB	Patrick Taylor	Signed to practice squad	5
3/31	CB	Kiondre Thomas	Signed to practice squad	5
3/30	K	Ramiz Ahmed	Released	5
3/30	TE	Nate Becker	Waived/Injured	5
3/30	DL	Akial Byers	Waived/Injured	5
/30	TE	Sal Cannella	Released	5
/30	S	De'Vante Cross	Released	5
3/30	S	Shawn Davis		5
3/30 3/30	CB	Kabion Ento	Waived/Injured Released	5
3/30 3/30	OB		Released	5
		Danny Etling		5
/30	WR	Travis Fulgham	Released	5
/30	CB	Rico Gafford	Released	5
3/30	0	mino damoo	Waived/Injured	5
3/30	RB I B	Tyler Goodson	Released	5
3/30		La'Darius Hamilton	Released	5
3/30	DL	Jack Heflin	Released	5
3/30	WR	Ishmael Hyman	Waived/Injured	5
3/30	T	Caleb Jones	Released	5
3/30	LB	Kobe Jones	Released	5
3/30	TE	Alizé Mack	Waived/Injured	5
3/30	C	Michal Menet	Released	5
3/30	DL	Chris Slayton	Released	5
3/30	RB	Patrick Taylor	Released	5
3/30	CB	Kiondre Thomas	Released	
3/30	LB	Ray Wilborn	Released	4
3/30	RB	Dexter Williams	Released	
/30	WR	Juwann Winfree	Released	3
/28	LB	Ty Summers	Released	3
3/23	WR	Danny Davis	Released	3
3/23	RB	Kylin Hill	Placed on reserve/PUP list	3
3/23	S	Vernon Scott	Released	
/18	WR	Travis Fulgham	Claimed off waivers from the Denver	3
/17	0	Dell/ente Orres	Broncos	3
/17	S	De'Vante Cross	Signed	3
/17	WR	Malik Taylor	Released	3
/16	RB	BJ Baylor	Released	3
8/16	TE	Nate Becker	Claimed off waivers from the Carolina	3
/10	LP	Ellia Proofee	Panthers	2
8/16	LB	Ellis Brooks	Released	2
/16	TE	Dominique Dafney	Released	1
/16	G	George Moore	Released	1
/16	LB	Randy Ramsey	Released	1.
/15	C	Cole Schneider	Released	1
/15	CB	Donte Vaughn	Released	
/14	K	Ramiz Ahmed	Signed	1.
/14	K	Gabe Brkic	Released	1
/10	S	Micah Abernathy	Signed	1
/10	WR	Osirus Mitchell	Released	1
/10	RB	Dexter Williams	Signed	1
8/10	LS	Steven Wirtel	Released	1.
7/28	WR	Ishmael Hyman	Signed	1.
	LB	Caliph Brice	Released	1/
7/27				
7/27 7/26 7/26	CWR	Ty Clary Osirus Mitchell	Signed	1/

7/00	D'	Usuali Dut t	Delevered
7/26	DL S	Hauati Pututau	Released
7/26	CB	Tre Sterling Raleigh Texada	Released
7/26	CB	Donte Vaughn	Signed
7/25	S	Dallin Leavitt	Signed
7/22	TE	Eli Wolf	Released
7/21	TE	Sal Cannella	Signed
7/20	WR	Christian Watson	Signed
6/17	QB	Kurt Benkert	Released
6/14	Κ	Gabe Brkic	Claimed off waivers from the Minnesota
6/14	1/	Demain II. Ehende	Vikings
6/13	K WR	Dominik Eberle Allen Lazard	Released Re-signed
5/26	WR	Romeo Doubs	Signed
5/26	01	Zach Tom	Signed
5/25	DL	Chris Slayton	Claimed off waivers from San Francisco
5/20	Κ	JJ Molson	Released
5/18	CB	Jaire Alexander	Signed contract extension
5/18	LS	Jack Coco	Signed
5/18	Т	Yosh Nijman	Re-signed
5/18	T	Jahmir Johnson	Released
5/12	WR	Chris Blair	Released
5/12	TE	Eli Wolf	Claimed off waivers from the Indianapolis Colts
5/9	LB	Kobe Jones	Signed
5/9	T	Rasheed Walker	Signed
5/6	RB	BJ Baylor	Signed
5/6	LB	Caliph Brice	Signed
5/6	LB	Ellis Brooks	Signed
5/6	DL	Akial Byers	Signed
5/6	S	Tariq Carpenter	Signed
5/6	WR	Danny Davis	Signed
5/6	LB	Kingsley Enagbare	Signed
5/6	DL	Jonathan Ford	Signed
5/6	RB	Tyler Goodson	Signed
5/6	T	Jahmir Johnson	Signed
5/6 5/6	I B	Caleb Jones	Signed
5/6	G	Chauncey Manac George Moore	Signed
5/6	DI	Hauati Pututau	Signed
5/6	T/G	Sean Rhyan	Signed
5/6	С	Cole Schneider	Signed
5/6	S	Tre Sterling	Signed
5/6	CB	Raleigh Texada	Signed
5/6	WR	Samori Toure	Signed
5/6	LB	Quay Walker	Signed
5/6	DL	Devonte Wyatt	Signed
4/14	WR	Sammy Watkins	Signed
3/26	CB	Keisean Nixon	Signed
3/23	DL	Jarran Reed	Signed
3/21	CB	Rasul Douglas	Re-signed
3/21 3/18	WR	Robert Tonyan Davante Adams	Re-signed
J/10	vvri	Davdille Audilis	Traded to the Las Vegas Raiders in exchange for a 2022 first round pick and a second round pick
3/18	Р	Pat O'Donnell	Signed
3/17	LB	De'Vondre Campbell	
3/15	QB	Aaron Rodgers	Signed contract extension
3/14	LB	Preston Smith	Signed contract extension
3/14	LB	Za'Darius Smith	Released
3/14	G/T	Billy Turner	Released
2/22	К	Dominik Eberle	Signed
2/7	TE	Alizé Mack	Signed
1/27	DL	Jack Heflin	Signed
1/26	WR	Rico Gafford	Signed
1/26	CB	Kiondre Thomas	Signed
1/25	QB	Kurt Benkert	Signed
	WR	Chris Blair	Signed
1/25		Kabion Ento	Signed Signed
1/25 1/25	CB		
1/25 1/25 1/25	QB	Danny Etling	
1/25 1/25 1/25 1/25	QB S	Innis Gaines	Signed
1/25 1/25 1/25 1/25 1/25	QB S LB	Innis Gaines La'Darius Hamilton	Signed Signed
1/25 1/25 1/25 1/25 1/25 1/25	QB S LB C	Innis Gaines La'Darius Hamilton Michal Menet	Signed Signed Signed
1/25 1/25 1/25 1/25 1/25 1/25 1/25	QB S LB	Innis Gaines La'Darius Hamilton Michal Menet JJ Molson	Signed Signed Signed Signed
1/25 1/25 1/25 1/25 1/25 1/25	QB S LB C K	Innis Gaines La'Darius Hamilton Michal Menet	Signed Signed Signed

TRANSACTIONS BY PLAYER

Abernathy, Micah - S 8/10/22 Signed 8/31/22 Released 9/2/22 Signed to pracitce squad 9/11/22 Elevated from the practice squad to the active roster for gameday Ahmed, Ramiz - K 8/14/22 Signed 8/30/22 Released 9/5/22 Signed to practice squad Alexander, Jaire - CB 1/2/22 Placed on reserve/ COVID-19 list 1/7/22 Activated from reserve/ COVID-19 list 5/18/22 Signed contract extension Barnes, Krys - LB 9/13/22 Placed on injured reserve Beyer, Shaun - TE 9/1/22 Signed to practice squad

Campbell, De'Vondre - LB

3/17/22 Re-signed

Carpenter, Tariq - S 5/6/22 Signed

Coco Jack - LS 5/18/22 Signed

Doubs, Romeo - WR 5/26/22 Signed

Douglas, Rasul - CB 3/21/22 Re-signed

Enagbare, Kingsley - LB 5/6/22 Signed

Etling, Danny - QB 1/25/22 Signed 8/30/22 Released 8/31/22 Signed to practice squad

Franklin, Benjie - CB 9/1/22 Signed to practice squad

Ford, Jonathan - DL 5/6/22 Signed

Ford, Rudy - S 8/31/22 Signed

Fulgham, Travis - WR

8/18/22 Claimed off waivers from Denver Broncos
8/30/22 Released
8/31/22 Signed to practice squad

Goodson. Tyler - RB

5/6/22 Signed 8/30/22 Released 8/31/22 Signed to practice squad

Hamilton, La'Darius - LB

1/8/22 Elevated from the practice squad to the active roster for gameday
 1/25/22 Signed
 8/30/22 Released
 8/31/22 Signed to practice squad

Heflin, Jack - DL 1/21/22 Released 1/27/22 Signed 8/30/22 Released 8/31/22 Signed to practice squad

Hill, Kylin - RB 8/23/22 Placed on reserve/PUP

Jones, Caleb - T 5/6/22 Signed 8/30/22 Released 8/31/22 Signed to practice squad 9/13/22 Signed to active roster from practice squad

Jones, Kobe - LB 5/9/22 Signed 8/30/22 Released 8/31/22 Signed to practice squad

Lazard, Allen - WR 6/13/22 Re-signed

Leavitt, Dallin - S 7/25/22 Signed

Nijman, Yosh - T 5/18/22 Re-signed

Nixon, Keisean - CB 3/26/22 Signed

O'Donnell, Pat - P 3/18/22 Signed

Reed, Jarran - DL 3/23/22 Signed Rhyan, Sean - T/G 5/6/22 Signed

Rodgers, Aaron - QB 3/15/22 Signed contract extension

Slaton, T.J. - DL 5/14/21 Signed rookie contract

Slayton, Chris - DL

5/25/22 Claimed off waivers from San Francisco 49ers 8/30/22 Released 8/31/22 Signed to practice squad

Smith, Preston - LB

3/14/22 Signed contract extension

Taylor, Patrick - RB 8/30/22 Released 8/31/22 Signed to practice squad

Thomas, Kiondre - CB 1/26/22 Signed 8/30/22 Released 8/31/22 Signed to practice squad

Tom, Zach - OL 5/26/22 Signed

Tonyan, Robert - TE 3/21/22 Re-signed

Toure, Samori - WR 5/6/22 Signed

Walker, Quay - LB 5/6/22 Signed

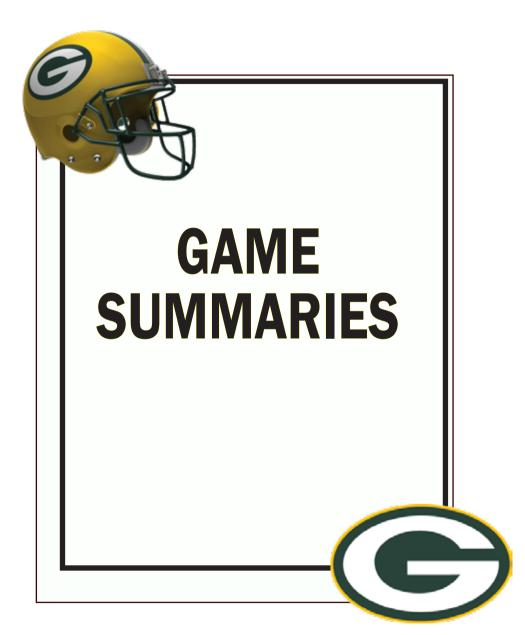
Walker, Rasheed - T 5/9/22 Signed

Watkins, Sammy - WR 4/14/22 Signed

Watson, Christian - WR 7/20/22 Signed

Winfree, Juwann - WR 8/30/22 Released 9/1/22 Signed to practice squad 9/11/22 Elevated from the practice squad to the active roster for gameday

Wyatt, Devonte - DL 5/6/22 Signed



(GAME SUMMARY	LAST MATCH	IUP]												
30	2021 WEEK 14 Green Bay Packers 45, Chicago Bears 30 78,273 Lambeau Field Dec 12, 202145														
Chicago Bears			3 — 30												
Green Bay Packers Chicago Bears St	arters	0 21 17 Green Bay Packer	7 — 45 s Starters												
OFFENSE WR 12 A. Robinson II	DEFENSE DE 98 B. Nichols	OFFENSE WR 17 D. Adams	DEFENSE DE 94 D. Lowry												
In 7 J. Peters LG 65 C. Whitehair C 67 S. Mustipher RG 68 J. Daniels RT 75 L. Borom TE 85 C. Kmet TE 18 J. James TE 80 J. Graham 08 1 J. Fields RB 32 D. Montgomery	DL So A. Blackson DL 9.4 A. Blackson OLB 55 B. Irvin ILB 4 A. Opletree ILB 58 R. Smith OLB 9.4 R. Opletree ILB 3 J. Johnson CB 3 J. Johnson S 38 T. Gipson Sr. S 4 E. Jackson CB 25 A. Burns Nickel 21 X. Crawford	HT 73 Y. Nijiman LG 76 J. Runyan C 62 L. Patrick RG 70 R. Newman RT 77 B. Turner TE 89 M. Lewis WR 83 M. Valdes-Scantling WR 13 A. Lazard QB 12 A. Rodgers RB 33 A. Jones	NT 97 K. Clark DE 96 K. Keke OLB 91 P. Smith ILB 59 D. Campbell OLB 52 R. Gary CB 21 E. Stokes CB 29 R. Douglas CB 39 C. Sullivan S 31 A. Amos S 26 D. Savage												
	SCORING	DRIVES													
TEAM OTR TIME Bears 1 0/4:21 Bears 2 11:09 Packers 2 06:02 Packers 2 04:21 Bears 2 04:29 Bears 2 04:59 Bears 2 01:32 Packers 2 00:44 Bears 2 00:42 Packers 2 00:42 Packers 2 00:42 Packers 3 09:24 Packers 3 08:24 Packers 3 02:52 Packers 4 04:33 Bears 4 01:22	SCORING PLAY C. Santos 23 yd. Field Goal (10-39, 4:47) J. Grant 46 yd. pass from J. Fields (C. Sar A. Lazard 2 yd. pass from J. Fields (C. Sar J. Bouglas 55 yd. interception return (M D. Byrd 54 yd. pass from J. Fields (C. San J. Grant 97 yd. punt return (C. Santos Kic D. Adams 38 yd. pass from A. Rodgers (I C. Santos 44 yd. Field Goal (6:32, 0:44) A. Jones 32 yd. pass from A. Rodgers (M M. Crosby 20 yd. Field Goal (7:46, 3:45) D. Adams 39 yd. past from A. Rodgers (M C. Santos 43 yd. Field Goal (10-54, 3:11)	Crosby kick) (11-75, 5:07) Crosby kick) (3-60, 1:38) () L.Crosby kick) (4-75, 0:48) ,5:36) Crosby kick) (1-23, 0:08) Crosby kick) (13-71, 8:38)	CHI GB 3 0 10 10 14 17 14 24 24 21 27 21 27 28 27 35 27 38 27 38 27 35 30 45												
	AGO BEARS ATT CP YDS SK/YD TD LG INT RTG		ATT CP YDS SK/YD TD LG INT RTG												
PASSING Justin Fields TOTAL	33 18 224 2/14 2 54t 2 70.8 33 18 224 2/14 2 54t 2 70.8 33 18 224 2/14 2 54t 2 70.8	PASSING Aaron Rodgers TOTAL	ATT CP YDS SK/YD TD LG INT RTG 37 29 341 3/21 4 38t 0 141.1 37 29 341 3/21 4 38t 0 141.1												
RUSHING Justin Fields David Montgomery Damien Williams Jakeem Grant Sr. Khalil Herbert TOTAL	ATT YDS AVG LG TD 9 74 8.2 20 0 10 42 4.2 20 0 2 13 6.5 8 0 1 5 5.0 5 0 1 3 3.0 3 0 23 137 6.0 20 0	RUSHING AJ Dillon Aaron Jones Allen Lazard Aaron Rodgers Kurt Benkert TOTAL	ATT YDS AVG LG TD 15 71 4.7 11 0 5 35 7.0 15 1 1 14 14.0 14 0 1 0.0 0 0 2 -1 -1 5.0 0 0 2 -1 5.0 15 1												
RECEIVING David Montgomery Cole Kmet Damiere Byrd Allen Robinson II Jimmy Graham Jakeem Grant Sr. Darneil Mooney Damien Williams TOTAL	NO YDS AVG LG TD 6 39 6.5 13 0 3 17 5.7 6 0 2 76 38.0 54t 1 2 14 7.0 8 0 2 9 4.5 6 0 1 46 46.0 46t 1 1 19 19.0 19 0 1 4 4.0 4 0 18 224 12.4 54t 2	RECEIVING Davante Adams Allen Lazard Marcodes Lewis Josiah Deguara Aaron Jones Marquez Valdes-Scantling TOTAL	NO YDS AVG LG TD 10 121 12.1 38t 2 6 75 12.5 32 1 4 51 12.8 20 0 3 44 14.7 25 0 3 30 10.0 23t 1 3 20 6.7 8 0 29 341 11.8 38t 4												
TOP DEFENSE Eddie Jackson Artie Burns Roquan Smith	TOT SOLO AST SCK YDS INT 9 7 2 0.0 0.0 0 9 6 3 0.0 0.0 0 9 4 5 0.0 0.0 0	TOP DEFENSE De'Vondre Campbell Krys Barnes Adrian Amos	TOT SOLO AST SCK YDS INT 16 9 7 0.0 0.0 0 5 3 2 0.0 0.0 0 4 3 1 0.0 0.0 0												
FIELD GOALS Cairo Santos TOTAL	FGM/FGA PERCENT RESULTS 3-3 100.0 23G, 44G, 43G 3-3 100.0	FIELD GOALS Mason Crosby TOTAL	FGM/FGA PERCENT RESULTS 1-1 100.0 20G 1-1 100.0												
	Team Statistics First Downs 3rd-Down Eft, (Made/AttPct) 4th-Down Eft, (Made/AttPct) Total Net Yards Total Pays Yards Per Play Rushes/Net Yards Net Passing Pass Attempts/Completions Had Intercepted Sacked/Yards Lost Punts/Verage Penalities/Yards Fumbles/Lost Possession Time	5/13/38% 4/10/4 0/1/0% 1/1/10 347 4 58 6.0 1 23/137 24/1 210 3 33/18 37,7 2 2/14 3 4/46.3 4/4 3,4/46.3 4/4	27 %% 39 64 19 20 20 20 21 23 8 30 30 0 70												

GAME SUMMARIES



WEEK 1

Minnesota Vikings 23, Green Bay Packers 7 66,959 ≽ U.S. Bank Stadium ≽ Sep 11, 20220

7

0

10

7 3

0

3



Green Bay Packe	rs	 	 	
Minnesota Viking	s	 	 	

Min	neso	ota Vikings S	tarters			Gr	een	Bay Pack	ers Sta	rte	rs
OFFENSE			DE	FENSE		OFFEN	SE		DEFENS	E	
WR	18	J. Jefferson	S	24	C. Bynum	WR	11	S. Watkins	DE	94	D. Lowry
WR	17	K. Osborn	S	22	H. Smith	LT	73	Y. Nijman	NT	97	K. Clark
WR	19	A. Thielen				LG	76	J. Runyan	DE	90	J. Reed
C	56	G. Bradbury				C	71	J. Myers	OLB	91	P. Smith
TE	86	J. Mundt				RG	67	J. Hanson	OLB	52	R. Gary
QB	8	K. Cousins				RT	70	R. Newman	ILB	59	D. Campbell
RB	4	D. Cook				TE	85	R. Tonyan	ILB	7	Q. Walker
						WR	9	C. Watson	CB	23	J. Alexander
						QB	12	A. Rodgers	CB	21	E. Stokes
						RB	33	A. Jones	S	31	A. Amos
						TE	89	M. Lewis	S	26	D. Savage

SCORING DRIVES

TEAM	QTR	TIME	SCO	RING	i PLA	ſ												G	iB	MIN
Vikings	1	09:17	J.Jet	fferso	on 5 ya	d. pass t	rom	K.Coi	usins	(G.Jose	eph k	cick) (10-78, 5:43)							0	7
Vikings	2	03:54	G.Jo	seph	28 yd	I. Field (ioal (8-89,	4:04	l)									0	10
Vikings	2	00:35	J.Jet	fferso	on 36 y	/d. pass	from	I K.Co	ousin	s (G.Jos	seph	kick) (7-74, 2:23)							0	17
Vikings	3	09:46	G.Jo	seph	56 yd	I. Field (ioal (45,	2:20)									0	20
Packers	3	05:16	A.Di	llon 2	yd. ri	un (M.C	rosby	kick) (7-7	75, 4:30)								7	20
Vikings	4	06:48	G.Jo	seph	29 yd	I. Field (Goal (12-74	4, 5:0	14)								1	7	23
	GR	EEN E	BAY	P		KER	S					MINI	NESOTA	• •	/ K	١G	S			
PASSING			ATT	CP	YDS	SK/YD	TD		INT	RTG		PASSING	ATT	CP	YDS S	K/YD			INT	RTG
Aaron Rodgers			34	22	195	4/33	0	23	1	67.6		Kirk Cousins	32	23	277	1/8		64	0	
Jordan Love			5	4	65	0/0	0	25		118.8		TOTAL	32	23	277	1/8	2	64	0	118.9
TOTAL			39	26	260	4/33	0	25	1	74.7										
RUSHING			,	ATT	YI	DS	AVG		LG	TD		RUSHING	,	TT	YDS		AVG		LG	TD
Aaron Jones				5		49	9.8		29	0		Dalvin Cook		20	90		4.5		16	0
AJ Dillon				10		45	4.5		14	1		Alexander Mattison		8	36		4.5		10	0
Romeo Doubs				1		11	11.0		11	0		TOTAL		28	126		4.5		16	0
Christian Watsor	1			1		7	7.0		7	0										
Aaron Rodgers				1		-1	-1.0		-1	0										
TOTAL				18	1	11	6.2		29	1										
RECEIVING			1	Ю	YD	S	AVG		LG	TD		RECEIVING	1	00	YDS		AVG		LG	TD
AJ Dillon				5	4	16	9.2		12	0		Justin Jefferson		9	184		20.4		64	2
Romeo Doubs				4	3	37	9.3		23	0		Adam Thielen		3	36		12.0		22	0
Robert Tonyan				3	3	36	12.0		23	0		Dalvin Cook		3	18		6.0		10	0
Aaron Jones				3	2	27	9.0		22	0		Johnny Mundt		3	17		5.7		12	0
Sammy Watkins				3	1	8	6.0		9	0		K.J. Osborn		3	14		4.7		7	0
Christian Watsor	1			2	3	34	17.0		25	0		C.J. Ham		1	6		6.0		6	0
Josiah Deguara				2	2	28	14.0		15	0		Ben Ellefson		1	2		2.0		2	0
Randall Cobb				2		4	7.0		8	0		TOTAL		23	277		12.0		64	2
Juwann Winfree				1	1		17.0		17	0										
Tyler Davis				1		3	3.0		3	0										
TOTAL				26	26	60	10.0		25	0										
TOP DEFENSE			то	т	SOLO	AST	SC	к	YDS	INT		TOP DEFENSE	то	т	SOLO	AST	SC	к	YDS	INT
De'Vondre Camp	bell		1	1	5	6	0	.0	0.0	0		Jordan Hicks	1		9	5	1.	.0	11.0	0
Quay Walker				8	7	1	0	.0	0.0	0		Harrison Smith		7	5	2	0	.0	0.0	
Rashan Gary				7	3	4	1	.0	8.0	0		Camryn Bynum		7	4	3	0	.0	0.0	0
FIELD GOALS		N	lo Field	F GM / Goals		PEF	CEN	Т	RE	SULTS		FIELD GOALS Greg Joseph TOTAL	FØ		GA P 3-3 3-3	ERCE 100 100	0.0	280		SULTS 6G, 29G

MINNEAPOLIS (AP) - Having boldly stated before the season his goal to be the best receiver in the league. Minnesota's Justin Jefferson can already the best receiver in the tedge, immissival source and the second state and any to this subjective yet covered status. Jefferson smashed rival Green Bay for 184 receiving yards and two touchdowns in a record-setting first half, giving new Vikings coach Kevin O'Connell a 23-7 win in his first first half, giving new Vikings coach Kevin O'Connell a 23-7 win in his first game Sunday — and the team its largest margin of victory over the Packers with Rodgers at quarterback. After accumulating the most receiving yards (3.016) in a player's first two years in the NFL, Jefferson set an all-time Vikings receiving record with 158 yards in the first half. Kirk Cousins completed 23 of 32 passes for 277 yards without a turnover. O'Connell, who served as offensive coordinator of the Super Bowl champion Los Angeles Rams last season, had Jefferson moving all over the formation to help keep him away from star Packers cornerback Jaire Alexander. Rodgers went 22 for 34 for 195 yards, and Laffery Ihamed himself for Jones only netting five for 34 for 195 yards, and LaFleur blamed himself for Jones only getting five carries and three catches. Rodgers even had his NFL-record streak against division opponents of 38 touchdown passes without an interception stopped near the end of the second quarter where his see-what-happens have was picked off by Harrison Smith. The last one was snagged by Detroit's Amani Oruwariye on Dec. 29, 2019.

Team Statistics	Packers	Vikings
First Downs	21	19
3rd-Down Eff. (Made/Att/Pct)	3/9/33%	4/13/31%
4th-Down Eff. (Made/Att/Pct)	0/2/0%	1/1/100%
Total Net Yards	338	395
Total Plays	61	61
Yards Per Play	5.5	6.5
Rushes/Net Yards	18/111	28/126
Net Passing	227	269
Pass Attempts/Completions	39/26	32/23
Had Intercepted	1	0
Sacked/Yards Lost	4/33	1/8
Punts/Average	4/44.8	5/46.4
Penalties/Yards	2/10	3/20
Fumbles/Lost	1/1	0/0
Possession Time	28:37	31:23

National Football League Game Summary

NFL Copyright © 2022 by The National Football League. All rights reserved. This summary and play-by-play is for the express purpose of assisting media in their coverage of the game; any other use of this material is prohibited without the written permission of the National Football League.

P.O'Donnell, WR 18 R.Cobb, S 20 R.Ford, CB 25 K.Nixon, RB 28 A.Dillon, CB 29 R.Douglas, S 34 M.Abernathy, LB 40 T.Galeai, OL 50 Z.Tom, LB 51 K.Barnes, BS 33.Garvin, LB 53 K.Garvin, LB 53 K.Garvin, BS 58 L.McDurffe, PE 81 J.Deguara, TE 84 T.Davis, WR 87 R.Doubs, WR 88 J.Winfree, DL 93 T.Slaton, DL 95 D.Wyatt	Date: Sun	day, 9/1	1/2022		G	reen Bay Packers at U.S. Bank Stadi			-			Sta	rt Time: 3:25	PM CDT	
Game Weather: N/A (Indoors) Paryed Closed Stadium on Turf: Field Turf Paryed Closed Stadium on Turf: Field Turf Official Referee: Vinovich, Bill (52) Umpire: Woods, Steven (54) Down Judge: Bergman, Jerry (91) Une Judge: Russell, Jimmy (82) Replay Official: Butterworth, Mark (0) Back Judge: Russell, Jimmy (82) Replay Official: Butterworth, Mark (0) Replay Defense Referee: Vinovich, Bill (52) Replay Official: Butterworth, Mark (0) Replay Defense Net Status (0) Replay Defense Referee: Vinovich, Bill (52) Replay Official: Butterworth, Mark (0) Replay Defense Referee: Vinovich, Bill (52) Referee:															
Refere: Vinovich, Bill (52) Umpire: Woods, Steven (54) Down Judge: Bergman, Jerry (91) Back Judge: Russell, Jimmy (82) Replay Official: Butterworth, Mark (0) Side Judge:: Buckaugh, Joe (57) Side Judge:: Buckaugh, Joe (57) Minnesota Vikings Offense Offense Offense Defense Offense Offense Defense Offense Offense Defense Offense Defense Offense									Temp: 739	° F (22.8° C					
Line Judge: Perlman, Mark (9) Back Judge: Russell, Jimmy (82) Replay Official: Butterworth, Mark (0) Green Bay Packers Offense						Offi	cials ———								
Line Judge: Perlman, Mark (9) Back Judge: Russell, Jimmy (82) Replay Official: Butterworth, Mark (0)	F	Referee:	Vinovich, I	3ill (52)		Umpire: Woo	ds, Steven (54)		Down Ju	idae: Bera	ıman	, Jerry (91)		
Lineups Minesota Vikings Offense Defense Offense Defense WR 11 S.Watkins DE 94 D.Lowny TE 86 J.Mundt OLB 99 D.Hunter TE 85 R.Tonyan NT 97 K.Clark LT 71 C.Darisaw DE 93 J.Bullard LG 76 J.Runyan OLB 91 P.Smith C 56 G.Bradbury DE 94 D.Tomlines C 71 J.Myers ILB 59 D.Campbell RG 67 E.Ingram OLB 55 Z.Smith RT 70 R.Newman OLB 52 R.Gary WR 17 X.Kobborn MLB 58 E.Kendrick TE 89 M.Lewis CB 23 J.Alexander WR 19 A.Thielen CB 7 P.Peterson QB 12 A.Rodgers S 31 A.Anos QB 8 K.Cousins S 22 H.Smith RB 33 A.Jones S 26 D.Savage RB 4 D.Cook S 24 C.Bruum Minesota Vikings Version Material Res 2.Mattions K 2 M.Cookno, RB 2 A.Mattion, RE							, ,								
Green Bay Packers Defense Offense Offense Offense Defense WR<11 S.Watkins	Back	k Judge:	Russell, Jii	nmy (82)		Replay Official: Butte	erworth, Mark ((0)			-				
Green Bay Packers Defense Offense Offense Offense Defense WR<11 S.Watkins						Lin									
Offense Defense Offense Defense WR<11 S.Watkins				waan Bay Daekawa			cups			linnosete	Vikinge				
WR 11 S.Watkins DE 94 D.Lowry TE 86 J.Mundt OLB 99 D.Hunter TE 85 R.Tonyan NT 97 K.Clark LT 71 C.Darrisaw DE 93 J.Bullard LT 73 Y.Mijnan DL 90 J.Reed LG 72 E.Cleveland NT 97 H.Philips LG 76 J.Runyan OLB 91 P.Smith C 56 G.Bradbury DE 94 D.Tomlinso C 71 J.Myers ILB 59 D.Campbell RG 67 E.Ingram OLB 52 S.Smith RG 67 J.Hanson ILB 72 V.Melker RT 75 B.O'Neill WLB 54 E.Kendrick RT 89 M.Lewis CB 21 E.Stokes WR 13 J.Jefferson CB 3 C.Dantzler WR 92 C.Watson CB 21 E.Stokes WR 18 J.Goseph, RB 2 A.Mattison, WR 5 J.Reagor, P1 4 R.Wright, CB 2 P.Oborneli, WR 18 R.Cobb, S 20 R-Pord, B2 S K.Nixon, RB 28 A.Dillon, CB 29 Se A.Schottmann, G 74 O.Udb, B2 S J.Schottman, E 54 L.Smith, OLB 91 P.Jones, DL 92 J. Jones, J 54 M.Dorn, MR 83 J.Naliner, CB 22 S.Jaender, CB 23 S.Mathan		Of		reen bay Packers		Defense				Innesota	Vikings		Defense		
TE 85 R.Tonyan NT 97 K.Clark LT 71 C.Darrisaw DE 93 J.Bullard LT 73 Y.Mijman DL 90 J.Reed LG 76 J.Burnyan OLB 91 P.Smith C 56 G.Bradbury DE 94 D.Tomnlisoc C 71 J.Myers ILB 59 D.Campbell RG 67 E.Ingram OLB 55 Z.Smith RG 67 J.Hanson ILB 7 Q.Walker RT 75 B.ONeill WLB 58 E.Kendrick TE 89 M.Lewis CB 21 J.Alexander WR 19 A.Thielen CB 7 P.Peterson QB 12 A.Rodgers S 31 A.Amos QB 8 K.Cousins S 24 C.Brantizer RD 33 A.Jones S 26 D.Savage RB 4 D.Cook S 24 A.Brantik, R.B.Savade, GP 29 K.Boyade, FB 24 D.Brado, Casa	\//D			DE	04		ТЕ	86			OLB	00			
LT 73 Y.Nijman DL 90 J.Reed LG 72 E.Cleveland NT 97 H.Phillips LG 76 J.Runyan OLB 91 P.Smith C 56 G.Fradbury DE 94 D.Tomlinson RG 67 J.Hanson ILB 59 D.Campbell RG RG 75 B.O'Neill WLB 55 S.Smith RG 67 J.Hanson ILB 7 Q.Walker RT 75 B.O'Neill WLB 58 J.Hickis RT 70 R.Newman OLB 52 Z.R.Gary WR 17 K.Osborn MLB 54 E.Control WR 9 C.Watson CB 21 J.Extokes WR 19 A.Thielen CB 7 P.Peterson QB 12 A.Rodgers S 31 A.Amos QB 8 K.Cousins S 24 L.Bynum															
LG 76 J.Myers ILB 91 P.Smith C 56 G.Bradbury DE 94 D.Tomlinso C 71 J.Myers ILB 59 D.Campbell RG 67 S.B.Orbell WB 55 Z.Smith DE 94 D.Tomlinso R 67 J.Hanson ILB 7 Q.Walker RT 75 B.Orbell WLB 53 J.Hicks RT 70 R.Newman OLB 52 R.Gary WR 17 K.Osborn MLB 54 E.Kendricks WR 92 A.Watson CB 21 E.Stokes WR 19 A.Thielen CB 7 P.Peterson CB 27 P.Peterson VB 33 A.Jones S 24 C.Bynum VB S.Bastitutions K K CB 23 A.Beandel, CB 24 C.Bynum D.Bastitutions K LG 24 A.Bastitutions K S 24 C.Bynum CB 23 A.Beandel, CB 25 A.Bastit A.Basti			,												
C 71 J.Myers ILB 59 D.Campbell RG 67 E.Ingram OLB 55 Z.Smith RT 70 R.Newman OLB 52 R.Gary WR 17 K.Osborn MLB 58 J.Hicks RT 70 R.Newman OLB 52 R.Gary WR 17 K.Osborn MLB 58 J.Hicks WR 9 C.Watson CB 23 J.Alexander WR 19 A.Thielen CB 7 P.Peterson QB 12 A.Rodgers S 31 A.Amos QB 8 K.Cousins S 22 H.Smith K2 M.Crosby, S 6 D.Leavitt, WR 8 Am.Rodgers, QB 10 J.Love, P 16 K1 G.Joseph, RB 2 A.Matison, WR 5 J.Reagor, P 14 R.Wright, CB 2 K2 M.Crosby, S 6 D.Leavitt, WR 8 Am.Rodgers, QB 10 J.Love, P 16 K1 G.Joseph, RB 2 A.Matison, WR 5 J.Reagor, P 14 R.Wright, CB 2 K2 M.Crosby, S 6 D.Leavitt, WR 8 Am.Rodgers, QB 10 J.Love, P 16 K1 G.Joseph, RB 2 A.Matison, UR 5 J.Reagor, P 14 R.Wright, CB 2 K2 M.Crosby, S 6 D.Leavitt, WR 8 Am.Rodgers, QB 10 J.Love, P 16 K1 G.Joseph, RB 2 A.Matison, UR 5 J.Reagor, P 14 R.Wright, CB 2 R.Douglas, S 34 M.Abernathy, LB 40 T.Calleal, OL 50 Z.Tom, LB 51 K.Barder, J. Cook S 2 G.Lonom, T6 4 B.Brandel, G(C 65 A.Schottmann, G 7 4 O.Udoh, J. J. 95 D.Wyatt Did Not Play															
RG 67 J.Hanson ILB 7 Q. Walker RT 75 B.O'Neill WLB 58 J.Hicks RT 70 R.Newman OLB 52 R.Gary WR 17 K.Osborn MLB 54 E.Kendricks WR 9 C.Watson CB 21 E.Stokes WR 19 A.Thielen CB 3 C.Dantzler WR 9 C.Watson CB 21 E.Stokes WR 19 A.Thielen CB 7 P.Peterson QB 12 A.Rodgers S 3 1.A.Anos QB 8 K.Cousins S 24 C.Bynum Substitutions Substitutios			-						,						
RT 70 R.Newman OLB 52 R.Gary WR 17 K.Osborn MLB 54 E.Kendricks TE 89 M.Lewis CB 23 J.Alexander WR 19 A.Thielen CB 3 C.Dantzler WR 9 C.Watson CB 21 E.Stokes WR 19 A.Thielen CB 3 C.Dantzler WR 13 A.Jones S 26 D.Savage WR 19 A.Thielen CB 7 P.Peterson Substitutions Substitutions S 24 C.Bynum K 2 M.Crosby, S 6 D.Leavitt, WR 8 Am.Rodgers, QB 10 J.Love, P 16 K1 G.Joseph, RB 2 A.Mattison, WR 5 J.Reagor, P 14 R.Wright, CB 2 P.O'Donnell, WR 18 R.Cobb, S 20 R.Ford, CB 25 K.Nixon, RB 28 A.Dillon, CB 29 K1 G.Joseph, RB 2 A.Mattison, WR 5 J.Reagor, P 14 R.Wright, CB 2 P.O'Donnell, WR 18 R.Cobb, S 20 R.Ford, CB 25 K.Nixon, RB 28 A.Dillon, CB 29 K4 M.Doemsthy, LB 40 T.Galei, OL 50 Z.Tm, LB 51 K.Baramach, CB 29 C.Sovd, FB 30 C.Ham, LB 54 E.Kendricks Leg 33 J.Gavin, LB 55 K.Enagbare, LS 56 J.Coco, LB 58 I.McDuffle, TE 81 J.Deguara, TE 84 T.Davis, WR 87 R.Doubs, WR 88 J.Winfree, DL 93 T.Slaton, DI 95 D.Wyatt S 46 M.Dorn, TE 84 J.Smith, OLB 91 P.Jones, DL 92 J.J 91 B.Elefson, WR 83 J.Nailor, TE 84 J.Smith, OLB 91 P.Jones, JL 92 J.J 92 G.Tord U 95 D.Wyatt Did Not Play S 6 L.Cine, RB 32 T.Chandler, OLB 43 L.Vilain, G/C 62 C.Reed, T 63 D.Bakhtiari, GT 74 E.Jenkins, WR 83 S.Toure, DJ 9J.Ford S 6 L.Cine, RB 32 T.Chandler, OLB 43 L.Vilain, G/C 62 C.Reed, T 63 D.Goeph (Z8) (56) (29) G.Joseph (Z8) (56) (29) <td< td=""><td></td><td></td><td>,</td><td></td><td></td><td></td><td></td><td></td><td></td><td></td><td></td><td></td><td></td><td></td></td<>			,												
TE 89 M.Lewis CB 23 J.Alexander WR 18 J.Jefferson CB 3 C.Dantzler WR 9 C.Watson CB 21 E.Stokes WR 19 A.Thielen CB 7 P.Peterson QB 12 A.Rodgers S 31 A.Amos QB 8 K.Cousins S 22 H.Smith RB 33 A.Jones S 26 D.Savage WR 18 J.Deok S 22 H.Smith Corpus, S 5 D.Leavitt, WR 8 M.R.Rodgers, QB 10 J.Deok, RB 26 N.Kawangw, CB 29 K.Sokowangw, CB 20 K.Sokowangw, CB 20 K.Sokowangw, CB 20 K.Sokowangw, CB 20<						•	1								
WR 9 C.Watson CB 21 E.Stokes WR 19 A.Thielen CB 7 P.Peterson QB 12 A.Rodgers S 31 A.Amos QB 8 K.Cousins S 22 H.Smith RB 33 A.Jones S 26 D.Savage RB 4 D.Cook S 24 C.Bynum Substitutions Substitutions Substitutions Substitutions Substitutions K 2 M.Crosby, S 6 D.Leavit, WR 8 Am.Rodgers, QB 10 J.Love, P 16 K 1 G.Joseph, RB 2 A.Mattison, WR 5 J.Reagor, P 14 R.Wright, CB 2 P.O'Donnell, WR 18 R.Cobb, S 20 R.Ford, CB 25 K.Nixon, RB 28 A.Dillon, CB 29 CB 23 A.Boorh, RB 26 K.Nwangwu, CB 29 K.Boyd, FB 30 C.Ham, LB 20 L.Basting, LB 47 J.Deejaus, WR 87 R.Doubs, WR 88 J.Winfree, DL 93 T.Slaton, DL 95 D.Wyatt K 1 G.Joseph, RB 2 A.Mattison, WR 5 J.Reagor, P 14 R.Wright, CB 2 MC 19 L 95 D.Wyatt Did Not Play Did Not Play Did Not Play S 46 M.Dorn, T 64 B.Brandel, G/C 65 A.Schlottmann, G 74 O.Udoh, B.Ellefson, WR 83 J.Nailor, TE 84 I.Smith, OLB 91 P.Jones, DL 92 J.J 96 R.Blacklock, OLB 98 D.Wonnum S 6 L.Cine, RB 32 T.Chandler, OLB 43 L.Vilain, G/C 62 C.Reed, T 63 DL 90 E.Otomewo MR 13 A.Lazard, CB 22 S.Jean-Charles, S 24 T.Carpenter, T 69 D.Bakhtiari, G/T 74 E.Jenkins, WR 83 S.Toure, DL 99 J.Ford S 6 L.Cine, RB 32 T.Chandler, OLB 43 L.Vilain, G/C 62 C.Reed, T 63 DL 90 E.Otomewo VISITOR: Green Bay Packers <td< td=""><td></td><td></td><td></td><td></td><td></td><td>·</td><td></td><td></td><td></td><td></td><td></td><td></td><td></td><td></td></td<>						·									
QB 12 A.Rodgers S 31 A.Amos QB 8 K.Cousins S 22 H.Smith RB 33 A.Jones S 26 D.Savage RB 4 D.Cook S 22 H.Smith RB 33 A.Jones S 26 D.Savage RB 4 D.Cook S 22 H.Smith RB 4 D.Cook S 24 C.Bynum S 24 C.Bynum Substitutions Substitutions S 24 C.Bynum S 24 C.Bynum K 2 M.Crosby, S 6 D.Leavit, WR 8 Am.Rodgers, QB 10 J.Love, P 16 K 1 G.Joseph, RB 2 A.Mattison, WR 5 J.Reagor, P 14 R.Wright, CB 2 CB 23 A.Booth, RB 26 K.Nwangwu, CB 29 K.Boyd, FB 30 C.Ham, LB S R.Douglas, S 34 M.Abernathy, LB 40 T.Caleai, OL 50 Z. Tom, LB 51 K.Barnes, DE 39 C.Sullinsm, LS 42 A.DePala, S 44 J.Metellus, LB 51 G.Son, JB S8 I.McDuffe, rE 81 J.Shiton, IE 84 I.Smith, OLB 91 P.Jones, DL 92 J.J. 96 R.Biackoto, OLB 98 D.Wonnum S A.Schlottmann, G 74 O.Udoh, B.Rietellus, LB 50 C.Son, S S1 Reagon, P 14 R.Wright, CB 20 S.Sullins, G/C 62 C.Reed, T 63 D. 90 E.Otomewo MR 13 A.Lazard, CB 22 S.Jean-Charles, S 24 T.Carpenter, T 69 D.Bakhtiari, G/T 74 E.Jenkins, WR 83 S.Toure, DL 99 J.Ford S 6 L.Cine, RB 32 T.Chandler, OLB 43 L.Vilain, G/C 62 C.Reed, T 63 D. 90 E.Otomewo VISITOR: Green Bay Packers 0 0 7 0 0 HOME: Min															
RB 33 A.Jones S 26 D.Savage RB 4 D.Cook S 24 C.Bynum Substitutions K 2 M.Crosby, S 6 D.Leavitt, WR 8 Am.Rodgers, QB 10 J.Love, P 16 P.O'Donnell, WR 18 R.Cobb, S 20 R.Ford, CB 25 K.Nixon, RB 28 A.Dillon, CB 29 K 1 G.Joseph, RB 2 A.Mattison, WR 5 J.Reagor, P 14 R.Wright, CB 2 R.Douglas, S 34 M.Abernathy, LB 40 T.Galeai, OL 50 Z.Tom, BB 51 K.Barnes, IL 55 J.Corco, LB 58 I.McDuffie, TE 81 B.Asamoah, CB 39 C.Sullivan, LS 54 A.DePaola, S 44 J.Metellus, LB 53 J.Garvin, LB 55 K.Enagbare, LS 56 J.Corco, LB 58 I.McDuffie, TE 81 D.Basamoah, CB 39 C.Sullivan, LS 42 A.DePaola, S 44 J.Metellus, LB 54 A.Bortin, RG 75 S.Rhyan Die 95 D.Wyatt Did Not Play															
Substitutions Substitutions K 2 M.Crosby, S 6 D.Leavitt, WR 8 Am.Rodgers, QB 10 J.Love, P 16 K 1 G.Joseph, RB 2 A.Mattison, WR 5 J.Reagor, P 14 R.Wright, CB 2 P.O'Donnell, WR 18 R.Cobb, S 20 R.Ford, CB 25 K.Nixon, RB 28 A.Dillon, CB 29 CB 23 A.Booth, RB 26 A.Mattison, WR 5 J.Reagor, P 14 R.Wright, CB 2 B.Sologias, S 34 M.Abemathy, LB 40 T.Galeai, OL 50 Z.Tom, LB 51 K.Barnes, LB 53 J.Carvin, LB 55 J.Carvo, LB 58 I.McDuffie, TE 81 B.Asamoah, CB 39 C.Sullivan, L6 24 A.DePada, S 44 J.Meethuls, LB -B.Asamoah, CB 39 C.Sullivan, L6 24 A.DePada, S 44 J.Meethuls, LB -B.Asamoah, CB 39 C.Sullivan, L6 24 A.DePada, S 44 J.Meethuls, LB -B.Asamoah, CB 39 C.Sullivan, L6 24 A.DePada, S 44 J.Meethuls, LB -B.Asamoah, CB 39 C.Sullivan, L6 24 A.DePada, S 44 J.Meethuls, LB -B.Asamoah, CB 39 C.Sullivan, L6 24 A.DePada, S 44 J.Meethuls, LB -B.Asamoah, CB 39 C.Sullivan, L6 24 A.DePada, S 44 J.Meethuls, LB -B.Asamoah, CB 39 C.Sullivan, L6 24 A.DePada, S 44 J.Meethuls, LB -D. Deguar, TE 84 T.Davis, WR 87 R.Doubs, WR 88 J.Winfree, DL 93 T.Slaton, DL 95 D.Wyatt Did Not Play Tota Carbon S 46 M.Doromathy, OLB 91 P.Jones, DL 92 J.J. 95 D.Wyatt MR 13 A.Lazard, CB 22 S.Jean-Charles, S 24 T.Carpenter, T 69 D.Bakhtiari, G/T 4 E.Jenkins, WR 83 S.Toure, DL 99 J.Ford S 6 L.Cine, RB 32 T.Chandler, OLB 43 L.Vilain, G/C 62 C.Reed, T 63 DL 90 E.Otomewo G.Joseph (28) (56) (29) VISITOR: Green Bay Packers 0 0 7 0 0 VISITOR:			5												
K 2 M.Crosby, S 6 D.Leavitt, WR 8 Am.Rodgers, QB 10 J.Love, P 16 P.O'Donnell, WR 18 R.Cobb, S 20 R.Ford, CB 25 K.Nixon, RB 28 A.Dillon, CB 29 P.O'Donnell, WR 18 R.Cobb, S 20 R.Ford, CB 25 K.Nixon, RB 28 A.Dillon, CB 29 R.Douglas, S 34 M.Abernathy, LB 40 T.Galeai, OL 50 Z.Tom, LB 51 K.Barnes, IS 33.Garvin, LB 55 K.Enagbare, LS 56 J.Coco, LB 58 I.McDuffie, TE 81 J.Deguara, TE 84 T.Davis, WR 87 R.Doubs, WR 88 J.Winfree, DL 93 T.Slaton, DL 95 D.Wyatt — Did Not Play — Did Not Play — Obi Not Play — Obi Not Active —				-							-				
K 2 M.Crosby, S 6 D.Leavitt, WR 8 Am.Rodgers, QB 10 J.Love, P 16 P.O'Donnell, WR 18 R.Cobb, S 20 R.Ford, CB 25 K.Nixon, RB 28 A.Dillon, CB 29 R.Douglas, S 34 M.Abernathy, LB 40 T.Galeai, OL 50 Z.Tom, LB 51 K.Barnes, B 53 J.Garvin, LB 53 K.Garvin, LB 53 K.Garvin, B 53 L.Garvin, LB 53 K.Garvin, LB 55 K.Garbarder, LS 56 J.Coco, LB 58 I.McDuffle, TE 81 J.Deguara, TE 84 T.Davis, WR 87 R.Doubs, WR 88 J.Winfree, DL 93 T.Slaton, DL 95 D.Wyatt 				Cubatitutions						Cubatitu					
QB 12 N.Mullens Not Active Not Active Not Active WR 13 A.Lazard, CB 22 S.Jean-Charles, S 24 T.Carpenter, T 69 D.Bakhtiari, G/T 4 E.Jenkins, WR 83 S.Toure, DL 99 J.Ford S 6 L.Cine, RB 32 T.Chandler, OLB 43 L.Vilain, G/C 62 C.Reed, T 63 DL 90 E.Otomewo Field Goals (made () & missed) S 6 L.Cine, RB 32 T.Chandler, OLB 43 L.Vilain, G/C 62 C.Reed, T 63 DL 90 E.Otomewo Field Goals (made () & missed) G.Joseph (28) (56) (29) 1 2 3 4 OT VISITOR: Green Bay Packers 0 0 7 0 0 HOME: Minnesota Vikings 7 10 3 3 0 Scoring Plays Visito Fleam Qtr Time Play Description (Extra Point) (Drive Info) Visito Vikings 1 9:17 J.Jefferson 5 yd. pass from K.Cousins (G.Joseph kick) (10-78, 5:43) Visito Vikings 2 3:53 J.Jefferson 35 yd. pass from K.Cousins (G.Joseph kick) (7-74, 2:23) Visito Vikings 3 9:46 G.Joseph 56 yd. Field Goal (45, 2:20) Visito	LB 53 J.Ga J.Deguara	arvin, LE , TE 84	55 K.Enagt	oare, LS 56 J.Coco, L	B 58	I.McDuffie, TE 81	S 46 M.Dorr B.Ellefson, \	n, T 6 NR 8	64 B.Brandel, 3 J.Nailor, TE	G/C 65 A.So 84 I.Smith,	chlottmanı	1, G	74 O.Udoh, TE	82	
Not Active Not Active WR 13 A.Lazard, CB 22 S.Jean-Charles, S 24 T.Carpenter, T 69 D.Bakhtiari, G/T 74 E.Jenkins, WR 83 S.Toure, DL 99 J.Ford S 6 L.Cine, RB 32 T.Chandler, OLB 43 L.Vilain, G/C 62 C.Reed, T 63 DL 90 E.Otomewo Field Goals (made () & missed) G.Joseph VISITOR: Green Bay Packers Minnesota Vikings 0 0 7 0 0 Scoring Plays Visito Visito Visito Scoring Plays Visito Visito <t< th=""><th></th><th></th><th></th><th>— Did Not Play —</th><th></th><th></th><th></th><th></th><th></th><th>– Did Not</th><th>Play —</th><th></th><th></th><th></th></t<>				— Did Not Play —						– Did Not	Play —				
Not Active Not Active WR 13 A.Lazard, CB 22 S.Jean-Charles, S 24 T.Carpenter, T 69 D.Bakhtiari, G/T 74 E.Jenkins, WR 83 S.Toure, DL 99 J.Ford S 6 L.Cine, RB 32 T.Chandler, OLB 43 L.Vilain, G/C 62 C.Reed, T 63 DL 90 E.Otomewo Field Goals (made () & missed) G.Joseph VISITOR: Green Bay Packers Minnesota Vikings 0 0 7 0 0 Scoring Plays Visito Visito Visito Scoring Plays Visito Visito <t< td=""><td>T 63 R.Wa</td><td>alker, T/</td><td>G 75 S.Rhva</td><td>n</td><td></td><td></td><td>OB 12 N.Mu</td><td>llens</td><td></td><td></td><td>•</td><td></td><td></td><td></td></t<>	T 63 R.Wa	alker, T/	G 75 S.Rhva	n			OB 12 N.Mu	llens			•				
WR 13 A.Lazard, CB 22 S.Jean-Charles, S 24 T.Carpenter, T 69 D.Bakhtiari, G/T 74 E.Jenkins, WR 83 S.Toure, DL 99 J.Ford S 6 L.Cine, RB 32 T.Chandler, OLB 43 L.Vilain, G/C 62 C.Reed, T 63 DL 90 E.Otomewo Field Goals (made () & missed) G.Joseph (28) (56) (29) VISITOR: Minnesota Vikings Green Bay Packers 0 0 7 0 0 Scoring Plays Visito Visito Visito Visito Memory of the play Description (Extra Point) (Drive Info) Visito Visito <td colsp<="" td=""><td></td><td></td><td></td><td></td><td></td><td></td><td>-</td><td></td><td></td><td>Not Ac</td><td>tivo</td><td></td><td></td><td></td></td>	<td></td> <td></td> <td></td> <td></td> <td></td> <td></td> <td>-</td> <td></td> <td></td> <td>Not Ac</td> <td>tivo</td> <td></td> <td></td> <td></td>							-			Not Ac	tivo			
Field Goals (made () & missed) G.Joseph (28) (56) (29) I 2 3 4 OT VISITOR: Green Bay Packers 0 0 7 0 0 HOME: Minnesota Vikings 7 10 3 3 0 Scoring Plays Scoring Plays Visito Visito Visito fikings 1 9:17 J.Jefferson 5 yd. pass from K.Cousins (G.Joseph kick) (10-78, 5:43) Visito fikings 2 3:5 J.Jefferson 36 yd. pass from K.Cousins (G.Joseph kick) (7-74, 2:23) Visito fikings 3 9:46 G.Joseph 5e yd. Field Goal (45, 2:20) Visito				-Charles, S 24 T.Ca	rpent	er, T 69 D.Bakhtiari,						62 C	.Reed, T 63 V.	Lowe,	
G.Joseph (28) (56) (29) 1 2 3 4 OT VISITOR: Green Bay Packers 0 0 7 0 0 HOME: Minnesota Vikings 7 10 3 3 0 Scoring Plays Feam Qtr Time Play Description (Extra Point) (Drive Info) Visitor /ikings 1 9:17 J.Jefferson 5 vd. pass from K.Cousins (G.Joseph kick) (10-78, 5:43) Visitor /ikings 2 0:35 J.Jefferson 36 vd. pass from K.Cousins (G.Joseph kick) (7-74, 2:23) Visitor /ikings 3 9:46 G.Joseph 5ed vd. Field Goal (45, 2:20) Visitor	0,1 , 1 213	, criticitio,				Field Goals (ma									
I 2 3 4 OT VISITOR: Green Bay Packers 0 0 7 0 0 HOME: Minnesota Vikings 7 10 3 3 0 Scoring Plays Feam Qtr Time Play Description (Extra Point) (Drive Info) Visito /ikings 1 9:17 J.Jefferson 5 yd. pass from K.Cousins (G.Joseph kick) (10-78, 5:43) Visito /ikings 2 0:35 J.Jefferson 36 yd. pass from K.Cousins (G.Joseph kick) (7-74, 2:23) Visito /ikings 3 9:46 G.Joseph 56 yd. Field Goal (45, 2:20) Visito								, ,		((28) (56) (29)			
VISITOR: Green Bay Packers 0 0 7 0 0 HOME: Minnesota Vikings 7 10 3 3 0 Scoring Plays Team Qtr Time Play Description (Extra Point) (Drive Info) Visito Vikings 1 9:17 J.Jefferson 5 yd. pass from K.Cousins (G.Joseph kick) (10-78, 5:43) Visitos Vikings 2 3:53 J.Jefferson 36 yd. pass from K.Cousins (G.Joseph kick) (7-74, 2:23) Vikings Vikings 3 9:46 G.Joseph 56 yd. Field Goal (45, 2:20) Visitos									2			25)	OT	Tota	
HOME: Minnesota Vikings 7 10 3 3 0 Scoring Plays Scoring Plays Scoring Plays Visito Visito Team Qtr Time Play Description (Extra Point) (Drive Info) Visito Vikings 1 9:17 J.Jefferson 5 yd. pass from K.Cousins (G.Joseph kick) (10-78, 5:43) Visito Vikings 2 3:54 G.Joseph 28 yd. Field Goal (8-89, 4:04) Visito vikings 3 9:46 G.Joseph 56 yd. Field Goal (4-5, 2:20) Visito			Green Bay	Packers										7014	
Scoring Plays Feam Qtr Time Play Description (Extra Point) (Drive Info) Visito /likings 1 9:17 J.Jefferson 5 yd. pass from K.Cousins (G.Joseph kick) (10-78, 5:43) Visito /likings 2 3:54 G.Joseph 28 yd. Field Goal (8-89, 4:04) Visito /likings 2 0:35 J.Jefferson 36 yd. pass from K.Cousins (G.Joseph kick) (7-74, 2:23) Visito /likings 3 9:46 G.Joseph 56 yd. Field Goal (4-5, 2:20) Visito														23	
Peam Qtr Time Play Description (Extra Point) (Drive Info) Visito //lkings 1 9:17 J.Jefferson 5 yd. pass from K.Cousins (G.Joseph kick) (10-78, 5:43) Visito //lkings 2 3:54 G.Joseph 28 yd. Field Goal (8-89, 4:04) Visito //lkings 2 0:35 J.Jefferson 36 yd. pass from K.Cousins (G.Joseph kick) (7-74, 2:23) Visito /lkings 3 9:46 G.Joseph 56 yd. Field Goal (4-5, 2:20) Visito			rinnesota	Vikings		Scori				5					
Vikings 1 9:17 J.Jefferson 5 yd. pass from K.Cousins (G.Joseph kick) (10-78, 5:43) vikings 2 3:54 G.Joseph 28 yd. Field Goal (8-89, 4:04) vikings 2 0:35 J.Jefferson 36 yd. pass from K.Cousins (G.Joseph kick) (7-74, 2:23) vikings 3 9:46 G.Joseph 56 yd. Field Goal (4-5, 2:20)	Team	01	r Time	Play Description	n (Fx								Visitor	Hom	
Vikings 2 3:54 G.Joseph 28 yd. Field Goal (8-89, 4:04) Vikings 2 0:35 J.Jefferson 36 yd. pass from K.Cousins (G.Joseph kick) (7-74, 2:23) Vikings 3 9:46 G.Joseph 56 yd. Field Goal (45, 2:20)		-		• •	•	,,		5.4	3)				0	moni	
Vikings 2 0:35 J.Jefferson 36 yd. pass from K.Cousins (G.Joseph kick) (7-74, 2:23) Vikings 3 9:46 G.Joseph 56 yd. Field Goal (45, 2:20)								5.4	-,				0	1	
/ikings 3 9:46 G.Joseph 56 yd. Field Goal (45, 2:20)	-						nh kick) (7-74	2.2	3)				0	1	
5							p., alony (7-74)	2.2	.,				0	2	
													7	2	
/ikings 4 6:48 G.Joseph 29 yd. Field Goal (12-74, 5:04)													7	2	
				5 0.305epii 25 yu. r	iciu (Jour (12-77, J.07)								∠ ne: 3:0	
alu Alleniuance. 00,7337		ance: 0	0,333										11	ne: 5:0	

Final Individual Statistics

	Gree	en Bay	v Pac	kers								Min	nesot	ta Vik	inas				
RUSHING			ATT	YDS	AVG	3	LG	TD	RUSH	ING				ATT	YDS	AVG	ì	LG	TD
A.Jones			5	49	9.8	8	29	0	D.Coo	k				20	90	4.5	5	16	0
A.Dillon			10	45	4.5		14	1	A.Mat					8	36	4.5		10	0
R.Doubs			1	11	11.0)	11	0											
C.Watson			1	7	7.0	0	7	0											
A.Rodgers			1	-1	-1.0)	-1	0											
Total			18	111	6.2	2	29	1	Total					28	126	4.5	5	16	0
PASSING	ATT	СМР	YDS	SK/YD	TD	LG	IN	RT	PASS	ING		ATT	СМР	YDS	SK/YD	TD	LG	IN	RT
A.Rodgers	34	22	195	4/33	0	23	1	67.6	K.Cou	sins		32	23	277	1/8	2	64	0	118.9
J.Love	5	4	65	0/0	0	25	0	118.8											
Total	39	26	260	4/33	0	25	1	74.7	Total			32	23	277	1/8	2	64	0	118.9
PASS RECEIVING		TAR	REC	YDS	AVG	3	LG	TD	PASS	REC	EIVING		TAR	REC	YDS	AVG		LG	TD
A.Dillon		6	5	46	9.2	2	12	0	J.Jeffe	erson			11	9	184	20.4		64	2
R.Doubs		5	4	37	9.3		23	0	A.Thie				4	3	36	12.0		22	0
R.Tonyan		5	3	36	12.0		23	0	D.Coo				5	3	18	6.0		10	0
A.Jones		5	3	27	9.0		22	0	J.Mun				3	3	10	5.7		12	0
S.Watkins		3	3	18	6.0		9	0	K.Osb				4	3	14	4.7		7	0
C.Watson		4	2	34	17.0		25	0	C.Ham				1	1	6	6.0		6	0
J.Deguara		2	2	28	14.0		15	0	B.Ellef				1	1	2	2.0		2	0
R.Cobb		3	2	14	7.0		8	0	I.Smit				2	0	0	0.0		0	0
J.Winfree		1	1	14	17.0		17	0	1.5000				2	0	0	0.0	,	0	0
T.Davis		1	1	3	3.0		3	0											
Total		35	26	260	10.0		25	0	Total				31	23	277	12.0	`	64	2
		55											51						
INTERCEPTIONS			NO	YDS	AVG	3	LG	TD			TIONS			NO	YDS	AVG		LG	TD
									H.Smi	th				1	0	0.0		0	0
Total			0	0	(0	0	Total					1	0	0.0		0	0
PUNTING	NO	YDS	AVG	NET	TE		N20	LG	PUNT			NO	YDS	AVG	NET	TB		120	LG
P.O'Donnell	4	179	44.8	43.0	(3	53	R.Wrig	ght		5	232	46.4	44.0	0		3	56
Total	4	179	44.8	43.0	(D	3	53	Total			5	232	46.4	44.0	()	3	56
PUNT RETURNS		NO	YDS	AVG	FC	2	LG	TD	PUNT	RET	URNS		NO	YDS	AVG	FC	:	LG	TD
Am.Rodgers		1	12	12.0	4	4	12	0	J.Reag	Jor			1	7	7.0	2	2	7	0
									[OUT	OF B	OUNDS]		1	0	0.0	0)	0	0
Total		1	12	12.0	4	4	12	0	Total				1	7	7.0	2	2	7	0
KICKOFF RETURNS		NO	YDS	AVG	FC	2	LG	TD	KICK	OFF	RETURNS		NO	YDS	AVG	FC	:	LG	TD
Am.Rodgers		1	14	14.0	()	14	0	K.Nwa	ingwi	L		1	25	25.0	()	25	0
[TOUCHBACK]		5	0	0.0	()	0	0	[TOUC	CHBA	CK]		1	0	0.0	()	0	0
Total		1	14	14.0	(C	14	0	Total				1	25	25.0	C)	25	0
Green Bay F	Packers																		
FUMBLES				FUM	LO	ST	0\	WN-REC	YDS	TD	FORCED	OPF	-REC	YDS	TD	OUT	-BDS	s	
A.Rodgers				1		1		0	0	C) 0		0	0	0			0	
Total				1		1		0	0	C) 0		0	0	0			0	
Minnesota \	/ikings																		
FUMBLES				FUM	-	-	01	WN-REC	-	TD	FORCED	OPF	-REC	YDS	TD	001	-BDS	_	
J.Hicks				C		0		0		C			0	0	0			0	
D.Tomlinson				C		0		0	0	C			1	0	0			0	
Total				C)	0		0	0	C) 1		1	0	0			0	

Final Team Statistics

rinai Team St	ausucs	
	Visitor Packers	Home Vikings
TOTAL FIRST DOWNS	21	19
By Rushing	8	7
By Passing	13	12
By Penalty	0	0
THIRD DOWN EFFICIENCY	3-9-33.3%	4-13-30.8%
FOURTH DOWN EFFICIENCY	0-2-0.0%	1-1-100.0%
TOTAL NET YARDS	338	395
Total Offensive Plays (inc. times thrown passing)	61	61
Average gain per offensive play	5.5	6.5
NET YARDS RUSHING	5.5	126
	18	28
Total Rushing Plays		
Average gain per rushing play	6.2	4.5
Tackles for a loss-number and yards	0-0	3-4
NET YARDS PASSING	227	269
Times thrown - yards lost attempting to pass	4-33	1-8
Gross yards passing	260	277
PASS ATTEMPTS-COMPLETIONS-HAD INTERCEPTED	39-26-1	32-23-0
Avg gain per pass play (inc.# thrown passing)	5.3	8.2
KICKOFFS Number-In End Zone-Touchbacks	2-2-1	6-5-5
PUNTS Number and Average	4-44.8	5-46.4
Had Blocked	0	0
FGs - PATs Had Blocked	0-0	0-0
Net Punting Average	43.0	44.0
TOTAL RETURN YARDAGE (Not Including Kickoffs)	12	7
No. and Yards Punt Returns	1-12	1-7
No. and Yards Kickoff Returns	1-14	1-25
No. and Yards Interception Returns	0-0	1-0
PENALTIES Number and Yards	2-10	3-20
FUMBLES Number and Lost	1-1	0-0
TOUCHDOWNS	1	2
Rushing	1	0
Passing	0	2
EXTRA POINTS Made-Attempts	1-1	2-2
Kicking Made-Attempts	1-1	2-2
FIELD GOALS Made-Attempts	0-0	3-3
RED ZONE EFFICIENCY	1-3-33%	1-3-33%
GOAL TO GO EFFICIENCY	0-1-0%	0-1-0%
SAFETIES	0	0
FINAL SCORE	7	23
TIME OF POSSESSION	28:37	31:23
	20.37	31:23

Ball Possession And Drive Chart

-	-	
Green	Bav	Packers

#	Time Recd	Time Lost		How Ball Obtained	Drive Began	# Play	Yds Gain	Yds Pen	Net Yds	1st Down	Last Scrm	How Given Up
1	9:17	7:28	1:49	Kickoff	GB 25	5	13	0	13	1	GB 38	Punt
2	5:27	1:52	3:35	Punt	GB 46	6	6	0	6	1	MIN 48	Punt
3	14:11	7:58	6:13	Punt	GB 20	10	79	0	79	4	* MIN 1	Downs
4	3:54	2:58	0:56	Kickoff	GB 25	3	3	0	3	0	GB 28	Punt
5	0:35	0:27	0:08	Kickoff	GB 25	1	0	0	0	0	GB 25	Interception
6	0:06	0:00	0:06	Punt	GB 16	1	-1	0	-1	0	GB 16	End of Half
7	15:00	12:06	2:54	Kickoff	GB 18	5	15	0	15	2	GB 44	Fumble
8	9:46	5:16	4:30	Kickoff	GB 25	7	75	0	75	4	* MIN 2	Touchdown
9	1:13	11:52	4:21	Punt	GB 17	7	26	-5	21	2	GB 38	Punt
10	6:48	3:45	3:03	Kickoff	GB 25	11	57	0	57	3	* MIN 18	Downs
11	1:02	0:00	1:02	Punt	GB 8	5	65	0	65	4	GB 48	End of Game

(250) Average GB 23

Minnesota Vikings

#	Time Recd	Time Lost		How Ball Obtained	Drive Began	# Play	Yds Gain	Yds Pen	Net Yds	1st Down	Last Scrm	How Given Up
1	15:00	9:17	5:43	Kickoff	MIN 22	10	78	0	78	4	* GB 5	Touchdown
2	7:28	5:27	2:01		MIN 15	3	-5	0	-5	0	MIN 10	Punt
3	1:52	14:11	2:41		MIN 15	5	20	0	20	1	MIN 35	Punt
4	7:58	3:54	4:04	Downs	MIN 1	8	94	-5	89	3	* GB 10	Field Goal
5	2:58	0:35	2:23	Punt	MIN 26	7	74	0	74	4	GB 36	Touchdown
6	0:27	0:06	0:21	Interception	MIN 30	3	1	0	1	0	MIN 31	Punt
7	12:06	9:46	2:20	Fumble	GB 33	4	5	-10	-5	0	GB 38	Field Goal
8	5:16	1:13		Kickoff	MIN 25	5	20	0	20	1	MIN 45	Punt
9	11:52	6:48	5:04	Punt	MIN 16	12	74	0	74	4	* GB 10	Field Goal
10	3:45	1:02	2:43	Downs	MIN 18	7	34	0	34	2	GB 48	Punt

(235) Average MIN 24

* inside opponent's 20

Time of	Possession by Quarter	1st	2nd	3rd	4th	от	Total
Visitor	Green Bay Packers	5:24	7:23	8:37	7:13		28:37
Home	Minnesota Vikings	9:36	7:37	6:23	7:47		31:23
Kickoff I	Drive NoStart Average	Packers: 6	- GB 24	١	/ikings: 2 -	MIN 24	

Final Defensive Statistics

Green Bay Packers			R	egular	Defens	ive Pl	ays					s	pecial	Team	s			Misc		
	TKL	AST	сомв	SK	/ YDS	TFL	Q	IN	PD	FF	FR	TKL	AST	FF	FR	BL	TKL	AST	FF	FR
D.Campbell	5	6	11	0	0	1	0	0	0	0	0	0	0	0	0	0	0	0	0	0
Q.Walker	7	1	8	0	0	0	0	0	0	0	0	0	0	0	0	0	0	0	0	0
R.Gary	3	4	7	1	8	1	2	0	0	0	0	0	0	0	0	0	0	0	0	0
J.Alexander	4	1	5	0	0	0	0	0	0	0	0	0	0	0	0	0	0	0	0	0
R.Douglas	4	0	4	0	0	0	0	0	0	0	0	0	0	0	0	0	0	0	0	0
K.Clark	3	1	4	0	0	1	2	0	0	0	0	0	0	0	0	0	0	0	0	0
E.Stokes	3	1	4	0	0	0	0	0	0	0	0	1	0	0	0	0	0	0	0	0
J.Reed	3	1	4	0	0	1	0	0	0	0	0	0	0	0	0	0	0	0	0	0
P.Smith	2	1	3	0	0	0	2	0	0	0	0	0	0	0	0	0	0	0	0	0
D.Lowry	2	1	3	0	0	0	2	0	0	0	0	0	0	0	0	0	0	0	0	0
A.Amos	2	1	3	0	0	0	0	0	1	0	0	0	0	0	0	0	0	0	0	0
K.Enagbare	2	0	2	0	0	0	0	0	0	0	0	0	0	0	0	0	0	0	0	0
D.Savage	2	0	2	0	0	0	0	0	0	0	0	0	0	0	0	0	0	0	0	0
T.Slaton	0	2	2	0	0	0	0	0	0	0	0	0	0	0	0	0	0	0	0	0
K.Nixon	1	0	1	0	0	0	0	0	0	0	0	0	0	0	0	0	0	0	0	0
I.McDuffie	1	0	1	0	0	0	0	0	0	0	0	0	0	0	0	0	0	0	0	0
D.Wyatt	0	1	1	0	0	0	0	0	0	0	0	0	0	0	0	0	0	0	0	0
T.Galeai	0	0	0	0	0	0	0	0	0	0	0	1	0	0	0	0	0	0	0	0
R.Cobb	0	0	0	0	0	0	0	0	0	0	0	0	0	0	0	0	1	0	0	0
R.Newman	0	0	0	0	0	0	0	0	0	0	0	j o	0	0	0	0	1	0	0	0
Total	44	21	65	1	8	4	8	0	1	0	0	2	0	0	0	0	2	0	0	0

TKL = Tackle AST = Assist COMB = Combined QH=QB Hit IN = Interception PD = Pass Defense FF = Forced Fumble FR = Fumble Recovery

Minnesota Vikings			R	egular	Defens	ive Pla	iys					s	pecial [•]	Team	s			Misc		
	TKL	AST	СОМВ	SK	/ YDS	TFL	QH	IN	PD	FF	FR	TKL	AST	FF	FR	BL	TKL	AST	FF	FR
J.Hicks	9	5	14	1	11	0	1	0	0	1	0	0	0	0	0	0	0	0	0	0
H.Smith	5	2	7	0	0	0	0	1	1	0	0	0	0	0	0	0	0	0	0	0
C.Bynum	4	3	7	0	0	0	0	0	0	0	0	0	0	0	0	0	0	0	0	0
P.Peterson	4	2	6	0	0	0	0	0	0	0	0	0	0	0	0	0	0	0	0	0
C.Dantzler	5	0	5	0	0	0	0	0	0	0	0	0	0	0	0	0	0	0	0	0
C.Sullivan	2	2	4	0	0	0	0	0	0	0	0	0	0	0	0	0	0	0	0	0
E.Kendricks	1	3	4	0	0	0	0	0	1	0	0	0	0	0	0	0	0	0	0	0
D.Hunter	2	1	3	1	9	1	1	0	1	0	0	0	0	0	0	0	0	0	0	0
H.Phillips	0	3	3	0	0	0	0	0	0	0	0	0	0	0	0	0	0	0	0	0
Z.Smith	2	0	2	1	8	1	2	0	0	0	0	0	0	0	0	0	0	0	0	0
D.Wonnum	2	0	2	1	5	1	1	0	0	0	0	0	0	0	0	0	0	0	0	0
A.Evans	1	0	1	0	0	0	0	0	0	0	0	0	0	0	0	0	0	0	0	0
D.Tomlinson	0	1	1	0	0	0	0	0	0	0	1	0	0	0	0	0	0	0	0	0
J.Bullard	0	1	1	0	0	0	0	0	0	0	0	0	0	0	0	0	0	0	0	0
J.Lynch	0	1	1	0	0	0	0	0	0	0	0	0	0	0	0	0	0	0	0	0
J.Metellus	0	0	0	0	0	0	0	0	0	0	0	1	1	0	0	0	0	0	0	0
M.Dorn	0	0	0	0	0	0	0	0	0	0	0	0	1	0	0	0	0	0	0	0
Total	37	24	61	4	33	3	5	1	3	1	1	1	2	0	0	0	0	0	0	0

Einet Half C.

						Fir	st	Ha	alf S	Summary								
		P	ERIOD S	CORES						TIME	OF POSSES	SION						
Packers				0 = 0				I	Packers		12:47							
Vikings			7	10 = 1	7			,	Vikings		17:13							
										ng Plays ———								
Team	Qtr	Time	Play D	escript	ion (Ext	ra Po	int)	(Driv	e Info)						'	/isito	or F	lome
Vikings	1								.Joseph	kick) (10-78, 5:43)							0	7
Vikings	2				d. Field Go												0	10
Vikings	2	0:35	J.Jeffer	son 36	yd. pass f	rom K	.Cou	isins (G.Josep	h kick) (7-74, 2:23)							0	17
TOTAL FIR		•									Green Ba		rs 6		Minn	nesota	ı Vikir	ngs 12
	owns Rus		sina-by F	Penalty								1 - 5 -					3 - 9	
THIRD DOV			sing-by i	charty							1	-5-20.0					7-28.	
TOTAL NET												10				-		262
	Offensive F	Plavs											26					35
NET YARDS												3	32					62
NET YARDS	S PASSIN	G										e	68				2	200
Gross	Yards Pas	sing										7	76				2	208
Times	thrown-ya	rds lost a	ttempting	g to pas	ss							1.	-8					1-8
Pass Attem	pts-Comp	letions-l	lad Inte	rcepte	d							15 - 8 -	1			21	- 15	- 0
Punts-Num	ber and A	verage										3 - 44	.3				3 - 5	1.3
Penalties-N	umber an	d Yards										0 -	0				1	- 5
Fumbles-Nu	umber and	d Lost										0 -	0					- 0
Red Zone E												0-1-0					1-2-5	
Average Dr	ive Start											GB 2	26				MIN	18
		Gr	een Ba	y Pack	ers						Mir	nesota	a Vikin	gs				
RUSHING				ATT	YDS	AVG	3	LG	TD	RUSHING			ATT	YDS	AV	G	LG	т
A.Jones				3	15	5.0)	10	0	D.Cook			10	48	4.	8	12	
A.Dillon				5	11	2.2		4	0	A.Mattison			3	14	4.	7	6	
C.Watson				1	7	7.0		7	0									
A.Rodgers				1	-1	-1.0		-1	0									
Total				10	32	3.2	2	10	0	Total			13	62	4.	8	12	
PASSING		ATT	СМР	YDS	SK/YD	TD	LG	IN	RT	PASSING	ATT	СМР	YDS	SK/YD		LG		R
A.Rodgers		15	8	76	1/8	0	23	1	39.9	K.Cousins	21	15	208	1/8	2	64	0	134.
Total		15	8	76	1/8	0	23	1	39.9	Total	21	15	208	1/8	2	64	0	134.
PASS RECE	IVING		TAR	REC	YDS	AVG	6	LG	TD	PASS RECEIVING	3	TAR	REC	YDS	AV	G	LG	Т
A.Jones			3	2	22	11.0)	22	0	J.Jefferson		7	6	158	26.	3	64	
A.Dillon			3	2	18	9.0		12	0	J.Mundt		2	2	17	8.		12	
R.Tonyan			2	1	23	23.0)	23	0	K.Osborn		2	2	10	5.	0	7	
R.Cobb			2	1	6	6.0		6	0	D.Cook		3	2	8	4.		7	
S.Watkins			1	1	4	4.(4	0	A.Thielen		2	1	7	7.		7	
T.Davis			1	1	3	3.0	-	3	0	C.Ham		1	1	6	6.	-	6	
R.Doubs			1	0	0	0.0	J	0	0	B.Ellefson		1	1	2	2.	0	2	

Total 9.5 0 Total 13.9 **Green Bay Packers Regular Defensive Plays** Special Teams Misc TKL AST COMB SK / YDS TFL Q IN PD FF FR TKL AST FF FR BL TKL AST FF FR Q.Walker D.Campbell R.Gary J.Alexander Total

0 I.Smith

 0.0 C.Watson

0.0

First Half Summary

Minnesota Vikings			R	egular	Defens	ive Pla	ays				-	5	Special [·]	Team	IS			Misc		
	TKL	AST	COMB	SK	/ YDS	TFL	QH	IN	PD	FF	FR	TKL	AST	FF	FR	BL	TKL	AST	FF	FR
J.Hicks	5	3	8	0	0	0	0	0	0	0	0	0	0	0	0	0	0	0	0	0
C.Bynum	3	0	3	0	0	0	0	0	0	0	0	0	0	0	0	0	0	0	0	0
H.Phillips	0	3	3	0	0	0	0	0	0	0	0	0	0	0	0	0	0	0	0	0
P.Peterson	2	0	2	0	0	0	0	0	0	0	0	0	0	0	0	0	0	0	0	0
Total	10	6	16	0	0	0	0	0	0	0	0	0	0	0	0	0	0	0	0	0

		Green Ba	y Pack	ers vs l	Ainneso	ta Vikings a	U.S. Bar	nk Stadium	
Play By Play			F	irs t	Qu	arter			9/11/2022
	s and elects to defer. MIN elects	to Receive, a	nd GB	elects t	o defend	the east goal			-, , -
M.Crosby kicks 68 ya	ards from GB 35 to MIN -3. K.N	wangwu to N	MIN 22	for 25	yards (E	.Stokes).			
Minnesota Vikings a	t 15:00, (1st play from scrimm	age 14:54)							
1-10-MIN 22	(14:54) K.Cousins pass short l	eft to J.Mund	it pushe	ed ob at	MIN 34	for 12 yards	(J.Alexar	nder).	P1
1-10-MIN 34	(14:17) D.Cook up the middle	to MIN 34 f	or no g	ain (R.O	ary; D.	Campbell).			
2-10-MIN 34	(13:38) (Shotgun) D.Cook up	the middle to	MIN 3	39 for 5	yards (J	.Reed).			
3-5-MIN 39	(12:56) (Shotgun) K.Cousins J	bass short mi	ddle to	J.Jeffer	son to G	B 41 for 20 y	ards (D.C	Campbell).	P2
1-10-GB 41	(12:18) K.Cousins pass short r	niddle to J.M	lundt to	GB 36	for 5 ya	urds (K.Enagt	are).		
2-5-GB 36	(11:35) (Shotgun) K.Cousins J	bass short rig	ht to J.J	Jefferso	n to GB	14 for 22 yar	ds (A.Am	nos).	P3
1-10-GB 14	(10:55) (Shotgun) K.Cousins J	bass incompl	ete shoi	rt right	o I.Smi	h [K.Clark].			
2-10-GB 14	(10:50) (Shotgun) K.Cousins J	bass short rig	ht to B.	Ellefso	n to GB	12 for 2 yard	s (Q.Wall	ker).	
3-8-GB 12	(10:04) (Shotgun) K.Cousins	bass short rig	ht to A.	.Thieler	n pushed	ob at GB 5 f	or 7 yards	s (Q.Walker).	
4-1-GB 5	(9:21) K.Cousins pass short	right to J.Je	fferson	for 5 y	ards, T	OUCHDOW	N.		P4
	G.Joseph extra point is GOOD	, Center-A.E	DePaola	, Holde	r-R.Wri	ght.			
		GB 0 MIN	7, 10 p	olays, 7	8 yards.	5:43 drive,	5:43 elaj	psed	
G.Joseph kicks 65 ya	rds from MIN 35 to end zone, Te	ouchback.							
Green Bay Packers	at 9:17								
1-10-GB 25	(9:17) (Shotgun) A.Rodgers pa	ass incomple	te deep	right to	C.Wats	on.			
2-10-GB 25	(9:10) (Shotgun) A.Jones right	t end to GB 3	5 for 1	0 yards	(J.Hicks	s).			R1
1-10-GB 35	(8:24) (Shotgun) A.Rodgers pa	ass incomple	te short	middle	to R.To	nyan (D.Hun	ter).		
2-10-GB 35	(8:20) A.Jones right tackle to	GB 38 for 3 y	ards (I	D.Tomli	nson; H	.Phillips).			
3-7-GB 38	(7:40) (Shotgun) A.Rodgers pa	ass incomple	te deep	left to	R.Doubs				
4-7-GB 38	(7:35) P.O'Donnell punts 47 y	ards to MIN	15, Cer	nter-J.C	oco, fair	catch by J.R.	agor.		
Minnesota Vikings a	nt 7:28								
1-10-MIN 15	(7:28) (Shotgun) D.Cook right	tackle to MI	N 15 fe	or no ga	in (P.Sr	nith).			
2-10-MIN 15	(7:04) (No Huddle) K.Cousins	pass short le	eft to K	.Osborr	to MIN	18 for 3 yard	ls (Q.Wal	lker).	
3-7-MIN 18	(6:18) (Shotgun) K.Cousins sa	icked at MIN	10 for	-8 yard	s (R.Ga	y).			
4-15-MIN 10	(5:38) R.Wright punts 56 yard	s to GB 34, 0	Center-	A.DePa	ola. Am	Rodgers to C	B 46 for	12 yards (J.Metellus).	
Green Bay Packers	at 5:27								
1-10-GB 46	(5:27) A.Dillon right guard to	50 for 4 yard	ls (J.Hi	cks; J.B	ullard).				
2-6-50	(4:50) (Shotgun) A.Dillon righ	nt guard to M	IN 48 f	for 2 ya	rds (P.P	eterson, J.Hic	ks).		
	Timeout #1 by GB at 04:03.								
3-4-MIN 48	(4:03) (Shotgun) A.Rodgers p	ass short left	to R.Co	obb to N	/IN 42	for 6 yards (J.	Hicks).		P2
1-10-MIN 42	(3:25) A.Dillon right end to M	IN 40 for 2 y	ards (P	P.Peters	on).				
2-8-MIN 40	(2:47) (Shotgun) A.Rodgers p	ass incomple	te short	left to	A.Dilloi	1.			
3-8-MIN 40	(2:44) (Shotgun) A.Rodgers sa	acked at MIN	48 for	-8 yard	s (Z.Sm	ith).			
4-16-MIN 48	(1:58) P.O'Donnell punts 33 y	ards to MIN	15, Cer	nter-J.C	oco, out	of bounds.			
Minnesota Vikings a	nt 1:52								
1-10-MIN 15	(1:52) A.Mattison left end to M	MIN 21 for 6	yards (Q.Wall	er, T.Sl	aton).			
2-4-MIN 21	(1:13) (Shotgun) K.Cousins pa	ass short righ	t to C.H	am to	MIN 27	for 6 yards (H	Stokes, I	D.Wyatt) [D.Lowry].	P5
1-10-MIN 27	(:30) A.Mattison up the middle	e to MIN 30	for 3 ya	ards (R.	Gary, D	.Lowry).			
END OF QUARTER	ł	Time	First	t Down	5	Effic	iencies		
	Score		R I		Т	3 Down	4 Do		
Green Bay Packers	0	5:24		10	2	1/3	0/0		
Minnesota Vikings	7	9:36	0 :	50	5	1/3	1/1	l	

Green Bay Packers vs Min	nnesota Vikings at I	U.S. Bank Stadium
--------------------------	----------------------	-------------------

	Green Bay Packers vs Minnesota Vikings at U.S. Bank Stadium	
Play By Play	Second Quarter	9/11/2022
Minnesota Vikings	-	5/11/2022
2-7-MIN 30	(15:00) A.Mattison left tackle to MIN 35 for 5 yards (K.Clark).	
3-2-MIN 35	(14:21) (Shotgun) K.Cousins pass incomplete short left to A.Thielen [K.Clark].	
4-2-MIN 35	(14:17) R.Wright punts 45 yards to GB 20, Center-A.DePaola, fair catch by Am.Rodgers.	
Green Bay Packer		
1-10-GB 20	(14:11) (Shotgun) A.Rodgers pass short right to R.Tonyan ran ob at GB 43 for 23 yards (C.Bynum).	Р3
1-10-GB 43	(13:39) A.Dillon left tackle to GB 46 for 3 yards (D.Hunter, J.Hicks).	
2-7-GB 46	(12:56) (Shotgun) A.Rodgers pass short right to A.Jones to MIN 32 for 22 yards (C.Bynum).	P4
1-10-MIN 32	(12:08) A.Rodgers pass short right to A.Dillon to MIN 20 for 12 yards (J.Hicks).	P5
1-10-MIN 20	(11:22) C.Watson left end pushed ob at MIN 13 for 7 yards (C.Bynum).	
2-3-MIN 13	(10:48) (Shotgun) A.Rodgers pass short right to S.Watkins to MIN 9 for 4 yards (J.Hicks).	P6
1-9-MIN 9	(10:10) (Allones left guard to MIN 7 for 2 yards (H.Phillips; J.Lynch).	10
<u>1-9-1411(7</u>	Timeout #2 by GB at 09:24.	
2-7-MIN 7	(9:24) (Shotgun) A.Rodgers pass short left to A.Jones to MIN 7 for no gain (H.Smith).	
3-7-MIN 7	(8:39) (Shotgun) A.Rodgers pass short left to A.Dillon to MIN 1 for 6 yards (C.Dantzler, H.Smith).	
5-7-1411(7	Timeout #1 by MIN at 08:03.	
4-1-MIN 1	(8:03) (Shotgun) A.Dillon up the middle to MIN 1 for no gain (Z.Smith, H.Phillips).	
Minnesota Vikings		
1-10-MIN 1	(7:58) D.Cook right guard to MIN 5 for 4 yards (D.Campbell; Q.Walker).	
2-6-MIN 5	(7:14) D.Cook left guard to MIN 11 for 6 yards (D.Campbell, Q.Walker).	R6
1-10-MIN 11	(6:30) (Shotgun) D.Cook right tackle to MIN 23 for 12 yards (Q.Walker).	R0 R7
<u>1-10-MIN 23</u>	(5:54) (No Huddle) K.Cousins pass deep right to J.Jefferson pushed ob at GB 13 for 64 yards (D.Savage).	P8
<u>1-10-GB 13</u>	(5:27) (No Huddle, Shotgun) K.Cousins pass short left to K.Osborn to GB 6 for 7 yards (Q.Walker).	10
2-3-GB 6	(4:47) D.Cook right tackle to GB 5 for 1 yard (D.Campbell; T.Slaton).	
3-2-GB 5	(4:02) (Shotgun) K.Cousins pass incomplete short right to J.Jefferson (A.Amos).	
4-2-GB 5	(3:57) (Field Goal formation) PENALTY on MIN, Delay of Game, 5 yards, enforced at GB 5 - No Play.	
4-7-GB 10	(3:57) G.Joseph 28 yard field goal is GOOD, Center-A.DePaola, Holder-R.Wright.	
+-/-GD 10	GB 0 MIN 10, 8 plays, 89 yards, 4:04 drive, 11:06 elapsed	
G Joseph kicks 65 x	rards from MIN 35 to end zone, Touchback.	
Green Bay Packer		
1-10-GB 25	(3:54) A.Rodgers pass incomplete short right.	
2-10-GB 25	(3:48) (Shotgun) A.Rodgers pass short right to T.Davis pushed ob at GB 28 for 3 yards (J.Hicks).	
3-7-GB 28	(3:15) (No Huddle, Shotgun) A.Rodgers pass incomplete short left to A.Jones.	
4-7-GB 28	(3:10) P.O'Donnell punts 53 yards to MIN 19, Center-J.Coco. J.Reagor to MIN 26 for 7 yards (T.Galeai).	
Minnesota Vikings		
1-10-MIN 26	(2:58) D.Cook left guard to MIN 35 for 9 yards (D.Campbell).	
2-1-MIN 35	(2:38) (No Huddle) K.Cousins pass incomplete short right.	
2-1-MIN 35 3-1-MIN 35	(2:33) D.Cook left tackle to MIN 37 for 2 yards (D.Lowry, R.Gary).	R9
Two-Minute Warni		K7
<u>1-10-MIN 37</u>	(2:00) (Shotgun) D.Cook left tackle to MIN 46 for 9 yards (J.Alexander).	
2-1-MIN 46	(2.00) (Shotgun) D.Cook feit fackle to MIN 40 for 9 yards (J.Alexander). (1:22) (Shotgun) K.Cousins pass short right to D.Cook to GB 47 for 7 yards (A.Amos).	P10
1-10-GB 47	(1.22) (Sholgan) K.Cousins pass short light to D.Cook to GB 4/ for / yards (A.Antos). (:50) (No Huddle, Shotgan) K.Cousins pass short left to J.Jefferson pushed ob at GB 36 for 11 yards (R.Douglas).	P10 P11
1-10-GB <u>47</u>	(:50) (No Hudale, Shotgun) K. Cousins pass short left to J.Jerterson pushed do at GB 50 for 11 yards (K.Douglas). (:45) K.Cousins pass deep right to J.Jefferson for 36 yards, TOUCHDOWN.	P11 P12
1-10-0B 30	(35) K.Cousins pass deep right to J.Jenerson for 30 yards, 100CHDOWN. G.Joseph extra point is GOOD, Center-A.DePaola, Holder-R.Wright.	P12
[
1	GB 0 MIN 17, 7 plays, 74 yards, 2:23 drive, 14:25 elapsed	

Green Bay Packers at 0:35

1-10-GB 25 (:35) (Shotgun) A.Rodgers pass deep left intended for R.Cobb INTERCEPTED by H.Smith [Z.Smith] at MIN 30. H.Smith to MIN 30 for no gain (R.Cobb). Minnesota Vikings at 0:27

1-10-MIN 30 (:27) (Shotgun) K.Cousins pass short left to D.Cook to MIN 31 for 1 yard (D.Campbell).

Green Bay Packers vs Minnesota Vikings at U.S. Bank Stadium

2-9-MIN 31	(:21) (Shotgun) K.Cousins pass short middle to I.Smith to MIN 34 for 3 yards (D.Campbell). The Replay Official reviewed the pass completion ruling, and the play was REVERSED.
3-9-MIN 31	(Shotgun) K.Cousins pass incomplete short middle to I.Smith. (:18) (Shotgun) K.Cousins pass incomplete short left to D.Cook.
4-9-MIN 31	(:13) R.Wright punts 53 yards to GB 16, Center-A.DePaola, fair catch by Am.Rodgers.

Penalty on GB-K.Barnes, Running Into the Kicker, declined.

Green Bay Packers at 0:06

1-10-GB 16 (:06) A.Rodgers kneels to GB 15 for -1 yards.

Timeout #2 by MIN at 00:21.

END OF QUARTER	Time	First Downs				Efficiencies		
	Score	Poss	R	Р	Х	Т	3 Down	4 Down
Green Bay Packers	0	7:23	0	4	0	4	0/2	0/1
Minnesota Vikings	17	7:37	3	4	0	7	1/4	0/0

		Green B	ay Pa	ckers	vs Mi	nnesot	a Vikings at	U.S. F	Bank Stadium	
Play By Play				Гhi	rd	Qu	arter			9/11/2022
	and MIN elects to defend the E	ast goal.				•				-,,
G.Joseph kicks 61 ya	rds from MIN 35 to GB 4. Am.H	- Rodgers to G	B 18	for 14	yards	(J.Met	ellus; M.Dor	m).		
	at 15:00, (1st play from scrim	-								
1-10-GB 18	(14:56) (Shotgun) A.Rodgers	pass short ri	ght to	R.Do	ubs to	GB 20	for 2 yards (P.Pete	erson).	
2-8-GB 20	(14:13) (Shotgun) A.Rodgers	pass short le	eft to A	A.Dillo	on to C	GB 27 f	for 7 yards (C	.Sulliv	van, C.Bynum).	
3-1-GB 27	(13:44) (Shotgun) A.Dillon le	ft tackle to C	GB 30	for 3	yards	(C.Dan	tzler).			R7
1-10-GB 30	(13:08) (Shotgun) A.Dillon le	ft end to GB	8 44 fo	or 14 y	ards (1	D.Hunt	er; H.Smith)			R8
1-10-GB 44									icks], RECOVERED by MIN-D.Tomlinson at GB 33.	
Minnesota Vikings a	D.Tomlinson to GB 33 for no at 12:06	gain (R.Nev	wman)).						
1-10-GB 33	(12:06) D.Cook left end to GI	3 33 for no g	gain (E	D.Low	ry).					
2-10-GB 33	(11:23) (Shotgun) K.Cousins	pass short le	ft to J	.Jeffer	son ra	ın ob at	GB 28 for 5	yards	(J.Alexander) [D.Lowry].	
3-5-GB 28	(10:45) (Shotgun) K.Cousins	pass incomp	lete de	eep lef	t to J.	Jefferso	on.			
	PENALTY on MIN-J.Jefferson	n, Offensive	Pass 1	nterfe	rence,	10 yar	ds, enforced	at GB	28 - No Play.	
3-15-GB 38	(10:39) (Shotgun) K.Cousins	pass short ri	ght to	J.Jeffe	erson	to GB 3	38 for no gair	n (R.Do	ouglas) [P.Smith].	
4-15-GB 38	(9:51) G.Joseph 56 yard fiel	d goal is GC	OOD,	Cente	r-A.D	ePaola	, Holder-R.	Wrigh	ıt.	
		GB 0 MIN	N 20,	4 play	s, -5 y	vards,	2:20 drive,	5:14 el	elapsed	
G.Joseph kicks 65 ya	rds from MIN 35 to end zone, T	ouchback.								
Green Bay Packers	at 9:46									
1-10-GB 25	(9:46) (Shotgun) A.Dillon right	ht tackle to (GB 29	for 4	yards	(J.Hick	ts).			
2-6-GB 29	(9:06) (Shotgun) A.Jones left tackle to MIN 42 for 29 yards (D.Wonnum). MIN-C.Dantzler was injured during the play.							R9		
1-10-MIN 42	(8:20) (Shotgun) A.Rodgers pass short left to S.Watkins to MIN 33 for 9 yards (H.Smith).									
2-1-MIN 33	(7:38) (Shotgun) A.Dillon left	t end to MIN	122 fc	or 11 y	ards (J.Hicks	s).			R10
1-10-MIN 22	(6:53) (Shotgun) R.Doubs left	t end pushed	ob at	MIN	11 for	11 yan	ds (C.Sulliva	m).		R11
<u>1-10-MIN 11</u>	(6:10) (Shotgun) A.Rodgers p	ass short mi	ddle to	o R.Do	oubs t	o MIN	2 for 9 yards	(A.Ev	vans).	
2-1-MIN 2	(5:21) (Shotgun) A.Dillon let	ft guard for	2 yar	ds, TO	DUCE	IDOW	N.			R12
	M.Crosby extra point is GOO	D, Center-J.	Coco,	Holde	er-P.O	'Donne	:11.			
			N 20, '	7 play	s, 75 <u>s</u>	yards,	4:30 drive,	9:44 e	elapsed	
	ards from GB 35 to end zone, To	ouchback.								
Minnesota Vikings a										
1-10-MIN 25	(5:16) K.Cousins pass short ri	-				-				
2-10-MIN 25								n, 5 yar	ords, enforced at MIN 25 - No Play.	
2-5-MIN 30	(4:26) (Shotgun) D.Cook righ						• •			R13
1-10-MIN 37	(3:47) D.Cook right guard to 1									
2-11-MIN 36	(2:56) (Shotgun) PENALTY of				-				•	
2-16-MIN 31	(2:45) (Shotgun) K.Cousins p									
3-6-MIN 41	(2:07) (No Huddle, Shotgun)									
4-2-MIN 45	(1:21) R.Wright punts 38 yard	ls to GB 17,	Cente	r-A.D	ePaol	a, fair c	atch by Am.	Rodge	rrs.	
Green Bay Packers										
1-10-GB 17	(1:13) (Shotgun) A.Rodgers p	-						P.Peters	rson; C.Bynum).	
2-1-GB 26	(:33) A.Jones left guard to GE	-				endrick				R13
END OF QUARTER		Time Poss		rst Do		æ		iencies		
Green Bay Packers	Score 7	8:37	R 7	Р 0	Х 0	Т 7	3 Down 1/1		Down 0/0	
Minnesota Vikings	20	6:23	1	0	0	1	0/2		0/0	

Green Bay Packers vs Minnesota Vikings at U.S. Bank Stadium

	Green Bay Packers vs Minnesota Vikings at U.S. Bank Stadium	
Play By Play Green Bay Packers	Fourth Quarter	9/11/2022
1-10-GB 31	(15:00) (Shotgun) A.Rodgers sacked at GB 22 for -9 yards (D.Hunter).	
2-19-GB 22	(14:14) (Shotgun) A.Rodgers pass deep right to R.Doubs pushed ob at GB 45 for 23 yards (C.Bynum).	P14
1-10-GB 45	(13:35) (Shotgun) A.Rodgers pass short right to R.Doubs pushed ob at GB 48 for 3 yards (H.Smith).	
2-7-GB 48	(12:54) A.Rodgers pass incomplete short right.	
3-7-GB 48	(12:49) (Shotgun) A.Rodgers sacked at GB 43 for -5 yards (D.Wonnum).	
4-12-GB 43	(12:06) (Punt formation) PENALTY on GB-D.Campbell, False Start, 5 yards, enforced at GB 43 - No Play.	
4-17-GB 38	(11:58) P.O'Donnell punts 46 yards to MIN 16, Center-J.Coco, fair catch by J.Reagor.	
Minnesota Vikings	s at 11:52	
1-10-MIN 16	(11:52) (Shotgun) K.Cousins pass deep middle to A.Thielen to MIN 38 for 22 yards (E.Stokes).	P14
1-10-MIN 38	(11:15) K.Cousins pass incomplete short middle to D.Cook [P.Smith].	
2-10-MIN 38	(11:09) (Shotgun) D.Cook left tackle to MIN 41 for 3 yards (R.Gary; J.Reed).	
3-7-MIN 41	(10:42) (No Huddle, Shotgun) K.Cousins pass deep right to J.Jefferson to GB 38 for 21 yards (D.Savage).	P15
1-10-GB 38	(10:11) (No Huddle, Shotgun) D.Cook right end to GB 34 for 4 yards (K.Enagbare).	
2-6-GB 34	(9:30) (Shotgun) K.Cousins pass short right to A.Thielen pushed ob at GB 27 for 7 yards (E.Stokes).	P16
1-10-GB 27	(8:52) A.Mattison right tackle to GB 20 for 7 yards (D.Campbell).	
2-3-GB 20	(8:20) (No Huddle) A.Mattison up the middle to GB 10 for 10 yards (D.Campbell; E.Stokes). GB-K.Barnes was injured during the play. C.Darrisaw was injured during the play.	R17
<u>1-10-GB 10</u>	(7:45) A.Mattison left tackle to GB 10 for no gain (J.Reed).	
2-10-GB 10	(7:03) K.Cousins pass incomplete short left to J.Jefferson [R.Gary].	
3-10-GB 10	(6:58) (Shotgun) K.Cousins pass incomplete short left to K.Osborn.	
4-10-GB 10	(6:52) G.Joseph 29 yard field goal is GOOD, Center-A.DePaola, Holder-R.Wright.	
	GB 7 MIN 23, 12 plays, 74 yards, 5:04 drive, 8:12 elapsed	
	ards from MIN 35 to end zone, Touchback.	
Green Bay Packers		
1-10-GB 25	(6:48) (Shotgun) A.Rodgers pass short right to A.Jones to GB 30 for 5 yards (E.Kendricks; C.Sullivan).	P15
2-5-GB 30 <u>1-10-GB 38</u>	(6:17) (No Huddle, Shotgun) A.Rodgers pass short middle to R.Cobb to GB 38 for 8 yards (J.Hicks, C.Sullivan).	F15
2-2-GB 46	(5:52) (No Huddle, Shotgun) A.Rodgers pass short right to R.Tonyan to GB 46 for 8 yards (H.Smith).	P16
	(5:10) (Shotgun) A.Rodgers pass short left to S.Watkins to MIN 49 for 5 yards (C.Dantzler).	110
<u>1-10-MIN 49</u> 2-10-MIN 49	 (4:36) (No Huddle, Shotgun) A.Rodgers pass incomplete short left. (4:30) (Shotgun) A.Rodgers pass short middle to R.Tonyan to MIN 44 for 5 yards (C.Dantzler). 	
2-10-MIN 49 3-5-MIN 44		P17
3-3-WIIN 44	(4:08) A.Rodgers pass short right to J.Winfree ran ob at MIN 27 for 17 yards (P.Peterson).	F1/
1.10 MIN 27	Penalty on MIN-D.Hunter, Defensive Offside, declined.	
<u>1-10-MIN 27</u> 2.10 MIN 27	(4:01) (Shotgun) A.Rodgers pass incomplete short right to A.Jones.	
2-10-MIN 27 3-1-MIN 18	(3:57) (Shotgun) A.Rodgers pass short left to C.Watson pushed ob at MIN 18 for 9 yards (C.Dantzler).	
3-1-MIN 18 4-1-MIN 18	(3:52) (Shotgun) A.Rodgers pass incomplete short right to C.Watson.	
4-1-MIIN 18	(3:50) (Shotgun) A.Rodgers pass incomplete deep middle to R.Tonyan (E.Kendricks).	
Min	Penalty on GB-Y.Nijman, Illegal Use of Hands, declined.	
Minnesota Vikings 1-10-MIN 18		R18
1-10-MIN 18	(3:45) D.Cook left end to MIN 34 for 16 yards (D.Campbell; A.Amos).	K18
1-10-MIN 34	Timeout #1 by GB at 03:37. (3:37) D.Cook right end to MIN 40 for 6 yards (P.Smith, K.Clark).	
<u>1-10-MIIN 34</u>	(5.57) D.Cook right end to Mix 40 for 6 yards (F.Sminu, K.Chark). Timeout #2 by GB at 03:32.	
2-4-MIN 40	-	
2-4-MIIN 40	(3:32) D.Cook up the middle to MIN 43 for 3 yards (K.Clark, D.Campbell). Timeout #3 by GB at 03:28.	
2 1 MIN 42	-	R19
3-1-MIN 43	(3:28) A.Mattison left guard to MIN 49 for 6 yards (I.McDuffie).	K19
<u>1-10-MIN 49</u> Two-Minute Warnin	(2:44) A.Mattison right guard to MIN 48 for -1 yards (J.Reed, P.Smith).	
2-11-MIN 48		
2-11-MIIN 48	(2:00) D.Cook left end to MIN 46 for -2 yards (D.Campbell, J.Alexander).	
3-13-MIN 46	Timeout #1 by MIN at 01:15. (1:15) D.Cook left end pushed ob at GB 48 for 6 yards (J.Alexander).	

Green Bay Packers vs Minnesota Vikings at U.S. Bank Stadium

4-7-GB 48	(1:08) R.Wright punts 40 yards to GB 8, Center-A.DePaola, fair catch by Am.Rodgers.
-----------	---

Green Bay Packers at 1:02

1-10-GB 8	(1:02) (Shotgun) J.Love pass	02) (Shotgun) J.Love pass short middle to A.Dillon to GB 20 for 12 yards (E.Kendricks; C.Bynum).									
1-10-GB 20	(:39) (No Huddle, Shotgun).	J.Love pass	short 1	niddle	to J.D	eguara	a to GB 35 for	15 yards (H.Smith).		P19	
1-10-GB 35	(:17) (No Huddle, Shotgun).	J.Love pass	short 1	niddle	to J.D	eguara	a to GB 48 for	13 yards (E.Kendrick	s).	P20	
1-10-GB 48	(:02) (No Huddle) J.Love spi	02) (No Huddle) J.Love spiked the ball to stop the clock.									
2-10-GB 48	(:01) (Shotgun) J.Love pass short right to C.Watson to MIN 27 for 25 yards (J.Hicks; P.Peterson).								P21		
END OF QUARTER	ł	Time	F	irst D	owns		Effici	encies			
	Score	Poss	R	Р	х	Т	3 Down	4 Down			
Green Bay Packers	7	7:13	0	8	0	8	1/3	0/1			
Minnesota Vikings	23	7:47	3	3	0	6	2/4	0/0			

Miscellaneous Statistics Report

Green Bay Packers vs Minnesota Vikings

9/11/2022 at U.S. Bank Stadium

Ten Longest Plays for Green Bay Packers

11

Yards	Qtr	Play Start	Play Description
29	3	2-6-GB 29	(9:06) (Shotgun) A.Jones left tackle to MIN 42 for 29 yards (D.Wonnum). MIN-C.Dantzler was injured during the play.
25	4	2-10-GB 48	(:01) (Shotgun) J.Love pass short right to C.Watson to MIN 27 for 25 yards (J.Hicks; P.Peterson).
23	2	1-10-GB 20	(14:11) (Shotgun) A.Rodgers pass short right to R.Tonyan ran ob at GB 43 for 23 yards (C.Bynum).
23	4	2-19-GB 22	(14:14) (Shotgun) A.Rodgers pass deep right to R.Doubs pushed ob at GB 45 for 23 yards (C.Bynum).
22	2	2-7-GB 46	(12:56) (Shotgun) A.Rodgers pass short right to A.Jones to MIN 32 for 22 yards (C.Bynum).
17	4	3-5-MIN 44	(4:08) A.Rodgers pass short right to J.Winfree ran ob at MIN 27 for 17 yards (P.Peterson). Penalty on MIN-D.Hunter, Defensive Offside, declined.
15	4	1-10-GB 20	(:39) (No Huddle, Shotgun) J.Love pass short middle to J.Deguara to GB 35 for 15 yards (H.Smith).
14	3	1-10-GB 30	(13:08) (Shotgun) A.Dillon left end to GB 44 for 14 yards (D.Hunter; H.Smith).
13	4	1-10-GB 35	(:17) (No Huddle, Shotgun) J.Love pass short middle to J.Deguara to GB 48 for 13 yards (E.Kendricks).
12	2	1-10-MIN 32	(12:08) A.Rodgers pass short right to A.Dillon to MIN 20 for 12 yards (J.Hicks).
Ten Lo	ngest	Plays for Minne	isota Vikings
Yards	Qtr	Play Start	Play Description
64	2	1-10-MIN 23	(5:54) (No Huddle) K.Cousins pass deep right to J.Jefferson pushed ob at GB 13 for 64 yards (D.Savage).
36	2	1-10-GB 36	(:45) K.Cousins pass deep right to J.Jefferson for 36 yards, TOUCHDOWN.
22	1	2-5-GB 36	(11:35) (Shotgun) K.Cousins pass short right to J.Jefferson to GB 14 for 22 yards (A.Amos).
22	4	1-10-MIN 16	(11:52) (Shotgun) K.Cousins pass deep middle to A.Thielen to MIN 38 for 22 yards (E.Stokes).

- 4 3-7-MIN 41 (10:42) (No Huddle, Shotgun) K.Cousins pass deep right to J.Jefferson to GB 38 for 21 yards (D.Savage). 21
- 20 1 3-5-MIN 39 (12:56) (Shotgun) K.Cousins pass short middle to J.Jefferson to GB 41 for 20 yards (D.Campbell).
- 16 4 1-10-MIN 18 (3:45) D.Cook left end to MIN 34 for 16 yards (D.Campbell; A.Amos).
- 12 1 1-10-MIN 22 (14:54) K.Cousins pass short left to J.Mundt pushed ob at MIN 34 for 12 yards (J.Alexander).
- 12 2 1-10-MIN 11 (6:30) (Shotgun) D.Cook right tackle to MIN 23 for 12 yards (Q.Walker).
 - 2 1-10-GB 47 (:50) (No Huddle, Shotgun) K.Cousins pass short left to J.Jefferson pushed ob at GB 36 for 11 yards (R.Douglas).

Touchdown Sco	ring Information	Offense	Defense	Special Teams
VISITOR	Green Bay Packers	1	0	0
HOME	Minnesota Vikings	2	0	0

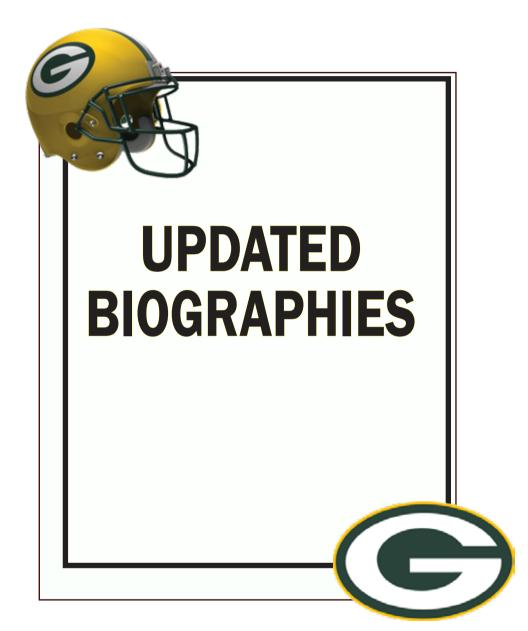
Playe	er Scoring Information														
Club	Player	TD	Rush TD	Rec K TD	O TD	Punt In TD	t TD	Fum TD	Misc TD	FG	XP	2Pt Rush	2Pt Rec	Sfty	Points
GB	A.Dillon	0	1	0	0	0	0	0	0	0	0	0	0	0	6
GB	M.Crosby	0	0	0	0	0	0	0	0	0	1	0	0	0	1
MIN	J.Jefferson	0	0	2	0	0	0	0	0	0	0	0	0	0	12
MIN	G.Joseph	0	0	0	0	0	0	0	0	3	2	0	0	0	11

Possession Detail	First H	alf	Second	Half	Game		
	Visitor	Home	Visitor	Home	Visitor	Home	
Largest Lead	0	17	0	20	0	20	
Drives Leading	0	5	0	4	0	9	
Time of Possession Leading	0:00	11:30	0:00	14:10	0:00	25:40	
Largest Deficit	-17	0	-20	0	-20	0	
Drives Trailing	6	0	5	0	11	0	
Time of Possession Trailing	12:47	0:00	15:50	0:00	28:37	0:00	
Times Score Tied Up		0		0		0	
Lead Changes		1		0		1	

Playtime Percentage
Percent of playtime per player on offense, defense and special teams (Unofficial)
Green Bay Packers
Minnesota Vikings

	Gre	en Bay Pack	ers		Minnesota Vikings					
		Offense	Defense	Special Tea	ms		Offense	Defense	Special	Teams
J Hanson	С	61 100%		1 .	1% B O'Neill	т	62 100%		5	22%
J Myers	С	61 100%		1 .	1% E Ingram	G	62 100%		5	22%
R Newman	т	61 100%		1 .	1% E Cleveland	G	62 100%		5	22%
Y Nijman	т	61 100%			1% G Bradbury	С	62 100%			
A Rodgers	QB	56 92%			K Cousins	QB	62 100%			
S Watkins	WR	41 67%			C Darrisaw	Ť	61 98%		5	22%
C Watson	WR	40 66%		1 4	1% A Thielen	WR	59 95%			
A Jones	RB	37 61%			J Jefferson	WR	57 92%			
R Cobb	WR	37 61%			D Cook	RB	48 77%			
R Doubs	WR	35 57%			K Osborn	WR	42 68%			
A Dillon	RB	31 51%			J Mundt	TE	40 65%		5	22%
J Runyan	G	31 51%			I Smith	TE	19 31%		5	2270
Z Tom	т	30 49%			B Ellefson	TE	17 27%		12	52%
M Lewis	TE	23 38%		1 4	^{1%} C Ham	FB	14 23%		17	74%
R Tonyan	TE	22 36%			A Mattison	RB	14 23%		2	9%
T Davis	TE	15 25%		17 7	^{1%} B Brandel	Т	14 23%		2	970
J Deguara	TE	15 25%		11 4	^{3%} C Bynum	FS	1 270	61 100%	3	13%
J Winfree	WR	9 15%		13 5	^{7%} E Kendricks	LB		61 100%	1	4%
J Love	QB	5 8%			P Peterson	CB		61 100%	1	4%
E Stokes	CB		62 100%	12 5	^{2%} H Smith	SS		61 100%	1	4%
D Campbell	LB		62 100%	7 3	1%					40/
A Amos	FS		62 100%	6 2	J Hicks	LB		59 97%	1	4%
D Savage	SS		62 100%	5 2	C Dantzler	CB		55 90%		260/
J Alexander	CB		62 100%	1	C Sullivan	CB		49 80%	6	26%
P Smith	LB		53 85%	6 2	D Hunter	DE		48 79%	1	4%
R Gary	LB		49 79%	6 2	Z Smith	LB		45 74%		
K Clark	NT		43 69%	6 2	D Tomlinson	DT		39 64%	1	4%
J Reed	DT		42 68%	6 2	H Phillips	DT		36 59%	6	26%
R Douglas	CB		41 66%	12 5	J Bullard	DE		29 48%		
D Lowry	DE		38 61%	6 2	D Wonnum	DE		21 34%	12	52%
Q Walker	LB		38 61%	3 1	J Lynch	NT		16 26%		
T Slaton	DT		18 29%	6 2	P Jones	DE		14 23%	11	48%
J Garvin	LB		12 19%	10 4	R Blacklock	DT		10 16%		
D Wyatt	DT		12 19%		A Evans	DB		6 10%	10	43%
K Enagbare	LB		10 16%	1	1% J Metellus	SS			18	78%
K Barnes	LB		9 15%	15 6	5% B Asamoah	LB			17	74%
I McDuffie	LB		6 10%	16 7	_{0%} T Dye	LB			17	74%
K Nixon	CB		1 2%	13 5	7% K Boyd	CB			17	74%
D Leavitt	FS			16 7	_{0%} J Nailor	WR			13	57%
T Galeai	LB			16 7	_{0%} G Joseph	К			11	48%
A Rodgers	WR			11 4	3% A DePaola	LS			10	43%
R Ford	SS			7 3	0% R Wright	Р			10	43%
M Abernathy	DB			6 2	5% M Dorn	SS			9	39%
P O'Donnell	Р				2% K Nwangwu	RB			6	26%
J Coco	LS			5 2	2% A Schlottmann	G			5	22%

M Crosby	К	3	13%	6 O Udoh	т	5	22%
				J Reagor	WR	4	17%
				A Booth	DB	2	9%





Ht: 5-10 | Wt: 196 | Born: February 9, 1997 | NFL Games Played/Started: 49/47 | Acquired: D1-18

AT A GLANCE

- >> In 2021, was voted a captain by his teammates for the first time in his career, but a shoulder injury in Week 4 limited him to four regular-season games and one postseason contest.
- 33 After leading the team in passes defensed for the third straight season (13 in 2020, 23 in 2019, 15 in 2018), was named to his first career Pro Bowl, earned second-team All-Pro honors from The Associated Press and was selected to the All-NFC team by the Pro Football Writers of America in 2020.
- Named a Pro Bowl alternate after starting all 16 games and posting a career-high 23 passes defensed in 2019. Also started both postseason contests and ranked No. 2 on the team with 13 tackles (10 solo).
 Was named to the PFWA's All-Rookie team in 2018, becoming just the second Packers CB to be honored since 1974 (CB
- Casey Hayward, 2012).
- Casey nayward, 2012).
 Appeared in 13 games with 11 starts as a rookie and ranked No. 2 on the team with 76 tackles (61 solo) while adding a half-sack, three tackles for a loss, an interception and a OB pressure.
 Earned second-team All-Atlantic Coast Conference recognition as a sophomore in 2016 after posting a team-high five INTs (tied for No. 11 in the country) along with a career-best 39 tackles (31 solo) and 14 passes defensed.

2022 SEASON: At Minnesota (Sept. 11): One of five Packers to play all 62 snaps, recording five tackles (four solo).

REGULAR-SEASON COMPARISON: DEFENSIVE - CHICAGO BEARS

				1	ACKLES								1	MISC	
DATE	OPP	W/L	GP/GS	TOT	SOLO	ASST	SACK	YDS.	INT	TFL	PD	QBH	TD	FF	FR
9/9/18	GB vs. CHI	W	Р	3	3	0	0.0	0.0	0	0	1	0	0	0	0
12/16/18	GB @ CHI	L	S	4	3	1	0.0	0.0	0	0	1	0	0	0	0
9/5/19	GB @ CHI	W	S	6	2	4	0.0	0.0	0	0	2	0	0	0	0
12/15/19	GB vs. CHI	W	S	8	6	2	0.0	0.0	1	1	2	0	0	0	0
11/29/20	GB vs. CHI	W	S	6	5	1	0.0	0.0	0	0	0	0	0	0	0
1/3/21	GB @ CHI	W	S	3	2	1	0.0	0.0	0	0	1	0	0	1	0
TOTALS		5/1	6/5	30	21	9	0.0	0.0	1	1	7	0	0	1	0

JAIRE ALEXANDER'S NFL REGULAR-SEASON DEFENSIVE STATISTICS

						_	TAC	KLE	S			IN	TERC	EPI	101	IS	_	_	_		_		ST			MIS	
YEAR	TEAM	GP	GS	TK	S	A	TFL	YDS	SK	YDS	QBH	NO	YDS	LG	TD	PD	FF	FR	TD	YDS	TK	S	AF	FI	_	S	A
2018	Packers	13	11	76	61	15	3	27	0.5	3.0	1	1	27	27	0	15	0	0	0	0	2	2	0	0	2	0	0
2019	Packers	16	16	63	41	22	2	4	0.0	0.0	0	2	37	37	0	23	1	1	0	0	0	0	0	0	0	0	0
2020	Packers	15	15	51	40	11	2	6	1.0	4.0	1	1	-4	0	0	13	1	0	0	0	0	0	0	0	0	0	0
2021	Packers	4	4	13	9	4	0	0	0.0	0.0	0	1	30	30	0	3	0	0	0	0	0	0	0	0	0	0	0
2022	Packers	1	1	5	4	1	0	0	0.0	0.0	0	0	0	0	0	0	0	0	0	0	0	0	0	0	0	0	0
NFL T	DTALS	49	47	208	155	53	7	37	1.5	7.0	2	5	90	37	0	54	2	1	0	0	2	2	0	0	2	0	0

JAIRE ALEXANDER'S NFL POSTSEASON DEFENSIVE STATISTICS

							T/	ACKL	ES			IN	TERC										ST			MI	SC
YEAR	TEAM	GP	GS	TK	S	A	TFL	YDS	SK	YDS	QBH	NO	YDS	LG	TD	PD	FF	FR	TD	YDS	TK	S	A	FF	FR	S	Α
2019	Packers	2	2	13	10	3	0	0	0.0	0.0	0	0	0	0	0	1	0	0	0	0	0	0	0	0	0	0	0
2020	Packers	2	2	4	3	1	1	3	0.0	0.0	0	2	16	16	0	3	0	0	0	0	0	0	0	0	0	0	0
2021	Packers	1	0	0	0	0	0	0	0.0	0.0	0	0	0	0	0	0	0	0	0	0	0	0	0	0	0	0	0
NFL TO	OTALS	5	4	17	13	4	1	3	0.0	0.0	0	2	16	16	0	4	0	0	0	0	0	0	0	0	0	0	0

Total Tackles	12 vs. Atlanta Falcons, Dec 09, 2018
	10 vs. Minnesota Vikings, Sep 16, 2018
Solo Tackles	10 vs. Atlanta Falcons, Dec 09, 2018
	7 at Los Angeles Rams, Oct 28, 2018
	1 more at 7.
Sacks	1.0 at Minnesota Vikings, Sep 13, 2020
	0.5 vs. Minnesota Vikings, Sep 16, 2018
Passes Defensed	5 at Los Angeles Rams, Oct 28, 2018
	4 vs. Minnesota Vikings, Sep 15, 2019
Forced Fumbles	1 at Chicago Bears, Jan 03, 2021
	1 vs. Denver Broncos, Sep 22, 2019

Fumble Recoveries	1 vs. Denver Broncos, Sep 22, 2019
Tackles For Loss	1 at New Orleans Saints, Sep 27, 2020
	1 at Minnesota Vikings, Sep 13, 2020 5 more at 1.
Interceptions	1 at San Francisco 49ers, Sep 26, 2021
	1 at Minnesota Vikings, Sep 13, 2020 3 more at 1.
Interception Return Yards	37 at Dallas Cowboys, Oct 06, 2019
	30 at San Francisco 49ers, Sep 26, 202
Safeties	1 at Minnesota Vikings, Sep 13, 2020



Ht: 6-0 | Wt: 214 | Born: April 29, 1993 | NFL Games Played/Started: 110/106 | Acquired: UFA (Chi.)-19

AT A GLANCE

- » One of three safeties in the NFL (Bills S Jordan Poyer and Broncos S Justin Simmons) with multiple interceptions and 70-plus tackles each of the last four seasons (2018-21).
- » Ranks No. 2 among active NFL safeties in consecutive regular-season games started (68).
- Was tied for No. 1 in the NFL with three INTs in the postseasor from 2018-21 (Buccaneers CB Sean Murphy-Bunting).
 In each of his first three years with the Packers (2019-21), registered 80-plus tackles (81, 83, 93), 60-plus solo tackles (65, 65, 75), eight-plus passes defensed (eight, nine, eight) and multiple interceptions (two, two, two) while starting all 49 contests.
- Played in 60 games with 56 starts for the Chicago Bears over four seasons (2015-18), recording 305 tackles (244 solo), 17 passes defensed, three interceptions, three forced fumbles, three fumble recoveries, 13 tackles for a loss, two sacks and six tackles on special teams. The Bears finished in the top 10 in the NFL in points allowed in each of his final two seasons (No. 1 in 2018 and No. 9 in 2017).
- In 49 career games (38 starts) at Penn State, notched 149 tackles, seven interceptions, 19 pass breakups, three sacks and nine tackles for a loss and earned All-Big Ten honorable mention three times.

2022 SEASON: At Minnesota (Sept. 11): One of five Packers to play all 62 defensive snaps, finishing with three tackles (two solo) and a pass defensed when he covered WR Justin Jefferson on a third-and-2 at the Minnesota 5-yard line.

REGULAR-SEASON COMPARISON: DEFENSIVE - CHICAGO BEARS

				1	ACKLES								I	AISC	
DATE	OPP	W/L	GP/GS	TOT	SOLO	ASST	SACK	YDS.	INT	TFL	PD	QBH	TD	FF	FR
9/5/19	GB @ CHI	W	S	5	3	2	0.0	0.0	1	0	1	0	0	0	0
12/15/19	GB vs. CHI	W	S	3	3	0	0.0	0.0	0	1	0	0	0	0	0
11/29/20	GB vs. CHI	W	S	7	6	1	0.0	0.0	0	0	0	0	0	0	0
1/3/21	GB @ CHI	W	S	9	6	3	0.0	0.0	1	0	1	0	0	0	0
10/17/21	GB @ CHI	W	S	3	3	0	0.0	0.0	0	0	0	0	0	0	0
12/12/21	GB vs. CHI	W	S	4	3	1	0.0	0.0	0	0	1	0	0	0	0
TOTALS		6/0	6/6	31	24	7	0.0	0.0	2	1	3	0	0	0	0

ADRI	AN AMO	S' NFL RE	GUI	LAR	-SE	AS	ON	DEF	EN	SIV	E S1	ΓΑΤ	IST	ICS	5											
							TAC	KLES	;			IN	TERC	EPT	ION	IS						S	т		MI	SC
YEAR	TEAM	GP	GS	TK	S	Α	TFL	YDS	SK	YDS	QBH	NO	YDS	LG	TD	PD	FF	FR	TD	YDS	TK	S A	FF	FR	S	Α
2015	Bears	16	16	108	78	30	2	8	1.0	7.0	1	0	0	0	0	2	0	0	0	0	0	00	0	0	0	0
2016	Bears	15	14	60	50	10	3	8	0.0	0.0	0	0	0	0	0	4	1	1	0	21	3	30	0	0	0	0
2017	Bears	13	10	66	59	7	6	11	0.0	0.0	0	1	90	90t	1	3	2	1	0	4	2	20	0	0	0	0
2018	Bears	16	16	71	57	14	2	4	1.0	2.0	1	2	27	26	0	8	0	1	0	15	1	10	0	0	0	0
2019	Packers	16	16	87	64	23	6	8	1.0	4.0	1	2	12	9	0	8	0	0	0	0	3	30	0	0	0	0
2020	Packers	16	16	83	65	18	4	17	2.0	12.0	3	2	47	24	0	9	0	1	0	0	0	00	0	0	0	0
2021	Packers	17	17	93	75	18	0	0	0.0	0.0	0	2	0	0	0	8	0	0	0	0	0	00	0	0	0	0
2022	Packers	1	1	3	2	1	0	0	0.0	0.0	0	0	0	0	0	1	0	0	0	0	0	00	0	0	0	0
NFL TO	DTALS	110	106	571	450	121	23	56	5.0	25.0	6	9	176	90t	1	43	3	4	0	40	9	9 0	0	0	0	0

ADR	AN AMO	S' NFL P	OSTS	SE/	15	ON	N DI	FEI	ISI	VE S	TAT	ris '	TICS	5													
							T	ACKL	ES			IN	TERC	EPT	101	IS							S 1	1		MIS	SC
YEAR	TEAM	GP	GS	TK	S	A	TFL	YDS	SK	YDS	QBH	NO	YDS	LG	TD	PD	FF	FR	TD	YDS	TK	S	A	FF	FR	S	Α
2018	Bears	1	1	6	5	1	0	0	0.0	0.0	0	1	0	0	0	2	0	0	0	0	0	0	0	0	0	0	0
2019	Packers	2	2	6	3	3	0	0	0.0	0.0	0	0	0	0	0	1	0	0	0	0	0	0	0	0	0	0	0
2020	Packers	2	2	8	6	2	0	0	0.0	0.0	0	1	0	0	0	1	0	0	0	0	0	0	0	0	0	0	0
2021	Packers	1	1	5	3	2	0	0	0.0	0.0	1	1	0	0	0	1	0	0	0	0	0	0	0	0	0	0	0
NFL T	DTALS	6	6	25	17	8	0	0	0.0	0.0	1	3	0	0	0	5	0	0	0	0	0	0	0	0	0	0	0

UNIOLE UNI			
Total Tackles	11 at Minnesota Vikings, Dec 31, 2017 11 vs. Detroit Lions, Oct 02, 2016 1 more at 11.	Fumble Recoveries	1 at Houston Texans, Oct 25, 2020 1 vs. Detroit Lions, Nov 11, 2018 2 more at 1.
Solo Tackles	9 vs. Detroit Lions, Sep 20, 2021 9 vs. Washington Redskins, Dec 13, 2015	Tackles For Loss	2 vs. Minnesota Vikings, Sep 15, 2019 2 at Minnesota Vikings, Dec 31, 2017
Sacks	1.0 vs. Carolina Panthers, Dec 19, 2020		1 more at 2.
	1.0 at Houston Texans, Oct 25, 2020 3 more at 1.0.	Interceptions	1 vs. Seattle Seahawks, Nov 14, 2021 1 at Cincinnati Bengals, Oct 10, 2021
Passes Defensed	3 vs. Seattle Seahawks, Nov 14, 2021		7 more at 1.
	3 vs. Carolina Panthers, Dec 19, 2020	Interception Return Yards	90 at Baltimore Ravens, Oct 15, 2017
Forced Fumbles	1 at Philadelphia Eagles, Nov 26, 2017		26 vs. Minnesota Vikings, Nov 18, 2018
	1 at New Orleans Saints, Oct 29, 2017 1 more at 1.	Special Teams Tackles	2 at Chicago Bears, Sep 05, 2019 1 vs. Minnesota Vikings, Sep 15, 2019 6 more at 1.



- » Last name is pronounced bock-tee-R-ee.
 » Earned first-team All-Pro honors from The Associated Press in 2020 as he became the only tackle in the league to earn firstteam or second-team recognition each season from 2016 to 2020.
- » Is one of just two Green Bay offensive tackles in team history (Forrest Gregg, 1962-67) to earn AP All-Pro recognition in fiveplus consecutive seasons.
- Was named to his third career Pro Bowl in 2020 (also 2016 and 2019), his second straight year as an original selection.
 When he earned first-team AP All-Pro honors in 2018, became the first Packers offensive tackle to earn first-team recognition
- where the instruction of the second se

2022 SEASON: At Minnesota (Sept. 11): Inactive (knee).

DAVID BAKHTIARI'S NFL REGULAR-SEASON STATISTICS

DATE	TEAM	GP	GS
2013	Packers	16	16
2014	Packers	16	16
2015	Packers	14	14
2016	Packers	16	16
2017	Packers	12	12
2018	Packers	16	16
2019	Packers	16	16
2020	Packers	12	12
2021	Packers	1	1
NFL TO	DTALS	119	119

DAVID BAKHTIARI'S NFL POSTSEASON STAT	ISTICS
---------------------------------------	--------

DATE	TEAM	GP	GS
2013	Packers	1	1
2014	Packers	2	2
2015	Packers	1	1
2016	Packers	3	3
2019	Packers	2	2
NFL TO	DTALS	9	9



- » Played in 29 contests with 23 starts in his first two seasons, recording 157 tackles (103 solo), nine tackles for a loss, two sacks, two QB hits, four passes defensed, a forced fumble and a fumble recovery. >>> Has started all three playoff games over the last two seasons and finished No. 1 on the team in the 2020 postseason with 13
- tackles (eight solo).
- Became just the third undrafted player since 2000 to record 75-plus tackles as a rookie (Paul Worrilow and Joplo Bartu, 2013).
 Played in 43 games with 31 starts in his four seasons at UCLA, recording 212 tackles (139 solo), 21 tackles for a loss, five sacks, a forced fumble, two interceptions and 15 passes defensed.
 Attended Liberty High School in Bakersfield, Calif., where he was a teammate of Packers QB Jordan Love. Was named to the Dream Team by PrepStar and was selected to the Western 100 by the Tacoma News-Tribune as a senior.

2022 SEASON: At Minnesota (Sept. 11): Played nine snaps on defense and 15 on special teams before an ankle injury ended his day in the fourth quarter.

REGULAR-SEASON COMPARISON: DEFENSIVE - CHICAGO BEARS

				1	ACKLES								I	AISC	
DATE	OPP	W/L	GP/GS	тот	SOLO	ASST	SACK	YDS.	INT	TFL	PD	QBH	TD	FF	FR
1/3/21	GB @ CHI	W	S	14	8	6	0.0	0.0	0	1	0	0	0	0	0
10/17/21	GB @ CHI	W	S	1	1	0	0.0	0.0	0	0	0	0	0	0	0
12/12/21	GB vs. CHI	W	Р	5	3	2	0.0	0.0	0	0	1	0	0	0	0
TOTALS		3/0	3/2	20	12	8	0.0	0.0	0	1	1	0	0	0	0

KRYS BARNES' NFL REGULAR-SEASON DEFENSIVE STATISTICS

							TA	CKLE	<u>s</u>			IN	TERC	EPT	101	IS							ST			MIS	SC
YEAR	TEAM	GP	GS	TK	S	A	TFL	YDS	SK	YDS	QBH	NO	YDS	LG	TD	PD	FF	FR	TD	YDS	TK	S	AF	F	FR	S	Α
2020	Packers	13	10	78	47	31	5	15	1.0	5.0	1	0	0	0	0	0	1	0	0	0	2	2	0	0	0	0	0
2021	Packers	16	13	79	56	23	4	13	1.0	8.0	1	0	0	0	0	4	0	1	0	1	2	2	0	0	1	0	0
2022	Packers	1	0	0	0	0	0	0	0.0	0.0	0	0	0	0	0	0	0	0	0	0	0	0	0	0	0	0	0
NFL T	OTALS	30	23	157	103	54	9	28	2.0	13.0	2	0	0	0	0	4	1	1	0	1	4	4	0	0	1	0	0

KRYS BARNES' NFL POSTSEASON DEFENSIVE STATISTICS

						_	T	ACKL	ES			IN	TERC	EPT		IS							S 1	Γ		MI	SC
YEAR	TEAM	GP	GS	TK	S	A	TFL	YDS	SK	YDS	QBH	NO	YDS	LG	TD	PD	FF	FR	TD	YDS	TK	S	A	FF	FR	S	Α
2020	Packers	2	2	13	8	5	0	0	0.0	0.0	0	0	0	0	0	1	0	0	0	0	0	0	0	0	0	0	0
2021	Packers	1	1	7	4	3	1	1	0.0	0.0	0	0	0	0	0	0	0	0	0	0	0	0	0	0	0	0	0
NFL T	DTALS	3	3	20	12	8	1	1	0.0	0.0	0	0	0	0	0	1	0	0	0	0	0	0	0	0	0	0	0

Total Tackles	14 at Chicago Bears, Jan 03, 2021	Forced Fumbles	1 vs. Carolina Panthers, Dec 19, 2020
	10 at Tampa Bay Buccaneers, Oct 18, 2020	Fumble Recoveries	1 vs. Detroit Lions, Sep 20, 2021
Solo Tackles	8 at Chicago Bears, Jan 03, 2021	Tackles For Loss	2 at Minnesota Vikings, Sep 13, 2020
	7 vs. Los Angeles Rams, Nov 28, 2021		1 at Detroit Lions, Jan 09, 2022
	3 more at 7.		6 more at 1.
Sacks	1.0 at Cincinnati Bengals, Oct 10, 2021	Special Teams Tackles	1 at Minnesota Vikings, Nov 21, 2021
	1.0 at Houston Texans, Oct 25, 2020		1 vs. Washington Football Team, Oct 24, 2021
Passes Defensed	2 vs. Minnesota Vikings, Jan 02, 2022		2 more at 1.
	1 vs. Chicago Bears, Dec 12, 2021		
	1 more at 1.		



- » First name is pronounced duh-VONN-dray.
- » Named first-team All-Pro by The Associated Press in 2021, becoming the first Green Bay inside linebacker to earn AP firstteam All-Pro honors since Ray Nitschke in 1966.
- » Has played in 92 career regular-season games with 87 starts over six-plus seasons, appearing in 16 games and posting 90plus tackles in all but his rookie year
- plus tackles in all but his rookie year.
 Ranked No. 7 in the NFL among all defenders in tackles (career-high 145) last season and was the only player in the league with 120-plus tackles and multiple INTs (two), sacks (two) and forced fumbles (two).
 Prior to joining Green Bay in 2021, played four seasons for the Atlanta Falcons (2016-19), who originally drafted him in the fourth round, and a season for the Arizona Cardinals (2020).
 After a season (2012) at Hutchinson (Kan.) Community College, played in 39 games with 27 starts during his three years (2013-15) at the University of Minnesota, earning All-Big Ten honorable mention as a senior.

2022 SEASON: At Minnesota (Sept. 11): One of five Packers to play all 62 defensive snaps and led the team with 11 tackles (five solo) and a tackle for a loss. It marked his 14th 10-plus-tackle game, including his seventh since the start of last season.

REGULAR-SEASON COMPARISON: DEFENSIVE - CHICAGO BEARS

				1	ACKLES								I	MISC	
DATE	OPP	W/L	GP/GS	тот	SOLO	ASST	SACK	YDS.	INT	TFL	PD	QBH	TD	FF	FR
9/10/17	ATL @ CHI	W	S	6	4	2	0.0	0.0	0	0	1	1	0	0	0
10/17/21	GB @ CHI	W	S	6	4	2	0.0	0.0	0	0	0	0	0	0	0
12/12/21	GB vs. CHI	W	S	16	9	7	0.0	0.0	0	0	0	0	0	0	0
TOTALS		3/0	3/3	28	17	11	0.0	0.0	0	0	1	1	0	0	0

DE'V	ONDRE C	AMPBELL	'S N	NFL	RE	GU	LAF	R-SE	AS	ON	DEF	EN	SIVI	E S	TA	TI	ST	IC	5								
							TAC	KLES	;			IN	TERC	EPT	101	IS						5	Т		N	ЛIS	C
YEAR	TEAM	GP	GS	TK	S	A	TFL	YDS	SK	YDS	QBH	NO	YDS	LG	TD	PD	FF	FR	TD	YDS	TK	S /	F	FF	R	S	A
2016	Falcons	11	10	48	35	13	5	19	0.0	0.0	0	1	7	7	0	7	1	0	0	0	0	00) (כ	0	0	0
2017	Falcons	16	16	92	61	31	3	17	2.0	15.0	6	0	0	0	0	4	1	0	0	0	0	0 0) (כ	0	0	0
2018	Falcons	16	13	94	63	31	4	11	1.5	13.5	3	0	0	0	0	0	0	0	0	0	0	0 0) (ו	0	0	0
2019	Falcons	16	15	129	75	54	6	38	2.0	18.0	2	2	-5	0	0	5	3	1	0	0	0	0 0) (ו	0	0	0
2020	Cardinals	16	16	99	69	30	7	23	2.0	15.0	2	0	0	0	0	3	1	0	0	0	0	0 0) (ו	0	0	0
2021	Packers	16	16	145	101	44	6	16	2.0	8.0	6	2	15	13	0	5	2	1	0	3	1	1) (ו	0	0	0
2022	Packers	1	1	11	5	6	1	0	0.0	0.0	0	0	0	0	0	0	0	0	0	0	0	0) (ו	0	0	0
NFL T	OTALS	92	87	618	409	209	32	124	9.5	69.5	19	5	17	13	0	24	8	2	0	3	1	1 () (1	0	0	0

DE'VONDRE CAMPBELL'S NFL POSTSEASON DEFENSIVE STATISTICS

							T	ACKL	ES			IN	TERC	EPT	101	IS							ST	1		MI	SC
YEAR	TEAM	GP	GS	TK	S	A	TFL	YDS	SK	YDS	QBH	NO	YDS	LG	TD	PD	FF	FR	TD	YDS	TK	S	Α	FF	FR	S	Α
2016	Falcons	3	3	11	8	3	0	0	0.0	0.0	1	0	0	0	0	0	0	0	0	0	0	0	0	0	0	0	0
2017	Falcons	2	2	8	8	0	2	14	1.0	7.0	2	0	0	0	0	0	0	0	0	0	0	0	0	0	0	0	0
2021	Packers	1	1	7	6	1	0	0	0.0	0.0	0	0	0	0	0	1	0	0	0	0	0	0	0	0	0	0	0
NFL T	OTALS	6	6	26	22	4	2	14	1.0	7.0	3	0	0	0	0	1	0	0	0	0	0	0	0	0	0	0	0

Total Tackles	17 vs. Tennessee Titans, Sep 29, 2019
	16 vs. Chicago Bears, Dec 12, 2021
Solo Tackles	12 vs. Cleveland Browns, Dec 25, 2021
	11 vs. Washington Football Team, Oct 24, 2021
	1 more at 11.
Sacks	1.0 at Baltimore Ravens, Dec 19, 2021
	1.0 at Arizona Cardinals, Oct 28, 2021
	7 more at 1.0.
Passes Defensed	3 vs. Arizona Cardinals, Nov 27, 2016
	2 vs. Washington Football Team, Sep 20, 2020 2 more at 2.
Forced Fumbles	2 vs. Washington Football Team, Oct 24, 2021
	2 vs. Tennessee Titans, Sep 29, 2019

Fumble Recoveries	1 at San Francisco 49ers, Sep 26, 2021
	1 at San Francisco 49ers, Dec 15, 2019
Tackles For Loss	2 at Arizona Cardinals, Oct 28, 2021
	2 at New England Patriots, Nov 29, 202
	3 more at 2.
Interceptions	1 at Cincinnati Bengals, Oct 10, 2021
	1 vs. Detroit Lions, Sep 20, 2021
	3 more at 1.
Interception Return Yards	13 at Cincinnati Bengals, Oct 10, 2021
•	7 vs. Arizona Cardinals, Nov 27, 2016



- First name is pronounced tuh-REEK.
 Appeared in 52 games in five collegiate seasons, including 50 straight contests to close his career, and made 41 starts.
 Totaled 223 tackles (153 solo), 6½ tackles for a loss, four interceptions, 22 passes defensed and three forced fumbles.
 Recorded a career-best 65 tackles (40 solo) in 2021, ranking No. 5 on the team and No. 2 among defensive backs.
 Was the first defensive player drafted out of Georgia Tech since DT Adam Gotsis was selected by the Denver Broncos in the career function of the second transfer of the second team of the second round (No. 63 overall) in 2016. »
- Was a four-year letterwinner and three-year captain at Long County High School (Ludowici, Ga.), earning first-team all-state honors as a senior from RecruitGeorgia.com.

2022 SEASON: At Minnesota (Sept. 11): Inactive (healthy scratch).



- » Has earned two trips to the Pro Bowl (2019, 2021), joining Henry Jordan (1960-61, 1963, 1966) and Dave Hanner (1953-54)
- ³⁰ Has earned two trips to the Pro Bowl (2019, 2021), joining Henry Jordan (1960-61, 1963, 1966) and Dave Hanner (1953-54) as the only Packers defensive tackles to make multiple Pro Bowls.
 ³⁰ With 22½ sacks in his career (2016-21), ranks No. 1 among Green Bay defensive linemen and No. 3 on the team over that span while his four forced fumbles rank No. 2 on the team.
 ³⁰ Has led or the led on the defensive tackles (48, 41, 89, 72, 78, 33) all six years he has been with the Packers.
 ³⁰ Has led or tized for No. 5 in the NFL from 2019-21.
 ³¹ Earned third-team All-America honors from The Associated Press and first-team All-Pacific-12 recognition from the coaches and great be and be as been to Not Solid.

- and media as a junior at UCLA in 2015.

2022 SEASON: At Minnesota (Sept. 11): Started and recorded four tackles (three solo), a tackle for a loss and two QB hits. Teamed with LB Rashan Gary to take down RB Dalvin Cook for a loss of a yard late in the third guarter. Helped force incompletions on both of his QB hits.

REGULAR-SEASON COMPARISON: DEFENSIVE - CHICAGO BEARS

				T	ACKLES								I	AISC	
DATE	OPP	W/L	GP/GS	тот	SOLO	ASST	SACK	YDS.	INT	TFL	PD	QBH	TD	FF	FR
10/20/16	GB vs. CHI	W	Р	4	3	1	0.0	0.0	0	1	0	0	0	0	0
9/28/17	GB vs. CHI	W	S	3	1	2	0.0	0.0	0	0	0	0	0	0	0
11/12/17	GB @ CHI	W	S	3	1	2	0.0	0.0	0	1	0	0	0	0	0
9/9/18	GB vs. CHI	W	S	3	2	1	0.0	0.0	0	0	0	1	0	0	1
9/5/19	GB @ CHI	W	S	8	3	5	0.5	0.0	0	1	0	0	0	0	0
12/15/19	GB vs. CHI	W	S	6	6	0	2.0	9.0	0	3	0	2	0	0	0
11/29/20	GB vs. CHI	W	S	1	0	1	0.0	0.0	0	0	0	1	0	0	0
1/3/21	GB @ CHI	W	S	6	2	4	0.0	0.0	0	0	0	1	0	0	0
10/17/21	GB @ CHI	W	S	3	3	0	2.0	23.0	0	2	0	2	0	0	0
12/12/21	GB vs. CHI	W	S	3	2	1	0.0	0.0	0	0	0	3	0	0	0
TOTALS		10/0	10/9	40	23	17	4.5	32.0	0	8	0	10	0	0	1

KENNY CLARK'S NFL REGULAR-SEASON DEFENSIVE STATISTICS

							TA	CKLES					NTERO	EPT	IONS	3				
YEAR	TEAM	GP	GS	TK	S	Α	TFL	YDS	SK	YDS	QBH	NO	YDS	LG	TD	PD	FF	FR	TD	YDS
2016	Packers	16	2	33	14	19	1	1	0.0	0.0	2	0	0	0	0	2	0	2	0	2
2017	Packers	15	15	78	39	39	6	24	4.5	26.5	6	0	0	0	0	1	2	0	0	0
2018	Packers	13	13	73	46	27	11	48	6.0	43.0	9	0	0	0	0	3	1	2	0	0
2019	Packers	16	16	89	52	37	11	34	6.0	36.5	28	0	0	0	0	0	1	0	0	0
2020	Packers	13	13	42	28	14	3	14	2.0	12.0	6	0	0	0	0	0	0	0	0	0
2021	Packers	16	16	48	27	21	6	34	4.0	46.0	13	0	0	0	0	0	0	1	0	0
2022	Packers	1	1	4	3	1	1	0	0.0	0.0	2	0	0	0	0	0	0	0	0	0
NFL TO	DTALS	90	76	367	209	158	39	155	22.5	164.0	66	0	0	0	0	6	4	5	0	2

KENNY CLARK'S NFL POSTSEASON DEFENSIVE STATISTICS

							T/	CKLES	5				NTER	EPTI	IONS					
YEAR	TEAM	GP	GS	TK	S	Α	TFL	YDS	SK	YDS	QBH	NO	YDS	LG	TD	PD	FF	FR	TD	YDS
2016	Packers	3	0	9	5	4	1	2	0.0	0.0	0	0	0	0	0	0	0	0	0	0
2019	Packers	2	2	7	5	2	1	2	1.0	2.0	3	0	0	0	0	0	0	0	0	0
2020	Packers	2	2	11	6	5	2	11	2.5	15.5	3	0	0	0	0	0	0	0	0	0
2021	Packers	1	1	6	4	2	1	6	1.0	6.0	2	0	0	0	0	0	0	0	0	0
NFL TO	DTALS	8	5	33	20	13	5	21	4.5	23.5	8	0	0	0	0	0	0	0	0	0

Total Tackles	10 at Washington Redskins, Sep 23, 2018 10 at Minnesota Vikings, Oct 15, 2017	Forced Fumbles	1 vs. Minnesota Vikings, Sep 15, 2019 1 vs. Buffalo Bills, Sep 30, 2018
Solo Tackles	7 vs. Arizona Cardinals, Dec 02, 2018	Eventile Bernarden	2 more at 1.
	7 at Washington Redskins, Sep 23, 2018 1 more at 7.	Fumble Recoveries	1 vs. Pittsburgh Steelers, Oct 03, 2021 1 vs. Buffalo Bills, Sep 30, 2018
Sacks	2.0 at Chicago Bears, Oct 17, 2021		3 more at 1.
	2.0 vs. Chicago Bears, Dec 15, 2019 2 more at 2.0.	Tackles For Loss	4 at Los Angeles Rams, Oct 28, 2018 3 vs. Chicago Bears, Dec 15, 2019
Passes Defensed	1 vs. Arizona Cardinals, Dec 02, 2018 1 at Washington Redskins, Sep 23, 2018 4 more at 1.	Longest Opponent's Fumble Return	2 vs. New York Giants, Oct 09, 2016



Ht: 5-10 | Wt: 192 | Born: August 22, 1990 | NFL Games Played/Started: 143/84 | Acquired: T-21 (Hou.)

AT A GLANCE

- » Ranks No. 6 in franchise history in receptions (500), No. 11 in receiving yards (5,913) and No. 10 in TD catches (46).
 » Was one of only three players in the NFL (WR T.Y. Hilton, TE Jimmy Graham) to post multiple TD receptions in each of the last 10 seasons (2012-21).
- Posted career highs in catches (91), receiving yards (1,287) and receiving TDs (12) with the Packers in 2014 on the way to earning his first career Pro Bowl selection (injury replacement for WR Dez Bryant).
 Set a franchise single-season record with a league-high 2,342 combined net yards in 2012, topping the previous team mark of
- 2,250 yards by RB Ahman Green in 2003.

- 2:250 yards by HB Ahman Green in 2003.
 With 954 receiving yards and 964 kickoff return yards in 2012, is the only player in NFL history to post 900-plus yards in each category in the same season.
 Ranked No. 2 in the NFL in kickoff return average (27.7) in 2011, setting a franchise rookie record with 941 kickoff return yards on the season and was named to the All-Rookie team by Pro Football Weekly/PFWA.
 Set the SEC single-season record for all-purpose yards with 2;396 in 2010, breaking the previous mark of 2;310 yards by Arkansas RB Darren McFadden in 2007, on his way to earning first-team All-America honors from The Associated Press, ESEN earn and Section 1000. ESPN.com and SportsIllustrated.com.

2022 SEASON: At Minnesota (Sept. 11): Appeared on 37 snaps and caught two passes for 14 yards (7.0 avg.). His second reception gave him 500 catches as a Packer.

REGUL	AR-SEASC	DN CC	OMPAR	SON: RECEN	VING - CH	ICAGO BEA	RS			
DATE	OPP	W/L	GP/GS	REC	YDS.	AVG.	TD	LG	TGTS	YAC
9/25/11	GB @ CHI	W	Р	1	13	13.0	0	13	1	13
12/25/11	GB vs. CHI	W	Р	2	22	11.0	0	19	3	13
9/13/12	GB vs. CHI	W	Р	1	20	20.0	0	20	2	11
12/16/12	GB @ CHI	W	Р	6	115	19.2	0	31	8	37
12/29/13	GB @ CHI	W	Р	2	55	27.5	2	48t	2	5
9/28/14	GB @ CHI	W	S	7	113	16.1	2	46	9	36
11/9/14	GB vs. CHI	W	S	4	72	18.0	1	29	6	11
9/13/15	GB @ CHI	W	S	5	38	7.6	1	10	5	31
11/26/15	GB vs. CHI	L	S	6	74	12.3	0	32	7	29
10/20/16	GB vs. CHI	W	S	11	95	8.6	1	25	15	59
12/18/16	GB @ CHI	W	Р	0	0	0	0	0	1	0
9/28/17	GB vs. CHI	W	S	4	44	11.0	1	26	4	11
11/12/17	GB @ CHI	W	S	3	52	17.3	0	38	4	39
9/9/18	GB vs. CHI	W	S	9	142	15.8	1	75t	10	99
12/16/18	GB @ CHI	L	S	3	30	10.0	0	16	7	7
12/5/19	DAL @ CHI	L	S	2	43	21.5	0	35	5	16
TOTALS		13/3	16/10	66	928	14.1	9	75t	89	417

RANDALL COBB'S NFL REGULAR-SEASON RUSHING/RECEIVING STATISTICS

	RECEIVING RUSHING Date team GP GS NO. YDS. AVG. LG TD NO. YDS. AVG. LG TD												
DATE	TEAM	GP	GS	NO.	YDS.	AVG.	LG	TD	NO.	YDS.	AVG.	LG	TD
2011	Packers	15	0	25	375	15.0	61	1	2	5	2.5	4	0
2012	Packers	15	8	80	954	11.9	39t	8	10	132	13.2	28	0
2013	Packers	6	4	31	433	14.0	48t	4	4	78	19.5	67	0
2014	Packers	16	16	91	1,287	14.1	70t	12	11	37	3.4	12	0
2015	Packers	16	15	79	829	10.5	53t	6	13	50	3.8	12	0
2016	Packers	13	10	60	610	10.2	47	4	10	33	3.3	14	0
2017	Packers	15	14	66	653	9.9	46	4	9	17	1.9	10	0
2018	Packers	9	6	38	383	10.1	75t	2	0	0	0.0	0	0
2019	Cowboys	15	6	55	828	15.1	59	3	3	11	3.7	7	0
2020	Texans	10	2	38	441	11.6	34	3	0	0	0.0	0	0
2021	Packers	12	3	28	375	13.4	54	5	1	1	1.0	1	0
2022	Packers	1	0	2	14	7.0	8	0	0	0	0.0	0	0
NFL T	DTALS	143	84	593	7,182	12.1	75t	52	63	364	5.8	67	0

RANDALL COBB'S NFL POSTSEASON RUSHING/RECEIVING STATISTICS

						RU	SHING						
DATE	TEAM	GP	GS	NO.	YDS.	AVG.	LG	TD	NO.	YDS.	AVG.	LG	TD
2011	Packers	1	0	3	38	12.7	21	0	0	0	0.0	0	0
2012	Packers	2	2	6	31	5.2	8	0	4	29	7.3	19	0
2013	Packers	1	1	2	51	25.5	26	0	1	1	1.0	1	0
2014	Packers	2	2	15	178	11.9	31	1	2	5	2.5	3	0
2015	Packers	2	2	3	38	12.7	15	1	5	24	4.8	9	0
2016	Packers	3	3	18	260	14.4	42t	3	0	0	0.0	0	0
2021	Packers	1	0	0	0	0.0	0	0	0	0	0.0	0	0
NFL T	OTALS	12	10	47	596	12.7	42t	5	12	59	4.9	19	0

RANDALL COBB'S NFL REGULAR-SEASON RETURN STATISTICS

			KICKOF	RETURNS	PUNT RETURNS							
DATE	TEAM	RET.	YDS.	AVG.	LG	TD	NO.	FC	YDS.	AVG.	LG	TD
2011	Packers	34	941	27.7	108t	1	26	18	295	11.3	80t	1
2012	Packers	38	964	25.4	46	0	31	21	292	9.4	75t	1
2013	Packers	1	10	10.0	10	0	3	5	23	7.7	16	0
2014	Packers	1	0	0.0	0	0	14	9	112	8.0	24	0
2015	Packers	0	0	0.0	0	0	4	4	10	2.5	10	0
2016	Packers	0	0	0.0	0	0	4	4	54	13.5	23	0
2017	Packers	0	0	0.0	0	0	0	0	0	0.0	0	0
2018	Packers	0	0	0.0	0	0	7	6	46	6.6	17	0
2019	Cowboys	2	11	5.5	11	0	4	9	34	8.5	14	0
2020	Texans	0	0	0.0	0	0	0	0	0	0.0	0	0
2021	Packers	0	0	0.0	0	0	1	0	0	0.0	0	0
2022	Packers	0	0	0.0	0	0	0	0	0	0.0	0	0
NFL T	DTALS	76	1,926	25.3	108t	1	94	76	866	9.2	80t	2

RANDALL COBB'S NFL POSTSEASON RETURN STATISTICS

			KICKOF	F RETURN	8				PUNT RE	TURNS		
DATE	TEAM	RET.	YDS.	AVG.	LG	TD	NO.	FC	YDS.	AVG.	LG	TD
2011	Packers	2	51	25.5	27	0	1	0	16	16.0	16	0
2012	Packers	4	71	17.8	27	0	5	0	17	3.4	6	0
2013	Packers	4	87	21.8	23	0	0	0	0	0.0	0	0
2014	Packers	2	28	14.0	23	0	0	0	0	0.0	0	0
2015	Packers	0	0	0.0	0	0	0	0	0	0.0	0	0
2016	Packers	0	0	0.0	0	0	0	2	0	0.0	0	0
2021	Packers	0	0	0.0	0	0	0	0	0	0.0	0	0
NFL T	OTALS	12	237	19.8	27	0	6	2	33	5.5	16	0

SINGLE-GAME HIGHS: RUSHING/RECEIVING/RETURNS

Rush Attempts	5 vs. Chicago Bears, Oct 20, 2016 4 at Chicago Bears, Nov 12, 2017 1 more at 4.	Receiving TDs	3 vs. Kansas City Chiefs, Sep 28, 2015 2 at Arizona Cardinals, Oct 28, 2021 7 more at 2.
Rushing Yards	72 vs. Detroit Lions, Oct 06, 2013 29 vs. Arizona Cardinals, Nov 04, 2012	All-Purpose Yards	230 vs. San Francisco 49ers, Sep 09, 2012 227 at New York Giants, Nov 25, 2012
Longest Runs	67 vs. Detroit Lions, Oct 06, 2013 28 vs. Chicago Bears, Sep 13, 2012	Punt Return Yards	80 vs. San Francisco 49ers, Sep 09, 2012 80 vs. Minnesota Vikings, Nov 14, 2011
Receptions	11 vs. Chicago Bears, Oct 20, 2016 11 at Tampa Bay Buccaneers, Dec 21, 2014	Longest Punt Return	80t vs. Minnesota Vikings, Nov 14, 2011 75t vs. San Francisco 49ers, Sep 09, 2012
Receiving Yards	142 vs. Chicago Bears, Sep 09, 2018 131 at Tampa Bay Buccaneers, Dec 21, 2014	Punt Returns	5 at Chicago Bears, Sep 25, 2011 4 at Washington Redskins, Sep 23, 2018
Longest Receptions	75t vs. Chicago Bears, Sep 09, 2018		2 more at 4.
	70t at New Orleans Saints, Oct 26, 2014	Punt Return TDs	1 vs. San Francisco 49ers, Sep 09, 2012 1 vs. Minnesota Vikings, Nov 14, 2011

100-YAI	RD RECEIVING	GAMES (15): REG	ULAR-SEASON			
DATE	TEAM	NO.	YDS.	AVG.	LG	TD
10/14/12	at Texans	7	102	14.6	24	0
12/09/12	LIONS	7	102	14.6	38	0
12/16/12	at Bears	6	115	19.2	31	0
09/08/13	at 49ers	7	108	15.4	38	1
09/15/13	COMMANDER	9	128	14.2	35t	1
	S					
09/28/14	at Bears	7	113	16.1	46	2
10/19/14	PANTHERS	6	121	20.2	47	1
10/26/14	at Saints	5	126	25.2	70t	1
11/16/14	EAGLES	10	129	12.9	22	0
12/21/14	at Buccaneers	11	131	11.9	30	0
09/20/15	SEAHAWKS	8	116	14.5	25	0
10/09/16	GIANTS	9	108	12.0	21	0
09/09/18	BEARS	9	142	15.8	75t	1
11/10/19	VIKINGS	6	106	17.7	24	1
11/17/19	at Lions	4	115	28.8	49	1
100-YA	RD RECEIVING	GAMES (2): POST	SEASON			
DATE	TEAM	NO.	YDS.	AVG.	LG	TD
01/11/15	COWBOYS	8	116	14.5	31	0
01/08/17	GIANTS	5	116	23.2	42t	3



Ht: 6-2 | Wt: 248 | Born: October 9, 1998 | NFL Games Played/Started: 1/0 | Acquired: FA-22

2022 SEASON: At Minnesota (Sept. 11): Appeared on five special teams snaps in his NFL debut.

JAC	(COCO'S	SINFL REGULA	R-SEASON STATI	STICS		
DATE	TEAM	GP				
2022	Packers	1				
NFL T	DTALS	1				



Ht: 6-1 | Wt: 207 | Born: September 3, 1984 | NFL Games Played/Started: 242/0 | Acquired: D6c-07

AT A GLANCE

- With 1,806 career points, ranks No. 1 on the all-time franchise scoring list, having surpassed K Ryan Longwell (1,054) in 2015. Ranks No. 14 in NFL history in scoring.
 Is the all-time franchise leader in field goals (370), 50-yard field goals (42) and extra points (696).
 Has not missed a game in his career, playing in 241 straight contests in the regular season. Ranks No. 2 in team history for games played and consecutive games played (0B Brett Favre, 255).
 Hon birder d to aipth Lenget field expects in free birder (250 yarder in 2011, the F2 worders in 2012, and one in 2020, F6.

- games played and consecutive games played (QB Brett Favre, 255).
 Has kicked the eight longest field goals in franchise history (58-yarder in 2011, two 57-yarders in 2013 and one in 2020, 56-yarders in 2010, 2011 and 2015, 55-yarder in 2014).
 Among kickers with 100-plus career attempts, ranks No. 2 in franchise history with a field-goal percentage of 81.11 (370/456).
 Set a club record with 72 consecutive field goals made (2020-21), topping his own mark of 23 straight in 2010-11.
 Set a single-season franchise record (min. one attempt per game) for FG percentage when he connected on all 16 attempts in 2020 (100.0 pct), eclipsing his mark (2019) and K Jan Stenerud's mark (1981) of 91.67 pct. (22 of 24).
 Registered a team-record 10 straight 100-point seasons (2007-16), one of only four players in NFL history to post 100-plus points in 10-plus consecutive seasons (Jason Elam, 16, 1993-2008; Adam Vinatieri, 13, 1996-2008; Justin Tucker, 10, 2012-31). 2012-21)
- Is the only player in franchise history to record five FGs in a game three times in his career (Week 5 vs. Detroit in 2013, Week 11 at Minnesota in 2015, Week 2 vs. Minnesota in 2018).
 Holds the NFL postseason record for most consecutive FGs made with 23 straight from 2010-16.
- » Has scored 163 points during his career in the postseason, No. 1 in team history and No. 4 in NFL playoff annals.

2022 SEASON: At Minnesota (Sept. 11): Connected on his lone extra point of the afternoon and posted one touchback on two kickoffs.

REGULAR-SEASON COMPARISON: KICKING - CHICAGO BEARS

DATE	OPP	W/L	GP/GS	FGM	FGA	PCT	LONG	XPM	XPA	PTS	1-19	20-29	30-39	40-49	50+	KO	TB
10/7/07	GB vs. CHI	L	Р	2	2	100%	37	2	2	8	0-0	0-0	1-1	0-0	0-0	5	0
11/16/08	GB vs. CHI	W	Р	3	3	100%	53	4	4	13	0-0	0-0	0-0	1-1	0-0	8	0
12/22/08	GB @ CHI	L	Р	1	3	33.3%	28	2	2	5	0-0	1-1	0-0	0-0	0-0	5	0
9/13/09	GB vs. CHI	W	Р	2	3	66.7%	52	1	1	7	0-0	0-0	1-1	0-0	0-0	5	1
12/13/09	GB @ CHI	W	Р	2	3	66.7%	33	1	1	7	0-0	0-0	1-1	0-0	0-0	5	0
9/27/10	GB @ CHI	L	Р	1	2	50%	38	2	2	5	0-0	0-0	0-1	0-0	0-0	4	0
1/2/11	GB vs. CHI	W	Р	1	1	100%	23	1	1	4	0-0	1-1	0-0	0-0	0-0	3	1
9/25/11	GB @ CHI	W	Р	2	2	100%	37	3	3	9	0-0	0-0	1-1	0-0	0-0	6	3
9/13/12	GB vs. CHI	W	Р	3	3	100%	54	2	2	11	0-0	0-0	0-0	1-1	0-0	5	3
12/16/12	GB @ CHI	W	Р	0	2	0%	0	3	3	3	0-0	0-0	0-0	0-1	0-0	4	2
11/4/13	GB vs. CHI	L	Р	2	2	100%	30	2	2	8	0-0	0-0	1-1	0-0	0-0	5	0
12/29/13	GB @ CHI	W	Р	2	2	100%	33	3	3	9	0-0	0-0	1-1	0-0	0-0	7	0
9/28/14	GB @ CHI	W	Р	1	2	50%	53	5	5	8	0-0	0-0	0-1	0-0	0-0	7	5
11/9/14	GB vs. CHI	W	Р	2	2	100%	52	7	7	13	0-0	1-1	0-0	0-0	0-0	10	0
9/13/15	GB @ CHI	W	Р	1	1	100%	37	4	4	7	0-0	0-0	1-1	0-0	0-0	6	3
	GB vs. CHI	L	Р	2	2	100%	50	1	1	7	0-0	1-1	0-0	0-0	0-0	3	2
10/20/16	GB vs. CHI	W	Р	2	3	66.7%	40	2	3	8	0-0	0-0	0-0	1-1	0-0	6	4
12/18/16	GB @ CHI	W	Р	3	3	100%	34	3	3	12	1-1	0-0	0-0	0-0	0-0	6	2
11/12/17	GB @ CHI	W	Р	3	4	75%	50	2	2	11	0-0	0-0	0-0	1-1	0-0	6	0
9/9/18	GB vs. CHI	W	Р	1	1	100%	42	3	3	6	0-0	0-0	0-0	1-1	0-0	5	4
12/16/18	GB @ CHI	L	Р	3	3	100%	45	0	0	0	0-0	0-0	0-0	1-1	0-0	5	1
9/5/19	GB @ CHI	W	Р	1	1	100%	39	1	1	4	0-0	0-0	1-1	0-0	0-0	3	3
10/17/21	GB @ CHI	W	Р	1	1	100%	39	3	3	6	0-0	0-0	1-1	0-0	0-0	5	1
	GB vs. CHI	W	Р	1	1	100%	20	6	6	9	0-0	1-1	0-0	0-0	0-0	8	2
12/23/07	GB @ CHI	L	Р	0	0	0%	0	1	1	1	0-0	0-0	0-0	0-0	0-0	2	1
12/25/11		W	Р	0	0	0%	0	5	5	5	0-0	0-0	0-0	0-0	0-0	6	1
9/28/17	GB vs. CHI	W	Р	0	0	0%	0	5	5	5	0-0	0-0	0-0	0-0	0-0	6	4
	GB vs. CHI	W	Р	0	0	0%	0	3	3	3	0-0	0-0	0-0	0-0	0-0	4	2
11/29/20	GB vs. CHI	W	Р	0	0	0%	0	5	6	5	0-0	0-0	0-0	0-0	0-0	7	3
1/3/21	GB @ CHI	W	Р	0	0	0%	0	5	5	5	0-0	0-0	0-0	0-0	0-0	6	3
TOTALS		23/7	30/0	42	52	80.8%	54	87	89	204	1-1	5-5	9-11	6-7	0-0	163	51

POSTSEASON COMPARISON: KICKING - CHICAGO BEARS

DATE	OPP	W/L	GP/GS	FGM	FGA	PCT	LONG	XPM	XPA	PTS	1-19	20-29	30-39	40-49	50+	KO	TB
1/23/11	GB @ CHI	W	Р	0	0	0%	0	3	3	3	0-0	0-0	0-0	0-0	0-0	4	0
TOTALS		1/0	1/0	0	0	0%	0	3	3	3	0-0	0-0	0-0	0-0	0-0	4	0

MAS	on cros	BY'S NF	L REGUL	AR-SEAS	SON KICK	ING S	TATISTIC	s			
DATE	TEAM	GP	FGM	FGA	PCT.	LG	ХР	XPA	PCT.	BLK	PTS
2007	Packers	16	31	39	79.5	53	48	48	100.0	1	141
2008	Packers	16	27	34	79.4	53	46	46	100.0	2	127
2009	Packers	16	27	36	75.0	52	48	49	98.0	0	129
2010	Packers	16	22	28	78.6	56	46	46	100.0	2	112
2011	Packers	16	24	28	85.7	58	68	69	98.6	0	140
2012	Packers	16	21	33	63.6	54	50	50	100.0	0	113
2013	Packers	16	33	37	89.2	57	42	42	100.0	0	141
2014	Packers	16	27	33	81.8	55	53	55	96.4	3	134
2015	Packers	16	24	28	85.7	56	36	36	100.0	1	108
2016	Packers	16	26	30	86.7	53	44	47	93.6	1	122
2017	Packers	16	15	19	78.9	50	33	35	94.3	1	78
2018	Packers	16	30	37	81.1	53	34	36	94.4	0	124
2019	Packers	16	22	24	91.7	54	40	41	97.6	0	106
2020	Packers	16	16	16	100.0	57	59	63	93.7	0	107
2021	Packers	17	25	34	73.5	54	49	51	96.1	2	124
2022	Packers	1	0	0	0.0	0	1	1	100.0	0	1
NFL TO	DTALS	242	370	456	81.1	58	697	715	97.5	13	1,807

MAS	ON CROS	BY'S NF	L POSTSE	ASON K	ICKING S	TATIS	TICS				
DATE	TEAM	GP	FGM	FGA	PCT.	LG	ХР	XPA	PCT.	BLK	PTS
2007	Packers	2	2	2	100.0	37	8	8	100.0	0	14
2009	Packers	1	1	2	50.0	20	6	6	100.0	0	9
2010	Packers	4	3	4	75.0	43	16	16	100.0	0	25
2011	Packers	1	2	2	100.0	47	2	2	100.0	0	8
2012	Packers	2	2	2	100.0	31	7	7	100.0	0	13
2013	Packers	1	2	2	100.0	34	2	2	100.0	0	8
2014	Packers	2	7	7	100.0	48	3	3	100.0	0	24
2015	Packers	2	4	4	100.0	43	5	5	100.0	0	17
2016	Packers	3	3	4	75.0	56	10	10	100.0	0	19
2019	Packers	2	0	0	0.0	0	6	6	100.0	0	6
2020	Packers	2	4	4	100.0	39	4	4	100.0	0	16
2021	Packers	1	1	2	50.0	33	1	1	100.0	1	4
NFL TO	DTALS	23	31	35	88.6	56	70	70	100.0	1	163

MAS	ON CROS	BY'S NFL	REGULA	R-SEASO	N FIEL	D-GOAL	ACCURA	CY STAT	ISTICS		
DATE	TEAM	1-19	PCT.	20-29	PCT.	30-39	PCT.	40-49	PCT.	50+	PCT.
2007	Packers	1-1	100.0	8-8	100.0	10-11	90.9	9-14	64.3	3-5	60.0
2008	Packers	1-1	100.0	8-8	100.0	10-13	76.9	5-6	83.3	3-6	50.0
2009	Packers	1-1	100.0	13-13	100.0	7-9	77.8	4-7	57.1	2-6	33.3
2010	Packers	1-1	100.0	7-8	87.5	4-5	80.0	8-10	80.0	2-4	50.0
2011	Packers	1-1	100.0	4-5	80.0	14-14	100.0	3-5	60.0	2-3	66.7
2012	Packers	0-0	0.0	5-5	100.0	5-7	71.4	9-12	75.0	2-9	22.2
2013	Packers	1-1	100.0	13-13	100.0	8-8	100.0	6-8	75.0	5-7	71.4
2014	Packers	0-0	0.0	7-7	100.0	11-12	91.7	5-7	71.4	4-7	57.1
2015	Packers	1-1	100.0	7-7	100.0	4-4	100.0	8-11	72.7	4-5	80.0
2016	Packers	1-1	100.0	6-6	100.0	13-15	86.7	5-6	83.3	1-2	50.0
2017	Packers	0-0	0.0	8-8	100.0	2-4	50.0	4-4	100.0	1-3	33.3
2018	Packers	0-0	0.0	4-4	100.0	10-11	90.9	11-15	73.3	5-7	71.4
2019	Packers	1-1	100.0	2-2	100.0	11-11	100.0	7-8	87.5	1-2	50.0
2020	Packers	1-1	100.0	1-1	100.0	5-5	100.0	5-5	100.0	4-4	100.0
2021	Packers	0-0	0.0	9-9	100.0	9-13	69.2	4-8	50.0	3-4	75.0
2022	Packers	0-0	0.0	0-0	0.0	0-0	0.0	0-0	0.0	0-0	0.0
NFL TO	OTALS	10-10	100.0	102-104	98.1	123-142	86.6	93-126	73.8	42-74	56.8

MAS	on crosi	BY'S NFL	POSTSE	ASON FI	ELD-GO/	AL ACCU	RACY S	TATISTIC	;s		
DATE	TEAM	1-19	PCT.	20-29	PCT.	30-39	PCT.	40-49	PCT.	50+	PCT.
2007	Packers	0-0	0.0	0-0	0.0	2-2	100.0	0-0	0.0	0-0	0.0
2009	Packers	0-0	0.0	1-1	100.0	0-0	0.0	0-0	0.0	0-1	0.0
2010	Packers	0-0	0.0	1-1	100.0	1-1	100.0	1-1	100.0	0-1	0.0
2011	Packers	0-0	0.0	0-0	0.0	1-1	100.0	1-1	100.0	0-0	0.0
2012	Packers	0-0	0.0	1-1	100.0	1-1	100.0	0-0	0.0	0-0	0.0
2013	Packers	0-0	0.0	1-1	100.0	1-1	100.0	0-0	0.0	0-0	0.0
2014	Packers	2-2	100.0	0-0	0.0	1-1	100.0	4-4	100.0	0-0	0.0
2015	Packers	0-0	0.0	2-2	100.0	1-1	100.0	1-1	100.0	0-0	0.0
2016	Packers	0-0	0.0	0-0	0.0	1-1	100.0	0-1	0.0	2-2	100.0
2019	Packers	0-0	0.0	0-0	0.0	0-0	0.0	0-0	0.0	0-0	0.0
2020	Packers	0-0	0.0	3-3	100.0	1-1	100.0	0-0	0.0	0-0	0.0
2021	Packers	0-0	0.0	0-0	0.0	1-2	50.0	0-0	0.0	0-0	0.0
NFL T	OTALS	2-2	100.0	9-9	100.0	11-12	91.7	7-8	87.5	2-4	50.0

SINGLE-GAME HIGHS: KICKER

Field Goals Made	5 vs. Minnesota Vikings, Sep 16, 2018 5 at Minnesota Vikings, Nov 22, 2015 1 more at 5.	PAT Attempts	7 vs. Chicago Bears, Nov 09, 2014 7 vs. Tennessee Titans, Dec 23, 2012 1 more at 7.
Field Goal Attempts	7 at Cincinnati Bengals, Oct 10, 2021 6 vs. Minnesota Vikings, Sep 16, 2018	Points	17 vs. Minnesota Vikings, Sep 16, 2018 16 at Minnesota Vikings, Nov 22, 2015
Longest Field Goals Made	58 at Minnesota Vikings, Oct 23, 2011		2 more at 16.
	57 at Detroit Lions, Dec 13, 2020 2 more at 57.	Special Teams Tackles	2 at Dallas Cowboys, Nov 29, 2007 1 at San Francisco 49ers, Sep 26, 2021
PATs Made	7 vs. Chicago Bears, Nov 09, 2014 7 vs. Tennessee Titans, Dec 23, 2012 1 more at 7.		25 more at 1.



- » Appeared in 14 games for the Packers last season, recording four catches for 35 yards (8.8 avg.) along with five tackles on special teams. 33
- Was signed by Green Bay on Sept. 28 off the Indianapolis Colts' practice squad.
- Played in eight games as a rookie for the Jacksonville Jaguars in 2020, seeing time primarily on special teams.
 Appeared in 48 games with 26 starts during his collegiate career (Connecticut, 2016-18; Georgia Tech, 2019), posting 64 catches for 648 yards (10.1 avg.) and eight TDs.
- Posted six TD receptions as a junior at Connecticut in 2018, tied for the second most in a season in school history by a tight end.
- Was a three-year starter at quarterback at Mepham High School (Bellmore, N.Y.), throwing for 1,092 yards and 13 TDs as a senior while rushing for 1,553 yards and 22 TDs.

2022 SEASON: At Minnesota (Sept. 11): Played 15 snaps on offense and 17 on special teams and posted a 3-yard reception.

TYLER DAVIS' NFL REGULAR-SEASON RECEIVING STATISTICS								
					REC	EIVING		
DATE	TEAM	GP	GS	NO.	YDS.	AVG.	LG	TD
2020	Jaguars	8	0	0	0	0.0	0	0
2021	Packers	14	0	4	35	8.8	22	0
2022	Packers	1	0	1	3	3.0	3	0
NFL TO	DTALS	23	0	5	38	7.6	22	0

TYLER DAVIS' NFL POSTSEASON RECEIVING STATISTICS

					REC	EIVING		
DATE	TEAM	GP	GS	NO.	YDS.	AVG.	LG	TD
2021	Packers	1	0	0	0	0.0	0	0
NFL T	OTALS	1	0	0	0	0.0	0	0

SINGLE-GAME HIGHS: RECEIVING

Receptions	2 vs. Minnesota Vikings, Jan 02, 2022 1 at Baltimore Ravens, Dec 19, 2021
	1 more at 1.
Receiving Yards	22 at Baltimore Ravens, Dec 19, 2021
	9 vs. Minnesota Vikings, Jan 02, 2022

Longest Recentions

Special Teams Tackles

22 at Baltimore Ravens, Dec 19, 2021 9 vs. Minnesota Vikings, Jan 02, 2022 1 at Detroit Lions, Jan 09, 2022 1 vs. Chicago Bears, Dec 12, 2021 ...3 more at 1.





Ht: 6-2 | Wt: 238 | Born: February 14, 1997 | NFL Games Played/Started: 19/3 | Acquired: D3-20

AT A GLANCE

- 33 Last name is pronounced duh-gwa-rah.
- 33
- Appeared in 16 games with two starts last season and had 25 receptions for 245 yards (9.8 avg.) and two TDs. Posted a career-long 62-yard TD catch last season in Week 18 at Detroit, the longest TD catch by a Green Bay TE since Tom Crabtree's 72-yard score vs. Arizona on Nov. 4, 2012. >>
- » Played in two games with one start as a rookie in 2020 and had one reception for 12 yards before sustaining a season-ending knee injury in Week 4 vs. Atlanta.
- Started the season opener in 2020, becoming just the second rookie TE to start for the Packers in Week 1 since the 1970 AFL-33
- Started the season opener in 2020, becoming just the second rookie TE to start for the Packers in Week 1 since the 1970 AFL-NFL merger (Richard Rodgers, 2014).
 Posted 1,117 receiving yards at the University of Cincinnati, joining Brent Celek (1,135 yards) as the only tight ends in school history to post 1,000-plus receiving yards, and 92 career receptions, the most by a TE in school annals.
 Was selected by the Packers in the third round (No. 94 overall), becoming the highest-drafted player from the University of Cincinnati since Chiefs TE Travis Kelce in 2013 (No. 61 overall).

2022 SEASON: At Minnesota (Sept. 11): Appeared on 15 plays on offense and 11 on special teams, posting two receptions for 28 yards (14.0 avg.), with both catches picking up first downs.

REGUL	AR-SEASC	ON CO	OMPARI	SON: RECEI	VING - CH	ICAGO BEA	RS			
DATE	OPP	W/L	GP/GS	REC	YDS.	AVG.	TD	LG	TGTS	YAC
10/17/21	GB @ CHI	W	Р	1	4	4.0	0	4	1	1
12/12/21	GB vs. CHI	W	Р	3	44	14.7	0	25	3	35
TOTALS		2/0	2/0	4	48	12.0	0	25	4	36

	. REGULAR-SEASON RECEIVING STATISTICS

						RECEIVING		
DATE	TEAM	GP	GS	NO.	YDS.	AVG.	LG	TD
2020	Packers	2	1	1	12	12.0	12	0
2021	Packers	16	2	25	245	9.8	62t	2
2022	Packers	1	0	2	28	14.0	15	0
NFL T	OTALS	19	3	28	285	10.2	62t	2

JOSIAH DEGUARA'S NFL POSTSEASON RECEIVING STATISTICS

						RECEIVING		
DATE	TEAM	GP	GS	NO.	YDS.	AVG.	LG	TD
2021	Packers	1	0	0	0	0.0	0	0
NFL T	DTALS	1	0	0	0	0.0	0	0

SINGLE-GAME HIGHS: RECEIVING

Receptions	3 at Detroit Lions, Jan 09, 2022
	3 at Baltimore Ravens, Dec 19, 2021
	1 more at 3.
Receiving Yards	66 at Detroit Lions, Jan 09, 2022
	44 vs. Chicago Bears, Dec 12, 2021
Receiving Average	22.0 at Detroit Lions, Jan 09, 2022
	14.7 vs. Chicago Bears, Dec 12, 2021

62t at Detroit Lions, Jan 09, 2022 Longest Receptions 25 vs. Chicago Bears. Dec 12, 2021 1 more at 25 Receiving TDs 1 at Detroit Lions Jan 09 2022 1 at Minnesota Vikings, Nov 21, 2021



Ht: 6-0 | Wt: 247 | Born: May 2, 1998 | NFL Games Played/Started: 29/2 | Acquired: D2-20

AT A GLANCE

- » Led the team with 803 rushing yards and a team-high five TDs on 187 carries (4.3 avg.) and added 34 receptions for 313 yards (9.2 avg.) and two TDs last season.
- Ranked No. 3 on the team with 1,116 yards from scrimmage in 2021, teaming with RB Aaron Jones (1,190) to become just the second RB duo in franchise history to both eclipse 1,100 yards from scrimmage in the same season (John 33 Brockington/MacArthur Lane in 1972)
- Brockington/MacArthur Lane in 1972).
 Posted a career-best 124 yards rushing and a career-high two TDs on 21 carries (5.9 avg.) in 2020 vs. Tennessee in Week 16, becoming the first rookie in franchise history to rush for 120-plus yards and two TDs in a game.
 Was a three-time All-Atlantic Coast Conference first-team selection and finished his career as Boston College's all-time leader in rushing yards (4,238), rushing touchdowns (38) and al-purpose yards (4,618).
 Was one of only two FBS players (Wisconsin RB Jonathan Taylor) to finish in the top 15 in the country in rushing yards per game each season from 2017-19.
 Earned third-team All-America recognition from The Associated Press as a junior in 2019 after rushing for a career-high 1,685 yards and tying his career best with 14 rushing TDs.

2022 SEASON: At Minnesota (Sept. 11): Rushed for 45 yards on 10 carries (4.5 avg.) and led the team with five receptions for 46 yards (9.2 avg.). It marked just his second career game with 45-plus rushing yards and 45-plus receiving yards (Week 10 vs. Seattle in 2021).

REGULAR-SEASON COMPARISON: RECEIVING/RUSHING - CHICAGO BEARS

					RU	SHING					RECI	EIVING			
DATE	OPP	W/L	GP/GS	NO.	YDS.	AVG.	LG	TD	NO.	YDS.	AVG.	LG	TD	TGTS	YAC
1/3/21	GB @ CHI	W	Р	1	3	3.0	3	0	0	0	0	0	0	0	0
10/17/21	GB @ CHI	W	Р	11	59	5.4	36	0	0	0	0	0	0	0	0
12/12/21	GB vs. CHI	W	Р	15	71	4.7	11	0	0	0	0	0	0	0	0
TOTALS		3/0	3/0	27	133	12	36	0	0	0	0	0	0	0	0

AJ DILLON'S NFL REGULAR-SEASON RUSHING/RECEIVING STATISTICS

					RUS	SHING				REC	EIVING		
DATE	TEAM	GP	GS	NO.	YDS.	AVG.	LG	TD	NO.	YDS.	AVG.	LG	TD
2020	Packers	11	0	46	242	5.3	30t	2	2	21	10.5	16	0
2021	Packers	17	2	187	803	4.3	36	5	34	313	9.2	50	2
2022	Packers	1	0	10	45	4.5	14	1	5	46	9.2	12	0
NFL TO	DTALS	29	2	243	1,090	4.5	36	8	41	380	9.3	50	2

AJ DILLON'S NFL POSTSEASON RUSHING/RECEIVING STATISTICS

					RUS	SHING				REC	EIVING		
DATE	TEAM	GP	GS	NO.	YDS.	AVG.	LG	NO.	YDS.	AVG.	LG	TD	
2020	Packers	2	0	9	44	4.9	9	1	13	13.0	13	0	
2021	Packers	1	0	7	25	3.6	6t	1	0	0	0.0	0	0
NFL T	OTALS	3	0	16	69	4.3	9	1	1	13	13.0	13	0

SINGLE-GAME HIGHS: RUSHING/RECEIVING

Rush Attempts	21 vs. Seattle Seahawks, Nov 14, 2021	Receiving Yards	62 vs. Seattle Seahawks, Nov 14, 2021
	21 vs. Tennessee Titans, Dec 27, 2020		49 at Cincinnati Bengals, Oct 10, 2021
Rushing Yards	124 vs. Tennessee Titans, Dec 27, 2020	Receiving Average	12.3 at Cincinnati Bengals, Oct 10, 2021
	81 vs. Pittsburgh Steelers, Oct 03, 2021		11.0 at Kansas City Chiefs, Nov 07, 2021
Rushing Average	5.9 vs. Tennessee Titans, Dec 27, 2020	Longest Receptions	50 vs. Seattle Seahawks, Nov 14, 2021
	5.8 at Kansas City Chiefs, Nov 07, 2021		24 at Cincinnati Bengals, Oct 10, 2021
Longest Runs	36 at Chicago Bears, Oct 17, 2021	Receiving TDs	1 vs. Los Angeles Rams, Nov 28, 2021
	30t vs. Tennessee Titans, Dec 27, 2020		1 at Cincinnati Bengals, Oct 10, 2021
Rushing TDs	2 vs. Minnesota Vikings, Jan 02, 2022	All-Purpose Yards	129 vs. Tennessee Titans, Dec 27, 2020
	2 vs. Seattle Seahawks, Nov 14, 2021		128 vs. Seattle Seahawks, Nov 14, 2021
	1 more at 2.	Most TDs	2 vs. Minnesota Vikings, Jan 02, 2022
Receptions	6 at Minnesota Vikings, Nov 21, 2021		2 vs. Seattle Seahawks, Nov 14, 2021
	5 at Minnesota Vikings, Sep 11, 2022		1 more at 2.
	1 more at 5.		

100-YARD RUSHING GAMES (1): REGULAR-SEASON

DATE	TEAM	ATT.	YDS.	AVG.	LG	TD
12/27/20	TITANS	21	124	5.9	30t	2



Ht: 6-2 | Wt: 204 | Born: April 13, 2000 | NFL Games Played/Started: 1/0 | Acquired: D4a-22

AT A GLANCE

- » Played in 45 games with 41 starts in four seasons with the Wolf Pack, finishing his career with 225 receptions for 3,322 yards (14.8 arg.) and 26 TDs.
 Finished his career ranked No. 4 in school history in receiving yards and tied for No. 5 in TD catches.
 Earned first-team All-Mountain West honors as a senior in 2021 after tying for the conference lead with 11 receiving TDs and
- ranking No. 2 in receiving yards per game (100.8). » Posted 19 receptions at Fresno State in 2021, tying the single-game school record set by WR Nate Burleson vs. Texas-El Paso
- in 2003.
- Led the Mountain West in receiving yards (1,002) as a junior in 2020 and was tied for the conference lead with nine TD catches. Among players with 50-plus catches, ranked No. 3 in the nation in yards per catch (17.3).
 Returned 37 punts for 463 yards (12.5 avg.) during his career, highlighted by an 80-yard return for a TD on his first collegiate
- touch
- » Was a two-time all-city selection at Thomas Jefferson High School (Los Angeles, Calif.), helping his team to a league title in three consecutive seasons.

2022 SEASON: At Minnesota (Sept. 11): Appeared on 35 plays on offense in his NFL debut, finishing with four catches for 37 yards (9.3 avg.).

ROMEO DOUBS' NFL REGULAR-SEASON RUSHING/RECEIVING STATISTICS

					REC	EIVING				RUS	SHING		
DATE	TEAM	GP	GS	NO.	YDS.	AVG.	LG	TD	NO.	YDS.	AVG.	LG	TD
2022	Packers	1	0	4	37	9.3	23	0	1	11	11.0	11	0
NFL T	OTALS	1	0	4	37	9.3	23	0	1	11	11.0	11	0

ROMEO DOUBS' NFL REGULAR-SEASON RETURN STATISTICS

			KICKOFF	FRETURNS	\$				PUNT RETI	JRNS		
DATE	TEAM	RET.	YDS.	AVG.	LG	TD	NO.	FC	YDS.	AVG.	LG	TD
2022	Packers	0	0	0.0	0	0	0	0	0	0.0	0	0
NFL TO	OTALS	0	0	0.0	0	0	0	0	0	0.0	0	0

SINGLE-GAME HIGHS: RUSHING/RECEIVING

Longest Runs	11 at Minnesota Vikings, Sep 11, 2022	Receiving Average	9.3 at Minnesota Vikings, Sep 11, 2022
Receptions	4 at Minnesota Vikings, Sep 11, 2022	Longest Receptions	23 at Minnesota Vikings, Sep 11, 2022
Receiving Yards	37 at Minnesota Vikings, Sep 11, 2022		9 at Minnesota Vikings, Sep 11, 2022
		All-Purpose Yards	48 at Minnesota Vikings, Sep 11, 2022



- » First name is pronounced rah-sool
- Mamed a Pro Bowl alternate in his first season with Green Bay (2021) after leading the team in interceptions (five) and finishing No. 2 in passes defensed (13), which were both career highs.
 His two INTs returned for touchdowns tied for the NFL lead in 2021, tied for fourth most in a season in team history and were
- the first two of his career.

- the first two of his career. I Last season he became only the second Packer in team history to post an INT return for a TD in back-to-back games (CB Herb Adderley, Sept. 19-26, 1965). Started a career-high 11 of 14 games played for the Carolina Panthers in 2020, posting a career-best 62 tackles (50 solo). Played for Philadelphia for three seasons after originally being drafted by the Eagles in the third round (No. 99 overall) of the 2017 NFL Draft out of West Virginia University, where he was named first-team All-Big 12 as a senior when he tied for the NPA of the three three the three th NCAA lead with eight INTs.

2022 SEASON: At Minnesota (Sept. 11): Appeared on 42 snaps, finishing with four tackles (all solo). Made a third-down stop for no gain on WR Justin Jefferson to force a field-goal attempt.

REGULAR-SEASON COMPARISON: DEFENSIVE - CHICAGO BEARS

				Т	ACKLES								I	AISC	
DATE	OPP	W/L	GP/GS	тот	SOLO	ASST	SACK	YDS.	INT	TFL	PD	QBH	TD	FF	FR
11/26/17	PHI vs. CHI	W	Р	2	2	0	0.0	0.0	0	0	2	0	0	0	0
11/3/19	PHI vs. CHI	W	Р	1	0	1	0.0	0.0	0	0	1	0	0	0	0
10/18/20	CAR vs. CHI	L	S	1	1	0	0.0	0.0	0	0	3	0	0	0	0
10/17/21	GB @ CHI	W	Р	5	5	0	0.0	0.0	0	0	0	0	0	0	0
12/12/21	GB vs. CHI	W	S	2	2	0	0.0	0.0	1	0	2	0	1	0	0
TOTALS		4/1	5/2	11	10	1	0.0	0.0	1	0	8	0	1	0	0

POSTSEASON COMPARISON: DEFENSIVE - CHICAGO BEARS

				1	ACKLES								I	AISC	
DATE	OPP	W/L	GP/GS	TOT	SOLO	ASST	SACK	YDS.	INT	TFL	PD	QBH	TD	FF	FR
1/6/19	PHI @ CHI	W	S	8	8	0	0.0	0.0	0	0	1	0	0	0	0
TOTALS		1/0	1/1	8	8	0	0.0	0.0	0	0	1	0	0	0	0

RASUL DOUGLAS' NFL REGULAR-SEASON DEFENSIVE STATISTICS

							TAC	KLES	5			IN	TERO	EPT	101	IS						ş	T		M	SC
YEAR	TEAM	GP	GS	TK	S	Α	TFL	YDS	SK	YDS	QBH	NO	YDS	LG	TD	PD	FF	FR	TD	YDS	TK	S /	\ FI	FF	S	Α
2017	Eagles	14	5	24	22	2	0	0	0.0	0.0	0	2	7	7	0	11	0	0	0	0	1	1) () (0 0	0
2018	Eagles	16	7	57	48	9	6	14	0.0	0.0	0	3	14	17	0	4	0	0	0	0	1	0 1) (0 0	0
2019	Eagles	16	6	35	24	11	3	5	0.0	0.0	1	0	0	0	0	10	0	0	0	0	0	0) () (0 0	0
2020	Panthers	14	11	62	50	12	1	1	0.0	0.0	0	0	0	0	0	9	0	0	0	0	0	00) () (0 0	0
2021	Packers	12	9	52	48	4	1	4	0.0	0.0	0	5	105	55t	2	13	1	0	0	0	5	4	() (0 0	0
2022	Packers	1	0	4	4	0	0	0	0.0	0.0	0	0	0	0	0	0	0	0	0	0	0	0) () (0 0	0
NFL TO	DTALS	73	38	234	196	38	11	24	0.0	0.0	1	10	126	55t	2	47	1	0	0	0	7	5 2	2 () () 0	0

RASUL DOUGLAS' NFL POSTSEASON DEFENSIVE STATISTICS

				_	_									_									_				
							- T/	ACKL	ES			IN	TERC	EPT	101	IS							S 1	Γ		MI	SC
YEAR	TEAM	GP	GS	ΤК	S	A	TFL	YDS	SK	YDS	QBH	NO	YDS	LG	TD	PD	FF	FR	TD	YDS	TK	S	Α	FF	FR	S	Α
2017	Eagles	3	0	0	0	0	0	0	0.0	0.0	0	0	0	0	0	0	0	0	0	0	0	0	0	0	0	0	0
2018	Eagles	2	2	10	10	0	0	0	0.0	0.0	0	0	0	0	0	1	0	0	0	0	0	0	0	0	0	0	0
2019	Eagles	1	0	0	0	0	0	0	0.0	0.0	0	0	0	0	0	0	0	0	0	0	0	0	0	0	0	0	0
2021	Packers	1	1	4	2	2	0	0	0.0	0.0	0	0	0	0	0	1	0	0	0	0	1	1	0	0	0	0	0
NFL TO	DTALS	7	3	14	12	2	0	0	0.0	0.0	0	0	0	0	0	2	0	0	0	0	1	1	0	0	0	0	0

Total Tackles	14 at Los Angeles Rams, Dec 16, 2018 9 at Arizona Cardinals, Oct 28, 2021 2 more at 9.	Tackles For Loss	2 vs. Detroit Lions, Sep 22, 2019 1 vs. Seattle Seahawks, Nov 14, 2021 8 more at 1.
Solo Tackles	11 at Los Angeles Rams, Dec 16, 2018 9 at Arizona Cardinals, Oct 28, 2021 1 more at 9.	Interceptions	2 vs. Cleveland Browns, Dec 25, 2021 1 vs. Chicago Bears, Dec 12, 2021 7 more at 1.
Passes Defensed	4 vs. Los Angeles Rams, Nov 28, 2021 3 vs. Chicago Bears, Oct 18, 2020 2 more at 3.	Interception Return Yards Special Teams Tackles	55 vs. Chicago Bears, Dec 12, 2021 33 vs. Los Angeles Rams, Nov 28, 2021 2 vs. Cleveland Browns, Dec 25, 2021
Forced Fumbles	1 vs. Washington Football Team, Oct 24, 2021		1 vs. Minnesota Vikings, Jan 02, 2022 4 more at 1.



- ast name is pronounced ee-nag-BAR-ee.
- » Played in 44 games with 21 starts in four seasons with the Gamecocks, finishing his career with 121 tackles (73 solo), 24
- Played in 44 games with 21 starts in four seasons with the Gamecocks, finishing his career with 121 tackles (/3 solo), 24 tackles for a loss, 15 sacks, 19 QB hurries, four passes defensed, four forced fumbles and a fumble recovery.
 Earned first-team All-Southeastern Conference honors and third-team All-America recognition from Pro Football Focus as a senior in 2021 after leading the team in tackles for a loss (seven), sacks (4½) and QB hurries (11).
 Posted a career-high six sacks in eight games as a junior in 2020 on his way to earning first-team All-SEC honors from the coaches and second-team recognition from The Associated Press.
 Selected by the Packers in the fifth round (No. 179 overall) of the 2022 NFL Draft, just the second defensive player out of the University of South Carolina to be picked by Green Bay (LE Ed Holler, 14th round in 163).
 Was named the Class AA Defensive Player of the Year and earned first-team all-state honors as a senior at Hapeville Charter Academy (Atlanta, Ga).
- Academy (Atlanta, Ga.).

2022 SEASON: At Minnesota (Sept. 11): Appeared on 10 plays on defense, where he registered two tackles (both solo), and one special teams play in his NFL debut.

KINGSLEY ENAGBARE'S NFL REGULAR-SEASON DEFENSIVE STATISTICS

						T	ACKL	.ES			IN	ITERC	EPT	101	S							ST	Г		MI	SC
YEAR	TEAM	GP	GS	TK	SA	TFL	YDS	SK	YDS	QBH	NO	YDS	LG	TD	PD	FF	FR	TD	YDS	ΤK	S	Α	FF	FR	S	A
2022	Packers	1	0	2	2 0	0	0	0.0	0.0	0	0	0	0	0	0	0	0	0	0	0	0	0	0	0	0	0
NFL TO	TALS	1	0	2	2 0	0	0	0.0	0.0	0	0	0	0	0	0	0	0	0	0	0	0	0	0	0	0	0

SINGLE-GAME HIGHS: DEFENSIVE

Total Tackles 2 at Minnesota Vikings, Sep 11, 2022 Solo Tackles

2 at Minnesota Vikings, Sep 11, 2022



- ²⁷ Appeared in 50 games with 30 starts in live seasons with the nurricanes, recording 60 tackles (c1 soils), eight tackles for a loss, three sacks, a pass defensed and a forced fumble.
 ²⁸ Started all 13 contests as a junior in 2019, finishing with career highs in tackles for a loss (3½) and sacks (three) as he helped Miami rank No. 17 in the nation in rushing defense (114.6 ypg) and No. 10 in yards allowed per carry (3.17 avg.).
 ²⁹ Selected by the Packers with the second of four picks in the seventh round (No. 234 overall) of the 2022 NFL Draft, a pick acquired from Denver along with a fifth-round selection (No. 179 overall) in exchange for Green Bay's fifth-round pick (No. 171 overall)
- overall).
- Became just the second defensive player from the University of Miami (Fla.) to be drafted by the Packers, joining LB Jonathan Garvin (seventh round in 2020).
 Earned first-team all-county recognition from the Sun-Sentinel as a senior at Dillard High School (Fort Lauderdale, Fla.).

2022 SEASON: At Minnesota (Sept. 11): Inactive (healthy scratch).



- » A sixth-year player out of Auburn University, was originally drafted by the Arizona Cardinals in the sixth round (No. 208 overall) in 2017
- » After two years with the Cardinals (2017-18), he played for the Philadelphia Eagles for two seasons (2019-20) and spent last season with the Jacksonville Jaguars (2021).
- Played in 56 games with six starts for the Cardinals, Eagles and Jaguars, registering 59 tackles (42 solo), two tackles for a loss, three passes defensed, two QB hits, a half-sack and an interception. He has posted 29 tackles on special teams, including a career-high 11 for the Eagles in 2020.

2022 SEASON: At Minnesota (Sept. 11): Played seven special teams snaps in his Green Bay debut.

RUDY FORD'S NFL REGULAR-SEASON DEFENSIVE STATISTICS

							TA	CKL	S			IN	TERC	EPT	TION	S							ST			MI	SC
YEAR	TEAM	GP	GS	TK	S	A	TFL	YDS	SK	YDS	QBH	NO	YDS		_	PD	FF	FR	TD	YDS	TK	S	A	FF	FR	_	
2017	Cardinals	10	0	0	0	0	0	0	0.0	0.0	0	0	0	0	0	0	0	0	0	0	5	5	0	0	0	0	0
2018	Cardinals	13	1	4	2	2	0	0	0.0	0.0	0	0	0	0	0	0	0	0	0	0	8	7	1	0	0	0	0
2019	Eagles	10	0	2	1	1	0	0	0.0	0.0	0	0	0	0	0	0	0	0	0	0	4	2	2	0	0	0	0
2020	Eagles	8	1	4	3	1	1	1	0.0	0.0	0	0	0	0	0	0	0	0	0	0	11	10	1	0	0	0	0
2021	Jaguars	15	4	50	37	13	1	1	0.5	2.5	2	1	8	8	0	3	0	0	0	0	3	2	1	0	0	0	0
NFL TO	DTALS	56	6	60	43	17	2	2	0.5	2.5	2	1	8	8	0	3	0	0	0	0	31	26	5	0	0	0	0

SINGLE-GAME HIGHS: DEFENSIVE

Total Tackles	7 vs. Buffalo Bills, Nov 07, 2021
	6 at Los Angeles Rams, Dec 05, 2021
Solo Tackles	6 vs. Buffalo Bills, Nov 07, 2021
	3 vs. Houston Texans, Dec 19, 2021
	7 more at 3.
Sacks	0.5 at Los Angeles Rams, Dec 05, 2021
Passes Defensed	3 vs. Buffalo Bills, Nov 07, 2021

Tackles For Loss

Interceptions Special Teams Tackles

1 at Los Angeles Rams, Dec 05, 2021 1 at Dallas Cowboys, Dec 27, 2020 1 vs. Buffalo Bills, Nov 07, 2021 Interception Return Yards 8 vs. Buffalo Bills, Nov 07, 2021 3 at Washington Football Team, Sep 13, 2020 2 at New York Giants, Nov 15, 2020 4 more at 2



Ht: 6-5 | Wt: 229 | Born: February 26, 1997 | NFL Games Played/Started: 9/0 | Acquired: FA-20

AT A GLANCE

- Signed to the 53-man roster on Nov. 16, 2021.
 Appeared in seven games in 2021, logging 11 tackles (six solo) and a sack.
 Spent his entire rookie season in 2020 on the Packers' practice squad, appearing in one contest.
 Was a gameday elevation to the active roster in Week 1, making his NFL debut at Minnesota (Sept. 13) and appeared on nine snaps on defense.
- Originally signed by Green Bay as an undrafted free agent on April 30, 2020.

2022 SEASON: At Minnesota (Sept. 11): Appeared on 16 plays on special teams and registered a tackle.

REGULAR-SEASON COMPARISON: DEFENSIVE - CHICAGO BEARS

				1	ACKLES								I	MISC	
DATE	OPP	W/L	GP/GS	TOT	SOLO	ASST	SACK	YDS.	INT	TFL	PD	QBH	TD	FF	FR
12/12/21	GB vs. CHI	W	Р	3	0	3	0.0	0.0	0	0	0	0	0	0	0
TOTALS		1/0	1/0	3	0	3	0.0	0.0	0	0	0	0	0	0	0

TIPA GALEAI'S NFL REGULAR-SEASON DEFENSIVE STATISTICS

							TACKL	ES			IN	ITERC	EPT	101	IS							ST			MI	SC
YEAR	TEAM	GP	GS	TK	S	A TFL	YDS	SK	YDS	QBH	NO	YDS	LG	TD	PD	FF	FR	TD	YDS	TK	S	Α	FF	FR	S	Α
2020	Packers	1	0	0	0) (0	0.0	0.0	0	0	0	0	0	0	0	0	0	0	0	0	0	0	0	0	0
2021	Packers	7	0	11	6	5 1	3	1.0	3.0	1	0	0	0	0	0	0	0	0	0	1	1	0	0	0	0	0
2022	Packers	1	0	0	0) (0	0.0	0.0	0	0	0	0	0	0	0	0	0	0	1	1	0	0	0	0	0
NFL T	OTALS	9	0	11	6	5 1	3	1.0	3.0	1	0	0	0	0	0	0	0	0	0	2	2	0	0	0	0	0

TIPA GALEAI'S NFL POSTSEASON DEFENSIVE STATISTICS

							TACK	LES			IN	ITERC	EPT		S							S 1			MI	SC
YEAR	TEAM	GP	GS	ΤK	S	A TI	FL YDS	SK	YDS																	
2021	Packers	1	0	0	0	0	0 (0.0	0.0	0	0	0														
NFL TO	DTALS	1	0	0	0	0	0 (0.0	0.0	0	0	0	0	0	0	0	0	0	0	0	0	0	0	0	0	0

SINGLE-GAME HIGHS: DEFENSIVE

Total Tackles	3 vs. Chicago Bears, Dec 12, 2021
	3 at Minnesota Vikings, Nov 21, 2021
Solo Tackles	2 vs. Cleveland Browns, Dec 25, 2021
	2 at Minnesota Vikings, Nov 21, 2021
Sacks	1.0 vs. Cleveland Browns, Dec 25, 2021

Tackles For Loss Special Teams Tackles 1 vs. Cleveland Browns, Dec 25, 2021 1 vs. Minnesota Vikings, Jan 02, 2022





Ht: 6-4 | Wt: 257 | Born: July 28, 1999 | NFL Games Played/Started: 25/1 | Acquired: D7b-20

AT A GLANCE

- Played in 16 games with one start in 2021, posting 19 tackles (15 solo), 1½ sacks, a tackle for a loss and five QB hits.
 Played in eight contests for the Packers as a rookie in 2020, recording five tackles (two solo).
- Selected by the Packers with the second of two selections in the seventh round (No. 242 overall) of the 2020

» NFL Draft, a pick obtained from Baltimore in 2018 in exchange for RB Ty Montgomery.
» Appeared in 38 games with 24 starts at defensive end during his three seasons at the University of Miami (Fla.), recording 106 tackles (46 solo), 29 tackles for a loss, 12½ sacks, four fumble recoveries, four forced fumbles and five passes defensed.

2022 SEASON: At Minnesota (Sept. 11): Played 12 snaps on defense and 10 snaps on special teams.

REGULAR-SEASON COMPARISON: DEFENSIVE - CHICAGO BEARS

				1	ACKLES								Ν	AISC	
DATE	OPP	W/L	GP/GS	тот	SOLO	ASST	SACK	YDS.	INT	TFL	PD	QBH	TD	FF	FR
10/17/21	GB @ CHI	W	Р	2	2	0	1.0	4.0	0	1	0	0	0	0	0
TOTALS		1/0	1/0	2	2	0	1.0	4.0	0	1	0	0	0	0	0

JONATHAN GARVIN'S NFL REGULAR-SEASON DEFENSIVE STATISTICS

							T	ACKL	ES			IN	TERC	EPT	101	IS							S 1	1		MI	SC
YEAR	TEAM	GP	GS	TK	S	A	TFL	YDS	SK	YDS	QBH	NO	YDS	LG	TD	PD	FF	FR	TD	YDS	ТΚ	S	Α	FF	FR	S	Α
2020	Packers	8	0	5	2	3	0	0	0.0	0.0	0	0	0	0	0	0	0	0	0	0	0	0	0	0	0	0	0
2021	Packers	16	1	19	15	4	1	4	1.5	7.5	5	0	0	0	0	0	0	0	0	0	0	0	0	0	0	0	0
2022	Packers	1	0	0	0	0	0	0	0.0	0.0	0	0	0	0	0	0	0	0	0	0	0	0	0	0	0	0	0
NFL T	OTALS	25	1	24	17	7	1	4	1.5	7.5	5	0	0	0	0	0	0	0	0	0	0	0	0	0	0	0	0

SINGLE-GAME HIGHS: DEFENSIVE

Total Tackles	6 at Detroit Lions, Jan 09, 2022
	3 vs. Seattle Seahawks, Nov 14, 2021
	1 more at 3.
Solo Tackles	4 at Detroit Lions, Jan 09, 2022
	3 vs. Seattle Seahawks, Nov 14, 2021

Sacks Tackles For Loss 1.0 at Chicago Bears, Oct 17, 2021 0.5 at San Francisco 49ers, Sep 26, 2021 1 at Chicago Bears, Oct 17, 2021



Ht: 6-5 | Wt: 277 | Born: December 3, 1997 | NFL Games Played/Started: 48/21 | Acquired: D1a-19

AT A GLANCE

- » Among NFL linebackers, ranks No. 3 in QB hits (39), No. 6 in pressures (84) and No. 8 in sacks (141/2) over the last two seasons (2020-21), according to TruMedia.
- » In 2021, teamed with Preston Smith to become just the second linebacker duo in team history (since 1982) to both register nine-plus sacks in the same season (Preston Smith and Za'Darius Smith in 2019).
- » Led the team with 28 QB hits (No. 7 in the NFL) in 2021 and finished No. 5 among NFL LBs with 53 QB pressures according to NFL Next Gen Stats.
- Finished No. 2 on the team with five sacks and tied for No. 2 on the team with 11 QB hits in 2020. Also appeared in both postseason contests, finishing with 1½ sacks (No. 2 on the team) and three QB hits (tied for No. 1 on the team).
 Earned first-team All-Big Ten recognition from the league's coaches as a sophomore and as a junior at the University of
- Michigan, also earning second-team honors from The Associated Press in both of those seasons.

2022 SEASON: At Minnesota (Sept. 11): Finished No. 3 on the team with seven tackles (three solo), while also recording a tackle for a loss, two QB hits and a sack, bringing QB Kirk Cousins down for a loss of 8 yards on third-and-7 in the first quarter. Dating back to 2021, he has six sacks and eight tackles for a loss in his last five games, including the postseason.

REGULAR-SEASON COMPARISON: DEFENSIVE - CHICAGO BEARS

					ACKLES	-			-					MISC	
					ACKLES									MISC	
DATE	OPP	W/L	GP/GS	TOT	SOLO	ASST	SACK	YDS.	INT	TFL	PD	QBH	TD	FF	FR
9/5/19	GB @ CHI	W	Р	0	0	0	0.0	0.0	0	0	0	1	0	0	0
12/15/19	GB vs. CHI	W	Р	3	3	0	1.0	6.0	0	1	0	1	0	0	0
1/3/21	GB @ CHI	W	Р	6	3	3	0.0	0.0	0	1	0	0	0	0	1
10/17/21	GB @ CHI	W	S	4	3	1	0.0	0.0	0	0	0	1	0	0	0
12/12/21	GB vs. CHI	W	S	3	1	2	0.0	0.0	0	0	0	0	0	0	1
TOTALS		5/0	5/2	16	10	6	1.0	6.0	0	2	0	3	0	0	2

RASHAN GARY'S NFL REGULAR-SEASON DEFENSIVE STATISTICS

							T.	ACKL	.ES			IN	TERC	EPT	101	IS						- 8	ST		MI	SC
YEAR	TEAM	GP	GS	TK	S	A	TFL	YDS	SK	YDS	QBH	NO	YDS	LG	TD	PD	FF	FR	TD	YDS	ТΚ	s I	\ FF	FR	S	Α
2019	Packers	16	0	30	14	16	3	16	2.0	13.0	7	0	0	0	0	0	0	1	0	0	0	0) (0 (0	0
2020	Packers	15	4	35	19	16	5	27	5.0	31.0	11	0	0	0	0	1	0	1	0	1	0	0 0) (0 (0	0
2021	Packers	16	16	47	27	20	8	52	9.5	71.0	28	0	0	0	0	0	2	1	0	0	0	0) (0 0	0	0
2022	Packers	1	1	7	3	4	1	8	1.0	8.0	2	0	0	0	0	0	0	0	0	0	0	0) (0 0	0	0
NFL T	DTALS	48	21	119	63	56	17	103	17.5	123.0	48	0	0	0	0	1	2	3	0	1	0	0) () 0	0	0

ASHAN GARY'S NFL POSTSEASON DEFENSIVE STATISTICS

							T/	ACKL	ES			IN	TERC	EPT		S							ST			MI	SC
YEAR	TEAM	GP	GS	TK	S	A T	TFL	YDS	SK	YDS	QBH	NO	YDS	LG	TD	PD	FF	FR	TD	YDS	TK	S	A	FF	FR	S	Α
2019	Packers	2	0	2	0	2	0	0	0.0	0.0	0	0	0	0	0	0	0	0	0	0	0	0	0	0	0	0	0
2020	Packers	2	0	5	3	2	1	4	1.5	8.5	3	0	0	0	0	0	0	0	0	0	0	0	0	0	0	0	0
2021	Packers	1	1	4	4	0	3	10	2.0	10.0	3	0	0	0	0	0	0	0	0	0	0	0	0	0	0	0	0
NFL T	OTALS	5	1	11	7	4	4	14	3.5	18.5	6	0	0	0	0	0	0	0	0	0	0	0	0	0	0	0	0

Total Tackles	7 at Minnesota Vikings, Sep 11, 2022	Forced Fumbles	1 vs. Los Angeles Rams, Nov 28, 2021					
	7 vs. Washington Football Team, Oct 24, 2021		1 vs. Washington Football Team, Oct 24,					
Solo Tackles	4 vs. Pittsburgh Steelers, Oct 03, 2021		2021					
	3 at Minnesota Vikings, Sep 11, 2022	Fumble Recoveries	1 vs. Chicago Bears, Dec 12, 2021					
	8 more at 3.		1 at Chicago Bears, Jan 03, 2021					
Sacks	2.0 vs. Cleveland Browns, Dec 25, 2021		1 more at 1.					
	2.0 vs. Washington Football Team, Oct 24, 2021	Tackles For Loss	2 vs. Minnesota Vikings, Jan 02, 2022					
Passes Defensed	1 at Indianapolis Colts, Nov 22, 2020		2 vs. Cleveland Browns, Dec 25, 2021					
	· · · · · · · · · · · · · · · · · · ·	Longest Opponent's Fumble Return 1 at Chicago Bears, Jan 03, 202						



- » Appeared in five games as a reserve, was inactive for three games and dressed but did not play in nine contests for the Packers in 2021
- » Spent the first five weeks of the 2020 regular season on the Packers' practice squad before being placed on injured reserve-
- Was selected by the Packers with the second of three picks in the sixth round (No. 208 overall) of the 2020 NFL Draft.
 Started 49 games at center over four years at Oregon, earning second-team All-Pacific-12 honors from *The Associated Press* his final two seasons and honorable mention from the conference's coaches all four seasons.

2022 SEASON: At Minnesota (Sept. 11): Made his first NFL start, opening at RG and playing all 61 snaps. Helped the Packers rack up 111 rushing yards on just 18 carries (6.2 avg.).

		JAKE HANSON'S NFL REGULAR-SEASON STATISTICS
--	--	---

DATE	TEAM	GP	GS
2021	Packers	5	0
2022	Packers	1	1
NFL T	DTALS	6	1



- » Last name is pronounced john charles.
- Played in 14 games as a rookie in 2021 as a reserve and posted two tackles (both solo) on defense and six tackles on special teams, the fourth most on the team.
- In four years as an active player (2017-20), helped Appalachian State go 42-10 with four bowl wins and three Sun Belt Conference championships.
- Named a first-team All-American by the Walter Camp Football Foundation, second-team All-American by Sporting News and Pro Football Focus College and third-team All-American by Phil Steele's College Football after leading the nation with 17 passes defensed in 2020.
- Passes defensed in 2020.
 Also earned first-team All-Sun Belt honors, was named PFF's Sun Belt Player of the Year and was a semifinalist for the Bednarik Award (nation's top defender) and the Thorpe Award (nation's top defensive back) as a senior.

2022 SEASON: At Minnesota (Sept. 11): Inactive (healthy scratch).

SHEMAR JEAN-CHARLES' NFL REGULAR-SEASON DEFENSIVE STATISTICS

						1	ACKL	.ES			IN	ITERC	EPT	101	S							S 1	Г		MI	SC
YEAR	TEAM	GP	GS	TK	SA	TFL	YDS	SK	YDS	QBH	NO	YDS	LG	TD	PD	FF	FR	TD	YDS	ΤK	S	A	FF	FR	S	A
2021	Packers	14	0	2	2 0	0	0	0.0	0.0	0	0	0	0	0	0	0	0	0	0	6	3	3	0	0	0	0
NFL TO	TALS	14	0	2	2 0	0	0	0.0	0.0	0	0	0	0	0	0	0	0	0	0	6	3	3	0	0	0	0

SHEMAR JEAN-CHARLES' NFL POSTSEASON DEFENSIVE STATISTICS

						T	ACKL	.ES			IN	ITERC	EPT	101	S							S 1	ſ		MI	SC
YEAR TEAM	GP	GS	ΤK	S	Α	TFL	YDS	SK	YDS	QBH	NO	YDS	LG	TD	PD	FF	FR	TD	YDS	TK	S	Α	FF	FR	S	A
2021 Packe	s 1	0	0	0	0	0	0	0.0	0.0	0	0	0	0	0	0	0	0	0	0	0	0	0	0	0	0	0
NFL TOTALS	1	0	0	0	0	0	0	0.0	0.0	0	0	0	0	0	0	0	0	0	0	0	0	0	0	0	0	0

SINGLE-GAME HIGHS: DEFENSIVE

Total Tackles 1 vs. Minnesota Vikings, Jan 02, 2022 1 vs. Pittsburgh Steelers, Oct 03, 2021 Solo Tackles 1 vs. Minnesota Vikings, Jan 02, 2022

1 vs. Minnesota Vikings, Jan 02, 2022
 1 vs. Pittsburgh Steelers, Oct 03, 2021

Special Teams Tackles

1 at Baltimore Ravens, Dec 19, 2021 1 vs. Chicago Bears, Dec 12, 2021 ...4 more at 1.



Ht: 6-5 | Wt: 311 | Born: December 26, 1995 | NFL Games Played/Started: 40/38 | Acquired: D2-19

AT A GLANCE

- Appeared in 40 games with 38 starts in his first three seasons and started games at four different positions on the line (26 at LG, eight at LT, three at C, one at RT). »
- 33 Started at LT in all eight games he appeared in last season (Weeks 1-2, 6-11) before sustaining a season-ending knee injury at Minnesota in Week 11.
- Minimesoia in Week 11.
 Was selected to his first career Pro Bowl in 2020, becoming just the third offensive lineman in team history to be named to the Pro Bowl within his first two seasons in the NFL (Derel Teteak, 1952; Charley Brock, 1940).
 Started games at three different positions in 2020 (12 at LG, three at C, one at RT), becoming the first Green Bay offensive lineman to start a game at guard, center and tackle in the same season since the 1970 AFL-NFL merger.
 Was part of a line that allowed one sack or zero sacks in a league-best 13 games in 2020, tied for the most in a season in team history (2024).
- history (2004).
- Was named to the PFWA All-Rookie team in 2019, only the second Packers guard to be selected since 1974 (Daryn Colledge, 2006), after appearing in all 16 games with 14 starts at LG.
 Selected by the Packers in the second round (No. 44 overall) of the 2019 NFL Draft out of Mississippi State, where he opened games at four different spots on the line (26 at C, five at LT, two at LG, one at RT).

2022 SEASON: At Minnesota (Sept. 11): Inactive (knee/pec).

ELGTON JENKINS' NFL REGULAR-SEASON STATISTICS

DATE	TEAM	GP	GS
2019	Packers	16	14
2020	Packers	16	16
2021	Packers	8	8
NFL TO	DTALS	40	38

ELG	ON JENI	KINS' NFL	. POS	TSEASON STATISTICS
DATE	TEAM	GP	GS	
2019	Packers	2	2	
2020	Packers	2	2	
NFL T	DTALS	4	4	



Ht: 5-9 | Wt: 208 | Born: December 2, 1994 | NFL Games Played/Started: 70/58 | Acquired: D5b-17

AT A GLANCE

- » Became just the third player in NFL history to post 4,000-plus rushing yards (4,163) and 40-plus rushing TDs (41) with an average of 5.00-plus yards per carry (5.06) in their first five seasons (2017-21), joining RB Jim Brown (1957-61) and FB Jim Tavlor (1958-62)
- 33 Among RBs with 750-plus career carries, ranks No. 6 in league history and No. 1 in team annals with an average of 5.09 yards per carry
- Was one of only two players in the NFL (Titans RB Derrick Henry) to post 1,000-plus yards from scrimmage and 10-plus scrimmage TDs each of the last three seasons (2019-21). » Joins Taylor (1960-64) and WR Sterling Sharpe (1992-94) as the only players in team history with 1,000-plus yards from
- scrimmage and 10-plus scrimmage TDs in three-plus straight seasons. » Ranks No. 4 in franchise history in rushing yards (4,212) and rushing TDs (41). » His 41 career rushing TDs from 2017-21 were the second most in team history by a player in his first five seasons in the NFL.

- (Taylor, 52).
 Ranked No. 4 in the league in rushing yards with a career-high 1,104 yards and nine TDs on 201 carries (5.49 avg.) in 2020, setting a single-season franchise mark for yards per carry (min. 200 att.) as he surpassed Taylor's mark of 5.42 yards per carry in 1962 (272-1.474)
- Was tied for the NFL lead in rushing TDs (16) in 2019, the second most in team history behind only Taylor (19 in 1962), and was tied for the league lead with 19 total TDs, which tied for the second most in franchise annals behind only RB Ahman Green (20 in 2003).

2022 SEASON: At Minnesota (Sept. 11): Led the team with 49 rushing yards on just five carries (9.8 avg.), including a 29-yard run early in the third quarter. Brought his career rushing total to 4,212 yards as he moved past Tony Canadeo (4,197) for No. 4 on the team's all-time rushing list. Added three receptions for 27 yards (9.0 avg.).

REGULAR-SEASON COMPARISON: RECEIVING/RUSHING - CHICAGO BEARS

					RU				REC	EIVING					
DATE	OPP	W/L	GP/GS	NO.	YDS.	AVG.	LG	TD	NO.	YDS.	AVG.	LG	TD	TGTS	YAC
9/28/17	GB vs. CHI	W	Р	13	49	3.8	11	1	0	0	0	0	0	0	0
11/12/17	GB @ CHI	W	S	3	12	4.0	6	0	1	0	0.0	0	0	1	2
12/16/18	GB @ CHI	L	S	4	8	2.0	3	0	0	0	0	0	0	0	0
9/5/19	GB @ CHI	W	S	13	39	3.0	9	0	1	0	0.0	0	0	1	1
12/15/19	GB vs. CHI	W	S	13	51	3.9	21t	2	0	0	0	0	0	0	0
11/29/20	GB vs. CHI	W	S	17	90	5.3	16	0	1	0	0.0	0	0	2	3
1/3/21	GB @ CHI	W	S	11	42	3.8	10	1	4	43	10.8	17	0	5	52
10/17/21	GB @ CHI	W	S	13	76	5.8	28	0	4	34	8.5	12t	1	4	42
12/12/21	GB vs. CHI	W	S	5	35	7.0	15	1	3	30	10.0	23t	1	3	14
TOTALS		8/1	9/8	92	402	35	28	5	14	107	7.6	23t	2	16	114

AARON JONES' NFL REGULAR-SEASON RUSHING/RECEIVING STATISTICS

					RUS	SHING				REC	EIVING		
DATE	TEAM	GP	GS	NO.	YDS.	AVG.	LG	TD	NO.	YDS.	AVG.	LG	TD
2017	Packers	12	4	81	448	5.5	46t	4	9	22	2.4	9	0
2018	Packers	12	8	133	728	5.5	67	8	26	206	7.9	24t	1
2019	Packers	16	16	236	1,084	4.6	56t	16	49	474	9.7	67t	3
2020	Packers	14	14	201	1,104	5.5	77t	9	47	355	7.6	30	2
2021	Packers	15	15	171	799	4.7	57	4	52	391	7.5	26	6
2022	Packers	1	1	5	49	9.8	29	0	3	27	9.0	22	0
NFL TO	DTALS	70	58	827	4,212	5.1	77t	41	186	1,475	7.9	67t	12

AARON JONES' NFL POSTSEASON RUSHING/RECEIVING STATISTICS

					RUS	SHING				REC	EIVING		
DATE	TEAM	GP	GS	NO.	YDS.	AVG.	LG	TD	NO.	YDS.	AVG.	LG	TD
2019	Packers	2	2	33	118	3.6	23	3	6	31	5.2	9t	1
2020	Packers	2	2	20	126	6.3	60	1	5	21	4.2	14	0
2021	Packers	1	1	12	41	3.4	14	0	9	129	14.3	75	0
NFL TO	DTALS	5	5	65	285	4.4	60	4	20	181	9.1	75	1

SINGLE-GAME HIGHS: RUSHING/RECEIVING

Rush Attempts	25 at Detroit Lions, Dec 29, 2019	Receiving Average	22.7 at Kansas City Chiefs, Oct 27, 2019
	23 at Minnesota Vikings, Dec 23, 2019		17.0 vs. Pittsburgh Steelers, Oct 03, 2021
	1 more at 23.		1 more at 17.0.
Rushing Yards	168 vs. Detroit Lions, Sep 20, 2020	Longest Receptions	67t at Kansas City Chiefs, Oct 27, 2019
÷	154 at Minnesota Vikings, Dec 23, 2019	• •	50 at Kansas City Chiefs, Oct 27, 2019
Longest Runs	77t vs. Philadelphia Eagles, Dec 06, 2020	Receiving TDs	3 vs. Detroit Lions, Sep 20, 2021
	75t vs. Detroit Lions, Sep 20, 2020		2 at Kansas City Chiefs, Oct 27, 2019
Rushing TDs	4 at Dallas Cowboys, Oct 06, 2019	All-Purpose Yards	236 vs. Detroit Lions, Sep 20, 2020
	3 vs. Carolina Panthers, Nov 10, 2019		226 at Kansas City Chiefs, Oct 27, 2019
Receptions	7 at Arizona Cardinals, Oct 28, 2021	Most TDs	4 vs. Detroit Lions, Sep 20, 2021
	7 at Kansas City Chiefs, Oct 27, 2019		4 at Dallas Cowboys, Oct 06, 2019
	1 more at 7.		

Receiving Yards 159 at Kansas City Chiefs, Oct 27, 2019 75 at Dallas Cowboys, Oct 06, 2019

100-YARD RECEIVING GAMES (1): REGULAR-SEASON

DATE	TEAM	NO.	YDS.	AVG.	LG	TD
10/27/19	at Chiefs	7	159	22.7	67t	2
100-YAI	RD RUSHING G	AMES (12): REG	ULAR-SEASON			
DATE	TEAM	ATT.	YDS.	AVG.	LG	TD
10/08/17	at Cowboys	19	125	6.6	22	1
10/22/17	SAINTS	17	131	7.7	46t	1
11/11/18	DOLPHINS	15	145	9.7	67	2
09/15/19	VIKINGS	23	116	5.0	15	1
10/06/19	at Cowboys	19	107	5.6	18t	4
12/08/19	COMMANDER S	16	134	8.4	42	1
12/23/19	at Vikings	23	154	6.7	56t	2
12/29/19	at Lions	25	100	4.0	14	0
09/20/20	LIONS	18	168	9.3	75t	2
12/06/20	EAGLES	15	130	8.7	77t	1
12/19/20	PANTHERS	20	145	7.3	46	1
10/10/21	at Bengals	14	103	7.4	57	0
100-YA	RD RECEIVING	GAMES (1): POS	STSEASON			
DATE	TEAM	NO.	YDS.	AVG.	LG	TD
01/22/22	49ERS	9	129	14.3	75	0



Ht: 6-5 | Wt: 227 | Born: December 11, 1995 | NFL Games Played/Started: 42/25 | Acquired: FA-18 (PS-Jax.)

AT A GLANCE

- Was one of only five players in the NFL (WRs A.J. Brown, Mike Evans, Terry McClaurin and DK Metcalf) to post 30-plus catches, 450-plus receiving yards and three-plus receiving TDs and average 12.5-plus yards per catch each of the last three seasons (2019-21).
- » Played in 15 game's with a career-high 13 starts in 2021 and posted career bests in receptions (40), receiving yards (513) and receiving TDs (eight)

- receiving TDs (eight). Posted all eight of his receiving TDs in Weeks 6-18 last season, tied for No. 5 in the NFL over that span. Registered 34 receptions for 554 yards on third down over the past three seasons, an average of 16.3 yards per catch that ranks No. 6 in the NFL among players with 30-plus third-down catches. Ranked No. 2 on the team in receiving yards in 2019 with 477 yards and three TDs on 35 receptions (13.6 avg.), with all of his catches coming in the final 11 contests. Entered the NFL as an undrated tree agent with the Jacksonville Jaguars in May 2018, spending the first 15 weeks of that season on Jacksonville's practice squad before being signed to Green Bay's active roster on Dec. 18, 2018. Appeared in 48 games with 45 starts at lowa State and finished his career as the school's all-time leader in receptions (241), receiving yards (3,360) and 100-yard receiving games (12).

2022 SEASON: At Minnesota (Sept. 11): Inactive (ankle).

REGULAR-SEASON COMPARISON: RECEIVING - CHICAGO BEARS

DATE	OPP	W/L	GP/GS	REC	YDS.	AVG.	TD	LG	TGTS	YAC
12/15/19	GB vs. CHI	W	Р	2	14	7.0	0	10	3	4
11/29/20	GB vs. CHI	W	S	4	23	5.8	1	8	6	19
1/3/21	GB @ CHI	W	S	2	17	8.5	0	14	4	15
10/17/21	GB @ CHI	W	S	3	27	9.0	1	13	5	10
12/12/21	GB vs. CHI	W	S	6	75	12.5	1	32	7	23
TOTALS		5/0	5/4	17	156	9.2	3	32	25	71

ALLEN LAZARD'S NFL REGULAR-SEASON RUSHING/RECEIVING STATISTICS

					RECI	EIVING				RUS	SHING		
DATE	TEAM	GP	GS	NO.	YDS.	AVG.	LG	TD	NO.	YDS.	AVG.	LG	TD
2018	Packers	1	0	1	7	7.0	7	0	0	0	0.0	0	0
2019	Packers	16	3	35	477	13.6	43	3	1	21	21.0	21	0
2020	Packers	10	9	33	451	13.7	72	3	2	17	8.5	19	0
2021	Packers	15	13	40	513	12.8	42	8	3	32	10.7	14	0
NFL T	DTALS	42	25	109	1,448	13.3	72	14	6	70	11.7	21	0

ALLEN LAZARD'S NFL POSTSEASON RECEIVING STATISTICS

					REC	EIVING		
DATE	TEAM	GP	GS	NO.	YDS.	AVG.	LG	TD
2019	Packers	2	2	3	36	12.0	19	0
2020	Packers	2	1	7	158	22.6	58t	1
2021	Packers	1	1	1	6	6.0	6	0
NFL T	OTALS	5	4	11	200	18.2	58t	1

SINGLE-GAME HIGHS: RUSHING/RECEIVING

Rush Attempts	1 vs. Cleveland Browns, Dec 25, 2021 1 at Baltimore Ravens, Dec 19, 2021	Receiving Average	34.3 at New York Giants, Dec 01, 2019 24.3 at New Orleans Saints, Sep 27, 2020
	4 more at 1.	Longest Receptions	72 at New Orleans Saints, Sep 27, 2020
Rushing Yards	21 at San Francisco 49ers, Nov 24, 2019		48 at New Orleans Saints, Sep 27, 2020
	19 at Minnesota Vikings, Sep 13, 2020	Receiving TDs	2 at Detroit Lions, Jan 09, 2022
Longest Runs	21 at San Francisco 49ers, Nov 24, 2019 19 at Minnesota Vikings, Sep 13, 2020		1 vs. Minnesota Vikings, Jan 02, 2022 11 more at 1.
Receptions	6 vs. Minnesota Vikings, Jan 02, 2022 6 vs. Chicago Bears, Dec 12, 2021	All-Purpose Yards	144 at New Orleans Saints, Sep 27, 2020 103 at New York Giants, Dec 01, 2019
	1 more at 6.	Most TDs	2 at Detroit Lions, Jan 09, 2022
Receiving Yards	146 at New Orleans Saints, Sep 27, 2020 103 at New York Giants, Dec 01, 2019		1 vs. Minnesota Vikings, Jan 02, 2022 11 more at 1.

100-YAI	RD RECEIVI	NG GAMES (2): RI	EGULAR-SEASON	1		
DATE	TEAM	NO.	YDS.	AVG.	LG	TD
12/01/19	at Giants	3	103	34.3	43	1
09/27/20	at Saints	6	146	24.3	72	1



Ht: 5-10 | Wt: 195 | Born: August 8, 1994 | NFL Games Played/Started: 43/1 | Acquired: FA-22

AT A GLANCE

- » A fourth-year player out of Utah State, was originally signed by the Oakland Raiders as an undrafted free agent in 2018.
 » After spending most of his rookie season on the Raiders' practice squad, he was promoted to the active roster for the final two
- games. » From 2018-21, Leavitt played in 42 games with one start for Oakland/Las Vegas, registering 32 tackles (16 solo), four passes defensed and a fumble recovery on defense while totaling 24 tackles and a fumble recovery on special teams. He also appeared in a postseason contest for the Raiders, recording two tackles (one solo) on defense.
- In 2021, Leavitt made his first career start on defense and led the Raiders with a career-high 12 tackles on special teams.

2022 SEASON: At Minnesota (Sept. 11): Appeared on 16 plays on special teams in his Green Bay debut.

DALLIN LEAVITT'S NFL REGULAR-SEASON DEFENSIVE STATISTICS

			TACKLES INTERCEPTIONS											ST				MIS	SC								
YEAR	TEAM	GP	GS	TK	S	A	TFL	YDS	SK	YDS	QBH	NO	YDS	LG	TD	PD	FF	FR	TD	YDS	TK	S	A	FF	FR	S	A
2018	Raiders	2	0	0	0	0	0	0	0.0	0.0	0	0	0	0	0	0	0	0	0	0	1	0	1	0	0	0	0
2019	Raiders	15	0	2	2	0	0	0	0.0	0.0	0	0	0	0	0	0	0	0	0	0	8	4	4	0	0	0	0
2020	Raiders	9	0	7	2	5	0	0	0.0	0.0	0	0	0	0	0	2	0	0	0	0	3	2	1	0	0	0	0
2021	Raiders	16	1	23	12	11	0	0	0.0	0.0	0	0	0	0	0	2	0	1	0	30	12	5	7	0	1	0	0
2022	Packers	1	0	0	0	0	0	0	0.0	0.0	0	0	0	0	0	0	0	0	0	0	0	0	0	0	0	0	0
NFL T	DTALS	43	1	32	16	16	0	0	0.0	0.0	0	0	0	0	0	4	0	1	0	30	24	11	13	0	1	0	0

DALLIN LEAVITT'S NFL POSTSEASON DEFENSIVE STATISTICS

						TACK	LES			IN	ITERC	EPT	101	S							ST			MI	SC
YEAR TEAM	GP	GS	ΤK	S	AT	FL YDS	SK	YDS	QBH	NO	YDS	LG	TD	PD	FF	FR	TD	YDS	ΤK	S	Α	FF	FR	S	Α
2021 Raider	s 1	0	2	1	1	0 0	0.0	0.0	0	0	0	0	0	0	0	0	0	0	0	0	0	0	0	0	0
NFL TOTALS	1	0	2	1	1	0 0	0.0	0.0	0	0	0	0	0	0	0	0	0	0	0	0	0	0	0	0	0

SINGLE-GAME HIGHS: DEFENSIVE

Total Tackles	5 vs. Kansas City Chiefs, Nov 14, 2021
	5 vs. Philadelphia Eagles, Oct 24, 2021
Solo Tackles	5 vs. Kansas City Chiefs, Nov 14, 2021
	3 vs. Philadelphia Eagles, Oct 24, 2021
Passes Defensed	1 at Cleveland Browns, Dec 20, 2021
	1 at Pittsburgh Steelers, Sep 19, 2021
	2 more at 1.
Fumble Recoveries	1 vs. Cincinnati Bengals, Nov 21, 2021

SINGLE-GAME HIGHS - POSTSEASON: DEFENSIVE

Total Tackles 2 at Cincinnati Bengals, Jan 15, 2022

Solo Tackles

Special Teams Tackles

1 at Cincinnati Bengals, Jan 15, 2022

3 at Denver Broncos, Oct 17, 2021

2 vs. Chicago Bears, Oct 10, 20212 more at 2. Special Teams Fumble Recoveries 1 at New York Giants, Nov 07, 2021 Longest Opponent's Fumble Return 30 vs. Cincinnati Bengals, Nov 21, 2021



Ht: 6-6 | Wt: 267 | Born: May 19, 1984 | NFL Games Played/Started: 235/205 | Acquired: FA-18

AT A GLANCE

- » Is one of only three tight ends in NFL history (Tony Gonzalez, Jason Witten) to start 200-plus regular-season games (205) and post 400-plus receptions (426).
- Has played in 235 career regular-season games, tied for No. 4 among tight ends in league history.
 Has appeared in 15-plus regular-season games in 13 of his 16 seasons in the league. Is one of only four TEs in NFL history to
- do so in 13-plus seasons (Gonzalez, Witten, Howard Cross)
- do so in 13-plus seasons (Gonzalez, Witten, Howard Cross).
 » Finished his career with the Jacksonville Jaguars (2006-17) ranked No. 3 in team history in receiving yards (4,502), receptions (375) and qames played (170) and No. 2 in receiving TDs (3).
 » Was named to the Pro Bowl in 2010, the first tight end in Jaguars history to be honored, after posting career highs in receptions (58), receiving yards (700) and receiving TDs (3).
 » Ranked No. 1 among NFL tight ends with an average of 16.2 yards per catch in 2009, the top mark by an NFL tight end (min. 32 rec.) since Jaguars TE Ernest Wilford registered a 16.6-yard average in 2005.
 » Helped block for the top four single-season rushing-yardage totals in franchise history (2006-07, 2010, 2017).
 » In 2017, helped the Jaguars lead the league in rushing (141.4 ypg) for the first time in franchise history.
 » Won the Mackey Award in 2005, given to the nation's top tight end, after catching 59 passes for 741 yards (12.6 avg.) and 10 TDs as a senior at UCLA. Is the only tight end in school history to be selected in the first round of the NFL Draft.

2022 SEASON: At Minnesota (Sept. 11): Started and played 23 snaps on offense, helping clear the way for the Packers to rush for 111 yards on just 18 carries (6.2 avg.).

REGULAR-SEASON COMPARISON: RECEIVING - CHICAGO BEARS

DATE	OPP	W/L	GP/GS	REC	YDS.	AVG.	TD	LG	TGTS	YAC
12/7/08	JAX @ CHI	L	S	4	43	10.8	0	27	0	0
10/7/12	JAX vs. CHI	L	S	5	24	4.8	0	14	7	10
10/16/16	JAX @ CHI	W	S	0	0	0	0	0	1	0
9/5/19	GB @ CHI	W	S	2	14	7.0	0	9	3	8
12/15/19	GB vs. CHI	W	S	1	6	6.0	0	6	1	6
11/29/20	GB vs. CHI	W	S	2	16	8.0	1	11	4	13
1/3/21	GB @ CHI	W	S	1	9	9.0	0	9	1	7
10/17/21	GB @ CHI	W	S	2	17	8.5	0	9	2	12
12/12/21	GB vs. CHI	W	S	4	51	12.8	0	20	4	25
TOTALS		7/2	9/9	21	180	8.6	1	27	23	81

MARCEDES LEWIS' NFL REGULAR-SEASON RECEIVING STATISTICS

						RECEIVING		
DATE	TEAM	GP	GS	NO.	YDS.	AVG.	LG	TD
2006	Jaguars	15	3	13	126	9.7	31	1
2007	Jaguars	16	16	37	391	10.6	25	2
2008	Jaguars	16	16	41	489	11.9	30t	2
2009	Jaguars	15	15	32	518	16.2	47	2
2010	Jaguars	16	16	58	700	12.1	42t	10
2011	Jaguars	15	15	39	460	11.8	62	0
2012	Jaguars	16	15	52	540	10.4	26	4
2013	Jaguars	11	11	25	359	14.4	41	4
2014	Jaguars	8	8	18	206	11.4	63t	2
2015	Jaguars	16	16	16	226	14.1	45	0
2016	Jaguars	10	10	20	169	8.5	37	1
2017	Jaguars	16	16	24	318	13.3	37	5
2018	Packers	16	4	3	39	13.0	30	0
2019	Packers	16	11	15	156	10.4	25	1
2020	Packers	15	15	10	107	10.7	36	3
2021	Packers	17	17	23	214	9.3	23	0
2022	Packers	1	1	0	0	0.0	0	0
NFL T	DTALS	235	205	426	5,018	11.8	63t	37

MARCEDES LEWIS' NFL POSTSEASON RECEIVING STATISTICS

						RECEIVING		
DATE	TEAM	GP	GS	NO.	YDS.	AVG.	LG	TD
2007	Jaguars	2	2	6	90	15.0	34	0
2017	Jaguars	3	3	4	21	5.3	16	1
2019	Packers	2	2	2	14	7.0	11	0
2020	Packers	2	2	3	28	9.3	14	0
2021	Packers	1	1	1	0	0.0	0	0
NFL T	OTALS	10	10	16	153	9.6	34	1

SINGLE-GAME HIGHS: RECEIVING Receptions 7 at Tennessee Titans, Dec 30, 2012 7 at Cleveland Browns, Nov 20, 2011 Longest Receptions 62 vs. Tampa Bay Buccaneers, Dec 11, 2011 Receiving Yards 103 at Tennessee Titans, Dec 30, 2012 77 vs. Tampa Bay Buccaneers, Dec 11, 2011 Receiving TDs 23 3t Indianapolis Colts, Dec 29, 2013 23 3 vs. Buffalo Bills, Nov 22, 2009 Breceiving Average

100-YAI	RD RECEIVIN	IG GAMES (1): RI	EGULAR-SEASON	I		
DATE	TEAM	NO.	YDS.	AVG.	LG	TD
12/30/12	at Titans	7	103	14.7	25	0



- » Played in six games with one start last season, completing 36 of 62 passes (58.1 pct.) for 411 yards with two TDs and three INTs (68.7 rating)
- Was inactive (third QB) for all 16 games and both postseason contests as a rookie in 2020 33
- Was inactive (third QB) for all 16 games and both postseason contests as a rookie in 2020.
 Became just the fifth Utah State player in school history to be selected in the first round of the NFL draft, joining Bill Munson (L.A. Rams, 1964, No. 7 overall) as the only QBs in school history to be picked in the first round.
 Finished his career at Utah State tanked No. 2 in school history to be picked in the first round.
 Finished his career at Utah State ranked No. 2 in school history in passing yards (8,600), completions (689) and attempts (1,125), tied for No. 1 in TD passes (60), and No. 3 in completion percentage (61.2) despite playing just three seasons.
 Earned honorable mention All-Mountain West recognition as a junior in 2019 after setting a single-season school record with 293 completions and posting 3,402 passing yards, the second most in a season in school history.
 As a sophomore in 2018, set Utah State single-season records for TD passes (32), passing yards (3,567) and 300-yard nassing name (season).
- passing games (seven).
- 2022 SEASON: At Minnesota (Sept. 11): Took over at QB for the final series with the Packers trailing, 23-7, and connected on 4 of 5

JORDAN LOVE'S NFL REGULAR-SEASON PASSING/RUSHING STATISTICS

								PASS	SING							RUS	SHING		
DATE	TEAM	GP	GS	ATT.	CMP.	PCT.	YDS	AVG.	TD	INT.	LG	SK	LST	RATE	NO.	YDS.	AVG.	LG	TD
2021	Packers	6	1	62	36	58.1	411	6.6	2	3	62t	3	23	68.7	12	27	2.3	10	0
2022	Packers	1	0	5	4	80.0	65	13.0	0	0	25	0	0	118.8	0	0	0.0	0	0
TOTAL	S	7	1	67	40	59.7	476	7.1	2	3	62t	3	23	72.7	12	27	2.3	10	0

SINGLE-GAME HIGHS: QUARTERBACK

passes (80.0 pct.) for 65 yards (118.8 rating).

Pass Attempts	34 at Kansas City Chiefs, Nov 07, 2021 17 at Detroit Lions, Jan 09, 2022	Completion Percentage	58.8 at Detroit Lions, Jan 09, 2022 55.9 at Kansas City Chiefs, Nov 07, 2021
Pass Completions	19 at Kansas City Chiefs, Nov 07, 2021	Passer Rating	118.8 at Minnesota Vikings, Sep 11, 2022
Yards Passing	10 at Detroit Lions, Jan 09, 2022 190 at Kansas City Chiefs, Nov 07, 2021	Rush Attempts	102.1 at New Orleans Saints, Sep 12, 2021 5 at Kansas City Chiefs, Nov 07, 2021
ratuo r acomg	134 at Detroit Lions, Jan 09, 2022		3 vs. Detroit Lions, Sep 20, 2021
TD Passes	1 at Detroit Lions, Jan 09, 2022 1 at Kansas City Chiefs, Nov 07, 2021	Rushing Yards	23 at Kansas City Chiefs, Nov 07, 2021 9 vs. Minnesota Vikings, Jan 02, 2022
Long Passes	62t at Detroit Lions, Jan 09, 2022 35 at Kansas City Chiefs, Nov 07, 2021 1 more at 35.	Longest Runs	10 vs. Minnesota Vikings, Jan 02, 2022 8 at Kansas City Chiefs, Nov 07, 2021



Ht: 6-6 | Wt: 296 | Born: June 9, 1994 | NFL Games Played/Started: 97/69 | Acquired: D4b-16

AT A GLANCE

- * Has only missed one game (Week 12 of 2016) in his first six seasons. Ranks No. 2 on the Packers in regular-season games played (96) and No. 6 in starts (68) from 2016-21. Joins K Mason Crosby as the only Packers to play in all 81 regular-season games since 2017.
- » His 96 games played were tied for No. 2 in the NFL among defensive linemen from 2016-21, trailing only Ndamukong Suh (97).
- Was No. 2 among Packers defensive linemen in sacks (15) from 2016-21.
 Set or tied career highs in sacks (five), QB hits (nine) and passes defensed (four) in 2021.
 Has appeared in eight postseason contests with five starts,
- recording 18 tackles (seven solo).

2022 SEASON: At Minnesota (Sept. 11): Started and played 44 snaps, finishing with three tackles (two solo) and two QB hits.

REGULAR-SEASON COMPARISON: DEFENSIVE - CHICAGO BEARS

			T	ACKLES								I	AISC	
DATE OPP	W/L	GP/GS	TOT	SOLO	ASST	SACK	YDS.	INT	TFL	PD	QBH	TD	FF	FR
12/18/16 GB @ C	HI W	Р	2	0	2	0.0	0.0	0	0	0	0	0	0	0
9/28/17 GB vs. 0	CHI W	S	1	0	1	0.0	0.0	0	0	0	0	0	0	0
11/12/17 GB@C	HI W	S	1	0	1	0.0	0.0	0	0	0	0	0	0	0
9/9/18 GB vs. 0	CHI W	Р	1	1	0	0.0	0.0	0	1	0	0	0	0	0
12/16/18 GB@C	HI L	S	5	2	3	0.0	0.0	0	0	0	0	0	1	1
9/5/19 GB @ C	HI W	S	4	1	3	0.0	0.0	0	0	0	1	0	0	0
12/15/19 GB vs. 0	CHI W	S	1	0	1	0.0	0.0	1	0	1	0	0	0	0
11/29/20 GB vs. (CHI W	S	1	0	1	0.0	0.0	0	0	0	0	0	0	0
1/3/21 GB @ C	HI W	S	5	2	3	0.0	0.0	0	0	0	0	0	0	0
10/17/21 GB@C	HI W	S	5	4	1	1.0	10.0	0	1	0	1	0	0	0
12/12/21 GB vs. 0	CHI W	S	3	1	2	0.0	0.0	0	0	0	1	0	0	0
TOTALS	10/1	11/9	29	11	18	1.0	10.0	1	2	1	3	0	1	1

DEA	N LOWRY	'S NFL RE	GUL	AR	-SI	EAS	ON	I DE	FEN	SIVE	ST.	AT	ISTI	CS	5											
				_			TA	CKLE	S			IN	TERC	EPT	101	IS						S	Т		MI	SC
YEAR	TEAM	GP	GS	ГК	S	Α	TFL	YDS	SK	YDS	QBH	NO	YDS	LG	TD	PD	FF	FR	TD	YDS	TK	S A	FF	FR	S	Α
2016	Packers	15	0	14	8	6	3	20	2.0	19.0	2	0	0	0	0	1	0	0	0	0	0	00	0	0	0	0
2017	Packers	16	11	34	22	12	5	28	2.0	21.0	5	0	0	0	0	2	0	1	1	62	0	00	0	0	0	0
2018	Packers	16	8	57	39	18	6	27	3.0	23.0	4	0	0	0	0	4	1	1	0	0	0	00	0	0	0	0
2019	Packers	16	16	62	33	29	5	2	0.0	0.0	9	1	7	7	0	2	0	1	0	0	0	00	0	0	0	0
2020	Packers	16	16	36	14	22	2	19	3.0	19.0	4	0	0	0	0	2	0	0	0	0	0	00	0	0	0	0
2021	Packers	17	17	42	24	18	5	40	5.0	42.0	9	0	0	0	0	4	0	1	0	0	0	00	0	0	0	0
2022	Packers	1	1	3	2	1	0	0	0.0	0.0	2	0	0	0	0	0	0	0	0	0	0	00	0	0	0	0
NFL TO	OTALS	97	69 2	48 1	42	106	26	136	15.0	124.0	35	1	7	7	0	15	1	4	1	62	0	0 0	0	0	0	0

DEAN	I LOWR	Y'S NFL PC	DST	SE,	AS	60	N D	EFE	NSI	VE :	STA	TIS	TIC	S													
							T	ACKL	ES			IN	TERC	EPT	TION	S							ST			MIS	SC
YEAR	TEAM	GP	GS	TK	S	A	TFL	YDS	SK	YDS	QBH	NO	YDS	LG	TD	PD	FF	FR	TD	YDS	ΤK	S	A	FF	FR	S	Α
2016	Packers	3	0	2	1	1	0	0	0.0	0.0	0	0	0	0	0	0	0	0	0	0	0	0	0	0	0	0	0
2019	Packers	2	2	5	2	3	0	0	0.0	0.0	0	0	0	0	0	0	0	0	0	0	0	0	0	0	0	0	0
2020	Packers	2	2	7	3	4	0	0	0.0	0.0	0	0	0	0	0	0	0	0	0	0	0	0	0	0	0	0	0
2021	Packers	1	1	4	1	3	0	0	0.0	0.0	0	0	0	0	0	1	0	0	0	0	0	0	0	0	0	0	0
NFL TO	DTALS	8	5	18	7	11	0	0	0.0	0.0	0	0	0	0	0	1	0	0	0	0	0	0	0	0	0	0	0

SINGLE-GAME HIGHS: DEFENSIVE Total Tackles 9 vs. Denver Broncos, Sep 22, 2019

9 vs. Denver Broncos, Sep 22, 2019 7 at Minnesota Vikings, Dec 23, 2019	Fumble Recoveries	1 vs. Washington Football Team, Oct 24, 2021 1 vs. Minnesota Vikings, Sep 15, 2019
6 vs. Miami Dolphins, Nov 11, 2018		2 more at 1.
5 vs. Denver Broncos, Sep 22, 2019	Tackles For Loss	3 vs. Denver Broncos, Sep 22, 2019
1.0 at Detroit Lions, Jan 09, 2022		2 at Detroit Lions, Jan 09, 2022
1.0 vs. Cleveland Browns, Dec 25, 2021		2 more at 2.
11 more at 1.0.	Interceptions	1 vs. Chicago Bears, Dec 15, 2019
2 at Cincinnati Bengals, Oct 10, 2021	Interception Return Yards	7 vs. Chicago Bears, Dec 15, 2019
2 vs. Detroit Lions, Dec 30, 2018		-
1 at Chicago Bears, Dec 16, 2018		
	7 at Minnesota Vikings, Dec 23, 2019 6 vs. Miami Dolphins, Nov 11, 2018 5 vs. Denver Broncos, Sep 22, 2019 1.0 at Detroit Lions, Jan 09, 2022 1.0 vs. Cleveland Browns, Dec 25, 2021 11 more at 1.0. 2 at Cincinnati Bengals, Oct 10, 2021 2 vs. Detroit Lions, Dec 30, 2018	7 at Minnesota Vikings, Dec 23, 2019 6 vs. Miami Dolphins, Nov 11, 2018 5 vs. Deriver Broncos, Sep 22, 2019 1.0 at Detroit Lions, Jan 09, 2022 1.0 vs. Cleveland Browns, Dec 25, 2021 11 more at 1.0. 2 at Cincinnati Bengals, Oct 10, 2021 vs. Detroit Lions, Jac 30, 2018



- » Played in 13 games as a rookie and registered two tackles on special teams while also appearing in the postseason contest, where he recorded a special teams tackle.
- » Earned second-team All-Atlantic Coast Conference honors in 2020 after ranking No. 5 in the nation and No. 2 in the ACC with a career-best 107 tackles (54 solo).
- » According to Stathead.com, was one of three players in the FBS to post at least 100 tackles (107), three sacks (three) and six tackles for a loss (6½) in 2020.
- A two-way performer at linebacker and running back who played for his dad, head coach Stevenson McDuffie, at Bennett High School in Buffalo, N.Y. Was a three-time captain and finished with school records for single-season tackles (161), single-game tackles (29), career touchdowns (70) and career rushing yards (5,529).

2022 SEASON: At Minnesota (Sept. 11): Appeared on six snaps on defense, posting a solo tackle, and 16 snaps on special teams.

ISAIAH MCDUFFIE'S NFL REGULAR-SEASON DEFENSIVE STATISTICS

						1	ACKL	ES			IN	TERC	EPT		S							S 1			MI	SC
YEAR	TEAM	GP	GS	ТΚ	SA	TFL	YDS	SK	YDS	QBH	NO	YDS	LG	TD	PD	FF	FR	TD	YDS	ТΚ	S	Α	FF	FR	S	Α
2021	Packers	13	0	0	0 0	0	0	0.0	0.0	0	0	0	0	0	0	0	0	0	0	2	0	2	0	0	0	0
2022	Packers	1	0	1	1 (0	0	0.0	0.0	0	0	0	0	0	0	0	0	0	0	0	0	0	0	0	0	0
NFL T	OTALS	14	0	1	1 (0	0	0.0	0.0	0	0	0	0	0	0	0	0	0	0	2	0	2	0	0	0	0

ISAIAH MCDUFFIE'S NFL POSTSEASON DEFENSIVE STATISTICS

								1	ACKL	.ES			IN	ITERC	EPT	101	S							S 1			MI	SC
YEAR	TEAM	G	Р	GS	ΤK	18	S A	TFL	YDS	SK	YDS			YDS														
2021	Packers		1	0	0	0	0 0	0	0	0.0	0.0	0	0	0	0	0	0	0	0	0	0	1	1	0	0	0	0	0
NFL TO	DTALS		1	0	0	() 0	0	0	0.0	0.0	0	0	0	0	0	0	0	0	0	0	1	1	0	0	0	0	0

SINGLE-GAME HIGHS: DEFENSIVE

Special Teams Tackles

2 vs. Los Angeles Rams, Nov 28, 2021



Ht: 6-5 | Wt: 310 | Born: July 16, 1998 | NFL Games Played/Started: 7/7 | Acquired: D2-21

AT A GLANCE

- » Started at center in all six games he appeared in as a rookie last season, missing 10 contests due to a knee injury and one due to a finger injury. Joined Corey Linsley (2014) as the only rookies to start at center for the Packers in the season opener since the 1970 AFL-NFL
- 33 merger.
- Played in 31 games in three years (2018-20) at Ohio State and started his final 21 contests at center for the Buckeyes. 33
- Played in 31 games in three years (2018-20) at Ohio State and started his final 21 contests at center for the Buckeyes.
 Was a part of teams that only lost one game each season he played, won three Big Ten titles with an overall record of 23-1, appeared in back-to-back College Football Playoffs for the first time in school history (2019-20), finished in the top three in the final poll by The Associated Press all three years and won a Rose Bowl (2018) and Sugar Bowl (2020).
 In 2020, was a team captain, was named second-team All-American by Sporting News and first-team All-Big Ten by the coaches, and was a Rimington Trophy finalist, an award given to the nation's best center.
 Part of a 2019 line that blocked for RB J.K. Dobins, who set a single-season school record for rushing yards (2,049), and QB Justin Fields, who was a Heisman Trophy finalist after finishing No. 3 in the nation with 51 total TDs.

2022 SEASON: At Minnesota (Sept. 11): Started at C and played all 61 snaps, helping the Packers rack up 111 rushing yards on just 18 carries (6.2 avg.).

JOSH MYERS' NFL REGULAR-SEASON STATISTICS

DATE	TEAM	GP	GS
2021	Packers	6	6
2022	Packers	1	1
NFL TO	OTALS	7	7

JOSH	I MYERS	' NFL POS	STSE/	ASON STATISTICS
_				
DATE	TEAM	GP	GS	
2021	Packers	1	1	
NFL T	DTALS	1	1	



- » Appeared in all 17 games with 16 starts at right guard last season, the most starts by a rookie guard for the Packers since the 1970 AFL-NFL merger.
- Started in the season opener at New Orleans last season, becoming just the third Green Bay rookie to start at right guard in Week 1 since the 1970 AFL-NFL merger (William Whitticker, 2005; Tony Moll, 2006).
 Played in 43 games over four seasons at Mississippi, starting the final 22 games in his last two seasons.
 Started all 10 games at RT in 2020 and helped Mississippi reach the Outback Bowl, its first bowl appearance since the 2015
- season.
- In 2019, started all 12 games at LG and allowed just one sack on 416 pass blocks.

2022 SEASON: At Minnesota (Sept. 11): Made his first career start at RT, appearing on all 61 snaps and helping the Packers rack up 111 rushing yards on just 18 carries (6.2 avg.).

ROY	CE NEWN	IAN'S NFL	. REG	GULAR-SEASON STATISTICS
DATE	TEAM	GP	GS	
2021	Packers	17	16	
2022	Packers	1	1	
NFL T	OTALS	18	17	

ROYCE NEWMAN'S NFL POSTSEASON STATISTICS



- » First name rhymes with Josh and last name is pronounced NY-man.
- » Played in all 17 games with eight starts at left tackle last season (Weeks 3-5, 12, 14-17).
- » Helped the Packers go 8-0 in the eight games he started last season as Green Bay averaged 395.3 yards per game and 31.9 points per game in those eight contests.
- » Appeared in all 16 regular-season games and both playoff contests in 2020, seeing limited action on offense and special teams.
- » Was inactive for three games (Weeks 13-15) in 2019 before being placed on injured reserve (elbow) on Dec. 21. Spent the first
- Played in 45 games with 32 starts over four seasons at Virginia Tech, lining up as a starter at left tackle for two seasons (2016-17) before moving to right tackle for his senior season in 2018.

2022 SEASON: At Minnesota (Sept. 11): Started at LT and played all 61 snaps, helping the Packers rack up 111 rushing yards on just 18 carries (6.2 avg.).

YOSH	I NIJMAN	I'S NFL R	REGUL	AR-SEASON STATISTICS
DATE	TEAM	GP	GS	
2020	Packers	16	0	
2021	Packers	17	8	
2022	Packers	1	1	
NFL TO	DTALS	34	9	

YOS		N'S NFL P	OSTS	EASON STATISTICS
DATE	TEAM	GP	GS	
2020	Packers	2	0	
2021	Packers	1	0	
NFL TO	DTALS	3	0	



- » First name is pronounced KEY-shawn.
- » The former undrafted free agent spent the first three years of his career (2019-21) with the Oakland/Las Vegas Raiders, appearing in 40 games with two starts.
- Has registered 20 tackles (15 solo), two QB hits and a pass defensed on defense while posting 18 tackles on special teams.
 Led the Raiders and finished No. 5 in the league among rookies with a career-best nine special teams tackles in 2019.
 Played two years at the University of South Carolina after transferring from Arizona Western College (Yuma, Ariz.), where he
- earned second-team All-America honors.

2022 SEASON: At Minnesota (Sept. 11): Appeared on one snap on defense, where he recorded a solo tackle, and 13 special teams snaps in his Green Bay debut.

(EISEAN NIXON'S NFL REGULAR-SEASON DEFENSIVE STATISTICS

							T	ACKL	ES			IN	TERC	EPT	ION	S							ST			MI	SC
YEAR	TEAM	GP	GS	TK	S	Α	TFL	YDS	SK	YDS	QBH	NO	YDS	LG	TD	PD	FF	FR	TD	YDS	ТΚ	S	Α	FF	FR	S	Α
2019	Raiders	14	0	3	3	0	0	0	0.0	0.0	0	0	0	0	0	1	0	0	0	0	9	9	0	0	0	0	0
2020	Raiders	15	1	9	6	3	0	0	0.0	0.0	1	0	0	0	0	0	0	0	0	0	5	3	2	0	0	0	0
2021	Raiders	11	1	8	6	2	0	0	0.0	0.0	1	0	0	0	0	0	0	0	0	0	4	1	3	0	0	0	0
2022	Packers	1	0	1	1	0	0	0	0.0	0.0	0	0	0	0	0	0	0	0	0	0	0	0	0	0	0	0	0
NFL TO	DTALS	41	2	21	16	5	0	0	0.0	0.0	2	0	0	0	0	1	0	0	0	0	18	13	5	0	0	0	0

KEISEAN NIXON'S NFL POSTSEASON DEFENSIVE STATISTICS

						1	ACKL	.ES			IN	ITERC	EPT	101	S							S 1	ſ		MI	SC
YEAR	TEAM	GP	GS	TK	S A	TFL	YDS	SK	YDS	QBH	NO	YDS	LG	TD	PD	FF	FR	TD	YDS	TK	S	Α	FF	FR	S	A
2021	Raiders	1	0	0	0 0	0	0	0.0	0.0	0	0	0	0	0	0	0	0	0	0	2	0	2	0	0	0	0
NFL TO	DTALS	1	0	0	0 0	0	0	0.0	0.0	0	0	0	0	0	0	0	0	0	0	2	0	2	0	0	0	0

SINGLE-GAME HIGHS: DEFENSIVE

- 4 at Cleveland Browns, Dec 20, 2021 3 vs. Denver Broncos, Dec 26, 2021
- Total Tackles Solo Tackles
- ...1 more at 3. 3 vs. Denver Broncos, Dec 26, 2021
- 3 at Cleveland Browns, Dec 20, 2021 ...1 more at 3.

Passes Defensed Special Teams Tackles 1 at Los Angeles Chargers, Dec 22, 2019 3 at Los Angeles Chargers, Dec 22, 2019 2 vs. Washington Football Team, Dec 05, 2021 ...2 more at 2.



» Signed with the Packers as an unrestricted free agent on March 18, 2022, after spending his first eight NFL seasons (2014-21) with the Chicago Bears. 33

- Finished his career in Chicago ranked No. 1 in franchise history in punting average (45.1) and net punting average (since Prinside in source in concept ranker no. This nations entery in porting arrange (no.1) and not porting arrange (no.2) in the printing arrange
- Huber (129 each).
- Was selected by the Bears in the sixth round (No. 191 overall) of the 2014 NFL Draft, the first punter to be drafted by Chicago since Todd Sauerbrun in 1995. »
- Earned second-team All-America honors from USA Today as a graduate senior at the University of Miami (Fla.) in 2012 after ranking No. 2 in the country with a school-record average of 47.1 yards per punt.

2022 SEASON: At Minnesota (Sept. 11): Punted four times, finishing with a 44.8-yard average (43.0-yard net average) while placing three of four inside the 20 with a long of 53 yards.

PAT	O'DONNE	ELL'S N	FL REG	ULAR-SI	EASON	PUNTI	NG STA	TISTICS					
						OPP.		NET					
DATE	TEAM	GP	NO.	YDS.	AVG.	RET.	YDS.	YDS.	AVG.	TB	IN20	LG	BK
2014	Bears	16	71	3,107	43.8	31	335	2,712	37.7	3	20	61	1
2015	Bears	15	70	3,097	44.2	25	197	2,820	39.7	4	28	72	1
2016	Bears	16	68	2,994	44.0	18	282	2,612	38.4	5	24	67	0
2017	Bears	16	87	4,087	47.0	40	512	3,455	39.7	6	27	69	0
2018	Bears	16	62	2,791	45.0	19	150	2,501	39.7	7	28	65	1
2019	Bears	16	80	3,586	44.8	35	247	3,299	40.7	2	26	75	1
2020	Bears	16	64	2,924	45.7	25	294	2,530	39.5	5	28	64	0
2021	Bears	17	62	2,865	46.2	34	375	2,390	38.5	5	19	72	0
2022	Packers	1	4	179	44.8	1	7	172	43.0	0	3	53	0
NFL T	DTALS	129	568	25,630	45.1	228	2,399	22,491	39.3	37	203	75	4

PAT O'DONNELL'S NFL POSTSEASON PUNTING STATISTICS

						OPP.		NET					
DATE	TEAM	GP	NO.	YDS.	AVG.	RET.	YDS.	YDS.	AVG.	TB	IN20	LG	BK
2018	Bears	1	6	243	40.5	1	-1	244	40.7	0	4	49	0
2020	Bears	1	7	281	40.1	3	22	259	37.0	0	2	49	0
NFL T	OTALS	2	13	524	40.3	4	21	503	38.7	0	6	49	0

SINGLE-GAME HIGHS: PUNTER

Punts	10 at Seattle Seahawks, Sep 27, 2015	Net Punting Avg	56.0 vs. Green Bay Packers, Sep 13, 2015
	9 vs. Detroit Lions, Nov 10, 2019		51.5 at Minnesota Vikings, Dec 29, 2019
	2 more at 9.	Longest Punts	75 at Denver Broncos, Sep 15, 2019
Gross Punting Yards	477 at Seattle Seahawks, Sep 27, 2015		72 vs. Minnesota Vikings, Dec 20, 2021
	420 at Baltimore Ravens, Oct 15, 2017		2 more at 72.
Gross Punting Avg	57.4 at Denver Broncos, Sep 15, 2019	Inside the 20	4 vs. Dallas Cowboys, Dec 05, 2019
	56.7 at Cleveland Browns, Sep 26, 2021		4 vs. Los Angeles Rams, Dec 09, 2018
Net Punting Yards	384 at Seattle Seahawks, Sep 27, 2015		3 more at 4.
	360 vs. Detroit Lions, Nov 10, 2019	Special Teams Tackles	1 at Tampa Bay Buccaneers, Oct 24, 2021
			1 at Washington Redskins, Sep 23, 2019
			5 more at 1.



- » First name is pronounced JAIR-in.
- Joins the Packers after spending last season with the Kansas City Chiefs (2021) and the first five years of his career with the Seattle Seahawks (2016-20).
 Was one of four NFL players listed as a DT on Stathead.com to record more than one sack in each season from 2016-21
- (Fletcher Cox, Javon Hargrave, Sheldon Rankins). » Since entering the league in 2016, ranks No. 6 in QB hits (70) and No. 7 in sacks (24½) among players listed as a defensive
- tackle on Stathead.com.
- Binished No. 2 on the Seahawks with a career-high 10½ sacks in 2018, the third-most sacks by a defensive tackle in a single-season in team history (Hall of Famers Cortez Kennedy, John Randle). Also set a career high with 50 tackles (34 solo).
 During his four college seasons, was part of teams at East Mississippi Community College and the University of Alabama that combined for a 46-5 record, including an NJCAA championship and an FBS national championship.

2022 SEASON: At Minnesota (Sept. 11): Started and played 42 snaps, finishing with four tackles (three solo), including a tackle for a loss. Brought down RB Alexander Mattison for a 1-yard loss on a fourth-quarter run.

REGULAR-SEASON COMPARISON: DEFENSIVE - CHICAGO BEARS

				1	ACKLES								I	AISC	
DATE	OPP	W/L	GP/GS	TOT	SOLO	ASST	SACK	YDS.	INT	TFL	PD	QBH	TD	FF	FR
9/17/18	SEA @ CHI	L	S	2	1	1	0.0	0.0	0	0	0	0	0	0	0
TOTALS		0/1	1/1	2	1	1	0.0	0.0	0	0	0	0	0	0	0

JARRAN REED'S NFL REGULAR-SEASON DEFENSIVE STATISTICS

							TA	CKLE	S			IN	TERC	FPT	[0]	IS	_	_	_		_	S	т		MIS	SC.
YEAR	TEAM	GP	GS	TK	S	A		YDS	SK	YDS	QBH	NO	YDS	_	_	-	FF	FR	TD	YDS	TK	_	<u> </u>	FR	_	A
2016	Seahawks	15	6	34	13	21	1	1	1.5	3.5	4	0	0	0	0	3	0	0	0	0	0	00	0	0	0	0
2017	Seahawks	15	15	45	23	22	4	8	1.5	7.5	8	0	0	0	0	1	1	0	0	0	0	0 0	0	0	0	0
2018	Seahawks	16	16	50	34	16	12	77	10.5	74.0	24	0	0	0	0	0	0	2	0	2	0	0 0	0	0	0	0
2019	Seahawks	10	10	27	10	17	0	0	2.0	19.0	8	0	0	0	0	1	1	0	0	0	0	0 0	0	0	0	0
2020	Seahawks	16	16	38	20	18	5	24	6.5	35.0	14	0	0	0	0	1	1	0	0	0	0	0 0	0	0	0	0
2021	Chiefs	17	17	43	23	20	2	15	2.5	16.0	12	0	0	0	0	1	2	1	0	10	0	0 0	0	0	0	0
2022	Packers	1	1	4	3	1	1	0	0.0	0.0	0	0	0	0	0	0	0	0	0	0	0	0 0	0	0	0	0
NFL T	DTALS	90	81	241	126	115	25	125	24.5	155.0	70	0	0	0	0	7	5	3	0	12	0	0 0	0	0	0	0

JARRAN REED'S NFL POSTSEASON DEFENSIVE STATISTICS

							TA	CKLE	S			IN	TERC	EPT	101	IS							ST	i		MI	SC
YEAR	TEAM	GP	GS	TK	S	A	TFL	YDS	SK	YDS	QBH	NO	YDS	LG	TD	PD	FF	FR	TD	YDS	TK	S	A	FF	FR	S	Α
2016	Seahawks	2	2	3	3	0	0	0	0.0	0.0	0	0	0	0	0	0	0	0	0	0	0	0	0	0	0	0	0
2018	Seahawks	1	1	4	2	2	0	0	0.0	0.0	1	0	0	0	0	0	0	0	0	0	0	0	0	0	0	0	0
2019	Seahawks	2	2	3	2	1	0	0	0.0	0.0	1	0	0	0	0	0	0	0	0	0	0	0	0	0	0	0	0
2020	Seahawks	1	1	5	4	1	3	18	2.0	15.0	3	0	0	0	0	0	0	0	0	0	0	0	0	0	0	0	0
2021	Chiefs	3	3	13	5	8	1	5	1.0	5.0	1	0	0	0	0	0	0	0	0	0	0	0	0	0	0	0	0
NFL TO	DTALS	9	9	28	16	12	4	23	3.0	20.0	6	0	0	0	0	0	0	0	0	0	0	0	0	0	0	0	0

SINGLE-GAME HIGHS: DEFENSIVE

Total Tackles	7 at New York Giants, Oct 22, 2017 6 at Tennessee Titans, Oct 24, 2021	Forced Fumbles	1 vs. Las Vegas Raiders, Dec 12, 2021 1 vs. Denver Broncos, Dec 05, 2021
Solo Tackles	7 at New York Giants, Oct 22, 2017		3 more at 1.
	5 vs. Tampa Bay Buccaneers, Nov 03, 2019	Fumble Recoveries	1 vs. Pittsburgh Steelers, Dec 26, 2021
	2 more at 5.		1 vs. Kansas City Chiefs, Dec 23, 2018
Sacks	2.0 vs. Los Angeles Rams, Dec 27, 2020		1 more at 1.
	2.0 at Buffalo Bills, Nov 08, 2020	Tackles For Loss	2 vs. Los Angeles Rams, Dec 27, 2020
	3 more at 2.0.		2 vs. Arizona Cardinals, Dec 30, 2018
Passes Defensed	2 vs. Miami Dolphins, Sep 11, 2016		4 more at 2.
	1 at Denver Broncos, Jan 08, 2022		
	4 more at 1.		



- Started all 31 games he played in during his three years at UCLA.
 Earned first-team All-Pac-12 honors as a junior in 2021 from the league's coaches and Phil Steele's College Football and second-team recognition from The Associated Press and Pro Football Focus.
 Blocked for an offense that rushed for at least 200 yards in 12 of his last 19 contests and scored a rushing TD in each of his
- ²⁴ bitched for an onerse that using for at least 200 yards in F2 of instact 19 contests and scored a fusing FD in each of instact 19 contests and scored a fusing FD in each of instact of a games.
 ²⁵ Helped UCLA average 200-plus rushing yards per game in both 2020 and 2021, the first time the Bruins had done so in back-to-back years since 1985-87.
 ²⁶ Earned Freshman All-America recognition from The Athletic, the Football Writers Association of America, Pro Football Focus and USA Today in 2019.
- » Lettered four times in football and three times in track and field (shot put and discus) at San Juan Hills High School (San Juan Capistrano, Calif.), also qualifying to play for the high school feeder team for the Olympic USA Eagles rugby team.

2022 SEASON: At Minnesota (Sept. 11): Dressed, but did not see any action.



Ht: 6-2 | Wt: 225 | Born: December 2, 1983 | NFL Games Played/Started: 214/207 | Acquired: D1-05

AT A GLANCE

- » Ranks No. 1 in NFL history in TD/INT ratio (4.78, 449/94) and interception percentage (1.31) and No. 3 (min. 1,500 attempts) in career passer rating (104.3). What has a set of the set of the
- second most in league history (QB Peyton Manning, five).
- Has posted the top two single-season marks for passer rating in league history (122.5 in 2011, 121.5 in 2020).
 Was named to the 2010s All-Decade Team by the Pro Football Hall of Fame, one of two QBs (Tom Brady) selected to the team

- Was named to the 2010s All-Decade feam by the Pro Football Hall of Fame, one of two dbs (form brauy) selected to the team by the HOFs 48-member selection committee.
 Has been selected to the Pro Bowl a franchise-record 10 times in his career (2009, 2011-12, 2014-16, 2018-21) and has earned first-team All-Pro honors from The Associated Press four times (2011, 2014, 2020-21).
 Ranks No. 5 in NFL history with a franchise-record 449 TD passes.
 Has posted five of the eight seasons in league history with 500-plus passing attempts and five or fewer INTs (2014, 2018-21).
 Among OBs with 30-plus passing TDs in a season, holds four of the top five single-season marks in NFL history for TD/INT ratio, including a league-record 9.60 mark (48/5) in 2020. Among OBs with 500-plus attempts in a season, holds the top six including a league-TD top. single-season marks for TD/INT ratio.
- ^{Shighereason} marks for 10/MT ratio.
 ^{Shighereason} Harks for 10/MT ratin.
 ^{Shighereason} Harks for 10/MT ratin.
- four straight seasons the longest streak in league history.
- Among QBs with 500-plus attempts, holds the top three single-season marks for INT percentage in NFL history (0.34 in 2018, 33 0.70 in 2019, 0.75 in 2021) and five of the top six marks
- Holds nine of the top 10 single-season marks in team history for passer rating (2009-14, 2016, 2020-21), six of the top eight for passing TDs (2011-12, 2014, 2016, 2020-21), eight of the top nine for completion percentage (2010-14, 2016, 2020-21) and seven of the top 10 for passing yards (2009, 2011-12, 2014, 2016, 2020, 2011-12). 33

2022 SEASON: At Minnesota (Sept. 11): Completed 22 of 34 passes (64.7 pct.) for 195 yards with one INT (67.6 rating). Saw his NFL-record streak of consecutive attempts without an INT in division games come to an end at 394 late in the first half.

REGULAR-SEASON COMPARISON: PASSING - CHICAGO BEARS

	AN-SEASC			130N. P				ANJ					
DATE	OPP	W/L	GP/GS	C	ATT	YDS.	AVG.	TD	LG	INT	SK	SKYD	RTG
11/16/08	GB vs. CHI	W	S	23	30	227	7.6	2	29	1	0	0	105.8
12/22/08	GB @ CHI	L	S	24	39	260	6.7	2	35	1	0	0	87.6
9/13/09	GB vs. CHI	W	S	17	28	184	6.6	1	50	0	4	34	92.0
12/13/09	GB @ CHI	W	S	16	24	180	7.5	0	25	0	3	23	88.9
9/27/10	GB @ CHI	L	S	34	45	316	7.0	1	28	1	0	0	92.5
1/2/11	GB vs. CHI	W	S	19	28	229	8.2	1	46	1	2	5	89.7
9/25/11	GB @ CHI	W	S	28	38	297	7.8	3	25	1	2	5	111.4
12/25/11	GB vs. CHI	W	S	21	29	283	9.8	5	55	0	0	0	142.7
9/13/12	GB vs. CHI	W	S	22	32	219	6.8	1	26	1	5	31	85.3
12/16/12	GB @ CHI	W	S	23	36	291	8.1	3	31	0	3	13	116.8
11/4/13	GB vs. CHI	L	S	1	2	27	13.5	0	27	0	1	3	95.8
12/29/13	GB @ CHI	W	S	25	39	318	8.2	2	48	2	3	5	85.2
9/28/14	GB @ CHI	W	S	22	28	302	10.8	4	46	0	1	0	151.2
11/9/14	GB vs. CHI	W	S	18	27	315	11.7	6	73	0	0	0	145.8
9/13/15	GB @ CHI	W	S	18	23	189	8.2	3	34	0	0	0	140.5
11/26/15	GB vs. CHI	L	S	22	43	202	4.7	1	32	1	2	14	62.4
10/20/16	GB vs. CHI	W	S	39	56	326	5.8	3	25	0	2	23	102.2
12/18/16	GB @ CHI	W	S	19	31	252	8.1	0	60	0	4	27	87.0
9/28/17	GB vs. CHI	W	S	18	26	179	6.9	4	58	0	2	10	128.0
9/9/18	GB vs. CHI	W	S	20	30	286	9.5	3	75	0	2	19	130.7
12/16/18	GB @ CHI	L	S	25	42	274	6.5	0	28	1	5	39	68.9
9/5/19	GB @ CHI	W	S	18	30	203	6.8	1	47	0	5	37	91.4
12/15/19	GB vs. CHI	W	S	16	33	203	6.2	1	49	0	1	11	78.2
11/29/20	GB vs. CHI	W	S	21	29	211	7.3	4	39	0	0	0	132.3
1/3/21	GB @ CHI	W	S	19	24	240	10.0	4	72	0	1	3	147.9
10/17/21	GB @ CHI	W	S	17	23	195	8.5	2	41	0	3	26	128.0
12/12/21	GB vs. CHI	W	S	29	37	341	9.2	4	38	0	3	21	141.1
TOTALS		22/5	27/27	574	852	6,549	7.7	61	75	10	54	349	

POSTSEASON COMPARISON: PASSING - CHICAGO BEARS

DATE	OPP	W/L	GP/GS	C	ATT	YDS.	AVG.	TD	LG	INT	SK	SKYD	RTG
1/23/11	GB @ CHI	W	S	17	30	244	8.1	0	26	2	1	8	55.4
TOTALS		1/0	1/1	17	30	244	8.1	0	26	2	1	8	

AARON RODGERS' NFL REGULAR-SEASON PASSING/RUSHING STATISTICS

								PASS	ING							RUS	SHING		
DATE	TEAM	GP	GS	ATT.	CMP.	PCT.	YDS	AVG.	TD	INT.	LG	SK	LST	RATE	NO.	YDS.	AVG.	LG	TD
2005	Packers	3	0	16	9	56.3	65	4.1	0	1	16	3	28	39.8	2	7	3.5	8	0
2006	Packers	2	0	15	6	40.0	46	3.1	0	0	16	3	18	48.2	2	11	5.5	6	0
2007	Packers	2	0	28	20	71.4	218	7.8	1	0	43	3	24	106.0	7	29	4.1	13	0
2008	Packers	16	16	536	341	63.6	4,038	7.5	28	13	71t	34	231	93.8	56	207	3.7	21	4
2009	Packers	16	16	541	350	64.7	4,434	8.2	30	7	83t	50	306	103.2	58	316	5.4	35	5
2010	Packers	15	15	475	312	65.7	3,922	8.3	28	11	86t	31	193	101.2	64	356	5.6	27	4
2011	Packers	15	15	502	343	68.3	4,643	9.2	45	6	93t	36	219	122.5	60	257	4.3	25	3
2012	Packers	16	16	552	371	67.2	4,295	7.8	39	8	73	51	293	108.0	54	259	4.8	27t	2
2013	Packers	9	9	290	193	66.6	2,536	8.7	17	6	83t	21	117	104.9	30	120	4.0	18	0
2014	Packers	16	16	520	341	65.6	4,381	8.4	38	5	80t	28	174	112.2	43	269	6.3	19	2
2015	Packers	16	16	572	347	60.7	3,821	6.7	31	8	65t	46	314	92.7	58	344	5.9	18	1
2016	Packers	16	16	610	401	65.7	4,428	7.3	40	7	66t	35	246	104.2	67	369	5.5	23	4
2017	Packers	7	7	238	154	64.7	1,675	7.0	16	6	72	22	168	97.2	24	126	5.3	18	0
2018	Packers	16	16	597	372	62.3	4,442	7.4	25	2	75t	49	353	97.6	43	269	6.3	23	2
2019	Packers	16	16	569	353	62.0	4,002	7.0	26	4	74t	36	284	95.4	46	183	4.0	17	1
2020	Packers	16	16	526	372	70.7	4,299	8.2	48	5	78t	20	182	121.5	38	149	3.9	14	3
2021	Packers	16	16	531	366	68.9	4,115	7.7	37	4	75t	30	188	111.9	33	101	3.1	18	3
2022	Packers	1	1	34	22	64.7	195	5.7	0	1	23	4	33	67.6	1	-1	-1.0	0	0
TOTAL	S	214	207	7,152	4,673	65.3	55,555	7.8	449	94	93t	502	3,371	104.3	686	3,371	4.9	35	34

AARON RODGERS' NFL POSTSEASON PASSING/RUSHING STATISTICS

								PASS	NG							RUS	SHING		
DATE	TEAM	GP	GS	ATT.	CMP.	PCT.	YDS	AVG.	TD	INT.	LG	SK	LST	RATE	NO.	YDS.	AVG.	LG	TD
2007	Packers	1	0	0	0	0.0	0	0.0	0	0	0	0	0	0.0	0	0	0.0	0	0
2009	Packers	1	1	42	28	66.7	423	10.1	4	1	44	5	19	121.4	3	13	4.3	13	1
2010	Packers	4	4	132	90	68.2	1,094	8.3	9	2	38	8	53	109.8	14	54	3.9	25	2
2011	Packers	1	1	46	26	56.5	264	5.7	2	1	21	4	23	78.5	7	66	9.4	16	0
2012	Packers	2	2	72	49	68.1	531	7.4	3	1	44	4	33	97.6	5	40	8.0	17	0
2013	Packers	1	1	26	17	65.4	177	6.8	1	0	26	4	20	97.8	2	11	5.5	9	0
2014	Packers	2	2	69	43	62.3	494	7.2	4	2	46t	3	26	91.1	4	8	2.0	12	0
2015	Packers	2	2	80	45	56.3	471	5.9	4	1	60	2	15	84.9	3	20	6.7	19	0
2016	Packers	3	3	128	80	62.5	1,004	7.8	9	2	42t	10	79	103.8	8	62	7.8	28	0
2019	Packers	2	2	66	47	71.2	569	8.6	4	2	65	5	38	104.9	6	14	2.3	14	0
2020	Packers	2	2	84	56	66.7	642	7.6	5	1	58t	5	32	104.4	4	-3	-0.8	1t	1
2021	Packers	1	1	29	20	69.0	225	7.8	0	0	75	5	29	91.9	0	0	0.0	0	0
TOTAL	.S	22	21	774	501	64.7	5,894	7.6	45	13	75	55	367	100.1	56	285	5.1	28	4

SINGLE-GAME HIGHS: QUARTERBACK

Pass Attempts	61 vs. Detroit Lions, Nov 15, 2015	Passer Rating	158.3 vs. Oakland Raiders, Oct 20, 2019
	56 vs. Chicago Bears, Oct 20, 2016		155.4 at Cleveland Browns, Oct 25, 2009
Pass Completions	39 vs. Chicago Bears, Oct 20, 2016	Rush Attempts	12 at Atlanta Falcons, Nov 28, 2010
	37 at New York Jets, Dec 23, 2018		10 at Detroit Lions, Jan 01, 2017
Yards Passing	480 vs. Washington Redskins, Sep 15, 2013	Rushing Yards	60 at Atlanta Falcons, Oct 30, 2016
	442 at New York Jets, Dec 23, 2018		57 at Indianapolis Colts, Oct 07, 2012
	1 more at 442.	Longest Runs	35 vs. Minnesota Vikings, Nov 01, 2009
TD Passes	6 vs. Chicago Bears, Nov 09, 2014		27t vs. Detroit Lions, Dec 09, 2012
	6 at Houston Texans, Oct 14, 2012		1 more at 27.
Long Passes	93t vs. St. Louis Rams, Oct 16, 2011	Rushing TDs	2 at New York Jets, Dec 23, 2018
	86t vs. Miami Dolphins, Oct 17, 2010		2 vs. Denver Broncos, Oct 02, 2011
Completion Percentage	86.4 vs. Carolina Panthers, Oct 19, 2014		
	84.0 vs. Tennessee Titans, Dec 27, 2020		

SINGLE-GAME HIGHS - POSTSEASON: QUARTERBACK

Pass Attempts	48 vs. Tampa Bay Buccaneers, Jan 24, 2021 46 vs. New York Giants, Jan 15, 2012	Passer Rating	136.8 at Atlanta Falcons, Jan 15, 2011 125.4 vs. Dallas Cowboys, Jan 11, 2015
Pass Completions	33 vs. Tampa Bay Buccaneers, Jan 24, 2021 31 at San Francisco 49ers, Jan 19, 2020	Rush Attempts	7 vs. New York Giants, Jan 15, 2012 7 at Chicago Bears, Jan 23, 2011
	1 more at 31.	Rushing Yards	66 vs. New York Giants, Jan 15, 2012
Yards Passing	423 at Arizona Cardinals, Jan 10, 2010		46 at Atlanta Falcons, Jan 22, 2017
	366 at Atlanta Falcons, Jan 15, 2011	Rushing Average	9.4 vs. New York Giants, Jan 15, 2012
TD Passes	4 vs. New York Giants, Jan 08, 2017		5.6 at Chicago Bears, Jan 23, 2011
	4 at Arizona Cardinals, Jan 10, 2010	Longest Runs	28 at Atlanta Falcons, Jan 22, 2017
Long Passes	75 vs. San Francisco 49ers, Jan 22, 2022		25 at Chicago Bears, Jan 23, 2011
	65 at San Francisco 49ers, Jan 19, 2020	Rushing TDs	1 vs. Los Angeles Rams, Jan 16, 2021
Completion Percentage	86.1 at Atlanta Falcons, Jan 15, 2011		1 at Chicago Bears, Jan 23, 2011
	79.5 at San Francisco 49ers, Jan 19, 2020		2 more at 1.

DATE TEAM NO. YOS. AVG. L.G ID 000508 FALCONS 24 328 13.7 62 3 100508 FALCONS 25 313 12.5 441 3 100509 at Tlans 22 314 14.3 52 1 100509 at Vikings 26 384 14.4 66 2 1001809 at Nons 28 348 12.4 68 3 122200 at Seelers 26 383 14.7 831 3 122009 at Seelers 26 383 14.7 831 3 122009 at Seelers 26 344 13.2 35 1 12710 at Kings 22 301 13.7 4 4 11272010 at Seelers 34 13.2 35 1 127110 at Seelers 34 13.2 35 1 12			MES (69): REGULA				
100508 FALCONS 25 313 12.5 441 3 1102008 at Tinns 22 314 143 52 1 120208 LONS 29 338 12.3 471 22 1017209 at Kings 26 334 14.8 621 22 1172009 at Lons 29 338 12.3 471 22 1172009 at Lons 28 348 12.4 68 33 122009 at Lons 28 343 17.4 88t 11 107/70 DUHHINS 18 313 17.4 88t 11 112/2010 at Faotos 25 444 16.2 801 44 12/2011 at Faotos 25 444 16.2 801 44 12/2011 at Faotos 29 408 14.1 61 44 12/2011 at Faotos 29 408 14.1 61 44 12/2011 at Paotos 29 408 14.1 61 <th>DATE</th> <th>TEAM</th> <th>NO.</th> <th>YDS.</th> <th>AVG.</th> <th>LG</th> <th>TD</th>	DATE	TEAM	NO.	YDS.	AVG.	LG	TD
110208 at Tians 22 314 14.3 52 1 122208 LONS 21 308 14.7 711 3 100509 at Visings 26 384 14.8 621 22 117209 at Lons 28 388 12.3 471 22 117209 at Lons 28 383 14.7 831 3 122009 at Lons 26 383 14.7 831 3 122010 at Lons 26 383 14.7 831 3 1122101 at Facons 26 344 13.2 35 1 1122101 at Facons 26 394 16.2 841 2 1003141 stations 26 396 15.2 701 2 1004141 at Lons 22 307 14.0 651 2 100211 at Mis 18 316 16.7 93 3 4 1002111 at Jons 20 333 14.1 61<	09/14/08	at Lions	24	328	13.7	62	3
122808 LIONS 21 308 14.7 711 3 100500 at Vieings 26 384 14.8 62t 22 11/2209 49ERS 32 344 10.8 64t 22 11/22009 at Stelers 28 348 12.4 68t 33 09/27/10 at Bears 34 316 9.3 28 11 101/17/10 by Vieings 22 301 13.7 47 44 11/22/10 at Vieings 22 301 13.7 47 44 11/22/10 at Vieings 22 301 13.7 47 44 11/22/10 at Vieings 22 304 16.2 801 4 11/22/10 at Vieings 22 304 16.2 801 4 10/24/11 at Facons 26 306 15.2 701 22 10/04/11 at Facons 26 306 15.2 701 22 10/04/11 at Facons 28 309 <td< td=""><td>10/05/08</td><td>FALCONS</td><td>25</td><td>313</td><td>12.5</td><td>44t</td><td>3</td></td<>	10/05/08	FALCONS	25	313	12.5	44t	3
100509 at Vikings 26 384 14.8 621 2 1017800 LONS 29 388 12.3 471 2 112209 at Lons 28 348 12.4 68 33 122009 at Shelers 26 383 14.7 861 1 10/17/10 DOLPHINS 18 313 17.4 861 1 11/28/10 at Facons 26 344 16.2 801 4 11/28/10 at Facons 26 344 16.2 801 4 0304/11 at Facons 26 396 15.2 701 2 1004/11 at Facons 26 396 15.2 701 2 1004/11 at Gacons 28 399 13.2 33 4 1004/11 at Gacons 24 335 14.0 791 33 1124/11 at Gacons 24 335 14.0 791 33 104/311 at Gacons 24 336 14.0	11/02/08	at Titans	22	314	14.3	52	1
10/18/09LIONS2935812.3471211/12/0441 Lons3234410.664t211/12/04at Lons2834812.4683312/20/09at Stelers2638314.78313310/17/10DOLHNIS1831317.48t1111/12/10at Vikings2230113.7474411/22/10at Facons2634413.2351112/26/10At NTS2544416.28014409/08/11SAINTS2731211.6363309/18/11at Facons2639615.27012210/02/11RMOOS2940814.1614410/09/11at Facons2639615.27012210/16/11RAMS1831617.69313311/24/11at Lons2230714.06512212/04/11at Gaints2836913.2334410/04/12at Pans303010.1494212/20/12at Rans303011414516612/21/2at Rans303311.452333412/23/12titths2836513.0734410/04/13at Bars2534813.8313031	12/28/08	LIONS	21	308	14.7	71t	3
11/22/09 49ENS 32 344 10.8 64t 2 11/22/09 at Lons 28 348 12.4 68 3 10/27/10 at Bears 34 316 9.3 28 11 10/17/10 DUPHINS 18 313 17.4 86t 1 11/22/10 at Falcons 26 344 13.2 35 1 11/22/10 at Falcons 26 344 13.2 35 3 12/26/10 GIANTS 27 312 11.6 36 3 09/08/11 SAINTS 27 312 11.6 36 3 10/27/11 at Panthers 19 308 16.2 84t 2 10/08/11 at Panthers 28 396 15.2 70t 3 10/27/11 at Panthers 28 395 14.0 79t 3 10/27/11 at MarS 31 319 10.3 20 4 09/07/21 SAINTS 31 319 10.3	10/05/09	at Vikings	26	384	14.8	62t	2
11/26/09 at Lons 28 348 12.4 68 3 12/20/09 at Bears 26 383 14.7 381 3 09/27/10 at Bears 34 316 9.3 28 1 11/21/10 DUPHINS 18 313 17.4 4861 11 11/21/10 at Vikings 22 301 13.7 47 4 11/22/10 at Alcons 26 344 13.2 35 1 12/26/10 at Altris 27 312 11.6 36 33 09/04/11 at Painthers 19 308 16.2 841 21 10/02/11 at Rons 26 396 15.2 701 22 10/04/11 at Allos 18 316 17.4 84 33 10/23/11 at Vikings 28 369 13.2 33 4 09090/12 at Bains 24 338 14.1 48 6 01/21/12 at Caans 24 338 14.1 </td <td>10/18/09</td> <td>LIONS</td> <td>29</td> <td>358</td> <td>12.3</td> <td>47t</td> <td>2</td>	10/18/09	LIONS	29	358	12.3	47t	2
12/20/09 at Steelers 26 383 14.7 83t 3 03/27/10 at Dears 34 316 9.3 28 1 11/21/10 at Vikings 22 301 13.7 47 44 11/22/10 at Vikings 22 301 13.7 47 44 11/22/10 at Vikings 22 301 13.7 47 44 11/22/10 at Allons 26 344 13.2 35 1 12/26/10 GIANTS 25 404 16.2 80t 44 00/11 at Allons 19 308 16.2 84t 2 10/02/11 at Falcons 26 396 15.2 70t 2 10/03/11 at Falcons 28 369 13.2 33 4 00/04/11 at Allons 28 369 13.2 33 4 00/04/12 at Allons 29 342 11.4 48 6 10/24/12 at Allons 30 342 11	11/22/09	49ERS	32	344	10.8	64t	2
12/20/09 af Steelers 26 383 14.7 83t 3 0/8/2/10 af Bears 34 316 9.3 28 1 0/17/10 DUPHNIS 18 313 17.4 86t 1 11/2/10 af Vikings 22 301 13.7 47 4 11/2/01 af Vikings 22 301 13.7 47 4 11/2/10 af Vikings 25 404 16.2 80t 4 00/01/1 af Antris 19 308 16.2 84t 2 00/01/1 af Falcons 26 396 15.2 70t 2 10/02/11 af Falcons 28 389 13.2 33 3 10/2/11 af Vikings 24 335 14.0 79t 32 3 10/2/11 at Giants 28 389 13.2 33 4 33 4 09/01/11 at Giants 28 389 13.2 33 4 33 4 33 4	11/26/09	at Lions	28	348	12.4	68	3
09/27/10 at Bears 34 316 9.3 28 1 10/17/10 DLPHINS 18 313 17.4 861 1 11/21/10 at Vikings 22 301 13.7 47 44 11/27/10 at Falcons 26 344 13.2 35 11 12/26/10 GIANTS 27 312 11.6 36 33 09/08/11 SAINTS 27 312 11.6 36 33 10/02/11 BRONCOS 29 408 14.1 61 44 22 10/02/11 at Panthers 18 316 17.6 931 33 10/23/11 at Vikings 24 335 14.0 791 33 10/24/11 at Gants 28 369 13.0 14 49 20 09/04/2 24FNS 300 301 11.4 481 31 31 319 31 31 31 <td></td> <td>at Steelers</td> <td>26</td> <td>383</td> <td>14.7</td> <td>83t</td> <td>3</td>		at Steelers	26	383	14.7	83t	3
10/17/10 DOLPHINS 18 313 17.4 86t 1 11/2/10 at Falcons 22 301 13.7 47 4 11/2/10 at Falcons 26 344 13.2 35 1 12/26/10 GIANTS 25 404 16.2 80t 4 09/08/11 SAINTS 27 312 11.6 36 3 09/08/11 at Falcons 26 396 15.2 70t 2 10/02/11 BONOSS 29 408 14.1 61 4 10/02/11 at Niss 18 316 17.6 93t 3 10/23/11 at Vikings 24 335 14.0 79t 3 10/23/11 at Giants 28 369 13.2 33 4 09/09/12 SAINTS 31 319 10.3 20 4 09/09/12 SAINTS 31 319 10.3 20 4 10/14/12 at Texns 24 338 14.1 4			34				
11/21/10 at Vikings 22 301 13.7 47 4 11/22/01 at Falcons 26 344 13.2 35 1 12/26/10 GIANTS 25 404 16.2 801 4 09/08/11 SAINTS 27 312 11.6 36 3 09/18/11 at Panthers 19 308 16.2 841 2 10/09/11 at Falcons 26 396 15.2 701 2 10/16/11 RAMS 18 316 17.6 931 3 11/24/11 at Giants 28 389 13.2 33 4 09/09/12 24FRS 30 303 10.1 49 2 09/30/12 SAINTS 31 319 10.3 20 4 10/14/12 at Reans 30 342 11.4 52 33 10/31/3 at Aders 21 333 15.9 38 30 10/14/12 at Reans 17 315 18.5							
11/28/10 at Falcons 26 344 13.2 35 1 12/26/10 GIANTS 25 404 16.2 801 4 09/08/11 SAINTS 27 312 11.6 36 33 09/08/11 SAINTS 27 312 11.6 36 33 10/02/11 BRONCOS 29 408 14.1 61 44 10/01/11 I Falcons 26 396 15.2 701 2 10/16/11 RAMS 18 316 17.6 931 3 11/24/11 at Ukings 24 335 14.0 791 3 12/04/11 at Giants 28 369 13.2 33 4 09/09/2 49RS 30 303 10.1 49 2 33 14 148 6 10/21/12 at Rams 30 342 11.4 58 34 33 34 34 34 34 34 34 34 34 34 34 34 3							
12/26/10 GIANTS 25 404 16.2 801 4 09/08/11 SAINTS 27 312 11.6 36 3 09/18/11 at Panthers 19 308 16.2 841 2 10/02/11 BRONCOS 29 408 14.1 61 4 10/02/11 BRONCOS 29 408 15.2 701 2 10/16/11 at Falcons 26 396 15.2 701 2 10/17/11 at Vikings 24 335 14.0 791 3 10/21/11 at Giants 28 369 13.2 33 4 09/30/12 SAINTS 31 319 10.3 20 4 11/21/11 at Giants 28 365 13.0 73 4 09/30/12 at Vikings 28 365 13.0 73 4 12/31/2 at Texans 21 333 15.9 38 3 12/31/3 at Bears 25 318 12.7							
09/08/11 SAINTS 27 312 11.6 36 3 09/08/11 at Panthers 19 308 16.2 844 2 10/02/11 BRONCOS 29 408 14.1 61 44 10/07/11 Falcons 26 396 15.2 701 2 10/16/11 RAMS 18 316 17.6 931 3 10/21/11 at Ukings 24 335 14.0 791 3 11/24/11 at Giants 28 399 13.2 33 4 09/09/12 ABRS 30 303 10.1 49 2 09/09/12 at Bars 21 338 14.1 451 66 10/14/12 at Texans 24 338 14.1 452 3 12/20/12 at Mans 30 342 11.4 52 3 10/14/12 at Bars 21 333 15.9 38 <td></td> <td></td> <td></td> <td></td> <td></td> <td></td> <td></td>							
09/18/11 at Panthers 19 308 16.2 84t 2 1002/11 BRONCOS 29 408 14.1 61 4 1002/11 at Falcons 26 396 15.2 70t 2 1016/11 AtMS 18 316 17.6 931 3 112/4/11 at Vikings 24 335 14.0 651 2 12/04/11 at Giants 28 369 13.2 33 4 90/09/12 49ERS 30 303 10.1 49 2 90/01/12 at Texans 24 338 14.1 48t 6 10/14/12 at Texans 24 338 14.1 48t 6 10/21/12 at Rams 30 342 11.4 52 3 12/23/12 TTANS 27 342 12.7 34 3 12/23/12 at Nams 17 315 18.5 64t 1 12/29/13 at Revens 17 315 18.5							
10/02/11 BRONCOS 29 408 14.1 61 4 10/06/11 Falcons 26 396 15.2 701 2 10/16/11 RAMS 18 316 17.6 931 33 10/23/11 at Usings 24 335 14.0 791 3 11/24/11 at Lions 22 307 14.0 651 22 12/04/11 at Gants 28 369 13.2 33 4 09/09/12 49ERS 30 303 10.1 49 2 09/09/12 41 Texans 24 338 14.1 48t 6 10/21/12 at Rams 30 342 11.4 52 33 12/20/12 at Nams 27 342 12.7 34 35 12/20/12 at Rams 17 315 18.5 641 1 12/29/13 at Bears 25 318 12.7 48t 2 09/04/14 JETS 25 366 13.8 801 </td <td></td> <td></td> <td></td> <td></td> <td></td> <td></td> <td></td>							
1009/11 at Falcons 26 396 15.2 70t 2 1016/11 RAMS 18 316 17.6 93t 3 1023/11 at Vikings 24 335 14.0 79t 3 11/24/11 at Gants 28 369 13.2 33 4 90/90/12 49ERS 30 303 10.1 49 2 09/90/12 ASINTS 31 319 10.3 20 4 10/14/12 at Texans 24 338 14.1 48t 6 10/21/12 at Rams 30 342 1.4 52 3 12/23/12 TITANS 27 342 12.7 34 3 12/23/12 TITANS 27 342 12.7 34 3 19/13/13 dt Paers 21 333 15.9 38 3 09/15/13 COMMANDER 34 480 1.1 57 46 4 12/29/14 at Bears 25 316 13.8							
10/16/11 RAMS 18 316 17.6 931 3 10/23/11 at Vikings 24 335 14.0 79t 3 11/24/11 at Lions 22 307 14.0 65t 2 12/04/11 at Giants 28 369 13.2 33 44 09/09/2 44ERS 30 303 10.1 49 2 09/30/12 SAINTS 31 319 10.3 20 44 10/14/12 at Texans 24 338 14.1 48t 66 10/21/12 at Rams 30 342 11.4 52 33 12/23/12 at Nikings 28 365 13.0 73 4 09/06/13 at 9ers 21 333 15.9 38 33 09/15/13 COMMANDER 34 480 14.1 57 4 09/31/14 at Bears 25 318 12.7 48t 2 09/31/14 at Bears 22 302 13.7 <							
10/23/11 at Vikings 24 335 14.0 79t 3 11/24/11 at Lions 22 307 14.0 66t 2 1204/11 at Giants 28 369 13.2 33 44 09/09/12 49ERS 30 303 10.1 49 22 09/07/12 SAINTS 31 319 10.3 20 44 10/14/12 at Texans 24 338 14.1 48t 66 10/21/12 at Rams 30 342 11.4 52 33 12/230/12 at Affers 21 333 15.9 38 33 09/08/13 at Affers 21 333 15.9 38 33 09/08/14 at Bears 25 318 12.7 </td <td></td> <td></td> <td></td> <td></td> <td></td> <td></td> <td></td>							
11/24/11 at Lion 22 307 14.0 65t 2 12/04/11 at Giants 28 369 13.2 33 4 09/09/12 44 303 10.1 49 2 34 4 10/14/12 at Texans 24 338 14.1 48t 6 10/12/12 at Rams 30 342 11.4 52 33 12/23/12 TITANS 27 342 12.7 34 33 12/30/12 at Vikings 28 365 13.0 73 4 0908/13 at 49ers 21 333 15.9 38 33 0908/13 at 49ers 21 333 15.9 38 33 0908/13 at 8ers 21 333 15.9 38 33 0908/13 at 8ers 21 333 15.9 38 33 0914/14 JETS 25 346 13.8 801 3 0928/14 at Bears 22 302 13.7							
12/20/11 at Giants 28 369 13.2 33 4 09/09/12 49ERS 30 303 10.1 49 2 09/30/12 SAINTS 31 319 10.3 20 4 10/14/12 at Texans 24 338 14.1 48t 6 10/21/12 at Rams 30 342 11.4 52 3 12/23/12 at Nikings 28 365 13.0 73 44 09/08/13 at 49ers 21 333 15.9 38 33 09/08/13 at 49ers 21 333 15.9 38 33 09/08/13 at 8vers 21 333 15.9 38 33 09/08/13 at 8vers 21 333 15.9 38 33 09/08/13 at 8vers 25 318 12.7 48t 24 09/08/14 at Bears 25 346 13.8 80t 33 09/28/14 at Bears 22 302 13.7							
09/09/12 49ERS 30 303 10.1 49 2 09/30/12 SAINTS 31 319 10.3 20 4 10/14/12 at Texans 24 338 14.1 481 66 10/21/12 at Rams 30 342 11.4 52 33 12/23/12 at Ams 30 342 12.7 34 33 12/23/12 at Ams 27 342 12.7 34 33 12/20/13 at Agers 21 333 15.9 38 33 09/08/13 at Agers 21 333 15.9 38 33 09/15/13 COMMANDER 34 480 14.1 57 4 12/29/13 at Bears 25 318 12.7 481 2 09/14/14 JETS 25 346 13.8 80t 30 09/28/14 at Bears 22 302 13.7 46 44 10/26/14 at Saints 18 315 17.5 73							
09/30/12 SAINTS 31 319 10.3 20 4 10/14/12 at Texans 24 338 14.1 48t 6 10/21/12 at Rams 30 342 11.4 52 3 12/23/12 TITANS 27 342 12.7 34 3 12/30/12 at Vikings 28 365 13.0 73 4 09/08/13 at 49ers 21 333 15.9 38 3 09/15/13 COMMANDER 34 480 14.1 57 4 12/29/13 at Bears 25 318 12.7 48t 2 09/18/14 DErs 25 346 13.8 80t 3 09/28/14 at Bears 22 302 13.7 46 4 10/26/14 at Saints 28 418 14.9 70t 1 11/09/14 BEARS 18 315 7.5 73t 6 11/19/14 EAGLES 22 341 15.5 64							
10/14/12 at Texans 24 338 14.1 48t 6 10/21/12 at Rams 30 342 11.4 52 3 12/23/12 TITANS 27 342 12.7 34 3 12/30/12 at Vikings 28 365 13.0 73 4 09/08/13 at 49ers 21 333 15.9 38 3 09/15/13 COMMANDER 34 480 1.1 57 4 10/13/13 at Ravens 17 315 18.5 64t 1 12/29/13 at Bears 25 318 12.7 48t 2 09/14/14 JETS 25 346 13.8 80t 3 09/24/14 at Bears 22 302 13.7 46 4 10/26/14 at Saints 28 418 14.9 70t 1 11/09/14 EARS 18 315 17.5 73t 6 11/16/14 EARS 24 368 15.3 45t <td></td> <td></td> <td></td> <td></td> <td></td> <td></td> <td></td>							
10/21/12 at Rams 30 342 11.4 52 3 12/23/12 TITANS 27 342 12.7 34 3 12/30/12 at Vikings 28 365 13.0 73 44 09/08/13 at Agers 21 333 15.9 38 33 09/15/13 COMMANDER 34 480 14.1 57 4 10/13/13 at Ravens 17 315 18.5 64t 1 12/29/13 at Bears 25 318 12.7 48t 2 09/14/14 JETS 25 346 13.8 80t 3 09/28/14 at Bears 22 302 13.7 46 4 10/26/14 at Saints 28 418 14.9 70t 1 11/09/14 BEARS 18 315 17.5 73t 6 11/13/14 PATRIOTS 24 368 15.3 45t 2 12/208/14 FALCONS 24 323 13.9 <td< td=""><td>09/30/12</td><td>SAINTS</td><td></td><td>319</td><td>10.3</td><td></td><td></td></td<>	09/30/12	SAINTS		319	10.3		
12/23/12 TITANS 27 342 12.7 34 3 12/30/12 at Vikings 28 365 13.0 73 4 09/08/13 at 49ers 21 333 15.9 38 38 09/15/13 COMMANDER 34 480 14.1 57 4 10/13/13 at Ravens 17 315 18.5 64t 1 12/29/13 at Bears 25 316 12.7 48t 2 09/14/1 JETS 25 346 13.8 80t 3 09/28/14 at Bears 22 302 13.7 46 4 10/26/14 at Saints 28 418 14.9 70t 1 11/09/14 BEARS 18 315 17.5 73t 6 11/16/14 EAGLES 22 341 15.5 64 3 11/20/14 At Buccaneers 31 318 10.3 30 1 09/28/15 CHEFS 24 333 13.9 5	10/14/12	at Texans			14.1		
12/30/12 at Vikings 28 365 13.0 73 4 09/08/13 at 49ers 21 333 15.9 38 3 09/15/13 COMMANDER 34 480 14.1 57 4 10/13/13 at Ravens 17 315 18.5 64t 1 12/29/13 at Bears 25 318 12.7 48t 22 09/14/14 JETS 25 346 13.8 80t 3 09/28/14 at Bears 22 302 13.7 46 4 10/26/14 at Saints 28 418 14.9 70t 1 11/09/14 EAGLES 22 341 15.5 64 3 11/16/14 EAGLES 22 341 15.5 64 3 11/16/14 FALCONS 24 368 15.3 451 2 12/20/14 FALCONS 24 333 13.9 52 5 11/20/15 at Panthers 25 369 14.8 <t< td=""><td>10/21/12</td><td>at Rams</td><td>30</td><td>342</td><td>11.4</td><td>52</td><td>3</td></t<>	10/21/12	at Rams	30	342	11.4	52	3
09/08/13 at 49ers 21 333 15.9 38 3 09/15/13 COMMANDER 34 480 14.1 57 4 10/13/13 at Ravens 17 315 18.5 641 1 12/29/13 at Bears 25 318 12.7 481 2 09/14/14 JETS 25 346 13.8 800 3 09/28/14 at Bears 22 302 13.7 46 4 10/26/14 at Saints 28 418 14.9 701 1 11/09/14 EARS 18 315 17.5 731 6 11/16/14 EAGLES 22 341 15.5 64 3 11/16/14 FALCONS 24 368 15.3 451 2 12/21/14 at Buccaneers 31 318 10.3 30 1 09/28/15 CHEFS 24 333 13.9 52 <td>12/23/12</td> <td>TITANS</td> <td>27</td> <td>342</td> <td>12.7</td> <td>34</td> <td>3</td>	12/23/12	TITANS	27	342	12.7	34	3
09/15/13 S COMMANDER S 34 480 14.1 57 4 10/13/13 at Ravens 17 315 18.5 64t 1 12/29/13 at Bears 25 318 12.7 48t 2 09/14/14 JETS 25 346 13.8 80t 3 09/28/14 at Bears 22 302 13.7 46 4 10/26/14 at Sints 28 418 14.9 70t 1 11/09/14 BEARS 18 315 17.5 73t 6 11/16/14 EAGLES 22 341 15.5 64 3 11/30/14 PATRIOTS 24 368 15.3 45t 2 12/20/14 FALCONS 24 327 13.6 60t 3 12/21/14 at Buccaneers 31 318 10.3 30 1 09/28/15 CHIEFS 24 333 9.5	12/30/12	at Vikings	28	365	13.0	73	4
S 10/13/13 at Ravens 17 315 18.5 64t 1 12/29/13 at Bears 25 318 12.7 48t 2 09/14/14 JETS 25 346 13.8 80t 3 09/28/14 at Bears 22 302 13.7 46 4 10/26/14 at Saints 28 418 14.9 70t 1 11/09/14 BEARS 18 315 17.5 73t 6 11/16/14 EAGLES 22 341 15.5 64 3 11/30/14 PATRIOTS 24 368 15.3 45t 2 12/20/14 FALCONS 24 333 13.9 52 5 11/09/15 CHIFFS 24 333 13.9 52 5 11/08/15 at Panthers 25 369 14.8 53t 4 11/15/15 LIONS 35 333		at 49ers	21	333	15.9	38	3
12/29/13 at Bears 25 318 12.7 48t 2 09/14/14 JETS 25 346 13.8 80t 3 09/28/14 at Bears 22 302 13.7 46 4 10/26/14 at Saints 28 418 14.9 70t 1 11/09/14 BEARS 18 315 17.5 73t 6 11/16/14 EAGLES 22 341 15.5 64 3 11/30/14 PATRIOTS 24 368 15.3 45t 2 12/208/14 FALCONS 24 327 13.6 60t 3 12/21/14 at Buccaneers 31 318 10.3 30 1 09/28/15 CHIEFS 24 333 13.9 52 55 11/08/15 at Panthers 25 369 14.8 53t 4 11/15/15 LIONS 35 333 9.5 32 2 11/20/16 BEARS 39 326 8.4 25 </td <td>09/15/13</td> <td></td> <td>34</td> <td>480</td> <td>14.1</td> <td>57</td> <td>4</td>	09/15/13		34	480	14.1	57	4
09/14/14 JETS 25 346 13.8 80t 3 09/28/14 at Bears 22 302 13.7 46 4 10/26/14 at Saints 28 418 14.9 70t 1 11/09/14 BEARS 18 315 17.5 73t 6 11/16/14 EAGLES 22 341 15.5 64 3 11/30/14 PATRIOTS 24 368 15.3 45t 2 12/08/14 FALCONS 24 327 13.6 60t 3 12/21/14 at Buccaneers 31 318 10.3 30 1 09/28/15 CHIEFS 24 333 13.9 52 55 11/08/15 at Panthers 25 369 14.8 53t 4 11/15/15 LIONS 35 333 9.5 32 2 11/20/16 BEARS 39 326 8.4 25	10/13/13	at Ravens	17	315	18.5	64t	1
09/28/14 at Bears 22 302 13.7 46 4 10/26/14 at Saints 28 418 14.9 70t 1 11/09/14 BEARS 18 315 17.5 73t 6 11/16/14 EAGLES 22 341 15.5 64 3 11/30/14 PATRIOTS 24 368 15.3 45t 22 12/08/14 FALCONS 24 327 13.6 60t 3 12/21/14 at Buccaneers 31 318 10.3 30 1 09/28/15 CHIEFS 24 333 13.9 52 55 11/08/15 at Panthers 25 369 14.8 53t 44 11/15/15 LIONS 35 333 9.5 32 22 10/20/16 BEARS 39 326 8.4 25 33 11/13/16 at Titans 31 371 12.0 4	12/29/13	at Bears	25	318	12.7	48t	2
10/26/14 at Saints 28 418 14.9 70t 1 11/09/14 BEARS 18 315 17.5 73t 6 11/16/14 EAGLES 22 341 15.5 64 3 11/30/14 PATRIOTS 24 368 15.3 45t 2 12/08/14 FALCONS 24 327 13.6 60t 3 12/21/14 at Buccaneers 31 318 10.3 30 1 09/28/15 CHIEFS 24 333 13.9 52 55 11/08/15 at Panthers 25 369 14.8 53t 4 11/15/15 LIONS 35 333 9.5 32 22 10/20/16 BEARS 39 326 8.4 25 3 11/13/16 at Titans 31 371 12.0 46 2 11/20/16 at Commander 26 351 13.5 47 3 s 31 314 31.4	09/14/14	JETS	25	346	13.8	80t	3
11/09/14 BEARS 18 315 17.5 73t 6 11/16/14 EAGLES 22 341 15.5 64 3 11/30/14 PATRIOTS 24 368 15.3 45t 2 12/08/14 FALCONS 24 327 13.6 60t 3 12/21/14 at Buccaneers 31 318 10.3 30 1 09/28/15 CHIEFS 24 333 13.9 52 5 11/08/15 at Panthers 25 369 14.8 53t 4 11/15/15 LIONS 35 333 9.5 32 2 10/20/16 BEARS 39 326 8.4 25 3 11/13/16 at Titans 31 371 12.0 46 2 11/20/16 at Commander 26 351 13.5 47 3 s - - - - - 4 <td>09/28/14</td> <td>at Bears</td> <td>22</td> <td>302</td> <td>13.7</td> <td>46</td> <td>4</td>	09/28/14	at Bears	22	302	13.7	46	4
11/16/14 EAGLES 22 341 15.5 64 3 11/30/14 PATRIOTS 24 368 15.3 45t 2 12/08/14 FALCONS 24 327 13.6 60t 3 12/21/14 at Buccaneers 31 318 10.3 30 1 09/28/15 CHIEFS 24 333 13.9 52 55 11/08/15 at Panthers 25 369 14.8 53t 4 11/15/15 LIONS 35 333 9.5 32 2 10/20/16 BEARS 39 326 8.4 25 3 11/13/16 at Titans 31 371 12.0 46 2 11/20/16 at Commander 26 351 13.5 47 3 s - - - - - - - 11/20/16 at Eagles 30 313 10.4 50	10/26/14	at Saints	28	418	14.9	70t	1
11/30/14 PATRIOTS 24 368 15.3 45t 2 12/08/14 FALCONS 24 327 13.6 60t 3 12/21/14 at Buccaneers 31 318 10.3 30 1 09/28/15 CHIEFS 24 333 13.9 52 5 11/08/15 at Panthers 25 369 14.8 53t 4 11/15/15 LIONS 35 333 9.5 32 2 10/20/16 BEARS 39 326 8.4 25 3 11/13/16 at Titans 31 371 12.0 46 2 11/20/16 at Commander 26 351 13.5 47 3 s	11/09/14	BEARS	18	315	17.5	73t	6
12/08/14 FALCONS 24 327 13.6 60t 3 12/21/14 at Buccaneers 31 318 10.3 30 1 09/28/15 CHIEFS 24 333 13.9 52 5 11/08/15 at Panthers 25 369 14.8 53t 4 11/15/15 LIONS 35 333 9.5 32 2 10/20/16 BEARS 39 326 8.4 25 3 11/13/16 at Titans 31 371 12.0 46 2 11/20/16 at Commander 26 351 13.5 47 3 s	11/16/14	EAGLES	22	341	15.5	64	3
12/21/14 at Buccaneers 31 318 10.3 30 1 09/28/15 CHIEFS 24 333 13.9 52 5 11/08/15 at Panthers 25 369 14.8 53t 4 11/15/15 LIONS 35 333 9.5 32 2 10/20/16 BEARS 39 326 8.4 25 3 11/13/16 at Titans 31 371 12.0 46 2 11/20/16 at Commander 26 351 13.5 47 3 s	11/30/14	PATRIOTS	24	368	15.3	45t	2
09/28/15 CHIEFS 24 333 13.9 52 5 11/08/15 at Panthers 25 369 14.8 53t 4 11/15/15 LIONS 35 333 9.5 32 2 10/20/16 BEARS 39 326 8.4 25 3 11/13/16 at Titans 31 371 12.0 46 2 11/20/16 at Commander 26 351 13.5 47 3 s - - - - - - - 11/20/16 at Eagles 30 313 10.4 50 2 12/24/16 VIKINGS 28 347 12.4 48 4 01/01/17 at Lions 27 300 11.1 39 4 09/10/17 SEAHAWKS 28 311 11.1 32t 1 09/17/17 at Falcons 33 343 10.4 33t </td <td>12/08/14</td> <td>FALCONS</td> <td>24</td> <td>327</td> <td>13.6</td> <td>60t</td> <td>3</td>	12/08/14	FALCONS	24	327	13.6	60t	3
11/08/15 at Panthers 25 369 14.8 53t 4 11/15/15 LIONS 35 333 9.5 32 2 10/20/16 BEARS 39 326 8.4 25 3 11/13/16 at Titans 31 371 12.0 46 2 11/20/16 at Commander 26 351 13.5 47 3 s - - - - - - - 11/28/16 at Eagles 30 313 10.4 50 2 12/24/16 VIKINGS 28 347 12.4 48 4 01/01/17 at Lions 27 300 11.1 39 4 09/10/17 SEAHAWKS 28 311 11.1 32t 1 09/17/17 at Falcons 33 343 10.4 33t 2	12/21/14	at Buccaneers	31	318	10.3	30	1
11/15/15 LIONS 35 333 9.5 32 2 10/20/16 BEARS 39 326 8.4 25 3 11/13/16 at Titans 31 371 12.0 46 2 11/20/16 at Commander 26 351 13.5 47 3 s	09/28/15	CHIEFS	24	333	13.9	52	5
11/15/15 LIONS 35 333 9.5 32 2 10/20/16 BEARS 39 326 8.4 25 3 11/13/16 at Titans 31 371 12.0 46 2 11/20/16 at Commander 26 351 13.5 47 3 s	11/08/15	at Panthers	25	369	14.8	53t	4
10/20/16 BEARS 39 326 8.4 25 3 11/13/16 at Titans 31 371 12.0 46 2 11/20/16 at Commander 26 351 13.5 47 3 s s 1 11/13/16 at Eagles 30 313 10.4 50 2 11/28/16 at Eagles 30 313 10.4 50 2 12/24/16 VIKINGS 28 347 12.4 48 4 01/01/17 at Lions 27 300 11.1 39 4 09/10/17 SEAHAWKS 28 311 11.1 32t 1 09/10/17 at Falcons 33 343 10.4 33t 2		LIONS					2
11/13/16 at Titans 31 371 12.0 46 2 11/20/16 at Commander 26 351 13.5 47 3 s s 11/28/16 at Eagles 30 313 10.4 50 2 12/24/16 VIKINGS 28 347 12.4 48 4 01/01/17 at Lions 27 300 11.1 39 4 09/10/17 SEAHAWKS 28 311 11.1 32t 1 09/17/17 at Falcons 33 343 10.4 33t 2							
11/20/16 at Commander s 26 351 13.5 47 3 11/28/16 at Eagles 30 313 10.4 50 2 12/24/16 VIKINGS 28 347 12.4 48 4 01/01/17 at Lions 27 300 11.1 39 4 09/10/17 SEAHAWKS 28 311 11.1 32t 1 09/17/17 at Falcons 33 343 10.4 33t 2							
s 11/28/16 at Eagles 30 313 10.4 50 2 12/24/16 VIKINGS 28 347 12.4 48 4 01/01/17 at Lions 27 300 11.1 39 4 09/10/17 SEAHAWKS 28 311 11.1 32t 1 09/17/17 at Falcons 33 343 10.4 33t 2							
12/24/16 VIKINGS 28 347 12.4 48 4 01/01/17 at Lions 27 300 11.1 39 4 09/10/17 SEAHAWKS 28 311 11.1 32t 1 09/17/17 at Falcons 33 343 10.4 33t 2		S					
01/01/17 at Lions 27 300 11.1 39 4 09/10/17 SEAHAWKS 28 311 11.1 32t 1 09/17/17 at Falcons 33 343 10.4 33t 2							
09/10/17 SEAHAWKS 28 311 11.1 32t 1 09/17/17 at Falcons 33 343 10.4 33t 2							
09/17/17 at Falcons 33 343 10.4 33t 2							
09/24/17 BENGALS 28 313 11.2 72 3							
	09/24/17	BENGALS	28	313	11.2	72	3

10/07/18	at Lions	32	442	13.8	54	3
10/15/18	49ERS	25	425	17.0	60	2
11/15/18	at Seahawks	21	332	15.8	57	2
12/23/18	at Jets	37	442	11.9	49t	2
09/26/19	EAGLES	34	422	12.4	58	2
10/20/19	RAIDERS	25	429	17.2	74t	5
10/27/19	at Chiefs	23	305	13.3	67t	3
12/29/19	at Lions	27	323	12.0	33	2
09/13/20	at Vikings	32	364	11.4	45t	4
10/05/20	FALCONS	27	327	12.1	29	4
11/05/20	at 49ers	25	305	12.2	52t	4
11/15/20	JAGUARS	24	325	13.5	78t	2
11/22/20	at Colts	27	311	11.5	47	3
10/10/21	at Bengals	27	344	12.7	59	2
11/21/21	at Vikings	23	385	16.7	75t	4
11/28/21	RAMS	28	307	11.0	54	2
12/12/21	BEARS	29	341	11.8	38t	4
300-YAI	RD PASSING GAI	MES (8): POSTSEAS	SON			
DATE	TEAM	NO.	YDS.	AVG.	LG	TD
01/10/10	at Cardinals	28	423	15.1	44	4
01/15/11	at Falcons	31	366	11.8	34	3
02/06/11	STEELERS	24	304	12.7	38	3
01/11/15	COWBOYS	24	316	13.2	46t	3
01/08/17	GIANTS	25	362	14.5	42t	4
01/15/17	at Cowboys	28	355	12.7	35	2
01/19/20	at 49ers	31	326	10.5	65	2
01/24/21	BUCCANEERS	33	346	10.5	50t	3



Ht: 5-9 | Wt: 212 | Born: September 23, 1999 | NFL Games Played/Started: 17/1 | Acquired: D3-21

AT A GLANCE

- » Appeared in 16 games with one start as a rookie in 2021 and posted four catches for 45 yards (11.3 avg.) and an 11-yard carry 33
- Posted 20 punt returns for 166 yards (8.3 avg.), 11 kickoff returns for 199 yards (18.1 avg.) and two tackles on special teams.
- » Finished his career at Clemson ranked No. 6 in school history in receptions (181) and No. 12 in receiving yards (2,144).
 » Was one of only five players at Clemson from 2000-20 to record a rushing touchdown, a receiving TD and a TD on a punt return.
- » Earned first-team All-Atlantic Coast Conference honors as a senior in 2020 after recording career highs in receptions (77),
- wards first carefully and receiving TDs (seven).
 wards (1, 202) and receiving TDs (seven).
 wards dn X and the Alevel in the state of Tennessee in both his junior and senior seasons, finishing his career at Knoxville (Tenn.) Catholic High School with 3,498 receiving yards and 47 TD catches.

2022 SEASON: At Minnesota (Sept. 11): Posted a 12-yard punt return and a 14-yard kickoff return.

REGULAR-SEASON COMPARISON: RECEIVING - CHICAGO BEARS

DATE	OPP	W/L	GP/GS	REC	YDS.	AVG.	TD	LG	TGTS	YAC
10/17/21	GB @ CHI	W	Р	1	14	14.0	0	14	1	13
TOTALS		1/0	1/0	1	14	14.0	0	14	1	13

AMARI RODGERS' NFL REGULAR-SEASON RUSHING/RECEIVING STATISTICS

					REC	EIVING				RUS	SHING		
DATE	TEAM	GP	GS	NO.	YDS.	AVG.	LG	TD	NO.	YDS.	AVG.	LG	TD
2021	Packers	16	1	4	45	11.3	19	0	1	11	11.0	11	0
2022	Packers	1	0	0	0	0.0	0	0	0	0	0.0	0	0
NFL T	DTALS	17	1	4	45	11.3	19	0	1	11	11.0	11	0

AMARI RODGERS' NFL POSTSEASON RUSHING/RECEIVING STATISTICS

					REC	EIVING				RUS	SHING		
DATE	TEAM	GP	GS	NO.	YDS.	AVG.	LG	TD	NO.	YDS.	AVG.	LG	TD
2021	Packers	1	0	0	0	0.0	0	0	0	0	0.0	0	0
NFL T	OTALS	1	0	0	0	0.0	0	0	0	0	0.0	0	0

AMARI RODGERS' NFL REGULAR-SEASON RETURN STATISTICS

			KICKOFI	F RETURNS					PUNT RETU	JRNS		
DATE	TEAM	RET.	YDS.	AVG.	LG	TD	NO.	FC	YDS.	AVG.	LG	TD
2021	Packers	11	199	18.1	27	0	20	8	166	8.3	23	0
2022	Packers	1	14	14.0	14	0	1	4	12	12.0	12	0
NFL T	OTALS	12	213	17.8	27	0	21	12	178	8.5	23	0

AMARI RODGERS' NFL POSTSEASON RETURN STATISTICS

			KICKOF	F RETURNS	;				PUNT RETI	JRNS		
DATE	TEAM	RET.	YDS.	AVG.	LG	TD	NO.	FC	YDS.	AVG.	LG	TD
2021	Packers	3	66	22.0	26	0	2	2	11	5.5	6	0
NFL T	DTALS	3	66	22.0	26	0	2	2	11	5.5	6	0

SINGLE-GAME HIGHS: RUSHING/RECEIVING

Rush Attempts Rushing Yards Longest Runs	1 at Arizona Cardinals, Oct 28, 2021 11 at Arizona Cardinals, Oct 28, 2021 11 at Arizona Cardinals, Oct 28, 2021	Kickoff Returns	3 vs. Los Angeles Rams, Nov 28, 2021 2 at Detroit Lions, Jan 09, 2022 2 more at 2
Receptions	1 at Detroit Lions, Jan 09, 2022 1 at Arizona Cardinals, Oct 28, 2021	Kickoff Return Yards	48 at Detroit Lions, Jan 09, 2022 47 at Baltimore Ravens, Dec 19, 2021
	2 more at 1.	Longest Kickoff Return	27 vs. Cleveland Browns, Dec 25, 2021
Receiving Yards	19 at New Orleans Saints, Sep 12, 2021		26 at Baltimore Ravens, Dec 19, 2021
	14 at Chicago Bears, Oct 17, 2021	Punt Return Yards	29 vs. Seattle Seahawks, Nov 14, 2021
Longest Receptions	19 at New Orleans Saints, Sep 12, 2021		28 vs. Chicago Bears, Dec 12, 2021
	14 at Chicago Bears, Oct 17, 2021	Longest Punt Return	23 at Detroit Lions, Jan 09, 2022
All-Purpose Yards	76 at Detroit Lions, Jan 09, 2022		17 at New Orleans Saints, Sep 12, 2021
	53 vs. Cleveland Browns, Dec 25, 2021	Punt Returns	4 vs. Seattle Seahawks, Nov 14, 2021
			2 vs. Chicago Bears, Dec 12, 2021 4 more at 2.
		Punt Return Average	7.3 vs. Seattle Seahawks, Nov 14, 2021

SINGLE-GAME HIGHS - POSTSEASON: RUSHING/RECEIVING

-				
A	II-Purpose Yards	77 vs. San Francisco 49ers, Jan 22, 2022	Fair Catches	2 vs. San Francisco 49ers, Jan 22, 2022
Ki	ickoff Returns	3 vs. San Francisco 49ers, Jan 22, 2022	Punt Return Yards	11 vs. San Francisco 49ers, Jan 22, 2022
Ki	ickoff Return Yards	66 vs. San Francisco 49ers, Jan 22, 2022	Longest Punt Return	6 vs. San Francisco 49ers, Jan 22, 2022
L	ongest Kickoff Return	26 vs. San Francisco 49ers, Jan 22, 2022		5 vs. San Francisco 49ers, Jan 22, 2022
		25 vs. San Francisco 49ers, Jan 22, 2022	Punt Returns	2 vs. San Francisco 49ers, Jan 22, 2022



Ht: 6-4 | Wt: 307 | Born: August 8, 1997 | NFL Games Played/Started: 34/17 | Acquired: D6a-20

AT A GLANCE

- » Appeared in all 17 games with 16 starts at left guard (Weeks 2-12, 14-18) last season, one of only two Green Bay offensive linemen (G/T Royce Newman) to start 16-plus games in 2021.
- » Did not commit a penalty last season, one of only four offensive linemen in the NFL to play 800-plus snaps and not be Prevalue of the contract of the second of the original second of the original second of the second of
- recognition from the media as a senior in 2019.
- Was a two-time recipient (2018-19) of the Hugh R. Radar Award as the University of Michigan's top offensive lineman and was named to the watch list for the Outland Trophy in 2019.
- » Appeared in 32 career games with 25 starts for the Wolverines, opening 24 contests at left tackle and one at right tackle.

2022 SEASON: At Minnesota (Sept. 11): Started at LG and played 31 snaps, but sustained a concussion early in the third quarter and was sidelined for the remainder of the game.

JON	RUNYAN	'S NFL RE	EGUL	AR-SEASON STATISTICS
DATE	TEAM	GP	GS	
2020	Packers	16	0	
2021	Packers	17	16	
2022	Packers	1	1	
NFL TO	DTALS	34	17	

JON	RUNYAN	I'S NFL P	OSTSI	EASON STATISTICS
DATE	TEAM	GP	GS	
2020	Packers	2	0	
2021	Packers	1	1	
NFL TO	DTALS	3	1	



- Is one of six NFL safeties, including teammate Adrian Amos, who have posted 55-plus tackles, five-plus passes defensed and two-plus interceptions each season from 2019-21 (Stathead.com). Posted a team-high eight interceptions from 2019-21, No. 10 among NFL safeties over that span (Stathead.com). »
- 33
- » Has registered multiple INTs in each of his first three seasons in the NFL (2019-21), the only Green Bay safety to do so since 1970.
- Among NFL safeties, is tied for No. 1 (Justin Simmons) in passes defensed (21) and tied for No. 5 in interceptions (six) over the past two seasons (2020-21), according to Stathead.com.
- Earned All-Big Ten honors from media and coaches in each of his final two seasons at Maryland, being named honorable mention in 2017 and second team in 2018.

2022 SEASON: At Minnesota (Sept. 11): Started and played 65 snaps, finishing with two tackles (both solo).

REGULAR-SEASON COMPARISON: DEFENSIVE - CHICAGO BEARS

				T	ACKLES								1	AISC	
DATE	OPP	W/L	GP/GS	TOT	SOLO	ASST	SACK	YDS.	INT	TFL	PD	QBH	TD	FF	FR
9/5/19	GB @ CHI	W	S	3	3	0	0.0	0.0	0	0	1	1	0	0	0
12/15/19	GB vs. CHI	W	S	3	2	1	0.0	0.0	0	0	1	0	0	0	0
11/29/20	GB vs. CHI	W	S	1	0	1	0.0	0.0	2	0	2	0	0	0	0
1/3/21	GB @ CHI	W	S	10	8	2	0.0	0.0	0	0	0	0	0	0	0
10/17/21	GB @ CHI	W	S	3	3	0	0.0	0.0	1	0	1	0	0	0	0
12/12/21	GB vs. CHI	W	S	3	2	1	0.0	0.0	0	0	0	0	0	0	0
TOTALS		6/0	6/6	23	18	5	0.0	0.0	3	0	5	1	0	0	0

DARNELL SAVAGE'S NFL REGULAR-SEASON DEFENSIVE STATISTICS

							TAC	CKLE	<mark>\$</mark>			IN	TERC	EPT	101	IS						5	T		M	ISC
YEAR	TEAM	GP	GS	TK	S	A	TFL	YDS	SK	YDS	QBH	NO	YDS	LG	TD	PD	FF	FR	TD	YDS	ΤK	S A	\ FF	F	I S	Α
2019	Packers	14	14	61	41	20	1	2	0.0	0.0	1	2	37	28	0	7	2	0	0	0	0	0 0) () (0 0	0
2020	Packers	15	15	75	56	19	3	14	1.0	10.0	2	4	13	9	0	12	0	1	0	0	0	0 0) ()	0 כ	0
2021	Packers	17	17	63	48	15	2	1	0.0	0.0	0	2	0	0	0	9	0	0	0	0	0	0 0) (0 נ	0
2022	Packers	1	1	2	2	0	0	0	0.0	0.0	0	0	0	0	0	0	0	0	0	0	0	0 0) () (0 נ	0
NFL TO	DTALS	47	47	201	147	54	6	17	1.0	10.0	3	8	50	28	0	28	2	1	0	0	0	0 0) (וו	0 0	0

DARNELL SAVAGE'S NFL POSTSEASON DEFENSIVE STATISTICS

							T	ACKL	ES			IN	TERC	EPT	ION	IS							ST	ī		MI	SC
YEAR	TEAM	GP	GS	ΤK	S	A	TFL	YDS	SK	YDS	QBH	NO	YDS	LG	TD	PD	FF	FR	TD	YDS	ΤK	S	Α	FF	FR	S	Α
2019	Packers	2	2	12	9	3	1	4	0.0	0.0	0	0	0	0	0	0	0	0	0	0	0	0	0	0	0	0	0
2020	Packers	2	2	4	3	1	0	0	0.0	0.0	1	0	0	0	0	0	0	0	0	0	0	0	0	0	0	0	0
2021	Packers	1	1	0	0	0	0	0	0.0	0.0	0	0	0	0	0	0	0	0	0	0	0	0	0	0	0	0	0
NFL T	DTALS	5	5	16	12	4	1	4	0.0	0.0	1	0	0	0	0	0	0	0	0	0	0	0	0	0	0	0	0

SINGLE-GAME HIGHS: DEFENSIVE

Total Tackles	10 at Chicago Bears, Jan 03, 2021 8 vs. Cleveland Browns, Dec 25, 2021 1 more at 8.
Solo Tackles	8 at Chicago Bears, Jan 03, 2021
	8 at Detroit Lions, Dec 13, 2020
Sacks	1.0 at Detroit Lions, Dec 13, 2020
Passes Defensed	3 vs. Tennessee Titans, Dec 27, 2020
	2 at Minnesota Vikings, Nov 21, 2021 4 more at 2.
Forced Fumbles	1 vs. Washington Redskins, Dec 08, 2019 1 vs. Minnesota Vikings, Sep 15, 2019

Fumble Recoveries Tackles For Loss

Interceptions

1 at Kansas City Chiefs, Nov 07, 2021 1 at San Francisco 49ers, Sep 26, 2021 ...4 more at 1.

Interception Return Yards

2 vs. Chicago Bears, Nov 29, 2020 1 vs. Cleveland Browns, Dec 25, 2021 ..5 more at 1. 28 at New York Giants, Dec 01, 2019 9 vs. Tennessee Titans, Dec 27, 2020 ...1 more at 9.

1 at Indianapolis Colts, Nov 22, 2020



Ht: 6-4 | Wt: 330 | Born: October 3, 1997 | NFL Games Played/Started: 18/0 | Acquired: D5a-21

AT A GLANCE

- » Played in all 17 games as a rookie, posting 23 tackles (14 solo), a sack, two QB hits and a blocked FG. Also appeared in the Divisional Playoff and registered a tackle for a loss.
- 33 Played in 45 games with 14 starts in four seasons at Florida (2017-20), recording 98 tackles (34 solo), 3½ sacks, 10 tackles for a loss, nine QB hurries, a pass defensed and a fumble recovery.
- » Selected by the Packers as the first of two picks in the fifth round (No. 173 overall) of the 2021 NFL Draft, the first defensive »

Unemand rafted out of the University of Florida in franchise history. Was selected to the 2017 U.S. Army All-American Bowl as an offensive lineman following his senior season at American Heritage School (Plantation, Fla.), where he was coached by former NFL cornerback Patrick Surtain Sr.

2022 SEASON: At Minnesota (Sept. 11): Appeared on 24 snaps, finishing with two tackles (both assisted).

REGULAR-SEASON COMPARISON: DEFENSIVE - CHICAGO BEARS

				1	ACKLES								Ν	AISC	
DATE	OPP	W/L	GP/GS	TOT	SOLO	ASST	SACK	YDS.	INT	TFL	PD	QBH	TD	FF	FR
10/17/21	GB @ CHI	W	Р	1	1	0	0.0	0.0	0	0	0	0	0	0	0
12/12/21	GB vs. CHI	W	Р	1	1	0	0.0	0.0	0	0	0	0	0	0	0
TOTALS		2/0	2/0	2	2	0	0.0	0.0	0	0	0	0	0	0	0

T.J. SLATON'S NFL REGULAR-SEASON DEFENSIVE STATISTICS

							T/	CKLE	S			IN	TERC	EPT		IS							ST		1	MIS	C
YEAR	TEAM	GP	GS	TK	S	Α	TFL	YDS	SK	YDS	QBH	NO	YDS	LG	TD	PD	FF	FR	TD	YDS	ΤK	S	A	FFF	R	S	Α
2021	Packers	17	0	23	14	9	0	0	1.0	4.5	2	0	0	0	0	0	0	0	0	0	0	0	0	0	0	0	0
2022	Packers	1	0	2	0	2	0	0	0.0	0.0	0	0	0	0	0	0	0	0	0	0	0	0	0	0	0	0	0
NFL T	DTALS	18	0	25	14	11	0	0	1.0	4.5	2	0	0	0	0	0	0	0	0	0	0	0	0	0	0	0	0

T.J. SLATON'S NFL POSTSEASON DEFENSIVE STATISTICS

							_	Т	ACKL	ES			IN	ITERC	EPT		S						_	S 1			MI	SC
YEAR	TEAM	6	iP	GS	ΤK	S	A	TFL	YDS	SK	YDS	QBH	NO	YDS	LG	TD	PD	FF	FR	TD	YDS	ΤK	S	Α	FF	FR	S	Α
2021	Packers		1	0	1	1	0	1	2	0.0	0.0	0	0	0	0	0	0	0	0	0	0	0	0	0	0	0	0	0
NFL TO	TALS		1	0	1	1	0	1	2	0.0	0.0	0	0	0	0	0	0	0	0	0	0	0	0	0	0	0	0	0

SINGLE-GAME HIGHS: DEFENSIVE

Total Tackles 4 at Baltimore Ravens, Dec 19, 2021 4 at Kansas City Chiefs, Nov 07, 2021 Solo Tackles 3 at Kansas City Chiefs, Nov 07, 2021 2 at Detroit Lions, Jan 09, 2022 ...2 more at 2.

0.5 at Cincinnati Bengals, Oct 10, 2021 Sacks

0.5 at San Francisco 49ers, Sep 26, 2021



Ht: 6-5 | Wt: 265 | Born: November 17, 1992 | NFL Games Played/Started: 113/96 | Acquired: UFA (Was.)-19

AT A GLANCE

- Was the only player in the NFL with 25-plus sacks (49.5), five-plus INTs (five) and four-plus forced fumbles (seven) from 2015-21.
- » Joined with Rashan Gary in 2021 to become just the second linebacker duo in team history (since 1982) to both register nineplus sacks in the same season.
- In 2019, teamed with LB Za Darius Smith (13½) as the only duo in NFL history with 12-plus sacks each in their first season as teammates.
- Was named a Pro Bowl alternate in 2019 in his first season with the Packers after ranking No. 8 in the NFL with a career-best 12 sacks and finishing No. 2 on the team with 29 QB hits and 43 QB pressures.
 Played in 64 games with 50 starts for the Washington Redskins (2015-18), including starts in all 48 games over his final three
- Played in 64 games with 50 starts for the Washington Redskins (2015-18), including starts in all 48 games over his final three seasons with the team.
 Played collegizately at Mississioni State from 2011-14. As a senior, earned first-team All-SEC bonors from the league's coaches
- Played collegiately at Mississippi State from 2011-14. As a senior, earned first-team All-SEC honors from the league's coaches and became the first player in conference history to be named SEC Defensive Lineman of the Week for three consecutive weeks.

2022 SEASON: At Minnesota (Sept. 11): Led the OLBs with 53 defensive snaps and registered three tackles (two solo) as well as two QB hits. Took down RB Dalvin Cook for no gain midway through the first quarter and teamed with DL Jarran Reed to stop RB Alexander Mattison for a loss of a yard in the fourth quarter.

REGULAR-SEASON COMPARISON: DEFENSIVE - CHICAGO BEARS

				Т	ACKLES								Ν	AISC	
DATE	OPP	W/L	GP/GS	TOT	SOLO	ASST	SACK	YDS.	INT	TFL	PD	QBH	TD	FF	FR
12/13/15	WAS @ CHI	W	S	1	1	0	0.0	0.0	0	0	0	0	0	0	0
12/24/16	WAS @ CHI	W	S	1	1	0	1.0	5.0	0	1	0	2	0	0	0
9/5/19	GB @ CHI	W	S	8	3	5	1.5	11.0	0	1	1	5	0	0	0
12/15/19	GB vs. CHI	W	S	6	2	4	0.0	0.0	0	1	0	1	0	0	0
11/29/20	GB vs. CHI	W	Р	3	2	1	1.0	6.0	0	1	0	2	1	0	1
1/3/21	GB @ CHI	W	S	0	0	0	0.0	0.0	0	0	0	1	0	0	0
12/12/21	GB vs. CHI	W	S	4	3	1	2.0	14.0	0	1	0	3	0	1	0
TOTALS		7/0	7/6	23	12	11	5.5	36.0	0	5	1	14	1	1	1

PRESTON SMITH'S NFL REGULAR-SEASON DEFENSIVE STATISTICS

							TA	CKLE	S			IN'	TERC	EPT	101	IS						S	Г		MI	SC
YEAR	TEAM	GP	GS	TK	S	Α	TFL	YDS	SK	YDS	QBH	NO	YDS	LG	TD	PD	FF	FR	TD	YDS	TK	S A	FF	FR	S	Α
2015	Redskins	16	2	30	20	10	6	39	8.0	77.0	10	0	0	0	0	4	2	1	0	0	5	4 1	1	0	0	0
2016	Redskins	16	16	38	22	16	8	37	4.5	31.5	12	1	22	22	0	3	0	0	0	0	0	0 0	0	0	0	0
2017	Redskins	16	16	42	31	11	10	48	8.0	40.5	21	2	26	18	0	3	1	1	0	12	0	0 0	0	0	0	0
2018	Redskins	16	16	53	30	23	5	26	4.0	32.5	16	1	3	3	0	3	0	1	1	1	0	0 0	0	0	0	0
2019	Packers	16	16	75	42	33	11	69	12.0	88.0	29	1	5	5	0	3	1	0	0	0	0	0 0	0	0	0	0
2020	Packers	16	13	42	29	13	7	25	4.0	24.0	11	0	0	0	0	3	0	1	1	14	0	0 0	0	0	0	0
2021	Packers	16	16	38	25	13	9	55	9.0	65.0	17	0	0	0	0	2	2	1	0	6	0	0 0	0	0	0	0
2022	Packers	1	1	3	2	1	0	0	0.0	0.0	2	0	0	0	0	0	0	0	0	0	0	0 0	0	0	0	0
NFL TO	DTALS	113	96	321	201	120	56	299	49.5	358.5	118	5	56	22	0	21	6	5	2	33	5	4 1	1	0	0	0

PRESTON SMITH'S NFL POSTSEASON DEFENSIVE STATISTICS

							T	ACKL	ES			IN	TERC	EPT	101	IS							ST			MIS	SC
YEAR	TEAM	GP	GS	TK	S	A	TFL	YDS	SK	YDS	QBH	NO	YDS	LG	TD	PD	FF	FR	TD	YDS	TK	S	A	FF	FR	_	
2015	Redskins	1	0	3	2	1	1	5	1.0	5.0	1	0	0	0	0	0	0	0	0	0	0	0	0	0	0	0	0
2019	Packers	2	2	7	4	3	1	6	2.0	6.0	3	0	0	0	0	0	0	0	0	0	0	0	0	0	0	0	0
2020	Packers	2	2	6	4	2	0	0	0.0	0.0	2	0	0	0	0	2	0	0	0	0	0	0	0	0	0	0	0
2021	Packers	1	1	9	6	3	0	0	0.0	0.0	0	0	0	0	0	0	0	0	0	0	0	0	0	0	0	0	0
NFL T	DTALS	6	5	25	16	9	2	11	3.0	11.0	6	0	0	0	0	2	0	0	0	0	0	0	0	0	0	0	0

SINGLE-GAME HIGHS: DEFENSIVE

Total Tackles	9 vs. Carolina Panthers, Nov 10, 2019 9 at Los Angeles Chargers, Nov 03, 2019	Fumble Recoveries	1 vs. Los Angeles Rams, Nov 28, 2021 1 vs. Chicago Bears, Nov 29, 2020
Solo Tackles	7 vs. Carolina Panthers, Nov 10, 2019		3 more at 1.
	6 at Los Angeles Chargers, Nov 03, 2019 1 more at 6.	Tackles For Loss	2 vs. Minnesota Vikings, Jan 02, 2022 2 at Minnesota Vikings, Nov 21, 2021
Sacks	3.0 vs. Denver Broncos, Sep 22, 2019		10 more at 2.
	3.0 at Philadelphia Eagles, Dec 26, 2015	Interceptions	1 vs. Minnesota Vikings, Sep 15, 2019
Passes Defensed	1 vs. Minnesota Vikings, Jan 02, 2022 1 vs. Los Angeles Rams, Nov 28, 2021		1 vs. Houston Texans, Nov 18, 2018 3 more at 1.
	19 more at 1.	Interception Return Yards	22 vs. Minnesota Vikings, Nov 13, 2016
Forced Fumbles	1 vs. Chicago Bears, Dec 12, 2021 1 at Minnesota Vikings, Nov 21, 2021 4 more at 1.		18 vs. Arizona Cardinals, Dec 17, 2017



- » Played in 16 games with 14 starts as a rookie and recorded a team-high 14 passes defensed, tied for No. 11 overall and tied for No. 1 among NFL rookies last season.
- » For all NFL defensive backs targeted over 45 times, ranked No. 4 in the league in lowest completion percentage (49.5) when targeted (Stathead.com).
- Started at CB in all nine regular-season games as a junior in 2020, earning first-team All-Southeastern Conference honors from The Associated Press after finishing tied for No. 2 in the conference and tied for No. 8 in the nation with four interceptions.
 Was tied for No. 2 in the country in 2020 with two INT returns for TDs, posting a 30-yard TD at Arkansas and a 37-yard TD vs.
- Florida
- Earned Class 4A honorable mention from the Atlanta Journal-Constitution as a senior at Eastside High School (Covington, Ga.) in 2016 after posting 20 tackles, two INTs and five passes defensed.

2022 SEASON: At Minnesota (Sept. 11): One of five Packers to play all 62 defensive snaps, recording four tackles (three solo), and also appeared on 12 special teams plays and registered a tackle.

REGULAR-SEASON COMPARISON: DEFENSIVE - CHICAGO BEARS

				1	ACKLES								I	MISC	
DATE	OPP	W/L	GP/GS	тот	SOLO	ASST	SACK	YDS.	INT	TFL	PD	QBH	TD	FF	FR
10/17/21	GB @ CHI	W	S	3	2	1	0.0	0.0	0	0	0	0	0	0	0
12/12/21	GB vs. CHI	W	S	2	2	0	0.0	0.0	0	0	1	0	0	0	0
TOTALS		2/0	2/2	5	4	1	0.0	0.0	0	0	1	0	0	0	0

ERIC STOKES' NFL REGULAR-SEASON DEFENSIVE STATISTICS

							T	CKLE	.0			IN	TEDC	EDT		2							C 1			MI	22
YEAR	TEAM	GP	GS	тν	0	٥			<u> </u>	VDC	QBH	NO	VDC			0	EE.	ED	TD	VDC	тν	0	0	E E	ED	0	00
					-															-						-	
2021	Packers	16	14	55	43	12	0	0	0.0	0.0	0	1	0	0	0	14	0	0	0	0	0	0	0	0	0	0	0
2022	Packers	1	1	4	3	1	0	0	0.0	0.0	0	0	0	0	0	0	0	0	0	0	1	1	0	0	0	0	0
NFL T	OTALS	17	15	59	46	13	0	0	0.0	0.0	0	1	0	0	0	14	0	0	0	0	1	1	0	0	0	0	0

ERIC STOKES' NFL POSTSEASON DEFENSIVE STATISTICS

					_		T	ACKL	.ES			IN	ITERC	EPT	101	S						_	S 1	1		MI	SC
YEAR	TEAM	GF	GS	TK	S	A	TFL	YDS	SK	YDS	QBH	NO	YDS	LG	TD	PD	FF	FR	TD	YDS	ТΚ	S	Α	FF	FR	S	Α
2021	Packers	1	1	4	3	1	0	0	0.0	0.0	0	0	0	0	0	0	0	0	0	0	0	0	0	0	0	0	0
NFL T	DTALS	1	1	4	3	1	0	0	0.0	0.0	0	0	0	0	0	0	0	0	0	0	0	0	0	0	0	0	0

SINGLE-GAME HIGHS: DEFENSIVE

Total Tackles	8 vs. Pittsburgh Steelers, Oct
	7 at Baltimore Ravens, Dec 19
Solo Tackles	8 vs. Pittsburgh Steelers, Oct
	7 at Politimore Payone Dec 10

03.2021 2021 03 2021 at Baltimore Ravens, Dec 19, 2021

Passes Defensed Intercentions

2 vs. Los Angeles Rams, Nov 28, 2021 2 vs. Pittsburgh Steelers, Oct 03, 2021 1 more at 2 1 vs. Pittsburgh Steelers, Oct 03, 2021



- Appeared in 48 games with 37 starts (23 at left tackle, 14 at center) over the course of four seasons at Wake Forest (2018-21), including all 36 games over the last three seasons.
 Played on 3,107 snaps over the course of his career and gave up just two sacks.
 In 2021, earned second-team All-America honors from Phil Steele's College Football, The Athletic and the Football Writers Association of America and earned first-team All-Atlantic Coast Conference honors from the coaches and media. » Started all 13 games in 2019 and was named honorable mention All-ACC.
- » Earned first-team all-state honors from the Louisiana Sports Writers Association and first-team All-District 5-5A recognition as a senior as he helped Catholic High School (Baton Rouge, La.) to an undefeated regular season.

2022 SEASON: At Minnesota (Sept. 11): Took over at LG early in the third quarter for an injured Jon Runyan (concussion) and played the final 30 snaps of the game in his NFL debut.

ZAC	I TOM'S	NFL REGU	JLAR-	SEASON STATISTICS
DATE	TEAM	GP	GS	
2022	Packers	1	0	
NFL T	DTALS	1	0	



Ht: 6-5 | Wt: 240 | Born: April 30, 1994 | NFL Games Played/Started: 52/16 | Acquired: FA-17

AT A GLANCE

- Last name is pronounced TUN-yin.
- Tied the single-season franchise record (Paul Coffman, 1984) for the most TD receptions by a tight end with 11 in 2020, which was also tied with Chiefs TE Travis Kelce for the league lead among TEs.
 Became the first Green Bay TE to lead the NFL in TD receptions since Bubba Franks in 2002 (tied for No. 1 with seven).
- ²⁷ Becarrie the first creen Bay TE to fead the WrL in TD receptions since Bubba Franks in 2002 (tied for No. 1 Will seven).
 ²⁸ Posted career highs for receptions (52) and receiving yards (566) in 2020. joining Coffman (54-814-11 in 1983) as the only TEs in team history to register 45-plus catches, 500-plus receiving yards and nine-plus receiving TDs in a season.
 ²⁸ Registered a TD catch in five straight games in 2020 (Weeks 11-15), the longest streak by a TE in franchise history.
 ²⁹ Joined the Packers in December 2017 and spent the final four weeks that season on Green Bay's practice squad. Originally entered the NFL with the Detroit Lions in May 2017 as an undrafted free agent.
 ²⁰ Played WR for his final three seasons at Indiana State, where he finished as the school's leader in career TD receptions (20), single-season TD receptions (10, 2016) and most consecutive games with a reception (21, 2015-16).

2022 SEASON: At Minnesota (Sept. 11): Started and played 22 snaps in his first game action since Week 8 last season and posted three receptions for 36 yards (12.0 avg.).

REGUL	AR-SEASC	N CO	OMPARI	SON: RECEI	/ING - CH	ICAGO BEA	RS			
DATE	OPP	W/L	GP/GS	REC	YDS.	AVG.	TD	LG	TGTS	YAC
9/5/19	GB @ CHI	W	Р	1	28	28.0	0	28	1	9
12/15/19	GB vs. CHI	W	Р	1	5	5.0	0	5	2	5
11/29/20	GB vs. CHI	W	Р	5	67	13.4	1	39t	5	26
1/3/21	GB @ CHI	W	Р	2	18	9.0	1	15	2	12
10/17/21	GB @ CHI	W	S	2	10	5.0	0	6	3	1
TOTALS		5/0	5/1	11	128	11.6	2	6	13	53

ROBERT TONYAN'S NFL REGULAR-SEASON RECEIVING STATISTICS

						RECEIVING		
DATE	TEAM	GP	GS	NO.	YDS.	AVG.	LG	TD
2018	Packers	16	1	4	77	19.3	54t	1
2019	Packers	11	1	10	100	10.0	28	1
2020	Packers	16	8	52	586	11.3	45	11
2021	Packers	8	5	18	204	11.3	33	2
2022	Packers	1	1	3	36	12.0	23	0
NFL TO	DTALS	52	16	87	1,003	11.5	54t	15

ROBERT TONYAN'S NFL POSTSEASON RECEIVING STATISTICS

						RECEIVING		
DATE	TEAM	GP	GS	NO.	YDS.	AVG.	LG	TD
2019	Packers	2	0	0	0	0.0	0	0
2020	Packers	2	0	8	82	10.3	33	1
NFL T	OTALS	4	0	8	82	10.3	33	1

SINGLE-GAME HIGHS: RECEIVING

Receptions	6 vs. Atlanta Falcons, Oct 05, 2020 5 at Detroit Lions, Dec 13, 2020 4 more at 5.
Receiving Yards	98 vs. Atlanta Falcons, Oct 05, 2020 79 vs. Minnesota Vikings, Nov 01, 2020
Receiving Average	17.3 vs. Detroit Lions, Sep 20, 2021 16.3 at Arizona Cardinals, Oct 28, 2021 1 more at 16.3.

Longest Receptions **Receiving TDs**

45 vs. Minnesota Vikings, Nov 01, 2020 3 vs. Atlanta Falcons, Oct 05, 2020 1 vs. Washington Football Team, Oct 24, 2021 ...11 more at 1.

54t at Seattle Seahawks, Nov 15, 2018



- » Name is pronounced suh-MORE-ee too-ray.
 » As a senior at Nebraska in 2021, led the Big Ten in yards per reception (19.5 avg), the second-best single-season mark (min. 40 rec.) in school history. >>> Ranked No. 6 in the Big Ten in 2021 with 898 receiving yards and matched the single-season school record with five 100-yard
- receiving games
- As a junior at Montana in 2019, ranked No. 2 in the FCS with a school-record 1,495 receiving yards and 13 TDs on a school-record 87 receptions (17.2 avg.).
- »
- Set a single-game school record with 303 receiving yards vs. Southeast Louisiana in 2019, also topping the mark set by Marshall WR Randy Moss (288 yards vs. Delaware in 1996) for the most receiving yards in an FCS playoff game. Selected by the Packers with the fourth of four picks in the seventh round (No. 258 overall) of the 2022 NFL Draft, becoming the first wide receiver from the University of Nebraska to be selected by Green Bay since Frank Lockett in 1979 (10th round). »

2022 SEASON: At Minnesota (Sept. 11): Inactive (healthy scratch).



- Started at LB in all 15 games as a senior in 2021, tying for No. 3 on the team with a career-high 67 tackles (39 solo) while adding 5½ tackles for a loss, 1½ sacks and 25 0B pressures.
 Was part of a Georgia defense that ranked No. 1 in the country in 2021 in points allowed (10.2 ppg), the top mark posted since Alabama (8.2 ppg) in 2011, and helped the Bulldogs win their first national championship since 1980.
- Posted a team-high eight tackles (seven solo) and a career-high six QB pressures vs. Alabama in the College Football Playoff
- title game. »
- Selected by the Packers with the first of two picks in the first round (No. 22 overall) of the 2022 NFL Draft, the first University of Georgia linebacker to be drafted in the first round since Roquan Smith in 2018 (Chicago, No. 8 overall). Became the first inside LB to be selected by the Packers in the first round since LB A.J. Hawk in 2006 (No. 5 overall). Earned Class 3A first-team all-state honors from the Atlanta Journal-Constitution as a senior at Crisp County High School (Cordele, Ga.) in 2017 after posting 76 tackles, 10 tackles for a loss and five passes defensed. »

2022 SEASON: At Minnesota (Sept. 11): Started in his NFL debut and played 38 snaps on defense before a shoulder injury ended his day in the third quarter. Finished with eight tackles, including a team-high seven solo tackles.

QUAY WALKER'S NFL REGULAR-SEASON DEFENSIVE STATISTICS

						1	FACKL	.ES			IN	ITERC	EPT	101	S							S 1	r		MI	SC
YEAR	TEAM	GP	GS	ΤK	S /	TFL	YDS	SK	YDS	QBH	NO	YDS	LG	TD	PD	FF	FR	TD	YDS	TK	S	Α	FF	FR	S	Α
2022	Packers	1	1	8	7 '	0	0	0.0	0.0	0	0	0	0	0	0	0	0	0	0	0	0	0	0	0	0	0
NFL TO	DTALS	1	1	8	7 1	0	0	0.0	0.0	0	0	0	0	0	0	0	0	0	0	0	0	0	0	0	0	0



- Played in 36 games over four seasons at Penn State, starting the final 32 contests at left tackle.
 Earned third-team All-Big Ten honors from the media and honorable mention from the coaches in both of his final two seasons (2020-21).
- (2020-21).
 Helped Pan State rank No. 3 in the Big Ten in scoring in 2020 (29.8 ppg) and No. 2 in 2019 (35.8 ppg).
 Selected by the Packers with the third of four picks in the seventh round (No. 249 overall), becoming the first offensive lineman drafted by Green Bay out of Penn State since G Marco Rivera (sixth round, No. 208 overall) in 1996.
 Earned first-team All-USA Maryland Football Team honors from USA Today as a senior at North Point High School (Waldorf, Md.) and was selected to the U.S. Army All-American Bowl.

2022 SEASON: At Minnesota (Sept. 11): Dressed, but did not see any action.



Ht: 6-1 | Wt: 211 | Born: June 14, 1993 | NFL Games Played/Started: 100/92 | Acquired: UFA (Bal.)-22

AT A GLANCE

- Was one of five wide receivers in the NFL with 300-plus receptions, 5,000-plus receiving yards, 30-plus receiving TDs and an average of 14.5-plus yards per catch from 2014-21 (Mike Evans, A.J. Green, T.Y. Hitton, Julio Jones).
 Ranks No. 7 in the league in yards per reception (14.54) since 2014 among players with 300-plus catches.
 Recorded 125 receptions for 2,029 yards (16.2 avg.) and 15 TDs in 2014-15 with the Bills, joining Jerry Rice, Randy Moss, Calvin Johnson and Julio Jones as the only players since the 1970 merger to post 125-plus catches, 2,000-plus receiving yards, 16-plus yards per catch in their first two seasons.
 Was one of only two players in the league (Hilton) to register 25-plus catches and an average of 15-plus yards per catch each seasons.
- season from 2014-17
- » Played three seasons at Clemson (2011-13), finishing his career ranked No. 1 in receptions (240), receiving yards (3,391) and 100-yard receiving games (15).
- Was selected by the Bills in the first round with the No. 4 overall pick in 2014, the highest-drafted WR in Clemson history.

2022 SEASON: At Minnesota (Sept. 11): Appearing in his 100th career NFL regular-season game, hauled in three passes for 18 yards (6.0 avg.) in 41 snaps of work in his Green Bay debut.

SAMMY WATKINS' NFL REGULAR-SEASON RUSHING/RECEIVING STATISTICS

					REC	EIVING			RUSHING										
DATE	TEAM	GP	GS	NO.	YDS.	AVG.	LG	TD	NO.	YDS.	AVG.	LG	TD						
2014	Bills	16	16	65	982	15.1	84	6	2	8	4.0	5	0						
2015	Bills	13	13	60	1,047	17.5	63	9	1	1	1.0	1	0						
2016	Bills	8	8	28	430	15.4	62	2	0	0	0.0	0	0						
2017	Rams	15	14	39	593	15.2	67t	8	0	0	0.0	0	0						
2018	Chiefs	10	9	40	519	13.0	50	3	5	52	10.4	31	0						
2019	Chiefs	14	13	52	673	12.9	68t	3	2	12	6.0	11	0						
2020	Chiefs	10	9	37	421	11.4	37	2	1	3	3.0	3	0						
2021	Ravens	13	9	27	394	14.6	49	1	0	0	0.0	0	0						
2022	Packers	1	1	3	18	6.0	9	0	0	0	0.0	0	0						
NFL TO	DTALS	100	92	351	5,077	14.5	84	34	11	76	6.9	31	0						

SAMMY WATKINS' NFL POSTSEASON RUSHING/RECEIVING STATISTICS

_						CEIVING		_					
				RUSHING									
DATE	TEAM	GP	GS	NO.	YDS.	AVG.	LG	TD	NO.	YDS.	AVG.	LG	TD
2017	Rams	1	1	1	23	23.0	23	0	0	0	0.0	0	0
2018	Chiefs	2	2	10	176	17.6	54	0	1	-2	-2.0	-2	0
2019	Chiefs	3	3	14	288	20.6	60t	1	1	14	14.0	14	0
2020	Chiefs	1	0	1	13	13.0	13	0	0	0	0.0	0	0
NFL TOTALS 7		6	26	500	19.2	60t	1	2	12	6.0	14	0	

SINGLE-GAME HIGHS: RUSHING/RECEIVING

Rush Attempts	2 at Tennessee Titans, Nov 10, 2019 2 vs. San Francisco 49ers, Sep 23, 2018	Receiving Average	52.3 at New York Jets, Oct 26, 2014 36.3 vs. Houston Texans, Dec 06, 2015
Rushing Yards	31 at Pittsburgh Steelers, Sep 16, 2018 20 vs. San Francisco 49ers, Sep 23, 2018	Longest Receptions	84 at New York Jets, Oct 26, 2014 68t at Jacksonville Jaguars, Sep 08, 2019
Longest Runs	31 at Pittsburgh Steelers, Sep 16, 2018 11 at Tennessee Titans, Nov 10, 2019 1 more at 11.	Receiving TDs	3 at Jacksonville Jaguars, Sep 08, 2019 2 vs. Denver Broncos, Oct 28, 2018 4 more at 2.
Receptions	11 vs. New York Jets, Jan 03, 2016 9 at Jacksonville Jaguars, Sep 08, 2019	All-Purpose Yards	198 at Jacksonville Jaguars, Sep 08, 2019 168 vs. Miami Dolphins, Nov 08, 2015
Receiving Yards	1 more at 9. 198 at Jacksonville Jaguars, Sep 08, 2019 168 vs. Miami Dolphins, Nov 08, 2015	Most TDs	3 at Jacksonville Jaguars, Sep 08, 2019 2 vs. Denver Broncos, Oct 28, 2018 4 more at 2.

100-YAI	100-YARD RECEIVING GAMES (14): REGULAR-SEASON													
DATE	TEAM	NO.	YDS.	AVG.	LG	TD								
09/14/14	DOLPHINS	8	117	14.6	30	1								
10/19/14	VIKINGS	9	122	13.6	26t	2								
10/26/14	at Jets	3	157	52.3	84	1								
12/07/14	at Broncos	7	127	18.1	35	0								
11/08/15	DOLPHINS	8	168	21.0	63	1								
11/29/15	at Chiefs	6	158	26.3	48	2								
12/06/15	TEXANS	3	109	36.3	53	1								
12/20/15	at Commander	5	111	22.2	48t	2								
	S													
01/03/16	JETS	11	136	12.4	38	0								
12/24/16	DOLPHINS	7	154	22.0	53	1								
09/21/17	at 49ers	6	106	17.7	47	2								
09/16/18	at Steelers	6	100	16.7	40	0								
10/28/18	BRONCOS	8	107	13.4	24	2								
09/08/19	at Jaguars	9	198	22.0	68t	3								
100-YAI	RD RECEIVING	GAMES (2): PO	OSTSEASON											
DATE	TEAM	NO.	YDS.	AVG.	LG	TD								
01/20/19	PATRIOTS	4	114	28.5	54	0								
01/19/20	TITANS	7	114	16.3	60t	1								



- Finished his career at North Dakota State ranked No. 2 in school history (min. 50 rec.) in yards per reception (20.4 avg.) and yards per kickoff return (26.4 avg.), No. 8 in receiving yards (2,140) and No. 10 in receptions (105).
 Earned second-team All-America honors at wide receiver from The Associated Press as a senior in 2021 after leading the team
- with a career-high 43 catches for a career-best 801 yards (18.6 avg.) and seven TDs.
 Earned first-team AP All-America recognition at kickoff returner as a junior in 2020 after averaging 33.8 yards on 10 kickoff returns. Was the only FCS player to register two kickoff return TDs (100, 94 yards) in 2020 as he tied the NDSU single-season and career records.
- Played for NDSU teams that won the FCS national championship in 2018, 2019 and 2021, with the Bison posting a 52-4 record during his four seasons.
- Belected by the Packers in the second round (No. 34 overall) of the 2022 NFL Draft, becoming the highest-drafted WR out of North Dakota State (Stacy Robinson, No. 46 overall in 1985).
 His father, Tim, was drafted by the Packers in the sixth round of the 1993 NFL Draft and went on to play DB for the Kansas City Chiefs (1993-95), N.Y. Giants (1995) and Philadelphia Eagles (1997).

2022 SEASON: At Minnesota (Sept. 11): Started and played 40 snaps, the first rookie WR to start for the Packers in Week 1 since James Jones in 2007. Posted two receptions for 34 yards (17.0 avg.).

CHRISTIAN WATSON'S NFL REGULAR-SEASON RUSHING/RECEIVING STATISTICS

			RUSHING										
DATE	TEAM	GP	GS	NO.	YDS.	AVG.	LG	TD	NO.	YDS.	AVG.	LG	TD
2022	Packers	1	1	2	34	17.0	25	0	1	7	7.0	7	0
NFL TOTALS		1	1	2	34	17.0	25	0	1	7	7.0	7	0

CHRISTIAN WATSON'S NFL REGULAR-SEASON RETURN STATISTICS

			KICKOFI	PUNT RETURNS										
DATE	TEAM	RET.	YDS.	AVG.	LG	TD	NO.	FC	YDS.	AVG.	LG	TD		
2022	Packers	0	0	0.0	0	0	0	0	0	0.0	0	0		
NFL TO	DTALS	0	0	0.0	0	0	0	0	0	0.0	0	0		



- » Played in 49 games with 25 starts in four years at Georgia, recording 113 tackles (49 solo), five sacks, 70 QB pressures, 12
- b) a loss, three passes defensed, two forced fumbles and two fumble recoveries.
 c) a loss, three passes defensed, two forced fumbles and two fumble recoveries.
 c) a loss, three passes defensed, two forced fumbles and two fumble recoveries.
 c) a loss, three passes defensed, two forced fumbles and two fumble recoveries.
 c) a loss, three passes defensed, two forced fumbles and two fumble recoveries.
 c) a loss, three passes defensed, two forced fumbles and two fumbles recoveries.
 c) a loss, three passes defensed, two forced fumbles and two fumbles recoveries.
 c) a loss, three passes defensed, two forced fumbles and two fumbles recoveries.
 c) a loss, three passes defensed, two forced fumbles and two fumbles recoveries.
 c) a loss, three passes defensed, two forced fumbles and two fumbles recoveries.
 c) a loss, three passes defensed, two forced fumbles and two fumbles recoveries.
 c) a loss, three passes defensed, two forced fumbles and two fumbles recoveries.
 c) a loss, three passes defensed, two forced fumbles and two fumbles recoveries.
 c) a loss, three passes defensed, two forced fumbles and two fumbles recoveries.
 c) a loss, three passes defensed, two forced fumbles and two fumbles recoveries.
 c) a loss, three passes defensed fumbles and two fumbles recoveries.
 c) a loss, three passes defensed fumbles and two fumbles recoveries.
 c) a loss, three passes defensed fumbles and two fumbles recoveries.
 c) a loss, three passes defensed fumbles and two fumbles recoveries.
 c) a loss, three passes defensed fumbles and two fumbles and two fumbles recoveries.
 c) a loss, three passes defensed fumbles and two fumbles recoveries.
 c) a loss, three passes defense and two fumbles recoveries.
 c) a loss defense and two fumbles recoveries.</
- second-team AP AI-SEC honors in 2021.
 Was part of a Georgia defense that ranked No. 1 in the country in 2021 in points allowed (10.2 ppg), the top mark posted since Alabama (8.2 ppg) in 2011, and helped the Bulldogs win their first national championship since 1980.
 Selected by the Packers as the second of two picks in the first round (No. 28 overall), teaming with LB Quay Walker (No. 22 overall) to mark the first time the Packers drafted two players in the first round from the same school.
 Attended Towers High School (Decatur, Ga.) and earned Class 3A all-state honors as a senior in 2016 from the Atlanta Journal-Constitution and the Georgia Sportswriters Association.

2022 SEASON: At Minnesota (Sept. 11): Appeared on 12 snaps, recording an assisted tackle in his NFL debut.

DEVONTE WYATT'S NFL REGULAR-SEASON DEFENSIVE STATISTICS

						_	T	ACKL	.ES			IN	ITERC	EPT	101	S							S 1			MI	SC
YEAR	TEAM	GP	GS	ΤK	S	A	TFL	YDS	SK	YDS	QBH	NO	YDS	LG	TD	PD	FF	FR	TD	YDS	ΤK	S	Α	FF	FR	S	Α
2022	Packers	1	0	1	0	1	0	0	0.0	0.0	0	0	0	0	0	0	0	0	0	0	0	0	0	0	0	0	0
NFL TO	DTALS	1	0	1	0	1	0	0	0.0	0.0	0	0	0	0	0	0	0	0	0	0	0	0	0	0	0	0	0