

WEEKLY MEDIA INFORMATION PACKET

GREEN BAY PACKERS AT DETROIT LIONS

WEEK 9 SUNDAY, NOV. 6, 2022 12 P.M. CT FORD FIELD



Packers Communications • Lambeau Field Atrium • 1265 Lombardi Avenue • Green Bay, WI 54304 920/569-7500 • 920/569-7201 fax

Jason Wahlers, Sarah Quick, Tom Fanning, Nate LoCascio

:

VOL. XXIV; NO. 13

PACKERS TAKE ON THE LIONS AT FORD FIELD The Green Bay Packers (3-5) take a trip to

play the Detroit Lions (1-6) this Sunday.

- The Packers have won two of the last three contests at Detroit and five of the last six games overall.
- Green Bay has scored 30-plus points in each of the last four games vs. Detroit. It is the longest streak by the Packers against the Lions since four straight in 2007-08 and tied for the longest by Green Bay in the series.
- The Packers lead the regular-season series, 103-73-7 (.582), and have won both postseason contests the two clubs have played.
- Green Bay's 103 regular-season wins over the Lions are the most it has against any team.
- The Packers swept the season series in two of the last three seasons and 11 times in the last 18 years.
- Green Bay has won two of the last three games played at Detroit.
- Green Bay has a 32-12 overall mark against Detroit since 2000, a .727 winning percentage that ranks No. 2 among NFL teams that have played the Lions more than 10 times over that span (Minnesota, 33-12, .733), according to Stathead.com.
- Since 2020, QB Aaron Rodgers has completed 318 of 436 passes (72.9 pct.) for 3,667 yards and 40 TDs with one INT for a 127.5 rating (No. 1 in NFL) against divisional opponents.

AGAINST THE LIONS

- Rodgers has started 24 games against Detroit and has helped guide the Packers to an 18-6 record in those contests.
- Rodgers has thrown 52 TDs compared to just eight INTs against Detroit (108.8 passer rating). Rodgers is No. 2 in NFL history in TD passes against the Lions (Brett Favre, 58).
- Rodgers' passer rating of 108.8 is No. 2 in NFL history (min. 300 pass att.) against Detroit (Minnesota QB Kirk Cousins, 116.6).
- Rodgers has posted a 100-plus passer rating in 16 games against the Lions in his career, including in each of the last four contests (107.6, 133.6, 145.6, 135.6). His streak of three straight with a 130-plus rating against Detroit is the longest against the Lions and is tied for his longest against one franchise. Rodgers has done it twice against Chicago (2014-15).
- Rodgers has posted multiple TD passes and zero INTs in each of his last four games against Detroit, marking the longest streak against the Lions.
- RB Aaron Jones recorded a rushing TD and three receiving TDs last season in Week 2 vs. Detroit, giving him four TDs in a game for the second time in his career (four rushing TDs at Dallas in 2019). He became the eighth NFL RB since 1950 with a rushing TD and three-plus receiving TDs in a game. Jones was the first player with three receiving TDs and a rush TD in a single game against Detroit.
- In the last three games Jones has played in against the Lions, he has totaled 426 yards from scrimmage and seven TDs (three rushing and four receiving).
- Jones' top two career rushing-yardage games have both come against NFC North foes (168 vs. Detroit in Week 2 in 2020, 154 at Minnesota in Week 16 in 2019).

WITH THE CALL

FOX Sports, now in its 29th season as an NFL network television partner, will broadcast the game.

REGULAR SEASON - WEEK 9

- Play-by-play man Kevin Burkhardt joins analyst Greg Olsen and sideline reporters Erin Andrews and Tom Rinaldi.
- DIRECTV subscribers can watch the game with NFL Sunday Ticket on Channel 711.
- All Packers games can be heard on the Packers Radio Network, which is made up of 49 stations in Wisconsin, Michigan, Minnesota, Illinois and South Dakota. This year, the Packers transitioned to a new flagship station in Milwaukee, iHeartRadio Milwaukee's 97.3 The Game WRNW. For a full listing of radio affiliates, go to packers.com/video/radio-network. Wayne Larrivee (play-by-play) and two-time Packers Pro Bowler Larry McCarren (analyst) call the action. McCarren first joined the team's broadcasts in 1995 and enters his 28th season calling Packers games. After originally being paired together in 1999, McCarren and Larrivee enter their 24th season of broadcasts together. They surpassed Jim Irwin and Max McGee for the most regular-season and postseason games broadcast for the Packers with 313 at the 2018 season opener against Chicago.
- The Packers' radio broadcast is also available on a mobile device through the Packers app or packers.com for anyone that lives in the state of Wisconsin. If you live outside the state, you can stream the game broadcast from a desktop computer through packers.com. It is also available via subscription on Sirius Satellite Radio or NFL Plus (nfl.com/plus).

| REGULAR SEASON | | | |
|---|----------------------------------|----------------|----------|
| Date | Opponent | Time (CT) | TV/Att. |
| Sun., Sept. 11 | at Minnesota Vikings | L, 23-7 | 66,959 |
| Sun., Sept. 18 | CHICAGO BEARS | W, 27-10 | 78,350 |
| Sun., Sept. 25 | at Tampa Bay Buccaneers | W, 14-12 | 69,197 |
| Sun., Oct. 2 | NEW ENGLAND PATRIOTS (Gold Pkg.) | W, 27-24 (OT) | 78,317 |
| Sun., Oct. 9 | vs. NEW YORK GIANTS (Tottenham) | L, 22-27 | 61,024 |
| Sun., Oct. 16 | NEW YORK JETS | L, 10-27 | 78,343 |
| Sun., Oct. 23 | at Washington Commanders | L, 21-23 | 60,427 |
| Sun., Oct. 30 | at Buffalo Bills | L, 17-27 | 70,863 |
| Sun., Nov. 6 | at Detroit Lions | 12 p.m. | FOX |
| Sun., Nov. 13 | DALLAS COWBOYS | *3:25 p.m. | FOX |
| Thu., Nov. 17 | TENNESSEE TITANS (Gold Pkg.) | 7:15 p.m. Prin | ne Video |
| Sun., Nov. 27 | at Philadelphia Eagles | *7:20 p.m. | NBC |
| Sun., Dec. 4 | at Chicago Bears | *12 p.m. | FOX |
| Sun., Dec. 11 | BYE | | |
| Mon., Dec. 19 | LOS ANGELES RAMS | *7:15 p.m. ES | PN/ABC |
| Sun., Dec. 25 | at Miami Dolphins | 12 p.m. | FOX |
| Sun., Jan. 1 | MINNESOTA VIKINGS | *3:25 p.m. | CBS |
| Sat./Sun., Jan. 7/8 | DETROIT LIONS | TBD | TBD |
| *-Start time and broadcast may shift due to NFL flexible scheduling | | | |

NFL POSTSEASON DATES

| Jan. 14-16 | AFC and NFC Wild Card Playoffs |
|------------|--|
| Jan. 21-22 | AFC and NFC Divisional Playoffs |
| Jan. 29 | AFC and NFC Championship Games |
| Feb. 12 | Super Bowl LVII, State Farm Stadium, Glendale, Ariz. |

HEAD COACH MATT LAFLEUR

LAFLEUR LEADS THE PACK

Head Coach **Matt LaFleur** (la-flew-er) has led the Packers to three straight NFC North titles, is the only coach in franchise history to post 10-plus wins in each of his first three seasons with the team and is the only coach in NFL history to win at least 12 games (13) in each of his first three seasons as an NFL head coach (Elias Sports Bureau).

Per the Elias Sports Bureau, LaFleur has the fourthhighest regular-season winning percentage by a head coach in NFL history (min. 50 games):

| | Highest Career RegSeason | |
|--|------------------------------|--|
| Head Coach | Winning Pct. (Min. 50 Games) | |
| 1. Guy Chamberlin | 58-16-7 (.784) | |
| 2. John Madden | 103-32-7 (.759) | |
| 3. Vince Lombardi | 96-34-6 (.738) | |
| 4. Matt LaFleur 42-15 (.737) | | |
| 5. Ray Flaherty | 54-21-3 (.720) | |
| *from 1921-71, tie games were not included in winning precentage | | |

Dating back to 2019, the Packers have the second-best regular-season record in the NFL:

| | Regular-Season |
|----------------|---------------------|
| Team | Record (Since 2019) |
| 1. Kansas City | 43-13 (.768) |
| 2. Green Bay | 42-15 (.737) |
| 3. Buffalo | 40-16 (.714) |
| 4. Baltimore | 38-19 (.667) |
| 5. Tennessee | 37-19 (.661) |

- The Packers are 20-8 in one-score games under LaFleur, a .714 winning percentage that is tied for No. 1 in the NFL since 2019 (Tennessee).
- LaFleur has guided the Packers to a 24-4 record at home (.889) in the regular season, the top home mark in the NFL since 2019 (No. 2 is Kansas City, 20-8, .714).
- LaFleur (23-2) tied Guy Chamberlin (23-1-1) for the most wins in NFL history by a head coach in his first 25 regular-season home games (Elias).
- 2019-21 was the first time Green Bay won seven-plus games in three straight seasons at Lambeau Field since doing it in three straight years from 2010-12.
- LaFleur (39-10, .796, 2019-21) passed George Seifert (38-10, .791, 1989-91) for the most wins by an NFL head coach in his first three seasons in the league (per the Elias Sports Bureau).
- LaFleur's 39 wins from 2019-21 tied for the second most by a coach over any three-season span in league history behind only Mike Ditka's 40 wins with Chicago from 1985-87 (Elias).
- LaFleur is the only head coach in NFL history to post 13-plus wins in three straight seasons (Elias).
- LaFleur tied Seifert for the third fastest to 40 wins by a head coach in NFL history (51 games) behind only Paul Brown (47) and Chuck Knox (50).
- LaFleur (33) tied for the second-most wins by a head coach in his first 40 regular-season games (Chamberlin, 34; Brown, 33).
- LaFleur reached 30 wins in his first 37 games as a head coach, tied for the third fastest in NFL history (Brown, 37) to reach the 30-win mark (Elias), trailing Seifert (36) and Chamberlin (35).
- LaFleur led Green Bay to a 20-5 record in his first 25 regular-season games, which tied for No. 4 in NFL history for the most wins by a head coach in his first 25 regular-season games (Elias).
- According to Elias, LaFleur was the sixth head coach since 1970 to lead his team to the conference champi-

onship game in both of his first two seasons as a head coach (2019-20), joining Jim Harbaugh (2011-12), Rex Ryan (2009-10), Barry Switzer (1994-95), Seifert (1989-90) and Don McCafferty (1970-71).

- LaFleur became just the second NFL head coach since the league went to a divisional format in 1967 to win 13-plus games and a division title in both of his first two seasons (2019-20), joining Seifert (1989-90).
- LaFleur (26) posted the second-most wins in NFL history by a coach in his first two seasons (2019-20) behind only Seifert (28 in 1989-90).
- ▶ LaFleur guided the Packers to 26 wins in 2019-20 after the Packers won 13 games in 2017-18. That was the biggest two-season win improvement by a head coach in franchise history from the two seasons prior to him taking over, eclipsing the previous mark held by Vince Lombardi (15 victories in 1959-60 after the Packers won four games in 1957-58).
- LaFleur led the biggest one-year win improvement in franchise history in 2019:

| Seasons | Win Improvement |
|---------------------------|-----------------|
| 1. 2018 (6) to 2019 (13) | +7 |
| 2t. 1928 (6) to 1929 (12) | +6 |
| 2t. 1958 (1) to 1959 (7) | +6 |
| 2t. 1971 (4) to 1972 (10) | +6 |
| 2t. 1988 (4) to 1989 (10) | +6 |

LaFleur is 16-4 (.800) against the NFC North, giving him the best record in the NFC North/Central (min. 10 games) according to Elias:

| Coach | NFC North/Central Record |
|------------------------------|--------------------------|
| 1. Matt LaFleur | 16-4 (.800) |
| Mike Ditka | 58-25 (.699) |
| Bud Grant | 80-36-3 (.688) |
| 4. Mike McCarthy | 51-23-2 (.684) |
| 5. Jim Caldwell | 16-8 (.667) |

- LaFleur's winning percentage of .917 (11-1) against division opponents in 2019-20 tied for the second best by a coach in his first two seasons as head coach, dating back to 1970 (Mike Tomlin, 11-1, .917 in 2007-08 / Mariucci, 15-1, .938 in 1997-98).
- Among head coaches who began their career since 1970, LaFleur was the first one to win their first seven road divisional games (Elias).
- LaFleur is the only coach in NFL history (Elias) to win his first seven games against the Bears (Dennis Green won his first six for Minnesota in 1992-94).
- Under LaFleur, Green Bay is 37-3 when forcing at least one turnover, a .925 winning percentage that ranks No. 1 in the NFL since 2019.
- Under LaFleur, the Packers are 22-2 (.917) when posting two-plus takeaways in a game and have a plus-44 turnover margin (60/16) in those contests.
- The Packers are 30-1 under LaFleur when they win the takeaway battle. In those wins, Green Bay has turned the ball over a total of 10 times and created 65 turnovers for a turnover differential of plus-55. The Packers have scored 930 points in those wins (30.0 ppg) while allowing 594 points (19.2 ppg), and have scored 30-plus points
 Preprint and Save Card Takenge

in 17 of those games.

Green Bay's 30 games with a positive turnover differential led the NFL from 2019-21 and were the second most in team history over a three-season span (31 in 2009-11).



Two years after he co-founded the Packers with Curly Lambeau, George Calhoun began writing a piece called The Dope Sheet, which served as the official press release from 1921-24.

NOTES AFTER WEEK 8

- The Packers are averaging 4.92 yards per carry this season, the third best by the team through eight games into a season dating back to 2000 (5.32 in 2003 and 5.04 in 2013).
- Dating back to 1946, RB Aaron Jones' average of 5.87 yards per carry is the second best in team history through eight games (min. 75 att.) behind only FB Jim Taylor's 6.14-yard average in 1962 (152-934). It ranks No. 6 in the NFL this season (min. 75 rush att.)
- Jones ranks No. 5 in the NFL this season in rushing yards:

| <u>Player</u> | Rushing Yards |
|------------------------|---------------|
| 1. Nick Chubb, CLE | 841 |
| 2. Saquon Barkley, NYG | 779 |
| 3. Derrick Henry, TEN | 755 |
| 4. Josh Jacobs, LV | 676 |
| 5. Aaron Jones, GB | 575 |

Jones is the seventh player in NFL history with 40-plus rushing TDs and 15-plus receiving TDs in his first six NFL seasons:

| Rushing TDs/Receiving TDs | | |
|---------------------------|----------------------|--|
| Player | In First Six Seasons | |
| Marcus Allen, LAR | 54/15 | |
| Roger Craig, SF | 43/15 | |
| Chuck Foreman, MIN | 50/23 | |
| Abner Hayes, KC/DE | N 42/19 | |
| Aaron Jones, GB | 42/15 | |
| Alvin Kamara, NO | 47/20 | |
| Thurman Thomas, B | JF 41/16 | |

- In Week 7, Jones became the first Packer running back with with nine-plus receptions (nine) and two receiving TDs in a game.
- Jones' nine receptions in Week 7 were the most by a Green Bay runing back in a single game since Ahman Green recorded nine vs. Tampa Bay on Dec. 24, 2000.
- Dating back to 2019, Jones ranks No. 2 among NFL running backs in receiving TDs:

| Running Back Receiv | ring TDs (Since 2019) |
|-----------------------|-----------------------|
| 1. Austin Ekeler, LAV | 21 |
| 2. Aaron Jones, GB | 14 |
| 3. Alvin Kamara, NO | 13 |

Jones is tied for No. 5 in the NFL in 10-plus-yard runs this season among running backs (TruMedia):

| Running Back | 10-Plus-Yard Runs |
|-----------------------------------|-------------------|
| 1. Nick Chubb, CLE | 27 |
| 2. Derrick Henry, TEN | 21 |
| Josh Jacobs, LV | 20 |
| 4. Saquon Barkley, N | /G 19 |
| 5t. Aaron Jones, GB | 17 |
| 5t. Khalil Herbert, CH | I 17 |
| 5t. Miles Sanders, PH | I 17 |

Among running backs, Jones ranks in the top 10 in the league in first downs per rush and rushing first downs (TruMedia):

| Running Back | First Downs Per Rush Pct. |
|----------------------|---------------------------|
| 1. Cordarrelle Patte | rson, ATL 32.8 |
| 2. Aaron Jones, GB | 32.7 |
| 3. Josh Jacobs, LV | 31.4 |
| Running Back | Rushing First Downs |
| 1. Nick Chubb, CLE | 39 |
| 2. Josh Jacobs, LV | 38 |
| 3. Derrick Henry, TE | N 35 |
| 5. Derniek neiny, ie | |

- QB Aaron Rodgers ranks in the top 10 in the NFL this season in TD passes (13, t-No.5), completions (182, t-No. 6), INT percentage (1.5, No. 6), passer rating (94.5, No. 9) and completion percentage (66.4, No. 10).
- Rodgers is tied for No. 6 in the NFL in both completions of 20-plus yards (26) and TD passes of 20-plus yards (four) this season.
- Among tight ends, TE Robert Tonyan ranks No. 5 in the NFL in receptions this season:

| Tight End | Receptions |
|----------------------|------------|
| 1. Travis Kelce, KC | 47 |
| 2. Mark Andrews, BAL | 42 |
| 3. Zach Ertz, ARI | 41 |
| 4. Tyler Higbee, LAR | 36 |
| 5. Robert Tonyan, GB | 35 |
| 6. David Njoku, CLE | 34 |

 Tonyan ranks No. 3 among NFL tight ends in receptions-per-target percentage (TruMedia):

| | Receptions-Per-Target |
|------------------------------------|---------------------------|
| Tight End | Percentage (min. 15 rec.) |
| 1. Will Dissly, SEA | 95.5 |
| 2. Daniel Bellinger, NY | 'G 88.9 |
| 3. Robert Tonyan, GB | 83.3 |
| David Njoku, CLE | 81.0 |
| 5. Noah Fant, SEA | 78.6 |

- Tonyan posted 10 receptions for 90 yards (9.0 avg.) in Week 6, the most catches in a game by a Green Bay tight end in team history and tied with Tyler Higbee (Week 4) for the most receptions by a tight end in a single game this season.
- P Pat O'Donnell is tied for No. 6 in the NFL in punts landed inside the 20-yard line this season (16).
- WR Romeo Doubs ranks in the top 10 among NFL rookies in receptions, receiving TDs and receiving yards this season:

| Rookie 1. Chris Olave, NO 2. Garrett Wilson, NYJ 3t. Romeo Doubs, GB | Receptions 37 34 30 |
|---|-------------------------------------|
| 3t. Drake London, ATL 5. George Pickens, PIT | 30 26 |
| Rookie | Receiving TDs |
| 1. Jahan Dotson, WAS | 4 |
| 2t. Romeo Doubs, GB | 3 |
| 2t. Jelani Woods, IND | 3 |
| 4t. Six players | 2 |
| Rookie | Receiving Yards |
| 1. Chris Olave, NO | 547 |
| 2. Garrett Wilson, NYJ | 429 |
| 3. Alec Pierce, IND | 373 |
| 4. Drake London, ATL | 346 |
| 5. George Pickens, PIT | 338 |
| 6. Romeo Doubs, GB | 296 |

With 30 receptions, Doubs is tied for the most catches through eight games in team history by a rookie (Billy Howton, 1952).

THE DOPE SHEET

MORE NOTES AFTER WEEK 8

LB Rashan Gary is tied for No. 7 in the NFL in sacks this season:

| <u>Player</u> | Sacks |
|--------------------------------------|-------|
| 1t. Matt Judon, NE | 8.5 |
| 1t. Za'Darius Smith, MIN | 8.5 |
| 2t. Micah Parsons, DAL | 8.0 |
| 2t. Nick Bosa, SF | 8.0 |
| Myles Garrett, CLE | 7.5 |
| 6. Alex Highsmith, PIT | 6.5 |
| 7t. Rashan Gary, GB, five others | 6.0 |
| | |

Gary is tied for No. 3 in the NFL in games with a sack this season:

| <u>Player</u> | Games With A Sack |
|--------------------------|-------------------|
| 1t. Nick Bosa, SF | 6 |
| 1t. Matt Judon, NE | 6 |
| 3t. Rashan Gary, GB, two | others 5 |

- Gary is tied for No. 12 in the league in QB hits on dropbacks (11), according to TruMedia.
- Gary has registered 12 sacks in his last 11 home games and has posted at least one in five straight contests at Lambeau Field. His streak of five straight games at Lambeau with a sack is tied for the longest streak in the history of the stadium (LB Za'Darius Smith, 2020).
- The Green Bay defense ranks in the top five in the NFL in both red-zone efficiency and goal-to-go efficiency this season:

| Team Defe | nse - Goal-To-Go Percentage |
|-----------------------------|------------------------------------|
| 1. L.A. Rams | 44.4 |
| 2. Houston | 45.5 |
| 3t. Green Bay | 50.0 |
| 3t. Denver | 50.0 |
| 3t. Washington | 50.0 |
| | |
| Team Defe | ense - Red-Zone Percentage |
| Team Defe | ense - Red-Zone Percentage 26.3 |
| | |
| 1. Denver | 26.3 |
| 1. Denver 2. N.Y. Giants | 26.3 42.9 |

- Green Bay is one of four teams to not allow 30-plus points in eight games this season (Dallas, Indianapolis, New York Giants). It is the first time since 2010 that the Packers have not allowed 30 points in any of the first eight games.
- Only five teams (Chicago, Cleveland, Houston, L.A. Rams) have held an opponent to less than 100 net yards passing in a game this season and the Packers, Bears and Texans are the only ones to do it twice.
- The Packers rank No. 2 in the NFL in net passing yards allowed per game:

| Team Net Passin | g Yards Allowed Per Game |
|-----------------|--------------------------|
| 1. Denver | 165.8 |
| 2. Green Bay | 174.8 |
| 3. Dallas | 178.4 |
| 4. Philadelphia | 183.4 |

- Dating back to 2021, the Packers have allowed fewer than 300 net passing yards in 23 of 25 games, tied for No. 1 in the NFL over that span (Arizona, Denver, Indianapolis, Tampa Bay).
- CB Rasul Douglas posted and interception and his first career sack in Week 8, becoming the first Green Bay defensive back to register both in a game since CB Jaire Alexander did so at Minnesota in the 2020 season opener.
- In Week 8, Green Bay intercepted (Alexander, Douglas) Buffalo Bills QB Josh Allen twice in the fourth quarter for the first time in his career.

The Packers' defense ranks in the top 10 in the NFL in a few third-down categories:

| <u>Team</u> <u>De</u> | fense - Third-Down Percentage |
|----------------------------------|-------------------------------|
| 1. Tennessee | 25.6 |
| 2. Green Bay | 29.9 |
| Washington | 31.0 |
| Indianapolis | 32.7 |
| 5. N.Y. Giants | 33.0 |
| | Opponent Third-And- |
| Team | 6-Plus Yards |
| 1. Denver | 12.5 (7-56) |
| 2. San Francisco | 13.0 (7-54) |
| 3. Indianapolis | 15.7 (8-51) |
| 4. Dallas | 16.1 (9-56) |
| 5. Tennessee | 17.5 (7-40) |
| 6. Pittsburgh | 17.6 (9-51) |
| 7t. Green Bay | 18.2 (8-44) |
| 7t. Washington | 18.2 (8-44) |
| | Opponent Third-And-10- |
| Team | Plus Yards |
| 1. Washington | 4.0 (1-25) |
| 2. Denver | 5.9 (2-34) |
| 3. Pittsburgh | 7.1 (2-28) |
| 4. Tennessee | 8.3 (2-24) |
| 5. Dallas | 10.3 (4-39) |
| 6t. Houston | 11.5 (3-26) |
| 6t. Indianapolis | 11.5 (3-26) |
| 8. Green Bay | 12.0 (3-25) |

The Packers also rank in the top 10 in the NFL in the following categories:

| 0 | |
|--|---|
| Team 1. Philadelphia 2. San Francisco 3. Cleveland 4. Denver 5. Green Bay | Opponent Drives Failing To Produce A First Down/TD 41.1 (30-73) 39.0 (32-82) 38.9 (35-90) 38.7 (36-93) 38.6 (32-83) |
| Team 1. San Francisco 2. Denver 3. Tampa Bay 4. Tennessee 5. Green Bay | Percentage Of Opponent <u>Drives Ending In Punts</u> 47.6 46.2 45.5 44.0 43.4 |
| Team Fi 1. L.A. Rams 2. San Francisco 3. Washington 4. New Orleans 5t. Green Bay 5t. Tampa Bay | rst Downs Allowed Per Game 16.6 17.1 17.9 18.0 18.3 18.3 |
| Team T. 1. San Francisco 2. Denver 3t. Buffalo 3t. Philadelphia 5. L.A. Rams | otal Yards Allowed Per Game 285.9 288.4 298.1 298.1 310.9 |

The Green Bay defense (34.8) ranks No. 7 in the NFL in opponent drives failing to produce a first down/TD since 2021.

316.0

8. Green Bay

THE DOPE SHEET

THE DOPE ON THIS WEEK'S OPPONENT: Packers at Lions:



Regular season, all-time: 103-73-7 All-time, postseason: 2-0 All-time, at Detroit (regular season): 42-46-3 (12-8 at Ford Field) Streaks: Green Bay has won five of the last six meetings. Last meeting, regular season: Jan. 9, 2022, Ford

COACHES CAPSULES

Matt LaFleur: 44-18-0, .710; (2-3 postseason); 4th NFL season

Dan Campbell: 9-26-1, .264; (0-0 postseason); 2nd NFL season

Head to Head: LaFleur 1-1 vs. Campbell

Field, Lions won, 37-30

vs. Opponent: LaFleur 5-1 vs. Lions; Campbell 1-1 vs. Packers

MATT LaFLEUR...In his fourth season as the Packers' 15th head coach.

- In his 14th season in the NFL, having previously served as an offensive coordinator for two seasons (L.A. Rams, 2017; Tennessee, 2018), a quarterbacks coach for six seasons (Washington, 2010-13; Atlanta, 2015-16), and an offensive assistant for two seasons (Houston, 2008-09).
- In 'his first three seasons leading the Packers, has authored one of the greatest starts to a head-coaching career in NFL history. With a 13-4 record in 2021, led the Packers to a third straight NFC North crown while also earning the No. 1 seed in the NFC for the second consecutive season.
- Became the first coach in NFL history to post 13-plus wins in three straight seasons and his 39 wins from 2019-21 passed George Seifert (38) for the most wins by a head coach in his first three seasons in the league (Elias Sports Bureau). His 39 wins are also tied for the second most by a coach over any three-season span in NFL history, trailing only Mike Ditka's 40 wins with the Chicago Bears 1985-87.
- Guided the Packers to a 22-2 record (.917) in the regular season at Lambeau Field in 2019-21, the top mark in the NFL over that span and the best home winning percentage by a Packers head coach in his first three seasons. His 22 wins at home were also the most in NFL history by a coach in his first three seasons.
- In 2019, bécame the first coach in club history to lead the team to the playoffs in his debut season. Also led the largest one-year win improvement in team history (plus-seven).

DAN CAMPBELL...In his second season as the Lions' 28th head coach.

- Is the fifth former Lions player to be named fulltime head coach for the team and the first since Joe Schmidt, who played for Detroit from 1953-65 and served as head coach from 1967-72.
- Has 23 years of NFL experience to the Lions, including 12 years as a coach and 11 as a player. Most recently served as the assistant head coach/tight ends coach for the New Orleans Saints from 2016–2020.
- In 2015, became the Miami Dolphins' interim head coach following organizational changes, where he took over a 1-3 team that had lost three consecutive contests and immediately helped the team win its first two games under his leadership. The Dolphins finished 5-7 under him that season.
- A third-round selection by the Giants in the 1999 NFL Draft, the former tight end appeared in 114 total career games (76 starts) and caught 91 passes for 934 yards and 11 touchdowns.

THE PACKERS-LIONS SERIES

The Week 17 victory in 2019 gave the Packers their 100th regular-season win against Detroit. Green Bay's now 103 regular-season victories against the Lions are the club's most against any one opponent.

- Green Bay won 29 of the first 38 matchups in the series before the Lions reeled off 11 straight wins over a sixyear span (1949-54).
- The teams have met twice in the postseason, with the first playoff matchup in the Wild Card round of the 1993 season. That game saw QB Brett Favre find WR Sterling Sharpe for a game-winning 40-yard score with less than a minute to go, marking the first playoff win for the Packers in more than 10 years.

NOTABLE CONNECTIONS

Packers TE Robert Tonyan entered the NFL with the Lions as an undrafted free agent in 2017...Packers head coach Matt LaFleur is from Mount Pleasant, Mich., and played quarterback at Saginaw Valley State (2000-02). LaFleur later became an offensive assistant at his alma mater (2003), and then a graduate assistant at Central Michigan (2004-05) and quarterbacks/wide receivers coach at Northern Michigan (2006)...Packers defense coordinator Joe Barry held the same role with the Lions for two seasons (2007-08)...Barry also played at Michigan from 1989-90...Packers offensive coordinator Adam Stenavich played at Michigan (2002-05) and later was a strength and conditioning intern (2011) and a graduate assistant (2012-13) for the Wolverines...Packers LB Rashan Gary (2016-18) and G Jon Runyan (2016-19) both played at the University of Michigan...Packers LB Eric Wilson attended Lee M. Thurston High School in Redford, Mich. ...Lions RB Jamaal Williams spent the first four seasons of his career with Green Bay (2017-20)...Lions senior personnel executive John Dorsey spent 21 years as an executive with the Packers (1991-98, 2000-12) and also played in 76 games for the Packers from 1984-88...LaFleur and Barry were with the Rams when Lions QB Jared Goff. WR Josh Reynolds and DE Michael Brockers were on the roster and when Lions general manager Brad Holmes served as the Rams' director of college scouting...Lions guarterbacks coach Mark Brunell was selected by the Packers in the fifth round of the 1993 NFL Draft and spent the first two seasons of his career (1993-94) in Green Bay... Packers chief of staff Darryl Franklin spent three years as a graduate assistant at Central Michigan University and was a player personnel intern with the Lions in 2008... Packers defensive line/running game coordinator Jerry Montgomery served in the same role at Michigan from 2011-12...Green Bay running backs coach Ben Sirmans coached at Michigan State for two seasons (2005-06) ... Packers safeties coach Rvan Downard played safety at Eastern Michigan from 2007-10...Lions defensive coordinator Aaron Glenn coached with Downard in Cleveland from 2014-15 and played with Packers TE Marcedes Lewis in Jacksonville in 2007...Lions head equipment manager Tim O'Neil spent six seasons as an equipment assistant in Green Bay (1995-2000)...Former college teammates include: Packers C/G Josh Myers and Lions CB Jeff Okudah (Ohio State), Packers CB Shemar Jean-Charles and Lions DL Demetrius Taylor (Appalachian State); Packers RB AJ Dillion, LB Isaiah McDuffie and Lions CB Will Harris (Boston College); Packers WR Amari Rodgers and Lions DL Austin Bryant (Clemson); Packers CB Eric Stokes, LB Quay Walker, DL Devonte Wyatt and Lions RB D'Andre Swift (Georgia); Packers S Darnell Savage and Lions LB Josh Woods (Maryland); Packers G Jon Runyan and Lions DL Aidan Hutchinson (Michigan); Packers G/T Royce Newman and Lions DL Benito Jones (Mississippi); Packers DL Dean Lowry and Lions RB Justin Jackson (Northwestern).

LAST MEETING, REGULAR SEASON

Jan. 9, 2022, Ford Field, Lions won, 37-30

- With the No. 1 seed and a first-round bye already clinched, Packers QB Aaron Rodgers completed 14 of 18 passes for 138 yards and two touchdowns before sitting out the second half.
- WR Allen Lazard led Green Bay with 75 yards receiving on five catches (15.0 avg.), including a pair of first-half TD grabs.
- Lions QB Jared Goff completed 21 of 30 passes for 238 yards and two TDs while the Lions featured a pair of 100-yard receivers in WR Amon Ra St. Brown (8-109) and WR Kalif Raymond (4-101).

A LOOK AT THE SCHEDULE

DOPE SH

The Green Bay Packers' 2022 NFL schedule will feature 17 regular-season games and three preseason games. It is highlighted by five prime-time contests (subject to flexible scheduling) on the original schedule for the ninth straight year (2014-22), seven games against 2021 playoff teams and five contests versus division winners from last year.

- With the three-game preseason schedule implemented last season, the Packers will alternate between hosting one and two preseason games each year. This year, the Packers hosted only one preseason game and it was designated as the Packers Give Back Game, with a benefiting charity to be highlighted through the game and surrounding activities.
- The Packers opened the season at the Minnesota Vikings, marking the fourth straight year and the eighth time in the last 10 seasons that Green Bay has started the season on the road. It was also just the second time ever that Green Bay played at Minnesota in Week 1 (2020).
- Week 2 bought a division opponent at home for the fifth consecutive season when the Packers and Chicago Bears faced off. The game was played on Sunday night, marking the second straight year the home opener was in prime time and the 17th consecutive regular season that the Packers and Bears squared off in a prime-time game.
- It was the third time in the last four seasons that Green Bay has opened up with two division opponents (2019-20).
- The Packers went back on the road in Week 3 as they traveled to face the Tampa Bay Buccaneers, marking the third straight year that Green Bay opened the season with two of the first three games on the road.
- Week 4 brought the Packers back to Lambeau Field for a matchup with the New England Patriots. Green Bay won the game, giving them their second straight victory over the Patriots at Lambeau Field (2014).
- For the first time in franchise history, Green Bay traveled to London, where it faced off against the New York Giants in Week 5.
- The Packers returned to the states to host the New York Jets in Week 6. It marked the first time since 2010 that Green Bay played both New York teams in the same season.
- The Packers finish October and start November with three straight road games, marking just the third time this century (2012 and 2016) that Green Bay plays three straight contests on the road. The Packers traveled to play the Washington Commanders in Week 7, then the Buffalo Bills in Week 8 and the Detroit Lions in Week 9. The Week 8 matchup was the first prime-time game between the Packers and Bills.
- Green Bay will return to Lambeau for back-to-back home games in Weeks 10-11, first hosting the Dallas Cowboys and then playing on Thursday night against the Tennessee Titans. It is the first time Green Bay will play an AFC opponent in a Thursday night contest.
- Weeks 12 and 13 will be on the road to end a run of a five road trips in seven games.

- The Packers first go east to play the Philadelphia Eagles in the first Sunday night matchup between the two teams and then travel to Chicago to take on the Bears.
- For the first time since 2014, Green Bay enters its bye (Week 14) after a road game. It is the latest bye ever for Green Bay, and it is just the fifth time since 1990 that the Packers have had a bye in Week 10 or later (Week 13 in 2021, Week 11 in 2019, Week 10 in 2012 and 2010).
- ► Green Bay will end the regular season with three of its last four at home for the first time since 2011.
- In Week 15, the Packers host the Los Angeles Rams on Monday Night Football, marking the latest MNF contest ever at Lambeau Field.
- For the second straight year and for the fourth time in franchise history, the Packers will play on Christmas. It will be the first time Green Bay will play on the road on the holiday, as it travels to Florida to face the Miami Dolphins.
- The Packers will finish the regular season the same way they started it, against two division opponents. Green Bay will end the regular season with back-toback NFC North games for the fifth time in the last seven seasons. It is the first time ever that Green Bay will play two regular-season home games in January.
- In Week 17, the Minnesota Vikings come to town and the regular season will end on either Saturday or Sunday with a visit from the Detroit Lions in Week 18.

A closer look at the 2022 opponents:

| | | Last Overall | Last Lambeau Field |
|------------------|------------|----------------------|--------------------|
| Home Games | '21 Record | Meeting/Result | Meeting/Result |
| Bears | 6-11 | 12/12/21, W, 45-30 | 12/12/21, W, 45-30 |
| Patriots | 10-7 | 11/4/18, L, 31-17 | 11/30/14, W, 26-21 |
| New York Jets | 4-13 | 12/23/18, W, 44-380T | 9/14/14, W, 31-24 |
| Cowboys | 12-5 | 10/6/19, W, 34-24 | 10/16/16, L, 30-16 |
| Titans | 12-5 | 12/27/20, W, 40-14 | 12/27/20, W, 40-14 |
| Los Angeles Rams | 12-5 | 11/28/21, W, 36-28 | 11/28/21, W, 36-28 |
| Vikings | 8-9 | 1/2/22, W, 37-10 | 1/2/22, W, 37-10 |
| Lions | 3-13-1 | 1/9/22, L, 37-30 | 9/20/21, W, 35-17 |
| Totals | 67-68-1 | (.496) | |

| | | Last Overall |
|----------------------|------------|--------------------|
| Road Games | '21 Record | Meeting/Result |
| Vikings | 8-9 | 1/2/22, W, 37-10 |
| Buccaneers | 13-4 | 1/24/21, L, 31-26 |
| New York Giants | 4-13 | 12/1/19, W, 31-13 |
| Commanders | 7-10 | 10/24/21, W, 24-10 |
| Bills | 11-6 | 9/30/18, W, 22-0 |
| Lions | 3-13-1 | 1/9/22, L, 37-30 |
| Eagles | 9-8 | 12/6/20, W, 30-16 |
| Bears | 6-11 | 12/12/21, W, 45-30 |
| Dolphins | 9-8 | 11/11/18, W, 31-12 |
| Totals | 70-82-1 | (.461) |
| Overall | 137-150-2 | (.478) |
| + - NFC Wild Card | Playoff | |
| ^ – NFC Divisional I | Playoff | |
| * - NFC Champions | ship | |

Last Meeting at Site/Result

11/21/21, L, 34-31 10/18/20, L, 38-10 12/1/19, W, 31-13 9/23/18, L, 31-17 12/14/14, L, 21-13 1/9/22, L, 37-30 11/28/16, W, 27-13 10/17/21, W 24-14 10/12/14, W, 27-14

THE DOPE SHEET

CONSECUTIVE-SELLOUT STREAK

Due to health-and-safety concerns, the Packers made the decision to first not have fans at home games and then to sell a limited number tickets to a few home games in 2020 due to the pandemic, which put a pause to the franchise's sellout streak. The Packers were happy to welcome back full crowds for the 2021 season and after Week 6 against the New York Jets in 2022, the sellout streak moved to 360 regular-season games at Lambeau Field (not including replacement games).

- The league's longest-tenured stadium, Lambeau Field is hosting its 66th season of football in 2022. For the victory over Seattle in the Divisional round of the 2019 playoffs, 78,998 Packers fans filled Lambeau Field for the second-highest paid attendance in stadium history (79,704 in the Divisional round of the 2014 playoffs versus Dallas).
- Across American professional sports, only Boston's Fenway Park (1912) and Chicago's Wrigley Field (1914) have longer tenures.

PRONUNCIATION GUIDE

PLAYERS

| Ramiz Ahmed | ruh-MEEZ ah-med |
|---------------------|-----------------------|
| Jaire Alexander | |
| Adrian Amos | |
| David Bakhtiari | bock-tee-R-ee |
| De'Vondre Campbell | duh-VONN-dray |
| Josiah Deguara | duh-gwa-rah |
| Romeo Doubs | DOBBS |
| Rasul Douglas | rah-sool |
| Kingsley Enagbare | ee-nag-BAR-ee |
| Travis Fulgham | full-gum |
| Tipa Galeai | tee-puh nah-lee-eye |
| La'Darius Hamilton | luh-DAIR-ee-us |
| Shemar Jean-Charles | john charles |
| Elgton Jenkins | EL-ton |
| Dallin Leavitt | DAL-in LEV-it |
| Allen Lazard | luh-ZARD |
| Yosh Nijman rh | ymes with Josh NY-man |
| Keisean Nixon | KEY-shawn |
| Jarran Reed | JAIR-in |
| Kiondre Thomas | kee-ON-dray |
| Robert Tonyan | TUN-yin |
| Samori Toure | suh-MORE-ee too-ray |
| Juwann Winfree | juh-wann |
| | |

COACHES/FRONT OFFICE

| Rich Bisaccia bis-SOTCH-ee-uh |
|----------------------------------|
| Tom Clements KLEMM-ints |
| Wendel Davis WEN-del |
| Ryan Downard DOWN-erd |
| Brian Gutekunst |
| Matt LaFleur la-flew-er |
| Mark Lovatluh-VOTT |
| Ryan Mahaffey muh-HAFF-ee |
| Kirk Olivadottiah-luh-vuh-DOT-ee |
| Jason Rebrovichreb-row-vitch |
| Adam StenavichSTEN-uh-vitch |

PLAYERS OF THE WEEK

- P Pat O'Donnell was named NFC Special Teams Players of the Week for games played in Week 3. O'Donnell punted seven times with a 48.4-yard average (44.7 net) and placed a career-high five punts inside the 20-yard line in the Packers' win over Tampa Bay.
- This was O'Donnell's first career Special Teams Player of the Week award and he joined Craig Hentrich (Week 11, 1994) and Tim Masthay (Week 8, 2010; Week 13, 2011; Week 2, 2012) as the third Packers punter to earn the honor.
- O'Donnell is the third former University of Miami punter to earn the award, joining Matt Bosher (Week 16, 2014) and Jeff Feagles (Week 13, 1995 and Week 13, 2005).
- WR Romeo Doubs was named Pepsi NFL Rookie of the Week for Week 3. Doubs posted eight receptions on eight targets for 73 yards (9.1 avg.) and his first career TD.
- Doubs is the third Packers wide receiver to win the honor, joining Greg Jennings (Week 3, 2006) and James Jones (Week 8, 2007). He is the first player out of the University of Nevada to be named rookie of the week.
- RB Aaron Jones was voted the FedEx Ground NFL Plaver of the Week for Week 2 via fan vote.
- It was the fifth time Jones won the award, tying Ahman Green for the most Ground awards by a Packer.
- Since 2017, when Jones entered the league, he is tied for fourth-most Ground wins with Alvin Kamara and Joe Mixon. Only Derrick Henry (15), Dalvin Cook (six) and Jonathan Taylor (six) have more in that timeframe.

PACKERS IN WEEKLY 2022 TEAM RANKINGS

| | | NF | L Offen | ise | NF | L Defe | nse |
|------------------|-------------|----------|-------------------|------------|--------|-------------------|---------|
| After | 0 | Tetel | Dural | D | Tetel | Dural | Deer |
| <u>Week</u> 1 | | Total | <u>Rush</u> 15 | Pass 16 | Total | <u>Rush</u> 21 | 24 |
| | @MIN CHI | 19 11 | 6 | 20 | 25 | 21 | 24 4 |
| 2 3 | @TB | 11 | 9 | 20 19 | 10 | 27 18 | 4 |
| 3 4 | штв NE | 6 | 9 7 | 19 | 6 5 | 18 22 | 3 |
| 4 5 | NYG | 9 | 11 | 20 | 5 | 22 | 3 |
| 5 6 | NYJ | 9 15 | 13 | 20 17 | 5 | 21 | 1 |
| 0 7 | @WAS | 20 | 13 | 17 17t | 5 8 | 27 | 1 |
| 8 | @NYJ | 20 17 | 15 | 22 | 8 | 27 | 2 |
| o GB in ∄ | | 10 | 18 | 8 | ° 9 | 11 | 10 |
| GB in | | 5 | 8 | 9 | 9 | 13t | 7 |
| GB in | | 18 | 。 15 | 17 | 18 | 23 | 14 |
| GB in | | 12 | 22 | 9 | 18 | 22 | 12 |
| GB in | | 26 | 17 | 25 | 22 | 17 | 23 |
| GB in | | 8 | 20 | 7 | 22 | 8 | 31 |
| GB in | | 23 | 12 | , 25t | 15 | 21 | 6 |
| GB in | | 6 | 11 | 8 | 15 | 23 | 10 |
| GB in | | 3 | 7 | 6 | 25 | 25 | 24 |
| GB in | | 13 | 20 | 9 | 11 | 17 | 11 |
| GB in | | 3 | 27 | 3 | 32 | 14 | 32 |
| GB in | | 9 | 24 | 5 | 5 | 18 | 5 |
| GB in | | 6 | 14 | 7 | 2 | 1 | 5 |
| GB in | | 8 | 17 | 8 | 20 | 26 | 12 |
| GB in | | 2 | 21 | 2 | 11 | 14 | 12 |
| GB in | | 9 | 23 | 8 | 12 | 13 | 17 |
| GB in | 2005 | 18 | 30 | 7 | 7 | 23 | 1 |
| GB in | | 3 | 10 | 3 | 25 | 14 | 25 |
| GB in 3 | 2003 | 4 | 3 | 16 | 17 | 10 | 23 |
| GB in 3 | 2002 | 12 | 12 | 10 | 12 | 21 | 3 |
| GB in 3 | 2001 | 6 | 21 | 3 | 12 | 16 | 15 |
| GB in 3 | 2000 | 15 | 23 | 8 | 15 | 8 | 19 |
| GB in | 1999 | 9 | 21 | 7 | 19 | 22 | 18 |
| GB in | 1998 | 5 | 25 | 3 | 4 | 4 | 10 |
| GB in | 1997 | 4 | 12 | 3 | 7 | 20 | 8 |
| GB in | | 5 | 11 | 5 | 1 | 4 | 1 |
| GB in | 1995 | 7 | 26 | 3 | 14 | 7 | 21 |
| GB in | 1994 | 9 | 19 | 9 | 6 | 3 | 15 |
| GB in | | 19 | 22 | 18 | 2 | 8 | 7 |
| GB in | 1992 | 15 | 21 | 9 | 23 | 16 | 23 |
| | | | | | | | |

BRIAN GUTEKUNST INTERVIEWS

 One-on-one interviews with Gutekunst should be arranged through Jason Wahlers (920-569-7210).

MATT LaFLEUR PRESS CONFERENCES

- During the regular season, LaFleur generally will be available in-person to media in the media auditorium on Monday, Wednesday, Thursday, Friday and after games.
- ▶ One-on-one interviews with LaFleur should be arranged through Jason Wahlers (920-569-7210).

PLAYER INTERVIEWS

HE DOPE SH

- During the regular season, players on the active roster will be availble in-person to media in the locker room generally on Monday, Wednesday, Thursday, Friday and following games.
- All interviews with players on the practice squad or injured reserve need to be requested and approved through the communications department.
- At the conclusion of all games, players will be made available following the NFL's standard "cooling-off" period.
- Any requests to interview players other than on the aforementioned days should be directed to a member of the Packers' communications department.

ASSISTANT COACH AVAILABILITY

- Coordinators Adam Stenavich (offense), Joe Barry (defense) and Rich Bisaccia (special teams) – will continue to serve as primary spokesmen in their respective areas.
- During the regular season, coordinators will be available in-person to a limited number of media in the media auditorium once a week. Offensive and defensive position coaches generally will be available inperson. Specific availability will be included in our weekly advisory.
- Following games, LaFleur will be the only coach available to the media.
- Position coaches are available for questions on specific players and their position group only. Broader interview topics need to be directed to the respective coordinators.
- No assistant coach should be contacted directly by telephone (at his desk, home or on his cell phone), or by email. All interviews must be arranged through the communications department.
- Sarah Quick (920-569-7213) serves as the primary contact for assistant coaches. In her absence, feel free to contact another member of the communications staff.

PRACTICE ACCESS, PHOTOGRAPHY AND SOCIAL-MEDIA GUIDELINES

- During the regular season, practices will be open to local media who regularly cover the team for designated periods during the beginning of each session. Also as in prior years, photo/video opportunities will be limited to the beginning portions of practice.
- The team reserves the right to limit photography/ video to certain periods for competitive reasons. This restriction applies to both training-camp and regularseason practices.
- During practice periods in which B-roll and still photography are NOT permitted, the media may not utilize camera phones, either. The communications staff will alert the media of the permissible "shooting" periods before and during each practice.
- Video of practice or press conferences by an individual

or media outlet can be posted on social-media sites in compliance with the NFL online-content policy.

- No live-streaming or live broadcast of practice or press conferences or open locker room is permitted by an individual or media outlet at any time on any platform.
- NO entries about specific schemes, personnel groupings or anything that might be related in any way to game planning. If you have ANY questions about this, please ask a member of the Packers' communications staff before posting.
- NO entries regarding "football communications," including specific exchanges between coaches and players that might be overheard. Acknowledgement that the conversation occurred is acceptable, but we ask that the details of the conversation be withheld.
- NO detailed speculation as to the potential nature or severity of an injury. Once again, acknowledging that an injury occurred and providing general details (i.e., "right leg ..." or "left wrist ...") is permitted, but anything beyond that would be purely speculative and possibly inaccurate.
- Media are NOT permitted to photograph or shoot b-roll of injured players rehabbing on the practice field.
- Photographers (video and still) are asked to avoid filming, photographing, printing and/or airing any shots of any injury situation, while the injury occurs, while trainers attend to/treat the injured player, and while the player is leaving the field, either on his own or with aid. This includes minor injuries.

ONLINE-CONTENT POLICY

Accredited Organizations may supplement its traditional media distribution platform (e.g., newspaper, television, radio) with other new media distribution platforms that it controls (e.g., websites, official social media accounts, applications, podcasts), provided that, with respect to such new media distribution platforms: (i) any use of film or video or digital still images is limited to a reasonable amount or number (as applicable), and used only to illustrate or support news and editorial coverage of the Game or Event (as opposed to use in connection with or on commercial products (e.g., apparel, posters, commemorative programs, or other types of souvenir or other merchandise, or sponsored content) purposes; (ii) any use of film or video or digital still images is not used to create Simulated Video of game action; (iii) no video of game action is used (except that, if the Accredited Organization is a television broadcaster. Game or Event highlights may be shown as part of a single, non-archived, online "simulcast" of any regularly scheduled television news programming the Accredited Organization may broadcast, provided it adheres to the limits on such broadcasts set forth below); and (iv) use of non-game audio and video content obtained as a result of credentialed card access (e.g., press conferences, training camp, practice and/or interviews at NFL venues or events): (1) must be limited to 90 seconds maximum per day (180 seconds maximum -- 90 seconds per Member Club -- in two-Member Club markets), (2) may not be posted or streamed "live" or in real time in any form or medium and may not be archived (i.e., made available for on-demand public access for more than 24 hours after posting, etc.), (3) may appear only in an editorial context (i.e., no sponsorship, merchandising or advertising integrated with or around the content. including digital advertising, etc.), and (4) must be accompanied by links back to NFL.com and to the applicable Member Club's web site.

THE DOPE SHEET

INJURY INFORMATION

All injury information will be issued by Head Coach Matt LaFleur. Please do not address injury questions to another coach or staff member.

CELL PHONES

The team does not tolerate cell-phone distractions at practice. Please set all phones to off or vibrate. Phone conversations are strongly discouraged, but if necessary, should be conducted well away from the field.

POOL REPORTER

As assigned by the Professional Football Writers of America (PFWA), the Green Bay pool reporter for the 2022 season is Rob Demovsky of ESPN.com. Pete Dougherty of the Green Bay Press-Gazette is the alternate.

MISCELLANEOUS

- All items brought to practice (cameras, bags, tripods, equipment, etc.) should be stored against the wall, away from the field, for safety reasons.
- Food is not allowed during practice.
- Any equipment not stored should be held at all times; when avoiding oncoming action, it is important that anything in your possession moves as you move.
- No players or coaches may be actively engaged in conversation or interviewed while practice is in progress.

CREDENTIALS

All credential requests may be requested through Sarah Quick, assistant director of communications, via email: quicks@packers.com. Credentials will not be mailed, unless the requesting outlet provides a Federal Express or UPS number, and if scheduled in advance, should be picked up in person at the Packers' corporate offices, located in the Lambeau Field Atrium. Credentials not obtained prior to gameday will be left at Media Will Call on the south side of the stadium near the Invisalign Gate. Media Will Call opens three hours prior to kickoff.

PHOTO CREDENTIALS

Photo credentials will not be issued to freelance photographers unless on a specific assignment from an accredited organization. Credentials are not provided to "grips" due to space limitations.

GAME-CREDENTIAL DEADLINES

- Following are credential application deadlines for the Packers' regular-season games. All written requests should be directed to Sarah Quick via email at quicks@ packers.com.
- at Detroit Lions Monday, Oct. 31 by 10 a.m.
- vs. Dallas Cowboys Wednesday, Nov. 9 by 5 p.m.
- vs. Tennessee Titans Monday, Nov. 14 by 5 p.m.
- ▶ at Philadelphia Eagles Monday, Nov. 21 by 10 a.m.
- at Chicago Bears Monday, Nov. 28 by 10 a.m.
- vs. Los Angeles Rams Wednesday, Dec. 14 by 5 p.m.
- at Miami Dolphins Monday, Dec. 19 by 10 a.m.
- ▶ vs. Minnesota Vikings Wednesday, Dec. 28 by 5 p.m.
- vs. Detroit Lions Tuesday, Jan. 3 by 5 p.m.

ROSTER/ALPHABETICAL

| NO. | NAME Alexander Joire | | HT | | DOB | EXP | COLLEGE | HOMETOWN | HOW ACO |
|----------|------------------------------------|---------|-------------|-----|------------------------|---------|---------------------------------|-----------------------------------|---------------------------|
| 23 31 | Alexander, Jaire Amos, Adrian | S | 5-10 6-0 | | 2/9/1997 4/29/1993 | 5 8 | Louisville Penn State | Charlotte, N.C. Baltimore, Md. | D1-18 UFA (Chi.)-19 |
| 69 | Bakhtiari, David | Ť | 6-4 | | 9/30/1991 | 10 | Colorado | San Mateo, Calif. | D4a-13 |
| 59 | Campbell, De'Vondre | | 6-3 | | 7/1/1993 | 7 | Minnesota | Fort Myers, Fla. | FA-21 |
| 24 | Carpenter, Tariq | S | 6-3 | | 12/28/1998 | R | Georgia Tech | Ludowici, Ga. | D7a-22 |
| 97 | Clark, Kenny | | 6-3 | | 10/4/1995 | 7 | UCLA | Rialto, Calif. | D1-16 |
| 56 | Coco, Jack | | 6-2 | | 10/9/1998 | R | Georgia Tech | Johns Creek, Ga. | FA-22 |
| 2 84 | Crosby, Mason Davis, Tyler | K TE | 6-1 6-4 | | 9/3/1984 4/2/1997 | 16 3 | Colorado Georgia Tech | Georgetown, Texas | D6c-07 FA-21 (PS-Ind.) |
| 81 | Deguara, Josiah | | 6-2 | | 2/14/1997 | 3 | Cincinnati | Bellmore, N.Y. Folsom, Calif. | D3-20 |
| 28 | Dillon, AJ | | 6-0 | | 5/2/1998 | 3 | Boston College | Groton, Mass. | D2-20 |
| 87 | Doubs, Romeo | | 6-2 | | 4/13/2000 | R | Nevada | Los Angeles, Calif. | D4a-22 |
| 29 | Douglas, Rasul | | 6-2 | | 8/29/1994 | 6 | West Virginia | East Orange, N.J. | FA-21 (PS-Ari.) |
| 55 | Enagbare, Kingsley | | 6-4 | | 1/18/2000 | R | South Carolina | Atlanta, Ga. | D5-22 |
| 99 | Ford, Jonathan | | 6-5 | | 9/29/1998 | R | Miami (Fla.) | Fort Lauderdale, Fla. | D7b-22 |
| 20 53 | Ford, Rudy | S | 6-0 6-4 | | 11/1/1994 | 6 3 | Auburn Miami (Fla.) | New Hope, Ala. | FA-22 D7b-20 |
| 52 | Garvin, Jonathan Gary, Rashan | | 6-5 | | 7/28/1999 12/3/1997 | 4 | Miami (Fla.) Michigan | Lake Worth, Fla. Paramus, N.J. | D10-20 |
| 22 | Jean-Charles, Shemar | | 5-10 | | 6/20/1998 | 2 | Appalachian State | Miramar, Fla. | D5b-21 |
| 74 | Jenkins, Elgton | | 6-5 | | | 4 | Mississippi State | Clarksdale, Miss. | D2-19 |
| 33 | Jones, Aaron | RB | 5-9 | 208 | 12/2/1994 | 6 | Texas-El Paso | El Paso, Texas | D5b-17 |
| 13 | Lazard, Allen | | 6-5 | | 12/11/1995 | 4 | Iowa State | Urbandale, Iowa | FA-18 (PS-Jax.) |
| 6 | Leavitt, Dallin | | 5-10 | | 8/8/1994 | 4 | Utah State | Portland, Ore. | FA-22 |
| 89 | Lewis, Marcedes | | 6-6 | | 5/19/1984 | 17 | UCLA | Long Beach, Calif. | FA-18 |
| 10 94 | Love, Jordan | | 6-4 6-6 | | 11/2/1998 | 3 7 | Utah State | Bakersfield, Calif. | D1-20 D4b-16 |
| 58 | Lowry, Dean McDuffie, Isaiah | | | | 6/9/1994 7/21/1999 | 2 | Northwestern Boston College | Rockford, III. Buffalo, N.Y. | D40-10 D6b-21 |
| 71 | Myers, Josh | | 6-5 | | 7/16/1998 | 2 | Ohio State | Miamisburg, Ohio | D00-21 |
| 70 | Newman, Royce | | 6-5 | | 8/17/1997 | 2 | Mississippi | Nashville, III. | D4-21 |
| 73 | Nijman, Yosh | Т | 6-7 | | 1/2/1996 | 3 | Virginia Tech | Maplewood, N.J. | FA-19 |
| 25 | Nixon, Keisean | | 5-10 | | 6/22/1997 | 4 | South Carolina | Compton, Calif. | FA-22 |
| 16 | O'Donnell, Pat | Р | 6-4 | | 2/22/1991 | 9 | Miami (Fla.) | Lake Worth, Fla. | UFA (Chi.)-22 |
| 90 | Reed, Jarran | | | | 12/16/1992 | 7 | Alabama | Goldsboro, N.C. | UFA (KC)-22 |
| 75 12 | Rhyan, Sean | | 6-5 6-2 | | 9/15/2000 | R 18 | UCLA California | San Juan Capistrano, Calif. | D3-22 D1-05 |
| 8 | Rodgers, Aaron Rodgers, Amari | | 5-9 | | 12/2/1983 9/23/1999 | 2 | Clemson | Chico, Calif. Knoxville, Tenn. | D1-03 D3-21 |
| 76 | Runyan, Jon | G | 6-4 | | 8/8/1997 | 3 | Michigan | Philadelphia, Pa. | D6a-20 |
| 26 | Savage, Darnell | ŝ | 5-11 | | 7/30/1997 | 4 | Maryland | Bear, Del. | D1b-19 |
| 93 | Slaton, T.J. | DL | 6-4 | 330 | 10/3/1997 | 2 | Florida | Plantation, Fla. | D5a-21 |
| 91 | Smith, Preston | | 6-5 | | 11/17/1992 | 8 | Mississippi State | Stone Mountain, Ga. | UFA (Was.)-19 |
| 21 | Stokes, Eric | | 6-0 | | 3/1/1999 | 2 | Georgia | Covington, Ga. | D1-21 |
| 27 | Taylor, Patrick | | 6-2 | | 4/29/1998 | 2 | Memphis Virginia Teeb | Humble, Texas | FA-20 |
| 78 50 | Tenuta, Luke Tom, Zach | T | 6-8 6-4 | | 9/1/1999 3/26/1999 | R R | Virginia Tech Wake Forest | Crozet, Va. Baton Rouge, La. | W-22 (Ind.) D4b-22 |
| 85 | Tonyan, Robert | | 6-5 | | 4/30/1994 | 5 | Indiana State | McHenry, III. | FA-17 |
| 83 | Toure, Samori | | 6-1 | | 3/24/1998 | Ř | Nebraska | Portland, Ore. | D7d-22 |
| 7 | Walker, Quay | | 6-4 | | 5/8/2000 | R | Georgia | Cordele, Ga. | D1a-22 |
| 63 | Walker, Rasheed | Т | 6-6 | 324 | 2/13/2000 | R | Penn State | Waldorf, Md. | D7c-22 |
| 11 | Watkins, Sammy | | | | 6/14/1993 | 9 | Clemson | Fort Myers, Fla. | UFA (Bal.)-22 |
| 9 | Watson, Christian | | 6-4 | | 5/12/1999 | R | North Dakota State | Tampa, Fla. | D2-22 |
| 45 | Wilson, Eric | | | 230 | 9/26/1994 | 6 | Cincinnati | Redford, Mich. | FA-22 (PS-NO) |
| 95 | Wyatt, Devonte | DL | 6-3 | 304 | 3/31/1998 | R | Georgia | Decatur, Ga. | D1b-22 |
| | Reserve (4) | | | | | | | | |
| 51 | Barnes, Krys | | 6-2 | | 4/2/1998 | 3 | UCLA | Bakersfield, Calif. | FA-20 |
| 18 | Cobb, Randall | | 5-10 | | 8/22/1990 | 12 | Kentucky | Alcoa, Tenn. | T-21 (Hou.) |
| 40 67 | Galeai, Tipa Hanson, Jake | | 6-5 6-4 | | 2/26/1997 4/29/1997 | 2 2 | Utah State Oregon | Euless, Texas Eureka, Calif. | FA-20 D6b-20 |
| 07 | nansun, Jake | 0/0 | 0-4 | 290 | 4/23/1331 | 2 | Olegon | Euleka, Galli. | 000-20 |
| | tball Illness (NFI) (1) | _ | | | | _ | | | |
| 72 | Jones, Caleb | Т | 6-9 | 370 | 2/10/1999 | R | Indiana | Indianapolis, Ind. | FA-22 |
| Practice | Squad (16) | | | | | | - | | |
| 34 | Abernathy, Micah | S | 6-0 | | 2/10/1997 | 1 | Tennessee | Norcross, Ga. | FA-22 |
| 17 | Ahmed, Ramiz | Κ | 5-11 | 182 | 7/27/1995 | 1 | Nevada | Las Vegas, Nev. | FA-22 |
| 80 | Babicz, Josh | | 6-6 | | 4/23/1999 | R | North Dakota State | Barrington, III. | FA-22 |
| 82 | Baker, Kawaan | | 6-1 | | 8/24/1998 | 1 | South Alabama | Atlanta, Ga. | FA-22 |
| 35 | Ballentine, Corey | | 5-11 | | 4/13/1996 | 4 | Washburn | Topeka, Kan. | FA - 22 |
| 19 86 | Etling, Danny Fulgham, Travis | | 6-3 6-2 | | 7/22/1994 9/13/1995 | 1 3 | Louisiana State Old Dominion | Terre Haute, Ind. Ashburn, Va. | FA-21 W-22 (Den.) |
| 38 | Gaines, Innis | | 6-2 6-1 | | | ა 1 | TCU | Beaumont, Texas | VV-22 (Dell.) FA-21 |
| 39 | Goodson, Tyler | RB | | | 11/10/2000 | R | lowa | Suwanee, Ga. | FA-22 |
| 54 | Hamilton, La'Darius | LB | 6-2 | | 1/18/1998 | 2 | North Texas | Corrigan, Texas | FA-21 (PS-TB) |
| 96 | Heflin, Jack | DL | 6-3 | 304 | 3/8/1998 | 2 | Iowa | Prophetstown, III. | FA-21 |
| 49 | Jones, Kobe | LB | 6-3 | | 5/10/1998 | 1 | Mississippi State | Starkville, Miss. | FA-22 |
| 98 | Slayton, Chris | DL | 6-4 | | 8/6/1996 | 1 | Syracuse | Crete, III. | W-21 (SF) |
| 48 | Thomas, DQ | LB | 6-2 | | 12/4/1998 | R | Middle Tennessee | Oxford, Miss. | FA-22 |
| 43 | Thomas, Kiondre Winfree, Juwann | CB | 6-0 6-1 | | 2/7/1998 | 1 | Kansas State | Fort Smith, Ark. | FA-22 |
| 88 | winnee, Juwann | WR | 0-1 | 210 | 9/4/1996 | 3 | Colorado | Englewood, N.J. | FA-20 |
| Reserve | /PUP (1) | | | | | | | | |
| 32 | Hill, Kylin | RB | 5-10 | 214 | 8/18/1998 | 2 | Mississippi State | Columbus, Miss. | D7-21 |
| | | | | | | | | | |

ROSTER/NUMERICAL

| | | | | _ | | - 44 - J | | | |
|-----------------------|--------------------------------------|----------|-------------|------------|-------------------------|---------------|------------------------------------|---|-------------------------|
| <mark>NO.</mark> 2 | NAME Mason Crosby | POS K | HT 6-1 | WT 207 | DOB 9/3/1984 | EXP 16 | COLLEGE Colorado | HOMETOWN Georgetown, Texas | HOW ACQ D6c-07 |
| 6 | Dallin Leavitt | S | | 195 | 9/3/1964 8/8/1994 | 4 | Utah State | Portland, Ore. | FA-22 |
| 7 | Quay Walker | LB | | 241 | 5/8/2000 | Ŕ | Georgia | Cordele, Ga. | D1a-22 |
| 8 | Amari Rodgers | WR | | 212 | 9/23/1999 | 2 | Clemson | Knoxville, Tenn. | D3-21 |
| 9 | Christian Watson | WR | | 208 | 5/12/1999 | R | North Dakota State | Tampa, Fla. | D2-22 |
| 10 11 | Jordan Love Sammy Watkins | QB WR | | 219 211 | 11/2/1998 6/14/1993 | 3 9 | Utah State Clemson | Bakersfield, Calif. Fort Myers, Fla. | D1-20 UFA (Bal.)-22 |
| 12 | Aaron Rodgers | QB | | 225 | 12/2/1983 | 18 | California | Chico, Calif. | D1-05 |
| 13 | Allen Lazard | WR | | | 12/11/1995 | 4 | Iowa State | Urbandale, Iowa | FA-18 (PS-Jax.) |
| 16 | Pat O'Donnell | P | | 220 | 2/22/1991 | 9 | Miami (Fla.) | Lake Worth, Fla. | UFA (Chi.)-22 |
| 20 21 | Rudy Ford Eric Stokes | S CB | 6-0 6-0 | 210 | 11/1/1994 3/1/1999 | 6 2 | Auburn Georgia | New Hope, Ala. Covington, Ga. | FA-22 D1-21 |
| 22 | Shemar Jean-Charles | | 5-10 | | 6/20/1998 | 2 | Appalachian State | Miramar, Fla. | D5b-21 |
| 23 | Jaire Alexander | | 5-10 | | 2/9/1997 | 5 | Louisville | Charlotte, N.C. | D1-18 |
| 24 | Tariq Carpenter Keisean Nixon | S | 6-3 5-10 | | 12/28/1998 | R | Georgia Tech | Ludowici, Ga. | D7a-22 |
| 25 26 | Darnell Savage | S | | 198 | 6/22/1997 7/30/1997 | 4 4 | South Carolina Maryland | Compton, Calif. Bear, Del. | FA-22 D1b-19 |
| 27 | Patrick Taylor | RB | 6-2 | | 4/29/1998 | 2 | Memphis | Humble, Texas | FA-20 |
| 28 | AJ Dillon | RB | | 247 | 5/2/1998 | 3 | Boston College | Groton, Mass. | D2-20 |
| 29 | Rasul Douglas Adrian Amos | CB | | 209 | 8/29/1994 4/29/1993 | 6 | West Virginia | East Orange, N.J. Baltimore, Md. | FA-21 (PS-Ari.) |
| 31 33 | Aaron Jones | S RB | | 214 208 | 4/29/1993 | 8 6 | Penn State Texas-El Paso | El Paso, Texas | UFA (Chi.)-19 D5b-17 |
| 45 | Eric Wilson | LB | 6-1 | | 9/26/1994 | 6 | Cincinnati | Redford, Mich. | FA-22 (PS-NO) |
| 50 | Zach Tom | 0L | | | 3/26/1999 | R | Wake Forest | Baton Rouge, La. | D4b-22 |
| 52 53 | Rashan Gary Jonathan Garvin | LB LB | | 277 257 | 12/3/1997 7/28/1999 | 4 3 | Michigan Micmi (Fla.) | Paramus, N.J. Lake Worth, Fla. | D1a-19 D7b-20 |
| 55 | Kingsley Enagbare | LB | 6-4 6-4 | | 1/18/2000 | R | Miami (Fla.) South Carolina | Atlanta, Ga. | D70-20 D5-22 |
| 56 | Jack Coco | LS | 6-2 | 248 | 10/9/1998 | R | Georgia Tech | Johns Creek, Ga. | FA-22 |
| 58 | Isaiah McDuffie | LB | | 227 | 7/21/1999 | 2 | Boston College | Buffalo, N.Y. | D6b-21 |
| 59 63 | De'Vondre Campbell Rasheed Walker | LB T | | 232 324 | 7/1/1993 2/13/2000 | 7 R | Minnesota Penn State | Fort Myers, Fla. Waldorf, Md. | FA-21 D7c-22 |
| 69 | David Bakhtiari | Ť | | 310 | 9/30/1991 | 10 | Colorado | San Mateo, Calif. | D4a-13 |
| 70 | Royce Newman | G/T | 6-5 | 310 | 8/17/1997 | 2 | Mississippi | Nashville, III. | D4-21 |
| 71 | Josh Myers | C/G | | 310 | 7/16/1998 | 2 | Ohio State | Miamisburg, Ohio | D2-21 |
| 73 74 | Yosh Nijman Elaton Jenkins | T G/T | | 314 311 | 1/2/1996 12/26/1995 | 3 4 | Virginia Tech Mississippi State | Maplewood, N.J. Clarksdale, Miss. | FA-19 D2-19 |
| 75 | Sean Rhyan | T/G | | | 9/15/2000 | R | UCLA | San Juan Capistrano, Calif. | D3-22 |
| 76 | Jon Runyan | G | 6-4 | 307 | 8/8/1997 | 3 | Michigan | Philadelphia, Pa. | D6a-20 |
| 78 | Luke Tenuta Josiah Deguara | T | | 314 | 9/1/1999 | R | Virginia Tech Cincinnati | Crozet, Va. | W-22 (Ind.) |
| 81 83 | Samori Toure | TE WR | 6-2 6-1 | | 2/14/1997 3/24/1998 | 3 R | Nebraska | Folsom, Calif. Portland, Ore. | D3-20 D7d-22 |
| 84 | Tyler Davis | TE | | 252 | 4/2/1997 | 3 | Georgia Tech | Bellmore, N.Y. | FA-21 (PS-Ind.) |
| 85 | Robert Tonyan | TE | | 240 | 4/30/1994 | 5 | Indiana State | McHenry, III. | FA-17 |
| 87 | Romeo Doubs | | 6-2 | | 4/13/2000 | R | Nevada | Los Angeles, Calif. | D4a-22 |
| 89 90 | Marcedes Lewis Jarran Reed | TE DL | | 267 307 | 5/19/1984 12/16/1992 | 17 7 | UCLA Alabama | Long Beach, Calif. Goldsboro, N.C. | FA-18 UFA (KC)-22 |
| 91 | Preston Smith | LB | | | 11/17/1992 | 8 | Mississippi State | Stone Mountain, Ga. | UFA (Was.)-19 |
| 93 | T.J. Slaton | | 6-4 | | 10/3/1997 | 2 | Florida | Plantation, Fla. | D5a-21 |
| 94 95 | Dean Lowry Devonte Wyatt | | 6-6 6-3 | 296 304 | 6/9/1994 3/31/1998 | 7 R | Northwestern Georgia | Rockford, III. Decatur, Ga. | D4b-16 D1b-22 |
| 97 | Kenny Clark | | 6-3 | 314 | 10/4/1995 | 7 | UCLA | Rialto, Calif. | D1-16 |
| 99 | Jonathan Ford | DL | | | 9/29/1998 | R | Miami (Fla.) | Fort Lauderdale, Fla. | D7b-22 |
| | | | | | | | - | | |
| 18 | Reserve (4) Randall Cobb | WR | 5-10 | 192 | 8/22/1990 | 12 | Kentucky | Alcoa, Tenn. | T-21 (Hou.) |
| 40 | Tipa Galeai | | 6-5 | | 2/26/1997 | 2 | Utah State | Euless, Texas | FA-20 |
| 51 | Krys Barnes | LB | 6-2 | 229 | 4/2/1998 | 3 | UCLA | Bakersfield, Calif. | FA-20 |
| 67 | Jake Hanson | C/G | 6-4 | 296 | 4/29/1997 | 2 | Oregon | Eureka, Calif. | D6b-20 |
| Non-Fo | otball Illness (NFI) (1) | | | | | | - | | |
| 72 | Caleb Jones | Т | 6-9 | 370 | 2/10/1999 | R | Indiana | Indianapolis, Ind. | FA-22 |
| | | | | | | | - | | |
| | e Squad (16) | ., | | | 7/07/1005 | | | | 51.00 |
| 17 19 | Ramiz Ahmed Danny Etling | K QB | 5-11 6-3 | | 7/27/1995 7/22/1994 | 1 | Nevada Louisiana State | Las Vegas, Nev. Terre Haute, Ind. | FA-22 FA-21 |
| 34 | Micah Abernathy | S | 6-0 | | 2/10/1997 | 1 | Tennessee | Norcross, Ga. | FA-22 |
| 35 | Corey Ballentine | CB | 5-11 | 196 | 4/13/1996 | 4 | Washburn | Topeka, Kan. | FA - 22 |
| 38 | Innis Gaines | S | | 202 | 8/29/1998 11/10/2000 | 1 | TCU | Beaumont, Texas | FA-21 |
| 39 43 | Tyler Goodson Kiondre Thomas | RB CB | 5-9 6-0 | | 2/7/1998 | R 1 | lowa Kansas State | Suwanee, Ga. Fort Smith, Ark. | FA-22 FA-22 |
| 48 | DQ Thomas | | | 216 | | Ŕ | Middle Tennessee | Oxford, Miss. | FA-22 |
| 49 | Kobe Jones | LB | 6-3 | 255 | 5/10/1998 | 1 | Mississippi State | Starkville, Miss. | FA-22 |
| 54 80 | La'Darius Hamilton | LB | 6-2 6-6 | | 1/18/1998 | 2 | North Texas North Dakota State | Corrigan, Texas | FA-21 (PS-TB) |
| 80 82 | Josh Babicz Kawaan Baker | | | 255 | 4/23/1999 8/24/1998 | R 1 | South Alabama | Barrington, III. Atlanta, Ga. | FA-22 FA-22 |
| 86 | Travis Fulgham | WR | 6-2 | 211 | 9/13/1995 | 3 | Old Dominion | Ashburn, Va. | W-22 (Den.) |
| 88 | Juwann Winfree | WR | 6-1 | 210 | 9/4/1996 | 3 | Colorado | Englewood, N.J. | FA-20 |
| 96 98 | Jack Heflin Chris Slayton | | 6-3 6-4 | | 3/8/1998 | 2 1 | lowa Syracuse | Prophetstown, III. Crete, III. | FA-21 W-21 (SE) |
| 30 | UTTIS STAYLUTT | DL | 0-4 | 307 | 8/6/1996 | 1 | Sylacuse | 01666, 111. | W-21 (SF) |
| Reserv | e/PUP (1) | | | | | | • | | |
| 32 | Kylin Hill | RB | 5-10 | 214 | 8/18/1998 | 2 | Mississippi State | Columbus, Miss. | D7-21 |
| | | | | | | | | | |

| | | | | | . 417 | 1 | | | |
|----------|--|------------|--------------|------------|-----------------|------------|---------------------------------|--|----------------------------------|
| | | | R | <u>วร</u> | ΓE | R/F | OSITION | AL | |
| NO. | NAME | POS. | HT. | WT. | AGE | EXP. | COLLEGE | HOMETOWN | HOW ACQ. |
| | | | | | | | RBACKS (2) | | |
| 10 12 | Jordan Love | QB QB | 6-4 6-2 | 219 225 | 23 38 | 3 18 | Utah State California | Bakersfield, Calif. Chico, Calif. | D1-20 D1-05 |
| 12 | Aaron Rodgers | QD | 0-2 | 225 | | - | BACKS (3) | GIIICU, Galil. | D1-03 |
| 27 | Patrick Taylor | RB | 6-2 | 217 | 24 | 2 | Memphis | Humble, Texas | FA-20 |
| 28 33 | AJ Dillon | RB RB | 6-0 5-9 | 247 208 | 24 27 | 3 6 | Boston College | Groton, Mass. | D2-20 |
| 33 | Aaron Jones | КB | 5-9 | 208 | | - | Texas-El Paso | El Paso, Texas | D5b-17 |
| 8 | Amari Rodgers | WR | 5-9 | 212 | 23 | 2 | Clemson | Knoxville, Tenn. | D3-21 |
| 9 | Christian Watson | WR | 6-4 | 208 | 23 | R | North Dakota State | Tampa, Fla. | D2-22 |
| 11 13 | Sammy Watkins Allen Lazard | WR WR | 6-1 6-5 | 211 227 | 29 26 | 9 4 | Clemson Iowa State | Fort Myers, Fla. Urbandale, Iowa | UFA (Bal.)-22 FA-18 (PS-Jax.) |
| 83 | Samori Toure | WR | 6-1 | 191 | 24 | R | Nebraska | Portland, Ore. | D7d-22 |
| 87 | Romeo Doubs | WR | 6-2 | 204 | 22 | R | Nevada | Los Angeles, Calif. | D4a-22 |
| 81 | Jaciah Derwara | TE | 6-2 | 238 | 25 | IGHT 3 | ENDS (4) Cincinnati | Folsom. Calif. | D3-20 |
| 84 | Josiah Deguara Tyler Davis | TE | 6-4 | 250 | 25 | 3 | Georgia Tech | Bellmore, N.Y. | FA-21 (PS-Ind.) |
| 85 | Robert Tonyan | TE | 6-5 | 240 | 28 | 5 | Indiana State | McHenry, III. | FA-17 |
| 89 | Marcedes Lewis | TE | 6-6 | 267 | 38 | 17 | UCLA | Long Beach, Calif. | FA-18 |
| 50 | Zach Tom | OL | 6-4 | 304 | 23 | ENSIN R | /E LINE (10) Wake Forest | Baton Rouge, La. | D4b-22 |
| 63 | Rasheed Walker | T | 6-6 | 324 | 22 | R | Penn State | Waldorf, Md. | D40-22 D7c-22 |
| 69 | David Bakhtiari | T | 6-4 | 310 | 31 | 10 | Colorado | San Mateo, Calif. | D4a-13 |
| 70 71 | Royce Newman Josh Myers | G/T C/G | 6-5 6-5 | 310 310 | 25 24 | 2 2 | Mississippi Ohio State | Nashville, III. Miamisburg, Ohio | D4-21 D2-21 |
| 73 | Yosh Nijman | Т | 6-7 | 314 | 26 | 3 | Virginia Tech | Maplewood, N.J. | FA-19 |
| 74 | Elgton Jenkins | G/T | 6-5 | 311 | 26 22 | 4 R | Mississippi State | Clarksdale, Miss. | D2-19 |
| 75 76 | Sean Rhyan Jon Runyan | T/G G | 6-5 6-4 | 321 307 | 22 | к 3 | UCLA Michigan | San Juan Capistrano, Calif. Philadelphia, Pa. | D3-22 D6a-20 |
| 78 | Luke Tenuta | Т | 6-8 | 314 | 23 | R | Virginia Tech | Crozet, Va. | W-22 (Ind.) |
| _ | A W W | | | 0.44 | | | CKERS (8) | | |
| 7 45 | Quay Walker Eric Wilson | LB LB | 6-4 6-1 | 241 230 | 22 28 | R 6 | Georgia Cincinnati | Cordele, Ga. Redford, Mich. | D1a-22 FA-22 (PS-NO) |
| 52 | Rashan Gary | LB | 6-5 | 277 | 24 | 4 | Michigan | Paramus, N.J. | D1a-19 |
| 53 55 | Jonathan Garvin | LB LB | 6-4 6-4 | 257 258 | 23 22 | 3 R | Miami (Fla.) South Carolina | Lake Worth, Fla. Atlanta, Ga. | D7b-20 D5-22 |
| 58 | Kingsley Enagbare Isaiah McDuffie | LB | 6-1 | 200 | 22 | 2 | Boston College | Buffalo, N.Y. | D5-22 D6b-21 |
| 59 | De'Vondre Campbell | LB | 6-3 | 232 | 29 | 7 | Minnesota | Fort Myers, Fla. | FA-21 |
| 91 | Preston Smith | LB | 6-5 | 265 | 29 | 8 | Mississippi State | Stone Mountain, Ga. | UFA (Was.)-19 |
| 6 | Dallin Leavitt | S | 5-10 | 195 | 28 28 | | E BACKS (10) Utah State | Portland, Ore. | FA-22 |
| 20 | Rudy Ford | S | 6-0 | 210 | 28 | 6 | Auburn | New Hope, Ala. | FA-22 |
| 21 | Eric Stokes | CB CB | 6-0 5-10 | 194 184 | 23 24 | 2 2 | Georgia | Covington, Ga. | D1-21 |
| 22 23 | Shemar Jean-Charles Jaire Alexander | CB | 5-10 | 196 | 24 25 | 5 | Appalachian State Louisville | Miramar, Fla. Charlotte, N.C. | D5b-21 D1-18 |
| 24 | Tariq Carpenter | S | 6-3 | 230 | 23 | R | Georgia Tech | Ludowici, Ga. | D7a-22 |
| 25 26 | Keisean Nixon Darnell Savage | CB S | 5-10 5-11 | 200 198 | 25 25 | 4 4 | South Carolina Marvland | Compton, Calif. Bear. Del. | FA-22 D1b-19 |
| 20 29 | Rasul Douglas | CB | 6-2 | 209 | 28 | 6 | West Virginia | East Orange, N.J. | FA-21 (PS-Ari.) |
| 31 | Adrian Amos | S | 6-0 | 214 | 29 | 8 | Penn State | Baltimore, Md. | UFA (Chi.)-19 |
| 90 | Jarran Reed | DL | 6-3 | 307 | DE 29 | FENSI 7 | VE LINE (6) Alabama | Goldsboro, N.C. | UFA (KC)-22 |
| 93 | T.J. Slaton | DL | 6-4 | 330 | 25 | 2 | Florida | Plantation, Fla. | D5a-21 |
| 94 | Dean Lowry | DL DL | 6-6 6-3 | 296 304 | 28 24 | 7 R | Northwestern | Rockford, III. | D4b-16 |
| 95 97 | Devonte Wyatt Kenny Clark | DL | 6-3 6-3 | 304 314 | 24 27 | к 7 | Georgia UCLA | Decatur, Ga. Rialto. Calif. | D1b-22 D1-16 |
| 99 | Jonathan Ford | DL | 6-5 | 338 | 24 | R | Miami (Fla.) | Fort Lauderdale, Fla. | D7b-22 |
| | | | | 0.05 | | | LISTS (3) | | |
| 2 16 | Mason Crosby Pat O'Donnell | K P | 6-1 6-4 | 207 220 | 38 31 | 16 9 | Colorado Miami (Fla.) | Georgetown, Texas Lake Worth, Fla. | D6c-07 UFA (Chi.)-22 |
| 56 | Jack Coco | LS | 6-2 | 248 | 24 | R | Georgia Tech | Johns Creek, Ga. | FA-22 |
| | | | | | | | | | |

| | | ROSTE | R/HOW BU | ПΤ | |
|--------------|---|--|-------------------------|-------------------------|---|
| VEAD | | | | | |
| YEAR 2005 | DRAFTEES (33) | FREE AGENTS (11) | COLLEGE FREE AGENTS (3) | TRADES/WAIVERS (1) | PRACTICE SQUAD (4) |
| 2005 | QB A. Rodgers (1) | | | | |
| 2007 | K M. Crosby (6c) | | | | |
| 2013 | T D. Bakhtiari (4a) | | | | |
| | DL K. Clark (1) DL D. Lowry (4b) | | | | |
| 2017 | RB A. Jones (5b) | TE R. Tonyan (FA-17) | | | |
| 2018 | CB J. Alexander (1) | TE M. Lewis (FA-18) | | | WR A. Lazard (FA-18 PS- Jax.) |
| 2019 | LB R. Gary (1a) S D. Savage (1b) G/T E. Jenkins (2) | S A. Amos (UFA Chi19) LB P. Smith (UFA Was19) | T Y. Nijman (FA-19) | | |
| 2020 | QB J. Love (1) RB A. Dillon (2) TE J. Deguara (3) G J. Runyan (6a) LB J. Garvin (7b) | | RB P. Taylor (FA-20) | | |
| 2021 | CB E. Stokes (1) C/G J. Myers (2) WR A. Rodgers (3) G/T R. Newman (4) DL T. Slaton (5a) CB S. Jean-Charles (5b) LB I. McDuffie (6b) | LB D. Campbell (FA-21) | | | TE T. Davis (FA-21 PS-Int CB R. Douglas (FA-21 PS Ari.) |
| 2022 | LB Q. Walker (1a) DL D. Wyatt (1b) WR C. Watson (2) T/G S. Rhyan (3) WR R. Doubs (4a) OL Z. Tom (4b) LB K. Enagbare (5) S. T. Carpenter (7a) DL J. Ford (7b) T. R. Walker (7c) WR S. Toure (7d) | S R. Ford (FA-22) S D. Leavitt (FA-22) CB K. Nixon (FA-22) P P. O'Donnell (UFA Chi22) DL J. Reed (UFA KC -22) WR S. Watkins (UFA Bal22) | | T L. Tenuta (W-22 Ind.) | LB E. Wilson (FA-22 PS-A |

DEPTH CHART

Unofficial, Nov. 1, 2022

OFFENSE

| | | | | OTTENSE | | |
|------|-----------|--------------------|-----------|-------------------|-----------|---------------------|
| WR: | 13 | Allen Lazard | <u>9</u> | Christian Watson | | |
| WR: | <u>87</u> | Romeo Doubs | <u>83</u> | Samori Toure | | |
| LT: | 69 | David Bakhtiari | <u>50</u> | Zach Tom | <u>78</u> | Luke Tenuta |
| LG: | 74 | Elgton Jenkins | <u>75</u> | <u>Sean Rhyan</u> | | |
| C: | 71 | Josh Myers | <u>50</u> | Zach Tom | | |
| RG: | 76 | Jon Runyan | 70 | Royce Newman | | |
| RT: | 73 | Yosh Nijman | <u>63</u> | Rasheed Walker | <u>78</u> | Luke Tenuta |
| TE: | 89 | Marcedes Lewis | 85 | Robert Tonyan | 81 | Josiah Deguara |
| | | | | | 84 | Tyler Davis |
| WR: | 11 | Sammy Watkins | 8 | Amari Rodgers | | |
| QB: | 12 | Aaron Rodgers | 10 | Jordan Love | | |
| RB: | 33 | Aaron Jones | 28 | AJ Dillon | 27 | Patrick Taylor |
| | | | | | | |
| | | | | DEFENSE | | |
| DE: | 94 | Dean Lowry | <u>95</u> | Devonte Wyatt | | |
| NT: | 97 | Kenny Clark | 93 | T.J. Slaton | <u>99</u> | Jonathan Ford |
| DE: | 90 | Jarran Reed | <u>95</u> | Devonte Wyatt | | |
| OLB: | 91 | Preston Smith | 53 | Jonathan Garvin | | |
| ILB: | 59 | De'Vondre Campbell | 58 | Isaiah McDuffie | | |
| ILB: | <u>7</u> | Quay Walker | 45 | Eric Wilson | | |
| OLB: | 52 | Rashan Gary | <u>55</u> | Kingsley Enagbare | | |
| CB: | 23 | Jaire Alexander | 29 | Rasul Douglas | 22 | Shemar Jean-Charles |
| CB: | 21 | Eric Stokes | 25 | Keisean Nixon | | |
| S: | 31 | Adrian Amos | 6 | Dallin Leavitt | <u>24</u> | Tariq Carpenter |
| S: | 26 | Darnell Savage | 20 | Rudy Ford | | |
| | | | | | | |
| | | | SP | ECIAL TEAMS | | |

| К: | 2 | Mason Crosby | | |
|-----|-----------|---------------|-----------|---------------|
| P: | 16 | Pat O'Donnell | | |
| H: | 16 | Pat O'Donnell | | |
| PR: | 8 | Amari Rodgers | <u>87</u> | Romeo Doubs |
| KR: | 25 | Keisean Nixon | 8 | Amari Rodgers |
| LS: | <u>56</u> | Jack Coco | | |

Rookies are underlined

COACH LOCATIONS AT LAMBEAU FIELD

- Coaches' Box: Ryan Downard (safeties), Ryan Mahaffey (assistant offensive line), Wendel Davis (defensive quality control), John Donovan (senior analyst), Ramsen Golpashin (offensive quality control), Justin Hood (defensive quality control), Connor Lewis (assistant quarterbacks) and Quinshon Odom (coaching assistant minority fellowship).
- Sideline: Joe Barry (defensive coordinator), Rich Bisaccia (special teams coordinator), Adam Stenavich (offensive coordinator), Chris Gizzi (strength & conditioning coordinator), Jerry Gray (defensive backs/ passing game coordinator), Jerry Montgomery (defensive line/running game coordinator), Jason Vrable (wide receivers/passing game coordinator), Luke Butkus (offensive line), Tom Clements (quarterbacks), John Dunn (tight ends), Kirk Olivadotti (inside linebackers), Jason Rebrovich (outside linebackers), Ben Sirmans (running backs), Byron Storer (assistant special teams) and Micheal Spurlock (special teams quality control).

GAME-BY-GAME STARTERS

| | | | | | 2022 RE(| GULAR SE | ASON | | | | | |
|-------|-----------------|---------------------------------|-----------|---------------|---------------|----------|-----------|------------|------------------------|-----------|------------|------------------------|
| | | | | | 0 | FFENSE | | | | | | |
| DATE | OPPONENT | WR | TE | LT | LG | C | RG | RT | TE | WR | QB | RB |
| 9/11 | at Minnesota | S. Watkins | R. Tonyan | Y. Nijman | J. Runyan | J. Myers | J. Hanson | R. Newman | M. Lewis | C. Watson | A. Rodgers | A. Jones |
| 9/18 | Chicago | S. Watkins/ R. Cobb | | Y. Nijman | J. Runyan | J. Myers | R. Newman | E. Jenkins | M. Lewis | A. Lazard | A. Rodgers | A. Jones |
| 9/25 | at Tampa Bay | <u>R. Doubs</u> | | D. Bakhtiari | J. Runyan | J. Myers | R. Newman | E. Jenkins | M. Lewis/ R. Tonyan | A. Lazard | A. Rodgers | A. Jones |
| 10/2 | New England | A. Lazard | | D. Bakhtiari | J. Runyan | J. Myers | R. Newman | E. Jenkins | M. Lewis | R. Doubs | A. Rodgers | A. Dillon/ A. Jones |
| 10/9 | N.Y. Giants | A. Lazard/ <u>R. Doubs</u> | | D. Bakhtiari | J. Runyan | J. Myers | R. Newman | E. Jenkins | M. Lewis/ T. Davis | | A. Rodgers | A. Jones |
| 10/16 | N.Y. Jets | <u>R. Doubs</u> / A. Lazard | | D. Bakhtiari | J. Runyan | J. Myers | R. Newman | E. Jenkins | M. Lewis | | A. Rodgers | A. Dillon/ A. Jones |
| 10/23 | at Washington | <u>S. Toure/ R. Doubs</u> | | <u>Z. Tom</u> | E. Jenkins | J. Myers | J. Runyan | Y. Nijman | M. Lewis | A. Lazard | A. Rodgers | A. Jones |
| 10/30 | at Buffalo | S. Watkins/ <u>C. Watson</u> | | D. Bakhtiari | <u>Z. Tom</u> | J. Myers | J. Runyan | Y. Nijman | M. Lewis | R. Doubs | A. Rodgers | A. Jones |
| 11/6 | at Detroit | | | | | | | | | | | |
| 11/13 | Dallas | | | | | | | | | | | |
| 11/17 | Tennessee | | | | | | | | | | | |
| 11/27 | at Philadelphia | | | | | | | | | | | |
| 12/4 | at Chicago | | | | | | | | | | | |
| 12/19 | L.A. Rams | | | | | | | | | | | |
| 12/25 | at Miami | | | | | | | | - | | | - |
| 1/1 | Minnesota | | | | | | | | | | | |
| 1/8 | Detroit | | | | | | | | | | | |

GAME-BY-GAME STARTERS

| | | | | | | 2022 REGULAR | SEASON | | | | | | | | |
|-------|-----------------|----------|----------|----------|----------|-------------------------------|----------|-------------------------------------|--------------------|--|--|--|--|--|--|
| | DEFENSE | | | | | | | | | | | | | | |
| DATE | OPPONENT | DE | NT | DE | OLB | ILB | OLB | СВ | s | | | | | | |
| 9/11 | at Minnesota | D. Lowry | K. Clark | J. Reed | P. Smith | D. Campbell/ <u>Q. Walker</u> | R. Gary | J. Alexander/ E. Stokes | A. Amos/ D. Savage | | | | | | |
| 9/18 | Chicago | D. Lowry | K. Clark | | P. Smith | D. Campbell/ <u>Q. Walker</u> | R. Gary | J. Alexander/ E. Stokes/ R. Douglas | A. Amos/ D. Savage | | | | | | |
| 9/25 | at Tampa Bay | D. Lowry | K. Clark | J. Reed | P. Smith | D. Campbell | R. Gary | J. Alexander/ E. Stokes/ R. Douglas | A. Amos/ D. Savage | | | | | | |
| 10/2 | New England | D. Lowry | K. Clark | | P. Smith | D. Campbell/ <u>Q. Walker</u> | R. Gary | R. Douglas/ E. Stokes/ K. Nixon | A. Amos/ D. Savage | | | | | | |
| 10/9 | N.Y. Giants | D. Lowry | K. Clark | J. Reed | P. Smith | D. Campbell/ <u>Q. Walker</u> | R. Gary | J. Alexander/ E. Stokes | A. Amos/ D. Savage | | | | | | |
| 10/16 | N.Y. Jets | D. Lowry | K. Clark | J. Reed | P. Smith | D. Campbell/ <u>Q. Walker</u> | R. Gary | J. Alexander/ E. Stokes | A. Amos/ D. Savage | | | | | | |
| 10/23 | at Washington | D. Lowry | K. Clark | J. Reed | P. Smith | D. Campbell/ <u>Q. Walker</u> | R. Gary | J. Alexander/ E. Stokes | A. Amos/ D. Savage | | | | | | |
| 10/30 | at Buffalo | | K. Clark | D. Lowry | R. Gary | D. Campbell/ <u>Q. Walker</u> | P. Smith | E. Stokes/ R. Douglas/ J. Alexander | A. Amos/ D. Savage | | | | | | |
| 11/6 | at Detroit | | | | | | | - | | | | | | | |
| 11/13 | Dallas | | | | | | | | | | | | | | |
| 11/17 | Tennessee | | | | | | | | | | | | | | |
| 11/27 | at Philadelphia | | | | | | | | | | | | | | |
| 12/4 | at Chicago | | | | | | | | | | | | | | |
| 12/19 | L.A. Rams | | | | | | | | | | | | | | |
| 12/25 | at Miami | | | | | | | | | | | | | | |
| 1/1 | Minnesota | | | | | | | | | | | | | | |
| 1/8 | Detroit | | | | | | | | | | | | | | |

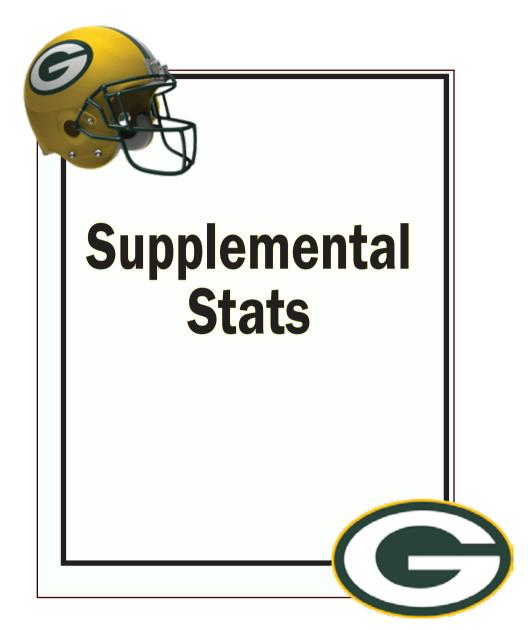
PLAYER PARTICIPATION

| | @ MI | | 20 | 22 ACU | | LHOUN | GREEN @WA | @ BU | @ DE | CATC | - TAN | @ PH | | | @ MI | MI | DE | | | | L |
|-------------------------|-----------|------------|------------|------------|------------|-------------|--------------|-------------|------|------|-------|-------|------|------|-------|-----|-----|----------|--------|---------|---------------|
| | N | CHI | @ TB | NE | NYG | NYJ | S | F | T | DAL | TEN | Ĭ | 1 | LAR | A | N | T | | | | |
| PLAYERS | 0/44 | 9/18 | 9/25 | 10/2 | 40/0 | 40.40 | 40/00 | 10/30 | 44/0 | 11/1 | 11/1 | 44/07 | 40/4 | 12/1 | 40.05 | | 4.0 | G | G | DN P | |
| M. Abernathy | 9/11 P | 9/18 PS | 9/25 PS | 10/2 PS | 10/9 PS | 10/16 PS | 10/23 PS | 10/30 PS | 11/6 | 3 | 1 | 11/27 | 12/4 | 9 | 12/25 | 1/1 | 1/8 | P 1 | S 0 | P 0 | |
| R. Ahmed | PS | PS | PS | PS | PS | PS | PS | PS | - | - | - | - | | | • | - | • | 0 | 0 | 0 | t |
| J. Alexander | CB | CB | CB | N | CB | CB | CB | CB | | - | - | - | | | - | - | - | 7 | 7 | 0 | t |
| A. Amos | S | S | S | S | S | S | S | S | | - | - | - | | | | - | | 8 | 8 | 0 | t |
| D. Bakhtiari | N | N | LT | LT | LT | LT | N | LT | - | - | - | - | - | | - | - | | 5 | 5 | 0 | |
| K. Barnes | P | IR | IR | IR | IR | IR | IR | IR | | - | - | - | | | | - | | 1 | 0 | 0 | t |
| S. Beyer | NOT | NOT | NOT | NOT | NOT | NOT | PS | NOT | | - | - | | | | | - | | 0 | 0 | 0 | t |
| M. Brown | NOT | PS | NOT | NOT | NOT | NOT | NOT | NOT | | - | | | | | - | - | - | 0 | 0 | 0 | T |
| D. Campbell | LB | ILB | LB | ILB | ILB | ILB | ILB | ILB | - | - | - | - | - | - | | - | - | 8 | 8 | 0 | t |
| T. Carpenter | N | N | X | P | P | P | P | P | | - | - | | | | - | - | - | 5 | 0 | 1 | t |
| K. Clark | DL | NT | NT | NT | NT | NT | NT | NT | - | - | - | - | - | - | | - | - | 8 | 8 | 0 | t |
| R. Cobb | P | WR | P | P | P | P | IR | IR | | - | - | | | | - | - | - | 6 | 1 | 0 | t |
| J. Coco | Р | Р | Р | Р | Р | Р | Р | Р | | - | - | - | | | - | - | - | 8 | 0 | 0 | t |
| M. Crosby | Р | Р | Р | Р | Р | Р | Р | Р | | - | | | | | - | - | • | 8 | 0 | 0 | t |
| T. Davis | Р | Р | Р | Р | TE | Р | Р | Р | | - | - | - | | | - | - | - | 8 | 1 | 0 | t |
| J. Deguara | Р | Р | Р | Р | Р | Р | Р | Р | | - | | | | | - | - | • | 8 | 0 | 0 | t |
| A. Dillon | Р | Р | Р | RB | Р | RB | Р | Р | | - | - | - | | | - | - | - | 8 | 2 | 0 | t |
| R. Doubs | Р | Р | WR | WR | WR | WR | WR | WR | - | - | - | - | - | | - | - | - | 8 | 6 | 0 | T |
| R. Douglas | Р | CB | CB | CB | Р | Р | Р | CB | | - | - | - | | | - | - | - | 8 | 4 | 0 | t |
| K. Enagbare | Р | Р | Р | Р | Р | Р | Р | Р | | - | - | - | | | - | - | - | 8 | 0 | 0 | T |
| D. Etling | PS | PS | PS | PS | PS | PS | PS | PS | - | - | - | - | - | | - | - | • | 0 | 0 | 0 | t |
| J. Ford | N | N | N | N | N | N | N | N | - | - | - | - | - | • | - | - | • | 0 | 0 | 0 | 1 |
| R. Ford | Р | Р | Р | Р | Р | Р | Р | Р | - | - | - | - | - | - | - | - | - | 8 | 0 | 0 | 1 |
| I. Gaines | NOT | NOT | NOT | NOT | NOT | NOT | PS | Р | - | - | - | - | - | | - | - | • | 1 | 0 | 0 | 1 |
| T. Galeai | Р | Р | Р | Р | Р | IR | IR | IR | - | - | - | - | - | - | - | - | - | 5 | 0 | 0 | 1 |
| J. Garvin | Р | Р | Р | Р | Р | Р | N | N | | - | - | - | | | - | - | - | 6 | 0 | 0 | + |
| R. Gary | OLB | OLB | OLB | OLB | OLB | OLB | OLB | OLB | - | - | - | - | - | - | - | - | - | 8 | 8 | 0 | T |
| T. Goodson | PS | PS | PS | PS | PS | PS | PS | PS | | - | - | - | | | - | - | - | 0 | 0 | 0 | T |
| L. Hamilton | PS | PS | PS | PS | PS | PS | Р | PS | - | - | - | - | - | - | - | - | - | 1 | 0 | 0 | T |
| J. Hanson | RG | Р | Р | Р | P | Р | IR | IR | - | - | - | - | - | - | - | - | - | 6 | 1 | 0 | Ι |
| J. Heflin | PS | PS | PS | PS | PS | PS | PS | PS | - | - | - | - | - | - | - | - | - | 0 | 0 | 0 | T |
| K. Hill | R/PUP | R/PU | R/PU | R/PU | R/PU | R/PU | R/PUP | R/PUP | - | - | - | - | - | • | - | - | - | 0 | 0 | 0 | Τ |
| | | Р | Р | Р | Р | Р | | | | | | | | | | | | | | | |
| S. Jean-Charles | N | Р | Р | Р | Р | Р | Р | N | - | - | - | - | - | - | - | - | - | 6 | 0 | 0 | |
| E. Jenkins | N | G | RT | RT | RT | RT | RT | N | | - | - | - | - | - | - | - | • | 6 | 6 | 0 | |
| A. Jones | RB | RB | RB | RB | RB | RB | RB | RB | - | - | - | - | - | | - | - | • | 8 | 8 | 0 | |
| C. Jones | PS | N | N | NFI | NFI | NFI | NFI | NFI | - | - | - | - | - | | | - | - | 0 | 0 | 0 | |
| K. Jones | PS | PS | PS | PS | PS | PS | PS | Р | - | - | - | - | - | - | - | - | - | 1 | 0 | 0 | |
| A. Lazard | N | WR | WR | WR | WR | WR | WR | N | | - | - | - | | - | - | - | - | 6 | 6 | 0 | |
| D. Leavitt | P | P | P | P | P | P | P | P | - | - | - | - | - | • | - | - | - | 8 | 0 | 0 | + |
| M. Lewis | TE | TE | TE | TE | TE | TE | TE | TE | - | - | - | - | - | | - | - | • | 8 | 8 | 0 | |
| J. Love | P | Х | Х | Х | X | P | X | X | - | - | - | - | - | - | - | - | • | 2 | 0 | 6 | + |
| D. Lowry | DE | DE | DL | DE | DE | DE | DL | DE | - | - | - | - | | • | - | - | - | 8 | 8 | 0 | |
| I. McDuffie | P | P | P | P | P | P | P | P | - | - | - | - | - | | - | - | • | 8 | 0 | 0 | + |
| J. Myers | C BT | C RT | RG | C RG | C RG | RG | C P | C P | - | - | - | - | • | • | • | - | • | 8 | 8 | 0 | I |
| R. Newman | | | P | P | P | P | | RT | - | - | - | - | - | - | - | - | • | 8 | 6 | | |
| Y. Nijman | LT | LT | | | | | LT | | • | • | - | • | • | • | - | - | - | 8 | 4 | 0 | |
| K. Nixon | P | P | P | P | P | P | P | P | - | - | - | - | - | - | - | - | - | 8 | 1 | 0 | |
| P. O'Donnell | | | | | | | | | - | - | | - | | • | - | - | • | - | 0 | 0 | |
| J. Reed S. Rhyan | DL X | P N | DE N | P N | DE N | DE N | DE | P X | - | - | - | - | - | | - | - | - | 8 0 | 5 0 | 0 | t |
| | | | | | | | | | - | - | - | - | - | | - | | - | | | 3 | |
| Aaron Rodgers | QB P | QB P | QB P | QB P | QB P | QB P | QB P | QB P | - | - | - | - | - | | - | - | - | 8 | 8 0 | 0 | + |
| Amari Rodgers | | LG | | LG | LG | | LG | RG | | | | | | | | | - | <u> </u> | | 0 | |
| J. Runyan D. Savage | LG | LG S | LG S | LG S | LG S | LG S | LG S | RG S | - | - | - | - | - | • | - | - | • | 8 | 8 8 | 0 | |
| D. Savage T. Slaton | P | P | P | P | P | P | P | P | - | - | - | - | | | | - | - | 8 | 8 | 0 | |
| C. Slaton | P | PS | PS | PS | P | P | P | P | - | - | - | - | - | - | - | - | | 8 | 0 | 0 | |
| P. Smith | LB | LB | OLB | OLB | OLB | OLB | OLB | OLB | | | - | - | | | | - | | 8 | 8 | 0 | |
| E. Stokes | CB | CB | CB | CB | CB | CB | CB | CB | - | - | - | - | | | - | - | - | 0 8 | 0 8 | 0 | t |
| E. Stokes P. Taylor | PS | Р | Р | Р | P | P | P | P | - | - | | - | | | - | - | - | 8 | 8 | 0 | |
| P. Taylor D. Thomas | NOT | NOT | PS | PS | PS | PS | PS | PS | | - | - | - | | | | - | - | 0 | 0 | 0 | + |
| D. Thomas K. Thomas | PS | PS | PS PS | X | PS PS | PS PS | PS | PS | - | - | - | - | | | - | - | - | 0 | 0 | 1 | t |
| Z. Tom | P | X | X | X | X | X | LG | LG | | | | - | | | | | | 3 | 2 | 5 | t |
| R. Tonyan | TE | P | TE | P | P | P | P | P | | - | | - | | | | - | - | 8 | 2 | 0 | t |
| S. Toure | N | N | N | N | N | N | WR | P | | | | | | | | | | 0 2 | 2 | 0 | t |
| Q. Walker | ILB | ILB | P | ILB | ILB | ILB | ILB | ILB | | - | - | - | | | | • | | 8 | 7 | 0 | t |
| u. waiker R. Walker | X | X | N | N | N | N | X | X | | | | - | - | | | - | - | 8 | 0 | 4 | t |
| R. Walker S. Watkins | WR | WR | IR | IR | IR | IR | P | WR | - | - | - | - | | • | - | - | - | 4 | 3 | 4 | $\frac{1}{2}$ |
| C. Watson | WR | P | N | Р | P | N | N | WR | - | - | - | - | - | | - | | - | 4 | 2 | 0 | |
| R. Wilborn | PS | PS | PS | PS | PS | PS | NOT | NOT | - | - | - | - | | | | | - | 0 | 2 | 0 | ┥ |
| E. Wilson | NOT | NOT | NOT | NOT | PS | PS | P | P | | | - | - | | | | • | - | 4 | 0 | 0 | ł |
| L. WIISON J. Winfree | P | PS | P | PS | PS | P | PS | PS | - | - | - | - | | | - | - | - | 4 | 0 | 0 | t |
| | | | | | | | P | | - | - | | | - | | | - | - | | | | t |
| D. Wyatt | P | Р | Р | Р | N | Р | | Р | | | | | | | | | | 7 | 0 | 0 | |

LEGEND:

CAPS=Starter, P=Player was a substitution, N=On Inactive List, X=Did Not Play (Non-injury), IR=Injured Reserve, R/PUP=Reserve/PUP, NOT=Not on Roster, PS=Practice Squad, NFI=Non-Football Illness (NFI)

| | | | WEEKLY INACTIVES |
|-----------|--------|------------------|--|
| 9/11/22 | at | Minnesota: | D.Bakhtiari, T.Carpenter, J.Ford, S.Jean-Charles, E.Jenkins, |
| | | | A.Lazard, S.Toure |
| 9/18/22 | VS. | Chicago: | D.Bakhtiari, T.Carpenter, J.Ford, C.Jones, S.Rhyan, S.Toure |
| 9/25/22 | at | Tampa Bay: | J.Ford, C.Jones, S.Rhyan, S.Toure, R.Walker, C.Watson |
| 10/2/22 | vs. | New England: | J.Alexander, J.Ford, S.Rhyan, S.Toure, R.Walker |
| 10/9/22 | VS. | N.Y. Giants: | J.Ford, S.Rhyan, S.Toure, R.Walker, D.Wyatt |
| 10/16/22 | VS. | N.Y. Jets: | J.Ford, S.Rhyan, S.Toure, R.Walker, C.Watson |
| 10/23/22 | at | Washington: | D.Bakhtiari, J.Ford, J.Garvin, L.Tenuta, C.Watson |
| 10/30/22 | at | Buffalo: | J.Ford, J.Garvin, S.Jean-Charles, E. Jenkins, A.Lazard, L.Tenuta |
| SEASON TO | OTALS: | J.Ford (8), S.To | ure (6), S.Rhyan (5), R.Walker (4), D.Bakhtiari (3), C.Watson (3), |
| | | T.Carpenter (2) |), J.Garvin (2), S.Jean-Charles (2), E. Jenkins (2), C.Jones (2), |
| | | A.Lazard (2), L. | Tenuta (2), J.Alexander (1), D.Wyatt (1) |



TEAM STATS

| REEN BAY PACK | ru9 / I | ntul | LAK | SEAS | UNV | VEEKÖ | / THK | UUGH | SUN | UAT, U | |
|--|-----------------|----------------|-------------------|--------|---------------|------------------------|---------------------|----------------|-----------------|--------------|---------------------------------|
| ION 3, LOST 5 | | | | | | | | | | | RUSHING |
| 9/11 L | 7-2 | 3 | | | | nesota | | | | 959 | Aaron Jon |
| 9/18 W | 27- | | | | hicag | | | | | 350 | AJ Dillon |
| 9/25 W | 14- | 12 | | | | ipa Bay | | | | 197 | Aaron Rod |
| 0/02 W | | 24 (0 | IT) | | | ngland | | | | ,317 | Christian V |
| 0/09 L | 22- | | | | I.Y. G | | | | | 024 | Romeo Do |
| 0/16 L | 10- | | | | I.Y. Ji | | | | | 343 | TEAM |
| 0/23 L | 21- | | | | | shington | | | 60 | 427 | OPPONEN |
| 0/30 L | 17- | | | | t Buff | | | | 70 | 863 | RECEIVING |
| | | 202 | 22 TE/ | M ST. | ATIST | ICS | | | | | Romeo Do |
| IRST DOWNS | | | | | | | | GB 159 | | PP. 146 | Robert Tor Allen Laza |
| Rushi | | | | | | | | 56 | | 61 | Aaron Jon |
| | | | | | | | | | | | Randall Co |
| Passi | | | | | | | | 88 | | 70 | AJ Dillon |
| Penal | | | | | | | | 15 | | 15 | |
| | Down- | | | | | | | 34/91 | | 6/87 | Sammy W Christian V |
| | Down I | | | | | | 3 | 37.4% | 29 | .9% | Josiah Deg |
| | 1 Down | | | | | | | 2/11 | | 2/4 | |
| | n Down | Effici | ency | | | | | 8.2% | | .0% | Amari Rod |
| OTAL NET YARDS | | | | | | | | 2,719 | 2, | 528 | Tyler Davis |
| Avg. I | Per Gan | ne | | | | | | 339.9 | 31 | 6.0 | Samori To |
| Total | Plays | | | | | | | 499 | | 457 | Juwann W |
| | Per Play | / | | | | | | 5.4 | | 5.5 | Marcedes |
| ET YARDS RUSHIN | | | | | | | | 980 | | 130 | TEAM |
| | Per Gan | | | | | | | 122.5 | | 1.3 | OPPONEN |
| | Rushes | | | | | | | 199 | | 231 | INTERCEP |
| | Per Rus | :h | | | | | | 4.9 | | 4.9 | Jaire Alexa |
| ET YARDS PASSIN | | | | | | | | 1,739 | | 398 | De'Vondre |
| | Per Gan | | | | | | | 217.4 | | 4.8 | |
| Sacke | d/Yard | s Lost | t | | | | 1 | 7/134 | 17/ | 102 | Rasul Dou |
| Gross | Yards | | | | | | | 1,873 | - 1. | 500 | TEAM |
| | pts/Co | mpleti | ions | | | | | 3/188 | 209/ | | OPPONEN |
| | f Comp | | | | | | | 6.4% | | .0% | FUMBLES |
| Had I | tercep | ted | | | | | | 4 | | 4 | Aaron Rod |
| UNTS/AVERAGE | | | | | | | 33 | /45.9 | 36/4 | 6.5 | Romeo Do |
| | unting <i>i</i> | Avera | ae | | | | 50 | 39.8 | 200/1 | 2.2 | Aaron Jon |
| UNT RETURN/AVG | | | | | | | 1 | 7/6.8 | 13/1 | | Amari Rod |
| ICKOFF RETURN/A | /G | | | | | | | /19.7 | 21/2 | | Isaiah McI |
| NTERCEPTION RET | | /G. | | | | | | /16.3 | | 9.5 | Elgton Jen |
| ENALTIES/YARDS | | | | | | | | 8/346 | | 416 | |
| UMBLES/BALL LOS | т | | | | | | - | 15/6 | -1/ | 7/3 | Josh Myer Zach Tom |
| OUCHDOWNS | | | | | | | | 15/0 | | 18 | Zach Tom |
| Rushi | na | | | | | | | 3 | | 8 | Jon Runya |
| Passi | | | | | | | | 13 | | 8 | AJ Dillon |
| Retur | | | | | | | | 13 | | 2 | Randall Co |
| XTRA POINTS/ATT | | | | | | | | 17/17 | 47 | /17 | TEAM |
| WO POINT CONVER | | атт | | | | | | 0/0 | | 0/1 | OPPONEN |
| IELD GOALS/ATTER | IPTS | | | | | | | 8/10 | 16 | 6/18 | PUNTING |
| VG. TIME OF POSS | | N | | | | | | 30:50 | | 1:10 | Pat O'Don |
| CORE BY PERIODS | | _ | 01 | 0 | 2 | 03 | 04 | | OT | PTS | TEAM |
| EAM | | | 27 | | 2 | 27 | 26 | | 3 | 145 | OPPONEN |
| PPONENTS | | | 33 | | 1 | 46 | 43 | | õ | 173 | PUNT RET |
| | _ | _ | | | | | | | - | | Amari Rod |
| CORING | | TD | RU | PA | RT | K-PAT | FG | 2PT | S | PTS | TEAM |
| lason Crosby | | 0 | 0 | 0 | 0 | 17/17 | 8/10 | 0 | 0 | 41 | OPPONEN |
| aron Jones | | 4 | 1 | 3 | 0 | 0/0 | 0/0 | 0 | 0 | 24 | |
| llen Lazard | | 4 | 0 | 4 | 0 | 0/0 | 0/0 | 0 | 0 | 24 | KICKOFF F |
| omeo Doubs | | 3 | 0 | 3 | 0 | 0/0 | 0/0 | 0 | 0 | 18 | Amari Rod |
| e'Vondre Campbell | | 1 | 0 | 0 | 1 | 0/0 | 0/0 | 0 | 0 | 6 | Keisean Ni |
| J Dillon | | 1 | 1 | 0 | 0 | 0/0 | 0/0 | 0 | 0 | 6 | Christian V |
| larcedes Lewis | | 1 | 0 | 1 | 0 | 0/0 | 0/0 | 0 | 0 | 6 | TEAM |
| obert Tonyan | | 1 | Ó | 1 | 0 | 0/0 | 0/0 | 0 | 0 | 6 | OPPONEN |
| amori Toure | | 1 | Ó | 1 | Ó | 0/0 | 0/0 | Ó | Ó | 6 | |
| hristian Watson | | 1 | 1 | ò | ō | 0/0 | 0/0 | ō | ō | 6 | FIELD GO |
| | | ò | ò | ŏ | ŏ | 0/0 | 0/0 | ŏ | ĭ | 2 | Mason Cro |
| | | 17 | 3 | 13 | 1 | 17/17 | 8/10 | ŏ | 1 | 145 | TEAM |
| | | 19 | 8 | 8 | 3 | | 16/18 | Ö | 0 | 145 | OPPONEN |
| EAM | | 10 | | | | 17/17 | 10/10 | | | 1/3 | Mason Cro |
| EAM PPONENTS | | | | | | | | | | | Mason Cro |
| osiah Deguara EAM IPPONENTS -Pt Conv: TM 0-0, (| IPP 0-1 | | | | | | | | | | EEMI) |
| EAM PPONENTS -Pt Conv: TM 0-0. (| PP 0-1 | restor | n Smit | h 3.5, | Kenn | y Clark 2 | 2.0, Kin | gsley | Enagba | are | 55WL) |
| EAM PPONENTS | 6.0, P | restor Doug | n Smit las 1.0 | h 3.5, | Kenn Wilsc | y Clark 2 in 1.0, D | 2.0, Kin lean Lo | gsley wry Q | Enagba 5, TM | are 17.0, | 55WL) OPP: (28G 47RU, 310 |

| JEII 30, 2022 | | | | | | | |
|-----------------------------------|-------------|-------------------|-----------|-------------------|--------------|-------|------------|
| RUSHING | NO. | YDS | | VG | LONG | | TD |
| Aaron Jones | 98 | 575 | 5 | .9 | 36 | | 1 |
| AJ Dillon | 87 | 355 | | .1 | 27 | | 1 |
| Aaron Rodgers | 10 | 20 | | .0 | 11 | | 0 |
| Christian Watson | 3 | 19 | | .3 | 15t | | 1 |
| Romeo Doubs | 1 | 11 | | 1.0 | 11 | | 0 |
| TEAM | 199 | | | .9 | 36 | | 3 |
| OPPONENTS | 231 | 1,130 | 1 4 | .9 | 40 | | 8 |
| RECEIVING | TAR | NO. | YDS | AVG | LON | G | TD |
| Romeo Doubs | 49 | 30 | 296 | 9.0 | 26 | | 3 |
| Robert Tonyan | 42 | 35 | 286 | 8.0 | 23 | | 1 |
| Allen Lazard | 41 | 26 | 340 | 13.0 | 35 | | 4 |
| Aaron Jones | 38 | 30 | 190 | 6.0 | 22 | | 3 |
| Randall Cobb | 26 | 18 | 257 | 14.0 | 40 | | 0 |
| AJ Dillon | 21 | 14 | 89 | 6.0 | 12 | | 0 |
| Sammy Watkins Christian Watson | 12 12 | 9 8 | 150 64 | 16.0 8.0 | 55 25 | | 0 |
| Josiah Deguara | 7 | 6 | 65 | 10.0 | 15 | | 0 |
| Amari Rodgers | 7 | 4 | 50 | 12.0 | 22 | | 0 |
| Tyler Davis | 6 | 4 | 26 | 6.0 | 23 | | 0 |
| Samori Toure | 5 | 2 | 41 | 20.0 | 371 | | 1 |
| Juwann Winfree | 4 | 1 | 17 | 17.0 | 17 | | ò |
| Marcedes Lewis | - i | i | 2 | 2.0 | 2t | | 1 |
| TEAM | 271 | 188 | 1.873 | 10.0 | 55 | | 13 |
| OPPONENTS | 202 | 140 | 1.500 | 10.7 | 64 | | 8 |
| | | | | | | | |
| INTERCEPTIONS Jaire Alexander | NO 2 | . YDS | A | VG .5 | LONG 2 | | DT D |
| De'Vondre Campbell | 1 | 63 | | 3.0 | 63t | | 1 |
| Rasul Douglas | i | -1 | | .0 | -1 | | ò |
| TEAM | 4 | 65 | | 5.3 | 63t | | 1 |
| OPPONENTS | 5 | 73 | | 1.6 | 40t | | 2 |
| FUMBLES | | | | | 250 | | TD |
| Aaron Rodgers | FUI 6 | И <u>LST</u> 3 | | • F 0 | REC 0 | | 0 |
| Romeo Doubs | 2 | 1 | | ŏ | 1 | | 0 |
| Aaron Jones | 1 | i | | ŏ | i | | ŏ |
| Amari Rodgers | 4 | i | | ŏ | i | | ŏ |
| Isaiah McDuffie | Ó | ó | | ō | 1 | | ŏ |
| Elaton Jenkins | 0 | Ó | | Ó | 1 | | ō |
| Josh Myers | 1 | 0 | | 0 | 0 | | Ó |
| Zach Tom | 0 | 0 | | 0 | 1 | | Ó |
| Jon Runyan | 0 | 0 | | 0 | 1 | | 0 |
| AJ Dillon | 0 | 0 | | 0 | 1 | | 0 |
| Randall Cobb | 1 | 0 | | 0 | 0 | | 0 |
| TEAM | 15 | 6 | | 0 | 8 | | 0 |
| OPPONENTS | 7 | 3 | | 0 | 2 | | 0 |
| PUNTING | NO. | YDS AVO | NET | TB | IN | LG | B |
| Pat O'Donnell | 33 | 1,515 45.9 | 39.8 | 1 | 16 | 72 | 1 |
| TEAM | 33 | 1,515 45.9 | | 1 | 16 | 72 | 1 |
| OPPONENTS | 36 | 1,674 46. | 5 42.2 | 2 | 11 | 68 | 0 |
| PUNT RETURNS | RET | FC | YDS | AVG | LON | G | TD |
| Amari Rodgers | 17 | 13 | 116 | 6.8 | 20 | u | 0 |
| TEAM | 17 | 13 | 116 | 6.8 | 20 | | ŏ |
| OPPONENTS | 13 | 10 | 141 | 10.8 | 29 | | Ō |
| | | VDO | | 10 | | | TD |
| KICKOFF RETURNS Amari Rodgers | NO. 6 | . YDS 122 | A 20 | V G 0.3 | LONG 34 | | 0 |
| Keisean Nixon | 5 | 99 | | 9.8 | 32 | | 0 |
| Christian Watson | 2 | 35 | | 7.5 | 18 | | ŏ |
| TEAM | 13 | 256 | | 9.7 | 34 | | 0 |
| OPPONENTS | 21 | 506 | | 1.1 | 37 | | 0 |
| | | | | | - | _ | - |
| FIELD GOALS | 1-19 0/0 | 20-29 2/2 | 30 | - 39 /3 | 40-49 3/4 | | 50+ 0/1 |
| Mason Crosby TEAM | 0/0 | 2/2 | | /3 | 3/4 | | 0/1 |
| OPPONENTS | 1/1 | 4/4 | | /3 /5 | 5/6 | | 0/1 |
| | | | | | | | 1/2 |
| Mason Crosby: (-) (40G, 28G) | (-) (3 | 8G, 31G) (46 | 5G, 48G) | (47B, 2 | 9G) (-) (| (38G, | |

Mason Crosby: (-) (40G, 28G) (-) (38G, 31G) (46G, 48G) (47B, 29G) (-) (38G, 55WL) 0PP: (28G, 56G, 29G) (44G) (45G, 45G) (37G) (48G, 37G) (32G, 53WL, 23G) (22G, 47RU, 31G, 19G) (42G, 38G)

| PASSING | ATT | CMP | YDS | CMP% | YDS/ATT | TD | TD% | INT | INT% | LONG | SACK | LOST | RATING |
|---------------|-----|-----|-------|------|---------|----|-----|-----|------|------|------|------|--------|
| Aaron Rodgers | 274 | 182 | 1,800 | 66.4 | 6.6 | 13 | 4.7 | 4 | 1.5 | 55 | 17 | 134 | 94.5 |
| Jordan Love | 9 | 6 | 73 | 66.7 | 8.1 | 0 | 0.0 | 0 | 0.0 | 25 | 0 | 0 | 91.4 |
| TEAM | 283 | 188 | 1,873 | 66.4 | 6.6 | 13 | 4.6 | 4 | 1.4 | 55 | 17 | 134 | 94.4 |
| OPPONENTS | 209 | 140 | 1,500 | 67.0 | 7.2 | 8 | 3.8 | 4 | 1.9 | 64 | 17 | 102 | 92.6 |

DEFENSIVE STATS

2022 REGULAR SEASON GREEN BAY PACKERS DEFENSIVE STATS (THROUGH WEEK 8)

| | | | | THRUU | um week oj | | | | | |
|--------------|------|------|------|-------|----------------|-----|----|----|-----------|----|
| PLAYER | TKL. | AST. | COMB | TFL | SACKS/SK. YDS. | QBH | FR | FF | INT./YDS. | PD |
| D. Campbell | 38 | 26 | 64 | 6 | 0.0/0.0 | 1 | 0 | 0 | 1/63 | 2 |
| Q. Walker | 35 | 21 | 56 | 1 | 0.0/0.0 | 2 | 0 | 2 | 0/0 | 2 |
| A. Amos | 23 | 13 | 36 | 3 | 0.0/0.0 | 2 | 0 | 0 | 0/0 | 2 |
| R. Douglas | 29 | 6 | 35 | 2 | 1.0/0.0 | 1 | 0 | 0 | 1/-1 | 6 |
| R. Gary | 19 | 10 | 29 | 7 | 6.0/45.0 | 11 | 1 | 1 | 0/0 | 1 |
| J. Reed | 19 | 10 | 29 | 4 | 1.0/9.0 | 3 | 1 | 0 | 0/0 | 0 |
| P. Smith | 18 | 10 | 28 | 5 | 3.5/22.0 | 9 | 0 | 0 | 0/0 | 0 |
| D. Savage | 21 | 6 | 27 | 1 | 0.0/0.0 | 0 | 1 | 0 | 0/0 | 1 |
| D. Lowry | 15 | 12 | 27 | 0 | 0.5/3.0 | 3 | 0 | 0 | 0/0 | 1 |
| K. Clark | 12 | 15 | 27 | 3 | 2.0/14.0 | 5 | 0 | 0 | 0/0 | 0 |
| E. Stokes | 20 | 4 | 24 | 0 | 0.0/0.0 | 0 | 0 | 0 | 0/0 | 0 |
| J. Alexander | 15 | 5 | 20 | 2 | 0.0/0.0 | 0 | 0 | 0 | 2/2 | 8 |
| R. Ford | 10 | 3 | 13 | 0 | 0.0/0.0 | 0 | 0 | 0 | 0/0 | 0 |
| T. Slaton | 3 | 9 | 12 | 0 | 0.0/0.0 | 0 | 0 | 0 | 0/0 | 0 |
| K. Enagbare | 8 | 2 | 10 | 4 | 2.0/7.0 | 3 | 0 | 0 | 0/0 | 0 |
| K. Nixon | 6 | 1 | 7 | 0 | 0.0/0.0 | 0 | 0 | 1 | 0/0 | 0 |
| I. McDuffie | 4 | 1 | 5 | 0 | 0.0/0.0 | 0 | 0 | 0 | 0/0 | 0 |
| D. Wyatt | 3 | 1 | 4 | 0 | 0.0/0.0 | 0 | 0 | 0 | 0/0 | 0 |
| E. Wilson | 2 | 1 | 3 | 1 | 1.0/2.0 | 0 | 0 | 0 | 0/0 | 0 |
| J. Garvin | 0 | 2 | 2 | 0 | 0.0/0.0 | 1 | 0 | 0 | 0/0 | 1 |
| J. Deguara | 1 | 0 | 1 | 1 | 0.0/0.0 | 0 | 0 | 0 | 0/0 | 0 |
| TOTALS | 301 | 158 | 459 | 40 | 17.0/102.0 | 41 | 3 | 4 | 4/64 | 24 |

DEFENSIVE SCORES

INT (1) (13:42) (Shotgun) T.Heinicke pass short right intended for J.McKissic INTERCEPTED by D.Campbell [R.Gary] at GB 37. D.Campbell for 63 yards. @ WAS (10/23/22)

FR (0)

Safety (1) (:15) (Punt formation) J.Gillan left end ran ob in End Zone for -3 yards, SAFETY

(J.Deguara). Penalty on NYG-J.Pinnock, Offensive Holding, declined. vs. NYG (10/09/22) SPECIAL TEAMS BIG PLAYS

FR (0)

REGULAR SEASON DEFENSIVE AND SPECIAL TEAMS STATISTICS ARE BASED ON PRESS BOX STATISTICS.

SPECIAL TEAMS STATS

| | | | 2022 REGL | ILAR SEASON SPECIAL TI | EAMS STATS | | | |
|---------------------|---------|------|-----------|------------------------|------------|---------|----------|-----------|
| PLAYER | TACKLES | SOLO | ASSISTS | FOR FUMBLES | FUMBLE REC | BLKD FG | BLKD PAT | BLKD PUNT |
| Isaiah McDuffie | 6 | 4 | 2 | 0 | 1 | 0 | 0 | 0 |
| Dallin Leavitt | 5 | 3 | 2 | 0 | 0 | 0 | 0 | 0 |
| Keisean Nixon | 5 | 4 | 1 | 0 | 0 | 0 | 0 | 0 |
| Tyler Davis | 4 | 2 | 2 | 0 | 0 | 0 | 0 | 0 |
| Rasul Douglas | 4 | 3 | 1 | 0 | 0 | 0 | 0 | 0 |
| Tipa Galeai | 4 | 2 | 2 | 0 | 0 | 0 | 0 | 0 |
| Rudy Ford | 3 | 1 | 2 | 0 | 0 | 0 | 0 | 0 |
| Shemar Jean-Charles | 3 | 2 | 1 | 0 | 0 | 0 | 0 | 0 |
| Adrian Amos | 2 | 1 | 1 | 0 | 0 | 0 | 0 | 0 |
| Patrick Taylor | 2 | 1 | 1 | 0 | 0 | 0 | 0 | 0 |
| Jack Coco | 1 | 0 | 1 | 0 | 0 | 0 | 0 | 0 |
| Eric Stokes | 1 | 1 | 0 | 0 | 0 | 0 | 0 | 0 |
| Quay Walker | 1 | 1 | 0 | 0 | 0 | 0 | 0 | 0 |
| Eric Wilson | 1 | 1 | 0 | 0 | 0 | 0 | 0 | 0 |
| Amari Rodgers | 0 | 0 | 0 | 0 | 1 | 0 | 0 | 0 |
| 2022 TOTALS | 42 | 26 | 16 | 0 | 2 | 0 | 0 | 0 |
| OPPONENTS | 36 | 25 | 11 | 1 | 1 | 1 | 0 | 1 |

OPPONENT STATS

| DETROIT I | IONS / BE | GUILAR S | SFASO | N WF | FK 8 | | UIGH | SUN | YAC | OCTOBE | ER 30, 2022 | | | | |
|-------------|--------------------|------------|--------|------|-------|--------|-------|------------|--------|-------------|--------------------------|-----|-------|----------|------|
| | | UULAIT | LHUC | | LING | | | | | _ | RUSHING | NO | | YDS | |
| WON 1, LO | IST 6 | | | | | DA | N CAN | IPBEL | l (7 G | AMES) | J. Williams | 10 | | 464 | |
| 09/11 | L | 35-38 | | Phil | adelp | hia | | | 64 | 1.537 | D. Swift | 32 | | 237 | |
| 09/18 | W | 36-27 | | Was | hingt | on | | | 57 | 7,687 | C. Reynolds | 23 | | 102 | |
| 19/25 | L | 24-28 | | at N | innes | sota | | | 66 | 5,638 | | 23 | | 68 | |
| 0/02 | L | 45-48 | | Seat | tle | | | | 63 | 3,920 | A. St. Brown J. Goff | 12 | | 30 | |
| 0/09 | L | 0-29 | | at N | ew Er | naland | | | | 5.878 | | 3 | | 30 23 | |
| 0/23 | L | 6-24 | | at D | | | | | | 3,487 | K. Raymond | 3 | | 23 19 | |
| 10/30 | L | 27-31 | | Mia | | | | | | 1,447 | J. Jackson | | | | |
| 0,00 | - | | | | | | | | | ., | C. Moore | 1 | | 13 | |
| | | 20 | 22 TEA | M ST | ATIST | ICS | | | | | TEAM | 18 | | 956 | |
| IRST DOW | me | | | | | | | DET 147 | (| 0PP. 175 | OPPONENTS | 21 | 1 1 | ,084 | |
| | Rushing | | | | | | | 45 | | 63 | RECEIVING | TAR | NO | | YD |
| | Passing | | | | | | | 90 | | 96 | A. St. Brown | 50 | 35 | | 34 |
| | Penalty | | | | | | | 90 | | 90 16 | T. Hockenson | 43 | 26 | | 39 |
| | | | / | | | | | | | | J. Reynolds | 42 | 26 | | 35 |
| | | wn-Made | | | | | | 31/83 | | 2/83 | K. Raymond | 25 | 17 | | 23 |
| | | wn Efficie | | | | | | 37.3% | | | D. Chark | 18 | 7 | | 98 |
| | | own-Mad | | | | | | 9/20 | | 5/8 | D. Swift | 17 | 13 | | 10 |
| | | own Effic | iency | | | | | 45.0% | | 2.5% | J. Williams | 12 | 9 | | 57 |
| TOTAL NET | | - | | | | | | 2,764 | | ,949 | C. Reynolds | 10 | 9 | | 110 |
| | Avg. Per | | | | | | | 394.9 | | 21.3 | T. Kennedy | 8 | 5 | | 68 |
| | Total Pla | | | | | | | 446 | | 453 | B. Wright | 6 | 6 | | 88 |
| | Avg. Per | Play | | | | | | 6.2 | | 6.5 | Q. Cephus | 3 | 2 | | 15 |
| NET YARDS | S RUSHING | | | | | | | 956 | | ,084 | J. Jackson | 3 | 2 | | 4 |
| | Avg. Per | | | | | | | 136.6 | 1 | 54.9 | J. Mitchell | 1 | 1 | | 14 |
| | Total Ru: | shes | | | | | | 183 | | 211 | M. Alexander | 1 | i | | 7 |
| | Avg. Per | Rush | | | | | | 5.2 | | 5.1 | J. Goff | 1 | i | | 5 |
| NET YARDS | S PASSING | | | | | | | 1,808 | 1 | ,865 | TEAM | 240 | 16 | n | 1.91 |
| | Avg. Per | Game | | | | | | 258.3 | 2 | 66.4 | | 240 | 16 | | 1.93 |
| | Sacked/\ | ards Los | t | | | | 1 | 3/102 | 1 | 1/72 | OPPONENTS | 219 | 10 | J | 1,93 |
| | Gross Ya | irds | | | | | | 1,910 | 1 | ,937 | INTERCEPTIONS | NO | | YDS | |
| | Attempts | /Complet | ions | | | | 25 | 0/160 | 231 | /160 | W. Harris | 1 | | 0 | |
| | | ompletior | | | | | | 64.0% | 69 | 9.3% | D. Elliott | 1 | | 0 | |
| | Had Inte | | | | | | | 6 | | 2 | TEAM | 2 | | 0 | |
| PUNTS/AVE | ERAGE | | | | | | 2 | 1/49.6 | 20/ | 48.0 | OPPONENTS | 6 | | 70 | |
| | | ing Avera | ae | | | | | 40.3 | | 42.0 | | - | | | _ |
| PUNT RETL | | 5 | | | | | | 10/7.9 | 13/ | 13.5 | FUMBLES | FU | | LST | |
| | ETURN/AVG | | | | | | | 1/26.5 | | 19.6 | J. Goff | 4 | | 3 | |
| | ION RETUR | | | | | | • | 2/0.0 | | 11.7 | K. Raymond | 1 | | 1 | |
| PENALTIES | | | | | | | | 4/359 | | /325 | J. Williams | 2 | | 1 | |
| | BALL LOST | | | | | | | 8/5 | 40 | 8/4 | S. Daly | 1 | | 0 | |
| TOUCHDON | | | | | | | | 21 | | 28 | B. Wright | 0 | | 0 | |
| 10000000 | Rushina | | | | | | | 21 | | 13 | J. Fox | 0 | | 0 | |
| | | | | | | | | 12 | | 12 | TEAM | 8 | | 5 | |
| | Passing Returns | | | | | | | 0 | | 3 | OPPONENTS | 8 | | 4 | |
| | NTS/ATTEM | оте | | | | | | 17/19 | | 3 5/26 | PUNTING | NO. | YDS | AVG | N |
| | CONVERSI | | | | | | | 2/2 | | 1/2 | | 21 | 1.042 | 49.6 | |
| | LS/ATTEMP | | | | | | | 8/10 | | 0/13 | J. Fox | | | | |
| | | | | | | | | | | | TEAM | 21 | 1,042 | 49.6 | |
| | OF POSSES | 210N | | | | | | 28:58 | | 1:02 | OPPONENTS | 20 | 959 | 48.0 | 4 |
| CORE BY | PERIODS | | Q1 | ۵ | | Q3 | Q | | OT | PTS | PUNT RETURNS | RET | FC | : | YD |
| EAM | | | 49 | 4 | | 32 | 43 | | 0 | 173 | K. Raymond | 10 | 6 | | 79 |
| OPPONENT | S | | 24 | 7 | 4 | 74 | 53 | 3 | 0 | 225 | TEAM | 10 | 6 | | 79 |
| CORING | | TD | RU | PA | RT | K-PAT | FG | 2PT | S | PTS | OPPONENTS | 13 | 4 | | 17 |
| . Williams | | 8 | 8 | 0 | 0 | 0/0 | 0/0 | 0 | 0 | 48 | KICKOFF RETURNS | NO | | YDS | |
| A. Seibert | | 0 | 0 | 0 | 0 | 12/12 | 3/5 | 0 | 0 | 21 | M. Alexander | 6 | | 146 | - |
| F. Hockens | on | 3 | 0 | 3 | 0 | 0/0 | 0/0 | 1 | 0 | 20 | J. Jackson | 4 | | 93 | |
| A. St. Brow | | 3 | 0 | 3 | 0 | 0/0 | 0/0 | Ó | 0 | 18 | J. Jackson K. Raymond | 4 | | 93 52 | |
| D. Swift | | 3 | 1 | 2 | 0 | 0/0 | 0/0 | 0 | 0 | 18 | | 11 | | 291 | |
| M. Badgley | | Ō | Ó | 0 | Ō | 3/3 | 4/4 | Ō | Ō | 15 | TEAM | | | | |
| I. Reynolds | | 2 | Ő | 2 | Ő | 0/0 | 0/0 | Ő | õ | 12 | OPPONENTS | 15 | | 294 | |
| D. Chark | | 1 | 0 | 1 | 0 | 0/0 | 0/0 | Ő | ŏ | 6 | FIELD GOALS | 1-1 | 92 | 0-29 | |
| I. Jackson | | 1 | 0 | 1 | 0 | 0/0 | 0/0 | Ő | ő | 6 | A. Seibert | 0/0 | | 0/0 | |
| J. JAUKSUII | | - | | - 1 | ž | 0/0 | 0/0 | č | | 0 | D Eborlo | 0/0 | | 0/0 | |

D. Eberle ò 0 0 0 2/4 0 0 5 1/1 J. Goff 0 0 0 0 0/0 0/0 1 0 2 TEAM 21 9 12 0 17/19 8/10 2 0 173 28 13 12 3 1 0 **OPPONENTS** 25/26 10/13 225 2-Pt Conv: T. Hockenson 1, J. Goff 1, TM 2-2, OPP 1-2

244 Coline, 1. Hockenson 1, 3. Colin 1, 110 242, OFT 142
SACKS: A. Hutchinson 4,5, A. Anzalone 1.5, M. Rodriguez 1.0, J. Cominsky 1.0, C. Harris 1.0, J. Hughes 1.0, T. Walker 1.0, TM 11.0, OPP 13.0 FUM/LOST: J. Goff 4/3, J. Williams 2/1, K. Raymond 1/1, S. Daly 1/0, TM 8/5, OPP 8/4

| PASSING | ATT | CMP | YDS | CMP% | YDS/ATT | TD | TD% | INT | INT% | LONG | SACK | LOST | RATING |
|-----------|-----|-----|-------|-------|---------|----|-----|-----|------|------|------|------|--------|
| J. Goff | 249 | 159 | 1,904 | 63.9 | 7.6 | 12 | 4.8 | 6 | 2.4 | 81 | 13 | 102 | 93.2 |
| J. Fox | 1 | 1 | 6 | 100.0 | 6.0 | 0 | 0.0 | 0 | 0.0 | 6 | 0 | 0 | 91.7 |
| TEAM | 250 | 160 | 1,910 | 64.0 | 7.6 | 12 | 4.8 | 6 | 2.4 | 81 | 13 | 102 | 93.3 |
| OPPONENTS | 231 | 160 | 1,937 | 69.3 | 8.4 | 12 | 5.2 | 2 | 0.9 | 54 | 11 | 72 | 108.5 |

D. Eberle

TEAM

(45G)

M. Badgley

OPPONENTS

TD

8

1

0

õ

0

0

0

0

9

13 TD

3

32

0

1

2

0

0

0

0

0

1

0

ŏ

õ

12

12

TD

0

ō

0

2 TD

0

0

0

0

0

0

0

0 В

0

0

0

0

TD

0

0

0

0

0 **50+**

0/1

0/0

1/1

1/2

1/3

AVG LONG

7.4 50

4.4 21

34.0 58

2.5 10

7.7

24 11

13.0 13

5 2

5 1

15.0

14.0 43

8.0 25

6.0 17

12.0 36

13.0 28

14.0 25

70 9

14.0 14

11.9 81

12.1 54

AVG

0.0

0.0 0

11.7 40t

FF

0

0

٥ ٥

٥ 1

٥

Π 3

Π 1

> 7.9 13

7.9 13

13.5 52

AVG 24.3 47

23.3 33

52.0 52

26.5 52

19.6 33

30-39 40-49

1/1 2/3

0/0

1/1

3/4

0/0 1/1 0/0

0/0 1/1

0/0 4/4

A. Seibert: (-) (35G, 48G) (48RU, 40G, 54WR) (-) (-) (-) (-) D. Eberle: (-) (-) (-) (49G) (-) (-) (-) M. Badgley: (-) (-) (-) (-) (40G, 53G) (42G, 26G) **OPP**: (23G) (56WR, 56WR) (56G, 39WL, 25G) (37G, 32G, 44G, 37G, 29G) (22G)

LONG

1/1

2/2

5/6

2/2

NET TB IN LG

40.3 1 5 63 0

42 N 2 3 62 0 TD

DS AVG LONG

4 20

7 7.0 7

5 5.0 5

12

58

49

LON

40

81

31 13.0

23 14.0

21

LONG

0

REC

0

0

1

OFFENSE - TEAM STATS - GAME-BY-GAME

| | | | | | | Sec. A | | | | | | | | | | | | |
|--------------------------|------------|-----------|------------|-----------|-----------|-----------|------------|------------|------------|-------|-------|------------|------------|-------|------------|--------|-------|------------|
| | 00/14 | 00/40 | | 22 REGU | | | | | | | | | 10/04 | 10/10 | 10/05 | 04/04 | 04/00 | |
| | 09/11 @ | 09/18 | 09/25 @ | 10/02 | 10/09 | 10/16 | 10/23 @ | 10/30 @ | 11/06 @ | 11/13 | 11/17 | 11/27 @ | 12/04 @ | 12/19 | 12/25 @ | 01/01 | 01/08 | |
| | MIN | CHI | TB | NE | NYG | NYJ | WAS | BUF | DET | DAL | TEN | PHI | CHI | LAR | MIA | MIN | DET | Totals |
| FIRST DOWNS | IVIIIN | UIII | 10 | INL | NIG | NIU | WAD | 001 | DLI | DAL | | | UIII | LAIT | IVIIA | IVIIIV | DLI | Totale |
| Total | 21 | 26 | 14 | 24 | 22 | 15 | 16 | 21 | | | | | | | | | | 159 |
| Rushing | 8 | 13 | 3 | 10 | 5 | 3 | 2 | 12 | | | | | | | | | | 56 |
| Passing | 13 | 10 | 11 | 12 | 15 | 9 | 10 | 8 | | | | | | | | | | 88 |
| Penalty | 0 | 3 | 0 | 2 | 2 | 3 | 4 | 1 | | | | | | | | | | 15 |
| THIRD DOWNS | | | | | | | | | | | | | | | | | | |
| Attempts | 9 | 9 | 15 | 14 | 10 | 16 | 6 | 12 | | | | | | | | | | 91 |
| Converted | 3 | 5 | 6 | 6 | 4 | 4 | 0 | 6 | | | | | | | | | | 34 |
| Percentage | 33.3% | 55.6% | 40.0% | 42.9% | 40.0% | 25.0% | 0.0% | 50.0% | | | | | | | | | | 37.4% |
| FOURTH DOWNS | | | | | | | | | | | | | | | | | | |
| Attempts | 2 | 0 | 0 | 1 | 1 | 4 | 1 | 2 | | | | | | | | | | 11 |
| Converted | Ō | 0 | 0 | 1 | 0 | 1 | 0 | 0 | | | | | | | | | | 2 |
| Percentage | 0.0% | 0 | 0 | 100.0% | 0.0% | 25.0% | 0.0% | 0.0% | | | | | | | | | | 18.2% |
| TOT. OFFENSE | | | | | | | | | | | | | | | | | | |
| Net Yards | 338 | 414 | 315 | 443 | 301 | 278 | 232 | 398 | | | | | | | | | | 2,719 |
| Plays | 61 | 66 | 61 | 71 | 61 | 69 | 47 | 63 | | | | | | | | | | 499 |
| Avg./Play | 5.5 | 6.3 | 5.2 | 6.2 | 4.9 | 4.0 | 4.9 | 6.3 | | | | | | | | | | 5.4 |
| RUSHING | | | | | | | | | | | | | | | | | | |
| Net Yards | 111 | 203 | 67 | 199 | 94 | 60 | 38 | 208 | | | | | | | | | | 980 |
| Rush. Att. | 18 | 38 | 25 | 35 | 20 | 20 | 12 | 31 | | | | | | | | | | 199 |
| Avg./Att. | 6.2 | 5.3 | 2.7 | 5.7 | 4.7 | 3.0 | 3.2 | 6.7 | | | | | | | | | | 4.9 |
| PASSING | | | | • | | | | | | | | | | | | | | |
| Net Yards | 227 | 211 | 248 | 244 | 207 | 218 | 194 | 190 | | | | | | | | | | 1,739 |
| Attempts | 39 | 25 | 35 | 35 | 39 | 45 | 35 | 30 | | | | | | | | | | 283 |
| Completions | 26 | 19 | 27 | 21 | 25 | 28 | 23 | 19 | | | | | | | | | | 188 |
| Intercepted | 1 | 0 | 1 | 1 | 0 | 0 | 0 | 1 | | | | | | | | | | 4 |
| Gross Yards | 260 | 234 | 255 | 251 | 222 | 254 | 194 | 203 | | | | | | | | | | 1,873 |
| Sacked | 4.0 | 3.0 | 1.0 | 1.0 | 2.0 | 4.0 | 0.0 | 2.0 | | | | | | | | | | 17.0 |
| Yards Lost | 33 | 23 | 7 | 7 | 15 | 36 | 0 | 13 | | | | | | | | | | 134 |
| ADVANCES | | | | | | | | | | | | | | | | | | - |
| Rushes | 18 | 38 | 25 | 35 | 20 | 20 | 12 | 31 | | | | | | | | | | 199 |
| Completions | 26 | 19 | 27 | 21 | 25 | 28 | 23 | 19 | | | | | | | | | | 188 |
| Totals | 44 | 57 | 52 | 56 | 45 | 48 | 35 | 50 | | | | | | | | | | 387 |
| Total Drives | 11 | 9 | 12 | 14 | 9 | 13 | 10 | 9 | | | | | | | | | | 87 |
| PENALTIES | | - | | | - | | | - | | | | | | | | | | |
| Number | 2 | 3 | 8 | 4 | 7 | 7 | 9 | 8 | | | | | | | | | | 48 |
| Yards | 10 | 25 | 65 | 40 | 37 | 42 | 69 | 58 | | | | | | | | | | 346 |
| FUMBLES | 10 | 20 | 00 | -10 | 01 | -12 | 00 | 00 | | | | | | | | | | 040 |
| Number | 1 | 3 | 2 | 2 | 2 | 2 | 3 | 0 | | | | | | | | | | 15 |
| Lost | 1 | 1 | 1 | 1 | 0 | 1 | 1 | 0 | | | | | | | | | | 6 |
| | | ' | | | 0 | ' | | U | | | | | | | | | | |
| PUNTING | 179 | 122 | 339 | 210 | 124 | 244 | 208 | 89 | | | | | | | | | | 1,515 |
| Yards | 4 | 2 | 339 | 210 | 3 | 244 6 | 208 | 2 | | | | | | | | | | 34 |
| Punts Net Avg. | 4 43.0 | 2 51.0 | 44.7 | 5 32.2 | 3 41.3 | о 30.0 | э 40.0 | 2 36.0 | | | | | | | | | | 34 39.8 |
| | 43.0 | 61.0 | 44.7 | 42.0 | 41.3 | 40.7 | 40.0 | 44.5 | | | | | | | | | | 44.6 |
| Gross Avg. | -1-1.0 | 01.0 | -10.4 | 12.0 | -11.0 | -10.1 | -1.0 | -1.0 | | | | | | - | | - | | 44.0 |
| SCORING Dointo | 7 | 27 | 14 | 27 | 22 | 10 | 21 | 17 | | | | | | | | | | 145 |
| Points Q1 | 0 | 3 | 7 | 0 | 10 | 0 | 7 | 0 | | | | | | | | | | 27 |
| 02 | 0 | 21 | 7 | 7 | 10 | 3 | 7 | 7 | | | | | | | | | | 62 |
| Q3 | 7 | 0 | 0 | 10 | 0 | 7 | 0 | 3 | | | | | | | | | | 27 |
| Q4 | 0 | 3 | 0 | 7 | 2 | 0 | 7 | 7 | | | | | | | | | | 26 |
| OT | 0 | 0 | 0 | 3 | 0 | 0 | 0 | 0 | | | | | | | | | | 3 |
| TD Rushing | 1 | 1 | 0 | 1 | 0 | 0 | 0 | 0 | | | | | | | | | | 3 |
| TD Rushing TD Passing | 0 | 2 | 2 | 2 | 2 | 1 | 2 | 2 | | | | | | | | | | 13 |
| TD KO Returns | 0 | 0 | 0 | 0 | 0 | Ö | 0 | 0 | | | | | | | | | | 0 |
| TD Punt Returns | Ő | Ő | Ő | Ő | Ő | Ő | Ő | 0 | | | | | | | | | | ŏ |
| TD Sp. Teams | Ő | Ő | Ő | Ő | 0 | 0 | Ő | 0 | | | | | | | | | | ő |
| TD Def. Returns | 0 | 0 | 0 | 0 | 0 | 0 | 1 | 0 | | | | | | | | | | 1 |
| FG Attempts | Ő | 2 | Ő | 2 | 2 | 2 | 0 | 2 | | | | | | | | | | 10 |
| FG Made | 0 | 2 | 0 | 2 | 2 | 1 | 0 | 1 | | | | | | | | | | 8 |
| Safety | 0 | 0 | 0 | Ő | 1 | Ö | 0 | Ó | | | | | | | | | | 1 |
| 2-Pt Attempts | Ő | 0 | Ő | Ő | Ó | 0 | Ő | 0 | | | | | | | | | | ö |
| 2-Pt Made | 0 | 0 | 0 | 0 | 0 | 0 | 0 | 0 | | | | | | | | | | Ö |
| TOP | 28:37 | 37:15 | 33:25 | 36:49 | • | 31:12 | - | - | | | | | | | | | | 31:28 |
| 101 | 20.07 | 51.15 | 00.20 | 00.43 | 21.43 | 01.12 | 22.00 | 00.40 | | | | | | | | | | 01.20 |

DEFENSE - TEAM STATS - GAME-BY-GAME

| | | -11~ | | | 5. T | d d | | 1995 | | 1 M | | | | | | | | |
|---------------------------------|------------|------------|------------|------------|-----------|------------|------------|------------|------------|-------|-------|------------|------------|-------|------------|-------|-------|--------------|
| | | | 2022 RE | _ | | | | | | _ | | | | | | | | |
| | 09/11 @ | 09/18 | 09/25 @ | 10/02 | 10/09 | 10/16 | 10/23 @ | 10/30 @ | 11/06 @ | 11/13 | 11/17 | 11/27 @ | 12/04 @ | 12/19 | 12/25 @ | 01/01 | 01/08 | |
| | MIN | CHI | TB | NE | NYG | NYJ | WAS | BUF | | DAL | TEN | | | LAR | | MIN | DET | Totals |
| FIRST DOWNS | | •••• | | | | | | | | | | | | | | | | |
| Total | 19 | 11 | 19 | 17 | 24 | 14 | 22 | 20 | | | | | | | | | | 146 |
| Rushing | 7 | 9 | 1 | 10 | 8 | 9 | 8 | 9 | | | | | | | | | | 61 |
| Passing | 12 0 | 2 0 | 15 3 | 6 1 | 12 4 | 4 | 11 3 | 8 3 | | | | | | | | | | 70 15 |
| Penalty | 0 | U | 3 | 1 | 4 | 1 | 3 | 3 | | | | | | | | | | 10 |
| THIRD DOWNS Attempts | 13 | 7 | 11 | 11 | 11 | 11 | 16 | 7 | | | | | | | | | | 87 |
| Converted | 4 | i | 2 | 3 | 6 | 1 | 7 | 2 | | | | | | | | | | 26 |
| Percentage | 30.8% | | | | | | | | | | | | | | | | | 29.9% |
| FOURTH DOWNS | | | | | | | | | | | | | | | | | | |
| Attempts | 1 | 1 | 1 | 0 | 1 | 0 | 0 | 0 | | | | | | | | | | 4 |
| Converted | 1 | 0 | 1 | 0 | 0 | 0 | 0 | 0 | | | | | | | | | | 2 |
| Percentage | 100.0% | 0.0% | 100.0% | 0 | 0.0% | 0 | 0 | 0 | | | | | | | | | | 50.0% |
| TOT. OFFENSE | 395 | 228 | 285 | 271 | 338 | 278 | 364 | 369 | | | | | | | | | | 2,528 |
| Net Yards Plays | 61 | 41 | 59 | 58 | 59 | 53 | 72 | 54 | | | | | | | | | | 457 |
| Avg./Play | 6.5 | 5.6 | 4.8 | 4.7 | 5.7 | 5.2 | 5.1 | 6.8 | | | | | | | | | | 5.5 |
| RUSHING | | | | | | | | | | | | | | | | | | |
| Net Yards | 126 | 180 | 34 | 167 | 125 | 179 | 166 | 153 | | | | | | | | | | 1,130 |
| Rush. Att. | 28 | 27 | 14 | 33 | 31 | 33 | 38 | 27 | | | | | | | | | | 231 |
| Avg./Att. | 4.5 | 6.7 | 2.4 | 5.1 | 4.0 | 5.4 | 4.4 | 5.7 | | | | | | | | | | 4.9 |
| PASSING | 000 | 40 | 051 | 104 | 010 | | 100 | 010 | | | | | | | | | | 4 000 |
| Net Yards | 269 32 | 48 11 | 251 42 | 104 21 | 213 27 | 99 18 | 198 33 | 216 25 | | | | | | | | | | 1,398 209 |
| Attempts Completions | 23 | 7 | 42 31 | 15 | 21 | 10 | 33 20 | 25 13 | | | | | | | | | | 140 |
| Intercepted | 0 | 1 | 0 | 0 | 0 | 0 | 1 | 2 | | | | | | | | | | 4 |
| Gross Yards | 277 | 70 | 271 | 136 | 217 | 110 | 201 | 218 | | | | | | | | | | 1,500 |
| Sacked | 1.0 | 3.0 | 3.0 | 4.0 | 1.0 | 2.0 | 1.0 | 2.0 | | | | | | | | | | 17.0 |
| Yards Lost | 8 | 22 | 20 | 32 | 4 | 11 | 3 | 2 | | | | | | | | | | 102 |
| ADVANCES | 28 | 27 | 14 | 33 | 31 | 33 | 38 | 27 | | | | | | | | | | 231 |
| Rushes | 28 | 7 | 31 | 33 15 | 21 | 33 10 | 38 20 | 13 | | | | | | | | | | 140 |
| Completions Totals | 51 | 34 | 45 | 48 | 52 | 43 | 58 | 40 | | | | | | | | | | 371 |
| Total Drives | 10 | 9 | 12 | 11 | 8 | 12 | 11 | 10 | | | | | | | | | | 83 |
| PENALTIES | | | | | | | | | | | | | | | | | | |
| Number | 3 | 7 | 6 | 7 | 6 | 7 | 7 | 4 | | | | | | | | | | 47 |
| Yards | 20 | 50 | 40 | 75 | 63 | 79 | 54 | 35 | | | | | | | | | | 416 |
| FUMBLES | _ | | | | | | | | | | | | | | | | | _ |
| Number | 0 | 1 | 3 2 | 1 | 1 | 0 | 0 | 1 | | | | | | | | | | 7 |
| Lost | 0 | 0 | 2 | 1 | 0 | 0 | 0 | 0 | | | | | | | | | | 3 |
| PUNTING Yards | 232 | 198 | 297 | 314 | 100 | 268 | 192 | 73 | | | | | | | | | | 1,674 |
| Punts | 5 | 4 | 6 | 7 | 2 | 200 | 4 | 2 | | | | | | | | | | 36 |
| Net Avg. | 44.0 | 44.5 | 46.0 | 37.6 | 44.5 | 41.0 | 44.0 | 35.0 | | | | | | | | | | 42.2 |
| Gross Avg. | 46.4 | 49.5 | 49.5 | 44.9 | 50.0 | 44.7 | 48.0 | 36.5 | | | | | | | | | | 46.5 |
| SCORING | | | | | | | | | | | | | | | | | | |
| Points | 23 | 10 | 12 | 24 | 27 | 27 | 23 | 27 | | | | | | | | | | 173 |
| Q1 | 7 10 | 7 0 | 3 0 | 3 7 | 3 7 | 0 3 | 3 7 | 7 17 | | | | | | | | | | 33 51 |
| Q2 Q3 | 3 | 3 | 3 | 7 | 3 | 3 14 | 10 | 3 | | | | | | | | | | 46 |
| Q4 | 3 | 0 | 6 | 7 | 14 | 10 | 3 | Ő | | | | | | | | | | 43 |
| OT | 0 | 0 | 0 | 0 | 0 | 0 | 0 | Ő | | | | | | | | | | 0 |
| TD Rushing | 0 | 1 | 0 | 1 | 3 | 2 | 0 | 1 | | | | | | | | | | 8 |
| TD Passing | 2 | 0 | 1 | 1 | 0 | 0 | 2 | 2 | | | | | | | | | | 8 |
| TD KO Returns | 0 0 | 0 | 0 0 | 0 0 | 0 0 | 0 0 | 0 0 | 0 | | | | | | | | | | 0 0 |
| TD Punt Returns TD Sp. Teams | 0 | 0 | 0 | 0 | 0 | 1 | 0 | 0 | | | | | | | | | | 1 |
| TD Def. Returns | 0 | 0 | 0 | 1 | 0 | 0 | 0 | 0 | | | | | | | | | | i |
| FG Attempts | 3 | 1 | 2 | 1 | 2 | 3 | 4 | 2 | | | | | | | | | | 18 |
| FG Made | 3 | 1 | 2 | 1 | 2 | 2 | 3 | 2 | | | | | | | | | | 16 |
| Safety | 0 | 0 | 0 | 0 | 0 | 0 | 0 | 0 | | | | | | | | | | 0 |
| 2-Pt Attempts | 0 0 | 0 0 | 1 0 | 0 | 0 0 | 0 | 0 0 | 0 | | | | | | | | | | 1 0 |
| 2-Pt Made TOP | 0 31:23 | 0 22:45 | | 0 33:11 | | 0 28·48 | | | | | | | | | | | | U 29:46 |
| 101 | 01.20 | LL.7J | 20.00 | 50.11 | 52.11 | 20.70 | 51.01 | 20.12 | | | | | | | | | | 23.40 |

SACKS / QB HITS / PASSES DEFENSED

2022 REGULAR SEASON

| | | | | QUARTERBACK SACKS |
|-------|-----------------|-------|-------|--|
| DATE | OPPONENT | SACKS | YARDS | PLAYERS |
| 09/11 | at Minnesota | 1.0 | 8 | Rashan Gary 1.0-8.0 |
| 09/18 | Chicago | 3.0 | 22 | Preston Smith 2.0-15.0, Rashan Gary 1.0-7.0 |
| 09/25 | at Tampa Bay | 3.0 | 20 | Kenny Clark 2.0-14.0, Rashan Gary 1.0-6.0 |
| 10/02 | New England | 4.0 | 32 | Rashan Gary 2.0-17.0, Jarran Reed 1.0-9.0, Dean Lowry 0.5-3.0, Preston Smith 0.5-3.0 |
| 10/09 | N.Y. Giants | 1.0 | 4 | Preston Smith 1.0-4.0 |
| 10/16 | N.Y. Jets | 2.0 | 11 | Kingsley Enagbare 1.0-4.0, Rashan Gary 1.0-7.0 |
| 10/23 | at Washington | 1.0 | 3 | Kingsley Enagbare 1.0-3.0 |
| 10/30 | at Buffalo | 2.0 | 2 | Rasul Douglas 1.0-0.0, Eric Wilson 1.0-2.0 |
| 11/06 | at Detroit | | | |
| 11/13 | Dallas | | | |
| 11/17 | Tennessee | | | |
| 11/27 | at Philadelphia | | | |
| 12/04 | at Chicago | | | |
| 12/19 | L.A. Rams | | | |
| 12/25 | at Miami | | | |
| 01/01 | Minnesota | | | |
| 01/08 | Detroit | | | |
| TOTAL | S | 17.0 | 102 | RASHAN GARY 6.0-45.0, PRESTON SMITH 3.5-22.0, KINGSLEY ENAGBARE 2.0-7.0, KENNY CLARK 2.0-14.0, RASUL DOUGLAS 1.0-0.0, ERIC WILSON 1.0-2.0, JARRAN REED 1.0-9.0, DEAN LOWRY 0.5-3.0 |

| | | | QUARTERBACK HITS |
|-------|-----------------|-----|--|
| DATE | OPPONENT | QBH | PLAYERS |
| 09/11 | at Minnesota | 8 | Kenny Clark 2, Rashan Gary 2, Dean Lowry 2, Preston Smith 2 |
| 09/18 | Chicago | 5 | Preston Smith 3, Kenny Clark 1, Rashan Gary 1 |
| 09/25 | at Tampa Bay | 4 | Kenny Clark 2, Adrian Amos 1, Rashan Gary 1 |
| 10/02 | New England | 6 | Rashan Gary 2, Jonathan Garvin 1, Dean Lowry 1, Jarran Reed 1, Preston Smith 1 |
| 10/09 | N.Y. Giants | 4 | Preston Smith 3, Adrian Amos 1 |
| 10/16 | N.Y. Jets | 2 | Kingsley Enagbare 1, Rashan Gary 1 |
| 10/23 | at Washington | 9 | Rashan Gary 4, Kingsley Enagbare 2, Quay Walker 2, De'Vondre Campbell 1 |
| 10/30 | at Buffalo | 3 | Jarran Reed 2, Rasul Douglas 1 |
| 11/06 | at Detroit | | |
| 11/13 | Dallas | | - |
| 11/17 | Tennessee | | - |
| 11/27 | at Philadelphia | | |
| 12/04 | at Chicago | | |
| 12/19 | L.A. Rams | | - |
| 12/25 | at Miami | | |
| 01/01 | Minnesota | | |
| 01/08 | Detroit | | |
| TOTAL | S | 41 | RASHAN GARY 11, PRESTON SMITH 9, KENNY CLARK 5, DEAN LOWRY 3, JARRAN REED 3, KINGSLEY Enagbare 3, Adrian Amos 2, Quay Walker 2, Jonathan Garvin 1, De'Vondre Campbell 1, Rasul Douglas 1 |

| | | | PASSES DEFENSED |
|-------|-----------------|----|---|
| DATE | OPPONENT | PD | PLAYERS |
| 09/11 | at Minnesota | 1 | Adrian Amos 1 |
| 09/18 | Chicago | 2 | Jaire Alexander 1, Quay Walker 1 |
| 09/25 | at Tampa Bay | 3 | Rasul Douglas 2, De'Vondre Campbell 1 |
| 10/02 | New England | 0 | |
| 10/09 | N.Y. Giants | 1 | Jonathan Garvin 1 |
| 10/16 | N.Y. Jets | 5 | Jaire Alexander 3, Dean Lowry 1, Darnell Savage 1 |
| 10/23 | at Washington | 6 | Rasul Douglas 3, Adrian Amos 1, De'Vondre Campbell 1, Quay Walker 1 |
| 10/30 | at Buffalo | 6 | Jaire Alexander 4, Rasul Douglas 1, Rashan Gary 1 |
| 11/06 | at Detroit | | |
| 11/13 | Dallas | | |
| 11/17 | Tennessee | | - |
| 11/27 | at Philadelphia | | |
| 12/04 | at Chicago | | |
| 12/19 | L.A. Rams | | |
| 12/25 | at Miami | | - |
| 01/01 | Minnesota | | - |
| 01/08 | Detroit | | |
| TOTAL | S | 24 | JAIRE ALEXANDER 8, RASUL DOUGLAS 6, ADRIAN AMOS 2, DE'VONDRE CAMPBELL 2, QUAY WALKER 2, DEAN Lowry 1, Rashan Gary 1, Darnell Savage 1, Jonathan Garvin 1 |

INTERCEPTIONS - FUMBLES

| INTERCEPTIONS | | (<i>F</i> | S OF NOV 1, 202 | 2, 2:16 PM | CDT) 2022 : REGULAR SEASON |
|-----------------------|-------|----------------|-----------------------------|------------------|---|
| PACKERS INTERCEPTIONS | | | | | |
| PLAYERS | TIMES | WHERE/WHE | N | | |
| Jaire Alexander | 2 | 1 Chicago - (9 | /18); 1 at Buffalo - (10/30 |) | |
| De'Vondre Campbell | 1 | 1 at Washingt | on - (10/23) | | |
| Rasul Douglas | 1 | 1 at Buffalo - | (10/30) | | |
| 2022 TOTALS | 4 | | | | |
| | | (<i>P</i> | S OF NOV 1, 202 | 2, 2:16 PM | CDT) 2022 : REGULAR SEASON |
| PLAYER | FUMB | LES LOST | OWN RECOVERED | OWN REC YARDS | FUMBLED GAMES |
| AJ Dillon | 0 | 0 | 1 | 0 | 0 - vs Chicago (9/18); |
| Josh Myers | 1 | 0 | 0 | -13 | 0 - vs Chicago (9/18); |
| Aaron Rodgers | 6 | 3 | 0 | 6 | 1 - at Minnesota (9/11); 1 - vs Chicago (9/18); 0 - vs N.Y. Giants (10/9); 1 - vs N.Y. Jets (10/16); 0 - at Washington (10/23); |
| Amari Rodgers | 4 | 1 | 1 | 0 | 0 - vs Chicago (9/18); 0 - vs N.Y. Giants (10/9); 1 - at Washington (10/23); |
| Aaron Jones | 1 | 1 | 1 | 0 | 1 - at Tampa Bay (9/25); 0 - vs N.Y. Jets (10/16); |
| Romeo Doubs | 2 | 1 | 1 | 0 | 0 - at Tampa Bay (9/25); 1 - vs New England (10/2); |
| Elgton Jenkins | 0 | 0 | 1 | 0 | 0 - vs New England (10/2); |
| Randall Cobb | 1 | 0 | 0 | 0 | 0 - vs New England (10/2); |
| Jon Runyan | 0 | 0 | 1 | 0 | 0 - vs N.Y. Giants (10/9); |
| Isaiah McDuffie | 0 | 0 | 1 | 0 | 0 - vs N.Y. Giants (10/9); |
| Samori Toure | 0 | 0 | 0 | 11 | 0 - at Washington (10/23); |
| Zach Tom | 0 | 0 | 1 | -2 | 0 - at Washington (10/23); |
| 2022 TOTALS | 15 | 6 | 8 | 2 | |

INDIVIDUAL GXG STATS: PASSING

| | | | 2022 | REGUL | AR SEAS | ON INDI | VIDUAL (| GAME-E | BY-GAME | STATS | | | | |
|-------------|-------------|-----|------|-------|---------------|---------|----------|-----------|-----------|-------|------|-----|-------|-------|
| PASSING: | | | | | | | JOF | IDAN L | OVE | | | | | |
| DATE OP | Р. | ATT | CMP | YDS | CMP% | Y/A | Y/C | TD | TD% | INT | INT% | LG | SK/YD | RATE |
| 09/11 at M | linnesota | 5 | 4 | 65 | 80.0% | 13.0 | 16.3 | 0 | 0.0% | 0 | 0.0% | 25 | 0/0 | 118.8 |
| 09/18 Chic | cago | | | | | | DID NOT | PLAY (NOI | V-INJURY) | | | | | |
| 09/25 at Ta | ampa Bay | | | | | | DID NOT | PLAY (NOI | V-INJURY) | | | | | |
| 10/02 New | / England | | | | | | DID NOT | PLAY (NOI | V-INJURY) | | | | | |
| 10/09 N.Y. | Giants | | | | | | DID NOT | PLAY (NOI | V-INJURY) | | | | | |
| 10/16 N.Y. | Jets | 4 | 2 | 8 | 50.0% | 2.0 | 4.0 | 0 | 0.0% | 0 | 0.0% | 8 | 0/0 | 56.2 |
| 10/23 at W | /ashington | | | | | | DID NOT | PLAY (NOI | V-INJURY) | | | | | |
| 10/30 at B | uffalo | | | | | | DID NOT | PLAY (NOI | V-INJURY) | | | | | |
| 11/06 at D | etroit | | | | | | | | | | | | | |
| 11/13 Dalla | as | | | | | | | | | | | | | |
| 11/17 Ten | nessee | | | | | | | | | | | | | |
| 11/27 at P | hiladelphia | | | | | | | | | | | | | |
| 12/04 at C | hicago | | | | | | | | | | | | | |
| 12/19 L.A. | Rams | | | | | | | | | | | | | |
| 12/25 at M | liami | | | | | | | | | | | | | |
| 01/01 Min | nesota | | | | | | | | | | | | | |
| 01/08 Detr | roit | | | | | | | | | | | | | |
| TOTALS | | 9 | 6 | 73 | 66.7% | 8.1 | 12.2 | 0 | 0.0% | 0 | 0.0% | 25 | 0/0 | 91.4 |
| CAREER T | OTALS | 71 | 42 | 484 | 59.2 % | 6.8 | 0.0 | 2 | 2.8% | 3 | 4.2% | 62t | 3/23 | 71.6 |

| PASS | ING: | | | | | | AAF | ON RO | DGERS | | | | | |
|-------|-----------------|-------|-------|--------|-------|-----|------|-------|-------|-----|------|-----|-----------|-------|
| DATE | OPP. | ATT | CMP | YDS | CMP% | Y/A | Y/C | TD | TD% | INT | INT% | LG | SK/YD | RATE |
| 09/11 | at Minnesota | 34 | 22 | 195 | 64.7% | 5.7 | 8.9 | 0 | 0.0% | 1 | 2.9% | 23 | 4/33 | 67.6 |
| 09/18 | Chicago | 25 | 19 | 234 | 76.0% | 9.4 | 12.3 | 2 | 8.0% | 0 | 0.0% | 55 | 3/23 | 131.1 |
| 09/25 | at Tampa Bay | 35 | 27 | 255 | 77.1% | 7.3 | 9.4 | 2 | 5.7% | 1 | 2.9% | 40 | 1/7 | 103.9 |
| 10/02 | New England | 35 | 21 | 251 | 60.0% | 7.2 | 12.0 | 2 | 5.7% | 1 | 2.9% | 32 | 1/7 | 89.1 |
| 10/09 | N.Y. Giants | 39 | 25 | 222 | 64.1% | 5.7 | 8.9 | 2 | 5.1% | 0 | 0.0% | 35 | 2/15 | 96.3 |
| 10/16 | N.Y. Jets | 41 | 26 | 246 | 63.4% | 6.0 | 9.5 | 1 | 2.4% | 0 | 0.0% | 35 | 4/36 | 88.1 |
| 10/23 | at Washington | 35 | 23 | 194 | 65.7% | 5.5 | 8.4 | 2 | 5.7% | 0 | 0.0% | 28 | 0/0 | 99.0 |
| 10/30 | at Buffalo | 30 | 19 | 203 | 63.3% | 6.8 | 10.7 | 2 | 6.7% | 1 | 3.3% | 37t | 2/13 | 91.4 |
| 11/06 | at Detroit | | | | | | | | | | | | | |
| 11/13 | Dallas | | | | | | | | | | | | | |
| 11/17 | Tennessee | | | | | | | | | | | | | |
| 11/27 | at Philadelphia | | | | | | | | | | | | | |
| 12/04 | at Chicago | | | | | | | | | | | | | |
| 12/19 | L.A. Rams | | | | | | | | | | | | | |
| 12/25 | at Miami | | | | | | | | | | | | | |
| 01/01 | Minnesota | | | | | | | | | | | | | |
| | Detroit | | | | | | | | | | | | | |
| TOTA | | 274 | 182 | 1,800 | 66.4% | 6.6 | 9.9 | 13 | 4.7% | 4 | 1.5% | 55 | 17/134 | 94.5 |
| CARE | ER TOTALS | 7,392 | 4,833 | 57,160 | 65.4% | 7.7 | 0.0 | 462 | 6.3% | 97 | 1.3% | 93t | 515/3,472 | 104.2 |

INDIVIDUAL GXG STATS: RUSHING

| | | 2022 | REGI | AR SI | FASON | | | GAME- | BY-GA | ME ST | ATS | | | | |
|-----------------------|-----|-------|-------|-------|--------|-----|-----|--------|-------|-------|-----|-------|-------|-----|----|
| RUSHING: | | | DILLO | | Linoon | | | IEO DO | | | | AAR | ON JO | NFS | |
| DATE OPP. | NO. | YDS | AVG | LG | TD | NO. | YDS | AVG | LG | TD | NO. | YDS | AVG | LG | TD |
| 09/11 at Minnesota | 10 | 45 | 4.5 | 14 | 1 | 1 | 11 | 11.0 | 11 | 0 | 5 | 49 | 9.8 | 29 | 0 |
| 09/18 Chicago | 18 | 61 | 3.4 | 11 | 0 | 0 | 0 | 0.0 | | 0 | 15 | 132 | 8.8 | 36 | 1 |
| 09/25 at Tampa Bay | 12 | 32 | 2.7 | 7 | 0 | 0 | 0 | 0.0 | | 0 | 12 | 36 | 3.0 | 10 | 0 |
| 10/02 New England | 17 | 73 | 4.3 | 13 | 0 | 0 | 0 | 0.0 | | 0 | 16 | 110 | 6.9 | 20 | 0 |
| 10/09 N.Y. Giants | 6 | 34 | 5.7 | 11 | 0 | 0 | 0 | 0.0 | | 0 | 13 | 63 | 4.8 | 11 | 0 |
| 10/16 N.Y. Jets | 10 | 41 | 4.1 | 19 | 0 | 0 | 0 | 0.0 | | 0 | 9 | 19 | 2.1 | 7 | 0 |
| 10/23 at Washington | 4 | 15 | 3.8 | 7 | 0 | 0 | 0 | 0.0 | | 0 | 8 | 23 | 2.9 | 8 | 0 |
| 10/30 at Buffalo | 10 | 54 | 5.4 | 27 | 0 | 0 | 0 | 0.0 | | 0 | 20 | 143 | 7.2 | 32 | 0 |
| 11/06 at Detroit | | | | | | | | | | | | | | | |
| 11/13 Dallas | | | | | | | | | | | | | | | |
| 11/17 Tennessee | | | | | | | | | | | | | | | |
| 11/27 at Philadelphia | | | | | | | | | | | | | | | |
| 12/04 at Chicago | | | | | | | | | | | | | | | |
| 12/19 L.A. Rams | | | | | | | | | | | | | | | |
| 12/25 at Miami | | | | | | | | | | | | | | | |
| 01/01 Minnesota | | | | | | | | | | | | | | | |
| 01/08 Detroit | | | | | | | | | | | | | | | |
| TOTALS | 87 | 355 | 4.1 | 27 | 1 | 1 | 11 | 11.0 | 11 | 0 | 98 | 575 | 5.9 | 36 | 1 |
| CAREER TOTALS | 320 | 1,400 | 4.4 | 36 | 8 | 1 | 11 | 11.0 | 11 | 0 | 920 | 4,738 | 5.2 | 77t | 42 |

| RUSH | HING: | | AARO | N ROD | GFRS | | | CHRIST | TIAN W | ATSON | |
|-------|-----------------|-----|-------|-------|------|----|-----|--------|------------|-------|----|
| DATE | OPP. | NO. | YDS | AVG | LG | TD | NO. | YDS | AVG | LG | TD |
| 09/11 | at Minnesota | 1 | -1 | -1.0 | -1 | 0 | 1 | 7 | 7.0 | 7 | 0 |
| 09/18 | Chicago | 5 | 10 | 2.0 | 7 | 0 | 0 | 0 | 0.0 | | 0 |
| 09/25 | at Tampa Bay | 1 | -1 | -1.0 | -1 | 0 | | ON | INACTIVE L | IST | |
| 10/02 | New England | 1 | 1 | 1.0 | 1 | 0 | 1 | 15 | 15.0 | 15t | 1 |
| 10/09 | N.Y. Giants | 0 | 0 | 0.0 | | 0 | 1 | -3 | -3.0 | -3 | 0 |
| 10/16 | N.Y. Jets | 1 | 0 | 0.0 | | 0 | | ON | INACTIVE L | IST | |
| 10/23 | at Washington | 0 | 0 | 0.0 | | 0 | | ON | INACTIVE L | IST | |
| 10/30 | at Buffalo | 1 | 11 | 11.0 | 11 | 0 | 0 | 0 | 0.0 | | 0 |
| 11/06 | at Detroit | | | | | | | | | | |
| 11/13 | Dallas | | | | | | | | | | |
| 11/17 | Tennessee | | | | | | | | | | |
| 11/27 | at Philadelphia | | | | | | | | | | |
| 12/04 | at Chicago | | | | | | | | | | |
| 12/19 | L.A. Rams | | | | | | | | | | |
| 12/25 | at Miami | | | | | | | | | | |
| 01/01 | Minnesota | | | | | | | | | | |
| 01/08 | Detroit | | | | | | | | | | |
| TOTA | LS | 10 | 20 | 2.0 | 11 | 0 | 3 | 19 | 6.3 | 15t | 1 |
| CARE | ER TOTALS | 695 | 3,392 | 4.9 | 35 | 34 | 3 | 19 | 6.3 | 15t | 1 |

INDIVIDUAL GXG STATS: RECEIVING

| | | 20 | 22 REG | ULAR S | SEASON | | IDUAL (| GAME-B | Y-GAN | IE STAT | S | | | | |
|-----------------------|-----|-------|-----------|--------|--------|-----|---------|--------|-------|---------|-----|------|--------|------|----|
| RECEIVING: | | RAN | DALL C | OBB | | | TY | LER DA | VIS | | | JOSI | AH DEG | UARA | |
| DATE OPP. | NO. | YDS | AVG | LG | TD | NO. | YDS | AVG | LG | TD | NO. | YDS | AVG | LG | TD |
| 09/11 at Minnesota | 2 | 14 | 7.0 | 8 | 0 | 1 | 3 | 3.0 | 3 | 0 | 2 | 28 | 14.0 | 15 | 0 |
| 09/18 Chicago | 3 | 37 | 12.3 | 20 | 0 | 0 | 0 | 0.0 | | 0 | 0 | 0 | 0.0 | | 0 |
| 09/25 at Tampa Bay | 2 | 57 | 28.5 | 40 | 0 | 2 | 26 | 13.0 | 23 | 0 | 0 | 0 | 0.0 | | 0 |
| 10/02 New England | 3 | 42 | 14.0 | 24 | 0 | 0 | 0 | 0.0 | | 0 | 0 | 0 | 0.0 | | 0 |
| 10/09 N.Y. Giants | 7 | 99 | 14.1 | 35 | 0 | 1 | -3 | -3.0 | -3 | 0 | 2 | 19 | 9.5 | 12 | 0 |
| 10/16 N.Y. Jets | 1 | 8 | 8.0 | 8 | 0 | 0 | 0 | 0.0 | | 0 | 1 | 9 | 9.0 | 9 | 0 |
| 10/23 at Washington | | INJ | URED RESE | RVE | | 0 | 0 | 0.0 | | 0 | 0 | 0 | 0.0 | | 0 |
| 10/30 at Buffalo | | INJ | URED RESE | RVE | | 0 | 0 | 0.0 | | 0 | 1 | 9 | 9.0 | 9 | 0 |
| 11/06 at Detroit | | | | | | | | | | | | | | | |
| 11/13 Dallas | | | | | | | | | | | | | | | |
| 11/17 Tennessee | | | | | | | | | | | | | | | |
| 11/27 at Philadelphia | | | | | | | | | | | | | | | |
| 12/04 at Chicago | | | | | | | | | | | | | | | |
| 12/19 L.A. Rams | | | | | | | | | | | | | | | |
| 12/25 at Miami | | | | | | | | | | | | | | | |
| 01/01 Minnesota | | | | | | | | | | | | | | | |
| 01/08 Detroit | | | | | | | | | | | | | | | |
| TOTALS | 18 | 257 | 14.3 | 40 | 0 | 4 | 26 | 6.5 | 23 | 0 | 6 | 65 | 10.8 | 15 | 0 |
| CAREER TOTALS | 609 | 7,425 | 12.2 | 75t | 52 | 8 | 61 | 7.6 | 23 | 0 | 32 | 322 | 10.1 | 62t | 2 |

| RECE | IVING: | | A | J DILLO | N | | | ROM | IEO DO | UBS | | | AAR | ON JOI | NES | |
|-------|-----------------|-----|-----|---------|----|----|-----|-----|--------|-----|----|-----|-------|--------|-----|----|
| DATE | OPP. | NO. | YDS | AVG | LG | TD | NO. | YDS | AVG | LG | TD | NO. | YDS | AVG | LG | TD |
| 09/11 | at Minnesota | 5 | 46 | 9.2 | 12 | 0 | 4 | 37 | 9.3 | 23 | 0 | 3 | 27 | 9.0 | 22 | 0 |
| 09/18 | Chicago | 1 | 6 | 6.0 | 6 | 0 | 2 | 27 | 13.5 | 20 | 0 | 3 | 38 | 12.7 | 15 | 1 |
| 09/25 | at Tampa Bay | 2 | 6 | 3.0 | 7 | 0 | 8 | 73 | 9.1 | 21 | 1 | 3 | 11 | 3.7 | 8 | 0 |
| 10/02 | New England | 1 | 11 | 11.0 | 11 | 0 | 5 | 47 | 9.4 | 16 | 1 | 3 | 5 | 1.7 | 4 | 0 |
| 10/09 | N.Y. Giants | 0 | 0 | 0.0 | | 0 | 3 | 29 | 9.7 | 22 | 0 | 2 | 17 | 8.5 | 9 | 0 |
| 10/16 | N.Y. Jets | 4 | 11 | 2.8 | 7 | 0 | 4 | 21 | 5.3 | 8 | 0 | 3 | 25 | 8.3 | 14 | 0 |
| 10/23 | at Washington | 0 | 0 | 0.0 | | 0 | 0 | 0 | 0.0 | | 0 | 9 | 53 | 5.9 | 21t | 2 |
| 10/30 | at Buffalo | 1 | 9 | 9.0 | 9 | 0 | 4 | 62 | 15.5 | 26 | 1 | 4 | 14 | 3.5 | 7 | 0 |
| 11/06 | at Detroit | | | | | | | | | | | | | | | |
| 11/13 | Dallas | | | | | | | | | | | | | | | |
| 11/17 | Tennessee | | | | | | | | | | | | | | | |
| 11/27 | at Philadelphia | | | | | | | | | | | | | | | |
| 12/04 | at Chicago | | | | | | | | | | | | | | | |
| 12/19 | L.A. Rams | | | | | | | | | | | | | | | |
| 12/25 | at Miami | | | | | | | | | | | | | | | |
| 01/01 | Minnesota | | | | | | | | | | | | | | | |
| 01/08 | Detroit | | | | | | | | | | | | | | | |
| TOTA | LS | 14 | 89 | 6.4 | 12 | 0 | 30 | 296 | 9.9 | 26 | 3 | 30 | 190 | 6.3 | 22 | 3 |
| CARE | ER TOTALS | 50 | 423 | 8.5 | 50 | 2 | 30 | 296 | 9.9 | 26 | 3 | 213 | 1,638 | 7.7 | 67t | 15 |

| RECEI | | | ALL | EN LAZ | ARD | | | MARC | EDES L | EWIS. | | | AMA | RI RODO | GERS | |
|-------|-----------------|-----|-------|------------|------|----|-----|-------|--------|-------|----|-----|-----|---------|------|----|
| DATE | OPP. | NO. | YDS | AVG | LG | TD | NO. | YDS | AVG | LG | TD | NO. | YDS | AVG | LG | TD |
| 09/11 | at Minnesota | | ON | INACTIVE L | .IST | | 0 | 0 | 0.0 | | 0 | 0 | 0 | 0.0 | | 0 |
| 09/18 | Chicago | 2 | 13 | 6.5 | 8 | 1 | 0 | 0 | 0.0 | | 0 | 0 | 0 | 0.0 | | 0 |
| 09/25 | at Tampa Bay | 4 | 45 | 11.3 | 26 | 1 | 0 | 0 | 0.0 | | 0 | 0 | 0 | 0.0 | | 0 |
| 10/02 | New England | 6 | 116 | 19.3 | 32 | 0 | 0 | 0 | 0.0 | | 0 | 0 | 0 | 0.0 | | 0 |
| 10/09 | N.Y. Giants | 4 | 35 | 8.8 | 17 | 1 | 1 | 2 | 2.0 | 2t | 1 | 0 | 0 | 0.0 | | 0 |
| 10/16 | N.Y. Jets | 4 | 76 | 19.0 | 35 | 1 | 0 | 0 | 0.0 | | 0 | 1 | 14 | 14.0 | 14 | 0 |
| 10/23 | at Washington | 6 | 55 | 9.2 | 17 | 0 | 0 | 0 | 0.0 | | 0 | 2 | 14 | 7.0 | 11 | 0 |
| 10/30 | at Buffalo | | ON | INACTIVE L | .IST | | 0 | 0 | 0.0 | | 0 | 1 | 22 | 22.0 | 22 | 0 |
| 11/06 | at Detroit | | | | | | | | | | | | | | | |
| 11/13 | Dallas | | | | | | | | | | | | | | | |
| 11/17 | Tennessee | | | | | | | | | | | | | | | |
| 11/27 | at Philadelphia | | | | | | | | | | | | | | | |
| 12/04 | at Chicago | | | | | | | | | | | | | | | |
| 12/19 | L.A. Rams | | | | | | | | | | | | | | | |
| 12/25 | at Miami | | | | | | | | | | | | | | | |
| 01/01 | Minnesota | | | | | | | | | | | | | | | |
| 01/08 | Detroit | | | | | | | | | | | | | | | |
| TOTAL | S | 26 | 340 | 13.1 | 35 | 4 | 1 | 2 | 2.0 | 2t | 1 | 4 | 50 | 12.5 | 22 | 0 |
| CAREE | R TOTALS | 135 | 1,788 | 13.2 | 72 | 18 | 427 | 5,020 | 11.8 | 63t | 38 | 8 | 95 | 11.9 | 22 | 0 |

INDIVIDUAL GXG STATS: RECEIVING

| RECEIVING: | | ROBE | RT TO | VYAN | | | SAN | IORI TO | URE | | | SAM | IY WAT | KINS | |
|-----------------------|-----|-------|-------|------|----|-----|-----|--------------|------|----|------|-----------|-----------|------|----|
| DATE OPP. | NO. | YDS | AVG | LG | TD | NO. | YDS | AVG | LG | TD | NO. | YDS | AVG | LG | TD |
| 09/11 at Minnesota | 3 | 36 | 12.0 | 23 | 0 | | ON | I INACTIVE L | .IST | | 3 | 18 | 6.0 | 9 | 0 |
| 09/18 Chicago | 2 | 11 | 5.5 | 9 | 0 | | ON | I INACTIVE L | .IST | | 3 | 93 | 31.0 | 55 | 0 |
| 09/25 at Tampa Bay | 6 | 37 | 6.2 | 9 | 0 | | ON | I INACTIVE L | .IST | | INJU | IRED RESE | RVE | | |
| 10/02 New England | 2 | 22 | 11.0 | 20t | 1 | | ON | I INACTIVE I | .IST | | INJU | IRED RESE | RVE | | |
| 10/09 N.Y. Giants | 4 | 23 | 5.8 | 14 | 0 | | ON | I INACTIVE I | .IST | | INJU | IRED RESE | RVE | | |
| 10/16 N.Y. Jets | 10 | 90 | 9.0 | 16 | 0 | | ON | I INACTIVE L | .IST | | | INJU | IRED RESE | RVE | |
| 10/23 at Washington | 3 | 32 | 10.7 | 21 | 0 | 1 | 4 | 4.0 | 4 | 0 | 2 | 36 | 18.0 | 28 | 0 |
| 10/30 at Buffalo | 5 | 35 | 7.0 | 15 | 0 | 1 | 37 | 37.0 | 37t | 1 | 3 | 3.0 | 3 | 0 | |
| 11/06 at Detroit | | | | | | | | | | | | | | | |
| 11/13 Dallas | | | | | | | | | | | | | | | |
| 11/17 Tennessee | | | | | | | | | | | | | | | |
| 11/27 at Philadelphia | | | | | | | | | | | | | | | |
| 12/04 at Chicago | | | | | | | | | | | | | | | |
| 12/19 L.A. Rams | | | | | | | | | | | | | | | |
| 12/25 at Miami | | | | | | | | | | | | | | | |
| 01/01 Minnesota | | | | | | | | | | | | | | | |
| 01/08 Detroit | | | | | | | | | | | | | | | |
| TOTALS | 35 | 286 | 8.2 | 23 | 1 | 2 | 41 | 20.5 | 37t | 1 | 9 | 150 | 16.7 | 55 | 0 |
| CAREER TOTALS | 119 | 1,253 | 10.5 | 54t | 16 | 2 | 41 | 20.5 | 37t | 1 | 357 | 5,209 | 14.6 | 84 | 34 |

| RECEI | VING: | | CHRIS | TIAN W | ATSON | |
|-------|-----------------|-----|-------|------------|-------|----|
| DATE | OPP. | NO. | YDS | AVG | LG | TD |
| 09/11 | at Minnesota | 2 | 34 | 17.0 | 25 | 0 |
| 09/18 | Chicago | 3 | 9 | 3.0 | 9 | 0 |
| 09/25 | at Tampa Bay | | ON | INACTIVE L | .IST | |
| 10/02 | New England | 1 | 8 | 8.0 | 8 | 0 |
| 10/09 | N.Y. Giants | 1 | 1 | 1.0 | 1 | 0 |
| 10/16 | N.Y. Jets | | ON | INACTIVE L | .IST | |
| 10/23 | at Washington | | ON | INACTIVE L | .IST | |
| 10/30 | at Buffalo | 1 | 12 | 12.0 | 12 | 0 |
| 11/06 | at Detroit | | | | | |
| 11/13 | Dallas | | | | | |
| 11/17 | Tennessee | | | | | |
| 11/27 | at Philadelphia | | | | | |
| 12/04 | at Chicago | | | | | |
| 12/19 | L.A. Rams | | | | | |
| 12/25 | at Miami | | | | | |
| 01/01 | Minnesota | | | | | |
| 01/08 | Detroit | | | | | |
| TOTAL | S | 8 | 64 | 8.0 | 25 | 0 |
| CARE | R TOTALS | 8 | 64 | 8.0 | 25 | 0 |

INDIVIDUAL GXG STATS: DEFENSIVE

| | | | | | | | | 20 | 22 F | EGU | LAR | SEA | SON | INDI | VIDL | AL D | DEFEI | NSIVE | GAN | IE-BY | -GAI | ME S' | TATS | ; | | | | | | | | | | | | | |
|--------|-----------------|-----|----|-----|-----|------|------|-------|------|-----|-----|-----|-----|------|------|------|-------|-------|------|-------|------|-------|------|----|----|-----|-----|-----|-----|-------|-----|------|------|----|----|----|----|
| | | | | | | JAIR | e al | EXAN | IDEF | | | | | | | | | AD | RIAN | AMO | S | | | | | | | | D | E'VON | DRE | CAM | PBEL | L | | | _ |
| DATE | OPP. | S | A | TK | TFL | TFLY | SI | (SKY | IN | FR | FF | PR | PD | S | A | ΤK | TFL | TFLY | SK | SKY | INT | FR | FF | PR | PD | S | A | TK | TFL | TFLY | SK | SKY | INT | FR | FF | PR | PD |
| 09/11 | at Minnesota | 4 | 1 | 5 | 0 | 0 | 0.0 | 0.0 | 0 | 0 | 0 | 0 | 0 | 2 | 1 | 3 | 0 | 0 | 0.0 | 0.0 | 0 | 0 | 0 | 0 | 1 | 5 | 6 | 11 | 1 | 0 | 0.0 | 0.0 | 0 | 0 | 0 | 0 | 0 |
| 09/18 | Chicago | 2 | 1 | 3 | 1 | 3 | 0.0 | 0.0 | 1 | 0 | 0 | 0 | 1 | 3 | 2 | 5 | 0 | 0 | 0.0 | 0.0 | 0 | 0 | 0 | 0 | 0 | 2 | 2 | 4 | 0 | 0 | 0.0 | 0.0 | 0 | 0 | 0 | 0 | 0 |
| 09/25 | at Tampa Bay | 0 | 0 | 0 | 0 | 0 | | 0.0 | 0 | 0 | 0 | 0 | 0 | 1 | 2 | 3 | 1 | 3 | 0.0 | 0.0 | 0 | 0 | 0 | 1 | 0 | 8 | 6 | 14 | 1 | 1 | 0.0 | 0.0 | 0 | 0 | 0 | 0 | 1 |
| 10/02 | New England | | | | | ON I | NAC | TIVE | LIST | | | | | 2 | 0 | 2 | 1 | 2 | 0.0 | 0.0 | 0 | 0 | 0 | 0 | 0 | 6 | 1 | 7 | 0 | 0 | 0.0 | 0.0 | 0 | 0 | 0 | 0 | 0 |
| 10/09 | N.Y. Giants | 4 | 1 | 5 | 1 | 4 | 0.0 | 0.0 | 0 | 0 | 0 | 0 | 0 | 3 | 0 | 3 | 0 | 0 | 0.0 | 0.0 | 0 | 0 | 0 | 1 | 0 | 5 | 0 | 5 | 1 | 1 | 0.0 | 0.0 | 0 | 0 | 0 | 0 | 0 |
| 10/16 | N.Y. Jets | 3 | 0 | 3 | 0 | 0 | 0.0 | 0.0 | 0 | 0 | 0 | 0 | 3 | 4 | 2 | 6 | 1 | 0 | 0.0 | 0.0 | 0 | 0 | 0 | 0 | 0 | 3 | 5 | 8 | 0 | 0 | 0.0 | 0.0 | 0 | 0 | 0 | 0 | 0 |
| 10/23 | at Washington | 2 | 1 | 3 | 0 | 0 | 0.0 | 0.0 | 0 | 0 | 0 | 0 | 0 | 4 | 5 | 9 | 0 | 0 | 0.0 | 0.0 | 0 | 0 | 0 | 0 | 1 | 7 | 5 | 12 | 3 | 5 | 0.0 | 0.0 | 1 | 0 | 0 | 1 | 1 |
| 10/30 | at Buffalo | 0 | 1 | 1 | 0 | 0 | 0.0 | 0.0 | 1 | 0 | 0 | 0 | 4 | 4 | 1 | 5 | 0 | 0 | 0.0 | 0.0 | 0 | 0 | 0 | 0 | 0 | 2 | 1 | 3 | 0 | 0 | 0.0 | 0.0 | 0 | 0 | 0 | 0 | 0 |
| 11/06 | at Detroit | | | | | | | | | | | | | | | | | | | | | | | | | | | | | | | | | | | | |
| 11/13 | Dallas | | | | | | | | | | | | | | | | | | | | | | | | | | | | | | | | | | | | |
| 11/17 | Tennessee | | | | | | | | | | | | | | | | | | | | | | | | | | | | | | | | | | | | |
| 11/27 | at Philadelphia | | | | | | | | | | | | | | | | | | | | | | | | | | | | | | | | | | | | |
| 12/04 | at Chicago | | | | | | | | | | | | | | | | | | | | | | | | | | | | | | | | | | | | |
| 12/19 | L.A. Rams | | | | | | | | | | | | | | | | | | | | | | | | | | | | | | | | | | | | |
| 12/25 | at Miami | | | | | | | | | | | | | | | | | | | | | | | | | | | | | | | | | | | | |
| 01/01 | Minnesota | | | | | | | | | | | | | | | | | | | | | | | | | | | | | | | | | | | | _ |
| 01/08 | Detroit | | | | | | | _ | | | | | | | | | | | | | | | | | | | | | | | | _ | _ | | | | |
| TOTALS | | 15 | 5 | 20 | 2 | 7 | 0.0 | 0.0 | 2 | 0 | 0 | 0 | 8 | 23 | 13 | 36 | 3 | 5 | 0.0 | 0.0 | 0 | 0 | 0 | 2 | 2 | 38 | 26 | 64 | 6 | 7 | 0.0 | 0.0 | 1 | 0 | 0 | 1 | 2 |
| CAREER | TOTALS | 166 | 57 | 223 | 9 | 44 | 1.5 | 5 7.0 | 7 | 1 | 2 | 2 | 62 | 471 | 133 | 604 | 26 | 61 | 5.0 | 25.0 | 9 | 4 | 3 | 8 | 44 | 442 | 229 | 671 | 37 | 131 | 9.5 | 69.5 | 6 | 2 | 8 | 20 | 26 |

| | | | | | | К | ENNY | CLAR | ĸ | _ | | | | | _ | | | JOS | AH D | EGU | ARA | _ | _ | _ | | | _ | _ | | RAS | ULI | 0000 | LAS | | | | |
|--------|-----------------|-----|-----|-----|-----|------|------|--------|-----|----|----|----|----|---|---|----|-----|------|------|-----|-----|----|----|----|----|-----|----|-----|-----|------|-----|------|-------|------|----|----|----|
| DATE | OPP. | S | Α | TK | TFL | TFLY | SK | SKY | INT | FR | FF | PR | PD | S | A | TK | TFL | TFLY | SK | SKY | INT | FR | FF | PR | PD | S | А | ТК | TFL | TFLY | SI | SKY | (INT | r fr | FF | PR | PD |
| 09/11 | at Minnesota | 3 | 1 | 4 | 1 | 0 | 0.0 | 0.0 | 0 | 0 | 0 | 2 | 0 | 0 | 0 | 0 | 0 | 0 | 0.0 | 0.0 | 0 | 0 | 0 | 0 | 0 | 4 | 0 | 4 | 0 | 0 | 0.0 | 0.0 | 0 | 0 | 0 | 0 | 0 |
| 09/18 | Chicago | 0 | 1 | 1 | 0 | 0 | 0.0 | 0.0 | 0 | 0 | 0 | 1 | 0 | 0 | 0 | 0 | 0 | 0 | 0.0 | 0.0 | 0 | 0 | 0 | 0 | 0 | 2 | 0 | 2 | 1 | 4 | 0.0 | 0.0 | 0 | 0 | 0 | 0 | 0 |
| 09/25 | at Tampa Bay | 3 | 1 | 4 | 2 | 14 | 2.0 | 14.0 | 0 | 0 | 0 | 2 | 0 | 0 | 0 | 0 | 0 | 0 | 0.0 | 0.0 | 0 | 0 | 0 | 0 | 0 | 8 | 0 | 8 | 0 | 0 | 0.0 | 0.0 | 0 | 0 | 0 | 0 | 2 |
| 10/02 | New England | 2 | 4 | 6 | 0 | 0 | 0.0 | 0.0 | 0 | 0 | 0 | 0 | 0 | 0 | 0 | 0 | 0 | 0 | 0.0 | 0.0 | 0 | 0 | 0 | 0 | 0 | 2 | 1 | 3 | 1 | 1 | 0.0 | 0.0 | 0 | 0 | 0 | 0 | 0 |
| 10/09 | N.Y. Giants | 2 | 1 | 3 | 0 | 0 | 0.0 | 0.0 | 0 | 0 | 0 | 0 | 0 | 1 | 0 | 1 | 1 | 3 | 0.0 | 0.0 | 0 | 0 | 0 | 0 | 0 | 1 | 0 | 1 | 0 | 0 | 0.0 | 0.0 | 0 | 0 | 0 | 0 | 0 |
| 10/16 | N.Y. Jets | 0 | 3 | 3 | 0 | 0 | 0.0 | 0.0 | 0 | 0 | 0 | 0 | 0 | 0 | 0 | 0 | 0 | 0 | 0.0 | 0.0 | 0 | 0 | 0 | 0 | 0 | 2 | 0 | 2 | 0 | 0 | 0.0 | 0.0 | 0 | 0 | 0 | 0 | 0 |
| 10/23 | at Washington | 1 | 1 | 2 | 0 | 0 | 0.0 | 0.0 | 0 | 0 | 0 | 0 | 0 | 0 | 0 | 0 | 0 | 0 | 0.0 | 0.0 | 0 | 0 | 0 | 0 | 0 | 5 | 5 | 10 | 0 | 0 | 0.0 | 0.0 | 0 | 0 | 0 | 0 | 3 |
| 10/30 | at Buffalo | 1 | 3 | 4 | 0 | 0 | 0.0 | 0.0 | 0 | 0 | 0 | 0 | 0 | 0 | 0 | 0 | 0 | 0 | 0.0 | 0.0 | 0 | 0 | 0 | 0 | 0 | 5 | 0 | 5 | 0 | 0 | 1.0 | 0.0 | 1 | 0 | 0 | 1 | 1 |
| 11/06 | at Detroit | | | | | | | | | | | | | | | | | | | | | | | | | | | | | | | | | | | | |
| 11/13 | Dallas | | | | | | | | | | | | | | | | | | | | | | | | | | | | | | | | | | | | |
| 11/17 | Tennessee | | | | | | | | | | | | | | | | | | | | | | | | | | | | | | | | | | | | |
| 11/27 | at Philadelphia | | | | | | | | | | | | | | | | | | | | | | | | | | | | | | | | | | | | |
| 12/04 | at Chicago | | | | | | | | | | | | | | | | | | | | | | | | | | | | | | | | | | | | |
| 12/19 | L.A. Rams | | | | | | | | | | | | | | | | | | | | | | | | | | | | | | | | | | | | |
| 12/25 | at Miami | | | | | | | | | | | | | | | | | | | | | | | | | | | | | | | | | | | | |
| 01/01 | Minnesota | | | | | | | | | | | | | | | | | | | | | | | | | | | | | | | | | | | | |
| 01/08 | Detroit | | | | | | | | | | | | | | | | | | | | | | | | | | | | | | | | | | | | |
| TOTALS | | 12 | 15 | 27 | 3 | 14 | 2.0 | 14.0 | 0 | 0 | 0 | 5 | 0 | 1 | 0 | 1 | 1 | 3 | 0.0 | 0.0 | 0 | 0 | 0 | 0 | 0 | 29 | 6 | 35 | 2 | 5 | 1.1 | 0.0 | 1 | 0 | 0 | 1 | 6 |
| CAREER | TOTALS | 218 | 172 | 390 | 41 | 169 | 24.5 | 5178.0 | 0 | 5 | 4 | 69 | 6 | 1 | 0 | 1 | 1 | 3 | 0.0 | 0.0 | 0 | 0 | 0 | 0 | 0 | 221 | 44 | 265 | 13 | 29 | 1.1 | 0.0 | 11 | 0 | 1 | 2 | 53 |

| | | | | | | KINGS | LEY | ENAG | BAF | ŧΕ | | | | | | | | B | UDY | FOR | D | | | | | | | | | JONA | ATHA | N GA | RVIN | | | | |
|--------|-----------------|---|---|----|-----|--------|------|-------|-----|----|----|----|----|----|----|----|-----|------|-----|-----|-----|----|----|----|----|----|---|----|-----|------|------|--------|------|----|----|----|----|
| DATE | OPP. | S | A | TK | TFL | . TFLY | ' SI | (SKY | INT | FR | FF | PR | PD | 8 | A | TK | TFL | TFLY | SK | SKY | INT | FR | FF | PR | PD | S | A | ТК | TFL | TFLY | SK | SKY | INT | FR | FF | PR | PD |
| 09/11 | at Minnesota | 2 | 0 | 2 | 0 | 0 | 0.0 | 0.0 | 0 | 0 | 0 | 0 | 0 | 0 | 0 | 0 | 0 | 0 | 0.0 | 0.0 | 0 | 0 | 0 | 0 | 0 | 0 | 0 | 0 | 0 | 0 | 0.0 | 0.0 | 0 | 0 | 0 | 0 | 0 |
| 09/18 | Chicago | 0 | 0 | 0 | 0 | 0 | 0.0 | 0.0 | 0 | 0 | 0 | 0 | 0 | 0 | 0 | 0 | 0 | 0 | 0.0 | 0.0 | 0 | 0 | 0 | 0 | 0 | 0 | 0 | 0 | 0 | 0 | 0.0 | 0.0 | 0 | 0 | 0 | 0 | 0 |
| 09/25 | at Tampa Bay | 0 | 0 | 0 | 0 | 0 | 0.0 | 0.0 | 0 | 0 | 0 | 0 | 0 | 0 | 0 | 0 | 0 | 0 | 0.0 | 0.0 | 0 | 0 | 0 | 0 | 0 | 0 | 0 | 0 | 0 | 0 | 0.0 | 0.0 | 0 | 0 | 0 | 0 | 0 |
| 10/02 | New England | 0 | 0 | 0 | 0 | 0 | 0.0 | 0.0 | 0 | 0 | 0 | 0 | 0 | 6 | 1 | 7 | 0 | 0 | 0.0 | 0.0 | 0 | 0 | 0 | 0 | 0 | 0 | 0 | 0 | 0 | 0 | 0.0 | 0.0 | 0 | 0 | 0 | 1 | 0 |
| 10/09 | N.Y. Giants | 1 | 0 | 1 | 0 | 0 | 0.0 | 0.0 | 0 | 0 | 0 | 0 | 0 | 0 | 0 | 0 | 0 | 0 | 0.0 | 0.0 | 0 | 0 | 0 | 0 | 0 | 0 | 0 | 0 | 0 | 0 | 0.0 | 0.0 | 0 | 0 | 0 | 0 | 1 |
| 10/16 | N.Y. Jets | 2 | 0 | 2 | 1 | 4 | 1.0 | 0 4.0 | 0 | 0 | 0 | 1 | 0 | 2 | 0 | 2 | 0 | 0 | 0.0 | 0.0 | 0 | 0 | 0 | 0 | 0 | 0 | 2 | 2 | 0 | 0 | 0.0 | 0.0 | 0 | 0 | 0 | 0 | 0 |
| 10/23 | at Washington | 1 | 2 | 3 | 1 | 3 | 1.0 | 3.0 | 0 | 0 | 0 | 2 | 0 | 2 | 2 | 4 | 0 | 0 | 0.0 | 0.0 | 0 | 0 | 0 | 0 | 0 | | | | | ON | INAC | TIVE | IST | | | | |
| 10/30 | at Buffalo | 2 | 0 | 2 | 2 | 9 | 0.0 | 0.0 | 0 | 0 | 0 | 0 | 0 | 0 | 0 | 0 | 0 | 0 | 0.0 | 0.0 | 0 | 0 | 0 | 0 | 0 | | | | | ON I | INAC | TIVE . | IST | | | | |
| 11/06 | at Detroit | | | | | | | | | | | | | | | | | | | | | | | | | | | | | | | | | | | | |
| 11/13 | Dallas | | | | | | | | | | | | | | | | | | | | | | | | | | | | | | | | | | | | |
| 11/17 | Tennessee | | | | | | | | | | | | | | | | | | | | | | | | | | | | | | | | | | | | |
| 11/27 | at Philadelphia | | | | | | | | | | | | | | | | | | | | | | | | | | | | | | | | | | | | |
| 12/04 | at Chicago | | | | | | | | | | | | | | | | | | | | | | | | | | | | | | | | | | | | |
| 12/19 | L.A. Rams | | | | | | | | | | | | | | | | | | | | | | | | | | | | | | | | | | | | |
| 12/25 | at Miami | | | | | | | | | | | | | | | | | | | | | | | | | | | | | | | | | | | | |
| 01/01 | Minnesota | | | | | | | | | | | | | | | | | | | | | | | | | | | | | | | | | | | | |
| 01/08 | Detroit | | | | | | | | | | | | | | | | | | | | | | | | | | | | | | | | | | | | |
| TOTALS | | 8 | 2 | 10 | 4 | 16 | 2. | 0 7.0 | 0 | 0 | 0 | 3 | 0 | 10 | 3 | 13 | 0 | 0 | 0.0 | 0.0 | 0 | 0 | 0 | 0 | 0 | 0 | 2 | 2 | 0 | 0 | 0.0 | 0.0 | 0 | 0 | 0 | 1 | 1 |
| CAREER | TOTALS | 8 | 2 | 10 | 4 | 16 | 2. | 0 7.0 | 0 | 0 | 0 | 3 | 0 | 53 | 20 | 73 | 2 | 2 | 0.5 | 2.5 | 1 | 0 | 0 | 2 | 3 | 17 | 9 | 26 | 1 | 4 | 1.5 | 7.5 | 0 | 0 | 0 | 6 | 1 |

| | | | | | | R | ASHA | N GAR | Y | | | | | | | | | D | EAN L | OWR | (| | | | | | | | | ISA | AH | NCDU | FFIE | | | _ | |
|--------|-----------------|----|----|-----|-----|------|------|-------|-----|----|----|----|----|-----|-------|-----|-----|------|-------|-------|-----|----|----|----|----|---|---|----|-----|------|------|-------|------|----|----|----|----|
| DATE | OPP. | S | A | TK | TFL | TFLY | SK | SKY | INT | FR | FF | PR | PD | S | A | TK | TFL | TFLY | SK | SKY | INT | FR | FF | PR | PD | S | Α | ΤK | TFL | TFL) | i si | (SKY | INT | FR | FF | PR | PD |
| 09/11 | at Minnesota | 3 | 4 | 7 | 1 | 8 | 1.0 | 8.0 | 0 | 0 | 0 | 2 | 0 | 2 | 1 | 3 | 0 | 0 | 0.0 | 0.0 | 0 | 0 | 0 | 2 | 0 | 1 | 0 | 1 | 0 | 0 | 0. | 0.0 | 0 | 0 | 0 | 0 | 0 |
| 09/18 | Chicago | 2 | 0 | 2 | 2 | 12 | 1.0 | 7.0 | 0 | 0 | 0 | 1 | 0 | 4 | 1 | 5 | 0 | 0 | 0.0 | 0.0 | 0 | 0 | 0 | 0 | 0 | 0 | 0 | 0 | 0 | 0 | 0. | 0.0 | 0 | 0 | 0 | 0 | 0 |
| 09/25 | at Tampa Bay | 2 | 1 | 3 | 1 | 6 | 1.0 | 6.0 | 0 | 0 | 0 | 1 | 0 | 1 | 2 | 3 | 0 | 0 | 0.0 | 0.0 | 0 | 0 | 0 | 0 | 0 | 0 | 0 | 0 | 0 | 0 | 0. | 0.0 | 0 | 0 | 0 | 0 | 0 |
| 10/02 | New England | 4 | 3 | 7 | 1 | 8 | 2.0 | 17.0 | 0 | 1 | 1 | 2 | 0 | 2 | 3 | 5 | 0 | 0 | 0.5 | 3.0 | 0 | 0 | 0 | 1 | 0 | 0 | 0 | 0 | 0 | 0 | 0. | 0.0 | 0 | 0 | 0 | 0 | 0 |
| 10/09 | N.Y. Giants | 3 | 0 | 3 | 0 | 0 | 0.0 | 0.0 | 0 | 0 | 0 | 0 | 0 | 2 | 1 | 3 | 0 | 0 | 0.0 | 0.0 | 0 | 0 | 0 | 0 | 0 | 0 | 0 | 0 | 0 | 0 | 0. | 0.0 | 0 | 0 | 0 | 0 | 0 |
| 10/16 | N.Y. Jets | 4 | 0 | 4 | 2 | 7 | 1.0 | 7.0 | 0 | 0 | 0 | 1 | 0 | 2 | 0 | 2 | 0 | 0 | 0.0 | 0.0 | 0 | 0 | 0 | 0 | 1 | 0 | 0 | 0 | 0 | 0 | 0. | 0.0 | 0 | 0 | 0 | 0 | 0 |
| 10/23 | at Washington | 0 | 2 | 2 | 0 | 0 | 0.0 | 0.0 | 0 | 0 | 0 | 4 | 0 | 1 | 3 | 4 | 0 | 0 | 0.0 | 0.0 | 0 | 0 | 0 | 0 | 0 | 0 | 0 | 0 | 0 | 0 | 0. | 0.0 | 0 | 0 | 0 | 0 | 0 |
| 10/30 | at Buffalo | 1 | 0 | 1 | 0 | 0 | 0.0 | 0.0 | 0 | 0 | 0 | 0 | 1 | 1 | 1 | 2 | 0 | 0 | 0.0 | 0.0 | 0 | 0 | 0 | 0 | 0 | 3 | 1 | 4 | 0 | 0 | 0. | 0.0 | 0 | 0 | 0 | 0 | 0 |
| 11/06 | at Detroit | | | | | | | | | | | | | | | | | | | | | | | | | | | | | | | | | | | | |
| 11/13 | Dallas | | | | | | | | | | | | | | | | | | | | | | | | | | | | | | | | | | | | |
| 11/17 | Tennessee | | | | | | | | | | | | | | | | | | | | | | | | | | | | | | | | | | | | |
| 11/27 | at Philadelphia | | | | | | | | | | | | | | | | | | | | | | | | | | | | | | | | | | | | |
| 12/04 | at Chicago | | | | | | | | | | | | | | | | | | | | | | | | | | | | | | | | | | | | |
| 12/19 | L.A. Rams | | | | | | | | | | | | | | | | | | | | | | | | | | | | | | | | | | | | |
| 12/25 | at Miami | | | | | | | | | | | | | | | | | | | | | | | | | | | | | | | | | | | | |
| 01/01 | Minnesota | | | | | | | | | | | | | | | | | | | | | | | | | | | | | | | | | | | | |
| 01/08 | Detroit | | | | | | | | | | | | | | | | | | | | | | | | | | | | | | | | | | | | |
| TOTALS | | 19 | 10 | 29 | 7 | 41 | 6.0 | 45.0 | 0 | 1 | 1 | 11 | 1 | 15 | 12 | 27 | 0 | 0 | 0.5 | 3.0 | 0 | 0 | 0 | 3 | 1 | 4 | 1 | 5 | 0 | 0 | 0. | 0.0 | 0 | 0 | 0 | 0 | 0 |
| CAREER | TOTALS | 79 | 62 | 141 | 23 | 136 | 22.5 | 160.0 | 0 | 4 | 3 | 57 | 2 | 155 | 117 : | 272 | 26 | 136 | 15.5 | 127.0 | 1 | 4 | 1 | 36 | 16 | 4 | 1 | 5 | 0 | 0 | 0. | 0.0 | 0 | 0 | 0 | 0 | 0 |

INDIVIDUAL GXG STATS: DEFENSIVE

| | | | | | | KEI | SEAN | | DN | | | | | | | | | J | ARRAI | N REEL |) | | | | | | | | | DAR | NEL | SAV | AGE | | | | |
|--------|-----------------|----|---|----|-----|------|------|-----|-----|----|----|----|----|-----|-----|-----|-----|------|-------|--------|-----|----|----|----|----|-----|----|-----|-----|------|-----|------|-----|----|----|----|----|
| DATE | OPP. | S | Α | TK | TFL | TFLY | SK | SKY | INT | FR | FF | PR | PD | S | A | TK | TFL | TFLY | SK | SKY | INT | FR | FF | PR | PD | S | A | TK | TFL | TFLY | SK | SKY | INT | FR | FF | PR | PD |
| 09/11 | at Minnesota | 1 | 0 | 1 | 0 | 0 | 0.0 | 0.0 | 0 | 0 | 0 | 0 | 0 | 3 | 1 | 4 | 1 | 0 | 0.0 | 0.0 | 0 | 0 | 0 | 0 | 0 | 2 | 0 | 2 | 0 | 0 | 0.0 | 0.0 | 0 | 0 | 0 | 0 | 0 |
| 09/18 | Chicago | 0 | 0 | 0 | 0 | 0 | 0.0 | 0.0 | 0 | 0 | 0 | 0 | 0 | 2 | 1 | 3 | 0 | 0 | 0.0 | 0.0 | 0 | 0 | 0 | 0 | 0 | 6 | 0 | 6 | 0 | 0 | 0.0 | 0.0 | 0 | 0 | 0 | 0 | 0 |
| 09/25 | at Tampa Bay | 5 | 1 | 6 | 0 | 0 | 0.0 | 0.0 | 0 | 0 | 1 | 0 | 0 | 1 | 0 | 1 | 0 | 0 | 0.0 | 0.0 | 0 | 1 | 0 | 0 | 0 | 1 | 0 | 1 | 0 | 0 | 0.0 | 0.0 | 0 | 1 | 0 | 0 | 0 |
| 10/02 | New England | 0 | 0 | 0 | 0 | 0 | 0.0 | 0.0 | 0 | 0 | 0 | 0 | 0 | 4 | 4 | 8 | 1 | 9 | 1.0 | 9.0 | 0 | 0 | 0 | 1 | 0 | 2 | 2 | 4 | 1 | 2 | 0.0 | 0.0 | 0 | 0 | 0 | 0 | 0 |
| 10/09 | N.Y. Giants | 0 | 0 | 0 | 0 | 0 | 0.0 | 0.0 | 0 | 0 | 0 | 0 | 0 | 2 | 1 | 3 | 1 | 0 | 0.0 | 0.0 | 0 | 0 | 0 | 0 | 0 | 3 | 0 | 3 | 0 | 0 | 0.0 | 0.0 | 0 | 0 | 0 | 0 | 0 |
| 10/16 | N.Y. Jets | 0 | 0 | 0 | 0 | 0 | 0.0 | 0.0 | 0 | 0 | 0 | 0 | 0 | 3 | 1 | 4 | 0 | 0 | 0.0 | 0.0 | 0 | 0 | 0 | 0 | 0 | 3 | 0 | 3 | 0 | 0 | 0.0 | 0.0 | 0 | 0 | 0 | 0 | 1 |
| 10/23 | at Washington | 0 | 0 | 0 | 0 | 0 | 0.0 | 0.0 | 0 | 0 | 0 | 0 | 0 | 2 | 1 | 3 | 1 | 1 | 0.0 | 0.0 | 0 | 0 | 0 | 0 | 0 | 0 | 4 | 4 | 0 | 0 | 0.0 | 0.0 | 0 | 0 | 0 | 0 | 0 |
| 10/30 | at Buffalo | 0 | 0 | 0 | 0 | 0 | 0.0 | 0.0 | 0 | 0 | 0 | 0 | 0 | 2 | 1 | 3 | 0 | 0 | 0.0 | 0.0 | 0 | 0 | 0 | 2 | 0 | 4 | 0 | 4 | 0 | 0 | 0.0 | 0.0 | 0 | 0 | 0 | 0 | 0 |
| 11/06 | at Detroit | | | | | | | | | | | | | | | | | | | | | | | | | | | | | | | | | | | | |
| 11/13 | Dallas | | | | | | | | | | | | | | | | | | | | | | | | | | | | | | | | | | | | |
| 11/17 | Tennessee | | | | | | | | | | | | | | | | | | | | | | | | | | | | | | | | | | | | |
| 11/27 | at Philadelphia | | | | | | | | | | | | | | | | | | | | | | | | | | | | | | | | | | | | |
| 12/04 | at Chicago | | | | | | | | | | | | | | | | | | | | | | | | | | | | | | | | | | | | |
| 12/19 | L.A. Rams | | | | | | | | | | | | | | | | | | | | | | | | | | | | | | | | | | | | |
| 12/25 | at Miami | | | | | | | | | | | | | | | | | | | | | | | | | | | | | | | | | | | | |
| 01/01 | Minnesota | | | | | | | | | | | | | | | | | | | | | | | | | | | | | | | | | | | | |
| 01/08 | Detroit | | | | _ | | | | | | | | | | | | | | | | _ | | | | | | | | | | | | _ | | | | |
| TOTALS | | 6 | 1 | 7 | 0 | 0 | 0.0 | 0.0 | 0 | 0 | 1 | 0 | 0 | 19 | 10 | 29 | 4 | 10 | 1.0 | 9.0 | 0 | 1 | 0 | 3 | 0 | 21 | 6 | 27 | 1 | 2 | 0.0 | 0.0 | 0 | 1 | 0 | 0 | 1 |
| CAREER | TOTALS | 21 | 6 | 27 | 0 | 0 | 0.0 | 0.0 | 0 | 0 | 1 | 2 | 1 | 142 | 124 | 266 | 28 | 135 | 25.5 | 164.0 | 0 | 4 | 5 | 73 | 7 | 166 | 60 | 226 | 7 | 19 | 1.0 | 10.0 | 8 | 2 | 2 | 3 | 29 |

| | | | | | | I | .J. S | LATOP | 1 | | | | | | | | | PR | ESTO | N SMI | TH | | | | | | | | | E | RIC S | TOKE | S | | _ | | |
|--------|-----------------|----|----------|----|-----|-----|-------|-------|---|---|---|---|---|-----|-----|-----|----|----------|------|-----------|----|---|---|-----|----|----|----|----|-----|----------|-------|------|---|---|---|---|----|
| DATE | OPP. | | | | TFL | TFL | | SKY | | | | | | s | A | тк | | TFL | 01/ | SKY | | | | | | s | A | | TEL | TFL | | SKY | | | | - | |
| | | 9 | | IN | | | | · · | | | | _ | _ | - | A | _ | _ | <u> </u> | | | | | | | | - | A | | | <u> </u> | | | | | _ | | _ |
| 09/11 | at Minnesota | 0 | <u> </u> | 1 | 0 | 0 | | 0.0 | 0 | 0 | 0 | 0 | 0 | 2 | 1 | 3 | 0 | 0 | 0.0 | 0.0 | 0 | 0 | 0 | 2 | 0 | 3 | 1 | 4 | 0 | 0 | | 0.0 | 0 | 0 | 0 | - | 0 |
| 09/18 | Chicago | 0 | | 0 | 0 | 0 | | 0.0 | 0 | 0 | 0 | 0 | 0 | 4 | 3 | 7 | 2 | 15 | | 15.0 | | 0 | 0 | 3 | 0 | 1 | 1 | 2 | 0 | 0 | | 0.0 | 0 | 0 | 0 | - | 0 |
| 09/25 | at Tampa Bay | 0 | 0 | 0 | 0 | 0 | 0.0 | 0.0 | 0 | 0 | 0 | 0 | 0 | 0 | 0 | 0 | 0 | 0 | 0.0 | 0.0 | 0 | 0 | 0 | 0 | 0 | 1 | 0 | 1 | 0 | 0 | 0.0 | 0.0 | 0 | 0 | 0 | 0 | 0 |
| 10/02 | New England | 1 | 0 | 1 | 0 | 0 | 0.0 | 0.0 | 0 | 0 | 0 | 0 | 0 | 1 | 2 | 3 | 0 | 0 | 0.5 | 3.0 | 0 | 0 | 0 | 1 | 0 | 5 | 0 | 5 | 0 | 0 | 0.0 | 0.0 | 0 | 0 | 0 | 0 | 0 |
| 10/09 | N.Y. Giants | 2 | 2 | 4 | 0 | 0 | 0.0 | 0.0 | 0 | 0 | 0 | 0 | 0 | 3 | 1 | 4 | 1 | 4 | 1.0 | 4.0 | 0 | 0 | 0 | 3 | 0 | 5 | 1 | 6 | 0 | 0 | 0.0 | 0.0 | 0 | 0 | 0 | 0 | 0 |
| 10/16 | N.Y. Jets | 0 | 1 | 1 | 0 | 0 | 0.0 | 0.0 | 0 | 0 | 0 | 0 | 0 | 2 | 0 | 2 | 0 | 0 | 0.0 | 0.0 | 0 | 0 | 0 | 0 | 0 | 3 | 0 | 3 | 0 | 0 | 0.0 | 0.0 | 0 | 0 | 0 | 0 | 0 |
| 10/23 | at Washington | 0 | 3 | 3 | 0 | 0 | 0.0 | 0.0 | 0 | 0 | 0 | 0 | 0 | 2 | 2 | 4 | 1 | 3 | 0.0 | 0.0 | 0 | 0 | 0 | 0 | 0 | 2 | 1 | 3 | 0 | 0 | 0.0 | 0.0 | 0 | 0 | 0 | 0 | 0 |
| 10/30 | at Buffalo | 0 | 2 | 2 | 0 | 0 | 0.0 | 0.0 | 0 | 0 | 0 | 0 | 0 | 4 | 1 | 5 | 1 | 4 | 0.0 | 0.0 | 0 | 0 | 0 | 0 | 0 | 0 | 0 | 0 | 0 | 0 | 0.0 | 0.0 | 0 | 0 | 0 | 0 | 0 |
| 11/06 | at Detroit | | | | - | | | | | | | | | | | | | | | | - | | | | | | | | - | | - | | | | _ | | |
| 11/13 | Dallas | | | | | | | | | | | | | | | | | | | | | | | | | | | | | | | | | | _ | | |
| 11/17 | Tennessee | | | | | | | | | | | | | | | | | | | | | | | | | | | | | | | | | | | | |
| 11/27 | at Philadelphia | | | | | | | | | | | | | | | | | | | | | | | | | | | | | | | | | | _ | | |
| 12/04 | at Chicago | | | | | | | | | | | | | | | | | | | | | | | | | | | | | | | | | | | | |
| 12/19 | L.A. Rams | | | | | | | | | | | | | | | | | | | | | | | | | | | | | | | | | | | | |
| 12/25 | at Miami | | | | | | | | | | | | | | | | | | | | | | | | | | | | | | | | | | _ | | |
| 01/01 | Minnesota | | | | | | | | | | | | | | | | | | | | | | | | | | | | | | | | | | | | |
| 01/08 | Detroit | | | | | | | | | | | | | | | | | | | | | | | | | | | | | | | | | | _ | | |
| TOTALS | | 3 | 9 | 12 | 0 | 0 | 0.0 | 0.0 | 0 | 0 | 0 | 0 | 0 | 18 | 10 | 28 | 5 | 26 | 3.5 | 22.0 | 0 | 0 | 0 | 9 | 0 | 20 | 4 | 24 | 0 | 0 | 0.0 | 0.0 | 0 | 0 | 0 | 0 | 0 |
| CAREER | TOTALS | 17 | 18 | 35 | 0 | 0 | 1.0 | 4.5 | 0 | 0 | 0 | 2 | 0 | 217 | 129 | 346 | 61 | 325 | 53.0 | 380. 5 | 5 | 5 | 6 | 125 | 21 | 63 | 16 | 79 | 0 | 0 | 0.0 | 0.0 | 1 | 0 | 0 | 0 | 14 |

| | | | | | | QU | AY V | ALKI | ER | | | | | | | | | E | RIC W | ILSO | N | | | | | _ | | | | DEV | ONTI | E WYA | ATT | | | | |
|--------|-----------------|----|----|----|-----|------|------|------|-----|----|----|----|----|-----|-----|-----|-----|------|-------|------|-----|----|----|----|----|---|---|----|-----|------|------|--------|------|----|----|----|----|
| DATE | OPP. | S | A | TK | TFL | TFLY | SK | SKY | INT | FR | FF | PR | PD | S | A | TK | TFL | TFLY | SK | SKY | INT | FR | FF | PR | PD | S | A | TK | TFL | TFLY | SK | SKY | INT | FR | FF | PR | PD |
| 09/11 | at Minnesota | 7 | 1 | 8 | 0 | 0 | 0.0 | 0.0 | 0 | 0 | 0 | 0 | 0 | | | | | | Sai | ints | | | | | | 0 | 1 | 1 | 0 | 0 | 0.0 | 0.0 | 0 | 0 | 0 | 0 | 0 |
| 09/18 | Chicago | 3 | 2 | 5 | 0 | 0 | 0.0 | 0.0 | 0 | 0 | 0 | 0 | 1 | | | | | | | | | | | | | 0 | 0 | 0 | 0 | 0 | 0.0 | 0.0 | 0 | 0 | 0 | 0 | 0 |
| 09/25 | at Tampa Bay | 3 | 2 | 5 | 0 | 0 | 0.0 | 0.0 | 0 | 0 | 1 | 0 | 0 | | | | | | | | | | | | | 0 | 0 | 0 | 0 | 0 | 0.0 | 0.0 | 0 | 0 | 0 | 0 | 0 |
| 10/02 | New England | 4 | 2 | 6 | 1 | 2 | 0.0 | 0.0 | 0 | 0 | 0 | 0 | 0 | | | | | | | | | | | | | 1 | 0 | 1 | 0 | 0 | | 0.0 | 0 | 0 | 0 | 0 | 0 |
| 10/09 | N.Y. Giants | 5 | 3 | 8 | 0 | 0 | 0.0 | 0.0 | 0 | 0 | 0 | 0 | 0 | 0 | 0 | 0 | 0 | 0 | 0.0 | 0.0 | 0 | 0 | 0 | 0 | 0 | | | | | ON I | NAC | TIVE L | .IST | | | | |
| 10/16 | N.Y. Jets | 3 | 3 | 6 | 0 | 0 | 0.0 | 0.0 | 0 | 0 | 0 | 0 | 0 | 0 | 0 | 0 | 0 | 0 | 0.0 | 0.0 | 0 | 0 | 0 | 0 | 0 | 0 | 0 | 0 | 0 | 0 | 0.0 | 0.0 | 0 | 0 | 0 | 0 | 0 |
| 10/23 | at Washington | 6 | 7 | 13 | 0 | 0 | 0.0 | 0.0 | 0 | 0 | 0 | 2 | 1 | 0 | 0 | 0 | 0 | 0 | 0.0 | 0.0 | 0 | 0 | 0 | 0 | 0 | 2 | 0 | 2 | 0 | 0 | 0.0 | 0.0 | 0 | 0 | 0 | 0 | 0 |
| 10/30 | at Buffalo | 4 | 1 | 5 | 0 | 0 | 0.0 | 0.0 | 0 | 0 | 1 | 0 | 0 | 2 | 1 | 3 | 1 | 2 | 1.0 | 2.0 | 0 | 0 | 0 | 0 | 0 | 0 | 0 | 0 | 0 | 0 | 0.0 | 0.0 | 0 | 0 | 0 | 0 | 0 |
| 11/06 | at Detroit | | | | | | | | | | | | | | | | | | | | | | | | | | | | | | | | | | | | |
| 11/13 | Dallas | | | | | | | | | | | | | | | | | | | | | | | | | | | | | | | | | | | | |
| 11/17 | Tennessee | | | | | | | | | | | | | | | | | | | | | | | | | | | | | | | | | | | | |
| 11/27 | at Philadelphia | | | | | | | | | | | | | | | | | | | | | | | | | | | | | | | | _ | | | | |
| 12/04 | at Chicago | | | | | | | | | | | | | | | | | | | | | | | | | | | | | | | | | | | | |
| 12/19 | L.A. Rams | | | | | | | | | | | | | | | | | | | | | | | | | | | | | | | | | | | | |
| 12/25 | at Miami | | | | | | | | | | | | | | | | | | | | | | | | | | | | | | | | | | | | |
| 01/01 | Minnesota | | | | | | | | | | | | | | | | | | | | | | | | | | | | | | | | | | | | |
| 01/08 | Detroit | | | | | | | | | | | | | | | | | | | | | | | | | | | | | | | | | | | | |
| TOTALS | | 35 | 21 | 56 | 1 | 2 | 0.0 | 0.0 | 0 | 0 | 2 | 2 | 2 | 2 | 1 | 3 | 1 | 2 | 1.0 | 2.0 | 0 | 0 | 0 | 0 | 0 | 3 | 1 | 4 | 0 | 0 | 0.0 | 0.0 | 0 | 0 | 0 | 0 | 0 |
| CAREER | TOTALS | 35 | 21 | 56 | 1 | 2 | 0.0 | 0.0 | 0 | 0 | 2 | 2 | 2 | 138 | 119 | 257 | 20 | 87 | 9.0 | 53.5 | 4 | 2 | 1 | 20 | 9 | 3 | 1 | 4 | 0 | 0 | 0.0 | 0.0 | 0 | 0 | 0 | 0 | 0 |

INDIVIDUAL GXG STATS: PUNTING

| | | | 2022 REGUL | AR SEASON IND | IVIDUAL GAME | -BY-GAME STATS | | | |
|-------|-----------------|-----|------------|---------------|--------------|----------------|----|------|-----|
| PUNTI | NG: | | | | PAT O'D | ONNELL | | | |
| DATE | OPP. | NO. | YDS | AVG | ТВ | IN 20 | LG | NET | BLK |
| 09/11 | at Minnesota | 4 | 179 | 44.8 | 0 | 3 | 53 | 43.0 | 0 |
| 09/18 | Chicago | 2 | 122 | 61.0 | 1 | 1 | 72 | 51.0 | 0 |
| 09/25 | at Tampa Bay | 7 | 339 | 48.4 | 0 | 5 | 63 | 44.7 | 0 |
| 10/02 | New England | 5 | 210 | 42.0 | 0 | 2 | 48 | 32.2 | 0 |
| 10/09 | N.Y. Giants | 3 | 124 | 41.3 | 0 | 1 | 50 | 41.3 | 0 |
| 10/16 | N.Y. Jets | 5 | 244 | 48.8 | 0 | 2 | 62 | 35.0 | 1 |
| 10/23 | at Washington | 5 | 208 | 41.6 | 0 | 2 | 55 | 40.0 | 0 |
| 10/30 | at Buffalo | 2 | 89 | 44.5 | 0 | 0 | 46 | 36.0 | 0 |
| 11/06 | at Detroit | | | | | | | | |
| 11/13 | Dallas | | | | | | | | |
| 11/17 | Tennessee | | | | | | | | |
| 11/27 | at Philadelphia | | | | | | | | |
| 12/04 | at Chicago | | | | | | | | |
| 12/19 | L.A. Rams | | | | | | | | |
| 12/25 | at Miami | | | | | | | | |
| 01/01 | Minnesota | | | | | | | | |
| 01/08 | Detroit | | | | | | | | |
| TOTAL | S | 33 | 1,515 | 45.9 | 1 | 16 | 72 | 39.8 | 1 |

INDIVIDUAL GXG STATS: KICKOFF RETURNS

| | | | | 2 | 022 RE | GULAR | SEASO | N INDI | VIDUAL | GAME- | BY-GA | ME STA | TS | | | | | | |
|-------|-----------------|-----|-----|---------|---------|-------|-------|--------|--------|--------|-------|--------|----|-----|-----|---------|-----------|----|----|
| KICKO | FF RETURNS: | | 1 | KEISEAN | I NIXOI | N | | | A | MARI R | ODGER | IS | | | CH | RISTIAN | WATS | ON | |
| DATE | OPP. | NO. | YDS | AVG | LG | FC | TD | NO. | YDS | AVG | LG | FC | TD | NO. | YDS | AVG | LG | FC | TD |
| 09/11 | at Minnesota | 0 | 0 | 0.0 | 0 | 0 | 0 | 1 | 14 | 14.0 | 14 | 0 | 0 | 0 | 0 | 0.0 | 0 | 0 | 0 |
| 09/18 | Chicago | 0 | 0 | 0.0 | 0 | 0 | 0 | 1 | 24 | 24.0 | 24 | 0 | 0 | 0 | 0 | 0.0 | 0 | 0 | 0 |
| 09/25 | at Tampa Bay | 0 | 0 | 0.0 | 0 | 0 | 0 | 0 | 0 | 0.0 | 0 | 0 | 0 | | | ON INAC | TIVE LIST | | |
| 10/02 | New England | 0 | 0 | 0.0 | 0 | 0 | 0 | 3 | 66 | 22.0 | 34 | 0 | 0 | 0 | 0 | 0.0 | 0 | 0 | 0 |
| 10/09 | N.Y. Giants | 0 | 0 | 0.0 | 0 | 0 | 0 | 1 | 18 | 18.0 | 18 | 0 | 0 | 2 | 35 | 17.5 | 18 | 0 | 0 |
| 10/16 | N.Y. Jets | 1 | 32 | 32.0 | 32 | 0 | 0 | 0 | 0 | 0.0 | 0 | 0 | 0 | | | ON INAC | TIVE LIST | | |
| 10/23 | at Washington | 0 | 0 | 0.0 | 0 | 0 | 0 | 0 | 0 | 0.0 | 0 | 0 | 0 | | | ON INAC | TIVE LIST | | |
| 10/30 | at Buffalo | 4 | 67 | 16.8 | 20 | 0 | 0 | 0 | 0 | 0.0 | 0 | 0 | 0 | 0 | 0 | 0.0 | 0 | 0 | 0 |
| 11/06 | at Detroit | | | | | | | | | | | | | | | | | | |
| 11/13 | Dallas | | | | | | | | | | | | | | | | | | |
| 11/17 | Tennessee | | | | | | | | | | | | | | | | | | |
| 11/27 | at Philadelphia | | | | | | | | | | | | | | | | | | |
| 12/04 | at Chicago | | | | | | | | | | | | | | | | | | |
| 12/19 | L.A. Rams | | | | | | | | | | | | | | | | | | |
| 12/25 | at Miami | | | | | | | | | | | | | | | | | | |
| 01/01 | Minnesota | | | | | | | | | | | | | | | | | | |
| 01/08 | Detroit | | | | | | | | | | | | | | | | | | |
| TOTAL | S | 5 | 99 | 19.8 | 32 | 0 | 0 | 6 | 122 | 20.3 | 34 | 0 | 0 | 2 | 35 | 17.5 | 18 | 0 | 0 |

INDIVIDUAL GXG STATS: PUNT RETURNS

| | | 2 | 2022 REGULAR SEASO | N INDIVIDUAL GAME- | BY-GAME STATS | | |
|--------|-----------------|-----|--------------------|--------------------|---------------|----|----|
| PUNT F | RETURNS: | | | AMARI R | ODGERS | | |
| DATE | OPP. | NO. | YDS | AVG | LG | FC | TD |
| 09/11 | at Minnesota | 1 | 12 | 12.0 | 12 | 4 | 0 |
| 09/18 | Chicago | 3 | 20 | 6.7 | 20 | 1 | 0 |
| 09/25 | at Tampa Bay | 2 | 21 | 10.5 | 14 | 3 | 0 |
| 10/02 | New England | 2 | 11 | 5.5 | 7 | 2 | 0 |
| 10/09 | N.Y. Giants | 1 | 11 | 11.0 | 11 | 1 | 0 |
| 10/16 | N.Y. Jets | 5 | 22 | 4.4 | 8 | 0 | 0 |
| 10/23 | at Washington | 2 | 16 | 8.0 | 16 | 1 | 0 |
| 10/30 | at Buffalo | 1 | 3 | 3.0 | 3 | 1 | 0 |
| 11/06 | at Detroit | | | | | | |
| 11/13 | Dallas | | | | | | |
| 11/17 | Tennessee | | | | | | |
| 11/27 | at Philadelphia | | | | | | |
| 12/04 | at Chicago | | | | | | |
| 12/19 | L.A. Rams | | | | | | |
| 12/25 | at Miami | | | | | | |
| 01/01 | Minnesota | | | | | | |
| 01/08 | Detroit | | | | | | |
| TOTALS | S | 17 | 116 | 6.8 | 20 | 13 | 0 |

SCORING DRIVES

| 09/11 : | DPPONENT at Minnesota Chicago at Tampa Bay | ACQUIRED Kickoff Kickoff Punt Punt Downs Kickoff Punt | GB 25 GB 25 GB 25 GB 46 GB 33 GB 1 | PLAYS 7 13 9 9 7 10 | YARDS 75 53 75 54 67 | Q TIME Q3 4:30 Q1 6:27 Q1 4:43 Q2 5:35 | FIRST DOWNS 4 4 | SCORING PLAY A. Dillon: 2-yard run | GB 7 | OPP 20 |
|---------|---|--|---|---------------------------------------|-------------------------------------|--|--------------------------|---|---------|------------------|
| 09/11 : | at Minnesota Chicago | Kickoff Kickoff Punt Punt Downs Kickoff | GB 25 GB 25 GB 25 GB 46 GB 33 GB 1 | 7 13 9 9 7 | 75 53 75 54 67 | Q3 4:30 Q1 6:27 Q1 4:43 | 4 | | 7 | |
| 09/18 | Chicago | Kickoff Kickoff Punt Punt Downs Kickoff | GB 25 GB 25 GB 46 GB 33 GB 1 | 13 9 9 7 | 53 75 54 67 | Q1 6:27 Q1 4:43 | | A. Dillon: 2-yard run | | 20 |
| 09/25 | | Kickoff Punt Punt Downs Kickoff | GB 25 GB 46 GB 33 GB 1 | 9 9 7 | 75 54 67 | Q1 4:43 | 4 | | | |
| | at Tampa Bay | Punt Punt Downs Kickoff | GB 46 GB 33 GB 1 | 9 7 | 54 67 | | | M. Crosby: 40-yard FG | 3 | 0 |
| | at Tampa Bay | Punt Downs Kickoff | GB 33 GB 1 | 7 | 67 | 0215-35 | 5 | Q2: A. Jones: 15-yard run | 10 | 7 |
| | at Tampa Bay | Downs Kickoff | GB 1 | | | azjo.00 | 4 | A. Jones: 8-yard pass from A. | 17 | 7 |
| | at Tampa Bay | Kickoff | | 10 | | Q2 2:38 | 4 | Rodgers | 24 | 7 |
| | at Tampa Bay | | | | 89 | Q4 5:39 | 3 | A. Lazard: 5-yard pass from A. | 27 | 10 |
| | at Tampa Bay | | 00.0- | | | | | Rodgers M. Crosby: 28-yard FG | | |
| 10/02 | | Punt | GB 25 | 10 | 75 | Q1 6:04 | 4 | R. Doubs: 5-yard pass from A. | 7 | 3 |
| 10/02 | | | GB 29 | 12 | 71 | Q1 6:49 | 5 | Rodgers | 14 | 3 |
| 10/02 | | | | | | | | Q2: A. Lazard: 6-yard pass from A. Rodgers | | |
| | New England | Punt | 50 | 6 | 50 | Q1 3:03 | 4 | Q2: C. Watson: 15-yard run | 7 | 3 |
| | , i i i i i i i i i i i i i i i i i i i | Kickoff | yard | 10 | 81 | Q3 5:40 | 4 | R. Tonyan: 20-yard pass from A. | 14 | 10 |
| | | Kickoff | line | 8 | 59 | Q3 4:47 | 3 | Rodgers | 17 | 17 |
| | | Kickoff | GB 19 | 9 | 75 | Q4 5:00 | 4 | M. Crosby: 38-yard FG | 24 | 24 |
| | | Punt | GB 21 | 12 | 77 | OT 6:47 | 4 | R. Doubs: 13-yard pass from A. | 27 | 24 |
| | | | GB 25 | | | | | Rodgers | | |
| | | | GB 10 | | | | | M. Crosby: 31-yard FG | | |
| 10/09 | N.Y. Giants | Kickoff | GB 24 | 9 | 49 | Q1 3:55 | 2 | M. Crosby: 46-yard FG | 3 | 0 |
| | | Punt | GB 40 | 5 | 60 | Q1 2:15 | 3 | A. Lazard: 4-yard pass from A. | 10 | 0 |
| | | Kickoff | GB 25 | 13 | 75 | Q1 7:44 | 6 | Rodgers | 17 | 3 |
| | | Kickoff | GB 25 | 8 | 45 | Q2 1:15 | 3 | Q2: M. Lewis: 2-yard pass from A. | 20 | 10 |
| | | | | | | | | Rodgers M. Crosby: 48-yard FG | | |
| 10/16 | N.Y. Jets | Missed FG | GB 43 | 6 | 46 | Q2 0:31 | 3 | M. Crosby: 29-yard FG | 3 | 3 |
| 10/10 | 14.1.0013 | Kickoff | GB 25 | 6 | 75 | Q3 3:08 | 4 | A. Lazard: 25-yard pass from A. | 10 | 17 |
| | | Nickon | 0025 | 0 | 15 | 03 3.00 | 4 | Rodgers | 10 | 17 |
| 10/23 | at Washington | Punt | WAS | 7 | 42 | Q1 4:22 | 4 | A. Jones: 4-yard pass from A. | 7 | 0 |
| | , i i i i i i i i i i i i i i i i i i i | Kickoff | 42 | 8 | 75 | Q4 3:14 | 5 | Rodgers | 21 | 23 |
| | | | GB 25 | | | | | A. Jones: 21-yard pass from A. | | |
| | | | | | | | | Rodgers | | |
| 10/30 | at Buffalo | Kickoff | GB 20 | 12 | 80 | Q2 8:38 | 6 | R. Doubs: 19-yard pass from A. | 7 | 14 |
| | | Kickoff | GB 8 | 8 | 72 | Q3 4:40 | 3 | Rodgers | 10 | 24 |
| | | Interception | GB 5 | 8 | 95 | Q4 3:33 | 4 | M. Crosby: 38-yard FG | 17 | 27 |
| | | | | | | | | S. Toure: 37-yard pass from A. Rodgers | | |
| 11/06 | at Detroit | | | | | | | | | |
| 11/13 | Dallas | | | | | | | | | |
| | | | | | | | | | | |
| 11/17 | Tennessee | | | | | | | | | |
| 11/27 | at Philadelphia | | | | | | | | | |
| 12/04 | at Chicago | | | | | | | | | |
| 12/19 | L.A. Rams | | | | | | | | | |
| 12/25 | at Miami | | | | | | | | | |
| | | | | | | | | | _ | |
| | Minnesota | | | | | | | | | |
| 01/08 | Detroit | | | | | | | | | |
| | AVG | | | 8.8 | 67.3 4 | :37 | 4.0 | | | |
| | TOTALS | | | 212 | 1,615 1 | 10:57 | 95 | | | |

DRIVE CHARTS - OPENING DRIVES

| | 2022 REGULAR SE | | | | | | | | | ON | | | | | | | |
|-------|-----------------|-------|------|--------|--------|-------|------|--------|--------|-------|------|---------|--------|-------|------|--------|--------|
| | PAG | | | | | | | | | | | | OPPO | NENT | | | |
| | | | FIRS | T HALF | | | SECO | ND HAL | F | | FIRS | ST HALF | | | SECO | ND HAL | F |
| DATE | OPPONENT | PLAYS | YDS | TIME | RESULT | PLAYS | YDS | TIME | RESULT | PLAYS | YDS | TIME | RESULT | PLAYS | YDS | TIME | RESULT |
| 09/11 | at Minnesota | 5 | 13 | 1:49 | Punt | 5 | 15 | 2:54 | FUM | 10 | 78 | 5:43 | TD | 4 | -5 | 2:20 | FG |
| 09/18 | Chicago | 13 | 53 | 6:27 | FG | 6 | 55 | 3:47 | FUM | 7 | 71 | 3:56 | TD | 3 | 7 | 2:00 | Punt |
| 09/25 | at Tampa Bay | 10 | 75 | 6:04 | TD | 4 | 7 | 2:14 | Punt | 10 | 48 | 5:55 | FG | 5 | 29 | 1:28 | FUM |
| 10/02 | New England | 2 | 25 | 0:53 | FUM | 10 | 81 | 5:40 | TD | 10 | 56 | 5:15 | FG | 7 | 75 | 4:28 | TD |
| 10/09 | N.Y. Giants | 9 | 49 | 3:55 | FG | 7 | 46 | 4:42 | Punt | 3 | 6 | 1:37 | Punt | 11 | 56 | 7:03 | FG |
| 10/16 | N.Y. Jets | 3 | 1 | 0:57 | Punt | 6 | 11 | 3:34 | Punt | 3 | 9 | 1:35 | Punt | 3 | 1 | 1:05 | Punt |
| 10/23 | at Washington | 5 | 17 | 2:54 | Punt | 5 | 22 | 2:53 | Punt | 3 | 0 | 1:06 | Punt | 5 | 74 | 3:11 | TD |
| 10/30 | at Buffalo | 9 | 34 | 5:15 | Downs | 8 | 72 | 4:40 | FG | 3 | 6 | 0:58 | Punt | 8 | 51 | 4:21 | FG |

DRIVE EFFICIENCY - GAME-BY-GAME

| | | | | | | (THROUG | H WEEK 8 |) | | | | | | |
|--------|-----------------|--------|-------|----|-----|---------|----------|-----|-----|-----|-----|--------|---------|-------|
| DATE | TEAMS | DRIVES | 3/0UT | TD | FGA | FGM | PNT | DWN | TRN | SAF | CLK | POINTS | PTS/DRV | EFF |
| 9/11 | Green Bay | 11 | 3 | 1 | 0 | 0 | 4 | 2 | 2 | 0 | 2 | 7 | 0.64 | 0.091 |
| | at Minnesota | 10 | 2 | 2 | 3 | 3 | 5 | 0 | 0 | 0 | 0 | 23 | 2.30 | 0.500 |
| 9/18 | Green Bay | 9 | 1 | 3 | 2 | 2 | 2 | 0 | 1 | 0 | 1 | 27 | 3.00 | 0.556 |
| | Chicago | 9 | 6 | 1 | 1 | 1 | 4 | 1 | 1 | 0 | 1 | 10 | 1.11 | 0.222 |
| 9/25 | Green Bay | 12 | 7 | 2 | 0 | 0 | 7 | 0 | 2 | 0 | 1 | 14 | 1.17 | 0.167 |
| | at Tampa Bay | 12 | 5 | 1 | 2 | 2 | 6 | 0 | 2 | 0 | 1 | 12 | 1.00 | 0.250 |
| 10/2 | Green Bay | 14 | 5 | 3 | 2 | 2 | 5 | 0 | 2 | 0 | 2 | 27 | 1.93 | 0.357 |
| | New England | 11 | 4 | 2 | 1 | 1 | 7 | 0 | 1 | 0 | 0 | 17 | 1.55 | 0.273 |
| 10/9 | Green Bay | 9 | 3 | 2 | 2 | 2 | 3 | 1 | 0 | 1 | 1 | 20 | 2.22 | 0.444 |
| | N.Y. Giants | 8 | 2 | 3 | 2 | 2 | 2 | 0 | 0 | 0 | 0 | 27 | 3.38 | 0.750 |
| 10/16 | Green Bay | 13 | 5 | 1 | 2 | 1 | 6 | 3 | 1 | 0 | 0 | 10 | 0.77 | 0.154 |
| | N.Y. Jets | 12 | 6 | 2 | 3 | 2 | 6 | 0 | 0 | 0 | 1 | 20 | 1.67 | 0.333 |
| 10/23 | Green Bay | 10 | 3 | 2 | 0 | 0 | 5 | 1 | 0 | 0 | 2 | 14 | 1.40 | 0.200 |
| | at Washington | 11 | 3 | 2 | 4 | 3 | 4 | 0 | 1 | 0 | 0 | 23 | 2.09 | 0.455 |
| 10/30 | Green Bay | 9 | 2 | 2 | 2 | 1 | 2 | 2 | 1 | 0 | 0 | 17 | 1.89 | 0.333 |
| | at Buffalo | 10 | 2 | 3 | 2 | 2 | 2 | 0 | 2 | 0 | 1 | 27 | 2.70 | 0.500 |
| 11/6 | Green Bay | | | | | | | | | | | | | |
| | at Detroit | | | | | | | | | | | | | |
| 11/13 | Green Bay | | | | | | | | | | | | | |
| | Dallas | | | | | | | | | | | | | |
| 11/17 | Green Bay | | | | | | | | | | | | | |
| | Tennessee | | | | | | | | | | | | | |
| 11/27 | Green Bay | | | | | | | | | | | | | |
| | at Philadelphia | | | | | | | | | | | | | |
| 12/4 | Green Bay | | | | | | | | | | | | | |
| | at Chicago | | | | | | | | | | | | | |
| 12/19 | Green Bay | | | | | | | | | | | | | |
| | L.A. Rams | | | | | | | | | | | | | |
| 12/25 | Green Bay | | | | | | | | | | | | | |
| | at Miami | | | | | | | | | | | | | |
| 1/1 | Green Bay | | | | | | | | | | | | | |
| | Minnesota | | | | | | | | | | | | | |
| 1/8 | Green Bay | | | | | | | | | | | | | |
| | Detroit | | | | | | | | | | | | | |
| TOTALS | PACKERS | 87 | 29 | 16 | 10 | 8 | 34 | 9 | 9 | 1 | 9 | 136 | 1.56 | 0.276 |
| | OPPONENTS | 83 | 30 | 16 | 18 | 16 | 36 | 1 | 7 | 0 | 4 | 159 | 1.92 | 0.398 |

2022 REGULAR SEASON GREEN BAY PACKERS DRIVES ENDED BY ...

YARDS GAINED BY DOWN

| | | | | | | | | | REGU | LAR | SEAS | ON Y | ARDS | GAIN | ED BY | DOWN | 1 | | | | | | | | |
|-------|---------------------|-----|--------|-----|-----|-----------|-------|------------------|------|-----|------------------|-------|------------|------|-------|------|-----|-------|------------|-----------|------|-----|---------|------|------------|
| | | | ST DOV | | | P ۵ DD | ACKEI | | D DC | | 47 | 'H DO | | | | | | ID DO | PONE | | | | 47 | H DO | |
| Date | Opponent | Att | Yds | Ava | Att | | Avg | | | Avg | | Yds | | Att | | Ανα | Att | | | | D DC | Avg | | | Avg |
| 09/11 | at Minnesota | 30 | 146 | 4.9 | 20 | 173 | 8.7 | A ll 9 | 19 | 2.1 | A ll 2 | 0 | Avy 0.0 | 27 | 232 | 8.6 | 20 | 100 | Avg 5.0 | All 13 | | 4.5 | Au 1 | 5 | Avg 5.0 |
| 09/11 | at mininesota | 30 | 140 | 4.9 | 20 | 173 | 0.7 | 9 | 19 | 2.1 | 2 | U | 0.0 | 21 | 232 | 0.0 | 20 | 100 | 5.0 | 13 | 50 | 4.5 | 1 | 5 | 0.0 |
| 09/18 | Chicago | 32 | 163 | 5.1 | 25 | 212 | 8.5 | 9 | 39 | 4.3 | 0 | 0 | 0.0 | 19 | 97 | 5.1 | 14 | 98 | 7.0 | 7 | 61 | 8.7 | 1 | 0 | 0.0 |
| 09/25 | at Tampa Bay | 26 | 132 | 5.1 | 20 | 122 | 6.1 | 15 | 64 | 4.3 | 0 | 0 | 0.0 | 28 | 161 | 5.8 | 19 | 106 | 5.6 | 11 | 14 | 1.3 | 1 | 4 | 4.0 |
| 10/02 | New England | 34 | 201 | 5.9 | 22 | 136 | 6.2 | 14 | 89 | 6.4 | 1 | 17 | 17.0 | 26 | 116 | 4.5 | 21 | 131 | 6.2 | 11 | 24 | 2.2 | 0 | 0 | 0.0 |
| 10/09 | N.Y. Giants | 29 | 141 | 4.9 | 21 | 102 | 4.9 | 10 | 58 | 5.8 | 1 | 0 | 0.0 | 27 | 110 | 4.1 | 20 | 173 | 8.7 | 11 | 58 | 5.3 | 0 | 0 | 0.0 |
| 10/16 | N.Y. Jets | 27 | 151 | 5.6 | 22 | 86 | 3.9 | 16 | 56 | 3.5 | 4 | 3 | 0.8 | 24 | 178 | 7.4 | 18 | 86 | 4.8 | 11 | 14 | 1.3 | 0 | 0 | 0.0 |
| 10/23 | at Washingto n | 24 | 145 | 6.0 | 16 | 71 | 4.4 | 6 | 16 | 2.7 | 1 | 0 | 0.0 | 30 | 145 | 4.8 | 26 | 137 | 5.3 | 16 | 82 | 5.1 | 0 | 0 | 0.0 |
| 10/30 | at Buffalo | 27 | 149 | 5.5 | 22 | 171 | 7.8 | 12 | 79 | 6.6 | 2 | -1 | -0.5 | 25 | 150 | 6.0 | 22 | 185 | 8.4 | 7 | 34 | 4.9 | 0 | 0 | 0.0 |
| 11/06 | at Detroit | | | | | | | | | | | | | | | | | | | | | | | | |
| 11/13 | Dallas | | | | | | | | | | | | | | | | | | | | | | | | |
| 11/17 | Tennessee | | | | | | | | | | | | | | | | | | | | | | | | |
| 11/27 | at Philadelphi a | | | | | | | | | | | | | | | | | | | | | | | | |
| 12/04 | at Chicago | | | | | | | | | | | | | | | | | | | | | | | | |
| 12/19 | L.A. Rams | | | | | | | | | | | | | | | | | | | | | | | | |
| 12/25 | at Miami | | | | | | | | | | | | | | | | | | | | | | | | |
| 01/01 | Minnesota | | | | | | | | | | | | | | | | | | | | | | | | |
| 01/08 | Detroit | | | | | | | | | | | | | | | | | | | | | | | | |
| | TOTALS | 229 | 1,228 | 5.4 | 168 | 1,073 | 6.4 | 91 | 420 | 4.6 | 11 | 19 | 1.7 | 206 | 1,189 | 5.8 | 160 | 1,016 | 6.4 | 87 | 345 | 4.0 | 3 | 9 | 3.0 |

THIRD-DOWN EFFICIENCY

| PACKERS 2022 REGULAR SEASON THIRD-DOWN EFFICIENCY | | | | | | | | | | | | |
|---|-----------------|---------|---------------|---------|---------|-------------|---------|---------|------------|--------------|-----------|---------|
| | | | | | | CKERS | | | | | | |
| Date | Opponent | 3rd & 1 | 3rd & 2 | 3rd & 3 | 3rd & 4 | 3rd & 5 | 3rd & 6 | 3rd & 7 | 3rd & 8 | 3rd & 9 | 3rd & 10+ | Total |
| 09/11 | at Minnesota | 1/2 | 0/0 | 0/0 | 1/1 | 1/1 | 0/0 | 0/4 | 0/1 | 0/0 | 0/0 | 3/9 |
| 09/18 | Chicago | 0/0 | 1/1 | 0/0 | 1/1 | 0/0 | 0/0 | 1/1 | 1/1 | 0/0 | 1/5 | 5/9 |
| 09/25 | at Tampa Bay | 1/1 | 0/2 | 1/2 | 1/2 | 0/3 | 1/1 | 1/2 | 1/1 | 0/0 | 0/1 | 6 / 15 |
| 10/02 | New England | 1/1 | 1/2 | 2/3 | 0/1 | 0/0 | 1/1 | 0/1 | 0/2 | 0/2 | 1/1 | 6/14 |
| 10/09 | N.Y. Giants | 0/1 | 1/1 | 0/0 | 2/2 | 0/1 | 0/0 | 0/0 | 1/2 | 0/0 | 0/3 | 4/10 |
| 10/16 | N.Y. Jets | 1/3 | 1/2 | 0/1 | 1/2 | 0/1 | 0/0 | 1/1 | 0/2 | 0/2 | 0/2 | 4/16 |
| 10/23 | at Washington | 0/0 | 0/1 | 0/0 | 0/1 | 0/0 | 0/0 | 0/0 | 0/0 | 0/0 | 0/4 | 0/6 |
| 10/30 | at Buffalo | 2/2 | 2/2 | 0/0 | 1/1 | 1/1 | 0/0 | 0/2 | 0/0 | 0/0 | 0/4 | 6/12 |
| 11/06 | at Detroit | | | | | | | | | | | |
| 11/13 | Dallas | | | | | | | | | | | |
| 11/17 | Tennessee | | | | | | | | | | | |
| 11/27 | at Philadelphia | | | | | | | | | | | |
| 12/04 | at Chicago | | | | | | | | | | | |
| 12/19 | L.A. Rams | | | | | | | | | | | |
| 12/25 | at Miami | | | | | | | | | | | |
| 01/01 | Minnesota | | | | | | | | | | | |
| 01/08 | Detroit | | | | | | | | | | | |
| | TOTALS | 6 / 10 | 6/11 | 3/6 | 7/11 | 2/7 | 2/2 | 3/11 | 3/9 | 0/4 | 2 / 20 | 34 / 91 |
| | | 60.0% | 54.5% | 50.0% | 63.6% | 28.6% | 100.0% | 27.3% | 33.3% | 0.0% | 10.0% | 37.4% |
| | | 3RD & 1 | -3: 15 / 27 : | = 55.6% | 3RD & 4 | -6: 11 / 20 | = 55.0% | 3R | D & 7-10+: | 8 / 44 = 18. | 2% | |

OPPONENT 2022 REGULAR SEASON THIRD-DOWN EFFICIENCY

| Date | Opponent | 3rd & 1 | 3rd & 2 | 3rd & 3 | 3rd & 4 | 3rd & 5 | 3rd & 6 | 3rd & 7 | 3rd & 8 | 3rd & 9 | 3rd & 10+ | Total |
|-------|-----------------|---------|---------------|---------|---------|---------------|---------|---------|------------|--------------|-----------|---------|
| 09/11 | at Minnesota | 2/2 | 0/2 | 0/0 | 0/0 | 1/1 | 0/1 | 1/2 | 0/1 | 0/1 | 0/3 | 4/13 |
| 09/18 | Chicago | 0/0 | 0/1 | 0/0 | 0/0 | 1/1 | 0/1 | 0/0 | 0/0 | 0/0 | 0/4 | 1/7 |
| 09/25 | at Tampa Bay | 2/3 | 0/0 | 0/0 | 0/0 | 0/1 | 0/0 | 0/1 | 0/0 | 0/1 | 0/5 | 2/11 |
| 10/02 | New England | 1/1 | 0/0 | 2/3 | 0/0 | 0/1 | 0/0 | 0/0 | 0/2 | 0/0 | 0/4 | 3/11 |
| 10/09 | N.Y. Giants | 0/0 | 0/0 | 2/2 | 2/3 | 0/0 | 0/0 | 0/1 | 0/1 | 1/1 | 1/3 | 6/11 |
| 10/16 | N.Y. Jets | 1/3 | 0/1 | 0/0 | 0/0 | 0/0 | 0/3 | 0/0 | 0/0 | 0/1 | 0/3 | 1/11 |
| 10/23 | at Washington | 2/2 | 1/2 | 0/3 | 0/0 | 0/2 | 0/1 | 0/2 | 2/2 | 1/1 | 1/1 | 7/16 |
| 10/30 | at Buffalo | 1/1 | 0/0 | 0/1 | 0/1 | 0/0 | 0/0 | 0/1 | 0/0 | 0/1 | 1/2 | 2/7 |
| 11/06 | at Detroit | | | | | | | | | | | |
| 11/13 | Dallas | | | | | | | | | | | |
| 11/17 | Tennessee | | | | | | | | | | | |
| 11/27 | at Philadelphia | | | | | | | | | | | |
| 12/04 | at Chicago | | | | | | | | | | | |
| 12/19 | L.A. Rams | | | | | | | | | | | |
| 12/25 | at Miami | | | | | | | | | | | |
| 01/01 | Minnesota | | | | | | | | | | | |
| 01/08 | Detroit | | | | | | | | | | | |
| | TOTALS | 9 / 12 | 1/6 | 4/9 | 2/4 | 2/6 | 0/6 | 1/7 | 2/6 | 2/6 | 3 / 25 | 26 / 87 |
| | | 75.0% | 16.7% | 44.4% | 50.0% | 33.3% | 0.0% | 14.3% | 33.3% | 33.3% | 12.0% | 29.9% |
| | | 3RD & 1 | -3: 14 / 27 : | = 51.9% | 3RD & | 4-6: 4 / 16 = | 25.0% | 3R | D & 7-10+: | 8 / 44 = 18. | 2% | |

FOURTH-DOWN EFFICIENCY

| | | | | 2022 RI | EGULAR SI | EASON FOU | RTH-DOW | N EFFICIEN | CY | | | | |
|-------|-----------------|---------|---------|---------|-----------|-----------|---------|------------|---------|---------|---------|----------|-------|
| | | | | PAC | | | | | | | DNENT | | |
| Date | Opponent | 4th & 1 | 4th & 2 | 4th & 3 | 4th & 4 | 4th & 5+ | Total | 4th & 1 | 4th & 2 | 4th & 3 | 4th & 4 | 4th & 5+ | Total |
| 09/11 | at Minnesota | 0/2 | 0/0 | 0/0 | 0/0 | 0/0 | 0/2 | 1/1 | 0/0 | 0/0 | 0/0 | 0/0 | 1/1 |
| 09/18 | Chicago | 0/0 | 0/0 | 0/0 | 0/0 | 0/0 | 0/0 | 0/1 | 0/0 | 0/0 | 0/0 | 0/0 | 0/1 |
| 09/25 | at Tampa Bay | 0/0 | 0/0 | 0/0 | 0/0 | 0/0 | 0/0 | 1/1 | 0/0 | 0/0 | 0/0 | 0/0 | 1/1 |
| 10/02 | New England | 1/1 | 0/0 | 0/0 | 0/0 | 0/0 | 1/1 | 0/0 | 0/0 | 0/0 | 0/0 | 0/0 | 0/0 |
| 10/09 | N.Y. Giants | 0/1 | 0/0 | 0/0 | 0/0 | 0/0 | 0/1 | 0/0 | 0/0 | 0/0 | 0/0 | 0/1 | 0/1 |
| 10/16 | N.Y. Jets | 1/1 | 0/1 | 0/1 | 0/0 | 0/1 | 1/4 | 0/0 | 0/0 | 0/0 | 0/0 | 0/0 | 0/0 |
| 10/23 | at Washington | 0/1 | 0/0 | 0/0 | 0/0 | 0/0 | 0/1 | 0/0 | 0/0 | 0/0 | 0/0 | 0/0 | 0/0 |
| 10/30 | at Buffalo | 0/1 | 0/0 | 0/1 | 0/0 | 0/0 | 0/2 | 0/0 | 0/0 | 0/0 | 0/0 | 0/0 | 0/0 |
| 11/06 | at Detroit | | | | | | | | | | | | |
| 11/13 | Dallas | | | | | | | | | | | | |
| 11/17 | Tennessee | | | | | | | | | | | | |
| 11/27 | at Philadelphia | | | | | | | | | | | | |
| 12/04 | at Chicago | | | | | | | | | | | | |
| 12/19 | L.A. Rams | | | | | | | | | | | | |
| 12/25 | at Miami | | | | | | | | | | | | |
| 01/01 | Minnesota | | | | | | | | | | | | |
| 01/08 | Detroit | | | | | | | | | | | | |
| | TOTALS | 2/7 | 0/1 | 0 / 2 | 0 / 0 | 0/1 | 2/11 | 2/3 | 0 / 0 | 0/0 | 0 / 0 | 0/1 | 2/4 |
| | | 28.6% | 0.0% | 0.0% | 0.0% | 0.0% | 18.2% | 66.7% | 0.0% | 0.0% | 0.0% | 0.0% | 50.0% |

| | | INSIDE THE 20 | |
|-------|-----------------|--|--|
| DATE | OPPONENT | OFFENSE | DEFENSE |
| 09/11 | at Minnesota | Downs TD - Run Downs | TD - Pass FG - 28 yards FG - 29 yards |
| 09/18 | Chicago | FG - 40 yards TD - Run TD - Pass TD - Pass FG - 28 yards | TD - Run Downs |
| 09/25 | at Tampa Bay | TD - Pass TD - Pass Fumble | TD - Pass |
| 10/02 | New England | TD - Run TD - Pass TD - Pass FG - 31 yards | FG - 37 yards TD - Run |
| 10/09 | N.Y. Giants | TD - Pass TD - Pass Downs | TD - Run FG - 37 yards TD - Run TD - Run |
| 10/16 | N.Y. Jets | FG - 29 yards | FG - 32 yards FG - 23 yards |
| 10/23 | at Washington | TD - Pass | FG - 22 yards TD - Pass FG - 31 yards FG - 19 yards |
| 10/30 | at Buffalo | TD - Pass FG - 38 yards | TD - Pass TD - Run FG - 38 yards Interception |
| 11/06 | at Detroit | | |
| 11/13 | Dallas | | |
| 11/17 | Tennessee | | |
| 11/27 | at Philadelphia | | |
| 12/04 | at Chicago | | |
| 12/19 | L.A. Rams | | |
| 12/25 | at Miami | | |
| 01/01 | Minnesota | | |
| 01/08 | Detroit | | |

| | OFFENSE | DEFENSE |
|---------------------|---------|---------|
| Inside the 20 | 22 | 22 |
| Scores | 18 | 20 |
| Touchdowns | 13 | 10 |
| Field Goals | 5 | 10 |
| Total Points in 20 | 106 | 99 |
| Fumbles | 1 | 0 |
| Interceptions | 0 | 1 |
| Missed Field Goals | 0 | 0 |
| Lost on Downs | 3 | 1 |
| End of Half/Game | 0 | 0 |
| TDs Outside | 3 | 6 |
| Red-Zone Percentage | 59.1 | 45.5 |

GOAL-TO-GO SITUATIONS

| DATE | OPPONENT | OFFENSE | DEFENSE |
|-------|-----------------|---------------------|--|
| 09/11 | at Minnesota | Lost on Downs | Field Goal - 29 yards |
| 09/18 | Chicago | NONE | Lost on Downs |
| 09/25 | at Tampa Bay | TD - Pass Fumble | TD - Pass |
| 10/02 | New England | NONE | TD - Run |
| 10/09 | N.Y. Giants | TD - Pass | TD - Run TD - Run TD - Run |
| 10/16 | N.Y. Jets | NONE | Field Goal - 23 yards |
| 10/23 | at Washington | TD - Pass | Field Goal - 22 yards Field Goal - 19 yards |
| 10/30 | at Buffalo | NONE | TD - Pass Interception |
| 11/06 | at Detroit | | |
| 1/13 | Dallas | | |
| 11/17 | Tennessee | | |
| 11/27 | at Philadelphia | | |
| 12/04 | at Chicago | | |
| 2/19 | L.A. Rams | | |
| 2/25 | at Miami | | |
| 01/01 | Minnesota | | |
| 01/08 | Detroit | | |

| | OFFENSE | DEFENSE |
|--------------------------|---------|---------|
| Goal-To-Go Situations | 5 | 12 |
| Scores | 3 | 10 |
| Touchdowns | 3 | 6 |
| Field Goals | 0 | 4 |
| Total Points | 21 | 53 |
| Fumbles | 1 | 0 |
| Interceptions | 0 | 1 |
| Missed Field Goals | 0 | 0 |
| Missed Field Goals (G2G) | 0 | 0 |
| Lost on Downs | 1 | 1 |
| End of Half/Game | 0 | 0 |
| Goal-to-Go Percentage | 60.0 | 50.0 |

BIG PLAYS OF 20+ YARDS

| COLL MED | JOLAN SLASON - | DIU P | LAYS OF 20+ YARDS | | | | | | | | | | |
|----------|-----------------|-------|--|-----|-----------|--------------------------|---------|-----|---|------------|------|---------------------------|-------|
| DATE | OPPONENT | QTR | PACKERS PLAYER | RUN | PASS | DOWN | RESULT | QTR | OPP. PLAYER | RUN | PASS | DOWN | RESUL |
| 9/11 | at Minnesota | 2 | Aaron Rodgers -> Robert Tonyan | | 23 | 1-10-GB 20 | Downs | 1 | Kirk Cousins -> Justin Jefferson | | 20 | 3-5-MIN 39 | TD |
| | | 2 | Aaron Rodgers -> Aaron Jones | | 22 | 2-7-GB 46 | Downs | 1 | Kirk Cousins -> Justin Jefferson | | 22 | 2-5-GB 36 | TD |
| | | 3 | Aaron Jones run | 29 | | 2-6-GB 29 | TD | 2 | Kirk Cousins -> Justin Jefferson | | 64 | 1-10-MIN 23 | FG |
| | | 4 | Aaron Rodgers -> Romeo Doubs | | 23 | 2-19-GB 22 | Punt | 2 | Kirk Cousins -> Justin Jefferson | | 36t | 1-10-GB 36 | TD |
| | | 4 | Jordan Love -> Christian Watson | | 25 | 2-10-GB 48 | Game | 4 | Kirk Cousins -> Adam Thielen | | 22 | 1-10-MIN 16 | FG |
| | | | | | | | | 4 | Kirk Cousins -> Justin Jefferson | | 21 | 3-7-MIN 41 | FG |
| 9/18 | Chicago | 1 | Aaron Rodgers -> Sammy Watkins | | 24 | 1-10-CHI 38 | TD | 1 | Justin Fields -> Equanimeous St. Brown | | 30 | 2-10-CHI 45 | TD |
| | | 2 | Aaron Rodgers -> Romeo Doubs | | 20 | 2-28-CHI 42 | TD | 4 | David Montgomery run | 28 | | 2-20-CHI 25 | Dowr |
| | | 2 | Aaron Rodgers -> Randall Cobb | | 20 | 2-7-CHI 34 | TD | 4 | Khalil Herbert run | 27 | | 1-10-GB 47 | Dowr |
| | | 3 | Aaron Jones run | 36 | | 1-10-GB 26 | FUM | | | | | | |
| | | 4 | Aaron Rodgers -> Sammy Watkins | | 55 | 2-11-GB 12 | FG | | | | | | |
| 9/25 | at Tampa Bay | 1 | Aaron Rodgers -> Romeo Doubs | | 21 | 2-2-GB 46 | TD | 1 | Tom Brady -> Breshad Perriman | | 24 | 1-10-TB 25 | FG |
| | | 2 | Aaron Rodgers -> Tyler Davis | | 23 | 3-1-TB 29 | TD | 4 | Tom Brady -> Jaelon Darden | | 25 | 1-10-TB 25 | Pun |
| | | 2 | Aaron Rodgers -> Randall Cobb | | 40 | 1-10-GB 38 | FUM | | | | | | |
| | | 4 | Aaron Rodgers -> Allen Lazard | | 26 | 2-4-GB 32 | Punt | | | | | | |
| 0/02 | New England | 1 | Aaron Rodgers -> Allen Lazard | | 24 | 1-10-GB 25 | FUM | 1 | Brian Hoyer -> Nelson Agholor | | 27 | 2-4-GB 46 | FG |
| | | 1 | Aaron Jones run | 20 | - | 2-5-6B 25 | Punt | 3 | Bailey Zappe -> DeVante Parker | | 251 | 1-15-GB 25 | TD |
| | | 3 | Aaron Rodgers -> Allen Lazard | | 32 | 3-10-GB 19 | TD | 4 | Bailey Zappe -> Nelson Agholor | | 21 | 2-8-GB 30 | тр |
| | | 3 | Aaron Rodgers -> Robert Tonyan | | 20t | 2-19-NE 20 | TD | | | | | | |
| | | 4 | Aaron Rodgers -> Randall Cobb | | 24 | 3-6-GB 29 | TD | | | | | | |
| | | 5 | Aaron Rodgers -> Allen Lazard | | 22 | 2-7-GB 13 | FG | | | | | | |
| 0/09 | N.Y. Giants | 1 | Aaron Rodgers -> Randall Cobb | | 35 | 3-8-GB 26 | FG | 1 | Daniel Jones -> Darius Slayton | | 26 | 1-10-NYG 24 | FG |
| 0,03 | N.I. Gidino | 1 | Aaron Rodgers -> Romeo Doubs | | 22 | 2-6-GB 44 | TD | 2 | Saquon Barkley run | 40 | 20 | 2-7-NYG 22 | TD |
| | | 2 | Aaron Rodgers -> Randall Cobb | | 20 | 1-10-NYG 49 | FG | 4 | Daniel Jones -> Saguon Barkley | 40 | 41 | 2-10-NYG 40 | TD |
| 0/16 | N.Y. Jets | | - | | 35 | 3-7-GB 30 | Miss FG | | | | 41 | 1-10-NYJ 39 | тр |
| U/16 | N.Y. Jets | 1 | Aaron Rodgers -> Allen Lazard Aaron Rodgers -> Allen Lazard | | 30 25t | 3-7-GB 30 1-10-NYJ 25 | MISS FG | 3 | Zach Wilson -> Corey Davis Braxton Berrios run | 20t | 41 | 1-10-NYJ 39 1-10-GB 20 | ТО |
| | | 3 | Aaron Roogers -> Allen Lazard | | 251 | 1-10-NYJ 25 | ID | 4 | Braxton Berrios run Breece Hall run | 201 34t | | 1-10-GB 20 1-10-GB 34 | ТО |
| | | | | | | | | 4 | Michael Carter run | 34t 25 | | 1-10-GB 34 | FG |
| | | | | | | | | | | - | | | - |
| 0/23 | at Washington | 4 | Aaron Rodgers -> Aaron Jones | | 21t | 1-10-WAS 21 | TD | 2 | Antonio Gibson run | 20 | | 2-10-WAS 30 | TD |
| | | 4 | Aaron Rodgers -> Sammy Watkins | | 28 | 1-10-GB 18 | Game | 2 | Brian Robinson Jr. run | 24 | | 1-10-GB 35 | TD |
| | | | | | | | | 3 | Taylor Heinicke -> Terry McLaurin | | 37t | 1-10-GB 37 | TD |
| | | | | | | | | 4 | Taylor Heinicke -> Curtis Samuel | | 26 | 3-8-WAS 39 | FG |
| 0/30 | at Buffalo | 3 | Aaron Jones run | 32 | | 1-5-GB 13 | FG | 1 | Devin Singletary run | 30 | | 1-10-GB 47 | TD |
| | | 3 | AJ Dillon run | 27 | | 2-10-BUF 44 | FG | 1 | Josh Allen run | 20 | | 3-14-GB 21 | TD |
| | | 4 | Aaron Rodgers -> Romeo Doubs | | 26 | 1-10-GB 26 | TD | 2 | Josh Allen -> Stefon Diggs | | 26t | 2-1-GB 26 | TD |
| | | 4 | Aaron Rodgers -> Samori Toure | | 37t | 2-10-BUF 37 | TD | 2 | Josh Allen -> Stefon Diggs | | 53 | 1-10-BUF 20 | FG |
| | | 4 | Aaron Rodgers -> Amari Rodgers | | 22 | 3-5-GB 41 | Miss FG | 3 | Josh Allen -> Gabe Davis | | 29 | 2-10-BUF 35 | FG |
| | | | | | | | | 4 | Josh Allen -> James Cook | | 41 | 2-14-GB 48 | INT |
| 1/06 | at Detroit | | - | | | | | | - | | | | |
| 1/13 | Dallas | | | | | | | | - | | | | |
| 1/17 | Tennessee | | - | | | | | | | | | | |
| 1/27 | at Philadelphia | | | | | | | | - | | | | |
| 2/04 | at Chicago | | | | | | | | | | | | |
| | | | | | | | | | | | | | |
| 2/19 | L.A. Rams | | | | | | | | | | | | |
| 2/25 | at Miami | | - | | | | | | - | | | | |
| 1/01 | Minnesota | | - | | | | | | | | | | |
| 1/08 | Detroit | | | | | | | | | | | | |

BIG PLAYS: RUSH 10+, RECEPTIONS 20+, RETURNS 30+

| | | RUSI | | | | RECEPTION | | _ | | RETURNS | | |
|-----------------------|------|------------------|-----|--------------|------|------------------|-----|---------|------|--------------------------|-----|------------|
| DATE OPPONENT | GAIN | PLAYER | QTR | RESULT | GAIN | PLAYER | QTR | RESULT | GAIN | PLAYER | QTR | RESULT |
| 09/11 at Minnesota | 10 | Aaron Jones | 1 | Punt | 23 | Robert Tonyan | 2' | Downs | | | | |
| | 14 | AJ Dillon | 3 | Fumble | 22 | Aaron Jones | 2' | Downs | | | | |
| | 29 | Aaron Jones | 3' | TD | 23 | Romeo Doubs | 4 | Punt | 1 | | 1 | |
| | 11 | AJ Dillon | 3' | TD | 25 | Christian Watson | 4 | Game | | | | |
| | 11 | Romeo Doubs | 3 | TD | | | | | | | | |
| 09/18 Chicago | 15t | Aaron Jones | 2 | TD | 24 | Sammy Watkins | 1 | TD | | | 1 | |
| | 14 | Aaron Jones | 2 | TD | 20 | Romeo Doubs | 2 | TD | | | | |
| | 36 | Aaron Jones | 3' | Fumble | 20 | Randall Cobb | 2 | TD | | | | |
| | 11 | AJ Dillon | 3' | Fumble | 55 | Sammy Watkins | 4 | FG | | | | |
| | 18 | Aaron Jones | 4 | FG | | | | | | | | |
|)9/25 at Tampa Bay | 10 | Aaron Jones | 1 | TD | 21 | Romeo Doubs | 1 | TD | | | - | |
| 15/25 at rampa bay | | Aaron oonco | · | 10 | 23 | Tyler Davis | 2 | TD | | | | |
| | | | | | 40 | Randall Cobb | 2 | Fumble | | | | |
| | | | | | 26 | Allen Lazard | 4 | Punt | | | | |
| | 20 | | 1 | Punt | 20 | | 1 | Fumble | 34 | | 2 | Half |
| 10/02 New England | 10 | Aaron Jones | 1 | TD | | Allen Lazard | 3' | TD | 34 | Amari Rodgers (KR) | 2 | пан |
| | | Aaron Jones | 2 | TD | 32 | Allen Lazard | 3 | TD | | | | |
| | 10 | Aaron Jones | | | 20t | Robert Tonyan | | | | | | |
| | 15t | Christian Watson | 2' | TD | 24 | Randall Cobb | 4 | TD | | | | |
| | 12 | Aaron Jones | 3' | TD | 22 | Allen Lazard | 5 | FG | | | | |
| | 17 | Aaron Jones | 3' | TD | | | | | | | | |
| | 13 | AJ Dillon | 4 | TD | | | | | | | | |
| 10/09 N.Y. Giants | 11 | Aaron Jones | 2 | FG | 35 | Randall Cobb | 1 | FG | | | | |
| | 11 | AJ Dillon | 3 | Punt | 22 | Romeo Doubs | 1 | TD | | | | |
| | | | | | 20 | Randall Cobb | 2 | FG | | | | |
| 10/16 N.Y. Jets | 19 | AJ Dillon | 3 | Blocked Punt | 35 | Allen Lazard | 1 | Miss FG | 32 | Keisean Nixon (KR) | 3 | Blocked Pu |
| | | | | | 25t | Allen Lazard | 3 | TD | | | 1 | |
| 10/23 at Washington | | | | | 21t | Aaron Jones | 4 | TD | 63t | De'Vondre Campbell (INT) | 2 | INT |
| | | | | | 28 | Sammy Watkins | 4 | Game | | | | |
| 10/30 at Buffalo | 13 | Aaron Jones | 2 | TD | 26 | Romeo Doubs | 4' | TD | | | - | |
| | 11 | Aaron Jones | 2 | Punt | 37t | Samori Toure | 4' | TD | | | | |
| | 32 | Aaron Jones | 3' | FG | 22 | Amari Rodgers | 4 | Miss FG | | | | |
| | 11 | Aaron Jones | 3' | FG | | , indian nougoro | | | | | | |
| | 27 | AJ Dillon | 3' | FG | | | | | | | | |
| | 11 | Aaron Rodgers | 4 | TD | | | | | | | | |
| 11/06 at Detroit | | | | | | | | | | | | |
| 11/13 Dallas | | | | | | | | | | | | |
| | | | - | | | | | | | - | | |
| 11/17 Tennessee | | | | | | | - | | | | - | |
| 11/27 at Philadelphia | | | | | | | | | | | | |
| 12/04 at Chicago | | | | | | | | | | | | |
| 12/19 L.A. Rams | | | | | | | | | | | | |
| 12/25 at Miami | | | | | | | | | | | | |
| 01/01 Minnesota | | | | | | | | | | | | |
| 01/08 Detroit | | | | | | | | | | | | |

- result within the same drive

BIG-YARDAGE GAMES

| | | 2022 REGULAR SEASON BIG-YAF | | | | | |
|-------|-----------------|-----------------------------|------|------|------|----|----|
| | | 100-YARD PASS RECEN | /ERS | | | | |
| DATE | OPPONENT | PLAYER | REC. | YDS. | AVG. | LG | TD |
| 10/2 | vs. New England | Allen Lazard | 6 | 116 | 19.3 | 32 | 0 |
| | | | | | | | |
| | | 100-YARD RUSHER | S | | | | |
| DATE | OPPONENT | PLAYER | ATT. | YDS. | AVG. | LG | TD |
| 9/18 | vs. Chicago | Aaron Jones | 15 | 132 | 8.8 | 36 | 1 |
| 10/2 | vs. New England | Aaron Jones | 16 | 110 | 6.9 | 20 | 0 |
| 10/30 | at Buffalo | Aaron Jones | 20 | 143 | 7.2 | 32 | 0 |

| | | 2022 OPPONENTS BIG-YARDAG | E GAMES | | | | | |
|-------|------------------|---------------------------|---------|------|------|----|----|--|
| | | 100-YARD PASS RECEIVE | RS | | | | | |
| DATE | OPPONENT | PLAYER | REC. | YDS. | AVG. | LG | TD | |
| 9/11 | at Minnesota | Justin Jefferson | 9 | 184 | 20.4 | 64 | 2 | |
| 10/30 | at Buffalo | Stefon Diggs | 6 | 108 | 18.0 | 53 | 1 | |
| | 100-YARD RUSHERS | | | | | | | |
| DATE | OPPONENT | PLAYER | ATT. | YDS. | AVG. | LG | TD | |

| DATE | OPPONENT | PLAYER | ATT. | YDS. | AVG. | LG | TD | |
|-------|---------------|------------------|------|------|------|-----|----|--|
| 9/18 | vs. Chicago | David Montgomery | 15 | 122 | 8.1 | 28 | 0 | |
| 10/16 | vs. N.Y. Jets | Breece Hall | 20 | 116 | 5.8 | 34t | 1 | |

COMPLETIONS BY DISTANCE

| | 2022 REGULAR SEASON | | | | | | | | |
|-------|---------------------|-------------|------|---------|--------|--------|-------|-------|-----|
| DATE | OPPONENT | QUARTERBACK | LOSS | 0-9 | 10-19 | 20-29 | 30-39 | 40-49 | 50+ |
| 09/11 | at Minnesota | Love | | | 3 | 1 | | | |
| 09/11 | at minnesota | Rodgers | | 17 | 2 | 3 | | | |
| 09/18 | Chicago | Rodgers | 1 | 11 (2) | 3 | 3 | | | 1 |
| 09/25 | at Tampa Bay | Rodgers | 2 | 19 (2) | 2 | 3 | | 1 | |
| 10/02 | New England | Rodgers | | 10 | 6 (1) | 4 (1) | 1 | | |
| 10/09 | N.Y. Giants | Rodgers | 3 | 15 (2) | 4 | 2 | 1 | | |
| 10/16 | N.Y. Jets | Rodgers | | 18 | 6 | | 1 | 1 (1) | |
| 10/16 | N.T. Jets | Love | | 2 | | | | | |
| 10/23 | at Washington | Rodgers | 3 | 12 (1) | 6 | 2 (1) | | | |
| 10/30 | at Buffalo | Rodgers | | 12 | 4 (1) | 2 | 1 (1) | | |
| 11/06 | at Detroit | | | | | | | | |
| 11/13 | Dallas | | | | | | | | |
| 11/17 | Tennessee | | | | | | | | |
| 11/27 | at Philadelphia | | | | | | | | |
| 12/04 | at Chicago | | | | | | | | |
| 12/19 | L.A. Rams | | | | | | | | |
| 12/25 | at Miami | | | | | | | | |
| 01/01 | Minnesota | | | | | | | | |
| 01/08 | Detroit | | | | | | | | |
| ы | AYER TOTALS | Love | | 2 | 3 | 1 | | | |
| | ATEN TUTALS | Rodgers | 9 | 114 (7) | 33 (2) | 19 (2) | 4 (1) | 2 (1) | 1 |
| | | TEAM TOTALS | 9 | 116 (7) | 36 (2) | 20 (2) | 4 (1) | 2 (1) | 1 |

WEEKLY INDIVIDUAL STATISTICAL LEADERS

| | | | | 2022 REGU | LAR | SEASON GI | REE | N BAY PACI | (ERS W | EEK-BY-WE | EK I | EADERS (THROU | GH \ | VEEK 8) | | | | | |
|----------------------|----------------------|--|-----|-------------|-----|-----------------------|-----|------------|--------|--|------|-----------------------|------|--|-----|---------------------------------------|----|-------------------------|----------|
| | | SCORING | 1 | PASSING YAR | DS | CARRIE | S | RUSHING | YARDS | RECEPTION | NS | RECEIVING YAF | IDS | TACKLES | | SOLO TACKLES | | SACKS | 6 |
| DATE | OPPONENT | PLAYER | NO. | PLAYER | | | | PLAYER | NO. | PLAYER | NO. | PLAYER | NO. | PLAYER | NO. | PLAYER N | 0. | PLAYER | NO |
| 09/11 | at Vikings | A. Dillon | 6 | A. Rodgers | 195 | A. Dillon | 10 | A. Jones | 49 | A. Dillon | 5 | A. Dillon | 46 | D. Campbell | 11 | Q. Walker | 7 | R. Gary | 1.0 |
| 09/18 | Bears | A. Jones | 12 | A. Rodgers | 234 | A. Dillon | | A. Jones | | C. Watson R. Cobb A. Jones S. Watkins | | S. Watkins | 93 | P. Smith | 7 | | | P. Smith | 2.0 |
| 09/25 | at Buccaneers | A. Lazard R. Doubs | 6 | A. Rodgers | | A. Dillon A. Jones | 12 | A. Jones | 36 | R. Doubs | 8 | R. Doubs | 73 | D. Campbell | | D. Campbell R. Douglas | 8 | K. Clark | 2.0 |
| 10/02 | Patriots | M. Crosby | 9 | A. Rodgers | 251 | A. Dillon | 17 | A. Jones | 110 | A. Lazard | 6 | A. Lazard | 116 | J. Reed | | D. Campbell R. Ford | 6 | R. Gary | 2.0 |
| 10/09 | Giants | M. Crosby | 8 | A. Rodgers | 222 | A. Jones | 13 | A. Jones | 63 | R. Cobb | 7 | R. Cobb | 99 | Q. Walker | | Q. Walker E. Stokes D. Campbell | 5 | P. Smith | 1.0 |
| 10/16 | Jets | A. Lazard | 6 | A. Rodgers | 246 | A. Dillon | 10 | A. Dillon | 41 | R. Tonyan | 10 | R. Tonyan | 90 | D. Campbell | | A. Amos R. Gary | | R. Gary K. Enagbar | 1.0 e |
| 10/23 | at Commanders | A. Jones | 12 | A. Rodgers | 194 | A. Jones | 8 | A. Jones | 23 | A. Jones | 9 | A. Lazard | 55 | Q. Walker | 13 | D. Campbell | 7 | K. Enagbar | e 1.0 |
| 10/30 | at Bills | R. Doubs S. Toure | 6 | A. Rodgers | 203 | A. Jones | 20 | A. Jones | 143 | R. Tonyan | 5 | R. Doubs | 62 | R. Douglas A. Amos P. Smith Q. Walker | 5 | R. Douglas | | R. Douglas E. Wilson | 1.0 |
| 11/06 | at Lions | | | | | | | | | | | | | | | | | | |
| 11/13 | Cowboys | | | | | | | | | | | | | | | | | | |
| 11/17 | Titans | | | | | | | | | | | | | | | | | | |
| 11/27 | at Eagles | | | | | | | | | | | | | | | | Т | | |
| 12/04 | at Bears | | | | | | | | | | | | | | | | | | |
| 12/19 | Rams | | | | | | | | | | | | | | | | Т | | |
| 12/25 | at Dolphins | | | | | | | | | | | | | | | | | | |
| 01/01 | Vikings | | | | | | | | | | | | | | | | | | |
| 01/08 | Lions | | | | | | | | | | | | | | | | | | |
| MOST TII (INCLUD) | MES LED ING TIES) | A. JONES A. LAZARD R. DOUBS M. CROSBY | 2 | A. RODGERS | 8 | A. DILLON | 5 | A. JONES | | R. TONYAN R. COBB A. JONES | 2 | R. DOUBS A. LAZARD | 2 | D. CAMPBELL Q. WALKER | 3 | D. CAMPBELL | 4 | R. GARY | 3 |

| | | | | | | | | OPPONE | ENT | S | | | | | | | |
|-------|---------------|---|----|-------------|------|--------------------|-----|--------------------|-----|----------------------------------|-----|------------------|-----------------------------------|------------------------------|-----|--|-----|
| | | SCORING | 3 | PASSING Y | ARDS | | | RUSHING YARD | DS | RECEPTIONS | | RECEIVING YARDS | TACKLES | SOLO TACKI | .ES | SACKS | |
| DATE | OPPONENT | - entrent | | PLAYER | NO. | PLAYER | NO. | PLAYER N | 10. | PLAYER I | NO. | PLAYER NO. | | | NO. | PLAYER | NO. |
| 09/11 | at Vikings | J. Jefferson | 12 | K. Cousins | 277 | D. Cook | 20 | D. Cook | 90 | J. Jefferson | 9 | J. Jefferson 184 | J. Hicks 1 | 4 J. Hicks | | J. Hicks D. Hunter Z. Smith D. Wonnum | 1.0 |
| 09/18 | Bears | J. Fields | 6 | J. Fields | 70 | D. Montgomery | 15 | D. 1 Montgomery | | D. Montgomery E. St. Brown | 2 | E. St. Brown 39 | N. Morrow 1 R. Smith | 1 N. Morrow J. Brisker | 7 | T. Gipson | 2.0 |
| 09/25 | | R. Gage Jr. R. Succop | 6 | T. Brady | 271 | L. Fournette | 12 | L. Fournette | 35 | R. Gage Jr. | 12 | R. Gage Jr. 87 | M. Edwards 1 | 3 M. Edwards | 9 | L. Hall | 1.0 |
| 10/02 | Patriots | D. Harris D. Parker J. Jones N. Folk | 6 | B. Zappe | 99 | D. Harris | 18 | D. Harris | 86 | R. Stevenson | 4 | N. Agholor 46 | J. Bentley 1 | D A. Phillips D. McCourty | 6 | M. Judon | 1.0 |
| 10/09 | Giants | G. Gano | 9 | D. Jones | 217 | S. Barkley | 13 | S. Barkley | 70 | D. Slayton | 6 | D. Slayton 79 | J. Love A. Jackson J. Smith | J. Love | | D. Lawrence II O. Ximines | 1.0 |
| 10/16 | Jets | G. Zuerlein | 9 | Z. Wilson | 110 | B. Hall | 20 | B. Hall 1 | | C. Davis C. Uzomah B. Hall | 2 | C. Davis 52 | Q. Williams 1 | 4 Q. Williams | 8 | Q. Williams | 2.0 |
| 10/23 | at Commanders | J. Slye | 11 | T. Heinicke | | B. Robinson Jr. | 20 | B. Robinson Jr. | | T. McLaurin C. Samuel | 5 | T. McLaurin 73 | C. Holcomb | C. Holcomb K. Curl | 5 | | |
| 10/30 | at Bills | T. Bass | 9 | J. Allen | 218 | D. Singletary | 14 | D. Singletary | 67 | S. Diggs | 6 | S. Diggs 108 | T. Edmunds ¹ | ⁶ T. Edmunds | | G. Rousseau T. Settle | 1.0 |
| 11/06 | at Lions | | | | | | _ | | | ' | | | | | | | |
| 11/13 | Cowboys | | | | | - | | | | | | | | | | | |
| 11/17 | Titans | | | | | | | | | | | | | | | | |
| 11/27 | at Eagles | | | | | | | | | | | | | | | | |
| 12/04 | at Bears | | | | | | | | | | | | | | | | |
| 12/19 | Rams | | | | | | | | | | | | | | | | |
| 12/25 | at Dolphins | | | | | | | | | | | | | | | | |
| 01/01 | Vikings | | | | | | | | | | | | | | | | |
| 01/08 | Lions | | | | | | | | | | | | | | | | |

TURNOVER CHART

| DATE | | 2022 REGULAR SEASON - DEFENSIVE TAKEAWAYS | | | | |
|-------|-----------------|---|--------|--------------|----------------|--------------|
| | OPPONENT | TAKEAWAY | QTR. | SCORE | YD-LINE | RESULT |
| 09/11 | at Minnesota | None | | | | |
| 09/18 | Chicago | J. Alexander INT (J. Fields) | 4 | 27-10 | CHI-39 | EOG |
|)9/25 | at Tampa Bay | D. Savage FR (Q. Walker FF) J. Reed FR (K. Nixon FF) | 2 3 | 14-3 14-3 | GB-25 GB-49 | Punt Punt |
| 10/02 | New England | R. Gary FR (R. Gary FF) | 2 | 7-3 | GB-31 | INT |
| 10/09 | N.Y. Giants | None | | | | |
| 10/16 | N.Y. Jets | None | | | | |
| 10/23 | at Washington | D. Campbell INT (T. Heinicke) | 2 | 14-3 | GB-37 | TD |
| 10/30 | at Buffalo | J. Alexander INT (J. Allen) | 4 | 10-27 | GB-47 | INT |
| | | J. Alexander INT (J. Allen) | 4 | 10-27 | GB-3 | TD |
| 11/06 | at Detroit | | | | | |
| 11/13 | Dallas | | | | | |
| 11/17 | Tennessee | | | | | |
| 11/27 | at Philadelphia | | | | | |
| 12/04 | at Chicago | | | | | |
| 12/19 | L.A. Rams | | | | | |
| 12/25 | at Miami | | | | | |
| 01/01 | Minnesota | | | | | |
| 01/08 | Detroit | | | | | |

| | | 2022 REGULAR SEASON - OFFENSIVE GIVEAWAYS | | | | |
|-------|-----------------|--|--------|--------------|-----------------|--------------|
| DATE | OPPONENT | TAKEAWAY | QTR. | SCORE | YD-LINE | RESULT |
| 09/11 | at Minnesota | A. Rodgers INT (H. Smith) A. Rodgers fumble (J. Hicks FF; D. Tomlinson FR) | 2 3 | 0-17 0-17 | MIN-30 GB-33 | Punt FG |
| 09/18 | Chicago | A. Rodgers fumble (M. Pennel Jr. FR) | 3 | 24-7 | CHI-31 | FG |
| 09/25 | at Tampa Bay | A. Jones fumble (V. Vea FF; L. Ryan FR: touchback) A. Rodgers INT (L. Ryan) | 2 3 | 14-3 14-3 | TB-0 GB-47 | Fumble FG |
| 10/02 | New England | R. Doubs fumble (J. Jones FF; J. Jones FR) A. Rodgers INT (J. Jones) | 1 2 | 0-3 7-10 | GB-49 GB-40 | Punt TD |
| 10/09 | N.Y. Giants | None | | | | |
| 10/16 | N.Y. Jets | A. Rodgers fumble (L. Joyner FR) | 2 | 0-0 | GB-34 | FG |
| 10/23 | at Washington | None | | | | |
| 10/30 | at Buffalo | A. Rodgers INT (M. Milano) | 4 | 10-27 | GB-42 | INT |
| 11/06 | at Detroit | | | | | |
| 11/13 | Dallas | | | | | |
| 11/17 | Tennessee | | | | | |
| 11/27 | at Philadelphia | | | | | |
| 12/04 | at Chicago | | | | | |
| 12/19 | L.A. Rams | | | | | |
| 12/25 | at Miami | | | | | |
| 01/01 | Minnesota | | | | | |
| 01/08 | Detroit | | | | | |

| | 2022 REGULAR SEASON - SP | CIAL TEAMS/MISC GIVEAWAYS | | | |
|---------------------|----------------------------|---------------------------|-------|---------|--------|
| DATE OPPONENT | TAKEAWAY | QTR. | SCORE | YD-LINE | RESULT |
| 10/23 at Washington | n A. Rodgers; P. Butler FR | 1 | 7-0 | GB-17 | FG |

| | 2022 REGULAR SEAS | SON - TURNOVERS |
|-------------------|---------------------------------------|----------------------------|
| Offense: | 9 Giveaways 19 Points (1 TD, 4 FG) | Ratio |
| Defense: | 7 Takeaways 14 Points (2 TD, 0 FG) | -3 (7 takes, 10 gives) |
| Special Teams: | 1 Giveaway 3 Points (0 TD, 1 FG) | Points Off Turnovers Ratio |
| | 0 Takeaways 0 Points (0 TD, 0 FG) | -8 (14 scored, 22 allowed) |

TAKEAWAY/GIVEAWAY CHART

| | | | 1.84 | | | | |
|-------|-----------------|--------|------------------|------------|-------------------|------------|------------|
| | | GB +/- | GB | POINTS OFF | GB | POINTS OFF | POINTS OFF |
| DATE | OPPONENT | RATIO | TAKES | TAKES | GIVES | GIVES | TO RATIO |
| 09/11 | at Minnesota | -2 | 0 (0 FUM, 0 INT) | 0 | 2 (1 FUM, 1 INT) | 3 | -3 |
| 09/18 | Chicago | 0 | 1 (0 FUM, 1 INT) | 0 | 1 (1 FUM, 0 INT) | 3 | -3 |
| 09/25 | at Tampa Bay | 0 | 2 (2 FUM, 0 INT) | 0 | 2 (1 FUM, 1 INT) | 3 | -3 |
| 10/02 | New England | -1 | 1 (1 FUM, 0 INT) | 0 | 2 (1 FUM, 1 INT) | 7 | -7 |
| 10/09 | N.Y. Giants | 0 | 0 (0 FUM, 0 INT) | 0 | 0 (0 FUM, 0 INT) | 0 | 0 |
| 10/16 | N.Y. Jets | -1 | 0 (0 FUM, 0 INT) | 0 | 1 (1 FUM, 0 INT) | 3 | -3 |
| 10/23 | at Washington | 0 | 1 (0 FUM, 1 INT) | 7 | 1 (1 FUM, 0 INT) | 3 | +4 |
| 10/30 | at Buffalo | +1 | 2 (0 FUM, 2 INT) | 7 | 1 (0 FUM, 1 INT) | 0 | +7 |
| 11/06 | at Detroit | | | | | | |
| 11/13 | Dallas | | | | | | |
| 11/17 | Tennessee | | | | | | |
| 11/27 | at Philadelphia | | | | | | |
| 12/04 | at Chicago | | | | | | |
| 12/19 | L.A. Rams | | | | | | |
| 12/25 | at Miami | | | | | | |
| 01/01 | Minnesota | | | | | | |
| 01/08 | Detroit | | | | | | |
| | TOTALS | -3 | 7 (3 FUM, 4 INT) | 14 | 10 (6 FUM, 4 INT) | 22 | -8 |

INDIVIDUAL SINGLE-GAME HIGHS

| Touchdowns | 2 | DUAL SINGLE-GAME HIGHS Aaron Jones | at Commanders | 10/23 | 2 | Justin Jefferson | at Vikings | 09/ |
|---------------------------|----------------|--|-------------------------|----------------|----------|--------------------------|-----------------------------|-----|
| | | Aaron Jones | vs. Bears | 09/18 | | | | |
| Passes Attempted | 41 | Aaron Rodgers | vs. Jets | 10/16 | 42 | Tom Brady | at Buccaneers | 09/ |
| Passes Completed | 27 | Aaron Rodgers | at Buccaneers | 09/25 | 31 | Tom Brady | at Buccaneers | 09/ |
| ompletion Percentage | 77.1 | Aaron Rodgers | at Buccaneers | 09/25 | 77.7 | Daniel Jones | vs. Giants | 10/ |
| assing Yards | 255 | Aaron Rodgers | at Buccaneers | 09/25 | 277 | Kirk Cousins | at Vikings | 09 |
| ards Per Attempt | 13.0 | Jordan Love | at Vikings | 09/11 | 8.7 | Josh Allen | at Bills | 10 |
| • | | | | | | Kirk Cousins | at Vikings | 09 |
| ouchdown Passes | 2 | Aaron Rodgers | at Bills | 10/30 | 2 | Josh Allen | at Bills | 10 |
| | | Aaron Rodgers | at Commanders | 10/23 | | Taylor Heinicke | at Commanders | 10 |
| | | Aaron Rodgers | vs. Giants | 10/09 | | Kirk Cousins | at Vikings | 09 |
| | | Aaron Rodgers | vs. Patriots | 10/02 | | | | |
| | | Aaron Rodgers | at Buccaneers | 09/25 | | | | |
| | | Aaron Rodgers | vs. Bears | 09/18 | | | | |
| Pass Receptions | 10 | Robert Tonyan | vs. Jets | 10/16 | 12 | Russell Gage Jr. | at Buccaneers | 09 |
| Receiving Yards | 116 | Allen Lazard | vs. Patriots | 10/02 | 184 | Justin Jefferson | at Vikings | 09 |
| ouchdown Receptions | 2 | Aaron Jones | at Commanders | 10/02 | 2 | Justin Jefferson | at Vikings | 09 |
| Rushing Yards | 143 | Aaron Jones | at Bills | 10/20 | 122 | David Montgomery | vs. Bears | 09 |
| | 20 | | at Bills | 10/30 | 20 | David Wongomery | at Commanders | 10 |
| lushing Attempts | 20 | Aaron Jones | at Bills | 10/30 | 20 | Brian Robinson Jr. | | |
| | | | | | | Breece Hall | vs. Jets | 10 |
| | | | | | | Dalvin Cook | at Vikings | 09 |
| Rushing Average | 8.8 | Aaron Jones | vs. Bears | 09/18 | 8.1 | David Montgomery | vs. Bears | 09 |
| lushing Touchdowns | 1 | Christian Watson | vs. Patriots | 10/02 | 1 | Isaiah McKenzie | at Bills | 10 |
| | | Aaron Jones | vs. Bears | 09/18 | | Braxton Berrios | vs. Jets | 10 |
| | | AJ Dillon | at Vikings | 09/11 | | Breece Hall | vs. Jets | 10 |
| | | | | | | Saquon Barkley | vs. Giants | 10 |
| | | | | | | Daniel Bellinger | vs. Giants | 10 |
| | | | | | | Gary Brightwell | vs. Giants | 10 |
| | | | | | | Damien Harris | vs. Patriots | 10 |
| | | | | | | Justin Fields | vs. Bears | 09 |
| ards From Scrimmage | 170 | Aaron Jones | vs. Bears | 09/18 | 184 | Justin Jefferson | at Vikings | 09 |
| | 170 | | | | 184 | | | 09 |
| Combined Net Yards | | Aaron Jones | vs. Bears | 09/18 | | Justin Jefferson | at Vikings | |
| nterceptions Made | 1 | Jaire Alexander | at Bills | 10/30 | 1 | Matt Milano | at Bills | 10 |
| | | Rasul Douglas | at Bills | 10/30 | | Sauce Gardner | vs. Jets | 10 |
| | | De'Vondre Campbell | at Commanders | 10/23 | | Jack Jones | vs. Patriots | 10 |
| | | Jaire Alexander | vs. Bears | 09/18 | | Logan Ryan | at Buccaneers | 09 |
| | | | | | | Harrison Smith | at Vikings | 09 |
| nterceptions Thrown | 1 | Aaron Rodgers | at Bills | 10/30 | 2 | Josh Allen | at Bills | 10 |
| | | Aaron Rodgers | vs. Patriots | 10/02 | | | | |
| | | Aaron Rodgers | at Buccaneers | 09/25 | - | | | |
| | | Aaron Rodgers | at Vikings | 09/11 | | | | |
| NT Return Yards | 63 | De'Vondre Campbell | at Commanders | 10/23 | 40 | Jack Jones | vs. Patriots | 10 |
| Fackles | 14 | De'Vondre Campbell | at Buccaneers | 09/25 | 16 | Tremaine Edmunds | at Bills | 10 |
| | | | | | | | | |
| Sacks | 2.0 | Rashan Gary | vs. Patriots | 10/02 | 2.0 | Quinnen Williams | vs. Jets | 10 |
| | | Kenny Clark | at Buccaneers | 09/25 | | Trevis Gipson | vs. Bears | 09 |
| - | | Preston Smith | vs. Bears | 09/18 | _ | | | |
| Punts | 7 | Pat O'Donnell | at Buccaneers | 09/25 | 7 | Jake Bailey | vs. Patriots | 10 |
| Punts Inside the 20 | 5 | Pat O'Donnell | at Buccaneers | 09/25 | 3 | Tress Way | at Commanders | 10 |
| | | | | | | Ryan Wright | at Vikings | 09 |
| Punting Average | 61.0 | Pat O'Donnell | vs. Bears | 09/18 | 50.0 | Jamie Gillan | vs. Giants | 10 |
| Punt Returns | 5 | Amari Rodgers | vs. Jets | 10/16 | 3 | Braxton Berrios | vs. Jets | 10 |
| | | | | | | Jaelon Darden | at Buccaneers | 09 |
| Punt Return Yards | 22 | Amari Rodgers | vs. Jets | 10/16 | 49 | Marcus Jones | vs. Patriots | 10 |
| Cickoff Returns | 4 | Keisean Nixon | at Bills | 10/30 | 4 | Marcus Jones | vs. Patriots | 10 |
| | · · | | | , | <u> </u> | Trestan Ebner | vs. Bears | 09 |
| Kickoff Return Yards | 67 | Keisean Nixon | at Bills | 10/30 | 111 | Marcus Jones | vs. Patriots | 10 |
| Field Goals Attempted | 2 | Mason Crosby | at Bills | 10/30 | 4 | | at Commanders | 10 |
| וסום מטמוא אונכוווווופט | 4 | Mason Crosby | vs. Jets | 10/30 | 4 | Joey Slye | at communers | 10 |
| | | | | | | | | |
| | | Mason Crosby | vs. Giants | 10/09 | | | | |
| | | Mason Crosby | vs. Patriots | 10/02 | | | | |
| | | Mason Crosby | vs. Bears | 09/18 | | | | |
| Field Goals Made | 2 | Mason Crosby | vs. Giants | 10/09 | 3 | Joey Slye | at Commanders | 10 |
| | | Mason Crosby | vs. Patriots | 10/02 | | Greg Joseph | at Vikings | 09 |
| | | Mason Crosby | vs. Bears | 09/18 | | | | |
| | | | | | | | | |
| 2022 REGULAR SEASON GREEN | BAY PAC | KERS LONGEST PLAYS | | _ | _ | | | |
| Run From Scrimmage | 36 | Aaron Jones | vs. Bears | 09/18 | 40 | Saquon Barkley | vs. Giants | 10 |
| fouchdown Run | 15 | Christian Watson | vs. Patriots | 10/02 | 34 | Breece Hall | vs. Jets | 10 |
| | | Aaron Jones | vs. Bears | 09/18 | | 2.0000 man | +0.0010 | |
| Passing Long | 55 | | | | 64 | Kirk Cousins | at Vikings | 09 |
| Passing Long | | Aaron Rodgers | vs. Bears | 09/18 | | | | |
| ouchdown Pass Long | 37 | Aaron Rodgers | at Bills | 10/30 | 37 | Taylor Heinicke | at Commanders | 10 |
| Pass Reception | 55 | Sammy Watkins | vs. Bears | 09/18 | 64 | Justin Jefferson | at Vikings | 09 |
| ouchdown Reception | 37 | Samori Toure | at Bills | 10/30 | 37 | Terry McLaurin | at Commanders | 10 |
| nterception Return | 63 | De'Vondre Campbell | at Commanders | 10/23 | 40 | Jack Jones | vs. Patriots | 10 |
| ongest INT Return for TD | 63 | De'Vondre Campbell | at Commanders | 10/23 | 40 | Jack Jones | vs. Patriots | 10 |
| ongest Own Fumble Return | 11 | Samori Toure | at Commanders | 10/23 | | | | _ |
| ongest Opponent's Fumble | 2 | Darnell Savage | at Buccaneers | 09/25 | | | | _ |
| Return | | | | | | | | |
| Punt Return | 20 | Amari Rodgers | vs. Bears | 09/18 | 29 | Marcus Jones | vs. Patriots | 10 |
| | | | | | | | 10.1 401010 | |
| | 34 | | | | | | | |
| Kickoff Return | 34 | Amari Rodgers Pat O'Donnell | vs. Patriots | 10/02 | 68 | Tress Way | at Commandare | 10 |
| | 34 72 48 | Amari Rodgers Pat O'Donnell Mason Crosby | vs. Bears vs. Giants | 09/18 10/09 | 68 56 | Tress Way Greg Joseph | at Commanders at Vikings | 10 |

TEAM RECORD WHEN...

| | 2022 | | | 2022 | |
|------------------------------------|--------|-----------|------------------------------------|--------|-----------|
| | SEASON | FROM 1992 | | SEASON | FROM 199 |
| CATEGORY | W-L-T | W-L-T | CATEGORY | W-L-T | W-L-T |
| PACKERS AT HOME | 2-1 | 185-56-2 | ON SUNDAY NIGHT | 1-1 | 34-16 |
| PACKERS ON THE ROAD | 1-3 | 124-121 | ON THURSDAY NIGHT | 0-0 | 14-10 |
| PACKERS ON GRASS | 3-2 | 254-104-2 | ON MONDAY NIGHT | 0-0 | 29-22 |
| PACKERS ON ARTIFICIAL TURF | 0-3 | 55-74 | ON SATURDAY | 0-0 | 6-1 |
| PACKERS IN DOMES | 0-0 | 44-43 | | | |
| PACKERS OUTDOORS | 0-0 | 251-126-2 | KICKOFF AT 12:00 CDT | 0-2 | 159-88-2 |
| | | | KICKOFF AT 3:00/3:05/3:15/3:35 CDT | 2-1 | 67-40 |
| PACKERS SCORE FIRST | 1-2 | 199-69-2 | | | |
| OPPONENT SCORES FIRST | 2-3 | 108-109 | VS. NFC | 2-3 | 234-129-2 |
| | | | VS. OWN DIVISION OVERALL | 1-1 | 134-66-2 |
| PACKERS LEAD AFTER 1ST QUARTER | 1-2 | 171-46-1 | VS. OWN DIVISION AT HOME | 1-0 | 78-21-2 |
| PACKERS TRAIL AFTER 1ST QUARTER | 2-2 | 65-85 | VS. OWN DIVISION ON THE ROAD | 0-1 | 56-45 |
| PACKERS LEAD AT HALFTIME | 2-2 | 238-44-2 | VS. AFC | 1-2 | 75-49 |
| PACKERS TRAIL AT HALFTIME | 1-2 | 56-114-1 | | | |
| SCORE TIED AT HALFTIME | 0-1 | 15-19 | OPPONENTS HAVE 100-YARD RUSHER | 1-1 | 54-57-1 |
| PACKERS LEAD AFTER 3RD QUARTER | 2-1 | 261-30-2 | WITH A 300-YARD PASSER | 0-0 | 85-41 |
| PACKERS TRAIL AFTER 3RD QUARTER | 0-4 | 31-140-1 | VERSUS A 100-YARD RECEIVER | 0-2 | 94-68-2 |
| GAME GOES TO OVERTIME | 1-0 | 12-9-2 | VERSUS A 300-YARD PASSER | 0-0 | 48-33-2 |
| | | | WITH A 100-YARD RECEIVER | 1-0 | 64-41 |
| PACKERS HAVE 100-YARD RUSHER | 2-1 | 85-21-1 | OPPONENTS HAVE 100-YARD RECEIVER | 0-2 | 39-48 |
| PACKERS HAVE 300 NET PASSING YARDS | 0-0 | 85-41 | | | |
| PACKERS HAVE 100-YARD RECEIVER | 1-0 | 146-58 | | | |

BY OPPONENT

| | PASSING | |
|---|-----------------------------------|--|
| * Never Has Happened * | 500 YARDS PASSING | 503 yards, Philip Rivers vs. San Diego, 10/18/15 |
| 41 att., Aaron Rodgers vs. N.Y. Jets, 10/16/22 | 40+ PASS ATTEMPTS | 42 att., Tom Brady @ Tampa Bay, 09/25/22 |
| 55 att., Aaron Rodgers @ Detroit, 12/29/19 | 50+ PASS ATTEMPTS | 53 att., Mitchell Trubisky vs. Chicago, 12/15/19 |
| 429 yards, Aaron Rodgers vs. Oakland, 10/20/19 | 400 YARDS PASSING | 463 yards, Dak Prescott @ Dallas, 10/06/19 |
| 341 yards, Aaron Rodgers vs. Chicago, 12/12/21 | 300 YARDS PASSING | 302 yards, Matthew Stafford vs. L.A. Rams, 11/28/21 |
| * Never Has Happened * | SEVEN TOUCHDOWN PASSES | * Never Has Happened * |
| 6 tds, Aaron Rodgers (1, 4, 73, 40, 56, 18) vs. Chicago, 11/09/14 | SIX TOUCHDOWN PASSES | 6 tds, Tommy Kramer (23, 13, 36, 2, 17, 7) @ Minnesota, 09/28/86 |
| 5 tds, Aaron Rodgers vs. Oakland, 10/20/19 | FIVE+ TOUCHDOWN PASSES | 5 tds, Jameis Winston @ New Orleans, 09/12/21 |
| 5 tds, Aaron Rodgers: (21, 2, 37, 3, 74) vs. Oakland, 10/20/19 | FIVE TOUCHDOWN PASSES | 5 tds, Jameis Winston: (3, 1, 10, 8, 55) @ New Orleans, 09/12/21 |
| 4 tds, Aaron Rodgers: (2, 38, 23, 3) vs. Chicago, 12/12/21 | FOUR TOUCHDOWN PASSES | 4 tds, Kirk Cousins: (14, 3, 75, 22) vs. Minnesota, 09/16/18 |
| 3 tds, Aaron Rodgers: (11, 9, 1) vs. Cleveland, 12/25/21 | THREE TOUCHDOWN PASSES | 3 tds, Matthew Stafford: (79, 6, 54) vs. L.A. Rams, 11/28/21 |
| * Never Has Happened * | SEVEN+ INTERCEPTIONS THROWN | * Never Has Happened * |
| 6, Tom O'Malley vs. Detroit, 09/17/50 | SIX INTERCEPTIONS THROWN | 6, Don Horn vs. Denver, 09/26/71 |
| 5 ints, Brett Favre @ Cincinnati, 10/30/05 | FIVE INTERCEPTIONS THROWN | 5 ints, Russell Wilson vs. Seattle, 12/11/16 |
| 4 ints, Brett Favre vs. Chicago, 12/25/05 | FOUR INTERCEPTIONS THROWN | 4 ints, Baker Mayfield vs. Cleveland, 12/25/21 |
| 3 ints, Aaron Rodgers @ Carolina, 12/17/17 | THREE INTERCEPTIONS THROWN | 3 ints, Daniel Jones @ N.Y. Giants, 12/01/19 |
| 2 ints, Jordan Love @ Detroit, 01/09/22 | TWO INTERCEPTIONS THROWN | 2 ints, Josh Allen @ Buffalo, 10/30/22 |
| | RUSHING | |
| * Never Has Happened * | 300 YARDS RUSHING | * Never Has Happened * |
| 218 yards, Ahman Green vs. Denver, 12/28/03 | 200+ YARDS RUSHING | 210 yards, Adrian Peterson vs. Minnesota, 12/02/12 |
| 218 yards, Ahman Green vs. Denver, 12/28/03 | 200 YARDS RUSHING | 210 yards, Adrian Peterson vs. Minnesota, 12/02/12 |
| 168 yards, Aaron Jones vs. Detroit, 09/20/20 | 150-199 YARDS RUSHING | 163 yards, Dalvin Cook vs. Minnesota, 11/01/20 |
| 143 yards, Aaron Jones @ Buffalo, 10/30/22 | 100 YARDS RUSHING | 116 yards, Breece Hall vs. N.Y. Jets, 10/16/22 |
| 143 yards, Aaron Jones @ Buffalo, 10/30/22 | 100-149 YARDS RUSHING | 116 yards, Breece Hall vs. N.Y. Jets, 10/16/22 |
| 106 yards/106 yards, DeShawn Wynn/Ryan Grant vs. Detroit, 12/28/08 | TWO 100-YARD RUSHERS | 149 yards/101 yards, Tony Dorsett/Robert Newhouse vs. Dallas, 11/12/78 |
| * Never Has Happened * | FIVE TOUCHDOWNS RUSHING | * Never Has Happened * |
| 4 tds, Aaron Jones: (18, 3, 5, 1) @ Dallas, 10/06/19 | FOUR TOUCHDOWNS RUSHING | 4 tds, DeAngelo Williams: (1, 1, 1, 1) vs. Carolina, 11/30/08 |
| 3 tds, Aaron Jones: (5, 1, 13) vs. Carolina, 11/10/19 | THREE TOUCHDOWNS RUSHING | 3 tds, Dalvin Cook: (21, 1, 1) vs. Minnesota, 11/01/20 |
| 2 tds, AJ Dillon: (4, 7) vs. Minnesota, 01/02/22 | TWO TOUCHDOWNS RUSHING | 2 tds, Tyler Huntley: (3, 8) @ Baltimore, 12/19/21 |
| Brandon Jackson: (6, 4)/Ryan Grant: (3, 56) vs. Seattle, 12/27/09 | TWO PLAYERS WITH TWO TD RUSHING | Tony Dorsett (9, 33)/Robert Newhouse (14, 3) vs. Dallas, 11/12/78 |
| 1 td, Edgar Bennett (3, 1, 13)/Reggie Cobb (9)/ Brett Favre (36) @ Chicago, 10/31/94 | THREE PLAYERS WITH ONE TD RUSHING | 1 td, Alfred Anderson (8)/Ted Brown (12)/Darrin Nelson (12) vs. Minnesota, 12/07/86 |
| 168 yards, Aaron Jones vs. Detroit, 09/20/20 | 150 YARDS RUSHING | 163 yards, Dalvin Cook vs. Minnesota, 11/01/20 |
| 31 att., Ryan Grant vs. Indianapolis, 10/19/08 | 30+ RUSHING ATTEMPTS | 30 att., Dalvin Cook vs. Minnesota, 11/01/20 |
| 54 yards, AJ Dillon @ Buffalo, 10/30/22 | 50-74 YARDS RUSHING | 67 yards, Devin Singletary @ Buffalo, 10/30/22 |
| 143 yards, Aaron Jones @ Buffalo, 10/30/22 | 75+ YARDS RUSHING | 116 yards, Breece Hall vs. N.Y. Jets, 10/16/22 |
| 31 att., Ryan Grant vs. Indianapolis, 10/19/08 | 30-39 RUSHING ATTEMPTS | 30 att., Dalvin Cook vs. Minnesota, 11/01/20 |
| * Never Has Happened * | 40+ RUSHING ATTEMPTS | 40 att., Shaun Alexander @ Seattle, 11/27/06 |
| * Never Has Happened * | 400 YARDS RUSHING (TEAM) | * Never Has Happened * |
| 303 yards, Green Bay 37, Baltimore Colts 14 @ Green Bay, 10/18/53 | 300 YARDS RUSHING (TEAM) | 313 yards, Dallas 42, Green Bay 14 @ Milwaukee, 11/12/78 |
| 208 yards, Buffalo 27, Green Bay 17 @ Buffalo, 10/30/22 | 200 YARDS RUSHING (TEAM) | 219 yards, Green Bay 24, Cleveland 22 vs. Cleveland, 12/25/21 |
| 208 yards, Buffalo 27, Green Bay 17 @ Buffalo, 10/30/22 | 200-299 YARDS RUSHING (TEAM) | 219 yards, Green Bay 24, Cleveland 22 vs. Cleveland, 12/25/21 |
| 208 yards, Buffalo 27, Green Bay 17 @ Buffalo, 10/30/22 | 200+ YARDS RUSHING (TEAM) | 219 yards, Green Bay 24, Cleveland 22 vs. Cleveland, 12/25/21 |
| | | |

BY PACKERS

| | THE LAST TIME | |
|--|--|---|
| * Never Has Happened * | 300+ YARDS RUSHING (TEAM) RECEIVING | * Never Has Happened * |
| 123 yards/115 yards, Marquez Valdes- Scantling/Davante Adams @ Minnesota, 11/21/21 | TWO 100-YARD RECEIVERS | 109 yards/101 yards, Amon-Ra St. Brown/Kalii Raymond @ Detroit, 01/09/22 |
| * Never Has Happened * | FIVE TOUCHDOWN RECEPTIONS | * Never Has Happened * |
| 4 tds, Sterling Sharpe (1, 36, 30, 5) @ Dallas, 11/24/94 | FOUR TOUCHDOWN RECEPTIONS | * Never Has Happened * |
| 3 tds, Aaron Jones: (4, 1, 11) vs. Detroit, 09/20/21 | THREE TOUCHDOWN RECEPTIONS | 3 tds, Vincent Jackson: (23, 5, 29) @ San Diego, 11/06/11 |
| 2 tds, Aaron Jones: (4, 21) @ Washington, 10/23/22 | TWO TOUCHDOWN RECEPTIONS | 2 tds, Justin Jefferson: (5, 36) @ Minnesota, 09/11/22 |
| Jordy Nelson: (3, 11)/Randall Cobb: (22, 3) @ Chicago, 09/28/14 | TWO PLAYERS WITH TWO TD RECEPTIONS | Hassan Jones (36, 17)/Steven Jordan (23, 2) @ Minnesota, 09/28/86 |
| 206 yards, Davante Adams @ Cincinnati, 10/10/21 | 150 YARDS RECEIVING | 184 yards, Justin Jefferson @ Minnesota, 09/11/22 |
| 10 , Robert Tonyan vs. N.Y. Jets, 10/16/22 | 10 OR MORE RECEPTIONS | 12 , Russell Gage Jr. @ Tampa Bay, 09/25/22 |
| 116 yards, Allen Lazard vs. New England, 10/02/22 | 100-149 YARDS RECEIVING | 108 yards, Stefon Diggs @ Buffalo, 10/30/22 |
| 173 yards, Davante Adams @ San Francisco, 11/05/20 | 150-199 YARDS RECEIVING | 184 yards, Justin Jefferson @ Minnesota, 09/11/22 |
| 206 yards, Davante Adams @ Cincinnati, 10/10/21 | 200-299 YARDS RECEIVING | 226 yards, Amari Cooper @ Dallas, 10/06/19 |
| * Never Has Happened * | 300+ YARDS RECEIVING | * Never Has Happened * |
| | COMBINED YARDS | |
| 103 yards/344 yards, Aaron Jones/Aaron Rodgers @ Cincinnati, 10/10/21 | 100-YARD RUSHER AND 300-YARD PASSER | 108 yards/307 yards, Christian McCaffrey/Kyle Allen vs. Carolina, 11/10/19 |
| 121 yards/341 yards, Davante Adams/Aaron Rodgers vs. Chicago, 12/12/21 | 100-YARD RECEIVER AND 300-YARD PASSER | 169 yards/341 yards, Justin Jefferson/Kirk Cousins @ Minnesota, 11/21/21 |
| 110 yards/116 yards, Aaron Jones/Allen Lazard vs. New England, 10/02/22 | 100-YARD RUSHER AND 100-YARD RECEIVER | 108 yards/120 yards, Christian McCaffrey/DJ Moore vs. Carolina, 11/10/15 |
| 103 yards/344 yards/206 yards, Aaron Jones/Aaron Rodgers Davante Adams @ Cincinnati, 10/10/21 | 100-YARD RUSHER, 300-YARD PASSER, 100-YARD RECEIVER | 108 yards/307 yards/120 yards, Christiar McCaffrey/Kyle Aller DJ Moore vs. Carolina, 11/10/19 |
| 132 yards/178/128 yards, James Starks/James Jones/Randall Cobb vs. Washington, 09/15/13 | 100-YARD RUSHER/TWO 100-YARD RECEIVERS | 137 yards/116/102 yards, Rob Kelley/Pierre Garcon/Jamison Crowder @ Washington, 11/20/16 |
| 123/115 yards/385 yards, Marquez Valdes- Scantling/Davante Adams/Aaron Rodgers @ Minnesota, 11/21/21 | TWO 100-YARD RECEIVERS/300-YARD PASSER | 125/118 yards/334 yards, Allen Robinson II/Anthony Miller/Mitchell Trubisky vs. Chicago, 12/15/19 |
| | DEFENSE | |
| 63 yards, De'Vondre Campbell: (13:42) (Shotgun) 4- T. Heinicke pass short right intended for 23-J.McKissic NTERCEPTED by 59-D.Campbell [52-R.Gary] at GB 37. 59- 0.Campbell for 63 yards, TOUCHDOWN. @ Washington, 10/23/22 | INTERCEPTED PASS RETURNED FOR A TOUCHDOWN | 40 yards, Jack Jones: (:22) (No Huddle, Shotgun) 12 A.Rodgers pass short right intended for 13-A.Lazar INTERCEPTED by 13-Ja.Jones at GB 40. 13-Ja.Jones for 40 yards, TOUCHDOWN. vs. New England, 10/02/22 |
| 14 yards, Preston Smith: (3:20) (Shotgun) 10-M.Trubisky acked at CHI 11 for -7 yards (55-25mith), FUMBLES (55- Szmith) (55-25mith), RECOVERD by G8-91-F.Smith at CHI 14. 31-P.Smith for 14 yards, TOUCHDOWN, VS. Chicago, 11/29/20 | FUMBLE RETURNED FOR A TOUCHDOWN | 15 yards, Desmond Trufant: (14:17) (Shotgun) 12 Ahodgers sacked at GB 21 for -9 yards (44 V Beasley). FUMBLES (44 V Beasley). FOXPHED by AT-21-D Trufan at GB 15. 21-D. Trufant for 15 yards, TOUCHDOWN. The Replay Official reviewed the backward pass ruling, and the play was Upheld. The ruling on the field stands. @ Atlanta, 09/17/17 |
| Josiah Deguara: (:15) (Punt formation) 6-J.Gillan left end ran b) in End Zone for -3 yards, SAFETY (81-J.Deguara). Penalty on WrG-27-JPinock, Offensive Holding, declined. VS. N.Y. Giants, 10/09/22 | SAFETY SCORED | Mark Barron: (2:54) 33-AJones up the middle tackled in Enc Zone for -1 yards, SAFETY (26-M.Barron). @ L.A. Rams 10/28/18 |
| Green Bay 17, Seattle 0 vs. Seattle, 11/14/21 | SHUTOUT | Detroit 31, Green Bay 0 vs. Detroit, 12/30/18 |
| 5.0 sk, Vonnie Holliday vs. Buffalo, 12/22/02 | FIVE+ SACK GAME | 5.0 sk, Antwan Odom vs. Cincinnati, 09/20/09 |
| * Never Has Happened * | SIX+ SACK GAME | * Never Has Happened * |
| 5.0 sk, Vonnie Holliday vs. Buffalo, 12/22/02 | FIVE-SACK GAME | 5.0 sk, Antwan Odom vs. Cincinnati, 09/20/09 |
| 4.0 sk, Kabeer Gbaja-Biamila @ Chicago, 01/02/05 | FOUR-SACK GAME | 4.0 sk, Chris Clemons @ Seattle, 09/24/12 |
| 3.0 sk, Za'Darius Smith vs. Atlanta, 10/05/20 | THREE-SACK GAME | 3.0 sk, Ezekiel Ansah @ Detroit, 12/31/17 |
| 2.0 sk, Rashan Gary vs. New England, 10/02/22 | TWO-SACK GAME | 2.0 sk, Quinnen Williams vs. N.Y. Jets, 10/16/22 |
| * Never Has Happened * | TWO INTERCEPTIONS BY TEAMMATES | Deltha O'Neal: (0, 21)/Odell Thurman: (0, 10) @ Cincinnati, 10/30/05 |
| 2 fr, Morgan Burnett @ Detroit, 11/28/13 | TWO OPPONENT FUMBLE RECOVERIES | 2 fr, Eric Kendricks @ Minnesota, 12/23/19 |
| 82t yards, Casey Hayward vs. Chicago, 11/09/14 | 70+ YARD INTERCEPTION RETURN | 75t yards, William Jackson III vs. Cincinnati 09/24/17 |
| 2 ints, Rasul Douglas vs. Cleveland, 12/25/21 | TWO INTERCEPTIONS | 2 ints, Harrison Smith vs. Minnesota, 12/23/17 |
| 3 ints, Tom Flynn vs. Detroit, 10/28/84 | THREE INTERCEPTIONS | 3 ints, Vencie Glenn @ Minnesota, 12/27/92 |
| 4 ints, Willie Buchanon @ San Diego, 09/24/78 | FOUR INTERCEPTIONS | * Never Has Happened * |

| LESS THAN 25 RUSHING YARDS | 16 yards, Green Bay 20, Tampa Bay 3 @ Tampa Bay, 12/21/14 |
|--|--|
| LESS THAN 50 RUSHING YARDS | 34 yards, Green Bay 14, Tampa Bay 12 @ Tampa Bay, 09/25/22 |
| LESS THAN 100 RUSHING YARDS | 38 yards, Washington 23, Green Bay 21 @ Washington, 10/23/22 |
| LESS THAN 50 NET PASSING YARDS | 48 yards, Green Bay 27, Chicago 10 vs. Chicago, 09/18/22 |
| LESS THAN 100 NET PASSING YARDS | 99 yards, N.Y. Jets 27, Green Bay 10 vs. N.Y. Jets, 10/16/22 |
| LESS THAN 150 NET PASSING YARDS | 96 yards, Green Bay 24, Carolina 16 vs. Carolina, 12/19/20 |
| LESS THAN 150 YARDS NET OFFENSE | 140 yards, Denver 29, Green Bay 10 @ Denver, 11/01/15 |
| LESS THAN 200 YARDS NET OFFENSE | 198 yards, San Francisco 37, Green Bay 8 @ San Francisco, 11/24/19 |
| LESS THAN 300 YARDS NET OFFENSE | 232 yards, Washington 23, Green Bay 21 @ Washington, 10/23/22 |
| FORCED THREE+ TURNOVERS | 3 to, Detroit 37, Green Bay 30 @ Detroit, 01/09/22 |
| FORCED FOUR TURNOVERS | 4 to, Green Bay 24, Cleveland 22 vs. Cleveland, 12/25/21 |
| FORCED FIVE+ TURNOVERS | 6 to, Green Bay 38, Seattle 10 vs. Seattle, 12/11/16 |
| AT LEAST ONE TURNOVER | 2 to, Buffalo 27, Green Bay 17 @ Buffalo, 10/30/22 |
| KICKOFF RETURNED FOR A TOUCHDOWN | 99 yards, Andre Roberts: 2-M.Crosby kicks 64 yards from GB 35 to NYJ 1. 19-A.Roberts for 99 yards, TOUCHDOWN. @ N.Y. Jets, 12/23/18 |
| PUNT RETURNED FOR A TOUCHDOWN | 97 yards, Jakeem Grant Sr.: (1:54) 7-C.Bojorquez punts 47 yards to CHI 3, Center-46-S.Wirtel. 17-J.Grant for 97 yards, TOUCHDOWN. vs. Chicago, 12/12/21 |
| BLOCKED FIELD GOAL RETURNED FOR A TOUCHDOWN | Quinnen Williams: (15:00) 2-M.Crosby 47 yard field goal is BLOCKED (95-Q.Williams), Center-56-J.Coco, Holder-16- P.O'Donnell. vs. N.Y. Jets, 10/16/22 |
| BLOCKED PUNT RETURNED FOR A TOUCHDOWN | Micheal Clemons: (5:52) 16-P.0'Donnell punt is BLOCKED by 72-M.Clemons, Center-56-J.Coc, RECOVERED by WN-39- W.Parks at GB 20. 39-W.Parks for 20 yards, TOUCHDOWN. VS, N.Y. Jets, 10/16/22 |
| MADE FIELD GOAL OF 50 YARDS OR LONGER | 56 yards, Greg Joseph: (9:51) 1-G.Joseph 56 yard field goal is GOOD, Center-42-A.DePaola, Holder-14-R.Wright. @ Minnesota, 09/11/22 |
| BLOCKED FIELD GOAL | 42 yards, Chris Blewitt: (11:26) 12-C.Blewitt 42 yard field goal is BLOCKED (93-T.Slaton), Center-54-C.Cheeseman, Holder-5-T.Way. VS. Washington, 10/24/21 |
| BLOCKED PUNT | Matt Wile: (7:33) 6-M.Wile punt is BLOCKED by 81-G.Allison, Center-47-K.McDermott, RECOVERED by GB-37-J.Jackson at MIN -1. TOUCHDOWN, vs. Minnesota, 09/16/18 |
| MISSED POINT AFTER TOUCHDOWN ATTEMPT | Chris Naggar: 8-C.Naggar extra point is No Good, Wide Right, Center-47-C.Hughlett, Holder-2-D.Colquitt. vs. Cleveland, 12/25/21 |
| POINT AFTER TOUCHDOWN ATTEMPT BLOCKED | Mason Crosby [Ra'Shede Hageman blocked]: 2- M.Crosby extra point is Blocked (77-R.Hageman), Center-61- B.Goode, Holder-8-T.Masthay. vs. Atlanta, 12/08/14 |
| SUCCESSFUL ONSIDE KICK | Khalil Herbert: 2-C.Santos kicks onside 19 yards from CHI 35 to GB 46. RECOVERED by CHI-24-K.Herbert. VS. Chicago, 12/12/21 |
| FIVE FIELD GOALS | 5 fg, Matt Prater: (26, 22, 41, 51, 54) vs. Detroit, 10/14/19 |
| SIX FIELD GOALS | * Never Has Happened * |
| 50-59 YARD FIELD GOAL | 56 yards, Greg Joseph: (6:52) 1-G.Joseph 29 yard field goal is GOOD, Center-42-A.DePaola, Holder-14-R.Wright. @ Minnesota, 09/11/22 |
| FOUR FIELD GOALS | 4 fg, Rodrigo Blankenship: (37, 32, 43, 39) @ Indianapolis, 11/22/20 |
| 60+ YARD FIELD GOAL | 63 yards, David Akers: (:02) 2-D.Akers 63 yard field goal is GOOD, Center-86-B.Jennings, Holder-4-A.Lee. vs. San Francisco, 09/09/12 |
| | 3 fg, Joey Slye: (22, 31, 19) @ Washington, 10/23/22 |
| THREE FIELD GOALS | |
| | LESS THAN 50 RUSHING YARDS LESS THAN 50 RUT PASSING YARDS LESS THAN 100 RUT PASSING YARDS LESS THAN 100 NET PASSING YARDS LESS THAN 100 NET PASSING YARDS LESS THAN 100 YARDS NET OFFENSE LESS THAN 200 YARDS NET OFFENSE LESS THO 200 YARDS NET OFFENSE LESS THO 200 YARDS NET OFFENSE LESS THAN 200 YARDS NET OFFENSE LESS T |

| 75t yards, Micah Hyde vs. Philadelphia, 11/16/14 | 70-89 YARD PUNT RETURN | 73t yards, Jalen Reagor vs. Philadelphia, 12/06/20 |
|--|--|---|
| 62 yds, Pat O'Donnell vs. N.Y. Jets, 10/16/22 | 60-69 YARD PUNT | 68 yds, Tress Way @ Washington, 10/23/22 |
| 93t yards, Micah Hyde @ Minnesota, 10/27/13 | 90+ YARD PUNT RETURN | 97t yards, Jakeem Grant Sr. vs. Chicago, 12/12/21 |
| 72 yds, Pat O'Donnell vs. Chicago, 09/18/22 | 70+ YARD PUNT | 73 yds, Jon Ryan @ Seattle, 09/24/12 |
| 64 yards, Jeff Janis vs. Chicago, 11/26/15 | 50-69 YARD KICKOFF RETURN | 68 yards, Trenton Cannon @ San Francisco, 09/26/21 |
| 10 punts, Jon Ryan vs. New England, 11/19/06 | PUNTED 10+ TIMES | 10 punts, Chris Kluwe vs. Minnesota, 12/21/06 |
| 70 yards, Jeff Janis @ Minnesota, 11/22/15 | 70-89 YARD KICKOFF RETURN | 71 yards, Jamal Agnew @ Detroit, 12/13/20 |
| 108t yards, Randall Cobb vs. New Orleans, 09/08/11 | 90+ YARD KICKOFF RETURN | 99t yards, Andre Roberts @ N.Y. Jets, 12/23/18 |
| | TEAM/MISCELLANEOUS | |
| 522 yards, Green Bay 522, Minnesota 382 @ Minnesota, 09/13/20 | 500 TOTAL YARDS OF OFFENSE | 563 yards, Dallas 563, Green Bay 335 @ Dallas, 10/06/19 |
| 443 yards, Green Bay 443, New England 271 vs. New England, 10/02/22 | 400 TOTAL YARDS OF OFFENSE | 404 yards, Detroit 404, Green Bay 378 @ Detroit, 01/09/22 |
| ST: (10.49) (No Huddle, Shotgun) M.Sancher, PUMBLES (Aborde) at G8.39, RECOVERE by G8-CHayward af H4 4, C-Hayward for 49 yards, TOUCHDOWN.ST: (607) (No Huddle, Shotgun) M.Sancher, pass short right intended for B. Celak. INTERCEPTE by J.Pappers at G8 43, J.Pappers for 52 yards, TOUCHDOWN. PENALTY on PHI-M.Sanchez, Low Block, 15 yards, enforced between downs.EF: (339) (Shotgun) A.Rodgers pass short right to D.Adams for 6 yards, TOUCHDOWN.DEF: (10.45) (No Huddle, Shotgun), A.Rodgers pass deen grift to J.Hedor Ty yards, TOUCHDOWN.DEF: (14.52) (Shotgun) A.Rodgers pass short fielt to E.Lay for 32 yards, TOUCHDOWN.DEF: (20.4) Lipoler and J.Tretter reported in as eligible. E.Lay right tackle for 1 yard, TOUCHDOWN.DEF: (21.8) J.Jones purs 550 yards to 68 25, Center-J.Dorenbos. M.Hyde for 75 yards, enforced between downs, vs. Philadelphia, 11/16/14 | TOUCHDOWN ON OFFENSE, DEFENSE AND SPECIAL TEAMS | ST: (8:52) (Shotgum) J.Feemana pass short right to D.Ward fore Ayards. TOULFODWMS: (11:44) (Shotgum). J.Feeman pass short left to K.Winslow for 7 yards, TOULFODWM.ST: (4:20) (Shotgum) J.Feeman pass short right to S.Struoghter for 7 yards, TOUCHOUWN.DEF: (52) (Shotgum) A.Redgers pass deep left intended for D.Driver INTERCEPTED by T.Lackson at C8 35. T.Lackson for 35 yards, TOUCHOUWN.OF: (12:09) (Point formation) J.Kapinos punt is B.LOCKED by G.Hayes, Center-B.B.Goode, RECOVERED by TR-Bather at G8 31. Bather for S1 yards, TOUCHOUWN.@ Tampa Bay, 11/08/09 |
| Jordan Love: TWO-POINT CONVERSION ATTEMPT. 10-J.Love rushes right end. ATTEMPT SUCCEEDS. @ Detroit, 01/09/22 | MADE TWO-POINT CONVERSION | Matthew Stafford: TWO-POINT CONVERSION ATTEMPT. 9- M.Stafford pass to 10-C.Kupp is complete. ATTEMPT SUCCEEDS. vs. L.A. Rams, 11/28/21 |
| Jordan Love: (Pass formation) TWO-POINT CONVERSION ATTEMPT. 10-J.Love pass to 8-Am.Rodgers is incomplete. ATTEMPT FAILS. @ Detroit, 01/09/22 | FAILED TWO-POINT CONVERSION | Tom Brady: TWO-POINT CONVERSION ATTEMPT. 12-T.Brady pass to 17-R.Gage is incomplete. ATTEMPT FAILS. @ Tampa Bay, 09/25/22 |
| Green Bay 53, Philadelphia 20 vs. Philadelphia, 11/16/14 | 50 POINTS | New Orleans 51, Green Bay 29 @ New Orleans, 11/24/08 |
| Green Bay 45, Chicago 30 vs. Chicago, 12/12/21 | 40 POINTS | Washington 42, Green Bay 24 @ Washington, 11/20/16 |
| Green Bay 27, New England 24 vs. New England, 10/02/22 | OVERTIME WIN | Indianapolis 34, Green Bay 31 @ Indianapolis, 11/22/20 |
| Indianapolis 34, Green Bay 31 @ Indianapolis, 11/22/20 | OVERTIME LOSS | Green Bay 27, New England 24 vs. New England, 10/02/22 |
| Minnesota 29, Green Bay 29 vs. Minnesota, 09/16/18 | OVERTIME TIE | Minnesota 29, Green Bay 29 vs. Minnesota, 09/16/18 |
| Green Bay 21, Carolina 0 vs. Carolina, 10/19/14 | 20 FIRST-QUARTER POINTS | Tennessee 21, Green Bay 0 @ Tennessee, 11/13/16 |
| Green Bay 21, Chicago 0 vs. Chicago, 09/18/22 | 20 SECOND-QUARTER POINTS | Chicago 24, Green Bay 21 VS. Chicago, 12/12/21 |
| Green Bay 20, Minnesota 0 @ Minnesota, 10/23/11 | 20 THIRD-QUARTER POINTS | Arizona 21, Green Bay 8 @ Arizona, 12/27/15 |
| Green Bay 21, Chicago 3 vs. Chicago, 09/09/18 | 20 FOURTH-QUARTER POINTS | Minnesota 24, Green Bay 14 @ Minnesota, 09/13/20 |
| Green Bay 17, Seattle 0 VS. Seattle, 11/14/21 | SHUTOUT AT HOME | Detroit 31, Green Bay 0 VS. Detroit, 12/30/18 |
| Green Bay 9, N.Y. Jets 0 @ N.Y. Jets, 10/31/10 | SHUTOUT ON THE ROAD | * Never Has Happened * |
| Green Bay 27, New England 24 vs. New England, 10/02/22 | OVERTIME WIN AT HOME | Miami 23, Green Bay 20 vs. Miami, 10/17/10 |
| Green Bay 25, Cincinnati 22 @ Cincinnati, 10/10/21 | OVERTIME WIN ON THE ROAD | Indianapolis 34, Green Bay 31 @ Indianapolis, 11/22/20 |
| 12 pen, Green Bay 31, Detroit 24 @ Detroit, 12/13/20 | 10 PENALTIES | 11 pen, Green Bay 34, Dallas 24 @ Dallas, 10/06/19 |
| 3 td, Washington 23, Green Bay 21 (6:45) A.Rodgers pass short middle to A.Jones for 4 yards, TOUCHDOWN. (13:42) (Shotgun) T.Heinicke pass short right intended for J.McKissic INTERCEPTED by D.Campbell [R.Cary] at GB 37. D.Campbell for 63 yards, TOUCHDOWN. (3:33) (Shotgun) A.Rodgers pass deep left to A.Jones for 21 yards, TOUCHDOWN. @ Washington, 10/23/22 | THREE TOTAL TOUCHDOWNS | 3 td, Buffalo 27, Green Bay 17 (3:40) JAllen pass short left to D.Knox for 1 yard, TOUCHDOWN. (15:00) (Shotgun) JAllen pass deep right to S.Diggs for 26 yards, TOUCHDOWN (J.Reed). (2:00) I.McKenzie left end for 7 yards, TOUCHDOWN. @ Buffalo, 10/30/22 |
| 0 pen, Detroit 37, Green Bay 30 @ Detroit, 01/09/22 | NO PENALTIES | 0 pen, Tampa Bay 38, Green Bay 10 @ Tampa Bay, 10/18/20 |
| 0 to, N.Y. Giants 27, Green Bay 22 vs. N.Y. Giants, 10/09/22 | NO TURNOVERS | 0 to, N.Y. Jets 27, Green Bay 10 vs. N.Y. Jets, 10/16/22 |
| | | |

| 4 td. Detroit 37. Green Bay 30 (746) (Shotgun) A. Rodgers pass short right to A.Lazard for 1 yard, TOUCHDOWN. (241) A. Rodgers pass deep left to A.Lazard for 29 yards, TOUCHDOWN. (14:16) (Shotgun) P.Taylor right tackle for 1 yard, TOUCHDOWN. (5:01) (Shotgun) J.Love pass short left to J.Deguara for 62 yards, TOUCHDOWN. @ Detroit, 01/09/22 | FOUR TOTAL TOUCHDOWNS | 4 td, Detroit 37, Green Bay 30 (1:41) T.Kennedy pass deer right to K. Raymond for 75 yards, TOUCHDOWN. (7:03) (Shotgun) J.Goff pass short right to A St. (7:03) (Shotgun) J.Goff pass short right to (12:59) (Shotgun) J.Goff pass short right to B.Wright for 36 yards, TOUCHDOWN. (2:00) D.Swift left tackie for 14 yards, TOUCHDOWN. @ Detroit, 01/09/22 |
|---|--|---|
| 41:16 TOP, Green Bay 43, Minnesota 34 @ Minnesota, 09/13/20 | OVER 40:00 TIME OF POSSESSION (NON-OT) | 40:26 TOP, Detroit 40, Green Bay 10 @ Detroit, 11/28/13 |
| @ Washington, 10/23/22 | NO SACKS/NO INTERCEPTIONS ALLOWED | @ New Orleans, 09/12/21 |
| (7, 7, 14, 7 Points), Green Bay 35, Detroit 17 vs. Detroit, 09/20/21 | SCORE TOUCHDOWN IN EACH QUARTER | (7, 10, 7, 13 Points), Detroit 37, Green Bay 30 @ Detroit, 01/09/22 |
| 31 (first half), Green Bay 34, Detroit 27 vs. Detroit, 09/25/16 | 30 ONE-HALF POINTS | 35 (first half), Tennessee 47, Green Bay 25 @ Tennessee, 11/13/16 |
| Green Bay 37, Minnesota 10 vs. Minnesota, 01/02/22 | WON GAME BY 20+ POINTS | New Orleans 38, Green Bay 3 @ New Orleans, 09/12/21 |

TRANSACTIONS BY DATE

| 8/31 LB La Darius Hamilton Signed to practice squad 8/31 DL Jack Heflin Signed to practice squad 8/31 DL Caleb Jones Signed to practice squad 8/31 LB Kobe Jones Signed to practice squad 8/31 LB Knirkins Slayton Signed to practice squad 8/31 LB Kaital Byers Waived/Injured 8/30 TE Nate Becker Waived/Injured 8/30 TE Sal Cannella Released 8/30 S De Vante Cross Released 8/30 S De Vante Cross Naived/Injured 8/30 S Baning Ention Released 8/30 S Relaxed Waived/Injured 8/30 La Darius Hamilton <th></th> <th></th> <th></th> <th>INANJACIN</th> | | | | INANJACIN |
|--|-------|----------|--------------------|--|
| active roster for gameday active roster for gameday (128) LB Kobe Jones Signed to practice squad 1025 TE Josh Babicz Signed to practice squad 1026 VR Randal Cobb Placed on injured reserve 1022 LG Jake Hanson Placed on injured reserve 1022 CG Jake Hanson Placed on injured reserve 1022 KR Sammy Watkins Activated off injured reserve 1022 KR Sammy Watkins Activated off injured reserve 1028 VR Sammy Watkins Activated off injured reserve 1028 VR Sammy Watkins Activated off injured reserve 1028 KR Same Baker Signed to practice squad 1018 S Inis Gaines Signed to fractice squad 1018 S Inis Gaines Signed to fractice squad 1018 LB Ray Wilborn Released from practice squad 1018 LB Tipa Galeai Placed on injured reserve 1014 LB Eric Wilson Signed off New Oreans Saints practice Squad 1016 KG Kondre Thomas Elevated from the practice squad 1017 T Caleb Jones Placed on injured reserve 1017 T Caleb Jones Signed to the workens Saints practice Squad 1017 T Caleb Jones 1018 Filter Strift Signed to practice squad 1018 KR Sammy Watkins 1018 Eric Wilson 1019 RR Atrick Taylor 1019 RR Platrick Taylor 1019 RR Platrick Taylor 1010 RR Platrick Taylor 1010 RR Platrick Taylor 1011 S Mike Brown 1012 Elevated from the practice squad 1012 RB Platrick Taylor 1014 RB Platrick Taylor 1014 RB Platrick Taylor 1015 Signed to practice squad 1017 RB Platrick Taylor 1018 Elevated from the practice squad 1018 S Mike Brown 1019 Signed to practice squad 1019 RR 1010 RB Alman 1010 RB Alman | DATE | POS. | PLAYER | TRANSACTION |
| 1028 LB Kobe Jones Elevated from the practice squad 1025 TE Josh Babicz Signed to practice squad 1026 TE Shan Bayer Released from practice squad 1027 UR Randall Cobb Placed on injured reserve 1022 UG Jarkus Hamiton Elevated from the practice squad 1012 UR Sammy Watkins Activated off injured reserve 1012 WR Kawaan Baker Signed to practice squad 1018 Innis Gaines Signed to practice squad 1018 Innis Gaines Signed to practice squad 1017 T Luke Tenuta Caimet off waivers from the Indianapolis 1018 IE Ray Wilborn Released from practice squad 1017 T Caleb Jones Placed on injured reserve 1016 Kinder Thomas Signed to ractice squad 1017 C Bakon Thomas Signed to ractice squad 1017 C Signed to ractice squad Diactive roster for gameday 1017 C | 10/29 | S | Innis Gaines | Elevated from the practice squad to the |
| active roster for gåmeday * 10/25 TE Josh Babicz Signed to practice squad 10/22 WR Randall Cobb Placed on injured reserve 10/22 WR Ramdall Cobb Placed on injured reserve 10/22 UR Jabrius Hamilton Elevated from the practice squad to the active roster for gameday 10/22 C/G Jake Hanson Placed on injured reserve 10/22 WR Sammy Watkins Activated off injured reserve 10/22 WR Sammy Watkins Activated off injured reserve 10/21 WB Sammy Watkins Activated off injured reserve 10/21 WR Sammy Watkins Placed on injured reserve 10/18 LB Ray Wilborn Released from practice squad 10/18 L B Ray Wilborn Released from practice squad 10/18 LB Tipa Galeai Placed on injured reserve 10/15 WR Juwan Winfree Elevated from the practice squad to the active roster for gameday 10/16 LB Fric Wilson Signed to practice squad to the active roster for gameday 10/17 T Cateb Jones Placed on reserve/non-football illness list 10/16 CB Kiondre Thomas Elevated from the practice squad to the active roster for gameday 10/22 WR Tavis Fulpham Placed on injured reserve 10/22 WR Tavis Fulpham Placed on injured reserve 10/24 WR Sammy Watkins Placed on injured reserve 10/24 WR Jawan Winfree Elevated from practice squad to the active roster for gameday 10/29 CW Travis Fulpham Placed on injured reserve 10/20 UR Do Thomas Signed of the New Orleans Saints practice 10/21 TB Patrick Taylor 10/21 FL Cateb Jones 10/21 FL Cateb Jones 10/21 FL Cateb Jones 10/21 FL Cateb Jones 10/21 FL 10/2 | 10/29 | IR | Kohe Jones | |
| 10/22 TE Shaun Beyer Readed in injured reserve 10/22 WR Randall Cobb Placed on injured reserve 10/22 C/G Jake Hanson Placed on injured reserve 10/12 KI Signed of tractice squad 10/13 10/18 Inis Gaines Signed of the New Orleans Simits placed on injured reserve 10/15 KI Jawan Winfree Elevated from the practice squad to the active roster for gameday 10/14 LB Fric Wilson Signed to the volter on practice squad to the active roster for gameday 10/17 Caleb Jones Placed on injured reserve Signed to tractice squad 10/17 Caleb Jones Signed to tractice squad Signed to tractice squad 9/24 WR Jawan Winfree Elevated from the practice squad 9/24 WR Jawann Winfree Elevated from t | 10/23 | LD | Kobe Jones | |
| 10/22 WR Randall Cobb Placed on injured reserve 10/22 La Darius Hamilton Elevated from the practice squad to the active roster for gameday 10/22 VR Sammy Watkins Activated off injured reserve 10/18 VR Sammy Watkins Activated off injured reserve 10/18 Single to practice squad 10/18 Inits Gaines Single to practice squad 10/18 Inits Gaines Single to practice squad 10/18 Inits Tipa Galeai Placed on injured reserve 10/15 LB Frice Wilson Single of the New Orleans Saints practice squad 10/1 10/14 LB Eric Wilson Single of the New Orleans Saints practice squad 10/1 10/14 LB Frice Wilson Single of the New Orleans Saints practice squad 10/17 C Kionfer Thomas Signed to practice squad to the active roster for gameday 9/24 RB Patrick Taylor Signed to practice squad 10/1 9/24 RB Patrick Taylor Signed to practice squad 10/2 9/27 VR Travis Fulpham Signed to practice squad 10/2 9/28 | 10/25 | TE | Josh Babicz | |
| 10/22 LB La Darius Hamilton Elevated from the practice squad to the active roster for gameday 10/22 C/G Lake Hanson Placed on injured reserve 10/22 C/G Lake Hanson Placed on injured reserve 10/18 C/G Benjie Franklin Released from practice squad 10/18 Inis Gaines Signed to practice squad 10/18 Inis Gaines Signed of trackers 10/18 Inis Gaines Signed of the New Orleans Saints practice squad 10/15 WI Juwann Winfree Elevated from the practice squad to the active roster for gameday 10/14 LB Fric Wilson Signed of the New Orleans Saints practice squad 10/14 Cale Jones Placed on reserve/non-football illness list 10/17 Cale Jones Placed on reserve/non-football illness list 10/17 Cale Kondre Thomas Elevated from the practice squad 10/22 WR Travis Fulpham Released from practice squad 10/24 WR Barniny Watkins Signed to practice squad 10/22 WR Travis Fulpham Released from practice squad 10/24 WR | | | | |
| active roster for gåmeday 10/22 (rG Jake Harson Placed on injured reserve 10/13 WR Sammy Watkins Activated off injured reserve 10/13 WR Sammy Watkins Signed to practice squad 10/18 CB Benje Franklin Released from practice squad 10/18 CB Benje Franklin Released from practice squad 10/18 LB Ray Wilborn Released from practice squad 10/15 LB Tipa Galeai Placed on injured reserve 10/15 WR Juwann Winfree Elevated from the practice squad 10/15 LB Tipa Galeai Placed on injured reserve 10/15 WR Juwann Winfree Elevated from the practice squad to the active roster for gameday 10/1 LB Eric Wilson Signed of the New Orleans Saints practice squad 10/1 T C aleb Jones Placed on reserve/non-football illness list 10/1 CB Kiondre Thomas Signed to practice squad 10/1 T C atele Jones Placed on reserve/non-football illness 10/2 WR Sammy Watkins 10/2 WR Sammy Watkins 10/2 WR Tavis Fulpham Signed to active roster from practice squad 10/2 WR Tavis Fulpham Signed to practice squad 10/2 WR Tavis Fulpham Signed to practice squad 10/2 WR Travis Fulpham Signed to practice squad 10/2 WR Travis Fulpham Signed to practice squad 10/2 WR Travis Fulpham Signed to practice squad 10/1 RB Patrick Taylor Elevated from the practice squad 10/1 B Mike Brown Signed to practice squad 10/1 RB Patrick Taylor Elevated from the practice squad 10/1 S Micah Abernathy Elevated from the practice squad 10/1 S Micah Abernathy Signed to practice squad 10/1 KB Javann Winfree 10/1 S Barois Ammin Signed to prac | | | | |
| 10/22 C/G Jake Harson Placed on injured reserve 10/19 WR Kawaan Baker Signed to practice squad 10/18 CB Benije Franklin Released from practice squad 10/18 I Luke Tenuta Claimed off waivers from the Indianapolis Colts 10/18 I Bag Wilborn Released from practice squad 10/15 LB Tipa Galeai Placed on injured reserve 10/15 WR Juwann Winfree Elevated from the practice squad to the active roster for gameday 10/14 LB Eric Wilson Signed of the New Ofleans Saints practice squad 10/17 T Caleb Jones Placed on reserve/non-football illness list 10/17 T Caleb Jones Placed on injured reserve 10/17 T Caleb Jones Signed to bractice squad 10/17 T Caleb Jones Signed to bractice squad 10/22 WR Ravis Nutriker Placed on injured reserve 10/17 CB Kinker Signed to bractice squad 10/22 WR Ravis Nutriker Placed on injured reserve 10/17 CB Kinker Signed to practice squad 10/22 WR Nutriker Signed to practice squad 10/22 WR Tavis | 10/22 | LB | La Darius Hamilton | |
| 10/19 WR Kawaan Baker Signed to practice squad 10/18 Benije Franklin Released from practice squad 10/18 Innis Gaines Signed to practice squad 10/18 Innis Gaines Signed to practice squad 10/18 Innis Gaines Signed to practice squad 10/15 IB Tip Galeai Placed on injured reserve 10/17 T Caleb Jones Signed of the New Orleans Saints practice squad 10/17 T Caleb Jones Placed on reserve/non-football illness list 10/17 T Caleb Jones Signed to active roster for graneday 9/28 CB Corey Ballentine Signed to active roster form practice squad 9/24 RB Patrick Taylor Signed to actice squad Signed to actice squad 9/22 WR Tavis Fulpham Placead on injured reserve Signed to actice squad 9/22 WR Tavis Fulpham Released from the practice squad Signed to actice squad 9/22 WR Tavis Fulpham Signed to actice squad Signed to actice squad Signed to actice squad 9/22 WR Tavis Fulpha | 10/22 | C/G | Jake Hanson | |
| 10/18 CB Benjie Franklin Released from practice squad 10/18 S Innis Gaines Signed to practice squad 10/18 LB Ray Wilborn Released from practice squad 10/15 LB Tipa Galeai Placed on injured reserve 10/15 WR Juwann Winfree Elevated from the practice squad to the active roster for gameday 10/1 T Caleb Jones Placed on reserve/non-football illness list 10/1 T Caleb Jones Placed on reserve/non-football illness list 10/1 T Caleb Jones Elevated from the practice squad to the active roster for gameday 9/24 RB Patrick Taylor Signed to active roster from practice squad 9/24 WR Summy Watkins Placed on injured reserve 9/24 WR Signed to practice squad Placed on injured reserve 9/22 WR Travis Fulpham Signed to practice squad 9/20 WR Travis Fulpham Signed to practice squad 9/27 WR Travis Fulpham Signed to practice squad 9/28 MR Mike Brown Signed to practice squad 9/29 WR Travis Fulpham Signed to practice squad 9/11 B Signed to practice squad Ditheaaberatry | 10/22 | WR | Sammy Watkins | |
| 10/18 S Innis Gaines Signed to practice squad 10/18 I Luke Tenuta Claimed off waivers from the Indianapolis 10/18 LB Ray Wilborn Released from practice squad 10/15 LB Tipa Galeai Placed on injured reserve 10/16 LB Fire Wilson Signed off the New Orleans Saints practice squad 10/17 T Caleb Jones Placed on reserve/non-football illness list 10/17 CB Kindre Thomas Elevated from the practice squad to the active roster from practice squad 9/28 CB Corey Ballentine Signed to active roster from practice squad 9/24 RB Patrick Taylor Signed to practice squad 9/22 WR Travis Fulgham Placed on injured reserve 9/24 WR Juwann Winfree Elevated from practice squad 9/22 WR Travis Fulgham Signed to practice squad 9/22 WR Travis Fulgham Signed to practice squad 9/20 UB DO Thomas Signed to practice squad Differed squad 9/17 B Patrick Taylor Elevated from the practice squad 9/18 T Caleb Jones Signed to active roster from practice squad 9/17 B Bartick Taylor Elevated from the practice squad 9/18 T Caleb Jones Signed to active roster for gameday 9/11 WR | | | | |
| 10/18 T Luke Tenuta Claimed off waivers from the Indianapolis Colts 10/15 LB Tipa Galeai Placed on injured reserve 10/15 WR Juvann Winfree Elevated from the practice squad to the active roster for gameday 10/4 LB Eric Wilson Signed off the New Orleans Saints practice squad 10/1 T Caleb Jones Placed on reserve/non-football illness list 10/1 T Caleb Jones Placed on reserve/non-football illness list 10/1 T Caleb Jones Signed to practice squad 9/28 CB Corey Ballentine Signed to practice squad 9/24 WR Sammy Watkins Placed on injured reserve 9/24 WR Sammy Watkins Placed on injured reserve 9/24 WR Sammy Watkins Elevated from the practice squad 9/22 S Mike Brown Released from practice squad 9/20 WR Travis Fulpham Signed to practice squad 9/20 WR Travis Fulpham Signed to practice squad 9/21 B Mike Brown Signed to practice squad 9/21 WR Mike Brown Signed to practice squad 9/11 S Mike | | | | |
| Colts 10/15 LB Bay Wilborn Pleased from practice squad 10/15 WR Juwann Winfree Elevated from the practice squad to the active roster for gameday 10/1 LB Eric Wilson Signed off the New Orleans Saints practice squad 10/1 T Caleb Jones Placed on reserve/non-football illness list 10/1 CB Kionfore Thomas Elevated from the practice squad to the active roster for gameday 9/24 RB Patrick Taylor Signed to practice squad 9/24 WR Sammy Watkins Placed on injured reserve 9/24 WR Juwann Winfree Elevated from the practice squad 9/22 S Mike Brown Released from practice squad 9/22 WR Travis Fulpham Signed to practice squad 9/22 WR Travis Fulpham Signed to practice squad 9/20 LB 00 Thomas Signed to practice squad 9/11 S Mike Brown Signed to practice squad 9/13 LB Krys Barnes Placed on injurid reserve 9/13 LB Krys Barnes Signed to practice squad 9/11 WR Juwann Winfree Elevated from the practice squad | | | | |
| 10/15 LB Tipa Galeai Placed on injured reserve 10/15 LB Tipa Galeai Placed on injured reserve 10/15 WR Juwann Winfree Elevated from the practice squad to the active roster for gameday 10/16 CB Fric Wilson Signed of the New Ofleans Saints practice squad 10/17 C Caleb Jones Placed on reserve/non-football illness list active roster for gameday 9/28 CB Corey Ballentine Signed to the New Ofleans Saints practice squad 9/24 WR Barmmy Watkins Placed on injured reserve 9/24 WR Barmmy Watkins Placed from practice squad 9/24 WR Sammy Watkins Placed from practice squad 9/22 WR Travis Fulgham Released from practice squad 9/22 WR Travis Fulgham Released from practice squad 9/20 UB D0 Thomas Signed to practice squad 9/21 B D4 Those Signed to practice squad 9/21 B D4 Those Signed to practice squad 9/13 LB Krys Barnes Placed on injured reserve | 10/10 | · | Luke renuta | Colts |
| 10/15 WR Juwann Winfree Elevated from the practice squad to the active roster for gameday 10/4 LB Eric Wilson Signed of the New Orleans Saints practice squad 10/1 T Caleb Jones Placed on reserve/non-football illness list 10/1 T Caleb Jones Signed to active roster for gameday 9/28 CB Corey Balentine Signed to active roster for paractice squad 9/24 RB Patrick Taylor Signed to active roster for paractice squad 9/24 WR Jawann Winfree Elevated from the practice squad 9/22 WR Travis Fulpham Released from practice squad 9/29 WR Travis Fulpham Signed to practice squad 9/20 WB Do Thomas Signed to practice squad 9/17 RB Patrick Taylor Elevated from the practice squad 9/17 RB Batrick Taylor Elevated from the practice squad 9/11 WR Juwann Winfree Elevated from the practice squad 9/11 WR Juwann Winfree Elevated from the practice squad | 10/18 | LB | Ray Wilborn | |
| active roster for gameday 10/4 LB Eric Wilson Signed off the New Orleans Saints practice squad 10/1 T Caleb Jones Elevated from the practice squad to the active roster for gameday 9/28 CB Corey Ballentine Signed to practice squad 9/24 WR Barmy Watkins Placed on injured reserve 9/24 WR Barmy Watkins Placed on injured reserve 9/24 WR Barmy Watkins Placed on injured reserve 9/24 WR Barny Watkins Placed on injured reserve 9/24 WR Barny Watkins Placed on injured reserve 9/27 WR Travis Fulpham Signed to practice squad 9/20 WR Travis Fulpham Signed to practice squad 9/20 WR Travis Fulpham Elevated from the practice squad 9/21 B D0 Thomas Signed to practice squad 9/21 B Afrika Abernatty Elevated from the practice squad 9/11 S Mica Abernatty Elevated from the practice squad to the active roster for game | | | | |
| 10.14 LB Eric Wilson Signed off the New Orleans Saints practice squad 10.17 T Caleb Jones Placed on reserve/non-football illness list 10.17 T Caleb Jones Placed on reserve/non-football illness list 10.17 CB Kindre Thomas Elevated from the practice squad 9/28 CB Corey Ballentine Signed to active roster from practice squad 9/24 WR Jawann Winfree Elevated from the practice squad 9/24 WR Jawann Winfree Elevated from the practice squad 9/22 WR Travis Fulpham Released from practice squad 9/20 WR Torvis Fulpham Released from practice squad 9/21 B Do Thomas Signed to practice squad 9/17 RB Patrick Taylor Elevated from the practice squad 9/18 K Mike Brown Signed to active roster from practice squad 9/11 WR Juwann Winfree Elevated from the practice squad 9/11 WR Juwann Winfree Elevated from the practice squad | 10/15 | WR | Juwann Winfree | |
| squad 10/1 T Caleb Jones Placed on reserve/non-football illness list 10/1 CB Kiondre Thomas Elevated from the practice squad to the active roster for grandedy 9/28 CB Corey Ballentine Signed to practice squad 9/24 WR Barmy Watkins Placed on injured reserve 9/24 WR Sammy Watkins Placed on injured reserve 9/24 WR Sammy Watkins Placed on injured reserve 9/24 WR Sammy Watkins Placed on injured reserve 9/22 S Mike Brown Released from practice squad 9/22 WR Travis Fulpham Signed to practice squad 9/20 UB DO Thomas Signed to practice squad 9/21 S Mike Brown Signed to practice squad 9/21 B Mor havernaty Elevated from the practice squad to the active roster for gameday 9/11 S Mike Brown Signed to active roster for gameday 9/11 K March Abernaty Elevated from the practice squad to the active roster for ga | 10/4 | I B | Fric Wilson | |
| 10/1 CB Kiondre Thomas Elevated from the practice squad 9/28 CB Corey Ballentine Signed to practice squad 9/24 MB Patrick Taylor Signed to practice squad 9/24 WR Jawann Winfree Elevated from the practice squad 9/24 WR Jawann Winfree Elevated from practice squad 9/22 S Mike Brown Released from practice squad 9/22 WR Travis Fulgham Signed to practice squad 9/20 UR Travis Fulgham Signed to practice squad 9/21 LB D0 Thomas Signed to practice squad 9/21 LB Krys Barnes Placed on injured reserve 9/13 LB Krys Barnes Placed on injured reserve 9/14 S Mike Abernathy Signed to practice squad | | | | squad |
| active roster for gåmeday 9/24 RB Patrick Taylor Signed to active roster from practice squad 9/24 WR Sammy Warkins Placed on injured reserve 9/24 WR Jawan Winfree Elevated from practice squad 9/22 MR Travis Fulpham Signed to practice squad 9/22 WR Travis Fulpham Released from practice squad 9/20 WR Travis Fulpham Released from practice squad 9/20 LB DO Thomas Signed to practice squad 9/21 LB DO Thomas Signed to practice squad 9/21 LB DO Thomas Signed to practice squad 9/21 LS DO Thomas Signed to practice squad 9/21 S Mike Brown Signed to practice squad 9/11 S Micah Abernathy 11 Caleb Jones Signed to active roster from practice squad 9/11 WR Jawan Winfree Elevated from the practice squad to the active roster for gåmeday 9/21 WR Jawan Winfree Signed to practice squad 9/21 WR Jawan Winfree Signed to practice squad 9/22 S Micah Abernathy Signed to practice squad 9/2 CS Ricco Gafford Released from practice squad 9/1 CB Benjie Frankin Signed to practice squad 8/31 S Midy Ford Signed to practice squad 8/31 B XJyter Goodson 8/31 BB Tyter Goodson 8/31 RB Tyter Goodson 8/30 RB Tyter Goodson 8/3 | | | | |
| 9/28 CB Correy Ballentine Signed to practice squad 9/24 RB Patrick Taylor Signed to active roster from practice squad 9/24 WR Sammy Watkins Placed on injured reserve 9/24 WR Jawann Winfree Elevated from the practice squad 9/22 WR Travis Fulgham Released from practice squad 9/20 UR Travis Fulgham Released from practice squad 9/20 UR Travis Fulgham Released from practice squad 9/21 UR Travis Fulgham Released from practice squad 9/22 WR Travis Fulgham Released from the practice squad 9/21 IL D0 Thomas Signed to practice squad 9/21 IL Krys Barnes Placed on injured reserve 9/11 S Micah Abernathy Elevated from the practice squad 9/11 R Juwann Winfree Elevated from the practice squad 9/2 S Micah Abernathy Signed to practice squad 9/2 S Relavated from the practice squa | 10/1 | СВ | Kiondre Thomas | Elevated from the practice squad to the active roster for gameday |
| 9/24 HB Patrick Taylor Signed to active roster from practice squad 9/24 WR Sammy Watkins Elevated from the practice squad to the active roster for gameday 9/24 WR Juwann Winfree Elevated from the practice squad 9/22 WR Travis Fulpham Signed to practice squad 9/20 WR Travis Fulpham Released from the practice squad 9/20 WR Travis Fulpham Released from practice squad 9/20 WR Travis Fulpham Signed to practice squad 9/21 LB D0 Thomas Signed to practice squad 9/21 MR Bravis Fulpham Signed to practice squad 9/11 S Mick Brown Signed to active roster for gameday 9/11 S Micah Abernathy Elevated from the practice squad to the active roster for gameday 9/11 WR Juwann Winfree Elevated from the practice squad 9/2 S Ricah Abernathy Signed to practice squad 9/2 S Ricah Abernathy Signed to practice squad 9/1 <td>9/28</td> <td>CB</td> <td>Corey Ballentine</td> <td></td> | 9/28 | CB | Corey Ballentine | |
| 9/24 WR Sammy Watkins Placed on injured reserve 9/24 WR Juwann Winfree Elevated from the practice squad 9/22 S Mike Brown Released from practice squad 9/22 WR Travis Fulpham Released from practice squad 9/20 WR Travis Fulpham Released from practice squad 9/20 UR Do Thomas Signed to practice squad 9/17 RB Patrick Taylor Elevated from the practice squad 9/13 I Cale Jones Signed to active roster from practice squad 9/11 WR Juwann Winfree Elevated from the practice squad to the active roster for gameday. 9/11 WR Juwann Winfree Elevated from the practice squad 9/11 WR Juwann Winfree Elevated from the practice squad 9/2 S Micah Abernathy Signed to practice squad 9/2 S Micah Abernathy Signed to practice squad 9/2 S Micah Abernathy Released from gameday 9/2 S Micah Abe | | | | |
| 9/24 WR Juwann Winfree Elevated from the practice squad to the active roster for gameday 9/22 WR Travis Fulgham Signed to practice squad 9/22 WR Travis Fulgham Signed to practice squad 9/20 WI Travis Fulgham Signed to practice squad 9/20 WI Travis Fulgham Released from practice squad 9/21 LB D0 Thomas Signed to practice squad 9/21 LB Nike Brown Signed to natcice squad 9/13 LB Krys Barnes Placed on injured reserve 9/13 LB Krys Barnes Placed on injured reserve 9/13 T Caleb Jones Signed to practice squad to the active roster for gameday 9/11 W Juwann Winfree Elevated from the practice squad to the active roster for gameday 9/2 S Micah Abernathy Signed to practice squad 9/2 S Micah Abernathy Signed to practice squad 9/1 T E Shaun Beyer Signed to practice squad 9/1 T E Shaun Winfree <td< td=""><td>9/24</td><td></td><td>Sammy Watkins</td><td>Placed on injured reserve</td></td<> | 9/24 | | Sammy Watkins | Placed on injured reserve |
| 9/22 S Mike Brown Released from practice squad 9/22 WR Travis Fulgham Signed to practice squad 9/20 WR Travis Fulgham Released from practice squad 9/20 UR Travis Fulgham Released from practice squad 9/20 LB D0 Thomas Signed to practice squad 9/17 RB Patrick Taylor Elevated from the practice squad to the active roster for gameday 9/13 LB Krys Barnes Placed on injured reserve 9/13 T Caleb Jones Signed to active roster from practice squad 9/13 T Alead Abernathy Elevated from the practice squad to the active roster for gameday 9/11 WR Juwann Winfree Elevated from the practice squad 9/2 S Micah Abernathy Signed to practice squad 9/2 S Micah Abernathy Signed to practice squad 9/1 T Shaune Beyer Signed to practice squad 9/1 T Banny Etting Signed to practice squad 9/1 T <t< td=""><td>9/24</td><td>WR</td><td></td><td></td></t<> | 9/24 | WR | | |
| 922 WR Travis Fulgham Signed to practice squad 9720 WR Travis Fulgham Released from practice squad 9720 WR Travis Fulgham Released from practice squad 9717 RB Patrick Taylor Elevated from the practice squad 9713 LB Krys Barnes Placed on injured reserve 9713 L S Krys Barnes Placed on injured reserve 9713 T Caleb Jones Signed to active roster from practice squad 9711 WR Juwann Winfree Elevated from the practice squad 9711 WR Juwann Winfree Elevated from the practice squad 972 S Micah Abernathy Signed to practice squad 972 S Micah Abernathy Signed to practice squad 972 S Micah Abernathy Signed to practice squad 972 K Raica Abernathy Signed to practice squad 971 CB Being Franklin Signed to practice squad 971 CB Being Franklin Signed to practice squad | 9/22 | S | Mike Brown | |
| 9/20 WR Travis Fulgham Released from practice squad 9/20 LB POT homas Signed to practice squad 9/21 LB POT homas Signed to practice squad 9/74 B Mike Brown Signed to practice squad 9/13 I Caleb Jones Signed to active roster from practice squad 9/13 T Caleb Jones Signed to active roster from practice squad 9/11 S Micah Abernathy Elevated from the practice squad to the active roster for gameday 9/12 S Micah Abernathy Signed to practice squad 9/2 S Relaxed from the practice squad 9/2 S Ricah Abernathy Signed to practice squad 9/1 TE Shaun Beyer Signed to practice squad 9/1 CB Benjie Franklin Signed to practice squad 8/31 S Micah Abernathy Released Released 8/31 S Micah Abernathy Released Released 8/31 S Micah Aberonathy Released </td <td></td> <td><u> </u></td> <td></td> <td></td> | | <u> </u> | | |
| 9/20 LB DO Thomas Signed to practice squad 9/17 RB Patrick Taylor Elevated from the practice squad to the active roster for gameday 9/14 S Mike Brown Signed to practice squad 9/14 S Mike Brown Signed to practice squad 9/11 S Mica Abernatry Elevated from the practice squad to the active roster for gameday 9/11 WR Juwann Winfree Elevated from the practice squad to the active roster for gameday 9/11 WR Juwann Winfree Elevated from the practice squad 9/2 S Micah Abernatry Signed to practice squad 9/2 C Bico Gafford Released from practice squad 9/11 CS Bico Gafford Released from the practice squad 9/11 CS Bico Gafford Released from the practice squad 9/11 CS Bico Gafford Released from the carcle squad 8/31 DK Abernatry Released 8/31 DK Cack Abernatry Released 8/31 DK <t< td=""><td></td><td></td><td></td><td></td></t<> | | | | |
| active roster for gameday 9/13 LB Krys Barnes Placed on injured reserve 9/13 T Caleb Jones Signed to practice squad to the 9/13 T Caleb Jones Elevated from the practice squad to the 9/13 WR Juwann Winfree Elevated from the practice squad to the 9/14 WR Juwann Winfree Elevated from the practice squad to the 9/15 K Ramiz Ahmed Signed to practice squad to the 9/2 CB Rico Gafford Released from practice squad 9/2 CB Rico Gafford Released from practice squad 9/1 TE Shaun Beyer Signed to practice squad 9/1 TE Shau Beyer Signed to practice squad 9/1 WR Travis Fulpham Signed to practice squad 8/31 S Micah Abernathy Released 8/31 S Micah Abernathy Released 8/31 B Judy Ford Signed to practice squad 8/31 LL Lack Hellin Signed to practice squad 8/31 B La Darius Hamilton Signed to practice squad 8/31 B Tyler Goodson Signed to practice squad 8/31 B La Darius Hamilton Signed to practice squad 8/31 LL Lack Hellin Signed to practice squad 8/31 LL B kobe Jones Signed to practice squad 8/31 LB Kobe Jones Signed to practice squad 8/31 LB Kobe Jones Signed to practice squad 8/31 B Trick Taylor Signed to practice squad 8/31 CB Kiondre Thomas Signed to practice squad 8/30 CB Rabion Ento Released 8/30 S D L Vante Cross Released 8/30 S S Shawn Davis Waived/Injured 8/30 B Rabion Ento Released 8/30 B S Innis Gaines Waived/Injured 8/30 CB Rabion Released 8/30 CB Rabion Released 8/30 CB Kabion Released 8/30 CB Rabion Released 8/30 CB Rabion Released 8/30 CB Rabion Released 8/30 CB Rabion Release | | | DQ Thomas | Signed to practice squad |
| 9/14 S Mike Brown Signed to practice squad 9/13 IE Krys Barnes Placed on injured reserve 9/13 T Caleb Jones Signed to active roster from practice squad 9/11 T Caleb Jones Signed to active roster from practice squad 9/11 WR Juwann Winfree Elevated from the practice squad to the active roster for gameday 9/15 K Ramiz Ahmed Signed to practice squad 9/2 S Mican Abernathy Signed to practice squad 9/2 CB Rico Cafford Released from practice squad 9/1 TE Shaun Beyer Signed to practice squad 9/1 CB Benjie Frankiin Signed to practice squad 9/1 CB Benjie Frankiin Signed to practice squad 8/31 S Mudy Ford Signed to practice squad 8/31 S Rudy Ford Signed to practice squad 8/31 S Rudy Ford Signed to practice squad 8/31 S Rudy Ford Signed to practice squad 8/31 B Datrice Signed to practice squad 8/31 B Caleb Jones Signed to practice squad 8/31 B Lake Hellin Signed to | 9/17 | RB | Patrick Taylor | |
| 9/13 LB Krys Barnes Placed on injured reserve 9/13 T Caleb Jones Signed to active roster from practice squad 9/11 S Micah Abernathy Elevated from the practice squad to the active roster for gameday 9/11 WR Juwann Winfree Elevated from the practice squad 9/2 S Micah Abernathy Signed to practice squad 9/2 S Ramiz Ahmed Signed to practice squad 9/2 S Ricah Abernathy Signed to practice squad 9/2 S Ricah Abernathy Signed to practice squad 9/1 TE Shaun Beyer Signed to practice squad 9/1 TE Shaun Mirree Signed to practice squad 8/31 S Micah Abernathy Released 8/31 R Myel Ford Signed to practice squad 8/31 R Myel Ford Signed to practice squad 8/31 R Athyel Ford Signed to practice squad 8/31 <td>0/1/</td> <td>c</td> <td>Mike Brown</td> <td></td> | 0/1/ | c | Mike Brown | |
| 9/13 T Caleb Jones Signed to active roster from practice squad 9/11 S Micah Abernathy Elevated from the practice squad to the active roster for gameday 9/11 WR Juwann Winfree Elevated from the practice squad to the active roster for gameday 9/11 WR Juwann Winfree Elevated from the practice squad 9/2 K Ramiz Ahmed Signed to practice squad 9/2 S Micah Abernathy Signed to practice squad 9/2 CB Benjie Franklin Signed to practice squad 9/1 TE Shaun Beyer Signed to practice squad 9/1 CB Benjie Franklin Signed to practice squad 8/31 S Micah Abernathy Released 8/31 DB Danny Etling Signed to practice squad 8/31 B Travis Fulgham Signed to practice squad 8/31 RD Signed to practice squad Signed to practice squad 8/31 RD Signed to practice squad Signed to practice squad 8/31 RD Signed to practice squad Signed to practice squad 8/31 | | | | |
| 9/11 S Mical Abernathy Elevated from the practice squad to the active roster for gameday 9/11 WR Juwann Winfree Elevated from the practice squad 9/55 K Ramiz Ahmed Signed to practice squad 9/2 S Micah Abernathy Signed to practice squad 9/2 CB Rico Gafford Released from practice squad 9/1 TE Shaun Beyer Signed to practice squad 9/1 TE Shaun Buyer Signed to practice squad 8/31 S Micah Abernathy Released 8/31 S Rudy Ford Signed to practice squad 8/31 S Rudy Ford Signed to practice squad 8/31 L Jack Hellin Signed to practice squad 8/31 L Jack Hellin Signed to practice squad 8/31 | | | | |
| 9/11 WR Juwann Winfree Elevated from the practice squad to the active roster for gameday 9/5 K Ramiz Ahmed Signed to practice squad 9/2 S Micah Abernathy Signed to practice squad 9/2 CB Rico Cafford Released from practice squad 9/1 TE Shaun Beyer Signed to practice squad 9/1 TE Benje Franklin Signed to practice squad 9/1 TE Benje Franklin Signed to practice squad 8/31 S Mich Abernathy Released 8/31 S Rudy Ford Signed to practice squad 8/31 S Rudy Ford Signed to practice squad 8/31 KB Tyter Goodson Signed to practice squad 8/31 L Darius Hamilton Signed to practice squad 8/31 L Bach Jones Signed to practice squad 8/31 L Bach Jones Signed to practice squad 8/31 L Ack Hellin Signed to practice squad 8/31 | | S | | Elevated from the practice squad to the |
| active roster for gåmeday 9/2 S Micah Abernathy Signed to practice squad 9/2 C B Rico Gafford Released from practice squad 9/1 TE Shawn Beyer Signed to practice squad 9/1 TE Shawn Beyer Signed to practice squad 9/1 TE Shawn Winfree Signed to practice squad 9/1 WR Juwann Winfree Signed to practice squad 8/31 S Ruch Abernathy Released 8/31 O B Danny Etting Signed to practice squad 8/31 S Rudy Ford Signed to practice squad 8/31 S Rudy Ford Signed to practice squad 8/31 RB Tyler Goodson Signed to practice squad 8/31 RB Tyler Goodson Signed to practice squad 8/31 RB Tyler Goodson Signed to practice squad 8/31 LB La Darius Hamilton Signed to practice squad 8/31 LB Kobe Jones Signed to practice squad 8/31 CB Kiondre Thomas Signed to practice squad 8/30 CB Rabion Entit Released 8/30 S DE Vante Cross Released 8/30 S S Shawn Davis Waived/Injured 8/30 B S Shawn Davis Waived/Injured 8/30 B S Davan Etting Released 8/30 B S Innis Gaines Waived/Injured 8/30 B R Tyler Goodson Released 8/30 S Innis Gaines Waived/Injured 8/30 B LB La Darius Hamilton Released 8/30 S Innis Gaines Waived/Injured 8/30 CB Rabion Entito Released 8/30 B L Jack Hellin Released 8/30 S Innis Gaines Waived/Injured 8/30 CB Rabion Released 8/30 CB Caltor And Released 8/30 S Innis Gaines Waived/Injured 8/30 CB Rico Cafford Released 8/30 CB Caltor And Released 8/30 CB CAltor Released 8/30 CB Rico Cafford Released 8/30 CB CAltor Released 8/30 CB CAltor Released 8/30 CB CAltor Released 8/30 CB CAltor Released 8/30 CB Rich Released 8/30 CB CAltor Released 8/30 CB CAltor Released 8/ | 9/11 | WR | Juwann Winfree | |
| 9/2 S Mical Abernathy Signed to practice squad 9/2 CB Rico Gafford Released from practice squad 9/1 TE Shaun Beyer Signed to practice squad 9/1 TE Shaun Beyer Signed to practice squad 9/1 TE Shaun Minfree Signed to practice squad 9/1 WB Juwan Winfree Signed to practice squad 8/31 S Micah Abernathy Released 8/31 B Ady Ford Signed to practice squad 8/31 R Myle Ford Signed to practice squad 8/31 R Tyler Goodson Signed to practice squad 8/31 B Attice Saligned to practice squad Signed to practice squad 8/31 B Lack Heltiin Signed to practice squad Signed to practice squad 8/31 L Chris Slayton Signed to practice squad Signed to practice squad 8/31 L Kobe Jones Signed to practice squad Signed to practice squad 8/31 L C | | | | active roster for gameday |
| 9/2 CB Rice Gafford Released from practice squad 9/1 TE Shaun Beyer Signed to practice squad 9/1 CB Benjie Franklin Signed to practice squad 9/1 CB Benjie Franklin Signed to practice squad 8/31 S Mican Abernathy Released 8/31 S Ruda Abernathy Released 8/31 S Ruda Abernathy Released 8/31 AB Travis Fulgham Signed to practice squad 8/31 RB Tyter Goodson Signed to practice squad 8/31 RL La Darius Hamilton Signed to practice squad 8/31 RL Ta Caleb Jones Signed to practice squad 8/31 RL Aborathy Signed to practice squad 8/31 RL Kobe Jones Signed to practice squad 8/31 RL Signed to practice squad Released 8/31 RL Signed to practice squad Released 8/31 RL Natice Thomas < | | | | |
| 9/1 TE Shaun Beyer Signed to practice squad 9/1 CB Benjie Franklin Signed to practice squad 9/1 WR Juwann Winfree Signed to practice squad 9/1 WR Juwann Winfree Signed to practice squad 8/31 S Micah Abernathy Released 8/31 S Rudy Ford Signed to practice squad 8/31 S Rudy Ford Signed to practice squad 8/31 S Rudy Ford Signed to practice squad 8/31 B Tyter Goodson Signed to practice squad 8/31 La Darius Hamilton Signed to practice squad 8/31 La Abek Heflin Signed to practice squad 8/31 La Kohe Jones Signed to practice squad 8/31 RB Kohe Jones Signed to practice squad 8/31 RB Kohe Jones Signed to practice squad 8/31 RB Kohe Jones | | | | |
| 9/1 CB Benjje Franklin Signed to practice squad 9/1 WR Juwann Winfree Signed to practice squad 8/31 S Micah Abernathy Released 8/31 DB Danny Etling Signed to practice squad 8/31 S Rudy Ford Signed to practice squad 8/31 WR Travis Fulpham Signed to practice squad 8/31 RB Atravis Fulpham Signed to practice squad 8/31 RL DL Jack Hellin Signed to practice squad 8/31 LL La Darus Hamilton Signed to practice squad 8/31 LL Kobe Jones Signed to practice squad 8/31 L Kohorder Thomas Signed to practice squad 8/31 R Patrick Taylor Signed to practice squad 8/30< | | | | |
| 9/1 WR Juwann Winfree Signed to practice squad 8/31 S Mical Abernathy Released 8/31 GB Damy Etting Signed to practice squad 8/31 S Rudy Ford Signed to practice squad 8/31 WR Tarvis Fulgham 8/31 WR Tarvis Fulgham 8/31 B Tyler Goodson Signed to practice squad 8/31 L La Darius Hamilton Signed to practice squad 8/31 L La Chris Hamilton Signed to practice squad 8/31 L Lack Hellin Signed to practice squad 8/31 L Beto hones Signed to practice squad 8/31 L Kating Amira Signed to practice squad 8/31 L Kating Amira Signed to practice squad 8/31 R. Batrick Taylor Signed to practice squad 8/31 R. Ratire Taylor Signed to practice squad 8/31 R. Ratire Taylor Signed to practice squad | | | | |
| 8/31 0.B Danny Etling Signed to practice squad 8/31 S Rudy Ford Signed to practice squad 8/31 S Rudy Ford Signed to practice squad 8/31 VR Travis Fulpham Signed to practice squad 8/31 RB Tyter Goodson Signed to practice squad 8/31 IB Lay ther Goodson Signed to practice squad 8/31 IB Lay ther Goodson Signed to practice squad 8/31 IL Caleb Jones Signed to practice squad 8/31 L Caleb Jones Signed to practice squad 8/31 L Khobe Jones Signed to practice squad 8/31 L Akida Byers Waite Cores 8/31 L Akida Byers Waite Godson 8/30 K Kondre Thomas Signed to practice squad 8/30 T Ante Becker Waite/d/Injured 8/30 D Akida Byers Waite/d/Injured 8/30 S Duarakica Byers Waite/ | | | | |
| 8/31 S Rudy Ford Signed 8/31 WR Travis Fulgham Signed to practice squad 8/31 WR Travis Fulgham Signed to practice squad 8/31 B Tyter Goodson Signed to practice squad 8/31 B B Tyter Goodson Signed to practice squad 8/31 DL Jack Heflin Signed to practice squad 8/31 DL Dark Heflin Signed to practice squad 8/31 DL Chris Slayton Signed to practice squad 8/31 DL Chris Slayton Signed to practice squad 8/31 DL Koloner Thornas Signed to practice squad 8/31 DL Koloner Thornas Signed to practice squad 8/31 DL Koloner Thornas Signed to practice squad 8/30 Chris Backon Waived/Injured 8/30 DL Akial Byers Waived/Injured 8/30 DL Akial Byers Waived/Injured 8/30 Danny Etling Released 8/30 8/30 DB Danny Etling Relea | | | | |
| 8/31 WR Travis Fulpham Signed to practice squad 8/31 RB Rico Gafford Signed to practice squad 8/31 RB Tyler Goodson Signed to practice squad 8/31 RB Tyler Goodson Signed to practice squad 8/31 LB La Darius Hamilton Signed to practice squad 8/31 LL Back Heltin Signed to practice squad 8/31 L Box Kelten Signed to practice squad 8/31 LC Nonfore Thomas Signed to practice squad 8/31 CB Kinofre Thomas Signed to practice squad 8/30 K Ramiz Ahmed Released 8/30 K Ramiz Ahmed Released 8/30 K Pamiz Ahmed Released 8/30 S <td></td> <td></td> <td></td> <td></td> | | | | |
| 8/31 CB Rice Gafford Signed to practice squad 8/31 RB Tyler Goodson Signed to practice squad 8/31 LB La Darius Hamilton Signed to practice squad 8/31 LG leb Jones Signed to practice squad 8/31 L Caleb Jones Signed to practice squad 8/31 L Caleb Jones Signed to practice squad 8/31 LB Kobe Jones Signed to practice squad 8/31 LB Kobe Jones Signed to practice squad 8/31 RB Patrick Taylor Signed to practice squad 8/31 RB Patrick Taylor Signed to practice squad 8/31 RB Natire Xaylor Signed to practice squad 8/31 RE Natire Xaylor Signed to practice squad 8/31 RE Natire Xaylor Signed to practice squad 8/31 RE Natire Xaylor Signed to practice squad 8/30 R Natire Xaylor Waived/Injured 8/30 S DeVakatia Byers Waived/Inju | | | | |
| 8/31 RB Tyter Goodson Signed to practice squad 8/31 LB Lar Darius Hamilton Signed to practice squad 8/31 T Caleb Jones Signed to practice squad 8/31 LB Kobe Jones Signed to practice squad 8/31 RB Patrick Taylor Signed to practice squad 8/31 CB Konfore Thomas Signed to practice squad 8/31 CB Konfore Thomas Signed to practice squad 8/30 K Ramiz Ahmed Released 8/30 CB Kata Becker Waived/Injured 8/30 DL Akial Byers Waived/Injured 8/30 S De Vante Cross Released 8/30 S Danny Etling Released 8/30 B Danny Etling Released 8/30 B Tarius Fulipham Released | | | | |
| 8/31 DL. Jack Heflin Signed to practice squad 8/31 T Caleb Jones Signed to practice squad 8/31 T Caleb Jones Signed to practice squad 8/31 LB Kobe Jones Signed to practice squad 8/31 LB Kobe Jones Signed to practice squad 8/31 DL Chris Slayton Signed to practice squad 8/31 CB Kiondre Thomas Signed to practice squad 8/31 CB Kiondre Thomas Signed to practice squad 8/30 CB Axial Byers Waived/Injured 8/30 DL Axial Byers Waived/Injured 8/30 DE Vante Cross Released 8/30 8/30 DB Danny Etling Released 8/30 8/30 DB Danny Etling Released 8/30 8/30 BB Tyler Goodson Released 8/30 8/30 DL Jack Heflin Released 8/30 DL Jack Heflin Released <t< td=""><td>8/31</td><td>RB</td><td></td><td></td></t<> | 8/31 | RB | | |
| 8/31 T Caleb Jones Signed to practice squad 8/31 LB Kohe Jones Signed to practice squad 8/31 LB Kohe Jones Signed to practice squad 8/31 DL Chris Slayton Signed to practice squad 8/31 LB Kohore Thomas Signed to practice squad 8/31 CB Kinofre Thomas Signed to practice squad 8/30 K Ramiz Ahmed Released 8/30 L Akia Byers Waived/Injured 8/30 TE Sa Cannella Released 8/30 S Shawn Davis Waived/Injured 8/30 GB Kabion Ento Released 8/30 GB Barus Etling Released 8/30 GB Danny Etling Released 8/30 GB Ico Gaffrod Released 8/30 B Tavis Fulpham Released 8/30 B Labrius Hamilton Released 8/30 8/30 B Labrius Hamilton Released 8/30 8/30 DL Lack Hellin Released 8/30 CB Kino Slayton Released 8/30 CB Kinsmael Hyman Waived/Injured 8/30 CD | | | | |
| 8/31 LB Kobe Jones Signed to practice squad 8/31 DL Chris Slayton Signed to practice squad 8/31 DL Chris Slayton Signed to practice squad 8/31 DL Akins Tahmed Released 8/30 R Ramit Ahmed Released 8/30 K Ramit Ahmed Released 8/30 TE Nate Becker Waived/Injured 8/30 DL Akial Byers Waived/Injured 8/30 DE Salt Cannella Released 8/30 DE Vaited/Injured Waived/Injured 8/30 S De Vante Cross Released 8/30 S Dany Etling Released 8/30 VB Travis Fulgham Released 8/30 VB Travis Fulgham Released 8/30 S Inis Gaines Waived/Injured 8/30 R Tyler Goodson Released 8/30 L Jack Helin Released <td></td> <td></td> <td></td> <td></td> | | | | |
| 8/31 DL Chris Slayton Signed to practice squad 8/31 RB Patrick Taylor Signed to practice squad 8/31 CB Kiondre Thomas Signed to practice squad 8/30 K Ramiz Ahmed Released 8/30 K Ramiz Ahmed Released 8/30 K Ramiz Ahmed Released 8/30 TE Nata Becker Waived/Injured 8/30 De Vante Eorose Released 8/30 8/30 S De Vante Cross Released 8/30 S Shavn Davis Waived/Injured 8/30 Banny Etling Released 8/30 Banny Etling Released 8/30 Banny Etling Released 8/30 Bartic Gadford Released 8/30 Bartis Hamilton Released 8/30 Bartis Hamilton Released 8/30 DL Jack Heflin Released 8/30 T Aizé Mack Waived/Injured 8/30 T Caleb Jones Released | | | | |
| 8/31 RB Patrick Taylor Signed to practice squad 8/31 CB Kiondre Thomas Signed to practice squad 8/30 K Aamiz Ahmed Released 8/30 K Aamiz Ahmed Released 8/30 K Aamiz Ahmed Released 8/30 K Backer Waived/Injured 8/30 D Akial Byers Waived/Injured 8/30 S De Vante Cross Released 8/30 S Davine Chross Released 8/30 De Nanip Etling Released 8/30 De Nanip Etling Released 8/30 De Nanip Etling Released 8/30 B Topic Gafford Released 8/30 B Topic Gafford Released 8/30 B Topic Gafford Released 8/30 B Davins Hamilton Released Released 8/30 DL Jack Heflin Released 8/30 DL Jack Heflin Released 8/30 DL Jack Heflin | | | | |
| 8/31 CB Kiondre Thomas Signed to practice squad 8/30 K Ramiz Ahmed Released 8/30 TE Nate Becker Waived/Injured 8/30 DL Akial Byers Waived/Injured 8/30 S De Vante Cross Released 8/30 B Danny Etling Released 8/30 B Danny Etling Released 8/30 B Taris Fulgham Released 8/30 B Intro Gafford Released 8/30 B La Darius Hamilton Released 8/30 LB La Darius Hamilton Released 8/30 LB Acibe Jones Released 8/30 LB Kobe Jones Released 8/30 LB Kobe Jones Released 8/30 C Nichal Menet Released 8/30 LB Kobe Jones Released 8/30 LB Kobe Jones <td< td=""><td></td><td></td><td></td><td></td></td<> | | | | |
| 8/30 K Ramiz Ahmed Released 8/30 TE Nata Becker Waived/Injured 8/30 TE Salt Cannella Released 8/30 S DL Aktal Byers Waived/Injured 8/30 S DL Aktal Byers Waived/Injured 8/30 S De Vante Cross Released 8/30 S Shawn Davis Waived/Injured 8/30 GB Kabion Ento Released 8/30 B Danny Etling Released 8/30 B Danny Etling Released 8/30 B Danny Etling Released 8/30 B Tyler Godson Released 8/30 B Tyler Godson Released 8/30 DL Jack Heflin Released 8/30 DL Jack Heflin Released 8/30 T Caleb Jones Released 8/30 T Caleb Jones Released | | | | Signed to practice squad |
| 8/30 DL Akial Byers Waived/Injured 8/30 TE Sal Cannella Released 8/30 S De Vante Cross Released 8/30 S De Vante Cross Released 8/30 S Shavm Davis Waived/Injured 8/30 B Danny Etling Released 8/30 BB Danny Etling Released 8/30 B Rotic Cafford Released 8/30 S Innis Gaines Waived/Injured 8/30 B Tyler Goodson Released 8/30 L Jack Hellin Released 8/30 L Acit Hamilton Released 8/30 L Kob Jones Released 8/30 DL Jock Hellin Released 8/30 T Caleb Jones Released 8/30 T Airé Mack Waived/Injured 8/30 C Michal Menet Released 8/30 C <td>8/30</td> <td></td> <td>Ramiz Ahmed</td> <td>Released</td> | 8/30 | | Ramiz Ahmed | Released |
| 8/30 TE Sal Cannella Released 8/30 S De Vante Cross Released 8/30 S Shawn Davis Waived/injured 8/30 S Shawn Davis Waived/injured 8/30 Ds Bahom Ftiting Released 8/30 DB Danny Etling Released 8/30 WR Travis Fulpham Released 8/30 Ds Rico Gafford Released 8/30 B Tyler Godson Released 8/30 Darius Hamilton Released 8/30 DL Jack Heflin Released 8/30 UL Jack Heflin Released 8/30 DL Jack Heflin Released 8/30 DL Jack Heflin Released 8/30 C Michal Mment Released 8/30 C Michal Menet Released 8/30 DL Chris Slayton Released 8/30 DE Koher Jonneas Released 8/30 C Bichard Menet Released 8/30 DL Chris Slayton Released 8/30 DE Kohrornas Released | | | | |
| 8/80 S De Vante Cross Released 8/30 S Shawn Davis Waived/Injured 8/30 De Shawn Davis Waived/Injured 8/30 DE Kabion Ento Released 8/30 DE Danny Etling Released 8/30 DE Rario Fulgham Released 8/30 DE Rico Gafford Released 8/30 DE Rico Gafford Released 8/30 DE Rico Fujer Goodson Released 8/30 BE La'Darius Hamilton Released 8/30 DL Jack Heflin Released 8/30 WE Ishmael Hyman Waived/Injured 8/30 TC Caleb Jones Released 8/30 TC Alizé Mack Waived/Injured 8/30 TC Alizé Mack Waived/Injured 8/30 C Michal Menet Released 8/30 C Michal Menet Released 8 | | | | |
| 8/30 S Shawn Davis Waived/Injured 8/30 CB Kabion Ento Released 8/30 DB Danny Etling Released 8/30 WR Travis Fulpham Released 8/30 WR Travis Fulpham Released 8/30 B Joany Etling Released 8/30 B Toarius Familton Released 8/30 B Tyler Goodson Released 8/30 B Toarius Hamilton Released 8/30 DL Jack Hellin Released 8/30 TC Caleb Jones Released 8/30 TC Caleb Jones Released 8/30 TC Caleb Jones Released 8/30 C Michal Menet Released 8/30 C Chichal Menet Released 8/30 C Chichal Menet Released 8/30 B Storder Tromas Released 8/30 B <td></td> <td></td> <td></td> <td></td> | | | | |
| 8/30 CB Kabion Ento Released 8/30 OB Danny Etiling Released 8/30 WB Travis Fulgham Released 8/30 CB Rico Gafford Released 8/30 CB Rico Gafford Released 8/30 S Innis Gaines Waived/Injured 8/30 B Lat Darius Hamilton Released 8/30 LB Lat Darius Hamilton Released 8/30 UL Jack Heflin Released 8/30 VR Ishmael Hyman Waived/Injured 8/30 TC Caleb Jones Released 8/30 LB Kobe Jones Released 8/30 LB Autizet Mark Waived/Injured 8/30 LB Rotineased 8 | | | | |
| 8/30 0B Danny Etling Released 8/30 WR Travis Fulgham Released 8/30 BK Rico Gafford Released 8/30 S Innis Gaines Waived/Injured 8/30 R Fyler Goodson Released 8/30 RB Fyler Goodson Released 8/30 B Labarius Hamilton Released 8/30 DL Jack Heflin Released 8/30 UL Bk Mamael Hyman Waived/Injured 8/30 TC Caleb Jones Released 8/30 LB Kobe Jones Released 8/30 C Michal Mnett Released 8/30 C Michal Mnett Released 8/30 DL Chris Slayton Released 8/30 B Patrick Taylor Released 8/30 B Datrick Taylor Released 8/30 B Dester Willbarm Released 8/30 | 8/30 | CB | | |
| 8/30 CB Ricco Gafford Released 8/30 S Innis Gaines Waived/Injured 8/30 RB Tyler Goodson Released 8/30 LB Laf Darius Hamilton Released 8/30 LB Laf Darius Hamilton Released 8/30 LB Laf Darius Hamilton Released 8/30 WR Ishmael Hyman Waived/Injured 8/30 TC Caleb Jones Released 8/30 LB Kobe Jones Released 8/30 LT Kobe Jones Released 8/30 LE Kobe Jones Released 8/30 LE Kobe Jones Released 8/30 LE Alizé Mack Waived/Injured 8/30 LE Alizé Mack Released 8/30 LE Alizé Mack Released 8/30 LB Antick Taylor Released 8/30 LB Kol Wilborn Released 8/30 <td>8/30</td> <td>QB</td> <td>Danny Etling</td> <td></td> | 8/30 | QB | Danny Etling | |
| 8/30 S Innis Gaines Waived/Injured 8/30 RB Tyler Goodson Released 8/30 LB La Darius Hamilton Released 8/30 LB La Darius Hamilton Released 8/30 LB La Darius Hamilton Released 8/30 LB Mained Hyman Wained/Injured 8/30 TC Caleb Jones Released 8/30 LB Kobe Jones Released 8/30 TC Alizé Mack Waived/Injured 8/30 C Michal Menet Released 8/30 C Michal Menet Released 8/30 RB Patrick Taylor Released 8/30 RB Nondre Thomas Released 8/30 B Ray Wilborn Released 8/30 RB Patrick Taylor Released 8/30 B Patre Wilborn Released 8/30 WB Jummers Released 8/30 <td></td> <td></td> <td></td> <td>Released</td> | | | | Released |
| 8/30 RB Tyler Goodson Released 8/30 LB La 'Darius Hamilton Released 8/30 DL Jack Hellin Released 8/30 DL Jack Hellin Released 8/30 DL Jack Hellin Released 8/30 T Caleb Jones Released 8/30 DL Kobe Jones Released 8/30 DL Kobe Jones Released 8/30 DL Chris Slayton Released 8/30 DL Chris Slayton Released 8/30 DL Roftic Thomas Released 8/30 RB Patrick Taylor Released 8/30 RB Detrick Tilliams Released 8/30 RB Patrick Taylor Released 8/30 RB Patrick Taylor Released 8/30 RB Patrick Taylor Released 8/30 WR Juman Winfree Released 8/30 WR Juman Winfree Released 8/30 WR Juman Winfree Released 8/30 WR Jummers Released | | | | |
| 8/30 LB La Darius Hamilton Released 8/30 DL Jack Heflin Released 8/30 WR Ishmael Hyman Waived/Injured 8/30 WR Ishmael Hyman Waived/Injured 8/30 WR Ishmael Hyman Waived/Injured 8/30 WR Kobe Jones Released 8/30 IE Kobe Jones Released 8/30 TE Alizé Mack Waived/Injured 8/30 C Michal Menet Released 8/30 DL Chris Slayton Released 8/30 RB Patrick Taylor Released 8/30 B Ray Wilborn Released 8/30 B Dester Williams Released 8/30 WR Jurimeres Released 8/30 WR Jurimeres Released 8/30 WR Jurimeres Released | | | | |
| 8/30 DL Jack Hellin Released 8/30 WR Istmael Hyman Waived/Injured 8/30 TC Caleb Jones Released 8/30 TC Aiter Mack Waived/Injured 8/30 TC Aiter Mack Waived/Injured 8/30 TC Aiter Mack Waived/Injured 8/30 C Michal Menet Released 8/30 DL Chris Slayton Released 8/30 B Patrick Taylor Released 8/30 B Dexter Williams Released 8/30 WB Dexter Williams Released 8/30 WB Jummers Released 8/30 WF Jummers Released | | | | |
| 8/30 WR Ishmael Hyman Waived/Injured 8/30 T Caleb Jones Released 8/30 LB Kobe Jones Released 8/30 LB Kobe Jones Released 8/30 LC Michal Menet Released 8/30 DL Chris Slayton Released 8/30 RB Patrick Taylor Released 8/30 CB Kiondre Thomas Released 8/30 RB Patrick Taylor Released 8/30 RB Retrik Taylor Released 8/30 RB Ray Wilborn Released 8/30 WR Jummers Released 8/30 WR Jummers Released 8/30 WR Jummers Released | 8/30 | | | |
| 8/30 T Caleb Jones Released 8/30 LB Kobe Jones Released 8/30 TE Alizé Mack Waived/Injured 8/30 C Michal Menet Released 8/30 DL Chris Slayton Released 8/30 RB Patrick Taylor Released 8/30 RB Nondre Thomas Released 8/30 B Ray Wilborn Released 8/30 B Dexter Williams Released 8/30 WR Juwann Winfree Released 8/30 WR Juwannewin Released Released | 8/30 | | | |
| 8/30 LB Kobe Jones Released 8/30 TE Alizé Mack Waived/Injured 8/30 C Michal Menet Released 8/30 DL Chris Slayton Released 8/30 DL Rheither Statesed Released 8/30 DL Ray Wilborn Released 8/30 MR Jurken Winfree Released 8/30 WR Jurken Winfree Released 8/30 WR Jurken Winfree Released 8/30 WR Jurken Winfree Released | | | | |
| 8/30 C Michal Menet Released 8/30 DL Chris Slayton Released 8/30 RB Patrick Taylor Released 8/30 RB Patrick Taylor Released 8/30 RB Released 8/30 8/30 RB Dexter Williams Released 8/30 WR Juvann Winfree Released 8/30 WR Juvann Winfree Released 8/30 KR Juvann Winfree Released | 8/30 | | Kobe Jones | Released |
| 8/30 DL Chris Slayton Released 8/30 RB Patrick Taylor Released 8/30 DE Kondre Thomas Released 8/30 LB Ray Wilborn Released 8/30 LB Ray Wilborn Released 8/30 MB Dexter Williams Released 8/30 WR Juwann Winfree Released 8/30 WR Juwann Winfree Released 8/30 KJ Justimers Released | | | | |
| 8/30 RB Patrick Taylor Released 8/30 CB Kiondre Thomas Released 8/30 LB Ray Wilborn Released 8/30 LB Ray Wilborn Released 8/30 RB Dexter Williams Released 8/30 WR Juwann Winfree Released 8/30 WR Juwann Winfree Released 8/28 LB Ty Summers Released | 8/30 | | | |
| 8/30 CB Kiondre Thomas Released 8/30 LB Ray Wilborn Released 8/30 RB Dexter Williams Released 8/30 WR Juwann Winfree Released 8/28 LB Ty Summers Released | | | | |
| 8/30 LB Ray Wilborn Released 8/30 RB Dexter Williams Released 8/30 WR Juwann Winfree Released 8/28 LB Ty Summers Released | | | | |
| 8/30 RB Dexter Williams Released 8/30 WR Juwann Winfree Released 8/28 LB Ty Summers Released | | | | |
| 8/30 WR Juwann Winfree Released 8/28 LB Ty Summers Released | | | | |
| 8/28 LB Ty Summers Released | 8/30 | | | Released |
| 8/24 T/G Cole Van Lanen Traded to the Jacksonville Jaguars | 8/28 | LB | Ty Summers | Released |
| | 8/24 | T/G | Cole Van Lanen | Traded to the Jacksonville Jaguars |

| 8/23 B. Kylin Hill Placed on reserve/PUP list 8/23 S. Vernon Scott Released 8/24 L Ty Cary Released 8/27 L B. Canuncey Manac Released 8/21 L B. Canuncey Manac Released 8/27 L B. B. B. 8/16 B. B. Baylor Released 8/16 B. B. Baylor Released 8/16 B. B. Baylor Released 8/16 B. B. Released 8/16 B. Baylor Released 8/16 B. Baylor Released 8/17 S. Bornet Vaughn Released 8/16 B. Baylor Released 8/17 C. Bornet Vaughn Released 8/16 B. Baylor Released 8/17 C. Bornet Vaughn Signed 8/18 B. Released Baylor 8/19 Baylor Released 8/10 R. Berelased 8/17 C. Harelased 8/10 Released <th>0.000</th> <th>14/0</th> <th>Danara Davia</th> <th>Delessed</th> | 0.000 | 14/0 | Danara Davia | Delessed |
|---|-------|------|---------------------------|---|
| 8/23 Vernon Scott Released 8/21 C Ty Cary Released 8/21 C Ty Cary Released 8/17 WR Travis Fulgham Claimed off waivers from the Denver Brincos 8/17 WR Malik Taylor Released 8/17 R De Vante Cross Signed 8/16 R B B By Saylor Released 8/16 IE Deriningue Dafney Released 8/16 IE Bendy Pamsey Released 8/16 IB Rady Pamsey Released 8/16 G Coregor Moore Released 8/17 S Cole Schneider Released 8/16 B Badry Bamsey Released 8/17 S Mica Abernathy Signed 8/10 S Stever Willams Signed 8/10 R Berker Willams Signed 8/10 R Released Released 17/27 WR Ishmael Hyman Signed 8/10 R Berker Willams Signed 8/10 R Signed Released 8/17 Released Released 17/ | 8/23 | WR | Danny Davis Kylin Hill | Released Placed on reserve/PLIP list |
| 8/21 C Ty Clary Released 8/18 WR Travis Fulgham Claimed off waivers from the Denver Broncos 8/17 WR Maik Taylor Released 8/16 FE De Vante Cross Signed 8/16 FE Denvineue Daftree Released 8/16 FE Denvineue Daftree Released 8/16 G George Moore Released 8/16 G George Moore Released 8/16 E Dominique Daftree Released 8/16 K Gabe Brkic Released 8/16 K Gabe Brkic Released 8/17 K Gabe Brkic Released 8/10 R Botte Vaughn Released 8/10 R Botte Williams Signed 8/10 R Botte Williams Signed 8/10 R Botte Williams Signed 7/26 C Ty Clary Signed 7/27 | | | | |
| 8/18 WR Travis Fulgham Claimed off waivers from the Denver Broncos 8/17 WR Malik Taylor Released 8/16 RB B.J Baylor Released 8/16 RB B.J Baylor Released 8/16 RE B. Baylor Released 8/16 G. Goorge Moore Released 8/16 G. Goorge Moore Released 8/16 G. Goorge Moore Released 8/17 C. B. Donte Vaughn Released 8/14 K. Ramiz Ahmed Signed 8/14 K. Barniz Ahmed Signed 8/17 K. Gabe Brkic Released 8/10 RB Dexter Williams Signed 8/10 RB Dexter Williams Signed 7/20 L Aaud Prutua Released 7/21 LB Caliph Brice Released 7/26 C Tra Signed Released 7/26 CB Released Released 7/27 | 8/21 | | Ty Clary | Released |
| Broncos Broncos 8/17 WR 8/16 RB BJ Baylor Released 8/16 RB BJ Baylor Released 8/16 LB Eliis Brooks Released 8/16 LB Eliis Brooks Released 8/16 LB Randy Ramsey Released 8/16 LB Randy Ramsey Released 8/16 LB Randy Ramsey Released 8/17 S Micah Abernathy Signed 8/18 K Ramiz Ahrmed Signed 8/10 RS Dotter Vaughn Released 8/10 RB Dozter Williams Signed 8/10 LS Steven Wirtel Released 8/17 RB Dozter Williams Signed 7/26 C Y Clary Signed 8/17 RB Dozter Williams Signed 7/27 RB Signed Signed 7/26 | | | | |
| 8/17 S De Vante Cross Signed 8/16 RB BJ Baylor Released 8/16 RB BJ Baylor Released 8/16 RE Bils Brooks Released 8/16 G George Moore Released 8/16 G George Moore Released 8/15 C Cole Schneider Released 8/15 C Bo Drete Vaughn Released 8/14 K Gabe Brkic Released 8/15 C Bo Drete Vaughn Released 8/16 K Gabe Brkic Released 8/17 K Gabe Brkic Released 8/10 NR Dorins Mitchell Released 8/10 NR Dorins Mitchell Released 8/10 LS Steven Wirtel Released 7/26 C Ty Clary Signed 7/27 LB Caligh Brice Released 7/26 C Faleify Texada Released 7/27 K Gabin Laevit Signed 7/26 CB Aleify Texada Released 7/27 K Gabin Laevit Signed 7/28 | 8/18 | WR | Travis Fulgham | |
| 8/16 RB BJ. Baylor Released 8/16 TE Nate Becker Claimed off waivers from the Carolina Panthers 8/16 IE Dominique Dafrey Released 8/16 G George Moore Released 8/16 G George Moore Released 8/15 C Cole Schneider Released 8/15 C Cole Schneider Released 8/16 K Gabe Brkic Released 8/17 K Gabe Brkic Released 8/10 NM Osirus Mitchell Released 8/10 K Gabe Brkic Released 8/10 NM Osirus Mitchell Released 8/10 K Gabe Brkic Released 8/10 K Steven Wirtel Released 8/10 K Steven Wirtel Released 7/26 CB Rateigh Texada Released 7/27 K Galined off Waivers from the Minnesota 7/26 CB Rateigh Texada Released 7/27 S Calined off waivers from the Minnesota 7/17 TE Sal Calinelia Signed 7/27 K Cannelia Signe | 8/17 | S | De'Vante Cross | |
| 8/16 TE Nate Becker Panthers Claimed off waivers from the Carolina Panthers 8/16 IE Bills Brooks Released 8/16 IE Dominue Dafney Released 8/16 IE George Moore Released 8/15 IE Schoel Schneider Released 8/15 C Cole Schneider Released 8/16 IE Bonte Vaughn Released 8/17 K Rabe Brkic Released 8/10 S Micah Abernathy Signed 8/10 RB Doxter Williams Signed 8/10 LS Streven Wirtel Released 8/17 RD Batlejh Brice Released 7/26 C Y Clary Signed 7/26 C Y Clary Signed 7/27 RD Batlejh Tixada Released 7/27 RD Batlejh Tixada Released 7/27 RD Batleghatropada Released | 8/17 | | | |
| Pathers Province Peleased 8/16 TE Dominique Dafney Released 8/16 G George Moore Released 8/17 C Cole Schneider Released 8/17 C Cole Schneider Released 8/17 K Babe Brkic Released 8/14 K Ramiz Ahmed Signed 8/14 K Gabe Brkic Released 8/10 WR Signed Signed 8/10 NR Signed Signed 7/20 VR Signed Signed 7/21 LS Caliph Brice Released Signed 7/26 C Tyce Istigning Released Signed 7/26 C Raleigh Texada Released Signed 7/27 C B Released Signed 7/27 C C Raleigh Texada Released 7/26 C Tyce Signed Signed | | | | |
| 8/16 IB Ellis Brooks Released 8/16 IE Dominique Dafney Released 8/16 IB Randy Ramsey Released 8/17 IB Randy Ramsey Released 8/17 IE Bonte Vaughn Released 8/17 IB Path Ammed Signed 8/11 K Ramiz Ahmed Signed 8/10 IS Scaee Brkic Released 8/10 IS Micah Abernathy Signed 8/10 IS Decter Williams Signed 8/10 IS Decter Williams Signed 7/27 IB Caliph Brice Released 7/27 IC Try Clary Signed 7/26 C Ty Clary Signed 7/26 C Patieph Texada Released 7/27 IE Sa Cannella Signed 7/27 IE Sa Cannella Signed 7/27 IE Sa Cannella Signed 7/27 IE Sa Cannella Signed <td>8/16</td> <td>IE</td> <td>Nate Becker</td> <td></td> | 8/16 | IE | Nate Becker | |
| 8/16 G George Moore Released 8/16 LB Randy Ramsey Released 8/15 C Cole Schneider Released 8/14 K Ramiz Ahmed Signed 8/14 K Gabe Brkic Released 8/14 K Gabe Brkic Released 8/10 RB Dexter Willel Released 8/10 RB Dexter Willem Released 8/10 RB Dexter Willem Released 7/22 IL Caliph Brice Released 7/26 C Ty Clary Signed 7/27 DL Hauati Putua Released 7/26 C Ty Clary Signed 7/27 DL Hauati Putua Released 7/26 CB Donte Vaughn Signed 7/27 DL Hauati Putua Signed 7/27 TE Eli Wolf Released 7/27 TE Signed Signed 7/27 TE Signed Signed | 8/16 | LB | Ellis Brooks | |
| 8/16 LB Randy Ramsey Released 8/15 Cole Schneider Released 8/15 CB Donte Vaughn Released 8/14 K Ramie Ahmed Signed 8/14 K Ramie Ahmed Released 8/10 S Micah Abernathy Signed 8/10 IX Signed Released 8/10 IX Steven Wirtel Released 8/10 IX Steven Wirtel Released 8/172 IX Signed Signed 7/27 WR Simmael Hyman Signed 7/27 WR Simmael Hyman Released 7/27 R Signed Signed 7/28 S Testerling Released 7/27 R Signed Signed 7/28 S Testerling Released 7/29 S Dallin Leavit Signed 7/21 TE <sal cannella<="" td=""> Signed 7/22 VR Ghristian Watson Signed 7/24 K Gabe Brkic Claimed off waivers from the Minnesota 6/14 K Dominik Eberle Released 6/14 K D</sal> | 8/16 | TE | Dominique Dafney | |
| 8/15 C Cole Schneider Released 8/14 K Ramiz Ahmed Signed 8/14 K Ramiz Ahmed Signed 8/14 K Gabe Brkic Released 8/10 S Mican Abernathy Signed 8/10 B Dexter Witliams Signed 8/10 LS Steven Wirtel Released 8/10 LS Steven Wirtel Released 7/28 UR Isingned 7/27 7/28 LG-Isingling Released 7/26 CL Hauafi Prutua Released 7/26 CL Hauafi Prutua Released 7/27 CB Baleigh Texada Released 7/27 C CB Baleigh Texada Released 7/27 C CB Released 7/27 7/27 TE Eli Wolf Released 7/27 7/27 TE Eli Wolf Claimed off waivers from the Minnesota 7/17 TE Sal Cannella Signed 5/27 | | | | |
| 8/15 68 Donte Vaughn Released 9/14 K Ramiz Ahmed Signed 8/10 S Micah Abernathy Signed 8/10 S Micah Abernathy Signed 8/10 RS Devter Wirtel Released 8/10 RS Devter Wirtel Released 8/10 LS Steven Wirtel Released 7/27 WR Isimael Hyman Signed 7/27 LB Caliph Brice Released 7/26 C Y, Clary Signed 7/26 C Y, Clary Signed 7/27 CB Raleigh Texada Released 7/26 C Y, Clary Signed 7/27 TE E Sal Cannelia Signed 7/27 TE E Sal Cannelia Signed 7/27 TE E Sal Cannelia Signed 6/14 K Gabe Brkic Claimed off waivers from the Minnesota 7/17 DK Kut Benkert Released 6/14 K Gabe Brkic Claimed off waivers from the San Francisco 6/14 K Dominik Eberle Released 6/17 WR Ninean <t< td=""><td></td><td></td><td></td><td></td></t<> | | | | |
| 8/14 K Ramiz Ahmed Signed 8/14 K Gabe Brkic Released 8/10 S Micah Abernathy Signed 8/10 NM Osirus Mitchell Released 8/10 IN NM Osirus Mitchell Released 8/10 LS Steven Wirtel Released 7/27 LS Caliph Brice Released 7/28 C Ty Clary Signed 7/26 CR Aleigh Texada Released 7/26 CB Dante Vaughn Signed 7/27 C CB Aleigh Texada Released 7/27 C CB Alein Leavit Signed 7/27 C CB Alein Leavit Signed 7/27 C CB Alein Lavit Signed 7/27 TE Signed Signed 7/28 VB Northita Meters Signed 7/29 WR Christian Watson Signed 6/14 K Dominik Eberle Released | | - | | |
| 8/14 K Gabe Brikic Released 8/10 WR Osirus Mitchell Released 8/10 RB Dexter Williams Signed 8/10 RS Dexter Williams Signed 7/22 WR Ishmael Hyman Signed 7/26 C Ty Clary Signed 7/26 C Ty Clary Signed 7/27 DL Hauati Putua Released 7/26 DL Pacuati Putua Released 7/26 DL Pacuati Putua Released 7/27 DL E Buin Leavitt Signed 7/27 TE E Buin Leavitt Signed 7/27 TE E Wings Signed 7/27 TE Signed Signed 7/27 TE Signed Signed 7/28 WR Romeo Doubs Signed 5/26 UC Arbins Davies Signed 5/27 <t< td=""><td>8/14</td><td></td><td></td><td></td></t<> | 8/14 | | | |
| 8/10 WR Osirus Mitchell Released 8/10 RS Dexter Williams Signed 7/28 WR Ishmael Hyman Signed 7/27 LS Caliph Brice Released 7/27 LS Caliph Brice Released 7/28 CL Auati Pututau Released 7/26 CL Hauati Pututau Released 7/26 CL Alaeliqh Texada Released 7/26 CB Raleigh Texada Released 7/27 TE Elidiph Texada Released 7/26 CB Raleigh Texada Released 7/27 TE Elidiph Reide Released 7/27 TE Elidiph Reide Released 7/27 TE Elidiph Reide Released 6/14 K Domink Eberle Released 6/17 TE Signed Signed 5/26 DL Zach Torm Signed | 8/14 | Κ | Gabe Brkic | |
| 8/10 RB Decter Williams Signed 8/10 LS Steven Wirtel Released 7/27 LB Caliph Brice Released 7/27 LB Caliph Brice Released 7/27 C Ty Clary Signed 7/26 C Ty Clary Signed 7/26 DL Haudt Pututau Released 7/27 CB Baleigh Texada Released 7/26 CB Dalin Leavitt Signed 7/27 TE Sal Cannella Signed 7/27 TE Sal Cannella Signed 7/27 TE Sal Cannella Signed 7/21 TE Sal Cannella Signed 7/22 TE E Sal Cannella Signed 6/14 K Gabe Brkic Claimed off waivers from the Minnesota 7/18 T Saly Released Signed 5/26 UL Carho Tom Signed Signed 5/27 DL Chris Slayton Claimed off waivers from the San Francisco <td></td> <td></td> <td></td> <td></td> | | | | |
| 8/10 LS Steven Wirtel Released 7/28 WR Ishmael Hyman Signed 7/27 LB Caliph Brice Released 7/26 CT Ty Clary Signed 7/26 To Star Mitchell Signed 7/26 DL Hauati Pututau Released 7/27 CB Baleigh Texada Released 7/27 CB Baleigh Texada Released 7/27 CB Donte Vaughn Signed 7/27 CB Cannella Signed 7/27 VR Christian Watson Signed 7/27 DB Kurt Benkert Released 6/14 K Cobminik Eberle Released 6/14 K Dominik Eberle Released 5/26 DL Achris Slandon Claimed off waivers from the Minnesota 5/26 DL Achris Slande Signed 5/27 K J Molson Released 5/18 S Jack | | | | |
| 7/28 WR Ishmael Hyman Signed 7/27 LB Caliph Brice Released 7/26 C Ty Clary Signed 7/26 C Ty Clary Signed 7/27 DL Haual Putua Released 7/26 DL Pacual Putua Released 7/26 DE Dente Vaughn Signed 7/27 TE Eli Wolf Released 7/27 TE Eli Wolf Released 7/27 TE Eli Wolf Released 7/27 TE Signed Signed 7/21 TE Eli Wolf Released 7/22 TE Eli Wolf Released 7/21 TE Eli Molf Released 7/22 TE Eli Molf Released 7/21 TE Eli Molf Claimed off waivers from the Minnesota Yikings Signed Signed Signed 5/26 UR Romeo Doubs Signed 5/27 DL Chris Slayton Claimed off waivers from the San Francisco 5/27 K JJMolson Released 5/18 T Jahmir Johnson 5/18 < | | | | |
| 7/27 LB Caliph Brice Released 7/26 C Ty Clary Signed 7/26 C Ty Clary Signed 7/26 C Ty Clary Released 7/27 D Hauafi Pututau Released 7/26 S Testerling Released 7/27 C Baleigh Texada Released 7/27 C Baleigh Texada Released 7/27 T E Sal Cannella Signed 7/27 T T E Calianella Signed 7/28 WR Christian Watson Signed 6/14 K Babe Brkic Claimed off waivers from the Minnesota 7/20 WR Nemeo Doubs Signed 5/27 D Chris Slayton Claimed off waivers from the San Francisco 4/3 WR Allen Lazard Released 5/26 UR Anome Doubs Signed 5/27 D Chris Slayton Claimed off waivers from the San Francisco 5/28 Jare Alexander Signed Signed 5/18 T Yosh Nijman Released 5/17 T Shorak Signed < | | | | |
| 7/26 WR Osirus Mitchell Signed 7/26 DL Haudt Pututau Released 7/27 CB Raleigh Texada Released 7/26 CB Raleigh Texada Released 7/27 CB Baleigh Texada Released 7/27 TE ES Dalin Leavitt Signed 7/27 TE ES Balentella Signed 7/27 TE ES Calamella Signed 7/20 TK Data Matton Signed 7/21 TE Sal Cannella Signed 7/20 WR Christian Watson Signed 6/14 K Gabe Brkic Claimed off waivers from the Minnesota Vikings Signed Claimed off waivers from the San Francisco 6/26 UR Romeo Doubs Signed 5/26 VR Romeo Doubs Signed 5/27 DL Chris Slayton Claimed off waivers from the San Francisco 6/278 L Jahmir Johnson Released 5/18 T Yosh Nijman Released 5/18 T Jahmir Johnson Released 5/17 Tros Nijman Released | 7/27 | LB | | |
| 7/26 DL Hauati Pututau Released 7/26 G Raleigh Texada Released 7/27 C Baleigh Texada Released 7/26 C Bonte Vaughn Signed 7/27 S Dolini Leavit Signed 7/27 S Dolini Leavit Signed 7/27 TE Sil Milli Leavit Released 7/27 VR Christian Watson Signed 7/27 VR Rothert Released 6/17 VR Gabe Brkic Claimed off waivers from the Minnesota 6/14 K Gabe Brkic Claimed off waivers from the San Francisco 6/26 WR Romeo Doubs Signed 5/26 DL Zach Torm Signed 5/27 K J Molson Released 5/28 VR Romeo Doubs Signed 5/29 L B Jaire Alexander Signed contract extension 5/18 S Jaack Coco Signed Signed 5/18 T Jaakned Valker Released 5/17 T Bilamir Johnson Released 5/18 L Signed Signed 5/17 T Bilased Val | | | | |
| 7/26 S Tre Sterling Released 7/26 CB Roleigh Texada Released 7/27 CB Donte Vaughn Signed 7/27 TS Dallin Lavitt Signed 7/27 TF Eli Wolf Released 7/27 TF Sil Cannella Signed 7/21 TF Eli Wolf Released 7/22 TF Sil Wolf Released 6/14 K Gabe Brkin Claimed off waivers from the Minnesota 7/17 MR Almen Lazard Released 5/26 UC Ach Tom Signed 5/26 L Cach Tom Signed 5/26 DL Chris Slayton Claimed off waivers from the San Francisco 5/27 DL Chris Slayton Released 5/18 L Jack Coco Signed 5/18 L Sack Coco Signed 5/18 T Vash Nijman Re-signed 5/18 T Jahmir Johnson Released 5/17 T Signed Signed 5/18 T Jasheed Waiker Signed 5/17 T Signed Signed <tr< td=""><td>7/26</td><td></td><td></td><td></td></tr<> | 7/26 | | | |
| 7/26 CB Raleigh Texada Released 7/26 S Dallin Leavitt Signed 7/27 F Sal Cannella Signed 7/28 VR Christian Watson Signed 7/29 TF Esal Cannella Signed 7/20 WR Christian Watson Signed 6/14 K Gabe Brkic Claimed off waivers from the Minnesota 6/14 K Dominik Eberle Released 6/14 K Dominik Eberle Released 6/14 K Dominik Eberle Released 6/17 WR Almen Lazard Resigned 5/26 WR Romeo Doubs Signed 5/27 C J. Molson Released 5/28 K J. Molson Released 5/29 L Cakin Coo Signed Signed 5/21 T L Jatra Revisinged Signed 5/18 T Y othris Blair Released 5/17 T Rothis Blair Released 5/12 T Relive Marker Signed 5/12 T Rothes Marker Signed 5/12 T Rasheed Walker | | | | |
| 7/26 GB Donte Yaughn Signed 7/27 TE Eli Wolf Released 6/14 K Gabe Brkic Claimed off waivers from the Minnesota 7/17 TK Allen Lazard Re-signed 5/26 VL Anne Doubs Signed 5/26 DL Zach Torm Signed 5/27 DL Chris Slayton Claimed off waivers from the San Francisco 49ers Signed Signed Signed 5/28 K J Molson Released 5/18 S Jack Coco Signed Signed 5/18 T Asheed Walker Signed 5/12 VR Chris Blair Released 5/12 T Asheed Walker Signed 5/12 VR Chris Blair Released 5/12 T < | | | | |
| 7/25 S Dallin Leavitt Signed 7/22 TE Ei Wolf Released 7/27 TE Sal Cannella Signed 7/20 WR Christian Watson Signed 7/20 WR Christian Watson Signed 6/14 K Gabe Brkic Claimed off waivers from the Minnesota 6/14 K Babe Brkic Claimed off waivers from the Minnesota 6/13 WR Alten Lazard Re-signed 5/26 UR Romeo Doubs Signed 5/26 DL Cach Tom Signed 5/27 DL Chris Slayton Claimed off waivers from the San Francisco 6/278 DL Zach Tom Signed contract extension 5/18 LS Jack Accoc Signed 5/18 LS Jack Accoc Signed 5/18 T Yosh Nijman Released 5/17 T Robinson Released 5/18 T Signed Signed 5/18 T Koris Blair Released 5/17 T Rasheed Waiker Signed 5/18 B Baylor Signed 5/18 B Baylor Signed | | | | |
| 721 TE Sal Cannella Signed 7/20 WR Christian Watson Signed 6/14 K Gabe Brkit Claimed off waivers from the Minnesota 6/14 K Gabe Brkit Claimed off waivers from the Minnesota 6/14 K Dominik Eberle Released 6/14 K Dominik Eberle Released 5/26 WR Romeo Doubs Signed 5/26 L Cach Tom Signed 5/26 L Cach Tom Signed 5/26 L Cach Tom Signed 5/27 DL Chris Slayton Claimed off waivers from the San Francisco 5/18 I Sack Cocco Signed Signed 5/18 T Vash Nijman Re-signed Signed 5/17 T Sack Cocco Signed Signed 5/18 T Jahmir Johnson Released Signed 5/17 T Sasheed Waiker Signed Signed 5/18 B Balyor Signed Signed Sig | 7/25 | S | Dallin Leavitt | |
| 7/20 WR Christian Watson Signed 6/17 OB Kurt Benkert Released 6/14 K Gabe Brkic Claimed of Waivers from the Minnesota 6/14 K Bobmink Eberle Released 6/14 K Dominik Eberle Released 6/14 K Dominik Eberle Released 6/13 WR Allen Lazard Resigned 5/26 L Zach Tom Signed 5/26 L Zach Tom Signed 5/27 K J Molson Released 5/18 L Signed Signed 5/18 L Sack Coco Signed 5/18 T Jahmir Johnson Released 5/18 T Jahmir Johnson Released 5/17 TE Eli Wolf Claimed off waivers from the Indianapolis 5/18 T Jahmir Johnson Signed 5/19 L Rasheed Walker Signed 5/17 TE Eli Brokes Signed 5/18 T Jahmir Johnson Signed 5/19 L Rasked Walker Signed 5/16 L Kingley Enagbare Signed< | 7/22 | | | |
| 6/17 0B Kurt Benkert Released 6/14 K Gabe Brkic Claimed off waivers from the Minnesota 6/14 K Dominik Eberle Released 6/13 WR Allen Lazard Released 5/26 WR Romeo Doubs Signed 5/26 DL Zach Torm Signed 5/27 DL Chris Slayton Claimed off waivers from the San Francisco 49ers Signed Signed Signed 5/28 DL Zack Coco Signed 5/18 DS Jack Coco Signed 5/18 T Ashed Koco Signed 5/18 T Ashed Signed Signed 5/18 T Ashed Walker Signed 5/18 T Ashed Walker Signed 5/14 K Bathed Walker Signed 5/12 WR Chris Blair Released 5/12 WR Borboks Signed 5/12 | | | | |
| 6/14 K Gabe Brkic Claimed off waivers from the Minnesota Vikings 6/14 K Dominik Eberle Released 6/13 WR Allen Lazard Resigned 5/26 WR Rome Doubs Signed 5/26 UL Cach Tom Signed 5/27 DL Chris Slayton Claimed off waivers from the San Francisco 49ers Jare Alexander Signed contract extension 5/18 LS Jarc Alexander 5/18 LS Jarc Alexander 5/18 LS Jarc Alexander 5/18 T Yosh Nijman 6/14 K Costined 5/18 T Johnson 6/18 B. Jare Alexander Signed 5/17 T Rasheed Waiker Signed 5/17 T Rasheed Waiker Signed 5/17 T Rasheed Waiker Signed 5/16 LA kial Byers Signed 5/17 T Rasheed Waiker Signed 5/16 | | | | |
| 6/13 WR Allen Lazard Re-signed 5/26 WR Romeo Doubs Signed 5/26 OL Zach Torm Signed 5/26 OL Zach Torm Signed 5/27 DL Chris Slayton Claimed off waivers from the San Francisco 5/28 K JJ Molson Released 5/18 LS Jack Coco Signed 5/18 T Jake Koco Signed 5/18 T Jake Koco Signed 5/18 T Asseed Walker Rejeased 5/17 TR stasheed Walker Signed 5/18 T Asseed Walker Signed 5/17 TR asseed Walker Signed 5/18 T Basheed Walker Signed 5/17 TR asseed Walker Signed 5/16 L Kialia Byers Signed 5/16 L Akial Byers Signed 5/16 L Kiangely Enagbare Signed </td <td>6/14</td> <td></td> <td></td> <td>Claimed off waivers from the Minnesota</td> | 6/14 | | | Claimed off waivers from the Minnesota |
| 5/26 WR Romeo Doubs Signed 5/26 DL Zach Tom Signed 5/26 DL Chris Slayton Claimed off waivers from the San Francisco 49ers 5/27 DL Chris Slayton Claimed off waivers from the San Francisco 49ers 5/20 K J Molson Released 5/18 CB Jaire Alexander Signed contract extension 5/18 T Ask Coco Signed 5/18 T Jahnir Johnson Released 5/17 T Fils Isiack Coco Signed 5/18 T Jahnir Johnson Released 5/17 T Rasheed Walker Signed 5/18 T Jahnir Johnson Signed 5/17 T Rasheed Walker Signed 5/18 Is Signed Signed Signed 5/17 T Rasheed Walker Signed 5/16 Is Claiph Brice Signed Signed 5/16 Is Claiph Brice Signed | | | | |
| 5/26 OL Zach Tom Signed 5/25 DL Chirs Slayton Claimed off waivers from the San Francisco 49ers 49ers Signed 5/20 K JJ Molson Released 5/18 CB Jare Alexander Signed contract extension 5/18 LS Jack Cocc Signed 5/18 LS Jack Cocc Signed 5/18 T Jamir Johnson Released 5/17 TH Talmir Johnson Released 5/17 TE Eli Wolf Claimed off waivers from the Indianapolis 5/19 L Kobe Jones Signed 5/19 T. Rasheed Walker Signed 5/6 B Blip Brice Signed 5/6 L Kalig Byers Signed 5/6 L Kalig Byers Signed 5/6 DL Jonathan Ford Signed 5/6 T Caleb Jones Signed 5/6 T Ca | | | | |
| 5/25 DL Chris Slayton Claimed off waivers from the San Francisco 49ers 5/20 K JJ Molson Released 5/18 CB Jaire Alexander Signed contract extension 5/18 LS Jack Coco Signed 5/18 LS Jack Coco Signed 5/18 T Ashnir Johnson Released 5/12 WR Chris Blair Released 5/12 WR Chris Blair Released 5/12 WR Chris Blair Released 5/12 WR Chris Signed Signed 5/12 WR Signed Signed 5/12 WR Signed Signed 5/12 WR Signed Signed 5/17 T. Basheed Walker Signed Signed 5/16 L Basheed Walker Signed 5/16 L Baing Corputers Signed 5/16 L Baing Corputers Signed 5/16 | | | | |
| 49ers 5/20 K. JJ Molson 5/18 CB 15/18 CB 5/18 LS 5/18 LS 5/18 LS 5/18 T 5/17 T 5/18 R 5/17 T 5/17 T 5/18 B 5/17 T 5/18 B 5/17 T 5/18 B 5/19 LB 6 B 5/18 B 5/16 LB 6 B 5/16 L 5/16 LB 5/17 Calaba 5/16 L | | | | |
| 5/18 CB Jaire Alexander Signed contract extension 5/18 LS Jack Coco Signed 5/18 T Vosh Nijman Re-signed 5/18 T Jahmir Johnson Released 5/17 T Jahmir Johnson Released 5/17 TE Eli Wolf Claimed off waivers from the Indianapolis Colts 5/19 T Assheed Waiker Signed 5/9 LB Kobe Jones Signed 5/9 LB Caliph Brice Signed 5/6 LB Caliph Brice Signed 5/6 LB Caliph Brice Signed 5/6 LB Kingsley Enagbare Signed 5/6 LB Kingsley Enagbare Signed 5/6 T Jahmir Johnson Signed 5/6 T Jahmir Signed Sign | | | - | 49ers |
| 5/18 LS Jack Coco Signed 5/18 T Jahmir Johnson Released 5/12 TV Signed Signed 5/12 TE Eli Wolf Claimed off waivers from the Indianapolis 5/12 TE Eli Wolf Claimed off waivers from the Indianapolis 5/12 TE Eli Wolf Claimed off waivers from the Indianapolis 5/17 T Rasheed Waiker Signed 5/16 R B J Baylor Signed 5/16 LB Eliis Brooks Signed 5/16 LB Eliis Brooks Signed 5/16 L Akia Byers Signed 5/16 L Anny Davis Signed 5/17 Alsengely Enaphare Signed 5/16 L Jonathan Ford Signed 5/16 T Caleb Jones Signed 5/16 T Caleb Jones Signed 5/16 L Barney Manac Signed 5/17 Sam Rhyan Signed 5/16 L Hauati Pututau Signed 5/16 L Barney Walker Signed 5/16 L Bateigh Texada Signed | | | | |
| 5/18 T Yosh Nijman Resigned 5/18 T Jahmir Johnson Released 5/12 WR Chris Blair Released 5/12 E Eil Wolf Claimed off waivers from the Indianapolis Colts 5/19 L Bkabed Walker Signed 5/19 T Rasheed Walker Signed 5/16 L Bits Brocks Signed 5/16 L Bits Brocks Signed 5/16 L B Kingeley Enagbare Signed 5/16 L B Kingeley Enagbare Signed 5/16 L B Kingeley Enagbare Signed 5/16 L B Chauncey Manac Signed 5/16 L B Cauncey Manac Signed 5/16 C Cole Schneider Signed 5/16 L B Cauncey Manac | | | | |
| 5/18 T Jahmir Johnson Released 5/12 WR Chris Blair Released 5/12 TE Eli Wolf Claimed off waivers from the Indianapolis Colts 5/9 T Rasheed Walker Signed 5/9 T Rasheed Walker Signed 5/6 RB Bu Baylor Signed 5/6 RB Bu Baylor Signed 5/6 LB Calips Brice Signed 5/6 L B Elis Broks Signed 5/6 L B Elis Broks Signed 5/6 LB Kingely Enaphare Signed 5/6 LB Kingely Enaphare Signed 5/6 LB Jonathan Ford Signed 5/6 T Jonathan Ford Signed 5/6 T Jonathan Ford Signed 5/6 T Caleb Jones Signed 5/6 LB Chauncey Manac Signed <td></td> <td></td> <td></td> <td></td> | | | | |
| 5/12 WR Chris Blair Released 5/12 TE Eli Wolf Claimed off waivers from the Indianapolis Colts 5/12 TE Eli Wolf Claimed off waivers from the Indianapolis 5/17 Rasheed Valker Signed 5/17 Rasheed Walker Signed 5/18 BJ Baylor Signed 5/16 B Eligh Brice Signed 5/16 LB Elils Brooks Signed 5/16 D L Akial Byers Signed 5/16 D L Akial Byers Signed 5/16 D Alonathan Ford Signed 5/16 H Rollpace Signed 5/17 Caleb Jones Signed 5/16 T Caleb Jones Signed 5/16 L Bauncey Manac Signed 5/16 L Bauncey Manac Signed 5/16 L Bauncey Manac Signed 5/16 L Bauney Malker Signed 5/16 L Bauney Wal | 5/18 | | | |
| Colts 5/9 LB Kobe Jones Signed 5/9 T Rasheed Walker Signed 5/6 RB BJ Baylor Signed 5/6 LB Celliph Brice Signed 5/6 LB Kingsley Enagbare Signed 5/6 MR Tariq Carpenter Signed 5/6 LB Insigned Signed 5/6 B Tyler Goodson Signed 5/6 T Caleb Jones Signed 5/6 T Caleb Jones Signed 5/6 L Cale Schneider Signed 5/6 L AuantPututau Signed 5/6 C Cole Schneider Signed 5/6 C Signed Signed 5/6 L AuantPutu | | | | |
| 5/9 I.B. Kobe Jones Signed 5/9 T. Rasheed Walker Signed 5/6 I.B. B. J. Baylor Signed 5/6 I.B. B. J. Baylor Signed 5/6 I.B. B. Baylor Signed 5/6 I.B. B. Brooks Signed 5/6 I.B. Ellis Brooks Signed 5/6 I.B. Kingsley Enagbare Signed 5/6 I.B. Kingsley Enagbare Signed 5/6 B. B. Tyler Goodson Signed 5/6 T. Jahmir Johnson Signed 5/6 T. Caleb Jones Signed 5/6 T. Corege Moore Signed 5/6 T. Coregore Moore Signed <td>5/12</td> <td>TE</td> <td>Eli Wolf</td> <td></td> | 5/12 | TE | Eli Wolf | |
| 5/9 T Rasheed Walker Signed 5/6 RB BJ Baylor Signed 5/6 LB Caliph Brice Signed 5/6 LB Ellis Brooks Signed 5/6 LB Fills Brooks Signed 5/6 DL Akalia Byers Signed 5/6 WR Danny Davis Signed 5/6 K Nringely Enagbars Signed 5/6 LL Jonathan Ford Signed 5/6 T Caleb Jones Signed 5/6 T Caleb Jones Signed 5/6 L Aunorey Manac Signed 5/6 G George Moore Signed 5/6 D Launey Manac Signed 5/6 G George Moore Signed 5/6 C Cole Schneider Signed 5/6 C Cole Schneider Signed 5/6 R Toter Signed | 5/9 | I B | Kobe Jones | |
| 5/6 L.B. Caliph Erice Signed 5/6 L.B. Ellis Broks Signed 5/6 L.Akial Byers Signed 5/6 S. Tariq Carpenter Signed 5/6 B. Tany Davis Signed 5/6 D.L. Jonathan Ford Signed 5/6 T. Jahmir Johnson Signed 5/6 T. Jahmir Johnson Signed 5/6 T. Catelo Jones Signed 5/6 T. Catelo Jones Signed 5/6 L. Hauati Pututau Signed 5/6 L. Hauati Putuau Signed 5/6 C. Gole Schneider Signed 5/6 C. Bean Rhyan Signed 5/6 C. Bean Vana Signed 5/6 L. B. Quay Walker Signed 5/6 L. B. Quay Walker Signed 5/6 L. B. Raisen Nixon Signed 3/26 C. Keisan Nixon Signed 3/21 TE. Robert Tonyan Tarded to the Las Vegas Raiders in exchange for 2002 first-round pick and a second-round pick 3/18 WR Davante Adams <td></td> <td></td> <td></td> <td></td> | | | | |
| 5/6 LB Ellis Brooks Signed 5/6 DL Akial Byers Signed 5/6 Tariq Carpenter Signed 5/6 NR Danny Davis Signed 5/6 B Tingoley Enaphare Signed 5/6 DL Jonathan Ford Signed 5/6 B Tingoley Enaphare Signed 5/6 R Bringoley Enaphare Signed 5/6 T Caluncey Manac Signed 5/6 L Calub Jones Signed 5/6 L Banney Manac Signed 5/6 L Hauati Pututau Signed 5/6 C Cole Schneider Signed 5/6 C Baleigh Texada Signed 5/6 C Baleigh Texada Signed 5/6 L Devonte Wyatt Signed 5/6 DL Devonte Wyatt Signed 5/7 L Arran Reed Signed 5/7 DL Jarran Reed S | | | | |
| 5/6 DL Akial Byers Signed 5/6 S Tariq Carpenter Signed 5/6 VR Damp Davis Signed 5/6 UR Jonathan Ford Signed 5/6 DL Jonathan Ford Signed 5/6 T Jahmir Johnson Signed 5/6 T Caleb Jones Signed 5/6 T Caleb Jones Signed 5/6 G George Moore Signed 5/6 G Boropre Moore Signed 5/6 G Coorge Moore Signed 5/6 DL Hauati Pututau Signed 5/6 DL Hauati Pututau Signed 5/6 C De Schneider Signed 5/6 DL Boropre Moore Signed 5/6 K R Samori Toure Signed 5/6 LB Quay Walker Signed 5/6 LB Boron Rouglas Signed 5/6 LB Boron Rouglas Signed 5/6 LB Duay Walkins Signed 5/7 LD Jaran Reed Signed 3/21 DE Asuf Douglas | | | | |
| 5/6 S Tariq Carpenter Signed 5/6 WR Danny Davis Signed 5/6 LW Ningsley Enagbære Signed 5/6 L Jonathan Ford Signed 5/6 DL Jonathan Ford Signed 5/6 T Jahmir Johnson Signed 5/6 T Caleb Jones Signed 5/6 T Caleb Jones Signed 5/6 G George Moore Signed 5/6 G George Moore Signed 5/6 C Sean Rhyan Signed 5/6 C Sear Rhyan Signed 5/6 C Sear Rhyan Signed 5/6 C Baleigh Texada Signed 5/6 C Raleigh Texada Signed 5/6 L Devonte Wyatt Signed 5/6 L Devonte Wyatt Signed 5/2 C Basul Douglas Re-signed | | | | |
| 5/6 WR Danny Davis Signed 5/6 LB Kingsley Enagbare Signed 5/6 DL Jonathan Ford Signed 5/6 RB Tyler Godson Signed 5/6 R Byler Godson Signed 5/6 T Calub Jones Signed 5/6 T Calub Jones Signed 5/6 G George Moore Signed 5/6 G George Moore Signed 5/6 D Lauati Pututau Signed 5/6 C Cole Schneider Signed 5/6 C Cole Schneider Signed 5/6 C Raileigh Texada Signed 5/6 KB Quay Walker Signed 5/6 D Devonte Wyatt Signed 5/6 D Devonte Wyatt Signed 5/2 CB Resian Nixon Signed 5/2 CB Resian Nixon Signed | | | | |
| 5/6 LB Kingeley Enaphare Signed 5/6 DL Jonathan Ford Signed 5/6 RD Tyler Goodson Signed 5/6 T Johnmir Johnson Signed 5/6 T Johnson Signed 5/6 T Johnson Signed 5/6 T Caleb Jones Signed 5/6 LB Chauncey Manac Signed 5/6 LB Chauncey Manac Signed 5/6 C Gole Schneider Signed 5/6 T/G Sean Rhyan Signed 5/6 C Besleigh Texada Signed 5/6 B Ramori Toure Signed 5/6 LB Quay Walker Signed 5/6 LB Signed Signed 5/6 LB Signed Signed 3/26 CB Keisan Nixon Signed 3/21 TE Robert Tonyan Signed | | | | |
| 5/6 RB Tyler Goodson Signed 5/6 T Jahmir Johnson Signed 5/6 T Caleb Jones Signed 5/6 LB Chauncey Manac Signed 5/6 LB Bauncey Manac Signed 5/6 LG Borge Moore Signed 5/6 G. Goorge Moore Signed 5/6 D.L Hauati Pututau Signed 5/6 C. Cole Schneider Signed 5/6 C. Cole Schneider Signed 5/6 C. De Neight Toure Signed 5/6 LB Quay Walker Signed 5/6 L. Bouronte Wyatt Signed 5/6 L. Devonte Wyatt Signed 5/6 D. Devonte Wyatt Signed 5/6 D. Devonte Wyatt Signed 5/6 D. Devonte Wyatt Signed 5/7 Signed Signed 3/28 DL Jaran Reed 3/29 CB Keisean Nixon 3/18 WR Davante Adams 3/18 WR Davante Adams 3/17 WB Dev Vondre Campbell Re-signed 3/17 LB Dev Vondre Campbell Re-signed <td>5/6</td> <td>LB</td> <td>Kingsley Enagbare</td> <td>Signed</td> | 5/6 | LB | Kingsley Enagbare | Signed |
| 5/6 T Jahmir Johnson Signed 5/6 T Cabe Jones Signed 5/6 LB Chauncey Manac Signed 5/6 G George Moore Signed 5/6 DL Hauati Putuau Signed 5/6 C Cole Schneider Signed 5/6 C Cole Schneider Signed 5/6 C Cole Schneider Signed 5/6 S Tres Sterling Signed 5/6 B Raleigh Texada Signed 5/6 B Raleigh Texada Signed 5/6 LD Devonte Wyatt Signed 5/6 LD Devonte Wyatt Signed 5/6 LD Arran Reed Signed 3/22 DL Jarran Reed Signed 3/23 DL Jarran Reed Signed 3/21 TE Robert Tonyan Re-signed 3/21 TE Robert Tonyan Traded to the Las Vegas Raiders in exchange for a 2022 first-round pick and a second-round pick 3/18 P P at O'Donnell Signed contract extension 3/15 DB Aron Rodgers Signed contract extension 3/14 <td>5/6</td> <td></td> <td></td> <td></td> | 5/6 | | | |
| 5/6 T Caleb Jones Signed 5/6 LB Chauncey Manac Signed 5/6 G George Moore Signed 5/6 DL Hauati Pututau Signed 5/6 DL Hauati Pututau Signed 5/6 C Cole Schneider Signed 5/6 C Cole Schneider Signed 5/6 C Raleigh Texada Signed 5/6 C Raleigh Texada Signed 5/6 C Budy Walker Signed 5/6 DL Devonte Wyatt Signed 5/7 Z CB Keisean Nixon Signed 3/22 DL Jarran Reed Signed 3/22 TC Robert Toriyan Re-signed 3/21 TC Robert Toriyan Re-signed 3/18 W Pavante Adams Traded to the Las Vegas Raiders in exchange for a 2022 first-round pick and a second-round pick 3/17 LB Der Vondre Campbell Re-signed 3/17 LB <td></td> <td></td> <td></td> <td></td> | | | | |
| 5/6 LB Chauncey Manac Signed 5/6 G George Moore Signed 5/6 DL Hauati Plutua Signed 5/6 T/6 Sean Rhyan Signed 5/6 T/6 Schared Signed 5/6 T/6 Schared Signed 5/6 T/6 Schared Signed 5/6 T/6 Schared Signed 5/6 B Aualeigh Texada Signed 5/6 LB Ouay Walker Signed 5/6 L Boury Walker Signed 5/6 L Boury Walker Signed 3/26 CB Keisan Nixon Signed 3/27 DL Barran Reed Signed 3/28 ZH EAbert Tonyan Re-signed 3/18 WR Davante Adams Traded to the Las Vegas Raiders in excharge for a 2022 first-round pick and a second-round pick 3/18 P Pat O'Donnell Signed 3/17 LB De Vontre Campbell Re-signed 3/14 LP Preston Smith Signed contract extension 3/14 LP Foton Smith Signed contract extension | | | | |
| 5/6 G George Moore Signed 5/6 DL Hauati Pututau Signed 5/6 C Sean Rhyan Signed 5/6 C Cole Schneider Signed 5/6 C Sean Rhyan Signed 5/6 C Beleigh Texada Signed 5/6 S Tre Sterling Signed 5/6 CB Raleigh Texada Signed 5/6 LB Quay Walker Signed 5/6 LD Devonte Wyatt Signed 5/6 LL Arran Reed Signed 3/23 DL Jarran Reed Signed 3/21 DE Re-signed Traded to the Las Vegas Raiders in exchange for a 2022 first-round pick and a second-round pick 3/18 P Pat O'Donnell Signed 3/17 LB De Vondre Campbell Re-signed 3/15 DB Aron Rodgers Signed contract extension 3/14 LB Preston Smith Signed contract extension <td>5/6</td> <td></td> <td></td> <td></td> | 5/6 | | | |
| 5/6 T/G Sean Rhyan Signed 5/6 C Cole Schneider Signed 5/6 S Tre Sterling Signed 5/6 S Tre Sterling Signed 5/6 B Raleigh Texada Signed 5/6 LB Ouay Walker Signed 3/26 DR Signed Signed 3/22 DL Arran Reed Signed 3/21 CB Resigned Signed 3/21 E Robert Tonyan Resigned 3/21 E Robert Campbell Traded to the Las Vegas Raiders in exchange for a 2022 first-round pick and a second-round pick 3/18 P Pat O'Donnell Signed 3/17 LB De Vondre Campbell Re-signed 3/15 DB Aron Rodgers Signed contract extension 3/14 | 5/6 | G | | |
| 5/6 C Cole Schneider Signed 5/6 S Tre Sterling Signed 5/6 CB Raleigh Texada Signed 5/6 CB Raleigh Texada Signed 5/6 CB Signed Signed 5/6 LB Duay Walker Signed 5/6 DL Devonte Wyatt Signed 5/6 DL Devonte Wyatt Signed 3/28 DL Jarran Reed Signed 3/22 DL Jarran Reed Signed 3/21 TE Robert Toriyan Re-signed 3/18 W Davante Adams Traded to the Las Vegas Raiders in exchange for a 2022 first-round pick and a second-round pick 3/17 LB De Vondre Campbell Re-signed Signed contract extension 3/15 GB Aaron Ro | 5/6 | | | |
| 5/6 S Tre Sterling Signed 5/6 CB Raleigh Texada Signed 5/6 LB Ouay Walker Signed 5/6 LB Ouay Walker Signed 5/6 LB Ouay Walker Signed 5/6 LL Bound Walkins Signed 3/76 CB Resigned Signed 3/22 CB Rasul Douglas Re-signed 3/21 TE Robert Tonyan Resigned 3/18 WR Davante Adams Traded to the Las Vegas Raiders in exchange for a 2022 first-round pick and a second-round pick 3/17 LB De Vondre Campbell Re-signed Signed 3/17 LB De Vondre Sampediel Re-signed Signed contract extension 3/14 LP Pator Sonsmith Signed contract extension | | | | |
| 5/6 CB Raleigh Texada Signed 5/6 LB Ouay Walker Signed 5/6 LB Ouay Walker Signed 5/6 LB Ouay Walker Signed 5/6 LB Duay Walker Signed 3/26 CB Keisean Nixon Signed 3/27 CB Rasul Douglas Re-signed 3/21 CB Rasul Douglas Signed 3/21 CB Pato Obnnell Signed 3/17 LB De Vondre Campbell Re-signed 3/17 LB De Vondre Campbell Re-signed 3/15 DB Aaron Rodgers Signed contract extension 3/14 LB Preston Smith Signed contract extension | | | Tre Sterling | |
| 5/6 WR Samori Toure Signed 5/6 LB Ouay Walker Signed 5/6 DL Devonte Wyatt Signed 5/6 DL Devonte Wyatt Signed 5/6 DL Devonte Wyatt Signed 5/7 DL Jarran Reed Signed 3/22 DL Arran Reed Signed 3/21 CB Resigned Traded to the Las Vegas Raiders in exchange for a 2022 first-round pick and a second-round pick 3/18 WR Davante Adams Traded to the Las Vegas Raiders in exchange for a 2022 first-round pick and a second-round pick 3/17 DB Per Vonmell Signed 3/17 DB Perston Rodgers Signed contract extension 3/14 LB Preston Smith Signed contract extension | 0/0 | 0 | | Signed |
| 5/6 LB Duay Walker Signed 5/6 DL Devonte Wyatt Signed 4/14 WR Sammy Watkins Signed 3/26 CB Keisean Nixon Signed 3/27 DL Jarran Reed Signed 3/21 DR Assul Douglas Re-signed 3/18 WR Davante Adams Traded to the Las Vegas Raiders in exchange for a 2022 first-round pick and a second-round pick 3/17 LB De Vondre Campbell Re-signed 3/17 3/16 DB Aron Rodgers Signed contract extension 3/14 LB Preston Smith Signed contract extension | | | | |
| 4/14 WR Sammy Walkins Signed 3/26 CB Keisan Nixon Signed 3/27 DL Jarran Reed Signed 3/21 CB Rasul Douglas Re-signed 3/21 TE Robert Tonyan Re-signed 3/18 WR Davante Adams Traded to the Las Vegas Raiders in exchange for a 2022 first-round pick and a second-round pick 3/18 P Pat O'Donnell Signed 3/17 LB De Vondre Campbell Re-signed 3/15 DB Aron Rodgers Signed contract extension 3/14 LP Preston Smith Signed contract extension | 5/6 | LB | Quay Walker | Signed |
| 3/26 CB Keisean Nixon Signed 3/23 DL Jarran Reed Signed 3/21 DB Asul Douglas Re-signed 3/21 CB Rasul Douglas Re-signed 3/21 TE Robert Tonyan Resigned 3/18 WR Davante Adams Traded to the Las Vegas Raiders in exchange for a 2022 first-round pick and a second-round pick 3/18 P Pat O'Donnell Signed 3/17 LB De Vondre Campbell Re-signed 3/15 DB Aaron Rodgers Signed contract extension 3/14 LP Preston Smith Signed contract extension | | | | |
| 3/23 DL Jarran Reed Signed 3/21 CB Rasul Douglas Re-signed 3/21 TE Robert Tonyan Re-signed 3/18 WR Davante Adams Traded to the Las Vegas Raiders in exchange for a 2022 first-round pick and a second-round pick 3/18 P Pat O'Donnell Signed 3/17 LB De Vondre Campbell Re-signed 3/15 OB Aaron Rodgers Signed contract extension 3/14 LP Preston Smith Signed contract extension | | | | |
| 3/21 CB Rasul Douglas Re-signed 3/21 TE Robert Torryan Re-signed 3/18 WR Davante Adams Traded to the Las Vegas Raiders in exchange for a 2022 first-round pick and a second-round pick 3/18 P Pat O'Donnell Signed 3/17 LB De Vondre Campbell Re-signed 3/15 DB Aaron Rodgers Signed contract extension 3/14 LB Preston Smith Signed contract extension | | | | |
| 3/21 TE Robert Tonyan Re-signed 3/18 WR Davante Adams Traded to the Las Vegas Raiders in exchange for a 2022 first-round pick and a second-round pick 3/18 P Pat O'Donnell Signed 3/17 LB De Vondre Campbell Re-signed 3/15 OB Aaron Rodgers Signed contract extension 3/14 LB Preston Smith Signed contract extension | | | | |
| 3/18 WR Davante Adams Traded to the Las Vegas Raiders in exchange for a 2022 first-round pick and a second-round pick 3/18 P Pat O'Donnell Signed 3/17 LB De Vondre Campbell Re-signed Signed 3/15 DB Aaron Rodgers Signed contract extension 3/14 LB Preston Smith Signed contract extension | 3/21 | | | Re-signed |
| Second-round pick 3/18 P Pat O'Donnell Signed 3/17 LB De Vondre Campbell Re-signed 3/15 OB Aaron Rodgers Signed contract extension 3/14 LB Preston Smith Signed contract extension | 3/18 | WR | | Traded to the Las Vegas Raiders in |
| 3/18 P Pat 0'Donnell Signed 3/17 LB De Vondre Campbell Re-signed 3/14 3/15 DB Aaron Rodgers Signed contract extension 3/14 LB Preston Smith Signed contract extension 3/14 Signed contract extension | | | | exchange for a 2022 first-round pick and a second-round pick |
| 3/17 LB De Vondre Campbell Re-signed 3/15 QB Aaron Rodgers Signed contract extension 3/14 LB Preston Smith Signed contract extension | 3/18 | Р | Pat O'Donnell | |
| 3/15 QB Aaron Rodgers Signed contract extension 3/14 LB Preston Smith Signed contract extension | | | De'Vondre Campbell | |
| | 3/15 | | Aaron Rodgers | Signed contract extension |
| 3/14 LD ZA DARIUS SMIRN KEIEASED | | | | |
| | 3/14 | LD | Za Darius Smith | ntitastu |

TRANSACTIONS BY DATE

| 3/14 | G/T | Billy Turner | Released | 1/ |
|------|-----|----------------|----------|------------------|
| 2/22 | Κ | Dominik Eberle | Signed | <u>1/</u> 1/ |
| 2/7 | TE | Alizé Mack | Signed | |
| 1/27 | DL | Jack Heflin | Signed | <u>1/</u> 1/ |
| 1/26 | WR | Rico Gafford | Signed | |
| 1/26 | CB | Kiondre Thomas | Signed | <u>1</u> , 1/ |
| 1/25 | QB | Kurt Benkert | Signed | |
| 1/25 | WR | Chris Blair | Signed | 1/ |

| | SeX - | | |
|------|-------|--------------------|--------|
| 1/25 | CB | Kabion Ento | Signed |
| 1/25 | QB | Danny Etling | Signed |
| 1/25 | S | Innis Gaines | Signed |
| 1/25 | LB | La'Darius Hamilton | Signed |
| 1/25 | С | Michal Menet | Signed |
| 1/25 | Κ | JJ Molson | Signed |
| 1/25 | T/G | Cole Van Lanen | Signed |
| 1/25 | LB | Ray Wilborn | Signed |
| | | | |

TRANSACTIONS BY PLAYER

Abernathy, Micah - S

8/10/22 Signed

8/31/22 Released

9/2/22 Signed to practice squad 9/11/22 Elevated from the practice squad to the active roster for gameday

Adams, Davante - WR 3/18/22 Traded to the Las Vegas Raiders in exchange for a 2022 first-round pick and a second-round pick

Ahmed, Ramiz - K 8/14/22 Signed 8/30/22 Released 9/5/22 Signed to practice squad

Alexander, Jaire - CB 5/18/22 Signed contract extension

Babicz, Josh - TE 10/25/22 Signed to practice squad

Baker, Kawaan - WR 10/19/22 Signed to practice squad

Ballentine, Corey - CB 9/28/22 Signed to practice squad

Barnes, Krys - LB 9/13/22 Placed on injured reserve

Baylor, BJ - RB 5/6/22 Signed 8/16/22 Released

Becker, Nate - TE 8/16/22 Claimed off waivers from the Carolina Panthers 8/30/22 Waived/Injured

Benkert, Kurt - QB 1/25/22 Signed 6/17/22 Released

Beyer, Shaun - TE 9/1/22 Signed to practice squad 10/25/22 Released from practice squad

Blair, Chris - WR 1/25/22 Signed 5/12/22 Released

Brice, Caliph - LB 5/6/22 Signed 7/27/22 Released

Brkic, Gabe - K 6/14/22 Claimed off waivers from the Minnesota Vikings 8/14/22 Released

Brooks, Ellis - LB 5/6/22 Signed 8/16/22 Released

Brown, Mike - S 9/14/22 Signed to practice squad 9/22/22 Released from practice squad Byers, Akial - DL 5/6/22 Signed 8/30/22 Waived/Injured

Campbell, De'Vondre - LB 3/17/22 Re-signed

Cannella, Sal - TE 7/21/22 Signed 8/30/22 Released

Carpenter, Tariq - S 5/6/22 Signed

Clary, Ty - C 7/26/22 Signed 8/21/22 Released

Cobb, Randall - WR 10/22/22 Placed on injured reserve

Coco, Jack - LS 5/18/22 Signed

Cross, De'Vante - S 8/17/22 Signed 8/30/22 Released

Dafney, Dominique - TE 8/16/22 Released

Davis, Danny - WR 5/6/22 Signed 8/23/22 Released

Davis, Shawn - S 8/30/22 Waived/Injured

Doubs, Romeo - WR 5/26/22 Signed

Douglas, Rasul - CB 3/21/22 Re-signed

Eberle, Dominik - K 2/22/22 Signed 6/14/22 Released

Enagbare, Kingsley - LB 5/6/22 Signed

Ento, Kabion - CB 1/25/22 Signed 8/30/22 Released

Etling, Danny - QB 1/25/22 Signed 8/30/22 Released 8/31/22 Signed to practice squad

Ford, Jonathan - DL 5/6/22 Signed

Ford, Rudy - S 8/31/22 Signed

Franklin, Benjie - CB 9/1/22 Signed to practice squad 10/18/22 Released from practice squad Fulgham, Travis - WR

8/18/22 Claimed off waivers from the Denver Broncos 8/30/22 Released 8/31/22 Signed to practice squad 9/20/22 Released from practice squad 9/22/22 Signed to practice squad

Gafford, Rico - WR

1/26/22 Signed 8/30/22 Released 8/31/22 Signed to practice squad 9/2/22 Released from practice squad

Gaines, Innis - S 1/25/22 Signed 8/30/22 Waived/Injured 10/18/22 Signed to practice squad 10/29/22 Elevated from the practice squad to the active roster for gameday

Galeai, Tipa - LB 10/15/22 Placed on injured reserve

Goodson, Tyler - RB 5/6/22 Signed 8/30/22 Released 8/31/22 Signed to practice squad

Hamilton, La'Darius - LB

1/25/22 Signed 8/30/22 Released 8/31/22 Signed to practice squad 10/22/22 Elevated from the practice squad to the active roster for gameday

Hanson, Jake - C/G 10/22/22 Placed on injured reserve

Heflin, Jack - DL 1/27/22 Signed 8/30/22 Released 8/31/22 Signed to practice squad

Hill, Kylin - RB 8/23/22 Placed on reserve/PUP

Hyman, Ishmael - WR 7/28/22 Signed 8/30/22 Waived/Injured

Johnson, Jahmir - T 5/6/22 Signed 5/18/22 Released

Jones, Caleb - T 5/6/22 Signed 8/30/22 Released 8/31/22 Signed to practice squad 9/13/22 Signed to active roster from practice squad 10/1/22 Placed on reserve/

non-football illness list

Jones, Kobe - LB

- 5/9/22 Signed 8/30/22 Released
- 8/31/22 Signed to practice squad
- 10/29/22 Elevated from the practice squad to the active roster for gameday

Lazard, Allen - WR 6/13/22 Re-signed

Leavitt, Dallin - S 7/25/22 Signed

Mack, Alizé - TE 2/7/22 Signed 8/30/22 Waived/Injured

Manac, Chauncey - LB 5/6/22 Signed 8/21/22 Released

Menet, Michal - C 1/25/22 Signed 8/30/22 Released

Mitchell, Osirus - WR 7/26/22 Signed 8/10/22 Released

Molson, JJ - K 1/25/22 Signed 5/20/22 Released

Moore, George - G 5/6/22 Signed 8/16/22 Released

Nijman, Yosh - T 5/18/22 Re-signed

Nixon, Keisean - CB 3/26/22 Signed

O'Donnell, Pat - P 3/18/22 Signed

Pututau, Hauati - DL 5/6/22 Signed 7/26/22 Released

Ramsey, Randy - LB 8/16/22 Released

Reed, Jarran - DL 3/23/22 Signed

Rhyan, Sean - T/G 5/6/22 Signed

Rodgers, Aaron - QB 3/15/22 Signed contract extension

Schneider, Cole - C 5/6/22 Signed 8/15/22 Released

Scott, Vernon - S 8/23/22 Released

Slayton, Chris - DL

5/25/22 Claimed off waivers from the San Francisco 49ers 8/30/22 Released 8/31/22 Signed to practice squad

Smith, Preston - LB 3/14/22 Signed contract extension

Smith, Za'Darius - LB 3/14/22 Released Sterling, Tre - S 5/6/22 Signed 7/26/22 Released

Summers, Ty - LB 8/28/22 Released

Taylor, Malik - WR 8/17/22 Released

Taylor, Patrick - RB

8/30/22 Released 8/31/22 Signed to practice squad

- 9/17/22 Elevated from the practice squad to the active roster for gameday 9/24/22 Signed to active roster
- from practice squad

Tenuta, Luke - T 10/18/22 Claimed off waivers from the Indianapolis Colts

Texada, Raleigh - CB

5/6/22 Signed 7/26/22 Released

Thomas, DQ - LB

1/26/22 Signed 9/20/22 Signed to practice squad

Thomas, Kiondre - CB 1/26/22 Signed 8/30/22 Released 8/31/22 Signed to practice

squad 10/1/22 Elevated from the practice squad to the active roster for gameday

Tom, Zach - OL 5/26/22 Signed

Tonyan, Robert - TE 3/21/22 Re-signed

Toure, Samori - WR 5/6/22 Signed

Turner, Billy - G/T 3/14/22 Released

Van Lanen, Cole - T/G 1/25/22 Signed 8/24/22 Traded to the Jacksonville Jaguars

Vaughn, Donte - CB 7/26/22 Signed 8/15/22 Released

Walker, Quay - LB 5/6/22 Signed

Walker, Rasheed - T 5/9/22 Signed

Watkins, Sammy - WR

4/14/22 Signed 9/24/22 Placed on injured reserve 10/22/22 Activated off injured reserve Watson, Christian - WR 7/20/22 Signed

Wilborn, Ray - LB

1/25/22 Signed 8/30/22 Released 10/18/22 Released from practice sauad

Williams, Dexter - RB 8/10/22 Signed

8/10/22 Signed 8/30/22 Released

Wilson, Eric - LB

10/4/22 Signed off the New Orleans Saints practice squad

Winfree, Juwann - WR

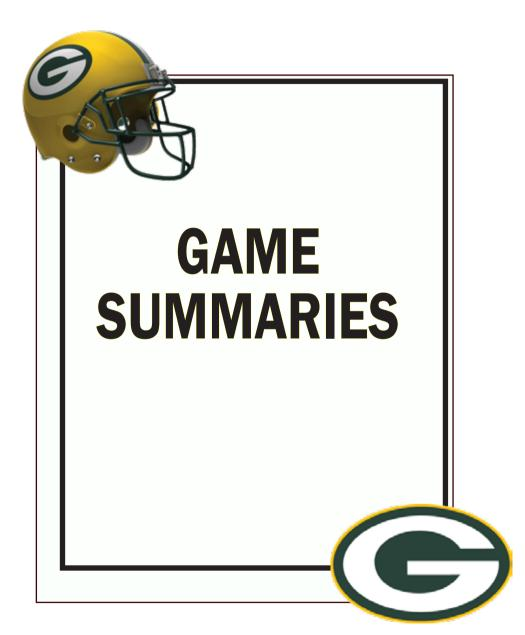
- 8/30/22 Released
 - 9/1/22 Signed to practice squad
- 9/11/22 Elevated from the practice squad to the active roster for gameday
- 9/24/22 Elevated from the practice squad to the active roster for gameday
- 10/15/22 Elevated from the practice squad to the active roster for gameday

Wirtel, Steven - LS

8/10/22 Released

- Wolf, Eli TE
- 5/12/22 Claimed off waivers from the Indianapolis Colts 7/22/22 Released

Wyatt, Devonte - DL 5/6/22 Signed



| | GAME SUMMARY | LAST MATCI | HUP] |
|--|---|--|---|
| 30 | 2021 WI Detroit Lions 37, Gre 56,735 📌 Ford Fier | en Bay Packers 30 | 37 |
| Green Bay Packers . Detroit Lions | | | 14 — 30 13 — 37 |
| Detroit Lions Sta | DEFENSE | Green Bay Packer | rs Starters DEFENSE |
| WR 11 K. Raymond WR 14 A. St. Brown WR 8 J. Reynolds LT 67 M. Nelson LG 73 J. Jackson C 63 E. Brown RG 72 H. Vaitai TT 68 T. Decker QB 16 J. Goff RB 46 C. Reynolds RB 32 D. Swift | DE 90 M. Brockers DE 97 N. Williams ILB 50 D. Barnes ILB 44 J. Revers-Maybin CB 26 I. Melfromwu CB 41 A. Parker CB 25 W. Harris S 21 T. Walker S 31 D. Marlove OLB 99 J. Okwara OLB 53 C. Harris SCORING | WR 17 D. Adams LT 69 D. Bakhtiari L6 76 J. Runyan C 71 J. Myers RG 62 L. Patrick RT 79 D. Kelly TE 89 M. Lewis WR 13 A. Lazard QB 12 A. Rodgers RB 28 A. Dillon | DE 94 D. Lowry NT 97 K. Clark OLB 91 P. Smith ILB 51 K. Barnes ILB 42 O. Burks OLB 52 R. Gary C8 21 E. Stokes C8 39 R. Douglas C8 30 C. Sullivan S 31 A. Amos S 26 D. Savage |
| TEAM OTR TIME Packers 1 07:42 Lions 101:29 Lions 2 07:00 Packers 2 02:34 Lions 2 00:02 Lions 2 00:02 Lions 3 12:50 Packers 3 07:38 Packers 4 14:12 Lions 4 06:39 Packers 4 04:49 Lions 4 01:54 Lions 4 00:48 | SCORING PLAY A Lazard 1 yd, pass from A.Rodgers (M.Cr. K.Raymond 75 yd, pass from J.Goff (R.Patt A.St. Brown 2 yd, pass from A.Rodgers (kick R.Patterson 34 yd, Field Goal (10-59, 2:32) B.Wright 35 yd, pass from J.Goff (R.Patter M.Crosby 36 yd. Field Goal (11-58, 5:12) P.Taylor 1 yd, run (pass failed) (12-57, 5:3 J.Deguara 62 yd, pass from J.Love (J.Love D.Swift 14 yd, run (R.Patterson kick) (6-75 R.Patterson 27 yd. Field Goal (4-6, 0:25) | osby kick) (13-74, 7:18) R-Patterson kick) (3-93, 1:28) erson kick) (10-57, 5:44) failed, wr) (7-75, 4:26) son kick) (1-36, 0:09) 4) run) (4-75, 1:50) , 2:55) | GB DET 7 0 7 7 13 14 13 14 13 14 13 14 13 14 13 24 22 24 22 27 30 34 30 37 |
| PASSING | BAY PACKERS ATT CP YDS SK/YD TD LG INT RTG | PASSING | ATT CP YDS SK/YD TD LG INT RTG |
| Aaron Rodgers Jordan Love TOTAL | 18 14 138 3/8 2 29t 0 135.6 17 10 134 1/8 1 62t 2 64.0 35 24 272 4/16 3 62t 2 96.4 | Jared Goff Tom Kennedy Jack Fox TOTAL | 30 21 238 1/8 2 36t 0 115.7 1 75 0/0 1 75t 0 158.3 1 0 0/0 0 0 39.6 32 22 313 1/8 3 75t 0 131.4 |
| RUSHING AJ Dillon Patrick Taylor Aaron Rodgers Jordan Love TOTAL | ATT YDS AVG LG TD 14 63 4.5 9 0 11 53 4.8 12 1 1 7 7.0 7 0 1 -1 -1.0 -1 0 27 122 4.5 12 1 | RUSHING Jamaal Williams D'Andre Swift Kalif Raymond Amon-Ra St. Brown Craig Reynolds Tim Boyle TOTAL | ATT YDS AVG LG TD 13 43 3.3 9 0 7 30 4.3 14t 1 1 13 13.0 13 0 1 12 12.0 12 0 3 2 0.7 6 0 1 -1 -10 -1 0 26 99 3.8 14t 1 |
| RECEIVING Davante Adams Allen Lazard Josiah Deguara Juwann Winfree Equanimeous St. Brown Patrick Taylor Dominique Dafney Amari Rodgers AJ Dillon TOTAL | $\begin{array}{c cccccc} \text{NO} & \text{YDS} & \text{AVG} & \text{LG} & \text{TD} \\ 6 & 55 & 9.2 & 16 & 0 \\ 5 & 75 & 15.0 & 29t & 2 \\ 3 & 66 & 22.0 & 62t & 1 \\ 3 & 16 & 5.3 & 12 & 0 \\ 2 & 22 & 11.0 & 18 & 0 \\ 2 & 3 & 1.5 & 3 & 0 \\ 1 & 26 & 26.0 & 26 & 0 \\ 1 & 5 & 5.0 & 5 & 0 \\ 1 & 5 & 5.0 & 5 & 0 \\ 1 & 4 & 4.0 & 4 & 0 \\ 24 & 272 & 11.3 & 62t & 3 \\ \end{array}$ | RECEIVING Amon-Ra St. Brown Kalif Raymond D'Andre Swift Brock Wright Tom Kennedy Josh Reynolds Jamaal Williams TOTAL | NO YDS AVG LG TD 8 109 13.6 28 1 4 101 25.3 75t 1 4 16 4.0 6 0 2 51 25.5 36t 1 2 16 8.0 11 0 1 11 11.0 11 0 1 9 9.0 9 0 22 313 14.2 75t 3 |
| TOP DEFENSE Krys Barnes Jonathan Garvin Adrian Amos | TOT SOLO AST SCK YDS INT 7 5 2 0.0 0.0 0 6 4 2 0.0 0.0 0 5 4 1 0.0 0.0 0 | TOP DEFENSE Tracy Walker Will Harris Jalen Reeves-Maybin | TOT SOLO AST SCK YDS INT 13 9 4 0.0 0.0 1 9 8 1 0.0 0.0 0 7 4 3 0.0 0.0 0 |
| FIELD GOALS Mason Crosby TOTAL | FGM/FGA PERCENT RESULTS 1-1 100.0 36G 1-1 100.0 | FIELD GOALS Riley Patterson TOTAL | FGM/FGA PERCENT RESULTS 3-3 100.0 34G, 36G, 27G 3-3 100.0 |
| | First Downs First Downs 3rd-Down Eff, (Made/Att/Pct) 4th-Down Eff, (Made/Att/Pct) Total Pips Yards Per Pfay Rushes/WY Yards Net Passing Pass AttemptSCompletions Had Intercepted Sacked/Yards Lost Punts/Average Penalities/Yards Fumbles/Lost Possession Time | Packers Lions 22 19 81/457% 4/1/168% 1/2/50% 2/2/67% 378 404 66 59 5.7 6.8 2/1/122 2699 256 305 35/5/4 30/22 2 0 4/16 1/8 1/35.0 2/48.5 0/0 2/15 2/1 0/0 33:39 26:21 | |

CULUIN DV FLACT MATCHINE



TE LT LG C RG RT WR WR WR QB RB

WEEK 1 Minnesota Vikings 23, Green Bay Packers 7

66,959 ≽ U.S. Bank Stadium ≽ Sep 11, 2022



| Green Bay Packers | | 0 | 0 | 7 | 0 | _ |
|-------------------|----------|---------|-----|---------|---------|-----|
| Minnesota Vikings | | 7 | 10 | 3 | 3 | - |
| Minnesota Vikings | Starters | Green | Bay | Packers | Start | ers |
| ACCENOC. | DESCHOE | OFFFHOR | | | DECEMOR | |

| ENSE | | | DEFENSI | | | OFFEN | SE | | DEFENS | E | |
|------|----|--------------|---------|----|-----------------|-------|----|------------|--------|----|--------------|
| | 86 | J. Mundt | OLB | 99 | D. Hunter | WR | 11 | S. Watkins | DE | 94 | D. Lowry |
| | 71 | C. Darrisaw | DE | 79 | J. Bullard | TE | 85 | R. Tonyan | NT | 97 | K. Clark |
| | 72 | E. Cleveland | NT | 97 | H. Phillips | LT | 73 | Y. Nijman | DE | 90 | J. Reed |
| | 56 | G. Bradbury | DE | 94 | D. Tomlinson | LG | 76 | J. Runyan | OLB | 91 | P. Smith |
| | 67 | E. Ingram | OLB | 55 | Z. Smith | C | 71 | J. Myers | ILB | 59 | D. Campbell |
| | 75 | B. O'Neill | WLB | 58 | J. Hicks | RG | 67 | J. Hanson | ILB | 7 | Q. Walker |
| 8 | 17 | K. Osborn | MLB | 54 | E. Kendricks | RT | 70 | R. Newman | OLB | 52 | R. Gary |
| 8 | 18 | J. Jefferson | CB | 3 | C. Dantzler Sr. | TE | 89 | M. Lewis | CB | 23 | J. Alexander |
| 8 | 19 | A. Thielen | CB | 7 | P. Peterson | WR | 9 | C. Watson | CB | 21 | E. Stokes |
| | 8 | K. Cousins | S | 22 | H. Smith | QB | 12 | A. Rodgers | S | 31 | A. Amos |
| | 4 | D Cook | S | 24 | C Bynum | RR | 33 | A lones | s | 26 | D Savage |

SCORING DRIVES

| TEAM | QTR | TIME | | | i PLAY | | | | | | | | | | | GB | MIN |
|------------------|-------|-------|--------------|------------------------|--------|---------|--------|--------|------|----------|-------------------------------------|--------|---------------------|--------------------------|------|------|-----------------|
| Vikings | 1 | 09:17 | | | | | | | | | h kick) (10-78, 5:43) | | | | | 0 | 7 |
| Vikings | 2 | 03:54 | | | 28 yd. | | | | | | | | | | | 0 | 10 |
| Vikings | 2 | 00:35 | | | | | | | | | ph kick) (7-74, 2:23) | | | | | 0 | 17 |
| Vikings | 3 | 09:46 | | | 56 yd. | | | | | | | | | | | 0 | 20 |
| Packers | 3 | 05:16 | | | | | | | | 5, 4:30) | | | | | | 7 | 20 |
| Vikings | 4 | 06:48 | G.Jo | seph | 29 yd. | Field 6 | ioal (| 12-74, | 5:04 | 4) | | | | | | 7 | 23 |
| | GRE | EN E | BAY | P/ | ACH | KER | S | | | | MINE | | VIKI | NGS | | | |
| PASSING | | | ATT | CP | YDS | SK/YD | TD | LG I | NT | RTG | PASSING | ATT CF | YDS S | K/YD TO |) LG | INT | RTG |
| Aaron Rodgers | | | 34 | 22 | 195 | 4/33 | 0 | 23 | 1 | 67.6 | Kirk Cousins | 32 23 | 277 | 1/8 | 2 64 | 0 | 118.9 |
| Jordan Love | | | 5 | 4 | 65 | 0/0 | 0 | 25 | 0 | 118.8 | TOTAL | 32 23 | 277 | 1/8 | 2 64 | 0 | 118.9 |
| TOTAL | | | 39 | 26 | 260 | 4/33 | 0 | 25 | 1 | 74.7 | | | | | | | |
| BUSHING | | | | ATT | YD | \$ | AVG | | G | TD | RUSHING | ATT | YDS | av | ß | LG | то |
| Aaron Jones | | | | 5 | | 9 | 9.8 | | 9 | 0 | Dalvin Cook | 20 | 90 | | | 16 | 0 |
| AJ Dillon | | | | 10 | | 5 | 4.5 | | 4 | 1 | Alexander Mattison | 8 | 36 | | | 10 | c |
| Romeo Doubs | | | | 1 | | | 11.0 | | 1 | 0 0 | TOTAL | 28 | 126 | | | 16 | c c |
| Christian Watsor | n | | | 1 | | 7 | 7.0 | | 7 | ő | TOTAL | 20 | 120 | · | | 10 | |
| Aaron Rodgers | | | | 1 | | á | -1.0 | | 4 | ŏ | | | | | | | |
| TOTAL | | | | 18 | 11 | - | 6.2 | | .9 | 1 | | | | | | | |
| RECEIVING | | | , | Ю | YD | 2 | AVG | | G | TD | RECEIVING | NO | YDS | AV | | LG | то |
| AJ Dillon | | | | 5 | 4 | | 9.2 | | 2 | 0 | Justin Jefferson | 9 | 184 | 20. | - | 64 | 2 |
| Romeo Doubs | | | | 4 | 3 | | 9.3 | | 3 | 0 | Adam Thielen | 3 | 36 | 12. | | 22 | 6 |
| Robert Tonyan | | | | 3 | 3 | | 12.0 | | 3 | 0 | Dalvin Cook | 3 | 18 | | | 10 | C |
| Aaron Jones | | | | 3 | 2 | | 9.0 | | 2 | ő | Johnny Mundt | 3 | 17 | | | 12 | c |
| Sammy Watkins | | | | 3 | 1 | | 6.0 | | 9 | ő | K.J. Osborn | 3 | 14 | | | 7 | C |
| Christian Watsor | | | | 2 | 3 | | 17.0 | | 5 | ŏ | C.J. Ham | 1 | 6 | 6. | | 6 | Č |
| Josiah Deguara | | | | 2 | 2 | | 14.0 | | 5 | ő | Ben Ellefson | 1 | 2 | | | 2 | C |
| Randall Cobb | | | | 2 | 1 | | 7.0 | | 8 | ŏ | TOTAL | 23 | 277 | 12. | | 64 | 2 |
| Juwann Winfree | | | | 1 | 1 | | 17.0 | | 7 | ŏ | 10112 | 20 | 2 | | • | | |
| Tyler Davis | | | | 1 | | 3 | 3.0 | | 3 | ő | | | | | | | |
| TOTAL | | | | 26 | 26 | | 10.0 | | 5 | 0 | | | | | | | |
| TOP DEFENSE | | | TO | т | SOLO | AST | SC | кγ | DS | INT | TOP DEFENSE | тот | SOLO | AST | SCK | YDS | INT |
| De'Vondre Camp | obell | | 1 | | 5 | 6 | 0. | | 0.0 | 0 | Jordan Hicks | 14 | 9 | 5 | 1.0 | 11.0 | |
| Quay Walker | | | | 8 | 7 | 1 | 0. | - | 0.0 | 0 | Harrison Smith | 7 | 5 | 2 | 0.0 | 0.0 | |
| Rashan Gary | | | | 7 | 3 | 4 | 1. | | 8.0 | Ő | Camryn Bynum | 7 | 4 | 3 | 0.0 | 0.0 | |
| FIELD GOALS | | N | l o Field | F GM / Goals | | PEF | CENT | r | RES | ULTS | FIELD GOALS Greg Joseph TOTAL | FGM/ | FGA P 3-3 3-3 | ERCENT 100.0 100.0 | 28 | | SULTS G, 29G |

MINNEAPOLIS (AP) — Having boldly stated before the season his goal to be the best receiver in the league, Minnesota's Justin Jefferson can already stake a claim to this subjective yet coveted status. Jefferson posted 184 stake a claim to this subjective yet covered status, adherison posted to receiving yards and two touchdowns in a record-setting first half, giving new Vikings coach Kevin O Connella 23-7 win in his first game Sunday. After accumulating the most receiving yards (3,016) in a player's first two years in the RFL, Jefferson set an all-time Vikings receiving record with 158 yards in the first half. Kirk Cousins completed 23 of 32 passes for 277 yards without a turnover. O Connell, who served as offensive coordinator of the Super Bowl champion Los Angeles Rams last season, had Jefferson moving all over the formation to be keep him aver, from other Development of the Super Bowl champion to be how here him aver, from other Development on the Development of the Development on the Development of the Development on the Development of the Development on the De over the formation to help keep him away from star Packers cornerback Jaire Alexander. Aaron Rodgers went 22 for 34 for 195 yards, and Matt LaFleur blamed himself for Aaron Jones only getting five carries and three catches. Rodgers even had his NFL-record streak against division opponents of 38 touchdown passes without an interception stopped near the end of the second quarter when his see-what-happens heave was picked off by Harrison Smith. The last one was snagged by Detroit's Amani Oruwariye on Dec. 29, 2019.

| Team Statistics | Packers | Vikings |
|------------------------------|---|----------|
| First Downs | 21 | 19 |
| 3rd-Down Eff. (Made/Att/Pct) | 3/9/33% | 4/13/31% |
| 4th-Down Eff. (Made/Att/Pct) | 0/2/0% | 1/1/100% |
| Total Net Yards | 338 | 395 |
| Total Plays | 61 | 61 |
| Yards Par Play | 5.5 | 6.5 |
| Rushes/Net Yards | 18/111 | 28/126 |
| Net Passing | 227 | 269 |
| Pass Attempts/Completions | 39/26 | 32/23 |
| Had Intercepted | 1 | 0 |
| Sacked/Yards Lost | 4/33 | 1/8 |
| | 1 4/33 4/44.8 2/10 1/1 28:37 | - |



WEEK 2 Green Bay Packers 27, Chicago Bears 10 78,350 © Lambeau Field © Sep 18, 2022

7

. 3

0

21

3 0 0



Chicago Bears Green Bay Packers

| Chicago Bears Starters | | | | | | Green Bay Packers Starters | | | | | | | | | |
|------------------------|----|---------------|--------|----|-------------|----------------------------|----|------------|--------|----|--------------|--|--|--|--|
| DFFEN | SE | | DEFENS | SE | | OFFENS | E | | DEFENS | E | | | | | |
| WR | 11 | D. Mooney | DE | 94 | R. Quinn | WR | 11 | S. Watkins | DE | 94 | D. Lowry | | | | |
| NR | 19 | E. St. Brown | DT | 93 | J. Jones | WR | 18 | R. Cobb | NT | 97 | K. Clark | | | | |
| NR | 18 | D. Pettis | DT | 90 | A. Blackson | LT | 73 | Y. Nijman | OLB | 91 | P. Smith | | | | |
| LT | 70 | B. Jones | LDE | 55 | A. Muhammad | LG | 76 | J. Runyan | ILB | 59 | D. Campbell | | | | |
| .G | 65 | C. Whitehair | LB | 53 | N. Morrow | C | 71 | J. Myers | ILB | 7 | Q. Walker | | | | |
| | 67 | S. Mustipher | LB | 58 | R. Smith | RG | 70 | R. Newman | OLB | 52 | R. Gary | | | | |
| RG | 76 | T. Jenkins | CB | 22 | K. Vildor | RT | 74 | E. Jenkins | CB | 23 | J. Alexander | | | | |
| RT | 75 | L. Borom | CB | 33 | J. Johnson | TE | 89 | M. Lewis | CB | 21 | E. Stokes | | | | |
| Έ | 85 | C. Kmet | CB | 6 | K. Gordon | WR | 13 | A. Lazard | CB | 29 | R. Douglas | | | | |
| 1B | 1 | J. Fields | S | 9 | J. Brisker | QB | 12 | A. Rodgers | S | 31 | A. Amos | | | | |
| RB | 32 | D. Montgomery | S | 4 | E. Jackson | RB | 33 | A. Jones | S | 26 | D. Savage | | | | |

SCORING DRIVES

| TEAM | QTR | TIME | SCORING PLAY | CHI | GB |
|---------|-----|-------|---|-----|----|
| Packers | 1 | 08:33 | M.Crosby 40 yd. Field Goal (13-53, 6:27) | 0 | 3 |
| Bears | 1 | 04:37 | J.Fields 3 yd. run (C.Santos kick) (7-71, 3:56) | 7 | 3 |
| Packers | 2 | 14:54 | A.Jones 15 yd. run (M.Crosby kick) (9-75, 4:43) | 7 | 10 |
| Packers | 2 | 04:36 | A.Jones 8 vd. pass from A.Rodgers (M.Crosby kick) (9-54, 5:35) | 7 | 17 |
| Packers | 2 | 00:32 | A.Lazard 5 vd. pass from A.Rodgers (M.Crosby kick) (7-67, 2:38) | 7 | 24 |
| Bears | 3 | 05:11 | C.Santos 44 yd. Field Goal (7-43, 4:02) | 10 | 24 |
| Packers | 4 | 02:28 | M.Crosby 28 yd. Field Goal (10-89, 5:39) | 10 | 27 |
| | | | | | |

| CHICA | GO B | EARS | | | | GREEM | BAY | PACK | ERS | | |
|--------------------------------------|--------|---------------------|--------------------------|--------|--------------|--------------------------------------|-------|----------------------|---------------------------|---------|------------------|
| PASSING | ATT CP | YDS SK/ | 'D TD | LG INT | RTG | PASSING | ATT (| P YDS S | K/YD TD | LG INT | RTG |
| Justin Fields | 11 7 | 70 3/ | 22 0 | 30 1 | 43.8 | Aaron Rodgers | 25 | 9 234 | 3/23 2 | 55 0 | 131.1 |
| TOTAL | 11 7 | 70 3/ | 22 0 | 30 1 | 43.8 | TOTAL | 25 | 19 234 | 3/23 2 | 55 0 | 131.1 |
| RUSHING | ATT | YDS | AVG | LG | TD | RUSHING | AT | | | LG | TD |
| David Montgomery | 15 | 122 | 8.1 | 28 | 0 | Aaron Jones | 1 | | | 36 | 1 |
| Khalil Herbert | 4 | 38 | 9.5 | 27 | 0 | AJ Dillon | 1 | | | 11 | 0 |
| Justin Fields | 8 | 20 | 2.5 | 7 | 1 | Aaron Rodgers | | 5 10 | | 7 | 0 |
| TOTAL | 27 | 180 | 6.7 | 28 | 1 | TOTAL | 3 | 8 203 | 3 5.3 | 36 | 1 |
| RECEIVING | NO | YDS | AVG | LG | TD | RECEIVING | N |) YDS | AVG | LG | TD |
| Equanimeous St. Brown | 2 | 39 | 19.5 | 30 | 0 | Sammy Watkins | : | 3 93 | 31.0 | 55 | 0 |
| David Montgomery | 2 | 14 | 7.0 | 7 | 0 | Aaron Jones | : | | | 15 | 1 |
| Ryan Griffin | 1 | 18 | 18.0 | 18 | 0 | Randall Cobb | : | 3 37 | 12.3 | 20 | 0 |
| Khalil Herbert | 1 | 3 | 3.0 | 3 | 0 | Christian Watson | | 3 9 | | 9 | 0 |
| Darnell Mooney | 1 | -4 | -4.0 | -4 | 0 | Romeo Doubs | : | | | 20 | 0 |
| TOTAL | 7 | 70 | 10.0 | 30 | 0 | Allen Lazard | : | | 6.5 | 8 | 1 |
| | | | | | | Robert Tonyan | : | 2 11 | | 9 | 0 |
| | | | | | | AJ Dillon | | | | 6 | 0 |
| | | | | | | TOTAL | 1 | 234 | 12.3 | 55 | 2 |
| TOP DEFENSE | тот в | SOLO AS | T SCI | (YDS | INT | TOP DEFENSE | тот | SOLO | AST SC | K YDS | INT |
| Nicholas Morrow | 11 | 7 | 4 0.0 | 0.0 | 0 | Preston Smith | 7 | 4 | 3 2. | .0 15.0 | 0 |
| Roquan Smith | 11 | 5 | 6 0.0 | 0.0 | 0 | Darnell Savage | 6 | 6 | 0 0. | .0 0.0 | 0 |
| Jaquan Brisker | 10 | 7 | 3 0.0 | 0.0 | 0 | Dean Lowry | 5 | 4 | 1 0. | .0 0.0 | 0 |
| FIELD GOALS Cairo Santos TOTAL | FGM/ | FGA P 1-1 1-1 | ERCENT 100.0 100.0 | | SULTS 44G | FIELD GOALS Mason Crosby TOTAL | FØ | iM/FGA 2-2 2-2 | PERCENT 100.0 100.0 | 0 40 | SULTS IG, 28G |

GREEN BAY, Wis. (AP) — Aaron Jones made sure the Green Bay Packers' promise to get him the ball more often paid off. Jones rushed for 132 yards and a touchdown and caught a scoring pass from Aaron Rodgers, who continued his domination of the Chicago Bears by leading Green Bay to a 27-10 victory on Sunday night. Jones came through, gaining 8.8 yards per rush and leading the Packers' 203-yard ground attack. He had 15 carries as well as three catches for 38 yards. Green Bay beat the Bears for a seventh straight time, matching its second-longest win streak in the 205-game history of the NL's oldest rivary. The Packers built a 24-7 haltime lead by dominating the second quarter, then made a goal-line stand in the fourth quarter to thwart a Bears comeback attempt. The Packers outscored the Bears, 21-0, in the second quarter. Jones scored twice, both times catching pitches from Rodgers in the backfield and reaching the end zone. Jones' second score was Rodgers' 450th career touchdown pass. The only other players to reach that mark are Tom Brady. Drew Brees, Peyton Manning and Brett Fave.

| Team Statistics | Bears | Packers |
|------------------------------|---------|---------|
| First Downs | 11 | 26 |
| 3rd-Down Eff. (Made/Att/Pct) | 1/7/14% | 5/9/56% |
| 4th-Down Eff. (Made/Att/Pct) | 0/1/0% | 0/0/0% |
| Total Net Yards | 228 | 414 |
| Total Plays | 41 | 66 |
| Yards Per Play | 5.6 | 6.3 |
| Rushes/Net Yards | 27/180 | 38/203 |
| Net Passing | 48 | 211 |
| Pass Attempts/Completions | 11/7 | 25/19 |
| Had Intercepted | 1 | 0 |
| Sacked/Yards Lost | 3/22 | 3/23 |
| Punts/Average | 4/49.5 | 2/61.0 |
| Penalties/Yards | 7/50 | 3/25 |
| Fumbles/Lost | 1/0 | 3/1 |
| Possession Time | 22:45 | 37:15 |



WEEK 3 Green Bay Packers 14, Tampa Bay Buccaneers 12

69,197 🏘 Raymond James Stadium 🏘 Sep 25, 2022

... 7

7

0

0



Green Bay Packers

| Ta | ampa Ba | y Buccaneers | | | | | | | | | | 3 | | 0 | 3 | | 6 | | - | 1 | 2 | | |
|----------|----------|--------------------------|--------|----------|----------|-------------------------|-------|---------|-----|----------|------------|------------|----------|-------------------------|-------|----------|------|----------|--------------|--------|-------|-----|------|
| Та | mp | a Bay B | uccan | eer | s St | arte | er | 'S | | | | Gree | en | Bay Pac | ckers | SI | ar | rte | rs | | | | |
| OFFEN | | | | ENSE | | | | | | | | OFFENSE | | | | | ENSE | | | | | | |
| WR | 17 | R. Gage Jr. | OLB | | | Barrett | | | | | | | 37 | R. Doubs | | DE | | 94 | | owry | | | |
| TE | 41 | K. Kieft | DL | 92 | | Gholston | | | | | | | 69 | D. Bakhtiari | | NT | | 97 | K. C | | | | |
| LT | 73 | B. Walton | DL | 56 | | Nuñez-Ro | che | S | | | | | 76 | J. Runyan | | DE | | 90 | J. R | | | | |
| LG | 67 | L. Goedeke | NT | 50 | | | | | | | | | 1 | J. Myers | | OLB | | 91 | P. S | | | | |
| С | 70 | R. Hainsey | OLB | 9 | | ryon-Sho | iyink | (a | | | | | 70 | R. Newman | | ILB | | 59 | | ampb | sil . | | |
| RG | 69 | S. Mason | ILB | | | White | | | | | | | 4 | E. Jenkins | | OLB | | 52 | R. G | | | | |
| RT | 78 16 | T. Wirfs | ILB | 54 | | David | | | | | | | 89 85 | M. Lewis | | CB | | 23 | | exand | er | | |
| WR | 10 | B. Perriman S. Miller | CB | 35 | | Dean Davis III | | | | | | | 55 13 | R. Tonyan A. Lazard | | CB CB | | 21 | | tokes | | | |
| WR QB | 10 | 5. Miller T. Brady | S | 24 31 | | Javis III Winfield J | | | | | | | 13 | A. Lazaro A. Rodgers | | СВ S | | 29 31 | н. D А. А | ouglas | | | |
| RB | 7 | L. Fournette | s | 32 | | Edwards | | | | | | | 3 | A. Jones | | a S | | 26 | | avade | | | |
| no | ' | L. I Outliette | 5 | 52 | | Luwalus | | | | | | 10 3 | 55 | A. 301165 | | 0 | | 20 | D. 3 | avayo | | | |
| | | | | | | | | | | | | | | | | | | | | | | | |
| | | | | | | | | SC | 20 | DRIN | NG [| DRIV | ES | ; | | | | | | | | | |
| TEAN | 1 | QTR | TIME | SCOR | ING PL | AY | | | | | | | | | | | | | | | | GB | TB |
| Bucca | aneers | 1 | 09:05 | R.Suc | con 45 | vd. Fiel | ld (| Goal (1 | 0-4 | 8, 5:55 |) | | | | | | | | | | | 0 | 3 |
| Packe | are | 1 | 03:01 | | | | | | | | | kick) (10- | 75 6 | -04) | | | | | | | | 7 | 3 |
| Packe | | 2 | 08:44 | | | | | | | | | kick) (12- | | | | | | | | | | 14 | 3 |
| | | | | | | | | | | | Crosby | KICK) (12- | -/1,0 | (49) | | | | | | | | | - |
| Bucca | aneers | 3 | 06:22 | | | yd. Fiel | | | | | | | | | | | | | | | | 14 | 6 |
| Bucca | aneers | 4 | 00:14 | R.Gag | ge 1 yd. | pass fr | om | n T.Bra | dy | (pass fa | ailed) (13 | 3-89, 2:50 | D) | | | | | | | | | 14 | 12 |
| | | GREE | EN BAY | | CK | ERS | s | | | | | | 1 | | BAY B | u | cc | 22 | NE | ER | S | | |
| PASS | SING | | | | YDS S | | | LG I | NT | RTG | | PASSING | | | ATI | | | | SK/YD | | | INT | BTG |
| | n Roda | ara | 35 | | 255 | 1/7 | 2 | 40 | 1 | | | Tom Brad | | | 42 | - | | 271 | 3/20 | 1 | 25 | 0 | |
| | | 615 | | | | | | | | | | | Jy | | | - | | | | | | - | |
| TOT | AL | | 35 | 27 | 255 | 1/7 | 2 | 40 | 1 | 103.9 | | TOTAL | | | 42 | 3 | 1 2 | 271 | 3/20 | 1 | 25 | 0 | 98.4 |
| RUSI | | | | ATT | YDS | | VG | | G | TD | | RUSHING | | | | АТТ | | YD | e | AVG | | LG | TD |
| | | | | | | | | - | | | | | - | | | | | | | | | | |
| | n Jones | | | 12 | 36 | | 3.0 | | 10 | 0 | | Leonard I | | | | 12 | | 3 | | 2.9 | | 6 | 0 |
| AJ Di | | | | 12 | 32 | | 2.7 | | 7 | 0 | | Breshad I | | nan | | 1 | | | 0 | 0.0 | | 0 | 0 |
| Aaro | n Rodg | ers | | 1 | -1 | -1 | 1.0 | | -1 | 0 | | Tom Brac | iy | | | 1 | | - | 1 | -1.0 | | -1 | 0 |
| TOTA | NL Č | | | 25 | 67 | 2 | 2.7 | | 10 | 0 | | TOTAL | | | | 14 | | 3 | 4 | 2.4 | | 6 | 0 |
| | | | | | ••• | | | | | | | | | | | | | | - | | | - | |

| haion oonos | 12 | | 0 | 0.0 | 10 | 0 | Loonara roannotto | 14 | | | 2.5 | 0 | 0 |
|-------------------------------|--------------|-------|-----|------|-----|------|----------------------|-----|-------------|-----|-------|-----|-------|
| AJ Dillon | 12 | 2 3 | 2 | 2.7 | 7 | 0 | Breshad Perriman | | I (|) | 0.0 | 0 | 0 |
| Aaron Rodgers | 1 | | -1 | -1.0 | -1 | 0 | Tom Brady | | -1 | | -1.0 | -1 | 0 |
| TOTAL | 25 | i 6 | 7 | 2.7 | 10 | 0 | TOTAL | 14 | J 34 | | 2.4 | 6 | 0 |
| RECEIVING | NO | YD | e / | AVG | LG | TD | RECEIVING | NO | YDS | , | AVG | LG | TD |
| Romeo Doubs | 8 | 7 | | 9.1 | 21 | 10 | Russell Gage Jr. | 12 | | | 7.3 | 15 | 10 |
| | 6 | 3 | - | 6.2 | 9 | 0 | Cameron Brate | 5 | 52 | | 1.5 | 19 | Ö |
| Robert Tonyan Allen Lazard | 0 4 | 3 | | 0.2 | 26 | 0 | Leonard Fournette | 5 | 35 | | 7.0 | 19 | 0 |
| | | | | | | 1 | | | | | | | |
| Aaron Jones | 3 | 1 | | 3.7 | 8 | 0 | Breshad Perriman | 3 | 44 | | 4.7 | 24 | 0 |
| Randall Cobb | 2 | | | 28.5 | 40 | 0 | Cole Beasley | 3 | 12 | | 4.0 | 5 | 0 |
| Tyler Davis | 2 | | 61 | 3.0 | 23 | 0 | Jaelon Darden | 1 | 25 | | 25.0 | 25 | 0 |
| AJ Dillon | 2 | | 6 | 3.0 | 7 | 0 | Kyle Rudolph | 1 | 12 | 1 | 12.0 | 12 | 0 |
| TOTAL | 27 | 25 | 5 | 9.4 | 40 | 2 | Scotty Miller | 1 | 4 | | 4.0 | 4 | 0 |
| | | | | | | | TOTAL | 31 | 271 | | 8.7 | 25 | 1 |
| TOP DEFENSE | тот | SOLO | AST | SCK | YDS | INT | TOP DEFENSE | тот | SOLO | AST | SCK | YDS | INT |
| De'Vondre Campbell | 14 | 8 | 6 | 0.0 | 0.0 | 0 | Mike Edwards | 13 | 9 | 4 | 0.0 | 0.0 | 0 |
| Rasul Douglas | | 8 | ő | 0.0 | 0.0 | 0 | Lavonte David | 7 | 3 | 4 | 0.0 | 0.0 | 0 |
| Keisean Nixon | 6 | 5 | 1 | 0.0 | 0.0 | ő | Antoine Winfield Jr. | 6 | 6 | 0 | 0.0 | 0.0 | õ |
| Reisean Nixon | 0 | 5 | | 0.0 | 0.0 | 0 | Antonic Winneld 01. | 0 | 0 | 0 | 0.0 | 0.0 | 0 |
| FIELD GOALS | FGI | M/FGA | PER | CENT | RES | ULTS | FIELD GOALS | FG | M/FGA | PER | CENT | RES | ULTS |
| | No Field Goa | als | | | | | Ryan Succop | | 2-2 | | 100.0 | 45G | , 45G |
| | | | | | | | TOTAL | | 2-2 | | 100.0 | | |
| | | | | | | | | | | | | | |

TAMPA, Fla. (AP) — Aaron Rodgers and the Green Bay Packers did just enough to beat Tom Brady and the short-handed Tampa Bay Buccaneers. The NFL MVP threw for 255 yards and two touchdowns, and the Packers withstood a late rally led by Brady to hold off the Bucs for a 14-12 victory in the first meeting between the teams since Tampa Bay won the NFC title game two seasons aboo. Rodgers tossed TD passes of 5 yards to Romeo Doubs and 6 yards to Allen Lazard on his team's first two possessions, while the Bucs' offense sputtered much of the day without star receivers Mike Evans, Chris Godwin and Julio Jones. Tampa Bay's bid to force overtime with a twopoint conversion was thwarted, first by a delay-of-game penalty and then an incomplete pass that was tipped by Packers linebacker De Vondre Campbell, who also had 14 tackles.

| Team Statistics | Packers B | uccaneers |
|--|--------------|-----------|
| 3rd-Down Eff. (Made/Att/Pct) | 6/15/40% | 2/11/18% |
| 4th-Down Eff. (Made/Att/Pct) | 0/0/0% | 1/1/100% |
| Total Net Yards | 315 | 285 |
| Total Plays | 61 | 59 |
| Yards Per Play | 5.2 | 4.8 |
| Bushes/Net Yards | 25/67 | 14/34 |
| Net Passing Pass Attempts/Completions | 248 35/27 | 251 |
| Had Intercepted | 1 | 0 |
| Sacked/Yards Lost | 1/7 | 3/20 |
| Punts/Average | 7/48.4 | 6/49.5 |
| Penalties/Yards | 8/65 | 6/40 |
| Fumbles/Lost | 2/1 | 3/2 |
| Possession Time | 33:25 | 26:35 |



WEEK 4 Green Bay Packers 27, New England Patriots 24 (OT) 78,317 🕞 Lambeau Field 🕥 Oct 2, 2022



| | Patriots | | | | | | | | | 3 N | 7 | | 7 10 | | 7 | 1 | | _ | 24 27 | |
|--|---|---|--|---|--|--|---|--|----------------|---|--|---|---------------------|------|---|---|--|---|---|--|
| New I | England | | iots : | Start | | | | | | | een | Bay | Pacl | kers | s Sta | arter | | | | |
| OFFENSE WR 83 LT 77 LG 69 C 60 RG 71 RT 76 TE 81 WR 15 WR 1 QB 5 RB 37 | L. Humphrey T. Brown C. Strange D. Andrews M. Onwenu I. Wynn J. Smith N. Agholor D. Parker B. Hoyer D. Harris | | DEFE DL DL LB LB CB CB S S DB | 91 92 90 9 8 30 31 13 23 32 21 | D. Wis D. God C. Barr M. Jud J. Bent M. Wil: J. Jone K. Dug D. McC A. Phill | chaux nore on ley son Sr. is ger Courty | | | | OFFENS WR LT LG C RG RT TE WR QB RB RB RB | E 13 69 76 71 70 74 89 87 12 28 33 | A. Lazard D. Bakhti J. Runya J. Myers R. Newm E. Jenkin M. Lewis R. Doubs A. Rodge A. Dillon A. Jones | ari n an s | | DEFI DE NT OLB ILB ILB OLB CB CB CB CB S S S | 94 97 91 59 7 52 29 21 25 31 26 | K. P. D. R. R. E. K. | Lowry Clark Smith Campbell Walker Gary Douglas Stokes Nixon Amos Savage | | |
| | | | | | | | sco | RIN | IG | DRI | VES | | | | | | | | | |
| TEAM Patriots Packers Patriots Packers Patriots Packers Patriots Packers Packers | QTR 1 2 3 3 3 4 4 4 0T | TIME 09:45 13:00 00:13 09:20 04:52 00:05 11:14 06:14 00:00 | C.Watso Ja.Jones R.Tonya D.Parket M.Crosb D.Harris R.Doubs | G PLAY 7 yd. Field n 15 yd. r s 40 yd. ir n 20 yd. p r 25 yd. p y 38 yd. f 5 yd. run s 13 yd. p y 31 yd. f | run (M itercep bass fro ass fro Field G (N.Fo ass fro | Crosby tion ret om A.R m B.Za oal (8-5 lk kick) m A.Ro | kick) (6 urn (N.Fr odgers (1 ppe (N.Fr i9, 4:47) (7-66, 3 idgers (N | olk kick) M.Crost olk kick 51) I.Crosb | y kick (7-7 | 5, 4:28) | | | | | | | | | NE 3 10 10 17 17 24 24 24 | GB 0 7 14 14 17 17 24 27 |
| | NEW | FNGL | | | | , | , | , | | | | G | REEM | I R/ | | | FR | S | | |
| PASSING Bailey Zappe Brian Hoyer TOTAL | | | ATT CF 15 10 6 5 21 15 | YDS 8 99 37 | 3/24 1/8 4/32 | TD L 1 2 0 2 | 27 0 | RTG 107.4 92.4 104.5 | | PASSI Aaron TOTAL | Rodgers | | | | ATT C 35 2 35 2 | P YDS 1 251 | SK/YI 1/2 1/2 | D TD 7 2 | LG INT 32 1 32 1 | RT0 89.1 89.1 |
| RUSHING Damien Harri Rhamondre S Kendrick Bou TOTAL | Stevenson | | ATT 18 14 1 33 | YDS 86 66 15 167 | 5 | AVG 4.8 4.7 15.0 5.1 | LG 14 17 15 17 | TD 1 0 1 | | | Jones on an Wats Rodgers | | | | ATT 16 17 1 1 35 | 11 7 1 | 0 3 5 1 | AVG 6.9 4.3 15.0 1.0 5.7 | LG 20 13 15t 1 20 | |
| RECEIVING Rhamondre S Nelson Agho DeVante Park Kendrick Bou Hunter Henry Lil'Jordan Hu Damien Harri TOTAL | lor ker irne / imphrey | | NO 4 2 2 2 1 1 5 | YDS 23 46 24 23 13 9 -2 136 | | AVG 5.8 15.3 12.0 11.5 6.5 9.0 -2.0 9.1 | LG 8 27 25t 16 7 9 -2 27 | TD 0 1 0 0 0 0 1 | | Randa Aaron Robert AJ Dill | azard Doubs II Cobb Jones Tonyan on an Wats | | | | NO 6 5 3 2 1 1 21 | 2 1 | - 6 7 2 5 2 1 8 | AVG 19.3 9.4 14.0 1.7 11.0 11.0 8.0 12.0 | LG 32 16 24 4 20t 11 8 32 | TI |
| TOP DEFENS Ja'Whaun Be Adrian Phillip Jahlani Tavai | entley os | | TOT 10 8 8 | SOLO 3 6 5 | AST 7 2 3 | SCK 0.0 0.0 0.0 | YDS 0.0 0.0 0.0 | INT 0 0 0 | | Jarran | ndre Can | | | | TOT 8 7 7 | SOLO 4 6 6 | AST 4 1 1 | | 9.0 0.0 | IN |
| FIELD GOAL: Nick Folk TOTAL | s | | FGI | //FGA 1-1 1-1 | PEF | RCENT 100.0 100.0 | RE | SULTS 37G | | | GOALS Crosby | | | | FGI | M/FGA 2-2 2-2 | PE | RCENT 100.0 100.0 | | SULT: G, 310 |

GREEN BAY, Wis. (AP) - Aaron Rodgers rebounded from a tough start and GREEN BAY, Wis. (AP) — Aaron Rodgers rebounded from a tough start and helped the Green Bay Packers spoil Baily 2 Zape's unspected NFL dobut with the New England Patriots. Rodgers threw two second-half touchdown passes and led an overtime drive that resulted in Mason Crosby's 31-yard field goal as time expired, illting the Packers to a 27-24 victory on Sunday. The dramatic finish came after Rodgers went 4 of 11 for 44 yards for an 11.2 passer rating in a first-half performance that included New England's Jack Jones scoring on a 40-yard interception return, lifting the Packers forced a three-and-out and the Patriots to a 10-7 halftime lead. After the Packers forced a three-and-out and the Patriots yeaven minutes before Crosby made his winning kick. Aaron Jones rushed for 110 yards to lead Green Bay's 199-yard attack on the ground. Allen Lazard had six catches for 116 yards.

| Team Statistics | Patriots | Packers |
|------------------------------|----------|----------|
| | 3/11/27% | 6/14/43% |
| 3rd-Down Eff. (Made/Att/Pct) | | |
| 4th-Down Eff. (Made/Att/Pct) | 0/0/0% | 1/1/100% |
| Total Net Yards | 271 | 443 |
| Total Plays | 58 | 71 |
| Yards Per Play | 4.7 | 6.2 |
| Rushes/Net Yards | 33/167 | 35/199 |
| Net Passing | 104 | 244 |
| Pass Attempts/Completions | 21/15 | 35/21 |
| Had Intercepted | 0 | 1 |
| Sacked/Yards Lost | 4/32 | 1/7 |
| Punts/Average | 7/44.9 | 5/42.0 |
| Penalties/Yards | 7/75 | 4/40 |
| Fumbles/Lost | 1/1 | 2/1 |
| Possession Time | 33:11 | 36:49 |



T P

WEEK 5 New York Giants 27, Green Bay Packers 22 61,024 🕞 Tottenham Hotspur Stadium 🕒 Oct 9, 2022

7

10

3 0

14

Storto

2



New York Giants 3 Green Bay Packers 10 New York Giants Starters Groop Boy Bookors

| | ≠vv ≑ | fork Grants Starters Green bay Fackers | | | | | | | | Jarlers | | | |
|------|-------|--|---------|----|----------------|-------|----|--------------|---------|---------|-------------|--|--|
| OFFE | ISE | | DEFENSE | | | OFFEN | SE | | DEFENSE | | | | |
| WR | 13 | D. Sills V | DL | 71 | J. Ellis | WR | 13 | A. Lazard | DE | 94 | D. Lowry | | |
| WR | 84 | M. Johnson | DL | 97 | D. Lawrence II | WR | 87 | R. Doubs | NT | 97 | K. Clark | | |
| TE | 82 | D. Bellinger | DL | 93 | N. Williams | LT | 69 | D. Bakhtiari | DE | 90 | J. Reed | | |
| LT | 78 | A. Thomas | DE | 55 | J. Ward | LG | 76 | J. Runyan | OLB | 91 | P. Smith | | |
| LG | 68 | B. Bredeson | RUSH | 5 | K. Thibodeaux | C | 71 | J. Myers | ILB | 59 | D. Campbel | | |
| С | 76 | J. Feliciano | MLB | 48 | T. Crowder | RG | 70 | R. Newman | ILB | 7 | Q. Walker | | |
| RG | 64 | M. Glowinski | WILL | 54 | J. Smith | RT | 74 | E. Jenkins | OLB | 52 | R. Gary | | |
| RT | 73 | E. Neal | LCB | 22 | A. Jackson | TE | 89 | M. Lewis | CB | 23 | J. Alexande | | |
| QB | 8 | D. Jones | RCB | 37 | F. Moreau | TE | 84 | T. Davis | CB | 21 | E. Stokes | | |
| FB | 85 | C. Myarick | SS | 20 | J. Love | QB | 12 | A. Rodgers | S | 31 | A. Amos | | |
| RB | 26 | S. Barkley | FS | 29 | X. McKinney | RB | 33 | A. Jones | S | 26 | D. Savage | | |

SCORING DRIVES

| TEAM | QTR | TIME | SCORING PLAY | NYG | GB |
|---------|-----|-------|---|-----|----|
| Packers | 1 | 11:05 | M.Crosby 46 yd. Field Goal (9-49, 3:55) | 0 | 3 |
| Packers | 1 | 03:19 | A.Lazard 4 yd. pass from A.Rodgers (M.Crosby kick) (5-60, 2:15) | 0 | 10 |
| Giants | 1 | 00:09 | G.Gano 48 yd. Field Goal (8-45, 3:10) | 3 | 10 |
| Packers | 2 | 07:25 | M.Lewis 2 yd. pass from A.Rodgers (M.Crosby kick) (13-75, 7:44) | 3 | 17 |
| Giants | 2 | 01:15 | D.Bellinger 2 yd. run (G.Gano kick) (11-86, 6:10) | 10 | 17 |
| Packers | 2 | 00:00 | M.Crosby 48 yd. Field Goal (8-45, 1:15) | 10 | 20 |
| Giants | 3 | 07:57 | G.Gano 37 yd. Field Goal (11-56, 7:03) | 13 | 20 |
| Giants | 4 | 10:08 | G.Brightwell 2 yd. run (G.Gano kick) (15-91, 8:07) | 20 | 20 |
| Giants | 4 | 06:08 | S.Barkley 2 yd. run (G.Gano kick) (6-60, 3:34) | 27 | 20 |
| Packers | 4 | 00:11 | J.Gillan OB in end zone, forced by J.Deguara, for a Safety | 27 | 22 |

| | NEW YORK | GIAN | rs | | | | GREEN BAY PACKERS | | | | | | | |
|------------------|----------|----------|---------|-------|---------|--------------------|--------------------------|----------|----------|--------|--------|--|--|--|
| PASSING | ATT CI | P YDS SK | YD TD L | G INT | RTG | PASSING | ATT | CP YDS : | SK/YD TD | LG INT | RTG | | | |
| Daniel Jones | 27 2 | 1 217 | 1/4 0 4 | 1 0 | 100.2 | Aaron Rodgers | 39 | 25 222 | 2/15 2 | 35 0 | 96.3 | | | |
| TOTAL | 27 2 | 1 217 | 1/4 0 4 | 1 0 | 100.2 | TOTAL | 39 | 25 222 | 2/15 2 | 35 0 | 96.3 | | | |
| RUSHING | ATT | YDS | AVG | LG | TD | RUSHING | A | T YDS | S AVG | LG | TD | | | |
| Saquon Barkley | 13 | | 5.4 | 40 | 1 | Aaron Jones | | 3 63 | | 11 | 0 | | | |
| Daniel Jones | 10 | | 3.7 | 14 | 0 | AJ Dillon | | 6 34 | | 11 | 0 | | | |
| Matt Breida | 4 | 14 | 3.5 | 10 | 0 | Christian Watson | | 1 -3 | 3 -3.0 | -3 | 0 | | | |
| Gary Brightwell | 2 | 5 | 2.5 | 3 | 1 | TOTAL | 1 | 20 94 | 4.7 | 11 | 0 | | | |
| Daniel Bellinger | 1 | | 2.0 | 2t | 1 | | | | | | | | | |
| Jamie Gillan | 1 | -3 | -3.0 | -3 | 0 | | | | | | | | | |
| TOTAL | 31 | 125 | 4.0 | 40 | 3 | | | | | | | | | |
| RECEIVING | NO | YDS | AVG | LG | TD | RECEIVING | N | D YDS | AVG | LG | TD | | | |
| Darius Slayton | 6 | 79 | 13.2 | 26 | 0 | Randall Cobb | | 7 99 | 14.1 | 35 | 0 | | | |
| Saguon Barkley | 3 | 36 | 12.0 | 41 | 0 | Allen Lazard | | 4 35 | 8.8 | 17 | 1 | | | |
| Marcus Johnson | 3 | 35 | 11.7 | 16 | 0 | Robert Tonyan | | 4 23 | 5.8 | 14 | 0 | | | |
| Daniel Bellinger | 2 | 22 | 11.0 | 11 | 0 | Romeo Doubs | | 3 29 | 9.7 | 22 | 0 | | | |
| Richie James | 2 | 16 | 8.0 | 15 | 0 | Josiah Deguara | | 2 19 | 9.5 | 12 | 0 | | | |
| Matt Breida | 2 | 13 | 6.5 | 13 | 0 | Aaron Jones | | 2 17 | 8.5 | 9 | 0 | | | |
| David Sills V | 2 | 12 | 6.0 | 7 | 0 | Marcedes Lewis | | 1 2 | 2.0 | 2t | 1 | | | |
| Chris Myarick | 1 | 4 | 4.0 | 4 | 0 | Christian Watson | | 1 1 | 1.0 | 1 | 0 | | | |
| TOTAL | 21 | 217 | 10.3 | 41 | 0 | Tyler Davis | | 1 -3 | -3.0 | -3 | 0 | | | |
| | | | | | | TOTAL | 2 | 5 222 | 8.9 | 35 | 2 | | | |
| TOP DEFENSE | тот | SOLO A | ST SCK | YDS | INT | TOP DEFENSE | тот | SOLO | AST SC | K YDS | INT | | | |
| Julian Love | 6 | 5 | 1 0.0 | 0.0 |) () | Quay Walker | 8 | 5 | 3 0. | 0 0.0 | 0 | | | |
| Adoree' Jackson | 6 | 4 | 2 0.0 | 0.0 |) 0 | Eric Stokes | 6 | 5 | 1 0. | 0 0.0 | Ó | | | |
| Jaylon Smith | 6 | 2 | 4 0.0 | 0.0 | 0 | De'Vondre Campbell | 5 | 5 | 0 0. | 0 0.0 | 0 | | | |
| FIELD GOALS | FGI | //FGA | PERCENT | RE | SULTS | FIELD GOALS | F | GM/FGA | PERCENT | RE | SULTS | | | |
| Graham Gano | | 2-2 | 100.0 | 48 | 3G. 37G | Mason Crosby | | 2-2 | 100.0 | 46 | G. 48G | | | |
| TOTAL | | 2-2 | 100.0 | | ., | TOTAL | | 2-2 | 100.0 | | ., | | | |

LONDON — Daniel Jones and Saquon Barkley spoiled the Green Bay Packers' international debut. Aaron Rodgers and the Packers set the stage by jumping out to an early lead over the New York Giants. Barkley took a direct snap and ran for a 2-yard touchdown in the fourth quarter to cap New York's comeback. Rodgers then drove the Packers to the Giants' 6-yard line, but his pass on fourth-and-1 was swatted down at the line of scrimmage by safety Xavier McKinney with just over a minute left. The Giants (4-1) scored 17 unanswered points in the second half as Jones, playing on a sprained ankle, led three scoring drives to erase a 20-10 halftime deficit. Rodgers threw for 222 yards and two touchdowns, but couldn't get any points on the board in the second half. Rodgers connected with Allen Lazard and Marcedes Lewis for first-half scoring strikes. Randall Cobb led Green Bay with seven receptions for 99 yards

| Team Statistics First Downs | Giants 24 | Packers 22 |
|--------------------------------|--------------|---------------|
| 3rd-Down Eff. (Made/Att/Pct) | 6/11/55% | 4/10/40% |
| 4th-Down Eff. (Made/Att/Pct) | 0/1/0% | 0/1/0% |
| Total Net Yards | 338 | 301 |
| Total Plays | 59 | 61 |
| Yards Per Play | 5.7 | 4.9 |
| Rushes/Net Yards | 31/125 | 20/94 |
| Net Passing | 213 | 207 |
| Pass Attempts/Completions | 27/21 | 39/25 |
| Had Intercepted | 0 | 0 |
| Sacked/Yards Lost | 1/4 | 2/15 |
| Punts/Average | 2/50.0 | 3/41.3 |
| Penalties/Yards | 6/63 | 7/37 |
| Fumbles/Lost | 1/0 | 2/0 |
| Possession Time | 32:11 | 27:49 |



Jets Jets

WEEK 6 New York Jets 27, Green Bay Packers 10 78,343 🕞 Lambeau Field 🕒 Oct 16, 2022

0

. 0



24 27 10

10

14 7

10

n

3 3

New York Jets Green Bay Packers

| | | York J | e15 3 | | | | | | en | Bay Pack | | | 15 | | |
|------|---|----------------|-------|------------|---|--------------------------|---------|------------|------|--------------|-------|----|--------------|-----|---|
| FFE | ISE | | | DEFENS | | | | FFENSE | | | DEFEN | | | | |
| VR | 8 | E. Moore | | EDGE | 91 | J. Franklin-Myers | W | R | 87 | R. Doubs | DE | 94 | D. Lowry | | |
| .Τ | 71 | D. Brown | | DL | 98 | S. Rankins | W | 'R | 13 | A. Lazard | NT | 97 | K. Clark | | |
| G | 78 | L. Tomlinson | | DL | 95 | Q. Williams | L1 | r - | 69 | D. Bakhtiari | DE | 90 | J. Reed | | |
| | 60 | C. McGovern | | EDGE | 58 | C. Lawson | LC | G | 76 | J. Runyan | OLB | 91 | P. Smith | | |
| G | 65 | N. Herbig | | LB | 56 | Q. Williams | C | | 71 | J. Myers | ILB | 59 | D. Campbell | | |
| RT | 75 | A. Vera-Tucker | | LB | 57 | C. Mosley | R | G | 70 | R. Newman | ILB | 7 | Q. Walker | | |
| ΓE | 83 | T. Conklin | | LB | 9 | K. Alexander | R | т | 74 | E. Jenkins | OLB | 52 | R. Gary | | |
| ΓE | 87 | C. Uzomah | | CB | 4 | D. Reed | TE | | 89 | M. Lewis | CB | 23 | J. Alexander | | |
| NR | 84 | C. Davis | | CB | 1 | S. Gardner | QI | в | 12 | A. Rodgers | CB | 21 | E. Stokes | | |
| 2B | 2 | Z. Wilson | | S | 29 | L. Joyner | RI | в | 28 | A. Dillon | S | 31 | A. Amos | | |
| RB | 20 | B. Hall | | S | 3 | J. Whitehead | RI | В | 33 | A. Jones | S | 26 | D. Savage | | |
| | | | | | | sco | DRING D | <u>RIV</u> | E: | 6 | | | | | |
| EAN | | QTR | TIME | SCORING | PLAY | | | | | | | | | NYJ | 1 |
| ets | | 2 | 05:46 | G.Zuerleir | n 32 ya | I. Field Goal (6-20, 2:5 | 8) | | | | | | | 3 | |
| Pack | ers | 2 | 00:00 | M.Crosby | 29 yd | . Field Goal (6-46, 0:31 | 1) | | | | | | | 3 | |
| ets | | 3 | 08:11 | B.Berrios | B.Berrios 20 yd. run (G.Zuerlein kick) (4-74, 2:10) | | | | | | | | | 10 | |
| ets | | 3 | 05:43 | W.Parks 2 | W.Parks 20 yd. return of blocked punt (G.Zuerlein kick) | | | | | | | | 17 | | |
| ack | kers 3 02:35 A.Lazard 25 yd. pass from A.Rodgers (M.Cro | | | | | | | 6-75, 3 | :08) | | | | | 17 | |
| | | | 4450 | | | | | | | | | | | ~ 1 | |

14:52 4 Br.Hall 34 yd. run (G.Zuerlein kick) (5-66, 2:43)

4 02:34 G.Zuerlein 23 yd. Field Goal (13-58, 6:38)

| Zach Wilson 18 10 10 2/11 0 41 0 73.8 Aaron Rodgers 41 26 24.6 4/36 1 35 0 88.1 TOTAL 18 10 110 2/11 0 41 0 73.8 Jordan Love 4 4 2 8 00 0 8 0 88.1 TOTAL 18 10 110 2/11 0 41 0 73.8 Jordan Love 4 2 8 00 0 8 0 88.1 RUSHING ATT <yds< td=""> AVG LG TD RUSHING ATT<yds< td=""> AVG LG TD Auron Rodgers 1 0 0.0 0 2.1 7 0</yds<></yds<> | NEW | VORK JE | TS | | | GREEN BAY PACKERS | | | | | | | |
|--|------------------|--------------|----------|-----------|-------|--------------------------|-----|----------|----------|-------|--------|--|--|
| TOTAL 18 10 10 2/11 0 41 0 73.8 Jordan Love TOTAL 4 2 8 0/0 8 0 58.2 RUSHING ATT YDS AVG LG TD H ALI DIIO 10 41 4.1 19 C Michael Carter 6 41 6.8 25 0 Aaron Anoders 9 19 2.1 7 C 20 20 10 10 0.0 0 C Zavi Wilson 5 1.0 2 4 0 TOTAL 20 60 3.0 19 C Cover Davis 2 5.2 26.0 41 0 Robert Tonyan 10 | PASSING | ATT CP YD | | | | | ATT | CP YDS S | SK/YD TD | | | | |
| TOTAL 45 28 254 4/36 1 35 0 84.9 RUSHING ATT YDS AVG LG TD RUSHING ATT YDS AVG LG TD RUSHING ATT YDS AVG LG TD Breece Hall 20 116 5.8 34t 1 AJDilon 10 41 4.1 19 CO D Zah Michael Cater 6 4 6.8 25 0 Aaron Rodgers 1 0 0.0 0 CC Zah Wilson 5 1 0.2 4 0 TOTAL 20 60 3.0 19 CC TO CC Zah Wilson 1 1 0 0.0 0 CC CC Zab Wilson 16 CC TD CC Zab Wilson 16 CC TD AUG LG TD TD S 16 CC AU CC CC TD | | | | | | | 41 | | | | | | |
| ATT YDS AVG LG TD RUSHING ATT YDS AVG LG TD RUsee Hall 20 116 5.8 34t 1 AJ Dillon 10 41 4.1 9 0 Michael Carter 6 41 6.8 25 0 Aaron Rodgers 9 19 2.1 7 0 0 0 0 2ach Wilson 5 1 0.2 40 TOTAL 20 60 3.0 19 0 | TOTAL | 18 10 11 |) 2/11 (| 41 0 | 73.8 | | | | | | | | |
| Breece Hall 20 116 5.8 34t 1 AJ Dillon 10 41 4.1 19 C Michael Carter 6 41 6.8 25 0 Aaron Jones 9 19 2.1 7 C Breacton Berrios 1 20 20.0 201 1 Aaron Rodgers 1 0 0.0 0 C Zach Wilson 5 1 0.2 4 0 TOTAL 20 60 3.0 19 C Typer Conklin 1 1 0.0 1 0 0 0 C C Co | | | | | | TOTAL | 45 | 28 254 | 4/36 1 | 35 0 | 84.9 | | |
| Michael Carter 6 41 6.8 25 0 Aaron Jones 9 19 2.1 7 0 Biraxton Berrios 1 20 20.0 201 1 Aaron Nodgers 1 0 0.0 0 0 20 20 201 1 Aaron Rodgers 1 0 0.0 0< | RUSHING | ATT | 'DS AVG | LG | TD | RUSHING | AT | T YDS | AVG | LG | TD | | |
| Braxton Berrios 1 20 20.0 20.1 1 Aaron Rodgers 1 0 0.0 | Breece Hall | 20 | 116 5.8 | 34t | 1 | AJ Dillon | 1 | 0 41 | 4.1 | 19 | 0 | | |
| Zach Wilson 5 1 0.2 4 0 TOTAL 20 60 3.0 19 0 TUTAL 33 179 5.4 0 TOTAL 20 60 3.0 19 0 TOTAL 20 60 3.0 19 0 TOTAL 20 60 3.0 19 0 RECEIVING NO YDS AVG LG TD RECEIVING NO YDS AVG LG TD Colspan="4">Colspan="4"Colspan="4">Colspan="4">Colspan="4">Colspan="4">Colspan="4"Colspan="4">Colspan="4"Colspan="4">Colspan="4"Colspan="4">Colspan="4"Colspan="4"Colspan="4">Colspan="4"Colspan="4"Colspan="4"Colspan="4"Colspan="4"Colspan="4"Colspan="4">Colspan="4"Colspan= | Michael Carter | 6 | 41 6.8 | 25 | 0 | Aaron Jones | | 9 19 | 2.1 | 7 | 0 | | |
| Tyler Conklin 1 1 1 0 1 0 1 0 1 0 1 0 1 0 1 0 1 0 1 0 1 0 1 0 1 0 1 0 1 0 1 0 1 0 1 0 1 0 1 1 0 1 1 0 90 90 1 0 0 0 1 0 0 90 90 1 0 0 90 90 1 0 0 0 1 0 0 0 1 0 0 0 1 0 0 1 1 0 1 | Braxton Berrios | 1 | 20 20.0 | 20t | 1 | Aaron Rodgers | | 1 (| 0.0 | 0 | 0 | | |
| TOTAL 33 179 5.4 34t 2 RECEIVING NO YDS AVG LG TD RECEIVING NO YDS AVG LG TD Corey Davis 2 52 25.0 41 0 Robert Tonyan 10 90 9.0 16 TD Corey Davis 2 52 25.0 3 0 Rome Doubs 4 21 5.3 8 0 Breece Hall 2 5 2.5 3 0 Rome Doubs 4 21 5.3 8 0 Graret Milson 1 16 16.0 16 0 AJ Dillon 4 11 2.8 7 0 Graret Milson 1 8 8 0 Aron Jones 3 2.5 8.3 14 0 Braxton Berrios 1 6 6.0 6 0 Aron Jones 3 2.5 8.3 14 0 | Zach Wilson | 5 | 1 0.2 | 4 | 0 | TOTAL | 2 | 0 60 | 3.0 | 19 | 0 | | |
| NO YDS AVG LG TD RECEIVING NO YDS AVG LG TD Corey Davis 2 52 26.0 41 0 Robert Tonyan 10 90 9.0 10 60 9.0 10 90 9.0 10 60 10 60 10 7.0 8.5 14 0 Allen Lazard 4 7.6 19.0 3.5 1 60 10 10 90 9.0 9.0 3.5 1 60 10 10 10 10 10 10 10 1.0 10 | Tyler Conklin | 1 | 1 1.0 | 1 | 0 | | | | | | | | |
| Corey Davis 2 52 26.0 41 0 Robert Tonyan 10 90 9.0 16 C C.J. Uzomah 2 17 8.5 14 0 Allen Lazard 4 76 19.0 35 1 0 90 9.0 16 C 0 Start Vilsomah 2 17 8.5 14 0 Allen Lazard 4 76 19.0 35 1 Start Nilson 4 21 5.3 8 0 Allen Lazard 4 4 76 19.0 35 1 8 0 Allen Lazard 4 11 2.8 7 0 35 1 1 8 0 Allen Lazard 1 14 <td>TOTAL</td> <td>33</td> <td>179 5.4</td> <td>34t</td> <td>2</td> <td></td> <td></td> <td></td> <td></td> <td></td> <td></td> | TOTAL | 33 | 179 5.4 | 34t | 2 | | | | | | | | |
| C.J. Uzomah 2 17 8.5 14 0 Allen Lazard 4 76 19.0 35 1 Breece Hall 2 5 2.5 3 0 Romeo Doubs 4 2 5 3.5 1 Breece Hall 2 5 2.5 3 0 Romeo Doubs 4 21 5.3 8 7 0 Garrett Wilson 1 8 8.0 8 0 Azon Jones 3 25 8.3 14 0 Braxton Berriss 1 6 6.0 6 0 Amari Rodgers 1 14 15 15 15 | RECEIVING | NO Y | DS AVG | LG | TD | RECEIVING | N |) YDS | AVG | LG | TD | | |
| Breace Hall 2 5 2.5 3 O Romeo Doubs 4 21 5.3 8 C Typer Conklin 1 16 16.0 16 0 AJ Diton 4 11 2.8 7 C Sarato Nameo Doubs 4 21 5.3 8 C C Sarato Nameo Doubs 4 21 5.3 8 C C Sarato Nameo Doubs 4 21 5.3 8 C C Sarato Nameo Doubs 4 21 5.3 8 C C Sarato Nameo Doubs 4 21 5.3 8 C C A Data Data Data Depara 1 9 0 C Data Data <td< td=""><td>Corey Davis</td><td>2</td><td>52 26.0</td><td>41</td><td>0</td><td>Robert Tonyan</td><td>1</td><td>D 90</td><td>9.0</td><td>16</td><td>0</td></td<> | Corey Davis | 2 | 52 26.0 | 41 | 0 | Robert Tonyan | 1 | D 90 | 9.0 | 16 | 0 | | |
| Tyler Conklin 1 16 16.0 16 0 AJ Dillon 4 11 2.8 7 0 Garrett Wilson 1 8 8.0 8 0 Arron Jones 3 25 8.3 14 0 Barzkon Berrios 1 6 6.0 6 0 Amari Rodgers 1 14 14.0 14 0 Michael Carter 1 6 6.0 6 0 Josh Deguara 1 9 9.0 9 0 10 10 11.0 41 0 Randall Cobb 1 8 8.0 8 0 10 10 10 10 10 10 10 10 10 10 10 10 10 10 10 10 14 8 0 0 0 1 8 8 0 0 0 0 0 0 0 0 0 0 0 0 0 0 | C.J. Uzomah | 2 | 17 8.5 | 14 | 0 | Allen Lazard | | 4 76 | 19.0 | 35 | 1 | | |
| Carrett Wilson 1 8 0 Aaron Jones 3 25 8.3 14 0 Graxton Berrios 1 6 6.0 6 0 Arron Jones 3 25 8.3 14 0 Braxton Berrios 1 6 6.0 6 0 Arron Hodgers 1 14 14.0 14 15 14 15 14 14 14 14 14 14 14 14 14 14 14 14 | Breece Hall | 2 | 5 2.5 | 3 | 0 | Romeo Doubs | | 4 21 | 5.3 | 8 | 0 | | |
| Braxton Berrios 1 6 6.0 6 0 Amari Rodgers 1 14 14.0 14 14 14.0 14 14.0 14 14.0 14 14.0 14 14.0 14 14.0 14 14.0 14 14.0 14 14.0 14 14.0 14 14.0 14 14.0 14 14.0 14 14.0 14 14.0 <td>Tyler Conklin</td> <td>1</td> <td>16 16.0</td> <td>16</td> <td>0</td> <td>AJ Dillon</td> <td></td> <td>4 11</td> <td>2.8</td> <td>7</td> <td>0</td> | Tyler Conklin | 1 | 16 16.0 | 16 | 0 | AJ Dillon | | 4 11 | 2.8 | 7 | 0 | | |
| Michael Carter 1 6 6.0 6.0 Josiah Deguara 1 9 9.0 9 0 T0TAL 10 110 11.0 41 0 Randall Cobb 1 8 8.0 8 0 T0TAL 10 110 11.0 41 0 Randall Cobb 1 8 8.0 8 0 10 28 254 9.1 28 254 9.1 28 254 9.1 28 254 9.1 28 254 9.1 20 0.0 0 De Vondre Campbell 8 3 5 0.0 0.0 0 Cuincy Williams 1 7 4 0.0 0.0 0 Adrian Amos 6 4 2 0.0 0.0 0 Quincy Walker 6 3 3 0.0 0.0 0 Quincy Walker 6 3 3 0.0 0.0 0 Quincy Walker 6 3 3 0.0 | Garrett Wilson | 1 | 8 8.0 | 8 | 0 | Aaron Jones | | 3 25 | 8.3 | 14 | 0 | | |
| TOTAL 10 110 11.0 41 0 Randall Cobb 1 8 8.0 8 0 TOTAL 28 254 9.1 35 1 8 8 0 TOP DEFENSE TOT SOLO AST SCK YDS INT TOP DEFENSE TOT SOLO AST SCK YDS INT Quincy Williams 14 8 6 0.0 0 DeVondre Campbell 8 3 5 0.0 0 C.J. Mosley 11 7 4 0.0 0.0 Adrian Amos 6 4 2 0.0 0.0 0 Jardan Whiteheed 7 5 2 0.0 0.0 0 Quincy Willaws 6 3 0.0 0.0 0 Image (Campbell) 8 3 0.0 0.0 0 Image (Campbell) 8 3 0.0 0 0 0 0 0 0 0 0 0 0 <t< td=""><td>Braxton Berrios</td><td>1</td><td>6 6.0</td><td>6</td><td>0</td><td>Amari Rodgers</td><td></td><td>1 14</td><td>14.0</td><td>14</td><td>0</td></t<> | Braxton Berrios | 1 | 6 6.0 | 6 | 0 | Amari Rodgers | | 1 14 | 14.0 | 14 | 0 | | |
| TOTAL 28 254 9.1 35 11 TOP DEFENSE TOT SOLO AST SCK YDS INT TOP DEFENSE TOT SOLO AST SCK YDS INT Quincy Williams 14 8 6 0.0 0 De Vondre Campbell 8 3 5 0.0 0.0 C Guincy Williams 6 4 2 0.0 0.0 C Guincy Williams 6 3 0.0 0.0 C Guincy Williams 6 3 0.0 0.0 C Guincy Williams 6 3 0.0 0.0 C Guincy Williams 5 0.0 0.0 C Guincy Williams | Michael Carter | 1 | 6 6.0 | 6 | 0 | Josiah Deguara | | 19 | 9.0 | 9 | 0 | | |
| TOP DEFENSE TOT SOLO AST SCK YDS INT TOP DEFENSE TOT SOLO AST SCK YDS INT Guinoy Williams 14 8 6 0.0 0 De'Vondre Campbell 8 3 5 0.0 0.0 C Guinoy Williams 11 7 4 0.0 0.0 Adrian Amos 6 4 2 0.0 0.0 0 Java Valaker 6 3 0.0 0.0 C Interview | TOTAL | 10 1 | 10 11.0 | 41 | 0 | Randall Cobb | | 1 8 | 8.0 | 8 | 0 | | |
| Duincy Williams 14 8 6 0.0 0.0 De Vondre Campbell 8 3 5 0.0 0.0 C C.J. Mosley 11 7 4 0.0 0.0 0 Adrian Amos 6 4 2 0.0 0.0 0 Adrian Amos 6 4 2 0.0 0.0 0 Quary Walker 6 3 3 0.0 0.0 0 EfeLD GOALS FGM/FGA PERCENT RESULTS FGM/FGA PERCENT <t< td=""><td></td><td></td><td></td><td></td><td></td><td>TOTAL</td><td>2</td><td>B 254</td><td>9.1</td><td>35</td><td>1</td></t<> | | | | | | TOTAL | 2 | B 254 | 9.1 | 35 | 1 | | |
| C.J. Mosley 11 7 4 0.0 0.0 Adrian Amos 6 4 2 0.0 0.0 Cl. Mosley 11 7 4 0.0 0.0 Adrian Amos 6 4 2 0.0 0.0 0 Jordan Whitehead 7 5 2 0.0 0.0 Quay Walker 6 3 3 0.0 0.0 0 FIELD GOALS FGM/FGA PERCENT RESULTS FIELD GOALS FGM/FGA PERCENT RESULTS Greg Zuerlein 2-3 66.7 32G, 53WL 23G Mason Crosby 1-2 50.0 478, 29G | TOP DEFENSE | TOT SOL | AST S | K YDS | INT | TOP DEFENSE | тот | SOLO | AST SC | K YDS | INT | | |
| Jordan Whitehead 7 5 2 0.0 0 Quay Walker 6 3 3 0.0 0 0 FIELD GOALS FGM/FGA PERCENT RESULTS FIELD GOALS T 7 5 0.0 478, 290 1-2 50.0 478, 290 | Quincy Williams | 14 | 3 6 (| 0.0 0.0 | 0 | De'Vondre Campbell | 8 | 3 | 5 0. | 0 0.0 | 0 | | |
| FIELD GOALS FGM/FGA PERCENT RESULTS FIELD GOALS FGM/FGA PERCENT RESULTS forg Zuerlein 2-3 66.7 326, 53WL 23G Mason Crosby 1-2 50.0 4751, 296 | C.J. Mosley | 11 | 7 4 (| 0.0 0.0 | 0 | Adrian Amos | 6 | 4 | 2 0. | 0 0.0 | 0 | | |
| Greg Zuerlein 2-3 66.7 32G, 53WL, 23G Mason Crosby 1-2 50.0 47B, 29G | Jordan Whitehead | 7 | j 2 (| 0.0 0.0 | 0 | Quay Walker | 6 | 3 | 3 0. | 0 0.0 | 0 | | |
| | FIELD GOALS | FGM/FGA PERO | ENT | RES | ULTS | FIELD GOALS | F | M/FGA | PERCENT | RE | SULTS | | |
| | Greg Zuerlein | 2-3 | 66.7 | 32G, 53WL | , 23G | Mason Crosby | | 1-2 | 50.0 | 47 | B, 29G | | |
| TUTAL 2-3 66.0 TOTAL 1-2 50.0 | TOTAL | 2-3 | 66.0 | | | TOTAL | | 1-2 | 50.0 | 1 | | | |

GREEN BAY, Wis. — Breece Hall, Quinnen Williams and the young New York Jets are making a convincing statement to the rest of the NFL. Hall ran for 116 yards, including a 34-yard touchdown, and Williams had two of New York's four sacks against Aaron Rodgers as the Jets won their third straight, 27-10, over the Green Bay Packers on Stunday, Green Bay (3-3) lost consecutive regular-season games within the same season for the first time since north Mat Labeucé straight in 2010. Let WB Packet Packers on Stunday. Since coach Matt LaFleur's arrival in 2019. Jets WR Braxton Berrios gave the Jets the lead by scoring on a 20-yard end-around. After New York stopped Green Bay on its next possession, DE Michael Clemons blocked a punt and S Will Parks got the ball and read 20 yards into the end zone. The Packers got back in the game as Rodgers threw a 25-yard touchdown pass to WR Allen Lazard later in the third. Hall scored on his 34-yard burst to open the fourth quarter to make it 24-10. Rodgers finished 26 of 41 tor 246 yards with a touchdown.

| Team Statistics | Jets | Packers |
|------------------------------|---------|----------|
| First Downs | 14 | 15 |
| 3rd-Down Eff. (Made/Att/Pct) | 1/11/9% | 4/16/25% |
| 4th-Down Eff. (Made/Att/Pct) | 0/0/0% | 1/4/25% |
| Total Net Yards | 278 | 278 |
| Total Plays | 53 | 69 |
| Yards Per Play | 5.2 | 4.0 |
| Rushes/Net Yards | 33/179 | 20/60 |
| Net Passing | 99 | 218 |
| Pass Attempts/Completions | 18/10 | 45/28 |
| Had Intercepted | 0 | 0 |
| Sacked/Yards Lost | 2/11 | 4/36 |
| Punts/Average | 6/44.7 | 6/40.7 |
| Penalties/Yards | 7/79 | 7/42 |
| Fumbles/Lost | 0/0 | 2/1 |
| Possession Time | 28:48 | 31:12 |



WEEK 7 Washington Commanders 23, Green Bay Packers 21 60,427 W FedExField W Oct 23, 2022

7

3

7 7

0

10

7

3



Green Bay Packers Washington Commanders . . .

| VV. | asn | lington Co | mmano | ers | 5 Starters | Gr | een | вау Расі | kers Sta | arte | rs | | |
|-------|-----|---------------|--------|-----|-------------------|-------|-----|------------|----------|---------|--------------|--|--|
| OFFEI | ISE | | DEFENS | SE | | OFFEN | SE | | DEFENS | DEFENSE | | | |
| WR | 15 | D. Milne | DE | 90 | M. Sweat | WR | 83 | S. Toure | DE | 94 | D. Lowry | | |
| WR | 17 | T. McLaurin | DT | 94 | D. Payne | WR | 87 | R. Doubs | NT | 97 | K. Clark | | |
| TE | 88 | A. Rogers | DT | 93 | J. Allen | LT | 50 | Z. Tom | DE | 90 | J. Reed | | |
| LT | 72 | C. Leno Jr. | DE | 96 | J. Smith-Williams | LG | 74 | E. Jenkins | OLB | 91 | P. Smith | | |
| LG | 68 | A. Norwell | OLB | 52 | J. Davis | C | 71 | J. Myers | ILB | 59 | D. Campbell | | |
| С | 69 | T. Larsen | MLB | 55 | C. Holcomb | RG | 76 | J. Runyan | ILB | 7 | Q. Walker | | |
| RG | 77 | S. Charles | CB | 29 | K. Fuller | RT | 73 | Y. Nijman | OLB | 52 | R. Gary | | |
| RT | 78 | C. Lucas | CB | 25 | B. St-Juste | TE | 89 | M. Lewis | CB | 23 | J. Alexander | | |
| TE | 85 | C. Turner | SS | 31 | K. Curl | WR | 13 | A. Lazard | CB | 21 | E. Stokes | | |
| QB | 4 | T. Heinicke | FS | 20 | B. McCain | QB | 12 | A. Rodgers | S | 31 | A. Amos | | |
| BB | 8 | B Bobinson Jr | CB | 37 | B Wildoose | BB | 33 | A Jones | S | 26 | D Savage | | |

SCORING DRIVES

| TEAM | QTR | TIME | SCORING PLAY | GB | WAS |
|------------|-----|-------|---|----|-----|
| Packers | 1 | 06:38 | A.Jones 4 yd. pass from A.Rodgers (M.Crosby kick) (7-42, 4:22) | 7 | 0 |
| Commanders | 1 | 02:04 | J.Siye 22 vd. Field Goal (6-14, 2:51) | 7 | 3 |
| Packers | 2 | 13:29 | D.Campbell 63 yd. interception return (M.Crosby kick) | 14 | 3 |
| Commanders | 2 | 07:21 | A.Gibson 9 yd. pass from T.Heinicke (J.Slye kick) (12-83, 6:08) | 14 | 10 |
| Commanders | 3 | 11:49 | T.McLaurin 37 vd. pass from T.Heinicke (J.Slye kick) (5-74, 3:11) | 14 | 17 |
| Commanders | 3 | 00:08 | J.Slye 31 yd. Field Goal (16-72, 8:48) | 14 | 20 |
| Commanders | 4 | 06:40 | J.Siye 19 yd. Field Goal (9-61, 4:42) | 14 | 23 |
| Packers | 4 | 03:26 | A.Jones 21 vd. pass from A.Rodgers (M.Crosby kick) (8-75, 3:14) | 21 | 23 |

| GREE | EN BAY F | PAC | (ER | S | | | WASHIN | GTON CO | MM/ | ANDE | LG INT RTG 37t 1 85.5 | |
|--------------------|-------------|--------|------------|------|-------|-------|--------------------|---------|--------|---------|--------------------------|--------|
| PASSING | ATT C | P YDS | SK/YD | TD L | G INT | RTG | PASSING | ATT CP | YDS S | K/YD TD | LG INT | RTG |
| Aaron Rodgers | 35 2 | 23 194 | 0/0 | 2 2 | 8 0 | 99.0 | Taylor Heinicke | 33 20 | 201 | 1/3 2 | 37t 1 | 85.5 |
| TOTAL | 35 2 | 23 194 | 0/0 | 2 2 | 8 0 | 99.0 | TOTAL | 33 20 | 201 | 1/3 2 | 37t 1 | 85.5 |
| RUSHING | AT | T YD | s I | AVG | LG | TD | RUSHING | ATT | YDS | AVG | LG | TD |
| Aaron Jones | 8 | 82 | 3 | 2.9 | 8 | 0 | Brian Robinson Jr. | 20 | 73 | 3.7 | 24 | 0 |
| AJ Dillon | 4 | 4 1 | 5 | 3.8 | 7 | 0 | Antonio Gibson | 10 | 59 | 5.9 | 20 | 0 |
| TOTAL | 12 | 23 | 8 | 3.2 | 8 | 0 | Curtis Samuel | 5 | 26 | 5.2 | 16 | 0 |
| | | | | | | | Taylor Heinicke | 2 | 4 | 2.0 | 5 | 0 |
| | | | | | | | J.D. McKissic | 1 | 4 | 4.0 | 4 | 0 |
| | | | | | | | TOTAL | 38 | 166 | i 4.4 | 24 | 0 |
| RECEIVING | NO | YDS | S A | VG | LG | TD | RECEIVING | NO | YDS | AVG | LG | TD |
| Aaron Jones | 9 | 53 | 3 | 5.9 | 21t | 2 | Terry McLaurin | 5 | 73 | 14.6 | 37t | 1 |
| Allen Lazard | 6 | 55 | 5 | 9.2 | 17 | 0 | Curtis Samuel | 5 | 53 | 10.6 | 26 | 0 |
| Robert Tonyan | 3 | 32 | 2 1 | 0.7 | 21 | 0 | Armani Rogers | 3 | 28 | 9.3 | 17 | 0 |
| Sammy Watkins | 2 | 36 | 61 | 8.0 | 28 | 0 | Antonio Gibson | 3 | 18 | 6.0 | 9t | 1 |
| Amari Rodgers | 2 | 14 | | 7.0 | 11 | 0 | Brian Robinson Jr. | 2 | 13 | 6.5 | | 0 |
| Samori Toure | 1 | - | 4 | 4.0 | 4 | 0 | Cam Sims | 1 | 12 | 12.0 | 12 | 0 |
| TOTAL | 23 | 194 | 4 | 8.4 | 28 | 2 | Dax Milne | 1 | 4 | 4.0 | | |
| | | | | | | | TOTAL | 20 | 201 | 10.1 | 37t | 2 |
| TOP DEFENSE | тот | SOLO | AST | SCK | YDS | INT | TOP DEFENSE | тот | SOLO | AST SC | K YDS | INT |
| Quay Walker | 13 | 6 | 7 | 0.0 | 0.0 | 0 | Cole Holcomb | 9 | 5 | 4 0 | .0 0.0 | 0 |
| De'Vondre Campbell | 12 | 7 | 5 | 0.0 | 0.0 | 1 | Kamren Curl | 7 | 5 | 2 0 | .0 0.0 | 0 |
| Rasul Douglas | 10 | 5 | 5 | 0.0 | 0.0 | 0 | Jamin Davis | 5 | 3 | 2 0 | .0 0.0 | 0 |
| FIELD GOALS | FG | M/FGA | PER | CENT | RES | SULTS | FIELD GOALS | FGM/FGA | PERCEN | т | RE | SULTS |
| | No Field Go | als | | | | | Joey Slye | 3-4 | 75. | 0 22G. | 47RU, 31 | G, 19G |
| | | | | | | | TOTAL | 3-4 | 75. | | ., | |

LANDOVER, Md. — Aaron Rodgers finished the game face down on the turf after sailing a lateral out of bounds on a frantic, failed final play. Rodgers and the offense sputtered, penalties piled up at the most inopportune moments the othense sputtered, penalties piled up at the most inopportune moments and the Packers lost their third game in a row, 23-21, to the Washington Commanders on Sunday for their longest skid since 2018. Nursing a sore thumb, Rodgers was 23 of 35 for 194 yards and the Packers went 0 of 6 on third down. Green Bay (3-4) had just 232 total yards of offense to Washington's 364. The negatives outweighed the few positives: a 63-yard pick-6 of Taylor heincike by DeVondre Campbell and two touchdown passes from Rodgers to Aaron Jones — the second of which completed a 75-yard drive aided by Washington penalties that pulled the Packers within two with 3:26 left in the fourth quarter and gave them one final chance to end the skid before falling short.

| Team Statistics | Packers Commanders | |
|------------------------------|--------------------|----------|
| First Downs | 16 | 22 |
| 3rd-Down Eff. (Made/Att/Pct) | 0/6/0% | 7/16/44% |
| 4th-Down Eff. (Made/Att/Pct) | 0/1/0% | 0/0/0% |
| Total Net Yards | 232 | 364 |
| Total Plays | 47 | 72 |
| Yards Per Play | 4.9 | 5.1 |
| Rushes/Net Yards | 12/38 | 38/166 |
| Net Passing | 194 | 198 |
| Pass Attempts/Completions | 35/23 | 33/20 |
| Had Intercepted | 0 | 1 |
| Sacked/Yards Lost | 0/0 | 1/3 |
| Punts/Average | 5/41.6 | 4/48.0 |
| Penalties/Yards | 9/69 | 7/54 |
| Fumbles/Lost | 3/1 | 0/0 |
| Possession Time | 22:53 | 37:07 |

GAME SUMMARIES



WEEK 8 Buffalo Bills 27, Green Bay Packers 17

70,863 📌 Highmark Stadium 📌 Oct 30, 2022



| Green | Bay Packers | 0 | 7 | 3 | 7 | _ |
|---------|--------------------|---------|----------|-------|---------|-----|
| Buffalo | Bills | 7 | 17 | 3 | 0 | _ |
| Buff | alo Bills Starters | Green | Bav Pa | ckers | Starte | ers |
| OFFENSE | DEFENSE | OFFENSE | 20.9.1.0 | | DEFENSE | |
| | | | | | | |

| WR | 6 | I. McKenzie | EDGE | 50 | G. Rousseau | WR | 11 | S. Watkins | NT | 97 | K. Clark | |
|----|----|-----------------|------|----|-------------|----|----|--------------|-----|----|--------------|--|
| WR | 13 | G. Davis | DT | 91 | E. Oliver | WR | 9 | C. Watson | DE | 94 | D. Lowry | |
| WR | 14 | S. Diggs | DT | 92 | D. Jones | LT | 69 | D. Bakhtiari | OLB | 52 | R. Gary | |
| LT | 73 | D. Dawkins | EDGE | 40 | V. Miller | LG | 50 | Z. Tom | ILB | 59 | D. Campbell | |
| LG | 76 | R. Saffold | SLB | 58 | M. Milano | C | 71 | J. Myers | ILB | 7 | Q. Walker | |
| С | 60 | M. Morse | MLB | 49 | T. Edmunds | RG | 76 | J. Runyan | OLB | 91 | P. Smith | |
| RG | 71 | R. Bates | NCB | 7 | T. Johnson | RT | 73 | Y. Nijman | CB | 21 | E. Stokes | |
| RT | 77 | D. Quessenberry | CB | 24 | K. Elam | TE | 89 | M. Lewis | CB | 29 | R. Douglas | |
| TE | 88 | D. Knox | CB | 30 | D. Jackson | WR | 87 | R. Doubs | CB | 23 | J. Alexander | |
| QB | 17 | J. Allen | S | 21 | J. Poyer | QB | 12 | A. Rodgers | S | 31 | A. Amos | |
| RB | 26 | D. Singletary | S | 3 | D. Hamlin | RB | 33 | A. Jones | S | 26 | D. Savage | |

OFFICIALS: Referee: Ronald Torbert (62), Umpire: Mark Pallis (131), Down Judge: Max Causey (64), Line Judge: Tim Podraza (47), Field Judge: Ryan Dickson (25), Side Judge: Keith Washington (7), Back Judge: Tomy Josselyn (67), Replay Official: Denise Crodup, Replay Assistant: Gerald Trye

SCORING DRIVES

| TEAM | QTR | TIME | SCORING PLAY | GB | BUF |
|---------|-----|-------|--|----|-----|
| Bills | 1 | 03:34 | D.Knox 1 yd. pass from J.Allen (T.Bass kick) (8-61, 5:13) | 0 | 7 |
| Bills | 2 | 14:53 | S.Diggs 26 yd. pass from J.Allen (T.Bass kick) (4-51, 1:48) | 0 | 14 |
| Packers | 2 | 06:15 | R.Doubs 19 yd. pass from A.Rodgers (M.Crosby kick) (12-80, 8:38) | 7 | 14 |
| Bills | 2 | 01:54 | I.McKenzie 7 yd. run (T.Bass kick) (8-80, 4:21) | 7 | 21 |
| Bills | 2 | 00:00 | T.Bass 42 yd. Field Goal (4-56, 0:53) | 7 | 24 |
| Packers | 3 | 10:20 | M.Crosby 38 yd. Field Goal (8-72, 4:40) | 10 | 24 |
| Bills | 3 | 05:59 | T.Bass 38 yd. Field Goal (8-51, 4:21) | 10 | 27 |
| Packers | 4 | 06:32 | S.Toure 37 vd. pass from A.Rodgers (M.Crosby kick) (8-95, 3:33) | 17 | 27 |

CDEEN BAY DACKEDS

| GREI | EN BAY I | PACP | (EKS | 5 | | | BI | UFFALO | RILL | 5 | | | |
|------------------|----------|--------|---------|-------|-------|-------|------------------|--------|-------|---------|------|-----|--------|
| PASSING | ATT C | CP YDS | SK/YD ' | TD LO | G INT | RTG | PASSING | ATT C | P YDS | SK/YD T | D LG | INT | RTG |
| Aaron Rodgers | 30 1 | 19 203 | 2/13 | 2 37 | ʻt 1 | 91.4 | Josh Allen | 25 1 | 3 218 | 2/2 | 2 53 | 32 | 75.1 |
| TOTAL | 30 1 | 19 203 | 2/13 | 2 37 | ʻt 1 | 91.4 | TOTAL | 25 1 | 3 218 | 2/2 | 2 53 | 8 2 | 75.1 |
| RUSHING | AT | | | VG | LG | TD | RUSHING | ATT | | | | LG | TD |
| Aaron Jones | 2 | | | 7.2 | 32 | 0 | Devin Singletary | 14 | | | | 30 | 0 |
| AJ Dillon | 1 | | | 5.4 | 27 | 0 | Josh Allen | 6 | | | | 20 | 0 |
| Aaron Rodgers | | 1 1 | | 1.0 | 11 | 0 | James Cook | Ę | | | | 17 | 0 |
| TOTAL | 3 | 1 20 | I8 E | i.7 | 32 | 0 | Isaiah McKenzie | 2 | | 21. | | 7t | 1 |
| | | | | | | | TOTAL | 27 | 15 | 3 5. | 7 | 30 | 1 |
| RECEIVING | NO | YDS | 5 AV | G | LG | TD | RECEIVING | NO | YDS | AVG | 3 | LG | TD |
| Robert Tonyan | 5 | i 35 | 57 | .0 | 15 | 0 | Stefon Diggs | 6 | 108 | | 0 | 53 | 1 |
| Romeo Doubs | 4 | | | | 26 | 1 | Gabe Davis | 2 | 35 | | | 29 | 0 |
| Aaron Jones | 4 | | | .5 | 7 | 0 | Dawson Knox | 2 | 10 |) 5.0 | 0 | 9 | 1 |
| Samori Toure | 1 | 37 | | | 37t | 1 | James Cook | 1 | 41 | | | 41 | 0 |
| Amari Rodgers | 1 | 22 | | | 22 | 0 | Devin Singletary | 1 | 16 | | | 16 | 0 |
| Christian Watson | 1 | 12 | | | 12 | 0 | Isaiah McKenzie | 1 | 8 | | | 8 | 0 |
| Josiah Deguara | 1 | 9 | 99 | .0 | 9 | 0 | TOTAL | 13 | 218 | 16. | 8 | 53 | 2 |
| AJ Dillon | 1 | 9 | | .0 | 9 | 0 | | | | | | | |
| Sammy Watkins | 1 | 1 3 | | .0 | 3 | 0 | | | | | | | |
| TOTAL | 19 | 203 | 3 10 | .7 | 37t | 2 | | | | | | | |
| TOP DEFENSE | тот | SOLO | AST | SCK | YDS | INT | TOP DEFENSE | тот | SOLO | AST S | бск | YDS | INT |
| Rasul Douglas | 5 | 5 | 0 | 1.0 | 0.0 | 1 | Tremaine Edmunds | 16 | 13 | 3 | 0.0 | 0.0 | 0 |
| Adrian Amos | 5 | 4 | 1 | 0.0 | 0.0 | 0 | Damar Hamlin | 10 | 4 | 6 | 0.0 | 0.0 | 0 |
| Preston Smith | 5 | 4 | 1 | 0.0 | 0.0 | 0 | Taron Johnson | 7 | 6 | 1 | 0.0 | 0.0 | 0 |
| FIELD GOALS | FG | M/FGA | PERCE | NT | RE | SULTS | FIELD GOALS | FGI | W/FGA | PERCE | NT | RES | SULTS |
| Mason Crosby | | 1-2 | 5 | 0.0 | 38G, | 55WL | Tyler Bass | | 2-2 | 100 | J.O | 420 | G, 38G |
| TOTAL | | 1-2 | 51 | 0.0 | | | TOTAL | | 2-2 | 100 | 1.0 | | |
| | | | | | | | | | | | | | |

ORCHARD PARK, N.Y. — Bills WR Stefon Diggs had a game-high six catches for 108 yards in a 27-17 win over the Packers, who are off to their worst start eight games into a season under Aaron Rodgers. Bills OB Josh Allen finished 13 of 25 for 218 yards and two touchdowns with two interceptions. Rodgers finished 19 of 30 for 203 yards with two touchdowns and an interception. Rookie WR Romeo Doubs had a 19-yard TD catch in the second quarter, and fellow rookie WR Samoni Toure caught a 37-yard TD pass — the second catch of his career — with 6:32 remaining.

| Team Statistics | Packers | Bills |
|------------------------------|----------|---------|
| 3rd-Down Eff. (Made/Att/Pct) | 6/12/50% | 2/7/29% |
| 4th-Down Eff. (Made/Att/Pct) | 0/2/0% | 0/0/0% |
| Total Net Yards | 398 | 369 |
| Total Plays | 63 | 54 |
| Yards Per Play | 6.3 | 6.8 |
| Rushes/Net Yards | 31/208 | 27/153 |
| Net Passing | 190 | 216 |
| Pass Attempts/Completions | 30/19 | 25/13 |
| Had Intercepted | 1 | 2 |
| Sacked/Yards Lost | 2/13 | 2/2 |
| Punts/Average | 2/44.5 | 2/36.5 |
| Penalties/Yards | 8/58 | 4/35 |
| Fumbles/Lost | 0/0 | 1/0 |
| Possession Time | 33:48 | 26:12 |

RIJEEAL O BILLS

WEEK 8, 2022

National Football League Game Summary

NFL Copyright © 2022 by The National Football League. All rights reserved. This summary and play-by-play is for the express purpose of assisting media in their coverage of the game; any other use of this material is prohibited without the written permission of the National Football League.

| | day, 10/ | /30/2022 | | | Green Bay Pac at Highmark Stad | | | | | | Sta | rt Time: 8:22 | PM EDT |
|--|---|--|--|---|---|---|--|--|--|---|-----------------------|---|--|
| | | | | | Game Da | y Weather — | | | | | | | |
| | | artly cloudy ium on Turf: | A-Turf Titan | | | Outdoor Wea | ither | Temp: 50 Forecast: few | ° F (10.0° C) H clouds, low w | | - | remaining an | |
| | | | | | Of | ficials | | | | | | | |
| F | Referee: | Torbert, Ro | onald (62) | | Umpire: Pell | is, Mark (131) | | | Down Judge: | Cau | sey, | Max (84) | |
| | - | Podraza, Ti | | | Field Judge: Dicl | | | | Side Judge: | Was | hing | ton, Keith (7) | |
| Back | C Judge: | Josselyn, T | ony (67) | | Replay Official: Cru | dup, Denise (0) | | | | | | | |
| | | | | | Li | neups | | | | | | | |
| | | | reen Bay Packers | | | | | | Buffalo Bills | | | | |
| | | fense | | | Defense | | | Offense | | | | Defense | |
| | 11 S.V | | | | K.Clark | WR | | I.McKenzie | E | | | G.Rousseau | |
| WR | | Vatson | | | D.Lowry | WR | | G.Davis | | | | E.Oliver | |
| | | Bakhtiari | | | R.Gary | WR | | S.Diggs | , | | | D.Jones | |
| | 50 Z.T 71 J.M | | ILB ILB | | Q.Walker D.Campbell | LT | | D.Dawkins R.Saffold | | | | V.Miller M.Milano | |
| | 76 J.R | - | | | P.Smith | C | | M.Morse | | | | T.Edmunds | |
| | 73 Y.N | , | | | E.Stokes | RG | | R.Bates | | NCB | | T.Johnson | |
| | 89 M.L | , | | | R.Douglas | RT | | D.Quessenbe | rry | | | K.Elam | |
| WR | 87 R.C | Doubs | | | J.Alexander | WR | 88 | D.Knox | | CB | 30 | D.Jackson | |
| QB | 12 A.R | Rodgers | S | 31 | A.Amos | QB | 17 | J.Allen | | S | 21 | J.Poyer | |
| RB | 33 A.J | ones | S | 26 | D.Savage | RB | 26 | D.Singletary | | S | 3 | D.Hamlin | |
| | | | | | | | | | | | | | |
| | | | | | .O'Donnell, S 20 R.Ford | | | I.Johnson, P 8 S | | 0 K.S | | | |
| S 24 T.Car I.Gaines, I 58 I.McDu | penter, B 45 E. ffie, G/1 | CB 25 K.Nixo Wilson, LB 4 7 70 R.Newm | /R 8 Am.Rodgers, P on, RB 27 P.Taylor, 9 K.Jones, LB 55 K.I | RB 2 Enag a, W | 8 A.Dillon, S 38 bare, LS 56 J.Coco, LB R 83 S.Toure, TE 84 | RB 25 T.Jon 43 T.Bernar C.Basham, I | es, F d, LE DE 51 | | 5.Martin, WR 1 B 33 S.Neal, C ch, CB 47 C.Be T 67 J.Murray, | 0 K.S B 39 enforc T 68 | C.Le I, LB B.Hi | wis, FB 41 R.G 53 T.Dodson, art, LS 69 R.Fe | Silliam, Ll DE 55 erguson, |
| S 24 T.Car I.Gaines, I 58 I.McDu | penter, B 45 E. ffie, G/1 | CB 25 K.Nixo Wilson, LB 49 F 70 R.Newm Tonyan, DL 9 | /R 8 Am.Rodgers, P on, RB 27 P.Taylor, 9 K.Jones, LB 55 K.I an, TE 81 J.Deguar | RB 2 Enag a, W | 8 A.Dillon, S 38 bare, LS 56 J.Coco, LB R 83 S.Toure, TE 84 | RB 25 T.Jon 43 T.Bernar C.Basham, I G 75 G.Van | es, F d, LE DE 51 | I.Johnson, P 8 9 RB 28 J.Cook, C 8 44 T.Matakevi 7 A.Epenesa, O en, TE 85 Q.Mor | 5.Martin, WR 1 B 33 S.Neal, C ch, CB 47 C.Be T 67 J.Murray, | 0 K.S B 39 enforc T 68 awsor | C.Le I, LB B.Hi | wis, FB 41 R.G 53 T.Dodson, art, LS 69 R.Fe | Silliam, Ll DE 55 erguson, |
| S 24 T.Car I.Gaines, I 58 I.McDu T.Davis, T | penter, .B 45 E. ffie, G/1 E 85 R.1 | CB 25 K.Nixo Wilson, LB 4 70 R.Newm Tonyan, DL 9 | /R 8 Am.Rodgers, P on, RB 27 P.Taylor, 9 K.Jones, LB 55 K.I an, TE 81 J.Deguar 10 J.Reed, DL 93 T.S | RB 2 Enag a, W | 8 A.Dillon, S 38 bare, LS 56 J.Coco, LB R 83 S.Toure, TE 84 | RB 25 T.Jon 43 T.Bernan C.Basham, I G 75 G.Van T.Settle | es, F d, LE DE 57 Rote | I.Johnson, P 8 9 RB 28 J.Cook, C 8 44 T.Matakevi 7 A.Epenesa, O en, TE 85 Q.Mor | 5.Martin, WR 1 B 33 S.Neal, C ch, CB 47 C.Be 67 J.Murray, ris, DE 90 S.Li Did Not Play | 0 K.S B 39 enforc T 68 awsor | C.Le I, LB B.Hi | wis, FB 41 R.G 53 T.Dodson, art, LS 69 R.Fe | Silliam, Ll DE 55 erguson, |
| S 24 T.Car I.Gaines, I 58 I.McDu T.Davis, T | penter, .B 45 E. ffie, G/1 E 85 R.1 | CB 25 K.Nixo Wilson, LB 4 70 R.Newm Tonyan, DL 9 | (R 8 Am.Rodgers, P on, RB 27 P.Taylor, 9 K.Jones, LB 55 K.I an, TE 81 J.Deguar 10 J.Reed, DL 93 T.S – Did Not Play – T/G 75 S.Rhyan | RB 2 Enag a, W | 8 A.Dillon, S 38 bare, LS 56 J.Coco, LB R 83 S.Toure, TE 84 | RB 25 T.Jon 43 T.Bernan C.Basham, I G 75 G.Van T.Settle | es, F d, LE DE 57 Rote | I.Johnson, P 8 S RB 28 J.Cook, C 3 44 T.Matakevi 7 A.Epenesa, O m, TE 85 Q.Mon n, RB 20 Z.Mose | S.Martin, WR 1 B 33 S.Neal, C ch, CB 47 C.B T 67 J.Murray, ris, DE 90 S.L Did Not Play | 0 K.S B 39 enforc T 68 awsor | C.Le I, LB B.Hi | wis, FB 41 R.G 53 T.Dodson, art, LS 69 R.Fe | Silliam, Ll DE 55 erguson, |
| S 24 T.Car I.Gaines, I 58 I.McDu T.Davis, T QB 10 J.Lc WR 13 A.L | penter, .B 45 E. ffie, G/T E 85 R.T ove, T 6 .azard, 0 | CB 25 K.Nixt Wilson, LB 49 F 70 R.Newm Tonyan, DL 9 3 R.Walker, ⁻ CB 22 S.Jean | (R 8 Am.Rodgers, P on, RB 27 P.Taylor, 9 K.Jones, LB 55 K.J. Jan, TE 81 J.Deguar 10 J.Reed, DL 93 T.S – Did Not Play — T/G 75 S.Rhyan – Not Active — | RB 2 Enag a, W Slato | 8 A.Dillon, S 38 bare, LS 56 J.Coco, LB R 83 S.Toure, TE 84 | RB 25 T.Jon 43 T.Bernan C.Basham, I G 75 G.Van T.Settle QB 18 C.Kee | es, F d, LE DE 57 Rote | I.Johnson, P 8 9 RB 28 J.Cook, C 44 T.Matakevi 7 A.Epenesa, O In, TE 85 Q.Moi n, RB 20 Z.Mose | S.Martin, WR 1 B 33 S.Neal, C ch, CB 47 C.B T 67 J.Murray, rris, DE 90 S.L Did Not Play Not Active | 0 K.S B 39 T 68 awsor | C.Le I, LB B.Ha | wis, FB 41 R.G 53 T.Dodson, art, LS 69 R.Fe 97 J.Phillips, | Silliam, L DE 55 erguson, DT 99 |
| S 24 T.Car I.Gaines, I 58 I.McDu T.Davis, T QB 10 J.Lc WR 13 A.L | penter, .B 45 E. ffie, G/T E 85 R.T ove, T 6 .azard, 0 | CB 25 K.Nixt Wilson, LB 49 F 70 R.Newm Tonyan, DL 9 3 R.Walker, ⁻ CB 22 S.Jean | (R 8 Am.Rodgers, P on, RB 27 P.Taylor, 9 K.Jones, LB 55 K.J. Jan, TE 81 J.Deguar 10 J.Reed, DL 93 T.S – Did Not Play — T/G 75 S.Rhyan – Not Active — | RB 2 Enag a, W Slato | 18 A.Dillon, S 38 bare, LS 56 J.Coco, LB R 83 S.Toure, TE 84 n, DL 95 D.Wyatt , G/T 74 E.Jenkins, T 76 , G/T 74 E.Jenkins, T 76 | RB 25 T.Jon 43 T.Bernar C.Basham, I G 75 G.Van T.Settle QB 18 C.Kee 3 WR 16 I.Hoo | es, F d, LE DE 57 Rote | I.Johnson, P 8 5 RB 28 J.Cook, C 3 44 T.Matakevi 7 A.Epenesa, O In, TE 85 Q.Mor h, RB 20 Z.Moss s, LB 54 B.Spec | S.Martin, WR 1 B 33 S.Neal, C ch, CB 47 C.B T 67 J.Murray, rris, DE 90 S.L Did Not Play Not Active | 0 K.S B 39 T 68 awsor | C.Le I, LB B.Ha | wis, FB 41 R.G 53 T.Dodson, art, LS 69 R.Fe 97 J.Phillips, | Silliam, L DE 55 erguson, DT 99 |
| S 24 T.Car I.Gaines, I 58 I.McDu T.Davis, T QB 10 J.Lc WR 13 A.L L.Tenuta, | penter, .B 45 E. ffie, G/T E 85 R.T ove, T 6 .azard, 0 | CB 25 K.Nixt Wilson, LB 49 F 70 R.Newm Tonyan, DL 9 3 R.Walker, ⁻ CB 22 S.Jean | (R 8 Am.Rodgers, P on, RB 27 P.Taylor, 9 K.Jones, LB 55 K.J. Jan, TE 81 J.Deguar 10 J.Reed, DL 93 T.S – Did Not Play — T/G 75 S.Rhyan – Not Active — | RB 2 Enag ra, W Slato | 18 A.Dillon, S 38 bare, LS 56 J.Coco, LB R 83 S.Toure, TE 84 n, DL 95 D.Wyatt , G/T 74 E.Jenkins, T 76 , G/T 74 E.Jenkins, T 76 | RB 25 T.Jon 43 T.Bernar C.Bashan, IG G 75 G.Van T.Settle QB 18 C.Kee 3 WR 16 I.Hon B.Bryant | es, F d, LE DE 57 Rote | I.Johnson, P 8 5 RB 28 J.Cook, C 3 44 T.Matakevi 7 A.Epenesa, O In, TE 85 Q.Mor h, RB 20 Z.Moss s, LB 54 B.Spec | S.Martin, WR 1 B 33 S.Neal, C ch, CB 47 C.B T 67 J.Murray, rris, DE 90 S.L Did Not Play Not Active | 0 K.S B 39 enforc T 68 awsor / | C.Le I, LB B.Ha | wis, FB 41 R.G 53 T.Dodson, art, LS 69 R.Fe 97 J.Phillips, | Silliam, L DE 55 erguson, DT 99 |
| S 24 T.Car I.Gaines, I 58 I.McDu T.Davis, T QB 10 J.Lc | penter, .B 45 E. ffie, G/T E 85 R.T ove, T 6 .azard, 0 | CB 25 K.Nixt Wilson, LB 49 F 70 R.Newm Tonyan, DL 9 3 R.Walker, ⁻ CB 22 S.Jean | IR 8 Am.Rodgers, P On, RB 27 P.Taylor, P SLJones, LB 55 K. han, TE 81 J.Deguar J.Reed, DL 93 T.S Did Not Play T/G 75 S.Rhyan Not Active Charles, LB 53 J.G. | RB 2 Enag ra, W Slato | 18 A.Dillon, S 38 bare, LS 56 J.Coco, LB R 83 S.Toure, TE 84 n, DL 95 D.Wyatt , G/T 74 E.Jenkins, T 76 , G/T 74 E.Jenkins, T 76 | RB 25 T.Jon 43 T.Bernar C.Basham, I G 75 G.Van T.Settle QB 18 C.Kee 3 WR 16 I.Ho B.Bryant nade () & miss | es, F d, LE DE 57 Rote | I.Johnson, P 8 5 RB 28 J.Cook, C 3 44 T.Matakevi 7 A.Epenesa, O In, TE 85 Q.Mor h, RB 20 Z.Moss s, LB 54 B.Spec | S.Martin, WR 1 B 33 S.Neal, C ch, CB 47 C.B T 67 J.Murray, rris, DE 90 S.L Did Not Play S Not Active tor, T 79 S.Brc | 0 K.S B 39 enforc T 68 awsor / | C.Le I, LB B.Ha | wis, FB 41 R.G 53 T.Dodson, art, LS 69 R.Fe 97 J.Phillips, | Silliam, Ll DE 55 erguson, DT 99 |
| S 24 T.Car I.Gaines, I 58 I.McDu T.Davis, T QB 10 J.Lc WR 13 A.L L.Tenuta, | penter, .B 45 E. ffie, G/T E 85 R.T ove, T 6 .azard, 0 | CB 25 K.Nixt Wilson, LB 49 F 70 R.Newm Tonyan, DL 9 3 R.Walker, ⁻ CB 22 S.Jean | /R 8 Am.Rodgers, P on, R8 27 P.Taylor, P st.Jones, LB 55 K.I han, TE 81 J.Deguar 10 J.Reed, DL 93 T.S – Did Not Play — T/G 75 S.Rhyan – Not Active — -Charles, LB 53 J.G. (38) 55V | RB 2 Enag ra, W Slato | 18 A.Dillon, S 38 bare, LS 56 J.Coco, LB R 83 S.Toure, TE 84 n, DL 95 D.Wyatt , G/T 74 E.Jenkins, T 76 , G/T 74 E.Jenkins, T 76 | RB 25 T.Jon 43 T.Bernar C.Basham, I G 75 G.Van T.Settle QB 18 C.Kee 3 WR 16 I.Ho B.Bryant hade () & miss T.Bass | es, F d, LE DE 57 Rote | I.Johnson, P 8 5 R8 28 J.Cook, C 84 T.Matckevi 7 A.Epenesa, O n, TE 85 Q.Mor n, RB 20 Z.Moss s, LB 54 B.Spec | S.Martin, WR 1 B 33 S.Neal, C cch, CB 47 C.B T 67 J.Murray, rris, DE 90 S.Li Did Not Play s Not Active tor, T 79 S.Brc (42) | 0 K.S B 39 (T 68 awsor (38) | C.Le I, LB B.Ha | wis, FB 41 R.G 53 T.Dodson, art, LS 69 R.Fe 97 J.Phillips, 9 T.Sweeney, I | Silliam, L DE 55 erguson, DT 99 DT 93 |
| S 24 T.Car I.Gaines, I 58 I.McDu T.Davis, T QB 10 J.Lc WR 13 A.L L.Tenuta, M.Crosby | penter, .B 45 E. ffie, G/T E 85 R.T ove, T 6 .azard, 0 | CB 25 K.Nix Wilson, LB 44 T 70 R.New Tonyan, DL 9 3 R.Walker, ⁻ CB 22 S.Jean Ford | //R 8 Am.Rodgers, P on, RB 27 P.Taylor, 9 K.Jones, LB 55 K.Jones, LB 55 K.Jones, LB 55 K.Jones, Toley, and //0 J.Reed, DL 93 T.S – Did Not Play – T/G 75 S.Rhyan – Not Active – -Charles, LB 53 J.G: (38) 55V Packers | RB 2 Enag ra, W Slato | 18 A.Dillon, S 38 bare, LS 56 J.Coco, LB R 83 S.Toure, TE 84 n, DL 95 D.Wyatt , G/T 74 E.Jenkins, T 76 , G/T 74 E.Jenkins, T 76 | RB 25 T.Jon 43 T.Bernari C.Basham, I G 75 G.Van T.Settle QB 18 C.Kec QB 18 C.Kec 3 WR 16 I.Ho B.Bryant nade () & miss T.Bass 1 | es, F d, LE DE 57 Rote | I.Johnson, P 8 5 R8 28 J.Cook, C 3 44 T.Matakevi 7 A.Epenesa, O nn, TE 85 Q.Mor n, RB 20 Z.Mos s, LB 54 B.Spec 2 | S.Martin, WR 1 B 33 S.Neal, C ch, CB 47 C.Ba T 67 J.Murray, rris, DE 90 S.Li Did Not Play Not Active tor, T 79 S.Brc (42) | 0 K.S B 39 enforc T 68 awsor y | C.Le I, LB B.Ha | wis, FB 41 R.G 53 T.Dodson, art, LS 69 R.Fe 97 J.Phillips, 9 T.Sweeney, I | Gilliam, L DE 55 erguson, DT 99 DT 93 DT 93 |
| S 24 T.Car I.Gaines, I 58 I.McDu T.Davis, T QB 10 J.Lc WR 13 A.L L.Tenuta, M.Crosby VISITOR: | penter, .B 45 E. ffie, G/T E 85 R.T ove, T 6 .azard, 0 | CB 25 K.Nixa Wilson, LB 4 T 70 R.Newm Tonyan, DL 9 3 R.Walker, 7 CB 22 S.Jean Ford Green Bay | //R 8 Am.Rodgers, P on, RB 27 P.Taylor, 9 K.Jones, LB 55 K.Jones, LB 55 K.Jones, LB 55 K.Jones, Toley, and //0 J.Reed, DL 93 T.S – Did Not Play – T/G 75 S.Rhyan – Not Active – -Charles, LB 53 J.G: (38) 55V Packers | RB 2 Enag ra, W Slato | B.A.Dillon, S 38 bare, LS 56 J.Coco, LB R 83 S.Toure, TE 84 n, DL 95 D.Wyatt , G/T 74 E.Jenkins, T 73 Field Goals (n | RB 25 T.Jon 43 T.Bernari C.Basham, I G 75 G.Van T.Settle QB 18 C.Kee B WR 16 I.Hou B.Bryant adde () & misss T.Bass 1 0 | es, F d, LE DE 57 Rote | 1.Johnson, P 8 5 R8 28 J.Cook, C 8 44 T.Matakevi 7 A.Epenesa, O n, TE 85 Q.Mor n, RB 20 Z.Moss s, LB 54 B.Spec 2 7 | S.Martin, WR 1 B 33 S.Neal, C ch, CB 47 C.Ba T 67 J.Murray, rris, DE 90 S.Li Did Not Play s Not Active tor, T 79 S.Brc (42) 3 3 | 0 K.S B 39 enforc T 68 awsor y | C.Le I, LB B.Ha | wis, FB 41 R.G 53 T.Dodson, art, LS 69 R.Fe 97 J.Phillips, 9 T.Sweeney, I 0 T.Sweeney, I 0 T.Sweeney, I 0 T | Silliam, L DE 55 erguson, DT 99 DT 93 DT 93 Total 17 |
| S 24 T.Car I.Gaines, I 58 I.McDu T.Davis, T QB 10 J.Lc WR 13 A.L L.Tenuta, M.Crosby VISITOR: | penter, .B 45 E. ffie, G/T E 85 R.T ove, T 6 .azard, 0 | CB 25 K.Nix Wilson, LB 4 7 0 R.Newm Tonyan, DL 9 3 R.Walker, 3 R.Walker, CB 22 S.Jean Ford Green Bay Buffalo Bills | /R 8 Am.Rodgers, P on, R8 27 P.Taylor, 9 K.Jones, LB 55 K.I han, TE 81 J.Deguar 10 J.Reed, DL 93 T.S - Did Not Play - Not Active - Not Active - Charles, LB 53 J.G (38) 55V Packers s | RB 2 Enag ra, W Slato arvin | B.A.Dillon, S 38 bare, LS 56 J.Coco, LB R 83 S.Toure, TE 84 n, DL 95 D.Wyatt , G/T 74 E.Jenkins, T 73 Field Goals (n | RB 25 T.Jon 43 T.Bernar C.Basham, I G 75 G.Van T.Settle QB 18 C.Kee QB 18 C.Kee 3 WR 16 I.Hoo B.Bryant adde () & miss T.Bass 1 0 7 ing Plays | es, F d, LE DE 57 Rote | 1.Johnson, P 8 5 R8 28 J.Cook, C 8 44 T.Matakevi 7 A.Epenesa, O n, TE 85 Q.Mor n, RB 20 Z.Moss s, LB 54 B.Spec 2 7 | S.Martin, WR 1 B 33 S.Neal, C ch, CB 47 C.Ba T 67 J.Murray, rris, DE 90 S.Li Did Not Play s Not Active tor, T 79 S.Brc (42) 3 3 | 0 K.S B 39 enforc T 68 awsor y | C.Le I, LB B.Ha | wis, FB 41 R.G 53 T.Dodson, art, LS 69 R.Fe 97 J.Phillips, 9 T.Sweeney, I 0 T.Sweeney, I 0 T.Sweeney, I 0 T | DT 93 DT 93 DT 93 DT 93 DT 93 |
| S 24 T.Car I.Gaines, I S8 I.McDu T.Davis, T QB 10 J.Lc WR 13 A.L L.Tenuta, M.Crosby VISITOR: HOME: | penter, B 45 E. ffie, G/T E 85 R. ove, T 6 | CB 25 K.Nix. Wilson, LB 4 T 70 R.Newm Tonyan, DL 9 3 R.Walker, 3 R.Walker, CB 22 S.Jean Ford Green Bay Buffalo Bills rt Time | /R 8 Am.Rodgers, P on, R8 27 P.Taylor, 9 K.Jones, LB 55 K.J. ann, TE 81 J.Deguar 10 J.Reed, DL 93 T.S - Did Not Play - Did Not Play - Not Active - Not Active - Charles, LB 53 J.G (38) 55V Packers s | RB 2 Enag ra, W Slato arvin WL | B.A.Dillon, S 38 bare, LS 56 J.Coco, LB R 83 S.Toure, TE 84 n, DL 95 D.Wyatt , G/T 74 E.Jenkins, T 74 Field Goals (n | RB 25 T.Jon 43 T.Bernar C.Basham, I G 75 G.Van T.Settle QB 18 C.Kee QB 18 C.Kee B.Bryant adde () & miss T.Bass 1 0 7 ing Plays — o) | es, F d, LE DE 57 Rote | 1.Johnson, P 8 5 R8 28 J.Cook, C 8 44 T.Matakevi 7 A.Epenesa, O n, TE 85 Q.Mor n, RB 20 Z.Moss s, LB 54 B.Spec 2 7 | S.Martin, WR 1 B 33 S.Neal, C ch, CB 47 C.Ba T 67 J.Murray, rris, DE 90 S.Li Did Not Play s Not Active tor, T 79 S.Brc (42) 3 3 | 0 K.S B 39 enforc T 68 awsor y | C.Le I, LB B.Ha | wis, FB 41 R.G 53 T.Dodson, art, LS 69 R.Fe 97 J.Phillips, 9 T.Sweeney, I 0 0 0 0 | DT 93 DT 93 |
| S 24 T.Car I.Gaines, I SB I.McDu T.Davis, T QB 10 J.Lc WR 13 A.L L.Tenuta, M.Crosby VISITOR: HOME: | penter, B 45 E. ffie, G/T E 85 R. ove, T 6 | CB 25 K.Nix Wilson, LB 4 7 70 R.Newm Tonyan, DL 9 3 R.Walker, 3 R.Walker, CB 22 S.Jean Ford Green Bay Buffalo Bills r Time 1 3:34 | IR 8 Am.Rodgers, P on, R8 27 P.Taylor, 9 K.Jones, LB 55 K. Jan, TE 81 J.Deguar 10 J.Reed, DL 93 T.S – Did Not Play – Not Active – -Charles, LB 53 J.Ga (38) 55V Packers s – | RB 2 Enag ra, W Slato arvin WL | B.A.Dillon, S 38 bare, LS 56 J.Coco, LB R83 S.Toure, TE 84 n, DL 95 D.Wyatt , G/T 74 E.Jenkins, T 7 Field Goals (n Field Goals (n Scor Scor | RB 25 T.Jon 43 T.Bernan 43 T.Bernan C.Basham, I C.Basham, I G 75 G.Van T.Settle QB 18 C.Kee 3 WR 16 I.Hog B.Bryant ade () & miss T.Bass 1 0 7 ing Plays (o) 8-61, 5:13) | es, F d, LE DE 57 Rote | 1.Johnson, P 8 5 R8 28 J.Cook, C 8 44 T.Matakevi 7 A.Epenesa, O n, TE 85 Q.Mor n, RB 20 Z.Moss s, LB 54 B.Spec 2 7 | S.Martin, WR 1 B 33 S.Neal, C ch, CB 47 C.Ba T 67 J.Murray, rris, DE 90 S.Li Did Not Play s Not Active tor, T 79 S.Brc (42) 3 3 | 0 K.S B 39 enforc T 68 awsor y | C.Le I, LB B.Ha | wis, FB 41 R.G 53 T.Dodson, art, LS 69 R.Fe 97 J.Phillips, 9 T.Sweeney, I 0 T.Sweeney, I 0 0 0 0 Visitor | DT 93 DT 93 Total 17 27 Home |
| S 24 T.Car I.Gaines, I S6 I.McDu T.Davis, T QB 10 J.Lc WR 13 A.L L.Tenuta, M.Crosby VISITOR: HOME: Feam | penter, p. 8 45 E. B 45 E. E 85 R. vve, T 6 | CB 25 K.Nix. Wilson, LB 4 7 0 R.Newm Tonyan, DL 9 3 R.Walker, 7 3 R.Walker, 7 3 R.Walker, 7 CB 22 S.Jean Ford CB 23 S.Je | //R 8 Am.Rodgers, P On, R8 27 P.Taylor, P.Taylor, B 27 P.Taylor, J.Deguar 90 J.Reed, DL 93 T.S. – Did Not Play — T/G 75 S.Rhyan — Not Active — Ontractive — Ontracti | RB 2 Enagga, W Slato arvin WL WL | B.A.Dillon, S 38 bare, LS 56 J.Coco, LB R 83 S.Toure, TE 84 n, DL 95 D.Wyatt , G/T 74 E.Jenkins, T 76 , G/T 74 E.Jenkins, T 76 Field Goals (n Field Goals (n Field Goals (n Scor ctra Point) (Drive Inf m J.Allen (T.Bass kick) (om J.Allen (T.Bass kick)) rom A.Rodgers (M.Cross | RB 25 T.Jon 43 T.Bernari C.Basham, I G 75 G.Van T.Settle QB 18 C.Kee QB 18 C.Kee 3 WR 16 I.Hoo B.Bryant aade () & miss T.Bass 1 0 7 ing Plays (d-51, 1:48) by kick) (12-80, | es, F d, LE DE 57 Rote enum dgins eed) . | I.Johnson, P 8 5 R8 28 J.Cook, P 84 T.Matkaev 7 A.Epenesa, O n, R E 20 Z.Moss , LB 54 B.Spec 2 7 17 | S.Martin, WR 1 B 33 S.Neal, C ch, CB 47 C.Ba T 67 J.Murray, rris, DE 90 S.Li Did Not Play s Not Active tor, T 79 S.Brc (42) 3 3 | 0 K.S B 39 enforc T 68 awsor y | C.Le I, LB B.Ha | wis, FB 41 R.G 53 T.Dodson, 53 T.Dodson, 7 J.Phillips, 9 T.Sweeney, I 0 T.Sweeney, I 0 0 0 0 Visitor 0 0 7 | iilliam, L DE 55 regrusson, DT 99 DT 93 DT 93 Total 17 27 Hom 1 1 1 27 |
| S 24 T.Car I.Gaines, I S8 I.McDu T.Davis, T QB 10 J.Lc WR 13 A.L L.Tenuta, M.Crosby VISITOR: HOME: Team Bills ackers Bills | penter, B 45 E. E 85 R. vve, T 6 | CB 25 K.Nix. Wilson, LB 4 7 0 R.Newm Tonyan, DL 9 3 R.Walker, 7 3 R.Walker, 7 3 R.Walker, 7 6 2 2 2 S.Jean Ford Green Bay Buffalo Bills r 1 3:34 2 14:53 2 6:115 2 1:54 | IR 8 Am.Rodgers, P IR 8 Am.Rodgers, P on, RB 27 P.Taylor, P B 55 K., IB 55 J., IG 75 S.Rhyan Not Active — - Charles, LB 53 J.G., (38) 55V Packers Play Description D.Knox 1 yd., pass S.Diggs 26 yd., pa I.McKenzie 7 yd., I | RB 2 Enagga, W Slato arvin WL WL s fror ss fro run (| BA.Dillon, S 38 bare, LS 56 J.Coco, LB R 83 S.Toure, TE 84 n, DL 95 D.Wyatt , G/T 74 E.Jenkins, T 76 Field Goals (n Field Goals (n Data 1, 1, 1, 1, 1, 1, 1, 1, 1, 1, 1, 1, 1, | RB 25 T.Jon 43 T.Bernari C.Basham, I G 75 G.Van T.Settle QB 18 C.Kee QB 18 C.Kee 3 WR 16 I.Hoo B.Bryant aade () & miss T.Bass 1 0 7 ing Plays (d-51, 1:48) by kick) (12-80, | es, F d, LE DE 57 Rote enum dgins eed) . | I.Johnson, P 8 5 R8 28 J.Cook, P 84 T.Matkaev 7 A.Epenesa, O n, R E 20 Z.Moss , LB 54 B.Spec 2 7 17 | S.Martin, WR 1 B 33 S.Neal, C ch, CB 47 C.Ba T 67 J.Murray, rris, DE 90 S.Li Did Not Play s Not Active tor, T 79 S.Brc (42) 3 3 | 0 K.S B 39 enforc T 68 awsor y | C.Le I, LB B.Ha | wis, FB 41 R.G 53 T.Dodson, art, LS 69 R.Fe 97 J.Phillips, 9 T.Sweeney, I 0 0 0 Visitor 0 0 7 7 7 | Iilliam, L DE 55 Terguson, DT 99 DT 93 Total 17 27 Homm 1 1 1 27 27 27 27 27 27 27 27 27 27 27 27 27 |
| S 24 T.Car I.Gaines, I S8 I.McDu T.Davis, T QB 10 J.Lc WR 13 A.L L.Tenuta, W.Crosby VISITOR: HOME: Feam Bills Bills Bills Bills Bills | penter, B 45 E. E 85 R. wve, T 6 | CB 25 K.Nix, Wilson, LB 4 770 R.Newm Tonyan, DL 9 3 R.Walker, - CB 22 S.Jean Ford CB 23 S.Jean Ford CB | IR 8 Am.Rodgers, P IR 8 Am.Rodgers, P on, RB 27 P.Taylor, P B 55 K., IB 55 J., IG 75 S.Rhyan Not Active — - Not Active — - Charles, LB 53 J.Gi (38) 55V Packers S Play Description D.Knox 1 yd. pase S.Diggs 26 yd. pa R.Doubs 19 yd. pr J.McKenzie 7 yd. I T.Bass 42 yd. Fiel | RB 2 Enagga, W Slato arvin WL WL s fror ss fr run (d Go | B.A.Dillon, S 38 bare, LS 56 J.Coco, LB R 83 S.Toure, TE 84 n, DL 95 D.Wyatt , G/T 74 E.Jenkins, T 71 Field Goals (n Field Goals (n Mallen (T.Bass kick) (om J.Allen (T.Bass kick) (om A.Rodgers (M.Cros T.Bass kick) (8-80, 4:2: al (4-56, 0:53) | RB 25 T.Jon 43 T.Bernari C.Basham, I G 75 G.Van T.Settle QB 18 C.Kee QB 18 C.Kee 3 WR 16 I.Hoo B.Bryant aade () & miss T.Bass 1 0 7 ing Plays (d-51, 1:48) by kick) (12-80, | es, F d, LE DE 57 Rote enum dgins eed) . | I.Johnson, P 8 5 R8 28 J.Cook, P 84 T.Matkaev 7 A.Epenesa, O n, R E 20 Z.Moss , LB 54 B.Spec 2 7 17 | S.Martin, WR 1 B 33 S.Neal, C ch, CB 47 C.Ba T 67 J.Murray, rris, DE 90 S.Li Did Not Play s Not Active tor, T 79 S.Brc (42) 3 3 | 0 K.S B 39 enforc T 68 awsor y | C.Le I, LB B.Ha | wis, FB 41 R.G 53 T.Dodson, 73 T.Dodson, 97 J.Phillips, 9 T.Sweeney, I 0 0 0 OT 0 0 0 Visitor 0 0 7 7 7 7 | Iilliam, L L DE 55 reguson, DT 99 DT 93 DT 93 Total 17 27 Homm 1 2 1 2 2 2 |
| S 24 T.Car I.Gaines, I S8 I.McDu T.Davis, T QB 10 J.Lc WR 13 A.L L.Tenuta, M.Crosby VISITOR: HOME: Feam Sills Sills Packers Sills Packers | penter, B 45 E. St5 E. vve, T 6 | CB 25 K.Nix. Wilson, LB 4 7 0 R.Newm Tonyan, DL 9 3 R.Walker, 7 3 R.Walker, 7 3 R.Walker, 7 3 R.Walker, 7 CB 22 S.Jean Ford CB 23 S. CB 23 | IR 8 Am.Rodgers, P IR 8 Am.Rodgers, P on, RB 27 P.Taylor, P St.Jones, LB 55 K. B5 K. K. an, TE 81 J.Deguar IO J.Reed, DL 93 T.S Did Not Play — T/G 75 S.Rhyan Not Active — -Charles, LB 53 J.Gi (38) 55V Packers S Play Description D.Knox 1 yd. pass S.Diggs 26 yd. pa R.Doubs 19 yd. pi I.McKenzie 7 yd. i T.Bass 42 yd. Fiel M.Crosby 38 yd. F | RB 2 Enagga, W Slato arvin WL WL n (Ex s fror ss fr ass fr ass f run (d Go =ield | B.A.Dillon, S 38 bare, LS 56 J.Coco, LB Ra3 S.Toure, TE 84 n, DL 95 D.Wyatt , G/T 74 E.Jenkins, T 7i Field Goals (n Field Goals (n Allen (T.Bass kick) om J.Allen (T.Bass kick) om J.Allen (T.Bass kick) (8, 42: al (4-56, 0:53) Goal (8-72, 4:40) | RB 25 T.Jon 43 T.Bernari C.Basham, I G 75 G.Van T.Settle QB 18 C.Kee QB 18 C.Kee 3 WR 16 I.Hoo B.Bryant aade () & miss T.Bass 1 0 7 ing Plays (d-51, 1:48) by kick) (12-80, | es, F d, LE DE 57 Rote enum dgins eed) . | I.Johnson, P 8 5 R8 28 J.Cook, P 84 T.Matkaev 7 A.Epenesa, O n, R E 20 Z.Moss , LB 54 B.Spec 2 7 17 | S.Martin, WR 1 B 33 S.Neal, C ch, CB 47 C.Ba T 67 J.Murray, rris, DE 90 S.Li Did Not Play s Not Active tor, T 79 S.Brc (42) 3 3 | 0 K.S B 39 enforc T 68 awsor y | C.Le I, LB B.Ha | wis, FB 41 R.C. 53 T.Dodson, 53 T.Dodson, 7 J.Phillips, 9 T.Sweeney, I 0 T.Sweeney, I 0 0 0 0 0 0 0 0 7 7 7 10 | Iillian, L DE 55 Ergusson, DT 99 DT 93 Total 17 27 Home 14 14 22 24 24 24 |
| S 24 T.Car I.Gaines, I S8 I.McDu T.Davis, T QB 10 J.Lc WR 13 A.L L.Tenuta, W.Crosby VISITOR: HOME: Feam Bills Bills Bills Bills Bills | penter, B 45 E. E 85 R. wve, T 6 | CB 25 K.Nix. Wilson, LB 4 7 0 R.Newm Tonyan, DL 9 3 R.Walker, 7 3 R.Walker, 7 3 R.Walker, 7 3 R.Walker, 7 CB 22 S.Jean Ford CB 22 S.Jean Ford CB 22 S.Jean Ford 1 3:34 2 1:4:53 2 1:54 2 1:54 2 0:00 3 10:220 3 5:59 | IR 8 Am.Rodgers, P On, RB 27 P.Taylor, St.Jones, LB 55 K. Ian, TE 81 J.Deguar Io J.Reed, DL 93 T.S Did Not Play — T/G 75 S.Rhyan Not Active — - Otarles, LB 53 J.G. (38) 55V Packers Play Description D.Knox 1 yd. pass S.Diggs 26 yd. pa R.Doubs 19 yd. pa I.McKenzie 7 yd. 1. T.Bass 42 yd. Fiel M.Crosby 38 yd. Fi T.Bass 38 yd. Fiel | RB 2 Enagga, W Slato arvin WL WL M (Es s fror ss fr ass fr ass fr ass fr ass fr d Go | B.A.Dillon, S 38 bare, LS 56 J.Coco, LB Ra3 S.Toure, TE 84 n, DL 95 D.Wyatt , G/T 74 E.Jenkins, T 7i Field Goals (n Field Goals (n Allen (T.Bass kick) om J.Allen (T.Bass kick) om J.Allen (T.Bass kick) (8, 42: al (4-56, 0:53) Goal (8-72, 4:40) | RB 25 T.Jon 43 T.Bernari C.Basham, I G 75 G.Van T.Settle QB 18 C.Kee QB 18 C.Kee 3 WR 16 I.Ho B.Bryant aade () & misse T.Bass 1 0 7 6-61, 5:13) (4-51, 1:48) by kick) (12-80, L) | es, F d, LE DE 5: Rote enum dgins eed) . | I.Johnson, P 8 5 R8 28 J.Cook, P 84 T.Matkaev 7 A.Epenesa, O n, R E 20 Z.Moss , LB 54 B.Spec 2 7 17 | S.Martin, WR 1 B 33 S.Neal, C ch, CB 47 C.Ba T 67 J.Murray, rris, DE 90 S.Li Did Not Play s Not Active tor, T 79 S.Brc (42) 3 3 | 0 K.S B 39 enforc T 68 awsor y | C.Le I, LB B.Ha | wis, FB 41 R.G 53 T.Dodson, 73 T.Dodson, 97 J.Phillips, 9 T.Sweeney, I 0 0 0 OT 0 0 0 Visitor 0 0 7 7 7 7 | Iilliam, L L DE 55 reguson, DT 99 DT 93 DT 93 Total 17 27 Homm 1 2 1 2 2 2 |

WEEK 8, 2022 National Football League Game Summary

NFL Copyright © 2022 by The National Football League. All rights reserved. This summary and play-by-play is for the express purpose of assisting media in their coverage of the game; any other use of this material is prohibited without the written permission of the National Football League.

Paid Attendance: 70,863

Time: 3:04

Final Individual Statistics

| | Gree | en Bay | / Pacl | kers | | | | | | | | | Buffal | lo Bill | s | | | |
|-----------------|--------|--------|--------|-------------|-----|----|-----|--------|---------|--------|---------|-----|--------|---------|-------|---------|-------|------|
| RUSHING | | | ATT | YDS | AV | G | LG | TD | RUSH | ING | | | | ATT | YDS | AVG | LG | TD |
| A.Jones | | | 20 | 143 | 7. | 2 | 32 | 0 | D.Sing | letary | 1 | | | 14 | 67 | 4.8 | 30 | 0 |
| A.Dillon | | | 10 | 54 | 5. | 4 | 27 | 0 | J.Aller | ı | | | | 6 | 49 | 8.2 | 20 | 0 |
| A.Rodgers | | | 1 | 11 | 11. | 0 | 11 | 0 | J.Cool | ¢ | | | | 5 | 35 | 7.0 | 17 | 0 |
| | | | | | | | | | I.McKe | enzie | | | | 2 | 2 | 1.0 | 7 | 1 |
| Total | | | 31 | 208 | 6. | 7 | 32 | 0 | Total | | | | | 27 | 153 | 5.7 | 30 | 1 |
| PASSING | ATT | СМР | YDS | SK/YD | TD | LG | IN | RT | PASS | ING | | ATT | СМР | YDS | SK/YD | TD | LG IN | RT |
| A.Rodgers | 30 | 19 | 203 | 2/13 | 2 | 37 | 1 | 91.4 | J.Aller | ı | | 25 | 13 | 218 | 2/2 | 2 | 53 2 | 75.1 |
| Total | 30 | 19 | 203 | 2/13 | 2 | 37 | 1 | 91.4 | Total | | | 25 | 13 | 218 | 2/2 | 2 | 53 2 | 75.1 |
| PASS RECEIVING | | TAR | REC | YDS | AV | G | LG | TD | PASS | RECI | IVING | | TAR | REC | YDS | AVG | LG | TD |
| R.Tonyan | | 6 | 5 | 35 | 7. | 0 | 15 | 0 | S.Digg | ļs | | | 8 | 6 | 108 | 18.0 | 53 | 1 |
| R.Doubs | | 7 | 4 | 62 | 15. | 5 | 26 | 1 | G.Dav | is | | | 7 | 2 | 35 | 17.5 | 29 | 0 |
| A.Jones | | 5 | 4 | 14 | 3. | 5 | 7 | 0 | D.Kno | х | | | 3 | 2 | 10 | 5.0 | 9 | 1 |
| S.Toure | | 4 | 1 | 37 | 37. | 0 | 37 | 1 | J.Cool | ¢ | | | 1 | 1 | 41 | 41.0 | 41 | 0 |
| Am.Rodgers | | 3 | 1 | 22 | 22. | 0 | 22 | 0 | D.Sing | letary | , | | 2 | 1 | 16 | 16.0 | 16 | 0 |
| C.Watson | | 1 | 1 | 12 | 12. | 0 | 12 | 0 | I.McKe | enzie | | | 1 | 1 | 8 | 8.0 | 8 | 0 |
| A.Dillon | | 1 | 1 | 9 | 9. | 0 | 9 | 0 | K.Shal | kir | | | 2 | 0 | 0 | 0.0 | 0 | 0 |
| J.Deguara | | 1 | 1 | 9 | 9. | 0 | 9 | 0 | J.Kum | erow | | | 1 | 0 | 0 | 0.0 | 0 | 0 |
| S.Watkins | | 1 | 1 | 3 | 3. | 0 | 3 | 0 | | | | | | | | | | |
| Total | | 29 | 19 | 203 | 10. | 7 | 37 | 2 | Total | | | | 25 | 13 | 218 | 16.8 | 53 | 2 |
| INTERCEPTIONS | | | NO | YDS | AVG | G | LG | TD | INTE | RCEP | TIONS | | | NO | YDS | AVG | LG | TD |
| J.Alexander | | | 1 | 3 | 3. | 0 | 2 | 0 | M.Mila | ino | | | | 1 | -2 | -2.0 | -2 | 0 |
| R.Douglas | | | 1 | -1 | -1. | 0 | -1 | 0 | | | | | | | | | | |
| Total | | | 2 | 2 | 1. | 0 | 2 | 0 | Total | | | | | 1 | -2 | -2.0 | -2 | 0 |
| PUNTING | NO | YDS | AVG | NET | т | ві | N20 | LG | PUNT | ING | | NO | YDS | AVG | NET | тв | IN20 | LG |
| P.O'Donnell | 2 | 89 | 44.5 | 36.0 | | 0 | 0 | 46 | S.Marl | in | | 2 | 73 | 36.5 | 35.0 | 0 | 1 | 44 |
| Total | 2 | 89 | 44.5 | 36.0 | | 0 | 0 | 46 | Total | | | 2 | 73 | 36.5 | 35.0 | 0 | 1 | 44 |
| PUNT RETURNS | | NO | YDS | AVG | F | с | LG | TD | PUNT | RET | URNS | | NO | YDS | AVG | FC | LG | TD |
| Am.Rodgers | | 1 | 3 | 3.0 | | 1 | 3 | 0 | K.Shal | kir | | | 1 | 17 | 17.0 | 1 | 17 | 0 |
| Total | | 1 | 3 | 3.0 | | 1 | 3 | 0 | Total | | | | 1 | 17 | 17.0 | 1 | 17 | 0 |
| KICKOFF RETURNS | | NO | YDS | AVG | F | с | LG | TD | KICK | OFF F | RETURNS | | NO | YDS | AVG | FC | LG | TD |
| K.Nixon | | 4 | 67 | 16.8 | | 0 | 20 | 0 | I.McK | enzie | | | 3 | 72 | 24.0 | 0 | 33 | 0 |
| [TOUCHBACK] | | 1 | 0 | 0.0 | | 0 | 0 | 0 | [TOUC | CHBAC | [K] | | 1 | 0 | 0.0 | 0 | 0 | 0 |
| Total | | 4 | 67 | 16.8 | | 0 | 20 | 0 | Total | | | | 3 | 72 | 24.0 | 0 | 33 | 0 |
| Green Bay P | ackers | | | | | | | | | | | | | | | | | |
| FUMBLES | | | | FUM | LO | ST | OV | WN-REC | YDS | TD | FORCED | OPF | -REC | YDS | TD | OUT | BDS | |
| Q.Walker | | | | C |) | 0 | | 0 | 0 | 0 | 1 | | 0 | 0 | 0 | | 0 | |
| Total | | | | C |) | 0 | | 0 | 0 | 0 | 1 | | 0 | 0 | 0 | | 0 | |
| Buffalo Bills | | | | | | _ | | | | | | | | | | | | |
| FUMBLES | | | | FUM | - | ST | ÖV | WN-REC | | TD | FORCED | OPP | -REC | YDS | TD | OUT | | |
| S.Diggs | | | | 1 | | 0 | | 1 | | 0 | 0 | | 0 | 0 | 0 | | 0 | |
| Total | | | | 1 | | 0 | | 1 | 0 | 0 | 0 | | 0 | 0 | 0 | | 0 | |

Final Team Statistics

| Final Team St | atistics | |
|---|--------------------|---------------|
| | Visitor Packers | Home Bills |
| TOTAL FIRST DOWNS | 21 | 20 |
| By Rushing | 12 | 9 |
| By Passing | 8 | 8 |
| By Penalty | 1 | 3 |
| THIRD DOWN EFFICIENCY | 6-12-50.0% | 2-7-28.6% |
| FOURTH DOWN EFFICIENCY | 0-2-0.0% | 0-0-0.0% |
| TOTAL NET YARDS | 398 | 369 |
| Total Offensive Plays (inc. times thrown passing) | 63 | 54 |
| Average gain per offensive play | 6.3 | 6.8 |
| NET YARDS RUSHING | 208 | 153 |
| Total Rushing Plays | 31 | 27 |
| | 6.7 | 5.7 |
| Average gain per rushing play | 2-3 | |
| Tackles for a loss-number and yards | 2-3 190 | 3-13 216 |
| NET YARDS PASSING | | |
| Times thrown - yards lost attempting to pass | 2-13 | 2-2 218 |
| Gross yards passing | 203 | |
| PASS ATTEMPTS-COMPLETIONS-HAD INTERCEPTED | 30-19-1 | 25-13-2 |
| Avg gain per pass play (inc.# thrown passing) | 5.9 | 8.0 |
| KICKOFFS Number-In End Zone-Touchbacks | 4-3-1 | 5-1-1 |
| PUNTS Number and Average | 2-44.5 | 2-36.5 |
| Had Blocked | 0 | 0 |
| FGs - PATs Had Blocked | 0-0 | 0-0 |
| Net Punting Average | 36.0 | 35.0 |
| TOTAL RETURN YARDAGE (Not Including Kickoffs) | 5 | 15 |
| No. and Yards Punt Returns | 1-3 | 1-17 |
| No. and Yards Kickoff Returns | 4-67 | 3-72 |
| No. and Yards Interception Returns | 2-2 | 12 |
| PENALTIES Number and Yards | 8-58 | 4-35 |
| FUMBLES Number and Lost | 0-0 | 1-0 |
| TOUCHDOWNS | 2 | 3 |
| Rushing | 0 | 1 |
| Passing | 2 | 2 |
| EXTRA POINTS Made-Attempts | 2-2 | 3-3 |
| Kicking Made-Attempts | 2-2 | 3-3 |
| FIELD GOALS Made-Attempts | 1-2 | 2-2 |
| RED ZONE EFFICIENCY | 1-2-50% | 2-4-50% |
| GOAL TO GO EFFICIENCY | 0-0-0% | 1-2-50% |
| SAFETIES | 0 | 0 |
| FINAL SCORE | 17 | 27 |
| TIME OF POSSESSION | 33:48 | 26:12 |
| | | |

Ball Possession And Drive Chart

| Green | Rav | Packers | |
|-------|-----|---------|--|

| # | Time Recd | Time Lost | | How Ball Obtained | Drive Began | # Play | Yds Gain | Yds Pen | Net Yds | 1st Down | Last Scrm | How Given Up |
|---|--------------|--------------|------|----------------------|----------------|-----------|-------------|------------|------------|-------------|--------------|-----------------|
| 1 | 14:02 | 8:47 | 5:15 | Punt | GB 28 | 9 | 34 | 0 | 34 | 2 | BUF 38 | Downs |
| 2 | 3:34 | 1:41 | 1:53 | Kickoff | GB 20 | 3 | 5 | 0 | 5 | 0 | GB 25 | Punt |
| 3 | 14:53 | 6:15 | 8:38 | Kickoff | GB 20 | 12 | 80 | 0 | 80 | 6 | * BUF 19 | Touchdown |
| 4 | 1:54 | 0:53 | 1:01 | Kickoff | GB 21 | 4 | 13 | 0 | 13 | 1 | GB 34 | Punt |
| 5 | 15:00 | 10:20 | 4:40 | Kickoff | GB 8 | 8 | 77 | -5 | 72 | 3 | * BUF 20 | Field Goal |
| 6 | 5:59 | 14:12 | 6:47 | Kickoff | GB 25 | 11 | 48 | 0 | 48 | 3 | BUF 26 | Downs |
| 7 | 12:34 | 12:29 | 0:05 | Interception | GB 47 | 1 | 0 | 0 | 0 | 0 | GB 47 | Interception |
| 8 | 10:05 | 6:32 | 3:33 | Interception | GB 5 | 8 | 95 | 0 | 95 | 4 | BUF 37 | Touchdown |
| 9 | 2:34 | 0:38 | 1:56 | Punt | GB 17 | 9 | 46 | 0 | 46 | 2 | BUF 37 | Missed FG |

(191) Average GB 21

| # | Time Recd | Time Lost | | How Ball Obtained | Drive Began | # Play | Yds Gain | Yds Pen | Net Yds | 1st Down | Last Scrm | How Given Up |
|----|--------------|--------------|------|----------------------|----------------|-----------|-------------|------------|------------|-------------|--------------|-----------------|
| 1 | 15:00 | 14:02 | 0:58 | Kickoff | BUF 25 | 3 | 6 | 0 | 6 | 0 | BUF 31 | Punt |
| 2 | 8:47 | 3:34 | 5:13 | Downs | BUF 39 | 8 | 61 | 0 | 61 | 4 | * GB 1 | Touchdown |
| 3 | 1:41 | 14:53 | 1:48 | Punt | BUF 49 | 4 | 51 | 0 | 51 | 2 | GB 26 | Touchdown |
| 4 | 6:15 | 1:54 | 4:21 | Kickoff | BUF 20 | 8 | 65 | 15 | 80 | 5 | * GB 7 | Touchdown |
| 5 | 0:53 | 0:00 | 0:53 | Punt | BUF 20 | 4 | 51 | 5 | 56 | 1 | GB 24 | Field Goal |
| 6 | 10:20 | 5:59 | 4:21 | Kickoff | BUF 30 | 8 | 56 | -5 | 51 | 3 | * GB 19 | Field Goal |
| 7 | 14:12 | 12:34 | 1:38 | Downs | BUF 27 | 5 | -4 | 10 | 6 | 1 | BUF 33 | Interception |
| 8 | 12:29 | 10:05 | 2:24 | Interception | GB 44 | 5 | 41 | 0 | 41 | 1 | * GB 3 | Interception |
| 9 | 6:32 | 2:34 | 3:58 | Kickoff | BUF 26 | 10 | 43 | -15 | 28 | 3 | GB 46 | Punt |
| 10 | 0:38 | 0:00 | 0:38 | Missed FG | BUF 45 | 1 | -1 | 0 | -1 | 0 | BUF 45 | End of Game |

(337) Average BUF 34

* inside opponent's 20 Time of Possession by Quarter 1st 2nd 3rd 4th оτ Total Visitor Green Bay Packers 7:08 9:39 10:39 6:22 33:48 Home Buffalo Bills 7:52 5:21 4:21 8:38 26:12 Packers: 5 - GB 19 Bills: 4 - BUF 25 Kickoff Drive No.-Start Average

Final Defensive Statistics

| Green Bay Packers | | | Re | egular | Defens | ive Pl | ays | | | | | s | pecial | Team | s | | | Misc | | |
|-------------------|-----|-----|------|--------|--------|--------|-----|----|----|----|----|-----|--------|------|----|----|-----|------|----|----|
| | TKL | AST | СОМВ | SK | / YDS | TFL | Q | IN | PD | FF | FR | TKL | AST | FF | FR | BL | TKL | AST | FF | FR |
| R.Douglas | 5 | 0 | 5 | 1 | 0 | 0 | 1 | 1 | 1 | 0 | 0 | 1 | 0 | 0 | 0 | 0 | 0 | 0 | 0 | 0 |
| Q.Walker | 4 | 1 | 5 | 0 | 0 | 0 | 0 | 0 | 0 | 1 | 0 | 0 | 0 | 0 | 0 | 0 | 0 | 0 | 0 | 0 |
| P.Smith | 4 | 1 | 5 | 0 | 0 | 1 | 0 | 0 | 0 | 0 | 0 | 0 | 0 | 0 | 0 | 0 | 0 | 0 | 0 | 0 |
| A.Amos | 4 | 1 | 5 | 0 | 0 | 0 | 0 | 0 | 0 | 0 | 0 | 0 | 0 | 0 | 0 | 0 | 0 | 0 | 0 | 0 |
| D.Savage | 4 | 0 | 4 | 0 | 0 | 0 | 0 | 0 | 0 | 0 | 0 | 0 | 0 | 0 | 0 | 0 | 0 | 0 | 0 | 0 |
| I.McDuffie | 3 | 1 | 4 | 0 | 0 | 0 | 0 | 0 | 0 | 0 | 0 | 0 | 1 | 0 | 0 | 0 | 0 | 0 | 0 | 0 |
| K.Clark | 1 | 3 | 4 | 0 | 0 | 0 | 0 | 0 | 0 | 0 | 0 | 0 | 0 | 0 | 0 | 0 | 0 | 0 | 0 | 0 |
| E.Wilson | 2 | 1 | 3 | 1 | 2 | 1 | 0 | 0 | 0 | 0 | 0 | 1 | 0 | 0 | 0 | 0 | 0 | 0 | 0 | 0 |
| J.Reed | 2 | 1 | 3 | 0 | 0 | 0 | 2 | 0 | 0 | 0 | 0 | 0 | 0 | 0 | 0 | 0 | 0 | 0 | 0 | 0 |
| D.Campbell | 2 | 1 | 3 | 0 | 0 | 0 | 0 | 0 | 0 | 0 | 0 | 0 | 0 | 0 | 0 | 0 | 0 | 0 | 0 | 0 |
| K.Enagbare | 2 | 0 | 2 | 0 | 0 | 2 | 0 | 0 | 0 | 0 | 0 | j o | 0 | 0 | 0 | 0 | 0 | 0 | 0 | 0 |
| D.Lowry | 1 | 1 | 2 | 0 | 0 | 0 | 0 | 0 | 0 | 0 | 0 | 0 | 0 | 0 | 0 | 0 | 0 | 0 | 0 | 0 |
| T.Slaton | 0 | 2 | 2 | 0 | 0 | 0 | 0 | 0 | 0 | 0 | 0 | 0 | 0 | 0 | 0 | 0 | 0 | 0 | 0 | 0 |
| R.Gary | 1 | 0 | 1 | 0 | 0 | 0 | 0 | 0 | 1 | 0 | 0 | j o | 0 | 0 | 0 | 0 | 0 | 0 | 0 | 0 |
| J.Alexander | 0 | 1 | 1 | 0 | 0 | 0 | 0 | 1 | 4 | 0 | 0 | 0 | 0 | 0 | 0 | 0 | 0 | 0 | 0 | 0 |
| K.Nixon | 0 | 0 | 0 | 0 | 0 | 0 | 0 | 0 | 0 | 0 | 0 | 1 | 0 | 0 | 0 | 0 | 0 | 0 | 0 | 0 |
| P.Taylor | 0 | 0 | 0 | 0 | 0 | 0 | 0 | 0 | 0 | 0 | 0 | 0 | 1 | 0 | 0 | 0 | 0 | 0 | 0 | 0 |
| Z.Tom | 0 | 0 | 0 | 0 | 0 | 0 | 0 | 0 | 0 | 0 | 0 | 0 | 0 | 0 | 0 | 0 | 1 | 0 | 0 | 0 |
| Total | 35 | 14 | 49 | 2 | 2 | 4 | 3 | 2 | 6 | 1 | 0 | 3 | 2 | 0 | 0 | 0 | 1 | 0 | 0 | 0 |

TKL = Tackle AST = Assist COMB = Combined QH=QB Hit IN = Interception PD = Pass Defense FF = Forced Fumble FR = Fumble Recovery

| Buffalo Bills | | | R | egular | Defens | ive Pla | ays | | | | | s | pecial · | Team | s | | | Misc | | |
|---------------|-----|-----|------|--------|--------|---------|-----|----|----|----|----|-----|----------|------|----|----|-----|------|----|----|
| | TKL | AST | СОМВ | SK | / YDS | TFL | QН | IN | PD | FF | FR | TKL | AST | FF | FR | BL | TKL | AST | FF | FR |
| T.Edmunds | 13 | 3 | 16 | 0 | 0 | 0 | 0 | 0 | 1 | 0 | 0 | 0 | 0 | 0 | 0 | 0 | 0 | 0 | 0 | 0 |
| D.Hamlin | 4 | 6 | 10 | 0 | 0 | 0 | 0 | 0 | 0 | 0 | 0 | 0 | 0 | 0 | 0 | 0 | 0 | 0 | 0 | 0 |
| T.Johnson | 6 | 1 | 7 | 0 | 0 | 1 | 0 | 0 | 0 | 0 | 0 | 0 | 0 | 0 | 0 | 0 | 0 | 0 | 0 | 0 |
| M.Milano | 5 | 0 | 5 | 0 | 0 | 1 | 0 | 1 | 1 | 0 | 0 | 0 | 0 | 0 | 0 | 0 | 0 | 0 | 0 | 0 |
| J.Poyer | 3 | 2 | 5 | 0 | 0 | 0 | 0 | 0 | 0 | 0 | 0 | 0 | 0 | 0 | 0 | 0 | 0 | 0 | 0 | 0 |
| G.Rousseau | 3 | 1 | 4 | 1 | 6 | 1 | 2 | 0 | 0 | 0 | 0 | 0 | 0 | 0 | 0 | 0 | 0 | 0 | 0 | 0 |
| D.Jackson | 3 | 0 | 3 | 0 | 0 | 0 | 0 | 0 | 2 | 0 | 0 | 0 | 0 | 0 | 0 | 0 | 0 | 0 | 0 | 0 |
| C.Basham | 2 | 1 | 3 | 0 | 0 | 0 | 0 | 0 | 0 | 0 | 0 | 0 | 0 | 0 | 0 | 0 | 0 | 0 | 0 | 0 |
| T.Settle | 1 | 2 | 3 | 1 | 7 | 1 | 1 | 0 | 1 | 0 | 0 | 0 | 0 | 0 | 0 | 0 | 0 | 0 | 0 | 0 |
| D.Jones | 1 | 2 | 3 | 0 | 0 | 0 | 0 | 0 | 0 | 0 | 0 | 0 | 0 | 0 | 0 | 0 | 0 | 0 | 0 | 0 |
| K.Elam | 2 | 0 | 2 | 0 | 0 | 0 | 0 | 0 | 0 | 0 | 0 | 0 | 0 | 0 | 0 | 0 | 0 | 0 | 0 | 0 |
| J.Phillips | 1 | 1 | 2 | 0 | 0 | 0 | 0 | 0 | 0 | 0 | 0 | 0 | 0 | 0 | 0 | 0 | 0 | 0 | 0 | 0 |
| V.Miller | 1 | 1 | 2 | 0 | 0 | 0 | 0 | 0 | 0 | 0 | 0 | 0 | 0 | 0 | 0 | 0 | 0 | 0 | 0 | 0 |
| E.Oliver | 0 | 2 | 2 | 0 | 0 | 0 | 1 | 0 | 0 | 0 | 0 | 0 | 0 | 0 | 0 | 0 | 0 | 0 | 0 | 0 |
| C.Benford | 1 | 0 | 1 | 0 | 0 | 0 | 0 | 0 | 0 | 0 | 0 | 0 | 0 | 0 | 0 | 0 | 0 | 0 | 0 | 0 |
| A.Epenesa | 0 | 0 | 0 | 0 | 0 | 0 | 0 | 0 | 1 | 0 | 0 | 0 | 0 | 0 | 0 | 0 | 0 | 0 | 0 | 0 |
| S.Neal | 0 | 0 | 0 | 0 | 0 | 0 | 0 | 0 | 0 | 0 | 0 | 2 | 0 | 0 | 0 | 0 | 0 | 0 | 0 | 0 |
| C.Lewis | 0 | 0 | 0 | 0 | 0 | 0 | 0 | 0 | 0 | 0 | 0 | 1 | 1 | 0 | 0 | 0 | 0 | 0 | 0 | 0 |
| J.Johnson | 0 | 0 | 0 | 0 | 0 | 0 | 0 | 0 | 0 | 0 | 0 | 1 | 0 | 0 | 0 | 0 | 0 | 0 | 0 | 0 |
| T.Bass | 0 | 0 | 0 | 0 | 0 | 0 | 0 | 0 | 0 | 0 | 0 | 1 | 0 | 0 | 0 | 0 | 0 | 0 | 0 | 0 |
| D.Singletary | 0 | 0 | 0 | 0 | 0 | 0 | 0 | 0 | 0 | 0 | 0 | 0 | 0 | 0 | 0 | 0 | 1 | 0 | 0 | 0 |
| G.Davis | 0 | 0 | 0 | 0 | 0 | 0 | 0 | 0 | 0 | 0 | 0 | 0 | 0 | 0 | 0 | 0 | 1 | 0 | 0 | 0 |
| S.Diggs | 0 | 0 | 0 | 0 | 0 | 0 | 0 | 0 | 0 | 0 | 0 | 0 | 0 | 0 | 0 | 0 | 0 | 0 | 0 | 1 |
| Total | 46 | 22 | 68 | 2 | 13 | 4 | 4 | 1 | 6 | 0 | 0 | 5 | 1 | 0 | 0 | 0 | 2 | 0 | 0 | 1 |

First Half Summary

| | | | | | | Firs | st | н | alf S | Summa | ry | | | | | | | | |
|----------------|----------|-----------|-----------|----------|------------|---------------|-------|-------|-----------|------------------|--------|------------|----------|-------|-------|------|--------|--------|-------|
| | | P | ERIOD SO | CORES | | | | | | | TIME (| OF POSSESS | SION | | | | | | |
| Packers | | | 0 | 7 = 7 | | | | | Packers | | | 16:47 | | | | | | | |
| Bills | | | 7 | 17 = 2 | 4 | | | | Bills | | | 13:13 | | | | | | | |
| | | | | | | | | | | ng Plays —— | | | | | | | | | |
| Feam | Qtr | Time | Play De | escript | ion (Ext | ra Poin | t) (| Driv | /e Info) | | | | | | | `` | /isito | r H | lome |
| Bills | 1 | 3:34 | D.Knox | 1 yd. p | ass from | J.Allen | (Т.В | ass l | kick) (8- | 61, 5:13) | | | | | | | | 0 | 7 |
| Bills | 2 | | | | | | - | | | 1-51, 1:48) | | | | | | | | 0 | 14 |
| Packers | 2 | 6:15 | R.Doubs | s 19 yd | . pass fro | m A.Ro | dger | s (M | 1.Crosby | kick) (12-80, 8: | 38) | | | | | | | 7 | 14 |
| Bills | 2 | 1:54 | I.McKen | zie 7 y | d. run (T. | Bass kid | :k) (| 8-80 |), 4:21) | | | | | | | | | 7 | 21 |
| Bills | 2 | 0:00 | T.Bass 4 | 12 yd. I | Field Goal | (4-56, | 0:53 | 3) | | | | | | | | | | 7 | 24 |
| | | | | | | | | | | | | Green Ba | y Packei | rs | | | Buff | alo E | Bills |
| TOTAL FIRST | | | | | | | | | | | | | | 9 | | | | | 12 |
| First Dow | ns Rus | hing-Pase | sing-by P | enalty | | | | | | | | | 5 - 3 - | 1 | | | | 6 - 5 | - 1 |
| THIRD DOWN | EFFICI | ENCY | | | | | | | | | | 3 | -6-50.0 | % | | | 1-2 | 2-50.0 | 0% |
| TOTAL NET Y | ARDS | | | | | | | | | | | | 13 | 32 | | | | | 234 |
| Total Offe | ensive F | Plays | | | | | | | | | | | | 28 | | | | | 26 |
| NET YARDS R | | | | | | | | | | | | | | 33 | | | | | 107 |
| NET YARDS P | | | | | | | | | | | | | | 9 | | | | | 127 |
| Gross Ya | rds Pas | sing | | | | | | | | | | | | 62 | | | | | 129 |
| Times three | | | | | | | | | | | | | 2-1 | | | | | | 2-2 |
| Pass Attempts | | | Had Inter | cepte | d | | | | | | | | 11 - 8 - | | | | | 1 - 8 | |
| Punts-Number | | • | | | | | | | | | | | 2 - 44 | | | | | 1 - 4 | |
| Penalties-Num | | | | | | | | | | | | | 3 - 2 | | | | | | - 5 |
| Fumbles-Num | | d Lost | | | | | | | | | | | 0 - | | | | - | | - 0 |
| Red Zone Effic | - | | | | | | | | | | | | 1-1-100 | | | | | 2-10 | |
| Average Drive | Start | | | | | | | | | | | | GB 2 | | | | | BUF | 31 |
| | | Gi | reen Bay | Pack | ers | | | | | | | | Buffalo | Bills | | | | | |
| RUSHING | | | | ATT | YDS | AVG | | LG | TD | RUSHING | | | | ATT | YDS | AV | G | LG | TC |
| A.Jones | | | | 11 | 71 | 6.5 | | 13 | | D.Singletary | | | | 6 | 51 | 8. | | 30 | |
| A.Dillon | | | | 4 | 12 | 3.0 | | 7 | 0 | J.Cook | | | | 3 | 28 | 9. | | 17 | (|
| | | | | | | | | | | J.Allen | | | | 2 | 26 | 13. | | 20 | |
| | | | | | | | | | | I.McKenzie | | | | 2 | 2 | 1. | | 7 | |
| Total | | | | 15 | 83 | 5.5 | | 13 | 0 | Total | | | | 13 | 107 | 8. | 2 | 30 | |
| PASSING | | ATT | СМР | YDS | SK/YD | TD I | .G | IN | RT | PASSING | | ATT | СМР | YDS | SK/YD | TD | LG | IN | R |
| A.Rodgers | | 11 | 8 | 62 | 2/13 | 1 : | 19 | 0 | 116.5 | J.Allen | | 11 | 8 | 129 | 2/2 | 2 | 53 | 0 | 151.3 |
| Total | | 11 | 8 | 62 | 2/13 | 1 | 19 | 0 | 116.5 | Total | | 11 | 8 | 129 | 2/2 | 2 | 53 | 0 | 151.3 |
| PASS RECEIV | ING | | TAR | REC | YDS | AVG | | LG | TD | PASS RECEI | VING | | TAR | REC | YDS | AV | G | LG | т |
| R.Doubs | | | 4 | 2 | 26 | 13.0 | | 19 | 1 | S.Diggs | | | 4 | 4 | 95 | 23. | 8 | 53 | |
| A.Jones | | | 2 | 2 | 9 | 4.5 | | 7 | | D.Knox | | | 2 | 2 | 10 | 5. | 0 | 9 | |
| C.Watson | | | 1 | 1 | 12 | 12.0 | | 12 | 0 | D.Singletary | | | 1 | 1 | 16 | 16. | 0 | 16 | (|
| A.Dillon | | | 1 | 1 | 9 | 9.0 | | 9 | 0 | I.McKenzie | | | 1 | 1 | 8 | 8. | 0 | 8 | (|
| R.Tonyan | | | 2 | 1 | 3 | 3.0 | | 3 | 0 | G.Davis | | | 2 | 0 | 0 | 0. | 0 | 0 | |
| S.Watkins | | | 1 | 1 | 3 | 3.0 | | 3 | 0 | K.Shakir | | | 1 | 0 | 0 | 0. | 0 | 0 | |
| Total | | | 11 | 8 | 62 | 7.8 | | 19 | 1 | Total | | | 11 | 8 | 129 | 16. | 1 | 53 | |
| Green Bay Pac | ckers | | | | Regu | lar Def | ens | ive | Plays | | | Special | Teams | | | N | lisc | | |
| | | т | KL AST | гсог | ив s | БК / Ү | DS | TF | LQ | IN PD FF | FR | TKL AS | T FF | FR | BL TR | (L A | AST | FF | FR |
| Q.Walker | | | 4 | 1 | 5 | 0 | 0 | | 0 0 | 0 0 1 | 0 | 0 | 0 0 | 0 | 0 | 0 | 0 | 0 | 0 |
| | | | | ~ | - | | ~ | | | 0 0 0 | | | | • | | ~ | ~ | ~ | ~ |

0

0 0

1 0 0 0 0

0 0

0 0

0

0

0

3 0

3

2

12 2 14

0

1

R.Douglas

D.Savage

Total

D.Campbell

3

3 0

3 0

1 0 0 1 0

1 0 0 1 0 0 1 0 1 0 0 0 0 0 0 0 0

0 0 0 0 0 0 0 0 0 0 0 0 0 0 0 0

First Half Summary

| Buffalo Bills | | | R | egular | Defens | ive Pla | iys | | | | - | s | pecial · | Team | IS | | | Misc | | |
|---------------|-----|-----|------|--------|--------|---------|-----|----|----|----|----|-----|----------|------|----|----|-----|------|----|----|
| | TKL | AST | COMB | SK | / YDS | TFL | QН | IN | PD | FF | FR | TKL | AST | FF | FR | BL | TKL | AST | FF | FR |
| T.Edmunds | 6 | 3 | 9 | 0 | 0 | 0 | 0 | 0 | 1 | 0 | 0 | 0 | 0 | 0 | 0 | 0 | 0 | 0 | 0 | 0 |
| J.Poyer | 2 | 2 | 4 | 0 | 0 | 0 | 0 | 0 | 0 | 0 | 0 | 0 | 0 | 0 | 0 | 0 | 0 | 0 | 0 | 0 |
| D.Hamlin | 2 | 1 | 3 | 0 | 0 | 0 | 0 | 0 | 0 | 0 | 0 | 0 | 0 | 0 | 0 | 0 | 0 | 0 | 0 | 0 |
| G.Rousseau | 2 | 1 | 3 | 1 | 6 | 1 | 1 | 0 | 0 | 0 | 0 | 0 | 0 | 0 | 0 | 0 | 0 | 0 | 0 | 0 |
| Total | 12 | 7 | 19 | 1 | 6 | 1 | 1 | 0 | 1 | 0 | 0 | 0 | 0 | 0 | 0 | 0 | 0 | 0 | 0 | 0 |

| | Green Bay Packers vs Buffalo Bills at Highmark Stadium | |
|-----------------------|--|------------|
| Play By Play | First Quarter | 10/30/2022 |
| GB wins the coin tos | ss and elects to defer. BUF elects to Receive, and GB elects to defend the east goal. | |
| M.Crosby kicks 65 y | vards from GB 35 to end zone, Touchback. Kick through end zone. | |
| Buffalo Bills at 15:0 | 00 | |
| 1-10-BUF 25 | (15:00) (Shotgun) D.Singletary left guard to BUF 31 for 6 yards (Q.Walker; D.Lowry). | |
| 2-4-BUF 31 | (14:24) (Shotgun) J.Allen pass incomplete short left to G.Davis (J.Alexander). | |
| 3-4-BUF 31 | (14:18) (Shotgun) J.Allen pass incomplete deep right to G.Davis (J.Alexander). | |
| 4-4-BUF 31 | (14:11) S.Martin punts 44 yards to GB 25, Center-R.Ferguson. Am.Rodgers pushed ob at GB 28 for 3 yards (S.Neal). | |
| Green Bay Packers | at 14:02 | |
| 1-10-GB 28 | (14:02) A.Jones left guard to GB 30 for 2 yards (D.Hamlin). | |
| 2-8-GB 30 | (13:20) (Shotgun) A.Jones up the middle to GB 36 for 6 yards (M.Milano, J.Poyer). | |
| 3-2-GB 36 | (12:40) (Shotgun) A.Rodgers pass short right to S.Watkins ran ob at GB 39 for 3 yards. | P1 |
| 1-10-GB 39 | (12:05) (Shotgun) A.Rodgers pass short left to A.Dillon to GB 48 for 9 yards (T.Edmunds). | |
| 2-1-GB 48 | (11:22) (Shotgun) A.Rodgers pass short right to A.Jones to BUF 45 for 7 yards (T.Edmunds, J.Poyer). | P2 |
| 1-10-BUF 45 | (10:49) A.Dillon up the middle to BUF 43 for 2 yards (T.Edmunds). | |
| 2-8-BUF 43 | (10:10) (Shotgun) A.Rodgers sacked at 50 for -7 yards (T.Settle). | |
| 3-15-50 | (9:29) (Shotgun) A.Rodgers pass short middle to C.Watson to BUF 38 for 12 yards (T.Edmunds). GB-C. Watson was injured during the play. | He is |
| 4-3-BUF 38 | Out. C.Watson walks off. (8:51) (Shotgun) A.Rodgers pass incomplete short left to R.Doubs [E.Oliver]. | |
| Buffalo Bills at 8:47 | | |
| 1-10-BUF 39 | (8:47) One-yard difference on change of possession. B.Hart reported in as eligible. D.Singletary right guard to BUF 48 for 9 yards (Q.Walker | r). |
| 2-1-BUF 48 | (8:08) D.Singletary left tackle to GB 47 for 5 yards (Q.Walker, D.Campbell). | R1 |
| 1-10-GB 47 | (7:28) (Shotgun) D.Singletary right guard to GB 17 for 30 yards (D.Savage). | R2 |
| | Timeout #1 by BUF at 06:49. | |
| 1-10-GB 17 | (6:49) D.Singletary right guard to GB 16 for 1 yard (P.Smith). | |
| 2-9-GB 16 | (6:09) (Shotgun) I.McKenzie right end to GB 21 for -5 yards (K.Enagbare). | |
| 3-14-GB 21 | (5:18) (Shotgun) J.Allen scrambles left end to GB 1 for 20 yards (R.Douglas, A.Amos). | R3 |
| 1-1-GB 1 | (4:27) (Shotgun) D.Singletary up the middle to GB 1 for no gain (J.Reed, T.Slaton). | |
| 2-1-GB 1 | (3:40) J.Allen pass short left to D.Knox for 1 yard, TOUCHDOWN. | P4 |
| | T.Bass extra point is GOOD, Center-R.Ferguson, Holder-S.Martin. | |
| | GB 0 BUF 7, 8 plays, 61 yards, 5:13 drive, 11:26 elapsed | |
| T.Bass kicks 62 vard | Is from BUF 35 to GB 3. K.Nixon to GB 20 for 17 yards (J.Johnson). | |
| - | at 3:34, (1st play from scrimmage 3:27) | |
| 1-10-GB 20 | (3:27) A.Rodgers pass incomplete deep middle to R.Doubs (D.Jackson). Pitchback to A.Dillon, then pitched back to A.Rodgers for pass. | |
| 2-10-GB 20 | (3:19) (Shotgun) A.Rodgers pass short right to R.Tonyan to GB 23 for 3 yards (D.Hamlin). | |
| 3-7-GB 23 | (2:38) (Shotgun) A.Rodgers pass short right to A.Jones to GB 25 for 2 yards (J.Phillips, E.Oliver). | |
| 4-5-GB 25 | (1:53) P.O'Donnell punts 43 yards to BUF 32, Center-J.Coco. K.Shakir to BUF 49 for 17 yards (I.McDuffie; P.Taylor). | |
| Buffalo Bills at 1:41 | | |
| 1-10-BUF 49 | (1:41) (Shotgun) J.Allen sacked at BUF 49 for 0 yards (R.Douglas). | |
| 2-10-BUF 49 | (:58) J.Allen pass short middle to D.Singletary to GB 35 for 16 yards (D.Campbell). | Р5 |
| 1-10-GB 35 | (:22) (No Huddle, Shotgun) J.Allen pass short right to S.Diggs to GB 26 for 9 yards (Q.Walker). FUMBLES (Q.Walker), and recovers at GB | 26. |
| | | |

| END OF QUARTER | | Time | F | irst D | owns | | Effici | encies |
|-------------------|-------|------|---|--------|------|---|--------|--------|
| | Score | Poss | R | Р | х | Т | 3 Down | 4 Down |
| Green Bay Packers | 0 | 7:08 | 0 | 2 | 0 | 2 | 1/3 | 0/1 |
| Buffalo Bills | 7 | 7:52 | 3 | 2 | 0 | 5 | 1/2 | 0/0 |

| | Green Bay Packers vs Buffalo Bills at Highmark Stadium | |
|--------------------------------------|--|------------|
| Play By Play Buffalo Bills contir | Second Quarter | 10/30/2022 |
| 2-1-GB 26 | (15:00) (Shotgun) J.Allen pass deep right to S.Diggs for 26 yards, TOUCHDOWN [J.Reed]. | P6 |
| | T.Bass extra point is GOOD, Center-R.Ferguson, Holder-S.Martin. | |
| | GB 0 BUF 14, 4 plays, 51 yards, 1:48 drive, 0:07 elapsed | |
| - | rds from BUF 35 to GB 5. K.Nixon to GB 20 for 15 yards (S.Neal, C.Lewis). | |
| - | s at 14:53, (1st play from scrimmage 14:47) | |
| 1-10-GB 20 | (14:47) A.Jones right end pushed ob at GB 27 for 7 yards (J.Poyer). | |
| 2-3-GB 27 | (14:12) (Shotgun) A.Dillon right guard to GB 34 for 7 yards (M.Milano). | R3 |
| 1-10-GB 34 | (13:33) (Shotgun) A.Jones left end to GB 39 for 5 yards (T.Edmunds). | |
| 2-5-GB 39 | (12:48) A.Jones up the middle to GB 43 for 4 yards (E.Oliver; D.Jones). | |
| 3-1-GB 43 | (12:05) A.Jones up the middle to GB 46 for 3 yards (C.Basham). | R4 |
| 1-10-GB 46 | (11:27) A.Rodgers pass short left to R.Doubs to BUF 47 for 7 yards (D.Jackson). | |
| 2-3-BUF 47 | (10:46) A.Dillon left tackle to BUF 45 for 2 yards (T.Edmunds, D.Hamlin). | |
| 3-1-BUF 45 | (10:03) (Shotgun) A.Dillon up the middle to BUF 44 for 1 yard (G.Rousseau, T.Edmunds). | R5 |
| | Timeout #1 by GB at 09:19. | |
| 1-10-BUF 44 | (9:19) (Shotgun) A.Rodgers sacked at GB 48 for -8 yards (E.Oliver). | |
| | PENALTY on BUF-D.Jackson, Illegal Use of Hands, 5 yards, enforced at BUF 44 - No Play. | X6 |
| 1-10-BUF 39 | (8:46) A.Jones left end to BUF 30 for 9 yards (T.Johnson, T.Edmunds). | |
| 2-1-BUF 30 | (8:04) A.Jones left guard to BUF 17 for 13 yards (C.Benford). | R7 |
| 1-10-BUF 17 | (7:23) PENALTY on GB-Am.Rodgers, False Start, 5 yards, enforced at BUF 17 - No Play. | |
| 1-15-BUF 22 | (7:01) (Shotgun) A.Jones left guard to BUF 19 for 3 yards (V.Miller). | |
| 2-12-BUF 19 | (6:21) (Shotgun) A.Rodgers pass deep right to R.Doubs for 19 yards, TOUCHDOWN. | P8 |
| | M.Crosby extra point is GOOD, Center-J.Coco, Holder-P.O'Donnell. | |
| | GB 7 BUF 14, 12 plays, 80 yards, 1 penalty, 8:38 drive, 8:45 elapsed | |
| M.Crosby kicks 68 | yards from GB 35 to BUF -3. I.McKenzie ran ob at BUF 20 for 23 yards (R.Douglas). | 1 |
| Buffalo Bills at 6:1 | 15, (1st play from scrimmage 6:10) | |
| 1-10-BUF 20 | (6:10) J.Allen pass short left to D.Knox to BUF 29 for 9 yards (A.Amos). | |
| 2-1-BUF 29 | (5:29) B.Hart reported in as eligible. J.Cook right guard to BUF 46 for 17 yards (J.Reed). | R7 |
| 1-10-BUF 46 | (4:50) (Shotgun) J.Cook left end to 50 for 4 yards (P.Smith). | |
| 2-6-50 | (4:07) (Shotgun) J.Cook left end pushed ob at GB 43 for 7 yards (Q.Walker). | R8 |
| | PENALTY on GB-Q. Walker, Disqualification, 15 yards, enforced at GB 43. | X9 |
| 1-10-GB 28 | (3:49) (Shotgun) J.Allen pass short right to S.Diggs to GB 21 for 7 yards (D.Campbell). | |
| 2-3-GB 21 | (3:05) (Shotgun) J.Allen pass short middle to I.McKenzie to GB 13 for 8 yards (R.Douglas). | P10 |
| 1-10-GB 13 | (2:24) (Shotgun) J.Allen up the middle to GB 7 for 6 yards (D.Savage). | |
| Two-Minute Warni | | |
| 2-4-GB 7 | (2:00) LMcKenzie left end for 7 yards, TOUCHDOWN. | R11 |
| | T.Bass extra point is GOOD, Center-R.Ferguson, Holder-S.Martin. | |
| | GB 7 BUF 21, 8 plays, 80 yards, 1 penalty, 4:21 drive, 13:06 elapsed | |
| T.Bass kicks 64 var | rds from BUF 35 to GB 1. K.Nixon pushed ob at GB 21 for 20 yards (C.Lewis). | |
| - | s at 1:54, (1st play from scrimmage 1:50) | |
| 1-10-GB 21 | (1:50) (Shotgun) A Jones left end to GB 32 for 11 yards (J.Poyer, G.Rousseau). | R9 |
| <u>1-10-GB 21</u> | (1:17) (No Huddle, Shotgun) A.Rodgers pass incomplete deep middle to R.Tonyan (T.Edmunds). | |
| 2-10-GB 32 | (1:13) (Shotgun) A.Rodgers sacked at GB 26 for -6 yards (G.Rousseau). | |
| 2-10-68.52 | Timeout #2 by BUF at 01:07. | |
| 3-16-GB 26 | (1:07) (Shotgun) A.Jones left guard to GB 34 for 8 yards (V.Miller; T.Edmunds). | |
| 3-10-GB 20 | | |
| 4.8 CD 24 | Timeout #3 by BUF at 01:01. | |
| 4-8-GB 34 | (1:01) P.O'Donnell punts 46 yards to BUF 20, Center-J.Coco, fair catch by K.Shakir. | |
| Buffalo Bills at 0:5 | | |
| 1-10-BUF 20 <u>1-10-GB 27</u> | (:53) (Shotgun) J.Allen pass deep middle to S.Diggs to GB 27 for 53 yards (D.Savage) [J.Reed]. | P12 |
| | (:24) (No Huddle, Shotgun) J.Allen sacked ob at GB 29 for -2 yards (E.Wilson). | |

| 2-12-GB 29 | (:17) (Shotgun) J.Allen pass i | | | | | | o Bills at Hig | hmark Stadium | | |
|--------------------------|--------------------------------|------------|---------|----------|--------|---------|----------------|-------------------|---|--|
| | PENALTY on GB-P.Smith, D | | • | | | | GB 29 - No P | lay. | | |
| | Timeout #2 by GB at 00:10. | | | | - | | | - | | |
| 2-7-GB 24 | (:10) (Shotgun) J.Allen pass i | ncomplete | deep lo | eft to l | K.Shak | ir (J.A | lexander). | | | |
| | Timeout #3 by GB at 00:03. | | | | | | | | | |
| 3-7-GB 24 | (:03) T.Bass 42 yard field ge | oal is GOO | D, Ce | nter-F | R.Ferg | uson, I | Iolder-S.Mar | tin. | | |
| | GB | 7 BUF 24, | 4 pla | ys, 56 | yards | , 1 pen | alty, 0:53 dri | ve, 15:00 elapsed | l | |
| END OF QUARTER | ł | Time | F | irst D | owns | | Effici | encies | | |
| | Score | Poss | R | Р | Х | Т | 3 Down | 4 Down | | |
| Green Bay Packers | 7 | 9:39 | 5 | 1 | 1 | 7 | 2/3 | 0/0 | | |
| Buffalo Bills | 24 | 5:21 | 3 | 3 | 1 | 7 | 0/0 | 0/0 | | |

| | | Green H | ay Pacl | cers vs | Buffalo | Bills at Hig | hmark Stac | lium | |
|------------------------------------|----------------------------------|-------------------|-----------|----------|-----------|---------------|----------------|-----------------|---|
| Play By Play | | | Th | ird | Ou | arter | | 10/30/2022 | , |
| | and BUF elects to defend the W | est goal. | | | • | | | ,, | |
| | from BUF 35 to GB 1. K.Nixon | - | or 49 ya | urds (T. | Bass). R | eturn credite | d to GB 16 | (spot of foul). | |
| - | aines, Offensive Holding, 8 yard | | - | | , | | | . , | |
| | at 15:00, (1st play from scrimm | - | | | | | | | |
| 1-10-GB 8 | (14:51) (Shotgun) A.Rodgers s | | for -6 | ards (O | G.Rouss | eau). | | | |
| | PENALTY on BUF-E.Oliver, L | | | | | | Play. | | |
| 1-5-GB 13 | (14:27) (Shotgun) A.Jones right | nt guard to GE | 45 for | 32 vard | s (D.Jac | kson). | - | R10 | |
| 1-10-GB 45 | (13:50) A.Jones left tackle to E | - | | | | , | | RII | |
| 1-10-BUF 44 | (13:14) A.Dillon right guard to | BUF 44 for 1 | o gain (| D.Jone | s: D.Haı | nlin). | | | |
| 2-10-BUF 44 | (12:34) (Shotgun) A.Dillon rig | | - | | | | | R12 | |
| 1-10-BUF 17 | (11:53) A.Dillon right end to E | - | | - | | , i | | | |
| 2-12-BUF 19 | (11:20) A.Rodgers pass short l | | | | | s (D.Hamlin | . J.Phillips). | | |
| 3-3-BUF 10 | (10:34) A.Rodgers pass short r | - | | | - | | | | |
| | PENALTY on GB-R. Tonyan, O | - | | | | | | | |
| 3-13-BUF 20 | (10:29) (Shotgun) A.Rodgers p | | | | | | | | |
| 4-13-BUF 20 | (10:24) M.Crosby 38 yard fie | | | | | | Donnell. | | |
| | | 0 BUF 24, 8 | | | | | | lansed | |
| M.Crosby kicks 68 ya | urds from GB 35 to BUF -3. I.Mc | | | - | | | | inport | |
| Buffalo Bills at 10:20 |), (1st play from scrimmage 10 | :14) | | | | | | | |
| 1-10-BUF 30 | (10:14) J.Allen pass short right | t to G.Davis to | BUF 3 | 9 for 9 | yards (A | .Amos). | | | |
| | PENALTY on GB-E. Wilson, D | efensive Hold | ng, 5 ya | rds, en | forced a | t BUF 30 - N | lo Play. | X13 | |
| 1-10-BUF 35 | (9:52) (Shotgun) J.Allen pass i | ncomplete de | p right | to D.Kı | 10X. | | | | |
| 2-10-BUF 35 | (9:46) (Shotgun) J.Allen pass of | leep middle to | G.Davi | s to GE | 3 36 for | 29 yards (A. | Amos). | P14 | |
| 1-10-GB 36 | (9:09) (No Huddle, Shotgun) J | Allen pass in | complet | e short | left to K | .Shakir (R.G | ary). | | |
| 2-10-GB 36 | (9:05) (Shotgun) J.Allen scram | bles left end i | an ob at | GB 26 | for 10 y | ards (I.McD | uffie). | R15 | |
| 1-10-GB 26 | (8:24) (Shotgun) D.Singletary | left guard to G | B 20 fc | r 6 yar | ds (A.Aı | nos). | | | |
| | PENALTY on BUF-D.Dawkins | s, Offensive H | olding, i | 0 yard | s, enforc | ed at GB 26 | - No Play. | | |
| 1-20-GB 36 | (7:57) (Shotgun) D.Singletary | left guard to G | B 35 fc | r 1 yar | d (P.Smi | th, E.Wilson |). | | |
| 2-19-GB 35 | (7:17) (Shotgun) J.Allen pass s | short middle to | S.Digg | s to GE | 3 29 for | 6 yards (R.D | ouglas). | | |
| 3-13-GB 29 | (6:38) (Shotgun) J.Allen scram | bles right tac | le push | ed ob a | t GB 19 | for 10 yards | (I.McDuffie | e, K.Clark). | |
| 4-3-GB 19 | (6:03) T.Bass 38 yard field go | al is GOOD, | Center | R.Fer | guson, I | Iolder-S.Ma | rtin. | | |
| | GB 1 | 0 BUF 27, 8 | plays, 5 | 1 yard | s, 1 pena | alty, 4:21 dr | rive, 9:01 e | lapsed | |
| T.Bass kicks 65 yards | from BUF 35 to end zone, Touc | hback. Kick t | hrough | end zon | ie. | | | | |
| Green Bay Packers a | at 5:59 | | | | | | | | |
| 1-10-GB 25 | (5:59) (Shotgun) A.Jones left t | ackle to GB 2 | 9 for 4 y | ards (T | .Edmun | ds, D.Hamlir | n). | | |
| 2-6-GB 29 | (5:22) A.Jones right guard to C | BB 33 for 4 ya | rds (D.J | ones, T | Johnson | n). | | | |
| 3-2-GB 33 | (4:38) (Shotgun) A.Jones left g | guard to GB 4 |) for 7 y | ards (C | Bashan | 1). | | R13 | |
| 1-10-GB 40 | (4:04) (Shotgun) A.Dillon righ | t end to GB 4 | 5 for 5 y | ards (T | .Edmun | ds, D.Hamlir | 1). | | |
| 2-5-GB 45 | (3:24) (Shotgun) A.Dillon righ | t guard to BU | F 46 for | 9 yard | s (M.Mi | lano, D.Ham | lin). | R14 | |
| 1-10-BUF 46 | (2:35) (Shotgun) A.Dillon righ | t guard to BU | F 43 for | 3 yard | s (D.Jacl | kson, C.Bash | am). | | |
| 2-7-BUF 43 | (1:54) (Shotgun) A.Jones left e | end pushed ob | at BUF | 35 for | 8 yards (| G.Rousseau |). | R15 | |
| 1-10-BUF 35 | (1:14) (Shotgun) A.Rodgers pa | uss short midd | e to A.J | ones to | BUF 3 | 5 for no gain | (J.Poyer, T. | Settle). | |
| 2-10-BUF 35 | (:29) (Shotgun) A.Rodgers pas | s short left to | R.Tonya | an push | ed ob at | BUF 32 for | 3 yards (T.J | ohnson). | |
| END OF QUARTER | ł | Time | First D | owns | | Efficie | encies | | |
| | Score | Poss R | Р | x | Т | 3 Down | 4 Down | | |
| Green Bay Packers Buffalo Bills | 10 27 | 10:39 6 4:21 1 | 0 1 | 0 1 | 6 3 | 1/2 0/1 | 0/0 0/0 | | |

| Green Bay Packers vs Buffalo | Bills at Highmark Stadium |
|------------------------------|---------------------------|
|------------------------------|---------------------------|

| | Green Bay Packers vs Buffalo Bills at Highmark Stadium | |
|---------------------------------|---|-------------|
| Play By Play | Fourth Quarter | 0/30/2022 |
| Green Bay Packers of | | 0,00,2022 |
| 3-7-BUF 32 | (15:00) (Shotgun) A.Jones left guard to BUF 26 for 6 yards (T.Edmunds). | |
| 4-1-BUF 26 | (14:16) A.Jones up the middle to BUF 27 for -1 yards (T.Johnson). | |
| Buffalo Bills at 14:1 | 12 | |
| 1-10-BUF 27 | (14:12) J.Allen pass incomplete deep right to S.Diggs. | |
| 2-10-BUF 27 | (14:06) (Shotgun) J.Allen pass incomplete short middle to G.Davis. | |
| 3-10-BUF 27 | (14:03) (Shotgun) J.Allen pass incomplete deep middle to S.Diggs. | |
| | PENALTY on GB-R.Douglas, Illegal Use of Hands, 5 yards, enforced at BUF 27 - No Play. | X16 |
| 1-10-BUF 32 | (13:57) (Shotgun) D.Singletary right tackle to BUF 28 for -4 yards (K.Enagbare). | |
| 2-14-BUF 28 | (13:15) (Shotgun) J.Allen pass short left to G.Davis to BUF 37 for 9 yards (J.Alexander). | |
| | PENALTY on GB-K. Enagbare, Defensive Offside, 5 yards, enforced at BUF 28 - No Play. | |
| 2-9-BUF 33 | (12:54) (Shotgun) J.Allen pass incomplete short left to D.Singletary. | |
| 3-9-BUF 33 | (12:46) (Shotgun) J.Allen pass deep middle intended for G.Davis INTERCEPTED by R.Douglas at GB 47. R.Douglas to GB 46 for -1 yards. Lateral to J.Alexander to GB 47 for 1 yard (D.Singletary). | |
| Green Bay Packers 1-10-GB 47 | (12:34) (Shotgun) A.Rodgers pass short middle intended for Am.Rodgers INTERCEPTED by M.Milano (T.Settle) at GB 42. M.Milano to GB | 44 |
| Buffalo Bills at 12:2 | for -2 yards (Z.Tom). Pass tipped at line prior to INT. | 44 |
| 1-10-GB 44 | (12:29) (Shotgun) D.Singletary left end to GB 48 for -4 yards (P.Smith). | |
| 2-14-GB 48 | (11:44) (Shotgun) J.Allen pass deep left to J.Cook to GB 7 for 41 yards (D.Savage). | P17 |
| <u>1-7-GB 7</u> | (10:56) (Shotgun) J.Cook left guard to GB 3 for 4 yards (A.Amos). | |
| 2-3-GB 3 | (10:15) (Shotgun) B.Hart reported in as eligible. J.Allen pass incomplete short right to S.Diggs. | |
| 3-3-GB 3 | (10:12) (Shotgun) J.Allen pass short right intended for G.Davis INTERCEPTED by J.Alexander at GB 3. J.Alexander to GB 5 for 2 yards (G.Davis). | |
| Green Bay Packers | | |
| 1-10-GB 5 | (10:05) A.Jones left end to GB 6 for 1 yard (T.Johnson, T.Settle). | |
| 2-9-GB 6 | (9:24) (Shotgun) A.Rodgers pass short middle to R.Tonyan to GB 11 for 5 yards (T.Edmunds). | D1 (|
| 3-4-GB 11 | (8:44) (Shotgun) A.Rodgers pass short right to R.Tonyan to GB 26 for 15 yards (T.Johnson). (8:02) (Shotgun) A.Rodgers pass deep left to R.Doubs to BUF 48 for 26 yards (T.Johnson). | P16 P17 |
| 1-10-GB 26 | (7:23) (Shotgun) A.Rodgers pass acceptent to R.Doubs to BOF 46 for 26 yards (1.Johnson). | F1/ |
| 1-10-BUF 48 2-10-BUF 48 | (7:20) (Shotgun) A.Rodgers pass incomplete short ien to Ani.Rodgers (D.Jackson).(7:20) (Shotgun) A.Rodgers scrambles left guard to BUF 37 for 11 yards (D.Hamlin). | R18 |
| <u>1-10-BUF 37</u> | (6:46) (No Huddle, Shotgun) A.Rodgers pass incomplete deep right to S.Toure. | KIO |
| 2-10-BUF 37 | (6:42) (Shotgun) A.Rodgers pass deep middle to S.Toure for 37 yards, TOUCHDOWN. | P19 |
| 2-10-001-57 | M.Crosby extra point is GOOD, Center-J.Coco, Holder-P.O'Donnell. | 119 |
| | GB 17 BUF 27, 8 plays, 95 yards, 3:33 drive, 8:28 elapsed | _ |
| M Crosby kicks 55 x | vards from GB 35 to BUF 10. I.McKenzie to BUF 26 for 16 yards (K.Nixon). | |
| | 2, (1st play from scrimmage 6:25) | |
| 1-10-BUF 26 | (6:25) (Shotgun) D.Singletary right guard to BUF 33 for 7 yards (R.Gary). | |
| 2-3-BUF 33 | (5:47) (Shotgun) J.Allen pass short right to S.Diggs pushed ob at BUF 40 for 7 yards (E.Wilson). | P18 |
| 1-10-BUF 40 | (5:10) (Shotgun) J.Allen pass short left to G.Davis pushed ob at BUF 46 for 6 yards (R.Douglas, J.Alexander). | |
| 2-4-BUF 46 | (4:34) (Shotgun) D.Singletary left guard to BUF 49 for 3 yards (K.Clark; P.Smith). | |
| 3-1-BUF 49 | (3:50) B.Hart reported in as eligible. J.Allen left guard to GB 47 for 4 yards (K.Clark, I.McDuffie). | R19 |
| | Timeout #1 by GB at 03:47. | |
| 1-10-GB 47 | (3:47) B.Hart reported in as eligible. D.Singletary right guard to GB 38 for 9 yards (I.McDuffie). | |
| | Timeout #2 by GB at 03:42. | |
| 2-1-GB 38 | (3:42) B.Hart reported in as eligible. D.Singletary up the middle to GB 34 for 4 yards (D.Lowry, K.Clark). | R20 |
| | PENALTY on BUF-G.Davis, Unnecessary Roughness, 15 yards, enforced between downs. | |
| 1-10-GB 49 | (3:37) D.Singletary right guard to GB 49 for no gain (A.Amos). | |
| | Timeout #3 by GB at 03:30. | |
| 2-10-GB 49 | (3:30) B.Hart reported in as eligible. J.Cook left end to GB 46 for 3 yards (J.Reed; T.Slaton). GB-P.Smith was injured during the play. P.Smit walks off. | h |

walks off. (2:48) J.Allen pass incomplete deep right to J.Kumerow. 3-7-GB 46

Penalty on BUF-D.Dawkins, Ineligible Downfield Pass, declined.

| | Green | Bay Packers vs Buffalo Bill | s at Highmark Stadium | |
|-----------------------|--|---------------------------------|---------------------------------------|-----|
| 4-7-GB 46 | (2:42) S.Martin punts 29 yards to GB 17, C | enter-R.Ferguson, fair catch | by Am.Rodgers. | |
| Green Bay Packers at | 2:34 | | | |
| 1-10-GB 17 | (2:34) (Shotgun) A.Rodgers pass short left | to R.Tonyan to GB 26 for 9 y | /ards (T.Edmunds). | |
| 2-1-GB 26 | (2:07) (No Huddle, Shotgun) A.Rodgers pa | ss short left to R.Doubs push | ed ob at GB 36 for 10 yards (K.Elam). | P20 |
| Two-Minute Warning | | | | |
| 1-10-GB 36 | (2:00) (Shotgun) A.Rodgers pass short right | t to A.Jones to GB 41 for 5 y | ards (T.Edmunds, D.Hamlin). | |
| 2-5-GB 41 | (1:30) (No Huddle, Shotgun) A.Rodgers pa | ss incomplete short left to S. | Toure [G.Rousseau]. | |
| 3-5-GB 41 | (1:23) (Shotgun) A.Rodgers pass deep left t | to Am.Rodgers to BUF 37 for | r 22 yards (K.Elam). | P21 |
| 1-10-BUF 37 | (:58) (No Huddle, Shotgun) A.Rodgers pass | s incomplete short right. Three | own away. | |
| 2-10-BUF 37 | (:54) (Shotgun) A.Rodgers pass incomplete | short right to R.Doubs. | | |
| 3-10-BUF 37 | (:48) (Shotgun) A.Rodgers pass incomplete | deep middle to S.Toure. | | |
| | Timeout #1 by BUF at 00:43. | | | |
| 4-10-BUF 37 | (:43) M.Crosby 55 yard field goal is No Go | od, Wide Left, Center-J.Coco | o, Holder-P.O'Donnell. | |
| Buffalo Bills at 0:38 | | | | |
| 1-10-BUF 45 | (:38) J.Allen kneels to BUF 44 for -1 yards. | | | |
| END OF QUARTER | Time | First Downs | Efficiencies | |

| END OF QUARTER | | Time | F | irst D | owns | | Effici | encies |
|-------------------|-------|------|---|--------|------|---|--------|--------|
| | Score | Poss | R | Р | х | Т | 3 Down | 4 Down |
| Green Bay Packers | 17 | 6:22 | 1 | 5 | 0 | 6 | 2/4 | 0/1 |
| Buffalo Bills | 27 | 8:38 | 2 | 2 | 1 | 5 | 1/4 | 0/0 |

Miscellaneous Statistics Report

Green Bay Packers vs Buffalo Bills

10/30/2022 at Highmark Stadium

Ten Longest Plays for Green Bay Packers

| Yards | Qtr | Play Start | Play Description |
|---------------|-------|-----------------|--|
| 37 | 4 | 2-10-BUF 37 | (6:42) (Shotgun) A.Rodgers pass deep middle to S.Toure for 37 yards, TOUCHDOWN. |
| 32 | 3 | 1-5-GB 13 | (14:27) (Shotgun) A.Jones right guard to GB 45 for 32 yards (D.Jackson). |
| 27 | 3 | 2-10-BUF 44 | (12:34) (Shotgun) A.Dillon right guard to BUF 17 for 27 yards (M.Milano). |
| 26 | 4 | 1-10-GB 26 | (8:02) (Shotgun) A.Rodgers pass deep left to R.Doubs to BUF 48 for 26 yards (T.Johnson). |
| 22 | 4 | 3-5-GB 41 | (1:23) (Shotgun) A.Rodgers pass deep left to Am.Rodgers to BUF 37 for 22 yards (K.Elam). |
| 19 | 2 | 2-12-BUF 19 | (6:21) (Shotgun) A.Rodgers pass deep right to R.Doubs for 19 yards, TOUCHDOWN. |
| 15 | 4 | 3-4-GB 11 | (8:44) (Shotgun) A.Rodgers pass short right to R.Tonyan to GB 26 for 15 yards (T.Johnson). |
| 13 | 2 | 2-1-BUF 30 | (8:04) A.Jones left guard to BUF 17 for 13 yards (C.Benford). |
| 12 | 1 | 3-15-50 | (9:29) (Shotgun) A.Rodgers pass short middle to C.Watson to BUF 38 for 12 yards (T.Edmunds). GB-C.Watson was injured during the play. He is Out. C.Watson walks off. |
| 11 | 2 | 1-10-GB 21 | (1:50) (Shotgun) A.Jones left end to GB 32 for 11 yards (J.Poyer, G.Rousseau). |
| <u>Ten Lo</u> | ngest | Plays for Buffa | lo Bills |
| Yards | Qtr | Play Start | Play Description |
| | | | |

| 53 | 2 | 1-10-BUF 20 | (:53) (Shotgun) J.Allen pass deep middle to S.Diggs to GB 27 for 53 yards (D.Savage) [J.Reed]. |
|----|---|-------------|--|
| 41 | 4 | 2-14-GB 48 | (11:44) (Shotgun) J.Allen pass deep left to J.Cook to GB 7 for 41 yards (D.Savage). |
| 30 | 1 | 1-10-GB 47 | (7:28) (Shotgun) D.Singletary right guard to GB 17 for 30 yards (D.Savage). |
| 29 | 3 | 2-10-BUF 35 | (9:46) (Shotgun) J.Allen pass deep middle to G.Davis to GB 36 for 29 yards (A.Amos). |
| 26 | 2 | 2-1-GB 26 | (15:00) (Shotgun) J.Allen pass deep right to S.Diggs for 26 yards, TOUCHDOWN [J.Reed]. |
| 22 | 2 | 2-6-50 | (4:07) (Shotgun) J.Cook left end pushed ob at GB 43 for 7 yards (Q.Walker). |
| 20 | 1 | 3-14-GB 21 | (5:18) (Shotgun) J.Allen scrambles left end to GB 1 for 20 yards (R.Douglas, A.Amos). |
| 17 | 2 | 2-1-BUF 29 | (5:29) B.Hart reported in as eligible. J.Cook right guard to BUF 46 for 17 yards (J.Reed). |
| 16 | 1 | 2-10-BUF 49 | (:58) J.Allen pass short middle to D.Singletary to GB 35 for 16 yards (D.Campbell). |
| 10 | 3 | 2-10-GB 36 | (9:05) (Shotgun) J.Allen scrambles left end ran ob at GB 26 for 10 yards (I.McDuffie). |

| Touchdown So | coring Information | Offense | Defense | Special Teams |
|----------------|--------------------|---------|---------|---------------|
| VISITOR | Green Bay Packers | 2 | 0 | 0 |
| HOME | Buffalo Bills | 3 | 0 | 0 |
| Player Scoring | Information | | | |

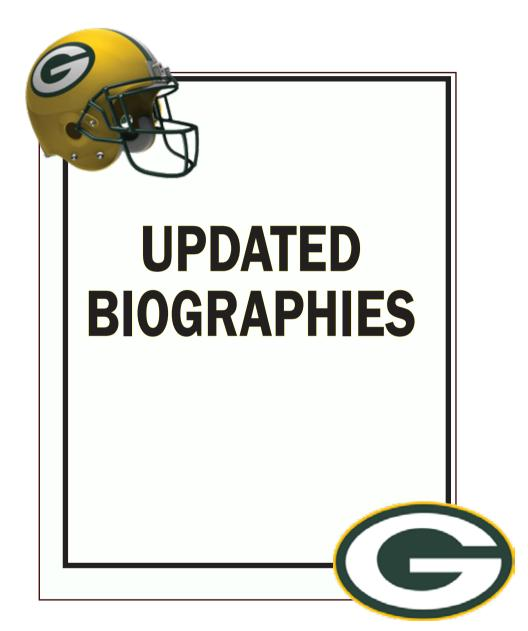
| Club | Player | TD | Rush TD | Rec K TD | D TD | Punt In TD | t TD | Fum TD | Misc TD | FG | XP | 2Pt Rush | 2Pt Rec | Sfty | Points |
|------|------------|----|------------|-------------|------|---------------|------|-----------|------------|----|----|-------------|------------|------|--------|
| GB | R.Doubs | 0 | 0 | 1 | 0 | 0 | 0 | 0 | 0 | 0 | 0 | 0 | 0 | 0 | 6 |
| GB | S.Toure | 0 | 0 | 1 | 0 | 0 | 0 | 0 | 0 | 0 | 0 | 0 | 0 | 0 | 6 |
| GB | M.Crosby | 0 | 0 | 0 | 0 | 0 | 0 | 0 | 0 | 1 | 2 | 0 | 0 | 0 | 5 |
| BUF | T.Bass | 0 | 0 | 0 | 0 | 0 | 0 | 0 | 0 | 2 | 3 | 0 | 0 | 0 | 9 |
| BUF | I.McKenzie | 0 | 1 | 0 | 0 | 0 | 0 | 0 | 0 | 0 | 0 | 0 | 0 | 0 | 6 |
| BUF | S.Diggs | 0 | 0 | 1 | 0 | 0 | 0 | 0 | 0 | 0 | 0 | 0 | 0 | 0 | 6 |
| BUF | D.Knox | 0 | 0 | 1 | 0 | 0 | 0 | 0 | 0 | 0 | 0 | 0 | 0 | 0 | 6 |

| Possession Detail | First H | alf | Second | Half | Game | | | | | | |
|-----------------------------|---------|------|---------|-------|---------|-------|--|--|--|--|--|
| | Visitor | Home | Visitor | Home | Visitor | Home | | | | | |
| Largest Lead | 0 | 17 | 0 | 17 | 0 | 17 | | | | | |
| Drives Leading | 0 | 3 | 0 | 5 | 0 | 8 | | | | | |
| Time of Possession Leading | 0:00 | 7:02 | 0:00 | 12:59 | 0:00 | 20:01 | | | | | |
| Largest Deficit | -17 | 0 | -17 | 0 | -17 | 0 | | | | | |
| Drives Trailing | 3 | 0 | 5 | 0 | 8 | 0 | | | | | |
| Time of Possession Trailing | 11:32 | 0:00 | 17:01 | 0:00 | 28:33 | 0:00 | | | | | |
| Times Score Tied Up | | 0 | | 0 | | 0 | | | | | |
| Lead Changes | | 1 | | 0 | | 1 | | | | | |

Playtime Percentage Percent of playtime per player on offense, defense and special teams (Unofficial)

| | Green Bay Packers | | | | enene | | E | Buffalo Bills | 5 | | |
|--------------------|-------------------|---------|------------------|-----------|------------|----------------|----|---------------|---------|---------|-------|
| | | Offense | Defense | Special 1 | Teams | | | Offense | Defense | Special | Teams |
| J Runyan | G | 66 100% | | 4 | 18% | D Quessenberry | G | 59 100% | | 5 | 23% |
| J Myers | С | 66 100% | | 4 | 18% | D Dawkins | т | 59 100% | | 5 | 23% |
| Y Nijman | т | 66 100% | | 4 | 18% | R Bates | С | 59 100% | | 5 | 23% |
| Z Tom | т | 66 100% | | | | M Morse | С | 59 100% | | | |
| A Rodgers | QB | 66 100% | | | | J Allen | QB | 59 100% | | | |
| D Bakhtiari | т | 66 100% | | | | R Saffold | G | 58 98% | | | |
| R Doubs | WR | 54 82% | | | | G Davis | WR | 52 88% | | | |
| S Watkins | WR | 52 79% | | | | D Knox | TE | 52 88% | | | |
| R Tonyan | TE | 49 74% | | | | S Diggs | WR | 47 80% | | | |
| A Jones | RB | 44 67% | | | | D Singletary | RB | 44 75% | | | |
| J Deguara | TE | 30 45% | | 9 | 41% | I McKenzie | WR | 31 53% | | 4 | 18% |
| A Rodgers | WR | 28 42% | | 7 | 32% | K Shakir | WR | 17 29% | | 2 | 9% |
| A Dillon | RB | 28 42% | | 1 | 5% | J Cook | RB | 15 25% | | | |
| M Lewis | TE | 22 33% | | 4 | 18% | Q Morris | TE | 11 19% | | 13 | 59% |
| S Toure | WR | 14 21% | | | | B Hart | т | 11 19% | | 5 | 23% |
| C Watson | WR | 6 9% | | | | R Gilliam | FB | 9 15% | | 18 | 82% |
| T Davis | TE | 3 5% | | 17 | 77% | J Kumerow | WR | 7 12% | | 13 | 59% |
| A Amos | FS | | 59 100% | 9 | 41% | D Hamlin | SS | | 66 100% | 4 | 18% |
| D Savage | SS | | 59 100% | 5 | 23% | T Johnson | CB | | 66 100% | 4 | 18% |
| E Stokes | CB | | 58 98% | 8 | 36% | T Edmunds | LB | | 66 100% | 4 | 18% |
| J Alexander | CB | | 58 98% | 5 | 23% | D Jackson | CB | | 66 100% | | |
| R Douglas | CB | | 47 80% | 7 | 32% | M Milano | LB | | 66 100% | | |
| K Clark | NT | | 46 78% | 5 | 23% | J Poyer | SS | | 49 74% | 2 | 9% |
| R Gary | LB | | 45 76% | 5 | 23% | V Miller | LB | | 46 70% | | |
| P Smith | LB | | 45 76% | 5 | 23% | K Elam | CB | | 38 58% | | |
| I McDuffie | LB | | 40 68% | 15 | 68% | D Jones | DT | | 37 56% | 4 | 18% |
| J Reed | DT | | 40 68% | 5 | 23% | G Rousseau | DE | | 37 56% | 4 | 18% |
| E Wilson | LB | | 23 39% | 13 | 59% | J Phillips | DE | | 36 55% | | |
| D Lowry | DE | | 23 39% | 9 | 41% | E Oliver | DT | | 30 45% | | |
| D Campbell | LB | | 23 39% | 3 | 14% | C Benford | CB | | 28 42% | 5 | 23% |
| T Slaton | DT | | 22 37% | 9 | 41% | T Settle | DT | | 22 33% | 4 | 18% |
| K Enagbare | LB | | 21 36% | 5 | 23% 5% | C Basham | DE | | 21 32% | 1 | 5% |
| Q Walker | LB | | 15 25% 10 17% | 1 | 5% | A Epenesa | DE | | 20 30% | 3 | 14% |
| D Wyatt K Jones | DT LB | | 10 17% 7 12% | 7 | 32% | J Johnson | FS | | 17 26% | 15 | 68% |
| R Ford | SS | | 6 10% | 5 | 23% | S Lawson | DE | | 15 23% | | |
| K Nixon | CB | | 1 2% | 13 | 23% 59% | S Neal | CB | | | 17 | 77% |
| D Leavitt | FS | | 1 270 | 13 | 59% | T Matakevich | LB | | | 17 | 77% |
| I Gaines | SS | | | 9 | 41% | T Dodson | LB | | | 17 | 77% |
| M Crosby | 55 K | | | 8 | 41% 36% | T Jones | RB | | | 13 | 59% |
| P Taylor | RB | | | 7 | 32% | T Bernard | LB | | | 13 | 59% |
| P O'Donnell | P | | | 6 | 27% | C Lewis | CB | | | 11 | 50% |
| J Coco | LS | | | 6 | 27% | T Bass | ĸ | | | 10 | 45% |
| T Carpenter | SS | | | 5 | 23% | S Martin | P | | | 7 | 32% |
| R Newman | зэ Т | | | 4 | | R Ferguson | LS | | | 7 | 32% |
| K NOWINGIT | ' | | | Ŧ | 10 /0 | | | | | | |

| J Murray | Т | 5 | 23% |
|-------------|---|---|-----|
| G Van Roten | G | 5 | 23% |





Ht: 5-10 | Wt: 196 | Born: February 9, 1997 | NFL Games Played/Started: 55/53 | Acquired: D1-18

AT A GLANCE

- In 2021, was voted a captain by his teammates for the first time in his career, but a shoulder injury in Week 4 limited him to four regular-season games and one postseason contest
- 33 After leading the team in passes defensed for the third straight season (13 in 2020, 23 in 2019, 15 in 2018), was named to his first career Pro Bowl, earned second-team All-Pro honors from The Associated Press and was selected to the All-NFC team by the Pro Football Writers of America in 2020.
- Named a Pro Bowl alternate after starting all 16 games and posting a career-high 23 passes defensed in 2019. Also started both postseason contests and ranked No. 2 on the team with 13 tackles (10 solo). Was named to the PFWA's All-Rookie team in 2018, becoming just the second Packers CB to be honored since 1974 (CB 33
- Casey Hayward, 2012).
- Appeared in 13 games with 11 starts as a rookie and ranked No. 2 on the team with 76 tackles (61 solo) while adding a half-sack, three tackles for a loss, an interception and a QB pressure. Earned second-team All-Atlantic Coast Conference recognition as a sophomore in 2016 after posting a team-high five INTs (tied for No. 11 in the country) along with a career-best 39 tackles (31 solo) and 14 passes defensed.

2022 SEASON: Has started seven games, missing most of Week 3 and all of Week 4 with a groin injury...Has recorded 20 tackles (15 solo), two tackles for a loss, eight passes defensed (No. 1 on the team and tied for No. 6 in the NFL) and two interceptions...At Minnesota (Sept. 11): Registered five tackles (four solo),...Vs. Chicago (Sept. 18): Posted three tackles (two solo), a tackle for a loss, a pass defensed and with just over two minutes left in the game, cut in front of WR Equanimeous St. Brown to pick off a 0B Justin Fields pass at the Chicago 39-yard line...At Tampa Bay (Sept. 25): Played six snaps before a groin injury ended his day...Vs. New England (Oct. 2): Inactive (groin)...Vs. N.Y. Giants (Oct. 9): One of five players to play all 6 defensive snaps, recording five tackles (tour solo), and tackle for a loss when took down RB Saquon Barkley for a loss of 4 yards on a gain of a yard...Vs. N.Y. Jets (Oct. 9): One of five players to bound a game.at a list of a ward...Vs. N.Y. Jets (Oct. 9): One of the players of a gain of a yard...Vs. N.Y. Jets (Oct. 9): One of the players of a gain of a yard...Vs. N.Y. Jets (Oct. 9): One of the players of a gain of a yard...Vs. N.Y. Jets (Oct. 9): One of the players of a gain of a yard...Vs. N.Y. Jets (Oct. 9): One of the players to play all 55 defensive snaps e defensed and a game...Vs. N.Y. Jets (Oct. 9): One of the players to play all 55 defensive snaps. (Oct. 16): One of five Packers to play all 55 defensive snaps, recording three tackles (all solo) and a game-high three passes defensed to the for the third most in a single game in his career) and intercepted QB Josh Allen at the GB 3-yard line with just over 10 minutes left. in the fourth quarter.

REGULAR-SEASON COMPARISON: DEFENSIVE - DETROIT LIONS

| | TACKLES | | | | | | | | | | | | MISC | | | | | |
|----------|------------|-----|-------|-----|------|------|------|------|-----|-----|----|-----|------|----|----|--|--|--|
| DATE | OPP | W/L | GP/GS | тот | SOLO | ASST | SACK | YDS. | INT | TFL | PD | QBH | TD | FF | FR | | | |
| 10/14/19 | GB vs. DET | W | S | 2 | 2 | 0 | 0.0 | 0.0 | 0 | 0 | 2 | 0 | 0 | 0 | 0 | | | |
| 12/29/19 | GB @ DET | W | S | 4 | 3 | 1 | 0.0 | 0.0 | 0 | 0 | 1 | 0 | 0 | 0 | 0 | | | |
| 9/20/20 | GB vs. DET | W | S | 5 | 3 | 2 | 0.0 | 0.0 | 0 | 0 | 0 | 0 | 0 | 0 | 0 | | | |
| 12/13/20 | GB @ DET | W | S | 3 | 2 | 1 | 0.0 | 0.0 | 0 | 0 | 1 | 0 | 0 | 0 | 0 | | | |
| 9/20/21 | GB vs. DET | W | S | 4 | 3 | 1 | 0.0 | 0.0 | 0 | 0 | 0 | 0 | 0 | 0 | 0 | | | |
| TOTALS | | 5/0 | 5/5 | 18 | 13 | 5 | 0.0 | 0.0 | 0 | 0 | 4 | 0 | 0 | 0 | 0 | | | |

JAIRE ALEXANDER'S NFL REGULAR-SEASON DEFENSIVE STATISTICS

| | | | | | | | TAC | KLES | S | | | IN | TERC | EPT | | IS | | | | | | 5 | Т | | MI | SC |
|-------|---------|----|----|-----|-----|----|-----|------|-----|-----|-----|----|------|-----|----|----|----|----|----|-----|----|-----|-----|----|----|----|
| YEAR | TEAM | GP | GS | TK | S | A | TFL | YDS | SK | YDS | QBH | NO | YDS | LG | TD | PD | FF | FR | TD | YDS | ΤK | S / | FF | FR | S | Α |
| 2018 | Packers | 13 | 11 | 76 | 61 | 15 | 3 | 27 | 0.5 | 3.0 | 1 | 1 | 27 | 27 | 0 | 15 | 0 | 0 | 0 | 0 | 2 | 20 | 0 0 | 2 | 0 | 0 |
| 2019 | Packers | 16 | 16 | 63 | 41 | 22 | 2 | 4 | 0.0 | 0.0 | 0 | 2 | 37 | 37 | 0 | 23 | 1 | 1 | 0 | 0 | 0 | 00 | 0 0 | 0 | 0 | 0 |
| 2020 | Packers | 15 | 15 | 51 | 40 | 11 | 2 | 6 | 1.0 | 4.0 | 1 | 1 | -4 | 0 | 0 | 13 | 1 | 0 | 0 | 0 | 0 | 00 | 0 0 | 0 | 0 | 0 |
| 2021 | Packers | 4 | 4 | 13 | 9 | 4 | 0 | 0 | 0.0 | 0.0 | 0 | 1 | 30 | 30 | 0 | 3 | 0 | 0 | 0 | 0 | 0 | 00 | 0 0 | 0 | 0 | 0 |
| 2022 | Packers | 7 | 7 | 20 | 15 | 5 | 2 | 7 | 0.0 | 0.0 | 0 | 2 | 3 | 2 | 0 | 8 | 0 | 0 | 0 | 0 | 0 | 00 | 0 0 | 0 | 0 | 0 |
| NFL T | DTALS | 55 | 53 | 223 | 166 | 57 | 9 | 44 | 1.5 | 7.0 | 2 | 7 | 93 | 37 | 0 | 62 | 2 | 1 | 0 | 0 | 2 | 2 (| 0 | 2 | 0 | 0 |

JAIRE ALEXANDER'S NFL POSTSEASON DEFENSIVE STATISTICS

| | | | | | | | T | ACKL | ES | | | IN | TERO | EPT | 101 | IS | | | | | | | ST | | | MI | SC |
|-------|---------|----|----|----|----|---|-----|------|-----|-----|-----|----|------|-----|-----|----|----|----|----|-----|----|---|----|----|----|----|----|
| YEAR | TEAM | GP | GS | TK | S | A | TFL | YDS | SK | YDS | QBH | NO | YDS | LG | TD | PD | FF | FR | TD | YDS | TK | S | Α | FF | FR | S | Α |
| 2019 | Packers | 2 | 2 | 13 | 10 | 3 | 0 | 0 | 0.0 | 0.0 | 0 | 0 | 0 | 0 | 0 | 1 | 0 | 0 | 0 | 0 | 0 | 0 | 0 | 0 | 0 | 0 | 0 |
| 2020 | Packers | 2 | 2 | 4 | 3 | 1 | 1 | 3 | 0.0 | 0.0 | 0 | 2 | 16 | 16 | 0 | 3 | 0 | 0 | 0 | 0 | 0 | 0 | 0 | 0 | 0 | 0 | 0 |
| 2021 | Packers | 1 | 0 | 0 | 0 | 0 | 0 | 0 | 0.0 | 0.0 | 0 | 0 | 0 | 0 | 0 | 0 | 0 | 0 | 0 | 0 | 0 | 0 | 0 | 0 | 0 | 0 | 0 |
| NFL T | DTALS | 5 | 4 | 17 | 13 | 4 | 1 | 3 | 0.0 | 0.0 | 0 | 2 | 16 | 16 | 0 | 4 | 0 | 0 | 0 | 0 | 0 | 0 | 0 | 0 | 0 | 0 | 0 |

SINGLE-GAME HIGHS: DEFENSIVE

| Total Tackles | 12 vs. Atlanta Falcons, Dec 09, 2018 10 vs. Minnesota Vikings, Sep 16, 2018 |
|-----------------|---|
| Solo Tackles | 10 vs. Atlanta Falcons, Dec 09, 2018 7 at Los Angeles Rams, Oct 28, 2018 1 more at 7. |
| Sacks | 1.0 at Minnesota Vikings, Sep 13, 2020 0.5 vs. Minnesota Vikings, Sep 16, 2018 |
| Passes Defensed | 5 at Los Angeles Rams, Oct 28, 2018 4 at Buffalo Bills, Oct 30, 2022 1 more at 4. |
| Forced Fumbles | 1 at Chicago Bears, Jan 03, 2021 1 vs. Denver Broncos, Sep 22, 2019 |

| Fumble Recoveries | 1 vs. Denver Broncos, Sep 22, 2019 |
|---------------------------|---|
| Tackles For Loss | 1 vs. New York Giants, Oct 09, 2022 |
| | 1 vs. Chicago Bears, Sep 18, 2022 |
| Interceptions | 1 at Buffalo Bills, Oct 30, 2022 |
| interecptions | 1 vs. Chicago Bears, Sep 18, 2022 |
| Internetion Battern Manda | |
| Interception Return Yards | 37 at Dallas Cowboys, Oct 06, 2019 |
| | 30 at San Francisco 49ers, Sep 26, 2021 |
| Safeties | 1 at Minnesota Vikings, Sep 13, 2020 |

2022 GXG REGULAR SEASON (PACKERS)

| DATE | OPPONENT | P/S | TK | SA | SK | YDS | INT | PD | FF | FR |
|--------|---------------|-----|----|------|-------|------|------|-----|----|----|
| 09/11 | at Vikings | S | 5 | 41 | 0.0 | 0.0 | 0 | 0 | 0 | 0 |
| 09/18 | Bears | S | 3 | 21 | 0.0 | 0.0 | 1 | 1 | 0 | 0 |
| 09/25 | at Buccaneers | S | 0 | 0 (| 0.0 | 0.0 | 0 | 0 | 0 | 0 |
| 10/02 | Patriots | | | C | N IN | ACTI | VE L | IST | | |
| 10/09 | Giants | S | 5 | 41 | 0.0 | 0.0 | 0 | 0 | 0 | 0 |
| 10/16 | Jets | S | 3 | 3 (| 0.0 (| 0.0 | 0 | 3 | 0 | 0 |
| 10/23 | at Commanders | S | 3 | 21 | 0.0 | 0.0 | 0 | 0 | 0 | 0 |
| 10/30 | at Bills | S | 1 | 01 | 0.0 | 0.0 | 1 | 4 | 0 | 0 |
| 2022 T | OTALS | 7-7 | 20 | 15 5 | i 0.0 | 0.0 | 2 | 8 | 0 | 0 |





Ht: 6-0 | Wt: 214 | Born: April 29, 1993 | NFL Games Played/Started: 117/113 | Acquired: UFA (Chi.)-19

AT A GLANCE

- One of three safeties in the NFL (Bills S Jordan Poyer and Broncos S Justin Simmons) with multiple interceptions and 70-plus tackles each season from 2018-21.
- » Was tied for No. 1 in the NFL with three INTs in the postseason from 2018-21 (Buccaneers CB Sean Murphy-Bunting).
- In each of his first three years with the Packers (2019-21), registered 80-plus tackles (81, 83, 93), 60-plus solo tackles (65, 65, 75), eight-plus passes defensed (eight, nine, eight) and multiple interceptions (two, two, two) while starting all 49 contests.
- with place process contracts (starts for the Chicago Bears over four seasons (2015-18), recording 305 tackles (244 solo), 17 passes defensed, three interceptions, three forced fumbles, three fumble recoveries, 13 tackles for a loss, two sacks and six tackles on special teams. The Bears finished in the top 10 in the NFL in points allowed in each of his final two seasons (No. 1 in 2018 and No. 9 in 2017).
- In 49 career games (38 starts) at Penn State, notched 149 tackles, seven interceptions, 19 pass breakups, three sacks and nine tackles for a loss and earned All-Big Ten honorable mention three times.

2022 SEASON: Has started all eight games, registering 36 tackles (23 solo), three tackles for a loss, two QB hits and two passes defensed...Ranks No. 3 on the team in tackles...At Minnesota (Sept. 11): Finished with three tackles (two solo) and a pass defensed when he covered WR Justin Jefferson on a third-and-2 at the Minnesota 5-yard line...Vs. Chicago (Sept. 18): Tied for No. 3 on the team with five tackles (three solo)...At Tampa Bay (Sept. 25): Posted three tackles (one solo), a QB hit and tackle for a loss when he came up to tackle RB Leonard Fournette for a loss of 3 yards in the flat late in the third quarter...Vs. New England (Oct. 2): Played 14 plays on defense, recording two tackles (both solo) and a tackle for a loss, before suffering a concussion...Vs. N.Y. Giants (Oct. 9): One of five players to play all 61 defensive snaps, recording three tackles (all solo) and a tackle for a loss. Mes Jones Combined with LB De Vondre Campbell to tackle RB B Breece Hall for a loss of 3 yards on a run up the middle late in the third warter...Vs. N.Y. Jets (Oct. 16): One of five Players to play all 65 defensive snaps, posting six tackles (team-best four solo) and a tackle for a loss. Also registered a tackle on special teams. Combined with LB De Vondre Campbell to tackle RB B Breece Hall for a loss of 3 yards on a run up the middle late in the fourth quarter...At Washington (Oct. 23): Finished No. 4 on the team with nine tackles (four solo) and a pass defensed. Teamed with S Rudy Ford to stop RB Brian Robinson Jr. for no gain on third-and-3 in the final minutes of the game, forcing a punt...At Buffalo

REGULAR-SEASON COMPARISON: DEFENSIVE - DETROIT LIONS

| | | | | 1 | ACKLES | | | | | | | | I | /IISC | |
|------------|------------|-----|-------|-----|--------|------|------|------|-----|-----|----|-----|----|-------|----|
| DATE C |)PP | W/L | GP/GS | тот | SOLO | ASST | SACK | YDS. | INT | TFL | PD | QBH | TD | FF | FR |
| 10/14/19 0 | GB vs. DET | W | S | 4 | 2 | 2 | 0.0 | 0.0 | 0 | 0 | 0 | 0 | 0 | 0 | 0 |
| 12/29/19 | GB @ DET | W | S | 5 | 4 | 1 | 0.0 | 0.0 | 0 | 1 | 0 | 0 | 0 | 0 | 0 |
| 9/20/20 | GB vs. DET | W | S | 2 | 1 | 1 | 0.0 | 0.0 | 0 | 0 | 0 | 0 | 0 | 0 | 0 |
| 12/13/20 | GB @ DET | W | S | 7 | 6 | 1 | 0.0 | 0.0 | 0 | 1 | 1 | 0 | 0 | 0 | 0 |
| 9/20/21 | GB vs. DET | W | S | 10 | 9 | 1 | 0.0 | 0.0 | 0 | 0 | 0 | 0 | 0 | 0 | 0 |
| 1/9/22 | GB @ DET | L | S | 5 | 4 | 1 | 0.0 | 0.0 | 0 | 0 | 0 | 0 | 0 | 0 | 0 |
| TOTALS | | 5/1 | 6/6 | 33 | 26 | 7 | 0.0 | 0.0 | 0 | 2 | 1 | 0 | 0 | 0 | 0 |

ADRIAN AMOS' NFL REGULAR-SEASON DEFENSIVE STATISTICS

| | | | | | | | TAC | KLES | 3 | | | IN | TERC | EPT | 101 | IS | | | | | | S | T | | MI | SC |
|--------|---------|-----|-----|-----|-----|-----|-----|------|-----|------|-----|----|------|-----|-----|----|----|----|----|-----|----|-----------------|------|----|-------|----|
| YEAR | TEAM | GP | GS | TK | S | Α | TFL | YDS | SK | YDS | QBH | NO | YDS | LG | TD | PD | FF | FR | TD | YDS | TK | S | A FI | FF | I S | Α |
| 2015 | Bears | 16 | 16 | 108 | 78 | 30 | 2 | 8 | 1.0 | 7.0 | 1 | 0 | 0 | 0 | 0 | 2 | 0 | 0 | 0 | 0 | 0 | 0 | 0 0 | | 0 0 | 0 |
| 2016 | Bears | 15 | 14 | 60 | 50 | 10 | 3 | 8 | 0.0 | 0.0 | 0 | 0 | 0 | 0 | 0 | 4 | 1 | 1 | 0 | 21 | 3 | 3 |) (| | 0 0 | 0 |
| 2017 | Bears | 13 | 10 | 66 | 59 | 7 | 6 | 11 | 0.0 | 0.0 | 0 | 1 | 90 | 90t | 1 | 3 | 2 | 1 | 0 | 4 | 2 | 2 |) (| | 0 0 | 0 |
| 2018 | Bears | 16 | 16 | 71 | 57 | 14 | 2 | 4 | 1.0 | 2.0 | 1 | 2 | 27 | 26 | 0 | 8 | 0 | 1 | 0 | 15 | 1 | 1 |) (| | 0 0 | 0 |
| 2019 | Packers | 16 | 16 | 87 | 64 | 23 | 6 | 8 | 1.0 | 4.0 | 1 | 2 | 12 | 9 | 0 | 8 | 0 | 0 | 0 | 0 | 3 | 3 |) (| | 0 0 | 0 |
| 2020 | Packers | 16 | 16 | 83 | 65 | 18 | 4 | 17 | 2.0 | 12.0 | 3 | 2 | 47 | 24 | 0 | 9 | 0 | 1 | 0 | 0 | 0 | 0 |) (| | 0 0 | 0 |
| 2021 | Packers | 17 | 17 | 93 | 75 | 18 | 0 | 0 | 0.0 | 0.0 | 0 | 2 | 0 | 0 | 0 | 8 | 0 | 0 | 0 | 0 | 0 | 0 |) (| | 0 0 | 0 |
| 2022 | Packers | 8 | 8 | 36 | 23 | 13 | 3 | 5 | 0.0 | 0.0 | 2 | 0 | 0 | 0 | 0 | 2 | 0 | 0 | 0 | 0 | 2 | 1 | 1 (| | 0 C | 0 |
| NFL TO | DTALS | 117 | 113 | 604 | 471 | 133 | 26 | 61 | 5.0 | 25.0 | 8 | 9 | 176 | 90t | 1 | 44 | 3 | 4 | 0 | 40 | 11 | 10 [·] | 1 (| |) 0 | 0 |

ADRIAN AMOS' NFL POSTSEASON DEFENSIVE STATISTICS

| | | | | | | | T | ACKL | ES | | | IN | TERC | EPT | 101 | S | | | | | | | S 1 | [| | MI | SC |
|--------|---------|----|----|----|----|---|-----|------|-----|-----|-----|----|------|-----|-----|----|----|----|----|-----|----|---|------------|----|----|----|----|
| YEAR | TEAM | GP | GS | ΤK | S | A | TFL | YDS | SK | YDS | QBH | NO | YDS | LG | TD | PD | FF | FR | TD | YDS | TK | S | A | FF | FR | S | Α |
| 2018 | Bears | 1 | 1 | 6 | 5 | 1 | 0 | 0 | 0.0 | 0.0 | 0 | 1 | 0 | 0 | 0 | 2 | 0 | 0 | 0 | 0 | 0 | 0 | 0 | 0 | 0 | 0 | 0 |
| 2019 | Packers | 2 | 2 | 6 | 3 | 3 | 0 | 0 | 0.0 | 0.0 | 0 | 0 | 0 | 0 | 0 | 1 | 0 | 0 | 0 | 0 | 0 | 0 | 0 | 0 | 0 | 0 | 0 |
| 2020 | Packers | 2 | 2 | 8 | 6 | 2 | 0 | 0 | 0.0 | 0.0 | 0 | 1 | 0 | 0 | 0 | 1 | 0 | 0 | 0 | 0 | 0 | 0 | 0 | 0 | 0 | 0 | 0 |
| 2021 | Packers | 1 | 1 | 5 | 3 | 2 | 0 | 0 | 0.0 | 0.0 | 1 | 1 | 0 | 0 | 0 | 1 | 0 | 0 | 0 | 0 | 0 | 0 | 0 | 0 | 0 | 0 | 0 |
| NFL TO | DTALS | 6 | 6 | 25 | 17 | 8 | 0 | 0 | 0.0 | 0.0 | 1 | 3 | 0 | 0 | 0 | 5 | 0 | 0 | 0 | 0 | 0 | 0 | 0 | 0 | 0 | 0 | 0 |

SINGLE-GAME HIGHS: DEFENSIVE

| Total Tackles | 11 at Minnesota Vikings, Dec 31, 2017 11 vs. Detroit Lions, Oct 02, 2016 1 more at 11. |
|-----------------|--|
| Solo Tackles | 9 vs. Detroit Lions, Sep 20, 2021 9 vs. Washington Redskins, Dec 13, 2015 |
| Sacks | 1.0 vs. Carolina Panthers, Dec 19, 2020 1.0 at Houston Texans, Oct 25, 2020 3 more at 1.0. |
| Passes Defensed | 3 vs. Seattle Seahawks, Nov 14, 2021 3 vs. Carolina Panthers, Dec 19, 2020 |
| Forced Fumbles | 1 at Philadelphia Eagles, Nov 26, 2017 1 at New Orleans Saints, Oct 29, 2017 1 more at 1. |

| Fumble Recoveries | 1 at Houston Texans, Oct 25, 2020 1 vs. Detroit Lions, Nov 11, 2018 2 more at 1. |
|---------------------------|---|
| Tackles For Loss | 2 vs. Minnesota Vikings, Sep 15, 2019 2 at Minnesota Vikings, Dec 31, 2017 1 more at 2. |
| Interceptions | 1 vs. Seattle Seahawks, Nov 14, 2021 1 at Cincinnati Bengals, Oct 10, 2021 7 more at 1. |
| Interception Return Yards | 90 at Baltimore Ravens, Oct 15, 2017 26 vs. Minnesota Vikings, Nov 18, 2018 |
| Special Teams Tackles | 2 at Chicago Bears, Sep 05, 2019 1 at Washington Commanders, Oct 23, 2022 8 more at 1. |

2022 GXG REGULAR SEASON (PACKERS)

| DATE | OPPONENT | P/S | TK | S | A SK | YDS | INT | PD | FF | FR |
|--------|---------------|-----|----|----|--------|-----|-----|----|----|----|
| 09/11 | at Vikings | S | 3 | 2 | 1 0.0 | 0.0 | 0 | 1 | 0 | 0 |
| 09/18 | Bears | S | 5 | 3 | 2 0.0 | 0.0 | 0 | 0 | 0 | 0 |
| 09/25 | at Buccaneers | S | 3 | 1 | 2 0.0 | 0.0 | 0 | 0 | 0 | 0 |
| 10/02 | Patriots | S | 2 | 2 | 0.00 | 0.0 | 0 | 0 | 0 | 0 |
| 10/09 | Giants | S | 3 | 3 | 0.00 | 0.0 | 0 | 0 | 0 | 0 |
| 10/16 | Jets | S | 6 | 4 | 2 0.0 | 0.0 | 0 | 0 | 0 | 0 |
| 10/23 | at Commanders | S | 9 | 4 | 5 0.0 | 0.0 | 0 | 1 | 0 | 0 |
| 10/30 | at Bills | S | 5 | 4 | 1 0.0 | 0.0 | 0 | 0 | 0 | 0 |
| 2022 T | OTALS | 8-8 | 36 | 23 | 13 0.0 | 0.0 | 0 | 2 | 0 | 0 |
| | | | | | | | | | | |



Ht: 6-4 Wt: 310 Born: September 30, 1991 NFL Games Played/Started: 124/124 Acquired: D4a-13

AT A GLANCE

- Last name is pronounced bock-tee-R-ee
- » Earned first-team All-Pro honors from The Associated Press in 2020 as he became the only tackle in the league to earn firstteam or second-team recognition each season from 2016 to 2020.
- Is one of just two Green Bay offensive tackles in team history (Forrest Gregg, 1962-67) to earn AP All-Pro recognition in five-33 plus consecutive seasons.
- Was named to his third career Pro Bowl in 2020 (also 2016 and 2019), his second straight year as an original selection.
 When he earned first-team AP All-Pro honors in 2018, became the first Packers offensive tackle to earn first-team recognition
- since Gregg in 1967
- Has started all 123 regular-season games he has appeared in at LT since entering the league in 2013.
 In 2013, became the first rookie to start every game at LT for Green Bay since the league went to a 16-game schedule in 1978.

2022 SEASON: Has started all five games he has appeared in and has been inactive (knee) for three contests... At Minnesota (Sept. 2022 SEASUN: Has started all tive games he has appeared in and has been inactive (knee) for three contests...At Minnesota (Sept. 11): Inactive (knee)...Vs. Chicago (Sept. 18): Inactive (knee)...Vs. At Tampa Bay (Sept. 25): Made his season obebut, starting at LT and playing 35 snaps as he rotated series with T Yosh Nijman. Part of a line that allowed only one sack of QB Aaron Rodgers...Vs. New England (Oct. 2): Started at LT and played all but one series, appearing on 70 of 73 snaps as the line helped the offense rack up a season-high 443 yards and allowed only one sack of Rodgers for the second straight game...Vs. N.Y. Ginsta (Oct. 9): Started at LT and played all but one series, appearing on 70 of 73 snaps as the threw for 222 yards and two TDs with no INTs...Vs. N.Y. Jets (Oct. 16): Started at LT and played all but the final series (69 of 73 snaps)...At Washington (Oct. 23): Inactive (knee)... 4t Buffalo (Oct. 30): Started at LT and played all 66 snaps as the Packers racked up a season-high 208 yards rushing on 31 carries (6.7 avg.).

DAVID BAKHTIARI'S NFL REGULAR-SEASON STATISTICS

| DATE | TEAM | GP | GS |
|--------|---------|-----|-----|
| 2013 | Packers | 16 | 16 |
| 2014 | Packers | 16 | 16 |
| 2015 | Packers | 14 | 14 |
| 2016 | Packers | 16 | 16 |
| 2017 | Packers | 12 | 12 |
| 2018 | Packers | 16 | 16 |
| 2019 | Packers | 16 | 16 |
| 2020 | Packers | 12 | 12 |
| 2021 | Packers | 1 | 1 |
| 2022 | Packers | 5 | 5 |
| NFL TO | DTALS | 124 | 124 |

DAVID BAKHTIARI'S NFL POSTSEASON STATISTICS

| DATE | TEAM | GP | GS |
|--------|---------|----|----|
| 2013 | Packers | 1 | 1 |
| 2014 | Packers | 2 | 2 |
| 2015 | Packers | 1 | 1 |
| 2016 | Packers | 3 | 3 |
| 2019 | Packers | 2 | 2 |
| NFL TO | TALS | 9 | 9 |

2022 GXG REGULAR SEASON (PACKERS)

| DATE | OPPONENT | P/S | | W/L | SCORE |
|-------------|---------------|-----|------------------|-----|--------|
| 09/11 | at Vikings | | ON INACTIVE LIST | L | 7-23 |
| 09/18 | Bears | | ON INACTIVE LIST | W | 27-10 |
| 09/25 | at Buccaneers | S | | W | 14-12 |
| 10/02 | Patriots | S | | W | 27-24+ |
| 10/09 | Giants | S | | L | 22-27 |
| 10/16 | Jets | S | | L | 10-27 |
| 10/23 | at Commanders | | ON INACTIVE LIST | L | 21-23 |
| 10/30 | at Bills | S | | L | 17-27 |
| 2022 TO | TALS | 5-5 | | 3-5 | |
| + - Overtim | e | | | | |



Ht: 6-2 | Wt: 229 | Born: April 2, 1998 | NFL Games Played/Started: 30/23 | Acquired: FA-20

AT A GLANCE

- » Played in 29 contests with 23 starts in his first two seasons, recording 157 tackles (103 solo), nine tackles for a loss, two sacks, two QB hits, four passes defensed, a forced fumble and a fumble recovery. >>> Has started all three playoff games over the last two seasons and finished No. 1 on the team in the 2020 postseason with 13
- tackles (eight solo).
- Became just the third undrafted player since 2000 to record 75-plus tackles as a rookie (Paul Worrilow and Joplo Bartu, 2013).
 Played in 43 games with 31 starts in his four seasons at UCLA, recording 212 tackles (139 solo), 21 tackles for a loss, five sacks, a forced fumble, two interceptions and 15 passes defensed.
 Attended Liberty High School in Bakersfield, Calif., where he was a teammate of Packers QB Jordan Love. Was named to the Dream Team by PrepStar and was selected to the Western 100 by the Tacoma News-Tribune as a senior.

2022 SEASON: Appeared in one game before being placed on injured reserve (Sept. 13)...At Minnesota (Sept. 11): Played nine snaps on defense and 15 on special teams before an ankle injury ended his day in the fourth quarter.

REGULAR-SEASON COMPARISON: DEFENSIVE - DETROIT LIONS

| | | | | 1 | ACKLES | | | | | | | | Ν | /IISC | |
|----------|------------|-----|-------|-----|--------|------|------|------|-----|-----|----|-----|----|-------|----|
| DATE | OPP | W/L | GP/GS | тот | SOLO | ASST | SACK | YDS. | INT | TFL | PD | QBH | TD | FF | FR |
| 9/20/20 | GB vs. DET | W | Р | 3 | 1 | 2 | 0.0 | 0.0 | 0 | 0 | 0 | 0 | 0 | 0 | 0 |
| 12/13/20 | GB @ DET | W | Р | 3 | 3 | 0 | 0.0 | 0.0 | 0 | 0 | 0 | 0 | 0 | 0 | 0 |
| 9/20/21 | GB vs. DET | W | S | 4 | 4 | 0 | 0.0 | 0.0 | 0 | 0 | 0 | 0 | 0 | 0 | 1 |
| 1/9/22 | GB @ DET | L | S | 7 | 5 | 2 | 0.0 | 0.0 | 0 | 1 | 0 | 0 | 0 | 0 | 0 |
| TOTALS | | 3/1 | 4/2 | 17 | 13 | 4 | 0.0 | 0.0 | 0 | 1 | 0 | 0 | 0 | 0 | 1 |

KRYS BARNES' NFL REGULAR-SEASON DEFENSIVE STATISTICS

| | | | | | | | TAC | CKLE | S | | | IN | TERC | EPT | 101 | IS | | | | | | | ST | | | MI | SC |
|-------|---------|----|----|-----|-----|----|-----|------|-----|------|-----|----|------|-----|-----|----|----|----|----|-----|----|---|----|----|----|----|----|
| YEAR | TEAM | GP | GS | TK | S | Α | TFL | YDS | SK | YDS | QBH | NO | YDS | LG | TD | PD | FF | FR | TD | YDS | TK | S | A | FF | FR | S | Α |
| 2020 | Packers | 13 | 10 | 78 | 47 | 31 | 5 | 15 | 1.0 | 5.0 | 1 | 0 | 0 | 0 | 0 | 0 | 1 | 0 | 0 | 0 | 2 | 2 | 0 | 0 | 0 | 0 | 0 |
| 2021 | Packers | 16 | 13 | 79 | 56 | 23 | 4 | 13 | 1.0 | 8.0 | 1 | 0 | 0 | 0 | 0 | 4 | 0 | 1 | 0 | 1 | 2 | 2 | 0 | 0 | 1 | 0 | 0 |
| 2022 | Packers | 1 | 0 | 0 | 0 | 0 | 0 | 0 | 0.0 | 0.0 | 0 | 0 | 0 | 0 | 0 | 0 | 0 | 0 | 0 | 0 | 0 | 0 | 0 | 0 | 0 | 0 | 0 |
| NFL T | OTALS | 30 | 23 | 157 | 103 | 54 | 9 | 28 | 2.0 | 13.0 | 2 | 0 | 0 | 0 | 0 | 4 | 1 | 1 | 0 | 1 | 4 | 4 | 0 | 0 | 1 | 0 | 0 |

KRYS BARNES' NFL POSTSEASON DEFENSIVE STATISTICS

| | | | | | | | T | ACKL | ES | | | IN | TERC | EPT | TION | S | | | | | | | ST | Ī | | MI | SC |
|-------|---------|----|----|----|----|---|-----|------|-----|-----|-----|----|------|-----|------|----|----|----|----|-----|----|---|----|----|----|----|----|
| YEAR | TEAM | GP | GS | ТΚ | S | Α | TFL | YDS | SK | YDS | QBH | NO | YDS | LG | TD | PD | FF | FR | TD | YDS | TK | S | A | FF | FR | S | Α |
| 2020 | Packers | 2 | 2 | 13 | 8 | 5 | 0 | 0 | 0.0 | 0.0 | 0 | 0 | 0 | 0 | 0 | 1 | 0 | 0 | 0 | 0 | 0 | 0 | 0 | 0 | 0 | 0 | 0 |
| 2021 | Packers | 1 | 1 | 7 | 4 | 3 | 1 | 1 | 0.0 | 0.0 | 0 | 0 | 0 | 0 | 0 | 0 | 0 | 0 | 0 | 0 | 0 | 0 | 0 | 0 | 0 | 0 | 0 |
| NFL T | DTALS | 3 | 3 | 20 | 12 | 8 | 1 | 1 | 0.0 | 0.0 | 0 | 0 | 0 | 0 | 0 | 1 | 0 | 0 | 0 | 0 | 0 | 0 | 0 | 0 | 0 | 0 | 0 |

SINGLE-GAME HIGHS: DEFENSIVE

| Total Tackles | 14 at Chicago Bears, Jan 03, 2021 |
|-----------------|--|
| | 10 at Tampa Bay Buccaneers, Oct 18, 2020 |
| Solo Tackles | 8 at Chicago Bears, Jan 03, 2021 |
| | 7 vs. Los Ángeles Rams, Nov 28, 2021 |
| | 3 more at 7. |
| Sacks | 1.0 at Cincinnati Bengals, Oct 10, 2021 |
| | 1.0 at Houston Texans, Oct 25, 2020 |
| Passes Defensed | 2 vs. Minnesota Vikings, Jan 02, 2022 |
| | 1 vs. Chicago Bears, Dec 12, 2021 |
| | 1 more at 1. |

2022 GXG REGULAR SEASON (PACKERS) TK S A SK YDS INT PD FF FR 0 0 0 0.0 0.0 0 0 DATE OPPONENT P/S 09/11 at Vikings 09/18 Bears INJURED RESERVE

| 2022 T | OTALS | 1-0 | 0000.00.00000000000 |
|--------|---------------|-----|---------------------|
| | at Bills | | INJURED RESERVE |
| 10/23 | at Commanders | | INJURED RESERVE |
| 10/16 | Jets | | INJURED RESERVE |
| 10/09 | Giants | | INJURED RESERVE |
| 10/02 | Patriots | | INJURED RESERVE |
| 09/25 | at Buccaneers | | INJURED RESERVE |
| 00/10 | Douio | | |

Forced Fumbles **Fumble Recoveries** Tackles For Loss

1 vs. Carolina Panthers, Dec 19, 2020 1 vs. Detroit Lions, Sep 20, 2021

2 at Minnesota Vikings, Sep 13, 2020

1 at Detroit Lions, Jan 09, 2022

Special Teams Tackles

...6 more at 1.

1 at Minnesota Vikings, Nov 21, 2021 1 vs. Washington Football Team, Oct 24, 2021 2 more at 1



AT A GLANCE

- First name is pronounced duh-VONN-dray.
- » Named first-team All-Pro by The Associated Press in 2021, becoming the first Green Bay inside linebacker to earn AP firstteam All-Pro honors since Ray Nitschke in 1966.
- Has played in 93 career regular-season games with 88 starts over six-plus seasons, appearing in 16 games and posting 90-33 plus tackles in all but his rookie year
- » Ranked No. 7 in the NFL among all defenders in tackles (career-high 145) last season and was the only player in the league with 120-plus tackles and multiple INTs (two), sacks (two) and forced fumbles (two).
- Prior to joining Green Bay in 2021, played four seasons for the Atlanta Falcons (2016-19), who originally drafted him in the fourth round, and a season for the Arizona Cardinals (2020). After a season (2012) at Hutchinson (Kan.) Community College, played in 39 games with 27 starts during his three years (2013-15) at the University of Minnesola, earning All-Big Ten honorable mention as a senior.

2022 SEASON: Started all eight games, recording a team-high 64 tackles (38 solo), two passes defensed, a QB hit and six tackles for a loss (No. 2 on the team)...Is one of five LBs to return an INT for a TD in the NFL this season (Stathead.com)...At Minnesota (Sept. 11): Led the team with 11 tackles (five solo) and a tackle for a loss...Vs. Chicago (Sept. 18): Finished with four tackles (two solo)...At Tampa Bay (Sept. 25): One of four Packers to play all 65 defensive snaps, led the team with 14 tackles (eight solo), a tackle for a loss and a pass defensed. It marked his 15th 10-plus-tackle game, including his eighth since the start of last season. With Tampa Bay ard lose Gerbard I and the GB 20-yard line early in the first quarter, took down RB Leonard Fourmette in the flat for a loss of a yard on second-and-4. The Bucs settled for a field goal after a sack by DL Kenny Clark on the next play...Vs. New England (Oct. 2): Tied for No. 2 on the team with six solo tackles...Vs. N.Y. Giants (Oct. 9): Posted five tackles (all solo to the for the team lead) and a tackle for a loss of a yard late in the third or tackle for a loss of a yard set in the third uparter...Vs. N.Y. Jets (Oct. 16): Led the team with eight tackles (four solo). Teamed with S Adrian Amos and then LB Rashan Gary to bring down RB Breece Hall for a loss of 3 yards on back-to-back plays late in the fourth quarter... At Washington (Oct. 23): Finished No. 2 on the team with 13 tackles (seven solo) while recording a career-best three tackles for a loss, a QB hit and a pass defensed. Returned an interception 63 yards for a TD early in the second quarter, the longest INT return of his career and his first career TD. It marked the longest INT return of a TD by a Packers LB since Nick Barnett went 95 yards on Oct. 9, 2005...At Buffalo (Oct. 30): Recorded three tackles (two solo) on 23 defensive plays before a knee injury ended his night late in the first half.

REGULAR-SEASON COMPARISON: DEFENSIVE - DETROIT LIONS

| | | | | 1 | ACKLES | | | | | | | | Ν | AISC | |
|---------|-------------|-----|-------|-----|--------|------|------|------|-----|-----|----|-----|----|-------------|----|
| DATE | OPP | W/L | GP/GS | тот | SOLO | ASST | SACK | YDS. | INT | TFL | PD | QBH | TD | FF | FR |
| 9/24/17 | ATL @ DET | W | S | 3 | 2 | 1 | 0.0 | 0.0 | 0 | 0 | 0 | 0 | 0 | 0 | 0 |
| 9/27/20 | ARZ vs. DET | L | S | 6 | 4 | 2 | 0.0 | 0.0 | 0 | 0 | 0 | 0 | 0 | 0 | 0 |
| 9/20/21 | GB vs. DET | W | S | 13 | 10 | 3 | 0.0 | 0.0 | 1 | 0 | 1 | 0 | 0 | 0 | 0 |
| TOTALS | | 2/1 | 3/3 | 22 | 16 | 6 | 0.0 | 0.0 | 1 | 0 | 1 | 0 | 0 | 0 | 0 |

DE'VONDRE CAMPBELL'S NFL REGULAR-SEASON DEFENSIVE STATISTICS

| | | | | | | | TAC | KLES | ; | | | IN | TERC | EPT | 101 | S | | | | | | 8 | т | | MI | SC |
|--------|-----------|----|----|-----|-----|-----|-----|------|-----|------|-----|----|------|-----|-----|----|----|----|----|-----|----|-----|----|----|----|----|
| YEAR | TEAM | GP | GS | TK | S | Α | TFL | YDS | SK | YDS | QBH | NO | YDS | LG | TD | PD | FF | FR | TD | YDS | TK | S A | FF | FR | S | Α |
| 2016 | Falcons | 11 | 10 | 48 | 35 | 13 | 5 | 19 | 0.0 | 0.0 | 0 | 1 | 7 | 7 | 0 | 7 | 1 | 0 | 0 | 0 | 0 | 00 | 0 | 0 | 0 | 0 |
| 2017 | Falcons | 16 | 16 | 92 | 61 | 31 | 3 | 17 | 2.0 | 15.0 | 6 | 0 | 0 | 0 | 0 | 4 | 1 | 0 | 0 | 0 | 0 | 00 | 0 | 0 | 0 | 0 |
| 2018 | Falcons | 16 | 13 | 94 | 63 | 31 | 4 | 11 | 1.5 | 13.5 | 3 | 0 | 0 | 0 | 0 | 0 | 0 | 0 | 0 | 0 | 0 | 00 | 0 | 0 | 0 | 0 |
| 2019 | Falcons | 16 | 15 | 129 | 75 | 54 | 6 | 38 | 2.0 | 18.0 | 2 | 2 | -5 | 0 | 0 | 5 | 3 | 1 | 0 | 0 | 0 | 00 | 0 | 0 | 0 | 0 |
| 2020 | Cardinals | 16 | 16 | 99 | 69 | 30 | 7 | 23 | 2.0 | 15.0 | 2 | 0 | 0 | 0 | 0 | 3 | 1 | 0 | 0 | 0 | 0 | 00 | 0 | 0 | 0 | 0 |
| 2021 | Packers | 16 | 16 | 145 | 101 | 44 | 6 | 16 | 2.0 | 8.0 | 6 | 2 | 15 | 13 | 0 | 5 | 2 | 1 | 0 | 3 | 1 | 10 | 0 | 0 | 0 | 0 |
| 2022 | Packers | 8 | 8 | 64 | 38 | 26 | 6 | 7 | 0.0 | 0.0 | 1 | 1 | 63 | 63t | 1 | 2 | 0 | 0 | 0 | 0 | 0 | 00 | 0 | 0 | 0 | 0 |
| NFL TO | DTALS | 99 | 94 | 671 | 442 | 229 | 37 | 131 | 9.5 | 69.5 | 20 | 6 | 80 | 63t | 1 | 26 | 8 | 2 | 0 | 3 | 1 | 10 | 0 | 0 | 0 | 0 |

| DE'V | ONDRE | CAMPBE | LL'S | NF | L P | 0 | ST | SEAS | 501 | I DE | FEN | ISI\ | /E S | TA | TI | STI | CS | ; | | | | | | | | | |
|--------|---------|--------|------|----|-----|---|-----|------|-----|------|-----|------|------|-----|------|-----|----|----|----|-----|----|---|------------|----|----|----|----|
| | | | | | | | T | ACKL | ES | | | IN | TERC | EPT | TION | IS | | | | | | | S 1 | Γ | | MI | SC |
| YEAR | TEAM | GP | GS | TK | S | A | TFL | YDS | SK | YDS | QBH | NO | YDS | LG | TD | PD | FF | FR | TD | YDS | TK | S | Α | FF | FR | S | Α |
| 2016 | Falcons | 3 | 3 | 11 | 8 | 3 | 0 | 0 | 0.0 | 0.0 | 1 | 0 | 0 | 0 | 0 | 0 | 0 | 0 | 0 | 0 | 0 | 0 | 0 | 0 | 0 | 0 | 0 |
| 2017 | Falcons | 2 | 2 | 8 | 8 | 0 | 2 | 14 | 1.0 | 7.0 | 2 | 0 | 0 | 0 | 0 | 0 | 0 | 0 | 0 | 0 | 0 | 0 | 0 | 0 | 0 | 0 | 0 |
| 2021 | Packers | 1 | 1 | 7 | 6 | 1 | 0 | 0 | 0.0 | 0.0 | 0 | 0 | 0 | 0 | 0 | 1 | 0 | 0 | 0 | 0 | 0 | 0 | 0 | 0 | 0 | 0 | 0 |
| NFL TO | DTALS | 6 | 6 | 26 | 22 | 4 | 2 | 14 | 1.0 | 7.0 | 3 | 0 | 0 | 0 | 0 | 1 | 0 | 0 | 0 | 0 | 0 | 0 | 0 | 0 | 0 | 0 | 0 |

SINGLE-GAME HIGHS: DEFENSIVE

| Total Tackles | 17 vs. Tennessee Titans, Sep 29, 2019 16 vs. Chicago Bears, Dec 12, 2021 |
|-----------------|---|
| Solo Tackles | 12 vs. Cleveland Browns, Dec 25, 2021 11 vs. Washington Football Team, Oct 24, 2021 1 more at 11. |
| Sacks | 1.0 at Baltimore Ravens, Dec 19, 2021 1.0 at Arizona Cardinals, Oct 28, 2021 7 more at 1.0. |
| Passes Defensed | 3 vs. Arizona Cardinals, Nov 27, 2016 2 vs. Washington Football Team, Sep 20, 2020 2 more at 2. |
| Forced Fumbles | 2 vs. Washington Football Team, Oct 24, 2021 2 vs. Tennessee Titans, Sep 29, 2019 |

| Fumble Recoveries | 1 at San Francisco 49ers, Sep 26, 2021 |
|---------------------------|--|
| | 1 at San Francisco 49ers, Dec 15, 2019 |
| Tackles For Loss | 3 at Washington Commanders, Oct 23, 2022 |
| | 2 at Arizona Cardinals, Oct 28, 2021 |
| | 4 more at 2. |
| Interceptions | 1 at Washington Commanders, Oct 23, 2022 |
| | 1 at Cincinnati Bengals, Oct 10, 2021 |
| | 4 more at 1. |
| Interception Return Yards | 63 at Washington Commanders, Oct 23, 202 |
| | 13 at Cincinnati Bengals, Oct 10, 2021 |

2022 GXG REGULAR SEASON (PACKERS)

| LOLL | OVO UFOOFU | IN OLAC | | . (, | FAVE | | σ, | | | | |
|--------|---------------|---------|----|------|-------|-----|-----|----|----|----|--|
| DATE | OPPONENT | P/S | TK | S | A SK | YDS | IŃT | PD | FF | FR | |
| 09/11 | at Vikings | S | 11 | 5 | 6 0.0 | 0.0 | 0 | 0 | 0 | 0 | |
| 09/18 | Bears | S | 4 | 2 | 2 0.0 | 0.0 | 0 | 0 | 0 | 0 | |
| 09/25 | at Buccaneers | S | 14 | 8 | 6 0.0 | 0.0 | 0 | 1 | 0 | 0 | |
| 10/02 | Patriots | S | 7 | 6 | 1 0.0 | 0.0 | 0 | 0 | 0 | 0 | |
| 10/09 | Giants | S | 5 | 5 | 0 0.0 | 0.0 | 0 | 0 | 0 | 0 | |
| 10/16 | Jets | S | 8 | 3 | 5 0.0 | 0.0 | 0 | 0 | 0 | 0 | |
| 10/23 | at Commanders | S | 12 | 7 | 5 0.0 | 0.0 | 1 | 1 | 0 | 0 | |
| 10/30 | at Bills | S | 3 | 2 | 1 0.0 | 0.0 | 0 | 0 | 0 | 0 | |
| 2022 1 | OTALS | 8-8 | 64 | 38 | 260.0 | 0.0 | 1 | 2 | 0 | 0 | |
| | | | | | | | | | | | |

8



Ht: 6-3 | Wt: 230 | Born: December 28, 1998 | NFL Games Played/Started: 5/0 | Acquired: D7a-22

AT A GLANCE

- » First name is pronounced tuh-REEK.
- Appeared in 52 games in five collegiate seasons, including 50 straight contests to close his career, and made 41 starts.
 Totaled 223 tackles (153 solo), 6½ tackles for a loss, four interceptions, 22 passes defensed and three forced fumbles.
 Recorded a career-best 65 tackles (40 solo) in 2021, ranking No. 5 on the team and No. 2 among defensive backs.
- » Was the first defensive player drafted out of Georgia Tech since DT Adam Gotsis was selected by the Denver Broncos in the second round (No. 63 overall) in 2016. »
- Was a four-year letterwinner and three-year captain at Long County High School (Ludowici, Ga.), earning first-team all-state honors as a senior from RecruitGeorgia.com.

2022 SEASON: Has appeared in five games after previously being inactive (healthy scratch) for two contests and dressing but not playing in one contest...At Minnesota (Sept. 11): Inactive (healthy scratch)...Vs. Chicago (Sept. 18): Inactive (healthy scratch)...At Tampa Bay (Sept. 25): Was active, but did not play...Vs. New England (Oct. 2): Appeared on six special teams snaps. NFL debut...Vs. N.Y. Giants (Oct. 9): Appeared on three special teams snaps...Vs. N.Y. Jets (Oct. 16): Appeared on six special teams snaps...At Washington (Oct. 23): Appeared on 10 special teams snaps...At Buffalo (Oct. 30): Appeared on five special teams snaps...

TARIQ CARPENTER'S NFL REGULAR-SEASON DEFENSIVE STATISTICS

| | | | | | | | | FACKL | .ES | | | IN | ITERC | EPT | 101 | S | | | | | | | S 1 | Г | | MI | SC |
|--------|---------|---|-----|----|----|-----|-----|-------|-----|-----|-----|----|-------|-----|-----|----|----|----|----|-----|----|---|------------|----|----|----|----|
| YEAR | TEAM | G | Р (| GS | TK | S | TFL | YDS | SK | YDS | QBH | NO | YDS | LG | TD | PD | FF | FR | TD | YDS | ΤK | S | A | FF | FR | S | Α |
| 2022 | Packers | | 5 | 0 | 0 | 0 (|) (| 0 | 0.0 | 0.0 | 0 | 0 | 0 | 0 | 0 | 0 | 0 | 0 | 0 | 0 | 0 | 0 | 0 | 0 | 0 | 0 | 0 |
| NFL TO | DTALS | | 5 | 0 | 0 | 0 (|) 0 | 0 | 0.0 | 0.0 | 0 | 0 | 0 | 0 | 0 | 0 | 0 | 0 | 0 | 0 | 0 | 0 | 0 | 0 | 0 | 0 | 0 |

2022 GXG REGULAR SEASON (PACKERS)

| DATE | OPPONENT | P/S | TK S A SK | YDS I | NTI | PD | FF I | FR | |
|--------|---------------|-----|-----------|-------|------|-----|------|----|--|
| 09/11 | at Vikings | | ON IN | ACTIN | /E L | IST | | | |
| 09/18 | Bears | | ON IN | ACTI | /E L | IST | | | |
| 09/25 | at Buccaneers | | DID NO | | | 101 | V- | | |
| | | | | NJUR | Y)` | | | | |
| 10/02 | Patriots | Р | 0 0 0 0.0 | | 0 | 0 | 0 | 0 | |
| 10/09 | Giants | Р | 0.0 0.0 | 0.0 | 0 | 0 | 0 | 0 | |
| 10/16 | Jets | Р | 0000.0 | 0.0 | 0 | 0 | 0 | 0 | |
| 10/23 | at Commanders | Р | 0000.0 | 0.0 | 0 | 0 | 0 | 0 | |
| 10/30 | at Bills | Р | 0000.0 | 0.0 | 0 | 0 | 0 | 0 | |
| 2022 T | OTALS | 5-0 | 0000.0 | 0.0 | 0 | 0 | 0 | 0 | |



AT A GLANCE

- » Has earned two trips to the Pro Bowl (2019, 2021), joining Henry Jordan (1960-61, 1963, 1966) and Dave Hanner (1953-54) as the only Packers defensive tackles to make multiple Pro Bowls.
- With 22% sacks from 2016-21, ranked No. 1 among Green Bay defensive linemen and No. 3 on the team over that span, while his four forced fumbles ranked No. 2 on the team. 33
- 33
- 33
- Has led or tied for the lead on the defensive line in tackles (48, 41, 89, 72, 78, 33) all six years he has been with the Packers. Has 4½ career postseason sacks, tied for No. 4 in team history (since 1982) and tied for No. 5 in the NFL from 2019-21. Earned third-team All-America honors from The Associated Press and first-team All-Pacific-12 recognition from the coaches » and media as a junior at UCLA in 2015.

2022 SEASON: Has started all eight contests and is No. 3 on the team with five QB hits while also recording 27 tackles (12 solo), two sacks (tied for No. 3 on the team), five QB hits (No. 3 on the team) and three tackles for a loss...At Minnesota (Sept. 11): Posted four sacks (tied for No. 3 on the team), five QB hits (No. 3 on the team) and three tackles (or a loss...At Minnesota (Sept. 11): Posted four tackles (three solo), a tackle for a loss and two QB hits. Teamed with LB Rashan Gary to take down RB Dalvin Cook for a loss of a yard late in the third quarter. Helped force incompletions on both of his QB hits...Vs. Chicago (Sept. 18): Finished with an assisted tackle and a QB hit...At Tampa Bay (Sept. 25): Tallied four tackles (three solo) and led the team in sacks (two), tackles for a loss of a (two) and QB hits (two). It was the fifth two-sack game of his career. On the first drive of the game, sacked QB form Brady for a loss of a card is on third down to force a field goal...Vs. New England (Oct. 2): Played on 50 of 58 possible defensive snaps, recording six tackles (two solo). Teamed with DL Jarran Reed to stop RB Rhamondre Stevenson a yard short on third-and-3 with just under a minute to play in the fourth quarter...Vs. N.Y. Giants (Oct. 9): Led the line in snaps played on defense (51) and registered three tackles (two solo)...Zs. NV. Jets (Oct. 16): Led the defensive line with 46 snaps played on decense (51) and registered three tackles (two solo)...Zs. NV. Jets (Oct. 16): Led the defensive inter with actives (two solo)....At Butfalo (Oct. 30): Led the defensive silo). defensive line with four tackles (one solo).

REGULAR-SEASON COMPARISON: DEFENSIVE - DETROIT LIONS

| | | | | 1 | ACKLES | | | | | | | | I | AISC | |
|----------|------------|-----|-------|-----|--------|------|------|------|-----|-----|----|-----|----|-------------|----|
| DATE | OPP | W/L | GP/GS | тот | SOLO | ASST | SACK | YDS. | INT | TFL | PD | QBH | TD | FF | FR |
| 9/25/16 | GB vs. DET | W | S | 5 | 3 | 2 | 0.0 | 0.0 | 0 | 0 | 0 | 0 | 0 | 0 | 0 |
| 1/1/17 | GB @ DET | W | Р | 1 | 1 | 0 | 0.0 | 0.0 | 0 | 0 | 1 | 0 | 0 | 0 | 0 |
| 11/6/17 | GB vs. DET | L | S | 5 | 2 | 3 | 0.0 | 0.0 | 0 | 0 | 0 | 0 | 0 | 0 | 0 |
| 12/31/17 | GB @ DET | L | S | 3 | 2 | 1 | 0.0 | 0.0 | 0 | 0 | 0 | 0 | 0 | 0 | 0 |
| 10/7/18 | GB @ DET | L | S | 5 | 3 | 2 | 0.0 | 0.0 | 0 | 2 | 0 | 1 | 0 | 0 | 0 |
| 10/14/19 | GB vs. DET | W | S | 2 | 2 | 0 | 0.0 | 0.0 | 0 | 0 | 0 | 0 | 0 | 0 | 0 |
| 12/29/19 | GB @ DET | W | S | 6 | 5 | 1 | 0.0 | 0.0 | 0 | 1 | 0 | 0 | 0 | 0 | 0 |
| 12/13/20 | GB @ DET | W | S | 4 | 4 | 0 | 1.0 | 4.0 | 0 | 1 | 0 | 1 | 0 | 0 | 0 |
| 9/20/21 | GB vs. DET | W | S | 5 | 2 | 3 | 0.0 | 0.0 | 0 | 0 | 0 | 1 | 0 | 0 | 0 |
| 1/9/22 | GB @ DET | L | S | 1 | 0 | 1 | 0.0 | 0.0 | 0 | 0 | 0 | 1 | 0 | 0 | 0 |
| TOTALS | | 6/4 | 10/9 | 37 | 24 | 13 | 1.0 | 4.0 | 0 | 4 | 1 | 4 | 0 | 0 | 0 |

KENNY CLARK'S NFL REGULAR-SEASON DEFENSIVE STATISTICS

| | TACKLES INTERCEPTIONS | | | | | | | | | | | | | | | | | | | |
|-------|-----------------------|----|----|-----|-----|-----|-----|-----|------|-------|-----|----|-----|----|----|----|----|----|----|-----|
| YEAR | TEAM | GP | GS | ТК | S | A | TFL | YDS | SK | YDS | QBH | NO | YDS | LG | TD | PD | FF | FR | TD | YDS |
| 2016 | Packers | 16 | 2 | 33 | 14 | 19 | 1 | 1 | 0.0 | 0.0 | 2 | 0 | 0 | 0 | 0 | 2 | 0 | 2 | 0 | 2 |
| 2017 | Packers | 15 | 15 | 78 | 39 | 39 | 6 | 24 | 4.5 | 26.5 | 6 | 0 | 0 | 0 | 0 | 1 | 2 | 0 | 0 | 0 |
| 2018 | Packers | 13 | 13 | 73 | 46 | 27 | 11 | 48 | 6.0 | 43.0 | 9 | 0 | 0 | 0 | 0 | 3 | 1 | 2 | 0 | 0 |
| 2019 | Packers | 16 | 16 | 89 | 52 | 37 | 11 | 34 | 6.0 | 36.5 | 28 | 0 | 0 | 0 | 0 | 0 | 1 | 0 | 0 | 0 |
| 2020 | Packers | 13 | 13 | 42 | 28 | 14 | 3 | 14 | 2.0 | 12.0 | 6 | 0 | 0 | 0 | 0 | 0 | 0 | 0 | 0 | 0 |
| 2021 | Packers | 16 | 16 | 48 | 27 | 21 | 6 | 34 | 4.0 | 46.0 | 13 | 0 | 0 | 0 | 0 | 0 | 0 | 1 | 0 | 0 |
| 2022 | Packers | 8 | 8 | 27 | 12 | 15 | 3 | 14 | 2.0 | 14.0 | 5 | 0 | 0 | 0 | 0 | 0 | 0 | 0 | 0 | 0 |
| NFL T | DTALS | 97 | 83 | 390 | 218 | 172 | 41 | 169 | 24.5 | 178.0 | 69 | 0 | 0 | 0 | 0 | 6 | 4 | 5 | 0 | 2 |

KENNY CLARK'S NFL POSTSEASON DEFENSIVE STATISTICS

| TACKLES INTERCEPTIONS | | | | | | | | | | | | | | | | | | | | |
|-----------------------|---------|----|----|----|----|----|-----|-----|-----|------|-----|----|-----|----|----|----|----|----|----|-----|
| YEAR | TEAM | GP | GS | TK | S | Α | TFL | YDS | SK | YDS | QBH | NO | YDS | LG | TD | PD | FF | FR | TD | YDS |
| 2016 | Packers | 3 | 0 | 9 | 5 | 4 | 1 | 2 | 0.0 | 0.0 | 0 | 0 | 0 | 0 | 0 | 0 | 0 | 0 | 0 | 0 |
| 2019 | Packers | 2 | 2 | 7 | 5 | 2 | 1 | 2 | 1.0 | 2.0 | 3 | 0 | 0 | 0 | 0 | 0 | 0 | 0 | 0 | 0 |
| 2020 | Packers | 2 | 2 | 11 | 6 | 5 | 2 | 11 | 2.5 | 15.5 | 3 | 0 | 0 | 0 | 0 | 0 | 0 | 0 | 0 | 0 |
| 2021 | Packers | 1 | 1 | 6 | 4 | 2 | 1 | 6 | 1.0 | 6.0 | 2 | 0 | 0 | 0 | 0 | 0 | 0 | 0 | 0 | 0 |
| NFL T | DTALS | 8 | 5 | 33 | 20 | 13 | 5 | 21 | 4.5 | 23.5 | 8 | 0 | 0 | 0 | 0 | 0 | 0 | 0 | 0 | 0 |

SINGLE-GAME HIGHS: DEFENSIVE

| Total Tackles | 10 at Washington Redskins, Sep 23, 2018 10 at Minnesota Vikings, Oct 15, 2017 |
|-----------------|---|
| Solo Tackles | 7 vs. Arizona Cardinals, Dec 02, 2018 7 at Washington Redskins, Sep 23, 2018 1 more at 7. |
| Sacks | 2.0 at Tampa Bay Buccaneers, Sep 25, 2022 2.0 at Chicago Bears, Oct 17, 2021 3 more at 2.0. |
| Passes Defensed | 1 vs. Arizona Cardinals, Dec 02, 2018 1 at Washington Redskins, Sep 23, 2018 4 more at 1. |

2022 GXG REGULAR SEASON (PACKERS)

| DATE | OPPONENT | P/S | TK | S | A SK | YDS | ÍŃT | PD | FF | FR |
|--------|---------------|-----|----|----|--------|------|-----|----|----|----|
| 09/11 | at Vikings | S | 4 | 3 | 1 0.0 | 0.0 | 0 | 0 | 0 | 0 |
| 09/18 | Bears | S | 1 | 0 | 1 0.0 | 0.0 | 0 | 0 | 0 | 0 |
| 09/25 | at Buccaneers | S | 4 | 3 | 1 2.0 | 14.0 | 0 | 0 | 0 | 0 |
| 10/02 | Patriots | S | 6 | 2 | 4 0.0 | 0.0 | 0 | 0 | 0 | 0 |
| 10/09 | Giants | S | 3 | 2 | 1 0.0 | 0.0 | 0 | 0 | 0 | 0 |
| 10/16 | Jets | S | 3 | 0 | 3 0.0 | 0.0 | 0 | 0 | 0 | 0 |
| 10/23 | at Commanders | S | 2 | 1 | 1 0.0 | 0.0 | 0 | 0 | 0 | 0 |
| 10/30 | at Bills | S | 4 | 1 | 3 0.0 | 0.0 | 0 | 0 | 0 | 0 |
| 2022 T | OTALS | 8-8 | 27 | 12 | 15 2.0 | 14.0 | 0 | 0 | 0 | 0 |

| Forced Fumbles | 1 vs. Minnesota Vikings, Sep 15, 2019 |
|----------------------------------|---|
| | 1 vs. Buffalo Bills, Sep 30, 2018 |
| | 2 more at 1. |
| Fumble Recoveries | 1 vs. Pittsburgh Steelers, Oct 03, 2021 |
| | 1 vs. Buffalo Bills, Sep 30, 2018 |
| | 3 more at 1. |
| Tackles For Loss | 4 at Los Angeles Rams, Oct 28, 2018 |
| | 3 vs. Chicago Bears, Dec 15, 2019 |
| Longest Opponent's Fumble Return | 2 vs. New York Giants, Oct 09, 2016 |



Ht: 5-10 | Wt: 192 | Born: August 22, 1990 | NFL Games Played/Started: 148/85 | Acquired: T-21 (Hou.)

AT A GLANCE

- Ranks No. 6 in franchise history in receptions (516), No. 11 in receiving yards (6,156) and No. 10 in TD catches (46). Was one of only three players in the NFL (WR T.Y. Hilton, TE Jimmy Graham) to post multiple TD receptions in each of the last 33 10 seasons (2012-21)
- ¹⁰ Seasons (2012-21).
 ¹⁰ Is one of only five players in NFL history with 600-plus catches, 7,000-plus receiving yards, 50-plus receiving TDs and a TD on a kickoff return and a punt return (Antonio Brown, Tim Brown, Derrick Mason, Steve Smith).
 ¹⁰ Posted career highs in catches (91), neceiving yards (1.287) and receiving TDs (12) with the Packers in 2014 on the way to earning his first career Pro Bowl selection (injury replacement for WR Dez Bryant).
 ¹⁰ Set a franchise single-season record with a league-high 2,342 combined net yards in 2012, topping the previous team mark of 2,250 yards by RB Ahman Green in 2003.

- With 954 receiving yards and 964 kickoff return yards in 2012, is the only player in NFL history to post 900-plus yards in each » category in the same season.
- Ranked No. 2 in the NEL in kickoff return average (27.7) in 2011, setting a franchise rookie record with 941 kickoff return yards on the season, and was named to the All-Rookie team by Pro Football Weekly/PFWA. Set the SEC single-season record for all-purpose yards with 2,396 in 2010, breaking the previous mark of 2,310 yards by Arkansas RB Darren McFadden in 2007, on his way to earning first-team All-America honors from The Associated Press, 33 ESPN.com and SportsIllustrated.com.

2022 SEASON: Has played in six games with one start and has 18 receptions for 257 yards (14.3 avg.), with 12 of the receptions picking up first downs...Has six catches for 102 yards (17.0 avg.) on third down, with all six receptions picking up first downs...Has six catches for 102 yards (17.0 avg.) on third down, with all six receptions picking up first downs...Was placed on injured reserve (ankle) on Oct. 22...At Minnesota (Sept. 11): Appeared on 37 snaps and caught two passes for 14 yards (7.0 avg.). His second reception gave him 500 catches as a Packer...Vs. Chicago (Sept. 18): Started and played 20 snaps, hauling in three passes for 37 yards (12.3 avg.), including a 9-yard grat to the Chicago 15 on a third-and-8 in the second quarter that helped lead to a Green Bay TD two plays later...At Tampa Bay (Sept. 25): Played 25 snaps despite missing the week of practice (illness), finishing with two receptions for 57 yards (28.5 avg.), highlighted by a 40-yard reception in the second quarter down to the Tampa Bay 22...Vs. New England (Oct. 2): Played 25 snaps and posted three receptions for 42 yards (14.0 avg.), including a 24-yard catch on a third-and-6 in the fourth quarter to the New England on Green Bay's game-tying drive that was the 600th catch of his career. Had another kew third-down on the New England do Green Bay's game-tying drive that was the 600th catch of his career. Had another key third-down grab in overtime, hauling in an 11-yard pass over the middle on third-and-1 to the New England 45 on the Packers' game-winning drive...Vs. N.Y. Giants (Oct. 9): Led the team with 99 receiving yards on seven receptions (14.1 avg.), his top receiving-yardage total since Nov. 17, 2019, at Detroit (115 yards) when he was with the Cowboys...Vs. N.Y. Jets (Oct. 16): Played 26 snaps and had an 8-yard reception, but sustained an ankle injury in the third quarter that would sideline him for the remainder of the game.

PEGULAP-SEASON COMPARISON: PECELVING - DETROIT LIONS

| REGOL | AK-JEAJU | | MIL WILLIN | JON. RECEI | ALLO - DE | I KOIT LIC | | | | |
|----------|------------|-----|------------|------------|-----------|------------|----|-----|------|-----|
| DATE | OPP | W/L | GP/GS | REC | YDS. | AVG. | TD | LG | TGTS | YAC |
| 11/24/11 | GB @ DET | W | Р | 2 | 21 | 10.5 | 0 | 12 | 4 | 12 |
| 11/18/12 | GB @ DET | W | S | 9 | 74 | 8.2 | 1 | 22t | 12 | 44 |
| 12/9/12 | GB vs. DET | W | S | 7 | 102 | 14.6 | 0 | 38 | 7 | 49 |
| 10/6/13 | GB vs. DET | W | S | 4 | 35 | 8.8 | 0 | 22 | 8 | 13 |
| 9/21/14 | GB @ DET | L | S | 3 | 29 | 9.7 | 0 | 13 | 6 | 9 |
| 12/28/14 | GB vs. DET | W | S | 4 | 80 | 20.0 | 2 | 34 | 5 | 46 |
| 11/15/15 | GB vs. DET | L | S | 5 | 53 | 10.6 | 0 | 20 | 10 | 16 |
| 12/3/15 | GB @ DET | W | S | 4 | 29 | 7.3 | 0 | 16 | 5 | 23 |
| 9/25/16 | GB vs. DET | W | S | 1 | 33 | 33.0 | 0 | 33 | 3 | 16 |
| 11/6/17 | GB vs. DET | L | S | 5 | 58 | 11.6 | 0 | 46 | 5 | 40 |
| 12/31/17 | GB @ DET | L | S | 4 | 45 | 11.3 | 1 | 17t | 6 | 26 |
| 12/30/18 | GB vs. DET | L | Р | 1 | 27 | 27.0 | 0 | 27 | 5 | 0 |
| 11/17/19 | DAL @ DET | W | S | 4 | 115 | 28.8 | 1 | 49 | 7 | 50 |
| 9/20/21 | GB vs. DET | W | Р | 3 | 26 | 8.7 | 0 | 14 | 3 | 1 |
| TOTALS | | 9/5 | 14/11 | 56 | 727 | 13.0 | 5 | 49 | 86 | 345 |

RANDALL COBB'S NFL REGULAR-SEASON RUSHING/RECEIVING STATISTICS

| RECEIVING | | | | | | | | | | | SHING | | |
|-----------|---------|-----|----|-----|-------|------|-----|----|-----|------|-------|----|----|
| DATE | TEAM | GP | GS | NO. | YDS. | AVG. | LG | TD | NO. | YDS. | AVG. | LG | TD |
| 2011 | Packers | 15 | 0 | 25 | 375 | 15.0 | 61 | 1 | 2 | 5 | 2.5 | 4 | 0 |
| 2012 | Packers | 15 | 8 | 80 | 954 | 11.9 | 39t | 8 | 10 | 132 | 13.2 | 28 | 0 |
| 2013 | Packers | 6 | 4 | 31 | 433 | 14.0 | 48t | 4 | 4 | 78 | 19.5 | 67 | 0 |
| 2014 | Packers | 16 | 16 | 91 | 1,287 | 14.1 | 70t | 12 | 11 | 37 | 3.4 | 12 | 0 |
| 2015 | Packers | 16 | 15 | 79 | 829 | 10.5 | 53t | 6 | 13 | 50 | 3.8 | 12 | 0 |
| 2016 | Packers | 13 | 10 | 60 | 610 | 10.2 | 47 | 4 | 10 | 33 | 3.3 | 14 | 0 |
| 2017 | Packers | 15 | 14 | 66 | 653 | 9.9 | 46 | 4 | 9 | 17 | 1.9 | 10 | 0 |
| 2018 | Packers | 9 | 6 | 38 | 383 | 10.1 | 75t | 2 | 0 | 0 | 0.0 | 0 | 0 |
| 2019 | Cowboys | 15 | 6 | 55 | 828 | 15.1 | 59 | 3 | 3 | 11 | 3.7 | 7 | 0 |
| 2020 | Texans | 10 | 2 | 38 | 441 | 11.6 | 34 | 3 | 0 | 0 | 0.0 | 0 | 0 |
| 2021 | Packers | 12 | 3 | 28 | 375 | 13.4 | 54 | 5 | 1 | 1 | 1.0 | 1 | 0 |
| 2022 | Packers | 6 | 1 | 18 | 257 | 14.3 | 40 | 0 | 0 | 0 | 0.0 | 0 | 0 |
| NFL T | DTALS | 148 | 85 | 609 | 7,425 | 12.2 | 75t | 52 | 63 | 364 | 5.8 | 67 | 0 |

RANDALL COBB'S NFL POSTSEASON RUSHING/RECEIVING STATISTICS

| | | | | | RUSHING | | | | | | | | |
|--------|---------|----|----|-----|---------|------|-----|----|-----|------|------|----|----|
| DATE | TEAM | GP | GS | NO. | YDS. | AVG. | LG | TD | NO. | YDS. | AVG. | LG | TD |
| 2011 | Packers | 1 | 0 | 3 | 38 | 12.7 | 21 | 0 | 0 | 0 | 0.0 | 0 | 0 |
| 2012 | Packers | 2 | 2 | 6 | 31 | 5.2 | 8 | 0 | 4 | 29 | 7.3 | 19 | 0 |
| 2013 | Packers | 1 | 1 | 2 | 51 | 25.5 | 26 | 0 | 1 | 1 | 1.0 | 1 | 0 |
| 2014 | Packers | 2 | 2 | 15 | 178 | 11.9 | 31 | 1 | 2 | 5 | 2.5 | 3 | 0 |
| 2015 | Packers | 2 | 2 | 3 | 38 | 12.7 | 15 | 1 | 5 | 24 | 4.8 | 9 | 0 |
| 2016 | Packers | 3 | 3 | 18 | 260 | 14.4 | 42t | 3 | 0 | 0 | 0.0 | 0 | 0 |
| 2021 | Packers | 1 | 0 | 0 | 0 | 0.0 | 0 | 0 | 0 | 0 | 0.0 | 0 | 0 |
| NFL TO | DTALS | 12 | 10 | 47 | 596 | 12.7 | 42t | 5 | 12 | 59 | 4.9 | 19 | 0 |

RANDALL COBB'S NFL REGULAR-SEASON RETURN STATISTICS

| | | | KICKOFI | F RETURNS | 5 | | | | PUNT RET | JRNS | | |
|-------|---------|------|---------|-----------|------|----|-----|----|----------|------|-----|----|
| DATE | TEAM | RET. | YDS. | AVG. | LG | TD | NO. | FC | YDS. | AVG. | LG | TD |
| 2011 | Packers | 34 | 941 | 27.7 | 108t | 1 | 26 | 18 | 295 | 11.3 | 80t | 1 |
| 2012 | Packers | 38 | 964 | 25.4 | 46 | 0 | 31 | 21 | 292 | 9.4 | 75t | 1 |
| 2013 | Packers | 1 | 10 | 10.0 | 10 | 0 | 3 | 5 | 23 | 7.7 | 16 | 0 |
| 2014 | Packers | 1 | 0 | 0.0 | 0 | 0 | 14 | 9 | 112 | 8.0 | 24 | 0 |
| 2015 | Packers | 0 | 0 | 0.0 | 0 | 0 | 4 | 4 | 10 | 2.5 | 10 | 0 |
| 2016 | Packers | 0 | 0 | 0.0 | 0 | 0 | 4 | 4 | 54 | 13.5 | 23 | 0 |
| 2017 | Packers | 0 | 0 | 0.0 | 0 | 0 | 0 | 0 | 0 | 0.0 | 0 | 0 |
| 2018 | Packers | 0 | 0 | 0.0 | 0 | 0 | 7 | 6 | 46 | 6.6 | 17 | 0 |
| 2019 | Cowboys | 2 | 11 | 5.5 | 11 | 0 | 4 | 9 | 34 | 8.5 | 14 | 0 |
| 2020 | Texans | 0 | 0 | 0.0 | 0 | 0 | 0 | 0 | 0 | 0.0 | 0 | 0 |
| 2021 | Packers | 0 | 0 | 0.0 | 0 | 0 | 1 | 0 | 0 | 0.0 | 0 | 0 |
| 2022 | Packers | 0 | 0 | 0.0 | 0 | 0 | 0 | 0 | 0 | 0.0 | 0 | 0 |
| NFL T | DTALS | 76 | 1,926 | 25.3 | 108t | 1 | 94 | 76 | 866 | 9.2 | 80t | 2 |

RANDALL COBB'S NFL POSTSEASON RETURN STATISTICS

| | | | KICKOF | F RETURN | S | | PUNT RETURNS | | | | | | | | |
|--------|---------|------|--------|----------|----------|----|--------------|----|------|------|----|----|--|--|--|
| DATE | TEAM | RET. | YDS. | AVG. | LG | TD | NO. | FC | YDS. | AVG. | LG | TD | | | |
| 2011 | Packers | 2 | 51 | 25.5 | 27 | 0 | 1 | 0 | 16 | 16.0 | 16 | 0 | | | |
| 2012 | Packers | 4 | 71 | 17.8 | 27 | 0 | 5 | 0 | 17 | 3.4 | 6 | 0 | | | |
| 2013 | Packers | 4 | 87 | 21.8 | 23 | 0 | 0 | 0 | 0 | 0.0 | 0 | 0 | | | |
| 2014 | Packers | 2 | 28 | 14.0 | 23 | 0 | 0 | 0 | 0 | 0.0 | 0 | 0 | | | |
| 2015 | Packers | 0 | 0 | 0.0 | 0 | 0 | 0 | 0 | 0 | 0.0 | 0 | 0 | | | |
| 2016 | Packers | 0 | 0 | 0.0 | 0 | 0 | 0 | 2 | 0 | 0.0 | 0 | 0 | | | |
| 2021 | Packers | 0 | 0 | 0.0 | 0 | 0 | 0 | 0 | 0 | 0.0 | 0 | 0 | | | |
| NFL TO | OTALS | 12 | 237 | 19.8 | 27 | 0 | 6 | 2 | 33 | 5.5 | 16 | 0 | | | |

SINGLE-GAME HIGHS: RUSHING/RECEIVING/RETURNS

| Rush Attempts | 5 vs. Chicago Bears, Oct 20, 2016 | Receiving TDs | 3 vs. Kansas City Chiefs, Sep 28, 2015 |
|--------------------|---|---------------------|---|
| | 4 at Chicago Bears, Nov 12, 2017 | | 2 at Arizona Cardinals, Oct 28, 2021 |
| | 1 more at 4. | | 7 more at 2. |
| Rushing Yards | 72 vs. Detroit Lions, Oct 06, 2013 | All-Purpose Yards | 230 vs. San Francisco 49ers, Sep 09, 2012 |
| | 29 vs. Arizona Cardinals, Nov 04, 2012 | | 227 at New York Giants, Nov 25, 2012 |
| Longest Runs | 67 vs. Detroit Lions, Oct 06, 2013 | Punt Return Yards | 80 vs. San Francisco 49ers, Sep 09, 2012 |
| | 28 vs. Chicago Bears, Sep 13, 2012 | | 80 vs. Minnesota Vikings, Nov 14, 2011 |
| Receptions | 11 vs. Chicago Bears, Oct 20, 2016 | Longest Punt Return | 80t vs. Minnesota Vikings, Nov 14, 2011 |
| | 11 at Tampa Bay Buccaneers, Dec 21, 2014 | | 75t vs. San Francisco 49ers, Sep 09, 2012 |
| Receiving Yards | 142 vs. Chicago Bears, Sep 09, 2018 | Punt Returns | 5 at Chicago Bears, Sep 25, 2011 |
| | 131 at Tampa Bay Buccaneers, Dec 21, 2014 | | 4 at Washington Redskins, Sep 23, 2018 |
| Longest Receptions | 75t vs. Chicago Bears, Sep 09, 2018 | | 2 more at 4. |
| | 70t at New Orleans Saints, Oct 26, 2014 | Punt Return TDs | 1 vs. San Francisco 49ers, Sep 09, 2012 |
| | | | 1 vs. Minnesota Vikings, Nov 14, 2011 |

100-YARD RECEIVING GAMES (15): REGULAR-SEASON

| 100 174 | | | | | | |
|----------|----------------|-------------------|------|------|-----|----|
| DATE | TEAM | NO. | YDS. | AVG. | LG | TD |
| 10/14/12 | at Texans | 7 | 102 | 14.6 | 24 | 0 |
| 12/09/12 | LIONS | 7 | 102 | 14.6 | 38 | 0 |
| 12/16/12 | at Bears | 6 | 115 | 19.2 | 31 | 0 |
| 09/08/13 | at 49ers | 7 | 108 | 15.4 | 38 | 1 |
| 09/15/13 | COMMANDERS | 9 | 128 | 14.2 | 35t | 1 |
| 09/28/14 | at Bears | 7 | 113 | 16.1 | 46 | 2 |
| 10/19/14 | PANTHERS | 6 | 121 | 20.2 | 47 | 1 |
| 10/26/14 | at Saints | 5 | 126 | 25.2 | 70t | 1 |
| 11/16/14 | EAGLES | 10 | 129 | 12.9 | 22 | 0 |
| 12/21/14 | at Buccaneers | 11 | 131 | 11.9 | 30 | 0 |
| 09/20/15 | SEAHAWKS | 8 | 116 | 14.5 | 25 | 0 |
| 10/09/16 | GIANTS | 9 | 108 | 12.0 | 21 | 0 |
| 09/09/18 | BEARS | 9 | 142 | 15.8 | 75t | 1 |
| 11/10/19 | VIKINGS | 6 | 106 | 17.7 | 24 | 1 |
| 11/17/19 | at Lions | 4 | 115 | 28.8 | 49 | 1 |
| 100-YAI | RD RECEIVING (| GAMES (2): POSTSE | ASON | | | |
| DATE | TEAM | NO. | YDS. | AVG. | LG | TD |
| 01/11/15 | COWBOYS | 8 | 116 | 14.5 | 31 | 0 |
| 01/08/17 | GIANTS | 5 | 116 | 23.2 | 42t | 3 |
| | | | | | | |

2022 GXG REGULAR SEASON (PACKERS)

| | | , | | REC | EIVING | | | | RUS | SHING | | |
|-------------|---------------|-----|-----|------|--------|------|--------|--------|------|-------|----|----|
| DATE | OPPONENT | P/S | NO. | YDS. | AVG. | LG | TD | NO. | YDS. | AVG. | LG | TD |
| 09/11 | at Vikings | Р | 2 | 14 | 7.0 | 8 | 0 | 0 | 0 | 0.0 | 0 | 0 |
| 09/18 | Bears | S | 3 | 37 | 12.3 | 20 | 0 | 0 | 0 | 0.0 | 0 | 0 |
| 09/25 | at Buccaneers | Р | 2 | 57 | 28.5 | 40 | 0 | 0 | 0 | 0.0 | 0 | 0 |
| 10/02 | Patriots | Р | 3 | 42 | 14.0 | 24 | 0 | 0 | 0 | 0.0 | 0 | 0 |
| 10/09 | Giants | Р | 7 | 99 | 14.1 | 35 | 0 | 0 | 0 | 0.0 | 0 | 0 |
| 10/16 | Jets | Р | 1 | 8 | 8.0 | 8 | 0 | 0 | 0 | 0.0 | 0 | 0 |
| 10/23 | at Commanders | | | | | INJU | JRED R | ESERVE | | | | |
| 10/30 | at Bills | | | | | INJU | JRED R | ESERVE | | | | |
| 2022 TOTALS | | 6-1 | 18 | 257 | 14.3 | 40 | 0 | 0 | 0 | 0.0 | 0 | 0 |

14



2022 SEASON: Has played in all eight games, handling snapping duties on all punts and placements...Has recorded a tackle on special teams...At Minnesota (Sept. 11): Appeared on five special teams snaps in his NFL debut...Vs. Chicago (Sept. 18): Appeared on seven special teams snaps..., At Tampa Bay (Sept. 25): Appeared on nine special teams snaps..., Vs. New England (Oct. 2): Played 10 special teams snaps..., Vs. N.Y. Giants (Oct. 9): Appeared on seven special teams snaps..., Vs. N.Y. Jets (Oct. 16): Played nine special teams snaps and registered a tackle...At Washington (Oct. 23): Appeared on eight special teams snaps..., At Buffalo (Oct. 30): Appeared on six special teams

| JAC | COCO'S | NFL REGUL | R-SEASON STAT | FISTICS | | |
|--------|---------|-----------|---------------|----------------|--|--|
| DATE | TEAM | GP | | | | |
| 2022 | Packers | 8 | | | | |
| NFL TO | DTALS | 8 | | | | |

2022 GXG REGULAR SEASON (PACKERS)

| 09/11 at Vikings P L 7-23 09/18 Bears P W 27-10 | |
|--|--|
| 09/18 Bears P W 27-10 | |
| | |
| 09/25 at Buccaneers P W 14-12 | |
| 10/02 Patriots P W 27-24- | |
| 10/09 Giants P L 22-27 | |
| 10/16 Jets P L 10-27 | |
| 10/23 at Commanders P L 21-23 | |
| 10/30 at Bills P L 17-27 | |
| 2022 TOTALS 8 3-5 | |

+ - Overtime



Ht: 6-1 | Wt: 207 | Born: September 3, 1984 | NFL Games Played/Started: 249/0 | Acquired: D6c-07

AT A GLANCI

- With 1,842 career points, ranks No. 1 on the all-time franchise scoring list, having surpassed K Ryan Longwell (1,054) in 2015. Ranks No. 14 in NFL history in scoring.
 Is the all-time franchise leader in field goals (377), 50-yard field goals (42) and extra points (711).
 Has not missed a game in his career, playing in 248 straight contests in the regular season. Ranks No. 2 in team history for games played and consecutive games played (0B Brett Favre, 255).
 Hone kinder the night lengent field expects in decedies interposite bittery (56 worder in 2011 the 57 worders in 2012 and each in 2020 56 33
- Has kicked the eight longest field goals in franchise history (58-yarder in 2011, two 57-yarders in 2013 and one in 2020, 56-yarders in 2010, 2011 and 2015, 55-yarder in 2014).
- »
- yarders in 2010, 2011 and 2015, 55-yarder in 2014). Among kickers with 100-plus career attempts, ranks No. 2 in franchise history with a field-goal percentage of 81.25 (377/464). Set a club record with 27 consecutive field goals made (2020-21), topping his own mark of 23 straight in 2010-11. Set a single-season franchise record (min. one attempt per game) for FG percentage when he connected on all 16 attempts in 2020 (100.0 pct.), eclipsing his mark (2019) and K Jan Stenerud's mark (1981) of 91.67 pct. (22 of 24). Registered a team-record 10 straight 100-point seasons (2007-16), one of only four players in NFL history to post 100-plus points in 10-plus consecutive seasons (Jason Elam, 16, 1993-2008; Adam Vinatieri, 13, 1996-2008; Justin Tucker, 10, 2012-21)
- Is the only player in franchise history to record five FGs in a game three times in his career (Week 5 vs. Detroit in 2013, Week 1 at Minnesota in 2015, Week 2 vs. Minnesota in 2018). Holds the NFL postseason record for most consecutive FGs made with 23 straight from 2010-16. 33
- 33
- » Has scored 163 points during his career in the postseason, No. 1 in team history and No. 4 in NFL playoff annals.

2022 SEASON: Has played in all eight games, converting on 8 of 10 field goal attempts (80.0 pct.) and all 17 extra points...At Minnesota (Sept. 11): Connected on his lone extra point of the afternoon and posted one touchback on two kickoffs...Vs. Chicago (Sept. 18): Made both of his FG attempts, connecting from 40 and 28 yards out. His third extra point of the night was the 700th of his career as he became just the fifth kicker in league history to connect on 700-plus extra points...At Tampa Bay (Sept. 25): Connected on both of his extra point attempts and logged touchbacks on both of his kickoffs...Vs. New England (Oct. 2): Made both of his field goal attempts, connecting from 38 and 31 yards out. His second field goal on the night was 31-yard game winner as time expired in overtime...Vs. N.V. Giants (Oct. 9): Connected on both of his FG attempts (46, 48 yards), his first game with two FGs of 45-plus yards since at New Orleans in Week 3 of 2020. Also made both extra point attempts...Vs. N.Y. Jets (Oct. 16): Made 1 of 2 FG attempts, with his lone FG coming from 29 yards out. Converted on his lone extra point and also logged one touchback...At Washington (Oct. 32): Converted on all three extra point attempts and logued a touchback...At Buffalo (Oct. 30): Converted on 1 of 2 field goal attempts, with his lone FG coming from 38 yards out. Converted on both of his extra points and also logged a touchback.

| REGUL | AR-SEASC | ON COI | MPARI | SON: | кіс | KING - | DETR | NOIT | | IS | | | | | | | |
|----------|------------|--------|-------|------|-----|--------|------|------|-----|-----|------|-------|-------|-------|-----|-----|----|
| DATE | OPP | W/L | GP/GS | FGM | FGA | PCT | LONG | XPM | XPA | PTS | 1-19 | 20-29 | 30-39 | 40-49 | 50+ | KO | TB |
| 11/22/07 | GB @ DET | W | Р | 3 | 3 | 100% | 26 | 4 | 4 | 13 | 0-0 | 1-1 | 0-0 | 0-0 | 0-0 | 7 | 0 |
| 12/30/07 | GB vs. DET | W | Р | 2 | 2 | 100% | 35 | 4 | 4 | 10 | 0-0 | 0-0 | 1-1 | 0-0 | 0-0 | 7 | 0 |
| 9/14/08 | GB @ DET | W | Р | 2 | 2 | 100% | 39 | 6 | 6 | 12 | 0-0 | 1-1 | 0-0 | 0-0 | 0-0 | 9 | 3 |
| 12/28/08 | GB vs. DET | W | Р | 1 | 2 | 50% | 36 | 4 | 4 | 7 | 0-0 | 0-0 | 1-1 | 0-0 | 0-0 | 6 | 1 |
| 10/18/09 | GB vs. DET | W | Р | 4 | 4 | 100% | 46 | 2 | 2 | 14 | 0-0 | 0-0 | 0-0 | 1-1 | 0-0 | 7 | 0 |
| 11/26/09 | GB @ DET | W | Р | 2 | 3 | 66.7% | 25 | 4 | 4 | 10 | 0-0 | 0-0 | 0-0 | 0-1 | 0-0 | 7 | 0 |
| 12/12/10 | GB @ DET | L | Р | 1 | 1 | 100% | 42 | 0 | 0 | 0 | 0-0 | 0-0 | 0-0 | 1-1 | 0-0 | 2 | 0 |
| 11/24/11 | GB @ DET | W | Р | 2 | 2 | 100% | 35 | 3 | 3 | 9 | 0-0 | 0-0 | 1-1 | 0-0 | 0-0 | 6 | 1 |
| 1/1/12 | GB vs. DET | W | Р | 1 | 2 | 50% | 22 | 6 | 6 | 9 | 0-0 | 1-1 | 0-0 | 0-0 | 0-0 | 8 | 5 |
| 11/18/12 | GB @ DET | W | Р | 1 | 3 | 33.3% | 39 | 3 | 3 | 6 | 0-0 | 0-0 | 1-1 | 0-0 | 0-0 | 5 | 1 |
| 12/9/12 | GB vs. DET | W | Р | 2 | 3 | 66.7% | 49 | 3 | 3 | 9 | 0-0 | 0-0 | 0-0 | 0-0 | 0-1 | 6 | 2 |
| 10/6/13 | GB vs. DET | W | Р | 5 | 5 | 100% | 52 | 1 | 1 | 16 | 0-0 | 0-0 | 0-0 | 1-1 | 0-0 | 0 | 0 |
| 11/28/13 | GB @ DET | L | Р | 1 | 1 | 100% | 54 | 1 | 1 | 4 | 0-0 | 0-0 | 0-0 | 0-0 | 1-1 | 3 | 1 |
| 12/28/14 | GB vs. DET | W | Р | 0 | 1 | 0% | 0 | 4 | 4 | 4 | 0-0 | 0-0 | 0-0 | 0-0 | 0-1 | 5 | 0 |
| 11/15/15 | GB vs. DET | L | Р | 1 | 2 | 50% | 44 | 1 | 1 | 4 | 0-0 | 0-0 | 0-0 | 1-1 | 0-0 | 4 | 1 |
| 12/3/15 | GB @ DET | W | Р | 0 | 1 | 0% | 0 | 3 | 3 | 3 | 0-0 | 0-0 | 0-0 | 0-1 | 0-0 | 4 | 2 |
| 9/25/16 | GB vs. DET | W | Р | 2 | 2 | 100% | 46 | 4 | 4 | 10 | 0-0 | 0-0 | 0-0 | 1-1 | 0-0 | 7 | 3 |
| 1/1/17 | GB @ DET | W | Р | 1 | 1 | 100% | 53 | 2 | 3 | 5 | 0-0 | 0-0 | 0-0 | 0-0 | 1-1 | 5 | 2 |
| 11/6/17 | GB vs. DET | L | Р | 1 | 2 | 50% | 35 | 2 | 2 | 5 | 0-0 | 0-0 | 1-1 | 0-0 | 0-0 | 2 | 1 |
| 12/31/17 | GB @ DET | L | Р | 1 | 1 | 100% | 41 | 0 | 0 | 0 | 0-0 | 0-0 | 0-0 | 1-1 | 0-0 | 3 | 0 |
| 10/7/18 | GB @ DET | L | Р | 1 | 5 | 20% | 41 | 0 | 1 | 3 | 0-0 | 0-0 | 0-0 | 0-1 | 0-0 | 5 | 3 |
| 10/14/19 | GB vs. DET | W | Р | 3 | 3 | 100% | 48 | 2 | 2 | 11 | 0-0 | 0-0 | 0-0 | 1-1 | 0-0 | 5 | 3 |
| 12/29/19 | GB @ DET | W | Р | 3 | 4 | 75% | 40 | 2 | 2 | 11 | 0-0 | 0-0 | 1-1 | 0-0 | 0-0 | 5 | 5 |
| 9/20/20 | GB vs. DET | W | Р | 2 | 2 | 100% | 43 | 4 | 4 | 10 | 0-0 | 0-0 | 0-0 | 1-1 | 0-0 | 8 | 7 |
| 12/13/20 | GB @ DET | W | Р | 1 | 1 | 100% | 57 | 4 | 4 | 7 | 0-0 | 0-0 | 0-0 | 0-0 | 1-1 | 6 | 4 |
| 1/9/22 | GB @ DET | L | Р | 1 | 1 | 100% | 36 | 1 | 2 | 4 | 0-0 | 0-0 | 1-1 | 0-0 | 0-0 | 6 | 5 |
| 10/3/10 | GB vs. DET | W | Р | 0 | 0 | 0% | 0 | 4 | 4 | 4 | 0-0 | 0-0 | 0-0 | 0-0 | 0-0 | 5 | 1 |
| 9/21/14 | GB @ DET | L | Р | 0 | 0 | 0% | 0 | 1 | 1 | 1 | 0-0 | 0-0 | 0-0 | 0-0 | 0-0 | 2 | 1 |
| 9/20/21 | GB vs. DET | W | Р | 0 | 0 | 0% | 0 | 5 | 5 | 5 | 0-0 | 0-0 | 0-0 | 0-0 | 0-0 | 6 | 4 |
| 12/30/18 | GB vs. DET | L | Р | 0 | 0 | 0% | 0 | 0 | 0 | 0 | 0-0 | 0-0 | 0-0 | 0-0 | 0-0 | 1 | 1 |
| TOTALS | | 21/9 | 30/0 | 44 | 59 | 74.6% | 57 | 80 | 83 | 206 | 0-0 | 3-3 | 7-7 | 8-11 | 3-5 | 152 | 57 |

| MAS | ON CROS | BY'S NI | FL REGUL | AR-SEA | SON KICH | KING S | TATIST | ICS | | | |
|-------|---------|---------|----------|--------|----------|--------|--------|-----|-------|-----|-------|
| DATE | TEAM | GP | FGM | FGA | PCT. | LG | ХР | XPA | PCT. | BLK | PTS |
| 2007 | Packers | 16 | 31 | 39 | 79.5 | 53 | 48 | 48 | 100.0 | 1 | 141 |
| 2008 | Packers | 16 | 27 | 34 | 79.4 | 53 | 46 | 46 | 100.0 | 2 | 127 |
| 2009 | Packers | 16 | 27 | 36 | 75.0 | 52 | 48 | 49 | 98.0 | 0 | 129 |
| 2010 | Packers | 16 | 22 | 28 | 78.6 | 56 | 46 | 46 | 100.0 | 2 | 112 |
| 2011 | Packers | 16 | 24 | 28 | 85.7 | 58 | 68 | 69 | 98.6 | 0 | 140 |
| 2012 | Packers | 16 | 21 | 33 | 63.6 | 54 | 50 | 50 | 100.0 | 0 | 113 |
| 2013 | Packers | 16 | 33 | 37 | 89.2 | 57 | 42 | 42 | 100.0 | 0 | 141 |
| 2014 | Packers | 16 | 27 | 33 | 81.8 | 55 | 53 | 55 | 96.4 | 3 | 134 |
| 2015 | Packers | 16 | 24 | 28 | 85.7 | 56 | 36 | 36 | 100.0 | 1 | 108 |
| 2016 | Packers | 16 | 26 | 30 | 86.7 | 53 | 44 | 47 | 93.6 | 1 | 122 |
| 2017 | Packers | 16 | 15 | 19 | 78.9 | 50 | 33 | 35 | 94.3 | 1 | 78 |
| 2018 | Packers | 16 | 30 | 37 | 81.1 | 53 | 34 | 36 | 94.4 | 0 | 124 |
| 2019 | Packers | 16 | 22 | 24 | 91.7 | 54 | 40 | 41 | 97.6 | 0 | 106 |
| 2020 | Packers | 16 | 16 | 16 | 100.0 | 57 | 59 | 63 | 93.7 | 0 | 107 |
| 2021 | Packers | 17 | 25 | 34 | 73.5 | 54 | 49 | 51 | 96.1 | 2 | 124 |
| 2022 | Packers | 8 | 8 | 10 | 80.0 | 48 | 17 | 17 | 100.0 | 1 | 41 |
| NFL T | DTALS | 249 | 378 | 466 | 81.1 | 58 | 713 | 731 | 97.5 | 14 | 1,847 |

| MAS | ON CROS | BY'S NF | L POSTSE | ASON M | KICKING | STATI | STICS | | | | |
|--------|---------|---------|----------|--------|----------------|-------|-------|-----|-------|-----|-----|
| DATE | TEAM | GP | FGM | FGA | PCT. | LG | ХР | XPA | PCT. | BLK | PTS |
| 2007 | Packers | 2 | 2 | 2 | 100.0 | 37 | 8 | 8 | 100.0 | 0 | 14 |
| 2009 | Packers | 1 | 1 | 2 | 50.0 | 20 | 6 | 6 | 100.0 | 0 | 9 |
| 2010 | Packers | 4 | 3 | 4 | 75.0 | 43 | 16 | 16 | 100.0 | 0 | 25 |
| 2011 | Packers | 1 | 2 | 2 | 100.0 | 47 | 2 | 2 | 100.0 | 0 | 8 |
| 2012 | Packers | 2 | 2 | 2 | 100.0 | 31 | 7 | 7 | 100.0 | 0 | 13 |
| 2013 | Packers | 1 | 2 | 2 | 100.0 | 34 | 2 | 2 | 100.0 | 0 | 8 |
| 2014 | Packers | 2 | 7 | 7 | 100.0 | 48 | 3 | 3 | 100.0 | 0 | 24 |
| 2015 | Packers | 2 | 4 | 4 | 100.0 | 43 | 5 | 5 | 100.0 | 0 | 17 |
| 2016 | Packers | 3 | 3 | 4 | 75.0 | 56 | 10 | 10 | 100.0 | 0 | 19 |
| 2019 | Packers | 2 | 0 | 0 | 0.0 | 0 | 6 | 6 | 100.0 | 0 | 6 |
| 2020 | Packers | 2 | 4 | 4 | 100.0 | 39 | 4 | 4 | 100.0 | 0 | 16 |
| 2021 | Packers | 1 | 1 | 2 | 50.0 | 33 | 1 | 1 | 100.0 | 1 | 4 |
| NFL TO | DTALS | 23 | 31 | 35 | 88.6 | 56 | 70 | 70 | 100.0 | 1 | 163 |

| MAS | ON CROS | BY'S NFL | REGULA | R-SEASO | N FIELI | D-GOAL A | CCURA | CY STAT | ISTICS | | |
|--------|---------|----------|--------|---------|---------|----------|-------|---------|--------|-------|-------|
| DATE | TEAM | 1-19 | PCT. | 20-29 | PCT. | 30-39 | PCT. | 40-49 | PCT. | 50+ | PCT. |
| 2007 | Packers | 1-1 | 100.0 | 8-8 | 100.0 | 10-11 | 90.9 | 9-14 | 64.3 | 3-5 | 60.0 |
| 2008 | Packers | 1-1 | 100.0 | 8-8 | 100.0 | 10-13 | 76.9 | 5-6 | 83.3 | 3-6 | 50.0 |
| 2009 | Packers | 1-1 | 100.0 | 13-13 | 100.0 | 7-9 | 77.8 | 4-7 | 57.1 | 2-6 | 33.3 |
| 2010 | Packers | 1-1 | 100.0 | 7-8 | 87.5 | 4-5 | 80.0 | 8-10 | 80.0 | 2-4 | 50.0 |
| 2011 | Packers | 1-1 | 100.0 | 4-5 | 80.0 | 14-14 | 100.0 | 3-5 | 60.0 | 2-3 | 66.7 |
| 2012 | Packers | 0-0 | 0.0 | 5-5 | 100.0 | 5-7 | 71.4 | 9-12 | 75.0 | 2-9 | 22.2 |
| 2013 | Packers | 1-1 | 100.0 | 13-13 | 100.0 | 8-8 | 100.0 | 6-8 | 75.0 | 5-7 | 71.4 |
| 2014 | Packers | 0-0 | 0.0 | 7-7 | 100.0 | 11-12 | 91.7 | 5-7 | 71.4 | 4-7 | 57.1 |
| 2015 | Packers | 1-1 | 100.0 | 7-7 | 100.0 | 4-4 | 100.0 | 8-11 | 72.7 | 4-5 | 80.0 |
| 2016 | Packers | 1-1 | 100.0 | 6-6 | 100.0 | 13-15 | 86.7 | 5-6 | 83.3 | 1-2 | 50.0 |
| 2017 | Packers | 0-0 | 0.0 | 8-8 | 100.0 | 2-4 | 50.0 | 4-4 | 100.0 | 1-3 | 33.3 |
| 2018 | Packers | 0-0 | 0.0 | 4-4 | 100.0 | 10-11 | 90.9 | 11-15 | 73.3 | 5-7 | 71.4 |
| 2019 | Packers | 1-1 | 100.0 | 2-2 | 100.0 | 11-11 | 100.0 | 7-8 | 87.5 | 1-2 | 50.0 |
| 2020 | Packers | 1-1 | 100.0 | 1-1 | 100.0 | 5-5 | 100.0 | 5-5 | 100.0 | 4-4 | 100.0 |
| 2021 | Packers | 0-0 | 0.0 | 9-9 | 100.0 | 9-13 | 69.2 | 4-8 | 50.0 | 3-4 | 75.0 |
| 2022 | Packers | 0-0 | 0.0 | 2-2 | 100.0 | 3-3 | 100.0 | 3-4 | 75.0 | 0-1 | 0.0 |
| NFL TO | DTALS | 10-10 | 100.0 | 104-106 | 98.1 | 126-145 | 86.9 | 96-130 | 73.8 | 42-75 | 56.0 |

| MAS | ON CROS | BY'S NFL | POSTSE | ASON FI | ELD-GO | AL ACCU | JRACY S | TATISTI | s | | |
|-------|---------|----------|--------|---------|--------|---------|---------|---------|-------|-----|-------|
| DATE | TEAM | 1-19 | PCT. | 20-29 | PCT. | 30-39 | PCT. | 40-49 | PCT. | 50+ | PCT. |
| 2007 | Packers | 0-0 | 0.0 | 0-0 | 0.0 | 2-2 | 100.0 | 0-0 | 0.0 | 0-0 | 0.0 |
| 2009 | Packers | 0-0 | 0.0 | 1-1 | 100.0 | 0-0 | 0.0 | 0-0 | 0.0 | 0-1 | 0.0 |
| 2010 | Packers | 0-0 | 0.0 | 1-1 | 100.0 | 1-1 | 100.0 | 1-1 | 100.0 | 0-1 | 0.0 |
| 2011 | Packers | 0-0 | 0.0 | 0-0 | 0.0 | 1-1 | 100.0 | 1-1 | 100.0 | 0-0 | 0.0 |
| 2012 | Packers | 0-0 | 0.0 | 1-1 | 100.0 | 1-1 | 100.0 | 0-0 | 0.0 | 0-0 | 0.0 |
| 2013 | Packers | 0-0 | 0.0 | 1-1 | 100.0 | 1-1 | 100.0 | 0-0 | 0.0 | 0-0 | 0.0 |
| 2014 | Packers | 2-2 | 100.0 | 0-0 | 0.0 | 1-1 | 100.0 | 4-4 | 100.0 | 0-0 | 0.0 |
| 2015 | Packers | 0-0 | 0.0 | 2-2 | 100.0 | 1-1 | 100.0 | 1-1 | 100.0 | 0-0 | 0.0 |
| 2016 | Packers | 0-0 | 0.0 | 0-0 | 0.0 | 1-1 | 100.0 | 0-1 | 0.0 | 2-2 | 100.0 |
| 2019 | Packers | 0-0 | 0.0 | 0-0 | 0.0 | 0-0 | 0.0 | 0-0 | 0.0 | 0-0 | 0.0 |
| 2020 | Packers | 0-0 | 0.0 | 3-3 | 100.0 | 1-1 | 100.0 | 0-0 | 0.0 | 0-0 | 0.0 |
| 2021 | Packers | 0-0 | 0.0 | 0-0 | 0.0 | 1-2 | 50.0 | 0-0 | 0.0 | 0-0 | 0.0 |
| NFL T | OTALS | 2-2 | 100.0 | 9-9 | 100.0 | 11-12 | 91.7 | 7-8 | 87.5 | 2-4 | 50.0 |

SINGLE-GAME HIGHS: KICKER

| Field Goals Made | 5 vs. Minnesota Vikings, Sep 16, 2018 5 at Minnesota Vikings, Nov 22, 2015 1 more at 5. | PAT Attempts | 7 vs. Chicago Bears, Nov 09, 2014 7 vs. Tennessee Titans, Dec 23, 2012 1 more at 7. |
|--------------------------|---|-----------------------|---|
| Field Goal Attempts | 7 at Cincinnati Bengals, Oct 10, 2021 6 vs. Minnesota Vikings, Sep 16, 2018 | Points | 17 vs. Minnesota Vikings, Sep 16, 2018 16 at Minnesota Vikings, Nov 22, 2015 |
| Longest Field Goals Made | 58 at Minnesota Vikings, Oct 23, 2011 | | 2 more at 16. |
| | 57 at Detroit Lions, Dec 13, 2020 2 more at 57. | Special Teams Tackles | 2 at Dallas Cowboys, Nov 29, 2007 1 at San Francisco 49ers, Sep 26, 2021 |
| PATs Made | 7 vs. Chicago Bears, Nov 09, 2014 7 vs. Tennessee Titans, Dec 23, 2012 1 more at 7. | | 25 more at 1. |

| | | | , | EXTRA POINTS | | | | | | | |
|--------|------------------|---|-----|--------------|-------|----|----|-----|-------|-----|-----|
| DATE | OPPONENT | | FGM | FGA | PCT | LG | ХР | XPA | PCT | BLK | PTS |
| 09/11 | at Vikings | Р | 0 | 0 | 0.0 | 0 | 1 | 1 | 100.0 | 0 | 1 |
| 09/18 | Bears | Р | 2 | 2 | 100.0 | 40 | 3 | 3 | 100.0 | 0 | 9 |
| 09/25 | at Buccaneers | Р | 0 | 0 | 0.0 | 0 | 2 | 2 | 100.0 | 0 | 2 |
| 10/02 | Patriots | Р | 2 | 2 | 100.0 | 38 | 3 | 3 | 100.0 | 0 | 9 |
| 10/09 | Giants | Р | 2 | 2 | 100.0 | 48 | 2 | 2 | 100.0 | 0 | 8 |
| 10/16 | Jets | Р | 1 | 2 | 50.0 | 29 | 1 | 1 | 100.0 | 0 | 4 |
| 10/23 | at Commanders | Ρ | 0 | 0 | 0.0 | 0 | 3 | 3 | 100.0 | 0 | 3 |
| 10/30 | at Bills | Ρ | 1 | 2 | 50.0 | 38 | 2 | 2 | 100.0 | 0 | 5 |
| 2022 T | OTALS | 8 | 8 | 10 | 80.0 | 48 | 17 | 17 | 100.0 | 0 | 41 |



Ht: 6-4 | Wt: 252 | Born: April 2, 1997 | NFL Games Played/Started: 30/1 | Acquired: FA-21 (PS-Ind.)

AT A GLANCE

- » Appeared in 14 games for the Packers last season, recording four catches for 35 yards (8.8 avg.) along with five tackles on special teams.
- 33 Was signed by Green Bay on Sept. 28 off the Indianapolis Colts' practice squad.
- Played in eight games as a rookie for the Jacksonville Jaguars in 2020, seeing time primarily on special teams.
 Appeared in 48 games with 26 starts during his collegiate career (Connecticut, 2016-18; Georgia Tech, 2019), posting 64 catches for 648 yards (10.1 avg.) and eight TDs. 33
- Posted six TD receptions as a junior at Connecticut in 2018, tied for the second most in a season in school history by a tight end
- » Was a three-year starter at quarterback at Mepham High School (Bellmore, N.Y.), throwing for 1,092 yards and 13 TDs as a senior while rushing for 1,553 yards and 22 TDs.

2022 SEASON: Has played in all eight games with one start, seeing time on offense and special teams... Has registered four 2022 SEASON: Has played in all eight games with one start, seeing time on offense and special teams...Has registered four receptions for 26 yards (6.5 avg.) and four tackles on special teams (tied for No. 3 on the team)...At Ninnesota (Sept. 11): Played 15 snaps on offense and 17 on special teams and posted a 3-yard reception...Vs. Chicago (Sept. 18): Appeared on 21 plays on offense and 20 on special teams. Registered a tackle on a fourth-quarter kickoff return...Vs. Tham Bay (Sept. 25): Played 19 snaps on offense and 12 a team-high 23 on special teams, hauling in two passes for 26 yards (13.0 avg.), including a career-long 23-yard grab down to the Tampa Bay 6 on a third down in the second quarter...Vs. New England (Oct. 2): Appeared on 21 plays on offense and a team-high 26 on special teams, leading the two tackles...Vs. N.Y. Giants (Oct. 2): Appeared on 21 plays on offense and a team-high 10 more than two tackles...Vs. N.Y. Giants (Oct. 2): Appeared on 21 plays on offense and a team-high 10 more than the second quarter...Vs. New England (Oct. 2): Appeared on 21 plays on offense and a team-high 26 on special teams, leading the tamp son offense, posting one reception for -3 yards. Also played a team-high 21 snaps on special teams...Vs. N.Y. Jets (Oct. 16): Appeared on a team-high 23 snaps on special teams and five on offense...At Washington (Oct. 30): Played a team-high 17 snaps on special teams and three on offense.

REGULAR-SEASON COMPARISON: RECEIVING - DETROIT LIONS

| DATE | OPP | W/L | GP/GS | REC | YDS. | AVG. | TD | LG | TGTS | YAC |
|----------|-------------|-----|-------|-----|------|------|----|----|------|-----|
| 10/18/20 | JAX vs. DET | L | Р | 0 | 0 | 0 | 0 | 0 | 2 | 0 |
| 1/9/22 | GB @ DET | L | Р | 0 | 0 | 0 | 0 | 0 | 1 | 0 |
| TOTALS | | 0/2 | 2/0 | 0 | 0 | 0 | 0 | 0 | 3 | 0 |

TYLER DAVIS' NFL REGULAR-SEASON RECEIVING STATISTICS

| | | | | | DEA | | | | | | | |
|-----------------|---------|----|----|-----|-----------|------|----|----|--|--|--|--|
| | | | | | RECEIVING | | | | | | | |
| DATE | TEAM | GP | GS | NO. | YDS. | AVG. | LG | TD | | | | |
| 2020 | Jaguars | 8 | 0 | 0 | 0 | 0.0 | 0 | 0 | | | | |
| 2021 | Packers | 14 | 0 | 4 | 35 | 8.8 | 22 | 0 | | | | |
| 2022 | Packers | 8 | 1 | 4 | 26 | 6.5 | 23 | 0 | | | | |
| NFL TOTALS 30 1 | | | 1 | 8 | 61 | 7.6 | 23 | 0 | | | | |

TYLER DAVIS' NFL POSTSEASON RECEIVING STATISTICS

| | | | | RECEIVING | | | | | | | | | |
|-------|---------|----|----|-----------|------|------|----|----|--|--|--|--|--|
| DATE | TEAM | GP | GS | NO. | YDS. | AVG. | LG | TD | | | | | |
| 2021 | Packers | 1 | 0 | 0 | 0 | 0.0 | 0 | 0 | | | | | |
| NFL T | OTALS | 1 | 0 | 0 | 0 | 0.0 | 0 | 0 | | | | | |

SINGLE-GAME HIGHS: RECEIVING

| Receptions | 2 at Tar |
|-----------------|----------|
| | 2 vs. M |
| Receiving Yards | 26 at Ta |

mpa Bay Buccaneers, Sep 25, 2022 innesota Vikings, Jan 02, 2022 ampa Bay Buccaneers, Sep 25, 2022 22 at Baltimore Ravens, Dec 19, 2021

Longest Receptions **Special Teams Tackles**

23 at Tampa Bay Buccaneers, Sep 25, 2022 22 at Baltimore Ravens, Dec 19, 2021 2 vs. New England Patriots, Oct 02, 2022 1 vs. Chicago Bears, Sep 18, 2022 ...5 more at 1.

| | | | | REC | EIVING | | | | KU | SHING | | |
|-------|---------------|-----|-----|------|--------|----|----|-----|------|-------|----|----|
| DATE | OPPONENT | P/S | NO. | YDS. | AVG. | LG | TD | NO. | YDS. | AVG. | LG | TD |
| 09/11 | at Vikings | Р | 1 | 3 | 3.0 | 3 | 0 | 0 | 0 | 0.0 | 0 | 0 |
| 09/18 | Bears | Р | 0 | 0 | 0.0 | 0 | 0 | 0 | 0 | 0.0 | 0 | 0 |
| 09/25 | at Buccaneers | Р | 2 | 26 | 13.0 | 23 | 0 | 0 | 0 | 0.0 | 0 | 0 |
| 10/02 | Patriots | Р | 0 | 0 | 0.0 | 0 | 0 | 0 | 0 | 0.0 | 0 | 0 |
| 10/09 | Giants | S | 1 | -3 | -3.0 | -3 | 0 | 0 | 0 | 0.0 | 0 | 0 |
| 10/16 | Jets | Р | 0 | 0 | 0.0 | 0 | 0 | 0 | 0 | 0.0 | 0 | 0 |
| 10/23 | at Commanders | Р | 0 | 0 | 0.0 | 0 | 0 | 0 | 0 | 0.0 | 0 | 0 |

| 10/30 | at Bills | Р | 0 | 0 | 0.0 | 0 | 0 | 0 | 0 | 0.0 | 0 | 0 |
|-------------|----------|-----|---|----|-----|----|---|---|---|-----|---|---|
| 2022 TOTALS | | 8-1 | 4 | 26 | 6.5 | 23 | 0 | 0 | 0 | 0.0 | 0 | 0 |





Ht: 6-2 | Wt: 238 | Born: February 14, 1997 | NFL Games Played/Started: 26/3 | Acquired: D3-20

AT A GLANCE

- 33 Last name is pronounced duh-gwa-rah.
- 33
- Appeared in 16 games with two starts last season and had 25 receptions for 245 yards (9.8 avg.) and two TDs. Posted a career-long 62-yard TD catch last season in Week 18 at Detroit, the longest TD catch by a Green Bay TE since Tom 33 Crabtree's 72-yard score vs. Arizona on Nov. 4, 2012
- » Played in two games with one start as a rookie in 2020 and had one reception for 12 yards before sustaining a season-ending knee injury in Week 4 vs. Atlanta.
- Started the season opener in 2020, becoming just the second rookie TE to start for the Packers in Week 1 since the 1970 AFL-33
- Started the season opener in 2020, becoming just the second rookle LE to start for the rackets in week 1 since the 1970 at a MFL merger (Richard Rodgers, 2014).
 Posted 1,117 receiving yards at the University of Cincinnati, joining Brent Celek (1,135 yards) as the only tight ends in school history to post 1,000-plus receiving yards, and 92 career receptions, the most by a TE in school annals.
 Was selected by the Packers in the third round (No. 94 overall), becoming the highest-drafted player from the University of Cincinnati since Chiefs TE Travis Kelce in 2013 (No. 61 overall).

plays on offense and nine on special teams and posted a 9-vard reception.

REGULAR-SEASON COMPARISON: RECEIVING - DETROIT LIONS

| DATE | OPP | W/L | GP/GS | REC | YDS. | AVG. | TD | LG | TGTS | YAC |
|--------|----------|-----|-------|-----|------|------|----|-----|------|-----|
| 1/9/22 | GB @ DET | L | Р | 3 | 66 | 22.0 | 1 | 62t | 4 | 67 |
| TOTALS | | 0/1 | 1/0 | 3 | 66 | 22.0 | 1 | 62t | 4 | 67 |

| JOSI | JOSIAH DEGUARA'S NFL REGULAR-SEASON RECEIVING STATISTICS | | | | | | | | | | | | |
|-------|--|----|----|-----|------|------|-----|----|--|--|--|--|--|
| | RECEIVING | | | | | | | | | | | | |
| DATE | TEAM | GP | GS | NO. | YDS. | AVG. | LG | TD | | | | | |
| 2020 | Packers | 2 | 1 | 1 | 12 | 12.0 | 12 | 0 | | | | | |
| 2021 | Packers | 16 | 2 | 25 | 245 | 9.8 | 62t | 2 | | | | | |
| 2022 | Packers | 8 | 0 | 6 | 65 | 10.8 | 15 | 0 | | | | | |
| NFL T | DTALS | 26 | 3 | 32 | 322 | 10.1 | 62t | 2 | | | | | |

JOSIAH DEGUARA'S NFL POSTSEASON RECEIVING STATISTICS

| | | | | RECEIVING | | | | | | | | |
|-------|---------|----|----|-----------|------|------|----|----|--|--|--|--|
| DATE | TEAM | GP | GS | NO. | YDS. | AVG. | LG | TD | | | | |
| 2021 | Packers | 1 | 0 | 0 | 0 | 0.0 | 0 | 0 | | | | |
| NFL T | OTALS | 1 | 0 | 0 | 0 | 0.0 | 0 | 0 | | | | |

SINGLE-GAME HIGHS: RECEIVING

| Receptions | 3 at Detroit Lions, Jan 09, 2022 |
|-------------------|--------------------------------------|
| | 3 at Baltimore Ravens, Dec 19, 2021 |
| | 1 more at 3. |
| Receiving Yards | 66 at Detroit Lions, Jan 09, 2022 |
| | 44 vs. Chicago Bears, Dec 12, 2021 |
| Receiving Average | 22.0 at Detroit Lions, Jan 09, 2022 |
| | 14.7 vs. Chicago Bears, Dec 12, 2021 |

| Longest Receptions | 62t at |
|--------------------|--------|
| | 25 vs. |
| | 1 m |
| Receiving TDs | 1 at D |
| | |

Detroit Lions, Jan 09, 2022 Chicago Bears, Dec 12, 2021 ore at 25. etroit Lions, Jan 09, 2022 1 at Minnesota Vikings, Nov 21, 2021

| | | | RECEIVING | | | | | | RUSHING | | | | | |
|-------|---------------|-----|-----------|------|------|----|----|-----|---------|------|----|----|--|--|
| DATE | OPPONENT | P/S | NO. | YDS. | AVG. | LG | TD | NO. | YDS. | AVG. | LG | TD | | |
| 09/11 | at Vikings | Р | 2 | 28 | 14.0 | 15 | 0 | 0 | 0 | 0.0 | 0 | 0 | | |
| 09/18 | Bears | Р | 0 | 0 | 0.0 | 0 | 0 | 0 | 0 | 0.0 | 0 | 0 | | |
| 09/25 | at Buccaneers | Р | 0 | 0 | 0.0 | 0 | 0 | 0 | 0 | 0.0 | 0 | 0 | | |
| 10/02 | Patriots | Р | 0 | 0 | 0.0 | 0 | 0 | 0 | 0 | 0.0 | 0 | 0 | | |
| 10/09 | Giants | Р | 2 | 19 | 9.5 | 12 | 0 | 0 | 0 | 0.0 | 0 | 0 | | |
| 10/16 | Jets | Р | 1 | 9 | 9.0 | 9 | 0 | 0 | 0 | 0.0 | 0 | 0 | | |
| 10/23 | at Commanders | Р | 0 | 0 | 0.0 | 0 | 0 | 0 | 0 | 0.0 | 0 | 0 | | |
| 10/30 | at Bills | Р | 1 | 9 | 9.0 | 9 | 0 | 0 | 0 | 0.0 | 0 | 0 | | |

| 2022 TOTALS | 8-0 | 6 | 65 | 10.8 | 15 | 0 | 0 | 0 | 0.0 | 0 | 0 |
|-------------|-----|---|----|------|----|---|---|---|-----|---|---|



Ht: 6-0 | Wt: 247 | Born: May 2, 1998 | NFL Games Played/Started: 36/4 | Acquired: D2-20

AT A GLANCE

- Led the team with 803 rushing yards and a team-high five TDs on 187 carries (4.3 avg.) and added 34 receptions for 313 yards (9.2 avg.) and two TDs last season.
- Ranked No. 3 on the team with 1,116 yards from scrimmage in 2021, teaming with RB Aaron Jones (1,190) to become just the second RB duo in franchise history to both eclipse 1,100 yards from scrimmage in the same season (John 33 Brockington/MacArthur Lane in 1972)
- » Posted a career-best 124 yards rushing and a career-high two TDs on 21 carries (5.9 avg.) in 2020 vs. Tennessee in Week 16, becoming the first rookie in franchise history to rush for 120-plus yards and two TDs in a game.

- Decomming use first rookie in transmise history to rush for 120-plus yards and two TUS in a game. Was a three-time All-Atlantic Coast Conference first-team selection and finished his career as Boston College's all-time leader in rushing yards (4,238), rushing touchdowns (38) and all-purpose yards (4,618). Was one of only two FBS players (Wisconsin RB Jonathan Taylor) to finish in the top 15 in the country in rushing yards per game each season from 2017-19. Earned third-team All-America recognition from The Associated Press as a junior in 2019 after rushing for a career-high 1,685 yards and tying his career best with 14 rushing TDs. »

yards on 10 carries (5.4 avg.) and added a 9-yard reception.

REGULAR-SEASON COMPARISON: RECEIVING/RUSHING - DETROIT LIONS

| | RUSHING | | | | | | | | REC | EIVING | | | | | |
|---------|------------|-----|-------|-----|------|------|----|----|-----|--------|------|----|----|------|-----|
| DATE | OPP | W/L | GP/GS | NO. | YDS. | AVG. | LG | TD | NO. | YDS. | AVG. | LG | TD | TGTS | YAC |
| 9/20/20 | GB vs. DET | W | Р | 5 | 17 | 3.4 | 12 | 0 | 0 | 0 | 0 | 0 | 0 | 0 | 0 |
| 9/20/21 | GB vs. DET | W | Р | 5 | 18 | 3.6 | 8 | 0 | 1 | 8 | 8.0 | 8 | 0 | 1 | 0 |
| 1/9/22 | GB @ DET | L | S | 14 | 63 | 4.5 | 9 | 0 | 1 | 4 | 4.0 | 4 | 0 | 1 | 3 |
| TOTALS | | 2/1 | 3/1 | 24 | 98 | 10 | 12 | 0 | 2 | 12 | 6.0 | 8 | 0 | 2 | 3 |

AJ DILLON'S NFL REGULAR-SEASON RUSHING/RECEIVING STATISTICS

| | RUSHING | | | | | | | | | REC | EIVING | | |
|--------|---------|----|----|-----|-------|------|-----|----|-----|------|--------|----|----|
| DATE | TEAM | GP | GS | NO. | YDS. | AVG. | LG | TD | NO. | YDS. | AVG. | LG | TD |
| 2020 | Packers | 11 | 0 | 46 | 242 | 5.3 | 30t | 2 | 2 | 21 | 10.5 | 16 | 0 |
| 2021 | Packers | 17 | 2 | 187 | 803 | 4.3 | 36 | 5 | 34 | 313 | 9.2 | 50 | 2 |
| 2022 | Packers | 8 | 2 | 87 | 355 | 4.1 | 27 | 1 | 14 | 89 | 6.4 | 12 | 0 |
| NFL TO | DTALS | 36 | 4 | 320 | 1,400 | 4.4 | 36 | 8 | 50 | 423 | 8.5 | 50 | 2 |

AJ DILLON'S NFL POSTSEASON RUSHING/RECEIVING STATISTICS

| | | | | | RU | SHING | | | | REC | EIVING | | |
|-------|---------|----|----|-----|------|-------|----|----|-----|------|--------|----|----|
| DATE | TEAM | GP | GS | NO. | YDS. | AVG. | LG | TD | NO. | YDS. | AVG. | LG | TD |
| 2020 | Packers | 2 | 0 | 9 | 44 | 4.9 | 9 | 0 | 1 | 13 | 13.0 | 13 | 0 |
| 2021 | Packers | 1 | 0 | 7 | 25 | 3.6 | 6t | 1 | 0 | 0 | 0.0 | 0 | 0 |
| NFL T | OTALS | 3 | 0 | 16 | 69 | 4.3 | 9 | 1 | 1 | 13 | 13.0 | 13 | 0 |

SINGLE-GAME HIGHS: RUSHING/RECEIVING

| Rush Attempts | 21 vs. Seattle Seahawks, Nov 14, 2021 | Receiving Yards | 62 vs. Seattle Seahawks, Nov 14, 2021 |
|-----------------|--|------------------------|--|
| | 21 vs. Tennessee Titans, Dec 27, 2020 | | 49 at Cincinnati Bengals, Oct 10, 2021 |
| Rushing Yards | 124 vs. Tennessee Titans, Dec 27, 2020 | Receiving Average | 12.3 at Cincinnati Bengals, Oct 10, 2021 |
| • | 81 vs. Pittsburgh Steelers, Oct 03, 2021 | | 11.0 at Kansas City Chiefs, Nov 07, 2021 |
| Rushing Average | 5.9 vs. Tennessee Titans, Dec 27, 2020 | Longest Receptions | 50 vs. Seattle Seahawks, Nov 14, 2021 |
| | 5.8 at Kansas City Chiefs, Nov 07, 2021 | | 24 at Cincinnati Bengals, Oct 10, 2021 |
| Longest Runs | 36 at Chicago Bears, Oct 17, 2021 | Receiving TDs | 1 vs. Los Angeles Rams, Nov 28, 2021 |
| | 30t vs. Tennessee Titans, Dec 27, 2020 | | 1 at Cincinnati Bengals, Oct 10, 2021 |
| Rushing TDs | 2 vs. Minnesota Vikings, Jan 02, 2022 | All-Purpose Yards | 129 vs. Tennessee Titans, Dec 27, 2020 |
| | 2 vs. Seattle Seahawks, Nov 14, 2021 | | 128 vs. Seattle Seahawks, Nov 14, 2021 |
| | 1 more at 2. | Most TDs | 2 vs. Minnesota Vikings, Jan 02, 2022 |
| Receptions | 6 at Minnesota Vikings, Nov 21, 2021 | | 2 vs. Seattle Seahawks, Nov 14, 2021 |
| | 5 at Minnesota Vikings, Sep 11, 2022 | | 1 more at 2. |
| | 1 more at 5. | | |
| | | | |

100-YARD RUSHING GAMES (1): REGULAR-SEASON

| DATE | TEAM | ATT. | YDS. | AVG. | LG | TD |
|----------|--------|------|------|------|-----|----|
| 12/27/20 | TITANS | 21 | 124 | 5.9 | 30t | 2 |

| | | | | RU | SHING | | | | REC | EIVING | | |
|-------------|---------------|-----|-----|------|-------|----|----|-----|------|--------|----|----|
| DATE | OPPONENT | P/S | NO. | YDS. | AVG. | LG | TD | NO. | YDS. | AVG. | LG | TD |
| 09/11 | at Vikings | Р | 10 | 45 | 4.5 | 14 | 1 | 5 | 46 | 9.2 | 12 | 0 |
| 09/18 | Bears | Р | 18 | 61 | 3.4 | 11 | 0 | 1 | 6 | 6.0 | 6 | 0 |
| 09/25 | at Buccaneers | Р | 12 | 32 | 2.7 | 7 | 0 | 2 | 6 | 3.0 | 7 | 0 |
| 10/02 | Patriots | S | 17 | 73 | 4.3 | 13 | 0 | 1 | 11 | 11.0 | 11 | 0 |
| 10/09 | Giants | Р | 6 | 34 | 5.7 | 11 | 0 | 0 | 0 | 0.0 | 0 | 0 |
| 10/16 | Jets | S | 10 | 41 | 4.1 | 19 | 0 | 4 | 11 | 2.8 | 7 | 0 |
| 10/23 | at Commanders | Р | 4 | 15 | 3.8 | 7 | 0 | 0 | 0 | 0.0 | 0 | 0 |
| 10/30 | at Bills | Р | 10 | 54 | 5.4 | 27 | 0 | 1 | 9 | 9.0 | 9 | 0 |
| 2022 TOTALS | | 8-2 | 87 | 355 | 4.1 | 27 | 1 | 14 | 89 | 6.4 | 12 | 0 |



Ht: 6-2 | Wt: 204 | Born: April 13, 2000 | NFL Games Played/Started: 8/6 | Acquired: D4a-22

AT A GLANCE

- » Played in 45 games with 41 starts in four seasons with the Wolf Pack, finishing his career with 225 receptions for 3,322 yards 14.8 avg.) and 26 TDs.
- Finished his career ranked No. 4 in school history in receiving yards and tied for No. 5 in TD catches.
 Earned first-team All-Mountain West honors as a senior in 2021 after tying for the conference lead with 11 receiving TDs and
- ranking No. 2 in receiving yards per game (100.8). » Posted 19 receptions at Fresno State in 2021, tying the single-game school record set by WR Nate Burleson vs. Texas-El Paso
- in 2003 »
- Led the Mountain West in receiving yards (1,002) as a junior in 2020 and was tied for the conference lead with nine TD catches. Among players with 50-plus catches, ranked No. 3 in the nation in yards per catch (17.3). Returned 37 punts for 463 yards (12.5 avg.) during his career, highlighted by an 80-yard return for a TD on his first collegiate
- touch
- Was a two-time all-city selection at Thomas Jefferson High School (Los Angeles, Calif.), helping his team to a league title in three consecutive seasons.

2022 SEASON: Has played in eight games with six starts and is tied for No. 2 on the team with 30 catches for 296 yards (9.9 avg.) and three TDs...His reception total is tied for the most by a Green Bay rookie in team history through the team's first eight games (WR Billy Howton, 30 in 1952)...Is tied for No. 3 among NFL rookies in receptions through Week 8 and ranks No. 6 among rookies in receiving yards...At Minnesota (Sept. 11): Appeared on 35 plays on offense in his NFL debut, finishing with four catches for 37 yards (9.3 avg.)...Vs. Chicago (Sept. 18): Played 25 snaps on offense and posted two receptions for 27 yards (13.5 avg.), including a 20-yard grab in the second quarter...At Tampa Bay (Sept. 25): Made his first NFL start, appearing on 55 of 62 snaps and posting a career-high eight catches for 73 yards (9.1 avg.) and a TD, tied for the second-most catches by a Green Bay rookie in a game behind only Max McGe's nine receptions at the L.A. Rams on Dec. 12, 1954. Scored his first NFL touchdown when he hauled in a 5-yard pass from OB Aaron Rodgers late in the first quarter. Posted a 21-yard reception earlier in the first quarter, giving him a catch of 20-plus yards in each of his first three games, the first Green Bay rookie to do so since RB LeShon Johnson in 1994...Vs. New England (Oct. 2): Started and played 70 of 73 snaps, posting five receptions for 47 yards (9.4 avg.) and a TD. Made a back-shoulder grab for a 13-yard TD to tie the game at 24 with 61:4 remaining in the fourth quarter. If gave him a TD reception in back-to-back games, the first Green Bay rookie WR to accomplish that feat since Greg Jennings in 2006...Vs. N.Y. Giants (Oct. 9): Started and played 54 of 63 snaps, hauling in three passes for 29 yards (9.7 avg.)...Vs. N.Y. Jets (Oct. 16): Started and played 70 of 73 snaps, posting flow receptions for 21 yards (5.3 avg.)....At Washington (Oct. 23): Appeared on 48 snaps on offense...At Butfalo (Oct. 30): Started and played 54 of 65 snaps, finishing with a team-high 62 yards on four catches (zone in the second quarter.

ROMEO DOUBS' NFL REGULAR-SEASON RUSHING/RECEIVING STATISTICS

| | | | | RUS | SHING | | | | | | | | |
|-------|---------|----|----|-----|-------|------|----|----|-----|------|------|----|----|
| DATE | TEAM | GP | GS | NO. | YDS. | AVG. | LG | TD | NO. | YDS. | AVG. | LG | TD |
| 2022 | Packers | 8 | 6 | 30 | 296 | 9.9 | 26 | 3 | 1 | 11 | 11.0 | 11 | 0 |
| NFL T | OTALS | 8 | 6 | 30 | 296 | 9.9 | 26 | 3 | 1 | 11 | 11.0 | 11 | 0 |

ROMEO DOUBS' NFL REGULAR-SEASON RETURN STATISTICS

| | | | KICKOFF | RETURNS | | | | | PUNT RETU | IRNS | | |
|-------|---------|------|---------|---------|----|----|-----|----|-----------|------|----|----|
| DATE | TEAM | RET. | YDS. | AVG. | LG | TD | NO. | FC | YDS. | AVG. | LG | TD |
| 2022 | Packers | 0 | 0 | 0.0 | 0 | 0 | 0 | 0 | 0 | 0.0 | 0 | 0 |
| NFL T | OTALS | 0 | 0 | 0.0 | 0 | 0 | 0 | 0 | 0 | 0.0 | 0 | 0 |

SINGLE-GAME HIGHS: RUSHING/RECEIVING

| Longest Runs | 11 at Minnesota Vikings, Sep 11, 2022 | Longest Receptions | 26 at Buffalo Bills, Oct 30, 2022 |
|-------------------|--|--------------------|--|
| Receptions | 8 at Tampa Bay Buccaneers, Sep 25, 2022 | | 23 at Minnesota Vikings, Sep 11, 2022 |
| | 5 vs. New England Patriots, Oct 02, 2022 | Receiving TDs | 1 at Buffalo Bills, Oct 30, 2022 |
| Receiving Yards | 73 at Tampa Bay Buccaneers, Sep 25, 2022 | | 1 vs. New England Patriots, Oct 02, 2022 |
| | 62 at Buffalo Bills, Oct 30, 2022 | | 1 more at 1. |
| Receiving Average | 15.5 at Buffalo Bills, Oct 30, 2022 | All-Purpose Yards | 73 at Tampa Bay Buccaneers, Sep 25, 2022 |
| | 9.7 vs. New York Giants, Oct 09, 2022 | | 62 at Buffalo Bills, Oct 30, 2022 |

| | | | | REC | EIVING | | | | RU | SHING | | |
|-------|---------------|-----|-----|------|--------|----|----|-----|------|-------|----|----|
| DATE | OPPONENT | P/S | NO. | YDS. | AVG. | LG | TD | NO. | YDS. | AVG. | LG | TD |
| 09/11 | at Vikings | Р | 4 | 37 | 9.3 | 23 | 0 | 1 | 11 | 11.0 | 11 | 0 |
| 09/18 | Bears | Р | 2 | 27 | 13.5 | 20 | 0 | 0 | 0 | 0.0 | 0 | 0 |
| 09/25 | at Buccaneers | S | 8 | 73 | 9.1 | 21 | 1 | 0 | 0 | 0.0 | 0 | 0 |
| 10/02 | Patriots | S | 5 | 47 | 9.4 | 16 | 1 | 0 | 0 | 0.0 | 0 | 0 |
| 10/09 | Giants | S | 3 | 29 | 9.7 | 22 | 0 | 0 | 0 | 0.0 | 0 | 0 |
| 10/16 | Jets | S | 4 | 21 | 5.3 | 8 | 0 | 0 | 0 | 0.0 | 0 | 0 |
| 10/23 | at Commanders | S | 0 | 0 | 0.0 | 0 | 0 | 0 | 0 | 0.0 | 0 | 0 |
| 10/30 | at Bills | S | 4 | 62 | 15.5 | 26 | 1 | 0 | 0 | 0.0 | 0 | 0 |

| 2022 TOTALS | 8-6 | 30 | 296 | 9.9 | 26 | 3 | 1 | 11 | 11.0 | 11 | 0 |
|-------------|-----|----|-----|-----|----|---|---|----|------|----|---|



Ht: 6-2 | Wt: 209 | Born: August 29, 1994 | NFL Games Played/Started: 80/42 | Acquired: FA-21 [PS-Ari.]

AT A GLANCE

- First name is pronounced rah-sool
- » Named a Pro Bowl alternate in his first season with Green Bay (2021) after leading the team in interceptions (five) and finishing No. 2 in passes defensed (13), which were both career highs.
- His two INTs returned for touchdowns tied for the NFL lead in 2021, tied for fourth most in a season in team history and were the first two of his career.
- 33 Last season he became only the second Packer in team history to post an INT return for a TD in back-to-back games (CB Herb Adderley, Sept. 19-26, 1965)
- Startied a career-high 1 of 14 games played for the Carolina Panthers in 2020, posting a career-best 62 tackles (50 solo). Played for Philadelphia for three seasons after originally being drafted by the Eagles in the third round (No. 99 overall) of the 2017 NFL Draft out of West Virginia University, where he was named first-team All-Big 12 as senior when he tied for the » NCAA lead with eight INTs.

2022 SEASON: Has played in all eight games with four starts, recording 35 tackles (29 solo), a sack, two tackles for a loss, six passes defensed (No. 2 on the team) and four special teams tackles...At Minnesota (Sept. 11): Appeared on 41 snaps on defense, finishing with four tackles (all solo). Made a third-down stop for no gain on WR Justin Jefferson to force a field-goal attempt. Also played 12 snaps on special teams...Vs. Chicago (Sept. 18): Played 26 snaps on defense and recorded two tackles (both solo), including a tackle for a loss when he brought down WR Darnell Mooney for a 4-yard loss on a pass early in the second quarter. Also appeared on six plays on special teams and posted a tackle...At Tampa Bay (Sept. 25): Started and played on 63 defensive snaps, leading the secondary with eight tackles (all solo) and a team-high two passes defensed...Vs. New England (Oct. 2): Started and played all 58 defensive snaps, recording three tackles (lwo solo), a tackle for a loss on a WR DeVante Parker reception early in the first quarter and a special teams snaps and logged a tackle...Vs. N.Y. Jeis (Oct. 16): Appeared on 36 defensive snaps and recorded two tackles (both solo), Also appeared on nine special teams snaps...At Washington (Oct. 23): Played 59 defensive snaps and recorded two tackles (solor ackles (both solo), Also appeared on nine special teams snaps...At Washington (Oct. 23): Played 59 defensive snaps and led the secondary with a season-high 10 tackles (five solo) and a season-best three passes defensed. Also appeared on nine pacial teams...At Bufulo (Oct. 30): Started and played 47 defensive snaps, recording the tackles (all solo) a as defensive snaps, and cord two tackles (all solo), a sack, a OB hit, an interception and a pass defensed. Recorded his first career sack when he brought down OB Josh Allen for no gain late in the first quarter. Also posted his first INT of the season when he picked off a pass intended for WR Gabriel Davis early in the forth quarter. 2022 SEASON: Has played in all eight games with four starts, recording 35 tackles (29 solo), a sack, two tackles for a loss, six passes quarter. Also posted his first INT of the season when he picked off a pass intended for WR Gabriel Davis early in the fourth quarter, becoming the first Green Bay defensive back since CB Jaire Alexander in 2020 (Week 1 at Minnesota) to record a sack and interception in the same game.

REGULAR-SEASON COMPARISON: DEFENSIVE - DETROIT LIONS

| | | | | 1 | ACKLES | | | | | | | | I | AISC | |
|----------|-------------|-----|-------|-----|--------|------|------|------|-----|-----|----|-----|----|-------------|----|
| DATE | OPP | W/L | GP/GS | тот | SOLO | ASST | SACK | YDS. | INT | TFL | PD | QBH | TD | FF | FR |
| 9/22/19 | PHI vs. DET | L | Р | 2 | 2 | 0 | 0.0 | 0.0 | 0 | 2 | 2 | 0 | 0 | 0 | 0 |
| 11/22/20 | CAR vs. DET | W | S | 3 | 2 | 1 | 0.0 | 0.0 | 0 | 0 | 1 | 0 | 0 | 0 | 0 |
| 1/9/22 | GB @ DET | L | S | 1 | 1 | 0 | 0.0 | 0.0 | 0 | 0 | 0 | 0 | 0 | 0 | 0 |
| TOTALS | | 1/2 | 3/2 | 6 | 5 | 1 | 0.0 | 0.0 | 0 | 2 | 3 | 0 | 0 | 0 | 0 |

RASUL DOUGLAS' NFL REGULAR-SEASON DEFENSIVE STATISTICS

| | | | | | | | | | | | | | _ | _ | | | | | | | _ | _ | | | | _ |
|-------|----------|----|----|-----|-----|----|-----|-----|----------|-----|-----|----|------|-----|-----|----|----|----|----|-----|----|-----|-----|-----|-----|----|
| | | | | | | | TAC | KLE | <u>s</u> | | | | TERC | EPT | 101 | IS | | | | | | _ 5 | T_ | | MI | SC |
| YEAR | TEAM | GP | GS | TK | S | Α | TFL | YDS | SK | YDS | QBH | NO | YDS | LG | TD | PD | FF | FR | TD | YDS | ТΚ | S / | FI | FR | S | Α |
| 2017 | Eagles | 14 | 5 | 24 | 22 | 2 | 0 | 0 | 0.0 | 0.0 | 0 | 2 | 7 | 7 | 0 | 11 | 0 | 0 | 0 | 0 | 1 | 1 |) (| | 0 0 | 0 |
| 2018 | Eagles | 16 | 7 | 57 | 48 | 9 | 6 | 14 | 0.0 | 0.0 | 0 | 3 | 14 | 17 | 0 | 4 | 0 | 0 | 0 | 0 | 1 | 0 | | | 0 0 | 0 |
| 2019 | Eagles | 16 | 6 | 35 | 24 | 11 | 3 | 5 | 0.0 | 0.0 | 1 | 0 | 0 | 0 | 0 | 10 | 0 | 0 | 0 | 0 | 0 | 00 |) (| | 0 | 0 |
| 2020 | Panthers | 14 | 11 | 62 | 50 | 12 | 1 | 1 | 0.0 | 0.0 | 0 | 0 | 0 | 0 | 0 | 9 | 0 | 0 | 0 | 0 | 0 | 00 | | | 0 | 0 |
| 2021 | Packers | 12 | 9 | 52 | 48 | 4 | 1 | 4 | 0.0 | 0.0 | 0 | 5 | 105 | 55t | 2 | 13 | 1 | 0 | 0 | 0 | 5 | 4 | | | 0 | 0 |
| 2022 | Packers | 8 | 4 | 35 | 29 | 6 | 2 | 5 | 1.0 | 0.0 | 1 | 1 | -1 | 0 | 0 | 6 | 0 | 0 | 0 | 0 | 4 | 3 1 | | | 0 | 0 |
| NFL T | DTALS | 80 | 42 | 265 | 221 | 44 | 13 | 29 | 1.0 | 0.0 | 2 | 11 | 125 | 55t | 2 | 53 | 1 | 0 | 0 | 0 | 11 | 8 3 | 8 (|) (| 0 | 0 |

RASUL DOUGLAS' NFL POSTSEASON DEFENSIVE STATISTICS

| | | | | | | _ | T | ACKL | ES | | | IN | TERC | EPT | | IS | | | | | | | S 1 | Γ | | MI | SC |
|--------|---------|----|----|----|----|---|-----|------|-----|-----|-----|----|------|-----|----|----|----|----|----|-----|----|---|------------|----|----|----|----|
| YEAR | TEAM | GP | GS | ΤК | S | A | TFL | YDS | SK | YDS | QBH | NO | YDS | LG | TD | PD | FF | FR | TD | YDS | ΤK | S | A | FF | FR | S | Α |
| 2017 | Eagles | 3 | 0 | 0 | 0 | 0 | 0 | 0 | 0.0 | 0.0 | 0 | 0 | 0 | 0 | 0 | 0 | 0 | 0 | 0 | 0 | 0 | 0 | 0 | 0 | 0 | 0 | 0 |
| 2018 | Eagles | 2 | 2 | 10 | 10 | 0 | 0 | 0 | 0.0 | 0.0 | 0 | 0 | 0 | 0 | 0 | 1 | 0 | 0 | 0 | 0 | 0 | 0 | 0 | 0 | 0 | 0 | 0 |
| 2019 | Eagles | 1 | 0 | 0 | 0 | 0 | 0 | 0 | 0.0 | 0.0 | 0 | 0 | 0 | 0 | 0 | 0 | 0 | 0 | 0 | 0 | 0 | 0 | 0 | 0 | 0 | 0 | 0 |
| 2021 | Packers | 1 | 1 | 4 | 2 | 2 | 0 | 0 | 0.0 | 0.0 | 0 | 0 | 0 | 0 | 0 | 1 | 0 | 0 | 0 | 0 | 1 | 1 | 0 | 0 | 0 | 0 | 0 |
| NFL TO | DTALS | 7 | 3 | 14 | 12 | 2 | 0 | 0 | 0.0 | 0.0 | 0 | 0 | 0 | 0 | 0 | 2 | 0 | 0 | 0 | 0 | 1 | 1 | 0 | 0 | 0 | 0 | 0 |

SINGLE-GAME HIGHS: DEFENSIVE

| Total Tackles | 14 at Los Angeles Rams, Dec 16, 2018 |
|-----------------|--|
| | 10 at Washington Commanders, Oct 23, 2022 |
| Solo Tackles | 11 at Los Angeles Rams, Dec 16, 2018 |
| | 9 at Arizona Cardinals, Oct 28, 2021 |
| | 1 more at 9. |
| Sacks | 1.0 at Buffalo Bills, Oct 30, 2022 |
| Passes Defensed | 4 vs. Los Angeles Rams, Nov 28, 2021 |
| | 3 at Washington Commanders, Oct 23, 2022 |
| | 3 more at 3. |
| Forced Fumbles | 1 vs. Washington Football Team, Oct 24, 2021 |

2022 GXG REGULAR SEASON (PACKERS)

| DATE | OPPONENT | P/S | TK | S A | SK | YDS | INT | PD | FF | FR |
|--------|---------------|-----|----|------|-----|-----|-----|----|----|----|
| 09/11 | at Vikings | Р | 4 | 40 | 0.0 | 0.0 | 0 | 0 | 0 | 0 |
| 09/18 | Bears | S | 2 | 20 | 0.0 | 0.0 | 0 | 0 | 0 | 0 |
| 09/25 | at Buccaneers | S | 8 | 80 | 0.0 | 0.0 | 0 | 2 | 0 | 0 |
| 10/02 | Patriots | S | 3 | 21 | 0.0 | 0.0 | 0 | 0 | 0 | 0 |
| 10/09 | Giants | Р | 1 | 10 | 0.0 | 0.0 | 0 | 0 | 0 | 0 |
| 10/16 | Jets | Р | 2 | 20 | 0.0 | 0.0 | 0 | 0 | 0 | 0 |
| 10/23 | at Commanders | Р | 10 | 55 | 0.0 | 0.0 | 0 | 3 | 0 | 0 |
| 10/30 | at Bills | S | 5 | 50 | 1.0 | 0.0 | 1 | 1 | 0 | 0 |
| 2022 1 | OTALS | 8-4 | 35 | 29 6 | 1.0 | 0.0 | 1 | 6 | 0 | 0 |

| Tackles For Loss | 2 vs. Detroit Lions, Sep 22, 2019 |
|---------------------------|--|
| | 1 vs. New England Patriots, Oct 02, 2022 |
| | 10 more at 1. |
| Interceptions | 2 vs. Cleveland Browns, Dec 25, 2021 |
| | 1 at Buffalo Bills, Oct 30, 2022 |
| | 8 more at 1. |
| Interception Return Yards | 55 vs. Chicago Bears, Dec 12, 2021 |
| | 33 vs. Los Angeles Rams, Nov 28, 2021 |
| Special Teams Tackles | 2 vs. Cleveland Browns, Dec 25, 2021 |
| | 1 at Buffalo Bills, Oct 30, 2022 |

12, 2021 Nov 28, 2021 c 25, 2021 022 ...8 more at 1.



AT A GLANCE

- ast name is pronounced ee-nag-BAR-ee.
- » Played in 44 games with 21 starts in four seasons with the Gamecocks, finishing his career with 121 tackles (73 solo), 24 tackles for a loss, 15 sacks, 19 QB hurries, four passes defensed, four forced fumbles and a fumble recover
- tackles for a loss, 15 sacks, 19 QB hurries, four passes defensed, four forced fumbles and a fumble recovery.
 Earned first-team All-Southeastern Conference honors and third-team All-America recognition from Pro Football Focus as a senior in 2021 after leading the team in tackles for a loss (seven), sacks (4½) and QB hurries (11).
 Posted a career-high six sacks in eight games as a junior in 2020 on his way to earning first-team All-SEC honors from the coaches and second-team recognition from The Associated Press.
 Selected by the Packers in the fifth round (No. 170 overall) of the 2022 NFL Draft, just the second defensive player out of the University of South Carolina to be picked by Green Bay (LB Ed Holler, 14th round in 1963).
 Was named the Class AA Defensive Player of the Year and earned first-team all-state honors as a senior at Hapeville Charter Academy (Atlanta Ga)
- Academy (Atlanta, Ga.).

2022 SEASON: Has played in all eight games and has registered 10 tackles (eight solo), two sacks, four tackles for a loss and three OB hits...At Minnesota (Sept. 11): Appeared on 10 plays on defense in his NFL debut, where he registered two tackles (both solo). Also played one snap on special teams...Vs. Chicago (Sept. 18): Appeared on four defensive snaps...At Tampa Bay (Sept. 25): Appeared on 23 defensive snaps and one on special teams...Vs. New England (Oct. 2): Appeared on 11 plays on defense and five on special teams...Vs. N.Y. Jets (Oct. 16): Appeared on 11 defensive snaps, and cover and the set of teams of the set of the se

KINGSLEY ENAGBARE'S NFL REGULAR-SEASON DEFENSIVE STATISTICS

| | | | | | | 1 | TACKL | .ES | | | IN | ITERC | EPT | 101 | S | | | | | | | S 1 | | | MI | SC |
|--------|---------|----|----|----|---|-----|-------|-----|-----|-----|----|-------|-----|-----|----|----|----|----|-----|----|---|------------|----|----|----|----|
| YEAR | TEAM | GP | GS | ΤK | S | TFL | YDS | SK | YDS | QBH | NO | YDS | LG | TD | PD | FF | FR | TD | YDS | ΤК | S | Α | FF | FR | S | Α |
| 2022 | Packers | 8 | 0 | 10 | 8 | 2 4 | 16 | 2.0 | 7.0 | 3 | 0 | 0 | 0 | 0 | 0 | 0 | 0 | 0 | 0 | 0 | 0 | 0 | 0 | 0 | 0 | 0 |
| NFL TO | DTALS | 8 | 0 | 10 | 8 | 2 4 | 16 | 2.0 | 7.0 | 3 | 0 | 0 | 0 | 0 | 0 | 0 | 0 | 0 | 0 | 0 | 0 | 0 | 0 | 0 | 0 | 0 |

SINGLE-GAME HIGHS: DEFENSIVE

| Total Tackles | 3 at Washington Commanders, Oct 23, 2022 | Sacks |
|---------------|--|----------------|
| | 2 at Buffalo Bills, Oct 30, 2022 | |
| | 2 more at 2. | Tackles For Lo |
| Solo Tackles | 2 at Buffalo Bills, Oct 30, 2022 | |
| | 2 vs. New York Jets, Oct 16, 2022 | |
| | 1 more at 2. | |

| DATE | OPPONENT | P/S | TK | S A | SK | YDS | INT | PD | FF | FR | |
|--------|---------------|-----|----|-----|-----|-----|-----|----|----|----|--|
| 09/11 | at Vikings | Р | 2 | 20 | 0.0 | 0.0 | 0 | 0 | 0 | 0 | |
| 09/18 | Bears | Р | 0 | 00 | 0.0 | 0.0 | 0 | 0 | 0 | 0 | |
| 09/25 | at Buccaneers | Р | 0 | 00 | 0.0 | 0.0 | 0 | 0 | 0 | 0 | |
| 10/02 | Patriots | Р | 0 | 00 | 0.0 | 0.0 | 0 | 0 | 0 | 0 | |
| 10/09 | Giants | Р | 1 | 10 | 0.0 | 0.0 | 0 | 0 | 0 | 0 | |
| 10/16 | Jets | Р | 2 | 20 | 1.0 | 4.0 | 0 | 0 | 0 | 0 | |
| 10/23 | at Commanders | Р | 3 | 12 | 1.0 | 3.0 | 0 | 0 | 0 | 0 | |
| 10/30 | at Bills | Р | 2 | 20 | 0.0 | 0.0 | 0 | 0 | 0 | 0 | |
| 2022 T | OTALS | 8-0 | 10 | 82 | 2.0 | 7.0 | 0 | 0 | 0 | 0 | |

| (S | 1.0 at Washington Commanders, Oct 23, 2022 |
|--------------|--|
| | 1.0 vs. New York Jets, Oct 16, 2022 |
| les For Loss | 2 at Buffalo Bills, Oct 30, 2022 |
| | 1 at Washington Commanders, Oct 23, 2022 |
| | 1 more at 1. |



 \smile

Ht: 6-5 | Wt: 338 | Born: September 29, 1998 | Acquired: D7b-22

AT A GLANCE

- » Appeared in 50 games with 30 starts in five seasons with the Hurricanes, recording 60 tackles (21 solo), eight tackles for a loss, three sacks, a pass defensed and a forced fumble.
- Started all 13 contests as a junior in 2019, finishing with career highs in tackles for a loss (3½) and sacks (three) as he helped Miami rank No. 17 in the nation in rushing defense (114.6 ypg) and No. 10 in yards allowed per carry (3.17 avg.).
 Selected by the Packers with the second of four picks in the seventh round (No. 234 overall) of the 2022 NFL Draft, a pick
- Selected by the Packers with the second of four picks in the seventh round (No. 234 overall) of the 2022 NFL Draft, a pick acquired from Denver along with a fifth-round selection (No. 179 overall) in exchange for Green Bay's fifth-round pick (No. 171 overall).
- » Became just the second defensive player from the University of Miami (Fla.) to be drafted by the Packers, joining LB Jonathan Garvin (seventh round in 2020).
- » Earned first-team all-county recognition from the Sun-Sentinel as a senior at Dillard High School (Fort Lauderdale, Fla.).

| DATE | OPPONENT | P/S | TK S A`SK YDS INT PD FF FR |
|--------|---------------|-----|----------------------------|
| 09/11 | at Vikings | | ON INACTIVE LIST |
| 09/18 | Bears | | ON INACTIVE LIST |
| 09/25 | at Buccaneers | | ON INACTIVE LIST |
| 10/02 | Patriots | | ON INACTIVE LIST |
| 10/09 | Giants | | ON INACTIVE LIST |
| 10/16 | Jets | | ON INACTIVE LIST |
| 10/23 | at Commanders | | ON INACTIVE LIST |
| 10/30 | at Bills | | ON INACTIVE LIST |
| 2022 T | OTALS | | 0000.00.0000000 |



AT A GLANCE

- » A sixth-year player out of Auburn University, was originally drafted by the Arizona Cardinals in the sixth round (No. 208 overall) in 2017
- 33 After two years with the Cardinals (2017-18), he played for the Philadelphia Eagles for two seasons (2019-20) and spent last season with the Jacksonville Jaguars (2021). 33
- Played in 56 games with six starts for the Cardinals, Eagles and Jaguars, registering 59 tackles (42 solo), two tackles for a loss, three passes defensed, two QB hits, a half-sack and an interception. He has posted 29 tackles on special teams, including a career-high 11 for the Eagles in 2020.

five on special teams

| RUD | Y FORD'S | NFL REG | ULA | ۱R | -SI | A | SON | I DE | FEI | NSI | /E S | TA | TIST | ГІС | S | | | | | | | | | | | | |
|--------|-----------|---------|-----|----|-----|----|-----|------|-----|-----|------|----|------|-----|------|----|----|----|----|-----|----|----|----|----|----|-----|----|
| | | | | | | | TA | CKLE | S | | | IN | TERC | EPT | TION | S | | | | | | | ST | | | MIS | SC |
| YEAR | TEAM | GP | GS | TK | S | A | TFL | YDS | SK | YDS | QBH | NO | YDS | LG | TD | PD | FF | FR | TD | YDS | ТΚ | S | Α | FF | FR | S | Α |
| 2017 | Cardinals | 10 | 0 | 0 | 0 | 0 | 0 | 0 | 0.0 | 0.0 | 0 | 0 | 0 | 0 | 0 | 0 | 0 | 0 | 0 | 0 | 5 | 5 | 0 | 0 | 0 | 0 | 0 |
| 2018 | Cardinals | 13 | 1 | 4 | 2 | 2 | 0 | 0 | 0.0 | 0.0 | 0 | 0 | 0 | 0 | 0 | 0 | 0 | 0 | 0 | 0 | 8 | 7 | 1 | 0 | 0 | 0 | 0 |
| 2019 | Eagles | 10 | 0 | 2 | 1 | 1 | 0 | 0 | 0.0 | 0.0 | 0 | 0 | 0 | 0 | 0 | 0 | 0 | 0 | 0 | 0 | 4 | 2 | 2 | 0 | 0 | 0 | 0 |
| 2020 | Eagles | 8 | 1 | 4 | 3 | 1 | 1 | 1 | 0.0 | 0.0 | 0 | 0 | 0 | 0 | 0 | 0 | 0 | 0 | 0 | 0 | 11 | 10 | 1 | 0 | 0 | 0 | 0 |
| 2021 | Jaguars | 15 | 4 | 50 | 37 | 13 | 1 | 1 | 0.5 | 2.5 | 2 | 1 | 8 | 8 | 0 | 3 | 0 | 0 | 0 | 0 | 3 | 2 | 1 | 0 | 0 | 0 | 0 |
| 2022 | Packers | 8 | 0 | 13 | 10 | 3 | 0 | 0 | 0.0 | 0.0 | 0 | 0 | 0 | 0 | 0 | 0 | 0 | 0 | 0 | 0 | 3 | 1 | 2 | 0 | 0 | 0 | 0 |
| NFL TO | DTALS | 64 | 6 | 73 | 53 | 20 | 2 | 2 | 0.5 | 2.5 | 2 | 1 | 8 | 8 | 0 | 3 | 0 | 0 | 0 | 0 | 34 | 27 | 7 | 0 | 0 | 0 | 0 |

SINGLE-GAME HIGHS: DEFENSIVE

| Total Tackles | 7 vs. New England Patriots, Oct 02, 2022 |
|-----------------|--|
| | 7 vs. Buffalo Bills, Nov 07, 2021 |
| Solo Tackles | 6 vs. New England Patriots, Oct 02, 2022 |
| | 6 vs. Buffalo Bills, Nov 07, 2021 |
| Sacks | 0.5 at Los Angeles Rams, Dec 05, 2021 |
| Passes Defensed | 3 vs. Buffalo Bills, Nov 07, 2021 |

2022 GXG REGULAR SEASON (PACKERS)

| DATE | OPPONENT | P/S | TK | SÁ | SK | YDS | INT | PD | FF | FR | |
|--------|---------------|-----|----|------|-----|-----|-----|----|----|----|--|
| 09/11 | at Vikings | Р | 0 | 00 | 0.0 | 0.0 | 0 | 0 | 0 | 0 | |
| 09/18 | Bears | Р | 0 | 00 | 0.0 | 0.0 | 0 | 0 | 0 | 0 | |
| 09/25 | at Buccaneers | Р | 0 | 00 | 0.0 | 0.0 | 0 | 0 | 0 | 0 | |
| 10/02 | Patriots | Р | 7 | 61 | 0.0 | 0.0 | 0 | 0 | 0 | 0 | |
| 10/09 | Giants | Р | 0 | 00 | 0.0 | 0.0 | 0 | 0 | 0 | 0 | |
| 10/16 | Jets | Р | 2 | 20 | 0.0 | 0.0 | 0 | 0 | 0 | 0 | |
| 10/23 | at Commanders | Р | 4 | 22 | 0.0 | 0.0 | 0 | 0 | 0 | 0 | |
| 10/30 | at Bills | Р | 0 | 00 | 0.0 | 0.0 | 0 | 0 | 0 | 0 | |
| 2022 T | OTALS | 8-0 | 13 | 10 3 | 0.0 | 0.0 | 0 | 0 | 0 | 0 | |

Tackles For Loss

Special Teams Tackles

1 at Los Angeles Rams, Dec 05, 2021 1 at Dallas Cowboys, Dec 27, 2020 Interceptions 1 vs. Buffalo Bills, Nov 07, 2021 Interception Return Yards 8 vs. Buffalo Bills, Nov 07, 2021 3 at Washington Football Team, Sep 13, 2020 2 at New York Giants, Nov 15, 2020 ...4 more at 2.



Ht: 6-5 | Wt: 229 | Born: February 26, 1997 | NFL Games Played/Started: 13/0 | Acquired: FA-20

AT A GLANCE

- » Signed to the 53-man roster on Nov. 16, 2021

- Appeared in seven games in 2021, logging 11 tackles (six solo) and a sack.
 Spent his entire rookie season in 2020 on the Packers' practice squad, appearing in one contest.
 Was a gameday elevation to the active roster in Week 1, making his NFL debut at Minnesota (Sept. 13) and appeared on nine
- snaps on defense.
- » Originally signed by Green Bay as an undrafted free agent on April 30, 2020.

2022 SEASON: Played in five games on special teams before being placed on injured reserve (hamstring) on Oct. 15...At Minnesota (Sept. 11): Appeared on 16 plays on special teams and registered a tackle...Vs. Chicago (Sept. 12): Appeared on 16 plays on special teams and registered a tackle...Vs. Chicago (Sept. 13): Played 15 special teams snaps and registered a tackle...Vs. New England (Oct. 2): Appeared on 21 special teams snaps...Vs. N.Y. Giants (Oct. 9): Appeared on 13 special teams snaps and recorded a tackle.

REGULAR-SEASON COMPARISON: DEFENSIVE - DETROIT LIONS

| | | | | 1 | ACKLES | | | | | | | | I | /ISC | |
|--------|----------|-----|-------|-----|--------|------|------|------|-----|-----|----|-----|----|------|----|
| DATE | OPP | W/L | GP/GS | TOT | SOLO | ASST | SACK | YDS. | INT | TFL | PD | QBH | TD | FF | FR |
| 1/9/22 | GB @ DET | L | Р | 2 | 1 | 1 | 0.0 | 0.0 | 0 | 0 | 0 | 0 | 0 | 0 | 0 |
| TOTALS | | 0/1 | 1/0 | 2 | 1 | 1 | 0.0 | 0.0 | 0 | 0 | 0 | 0 | 0 | 0 | 0 |

TIPA GALEAI'S NFL REGULAR-SEASON DEFENSIVE STATISTICS

| _ | | | | | | | | | | | | | | | | | | | | | | | | | | | |
|-------|---------|----|----|----|---|---|-----|------|-----|-----|-----|----|-------|-----|------|----|----|----|----|-----|----|---|------------|----|----|----|----|
| | | | | | | | T/ | ACKL | ES | | | IN | ITERC | EPT | LION | S | | | | | | | S 1 | | | MI | SC |
| YEAR | TEAM | GP | GS | TK | S | A | TFL | YDS | SK | YDS | QBH | NO | YDS | LG | TD | PD | FF | FR | TD | YDS | ТΚ | S | A | FF | FR | S | Α |
| 2020 | Packers | 1 | 0 | 0 | 0 | 0 | 0 | 0 | 0.0 | 0.0 | 0 | 0 | 0 | 0 | 0 | 0 | 0 | 0 | 0 | 0 | 0 | 0 | 0 | 0 | 0 | 0 | 0 |
| 2021 | Packers | 7 | 0 | 11 | 6 | 5 | 1 | 3 | 1.0 | 3.0 | 1 | 0 | 0 | 0 | 0 | 0 | 0 | 0 | 0 | 0 | 1 | 1 | 0 | 0 | 0 | 0 | 0 |
| 2022 | Packers | 5 | 0 | 0 | 0 | 0 | 0 | 0 | 0.0 | 0.0 | 0 | 0 | 0 | 0 | 0 | 0 | 0 | 0 | 0 | 0 | 4 | 2 | 2 | 0 | 0 | 0 | 0 |
| NFL T | DTALS | 13 | 0 | 11 | 6 | 5 | 1 | 3 | 1.0 | 3.0 | 1 | 0 | 0 | 0 | 0 | 0 | 0 | 0 | 0 | 0 | 5 | 3 | 2 | 0 | 0 | 0 | 0 |

TIPA GALEAI'S NFL POSTSEASON DEFENSIVE STATISTICS

| | | | | | | _ | Т | ACKL | .ES | | | IN | ITERC | EPT | 10N | S | | | | | | _ | S 1 | ī | | MI | SC |
|--------|---------|----|----|----|---|---|-----|------|-----|-----|-----|----|-------|-----|-----|----|----|----|----|-----|----|---|------------|----|----|----|----|
| YEAR | TEAM | GP | GS | ΤK | S | A | TFL | YDS | SK | YDS | QBH | NO | YDS | LG | TD | PD | FF | FR | TD | YDS | ТΚ | S | Α | FF | FR | S | Α |
| 2021 | Packers | 1 | 0 | 0 | 0 | 0 | 0 | 0 | 0.0 | 0.0 | 0 | 0 | 0 | 0 | 0 | 0 | 0 | 0 | 0 | 0 | 0 | 0 | 0 | 0 | 0 | 0 | 0 |
| NFL TO | DTALS | 1 | 0 | 0 | 0 | 0 | 0 | 0 | 0.0 | 0.0 | 0 | 0 | 0 | 0 | 0 | 0 | 0 | 0 | 0 | 0 | 0 | 0 | 0 | 0 | 0 | 0 | 0 |

SINGLE-GAME HIGHS: DEFENSIVE

| Total Tackles | 3 vs. Chicago Bears, Dec 12, 2021 |
|---------------|--|
| | 3 at Minnesota Vikings, Nov 21, 2021 |
| Solo Tackles | 2 vs. Cleveland Browns, Dec 25, 2021 |
| | 2 at Minnesota Vikings, Nov 21, 2021 |
| Sacks | 1.0 vs. Cleveland Browns, Dec 25, 2021 |

2022 GXG REGULAR SEASON (PACKERS)

| DATE | OPPONENT | P/S | ΤK | S A | SK | YDS | INT | ΡD | FF | FR |
|--------|---------------|-----|----|-----|------|-------|------|----|----|----|
| 09/11 | at Vikings | Р | 0 | 00 | 0.0 | 0.0 | 0 | 0 | 0 | 0 |
| 09/18 | Bears | Р | 0 | 00 | 0.0 | 0.0 | 0 | 0 | 0 | 0 |
| 09/25 | at Buccaneers | Р | 0 | 00 | 0.0 | 0.0 | 0 | 0 | 0 | 0 |
| 10/02 | Patriots | Р | 0 | 00 | 0.0 | 0.0 | 0 | 0 | 0 | 0 |
| 10/09 | Giants | Р | 0 | 00 | 0.0 | 0.0 | 0 | 0 | 0 | 0 |
| 10/16 | Jets | | | IN | IJUF | RED F | RESE | RV | E | |
| 10/23 | at Commanders | | | IN | IJUF | RED F | RESE | RV | E | |
| 10/30 | at Bills | | | IN | IJUF | RED F | RESE | RV | E | |
| 2022 T | OTALS | 5-0 | 0 | 0 0 | 0.0 | 0.0 | 0 | 0 | 0 | 0 |

Tackles For Loss Special Teams Tackles

1 vs. Cleveland Browns, Dec 25, 2021 1 vs. Minnesota Vikings, Jan 02, 2022



Ht: 6-4 | Wt: 257 | Born: July 28, 1999 | NFL Games Played/Started: 30/1 | Acquired: D7b-20

AT A GLANCE

- Played in 16 games with one start in 2021, posting 19 tackles (15 solo), 1½ sacks, a tackle for a loss and five QB hits.
 Played in eight contests for the Packers as a rookie in 2020, recording five tackles (two solo).
- 33 Selected by the Packers with the second of two selections in the seventh round (No. 242 overall) of the 2020
- » NFL Draft, a pick obtained from Baltimore in 2018 in exchange for RB Ty Montgomery.
 » Appeared in 38 games with 24 starts at defensive end during his three seasons at the University of Miami (Fla.), recording 106 tackles (46 solo), 29 tackles for a loss, 12½ sacks, four fumble recoveries, four forced fumbles and five passes defensed.

2022 SEASON Has appeared in six games and has been inactive for two contests...Has posted two tackles, a QB hit and a pass defensed...At Minnesota (Sept. 11): Played 12 snaps on defense and 10 snaps on special teams...Vs. Chicago (Sept. 18): Appeared three plays on defense and seven on special teams...At Tampa Bay (Sept. 25): Appeared on 12 snaps on defense and 10 on special teams...Vs. New England (Oct. 2): Appeared on 13 defensive snaps, registering a pass defensed, and played 11 special teams snaps...Vs. N.Y. Giants (Oct. 9): Appeared on 12 defensive snaps, registering a pass defensed, and played 10 special teams snaps...Vs. N.Y. Jets (Oct. 16): Appeared on 10 defensive snaps and recorded two tackles. Also played 12 special teams snaps...At Washington (Oct. 20): longthing (Medithar Control International Internatio 23): Inactive (healthy scratch)... At Buffalo (Oct. 30): Inactive (healthy scratch).

REGULAR-SEASON COMPARISON: DEFENSIVE - DETROIT LIONS

| | | | | 1 | ACKLES | | | | | | | | Ν | AISC | |
|---------|------------|-----|-------|-----|--------|------|------|------|-----|-----|----|-----|----|-------------|----|
| DATE | OPP | W/L | GP/GS | TOT | SOLO | ASST | SACK | YDS. | INT | TFL | PD | QBH | TD | FF | FR |
| 9/20/21 | GB vs. DET | W | Р | 1 | 1 | 0 | 0.0 | 0.0 | 0 | 0 | 0 | 1 | 0 | 0 | 0 |
| 1/9/22 | GB @ DET | L | Р | 6 | 4 | 2 | 0.0 | 0.0 | 0 | 0 | 0 | 0 | 0 | 0 | 0 |
| TOTALS | | 1/1 | 2/0 | 7 | 5 | 2 | 0.0 | 0.0 | 0 | 0 | 0 | 1 | 0 | 0 | 0 |

JONATHAN GARVIN'S NFL REGULAR-SEASON DEFENSIVE STATISTICS

| | | | | | | _ | T | ACKL | ES | | | IN | TERC | EPT | 101 | IS | | | | | | _ | ST | ī | | MI | SC |
|-------|---------|----|----|----|----|---|-----|------|-----|-----|-----|----|------|-----|-----|----|----|----|----|-----|----|---|----|----|----|----|----|
| YEAR | TEAM | GP | GS | TK | S | A | TFL | YDS | SK | YDS | QBH | NO | YDS | LG | TD | PD | FF | FR | TD | YDS | ТΚ | S | Α | FF | FR | S | Α |
| 2020 | Packers | 8 | 0 | 5 | 2 | 3 | 0 | 0 | 0.0 | 0.0 | 0 | 0 | 0 | 0 | 0 | 0 | 0 | 0 | 0 | 0 | 0 | 0 | 0 | 0 | 0 | 0 | 0 |
| 2021 | Packers | 16 | 1 | 19 | 15 | 4 | 1 | 4 | 1.5 | 7.5 | 5 | 0 | 0 | 0 | 0 | 0 | 0 | 0 | 0 | 0 | 0 | 0 | 0 | 0 | 0 | 0 | 0 |
| 2022 | Packers | 6 | 0 | 2 | 0 | 2 | 0 | 0 | 0.0 | 0.0 | 1 | 0 | 0 | 0 | 0 | 1 | 0 | 0 | 0 | 0 | 0 | 0 | 0 | 0 | 0 | 0 | 0 |
| NFL T | OTALS | 30 | 1 | 26 | 17 | 9 | 1 | 4 | 1.5 | 7.5 | 6 | 0 | 0 | 0 | 0 | 1 | 0 | 0 | 0 | 0 | 0 | 0 | 0 | 0 | 0 | 0 | 0 |

SINGLE-GAME HIGHS: DEFENSIVE

Т

| Total Tackles | 6 at Detroit Lions, Jan 09, 2022 | Sacks | 1.0 at Chicago Bears, Oct 17, 2021 |
|---------------|--------------------------------------|------------------|--|
| | 3 vs. Seattle Seahawks, Nov 14, 2021 | | 0.5 at San Francisco 49ers, Sep 26, 2021 |
| | 1 more at 3. | Tackles For Loss | 1 at Chicago Bears, Oct 17, 2021 |
| Solo Tackles | 4 at Detroit Lions, Jan 09, 2022 | | |

3 vs. Seattle Seahawks, Nov 14, 2021 2022 GXG REGULAR SEASON (PACKERS)

| DATE OPPONENT | P/S | TK S A SK | YDS | NT P | D | FFI | FR |
|--------------------|-----|-----------|--------|-------|----|-----|----|
| 09/11 at Vikings | Р | 0000.0 | 0.0 | 0 | 0 | 0 | 0 |
| 09/18 Bears | Р | 0 0 0 0.0 | 0.0 | 0 | 0 | 0 | 0 |
| 09/25 at Buccaneer | s P | 0000.0 | 0.0 | 0 | 0 | 0 | 0 |
| 10/02 Patriots | Р | 0000.0 | 0.0 | 0 | 0 | 0 | 0 |
| 10/09 Giants | Р | 0000.0 | 0.0 | 0 | 1 | 0 | 0 |
| 10/16 Jets | Р | 2020.0 | 0.0 | 0 | 0 | 0 | 0 |
| 10/23 at Command | ers | ON IN | IACTIV | 'E LI | SŤ | | |
| 10/30 at Bills | | ON IN | IACTIV | 'E LI | ST | | |
| 2022 TOTALS | 6-0 | 2020.0 | 0.0 | 0 | 1 | 0 | 0 |



Ht: 6-5 | Wt: 277 | Born: December 3, 1997 | NFL Games Played/Started: 55/28 | Acquired: D1a-19

AT A GLANCE

- Among NFL linebackers, ranked No. 3 in QB hits (39), No. 6 in pressures (84) and No. 8 in sacks (141/2) over the last two seasons (2020-21), according to TruMedia.
- 33 In 2021, teamed with Preston Smith to become just the second linebacker duo in team history (since 1982) to both register nine-plus sacks in the same season (Preston Smith and Za'Darius Smith in 2019)
- Led the team with 28 QB hits (No. 7 in the NFL) in 2021 and finished No. 5 among NFL LBs with 53 QB pressures according to 33 NFL Next Gen Stats
- Finished No.2 on the team with five sacks and tied for No. 2 on the team with 11 QB hits in 2020. Also appeared in both postseason contests, finishing with 1½ sacks (No. 2 on the team) and three QB hits (tied for No. 1 on the team). Earned first-team All-Big for necognition from the league's coaches as a sophomore and as a junior at the University of 33
- Michigan, also earning second-team honors from The Associated Press in both of those seasons.

2022 SEASON: Has started all eight contests and leads the team with six sacks while also registering 29 tackles (19 solo), 11 QB hits (No. 1 on the team) and a team-high seven tackles for a loss...Is tied for No. 7 in the NFL in sacks this season...Has registered 12 Jenkins in 2010. His streak of four straight games with a sack tied for No. 3 in team history behind only five-game streaks by LB Tim Harris (1989) and DE Kabeer Gbaja-Biamila (2000-01)...Vs. N.Y. Giants (Oct. 9): Posted three tackles (all solo) on 43 defensive 30): Registered a tackle (solo) and a pass defensed when he deflected a pass coming out of QB Josh Allen's hand early in the third quarter

REGULAR-SEASON COMPARISON: DEFENSIVE - DETROIT LIONS

| | | | | 1 | ACKLES | | | | | | | | Ν | /ISC | |
|----------|------------|-----|-------|-----|--------|------|------|------|-----|-----|----|-----|----|------|----|
| DATE | OPP | W/L | GP/GS | тот | SOLO | ASST | SACK | YDS. | INT | TFL | PD | QBH | TD | FF | FR |
| 9/20/20 | GB vs. DET | W | Р | 4 | 2 | 2 | 1.5 | 12.5 | 0 | 1 | 0 | 2 | 0 | 0 | 0 |
| 12/13/20 | GB @ DET | W | Р | 1 | 1 | 0 | 1.0 | 7.0 | 0 | 1 | 0 | 1 | 0 | 0 | 0 |
| 9/20/21 | GB vs. DET | W | S | 2 | 0 | 2 | 0.0 | 0.0 | 0 | 0 | 0 | 2 | 0 | 0 | 0 |
| 1/9/22 | GB @ DET | L | S | 3 | 2 | 1 | 0.0 | 0.0 | 0 | 0 | 0 | 0 | 0 | 0 | 0 |
| TOTALS | | 3/1 | 4/2 | 10 | 5 | 5 | 2.5 | 19.5 | 0 | 2 | 0 | 5 | 0 | 0 | 0 |

RASHAN GARY'S NFL REGULAR-SEASON DEFENSIVE STATISTICS

| | | | | | | | Т | ACKL | ES | | | IN | TERC | EPT | [0] | IS | | | | | | 5 | т | | M | ISC |
|-------|---------|----|----|-----|----|----|-----|------|------|-------|-----|----|------|-----|-----|----|----|----|----|-----|----|-----|-----|----|-----|-----|
| YEAR | TEAM | GP | GS | TK | S | A | TFL | YDS | SK | YDS | QBH | NO | YDS | LG | TD | PD | FF | FR | TD | YDS | TK | S / | F | FF | 2 8 | A |
| 2019 | Packers | 16 | 0 | 30 | 14 | 16 | 3 | 16 | 2.0 | 13.0 | 7 | 0 | 0 | 0 | 0 | 0 | 0 | 1 | 0 | 0 | 0 | 00 |) (| וס | 0 0 | 0 0 |
| 2020 | Packers | 15 | 4 | 35 | 19 | 16 | 5 | 27 | 5.0 | 31.0 | 11 | 0 | 0 | 0 | 0 | 1 | 0 | 1 | 0 | 1 | 0 | 0 |) (| D | 0 0 | 0 0 |
| 2021 | Packers | 16 | 16 | 47 | 27 | 20 | 8 | 52 | 9.5 | 71.0 | 28 | 0 | 0 | 0 | 0 | 0 | 2 | 1 | 0 | 0 | 0 | 0 |) (| D | 0 (| 0 0 |
| 2022 | Packers | 8 | 8 | 29 | 19 | 10 | 7 | 41 | 6.0 | 45.0 | 11 | 0 | 0 | 0 | 0 | 1 | 1 | 1 | 0 | 0 | 0 | 0 |) (| 0 | 0 0 | 0 0 |
| NFL T | OTALS | 55 | 28 | 141 | 79 | 62 | 23 | 136 | 22.5 | 160.0 | 57 | 0 | 0 | 0 | 0 | 2 | 3 | 4 | 0 | 1 | 0 | 0 |) (| 0 | 0 0 | 0 0 |

RASHAN GARY'S NFL POSTSEASON DEFENSIVE STATISTICS INTERCEPTIONS YEAR TEAM TK S A TFL YDS SK YDS QBH NO YDS LG TD PD FF FR TD YDS TK S A FF FR S Α 2 0 2 0 0 0 0 2019 Packers 2 0 0 0 0.0 0.0 0 0 0 0 0 0 0 0 0 0 0 0 0 5 3 2 0 0 0 0 2 0 1 4 1.5 8.5 3 0 0 0 0 0 0 0 0 0 0 0 0 2020 Packers 4 4 0 3 0 0 0 0 0 0 0 0 0 0 0 0 0 0 0 3 10 2.0 10.0 0 2021 Packers 1 1 NFL TOTALS 5 1 11 7 4 4 14 3.5 18.5 6 0 0 0 0 0 0 0 0 0 0 0 0 0 0 0 Π

SINGLE-GAME HIGHS: DEFENSIVE

| Total Tackles | 7 vs. New England Patriots, Oct 02, 2022 7 at Minnesota Vikings, Sep 11, 2022 1 more at 7. |
|-----------------|--|
| Solo Tackles | 4 vs. New York Jets, Oct 16, 2022 4 vs. New England Patriots, Oct 02, 2022 1 more at 4. |
| Sacks | 2.0 vs. New England Patriots, Oct 02, 2022 2.0 vs. Cleveland Browns, Dec 25, 2021 1 more at 2.0. |
| Passes Defensed | 1 at Indianapolis Colts, Nov 22, 2020 |

| Forced Fumbles | 1 vs. New England Patriots, Oct 02, 2022 1 vs. Los Angeles Rams, Nov 28, 2021 1 more at 1. |
|------------------------------------|--|
| Fumble Recoveries | 1 vs. New England Patriots, Oct 02, 2022 1 vs. Chicago Bears, Dec 12, 2021 2 more at 1. |
| Tackles For Loss | 2 vs. New York Jets, Oct 16, 2022 2 vs. Chicago Bears, Sep 18, 2022 2 more at 2. |
| Longoot Opponent's Europhia Return | 1 at Chicago Boaro, Jap 02, 2021 |

Longest Opponent's Fumble Return 1 at Chicago Bears, Jan 03, 2021

| DATE | UPPUNENT | P/5 | IK | 2 | A 2K | 102 | INI | ۲U | FF | гĸ |
|--------|---------------|-----|----|----|--------|------|-----|----|----|----|
| 09/11 | at Vikings | S | 7 | 3 | 4 1.0 | 8.0 | 0 | 0 | 0 | 0 |
| 09/18 | Bears | S | 2 | 2 | 0 1.0 | 7.0 | 0 | 0 | 0 | 0 |
| 09/25 | at Buccaneers | S | 3 | 2 | 1 1.0 | 6.0 | 0 | 0 | 0 | 0 |
| 10/02 | Patriots | S | 7 | 4 | 3 2.0 | 17.0 | 0 | 0 | 1 | 1 |
| 10/09 | Giants | S | 3 | 3 | 0 0.0 | 0.0 | 0 | 0 | 0 | 0 |
| 10/16 | Jets | S | 4 | 4 | 0 1.0 | 7.0 | 0 | 0 | 0 | 0 |
| 10/23 | at Commanders | S | 2 | 0 | 2 0.0 | 0.0 | 0 | 0 | 0 | 0 |
| 10/30 | at Bills | S | 1 | 1 | 0.00 | 0.0 | 0 | 1 | 0 | 0 |
| 2022 T | OTALS | 8-8 | 29 | 19 | 10 6.0 | 45.0 | 0 | 1 | 1 | 1 |
| 2022 T | OTALS | 8-8 | 29 | 19 | 106.0 | 45.0 | 0 | 1 | 1 | 1 |



AT A GLANCE

Ht: 6-4 | Wt: 296 | Born: April 29, 1997 | NFL Games Played/Started: 11/1 | Acquired: D6b-20

» Appeared in five games as a reserve, was inactive for three games and dressed but did not play in nine contests for the Packers in 2021.

- » Spent the first five weeks of the 2020 regular season on the Packers' practice squad before being placed on injured reservepractice squad on Oct. 13.
- » Was selected by the Packers with the second of three picks in the sixth round (No. 208 overall) of the 2020 NFL Draft.
 » Started 49 games at center over four years at Oregon, earning second-team All-Pacific-12 honors from The Associated Press
- his final two seasons and honorable mention from the conference's coaches all four seasons.

2022 SEASON: Has appeared in six games with one start, seeing time on offense and special teams...Was placed on injured reserve (biceps) on Oct. 22. ..At Minnesota (Sept. 11): Made his first NFL start, opening at RG and playing all 61 snaps. Helped the Packers rack up 111 rushing yards on just 18 carries (6.2 avg.)...Vs. Chicago (Sept. 18): Appeared on five plays on special teams...At Tampa Bay (Sept. 25): Took over at center for an injured Josh Myers (cramps) for the final three snaps of the game. Also appeared on two plays on special teams...Vs. New England (Oct. 2): Played five snaps on special teams...Vs. N.Y. Giants (Oct. 9): Appeared on four plays on special teams...Vs. N.Y. Jest (Oct. 16): Took over at RG for the final series (five plays) of the first half, but sustained a biceps injury that would sideline him for the remainder of the game.

JAKE HANSON'S NFL REGULAR-SEASON STATISTICS

| DATE | TEAM | GP | GS |
|--------|---------|----|----|
| 2021 | Packers | 5 | 0 |
| 2022 | Packers | 6 | 1 |
| NFL TO | DTALS | 11 | 1 |

| DATE | OPPONENT | P/S | | W/L | SCORE |
|------------|---------------|-----|-----------------|-----|--------|
| 09/11 | at Vikings | S | | L | 7-23 |
| 09/18 | Bears | Р | | W | 27-10 |
| 09/25 | at Buccaneers | Р | | W | 14-12 |
| 10/02 | Patriots | Р | | W | 27-24+ |
| 10/09 | Giants | Р | | L | 22-27 |
| 10/16 | Jets | Р | | L | 10-27 |
| 10/23 | at Commanders | | INJURED RESERVE | L | 21-23 |
| 10/30 | at Bills | | INJURED RESERVE | L | 17-27 |
| 2022 T(| DTALS | 6-1 | | 3-5 | |
| + - Overti | me | | | | |



AT A GLANCE

- » Last name is pronounced john charles.
- Played in 14 games as a rookie in 2021 as a reserve and posted two tackles (both solo) on defense and six tackles on special teams, the fourth most on the team.
- In four years as an active player (2017-20), helped Appalachian State go 42-10 with four bowl wins and three Sun Belt Conference championships.
- Named a first-team All-American by the Walter Camp Football Foundation, second-team All-American by Sporting News and Pro Football Focus College and third-team All-American by Phil Steele's College Football after leading the nation with 17 passes defensed in 2020.
- passes defensed in 2020. » Also earned first-team All-Sun Belt honors, was named PFF's Sun Belt Player of the Year and was a semifinalist for the Bednarik Award (nation's top defender) and the Thorpe Award (nation's top defensive back) as a senior.

2022 SEASON: Has appeared in six games and has been inactive for two contests...Has posted three tackles on special teams...At Minnesota (Sept. 11): Inactive (healthy scratch)...Vs. Chicago (Sept. 18): Appeared on 13 special teams snaps in his season debut...At Tampa Bay (Sept. 25): Appeared on two defensive snaps and on 17 special teams snaps...Vs. New England (Oct. 2): Played on 16 special teams snaps and registered a tackle and appeared on one play on defense...Vs. N.Y. Giants (Oct. 9): Played 11 special teams snaps and recorded a tackle...Vs. N.Y. Jets (Oct. 16): Appeared on reight special teams snaps...At Washington (Oct. 23): Appeared on seven special teams plays and recorded a tackle...At Buffalo (Oct. 30): Inactive (ankle).

| | | | | | | 1 | ACKL | .ES | | | IN | TERC | EPT | | S | | | | | | | ST | | | MIS | SC |
|-------|---------|----|----|----|-----|-----|------|-----|-----|-----|----|------|-----|----|----|----|----|----|-----|----|---|----|----|----|-----|----|
| YEAR | TEAM | GP | GS | TK | S | TFL | YDS | SK | YDS | QBH | NO | YDS | LG | TD | PD | FF | FR | TD | YDS | ΤK | S | A | FF | FR | S | Α |
| 2021 | Packers | 14 | 0 | 2 | 2 (| 0 (| 0 | 0.0 | 0.0 | 0 | 0 | 0 | 0 | 0 | 0 | 0 | 0 | 0 | 0 | 6 | 3 | 3 | 0 | 0 | 0 | 0 |
| 2022 | Packers | 6 | 0 | 0 | 0 0 | 0 0 | 0 | 0.0 | 0.0 | 0 | 0 | 0 | 0 | 0 | 0 | 0 | 0 | 0 | 0 | 3 | 2 | 1 | 0 | 0 | 0 | 0 |
| NFL T | OTALS | 20 | 0 | 2 | 2 (|) 0 | 0 | 0.0 | 0.0 | 0 | 0 | 0 | 0 | 0 | 0 | 0 | 0 | 0 | 0 | 9 | 5 | 4 | 0 | 0 | 0 | 0 |

SHEMAR JEAN-CHARLES' NFL POSTSEASON DEFENSIVE STATISTICS

| | | | | | 1 | ACKL | .ES | | | IN | TERC | EPT | 101 | S | | | | | | | ST | | | MI | SC |
|--------------|----|----|----|-----|-----|------|-----|-----|-----|----|------|-----|-----|----|----|----|----|-----|----|---|----|----|----|----|----|
| YEAR TEAM | GP | GS | TK | SA | TFL | YDS | SK | YDS | QBH | NO | YDS | LG | TD | PD | FF | FR | TD | YDS | ΤК | S | Α | FF | FR | S | A |
| 2021 Packers | 1 | 0 | 0 | 0 0 | 0 0 | 0 | 0.0 | 0.0 | 0 | 0 | 0 | 0 | 0 | 0 | 0 | 0 | 0 | 0 | 0 | 0 | 0 | 0 | 0 | 0 | 0 |
| NFL TOTALS | 1 | 0 | 0 | 0 (| 0 | 0 | 0.0 | 0.0 | 0 | 0 | 0 | 0 | 0 | 0 | 0 | 0 | 0 | 0 | 0 | 0 | 0 | 0 | 0 | 0 | 0 |

SINGLE-GAME HIGHS: DEFENSIVE

| Total Tackles | 1 vs. Minnesota Vikings, Jan 02, 2022 |
|---------------|---|
| | 1 vs. Pittsburgh Steelers, Oct 03, 2021 |
| Solo Tackles | 1 vs. Minnesota Vikings, Jan 02, 2022 |
| | 1 vs. Pittsburgh Steelers, Oct 03, 2021 |

2022 GXG REGULAR SEASON (PACKERS)

| DATE | OPPONENT | P/S | TK S A`SK YDS INT PD FF FR | | | | | | | | | |
|--------|---------------------------|-----|----------------------------|--|--|--|--|--|--|--|--|--|
| 09/11 | at Vikings | | ON INACTIVE LIST | | | | | | | | | |
| 09/18 | Bears | Р | 0 0 0 0 0 0 0 0 0 0 0 | | | | | | | | | |
| 09/25 | at Buccaneers | Р | 0 0 0 0 0 0 0 0 0 0 0 | | | | | | | | | |
| 10/02 | Patriots | Р | 0 0 0 0 0 0 0 0 0 0 0 | | | | | | | | | |
| 10/09 | Giants | Р | 0 0 0 0 0 0 0 0 0 0 0 | | | | | | | | | |
| 10/16 | Jets | Р | 0 0 0 0 0 0 0 0 0 0 0 | | | | | | | | | |
| 10/23 | at Commanders | Р | 0 0 0 0 0 0 0 0 0 0 0 | | | | | | | | | |
| 10/30 | at Bills ON INACTIVE LIST | | | | | | | | | | | |
| 2022 T | OTALS | 6-0 | 0000.00.0000000 | | | | | | | | | |

Special Teams Tackles

1 vs. New York Giants, Oct 09, 2022 1 vs. New England Patriots, Oct 02, 2022 ...6 more at 1.



Ht: 6-5 | Wt: 311 | Born: December 26, 1995 | NFL Games Played/Started: 46/44 | Acquired: D2-19

AT A GLANCE

- » Has appeared in 46 games with 44 starts in his career and has started games at four different positions on the line (27 at LG, eight at LT, six at RT, three at C). Started at LT in all eight games he appeared in last season (Weeks 1-2, 6-11) before sustaining a season-ending knee injury at
- 33 Minnesota in Week 11.
- » Was selected to his first career Pro Bowl in 2020, becoming just the third offensive lineman in team history to be named to the
- Was selected to this first two seasons in the VEL (Derel Teteak, 1952; Charley Brock, 1940).
 Started games at three different positions in the VEL (Derel Teteak, 1952; Charley Brock, 1940).
 Started games at three different positions in 2020 (12 at LG, three at C, one at RT), becoming the first Green Bay offensive lineman to start a game at guard, center and tackle in the same season since the 1970 AFL-NFL merger.
 Was part of a line that allowed one sack or zero sacks in a league-best 13 games in 2020, tied for the most in a season in team
- history (2004)
- Was named to the PFWA All-Rookie team in 2019, only the second Packers guard to be selected since 1974 (Daryn Colledge,
- 2006), after appearing inall 16 games with 14 starts at LG. 3 Selected by the Packers in the second round (No. 44 overall) of the 2019 NFL Draft out of Mississippi State, where he opened games at four different spots on the line (26 at C, five at LT, two at LG, one at RT).

2022 SEASON: Has started all six games he has appeared in, making five starts at RT and one at LG...Has been inactive for two contests (Week 1, Week 8)...At Minnesota (Sept. 11): Inactive (knee/pec)...Vs. Chicago (Sept. 18): Made his second career start at RT and appeared on all 68 snaps in his first action since Week 11 last season. Helped the Packers rack up 203 yards on 38 carries (5.3 avg.), their first 200-yard rushing game since Dec. 27, 2020, vs. Tennessee (37-234)...At Tampa Bay (Sept. 25): Started at RT and played all 62 snaps, part of a line that allowed only one sack of QB Aaron Rodgers...Vs. New England (Dct. 2): Started at RT and played all 63 snaps, as the line helped the offense rack up a season-high 443 yards sand allowed only one sack of Rodgers or the second straight game...Vs. N.Y. Giants (Dct. 9): Started at RT and played all 63 snaps, part of a line that glowed on the second straight game...Vs. N.Y. Jets (Oct. 16): Started at RT and played all 73 snaps...At Washington (Dct. 23): Started at LG and played all 54 snaps, part of a line that did not allow a sack on the afternoon...At Buffalo (Oct. 30): Inactive (not) (foot).

ELGTON JENKINS' NFL REGULAR-SEASON STATISTICS

| DATE | TEAM | GP | GS |
|--------|---------|----|----|
| 2019 | Packers | 16 | 14 |
| 2020 | Packers | 16 | 16 |
| 2021 | Packers | 8 | 8 |
| 2022 | Packers | 6 | 6 |
| NFL TO | DTALS | 46 | 44 |

ELGTON JENKINS' NFL POSTSEASON STATISTICS

| DATE | TEAM | GP | GS |
|--------|---------|----|----|
| 2019 | Packers | 2 | 2 |
| 2020 | Packers | 2 | 2 |
| NFL TO | DTALS | 4 | 4 |

2022 GXG REGULAR SEASON (PACKERS)

| DATE | OPPONENT | P/S | | W/L | SCORE |
|-------------|---------------|-----|------------------|-----|--------|
| 09/11 | at Vikings | | ON INACTIVE LIST | L | 7-23 |
| 09/18 | Bears | S | | W | 27-10 |
| 09/25 | at Buccaneers | S | | W | 14-12 |
| 10/02 | Patriots | S | | W | 27-24+ |
| 10/09 | Giants | S | | L | 22-27 |
| 10/16 | Jets | S | | L | 10-27 |
| 10/23 | at Commanders | S | | L | 21-23 |
| 10/30 | at Bills | | ON INACTIVE LIST | L | 17-27 |
| 2022 TOTALS | | 6-6 | | 3-5 | |
| + - Overtim | ie. | | | | |

+ - Overtime



Ht: 5-9 | Wt: 208 | Born: December 2, 1994 | NFL Games Played/Started: 77/65 | Acquired: D5b-17

AT A GLANCE

- Became just the third player in NFL history to post 4,000-plus rushing yards (4,163) and 40-plus rushing TDs (41) with an average of 5.00-plus yards per carry (5.06) in their first five seasons (2017-21), joining RB Jim Brown (1957-61) and FB Jim Tavlor (1958-62)
- Among RBs with 850-plus career carries, ranks No. 4 in league history with an average of 5.15 yards per carry. Is one of only seven players in NFL history to post 40-plus rushing TDs (42) and 15-plus receiving TDs (15) in his first six seasons in the league (Marcus Allen, Roger Craig, Chuck Foreman, Abner Hayes, Alvin Kamara, Thurman Thomas). Was one of only two players in the NFL (Titans, RB Derrick Henry) to post 1,000-plus yards from scrimmage and 10-plus »
- Scrimmage TDs each of the last three seasons (2019-21). Joins Taylor (1960-64) and WR Sterling Sharpe (1992-94) as the only players in team history with 1,000-plus yards from scrimmage and 10-plus scrimmage TDs in three-plus straight seasons. Ranks No. 4 in franchise history in rushing yards (4,788) and rushing TDs (42). His 41 career rushing TDs from 2017-21 were the second most in team history by a player in his first five seasons in the NFL
- (Taylor, 52) 33
- Ranked No. 4 in the league in rushing yards with a career-high 1,104 yards and nine TDs on 201 carries (5.49 avg.) in 2020, setting a single-season franchise mark for yards per carry (min. 200 att.) as he surpassed Taylor's mark of 5.42 yards per carry in 1962 (272-1,474).
- Was tied for the NFL lead in rushing TDs (16) in 2019, the second most in team history behind only Taylor (19 in 1962), and was tied for the league lead with 19 total TDs, which tied for the second most in franchise annals behind only RB Ahman Green 33 (20 in 2003).

2022 SEASON: Has started all eight games and leads the team with 575 rushing yards and a TD on 98 carries (5.9 avg.)...Dating back to 1946, his average of 5.87 yards per carry is the second best in team history through eight games (min. 75 att.) behind only FB Jim Taylor's 6.14-yard average in 1962 (152-934)... Ranks No. 5 in the NFL in rushing yards and No. 6 in yards per carry (min. 75 att.). behind only FB Jim Taylor's 6.14-yard average in 1962 (152-934)... Ranks No. 5 in the NFL in rushing yards and No. 6 in yards per carry (min. 75 att.)... thist of row. 0. 2 on the team with 30 receptions for 190 yards (a.3 avg.) and three TDs (tied for No. 2 on the team).... Ranks No. 6 in the NFL..... Is tied for No. 2 on the team with 30 receptions... At Minnesota (Sept. 11): Led the team with 49 rushing yards and just five carries (9.8 avg.), including a 29-yard run early in the third quarter. Brought his career rushing total to 4,212 yards as he moved past Tony Canadeo (4,197) for No. 4 on the team's all-time rushing just. Added three receptions for 27 yards (9.0 avg.)...VS. Chicago (Sept. 18): Posted a team-high 132 rushing yards and a TD on just 15 carriers (8.8 avg.) are beerame the first Parker in team bistory (clinea 1950) to repister three career games with 130-only rushing inter the rushing ints. receptions for 27 yards (9.0 avg.)... Vs. Chicago (Sept. 18): Posted a team-high 132 rushing yards and a TD on just 15 carries (8.8 avg.) as he became the first Packer in team history (since 1950) to register three carere games with 130-plus rushing yards on 15 or fewer carries. Added three receptions for 38 yards (12.7 avg.), including an 8-yard TD grab in the second quarter. It marked just his second career game with 125-plus rushing yards ar ushing TD and a receiving TD (vs. Detroit, Sept. 20, 2020)...At Tampa Bay (Sept. 25): Rushed for 36 yards on 12 ourgins (3.6 avg.), and added three receptions for 11 yards (3.7 avg.)... Vs. New England (Oct. 2): Led the team with 110 rushing yards on 16 carries (6.9 avg.), his 11th career 100-yard rushing game on 20 or fewer attempts, the most in team history (since 1950) as the moved past Taylor (10). Matched his season high (Week 2) with seven rushing first downs...Vs. N.Y. Giants (Oct. 16): Rushed for 35), use the Packers with 63 yards on 13 carries (3.6 avg.), and added twor ecceptions for 25 yards (8.3 avg.)... At Washington (Oct. 23): Led the team with a career-high nine receptions for 55 yards (5.9 avg.) and two TDs, becoming the first RB in team history to post multiple receiving TDs and nine-plus catches in a game. His nine receptions were the most by a Green Bay RB in a game since Ahman Green registered nine vs. Tampa Bay on Dec. 24, 2000... At Buffalo (Oct. 30): Finished with a season-high four rus of 10-plus yards (3.2, 13, 11, 11). His yardage output was his fifth-best total in a regular-season game. Added four receptions for 14 yards (3.5 avg.).

REGULAR-SEASON COMPARISON: RECEIVING/RUSHING - DETROIT LIONS

| | | | RUSHING | | | | | | | RECEIVING | | | | | | |
|----------|------------|-----|---------|-----|------|------|-----|----|-----|-----------|------|----|----|------|-----|--|
| DATE | OPP | W/L | GP/GS | NO. | YDS. | AVG. | LG | TD | NO. | YDS. | AVG. | LG | TD | TGTS | YAC | |
| 11/6/17 | GB vs. DET | L | S | 5 | 12 | 2.4 | 4 | 0 | 2 | -1 | -0.5 | 2 | 0 | 5 | 8 | |
| 10/7/18 | GB @ DET | L | Р | 7 | 40 | 5.7 | 18 | 0 | 2 | 19 | 9.5 | 12 | 0 | 3 | 18 | |
| 10/14/19 | GB vs. DET | W | S | 11 | 47 | 4.3 | 9 | 0 | 4 | 13 | 3.3 | 9 | 0 | 7 | 11 | |
| 12/29/19 | GB @ DET | W | S | 25 | 100 | 4.0 | 14 | 0 | 2 | 43 | 21.5 | 31 | 0 | 6 | 40 | |
| 9/20/20 | GB vs. DET | W | S | 18 | 168 | 9.3 | 75t | 2 | 4 | 68 | 17.0 | 30 | 1 | 8 | 35 | |
| 12/13/20 | GB @ DET | W | S | 15 | 69 | 4.6 | 11 | 0 | 2 | 6 | 3.0 | 7 | 0 | 3 | 12 | |
| 9/20/21 | GB vs. DET | W | S | 17 | 67 | 3.9 | 9 | 1 | 6 | 48 | 8.0 | 13 | 3 | 6 | 51 | |
| TOTALS | | 5/2 | 7/6 | 98 | 503 | 31 | 9 | 3 | 22 | 196 | 8.9 | 31 | 4 | 38 | 175 | |

AARON JONES' NFL REGULAR-SEASON RUSHING/RECEIVING STATISTICS

| | | | | | RUS | | RECEIVING | | | | | | |
|-------|---------|----|----|-----|-------|------|-----------|----|-----|-------|------|-----|----|
| DATE | TEAM | GP | GS | NO. | YDS. | AVG. | LG | TD | NO. | YDS. | AVG. | LG | TD |
| 2017 | Packers | 12 | 4 | 81 | 448 | 5.5 | 46t | 4 | 9 | 22 | 2.4 | 9 | 0 |
| 2018 | Packers | 12 | 8 | 133 | 728 | 5.5 | 67 | 8 | 26 | 206 | 7.9 | 24t | 1 |
| 2019 | Packers | 16 | 16 | 236 | 1,084 | 4.6 | 56t | 16 | 49 | 474 | 9.7 | 67t | 3 |
| 2020 | Packers | 14 | 14 | 201 | 1,104 | 5.5 | 77t | 9 | 47 | 355 | 7.6 | 30 | 2 |
| 2021 | Packers | 15 | 15 | 171 | 799 | 4.7 | 57 | 4 | 52 | 391 | 7.5 | 26 | 6 |
| 2022 | Packers | 8 | 8 | 98 | 575 | 5.9 | 36 | 1 | 30 | 190 | 6.3 | 22 | 3 |
| NFL T | DTALS | 77 | 65 | 920 | 4,738 | 5.2 | 77t | 42 | 213 | 1,638 | 7.7 | 67t | 15 |

| AARON JONES' NFL POSTSEASON RUSHING/RECEIVING STATISTICS |
|--|
|--|

| | RUSHING | | | | | | | | | RECEIVING | | | | | |
|--------|---------|----|----|-----|------|------|----|----|-----|-----------|------|----|----|--|--|
| DATE | TEAM | GP | GS | NO. | YDS. | AVG. | LG | TD | NO. | YDS. | AVG. | LG | TD | | |
| 2019 | Packers | 2 | 2 | 33 | 118 | 3.6 | 23 | 3 | 6 | 31 | 5.2 | 9t | 1 | | |
| 2020 | Packers | 2 | 2 | 20 | 126 | 6.3 | 60 | 1 | 5 | 21 | 4.2 | 14 | 0 | | |
| 2021 | Packers | 1 | 1 | 12 | 41 | 3.4 | 14 | 0 | 9 | 129 | 14.3 | 75 | 0 | | |
| NFL TO | DTALS | 5 | 5 | 65 | 285 | 4.4 | 60 | 4 | 20 | 181 | 9.1 | 75 | 1 | | |

SINGLE-GAME HIGHS: RUSHING/RECEIVING

| Rush Attempts | 25 at Detroit Lions, Dec 29, 2019 23 at Minnesota Vikings, Dec 23, 2019 1 more at 23. | Receiving Average | 22.7 at Kansas City Chiefs, Oct 27, 2019 17.0 vs. Pittsburgh Steelers, Oct 03, 2021 1 more at 17.0. |
|-----------------|---|--------------------|---|
| Rushing Yards | 168 vs. Detroit Lions, Sep 20, 2020 154 at Minnesota Vikings, Dec 23, 2019 | Longest Receptions | 67t at Kansas City Chiefs, Oct 27, 2019 50 at Kansas City Chiefs, Oct 27, 2019 |
| Longest Runs | 77t vs. Philadelphia Eagles, Dec 06, 2020 75t vs. Detroit Lions, Sep 20, 2020 | Receiving TDs | 3 vs. Detroit Lions, Sep 20, 2021 2 at Washington Commanders, Oct 23, 2022 |
| Rushing TDs | 4 at Dallas Cowboys, Oct 06, 2019 3 vs. Carolina Panthers, Nov 10, 2019 | All-Purpose Yards | 1 more at 2. 236 vs. Detroit Lions, Sep 20, 2020 |
| Receptions | 9 at Washington Commanders, Oct 23, 2022 7 at Arizona Cardinals, Oct 28, 2021 | Most TDs | 226 at Kansas City Chiefs, Oct 27, 2019 4 vs. Detroit Lions, Sep 20, 2021 |
| Receiving Yards | 2 more at 7. 159 at Kansas City Chiefs, Oct 27, 2019 75 at Dallas Cowboys, Oct 06, 2019 | | 4 at Dallas Cowboys, Oct 06, 2019 |

100-YARD RECEIVING GAMES (1): REGULAR-SEASON

| 100 174 | D RECEIVING | PAINED (1) RED | OLAN OLAGON | | | |
|----------|----------------|----------------|-------------|------|-----|----|
| DATE | TEAM | NO. | YDS. | AVG. | LG | TD |
| 10/27/19 | at Chiefs | 7 | 159 | 22.7 | 67t | 2 |
| 100-YAI | RD RUSHING GA | MES (15): REGU | JLAR-SEASON | | | |
| DATE | TEAM | ATT. | YDS. | AVG. | LG | TD |
| 10/08/17 | at Cowboys | 19 | 125 | 6.6 | 22 | 1 |
| 10/22/17 | SAINTS | 17 | 131 | 7.7 | 46t | 1 |
| 11/11/18 | DOLPHINS | 15 | 145 | 9.7 | 67 | 2 |
| 09/15/19 | VIKINGS | 23 | 116 | 5.0 | 15 | 1 |
| 10/06/19 | at Cowboys | 19 | 107 | 5.6 | 18t | 4 |
| 12/08/19 | COMMANDERS | 16 | 134 | 8.4 | 42 | 1 |
| 12/23/19 | at Vikings | 23 | 154 | 6.7 | 56t | 2 |
| 12/29/19 | at Lions | 25 | 100 | 4.0 | 14 | 0 |
| 09/20/20 | LIONS | 18 | 168 | 9.3 | 75t | 2 |
| 12/06/20 | EAGLES | 15 | 130 | 8.7 | 77t | 1 |
| 12/19/20 | PANTHERS | 20 | 145 | 7.3 | 46 | 1 |
| 10/10/21 | at Bengals | 14 | 103 | 7.4 | 57 | 0 |
| 09/18/22 | BEARS | 15 | 132 | 8.8 | 36 | 1 |
| 10/02/22 | PATRIOTS | 16 | 110 | 6.9 | 20 | 0 |
| 10/30/22 | at Bills | 20 | 143 | 7.2 | 32 | 0 |
| 100-YAI | RD RECEIVING O | AMES (1): POS | TSEASON | | | |
| DATE | TEAM | NO. | YDS. | AVG. | LG | TD |
| 01/22/22 | 49ERS | 9 | 129 | 14.3 | 75 | 0 |
| | | | | | | |

| | | | RUSHING | | | | | RECEIVING | | | | |
|-------------|---------------|-----|---------|------|------|----|----|-----------|------|------|-----|----|
| DATE | OPPONENT | P/S | NO. | YDS. | AVG. | LG | TD | NO. | YDS. | AVG. | LG | TD |
| 09/11 | at Vikings | S | 5 | 49 | 9.8 | 29 | 0 | 3 | 27 | 9.0 | 22 | 0 |
| 09/18 | Bears | S | 15 | 132 | 8.8 | 36 | 1 | 3 | 38 | 12.7 | 15 | 1 |
| 09/25 | at Buccaneers | S | 12 | 36 | 3.0 | 10 | 0 | 3 | 11 | 3.7 | 8 | 0 |
| 10/02 | Patriots | S | 16 | 110 | 6.9 | 20 | 0 | 3 | 5 | 1.7 | 4 | 0 |
| 10/09 | Giants | S | 13 | 63 | 4.8 | 11 | 0 | 2 | 17 | 8.5 | 9 | 0 |
| 10/16 | Jets | S | 9 | 19 | 2.1 | 7 | 0 | 3 | 25 | 8.3 | 14 | 0 |
| 10/23 | at Commanders | S | 8 | 23 | 2.9 | 8 | 0 | 9 | 53 | 5.9 | 21t | 2 |
| 10/30 | at Bills | S | 20 | 143 | 7.2 | 32 | 0 | 4 | 14 | 3.5 | 7 | 0 |
| 2022 TOTALS | | 8-8 | 98 | 575 | 5.9 | 36 | 1 | 30 | 190 | 6.3 | 22 | 3 |



AT A GLANCE

- Signed by Green Bay as an undrafted free agent on May 6, 2022.
 Appeared in 41 games for the Hoosiers and started the final 30 contests, making 24 starts at right tackle and six at left tackle.
 Started all 12 games at RT as a senior in 2021.
 As a junior in 2020, was part of a line that helped the Hoosiers rank No. 1 in the Big Ten in sacks allowed per game (1.25).

2022 SEASON: Has been inactive (healthy scratch) for two games...Was placed on reserve/non-football illness on Oct. 1...Was signed to the active roster from the practice squad on Sept. 13...Vs. Chicago (Sept. 18): Inactive (healthy scratch)...At Tampa Bay (Sept. 25): Inactive (healthy scratch).



Ht: 6-5 | Wt: 227 | Born: December 11, 1995 | NFL Games Played/Started: 48/31 | Acquired: FA-18 (PS-Jax.)

AT A GLANCE

- Was one of only five players in the NFL (WRs A.J. Brown, Mike Evans, Terry McClaurin and DK Metcalf) to post 30-plus catches, 450-plus receiving yards and three-plus receiving TDs and average 12.5-plus yards per catch each of the last three seasons (2019-21).
- Played in 15 games with a career-high 13 starts in 2021 and posted career bests in receptions (40), receiving yards (513) and receiving TDs (eight)

- receiving TDs (eight). Posted all eight of his receiving TDs in Weeks 6-18 last season, tied for No. 5 in the NFL over that span. Registered 34 receptions for 554 yards on third down over the past three seasons, an average of 16.3 yards per catch that ranks No. 6 in the NFL among players with 30-plus third-down catches. Ranked No. 2 on the team in receiving yards in 2019 with 477 yards and three TDs on 35 receptions (13.6 avg.), with all of his catches coming in the final 11 contests. Entered the NFL as an undrafted free agent with the Jacksonville Jaguars in May 2018, spending the first 15 weeks of that season on Jacksonville's practice squad before being signed to Green Bay's active roster on Dec. 18, 2018. Appeared in 48 games with 45 starts at lowa State and finished his career as the school's all-time leader in receptions (241), receiving yards (3,360) and 100-yard receiving games (12).

with a 6-yard TD catch on a slant from OB Aaron Rodgers midway through the second quarter...Vs. New England (Oct. 2): Started and played 70 d7 3 snaps, leading the team with 116 yards on six grabs (19.3 avg.), the second-best yardage output of his carer (146 at New Orleans in 2020). Picked up first downs on five of his six catches, including a 32-yard catch to the New England 49 on the third play of the second half on third-and-10...Vs. N.Y. Giants (Oct. 9): Started and played 59 of 63 snaps, posting four receptions for 35 yards (8.8 avg.), including a 4-yard TD grab late in the first quarter...Vs. N.Y. Jets (Oct. 16): Started and played 7 of 73 snaps, registering four catches for 76 yards (19.0 avg), including a 25-yard TD grab late in the third quarter. It gave him nine TD catches in his last 10 regular-season games...At Washington (Oct. 23): Started and played 32 snaps, but was sidelined with a shoulder injury in the fourth quarter. Posted six receptions for 55 yards (9.2 avg.)...At Buffalo (Oct. 30): Inactive (shoulder).

| REGUL | AR-SEASO | N COI | MPARIS | ON: RECEIV | ING - DET | ROIT LION | IS | | | |
|----------|------------|-------|--------|------------|-----------|-----------|----|-----|------|-----|
| DATE | OPP | W/L | GP/GS | REC | YDS. | AVG. | TD | LG | TGTS | YAC |
| 12/30/18 | GB vs. DET | L | Р | 1 | 7 | 7.0 | 0 | 7 | 1 | 0 |
| 10/14/19 | GB vs. DET | W | Р | 4 | 65 | 16.3 | 1 | 35t | 5 | 10 |
| 12/29/19 | GB @ DET | W | S | 4 | 69 | 17.3 | 1 | 28t | 8 | 13 |
| 9/20/20 | GB vs. DET | W | S | 3 | 45 | 15.0 | 0 | 25 | 5 | 24 |
| 12/13/20 | GB @ DET | W | S | 2 | 19 | 9.5 | 0 | 14 | 3 | 12 |
| 1/9/22 | GB @ DET | L | S | 5 | 75 | 15.0 | 2 | 29t | 6 | 27 |
| TOTALS | | 4/2 | 6/4 | 19 | 280 | 14.7 | 4 | 29t | 28 | 86 |

| ALLEN LAZARD'S NFL REGULAR-SEASON RUSHING/RECEIVING STATISTICS | | | | | | | | | | | | | | | |
|--|-------------------|----|----|-----|-------|------|----|----|-----|------|------|----|----|--|--|
| | RECEIVING RUSHING | | | | | | | | | | | | | | |
| DATE | TEAM | GP | GS | NO. | YDS. | AVG. | LG | TD | NO. | YDS. | AVG. | LG | TD | | |
| 2018 | Packers | 1 | 0 | 1 | 7 | 7.0 | 7 | 0 | 0 | 0 | 0.0 | 0 | 0 | | |
| 2019 | Packers | 16 | 3 | 35 | 477 | 13.6 | 43 | 3 | 1 | 21 | 21.0 | 21 | 0 | | |
| 2020 | Packers | 10 | 9 | 33 | 451 | 13.7 | 72 | 3 | 2 | 17 | 8.5 | 19 | 0 | | |
| 2021 | Packers | 15 | 13 | 40 | 513 | 12.8 | 42 | 8 | 3 | 32 | 10.7 | 14 | 0 | | |
| 2022 | Packers | 6 | 6 | 26 | 340 | 13.1 | 35 | 4 | 0 | 0 | 0.0 | 0 | 0 | | |
| NFL T | DTALS | 48 | 31 | 135 | 1,788 | 13.2 | 72 | 18 | 6 | 70 | 11.7 | 21 | 0 | | |

ALLEN LAZARD'S NFL POSTSEASON RECEIVING STATISTICS

| | | | | | | RECEIVING | | |
|-------|---------|----|----|-----|------|-----------|-----|----|
| DATE | TEAM | GP | GS | NO. | YDS. | AVG. | LG | TD |
| 2019 | Packers | 2 | 2 | 3 | 36 | 12.0 | 19 | 0 |
| 2020 | Packers | 2 | 1 | 7 | 158 | 22.6 | 58t | 1 |
| 2021 | Packers | 1 | 1 | 1 | 6 | 6.0 | 6 | 0 |
| NFL T | DTALS | 5 | 4 | 11 | 200 | 18.2 | 58t | 1 |

SINGLE-GAME HIGHS: RUSHING/RECEIVING

| Rush Attempts | 1 vs. Cleveland Browns, Dec 25, 2021 1 at Baltimore Ravens, Dec 19, 2021 | Receiving Average | 34.3 at New York Giants, Dec 01, 2019 24.3 at New Orleans Saints, Sep 27, 2020 |
|-----------------|---|--------------------|---|
| | 4 more at 1. | Longest Receptions | 72 at New Orleans Saints, Sep 27, 2020 |
| Rushing Yards | 21 at San Francisco 49ers, Nov 24, 2019 | | 48 at New Orleans Saints, Sep 27, 2020 |
| | 19 at Minnesota Vikings, Sep 13, 2020 | Receiving TDs | 2 at Detroit Lions, Jan 09, 2022 |
| Longest Runs | 21 at San Francisco 49ers, Nov 24, 2019 | | 1 vs. New York Jets, Oct 16, 2022 |
| | 19 at Minnesota Vikings, Sep 13, 2020 | | 15 more at 1. |
| Receptions | 6 at Washington Commanders, Oct 23, 2022 | All-Purpose Yards | 144 at New Orleans Saints, Sep 27, 2020 |
| | 6 vs. New England Patriots, Oct 02, 2022 | | 116 vs. New England Patriots, Oct 02, 2022 |
| | 3 more at 6. | Most TDs | 2 at Detroit Lions, Jan 09, 2022 |
| Receiving Yards | 146 at New Orleans Saints, Sep 27, 2020 | | 1 vs. New York Jets, Oct 16, 2022 |
| • | 116 vs. New England Patriots, Oct 02, 2022 | | 15 more at 1. |

100-YARD RECEIVING GAMES (3): REGULAR-SEASON

| DATE | TEAM | NO. | YDS. | AVG. | LG | TD |
|----------|-----------|-----|------|------|----|----|
| 12/01/19 | at Giants | 3 | 103 | 34.3 | 43 | 1 |
| 09/27/20 | at Saints | 6 | 146 | 24.3 | 72 | 1 |
| 10/02/22 | PATRIOTS | 6 | 116 | 19.3 | 32 | 0 |

| | | | | REC | EIVING | | | | RU | SHING | | |
|-------------|---------------|-----|-----|------|--------|----|--------|---------|------|-------|----|----|
| DATE | OPPONENT | P/S | NO. | YDS. | AVG. | LG | TD | NO. | YDS. | AVG. | LG | TD |
| 09/11 | at Vikings | | | | | ON | INACTI | /E LIST | | | | |
| 09/18 | Bears | S | 2 | 13 | 6.5 | 8 | 1 | 0 | 0 | 0.0 | 0 | 0 |
| 09/25 | at Buccaneers | S | 4 | 45 | 11.3 | 26 | 1 | 0 | 0 | 0.0 | 0 | 0 |
| 10/02 | Patriots | S | 6 | 116 | 19.3 | 32 | 0 | 0 | 0 | 0.0 | 0 | 0 |
| 10/09 | Giants | S | 4 | 35 | 8.8 | 17 | 1 | 0 | 0 | 0.0 | 0 | 0 |
| 10/16 | Jets | S | 4 | 76 | 19.0 | 35 | 1 | 0 | 0 | 0.0 | 0 | 0 |
| 10/23 | at Commanders | S | 6 | 55 | 9.2 | 17 | 0 | 0 | 0 | 0.0 | 0 | 0 |
| 10/30 | at Bills | | | | | ON | INACTI | /E LIST | | | | |
| 2022 TOTALS | | 6-6 | 26 | 340 | 13.1 | 35 | 4 | 0 | 0 | 0.0 | 0 | 0 |



Ht: 5-10 | Wt: 195 | Born: August 8, 1994 | NFL Games Played/Started: 50/1 | Acquired: FA-22

AT A GLANCE

- A fourth-year player out of Utah State, was originally signed by the Oakland Raiders as an undrafted free agent in 2018. » After spending most of his rookie season on the Raiders' practice squad, he was promoted to the active roster for the final two
- games From 2018-21, Leavitt played in 42 games with one start for Oakland/Las Vegas, registering 32 tackles (16 solo), four passes defensed and a fumble recovery on defense while totaling 24 tackles and a fumble recovery on special teams. He also appeared in a postseason contest for the Raiders, recording two tackles (one solo) on defense. 33
- » In 2021, Leavitt made his first career start on defense and led the Raiders with a career-high 12 tackles on special teams.

2022 SEASON: Has played in all eight games and is tied for No. 2 on the team with five special teams tackles...At Minnesota (Sept. 11): Appeared on 16 plays on special teams in his Green Bay debut...Vs. Chicago (Sept. 18): Appeared on 15 special teams and posted a team-high three tackles...At Tampa Bay (Sept. 25): Appeared on 20 special teams snaps and registered a special teams tackle...Vs. New England (Oct. 2): Played 24 special teams snaps...Vs. N.Y. Giants (Oct. 16): Appeared on 20 snaps on special teams snaps...Vs. N.Y. Jets (Oct. 16): Appeared on 20 snaps on special teams snaps...Vs. N.Y. Jets (Oct. 16): Appeared on 20 snaps on special teams snaps...Vs. N.Y. Jets (Oct. 16): Appeared on 20 snaps on special teams snaps...At Buffalo (Oct. 23): Played 19 special teams.

| DALL | DALLIN LEAVITT'S NFL REGULAR-SEASON DEFENSIVE STATISTICS | | | | | | | | | | | | | | | | | | | | | | | | | | |
|--------|--|----|----|----|----|----|-----|------|-----|-----|-----|----|------|-----|-----|----|----|----|----|-----|----|----|----|----|----|-----|----|
| | | | | | | | TA | CKLE | S | | | IN | TERC | EPT | 101 | IS | | | | | | | ST | | | MIS | SC |
| YEAR | TEAM | GP | GS | TK | S | A | TFL | YDS | SK | YDS | QBH | NO | YDS | LG | TD | PD | FF | FR | TD | YDS | ΤK | S | Α | FF | FR | S | Α |
| 2018 | Raiders | 2 | 0 | 0 | 0 | 0 | 0 | 0 | 0.0 | 0.0 | 0 | 0 | 0 | 0 | 0 | 0 | 0 | 0 | 0 | 0 | 1 | 0 | 1 | 0 | 0 | 0 | 0 |
| 2019 | Raiders | 15 | 0 | 2 | 2 | 0 | 0 | 0 | 0.0 | 0.0 | 0 | 0 | 0 | 0 | 0 | 0 | 0 | 0 | 0 | 0 | 8 | 4 | 4 | 0 | 0 | 0 | 0 |
| 2020 | Raiders | 9 | 0 | 7 | 2 | 5 | 0 | 0 | 0.0 | 0.0 | 0 | 0 | 0 | 0 | 0 | 2 | 0 | 0 | 0 | 0 | 3 | 2 | 1 | 0 | 0 | 0 | 0 |
| 2021 | Raiders | 16 | 1 | 23 | 12 | 11 | 0 | 0 | 0.0 | 0.0 | 0 | 0 | 0 | 0 | 0 | 2 | 0 | 1 | 0 | 30 | 12 | 5 | 7 | 0 | 1 | 0 | 0 |
| 2022 | Packers | 8 | 0 | 0 | 0 | 0 | 0 | 0 | 0.0 | 0.0 | 0 | 0 | 0 | 0 | 0 | 0 | 0 | 0 | 0 | 0 | 5 | 3 | 2 | 0 | 0 | 0 | 0 |
| NFL TO | DTALS | 50 | 1 | 32 | 16 | 16 | 0 | 0 | 0.0 | 0.0 | 0 | 0 | 0 | 0 | 0 | 4 | 0 | 1 | 0 | 30 | 29 | 14 | 15 | 0 | 1 | 0 | 0 |

| DALLIN LEAVITT'S NEL | POSTSEASON DEFENSIVE STATISTICS |
|----------------------|--|
| DALLIN LEAVITT S NFL | POSISEASON DEPENSIVE STATISTICS |

| | TACKLES INTERCEPTIONS YEAR TEAM GP GSTKISIAITFLIYDSISKIYDSIOBHINOIYDSILGITDIPDIFFIFRITDIYDSITKIS | | | | | | | | | | | | | ST | | | MI | SC | | | | | | | | | | |
|-------|---|--|----|----|----|---|---|-----|-----|-----|-----|-----|----|-----|----|----|----|----|----|----|-----|----|---|---|----|----|---|---|
| YEAR | TEAM | | GP | GS | ΤK | S | A | TFL | YDS | SK | YDS | QBH | NO | YDS | LG | TD | PD | FF | FR | TD | YDS | TK | S | A | FF | FR | S | Α |
| 2021 | Raiders | | 1 | 0 | 2 | 1 | 1 | 0 | 0 | 0.0 | 0.0 | 0 | 0 | 0 | 0 | 0 | 0 | 0 | 0 | 0 | 0 | 0 | 0 | 0 | 0 | 0 | 0 | 0 |
| NFL T | DTALS | | 1 | 0 | 2 | 1 | 1 | 0 | 0 | 0.0 | 0.0 | 0 | 0 | 0 | 0 | 0 | 0 | 0 | 0 | 0 | 0 | 0 | 0 | 0 | 0 | 0 | 0 | 0 |

SINGLE-GAME HIGHS: DEFENSIVE

| SINGLE-GAME | HIGHS . BOSTSEASON, DEEENSIVE | |
|-------------------|---|------|
| Fumble Recoveries | 1 vs. Cincinnati Bengals, Nov 21, 2021 | |
| | 2 more at 1. | |
| | 1 at Pittsburgh Steelers, Sep 19, 2021 | |
| Passes Defensed | 1 at Cleveland Browns, Dec 20, 2021 | |
| | 3 vs. Philadelphia Eagles, Oct 24, 2021 | Long |
| Solo Tackles | 5 vs. Kansas City Chiefs, Nov 14, 2021 | Spec |
| | 5 vs. Philadelphia Eagles, Oct 24, 2021 | |
| Total Tackles | | Spec |

Total Tackles 2 at Cincinnati Bengals, Jan 15, 2022

2022 GXG REGULAR SEASON (PACKERS)

| DATE | OPPONENT | P/S | TK S A | A SK | YDS | INT | PD | FF | FR | |
|--------|---------------|-----|--------|-------|-----|-----|----|----|----|--|
| 09/11 | at Vikings | Р | 000 | 0.0 0 | 0.0 | 0 | 0 | 0 | 0 | |
| 09/18 | Bears | Р | 000 | 0.0 | 0.0 | 0 | 0 | 0 | 0 | |
| 10/02 | Patriots | Р | 000 | 0.0 0 | 0.0 | 0 | 0 | 0 | 0 | |
| 10/09 | Giants | Р | 000 | 0.0 0 | 0.0 | 0 | 0 | 0 | 0 | |
| 10/16 | Jets | Р | 000 | 0.0 0 | 0.0 | 0 | 0 | 0 | 0 | |
| 10/23 | at Commanders | Р | 000 | 0.0 0 | 0.0 | 0 | 0 | 0 | 0 | |
| 10/30 | at Bills | Р | 000 | 0.0 | 0.0 | 0 | 0 | 0 | 0 | |
| 2022 T | OTALS | 7-0 | 000 | 0.0 | 0.0 | 0 | 0 | 0 | 0 | |

cial Teams Tackles

Solo Tackles

3 at Green Bay Packers, Sep 18, 2022 3 at Denver Broncos, Oct 17, 2021 cial Teams Fumble Recoveries 1 at New York Giants, Nov 07, 2021 gest Opponent's Fumble Return 30 vs. Cincinnati Bengals, Nov 21, 2021

1 at Cincinnati Bengals, Jan 15, 2022



Ht: 6-6 | Wt: 267 | Born: May 19, 1984 | NFL Games Played/Started: 242/212 | Acquired: FA-18

AT A GLANCE

- » Is one of only three tight ends in NFL history (Tony Gonzalez, Jason Witten) to start 200-plus regular-season games (212) and post 400-plus receptions (427)
- Has played 17 seasons in the NFL, tied with Gonzalez and Witten for the most in NFL history among tight ends. 33
- ¹⁴ Has played in 242 career regular-season games, No. 3 among tight ends in the league history.
 ¹⁵ Has appeared in 15-plus regular-season games in 13 of his 16 seasons in the league. Is one of only four TEs in NFL history to do so in 13-plus seasons (Gonzalez, Witten, Howard Cross).
- do so in 13-plus seasons (Gonzalez, Witten, Howard Cross). * Finished his career with the Jacksonville Jaguars (2006-17) ranked No. 3 in team history in receiving yards (4,502), receptions (375) and games played (170) and No. 2 in receiving TDs (33). * Was named to the Pro Bowl in 2010, the first tight end in Jaguars history to be honored, after posting career highs in receptions (58), receiving yards (700) and receiving TDs (10). * Ranked No. 1 among NFL tight ends with an average of 16.2 yards per catch in 2009, the top mark by an NFL tight end (min. 32 rec.) since Jaguars TE Ernest Wilford registered a 16.6-yard average in 2005. * Helped block for the top four single-season rushing-yardage totals in franchise history (2006-07, 2010, 2017). * In 2017, helped the Jaguars lead the league in rushing (141, 4 yog) for the first time in franchise history. * Won the Mackey Award in 2005, given to the nation's top tight end, after catching 59 passes for 741 yards (12.6 avg.) and 10 TDs as a senior at IUCI A le tha only tight end, is chool history to has selected in the first time of the IP.rtft

- TDs as a senior at UCLA. Is the only tight end in school history to be selected in the first round of the NFL Draft.

2022 SEASON: Has started all eight games and has one reception (2-yard TD)...At Minnesota (Sept. 11): Started and played 23 snaps on offense, helping clear the way for the Packers to rush for 111 yards on just 18 carries (6.2 avg.)...Vs. Chicago (Sept. 18): Started and played 31 snaps, Helped the Packers rack up 203 yards on 38 carries (5.3 avg.), their first 200-yard rushing game since Dec. 27, 2020, vs. Tennessee (37-234)...At Tampa Bay (Sept. 25): Started and played 22 snaps on offense...Vs. New England (Oct. 2): Started and played 31 snaps, helping the offense register 199 rushing yards on 35 carries (5.7 avg.)...Vs. N.Y. Giants (Oct. 9): Started and played 32 snaps, posting a 2-yard TD reception midway through the second quarter, his first receiving TD since Nov. 29, 2020, vs. Chicago...Vs. N.Y. Jets (Oct. 16): Started and played 27 snaps...At Washington (Oct. 23): Started and played 23 plays on offense...At Buffalo (Oct. 30): Started and played 22 snaps, helping the 2-yard rushing yards rushing wire for yard, and yards on 31 carries (6.7 avg.)...Vs. N.Y. Jets (Oct. 16): Started and played 27 snaps...At Washington (Oct. 23): Started and played 22 snaps, helping the 2-yard rushing yards rushing yards on 31 carries (6.7 avg.)...Vs. NY. Jets (Oct. 30): Started and played 22 snaps, helping the Packers rack up a season-high 208 yards rushing yards y on 31 carries (6.7 avg.).

REGULAR-SEASON COMPARISON: RECEIVING - DETROIT LIONS

| DATE | OPP | W/L | GP/GS | REC | YDS. | AVG. | TD | LG | TGTS | YAC |
|----------|-------------|-----|-------|-----|------|------|----|----|------|-----|
| 11/9/08 | JAX @ DET | W | S | 4 | 64 | 16.0 | 0 | 29 | 0 | 0 |
| 11/4/12 | JAX vs. DET | L | S | 4 | 41 | 10.3 | 0 | 20 | 6 | 21 |
| 11/20/16 | JAX @ DET | L | S | 2 | 16 | 8.0 | 0 | 15 | 2 | 17 |
| 10/14/19 | GB vs. DET | W | Р | 2 | 50 | 25.0 | 0 | 25 | 2 | 5 |
| 12/29/19 | GB @ DET | W | Р | 1 | 12 | 12.0 | 0 | 12 | 1 | 12 |
| 9/20/20 | GB vs. DET | W | S | 1 | 4 | 4.0 | 0 | 4 | 1 | 4 |
| 12/13/20 | GB @ DET | W | S | 1 | 6 | 6.0 | 0 | 6 | 1 | 0 |
| 1/9/22 | GB @ DET | L | S | 0 | 0 | 0 | 0 | 0 | 1 | 0 |
| TOTALS | | 5/3 | 8/6 | 15 | 193 | 12.9 | 0 | 29 | 14 | 59 |

WARCEDES LEWIS' NFL REGULAR-SEASON RECEIVING STATISTICS

| | RECEIVING | | | | | | | | | | | | |
|--------|-----------|-----|-----|-----|-------|-----------|-----|----|--|--|--|--|--|
| | | | | | | RECEIVING | | | | | | | |
| DATE | TEAM | GP | GS | NO. | YDS. | AVG. | LG | TD | | | | | |
| 2006 | Jaguars | 15 | 3 | 13 | 126 | 9.7 | 31 | 1 | | | | | |
| 2007 | Jaguars | 16 | 16 | 37 | 391 | 10.6 | 25 | 2 | | | | | |
| 2008 | Jaguars | 16 | 16 | 41 | 489 | 11.9 | 30t | 2 | | | | | |
| 2009 | Jaguars | 15 | 15 | 32 | 518 | 16.2 | 47 | 2 | | | | | |
| 2010 | Jaguars | 16 | 16 | 58 | 700 | 12.1 | 42t | 10 | | | | | |
| 2011 | Jaguars | 15 | 15 | 39 | 460 | 11.8 | 62 | 0 | | | | | |
| 2012 | Jaguars | 16 | 15 | 52 | 540 | 10.4 | 26 | 4 | | | | | |
| 2013 | Jaguars | 11 | 11 | 25 | 359 | 14.4 | 41 | 4 | | | | | |
| 2014 | Jaguars | 8 | 8 | 18 | 206 | 11.4 | 63t | 2 | | | | | |
| 2015 | Jaguars | 16 | 16 | 16 | 226 | 14.1 | 45 | 0 | | | | | |
| 2016 | Jaguars | 10 | 10 | 20 | 169 | 8.5 | 37 | 1 | | | | | |
| 2017 | Jaguars | 16 | 16 | 24 | 318 | 13.3 | 37 | 5 | | | | | |
| 2018 | Packers | 16 | 4 | 3 | 39 | 13.0 | 30 | 0 | | | | | |
| 2019 | Packers | 16 | 11 | 15 | 156 | 10.4 | 25 | 1 | | | | | |
| 2020 | Packers | 15 | 15 | 10 | 107 | 10.7 | 36 | 3 | | | | | |
| 2021 | Packers | 17 | 17 | 23 | 214 | 9.3 | 23 | 0 | | | | | |
| 2022 | Packers | 8 | 8 | 1 | 2 | 2.0 | 2t | 1 | | | | | |
| NFL TO | DTALS | 242 | 212 | 427 | 5,020 | 11.8 | 63t | 38 | | | | | |

MARCEDES LEWIS' NFL POSTSEASON RECEIVING STATISTICS

| | | | | | | RECEIVING | | |
|-------|---------|----|----|-----|------|-----------|----|----|
| DATE | TEAM | GP | GS | NO. | YDS. | AVG. | LG | TD |
| 2007 | Jaguars | 2 | 2 | 6 | 90 | 15.0 | 34 | 0 |
| 2017 | Jaguars | 3 | 3 | 4 | 21 | 5.3 | 16 | 1 |
| 2019 | Packers | 2 | 2 | 2 | 14 | 7.0 | 11 | 0 |
| 2020 | Packers | 2 | 2 | 3 | 28 | 9.3 | 14 | 0 |
| 2021 | Packers | 1 | 1 | 1 | 0 | 0.0 | 0 | 0 |
| NFL T | DTALS | 10 | 10 | 16 | 153 | 9.6 | 34 | 1 |

SINGLE-GAME HIGHS: RECEIVING

| Receptions | 7 at Tennessee Titans, Dec 30, 2012 | Longest Receptions | 63t at Washington Redskins, Sep 14, 2014 |
|-------------------|---|--------------------|---|
| | 7 at Cleveland Browns, Nov 20, 2011 | | 62 vs. Tampa Bay Buccaneers, Dec 11, 2011 |
| Receiving Yards | 103 at Tennessee Titans, Dec 30, 2012 | Receiving TDs | 3 vs. Baltimore Ravens, Sep 24, 2017 |
| | 77 vs. Tampa Bay Buccaneers, Dec 11, 2011 | | 2 at Houston Texans, Nov 18, 2012 |
| Receiving Average | 23.3 at Indianapolis Colts, Dec 29, 2013 | | 3 more at 2. |
| | 23.3 vs. Buffalo Bills, Nov 22, 2009 | | |
| | | | |

100-YARD RECEIVING GAMES (1): REGULAR-SEASON

| DATE | TEAM | NO. | YDS. | AVG. | LG | TD |
|----------|-----------|-----|------|------|----|----|
| 12/30/12 | at Titans | 7 | 103 | 14.7 | 25 | 0 |

2022 GXG REGULAR SEASON (PACKERS)

| | | | | REC | EIVING | | | | RUS | SHING | | |
|-------------|---------------|-----|-----|------|--------|----|----|-----|------|-------|----|----|
| DATE | OPPONENT | P/S | NO. | YDS. | AVG. | LG | TD | NO. | YDS. | AVG. | LG | TD |
| 09/11 | at Vikings | S | 0 | 0 | 0.0 | 0 | 0 | 0 | 0 | 0.0 | 0 | 0 |
| 09/18 | Bears | S | 0 | 0 | 0.0 | 0 | 0 | 0 | 0 | 0.0 | 0 | 0 |
| 09/25 | at Buccaneers | S | 0 | 0 | 0.0 | 0 | 0 | 0 | 0 | 0.0 | 0 | 0 |
| 10/02 | Patriots | S | 0 | 0 | 0.0 | 0 | 0 | 0 | 0 | 0.0 | 0 | 0 |
| 10/09 | Giants | S | 1 | 2 | 2.0 | 2t | 1 | 0 | 0 | 0.0 | 0 | 0 |
| 10/16 | Jets | S | 0 | 0 | 0.0 | 0 | 0 | 0 | 0 | 0.0 | 0 | 0 |
| 10/23 | at Commanders | S | 0 | 0 | 0.0 | 0 | 0 | 0 | 0 | 0.0 | 0 | 0 |
| 10/30 | at Bills | S | 0 | 0 | 0.0 | 0 | 0 | 0 | 0 | 0.0 | 0 | 0 |
| 2022 TOTALS | | 8-8 | 1 | 2 | 2.0 | 2t | 1 | 0 | 0 | 0.0 | 0 | 0 |

46



Ht: 6-4 | Wt: 219 | Born: November 2, 1998 | NFL Games Played/Started: 8/1 | Acquired: D1-20

AT A GLANCE

- >> Played in six games with one start last season, completing 36 of 62 passes (58.1 pct.) for 411 yards with two TDs and three INTs (68.7 rating)
- Was inactive (third QB) for all 16 games and both postseason contests as a rookie in 2020 33
- » Became just the fifth Utah State player in school history to be selected in the first round of the NFL draft, joining Bill Munson
- ³⁹ Became just the fitth Utah State player in school history to be selected in the first round of the NFL draft, joining Bill Munson (LA. Rams, 1964, No. 7 overall) as the only OBs in school history to be picked in the first round.
 ³⁹ Finished his career at Utah State ranked No. 2 in school history in passing yards (8,600), completions (689) and attempts (1,125), tied for No. 2 in TD passes (60), and No. 3 in completion percentage (61.2) despite playing just three seasons.
 ³⁰ Earned honorable mention All-Mountain West recognition as a junior in 2019 after setting a single-season school record with 293 completions and posting 3,402 passing yards, the second most in a season in school history.
 ³⁰ As a sophomore in 2018, set Utah State single-season records for TD passes (32), passing yards (3,567) and 300-yard
- passing games (seven).

2022 SEASON: Has appeared in two games and has completed 6 of 9 passes for 73 yards for a 91.4 rating...At Minnesota (Sept. 11): 2022 SCRSUM: Has appeared in two games and has completed to 0'9 passes for 7.3 yards for 3'1.4 raining...At minnesota (Sept. 11): Took over at OB for the final series with the Packers training, 23'7, and connected on 4 of 5 passes (80.0 pct.) for 65 yards (118.8) rating)...Vs. Chicago (Sept. 18): Served as the No. 2 OB, but did not see any action...At Tampa Bay (Sept. 25): Was the No. 2 OB, but did not see any action...Vs. New England (Oct. 2): Served as the No. 2 OB, but did not see any action...Vs. N.Y. Ginsts (Oct. 9): Served as the No. 2 OB, but did not play...Vs. N.Y. Jets (Oct. 16): Took over at OB for the final series with the Packers training. 27-10. Completed 2 of 4 passes for 8 yards (56.2 rating)...At Washington (Oct. 23): Served as the No. 2 OB, but did not see any action...At Butfalo (Oct. 30): Was the No. 2 OB, but did not see any action...

JORDAN LOVE'S NFL REGULAR-SEASON PASSING/RUSHING STATISTICS

| | | | | | | | | PASS | ING | | | | | | | RUS | SHING | | |
|-------|---------|----|----|------|------|------|-----|------|-----|------|-----|----|-----|------|-----|------|-------|----|----|
| DATE | TEAM | GP | GS | ATT. | CMP. | PCT. | YDS | AVG. | TD | INT. | LG | SK | LST | RATE | NO. | YDS. | AVG. | LG | TD |
| 2021 | Packers | 6 | 1 | 62 | 36 | 58.1 | 411 | 6.6 | 2 | 3 | 62t | 3 | 23 | 68.7 | 12 | 27 | 2.3 | 10 | 0 |
| 2022 | Packers | 2 | 0 | 9 | 6 | 66.7 | 73 | 8.1 | 0 | 0 | 25 | 0 | 0 | 91.4 | 0 | 0 | 0.0 | 0 | 0 |
| TOTAL | OTALS 8 | | | 71 | 42 | 59.2 | 484 | 6.8 | 2 | 3 | 62t | 3 | 23 | 71.6 | 12 | 27 | 2.3 | 10 | 0 |

SINGLE-GAME HIGHS: QUARTERBACK

| Pass Attempts | 34 at Kansas City Chiefs, Nov 07, 2021 | Comp |
|------------------|---|-------|
| | 17 at Detroit Lions, Jan 09, 2022 | |
| Pass Completions | 19 at Kansas City Chiefs, Nov 07, 2021 | Passe |
| | 10 at Detroit Lions, Jan 09, 2022 | |
| Yards Passing | 190 at Kansas City Chiefs, Nov 07, 2021 | Rush |
| | 134 at Detroit Lions, Jan 09, 2022 | |
| TD Passes | 1 at Detroit Lions, Jan 09, 2022 | Rushi |
| | 1 at Kansas City Chiefs, Nov 07, 2021 | |
| Long Passes | 62t at Detroit Lions, Jan 09, 2022 | Longe |
| | 35 at Kansas City Chiefs, Nov 07, 2021 | |
| | 1 more at 35. | |

| Completion Percentage | 58.8 at Detroit Lions, Jan 09, 2022 |
|-----------------------|---|
| | 55.9 at Kansas City Chiefs, Nov 07, 2021 |
| Passer Rating | 118.8 at Minnesota Vikings, Sep 11, 2022 |
| | 102.1 at New Orleans Saints, Sep 12, 2021 |
| Rush Attempts | 5 at Kansas City Chiefs, Nov 07, 2021 |
| | 3 vs. Detroit Lions, Sep 20, 2021 |
| Rushing Yards | 23 at Kansas City Chiefs, Nov 07, 2021 |
| | 9 vs. Minnesota Vikings, Jan 02, 2022 |
| Longest Runs | 10 vs. Minnesota Vikings, Jan 02, 2022 |
| | 8 at Kansas City Chiefs, Nov 07, 2021 |

| | | | | | | | P/ | SSING | | | | | | | RUSHI | NG | |
|--------|---------------|-----|-----|-----|-----|------|------|--------|-------|-------|-------|-------|-------|-----|-------|----|----|
| DATE | OPPONENT | P/S | ATT | CMP | YDS | PCT | Y/A | Y/C | TD | INT | LG | SK/YD | RATE | ATT | YDS | LG | TD |
| 09/11 | at Vikings | Р | 5 | 4 | 65 | 80.0 | 13.0 | 16.3 | 0 | 0 | 25 | 0/0 | 118.8 | 0 | 0 | 0 | 0 |
| 09/18 | Bears | | | | | | [| DID NO | t pla | Y (NO | N-INJ | URY) | | | | | |
| 09/25 | at Buccaneers | | | | | | [| DID NO | t pla | Y (NO | N-INJ | URY) | | | | | |
| 10/02 | Patriots | | | | | | [| DID NO | T PLA | Y (NO | N-INJ | URY) | | | | | |
| 10/09 | Giants | | | | | | [| DID NO | t pla | Y (NO | N-INJ | URY) | | | | | |
| 10/16 | Jets | Р | 4 | 2 | 8 | 50.0 | 2.0 | 4.0 | 0 | 0 | 8 | 0/0 | 56.2 | 0 | 0 | 0 | 0 |
| 10/23 | at | | | | | | [| DID NO | t pla | Y (NO | N-INJ | URY) | | | | | |
| | Commanders | | | | | | | | | | | | | | | | |
| 10/30 | at Bills | | | | | | [| DID NO | T PLA | Y (NO | N-INJ | URY) | | | | | |
| 2022 T | OTALS | 2-0 | 9 | 6 | 73 | 66.7 | 8.1 | 12.2 | 0 | 0 | 25 | 0/0 | 91.4 | 0 | 0 | 0 | 0 |



Ht: 6-6 | Wt: 296 | Born: June 9, 1994 | NFL Games Played/Started: 104/76 | Acquired: D4b-16

AT A GLANCE

- Has only missed one game (Week 12 of 2016) in his first six seasons. Ranks No. 2 on the Packers in regular-season games played (96) and No. 6 in starts (68) from 2016-21. Joins K Mason Crosby as the only Packers to play in all 81 regular-season games since 2017
- His 96 games played were tied for No. 2 in the NFL among defensive linemen from 2016-21, trailing only Ndamukong Suh 33 (97) 33
- Was No. 2 among Packers defensive linemen in sacks (15) from 2016-21. Set or tied career highs in sacks (five), QB hits (nine) and passes defensed (four) in 2021. 33
- » Has appeared in eight postseason contests with five starts.
 - recording 18 tackles (seven solo)

2022 SEASON: Has started all eight games and is No. 3 on the defensive line with 27 tackles (15 solo)...Has added a half-sack, a pass defensed and three 0B hits...At Minnesota (Sept. 11): Started and played 38 snaps, finishing with three tackles (two solo) and two 0B hits...Vs. Chicago (Sept. 18): Started and played 25 snaps, recording five tackles (four solo)...At Tampa Bay (Sept. 25): Started and played 34 Bensive and Fourmette for no gain late in the first quarter on a drive that resulted in a Tampa Bay punt...Vs. New England (Oct. 21): Started and played 40 defensive snaps, posting five tackles (two solo). Also appeared on nine special teams snaps...Vs. N.Y. Jets (Oct. 16): Started and played 32 defensive snaps, recording three tackles (two solo). Also appeared on nine special teams snaps...Vs. N.Y. Jets (Oct. 16): Started and played 32 defensive snaps, recording two tackles (both solo) and a pass defensed. Also appeared on nine special teams snaps...At Washington (Oct. 23): Started and played 32 defensive snaps, logging four tackles (one solo). Also appeared on 10 plays on special teams...At Buffaio (Oct. 30): Started and played 23 defensive snaps, recording two tackles (one solo). Also appeared on nine special teams snaps...At Buffaio (Oct. 30): Started and played 32 defensive snaps, logging four tackles (one solo). Also appeared on nine special teams snaps...At Buffaio (Oct. 30): Started and played 32 defensive snaps, logging four tackles (one solo). Also appeared on nine special teams snaps...At Buffaio (Oct. 30): Started and played 32 defensive snaps...At Buffaio (Oct. 30): Started and played 32 defensive snaps...At Buffaio (Oct. 30): Started and played 32 defensive snaps...At Buffaio (Oct. 30): Started and played 32 defensive snaps...At Buffaio (Oct. 30): Started and played 32 defensive snaps....At Buffaio (Oct. 30): Started and played 32 defensive snaps.........At Buffaio (Oct. 30): Started and played 32 defensive snaps..................At Buffaio (Oct. 30): Started and played 32 defensive snaps.....

REGULAR-SEASON COMPARISON: DEFENSIVE - DETROIT LIONS

| | | | | 1 | ACKLES | | | | | | | | I | AISC | |
|----------|------------|-----|-------|-----|--------|------|------|------|-----|-----|----|-----|----|------|----|
| DATE | OPP | W/L | GP/GS | TOT | SOLO | ASST | SACK | YDS. | INT | TFL | PD | QBH | TD | FF | FR |
| 9/25/16 | GB vs. DET | W | Р | 2 | 2 | 0 | 0.0 | 0.0 | 0 | 1 | 0 | 0 | 0 | 0 | 0 |
| 1/1/17 | GB @ DET | W | Р | 2 | 2 | 0 | 0.0 | 0.0 | 0 | 0 | 0 | 0 | 0 | 0 | 0 |
| 11/6/17 | GB vs. DET | L | Р | 2 | 2 | 0 | 0.5 | 4.0 | 0 | 1 | 0 | 1 | 0 | 0 | 0 |
| 12/31/17 | GB @ DET | L | Р | 3 | 2 | 1 | 0.0 | 0.0 | 0 | 0 | 0 | 0 | 0 | 0 | 0 |
| 10/7/18 | GB @ DET | L | Р | 6 | 3 | 3 | 0.0 | 0.0 | 0 | 0 | 0 | 0 | 0 | 0 | 0 |
| 12/30/18 | GB vs. DET | L | S | 5 | 4 | 1 | 0.0 | 0.0 | 0 | 0 | 2 | 0 | 0 | 0 | 0 |
| 10/14/19 | GB vs. DET | W | S | 4 | 4 | 0 | 0.0 | 0.0 | 0 | 0 | 0 | 0 | 0 | 0 | 0 |
| 12/29/19 | GB @ DET | W | S | 3 | 2 | 1 | 0.0 | 0.0 | 0 | 0 | 0 | 0 | 0 | 0 | 0 |
| 9/20/20 | GB vs. DET | W | S | 2 | 1 | 1 | 0.0 | 0.0 | 0 | 0 | 0 | 0 | 0 | 0 | 0 |
| 12/13/20 | GB @ DET | W | S | 4 | 2 | 2 | 1.0 | 10.0 | 0 | 1 | 0 | 1 | 0 | 0 | 0 |
| 9/20/21 | GB vs. DET | W | S | 4 | 0 | 4 | 0.0 | 0.0 | 0 | 0 | 0 | 0 | 0 | 0 | 0 |
| 1/9/22 | GB @ DET | L | S | 4 | 2 | 2 | 1.0 | 8.0 | 0 | 2 | 0 | 1 | 0 | 0 | 0 |
| TOTALS | | 7/5 | 12/7 | 41 | 26 | 15 | 2.5 | 22.0 | 0 | 5 | 2 | 3 | 0 | 0 | 0 |

DEAN LOWRY'S NFL REGULAR-SEASON DEFENSIVE STATISTIC

| | | | | | | | | | _ | | | | | | | | | | | | | | _ | | _ | _ |
|--------|---------|-----|----|-----|-----|-----|----------|------|------|-------|-----|----|-------------|-----|----|-----------|----|----|----|-----|----|-----|----------|----|----|----|
| | | | | | | | <u> </u> | CKLE | S | | | IN | <u>terc</u> | EPT | 10 | <u>IS</u> | _ | | | | | S | <u> </u> | | MI | SC |
| YEAR | TEAM | GP | GS | TK | S | Α | TFL | YDS | SK | YDS | QBH | NO | YDS | LG | TD | PD | FF | FR | TD | YDS | TK | SA | FF | FR | S | Α |
| 2016 | Packers | 15 | 0 | 14 | 8 | 6 | 3 | 20 | 2.0 | 19.0 | 2 | 0 | 0 | 0 | 0 | 1 | 0 | 0 | 0 | 0 | 0 | 00 | 0 | 0 | 0 | 0 |
| 2017 | Packers | 16 | 11 | 34 | 22 | 12 | 5 | 28 | 2.0 | 21.0 | 5 | 0 | 0 | 0 | 0 | 2 | 0 | 1 | 1 | 62 | 0 | 00 | 0 | 0 | 0 | 0 |
| 2018 | Packers | 16 | 8 | 57 | 39 | 18 | 6 | 27 | 3.0 | 23.0 | 4 | 0 | 0 | 0 | 0 | 4 | 1 | 1 | 0 | 0 | 0 | 00 | 0 | 0 | 0 | 0 |
| 2019 | Packers | 16 | 16 | 62 | 33 | 29 | 5 | 2 | 0.0 | 0.0 | 9 | 1 | 7 | 7 | 0 | 2 | 0 | 1 | 0 | 0 | 0 | 00 | 0 | 0 | 0 | 0 |
| 2020 | Packers | 16 | 16 | 36 | 14 | 22 | 2 | 19 | 3.0 | 19.0 | 4 | 0 | 0 | 0 | 0 | 2 | 0 | 0 | 0 | 0 | 0 | 00 | 0 | 0 | 0 | 0 |
| 2021 | Packers | 17 | 17 | 42 | 24 | 18 | 5 | 40 | 5.0 | 42.0 | 9 | 0 | 0 | 0 | 0 | 4 | 0 | 1 | 0 | 0 | 0 | 0 0 | 0 | 0 | 0 | 0 |
| 2022 | Packers | 8 | 8 | 27 | 15 | 12 | 0 | 0 | 0.5 | 3.0 | 3 | 0 | 0 | 0 | 0 | 1 | 0 | 0 | 0 | 0 | 0 | 00 | 0 | 0 | 0 | 0 |
| NFL TO | DTALS | 104 | 76 | 272 | 155 | 117 | 26 | 136 | 15.5 | 127.0 | 36 | 1 | 7 | 7 | 0 | 16 | 1 | 4 | 1 | 62 | 0 | 00 | 0 | 0 | 0 | 0 |

DEAN LOWRY'S NFL POSTSEASON DEFENSIVE STATISTICS

| | | | | | | | T | ACKL | ES | | | IN | TERC | EPT | ION | S | | | | | | | ST | ī | | MI | SC |
|--------|---------|----|----|----|---|----|-----|------|-----|-----|-----|----|------|-----|-----|----|----|----|----|-----|----|---|----|----|----|----|----|
| YEAR | TEAM | GP | GS | TK | S | A | TFL | YDS | SK | YDS | QBH | NO | YDS | LG | TD | PD | FF | FR | TD | YDS | ΤK | S | Α | FF | FR | S | Α |
| 2016 | Packers | 3 | 0 | 2 | 1 | 1 | 0 | 0 | 0.0 | 0.0 | 0 | 0 | 0 | 0 | 0 | 0 | 0 | 0 | 0 | 0 | 0 | 0 | 0 | 0 | 0 | 0 | 0 |
| 2019 | Packers | 2 | 2 | 5 | 2 | 3 | 0 | 0 | 0.0 | 0.0 | 0 | 0 | 0 | 0 | 0 | 0 | 0 | 0 | 0 | 0 | 0 | 0 | 0 | 0 | 0 | 0 | 0 |
| 2020 | Packers | 2 | 2 | 7 | 3 | 4 | 0 | 0 | 0.0 | 0.0 | 0 | 0 | 0 | 0 | 0 | 0 | 0 | 0 | 0 | 0 | 0 | 0 | 0 | 0 | 0 | 0 | 0 |
| 2021 | Packers | 1 | 1 | 4 | 1 | 3 | 0 | 0 | 0.0 | 0.0 | 0 | 0 | 0 | 0 | 0 | 1 | 0 | 0 | 0 | 0 | 0 | 0 | 0 | 0 | 0 | 0 | 0 |
| NFL TO | DTALS | 8 | 5 | 18 | 7 | 11 | 0 | 0 | 0.0 | 0.0 | 0 | 0 | 0 | 0 | 0 | 1 | 0 | 0 | 0 | 0 | 0 | 0 | 0 | 0 | 0 | 0 | 0 |

SINGLE-GAME HIGHS: DEFENSIVE

| Total Tackles | 9 vs. Denver Broncos, Sep 22, 2019 7 at Minnesota Vikings, Dec 23, 2019 |
|-----------------|---|
| Solo Tackles | 6 vs. Miami Dolphins, Nov 11, 2018 5 vs. Denver Broncos, Sep 22, 2019 |
| Sacks | 1.0 at Detroit Lions, Jan 09, 2022 1.0 vs. Cleveland Browns, Dec 25, 2021 11 more at 1.0. |
| Passes Defensed | 2 at Cincinnati Bengals, Oct 10, 2021 2 vs. Detroit Lions, Dec 30, 2018 |
| Forced Fumbles | 1 at Chicago Bears, Dec 16, 2018 |

| Fumble Recoveries | 1 vs. Washington Football Team, Oct 24, 2021 1 vs. Minnesota Vikings, Sep 15, 2019 |
|--|--|
| Tackles For Loss | 2 more at 1. 3 vs. Denver Broncos, Sep 22, 2019 2 at Detroit Lions, Jan 09, 2022 |
| Interceptions Interception Return Yards | 2 more at 2. 1 vs. Chicago Bears, Dec 15, 2019 7 vs. Chicago Bears, Dec 15, 2019 |

| DATE | OPPONENT | P/S | TK | S | A SK | YDS | INT | PD | FF | FR |
|--------|---------------|-----|----|----|-------|-----|-----|----|----|----|
| 09/11 | at Vikings | S | 3 | 2 | 1 0.0 | 0.0 | 0 | 0 | 0 | 0 |
| 09/18 | Bears | S | 5 | 4 | 1 0.0 | 0.0 | 0 | 0 | 0 | 0 |
| 09/25 | at Buccaneers | S | 3 | 1 | 2 0.0 | 0.0 | 0 | 0 | 0 | 0 |
| 10/02 | Patriots | S | 5 | 2 | 3 0.5 | 3.0 | 0 | 0 | 0 | 0 |
| 10/09 | Giants | S | 3 | 2 | 1 0.0 | 0.0 | 0 | 0 | 0 | 0 |
| 10/16 | Jets | S | 2 | 2 | 0 0.0 | 0.0 | 0 | 1 | 0 | 0 |
| 10/23 | at Commanders | S | 4 | 1 | 3 0.0 | 0.0 | 0 | 0 | 0 | 0 |
| 10/30 | at Bills | S | 2 | 1 | 1 0.0 | 0.0 | 0 | 0 | 0 | 0 |
| 2022 T | OTALS | 8-8 | 27 | 15 | 120.5 | 3.0 | 0 | 1 | 0 | 0 |



AT A GLANCE

- » Played in 13 games as a rookie and registered two tackles on special teams while also appearing in the postseason contest, where he recorded a special teams tackle
- » Earned second-team All-Atlantic Coast Conference honors in 2020 after ranking No. 5 in the nation and No. 2 in the ACC with a career-best 107 tackles (54 solo).
- According to Stathead.com, was one of three players in the FBS to post at least 100 tackles (107), three sacks (three) and six 33 tackles for a loss (61/2) in 2020.
- A two-way performer at linebacker and running back who played for his dad, head coach Stevenson McDuffie, at Bennett High School in Buffalo, N.Y. Was a three-time captain and finished with school records for single-season tackles (161), single-game tackles (29), career touchdowns (70) and career rushing yards (5,529). 33

2022 SEASON: Has played in all eight games, recording five tackles (four solo) on defense...Leads the team with six tackles on special teams...At Minnesota (Sept. 11): Appeared on six snaps on defense, posting a solo tackle, and 16 snaps on special teams...Vs. Chicago (Sept. 18): Played 15 special teams snaps and logged a tackle...Vs. New England (Oct. 2): Played 21 special teams snaps and logged on tackle...Vs. New England (Oct. 2): Played 21 special teams snaps and recorded one tackle...Vs. N.Y. Giants (Oct. 3): Appeared on 17 special teams snaps. Recovered a fumble by WR Amari Rodgers on a first-quarter punt return to maintain possession for Green Bay...Vs. N.Y. Jets (Oct. 16): Played 20 special teams snaps and recorded a tackle...Vs. Washington (Oct. 23): Appeared on 19 special teams snaps and recorded a tackle...At Buffalo (Oct. 30): Saw significant action on defense in place of LB Quay Walker, who was ejected (unsportsmanlike conduct) late in the second quarter. Appeared on 40 of 59 snaps on defense and recorded four tackles (three solo). Also played 15 snaps on special teams and made a tackle.

ISAIAH MCDUFFIE'S NFL REGULAR-SEASON DEFENSIVE STATISTICS

| | | | | | | 1 | TACKL | ES | | | IN | ITERC | EPT | | S | | | | | | | ST | | | MI | SC |
|-------|---------|----|----|----|---|-----|-------|-----|-----|-----|----|-------|-----|----|----|----|----|----|-----|----|---|----|----|----|----|----|
| YEAR | TEAM | GP | GS | TK | S | TFL | YDS | SK | YDS | QBH | NO | YDS | LG | TD | PD | FF | FR | TD | YDS | TK | S | A | FF | FR | S | A |
| 2021 | Packers | 13 | 0 | 0 | 0 | 0 0 | 0 | 0.0 | 0.0 | 0 | 0 | 0 | 0 | 0 | 0 | 0 | 0 | 0 | 0 | 2 | 0 | 2 | 0 | 0 | 0 | 0 |
| 2022 | Packers | 8 | 0 | 5 | 4 | 1 0 | 0 | 0.0 | 0.0 | 0 | 0 | 0 | 0 | 0 | 0 | 0 | 0 | 0 | 0 | 6 | 4 | 2 | 0 | 1 | 0 | 0 |
| NFL T | OTALS | 21 | 0 | 5 | 4 | 1 0 | 0 | 0.0 | 0.0 | 0 | 0 | 0 | 0 | 0 | 0 | 0 | 0 | 0 | 0 | 8 | 4 | 4 | 0 | 1 | 0 | 0 |

ISAIAH MCDUFFIE'S NFL POSTSEASON DEFENSIVE STATISTICS

| | | | | | | _ | | T | ACKL | .ES | | | IN | ITERC | EPT | 101 | S | | | | | | | S 1 | [| | MI | SC |
|--------|---------|---|----|----|----|---|---|-----|------|-----|-----|-----|----|-------|-----|-----|----|----|----|----|-----|----|---|------------|----|----|----|----|
| YEAR | TEAM | (| GP | GS | ТΚ | S | А | TFL | YDS | SK | YDS | QBH | NO | YDS | LG | TD | PD | FF | FR | TD | YDS | TK | S | Α | FF | FR | S | A |
| 2021 | Packers | | 1 | 0 | 0 | 0 | 0 | 0 | 0 | 0.0 | 0.0 | 0 | 0 | 0 | 0 | 0 | 0 | 0 | 0 | 0 | 0 | 1 | 1 | 0 | 0 | 0 | 0 | 0 |
| NFL TO | DTALS | | 1 | 0 | 0 | 0 | 0 | 0 | 0 | 0.0 | 0.0 | 0 | 0 | 0 | 0 | 0 | 0 | 0 | 0 | 0 | 0 | 1 | 1 | 0 | 0 | 0 | 0 | 0 |

SINGLE-GAME HIGHS: DEFENSIVE

| Total Tackles | 4 at Buffalo Bills, Oct 30, 2022 |
|---------------|--------------------------------------|
| | 1 at Minnesota Vikings, Sep 11, 2022 |
| Solo Tackles | 1 at Minnesota Vikings, Sep 11, 2022 |

2022 GXG REGULAR SEASON (PACKERS)

| DATE | OPPONENT | P/S | TK S | A | SK | YDS | INT | PD | FF | FR |
|--------|---------------|-----|------|---|-----|-----|-----|----|----|----|
| 09/11 | at Vikings | Р | 11 | 0 | 0.0 | 0.0 | 0 | 0 | 0 | 0 |
| 09/18 | Bears | Р | 0 0 | 0 | 0.0 | 0.0 | 0 | 0 | 0 | 0 |
| 09/25 | at Buccaneers | Р | 0 0 | 0 | 0.0 | 0.0 | 0 | 0 | 0 | 0 |
| 10/02 | Patriots | Р | 0 0 | 0 | 0.0 | 0.0 | 0 | 0 | 0 | 0 |
| 10/09 | Giants | Р | 0 0 | 0 | 0.0 | 0.0 | 0 | 0 | 0 | 0 |
| 10/16 | Jets | Р | 0 0 | 0 | 0.0 | 0.0 | 0 | 0 | 0 | 0 |
| 10/23 | at Commanders | Р | 0.0 | 0 | 0.0 | 0.0 | 0 | 0 | 0 | 0 |
| 10/30 | at Bills | Р | 43 | 1 | 0.0 | 0.0 | 0 | 0 | 0 | 0 |
| 2022 T | OTALS | 8-0 | 54 | 1 | 0.0 | 0.0 | 0 | 0 | 0 | 0 |

Special Teams Tackles

2 vs. Los Angeles Rams, Nov 28, 2021 1 vs. New York Jets, Oct 16, 2022 ...3 more at 1.



Ht: 6-5 | Wt: 310 | Born: July 16, 1998 | NFL Games Played/Started: 14/14 | Acquired: D2-21

AT A GLANCE

- » Started at center in all six games he appeared in as a rookie last season, missing 10 contests due to a knee injury and one due to a finger injury
- Joined Corey Linsley (2014) as the only rookies to start at center for the Packers in the season opener since the 1970 AFL-NFL 33 meraer
- Played in 31 games in three years (2018-20) at Ohio State and started his final 21 contests at center for the Buckeyes
- Played in 31 games in three years (2018-20) at Ohio State and started his final 21 contests at center for the Buckeyes.
 Was a part of teams that only lost one game each season he played, won three Big Ten titles with an overall record of 23-1, appeared in back-to-back College Football Playoffs for the first time in school history (2019-20), finished in the top three in the final poll by The Associated Press all three years and won a Rose Bowl (2018) and Sugar Bowl (2020).
 In 2020, was a team captain, was named second-team All-American by Sporting News and first-team All-Big Ten by the coaches, and was a Rimington Trophy finalist, an award given to the nation's best center.
 Part of a 2019 line that blocked for RB J.K. Dobbins, who set a single-season school record for rushing yards (2,049), and QB Justin Fields, who was a Heisman Trophy finalist after finishing No. 3 in the nation with 51 total TDs.

2022 SEASON: Has started all eight games at C...At Minnesota (Sept. 11): Started at C and played all 61 snaps, helping the Packers rack up 111 rushing yards on just 18 carries (6.2 avg.)...Vs. Chicago (Sept. 18): Started at C and played all 68 snaps as part of a line that cleared the way for Green Bay to rack up 203 yards on 38 carries (5.3 avg.), its first 200-yard rushing game since Dec. 27, 2020, vs. Tennessee (37-234)...At Tampa Bay (Sept. 25): Started at C and played 59 of 62 snaps, leaving the game during the final series (cramps). Was part of a line that allowed only one sack of 0B Aaron Rodgers...Vs. New England (Oct. 2): Started at C and played all 73 snaps as the line helped the oftense rack up a season-high 443 yards and allowed only one sack of Rodgers for the second straight game...Vs. N.Y. Giants (Oct. 9): Started at C and played all 63 snaps, part of a line that protected Rodgers as he threw for 222 yards and two TDs with no INTs...Vs. N.Y. Jets (Oct. 16): Started at C and played all 73 snaps. at M washington (Oct. 32): Started at C and played all 64 snaps, part of a line that did not allow a sack on the afternon...At Washington (Oct. 30): Started at C and played all 64 snaps, part of a line that did not allow a sack on the afternon...At Washington (Oct. 30): Started at C and played all 64 snaps, part of a line that did not allow a sack on the afternon...At Washington (Oct. 30): Started at C and played all 64 snaps, part of a line that did not allow a sack on the aternon...At Washington (Oct. 30): Started at C and played all 64 snaps, part of a line that did not allow a sack on the aternon...At Washington (Oct. 30): Started at C and played all 64 snaps, part of a line that did not allow a sack on the aternon...At Washington (Oct. 30): Started at C and played all 64 snaps, part of a line that did not allow a sack on the aternon...At Washington (Oct. 30): Started at C and played all 64 snaps, part of a line that did not allow at a sack on the second or a snaps....At any shappart of a line that play played all 66 snaps as the Packers racked up a season-high 208 yards rushing on 31 carries (6.7 avg.).

JOSH MYERS' NFL REGULAR-SEASON STATISTICS

| DATE | TEAM | GP | GS |
|--------|---------|----|----|
| 2021 | Packers | 6 | 6 |
| 2022 | Packers | 8 | 8 |
| NFL TO | OTALS | 14 | 14 |

JOSH MYERS' NFL POSTSEASON STATISTICS

| DATE | OPPONENT | P/S | W/L | SCORE |
|-----------|---------------|-----|-----|--------|
| 09/11 | at Vikings | S | L | 7-23 |
| 09/18 | Bears | S | W | 27-10 |
| 09/25 | at Buccaneers | S | W | 14-12 |
| 10/02 | Patriots | S | W | 27-24+ |
| 10/09 | Giants | S | L | 22-27 |
| 10/16 | Jets | S | L | 10-27 |
| 10/23 | at Commanders | S | L | 21-23 |
| 10/30 | at Bills | S | L | 17-27 |
| 2022 TO1 | ALS | 8-8 | 3-5 | |
| - Overtim | 0 | | | |



AT A GLANCI

- 33 Appeared in all 17 games with 16 starts at right guard last season, the most starts by a rookie guard for the Packers since the 1970 AFL-NFL merger. 33
- Started in the season opener at New Orleans last season, becoming just the third Green Bay rookie to start at right guard in Week 1 since the 1970 AFL-NFL merger (William Whitticker, 2005; Tony Moll, 2006). Played in 43 games over four seasons at Mississippi, starting the final 22 games in his last two seasons.
- » Started all 10 games at RT in 2020 and helped Mississippi reach the Outback Bowl, its first bowl appearance since the 2015 season
- In 2019, started all 12 games at LG and allowed just one sack on 416 pass blocks.

2022 SEASON: Has played in eight games with six starts, opening five contests at RG and one at RT...At Minnesota (Sept. 11): Made his first career start at RT, appearing on all 61 snaps and helping the Packers rack up 111 rushing yards on just 18 carries (6.2 avg.)... Vs. Chicago (Sept. 18): Started at RG and played all 68 snaps as part of a line that cleared the way for Green Bay to register avg.)...Vs. Chicago (Sept. 18): Started at KG and played all 68 snaps as part of a line that cleared the way for Green Bay to register 203 yards on 38 carries (5.3 avg.), its first 200-yard rushing game since Dec. 27, 2020, vs. Tennessee (37-234)...At Tampa Bay (Sept. 25): Started at RG and played all 62 snaps, part of a line that allowed only one sack of OB Aaron Rodgers...Vs. New England (Oct. 2): Started at RG and played all 73 snaps as the line helped the offense rack up a season-high 443 yards and allowed only one sack of Rodgers for the second straight game...Vs. N.Y. Giants (Oct. 9): Started at RG and played all 63 snaps, part of a line that protected Rodgers as he threw for 222 yards and two TDs with no INTs...Vs. N. Y. Jets (Oct. 16): Started at RG and played all bayed all one series (68 of 73 snaps)...At Washington (Oct. 23): Appeared on three plays on special teams...At Buffalo (Oct. 30): Played on four ensore on consolit terms. four snaps on special teams.

| ROY | CE NEWM | AN'S NFI | L REG | ULAR-SEASON STATISTICS |
|--------|---------|----------|-------|------------------------|
| DATE | TEAM | GP | GS | |
| | | | | |
| 2021 | Packers | 17 | 16 | |
| 2022 | Packers | 8 | 6 | |
| NFL TO | DTALS | 25 | 22 | |

| ROY | CE NEWM | AN'S NFL | L POS | TSEASON STATISTICS |
|-------|---------|----------|-------|--------------------|
| DATE | TEAM | GP | GS | |
| 2021 | Packers | 1 | 0 | |
| NFL T | DTALS | 1 | 0 | |

| DATE | OPPONENT | P/S | | W/L | SCORE | | |
|--------------|---------------|-----|--|-----|--------|--|--|
| 09/11 | at Vikings | S | | L | 7-23 | | |
| 09/18 | Bears | S | | W | 27-10 | | |
| 09/25 | at Buccaneers | S | | W | 14-12 | | |
| 10/02 | Patriots | S | | W | 27-24+ | | |
| 10/09 | Giants | S | | L | 22-27 | | |
| 10/16 | Jets | S | | L | 10-27 | | |
| 10/23 | at Commanders | Р | | L | 21-23 | | |
| 10/30 | at Bills | Р | | L | 17-27 | | |
| 2022 TOT/ | ALS | 8-6 | | 3-5 | | | |
| + - Overtime | | | | | | | |



Ht: 6-7 | Wt: 314 | Born: January 2, 1996 | NFL Games Played/Started: 41/12 | Acquired: FA-19

AT A GLANCE

- 33 First name rhymes with Josh and last name is pronounced NY-man
- 33 Played in all 17 games with eight starts at left tackle last season (Weeks 3-5, 12, 14-17).
- » Helped the Packers go 8-0 in the eight games he started last season as Green Bay averaged 395.3 yards per game and 31.9 points per game in those eight contests
- » Appeared in all 16 regular-season games and both playoff contests in 2020, seeing limited action on offense and special teams.
- 33 Was inactive for three games (Weeks 13-15) in 2019 before being placed on injured reserve (elbow) on Dec. 21. Spent the first 11 games of the season on Green Bay's practice squad. Played in 45 games with 32 starts over four seasons at Virginia Tech, lining up as a starter at left tackle for two seasons
- (2016-17) before moving to right tackle for his senior season in 2018.

2022 SEASON: Has played in all eight games with four starts (two at LT, two at RT)...**At Minnesota (Sept. 11):** Started at LT and played all 61 snaps, helping the Packers rack up 111 rushing yards on just 18 carries (6.2 avg.)...**Vs. Chicago (Sept. 18):** Started at LT and played all 68 snaps as part of a line that cleared the way for Green Bay to register 203 yards on 38 carries (5.3 avg.), its first 200-yard rushing game since Dec. 27, 2020, vs. Tennessee (37-234)...**At Tampa Bay (Sept. 25):** Played 27: Snaps on offense as part of a rotation at LT with David Bakhtiari. Was part of a line that allowed only one sack of QB Aaron Rodgers...**Vs. New England (Oct. 2):** Played three snaps on offense, taking over at LT for David Bakhtiari for the fourth series of the game. Also played five snaps on special teams...**Vs. N.Y. Giants (Oct. 9):** Appeared on 38 of 63 offensive snaps as he rotated Rodgers as he threw for 222 yards and two TDs with no INTs...**Vs. N.Y. Jets (Oct. 16):** Took over for Bakhtiari at LT or the final series (four snaps) with the Packers trailing, 27-10...**At Washington (Oct. 32):** Started at RT and played all 66 snaps as the Packers racked up a season-high 208 yards rushing on 31 carries (6.7 avg.).

YOSH NIJMAN'S NEL REGULAR-SEASON STATISTICS

| DATE | TEAM | GP | GS | | | |
|--------|---------|----|----|--|--|--|
| | | | | | | |
| 2020 | Packers | 16 | 0 | | | |
| 2021 | Packers | 17 | 8 | | | |
| | | | 0 | | | |
| 2022 | Packers | 8 | 4 | | | |
| NFL TO | TALS | 41 | 12 | | | |
| | | | .2 | | | |

YOSH NIJMAN'S NFL POSTSEASON STATISTICS

| DATE | TEAM | GP | GS |
|--------|---------|----|----|
| 2020 | Packers | 2 | 0 |
| 2021 | Packers | 1 | 0 |
| NFL TO | OTALS | 3 | 0 |

2022 GXG REGULAR SEASON (PACKERS)

| | DATE | OPPONENT | P/S | W/L | SCORE |
|-------------|---------------|---------------|-----|-----|--------|
| | 09/11 | at Vikings | S | L | 7-23 |
| | 09/18 | Bears | S | W | 27-10 |
| | 09/25 | at Buccaneers | Р | W | 14-12 |
| | 10/02 | Patriots | Р | W | 27-24+ |
| | 10/09 | Giants | Р | L | 22-27 |
| | 10/16 | Jets | Р | L | 10-27 |
| | 10/23 | at Commanders | S | L | 21-23 |
| | 10/30 | at Bills | S | L | 17-27 |
| 2022 TOTALS | | | 8-4 | 3-5 | |
| | O. and income | Desertions | | | |

+ - Overtime



- » First name is pronounced KEY-shawn.
- The former undrafted free agent spent the first three years of his career (2019-21) with the Oakland/Las Vegas Raiders, appearing in 40 games with two starts.
- » Has registered 20 tackles (15 solo), two QB hits and a pass defensed on defense while posting 18 tackles on special teams.
- Led the Raiders and finished No. 5 in the league among rookies with a career-best nine special teams tackles in 2019.
 Played two years at the University of South Carolina after transferring from Arizona Western College (Yuma, Ariz.), where he
- earned second-team All-America honors.

2022 SEASON: Has appeared in all eight games with one start and has recorded seven tackles (six solo), and a forced fumble on defense...Is tied for No. 2 on the team with five tackles on special teams and also has five kickoff returns for 99 yards (19.8 avg)...At Minnesota (Sept. 11): Appeared on one snap on defense, where he recorded a solo tackle, and 13 special teams snaps in his Green Bay debut...Vs. Chicago (Sept. 13): Appeared on 15 special teams snaps...At Tampa Bay (Sept. 25): Saw significant action on defense in place of an injured Jaire Alexander (groin), appearing on 57 of 65 defensive snaps and recording a career-high six tackles (five solo). Forced a fumble by WR Russell Gage early in the third quarter, the first forced fumble of his career is a model and played 31 snaps on defense on special teams snaps and recording a career-high six tackles (five solo). Forced a fumble by WR Russell Gage early in the third quarter, that would lead to a Tampa Bay punt...Vs. New England (Oct. 2): Started and played 31 snaps on defense and 21 snaps on special teams snaps and registered a tackle. Logged a 32-yard kickoff return midway through the third quarter...At Washington (Oct. 23): Appeared on 13 special teams snaps and led the team with two tackles. Also played two defensive snaps..., 40: Appeared on 13 special teams snaps, recording a tackle. Also returned four kickoffs for 67 yards (16.8 avg.) and logged a defensive snap.

KEISEAN NIXON'S NFL REGULAR-SEASON DEFENSIVE STATISTICS

| | | | | | | _ | T | ACKL | ES | | | IN | TERC | EPT | ION | S | | | | | | | ST | | | MI | SC |
|--------|---------|----|----|----|----|---|-----|------|-----|-----|-----|----|------|-----|-----|----|----|----|----|-----|----|----|----|----|----|----|----|
| YEAR | TEAM | GP | GS | ΤK | S | A | TFL | YDS | SK | YDS | QBH | NO | YDS | LG | TD | PD | FF | FR | TD | YDS | ΤK | S | Α | FF | FR | S | Α |
| 2019 | Raiders | 14 | 0 | 3 | 3 | 0 | 0 | 0 | 0.0 | 0.0 | 0 | 0 | 0 | 0 | 0 | 1 | 0 | 0 | 0 | 0 | 9 | 9 | 0 | 0 | 0 | 0 | 0 |
| 2020 | Raiders | 15 | 1 | 9 | 6 | 3 | 0 | 0 | 0.0 | 0.0 | 1 | 0 | 0 | 0 | 0 | 0 | 0 | 0 | 0 | 0 | 5 | 3 | 2 | 0 | 0 | 0 | 0 |
| 2021 | Raiders | 11 | 1 | 8 | 6 | 2 | 0 | 0 | 0.0 | 0.0 | 1 | 0 | 0 | 0 | 0 | 0 | 0 | 0 | 0 | 0 | 4 | 1 | 3 | 0 | 0 | 0 | 0 |
| 2022 | Packers | 8 | 1 | 7 | 6 | 1 | 0 | 0 | 0.0 | 0.0 | 0 | 0 | 0 | 0 | 0 | 0 | 1 | 0 | 0 | 0 | 5 | 4 | 1 | 0 | 0 | 0 | 0 |
| NFL TO | DTALS | 48 | 3 | 27 | 21 | 6 | 0 | 0 | 0.0 | 0.0 | 2 | 0 | 0 | 0 | 0 | 1 | 1 | 0 | 0 | 0 | 23 | 17 | 6 | 0 | 0 | 0 | 0 |

KEISEAN NIXON'S NFL POSTSEASON DEFENSIVE STATISTICS

| | | | | | | 1 | ACKL | .ES | | | IN | ITERC | EPT | 101 | S | | | | | | | ST | | | MI | SC |
|-------|---------|----|----|----|-----|-----|------|-----|-----|-----|----|-------|-----|-----|----|----|----|----|-----|----|---|----|----|----|----|----|
| YEAR | TEAM | GP | GS | ΤK | S / | TFL | YDS | SK | YDS | QBH | NO | YDS | LG | TD | PD | FF | FR | TD | YDS | ΤK | S | Α | FF | FR | S | Α |
| 2021 | Raiders | 1 | 0 | 0 | 0 0 | 0 (| 0 | 0.0 | 0.0 | 0 | 0 | 0 | 0 | 0 | 0 | 0 | 0 | 0 | 0 | 2 | 0 | 2 | 0 | 0 | 0 | 0 |
| NFL T | DTALS | 1 | 0 | 0 | 0 (|) 0 | 0 | 0.0 | 0.0 | 0 | 0 | 0 | 0 | 0 | 0 | 0 | 0 | 0 | 0 | 2 | 0 | 2 | 0 | 0 | 0 | 0 |

SINGLE-GAME HIGHS: DEFENSIVE

| Total Tackles | 6 at Tampa Bay Buccaneers, Sep 25, 2022 |
|-----------------|---|
| | 4 at Cleveland Browns, Dec 20, 2021 |
| Solo Tackles | 5 at Tampa Bay Buccaneers, Sep 25, 2022 |
| | 3 vs. Denver Broncos, Dec 26, 2021 |
| | 2 more at 3. |
| Passes Defensed | 1 at Los Angeles Chargers, Dec 22, 2019 |

2022 GXG REGULAR SEASON (PACKERS)

| DATE | OPPONENT | P/S | ΤK | S A | N SK | YDS | INT | PD | FF | FR | |
|--------|---------------|-----|----|-----|-------|-----|-----|----|----|----|--|
| 09/11 | at Vikings | Р | 1 | 1 (| 0.0 (| 0.0 | 0 | 0 | 0 | 0 | |
| 09/18 | Bears | Р | 0 | 0 0 | 0.0 0 | 0.0 | 0 | 0 | 0 | 0 | |
| 09/25 | at Buccaneers | Р | 6 | 51 | 0.0 | 0.0 | 0 | 0 | 1 | 0 | |
| 10/02 | Patriots | S | 0 | 0 0 | 0.0 0 | 0.0 | 0 | 0 | 0 | 0 | |
| 10/09 | Giants | Р | 0 | 0 0 | 0.0 0 | 0.0 | 0 | 0 | 0 | 0 | |
| 10/16 | Jets | Р | 0 | 0 0 | 0.0 | 0.0 | 0 | 0 | 0 | 0 | |
| 10/23 | at Commanders | Р | 0 | 0 0 | 0.0 0 | 0.0 | 0 | 0 | 0 | 0 | |
| 10/30 | at Bills | Р | 0 | 0 0 | 0.0 0 | 0.0 | 0 | 0 | 0 | 0 | |
| 2022 T | OTALS | 8-1 | 7 | 61 | 0.0 | 0.0 | 0 | 0 | 1 | 0 | |

Forced Fumbles Special Teams Tackles

1 at Tampa Bay Buccaneers, Sep 25, 2022 3 at Los Angeles Chargers, Dec 22, 2019 2 vs. Washington Football Team, Dec 05, 2021 ...2 more at 2.



Ht: 6-4 | Wt: 220 | Born: February 22, 1991 | NFL Games Played/Started: 136/0 | Acquired: UFA (Chi.)-22

AT A GLANCI

- 33 Signed with the Packers as an unrestricted free agent on March 18, 2022, after spending his first eight NFL seasons (2014-21) with the Chicago Bears.
- 33 Finished his career in Chicago ranked No. 1 in franchise history in punting average (45.1) and net punting average (since 1976) with an average of 39.3 yards. 1976) with an average of 39.3 yards. Placed 200 punts inside the 20-yard line during his time with the Bears, good for No. 2 in team history. Was tied for No. 3 in the NFL among punters in games played from 2014-21 with 128, trailing only Johnny Hekker and Kevin
- >> Huber (129 each)
- Was selected by the Bears in the sixth round (No. 191 overall) of the 2014 NFL Draft, the first punter to be drafted by Chicago since Todd Sauerbrun in 1995.
- Earned second-team All-America honors from USA Today as a graduate senior at the University of Miami (Fla.) in 2012 after ranking No. 2 in the country with a school-record average of 47.1 vards per punt.

2022 SEASON: Has played in all eight games and has punted 33 times for 1,515 yards (45.9-yard gross average, 39.8-yard net average) with 16 punts downed inside the 20 (tied for No. 6 in the NFL)...His 16 punts inside the 20 are tied for the second most through eight games by a Packer (since 2000) behind only Tim Masthay (21 in 2012)...At Minnesota (Sept. 11): Punted four times, finishing with a 44.8-yard average (43.0-yard net average) while placing three of four inside the 20 with a long of 53 yards...Vs. Chicago (Sept. 18): Punted two times and posted a 61.0-yard average (51.0-yard net average), with his 72-yard punt in the second wost average (51.7-yard net average) the placing five of 53 yards...Vs. Chicago (Sept. 18): Punted two times and posted a 61.0-yard average (51.0-yard net average), with his 72-yard punt in the second guarter tying for the second longest of his career...At Tampa Bay (Sept. 25): Punted seven times and finished with a 48.4-yard average (47.7-yard net average) while placing five of seven inside the 20 with a long of 63 yards...Vs. New England (Oct. 2): Punted five times, finishing with a 42.0-yard gross average (32.2-yard net average) while placing two punts inside the 20...Vs. N.Y. Giants (Oct. 9): Punted three times, finishing with a 43.3-yard gross average (41.3-yard net average) while placing two punts inside the 20...Vs. N.Y. Giants (Oct. 16): Punted five times, finishing with a 48.8-yard gross average (35.0-yard net average) while placing two punts of 60 and 62 yards in the first quarter, the first time in his career that he registered two punts of 60 plus yards in a single quarter...At Nashington (Oct. 32): Punted five times, finishing with a 40.0-yard net average) while placing two punts inside the 20, including a 55-yarder that went out bounds at the Washington 3 early in the first quarter....At Buffalo (Oct. 30): Punted two times and finished with a 44.5-yard gross average (36.0-yard net average).

| PAT | O'DONNE | ELL'S N | FL REG | ULAR-SI | EASON | PUNTIN | NG STA | TISTICS | | | | | |
|-------|---------|---------|--------|---------|-------|--------|--------|---------|------|----|------|----|----|
| | | | | | | OPP. | | NET | | | | | |
| DATE | TEAM | GP | NO. | YDS. | AVG. | RET. | YDS. | YDS. | AVG. | TB | IN20 | LG | BK |
| 2014 | Bears | 16 | 71 | 3,107 | 43.8 | 31 | 335 | 2,712 | 37.7 | 3 | 20 | 61 | 1 |
| 2015 | Bears | 15 | 70 | 3,097 | 44.2 | 25 | 197 | 2,820 | 39.7 | 4 | 28 | 72 | 1 |
| 2016 | Bears | 16 | 68 | 2,994 | 44.0 | 18 | 282 | 2,612 | 38.4 | 5 | 24 | 67 | 0 |
| 2017 | Bears | 16 | 87 | 4,087 | 47.0 | 40 | 512 | 3,455 | 39.7 | 6 | 27 | 69 | 0 |
| 2018 | Bears | 16 | 62 | 2,791 | 45.0 | 19 | 150 | 2,501 | 39.7 | 7 | 28 | 65 | 1 |
| 2019 | Bears | 16 | 80 | 3,586 | 44.8 | 35 | 247 | 3,299 | 40.7 | 2 | 26 | 75 | 1 |
| 2020 | Bears | 16 | 64 | 2,924 | 45.7 | 25 | 294 | 2,530 | 39.5 | 5 | 28 | 64 | 0 |
| 2021 | Bears | 17 | 62 | 2,865 | 46.2 | 34 | 375 | 2,390 | 38.5 | 5 | 19 | 72 | 0 |
| 2022 | Packers | 8 | 33 | 1,515 | 45.9 | 13 | 141 | 1,354 | 39.8 | 1 | 16 | 72 | 1 |
| NFL T | OTALS | 136 | 597 | 26,966 | 45.2 | 240 | 2,533 | 23,673 | 39.3 | 38 | 216 | 75 | 5 |

| PAT | O'DONI | NELL'S N | IFL POS | TSEAS | ON PUN | TING ST | FATIST | ICS | | | | | |
|-------|--------|----------|---------|-------|--------|--------------|--------|-------------|------|----|------|----|----|
| DATE | TEAM | GP | NO. | YDS. | AVG. | OPP. Ret. | YDS. | NET Yds. | AVG. | тв | IN20 | LG | вк |
| 2018 | Bears | 1 | 6 | 243 | 40.5 | 1 | -1 | 244 | 40.7 | 0 | 4 | 49 | 0 |
| 2020 | Bears | 1 | 7 | 281 | 40.1 | 3 | 22 | 259 | 37.0 | 0 | 2 | 49 | 0 |
| NFL T | DTALS | 2 | 13 | 524 | 40.3 | 4 | 21 | 503 | 38.7 | 0 | 6 | 49 | 0 |

SINGLE-GAME HIGHS: PUNTER

| Punts | 10 at Seattle Seahawks, Sep 27, 2015 | Net Punting Avg | 50.4 at Denver Broncos, Sep 15, 2019 |
|---------------------|--|-----------------------|--|
| | 9 vs. Detroit Lions, Nov 10, 2019 | | 46.5 vs. Carolina Panthers, Oct 22, 2017 |
| | 2 more at 9. | Longest Punts | 75 at Denver Broncos, Sep 15, 2019 |
| Gross Punting Yards | 477 at Seattle Seahawks, Sep 27, 2015 | | 72 vs. Chicago Bears, Sep 18, 2022 |
| | 420 at Baltimore Ravens, Oct 15, 2017 | | 3 more at 72. |
| Gross Punting Avg | 57.4 at Denver Broncos, Sep 15, 2019 | Inside the 20 | 5 at Tampa Bay Buccaneers, Sep 25, 2022 |
| | 56.7 at Cleveland Browns, Sep 26, 2021 | | 4 vs. Dallas Cowbovs. Dec 05, 2019 |
| Net Punting Yards | 384 at Seattle Seahawks, Sep 27, 2015 | | 4 more at 4. |
| | 360 vs. Detroit Lions, Nov 10, 2019 | Special Teams Tackles | 1 at Tampa Bay Buccaneers, Oct 24, 2021 |
| | | | 1 at Washington Redskins, Sep 23, 2019 |
| | | | 5 more at 1. |

| | | | | | | OPP. | | NET | | | | | |
|--------|---------------|---|-----|-------|------|------|------|-------|------|----|------|----|----|
| DATE | OPPONENT | | NO. | YDS. | AVG. | RET. | YDS. | YDS. | AVG | TB | IN20 | LG | BK |
| 09/11 | at Vikings | Р | 4 | 179 | 44.8 | 1 | 7 | 172 | 43.0 | 0 | 3 | 53 | 0 |
| 09/18 | Bears | Р | 2 | 122 | 61.0 | 0 | 0 | 102 | 51.0 | 1 | 1 | 72 | 0 |
| 09/25 | at Buccaneers | Р | 7 | 339 | 48.4 | 3 | 26 | 313 | 44.7 | 0 | 5 | 63 | 0 |
| 10/02 | Patriots | Р | 5 | 210 | 42.0 | 2 | 49 | 161 | 32.2 | 0 | 2 | 48 | 0 |
| 10/09 | Giants | Р | 3 | 124 | 41.3 | 1 | 0 | 124 | 41.3 | 0 | 1 | 50 | 0 |
| 10/16 | Jets | Р | 5 | 244 | 48.8 | 3 | 34 | 210 | 35.0 | 0 | 2 | 62 | 1 |
| 10/23 | at | Р | 5 | 208 | 41.6 | 2 | 8 | 200 | 40.0 | 0 | 2 | 55 | 0 |
| | Commanders | | | | | | | | | | | | |
| 10/30 | at Bills | Р | 2 | 89 | 44.5 | 1 | 17 | 72 | 36.0 | 0 | 0 | 46 | 0 |
| 2022 T | OTALS | 8 | 33 | 1,515 | 45.9 | 13 | 141 | 1,354 | 39.8 | 1 | 16 | 72 | 1 |
| | | | | | | | | | | | | | |



- First name is pronounced JAIR-in.
- 33 Joins the Packers after spending last season with the Kansas City Chiefs (2021) and the first five years of his career with the Seattle Seahawks (2016-20). Was one of four NFL players listed as a DT on Stathead.com to record more than one sack in each season from 2016-21
- (Fletcher Cox, Javon Hargrave, Sheldon Rankins). Since entering the league in 2016, ranks No. 6 in QB hits (70) and No. 7 in sacks (24½) among players listed as a defensive
- 33 tackle on Stathead.com.
- Finished No. 2 on the Seahawks with a career-high 10½ sacks in 2018, the third-most sacks by a defensive tackle in a single-season in team history (Hall of Famers Cortez Kennedy, John Randle). Also set a career high with 50 tackles (34 solo). During his four college seasons, was part of teams at East Mississippi Community College and the University of Alabama that combined for a 46-5 record, including an NJCAA championship and an FBS national championship.

2022 SEASON: Has played in all eight games with five starts and leads the defensive line with 29 tackles (19 solo)...Has added a sack, four tackles for a loss, three QB hits and a fumble recovery...At Minnesota (Sept. 11): Started and played 42 snaps, finishing with four tackles for a loss, three QB hits and a fumble recovery...At Minnesota (Sept. 11): Started and played 42 snaps, finishing of burth-ackles (three solo), including a tackle for a loss. Brought down RB Alexander Mattison for a 1-yard loss on a fourth-quarter run...Vs. Chicago (Sept. 18): Played 31 snaps and totaled three tackles (two solo). Helped prevent QB Justin Fields from scoring on fourth-and-goal from the 1-yard line midway through the fourth quarter...At Tampa Bay (Sept. 25): Started and played 40 defensive snaps, posting a tackle (solo) and a fumble recovery in the third quarter when he recovered a WR Russell Gage fumble at midfield that was forced by CB Keisean Nixon...Vs. New England (Oct. 2): Appeared on 41 defensive snaps, leading the team with a career-high eight tackles (four solo), a sack and a QB hit. Brought down QB Bailey Zappe for a 9-yard sack in the fourth quarter on second down as the defense forced a three-and-out with the game tied at 24...Vs. N.Y. Giants (Oct. 9): Started and played 47 defensive snaps, registering three tackles (two solo) and a tackle for a loss. Brought down RB Matt Breida for a 1-yard loss on a run late in the third quarter. Also appeared on five special teams snaps... Vs. NY. Jets (Oct. 16): Started and played 43 defensive snaps, registering three tackles (two solo) and a tackle for a loss. Also played seven special teams snaps. Brought down RB Batting (Oct. 33): Started and played 48 defensive snaps, registering three tackles (two solo) and a tackle for a loss. Also played seven special teams snaps. Brought down RB Brian Robinson for a 1-yard lost on a run late in the third quarter that would help force a FG attempt...At Buffal (Oct. 30): Appeared on 40 defensive snaps, registering three tackles (two defensive snaps, recording three tackles (two solo) and two QB hits. Also played five special teams snaps.

REGULAR-SEASON COMPARISON: DEFENSIVE - DETROIT LIONS

| | | | | 1 | ACKLES | | | | | | | | I | MISC | |
|----------|-----------|-----|-------|-----|--------|------|------|------|-----|-----|----|-----|----|------|----|
| DATE | OPP | W/L | GP/GS | тот | SOLO | ASST | SACK | YDS. | INT | TFL | PD | QBH | TD | FF | FR |
| 10/28/18 | SEA @ DET | W | S | 1 | 1 | 0 | 0.0 | 0.0 | 0 | 0 | 0 | 1 | 0 | 0 | 0 |
| TOTALS | | 1/0 | 1/1 | 1 | 1 | 0 | 0.0 | 0.0 | 0 | 0 | 0 | 1 | 0 | 0 | 0 |

JARRAN REED'S NFL REGULAR-SEASON DEFENSIVE STATISTICS

| | | | | | | | TA | CKLE | S | | | IN | TERC | EPT | 101 | S | | | | | | S | Т | | MI | SC |
|--------|----------|----|------|------|----|-----|-----|------|------|-------|-----|----|------|-----|-----|----|----|----|----|-----|----|-----|----|----|----|----|
| YEAR | TEAM | GP | GS | TK | S | Α | TFL | YDS | SK | YDS | QBH | NO | YDS | LG | TD | PD | FF | FR | TD | YDS | TK | SA | FF | FR | S | Α |
| 2016 | Seahawks | 15 | 6 | 34 | 13 | 21 | 1 | 1 | 1.5 | 3.5 | 4 | 0 | 0 | 0 | 0 | 3 | 0 | 0 | 0 | 0 | 0 | 00 | 0 | 0 | 0 | 0 |
| 2017 | Seahawks | 15 | 15 | 45 | 23 | 22 | 4 | 8 | 1.5 | 7.5 | 8 | 0 | 0 | 0 | 0 | 1 | 1 | 0 | 0 | 0 | 0 | 00 | 0 | 0 | 0 | 0 |
| 2018 | Seahawks | 16 | 16 | 50 | 34 | 16 | 12 | 77 | 10.5 | 74.0 | 24 | 0 | 0 | 0 | 0 | 0 | 0 | 2 | 0 | 2 | 0 | 00 | 0 | 0 | 0 | 0 |
| 2019 | Seahawks | 10 | 10 | 27 | 10 | 17 | 0 | 0 | 2.0 | 19.0 | 8 | 0 | 0 | 0 | 0 | 1 | 1 | 0 | 0 | 0 | 0 | 00 | 0 | 0 | 0 | 0 |
| 2020 | Seahawks | 16 | 16 | 38 | 20 | 18 | 5 | 24 | 6.5 | 35.0 | 14 | 0 | 0 | 0 | 0 | 1 | 1 | 0 | 0 | 0 | 0 | 00 | 0 | 0 | 0 | 0 |
| 2021 | Chiefs | 17 | 17 | 43 | 23 | 20 | 2 | 15 | 2.5 | 16.0 | 12 | 0 | 0 | 0 | 0 | 1 | 2 | 1 | 0 | 10 | 0 | 00 | 0 | 0 | 0 | 0 |
| 2022 | Packers | 8 | 5 | 29 | 19 | 10 | 4 | 10 | 1.0 | 9.0 | 3 | 0 | 0 | 0 | 0 | 0 | 0 | 1 | 0 | 0 | 0 | 00 | 0 | 0 | 0 | 0 |
| NFL TO | DTALS | 97 | 85 2 | 66 1 | 42 | 124 | 28 | 135 | 25.5 | 164.0 | 73 | 0 | 0 | 0 | 0 | 7 | 5 | 4 | 0 | 12 | 0 | 0 0 | 0 | 0 | 0 | 0 |

JARRAN REED'S NFL POSTSEASON DEFENSIVE STATISTICS

| | | | | | | | TA | CKL | S | | | IN | TERC | EPT | | IS | | | | | | | S 1 | [| | MIS | SC |
|--------|----------|----|----|----|----|----|-----|-----|-----|------|-----|----|------|-----|----|----|----|----|----|-----|----|---|------------|----|----|-----|----|
| YEAR | TEAM | GP | GS | TK | S | A | TFL | YDS | SK | YDS | QBH | NO | YDS | LG | TD | PD | FF | FR | TD | YDS | TK | S | A | FF | FR | S | Α |
| 2016 | Seahawks | 2 | 2 | 3 | 3 | 0 | 0 | 0 | 0.0 | 0.0 | 0 | 0 | 0 | 0 | 0 | 0 | 0 | 0 | 0 | 0 | 0 | 0 | 0 | 0 | 0 | 0 | 0 |
| 2018 | Seahawks | 1 | 1 | 4 | 2 | 2 | 0 | 0 | 0.0 | 0.0 | 1 | 0 | 0 | 0 | 0 | 0 | 0 | 0 | 0 | 0 | 0 | 0 | 0 | 0 | 0 | 0 | 0 |
| 2019 | Seahawks | 2 | 2 | 3 | 2 | 1 | 0 | 0 | 0.0 | 0.0 | 1 | 0 | 0 | 0 | 0 | 0 | 0 | 0 | 0 | 0 | 0 | 0 | 0 | 0 | 0 | 0 | 0 |
| 2020 | Seahawks | 1 | 1 | 5 | 4 | 1 | 3 | 18 | 2.0 | 15.0 | 3 | 0 | 0 | 0 | 0 | 0 | 0 | 0 | 0 | 0 | 0 | 0 | 0 | 0 | 0 | 0 | 0 |
| 2021 | Chiefs | 3 | 3 | 13 | 5 | 8 | 1 | 5 | 1.0 | 5.0 | 1 | 0 | 0 | 0 | 0 | 0 | 0 | 0 | 0 | 0 | 0 | 0 | 0 | 0 | 0 | 0 | 0 |
| NFL TO | DTALS | 9 | 9 | 28 | 16 | 12 | 4 | 23 | 3.0 | 20.0 | 6 | 0 | 0 | 0 | 0 | 0 | 0 | 0 | 0 | 0 | 0 | 0 | 0 | 0 | 0 | 0 | 0 |

SINGLE-GAME HIGHS: DEFENSIVE

| Total Tackles | 8 vs. New England Patriots, Oct 02, 2022 |
|-----------------|--|
| | 7 at New York Giants, Oct 22, 2017 |
| Solo Tackles | 7 at New York Giants, Oct 22, 2017 |
| | 5 vs. Tampa Bay Buccaneers, Nov 03, 2019 |
| | 2 more at 5. |
| Sacks | 2.0 vs. Los Angeles Rams, Dec 27, 2020 |
| | 2.0 at Buffalo Bills, Nov 08, 2020 |
| | 3 more at 2.0. |
| Passes Defensed | 2 vs. Miami Dolphins, Sep 11, 2016 |
| | 1 at Denver Broncos, Jan 08, 2022 |
| | 4 more at 1. |

2022 GXG REGULAR SEASON (PACKERS)

| DATE | OPPONENT | P/S | TK | S | A SK | YDS | INT | PD | FF | FR |
|--------|---------------|-----|----|----|-------|-----|-----|----|----|----|
| 09/11 | at Vikings | S | 4 | 3 | 1 0.0 | 0.0 | 0 | 0 | 0 | 0 |
| 09/18 | Bears | Р | 3 | 2 | 1 0.0 | 0.0 | 0 | 0 | 0 | 0 |
| 09/25 | at Buccaneers | S | 1 | 1 | 0.00 | 0.0 | 0 | 0 | 0 | 1 |
| 10/02 | Patriots | Р | 8 | 4 | 4 1.0 | 9.0 | 0 | 0 | 0 | 0 |
| 10/09 | Giants | S | 3 | 2 | 1 0.0 | 0.0 | 0 | 0 | 0 | 0 |
| 10/16 | Jets | S | 4 | 3 | 1 0.0 | 0.0 | 0 | 0 | 0 | 0 |
| 10/23 | at Commanders | S | 3 | 2 | 1 0.0 | 0.0 | 0 | 0 | 0 | 0 |
| 10/30 | at Bills | Р | 3 | 2 | 1 0.0 | 0.0 | 0 | 0 | 0 | 0 |
| 2022 T | OTALS | 8-5 | 29 | 19 | 101.0 | 9.0 | 0 | 0 | 0 | 1 |

Forced Fumbles

...3 more at 1. 1 vs. Pittsburgh Steelers, Dec 26, 2021 1 vs. Kansas City Chiefs, Dec 23, 2018 ...1 more at 1. 2 vs. Los Angeles Rams, Dec 27, 2020 2 vs. Arizona Cardinals, Dec 30, 2018

...4 more at 2.



Ht: 6-5 | Wt: 321 | Born: September 15, 2000 | Acquired: D3-22

AT A GLANCE

- Started all 31 games he played in during his three years at UCLA.
 Earned first-team All-Pac-12 honors as a junior in 2021 from the league's coaches and Phil Steele's College Football and second-team recognition from The Associated Press and Pro Football Focus.
 Blocked for an offense that rushed for at least 200 yards in 12 of his last 19 contests and scored a rushing TD in each of his
- last 21 games.
- Helped UCLA average 200-plus rushing yards per game in both 2020 and 2021, the first time the Bruins had done so in back-to-back years since 1985-87.
 Earned Freshman All-America recognition from The Athletic, the Football Writers Association of America, Pro Football Focus and USA Today in 2019.
- » Lettered four times in football and three times in track and field (shot put and discus) at San Juan Hills High School (San Juan Capistrano, Calif.), also qualifying to play for the high school feeder team for the Olympic USA Eagles rugby team.

2022 SEASON: Has dressed, but did not play in three contests and has been inactive for the other five games...At Minnesota (Sept. 11): Dressed, but did not see any action...Vs. Chicago (Sept. 18): Inactive (healthy scratch)...At Tampa Bay (Sept. 25): Inactive (healthy scratch)...Vs. NY. Jets (Oct. 16): Inactive (healthy scratch)...Vs. NY. Jets (Oct. 16): Inactive (healthy scratch)...At Washington (Oct. 23): Dressed, but did not see any action...At Buffalo (Oct. 30): Dressed, but did not play.

2022 GXG REGULAR SEASON (PACKERS)

| DATE | OPPONENT | P/S | | W/L | SCORE |
|-----------------------------|---------------|-----|---------------------------|-----|--------|
| 09/11 | at Vikings | | DID NOT PLAY (NON-INJURY) | L | 7-23 |
| 09/18 | Bears | | ON INACTIVE LIST | W | 27-10 |
| 09/25 | at Buccaneers | | ON INACTIVE LIST | W | 14-12 |
| 10/02 | Patriots | | ON INACTIVE LIST | W | 27-24+ |
| 10/09 | Giants | | ON INACTIVE LIST | L | 22-27 |
| 10/16 | Jets | | ON INACTIVE LIST | L | 10-27 |
| 10/23 | at Commanders | | DID NOT PLAY (NON-INJURY) | L | 21-23 |
| 10/30 | at Bills | | DID NOT PLAY (NON-INJURY) | L | 17-27 |
| 2022 TO | TALS | 0-0 | | 3-5 | |
| Overtin | 10 | | | | |

+ - Overtime



Ht: 6-2 | Wt: 225 | Born: December 2, 1983 | NFL Games Played/Started: 221/214 | Acquired: D1-05

AT A GLANCI

- Ranks No. 1 in NFL history in TD/INT ratio (4.76, 462/97) and interception percentage (1.31) and No. 3 (min. 1,500 attempts) his career passer rating (104.2). Has been named the NFL's Most Valuable Player by The Associated Press four times in his career (2011, 2014, 2020-21), the
- 33 second most in league history (QB Peyton Manning, five)
- Has posted the top two single-season marks for paser rating in league history (122.5 in 2011, 121.5 in 2020). Was named to the 2010s All-Decade Team by the Pro Football Hall of Fame, one of two QBs (Tom Brady) selected to the team » by the HOF's 48-member selection committee.

- by the HOFs 48-member selection committee. Has been selected to the Pro Bowl a franchise-record 10 times in his career (2009, 2011-12, 2014-16, 2018-21) and has earned first-team All-Pro honors from The Associated Press four times (2011, 2014, 2020-21). Ranks No. 5 in NFL history with a franchise-record 462 TD passes. Has posted five of the eight seasons in league history with 500-plus passing attempts and five or fewer INTs (2014, 2018-21). Among QBs with 30-plus passing TDs in a season, holds four of the top five single-season marks in NFL history for TD/INT ratio, including a league-record 9.60 mark (48/5) in 2020. Among QBs with 500-plus attempts in a season, holds the top six single-season marks for TD/INT ratio.
- Has the only three seasons in NFL history with 40-plus TD passes and seven or fewer INTs (45/6 in 2011, 40/7 in 2016 and 48/5 in 2020). His three seasons with 40-plus TD passes rank tied with Brady for No. 1 in league annals. Has led the league in INT percentage an NFL-record six times in his career (2009, 2014, 2018-21), with his current streak of
- 33 four straight seasons the longest streak in league history.
- Among QBs with 500-plus attempts, holds the top three single-season marks for INT percentage in NFL history (0.34 in 2018. 33 0.70 in 2019, 0.75 in 2021) and five of the top six marks
- Holds nine of the top 10 single-season marks in team history for passer rating (2009-14, 2016, 2020-21), six of the top eight for passing TDs (2011-12, 2014, 2016, 2020-21), eight of the top nine for completion percentage (2010-14, 2016, 2020-21) and seven of the top 10 for passing yards (2009, 2011-12, 2014, 2016, 2020, 2011-12, 2014, 2016, 2020). 33

2022 SEASON: Has started all eight games and has completed 182 of 274 passes (66.4 pct.) for 1,800 yards and 13 TDs with four INTs for a 94.5 passer rating. Ranks tied for No. 5 in the NFL in TD passes, No. 9 in passer rating and No. 6 in interception percentage (1.46)...Has thrown multiple TD passes in six games this season, tied for No. 1 in the NFL...Has posted 26 completions of 20-plus yards, tied for No. 5 in the league...At Minnesola (Sept. 11): Completed 22 of 34 passes (6.4.7 pcL) for 195 yards with 99.0 rating... At Buffalo (Oct. 30): Threw for 203 yards and two TDs with one INT on 19-of-30 passing (63.3 pct.) for a 91.4 rating.

| REGUL | REGULAR-SEASON COMPARISON: PASSING - DETROIT LIONS | | | | | | | | | | | | | |
|----------|--|------|-------|-----|-----|-------|------|----|----|-----|----|------|-------|--|
| DATE | OPP | W/L | GP/GS | C | ATT | YDS. | AVG. | TD | LG | INT | SK | SKYD | RTG | |
| 9/14/08 | GB @ DET | W | S | 24 | 38 | 328 | 8.6 | 3 | 62 | 0 | 1 | 4 | 117.0 | |
| 12/28/08 | GB vs. DET | W | S | 21 | 31 | 308 | 9.9 | 3 | 71 | 0 | 4 | 35 | 132.2 | |
| 10/18/09 | GB vs. DET | W | S | 29 | 37 | 358 | 9.7 | 2 | 47 | 1 | 5 | 30 | 113.7 | |
| 11/26/09 | GB @ DET | W | S | 28 | 39 | 348 | 8.9 | 3 | 68 | 0 | 1 | 6 | 124.7 | |
| 10/3/10 | GB vs. DET | W | S | 12 | 17 | 181 | 10.6 | 3 | 48 | 2 | 2 | 12 | 105.3 | |
| 12/12/10 | GB @ DET | L | S | 7 | 11 | 46 | 4.2 | 0 | 12 | 1 | 2 | 18 | 34.7 | |
| 11/24/11 | GB @ DET | W | S | 22 | 33 | 307 | 9.3 | 2 | 65 | 0 | 2 | 11 | 116.6 | |
| 11/18/12 | GB @ DET | W | S | 19 | 27 | 236 | 8.7 | 2 | 40 | 1 | 3 | 17 | 106.4 | |
| 12/9/12 | GB vs. DET | W | S | 14 | 24 | 173 | 7.2 | 0 | 38 | 0 | 3 | 25 | 80.7 | |
| 10/6/13 | GB vs. DET | W | S | 20 | 30 | 274 | 9.1 | 1 | 83 | 0 | 1 | 5 | 106.8 | |
| 9/21/14 | GB @ DET | L | S | 16 | 27 | 162 | 6.0 | 1 | 18 | 0 | 2 | 15 | 88.8 | |
| 12/28/14 | GB vs. DET | W | S | 17 | 22 | 226 | 10.3 | 2 | 34 | 0 | 0 | 0 | 139.6 | |
| 11/15/15 | GB vs. DET | L | S | 35 | 61 | 333 | 5.5 | 2 | 32 | 0 | 3 | 8 | 83.6 | |
| 12/3/15 | GB @ DET | W | S | 24 | 36 | 273 | 7.6 | 2 | 61 | 1 | 3 | 27 | 96.2 | |
| 9/25/16 | GB vs. DET | W | S | 15 | 24 | 205 | 8.5 | 4 | 49 | 0 | 2 | 4 | 129.3 | |
| 1/1/17 | GB @ DET | W | S | 27 | 39 | 300 | 7.7 | 4 | 39 | 0 | 1 | 5 | 126.0 | |
| 10/7/18 | GB @ DET | L | S | 32 | 52 | 442 | 8.5 | 3 | 54 | 0 | 4 | 19 | 108.0 | |
| 12/30/18 | GB vs. DET | L | S | 3 | 5 | 26 | 5.2 | 0 | 16 | 0 | 1 | 12 | 73.8 | |
| 10/14/19 | GB vs. DET | W | S | 24 | 39 | 283 | 7.3 | 2 | 46 | 1 | 1 | 6 | 90.0 | |
| 12/29/19 | GB @ DET | W | S | 27 | 55 | 323 | 5.9 | 2 | 33 | 1 | 1 | 11 | 72.0 | |
| 9/20/20 | GB vs. DET | W | S | 18 | 30 | 240 | 8.0 | 2 | 41 | 0 | 1 | 11 | 107.6 | |
| 12/13/20 | GB @ DET | W | S | 26 | 33 | 290 | 8.8 | 3 | 56 | 0 | 0 | 0 | 133.6 | |
| 9/20/21 | GB vs. DET | W | S | 22 | 27 | 255 | 9.4 | 4 | 50 | 0 | 3 | 28 | 145.6 | |
| 1/9/22 | GB @ DET | L | S | 14 | 18 | 138 | 7.7 | 2 | 29 | 0 | 3 | 8 | 135.6 | |
| TOTALS | | 18/6 | 24/24 | 496 | 755 | 6,055 | 8.0 | 52 | 83 | 8 | 49 | 317 | | |

| AARO | ON RODG | BERS' NFL | . RE | GULA | R-SE | ASO | N PAS | SINC | G/RU | SH | ING | ST | ATIS | TICS | | | | | |
|-------|---------|-----------|------|-------|-------|------|--------|------|------|------|-----|-----|-------|-------|-----|-------|-------|-----|----|
| | | | | | | | | PASS | ING | | | | | | | RUS | SHING | | |
| DATE | TEAM | GP | GS | ATT. | CMP. | PCT. | YDS | AVG. | TD | INT. | LG | SK | LST | RATE | NO. | YDS. | AVG. | LG | TD |
| 2005 | Packers | 3 | 0 | 16 | 9 | 56.3 | 65 | 4.1 | 0 | 1 | 16 | 3 | 28 | 39.8 | 2 | 7 | 3.5 | 8 | 0 |
| 2006 | Packers | 2 | 0 | 15 | 6 | 40.0 | 46 | 3.1 | 0 | 0 | 16 | 3 | 18 | 48.2 | 2 | 11 | 5.5 | 6 | 0 |
| 2007 | Packers | 2 | 0 | 28 | 20 | 71.4 | 218 | 7.8 | 1 | 0 | 43 | 3 | 24 | 106.0 | 7 | 29 | 4.1 | 13 | 0 |
| 2008 | Packers | 16 | 16 | 536 | 341 | 63.6 | 4,038 | 7.5 | 28 | 13 | 71t | 34 | 231 | 93.8 | 56 | 207 | 3.7 | 21 | 4 |
| 2009 | Packers | 16 | 16 | 541 | 350 | 64.7 | 4,434 | 8.2 | 30 | 7 | 83t | 50 | 306 | 103.2 | 58 | 316 | 5.4 | 35 | 5 |
| 2010 | Packers | 15 | 15 | 475 | 312 | 65.7 | 3,922 | 8.3 | 28 | 11 | 86t | 31 | 193 | 101.2 | 64 | 356 | 5.6 | 27 | 4 |
| 2011 | Packers | 15 | 15 | 502 | 343 | 68.3 | 4,643 | 9.2 | 45 | 6 | 93t | 36 | 219 | 122.5 | 60 | 257 | 4.3 | 25 | 3 |
| 2012 | Packers | 16 | 16 | 552 | 371 | 67.2 | 4,295 | 7.8 | 39 | 8 | 73 | 51 | 293 | 108.0 | 54 | 259 | 4.8 | 27t | 2 |
| 2013 | Packers | 9 | 9 | 290 | 193 | 66.6 | 2,536 | 8.7 | 17 | 6 | 83t | 21 | 117 | 104.9 | 30 | 120 | 4.0 | 18 | 0 |
| 2014 | Packers | 16 | 16 | 520 | 341 | 65.6 | 4,381 | 8.4 | 38 | 5 | 80t | 28 | 174 | 112.2 | 43 | 269 | 6.3 | 19 | 2 |
| 2015 | Packers | 16 | 16 | 572 | 347 | 60.7 | 3,821 | 6.7 | 31 | 8 | 65t | 46 | 314 | 92.7 | 58 | 344 | 5.9 | 18 | 1 |
| 2016 | Packers | 16 | 16 | 610 | 401 | 65.7 | 4,428 | 7.3 | 40 | 7 | 66t | 35 | 246 | 104.2 | 67 | 369 | 5.5 | 23 | 4 |
| 2017 | Packers | 7 | 7 | 238 | 154 | 64.7 | 1,675 | 7.0 | 16 | 6 | 72 | 22 | 168 | 97.2 | 24 | 126 | 5.3 | 18 | 0 |
| 2018 | Packers | 16 | 16 | 597 | 372 | 62.3 | 4,442 | 7.4 | 25 | 2 | 75t | 49 | 353 | 97.6 | 43 | 269 | 6.3 | 23 | 2 |
| 2019 | Packers | 16 | 16 | 569 | 353 | 62.0 | 4,002 | 7.0 | 26 | 4 | 74t | 36 | 284 | 95.4 | 46 | 183 | 4.0 | 17 | 1 |
| 2020 | Packers | 16 | 16 | 526 | 372 | 70.7 | 4,299 | 8.2 | 48 | 5 | 78t | 20 | 182 | 121.5 | 38 | 149 | 3.9 | 14 | 3 |
| 2021 | Packers | 16 | 16 | 531 | 366 | 68.9 | 4,115 | 7.7 | 37 | 4 | 75t | 30 | 188 | 111.9 | 33 | 101 | 3.1 | 18 | 3 |
| 2022 | Packers | 8 | 8 | 274 | 182 | 66.4 | 1,800 | 6.6 | 13 | 4 | 55 | 17 | 134 | 94.5 | 10 | 20 | 2.0 | 11 | 0 |
| TOTAL | S | 221 | 214 | 7,392 | 4,833 | 65.4 | 57,160 | 7.7 | 462 | 97 | 93t | 515 | 3,472 | 104.2 | 695 | 3,392 | 4.9 | 35 | 34 |

AARON RODGERS' NFL POSTSEASON PASSING/RUSHING STATISTICS

| | | | | | | | | PASS | NG | | | | | | | RUS | SHING | | |
|-------|---------|----|----|------|------|------|-------|------|----|------|-----|----|-----|-------|-----|------|-------|----|----|
| DATE | TEAM | GP | GS | ATT. | CMP. | PCT. | YDS | AVG. | TD | INT. | LG | SK | LST | RATE | NO. | YDS. | AVG. | LG | TD |
| 2007 | Packers | 1 | 0 | 0 | 0 | 0.0 | 0 | 0.0 | 0 | 0 | 0 | 0 | 0 | 0.0 | 0 | 0 | 0.0 | 0 | 0 |
| 2009 | Packers | 1 | 1 | 42 | 28 | 66.7 | 423 | 10.1 | 4 | 1 | 44 | 5 | 19 | 121.4 | 3 | 13 | 4.3 | 13 | 1 |
| 2010 | Packers | 4 | 4 | 132 | 90 | 68.2 | 1,094 | 8.3 | 9 | 2 | 38 | 8 | 53 | 109.8 | 14 | 54 | 3.9 | 25 | 2 |
| 2011 | Packers | 1 | 1 | 46 | 26 | 56.5 | 264 | 5.7 | 2 | 1 | 21 | 4 | 23 | 78.5 | 7 | 66 | 9.4 | 16 | 0 |
| 2012 | Packers | 2 | 2 | 72 | 49 | 68.1 | 531 | 7.4 | 3 | 1 | 44 | 4 | 33 | 97.6 | 5 | 40 | 8.0 | 17 | 0 |
| 2013 | Packers | 1 | 1 | 26 | 17 | 65.4 | 177 | 6.8 | 1 | 0 | 26 | 4 | 20 | 97.8 | 2 | 11 | 5.5 | 9 | 0 |
| 2014 | Packers | 2 | 2 | 69 | 43 | 62.3 | 494 | 7.2 | 4 | 2 | 46t | 3 | 26 | 91.1 | 4 | 8 | 2.0 | 12 | 0 |
| 2015 | Packers | 2 | 2 | 80 | 45 | 56.3 | 471 | 5.9 | 4 | 1 | 60 | 2 | 15 | 84.9 | 3 | 20 | 6.7 | 19 | 0 |
| 2016 | Packers | 3 | 3 | 128 | 80 | 62.5 | 1,004 | 7.8 | 9 | 2 | 42t | 10 | 79 | 103.8 | 8 | 62 | 7.8 | 28 | 0 |
| 2019 | Packers | 2 | 2 | 66 | 47 | 71.2 | 569 | 8.6 | 4 | 2 | 65 | 5 | 38 | 104.9 | 6 | 14 | 2.3 | 14 | 0 |
| 2020 | Packers | 2 | 2 | 84 | 56 | 66.7 | 642 | 7.6 | 5 | 1 | 58t | 5 | 32 | 104.4 | 4 | -3 | -0.8 | 1t | 1 |
| 2021 | Packers | 1 | 1 | 29 | 20 | 69.0 | 225 | 7.8 | 0 | 0 | 75 | 5 | 29 | 91.9 | 0 | 0 | 0.0 | 0 | 0 |
| TOTAL | .S | 22 | 21 | 774 | 501 | 64.7 | 5,894 | 7.6 | 45 | 13 | 75 | 55 | 367 | 100.1 | 56 | 285 | 5.1 | 28 | 4 |

SINGLE-GAME HIGHS: QUARTERBACK

| Pass Attempts | 61 vs. Detroit Lions, Nov 15, 2015 | Passer Rating | 158.3 vs. Oakland Raiders, Oct 20, 2019 |
|------------------------------|---|---------------|---|
| | 56 vs. Chicago Bears, Oct 20, 2016 | | 155.4 at Cleveland Browns, Oct 25, 2009 |
| Pass Completions | 39 vs. Chicago Bears, Oct 20, 2016 | Rush Attempts | 12 at Atlanta Falcons, Nov 28, 2010 |
| | 37 at New York Jets, Dec 23, 2018 | | 10 at Detroit Lions, Jan 01, 2017 |
| Yards Passing | 480 vs. Washington Redskins, Sep 15, 2013 | Rushing Yards | 60 at Atlanta Falcons, Oct 30, 2016 |
| | 442 at New York Jets, Dec 23, 2018 | | 57 at Indianapolis Colts, Oct 07, 2012 |
| | 1 more at 442. | Longest Runs | 35 vs. Minnesota Vikings, Nov 01, 2009 |
| TD Passes | 6 vs. Chicago Bears, Nov 09, 2014 | | 27t vs. Detroit Lions, Dec 09, 2012 |
| | 6 at Houston Texans, Oct 14, 2012 | | 1 more at 27. |
| Long Passes | 93t vs. St. Louis Rams, Oct 16, 2011 | Rushing TDs | 2 at New York Jets, Dec 23, 2018 |
| | 86t vs. Miami Dolphins, Oct 17, 2010 | | 2 vs. Denver Broncos, Oct 02, 2011 |
| Completion Percentage | 86.4 vs. Carolina Panthers, Oct 19, 2014 | | |
| | 84.0 vs. Tennessee Titans, Dec 27, 2020 | | |
| | | | |

SINGLE-GAME HIGHS - POSTSEASON: QUARTERBACK

| Pass Attempts | 48 vs. Tampa Bay Buccaneers, Jan 24, 2021 | Passer Rating | 136.8 at Atlanta Falcons, Jan 15, 2011 |
|-----------------------|---|-----------------|--|
| | 46 vs. New York Giants, Jan 15, 2012 | | 125.4 vs. Dallas Cowboys, Jan 11, 2015 |
| Pass Completions | 33 vs. Tampa Bay Buccaneers, Jan 24, 2021 | Rush Attempts | 7 vs. New York Giants, Jan 15, 2012 |
| | 31 at San Francisco 49ers, Jan 19, 2020 | | 7 at Chicago Bears, Jan 23, 2011 |
| | 1 more at 31. | Rushing Yards | 66 vs. New York Giants, Jan 15, 2012 |
| Yards Passing | 423 at Arizona Cardinals, Jan 10, 2010 | | 46 at Atlanta Falcons, Jan 22, 2017 |
| | 366 at Atlanta Falcons, Jan 15, 2011 | Rushing Average | 9.4 vs. New York Giants, Jan 15, 2012 |
| TD Passes | 4 vs. New York Giants, Jan 08, 2017 | | 5.6 at Chicago Bears, Jan 23, 2011 |
| | 4 at Arizona Cardinals, Jan 10, 2010 | Longest Runs | 28 at Atlanta Falcons, Jan 22, 2017 |
| Long Passes | 75 vs. San Francisco 49ers, Jan 22, 2022 | | 25 at Chicago Bears, Jan 23, 2011 |
| | 65 at San Francisco 49ers, Jan 19, 2020 | Rushing TDs | 1 vs. Los Angeles Rams, Jan 16, 2021 |
| Completion Percentage | 86.1 at Atlanta Falcons, Jan 15, 2011 | | 1 at Chicago Bears, Jan 23, 2011 |
| | 79.5 at San Francisco 49ers, Jan 19, 2020 | | 2 more at 1. |

| 09/14/08 at Lions 24 328 13.7 62 3 10/05/08 FALCONS 25 313 12.5 44t 3 11/02/08 at Titans 22 314 14.3 52 1 12/28/08 LIONS 21 308 14.7 71t 3 10/05/09 at Vikings 26 384 14.8 62t 2 10/05/09 at Vikings 26 384 14.8 62t 2 11/22/09 at Lions 29 558 12.3 47t 28 11/22/09 at Lions 28 348 12.4 68 33 12/20/09 at Steelers 26 383 14.7 83t 3 09/27/10 at Bears 34 316 9.3 28 1 10/17/10 DOLPHINS 18 313 17.4 86t 1 11/28/10 at Falcons 26 344 13.2 35 1 12/26/10 GIANTS 27 312 11.6 | 300-YAI | RD PASSING GAM | IES (69): REGULAR | -SEASON YDS. | AVG. | LG | TD |
|---|----------|----------------|-------------------|-----------------|------|-----|----|
| 100508FALCONS2531312.544t33110208uThans2231414.3521100509at Vikings2638414.862t22101809LONS2938612.347.122112209JENS2834812.46833122099at lons2834812.46833122009at lons2834812.46833122009at lons2834812.46833122009at lons263831.780t1112101at Vikings223013.747481122010at latons2634413.2351122010GIANTS2540416.280t431220010GIANTS273121636321002111BRONCOS2940814.161442009111ANNTS1831617.693133102311at Panthers193083030114421040111at Giants2836913.23344090912at Wings2433514.07143122014at Giants2836513.07344124111at Giants2836513.07344129141at Giants2133< | | | NO. | | | | |
| 11/02/08 al Tians 22 314 14.3 52 1 12/20/08 LONS 21 308 14.7 711 3 10/18/09 LONS 29 358 12.3 471 22 10/18/09 LONS 29 358 12.3 471 22 11/22/09 at Steelers 26 383 14.7 831 33 12/20/09 at Steelers 26 383 14.7 831 33 09/27/10 at Steelers 26 384 13.2 466 11 11/21/0 at Vikings 22 301 13.7 47 46 11/21/10 at Vikings 22 301 13.7 47 46 11/21/10 at Vikings 22 301 13.7 47 46 10/21/1 B/NOS 29 406 14.1 61 44 09/81/1 at Alenters 19 308 15.2 70t 22 10/61/1 at Alenters 19 308 15.2 70t 22 10/61/1 At Monos 28 366 13.2 33 40 09/81/2 At Monos | | | | | | | |
| 122808 LIONS 21 308 14.7 711 3 100509 LIONS 26 384 14.8 621 2 11/2209 49ERS 32 344 10.8 641 2 11/2209 at Lons 28 343 10.8 641 2 11/2209 at Beers 26 333 14.7 631 3 09/27/0 at Beers 34 316 9.3 28 11 11/2100 at Seelers 26 344 13.2 35 11 11/22/01 at Kings 28 344 13.2 35 11 11/22/01 at Kings 25 344 13.2 35 14 11/22/01 at Kings 25 346 16.2 844 2 11/22/01 at Ratons 29 308 16.2 844 2 10/02/11 at Ratons 28 366 15.2 701 22 10/02/11 at Aleons 28 369 13.2 33 44 04/04/14 at Sa 30 303 14.1 481 66 10/21/1 at Ratons 27 < | | | | | | | |
| 100509 at Vikings 26 384 14.8 621 2 1017800 LONS 29 356 12.3 471 2 11/2200 at Lons 28 348 12.4 68 33 12/2009 at Lons 28 348 12.4 68 33 12/2009 at Steelers 26 383 14.7 681 31 10/17/10 DOLPHINS 18 313 17.4 861 17 11/22/10 at Cons 26 344 15.2 801 44 090811 at Nams 25 404 16.2 801 44 0908111 Athlers 19 308 14.1 61 44 0908111 athlers 29 408 14.1 61 44 0908111 athlers 28 396 15.2 701 23 102211 BRONCOS 29 408 14.1 61 46 1029111 at Athers 28 396 15.2 701 23 102011 at Athers 28 396 15.2 701 24 102011 at Athers 28 | | | | | | | |
| 10/18/09 LONS 29 358 12.3 471 2 11/22/00 44 10.8 641 2 11/22/00 at Stelers 32 344 10.8 641 2 11/22/00 at Stelers 26 383 14.7 831 33 10/17/10 0LPHINS 18 313 17.4 661 1 11/22/10 at Vikings 22 301 13.7 47 44 11/22/10 at Vikings 22 301 13.7 47 44 11/22/10 at Vikings 22 301 13.7 47 44 11/22/10 at Almos 26 344 13.2 35 14 11/22/11 at Pathers 19 308 16.2 841 22 10/02/11 at Pathers 19 308 14.1 61 24 33 34 10/02/11 at Alons 28 366 13.2 33 44 33 34 33 34 10/24/11 | | | | | | | |
| 11/22/09 49ERS 32 344 10.8 641 2 11/22/09 at Lons 28 348 12.4 68 3 09/27/10 at Bears 34 318 9.3 28 1 10/17/10 00.PHINS 18 313 17.4 861 1 11/22/10 at Fatons 26 344 13.2 35 1 11/22/10 at Fatons 26 344 13.2 35 1 11/22/10 at Fatons 25 404 16.2 801 4 009/01 AINTS 27 312 11.6 36 33 09/111 at Pathers 19 308 16.2 841 2 1002/11 at Fatons 26 396 15.2 701 2 1002/11 at Fatons 24 335 14.0 791 33 1024/11 at Gants 28 369 13.2 33 44 09/30/12 ASINTS 31 319 10.3 20 44 10/41/12 at Fatons 21 333 15.9 38 33 12/23/12 at Rons 30 | | | | | | | |
| 11/26/09 at Lons 28 348 12.4 68 33 12/2000 at Stelers 26 383 14.7 831 3 09/27/10 at Bears 34 316 9.3 28 1 01/17/10 0L/HINS 18 313 17.4 861 1 11/2/10 at Facons 26 344 13.2 35 1 11/2/10 at Facons 26 344 13.2 35 1 09/10/11 at Facons 27 312 11.6 36 33 09/11 at Facons 26 396 15.2 701 22 10/2/11 Bt/MCOS 29 406 14.1 61 44 10/2/11 Bt/MCOS 29 406 15.2 701 22 10/2/11 Bt/MCOS 29 406 15.2 701 23 10/2/11 at BmS 28 365 15.0 73 4 10/2/11 at Gaints 28 365 13.0 13< | | | | | | | |
| 122009 at Steelers 26 383 14.7 831 3 0927/10 at Bears 34 316 9.3 28 1 1017/10 DOLPHINS 18 313 17.4 86t 1 11/2/10 at Vikings 22 301 13.7 47 44 11/2/10 at Vikings 22 301 13.7 47 44 11/2/10 at Vikings 25 404 16.2 80t 4 11/2/11 at NiTS 27 312 11.6 36 33 09/18/11 at Panthers 19 308 16.2 84t 22 10/02/11 at Falcons 26 396 15.2 70t 23 10/16/11 RAMS 18 316 17.6 93t 33 10/2/11 at Kings 24 335 14.0 79t 33 11/2/11 at Giants 28 396 13.2 33 44 09/30/12 49ENS 30 303 10.1 49 22 09/30/12 at Giants 27 342 12.7 34 33 12/2/12 at Rams <td< td=""><td></td><td></td><td></td><td></td><td></td><td></td><td></td></td<> | | | | | | | |
| 99/27/10 at Bears 34 316 9.3 28 1 101/71/0 DDLPHINS 18 313 17.4 86t 1 11/21/0 at Vikings 22 301 13.7 47 44 11/21/0 at Vikings 22 301 13.7 47 44 09/07/1 GIANTS 25 404 16.2 80r 4 09/07/11 SAINTS 27 312 11.6 36 33 10/21/11 BRONCOS 29 408 14.1 61 44 10/09/11 at Panthers 19 306 15.2 70t 2 10/21/1 at Roncos 28 366 15.2 70t 3 11/24/11 at Lions 22 307 14.0 651 2 12/04/11 at Giants 28 366 13.2 33 44 09/01/2 SAINTS 31 319 10.3 20 44 10/41/12 at Rams 30 342 11.4 48t 6 10/21/12 at Rams 31 319 10.3 20 44 10/21/12 at Rams 17 <t< td=""><td></td><td></td><td></td><td></td><td></td><td></td><td></td></t<> | | | | | | | |
| 10/17/10 DOLPHINS 18 313 17.4 861 1 11/21/10 at Vikings 22 301 13.7 47 4 11/22/10 at Facons 26 344 13.2 35 14 09/08/11 SAINTS 27 312 11.6 36 39 09/18/11 at Facons 27 312 11.6 36 39 09/18/11 at Facons 26 396 15.2 701 22 10/02/11 BNOCOS 29 408 14.1 61 44 10/02/11 RAMS 18 316 17.6 931 33 10/23/11 at Vikings 24 335 14.0 791 33 10/24/11 at Giants 28 369 13.2 33 4 09/09/12 49ERS 30 303 10.1 49 20 09/09/12 at Ams 30 342 11.4 52 33 10/21/12 at Rams 30 342 11.4 52 33 10/21/12 at Rams 30 342 11.4 52 34 10/21/12 at Rams 30 </td <td></td> <td></td> <td></td> <td></td> <td></td> <td></td> <td></td> | | | | | | | |
| 11/21/10 at Vikings 22 301 13.7 47 4 11/22/10 at Falcons 26 344 13.2 35 1 12/26/10 GIANTS 25 404 16.2 80t 44 0/00/11 SIANTS 27 312 11.6 36 33 09/18/11 at Panthers 19 308 16.2 84t 22 10/02/11 at Falcons 26 396 15.2 70t 23 10/23/11 at Vikings 24 335 14.0 79t 33 10/24/11 at Giants 28 369 13.2 33 44 09/09/12 49ERS 30 303 10.1 49 22 09/09/12 at Mams 30 342 11.4 45 33 10/24/12 at Rams 30 342 11.4 45 33 11/22/12 at Giants 28 365 13.0 73 44 09/08/13 at Genes 21 333 15.9< | | | | | | | |
| 11/28/10 at Falcons 26 344 13.2 35 1 12/28/10 GIANTS 25 404 16.2 80t 4 90/08/11 SAINTS 27 312 11.6 36 33 91/01/1 at Panthers 19 306 16.2 84t 2 10/02/11 BRONCOS 29 408 14.1 61 44 10/02/11 at Panthers 18 316 17.6 93t 33 11/24/11 at Usings 24 335 14.0 79t 33 11/24/11 at Usings 22 307 14.0 65t 22 12/04/11 at Giants 28 369 13.2 33 4 09/01/2 SAINTS 31 319 10.3 20 44 10/14/12 at Paras 24 338 14.1 48t 66 10/21/12 at Rams 30 303 10.1 49 20 33 159 38 33 130 14 | | | | | | | |
| 1228/10 GIANTS 25 404 16.2 80t 4 0008/11 SAINTS 27 312 11.6 36 3 09/18/11 at Panthers 19 308 16.2 84t 22 00/16/11 at Panthers 29 408 14.1 161 4 10/02/11 BKONCOS 29 408 15.2 70t 22 10/16/11 at Vikings 24 335 14.0 79t 33 10/23/11 at Vikings 22 307 14.0 66t 22 12/24/11 at Giants 28 369 13.2 33 44 09/03/12 SHENS 30 303 10.1 49 22 09/03/12 at Rams 30 342 11.4 52 33 12/24/12 at Rams 30 342 11.4 52 33 12/23/12 TTANS 27 342 12.7 34 33 12/24/12 at Rams 17 315 15.5 | | | | | | | |
| 9908/11 SAINTS 27 312 11.6 36 3 907/8/11 at Panthers 19 308 16.2 84t 2 1002/11 BRONCOS 29 408 14.1 61 4 1002/11 BRONCOS 29 408 14.1 61 2 10/16/11 BRONCOS 26 396 15.2 70t 2 10/16/11 RAMS 18 316 17.6 93t 33 10/23/11 at Vikings 24 335 14.0 79t 33 11/24/11 at Giants 28 369 13.2 33 44 09/31/2 SAINTS 31 319 10.3 20 44 10/14/12 at Fexans 24 338 14.1 48t 66 10/21/12 at Rams 30 342 11.4 52 33 12/24/2 at Rams 27 342 12.7 34 33 12/30/12 at Vikings 28 365 13.0 73 44 9096/13 at Bears 21 333 15.9 38 33 9/15/13 COMMANDERS 34 <td>11/28/10</td> <td>at Falcons</td> <td>26</td> <td>344</td> <td>13.2</td> <td>35</td> <td>1</td> | 11/28/10 | at Falcons | 26 | 344 | 13.2 | 35 | 1 |
| 09/18/11 at Panthers 19 308 16.2 841 2 10/02/11 BRONCOS 29 408 14.1 61 4 10/02/11 at Ralcons 26 396 15.2 701 22 10/17/11 RLMS 18 316 17.6 931 33 10/23/11 at Vikings 24 335 14.0 791 33 11/24/11 at Lions 22 307 14.0 651 22 12/04/11 at Giants 28 369 13.2 33 44 09/01/2 SAINTS 31 319 10.3 20 44 10/14/12 at Rams 30 342 11.4 481 66 10/21/12 at Rams 30 342 11.4 52 33 12/23/12 at Kings 28 365 13.0 73 44 09/04/13 at Genrs 21 333 15.9 38 33 09/15/13 COMMANDERS 34 480 14.1 57 44 10/13/13 at Bears 25 318 12.7 481 29 09/13/14 at Bears | 12/26/10 | GIANTS | 25 | 404 | 16.2 | 80t | 4 |
| 1002/11 BRONCOS 29 408 14.1 61 4 1006/11 at Falcons 26 396 15.2 701 2 1016/11 RANS 18 316 17.6 931 3 10/23/11 at Vikings 24 335 14.0 791 3 10/24/11 at Giants 28 369 13.2 33 4 90/09/12 49FRS 30 303 10.1 49 22 90/30/12 SAINTS 31 319 10.3 20 44 10/21/12 at Rams 30 342 11.4 52 33 12/23/12 TTANS 27 342 12.7 34 33 12/23/12 at Rams 21 333 15.9 38 30 12/23/12 at Avens 17 315 18.5 641 11 12/23/13 at Bears 25 318 12.7 481 22 12/24/14 JERS 28 418 14.9 701 <td>09/08/11</td> <td>SAINTS</td> <td>27</td> <td>312</td> <td>11.6</td> <td>36</td> <td>3</td> | 09/08/11 | SAINTS | 27 | 312 | 11.6 | 36 | 3 |
| 1009/11 at Falcons 26 396 15.2 701 2 101/4/11 RAMS 18 316 17.6 931 3 1023/11 at Vikings 24 335 14.0 791 3 11/24/11 at Giants 28 369 13.2 33 4 09/09/12 49ERS 30 303 10.1 49 22 09/09/12 44 10.13 20 44 10/14/12 at Rams 30 342 11.4 52 3 10/21/12 at Rams 30 342 12.7 34 33 12/23/12 tittANS 27 342 12.7 34 33 12/30/12 at Warss 21 333 15.9 38 33 12/23/13 at Bears 25 318 12.7 48 22 12/24/3 at Bears 22 302 13.3 36 34 12/24/3 at Bears 22 302 13.5 44 33 <tr< td=""><td>09/18/11</td><td>at Panthers</td><td>19</td><td>308</td><td>16.2</td><td>84t</td><td>2</td></tr<> | 09/18/11 | at Panthers | 19 | 308 | 16.2 | 84t | 2 |
| 10/16/11 RAMS 18 316 17.6 931 3 10/23/11 at Ukings 24 335 14.0 79t 3 11/24/11 at Lions 22 307 14.0 65t 2 12/04/11 at Giants 28 369 13.2 33 44 09/04/2 9FRS 30 303 10.1 49 2 09/04/2 4FRS 31 319 10.3 20 44 10/14/12 at Fexans 24 338 14.1 48t 66 10/21/2 at Rams 30 342 11.4 52 33 12/23/12 at Wings 28 365 13.0 73 44 09/04/3 at 49ers 21 333 15.9 38 33 09/15/3 COMMANDERS 34 480 14.1 57 44 10/24/3 at Bears 25 316 13.8 80t 33 09/14/4 JETS 28 418 14.9 70t | 10/02/11 | BRONCOS | 29 | 408 | 14.1 | 61 | 4 |
| 10/23/11 at Vikings 24 335 14.0 79t 3 11/24/11 at Lions 22 307 14.0 66t 2 12/04/11 at Gants 28 369 13.2 33 4 09/03/12 49ERS 30 303 10.1 49 2 09/30/12 At Texans 24 338 14.1 48t 66 10/21/12 at Rams 30 342 11.4 52 33 12/23/12 ITTANS 27 342 12.7 34 33 12/23/12 at Wikings 28 365 13.0 73 44 09/08/13 at 49ers 21 333 15.9 38 33 12/30/13 at Ravens 17 315 18.5 64t 11 12/29/13 at Bears 25 318 12.7 48t 22 09/14/14 JETS 28 418 14.9 70t 11 10/26/4 at Saints 28 131 15.5 | 10/09/11 | at Falcons | 26 | 396 | 15.2 | 70t | 2 |
| 11/24/11 at Lions 22 307 14.0 651 2 12/04/11 at Giants 28 369 13.2 33 4 09/03/12 24FRS 30 303 10.1 49 2 09/30/12 SAINTS 31 319 10.3 20 4 10/14/12 at Texans 24 338 14.1 48t 66 10/21/12 at Rams 30 342 11.4 52 33 12/23/12 TITANS 27 342 12.7 34 33 12/23/12 at Wings 28 365 13.0 73 4 0908/13 at Agers 21 333 15.9 38 3 09/15/13 COMMANDERS 34 480 1.1 57 4 2 09/14/14 JETS 25 318 12.7 48t 2 2 09/14/14 JETS 25 346 13.8 80t 3 3 09/26/14 at Bears 22 < | 10/16/11 | RAMS | 18 | 316 | 17.6 | 93t | 3 |
| 12/04/11 at Giants 28 369 13.2 33 4 09/09/12 49ERS 30 303 10.1 49 22 09/30/12 SAINTS 31 319 10.3 20 44 10/14/12 at Texans 24 338 14.1 48t 66 10/21/12 at Texans 30 342 11.4 52 33 12/23/12 TITANS 27 342 12.7 34 33 12/20/12 at Vikings 28 365 13.0 73 44 09/08/13 at 49ers 21 333 15.9 38 33 09/15/13 COMMANDERS 34 480 14.1 57 44 10/13/13 at Ravens 17 315 18.5 64t 11 12/29/14 at Bears 22 302 13.7 46 44 10/26/14 at Saints 28 418 14.9 70t 11 11/09/14 BEARS 18 315 17.5 | 10/23/11 | at Vikings | 24 | 335 | 14.0 | 79t | 3 |
| 09/09/12 49ERS 30 303 10.1 49 2 09/30/12 SAINTS 31 319 10.3 20 44 10/14/12 at Texans 24 338 14.1 48t 66 10/21/12 at Rams 30 342 11.4 52 33 12/23/12 TTANS 27 342 12.7 34 33 12/23/12 at Nams 21 333 15.9 38 33 09/06/13 at 49ers 21 333 15.9 38 33 09/15/13 COMMANDERS 34 480 14.1 57 44 10/13/13 at Ravens 17 315 18.5 64t 1 12/29/14 JETS 25 316 12.7 48t 2 09/14/14 JETS 25 316 13.7 46 44 10/26/14 at Bars 22 302 13.7 46 33 11/09/14 BEARS 18 315 17.5 73t | 11/24/11 | at Lions | 22 | 307 | 14.0 | 65t | 2 |
| 09/30/12 SAINTS 31 319 10.3 20 4 10/14/12 at Texans 24 338 14.1 48t 6 10/21/12 at Rams 30 342 11.4 52 33 12/23/12 TTANS 27 342 12.7 34 33 12/30/12 at Vikings 28 365 13.0 73 44 09/08/13 at 9ers 21 333 15.9 38 33 09/13/13 COMMANDERS 34 480 14.1 57 4 10/13/13 at Revens 17 315 18.5 64t 1 11/229/13 at Bears 25 318 12.7 48t 22 09/14/14 JETS 25 346 13.8 80t 33 09/28/14 at Bears 22 302 13.7 46 4 10/29/14 at Saints 28 418 14.9 70t 1 11/09/14 BEARS 18 315 17.5 < | 12/04/11 | at Giants | 28 | 369 | 13.2 | 33 | 4 |
| 10/14/12 at Texans 24 338 14.1 48t 6 10/21/12 at Rams 30 342 11.4 52 33 12/23/12 TITANS 27 342 12.7 34 33 12/30/12 at Vikings 28 365 13.0 73 44 09/08/13 at 49ers 21 333 15.9 38 33 09/15/13 COMMANDERS 34 480 14.1 57 44 10/13/13 at Ravens 17 315 18.5 64t 14 12/29/13 at Bears 25 346 13.8 80t 33 09/14/14 JETS 25 346 13.8 80t 33 09/28/14 at Bears 28 418 14.9 70t 11 11/09/14 BEARS 18 315 17.5 73t 66 11/16/14 EAGLES 22 341 15.5 64 33 11/09/14 BEARS 18 313 13.9 | 09/09/12 | 49ERS | 30 | 303 | 10.1 | 49 | 2 |
| 10/21/12 at Rams 30 342 11.4 52 3 12/23/12 TITANS 27 342 12.7 34 3 12/30/12 at Vikings 28 365 13.0 73 44 09/08/13 at 49ers 21 333 15.9 38 30 09/15/13 COMMANDERS 34 480 14.1 57 44 10/13/13 at Ravens 17 315 18.5 64t 11 12/29/13 at Bears 25 318 12.7 48t 22 09/14/14 JETS 25 346 13.8 80t 30 09/28/14 at Bears 22 302 13.7 46 44 10/26/14 at Bears 28 418 14.9 70t 11 11/09/14 BEARS 18 315 17.5 73t 66 11/16/14 EAGLES 22 341 15.5 64 33 12/20/14 FALCONS 24 327 13.6 | 09/30/12 | SAINTS | 31 | 319 | 10.3 | 20 | 4 |
| 12/23/12 TITANS 27 342 12.7 34 3 12/30/12 at Vikings 28 365 13.0 73 4 09/08/13 at 49ers 21 333 15.9 38 33 09/15/13 COMMANDERS 34 480 14.1 57 4 10/13/13 at Ravens 17 315 18.5 64t 1 12/29/13 at Bears 25 318 12.7 48t 2 09/14/14 JETS 25 346 13.8 80t 3 09/28/14 at Bears 22 302 13.7 46 4 10/26/14 at Saints 28 418 14.9 70t 1 11/09/14 BEARS 18 315 17.5 73t 6 11/10/14 EAGLES 22 341 15.5 64 33 11/20/14 PATRIOTS 24 368 15.3 45t 2 12/21/14 at Buccaneers 31 318 10.3 | 10/14/12 | at Texans | 24 | 338 | 14.1 | 48t | 6 |
| 12/30/12 at Vikings 28 365 13.0 73 4 09/08/13 at 49ers 21 333 15.9 38 33 09/15/13 COMMANDERS 34 480 14.1 57 4 10/13/13 at Ravens 17 315 18.5 64t 1 12/29/13 at Bears 25 318 12.7 48t 2 09/14/14 JETS 25 346 13.8 80t 33 09/28/14 at Bears 22 302 13.7 46 4 10/26/14 at Saints 28 418 14.9 70t 1 11/09/14 BEARS 18 315 17.5 73t 66 11/10/14 PATRIOTS 24 368 15.3 45t 22 12/21/14 at Buccaneers 31 318 10.3 30 11 09/28/15 CHIEFS 24 333 3.9 52 55 11/08/16 at Panthers 25 369 14.8 </td <td>10/21/12</td> <td>at Rams</td> <td>30</td> <td>342</td> <td>11.4</td> <td>52</td> <td>3</td> | 10/21/12 | at Rams | 30 | 342 | 11.4 | 52 | 3 |
| 09/08/13 at 49er 21 333 15.9 38 3 09/15/13 COMMANDERS 34 480 14.1 57 4 10/13/13 at Ravens 17 315 18.5 64t 1 12/29/13 at Bears 25 318 12.7 48t 2 09/14/14 JETS 25 346 13.8 80t 33 09/28/14 at Bears 22 302 13.7 46 4 10/26/14 at Saints 28 418 14.9 70t 1 11/09/14 BEARS 18 315 17.5 73t 6 11/16/14 EAGLES 22 341 15.5 64 33 11/20/14 FALCONS 24 368 15.3 45t 2 12/20/14 FALCONS 24 327 13.6 60t 33 12/21/14 tBucaneers 31 318 10.3 30 1 10/20/16 BEARS 39 326 8.4 25 | 12/23/12 | TITANS | 27 | 342 | 12.7 | 34 | 3 |
| 09/15/13COMMANDERS3448014.157410/13/13at Ravens1731518.564t112/29/13at Bears2531812.748t209/14/14JETS2534613.880t309/28/14at Bears2230213.746410/26/14at Saints2841814.970t111/09/14BEARS1831517.573t6611/16/14EAGLES2234115.5643311/20/14PATRIOTS2436815.345t212/08/14FALCONS2432713.660t312/21/14at Buccaneers3131810.3301109/28/15CHIEFS2433313.9525511/08/15at Panthers2536914.853t411/21/16at Commanders2635113.5473311/28/16at Commanders2635113.5473311/28/16at Commanders2635113.544401/01/17at Lions2730011.139409/10/17SEAHAWKS2831111.132t109/17/17at Lions3334310.433t209/24/17BENGALS2831311.27233 <td< td=""><td>12/30/12</td><td>at Vikings</td><td>28</td><td>365</td><td>13.0</td><td>73</td><td>4</td></td<> | 12/30/12 | at Vikings | 28 | 365 | 13.0 | 73 | 4 |
| 10/13/13at Ravens1731518.564t112/29/13at Bears2531812.748t209/14/14JETS2534613.880t309/28/14at Bears2230213.746410/26/14at Saints2841814.970t111/09/14BEARS1831517.573t611/16/14EAGLES2234115.564311/30/14PATRIOTS2436815.345t212/08/14FALCONS2432713.660t312/21/14at Buccaneers3131810.330109/28/15CHIEFS2433313.9525511/08/15at Panthers2536914.853t4411/15/15LIONS353339.5322211/20/16BEARS393268.4253311/13/16at Titans3137112.0462211/20/16at Commanders2635113.5473311/28/16at Eagles3031310.4502212/24/16VIKINGS2831111.1394409/10/17SEAHAWKS2831111.1394409/10/17SEAHAWKS2831310.433t2209/24/17 <t< td=""><td>09/08/13</td><td>at 49ers</td><td>21</td><td>333</td><td>15.9</td><td>38</td><td>3</td></t<> | 09/08/13 | at 49ers | 21 | 333 | 15.9 | 38 | 3 |
| 12/29/13at Bears2531812.748t209/14/14JETS2534613.8801309/28/14at Bears2230213.746410/26/14at Saints2841814.970t111/09/14BEARS1831517.573t6611/16/14EAGLES2234115.5643311/30/14PATRIOTS2436815.345t2212/08/14FALCONS2432713.660t3312/21/14at Buccaneers3131810.330109/28/15CHIEFS2433313.9525511/08/15at Panthers2536914.853t4411/15/15LIONS353339.5322210/20/16BEARS393268.4253311/13/16at Titans3137112.0462211/20/16at Commanders2635113.5473311/28/16at Eagles3031310.4502212/24/16VIKINGS2831111.1394409/10/17SEAHAWKS2831111.1394409/10/17BENGALS2831310.433t2209/24/17BENGALS2831311.2723310/07/18< | 09/15/13 | COMMANDERS | 34 | 480 | 14.1 | 57 | 4 |
| 09/14/14JETS2534613.8801309/28/14at Bears2230213.746410/26/14at Saints2841814.9701111/09/14BEARS1831517.573t6611/16/14EAGLES2234115.5643311/30/14PATRIOTS2436815.345t2212/08/14FALCONS2432713.660t3312/21/14at Buccaneers3131810.330109/28/15CHIEFS2433313.9525511/08/15at Panthers2536914.853t4411/15/15LIONS353339.5322211/20/16BEARS393268.4253311/21/16at Commanders2635113.5473311/28/16at Eagles3031310.4502212/24/16VIKINGS2831111.132t1109/10/17SEAHAWKS2831111.132t1109/10/17BENGALS2831311.2723310/07/18at Lions3244213.85434 | 10/13/13 | at Ravens | 17 | 315 | 18.5 | 64t | 1 |
| 09/14/14JETS2534613.8801309/28/14at Bears2230213.7464410/26/14at Saints2841814.9701111/09/14BEARS1831517.573t6611/16/14EAGLES2234115.5643311/30/14PATRIOTS2436815.345t2212/08/14FALCONS2432713.660t3312/21/14at Buccaneers3131810.330109/28/15CHIEFS2433313.9525511/08/15at Panthers2536914.853t4411/15/15LIONS353339.5322211/20/16BEARS393268.4253311/21/16at Commanders2635113.5473311/28/16at Eagles3031310.4502212/24/16VIKINGS2831111.1394409/10/17SEAHAWKS2831111.132t1109/17/17at Falcons3334310.433t2209/24/17BENGALS2831311.2723310/07/18at Lions3244213.85434 | 12/29/13 | at Bears | 25 | 318 | 12.7 | 48t | 2 |
| 09/28/14at Bears2230213.746410/26/14at Saints2841814.970t111/09/14BEARS1831517.573t611/16/14EAGLES2234115.564311/30/14PATRIOTS2436815.345t2212/08/14FALCONS2432713.660t312/21/14at Buccaneers3131810.330109/28/15CHIEFS2433313.9525511/08/15at Panthers2536914.853t4411/15/15LIONS353339.5322210/20/16BEARS393268.4253311/13/16at Titans3137112.0462211/20/16at Commanders2635113.5473311/28/16at Eagles3031310.4502212/24/16VIKINGS2831111.1394409/10/17SEAHAWKS2831111.132t109/17/17BENGALS2831310.433t2209/24/17BENGALS2831311.2723310/07/18at Lions3244213.85434 | 09/14/14 | JETS | 25 | 346 | 13.8 | 80t | 3 |
| 10/26/14at Saints2841814.970t111/09/14BEARS1831517.573t611/16/14EAGLES2234115.564311/30/14PATRIOTS2436815.345t2212/08/14FALCONS2432713.660t312/21/14at Buccaneers3131810.330109/28/15CHIEFS2433313.9525511/08/15at Panthers2536914.853t411/15/15LIONS353339.5322210/20/16BEARS393268.4253311/13/16at Titans3137112.0462211/20/16at Commanders2635113.5473311/28/16at Eagles3031310.4502212/24/16VIKINGS2831111.132t1109/17/17at Lions2334310.433t209/24/17BENGALS2831311.2723310/07/18at Lions3244213.85434 | | | | | | | |
| 11/09/14BEARS1831517.573t611/16/14EAGLES2234115.564311/30/14PATRIOTS2436815.345t212/08/14FALCONS2432713.660t312/21/14at Buccaneers3131810.330109/28/15CHIEFS2433313.9525511/08/15at Panthers2536914.853t411/15/15LIONS353339.5322210/20/16BEARS393268.4253311/13/16at Titans3137112.0462211/20/16at Commanders2635113.5473311/28/16at Eagles3031310.4502212/24/16VIKINGS2831111.1394409/10/17SEAHAWKS2831111.132t1109/17/17at Falcons3334310.433t2209/24/17BENGALS2831311.2723310/07/18at Lions3244213.85434 | | | | | | | |
| 11/16/14EAGLES2234115.564311/30/14PATRIOTS2436815.3451212/08/14FALCONS2432713.6601312/21/14at Buccaneers3131810.330109/28/15CHIEFS2433313.9525511/08/15at Panthers2536914.853t4411/15/15LIONS353339.5322210/20/16BEARS393268.4253311/13/16at Titans3137112.0462211/20/16at Commanders2635113.5473311/28/16at Eagles3031310.4502212/24/16VIKINGS2834111.1394409/10/17SEAHAWKS2831111.132t109/17/17at Falcons3334310.433t2209/24/17BENGALS2831311.2723310/07/18at Lions3244213.85434 | | | | | | | |
| 11/30/14 PATRIOTS 24 368 15.3 451 2 12/08/14 FALCONS 24 327 13.6 60t 3 12/21/14 at Buccaneers 31 318 10.3 30 1 09/28/15 CHIEFS 24 333 13.9 52 5 11/08/15 at Panthers 25 369 14.8 53t 4 11/15/15 LIONS 35 333 9.5 32 22 10/20/16 BEARS 39 326 8.4 25 33 11/13/16 at Titans 31 371 12.0 46 22 11/20/16 at Commanders 26 351 13.5 47 33 11/20/16 at Commanders 26 351 13.5 47 33 11/28/16 at Eagles 30 313 10.4 50 22 12/24/16 VIKINGS 28 347 12.4 48 44 09/10/17 at Lions 27 300 11.1 | | | | | | | |
| 12/08/14FALCONS2432713.660t312/21/14at Buccaneers3131810.330109/28/15CHIEFS2433313.952511/08/15at Panthers2536914.853t411/15/15LIONS353339.5322210/20/16BEARS393268.4253311/13/16at Titans3137112.0462211/20/16at Commanders2635113.5473311/28/16at Eagles3031310.4502212/24/16VIKINGS2834712.4484401/01/17at Lions2730011.1394409/10/17SEAHAWKS2831111.132t1109/17/17at Falcons3334310.433t2209/24/17BENGALS2831311.2723310/07/18at Lions3244213.85434 | | | | | | | |
| 12/21/14at Buccaneers3131810.330109/28/15CHIEFS2433313.952511/08/15at Panthers2536914.853t411/15/15LIONS353339.532210/20/16BEARS393268.425311/13/16at Titans3137112.046211/20/16at Commanders2635113.547311/28/16at Eagles3031310.450212/24/16VIKINGS2834712.4484401/01/17at Lions2730011.1394409/10/17SEAHAWKS2831111.132t109/17/17BENGALS2831310.433t209/24/17BENGALS2831311.2723310/07/18at Lions3244213.85434 | | | | | | | |
| 09/28/15 CHIEFS 24 333 13.9 52 5 11/08/15 at Panthers 25 369 14.8 53t 4 11/15/15 LIONS 35 333 9.5 32 2 10/20/16 BEARS 39 326 8.4 25 3 11/13/16 at Titans 31 371 12.0 46 2 11/20/16 at Commanders 26 351 13.5 47 3 11/28/16 at Eagles 30 313 10.4 50 2 12/24/16 VIKINGS 28 347 12.4 48 4 01/01/17 at Lions 27 300 11.1 39 4 09/10/17 SEAHAWKS 28 311 11.1 32t 1 09/17/17 at Falcons 33 343 10.4 33t 2 09/24/17 BENGALS 28 313 11.2 72 | | | | | | | |
| 11/08/15at Panthers2536914.853t411/15/15LIONS353339.532210/20/16BEARS393268.425311/13/16at Titans3137112.046211/20/16at Commanders2635113.547311/28/16at Eagles3031310.4502212/24/16VIKINGS2834712.448401/01/17at Lions2730011.139409/10/17SEAHAWKS2831111.132t109/17/17at Falcons3334310.433t209/24/17BENGALS2831311.272310/07/18at Lions3244213.8543 | | | | | | | |
| 11/15/15LIONS353339.532210/20/16BEARS393268.425311/13/16at Titans3137112.046211/20/16at Commanders2635113.547311/28/16at Eagles3031310.450212/24/16VIKINGS2834712.448401/01/17at Lions2730011.139409/10/17SEAHAWKS2831111.132t109/17/17at Falcons3334310.433t209/24/17BENGALS2831311.272310/07/18at Lions3244213.8543 | | | | | | | |
| 10/20/16 BEARS 39 326 8.4 25 3 11/13/16 at Titans 31 371 12.0 46 2 11/20/16 at Commanders 26 351 13.5 47 3 11/28/16 at Eagles 30 313 10.4 50 2 12/24/16 VIKINGS 28 347 12.4 48 4 01/01/17 at Lions 27 300 11.1 39 4 09/10/17 SEAHAWKS 28 311 11.1 32t 1 09/17/17 at Falcons 33 343 10.4 33t 2 09/24/17 BENGALS 28 313 11.2 72 3 10/07/18 at Lions 32 442 13.8 54 3 | | | | | | | |
| 11/13/16at Titans3137112.046211/20/16at Commanders2635113.547311/28/16at Eagles3031310.450212/24/16VIKINGS2834712.448401/01/17at Lions2730011.139409/10/17SEAHAWKS2831111.132t109/17/17at Falcons3334310.433t209/24/17BENGALS2831311.272310/07/18at Lions3244213.8543 | | | | | | | |
| 11/20/16at Commanders2635113.547311/28/16at Eagles3031310.450212/24/16VIKINGS2834712.448401/01/17at Lions2730011.139409/10/17SEAHAWKS2831111.132t109/17/17at Falcons3334310.433t209/24/17BENGALS2831311.272310/07/18at Lions3244213.8543 | | | | | | | |
| 11/28/16at Eagles3031310.450212/24/16VIKINGS2834712.448401/01/17at Lions2730011.139409/10/17SEAHAWKS2831111.132t109/17/17at Falcons3334310.433t209/24/17BENGALS2831311.272310/07/18at Lions3244213.8543 | | | | | | | |
| 12/24/16 VIKINGS 28 347 12.4 48 4 01/01/17 at Lions 27 300 11.1 39 4 09/10/17 SEAHAWKS 28 311 11.1 32t 1 09/17/17 at Falcons 33 343 10.4 33t 2 09/24/17 BENGALS 28 313 11.2 72 3 10/07/18 at Lions 32 442 13.8 54 3 | | | | | | | |
| 01/01/17 at Lions 27 300 11.1 39 4 09/10/17 SEAHAWKS 28 311 11.1 32t 1 09/17/17 at Falcons 33 343 10.4 33t 2 09/24/17 BENGALS 28 313 11.2 72 3 10/07/18 at Lions 32 442 13.8 54 3 | | | | | | | |
| 09/10/17 SEAHAWKS 28 311 11.1 32t 1 09/17/17 at Falcons 33 343 10.4 33t 2 09/24/17 BENGALS 28 313 11.2 72 3 10/07/18 at Lions 32 442 13.8 54 3 | | | | | | | |
| 09/17/17 at Falcons 33 343 10.4 33t 2 09/24/17 BENGALS 28 313 11.2 72 3 10/07/18 at Lions 32 442 13.8 54 3 | | | | | | | |
| 09/24/17 BENGALS 28 313 11.2 72 3 10/07/18 at Lions 32 442 13.8 54 3 | | | | | | | |
| 10/07/18 at Lions 32 442 13.8 54 3 | | | | | | | |
| | | | | | | | |
| 10/10/18 49EKS 25 425 17.0 60 2 | | | | | | | |
| | 10/15/18 | 49580 | 25 | 425 | 17.0 | Uơ | 2 |

| 11/15/18 | at Seahawks | 21 | 332 | 15.8 | 57 | 2 |
|----------|-------------------------|-----------|------|------|-----|----|
| 12/23/18 | at Jets | 37 | 442 | 11.9 | 49t | 2 |
| 09/26/19 | EAGLES | 34 | 422 | 12.4 | 58 | 2 |
| 10/20/19 | RAIDERS | 25 | 429 | 17.2 | 74t | 5 |
| 10/27/19 | at Chiefs | 23 | 305 | 13.3 | 67t | 3 |
| 12/29/19 | at Lions | 27 | 323 | 12.0 | 33 | 2 |
| 09/13/20 | at Vikings | 32 | 364 | 11.4 | 45t | 4 |
| 10/05/20 | FALCONS | 27 | 327 | 12.1 | 29 | 4 |
| 11/05/20 | at 49ers | 25 | 305 | 12.2 | 52t | 4 |
| 11/15/20 | JAGUARS | 24 | 325 | 13.5 | 78t | 2 |
| 11/22/20 | at Colts | 27 | 311 | 11.5 | 47 | 3 |
| 10/10/21 | at Bengals | 27 | 344 | 12.7 | 59 | 2 |
| 11/21/21 | at Vikings | 23 | 385 | 16.7 | 75t | 4 |
| 11/28/21 | RAMS | 28 | 307 | 11.0 | 54 | 2 |
| 12/12/21 | BEARS | 29 | 341 | 11.8 | 38t | 4 |
| 300-YAF | RD PASSING GAMES (8): P | OSTSEASON | | | | |
| DATE | TEAM | NO. | YDS. | AVG. | LG | TD |
| 01/10/10 | at Cardinals | 28 | 423 | 15.1 | 44 | 4 |
| 01/15/11 | at Falcons | 31 | 366 | 11.8 | 34 | 3 |
| 02/06/11 | STEELERS | 24 | 304 | 12.7 | 38 | 3 |
| 01/11/15 | COWBOYS | 24 | 316 | 13.2 | 46t | 3 |
| 01/08/17 | GIANTS | 25 | 362 | 14.5 | 42t | 4 |
| 01/15/17 | at Cowboys | 28 | 355 | 12.7 | 35 | 2 |
| 01/19/20 | at 49ers | 31 | 326 | 10.5 | 65 | 2 |
| 01/24/21 | BUCCANEERS | 33 | 346 | 10.5 | 50t | 3 |
| | | | | | | |

| PASSING | | | | | | | | | | | | | RUSHING | | | | |
|---------|------------------|-----|-----|-----|-------|------|-----|------|----|-----|-----|--------|---------|-----|-----|----|----|
| DATE | OPPONENT | P/S | ATT | CMP | YDS | PCT | Y/A | Y/C | TD | INT | LG | SK/YD | RATE | ATT | YDS | LG | TD |
| 09/11 | at Vikings | S | 34 | 22 | 195 | 64.7 | 5.7 | 8.9 | 0 | 1 | 23 | 4/33 | 67.6 | 1 | -1 | -1 | 0 |
| 09/18 | Bears | S | 25 | 19 | 234 | 76.0 | 9.4 | 12.3 | 2 | 0 | 55 | 3/23 | 131.1 | 5 | 10 | 7 | 0 |
| 09/25 | at Buccaneers | S | 35 | 27 | 255 | 77.1 | 7.3 | 9.4 | 2 | 1 | 40 | 1/7 | 103.9 | 1 | -1 | -1 | 0 |
| 10/02 | Patriots | S | 35 | 21 | 251 | 60.0 | 7.2 | 12.0 | 2 | 1 | 32 | 1/7 | 89.1 | 1 | 1 | 1 | 0 |
| 10/09 | Giants | S | 39 | 25 | 222 | 64.1 | 5.7 | 8.9 | 2 | 0 | 35 | 2/15 | 96.3 | 0 | 0 | 0 | 0 |
| 10/16 | Jets | S | 41 | 26 | 246 | 63.4 | 6.0 | 9.5 | 1 | 0 | 35 | 4/36 | 88.1 | 1 | 0 | 0 | 0 |
| 10/23 | at Commanders | S | 35 | 23 | 194 | 65.7 | 5.5 | 8.4 | 2 | 0 | 28 | 0/0 | 99.0 | 0 | 0 | 0 | 0 |
| 10/30 | at Bills | S | 30 | 19 | 203 | 63.3 | 6.8 | 10.7 | 2 | 1 | 37t | 2/13 | 91.4 | 1 | 11 | 11 | 0 |
| 2022 T | OTALS | 8-8 | 274 | 182 | 1,800 | 66.4 | 6.6 | 9.9 | 13 | 4 | 55 | 17/134 | 94.5 | 10 | 20 | 11 | 0 |



Ht: 5-9 | Wt: 212 | Born: September 23, 1999 | NFL Games Played/Started: 24/1 | Acquired: D3-21

AT A GLANCE

- » Appeared in 16 games with one start as a rookie in 2021 and posted four catches for 45 yards (11.3 avg.) and an 11-yard carry.
- Posted 20 punt returns for 166 yards (8.3 avg.), 11 kickoff returns for 199 yards (18.1 avg.) and two tackles on special teams.
- Finished his career at Clemson ranked No. 6 in school history in receptions (181) and No. 12 in receiving yards (2,144).
 Was one of only five players at Clemson from 2000-20 to record a rushing touchdown, a receiving TD and a TD on a punt
- return. » Earned first-team All-Atlantic Coast Conference honors as a senior in 2020 after recording career highs in receptions (77),
- receiving yards (1,00) and receiving TDs (seven). ** Was named Mr. Football at the 4A level in the state of Tennessee in both his junior and senior seasons, finishing his career at Knoxville (Tenn.) Catholo lithig Ashool with 3,498 receiving yards and 47 TD catches.

2022 SEASON: Has appeared in all eight games, returning 17 punts for 116 yards (7.1 avg) and six kickoffs for 122 yards (20.3 avg.) along with four receptions for 50 yards (12.5 avg.)...At Minnesota (Sept. 11): Posted a 12-yard punt return and a 14-yard kickoff return...Vs. Chicago (Sept. 18): Returned three punts for 20 yards (6.7 avg.), highlighted by a 20-yarder in the second quarter, and one kickoff for 24 yards...At Tampa Bay (Sept. 25): Posted two punt returns for 21 yards (10.5 avg.). Also appeared on three plays on offense...Vs. New England (Oct. 2): Returned three kickoffs for 66 yards (22.0 avg.), including a season-long 34-yarder, and two punts for 11 yards (5.5 avg.)...Vs. NY. Giants (Oct. 9): Posted two potter terums do an 18-yard kickoff return...Vs. NY. Jets (Oct. 16): Appeared on a season-high 24 plays on offense and posted a 14-yard reception. Also returned five punts for 12 yards (0.4 avg.)....Ai Washington (Oct. 23): Posted two receptions for 13 yards (6.5 avg.). in 6 snaps on offense and returned two punts for 16 yards (8.0 avg.)....At Buffalo (Oct. 30): Appeared on 28 plays on offense and posted a season-long 22-yard reception late in the fourth quarter. Also returned one punt for 3 yards.

REGULAR-SEASON COMPARISON: RECEIVING - DETROIT LIONS

| DATE | OPP | W/L | GP/GS | REC | YDS. | AVG. | TD | LG | TGTS | YAC |
|--------|----------|-----|-------|-----|------|------|----|----|------|-----|
| 1/9/22 | GB @ DET | L | Р | 1 | 5 | 5.0 | 0 | 5 | 3 | 0 |
| TOTALS | | 0/1 | 1/0 | 1 | 5 | 5.0 | 0 | 5 | 3 | 0 |

| AMA | AMARI RODGERS' NFL REGULAR-SEASON RUSHING/RECEIVING STATISTICS | | | | | | | | | | | | | |
|-------|--|----|----|-----|------|------|----|----|-----|------|------|----|----|--|
| | RECEIVING RUSHING | | | | | | | | | | | | | |
| DATE | TEAM | GP | GS | NO. | YDS. | AVG. | LG | TD | NO. | YDS. | AVG. | LG | TD | |
| 2021 | Packers | 16 | 1 | 4 | 45 | 11.3 | 19 | 0 | 1 | 11 | 11.0 | 11 | 0 | |
| 2022 | Packers | 8 | 0 | 4 | 50 | 12.5 | 22 | 0 | 0 | 0 | 0.0 | 0 | 0 | |
| NEL T | OTALS | 24 | 1 | 8 | 95 | 11 9 | 22 | 0 | 1 | 11 | 11 0 | 11 | 0 | |

AMARI RODGERS' NFL POSTSEASON RUSHING/RECEIVING STATISTICS

| | | | | | REC | EIVING | | | | RUS | SHING | | |
|--------|------------|----|----|-----|------|--------|----|----|-----|------|-------|----|----|
| DATE | TEAM | GP | GS | NO. | YDS. | AVG. | LG | TD | NO. | YDS. | AVG. | LG | TD |
| 2021 | Packers | 1 | 0 | 0 | 0 | 0.0 | 0 | 0 | 0 | 0 | 0.0 | 0 | 0 |
| NFL TO | NFL TOTALS | | 0 | 0 | 0 | 0.0 | 0 | 0 | 0 | 0 | 0.0 | 0 | 0 |

AMARI RODGERS' NFL REGULAR-SEASON RETURN STATISTICS

| | | | KICKOFI | PUNT RETURNS | | | | | | | | | |
|-------|------------|------|---------|--------------|----|----|-----|----|------|------|----|----|--|
| DATE | TEAM | RET. | YDS. | AVG. | LG | TD | NO. | FC | YDS. | AVG. | LG | TD | |
| 2021 | Packers | 11 | 199 | 18.1 | 27 | 0 | 20 | 8 | 166 | 8.3 | 23 | 0 | |
| 2022 | Packers | 6 | 122 | 20.3 | 34 | 0 | 17 | 13 | 116 | 6.8 | 20 | 0 | |
| NFL T | NFL TOTALS | | 321 | 18.9 | 34 | 0 | 37 | 21 | 282 | 7.6 | 23 | 0 | |

AMARI RODGERS' NFL POSTSEASON RETURN STATISTICS

| | | | KICKOFF | | PUNT RETURNS | | | | | | | | | | |
|------------|---------|------|---------|------|--------------|----|-----|----|------|------|----|----|--|--|--|
| DATE | TEAM | RET. | YDS. | AVG. | LG | TD | NO. | FC | YDS. | AVG. | LG | TD | | | |
| 2021 | Packers | 3 | 66 | 22.0 | 26 | 0 | 2 | 2 | 11 | 5.5 | 6 | 0 | | | |
| NFL TOTALS | | 3 | 66 | 22.0 | 26 | 0 | 2 | 2 | 11 | 5.5 | 6 | 0 | | | |

SINGLE-GAME HIGHS: RUSHING/RECEIVING

| Rush Attempts Rushing Yards | 1 at Arizona Cardinals, Oct 28, 2021 11 at Arizona Cardinals, Oct 28, 2021 | Kickoff Returns | 3 vs. New England Patriots, Oct 02, 2022 3 vs. Los Angeles Rams, Nov 28, 2021 |
|--------------------------------|---|------------------------|--|
| Longest Runs Receptions | 11 at Arizona Cardinals, Oct 28, 2021 2 at Washington Commanders, Oct 23, 2022 | Kickoff Return Yards | 66 vs. New England Patriots, Oct 02, 2022 48 at Detroit Lions, Jan 09, 2022 |
| | 1 at Buffalo Bills, Oct 30, 2022 5 more at 1. | Longest Kickoff Return | 34 vs. New England Patriots, Oct 02, 2022 27 vs. Cleveland Browns, Dec 25, 2021 |
| Receiving Yards | 22 at Buffalo Bills, Oct 30, 2022 19 at New Orleans Saints, Sep 12, 2021 | Punt Return Yards | 29 vs. Seattle Seahawks, Nov 14, 2021 28 vs. Chicago Bears, Dec 12, 2021 |
| Longest Receptions | 22 at Buffalo Bills, Oct 30, 2022 19 at New Orleans Saints, Sep 12, 2021 | Longest Punt Return | 23 at Detroit Lions, Jan 09, 2022 20 vs. Chicago Bears, Sep 18, 2022 |
| All-Purpose Yards | 77 vs. New England Patriots, Oct 02, 2022 76 at Detroit Lions, Jan 09, 2022 | Punt Returns | 5 vs. New York Jets, Oct 16, 2022 4 vs. Seattle Seahawks, Nov 14, 2021 |
| | | Punt Return Average | 7.3 vs. Seattle Seahawks, Nov 14, 2021 4.4 vs. New York Jets, Oct 16, 2022 |

SINGLE-GAME HIGHS - POSTSEASON: RUSHING/RECEIVING

| All-Purpose Yards | 77 vs. San Francisco 49ers, Jan 22, 2022 | Fair Catches |
|------------------------|--|---------------------|
| Kickoff Returns | 3 vs. San Francisco 49ers, Jan 22, 2022 | Punt Return Yards |
| Kickoff Return Yards | 66 vs. San Francisco 49ers, Jan 22, 2022 | Longest Punt Return |
| Longest Kickoff Return | 26 vs. San Francisco 49ers, Jan 22, 2022 | |
| | 25 vs. San Francisco 49ers, Jan 22, 2022 | Punt Returns |

2 vs. San Francisco 49ers, Jan 22, 2022 11 vs. San Francisco 49ers, Jan 22, 2022 6 vs. San Francisco 49ers, Jan 22, 2022 5 vs. San Francisco 49ers, Jan 22, 2022 2 vs. San Francisco 49ers, Jan 22, 2022

2022 GXG REGULAR SEASON (PACKERS)

| | | | | REC | EIVING | | RUSHING | | | | | | | |
|-------------|---------------|-----|-----|------|--------|----|---------|-----|------|------|----|----|--|--|
| DATE | OPPONENT | P/S | NO. | YDS. | AVG. | LG | TD | NO. | YDS. | AVG. | LG | TD | | |
| 09/11 | at Vikings | Р | 0 | 0 | 0.0 | 0 | 0 | 0 | 0 | 0.0 | 0 | 0 | | |
| 09/18 | Bears | Р | 0 | 0 | 0.0 | 0 | 0 | 0 | 0 | 0.0 | 0 | 0 | | |
| 09/25 | at Buccaneers | Р | 0 | 0 | 0.0 | 0 | 0 | 0 | 0 | 0.0 | 0 | 0 | | |
| 10/02 | Patriots | Р | 0 | 0 | 0.0 | 0 | 0 | 0 | 0 | 0.0 | 0 | 0 | | |
| 10/09 | Giants | Р | 0 | 0 | 0.0 | 0 | 0 | 0 | 0 | 0.0 | 0 | 0 | | |
| 10/16 | Jets | Р | 1 | 14 | 14.0 | 14 | 0 | 0 | 0 | 0.0 | 0 | 0 | | |
| 10/23 | at Commanders | Р | 2 | 14 | 7.0 | 11 | 0 | 0 | 0 | 0.0 | 0 | 0 | | |
| 10/30 | at Bills | Р | 1 | 22 | 22.0 | 22 | 0 | 0 | 0 | 0.0 | 0 | 0 | | |
| 2022 TOTALS | 2022 TOTALS | | | 50 | 12.5 | 22 | 0 | 0 | 0 | 0.0 | 0 | 0 | | |

2022 GXG REGULAR SEASON (PACKERS)

| | | | KICKOFI | F RETUR | NS | | PUNT RETURNS | | | | | | | |
|------------------|----------|-----|---------|---------|----|----|--------------|----|-----|------|----|----|-----|--------|
| DATE OPPONEI | NT P/S | RET | YDS | AVG | LG | TD | NO | FC | YDS | AVG | LG | TD | W/L | SCORE |
| 09/11 at Vikings | s P | 1 | 14 | 14.0 | 14 | 0 | 1 | 4 | 12 | 12.0 | 12 | 0 | L | 7-23 |
| 09/18 Bears | Р | 1 | 24 | 24.0 | 24 | 0 | 3 | 1 | 20 | 6.7 | 20 | 0 | W | 27-10 |
| 09/25 at Buccar | neers P | 0 | 0 | 0.0 | 0 | 0 | 2 | 3 | 21 | 10.5 | 14 | 0 | W | 14-12 |
| 10/02 Patriots | Р | 3 | 66 | 22.0 | 34 | 0 | 2 | 2 | 11 | 5.5 | 7 | 0 | W | 27-24+ |
| 10/09 Giants | Р | 1 | 18 | 18.0 | 18 | 0 | 1 | 1 | 11 | 11.0 | 11 | 0 | L | 22-27 |
| 10/16 Jets | Р | 0 | 0 | 0.0 | 0 | 0 | 5 | 0 | 22 | 4.4 | 8 | 0 | L | 10-27 |
| 10/23 at Comm | anders P | 0 | 0 | 0.0 | 0 | 0 | 2 | 1 | 16 | 8.0 | 16 | 0 | L | 21-23 |
| 10/30 at Bills | Р | 0 | 0 | 0.0 | 0 | 0 | 1 | 1 | 3 | 3.0 | 3 | 0 | L | 17-27 |
| 2022 TOTALS | 8-0 | 6 | 122 | 20.3 | 34 | 0 | 17 | 13 | 116 | 6.8 | 20 | 0 | 3-5 | |

+ - Overtime



Ht: 6-4 | Wt: 307 | Born: August 8, 1997 | NFL Games Played/Started: 41/24 | Acquired: D6a-20

AT A GLANCE

- 33 Appeared in all 17 games with 16 starts at left guard (Weeks 2-12, 14-18) last season, one of only two Green Bay offensive linemen (G/T Royce Newman) to start 16-plus games in 2021
- 33 Did not commit a penalty last season, one of only four offensive linemen in the NFL to play 800-plus snaps and not be penalized in 2021. Plaved in all 16 contests in 2020, the only Green Bay rookie to appear in every game, seeing time at both guard spots.
- 33
- » Earned first-team All-Big Ten honors from the conference's coaches as both a junior and a senior, also taking home first-team recognition from the media as a senior in 2019.
- Was a two-time recipient (2018-19) of the Hugh R. Radar Award as the University of Michigan's top offensive lineman and was named to the watch list for the Outland Trophy in 2019.
- Appeared in 32 career games with 25 starts for the Wolverines, opening 24 contests at left tackle and one at right tackle.

2022 SEASON: Has started all eight games, opening six at LG and two at RG...At Minnesota (Sept. 11): Started at LG and played 31 2022 SEASON: Has started all eight games, opening six at LG and two at RG...At Minnesota (Sept. 11): Started at LG and played 31 snaps, but sustained a concussion early in the third quarter and was sidelined for the remainder of the game...Vs. Chicago (Sept. 18): Started at LG and played all 68 snaps as part of a line that cleared the way for Green Bay to rack up 203 yards on 38 carries (5.3 avg.), its first 200-yard rushing game since Dec. 27, 2020, vs. Tennessee (37-234)...At Tampa Bay (Sept. 25): Started at LG and played all 62 snaps, part of a line that allowed only one sack of QB Aaron Rodgers...Vs. New England (Oct. 2): Started at LG and played all 62 snaps, part of a line that allowed only one sack of QB Aaron Rodgers...Vs. New England (Oct. 2): Started at LG and played all 73 snaps as the line helped the offense rack up a season-high 443 yards sand allowed only one sack of Rodgers for the second straight game...Vs. N. V. Ginats (Oct. 9): Started at LG and played all 63 snaps, part of a line that stored. PS. N. N. Y. Jest (Oct. 16): Started at LG and played all 73 snaps...At Washington (Oct. 23): Mach he is first career start at RG, appearing on all 54 snaps as part of a line that remon...Nt. Butfaio (Oct. 30): Started at LG and played all 63 snaps...At Washington (Oct. 30): Started at LG and played all 66 snaps as the Packers racked up a season-high 243 yards snaps...At Washington (Oct. 30): Started at LG and played all 66 snaps as part of a line that remove...Mt Butfaio (Oct. 30): Started at LG and played all 66 snaps as the Packers racked up a season-high 243 snaps...At Washington 05 so the source of a line that show of DS with no INTS...VS. NY. Jets (Oct. 16): Started at LG and played all 73 snaps...At Washington (Oct. 30): Started at LG and played all 66 snaps as as the Packers racked up a season-high 208 yards rushing on 31 carries (6.7 world) avg.).

JON RUNYAN'S NEL REGULAR-SEASON STATISTICS

| DATE | TEAM | GP | GS |
|--------|---------|----|----|
| 2020 | Packers | 16 | 0 |
| 2021 | Packers | 17 | 16 |
| 2022 | Packers | 8 | 8 |
| NFL TO | DTALS | 41 | 24 |
| | | | |

JON RUNYAN'S NFL POSTSEASON STATISTICS

| DATE | TEAM | GP | GS |
|--------|---------|----|----|
| 2020 | Packers | 2 | 0 |
| 2021 | Packers | 1 | 1 |
| NFL TO | OTALS | 3 | 1 |

2022 GXG REGULAR SEASON (PACKERS)

| DATE | UPPUNENT | P/3 | VV/L | SCORE |
|-----------|---------------|-----|------|--------|
| 09/11 | at Vikings | S | L | 7-23 |
| 09/18 | Bears | S | W | 27-10 |
| 09/25 | at Buccaneers | S | W | 14-12 |
| 10/02 | Patriots | S | W | 27-24+ |
| 10/09 | Giants | S | L | 22-27 |
| 10/16 | Jets | S | L | 10-27 |
| 10/23 | at Commanders | S | L | 21-23 |
| 10/30 | at Bills | S | L | 17-27 |
| 2022 TOTA | LS | 8-8 | 3-5 | |
| | | | | |

+ - Overtime



- Is one of six NFL safeties, including teammate Adrian Amos, who have posted 55-plus tackles, five-plus passes defensed and two-plus interceptions each season from 2019-21 (Stathead.com). Posted a team-high eight interceptions from 2019-21, No. 10 among NFL safeties over that span (Stathead.com). 33
- »
- Has registered multiple INTs in each of his first three seasons in the NFL (2019-21), the only Green Bay safety to do so since 33
- Among NFL safeties, is tied for No. 1 (Justin Simmons) in passes defensed (21) and tied for No. 5 in interceptions (six) over the past two seasons (2020-21), according to Stathead.com.
- Earned All-Big Ten honors from media and coaches in each of his final two seasons at Maryland, being named honorable mention in 2017 and second team in 2018.

REGULAR-SEASON COMPARISON: DEFENSIVE - DETROIT LIONS

| | TACKLES | | | | | | | | | | | | | | |
|----------|------------|-----|-------|-----|------|------|------|------|-----|-----|----|-----|----|----|----|
| DATE | OPP | W/L | GP/GS | тот | SOLO | ASST | SACK | YDS. | INT | TFL | PD | QBH | TD | FF | FR |
| 12/29/19 | GB @ DET | W | S | 5 | 2 | 3 | 0.0 | 0.0 | 0 | 1 | 0 | 0 | 0 | 0 | 0 |
| 9/20/20 | GB vs. DET | W | S | 4 | 2 | 2 | 0.0 | 0.0 | 0 | 0 | 0 | 0 | 0 | 0 | 0 |
| 12/13/20 | GB @ DET | W | S | 8 | 8 | 0 | 1.0 | 10.0 | 0 | 1 | 0 | 1 | 0 | 0 | 0 |
| 9/20/21 | GB vs. DET | W | S | 2 | 2 | 0 | 0.0 | 0.0 | 0 | 0 | 0 | 0 | 0 | 0 | 0 |
| 1/9/22 | GB @ DET | L | S | 5 | 4 | 1 | 0.0 | 0.0 | 0 | 0 | 0 | 0 | 0 | 0 | 0 |
| TOTALS | | 4/1 | 5/5 | 24 | 18 | 6 | 1.0 | 10.0 | 0 | 2 | 0 | 1 | 0 | 0 | 0 |

| DARNELL SAVAGE S NFL REGULAR-SEASON DEPENSIVE STATISTICS | | | | | | | | | | | | | | | | | | | | | | |
|--|-----------------------|------|------|----|----|-------|-----|------|-----|----|-----|----|----|----|----|----|----|-----|----|----|-------|--|
| | | | | | | | | | | | | | | | | | | | | | | |
| | TACKLES INTERCEPTIONS | | | | | | | | | | | | | | | ST | | | | | | |
| YEAR | TEAM | GP G | S TK | S | AT | FLYDS | SK | YDS | QBH | NO | YDS | LG | TD | PD | FF | FR | TD | YDS | ΤK | SI | \ F | |
| 2019 | Packers | 14 1 | 4 61 | 41 | 20 | 1 2 | 0.0 | 0.0 | 1 | 2 | 37 | 28 | 0 | 7 | 2 | 0 | 0 | 0 | 0 | 00 | ונ | |
| 2020 | Packers | 15 1 | 5 75 | 56 | 19 | 3 14 | 1.0 | 10.0 | 2 | 4 | 13 | 9 | 0 | 12 | 0 | 1 | 0 | 0 | 0 | 00 | ונ | |

1 0.0 0.0

19 1.0 10.0

0.0

2 0.0

0 2 0 0 0 9 0 0 0 0 000 0 0 0 0

0 0 0 0 1 1 0

3 8 50 28 0 29 2 2 0

0

0

DARNELL SAVAGE'S NEL ROSTSEASON DEFENSIVE STATISTIC

7

63 48 15 2

54 226 166 60

17 17

8 8 27 21 6 1

54

2021

2022 Packers

NFL TOTALS

Packers

| DAN | | WAGE 5 N | | <u> </u> | | | | | | | | | <u> </u> | <u>.</u> | | • | | | | | | | | | <u> </u> | | |
|--------|---------|----------|----|----------|----|---|-----|------|-----|-----|-----|----|----------|----------|------|----|----|----|----|-----|----|---|----|----|----------|-----|----|
| | | | | | | _ | T | ACKL | ES | | | IN | TERC | EPT | TION | S | | | | | | | ST | | | MIS | SC |
| YEAR | TEAM | GP | GS | TK | S | A | TFL | YDS | SK | YDS | QBH | NO | YDS | LG | TD | PD | FF | FR | TD | YDS | TK | S | A | FF | FR | S | A |
| 2019 | Packers | 2 | 2 | 12 | 9 | 3 | 1 | 4 | 0.0 | 0.0 | 0 | 0 | 0 | 0 | 0 | 0 | 0 | 0 | 0 | 0 | 0 | 0 | 0 | 0 | 0 | 0 | 0 |
| 2020 | Packers | 2 | 2 | 4 | 3 | 1 | 0 | 0 | 0.0 | 0.0 | 1 | 0 | 0 | 0 | 0 | 0 | 0 | 0 | 0 | 0 | 0 | 0 | 0 | 0 | 0 | 0 | 0 |
| 2021 | Packers | 1 | 1 | 0 | 0 | 0 | 0 | 0 | 0.0 | 0.0 | 0 | 0 | 0 | 0 | 0 | 0 | 0 | 0 | 0 | 0 | 0 | 0 | 0 | 0 | 0 | 0 | 0 |
| NFL TO | DTALS | 5 | 5 | 16 | 12 | 4 | 1 | 4 | 0.0 | 0.0 | 1 | 0 | 0 | 0 | 0 | 0 | 0 | 0 | 0 | 0 | 0 | 0 | 0 | 0 | 0 | 0 | 0 |

SINGLE-GAME HIGHS: DEFENSIVE

| 10 at Chicago Bears, Jan 03, 2021 | Fumble Recoveri |
|--|---|
| 8 vs. Cleveland Browns, Dec 25, 2021 1 more at 8. | Tackles For Loss |
| 8 at Chicago Bears, Jan 03, 2021 | |
| 8 at Detroit Lions, Dec 13, 2020 | Interceptions |
| 1.0 at Detroit Lions, Dec 13, 2020 | |
| 3 vs. Tennessee Titans, Dec 27, 2020 | |
| 2 at Minnesota Vikings, Nov 21, 2021 4 more at 2. | Interception Retu |
| 1 vs. Washington Redskins, Dec 08, 2019 | |
| 1 vs. Minnesota Vikings, Sep 15, 2019 | |
| | 8 vs. Cleveland Browns, Dec 25, 2021 1 more at 8. 8 at Chicago Bears, Jan 03, 2021 8 at Detroit Lions, Dec 13, 2020 1.0 at Detroit Lions, Dec 13, 2020 3 vs. Tennessee Titans, Dec 27, 2020 2 at Minnesota Vikings, Nov 21, 2021 4 more at 2. 1 vs. Washington Redskins, Dec 08, 2019 |

ble Recoveries 1 at Indianapolis Colts, Nov 22, 2020 1 at Kansas City Chiefs, Nov 07, 2021 1 at San Francisco 49ers, Sep 26, 2021 ...4 more at 1. 2 vs. Chicago Bears, Nov 29, 2020 1 vs. Cleveland Browns, Dec 25, 2021 5 more at 1 ception Return Yards 28 at New York Giants, Dec 01, 2019 9 vs. Tennessee Titans, Dec 27, 2020 ...1 more at 9.

FF FR S Α 0 0 0

0 0 0 0

2

2

000 0 0 0 0

0 0 0 0 0 0 0

0

| DATE | OPPONENT | P/S | TK | SÀ | SK | YDS | INT | PD | FF | FR |
|--------|---------------|-----|----|------|-----|-----|-----|----|----|----|
| 09/11 | at Vikings | S | 2 | 2.0 | 0.0 | 0.0 | 0 | 0 | 0 | 0 |
| 09/18 | Bears | Š | 6 | 60 | 0.0 | 0.0 | Ō | Ō | Ō | Õ |
| 09/25 | at Buccaneers | Š | 11 | | 0.0 | 0.0 | 0 | 0 | 0 | 1 |
| 10/02 | Patriots | S | 4 | 22 | 0.0 | 0.0 | 0 | 0 | 0 | 0 |
| 10/09 | Giants | S | 3 | 30 | 0.0 | 0.0 | 0 | 0 | 0 | 0 |
| 10/16 | Jets | Ś | 3 | 30 | 0.0 | 0.0 | 0 | 1 | 0 | 0 |
| 10/23 | at Commanders | S | 4 | 04 | 0.0 | 0.0 | 0 | 0 | 0 | 0 |
| 10/30 | at Bills | S | 4 | 40 | 0.0 | 0.0 | 0 | 0 | 0 | 0 |
| 2022 1 | OTALS | 8-8 | 27 | 21 6 | 0.0 | 0.0 | 0 | 1 | 0 | 1 |



- >> Played in all 17 games as a rookie, posting 23 tackles (14 solo), a sack, two QB hits and a blocked FG. Also appeared in the Divisional Playoff and registered a tackle for a loss.
- 33 Played in 45 games with 14 starts in four seasons at Florida (2017-20), recording 98 tackles (34 solo), 3½ sacks, 10 tackles for a loss, nine QB hurries, a pass defensed and a fumble recovery
- Selected by the Packers as the first of two picks in the fifth round (No. 173 overall) of the 2021 NFL Draft, the first defensive 33 33
- Uneman drafted out of the University of Florida in frachise history. Was selected to the 2017 U.S. Army All-American Bowl as an offensive lineman following his senior season at American Heritage School (Plantation, Fla.), where he was coached by former NFL cornerback Patrick Surtain Sr.

2022 SEASON: Has played in all eight games and has posted 12 tackles (three solo)...At Minnesota (Sept. 11): Appeared on 18 snaps on defense, recording an assisted tackle, and six plays on special teams...Vs. Chicago (Sept. 18): Appeared on 14 plays on defense and seven on special teams...At Tampa Bay (Sept. 25): Appeared on 13 defensive snaps and four on special teams...Vs. New England (Oct. 2): Posted a solo tackle in 14 snaps of work on defense and also played nine special teams s...Vs. Y. Giants (Oct. 9): Appeared on 25 defensive snaps, leading the defensive line with four tackles (two solo), and played nine special teams snaps...Vs. N.Y. Giants (Oct. 16): Played 20 defensive snaps and recorded an assisted tackle. Also appeared on ine special teams snaps...At Washington (Oct. 23): Appeared on 24 defensive snaps and recorded three tackles (both assisted). Also played nine special teams snaps on special teams...At Buffalo (Oct. 30): Appeared on 22 defensive snaps and logged two tackles (both assisted). Also played nine special teams snaps on special teams...At Buffalo (Oct. 30): Appeared on 22 defensive snaps and logged two tackles (both assisted). Also played nine special teams snaps on special teams snaps...At Buffalo (Oct. 30): Appeared on 24 defensive snaps and logged two tackles (both assisted). Also played nine special teams snaps on special teams s nine special teams spans

REGULAR-SEASON COMPARISON: DEFENSIVE - DETROIT LIONS

| | | | | 1 | ACKLES | | | | | | | | I | /IISC | |
|---------|------------|-----|-------|-----|--------|------|------|------|-----|-----|----|-----|----|-------|----|
| DATE | OPP | W/L | GP/GS | тот | SOLO | ASST | SACK | YDS. | INT | TFL | PD | QBH | TD | FF | FR |
| 9/20/21 | GB vs. DET | W | Р | 1 | 1 | 0 | 0.0 | 0.0 | 0 | 0 | 0 | 0 | 0 | 0 | 0 |
| 1/9/22 | GB @ DET | L | Р | 2 | 2 | 0 | 0.0 | 0.0 | 0 | 0 | 0 | 0 | 0 | 0 | 0 |
| TOTALS | | 1/1 | 2/0 | 3 | 3 | 0 | 0.0 | 0.0 | 0 | 0 | 0 | 0 | 0 | 0 | 0 |

T.J. SLATON'S NFL REGULAR-SEASON DEFENSIVE STATISTICS

| | | | | | | | T/ | CKLE | S | | | IN | TERC | EPI | r Ion | IS | | | | | | _ | S 1 | 1 | | MI | SC |
|-------|---------|----|----|----|----|----|-----|------|-----|-----|-----|----|------|-----|-------|----|----|----|----|-----|----|---|------------|----|----|----|----|
| YEAR | TEAM | GP | GS | TK | S | Α | TFL | YDS | SK | YDS | QBH | NO | YDS | LG | TD | PD | FF | FR | TD | YDS | TK | S | A | FF | FR | S | Α |
| 2021 | Packers | 17 | 0 | 23 | 14 | 9 | 0 | 0 | 1.0 | 4.5 | 2 | 0 | 0 | 0 | 0 | 0 | 0 | 0 | 0 | 0 | 0 | 0 | 0 | 0 | 0 | 0 | 0 |
| 2022 | Packers | 8 | 0 | 12 | 3 | 9 | 0 | 0 | 0.0 | 0.0 | 0 | 0 | 0 | 0 | 0 | 0 | 0 | 0 | 0 | 0 | 0 | 0 | 0 | 0 | 0 | 0 | 0 |
| NFL T | OTALS | 25 | 0 | 35 | 17 | 18 | 0 | 0 | 1.0 | 4.5 | 2 | 0 | 0 | 0 | 0 | 0 | 0 | 0 | 0 | 0 | 0 | 0 | 0 | 0 | 0 | 0 | 0 |

T.J. SLATON'S NEL POSTSEASON DEFENSIVE STATISTICS

| | | | | | | | | _ | | | | | | | | | | | | | | | | | | |
|-------|---------|----|-------|----|---|------|-------|-----|-----|-----|----|-------|-----|-----|----|----|----|----|-----|----|---|----|----|----|----|----|
| | | | | | | | TACKI | _ES | | | IN | ITERC | EPI | LOV | S | | | | | | | 51 | | | MI | SC |
| YEAR | TEAM | GF | GS GS | ΤK | S | A TF | L YDS | SK | YDS | QBH | NO | YDS | LG | TD | PD | FF | FR | TD | YDS | ТΚ | S | Α | FF | FR | S | Α |
| 2021 | Packers | 1 | 0 | 1 | 1 | ו | 1 2 | 0.0 | 0.0 | 0 | 0 | 0 | 0 | 0 | 0 | 0 | 0 | 0 | 0 | 0 | 0 | 0 | 0 | 0 | 0 | 0 |
| NFL T | OTALS | 1 | 0 | 1 | 1 | 0 | 1 2 | 0.0 | 0.0 | 0 | 0 | 0 | 0 | 0 | 0 | 0 | 0 | 0 | 0 | 0 | 0 | 0 | 0 | 0 | 0 | 0 |

SINGLE-GAME HIGHS: DEFENSIVE

Total Tackles 4 vs. New York Giants, Oct 09, 2022 4 at Baltimore Ravens, Dec 19, 2021

Sacks

...1 more at 4. Solo Tackles 3 at Kansas City Chiefs, Nov 07, 2021 2 at Detroit Lions, Jan 09, 2022 ...2 more at 2.

2022 GXG REGULAR SEASON (PACKERS)

| DATE | OPPONENT | P/S | TK | S A | SK | YDS | INT | PD | FF | FR |
|--------|---------------|-----|----|-----|-----|-----|-----|----|----|----|
| 09/11 | at Vikings | Р | 1 | 01 | 0.0 | 0.0 | 0 | 0 | 0 | 0 |
| 09/18 | Bears | Р | 0 | 00 | 0.0 | 0.0 | 0 | 0 | 0 | 0 |
| 09/25 | at Buccaneers | Р | 0 | 0 0 | 0.0 | 0.0 | 0 | 0 | 0 | 0 |
| 10/02 | Patriots | Р | 1 | 10 | 0.0 | 0.0 | 0 | 0 | 0 | 0 |
| 10/09 | Giants | Р | 4 | 2 2 | 0.0 | 0.0 | 0 | 0 | 0 | 0 |
| 10/16 | Jets | Р | 1 | 01 | 0.0 | 0.0 | 0 | 0 | 0 | 0 |
| 10/23 | at Commanders | Р | 3 | 03 | 0.0 | 0.0 | 0 | 0 | 0 | 0 |
| 10/30 | at Bills | Р | 2 | 0 2 | 0.0 | 0.0 | 0 | 0 | 0 | 0 |
| 2022 T | OTALS | 8-0 | 12 | 39 | 0.0 | 0.0 | 0 | 0 | 0 | 0 |

0.5 at Cincinnati Bengals, Oct 10, 2021 0.5 at San Francisco 49ers, Sep 26, 2021



Ht: 6-5 | Wt: 265 | Born: November 17, 1992 | NFL Games Played/Started: 120/103 | Acquired: UFA [Was.]-19

AT A GLANCE

- » Was the only player in the NFL with 25-plus sacks (49.5), five-plus INTs (five) and four-plus forced fumbles (seven) from 2015-21
- 33 Joined with Rashan Garv in 2021 to become just the second linebacker duo in team history (since 1982) to both register nineplus sacks in the same seasor
- » In 2019, teamed with LB Za Darius Smith (13½) as the only duo in NFL history with 12-plus sacks each in their first season as teammates
- Was named a Pro Bowl alternate in 2019 in his first season with the Packers after ranking No. 8 in the NFL with a career-best 12 sacks and finishing No. 2 on the team with 29 QB hits and 43 QB pressures.
 Played in 64 games with 50 starts for the Washington Redskins (2015-18), including starts in all 48 games over his final three
- seasons with the team
- Played collegiately at Mississippi State from 2011-14. As a senior, earned first-team All-SEC honors from the league's coaches and became the first player in conference history to be named SEC Defensive Lineman of the Week for three consecutive weeks

REGULAR-SEASON COMPARISON: DEFENSIVE - DETROIT LIONS

| | | | | 1 | ACKLES | | | | | | | | N | AISC | |
|----------|------------|-----|-------|-----|--------|------|------|------|-----|-----|----|-----|----|------|----|
| DATE | OPP | W/L | GP/GS | TOT | SOLO | ASST | SACK | YDS. | INT | TFL | PD | QBH | TD | FF | FR |
| 10/23/16 | WAS @ DET | L | S | 2 | 2 | 0 | 1.0 | 6.0 | 0 | 2 | 0 | 1 | 0 | 0 | 0 |
| 10/14/19 | GB vs. DET | W | S | 5 | 2 | 3 | 1.5 | 12.5 | 0 | 2 | 0 | 1 | 0 | 0 | 0 |
| 12/29/19 | GB @ DET | W | S | 1 | 0 | 1 | 0.0 | 0.0 | 0 | 0 | 1 | 0 | 0 | 0 | 0 |
| 9/20/20 | GB vs. DET | W | S | 3 | 2 | 1 | 0.5 | 2.5 | 0 | 0 | 0 | 1 | 0 | 0 | 0 |
| 12/13/20 | GB @ DET | W | S | 2 | 2 | 0 | 0.0 | 0.0 | 0 | 0 | 0 | 0 | 0 | 0 | 0 |
| 9/20/21 | GB vs. DET | W | S | 0 | 0 | 0 | 0.0 | 0.0 | 0 | 0 | 0 | 1 | 0 | 0 | 0 |
| 1/9/22 | GB @ DET | L | S | 1 | 0 | 1 | 0.0 | 0.0 | 0 | 0 | 0 | 1 | 0 | 0 | 0 |
| TOTALS | | 5/2 | 7/7 | 14 | 8 | 6 | 3.0 | 21.0 | 0 | 4 | 1 | 5 | 0 | 0 | 0 |

PRESTON SMITH'S NFL REGULAR-SEASON DEFENSIVE STATISTICS

| | | | | | | | ТА | CKLE | | | | IN | TEDO | сот | 101 | 10 | | | | | | S | | | MI | |
|--------|----------|-----|-----|-----|-----|-----|-----|------|------|-------|-------|----|------|-----|-----|----|----|----|-----|-----|-------------|-----|----|----|----|---|
| VEAD | TEAN | 0.0 | 00 | 716 | 0 | | | _ | _ | VDO | 0.011 | | Ent | | | 0 | | | 7.0 | VDO | T 12 | _ | _ | | | |
| YEAR | TEAM | GP | GS | TK | S | A | TFL | YDS | SK | YDS | QBH | NU | AD2 | LG | עו | ۲D | FF | FK | TD | YDS | IK | SA | FF | FR | 5 | A |
| 2015 | Redskins | 16 | 2 | 30 | 20 | 10 | 6 | 39 | 8.0 | 77.0 | 10 | 0 | 0 | 0 | 0 | 4 | 2 | 1 | 0 | 0 | 5 | 4 1 | 1 | 0 | 0 | 0 |
| 2016 | Redskins | 16 | 16 | 38 | 22 | 16 | 8 | 37 | 4.5 | 31.5 | 12 | 1 | 22 | 22 | 0 | 3 | 0 | 0 | 0 | 0 | 0 | 0 0 | 0 | 0 | 0 | 0 |
| 2017 | Redskins | 16 | 16 | 42 | 31 | 11 | 10 | 48 | 8.0 | 40.5 | 21 | 2 | 26 | 18 | 0 | 3 | 1 | 1 | 0 | 12 | 0 | 0 0 | 0 | 0 | 0 | 0 |
| 2018 | Redskins | 16 | 16 | 53 | 30 | 23 | 5 | 26 | 4.0 | 32.5 | 16 | 1 | 3 | 3 | 0 | 3 | 0 | 1 | 1 | 1 | 0 | 0 0 | 0 | 0 | 0 | 0 |
| 2019 | Packers | 16 | 16 | 75 | 42 | 33 | 11 | 69 | 12.0 | 88.0 | 29 | 1 | 5 | 5 | 0 | 3 | 1 | 0 | 0 | 0 | 0 | 0 0 | 0 | 0 | 0 | 0 |
| 2020 | Packers | 16 | 13 | 42 | 29 | 13 | 7 | 25 | 4.0 | 24.0 | 11 | 0 | 0 | 0 | 0 | 3 | 0 | 1 | 1 | 14 | 0 | 0 0 | 0 | 0 | 0 | 0 |
| 2021 | Packers | 16 | 16 | 38 | 25 | 13 | 9 | 55 | 9.0 | 65.0 | 17 | 0 | 0 | 0 | 0 | 2 | 2 | 1 | 0 | 6 | 0 | 0 0 | 0 | 0 | 0 | 0 |
| 2022 | Packers | 8 | 8 | 28 | 18 | 10 | 5 | 26 | 3.5 | 22.0 | 9 | 0 | 0 | 0 | 0 | 0 | 0 | 0 | 0 | 0 | 0 | 0 0 | 0 | 0 | 0 | 0 |
| NFL TO | DTALS | 120 | 103 | 346 | 217 | 129 | 61 | 325 | 53.0 | 380.5 | 125 | 5 | 56 | 22 | 0 | 21 | 6 | 5 | 2 | 33 | 5 | 4 1 | 1 | 0 | 0 | 0 |

PRESTON SMITH'S NFL POSTSEASON DEFENSIVE STATISTICS

| | | | | | | | <u> </u> | ACKL | ES | | | | TERC | EPT | 101 | S | | | | | | | ST | [] | | MI | SC |
|--------|----------|----|----|----|----|---|----------|------|-----|------|-----|----|------|-----|-----|----|----|----|----|-----|----|---|----|----|----|----|----|
| YEAR | TEAM | GP | GS | ΤK | S | A | TFL | YDS | SK | YDS | QBH | NO | YDS | LG | TD | PD | FF | FR | TD | YDS | TK | S | A | FF | FR | S | Α |
| 2015 | Redskins | 1 | 0 | 3 | 2 | 1 | 1 | 5 | 1.0 | 5.0 | 1 | 0 | 0 | 0 | 0 | 0 | 0 | 0 | 0 | 0 | 0 | 0 | 0 | 0 | 0 | 0 | 0 |
| 2019 | Packers | 2 | 2 | 7 | 4 | 3 | 1 | 6 | 2.0 | 6.0 | 3 | 0 | 0 | 0 | 0 | 0 | 0 | 0 | 0 | 0 | 0 | 0 | 0 | 0 | 0 | 0 | 0 |
| 2020 | Packers | 2 | 2 | 6 | 4 | 2 | 0 | 0 | 0.0 | 0.0 | 2 | 0 | 0 | 0 | 0 | 2 | 0 | 0 | 0 | 0 | 0 | 0 | 0 | 0 | 0 | 0 | 0 |
| 2021 | Packers | 1 | 1 | 9 | 6 | 3 | 0 | 0 | 0.0 | 0.0 | 0 | 0 | 0 | 0 | 0 | 0 | 0 | 0 | 0 | 0 | 0 | 0 | 0 | 0 | 0 | 0 | 0 |
| NFL TO | DTALS | 6 | 5 | 25 | 16 | 9 | 2 | 11 | 3.0 | 11.0 | 6 | 0 | 0 | 0 | 0 | 2 | 0 | 0 | 0 | 0 | 0 | 0 | 0 | 0 | 0 | 0 | 0 |

SINGLE-GAME HIGHS: DEFENSIVE

| Total Tackles | 9 vs. Carolina Panthers, Nov 10, 2019 9 at Los Angeles Chargers, Nov 03, 2019 | Fumble Recoveries | 1 vs. Los Angeles Rams, Nov 28, 2021 1 vs. Chicago Bears, Nov 29, 2020 |
|-----------------|--|---------------------------|--|
| Solo Tackles | 7 vs. Carolina Panthers, Nov 10, 2019 6 at Los Angeles Chargers, Nov 03, 2019 1 more at 6. | Tackles For Loss | 3 more at 1. 2 vs. Chicago Bears, Sep 18, 2022 2 vs. Minnesota Vikings, Jan 02, 2022 |
| Sacks | 3.0 vs. Denver Broncos, Sep 22, 2019 3.0 at Philadelphia Eagles, Dec 26, 2015 | Interceptions | 11 more at 2. 1 vs. Minnesota Vikings, Sep 15, 2019 |
| Passes Defensed | 1 vs. Minnesota Vikings, Jan 02, 2022 1 vs. Los Angeles Rams, Nov 28, 2021 | | 1 vs. Houston Texans, Nov 18, 2018 3 more at 1. |
| Forced Fumbles | 19 more at 1. 1 vs. Chicago Bears, Dec 12, 2021 1 at Minnesota Vikings, Nov 21, 2021 4 more at 1. | Interception Return Yards | 22 vs. Minnesota Vikings, Nov 13, 2016 18 vs. Arizona Cardinals, Dec 17, 2017 |

| DATE | OPPONENT | P/S | TK | S | A SK | YDS | INT | PD | FF | FR |
|--------|---------------|-----|----|----|--------|------|-----|----|----|----|
| 09/11 | at Vikings | S | 3 | 2 | 1 0.0 | 0.0 | 0 | 0 | 0 | 0 |
| 09/18 | Bears | S | 7 | 4 | 3 2.0 | 15.0 | 0 | 0 | 0 | 0 |
| 09/25 | at Buccaneers | S | 0 | 0 | 0.0.0 | 0.0 | 0 | 0 | 0 | 0 |
| 10/02 | Patriots | S | 3 | 1 | 2 0.5 | 3.0 | 0 | 0 | 0 | 0 |
| 10/09 | Giants | S | 4 | 3 | 1 1.0 | 4.0 | 0 | 0 | 0 | 0 |
| 10/16 | Jets | S | 2 | 2 | 0.0.0 | 0.0 | 0 | 0 | 0 | 0 |
| 10/23 | at Commanders | S | 4 | 2 | 2 0.0 | 0.0 | 0 | 0 | 0 | 0 |
| 10/30 | at Bills | S | 5 | 4 | 1 0.0 | 0.0 | 0 | 0 | 0 | 0 |
| 2022 T | OTALS | 8-8 | 28 | 18 | 10 3.5 | 22.0 | 0 | 0 | 0 | 0 |



- >> Played in 16 games with 14 starts as a rookie and recorded a team-high 14 passes defensed, tied for No. 11 overall and tied for No. 1 among NFL rookies last season.
- 33 For all NFL defensive backs targeted over 45 times, ranked No. 4 in the league in lowest completion percentage (49.5) when targeted (Stathead.com).
- Started at CB in all nine regular-season games as a junior in 2020, earning first-team All-Southeastern Conference honors from The Associated Press after finishing tied for No. 2 in the conference and tied for No. 8 in the nation with four interceptions. Was tied for No. 2 in the country in 2020 with two INT returns for TDs, posting a 30-yard TD at Arkansas and a 37-yard TD vs. 33
- 33 Florida
- Earned Class 4A honorable mention from the Atlanta Journal-Constitution as a senior at Eastside High School (Covington, Ga.) in 2016 after posting 20 tackles, two INTs and five passes defensed. »

2022 SEASON: Has started all eight games and played all but eight defensive snaps, posting 24 tackles (20 solo) while also contributing on special teams, registering a tackle...At Minnesota (Sept. 11): Recorded four tackles (Htree solo) on defense and also appeared on 12 special teams plays, registering a tackle...Vs. Chicago (Sept. 18): Finished with two tackles (one solo) on defense and also and logged 12 snaps on special teams...At Tampa Bay (Sept. 25): One of four players to play all 65 defensive snaps, posting a tackle (solo)...Vs. New England (Oct. 2): Finished with five tackles (all solo). Made two tackles within 3 yards of the line of scrimmage and two tackles on third down that were short of the yard to gain, forcing a punt both times...Vs. N.Y. Giants (Oct. 9): Played all 61 snaps and finished No. 2 on the team with six tackles (five solo, tied for the team lead)...Vs. NY. Jets (Oct. 16): Was one of five Packers to play all 56 defensive snaps, and off three tackles (all solo)...At Washington (Oct. 23): Played 67 of 74 defensive snaps, posting three tackles (two solo)...At Buffaio (Oct. 30): Played 58 of 59 defensive snaps and special teams.

REGULAR-SEASON COMPARISON: DEFENSIVE - DETROIT LIONS

| | | | | 1 | ACKLES | | | | | | | | Ν | AISC | |
|---------|------------|-----|-------|-----|--------|------|------|------|-----|-----|----|-----|----|------|----|
| DATE | OPP | W/L | GP/GS | тот | SOLO | ASST | SACK | YDS. | INT | TFL | PD | QBH | TD | FF | FR |
| 9/20/21 | GB vs. DET | W | Р | 1 | 1 | 0 | 0.0 | 0.0 | 0 | 0 | 2 | 0 | 0 | 0 | 0 |
| 1/9/22 | GB @ DET | L | S | 2 | 2 | 0 | 0.0 | 0.0 | 0 | 0 | 0 | 0 | 0 | 0 | 0 |
| TOTALS | | 1/1 | 2/1 | 3 | 3 | 0 | 0.0 | 0.0 | 0 | 0 | 2 | 0 | 0 | 0 | 0 |

RIC STOKES' NFL REGULAR-SEASON DEFENSIVE STATISTIC

| | | | | | | | TA | CKLE | S | | | IN | TERC | EPT | | IS | | | | | | | ST | 1 | | MIS | SC |
|-------|---------|----|------|------|----|----|-----|------|-----|-----|-----|----|------|-----|----|----|----|----|----|-----|----|---|----|----|----|-----|----|
| YEAR | TEAM | GP | GS 1 | K | S | A | TFL | YDS | SK | YDS | QBH | NO | YDS | LG | TD | PD | FF | FR | TD | YDS | TK | S | A | FF | FR | S | Α |
| 2021 | Packers | 16 | 14 5 | 55 | 43 | 12 | 0 | 0 | 0.0 | 0.0 | 0 | 1 | 0 | 0 | 0 | 14 | 0 | 0 | 0 | 0 | 0 | 0 | 0 | 0 | 0 | 0 | 0 |
| 2022 | Packers | 8 | 8 2 | 24 | 20 | 4 | 0 | 0 | 0.0 | 0.0 | 0 | 0 | 0 | 0 | 0 | 0 | 0 | 0 | 0 | 0 | 1 | 1 | 0 | 0 | 0 | 0 | 0 |
| NFL T | DTALS | 24 | 22 | 79 (| 63 | 16 | 0 | 0 | 0.0 | 0.0 | 0 | 1 | 0 | 0 | 0 | 14 | 0 | 0 | 0 | 0 | 1 | 1 | 0 | 0 | 0 | 0 | 0 |

ERIC STOKES' NFL POSTSEASON DEFENSIVE STATISTICS

| | | | | T | ACKL | .ES | | | IN | ITERC | EPT | 101 | S | | | | | | | S 1 | ſ | | MI | SC | | | |
|-------|---------|----|----|----|------|-----|-----|-----|-----|-------|-----|-----|-----|----|----|----|----|----|----|------------|----|---|----|----|----|---|---|
| YEAR | TEAM | GF | GS | TK | S | A | TFL | YDS | SK | YDS | QBH | NO | YDS | LG | TD | PD | FF | FR | TD | YDS | TK | S | A | FF | FR | S | A |
| 2021 | Packers | 1 | 1 | 4 | 3 | 1 | 0 | 0 | 0.0 | 0.0 | 0 | 0 | 0 | 0 | 0 | 0 | 0 | 0 | 0 | 0 | 0 | 0 | 0 | 0 | 0 | 0 | 0 |
| NFL T | OTALS | 1 | 1 | 4 | 3 | 1 | 0 | 0 | 0.0 | 0.0 | 0 | 0 | 0 | 0 | 0 | 0 | 0 | 0 | 0 | 0 | 0 | 0 | 0 | 0 | 0 | 0 | 0 |

SINGLE-GAME HIGHS: DEFENSIVE

| Total Tackles | 8 vs. Pittsburgh Steelers, Oct 03, 2021 7 at Baltimore Ravens, Dec 19, 2021 |
|---------------|--|
| Solo Tackles | 8 vs. Pittsburgh Steelers, Oct 03, 2021 7 at Baltimore Ravens, Dec 19, 2021 |

2022 GYG REGULAR SEASON (BACKERS)

| DATE | OPPONENT | P/S | TK | Sİ | SK | YDS | INT | PD | FF | FR | |
|--------|---------------|-----|----|------|-------|-----|-----|----|----|----|--|
| 09/11 | at Vikings | S | 4 | 31 | 0.0 | 0.0 | 0 | 0 | 0 | 0 | |
| 09/18 | Bears | S | 2 | 11 | 0.0 | 0.0 | 0 | 0 | 0 | 0 | |
| 09/25 | at Buccaneers | S | 1 | 10 | 0.0 (| 0.0 | 0 | 0 | 0 | 0 | |
| 10/02 | Patriots | S | 5 | 5 (| 0.0 (| 0.0 | 0 | 0 | 0 | 0 | |
| 10/09 | Giants | S | 6 | 51 | 0.0 | 0.0 | 0 | 0 | 0 | 0 | |
| 10/16 | Jets | S | 3 | 3 (| 0.0 (| 0.0 | 0 | 0 | 0 | 0 | |
| 10/23 | at Commanders | S | 3 | | 0.0 | 0.0 | 0 | 0 | 0 | 0 | |
| 10/30 | at Bills | S | 0 | 0 0 | 0.0 (| 0.0 | 0 | 0 | 0 | 0 | |
| 2022 T | OTALS | 8-8 | 24 | 20 4 | 0.0 | 0.0 | 0 | 0 | 0 | 0 | |

Passes Defensed Interceptions

2 vs. Los Angeles Rams, Nov 28, 2021 2 vs. Pittsburgh Steelers, Oct 03, 2021 ...1 more at 2 1 vs. Pittsburgh Steelers, Oct 03, 2021



Ht: 6-2 | Wt: 217 | Born: April 29, 1998 | NFL Games Played/Started: 16/0 | Acquired: FA-20

AT A GLANCE

- » Appeared in nine games for the Packers last season and posted 23 carries for 89 yards (3.9 avg.) and a TD.
 » Spent the entire 2020 season on the reserve/non-football injury list. Originally signed with the Packers as an undrafted free agent on April 30, 2020
- » Played in 45 games with four starts at Memphis and finished his career with 2,884 rushing yards and 36 TDs on 536 carries (5.4 avg.)
- » Finished his career ranked No. 3 in school history in rushing yards, tied for No. 2 in rushing TDs, No. 4 in carries, tied for No. 5 in yards per carry and No. 5 in all-purpose yards (3,322).

2022 SEASON: Has appeared in seven games, seeing time primarily on special teams and posting a tackle...Was elevated from the 2022 Schow Has appeared in severi games, seeing time primainy on special reams and posting a tackie...was device in the practice squad to the active roster in Week 2 vs. Chicago and then was signed to the active roster on Sepcial teams... As New England (Oct. 2): Appeared on eight plays on special teams... As Tampa Bay (Sept. 25): Played 10 snaps on special teams... Vs. New England (Oct. 2): Appeared on 11 plays on special teams... Vs. N.Y. Giants (Oct. 9): Played 10 snaps on special teams... Vs. New England (Oct. 2): Appeared on one snap on offense and 12 on special teams..., At Washington (Oct. 23): Played 11 snaps on special teams... Vs. New England (Oct. 2): Played 10 snaps on special teams... Vs. New England (Oct. 2): Played 10 snaps on special teams..., Vs. New England (Oct. 2): Played 10 snaps on special teams..., Vs. New England (Oct. 2): Played 10 snaps on special teams..., Vs. New England (Oct. 2): Played 10 snaps on special teams..., Vs. New England (Oct. 2): Played 10 snaps on special teams..., Vs. New England (Oct. 2): Played 10 snaps on special teams..., Vs. New England (Oct. 2): Played 10 snaps on special teams..., Vs. New England (Oct. 2): Played 11 snaps on special teams..., Vs. New England (Oct. 2): Played 11 snaps on special teams..., Vs. New England (Oct. 2): Played 11 snaps on special teams..., Vs. New England (Oct. 2): Played 11 snaps on special teams..., Vs. New England (Oct. 2): Played 11 snaps on special teams..., Vs. New England (Oct. 2): Played 11 snaps on special teams..., Vs. New England (Oct. 2): Played 11 snaps on special teams..., Vs. New England (Oct. 2): Played 11 snaps on special teams..., Vs. New England (Oct. 2): Played 11 snaps on special teams..., Vs. New England (Oct. 2): Played 11 snaps on special teams..., Vs. New England (Oct. 2): Played 11 snaps on special teams..., Vs. New England (Oct. 2): Played 11 snaps on special teams..., Vs. New England (Oct. 2): Played 11 snaps on special teams..., Vs. New England (Oct. 2): Played 11 snaps on special teams..., Vs. New Engla Buffalo (Oct. 30): Played seven snaps on special teams and recorded a tackle.

PATRICK TAYLOR'S NFL REGULAR-SEASON RUSHING/RECEIVING STATISTICS

| | | | | | RUS | SHING | | | | REC | EIVING | | |
|-------|--------------|----|----|-----|------|-------|----|----|-----|------|--------|----|----|
| DATE | TEAM | GP | GS | NO. | YDS. | AVG. | LG | TD | NO. | YDS. | AVG. | LG | TD |
| 2021 | Packers | 9 | 0 | 23 | 89 | 3.9 | 12 | 1 | 2 | 3 | 1.5 | 3 | 0 |
| 2022 | Packers | 7 | 0 | 0 | 0 | 0.0 | 0 | 0 | 0 | 0 | 0.0 | 0 | 0 |
| NFL T | FL TOTALS 16 | | 0 | 23 | 89 | 3.9 | 12 | 1 | 2 | 3 | 1.5 | 3 | 0 |

PATRICK TAYLOR'S NFL POSTSEASON RUSHING/RECEIVING STATISTICS

| | | | | | RU | SHING | | | | REC | EIVING | | |
|-------|---------|----|----|-----|------|-------|----|----|-----------|------|--------|----|----|
| DATE | TEAM | GP | GS | NO. | YDS. | AVG. | LG | TD | NO. | YDS. | AVG. | LG | TD |
| 2021 | Packers | 1 | 0 | 0 | 0 | 0.0 | 0 | 0 | 0 | 0 | 0.0 | 0 | 0 |
| NFL T | OTALS | 1 | 0 | 0 | 0 | 0.0 | 0 | 0 | 0 0 0.0 0 | | | | 0 |

| | | | | RU | SHING | | | | REC | EIVING | | |
|-------------|---------------|-----|-----|------|-------|-----|--------|-------|------|--------|----|----|
| DATE | OPPONENT | P/S | NO. | YDS. | AVG. | LG | TD | NO. | YDS. | AVG. | LG | TD |
| 09/11 | at Vikings | | | | | PR/ | ACTICE | SQUAD | | | | |
| 09/18 | Bears | | | | | PR/ | ACTICE | SQUAD | | | | |
| 09/25 | at Buccaneers | Р | 0 | 0 | 0.0 | 0 | 0 | 0 | 0 | 0.0 | 0 | 0 |
| 10/02 | Patriots | Р | 0 | 0 | 0.0 | 0 | 0 | 0 | 0 | 0.0 | 0 | 0 |
| 10/09 | Giants | Р | 0 | 0 | 0.0 | 0 | 0 | 0 | 0 | 0.0 | 0 | 0 |
| 10/16 | Jets | Р | 0 | 0 | 0.0 | 0 | 0 | 0 | 0 | 0.0 | 0 | 0 |
| 10/23 | at Commanders | Р | 0 | 0 | 0.0 | 0 | 0 | 0 | 0 | 0.0 | 0 | 0 |
| 10/30 | at Bills | Р | 0 | 0 | 0.0 | 0 | 0 | 0 | 0 | 0.0 | 0 | 0 |
| 2022 TOTALS | 3 | 6-0 | 0 | 0 | 0.0 | 0 | 0 | 0 | 0 | 0.0 | 0 | 0 |



- Was selected in the sixth round (No. 209 overall) by the Buffalo Bills in the 2022 NFL Draft.
 Spent the 2022 preseason with the Bills before being waived after the preseason and then spent the first five weeks of the season with the Indianapolis Colts (gameday inactive for all five games).
 Appgared in 34 games with 26 starts at Virginia Tech, earning All-Atlantic Coast Conference honorable mention in 2021 and
- third-team honors in 2020.

2022 SEASON: Has been inactive for two games since joining the team... Was claimed by Green Bay off waivers from the Indianapolis Colts on Oct. 18...At Washington (Oct. 23): Inactive (healthy scratch)...At Buffalo (Oct. 30): Inactive (healthy scratch).



- » Appeared in 48 games with 37 starts (23 at left tackle, 14 at center) over the course of four seasons at Wake Forest (2018-21), including all 36 games over the last three seasons.
- » Played on 3,107 snaps over the course of his career and gave up just two sacks.
- In 2021, earned second-team All-America honors from Phil Steele's College Football, The Athletic and the Football Writers Association of America and earned first-team All-Atlantic Coast Conference honors from the coaches and media. Storted el 12 agrees in 2010 and weap agreed honorschlor medica All ACC
- Started all 13 games in 2019 and was named honorable mention All-ACC.
 Earned first-team all-state honors from the Louisiana Sports Writers Association and first-team All-District 5-5A recognition as a senior as he helped Catholic High School (Baton Rouge, La) to an undefeated regular season.

2022 SEASON: Has appeared in three games with two starts (one at LT, one at LG)...Dressed, but did not play in the other five contests...At Minnesota (Sept. 11): Took over at LG early in the third quarter for an injured Jon Runyan (concussion) and played the final 30 snaps of the game in his NFL debut...Vs. Chicago (Sept. 18): Dressed, but did not play...At Tampa Bay (Sept. 25): Was active, but did not see any action...Ws. New England (Oct. 2): Dressed, but did not play...Vs. N.Y. Giants (Oct. 9): Was active, but did not play...Vs. N.Y. Bist (Oct. 16): Dressed, but did not play...Vs. N.Y. Giants (Oct. 9): Was active, but did not play...Vs. N.Y. Bist (Oct. 16): Dressed, but did not play...Vs. N.Y. Giants (Oct. 9): Was active, but did not play...Vs. N.Y. Dists (Oct. 16): Dressed, but did not play...Vs. N.Y. Giants (Oct. 9): Was active, but did not play...Vs. N.Y. Dist (Oct. 16): Dressed, but did not play...At Washington (Oct. 23): Made his first NFL start, opening at LT in place of an injured David Bakhtiari (knee), becoming the first Green Bay rookie to start a game at LT since Bakhtiari in 2013. Appeared on all 54 snaps as part of a line that did not allow a sack on the afternoon...At Buffalo (Oct. 30): Started for the second straight week, this time opening at LG for the first time in his career in place of an injured Elgton Jenkins (foot). Played all 66 snaps as the Packers racked up a season-high 208 yards rushing on 31 carries (6.7 avg.).

ZACH TOM'S NFL REGULAR-SEASON STATISTICS

| DATE TEAM | GP GS |
|--------------|-------|
| 2022 Packers | 32 |
| FL TOTALS | 3 |

| DATE | OPPONENT | P/S | | W/L | SCORE |
|-------------|---------------|-----|---------------------------|-----|--------|
| 09/11 | at Vikings | Р | | L | 7-23 |
| 09/18 | Bears | | DID NOT PLAY (NON-INJURY) | W | 27-10 |
| 09/25 | at Buccaneers | | DID NOT PLAY (NON-INJURY) | W | 14-12 |
| 10/02 | Patriots | | DID NOT PLAY (NON-INJURY) | W | 27-24+ |
| 10/09 | Giants | | DID NOT PLAY (NON-INJURY) | L | 22-27 |
| 10/16 | Jets | | DID NOT PLAY (NON-INJURY) | L | 10-27 |
| 10/23 | at Commanders | S | | L | 21-23 |
| 10/30 | at Bills | S | | L | 17-27 |
| 2022 TO | TALS | 3-2 | | 3-5 | |
| + - Overtim | ie | | | | |



Ht: 6-5 | Wt: 240 | Born: April 30, 1994 | NFL Games Played/Started: 59/17 | Acquired: FA-17

AT A GLANCE

- Last name is pronounced TUN-yin.
- Tied the single-season franchise record (Paul Coffman, 1984) for the most TD receptions by a tight end with 11 in 2020, which was also tied with Chiefs TE Travis Kelce for the league lead among TEs.
- » Became the first Green Bay TE to lead the NFL in TD receptions since Bubba Franks in 2002 (tied for No. 1 with seven) ^w Becardie the first Green Bay TE to fead the WFL in TD receptions Since Bubba Franks in 2002 (fied not No. 1 with seven).
 ^w Posted career highs for receptions (52) and receiving yards (586) in 2020, joining Coffman (54-814-11 in 1983) as the only TEs in team history to register 45-plus catches, 500-plus receiving yards and nine-plus receiving TDs in a season.
 ^w Registered a TD catch in five straight games in 2020 (Weeks 11-15), the longest streak by a TE in franchise history.
 ^w Joined the Packers in December 2017 and spent the final four weeks that season on Green Bay's practice squad. Originally entered the NFL with the Detroit Lions in May 2017 as an undrafted free agent.
 ^w Played WR for his final three seasons at Indiana State, where he finished as the school's leader in career TD receptions (20), single-season TD receptions (10, 2016) and most consecutive games with a reception (21, 2015-16).

2022 SEASON: Has appeared in all eight games with two starts and leads the team with 35 receptions for 286 yards (8.2 avg.) and a 2022 SEASON: Has appeared in all eight games with two starts and leads the team with 35 receptions for 286 yards (8.2 avg.) and a TD..Ranks No.5 in the NFL among tight ends in receptions. At Minnesota (Sept. 11): Started and played 22 snaps in his first game action since Week 8 last season and posted three receptions. At **Tampa Bay (Sept. 15)**: Started and played 22 snaps in his first game action since Week 8 last season and posted three receptions. At **Tampa Bay (Sept. 15)**: Started and played 36 snaps, ranking No. 2 on the team with a season-high six receptions for 37 yards (6.2 avg.)...**Vs. New England (Oct. 2)**: Played 32 snaps and acaught two passes for 22 yards (11.0 avg.), highlighted by a 20-yard TD reception over the middle early in the third quarter...**Vs. N. Y. Giants (Oct. 9)**: Played 28 snaps and posted four receptions for 37 yards (5.8 avg.)...**Vs. N. Y. Jets (Oct. 16)**: Led the team with 10 receptions for avg. avg. (9.0 avg.) as he set the single-game team record for the most receptions by a TE, eclipsing the previous high of nine (four players)...**At Washington (Oct. 23)**: Appeared on 30 snaps and caught three passes for 33 yards (11.0 avg.)...**At Buffalo (Oct. 30)**: Played 49 snaps and led the team with five receptions for 35 yards (7.0 avg.).

REGULAR-SEASON COMPARISON: RECEIVING - DETROIT LIONS

| 12/30/18 GB vs. DET L S 1 7 7.0 0 7 2 3 12/29/19 GB @ DET W P 2 9 4.5 0 9 3 9 9/20/20 GB vs. DET W S 2 25 12.5 1 14 3 3 12/13/20 GB @ DET W P 5 36 7.2 1 11 5 1 9/20/21 GB vs. DET W P 3 52 17.3 1 22t 3 35 | | | | | | | | • | | | |
|---|----------|------------|-----|-------|-----|------|------|----|-----|------|-----|
| 12/29/19 GB @ DET W P 2 9 4.5 0 9 3 9/20/20 GB vs. DET W S 2 25 12.5 1 14 3 3 12/13/20 GB @ DET W P 5 36 7.2 1 11 5 11 9/20/21 GB vs. DET W P 3 52 17.3 1 22t 3 35 | DATE | OPP | W/L | GP/GS | REC | YDS. | AVG. | TD | LG | TGTS | YAC |
| 9/20/20 GB vs. DET W S 2 25 12.5 1 14 3 3 12/13/20 GB @ DET W P 5 36 7.2 1 11 5 1 9/20/21 GB vs. DET W P 3 52 17.3 1 22t 3 35 | 12/30/18 | GB vs. DET | L | S | 1 | 7 | 7.0 | 0 | 7 | 2 | 3 |
| 12/13/20 GB @ DET W P 5 36 7.2 1 11 5 11 9/20/21 GB vs. DET W P 3 52 17.3 1 22t 3 37 | 12/29/19 | GB @ DET | W | Р | 2 | 9 | 4.5 | 0 | 9 | 3 | 1 |
| 9/20/21 GB vs. DET W P 3 52 17.3 1 22t 3 37 | 9/20/20 | GB vs. DET | W | S | 2 | 25 | 12.5 | 1 | 14 | 3 | 3 |
| 3/20/21 QD VS. DE1 VV 1 3 32 17.3 1 221 3 31 | 12/13/20 | GB @ DET | W | Р | 5 | 36 | 7.2 | 1 | 11 | 5 | 11 |
| TOTALS 4/1 5/2 13 129 9.9 3 22t 16 55 | 9/20/21 | GB vs. DET | W | Р | 3 | 52 | 17.3 | 1 | 22t | 3 | 37 |
| | TOTALS | | 4/1 | 5/2 | 13 | 129 | 9.9 | 3 | 22t | 16 | 55 |

ROBERT TONYAN'S NFL REGULAR-SEASON RECEIVING STATISTICS

| | | | | | 1 | RECEIVING | | |
|-------|---------|----|----|-----|-------|-----------|-----|----|
| DATE | TEAM | GP | GS | NO. | YDS. | AVG. | LG | TD |
| 2018 | Packers | 16 | 1 | 4 | 77 | 19.3 | 54t | 1 |
| 2019 | Packers | 11 | 1 | 10 | 100 | 10.0 | 28 | 1 |
| 2020 | Packers | 16 | 8 | 52 | 586 | 11.3 | 45 | 11 |
| 2021 | Packers | 8 | 5 | 18 | 204 | 11.3 | 33 | 2 |
| 2022 | Packers | 8 | 2 | 35 | 286 | 8.2 | 23 | 1 |
| NFL T | OTALS | 59 | 17 | 119 | 1,253 | 10.5 | 54t | 16 |

ROBERT TONYAN'S NFL POSTSEASON RECEIVING STATISTICS

| | | | | | | RECEIVING | | |
|-------|---------|----|----|-----|------|-----------|----|----|
| DATE | TEAM | GP | GS | NO. | YDS. | AVG. | LG | TD |
| 2019 | Packers | 2 | 0 | 0 | 0 | 0.0 | 0 | 0 |
| 2020 | Packers | 2 | 0 | 8 | 82 | 10.3 | 33 | 1 |
| NFL T | OTALS | 4 | 0 | 8 | 82 | 10.3 | 33 | 1 |

SINGLE-GAME HIGHS: RECEIVING

| Receptions | 10 vs. New York Jets, Oct 16, 2022 |
|-------------------|---|
| | 6 at Tampa Bay Buccaneers, Sep 25, 2022 |
| | 1 more at 6. |
| Receiving Yards | 98 vs. Atlanta Falcons, Oct 05, 2020 |
| | 90 vs. New York Jets, Oct 16, 2022 |
| Receiving Average | 17.3 vs. Detroit Lions, Sep 20, 2021 |
| | 16.3 at Arizona Cardinals, Oct 28, 2021 |
| | 1 more at 16.3. |
| | |

Longest Receptions Receiving TDs

54t at Seattle Seahawks, Nov 15, 2018 45 vs. Minnesota Vikings, Nov 01, 2020 3 vs. Atlanta Falcons, Oct 05, 2020 1 vs. Washington Football Team, Oct 24, 2021 11 more at 1

| | | | | REC | EIVING | | | | RUS | SHING | | |
|-------------|---------------|-----|-----|------|--------|-----|----|-----|------|-------|----|----|
| DATE | OPPONENT | P/S | NO. | YDS. | AVG. | LG | TD | NO. | YDS. | AVG. | LG | TD |
| 09/11 | at Vikings | S | 3 | 36 | 12.0 | 23 | 0 | 0 | 0 | 0.0 | 0 | 0 |
| 09/18 | Bears | Р | 2 | 11 | 5.5 | 9 | 0 | 0 | 0 | 0.0 | 0 | 0 |
| 09/25 | at Buccaneers | S | 6 | 37 | 6.2 | 9 | 0 | 0 | 0 | 0.0 | 0 | 0 |
| 10/02 | Patriots | Р | 2 | 22 | 11.0 | 20t | 1 | 0 | 0 | 0.0 | 0 | 0 |
| 10/09 | Giants | Р | 4 | 23 | 5.8 | 14 | 0 | 0 | 0 | 0.0 | 0 | 0 |
| 10/16 | Jets | Р | 10 | 90 | 9.0 | 16 | 0 | 0 | 0 | 0.0 | 0 | 0 |
| 10/23 | at Commanders | Р | 3 | 32 | 10.7 | 21 | 0 | 0 | 0 | 0.0 | 0 | 0 |
| 10/30 | at Bills | Р | 5 | 35 | 7.0 | 15 | 0 | 0 | 0 | 0.0 | 0 | 0 |
| 2022 TOTALS | | 8-2 | 35 | 286 | 8.2 | 23 | 1 | 0 | 0 | 0.0 | 0 | 0 |



Ht: 6-1 | Wt: 191 | Born: March 24, 1998 | NFL Games Played/Started: 2/1 | Acquired: D7d-22

AT A GLANCE

- » Name is pronounced suh-MORE-ee too-ray
- » As a senior at Nebraska in 2021, led the Big Ten in yards per reception (19.5 avg), the second-best single-season mark (min. 40 rec.) in school history.
- » Ranked No. 6 in the Big Ten in 2021 with 898 receiving yards and matched the single-season school record with five 100-yard receiving games
- As a junior at Montana in 2019, ranked No. 2 in the FCS with a school-record 1,495 receiving yards and 13 TDs on a school-record 87 receptions (17.2 avg.).
- »

Set a single-game school record with 303 receiving yards vs. Southeast Louisiana in 2019, also topping the mark set by Marshall WR Randy Moss (288 yards vs. Delaware in 1996) for the most receiving yards in an FCS playoff game. Selected by the Packers with the fourth of four picks in the seventh round (No. 258 overall) of the 2022 NFL Draft, becoming the first wide receiver from the University of Nebraska to be selected by Green Bay since Frank Lockett in 1979 (10th round). »

2022 SEASON: Has appeared in two games with one start and has posted two catches for 41 yards (20.5 avg.) and a TD...Has been inactive for the other six games...At Minnesota (Sept. 11): Inactive (healthy scratch)...Vs. Chicago (Sept. 18): Inactive (healthy scratch)...Vs. New England (Oct. 2): Inactive (healthy scratch)...Vs. NY. Jets (Oct. 16): Inactive (healthy scratch)...At Washington (Oct. 23): Made his first career start as the Packers opened with three WRs. Appeared on 19 snaps and posted his first career reception when he hauled in a 4-yard pass from OB Aaron Rodgers in the fourth quarter...At Buffal (Oct. 30): Played 14 snaps on dfense and posted his first NFL touchdown, hauling in a 37-yard pass in the end zone from QB Aaron Rodgers with 6:32 remaining in the game.

SAMORI TOURE'S NFL REGULAR-SEASON RUSHING/RECEIVING STATISTICS

| | | | | | REC | EIVING | | | | RUS | SHING | | |
|--------|----------------|----|----|-----|------|--------|-----|----|-----|------|-------|----|----|
| DATE | TEAM | GP | GS | NO. | YDS. | AVG. | LG | TD | NO. | YDS. | AVG. | LG | TD |
| 2022 | Packers | 2 | 1 | 2 | 41 | 20.5 | 37t | 1 | 0 | 0 | 0.0 | 0 | 0 |
| NFL TO | NFL TOTALS 2 1 | | | | 41 | 20.5 | 37t | 1 | 0 | 0 | 0.0 | 0 | 0 |

SAMORI TOURE'S NFL REGULAR-SEASON RETURN STATISTICS

| | | | KICKOFF | RETURNS | | | | | PUNT RETU | JRNS | | |
|-------|----------------|------|---------|---------|----|----|-----|----|-----------|------|----|----|
| DATE | TEAM | RET. | YDS. | AVG. | LG | TD | NO. | FC | YDS. | AVG. | LG | TD |
| 2022 | Packers | 0 | 0 | 0.0 | 0 | 0 | 0 | 0 | 0 | 0.0 | 0 | 0 |
| NFL T | NFL TOTALS 0 0 | | | | | 0 | 0 | 0 | 0 | 0.0 | 0 | 0 |

| | | | | REC | EIVING | | | | RU | SHING | | |
|-------------|---------------|-----|-----|------|--------|------|-------|---------|------|-------|----|----|
| DATE | OPPONENT | P/S | NO. | YDS. | AVG. | LG | TD | NO. | YDS. | AVG. | LG | TD |
| 09/11 | at Vikings | | | | | ON I | NACTI | VE LIST | | | | |
| 09/18 | Bears | | | | | ON I | NACTI | VE LIST | | | | |
| 09/25 | at Buccaneers | | | | | ON I | NACTI | VE LIST | | | | |
| 10/02 | Patriots | | | | | ON I | NACTI | VE LIST | | | | |
| 10/09 | Giants | | | | | ON I | NACTI | VE LIST | | | | |
| 10/16 | Jets | | | | | ON I | NACTI | VE LIST | | | | |
| 10/23 | at Commanders | S | 1 | 4 | 4.0 | 4 | 0 | 0 | 0 | 0.0 | 0 | 0 |
| 10/30 | at Bills | Р | 1 | 37 | 37.0 | 37t | 1 | 0 | 0 | 0.0 | 0 | 0 |
| 2022 TOTALS | | 2-1 | 2 | 41 | 20.5 | 37t | 1 | 0 | 0 | 0.0 | 0 | 0 |



- » Started at LB in all 15 games as a senior in 2021, tying for No. 3 on the team with a career-high 67 tackles (39 solo) while adding 5½ tackles for a loss, 1½ sacks and 25 QB pressures. Was part of a Georgia defense that ranked No. 1 in the country in 2021 in points allowed (10.2 ppg), the top mark posted since 33
- Alabama (8.2 ppg) in 2011, and helped the Bulldogs win their first national championship since 1980 33
- Posted a team-high eight tackles (seven solo) and a career-high six QB pressures vs. Alabama in the College Football Playoff title game. 33

- Selected by the Packers with the first of two picks in the first round (No. 22 overall) of the 2022 NFL Draft, the first University of Georgia linebacker to be drafted in the first round since Roquan Smith in 2018 (Chicago, No. 8 overall). Became the first inside LB to be selected by the Packers in the first round since LB AJ. Hawk in 2006 (No. 5 overall). Earned Class 3A first-team all-state honors from the Atlanta Journal-Constitution as a senior at Crisp County High School (Cordele, Ga.) in 2017 after posting 76 tackles, 10 tackles for a loss and five passes defensed.

2022 SEASON: Has played in all eight games with seven starts and is No. 2 on the team with 56 tackles (35 solo), a tackle for a loss, two forced fumbles, two QB hits and two passes defensed...Has a tackle on special teams...Joins Jacksonville LB Devin Lloyd as the only rookies with five-plus tackles in each of the first eight weeks of this season (Stathead.com)...At **Minnesota (Sept. 11)**: Started in his NFL debut and played 38 snaps on defense before a shoulder injury ended his day in the third quarter. Finished with eight tackles, **Chicago (Sept. 13)**: Tied for No. 3 on the team with five tackles (three solo) and a pass defensed...**Wa A Tampa Bay (Sept. 25)**: Finished No. 4 on the team with five tackles (three solo) and in the final minute of the second quarter, forced a fumble (first of his career) by WR Breshad Perriman at the GB 26-yard line that was recovered by S Darnell Savage...**Vs. New England (Oct. 2)**: Tied for No. 2 on the team with seven tackles (three solo) and a tackle for loss while also recording a tackle on special teams. Early in the second quarter, tracked RB Rhamondre Stevenson to the outside and tackled him for a loss of 2 yards...**Vs. N. W. Giants (Oct. 9)**: Led the team with eight tackles (five solo)...**s.** N. Y. Jets (Oct. 16): Finished No. 2 on the team with seven tackles (firees olo). Alw Ashington (Oct. 2): Led the team with eight ackles (five solo)...**s.** N.Y. Jets (Oct. 16): Finished No. 2 on the team with eight tackles (fires solo)...**k** N.Y. Jets (Girt solo). No OB hits and a pass defensed...**Made** eight tackles within 3 yards of the line of scrimmage...**At Burdial (Oct. 30**): Tied for the team lead with five tackles (fibre solo)...**t** for the team lead with five tackles (fibre solo)...**t** or many the sevent tackles (fibre solo)...**t** or many the sevent tackles (fibre solo)...**t** or more tackles (fibre solo)...**t** or minutes to also a start of the sevent tackles (fibre solo)...**t** or minutes to also also and tackle dater an unsortsmanilike conduct cenality with under forour minu tackles (four solo) and forced a fumble before being disgaulified after an unsportsmanlike conduct penalty with under four minutes to play in the second quarter.

QUAY WALKER'S NFL REGULAR-SEASON DEFENSIVE STATISTICS

| | | | | | | | T/ | CKL | 5 | | | IN | TERC | EPT | 101 | IS | | | | | | | ST | | | MI | SC |
|-------|---------|----|----|----|----|----|-----|-----|-----|-----|-----|----|------|-----|-----|----|----|----|----|----|----|---|----|----|----|----|----|
| YEAR | TEAM | GP | GS | TK | S | Α | TFL | YDS | SK | YDS | QBH | NO | YDS | LG | TD | PD | FF | FR | DY | DS | TK | S | A | FF | FR | S | Α |
| 2022 | Packers | 8 | 7 | 56 | 35 | 21 | 1 | 2 | 0.0 | 0.0 | 2 | 0 | 0 | 0 | 0 | 2 | 2 | 0 | 0 | 0 | 1 | 1 | 0 | 0 | 0 | 0 | 0 |
| NFL T | OTALS | 8 | 7 | 56 | 35 | 21 | 1 | 2 | 0.0 | 0.0 | 2 | 0 | 0 | 0 | 0 | 2 | 2 | 0 | 0 | 0 | 1 | 1 | 0 | 0 | 0 | 0 | 0 |

Forced Fumbles

Tackles For Loss

Special Teams Tackles

1 at Buffalo Bills, Oct 30, 2022 1 at Tampa Bay Buccaneers, Sep 25, 2022

1 vs. New England Patriots, Oct 02, 2022

1 vs. New England Patriots, Oct 02, 2022

SINGLE-GAME HIGHS: DEFENSIVE

| Total Tackles | 13 at Washington Commanders, Oct 23, 2022 8 vs. New York Giants, Oct 09, 2022 1 more at 8. |
|-----------------|--|
| Solo Tackles | 7 at Minnesota Vikings, Sep 11, 2022 |
| | 6 at Washington Commanders, Oct 23, 2022 |
| Passes Defensed | 1 at Washington Commanders, Oct 23, 2022 1 vs. Chicago Bears, Sep 18, 2022 |

| DATE | OPPONENT | P/S | TK | S | A SK | YDS | IŃT | PD | FF | FR |
|--------|---------------|-----|----|----|--------|-----|-----|----|----|----|
| 09/11 | at Vikings | S | 8 | 7 | 1 0.0 | 0.0 | 0 | 0 | 0 | 0 |
| 09/18 | Bears | S | 5 | 3 | 2 0.0 | 0.0 | 0 | 1 | 0 | 0 |
| 09/25 | at Buccaneers | Р | 5 | 3 | 2 0.0 | 0.0 | 0 | 0 | 1 | 0 |
| 10/02 | Patriots | S | 6 | 4 | 2 0.0 | 0.0 | 0 | 0 | 0 | 0 |
| 10/09 | Giants | S | 8 | 5 | 3 0.0 | 0.0 | 0 | 0 | 0 | 0 |
| 10/16 | Jets | S | 6 | 3 | 3 0.0 | 0.0 | 0 | 0 | 0 | 0 |
| 10/23 | at Commanders | S | 13 | 6 | 7 0.0 | 0.0 | 0 | 1 | 0 | 0 |
| 10/30 | at Bills | S | 5 | 4 | 1 0.0 | 0.0 | 0 | 0 | 1 | 0 |
| 2022 T | OTALS | 8-7 | 56 | 35 | 21 0.0 | 0.0 | 0 | 2 | 2 | 0 |



Ht: 6-6 | Wt: 324 | Born: February 13, 2000 | Acquired: D7c-22

AT A GLANCE

- » Played in 36 games over four seasons at Penn State, starting the final 32 contests at left tackle.
- » Earned third-team All-Big Ten honors from the media and honorable mention from the coaches in both of his final two seasons (2020-21)
- »
- »
- Helped Penn State rank No. 3 in the Big Ten in scoring in 2020 (29.8 ppg) and No. 2 in 2019 (35.8 ppg). Selected by the Packers with the third of four picks in the seventh round (No. 249 overall), becoming the first offensive lineman drafted by Green Bay out of Penn State since G Marco Rivera (sixth round, No. 208 overall) in 1996. Earned first-team All-USA Maryland Football Team honors from USA Today as a senior at North Point High School (Waldorf, Md.) and was selected to the U.S. Army All-American Bowl. »

2022 SEASON: Has been active for four games, but has not seen any action...Has been inactive for the other four contests...At Minnesota (Sept. 11): Dressed, but did not see any action...Vs. Chicago (Sept. 18): Was active, but did not play...At Tampa Bay (Sept. 25): Inactive (healthy scratch)...Vs. New England (Oct. 2): Inactive (healthy scratch)...Vs. N.Y. Giants (Oct. 9): Inactive (healthy scratch)...Vs. N.Y. Jets (Oct. 16): Inactive (healthy scratch)...At Washington (Oct. 23): Dressed, but did not see any action...At Buffalo (Oct. 30): Dressed, but did not play.

| DATE | OPPONENT | P/S | | W/L | SCORE |
|-------------|---------------|-----|---------------------------|-----|--------|
| 09/11 | at Vikings | | DID NOT PLAY (NON-INJURY) | L | 7-23 |
| 09/18 | Bears | | DID NOT PLAY (NON-INJURY) | W | 27-10 |
| 09/25 | at Buccaneers | | ON INACTIVE LIST | W | 14-12 |
| 10/02 | Patriots | | ON INACTIVE LIST | W | 27-24+ |
| 10/09 | Giants | | ON INACTIVE LIST | L | 22-27 |
| 10/16 | Jets | | ON INACTIVE LIST | L | 10-27 |
| 10/23 | at Commanders | | DID NOT PLAY (NON-INJURY) | L | 21-23 |
| 10/30 | at Bills | | DID NOT PLAY (NON-INJURY) | L | 17-27 |
| 2022 TO | TALS | 0-0 | ``´´´ | 3-5 | |
| + - Overtim | e | | | | |



Ht: 6-1 | Wt: 211 | Born: June 14, 1993 | NFL Games Played/Started: 103/94 | Acquired: UFA (Bal.)-22

AT A GLANCE

- Was one of five wide receivers in the NFL with 300-plus receptions, 5,000-plus receiving yards, 30-plus receiving TDs and an average of 14.5-plus yards per catch from 2014-21 (Mike Evans, A.J. Green, T.Y. Hitton, Julio Jones).
 Ranks No. 6 in the league in yards per reception (14.59) since 2014 among players with 300-plus catches.
 Recorded 125 receptions for 2,029 yards (16.2 avg.) and 15 TDs in 2014-15 with the Bills, joining Jerry Rice, Randy Moss, Calvin Johnson and Julio Jones as the only players since the 1970 merger to post 125-plus catches, 2,000-plus receiving yards, 16-plus yards per catch in their first two seasons.
 Was one of only two players in the league (Hilton) to register 25-plus catches and an average of 15-plus yards per catch each seasons.
- season from 2014-17
- » Played three seasons at Clemson (2011-13), finishing his career ranked No. 1 in receptions (240), receiving yards (3,391) and
- 100-yard receiving games (15). Was selected by the Bills in the first round with the No. 4 overall pick in 2014, the highest-drafted WR in Clemson history.

2022 SEASON: Has played in four games with three starts and has posted nine receptions for 150 yards (16.7 avg.)...Was placed on injured reserve (hamstring) on Sept. 24 and was activated on Oct. 22...At Minnesota (Sept. 11): Appearing in his 100th career NFL regular-season game, started and hauled in three passes for 18 yards (6.0 avg.) in 41 snaps of work in his Green Bay debut...Vs. Chicago (Sept. 18): Started and hauled a three passes for 18 yards (6.0 avg.) in 41 snaps of work in his Green Bay debut...Vs. Chicago (Sept. 18): Started and played 44 snaps, pacing the team with 93 yards receiving on three catches (31.0 avg.). Posted a 55-yard grab in the fourth quarter, his longest reception since a 68-yard TD at Jacksonville on Sept. 8, 2019...At Washington (Oct. 23): Played 28 snaps and posted two receptions for 63 yards (18.0 avg.), including a 28-yarder over the middle on Green Bay's final drive...At Buffalo (Oct. 30): Started and played 52 snaps, posting a 3-yard reception.

SAMMY WATKINS' NFL REGULAR-SEASON RUSHING/RECEIVING STATISTICS

| | | | | | REC | EIVING | | RUSHING | | | | | | |
|--------|---------|-----|----|-----|-------|--------|-----|---------|-----|------|------|----|----|--|
| DATE | TEAM | GP | GS | NO. | YDS. | AVG. | LG | TD | NO. | YDS. | AVG. | LG | TD | |
| 2014 | Bills | 16 | 16 | 65 | 982 | 15.1 | 84 | 6 | 2 | 8 | 4.0 | 5 | 0 | |
| 2015 | Bills | 13 | 13 | 60 | 1,047 | 17.5 | 63 | 9 | 1 | 1 | 1.0 | 1 | 0 | |
| 2016 | Bills | 8 | 8 | 28 | 430 | 15.4 | 62 | 2 | 0 | 0 | 0.0 | 0 | 0 | |
| 2017 | Rams | 15 | 14 | 39 | 593 | 15.2 | 67t | 8 | 0 | 0 | 0.0 | 0 | 0 | |
| 2018 | Chiefs | 10 | 9 | 40 | 519 | 13.0 | 50 | 3 | 5 | 52 | 10.4 | 31 | 0 | |
| 2019 | Chiefs | 14 | 13 | 52 | 673 | 12.9 | 68t | 3 | 2 | 12 | 6.0 | 11 | 0 | |
| 2020 | Chiefs | 10 | 9 | 37 | 421 | 11.4 | 37 | 2 | 1 | 3 | 3.0 | 3 | 0 | |
| 2021 | Ravens | 13 | 9 | 27 | 394 | 14.6 | 49 | 1 | 0 | 0 | 0.0 | 0 | 0 | |
| 2022 | Packers | 4 | 3 | 9 | 150 | 16.7 | 55 | 0 | 0 | 0 | 0.0 | 0 | 0 | |
| NFL TO | DTALS | 103 | 94 | 357 | 5,209 | 14.6 | 84 | 34 | 11 | 76 | 6.9 | 31 | 0 | |

SAMMY WATKINS' NFL POSTSEASON RUSHING/RECEIVING STATISTICS

| | | | | | REG | CEIVING | | | | RU | SHING | | |
|-------|--------|----|----|-----|------|---------|-----|----|-----|------|-------|----|----|
| DATE | TEAM | GP | GS | NO. | YDS. | AVG. | LG | TD | NO. | YDS. | AVG. | LG | TD |
| 2017 | Rams | 1 | 1 | 1 | 23 | 23.0 | 23 | 0 | 0 | 0 | 0.0 | 0 | 0 |
| 2018 | Chiefs | 2 | 2 | 10 | 176 | 17.6 | 54 | 0 | 1 | -2 | -2.0 | -2 | 0 |
| 2019 | Chiefs | 3 | 3 | 14 | 288 | 20.6 | 60t | 1 | 1 | 14 | 14.0 | 14 | 0 |
| 2020 | Chiefs | 1 | 0 | 1 | 13 | 13.0 | 13 | 0 | 0 | 0 | 0.0 | 0 | 0 |
| NFL T | DTALS | 7 | 6 | 26 | 500 | 19.2 | 60t | 1 | 2 | 12 | 6.0 | 14 | 0 |

SINGLE-GAME HIGHS: RUSHING/RECEIVING

| Rush Attempts | 2 at Tennessee Titans, Nov 10, 2019 | Receiving Average | 52.3 at New York Jets, Oct 26, 2014 |
|-----------------|---|--------------------------|---|
| | 2 vs. San Francisco 49ers, Sep 23, 2018 | | 36.3 vs. Houston Texans, Dec 06, 2015 |
| Rushing Yards | 31 at Pittsburgh Steelers, Sep 16, 2018 | Longest Receptions | 84 at New York Jets, Oct 26, 2014 |
| | 20 vs. San Francisco 49ers, Sep 23, 2018 | | 68t at Jacksonville Jaguars, Sep 08, 2019 |
| Longest Runs | 31 at Pittsburgh Steelers, Sep 16, 2018 | Receiving TDs | 3 at Jacksonville Jaguars, Sep 08, 2019 |
| | 11 at Tennessee Titans, Nov 10, 2019 | | 2 vs. Denver Broncos, Oct 28, 2018 |
| | 1 more at 11. | | 4 more at 2. |
| Receptions | 11 vs. New York Jets, Jan 03, 2016 | All-Purpose Yards | 198 at Jacksonville Jaguars, Sep 08, 2019 |
| | 9 at Jacksonville Jaguars, Sep 08, 2019 | | 168 vs. Miami Dolphins, Nov 08, 2015 |
| | 1 more at 9. | Most TDs | 3 at Jacksonville Jaguars, Sep 08, 2019 |
| Receiving Yards | 198 at Jacksonville Jaguars, Sep 08, 2019 | | 2 vs. Denver Broncos, Oct 28, 2018 |
| • | 168 vs. Miami Dolphins, Nov 08, 2015 | | 4 more at 2. |
| | | | |

| 100-YAI | RD RECEIVING G | AMES (14): RE | GULAR-SEASO | N | | |
|----------|----------------|---------------|-------------|------|-----|----|
| DATE | TEAM | NO. | YDS. | AVG. | LG | TD |
| 09/14/14 | DOLPHINS | 8 | 117 | 14.6 | 30 | 1 |
| 10/19/14 | VIKINGS | 9 | 122 | 13.6 | 26t | 2 |
| 10/26/14 | at Jets | 3 | 157 | 52.3 | 84 | 1 |
| 12/07/14 | at Broncos | 7 | 127 | 18.1 | 35 | 0 |
| 11/08/15 | DOLPHINS | 8 | 168 | 21.0 | 63 | 1 |
| 11/29/15 | at Chiefs | 6 | 158 | 26.3 | 48 | 2 |
| 12/06/15 | TEXANS | 3 | 109 | 36.3 | 53 | 1 |
| 12/20/15 | at Commanders | 5 | 111 | 22.2 | 48t | 2 |
| 01/03/16 | JETS | 11 | 136 | 12.4 | 38 | 0 |
| 12/24/16 | DOLPHINS | 7 | 154 | 22.0 | 53 | 1 |
| 09/21/17 | at 49ers | 6 | 106 | 17.7 | 47 | 2 |
| 09/16/18 | at Steelers | 6 | 100 | 16.7 | 40 | 0 |
| 10/28/18 | BRONCOS | 8 | 107 | 13.4 | 24 | 2 |
| 09/08/19 | at Jaguars | 9 | 198 | 22.0 | 68t | 3 |
| 100-YAI | RD RECEIVING O | AMES (2): POS | TSEASON | | | |
| DATE | TEAM | NO. | YDS. | AVG. | LG | TD |
| 01/20/19 | PATRIOTS | 4 | 114 | 28.5 | 54 | 0 |
| 01/19/20 | TITANS | 7 | 114 | 16.3 | 60t | 1 |

| | | | | REC | EIVING | | | | RUS | SHING | | |
|-------------|---------------|-----|-----|------|--------|------|--------|--------|------|-------|----|----|
| DATE | OPPONENT | P/S | NO. | YDS. | AVG. | LG | TD | NO. | YDS. | AVG. | LG | TD |
| 09/11 | at Vikings | S | 3 | 18 | 6.0 | 9 | 0 | 0 | 0 | 0.0 | 0 | 0 |
| 09/18 | Bears | S | 3 | 93 | 31.0 | 55 | 0 | 0 | 0 | 0.0 | 0 | 0 |
| 09/25 | at Buccaneers | | | | | INJU | JRED R | ESERVE | | | | |
| 10/02 | Patriots | | | | | INJU | JRED R | ESERVE | | | | |
| 10/09 | Giants | | | | | INJU | JRED R | ESERVE | | | | |
| 10/16 | Jets | | | | | INJU | JRED R | ESERVE | | | | |
| 10/23 | at Commanders | Р | 2 | 36 | 18.0 | 28 | 0 | 0 | 0 | 0.0 | 0 | 0 |
| 10/30 | at Bills | S | 1 | 3 | 3.0 | 3 | 0 | 0 | 0 | 0.0 | 0 | 0 |
| 2022 TOTALS | | 4-3 | 9 | 150 | 16.7 | 55 | 0 | 0 | 0 | 0.0 | 0 | 0 |



- Finished his career at North Dakota State ranked No. 2 in school history (min. 50 rec.) in yards per reception (20.4 avg.) and yards per kickoff return (26.4 avg.), No. 8 in receiving yards (2,140) and No. 10 in receptions (105).
 Earned second-team All-America honors at wide receiver from The Associated Press as a senior in 2021 after leading the team
- with a career-high 43 catches for a career-best 801 yards (18.6 avg.) and seven TDs. >>> Earned first-team AP All-America recognition at kickoff returner as a junior in 2020 after averaging 33.8 yards on 10 kickoff
- returns. Was the only FCS player to register two kickoff return TDs (100, 94 yards) in 2020 as he tied the NDSU single-season and career records.
- Played for NDSU teams that won the FCS national championship in 2018, 2019 and 2021, with the Bison posting a 52-4 record during his four seasons.
- »
- Selected by the Packers in the second round (No. 34 overall) of the 2022 NFL Draft, becoming the highest-drafted WR out of North Dakota State (Stacy Robinson, No. 46 overall in 1985). His father, Tim, was drafted by the Packers in the sixth round of the 1993 NFL Draft and went on to play DB for the Kansas City Chiefs (1993-95), N.Y. Giants (1995) and Philadelphia Eagles (1997). »

2022 SEASON: Has played in five games with one start and has posted eight receptions for 64 yards (8.0 avg.) and three carries for 19 yards (6.3 avg.) and a TD...Has been inactive for the other three contests...At Minnesota (Sept. 11): Started and played 40 snaps, the first rookie WR to start for the Packers in Week 1 since James Jones in 2007. Posted two receptions for 34 yards (17.0 avg.) and a 7-yard run. Vs. Chicago (Sept. 18): Appeared on 22 plays on offense and caught three passes for 9 yards (3.0 avg.)...At Tampa Bay (Sept. 25): Inactive (hamstring)...Vs. New England (Oct. 2): Posted his first NFL touchdown, scoring on a 15-yard run early in the second quarter. Appeared on 18 snaps and added an 8-yard reception...Vs. N.Y. Giants (Oct. 9): Played 18 snaps on offense posting a 1-yard reception and one carry for -3 yards before departing the game in the third quarter (hamstring)...At Washington (Oct. 23): Inactive (hamstring)...Buffalo (Oct. 30): Started and played six snaps, but sustained a concussion on his 12-yard reception on Green Bay's opening drive and was sidelined for the remainder of the game.

CHRISTIAN WATSON'S NFL REGULAR-SEASON RUSHING/RECEIVING STATISTICS

| | | | | | REC | EIVING | | | | RU | SHING | | |
|-------|---------|----|----|-----|------|--------|----|----|-----|------|-------|-----|----|
| DATE | TEAM | GP | GS | NO. | YDS. | AVG. | LG | TD | NO. | YDS. | AVG. | LG | TD |
| 2022 | Packers | 5 | 2 | 8 | 64 | 8.0 | 25 | 0 | 3 | 19 | 6.3 | 15t | 1 |
| NFL T | OTALS | 5 | 2 | 8 | 64 | 8.0 | 25 | 0 | 3 | 19 | 6.3 | 15t | 1 |

CHRISTIAN WATSON'S NFL REGULAR-SEASON RETURN STATISTICS

| | | | KICKOFF | RETURNS | | | | | PUNT RETU | JRNS | | |
|-------|---------|------|---------|---------|----|----|-----|----|-----------|------|----|----|
| DATE | TEAM | RET. | YDS. | AVG. | LG | TD | NO. | FC | YDS. | AVG. | LG | TD |
| 2022 | Packers | 2 | 35 | 17.5 | 18 | 0 | 0 | 0 | 0 | 0.0 | 0 | 0 |
| NFL T | OTALS | 2 | 35 | 17.5 | 18 | 0 | 0 | 0 | 0 | 0.0 | 0 | 0 |

| | | , | , i | REC | EIVING | | | | RU | SHING | | |
|-------------|---------------|-----|-----|------|--------|----|--------|---------|------|-------|-----|----|
| DATE | OPPONENT | P/S | NO. | YDS. | AVG. | LG | TD | NO. | YDS. | AVG. | LG | TD |
| 09/11 | at Vikings | S | 2 | 34 | 17.0 | 25 | 0 | 1 | 7 | 7.0 | 7 | 0 |
| 09/18 | Bears | Р | 3 | 9 | 3.0 | 9 | 0 | 0 | 0 | 0.0 | 0 | 0 |
| 09/25 | at Buccaneers | | | | | ON | INACTI | VE LIST | | | | |
| 10/02 | Patriots | Р | 1 | 8 | 8.0 | 8 | 0 | 1 | 15 | 15.0 | 15t | 1 |
| 10/09 | Giants | Р | 1 | 1 | 1.0 | 1 | 0 | 1 | -3 | -3.0 | -3 | 0 |
| 10/16 | Jets | | | | | ON | INACTI | VE LIST | | | | |
| 10/23 | at Commanders | | | | | ON | INACTI | VE LIST | | | | |
| 10/30 | at Bills | S | 1 | 12 | 12.0 | 12 | 0 | 0 | 0 | 0.0 | 0 | 0 |
| 2022 TOTALS | | 5-2 | 8 | 64 | 8.0 | 25 | 0 | 3 | 19 | 6.3 | 15t | 1 |



Ht: 6-1 | Wt: 230 | Born: September 26, 1994 | NFL Games Played/Started: 82/27 | Acquired: FA-22 (PS-NO)

AT A GLANCE

- » Was originally signed as an undrafted free agent by the Minnesota Vikings in 2017.
- » Spent the past offseason with the New Orleans Saints before being waived after training camp and was on the Saints' practice squad for the first four weeks of the season.
- In five seasons with the Vikings (2017-20), Philadelphia Eagles (2021) and Houston Texans (2021), Wilson appeared in 78 regular-season games with 27 starts and recorded 254 tackles (136 solo), eight sacks, four interceptions, nine passes defensed, a forced fumble and two fumble recoveries.
- » On special teams, Wilson posted 26 tackles, a forced fumble, a fumble recovery, a blocked punt and a blocked extra point.
- » Has appeared in four postseason games with two starts, recording 13 tackles (nine solo), a QB hit and a special teams tackle.

2022 SEASON: Has played in four games, contributing on special teams and defense... Has recorded three tackles (two solo) and a sack on defense and a special teams tackle... Was signed by Green Bay off of the New Orleans Saints' practice squad on Oct. 4...Vs. N.Y. Giants (Oct. 9): Played on 13 special teams snaps in his Packers debut...Vs. NY. Jets (Oct. 16): Appeared on 17 special teams snaps and forced a 6-yard punt early in the second guarter after getting a piece of P Braden Man's punt...At Washington (Oct. 23): Appeared on 19 special teams snaps...At Buffalo (Oct. 30): Saw his most significant action on defense as a Packer with LBS Ouay Walker (ejected) and De'Vondre Campbell (knee) out of the game. Played 23 snaps and recorded three tackles (two solo) and a sack, pushing QB Josh Allen out of bounds for a 2-yard loss with 17 seconds left in the first half. Also appeared on 13 plays on special teams snaps.

REGULAR-SEASON COMPARISON: DEFENSIVE - DETROIT LIONS

| | | | | 1 | ACKLES | | | | | | | | Ν | AISC | |
|----------|-------------|-----|-------|-----|--------|------|------|------|-----|-----|----|-----|----|------|----|
| DATE | OPP | W/L | GP/GS | тот | SOLO | ASST | SACK | YDS. | INT | TFL | PD | QBH | TD | FF | FR |
| 11/4/18 | MIN vs. DET | W | S | 6 | 5 | 1 | 0.0 | 0.0 | 0 | 0 | 0 | 0 | 0 | 0 | 0 |
| 12/23/18 | MIN @ DET | W | S | 7 | 6 | 1 | 1.0 | 8.0 | 0 | 3 | 0 | 3 | 0 | 0 | 0 |
| 10/20/19 | MIN @ DET | W | S | 1 | 0 | 1 | 0.0 | 0.0 | 0 | 0 | 0 | 0 | 0 | 0 | 0 |
| 12/8/19 | MIN vs. DET | W | Р | 1 | 1 | 0 | 0.0 | 0.0 | 0 | 0 | 0 | 0 | 0 | 0 | 0 |
| 11/8/20 | MIN vs. DET | W | S | 13 | 8 | 5 | 0.5 | 2.0 | 1 | 0 | 1 | 1 | 0 | 0 | 0 |
| 1/3/21 | MIN @ DET | W | S | 7 | 4 | 3 | 0.0 | 0.0 | 0 | 2 | 0 | 0 | 0 | 0 | 0 |
| TOTALS | | 6/0 | 6/5 | 35 | 24 | 11 | 1.5 | 10.0 | 1 | 5 | 1 | 4 | 0 | 0 | 0 |

ERIC WILSON'S NFL REGULAR-SEASON DEFENSIVE STATISTICS

| _ | | | | | | | | | _ | | | | | | | | | | | | | | _ | | _ | | - |
|--------|---------|----|------|-----|-----|-----|-----|------|-----|------|-----|----|------|----|----|----|----|----|----|-----|----|----|----|----|---|-----|------------|
| | | | | | | | | KLES | | | | | TERC | _ | _ | _ | | | | | | _ | T | _ | | MIS | 6 C |
| YEAR | TEAM | GP | GS | TK | S | Α | TFL | YDS | SK | YDS | QBH | NO | YDS | LG | TD | PD | FF | FR | TD | YDS | TK | S | AF | FF | R | S | A |
| 2017 | Vikings | 16 | 0 | 0 | 0 | 0 | 0 | 0 | 0.0 | 0.0 | 0 | 0 | 0 | 0 | 0 | 0 | 0 | 0 | 0 | 0 | 8 | 5 | 3 | 1 | 0 | 0 | 0 |
| 2018 | Vikings | 16 | 4 | 32 | 23 | 9 | 4 | 18 | 2.0 | 13.0 | 5 | 0 | 0 | 0 | 0 | 0 | 0 | 0 | 0 | 0 | 10 | 8 | 2 | 0 | 0 | 0 | 0 |
| 2019 | Vikings | 16 | 6 | 57 | 32 | 25 | 6 | 28 | 3.0 | 24.0 | 5 | 0 | 0 | 0 | 0 | 0 | 0 | 0 | 0 | 0 | 5 | 4 | 1 | 0 | 1 | 0 | 0 |
| 2020 | Vikings | 16 | 15 1 | 21 | 62 | 59 | 8 | 36 | 3.0 | 14.5 | 9 | 3 | 23 | 16 | 0 | 8 | 1 | 2 | 0 | 7 | 1 | 0 | 1 | 0 | 0 | 0 | 0 |
| 2021 | Eagles | 7 | 2 | 43 | 18 | 25 | 1 | 3 | 0.0 | 0.0 | 1 | 1 | 7 | 7 | 0 | 1 | 0 | 0 | 0 | 0 | 0 | 0 | 0 | 0 | 0 | 0 | 0 |
| 2021 | Texans | 7 | 0 | 1 | 1 | 0 | 0 | 0 | 0.0 | 0.0 | 0 | 0 | 0 | 0 | 0 | 0 | 0 | 0 | 0 | 0 | 2 | 1 | 1 | 0 | 0 | 0 | 0 |
| 2021 | TOTAL | 14 | 2 | 44 | 19 | 25 | - 1 | 3 | 0.0 | 0.0 | 1 | 1 | 7 | 7 | 0 | 1 | 0 | 0 | 0 | 0 | 2 | 1 | 1 | 0 | 0 | 0 | 0 |
| 2022 | Packers | 4 | 0 | 3 | 2 | 1 | 1 | 2 | 1.0 | 2.0 | 0 | 0 | 0 | 0 | 0 | 0 | 0 | 0 | 0 | 0 | 1 | 1 | 0 | 0 | 0 | 0 | 0 |
| NFL TO | DTALS | 82 | 27 2 | 257 | 138 | 119 | 20 | 87 | 9.0 | 53.5 | 20 | 4 | 30 | 16 | 0 | 9 | 1 | 2 | 0 | 7 | 27 | 19 | 8 | 1 | 1 | 0 | 0 |

ERIC WILSON'S NFL POSTSEASON DEFENSIVE STATISTICS

| | | | 1 | ACKL | ES | | | IN | ITERC | EPT | ION | S | | | | | | | \$1 | | | MI | SC |
|--------------|------|-----------|-----|------|-----|-----|-----|----|-------|-----|-----|----|----|----|----|-----|----|---|-----|----|----|----|----|
| YEAR TEAM | GP (| GS TK S A | TFL | YDS | SK | YDS | QBH | NO | YDS | LG | TD | PD | FF | FR | TD | YDS | TK | S | A | FF | FR | S | Α |
| 2017 Vikings | 2 | 0 0 0 0 | 0 (| 0 | 0.0 | 0.0 | 0 | 0 | 0 | 0 | 0 | 0 | 0 | 0 | 0 | 0 | 1 | 0 | 1 | 0 | 0 | 0 | 0 |
| 2019 Vikings | 2 | 2 13 9 4 | 4 O | 0 | 0.0 | 0.0 | 1 | 0 | 0 | 0 | 0 | 0 | 0 | 0 | 0 | 0 | 0 | 0 | 0 | 0 | 0 | 0 | 0 |
| NFL TOTALS | 4 | 2 13 9 4 | 1 0 | 0 | 0.0 | 0.0 | 1 | 0 | 0 | 0 | 0 | 0 | 0 | 0 | 0 | 0 | 1 | 0 | 1 | 0 | 0 | 0 | 0 |

SINGLE-GAME HIGHS: DEFENSIVE

| Total Tackles | 13 vs. Detroit Lions, Nov 08, 2020 12 vs. Chicago Bears, Dec 29, 2019 | Interceptions | 1 vs. Kansas City Chiefs, Oct 03, 2021 1 vs. Detroit Lions, Nov 08, 2020 |
|-------------------|--|----------------------------------|---|
| Solo Tackles | 8 vs. Detroit Lions, Nov 08, 2020 | | 2 more at 1. |
| | 7 vs. Chicago Bears, Dec 29, 2019 | Interception Return Yards | 16 vs. Detroit Lions, Nov 08, 2020 |
| Sacks | 1 more at 7. 2.0 vs. Oakland Raiders, Sep 22, 2019 | | 7 vs. Kansas City Chiefs, Oct 03, 2021 1 more at 7. |
| oduka | 1.0 at Seattle Seahawks, Oct 11, 2020 | Special Teams Tackles | 2 at Detroit Lions, Dec 23, 2018 |
| | 4 more at 1.0. | | 2 at Philadelphia Eagles, Oct 07, 2018 |
| Passes Defensed | 2 at New Orleans Saints, Dec 25, 2020 | | 3 more at 2. |
| | 1 vs. Kansas City Chiefs, Oct 03, 2021 | Special Teams Forced Fumbles | 1 vs. Cincinnati Bengals, Dec 17, 2017 |
| | 6 more at 1. | Special Teams Fumble Recoveries | 1 vs. Denver Broncos, Nov 17, 2019 |
| Forced Fumbles | 1 vs. Green Bay Packers, Sep 13, 2020 | Longest Opponent's Fumble Return | 4 at Green Bay Packers, Nov 01, 2020 |
| Fumble Recoveries | 1 at Green Bay Packers, Nov 01, 2020 | | 3 vs. Atlanta Falcons, Oct 18, 2020 |
| | 1 vs. Atlanta Falcons, Oct 18, 2020 | | |
| Tackles For Loss | 3 at Detroit Lions, Dec 23, 2018 | | |
| | 2 at Detroit Lions, Jan 03, 2021 | | |
| | 3 more at 2. | | |



Ht: 6-3 | Wt: 304 | Born: March 31, 1998 | NFL Games Played/Started: 7/0 | Acquired: D1b-22

AT A GLANCE

- » Played in 49 games with 25 starts in four years at Georgia, recording 113 tackles (49 solo), five sacks, 70 QB pressures, 12
- ** Earned second-team All-America honors from The Associated Press, first-team All-SEC recognition from the coaches and second-team AP All-SEC honors in 2021.

- second-team AP AI-SEC honors in 2021.
 Was part of a Georgia defense that ranked No. 1 in the country in 2021 in points allowed (10.2 ppg), the top mark posted since Alabama (8.2 ppg) in 2011, and helped the Bulldogs win their first national championship since 1980.
 Selected by the Packers as the second of two picks in the first round (No. 28 overall), teaming with LB Quay Walker (No. 22 overall) to mark the first time the Packers drafted two players in the first round from the same school.
 Attended Towers High School (Decatur, Ga.) and earned Class 3A all-state honors as a senior in 2016 from the Atlanta Journal-Constitution and the Georgia Sportswriters Association.

2022 SEASON: Has appeared in seven games and has been inactive for one contest...Has recorded four tackles (three solo)...At 2022 SEASUR: has appeared in seven games and has been inactive for one context. Has recorded four tackies (tiffee soid)...At Minnesota (Sept. 11): Appeared on 12 snaps, recording an assisted tackie in his NFL debut. Vs. Chicago (Sept. 18): Played four snaps on defense and four on special teams...At Tampa Bay (Sept. 25): Appeared on seven defensive snaps and six on special teams...Vs. New England (Oct. 2): Played five snaps on defense and recorded a solo tackie...Vs. Nr. Giants (Oct. 9): Inactive (quadrice))...Vs. NY. Jets (Oct. 16): Appeared on seven snaps on defense and three on special teams...At Washington (Oct. 23): Played 12 defensive snaps and recorded two tackles (both solo). Also appeared on one play on special teams...At Buffalo (Oct. 30): Appeared on 10 defensive snaps.

| DEV | ONTE W | YATT'S N | FL RI | EG | UL | AR-S | SEAS | SON | I DE | FEN | SIV | /E S | TA | TIS | TIC | CS | | | | | | | | | | |
|-------|---------|----------|-------|----|-----|------|------|-----|------|-----|-----|------|-----|-----|-----|----|----|----|-----|----|---|------------|----|----|----|----|
| | | | | | | 1 | ACKL | .ES | | | IN | TERC | EPT | 101 | IS | | | | | | | S 1 | | | MI | SC |
| YEAR | TEAM | GP | GS | TK | S F | TFL | YDS | SK | YDS | QBH | NO | YDS | LG | TD | PD | FF | FR | TD | YDS | TK | S | A | FF | FR | S | Α |
| 2022 | Packers | 7 | 0 | 4 | 3 1 | 0 | 0 | 0.0 | 0.0 | 0 | 0 | 0 | 0 | 0 | 0 | 0 | 0 | 0 | 0 | 0 | 0 | 0 | 0 | 0 | 0 | 0 |
| NFL T | DTALS | 7 | 0 | 4 | 3 1 | 0 | 0 | 0.0 | 0.0 | 0 | 0 | 0 | 0 | 0 | 0 | 0 | 0 | 0 | 0 | 0 | 0 | 0 | 0 | 0 | 0 | 0 |

SINGLE-GAME HIGHS: DEFENSIVE

Total Tackles 2 at Washington Commanders, Oct 23, 2022 1 vs. New England Patriots, Oct 02, 2022 ...1 more at 1

Solo Tackles 2 at Washington Commanders, Oct 23, 2022 1 vs. New England Patriots. Oct 02, 2022

| DATE | OPPONENT | P/S | TK S A SK YDS INT PD FF FR |
|--------|---------------|-----|----------------------------|
| 09/11 | at Vikings | Р | 1010.0 0.0 0 0 0 0 |
| 09/18 | Bears | Р | 0000.00000000000 |
| 09/25 | at Buccaneers | Р | 0000.0 0.0 0 0 0 0 |
| 10/02 | Patriots | Р | 1100.0 0.0 0 0 0 0 |
| 10/09 | Giants | | ON INACTIVE LIST |
| 10/16 | Jets | Р | 0000.0 0.0 0 0 0 0 |
| 10/23 | at Commanders | Р | 2200.0 0.0 0 0 0 0 |
| 10/30 | at Bills | Р | 0000.0 0.0 0 0 0 0 |
| 2022 T | OTALS | 7-0 | 4310.0 0.0 0 0 0 0 |