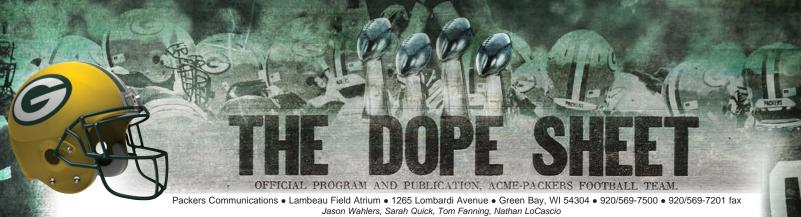


# GREEN BAY PACKERS 2019 SEASON ENDING RELEASE





VOL. XXI; NO. 26

#### PACKERS WIN THE NFC NORTH

The Green Bay Packers finished the 2019 regular season with a 13-3 record, capturing the team's first division title since 2016.

- The Packers finished with a 6-0 division record for just the second time (2011) since the league went to a divisional format in 1967.
- ▶ Dating back to 2002 when the NFC North was formed, the Packers are the only team to go undefeated in the division in a single regular season (2019, 2011).
- From 2011-19, the Packers were one of four NFL teams (Denver, Indianapolis, Kansas City) to go undefeated in division games in two seasons.
- ▶ Dating back to 1995, the Packers (13) have the second-most division titles in the NFL (New England, 19).
- This was the sixth division title Green Bay has won with **Aaron Rodgers** as the starting quarterback.

# **BACK IN THE NFC CHAMPIONSHIP**

Green Bay played in its eighth NFC title contest since the 1970 AFL-NFL merger and its first since 2016.

- It was the Packers' third NFC Championship appearance since 2014 (2014, 2016), the most in the NFC over that span. No other NFC team has advanced to the conference title game more than once since 2014.
- ► Green Bay has played six conference championships on the road since 1970, tied for the third most in the NFL over that span (Dallas Cowboys, nine / New England Patriots, seven).
- It was just the second time the Packers had been a part of a postseason game featuring two teams that both won 13-plus regular-season games. The other instance was at the 49ers in the 1997 NFC Championship when both teams posted 13-3 regular-season records.

# LAFLEUR ERA OFF TO A GOOD START

Packers Head Coach **Matt LaFleur** led his team to a 13-3 record, a division title and the No. 2 seed in the NFC in his first season.

- LaFleur became the first coach in franchise history to lead his team to the postseason in his first season. He also is the first head coach in team history to lead the Packers to a division title in his first season.
- LaFleur led the biggest one-year win improvement in franchise history (plus-seven wins).
- ▶ Dating back to 1970, LaFleur joined Mike McCarthy as the only head coaches in franchise history to lead their teams to the NFC Championship game in their first appearance in the postseason.
- LaFleur became the first head coach to reach a conference championship in his first season since Jim Harbaugh led San Francisco to the NFC Championship game in 2011.
- LaFleur joined Jim Caldwell and Steve Mariucci as the only head coaches with 13-plus wins to go undefeated in their division in their first season.
- LaFleur tied for the third-most regular-season wins by an NFL head coach in their first season.
- LaFelur finished with five more wins (including postseason) than any coach in franchise history in his first season.

# **DOUBLE-DIGIT-WIN REGULAR SEASON**

► Green Bay finished with a 13-3 record, marking the first 13-win season for the Packers since finishing 15-1 in 2011.


2019 SEASON

- ►The Packers recorded at least 13 wins during the regular season for the sixth time in franchise history (15 in 2011 / 13 in 2019, 2007, 1997, 1996, and 1962).
- ► Green Bay recorded at least 12 wins during the regular season for the 12th time in franchise history and 10 regular-season wins for the 30th time in franchise history.
- ► The Packers have recorded 10 or more wins 17 times in the last 25 seasons (since 1995) after registering 10-plus victories just 13 times in the first 74 seasons the Packers were in the NFL (1921-94).
- ► In Rodgers' 12 seasons as starting quarterback (since 2008), the Packers have recorded 13-plus wins two times, 12-plus wins three times and 10-plus wins eight times.
- ► From 2008-19, the Packers' eight seasons with 10-plus wins are the second most in the NFL behind the New England Patriots (12).
- Dating back to 1978, this was only the second time (2011) that the NFC had three teams finish with 13-plus wins in a regular season. It was the fifth time (2017, 2011, 2007, 1999) that the NFL had four teams finish with 13-plus wins in the same season.

#### SCORING AT AN ALL-TIME LEVEL

- ►RB Aaron Jones registered a franchise-best 23 total touchdowns this season (including the postseason).
- ►With four TDs in the 2019 playoffs, Jones tied WR Sterling Sharpe (1993) for the most TDs in a single postseason in team history.
- ► Jones also joined WR Antonio Freeman (1997-98 postseasons) as the only players in team history to have back-to-back two-TD games in the playoffs.

R	EGULAR SEASON (	(13-3)
Date	Opponent	Time (CT) TV
Thu., Sept. 5	at Chicago Bears	W, 10-3 62,435
Sun., Sept. 15	MINNESOTA VIKINGS	W, 21-16 78,416
Sun., Sept. 22	DENVER BRONCOS (Gold Pkg.) .	
Thu., Sept. 26	PHILADELPHIA EAGLES	L, 27-34 77,509
Sun., Oct. 6	at Dallas Cowboys	W, 34-24 93,024
Mon., Oct. 14	DETROIT LIONS	W, 23-22 76,947
Sun., Oct. 20	OAKLAND RAIDERS (Gold Pkg.).	W, 42-24 78,160
Sun., Oct. 27	at Kansas City Chiefs	W, 31-24 73,558
Sun., Nov. 3	at Los Angeles Chargers	L, 11-26 25,435
Sun., Nov. 10	CAROLINA PANTHERS	W, 24-16 78,090
Sun., Nov. 17	BYE	
Sun., Nov. 24	at San Francisco 49ers	L, 8-37 71,500
Sun., Dec. 1	at New York Giants	W, 31-13 75,950
Sun., Dec. 8	WASHINGTON REDSKINS	W, 20-15 77,296
Sun., Dec. 15	CHICAGO BEARS	W, 21-13 78,266
Mon., Dec. 23	at Minnesota Vikings	W, 23-10 67,157
Sun., Dec. 29	at Detroit Lions	W, 23-20 62,480
	POSTSEASON (1-	
Cun Ion 10		•
Sun., Jan. 12	SEATTLE SEAHAWKS	
Sun., Jan. 19	at San Francisco	L, 20-3/72,211



# **AMONG THE BEST IN 2019**

- ► Green Bay finished the regular season with a five-game winning streak, which **tied for the third-longest winning streak** to end a regular season in team history.
- ► The Packers' 13-3 record in 2019 tied for the team's second-best regular-season record since the NFL went to a 16-game schedule in 1978:

<u>Season</u>	Regular-Season Record
1. 2011	15-1
<b>2t. 2019</b> , 2007, 1997, 1996	<b>13-3</b>
5t. 2014, 2002, 2001	12-4

► Green Bay was one of four NFL teams with at least 13 wins during the 2019 regular season, with three of those teams residing in the NFC:

<u>Team</u>	Regular-Season Record (2019)
1. Baltimore	14-2
2t. Green Bay	13-3
2t. New Orleans	13-3
2t. San Francisco	13-3
5t. Kansas City	12-4
5t. New England	12-4
7. Seattle	11-5

- ▶ Dating back to 1978, this was only the second time (2011) that the NFC had three teams finish with 13-plus wins in a regular season. It is the fifth time (2017, 2011, 2007, 1999) that the NFL had four teams finish with 13-plus wins in the same season.
- ► From 2010-19, the Packers **led the NFC** with a regular-season record of 102-56-2 (.644) and Seattle ranked No. 2 with a record of 100-59-1 (.628).
- ► The Packers were 10-2 (.833) in 2019 in Sunday games, tied for No. 2 in the NFL:

<u>Team</u>	Sunday Record (Win Pct.)
1. Baltimore	12-2 (.857)
2t. Green Bay	10-2 (.833)
2t. San Francisco	10-2 (.833)
4. New Orleans	10-3 (.769)
5. Kansas City	10-4 (.714)

► Green Bay finished 10-2 (.833) against NFC teams during the 2019 regular season, **tied for No. 1 among NFC teams**:

<u>Team</u>	NFC vs. NFC Record (Win Pct.)
1t. Green Bay	10-2 (.833)
1t. San Francisco	10-2 (.833)
3t. New Orleans	9-3 (.750)
3t. Seattle	8-4 (.667)
5t. Five teams	7-5 (.583)

- ▶ Dating back to 2000, the Packers' 10 wins against NFC teams in 2019 were the second most they registered in one season (12-0 in 2011).
- ► RB **Aaron Jones** finished **No. 1 in the NFL** in 2019 in rushing TDs (14) against NFC teams.

► Jones' 14 rushing TDs against the NFC during the 2019 regular season were most by a Packer in a single season since 1970:

Packer, Season Rushing	TDs Vs. NFC (Since 1970)
1. Aaron Jones, 2019	14
2t. Ahman Green, 2003	10
2t. Ahman Green, 2001	10
4t. Eddie Lacy, 2014	8
4t. Eddie Lacy, 2013	8
4t. Ryan Grant, 2009	8
4t. Ahman Green, 2001	8

- ► Jones rushed for 918 yards against NFC teams in 2019, tied for No. 3 in the NFI
- ► For just the **fourth time since 1978** (7-1 in 2011 / 6-2 in 2019, 2007 and 2004), when the NFL went to a 16-game schedule, Green Bay won six-plus road games in the regular season (pro-football-reference.com).

# **AWARDS**

- ►T David Bakhtiari and quarterback Aaron Rodgers were original selections to the Pro Bowl in 2019 and WR Davante Adams, DL Kenny Clark and LB Za'Darius Smith were named to the Pro Bowl as injury replacements.
- ►It was the most Pro Bowlers for the Packers since five were selected in 2015
- ► Bakhtiari earned his second trip to the Pro Bowl and his first original selection after being chosen as an injury replacement for Philadelphia Eagles T Jason Peters in 2016.
- ► Bakhtiari was named second-team All-Pro by *The Associated Press* in 2019, marking the fourth year in a row he was named All-Pro by the *AP* (second team in 2016-17 and first team in 2018).
- ►Bakhtiari was also named All-NFC by the Professsional Football Writers of America for the second consecutive season.
- ▶For Rodgers, it marked the eighth Pro Bowl selection of his career (2009, 2011-12, 2014-16, 2018-19). He has the second-most selections by a Green Bay quarterback, trailing Brett Favre's nine (1992-93, 1995-97, 2001-03, 2007), and is tied for the third-most selections by a Packer behind only Favre and T Forrest Gregg (nine).
- ►It was Adams' third straight trip to the Pro Bowl (2017-19), making him the first Packer WR to make three consecutive Pro Bowls since Sterling Sharpe (1992-94).
- Clark and Smith each earned their first trip to the Pro Bowl.
- ►Clark joined Mike Daniels (2017), B.J. Raji (2011), Bob Brown (1972), Henry Jordan (1960-61, 1963, 1966) and Dave Hanner (1953-54) as the only Packers defensive tackles to make the Pro Bowl.
- ► Smith was the first Green Bay linebacker to make the Pro Bowl since Clay Matthews and Julius Peppers in 2015.
- ▶G Elgton Jenkins and S Darnell Savage were selected to the PFWA All-Rookie team. Dating back to 1974, it marks the seventh time and the first time since 2014 that Green Bay has had multiple players selected to the team. It is only the fourth time that the Packers have had an offensive player and a defensive player selected in the same year (1978, 2006, 2014).



# **DIVISION CHAMPS**

- ►In 2019, the Packers clinched their 24th division title and first since 2016.
- ► Matt LaFleur was the first head coach in team history to lead the Packers to a division title in his first season.
- It was the sixth division title Green Bay has won with **Aaron Rodgers** as the starting quarterback.
- ► Dating back to 1995, the Packers have the second-most division titles in the NFL:

<u>Team</u>	Division Titles (Since 1995)
1. New England	*19
2. Green Bay	*13
3. Pittsburgh	12
4. Indianapolis	10
5t. Philadelphia	*9
5t. Seattle	9
7t. Dallas	8
7t. Denver	8
7t. Kansas City	*8
*2019 Division Champion	1

- ►The Packers finished with a 6-0 division record in 2019 for just the second time (2011) since 1967.
- ► Green Bay joined Kansas City (6-0) as the only teams to be undefeated in division games during the 2019 regular season.
- ► From 2011-19, the Packers were **one of four NFL teams** (Denver, Indianapolis, Kansas City) to go undefeated in division games in two seasons.
- ► Green Bay allowed the **third-fewest points** in division games in the NFL in 2019:

	Points Allowed In
<u>Team</u>	<b>Division Games (2019)</b>
1. Kansas City	66
2. New England	68
3. Green Bay	84
4. Chicago	89
5. Dallas	99

▶ Dating back to 2002 when the NFC North was formed, it marked the **third time** that the Packers gave up less than 100 points to division opponents in a single season (83 in 2010 and 90 in 2006).

	Points Allowed In
<u>Season</u>	<u>Division Games</u>
1. 2010	83
2. 2019	84
3. 2006	90
4. 2014	101
5. 2009	109
6t. 2015	114
6t. 2012	114
1	

► The Packers finished **No. 8 in the NFL** in point differential in division games in 2019:

	Point Differential In
<u>Team</u>	<b>Division Games (2019)</b>
1. Kansas City	plus-110
2. New England	plus-102
3. Dallas	plus-97
4. Baltimore	plus-64
5. New Orleans	plus-50
6. Atlanta	plus-48
7. Tennessee	plus-39
8. Green Bay	plus-37

- ► The Packers swept the regular-season series with the Bears for the 15th time in the last 26 years (since 1994) and the seventh time in the last 11 seasons.
- ► Green Bay gave up a total of 16 points in two games to the Bears in 2019. Dating back to 1940, that was the seventh-fewest points the Packers allowed to Chicago in a single regular season and the fewest since giving up nine in two games in 1994 (according to pro-football-reference.com).
- ▶ In 2019, Green Bay swept the regular-season series with Minnesota for the first time since 2014 and the seventh time in the last 18 years (since 2002).
- ► The 42 points that the Packers allowed to the Vikings and Bears this season were the fewest in a season by Green Bay since 1994 (32).
- ► Green Bay swept the regular-season series with Detroit for the first time since 2016 and for the 11th time in the last 20 seasons (since 2000).
- ► With a Week 17 win at Detroit, the Packers became the third NFL team with 100-regular-season wins against one opponent (Chicago, 101 vs. Detroit and New York Giants, 102 vs. Washington).
- ►The Packers scored more than 20 points in five division games during the 2019 season, tied for No. 3 in the NFL.
- ▶RB Aaron Jones registered five rushing TDs against NFC North opponents this year, the most by a Packer since Ahman Green in 2003 (six) and tied for No. 1 in the NFL in 2019:

Diover	Rushing TDs Against
<u>Player</u>	NFC North Teams (2019)
1t. Aaron Jones, GB	5
1t. Dalvin Cook, MIN	5
3t. Ezekiel Elliott, DAL	4
3t. Josh Jacobs, OAK	4
3t. Jordan Howard, PHI	4

- ▶LB Za'Darius Smith led the team with 5.5 sacks against NFC North teams this season while DL Kenny Clark was No. 2 with 4.5 sacks and LB Preston Smith was No. 3 with 3.5 sacks. It was the first time since 2006 that the Packers had three players with 3.5-plus sacks in a season against NFC North teams (Aaron Kampman, Corey Williams, Cullen Jenkins).
- ►Z. Smith (No. 2), Clark (No. 3) and P. Smith (t-No. 5) made the **Packers the only team** to have multiple players rank in the top five in the NFL in sacks against the NFC North in 2019.
- ►As a team, the Packers **led the NFL** with 18.0 sacks against the NFC North in 2019.



# **COMING THROUGH IN TIGHT GAMES**

In the NFL you have to find a way to win close games. According to Sportradar, 268 of a possible 512 regular-season games (52.3 pct.) were decided by eight points or less in 2019. Out of the games decided by eight points less in 2019, four of the top five teams in wins made the playoffs and all of the teams in the top five as far as winning percentage made the postseason.

► Green Bay set a **franchise record** with eight wins during the 2019 regular season by eight points or less (seven wins in 1989 and 1998). It **tied for No. 2 in the NFL**:

	Wins In Games Decided By	
<u>Team</u>	<b>Eight Or Fewer Points (2019)</b>	
1. Seattle	10	
2t. Green Bay	8	
2t. Houston	8	
4t. New Orleans	7	
4t. Oakland	7	

►The Packers had the top winning percentage in the league in games decided by eight or less (8-1, .889) and the best since Carolina (8-1, .889) in 2017:

Winning Percentage In Games Decided		
<u>Team</u> <u>By Eight Or Fewer Points (2019)</u>		
1. Green Bay	.889 (8-1)	
2. New Orleans	.875 (7-1)	
3t. Baltimore	.833 (5-1)	
3t. Seattle	.833 (10-2)	
5. Houston	.727 (8-3)	

- ▶ Dating back to 1978 when the NFL went to a 16-game schedule, it was just the ninth time and first since 2014 that the Packers lost one of fewer games that were decided by eight points or less.
- ▶It marked the highest winning percentage by Green Bay in regularseason games decided by eight points or less since 2002 (5-0, 1.000).
- ► Green Bay **tied for No. 1 in the NFL** in winning percentage in games decided by three points or less in 2019 (Sportradar):

Winning Percentage In Games Decided Team By Three Or Fewer Points (2019)		
1t. Green Bay	1.000 (2-0)	
1t. Baltimore	1.000 (2-0)	
1t. Cleveland	1.000 (1-0)	
1t. N.Y. Giants	1.000 (1-0)	
1t. Seattle	1.000 (4-0)	
1t. Washington	1.000 (2-0)	
7. Houston	.833 (5-1)	
8. New Orleans	.750 (3-1)	
9. N.Y. Jets	.667 (2-1)	
10. San Francisco	.600 (3-2)	

▶It was the first time since 2014 (2-0) that the Packers had a winning percentage above .500 in regular-season games decided by three points or less (Sportradar).

### **BIG-TIME PLAYOFF PERFORMANERS**

WR **Davante Adams** and RB **Aaron Jones** had outstanding performances during the 2019 postseason.

- ►Adams recorded 17 receptions for 298 receiving yards (17.5 avg.) and two touchdowns in the 2019 playoffs.
- ► Adams joined Arizona Cardinals WR Larry Fitzgerald (2008) as the **only two players in NFL history** to have back-to-back games with eightplus receptions, 130-plus receiving yards in a single postseason.
- ►Adams' two 130-yard receiving games in the 2019 postseason tied for the most in a single postseason in league history with 10 other players.
- ►In his first playoff action, Jones registered four total touchdowns, two in each game to join WR Antonio Freeman (1997-98 postseasons) as the only players in team history to have back-to-back two-TD games in the playoffs.

#### ODDS AND ENDS

- ► The Packers' average time of possession of 31:28 during the 2019 regular season was the best by Green Bay since 2010 (31:36).
- ► Green Bay had 28 players appear in all 16 games during the season, the most in the NFL in 2019. For Green Bay, it tied the top mark posted by the team over the past 20 seasons (2000-19), matching the number of players in 2000 and 2014.
- ► The Packers were **one of five teams** (San Francisco, Minnesota, New England, Pittsburgh) in 2019 that allowed fewer than 20 points per game and posted 40-plus sacks and 25-plus takeaways. It was the first time Green Bay did it since 2010.
- ► The Packers had five players with 400-plus receiving yards this season, their most since 2011 (five).
- ►In Week 16, Green Bay held Minnesota to seven first downs, the **fewest** gained by the Vikings at home since 1971. It was also the first time the Packers allowed 140 or fewer yards and seven or fewer first downs in a game since at Tampa Bay on Dec. 21, 2014.
- ► In 2019, the Packers ranked **No 1 in the NFC and No. 6 in the NFL** in opponent passer rating at 81.1.

<u>Team</u>	Opp. Passer Rating (2019)
1. New England	62.8
2. Baltimore	77.5
3. Buffalo	78.8
4. Pittsburgh	79.7
5. Kansas City	80.8
6. Green Bay	81.1
7. San Francisco	83.0
8. Chicago	85.2
9. Seattle	85.6
10. Minnesota	86.1

- ▶It was a 19.8-point improvement from the 2018 season (100.9, No. 28 in NFL), the biggest one-year improvement by the Packers since posting a 55.4 opponent rating in 1996 after recording a 80.8 rating in 1995.
- ► The Packers allowed five 100-plus passer rating games for opponents in 2019, the fewest by Green Bay since allowing three in 2015.
- ► Green Bay was 11-0 in 2019 when holding opponents to less than a 100 passer rating.

# THE DOPE SHEET (1961)

# **GREEN BAY PACKERS - 2019 SEASON**

### **BACK IN THE POSTSEASON**

- ► The Green Bay Packers were back in the playoffs for the first time since 2016
- ► Head Coach **Matt LaFleur** became the first coach in franchise history to lead his team to the postseason in his first season.
- ► Green Bay has now made the postseason 33 times, tied with the Dallas Cowboys for No. 1 in league annals.

<u>Team</u>	Postseason Appearances
1t. Green Bay	33
1t. Dallas	33
3. N.Y. Giants	32
4. Pittsburgh	31

- ► It was the franchise's 20th appearance in the last 27 seasons (1993-2019).
- ▶ Prior to missing the playoffs in 2017-18, Green Bay made the postseason a franchise-record eight consecutive seasons:

<u>Seasons</u>	Consecutive Playoff Berths
1. 2009-16	8
2. 1993-98	6
3. 2001-04	4

► Green Bay has played the **third-most** postseason games in league history:

<u>Team</u>	Postseason Games
1. Dallas	63
2. Pittsburgh	61
3. Green Bay	58
4. New England	56
5. San Francisco	54

► The Packers have a 35-23 all-time record in the postseason, a .603 winning percentage that ranks No. 3 in the NFL:

<u>Team</u>	Postseason Winning Pct.
1. New England	.638 (37-21)
2. San Francisco	.615 (32-20)
3. Green Bay	.603 (35-23)
4. Baltimore	.600 (15-10)
5. Pittsburgh	.590 (36-25)

► Green Bay (35) is tied with Dallas for the third-most postseason wins in league history behind New England (37) and Pittsburgh (36).

#### **HOW THEY HAVE FARED**

Since the NFL went to a 12-team playoff format in 1990, the Packers have made postseason appearances as all six seeds.

- ►In 2019, the Packers were the No. 2 seed in the NFC for the fourth time and for the first time since 2014.
- ► A breakdown of the Packers' playoff seeds, and their postseason record as that seed, from 1990-2019:

PLAYO	FF SEED		
No. 1	2 times (3-1)	No. 4	5 times (5-4)
No. 2	4 times (5-4)	No. 5	3 times (1-3)
No. 3	4 times (3-4)	No. 6	2 times (5-1)

# **GREEN BAY BEAT SEATTLE IN THE DIVISIONAL ROUND**

- ► The Packers defeated the Seahawks, 28-23, at Lambeau Field in the Divisional playoff. It was Green Bay's ninth straight win against Seattle in the postseason.
- ► Green Bay improved to 5-1 in divisional games after a bye. The Packers earned a bye week to the divisional round of the playoffs for the sixth time since 1978 and for the first time since 2014 (2011, 2007, 1997, 1996).
- ► Overall, the Packers improved to 10-10 in the divisional round of the playoffs, with victories in three of the last four.
- ► Green Bay is 7-1 at home in the divisional round of the playoffs.
- ► The Packers' seven appearances in the divisional round of the playoffs since 2010 are tied with Seattle for the most in the NFC and the second most in the NFL (New England, nine).
- ► The Packers converted 9 of 14 third downs, a 64.3 percentage that was the best by Green Bay in the playoffs since posting the same percentage (also 9 of 14) vs. Dallas in the 2014 postseason.
- ▶ QB **Aaron Rodgers** threw for 243 yards, two TDs and zero INTs with a passer rating of 113.7 in the win over the Seahawks.
- ▶ Overall, Rodgers has started seven divisional playoff games, throwing for 2,062 yards (294.6 per game), 16 touchdowns, four interceptions and a passer rating of 101.5. Dating back to 2008, Rodgers' 16 passing TDs are No. 2 behind New England QB Tom Brady (22 TDs in nine games) and his 101.5 passer rating is No. 3 (min. 75 pass att.), according to pro-football-reference.com.
- ▶ Rodgers has three divisional playoff games with a passer rating of 110plus. Dating back to 1950, that is tied with Terry Bradshaw, Brady, Brett Favre and Daryle Lamonica for the most in the NFL (min. 15 att.).
- ► WR Davante Adams set a single-game franchise playoff record with 160 receiving yards on eight catches (20.0 avg.), with two TDs, topping the previous high of 159 yards by TE Jermichael Finley in the 2009 postseason at Arizona.
- Adams became the **first player in team annals** to register 150-plus receiving yards and two-plus TD catches in a playoff game.
- ► Adams' two TD receptions gave him six for his career in the postseason as he moved into a tie for No. 2 in team playoff history (WR Greg Jennings) behind only WR Antonio Freeman (10).
- ► With his third 100-yard receiving game of his career in the playoffs, Adams tied Jennings, Freeman and WR Robert Brooks for the most in team history in the postseason.
- ► Adams' eight receiving first downs were the most in a game in team playoff history.
- ► Adams is the **third Packer since the 1970 merger** to have two TD catches of 20-plus yards in a playoff game, joining WR Sterling Sharpe at Detroit (Jan. 8, 1994) and WR Randall Cobb vs. the N.Y. Giants (Jan. 8, 2017).
- ► Adams' 88 yards receiving in the first half were the most by a Packer in a playoff game since Jennings posted the same number at Atlanta in the first half in the 2010 postseason.
- ▶ With two rushing TDs, RB Aaron Jones became the seventh player in franchise history to post two-plus rushing TDs in a playoff game.
- ►LB Za'Darius Smith (two sacks) and LB Preston Smith (two sacks) became just the second duo in team history to both register two-plus sacks in the same postseason game (LBs Mike Neal and Nick Perry at Washington in 2016 playoffs).
- ▶DL Kenny Clark recorded a 2-yard sack of QB Russell Wilson in the second quarter, Clark's first career sack in the playoffs.





# **POSTSEASON PROFICIENCY**

As productive as QB **Aaron Rodgers** has been during the regular season in his 12 years as the starter, he has also carried that over to the playoffs.

- ▶ This year in the divisional win over the Seattle Seahawks, Rodgers recorded a passer rating of 113.7 and threw two TD passes and then threw for 326 yards and two TDs in the NFC Championship loss to San Francisco, giving him multiple TD passes in each of his last eight post-season games and extending the longest streak in franchise history.
- ▶ Rodgers has posted a 110-plus passer rating in seven career postseason starts, No. 2 in league history (min. 15 att.):

	Games With
<b>Quarterback</b>	110-Plus Passer Rating
1. Tom Brady (41 starts)	8
2. Aaron Rodgers (18 starts	) 7
3. Joe Montana (23 starts)	6

- ▶ In the 2016 Wild Card win over the New York Giants, Rodgers completed 25 of 40 passes for 362 yards and four touchdowns for a passer rating of 125.2. He is one of **five QBs in NFL history** to throw for 350-plus yards, four-plus TDs and no INTs in a playoff game.
- ▶ In 2016, Rodgers threw for 350-plus passing yards in the Wild Card (362) and Divisional playoff (355), becoming **one of four QBs in NFL history** to have back-to-back 350-yard passing games in a single postseason. He also became the **first Green Bay QB** to have back-to-back 300-yard passing games in the playoffs.
- ► Rodgers ranks No. 5 in NFL history in postseason games with 350-plus yards passing (pro-football-reference.com):

Quarterback	Games With 350-Yards Passing
1t. Tom Brady (41 starts)	6
1t. Kurt Warner (13 starts)	6
3t. Drew Brees (16 starts)	5
3t. Peyton Manning (27 starts)	5
5. Aaron Rodgers (18 starts)	4

► Rodgers ranks No. 4 in NFL postseason history in passer rating (min. 150 attempts):

<u>Quarterback</u>	Passer Rating
1. Bart Starr, GB (10 games)	104.8
2. Kurt Warner, STL/ARI (13 games)	102.8
3. Matt Ryan, ATL (10 games)	100.8
4. Aaron Rodgers, GB (19 games	s) 100.0

► Rodgers has five postseason games (min. 15 att.) with a 120-plus passer rating, tied for No. 1 in the NFL:

<u>Quarterback</u>	Games With  120-Plus Passer Rating
1t. Aaron Rodgers (18 start	s) 5
1t. Joe Montana (23 starts)	5
3t. Troy Aikman (15 starts)	4
3t. Tom Brady (41 starts)	4
3t. Peyton Manning (27 starts)	4

► Since his first postseason start in 2009, Rodgers has recorded seven 100-plus passer-rating games (min. 15 att.), **No. 3 in the NFL**:

	Games With 100-Plus	
<u>Quarterback</u>	Passer Rating (Since 2009)	
1. Tom Brady (24 starts)	10	
2. Russell Wilson (15 starts)	9	
3. Aaron Rodgers (18 st	arts) 8	

- ▶ Rodgers threw his 40th career TD pass in in his 19th career playoff game (NFC Championship at SF) to become the fastest player in NFL history to reach 40 TD passes in the postseason (Joe Montana, 20 games and Brett Favre and Tom Brady 23 games).
- ► Rodgers is one of **five QBs in NFL history** to throw for 300 yards and three TDs with no INTs in a Super Bowl, joining Tom Brady, Jake Delhomme, Joe Montana and Steve Young.
- ▶ In the 2016 Wild Card win over the Giants, Rodgers tied the single-game franchise playoff record with four touchdown passes, and became the **first quarterback in team history** to have two four-TD passing games in the postseason (at Arizona, Jan. 10, 2010).
- Rodgers is tied for No. 4 in NFL postseason history in TD passes:

<u>Quarterback</u>	Passing Touchdowns
1. Tom Brady (41 starts)	73
2. Joe Montana (23 starts)	45
3. Brett Favre (24)	44
4t. Aaron Rodgers (18 start	s) 40
4t. Peyton Manning (27 starts)	40

- ▶ Dating back to 1970, Rodgers is tied for **No. 2** in the **NFL** in post-season games with four-plus touchdown passes with two, traiing Kurt Warner (three), according to pro-football-reference.com.
- ▶ Rodgers ranks No. 1 in franchise history with seven postseason games with three-plus passing touchdowns.
- ▶ Dating back to 1970, Rodgers ranks No. 3 in the NFL in postseason games with three-plus touchdown passes (according to pro-footballreference.com):

	Games With
<u>Quarterback</u>	Three-Plus TD Passes
1. Tom Brady (41 starts)	11
2. Joe Montana (23 starts)	9
3. Aaron Rodgers (18 starts)	7
4t. Brett Favre (24 starts)	6
4t. Peyton Manning (27 starts)	6

- ► Rodgers is No. 1 in franchise postseason history and No. 4 in NFL playoff history with seven 300-yard passing games.
- ► Rodgers' 13 completions of 25-plus yards in the 2016 playoffs were the most by a Packer in a single postseason.
- ▶ Rodgers has also put together some of the best performances in single postseasons in franchise history (min. 50 att.):

<u>Packer</u>	Passer Rating
1. Bart Starr, 1966	135.6
2. Aaron Rodgers, 2010	109.8
3. Brett Favre, 1996	107.5
4. Brett Favre, 1995	106.9
5. Aaron Rodgers, 2019	104.9

<u>Packer</u>	Passing Touchdowns
1t. Aaron Rodgers, 2016	9
1t. Aaron Rodgers, 2010	9
3. Brett Favre, 1995	8
4. Bart Starr, 1966	6

<u>Packer</u>	Passing Yards	
1. Aaron Rodgers, 2010	1,094	
2. Aaron Rodgers, 2016	1,004	
3. Brett Favre, 1995	805	



# WHERE THEY STAND

A look at where some current Packers rank in the career postseason franchise record book:

<u>Player</u>	Passing Yards
1. Brett Favre (24 games)	5,311
2. Aaron Rodgers (19 games)	5,026
3. Bart Starr (10 games)	1,753

<u>Player</u>	Passing TDs
1. Aaron Rodgers (19 games)	40
2. Brett Favre (24 games)	39
3. Bart Starr (10 games)	15

<u>Player</u>	300-Yard Games
1. Aaron Rodgers (19 games)	7
2. Brett Favre (24 games)	3

<u>Player</u>	100-Plus-Rating Games
1. Brett Favre (24 games)	9
2. Aaron Rodgers (19 gam	nes) 8
3. Bart Starr (10 games)	6

<u>Player</u>	Completion Pct.
1. Aaron Rodgers (19 games)	64.30
2. Bart Starr (10 games)	61.03
3. Lynn Dickey (2 games)	61.02

<u>Player</u>	Receiving TDs
1. Antonio Freeman (14 games)	10
2t. Davante Adams (8 games)	6
2t. Greg Jennings (10 games)	6
4t. Randall Cobb (11 games)	5
4t. Jordy Nelson (13 games)	5
4t. Boyd Dowler (11 games)	5

	Most Games With
<u>Player</u>	100-Plus Rec. Yards
1. Davante Adams (8 games)	4
2t. Greg Jennings (10 games)	3
2t. Robert Brooks (11 games)	3
2t. Antonio Freeman (14 games)	3

<u>Player</u>	Receiving Yards
1. Antonio Freeman (14 games)	748
2. Davante Adams (8 games)	687
3. Donald Driver (15 games)	675

<u>Player</u>	Receptions
1. Jordy Nelson (13 games)	54
2. Greg Jennings (10 games)	50
3. Donald Driver (15 games)	49
4t. Randall Cobb (11 games)	47
4t. Antonio Freeman (14 games)	47
6t. Davante Adams (eight games)	45
6t. Robert Brooks (11 games)	45

<u>Player</u>	<u>Interceptions</u>
1. Sam Shields (10 games)	5
2t. Tramon Williams (15 games)	4
2t. Joe Laws (4 games)	4
2t. Eugene Robinson (6 games)	4
2t. Craig Newsome (7 games)	4
2t. Herb Adderley (9 games)	4

<u>Player</u>	<u>Points</u>
1. Mason Crosby (20 games)	143
2. Chris Jacke (10 games)	73
3. Antonio Freeman (14 games)	72

<u>Player</u>	Field Goals
1. Mason Crosby (20 games)	26
2t. Chris Jacke (10 games)	15
2t. Ryan Longwell (10 games)	15

<u>Player</u>	<u>Games</u>
1. Brett Favre	22
2. Mason Crosby	20
3. Aaron Rodgers	19

- ▶K Mason Crosby's 51-yard field goal to give Green Bay a 34-31 victory over Dallas in the 2016 Divisional playoff was the longest gamewinning FG in NFL postseason history, according to the Elias Sports Bureau. Crosby became the first kicker in NFL history to make two 50-yard FGs in the final two minutes of a postseason game.
- ► Crosby's 56-yard FG was the third longest in NFL postseason history and the longest in team playoff history.
- ► Crosby has five of the seven longest FGs in franchise playoff history.
- ► Crosby set an NFL record with a streak of 23 consecutive field goals made in the playoffs (2010-16). With two field goals in the divisional round game at Arizona in the 2015 playoffs, he passed David Akers (19).
- ► Crosby also has scored in his last 19 consecutive postseason games, a franchise record.
- ► Crosby has made 26 of 29 field goals (89.7 percent) in the postseason, No. 3 in NFL history (since 1933) among kickers with 25-plus attempts (Sportradar):

<u>Player</u>	Field Goal Percentage
1. Stephen Hauschka, SEA/BUF	96.0 (24-25)
2. John Kasay, CAR/NO	92.0 (23-25)
3. Mason Crosby, GB	89.7 (26-29)
4. Stephen Gostkowski, NE	88.6 (39- 44)
5. Steve Christie, BUF	88.0 (22-25)
6. Matt Bahr, PIT/CLE/NYG/NE	84.0 (21-25)
7. David Akers, PHI/SF	83.0 (39-47)

- ► Among active NFL tight ends, **Jimmy Graham** ranks **No. 3 in the NFL** in TD receptions in the postseason with four (Vernon Davis, seven

  / Travis Kelce, five).
- ▶RB Aaron Jones recorded 23 TDs during the 2019 season (including postseason), surpassing Ahman Green (22 in 2003) for the most in franchise history.



## **NEW LEADER**

The Green Bay Packers named **Matt LaFleur** (la-flew-er) the 15th head coach in franchise history on Jan. 8, 2019.

► LaFleur led the biggest one-year win improvement in franchise history:

<u>Seasons</u>	Win Improvement
1. 2018 (6) to 2019 (13)	+7
2t. 1928 (6) to 1929 (12)	+6
2t. 1958 (1) to 1959 (7)	+6
2t. 1971 (4) to 1972 (10)	+6
2t. 1988 (4) to 1989 (10)	+6

► LaFleur (13-3) finished with the most NFL wins by a Packer head coach in their first season:

Head Coach, First Season	Regular-Season Record
1. Matt LaFleur, 2019	13-3
2t. Mike Holmgren, 1992	9-7
2t. Mike Sherman, 2000	9-7
4t. Forrest Gregg, 1984	8-8
4t. Mike McCarthy, 2006	8-8
4t. Ray Rhodes, 1999	8-8
7. Vince Lombardi, 1959	7-5

- ► LaFleur joins Jim Caldwell and Steve Mariucci as the only head coaches with 13-plus wins to go undefeated in their division in their first season.
- ► LaFleur **tied for the third-most wins** by an NFL head coach in their first season.

Head Coach, First Season	Regular-Season Record
1t. Jim Caldwell, IND, 2009	14-2
1t. George Seifert, SF, 1989	14-2
3t. Matt LaFleur, GB, 2019	13-3
3t. Jim Harbaugh, SF, 2011	13-3
3t. Steve Mariucci, SF, 1997	13-3

- ► LaFleur is the first coach in franchise history to lead his team to a division title in his first season.
- ► LaFleur guided Green Bay to a 6-0 record in the NFC North. Dating back to 1967, it is just the second time (6-0 in 2011) that Green Bay has gone undefeated in division games.
- ▶ Dating back to 2002 when the NFC North was formed, the Packers are the only team to go undefeated in the division in a single regular season (2019, 2011).
- ► LaFleur led Green Bay to seven home wins, the most by a Packers head coach in his first season:

Head Coach, First Season	Home Record
1. Matt LaFleur, 2019	7-1
2t. Mike Holmgren, 1992	6-2
2t. Mike Sherman, 2000	6-2

- ►While LaFleur is the first Packer head coach to lead his team to the postseason in his first year, he is the fourth consecutive head coach to win his first postseason game. The other three head coaches to win their first playoff game led Green Bay to the postseason in their second seasons (Mike McCarthy, Mike Sherman and Mike Holmgren).
- ▶ Dating back to 1970, LaFleur joined McCarthy as the only head coaches in franchise history to lead their teams to the NFC Championship game in their first appearance in the postseason.

- ► LaFleur became the first head coach to reach a conference championship in his first season since Jim Harbaugh led San Francisco to the NFC Championship game in 2011.
- ► LaFleur is the **first head coach in franchise history** to win seven of his first eight NFL games and the **first** to win his first three road NFL contests
- ► LaFleur is the 19th NFL head coach and the first since Jim Harbaugh in 2011 to win at least seven of his first eight games (Elias Sports Bureau).
- ►He joined Vince Lombardi (3-0) as the only head coaches in franchise history to win their first three NFL games.
- ▶It was the first time since 2015 and just the third time (2011) in the last 12 seasons that Green Bay has started 3-0.
- ► According to the Elias Sports Bureau, LaFleur joined John Harbaugh (2008) and Don Coryell (1973) as the **only head coaches since the merger** (1970) to win each of their first two games, both against divisional opponents.
- ►With a win at Chicago in Week 1, LaFleur became the sixth head coach in franchise history to win his first game, joining Curly Lambeau, Vince Lombardi, Phil Bengston, Forrest Gregg and Ray Rhodes. He joins Lombardi as the only Packers head coaches to beat the Bears in their first game.
- ► LaFleur became only the second coach to make his head-coaching debut in the NFL's primetime kickoff game (since 2002), joining Jim Zorn, who made his debut with Washington in a losing effort against the New York Giants (16-7) in 2008.
- ► LaFleur is in his 11th season in the NFL in 2019, having served as an offensive coordinator for two seasons (Los Angeles Rams, 2017; Tennessee Titans, 2018), a quarterbacks coach for six seasons (Washington Redskins, 2010-13; Atlanta Falcons, 2015-16) and an offensive assistant for two seasons (Houston Texans, 2008-09).
- ▶ During his first 10 seasons in the NFL, LaFleur was a part of offensive staffs that helped their teams rank in the top 10 in the league in total yards seven times (2008-09, 2012-13, 2015-17). In three of his last six seasons in the NFL, he was on a staff that helped its offense finish in the top five in the league in scoring, highlighted by No. 1 rankings in 2016 with the Falcons and in 2017 with the Rams.
- ▶The former quarterback began his coaching career in 2003 at his alma mater, Saginaw Valley State. LaFleur has six seasons of coaching experience at the collegiate level.

#### **2020 OPPONENTS SET**

The Packers' 2020 schedule includes seven games against teams that made the playoffs and finished the regular season with a winning record in 2019, including five games versus teams who registered 10-plus wins.

► A closer look at the 2020 opponents:

		Last Overall	Last Lambeau Field
<b>Home Games</b>	'19 Record	Meeting/Result	Meeting/Result
Atlanta	7-9	12/9/18, W, 34-20	12/9/18, W, 34-20
Carolina	5-11	11/10/19, W, 24-16	11/10/19, W, 24-16
Chicago	8-8	12/15/19, W, 21-13	12/15/19, W, 21-13
Detroit	3-12-1	12/29/19, W, 23-20	10/14/19, W, 23-22
Jacksonville	6-10	9/11/16, W, 27-23	10/28/12, W, 24-15
Minnesota	10-6	12/23/19, W, 23-10	9/15/19, W, 21-16
Philadelphia	9-7	9/26/19, L, 27-34	9/26/19, L, 27-34
Tennessee	9-7	11/13/16, L, 25-47	12/23/12, W, 55-7
Totals	.57-70-1	(.445)	

		Last Overall	Last Meeting
Road Games	'19 Record	Meeting/Result	at Site/Result
Chicago	8-8	12/15/19, W, 21-13	9/5/19, W, 10-3
Detroit	3-12-1	12/29/19, W, 23-20	12/29/19, W, 23-20
Houston	10-6	12/4/16, W, 21-13	10/14/12, W, 42-24
Indianapolis	7-9	11/6/16, L, 26-31	10/7/12. L, 27-30
Minnesota	10-6	12/23/19, W, 23-10	12/23/19, W, 23-10
New Orleans	13-3	10/22/17, L, 17-26	10/26/14, L, 23-44
San Francisco	13-3	1/19/20, L, 20-37*	1/19/20, L, 20-37*
Tampa Bay	7-9	12/3/17, W, 33-30 (OT)	12/21/17, W, 20-3
Totals	.71-56-1	(.555)	

Overall . . . . . . . 128-126-2 (.500)

- + NFC Wild Card Playoff
- ^ NFC Divisional Playoff
- \* NFC Championship

# THE DOPE SHEET (1977)

# **GREEN BAY PACKERS - 2019 SEASON**

### THE NEW STAFF

LaFleur explored various avenues to compile his coaching staff, bringing in new coaches and retaining some from the 2018 staff.

- ▶ Offensive coordinator **Nathaniel Hackett** brings 10 years of NFL experience to Green Bay, including five as an offensive coordinator (Buffalo, 2013-14; Jacksonville, 2016-18). In 2017, he guided the Jaguars to a No. 1 league ranking in rushing (141.4 ypg) for the first time in team history on their way to an appearance in the AFC Championship Game.
- ▶ Defensive coordinator **Mike Pettine** was retained after a 2018 season that featured 16 different players with at least a half-sack, the second most in team history (since 1982) behind only the 1987 campaign (strike season) that saw 17 players register a half-sack or more. The defense finished 2018 tied for No. 8 in the league in sacks (44), the most by Green Bay since 2013, and No. 12 in the NFL in pass defense (234.5 ypg) after finishing No. 23 in the category in 2017.
- ► Special teams coordinator **Shawn Mennenga** (MEN-in-guh) begins his eighth season in the NFL and returns to the league after leading the special teams at Vanderbilt last season. From 2011-17, he served as the special teams assistant for the Cleveland Browns, assisting Chris Tabor as the team ranked No. 7 in the league over that span in both punt return average (9.9) and opponent kickoff return average (21.8).
- ▶ Chris Gizzi, who served as a strength and conditioning assistant from 2014-18, was promoted to strength and conditioning coordinator. As a player, he appeared in 23 games for the Packers as a linebacker in 2000-01, ranking No. 5 on the team with eight tackles on special teams in 2000. Gizzi will lead a staff that consists of Mark Lovat, Thadeus Jackson and Grant Thorne.
- ▶ Quarterbacks coach Luke Getsy returns to the Packers after spending last season as the offensive coordinator/wide receivers coach for Mississippi State. Over his last two seasons in Green Bay (2016-17), Getsy worked as the wide receivers coach after originally joining the Packers in 2014 as the offensive quality control coach.
- ▶ Defensive line coach **Jerry Montgomery** is entering his fifth season with the Packers and second as defensive line coach. He worked as the defensive front assistant for Green Bay from 2015-17. Montgomery has helped with the development of DL Kenny Clark, who recorded 10.5 sacks in 2017-18, the most among Packers defensive linemen.
- ▶ Inside linebackers coach **Kirk Olivadotti** (ah-luh-vuh-DOT-ee) joins the Packers after coaching for the Washington Redskins for 16 seasons. He is one of 11 members of the Redskins' assistant coach honor roll, which recognizes coaches with at least 10 seasons of service as an assistant in Washington. During his time with the Redskins, Washington ranked in the top 10 in the NFL in overall defense eight times.
- ► Tight ends coach **Justin Outten** (OW-ten) was the offensive assistant for the Atlanta Falcons the past two seasons (2017-18). He began with the Falcons as an offensive intern in 2016. Over the last three seasons, Atlanta averaged 27.2 points per game (No. 4 in the NFL over that span) and 389.9 yards per game (No. 3 in the league over that span).
- ▶ Defensive backs coach **Jason Simmons** is entering his ninth season with the Packers having worked in various roles (secondary in 2018,

- assistant special teams coach from 2015-17, defensive/special teams assistant in 2014 and a coaching administrator from 2011-13). Before coaching, he played for 10 years in the NFL as a defensive back and was a standout on special teams during his career.
- ▶ Running backs coach **Ben Sirmans** is entering his fourth season in that position for the Packers. From 2016-18, Green Bay led the NFL with an average of 4.66 yards per carry, including an average of 5.01 yards per carry in 2018 (No. 2 in the NFL) that was the second-best single-season mark in team history. He joined the Packers after spending the previous four seasons (2012-15) as the running backs coach for the St. Louis Rams.
- ▶ Outside linebackers coach **Mike Smith** joins the Packers after spending the last three seasons with the Kansas City Chiefs, first as the assistant defensive line coach in 2016-17 and then coaching outside linebackers last season. In 2018, Smith coached Dee Ford, who was selected to his first Pro Bowl after tying for the NFL lead with seven forced fumbles and tying for No. 2 among NFL linebackers with a career-high 13 sacks.
- ▶Offensive line coach Adam Stenavich (STEN-uh-vitch) comes to the Packers after serving as the assistant offensive line coach for the San Francisco 49ers the last two seasons. He helped coach a line that cleared the way for RB Matt Breida to average 4.96 yards per carry in 2016-17, ranking No. 5 in the NFL over that span (min. 200 att.). The Marshfield, Wis., native played left tackle at Michigan (2002-05) and was named first-team All-Big Ten in 2004-05.
- ► Wide receivers coach Alvis Whitted (WHITT-id), who played wide receiver for nine seasons in the NFL, worked for the last seven years as the wide receivers coach at Colorado State. During his tenure at CSU, Whitted mentored three All-America wide receivers, including two consensus first-team All-Americans who also were finalists for the Biletnikoff Award (Michael Gallup in 2017 and Rashard Higgins in 2014).
- ► Assistant offensive line coach **Luke Butkus** comes to Green Bay after serving as the offensive line coach for the University of Illinois for the past three seasons (2016-18), a position he also held for the Fighting Illini in 2012. Between the two stints at his alma mater, he was the assistant offensive line coach for the Jacksonville Jaguars (2013-15).
- ► Assistant defensive backs coach **Ryan Downard** begins his second season in Green Bay after serving as the defensive quality control coach last year. He came to Green Bay after working at Bowling Green for two seasons, serving as the safeties coach in 2017 and the director of football operations in 2016.
- ► Assistant special teams coach **Maurice Drayton** was retained and is entering his fourth season coaching in the NFL. He worked as the assistant special teams coach for each of the past three seasons (Green Bay in 2018 and the Indianapolis Colts in 2016-17).
- ►Offensive assistant Jason Vrable enters his seventh season as an assistant coach in the NFL, previously working for the New York Jets (2017-18) and Buffalo Bills (2013-16).
- ►The staff also consists of four quality control coaches: Wendel Davis (defense), Kevin Koger (offense), Christian Parker (defense) and Rayna Stewart (special teams).





# TAKING HIS PLACE AMONG THE GAME'S BEST

QB **Aaron Rodgers** surpassed the 1,500-attempt plateau for his career in 2010, the benchmark to qualify for passer rating in the NFL record book. **Prodgers** ranks **No. 1 in NFL history** in career passer rating:

<b>Quarterback</b>	Career Passer Rating
1. Aaron Rodgers, GB	102.4
2. Russell Wilson, SEA	101.2
3. Drew Brees, NO	98.4
4. Tony Romo, DAL	97.1

► Rodgers is the **only QB in NFL history** to throw for 4,000-plus passing yards and 25-plus TDs with four or fewer INTs in a single season and he has done it each of the last two years:

**2019:** 4,002 passing yards 26 passing TDs four INTs **2018:** 4.442 passing yards 25 passing TDs two INTs

▶ In 2019, Rodgers registered his seventh season with 4,000-plus passing yards, 25-plus passing TDs and 10 or fewer interceptions, the most by an NFL player since 1920, according to pro-football-reference.com:

<u>Player</u>	Seasons With 4		
1. Aaron F	Rodgers, GB	7	
2. Tom Brad	dy, NE	5	
3. Peyton M	lanning, IND/DEN	4	
4t. Philip Ri	vers, SD/LAC	2	
4t. Tony Ro	mo, DAL	2	
4t. Matt Rya	an, ATL	2	
4t. Russell \	Wilson, SEA	2	

- ▶Rodgers led the league in interception percentage (0.70) for the fourth time in his career in 2019, joining Sammy Baugh (five times) and Tom Brady (four times) as the **only players in league history** to lead the league in the category in four-plus seasons.
- ▶In 2019, Rodgers passed Hall of Fame QB Fran Tarkenton (342) and Steelers QB Ben Roethlisberger (363) to rank No. 8 in NFL history in TD passes (364). He trails Giants QB Eli Manning (366) for the No. 7 spot.
- ► Among qualifying players in 2019, Rodgers tied for the league lead for fewest interceptions (four) and tied for the eighth-most TD passes (26). It was the sixth time in his career that he finished in the top 10 in both interceptions and TDs thrown (2016: 7t, 1 / 2014: 2t, 3 / 2012: 4t, 1 / 2011: 2t, 2 / 2009: 2t, 4).
- ▶Rodgers ranked **No. 9** in the NFL in 2019 in completions (353) and tied Don Majkowski (1989) for the eighth most in a season in franchise history. Rodgers owns five of the top 10 and three of the top four seasons in franchise history for completions (1, 2t, 4, 8t, 10).
- ▶In Week 7 of 2019, Rodgers set a single-game franchise record with a perfect 158.3 passer rating after connecting on 25 of 31 passes for 429 yards and five TDs with no INTs. It eclipsed the previous single-game team record of 155.4 by Rodgers at Cleveland on Oct. 25, 2009.
- ▶Rodgers also posted a rushing TD in Week 7, making him just the second QB in NFL history (Redskins QB Mark Rypien; Nov. 10, 1991) to throw for 400-plus yards with five-plus passing TDs, a rushing TD and no INTs.
- ▶ Dating back to 1950, Rodgers was just the **sixth NFL QB** to register 400-plus passing yards and a perfect passer rating in a game, according to pro-football-reference.com.
- ▶Rodgers' average of 13.84 yards per attempt in Week 7 was a single-game career high (min. 15 att.) and was the best by a Green Bay QB since Brett Favre registered a 14.52-yard average (363 yards on 25 att.) at Indianapolis on Nov. 16, 1997. Rodgers' 13.84-yard average was the best in team history in a game with 30-plus attempts.
- ► Weeks 7-8 marked the sixth time in his career that Rodgers has had two or more consecutive games with 300-plus passing yards, three-plus passing TDs and no INTs. No other QB in team history has done it once.

► A look at where Rodgers ranks among active NFL quarterbacks since he took over as the starter in 2008 (min. 1,500 attempts):

Quarterback 1. Drew Brees, NO 2. Aaron Rodgers, GB 3. Philip Rivers, SD/LAC	Passing TDs (Since 2008) 413 363 353
Quarterback 1. Drew Brees, NO 2. Aaron Rodgers, GB 3. Russell Wilson, SEA	Passer Rating (Since 2008) 102.8 102.7 101.2
Quarterback 1. Philip Rivers, SD/LAC 2. Russell Wilson, SEA 3. Drew Brees, NO 4. Aaron Rodgers, GB	Yards/Attempt (Since 2008) 7.92 7.87 7.86 7.77
Quarterback 1. Aaron Rodgers, GB 2. Tom Brady, NE	INT Percentage (Since 2008) 1.4 1.5
Quarterback 1. Aaron Rodgers, GB 2. Russell Wilson, SEA	Pass TD Pct. (Since 2008) 6.05 6.01
Quarterback 1. Drew Brees, NO 2. Philip Rivers, SD/LAC 3. Matt Ryan, ATL 4. Tom Brady, NE 5. Aaron Rodgers, GB	Passing Yards (Since 2008)  56,227 52,583 51,186 48,201 46,617

- ▶Rodgers reached 40,000 passing yards in his 154th career game. At the time, he had 323 passing TDs, becoming the first quarterback in NFL history to reach 40,000 passing yards and 300 TD passes in fewer than 157 games, the number in which both Peyton Manning and Dan Marino reached the two marks.
- ▶ Rodgers tied Manning for the **fourth-fewest games to reach 40,000 passing yards**, trailing Matt Ryan (151), Drew Brees (152) and Marino (153), according to the Elias Sports Bureau.
- ▶ Rodgers has a franchise-record nine 400-plus-yard games. No other quarterback in franchise annals has more than one 400-yard passing game (four QBs with one).
- ▶ At the time of Rodgers' 5,000th career attempt, he had 319 TD passes and 78 INTs, setting the record for the most (Johnny Unitas, 284) and fewest (Donovan McNabb, 107) in each category in NFL history at the time of the 5,000th attempt.
- ► A look at where Rodgers ranks among active players in the NFL in a few categories **since 2014** (min. 1,500 attempts):

<b>Quarterback</b>	Passer Rating (Since 2014)
1. Drew Brees, NO	104.7
2. Russell Wilson, SEA	101.3
3. Aaron Rodgers, GE	3 100.0

<u>Quarterback</u>	TD Passes (Since 2014)
1. Drew Brees, NO	184
2. Tom Brady, NE	182
3t. Aaron Rodgers, GB	176
3t. Philip Rivers, SD/LAC	176

<u>Quarterback</u>	TD Percentage (Since 2014)
1. Russell Wilson, SEA	5.9
2. Aaron Rodgers, GB	5.7

<b>Quarterback</b>	INT Percentage (Since 2014)
1. Aaron Rodgers, GB	1.0
2. Tom Brady, NE	1.3

# THE DOPE SHEET (1977)

# **GREEN BAY PACKERS - 2019 SEASON**

#### JONES JUMPS TO THE FRONT

►RB Aaron Jones finished the 2019 regular season at the top of the NFL in rushing TDs and total TDs:

<u>Player</u>	Rushing TDs (2019)
1t. Aaron Jones, GB	16
1t. Derrick Henry, TEN	16
3. Christian McCaffrey, CAR	15
4. Dalvin Cook, MIN	13
5t. Ezekiel Elliott, DAL/Todd G	urley, LAR 12

<u>Player</u>	Total TDs (2019)
1t. Aaron Jones, GB	19
1t. Christian McCaffrey, CAR	19
3. Derrick Henry, TEN	18
3t. Mark Ingram, BAL	15
5. Ezekiel Elliott, DAL/Todd Gurl	ey, LAR 14

► Jones' 16 rushing TDs in 2019 were the second most in a single season in Packers history:

<u>Packer</u>	Rushing TDs	
1. Jim Taylor, 1962	19	
2. Aaron Jones, 2019	16	
3t. Ahman Green, 2003	15	
3t. Jim Taylor, 1961	15	
5. Paul Hornung, 1960	13	
6. Jim Taylor, 1964	12	

► Jones' 19 total TDs **tied for the second most** in a single regular season in franchise history:

<u>Packer</u>	Total TDs
1. Ahman Green, 2003	20
2t. Aaron Jones, 2019	19
2t. Jim Taylor, 1962	19
4. Sterling Sharpe, 1994	18
5. Don Hutson, 1942	17

- ► With 114 points during the 2019 regular season, Jones became the first non-kicker to be the sole leader on the team as far as scoring since WR Sterling Sharpe in 1994 (RB Ahman Green tied with K Ryan Longwell in 2003).
- ▶ Jones (1,558 yards and 19 TDs in 2019) joined Jim Taylor (1,580 yards and 19 TDs in 1962) and Ahman Green (2,250 yards and 20 TDs in 2003) as the **only running backs in franchise history** to post 1,500-plus yards from scrimmage and 15-plus TDs in a single season.
- ► Jones registered his first career 1,000-yard rushing season (1,084) in 2019. His 236 rushing attempts were the **fewest carries needed by a 1,000-yard rusher for Green Bay** since RB John Brockington in 1971 (1,105 yards on 216 carries).
- ▶ Jones is **one of three NFL players** (Mark Ingram, Alvin Kamara) from 2017-19 to record three seasons with 80-plus carries and an average of at least 4.5 yards per carry.
- ►In Week 10, Jones recorded three rushing TDs, marking the second time this season that Jones recorded three-plus rushing TDs in a game (four at Dallas).
- ▶ Dating back to 1950, Jones' two games with three-plus rushing TDs in 2019 tied with Taylor (1960) for the **second most in a season** by a Packer behind Taylor's three games in 1962.
- ▶ Jones was the **only player in the NFL this season** with multiple games with three-plus rushing TDs.

► Jones recorded five multi-rushing TD performances during the 2019 regular season (Weeks 3, 5, 10, 15 and 16) to lead the NFL:

<u>Player</u>	Games With Multiple Rushing TDs (2019)
1. Aaron Jones, GB	5
2t. Derrick Henry, TEN	4
2t. Christian McCaffrey, CAR	4
4t. Todd Gurley, LAR	3
4t. Josh Jacobs, OAK	3

► Jones tied for the most games with multiple rushing TDs by a Packer in a single season in 2019:

	Games With Multiple
Player, Season	Rushing TDs
1t. Aaron Jones, 2019	5
1t. Jim Taylor, 1962	5
3t. Ahman Green, 2003	4
3t. Jim Taylor, 1961	4

► Jones ranked **No. 7 in the NFL** during the 2019 regular season with an average of 4.59 yards per carry (min. 200 att.). Since entering the NFL in 2017, Jones ranks in the top five in yards per carry (min. 200 att.) among running backs:

Running Back	Rushing Average (Since 2017)
1. Gus Edwards, BAL	5.29
2. Nick Chubb, CLE	5.08
3. Aaron Jones, GB	5.02

- ► Jones is the first player in team history and the 10th player in NFL history to have a 150-yard rushing game (154 in Week 16) and a 150-yard receiving game (159 in Week 8) in the same season.
- ▶In the win over Washington in Week 14, Jones posted 192 yards from scrimmage (134 rushing, 58 receiving) on 22 touches, joining WR Don Hutson (1942) as the **only players in franchise history** to register two games in a season with 190-plus yards from scrimmage on 25 or fewer touches (per the Elias Sports Bureau).
- ►Also in Week 14, Jones became **the first Packer** with 130-plus rushing yards (134), an average of 8.3-plus yards per carry (8.4) and 50-plus receiving yards (58) in a game since Taylor (at L.A. Rams, Dec. 13, 1964).
- ► Week 14 also marked Jones' second game since 2018 with 15-plus rushing attempts and an average of 8.3-plus yards per carry, joining Tennessee Titans RB Derrick Henry as the only two RBs in the league with two games since 2018.
- ►In Week 8, Jones posted a career-high 159 receiving yards and two TDs on seven receptions (22.7 avg.), the second-most receiving yards in a game by a RB in franchise history behind only Andy Uram (174 yards, vs. Chicago Cardinals on Nov. 1, 1942).
- ▶Jones added 67 rushing yards on 13 carries (5.2 avg.), giving him a career-best 226 yards from scrimmage, the **fourth-best single-game total in team annals** and the best mark since Green's 227-yard game vs. Denver on Dec. 28, 2003.
- ▶Jones' average of 11.3 yards per touch set a single-game franchise mark among RBs with 200-plus yards from scrimmage (Elias Sports Bureau):

Packers RB Scin	nm. Yds./Touch (min. 20	0 yds.)
1. Aaron Jones, Oct.	27, 2019 11.3	
2. Ahman Green, Dec. 28	2003 10.8	
3. Jim Taylor, Dec. 13, 19	10.5	

▶Jones joined Rams RB Todd Gurley (at Tennessee on Dec. 24, 2017) as the **only NFL players since 1950** to have 65-plus rushing yards, 150-plus receiving yards, seven-plus receptions and two receiving TDs in a single game.



# THE SMITHS DELIVER RIGHT AWAY

Packers General Manager **Brian Gutekunst** and his staff made numerous moves to strengthen the roster this offseason, including bringing the Smiths to Green Bay.

►The Packers were the only team in the league to have two players with 12-plus sacks in the 2019 regular season:

<u>Player</u>	Sacks (2019)
1. Shaquil Barrett, TB	19.5
2. Chandler Jones, ARI	19.0
3. Cameron Jordan, NO	15.5
4t. Danielle Hunter, MIN	14.5
4t. T.J. Watt, PIT	14.5
6. Za'Darius Smith, GB	13.5
7. Aaron Donald, LAR	12.5
8. Preston Smith, GB	12.0
9t. Four players	11.5

- ►LB Za'Darius (zuh-DARE-ee-us) Smith tied for No. 5 in franchise history (since 1982) for the most sacks in a single season and earned his first trip to the Pro Bowl.
- ►Z. Smith posted the most sacks by any player in his first season with the Packers (since 1982).
- ►According to NFL Next Gen Stats, Z. Smith led the NFL in disruptions (combined total of hurries, pressures or sacks one per play) during the 2019 regular season:

<u>Player</u>	Disruptions (2019)
1. Za'Darius Smith, BAL/GB	84
2. Aaron Donald, LAR	80
3. Shaquil Barrett, TB	78
4. Nick Bosa, SF	71
5. Danielle Hunter, MIN	65

►Z. Smith finished near the top of the league in QB pressure rate (total number of pressures divided by the total number of pass-rush snaps) and disruption rate (total number of disruptions divided by the total number of pass rush snaps) among players who had a min. of 200 pass-rush snaps in 2019 (NFL Next Gen Stats):

Pressure Rate (2019)
17.1%
14.8%
14.0%
13.9%

<u>Player</u>	Disruption Rate (2019)
<ol> <li>Myles Garrett, CLE</li> </ol>	18.5%
2. Za'Darius Smith, BAL/G	B 17.5%
3. Robert Quinn, DAL	17.2%
4. Nick Bosa, SF	16.4%

- ▶The Smiths are the first duo in the team history with 12-plus sacks in the same season and only the second tandem in Packers history (since 1982) to each have 10-plus sacks in a season (Reggie White, 13.0 and Bryce Paup, 11.0 in 1993).
- ▶LB Preston Smith is the only player in the NFL with 25-plus sacks (36.5), five-plus INTs (five) and five-plus forced fumbles (five) from 2015-19.
- ▶P. Smith set a career high with 12.0 sacks in 2019. He matched his single-game career high set on Dec. 26, 2015, at Philadelphia with three sacks in Week 3 vs. Denver.

- ►Z. Smith's 13.5 sacks in 2019 surpassed his career high of 8.5 that he set in 2018.
- ▶In a Week 16 win at Minnesota, Z. Smith set a career high with 3.5 sacks, making him **one of three NFL players** (MIN DE Danielle Hunter and CAR DE Mario Addison) to register three-plus sacks in a game in both of the last two seasons (2018-19).
- ►Z. Smith **tied for No. 1 in the NFL** this season in games with at least 1.5 sacks (five) and P. Smith is **tied for No. 4** (four), pro-football-reference.com.
- ► As a team, the Packers **tied for No. 5 in the NFL** in third-down sacks (19.0) during the 2019 regular season, and P. Smith's seven sacks on third down rank near the top of the NFL:

<u>Player</u>	Third-Down Sacks (2019)
1. Joey Bosa, LAC	7.5
2t. Preston Smith, WAS/GE	3 7.0
2t. Benson Mayowa, OAK	7.0
4. Brandon Graham, PHI	6.5

▶Both of the Smiths ranked in the top 10 among NFL linebackers this season in total pressures and QB hits, according to Sportradar:

<u>Linebacker</u>	QB Hits (2019)
1t. Za'Darius Smith, GB	37
1t. Shaquil Barrett, TB	37
3. T.J. Watt, PIT	36
4. Matt Judon, BAL	33
5. Markus Golden, NYG	27
6. Chandler Jones, ARI	26
7. Preston Smith, GB	23

Linebacker	Total Pressures (2019)
1. T.J. Watt, PIT	60.0
2t. Za'Darius Smith, GB	50.0
2t. Shaquil Barrett, TB	50.0
4. Khalil Mack, CHI	45.0
5. Markus Golden, NYG	43.0
6. Chandler Jones, ARI	41.0
7. Von Miller, DEN	39.0
8. Dante Fowler, LAR	36.0
9. Preston Smith, GB	34.0

▶ Dating back to 2017, Z. Smith and P. Smith both rank in the top five among NFL linebackers in QB hits over that span (according to Sportradar):

<u>Linebacker</u>	QB Hits (Since 2017)
1. Za'Darius Smith, BAL/GB	78
2. Matt Judon, BAL	71
3. T.J. Watt, PIT	70
4. Von Miller, DEN	69
5. Preston Smith, WAS/GB	60

▶ Dating back to 2015, both Smiths also rank in the top five among NFL linebackers in QB hits, according to Sportradar:

<u>Linebacker</u>	QB Hits (Since 2015)
1. Von Miller, DEN	126
2. Za'Darius Smith, BAL/GB	89
3. Ryan Kerrigan, WAS	83
4. Preston Smith, WAS/GB	82

# THE DOPE SHEET (1941)

# **GREEN BAY PACKERS - 2019 SEASON**

# **DAVANTE DELIVERS**

- ▶ Despite missing four games due to injury, WR Davante Adams earned his third straight trip to the Pro Bowl after he registered his second career 80-plus-reception season (83 in 2019, 111 in 2018), which tied for the fourth most in franchise history behind Jordy Nelson (three), Donald Driver (four) and Sterling Sharpe (four) according to profootball-reference.com.
- ► Adams came just short of a 1,000-yard receiving season for the second time in his career, once again finishing with 997 receiving yards (2016). According to pro-football-reference.com, he is the only NFL player to record two seasons with 997 receiving yards.
- ►Adams finished 2019 in the top five in the NFL in receptions per game and receiving yards per game:

<u>Player</u>	Receptions Per Game (2019)
1. Michael Thomas, NO	9.31
2. Christian McCaffrey,	CAR 7.25
3. DeAndre Hopkins, H	OU 6.93
4. Davante Adams,	GB 6.92
5. Julio Jones, ATL	6.60

<u>Player</u>	Rec. Yds. Per Game (2019)
1. Michael Thomas, NO	107.8
2. Chris Godwin, TB	95.2
3. Julio Jones, ATL	92.9
4. Mike Evans, TB	89.0
5. Davante Adams, G	B 83.1

- ▶It is the second straight year Adams finished No. 5 in the NFL in receiving yards per game (92.4 in 2018). The last Packer to finish in the top five in the NFL in that category in back-to-back seasons was Sharpe in 1992-93. He also joins Julio Jones and Mike Evans as the only WRs in the league to finish in the top five both of the last two seasons.
- ▶ Despite only playing in 12 games, Adams matched his career high with five 100-yard receiving games in 2019, tied for No. 4 in the NFL:

<u>Player</u>	100-Yard Rec. Games (2019)
1. Michael Thomas, NO	10
2t. Chris Godwin, TB	6
2t. Julio Jones, ATL	6
4t. Davante Adams,	<b>GB</b> , five others <b>5</b>

- ►After returning from injury in Week 9, he recorded six-plus receptions in seven of the final eight games, including a career-tying-best 13 receptions in Week 16.
- ►Adams ranked in the top five in the NFL in games with six-plus receptions from Weeks 9-17:

<u>Player</u> <u>F</u>	Games With Six-Plus Receptions (Weeks 9-17)
1. Christian McCaffrey, CAR	8
2t. Davante Adams, GB	7
2t. Michael Thomas, NO	7
4t. Four players	6

► Since Week 9, Adams registered 58 receptions for 619 yards (10.7 avg.) and five touchdowns. Adams ranked in the top five in the NFL in receptions from Weeks 9-17:

<u>Player</u>	Receptions (Weeks 9-17)
1. Christian McCaffrey, CAF	R 77
2. Michael Thomas, NO	76
3. Davante Adams, GB	58
4. Travis Kelce, KC	55

# TACKLES, TACKLES, AND MORE TACKLES

- ►LB Blake Martinez has been a consistent force in the middle of the Packers defense since being drafted out of Stanford in 2016. He has started every game for Green Bay since 2017.
- ► Martinez has led the team in tackles each of the last three seasons to tie for the most consecutive seasons leading the Packers in tackles (since 1975):

	Most	Consecutive Seasons
<u>Player</u>	<b>Leading</b>	The Packers In Tackles
1t. Blake Martinez,	2017-19	3
1t. Nick Barnett, 2003	-05	3
3t. Seven players		2

► Martinez is tied for the fifth-most seasons leading Green Bay in tackles (since 1975):

	Most Seasons Leading The
<u>Player</u> Pac	ckers In Tackles (Since 1975)
1t. Nick Barnett, 2003-05, 20	007, 2009 5
1t. A.J. Hawk, 2006, 2008, 2	2010, 2012-13 5
3t. Brian Noble, 1986-87, 19	89, 1991 4
3t. Bernardo Harris, 1997-98	3, 2000-01 4
5t. Blake Martinez, 2017	'-19 3
5t. Mike Douglass, 1980-81,	1983 3
5t. Mark Murphy, 1984, 198	8 (tied), 1990 3

►In 2019, Martinez set the franchise single-season record for tackles (coaches film):

Packer	Most Tackles In A Single Season (Since 1975)
	• ,
1. Blake Martinez, 201	9 203
2. Nick Barnett, 2005	194
3. Mike Douglass, 1981	180
4. Rich Wingo, 1979	166
5t. Nick Barnett, 2007	165
5t. Mike Douglass, 1980	165

► Among players listed as ILB on NFL New Gen Stats, Martinez tied for No. 4 in the league in sacks during the 2019 regular season:

Inside Linebacker	Sacks (2019)
1. Kamalei Correa, TEN	5
2. Demario Davis, NO	4
3. Cory Littleton, LAR	3.5
4t. Blake Martinez, GB	3
4t. Mark Barron, PIT	3
4t. Nick Kwiatkoski, CHI	3
4t. Patrick Onwuasor, BAL	3

- ► Martinez's 10 sacks over his first four seasons rank No. 5 among ILBs from 2016-19, according to NFL Next Gen Stats.
- ► According to NFL Next Gen Stats, Martinez **tied for No. 4 among ILBs** during the 2019 regular season with 10 run stuffs (tackles made on run plays resulting in no gain or loss).

Inside Linebacker	Run Stuffs (2019)
1t. Zach Cunningham, HOU	16
1t. Anthony Weaver, IND	16
3. Demario Davis, NO	13
4t. Blake Martinez, GB	10
4t. Haason Reddick, ARI	10
4t. Vince Williams, PIT	10



#### WHAT MATTERS MOST

While many stats exist, the ultimate number is the score. How many do you put up and how many do you give up.

► Green Bay recorded 20-plus points in 13 games during the 2019 regular season. No. 5 in the NFL:

<u>Team</u>	Games Scoring 20-Plus Points (2019)
1. Baltimore	16
2. Kansas City	15
3t. San Francisco	14
3t. Tampa Bay	14
5. Green Bay	13

- ►The Packers were 12-1 in the 2019 regular season when scoring 20-plus points.
- ►The 13 games of 20-plus points by the Packers in 2019 were the most they registered in a single season since recording 14 in 2016.
- ► Green Bay's offense scored 376 points, No. 9 in the NFL in 2019.
- ►The Packers scored 44 offensive touchdowns, tied for No. 10 in the NFL in 2019.
- ► Green Bay recorded 18 rushing TDs during the 2019 regular season, the most they have had since 2009 (20), and tied for No. 7 in the NFL:

<u>Team</u>	Rushing TDs (2019)
1. San Francisco	23
2t. Baltimore	21
2t. Tennessee	21
4t. Carolina	20
4t. L.A. Rams	20
6. Minnesota	19
7t. Green Bay	18
7t. Arizona	18
7t. Dallas	18

► Green Bay finished **No. 9 in the NFL** in points allowed per game:

<u>Team</u>	Points Allowed Per Game (2019)
1. New England	14.1
2. Buffalo	16.2
3. Baltimore	17.6
4. Chicago	18.6
5. Minnesota	18.8
6. Pittsburgh	18.9
7. Kansas City	19.3
8. San Francisco	19.4
9. Green Bay	19.6
10. Denver	19.8

- ► Green Bay showed a 5.4-point improvement from 2018 (25.0 ppg) the biggest one-year improvement by Green Bay since allowing 13.1 ppg in 1996 after allowing 19.6 in 1995.
- ► The Packers registered a point differential per game of 3.9 during the 2019 regular season, No. 9 in the NFL.
- ► Green Bay allowed under 20 points per game in a single season for the first time since 2010 (15.0).
- ▶The Packers gave up 15 or fewer points in four consecutive games (Weeks 13-16: 13, 15, 13, 10). It tied for the second longest streak in the NFL during the 2019 regular season (New England, eight). It was also the first time the Packers allowed 15 or fewer points in four consecutive games in a single season since 2002.

►The Packers gave up 20 or fewer points in nine games during the regular season, tied for No. 6 in the NFL:

Team (Record)	Games Allowing Fewer Than 20 Points (2019)
1t. Baltimore (12-0)	12
1t. Buffalo (9-3)	12
1t. New England (12-0)	12
4t. Chicago (7-3)	10
4t. Tennessee (6-4)	10
6t. Green Bay (9-0)	9
6t. Denver (6-3)	9
6t. L.A. Rams (7-2)	9
6t. Pittsburgh (7-2)	9
6t. San Francisco (8-1)	9

# **KENNY KEEPS IMPROVING**

DL **Kenny Clark** continues to be an improving force on the defensive line earned his first trip to the Pro Bowl in 2019.

- ► After recording 4.5 sacks in 2017, Clark was second on the team with a career-high six sacks in 2018, a total he matched in 2019.
- ► Clark had 4.5 sacks in the final four games of the regular season (2019), including tying his career high with two sacks in Week 15 vs. Chicago.
- ► Clark has nine sacks in the month of December over the last three seasons (12 games, 2017-19).
- ► According to NFL Next Gen Stats, Clark ranked **No. 2 in the NFL** during the 2019 regular season in QB pressures among players that play at least 75 percent of their snaps on the interior defensive line:

Interior Def. Lineman	QB Pressures (2019)
1. Aaron Donald, LAR	69
2. Kenny Clark, GB	49
3. Ndamukong Suh, TB	43
4. Cameron Heyward, PIT	42
5. Matthew Ioannidis, WAS	39
6. Geno Atkins, CIN	38
7t. Gerald McCoy, CAR / Maliek Co	ollins, DAL 37

► Among among players that play at least 75 percent of their snaps on the interior defensive line (NFL Next Gen Stats), Clark ranked **No. 2 in the NFL** with 43 disruptions (the combined total of hurries, pressures or sacks - one per play) this season.

Interior Def. Lineman	Disrupts (2019)
1. Aaron Donald, LAR	80
2. Kenny Clark, GB	52
3. Gerald McCoy, CAR	47
4. Ndamukong Suh, TB	46
5. Geno Atkins, CIN	45
6t. Cameron Heyward, PIT	44
6t. Matthew Ioannidis, WAS	44
6t. Vita Vea, TB	44

- ▶Despite being placed on injured reserve following Week 16, Clark ranked No. 3 on the team in QB hits (seven) in 2018.
- Clark was tied for No. 7 in the NFL with two opponent fumble recoveries during the 2018 season.
- ► The former All-American from UCLA finished **No. 4 on the team** and led the defensive line with 78 tackles (39 solo) in 2017.
- ▶According to STATS, Clark's 4.5 sacks in December 2017 were the most by a Packer defensive tackle in the month of December in a single season (since 1982).

# THE DOPE SHEET IN

# **GREEN BAY PACKERS - 2019 SEASON**

### **VERSATILE BACKS**

The Packers' backfield trio of RBs **Aaron Jones** and **Jamaal Williams** and FB **Danny Vitale** combines skill sets in the run and pass game.

- ▶ Jones (49) and Williams (39) were the **only RB duo in the league** to both have 35-plus receptions and mulitple receiving TDs in 2019.
- ► They are the first Packers RB duo to each have 35-plus receptions since Ahman Green (40) and Tony Fisher (38) in 2004.
- ► Green Bay rushed for over 115 yards in nine games during the 2019 regular season, **tied for No. 9 in the NFL**, and for 160-plus yards in four games, **tied for No. 7 in the league**.
- ► Green Bay recorded 18 rushing TDs, tied for No. 7 in the NFL in 2019, and the most by the team since 2009 (20).
- ► The Packers' RBs/FBs ranked near the top of the league in a few receiving categories this season:

RBs/FBs	Receptions (2019)
1. L.A. Chargers	148
2t. Carolina	124
2t. New Orleans	124
4. New England	121
5. Chicago	111
6. Green Bay	101

RBs/FBs	Rec. Yards (2019)
1. L.A. Chargers	1,357
2. New England	1,134
3. Carolina	1,068
4. Minnesota	855
5. Green Bay	853

RBs/FBs	Rec. Touchdowns (2019)
1. L.A. Chargers	10
2. Green Bay	8
3t. New England / San Fran	cisco 6

- ► The 2019 regular season saw the most receptions by Packers RB/FBs since 2006 (113), the most receiving yards since 2005 (881) and the most receiving TDs since 2003 (10).
- ► Jones (three) and Williams (five) were the **only RB tandem in the NFL** to both have at least three receiving TDs this season:

RBs/FBs Rec	. Touchdowns
1. Austin Ekeler, LAC	8
2t. Jamaal Williams, GB	5
2t. Mark Ingram, BAL	5
2t. James White, NE	5
5t. Three players	4
8t. Aaron Jones, GB, five others	3

- ►The last time the Packers had two RBs/FBs with three-plus TD receptions in a season was 2003 when Green had five and William Henderson had three.
- ► The Packers recorded two games with 170-plus rushing yards on fewer than 30 rushing attempts, tied for the most in the NFL in 2019.
- ▶In Week 10, the Packers posted 163 rushing yards and three TDs on 27 carries (6.0 avg.), just the **fifth time** since the 1970 AFL-NFL merger that the team registered 160-plus rushing yards and three-plus rushing TDs on 30 or fewer attempts. Jones (93 yards on 13 att.) and Williams (63 yards on 13 att.) became the **first Green Bay duo** to rush for 60-plus yards each on 15 or fewer carries each in the same game since RB Paul Ott Carruth and FB Gerry Ellis did so vs. Minnesota on Dec. 7, 1986.

- ► Williams is the **first Packer** to post 400-plus rushing yards and 200-plus receiving yards in **each of his first three seasons in the NFL** (according to the Elias Sports Bureau).
- ► Williams has registered 200-plus receiving yards in each of his first three seasons in the league to tie Jessie Clark (1983-85) for the most consecutive seasons with 200-plus yards by a Packers RB to start their career (according to the Elias Sports Bureau).
- ► Williams registered a receiving TD in four straight games (Weeks 6-9), joining Green (2003) as the only RBs in Packers history to have a TD catch in four consecutive games in a single season.
- ► In Week 8, Jones had two receiving TDs and Williams had one, marking the first time the Packers have had three TD receptions in a game by RBs since Nov. 12, 1995, vs. Chicago (Edgar Bennett with two, Dorsey Levens with one).
- ► Among fullbacks/running backs with five-plus receptions (seven) in 2019, Vitale ranked **No. 1 in the league** in yards per catch:

RBs/FBs	Yards Per Catch (min. five rec.)
1. Danny Vitale, GB	13.9
2. Raheem Mostert, SF	12.9
3. Kerryon Johnson, DE	T 12.7
4. Brandon Bolden, NE	12.3

- ►The Packers rushed for 120-plus yards in Weeks 5-6 on fewer than 30 attempts. It was only the fourth time since the 1970 AFL-NFL merger that the Packers had posted back-to-back games with 120-plus rushing yards on fewer than 30 attempts and the first time since 2006.
- ▶ Week 6 marked the fifth time since 2017 that the Packers posted 150-plus rushing yards on fewer than 30 attempts, which is tied for the most in the league over that span (Kansas City, San Francisco). Green Bay is also the only team in the league to have at least one of those games in each of the last three seasons (2017-19).
- ► Jones tied a franchise record with four rushing TDs in Week 5. It was the Packers' first game with four rushing TDs since Dec. 23, 2012, vs. Tennessee.
- ▶The Packers rushed for 170 yards on 29 carries (5.9 avg.) in Week 6. They were led by Williams, who posted 104 rushing yards on just 14 attempts (7.4 avg.), the fewest carries needed by a Packer in a 100-yard rushing game since RB James Starks (10-112) vs. San Diego on Oct. 18, 2015. Williams recorded a career-long 45-yard run, the longest by a Packer this season.
- ▶Jones (107 yards in Week 5) and Williams (104 yards in Week 6) going back-to-back with 100-plus-yard rushing games marked the first time Green Bay has had different RBs post a 100-yard game in back-to-back weeks since Weeks 2-3 in 2013 (Starks in Week 2, Johnathan Franklin in Week 3).

# **IMMEDIATE RETURNS**

RB **Tyler Ervin** was claimed off of waivers by the Packers prior to the Week 14 game against Washington and made quite the impact over the final four regular-season games.

- ► For the Packers, Ervin averaged 9.6 yards per punt return and returned six kickoffs for an average of 26.7 yards.
- ▶ In his first game with the Packers (Week 14), Ervin returned all four punts for 10-plus yards (10, 12, 18, 11), marking the first time a Packer had four punt returns of 10-plus yards in a game since Derrick Mayes posted four at Minnesota on Dec. 1, 1997 (according to the Elias Sports Bureau).
- ► In his second game with Green Bay, Ervin posted a 45-yard kickoff return in the second quarter, the longest by a Packer since WR Jeff Janis registered a 47-yarder at Oakland on Dec. 20, 2015.
- ▶ In Week 17, he returned a kickoff 33 yards to the GB 43-yard line. His two KO returns of 30-plus yards tied for No. 2 in NFL over the final four weeks of the regular season (Sportradar).



# RISING UP IN THE RED ZONE

in the 2019 regular season, both sides of the ball have performed well in the red zone.

► The Packers' defense finished the 2019 regular season ranked in the top five of the NFL in a few red-zone categories:

<u>Team</u>	Opp. Red-Zone Passer Rating
1. New England	60.1
2. Green Bay	69.2
3. Kansas City	75.6

<u>Team</u> 1t. Green Bay	Red-Zone Interceptions 4
1t. Kansas City	4
3t. Denver	3
3t. New England	3

<u>Team</u>	Red-Zone Defense/Scoring Percentage
1. Buffalo	76.7
2. San Francisc	77.5
3. Kansas City	79.0
4. Green Bay	81.3
5. Denver	82.6

- ▶Green Bay's Packers' red-zone defense/TD percentage (50.0, tied No. 6 in the NFL in 2019) was the best by the team since 2010 (48.4 percent).
- ►The Packers (seven) tied for No. 3 in the NFL in 2019 in opponent red-zone drives that resulted in a giveaway (fumble or INT or turnover on downs).
- ► Green Bay's offense finished **No. 8 in the NFL** in 2019 red-zone TD pct. (64.0). It was the highest percentage for the Packers since 2012 (68.1).
- ►The Packers' offense only had three red-zone-drive giveaways (fumble or INT or turnover on downs) in 2019, tied for No. 5 in the NFL.

# **HIGHLY RATED**

▶QB Aaron Rodgers registered three games with a passer rating of 125.0-plus in 2019 (Weeks 7-8, 13), tied for No. 6 in the NFL (min. 15 pass att.).

<u>Player</u>	Games With	125.0-Plus Pa	sser Rating
1t. Ryan Tanno	ehill, TEN	6	
1t. Russell Wil	son, SEA	6	
3. Lamar Jack	son, BAL	5	
4t. Kirk Cousir	is, MIN	4	
4t. Jimmy Gar	oppolo, SF	4	
6t. Aaron Ro	<b>dgers, GB</b> , two	others 3	

- ▶It was the sixth time in the last 10 seasons (2010-19) that Rodgers registered at least three games in a season with a passer rating of 125.0-plus (six in 2011, five in 2014 and 2016, four in 2010 and 2012).
- ►Rodgers' 34 games with a passer rating of 125.0-plus from 2010-19 lead the NFL (min. 15 pass att.):

<u>Player</u>	Games With 125.0-Plus Passer Rating (2010-19)
1. Aaron Rodgers, GE	34
2t. Drew Brees, NO	29
2t. Russell Wilson, SEA	29
4. Tom Brady, NE	25

#### **STARTING FAST**

The Packers started fast in games during the 2019 regular season, ranking near the top of the league in numerous categories:

<u>Team</u>	First-Quarter Points
1. Baltimore	128
2. New England	118
3. Green Bay	108
4t. San Francisco	106
4t. Tampa Bay	106

<u>Team</u>	First-Quarter Scoring Margin
1. Baltimore	+97
2. New England	+72
3. Green Bay	+52
4. San Francisco	+40
5. Denver	+39

<u>Team</u>	Total Points On First Possessions
1. Baltimore	64
2t. Kansas City	54
2t. Oakland	54
2t. San Francisco	54
5. Indianapolis	51
6. Green Bay	49

- ►In Week 4 (2019), Green Bay scored a TD on its opening drive for the third consecutive game, the Packers' longest streak since a four-game streak in 2017 (Weeks 2-5).
- ▶In 2019, QB **Aaron Rodgers** ranked near the top of the NFL this season in a few passing categories in the first quarter (min. 50 pass att.):

<u>Player</u> <u>Firs</u>	st-Quarter Passer Rating
1. Matthew Stafford, DET	134.2
2. Lamar Jackson, BAL	125.0
3. Ryan Tannehill, TEN	123.6
4. Aaron Rodgers, GB	123.5

<u>Player</u>	First-Quarter Passing Yards
1. Jameis Winston, TB	1,208
2. Patrick Mahomes, K	C 1,161
3. Aaron Rodgers,	GB 1,134
4. Derek Carr, OAK	1,076
5. Baker Mayfield, CLE	1,011

<u>Player</u>	First-Quarter Passing TDs	
1t. Aaron Rodgers,	GB 9	
1t. Tom Brady, NE	9	
1t. Kirk Cousins, MIN	9	
4t. Four players	8	

- ► Rodgers first-quarter passer rating (123.5) and first-quarter passing yards (1,134) were both the second best marks of his career (131.4 in 2011 and 1,388 in 2014).
- ► Rodgers was **No. 6 in the NFL** in 2019 in first-quarter completion percentage (71.0), among QBs with 50 pass att.).
- ▶Rodgers threw for 14 first-half touchdowns and one interception this season, making him the only player in the league during the 2019 regular season with at least 10 passing TDs and less than two interceptions in the first half.

# THE DOPE SHEET (YAT)

# **GREEN BAY PACKERS - 2019 SEASON**

# TAKING CARE OF THE BALL

►The Packers finished 2019 tied for No. 3 in the NFL in turnover differential:

<u>Team</u>	Turnover Differential
1. New England	+21
2. New Orleans	+15
3t. Green Bay	+12
3t. Seattle	+12
5. Minnesota	+11

- ▶The Packers won the turnover margin in nine games during the 2019 regular season (9-0 record), the most in a season for Green Bay since 2015 (10 games) and the first time the Packers have posted a perfect record when winning the TO margin since 2012 (8-0 record).
- ► Green Bay was **No. 2 in the NFL** in 2019 in giveaways with a franchise record tying 13:

<u>Team</u>	<u> Biveaways</u>
1. New Orleans	8
2. Green Bay	13
3t. Baltimore/New England/Kansas Cit	y 15

►The Packers were No. 1 in the NFL in games with zero turnovers in 2019. Green Bay was 8-1 when it didn't turn the ball over.

<u>Team</u>	<b>Games With Zero Turnovers</b>
1. Green Bay	9
2. New Orleans	8

►Green Bay set the franchise record for the most zero-turnover games in a season (according to the Elias Sports Bureau):

<u>Season</u>	<b>Games With Zero Turnovers</b>
1. 2019	9
2t. 2016	8
2t. 2015	8
2t. 2009	8

- ► The Packers had five turnovers in road games in 2019, **the second fewest in the league** (New Orleans, two) and the fewest on the road in team history (previous low was six in 2011).
- ► The Packers did not turn the ball over in four straight games (Games 7-10). According to the Elias Sports Bureau, it tied (2014, 2016) for the most, 2019) consecutive games without a turnover by the Packers since 1933, the first year turnovers were tracked.
- ► Green Bay did not fumble in four straight games (Games 7-10, 2019) for the first time in a single season since 1967 (Oct. 15-Nov. 5).
- ► In 2019, QB Aaron Rodgers tied for No. 1 in the NFL in zero-INT games (min. 15 att.):

<u>Player</u>	Games With Zero INTs (2019)
1. Aaron Rodgers, GE	3 12
2. Lamar Jackson, BAL	12
3t. Carson Wentz, PHI	11
3t. Russell Wilson, SEA	11
5. Derek Carr, OAK	10

- ► Rodgers did not throw an interception in eight straight games (Games 7-14, 2019) and 277 attempts, the **second-longest streak of his career** (402 in 2018).
- ▶ Rodgers' eight straight games without an INT was the **second-longest streak in team history** behind his nine-game streak in 2018 and was the **longest streak in the NFL this season** (min. 15 pass att.); pro-football-reference.com.

- ▶ Rodgers has the top two INT percentage marks for a single season in NFL history (0.34 in 2018, 0.70 in 2019), among players with 350 pass attempts per season (according to the Elias Sports Bureau).
- ► Since 1932, Rodgers ranks **No. 1** in the **NFL** in touchdown/interception ratio, according to Sportradar (min. 1,500 att.):

Quarterback	TD/INT Ratio (Since 1932)
1. Aaron Rodgers, GB	4.3 (364/84)
2. Russell Wilson, SEA	3.3 (227/68)
3. Tom Brady, NE	3.0 (541/179)

#### **TAKING THE BALL AWAY**

Green Bay's defense finished **tied for No. 7 in the NFL** with 25 take-aways in 2019. The Packers were 12-0 when forcing a turnover.

►The Packers ranked in the top 10 of the NFL in a couple of other takeaway categories for the 2019 regular season:

Team (W/L) Games	s With Three-Plus Takeaways
1t. Pittsburgh (5-2)	7
1t. Seattle (7-0)	7
3. New England (6-0)	6
4. Green Bay (5-0)	5

Team (W/L)	Games With Multiple Takeaways	
1. Pittsburgh (8-5)	13	
2t. Baltimore (9-0)	9	
2t. New England (7-	-2) 9	
2t. Seattle (8-1)	9	
5t. Minnesota (5-3)	8	
5t. Tampa Bay (5-3	) 8	
<b>7t. Green Bay (7-0)</b> /Indianapolis (2-5) <b>7</b>		

- ►The Packers' five games with three-plus takeaways in 2019 were the most by Green Bay since 2014 (five).
- ► Green Bay had 17 interceptions during the 2019 regular season, tied for No. 3 in the NFL and the most by the Packers since 2016 (17).

## **RACKING UP POINTS**

- K Mason Crosby continues to move his way up the record books.
- ▶ Crosby made 22 of 24 field goals in 2019 to tie Jan Stenerud (22-4, 91.7 pct. in 1981) for the highest field-goal percentage in a single season in franchise history (min. one att./game).
- ▶Crosby finished No. 5 in the NFL in 2019 in FG percentage (min. 10 att.).
- ► Crosby hit game-winning field goals over Detroit in Week 6 and Week 17 in 2019 to give him a game-winning field goal in each of the last four seasons (2016 at Chicago, 2017 vs. Cincinnati, 2018 vs. San Francisco).
- ▶In Week 5, Crosby became the **24th player in league history** to reach 1,500 career points. He is **one of four active players** to have 1,500-plus career points.
- ► Crosby has played in 208 straight games for the Packers, the **second** most all-time behind only QB Brett Favre (255).
- ► Crosby has been named NFC Special Teams Player of the Week a teamrecord seven times in his career.
- ► Crosby hit a career-best five field goals of 50-plus yards in 2018 and 2013, the **second most in a season in team history** behind only K Chris Jacke, who made six in 1993.
- ▶Crosby passed Longwell in Week 2 of the 2015 season to become the franchise career points leader:

Player 1. Mason Crosby, 2007-19	Career Points 1.575
2. Ryan Longwell, 1997-2004	1,054
3. Don Hutson, 1935-45	823

# THE DOPE SHEET (1941)

# **GREEN BAY PACKERS - 2019 SEASON**

### ON THE ROAD AGAIN

Green Bay went 7-1 away from Lambeau Field in 2011, with the seven road wins setting a single-season franchise record.

- ▶The Packers were 6-2 (.750) on the road during the 2019 regular season, marking just the **fourth time since 1978** (7-1 in 2011 / 6-2 in 2007 and 2004), when the NFL went to a 16-game schedule, that Green Bay won six-plus road games in the regular season (pro-football-reference. com).
- ▶ Dating back to 2000, the Packers have been able to stay above the .500 mark on the road, a notable achievement in the National Football League.
- ► Since 2000, Green Bay is one of only six NFL teams to have a regularseason road record above .500.

<u>Team</u>	W-L Record	Pct.
1. New England	107-53-0	.669
2. Philadelphia	92-66-1	.582
3. Pittsburgh	92-67-1	.578
4. New Orleans	90-70-0	.563
5. Indianapolis	88-72-0	.550
6. Green Bay	83-77-0	.519
7t. Dallas	77-83-0	.481
7t. Denver	77-83-0	.481
7t. N.Y. Giants	77-83-0	.481
10. Seattle	74-85-1	.466

# **350 AND COUNTING**

Another packed house at Lambeau Field against the Chicago Bears in Week 15 of 2019 brought the stadium's consecutive-sellouts streak to 350 regular-season games (not including replacement games).

- ▶The league's longest-tenured stadium, Lambeau Field is hosting its 63rd season of football in 2019. For the victory over Seattle in the Divisional round of the 2019 playoffs, 78,998 Packers fans filled Lambeau Field for the second highest paid-attendance in stadium history (79,704 in the Divisional round of the 2014 playoffs versus Dallas).
- ► Across American professional sports, only Boston's Fenway Park (1912) and Chicago's Wrigley Field (1914) have longer tenures.

# THE LAMBEAU ADVANTAGE

The crown jewel of the National Football League, Lambeau Field has long been known as one of the tougher venues to play in, particularly during the harsh Wisconsin winter.

- ▶Re-establishing home-field advantage after a 4-4 mark in 2008 was one of the goals of 2009, and with the Packers finishing 6-2 at home, they accomplished that goal. Green Bay followed that up with a 7-1 mark at Lambeau Field in 2010, a perfect 8-0 record in 2011, the first undefeated home mark since 2002, and a 7-1 mark in 2012. The Packers were one of two teams to finish undefeated at home during the 2014 regular season (Denver).
- ► Green Bay was 7-1 (.875) at home in 2019, marking the ninth time in the last 11 seasons that the Packers won five-plus games at home.
- ► Since Ron Wolf and Mike Holmgren began the revitalization of the franchise in 1992, Green Bay owns the best home record in the NFL. A look at the top regular-season home W-L records since the '92 season:

<u>Team</u> 1. Green Bay	Home W-L Record 168-54-2	<u>Pct.</u> .754	
2. New England	165-59-0	.737	
3. Pittsburgh	160-63-1	.717	

### **HOT AT HOME**

Since the start of 2009, the Packers have been one of the best teams in the league at home during the regular season:

<u>Team</u> 1. New England	Home W-L Record 77-11-0	<u>Pct.</u> .875
2. Green Bay	67-19-2	.773
3. Baltimore	66-22-0	.750
4. Pittsburgh	62-26-0	.705
5t. New Orleans	61-27-0	.693
5t. Seattle	61-27-0	.693

## **IN THE FREE-AGENCY ERA**

Talk of unrestricted free agency in the early '90s led many to forecast tough times for the small-town Green Bay Packers.

- ► However, Green Bay has remained among the most successful teams since the advent of free agency in 1993. The Packers have won 10 or more games 17 times since '93 and captured 10 division crowns.
- ► A look at the most successful teams in the free-agency era:

<u>Team</u>	W-L Since '93	Pct.	Playoff Berths
1. New England	296-136-0	.685	21
2t. Green Bay	271-159-2	.630	20
2t. Pittsburgh	271-159-2	.630	17
4. Denver	251-181-0	.581	13
5. Indianapolis	246-186-0	.569	17

# IN THE LEAGUE RANKINGS 2019 REGULAR SEASON





GREEN BAY (Team)		
<u>Category</u>	NFC	<u>NFL</u>
Turnover Margin (+12)	2t	3t
Points Scored (23.5)	10	15
Points Allowed (19.6)	4	9
Total Offense (345.5)		18
Rushing (112.2)	8	15
Passing (233.3)	10	17
Total Defense (352.6)	9	18
vs. Rush (120.1)	13	23
vs. Pass (232.6)		14
Third-Down Offense (36.0%)	13	23
Third-Down Defense (38.1%)	7	15
Red-Zone Offense (64.0%)	4	8
Red-Zone Defense (50.0%)	2t	6t
GREEN BAY (Individual)		
Category	NFC	<u>NFL</u>
Passing: Rodgers (95.4)	7	12
Rushing: Jones (1,084)	5	12
Rec.: D.Adams (83)		18
Rec. Yds.: D.Adams (997)		30
INTs: King (5)		4t

Sacks: Z.Smith (13.5)......5

# THE DOPE SHEET

# 2019 SCHEDULE NOTES

# **2019 OPPONENTS**

# NFL Regular Season Rank (2019) Record Offense Defense

	Record	Offense	Defens
	at Chicago Bears(8-8)	29	8
	Minnesota Vikings(10-6)	16	14
	Denver Broncos(7-9)	28	12
	Philadelphia Eagles(9-7)	14	10
	at Dallas Cowboys(8-8)	1	9
	Detroit Lions(3-12-1)	17	31
	Oakland Raiders(7-9)	11	19
	at Kansas City Chiefs(12-4)	6	17
	at L.A. Chargers(5-11)	10	6
	Carolina Panthers(5-11)	19	23
	at San Francisco 49ers(13-3)	4	2
m .	at N.Y. Giants(4-12)	23	25
	Washington Redskins(3-13)	31	27

#### A LOOK AT THE 2019 SCHEDULE

The Green Bay Packers' 2019 NFL regular-season schedule – highlighted by five prime-time contests (subject to flexible scheduling) on the original schedule for the sixth straight year (2014-19) – was released April 17 by the National Football League.

- ► The Packers went 4-2 this season against 2018 playoff teams (Chicago, Philadelphia, Dallas, Kansas City, L.A. Chargers), with four of those contests taking place on the road.
- ► The Packers opened the season at the Chicago Bears in the NFL's Thursday night regular-season opener. It marked the fourth time in team history that Green Bay opened at Chicago (1979, 1981, 2015).
- ► The Packers opened their home slate in Week 2 against the Minnesota Vikings, marking just the fourth time (2003, 2008, 2018) since the NFC North was formed in 2002 that Green Bay has played division opponents in both of the first two games.
- ►Green Bay stayed at home both of the next two weeks, the first time the Packers have played three straight at home in September since 1990 (Weeks 1-3). They hosted the Denver Broncos in Week 3 and the Philadelphia Eagles in a Thursday night matchup in Week 4.
- ► The Packers traveled to take on the Dallas Cowboys in Week 5. It was the seventh matchup between the two teams (including postseason) since 2013, and Green Bay improved to 6-1 with a win.
- ► For the second time in three seasons, the Packers hosted the Detroit Lions on *Monday Night Football*, this time in Week 6. It was the fourth matchup on *Monday Night Football* between the two clubs (1971, 1972, 2017).
- ► A home game against the Oakland Raiders in Week 7 was the Packers' fifth at Lambeau in 2019, marking the most home contests for Green Bay in the first seven games of a season since 1978 when it also played five at home (not including the 1987 strike year).
- ▶In Week 8, Green Bay was at Kansas City for a Sunday night matchup.
- ►In Week 9, Green Bay traveled to Los Angeles to take on the Chargers. While it was the first time the Packers played the Chargers since they moved to Los Angeles, it is the seventh away game against the Chargers.
- ▶In Week 10, the Packers hosted the Carolina Panthers in the fourth contest between the two teams in the last six years (2014, 2015, 2017).
- ► Green Bay had its first Week 11 bye and the latest for the team since the bye was reintroduced in 1990.
- ►Over the next two weeks, Green Bay crisscrossed the country. They played at the San Francisco 49ers in Week 12 and visited the New York Giants in Week 13.
- ▶In Week 14, the Packers took on the Washington Redskins in the third matchup between the two teams in the last five years (including the postseason), but the first in Green Bay since 2013.
- ► Week 15 had the Bears coming to Green Bay. The Packers improved to 11-2 all-time at home against the Bears in December/January games.
- ► The Packers closed out the regular season with two road games for the first time since 2004 when they played at Minnesota and Chicago.
- ►In Week 16, Green Bay was at the Vikings and on MNF for the second time on the season. The Packers last played two Monday games in the same season in 2009.
- ► Green Bay closed out the regular season against the Lions for the fourth straight year and the fifth time in the last six seasons.

# THE DOPE SHEET (YATT

	AND DESCRIPTION OF THE PERSON NAMED IN COLUMN TWO IS NOT THE PERSON NAMED IN COLUMN TWO IS NAMED			Mark Control	Salar Control	NFL		and the same
_No_	ALPHABETICAL ROSTER		Ht	Wt	Birthdate	Exp	College High	School Hometown
17	Adams, Davante		6-1	215	12/24/92	6	Fresno State	Palo Alto, Calif.
90	Adams, Montravius	<u>DL</u>	6-4	304	7/24/95	3	Auburn	Vienna, Ga.
23	Alexander, Jaire	CB	5-10	196	2/9/97	2	Louisville	Charlotte, N.C.
81	Allison, Geronimo		6-3	202	1/18/94	4	Illinois Dana Chaha	Riverview, Fla.
<u>31</u> 69	Amos, Adrian	<u>5</u>	6-0 6-4	214 310	<u>4/29/93</u> 9/30/91	<u>5</u> 7	Penn State Colorado	Baltimore, Md. San Mateo. Calif.
8			6-4	232	10/3/94	2	Eastern Kentucky	Middletown, Conn.
43	Boyle, Tim		6-3	<u>232</u> 241	5/21/94	2	Mississippi State	Collierville, Tenn.
— <del>43</del> 75	Bradley, HunterBulaga, Bryan	LS	6-5	314	3/21/89	10	lowa	Woodstock, III.
42	Burks, Oren		6-3	233	3/21/95	2	Vanderbilt	Lorton, Va.
35	Campbell, Ibraheim.	LD	5-11	210	5/13/92	5	Northwestern	Philadelphia, Pa.
97	Clark, Kenny	<u>o</u>	6-3	314	10/4/95	4	UCLA	Rialto, Calif.
2	Crosby, Mason	DL	6-1	207	9/3/84	13	Colorado	Georgetown, Texas
32	Ervin, Tyler		5-10	192	10/7/93	4	San Jose State	Colton, Calif.
51	Fackrell, Kyler		6-5	245	11/25/91	4	Utah State	Mesa, Ariz.
52	Gary, Rashan		6-5	277	12/3/97	R	Michigan	Paramus, N.J.
93	Goodson, B.J.		6-1	242	5/29/93	4	Clemson	Lamar, S.C.
80	Graham, Jimmy		6-7	265	11/24/86	10	Miami	Wilson, N.C.
11	Grant, Ryan	WR	6-0	190	12/19/90	6	Tulane	Beaumont, Texas
24	Greene, Raven		5-11	197	2/2/95	2	James Madison	Virginia Beach, Va.
29	Hollman, Ka'dar		6-0	196	9/18/94	R	Toledo	Burlington, N.J.
37	Jackson, Josh		6-0	196	4/3/96	2	lowa	Corinth, Texas
74	Jenkins, Elgton	G	6-5	311	12/26/95	R	Mississippi State	Clarksdale, Miss.
33	Jones, Aaron	RB	5-9	208	12/2/94	3	Texas-El Paso	
96	Keke, Kingsley	DL	6-3	288	9/26/96	R	Texas A&M	
20	King, Kevin	CB	6-3	200	5/5/95	3	Washington	Oakland, Calif.
16	Kumerow, Jake	WR	6-4	209	2/17/92	2	Wisconsin-Whitewater	Bartlett, III.
95	Lancaster, Tyler	DL	6-3	313	11/4/94	2	Northwestern	Plainfield, III.
13	Lazard, Allen		6-5	227	12/11/95	1	Iowa State	Urbandale, Iowa
79	Leglue, John		6-6	301	4/17/96	R	Tulane	Alexandria, La.
89	Lewis, Marcedes		6-6	267	5/19/84	14	UCLA	Long Beach, Calif.
70	Light, Alex		6-5	309	5/2/96	2	Richmond	Salem, Va.
63	Linsley, Corey	C	6-3	301	7/27/91	6	Ohio State	Boardman, Ohio
94	Lowry, Dean	DL	6-6	296	6/9/94	4	Northwestern	Rockford, III.
50	Martinez, Bl <mark>ak</mark> e	LB	6-2	237	1/9/94	4	Stanford	Or <mark>o</mark> Valley, Ariz.
62	Patrick, Luc <mark>as</mark>		6-3	313	7/30/93	3	Duke	Brentwood, Tenn.
25	Redmond, Will	S	5-11	186	12/28/93	4	Mississippi State	Memphis, Tenn.
12	Rodgers, Aar <mark>on</mark>	QB	6-2	225	12/2/83	15	California	Chico, Calif.
26	Savage, Darnell		5-11	198	7/30/97	R	Maryland	Bear, Del.
6	Scott, JK	P	6-6	208	10/30/95	2	Alabama	Denver, Colo.
91	Smith, Preston	LB	6-5	265	11/17/92	5	Mississippi State	Stone Mountain, Ga.
55	Smith, Za'Darius		6-4	272	9/8/92	5	Kentucky	Greenville, Ala.
87	Sternberger, Jace		6-4	251	6/26/96	R	Texas A&M	Kingfisher, Okla.
39	Sullivan, Chandon	CB	5-11	189	8/7/96	2	Georgia State	Winder, Ga.
44	Summers, Ty		6-1	241	12/31/95	R	TCU	San Antonio, Texas
85	Tonyan, Robert		6-5	237	4/30/94	2	Indiana State	McHenry, III.
77	Turner, Billy	G/T	6-5	310	10/17/91	6	North Dakota State	Arden Hills, Minn.
83	Valdes-Scantling, Marquez		6-4	206	10/10/94	2	South Florida	St. Petersburg, Fla.
68	Veldheer, Jared	<u>T</u>	6-8	321	6/14/87	10	Hillsdale	Grand Rapids, Mich.
<u>45</u>	Vitale, Danny		6-0	239	10/26/93	4	Northwestern	Wheaton, III.
22	Williams, Dexter		5-11	212	1/6/97	R	Notre Dame	Winter Garden, Fla.
30	Williams, Jamaal		6-0	213	4/3/95	3	Brigham Young	Fontana, Calif.
38	Williams, Tramon	CB	5-11	191	3/16/83	13	Louisiana Tech	Houma, La.
DDAG	TICE SOLIAD							
	TICE SQUAD		0.5	050	44/40/00	4	0	A
88	Baylis, Evan.		6-5	250	11/18/93	1	Oregon	Aurora, Colo.
64	Conway, Cody		6-6	307	7/9/96	R	Syracuse	Plainfield, III.
34	Crockett, Damarea	KB	5-11	224	12/22/97	R	Missouri	Little Rock, Ark.
48	Ento, Kabion		6-1	187	1/3/96	R	Colorado	Pine Bluff, Ark.
<u>49</u>	Looney, James		6-3	287	5/15/95	2	California	Lake Worth, Fla.
56	Ramsey, Randy		6-3	238	9/7/95	R	Arkansas North Dakota Stata	Fort Lauderdale, Fla.
10	Shepherd, Darrius		<u>5-11</u>	186	11/1/95	R	North Dakota State	Blue Springs, Mo.
86	Taylor, Malik		6-3	220	12/21/95	R	Ferris State	Flint, Mich.
<u>18</u> 47	Wilkins, Manny		6-2 6-3	<u>193</u> 244	11/5/95 11/12/93	<u>R</u> 3	Arizona State Alabama	<u>Novato, Calif.</u> Baton Rouge, La.
4/	willianis, mil	LD	0-3	244	11/12/93	3	Alaballia	Datoii Nouge, La.
RESE	RVE/PHYSICALLY UNABLE	TO F	FREORM					
57	Roberts, Greg		6-5	258	3/21/96	R	Baylor	Nacogdoches, Texas
	TODUILO, GIOG	LD	<u>U U</u>	200	U/ L I/ UU		Dayioi	radogadonos, 16805
RESE	RVE/INJURED							
40	Bolton, Curtis	. IR	6-0	228	12/18/95	R	Oklahoma	Murrieta, Calif.
46	Johnson, Malcolm	FR	6-1	231	8/11/92	3	Mississippi State	Tuscaloosa, Ala.
61	Madison, Cole	G	6-5	308	12/20/94	1	Washington State	Burien, Wash.
73	Nijman, Yosh		6-7	314	1/2/96	R	Virginia Tech	Maplewood, N.J.
78	Spriggs, Jason		6-6	301	5/17/94	4	Indiana	Elkhart, Ind.
19	St. Brown, Equanimeous		6-5	214	9/30/96	2	Notre Dame	Anaheim, Calif.
65	Taylor, Lane		6-3	324	11/22/89	7	Oklahoma State	Arlington, Texas
		u	<u>_</u>	JL 1	11/22/00		Omanoma otato	, annigron, Toxas

<sup>\*\*</sup>Roster as of 1/19/20

# THE DOPE SHEET

			Section 1	4	THE	NFL		How R	eg. season
No	NUMERICAL ROSTER	Pos	Ht	Wt	Age		College	Acquired GP/	GS/DNP/IA
2	Mason Crosby	K	6-1	207	35	13	Colorado	D6c-07	16/0/0/0
6	JK Scott	P	6-6	208	24	2	Alabama	D5b-18	16/0/0/0
8	Tim Boyle	QB	6-4	232	25	2	Eastern Kentucky	FA-18	3/0/13/0
11	Ryan Grant	WR	6-0	194	29	6	Tulane	FA-19	0/0/0/10
12	Aaron Rodgers	QB	6-2	225	36	15	California	D1-05	16/16/0/0
13	Allen Lazard	WR	6-5	227	24	1	Iowa State	FA-18 (PS-Jax.)	16/3/0/0
16	Jake Kumerow	WR	6-4	209	27	2	Wisconsin-Whitewater	FA-17	14/4/0/2
17	Davante Adams	WR	6-1	215	27	6	Fresno State	D2-14	12/12/0/4
20	Kevin King	CB	6-3	200	24	3	Washington	D2a-17	15/14/0/1
22	Dexter Williams	RB	5-11	212	23	R	Notre Dame	D6b-19	4/0/0/12
23	Jaire Alexander	CB	5-10	196	22	2	Louisville	D1-18	16/16/0/0
24	Raven Greene	S	5-11	197	24	2	James Madison	FA-18	2/1/0/0
25	Will Redmond	S	5-11	186	25	4	Mississippi State	FA-18	13/4/0/3
26	Darnell Savage	S	5-11	198	22	R	Maryland	D1b-19	14/14/0/2
29	Ka'dar Hollman	CB	6-0	196	25	R	Toledo	D6a-19	5/0/0/11
30	Jamaal Williams	RB	6-0	213	24	3	Brigham Young	D4b-17	14/2/0/2
31	Adrian Amos	S	6-0	214	26	5	Penn State	UFA (Chi.)-19	16/16/0/0
32	Tyler Ervin	RB	5-10	192	26	4	San Jose State	W (Jax.)- 19	4/0/0/0
33	Aaron Jones	RB	5-10	208	25	3	Texas-El Paso	D5b-17	16/16/0/0
35	Ibraheim Campbell	S	5-11	210	27	5	Northwestern	FA-19 D2-18	7/3/0/0 14/0/0/2
37	Josh Jackson	CB	6-0	196	23	2	lowa Louisiana Tech	UFA (Ari.)-18	
38	Tramon Williams	СВ	5-11	191	36	13			16/7/0/0
39	Chandon Sullivan	CB	5-11	189	23	2	Georgia State	FA-19	16/0/0/0
42	Oren Burks	LB	6-3	233	24	2	Vanderbilt	D3-18	12/0/0/4
43	Hunter Bradley	LS	6-3	241	25	2	Mississippi State	D7b-18	16/0/0/0
44	Ty Summers	LB	6-1	241	24	R	TCU	D7-19	16/0/0/0
45	Danny Vitale	FB	6-0	239	26	4	Northwestern	FA-18	15/4/0/1
50	Blake Martinez	LB	6-2	237	26	4	Stanford	D4a-16	16/16/0/0
51	Kyler Fackrell	LB	6-5	245	28	4	Utah State	D3-16	16/0/0/0
52	Rashan Gary	LB	6-5	277	22	R	Michigan	D1a-19	16/0/0/0
55	Za'Darius Smi <mark>th</mark>	LB	6-4	272	27	5	Kentucky	UFA (Bal.)-19	16/16/0/0
62	Lucas Patrick	G	6-3	313	26	3	Duke	FA-16	14/0/1/1
63	Corey Linsle <mark>y</mark>	C	6-3	301	28	6	Ohio State	D5a-14	16/16/0/0
68	Jared Veldh <mark>ee</mark> r	T	6-8	321	32	10	Hillsdale	W (NE)- 19	2/0/0/1
69	David Bakht <mark>ia</mark> ri	T	6-4	310	28	7	Colorado	D4a-13	16/16/0/0
70	Alex Light	T/G	6-5	309	23	2	Richmond	FA-18	13/0/0/3
74	Elgton Jenki <mark>ns</mark>	G	6-5	311	24	R	Mississippi State	D2-19	16/14/0/0
75	Bryan Bulaga	T	6-5	314	30	10	lowa	D1-10	16/16/0/0
77	Billy Turner	G/T	6-5	310	28	6	North Dakota State	UFA (Den.)-19	16/16/0/0
79	John Leglue	T	6-6	301	24	R	Tulane	PS-19 (NO)	0/0/0/2
80	Jimmy Graham	TE	6-7	265	33	10	Miami	UFA (Sea.)-18	16/10/0/0
81	Geronimo Allison	WR	6-3	202	26	4	Illinois	FA-16	16/6/0/0
83	Marquez Valdes-Scantling	WR	6-4	206	25	2	South Florida	D5c-18	16/10/0/0
85	Robert Tonyan	TE	6-5	237	25	2	Indiana State	FA-17	11/1/0/5
87	Jace Sternberger	TE	6-4	251	23	R	Texas A&M	D3-19	6/1/0/2
89	Marcedes Lewis	TE	6-6	267	35	14	UCLA	FA-18	16/11/0/0
90	Montravius Adams	DL	6-4	304	24	3	Auburn	D3-17	14/2/0/2
91	Preston Smith	LB	6-5	265	27	5	Mississippi State	UFA (Was.)-19	16/16/0/0
93	B.J. Goodson	LB	6-1	242	26	4	Clemson	T (NYG)- 19	15/9/0/1
94	Dean Lowry	DL	6-6	296	25	4	Northwestern	D4b-16	16/16/0/0
95	Tyler Lancaster	DL	6-3	313	25	2	Northwestern	FA-18	16/10/0/0
96	Kingsley Keke	DL	6-3	288	23	R	Texas A&M	D5-19	14/0/0/2
97	Kenny Clark	DL	6-3	314	24	4	UCLA	D1-16	16/16/0/0
	y viain		0 0	911	<u> T</u>			51.10	10/10/0/0
PRAC	TICE SQUAD								
10	Darrius Shepherd	WR	5-11	186	24	R	North Dakota State	FA-19	6/0/0/2
18	Manny Wilkins	QB	6-2	193	24	R	Arizona State	FA-19	0/0/0/2
34	Damarea Crockett	RB	5-11	224	22	R	Missouri	FA-19	0/0/0/0
47	Tim Williams	LB	6-3	244	26	3	Alabama	W (Bal.)- 19	1/0/0/4
48	Kabion Ento	CB	6-1	187	23	R	Colorado	FA-19	0/0/0/0
49	James Looney	TE	6-3	287	24	2	California	D7a-18	0/0/0/0
<del>49</del>	Randy Ramsey	LB	6-3	238	24	R	Arkansas	FA-19	0/0/0/0
64	Cody Conway	T	6-6	307	23	R	Syracuse	FA-19	0/0/0/0
86	Malik Taylor	WR	6-3	220	24	R	Ferris State	FA-19	0/0/0/0
<u>00</u>	Evan Baylis	TE	6-5	250	24 26	n	Oregon	FA-19 FA-18	5/0/0/0
00	EVAII DAYIIS	1 -	0-0	230			Oregon	Г <del>А-</del> 10	3/0/0/0
DECE	RVE/PHYSICALLY UNABL	E TO DE	DEODM						
				0.50	00	п	Day Jan	EA 40	0/0/0/0
57	Greg Roberts	LB	6-5	258	23	R	Baylor	FA-19	0/0/0/0
DEST	DVE/IN HIDED								
	RVE/INJURED	MD	۰.	04.4	00	0	Notro Dama	DC 10	0/0/0/0
19	Equanimeous St. Brown	WR	6-5	214	23	2	Notre Dame	D6-18	0/0/0/0
40	Curtis Bolton	LB	6-0	228	24	<u>R</u>	Oklahoma	FA-19	0/0/0/0
46	Malcolm Johnson	<u>FB</u>	6-1	231	27	3	Mississippi State	FA-18	0/0/0/0
61	Cole Madison	<u>G</u>	6-5	308	25	_1	Washington State	D5a-18	0/0/0/10
<u>65</u>	Lane Taylor	<u>G</u>	6-3	324	30	7	Oklahoma State	FA-13	2/2/0/0
<u>73</u>	Yosh Nijman	<u>T</u>	6-7	314	23	R	Virginia Tech	FA-19	0/0/0/3
78	Jason Spriggs	T	6-6	301	25	4	Indiana	D2-16	0/0/0/0

<sup>\*\*</sup>Roster as of 1/19/20

# THE DOPE SHEET (YET)

# **PARTICIPATION - PLAYOFFS**

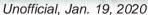
Davanta Adame 8	(S) GP 7 8 0 2 2 2 1 5	<b>Bay GS</b> 702120093	Player         Carer GP GS         Green Bay GP GS           Za¹Darius Smith         3 3 2 2           Jace Sternberger         2 1 2 1           Chandon Sullivan         2 1 2 1           Ty Summers         2 0 2 0           Robert Tonyan         2 0 2 0           Billy Turner         2 2 2 2 2           Marquez Valdes-Scantling         2 0 2 0           Jared Veldheer         5 4 2 1           Danny Vitale         0 0 0 0           Dexter Williams         0 0 0 0           Jamaal Williams         2 0 2 0           Tramon Williams         15 11 15 11           Totals         204 118 183 104
Kyler Fackrell.       5         Rashan Gary       2         B.J. Goodson       3         Jimmy Granam       8         Ryan Grant       1         Raven Greene       0         Ka'dar Hollman       0         Josh Jackson       1         Elgton Jenkins.       2         Aaron Jones       2         Kingsley Keke       2         Kevin King       2         Jake Kumerow       2         Tyler Lancaster       2         Allen Lazard       2         John Leglue       0         Marcedes Lewis       7         Alex Light       0         Corey Linsley       9         Dean Lowry       5         Blake Martinez       5         Lucas Patrick       2         Will Redmond       2         Aaron Rodders       19         Darnell Savage       2         JK Scott       2         Preston Smith       3	52220001222222222020955229222	00110000220202022020923008202	Coach         Career Green Bay           Matt LaFleur         7           Nathaniel Hackett         6         2           Shawn Mennenga         2         2           Mike Pettine         13         2           Chris Gizzi         9         9           Luke Butkus         4         2           Wendel Davis         2         2           Ryan Downard         2         2           Maurice Drayton         2         2           Luke Getsy         9         9           Kevin Koger         2         2           Jerry Montgomery         7         7           Kirk Olivadotti         6         2           Justin Outten         7         2           Christian Parker         2         2           Jason Simmons         13         13           Ben Sirmans         5         5           Mike Smith         9         2           Adam Stenavich         2         2           Rayna Stewart         2         2           Jason Vrable         2         2           Alvis Whitted         2         2           Totals         115

#### PACKERS AMONG THE BEST IN THE POSTSEASON

Highlighted by 19 playoff appearances in the last 26 seasons (second only to New England's 21 trips for the most in the league over that span), including three trips to the Super Bowl, the Packers own the third-best postseason winning percentage in National Football League history. They have won 35 of 58 playoff games, starting with their first-ever postseason contest – the 1936 NFL Championship Game, a 21-6 victory over the Boston Redskins. The standings:

<u>Franchise</u>	w	<u>L</u>	Pct	Pts	Opp
*New England Patriots	37	21	.638	1,416	1202
San Francisco 49ers	32	20	.615	1,328	1,077
Green Bay Packers	35	23	.603	1,455	1,249
Baltimore Ravens	15	10	.600	546	429
Pittsburgh Steelers	36	25	.590	1,441	1,301
*Oakland Raiders	25	19	.568	1,042	824
Dallas Cowboys	35	28	.556	1,477	1,230
Denver Broncos		19	.548	906	1,044
*Washington Redskins	23	19	.548	851	766
Carolina Panthers		8	.529	389	367
Philadelphia Eagles		23	.500	914	848
Seattle Seahawks	17	17	.500	787	732
Jacksonville Jaguars		7	.500	337	357
New York Giants	24	25	.490	878	927
*Indianapolis Colts	23	24	.489	952	1,003
Miami Dolphins		21	.488	801	905
New York Jets	12	13	.480	510	508
Chicago Bears	17	19	.472	766	742
Buffalo Bills		17	.452	703	690
*Tennessee Titans	17	21	.447	687	878
*Los Angeles Rams		26	.447	842	1,028
*Arizona Cardinals		9	.438	362	457
New Orleans Saints		12	.429	523	580
Atlanta Falcons		14	.417	543	592
Minnesota Vikings	21	30	.412	991	1,160
*Los Angeles Chargers	12	18	.400	583	684
Tampa Bay Buccaneers	6	9	.400	230	279
Houston Texans	4	6	.400	194	253
*Kansas City Chiefs		19	.387	626	692
Cleveland Browns		20	.355	629	728
Detroit Lions		13	.350	419	499
Cincinnati Bengals	5	14	.263	336	433

\*— Arizona totals include two games when franchise was in Chicago (won 28-21, lost 7-0) and three games when franchise was in St. Louis (lost 30-14, lost 35-23, lost 41-16); Indianapolis totals include 15 games when franchise was in Baltimore (won 8, lost 7, 264 points scored, 262 points allowed); Kansas City totals include one game while franchise was Dallas Texans (won 20-17); Los Angeles Chargers totals include 27 games when franchise was in San Diego (won 11, lost 16, 516 points scored, 602 points allowed); Los Angeles Rams totals include one game when franchise was in Cleveland (won 15-14) and 10 games when franchise was in St. Louis (won 6, lost 4, 269 points scored, 247 points allowed); New England totals include two games when franchise was in Boston (won 26-8, lost 51-10); Oakland totals include 12 games when franchise was in Los Angeles (won 6, lost 6, 268 points scored, 224 points allowed); Tennessee totals include 22 games when franchise was in Houston and known as the Oilers (won 9, lost 13, 371 points scored, 533 points allowed); Washington totals include one game when franchise was in Boston (lost 21-6).



Married Co.		77	_
Unofficial	lan	10	2020

				OFFENSE		Orioniciai,
WR:	17	Davante Adams	13	Allen Lazard	16	Jake Kumerow
LT:	69	David Bakhtiari	70	Alex Light	<u>79</u>	John Leglue
LG:	<u>74</u>	Elgton Jenkins	62	Lucas Patrick		
C:	63	Corey Linsley	62	Lucas Patrick		
RG:	77	Billy Turner	62	Lucas Patrick		
RT:	75	Bryan Bulaga	68	Jared Veldheer	<u>79</u>	John Leglue
TE:	80	Jimmy Graham	89	Marcedes Lewis	85	Robert Tonyan
					<u>87</u>	Jace Sternberger
WR:	81	Geronimo Allison	83	Marquez Valdes-Scantling	11	Ryan Grant
QB:	12	Aaron Rodgers	8	Tim Boyle		
RB:	33	Aaron Jones	30	Jamaal Williams	<u>22</u>	<u>Dexter Williams</u>
					32	Tyler Ervin
FB:	45	Danny Vitale				
				DEFENSE		
DE:	94	Dean Lowry	90	Montravius Adams		
NT:	97	Kenny Clark	90	Montravius Adams		
DE:	95	Tyler Lancaster	<u>96</u>	Kingsley Keke		
OLB:	91	Preston Smith	51	Kyler Fackrell		
ILB:	50	Blake Martinez	<u>44</u>	Ty Summers		
ILB:	93	B.J. Goodson	42	Oren Burks		
OLB:	55	Za'Darius Smith	<u>52</u>	Rashan Gary		
CB:	23	Jaire Alexander	39	Chandon Sullivan	37	Josh Jackson
CB:	20	Kevin King	38	Tramon Williams	<u>29</u>	Ka'dar Hollman
S:	31	Adrian Amos	25	Will Redmond	24	Raven Greene
S:	<u>26</u>	Darnell Savage	35	Ibraheim Campbell		
			S	PECIAL TEAMS		
K:	2	Mason Crosby				
P:	6	JK Scott				
H:	6	JK Scott				
PR:	32	Tyler Ervin	38	Tramon Williams		
KR:	32	Tyler Ervin	39	Chandon Sullivan		
LS:	43	Hunter Bradley				
## Rook	kies ard	e underlined ##				

# **COACH LOCATIONS**

- ► Coaches' Box: Luke Butkus (assistant offensive line), Wendel Davis (defensive quality control), Ryan Downard (assistant defensive backs), Nathaniel Hackett (offensive coordinator), Christian Parker (defensive quality control), Rayna Stewart (special teams quality control) and Jason Vrable (offensive assistant).
- ► Sideline: Maurice Drayton (assistant special teams), Luke Getsy (quarterbacks), Kevin Koger (offensive quality control), Shawn Mennenga (special teams coordinator), Jerry Montgomery (defensive line), Kirk Olivadotti (inside linebackers), Justin Outten (tight ends), Mike Pettine (defensive coordinator), Jason Simmons (defensive backs), Ben Sirmans (running backs), Mike Smith (outside linebackers), Adam Stenavich (offensive line) and Alvis Whitted (wide receivers).

# ROSTER BY POSITION

# **QUARTERBACK (2)**

Tim Boyle Aaron Rodgers

# **RUNNING BACK (4)**

Tyler Ervin
Aaron Jones
Dexter Williams
Jamaal Williams

# FULLBACK (1)

Danny Vitale

# **WIDE RECEIVER (6)**

Davante Adams
Geronimo Allison
Ryan Grant
Jake Kumerow
Allen Lazard
Marquez Valdes-Scantling

# TIGHT END (4)

Jimmy Graham
Marcedes Lewis
Jace Sternberger
Robert Tonyan

# **OFFENSIVE LINE (9)**

Bryan Bulaga
Elgton Jenkins
Alex Light
John Leglue
Corey Linsley
Lucas Patrick
Billy Turner
Jared Veldheer

David Bakhtiari

# **DEFENSIVE LINE (5)**

Montravius Adams Kenny Clark <u>Kingsley Keke</u> Tyler Lancaster Dean Lowry

Rookies are underlined

# **LINEBACKER (8)**

Oren Burks
Kyler Fackrell
Rashan Gary
B.J. Goodson
Blake Martinez
Preston Smith
Za'Darius Smith
Ty Summers

# **CORNERBACK (6)**

Jaire Alexander
Ka'Dar Hollman
Josh Jackson
Kevin King
Chandon Sullivan
Tramon Williams

# SAFETY (5)

Adrian Amos Ibraheim Campbell Raven Greene Will Redmond Darnell Savage

# SPECIALIST (3)

Hunter Bradley Mason Crosby JK Scott

# **PRONUNCIATION GUIDE**

<u>PLAYERS</u>	
Montravius Adams	mon-TRAY-vee-us
Jaire Alexander	ji-air
Adrian Amos	A-miss
David Bakhtiari	bock-tee-R-ee
Bryan Bulaga	buh-LAH-guh
Ibraheim Campbell	
Damarea Crockett	
Kabion Ento	kay-be-on N-toe
Kyler Fackrell	FACK-rull
Ka'dar Hollman	
Elgton Jenkins	EL-ton
Kingsley Keke	
Jake Kumerow	KOO-mer-o
Allen Lazard	luh-ZARD
John Leglue	luh-glew
Yosh Nijman	
Za'Darius Smith	
Equanimeous St. Brown	eck-wah-nihm-ee-ous

Jace Sternberger	JAYCE
Chandon Sullivan	CHAN-din
Marquez Valdes-Scantling	mar-KWEZ
Jared Veldheer	
Danny Vitale	vi-TAL-ee
Tramón Williams	truh-MON
COACHES	

COACHES
Wendel DavisWEN-del
Ryan Downard DOWN-erd
Kévin Koger KO-ger
Matt LaFleurla-flew-er
Mark Lovatluh-VOTT
Shawn Mennenga MEN-in-guh
Kirk Olivadottiah-luh-vuh-DOŤ-ee
Justin Outten OW-ten
Mike PettinePETT-in
Adam StenavichSTEN-uh-vitch
Rayna Stewartruh-NAY
Alvis Whitted WHITT-id



# HOW THE PACKERS WERE BUILT

Year	Record	Draft (28)	Waivers (3)	Free Agents (21)
2005	4-12	QB Aaron Rodgers D1		
2007	13-3	K Mason Crosby D6c		
2010	10-6	T Bryan Bulaga D1		
2013	8-7-1	T David Bakhtiari D4a		
2014	12-4	WR Davante Adams D2		
		C Corey Linsley D5a		
2016	10-6	DL Kenny Clark D1		WR Geronimo Allison
		LB Kyler Fackrell D3		G Lucas Patrick
		LB Blake Martinez D4a		
		DL Dean Lowry D4b		
2017	7-9	CB Kevin King D2a		WR Jake Kumerow
		DL Montravius Adams D3		TE Robert Tonyan
		RB Jamaal Williams D4b		
		RB Aaron Jones D5b		
2018	6-9-1	CB Jaire Alexander D1	S Ibraheim Campbell (NYJ)	QB Tim Boyle
		CB Josh Jackson D2		TE Jimmy Graham (UFA-Sea.)
		LB Oren Burks D3		S Raven Greene
		P JK Scott D5b		DL Tyler Lancaster
		WR Marquez Valdes-Scantling D	5c	WR Allen Lazard
		LS Hunter Bradley D7b		TE Marcedes Lewis
				T/G Alex Light
				S Will Redmond
				FB Danny Vitale
				CB Tramon Williams (UFA-Ari.)
2019	13-3	LB Rashan Gary D1a	RB Tyler Ervin (JAX)	S Adrian Amos (UFA-Chi.)
		S Darnell Savage D1b	T Jared Veldheer (NE)	WR Ryan Grant
		G Elgton Jenkins D2		T John Leglue (NO-PS)
		TE Jace Sternberger D3		LB Preston Smith (UFA-Was.)
		DL Kingsley Keke D5		LB Za'Darius Smith (UFA-Bal.)
		CB Ka'dar Hollman D6a		CB Chandon Sullivan
		RB Dexter Williams D6b		G/T Billy Turner (UFA-Den.)
		LB Ty Summers D7		

Trades (1): LB B.J. Goodson (from New York Giants), 2019

# THE DOPE SHEET

# **2019 REGULAR-SEASON STATISTICS**

				201	J KL	Jul		-SLAS(	)H 31F	11131	100					
				Packers				<u>CEIVING</u>				No	Yds	Avg	Long	TD
TOTAL FIRST DOWNS						310		ante Adams.				83	997	12.0	58	5
Rushing						99		on Jones				49	474	9.7	67t	3 5
Passing				190 40		191 20		naal Williams . my Graham				39 38	253 447	6.5 11.8	17 48	3
3rd Down: Made/Att						20 5/197		n Lazard				35	477	13.6	43	3
3rd Down Pct						38.1		onimo Allison				34	287	8.4	31	2
4th Down: Made/Att						8/18		rquez Valdes-S				26	452	17.4	74t	2
4th Down Pct						44.4	: Mar	rcedes Lewis .				15	156	10.4	25	1
POSSESSION AVG				31:28	2	28:33	: Jak	e Kumerow				12	219	18.3	49	1
TOTAL NET YARDS				5528		5642		oert Tonyan				10	100	10.0	28	1
Avg. Per Game						352.6		nny Vitale				7	97	13.9	27	0
Total Plays						998		Carson				4	18	4.5	8	0
Avg. Per Play						5.7		er Ervin vor Davis				2 1	11 28	5.5	6	0
NET YARDS RUSHING						1921		rius Shepherd				1	20 1	28.0 1.0	28 1	0
Avg. Per Game						120.1 411		CKERS				356	4017	11.3	74t	26
NET YARDS PASSING						3721		PONENTS.				326	4016	12.3	66	19
Avg. Per Game						232.6	: -				-				-	
Sacked/Yards Lost						1/295	: <sub>         </sub>	TERCEPTIO	MC			NI-	V-I-	A		TD
Gross Yards				4017		4016						<b>No</b> 5	<b>Yds</b> 54	<b>Avg</b> 10.8	Long 39	<b>TD</b>
Att./Completions				573/356	54	6/326		in King e Alexander				2	37	18.5	39	0
Completion Pct						59.7		nell Savage				2	37	18.5	28	0
HAD INTERCEPTED						17		ian Amos				2	12	6.0	9	0
PUNTS/AVERAGE						/44.3		mon Williams				2	-4	-2.0	0	0
Net Punting Avg						7/41.9		ke Martinez				1	22	22.0	22	0
PENALTIES/YARDS						7/968 19/8	Dea	n Lowry				1	7	7.0	7	0
TOUCHDOWNS						34		ındon Sullivan				1	7	7.0	7	0
Rushing						15		ston Smith				1	5	5.0	5	0
Passing						19		CKERS				17	177	10.4	39	0
Returns				0		0	: OP	PONENTS.				4	87	21.8	55	0
							l									
SCORE BY PERIODS	Q1	Q2	Q3	Q4	ΟŢ	PTS	: PU	INTING		No	Yds	Avg	Net	ТВ	In 20 LG	Blk
PACKERS OPPONENTS	108 56	83 116	101 64	84 77	0	376 313	. —	Scott			3386	_		4	29 66	0
OTT ONLINTS	30	110	04	11	U	010		CKERS			3386	44.0	39.9	4	29 66	0
							OP	PONENTS.		67	2968	44.3	41.9	3	26 59	0
SCORING TD -F	Ru -Pa -	Rt	K-PAT	FG	S	PTS	:									
	16 3	0			0	114		NT RETUR	NC		Ret	FC	Vdo	۸۷۰۰	Long	TD
	0 0 1 5	0	40/41	22/24	0	106	. = .	er Ervin			11	10	<b>Yds</b> 106	<b>Avg</b> 9.6	Long 18	<b>TD</b> 0
Jamaal Williams 6 Davante Adams 5	1 5 0 5	0			0	36 32		mon Smith			4	3	0	0.0	3	0
Jimmy Graham	0 3	0			Ő	18	•	vor Davis			3	7	1	0.3	1	0
Allen Lazard 3	0 3	0			0	18		rius Shepherd			2	11	-9	-4.5	0	Ō
Geronimo Allison 2	0 2	0			0	14		CKERS			20	31	98	4.9	18	0
Marquez Valdes-Scantling 2 Aaron Rodgers	0 2 1 0	0			0	12 8	OP	PONENTS.			26	25	233	9.0	32	0
Jake Kumerow 1	0 1	0			0	6										
Marcedes Lewis 1	0 1	0			0	6	: KIC	CKOFF RET	URNS			No	Yds	Avg	Long	TD
Robert Tonyan 1	0 1	0			0	6	: Tren	mon Smith				13	303	23.3	36	0
PACKERS		0	40/41 28/31	22/24 27/32	0	376 313	: Tyle	er Ervin				6	160	26.7	45	0
2-Pt Conversions: D.Adams, G.A							: Dar	rius Shepherd	١			9	147	16.3	21	0
			0.0,				•	ındon Sullivan				3	48	16.0	19	0
SACKS: Za'Darius Smith 13.5, Prest	on Smith	12. Ken	nv Clark 6	. Blake Mar	tinez 3. F	Rashan	•	naal Williams				1	9	9.0	9	0
Gary 2, Tyler Lancaster 1.5, Adrian Am								CKERS PONENTS.				32 29	667 702	20.8 24.2	45 67	0
OPPONENTS 36							: 05	PUNENTS.				29	702	24.2	67	U
							·									
RUSHING		No	Yds	Avg	Long	TD		LD GOALS			1-19	20-2		0-39	40-49	50+
Aaron Jones		236	1084	4.6	56t	16		son Crosby			1/1			11/11	7/8	1/2
Jamaal Williams		107	460	4.3	45	1		CKERS			1/1			11/11	7/8	1/2
Aaron Rodgers		46 1	183 21	4.0 21.0	17 21	1 0	; 0₽	PONENTS.			0/0	9	/9	6/7	7/9	5/7
Tra Carson		6	14	2.3	7	0	: Cro	sby: (39G) ()	(42C 41C 45)	U) (20C 21	C) (20C	2001/2	70 400	2201 () (	25C) (54C)	(47C)
Dexter Williams		5	11	2.2	5	0		G) (32G,33G)					7 0,400,	230) () (	33a) (34a)	(47G) (
Tyler Ervin		1	10	10.0	10	0		onents: (38G					6G.22G.4	1G.51G.	54G) (45G)	
Marquez Valdes-Scantling		2 1	9 7	4.5	9 7	0 0		N,28G) (29G,4								
Danny Vitale		i	3	7.0 3.0	3	0		G,56G)		, , ,	, , ,		, ,	, (	, ,	, ,
Tim Boyle		5	-7	-1.4	Ő	ő										
PACKERS		411	1795	4.4	56t	18										
OPPONENTS		411	1921	4.7	75t	15										
PASSING	Att		mp	Yds	Cmp	%	Yds/At	tt TD	TD%	Int	Int <sup>9</sup>	/ <sub>6</sub> І	ong	Sack/L	ost	Rating
Aaron Rodgers	569		353	4002	62.0		7.03	26	4.6	4	0.7		74t	36/28		95.4
Tim Boyle	4		3	15	75.0		3.75	0	0.0	0	0.0		7	0/		80.2
PACKERS	573		356	4017	62.1		7.01	26	4.5	4	0.7		74t	36/28		95.3
OPPONENTS	546	. 3	326	4016	59.7		7.36	19	3.5	17	3.1		66	41/29	5	81.1



# **2019** REGULAR-SEASON DEFENSIVE STATISTICS

Official totals - based on coaches' film review, through Week 17 at Detroit

	Total			Sacks/	Int/	Fum	For	Pass
Player	Tackles	Solo	Asst	Yards	Yards	Rec	Fum	Def
Blake Martinez	203	127	76	3.0/20.0	1/22	0	1	3
Kenny Clark	89	52	37	6.0/36.5	0/0	0	1	0
Adrian Amos		64	23	1.0/4.0	2/12	0	0	8
Za'Darius Smith	78	44	34	13.5/112.5	0/0	0	1	0
Preston Smith	75	42	33	12.0/88.0	1/5	0	1	3
Jaire Alexander	63	41	22	0.0/0.0	2/37	1	1	23
Dean Lowry	62	33	29	0.0/0.0	1/7	1_	0	2
Darnell Savage	61	41	20	0.0/0.0	2/37	0	2	7
Kevin King	59	45	14	1.0/2.0	5/54	0	1	18
B.J. Goodson	45	24	21	0.0/0.0	0/0	0	0	1
Tramon Williams	41	18	23	0.0/0.0	2/-4	2	1	11
Tyler Lancaster	36	19	17	1.5/9.0	0/0	1	1	0
Kyler Fackrell	33	13	20	1.0/10.0	0/0	0	0	0
Will Redmond	30	23	7	0.0/0.0	0/0	0	0	1
Rashan Gary	30	14	16	2.0/13.0	0/0	1	0	0
Chandon Sullivan		17	9	0.0/0/0	1/7	0	1	8
Montravius Adams	19	14	5	0.0/0.0	0/0	1	0	3
Ibraheim Campbell	15	9	6	0.0/0.0	0/0	0	1	0
Kingsley Keke	11	7	4	0.0/0.0	0/0	0	0	0
Tony Brown	9	5	4	0.0/0.0	0/0	0	0	0
Oren Burks	8	4	4	0.0/0.0	0/0	0	0	0
Raven Greene	7	4	3	0.0/0.0	0/0	0	0	1
Josh Jackson	4	2	2	0.0/0.0	0/0	0	0	0
Fadol Brown	1	0	1	0.0/0.0	0/0	0	0	0
Totals	1,092	662	430	41.0/295.0	17/177	7	12	89

# **MISCELLANEOUS**

Player	<u> Fackles</u>
Bryan Bulaga	2
Jake Kumerow	
Davante Adams	1
David Bakhtiari	1
Tyler Ervin	1
Aaron Jones	1
Marcedes Lewis	1
Corey Linsley	1
Darrius Shepherd	1
Marquez Valdes-Scantling	1
Totals	12

# **SPECIAL TEAMS**

<u>Player</u>	П	<u>FR</u>	FF
Oren Burks		0	0
Will Redmond	9	0	0
Allen Lazard	7	0	0
Ty Summers	7	0	0
Danny Vitale	7	0	0
Josh Jackson	6	0	0
Jamaal Williams	5	0	0
Kyler Fackrell	4	0	0
Jake Kumerow	4	0	0
Adrian Amos	3	0	0
Evan Baylis	3	0	0
B.J. Goodson	3	0	0
Tremon Smith	3	0	0
Hunter Bradley	2	0	0
Tony Brown	2	0	0
Ibraheim Campbell		0	0
Mason Crosby		0	0
Jace Sternberger	2	0	0
Chandon Sullivan		0	0
Geronimo Allison	1	0	0
Tra Carson		0	0
Robert Tonyan	1	0	0
Totals	85	0	0

# **BLOCKED KICKS**

<u>Player</u>	<b>PAT</b>	FG	P
Tony Brown	1	0	0
Totals	1	0	0

# **2019 POSTSEASON STATISTICS**

	Packers O	pponents
TOTAL FIRST DOWNS	43	42
Rushing	11	21
Passing	28	18
Penalty	4	3
3rd Down: Made/Att	12/23	7/19
3rd Down Pct	52.2	36.8
4th Down: Made/Att	2/2	1/1
4th Down Pct	100.0	100.0
POSSESSION AVG	30:21	29:39
TOTAL NET YARDS	702	729
Avg. Per Game	351.0	364.5
Total Plays	117	111
Avg. Per Play	6.0	6.6
NET YARDS RUSHING	171	395
Avg. Per Game	85.5	197.5
Total Rushes	46	66
NET YARDS PASSING	531	334
Avg. Per Game	265.5	167.0
Sacked/Yards Lost	5/38	6/20
Gross Yards	569	354
Att./Completions	66/47	39/27
Completion Pct	71.2	69.2
HAD INTERCEPTED	2	0
PUNTS/AVERAGE	8/43.1	5/47.6
Net Punting Avg	8/38.6	5/42.4
PENALTIES/YARDS	10/76	8/57
FUMBLES/BALL LOST	3/1	0/0
TOUCHDOWNS	7	7
Rushing	3	6
Passing	4	1
Returns	0	0

SCORE BY PERIODS PACKERS OPPONENTS			7 10	<b>Q2</b> 14 20	<b>Q3</b> 14 21	<b>Q4</b> 13 9	<b>OT</b> 0 0	PTS 48 60
SCORING Aaron Jones Davante Adams Mason Crosby Jace Sternberger PACKERS OPPONENTS 2-Pt Conversions: Packers	4 2 0 1 <b>7</b> <b>7</b>	-Ru - 3 0 0 0 3 6 <i>Opp</i>	1 2 0 1 4 1	0 0 0 0 <b>0</b>	<b>K-PAT</b> 6/6 <b>6/6 6/6</b>	9/0 0/0 0/0 4/5	\$ 0 0 0 0 0	PTS 24 12 6 6 48 60

SCORE BY PERIODS

**SACKS:** Preston Smith 2, Za'Darius Smith 2, Kenny Clark 1, Kyler Fackrell 1, PACKERS 6, OPPONENTS 5

RUSHING	No	Yds	Avg	Long	TD
Aaron Jones	33	118	3.6	23	3
Tyler Ervin	2	25	12.5	18	0
Aaron Rodgers	6	14	2.3	14	0
Jamaal Williams	4	9	2.3	4	0
Allen Lazard	1	5	5.0	5	0
PACKERS	46	171	3.7	23	3
OPPONENTS	66	395	6.0	36t	6

RECEIVING  Davante Adams. Jimmy Graham.  Aaron Jones  Allen Lazard  Geronimo Allison  Jace Sternberger.  Jamaal Williams  Marcedes Lewis  Jake Kumerow  Marquez Valdes-Scantling		No 17 7 6 3 3 3 3 2 1	Yds 298 108 31 36 19 15 10 14 23 8	Avg 17.5 15.4 5.2 12.0 6.3 5.0 3.3 7.0 23.0	Long 65 42 9t 19 11 8t 9 11 23	TD 2 0 1 0 0 0 0 0 0 0 0 0
Tyler Ervin.  PACKERS  OPPONENTS.		1 47 27	7 <b>569</b> <b>354</b>	7.0 <b>12.1</b> <b>13.1</b>	7 <b>65</b> <b>31</b>	0 4 1
INTERCEPTIONS PACKERS OPPONENTS		No 0 2	Yds 0 12	Avg  6.0	Long  9	TD 0 0
PUNTING         No           JK Scott         8           PACKERS         8           OPPONENTS         5	Yds 345 <b>345</b> <b>238</b>	Avg 43.1 43.1 47.6	Net 38.6 38.6 42.4	TB 0 0 0	In 20 LG 2 62 2 62 3 64	Blk 0 0
PUNT RETURNS Tyler Ervin. PACKERS OPPONENTS.	Ret 1 1 2	FC 3 3 2	Yds 6 6 36	Avg 6.0 <b>6.0</b> 18.0	Long 6 6 26	TD 0 0
KICKOFF RETURNS Tyler Ervin. B.J. Goodson PACKERS OPPONENTS.		No 3 1 4 7	Yds 41 10 <b>51</b> 126	Avg 13.7 10.0 12.8 18.0	23 10 23 25	<b>TD</b> 0 0 0 <b>0 0</b>
FIELD GOALS Mason Crosby. PACKERS OPPONENTS.	1-19 0/0 <b>0/0</b> <b>0/0</b>	20-2 0/ 0/ 1/	/0 <b>/0</b>	0-39 0/0 0/0 0/0 0/0	40-49 0/0 0/0 2/2	50+ 0/0 0/0 1/2
Crosby: () ()						

Crosby: () () Opponents: (45G,50N) (54G,27G,42G)

PASSING	Att	Cmp	Yds	Cmp%	Yds/Att	TD	TD%	Int	Int%	Long	Sack/Lost	Rating
Aaron Rodgers	66	47	569	71.2	8.62	4	6.1	2	3.0	65	5/38	104.9
PACKERS	66	47	569	71.2	8.62	4	6.1	2	3.0	65	5/38	104.9
OPPONENTS	39	27	354	69.2	9.08	1	2.6	0	0.0	31	6/20	106.1



# **2019 POSTSEASON DEFENSIVE STATISTICS**

Official totals – based on coaches' film review, through NFC Championship at San Francisco (press-box totals for 49ers game)

	Total			Sacks/	Int/	Fum	For	Pass
<u>Player</u>	<u>Tackles</u>	<u>Solo</u>	<u>Asst</u>	<u>Yards</u>	<u>Yards</u>	Rec	<u>Fum</u>	<u>Def</u>
Blake Martinez	. 20	14	6	0.0/0.0	0/0	0	0	0
Jaire Alexander	. 12	10	2	0.0/0.0	0/0	0	0	1
Darnell Savage	. 11	8	3	0.0/0.0	0/0	0	0	0
Za'Darius Smith		5	3	2.0/4.0	0/0	0	0	0
B.J. Goodson	. 7	5	2	0.0/0.0	0/0	0	0	0
Tyler Lancaster	. 6	4	2	0.0/0.0	0/0	0	0	0
Preston Smith	. 6	4	2	2.0/6.0	0/0	0	0	0
Adrian Amos	. 6	2	4	0.0/0.0	0/0	0	0	1
Kevin King		5	0	0.0/0.0	0/0	0	0	2
Kenny Clark	. 5	4	1	1.0/2.0	0/0	0	0	0
Dean Lowry	. 5	3	2	0.0/0.0	0/0	0	0	0
Kyler Fackrell	. 3	2	1	1.0/8.0	0/0	0	0	0
Kingsley Keke	. 3	2	1	0.0/0.0	0/0	0	0	0
Oren Burks		0	3	0.0/0.0	0/0	0	0	0
Ibraheim Campbell	. 2	1	1	0.0/0.0	0/0	0	0	0
Tramon Williams	. 2	1	1	0.0/0.0	0/0	0	0	0
Rashan Gary	. 2	0	2	0.0/0.0	0/0	0	0	0
Will Redmond	. 1	1	0	0.0/0.0	0/0	0	0	0
Totals	107	71	36	6.0/20.0	0/0	0	0	4

# **SPECIAL TEAMS**

<u>Player</u>	TT	FR	FF
Oren Burks	3	0	0
Ibraheim Campbell	3	0	0
Jake Kumerow	3	0	0
Ty Summers	2	0	0
Hunter Bradley	1	0	0
Josh Jackson	1	0	0
Will Redmond	1	0	0
Jace Sternberger	1	0	0
Totals	15	0	0

# **MISCELLANEOUS**

Player Jimmy Graham	Tackles 1
Allen Lazard	
Totals	2
Player	<u>FR</u>
Billy Turner	2
Totals	2

ADMIN. & COACHES

#### **RUSHING**

#### Most Attempts. Career

- 163 Edgar Bennett (10 games)
- Jim Taylor (7 games)
- Dorsey Levens (14 games) 144

#### Most Attempts, Game

- Jim Taylor, at NYG, Dec. 30, 1962
- Ryan Grant, vs. Sea., Jan. 12, 2008 Jim Taylor, vs. CleB, Jan. 2, 1966
  - Dorsey Levens, at SF, Jan. 11, 1998 Dorsey Levens, at SF, Jan. 3, 1999

#### Most Yards Rushing, Career

- Dorsey Levens (14 games)
- Edgar Bennett (10 games)
- James Starks (10 games) 523

#### Most Yards Rushing, Game

- Ryan Grant, vs. Sea., Jan. 12, 2008 (27 att.)
- Ahman Green, at Phi., Jan. 11, 2004 (25 att.)
- James Starks, at Phi., Jan. 9, 2011 (23 att.)
- Dorsey Levens, at SF, Jan. 3, 1999 (27 att.) 116
- Dorsey Levens, at SF, Jan. 11, 1998 (27 att.)

#### Longest Run From Scrimmage

- James Lofton, at DalC, Jan. 16, 1983 (TD)
- Eddie Lacy, at Ari., Jan. 16, 2016
- Ahman Green, at StLR, Jan. 20, 2002

#### Most Games, 100 or More Yards Rushing, Career

- Dorsey Levens (14 games)
- Paul Hornung (5 games)
- Eddie Lacy (5 games)
- Ryan Grant (6 games)
- Edgar Bennett (7 games)
- Ahman Green (7 games)
- Jim Taylor (7 games)
- James Starks (10 games)

# Most Consec. Games, 100 or More Yards Rushing

- Dorsey Levens (1997)
- Seven times (last: Eddie Lacy, 2014)

#### Most Rushing Touchdowns, Career

- Edgar Bennett (10 games)
- Dorsey Levens (14 games)
- John Kuhn (15 games)
- Aaron Jones (2 games)
  - Paul Hornung (5 games)
  - Ryan Grant (6 games)
  - Ahman Green (7 games) Aaron Rodgers (19 games)

#### Most Rushing Touchdowns, Game

- Ryan Grant, vs. Sea., Jan 12, 2008
- Elijah Pitts, vs. KC, Jan. 15, 1967
  - Travis Williams, vs. LARm, Dec. 23, 1967
  - Edgar Bennett, vs. SF, Jan. 4, 1997

  - Ahman Green, vs. Sea., Jan. 4, 2004 Ty Montgomery, at DalC, Jan. 15, 2017
  - Aaron Jones, vs. Sea., Jan. 12, 2020

## Most Consecutive Games, Rushing for Touchdowns

- Paul Hornung (1965)
  - Edgar Bennett (1994-95)
  - Edgar Bennett (1996)
  - Dorsey Levens (1997)
  - DuJuan Harris (2012)
  - Aaron Jones (2019)

# **PASSING**

#### Most Passes Completed, Career

- Brett Favre (22 games)
- Aaron Rodgers (19 games) 425
- Bart Starr (10 games) <u>13</u>0

#### Most Passes Completed, Game

- Aaron Rodgers, at Atl., Jan. 15, 2011 (36 att.) Aaron Rodgers, at SF, Jan. 19, 2020 (39 att.)
- Brett Favre, at DalC, Jan. 16, 1994 (45 att.) Aaron Rodgers, at Ari., Jan. 10, 2010 (42 att.) Aaron Rodgers, at DalC, Jan. 15, 2017 (43 att.)

## Most Passes Attempted, Career

- Brett Favre (22 games) 721
- Aaron Rodgers (19 games) Bart Starr (10 games)

- Most Passes Attempted, Game
  - Aaron Rodgers, vs. NYG, Jan. 15, 2012 (26 comp.)
  - Brett Favre, at DalC, Jan. 16, 1994 (28 comp.)
  - Aaron Rodgers, at Atl., Jan. 22, 2017 (27 comp.)
  - Brett Favre, at StLR, Jan. 20, 2002 (26 comp.) Aaron Rodgers, at Ari., Jan. 16, 2016 (24 comp.) Aaron Rodgers, at DalC, Jan. 15, 2017 (28 comp.)

#### Most Yards Passing, Career

- Brett Favre (22 games) 5.311
- Aaron Rodgers (19 games)
- Bart Starr (10 games) 1.753

#### Most Yards Passing, Game

- Aaron Rodgers, at Ari., Jan. 10, 2010
- Aaron Rodgers, at Atl., Jan. 15, 2011
- 362 Aaron Rodgers, vs. NYG, Jan. 8, 2017
- Aaron Rodgers, at DalC, Jan. 15, 2017 355
- Lynn Dickey, at DalC, Jan. 16, 1983

#### Most Games, 300 or More Yards Passing, Career

- Aaron Rodgers (19 games)
- Brett Favre (22 games)
- Lynn Dickey (2 games)
- Bart Starr (10 games)

# Most Consecutive Games, 300 or More Yards Passing

2 Aaron Rodgers, 2016

#### Most Touchdown Passes, Career

- Aaron Rodgers (19 games)
- Brett Favre (22 games)
- Bart Starr (10 games)

# Most Touchdown Passes, Game

- 4 Bart Starr, at DalC, Jan. 1, 1967
  - Lynn Dickey, vs. StLC, Jan. 8, 1983
  - Aaron Rodgers, at Ari., Jan. 10, 2010 Aaron Rodgers, vs. NYG, Jan. 8, 2017
- 11 times (last: Aaron Rodgers, at Atl., Jan. 22, 2017)

#### Most Consecutive Games, Touchdown Pass

- Brett Favre (1995-98, 2001-04, 2007) (\*NFL record now 20)
- Aaron Rodgers (2010-16)
- 6 Bart Starr (1965-67)

## Most Passes Had Intercepted, Career

- Brett Favre (22 games)
- Aaron Rodgers (19 games)
- Arnie Herber (3 games)
- Irv Comp (1 game) Lynn Dickey (2 games)

#### Bart Starr (10 games) Most Passes Had Intercepted, Game

- Brett Favre, at StLR, Jan. 20, 2002 (44 att.)
- Brett Favre, vs. Min., Jan. 9, 2005 (33 att.)
- Arnie Herber, vs. NYG, Dec. 10, 1939 (8 att.) Irv Comp, at NYG, Dec. 17, 1944 (10 att.)

#### Lynn Dickey, at DalC, Jan. 8, 1983 (36 att.) **Longest Pass Completion**

- Brett Favre to Donald Driver,
  - vs. NYG, Jan. 20, 2008 (TD)
- Brett Favre to Antonio Freeman,
- vs. NE. Jan. 26, 1997 (TD)
- Brett Favre to Robert Brooks,
- at DalC, Jan. 14, 1996 (TD)
- Cecil Isbell to Wayland Becker,
- at NYG, Dec. 11, 1938
  - Brett Favre to Dorsey Levens,
- vs. Car., Jan. 12, 1997 Aaron Rodgers to Davante Adams, 65
- at SF, Jan. 19, 2020
  - Bart Starr to Boyd Dowler,

#### vs. Oak., Jan. 14, 1968 (TD) Highest Completion Percentage, Career (Min. 50 att.)

- 64.30% Aaron Rodgers (425-661)
- 61.03% Bart Starr (130-213)
- 61.02% Lynn Dickey (36-59)

# Highest Completion Percentage, Game (Min. 20 att.)

- 86.11% Aaron Rodgers, at Atl, Jan. 15, 2011 (31-36)
- Aaron Rodgers, at SF, Jan. 19, 2020 (31-39) 79.49%
- 78.26% Brett Favre, vs. Sea., Jan. 12, 2008 (18-23)
- 75.86% Brett Favre, vs. SF, Jan. 13, 2002 (22-29)
- 75.00% Brett Favre, at SF, Jan. 6, 1996 (21-28)
  - \* NFL record \*\* Shares NFL record

#### RECEIVING

#### Most Receptions, Career

- Jordy Nelson (13 games)
- 50 Greg Jennings (10 games)
- 49 Donald Driver (15 games)
- Randall Cobb (11 games) Antonio Freeman (14 games)

#### Most Receptions, Game

- Edgar Bennett, at DalC, Jan. 16, 1994 (53 yds.) Antonio Freeman, vs. Den., Jan. 25, 1998 (126 vds.) Jordy Nelson, vs. Pit., Feb. 6, 2011 (140 yds.) Davante Adams, at SF, Jan. 19, 2020 (138 yds.)
- (10 times, last: Davante Adams vs. Sea, Jan. 12, 2020, 160 yds.)
- (12 times, last: Jared Cook, at Atl., Jan. 22, 2017, 78 yds.)

#### Most Consecutive Games, Reception

- Dorsev Levens (1994-98, 2001)
- Antonio Freeman (1995-98, 2001) Donald Driver (2002-04, 2007, 2009-11)
- Robert Brooks (1993-95, 1997-98) Jordy Nelson (2010-14, 2016)
- Greg Jennings (2007, 2009-12) James Jones (2009-13, 2015)
- Carroll Dale (1965-67, 1972) Bubba Franks (2001-04, 2007) Davante Adams (2014-16, 2019)

#### Most Yards Receiving, Career

- Antonio Freeman (14 games)
- Davante Adams (8 games)
- 675 Donald Driver (15 games)

#### Most Yards Receiving, Game

- Davante Adams, vs. Sea., Jan. 12, 2020 (8 rec.)
- Jermichael Finley, at Ari., Jan. 10, 2010 (6 rec.) John Jefferson, vs. StLC, Jan. 8, 1983 (6 rec.)
- 148
- Jeff Janis, at Ari., Jan. 16, 2016 (7 rec.) 145
- Donald Driver, vs. NYG, Jan. 20, 2008 (5 rec.)

# Most Games, 100 or More Yards Receiving, Career

- Davante Adams (8 games)
- Greg Jennings (10 games) Robert Brooks (11 games)
  - Antonio Freeman (14 games)
- Sterling Sharpe (2 games) Javon Walker (4 games) Carroll Dale (8 games) Randall Cobb (11 games)

#### Most Consecutive Games, 100 or More Yards Receiving

Sterling Sharpe (1993) Robert Brooks (1995) Antonio Freeman (1997) Javon Walker (2002-03) Greg Jennings (2010) Davante Adams (2019)

#### Most Touchdown Receptions, Career

- Antonio Freeman (14 games)
- Davante Adams (8 games) Greg Jennings (10 games)
- Boyd Dowler (10 games) Randall Cobb (11 games) Jordy Nelson (13 games)
- Sterling Sharpe (2 games) Max McGee (7 games) Robert Brooks (11 games) James Jones (13 games) Mark Chmura (14 games)



#### Most Touchdown Receptions, Game

- Sterling Sharpe, at Det., Jan. 8, 1994 Randall Cobb, vs. NYG, Jan. 8, 2017
- Ron Kramer, at Phi., Dec. 26, 1960 Max McGee, vs. KC, Jan. 15, 1967 Boyd Dowler, vs. DalC, Dec. 31, 1967 John Jefferson, vs. StLC, Jan. 8, 1983 Robert Brooks, at DalC, Jan. 14, 1996 Antonio Freeman, vs. Den., Jan. 25, 1998 Antonio Freeman, at SF, Jan. 3, 1999 Antonio Freeman, at StLR, Jan. 20, 2002 Robert Ferguson, at Phi., Jan. 11, 2004 Greg Jennings, vs. Sea., Jan. 12, 2008 Greg Jennings, vs. Pit., Feb. 6, 2011 Jeff Janis, at Ari., Jan. 16, 2016 Davante Adams, vs. Sea., Jan. 12, 2020

#### Most Consecutive Games, Touchdown Reception

- Antonio Freeman (1997-98, 2001)
- James Jones (2009-10)
- Carroll Dale (1965-66) Max McGee (1966) Boyd Dowler (1967) James Lofton (1982) Sterling Sharpe (1993) Mark Chmura (1995) Keith Jackson (1995) Antonio Freeman (1996) John Kuhn (2011-12) Randall Cobb (2014-15) Jared Cook (2016)

# **INTERCEPTIONS BY**

# Most Interceptions By, Career 5 Sam Shields (10 games)

- Joe Laws (4 games) Eugene Robinson (6 games) Craig Newsome (7 games) Herb Adderley (9 games)
- Tramon Williams (15 games)
  Ha Ha Clinton-Dix (7 games) Tyrone Williams (10 games) Mike Prior (14 games)

#### Most Interceptions By, Game

- Joe Laws, at NYG, Dec. 17, 1944
- Charley Brock, vs. NYG, Dec. 10, 1939 Eugene Robinson, vs. SF, Jan. 4, 1997 Tramon Williams, at Atl., Jan. 15, 2011 Sam Shields, at ChiB, Jan. 23, 2011 Ha Ha Clinton-Dix, at Sea., Jan. 18, 2015

#### Most Consecutive Games, Interception

- Craig Newsome (1996)
  - Herb Adderley (1967) Terrell Buckley (1993) Eugene Robinson (1997)

Tramon Williams (2010) Sam Shields (2012)

#### Damarious Randall (2015-16) Longest Interception Return

- George Teague, at Det., Jan. 8, 1994 (TD) 101
- Damarious Randall, vs. NYG, Jan. 8, 2017
- Tramon Williams, at Atl, Jan. 15, 2011 (TD)
- 60 Herb Adderley, vs. Oak., Jan. 14, 1968 (TD)
- Eugene Robinson, at SF, Jan. 11, 1998

## **SCORING**

#### Most Points, Career

- Mason Crosby (26 FG, 65 PAT) (20 games)
- Chris Jacke (15 FG, 28 PAT) (10 games)
- Antonio Freeman (12 TD) (14 games)

# Most Points, Game

- Paul Hornung, vs. NYG, Dec. 31, 1961 19 (1 TD, 3 FG, 4 PAT)
- Sterling Sharpe, at Det., Jan. 8, 1994 (3 TD) Ryan Grant, vs. Sea., Jan. 12, 2008 (3 TD) Randall Cobb, vs. NYG, Jan. 8, 2017 (3 TD)
- Mason Crosby, vs. Sea., Jan. 18, 2015 (5 FG, 1 PAT)
  - \* NFL record \*\* Shares NFL record

ADMIN. & COACHES

Most Consecutive Games Scoring

- Mason Crosby (2007, 2009-16, 2019)
- Chris Jacke (1993-96)
- Ryan Longwell (1997-98, 2001-04)
- Don Chandler (1965-67)

#### Most Touchdowns, Career

- 12 Antonio Freeman (14 games)
  - John Kuhn (15 games)
- Davante Adams (8 games) Greg Jennings (10 games) Dorsey Levens (14 games)

#### Most Touchdowns, Game

Sterling Sharpe, at Det., Jan. 8, 1994 Ryan Grant, vs. Sea., Jan. 12, 2008 Randall Cobb, vs. NYG, Jan. 8, 2017

#### Most Consecutive Games Scoring Touchdown

- Antonio Freeman (1997-98, 2001)
- Antonio Freeman (1996)
- 18 times (last: Aaron Jones, 2019)

# Most Field Goals Attempted, Career

- Mason Crosby (20 games)
- Chris Jacke (10 games)
- Ryan Longwell (10 games)

#### Most Field Goals Attempted, Game

- Jerry Kramer, at NYG, Dec. 30, 1962 Mason Crosby, at Sea., Jan. 18, 2015
- Don Chandler, vs. Oak., Jan. 14, 1968 Chris Jacke, vs. Det., Dec. 31, 1994 Chris Jacke, vs. Car., Jan. 12, 1997 Ryan Longwell, at SF, Jan. 11, 1998
- Nine times (last: Ryan Longwell, vs. Sea, Jan. 4, 2004)

#### Most Field Goals, Career

- Mason Crosby (20 games)
- Chris Jacke (10 games) 15
- Ryan Longwell (10 games) Don Chandler (7 games)

#### Most Field Goals, Game

- Mason Crosby, at Sea., Jan. 18, 2015
- Don Chandler, vs. Oak., Jan. 14, 1968
- Paul Hornung, vs. NYG, Dec. 31, 1961 Jerry Kramer, at NYG, Dec. 30, 1962 Don Chandler, vs. CleB, Jan. 2, 1966 Chris Jacke, vs. Det., Dec. 31, 1994 Chris Jacke, vs. Car., Jan. 12, 1997 Ryan Longwell, at SF, Jan. 11, 1998

#### Most Consecutive Field Goals

- Mason Crosby (2010-16)
- Don Chandler (1965)
- Chris Jacke (1996) Don Chandler (1967)
- Jan Stenerud (1982) Chris Jacke (1994) Chris Jacke (1995)
  - Ryan Longwell (1997-98) Ryan Longwell (1998-2001)

#### Longest Field Goal

- Mason Crosby, at DalC, Jan. 15, 2017 Chris Jacke, vs. Det., Dec. 31, 1994
- 51 Mason Crosby, at DalC, Jan. 15, 2017
- Chris Jacke, at DalC, Jan. 8, 1995
- Mason Crosby, at Sea., Jan. 18, 2015 Mason Crosby, at Sea., Jan. 18, 2015

# Most (One-Point) Points After Touchdown, Career

- Mason Crosby (20 games)
- Chris Jacke (10 games)
- Don Chandler (7 games)

# Most (One-Point) Points After Touchdown, Game

- Mason Crosby, vs. Sea., Jan. 12, 2008 Mason Crosby, at Ari., Jan. 10, 2010
- Mason Crosby, at Atl., Jan. 15, 2011 Don Chandler, vs. KC, Jan. 15, 1967 Jan Stenerud, vs. StLC, Jan. 8, 1983 Chris Jacke, vs. SF, Jan. 4, 1997
- Mason Crosby, vs. NYG, Jan. 8, 2017
- Paul Hornung, vs. NYG, Dec. 31, 1961 Don Chandler, at DalC, Jan. 1, 1967 Don Chandler, vs. LARm, Dec. 23, 1967 Chris Jacke, at Det., Jan. 8, 1994 Chris Jacke, vs. Atl., Dec. 31, 1995 Mason Crosby, vs. Pit., Feb. 6, 2011 Mason Crosby, at SF, Jan. 12, 2013 Mason Crosby, at DalC, Jan. 15, 2017 Mason Crosby, vs. Sea., Jan. 12, 2020

#### Safeties

None

# **KICKOFF RETURNS**

#### Most Kickoff Returns, Career

- Antonio Freeman (14 games)
- Randall Cobb (11 games)
- Corey Harris (4 games)

#### Most Kickoff Returns, Game

- Del Rodgers, at DalC, Jan. 16, 1983 (148 yds.) Antonio Freeman, at DalC, Jan. 14, 1996 (148 yds.) Roell Preston, at SF, Jan. 3, 1999 (194 yds.)
- Antonio Freeman, vs. Den., Jan. 25, 1998 (104 yds.)
- Corey Harris, at DalC, Jan. 8, 1995 (132 yds.)
- Tramon Williams, vs. Sea., Jan. 12, 2008 (111 yds.)

# Most Kickoff Return Yards, Career

- Antonio Freeman (14 games)
- Desmond Howard (3 games)
- Corey Harris (4 games)

#### Most Kickoff Return Yards, Game

- Roell Preston, at SF, Jan. 3, 1999 (7 ret.)
- Desmond Howard, vs. NE, Jan. 26, 1997 (4 ret.)
- 148 Antonio Freeman, at DalC, Jan. 14, 1996 (7 ret.)

  Highest Average, Career (Min. 10 returns)
  - Corey Harris (11-253) (4 games)
  - Najeh Davenport (10-208) (3 games)
  - Antonio Freeman (20-413) (14 games)

#### Highest Average, Game (Min. 3 returns)

- Desmond Howard, vs. NE, Jan. 26, 1997 (4-154)
- Corey Harris, at Det., Jan. 8, 1994 (3-89)
- Roell Preston, at SF, Jan. 3, 1999 (7-194)

#### Longest Kickoff Return

- Desmond Howard, vs. NE, Jan. 26, 1997 (TD)
- Corey Harris, at DalC, Jan. 8, 1995
- Desmond Howard, vs. Car., Jan. 12, 1997 Tramon Williams, vs. NYG, Jan. 20, 2008

# **PUNTING**

#### Most Punts, Game

- Donny Anderson, at DalC, Dec. 31, 1967 Ron Widby, at Was., Dec. 24, 1972 Tim Masthay, at ChiB, Jan. 23, 2011 Tim Masthay, vs. Min., Jan. 5, 2013
- Clarke Hinkle, vs. BosR, Dec. 13, 1936 Craig Hentrich, vs. NE, Jan. 26, 1997 Josh Bidwell, at Phi., Jan. 11, 2004
- Six times (last: Jacob Schum, vs. NYG, Jan. 8, 2017)

#### Highest Gross Punting Average, Game (Min. 4 punts)

- Tim Masthay, at SF, Jan. 12, 2013 (4-188)
- Tim Masthay, at Was., Jan. 10, 2016 (4-181)
- Max McGee, at Phi., Dec. 26, 1960 (5-226)

#### **Longest Punt**

- Jacob Schum, at DalC, Jan. 15, 2017 66
- Tim Masthay, at ChiB, Jan. 23, 2011
- Boyd Dowler, vs. NYG, Dec. 31, 1961

#### **PUNT RETURNS**

# Most Punt Returns, Career

- Willie Wood (10 games)
- 14 Robert Brooks (11 games)
- Micah Hyde (8 games)
- Antonio Chatman (3 games) Antonio Freeman (14 games)

#### Most Punt Returns, Game

- Desmond Howard, vs. NE, Jan. 26, 1997 (90 yds.) Antonio Chatman, at Phi., Jan. 11, 2004 (27 yds.)
- Willie Wood, vs. Oak., Jan. 14, 1968 (35 yds.) Micah Hyde, vs. NYG, Jan. 8, 2017 (50 yds.)
- Irv Comp, at NYG, Dec. 17, 1944 (55 yds.) Willie Wood, vs. DalC, Dec. 31, 1967 (21 yds.) Antonio Freeman, at DalC, Jan. 14, 1996 (54 yds.) Randall Cobb, vs. Min., Jan. 5, 2013 (17 yds.)

\* NFL record \*\* Shares NFL record ## Shares Super Bowl record

# VETERANS

# MISC

#### Most Punt Return Yards, Career

- Robert Brooks (11 games)
- Desmond Howard (3 games)
- Antonio Freeman (14 games)

#### Most Punt Return Yards, Game

- Desmond Howard, vs. SF, Jan. 4, 1997 (2 ret.)
- Desmond Howard, vs. NE, Jan. 26, 1997 (6 ret.)
- Antonio Freeman, vs. Atl., Dec. 31, 1995 (3 ret.)

# Highest Punt Return Average, Career (Min. 9 returns)

- Desmond Howard (9-210) (3 games)
- Robert Brooks (14-214) (11 games)
- Antonio Freeman (10-143) (14 games)

## Highest Punt Return Average, Game (Min. 3 returns)

- Antonio Freeman, vs. Atl., Dec. 31, 1995 (3-72)
- Robert Brooks, vs. TB, Jan. 4, 1998 (3-47)
- Desmond Howard, vs. NE, Jan. 26, 1997 (6-90)

#### Longest Punt Return

- Antonio Freeman, vs. Atl., Dec. 31, 1995 (TD) Desmond Howard, vs. SF, Jan. 4, 1997 (TD)
- Desmond Howard, vs. SF, Jan. 4, 1997

# **MISCELLANEOUS**

# Most Sacks, Career (Since 1982)

- Clay Matthews (15 games)
- Reggie White (14 games)
- Nick Perry (8 games)
- Julius Peppers (7 games) 4.5
- Keith McKenzie (7 games) Sean Jones (8 games)

#### Most Sacks, Game (Since 1982)

- Reggie White, vs. NE, Jan. 26, 1997
  - Reggie White, at Det., Jan. 8, 1994 Bryce Paup, vs. Det., Dec. 31, 1994 Sean Jones, vs. Atl., Dec. 31, 1995 Keith McKenzie, at SF, Jan. 11, 1998 Aaron Kampman, at Phi., Jan. 11, 2004 Clay Matthews, at Atl., Jan. 15, 2011 Clay Matthews, vs. Min., Jan. 5, 2013 Mike Neal, at Was., Jan. 10, 2016 Nick Perry, at Was., Jan. 10, 2016
- Preston Smith, vs. Sea., Jan. 12, 2020 Za'Darius Smith, vs. Sea., Jan. 12, 2020

# Blocked Kicks, Game

- Lon Evans, vs. BosR, Dec. 13, 1936 (FG, punt) Gary Lewis, vs. StLC, Jan. 8, 1983 (PAT, FG)
- Ernie Smith, vs. BosR, Dec. 13, 1936 (punt) Lee McLaughlin, at ChiB, Dec. 14, 1941 (PAT) Henry Jordan, vs. CleB, Jan. 2, 1966 (FG) Dave Robinson, vs. LARm, Dec. 23, 1967 (FG) Bernardo Harris, at DalC, Jan. 14, 1996 (punt) Bob Kuberski, vs. TB, Jan. 4, 1998 (FG) Cletidus Hunt, vs. SF, Jan. 13, 2002 (FG) Brad Jones, vs. NYG, Jan. 15, 2012 (FG) Datone Jones, vs. DalC, Jan. 11, 2015 (FG)

# **GAMES**

- Brett Favre (1993-98, 2001-04, 2007)
- Mason Crosby (2007, 2009-16, 2019) Aaron Rodgers (2007, 2009-16, 2019)
- William Henderson (1995-98, 2001-04) T.J. Lang (2009-16)
- Gilbert Brown (1993, 1995-98, 2001-03) Earl Dotson (1993, 1995-98, 2001-02) Donald Driver (2001-04, 2007, 2009-12) John Kuhn (2007, 2009-15) Clay Matthews (2009-16) Tramon Williams (2007, 2009-14, 2019)

# **TEAM RECORDS**

all single-game records

#### **NET YARDS GAINED**

#### Most Yards Gained, Game

- at Arizona, Jan. 10, 2010 (89 ru., 404 pa.)
- vs. Carolina, Jan. 12, 1997 (201 ru., 278 pa.) 479
- 466 at Dallas Cowboys, Jan. 16, 1983 (158 ru., 308 pa.)
- at Atlanta, Jan. 15, 2011 (96 ru., 346 pa.)
- vs. Dallas Cowboys, Jan. 11, 2015 (119 ru., 297 pa.) 416

#### Fewest Yards Gained, Game

- vs. Dallas Cowboys, Dec. 31, 1967 (80 ru., 115 pa.) 195
- vs. San Francisco, Jan. 4, 1997 (139 ru., 71 pa.)
- at Washington, Dec. 24, 1972 (78 ru., 133 pa.)



Butler

# **FIRST DOWNS**

#### Most First Downs, Game

- at Arizona, Jan. 10, 2010
- at Atlanta, Jan. 15, 2011
- 27 at Dallas Cowboys, Jan. 15, 2017
- vs. Seattle, Jan. 12, 2008

#### vs. New York Giants, Jan. 15, 2012 **Fewest First Downs, Game**

- vs. Boston Redskins at New York, Dec. 13, 1936
- vs. New York Giants, Dec. 10, 1939
  - at Washington, Dec. 24, 1972
- at New York Giants, Dec. 17, 1944

# RUSHING

#### Most Yards Gained Rushing, Game

- vs. Seattle, Jan. 12, 2008 (35 att.)
- at Philadelphia, Dec. 26, 1960 (42 att.)
- at Philadelphia, Jan. 11, 2004 (37 att.) 210
- vs. Cleveland Browns, Jan. 2, 1966 (47 att.)
- vs. Carolina, Jan. 12, 1997 (45 att.)

#### Fewest Yards Gained Rushing, Game

- 28 vs. New York Giants, Jan. 20, 2008 (14 att.)
- at Dallas Cowboys, Jan. 16, 1994 (13 att.)
- at Chicago Bears, Dec. 14, 1941 (33 att.)
  - # Super Bowl record ## Shares Super Bowl record

ADMIN. & COACHES

#### Most Rushing Attempts, Game

- 51 vs. New York Giants, Dec. 10, 1939 (131 yds.)
- at New York Giants, Dec. 17, 1944 (162 yds.)
- vs. Cleveland Browns, Jan. 2, 1966 (204 yds.)

#### Fewest Rushing Attempts, Game

- at Dallas Cowboys, Jan. 14, 1996 (48 yds.)
- at Dallas Cowboys, Jan. 16, 1994 (31 vds.) vs. Pittsburgh, Feb. 6, 2011 (50 yds.)

# **PASSING**

#### Most Passes Attempted, Game

- at Dallas Cowboys, Jan. 8, 1995 (21 comp.) vs. New York Giants, Jan. 15, 2012 (26 comp.)
- at Dallas Cowboys, Jan. 16, 1994 (28 comp.) at Atlanta, Jan. 22, 2017 (27 comp.)

#### Fewest Passes Attempted, Game

- 10 vs. New York Giants, Dec. 10, 1939
- 11 at New York Giants, Dec. 17, 1944
- 15 vs. San Francisco, Jan. 4, 1997

#### Most Passes Completed, Game

- 31 at Atlanta, Jan. 15, 2011 (36 att.) at San Francisco, Jan. 19, 2020 (39 att.)
- at Dallas Cowboys, Jan. 16, 1994 (45 att.) at Arizona, Jan. 10, 2010 (42 att.) at Dallas Cowboys, Jan. 15, 2017 (43 att.)

#### Fewest Passes Completed, Game

- at New York Giants, Dec. 17, 1944
- vs. New York Giants, Dec. 10, 1939
- at New York Giants, Dec. 11, 1938

#### Most Net Yards Gained, Passing, Game

- 404 at Arizona, Jan. 10, 2010 (42-28-1, 4 TD)
- 346 at Atlanta, Jan. 15, 2011 (36-31-0, 3 TD)
- vs. New York Giants, Jan. 8, 2017 (40-25-0, 4 TD)

#### Fewest Net Yards Gained, Passing, Game

- 71 vs. San Francisco, Jan. 4, 1997
- at New York Giants, Dec. 17, 1944
- 96 at New York Giants, Dec. 30, 1962

#### Most Touchdowns, Passing, Game

- 4 at Dallas Cowboys, Jan. 1, 1967 vs. St. Louis Cardinals, Jan. 8, 1983 at Arizona, Jan. 10, 2010
  - vs. New York Giants, Jan. 8, 2017
- 11 times (last: at Atlanta, Jan. 22, 2017)

#### Most Passes Had Intercepted, Game

- at St. Louis Rams, Jan. 20, 2002
- vs. Minnesota, Jan. 9, 2005
- vs. New York Giants, Dec. 10, 1939 at New York Giants, Dec. 17, 1944 at Dallas Cowboys, Jan. 8, 1983

# **SCORING**

#### Most Points, Game

- at Atlanta, Jan. 15, 2011 (48-21) 48
- at Arizona, Jan. 10, 2010 (45-51)
- vs. Seattle, Jan. 12, 2008 (42-20) 42
- vs. St. Louis Cardinals, Jan. 8, 1983 (41-16)
- vs. New York Giants, Jan. 8, 2017 (38-13) 38

#### Fewest Points, Game

- 3 at Washington, Dec. 24, 1972 (16-3)
- vs. Atlanta, Jan. 4, 2003 (27-7)
- at Dallas Cowboys, Jan. 8, 1995 (35-9)

#### **Largest Margin of Victory**

- vs. New York Giants, Dec. 31, 1961 (37-0)
- vs. New York Giants, Dec. 10, 1939 (27-0)
- at Atlanta, Jan. 15, 2011 (48-21)
- vs. Kansas City, Jan. 15, 1967 (35-10) vs. St. Louis Cardinals, Jan. 8, 1983 (41-16)
  - vs. New York Giants, Jan. 8, 2017 (38-13)

#### Most Overall Touchdowns, Game

- 6 vs. Seattle, Jan. 12, 2008
  - at Arizona, Jan. 10, 2010
  - at Atlanta, Jan. 15, 2011
  - at Dallas Cowboys, Jan. 1, 1967 vs. Kansas City, Jan. 15, 1967
  - vs. St. Louis Cardinals, Jan. 8, 1983
  - vs. Atlanta, Dec. 31, 1995
  - vs. San Francisco, Jan. 4, 1997
  - vs. New York Giants, Jan. 8, 2017
  - 10 times (last: vs. Seattle, Jan. 12, 2020)

#### Most Field Goals, Game

- at Seattle, Jan. 18, 2015
- ##4 vs. Oakland. Jan. 14. 1968
- vs. New York Giants, Dec. 31, 1961
  - at New York Giants, Dec. 30, 1962
    - vs. Detroit, Dec. 31, 1994
    - vs. Carolina, Jan. 12, 1997
  - at San Francisco, Jan. 11, 1998

# Most (One-Point) Points After Touchdown, Game

- vs. Seattle, Jan. 12, 2008 at Arizona, Jan. 10, 2010
- at Atlanta, Jan. 15, 2011 vs. Kansas City, Jan. 15, 1967
- vs. St. Louis Cardinals, Jan. 8, 1983
  - vs. San Francisco, Jan. 4, 1997
  - vs. New York Giants, Jan. 8, 2017
- Nine times (last: vs. Seattle, Jan. 12, 2020)

#### **Most Safeties**

No individual safeties (one team safety, 1994)

#### **PUNTING**

#### Most Punts, Game

- 10 at New York Giants, Dec. 17, 1944
- vs. Boston Redskins at New York, Dec. 13, 1936
  - vs. Dallas Cowboys, Dec. 31, 1967
  - at Washington, Dec. 24, 1972
  - at Chicago Bears, Jan. 23, 2011
- vs. Minnesota, Jan. 5, 2013

# Fewest Punts, Game

- at Atlanta, Jan. 15, 2011
- vs. St. Louis Cardinals, Jan. 8, 1983
  - vs. Atlanta, Jan. 4, 2003
- at Arizona, Jan. 10, 2010
- vs. Carolina, Jan. 12, 1997
- at San Francisco, Jan. 3, 1999
- vs. New York Giants, Jan. 15, 2012
- vs. Dallas Cowboys, Jan. 11, 2015
- at Atlanta, Jan. 22, 2017

#### Highest Gross Average, Game (Min. 4 punts)

- at San Francisco, Jan. 12, 2013 (4-188)
- at Washington, Jan. 10, 2016 (4-181) 45.3
- at Philadelphia, Dec. 26, 1960 (5-226) 45.2
  - \*\* Shares NFL record ## Shares Super Bowl record

#### **PUNT RETURNS**

#### Most Punt Returns, Game

- at New York Giants. Dec. 17, 1944
- vs. Baltimore Colts, Dec. 26, 1965
- vs. New England, Jan. 26, 1997
  - at Philadelphia, Jan. 11, 2004
  - vs. Boston Redskins at New York, Dec. 13, 1936 at Chicago Bears, Dec. 14, 1941
    - at Philadelphia, Dec. 26, 1960
    - vs. Dallas Cowboys, Dec. 31, 1967
    - vs. Oakland, Jan. 14, 1968
    - vs. New York Giants, Jan. 8, 2017

#### Most Yards, Punt Returns, Game

- vs. San Francisco, Jan. 4, 1997 (3 returns)
- at New York Giants, Dec. 17, 1944 (8 returns)
- vs. New England, Jan. 26, 1997 (6 returns)

## KICKOFF RETURNS

#### Most Kickoff Returns, Game

- at Dallas Cowboys, Jan. 16, 1983
  - at Dallas Cowboys, Jan. 14, 1996
  - at San Francisco, Jan. 3, 1999
  - at St. Louis Rams, Jan. 20, 2002
- at Dallas Cowboys, Jan. 1, 1967
- at Dallas Cowboys, Jan. 16, 1994
  - at Dallas Cowboys, Jan. 8, 1995
  - vs. Denver, Jan. 25, 1998
  - vs. Seattle, Jan. 4, 2004
- at Arizona, Jan. 10, 2010

# Most Yards, Kickoff Returns, Game

- at San Francisco, Jan. 3, 1999 (7 returns)
- 154 vs. New England, Jan. 26, 1997 (4 returns)
- at Dallas Cowboys, Jan. 16, 1983 (7 returns) at Dallas Cowboys, Jan. 14, 1996 (7 returns)

# **PENALTIES**

#### Most Penalties, Game

- at Dallas Cowboys, Jan. 14, 1996
- vs. Dallas Cowboys, Jan. 11, 2015
- at San Francisco, Jan. 11, 1998 vs. Denver, Jan. 25, 1998

#### Fewest Penalties, Game

- vs. Oakland, Jan. 14, 1968
  - vs. San Francisco, Jan. 4, 1997
- at New York Giants, Dec. 11, 1938 vs. Cleveland Browns, Jan. 2, 1966 at Dallas Cowboys, Jan. 1, 1967
  - vs. Dallas Cowboys, Dec. 31, 1967
  - at Philadelphia, Jan. 9, 2011
  - vs. Minnesota, Jan. 5, 2013 vs. New York Giants, Jan. 8, 2017

#### **DEFENSIVE RECORDS**

# **TOTAL YARDS ALLOWED**

#### Fewest Net Yards Allowed, Game

- vs. Boston Redskins at New York, Dec. 13, 1936
- vs. New York Giants, Dec. 31, 1961
- vs. Cleveland Browns, Jan. 2, 1966

#### Most Net Yards Allowed, Game

- 579 at San Francisco, Jan. 12, 2013
- at Arizona, Jan. 10, 2010
- 493 at Atlanta, Jan. 22, 2017

# **FIRST DOWNS**

### Fewest First Downs Allowed, Game

- \*6 vs. New York Giants, Dec. 31, 1961
- vs. Bos. Redskins at New York, Dec. 13, 1936
- vs. Cleveland Browns, Jan. 2, 1966
- vs. New York Giants, Dec. 10, 1939
  - vs. Baltimore Colts, Dec. 26, 1965
  - vs. Detroit, Dec. 31, 1994

#### Most First Downs Allowed, Game

- at Arizona, Jan. 10, 2010
- at Atlanta, Jan. 22, 2017 at San Francisco, Jan. 12, 2013
- vs. St. Louis Cardinals, Jan. 8, 1983

#### RUSHING

#### Fewest Yards Allowed, Rushing, Game

- -4 vs. Detroit, Dec. 31, 1994 (15 att.)
- vs. Atlanta, Dec. 31, 1995 (10 att.)
- vs. Seattle, Jan. 12, 2008 (18 att.)
- vs. New York Giants, Dec. 31, 1961 (14 att.)

#### Most Yards Allowed, Rushing, Game

- 323 at San Francisco, Jan. 12, 2013 (43 att.)
- at San Francisco, Jan. 19, 2020 (42 att.)
- at Chicago Bears, Dec. 14, 1941 (48 att.)

#### **PASSING**

#### Fewest Opponent Passes Attempted, Game

- 8 at San Francisco, Jan. 19, 2020
- at Chicago Bears, Dec. 14, 1941
  - vs. Baltimore Colts, Dec. 26, 1965

#### Most Opponent Passes Attempted, Game

- at San Francisco, Jan. 6, 1996 (32 comp.)
  - vs. Atlanta, Dec. 31, 1995 (30 comp.)
- vs. St. Louis Cardinals, Jan. 8, 1983 (32 comp.)

#### **Fewest Opponent Passes Completed, Game**

- at Chicago Bears, Dec. 14, 1941 vs. Baltimore Colts, Dec. 26, 1965
- at San Francisco, Jan. 19, 2020
- vs. Boston Redskins at New York, Dec. 13, 1936
- at Washington, Dec. 24, 1972

#### Most Opponent Passes Completed, Game

- vs. St. Louis Cardinals, Jan. 8, 1983 (51 att.)
  - at San Francisco, Jan. 6, 1996 (65 att.)
- vs. Atlanta, Dec. 31, 1995 (54 att.)
- at Arizona, Jan. 10, 2010 (33 att.) at Washington, Jan. 10, 2016 (46 att.)

# Fewest Opponent Net Yards, Passing, Game

- vs. Baltimore Colts, Dec, 26, 1965
- at Chicago Bears, Dec. 14, 1941
- at San Francisco, Jan. 19, 2020

# Most Opponent Net Yards, Passing, Game

- at Atlanta, Jan. 22, 2017
- at Arizona, Jan. 10, 2010
- vs. St. Louis Cardinals, Jan. 8, 1983

#### Most Opponent Touchdown Passes, Game

- at Arizona, Jan. 10, 2010
- vs. Minnesota, Jan. 9, 2005
- at Atlanta, Jan. 22, 2017
- at Dallas Cowbovs, Jan. 16, 1994
- at San Francisco, Jan. 3, 1999
- vs. New York Giants, Jan. 15, 2012 at Arizona, Jan. 16, 2016
- at Dallas Cowboys, Jan. 15, 2017

\* NFL record

# Super Bowl record ## Shares Super Bowl record

**VETERANS** 

#### **Most Opponent Passes Intercepted**

- 6 vs. New York Giants, Dec. 10, 1939
- at New York Giants, Dec. 17, 1944
- vs. New York Giants. Dec. 31, 1961
- vs. New England, Jan. 26, 1997
- at Seattle, Jan. 18, 2015
- vs. San Francisco, Jan. 4, 1997
  - at Chicago Bears, Jan. 23, 2011

#### **SCORING**

#### Most Points Allowed, Game

- 51 at Arizona, Jan. 10, 2010 (51-45)
- at St. Louis Rams, Jan. 20, 2002 (45-17) at San Francisco, Jan. 12, 2013 (45-31)
- at Atlanta, Jan. 22, 2017 (44-21)

#### Fewest Points Allowed, Game

- \*\*0 vs. New York Giants, Dec. 10, 1939
  - vs. New York Giants, Dec. 31, 1961
  - vs. Boston Redskins at New York, Dec. 13, 1936
- at New York Giants. Dec. 17, 1944
  - at New York Giants, Dec. 30, 1962
  - vs. Los Angeles Rams, Dec. 23, 1967
- vs. Tampa Bay, Jan. 4, 1998

# **Opponent Largest Margin of Victory**

- 28 at St. Louis Rams, Jan. 20, 2002 (45-17)
- 26 at Dallas Cowbovs, Jan. 8, 1995 (35-9)
- 23 at Atlanta, Jan. 22, 2017 (44-21)

#### Most Opponent Touchdowns Scored, Game

- at Arizona, Jan. 10, 2010
- at St. Louis Rams, Jan. 20, 2002
- at San Francisco, Jan. 12, 2013
- at Atlanta, Jan. 22, 2017
- at Dallas Cowboys, Jan. 8, 1995
  - at Dallas Cowboys, Jan. 14, 1996
- 7 times (last: at San Francisco, Jan. 19, 2020

#### Most Opponent Field Goals Scored, Game

- at Washington, Dec. 24, 1972
  - at Dallas Cowboys, Jan. 16, 1983
  - at San Francisco, Jan. 3, 1999
  - vs. New York Giants, Jan. 20, 2008
  - vs. New York Giants, Jan. 15, 2012
  - vs. San Francisco, Jan. 5, 2014
  - at Dallas Cowboys, Jan. 15, 2017
  - at San Francisco, Jan. 19, 2020
- 12 times (last: vs. New York Giants, Jan. 8, 2017)

### Most Opponent (One-Point) Points After TD, Game

- at St. Louis Rams, Jan. 20, 2002
  - at Arizona, Jan. 10, 2010
  - at San Francisco, Jan. 12, 2013
- at Dallas Cowboys, Jan. 8, 1995
- at Dallas Cowboys, Jan. 14, 1996
- at Atlanta, Jan. 22, 2017
- at Dallas Cowboys, Jan. 16, 1983
  - vs. Denver, Jan. 25, 1998
  - vs. Minnesota, Jan. 9, 2005
  - vs. New York Giants, Jan. 15, 2012
  - at San Francisco, Jan. 19, 2020

### Most Safeties, Game

1 vs. Detroit, Dec. 31, 1994

#### **PUNTING**

### Most Opponent Punts, Game

- vs. Boston Redskins at New York, Dec. 13, 1936
  - at New York Giants, Dec. 17, 1944
- at Chicago Bears, Jan. 23, 2011
- at New York Giants, Dec. 11, 1938 vs. Baltimore Colts, Dec. 26, 1965
- - vs. Dallas Cowboys, Dec. 31, 1967
  - vs. Detroit, Dec. 31, 1994
  - vs. New England, Jan. 26, 1997
  - vs. New York Giants, Jan. 8, 2017
- at New York Giants, Dec. 30, 1962
  - vs. Kansas City, Jan. 15, 1967 at Philadelphia, Jan. 11, 2004

#### **Fewest Opponent Punts, Game**

- vs. St. Louis Cardinals, Jan. 8, 1983
- at Arizona, Jan. 10, 2010
- vs. New York Giants, Jan. 15, 2012
  - vs. Dallas Cowboys, Jan. 11, 2015 at Dallas Cowboys, Jan. 15, 2017
  - at Atlanta, Jan. 22, 2017
  - at San Francisco, Jan. 19, 2020
- at Detroit, Jan. 8, 1994
  - at Dallas Cowboys, Jan. 16, 1994
  - at San Francisco, Jan. 3, 1999
  - vs. Pittsburgh, Feb. 6, 2011
  - at San Francisco, Jan. 12, 2013
  - vs. San Francisco, Jan. 5, 2014
  - at Arizona, Jan. 16, 2016
  - vs. Seattle, Jan. 12, 2020

### Opponent Highest Gross Average, Game (Min. 4 Punts)

- at Washington, Jan. 10, 2016
  - vs. Minnesota, Jan. 5, 2013
- at Washington, Dec. 24, 1972

#### **PUNT RETURNS**

#### Most Opponent Punt Returns, Game

- vs. Baltimore Colts, Dec. 26, 1965
  - vs. Boston Redskins at New York, Dec. 13, 1936
- vs. New England, Jan. 26, 1997
  - at Philadelphia, Jan. 11, 2004
  - vs. New York Giants, Jan. 20, 2008
  - at Chicago Bears, Jan. 23, 2011
  - vs. Pittsburgh, Feb. 6, 2011

### Most Yards, Opponent Punt Returns, Game

- at Chicago Bears, Dec. 14, 1941 (3 returns)
- vs. Boston Redskins at New York, Dec. 13, 1936 (5 returns)
- at Philadelphia, Jan. 9, 2011 (4 returns)

### **KICKOFF RETURNS**

### Most Opponent Kickoff Returns, Game

- at Atlanta, Jan. 15, 2011 (232 vds.)
- vs. Oakland, Jan. 14, 1968 (127 yds.) vs. St. Louis Cardinals, Jan. 8, 1983 (178 yds.)
  - vs. Carolina, Jan. 12, 1997 (86 yds.)
  - vs. Seattle. Jan. 4. 2004 (98 vds.)
- vs. Seattle, Jan. 12, 2008 (105 yds.)
- Nine times (last: vs. Pittsburgh, Feb. 6, 2011)

# Most Yards, Opponent Kickoff Returns, Game

- at Atlanta, Jan. 15, 2011 (8 returns)
- vs. Detroit, Dec. 31, 1994 (5 returns)
- vs. St. Louis Cardinals, Jan. 8, 1983 (7 returns)

## **SACKS**

#### Most Sacks, Game (Since 1963)

- at Philadelphia, Jan. 11, 2004
- vs. Kansas City, Jan. 15, 1967
- at Washington, Jan. 10, 2016 vs. Los Angeles Rams, Dec. 23, 1967
- vs. St. Louis Cardinals, Jan. 8, 1983 vs. New England Patriots, Jan. 26, 1997
- at Atlanta, Jan. 15, 2011
- at Seattle, Jan. 18, 2015
- vs. Seattle, Jan. 12, 2020

### **PENALTIES**

### Most Opponent Penalties, Game

- at Chicago Bears, Dec. 14, 1941
- at New York Giants, Dec. 17, 1944 11
- at San Francisco, Jan. 6, 1996
- at San Francisco, Jan. 12, 2013

#### at Seattle, Jan. 18, 2015 **Fewest Opponent Penalties, Game**

- at Philadelphia, Dec. 26, 1960
- at New York Giants, Dec. 11, 1938
  - vs. New England, Jan. 26, 1997 vs. Seattle, Jan. 4, 2004
  - vs. San Francisco, Jan. 5, 2014
- at San Francisco, Jan. 19, 2020 11 times (last: vs. New York Giants, Jan. 8, 2017)

# **TEAM STATISTICS/STARTERS**

OFFERICE.									
OFFENSE Date/Opp 1 2 3 4 OT	Tot Ru Pa Pe I	Third Fourth Downs Downs	s PI Yds	Avg Att Yds TD	Net Passing Att-Com-Int	QB Yds TD Sacke		vg No/Yds No/Lo	st Conv Poss
9/5 at Chi 0 7 0 3 0 9/15 Min 14 7 0 0 0	13 1 10 2 20 7 12 1	2-12 0-0 5-15 0-1	57 213 69 335	3.7   22 47 0 4.9   33 144 1	30 18 0 34 22 0	166 1 5 191 2 2	9/47.6 43. 8/47.6 42.		0-0 13 0-0 14
9/22 Den 7 10 7 3 0 9/26 Phi 7 13 7 0 0	16 7 8 1 31 4 19 8	2-9 0-0 6-11 0-1	52 312 74 491	6.0 23 77 2 6.6 20 77 1		235 1 0 414 2 1	4/53.0 47. 2/41.5 41.	3 7/53 0/0	0-0 11 0-0 10
10/6 at Dal 14 3 14 3 0	24 11 9 4	3-12 0-0	65 335	5.2 29 120 4	34 22 0	215 0 2	6/49.5 46.	5 9/78 0/0	0-0 13
10/14 Det 0 10 3 10 0 10/20 Oak 7 14 14 7 0	22 4 13 5 22 5 15 2	4-12 0-0 6-10 0-0	69 447 55 481	6.5 29 170 0 8.7 23 60 1	39 24 1 31 25 0	277 2 1 421 5 1	3/51.7 51. 3/55.3 39.		0-0 10 0-0 10
10/27 at KC 14 0 3 14 0	21 5 15 1	8-13 0-0	64 374	5.8 26 118 1	33 23 0	256 3 5	3/35.3 29.	3 4/25 0/0	0-0 10
11/3 at LAC 0 0 3 8 0 11/10 Car 7 7 10 0 0	13 1 11 1 23 10 9 4	2-10 0-1 4-9 0-0	49 184 58 388	3.8 11 45 0 6.7 27 163 3	29 17 0	139 1 3 225 0 2	5/37.6 37. 4/35.3 35.		1-1 8 0-0 9
11/24 at SF 0 0 8 0 0 12/1 at NYG 14 3 0 14 0	19 5 8 6 19 2 13 4	1-15 1-3 7-13 1-1	70 198 59 322	2.8   28 117 0 5.5   26 79 0	37 23 0 33 21 0	81 1 5 243 4 0	6/37.2 34. 3/46.7 42.		1-1 11 0-0 9
12/8 Was 14 0 3 3 0	18 9 9 0	5-13 2-2	60 341	5.7 28 174 1	28 18 0	167 1 4	4/40.3 33.	8 5/34 1/1	0-0 11
12/15 Chi 7 0 14 0 0 12/23 at Min 3 6 8 6 0	12 5 7 0 22 8 14 0	5-15 1-3 5-14 0-0	58 292 75 383	5.0 24 100 2 5.1 32 184 2		192 1 1 199 0 3	7/35.7 33. 5/46.8 42.		0-0 12 1-1 14
12/29 at Det 0 3 7 13 0 SEASON 108 83 101 84 0	25 6 18 1 320 90 190 40 7	8-20 2-2 <b>73-203 7-14</b>	86 432	5.0 30 120 0 5.4 411 1795 18		312 2 1 3733 26 36	5/44.2 38. <b>77/44.0 39</b>		0-0 12 <b>3-3 177</b>
1/12 Sea 7 14 7 0 0	22 7 12 3	9-14 0-0	59 344	5.8 30 109 2	27 16 0	235 2 2	4/43.3 40.	8 4/30 0/0	0-0 9
1/19 at SF 0 0 7 13 0 POSTSEASON 7 14 14 13 0		3-9 2-2 <b>12-23 2-2</b>	58 358 117 702	6.2 16 62 1 6.0 46 171 3	39 31 2 66 47 2	296 2 3 <b>531 4 5</b>	4/43.0 36. <b>8/43.1 38</b>		0-1 10 <b>0-1 19</b>
DEEENSE			1	1	1		1		
DEFENSE         1         2         3         4         OT           9/5         at         Chi         3         0         0         0         0		Third Fourth Downs Downs 3-15 0-2				QB Yds TD Sacket 208 0 5	Punts Pun d No/Avg NetA 8/42.6 42.	vg No/Yds No/Lo	es 2-pt st Conv Poss 0-0 12
9/15 Min 0 10 6 0 0	15 8 6 1	4-13 0-0	60 421	7.0 27 198 1	32 14 2	223 1 1	6/44.0 44.	0 8/100 5/2	0-0 15
9/22 Den 0 10 6 0 0 9/26 Phi 0 21 6 7 0	20 8 12 0 24 10 12 2	8-15 1-2 5-9 0-0	73 310 60 336	4.2 38 149 2 5.6 33 176 2	27 16 0	161 0 6 160 3 0	3/49.3 42. 4/41.8 41.	8 9/93 0/0	0-0 11 0-1 11
10/6 at Dal 0 0 10 14 0 10/14 Det 10 3 6 3 0	32 9 19 4 13 3 10 0	2-8 0-0 3-13 1-1	68 563 55 299	8.3 21 122 1 5.4 20 56 1	44 27 3 32 18 0	441 2 3 243 0 3	3/33.3 33. 4/46.5 48.		0-0 13 0-0 11
10/20 Oak 3 7 7 7 0	21 5 16 0	7-11 0-1	62 484	7.8 31 155 0	31 24 1	329 3 0	2/53.0 53.	0 8/97 1/1	0-0 10
11/3 at LAC 6 3 10 7 0	21 4 16 1 24 11 13 0	6-11 0-0 5-11 1-1	58 337 68 442	5.8 20 88 1 6.5 38 159 2		249 2 2 283 0 2	3/51.3 51. 1/38.0 38.	0 5/45 0/0	0-0 9
11/10 Car 7 3 0 6 0 11/24 at SF 10 13 7 7 0	26 6 19 1 16 6 9 1	4-10 1-1 3-9 0-0	69 401 45 339	5.8 23 120 1 7.5 22 112 2	43 28 1 20 14 0	281 1 3 227 2 3	3/40.7 34. 4/45.5 46.		0-1 9 0-0 11
12/1 at NYG 7 3 3 0 0	20 7 12 1	5-14 3-4	64 335	5.2 27 95 0	37 20 3	240 1 0	1/47.0 44.	0 4/31 1/0	0-0 9
12/15 Chi 0 3 0 10 0	20 4 15 1	9-20 0-3	83 415	5.0 27 96 0	53 29 2	319 1 3	6/44.0 35. 4/38.8 35.	8 4/35 2/1	0-0 13
12/23 at Min 3 7 0 0 0 12/29 at Det 7 10 0 3 0	7 1 6 0 17 9 5 3	4-15 0-2 3-12 1-1	53 139 56 305	2.6   16 57 0 5.4   25 171 1	32 16 1 30 13 1	82 1 5 134 1 1	8/47.1 43. 7/45.3 40.		0-0 13 0-0 12
SEASON 56 116 64 77 0	310 99 191 20	75-197 8-18	998 5642	5.7 411 1921 15	546 326 17	3721 19 41	67/44.3 41	.9 97/968 19/8	0-3 178
1/12 Sea 3 0 14 6 0 1/19 at SF 7 20 7 3 0	23 8 15 0 19 13 3 3	3-9 1-1 4-10 0-0	60 375 51 354	6.3 24 110 2 6.9 42 285 4		265 1 5 69 0 1	3/53.7 45. 2/38.5 38.		0-1 9 0-0 10
POSTSEASON 10 20 21 9 0	42 21 18 3	7-19 1-1	111 729	6.6 66 395 6	39 27 0	334 1 6	5/47.6 42	.4 8/57 0/0	0.1 10
			1111	0.0   00 000 0	03 21 0	001 1 0	1 0,	0,0. 0,0	0-1 19
OFFENSIVE STARTERS				·					
9/5 at Chi D.Adams M.Valdes-	TE Scantling M.Lewis	LT LO		RG RT	2nd TE	3rd WR QB	RB A.Jones		3rd TE
9/5 at Chi D.Adams M.Valdes- 9/15 Min D.Adams M.Valdes-	Scantling M.Lewis Scantling M.Lewis	<b>LT LC</b> D.Bakhtiari L.T D.Bakhtiari L.T	<b>G C</b> Taylor C.Linsle Taylor C.Linsle	RG RT ey B.Turner B.Bul ey B.Turner B.Bul	2nd TE aga aga R.Tonyan	3rd WR QB A.Ro A.Ro	RB odgers A.Jones odgers A.Jones	FB 2nd RB D.Vitale	
9/5 at Chi D.Adams M.Valdes- 9/15 Min D.Adams M.Valdes- 9/22 Den D.Adams M.Valdes- 9/26 Phi D.Adams M.Valdes-	Scantling M.Lewis Scantling M.Lewis Scantling M.Lewis Scantling J.Graham	LT LC D.Bakhtiari LC D.Bakhtiari LC D.Bakhtiari E.C D.Bakhtiari E.C	<u>C</u> Taylor C.Linsle Taylor C.Linsle Jenkins C.Linsle Jenkins C.Linsle	RG RT ey B.Turner B.Bula ey B.Turner B.Bula ey B.Turner B.Bula ey B.Turner B.Bula	2nd TE aga aga R.Tonyan aga aga	3rd WR QB A.Ro A.Ro A.Ro A.Ro	RB dgers A.Jones dgers A.Jones dgers A.Jones dgers A.Jones	FB 2nd RB	3rd TE
9/5 at Chi D.Adams M.Valdes- 9/15 Min D.Adams M.Valdes- 9/22 Den D.Adams M.Valdes- 9/26 Phi D.Adams M.Valdes- 10/6 at Dal G.Allison M.Valdes-	Scantling M.Lewis Scantling M.Lewis Scantling M.Lewis Scantling J.Graham Scantling J.Graham	LT L.	G C.Linsle Taylor C.Linsle Taylor C.Linsle Jenkins C.Linsle Jenkins C.Linsle Jenkins C.Linsle	RG RT ey B.Turner B.Bulk	2nd TE aga aga R.Tonyan aga aga	3rd WR QB A.Ro A.Ro A.Ro A.Ro J.Kumerow A.Ro	RB dgers AJones dgers AJones dgers AJones dgers AJones dgers AJones dgers AJones	FB 2nd RB D.Vitale D.Vitale J.Williams	3rd TE
9/5 at Chi D.Adams M.Valdes- 9/15 Min D.Adams M.Valdes- 9/22 Den D.Adams M.Valdes- 9/26 Phi D.Adams M.Valdes- 10/6 at Dal G.Allison M.Valdes- 10/14 Det G.Allison M.Valdes- 10/20 Oak G.Allison A.Lazaro	Scantling M.Lewis Scantling M.Lewis Scantling J.Graham Scantling J.Graham Scantling M.Lewis M.Lewis	LT D.Bakhtiari D.Bakhtiari D.Bakhtiari D.Bakhtiari D.Bakhtiari D.Bakhtiari D.Bakhtiari D.Bakhtiari E.S. D.Bakhtiari E.S.	G C.Linsle Faylor C.Linsle Jenkins C.Linsle Jenkins C.Linsle Jenkins C.Linsle Jenkins C.Linsle Jenkins C.Linsle	RG RT  By B.Turner B.Bula	2nd TE aga ga R.Tonyan aga aga aga	3rd WR QB A.Ro A.Ro A.Ro A.Ro J.Kumerow A.Ro J.Kumerow A.Ro J.Kumerow A.Ro J.Kumerow A.Ro	RB dgers A.Jones	FB 2nd RB D.Vitale D.Vitale	3rd TE
9/5         at         Chi         D.Adams         M.Valdes           9/15         Min         D.Adams         M.Valdes           9/22         Den         D.Adams         M.Valdes           9/26         Phi         D.Adams         M.Valdes           10/6         at         Dal         G.Allison         M.Valdes           10/14         Det         G.Allison         M.Valdes           10/20         Oak         G.Allison         M.Valdes           10/27         at         KC         G.Allison         M.Valdes	Scantling M.Lewis Scantling M.Lewis Scantling J.Graham Scantling J.Graham Scantling M.Lewis Scantling J.Graham	LT L.T D.Bakhtiari L.T D.Bakhtiari E. D. Bakhtiari E. D.	Ga C. C.Linsle C.Linsle Jenkins C.Linsle	RG RT B.Bulk By B.Turner B.Bulk	2nd TE aga R.Tonyan aga aga aga aga aga aga aga aga aga a	3rd WR ARC ARC ARC ARC ARC J.Kumerow ARC J.Kumerow ARC ARC A.RC A.RC A.RC A.RC A.RC	RB AJones dgers AJones	FB D.Vitale D.Vitale D.Vitale D.Vitale	3rd TE
9/5 at Chi D.Adams M.Valdes- 9/15 Phi D.Adams M.Valdes- 9/26 Phi D.Adams M.Valdes- 10/6 at Dal G.Allison M.Valdes- 10/20 Oak G.Allison M.Valdes- 10/20 at KC G.Allison M.Valdes- 10/27 at KC D.Adams M.Valdes- 11/3 at LAC D.Adams M.Valdes- 11/10 Car D.Adams M.Valdes-	Scantling M.Lewis Scantling M.Lewis Scantling M.Lewis Scantling J.Graham Scantling M.Lewis Scantling J.Graham Scantling J.Graham Scantling J.Graham	LT LC D.Bakhtiari L.T D.Bakhtiari L.T D.Bakhtiari E.A	Gaylor C.Linsle Jenkins C.Linsle C.Linsle Jenkins C.Linsle C.Linsle C.Linsle C.Linsle C.Linsle C.Linsle	RG RT By B.Turner B.Bulk	2nd TE aga R.Tonyan aga aga aga aga aga aga M.Lewis aga M.Lewis	3rd WR A.Rc A.Rc A.Rc A.Rc J.Kumerow J.Kumerow A.Rc A.Rc A.Rc A.Rc A.Rc A.Rc A.Rc	RB ddgers A.Jones	FB 2nd RB D.Vitale D.Vitale J.Williams	3rd TE
9/5 at Chi D.Adams M.Valdes- 9/15 Phi D.Adams M.Valdes- 10/6 at Dal G.Allison M.Valdes- 10/20 Cak G.Allison M.Valdes- 10/20 at Cak G.Allison M.Valdes- 10/20 at Cak G.Allison M.Valdes- 11/3 at LAC D.Adams M.Valdes- 11/10 Car D.Adams M.Valdes- 11/10 Car D.Adams G.Allison 11/24 at SF D.Adams G.Allison	Scantling M.Lewis Scantling M.Lewis Scantling M.Lewis Scantling J.Graham Scantling M.Lewis Scantling J.Graham Scantling J.Graham J.Graham J.Graham J.Graham	LT LC D.Bakhtiari L.T D.Bakhtiari L.T D.Bakhtiari E.A	Gaylor C.Linsle Jenkins C.Linsle	RG BT  By B.Turner B.Bulk	2nd TE aga aga R.Tonyan aga aga aga aga aga M.Lewis aga aga M.Lewis aga M.Lewis aga M.Lewis	3rd WR A.Rc A.Rc A.Rc A.Rc J.Kumerow A.Rc J.Kumerow A.Rc A.Rc A.Rc A.Rc A.Rc A.Rc A.Rc A.Rc	RB dgers A.Jones	FB D.Vitale D.Vitale D.Vitale D.Vitale J.William:	3rd TE
9/5 at Chi D.Adams M.Valdes- 9/15 Min D.Adams M.Valdes- 9/26 Den D.Adams M.Valdes- 10/6 at Dal G.Allison M.Valdes- 10/14 Det G.Allison M.Valdes- 10/27 at KC G.Allison M.Valdes- 11/13 at LAC D.Adams M.Valdes- 11/14 at SF D.Adams G.Allison 11/24 at SF D.Adams G.Allison 11/28 Was D.Adams J.Kumer	Scantling M.Lewis Scantling M.Lewis Scantling M.Lewis Scantling J.Graham Scantling J.Graham Scantling J.Graham J.Graham J.Graham J.Graham M.Lewis J.Graham J.Graham J.Graham	LT LO. Bakhtiari Lo. Bakhtiari E. D. Bakhti	Gayor C.Linsle Jenkins C.Linsle	RG BT BB-URDER BB-URD	2nd TE aga R.Tonyan aga aga aga aga M.Lewis aga M.Lewis aga M.Lewis aga M.Lewis aga M.Lewis aga M.Lewis	3rd WR ARC ARC ARC ARC J.Kumerow J.Kumerow ARC ARC ARC ARC ARC ARC ARC ARC ARC	RB AJones dgers AJones	FB D.Vitale D.Vitale D.Vitale D.Vitale	3rd TE
9/5 at Chi D.Adams M.Valdes- 9/15 Phi D.Adams M.Valdes- 9/26 Phi D.Adams M.Valdes- 10/6 at Dal G.Allison M.Valdes- 10/14 Det G.Allison M.Valdes- 10/27 at KC G.Allison M.Valdes- 11/13 at LAC D.Adams M.Valdes- 11/14 at SF D.Adams M.Valdes- 11/14 at SF D.Adams G.Allison 11/24 at SF D.Adams G.Allison 11/24 at SF D.Adams G.Allison 11/28 Was D.Adams J.Kumen 12/15 Chi D.Adams M.Valdes-	Scantling M.Lewis Scantling M.Lewis Scantling M.Lewis Scantling J.Graham Scantling J.Graham Scantling J.Graham J.Graham J.Graham J.Graham M.Lewis J.Graham J.Graham M.Lewis J.Graham M.Lewis J.Graham M.Lewis J.Graham	LT LC D.Bakhtiari LC D.Bakhtiari E. D. Bakhtiari E. D.Bakhtiari E.	G C. Linsle Jenkins C. Linsle	RG BT  By B.Turner B.Bulk	2nd TE aga R.Tonyan aga aga aga aga M.Lewis	3rd WR ARC ARC ARC ARC J.Kumerow J.Kumerow A.RC A.RC A.RC A.RC A.RC A.RC A.RC A.RC	RB AJones dgers AJones	FB D.Vitale D.Vitale D.Vitale D.Vitale J.William:	3rd TE
9/5 at Chi D.Adams M.Valdes- 9/15 Phi D.Adams M.Valdes- 9/22 Pen D.Adams M.Valdes- 10/6 at Dal G.Allison M.Valdes- 10/20 Oak G.Allison M.Valdes- 10/27 at KC G.Allison M.Valdes- 11/3 at LAC D.Adams M.Valdes- 11/10 Car D.Adams M.Valdes- 11/14 at SF D.Adams G.Allison 11/24 at SF D.Adams G.Allison 11/24 at SF D.Adams G.Allison 12/1 at NYG D.Adams G.Allison 12/1 at NYG D.Adams J.Kumer 12/8 Was D.Adams M.Valdes- 12/13 at Min D.Adams M.Valdes- 12/23 at Min D.Adams A.Lazard 12/29 at Det D.Adams M.Valdes-	Scantling M.Lewis Scantling M.Lewis Scantling M.Lewis Scantling J.Graham Scantling M.Lewis Scantling J.Graham	LT LO. Bakhtiari L. D. Bakhtiari E. D. Bakhtia	Taylor C.Linsle C.Linsle Jenkins C.Linsl	RG B.Turner B.Bula B.Turner B.Tu	2nd TE aga R.Tonyan aga aga aga aga aga M.Lewis	3rd WR ARC ARC ARC ARC J.Kumerow J.Kumerow J.Kumerow ARC A.RC A.RC A.RC A.RC A.RC A.RC A.RC	dgers AJones	FB D.Vitale D.Vitale D.Vitale D.Vitale J.William:	3rd TE
9/5 at Chi D.Adams M.Valdes- 9/15 Phi D.Adams M.Valdes- 9/26 Phi D.Adams M.Valdes- 10/6 at Dal G.Allison M.Valdes- 10/14 Det G.Allison M.Valdes- 10/27 at KC G.Allison M.Valdes- 11/3 at LAC D.Adams M.Valdes- 11/10 Car D.Adams M.Valdes- 11/14 at SF D.Adams M.Valdes- 11/14 at SF D.Adams G.Allison 11/24 at SF D.Adams J.Kumer 12/15 Was D.Adams M.Valdes- 12/15 Chi D.Adams M.Valdes- 12/15 Chi D.Adams M.Valdes- 12/15 Chi D.Adams M.Valdes- 12/13 at Min D.Adams M.Valdes-	Scanting         M.Lewis           Scanting         M.Lewis           Scantling         J.Graham           Scantling         M.Lewis           Scantling         J.Graham           Scantling         J.Graham           J.Graham         J.Graham           ow         M.Lewis           J.Graham         J.Graham           Scantling         J.Graham           J.Graham         J.Graham           J.Graham         J.Graham           J.Graham         J.Graham           J.Graham         J.Graham	LT LC D.Bakhtiari LC D.Bakhtiari E.	Gaylor C.Linsle Calinsle Jenkins C.Linsle	RG RT B.Bulk By B.Turner B.Bulk	2nd TE aga aga R.Tonyan aga aga aga aga M.Lewis	3rd WR ARC ARC ARC ARC J.Kumerow ARC J.Kumerow ARC	RB ddgers A.Jones	FB D.Vitale D.Vitale D.Vitale D.Vitale J.William:	3rd TE
9/5 at Chi D.Adams M.Valdes- 9/15 Phi D.Adams M.Valdes- 9/26 Phi D.Adams M.Valdes- 10/6 at Dal G.Allison M.Valdes- 10/14 Det G.Allison M.Valdes- 10/20 Oak G.Allison M.Valdes- 10/27 at KC G.Allison M.Valdes- 11/3 at LAC D.Adams M.Valdes- 11/10 Car D.Adams M.Valdes- 11/14 at NFG D.Adams G.Allison 11/24 at SF D.Adams G.Allison 11/27 Chi D.Adams M.Valdes- 12/15 Chi D.Adams M.Valdes- 12/15 Chi D.Adams M.Valdes- 12/29 at Det D.Adams M.Valdes- 12/29 at Det D.Adams M.Valdes- 1/12 Sea D.Adams M.Valdes- 1/19 at SF D.Adams M.Valdes- 1/19 at SF D.Adams A.Lazaro	Scanting M.Lewis Scantling M.Lewis Scantling M.Lewis Scantling J.Graham Scantling M.Lewis Scantling M.Lewis Scantling J.Graham M.Lewis	LT LC D.Bakhtiari L.T D.Bakhtiari E.	Gaylor C.Linsle Jenkins C.Linsle	RG BT BBUIL BY B.Turner B.Buli	2nd TE aga R.Tonyan aga aga aga aga aga M.Lewis aga J.Sternberger	3rd WR ARC ARC ARC ARC J.Kumerow J.Kumerow ARC	RB ddgers A.Jones	FB D.Vitale D.Vitale D.Vitale J.William:	3rd TE
9/5 at Chi D.Adams M.Valdes- 9/15 Min D.Adams M.Valdes- 9/26 Den D.Adams M.Valdes- 10/6 at Dal G.Allison M.Valdes- 10/14 Det G.Allison M.Valdes- 10/20 Oak G.Allison M.Valdes- 10/27 at KC G.Allison M.Valdes- 11/13 at LAC D.Adams M.Valdes- 11/14 at SF D.Adams G.Allison 11/24 at SF D.Adams G.Allison 11/27 at NYG D.Adams G.Allison 12/1 at NYG D.Adams M.Valdes- 12/15 Chi D.Adams M.Valdes- 12/23 at Min D.Adams M.Valdes- 12/23 at Min D.Adams M.Valdes- 12/23 at Min D.Adams M.Valdes- 12/29 at Det D.Adams M.Valdes- 12/29 at Det D.Adams M.Valdes- 1/12 Sea D.Adams A.Lazarc 1/19 at SF D.Adams A.Lazarc 1/19 at SF D.Adams A.Lazarc  DEFENSIVE STARTERS  DE NT  9/5 at Chi M.Adams K.Clic	Scantling M.Lewis Scantling M.Lewis Scantling M.Lewis Scantling J.Graham Scantling J.Graham Scantling J.Graham	LT LC D.Bakhtiari LC D.Bakhtiari EC	Gaylor C.Linsle Jenkins C.Linsle	RG RT B. B. Turner B. Bulk B. B	2nd TE aga aga R.Tonyan aga aga aga aga M.Lewis aga M.	3rd WR ARC ARC ARC ARC J.Kumerow ARC J.Kumerow ARC	RB AJones dgers AJones	FB D.Vitale D.Vitale D.Vitale D.Vitale J.William:	3rd TE
9/5 at Chi D.Adams M.Valdes- 9/15 Min D.Adams M.Valdes- 9/26 Den D.Adams M.Valdes- 10/6 at Dal G.Allison M.Valdes- 10/14 Det G.Allison M.Valdes- 10/20 Oak G.Allison M.Valdes- 10/27 at KC G.Allison M.Valdes- 11/13 at LAC D.Adams M.Valdes- 11/14 at SF D.Adams G.Allison 11/24 at SF D.Adams G.Allison 11/27 at NYG D.Adams G.Allison 12/1 at NYG D.Adams M.Valdes- 12/15 Chi D.Adams M.Valdes- 12/23 at Min D.Adams M.Valdes- 12/23 at Min D.Adams M.Valdes- 12/23 at Min D.Adams M.Valdes- 12/29 at Det D.Adams M.Valdes- 12/29 at Det D.Adams M.Valdes- 1/12 Sea D.Adams A.Lazarc 1/19 at SF D.Adams A.Lazarc 1/19 at SF D.Adams A.Lazarc  DEFENSIVE STARTERS  DE NT  9/5 at Chi M.Adams K.Clic	Scanting M.Lewis Scantling M.Lewis Scantling M.Lewis Scantling M.Lewis Scantling J.Graham Scantling J.Graham J.Graham J.Graham M.Lewis Scantling J.Graham J.	LT LO D.Bakhtiari L. D.Bakhtiari E.	Taylor C.Linsle Jenkins	RG B.Turner B.Bulkey B.Turner B.Sulkey B.Turner B.Turner B.Turner B.Turner B.Turner B.Turner B.Turner B.Turner B.Turner	2nd TE aga aga aga aga aga aga aga aga M.Lewis aga J.Sternberger  CB J.Alexander J.Alexander J.Alexander	3rd WR	RB Idgers AJones	FB D.Vitale D.Vitale D.Vitale J.William:	3rd TE  3. J.Sternberger
9/5 at Chi D.Adams M.Valdes- 9/26 Den D.Adams M.Valdes- 9/26 Phi D.Adams M.Valdes- 10/6 at Dal G.Allison M.Valdes- 10/14 Det G.Allison M.Valdes- 10/27 at KC G.Allison M.Valdes- 11/13 at LAC D.Adams M.Valdes- 11/14 at SF D.Adams G.Allison 11/24 at SF D.Adams J.Kumer 12/15 Chi D.Adams M.Valdes- 12/23 at Min D.Adams M.Valdes- 12/23 at Min D.Adams M.Valdes- 12/29 at Det D.Adams M.Valdes- 12/29 at Det D.Adams M.Valdes- 11/19 at SF D.Adams A.Lazarc 1/19 at SF D.Adams M.Valdes- 12/29 at Det D.Adams M.Valdes- 1/12 Sea D.Adams M.Valdes- 1/12 Sea D.Adams A.Lazarc 1/19 at SF D.Adams A.Lazarc 1/19 at SF D.Adams A.Lazarc 1/19 at SF D.Adams A.Lazarc 1/19 at Det D.Adams A.Lazarc 1/19 at Det D.Adams M.Valdes- 1/12 Sea D.Adams A.Lazarc 1/19 at SF D.Adams A.Lazarc 1/19 at Det D.Adams A.Lazarc	Scanting M.Lewis Scantling M.Lewis Scantling M.Lewis Scantling J.Graham Scantling J.Graham Scantling J.Graham J	LT LC D.Bakhtiari LC D.Bakhtiari E.	Ga C Taylor C.Linsle Jenkins C.Linsle Je	RG B.Turner B.Bulkey B.Turner	2nd TE aga aga R.Tonyan aga aga aga aga aga M.Lewis aga J.Sternberger  CB J.Alexander J.Alexander J.Alexander J.Alexander J.Alexander	3rd WR ARC ARC ARC ARC J.Kumerow J.Kumerow J.Kumerow ARC	RB  Idgers AJones Idgers AJone	FB D.Vitale D.Vitale D.Vitale J.William:	3rd TE  3. J.Sternberger
9/5 at Chi D.Adams M.Valdes- 9/15 Phi D.Adams M.Valdes- 9/26 Phi D.Adams M.Valdes- 9/26 Phi D.Adams M.Valdes- 10/6 at Dal G.Allison M.Valdes- 10/14 Det G.Allison M.Valdes- 10/27 at KC G.Allison M.Valdes- 11/3 at LAC D.Adams M.Valdes- 11/10 Car D.Adams M.Valdes- 11/10 Car D.Adams G.Allison 11/24 at SF D.Adams G.Allison 11/24 at SF D.Adams G.Allison 11/27 at NYG D.Adams M.Valdes- 12/15 Chi D.Adams M.Valdes- 12/18 Was D.Adams M.Valdes- 12/23 at Min D.Adams M.Valdes- 12/23 at Min D.Adams M.Valdes- 12/29 at Det D.Adams M.Valdes- 1/12 Sea D.Adams M.Valdes- 1/19 at SF D.Adams A.Lazard 1/19 at SF D.Adams M.Valdes- 1/19 at SF D.Adams M.Valdes- 1/19 at SF D.Adams M.Valdes- 1/19 T.B.Adams M.Valdes- 1/19 ALAZARG 1/19 T.B.Adams M.Valdes- 1/11 T.B.Adams M.Valdes- 1/12 T.B.Ad	Scanting M.Lewis Scantling M.Lewis Scantling M.Lewis Scantling J.Graham Scantling M.Lewis Scantling M.Lewis Scantling M.Lewis Scantling J.Graham	LT LC D.Bakhtiari LC D.Bakhtiari E.	G C Taylor C.Linsle Jenkins C.Linsle Jen	RG B.Turner B.Bulkey B.Turner	2nd TE aga aga R.Tonyan aga aga aga aga M.Lewis aga J.Sternberger  CB J.Alexander	3rd WR         QB           A.Ro         A.Ro           A.Ro         A.Ro           J.Kumerow         A.Ro           J.Kumerow         A.Ro           A.Ro         A.Ro           A.King         A.Am           A.King         A.Am           A.King         A.Am           A.King         A.Am           A.King         A.Am           A.King         A.Am           A.King         A.Am	RB Idgers AJones	FB D.Vitale D.Vitale J.William: D.Vitale J.William: D.Vitale J.William:	3rd TE  3. J.Sternberger  3rd S. R.Greene
9/5 at Chi D.Adams M.Valdes- 9/22 Den D.Adams M.Valdes- 9/26 Phi D.Adams M.Valdes- 10/6 at Dal G.Allison M.Valdes- 10/27 at KC G.Allison M.Valdes- 11/13 at LAC D.Adams M.Valdes- 11/14 at NYG D.Adams G.Allison 11/24 at SF D.Adams G.Allison 11/27 at NYG D.Adams M.Valdes- 11/28 Was D.Adams J.Kumer 12/15 Chi D.Adams M.Valdes- 12/15 Chi D.Adams M.Valdes- 12/29 at Det D.Adams M.Valdes- 12/29 at Det D.Adams M.Valdes- 11/19 at SF D.Adams A.Lazard  1/19 at SF D.Adams A.Lazard  DEFENSIVE STATTERS  PJ5 at Chi M.Adams A.Lazard  DEFENSIVE STATTERS  9/15 Min M.Adams K.Cla 9/16 Phi T.Lancaster K.Cla 10/14 Det T.Lancaster K.Cla	Scanting M.Lewis Scantling M.Lewis Scantling M.Lewis Scantling M.Lewis Scantling J.Graham Scantling J.Graham Scantling J.Graham J	LT LC D.Bakhtiari LC D.Bakhtiari E.	Ga C Taylor C.Linsle Jenkins C.Linsle Je	RG RT  By B.Turner B.Bulk  By B.Turner  B.Bulk  By B.Turner  B.Bulk  By B.Turner  B.Bulk  By B.Turner  B.Bulk  By B.Turner  B.Bulk  By B.Turner  B.Bulk  By B.Turner  B.Bulk  By B.Turner  B.Bulk  By B.Turner	2nd TE aga aga R.Tonyan aga aga aga aga aga M.Lewis aga J.Sternberger  CB J.Alexander	3rd WR ARC ARC ARC ARC J.Kumerow J.Kumerow J.Kumerow ARC	RB  Idgers AJones Idgers AJONE	FB D.Vitale D.Vitale J.William: D.Vitale J.William: D.Vitale J.William:	3rd TE  3. J.Sternberger  3rd S. R.Greene  W.Redmond
9/5 at Chi D.Adams M.Valdes- 9/26 Phi D.Adams M.Valdes- 9/26 Phi D.Adams M.Valdes- 10/6 at Dal G.Allison M.Valdes- 10/14 Det G.Allison M.Valdes- 10/27 at KC G.Allison A.Lazard 10/27 at KC G.Allison M.Valdes- 11/3 at LAC D.Adams M.Valdes- 11/10 Car D.Adams G.Allison 11/24 at SF D.Adams G.Allison 11/24 at SF D.Adams G.Allison 12/1 at NYG D.Adams G.Allison 12/1 at NYG D.Adams M.Valdes- 12/23 at Min D.Adams M.Valdes- 12/23 at Min D.Adams M.Valdes- 12/29 at Det D.Adams M.Valdes- 12/29 at Det D.Adams M.Valdes- 1/19 at SF D.Adams A.Lazard 1/19 at SF D.Adams M.Valdes- 1/10 at	Scanting M.Lewis Scantling J.Graham J.G	LT L. D.Bakhtiari E. S.Bakhtiari E.	Taylor C.Linsle Jenkins Jenkins Jenkins	RG B.Turner B.Bulkey B.Turner	2nd TE aga aga R.Tonyan aga aga aga aga aga M.Lewis aga J.Alexander	3rd WR	dgers A-Jones dgers dgers dgers dgers A-Jone	FB D.Vitale D.Vitale J.William: D.Vitale J.William: D.Vitale	3rd TE  3. J.Sternberger  3rd S. R.Greene
9/5 at Chi D.Adams M.Valdes- 9/22 Den D.Adams M.Valdes- 9/26 Phi D.Adams M.Valdes- 10/6 at Dal G.Allison M.Valdes- 10/70 Oak G.Allison M.Valdes- 10/27 at KC G.Allison M.Valdes- 11/10 Car D.Adams M.Valdes- 11/10 Car D.Adams M.Valdes- 11/10 Car D.Adams M.Valdes- 11/10 Car D.Adams G.Allison 11/24 at SF D.Adams G.Allison 11/27 at NYG D.Adams M.Valdes- 12/15 Chi D.Adams M.Valdes- 12/15 Chi D.Adams M.Valdes- 12/15 Chi D.Adams M.Valdes- 12/16 Allison M.Valdes- 12/17 All NYG D.Adams M.Valdes- 12/18 Was D.Adams M.Valdes- 12/19 at Det D.Adams M.Valdes- 11/19 at SF D.Adams M.Valdes- 11/10 Beat D.Adams M.Valdes- 11/10 Beat D.Adams M.Valdes- 11/10 Adams M.Valdes- 11/10 Adams M.Valdes- 11/10 Adams M.Valdes- 11/10 Beat D.Adams M.Valdes- 11/10 Adams M.Valdes- 11/10 Car D.Adams M.Valdes- 11/10 Adams M.Valdes- 11/10 Car D.Adams M.Valdes- 11/10 Car	Scanting M.Lewis Scantling M.Lewis Scantling M.Lewis Scantling M.Lewis Scantling J.Graham Scantling J.Graham Scantling J.Graham J	LT LC D.Bakhtiari LC D.Bakhtiari E.	Ga C Taylor C.Linsle Jenkins C.Linsle Je	RG RT  By B.Turner B.Bulk  By B.Turner  B.Bulk  By B.Turner  B.Bulk  By B.Turner  B.Bulk  By B.Turner  B.Bulk  By B.Turner  B.Bulk  By B.Turner  B.Bulk  By B.Turner  B.Bulk  By B.Turner  B.Bulk  By B.Turner	2nd TE aga aga R.Tonyan aga aga aga aga aga M.Lewis aga J.Alewander J.Alexander	3rd WR ARC ARC ARC ARC J.Kumerow J.Kumerow J.Kumerow ARC	RB  ddgers A.Jones dgers A.Jones dgers D.Savage os D.Savage os D.Savage os D.Savage os W.Redmo os W.Redmo os D.Savage	FB D.Vitale D.Vitale J.William: D.Vitale J.William: D.Vitale J.William: D.Vitale T.Williams	3rd TE  3. J.Sternberger  3rd S. R.Greene  W.Redmond
9/5 at Chi D.Adams M.Valdes- 9/26 Phi D.Adams M.Valdes- 9/26 Phi D.Adams M.Valdes- 10/6 at Dal G.Allison M.Valdes- 10/14 Det G.Allison M.Valdes- 10/27 at KC G.Allison A.Lazard 10/27 at KC G.Allison M.Valdes- 11/13 at LAC D.Adams M.Valdes- 11/14 at SF D.Adams G.Allison 11/24 at SF D.Adams G.Allison 12/15 Chi D.Adams M.Valdes- 12/18 Was D.Adams G.Allison 12/19 at NYG D.Adams M.Valdes- 12/19 at Det D.Adams M.Valdes- 12/29 at Det D.Adams M.Valdes- 11/19 at SF D.Adams A.Lazard 1/19 at SF D.Adams M.Valdes- 1/19 at SF T.Lancaster K.Cla 1/1/10 Car T.Lancaster K.Cla 1/1/10 Car T.Lancaster K.Cla 1/1/10 Car T.Lancaster K.Cla 1/1/14 M.SG D.Lowry K.Cla 1/14 M.SG D.Lowry K.Cla 1/14 M.SG D.Lowry K.Cla 1/14 M.SG D.Lowry K.Cla	Scanting M.Lewis Scantling M.Lewis Scantling M.Lewis Scantling M.Lewis Scantling J.Graham Scantling J.Graham Scantling J.Graham J.Graham M.Lewis Scantling J.Graham J.Graham M.Lewis J.Graham M.Lewis J.Graham J.G	LT LC D.Bakhtiari LC D.Bakhtiari E.	G C Taylor C.Linsle Jenkins C.Linsle Jen	RG BT  By B.Turner B.Bulk  By B.Turner  B.Bulk  By B.Turner  B.Bulk  By B.Turner  B.Bulk  By B.Turner  B.Bulk  By B.Turner  B.Bulk  By B.Turner  B.Bulk  By B.Turner  B.Bulk  By B.Turner  B.Bulk  By B.Turner  B.Bulk  By B.Turner  B.Bulk  By B.Turner  B.Bulk  By B.Turner  B.Bulk  By B.Turner  B.Bulk  By B.T	2nd TE aga aga R.Tonyan aga aga aga aga aga M.Lewis aga J.Alewis aga J.Alewander J.Alexander	3rd WR	RB  dgers AJones d	FB D.Vitale D.Vitale J.William: D.Vitale J.William: D.Vitale J.William: D.Vitale T.Williams	3rd TE  3. J.Sternberger  3rd S. R.Greene  W.Redmond
9/5 at Chi D.Adams M.Valdes- 9/26 Phi D.Adams M.Valdes- 9/26 Phi D.Adams M.Valdes- 10/6 at Dal G.Allison M.Valdes- 10/14 Det G.Allison M.Valdes- 10/27 at KC G.Allison A.Lazard 10/27 at KC G.Allison M.Valdes- 11/13 at LAC D.Adams M.Valdes- 11/14 at SF D.Adams G.Allison 11/24 at SF D.Adams G.Allison 12/15 Chi D.Adams M.Valdes- 12/18 Was D.Adams G.Allison 12/19 at NYG D.Adams M.Valdes- 12/19 at Det D.Adams M.Valdes- 12/29 at Det D.Adams M.Valdes- 11/19 at SF D.Adams A.Lazard 1/19 at SF D.Adams M.Valdes- 1/19 at SF T.Lancaster K.Cla 1/1/10 Car T.Lancaster K.Cla 1/1/10 Car T.Lancaster K.Cla 1/1/10 Car T.Lancaster K.Cla 1/1/14 M.SG D.Lowry K.Cla 1/14 M.SG D.Lowry K.Cla 1/14 M.SG D.Lowry K.Cla 1/14 M.SG D.Lowry K.Cla	Scantling M.Lewis Scantling M.Lewis Scantling M.Lewis Scantling J.Graham Scantling J.Graham Scantling J.Graham Scantling J.Graham	LT LC D.Bakhtiari LC D.Bakhtiari E. Smitth B. Z.Smitth B. Z.	Ga C Taylor C.Linsle Jenkins C.Linsle Je	RG RT  By B.Turner B.Bulk  By B.Turner  B.Bulk  By B.Turner  B.Bulk  By B.Turner  B.Bulk  By B.Turner  B.Bulk  By B.Turner  B.Bulk  By B.Turner  B.Bulk  By B.Turner  B.Bulk  By B.Turner  B.Bulk  By B.Turner  B.Bulk  By B.Turner  B.Bulk  By B.Turner  B.Bulk  By B.Turner  B.Bulk  By B.Turner  B.Bulk  By B.T	2nd TE aga aga R.Tonyan aga aga aga aga aga aga M.Lewis aga J.Alewander J.Alexander	3rd WR ARC ARC ARC ARC J.Kumerow J.Kumerow J.Kumerow ARC	RB Idgers A.Jones ID.Savage	FB D.Vitale D.Vitale J.William: D.Vitale J.William: D.Vitale J.William: T.Williams T.Williams	3rd TE  J.Sternberger  3rd S R.Greene  W.Redmond  W.Redmond
9/5 at Chi D.Adams M.Valdes- 9/26 Phi D.Adams M.Valdes- 9/26 Phi D.Adams M.Valdes- 10/6 at Dal G.Allison M.Valdes- 10/14 Det G.Allison M.Valdes- 10/27 at KC G.Allison M.Valdes- 11/10 Car D.Adams M.Valdes- 11/10 Car D.Adams M.Valdes- 11/12 at NYG D.Adams G.Allison 11/24 at SF D.Adams G.Allison 11/24 at SF D.Adams M.Valdes- 12/15 Chi D.Adams M.Valdes- 12/23 at Min D.Adams M.Valdes- 12/23 at Min D.Adams M.Valdes- 12/23 at Min D.Adams M.Valdes- 12/29 at Det D.Adams M.Valdes- 12/29 at Det D.Adams M.Valdes- 11/19 at SF D.Adams A.Lazard 1/19 at SF D.Adams M.Valdes- 1/19 at D.Adams M.Valdes- 1/10 Sea D.Adams A.Lazard 1/19 at D.Adams M.Valdes- 1/10 Sea D.Adams M.Valdes- 1/10 T.Lancaster K.Cla 1/11 D.Adams M.Valdes- 1/12 Sea D.	Scantling M.Lewis Scantling M.Lewis Scantling M.Lewis Scantling M.Lewis Scantling J.Graham Scantling J.Graham Scantling J.Graham J.Graham J.Graham M.Lewis J.Graham J	LT LG D.Bakhtiari LG	G C Taylor C.Linsle Jenkins C.Linsle Jen	RG BT  By B.Turner B.Bulk  By B.Turner  B.Bulk  By B.Turner	2nd TE aga aga R.Tonyan aga aga aga aga aga M.Lewis aga J.Alewander J.Alexander	3rd WR	RB Idgers A.Jones Idg	FB D.Vitale D.Vitale J.William: D.Vitale J.William: D.Vitale T.Williams T.Williams T.Williams T.Williams	3rd TE  3rd S  J.Sternberger  3rd S  R.Greene  W.Redmond  W.Redmond  I.Campbell  I.Campbell
9/5 at Chi D.Adams M.Valdes- 9/26 Phi D.Adams M.Valdes- 9/26 Phi D.Adams M.Valdes- 10/6 at Dal G.Allison M.Valdes- 10/14 Det G.Allison M.Valdes- 10/27 at KC G.Allison M.Valdes- 11/10 Car D.Adams M.Valdes- 11/10 Car D.Adams M.Valdes- 11/11 at NYG D.Adams G.Allison 11/24 at SF D.Adams G.Allison 11/24 at SF D.Adams G.Allison 11/27 at MYG D.Adams M.Valdes- 12/15 Chi D.Adams M.Valdes- 12/23 at Min D.Adams M.Valdes- 12/23 at Min D.Adams M.Valdes- 12/29 at Det D.Adams M.Valdes- 11/19 at SF D.Adams A.Lazarc  DEFENSIVE STATERS  DE NT 9/5 at Chi M.Adams K.Cla 9/15 Min M.Adams K.Cla 9/15 Min M.Adams K.Cla 9/16 Phi T.Lancaster K.Cla 10/14 Det T.Lancaster K.Cla 10/14 Det T.Lancaster K.Cla 10/27 at KC D.Lowry K.Cla 10/27 at KC D.Lowry K.Cla 11/10 Car T.Lancaster K.Cla 11/10 Car T.Lancaster K.Cla 11/11 at NYG D.Lowry K.Cla 11/24 at SF T.Lancaster K.Cla 12/13 at NYG D.Lowry K.Cla 12/13 at NYG D.Lowry K.Cla 12/14 at NYG D.Lowry K.Cla 12/15 Chi D.Lowry K.Cla 12/15 Chi D.Lowry K.Cla 12/16 Chi D.Lowry K.Cla 12/17 Chi D.Lowry K.Cla 12/18 Was T.Lancaster K.Cla 12/19 Chi D.Lowry K.Cla 12/23 at Min T.Lancaster K.Cla	Scanting M.Lewis Scantling M.Lewis Scantling M.Lewis Scantling M.Lewis Scantling J.Graham Scantling J.Graham Scantling J.Graham J	LT LC D.Bakhtiari LC D.Bakhtiari E.	Ga C Taylor C.Linsle Jenkins C.Linsle Je	RG RT  By B.Turner B.Bulk  By B.Turner  B.Bulk  By B.Turner  B.Bulk  By B.Turner  B.Bulk  By B.Turner  B.Bulk  By B.Turner  B.Bulk  By B.Turner  B.Bulk  By B.Turner  B.Bulk  By B.Turner  B.Bulk  By B.Turner  B.Bulk  By B.Turner  B.Bulk  By B.Turner  B.Bulk  By B.Turner  B.Bulk  By B.Turner  B.Bulk  By B.T	2nd TE  aga aga R.Tonyan aga aga aga aga aga aga M.Lewis aga J.Alewander J.Alexander	3rd WR	RB Idgers A.Jones Idg	FB D.Vitale D.Vitale J.Williams D.Vitale J.Williams D.Vitale J.Williams T.Williams T.Williams T.Williams	3rd TE  3rd S  J.Sternberger  3rd S  R.Greene  W.Redmond  W.Redmond

RUSHING A.Jones							:	J.W	/illian	ns		A	.Rod	gers	;		:	T.E	rvir	1			:
			No	Yds	Avg	Lg	<u>TD</u> :	No	<u>Yds</u>	Avg	<u>Lg</u>	TD: N	o Yd	<u> Αν</u>	/g l	Lg	<u>TD</u> :	<u>No</u>	Yds	<u> A</u>	١vg	<u>Lg</u>	<u>TD</u> :
9/5	at	Chi	13	39	3.0	9	0 :	5	0	0.0	5	0 : :	3 8			10	0 :		(No	t Wi	th Te	am)	:
9/15		Min	23	116	5.0	15	1 :	9	28	3.1	10	0 :	1 (		.0	0	0 :		(No	t Wi	th Te	am)	:
9/22		Den	10	19	1.9	7t	2 :	12	59	4.9	12	0 :	1 -	l -1.	.0	-1	0 :		(No	t Wi	th Te	am)	:
9/26		Phi	13	21	1.6	7	1 :	0	0			0 :	5 40			14	0 :		(No	t Wi	th Te	am)	:
10/6	at	Dal	19	107	5.6	18t	4:		(1	nactiv	e)	:	4 -	I -0		3	0:		(No	t Wi	th Te	am)	:
10/14		Det	11	47	4.3	9	0 :	14	104	7.4	45	0 :	3 10	3	.3	12	0 :		(No	t Wi	th Te	am)	:
10/20		0ak	12	50	4.2	15	0:	3	5	1.7	3	0:				3t	1;		(No	t Wi	th Te	am)	:
10/27	at	KC	13	67	5.2	9	0 :	7	22	3.1	14	1 :	6 29			15	0 :		(No	t Wi	th Te	am)	:
11/3	at	LAC	8	30	3.8	7	0 :	2	10	5.0	5	0:	1 !	5	.0	5	0 :		(No	t Wi	th Te	am)	:
11/10		Car	13	93	7.2	28	3 :	13	63	4.8	16	0 :	1 :		.0	7	0 :		(No	t Wi	th Te	am)	:
11/24	at	SF	13	38	2.9	11	0 :		45	4.1	12	0 :	3 13		.3	5	0 :		(No	t Wi	th Te	am)	:
12/1	at	NYG	11	18	1.6	9	0 :	10	41	4.1	9	0:	3 2	1 8	.0	15	0:		(No	t Wi	th Te	am)	:
12/8		Was	16	134	8.4	42	1 :	7	24	3.4	7	0 :	5 10			13	0 :	0	(	)			0 :
12/15		Chi	13	51	3.9	21t	2:	8	26	3.3	6	0:	3 23	3 7	.7	17	0:	0	(	)			0:
12/23	at	Min	23	154	6.7	56t	2 :	6	33	5.5	8	0 :	3 -	3 -1	.0	-1	0 :	0	(	)			0 :
12/29	at	Det	25	100	4.0	14	0:		(1	nactiv	e)	:	2	0	.5	2	0:	1	10	0 1	0.0	10	0:
SEA	SON		236	1084	4.6	56t	16:	107	460	4.3	45	1:4	6 18	3 4	.0	17	1:	1	10	1	0.0	10	0 :
CAR	EER		450	2260	5.0	67	28	381	1480	3.9	45	8 :61	4 312	2 5	.1	35	28 :	6	2	5	4.2	10	0 :
1/12		Sea	21	62	3.0	23	2 :	1	3	3.0	3	0:	5 14	1 2	.8	14	0:	2	2	5 1	12.5	18	0:
1/19	at	SF	12	56	4.7	11	1:	3	6	2.0	4	0 :	1 (	0 (	.0	0	0:	0	(	)			0 :
POST	SEA	SON	33	118	3.6	23	3 :	4	9	2.3	4	0: (	6 14	2.	.3	14	0 :	2	25	5 1	2.5	18	0

ADDITIONAL REGULAR-SEASON RUSHING: T.Carson 6-14, D.Williams 5-11, M.Valdes-Scantling 2-9, A.Lazard 1-21, T.Ervin 1-10, G.Allison 1-7, D.Vitale 1-3, T.Boyle 5-(-7).

ADDITIONAL POSTSEASON RUSHING: A.Lazard 1-5.

PAS	SS	ING	A.Re	odgers							
			<u>Att</u>	Com	Pct	<u>Yds</u>	Sk/Yd	TD	Lg	<u>Int</u>	Rtng
9/5	a	t Chi	30	18	60.0	203	5/37	1	47	0	91.4
9/15		Min	34	22	64.7	209	2/18	2	39	0	101.2
9/22		Den	29	17	58.6	235	0/0	1	40t	0	96.2
9/26		Phi	53	34	64.2	422	1/8	2	58	1	93.4
10/6	a	t Dal	34	22	64.7	238	2/23	0	23	0	85.2
10/14		Det	39	24	61.5	283	1/6	2	46	1	90.0
10/20	)	Oak	31	25	80.6	429	1/8	5	74t	0	158.3
10/27	a	t KC	33	23	69.7	305	5/49	3	67t	0	129.0
11/3	a	t LAC	35	23	65.7	161	3/22	1	17	0	85.5
11/10	)	Car	29	17	58.6	233	2/8	0	48	0	84.4
11/24	a	t SF	33	20	60.6	104	5/38	1	15	0	75.8
12/1	a	t NYG	33	21	63.6	243	0/0	4	43	0	125.4
12/8		Was	28	18	64.3	195	4/28	1	25	0	96.6
12/15	i	Chi	33	16	48.5	203	1/11	1	49	0	78.2
12/23		t Min	40	26	65.0	216	3/17	0	18	1	68.3
12/29		t Det	55	27	49.1	323	1/11	2	33	1	72.0
SEA	SO	N	569	353	62.0	4002	36/284	26	74t	4	95.4
CAR	EE	R	6061	3913	64.6	46946	448/2968	364	93t	84	102.4
1/12		Sea	27	16	59.3	243	2/8	2	40t	0	113.7
1/19	a	t SF	39	31	79.5	326	3/30	2	65	2	97.2
POST	ΓSE	ASON	66	47	71.2	569	5/38	4	65	2	104.9

**ADDITIONAL REGULAR-SEASON PASSING:** T.Boyle 3-4, 15 yards.

RECEIVIN	G D	Adan		:	M.V	/alde	s-Sc	antlii	ng	J.G	raha	m		:	G.A	Alliso	n		:	M.L	.ewis			:	R.T	onyan			
	No	Yds	Avg	Lg	TD:	No	<u>Yds</u>	Avg	Lg	<u>TĎ</u>	<u>No</u>	<u>Yds</u>	Avg	Lg	TD:	No	<u>Yds</u>	Avg	Lg	TD :	<u>No</u>	<u>Yds</u>	Avg	Lg	TD:	<u>No</u>	Yds Av	g Lg	<u>TD</u>
9/5 at Chi	4	36	9.0	11	0:	4	52	13.0	47	0	: 3	30	10.0	16	1 :	0	0	0.0	Ō	0:	2	14	7.0	9	0:	1	28 28.	0 28	0
9/15 Min	7	106	15.1	39	0 :	3	19	6.3	14	0	: 0	0			0 :	4	25	6.3	12t	1 :	0	0			0:	0	0 -		0
9/22 Den	4	56	14.0	22	0:	6	99	16.5	40	1	: 0	0			0 :	1	-1	-1.0	-1	0:	1	19	19.0	19	0:	1	4 4.	0 4	0
9/26 Phi	10	180	18.0	58	0:	3	47	15.7	26	0	: 6	61	10.2	15	1	3	52	17.3	31	1:	2	19	9.5	10	0:	1	11 11.	0 11	0
10/6 at Dal			Inactiv	e)	:	1	18	18.0	18	0	: 3	41	13.7	23	0 :	2	28	14.0	22	0:	2	17	8.5	15	0:	1	23 23	0 23	0
10/14 Det			Inactiv	,	:	2	48	24.0	46	0	: 2	17	8.5	9	0:	3	40	13.3	21	0 :	2	50	25.0	25	0:		(Inac	tive)	
10/20 Oak			Inactiv	,	:	2	133	66.5	74t	1	: 4	65	16.3	29	1:	4	33	8.3	15	0:	0	0			0:		,	tive)	
10/27 at KC			Inactiv	,	:	1	4	4.0	4	0	: 3	20	6.7	11	0:	1	7	7.0	7	0:	1	11	11.0	11	0:		(Inac		
11/3 at LAC	7	41	5.9	9	0:	Ó	0			Ō	: 4	17	4.3	7	0:	2	21	10.5	13	0:	0	0			0:		(Inac		
10/10 Car	7	118	16.9	38	0:	0	0			0	. 2	59	29.5	48	0:	3	-6	2.0	4	0:	0	0			0:		,	tive)	
11/24 at SF	7	43	6.1	14	1:	1	7	7.0	7	Ô	: ī	7	7.0	7	0:	3	9	3.0	4	ŏ :	0	Ô			0:	2	8 4.		0
12/1 at NYG	6	0.4	10.7	25	2:	Ó	0			Ô	1	16	16.0	16	0:	2	20	10.0	15	0:	1	1	1.0	1t	1:	0	0		Ô
12/8 Was		41	10.3		n:	ñ	ñ			n	: 3	49	16.3	25	n:	1	11	11.0	11	n:	1	5	5.0	5	n:	1	12 12.	0 12t	1
12/15 Chi	7	103	14.7	34	1:	ñ	ñ			n	: 1	0	0.0	0	n:	2	19	9.5	11	0:	i	6	6.0	6	0:	i	5 5.		'n
12/23 at Min	13	116	8.9	18	'n:	1	6	6.0	6	n	: i	16	16.0	16	n:	Ō	0			ñ :	1	2	2.0	2	n:	'n	0 -		ñ
12/29 at Det	7	93	13.3	33	1:	,	19	9.5	11	n	: 1	49	12.3	20	n:	3	17	5.7	7	n:	- i	12	12.0	12	n:	2	9 4	5 9	n
SEASON	83		12.0		5:	26	452		74t	2	38	447	11.8	48	3	34	287	8.4	31	2:	15	156	10.4	25	1:	10	100 10.		1
CAREER	431			66t	44:		1033	16.1	74t			7883	12.1	59	74		1045	11.7	72			4697	12.0		34:	14		6 54t	
1/12 Sea	8	160	20.0		2	1	8	8.0	8	0		49	16.3	27	n:	1	11	11.0	11	0 :	<u> </u>	0			0:		^		<del>_</del>
1/12 36a 1/19 at SF	9	138	15.3		0:	'n	n			n	: 4	59	14.8	42	n :	2	8	4.0	7	0:	2	14	7.0	11	0:	n	0		n
POSTSEASON	17		17.5		2	1	8	8.0	8	Ŏ	7	108	15.4	42	0	3	19	6.3	11	0:	2	14	7.0	11	0:	Ö			

RECEIVING						A.J	ones	;			J.K	ume	row		:	D.V	'itale			:	A.L	azaro	ı		:	T.E	rvin			
	No	Yds	Avg	Lq	TD:	No	Yds	Avg	Lg	TD :	No	Yds	Avg	Lq	TD:	No	Yds	Avg	Lq	TD:	No	Yds	Avg	Lq	TD:	No	Yds A	vq	Lg T	D
9/5 at Chi	2	15	7.5	10	0:	1	0	0.0	0	0 :	0	0			0:	0	0			0 :	0	0			0:		(Not W	ith Te	am)	
9/15 Min	3	13	4.3	15t	1:	4	34	8.5	15	0	1	12	12.0	12	0 :	0	0			0 :	0	0			0:		(Not W	ith Te	am)	
9/22 Den	2	27	13.5	17	0:	1	4	4.0	4	0 :		(	Inactiv	re)	:	1	27	27.0	27	0:	0	0			0:		(Not W	ith Te	am)	
9/26 Phi	1	0	0.0	0	0:	6	37	6.2	14	0		ì	Inactiv	re)		2	15	7.5	8	0 :	0	0			0:		(Not W	ith Te	am)	
10/6 at Dal		(1	nactive	e)	:	7	75	10.7	22	0 :	1	9`	9.0	´ 9	0 :	1	9	9.0	9	0:	0	0			0:		(Not W	ith Te	am)	
10/14 Det	4	32`	8.0	16	1:	4	13	3.3	9	0	2	17	8.5	10	0 :	0	0			0 :	4	65	16.3	35t	1:		(Not W	ith Te	am)	
10/20 Oak	4	26	6.5	9	1:	4	33	8.3	21t	1 :	2	54	27.0	37t	1:	2	43	21.5	22	0:	3	42	14.0	26	0:		(Not W	ith Te	am)	
10/27 at KC	3	14	4.7	7	1:	7	159	22.7	67t	2	2	48	24.0	34	0:	0	0			0	5	42	8.4	14	0:		(Not W			
11/3 at LAC	6	39	6.5	10t	1:	1	-1	-1.0	-1	0	0	0			0:	Ō	0			0 :	3	44		17	0:		(Not W			
10/10 Car	0	0			0	0	0			0	2	23	11.5	12	0:	Ō	0			0 :	3	27	9.0	19	0:		(Not W			
11/24 at SF	7	35	5.0	15	0:	0	0			0	0	0			0:	1	3	3.0	3	0 :	1	7	7.0	7	0:		(Not W			
12/1 at NYG	4	26	6.5	10	0:	4	13	3.3	7	0	0	Õ			0:	0	Ô			0:	3	103	34.3	43	1:		(Not W			
12/8 Was	Ö	0			0:	6	58	9.7	25	0	0	0			0:	Õ	0			0:	2	19	9.5	17	0:	0	0			0
12/15 Chi	1	7	7.0	7	0:	0	0			0:	1	49	49.0	49	0:	0	0			0:	2	14	7.0	10	0:	0	Ō			0
12/23 at Min	2	19	9.5	11	0:	2	6	3.0	3	n :	0	.0			0:	Ô	Õ			0:	5	45	9.0	15	0:	1	6	6.0	6	Ô
12/29 at Det	_	(1	nactive	e)	•	2	43	21.5	31	0 :	1	7	7.0	7	0:	-	(	Inactiv	e)	•	4	69		28t	1:	1		5.0	5	Ō
SEASON	39	253	6.5	17	5:	49	474	9.7	67t	3	12	219	18.3	37t	1:	7		13.9	27	0 :	35	477	13.6	43	3:	2	11	5.5	6	0
CAREER	91	725	8.0	54t	7:	84	702	8.4	67t	4	20	322	16.1	49t	2 :	15	145	9.7	27	0	36	484	13.4	43	3:	16	102	6.4	19	0
1/12 Sea	1	9	9.0	9	0 :	1	4	4.0	4	0	0	0			0 :		(1	nactive	e)	:	0	0			0 :	0	0			0
1/19 at SF	2	1	0.5	2	0:	5	27	5.4	9t	1	1	23	23.0	23	0:		(Ì	nactive	e)	:	3	36	12.0	19	0:	1	7	7.0	7	0
POSTSEASON	3	10	3.3	9	0:	6	31	5.2	9t	1 :	1	23	23.0	23	0:	0	0			0 :	3	36	12.0	19	0:	1	7	7.0	7	0

RECEIVING	J.S	tern	berg	er

			No '	Yds	Avg	La	TD
9/5	at	Chi			Reser		
9/15		Min	(In	jured	Reser	ve)	
9/22		Den	(In	jured	Reser	ve)	
9/26		Phi	(In	jured	Reser	ve)	
10/6	at	Dal	(In	jured	Reser	ve)	
10/14		Det	(In	jured	Reser	ve)	
10/20		0ak	(In	jured	Reser	ve)	
10/27	at	KC	(In	jured	Reser	ve)	
11/3	at	LAC	0	0			0
10/10		Car	0	0			0
11/24	at	SF	0	0			0
12/1	at	NYG	0	0			0
12/8		Was	0	0			0
12/15		Chi	0	0			0
12/23	at	Min	0	0			0
12/29	at	Det	0	0			0
SEAS	ON		0	0			0
CARE	ER		0	0			0
1/12		Sea	1	2	2.0	2	0
1/19	at	SF	2	13	6.5	8t	1
POST	SEA	SON	3	15	5.0	8t	1

<b>RUSHING</b>	A.Jon	es					:	J.\	Villia	ms						:	A.R	odge	ers						
	First F	alf		Seco	nd Ha	lf/OT	r :	Fir	st Ha	alf		Se	con	id Ha	alf/O	Т	Firs	t Ha	lf		Se	con	d Ha	If/OT	ſ
	No Yds Ave	ı Lg	TD	No Yo	ls Avq	Lg	TD N	o Yds	Avg	Lq	TD	No '	Yds	Avg	Lg	TD: No	Yds	Avq	Lg	TD	No	Yds	Avg	Lq	TD
9/5 at Chi	3 3 1.		0	10 3	6 3.6	9	0: -	2 4	2.0	5	0	3		-1.3	0	0:0				0	3	8	2.7	10	0
9/15 Min	14 63 4.	5 15	1	9 5	3 5.9	13	0 :	4 16	4.0	10	0	5	12	12.0	3	0 : 0	0			0	1	0	0.0	0	0
9/22 Den	6 12 2.	) 7t	1	4	7 1.8	4	1:	5 23	4.6	12	0	7	36	5.1	12	0: 1	-1	-1.0	-1	0	0	0			0
9/26 Phi	7 16 2.3	3 7	1	6	5 0.8	4	0 :	0 0			0	0	0			0 : 2	7	3.5	4	0	3	39	13.0	14	0
10/6 at Dal	9 66 7.	3 18t	2	10 4	1 4.1	15	2:			(	Inactiv	e)				: 0	0			0	4	-1	-0.3	3	0
10/14 Det	6 22 3.	7 8	0	5 2	5.0	9	0 :	8 79	9.9	45`	0	<sup>′</sup> 6	25	4.1	8	0:0	0			0	3	10	3.3	12	0
10/20 Oak	8 38 4.	3 15	0	4 1	2 3.0	7	0 :	1 0	0.0	0	0	2	5	2.5	3	0 : 1	3	3.0	3	0	1	3	3.0	3t	1
10/27 at KC	4 21 5.	3 8	0	9 4	6 5.1	9	0 :	4 6	1.5	3	1	3	16	5.3	14	0:1	8	8.0	8	0	5	21	4.2	15	0
11/3 at LAC	5 21 4.	2 7	0	3	9 3.0	7	0:	2 10	5.0	5	0	0	0			0:0	0			0	1	5	5.0	5	0
10/10 Car	7 25 3.	3 9	2	6 6	8 11.3	28	1:	8 22	2.8	8	0	5	41	8.2	16	0:1	7	7.0	7	0	0	0			0
11/24 at SF	6 17 2.	3 11	0	7 2	1 3.0	8	0:	3 9	3.0	8	0	8	36	4.5	12	0:1	4	4.0	4	0	2	9	4.5	5	0
12/1 at NYG	3 18 6.	9	0	8	0.0	4	0 :	5 19	3.8	9	0	5	22	4.4	6	0 : 2	19	9.5	15	0	1	5	5.0	5	0
12/8 Was	7 73 10.4	42	1	9 6	6.8	23	0:	2 6	3.0	6	0	5	18	3.6	7	0: 2	12	6.0	13	0	3	4	1.3	6	0
12/15 Chi	6 16 2.	7 5	0	7 3	5.0	21t	2:	3 13	4.3	6	0	5	13	2.6	3	0 : 0	0			0	3	23	7.7	17	0
12/23 at Min	10 45 4.	5 9	0	13 10	9 8.4	56t	2:	4 21	5.3	8	0	2	12	6.0	8	0:0	0			0	3	-3	-1.0	-1	0
12/29 at Det	10 38 3.	3 14	0	15 6	2 4.1	11	0:			(	Inactiv	e)				: 0	0			0	2	1	0.5	2	0
SEASON	111 494 4.	5 42	8	125 59	0 4.7	56t	8: 5	1 228	4.5	45	1	56	232	4.1	16	0 : 11	59	5.4	15	0	35	124	3.5	17	1
1/12 Sea	13 46 3.		2		6 2.0	8	0:	1 3	3.0	3	0	0	0			0: 1	2	2.0	2	0	4	12	3.0	14	0
1/19 at SF	9 49 5.	1 11	0	3	7 2.3	3	1:	1 2	2.0	2	0	2	4	2.0	4	0 : 1	0	0.0	0	0	0	0			0
POSTSEASON	22 95 4.	3 23	2	11 2	23 2.1	8	1:	2 5	2.5	3	0	2	4	2.0	4	0 . 2	2	1.0	2	0	4	12	3.0	14	0

PAS	1126	<u>VG</u>	A	A.Rodo	gers															
			F	irst H	alf							. s	econd	Half/0	TC					
			Att	Com	<u>Pct</u>	Yds	Sk/Yd	TD	Lg	<u>Int</u>	Rtng	<u>Att</u>	Com	Pct	<u>Yds</u>	Sk/Yd	TD	Lg	<u>Int</u>	Rtng
9/5	at	Chi	20	13	65.0	137	3/25	1	47	0	101.5	10	5	50.0	66	2/12	0	28	0	71.2
9/15		Min	22	16	72.7	151	0/0	2	39	0	121.6	12	6	50.0	58	2/18	0	15	0	63.9
9/22		Den	14	8	57.1	141	0/0	1	40t	0	115.5	15	9	60.0	94	0/0	0	27	0	78.2
9/26		Phi	22	16	72.7	241	1/8	1	58	0	123.5	31	18	58.1	181	0/0	1	26	1	72.1
10/6	at	Dal	21	12	57.1	138	0/0	0	23	0	77.1	13	10	76.9	100	2/23	0	22	0	98.2
10/14		Det	20	12	60.0	99	0/0	1	21	0	89.4	19	12	63.2	184	1/6	1	46	1	90.7
10/20		Oak	19	15	78.9	201	1/8	3	37t	0	150.3	12	10	83.3	228	0/0	2	74t	0	158.3
10/27	at	KC	20	13	65.0	163	3/39	1	50	0	106.9	13	10	76.9	142	2/10	2	67t	0	151.3
11/3	at	LAC	9	6	66.7	35	2/16	0	13	0	73.8	26	17	65.4	126	1/6	1	17	0	89.6
11/10		Car	16	9	56.3	143	0/0	0	48	0	86.2	13	8	61.5	90	2/8	0	38	0	82.2
11/24	at	SF	20	10	50.0	41	3/32	0	10	0	56.2	13	10	76.9	63	2/6	1	15	0	112.0
12/1	at	NYG	13	9	69.2	129	0/0	2	43	0	129.0	20	12	60.0	114	0/0	2	25	0	109.2
12/8		Was	15	10	66.7	124	3/22	1	25	0	114.3	13	8	61.5	71	1/6	0	25	0	76.1
12/15		Chi	21	11	52.4	100	0/0	1	29t	0	81.4	12	5	41.7	103	1/11	0	49	0	72.6
12/23	at	Min	30	18	60.0	156	1/1	0	18	1	59.9	10	8	80.0	60	2/16	0	18	0	91.7
12/29	at	Det	18	6	33.3	90	1/11	0	33	0	50.7	37	21	56.8	233	0/0	2	31	1	82.4
SEAS	ON		300	184	61.3	2089	18/162	14	58	1	96.4	269	169	62.8	1913	18/122	12	74t	3	94.3
1/12		Sea	15	10	66.7	120	1/0	1	20t	0	113.2	12	6	50.0	123	1/8	1	40t	0	114.2
1/19	at	SF	12	9	75.0	65	2/23	0	23	1	52.4	27	22	81.5	261	1/7	2	65	1	116.2
POST	SEAS	SON	27	19	70.4	185	3/23	1	23	1	86.2	39	28	71.8	384	2/15	3	65	- 1	117.9

<b>RECEIVIN</b>	G D	.Ada	ms							:	М.\	/aldes-S	cant	ling					J.(	Graham							
	Fi	rst H	alf			Se	cond	d Hal	f/OT	:	Fire	st Half			Se	cond F	-lalf/	ОТ	Fi	rst Half			Se	econ	d Ha	If/OT	•
	No	Yds	Avq	Lq	TD	No	Yds	Avq	Lq	TD :	No '	Yds Avq	Lg	TD	No	Yds Av	/q I	Lq :	TD No	Yds Avg	<u>Lg</u>	TD	No	Yds	Avq	Lq	TD
9/5 at Chi	3	26	8.7	11	0	1	10	10.0	10	0:	3	57 19.0	47	0	1	-5 -5.		0	0:3	30 10.0	16	1	0	0			0
9/15 Mir	5	87	17.4	39	0	2	19	9.5	12	0 :	2	11 5.5	14	0	1	8 8.	.0	8	0 : 0	0		0	0	0			0
9/22 Der	3	42	14.0	22	0	1	14	14.0	14	0 :	3	76 25.3	40t	1	3	23 7.	.7	10	0:0	0		0	0	0			0
9/26 Phi	8	158	19.8	58	0	2	22	11.0	13	0 :	1	4 4.0	4	0	2	43 21.	.5	26	0 : 1	8 8.0	8	0	5	53	10.6	15	1
10/6 at Dal				(1	nactiv	e)				:	1	18 18.0	18	0	0	0 -			0: 2	35 17.5	23	0	1	6	6.0	6	0
10/14 Det				(Ì	nactiv	e)				:	0	0		0	2	48 24.	.0	46	0 : 0	0		0	2	17	8.5	9	0
10/20 Oak				(Ì	nactiv	e)				:	0	0		0	2	133 66.	.5 7	74t	1 : 1	29 29.0	29	0	3	36	12.0	25	1
10/27 at KC				(Ì	nactiv	e)				:	1	4 4.0	4	0	0	0 -			0:1	7 7.0	7	0	2	13	13.0	11	0
11/3 at LA0	2	16	8.0	8`	0	´ 5	25	5.0	9	0 :	0	0		0	0	0 -			0 : 1	1 1.0	1	0	3	16	5.3	7	0
11/10 Car	3	61	20.3	37	0	4	57	14.3	38	0 :	0	0		0	0	0 -			0:1	48 48.0	48	0	1	11	11.0	11	0
11/24 at SF	2	17	8.5	10	0	5	26	5.2	14	1:	1	7 7.0	7	0	0	0 -			0 : 1	7 7.0	7	0	0	0			0
12/1 at NY	3	16	5.3	10	1	3	48	16.0	25	1 :	0	0		0	0	0 -			0:1	16 16.0	16	0	0	0			0
12/8 Wa	3	36	12.0	25	0	1	5	5.0	5	0 :	0	0		0	0	0 -			0 : 2	45 22.5	25	0	1	4	4.0	4	0
12/15 Chi	4	54	13.5	29t	1	3	49	16.3	34	0 :	0	0		0	0	0 -			0 : 1	0 0.0	0	0	0	0			0
12/23 at Mir	9	86	9.6	18	0	4	30	7.5	18	0 :	0	0		0	1	6 6.	.0	6	0:1	16 16.0	16	0	0	0			0
12/29 at Det	2	50	25.0	33	0	5	43	8.6	20t	1 :	0	0		0	2	19 9.	.5	11	0 : 2	22 11.0	18	0	2	27	13.5	20	0
SEASON	47	649	13.8	58	2	36	348	9.7	38	3 :	12	177 14.8	47	1	14	275 19	.6 7	'4t	1 18	264 14.7	48	1	20	183	9.2	25	2
1/12 Sea	6	88	14.7	20t	1	2	72	36.0	40t	1:	1	8 8.0	8	0	0	0 -			0:1	13 13.0	13	0	2	36	18.0	27	0
1/19 at SF	1	7	7.0	7	0	8	131	16.4	65	0 :	0	0		0	0	0 -			0 : 0	0		0	4	59	14.8	42	0
POSTSEASON	7	95	13.6	20t	1	10	203	20.3	65	1 :	1	8 8.0	8	0	0	0 -			0 1	13 13.0	13	0	6	95	15.8	42	0

<b>RECEIVI</b>	ING	<u>i</u> M.L	_ew	is						В	.Tonya	n						Ė	i.Allison						
		Firs	st Ha	alf			Se	cond Hal	f/OT	F	irst Ha	f		Se	con	d Ha	f/OT	F	irst Half			Se	cond Ha	If/OT	Γ
		No 1	/ds	Avq	Lg	TD	No	Yds Avq	Lq	TD : No	Yds A	vg Lo	1 TD	No	Yds	Avg	Lg	TD :No	Yds Avg	Lg	TD	No 1	Yds Avg	Lg	TD
9/5 at C	Chi	1	9	9.0	9	0	1	5 5.0	5	0 : 0	0		_ ^	1	28	28.0	28	0 : 0	0		0	0	0		0
9/15 N	Vlin	0	0			0	0	0		0 : 0	0		- 0	0	0			0 : 4	25 6.3	12t	1	0	0		0
9/22 D	Den	1	19	19.0	19	0	0	0		0 : 0	0		- 0	1	4	4.0	4	0 : 0	0		0	1	-1 -1.0	-1	0
9/26 P	Phi	2	19	9.5	10	0	0	0		0 : 0	0		- 0	1	11	11.0	11	0:3	52 17.3	31	1	0	0		0
10/6 at D	Dal	1	2	2.0	0	0	1	15 15.0	15	0 : 1	23 2	3.0 23	3 0	0	0			0 : 1	6 6.0	6	0	1	22 22.0	22	0
10/14 D	Det	0	0			0	2	50 25.0	25	0 :				(Inacti	ve)			: 3	40 13.3	21	0	0	0		0
10/20 0	Dak	0	0			0	0	0		0 :				(Inacti	ve)			: 3	3 29 9.7	15	0	1	4 4.0	4	0
10/27 at K	(C	0	0			0	1	11 11.0	11	0 :				(Inacti	ve)			: (	0		0	1	7 7.0	7	0
11/3 at L	_AC	0	0			0	0	0		0 :				(Inacti	ve)			: 1	13 13.0	13	0	1	8 8.0	8	0
11/10 C	Car	0	0			0	0	0		0 :				(Inacti	ve)			: 2	2 1.0	3	0	1	4 4.0	4	0
11/24 at S	SF	0	0			0	0	0		0 : 0	0		- 0	2	8	4.0	5	0 : 3	9 3.0	4	0	0	0		0
12/1 at N	VYG	0	0			0	1	1 1.0	1t	1 : (	0		- 0	0	0			0 : 0	0		0	2	20 10.0	15	0
12/8 W	Nas	0	0			0	1	5 5.0	5	0 : 1	12 1	2.0 12	t 1	0	0			0 : 0	0		0	1	11 11.0	11	0
12/15 C	Chi	1	6	6.0	6	0	0	0		0 : 0	0		- 0	1	5	5.0	5	0 : 2	19 9.5	11	0	0	0		0
12/23 at N	Vlin	1	2	2.0	2	0	0	0		0 : 0	0		- 0	0	0			0 : 0	0		0	0	0		0
12/29 at D	Det	0	0			0	1	12 12.0	12	0 : 0	0		- 0	2	9	4.5	9	0 : 1	6 6.0	6	0	2	11 5.5	7	0
SEASON		7	57	8.1	19	0	8	99 12.4	25	1 : 2	2 35 17	7.5 23	3 1	8	65	8.1	28	0 : 23	201 8.7	31	2	11	86 7.8	22	0
1/12 S	Sea	0	0			0	0	0		0 : 0	0		- 0	0	0			0 : 0	0		0	1	11 11.0	11	0
1/19 at S	SF	1	3	3.0	3	0	1	11 11.0	11	0 : 0	0 (		- 0	0	0			0 : 1	1 1.0	1	0	1	7 7.0	7	0
POSTSEASO	N	1	3	3.0	3	0	1	11 11.0	11	0 (	0		- 0	0	0			0 1	1 1.0	1	0	2	18 9.0	11	0

<b>RECEIV</b>	ING	<u>i</u> Α	Jone	es								J.V	Villia	ıms							:	D.V	Vitale								
		Firs	st H	alf			Se	cond	d Hal	f/OT		Fir	st H	alf			Se	con	d Hal	f/OT	•	Fir	st Hal	f			Se	con	d Ha	If/OT	•
		No Y	Yds	Avg	Lg	<u>TD</u>	No	<u>Yds</u>	Avg	Lg	<u>TD</u>	No	<u>Yds</u>	Avg	Lg	<u>TD</u>	<u>No</u>	Yds	Avg	Lg	TD :	<u>No</u>	Yds A	vg l	_g	<u>TD</u>	No 1	Yds	Avg	Lg	<u>TD</u>
9/5 at C	Chi	1	0	0.0	0	0	0	0			0	2	15	7.5	10	0	0	0			0 :	0	0			0	0	0			0
9/15 N	Min	3	19	6.3	7	0	1	15	15.0	15	0	2	9	4.5	15t	1	1	4	4.0	4	0 :	0	0			0	0	0			0
9/22	Den	1	4	4.0	4	0	0	0			0	0	0			0	2	27	27.0	17	0 :	0	0			0	1	27	27.0	27	0
9/26 F	Phi	0	0			0	6	37	6.2	14	0	1	0	0.0	0	0	0	0			0 :	0	0			0	2	15	7.5	8	0
10/6 at E	Dal	4	48	12.0	22	0	3	27	9.0	12	0				(1	nactiv	e)				:	0	0			0	1	9	9.0	9	0
10/14 E	Det	3	13	4.3	9	0	1	0	0.0	0	0	3	28	9.3	16	1	1	4	4.0	4	0 :	0	0			0	0	0			0
10/20 C	0ak	3	29	9.7	21t	1	1	4	4.0	4	0	3	18	6.0	9	1	1	8	8.0	8	0 :	2	43 21	1.5	22	0	0	0			0
10/27 at K	KC	4	73	18.3	50	1	3	86	28.7	67t	1 :	2	11	5.5	7	0	1	3	3.0	3	1:	0	0			0	0	0			0
11/3 at L	LAC	2	1	-1.0	-1	0	0	0			0	1	6	6.0	6	0	5	33	6.6	10t	1 :	0	0			0	0	0			0
11/10 C	Car	0	0			0	0	0			0	0	0			0	0	0			0:	0	0			0	0	0			0
11/24 at S	SF	0	0			0	0	0			0	3	1	0.3	4	0	4	34	8.5	15	0 :	0	0			0	1	3	3.0	3	0
12/1 at N	NYG	2	11	5.5	7	0	2	2	1.0	5	0	1	6	6.0	6	0	3	20	6.7	10	0 :	0	0			0	0	0			0
12/8 V	Was	2	12	6.0	9	0	4	46	11.5	25	0	0	0			0	0	0			0 :	0	0			0	0	0			0
12/15 C	Chi	0	0			0	0	0			0	1	7	7.0	7	0	0	0			0 :	0	0			0	0	0			0
12/23 at N	Min	2	6	3.0	3	0	0	0			0	2	19	9.5	11	0	0	0			0 :	0	0			0	0	0			0
12/29 at D	Det	1	12	12.0	12	0	1	31	31.0	31	0				(1	nactiv	e)				:				(1	nactive	)				
SEASON		27	226	8.4	50	2	22	248	11.3	67	1	21	120	5.7	16	3	18	133	7.4	17	2	2	43 2	1.5	22	0	5	54	10.8	27	0
1/12 S	Sea	0	0			0	1	4	4.0	4	0 :	1	9	9.0	9	0	0	0			0 :				(l	nactive	)				
1/19 at S	SF	1	-2	-2.0	-2	0	4	29	7.3	9t	1	2	1	0.5	2	0	0	0			0 :				(1	nactive	)				
POSTSEASO	ON	1	-2	-2.0	-2	0	5	33	6.6	9t	1	3	10	3.3	9	0	0	0			0	0	0		`	0	0	0			0

RECE	IVINO	<u>G</u> J.	Kum	erov	V							A.L	azar	d							
		Fir	rst H	alf			Se	cond	d Hal	f/OT		Fire	st Ha	lf			Se	cond	Half	OT/	
		No	Yds	Avq	Lq	TD	No	Yds	Avq	Lq	TD	. <u>No</u>	Yds	Avq	Lq	TD	No	Yds	Avq	Lq	TD
9/5 at	Chi	0	0			0	0	0			0	0	0			0	0	0			0
9/15	Min	0	0			0	1	12	12.0	12	0	: 0	0			0	0	0			0
9/22	Den				(	Inactiv	e)					. 0	0			0	0	0			0
9/26	Phi				(	Inactiv	e)					. 0	0			0	0	0			0
10/6 at	Dal	0	0			0	1	9	9.0	9	0	: 0	0			0	0	0			0
10/14	Det	2	17	8.5	10	0	0	0			0	. 0	0			0	4	65	16.3	35t	1
10/20	Oak	1	37	37.0	37t	1	1	17	17.0	17	0	: 2	16	8.0	9	0	1	26	26.0	26	0
10/27 at	KC	2	48	24.0	34	0	0	0			0	3	20	6.7	9	0	2	22	11.0	14	0
11/3 at	LAC	0	0			0	0	0			0	. 0	0			0	3	44	14.7	17	0
11/10	Car	1	11	11.0	11	0	1	12	12.0	12	0	: 2	21	10.5	19	0	1	6	6.0	6	0
11/24 at	SF	0	0			0	0	0			0	. 0	0			0	1	7	7.0	7	0
12/1 at	NYG	0	0			0	0	0			0	: 2	80	40.0	43	1	1	23	23.0	23	0
12/8	Was	0	0			0	0	0			0	2	19	9.5	17	0	0	0			0
12/15	Chi	0	0			0	1	49	49.0	49	0	2	14	7.0	10	0	0	0			0
12/23 at	Min	0	0			0	0	0			0	: 2	21	10.5	15	0	3	24	8.0	10	0
12/29 at	Det	0	0			0	1	7	7.0	7	0	: 0	0			0	4	69	17.3	28t	1_
SEASON		6	113	18.8	37t	1	6	106	17.7	49	0	15	191	12.7	43	1	20	286	14.3	35t	2
1/12	Sea	0	0			0	0	0			0	: 0	0			0	0	0			0
1/19 at	SF	1	23	23.0	23	0	0	0			0	2	32	16.0	19	0	1	4	4.0	4	0
POSTSEA	SON	1	23	23.0	23	0	0	0			0	2	32	16.0	19	0	1	4	4.0	4	0

			M.A	dan	าร			: J	.Ale	exa	nder		:	A.A	١mc	s		:	K.C	lar	k				owr	у		:	B.M	arti	nez		
9/5 at	t C	hi.	<u>UT</u>	<u><b>A</b></u> 2	<u>Sk</u> 0-0	<u>Int</u>	<b>PD</b> 0	<u> </u>	<u>T</u>	<u><b>A</b></u>	<u>Sk</u> 0-0	<u>Int</u>	PD :	<u>UT</u>	<u><b>A</b></u> 2	<u>Sk</u> 0-0	Int 1	PD 1	<u>UT</u>	<u><b>A</b></u> 5	<u>Sk</u> 0.5-0	<u>Int</u> 0	<b>PD</b> :	<u>UT</u> 1	<u><b>A</b></u> 3	<u>Sk</u> 0-0	<u>Int</u>	<b>PD</b> :	<u>UT</u>	<u>A</u>	<u>Sk</u> 1-6	<u>Int</u>	<b>PD</b> 0
9/15		/lin	1	0	0-0	0	0	:	3	2	0-0	0	4:	4	0	0-0	0	0 :	4	3	1-7	0	0:	1	2	0-0	0	0:	14	3	0-0	0	0
9/22		)en	-	(lı	nactive	)	-	:	6	0	0-0	Ō	2:	7	3	0-0	Ō	ō:	3	3	0-0	Ō	0:	5	4	0-0	Ō	0:	10	5	0-0	Ō	Ō
9/26		hi		,	nactive	,		;	1	1	0-0	0	0:	5	2	0-0	0	0 :	3	4	0-0	0	0 :	3	0	0-0	0	0 :	13	4	0-0	0	0
10/6 at	t D	)al	2	0`	0-0	0	0	:	2	1	0-0	1	3:	4	0	0-0	0	0 :	0	3	0-0	0	0 :	2	0	0-0	0	0 :	8	3	0-0	0	0
10/14	D	et	0	0	0-0	0	1	:	2	0	0-0	0	2:	2	2	0-0	0	0 :	2	0	0-0	0	0 :	4	0	0-0	0	0 :	4	2	0-0	0	0
10/20	0	)ak	3	1	0-0	0	0	:	1	2	0-0	0	0:	5	1	0-0	0	2 :	5	4	0-0	0	0 :	2	0	0-0	0	0 :	10	10	0-0	0	0
10/27 at	t K	C	0	0	0-0	0	1	:	4	1	0-0	0	1:	4	3	0-0	0	1 :	3	1	0-0	0	0 :	2	1	0-0	0	0:	4	5	0-0	0	0
11/3 at	t L	AC.	5	0	0-0	0	0	:	1	1	0-0	0	1	7	0	0-0	0	0	3	1	0-0	0	0 :	0	3	0-0	0	0 :	8	5	0-0	0	0
11/10	C	ar	0	1	0-0	0	1	:	5	2	0-0	0	1:	3	4	0-0	0	1:	3	2	0-0	0	0:	3	2	0-0	0	0:	8	4	0-0	0	0
11/24 at	t S	F	0	1	0-0	0	0	:	0	3	0-0	0	1:	3	1	0-0	0	0 :	3	0	0-0	0	0 :	1	1	0-0	0	0 :	5	3	1-7	0	0
12/1 at	t N	IYG	1	0	0-0	0	0	:	2	0	0-0	0	1 :	5	1	0-0	0	1 :	4	2	0-0	0	0 :	4	2	0-0	0	0 :	7	4	0-0	0	0
12/8	W	Vas	0	0	0-0	0	0	:	1	2	0-0	0	1:	4	3	1-4	1	2 :	2	4	1.5-14.5	0	0 :	1	4	0-0	0	0:	10	6	0-0	0	1
12/15	C	hi	0	0	0-0	0	0	:	6	2	0-0	1	2:	3	0	0-0	0	0 :	6	0	2-9	0	0 :	0	1	0-0	1	1 :	10	5	0-0	0	1
12/23 at	t N	/lin	0	0	0-0	0	0	:	2	0	0-0	0	1:	1	0	0-0	0	0:	3	4	1-6	0	0:	2	5	0-0	0	1:	4	4	0-0	0	0
12/29 at	t D	et	0	0	0-0	0	0	:	3	1	0-0	0	1:	4	1	0-0	0	0 :	5	1	0-0	0	0 :	2	1	0-0	0	0 :	6	6	1-7	1_	1_
SEASO	N		14	5	0-0	0	3	: 4	1 2	22	0-0	2	23:	64	23	1-4	2	8	52	37	6-36.5	0	0 :	33	29	0-0	1	2:	127	76	3-20	1	3
CAREE	R		32	181.	5-3.5	0	3	: 10	2 3	37 (	0.5-3	3	38:	308	84	3-13	5	25	151	122	16.5-106	0	5 :	105	66	7-63	1	9:	383	187	10-67	3	23
1/12		ea	0	0	0-0	0	0	:	7	2	0-0	0	1:	1	1	0-0	0	1	2	1	1-2	0	0 :	2	2	0-0	0	0 :	8	3	0-0	0	0
<u>1/19</u> at	_		0	0	0-0	0	0	:	3	0	0-0	0	0:	1	3	0-0	0	0 :	2	0	0-0	0	0:	1	0	0-0	0	0:	6	3	0-0	0	0
POSTSE	ASC	)N	0	0	0-0	0	0	: 1	0	2	0-0	0	1:	2	4	0-0	0	1 :	4	1	1-2	0	0 :	3	2	0-0	0	0 :	14	6	0-0	0	0_

	D.S	Sava	ge			P.S	mit	h		:	Z.S	mit	th		:	Tr.\	Will	iams			T.E	Brow	n		:	0.В	urk	S		
9/5 at Chi	<u>UT</u>	<u><b>A</b></u>	<u>Sk</u> 0-0	<u>Int</u> 0	<u>PD</u>	<u>UT</u>	<u><b>A</b></u> 5	<u>Sk</u> 1.5-11	<u>Int</u> 0	<u>PD</u>	<u>UT</u>	<u>A</u>	<u>Sk</u> 1-1	<u>Int</u> 0	<b>PD</b> 0	<u>UT</u>	<u><b>A</b></u>	<u>Sk</u> 0-0	<u>Int</u> 0	<u>PD</u> 2	<u>UT</u>	<u><b>A</b></u> 2	<u>Sk</u> 0-0	<u>Int</u> 0	<b>PD</b> :	<u>UT</u>	<b>A</b>	Sk nactive)	<u>Int</u>	<u>PD</u>
9/15 Mir	1 6	1	0-0	0	2	3	1	0-0	1	1:	3	4	0-0	0	0	0	0	0-0	0	0	0	0	0-0	0	0 :			nactive)		
9/22 Der	1 5	2	0-0	1	1	4	2	3-23	0	0 :	2	3	2-22	0	0	0	2	0-0	0	0	0	0	0-0	0	0 :		(1	nactive)	)	
9/26 Phi		0	0-0	0	0	: 1	2	0-0	0	0:	0	1	0-0	0	0 :	1	2	0-0	0	0 :	0	0	0-0	0	0:		(1	nactive)	)	
10/6 at Dal		4	0-0	0	0	3	1	1-3	0	0 :	3	1	2-19	0	0	1	3	0-0	0	2		11)	nactive)		:	1	1	0-0	0	0
10/14 Det		٠,	nactive)			2	3	1.5-12.5	0	0 :	3	4	1-5	0	0	1	1	0-0	0	1		11)	nactive)		:	1	1	0-0	0	0
10/20 Oal		(lı	nactive)			1	1	0-0	0	0:	2	2	0-0	0	0 :	0	0	0-0	0	0 :	0	0	0-0	0	0 :	1	2	0-0	0	0
10/27 at KC		0	0-0	0	0	4	1	0-0	0	0 :	2	1	2-18	0	0	1	1	0-0	0	0	0	0	0-0	0	0 :	0	0	0-0	0	0
11/3 at LA0		1	0-0	0	0	6	3	1-9	0	0:	5	5	0.5-1	0	0 :	1	5	0-0	0	0 :	3	2	0-0	0	0 :	0	0	0-0	0	0
11/10 Car	4	3	0-0	0	1	7	2	2-18	0	0 :	1	1	0-0	0	0	2	0	0-0	1	1	0	0	0-0	0	0 :	0	0	0-0	0	0
11/24 at SF	4	2	0-0	0	0	2	2	0.5-4.5	0	0:	5	2	1.5-14.5	0	0 :	0	2	0-0	0	1 :	0	0	0-0	0	0 :	0	0	0-0	0	0
12/1 at NY		1	0-0	1	1	1	1	0-0	0	0:	2	2	0-0	0	0 :	0	3	0-0	1	2 :	:		nactive)		:	1	0	0-0	0	0
12/8 Wa		0	0-0	0	0	2	1	1-5	0	0 :	4	1	0-0	0	0	1	2	0-0	0	0			nactive)		:	0	0	0-0	0	0
12/15 Chi	_	1	0-0	0	1	: 2	4	0-0	0	0:	1	2	0-0	0	0 :	4	0	0-0	0	1 :			nactive)		:	0	0	0-0	0	0
12/23 at Mir		2	0-0	0	0	1	3	0.5-2	0	0 :	6	2	3.5-32	0	0 :	1	2	0-0	0	1 :			nactive)		:	0	0	0-0	0	0
12/29 at Det		3	0-0	0	0	: 0	1_	0-0	0	<u> 1:</u>	1_	2	0-0	0	0	2	0	0-0	0	0 :		(Not v	<u>vith Tea</u>	m)	:	0	0	0-0	0	0_
SEASON	41	20	0-0	2	7	42	33	12-88	1	3:	44	34	13.5-1125	0	0 :	18	23	0-0	2	11 :	5	4	0-0	0	0 :	4	4	0-0	0	0_
CAREER	41	20	0-0	2	7	145	93	36.5-269.	5 5	16	110	77	32-229	0	5	5531	154	4.5-29.5	34			8	0-0	0	5 :	17	7	0-0	0	0_
1/12 Sea	a 3	0	0-0	0	0	2	2	2-6	0	0:	2	1	2-4	0	0	0	0	0-0	0	0			with Tea		:	0	3	0-0	0	0
<u>1/19 at SF</u>	5	3	0-0	0	0	2	0	0-0	0	0:	3	2	0-0	0	0 :	: 1	1	0-0	0	0 :	:	(Not	with Tea	am)	:	0	0	0-0	0	0_
POSTSEASON	1 8	3	0-0	0	0	4	2	2-6	0	0:	5	3	2-4	0	0	1	1	0-0	0	0	0	0	0-0	0	0:	0	3	0-0	0	0

		K.K	ing			:	K.F	ack	rell		:	R.G	ary	,			B.C	900	dson			J.J	acks	on		:	T.La	anc	aster		
9/5 at	Chi	<u>UT</u> 5	<u><b>A</b></u>	<u>Sk</u> 1-2	<u>Int</u> 0	<u>PD</u>	<u>UT</u> 1	<u><b>A</b></u>	<u>Sk</u> 0-0	<u>Int</u> 0	<b>PD</b> :	<b>UT</b> 0	<u><b>A</b></u>	<u>Sk</u> 0-0	<u>Int</u> 0	<b>PD</b> 0	<u>UT</u>	<u><b>A</b></u>	<u>Sk</u> 0-0	<u>Int</u> 0	<b>PD</b> 0	<u>UT</u>	<u><b>A</b></u>	<u>Sk</u> 0-0	<u>Int</u> 0	<b>PD</b> :	<u>UT</u>	<u><b>A</b></u>	<u>Sk</u> 0-0	<u>Int</u> 0	<b>PD</b> 0
9/15	Min	0	2	0-0	1	1	0	1	0-0	0	0:	0	1	0-0	0	0	2	3	0-0	0	0	0	0	0-0	0	0 :	1	0	0-0	0	0
9/22	Den	8	0	0-0	0	0	1	1	0-0	0	0 :	1	5	1-7	0	0	1	4	0-0	0	0	0	2	0-0	0	0 :	4	4	0-0	0	0
9/26	Phi	1	0	0-0	0	4	0	0	0-0	0	0:	0	2	0-0	0	0	2	0	0-0	0	1	0	0	0-0	0	0:	0	2	0-0	0	0
10/6 at	Dal	5	1	0-0	1	2	0	1	0-0	0	0 :	2	2	0-0	0	0	3	1	0-0	0	0	0	0	0-0	0	0 :	1	1	0-0	0	0
10/14	Det	2	2	0-0	0	1 :	2	1 0	1.5-4.5	0	0:	0	0	0-0	0	0	4	3	0-0	0	0	0	0	0-0	0	0:	0	2	0-0	0	0
10/20	0ak	1	4	0-0	1	1	1	2	0-0	0	0:	1	3	0-0	0	0	0	4	0-0	0	0	0	0	0-0	0	0 :	2	1	0-0	0	0
10/27 at	KC	4	0	0-0	0	0	1	1	0-0	0	0 :	1	0	0-0	0	0	0	0	0-0	0	0	0	0	0-0	0	0 :	0	1	0-0	0	0
11/3 at	LAC	2	0	0-0	0	1 :	2	2	0-0	0	0:	2	1	0-0	0	0 :	2	0	0-0	0	0		(Ir	nactive)		:	0	1	0.5-1	0	0
11/10	Car	5	1	0-0	0	3	0	2	0-0	0	0 :	0	0	0-0	0	0	2	2	0-0	0	0		(Ir	nactive)		:	1	1	1-8	0	0
11/24 at	SF	3	1	0-0	0	0	0	1	0-0	0	0:	0	0	0-0	0	0	1	1	0-0	0	0	0	0	0-0	0	0 :	0	0	0-0	0	0
12/1 at	NYG	2	0	0-0	1	2	1	2	0-0	0	0:	1	0	0-0	0	0	2	1	0-0	0	0	1	0	0-0	0	0 :	1	1	0-0	0	0
12/8	Was		(lı	nactive)	)		0	3 0	1.5-5.5	0	0 :	3	0	0-0	0	0	2	2	0-0	0	0	1	0	0-0	0	0 :	4	3	0-0	0	0
12/15	Chi	2	0	0-0	0	0 :	: 0	0	0-0	0	0:	3	0	1-6	0	0	:	(	Inactive)	)		0	0	0-0	0	0:	4	0	0-0	0	0
12/23 at	Min	3	2	0-0	1	1	2	1	0-0	0	0 :	0	2	0-0	0	0	3	0	0-0	0	0	0	0	0-0	0	0 :	1	0	0-0	0	0
12/29 at	Det	2	1	0-0	0	1 :	2	1	0-0	0	0:	0	0	0-0	0	0	0	0	0-0	0	0	0	0	0-0	0	0:	0	0	0-0	0	0
SEASON	1	45	14	1-2	5	18	13	20	1-10	0	0:	14	16	2-13	0	0	24	21	0-0	0	1	2	2	0-0	0	0 :	19	17	1.5-9	0	0
CAREER		84	28	1-2	6	29	82	47 10	5.5-106.5	0	3:	14	16	2-13	0	0	105	55	0.5-4	2	7			0-0	0	13	40	29	1.5-9	0	0
1/12	Sea	4	0	0-0	0	0	0	1	0-0	0	0:	0	2	0-0	0	0	1	1	0-0	0	0		(Ir	nactive)		:	2	2	0-0	0	0
<u>1/19 at</u>	SF	1	0	0-0	0	2	2	0	1-8	0	0:	0	0	0-0	0	0	: 4	1_	0-0	0	0	0	0	0-0	0	0 :	2	0	0-0	0	0_
POSTSE/	ASON	5	0	0-0	0	2	2	1	1-8	0	0:	0	2	0-0	0	0	5	2	0-0	0	0	0	0	0-0	0	0 :	4	2	0-0	0	0

		W/ F	) _ al	nond								K.K	ماد				R.Gre				10		shall		
			tear					ulliv					eke			:					•	mık	bell		:
0./5	01.	<u>UT</u>	A	Sk	<u>Int</u>	PD	: <u>UŢ</u>	À	Sk		PD	: <u>UT</u>	A	<u>Sk</u>	<u>Int</u>	PD :	<u>UT</u> A	Sk	<u>Int</u>	PD		_ <u>A</u>			<u>PD</u> :
9/5 at	Chi	0	0	0-0	0	Ü	: 0	0	0-0	0	U			nactive		:	4 2	0-0	0	1			erve/PI		:
9/15	Min	0	0	0-0	0	0	: 0	0	0-0	0	0	:	(	nactive	;)		0 1	0-0	0	0			erve/Pl		:
9/22	Den	2	2	0-0	0	0	. 0	0	0-0	0	0	0	0	0-0	0	0	(Inju	red Res	serve)		. (	Rese	erve/PI	JP)	:
9/26	Phi	7	1	0-0	0	0	: 0	0	0-0	0	0	: 0	0	0-0	0	0 :	: (Inju	red Res	serve)		: (	Rese	erve/PI	JP)	:
10/6 at	Dal	5	0	0-0	0	0	. 2	1	0-0	1	1	0	0	0-0	0	0	(Inju	red Res	serve)		. (	Rese	erve/PI	JP)	:
10/14	Det	1	1	0-0	0	1	: 2	0	0-0	0	0	0	0	0-0	0	0 :	(Inju	red Res	serve)		: (	Rese	erve/PI	JP)	:
10/20	0ak	6	2	0-0	0	0	: 2	0	0-0	0	0	2	0	0-0	0	0	(Inju	red Res	serve)		: (	Rese	erve/PI	UP)	:
10/27 at	KC	0	0	0-0	0	0	: 0	0	0-0	0	1	0	0	0-0	0	0 :	: (Inju	red Res	serve)		: (	Rese	erve/PI	JP)	:
11/3 at	LAC	2	1	0-0	0	0	: 1	3	0-0	0	0	1	3	0-0	0	0	. (Inju	red Res	serve)		: (	Rese	erve/Pl	JP)	:
11/10	Car	0	0	0-0	0	0	. 0	0	0-0	0	0	1	0	0-0	0	0	(Inju	red Res	serve)		5	1	0-0	0	0 :
11/24 at	SF		(li	nactive)			: 2	2	0-0	0	0	0	1	0-0	0	0	(Inju	red Res	serve)		1	1	0-0	0	0 :
12/1 at	NYG		(lı	nactive)			: 2	1	0-0	0	1	1	0	0-0	0	0	(Inju	red Res	serve)		0	3	0-0	0	0 :
12/8	Was	0	0	0-0	0	0	2	0	0-0	0	1	: 1	0	0-0	0	0 :	(Inju	red Res	serve)		: 1	0	0-0	0	0:
12/15	Chi	0	0	0-0	0	0	: 2	1	0-0	0	1	0	0	0-0	0	0	(Inju	red Res	serve)		. 1	1	0-0	0	0 :
12/23 at	Min	0	0	0-0	0	0	. 0	0	0-0	0	1	0	0	0-0	0	0	(Inju	red Res	serve)		: 0	0	0-0	0	0:
12/29 at	Det		(1)	nactive)			: 2	1	0-0	0	2	1	0	0-0	0	0	(Inju	red Res	serve)		: 1	0	0-0	0	0 :
SEASON		23	7	0-0	0	1	17	9	0-0	1	8	7	4	0-0	0	0	4 3	0-0	0	1	9	6	0-0	0	0
CAREER		23	7	0-0	0	1	26	13	0-0	1	9	7	4	0-0	0	0	6 4	1-12	0	2	76	27	0-0	0	2
1/12	Sea	0	0	0-0	0	0	: 0	0	0-0	0	0	: 0	0	0-0	0	0	(Inju	red Res	serve)		: 0	1	0-0	0	0:
<u>1/19 at</u>	SF	1	0	0-0	0	0	: 0	0	0-0	0	0	2	1	0-0	0	0		(Inactiv	re)		1	0	0-0	0	0 :
POSTSEA	SON	1	0	0-0	0	0	0	0	0-0	0	0	2	1	0-0	0	0	0 0	0-0	0	0	1	1	0-0	0	0

# **DEFENSIVE FUMBLE STATISTICS**

# **FORCED FUMBLES (12)**

K.Clark - (1) vs. Minnesota, Sept. 15 (K.Cousins)
D.Savage - (1) vs. Minnesota, Sept. 15 (K.Cousins)
T.Williams - (1) vs. Minnesota, Sept. 15 (S.Diggs)
P.Smith - (1) vs. Denver, Sept. 22 (J.Flacco)
J.Alexander - (1) vs. Denver, Sept. 22 (N.Fant)
K.King - (1) at Dallas, Oct. 6 (T.Austin) B.Martinez - (1) vs. Oakland, Oct. 20 (D.Carr) T.Lancaster - (1) at Kansas City, Oct. 27 (L.McCoy) I.Campbell - (1) vs. Carolina, Nov. 10 (C.McCaffrey) Z.Smith - (1) vs. Washington, Dec. 8 (A.Peterson) D.Savage - (1) vs. Washington, Dec. 8 (C.Thompson) C.Sullivan - (1) vs. Chicago, Dec. 15 (J.Horsted)

PUMBLE RECOVERIES (7)

D.Lowry - (1) vs. Minnesota, Sept. 15 (K.Cousins)
Tr.Williams - (1) vs. Minnesota, Sept. 15 (S.Diggs)
R.Gary - (1) vs. Denver, Sept. 22 (J.Flacco)
J.Alexander - (1) vs. Denver, Sept. 22 (N.Fant)
T.Lancaster - (1) at Kansas City, Oct. 27 (L.McCoy)
M.Adams - (1) vs. Carolina, Nov. 10 (K.Allen)
Tr.Williams - (1) vs. Chicago. Dec. 15 (J. Horsted) Tr.Williams - (1) vs. Chicago, Dec. 15 (J.Horsted)

### POSTSEASON (0)

### **POSTSEASON (0)**

## **QUARTERBACK SACKS (41-295)**

```
9/5
                                               P.Smith 1.5-11, K.King 1-2, B.Martinez 1-6, Z.Smith 1-1, K.Clark 0.5-0
                    Chicago:
                                      (1-7)
(6-52)
9/15
                    Minnesota:
                                                K.Clark 1-7
9/22
                    Denver:
                                               P.Smith 3-23, Z.Smith 2-22, R.Gary 1-7
9/26
                    Philadelphia:
                                      (0-0)
                                                None
                                      (3-22)
(3-22)
                                               Z.Smith 2-19, P.Smith 1-3
10/6
                    Dallas:
            at
10/14
                    Detroit:
                                                P.Smith 1.5-12.5, Z.Smith 1-5, K.Fackrell 0.5-4.5
10/20
                    Oakland:
                                      (0-0)
10/27
                    Kansas City:
                                      (2-18)
                                               Z.Smith 2-18
            at
                                               P.Smith 1-9, T.Lancaster 0.5-1, Z.Smith 0.5-1.
P.Smith 2-18, T.Lancaster 1-8.
11/3
                    L.A. Chargers:
                                      (2-11)
            at
                                      (3-26)
(3-26)
11/10
                    Carolina:
11/24
            at
                    San Francisco:
                                                Z.Smith 1.5-14.5, B.Martinez 1-7, P.Smith 0.5-4.5
12/1
                    N.Y. Giants:
                                      (0-0)
            at
                                      (4-29)
(3-15)
12/8
                    Washington:
                                               K.Clark 1.5-14.5, A.Amos 1-4, P.Smith 1-5, K.Fackrell 0.5-5.5
12/15
                    Chicago:
                                                K.Clark 2-9, R.Gary 1-6
                                      (5-40)
                                                Z.Smith 3.5-32. K.Clark 1-6, P.Smith 0.5-2
12/23
            at
                    Minnesota:
12/29
                    Detroit:
                                      (1-7)
                                                B.Martinez 1-7
            at
SEASON TOTALS: (41-295): Z.Smith 13.5-112.5, P.Smith 12-88, K.Clark 6-36.5, B.Martinez 3-20, R.Gary 2-13, T.Lancaster 1.5-9, A.Amos 1-4, K.Fackrell 1-10, K.King 1-2.
                                      (5-12)
1/12
                    Seattle:
                                               P.Smith 2-6, Z.Smith 2-4, K.Clark 1-2
                    San Francisco:
                                      (1-8)
                                               K.Fackrell 1-8
POSTSEASON TOTALS: (6-20): P.Smith 2-6, Z.Smith 2-4, K.Clark 1-2, K.Fackrell 1-8.
```

# **QUARTERBACK HITS (155)**

9/5	at	Chicago:	(14)	Z.Smith 6, P.Smith 5, R.Gary 1, D.Lowry 1, D.Savage 1
9/15		Minnesota:	(15)	K.Clark 5, K.Fackrell 3, P.Smith 3, Z.Smith 2, B.Goodson 1, D.Lowry 1
9/22		Denver:	(8)	K.Fackrell 2, Z.Smith 2, K.Clark 1, R.Gary 1, D.Lowry 1, P.Smith 1
9/26		Philadelphia:	(7)	P.Smith 3, D.Lowry 2, Z. Smith 1, Tr.Williams 1
10/6	at	Dallas:	(20)	Z.Smith 6, K.Clark 5. P.Smith 4, K.Fackrell 3, A.Amos 1, D.Lowry 1
10/14		Detroit:	(6)	Z.Smith 3, K.Fackrell 1, P.Smith 1, Tr.Williams 1
10/20		Oakland:	(2)	P.Smith 1, Z.Smith 1
10/27	at	Kansas City:	(11)	Z.Smith 3, K.Fackrell 2, D.Lowry 2, P.Smith 2, K.Clark 1, R.Gary 1
11/3	at	L.A. Chargers:	(6)	K.Clark 2, Z.Smith 2, K.Fackrell 1, D.Lowry 1
11/10		Carolina:	(18)	Z.Smith 8, K.Clark 4, K.Fackrell 2, P.Smith 2, M.Adams 1, T.Lancaster 1
11/24	at	San Francisco:	(3)	K.Clark 1, K.Fackrell 1, Z.Smith 1
12/1	at	N.Y. Giants:	(13)	Z.Smith 6, K.Clark 2, K.Fackrell 2, P.Smith 2, R.Gary 1
12/8		Washington:	(7)	P.Smith 3, Z.Smith 2, K.Clark 1, Ř.Gary 1
12/15		Chicago:	(9)	K.Clark 2, Z.Smith 2, M.Adams 1, K.Fackrell 1, R.Gary 1, P.Smth 1, C.Sullivan 1
12/23	at	Minnesota:	(10)	K.Clark 4, K.Fackrell 2, Z.Smith 2, R.Gary 1, P.Smith 1
12/29	at	Detroit:	(6)	Z.Smith 4, K.Fackrell 1, B.Martinez 1
SEAS	ON TOTA	ALS: (155): Z.Sn	nith 51,	P.Smith 29, K.Clark 28, K.Fackrell 21, D.Lowry 9, R.Gary 7, M.Adams 2, Tr.Williams 2, A.Amos 1,
B.G	oodson 1	1, T.Lancaster 1	, B.Mar	tinez 1, D.Savage 1, C.Sullivan 1
1/12		Seattle:	(9)	P.Smith 3, Z.Smith 3, K.Clark 2, M.Adams 1
1/19	at	San Francisco:	(1)	K.Fackrell 1
POST	SEASON	TOTALS: (10):	P.Smitl	n 3. Z.Smith 3. K.Clark 2. M.Adams 1. K.Fackrell 1

### PASSES DEFENSED (89)

```
9/5
                                                           J.Alexander 2, Tr.Williams 2, A.Amos 1, R.Greene 1, K.King 1, D.Savage 1, P.Smith 1
                         Chicago:
9/15
                                                           J.Alexander 4, D.Savage 2, K.King 1, P.Smith 1
J.Alexander 2, D.Savage 1
                         Minnesota:
                                               (8)
9/22
                         Denver:
                                               (3)
(5)
(8)
(6)
9/26
                         Philadelphia:
                                                           K.King 4, B.Goodson 1
                                                           J.Alexander 3, K.King 2, Tr.Williams 2, C.Sullivan 1
J.Alexander 2, M.Adams 1, K.King 1, W.Redmond 1, Tr.Williams 1
10/6
                         Dallas:
              at
10/14
                         Detroit:
10/20
                                               (3)
                                                           A.Amos 2, K.King 1
                         Oakland:
10/27
                         Kansas City:
                                               (4)
(2)
(8)
(2)
                                                           M.Adams 1, J.Alexander, A.Amos 1, C.Sullivan 1
              at
                                                          J.Alexander 1, K.King 1
K.King 3, M.Adams 1, J.Alexander 1, A.Amos 1, D.Savage 1, Tr.Williams 1.
J.Alexander 1, Tr.Williams 1
11/3
                         L.A. Chargers:
              at
11/10
                         Carolina:
                         San Francisco:
11/24
              at
                                                          K.King 2, Tr.Williams 2, J.Alexander 1, A.Amos 1, D.Savage 1, C.Sullivan 1
A.Amos 2, J.Alexander 1, B.Martinez 1, C.Sullivan 1
J.Alexander 2, D.Lowry 1, B.Martinez 1, D.Savage 1, C.Sullivan 1, Tr.Williams 1
                                               (8)
(5)
(7)
12/1
                         N.Y. Giants:
12/8
                         Washington:
                         Chicago:
12/15
                                                           J.Alexander 1, K.King 1, D.Lowry 1, C.Sullivan 1, Tr.Williams 1
C.Sullivan 2, J.Alexander 1, K.King 1, B.Martinez 1, P.Smith 1
                         Minnesota:
12/23
              at
                                               (5)
12/29
                         Detroit:
SEASON TOTALS: (89): J.Alexander 23, K.King 18, Tr.Williams 11, A.Amos 8, C.Sullivan 8, D.Savage 7, M.Adams 3, B.Martinez 3, P.Smith
3, D.Lowry 2, B.Goodson 1, R.Greene 1, W.Redmond 1

1/12 Seattle: (2) | Alevander 1 A Amo
                         Seattle:
                                                           J.Alexander 1, A.Amos 1
                                              (2)
(2)
                         San Francisco:
1/19
                                                           K.King 2
POSTSEASON TOTALS: (4): K.King 2, J.Alexander 1, A.Amos 1
```

# **INDIVIDUAL STATISTICS, SPECIAL TEAMS**

<u>PUNTI</u>	NG	J.S	cott					
		No	Yds	Avg	TB	<u>In20</u>	Lg	Bk Net
9/5 at	Chi	9	428	47.6	0	5	63	0 43.6
9/15	Min	8	381	47.6	1	1	59	0 42.0
9/22	Den	4	212	53.0	1	3	66	0 47.3
9/26	Phi	2	83	41.5	0	1	52	0 41.5
10/6 at	Dal	6	297	49.5	0	2	58	0 46.5
10/14	Det	3	155	51.7	0	1	53	0 51.7
10/20	0ak	3	166	55.3	0	1	57	0 39.7
10/27 at	KC	3	106	35.3	0	1	43	0 29.3
11/3 at	LAC	5	188	37.6	0	2	52	0 37.4
11/10	Car	4	141	35.3	0	2	41	0 35.3
11/24 at	SF	6	223	37.2	0	0	41	0 34.8
12/1 at	NYG	3	140	46.7	0	2	47	0 42.7
12/8	Was	4	161	40.3	1	2	44	0 33.8
12/15	Chi	7	250	35.7	0	2	43	0 33.0
12/23 at	Min	5	234	46.8	0	2	60	0 42.2
12/29 at	Det	5	221	44.2	1	2	51	0 38.0
SEASON		77	3386	44.0	4	29	66	0 39.9
CAREER		148	6562	44.3	13	48	67	1 39.3
1/12	Sea	4	173	43.3	0	0	55	0 40.8
1/19 at	SF	4	172	43.0	0	2	62	0 36.5
POSTSEAS	SON	8	345	43.1	0	2	62	0 38.6

<b>KICŁ</b>	(IN	G	M.	Crosby					
				-			Kick		
			FG	PAT	Dto	No. Ret	ТВ	TB Pct	OΒ
9/5	at	Chi	1/1	1/1	<u>Pts</u> 4	<u>net</u>	3	100.0	<u>ОВ</u> 0
9/15	aı	Min	0/0	3/3	3	0	4	100.0	0
9/22		Den	2/3	3/3	9	1	5	83.3	0
9/26		Phi	2/2	3/3	9	2	3	50.0	1
10/6	o.t	Dal	2/2	4/4	10	3	4	57.1	0
10/6	at	Dai	3/3		11	2	3	60.0	0
10/14		Oak	0/0	2/2 6/6	6	2	5 5	71.4	0
	-				7		2		
10/27	at	KC	1/1	4/4		4	1	33.3	0
11/3	at	LAC	1/1	0/0	3	2	1	33.3	0
11/10	- 4	Car	1/1	3/3	6	4	-	20.0	0
11/24	at	SF	0/0	0/0	0	0	2	100.0	0
12/1	at	NYG	1/1	4/4	7	6	0	0.0	0
12/8		Was	2/2	2/2	8	1	4	80.0	0
12/15		Chi	0/0	3/3	3	2	2	50.0	0
12/23	at	Min	3/3	0/1	9	0	5	100.0	0
12/29	at	Det	3/4	2/2	11	0	5	100.0	0
SEAS			2/24	40/41	106	29	49	62.0	1
CARE	ER		/406		1,575	680	398	36.5	17
1/12		Sea	0/0	4/4	4	5	0	0.0	0
<u>1/19</u>	at	SF	0/0	2/2	2	2	1	33.3	0
POSTI	EAS	ON	0/0	6/6	6	7	1	11.1	0

ADDITIONAL KICKOFFS:

# **ONSIDE KICK RECOVERIES**

OWN KICKS (0)

**OPPONENT KICKS (0)** 

# POSTSEASON ONSIDE KICK RECOVERIES

OWN KICKS (0-1)

**OPPONENT KICKS (0)** 

# **BLOCKED KICKS**

PACKERS (1)

**BLOCKED PUNTS** 

KICKO	FF	T.Er	vin				T.S	mith			
RETUR	NS	No	Yds	Avg	Lg	TD	No	Yds	Avg	Lg	TD
9/5 at	Chi		(1	Not with	Team)		_	(N	lot with	Team)	
9/15	Min		(1)	Not with	Team)			(1)	lot with 7	Team)	
9/22	Den		(1	Not with	Team)		0	0			0
9/26	Phi			Not with			2	45	22.5	25	0
10/6 at	Dal		(1	Not with	Team)		1	23	23.0	23	0
10/14	Det			Not with				(1)	lot with	Гeam)	
10/20	0ak		(1	Not with	Team)			(F	ractice S	Squad)	
10/27 at	KC		(1	Not with	Team)			(F	ractice S	Squad)	
11/3 at	LAC		(1	Not with	Team)		: 5	123	24.6	36	0
11/10	Car			Not with			0	0			0
11/24 at	SF		(1	Not with	Team)		2	40	20.0	21	0
12/1 at	NYG		(1	Not with	Team)		3	72	24.0	33	0
12/8	Was	0	0		0	0		(1)	lot with	Гeam)	
12/15	Chi	2	71	35.5	45	0			lot with		
12/23 at	Min	0	0			0		(1)	lot with	Team)	
12/29 at	Det	4	89	22.3	33	0	:	(1)	lot with	Team)	
SEASON		6	160	26.7	45	0	13	303	23.3	36	0
CAREER		40	876	21.9	45	0	46	1189	25.8	97	0
1/12	Sea	1	12	12.0	12	0			lot with		
<u>1/19 at</u>	SF	2	29	14.5	23	0		(1)	lot with	Team)	
POSTSEAS	ON	3	41	13.7	23	0					

ADDITIONAL REGULAR-SEASON KICKOFF RETURNS: D.Shepherd 9-147, C.Sullivan 3-48, J.Williams 1-9

ADDITIONAL POSTSEASON KICKOFF RETURNS: B.Goodson 1-10.

PUN			D.S	hephe	rd				T.Er\	/in				
<u>RET</u>	<u>UR</u>	<u>NS</u>	No	<u>Yds</u>	Avg	FC	Lg	<u>TD</u>	No	Yds	Avg	FC	Lg	<u>TD</u>
9/5	at	Chi		(1	nactive)	)				(	Not wit	h Tean	1)	
9/15		Min		(1	nactive)	)				(	Not wit	h Tean	1)	
9/22		Den	0	0		1		0		(	Not wit	h Tean	1)	
9/26		Phi	1	0	0.0	3	0	0		(	Not wit	h Tean	1)	
10/6	at	Dal	0	0		1		0		(	Not wit	h Tean	1)	
10/14		Det	1	-9	-9.0	2	0	0 :		(	Not wit	h Tean	1)	
10/20		0ak	0	0		2		0		(	Not wit	h Tean	1)	
10/27	at	KC	0	0		2		0		(	Not wit	h Tean	1)	
11/3	at	LAC		(F	Practice	Squad	)			(	Not wit	h Tean	1)	
11/10		Car		l)	ractice	Squad	)			(	Not wit	h Tean	1)	
11/24	at	SF		(I	Practice	Squad	)			(	Not wit	h Tean	1)	
12/1	at	NYG		(i	Practice	Squad	)			(	Not wit	h Tean	1)	
12/8		Was		(i	Practice	Squad	)		4	51	12.8	2	18	0
12/15		Chi		(I	Practice	Squad	)		1	12	12.0	1	12	0
12/23	at	Min		(i	Practice	Squad	)		4	26	6.5	4	11	0
12/29	at	Det		l)	ractice	Squad	)		2	17	8.5	3	16	0
SEAS	ON		2	-9	-4.5	11	0	0	11	106	9.6	10	18	0
CARE	ER		2	-9	-4.5	11	0	0	72	611	8.5	44	57	0
1/12		Sea			Practice				1	6	6.0	1	6	0
1/19	at	SF		(F	Practice	Squad	)		0	0		2	0	0
POSTS	EAS	ON	0	0		0		0	1	6	6.0	3	6	0

ADDITIONAL REGULAR-SEASON PUNT RETURNS: T.Smith 4-0, T.Davis 3-1

# **SPECIAL TEAMS FUMBLE STATISTICS**

FORCED FUMBLES (0)

**FUMBLE RECOVERIES (0)** 

**BLOCKED FIELD GOALS** 

**BLOCKED PATs** 

T.Brown - (1) vs. Minnesota, Sept. 15 (D.Bailey)

**OPPONENTS (0)** 

# **DRIVE STATISTICS**

# **PACKERS SCORING DRIVES (game-by-game)**

FAU	veng annu				ic-ny-g			
Date	Opponent	<b>Plays</b>	<b>Yards</b>	Time	Result	Qtr	Scoring Play Qu	ıarterback
9/5	at Chicago	4	74	1:35	TD	2	A.Rodgers 8 pass to J.Graham	A.Rodgers
9/5	at Chicago	10	73	6:33	FG	4	M.Crosby 39 field goal	A.Rodgers
9/15	Minnesota	4	75	2:10	TD	1	A.Rodgers 15 pass to J.Williams	A.Rodgers
9/15	Minnesota	11	63	5:58	TD	i	A.Rodgers 12 pass to G.Allison	A.Rodgers
			33	2:00	TD	2	A.Jones 2 run	
9/15	Minnesota	4						A.Rodgers
9/22	Denver	5	75	2:44	TD	1	A.Rodgers 40 pass to M.Valdes-Scantlin	
9/22	Denver	7	51	2:59	FG	2	M.Crosby 42 field goal	A.Rodgers
9/22	Denver	2	5	0:21	TD	2	A.Jones 7 run	A.Rodgers
9/22	Denver	4	37	1:35	TD	3	A.Jones 1 run	A.Rodgers
9/22	Denver	7	51	2:59	FG	4	M.Crosby 41 field goal	A.Rodgers
9/26	Philadelphia	5	89	2:18	TD	1	A.Jones 3 run	A.Rodgers
9/26	Philadelphia	15	78	8:01	FG	2	M.Crosby 30 field goal	A.Rodgers
		7			FG			
9/26	Philadelphia		63	3:24		2	M.Crosby 31 field goal	A.Rodgers
9/26	Philadelphia	7	70	0:50	TD	2	A.Rodgers 19 pass to G.Allison	A.Rodgers
9/26	<u>Philadelphia</u>	8	72	3:34	TD	3	A.Rodgers 14 pass to J.Graham	A.Rodgers
10/6	at Dallas	5	47	1:29	TD	1	AJones 18 run	A.Rodgers
10/6	at Dallas	9	89	5:20	TD	1	A.Jones 3 run	A.Rodgers
10/6	at Dallas	12	79	6:03	FG	2	M.Crosby 20 field goal	A.Rodgers
10/6	at Dallas	7	58	3:53	TD	3	A.Jones 5 run	A.Rodgers
10/6	at Dallas	4	79	2:24	TD	3	A.Jones 1 run	A.Rodgers
10/6	at Dallas	4	9	2:14	<u>FG</u>	4	M.Crosby 38 field goal	A.Rodgers
10/14	Detroit	14	60	5:57	TD	2	A.Rodgers 5 pass to J.Williams	A.Rodgers
10/14	Detroit	13	75	4:27	FG	2	M.Crosby 37 field goal	A.Rodgers
10/14	Detroit	5	48	2:25	FG	3	M.Crosby 48 field goal	A.Rodgers
10/14	Detroit	7	79	3:14	TD	4	A.Rodgers 35 pass to A.Lazard	A.Rodgers
10/14	Detroit	14	77	6:46	TD	4	M.Crosby 23 field goal	A.Rodgers
10/20	Oakland	6	75	2:39	TD	1	A.Rodgers 21 pass to A.Jones	A.Rodgers
10/20	Oakland	11	82	8:06	TD	2	A.Rodgers 2 pass to J.Williams	A.Rodgers
					TD			
10/20	Oakland	8	80	1:37		2	A.Rodgers 37 pass to J.Kumerow	A.Rodgers
10/20	Oakland	5	78	2:56	TD	3	A.Rodgers 3 run	A.Rodgers
10/20	Oakland	8	85	4:35	TD	3	A.Rodgers 3 pass to J.Graham	A.Rodgers
10/20	Oakland	3	80	1:41	TD	4	A.Rodgers 74 pass to M.Valdes-Scantlin	g A.Rodgers
10/27	at Kansas City	10	74	6:17	TD	1	A.Rodgers 4 pass to A.Jones	A.Rodgers
10/27	at Kansas City	4	60	2:02	TD	1	J.Williams 1 run	A.Rodgers
10/27	at Kansas City	15	72	8:33	FG	3	M.Crosby 35 field goal	A.Rodgers
10/27	at Kansas City	5	27	2:22	TD	4	A.Rodgers 3 pass to J.Williams	A.Rodgers
10/27	at Kansas City	2	75	0:59	TD	4	A.Rodgers 67 pass to A.Jones	A.Rodgers
11/3	at L.A. Chargers	8	24	3:10	FG	3	M.Crosby 54 field goal	A.Rodgers
11/3	at L.A. Chargers	9	75	5:14	TD	4	A.Rodgers 10 pass to J.Williams	A.Rodgers
11/10	Carolina	7	75	3:43	TD	1	A.Jones 5 run	A.Rodgers
11/10	Carolina	6	52	3:20	TD	2	A.Jones 1 run	A.Rodgers
11/10	Carolina	5	75	3:10	TD	3	A.Jones 13 run	A.Rodgers
11/10	Carolina	11	51	5:49	FG	3	M.Crosby 47 field goal	A.Rodgers
11/24	at San Francisco	13	65	3:47	TD	3	A.Rodgers 2 pass to D.Adams	A.Rodgers
12/1	at N.Y. Giants	7	72	3:54	TD	1	A.Rodgers 8 pass to D.Adams	A.Rodgers
12/1	at N.Y. Giants	5	66	2:01	TD	1	A.Rodgers 37 pass to A.Lazard	A.Rodgers
12/1	at N.Y. Giants	7	24	2:36	FG	2	M.Crosby 47 field goal	A.Rodgers
12/1	at N.Y. Giants	14	75	7:15	TD	4	A.Rodgers 17 pass to D.Adams	A.Rodgers
12/1	at N.Y. Giants	8	38	3:55	TD	4	A.Rodgers 1 pass to M.Lewis	A.Rodgers
12/8	Washington	7	50	3:44	TD	1	A.Jones 4 run	A.Rodgers
12/8	Washington	5	57	3:06	TD	1	A.Rodgers 12 pass to R.Tonyan	A.Rodgers
12/8	Washington	10	60	4:52	FG	3	M.Crosby 32 field goal	A.Rodgers
12/8	Washington	14	74	7:24	<u>FG</u>	4	M.Crosby 33 field goal	A.Rodgers
12/15	Chicago	4	35	2:08	TD	1	A.Rodgers 29 pass to D.Adams	A.Rodgers
12/15	Chicago	5	73	2:16	TD	3	A.Jones 21 run	A.Rodgers
12/15	Chicago	5	66	1:57	TD	3	A.Jones 2 run	A.Rodgers
12/23	at Minnesota	9	49	4:04	FG	1	M.Crosby 42 field goal	A.Rodgers
12/23	at Minnesota	13	60	6:33	FG	2	M.Crosby 33 field goal	A.Rodgers
12/23	at Minnesota	8	54	0:55	FG	2	M.Crosby 19 field goal	A.Rodgers
			53				A.Jones 12 run	
12/23	at Minnesota	8		5:09	TD	3		A.Rodgers
12/23	at Minnesota	3	<u>75</u>	1:49	TD	4	A.Jones 56 run	A.Rodgers
12/29	at Detroit	10	76	2:53	FG	2	M.Crosby 32 field goal	A.Rodgers
12/29	at Detroit	12	95	5:50	TD	3	A.Rodgers 20 pass to D.Adams	A.Rodgers
12/29	at Detroit	12	51	4:32	FG	4	M.Crosby 40 field goal	A.Rodgers
12/29	at Detroit	7	40	2:33	TD	4	A.Rodgers 28 pass to A.Lazard	A.Rodgers
12/29	at Detroit	8	68	1:20	TD	4	M.Crosby 33 field goal	A.Rodgers
	Seattle				TD			
1/12		8	75 75	4:23		1	A.Rodgers 20 pass to D.Adams	A.Rodgers
1/12	Seattle	9	75	5:39	TD	2	A.Jones 1 run	A.Rodgers
1/12	Seattle	11	60	4:13	TD	2	A.Jones 1 run	A.Rodgers
1/12	Seattle	5	75	2:35	TD	3	A.Rodgers 40 pass to D.Adams	A.Rodgers
1/19	at San Francisco	11	75	6:16	TD	3	A.Rodgers 9 pass to A.Jones	A.Rodgers
1/19	at San Francisco	10	75	5:14	TD	4	A.Jones 1 run	A.Rodgers
1/19	at San Francisco	7	92	3:12	TD	4	A.Rodgers 8 pass to J.Sternberger	A.Rodgers
., . 0	50	'		J.12	. 5	•		uguiu

# Scoring-Drive Length, Regular Season

	rac	Keis	Орро	neni
<u>Length</u>	TD	FG	TD	FG
(minus)	0	0	0	1
0—9	1	1	1	2
10—19	0	0	1	1
20—29	1	2	2	1
30—39	4	0	1	3
40—49	2	2	2	3
50—59	5	5	1	7
60—69	6	4	5	5
70—79	18	8	16	3
80—89	6	0	4	1
90—99	1	0	1	0
SEASON	44	22	34	27

### Scoring-Drive Length, Postseason

_	Pac	kers	Opp	onent	
<u>Length</u>	TD	FG	TD	FG	
(minus)	0	0	0	0	
0—9	0	0	0	0	
10—19	0	0	0	1	
20—29	0	0	0	0	
30—39	0	0	2	1	
40—49	0	0	0	1	
50—59	0	0	0	1	
60—69	1	0	1	0	
70—79	5	0	2	0	
80—89	0	0	2	0	
90—99	1	0	0	0	
POSTSEASON	7	0	7	4	

# Possessions at a glance

		Avg.	*3-Plays	Snaps/
Reg. Season	No.	Snaps	& Out	TD
Packers	177	5.8	41	23.2
Opponent	178	5.6	35	29.4
* loce if turnove	or no fire	t downs or so	oro	

# Possessions at a glance

		Avg.	*3-Plays	Snaps/
<u>Postseason</u>	No.	Snaps	& Out	TD
Packers	19	6.2	5	16.7
Opponent	19	5.8	3	15.9
*—less if turnov	er, no firs	t downs or so	ore	

# **Game-Opening Drives**

		_					
		Pa	acker	s	(	Oppor	nent
е		Pts	FD	Yds	Pi	s FI	) Yds
at	Chi	0	0	-10	(	) 2	12
	Min	7	3	75	(	3	46
	Den	7	3	75	(	0 (	-4
	Phi	7	3	89	(	) 1	23
at	Dal	0	0	1	(	) 2	37
	Det	0	0	6	3	3 1	69
	0ak	7	3	75	3	3 2	56
at	KC	7	4	74	(	0 (	9
at	LAC	0	0	-7	3	3 6	84
	Car	0	0	7	(	) 1	23
at	SF	0	1	-13	7	7 1	2
at	NYG	7	3	72	(	0 (	6
	Was	7	3	50	(	0 (	-10
	Chi	0	1	16	(	) 1	18
at	Min	0	0	8	3	3 0	5
at	Det	0	0	2	(	) 2	31
ON		49	24	520	1	9 22	407
	Sea	7	4	75			11
at	SF	0	1	25	(	0 (	9
SEAS	ON	7	5	100	(	) 1	20
	at a	at Chi Min Den Den Den Den Den Den Den Den Den De	e Pts  at Chi 0  Min 0  Phi 7  Phi 7  at Dal 0  Oak 7  at KC 7  at LAC 0  Car 0  at SF 0  at NYG 7  Was 7  Chi 0  at Min 0  at Det 0  ON 49	Pts FD  at Chi	at Chi 7 3 75  Den 7 3 75  Phi 7 3 89  at Dal 0 0 1  Det 0 0 6  Oak 7 3 75  at KC 7 4 74  at LAC 0 0 7  Car 0 0 7  at SF 0 1 -13  at NYG 7 3 75  Was 7 3 50  Chi 0 1 16  at Min 0 0 8  at Det 0 0 2  ON 49 24 520  Sea 7 4 75  at SF 0 1 25	E         Pts         FD         Yds         Pt           at         Chi         0         0         -10         0           Min         7         3         75         0           Den         7         3         75         0           Phi         7         3         89         0           at         Dal         0         0         1           Det         0         0         6         3           Oak         7         3         75         3           at         LAC         0         0         -7         4           at         LAC         0         0         -7         4           car         0         0         7         3         7           was         7         3         72         6           was         7         3         50         6           chi         0         1         16         3           at         Min         0         0         2         6           ON         49         24         520         1           at         SF         0	E         Pts         FD         Yds         Pts         FI           at         Chi         0         0         -10         0         2           Min         7         3         75         0         3           Den         7         3         75         0         0           Phi         7         3         89         0         1           at         Dal         0         0         6         3         1           Oak         7         3         75         3         2           at         KC         7         4         74         0         0           car         0         0         -7         3         2           at         KC         7         4         74         7         0         1           at         SF         0         1         -13         7         1         1           at         NYG         7         3         72         0         0         0           Was         7         3         50         0         0         0           Chi         0         1         <

# **Second-Half Opening Drives**

			P	acke	rs	Opponent					
Gam	e		Pts	FD	Yds	<b>Pts</b>	FD	Yds			
9/5	at	Chi	0	1	19	0	0	2			
9/15		Min	0	1	17	0	0	9			
9/22		Den	7	2	37	0	0	12			
9/26		Phi	0	1	20	7	4	76			
10/6	at	Dal	7	4	58	0	0	6			
10/14		Det	3	2	48	0	0	-8			
10/20		0ak	7	3	78	7	5	75			
10/27	at	KC	3	6	72	0	2	16			
11/3	at	LAC	0	0	2	3	2	52			
11/10		Car	7	4	75	0	5	81			
11/24	at	SF	8	6	65	0	0	-13			
12/1	at	NYG	0	1	17	3	2	52			
12/8		Was	3	3	60	0	0	-9			
12/15		Chi	7	3	73	0	1	41			
12/23	at	Min	0	2	21	0	0	7			
12/29	at	Det	0	2	38	0	1	17			
SEAS	ON		52	41	700	20	22	416			
1/12		Sea	7	2	75	7	4	69			
1/19	at	SF	7	6	75	7	4	79			
POSTS	SEAS	ON	14	8	150	14	8	148			

DRIV	/E	CT	Δ'	TT	Q'	rt.	75	*
DILLI		21.	$\boldsymbol{\alpha}$	11	<b>D</b> .	ш		2)

YARDS-GAINED ANALYSIS, REGULAR SEASON	YARDS-	-GAINED	ANALYSIS.	REGULAR	SEASON
---------------------------------------	--------	---------	-----------	---------	--------

	1st Down				own		. 4th Down			Season		By Quarter			By Half							
	Att	<u>Yds</u>	Avg	<u>Att</u>	<u>Yds</u>	Avg	Att	Yds	Avg	<u>Att</u>	<u>Yds</u>	Avg	<u>Att</u>	<u>Yds</u>	Avg	<u>1st</u>	2nd	3rd	<u>4th</u>	<u>1st</u>	2nd	OT
Packers	446	2321	5.2	357	2031	5.7	203	1102	5.4	14	74	5.3	1020	5528	5.4	1397	1375	1410	1346	2772	2756	
Opponents	446	2709	6.1	337	1973	5.9	197	946	4.8	18	14	0.8	998	5642	5.7	1229	1622	1414	1377	2851	2791	

# **YARDS-GAINED ANALYSIS, POSTSEASON**

	1st	Down.		2nd	Down.		3rd E	Down		4th D	own		Post	season		By Q	uarter			Ву Н	alf	
	Att	<u>Yds</u>	Avg	<u>Att</u>	<u>Yds</u>	Avg	Att	Yds	Avg	Att	Yds	Avg	<u>Att</u>	<u>Yds</u>	Avg	<u>1st</u>	2nd	3rd	<u>4th</u>	<u>1st</u>	2nd	OT
Packers	54	340	6.3	38	158	4.2	23	184	8.0	2	20	10.0	117	702	6.0	133	161	200	208	294	408	
Opponents	53	323	6.1	38	313	8.2	19	89	4.7	1	4	4.0	111	729	6.6	150	210	227	142	360	369	

# **DRIVE ENGINEERING, REGULAR SEASON**

	Drives	Drives	ended by								Points
QB	Started	TD	<u>FG</u>	MFG	PUNT	BLK	DOWN	TO	SAF	CLK	Yielded
A.Rodgers	173	44	22	2	76	0	7	13	0	9	376
T.Boyle	4	0	0	0	1	0	0	0	0	3	0
Packers	177	44	22	2	77	0	7	13	0	12	376
Opponents	178	34	27	5	67	0	10	25	0	10	313

# **DRIVE ENGINEERING, POSTSEASON**

	Drives	Drives 6	ended by								Points
<u>QB</u>	Started	<u>TD</u>	FG	MFG	PUNT	BLK	DOWN	<u>TO</u>	SAF	CLK	<u>Yielded</u>
A.Rodgers	19	7	0	0	8	0	0	3	0	1	48
Packers	19	7	0	0	8	0	0	3	0	1	48
Opponents	19	7	4	1	5	0	0	0	0	2	60

# **RED-ZONE EFFICIENCY**

	Regula	r Season	Posts	tseason		
	<b>Packers</b>	Opponent	<u>Packers</u>	Opponent		
Times Penetrated Opponent 20	50	48	6	6		
Total Scores	44	39	6	6		
Touchdowns	32	24	6	5		
Field Goals-Attempts	12-12	15-16	0-0	1-0		
Touchdown Percentage	640	.500	1.000	.833		
Scoring Percentage	880	.813	1.000	1.000		
Turnovers	2	5	0	0		
Downs	1	2	0	0		
Missed Field Goals	0	1	0	0		
Time Ran Out	3	1	0	0		
Ended Not Trying To Score	2	0	0	0		
Scores From Outside The 20		22	2	5		
Touchdowns	12	10	2	2		
Field Goals	10	12	0	3		

# **AVERAGE FIELD POSITION**

	Regular	Season	Posts	eason
	<u>Packers</u>	Opponent	<u>Packers</u>	Opponent
Drives Started	177	178	19	19
Average Field Position	. GB29	OPP28	GB23	OPP31
Drives Started in Plus Territory	16	14	0	3
Scores	9	11	0	2
Touchdowns	8	7	0	2
Field Goals	1	4	0	0
Missed Field Goals	0	1	0	0
Blocked Field Goals	0	0	0	0
Punts	0	1	0	1
Turnovers	0	0	0	0
Turnover on Downs	1	1	0	0
Ran Out Clock	2	0	0	0
Did Not Attempt to Score	4	0	0	0
Drives Started Inside Own 20	35	40	4	4

# **GOAL-TO-GO SITUATIONS, REGULAR SEASON**

	Summary						GTG Plays				
	Total	TD	Pct	FG	MFG	TO	CLK	DOWN	<u>Plays</u>	<u>TD</u>	Pct
Packers	29	21	.724	4	0	1	2	1	63	21	.333
Opponents	27	16	.593	7	0	2	1	1	66	16	.242

# **GOAL-TO-GO SITUATIONS, POSTSEASON**

	Summary							GIG Plays			
	<u>Total</u>	<u>TD</u>	<u>Pct</u>	FG	MFG	TO	CLK	DOWN	<u>Plays</u>	<u>TD</u>	<u>Pct</u>
Packers	5	5	1.000	0	0	0	0	0	9	5	.556
Opponents	3	3	1.000	0	0	0	0	0	4	3	.750

# **2019 SUPERLATIVES**

# **LONGEST REGULAR-SEASON RETURNS**

Packers			
Type Kickoff	<b>Yards</b>	Opp, Date	<u>Player</u>
Kickoff	45	vs. Chi, Dec. 15	T.Ervin
Interception	39	at Min, Dec. 23	K.King
Interception	37	at Dal, Oct. 6	J.Alexander
Kickoff <sup>'</sup>	36	at LAĆ, Nov. 3	T.Smith
Kickoff	33	at NYG, Dec. 1	T.Smith

No. of returns 20-plus yards in length: 18 No. of returns 40-plus yards in length: 1

Opponent

Type	Yards	Opp, Date	Player
Kickoff	67	vs. Phi, Sept. 26	M.Sanders
Kickoff	60	vs. Den, Sept. 22	D.Spencer
Interception	55	vs. Det. Oct. 14	J.Coleman
Kickoff <sup>'</sup>	36	vs. Car, Nov. 10	D.White
Kickoff	34	vs. Oak. Oct. 20	T.Davis

No. of returns 20-plus yards in length: 21 No. of returns 40-plus yards in length: 3

# **LONGEST POSTSEASON RETURNS**

Packers			
<b>Type</b> Kickoff	Yards	Opp, Date	Player
Kickoff	23	at SF, Jan 19	T.Ervin
Kickoff	12	vs. Sea, Jan. 12	T.Ervin
Kickoff	10	vs. Sea, Jan 12	B.Goodson
Punt	6	vs. Sea, Jan 12	T.Ervin
Kickoff	6	at SF, Jan 19	T.Ervin

No. of returns 20-plus yards in length: 1 No. of returns 40-plus yards in length: 0

Opponent

Type	Yards	Opp, Date	Player
Punt	26	at SF, Jan 19	R.James Jr.
Kickoff	25	vs. Sea, Jan 12	T.Homer
Kickoff	24	vs. Sea, Jan 12	T.Homer
Kickoff	21	vs. Sea, Jan 12	T.Homer
Kickoff	18	at SF, Jan 19	R.James Jr.
Kickoff	17	vs. Sea, Jan 12	T.Homer

No. of returns 20-plus yards in length: 4 No. of returns 40-plus yards in length: 0

# **LONGEST REGULAR-SEASON PLAYS FROM SCRIMMAGE**

Packe Yards 74t 67t 59 58 56t 50 49 48	Opp. vs. Oak at KC vs. Oak vs. Phi at Min at KC vs. Chi	Play A.Rodgers to M.Valdes-Scantling A.Rodgers to A.Jones A.Rodgers to M.Valdes-Scantling A.Rodgers to D.Adams A.Jones run A.Rodgers to A.Jones A.Rodgers to J.Kumerow A.Rodgers to J.Graham	Oppor Yards 75t 66 61 61t 58 56 53t 52	vs. Min vs. Det vs. Min at SF vs. Det at LAC at Dal vs. Den	Play D.Cook run M.Stafford to K.Golladay K.Cousins to C.Beebe J.Garoppolo to G.Kittle M.Stafford to M.Hall P.Rivers to M.Williams D.Prescott to A.Cooper J.Flacco to C.Sutton		
56t 45 42 28 23 21 21t	at Min vs. Det vs. Was vs. Car vs. Was at SF	A.Jones J.Williams A.Jones A.Jones A.Jones A.Lazard A.Jones	Long ru 75t 42 40 30 27 25 23	vs. Min vs. Oak at Det vs. Phi vs. Oak at SF vs. Was	D.Cook J.Jacobs T.Johnson M.Sanders J.Jacobs J.Wilson D.Guice		
No. plays 20-plus yards: 60 No. plays 20-plus yards: 62 No. plays 40-plus yards: 15 No. plays 40-plus yards: 20							

# **LONGEST POSTSEASON PLAYS FROM SCRIMMAGE**

<ul><li>32 vs. Sea</li><li>27 vs. Sea</li><li>23 vs. Sea</li><li>23 at SF</li></ul>	Play A.Rodgers to D.Adams A.Rodgers to J.Graham A.Rodgers to D.Adams A.Rodgers to D.Adams A.Rodgers to J.Graham A.Jones run A.Rodgers to J.Kumerow A.Rodgers to D.Adams	Oppor Yards 36t 34 32 31 30 28 24 22	nent Opp. at SF at SF at SF vs. Sea at SF vs. Sea vs. Sea vs. Sea vs. Sea	Play R.Mostert run R.Mostert run D.Samuel run R.Wilson to T.Lockett J.Garoppolo to D.Samuel R.Wilson to T.Lockett R.Wilson to D.Metcalf R.Wilson run
18 vs. Sea 14 vs. Sea 9 vs. Sea	A.Rodgers A.Jones A.Jones s yards: 8	Long ru 36t 34 32 22 22 22t No. plays No. plays	at SF at SF at SF at SF vs. Sea at SF s 20-plus yard s 40-plus yard	R. Mostert run R. Mostert run D. Samuel run R. Wilson R. Wostert run ds: 9

# **MISCELLANEOUS**

# **WEEKLY INACTIVES**

9/5	at	Chicago:	O.Burks, K.Hollman, K.Keke, A.Light, C.Madison, D.Shepherd, D.Williams
9/15		Minnesota:	O.Burks, K.Hollman, K.Keke, C.Madison, L.Patrick, D.Shepherd, D.Williams
9/22		Denver:	M.Adams, O.Burks, K.Hollman, J.Kumerow, C.Madison, A.Pankey, D.Williams
9/26		Philadelphia:	M.Adams, O.Burks, K.Hollman, J.Kumerow, C.Madison, A.Pankey, D.Williams
10/6	at	Dallas:	D.Adams, T.Brown, C.Madison, A.Pankey, D.Williams, J.Williams, Ti.Williams
10/14		Detroit:	D.Adams, T.Brown, C.Madison, A.Pankey, D.Savage, R.Tonyan, D.Williams
10/20		Oakland:	D.Adams, R.Grant, C.Madison, A.Pankey, D.Savage, R.Tonyan, Ti.Williams
10/27	at	Kansas City:	D.Adams, R.Grant, K.Hollman, C.Madison, A.Pankey, R.Tonyan, Ti.Williams
11/3	at	L.A. Chargers:	R.Grant, K.Hollman, J.Jackson, C.Madison, A.Pankey, R.Tonyan, Ti.Williams
11/10		Carolina:	R.Grant, K.Hollman, J.Jackson, C.Madison, A.Pankey, R.Tonyan, D.Williams
11/24	at	San Francisco:	R.Grant, K.Hollman, A.Pankey, W.Redmond, J.Sternberger, D.Williams
12/1	at	N.Y. Giants:	T.Brown, R.Grant, K.Hollman, Y.Nijman, A.Pankey, W.Redmond, D.Williams
12/8		Washington:	T.Brown, R.Grant, K.Hollman, K.King, Y.Nijman, A.Pankey, D.Williams
12/15		Chicago:	T.Brown, B.Goodson, R.Grant, K.Hollman, Y.Nijman, J.Veldheer, D.Williams
12/23	at	Minnesota:	T.Brown, R.Grant, K.Hollman, J.Leglue, A.Light, J.Sternberger, D.Williams
12/29	at	Detroit:	R.Grant, J.Leglue, A.Light, W.Redmond, D.Vitale, J.Williams

SEASON TOTALS: K.Hollman (12), D.Williams (12), A.Pankey (11), R.Grant (10), C.Madison (10), T.Brown (6), R.Tonyan (5), D.Adams (4), O.Burks (4), Ti.Williams (4), A.Light (3), Y.Nijman (3), W.Redmond (3), M.Adams (2), J.Jackson (2), K.Keke (2), J.Kumerow (2), J.Leglue (2), D.Savage (2), D.Shepherd (2), J.Sternberger (2), J.Williams (2), B.Goodson (1), K.King (1), L.Patrick (1), J.Veldheer (1), D.Vitale (1).

R.Grant, K.Hollman, J.Jackson, J.Leglue, D.Vitale, D.Williams San Francisco: R.Grant, R.Greene, K.Hollman, J.Leglue, A.Light, D.Vitale, D.Williams

POSTSEASON TOTALS: R.Grant (2), K.Hollman (2), J.Leglue (2), D.Vitale (2), D.Williams (2), R.Greene (1), J.Jackson (1), A.Light (1).

# TWO-POINT CONVERSIONS

REGULAR SEASON

Packers (3-3): A.Rodgers run at LAC (Nov. 3), A.Rodgers-D.Adams pass at SF (Nov. 24), A.Rodgers-G.Allison pass at Min (Dec. 23)

TIME SPENT IN THE LEAD

Opponent.....In Lead Trailing Chi.....

Min..... 57:50

KC..... 30:27

LAC..... 0:00

Was..... 54:06

Min..... 17:03

.......55:37

Den.....

Phi.....

Dal.....

Det.....

0ak.....

NYG.....

Chi.....

Sea.....

SF...

SEASON ...... 8:39:05 SEASON AVG......32:27

POSTSEASON AVG......27:49

at 9/15

9/22

9/26

10/6

10/14

10/20

10/27

11/3

11/10

12/1

12/8 12/15

1/12

11/24 at

12/23 at

POSTSEASON.

Packers Packers

52:23

22:46

53:57

0:00

46:36

39:20

0:00

51:42

0:00

0:00

28:42

0:00

47:19

10:45

51:56

9:18

58:02

0:00

0:00

0:00

37:41

47:40

5.11.48

19:29

50:55

25:28

0:00

Opponent (0-3):

**POSTSEASON** Packers (0-1): Opponent (0-1):

# **NON-OFFENSIVE SCORES**

REGULAR SEASON Packers (0): Opponent (0):

**POSTSEASON** Packers (0): Opponent (0):

# PENALTIES AND REPLAY CHALLENGES

# **PENALTY STATISTICS**

		r Season		
	<u>Packers</u>	Opponent	<u>Packers</u>	Opponent
Times Penalized after Offensive Gain	15	15	3	0
Gains Wiped Out, Offensive Penalties.	142	265	24	0
Touchdowns Cost	2	4	0	0
Field Goals Cost	0	1	0	0
First Downs Lost	9	2	2	0
Intentional-Grounding Penalties	1	0	0	0
Defensive Pass Interference, Times Flagged.	3	8	2	1
Yards Given Up	50	158	11	18
Defensive 3rd-4th-Down Flags (kept drive all	ive) . 9	11	1	1
Kick/Punt Return Penalties	7	7	0	0
Return Yards Wiped Out	36	92	0	0

Touchdowns nullified — GREEN BAY (2): A.Jones 11-yard run vs. KC (Oct. 27), A.Jones 4-yard run vs. NYG (Dec. 1)

OPPONENTS (3): K.Cousins 3-yard pass to S.Diggs vs. Min (Sept. 15), R.Freeman 18-yard run vs. Den (Sept. 22), K.Cousins 53-yard pass to O.Johnson at Min (Dec. 23)

# 2019 REGULAR-SEASON REPLAY CHALLENGES

PACKERS (4/8)

Date, Opp.	Initial Ruling	Ruling
9/5, at Chi.	M.Trubisky pass complete (no offensive pass interference)	Upheld
9/5, at Chi.	M.Trubisky pass complete to T.Gabriel	Reversed
9/15, vs. Min.	K.Cousins pass complete to A.Thielen	Upheld
9/22, vs. Den.	J.Flacco pass incomplete (no D.Savage interception)	Reversed
9/26, vs. Phi.	A.Rodgers pass incomplete (no defense pass interference)	Upheld
10/14, vs. Det.	M.Stafford pass complete to K.Johnson	Reversed
10/27, vs. KC	M.Moore pass complete to S.Watkins (first down)short of line to ga	ain, Reversed
12/1, at NYG	D.Jones pass complete to D.Slayton (first down)	Upheld

### **OPPONENTS (2/8)**

Date, Opp.	Initial Ruling	Ruling
9/22, vs. Den.	A.Rodgers pass complete to D.Adams	Upheld
9/26, vs. Phi.	C.Wentz pass incomplete (no defensive pass interference)	Upheld
10/6, at Dal.	D.Prescott pass incomplete to A.Cooper	Reversed
10/20, vs. Oak.	T.Davis pass interference	Upheld
10/27, vs. KC	A.Rodgers pass complete to J.Kumerow	Upheld
12/15, vs. Chi.	A.Rodgers pass complete to J.Kumerow	Upheld
12/23, at Min.	A.Rodgers pass complete to A.Lazard	Reversed
12/29, at Det.	A.Rodgers pass complete to D.Adams	Reversed

### **REPLAY ASSISTANT (9/14)**

Last two minutes of the half, overtime, turnovers and scoring plays

Date, Opp.	Initial Ruling	Ruling
9/15, vs. Min.	No offensive pass interference on S.Diggs	Reversed
9/22, vs. Den	N.Fant fumble (recovered by J.Alexander for 23 yards) no gain on recovery	, Reversed
9/26, vs. Phi.	Z.Ertz offensive pass interference	Reversed
9/26, vs. Phi.	C.Wentz fumble	Reversed
10/6, at Dal.	A.Rodgers fumble	
10/20, vs. 0ak.	D.Carr 2-yd. rush (no fumble) fumbled in back of the end zone,	Reversed
10/20, vs. 0ak.	G.Allison touchdown stepped out of bounds at 3-yd. line,	
10/27, at KC	A.Jones touchdown stepped out of bounds at 10-yd. line,	
11/10, vs. Car	J.Graham touchdownpass ruled incomplete,	Reversed
11/10, vs. Car.	C.McCaffrey down at 1-yard line	
12/8, vs. Was.	S.Sims fumble	
12/8, vs. Was.	G.Allison fumble	
12/15, vs. Chi.	A.Rodgers fumble	Reversed
12/15, vs. Chi.	M.Trubisky pass incomplete (no defensive pass interference)	
12/23, at Min.	A.Rodgers pass complete to J.Grahamfumble,	
12/29, at Det.	A.Lazard touchdown	Upheld

# 2019 POSTSEASON REPLAY CHALLENGES

### **PACKERS (1/2)**

	<del>( ',                                   </del>	
Date, Opp.	Initial Ruling	Ruling
1/12, vs. Sea	R.Wilson pass complete to J.Hollister (no fumble)	Upheld
1/19. at SF	J.Garoppolo pass complete to R.Mostert (first down)	short of line to gain. Reversed

#### **OPPONENTS (0/0)**

Date, Opp. Initial Ruling Ruling

### **REPLAY ASSISTANT (1/2)**

Last two minutes of the half,	overtime,	turnovers an	d scoring plays
-------------------------------	-----------	--------------	-----------------

Date, Opp.	Initial Ruling	Ruling
1/12, vs. Sea	A.Rodgers pass complete to J.Graham (first dov	/n)Upheld
1/19, at SF	J.Graham touchdown	short of goal line, Reversed

# 2019 REGULAR-SEASON PENALTIES ACCEPTED (100)

OFFENSE (62)
False Start (20) — A.Rodgers vs. Chi
(Sept. 5), T.Davis vs. Chi (Sept. 5), C.Linsley vs. Min (Sept. 15), D.Adams vs. Min (Sept. 15), E.Jenkins vs. Den (Sept. 22), D.Bakhtiari vs. Den (Sept. 22), B.Bulaga vs. Phi (Sept. 26), D.Bakhtiari vs. Phi (Sept. 26), D.Bakhtiari at Dal (Oct. 6), E.Jenkins vs. Det (Oct. 14), B.Turner vs. Oak (Oct. 20), B.Bulaga at LAC (Nov. 3), E.Jenkins at LAC (Nov. 3), D.Bakhtiari at LAC (Nov. 3), J.Graham vs. Car (Nov. 10), J.Williams vs. Car (Nov. 10), D.Bakhtiari at NYG (Dec. 1), M.Lewis vs. Was (Dec. 8), A.Lazard vs. Was (Dec. 8), B.Bulaga at Det (Dec. 29)

Holding (19) — D.Bakhtiari vs. Chi (Sept. 5), D.Bakhtiari vs. Chi (Sept. 5), C.Linsley vs. Den (Sept. 22), J.Graham vs. Den (Sept. 22), D.Bakhtiari at Dal (Oct. 6), E.Jenkins at Dal (Oct. 6), E.Jenkins at Dal (Oct. 6), D.Bakhtiari vs. Det (Oct. 14), E.Jenkins vs. Det (Oct. 14), G.Allison vs. Det (Oct. 14), D.Bakhtiari at KC (Oct. 27), B.Bulaga vs. Car (Nov. 10), D.Bakhtiari at SF (Nov. 24), E.Jenkins at SF (Nov. 24), E.Jenkins at NYG (Dec. 1), R.Tonyan at NYG (Dec. 1), R.Tonyan at NYG (Dec. 1), B.Bulaga vs. Chi (Dec. 15), D.Vitale at Min (Dec. 23)

Delay of Game (10) — Team vs. Chi (Sept. 5), Team vs. Min (Sept. 15), Team vs. Den (Sept. 22), Team at Dal (Oct. 6), Team at KC (Oct. 27), Team at KC (Oct. 27), Team at LAC (Nov. 3), Team vs. Car (Nov. 10), Team vs. Car (Nov. 10), Team vs. Chi (Dec. 15)

**Pass Interference (6)** — J.Graham vs. Min (Sept. 15), M.Valdes-Scantling vs. Phi (Sept. 26), J.Kumerow vs. Oak (Oct. 20), À.Lazard vs. Car (Nov. 10), D.Adams at Det (Dec. 29), J.Kumerow at Det (Dec. 29)

**Illegal Block (2)** — A.Lazard at LAC (Nov. 3), G.Allison at SF (Nov. 24)

Too Many Men on the Field (1) — Team vs. Min (Sept. 15)

Illegal Use of the Hands (1) -D.Bakhtiari vs. Car (Nov. 10)

Illegal Substitution (1) — Team at Det (Dec. 29)

Unsportsmanlike Conduct (1) — D.Adams at SF (Nov. 24)

Intentional Grounding (1) — A.Rodgers vs. Chi (Dec. 15)

**DEFENSE (28) Offsides (4)** — K.Clark vs. Det (Oct. 14), T.Brown at LAC (Nov. 3), P.Smith vs. Car (Nov. 10), P.Smith at NYG (Dec. 1)

Neutral-Zone Infraction (4) — Z.Smith vs. Car (Nov. 10), Z.Smith at NYG (Dec. 1), K.Fackrell vs. Was (Dec. 8), P.Smith at Det (Dec. 29)

Unnecessary Roughness (4) -Tr.Williams vs. Chi (Sept. 5), Z.Smith at Dal (Oct. 6), B.Martinez at NYG (Dec. 1), J.Alexander at Det (Dec. 29)

Illegal Use of the Hands (3) — Z.Smith at Dal (Oct. 6), Tr.Williams at KC (Oct. 27), K.King at SF (Nov. 24)

Roughing the Passer (3) — K.Clark vs. Phi (Sept. 26), R.Gary at Dal (Oct. 6), Z.Smith at Det (Dec. 29)

Holding (3) - K.Clark vs. Chi (Sept. 5), K.Clark vs. Min (Sept. 15), Tr.Williams vs. Chi (Dec. 15)

Pass Interference (3) — Tr.Williams vs. Chi (Sept. 5), Tr.Williams vs. Was (Dec. 8), J.Alexander at Det (Dec. 29)

Illegal Substitution (1) — Team vs. Was (Dec. 8)

Face Mask (1) - D.Lowry vs. Phi (Sept.

Too Many Men on the Field (1) -Team vs. Oak (Oct. 20)

Unsportsmanlike Conduct (1) — K.Clark at Dal (Oct. 6)

**SPECIAL TEAMS (10)** 

Holding (3) — J.Jackson vs. Det (Oct. 14), Z.Smith vs. Car (Nov. 10), I.Campbell at Min (Dec. 23)

Player Out of Bounds (1) — T.Brown vs. Chi (Sept. 5)

Illegal Blindside Block (1) — T.Brown vs. Chi (Sept. 5)

Fair-Catch Interference (1) — T.Brown vs. Den (Sept. 22)

Illegal Formation (1) — J.Jackson vs. Den (Sept. 22)

Illegal Double-Team Block (1) -J.Williams at LAC (Nov. 3)

Offsides on Free Kick (1) — T.Brown at LAC (Nov. 3)

Illegal Block Above the Waist (1) -J.Sternberger at Det (Dec. 29)

# 2019 POSTSEASON PENALTIES ACCEPTED (10)

OFFENSE (5)
False Start (2) — B.Bulaga at SF (Jan. 19), R.Tonyan at SF (Jan. 19)

Holding (1) — E.Jenkins at SF (Jan. 19)

Pass Interference (1) — A.Lazard vs. Sea (Jan. 12)

Illegal Block in the Back (1) -E.Jenkins vs. Sea (Jan. 12)

DEFENSE (5)
Pass Interference (2) — K.King at SF (Jan. 19), W.Redmond at SF (Jan. 19)

Roughing the Passer (1) — K.Clark at SF (Jan. 19)

Too Many Men on the Field (1) -Team vs. Šea (Jan. 12)

Encroachment (1) — Team vs. Sea (Jan. 12)

SPECIAL TEAMS (0)

# WEEKLY INDIVIDUAL STATISTICAL LEADERS

# **REGULAR-SEASON PACKERS WEEKLY LEADERS**

								Rush				Receiving					
			Scoring	Passing		Carries		Yards		Reception	ns:	Yards	:	<b>Tackles</b>	(Solo)	Sacks	
9/8	at	Chicago:	J.Graham 6	: A.Rodgers	203	: A.Jones	13	: A.Jones	39	2 tied	4:	M.Valdes-Scantling	52 :	B.Martinez	13 (6)	: P.Smith	1.5
9/15		Minnesota:	3 tied 6	A.Rodgers	209	: A.Jones	23	A.Jones	116	D.Adams	7	D.Adams 1	06 :	B.Martinez	17 (14)	: K.Clark	1
9/22		Denver:	A.Jones 12	: A.Rodgers	235	: J.Williams	12	J.Williams	59	<ul> <li>M.Valdes-Scantling</li> </ul>	g 6:	M.Valdes-Scantling	99:	B.Martinez	12 (8)	: P.Smith	3
9/26		Philadelphia:	M.Crosby 9	: A.Rodgers	422	: A.Jones	13	: A.Rodgers	46	D.Adams	10:	D.Adams 1	80 :	B.Martinez	17 (13)	None	
10/6	at	Dallas:	A.Jones 24	: A.Rodgers	238	: A.Jones	19	: A.Jones	107	A.Jones	7:	A.Jones	75 :	B.Martinez	11 (8)	Z.Smith	2
10/14		Detroit:	M.Crosby 11	: A.Rodgers	283	: J.Williams	14	: J.Williams	104	3 tied	4:	A.Lazard	65 :	2 tied	7 (3)	: P.Smith	1.5
10/20		Oakland:	7 tied 6	A.Rodgers	429	: A.Jones	12	: A.Jones	50	4 tied	4:	M.Valdes-Scantling 1	33 :	B.Martinez	20 (10)	None	
10/27	at	Kansas City:	2 tied 12	: A.Rodgers	305	: A.Jones	13	: A.Jones	67	: A.Jones	7:	A.Jones 1	59:	B.Martinez	9 (4)	: Z.Smith	2
11/3	at I	L.A. Chargers:	J.Williams 6	: A.Rodgers	161	: A.Jones	8	: A.Jones	30	D.Adams	7:	A.Lazard	44 :	B.Martinez	13 (8)	P.Smith	1
11/10		Carolina:	A.Jones 18	: A.Rodgers	233	2 tied	13	: A.Jones	93	D.Adams	7:	D.Adams 1	18 :	B.Martinez	12 (8)	P.Smith	2
11/24	at S	San Francisco:	D.Adams 8	: A.Rodgers	104	: A.Jones	13	J.Williams	45	2 tied	7:	D.Adams	43 :	B.Martinez	8 (5)	: Z.Smith	1.5
12/1	at	N.Y. Giants:	D.Adams 12	: A.Rodgers	243	: A.Jones	11	J.Williams	41	D.Adams	6	A.Lazard 1	03 :	B.Martinez	11 (7)	None	
12/8		Washington:	M.Crosby 8	: A.Rodgers	195	: A.Jones	16	: A.Jones	134	: A.Jones	6:	A.Jones	58:	B.Martinez	16 (10)	: K.Clark	1.5
12/15		Chicago:	A.Jones 12	: A.Rodgers	203	: A.Jones	13	: A.Jones	51	D.Adams	7:	D.Adams 1	03 :	B.Martinez	15 (10)	: K.Clark	2
12/23	at	Minnesota:	A.Jones 12	: A.Rodgers	216	: A.Jones	23	: A.Jones	154	D.Adams	13:	D.Adams 1	16 :	2 tied	8	Z.Smith	3.5
12/29	at	Detroit:	M.Crosby 11	: A.Rodgers	323	: A.Jones	25	: A.Jones	100	D.Adams	7:	D.Adams	93 :	B.Martinez	12 (6)	: B.Martine	ez 1

# **POSTSEASON PACKERS WEEKLY LEADERS**

					nusii		neceivii	ıg			
		Scoring	Passing	<b>Carries</b>	Yards	Reception	ns : Yards	Tackles	Solo)	Sacks	
1/12	Seattle:	2 tied	12 : A.Rodgers 243	: A.Jones	21 : A.Jones	62 : D.Adams	8: D.Adams	160 : B.Martinez	11 (8)	: 2 tied	2
1/19	at San Francisco:	A.Jones	12 : A.Rodgers 326	: A.Jones	12 : A.Jones	56 : D.Adams	9: D.Adams	138 : B.Martinez	9 (6)	: K.Fackrell	1

# **REGULAR-SEASON OPPONENTS WEEKLY LEADERS**

									Rush				Receivin	g				
			Scoring	:	<b>Passing</b>	. :	<b>Carries</b>		<b>Yards</b>	:	Reception	ns	: Yards	:	Tackles (	Solo)	Sacks	
9/8	at	Chicago:	E.Pineiro	3:	M.Trubisky	228:	D.Montgome	ry 6	M.Davis	19:	T.Cohen	8	A.Robinson	102:	K.Fuller	6 (6)	: Floyd	2
9/15		Minnesota:	2 tied	6 :	K.Cousins	230 :	D.Cook	20	D.Cook	154 :	A.Thielen	5	A.Thielen	75 :	D.Hunter	9 (6)	2 tied	1
9/22		Denver:	P.Lindsay	12:	J.Flacco	213	P.Lindsay	21	P.Lindsay	81 :	C.Sutton	5	: C.Sutton	87:	J.Jewell	6 (5)	: None	
9/26		Philadelphia:	J.Howard	18:	C.Wentz	160:	J.Howard	15	J.Howard	87 :	Z.Ertz	7	Z.Ertz	65 :	R.McLeod	9 (6)	: D.Barnett	1
10/6	at	Dallas:	4 tied		D.Prescott				E.Elliott		A.Cooper	11	A.Cooper	226 :	J.Smith	9 (5)	2 tied	1
10/14		Detroit:	M.Prater	16:	M.Stafford	265:	K.Johnson	13	K.Johnson	34:	K.Golladay	5	K.Golladay	121 :	2 tied	7 (5)	: D.Harrison	1
10/20		Oakland:	D.Waller	12 :	D.Carr	293 :	J.Jacobs	21	J.Jacobs	124 :	D.Waller	7	D.Waller	126 :	T.Whitehead	8 (5)	M.Crosby	1
10/27	at	Kansas City:	4 tied	6 :	M.Moore	267 :	L.McCoy	9	: L.McCoy	40 :	T.Hill	6	: T.Hill	76:	A.Hitchens	7 (2)	: T.Kpassagnon	2
11/3	at	L.A. Chargers:	M.Badgley	14:	P.Rivers	294:	M.Gordon	20	M.Gordon	80 :	H.Henry	7	M.Williams	111 :	2 tied	5 (5)	2 tied 1	.5
11/10		Carolina:	2 tied	6 :	K.Allen	307 :	C.McCaffrey	/ 20	C.McCaffrey	108 :	D.Moore	9	D.Moore	120:	E.Reid	8 (4)	: V.Butker	1
11/24	at	San Francisco:	C.McLaughlin	13:	J.Garoppolo	253:	T.Coleman	11	R.Mostert	45:	G.Kittle	6	G.Kittle	129:	F.Warner	11 (11)	: A.Armstead	2
12/1	at	N.Y. Giants:	A.Rosas	7 :	D.Jones	240 :	S.Barkley	19	S.Barkley	83 :	2 tied	6	K.Smith	70 :	A.Ogletree	9 (5)	None	
12/8		Washington:	2 tied	6 :	D.Haskins	170 :	A.Peterson	20	: A.Peterson	76:	C.Thompson	7	: T.McLaurin	57:	2 tied	7 (6)	: 4 tied	1
12/15		Chicago:	E.Pineiro	7:	M.Trubisky	334 :	D.Montgomer	y 14	D.Montgomery	/ 39 :	A.Miller	9	A.Robinson	125 :	E.Jackson	6 (6)	: N.Kwiatkoski	1
12/23	at	Minnesota:	S.Diggs				M.Boone				A.Abdullah	6	S.Diggs	57 :	M.Alexander	11 (9)	3 tied	1
12/29	at	Detroit:	M.Prater	8	D.Blough	122	K.Johnson	11	T.Johnson	65	K.Golladay	3	K.Golladay	72	R.Melvin	8 (8)	: W.Harris	1

# **POSTSEASON OPPONENTS WEEKLY LEADERS**

					Rush		Receivin	ıg			
		Scoring F	Passing	<b>Carries</b>	Yards	Reception	ons : Yards	Tackles	(Solo)	Sacks	
1/12	Seattle:	M.Lynch 12 : F	R.Wilson 277	M.Lynch	12 : R.Wilson	64 : T.Lockett	9: T.Lockett	136 : 3 tied	7	: Sm.Griffin	1
1/19	at San Francisco:	R.Mostert 24 J	J.Garoppolo 77	R.Mostert	29 R.Mostert	220 : 2 tied	2: D.Samuel	46 : J.Tartt	8 (5)	3 tied	1

# **TURNOVER STATISTICS AND NOTES**

TU	RN	OVE	RA	\\\!	LYS	IS				
	Р	acker	s	Р	acker	s				
		Take			Give					
		Aways		1 4	Aways		ı		NFC	NFL
		<u>Fum</u>	<u>Tot</u>	<u>Int</u>	<u>Fum</u>		Diff		<u>Rank</u>	Rank
CHI	1	0	1	0	0	0	+1	+1	6t	11t
MIN	2	2	4	0	2	2	+2	+3	1	3t
DEN	-	2	3	0	0	0	+3	+6	1	1
PHI	0	0	0	1	1	2	-2	+4	2	4t
DAL	3	0	3	0	0	0	+3	+7	1	1t
DET	0	0	0	1	2	3	-3	+4	4	7t
OAK	1	1	2	0	0	0	+2	+6	1t	3t
KC	0	1	1	0	0	0	+1	+7	1t	3t
LAC	0	0	0	0	0	0	0	+7	1t	3t
CAR	1	1	2	0	0	0	+2	+9	1	3
BYE	-	-	-	-	-	-	-	+9	1	2t
SF	0	0	0	0	1	1	-1	+8	2t	4t
NYG	3	0	3	0	0	0	+3	+11	1t	2t
WSF	11	0	1	0	1	1	0	+11	1t	3t
CHI	2	1	3	0	0	0	+3	+14	1	2
MIN	1	0	1	1	2	3	-2	+12	2t	3t
DET	1	0	1	1	0	1	0	+12	2t	3t
Total	17	8	25	4	9	13	+12	+12	2t	3t

Regular-Season Takeaway	Breakdov	<u>/n</u>
	<u>Packers</u>	Opponent
Total		13
Interceptions		4
Fumble Rec	8	9
Points off Turnovers	87	39
Touchdowns	11	4
Field Goals	3	4
TOUCHDOWN RETURNS Packers (0):		

Postseason Takeaway E		Opponent
Total	0	3
Interceptions	0	2
Fumble Rec	0	1
Points off Turnovers	0	10
Touchdowns	0	1
Field Goals	0	1

Packers (0): Opponent (0):

Opponent (0):

<u>ZU IY NEGUND</u>		
When	Record	Postseasor
+4 turnover margin	0-0	0-0
+3 turnover margin	4-0	0-0
+2 turnover margin	3-0	0-0
+1 turnover margin	2-0	0-0
even turnover margin	2-1	1-0
-1 turnover margin	0-1	0-0
-2 turnover margin	1-1	0-0
-3 turnover margin	1-0	0-1
-4 turnover margin	0-0	0-0
recording 0 takeaways	1-3	1-1
recording 1 takeaway	5-0	0-0
recording 2 takeaways	2-0	0-0
recording 3 takeaways	4-0	0-0
recording 4 takeaways	1-0	0-0
recording 5 takeaways	0-0	0-0
recording 0 giveaways		1-0
recording 1 giveaway	2-1	0-0
recording 2 giveaways	1-1	0-0
recording 3 giveaways	2-0	0-1
recording 4 giveaways	0-0	0-0
recording 5 giveaways	0-0	0-0
recording 0 interceptions	2-3	1-1
recording 1 interception .	7-0	0-0
recording 2 interceptions	2-0	0-0
recording 3 interceptions	2-0	0-0
recording 4 interceptions	0-0	0-0
surrendering 0 interceptio	ns. 10-2	1-0
surrendering 1 interceptio	n 3-1	0-0
surrendering 2 interceptio		0-1
surrendering 3 interceptio	ns0-0	0-0
recovering 0 fumbles		1-0
recovering 1 fumble		0-0
recovering 2 fumbles		0-1
recovering 3 fumbles		0-0
losing 0 fumbles		1-0
losing 1 fumble		0-1
losing 2 fumbles		0-0
losing 3 fumbles	0.0	0-0

2019 RECORD WHEN

# TAKEAWAY SUMMARY (25)

HOME GAMES IN BOLD

at	Chicago:	A.Amos (interception). K.King (interception), D.Lowry (fumble recovery), P.Smith (interception), Tr.Williams (fumble recovery).
		J.Alexander (fumble recovery), R.Gary (fumble recovery), D.Savage (interception).
		None.
at		J.Alexander (interception), K.King (interception), C.Sullivan (interception).
	Detroit:	None.
	Oakland:	Fumble out of bounds in end zone, K.Kina (interception).
at	Kansas City:	T.Lancaster (fumble recovery).
at	L.A. Chargers:	None.
	Carolina:	M.Adams (fumble recovery), Tr.Williams (interception).
at	San Francisco:	None.
at	N.Y. Giants:	K.King (interception), D.Savage (interception), Tr.Williams (interception).
	Washington:	A.Amos (interception).
	Chicago:	J.Alexander (interception), D.Lowry (interception), Tr.Williams (fumble recovery).
at	Minnesota:	K.King (interception).
at	Detroit:	B.Martinez (interception).
	at at at at at	Minnesota: Denver: Philadelphia: at Dallas: Detroit: Oakland: at Kansas City: at L.A. Chargers: Carolina: at San Francisco: at N.Y. Giants: Washington: Chicago: at Minnesota:

SEASON TOTALS: K.King 5 (five interceptions), Tr.Williams 4 (two interceptions, two fumble recoveries), J.Alexander 3 (two interceptions, fumble recovery), A.Amos 2 (two interceptions), D.Lowry 2 (fumble recovery, interception), D.Savage 2 (two interceptions), M.Adams 1 (fumble recovery), R.Gary 1 (fumble recovery), T.Lancaster 1 (fumble recovery), B.Martinez 1 (interception), P.Smith 1 (interception), C.Sullivan 1 (interception), fumble out of bounds in end zone (1).

1/12 Seattle: None. San Francisco: None. 1/19

POSTSEASON TOTALS: None.

# **GIVEAWAY SUMMARY (13)**

-			111111111111111111111111111111111111111
9/5	at	Chicago:	None.
9/15		Minnesota:	G.Allison (fumble), A.Rodgers (fumble).
9/22		Denver:	None.
9/26		Philadelphia:	A.Rodgers (fumble), A.Rodgers (interception).
10/6	at	Dallas:	None.
10/14		Detroit:	A.Jones (fumble), A.Rodgers (interception), D.Shepherd (fumble).
10/20		Oakland:	None.
10/27	at	Kansas City:	None.
11/3	at	L.A. Chargers:	None.
11/10		Carolina:	None.
11/24	at	San Francisco:	A.Rodgers (fumble).
12/1	at	N.Y. Giants:	None.
12/8		Washington:	A.Rodgers (fumble).
12/15		Chicago:	None.
12/23	at	Minnesota:	D.Adams (fumble), A.Jones (fumble), A.Rodgers (interception).
12/29	at	Detroit:	A.Rodgers (interception).

SEASON TOTALS: A.Rodgers 8 (four fumbles, four interceptions), A.Jones 2 (two fumbles), D.Adams 1

Seattle: None.

San Francisco: A.Rodgers (two interceptions, fumble).

# (fumble), G.Allison 1 (fumble), D.Shepherd 1 (fumble).

## POSTSEASON TOTALS: A.Rodgers 3 (two interceptions, fumble).

TA	KEA	WAY	<b>POINTS</b>	

Packers (87)											
<b>Date</b>	Opp.	<b>Turnover</b>	Result	<b>Points</b>							
9/15	vs. Min.	Fumble	TD	7							
9/22	vs. Den.	Fumble	TD	7							
9/22	vs. Den.	Fumble	TD	7							
10/6	at Dal.	Interception	TD	7							
10/6	at Dal.	Interception	FG	3							
10/20	vs. Oak.	Fumble	TD	7							
10/20	vs. Oak.	Interception	TD	7							
10/27	at KC	Fumble	TD	7							
11/10	vs. Car.	Fumble	TD	7							
11/10	vs. Car.	Interception	FG	3							
12/1	at NYG	Interception	FG	3							
12/1	at NYG	Interception	TD	7							
12/23	at Min.	Interception	TD	8							
12/29	at Det.	Interception	TD	7							

Pack	ers Po	stseason (0)		
		Turnover	Result	Points

Opponent (39)										
<b>Date</b>	Opp.	Turnover	Result	<b>Points</b>						
9/15	vs. Min.	Fumble	TD	6						
9/26	vs. Phi.	Fumble	TD	7						
10/14	vs. Det.	Fumble	FG	3						
10/14	vs. Det.	Fumble	FG	3						
10/14	vs. Det.	Interception	FG	3						
11/24	at SF	Fumble	TD	7						
12/23	at Min.	Fumble	FG	3						
12/23	at Min.	Interception	TD	7						
		•								

Oppo	nent F			
Date	Opp.	Turnover	Result	Points
1/19	at SF	Fumble	FG	3
1/19	at SF	Interception	TD	7
	<b>Date</b> 1/19	<b>Date Opp.</b> 1/19 at SF	1/19 at SF Fumble	Date Opp. Turnover Fumble FG

# **REGULAR-SEASON PLAYER PARTICIPATION**

NFL WEEK	1	2	3	4	5	6	7	8	9	10	12	13	14	15	16	17	— Season Totals —
<u>Player</u>	at CHI	MIN	DEN	PHI	at DAL	DET	OAK	at KC	at LAC	CAR	at SF	at NYG	WSH	CHI	at MIN	at DET	GP GS DNP INA
Adams, Davante Adams, Montravius	WR DE	WR DE	WR INA	WR INA	INA SUB	INA SUB	INA SUB	INA SUB	WR SUB	WR SUB	WR SUB	WR SUB	WR SUB	WR SUB	WR SUB	WR SUB	12 12 0 4 14 2 0 2
Alexander, Jaire	СВ	СВ	СВ	СВ	CB	СВ	CB	СВ	CB	СВ	СВ	СВ	CB	СВ	СВ	СВ	16 16 0 0
Allison, Geronimo	SUB	SUB	SUB	SUB	WR	WR	WR	WR	SUB	WR	WR	SUB	SUB	SUB	SUB	SUB	16 6 0 0
Amos, Adrian Bakhtiari, David	S LT	S LT	S LT	S LT	S LT	S LT	S LT	S LT	S LT	S LT	S LT	S LT	S LT	S LT	S LT	S LT	16 16 0 0 16 16 0 0
Baylis, Evan	PS	PS	SUB	SUB	PS	SUB	SUB	SUB	PS	PS	PS	PS	PS	PS	PS	PS	5 0 0 0
Braden, Ben	 ID	PS	PS	PS	PS	PS	PS	PS	PS	 ID	 ID	 ID			 ID	 ID	0 0 0 0
Bolton, Curtis Boyle, Tim	IR DNP	IR DNP	IR DNP	IR DNP	IR DNP	IR DNP	IR SUB	IR DNP	IR DNP	IR DNP	IR SUB	IR SUB	IR SUB	IR DNP	IR DNP	IR DNP	0 0 0 0 3 0 13 0
Bradley, Hunter	SUB	SUB	SUB	SUB	SUB	SUB	SUB	SUB	SUB	SUB	SUB	SUB	SUB	SUB	SUB	SUB	16 0 0 0
Brown, Fadol Brown, Tony	SUB SUB	SUB SUB	SUB SUB	SUB SUB	INA	INA	SUB	SUB	SUB	SUB	SUB	INA	INA	INA	INA		$\begin{array}{cccccccccccccccccccccccccccccccccccc$
Bulaga, Bryan	RT	RT	RT	RT	RT	RT	RT	RT	RT	RT	RT	RT	RT	RT	RT	RT	16 16 0 0
Burks, Oren	INA	INA	INA	INA	SUB	SUB	SUB	SUB	SUB	SUB	SUB	SUB	SUB	SUB	SUB	SUB	12 0 0 4
Campbell, Ibraheim Carson, Tra	PUP PS	PUP PS	PUP PS	PUP PS	PUP SUB	PUP SUB	PUP	PUP	PUP	SUB	SUB	3S	SUB	3S	SUB	3S	7 3 0 0 2 0 0 0
Clark, Kenny	NT	NT	NT	NT	NT	NT	NT	NT	NT	NT	NT	NT	NT	NT	NT	NT	16 16 0 0
Crosby, Mason	SUB	SUB	SUB	SUB	SUB	SUB	SUB	SUB	SUB	SUB	SUB	SUB	SUB	SUB	SUB	SUB	16 0 0 0
Davis, Trevor Ento, Kabion	SUB PS	SUB PS	PS	PS	PS	PS	PS	PS	PS	PS	PS	PS	PS	PS	PS	PS	$\begin{array}{cccccccccccccccccccccccccccccccccccc$
Ervin, Tyler													SUB	SUB	SUB	SUB	4 0 0 0
Fackrell, Kyler Gary, Rashan	SUB SUB	SUB SUB	SUB SUB	SUB SUB	SUB SUB	SUB SUB	SUB SUB	SUB SUB	SUB	SUB SUB	SUB SUB	SUB SUB	SUB SUB	SUB SUB	SUB SUB	SUB SUB	16 0 0 0 16 0 0 0
Goodson, B.J.	SUB	ILB	ILB	SUB	ILB	ILB	ILB	SUB	SUB	ILB	ILB	SUB	ILB	INA	ILB	SUB	15 9 0 1
Graham, Jimmy	SUB	SUB	SUB	TE	TE	SUB	SUB	TE	TE	TE	TE	SUB	TE	TE	TE	TE	16 10 0 0
Grant, Ryan Greene, Raven	38	SUB	IR	IR	IR	IR	INA IR	INA IR	INA IR	INA IR	INA IR	INA IR	INA IR	INA IR	INA IR	INA IR	0 0 0 10 2 1 0 0
Hollman, Ka'dar	INA	INA	INA	INA	SUB	SUB	SUB	INA	INA	INA	INA	INA	INA	INA	INA	SUB	4 0 0 12
Jackson, Josh Jenkins, Elgton	SUB SUB	SUB SUB	SUB L <b>G</b>	SUB <b>LG</b>	SUB LG	SUB <b>LG</b>	SUB L <b>G</b>	SUB L <b>G</b>	INA LG	INA LG	SUB L <b>G</b>	SUB <b>LG</b>	SUB <b>LG</b>	SUB L <b>G</b>	SUB L <b>G</b>	SUB <b>LG</b>	14 0 0 2 16 14 0 0
Johnson, Malcolm	IR	IR	IR	IR	IR	IR	IR	IR	IR	IR	IR	IR	IR	IR	IR	IR	0 0 0 0
Jones, Aaron	RB	RB	RB	RB	RB	RB	RB	RB	RB	RB	RB	RB	RB	RB	RB	RB	16 16 0 0
Keke, Kingsley King, Kevin	INA SUB	INA CB	SUB CB	SUB CB	SUB CB	SUB CB	SUB CB	SUB CB	SUB	SUB CB	SUB CB	SUB CB	SUB	SUB CB	SUB CB	SUB CB	14 0 0 2 15 14 0 1
Kumerow, Jake	SUB	SUB	INA	INA	3WR	3WR	3WR	SUB	SUB	SUB	SUB	WR	SUB	SUB	SUB	SUB	14 4 0 2
Lancaster, Tyler	SUB SUB	SUB SUB	DE SUB	DE SUB	DE SUB	DE SUB	DE WR	SUB SUB	DE SUB	DE SUB	<b>DE</b> SUB	SUB SUB	DE SUB	SUB SUB	DE WR	SUB 3WR	16 10 0 0 16 3 0 0
Lazard, Allen Leglue, John							W I								INA	INA	0 0 0 2
Lewis, Marcedes	TE	TE	TE	SUB	SUB	SUB	TE	2TE	SUB	2TE	2TE	TE	2TE	2TE	2TE	SUB	16 11 0 0
Light, Alex Linsley, Corey	INA C	SUB <b>C</b>	SUB <b>C</b>	SUB <b>C</b>	SUB C	SUB C	SUB <b>C</b>	SUB C	SUB	SUB C	SUB <b>C</b>	SUB <b>C</b>	SUB C	SUB <b>C</b>	INA <b>C</b>	INA <b>C</b>	13 0 0 3 16 16 0 0
Looney, James	PS	PS	PS	PS	PS	PS	PS	PS	PS	PS	PS	PS	PS	PS	PS	PS	0 0 0 0
Lowry, Dean	DE	DE	DE	DE	DE	DE	DE	DE	DE	DE	DE	<b>DE</b> IR	DE	DE	DE	DE	16 16 0 0 0 0 0 10
Madison, Cole Martinez, Blake	INA ILB	INA ILB	INA ILB	INA ILB	INA ILB	INA ILB	INA ILB	INA ILB	INA ILB	INA ILB	IR <b>ILB</b>	ILB	IR <b>ILB</b>	IR <b>ILB</b>	IR <b>ILB</b>	IR ILB	0 0 0 10 16 16 0 0
Nijman, Yosh	PS	PS	PS	PS	PS	PS	PS	PS	PS	PS	PS	INA	INA	INA	IR	IR	0 0 0 3
Pankey, Adam Patrick, Lucas	SUB	INA	INA SUB	INA SUB	INA SUB	INA SUB	INA SUB	INA SUB	INA SUB	INA SUB	INA DNP	INA SUB	INA SUB	SUB	SUB	SUB	0 0 0 11 14 0 1 1
Ramsey, Randy	PS	PS	PS	PS	PS	PS	PS	PS	PS	PS	PS	PS	PS	PS	PS	PS	0 0 0 0
Redmond, Will Roberts, Greg	SUB PUP	SUB PUP	SUB PUP	3S PUP	SUB PUP	<b>S</b> PUP	S PUP	<b>3S</b> PUP	SUB PUP	SUB PUP	INA PUP	INA PUP	SUB PUP	SUB PUP	SUB PUP	INA PUP	13 4 0 3 0 0 0 0
Rodgers, Aaron	QB	QB	QB	QB	QB	QB	QB	QB	QB	QB	QB	QB	QB	QB	QB	QB	16 16 0 0
Savage, Darnell	S	S	S	S	S	INA	INA	S	S	S	S	S	S	S	S	S	14 14 0 2
Scott, JK Sheldon, Brady	SUB PS	SUB PS	SUB PS	SUB PS	SUB	SUB	SUB	SUB	SUB	SUB	SUB	SUB	SUB	SUB	SUB	SUB	16 0 0 0 0 0 0 0
Shepherd, Darrius	INA	INA	SUB	SUB	SUB	SUB	SUB	SUB	PS	PS	PS	PS	PS	PS	PS	PS	6 0 0 2
Smith, Preston Smith, Tremon	OLB	OLB	OLB SUB	OLB SUB	OLB SUB	OLB	OLB PS	OLB PS	OLB SUB	OLB SUB	OLB SUB	OLB SUB	OLB	OLB	OLB	OLB	16 16 0 0 6 0 0 0
Smith, Za'Darius	OLB	OLB	OLB	OLB	OLB	OLB	OLB	OLB	OLB	OLB	OLB	OLB	OLB	OLB	OLB	OLB	16 16 0 0
Spriggs, Jason	IR	IR	IR	IR	IR	IR	IR	IR	IR	IR	IR	IR	IR	IR	IR	IR	0 0 0 0
St. Brown, Equanimeo Sternberger, Jace	us IR IR	IR IR	IR IR	IR IR	IR IR	IR IR	IR IR	IR IR	IR SUB	IR SUB	IR INA	IR SUB	IR <b>3TE</b>	IR SUB	IR INA	IR SUB	$ \begin{array}{cccccccccccccccccccccccccccccccccccc$
Sullivan, Chandon	SUB	SUB	SUB	SUB	SUB	SUB	SUB	SUB	SUB	SUB	SUB	SUB	SUB	SUB	SUB	SUB	16 0 0 0
Summers, Ty	SUB LG	SUB	SUB	SUB	SUB IR	SUB	SUB	SUB	SUB	SUB IR	SUB IR	SUB IR	SUB IR	SUB	SUB	SUB IR	16 0 0 0 2 2 0 0
Taylor, Lane Taylor, Malik	PS	<b>LG</b> PS	IR PS	IR PS	PS	IR PS	IR PS	IR PS	IR PS	PS	PS	PS	PS	IR PS	IR PS	PS	0 0 0 0
Tonyan, Robert	SUB	2TE	SUB	SUB	SUB	INA	INA	INA	INA	INA	SUB	SUB	SUB	SUB	SUB	SUB	11 1 0 5
Turner, Billy Valdes-Scantling, Marquez	RG WR	RG WR	RG WR	RG WR	RG WR	RG WR	RG SUB	RG WR	RG WR	RG SUB	RG SUB	RG SUB	RG SUB	RG WR	RG SUB	RG WR	16 16 0 0 16 10 0 0
Veldheer, Jared												E/CP	E/CP	INA	SUB	SUB	2 0 0 1
Vitale, Danny	FB	SUB	FB	SUB	SUB	FB	SUB	SUB	SUB	SUB	SUB	FB	SUB	SUB	SUB	INA	15 4 0 1
Wilkins, Manny Williams, Dexter	PS INA	PS INA	PS INA	PS INA	PS INA	PS INA	PS SUB	PS SUB	PS SUB	PS INA	PS INA	PS INA	PS INA	PS INA	PS INA	PS SUB	$egin{array}{ccccc} 0 & 0 & 0 & 0 & 0 \\ 4 & 0 & 0 & 12 & \end{array}$
Williams, Jamaal	SUB	SUB	SUB	2RB	INA	SUB	SUB	SUB	2RB	SUB	SUB	SUB	SUB	SUB	SUB	INA	14 2 0 2
Williams, Tim Williams, Tramon	CB	SUB	SUB	SUB	INA SUB	SUB SUB	INA SUB	INA 3CB	INA 3CB	PS SUB	PS SUB	PS <b>3CB</b>	PS CB	PS 3CB	PS SUB	PS <b>3CB</b>	1 0 0 4 16 7 0 0
vviiiiaiiia, IIaiiiUII	UB	JUD	JUD	JUD	JUD	JUD	JUD	JUD	JUD	JUD	JUD	JUD	UD	JUD	JUD	JUD	10 1 U U

STARTERS IN BOLD AT POSITION; DNP — Did not play; INA — Inactive; IR — Injured reserve; PS — Practice squad; PUP — Reserve/Physically Unable to Perform; SUB — Substitute; 3S— Started as third safety; 2TE— Started as second tight end, 2RB— Started as second running back; 3WR— Started as third wide receiver; 3CB— Started as third cornerback; 3TE— Started as third tight end; E/CP — Exempt/Commissioner's Permission.

# POSTSEASON PLAYER PARTICIPATION

NFL WEEK I Player	Divisional SEA	Championship at SF	— Pos GP	tsea GS	son To DNP	tals – INA
Adams, Davante	WR	WR		2	0	0
Adams, Montravius	SUB	SUB	2 2 2 2 2	0	0	0
Alexander, Jaire	CB	СВ	2	2	0	0
Allison, Geronimo	SUB	SUB	2	0	0	0
Amos, Adrian	S	s <sub>.</sub>	2	2	0	0
Bakhtiari, David	LT	LT	2	2	0	0
Baylis, Evan	PS	PS	Ü	0	0	0
Bolton, Curtis	IR	IR DND	0	0	0 2	0
Boyle, Tim	DNP SUB	DNP SUB	0 2	0	0	0
Bradley, Hunter	DNA	RT SUB		0 1		0
Bulaga, Bryan Burks. Oren	SUB	SUB	1	0	1 0	0
Burks, Oren Campbell, Ibraheim		SUB	2 2 2	0	0	0
Clark, Kenny	NT	NT	2	2	0	0
Crosby, Mason	SUB	SUB	2	0	0	0
Ento, Kabion	PS	PS	0	0	0	0
Ervin, Tyler	SUB	SUB	2	0	Ö	0
Fackrell, Kyler	SUB	SUB	2	0	0	0
Gary, Rashan	SUB	SUB	2	Ö	ő	Ö
Goodson, B.J.	SUB	ILB	2	1	ő	Ö
Graham, Jimmy	TE	SUB	2	i	ő	Ö
Grant, Ryan	INA	INA	2	ò	ő	2
Greene, Raven	IR	INA	Ō	Ō	Ö	1
Hollman, Ka'dar	INA	INA	Ö	Ō	Ō	2
Jackson, Josh	INA	SUB	1	0	0	1
Jenkins, Elgton	LG	LG	2	2	0	0
Johnson, Malcolm	IR	IR	0	0	0	0
Jones, Aaron	RB	RB	2 2 2 2 2	2	0	0
Keke, Kingsley	SUB	SUB	2	0	0	0
King, Kevin	СВ	СВ	2	2	0	0
Kumerow, Jake	SUB	SUB	2	0	0	0
Lancaster, Tyler	DE	DE	2	2	0	0
Lazard, Allen	WR	WR	2	2	0	0
Leglue, John Lewis, Marcedes	INA 2TE	INA TE	0 2	2	0	2
	DNP	INA	0	0		
Light, Alex Linsley, Corey	C	C	2	2	1 0	1 0
Linsley, Corey Looney, James	PS	PS	0	0	0	0
Lowry, Dean	DE	DE	2	2	0	0
Madison, Cole	IR	IR	2	0	Ö	0
Martinez, Blake	ILB	ILB	2	2	ő	ő
Nijman, Yosh	IR	IR	0	0	Ö	Ö
Patrick, Lucas	SUB	SUB	2	Ö	Ö	Ö
Ramsey, Randy	PS	PS	0	0	0	0
Redmond, Will	SUB	SUB	2	0	0	0
Roberts, Greg	PUP	PUP	0	0	0	0
Rodgers, Aaron	QB	QB	2 2 2	2	0	0
Savage, Darnell	S	S	2	2	0	0
Scott, JK	SUB	SUB	2 0	0	0	0
Shepherd, Darrius	PS	PS		0		0
Smith, Preston	OLB OLB	OLB OLB	2 2	2	0	0
Smith, Za'Darius		IR	0	0	0	0
Spriggs, Jason St. Brown, Equanimed	IR uc ID	IR IR	0	0	0	0
Sternberger, Jace	SUB	2TE	2	1	0	0
Sullivan, Chandon	3CB	SUB	2	i	Ö	0
Summers, Ty	SUB	SUB	2	Ó	0	0
Taylor, Lane	IR I	IR	2	0	0	0
Taylor, Lane Taylor, Malik	PS	PS	0	0	0	0
Tonyan, Robert	SUB	SUB	2	Ö	ő	ő
Turner, Billy	RG	RG	2	2	ő	Ö
/aldes-Scantling, Marque		SUB	2 2 2	ō	ő	Ö
Veldheer, Jared	RT	SUB	2	1	Ö	0
Vitale, Danny	INA	INA	Ō	Ö	Ŏ	2
Wilkins, Manny	PS	PS	0	0	0	0
Williams, Dexter	INA	INA	0	Ō	0	2
Williams, Jamaal	SUB	SUB	2	Ö	0	0
Williams, Tim	PS	PS	0	0	0	0
Williams, Tramon	SUB	SUB	2	Λ	0	0

STARTERS IN BOLD AT POSITION; DNP — Did not play; INA — Inactive; IR — Injured reserve; PS — Practice squad; PUP — Reserve/Physically Unable to Perform; SUB — Substitute; 3CB— Started as third cornerback; 2TE— Started as second tight end.

# SEASON HIGHS/W-L BREAKDOWN

### **INDIVIDUAL**

Longest Scoring Run — 56, A.Jones, Dec. 23 at Minnesota Longest Non-Scoring Run — 45, J.Williams, Oct. 14 vs. Detroit

Longest Scoring Pass — 74, A.Rodgers to M.Valdes-Scantling, Oct. 20 vs. Oakland Longest Non-Scoring Pass — 59, A.Rodgers to M.Valdes-Scantling, Oct. 20 vs. Oakland

Longest Kickoff Return — 45, T.Ervin, Dec. 15 vs. Chicago
Longest Punt Return — 18, T.Ervin, Dec. 8 vs. Washington
Longest Interception Return — 39, K.King, Dec. 23 at Minnesota
Longest Fumble Return — 0, seven tied, most recently C.Sullivan, Dec. 15 vs. Chicago

Longest Punt - 66, J.Scott, Sept. 22 vs. Denver

Longest Field Goal — 54, M.Crosby, Nov. 3 at L.A. Chargers
Most Field Goals Attempted — 4, M.Crosby, Dec. 29 at Detroit
Most Field Goals Made — 3, M.Crosby, three, most recently Dec. 29 at Detroit

Most Touchdowns — 4, A.Jones, Oct. 6 at Dallas Most Rushing Attempts — 25, A.Jones, Dec. 29 at Detroit Most Rushing Yards — 154, A.Jones, Dec. 23 at Minnesota

Most Passing Attempts — 55, A.Rodgers, Dec. 29 at Detroit Most Completions — 34, A.Rodgers, Sept. 26 vs. Philadelphia Most Passing Yards — 429, A.Rodgers, Oct. 20 vs. Oakland Most Touchdown Passes — 5, A.Rodgers, Oct. 20 vs. Oakland

Most Receptions — 13, D.Adams, Dec. 23 at Minnesota Most Receiving Yards — 180, D.Adams, Sept. 26 vs, Philadelphia

Most Total Yards from Scrimmage — 226, A.Jones, Oct. 27 at Kansas City

Most Defensive Interceptions — 1, 17 tied, most recently B.Martinez, Dec. 29 at Detroit Most Tackles — 20, B.Martinez, Oct. 20 vs. Oakland Most Solo Tackles — 14, B.Martinez, Sept. 15 vs. Minnesota Most Sacks — 3.5, Z.Smith, Dec. 23 at Minnesota Most Passes Defensed — 4, twice, most recently K.King, Sept. 26 vs. Philadelphia

### **TEAM**

Offensive Most...

First Downs — 31, Sept. 26 vs. Philadelphia
Rushing Attempts — 33, Sept. 15 vs. Minnesota
Rushing Yards — 184, Dec. 23 at Minnesota
Pass Attempts — 55, Dec. 29 at Detroit
Completions — 34, Sept. 26 vs. Philadelphia
TDs Thrown — 5, Oct. 20 vs. Oakland
Ints. Thrown — 1, four times, most recently Dec. 29 at Detroit
Net Passing Yards — 421, Oct. 20 vs. Oakland
Offensive Plays — 86, Dec. 29 at Detroit
Total Offense — 491, Sept. 26 vs. Philadelphia
Time of Possession — 37:32, Dec. 23 at Minnesota
Turnovers — 3, twice, Dec. 23 at Minnesota
Fumbles — 2, three times, most recently Dec. 23 at Minnesota
Fumbles Lost — 2, three times, most recently Dec. 23 at Minnesota

Longest Scoring Drives

Plays — 15, Sept. 26 vs. Philadelphia
Yards — 95, Dec. 29 at Detroit
Time — 8:34, Nov. 24 at San Francisco
Shortest Scoring Drives
Plays — 2, twice, most recently Oct. 27 at Kansas City
Yards — 5, Sept. 22 vs. Denver
Time — 0:21, Sept. 22 vs. Denver

Defensive Fewest...

First Downs Allowed — 7, Dec. 23 at Minnesota Rushing Att. Allowed — 15, Sept. 5 at Chicago Rushing Yards Allowed — 46, Sept. 5 at Chicago Pass Att. Allowed — 20, Nov. 24 at San Francisco Pass Comp. Allowed — 13, Dec. 29 at Detroit Net Passing Yards Allowed — 82, Dec. 23 at Minnesota Total Plays Allowed — 45, Nov. 24 at San Francisco Total Yards Allowed — 139, Dec. 23 at Minnesota

Defensive Most..

Takeaways — 4, Sept. 15 vs. Minnesota
Interceptions — 3, twice, most recently Dec. 1 at N.Y. Giants
Fumbles Forced — 3, Sept. 15 vs. Minnesota
Fumbles Recovered — 2, Sept. 22 vs. Denver
Passes Defensed — 9, Sept. 5 at Chicago
Sacks — 6, Sept. 22 vs. Denver

			2017 regular season 1992-present										
		regular se			regular se				-			present	
0 "	<u>Home</u>	Road	Overall :	Home	Road	<u>Overall</u>	:	<u>Home</u>	Road	<u>Overall</u>	Home	Road	<u>Overall</u>
Overall	7-1	6-2	13-3	5-2-1	1-7	6-9-1	:	4-4	3-5	7-9	:168-54-2	112-112	279-166-2
On Grass	7-1	2-2	9-3	5-2-1	1-5	6-7-1	:	4-4	2-2	6-6	:168-54-2	64-47	231-102-2
On Artificial Surfaces	0-0	4-0	4-0	0-0	0-2	0-2	:	0-0	1-3	1-3	: 0-0	49-66	49-66
In Open-Air Stadiums	7-1	3-2	10-3	5-2-1	1-5	6-7-1		4-4	2-3	6-7	:168-54-2	72-71	241-125-2
In Indoor Stadiums	0-0	3-0	3-0	0-0	0-2	0-2	-	0-0	1-2	1-2	: 0-0	40-41	40-41
vs. Division Opponents	3-0	3-0	6-0	1-1-1	0-3	1-4-1	:	1-2	1-2	2-4	72-20-2	52-42	124-62-2
vs. NFC	5-1	5-1	10-2	3-2-1	0-6	3-8-1	:	3-3	2-4	5-7	128-38-2	86-83	213-121-2
vs. AFC	2-0	1-1	3-1	2-0	1-1	3-1	:	1-1	1-1	1-2	40-16	27-29	67-46
When scoring first	4-1	3-0	7-1	2-1-1	0-3	2-4-1	:	1-1	2-1	3-2	117-22-2	68-40	185-62-2
When Opponent scored first	3-0	3-2	6-2	3-1	1-4	4-5	:	3-3	1-4	4-7	: 50-32	44-72	94-104
In overtime	0-0	0-0	0-0	0-0-1	1-0	1-0-1	<u>:</u>	2-0	1-0	3-0	7-3-2	3-5	10-8-2
When leading after first quarter	5-1	3-0	8-1	3-0	0-2	3-2	÷	1-1	0-1	1-2	:103-16-1	57-27	160-43-1
When leading at halftime	6-0	3-0	9-0	3-1-1	0-2	3-3-1	:	2-1	1-1	3-2	:132-11-2	83-30	215-41-2
When leading after third quarter	6-0	4-0	10-0	3-0-1	0-1	3-1-1	:	3-0	1-0	4-0	: 138-5-2	97-23	235-28-2
When trailing after first quarter	1-0	2-2	3-2	1-1	1-4	2-5	:	1-2	1-0	2-2	: 29-27	22-53	51-80
When trailing at halftime	1-1	3-2	4-3	2-1	1-4	3-5	:	2-3	2-3	3-6	: 27-37-1	25-70	52-107-1
When trailing after third quarter	1-0	1-2	2-2	2-2	1-4	3-6		1-4	2-4	3-8	: 20-45-1	11-86	31-130-1
When tied at halftime	0-0	0-0	0-0	0-0	0-1	0-1	•	0-0	0-1	0-1	9-6	4-11	13-17
On Thursday	0-1	1-0	1-1	0-0	0-1	0-1	:	1-0	0-0	1-0	6-2	6-8	12-10
On Friday	0-0	0-0	0-0	0-0	0-0	0-0	÷	0-0	0-0	0-0	: 0-0	1-0	1-0
On Saturday	0-0	0-0	0-0	0-0	0-0	0-0	:	0-1	0-0	0-1	2-1	2-0	4-1
On Sunday/Early Games	5-0	2-0	7-0	2-2-1	1-3	3-5-1	:	1-2	2-3	3-5	:100-29-2	52-53	152-82-2
On Sunday/Late-Afternoon Games	1-0	1-1	2-1	1-0	0-1	1-1	:	2-0	1-0	3-0	32-13	25-24	57-37
On Sunday/Night Games	0-0	1-1	1-1	1-0	0-2	1-2	:	0-0	0-2	0-2	14-3	12-12	26-15
On Monday	1-0	1-0	2-0	1-0	0-0	1-0	•	0-1	0-0	0-1	: 14-7	13-13	27-20
When Packers had 100-yard rusher	3-0	3-0	6-0	1-0	0-0	1-0	:	1-1	1-0	2-1	: 44-11-1	34-9	78-20-1
When Packers had 100-yard receiver	4-1	3-0	7-1	2-0	0-5	2-5	÷	1-1	0-0	1-1	82-18	48-39	130-57
When Packers had 300-yard passer	1-1	2-0	3-1	1-0	1-2	2-2	:	2-0	0-1	2-1	42-14	36-25	78-39
When Opponent had 100-yard rusher	3-0	0-0	3-0	0-0	0-2	0-2	$\equiv$	1-1	2-0	3-1	: 29-22-1	22-32	51-54-1
When Opponent had 100-yard receiver	4-0	2-2	6-2	2-1-1	1-2	3-3-1	:	1-2	0-4	1-5	55-19-2	32-45	87-64-2
When Opponent had 300-yard passer	1-0	1-0	2-0	0-0-1	1-1	1-1-1	:	2-0	3-1	5-1	26-9-2	20-23	46-32-2
		. •					:				:		<del>-</del>

# TRANSACTIONS BY DATE

3/12 3/14	Released LB Nick Perry.	8/11	Claimed CB Derrick Jones off waivers from the New York Jets.	9/4	Signed WR Allen Lazard to the active ros-	11/5	Activated S Ibraheim Campbell from
3/14	Signed S Adrian Amos, LB Preston Smith, LB Za'Darius Smith and G/T Billy Turner.	8/12	Signed FB Tommy Bohanon; Waived CB	9/12	ter from the practice squad. Signed G Ben Braden to the practice		reserve/physically unable to perform; Released LB Tim Williams.
3/18	Signed TE Marcedes Lewis.	0/12	Derrick Jones.	0/ IL	squad.	11/7	Signed LB Tim Williams to the practice
4/15	Claimed K Sam Ficken off waivers from the	8/24	Released RB Darrin Hall.	9/16	Placed S Raven Greene on injured reserve.		squad; Released G Ben Braden from the
4/00	Seattle Seahawks.	8/25	Signed LB James Folston and CB Jocquez	9/17	Claimed CB Tremon Smith off waivers	11/00	practice squad.
4/29	Released G Nico Siragusa and S Jason Thompson.	8/26	Kalili; Waived S Josh Jones Signed CB Jackson Porter: Placed S Mike	9/19	from the Kansas City Chiefs. Traded WR Trevor Davis to the Oakland	11/23 11/26	Placed G Cole Madison on injured reserve. Signed T Yosh Nijman to the active roster
5/3	Signed LB Curtis Bolton, WR Matthew	0/20	Tyson on injured reserve.	3/13	Raiders for an undisclosed draft pick:	11/20	from the practice squad; Signed T Cody
-, -	Eaton, CB Kabion Ento, CB Javien	8/29	Signed G Dejon Allen.		Signed TE Evan Baylis to the active roster		Conway to the practice squad.
	Hamilton, TE Davis Koppenhaver, T Yosh	8/31	Released G Dejon Allen, TE Evan Baylis,		from the practice squad; Signed WR	11/29	Claimed T Jared Veldheer off waivers from
	Nijman, LB Randy Ramsey, LB Greg		FB Tommy Bohanon, RB Tra Carson,	9/21	Keon Hatcher to the practice squad		the New England Patriots and placed on
	Roberts, CB Nydair Rouse, QB Manny Wilkins, G Larry Williams, LB Rashan		G Anthony Coyle, T Gerhard de Beer, CB Kabion Ento, K Sam Ficken, LB	9/21	Signed G/T Adam Pankey from the Tennessee Titans' practice squad; Placed	12/2	exempt/commissioner permission list. Released CB Tremon Smith.
	Gary, S Darnell Savage, DL Kingsley		James Folston, RB Keith Ford, S Natrell		G Lane Taylor on injured reserve.	12/3	Claimed RB Tyler Ervin off waivers from
	Keke, CB Ka'dar Hollman, RB Dexter		Jamerson, LB Markus Jones, CB	10/1	Signed LB B.J. Bello to the practice squad;		the Jacksonville Jaguars.
= 10	Williams and LB Ty Summers.		Jocquez Kalili, QB DeShone Kizer, WR		Released LB Brady Sheldon from the	12/9	Activated T Jared Veldheer from exempt/
5/6	Signed CB Chandon Sullivan and WR Darrius Shepherd; Released RB Lavon		Allen Lazard, DL James Looney, S Tray Matthews. TE Pharoah McKever, WR	10/3	practice squad. Claimed LB Tim Williams off waivers from		commissioner permission list to the active roster; Released G/T Adam Pankey.
	Coleman.		J'Mon Moore, T Yosh Nijman, G/T Adam	10/3	the Baltimore Ravens; Released TE Evan	12/21	Signed T John Leglue to the active roster
5/7	Claimed WR Jawill Davis off waivers from		Pankey, CB Jackson Porter LB Randy		Baylis.	12/21	from the New Orleans Saints' practice
	the N.Y. Giants.		Ramsey, WR Teo Redding, CB Nydair	10/4	Signed TE Evan Baylis to the practice		squad; Placed T Yosh Nijman on injured
5/13	Signed G Elgton Jenkins; Claimed S Mike		Rouse, DL Olive Sagapolu, LB Brady		squad; Released LB B.J. Bello from the	40/00	reserve.
	Tyson off waivers from the Houston Texans: Released WR Matthew Eaton.		Sheldon, DL Deon Šimon, WR Malik Taylor and QB Manny Wilkins; Traded	10/5	practice squad. Signed RB Tra Carson to the active roster	12/28	Signed G Lucas Patrick to contract exten- sion: Released CB Tony Brown.
5/30	Placed TE Davis Koppenhaver on reserve/		LB Reggie Gilbert to the Tennessee	10/3	from the practice squad; Released DL	1/6	Signed WR Reggie Begelton and FB Elijah
	retired list.		Titans for an undisclosed draft choice;		Fadol Brown.		Wellman to reserve/future contracts.
6/10	Signed TE Jace Sternberger.		Traded G Justin McCray to the Cleveland	10/8	Signed TE Ethan Wolf to the practice	1/15	Signed CB DaShaun Amos to a reserve/
6/11	Claimed TE Pharoah McKever off of waiv-		Browns for an undisclosed draft choice;	10/14	squad.	1/18	future contract.
7/19	ers from the Jacksonville Jaguars. Signed WR Malik Taylor.		Placed S Ibraheim Campbell and LB Greg Roberts on reserve/physically unable to	10/14	Signed TE Evan Baylis to the active roster from the practice squad; Released CB	1/18	Activated S Raven Grene from injured reserve; designated for return.
7/26	Signed RB Corey Grant and DL Olive		perform list; Placed WR Equanimeous St.		Tremon Smith.		reserve, designated for return.
	Šagapolu; Reléased DL Eric Cotton.		Brown, LB Curtis Bolton and FB Malcolm	10/16	Signed WR Ryan Grant; Released RB Tra		
7/27	Claimed RB Darrin Hall off waivers from		Johnson on injured reserve.		Carson; Signed RB Damarea Crockett and		
	the Cincinnati Bengals; Released G Larry Williams.	9/1	Signed TE Evan Baylis, RB Tra Carson, CB Kabion Ento, WR Allen Lazard, DL		CB Tremon Smith to the practice squad; Released TE Ethan Wolf from the practice		
7/31	Claimed LB Markus Jones off waivers from		James Looney, T Yosh Nijman, LB Randy		squad.		
1701	the Baltimore Ravens: Placed CB Javien		Ramsey, LB Brady Sheldon, WR Malik	10/29	Signed CB Tremon Smith to thr active ros-		
	Hamilton on injured reserve.		Taylor and QB Manny Wilkins to the		ter from the practice squad; Released TE		
8/6	Claimed RB Keith Ford off waivers from	0.10	practice squad.	10/01	Evan Baylis and WR Darrius Shepherd.		
	the Indianapolis Colts; Placed T Jason Spriggs on injured reserve.	9/2	Released LB James Crawford; Released S Mike Tyson from injured reserve.	10/31	Signed TE Evan Baylis and WR Darrius Shepherd to the practice squad; Released		
8/8	Signed S Ibraheim Campbell; Placed LB	9/3	Acquired LB B.J. Goodson via trade with		WR Keon Hatcher from the practice		
3/0	Kendall Donnerson on injured reserve;	5/0	N.Y. Giants for an undisclosed draft pick;		squad.		
	Released RB Corey Grant.		Placed TE Jace Sternberger on injured	11/2	Activated TE Jace Sternberger from injured		
8/10	Released WR Jawill Davis		reserve.		reserve; designated for return.		

Altes, Diging - 6 327/19 Signed Ames, Arizin - 8 47/19 Comment of the practice square 1/15/29 Signed to the			
Allen Deion - G	Fryin Tyler - RR	Looney James - DI	Springs Jason - T
8/29/19 Signed	12/3/19 Claimed off waivers from JAX	8/31/19 Released	8/6/19 Placed on injured reserve
8/31/19 Released	Ficken, Sam - K	9/1/19 Signed to the practice squad	St. Brown, Equanimeous - WR
3/14/19 Signed	8/31/19 Released	11/23/19 Placed on injured reserve	Sternberger, Jace - TE
Amos, DaShaun - CB	Folston, James - LB	Matthews, Tray - S	6/10/19 Signed
Baylis, Evan - TE	8/31/19 Released	McCray, Justin - G	11/2/19 Activated from injured reserve;
8/31/19 Released	Ford, Keith - RB	8/31/19 Traded to CLE	designated for return
9/19/19 Signed to the active roster	8/31/19 Released	6/11/19 Claimed off waivers from JAX	5/6/19 Signed
10/3/19 Réleased	Gary, Rashan - LB	8/31/19 Released	Summers, Ty - LB
10/4/19 Signed to the practice squad 10/14/19 Signed to the active roster	5/3/19 Signed Gilbert. Reagie - DL	8/31/19 Released	Tavior. Lane - G
10/29/19 Released	8/31/19 Traded to TEN	Nijman, Yosh - T	9/21/19 Placed on injured reserve
Beaelton, Reagie - WR	9/3/19 Acquired via trade with NYG	8/31/19	7/19/19 Signed
1/6/20 Signed to reserve/future contract	Grant, Corey - RB	9/1/19 Signed to the practice squad	8/31/19 Released
10/1/19 Signed to the practice squad	//26/19 Signed 8/8/19 Released	11/26/19 Signed to the active roster 12/21/19 Placed on injured reserve	9/1/19 Signed to the practice squad  Thompson, Jason - S
10/4/19 Released from the practice squad	Grant, Ryan - WR	Pankey, Adam - G/T	4/29/19 Released
Bohanon, Tommy - FB 8/12/19 Signed	10/16/19 Signed to the active roster Greene Raven - S	8/31/19 Released 9/21/19 Signed from TEN practice squad	Turner, Billy - G/I 3/14/19 Signed
8/31/19 Released	9/16/19 Placed on injured reserve	12/9/19 Released	Tyson, Mike - S
Bolton, Curtis - LB 5/3/19 Signed	1/18/20 Activated from injured reserve;	Patrick, Lucas - G 12/28/19 Signed contract extension	5/13/19 Claimed off waivers from HOU 8/26/19 Placed on injured reserve
8/31/19 Placed on injured reserve	Hall, Darrin - RB	Perry, Nick - LB	8/26/19 Released from injured/reserve
Braden, Ben - G	7/27/19 Claimed off waivers from CIN	3/12/19 Released	Veldheer, Jared - T 11/20/19 Claimed off waivers from NE: placed on
11/7/19 Signed to the practice squad	Hamilton, Javien - CB	8/26/19 Signed	exempt/commissioner permission list
Brown, Fadol - DL 10/5/19 Released	5/3/19 Signed	8/31/19 Released	12/9/19 Activated from exempt/commissioner
Brown, Tony - CB	Hatcher, Keon - WR	5/3/19 Signed	Wellman, Elijah - FB
12/28/19 Released	9/19/19 Signed to the practice squad	8/31/19 Released	1/6/20 Signed to reserve/future contract
8/31/19 Released	Hollman, Ka'dar - CB	Redding, Teo - WR	5/3/19 Signed
9/1/19 Signed to the practice squad	5/3/19 Signed	8/31/19 Released	8/31/19 Released
10/16/19 Released	8/31/19 Released	5/3/19 Signed	Williams, Dexter - RB
Campbell, Ibraheim - S	Jenkins, Elgton - G	8/31/19 Placed on reserve/PUP list	5/3/19 Signed
8/31/19 Placed on reserve/PUP	Johnson, Malcolm - FB	5/3/19 Signed	5/3/19 Signed
11/5/19 Activated from reserve/PUP	8/31/19 Placed on injured reserve	8/31/19 Released	7/27/19 Released
5/6/19 Released	8/11/19 Claimed off waivers from NYJ	7/26/19 Signed	10/3/19 Claimed off waivers from BAL
Conway, Cody - T	8/12/19 Waived	8/31/19 Released	11/5/19 Released
Cotton. Eric - DL	8/25/19 Waived	5/3/19 Signed	10/8/19 Signed to the practice squad
7/26/19 Released	Jones, Markus - LB	Sheldon, Brady - LB	10/16/19 Released from the practice squad
8/31/19 Released	7/31/19 Claimed off Walvers from BAL 8/31/19 Released	9/1/19 Released 9/1/19 Signed to the practice squad	
Crawford, James - LB	Kalili, Jocquez - CB	8/31/19 Released from the practice squad	
9/2/19 Released Crockett Damarea - RB	8/25/19 Signed 8/31/19 Released	Shepherd, Darrius - WK 5/6/19 Signed	
10/16/19 Signed to the practice squad	Keke, Kingsley - DL	10/29/19 Released	
5/7/19 Claimed off waivers from NVG	5/3/19 Signed Kizer DeShone - OR	10/31/19 Signed to the practice squad	
_ 8/10/19 Released	8/31/19 <u>Released</u>	8/31/19 Released	
Davis, Trevor - WR	Koppenhaver, Davis - TE	Siragusa, Nico - G A/29/19 Released	
de Beer. Gerhard - T	5/30/19 Placed on reserve/retired list	Smith, Preston - LB	
8/31/19 Released	Lazard, Allen - WR	3/14/19 Signed	
8/8/19 Placed on injured reserve	9/1/19 Signed to the practice squad	9/17/19 Claimed off waivers from KC	
Eaton, Matthew - WR	9/4/19 Signed to the active roster	10/14/19 Released	
5/13/19 Released	12/21/19 Signed to the active roster from the NO	10/19/19 Signed to the active roster	
Ento. Kabion - CB	practice squad	12/3/19 Released	
9/1/19 Signed to the practice squad	3/18/19 Signed	3/14/19 Signed	
· · · · · · · · · · · · · · · · · · ·	· · · · · · · · · · · · · · · · · · ·	· · · · · • • · · ·	

## THE LAST TIME

Regular-Season Games Only

**RUSHING** 

200 Yards Rushing, Individual

BY PACKERS — Ahman Green, Dec. 28, 2003, vs. Denver (218 yards) BY OPPONENT — Adrian Peterson, Dec. 2, 2012, vs. Minnesota (210 yards)

100 Yards Rushing, Individual
BY PACKERS — Aaron Jones, Dec. 29, 2019, at Detroit (100 yards)
BY OPPONENT — Christian McCaffrey, Nov. 10, 2019, vs. Carolina (108 yards)

100 Yards Rushing, Individual, One Half
BY PACKERS — Aaron Jones, Dec. 23, 2019, at Minnesota (109 yards in second

BY OPPONENT — Dalvin Cook, Sept. 15, 2019, vs. Minnesota (105 yards in first half)

100 Yards Rushing and Receiving, Individual
BY PACKERS — Never
BY OPPONENT — Darrin Nelson, Nov. 13, 1983, at Minnesota (119 yards rushing, 137 receiving)

Two 100-Yard Rushers
BY PACKERS — Ryan Grant (106 yards) and DeShawn Wynn (106 yards), Dec. 28, 2008, vs. Detroit

BY OPPONENT — Tony Dorsett (149 yards) and Robert Newhouse (101 yards), Nov. 12, 1978, vs. Dallas at Milw.

Two 100-Yard Rushers and Two 100-Yard Receivers
BY PACKERS — Ryan Grant (106 yards) and DeShawn Wynn (106), Dec. 28, 2008, vs. Detroit, Donald Driver (111 yards) and Greg Jennings (101 yards), Dec. 28, 2008, vs. Detroit\* BY OPPONENT — Never

\*First time in NFL history

Four Touchdowns Rushing, Individual
BY PACKERS — Aaron Jones, Oct. 6, 2019, at Dallas (18, 3, 5, 1 yards)
BY OPPONENT — DeAngelo Williams, Nov. 30, 2008, vs. Carolina (1, 1, 1, 1 yards)

Three Touchdowns Rushing, Individual
BY PACKERS — Aaron Jones, Nov. 10, 2019, vs. Chicago (5, 1, 13 yards)
BY OPPONENT — Robert Kelley, Nov. 20, 2016, at Washington (10, 1, 4 yards)

Two Touchdowns Rushing, Individual
BY PACKERS — Aaron Jones, Dec. 23, 2019, at Minnesota (12, 56 yards)
BY OPPONENT — Melvin Gordon, Nov. 3, 2019, at L.A. Chargers (1, 1 yards)

PASSING

400 Yards Passing, Individual
BY PACKERS — Aaron Rodgers, Oct. 20, 2019, vs. Oakland (429 yards)
BY OPPONENT — Dak Prescott, Oct. 6, 2019, at Dallas (463 yards)

300 Yards Passing, Individual
BY PACKERS — Aaron Rodgers, Dec. 29, 2019, at Detroit (323 yards)
BY OPPONENT — Mitchell Trubisky, Dec. 15, 2019, vs. Chicago (334 yards)

Six Touchdown Passes, Individual

BY PACKERS — Aaron Rodgers, Nov. 9, 2014, vs. Chicago (1, 4, 73, 40, 56, 18

yards) BY OPPONENT — Tommy Kramer, Sept. 28, 1986, at Minnesota (23, 13, 36, 2, 17, 7 yards)

Five Touchdown Passes, Individual

BY PACKERS — Aaron Rodgers, Oct. 20, 2019, vs. Oakland (21, 2, 37, 3, 74

BY OPPONENT — Matthew Stafford, Jan. 1, 2012, vs. Detroit (8, 13, 2, 5, 12 vards)

Four Touchdown Passes, Individual
BY PACKERS — Aaron Rodgers, Dec. 1, 2019, at N.Y. Giants (8, 37, 17, 1 yards)
BY OPPONENT — Kirk Cousins, Sept. 16, 2018, vs. Minnesota (14, 3, 75, 22 vards)

Three Touchdown Passes, Individual
BY PACKERS — Aaron Rodgers, Dec. 1, 2019, at N.Y. Giants (8, 37, 17, 1 yards)
BY OPPONENT — Carson Wentz, Sept. 26, 2019, vs. Philadelphia (6, 3, 20 yards)

Six Interceptions Thrown, Individual
BY PACKERS — Tom O'Malley, Sept. 17, 1950, vs. Detroit
BY OPPONENT — Don Horn, Sept. 26, 1971, vs. Denver at Milw.

Five Interceptions Thrown, Individual
BY PACKERS — Brett Favre, Oct. 30, 2005, at Cincinnati
BY OPPONENT — Russell Wilson, Dec. 11, 2016, vs. Seattle

Four Interceptions Thrown, Individual
BY PACKERS — Brett Favre, Dec. 25, 2005, vs. Chicago
BY OPPONENT — Russell Wilson, Dec. 11, 2016, vs. Seattle

RECEIVING

10 or More Receptions, Individual
BY PACKERS — Davante Adams, Dec. 23, 2019, at Minnesota (13 receptions)
BY OPPONENT — Amari Cooper, Oct. 6, 2019, at Dallas (11 receptions)

**200 Yards Receiving, Individual**BY PACKERS — Jordy Nelson, Sept. 14, 2014, vs. N.Y. Jets (209 yards)
BY OPPONENT — Amari Cooper, Oct. 6, 2019, at Dallas (226 yards)

100 Yards Receiving, Individual
BY PACKERS — Davante Adams, Dec. 23, 2019, at Minnesota (116 yards)
BY OPPONENT — Allen Robinson II (125) and Anthony Miller (118), Dec. 15, 2019, vs. Chicago

100 Yards Receiving, One Half, Individual
BY PACKERS — Davante Adams, Sept. 26, 2019, vs. Philadelphia (158 yards in

BY OPPONENT — Kenny Golladay, Oct. 14, 2019, vs. Detroit (105 yards in first

Two 100-Yard Receivers
BY PACKERS — Davante Adams (132 yards), Jimmy Graham (104 yards) and
Marquez Valdes-Scantling (103 yards), Oct. 15, 2018, vs. San Francisco
BY OPPONENT — Allen Robinson II (125) and Anthony Miller (118), Dec. 15, 2019, vs. Chicago

Four Touchdown Receptions, Individual
BY PACKERS — Sterling Sharpe, Nov. 24, 1994, at Dallas (1, 36, 30, 5 yards)
BY OPPONENT — Never

Three Touchdown Receptions, Individual
BY PACKERS — Randall Cobb, Sept. 28, 2015, vs. Kansas City (3, 4, 4 yards)
BY OPPONENT — Vincent Jackson, Nov. 6, 2011, at San Diego (23, 5, 29 yards)

Two Touchdown Receptions, Individual
BY PACKERS — Davante Adams, Dec. 1, 2019, at N.Y. Giants (8, 17 yards)
BY OPPONENT — Darren Waller, Oct. 20, 2019, vs. Oakland (7, 17 yards)

INTERCEPTIONS

Four Interceptions, Individual

BY PACKERS — Willie Buchanon, Sept. 24, 1978, at San Diego BY OPPONENT — Never

Three Interceptions, Individual

BY PACKERS — Tom Flynn, Oct. 28, 1984, vs. Detroit BY OPPONENT — Vencie Glenn, Dec. 27, 1992, at Minnesota

Two Interceptions, Individual
BY PACKERS — Ha Ha Clinton-Dix, Dec. 18, 2016, at Chicago
BY OPPONENT — Harrison Smith, Dec. 23, 2017, vs. Minnesota

Interception Returned for Touchdown
BY PACKERS — Bashaud Breeland, Dec. 9, 2018, vs. Atlanta (22 yards)
BY OPPONENT — Khalil Mack, Sept. 9, 2018, vs. Chicago (27 yards)

**TOUCHDOWNS** 

Five Touchdowns, Individual
BY PACKERS — Paul Hornung, Dec. 12, 1965, at Baltimore (2-, 9-, 3-yard runs; 50-, 65-yard receptions) BY OPPONENT — Never

Four Touchdowns, Individual
BY PACKERS — Aaron Jones, Oct. 6, at Dallas (18-, 3-, 5-, 1-yard runs)
BY OPPONENT — DeAngelo Williams, Nov. 30, 2008, vs. Carolina (1-, 1-, 1-, 1-vard runs)

Three Touchdowns, Individual
BY PACKERS — Aaron Jones, Nov. 10, 2019, vs. Carolna (5-, 1-, 13- yard runs)
BY OPPONENT — Jordan Howard, Sept. 26, 2019, vs. Philadelphia (1-, 2-yard runs; 20-yard reception)

### THE LAST TIME

#### FIELD GOALS/PATs

Five Field Goals Made, Individual

BY PACKERS — Mason Crosby, Sept. 16, 2018, vs. Minnesota (37, 40, 31, 48, 36 yards)

BY OPPONENT — Matt Prater, Oct. 14, 2019, vs. Detroit (26, 22, 41, 51, 54

Four Field Goals Made, Individual BY PACKERS — Mason Crosby, Oct. 15, 2018, vs. San Francisco (29, 39, 51, 27

BY OPPONENT — Michael Badgley, Nov. 3, 2019, at L.A. Chargers (29, 40, 34, 43 yards)

**60-Yard Field Goal**BY PACKERS — Never
BY OPPONENT — David Akers, Sept. 9, 2012, vs. San Francisco (63 yards)

50-Yard Field Goal
BY PACKERS — Mason Crosby, Nov. 3, 2019, at L.A. Chargers (54 yards)
BY OPPONENT — Matt Prater, Dec. 29, 2019, at Detroit (56 yards)

**Blocked Field-Goal Attempt** 

BY PACKERS — Datone Jones, Oct. 11, 2015, vs. St. Louis (50-yard Greg Zuerlein attempt)
BY OPPONENT — A'Shawn Robinson, Nov. 6, 2017, vs. Detroit (38-yard Mason

Crosby attempt)

#### **Two-Point Conversion**

BY PACKERS — Geronimo Allison, Dec. 23, 2019, at Minnesota (pass from Aaron Rodaers)

BY OPPONENT — Todd Gurley, Oct. 28, 2018, at L.A. Rams (pass from Jared Goff)

Point After Touchdown Missed
BY PACKERS — Mason Crosby, Dec. 23, 2019, at Minnesota (first attempt, wide

BY OPPONENT — Dustin Hopkins, Dec. 8, 2019, vs. Washington (first attempt, wide right)

BIOCKED Point After Touchdown
BY PACKERS — Tony Brown, Sept. 15, 2019, vs. Minnesota (Dan Bailey, second attempt, blocked)

BY OPPONENT — Ra'Shede Hageman, Dec. 8, 2014, vs. Atlanta (Mason Crosby, fifth attempt)

# **PUNTING**

**70-Yard Punt**BY PACKERS — Tim Masthay, Dec. 18, 2011, at Kansas City (71 yards)
BY OPPONENT — Jon Ryan, Sept. 24, 2012, at Seattle (73 yards)

**60-Yard Punt**BY PACKERS — JK Scott, Dec. 23, 2019, at Minnesota (60 yards)
BY OPPONENT — Andy Lee, Dec. 2, 2018, vs. Arizona (64 yards)

BY PACKERS — Geronimo Allison, Sept. 16, 2018, vs. Chicago (Matt Wile,

BY OPPONENT — Brandon Bolden, Nov. 11, 2018, vs. Miami (JK Scott, punter)

10 Punts, Individual
BY PACKERS — Jon Ryan, Nov. 19, 2006, vs. New England (10 punts; 459 yards)
BY OPPONENT — Chris Kluwe, Dec. 21, 2006, vs. Minnesota (10 punts; 434 yards)

No Punts
BY PACKERS — Oct. 7, 2018, at Detroit
BY OPPONENT — Nov. 6, 2017, vs. Detroit

**OTHER SPECIAL TEAMS** 

Kickoff Returned for Touchdown
BY PACKERS — Randall Cobb, Sept. 8, 2011, vs. New Orleans (108 yards)
BY OPPONENT — Andre Roberts, Dec. 23, 2018, at N.Y. Jets (99 yards)

Punt Returned for Touchdown
BY PACKERS — Micah Hyde, Dec. 28, 2014, vs. Detroit (55 yards)
BY OPPONENT — Marcus Thigpen, Dec. 14, 2014, at Buffalo (75 yards)

Blocked (Opponent) Field Goal Returned for Touchdown
BY PACKERS — Willie Buchanon, Dec. 17, 1972, at New Orleans (57 yards)
BY OPPONENT — Shawn Springs, Nov. 1, 1999, vs. Seattle (61 yards)

Blocked Punt Returned for Touchdown
BY PACKERS — Josh Jackson, Sept. 16, 2018, vs. Minnesota (0 yards; Matt Wile,

BY OPPONENT — DeVier Posey, Oct. 14, 2012, at Houston (0 yards; Tim Masthay, punter)

Recovered Own Onside Kick Attempt

BY PACKERS — Jermaine Whitehead, Dec. 31, 2017, at Detroit (Mason Crosby,

BY OPPONENT — Jayron Kearse, Dec. 24, 2016, vs. Minnesota (Kai Forbath, kicker)

#### OTHER DEFENSE

Shutout Posted
BY PACKERS — Sept. 30, 2018, vs. Buffalo (22-0)
BY OPPONENT — Dec. 30, 2018, vs. Detroit (31-0)

Fumble Returned for Touchdown
BY PACKERS — Dean Lowry, Dec. 3, 2017, vs. Tampa Bay (62 yards)
BY OPPONENT — Desmond Trufant, Sept. 17, 2017, at Atlanta (15 yards)

Safety Scored BY PACKERS — Team, Dec. 28, 2014, vs. Detroit (Matthew Stafford penalized

for intentional grounding in end zone)
BY OPPONENT — Mark Barron, Oct. 28, 2018, at L.A. Rams (Aaron Jones tackled in end zone)

Five Sacks, Individual

BY PACKERS — Vonnie Holliday, Dec. 22, 2002, vs. Buffalo BY OPPONENT — Antwan Odom, Sept. 20, 2009, vs. Cincinnati

Four Sacks, Individual
BY PACKERS — Kabeer Gbaja-Biamila, Jan. 2, 2005, at Chicago
BY OPPONENT — Chris Clemons, Sept. 24, 2012, at Seattle

Three Sacks, Individual
BY PACKERS — Za'Darius Smith, Dec. 23, 2019, at Minnesota
BY OPPONENT — Ezekiel Ansah, Dec. 31, 2017, at Detroit

#### **MISCELLANEOUS**

No Penalties
BY PACKERS — Nov. 4, 2013, vs. Chicago
BY OPPONENT — Dec. 14, 1997, at Carolina

Game Without Touchdown

BY PACKERS — Dec. 30, 2018, vs. Detroit BY OPPONENT — Sept. 5, 2019, at Chicago

50 Points, Game

BY PACKERS — 53, Nov. 16, 2014, vs. Philadelphia BY OPPONENT — 51, Nov. 24, 2008, at New Orleans

40 Points, Game
BY PACKERS — 42, Oct. 20, 2019, vs. Oakland
BY OPPONENT — 42, Nov. 20, 2016, at Washington

**500 Yards Total Offense**BY PACKERS — 540, Dec. 23, 2018, at N.Y. Jets
BY OPPONENT — 563, Oct. 6, 2019, at Dallas

Tie Game

Green Bay 29, Minnesota 29, Sept. 16, 2018



### 17 Davante Adams, WR, 6th Year, Fresno State

- Has 40 receiving TDs since 2016, No. 1 in the league over that span. Has caught at least one TD pass in 32 games since '16, tops in the NFL over that span.
- Led the team with a career-high 111 receptions in 2018, the second most in team history behind only WR Sterling Sharpe's 112 in 1993, for a career-best 1,386 yards (12.5 avg.) and a career-high 13 TDs on his way to earning Pro Bowl honors for the second straight year, his first as an original selection.
- Was the only player in the NFL with 70-plus receptions and 10-plus TD catches each season from 2016-18. Joined Sharpe (1992-94) as the only players in team history to accomplish the feat in three straight seasons.
- Was the lone player in the league to have 10-plus receiving TDs each season from 2016-18. Joined WR Don Hutson (1941-43) and Sharpe (1992-94) as the only players in team history to do so in three straight seasons.
- Leads the league with 29 receiving TDs in the red zone since 2016.
- Has posted nine games in his career with 10-plus catches, the most in franchise history (Sharpe and Donald Driver, seven each).

**2019 SEASON:** Started all 12 games he appeared in and led the team with 83 receptions for 997 yards (12.0 avg.) and five TDs (tied for team lead), giving him back-to-back 80-catch seasons...Was named to the Pro Bowl as an injury replacement for Falcons WR Julio Jones, his third straight season (2017-19) earning Pro Bowl recognition as he became the first Packers WR to do so since Sharpe in 1992-94...Ranked No. 5 in the NFL in receiving yards per game (83.1), joining Jones and Buccaneers WR Mike Evans as the only players in the league to finish in the top five in the category in both 2018 and 2019...Became the first Packer to finish in the top five in the NFL in receiving vards per game in back-to-back seasons since Sharpe in 1992-93...Ranked No. 4 in the league in receptions per game (6.9)...Posted seven-plus receptions in eight games on the season, tied for No. 4 in the NFL...Matched his career high with a team-best five 100-yard receiving games, which was tied for No. 4 in the NFL, and led the team with 12 receptions of 20-plus yards...Was inactive (toe) for four contests (Weeks 5-8).

**2019 POSTSEASON:** Started both games and led the team with 17 receptions for 298 yards (17.5 avg.) and two TDs...His 298 receiving yards rank No. 3 in team history for a single postseason behind only WR Antonio Freeman (308 yards in three games in 1997) and WR Greg Jennings (303 yards in four games in 2010)...Tied a single-postseason team record with two 100-yard receiving games...Recorded two 130-plus-yard receiving games, tied for No. 1 in NFL history with several others for the most in a single postseason.

►At Chicago (Sept. 5): Started and appeared on 62 of 64 snaps, tying for the team lead with four receptions for 36 yards (9.0 avg.), with three of the catches picking up first downs.

▶Vs. Minnesota (Sept. 15): Started and played 71 of 74 snaps, pacing the team with 106 yards receiving on seven catches (15.1 avg.)...Posted 81 receiving yards in the first quarter, the second most in his career in a first quarter to that point behind only the 90 yards he registered vs. New England in 2014...On the first play from scrimmage, found an opening near midfield to make the catch and take it down the sideline for a 39-yard gain to the Minnesota 36...With just under two minutes remaining in the game and the Packers holding a 21-16 lead, made a 7-yard catch over the middle on a second-and-6 to move the chains.

▶Vs. Denver (Sept. 22): Started and played 52 of 57 snaps, finishing with four receptions for 56 yards (14.0 avg.)...Early in the second quarter, made a back-shoulder catch near the sideline for 22 yards to the Denver 28 against CB Chris Harris.

▶Vs. Philadelphia (Sept. 26): Started and played 57 of 81 snaps, posting a career-high 180 receiving yards on 10 receptions (18.0 avg.)...It marked his eighth career game with 10-plus receptions as he moved past Sharpe and Driver (seven each) to set a new team record...Joined Hutson as the only players in team history to post two games with 10-plus catches and 165-plus receiving yards...Posted a career-high seven receptions

of 10-plus yards...Racked up 107 receiving yards on six catches (17.8 avg.) in the first quarter, the most receiving yards in a first quarter by a Packer since WR Javon Walker registered 121 yards at Indianapolis in the first quarter on Sept. 26, 2004...Finished the first half with 158 receiving yards, the most by a Packer in a first half since Freeman had 169 yards vs. Tennessee on Dec. 20, 1998...Posted two receptions of 40-plus yards for just the third time in his career (Weeks 8 and 11, 2018)...On the Packers' third play from scrimmage, beat CB Sidney Jones down the sideline for a 58-yard gain to the Philadelphia 7 to set up RB Aaron Jones' 3-yard TD run two plays later...Made a 40-yard catch on a third-and-10 in the second quarter, spinning away from CB Avante Maddox to take it down the sideline to the Philadelphia 36...Made a 13-yard catch on a third-and-6 with a little more than 10 minutes remaining in the game, but sustained a toe injury on the play and did not return.

► At Dallas (Oct. 6): Inactive (toe). ► Vs. Detroit (Oct. 14): Inactive (toe).

►Vs. Oakland (Oct. 20): Inactive (toe).

► At Kansas City (Oct. 27): Inactive (toe).

►At L.A. Chargers (Nov. 3): Returned to action after missing four games and appeared on 45 of 54 snaps...Led the team with seven receptions for 41 yards (5.9 avg.).

▶Vs. Carolina (Nov. 10): Started and played 54 snaps, pacing the team with seven receptions for 118 yards (16.9 avg.)...Early in the second quarter, beat CB Ross Cockrell down the right sideline to catch a 37-yard pass to the Carolina 10, setting up RB Aaron Jones' 1-yard TD run four plays later...On the opening drive of the second half, made an inside move on CB Donte Jackson before taking it up the sideline to find an opening for a 38-yard catch to the Green Bay 47 on second-and-26.

▶ At San Francisco (Nov. 24): Started and played 60 of 80 snaps, tying for the team lead with seven receptions for 43 yards (6.1 avg.) and a TD...Late in the third quarter, came in motion and caught a 2-yard TD pass from QB Aaron Rodgers on a jet flip...Beat CB K'Waun Williams on the following play, hauling in a pass from Rodgers in the back corner of the end zone for the two-point conversion, the fourth of his career as he surpassed Rodgers and Jennings (three) for the most in team history (since 1994).

▶At N.Y. Giants (Dec. 1): Started and played 52 of 67 snaps, posting a team-high six receptions for 64 yards (10.7 avg.) and two TDs...On Green Bay's opening drive, found an opening over the middle to make an 8-yard TD catch...Early in the fourth quarter, made an inside move to free himself from CB Sam Beal to make a 17-yard TD grab after the Giants were caught with 12 men on the field.

▶Vs. Washington (Dec. 8): Started and played 52 of 62 snaps, finishing with four catches for 41 yards (10.3 avg.)...Recovered a K Dustin Hopkins onside kick with 1:17 remaining to seal the 20-15 win.

▶Vs. Chicago (Dec. 15): Started and played 55 of 59 snaps, leading the team with 103 receiving yards and a TD on seven receptions (14.7 avg.)...With just under five minutes remaining in the first quarter, came out of the slot on fourth-and-4 and got past DB Buster Skrine to make a leaping catch near the 5-yard line before taking it in for the 29-yard TD... Added a 34-yard grab on the second play from scrimmage of the second half, beating CB Kyle Fuller on a slant before taking it down the middle of the field to the Chicago 38.

▶At Minnesota (Dec. 23): Started and played 62 of 77 snaps, matching his career high with 13 receptions for 116 yards (8.9 avg.), joining Hutson as the only players in franchise history to register two career games with 13-plus receptions...Posted six receptions of 10-plus yards, tied for the second most in a game in his career.

▶ At Detroit (Dec. 29): Started and played 78 of 88 snaps, pacing the team with seven receptions for 93 yards (13.3 avg.) and a TD...Late in the first half, beat CB Darius Slay down the sideline for a 33-yard gain to the Detroit 30...Late in the third quarter on third-and-10 at the Detroit 20, came out of the slot and made an inside move on CB Amani Oruwariye before taking it outside to free himself for a wide-open catch in the end zone for the 20-yard TD.

▶Vs. Seattle (NFC Divisional, Jan. 12): Started and played 59 of 64 snaps, setting a franchise playoff record with 160 receiving yards and two TDs on eight receptions (20.0 avg.), topping the previous high of 159 yards by TE Jermichael Finley in the 2009 postseason at Arizona...Became the first player in team history to register 150-plus receiving yards and two-plus receiving TDs in a playoff game...All eight of his catches picked up first downs, the most receiving first downs by a Packer in a playoff game in team history...His two TD catches gave him six for his career as he moved into a tie with Jennings for the second most in franchise postseason history behind only Freeman (10)...Racked up 88 yards receiving on six catches in the first half (14.7 avg.), the most in a first half by a Packer since Jennings posted 88 yards at Atlanta in the 2010 postseason...On Green Bay's opening drive of the game, made an inside move on CB Tre Flowers before taking it up the field to free himself for a 20-yard TD catch... Midway through the third quarter, freed himself from FS Ugo Amadi at the line before making a leaping catch at the Seattle 20 and then outrunning Amadi and S Quandre Diggs on his way to the 40-yard TD reception... Became just the third Packer since the merger to have two TD catches of 20-plus yards in a playoff game, joining Sharpe (at Detroit; Jan. 8, 1994) and WR Randall Cobb (vs. N.Y. Giants; Jan. 8, 2017)...On Green Bay's final drive of the game, came out of the slot and made an inside move on Amadi before breaking up the field to catch a perfectly placed throw from Rodgers for 32 yards to the Seattle 46 on third-and-8.

▶At San Francisco (NFC Championship, Jan. 19): Started and played 61 of 63 snaps, tying a single-game franchise postseason record (three others) with nine receptions for 138 yards (15.3 avg.)...Became just the second player in NFL history (Cardinals WR Larry Fitzgerald, 2008 playoffs) to post back-to-back games with eight-plus receptions and 130-plus receiving yards in a single postseason...Registered the fourth 100-yard receiving game of his career as he surpassed Jennings, Freeman and WR Robert Brooks (three each) for the most in team playoff history...Early in the fourth quarter on third-and-5, beat CB Richard Sherman off the line to make a 65-yard reception down the seam to the San Francisco 22, the longest catch in a postseason game by a Packer since Driver's 90-yard TD vs. the N.Y. Giants on Jan. 20, 2008.

### 90 Montravius Adams, DL, 3rd Year, Auburn

- Played in all 16 games with one start in 2018, seeing action on defense and special teams. Posted 26 tackles (17 solo), 1½ sacks, six tackles for a loss, a forced fumble and three quarterback pressures.
- After a foot injury sidelined him for most of training camp and the first two regular-season games, saw action in seven games as a rookie in 2017, recording five tackles (one solo) and a QB hit.
- Earned first-team All-Southeastern Conference honors from *The Associated Press* as a senior at Auburn in 2016 after recording 44 tackles (26 solo), 8½ tackles for a loss, 4½ sacks, a forced fumble, two fumble recoveries (one for a TD) and an interception.

**2019 SEASON:** Appeared in 14 games with two starts and posted 19 tackles (14 solo), a fumble recovery, three passes defensed, two QB hits and a QB pressure...Was inactive (shoulder) for two contests.

2019 POSTSEASON: Played in both games and posted a QB hit.

►At Chicago (Sept. 5): Started and appeared on 22 snaps, posting four tackles (two solo).

►Vs. Minnesota (Sept. 15): Started and played 19 snaps, recording a solo tackle.

▶Vs. Denver (Sept. 22): Inactive (shoulder).

►Vs. Philadelphia (Sept. 26): Inactive (shoulder).

►At Dallas (Oct. 6): Returned to action, appearing on 23 plays on defense and nine on special teams...Recorded two tackles (both solo) and a QB pressure.

▶Vs. Detroit (Oct. 14): Appeared on 13 plays on defense and posted a pass defensed...Broke up QB Matthew Stafford's short pass over the middle intended for RB J.D. McKissic early in the second quarter...Also played six snaps on special teams.

►Vs. Oakland (Oct. 20): Played 27 snaps on defense and recorded four tackles (three solo).

► At Kansas City (Oct. 27): Appeared on 14 plays on defense and five on special teams...Late in the first half, got a hand up to break up QB Matt Moore's pass intended for TE Travis Kelce.

►At L.A. Chargers (Nov. 3): Played 24 snaps on defense and eight on special teams...Registered a season-high five tackles (career-high five solo)

▶Vs. Carolina (Nov. 10): Appeared on 15 plays on defense and two on special teams...Posted an assisted tackle, a fumble recovery, a QB hit and a pass defensed...Early in the second quarter, posted his first career fumble recovery when he recovered QB Kyle Allen's fumble at the Green Bay 48... Got a piece of an Allen pass intended for WR DJ Moore in the third quarter that was broken up by CB Kevin King.

► At San Francisco (Nov. 24): Played six snaps on defense and seven on special teams...Registered an assisted tackle on defense.

►At N.Y. Giants (Dec. 1): Appeared on six plays on defense and eight on special teams...Registered a solo tackle on defense.

►Vs. Washington (Dec. 8): Played six snaps on defense and five on special teams.

►Vs. Chicago (Dec. 15): Appeared on 12 plays on defense and registered a QB hit...Also played six snaps on special teams.

►At Minnesota (Dec. 23): Played one snap on defense and six on special teams.

►At Detroit (Dec. 29): Appeared on one play on defense and 10 on special teams.

►Vs. Seattle (NFC Divisional, Jan. 12): Played 13 snaps on defense and registered a QB hit...Also appeared on eight plays on special teams.

►At San Francisco (NFC Championship, Jan. 19): Appeared on six plays on defense and nine on special teams.

### 23 Jaire Alexander, CB, 2nd Year, Louisville

- Was named to the PFWA's All-Rookie team after leading the team with 15 passes defensed. Became just the second Packers CB to be honored since 1974 (CB Casey Hayward, 2012).
- Appeared in 13 games with 11 starts as a rookie and ranked No. 2 on the team with 76 tackles (61 solo) while adding a half-sack, three tackles for a loss, an interception and a QB pressure.
- In Week 8 at the Los Angeles Rams, finished with five passes defensed, the most by a Green Bay defender during the 2018 season.
- Earned second-team All-Atlantic Coast Conference recognition as a sophomore in 2016 after posting a team-high five interceptions (tied for No. 11 in the country) along with a career-best 39 tackles (31 solo) and 14 passes defensed.

**2019 SEASON:** Started all 16 games and registered 63 tackles (41 solo), two interceptions, a forced fumble, a fumble recovery and a team-high 23 passes defensed...Was named an alternate for the Pro Bowl.

**2019 POSTSEASON:** Started both games and registered 12 tackles (10 solo) and a pass defensed.

▶ At Chicago (Sept. 5): Started and played all 73 snaps, finishing with six tackles (two solo) and two passes defensed...Late in the first quarter, got his right hand in to break up a pass from QB Mitchell Trubisky intended for WR Taylor Gabriel...Late in the fourth quarter with the Packers holding a 10-3 lead and the Bears driving, broke up a pass from Trubisky intended for TE Adam Shaheen near the sideline at the Green Bay 10.

▶Vs. Minnesota (Sept. 15): Started and played all 65 snaps, recording five tackles (three solo) and a team-high four passes defensed...Early in the second quarter, came up to break up a pass in the flat intended for FB C.J. Ham...Late in the first half, broke up a QB Kirk Cousins pass over the middle in the end zone intended for WR Stefon Diggs on second-and-goal from the 13.

▶Vs. Denver (Sept. 22): Started and played all 73 snaps, posting six tackles (all solo), a forced fumble, a fumble recovery and two passes defensed...On a first-and-goal from the 7 late in the first half, made a leaping deflection of QB Joe Flacco's pass intended for WR Emmanuel Sanders toward the back of the end zone...Registered his first forced fumble and fumble recovery as a pro on the same play early in the third quarter when he came up to rip the ball away from TE Noah Fant at the end of his 4-yard

reception, giving the Packers the ball at the Denver 37...Late in the fourth quarter, drilled Sanders from behind to break up another pass.

- ►Vs. Philadelphia (Sept. 26): Started and played all 62 snaps, registering two tackles (one solo).
- ▶ At Dallas (Oct. 6): Started and appeared on 70 of 72 snaps, finishing with three tackles (two solo), his first interception of the season and a team-high three passes defensed...On the Cowboys' opening drive, intercepted a QB Dak Prescott pass that went off the hands of Amari Cooper, hauling in the ball at the Green Bay 16 and returning it 37 yards to the Dallas 47, a turnover that would lead to seven points for the Packers...On the Cowboys' opening drive of the second half, broke up Prescott's pass intended for Cooper on a slant to force a three-and-out...Broke up another pass in the third quarter, this time a slant to WR Michael Gallup.
- ▶Vs. Detroit (Oct. 14): Started and played 58 of 59 snaps, finishing with two tackles (both solo) and two passes defensed...With the Packers trailing, 22-20, broke up QB Matthew Stafford's third-down pass over the middle intended for WR Marvin Jones to force a Detroit punt, giving Green Bay possession for what would turn out to be the game-winning drive.
- ▶Vs. Oakland (Oct. 20): Started and played all 62 snaps, one of four Green Bay defensive players to do so, and registered three tackles (one solo)...On a fourth-and-goal from the Green Bay 1 early in the fourth quarter, came in to hit RB Josh Jacobs as he was upended for no gain as the Packers forced a turnover on downs.
- ▶At Kansas City (Oct. 27): Started and played all 59 snaps, posting five tackles (four solo), including one for a loss, and a pass defensed... On Kansas City's opening drive of the game, tackled WR Sammy Watkins just short of the marker after he made a catch on third-and-2 to force a three-and-out for the Chiefs...Early in the second half, came up to drill RB Darwin Thompson for a 1-yard loss on a swing pass near the sideline... Midway through the fourth quarter, got his left hand in to break up a pass intended for TE Travis Kelce.
- ►At L.A. Chargers (Nov. 3): Started and appeared on 68 of 71 snaps, finishing with two tackles (one solo) and a pass defensed.
- ▶Vs. Carolina (Nov. 10): Started and played all 73 snaps, posting seven tackles (five solo) and a pass defensed...With just over two minutes remaining in the game, nearly picked off a QB Kyle Allen pass near the sideline, breaking up the throw intended for WR Curtis Samuel.
- ▶At San Francisco (Nov. 24): Started and played all 48 snaps, recording three tackles (all assisted) and a pass defensed...Broke up a QB Jimmy Garoppolo pass intended for RB Raheem Mostert in the first quarter.
- ►At N.Y. Giants (Dec. 1): Started and played all 67 snaps, posting two tackles (both solo) and a pass defensed...On the Giants' second drive, got his right hand in to break up a QB Daniel Jones pass intended for WR Darius Slayton on third down.
- ▶Vs. Washington (Dec. 8): Started and played 63 of 65 snaps, finishing with three tackles (one solo) and a pass defensed.
- ▶Vs. Chicago (Dec. 15): Started and played all 84 snaps, pacing the secondary with a season-high eight tackles (six solo), a tackle for a loss, an interception and two passes defensed...On Chicago's second drive, came up to tackle WR Riley Ridley for a 1-yard loss after he made a reception... On the final play of the first half, picked off a Hail Mary pass by Trubisky at the Green Bay 11.
- ►At Minnesota (Dec. 23): Started and played all 54 snaps, recording two tackles (both solo) and a pass defensed...Helped to limit the WR duo of Diggs and Adam Thielen to a combined three catches for 57 yards (19.0 avg.) and a TD.
- ►At Detroit (Dec. 29): Started and played 59 of 60 snaps, finishing with four tackles (three solo) and a pass defensed...Early in the second quarter, broke up a QB David Blough pass intended for WR Danny Amendola near the sideline on third down to force a Detroit punt.
- ▶Vs. Seattle (NFC Divisional, Jan. 12): Started and played all 64 snaps, leading the secondary with nine tackles (seven solo) and a pass defensed...On Seattle's opening drive of the game, broke up a deep pass from QB Russell Wilson intended for WR DK Metcalf near the sideline to force a three-and-out...Early in the fourth guarter with the Packers leading,

- 28-23, came off the left side to drill Wilson for a loss of yardage on the Seahawks' two-point conversion attempt.
- ► At San Francisco (NFC Championship, Jan. 19): Started and played 34 snaps before sustaining a thumb injury in the third quarter that would sideline him for the remainder of the game...Registered three tackles (all solo).

### 81 Geronimo Allison, WR, 4th Year, Illinois

- Was the only player on the Packers to have a catch of 60-plus yards in 2017 and 2018 (72-yarder in 2017, 64-yard touchdown in 2018).
- Despite being limited to just five games due to injury in 2018, registered a career-best 303 yards receiving and matched his career high with two receiving TDs on 20 receptions (15.2 avg.)
- Led the team with a career-high 122 receiving yards on a career-best six catches (20.3 avg.) in Week 3 vs. Cincinnati in 2017, highlighted by his career-long 72-yard grab in overtime that set up K Mason Crosby's gamewinning 27-yard field goal.
- **2019 SEASON:** Appeared in all 16 games for the first time in his career with six starts and posted 34 receptions for 287 yards (8.4 avg.) and two TDs along with one carry for 7 yards...Registered one tackle on special teams.
- **2019 POSTSEASON:** Played in both games and had three receptions for 19 yards (6.3 avg.).
- ► At Chicago (Sept. 5): Appeared on 32 plays on offense.
- ▶Vs. Minnesota (Sept. 15): Played 34 snaps and hauled in four passes for 25 yards (6.3 avg.) and a TD...On Green Bay's second possession, made a leaping catch over CB Nate Meadors in the end zone on a pass from QB Aaron Rodgers for a 12-yard TD.
- ►Vs. Denver (Sept. 22): Appeared on 26 plays and had one reception for a loss of 1 yard.
- ▶Vs. Philadelphia (Sept. 26): Played 64 of 81 snaps and posted a season-high 52 receiving yards and a TD on three receptions (17.3 avg.)... With under a minute remaining in the first half, made a leaping grab over the middle, absorbing a hit from S Johnathan Cyprien after making the catch for 31 yards to the Philadelphia 19...Two plays later, found an opening in the end zone to make a 19-yard TD catch from Rodgers with 14 seconds remaining in the half...Added a 7-yard carry and a tackle on special teams.
- ▶ At Dallas (Oct. 6): Started in place of injured WR Davante Adams and played 64 of 74 snaps...Caught two passes for 28 yards (14.0 avg.), including a 22-yarder down to the Dallas 10 early in the third quarter that helped set up RB Aaron Jones' 5-yard TD run two plays later.
- ▶Vs. Detroit (Oct. 14): Started and appeared on 32 snaps before sustaining a head/chest injury on the first play from scrimmage in the third quarter on a helmet-to-helmet hit by DB Tracy Walker...Posted three catches for 40 yards (13.3 avg.), highlighted by a 21-yarder early in the second quarter when he created separation from CB Justin Coleman to make the grab near the sideline out to the Detroit 49.
- ▶Vs. Oakland (Oct. 20): Started and played 34 snaps, tying for the team lead with four receptions for 33 yards (8.3 avg.)...Midway through the second quarter, found an opening over the middle to make a 15-yard catch that converted a third-and-8.
- ► At Kansas City (Oct. 27): Started and played 44 snaps, hauling in a 7-yard reception in the third quarter.
- ►At L.A. Chargers (Nov. 3): Played 35 snaps on offense and caught two passes for 21 yards (10.5 avg.).
- ►Vs. Carolina (Nov. 10): Started and played 42 snaps, posting three receptions for 6 yards (2.0 avg.).
- ►At San Francisco (Nov. 24): Started and appeared on 54 plays, recording three catches for 9 yards (3.0 avg.).
- ►At N.Y. Giants (Dec. 1): Played 42 snaps and had two catches for 20 yards (10.0 avg.), including a 15-yard reception to the New York 20 on fourth-and-10 late in the third quarter on a drive that would be capped off by Adams' TD catch.
- ►Vs. Washington (Dec. 8): Appeared on 36 plays and posted an 11-vard reception in the fourth guarter.

- ►Vs. Chicago (Dec. 15): Played 32 snaps and caught two passes for 19 yards (9.5 avg.).
- ▶At Minnesota (Dec. 23): Appeared on 33 plays and caught a pass from Rodgers over the middle for a two-point conversion late in the third quarter to give the Packers a 17-10 lead...Also recovered a TE Jimmy Graham fumble with less than a minute remaining in the first half to retain possession for the Packers on a drive that would be capped off by a 19-yard Mason Crosby field goal.
- ►At Detroit (Dec. 29): Played 54 snaps and caught three passes for 17 yards (5.7 avg.).
- ►Vs. Seattle (NFC Divisional, Jan. 12): Appeared on 20 plays on offense and had an 11-yard reception in the fourth quarter, making a diving catch over the middle with CB Tre Flowers in coverage on third-and-10.
- ► At San Francisco (NFC Championship, Jan. 19): Played 34 snaps and posted two receptions for 8 yards (4.0 avg.).

### 31 Adrian Amos, S, 5th Year, Penn State

- Played in 60 games with 56 starts for the Chicago Bears over four seasons (2015-18), recording 305 tackles (244 solo), 17 passes defensed, three interceptions, three forced fumbles, three fumble recoveries, 13 tackles for a loss, two sacks and seven tackles on special teams.
- Was one of four NFL safeties (Malcolm Jenkins, Eddie Jackson, Mike Adams) to register at least three INTs, three forced fumbles and three fumble recoveries from 2016-18, according to pro-football-reference.com.
- Started all 16 games on a defense that finished No. 1 in the NFL in 2018 in points allowed per game (17.7), yards per play (4.78), takeaways (36) and interceptions (27), and set career highs in passes defensed (eight) and interceptions (two).
- Named to PFWA's All-Rookie team in 2015 after he became the first Bears rookie to lead the team in tackles (based on coaches review) since LB Brian Urlacher in 2000.
- **2019 SEASON:** Started all 16 games and ranked No. 3 on the team with 87 tackles (64 solo)...Posted seven tackles for a loss, a sack, two interceptions, eight passes defensed, a QB hit and a QB pressure...Was the only defensive player to appear on every snap for the Packers during the regular season...Was named an alternate for the Pro Bowl...Posted three tackles on special teams.
- **2019 POSTSEASON:** Started both games and recorded six tackles (two solo) and a pass defensed.
- ▶At Chicago (Sept. 5): Started and played all 73 snaps, recording five tackles (three solo), a tackle for a loss and an interception...On a third-and-1 play early in the second quarter, teamed with DL Kenny Clark to stuff WR Cordarrelle Patterson in the backfield for a 2-yard loss to force a three-and-out...With just over two minutes remaining in the game and the Packers holding a 10-3 lead, came over the top to intercept a QB Mitchell Trubisky pass intended for WR Allen Robinson in the end zone on a third-and-10 play from the 16...Became the first player to register an INT in his first game with the Packers since CB Bryant Westbrook did so at New England on Oct. 13, 2002...Also led the team with two tackles on special teams.
- ▶Vs. Minnesota (Sept. 15): Started and played all 65 snaps... Registered four solo tackles, including two tackles for a loss...Late in the third quarter, came up to bring down TE Irv Smith Jr. for a 1-yard loss on a pass in the flat...Added a tackle on special teams.
- ►Vs. Denver (Sept. 22): Started and played all 73 snaps, recording a season-high 10 tackles (seven solo) and a QB pressure.
- ►Vs. Philadelphia (Sept. 26): Started and appeared on all 62 snaps, finishing with seven tackles (five solo), including a tackle for a loss.
- ▶At Dallas (Oct. 6): Started and was one of two defensive players (LB Blake Martinez) to play all 72 snaps, posting four tackles (all solo) and a QB hit...On third-and-5 at the Green Bay 36 with 50 seconds remaining in the first half, came on a blitz and drilled QB Dak Prescott just as he released the ball, forcing an incompletion as the Cowboys were forced to settle for a 54-yard FG that they missed.
- ►Vs. Detroit (Oct. 14): Started and played all 59 snaps, joining Martinez as the only Green Bay defenders to appear on every play...Posted

- four tackles (two solo).
- ▶Vs. Oakland (Oct. 20): Started and played all 62 snaps, one of four Green Bay defensive players to do so, and recorded six tackles (five solo) and a season-high two passes defensed...Broke up a pass from QB Derek Carr intended for TE Derek Carrier inside the Green Bay 10-yard line midway through the third quarter...Midway through the fourth quarter, made a leaping deflection of Carr's pass intended for TE Darren Waller into the end zone that was picked off by CB Kevin King.
- ▶ At Kansas City (Oct. 27): Started and played all 59 snaps, leading the secondary with seven tackles (four solo) while adding a pass defensed...Late in the first quarter, sprinted down the field to make a perfectly timed breakup of a deep pass from QB Matt Moore to WR Tyreek Hill.
- ►At L.A. Chargers (Nov. 3): Started and played all 71 snaps, joining S Darnell Savage as the only Green Bay defenders to do so...Led the secondary with seven tackles (all solo).
- ▶Vs. Carolina (Nov. 10): Started and appeared on all 73 snaps, posting seven tackles (three solo) and a pass defensed...Midway through the third quarter, nearly picked off a QB Kyle Allen pass in the end zone, but his deflection went into the arms of CB Tramon Williams for the interception.
- ► At San Francisco (Nov. 24): Started and played all 48 snaps, finishing with four tackles (three solo).
- ▶At N.Y. Giants (Dec. 1): Started and played all 67 snaps, pacing the secondary with six tackles (five solo) along with a pass defensed...On third-and-goal from the 9 late in the second quarter, came over to make a leaping breakup of QB Daniel Jones' pass intended for WR Sterling Shepard in the end zone to force the Giants to settle for a field goal.
- ▶Vs. Washington (Dec. 8): Started and played all 65 snaps, posting seven tackles (four solo), a sack, an interception and two passes defensed...On the first play of Washington's second drive, came free up the middle on a blitz to bring down QB Dwayne Haskins Jr. for a 4-yard sack... In the closing seconds of the first half, got in front of WR Kelvin Harmon near the sideline to intercept Haskins' pass at the Green Bay 24, returning it 3 yards...Became the first Green Bay DB to post a sack and an interception in a game since DB Micah Hyde at Minnesota on Nov. 23, 2014.
- ▶Vs. Chicago (Dec. 15): Started and played all 84 snaps, recording three tackles (all solo), including a tackle of TE J.P. Holtz for a 1-yard loss on a pass in the flat on Chicago's opening drive.
- ► At Minnesota (Dec. 23): Started and played all 54 snaps, posting a solo tackle.
- ►At Detroit (Dec. 29): Started and played all 60 snaps, finishing with five tackles (four solo), including a tackle for a loss...Early in the second quarter, came up and upended TE Jesse James for a 2-yard loss on a screen pass.
- ►Vs. Seattle (NFC Divisional, Jan. 12): Started and played all 64 snaps, finishing with two tackles (one solo) and a pass defensed...Batted down QB Russell Wilson's Hail Mary pass on the final play of the first half in the end zone.
- ►At San Francisco (NFC Championship, Jan. 19): Started and played 31 snaps, missing the second half due to a pectoral injury... Registered four tackles (one solo).

#### 69 David Bakhtiari, T, 7th Year, Colorado

- Earned first-team All-Pro honors from *The Associated Press* in 2018, the first Packers offensive tackle to earn first-team recognition since Forrest Gregg in 1967.
- Was a second-team *AP* All-Pro selection in 2016, 2017 and 2019, making him one of only two Green Bay tackles (Gregg, 1962-67) to earn *AP* All-Pro honors in four-plus consecutive seasons. Joined Chiefs RT Mitchell Schwartz as the only tackles in the league to earn *AP* All-Pro honors in each of the last four seasons (2016-19).
- Was selected to his first career Pro Bowl in 2016, having initially been named a first alternate before being selected as an injury replacement for Eagles T Jason Peters. Was also named a Pro Bowl alternate in 2014 and 2017-18.
- Has started all 106 regular-season games he has appeared in at LT since entering the league in 2013. Has opened all 16 regular-season games in

five of his seven seasons in the NFL.

**2019 SEASON:** Started all 16 games at LT for the fifth time in his career...Earned second-team All-Pro honors, his fourth consecutive season receiving All-Pro recognition from *AP*...Was selected to his second career Pro Bowl, his first as an original selection...Was named to the All-NFC team by the PFWA...Part of an offense that ranked No. 2 in the league in giveaways (13, tied single-season franchise record), No. 1 in zero-turnover games (team-record nine) and No. 8 in red-zone TD percentage (64.0)...Helped the offense register 18 rushing TDs on the season (tied for No. 7 in the NFL), the most by the Packers since 2009 (20)...Part of a line that helped the Packers register 10 games with two or fewer sacks, tied for No. 9 in the NFL.

2019 POSTSEASON: Started both games at LT.

- ► At Chicago (Sept. 5): Started at LT and played all 64 snaps, helping to protect QB Aaron Rodgers as he connected on 18 of 30 passes for 203 yards and a TD with no INTs for a 91.4 rating.
- ►Vs. Minnesota (Sept. 15): Started at LT and played all 74 snaps despite being limited during the week due to a back injury...Helped the offense rack up 144 yards on the ground on 33 attempts (4.4 avg.), highlighted by RB Aaron Jones' 116 yards and a TD on 23 carries (5.0 avg.).
- ▶Vs. Denver (Sept. 22): Started at LT and appeared on all 57 snaps, helping the Packers post their first game with zero sacks allowed since Nov. 28, 2016, at Philadelphia...Helped provide time for Rodgers to complete 17 of 29 passes for 235 yards and a TD for a 96.2 rating.
- ▶Vs. Philadelphia (Sept. 26): Started at LT and played all 81 snaps, helping to protect Rodgers as he threw for 422 yards and two TDs on 34-of-53 passing...Part of an offense that registered season highs for total net yards (491) and first downs (31)...Part of a line that allowed one sack/zero sacks in back-to-back games for the first time since a three-game streak in 2016 (Weeks 12-14).
- ▶At Dallas (Oct. 6): Started at LT and played all 74 snaps, helping to clear the way for Jones' 182 yards from scrimmage (107 rushing, 75 receiving) along with four rushing TDs as Jones matched the single-game franchise record for rushing TDs...Helped the offense control the clock for 36:43, the Packers' top mark in a 60-minute game since Week 1 of 2017 vs. Seattle (39:13).
- ▶Vs. Detroit (Oct. 14): Started at LT and played all 74 snaps, helping to clear the way for the offense to rack up 170 rushing yards on 29 carries (5.9 avg.), highlighted by RB Jamaal Williams' 104 yards on 14 attempts (7.4 avg.), the fewest carries needed by a Packer in a 100-yard rushing game since RB James Starks (10-112) vs. San Diego on Oct. 18, 2015.
- ▶Vs. Oakland (Oct. 20): Started at LT and played all 60 snaps, helping the offense register a season-high 42 points and 481 total yards, highlighted by Rodgers' season-high 429 passing yards and five TDs with no INTs on 25-of-31 passing as he set a single-game franchise record with a perfect 158.3 passer rating...Helped the offense average 8.75 yards per play, the best average by the Packers since Nov. 16, 1997, at Indianapolis (10.02)...Part of a line that allowed just one sack, giving the Packers a streak of six consecutive games with two or fewer sacks allowed, the longest single-season streak by Green Bay since a 10-game streak in 2007.
- ▶ At Kansas City (Oct. 27): Started at LT and played 66 of 69 snaps, departing the game briefly in the third quarter due to injury before returning...Helped protect Rodgers as he threw for 305 yards and three TDs with no INTs on 23-of-33 passing for a 129.0 rating...Also blocked for Jones, who racked up a career-best 226 yards from scrimmage (67 rushing, 159 receiving), the fourth-best mark in team history and the top total since RB Ahman Green registered 227 scrimmage yards vs. Denver on Dec. 28, 2003...Had a key block of LB Damien Wilson on Jones' 67-yard TD catch on a screen pass midway through the fourth quarter.
- ▶ At L.A. Chargers (Nov. 3): Started at LT and played all 54 snaps. ▶ Vs. Carolina (Nov. 10): Started at LT and played all 68 snaps, helping the offense rush for 163 yards and three TDs on 27 carries (6.0 avg.)... Cleared holes for Jones (13-93) and Williams (13-63), the first Green Bay duo to both rush for 60-plus yards on 15 or fewer carries since RB Paul Ott Carruth and FB Gerry Ellis did so vs. Minnesota on Dec. 7, 1986...Blocked for Jones as he scored three rushing TDs, his second game on the season

with three-plus rushing TDs as he became the first Packer to do so since FB Jim Taylor in 1962...Part of a line that allowed only two sacks to a Carolina defense that entered the game ranked No. 1 in the league in sacks.

- ► At San Francisco (Nov. 24): Started at LT and played all 80 snaps. ► At N.Y. Giants (Dec. 1): Started at LT and played all 67 snaps as the line did not allow a sack and protected Rodgers as he threw for 243 yards and four TDs on 21-of-33 passing.
- ►Vs. Washington (Dec. 8): Started at LT and played all 62 snaps, helping to clear the way for the Packers' 174 yards rushing on 28 carries (8.4), highlighted by Jones' 134 yards and a TD on just 16 attempts (8.4 avg.).
- ►Vs. Chicago (Dec. 15): Started at LT and played all 59 snaps...Was part of a line that allowed just one sack on the afternoon.
- ▶At Minnesota (Dec. 23): Started at LT and played all 77 snaps, helping to clear the way as the Packers posted season highs for rushing yards (184 yards on 32 carries, 5.8 avg.) and time of possession (37:32)... Blocked for Jones as he registered a career-high 154 rushing yards and two TDs on 23 carries (6.7 avg.).
- ▶ At Detroit (Dec. 29): Started at LT and played all 86 snaps, helping the Packers rack up 432 total yards as they featured a 300-yard passer (Rodgers, 323) and a 100-yard rusher (Jones, 100) for the first time on the season...Part of a line that allowed just one sack of Rodgers on the afternoon, the third time in five games that the Packers allowed zero sacks/one sack.
- ▶Vs. Seattle (NFC Divisional, Jan. 12): Started at LT and played all 64 snaps, helping to protect Rodgers as he connected on 16 of 27 passes for 243 yards and two TDs with no INTs for a 113.7 rating...Helped the offense convert 9 of 14 third downs (64.3 percent), the top percentage by Green Bay in a playoff game since posting the same number (9 of 14) vs. Dallas in the 2014 postseason.
- ► At San Francisco (NFC Championship, Jan. 19): Started at LT and appeared on all 63 plays, helping to block for Rodgers as he completed 31 of 39 passes for 326 yards and two TDs with two INTs.

#### 8 Tim Boyle, QB, 2nd Year, Eastern Kentucky

- Spent his entire rookie season on the Packers' active roster in 2018. Was listed as a gameday inactive for every game, with the exception of Week 2 vs. Minnesota (Sept. 16) when he was active but did not play.
- Started 19 of 36 games played over four seasons at Eastern Kentucky (2017) and Connecticut (2013-15).
- Led the Ohio Valley Conference with 2,134 passing yards as a redshirt senior in 2017, good for No. 5 in a single season in school history.
- **2019 SEASON:** Served as the backup QB for all 16 games and appeared in three contests...Dressed, but did not play in Weeks 1-6, 8-10 and 13-17 as well as both playoff games.
- **2019 POSTSEASON:** Served as the backup QB for both games but did not see any action.
- ►Vs. Oakland (Oct. 20): Made his regular-season NFL debut, taking over at QB for the final two series with the Packers holding a 42-17 lead.
- ►At San Francisco (Nov. 24): Threw the first passes of his career in the regular season, connecting on 3 of 4 attempts for 15 yards as he took over at QB for the final series of the game...Posted his first career completion with a 5-yard pass to TE Robert Tonyan on his first snap.
- ► At N.Y. Giants (Dec. 1): Took over at QB for the final drive with the Packers leading, 31-13...Handed the ball off once to RB Jamaal Williams and took a knee for the final two plays to run out the clock in the win.

#### 43 Hunter Bradley, LS, 2nd Year, Mississippi State

- As a rookie in 2018, handled snapping duties in all 16 games and had one tackle on special teams.
- Played in 41 career games at Mississippi State, serving as the primary long snapper since Week 2 of the 2015 season.
- Entered college as a tight end, but suffered two knee injuries in his first two years and moved to long snapper.
- **2019 SEASON:** Handled snapping duties in all 16 games and registered two tackles on special teams...Snapped for K Mason Crosby as he tied the

single-season franchise record for FG percentage (22 of 24, 91.67).

**2019 POSTSEASON:** Served as the snapper in both games and registered a tackle on special teams.

- ►At Chicago (Sept. 5): Handled snapping duties on all punts and placements, helping P JK Scott register a career-high five punts inside the 20.
- ►Vs. Minnesota (Sept. 15): Snapped for Crosby's three extra points and Scott's eight punts (47.6-yard gross average, 42.0-yard net average)... Recorded a tackle on special teams.
- ▶Vs. Denver (Sept. 22): Helped Scott register single-game career highs (min. four attempts) for gross punting average (53.0) and net punting average (47.3), with three of his four punts landing inside the 20.
- ►Vs. Philadelphia (Sept. 26): Snapped for Scott's two punts and Crosby's two field goals/three extra points.
- ►At Dallas (Oct. 6): Snapped for Scott's six punts (49.5-yard gross average, 46.5-yard net average) and Crosby's two field goals/four extra points.
- ►Vs. Detroit (Oct. 14): Snapped for Crosby's three field goals, including his 23-yard game winner as time expired, and Scott's three punts (51.7-yard gross and net average).
- ►Vs. Oakland (Oct. 20): Snapped for Crosby's six extra points and Scott's three punts (55.3-yard gross average, 39.7-yard net average).
- ►At Kansas City (Oct. 27): Snapped for Crosby's 35-yard FG and four extra points as well as Scott's three punts (35.3-yard gross average, 29.3-yard net average).
- ► At L.A. Chargers (Nov. 3): Snapped for Crosby's 54-yard field goal and Scott's five punts (37.6-yard gross average, 37.4-yard net average).
- ►Vs. Carolina (Nov. 10): Snapped for Crosby's 47-yard field goal and Scott's four punts (35.3-yard gross and net average).
- ►At San Francisco (Nov. 24): Snapped for Scott's six punts (37.2-yard gross average, 34.8-yard net average).
- ►At N.Y. Giants (Dec. 1): Snapped for Crosby's 47-yard field goal and four extra points and for Scott's three punts (46.7-yard gross average, 42.7-yard net average).
- ►Vs. Washington (Dec. 8): Snapped for Crosby's two field goals (32, 33) and two extra points and Scott's four punts (40.3-yard gross average, 33.8-yard net average).
- ►Vs. Chicago (Dec. 15): Handled snapping duties for Crosby's three extra points and Scott's seven punts (35.7-yard gross average, 33.0-yard net average)...Posted a tackle on special teams.
- ►At Minnesota (Dec. 23): Snapped for Crosby's three field goals (42, 33, 19) and Scott's five punts (46.8-yard gross average, 42.2-yard net average).
- ►At Detroit (Dec. 29): Snapped for Crosby's three field goals, including his 33-yard game-winning kick as time expired, and Scott's five punts (44.2-yard gross average, 38.0-yard net average).
- ►Vs. Seattle (NFC Divisional, Jan. 12): Snapped for Crosby's four extra points and for Scott's four punts (43.3-yard gross average, 40.8-yard net average)...Added a tackle on special teams.
- ► At San Francisco (NFC Championship, Jan. 19): Snapped for Crosby's two extra points and Scott's four punts (43.0-yard gross average, 36.5-yard net average).

### 75 Bryan Bulaga, T, 10th Year, Iowa

- Has played in 115 career regular-season games with 111 starts at right tackle, the most games played and started among offensive linemen on Green Bay's current roster.
- Started all 14 games he appeared in during the 2018 season, helping the Packers rank No. 2 in the NFL in yards per carry (5.01) as RB Aaron Jones became the first Packer to lead the league in yards per carry (5.47) since the NFL went to a 16-game schedule in 1978.
- Started a career-high 16 games in 2016 and helped the offense rank in the top 10 in the NFL in several categories, including points per game (No. 4, 27.0), yards per game (No. 8, 368.8) and first downs (No. 7, 349).
- Opened the final 12 games of 2010 and the entire postseason at RT after taking over for injured veteran Mark Tauscher (shoulder), the most

regular-season starts by a Packers rookie tackle since Tauscher's 14 in 2000, and was named to the *Pro Football Weekly*/PFWA All-Rookie team.

**2019 SEASON:** Started all 16 games at RT for the second time in his career...Part of an offense that ranked No. 2 in the league in giveaways (13, tied single-season franchise record), No. 1 in zero-turnover games (team-record nine) and No. 8 in red-zone TD percentage (64.0)...Helped the offense register 18 rushing TDs on the season (tied for No. 7 in the NFL), the most by the Packers since 2009 (20)...Part of a line that helped the Packers register 10 games with two or fewer sacks, tied for No. 9 in the NFL.

**2019 POSTSEASON:** Started one game at RT and was active, but did not play (illness), in the other contest.

- ► At Chicago (Sept. 5): Started at RT and played all 64 snaps, helping to protect QB Aaron Rodgers as he connected on 18 of 30 passes for 203 yards and a TD with no INTs for a 91.4 rating.
- ►Vs. Minnesota (Sept. 15): Started at RT and played all 74 snaps, helping the offense rack up 144 yards on the ground on 33 attempts (4.4 avg.), highlighted by Jones' 116 yards and a TD on 23 carries (5.0 avg.).
- ▶Vs. Denver (Sept. 22): Started at RT and appeared on all 57 snaps, helping the Packers post their first game with zero sacks allowed since Nov. 28, 2016, at Philadelphia...Helped provide time for Rodgers to complete 17 of 29 passes for 235 yards and a TD for a 96.2 rating.
- ►Vs. Philadelphia (Sept. 26): Started at RT and played the first 30 offensive snaps before departing the game due to a shoulder injury.
- ▶ At Dallas (Oct. 6): Started at RT and played all 74 snaps, the 100th regular-season start of his career...Helped to clear the way for Jones' 182 yards from scrimmage (107 rushing, 75 receiving) along with four rushing TDs as Jones matched the single-game franchise record for rushing TDs... Helped the offense control the clock for 36:43, the Packers' top mark in a 60-minute game since Week 1 of 2017 vs. Seattle (39:13).
- ▶Vs. Detroit (Oct. 14): Started at RT and played all 74 snaps, helping to clear the way for the offense to rack up 170 rushing yards on 29 carries (5.9 avg.), highlighted by RB Jamaal Williams' 104 yards on 14 attempts (7.4 avg.), the fewest carries needed by a Packer in a 100-yard rushing game since RB James Starks (10-112) vs. San Diego on Oct. 18, 2015.
- ▶Vs. Oakland (Oct. 20): Started at RT and played 54 of 60 snaps, coming out of the game for the final two series with the Packers holding a 42-17 lead...Helped the offense register a season-high 42 points and 481 total yards, highlighted by Rodgers' season-high 429 passing yards and five TDs with no INTs on 25-of-31 passing as he set a single-game franchise record with a perfect 158.3 passer rating...Part of a line that allowed just one sack, giving the Packers a streak of six consecutive games with two or fewer sacks allowed, the longest single-season streak by Green Bay since a 10-game streak in 2007.
- ▶ At Kansas City (Oct. 27): Started at RT and played 56 of 69 snaps, missing the final 13 snaps on offense due to a finger injury...Helped protect Rodgers as he threw for 305 yards and three TDs with no INTs on 23-of-33 passing for a 129.0 rating...Also blocked for Jones, who racked up a career-best 226 yards from scrimmage (67 rushing, 159 receiving), the fourth-best mark in team history and the top total since RB Ahman Green registered 227 scrimmage yards vs. Denver on Dec. 28, 2003.
- ▶ At L.A. Chargers (Nov. 3): Started at RT and played all 54 snaps. ▶ Vs. Carolina (Nov. 10): Started at RT and played all 68 snaps, helping the offense rush for 163 yards and three TDs on 27 carries (6.0 avg.)... Cleared holes for Jones (13-93) and Williams (13-63), the first Green Bay duo to both rush for 60-plus yards on 15 or fewer carries since RB Paul Ott Carruth and FB Gerry Ellis did so vs. Minnesota on Dec. 7, 1986...Blocked for Jones as he scored three rushing TDs, his second game on the season with three-plus rushing TDs as he became the first Packer to do so since FB Jim Taylor in 1962...Part of a line that allowed only two sacks to a Carolina defense that entered the game ranked No. 1 in the league in sacks.
- ► At San Francisco (Nov. 24): Started, but left the game after just nine snaps (first play of the third series) due to a knee injury, and did not return
- ► At N.Y. Giants (Dec. 1): Returned to action despite sustaining a knee injury in the previous game, one that limited him in practice during

the week...Started at RT and played all 67 snaps as the line did not allow a sack and protected Rodgers as he threw for 243 yards and four TDs on 21-of-33 passing.

- ▶Vs. Washington (Dec. 8): Started at RT and played 60 of 62 snaps, helping to clear the way for the Packers' 174 yards rushing on 28 carries (8.4), highlighted by Jones' 134 yards and a TD on just 16 attempts (8.4 avg.)...Did not play the final two snaps of the game as the Packers ran out the clock on kneeldowns.
- ►Vs. Chicago (Dec. 15): Started at RT and played all 59 snaps...Was part of a line that allowed just one sack on the afternoon.
- ►At Minnesota (Dec. 23): Started at RT and played all 77 snaps, helping to clear the way as the Packers posted season highs for rushing yards (184 yards on 32 carries, 5.8 avg.) and time of possession (37:32)... Blocked for Jones as he registered a career-high 154 rushing yards and two TDs on 23 carries (6.7 avg.).
- ▶At Detroit (Dec. 29): Started at RT and played the first 53 snaps before departing the game late in the third quarter due to a concussion... Helped the Packers rack up 432 total yards as they featured a 300-yard passer (Rodgers, 323) and a 100-yard rusher (Jones, 100) for the first time on the season...Part of a line that allowed just one sack of Rodgers on the afternoon, the third time in five games that the team allowed zero sacks/one sack.
- ►Vs. Seattle (NFC Divisional, Jan. 12): Was active, but did not see any action in the game (illness).
- ► At San Francisco (NFC Championship, Jan. 19): Started at RT and appeared on all 63 plays, helping to block for Rodgers as he completed 31 of 39 passes for 326 yards and two TDs with two INTs.

### 42 Oren Burks, LB, 2nd Year, Vanderbilt

- Played in the final 14 contests with four starts and posted 16 tackles (13 solo) on defense as a rookie. Ranked No. 2 on the team with 10 tackles on special teams.
- Played in 45 games with 40 starts in four seasons with the Commodores and registered 237 tackles (136 solo), 15½ tackles for a loss, 4½ sacks, five interceptions, 27 passes defensed, two forced fumbles and three fumble recoveries. Played various positions throughout his collegiate career: inside linebacker in 2017, linebacker/safety hybrid in 2016, free safety in 2015 and safety in 2014.
- Was named to the Butkus Award watch list in 2017 and went on to post career highs in tackles (82), solo tackles (45) and tackles for a loss (seven) in his first season at inside linebacker.
- **2019 SEASON:** Played in 12 contests and posted eight tackles (four solo) on defense...Was tied for the team lead with nine tackles on special teams...Was inactive (chest) for the first four games of the season.
- **2019 POSTSEASON:** Appeared in both games and posted three tackles (all assisted) on defense...Was tied for the team lead with three tackles on special teams.
- ►At Dallas (Oct. 6): Made his season debut, appearing on 11 plays on defense and 20 on special teams...Registered two tackles on defense (one solo) and two tackles on special teams.
- ►Vs. Detroit (Oct. 14): Appeared on five plays on defense and 23 on special teams, finishing with two tackles (one solo) on defense.
- ▶Vs. Oakland (Oct. 20): Played 14 snaps on defense and 19 on special teams, recording three tackles (one solo on defense)...Added a tackle on special teams, drilling WR Trevor Davis on the opening kickoff at the Oakland 18.
- ►At Kansas City (Oct. 27): Appeared on 20 plays on special teams and posted two tackles.
- ►At L.A. Chargers (Nov. 3): Played eight snaps on defense and 25 on special teams (tied for the most on the team).
- ►Vs. Carolina (Nov. 10): Appeared on four plays on defense and 16 on special teams.
- ► At San Francisco (Nov. 24): Played 26 snaps on special teams, tied for the team lead, and one on defense.
- ► At N.Y. Giants (Dec. 1): Appeared on eight plays on defense and 17 on special teams...Was tied for the team lead with two tackles on special

teams and registered a solo tackle on defense.

- ▶Vs. Washington (Dec. 8): Played 19 snaps on special teams.
- ►Vs. Chicago (Dec. 15): Played three snaps on defense and 20 on special teams.
- ► At Minnesota (Dec. 23): Appeared on 21 plays on special teams.
- ► At Detroit (Dec. 29): Played three snaps on defense and 22 on special teams...Registered a tackle on special teams.
- ▶Vs. Seattle (NFC Divisional, Jan. 12): Appeared on nine plays on defense and 20 on special teams...Registered three assisted tackles on defense and was tied for the team lead with three tackles on special teams, including a stop of RB Travis Homer at the Seattle 18 on a second-quarter kickoff return.
- ►At San Francisco (NFC Championship, Jan. 19): Played three snaps on defense and 23 on special teams.

#### 35 Ibraheim Campbell, S, 5th Year, Northwestern

- Played in three games with one start for the Packers in 2018 and registered 20 tackles (16 solo), a tackle for a loss, a forced fumble and a pass defensed.
- Prior to joining the Packers last season, played in 43 games with 11 starts in four seasons with the Cleveland Browns (2015-17), Houston Texans (2017), Dallas Cowboys (2018) and N.Y. Jets (2018).
- Was originally selected in the fourth round (No. 115 overall) by the Cleveland Browns in 2015.
- **2019 SEASON:** Played in seven games with three starts and posted 15 tackles (nine solo) and a forced fumble...Registered two tackles on special teams...Was activated from reserve/physically unable to perform on Nov. 5...Re-signed with the Packers on Aug. 8 and was placed on reserve/PUP on Sept. 3.
- **2019 POSTSEASON:** Appeared in both games and recorded two tackles (one solo)...Was tied for the team lead with three tackles on special teams.
- ▶Vs. Carolina (Nov. 10): Appeared on 42 snaps on defense in his season debut, recording six tackles (five solo) and a forced fumble...Midway through the third quarter, forced a fumble on a RB Christian McCaffrey run, one that Carolina recovered...Also played 15 snaps on special teams.
- ► At San Francisco (Nov. 24): Played 21 snaps on defense and 21 on special teams...Registered two tackles (one solo) on defense.
- ►At N.Y. Giants (Dec. 1): Started as the third safety, appearing on 33 snaps and recording three tackles (all assisted)...Also appeared on 14 plays on special teams.
- ►Vs. Washington (Dec. 8): Appeared on 15 plays on defense and 17 on special teams...Posted a solo tackle on defense and a tackle on special teams.
- ▶Vs. Chicago (Dec. 15): Started as the third safety, appearing on three snaps on defense and 20 on special teams...Registered two tackles (one solo) on defense and a tackle on special teams.
- ►At Minnesota (Dec. 23): Appeared on 15 plays on defense and 16 on special teams.
- ►At Detroit (Dec. 29): Started as the third safety, playing three snaps on defense and 22 on special teams...Posted a solo tackle on defense.
- ►Vs. Seattle (NFC Divisional, Jan. 12): Played 10 snaps on defense and 16 on special teams...Posted an assisted tackle on defense and two tackles on special teams.
- ►At San Francisco (NFC Championship, Jan. 19): Appeared on five plays on defense and 20 on special teams...Registered a solo tackle on defense.

#### 97 Kenny Clark, DL, 4th Year, UCLA

- Was named a Pro Bowl alternate in 2018 after recording a career-high six sacks (No. 2 on the team) and finishing No. 3 on the team with 73 tackles (36 solo) despite missing three games.
- In 2017, started all 15 games he appeared in, leading the Green Bay defensive line in tackles (78) and ranking No. 2 in both sacks  $(4\frac{1}{2})$  and solo tackles (39).
- Played in all 16 games with two starts as a rookie (2016) and became the youngest player to appear in a season opener for the Packers since Arnie

Herber (20 years old) in 1930.

**2019 SEASON:** Started all 16 games and ranked No. 2 on the team with a career-high 89 tackles (52 solo)...Registered six sacks (tied career high), a forced fumble, 11 tackles for a loss, 28 QB hits (No. 3 on the team) and 32 QB pressures (tied for No. 3 on the team)...Was named to his first career Pro Bowl as an injury replacement for Rams DT Aaron Donald.

**2019 POSTSEASON:** Started both games and posted five tackles (four solo) and a sack.

- ▶ At Chicago (Sept. 5): Started at NT and played 56 snaps, leading the defensive line with eight tackles (three solo), a half-sack, a tackle for a loss and two QB pressures...On a third-and-1 play early in the second quarter, blew past C James Daniels to stuff WR Cordarrelle Patterson in the backfield for a 2-yard loss to force a three-and-out...Early in the third quarter, shed Daniels to get to Trubisky for a shared zero-yard sack with LB Preston Smith to force a three-and-out...Helped limit the Bears to just 46 rushing yards on 15 carries (3.1 avg.) with a long rush of 8 yards.
- ▶Vs. Minnesota (Sept. 15): Started at NT and played 56 snaps, finishing with seven tackles (four solo), a sack, a forced fumble, five QB hits and two QB pressures...Late in the first quarter, shed a block by C Garrett Bradbury to get to QB Kirk Cousins for the sack, forcing a fumble on the play that was recovered by DL Dean Lowry at the Minnesota 33... The sack gave him at least one sack in each of his last four games against the Vikings as he brought his total to five sacks in the last four games vs. Minnesota.
- ►Vs. Denver (Sept. 22): Started at NT and played 56 snaps, posting six tackles (three solo), a QB pressure and a QB hit.
- ▶Vs. Philadelphia (Sept. 26): Started at NT and played 60 of 62 snaps, leading the defensive line with seven tackles (three solo), including a tackle for a loss, and a QB pressure.
- ►At Dallas (Oct. 6): Started at NT and played 64 of 72 snaps, recording three tackles (all assisted) and five QB hits.
- ▶Vs. Detroit (Oct. 14): Started at NT and played 54 of 59 snaps, posting two tackles (both solo) and two QB pressures as he helped limit the Lions to just 56 rushing yards on 20 attempts (2.8 avg.) with a long run of 10 yards.
- ▶Vs. Oakland (Oct. 20): Started at NT and played 46 snaps, ranking No. 2 on the team with nine tackles (five solo) along with two QB pressures...Left the game briefly during the second quarter due to a shin injury, but did return.
- ►At Kansas City (Oct. 27): Started at NT and played 50 of 59 snaps, posting four tackles (three solo), a team-high four QB pressures and a QB hit.
- ►At L.A. Chargers (Nov. 3): Started at NT and played 55 of 71 snaps, recording four tackles (three solo), two QB hits and two QB pressures.
- ►Vs. Carolina (Nov. 10): Started at NT and played 63 of 73 snaps, registering five tackles (three solo), four QB hits and six QB pressures.
- ►At San Francisco (Nov. 24): Started at NT and played 42 snaps, posting three tackles (all solo), a tackle for a loss, a QB hit and a QB pressure...Drilled RB Tevin Coleman for a 2-yard loss on a third-quarter run.
- ►At N.Y. Giants (Dec. 1): Started at NT and played 52 of 67 snaps, finishing with six tackles (four solo), including a tackle for a loss, four QB pressures and two QB hits...On the opening drive of the game, got into the backfield to tackle RB Saquon Barkley for a 3-yard loss on third-and-1 to force a three-and-out.
- ▶Vs. Washington (Dec. 8): Started at NT and played 56 of 65 snaps, posting six tackles (two solo), 1½ sacks, a QB pressure and a QB hit... On Washington's opening drive, got past C Chase Roullier to bring down QB Dwayne Haskins Jr. for a shared 11-yard sack with LB Kyler Fackrell to force a three-and-out...Midway through the third quarter, shed blocks from Roullier and G Brandon Scherff to sack Haskins for a 9-yard loss on third down.
- ▶Vs. Chicago (Dec. 15): Started and played 65 of 84 snaps, matching his career high (twice before) with a team-high two sacks...Finished with six tackles (all solo), three tackles for a loss, two QB hits and two QB pressures...On the Bears' second play from scrimmage, dragged down RB Tarik Cohen on a run for a 3-yard loss...On Chicago's second series, blew

- by RG Rashaad Coward to get to QB Mitchell Trubisky for a 7-yard sack... Early in the third quarter, chased Trubisky out of bounds for a 2-yard sack.

  At Minnesota (Dec. 23): Started at NT and played 50 of 54 snaps.
- ►At Minnesota (Dec. 23): Started at NT and played 50 of 54 snaps, finishing with seven tackles (three solo), a sack, four QB hits and a QB pressure...Midway through the fourth quarter, beat C Garrett Bradbury to get to Cousins for a 6-yard sack.
- ▶ At Detroit (Dec. 29): Started at NT and played 54 of 60 snaps, leading the defensive line with six tackles (five solo), a tackle for a loss and a QB pressure... Early in the second quarter, shed a block from G Oday Aboushi to get into the backfield and bring down RB Kerryon Johnson for a 2-yard loss.
- ▶Vs. Seattle (NFC Divisional, Jan. 12): Started at NT and played 55 snaps, recording three tackles (two solo), a sack, three QB pressures and two QB hits...On Seattle's second drive of the game, brought down RB Marshawn Lynch for no gain on a run up the middle on third-and-1 to force a three-and-out...With under a minute remaining in the first half, shed a block from LG Phil Haynes to get pressure on QB Russell Wilson, initially missing on the sack before getting off the ground to chase down Wilson for a 2-yard loss, the first sack of his career in the postseason.
- ► At San Francisco (NFC Championship, Jan. 19): Started at NT and played 50 of 55 snaps, finishing with two tackles (both solo).

## 2 Mason Crosby, K, 13th Year, Colorado

- With 1,575 career points, ranks No. 1 on the all-time franchise scoring list, having surpassed K Ryan Longwell (1,054) in 2015.
- Is the all-time franchise leader in field goals (329), 50-yard field goals (35) and extra points (588).
- Has kicked the seven longest field goals in franchise history (58-yarder in 2011, two 57-yarders in 2013, 56-yarders in 2010, 2011 and 2015, 55-yarder in 2014).
- Has not missed a game in his career, playing in 208 straight contests in the regular season, the second-longest streak in franchise history (QB Brett Favre, 255). Is one of four NFL players in the league to appear in every regular-season game since 2007 (P Sam Koch, LS L.P. LaDouceur, QB Philip Rivers).
- Registered a franchise-record 10 straight 100-point seasons (2007-16), one of only three players in NFL history to register 100-plus points in 10-plus consecutive seasons (Jason Elam, 16, 1993-2008; Adam Vinatieri, 13, 1996-2008).
- Set a franchise record with 23 consecutive field goals made (2010-11), topping K Chris Jacke's mark of 17 straight in 1993.
- Holds the NFL postseason record for most consecutive FGs made with 23 straight from 2010-16.
- **2019 SEASON:** Played in all 16 games for the 11th straight season and connected on 22 of 24 field-goal attempts (91.67 pct.), tying Jan Stenerud's single-season franchise record for FG percentage (22 of 24 in 1981)...Ranked No. 5 in the league in FG percentage, the highest ranking by a Green Bay kicker since Longwell in 2003 (No. 4)...Made 40 of 41 extra points...Matched his career high with 49 touchbacks and set a single-season career high for touchback percentage at 62.0 (49 of 79)... Registered two tackles on special teams...Was named a first alternate for the Pro Bowl.
- **2019 POSTSEASON:** Played in both games and connected on all six of his extra points...Posted one touchback on nine kickoffs.
- ▶At Chicago (Sept. 5): Connected on his lone FG attempt of the evening, a 39-yarder with just over five minutes remaining in the game to extend the Packers' lead to 10-3, the eventual final score...Registered touchbacks on all three of his kickoffs.
- ►Vs. Minnesota (Sept. 15): Made all three of his extra points and posted touchbacks on all four of his kickoffs.
- ►Vs. Denver (Sept. 22): Connected on two field goals (42, 41) and all three extra points...Registered touchbacks on five of his six kickoffs.
- ▶Vs. Philadelphia (Sept. 26): Made both of his field-goal attempts (30, 31) and all three extra points...Recorded touchbacks on three of his six kickoffs and a tackle on special teams.
- ▶ At Dallas (Oct. 6): Connected on both of his field-goal attempts (20,

- 38) and all four extra points...Posted touchbacks on four of his seven kickoffs and registered a tackle when he upended RB Tony Pollard on a first-quarter kickoff return.
- ▶Vs. Detroit (Oct. 14): Registered three field goals (37, 48, 23), with the 23-yarder coming as time expired to give Green Bay the 23-22 win...lt marked his fourth straight season (2016-19) that he connected on a gamewinning FG...Recorded a touchback on three of his five kickoffs.
- ►Vs. Oakland (Oct. 20): Connected on all six of his extra points and posted a touchback on five of seven kickoffs.
- ►At Kansas City (Oct. 27): Appearing in his 200th career regularseason game, made all four of his extra points and a 35-yard FG...Posted touchbacks on two of his six kickoffs.
- ►At L.A. Chargers (Nov. 3): Connected on his lone FG attempt of the day, a 54-yarder late in the third quarter, and posted one touchback on three kickoffs.
- ►Vs. Carolina (Nov. 10): Made a 47-yard field goal late in the third quarter and all three of his extra points...Posted one touchback on five kickoffs.
- ►At San Francisco (Nov. 24): Posted touchbacks on both of his kickoffs.
- ► At N.Y. Giants (Dec. 1): Made his lone FG of the afternoon, a 47-yarder early in the second guarter, and all four extra points.
- ►Vs. Washington (Dec. 8): Connected on both of his field-goal attempts (32, 33 yards) and both extra points and registered a touchback on four of his five kickoffs.
- ►Vs. Chicago (Dec. 15): Made all three of his extra points and posted two touchbacks on four kickoffs.
- ► At Minnesota (Dec. 23): Connected on all three of his FG attempts (42, 33, 19) and posted touchbacks on all five of his kickoffs.
- ▶At Detroit (Dec. 29): Made 3 of 4 field-goal attempts, including a 33-yard game-winning kick as time expired to give Green Bay the 23-20 victory...Registered touchbacks on all five of his kickoffs, giving him back-to-back games with five touchbacks for the first time in his career.
- ►Vs. Seattle (NFC Divisional, Jan. 12): Connected on all four of his extra points.
- ► At San Francisco (NFC Championship, Jan. 19): Made both of his extra points and recorded one touchback on three kickoffs... Appeared in his 20th career postseason game, No. 2 in team history behind only Favre (22).

### 32 Tyler Ervin, RB, 4th Year, San Jose State

- Was originally selected by the Houston Texans in the fourth round (No. 119 overall) of the 2016 NFL Draft.
- Before joining the Packers, played in 31 regular-season games and two postseason contests for the Texans (2016-18) and Jacksonville Jaguars (2019).
- **2019 SEASON:** Played in four games for the Packers and had 11 punt returns for 106 yards (9.6 avg.)...Also returned six kickoffs for 160 yards (26.7 avg.) and had one reception for 6 yards and one carry for 10 yards... Was claimed off waivers by Green Bay from Jacksonville on Dec. 3...Played in six contests for the Jaguars and had five punt returns for 9 yards (1.8 avg.) and five kickoff returns for 107 yards (21.4 avg.)
- **2019 POSTSEASON:** Appeared in both games and had two carries for 25 yards (12.5 avg.), one catch for 7 yards, one punt return for 6 yards and three kickoff returns for 41 yards (13.7 avg.).
- ▶Vs. Washington (Dec. 8): Had four punt returns for 51 yards (12.8 avg.) in his Green Bay debut, the most punt-return yards by a Packer since WR Trevor Davis recorded 63 yards at Cleveland on Dec. 10, 2017... All four of his punt returns went for 10-plus yards (10, 12, 18, 11), the first time a Packer had four punt returns of 10-plus yards in a game since Derrick Mayes posted four at Minnesota on Dec. 1, 1997.
- ►Vs. Chicago (Dec. 15): Returned two kickoffs for 71 yards (35.5 avg.), highlighted by a 45-yarder in the second quarter that was the longest kickoff return by a Packer since WR Jeff Janis registered a 47-yarder at Oakland on Dec. 20, 2015.
- ▶ At Minnesota (Dec. 23): Posted four punt returns for 26 yards (6.5

- avg.) and had a 6-yard reception.
- ►At Detroit (Dec. 29): Returned two punts for 17 yards (8.5 avg.) and posted a 22.3-yard average on four kickoff returns, including a 33-yarder in the first quarter out to the Detroit 43...Posted a 10-yard carry late in the second quarter.
- ►Vs. Seattle (NFC Divisional, Jan. 12): Had one punt return for 6 yards and one kickoff return for 12 yards...Also carried the ball twice for 25 yards (12.5 avg.), highlighted by an 18-yard run in the second quarter.

  ►At San Francisco (NFC Championship, Jan. 19): Posted a 7-yard reception and returned two kickoffs for 29 yards (14.5 avg.).

#### 51 Kyler Fackrell, LB, 4th Year, Utah State

- Set career highs in starts (seven), sacks (team-best 10½), tackles (52) and solo tackles (37) in 2018 while playing in all 16 games. Also tied for the team lead with 13 tackles for a loss.
- Among linebackers, ranked No. 7 in the league in 2018 in sacks.
- Was one of only three players in the league (Steelers LB T.J. Watt, Rams DT Aaron Donald) to have two three-sack games during the 2018 season.
- Played in all 16 games and made his first two career starts in 2017, seeing time on defense and special teams for the second straight season. Was tied for No. 2 on the team with 20 quarterback pressures.
- **2019 SEASON:** Played in all 16 games and posted 33 tackles (13 solo), a sack, three tackles for a loss, 21 QB hits (No. 4 on the team) and 32 QB pressures (tied for No. 3 on the team)...Added four tackles on special teams.
- **2019 POSTSEASON:** Appeared in both games and recorded three tackles (two solo) and a sack.
- ►At Chicago (Sept. 5): Played 23 snaps on defense and posted two tackles (one solo) and two QB pressures...Also registered a tackle on special teams.
- ►Vs. Minnesota (Sept. 15): Appeared on 21 plays on defense and a team-high 25 on special teams...Recorded an assisted tackle, three QB hits and two QB pressures.
- ►Vs. Denver (Sept. 22): Played 24 snaps on defense and posted two tackles (one solo), two QB pressures and two QB hits.
- ►Vs. Philadelphia (Sept. 26): Appeared on 13 plays on defense and three on special teams...Registered a QB pressure.
- ►At Dallas (Oct. 6): Played 29 snaps on defense and 14 on special teams...Recorded an assisted tackle, three QB hits and a QB pressure.
- ▶Vs. Detroit (Oct. 14): Appeared on 17 plays on defense and posted three tackles (two solo), half-sack, two QB pressures and a QB hit...Early in the third quarter, beat RT Rick Wagner to sack QB Matthew Stafford along with LB Preston Smith for a 9-yard loss to force a three-and-out for the Lions...Also played eight snaps on special teams.
- ►Vs. Oakland (Oct. 20): Played 28 snaps on defense and 11 on special teams...Posted three tackles (one solo) on defense, including a stop of RB Jalen Richard for a 2-yard loss on a third-and-2 run in the fourth quarter... Added a QB pressure.
- ▶ At Kansas City (Oct. 27): Appeared on 33 plays on defense and 14 on special teams, recording two tackles (one solo), including one for a loss, and two QB hits...Tripped up WR Sammy Watkins for a 2-yard loss on a screen pass in the first quarter...Added a tackle on special teams.
- ►At L.A. Chargers (Nov. 3): Played 24 snaps on defense and 10 on special teams...Posted four tackles (two solo), a tackle for a loss and a QB hit.
- ▶Vs. Carolina (Nov. 10): Played 29 snaps on defense and 12 on special teams...Recorded two assisted tackles, two QB hits and a QB pressure...On the final play of the game, made the initial hit on RB Christian McCaffrey in the backfield before he was tackled by LB Preston Smith for just a 1-yard gain on second-and-goal from the 2.
- ►At San Francisco (Nov. 24): Played 19 snaps on defense and eight on special teams...Posted an assisted tackle and a QB hit.
- ►At N.Y. Giants (Dec. 1): Appeared on 28 plays on defense and registered three tackles (one solo), a team-high six QB pressures and two QB hits...Also added a tackle on special teams.
- ▶Vs. Washington (Dec. 8): Played 33 snaps on defense and posted

three tackles (all assisted), a half-sack and a team-high five QB pressures... On Washington's opening drive, fought off a block from T Morgan Moses to bring down QB Dwayne Haskins Jr. for a shared 11-yard sack with DL Kenny Clark to force a three-and-out...Also appeared on 10 plays on special teams.

- ►Vs. Chicago (Dec. 15): Played 42 snaps on defense and ranked second on the team with five QB pressures along with a QB hit.
- ►At Minnesota (Dec. 23): Appeared on 22 plays on defense and registered three tackles (two solo), two QB hits and two QB pressures...Also played 14 snaps on special teams.
- ►At Detroit (Dec. 29): Played 37 snaps and recorded three tackles (two solo), two QB pressures and a QB hit...Added a tackle on special teams.
- ►Vs. Seattle (NFC Divisional, Jan. 12): Appeared on 34 plays on defense and posted an assisted tackle and a QB pressure...Also appeared on 14 plays on special teams.
- ►At San Francisco (NFC Championship, Jan. 19): Played 20 snaps on defense and seven on special teams...Late in the first quarter, chased down QB Jimmy Garoppolo for an 8-yard sack...Finished with two tackles (both solo).

### 52 Rashan Gary, LB, Rookie, Michigan

- Earned first-team All-Big Ten recognition from the league's coaches as a sophomore and as a junior, also earning second-team honors from *The Associated Press* in both of those seasons.
- Was part of Michigan defenses that ranked in the top five in the country in total defense in all three of his seasons with the Wolverines (No. 2 in 2018, No. 3 in 2017, No. 1 in 2016).
- Was named to the watch lists for the Walter Camp Player of the Year, Bronko Nagurski Trophy, Chuck Bednarik Award and Ted Hendricks Award in 2018.
- Started all nine games he appeared in as a junior at defensive end in 2018 and registered 44 tackles (18 solo), 3½ sacks, seven tackles for a loss and five QB hits.
- **2019 SEASON:** Played in all 16 games and posted 30 tackles (14 solo), two sacks, three tackles for a loss, a fumble recovery, seven QB hits and 19 QB pressures (No. 5 on the team).
- **2019 POSTSEASON:** Played in both games and registered two tackles (both assisted) and a QB pressure.
- ►At Chicago (Sept. 5): Appeared on six plays on defense and registered a QB pressure and a QB hit.
- ►Vs. Minnesota (Sept. 15): Played 14 snaps on defense and four on special teams...Posted an assisted tackle and two QB pressures.
- ►Vs. Denver (Sept. 22): Played 26 snaps and registered a season-high six tackles (one solo), a sack, a fumble recovery, two QB pressures and a QB hit...Posted his first fumble recovery as a pro when he recovered QB Joe Flacco's fumble forced on LB Preston Smith's sack, giving Green Bay the ball at the Denver 5 to set up a TD...Late in the fourth quarter, shed a block by RT Elijah Wilkinson to bring down Flacco for a 7-yard loss, the first sack of his career.
- ►Vs. Philadelphia (Sept. 26): Appeared on 18 plays on defense and two on special teams...Registered two tackles (both assisted) and a QB pressure.
- ► At Dallas (Oct. 6): Played 22 snaps on defense and three on special teams... Posted four tackles (two solo) and two QB pressures.
- ►Vs. Detroit (Oct. 14): Appeared on nine plays on defense and posted a QB pressure...Also played two snaps on special teams.
- ▶Vs. Oakland (Oct. 20): Played 18 snaps on defense and three on special teams, recording four tackles (one solo) and two QB pressures.
- ► At Kansas City (Oct. 27): Appeared on 14 plays on defense and two on special teams...Posted a solo tackle, a QB hit and a QB pressure.
- ►At L.A. Chargers (Nov. 3): Played 18 snaps on defense and three on special teams...Recorded three tackles (two solo).
- ►Vs. Carolina (Nov. 10): Appeared on 16 plays on defense and one on special teams...Registered a QB pressure.
- ►At San Francisco (Nov. 24): Played 13 snaps on defense and two on special teams.

- ►At N.Y. Giants (Dec. 1): Appeared on 12 plays on defense and recorded a solo tackle, a QB hit and a QB pressure.
- ▶Vs. Washington (Dec. 8): Played 13 snaps on defense and two on special teams...Posted three tackles (all solo) and a QB hit, including a tackle for a loss in the second quarter of RB Adrian Peterson (3-yard loss) after LB Za'Darius Smith forced a Peterson fumble.
- ▶Vs. Chicago (Dec. 15): Appeared on 18 plays on defense and posted three tackles (all solo), a sack, two QB pressures and a QB hit...Late in the second quarter, fought off a block from RT Cornelius Lucas III to get to QB Mitchell Trubisky for a 6-yard sack.
- ► At Minnesota (Dec. 23): Played 15 snaps on defense and registered two tackles (both assisted), two QB pressures and a QB hit.
- ►At Detroit (Dec. 29): Appeared on 13 plays on defense and posted a QB pressure.
- ▶Vs. Seattle (NFC Divisional, Jan. 12): Played 10 snaps on defense, posting two assisted tackles and a QB pressure, and four snaps on special teams.
- ►At San Francisco (NFC Championship, Jan. 19): Appeared on three plays on defense and four on special teams.

### 93 B.J. Goodson, LB, 4th Year, Clemson

- Was acquired by the Packers in a trade with the N.Y. Giants on Sept. 3, 2019.
- Was selected by the Giants in the fourth round (No. 109 overall) of the 2016 NFL Draft and went on to play in 37 games with 20 starts during his three seasons with New York.
- Appeared in 15 games with a career-high 13 starts in 2018 and posted career bests in tackles (60, No. 5 on the team), solo tackles (43) and passes defensed (four), and registered the first two interceptions and the first fumble recovery of his career.
- **2019 SEASON:** Played in 15 games with nine starts and registered 45 tackles (24 solo), a QB hit, a QB pressure and a pass defensed...Registered three tackles on special teams...Was inactive (healthy scratch) for one contest.
- **2019 POSTSEASON:** Appeared in both games with one start and posted seven tackles (five solo), including a tackle for a loss.
- ►At Chicago (Sept. 5): Appeared on three plays on special teams in his Packers debut.
- ►Vs. Minnesota (Sept. 15): Made his first start in a Green Bay uniform, opening at ILB and appearing on 38 snaps...Recorded five tackles (two solo) and a QB hit.
- ►Vs. Denver (Sept. 22): Started and appeared on 25 snaps, posting five tackles (one solo) and a QB pressure...Also played 18 snaps on special teams.
- ▶Vs. Philadelphia (Sept. 26): Played seven snaps on defense and 21 on special teams...Posted two tackles (both solo) and a pass defensed on defense and a tackle on special teams.
- ► At Dallas (Oct. 6): Started and appeared on 19 defensive plays, finishing with four tackles (three solo)... Also played 21 snaps on special teams.
- ►Vs. Detroit (Oct. 14): Started and played 34 snaps, tying for the team lead with a season-high seven tackles (four solo)...Also appeared on eight plays on special teams and registered a tackle.
- ►Vs. Oakland (Oct. 20): Started and appeared on 40 plays on defense, finishing with four tackles (all assisted)...Also played 12 snaps on special teams and recorded a tackle.
- ►At Kansas City (Oct. 27): Played three snaps on defense and four on special teams.
- ►At L.A. Chargers (Nov. 3): Appeared on 13 plays on defense and six on special teams...Registered two tackles (both solo).
- ►Vs. Carolina (Nov. 10): Started and played 20 snaps on defense, posting four tackles (two solo)...Also appeared on 10 plays on special teams.
- ► At San Francisco (Nov. 24): Started and played 13 snaps, recording two tackles (one solo)... Also appeared on eight plays on special teams.
- ► At N.Y. Giants (Dec. 1): Played 15 snaps on defense and three on special teams...Registered three tackles (two solo) on defense.

- ►Vs. Washington (Dec. 8): Started and played 14 snaps on defense, posting four tackles (two solo)...Also appeared on four plays on special teams.
- ▶Vs. Chicago (Dec. 15): Inactive (healthy scratch).
- ► At Minnesota (Dec. 23): Started and played 12 snaps, finishing with three tackles (all solo).
- ►At Detroit (Dec. 29): Played three snaps on defense and six on special teams.
- ►Vs. Seattle (NFC Divisional, Jan. 12): Appeared on 12 plays on defense, recording two tackles (one solo) and a QB pressure, and 10 snaps on special teams...In the third quarter, fielded a short kickoff at the Green Bay 16 and returned it 10 yards.
- ▶ At San Francisco (NFC Championship, Jan. 19): Started and played 39 snaps, finishing with five tackles (four solo), including a tackle for a loss...Stopped RB Raheem Mostert for a 1-yard loss on a run up the middle in the fourth quarter...Also appeared on 13 plays on special teams.

### 80 Jimmy Graham, TE, 10th Year, Miami

- Is the only tight end in league history to have two seasons with 1,200-plus receiving yards and 10-plus receiving touchdowns (2011, 2013) and is the only TE to register four consecutive seasons with 85-plus catches (2011-14).
- Ranks No. 4 in NFL history among tight ends with 74 career TD catches and ranks No. 3 in the league (No. 1 among active players) in TD receptions among all players since entering the NFL in 2010.
- Has been selected to five career Pro Bowls (2011, 2013-14, 2016-17) and earned first-team All-Pro honors from The Associated Press in 2013.
- Registered 1,310 receiving yards with the New Orleans Saints in 2011, the second most in NFL history by a TE to that point behind only Gronkowski (1,327 in 2011), and posted 16 TD catches in 2013, No. 2 in a season among TEs behind only Gronkowski (17 in 2011).
- Has appeared in 153 games with 111 starts during his 10 NFL seasons, playing in 15 or 16 games in nine of his 10 years in the league.
- 2019 SEASON: Played in all 16 games for the seventh time in his career with 10 starts and had 38 receptions for 447 yards (11.8 avg.) and three TDs...Was tied for No. 2 on the team with seven catches of 20-plus yards. 2019 POSTSEASON: Appeared in both games with one start and ranked No. 2 on the team with seven receptions for 108 yards (15.4 avg.). ▶ At Chicago (Sept. 5): Played 35 snaps and caught three passes for 30 yards (10.0 avg.), highlighted by his 8-yard TD catch in the second quarter that proved to be the game-winning score...Hauled in the TD over DB Deon Bush on a jump-ball throw from QB Aaron Rodgers...Also drew a 38-yard pass-interference penalty on LB Roquan Smith on a deep pass down the middle in the third quarter.
- ▶Vs. Minnesota (Sept. 15): Appeared on 54 snaps on offense.
- ▶Vs. Denver (Sept. 22): Played 24 snaps on offense.
- ▶Vs. Philadelphia (Sept. 26): Started and played 57 snaps, finishing with a season-high six receptions for 61 yards and a TD...Late in the third quarter, made an out-and-up move on S Andrew Sendejo to free himself for a 14-yard TD catch that tied the game.
- ►At Dallas (Oct. 6): Started and appeared on 52 plays, hauling in three passes for 41 yards (13.7 avg.)...In the first quarter, found an opening down the sideline to haul in a 23-yard catch from a scrambling Rodgers... In the second quarter, came out of the slot on third-and-7 to beat S Jeff Heath on a crossing route for a 12-yard gain to the Dallas 12.
- ►Vs. Detroit (Oct. 14): Played 54 snaps and caught two passes for 17 yards (8.5 avg.), including a 9-yard reception to pick up a first down on second-and-7 on Green Bay's game-winning drive.
- ▶Vs. Oakland (Oct. 20): Appeared on 33 plays and was tied for the team lead with four receptions for a season-high 65 yards (16.3 avg.) and a TD...Posted two receptions of 25-plus yards (29, 25) for his second time in a Green Bay uniform (vs. Minnesota, Week 2 in 2018)...On Green Bay's opening drive, came out of the slot and across the field to make a catch near the sideline for 29 yards to the Oakland 21 on third-and-7...Midway through the third quarter, caught a pass near the sideline and then made S Lamarcus Joyner and LB Tahir Whitehead miss on his way to a 25-yard

- pickup to the Green Bay 40...Late in the third quarter, came across the field to beat S Erik Harris for a 3-yard TD catch that extended Green Bay's lead to 35-17.
- ►At Kansas City (Oct. 27): Started and played 42 snaps, posting three receptions for 20 yards (6.7 avg.)...Had a key block of LB Anthony Hitchens on RB Aaron Jones' 67-yard TD catch on a screen pass midway through the fourth quarter.
- ►At L.A. Chargers (Nov. 3): Started and played 35 snaps, hauling in four passes for 17 yards (4.3 avg.).
- ▶Vs. Carolina (Nov. 10): Started and appeared on 44 plays, posting two receptions for 59 yards (29.5 avg.)...Late in the first half, came out of the slot and found an opening in the middle of the field, making the catch and then breaking a tackle attempt by S Eric Reid to pick up extra yardage for a 48-yard reception to the Carolina 26, his longest catch of the season... Became the first Packers TE to post a reception of 45-plus yards in back-to-back seasons (54-yarder vs. San Francisco in 2018) since Ron Kramer did it in four straight seasons (1961-64).
- ►At San Francisco (Nov. 24): Started and played 38 snaps, posting a 7-yard reception.
- ► At N.Y. Giants (Dec. 1): Appeared on 28 plays and posted a 16-yard reception over the middle to the New York 31 on third-and-4.
- ▶Vs. Washington (Dec. 8): Started and played 32 snaps, ranking No. 2 on the team with 49 receiving yards on three catches (16.3 avg.)...Posted a pair of 20-plus-yard receptions, hauling in a 20-yarder from Rodgers on Green Bay's first play from scrimmage to the Washington 30 and then a 25-yarder late in the first quarter to the Washington 32.
- ►Vs. Chicago (Dec. 15): Started and played 25 snaps, catching one pass for zero yards.
- ► At Minnesota (Dec. 23): Started and played 41 snaps, hauling in a 16-yard reception in the second quarter.
- ► At Detroit (Dec. 29): Started and appeared on 48 plays, posting four receptions for 49 yards (12.3 avg.)... Early in the third quarter, caught a pass in the flat and took it for a 20-yard gain out to midfield on third-and-9,
- ▶Vs. Seattle (NFC Divisional, Jan. 12): Started and played 24 snaps, ranking No. 2 on the team with three receptions for 49 yards (16.3 avg.), with all three coming on third down and all three picking up first downs...On Green Bay's opening drive of the game, came out of the slot and beat SS Bradley McDougald over the middle for a 13-yard gain on third-and-8 to the Seattle 23...Midway through the third quarter on third-and-6 from the Green Bay 29, got behind LB K.J. Wright to make a 27-yard reception to the Seattle 44, helping to set up WR Davante Adams' 40-yard TD reception two plays later...With the Packers leading, 28-23, made a catch over the middle for 9 yards on third-and-9 to seal the victory.
- ▶ At San Francisco (NFC Championship, Jan. 19): Appeared on 27 plays and caught four passes for 59 yards (14.8 avg.)...On the first play of the fourth quarter, got past LB Kwon Alexander down the seam to make a 42-yard catch from Rodgers, taking it all the way down to the San Francisco 1-yard line before being brought down.

### 11 Ryan Grant, WR, 6th Year, Tulane

- Prior to joining the Packers, had appeared in 80 games with 26 starts, registering 123 receptions for 1,333 yards (10.8 avg.) and seven TDs.
- Started 17 of the 30 games he played in from 2017-18 and posted 80 receptions for 907 yards (11.3 avg.) and five TDs.
- Was drafted by Washington in the fifth round (No. 142 overall) of the 2014 NFL Draft and played four seasons (2014-17) for the Redskins.
- **2019 SEASON:** Was inactive for 10 games (Weeks 7-10, 12-17) as a healthy scratch and was inactive for both playoff contests...Signed with Green Bay on Oct. 16...Was with the Oakland Raiders earlier in the season, appearing in three games (Weeks 1-3) and catching four passes for 14 yards (3.5 avg.).

### 24 Raven Greene, S, 2nd Year, James Madison

 Played in eight games as a rookie before being placed on injured reserve (ankle) on Dec. 8. Registered three tackles (two solo), a sack and a pass defensed on defense as well as contributing on special teams with five tackles, a forced fumble and a 26-yard carry on a fake punt.

- Started 39 of 58 games played in five years for James Madison, amassing 292 tackles (161 solo) and five tackles for a loss. Posted 34 passes defensed as well as 14 interceptions for 258 yards, both school records.
- Was a first-team All-Colonial Athletic Association honoree as a fifth-year senior in 2017 after posting 82 tackles (44 solo), five interceptions, 12 passes defensed, a forced fumble and a fumble recovery.
- **2019 SEASON:** Played in two games with one start and posted seven tackles (four solo) and a pass defensed...Was placed on injured reserve (ankle) on Sept. 16...Was activated from injured reserve on Jan. 18...Was inactive for the NFC Championship game at San Francisco (Jan. 18).
- ► At Chicago (Sept. 5): Made his first career start, opening as the third safety and appearing on 56 snaps...Recorded a career-high six tackles (four solo) and a pass defensed...With just over two minutes remaining in the game and the Packers holding a 10-3 lead, broke up a pass from QB Mitchell Trubisky intended for RB Mike Davis near the goal line.
- ▶Vs. Minnesota (Sept. 15): Played 15 snaps on defense and six on special teams before leaving the game due to an ankle injury sustained on the first play from scrimmage in the third quarter.

### 29 Ka'dar Hollman, CB, Rookie, Toledo

- Played in 42 games with 35 starts at the University of Toledo, totaling 114 tackles (85 solo), two interceptions, 29 passes defensed, a forced fumble and a fumble recovery. Started all 27 games over his final two seasons (2017-18).
- As a senior in 2018, started all 13 games and set career highs in tackles (43), solo tackles (33) and passes defensed (13, tied for No. 1 in the Mid-American Conference).
- Began his collegiate career as a walk-on, earning a scholarship after the 2016 season. Was awarded the team's Binder Memorial Award as the team's top walk-on in 2016, and was UT's 2018 nominee for the Burlsworth Trophy, awarded annually to the best player in the nation who began his career as a walk-on.
- **2019 SEASON:** Played in four games, seeing time on special teams and defense...Was inactive for 12 contests (Weeks 1-2 with neck injury, Weeks 3-4, 8-10, 12-16 as healthy scratch) and both playoff games.
- ►At Dallas (Oct. 6): Made his NFL debut, appearing on five plays on special teams.
- ▶Vs. Detroit (Oct. 14): Appeared on eight plays on special teams.
- ► Vs. Oakland (Oct. 20): Saw the first action of his career on defense, appearing on four plays, and also played five snaps on special teams.
- ► At Detroit (Dec. 29): Played 15 snaps on special teams...Downed a first-quarter JK Scott punt at the Detroit 7.

#### 37 Josh Jackson, CB, 2nd Year, Iowa

- Played in all 16 games with 10 starts as a rookie and posted 59 tackles (37 solo), a tackle for a loss, a QB pressure and 13 passes defensed (No. 2 on the team). Added three tackles on special teams and a recovery of a blocked punt for a TD.
- Named a permanent team captain on defense for Iowa in 2017 and was a consensus first-team All-American as well as first-team All-Big Ten by the league's coaches and media.
- Set career highs as a junior in '17 in games started (13), tackles (48), solo tackles (34), passes defensed (26, No. 1 in the nation), interception return yards (168, No. 2 in the nation) and forced fumbles (one), while his career-best eight interceptions led the nation and tied the single-season school record
- **2019 SEASON:** Played in 14 games and posted four tackles (two solo) on defense and six tackles on special teams...Was inactive for two contests (healthy scratch).
- **2019 POSTSEASON:** Appeared in one game and was inactive (illness) for the other...Registered a tackle on special teams.
- ►At Chicago (Sept. 5): Appeared on three plays on defense and eight on special teams.
- ►Vs. Minnesota (Sept. 15): Played one snap on defense and 12 on special teams.

- ►Vs. Denver (Sept. 22): Played 15 snaps and registered two tackles (both assisted) on defense...Also appeared on 13 plays on special teams,
- ►Vs. Philadelphia (Sept. 26): Appeared on 10 plays on defense and 19 on special teams.
- ►At Dallas (Oct. 6): Played 35 snaps on defense and 19 on special teams
- ►Vs. Detroit (Oct. 14): Appeared on 25 plays on special teams, tied for the team high, and registered a tackle.
- ►Vs. Oakland (Oct. 20): Played five snaps on defense and 18 on special teams.
- ► At Kansas City (Oct. 27): Appeared on 13 plays on special teams.
- ► At L.A. Chargers (Nov. 3): Inactive (healthy scratch).
- ▶Vs. Carolina (Nov. 10): Inactive (healthy scratch).
- ►At San Francisco (Nov. 24): Played 10 snaps on special teams and led the team with two tackles.
- ►At N.Y. Giants (Dec. 1): Appeared on eight plays on defense and 13 on special teams...Registered a solo tackle on defense and a tackle on special teams.
- ►Vs. Washington (Dec. 8): Played 26 snaps on defense and recorded a solo tackle...Also appeared on 17 plays on special teams.
- ►Vs. Chicago (Dec. 15): Appeared on 16 plays on special teams and posted a tackle.
- ►At Minnesota (Dec. 23): Played 18 snaps on special teams and registered a tackle.
- ► At Detroit (Dec. 29): Appeared on 22 plays on special teams.
- ▶Vs. Seattle (NFC Divisional, Jan. 12): Inactive (illness).
- ►At San Francisco (NFC Championship, Jan. 19): Appeared on 14 plays on special teams and posted a tackle.

# 74 Elgton Jenkins, G, Rookie, Mississippi State

- Played in 49 career contests with 34 starts at Mississippi State, opening games at four different positions on the offensive line (26 at center, five at left tackle, two at left guard, one at right tackle).
- Helped the Bulldogs rank in the top 20 in the country in rushing offense as a junior (No. 11, 251.7 ypg) and as a senior (No. 20, 223.6 ypg).
- Earned first-team All-America honors from The Athletic and fourth-team honors from *Phil Steele's College Football* as a senior in 2018. Was also the recipient of the Kent Hull Trophy, awarded annually to the top offensive lineman in the state of Mississippi.
- As a senior, led an offensive line that helped the Bulldogs rank No. 2 in the Southeastern Conference in both rushing yards (223.6 ypg) and yards per carry (5.66 avg., No. 12 in nation).
- **2019 SEASON:** Appeared in all 16 games and started the final 14 contests at LG...Was named to the PFWA All-Rookie team, the first Packers guard to be selected since Daryn Colledge in 2006...Was part of an offense that ranked No. 2 in the league in giveaways (13, tied single-season franchise record), No. 1 in zero-turnover games (team-record nine) and No. 8 in red-zone TD percentage (64.0)...Helped the offense register 18 rushing TDs on the season (tied for No. 7 in the NFL), the most by the Packers since 2009 (20)...Part of a line that helped the Packers register 10 games with two or fewer sacks, tied for No. 9 in the NFL.

2019 POSTSEASON: Started both games at LG.

- ► At Chicago (Sept. 5): Appeared on two plays on special teams.
- ▶Vs. Minnesota (Sept. 15): Saw the first action of his NFL career on offense, appearing on 18 snaps at LG as he rotated in periodically for Lane Taylor.
- ▶Vs. Denver (Sept. 22): Made his first NFL start, opening at LG and playing all 57 snaps in place of an injured Taylor (biceps)...Helped the Packers post their first game with zero sacks allowed since Nov. 28, 2016, at Philadelphia, and provided time for QB Aaron Rodgers to complete 17 of 29 passes for 235 yards and a TD for a 96.2 rating.
- ▶Vs. Philadelphia (Sept. 26): Started at LG and played all 81 snaps, helping to protect Rodgers as he threw for 422 yards and two TDs on 34-of-53 passing...Part of an offense that registered season highs for total net yards (491) and first downs (31)...Part of a line that allowed one sack/zero sacks in back-to-back games for the first time since a three-game

streak in 2016 (Weeks 12-14).

- ▶At Dallas (Oct. 6): Started at LG and played all 74 snaps, helping to clear the way for RB Aaron Jones' 182 yards from scrimmage (107 rushing, 75 receiving) along with four rushing TDs as Jones matched the single-game franchise record for rushing TDs...Helped the offense control the clock for 36:43, the Packers' top mark in a 60-minute game since Week 1 of 2017 vs. Seattle (39:13).
- ▶Vs. Detroit (Oct. 14): Started at LG and played all 74 snaps, helping to clear the way for the offense to rack up 170 rushing yards on 29 carries (5.9 avg.), highlighted by RB Jamaal Williams' 104 yards on 14 attempts (7.4 avg.), the fewest carries needed by a Packer in a 100-yard rushing game since RB James Starks (10-112) vs. San Diego on Oct. 18, 2015.
- ▶Vs. Oakland (Oct. 20): Started at LG and played all 60 snaps, helping the offense register a season-high 42 points and 481 total yards, highlighted by Rodgers' season-high 429 passing yards and five TDs with no INTs on 25-of-31 passing as he set a single-game franchise record with a perfect 158.3 passer rating...Part of a line that allowed just one sack, giving the Packers a streak of six consecutive games with two or fewer sacks allowed, the longest single-season streak by Green Bay since a 10-game streak in 2007.
- ▶At Kansas City (Oct. 27): Started at LG and played all 69 snaps, helping to protect Rodgers as he threw for 305 yards and three TDs with no INTs on 23-of-33 passing for a 129.0 rating...Also blocked for Jones, who racked up a career-best 226 yards from scrimmage (67 rushing, 159 receiving), the fourth-best mark in team history and the top total since RB Ahman Green registered 227 scrimmage yards vs. Denver on Dec. 28, 2003.
- ▶ At L.A. Chargers (Nov. 3): Started at LG and played all 54 snaps. ▶ Vs. Carolina (Nov. 10): Started at LG and played all 68 snaps, helping the offense rush for 163 yards and three TDs on 27 carries (6.0 avg.)... Cleared holes for Jones (13-93) and Williams (13-63), the first Green Bay duo to both rush for 60-plus yards on 15 or fewer carries since RB Paul Ott Carruth and FB Gerry Ellis did so vs. Minnesota on Dec. 7, 1986...Blocked for Jones as he scored three rushing TDs, his second game on the season with three-plus rushing TDs as he became the first Packer to do so since FB Jim Taylor in 1962...Part of a line that allowed only two sacks to a Carolina defense that entered the game ranked No. 1 in the league in sacks.
- ► At San Francisco (Nov. 24): Started at LG and played all 80 snaps. ► At N.Y. Giants (Dec. 1): Started at LG and played all 67 snaps as the line did not allow a sack and protected Rodgers as he threw for 243 yards and four TDs on 21-of-33 passing.
- ►Vs. Washington (Dec. 8): Started at LG and played all 62 snaps, helping to clear the way for the Packers' 174 yards rushing on 28 carries (8.4), highlighted by Jones' 134 yards and a TD on just 16 attempts (8.4 avg.).
- ►Vs. Chicago (Dec. 15): Started at LG and played all 59 snaps...Was part of a line that allowed just one sack on the afternoon.
- ▶At Minnesota (Dec. 23): Started at LG and played all 77 snaps, helping to clear the way as the Packers posted season highs for rushing yards (184 yards on 32 carries, 5.8 avg.) and time of possession (37:32)... Blocked for Jones as he registered a career-high 154 rushing yards and two TDs on 23 carries (6.7 avg.).
- ▶At Detroit (Dec. 29): Started at LG and played all 86 snaps, helping the Packers rack up 432 total yards as they featured a 300-yard passer (Rodgers, 323) and a 100-yard rusher (Jones, 100) for the first time on the season...Part of a line that allowed just one sack of Rodgers on the afternoon, the third time in five games that the Packers allowed zero sacks/one sack.
- ▶Vs. Seattle (NFC Divisional, Jan. 12): Started at LG and played all 64 snaps, helping to protect Rodgers as he connected on 16 of 27 passes for 243 yards and two TDs with no INTs for a 113.7 rating...Helped the offense convert 9 of 14 third downs (64.3 percent), the top percentage by Green Bay in a playoff game since posting the same number (9 of 14) vs. Dallas in the 2014 postseason.
- ►At San Francisco (NFC Championship, Jan. 19): Started at LG and appeared on all 63 plays, helping to block for Rodgers as he completed 31 of 39 passes for 326 yards and two TDs with two INTs.

#### 33 Aaron Jones, RB, 3rd Year, Texas-El Paso

- Since entering the NFL in 2017, ranks No. 3 in the league (min. 200 att.) among running backs with an average of 5.02 yards per carry. Is one of only three players in the NFL (Saints RB Alvin Kamara, Ravens RB Mark Ingram) to post 80-plus carries and average 4.5-plus yards per carry each of the last three seasons (2017-19).
- Ranked No. 1 in the league in yards per carry (5.47) in 2018, the first Packer to lead the league in the category since the NFL went to a 16-game schedule in 1978.
- His average of 5.47 yards per carry last season was the second-best single-season mark in franchise history among Packers with 100-plus carries behind only FB Gerry Ellis (5.49 in 1985).
- Is the only RB in team history to post 75-plus carries with an average of 4.5 yards per carry or better in each of his first three seasons in the NFL. 2019 SEASON: Started all 16 games and led the team with a career-high 1,084 yards rushing on 236 carries (4.6 avg.), the first 1,000-yard rusher for the Packers since RB Eddie Lacy in 2014...His 236 rushing attempts were the fewest carries needed by a 1,000-yard rusher for Green Bay since RB John Brockington in 1971 (1,105 yards on 216 carries)...Was tied with Titans RB Derrick Henry for the NFL lead in rushing TDs with 16, the first Packer to rank No. 1 in the league in the category since FB Jim Taylor in 1962...His rushing-TD total ranks No. 2 in single-season franchise history behind only Taylor (19 in 1962)... Was tied with Panthers RB Christian McCaffrey for the league lead in total TDs with 19, tied for the second most in team history behind only RB Ahman Green's 20 in 2003...Became the first Packer since Taylor (1962) to lead the league in total TDs...Posted multiple rushing TDs a league-high five times, tied with Taylor (1962) for the most in a season in team history...Among players with 200-plus carries, ranked No. 7 in the league in yards per attempt... Was tied for No. 6 in the league with five 100-yard rushing games...Ranked No. 2 on the team with a career-high 49 receptions for a career-best 474 yards (9.7 avg.) and a career-best three TDs...Among running backs, ranked No. 8 in the league in receiving yards and tied for No. 8 in receiving TDs...Led the team and ranked No. 8 in the NFL with 1,558 yards from scrimmage, the most by a Packers RB since Lacy (1,566) in 2014...Joined Green (2003) as the only running backs in franchise history to post 1,500-plus yards from scrimmage and 19-plus TDs in a single season... Was named an alternate for the Pro Bowl.
- **2019 POSTSEASON:** Started both games and led the team with 118 rushing yards and three TDs on 33 carries (3.6 avg.)...Added six receptions for 31 yards (5.2 avg.) and a TD...His four TDs in the playoffs tied WR Sterling Sharpe (1993) for the most in a single postseason in team history and his three rushing TDs tied RBs Edgar Bennett (1996) and Ryan Grant (2007) for the most in a single postseason in franchise annals...Brought his season total (including playoffs) to a team-record 23 TDs, topping Green's single-season franchise high of 22 TDs in 2003.
- ► At Chicago (Sept. 5): Led the team with 39 rushing yards on 13 carries (3.0 avg.) and added one reception for 0 yards.
- ▶Vs. Minnesota (Sept. 15): Paced the team with 116 rushing yards on a career-high 23 carries (5.0 avg.)...Had a 15-yard run around the right end to the Minnesota 15 on Green Bay's opening drive to set up RB Jamaal Williams' 15-yard TD catch on a screen on the next play...On Green Bay's third drive, scored on a 2-yard run to give the Packers a 21-0 lead...Picked up six first downs on the ground and added four receptions for 34 yards (8.5 avg.), giving him 150 yards from scrimmage.
- ▶Vs. Denver (Sept. 22): Posted two rushing TDs as he recorded a rushing TD in his fifth straight home game, matching the longest streak in team history (Taylor, 1964; Green, 2003)...Scored on a 7-yard run up the middle with just under two minutes remaining in the first half and then scored on a 1-yard run early in the third quarter when he bounced it out to the right for the score...Finished with 19 yards rushing on 10 carries (1.9 avg.) and added a 4-yard reception.
- ▶Vs. Philadelphia (Sept. 26): Started and posted 21 yards and a TD on 13 carries (1.6 avg.) along with six catches for 37 yards (6.2 avg.)... Scored from 3 yards out on Green Bay's opening drive of the game, giving him a rushing TD in his sixth straight home game, the longest streak in

franchise history as he surpassed Taylor and Green.

► At Dallas (Oct. 6): Posted 182 yards from scrimmage (107 rushing, 75 receiving) and tied a single-game franchise record with four rushing TDs (18, 3, 5, 1), becoming the first Packer to do so since Dorsey Levens (Jan. 2, 2000, vs. Arizona)...Became just the fourth NFL player since 1950 to post 100-plus rushing yards, 75-plus receiving yards and four rushing TDs in a game as he joined Gale Sayers, Dub Jones and Shaun Alexander as the only players to accomplish that feat...Became the first NFL player to register four rushing TDs in a game against the Dallas Cowboys...Posted a rushing TD in his fourth straight game...Led the team with seven receptions for 75 yards receiving (10.7 avg.)...Matched his career highs with six carries of 10-plus yards (vs. Miami, Nov. 11, 2018) and three receptions of 10-plus yards (at Seattle, Nov. 15, 2018), setting a career high with nine plays from scrimmage of 10-plus yards, the most by a Packer since WR Javon Walker posted nine vs. Jacksonville on Dec. 19, 2004...Earned NFC Offensive Player of the Week honors for his performance, his first time winning the award, as he became the first Green Bay RB to earn the honor since Lacy in 2014 (Week 12 at Minnesota).

►Vs. Detroit (Oct. 14): Rushed for 47 yards on 11 carries (4.3 avg.) and caught four passes for 13 yards (3.3 avg.).

▶Vs. Oakland (Oct. 20): Led the team with 50 yards rushing on 12 carries (4.2 avg.) and was tied for the team lead with four receptions for 33 yards (8.3 avg.), highlighted by his 21-yard TD catch in the first quarter... On Green Bay's opening drive, came out of the backfield to make the TD catch in the end zone with LB Nicholas Morrow in coverage, making an adjustment at the last second before hauling in the reception...Had a key block on S Karl Joseph near midfield to help spring WR Marquez Valdes-Scantling on his 74-yard TD catch in the fourth guarter.

▶ At Kansas City (Oct. 27): Posted a career-high 159 receiving yards and two TDs on seven receptions (22.7 avg.), the second-most receiving yards in a game by a RB in franchise history behind only Andy Uram (174 yards, vs. Chicago Cardinals on Nov. 1, 1942)...Added 67 rushing yards on 13 carries (5.2 avg.), giving him a career-best 226 yards from scrimmage, the fourth-best single-game total in team annals and the best mark since Green's 227-yard game vs. Denver on Dec. 28, 2003...His average of 11.3 yards per touch set a single-game franchise mark among RBs with 200-plus yards from scrimmage...Joined Rams RB Todd Gurley (at Tennessee on Dec. 24, 2017) as the only NFL players since 1950 to have 65-plus rushing yards, 150-plus receiving yards, seven-plus receptions and two receiving TDs in a single game...Had two receptions of 50-plus yards, the first Green Bay RB to do so in a game since Paul Hornung at Baltimore on Dec. 12, 1965 (TD receptions of 65 and 50 yards)...Posted five receiving first downs, the most by a Green Bay RB since Green had five vs. Minnesota on Sept. 7, 2003...On the Packers' opening drive, came in motion and caught a quick flip from Rodgers before taking it in for a 4-yard TD...Later in the first quarter, was split out wide to the left and beat LB Anthony Hitchens down the sideline for a 50-yard catch to the Kansas City 10, setting up RB Jamaal Williams' 1-yard TD run two plays later... Earned NFC Offensive Player of the Week honors for his performance for the second time this season.

►At L.A. Chargers (Nov. 3): Started and led the team with 30 yards rushing on eight carries (3.8 avg.).

▶Vs. Carolina (Nov. 10): Started and led the team with 93 rushing yards and three TDs (5, 1, 13 yards) on just 13 carries (7.2 avg.)...It marked his second game of the season with three-plus rushing TDs (also Week 5 at Dallas) as he became the first Packer to have multiple games in a season with three-plus rushing TDs since Taylor (three games) in 1962... Had three runs of 10-plus yards, highlighted by his season-long 28-yard pickup on Green Bay's opening drive of the second half to the Carolina 25... Two plays later, scored on a 13-yard run, his third TD of the day, to give the Packers a 21-10 lead.

►At San Francisco (Nov. 24): Started and rushed for 38 yards on 13 carries (2.9 avg.).

► At N.Y. Giants (Dec. 1): Started and rushed for 18 yards on 11 carries (1.6 avg.) along with four receptions for 13 yards (3.3 avg.).

▶Vs. Washington (Dec. 8): Started and posted 134 yards rushing

and a TD on just 16 carries (8.4 avg.), his second game since 2018 with 15-plus rushing attempts and an average of 8.3-plus yards per carry, tied with Henry for No. 1 in the league over that span...Added a team-high 58 yards receiving on a team-best six catches (9.7 avg.), giving him his second game of the season with 190-plus yards from scrimmage on 25 or fewer touches, tied for the most in franchise history with Hutson (two in 1942)...Became the first Packer to post 130-plus rushing yards, an average of 8.3-plus yards per carry and 50-plus receiving yards in a game since Taylor did so at the Los Angeles Rams on Dec. 13, 1964...Scored on a 4-yard run up the middle to cap Green Bay's opening drive and later added his long run of the season on a 42-yard pickup early in the second quarter...Had a key reception midway through the fourth quarter, coming out of the slot and getting behind CB Fabian Moreau to make a 25-yard reception to the Green Bay 32 to convert a third-and-14.

▶Vs. Chicago (Dec. 15): Led the team with 51 rushing yards and two TDs on 13 carries (3.9 avg.), his fourth game on the season with multiple rushing TDs, the most by a Packer since Green had four in 2003...On Green Bay's opening drive of the second half, bounced off a tackle attempt by CB Prince Amukamara near the line of scrimmage and then broke another tackle attempt by S Eddie Jackson near the goal line on his way to a 21-yard TD run...Scored again on the next drive, running up the middle and through a tackle attempt by DB Kevin Tolliver II for a 2-yard TD.

▶ At Minnesota (Dec. 23): Led the team with a career-best 154 rushing yards and two TDs on 23 carries (6.7 avg.), tied for his most carries in a game...It marked his fifth game on the season with multiple rushing TDs as he tied Taylor's single-season team mark set in 1962...Became the first player in franchise history and the 10th player in NFL history to register a 150-yard rushing game and a 150-yard receiving game in the same season...Late in the third quarter, bounced a run out to the left to find a crease on his way to the end zone for a 12-yard TD...With just under six minutes remaining in the game and the Packers leading, 17-10, took a handoff from Rodgers down the left sideline for a 56-yard TD, the longest TD run by a Packer since RB James Starks' 65-yarder vs. San Diego on Oct. 18, 2015... Finished with 109 yards rushing on 13 carries (8.4 avg.) in the second half, the most rushing yards by a Packer in a second half since Lacy registered 110 yards at Dallas on Dec. 15, 2013.

▶At Detroit (Dec. 29): Led the team with 100 rushing yards on 25 attempts (4.0 avg.), his fifth 100-yard rushing game of the season...Posted back-to-back 100-yard rushing games for the first time in his career, becoming the first Packer to do so since Lacy in 2015...With under a minute remaining and the game tied at 20, caught a screen pass in the middle of the field from Rodgers near the 50 before taking it for a 31-yard gain down to the Detroit 20, helping set up K Mason Crosby's game-winning 33-yard FG as time expired.

▶Vs. Seattle (NFC Divisional, Jan. 12): Paced the team with 62 rushing yards and two TDs on 21 carries (3.0 avg.), becoming just the seventh player in franchise history to rush for two TDs in a playoff game... On the Packers' first play from scrimmage, bounced it out to the left for a 23-yard gain to the Green Bay 48...Scored his first TD with just under 10 minutes remaining in the second quarter, taking it up the middle for the 1-yard score on third-and-goal...Scored again from 1 yard out late in the second quarter, finding an opening on the left side for the TD.

▶ At San Francisco (NFC Championship, Jan. 19): Led the team with 56 yards and a TD on 12 carries (4.7 avg.) and added five receptions for 27 yards (5.4 avg.) and a TD...Became the first player in team history to post two-plus TDs in back-to-back games in a single postseason...Became the first Packer to post a rushing TD and a receiving TD in a postseason game since FB John Kuhn (vs. Minnesota, Jan. 5, 2013)...On the opening drive of the second half, caught a screen pass from Rodgers and took it in for a 9-yard TD...Early in the fourth quarter, scored on a 1-yard run up the middle.

#### 96 Kingsley Keke, DL, Rookie, Texas A&M

- Played in all 52 games with 35 starts in his four seasons with the Aggies, recording 150 tackles (57 solo), 21 tackles for a loss, 12 sacks, seven passes defensed, three fumble recoveries and a forced fumble.
- Started all 13 games as a senior in 2018 and led the team with a careerhigh seven sacks. Ranked No. 2 on the team with a career-best 11 tackles for a loss.
- Helped the A&M defense finish No. 3 in the country in run defense in 2018 with an average of 95.2 yards allowed per game, the best mark posted by the Aggies since 1994 (92.4 ypg).
- Started all 13 contests as a junior in 2017 and registered a career-high 54 tackles (21 solo), 2½ tackles for a loss, a sack, two passes defensed and two fumble recoveries.
- **2019 SEASON:** Played in 14 games and was inactive for two contests (healthy scratch)...Posted 11 tackles (seven solo) and a QB pressure.
- **2019 POSTSEASON:** Appeared in both games and recorded three tackles (two solo), including a tackle for a loss.
- ► At Chicago (Sept. 5): Inactive (healthy scratch).
- ►Vs. Minnesota (Sept. 15): Inactive (healthy scratch).
- ►Vs. Denver (Sept. 22): Made his NFL debut, appearing on 12 snaps on defense.
- ▶Vs. Philadelphia (Sept. 26): Played seven snaps on defense.
- ►At Dallas (Oct. 6): Appeared on seven plays on defense and one on special teams.
- ▶Vs. Detroit (Oct. 14): Played two snaps on special teams.
- ►Vs. Oakland (Oct. 20): Appeared on seven plays on defense and two on special teams...Registered two tackles (both solo) on defense along with a QB pressure.
- ►At Kansas City (Oct. 27): Played two snaps on defense and one on special teams.
- ►At L.A. Chargers (Nov. 3): Appeared on 11 plays on defense and one on special teams...Posted a career-high four tackles (one solo).
- ►Vs. Carolina (Nov. 10): Played 11 snaps on defense and registered a solo tackle.
- ►At San Francisco (Nov. 24): Appeared on eight plays on defense and recorded an assisted tackle.
- ►At N.Y. Giants (Dec. 1): Played 15 snaps on defense and posted a solo tackle.
- ►Vs. Washington (Dec. 8): Appeared on three plays on defense and registered a solo tackle.
- ▶Vs. Chicago (Dec. 15): Played seven snaps on defense.
- ► At Minnesota (Dec. 23): Appeared on one play on defense.
- ►At Detroit (Dec. 29): Played four snaps on defense and recorded a solo tackle.
- ▶Vs. Seattle (NFC Divisional, Jan. 12): Appeared on three plays on defense.
- ▶At San Francisco (NFC Championship, Jan. 19): Played 11 snaps on defense and two on special teams...Late in the fourth quarter, wrapped up RB Raheem Mostert for a 1-yard loss on a third-and-2 run to force the 49ers to settle for a field goal.

# 20 Kevin King, CB, 3rd Year, Washington

- In 2018, started all six games he appeared in during a season shortened by groin and hamstring injuries. Recorded 22 tackles (16 solo), a tackle for a loss, an interception, a fumble recovery and a pass defensed.
- Appeared in nine games with five starts as a rookie in 2017, registering 31 tackles (23 solo), a tackle for a loss and eight passes defensed before being placed on injured reserve (shoulder) on Dec. 6.
- Played in all 48 games with 35 starts in his four seasons at Washington and registered 165 tackles (107 solo), 8½ tackles for a loss, six interceptions, 28 passes defensed, two forced fumbles and two fumble recoveries. Earned honorable mention All-Pacific-12 recognition as a junior and senior. **2019 SEASON:** Appeared in 15 games with 14 starts and posted a career-best 59 tackles (45 solo), a sack, a team-leading and career-high five interceptions, and a career-best 18 passes defensed (No. 2 on the team)...Was tied for No. 4 in the league in interceptions...His five INTs were the most by a Packer since S Ha Ha Clinton-Dix registered five in 2016...

Was inactive (shoulder) for one contest.

- **2019 POSTSEASON:** Started both games and posted five tackles (all solo) and a team-high two passes defensed.
- ►At Chicago (Sept. 5): Appeared on 42 plays on defense and posted five tackles (all solo), a sack and a pass defensed...On the first play of the second quarter, nearly intercepted a QB Mitchell Trubisky pass intended for WR Cordarrelle Patterson on third down, breaking up the pass to force a punt...Posted his first career sack when he tripped up Trubisky as he scrambled toward the sideline for a 2-yard loss with less than a minute remaining in the first half.
- ▶Vs. Minnesota (Sept. 15): Started and played 64 of 65 snaps, finishing with two assisted tackles and an interception...With just over five minutes remaining in the game and the Packers holding a 21-16 lead, made a leaping interception of a QB Kirk Cousins pass intended for WR Stefon Diggs in the back of the end zone on a first-and-goal play from the 8.
- ►Vs. Denver (Sept. 22): Started and played 68 of 73 snaps, matching his career high with eight tackles (career-high eight solo).
- ▶Vs. Philadelphia (Sept. 26): Started and played 55 of 62 snaps before departing the game in the fourth quarter (groin)...Led the team with a career-best four passes defensed and added a solo tackle.
- ▶At Dallas (Oct. 6): Started and played 37 snaps despite being limited during the week due to a groin injury, leading the secondary with six tackles (five solo) along with an interception, a forced fumble and two passes defensed...Early in the second quarter, drilled WR Tavon Austin at the end of his 14-yard run, forcing a fumble that Austin recovered...Midway through the third quarter, broke up QB Dak Prescott's pass over the middle intended for WR Michael Gallup, nearly intercepting the pass...Posted an interception with just under 10:30 remaining in the fourth quarter, blanketing Gallup in coverage before picking Prescott off at the Dallas 44 and returning it 15 yards to the Dallas 29 to help set up a Mason Crosby FG that extended the Packers' lead to 34-17.
- ▶Vs. Detroit (Oct. 14): Started and played 58 of 59 snaps, finishing with four tackles (two solo) and a pass defensed...Midway through the third quarter, broke up a third-down pass from QB Matthew Stafford intended for WR Kenny Golladay near the end zone to force the Lions to settle for a field goal.
- ▶Vs. Oakland (Oct. 20): Started and played 58 of 62 snaps, posting five tackles (one solo) and an interception...Midway through the fourth quarter, made a leaping interception in the end zone on a QB Derek Carr pass intended for TE Darren Waller, a turnover that led to seven points with QB Aaron Rodgers finding WR Marquez Valdes-Scantling for a 74-yard TD pass three plays later.
- ► At Kansas City (Oct. 27): Started and played all 59 snaps, recording four tackles (all solo).
- ►At L.A. Chargers (Nov. 3): Started, but was limited to just 20 snaps on the afternoon...Registered two tackles (both solo), including one tackle for a loss, and a pass defensed.
- ▶Vs. Carolina (Nov. 10): Started and played all 73 snaps, finishing with six tackles (five solo), a tackle for a loss and a team-high three passes defensed...On Carolina's opening drive, brought down CB Curtis Samuel near the sideline after he made a 3-yard catch on third-and-6...Midway through the second quarter, brought down WR DJ Moore for a 1-yard loss on a screen pass...Broke up a QB Kyle Allen pass intended for Moore in the third quarter that was deflected at the line by DL Montravius Adams...On the Panthers' final drive with the Packers leading, 24-16, made a leaping deflection of an Allen pass intended for Moore in the end zone with just over a minute remaining.
- ►At San Francisco (Nov. 24): Started and played 34 of 48 snaps, posting four tackles (three solo).
- ► At N.Y. Giants (Dec. 1): Started and played 48 of 67 snaps, recording two tackles (both solo), an interception and two passes defensed... Early in the second quarter, turned at just the right time to make an interception of a QB Daniel Jones pass intended for WR Darius Slayton, returning the pick 11 yards to the Green Bay 47.
- ►Vs. Washington (Dec. 8): Inactive (shoulder).
- ▶Vs. Chicago (Dec. 15): Returned to action and appeared on all 84

snaps, posting two tackles (both solo).

▶ At Minnesota (Dec. 23): Started and played all 54 snaps, finishing with five tackles (three solo), a tackle for a loss and an interception... With the Packers trailing, 17-9, midway through the third quarter, made a leaping interception of a Cousins deep pass intended for Diggs at the Green Bay 8, returning it 39 yards to the Green Bay 47, the longest INT return of his career and the longest by a Packer since CB Damarious Randall's 44-yarder vs. Detroit on Sept. 25, 2016... Early in the fourth quarter, came up to tackle TE Irv Smith Jr. on a pass in the flat for a 1-yard loss... Helped to limit the WR duo of Diggs and Adam Thielen to a combined three catches for 57 yards (19.0 avg.) and a TD.

►At Detroit (Dec. 29): Started and played 58 of 60 snaps, recording three tackles (two solo) and a pass defensed...Midway through the second quarter, broke up a pass from QB David Blough intended for TE Logan Thomas.

►Vs. Seattle (NFC Divisional, Jan. 12): Started and played 62 of 64 snaps, finishing with four tackles (all solo).

▶At San Francisco (NFC Championship, Jan. 19): Started and played 53 of 55 snaps, finishing with a solo tackle and two passes defensed...Late in the first quarter, made a diving breakup of a QB Jimmy Garoppolo pass intended for WR Emmanuel Sanders...Late in the second quarter, broke up another Garoppolo pass, this time a short throw over the middle intended for WR Deebo Samuel.

# 16 Jake Kumerow, WR, 2nd Year, Wisconsin-Whitewater

- Appeared in five games for the Packers in 2018, including a pair of starts (Weeks 16-17) that saw him record six receptions for 87 yards (14.5 avg.), highlighted by a 49-yard TD catch at the N.Y. Jets in Week 16.
- Spent the first 12 weeks of the 2018 season on injured reserve due to a shoulder injury he sustained on an 82-yard TD catch vs. Pittsburgh in the preseason.
- Entered the NFL with the Cincinnati Bengals as an undrafted free agent in 2015 and spent the entire season and the first 16 weeks of the 2016 season on Cincinnati's practice squad before being elevated to the active roster for the season finale.

**2019 SEASON:** Appeared in 14 games with four starts, seeing time on offense and special teams...Registered 12 receptions for 219 yards (18.3 avg.) and a TD...Among players with 10-plus receptions this season, ranked No. 5 in the league in yards per catch...Added four tackles on special teams...Was inactive for two contests (shoulder).

**2019 POSTSEASON:** Played in both games and had one reception for 23 yards...Was tied for the team lead with three tackles on special teams.

►At Chicago (Sept. 5): Appeared on one play on offense and 12 on special teams.

►Vs. Minnesota (Sept. 15): Played six snaps on offense and five on special teams...Posted a 12-yard reception.

▶Vs. Denver (Sept. 22): Inactive (shoulder).

►Vs. Philadelphia (Sept. 26): Inactive (shoulder).

►At Dallas (Oct. 6): Started and played 50 snaps on offense, posting a 9-yard reception late in the third quarter down to the Dallas 1 to set up an Aaron Jones TD run on the next play.

►Vs. Detroit (Oct. 14): Started and appeared on a season-high 65 snaps, hauling in two passes for 17 yards (8.5 avg.)...His catches came on back-to-back plays in the second quarter, including a 7-yarder to convert a third-and-6.

▶Vs. Oakland (Oct. 20): Started and played 43 snaps, hauling in two passes for 54 yards (27.0 avg.), highlighted by his 37-yard TD grab at the end of the first half...Beat CB Daryl Worley down the sideline and hauled in the pass from QB Aaron Rodgers near the Oakland 10-yard line before keeping his feet in bounds and extending the ball to the pylon for the TD.

►At Kansas City (Oct. 27): Played 35 snaps and caught two passes for 48 yards (24.0 avg.), highlighted by a 34-yard grab in the first quarter... On Green Bay's opening drive, made a diving catch for 34 yards down to the Kansas City 11 with S Daniel Sorensen in tight coverage to convert a third-and-9.

▶ At L.A. Chargers (Nov. 3): Played 13 snaps on offense and 10 on

special teams...Posted a tackle on special teams.

►Vs. Carolina (Nov. 10): Played 23 snaps on offense and caught two passes for 23 yards (11.5 avg.)...Also appeared on 10 plays on special teams and registered a tackle.

►At San Francisco (Nov. 24): Appeared on 22 plays on offense and 12 on special teams.

►At N.Y. Giants (Dec. 1): Started and played 14 snaps on offense along with 11 snaps on special teams...Recorded a tackle on special teams.

►Vs. Washington (Dec. 8): Played seven snaps on offense and 13 on special teams...Made a key block on S Landon Collins to help spring Jones on his season-long 42-yard run in the second quarter.

▶Vs. Chicago (Dec. 15): Played 11 snaps on offense and 10 on special teams...Midway through the third quarter on third-and-4, got past CB Kyle Fuller to make the catch from Rodgers before making S Ha Ha Clinton-Dix miss as he took it down the sideline for a 49-yard gain to the Chicago 11... It matched the longest reception of his career (49-yard TD at the N.Y. Jets on Dec. 23, 2018)...Added a tackle on special teams.

►At Minnesota (Dec. 23): Appeared on 28 plays on offense and 13 on special teams.

►At Detroit (Dec. 29): Played 17 snaps on offense and 13 on special teams, posting a 7-yard reception.

▶Vs. Seattle (NFC Divisional, Jan. 12): Appeared on 30 plays on offense and 11 on special teams...Was tied for the team lead with three tackles on special teams, including a stop of RB Travis Homer at the Seattle 16 for just a 10-yard kickoff return in the third quarter.

►At San Francisco (NFC Championship, Jan. 19): Played 19 snaps on offense and posted a 23-yard reception over the middle in the second quarter...Also appeared on 12 plays on special teams.

# 95 Tyler Lancaster, DL, 2nd Year, Northwestern

- Started his rookie season on Green Bay's practice squad before being signed to the active roster on Oct. 6. Played in the final 12 games with his five starts coming in the final six weeks of the season, posting 33 tackles (21 solo), a tackle for a loss, four QB pressures and two QB hits.
- Started and played a career-high 51 snaps on defense in Week 15 at Chicago, leading the team with a career-high 10 tackles (six solo).
- Played in 40 games over four seasons at Northwestern, starting the final 39 contests for the Wildcats. Racked up 101 tackles (46 solo), 18% tackles for a loss, 3% sacks, three passes defensed and two forced fumbles.

**2019 SEASON:** Appeared in all 16 games with 10 starts and posted 36 tackles (19 solo), 1½ sacks, four tackles for a loss, a forced fumble, a fumble recovery, a QB hit and three QB pressures.

**2019 POSTSEASON:** Started both games and registered six tackles (four solo).

► At Chicago (Sept. 5): Played 14 snaps on defense.

▶Vs. Minnesota (Sept. 15): Appeared on 32 plays on defense and seven on special teams...Recorded a solo tackle on defense.

►Vs. Denver (Sept. 22): Started at DE in place of an injured Montravius Adams (shoulder) and played 38 snaps, recording eight tackles (four solo), including a tackle for a loss.

►Vs. Philadelphia (Sept. 26): Started at DE and played 30 snaps, posting two tackles (both assisted).

►At Dallas (Oct. 6): Started at DE and appeared on 16 defensive plays, recording two tackles (one solo).

►Vs. Detroit (Oct. 14): Started at DE and played 58 snaps, posting two assisted tackles and a QB pressure.

►Vs. Oakland (Oct. 20): Started at DE and played 33 snaps, recording three tackles (two solo) and a QB pressure.

▶ At Kansas City (Oct. 27): Played just 11 snaps on defense, but had one of the key plays of the game late in the third quarter when he posted his first career forced fumble and his first career fumble recovery...With the game tied at 17 and the Chiefs taking over at their own 25-yard line, punched the ball out from RB LeSean McCoy on a run up the middle, a fumble that he also recovered at the Kansas City 27, field position that the Packers would use to go ahead five plays later on a 3-yard TD pass from QB Aaron Rodgers to RB Jamaal Williams...Added an assisted tackle.

- ►At L.A. Chargers (Nov. 3): Started and appeared on 29 plays on defense...On the Chargers' opening drive on second-and-goal from the 9, fought off a block from C Scott Quessenberry to get to QB Philip Rivers for a shared 2-yard sack with LB Za'Darius Smith, the first sack of his career. ►Vs. Carolina (Nov. 10): Started at DE and played 19 snaps on defense, posting two tackles (one solo), a sack and a QB hit...Late in the third quarter, shed a block from LG Greg Van Roten to bring down QB Kyle Allen for an 8-yard loss, the first full sack of his career.
- ► At San Francisco (Nov. 24): Started at DE and played 21 snaps. ► At N.Y. Giants (Dec. 1): Played 23 snaps on defense and registered two tackles (one solo).
- ►Vs. Washington (Dec. 8): Started at DE and appeared on 23 plays, recording seven tackles (four solo), including a stop of RB Adrian Peterson for a 1-yard loss on a run early in the second quarter.
- ►Vs. Chicago (Dec. 15): Appeared on 20 plays on defense and registered four tackles (all solo).
- ►At Minnesota (Dec. 23): Started at DE and played 22 snaps, posting a solo tackle and a QB pressure.
- ► At Detroit (Dec. 29): Played 24 snaps on defense.
- ►Vs. Seattle (NFC Divisional, Jan. 12): Started and played 26 snaps on defense, posting four tackles (two solo).
- ► At San Francisco (NFC Championship, Jan. 19): Started and played 35 snaps, posting two tackles (both solo).

# 13 Allen Lazard, WR, 1st Year, Iowa State

- Played in one game for the Packers in 2018 and registered a 7-yard catch.
   Was signed to Green Bay's active roster from the Jacksonville Jaguars' practice squad on Dec. 18 after spending the first 15 weeks of the season on Jacksonville's practice squad.
- Entered the NFL as an undrafted free agent with the Jacksonville Jaguars in May 2018.
- Appeared in 48 games at Iowa State, finishing as the school's career leader in receptions (241), receiving yards (3,360) and 100-yard receiving games (12). Earned first-team All-Big 12 honors in 2016 and 2017.
- **2019 SEASON:** Appeared in all 16 games with three starts and caught 35 passes for 477 yards (13.6 avg.) and three TDs...Ranked No. 2 on the team in receiving yards...Had one carry for 21 yards...Was tied for No. 3 on the team with seven tackles on special teams.
- **2019 POSTSEASON:** Started both games and caught three passes for 36 yards (12.0 avg.)...Added a 5-yard carry.
- ► At Chicago (Sept. 5): Appeared on 10 plays on special teams.
- ►Vs. Minnesota (Sept. 15): Played one snap on offense and nine on special teams.
- ►Vs. Denver (Sept. 22): Appeared on five snaps on offense and 12 on special teams.
- ►Vs. Philadelphia (Sept. 26): Played 14 snaps on offense and 13 on special teams.
- ►At Dallas (Oct. 6): Appeared on 17 plays on special teams and one on offense...Posted a tackle on special teams.
- ▶Vs. Detroit (Oct. 14): Saw his most significant action of the season, leading the team with four receptions for 65 yards (16.3 avg.) and a TD, with all of his catches coming in the fourth quarter...With just over nine minutes remaining in the game, made a 35-yard TD catch with CB Justin Coleman in tight coverage, hauling in the pass from QB Aaron Rodgers in the end zone for his first NFL touchdown...Added three receptions (12, 3, 15) on the Packers' game-winning drive, with the 12- and 15-yarders picking up first downs...Added a tackle on special teams.
- ▶Vs. Oakland (Oct. 20): Made his first career start, opening the game as the Packers started with three WRs, and played 51 snaps...Caught three passes for 42 yards (14.0 avg.), highlighted by a leaping 26-yard reception over CB Daryl Worley in the third quarter down to the Oakland 3-yard line, setting up a TD pass from Rodgers to TE Jimmy Graham on the next play.
- ► At Kansas City (Oct. 27): Played 46 snaps on offense and caught a career-high five passes for 42 yards (8.4 avg.).
- ►At L.A. Chargers (Nov. 3): Appeared on 25 plays on offense and posted a team-high 44 yards receiving on three catches (14.7 avg.)...

- Added a career-best two tackles on special teams.
- ►Vs. Carolina (Nov. 10): Played 30 snaps on offense and 11 on special teams, posting three receptions for 27 yards (9.0 avg.), his fifth straight game with three-plus catches...With just under five minutes remaining in the first quarter, made a diving catch over the middle to pick up 19 yards to the Carolina 20 on third-and-9...Added a tackle on special teams.
- ►At San Francisco (Nov. 24): Played 52 snaps on offense and nine on special teams...Registered a 7-yard reception and picked up 21 yards on an end around early in the second quarter on the first carry of his career.
- ▶At N.Y. Giants (Dec. 1): Played 37 snaps and posted the first 100-yard receiving outing of his career, pacing the team with a career-high 103 yards and a TD on three receptions (34.3 avg.)...Became the first Packer to post three receptions of 20-plus yards in a game this season... On Green Bay's second play from scrimmage, came in motion and beat CB Janoris Jenkins to make a sliding catch at the New York 22 for a careerlong 43-yard catch...Capped off Green Bay's second drive with a 37-yard TD catch, beating S Antoine Bethea to make the grab in the end zone...On the opening drive of the second half, found an opening over the middle to make a 23-yard grab...Also tied for the team lead with two tackles on special teams.
- ►Vs. Washington (Dec. 8): Played 34 snaps and caught two passes for 19 yards (9.5 avg.), including a 17-yard catch over the middle late in the first half on a third-and-8.
- ►Vs. Chicago (Dec. 15): Played 46 snaps and posted two receptions for 14 yards (7.0 avg.).
- ►At Minnesota (Dec. 23): Started and played 58 of 77 snaps, ranking No. 2 on the team with five receptions for 45 yards (9.0 avg.) as he tied his single-game career high for catches.
- ▶ At Detroit (Dec. 29): Started and played 67 of 88 snaps, ranking No. 2 on the team with 69 receiving yards on four receptions (17.3 avg.)... Midway through the third quarter, came across the field to make a diving catch near the sideline with CB Darius Slay in coverage for an 18-yard pickup to the Detroit 45...With 5:19 remaining in the contest and the Packers trailing, 20-13, made a leaping catch over Slay down the middle of the field for a 28-yard TD to tie the game.
- ►Vs. Seattle (NFC Divisional, Jan. 12): Started and played 20 snaps before departing the game in the second quarter due to an ankle injury...Had a 5-vard carry in the second quarter.
- ▶At San Francisco (NFC Championship, Jan. 19): Started and played 58 of 63 snaps, hauling in three passes for 36 yards (12.0 avg.), including a 19-yard grab over the middle late in the first half.

#### 79 John Leglue, T. Rookie, Tulane

- Was originally signed by the Denver Broncos as an undrafted free agent in 2019 before joining the New Orleans Saints' practice squad after training camp.
- Saw action in 49 games with 38 starts at Tulane (15 at right tackle, 13 at right guard, nine at center and one at left tackle).
- **2019 SEASON:** Was signed by Green Bay off of the Saints' practice squad on Dec. 21...Was inactive for two contests (healthy scratch in Weeks 16-17) as well as both playoff games...Spent the first 14 games of the season on the Saints' practice squad.

# 89 Marcedes Lewis, TE, 14th Year, UCLA

- Has played in 202 games since entering the NFL in 2006, the second most among tight ends over that span behind only Jason Witten (208).
- Is one of only nine tight ends in NFL history to play in 200-plus regularseason games and post 350-plus receptions.
- Appeared in 170 contests for the Jacksonville Jaguars during his 12 seasons with the team (2006-17), the third most in franchise history. Played in either 15 or 16 regular-season games in nine of his seasons in Jacksonville.
- Finished his career with the Jaguars ranked No. 3 in team history in receiving yards (4,502) and receptions (375) and No. 2 in receiving TDs (33), tops among tight ends in all three categories.
- Was named to the Pro Bowl in 2010, the first tight end in team history to

be honored, after posting career highs in receptions (58), receiving yards (700) and receiving TDs (10).

**2019 SEASON:** Played in all 16 games for the eighth time in his career with 11 starts and posted 15 receptions for 156 yards (10.4 avg.) and a TD. **2019 POSTSEASON:** Started both games and had two receptions for 14 yards (7.0 avg.).

►At Chicago (Sept. 5): Started and played 34 snaps, hauling in two passes for 14 yards (7.0 avg.).

►Vs. Minnesota (Sept. 15): Started and appeared on 31 plays, helping block for the Packers' 144 rushing yards on 33 attempts (4.4 avg.).

►Vs. Denver (Sept. 22): Started and played 31 snaps, posting a 19-yard reception on Green Bay's opening drive of the game to the Denver 44.

►Vs. Philadelphia (Sept. 26): Played 18 snaps and caught two passes for 19 yards (9.5 avg.).

►At Dallas (Oct. 6): Appeared on 34 plays on offense and posted two receptions for 17 yards (8.5 avg.).

▶Vs. Detroit (Oct. 14): Played 29 snaps and caught two passes for 50 yards (25.0 avg.), a pair of 25-yard grabs...It marked the first time he had posted two receptions of 25-plus yards in a game since Dec. 29, 2013 (at Indianapolis) when he played for the Jacksonville Jaguars...Early in the third quarter, got behind S Tavon Wilson to make a diving grab to the Detroit 38...Early in the fourth quarter, turned his route up the field and beat LB Jahlani Tavai down the sideline as he hauled in the 25-yard pass from a scrambling Aaron Rodgers to the Detroit 45.

►Vs. Oakland (Oct. 20): Started, appearing on 24 plays on offense and seven on special teams.

►At Kansas City (Oct. 27): Started and played 43 snaps, posting an 11-yard reception.

►At L.A. Chargers (Nov. 3): Played 19 snaps on offense and one on special teams.

►Vs. Carolina (Nov. 10): Started and played 38 snaps, helping to clear holes for the Packers' 163 rushing yards and three TDs on 27 carries (6.0 avg.).

► At San Francisco (Nov. 24): Started and played 28 snaps.

►At N.Y. Giants (Dec. 1): Started and played 27 snaps, posting his first TD in a Green Bay uniform...Midway through the fourth quarter, hauled in a 1-yard pass from QB Aaron Rodgers for the score with LB Deone Bucannon in coverage.

►Vs. Washington (Dec. 8): Started and played 39 snaps, making a 5-yard catch and helping to block for Green Bay's 174 yards rushing on just 28 carries (6.2 avg.).

►Vs. Chicago (Dec. 15): Started and played 32 snaps in his 200th career regular-season game...Posted a 6-yard reception.

► At Minnesota (Dec. 23): Started and played 41 snaps, catching one pass for 2 yards and helping to clear the way for the Packers' season-high 184 rushing yards on 32 carries (5.8 avg.).

►At Detroit (Dec. 29): Played 32 snaps and posted a 12-yard reception

►Vs. Seattle (NFC Divisional, Jan. 12): Started and played 42 snaps on offense.

►At San Francisco (NFC Championship, Jan. 19): Started and played 14 snaps, hauling in two passes for 14 yards (7.0 avg.), including an 11-yard grab down to the San Francisco 9 on the opening drive of the second half.

# 70 Alex Light, T/G, 2nd Year, Richmond

- Played in three games as a rookie in 2018, seeing limited action on offense and special teams. Was inactive for 12 games (healthy scratch) and was on the reserve/suspended list for one contest.
- Saw his most significant action vs. Detroit (Dec. 30), appearing on 23 snaps at right guard in the second half.
- Started 38 of 44 games played in four seasons (2014-17) for Richmond. Was a first-team All-Colonial Athletic Association honoree as a senior in 2017.

**2019 SEASON:** Played in 13 games, seeing time on offense and special

teams...Was inactive (healthy scratch) for three contests.

**2019 POSTSEASON:** Was inactive for one game and was active, but did not play, in the other.

► At Chicago (Sept. 5): Inactive (healthy scratch).

▶Vs. Minnesota (Sept. 15): Played three snaps on special teams.

▶Vs. Denver (Sept. 22): Appeared on six plays on special teams.

▶Vs. Philadelphia (Sept. 26): Saw the most significant action of his career to that point on offense, appearing on the final 51 snaps at RT after starting T Bryan Bulaga departed the game in the second quarter due to a shoulder injury...Helped to protect QB Aaron Rodgers as he threw for 422 yards and two TDs on 34-of-53 passing while only being sacked once on the evening...Part of an offense that registered season highs for total net yards (491) and first downs (31).

►At Dallas (Oct. 6): Appeared on two plays on offense as an extra lineman and six plays on special teams.

►Vs. Detroit (Oct. 14): Played seven snaps on special teams and appeared on one play on offense as an extra lineman.

►Vs. Oakland (Oct. 20): Took over at RT for Bulaga for the final six snaps of the game with the Packers holding a 42-17 lead.

► At Kansas City (Oct. 27): Played 16 snaps on offense, taking over for injured LT David Bakhtiari for three snaps midway through the third quarter and then for an injured Bulaga at RT for the final 13 plays.

► At L.A. Chargers (Nov. 3): Appeared on one play on special teams. ► Vs. Carolina (Nov. 10): Played five snaps on special teams.

► At San Francisco (Nov. 24): Played a career-high 71 snaps on offense, taking over at RT for Bulaga (knee) on the third series of the game. ► At N.Y. Giants (Dec. 1): Took over at RT for the final three snaps of the game with the Packers running out the clock...Also appeared on five

plays on special teams.

Vs. Washington (Dec. 8): Played the final two snaps of the game at RT as the Packers took a knee to run out the block...Also appeared on four plays on special teams.

▶Vs. Chicago (Dec. 15): Appeared on three plays on special teams.

► At Minnesota (Dec. 23): Inactive (healthy scratch).

► At Detroit (Dec. 29): Inactive (healthy scratch).

►Vs. Seattle (NFC Divisional, Jan. 12): Was active, but did not see any action (illness).

►At San Francisco (NFC Championship, Jan. 19): Inactive (healthy scratch).

# 63 Corey Linsley, C, 6th Year, Ohio State

- Has started at center in all 86 regular-season contests he played in since entering the league in 2014.
- Was the only player on offense to play every snap for the Packers in 2018, the third time in his career that he played 100 percent of the offensive snaps in a season (2014, 2017).
- Has helped the offense average 4.49 yards per carry from 2014-19, which ranked No. 4 in the league over that span.
- Started all 16 games in 2018 and was named a Pro Bowl alternate for the first time in his career as he helped the Packers rank No. 2 in the NFL in yards per carry (5.01) and giveaways (15) and No. 1 in rushing first-down percentage (29.4).
- Started every game in 2014, becoming the first rookie center to open every game for the Packers since the league went to a 16-game schedule in 1978. Was named to the PFWA's All-Rookie team, the first Green Bay center to be honored since its inception in 1974.

**2019 SEASON:** Started all 16 games at C for the fourth time in his career...Part of an offense that ranked No. 2 in the league in giveaways (13, tied single-season franchise record), No. 1 in zero-turnover games (team-record nine) and No. 8 in red-zone TD percentage (64.0)...Helped the offense register 18 rushing TDs on the season (tied for No. 7 in the NFL), the most by the Packers since 2009 (20)...Part of a line that helped the Packers register 10 games with two or fewer sacks, tied for No. 9 in the NFL.

**2019 POSTSEASON:** Started both games at C.

► At Chicago (Sept. 5): Started at C and played all 64 snaps, helping

to protect QB Aaron Rodgers as he connected on 18 of 30 passes for 203 yards and a TD with no INTs for a 91.4 rating.

- ▶Vs. Minnesota (Sept. 15): Started at C and played all 74 snaps, helping the offense rack up 144 yards on the ground on 33 attempts (4.4 avg.), highlighted by RB Aaron Jones' 116 yards and a TD on 23 carries (5.0 avg.).
- ▶Vs. Denver (Sept. 22): Started at C and appeared on all 57 snaps, helping the Packers post their first game with zero sacks allowed since Nov. 28, 2016, at Philadelphia...Helped provide time for Rodgers to complete 17 of 29 passes for 235 yards and a TD for a 96.2 rating.
- ▶Vs. Philadelphia (Sept. 26): Started at C and played all 81 snaps, helping to protect Rodgers as he threw for 422 yards and two TDs on 34-of-53 passing...Part of an offense that registered season highs for total net yards (491) and first downs (31)...Part of a line that allowed one sack/zero sacks in back-to-back games for the first time since a three-game streak in 2016 (Weeks 12-14).
- ►At Dallas (Oct. 6): Started at C, but departed the game after 19 snaps due to a concussion sustained on the third offensive series, the first time he had missed a regular-season snap since Week 15 of 2016 at Chicago (missed one snap due to an equipment issue).
- ▶Vs. Detroit (Oct. 14): Started at C and played all 74 snaps, helping to clear the way for the offense to rack up a season-high 170 rushing yards on 29 carries (5.9 avg.), highlighted by RB Jamaal Williams' 104 yards on 14 attempts (7.4 avg.), the fewest carries needed by a Packer in a 100-yard rushing game since RB James Starks (10-112) vs. San Diego on Oct. 18, 2015.
- ▶Vs. Oakland (Oct. 20): Started at C and played 54 of 60 snaps, coming out of the game for the final two series with the Packers holding a 42-17 lead...Helped the offense register 481 total yards, highlighted by Rodgers' season-high 429 passing yards and five TDs with no INTs on 25-of-31 passing as he set a single-game franchise record with a perfect 158.3 passer rating...Part of a line that allowed just one sack, giving the Packers a streak of six consecutive games with two or fewer sacks allowed, the longest single-season streak by Green Bay since a 10-game streak in 2007.
- ▶At Kansas City (Oct. 27): Started at C and played all 69 snaps, helping to protect Rodgers as he threw for 305 yards and three TDs with no INTs on 23-of-33 passing for a 129.0 rating...Also blocked for Jones, who racked up a career-best 226 yards from scrimmage (67 rushing, 159 receiving), the fourth-best mark in team history and the top total since RB Ahman Green registered 227 scrimmage yards vs. Denver on Dec. 28, 2003.
- ▶ At L.A. Chargers (Nov. 3): Started at C and played all 54 snaps.
- ▶Vs. Carolina (Nov. 10): Started at C and played all 68 snaps, helping the offense rush for 163 yards and three TDs on 27 carries (6.0 avg.)... Cleared holes for Jones (13-93) and Williams (13-63), the first Green Bay duo to both rush for 60-plus yards on 15 or fewer carries since RB Paul Ott Carruth and FB Gerry Ellis did so vs. Minnesota on Dec. 7, 1986...Blocked for Jones as he scored three rushing TDs, his second game on the season with three-plus rushing TDs as he became the first Packer to do so since FB Jim Taylor in 1962...Part of a line that allowed only two sacks to a Carolina defense that entered the game ranked No. 1 in the league in sacks.
- ► At San Francisco (Nov. 24): Started at C and played all 80 snaps. ► At N.Y. Giants (Dec. 1): Started at C and played all 67 snaps as the line did not allow a sack and protected Rodgers as he threw for 243 yards and four TDs on 21-of-33 passing.
- ▶Vs. Washington (Dec. 8): Started at C and played all 62 snaps, helping to clear the way for the Packers' 174 yards rushing on 28 carries (8.4), highlighted by Jones' 134 yards and a TD on just 16 attempts (8.4 avg.).
- ►Vs. Chicago (Dec. 15): Started at C and played all 59 snaps...Was part of a line that allowed just one sack on the afternoon.
- ► At Minnesota (Dec. 23): Started at C and played all 77 snaps, helping to clear the way as the Packers posted season highs for rushing yards (184 yards on 32 carries, 5.8 avg.) and time of possession (37:32)...Blocked for Jones as he registered a career-high 154 rushing yards and two TDs on 23 carries (6.7 avg.).

- ►At Detroit (Dec. 29): Started at C, but departed the game due to a back injury early in the second quarter after playing 20 snaps, and did not return
- ▶Vs. Seattle (NFC Divisional, Jan. 12): Started at C and played all 64 snaps, helping to protect Rodgers as he connected on 16 of 27 passes for 243 yards and two TDs with no INTs for a 113.7 rating...Helped the offense convert 9 of 14 third downs (64.3 percent), the top percentage by Green Bay in a playoff game since posting the same number (9 of 14) vs. Dallas in the 2014 postseason.
- ► At San Francisco (NFC Championship, Jan. 19): Started at C and appeared on all 63 plays, helping to block for Rodgers as he completed 31 of 39 passes for 326 yards and two TDs with two INTs.

# 94 Dean Lowry, DL, 4th Year, Northwestern

- Has only missed one game in his career, appearing in 63 regular-season contests with 35 starts since entering the league in 2016.
- Saw action in all 16 games and made eight starts in 2018, setting career highs in tackles (57), solo tackles (39), sacks (three) and passes defensed (four) while also registering the first forced fumble of his career.
- Played in all 16 games with 11 starts in 2017 and registered 34 tackles (22 solo), two sacks, seven tackles for a loss, a fumble recovery for a touchdown, two passes defensed, eight QB hits and six QB pressures.
- Earned NFC Defensive Player of the Week honors vs. Tampa Bay (Week 13, 2017) after recording four tackles (all solo), a sack, a QB pressure, a QB hit and a fumble recovery he returned 62 yards for a touchdown. Became just the seventh Green Bay player (since 1982) to register a sack and a defensive TD in the same game.
- **2019 SEASON:** Started all 16 games and recorded a career-high 62 tackles (33 solo), five tackles for a loss, an interception, two passes defensed, a fumble recovery, nine QB hits and 11 QB pressures.
- **2019 POSTSEASON:** Started both games and recorded five tackles (three solo).
- ► At Chicago (Sept. 5): Started at DE and played 47 snaps, finishing with four tackles (one solo) and a QB hit...Helped limit the Bears to just 46 rushing yards on 15 carries (3.1 avg.) with a long rush of 8 yards.
- ▶Vs. Minnesota (Sept. 15): Started at DE and appeared on 43 plays, posting three tackles (one solo), a tackle for a loss, a fumble recovery, four QB pressures and a QB hit...In the third quarter, got his hands up to break up a QB Kirk Cousins pass intended for TE Irv Smith Jr.
- ►Vs. Denver (Sept. 22): Started at DE and played 45 snaps, finishing with a career-high nine tackles (five solo), three tackles for a loss and a QB hit.
- ►Vs. Philadelphia (Sept. 26): Started at DE and played 54 snaps, recording three tackles (all solo) and two QB hits.
- ►At Dallas (Oct. 6): Started at DE and played 32 snaps, posting two tackles (both solo), a QB hit and a QB pressure.
- ▶Vs. Detroit (Oct. 14): Started at DE and appeared on 42 plays, recording four tackles (all solo) and helping to limit the Lions to just 56 rushing yards on 20 carries (2.8 avg.) with a long run of 10 yards...Stopped RB Kerryon Johnson for no gain on a run late in the first quarter.
- ►Vs. Oakland (Oct. 20): Started at DE and played 48 snaps, recording two tackles (both solo).
- ►At Kansas City (Oct. 27): Started at DE and appeared on 38 plays, posting three tackles (two solo), two QB hits and a QB pressure.
- ►At L.A. Chargers (Nov. 3): Started at DE and played 41 snaps, finishing with three tackles (all assisted) and a QB hit.
- ►Vs. Carolina (Nov. 10): Started at DE and appeared on 35 plays, posting five tackles (three solo) and a QB pressure.
- ►At San Francisco (Nov. 24): Started at DE and played 27 snaps, recording two tackles (one solo) and a QB pressure.
- ► At N.Y. Giants (Dec. 1): Started at DE and played 42 snaps, finishing with six tackles (four solo) and a tackle for a loss...Early in the third quarter, stopped RB Saquon Barkley for a 2-yard loss on a run up the middle.
- ►Vs. Washington (Dec. 8): Started at DE and played 39 snaps, posting five tackles (one solo).
- ▶Vs. Chicago (Dec. 15): Started at DE and played 34 snaps, posting

an assisted tackle, the first interception of his career and a QB pressure...With just over 6:30 remaining in the game, picked off QB Mitchell Trubisky's short pass intended for RB Tarik Cohen at the Chicago 40 and returned it 7 yards.

▶ At Minnesota (Dec. 23): Started at DE and played 31 snaps, tying for the lead on the defensive line with seven tackles (two solo) while adding a pass defensed and a QB pressure...Batted down a Cousins pass intended for WR Adam Thielen midway through the first quarter.

►At Detroit (Dec. 29): Started at DE and played 44 snaps, recording three tackles (two solo) and a QB pressure.

►Vs. Seattle (NFC Divisional, Jan. 12): Started at DE and played 43 snaps, recording four tackles (two solo) and a QB pressure.

► At San Francisco (NFC Championship, Jan. 19): Started at DE and played 49 of 55 snaps, posting a solo tackle.

# 61 Cole Madison, G, 1st Year, Washington State

- Selected by the Packers in the fifth round (No. 138 overall) of the 2018 NFL Draft. Spent the 2018 season on the reserve/did not report list.
- Started all 47 games he appeared in for Washington State at right tackle, tied for the second-most starts in school history.
- Was a three-time All-Pacific-12 selection, earning second-team honors as a senior in 2017 and honorable mention as a junior and as a sophomore.
- Helped the Cougars rank in the top five in the country in passing offense in all four of his seasons, the lone FBS team to accomplish that feat from 2014-17, including No. 1 rankings in 2014-15.

**2019 SEASON:** Was inactive (healthy scratch) for the first 10 games... Was placed on injured reserve due to a knee injury sustained in practice on Nov. 20.

# 50 Blake Martinez, LB, 4th Year, Stanford

- Led the team in tackles both of the past two seasons (158 in 2017 and 147 in 2018), the first Packer to do so in back-to-back years since LB A.J. Hawk (2012-13).
- Has started all 36 games since 2017 and 45 of 49 games he has played in since entering the NFL in 2016.
- Finished No. 3 on the team with career-best five sacks in 2018 and was No. 3 on the team with 10 tackles for a loss.
- Played in 13 games with nine starts at ILB and ranked No. 5 on the team with 62 tackles (46 solo) as a rookie in 2016. Became the first Green Bay rookie to start on defense in Week 1 since LB Nick Perry in 2012.
- **2019 SEASON:** Started all 16 games and led the team with 203 tackles (127 solo), setting the single-season franchise record for tackles (since 1975) as he eclipsed the previous high of 194 tackles by LB Nick Barnett in 2005...Became just the second player in franchise history (Barnett, 2003-05) to lead the team in tackles in three consecutive seasons...Added three sacks, six tackles for a loss, a forced fumble, an interception, three passes defensed, five QB pressures and a QB hit...Led the team or tied for the team lead in tackles in 15 of 16 games on the season...Posted a double-digit-tackle total in 12 games on the season.

**2019 POSTSEASON:** Started both games and led the team with 20 tackles (14 solo).

►At Chicago (Sept. 5): Started and played all 73 snaps, finishing with a team-high 13 tackles (six solo), two tackles for a loss, a sack and a QB pressure...On the Bears' opening drive, came up the middle to sack QB Mitchell Trubisky for a 6-yard loss on third down to force a punt...Late in the first half, brought down RB Mike Davis for a 1-yard loss on a third-down screen play to force a three-and-out.

►Vs. Minnesota (Sept. 15): Started and appeared on all 65 plays, posting a team-best 17 tackles (career-high 14 solo).

►Vs. Denver (Sept. 22): Started and played all 73 snaps, pacing the team with 15 tackles (10 solo), including two tackles for a loss...Late in the first half, came up to drill RB Royce Freeman for a 4-yard loss on a swing pass from QB Joe Flacco...Late in the fourth quarter, came up to tackle RB Phillip Lindsay for a 4-yard loss on a screen pass.

►Vs. Philadelphia (Sept. 26): Started and played all 62 snaps, pacing the team with 17 tackles (13 solo)...Stopped RB Miles Sanders for no gain

on a second-quarter run.

►At Dallas (Oct. 6): Started and was one of only two defenders (S Adrian Amos) to play all 72 snaps...Led the team with 11 tackles (eight solo).

►Vs. Detroit (Oct. 14): Started and played all 59 snaps, joining Amos as the only players on Green Bay's defense to do so...Registered six tackles (four solo) and helped to limit the Lions to just 56 rushing yards on 20 carries (2.8 avg.) with a long run of 10 yards.

▶Vs. Oakland (Oct. 20): Started and played all 62 snaps, one of four Green Bay defensive players to do so, and registered a career-high 20 tackles (10 solo) and a forced fumble...It marked the most tackles by a Packer in a game since LB Desmond Bishop registered 20 tackles vs. St. Louis on Oct. 16, 2011...Made a key play late in the first half, hitting QB Derek Carr on a scramble as he tried to extend the ball out to the pylon before Carr fumbled the ball out of bounds in the end zone to give Green Bay the ball at the 20.

►At Kansas City (Oct. 27): Started and played all 59 snaps despite playing with a club cast on his injured hand, pacing the team with nine tackles (four solo).

►At L.A. Chargers (Nov. 3): Started and played 70 of 71 snaps, leaving the game for one play due to injury...Led the team with 13 tackles (eight solo).

►Vs. Carolina (Nov. 10): Started and appeared on all 73 plays, pacing the team with 12 tackles (eight solo).

►At San Francisco (Nov. 24): Started and played all 48 snaps, finishing with a team-high eight tackles (five solo) and a sack...On the final play of the first quarter, came through unblocked off the left end to sack QB Jimmy Garoppolo for a 7-yard sack on third down to force a San Francisco punt.

► At N.Y. Giants (Dec. 1): Started and played 59 of 67 snaps, leading the team with 11 tackles (seven solo).

▶Vs. Washington (Dec. 8): Started and played all 65 snaps, pacing the team with 16 tackles (10 solo) while adding a pass defensed...Broke up a short pass from QB Dwayne Haskins Jr. intended for WR Steven Sims Jr. in the second quarter.

►Vs. Chicago (Dec. 15): Started and played 81 of 84 snaps, finishing with a team-high 15 tackles (10 solo), a pass defensed and two QB pressures.

►At Minnesota (Dec. 23): Started and played all 54 snaps, tying for the team lead with eight tackles (four solo).

▶At Detroit (Dec. 29): Started and played all 60 snaps, pacing the team with 12 tackles (six solo) while adding a sack, an interception, a QB hit and a QB pressure...Midway through the fourth quarter, came on a blitz up the middle to bring down QB David Blough for a 7-yard sack...On the next play, intercepted Blough's deep pass over the middle intended for WR Chris Lacy and returned it 22 yards to the Green Bay 45, setting up the offense for a game-tying drive...Became the first Packers LB to register a sack and an interception in the same game since Nick Perry did so vs. Chicago on Oct. 20, 2016.

►Vs. Seattle (NFC Divisional, Jan. 12): Started and played all 64 snaps, finishing with a team-high 11 tackles (eight solo) and a QB pressure.

► At San Francisco (NFC Championship, Jan. 19): Started and appeared on 52 of 55 plays, pacing the team with nine tackles (six solo).

# 73 Yosh Nijman, T, Rookie, Virginia Tech

- Signed by Green Bay as an undrafted free agent on May 3, 2019.
- Played in 45 games with 32 starts at Virginia Tech (2015-18), lining up as a starter at left tackle for two seasons (2016-17) before moving to right tackle as a senior.

**2019 SEASON:** Was placed on injured reserve (elbow/triceps) on Dec. 21 after sustaining an injury the previous day during practice...Was inactive (healthy scratch) for three games (Weeks 13-15)...Was signed to the active roster on Nov. 26 after spending the first 12 weeks of the season on Green Bay's practice squad.

#### 62 Lucas Patrick, G, 3rd Year, Duke

- Appeared in a career-high 14 contests with a career-best four starts in 2018, opening two games at left guard and two at right guard.
- Played in 12 games with two starts in 2017, opening at LG in Week 4 vs.
   Chicago and at RG in Week 17 at Detroit.
- Spent the entire 2016 season on Green Bay's practice squad. Was originally signed by the Packers as an undrafted free agent on June 1, 2016, after participating in Green Bay's rookie camp that May on a tryout basis.

**2019 SEASON:** Played in 14 games and was inactive (healthy scratch) for one contest...Dressed, but did not play in one game.

**2019 POSTSEASON:** Played in both games.

► At Chicago (Sept. 5): Appeared on two plays on special teams.

▶ Vs. Minnesota (Sept. 15): Inactive (healthy scratch).

►Vs. Denver (Sept. 22): Played six snaps on special teams and one on offense as an extra lineman.

►Vs. Philadelphia (Sept. 26): Appeared on two plays on offense as an extra lineman and five on special teams.

▶At Dallas (Oct. 6): Saw his most significant action of the season, playing the final 55 snaps of the game at center after Corey Linsley departed after the third offensive series due to a concussion...Helped to clear the way for RB Aaron Jones' 182 yards from scrimmage (107 rushing, 75 receiving) along with four rushing TDs as Jones matched the single-game franchise record for rushing TDs...Helped the offense control the clock for 36:43, the Packers' top mark in a 60-minute game since Week 1 of 2017 vs. Seattle (39:13).

▶Vs. Detroit (Oct. 14): Appeared on seven plays on special teams.

▶Vs. Oakland (Oct. 20): Took over at C for Linsley for the final six snaps of the game with the Packers holding a 42-17 lead.

▶ At Kansas City (Oct. 27): Played five snaps on special teams.

► At L.A. Chargers (Nov. 3): Appeared on one play on special teams. ► Vs. Carolina (Nov. 10): Played two snaps as an extra lineman and

played five snaps on special teams.

At San Francisco (Nov. 24): Dressed, but did not see any action.

►At N.Y. Giants (Dec. 1): Appeared on two plays on offense as an extra lineman and five snaps on special teams.

►Vs. Washington (Dec. 8): Took over at RG for the final two snaps of the game with the Packers taking a knee to run out the clock.

▶Vs. Chicago (Dec. 15): Played three snaps on special teams.

► At Minnesota (Dec. 23): Appeared on four plays on special teams.

▶ At Detroit (Dec. 29): Took over at C early in the second quarter for an injured Linsley (back) and played the final 68 snaps...Helped the Packers rack up 432 total yards as they featured a 300-yard passer (QB Aaron Rodgers, 323) and a 100-yard rusher (Jones, 100) for the first time on the season...Part of a line that allowed just one sack of Rodgers on the afternoon.

►Vs. Seattle (NFC Divisional, Jan. 12): Played one snap on offense as an extra lineman and four snaps on special teams.

►At San Francisco (NFC Championship, Jan. 19): Appeared on two plays on special teams.

# 25 Will Redmond, S, 4th Year, Mississippi State

- Played in five games for the Packers in 2018, seeing time on defense and special teams, and posted one tackle on special teams.
- Originally selected by the San Francisco 49ers in the third round of the 2016 NFL Draft with the No. 68 overall selection. Spent his entire rookie season on injured reserve (knee) and the first eight games of the 2017 season on injured reserve (ankle).
- Spent time on the Kansas City Chiefs' practice squad in 2017.

**2019 SEASON:** Appeared in 13 games with four starts and posted 30 tackles (23 solo) and a pass defensed...Was tied for the team lead with nine tackles on special teams...Was inactive for three contests.

**2019 POSTSEASON:** Played in both games and recorded a solo tackle on defense along with a tackle on special teams.

► At Chicago (Sept. 5): Played 17 snaps on special teams.

►Vs. Minnesota (Sept. 15): Appeared on 12 plays on defense and 16 on special teams.

►Vs. Denver (Sept. 22): Played 27 snaps on defense and recorded four tackles (two solo).

►Vs. Philadelphia (Sept. 26): Made his first NFL start, opening as a third safety and appearing on 26 snaps on defense before departing the game (concussion)...Led the secondary with a career-high eight tackles (seven solo).

►At Dallas (Oct. 6): Saw significant action, appearing on 55 of 72 snaps and posting five tackles (all solo), including a tackle for a loss... Midway through the third quarter, came up to bring down RB Ezekiel Elliott for a 2-yard loss on a first-down run at the Green Bay 7...Also led the team with a career-high three tackles on special teams, including a stop of WR Tavon Austin for a 1-yard loss on a first-quarter punt return.

►Vs. Detroit (Oct. 14): Started and played 57 of 59 snaps, recording two tackles (one solo) and a pass defensed...With the Packers trailing, 22-20, broke up QB Matthew Stafford's deep pass intended for WR Marvin Jones midway through the fourth quarter.

▶Vs. Oakland (Oct. 20): Started and played all 62 snaps, one of four Green Bay defensive players to do so, and matched his career high with eight tackles (six solo)...Made a key tackle late in the first half, hustling down the middle of the field to trip up TE Darren Waller at the Green Bay 3...Two plays later, QB Derek Carr fumbled the ball out of bounds in the end zone for a touchback.

► At Kansas City (Oct. 27): Started as the third safety and played 10 snaps...Also appeared on 19 plays on special teams.

►At L.A. Chargers (Nov. 3): Played 22 snaps on defense and 17 on special teams...Recorded three tackles (two solo) on defense and led the team with three tackles on special teams, matching his career high.

►Vs. Carolina (Nov. 10): Played five snaps on defense and 12 on special teams...Registered a tackle on special teams.

►At San Francisco (Nov. 24): Inactive.

►At N.Y. Giants (Dec. 1): Inactive (foot).

►Vs. Washington (Dec. 8): Appeared on 16 plays on special teams and led the team with two tackles.

▶Vs. Chicago (Dec. 15): Played 17 snaps on special teams.

►At Minnesota (Dec. 23): Appeared on 11 plays on special teams before departing the game in the third quarter due to a hamstring injury, and did not return.

► At Detroit (Dec. 29): Inactive (hamstring).

►Vs. Seattle (NFC Divisional, Jan. 12): Appeared on four plays on defense and 21 on special teams.

▶At San Francisco (NFC Championship, Jan. 19): Played 24 snaps on defense, seeing increased time in the second half with S Adrian Amos sidelined due to injury (pectoral), and registered a solo tackle...Also played 18 snaps on special teams and recorded a tackle.

#### 12 Aaron Rodgers, QB, 15th Year, California

- Ranks No. 1 in NFL history (min. 1,500 attempts) in career passer rating (102.4), interception percentage (1.39) and TD/INT ratio (4.33, 364/84).
- Set an NFL single-season record in 2018 with his interception percentage of 0.34 (two INTs on 597 attempts), besting the previous mark held by Chiefs QB Damon Huard (0.41 in 2006). Also set a league record last season for consecutive passing attempts without an INT (402).
- Has posted eight seasons (2009, 2011-12, 2014-16, 2018-19) with 500-plus passing attempts and fewer than 10 INTs, the most in NFL history ahead of Patriots QB Tom Brady (six) and Falcons QB Matt Ryan (three). Has registered three seasons with 500-plus attempts and five or fewer INTs, the most in NFL history (three QBs with one in their careers).
- Has been named the NFL's Most Valuable Player by *The Associated Press* twice in his career (2011, 2014), one of only eight players in league history to win the award multiple times.
- Has been selected to the Pro Bowl in eight of the last 11 seasons (2009, 2011-12, 2014-16, 2018-19).
- Is the only quarterback in league history to record a 100-plus passer rating in six consecutive seasons (2009-14).
- Is one of only three QBs in NFL history with 40,000-plus passing yards and 3,000-plus rushing yards (Fran Tarkenton, John Elway).

- In 174 career regular-season starts (since 2008), has posted 60 games with 300-plus passing yards (No. 5 in the NFL over that span), 107 without an interception (No. 1, min. 15 attempts) and 90 with a 100-plus passer rating (No. 2).
- In the franchise record books, holds seven of the top eight single-season marks for passer rating (2009-14, 2016), four of the top six for passing TDs (2011-12, 2014, 2016), six of the top seven for completion percentage (2010-14, 2016) and five of the top seven for passing yards (2009, 2011, 2014, 2016, 2018).

2019 SEASON: Started all 16 games for the eighth time in his career and completed 353 of 569 passes (62.0 pct.) for 4,002 yards and 26 TDs with four INTs for a 95.4 rating... Was selected to his eighth career Pro Bowl, tied for the third-most selections in team history behind only QB Brett Favre and T Forrest Gregg (nine each)...It marked his second consecutive season with 4,000-plus passing yards, 25-plus passing TDs and four or fewer INTs, the only QB in NFL history to achieve those totals in a single season...Posted 25-plus TD passes for the 10th time in his career, tied for No. 6 in NFL history...Eclipsed the 4,000-yard passing mark for the eighth time in his career, further extending his franchise record (Favre, five)... Led the league in interception percentage (0.70) for the fourth time in his career, joining Sammy Baugh (five times) and Brady (four times) as the only players in league history to lead the league in the category in four-plus seasons...His INT percentage was the second-best single season mark in franchise history (min. 200 att.) behind only his NFL-record 0.34 percentage in 2018...Was tied for the league lead in zero-INT games (min. 15 att.) with 12...Was tied for No. 8 in the NFL in TD passes...Completed 12 passes of 40-plus yards on the season, which was tied for No. 4 in the NFL... Completed a pass of 25-plus yards to 11 different players on the season. tied for the most in a season in team history (1988 and 2018)...Rushed for 183 yards and a TD on 46 carries (4.0 avg.).

**2019 POSTSEASON:** Started both games and completed 47 of 66 passes (71.2 pct.) for 569 yards and four TDs with two INTs for a 104.9 rating...Had 14 rushing yards on six carries (2.3 avg.).

- ▶ At Chicago (Sept. 5): Connected on 18 of 30 passes (60.0 pct.) for 203 yards and a TD with no INTs for a 91.4 rating...On Green Bay's first offensive play of the second quarter, found WR Marquez Valdes-Scantling on a deep pass down the middle of the field for a 47-yard gain to the Chicago 27...Three plays later, connected with TE Jimmy Graham for an 8-yard TD pass...Added 8 rushing yards on three carries (2.7 avg.).
- ▶Vs. Minnesota (Sept. 15): Completed 22 of 34 passes for 209 yards and two TDs with no INTs for a 101.2 rating...Posted a perfect 158.3 passer rating in the first quarter for the eighth time in his career as a starter, connecting on 9 of 10 passes for 134 yards and two TDs.
- ▶Vs. Denver (Sept. 22): Threw for 235 yards and a TD on 17-of-29 passing (58.6 pct.) for a 96.2 rating...It marked his seventh straight game without an INT at Lambeau Field as he brought his streak of passing attempts without an INT at home to 253...On Green Bay's opening drive, found Valdes-Scantling down the middle of the field for a 40-yard TD pass after the Broncos jumped offside.
- ▶Vs. Philadelphia (Sept. 26): Threw for a season-high 422 yards and two TDs with one INT on 34-of-53 passing (64.2 pct.) for a 93.4 rating...It marked his eighth career 400-yard game, further extending his franchise mark...Moved past Tarkenton (342) for No. 9 in NFL history for the most career TD passes on his TD throw to WR Geronimo Allison in the second quarter...Connected with Allison on a 19-yard TD over the middle with nine seconds remaining in the first half...Finished the first half with 241 passing yards and a TD on 16-of-22 passing (123.5 rating), his most passing yards in a first half since Dec. 24, 2016, vs. Minnesota (268)...Led the Packers with 46 rushing yards on five carries (9.2 avg.), picking up first downs on three of the carries.
- ▶At Dallas (Oct. 6): Connected on 22 of 34 passes (64.7 pct.) for 238 yards and an 85.2 rating...Completed passes to nine different players, a season high...Posted four completions of 20-plus yards for the third straight game, with each one going to a different player (23-yarder to Graham, 23-yarder to TE Robert Tonyan, 22-yarder to RB Aaron Jones, 22-yarder to Allison).

- ▶Vs. Detroit (Oct. 14): Threw for 283 yards and two TDs with one INT on 24-of-39 passing (61.5 pct.) for a 90.0 rating...Threw a 5-yard TD pass to RB Jamaal Williams in the second quarter and a 35-yarder to WR Allen Lazard in the fourth quarter...Led the Packers on two scoring drives in the fourth quarter, the first a seven-play, 79-yard drive that was capped off with the TD pass to Lazard and the second a 14-play, 77-yard gamewinning drive that ran out the final 6:46 and was capped off with K Mason Crosby's 23-yard FG as time expired...Posted a 12-yard run on that final drive as he went over 3,000 rushing yards for his career, becoming the 13th player in team history to eclipse the 3,000-yard mark.
- ▶Vs. Oakland (Oct. 20): Set a single-game franchise record (min. 15 att.) with a perfect 158.3 passer rating after connecting on 25 of 31 passes (80.6 pct.) for 429 yards and five TDs with no INTs, eclipsing the previous franchise mark of 155.4 by him at Cleveland in 2009...Also posted a rushing TD (3-yarder in the third quarter), making him just the second QB in NFL history (Redskins QB Mark Rypien; Nov. 10, 1991) to throw for 400-plus yards with five-plus passing TDs, a rushing TD and no INTs... Posted the third-most passing yards in a game with a perfect passer rating (since 1950)...His fourth TD pass of the day (3-yarder to Graham in the third quarter) was the 350th of his career as he reached the mark in his 172nd career game, the fastest to 350 TD passes in NFL history (Saints QB Drew Brees, 180 games)...His average of 13.84 yards per attempt was a single-game career high (min. 15 att.) and was the best by a Green Bay QB since Favre registered a 14.52-yard average (363 yards on 25 att.) at Indianapolis on Nov. 16, 1997...His 13.84-yard average was the best in team history in a game with 30-plus attempts...Posted his 22nd career game with four-plus TD passes, moving into the No. 5 spot in NFL history as he moved past Dolphins QB Dan Marino (21)...Threw TD passes to two different RBs (21-yarder to Jones in the first quarter, 2-yarder to Williams in the second quarter) for the first time in his career...Threw a 20-plus-yard completion to six different players on the afternoon, the most in a game by the Packers since Dec. 12, 1983, at Tampa Bay (also six players)... Completed a career-high nine passes of 20-plus yards, the most by a Green Bay QB since Favre had nine at Oakland on Dec. 22, 2003...Threw a 74-yard TD pass to Valdes-Scantling in the fourth quarter, his 18th TD pass of 70-plus yards since 2008, the most in the league over that span... Led the Packers on six TD drives on the eight series that he played... Earned NFC Offensive Player of the Week honors for his performance, his franchise-record 17th time winning the award.
- ► At Kansas City (Oct. 27): Threw for 305 yards and three TDs with no INTs on 23-of-33 passing (69.7 pct.) for a 129.0 rating, giving him backto-back games with 300-plus passing yards, three-plus passing TDs and no INTs for the sixth time in his career (no other QB in team history has done it once)...All three of his TD passes went to RBs (two to Jones, one to Williams), the first time the Packers had three TD passes to RBs in a single game since Favre threw two to RB Edgar Bennett and one to RB Dorsey Levens vs. Chicago on Nov. 12, 1995...lt gave him TD passes to two different RBs for the second straight game after never doing it in his first 171 career starts...Added 29 rushing yards on six carries (4.8 avg.), including scrambles of 15 and 9 yards over a three-play span on the Packers' TD drive that was capped off with his 3-yard TD pass to Williams that gave Green Bay a 24-17 lead early in the fourth quarter...On the third-and-1 play from the 3, threw the ball off his back foot as he was under heavy pressure from DE Emmanuel Ogbah and DT Derrick Nnadi, finding Williams in the back right corner of the end zone for the score... After the Chiefs tied the game at 24 with just over nine minutes remaining, connected with a split-out Jones on a screen that he took 67 yards for what proved to be the game-winning TD, giving him a TD pass of 65-plus yards in the fourth quarter of back-to-back games as he became the first Packers QB to do so since Arnie Herber in 1935.
- ►At L.A. Chargers (Nov. 3): Completed 23 of 35 passes (65.7 pct.) for 161 yards and a TD for an 85.5 passer rating...Threw a 10-yard TD pass to Williams in the fourth quarter and then ran it in for the two-point conversion, giving him three career two-point conversions to tie for the second most in team history (since 1994).
- ▶ Vs. Carolina (Nov. 10): Connected on 17 of 29 passes (58.6 pct.) for

233 yards with no INTs for an 84.4 rating...Led the Packers on three drives of 75-plus yards, with two of them resulting in TDs...Matched his season high with three completions of 35-plus yards (48-yarder to Graham, 38-and 37-yarders to Adams).

▶ At San Francisco (Nov. 24): Completed 20 of 33 passes for 104 yards with one TD and no INTs for a 75.8 rating...Threw a 2-yard TD pass to WR Davante Adams on a jet flip late in the third quarter.

▶ At N.Y. Giants (Dec. 1): Threw for 243 yards and four TDs with no INTs on 21-of-33 passing (63.6 percent), his sixth straight game without throwing an INT...It marked his 23rd career game with four-plus TD passes as he moved into a tie with Favre for the No. 4 spot in NFL history behind only Peyton Manning (35), Brees (34) and Brady (29)...Threw TD passes of 8 and 17 yards to Adams, a 37-yarder to Lazard, and a 1-yard score to TE Marcedes Lewis...Rushed for 24 yards on three carries (8.0 avg.), highlighted by a 15-yard scramble on third-and-5 in the first quarter.

▶Vs. Washington (Dec. 8): Completed 18 of 28 passes for 195 yards and a TD with no INTs for a 96.6 rating...Posted his seventh straight game without an INT...Found Tonyan for a 12-yard TD in the back of the end zone late in the first quarter...Connected with Jones on a 25-yard pass midway through the fourth quarter with the Packers holding a 17-9 lead, picking up a third-and-14 with the pass on a drive that would be capped off with a 33-yard Crosby FG to extend Green Bay's lead...Rushed for 16 yards on five carries (3.2 avg.).

▶Vs. Chicago (Dec. 15): Threw for 203 yards and a TD on 16-of-33 passing (48.5 percent) with no INTs, his eighth straight game without an interception, the second-longest streak in franchise history (min. 15 att. per game) behind only his nine-game streak in 2018...Brought his streak of attempts without an INT to 265, the third-longest streak in franchise annals behind his NFL-record streak of 402 in 2018 and QB Bart Starr's streak of 294 in 1964-65...Found Adams for a 29-yard TD pass with just under five minutes remaining in the first quarter on fourth-and-4...Rushed for 23 yards on three carries (7.7 avg), highlighted by his season-long 17-yard scramble up the middle early in the third quarter down to the Chicago 21 before Jones scored on a TD run the next play.

►At Minnesota (Dec. 23): Threw for 216 yards on 26-of-40 passing (65.0 pct.)...Saw his streak of consecutive passing attempts without an INT come to an end at 277 when he was picked off by S Anthony Harris early in the second guarter.

▶At Detroit (Dec. 29): Connected on 27 of 55 passing attempts (49.1 percent) for 323 yards and two TDs with one INT for a 72.0 rating... Brought his passing-yardage total for the season to 4,002 yards, the eighth 4,000-yard season of his career...Late in the third quarter, led the Packers on their longest scoring drive of the year, going 95 yards on 12 plays and capping off the drive with a 20-yard TD pass to Adams...With the Packers trailing, 20-13, with just over five minutes remaining in the game, found Lazard for a 28-yard TD pass down the middle of the field to tie the game... Taking over possession with 1:20 remaining in the contest, led the offense on an eight-play, 68-yard drive that was capped off with Crosby's 33-yard game-winning FG as time expired...Earlier on the drive, found Jones on a screen pass for a 31-yard gain down to the Detroit 20.

▶Vs. Seattle (NFC Divisional, Jan. 12): Threw for 243 yards and two TDs with no INTs on 16-of-27 passing (59.3 percent) for a 113.7 passer rating, the seventh time in his career that he posted a 110-plus rating, the second most in NFL history behind only Brady (eight)...Threw for multiple TD passes in his sixth straight postseason game, extending the longest streak in team history...Both of his TD passes went to Adams, the first one for 20 yards on Green Bay's opening drive of the game and the second one a 40-yarder midway through the third quarter...Completed 7 of 9 passes (77.8 percent) for 121 yards and a TD for a 155.8 rating on third down, the second-highest postseason rating of his career on third down behind only his perfect 158.3 rating vs. Dallas in the 2014 postseason...Had two key third-down completions on Green Bay's final drive of the game as the offense ran out the clock in the 28-23 win, the first one a perfectly placed ball to Adams on third-and-8 from the Green Bay 22 for a 32-yard gain and the second a 9-yard completion over the middle to Graham on third-and-9...Finished with 14 yards on five carries (2.8 avg),

picking up 14 yards on a scramble down the sideline midway through the fourth guarter on second-and-8.

▶ At San Francisco (NFC Championship, Jan. 19): Completed 31 of 39 passes (79.5 pct.) for 326 yards and two TDs with two INTs for a 97.2 rating...Moved past Favre (39) in the franchise record book for the most TD passes in the playoffs by throwing the 40th of his career, reaching the 40-TD mark in his 19th career postseason game, the fastest to 40 TD passes in NFL history (Joe Montana, 19 games)...Found Jones on a 9-yard screen pass on the opening drive of the second half and then rolled to his right to find TE Jace Sternberger for an 8-yard TD midway through the fourth quarter...Tied his own single-game franchise postseason record for the most completions (at Atlanta, Jan. 15, 2011) and posted the secondhighest completion percentage (min. 20 att.) behind only his mark of 86.1 (31 of 36) at Atlanta in 2011...Completed passes of 65 yards to Adams and 42 yards to Graham in the fourth quarter, just the second time in his career that he posted two completions of 40-plus yards in a postseason game (at Arizona, 2015 playoffs), with the 65-yarder to Adams marking the longest completion of his career in the postseason...Posted his seventh career 300-yard passing game, moving past Montana into sole possession of the No. 4 spot in NFL postseason history.

# 26 Darnell Savage, S, Rookie, Maryland

- Earned All-Big Ten honors from media and coaches in each of his final two years, being named honorable mention in 2017 and second team in 2018. Started all 36 games over his final three seasons at Maryland.
- In 2018, ranked No. 2 in the Big Ten, trailing only teammate LB Tre Watson (five), and No. 13 in the country with four interceptions.
- Led the team with a career-high 11 passes defensed and tied for the team lead with three interceptions as a junior in 2017.
- Set career highs with 59 tackles and 45 solo tackles as a sophomore in 2016 and as a junior in 2017.

**2019 SEASON:** Started all 14 games he appeared in and recorded 61 tackles (41 solo), a tackle for a loss, two interceptions, a team-high two forced fumbles, seven passes defensed, a QB hit and two QB pressures... Was named to the PFWA All-Rookie team...Was inactive (ankle) for two contests (Weeks 6-7).

**2019 POSTSEASON:** Started both games and ranked No. 3 on the team with 11 tackles (eight solo), including a tackle for a loss.

►At Chicago (Sept. 5): Started and played all 73 snaps, becoming the first rookie safety to start for the Packers in Week 1 since Morgan Burnett in 2010...Registered three tackles (all solo), a pass defensed, a QB pressure and a QB hit...Late in the first half, broke up a QB Mitchell Trubisky pass over the middle intended for WR Allen Robinson on third down to force a Chicago punt.

▶Vs. Minnesota (Sept. 15): Started and played all 65 snaps, leading the secondary with seven tackles (six solo) along with a forced fumble and two passes defensed...Posted his first forced fumble as a pro when he punched the ball out from QB Kirk Cousins at the end of his 11-yard scramble late in the first quarter, a fumble that the Vikings recovered...Late in the first half, got a hand in to break up Cousins' pass over the middle intended for WR Stefon Diggs, deflecting the ball into the arms of LB Preston Smith for the interception to the Minnesota 47.

▶Vs. Denver (Sept. 22): Started and appeared on all 73 snaps, posting seven tackles (five solo), a QB pressure and his first interception as a pro... Late in the third quarter, came up to make a diving interception of an errant throw by QB Joe Flacco at the Green Bay 28.

►Vs. Philadelphia (Sept. 26): Started and played all 62 snaps, finishing with three tackles (all solo).

►At Dallas (Oct. 6): Started, but was limited to just 19 snaps after sustaining an ankle injury in the second quarter that prevented him from returning to the game...Posted four tackles (all assisted).

▶Vs. Detroit (Oct. 14): Inactive (ankle).

►Vs. Oakland (Oct. 20): Inactive (ankle).

► At Kansas City (Oct. 27): Started and played all 59 snaps in his first game back from an ankle injury...Registered five tackles (all solo).

► At L.A. Chargers (Nov. 3): Started and played all 71 snaps, joining S

Adrian Amos as the only Green Bay defensive players to do so...Recorded four tackles (three solo).

- ►Vs. Carolina (Nov. 10): Started and appeared on all 73 snaps, posting seven tackles (four solo) and a pass defensed.
- ►At San Francisco (Nov. 24): Started and played 46 of 48 snaps, finishing with six tackles (four solo).
- ▶At N.Y. Giants (Dec. 1): Started and played all 67 snaps, recording three tackles (two solo) and an interception...Early in the fourth quarter, picked off QB Daniel Jones' overthrown pass intended for WR Sterling Shepard over the middle, returning the pick 28 yards to the New York 38.
- ▶Vs. Washington (Dec. 8): Started and played all 65 snaps, posting a solo tackle and a forced fumble...On Washington's opening drive of the second half, came up to punch the ball out from RB Chris Thompson after he made the catch on a screen pass, a fumble that was recovered by the Redskins.
- ▶Vs. Chicago (Dec. 15): Started and played all 84 snaps, finishing with three tackles (two solo) and a pass defensed...Late in the first half, batted down a Trubisky pass intended for TE Jesper Horsted near the 5-yard line on third down to force the Bears to settle for a field goal.
- ►At Minnesota (Dec. 23): Started and played all 54 snaps, posting three tackles (one solo).
- ►At Detroit (Dec. 29): Started and played all 60 snaps, recording five tackles (two solo), including a tackle for a loss...Midway through the second quarter, came across the field to bring down RB Kerryon Johnson for a 2-yard loss on a run to the right.
- ►Vs. Seattle (NFC Divisional, Jan. 12): Started and played 62 of 64 snaps, finishing with three tackles (all solo).
- ▶ At San Francisco (NFC Championship, Jan. 19): Started and played all 55 snaps, the only player on the Green Bay defense to do so, and posted eight tackles (five solo), including a tackle for a loss...Midway through the first quarter, came up to bring down RB Raheem Mostert for a 4-yard loss on a screen pass.

# 6 JK Scott, P, 2nd Year, Alabama

- Averaged 44.7 yards per punt as a rookie in 2018, the third-best single-season mark (min. 35 punts) in team history behind only Tim Masthay (45.6 in 2011) and Craig Hentrich (45.0 in 1997).
- Became the first punter in team history to register a punt of 58-plus yards in each of his first three NFL games and was the first NFL punter to do so since Redskins P Tress Way in 2014.
- Holds University of Alabama records for career punting yards (11,074), attempts (243) and average yards per punt (45.6).
- Selected to an All-America team in three of his four seasons at Alabama, earning first-team honors in 2014 and second-team honors in '16 and '17. **2019 SEASON:** Appeared in all 16 games and posted a 44.0-yard gross average and a 39.9-yard net average on 77 punts with 29 inside the 20 (tied for No. 9 in the NFL)...Posted the most punts inside the 20 by a Packer since Masthay recorded 30 in 2012.
- **2019 POSTSEASON:** Played in both games and registered a 43.1-yard gross average and a 38.6-yard net average on eight punts with two inside the 20.
- ▶At Chicago (Sept. 5): Punted a career-high nine times on the evening posting a 47.6-yard gross average and a 43.6-yard net average with a career-best five punts placed inside the 20...Became the first Packers punter to register five punts inside the 20 since Masthay did so vs. Minnesota on Oct. 2, 2014...Posted a pair of 63-yard punts, including one with under two minutes remaining in the game that put the ball at the Chicago 10 after the Bears were called for a holding on the return.
- ►Vs. Minnesota (Sept. 15): Punted eight times on the afternoon (47.6-yard gross average, 42.0-yard net average) with one inside the 20.
- ▶Vs. Denver (Sept. 22): Set single-game career highs (min. four att.) with a 53.0-yard gross average and a 47.3-yard net average with three of his four punts placed inside the 20...Boomed a 66-yard punt in the third quarter, the second-longest punt of his career behind only his 67-yarder at Seattle (Nov. 15, 2018).
- ▶Vs. Philadelphia (Sept. 26): Posted a 41.5-yard gross and net aver-

- age on two punts, placing one inside the 20.
- ▶At Dallas (Oct. 6): Punted six times and registered a gross average of 49.5 yards and a net average of 46.5 yards with two inside the 20...His net average was the best by a Packers punter in a game with six-plus punts since Hentrich recorded a 47.3-yard net average on six punts vs. the N.Y. Jets on Nov. 13, 1994.
- ►Vs. Detroit (Oct. 14): Posted a gross and net average of 51.7 yards on his three punts with one inside the 20...His net average was the best by a Green Bay punter in a game with three-plus punts since Masthay posted a 55.3-yard net average on three punts at Minnesota on Oct. 23, 2011.
- ►Vs. Oakland (Oct. 20): Registered a 55.3-yard gross average with a net average of 39.7 yards on three punts with one inside the 20...All three of his punts went for 50-plus yards (52, 57, 57).
- ►At Kansas City (Oct. 27): Punted three times on the evening, posting a 35.3-yard gross average and a 29.3-yard net average with one punt inside the 20.
- ►At L.A. Chargers (Nov. 3): Posted a 37.6-yard gross average and a 37.4-yard net average on five punts with two inside the 20.
- ►Vs. Carolina (Nov. 10): Posted a 35.3-yard gross and net average on four punts with two of them placed inside the 20.
- ► At San Francisco (Nov. 24): Punted six times on the evening, posting a 37.2-yard gross average and a 34.8-yard net average.
- ► At N.Y. Giants (Dec. 1): Posted a 46.7-yard gross average and a 42.7-yard net average on three punts with two inside the 20.
- ▶Vs. Washington (Dec. 8): Placed two of his four punts inside the 20 and recorded a 40.3-yard gross average and a 33.8-yard net average.
- ►Vs. Chicago (Dec. 15): Punted seven times on the afternoon (35.7-yard gross average, 33.0-yard net average) with two punts inside the 20.
- ►At Minnesota (Dec. 23): Posted a 46.8-yard gross average and a 42.2-yard net average on five punts with two inside the 20.
- ►At Detroit (Dec. 29): Punted five times on the afternoon, recording a gross average of 44.2 yards with a net average of 38.0 yards...Placed two punts inside the 20, with one downed at the Detroit 7 and the other at the Detroit 10.
- ▶ Vs. Seattle (NFC Divisional, Jan. 12): Recorded a 43.3-yard gross average and a 40.8-yard net average on four punts.
- ►At San Francisco (NFC Championship, Jan. 19): Punted four times for an average of 43.0 yards with a net average of 36.5 yards... Placed two punts inside the 20, including a 62-yarder on the final play of the first half.

# 91 Preston Smith, LB, 5th Year, Mississippi State

- Is the only player in the NFL to register 25-plus sacks (36.5), five-plus interceptions (five) and five-plus forced fumbles (five) since 2015.
- Has played in all 80 games since entering the league in 2015, one of only four NFL linebackers to do so over that span (Demario Davis, Damien Wilson, Lorenzo Alexander).
- Played in all 64 games with 50 starts for the Washington Redskins from 2015-18, including starts in all 48 games over the last three seasons.
- His 24% sacks were the second most among Washington players from 2015-18 (Ryan Kerrigan, 46%).
- **2019 SEASON:** Started all 16 games for the fourth straight season and registered a career-high 75 tackles (42 solo), a career-best 12 sacks, an interception, a forced fumble, two passes defensed, 29 QB hits (No. 2 on the team) and 43 QB pressures (No. 2 on the team)...Ranked No. 8 in the league in sacks...Was tied for No. 2 in the league in third-down sacks with seven...Posted four games with 1½-plus sacks, tied for No. 4 in the NFL... Was named an alternate for the Pro Bowl...Joined LB Za'Darius Smith as the only teammate duo in the league this season with 12-plus sacks each... The duo became the first in team history to both register 12-plus sacks in the same season.
- **2019 POSTSEASON:** Started both games and posted six tackles (four solo) and two sacks.
- ►At Chicago (Sept. 5): Started and played 72 of 73 snaps, finishing with eight tackles (three solo), a team-high 1 sacks, a pass defensed, two QB pressures and five QB hits...On the Bears' first drive, batted down a QB

Mitchell Trubisky pass intended for WR Allen Robinson...Early in the third quarter, posted a shared zero-yard sack of Trubisky with DL Kenny Clark to force a three-and-out...Sealed the win with a fourth-down sack with just over a minute remaining in the game, running a stunt with LB Za'Darius Smith to beat LG Cody Whitehair on his way to bringing down Trubisky for an 11-yard loss.

▶Vs. Minnesota (Sept. 15): Started and played 57 of 65 snaps, posting four tackles (three solo), an interception, four QB pressures and three QB hits...Late in the first half, made an interception after S Darnell Savage got a hand in to break up QB Kirk Cousins' pass over the middle intended for WR Stefon Diggs, snaring the deflected pass and taking it 5 yards to the Minnesota 47...It gave him at least one interception in each of the last four seasons, one of only three NFL linebackers to accomplish that feat (Jamie Collins, C.J. Mosley)...Early in the third quarter on a third-and-12, fought off two blocks and drilled RB Dalvin Cook out of bounds a yard short of the first-down marker to force a three-and-out.

▶Vs. Denver (Sept. 22): Started and appeared on 63 of 73 plays, matching his career high with three sacks (at Philadelphia, Dec. 26, 2015)...On Denver's opening drive, fought off a block from RT Elijah Wilkinson to get to QB Joe Flacco for a 4-yard sack to force a three-and-out after the Broncos began the drive at the Green Bay 43...Late in the first half, blew by Wilkinson to sack Flacco for a 7-yard loss as he punched the ball out, a fumble that was recovered by LB Rashan Gary at the Denver 5 that set up a Green Bay TD...Beat Wilkinson again late in the fourth quarter to bring down Flacco for a 6-yard sack to force a turnover on downs... Finished with six tackles (four solo), three QB pressures and a QB hit... Earned NFC Defensive Player of the Week honors for his performance.

►Vs. Philadelphia (Sept. 26): Started and played 52 of 62 snaps, posting three tackles (one solo), two QB pressures and a team-high three QB hits.

▶At Dallas (Oct. 6): Started and played 54 of 71 snaps, finishing with four tackles (three solo), a sack, four QB hits and three QB pressures... Midway through the second quarter, made an inside move to quickly beat RT La'el Collins on his way to a 3-yard sack of QB Dak Prescott on third down to force a Dallas punt...Late in the third quarter, got a hand up to break up Prescott's pass intended for WR Michael Gallup.

▶Vs. Detroit (Oct. 14): Started and appeared on 53 of 59 plays, recording five tackles (two solo), 1½ sacks and a QB hit...Early in the third quarter, came around the left end to sack QB Matthew Stafford along with LB Kyler Fackrell for a 9-yard loss to force a three-and-out for the Lions...Later in the third quarter, got a great jump and beat RT Rick Wagner to quickly sack Stafford for an 8-yard loss on third down to force a punt.

►Vs. Oakland (Oct. 20): Started and played 44 snaps, finishing with two tackles (one solo), a QB hit and a QB pressure.

► At Kansas City (Oct. 27): Started and played 45 snaps, posting five tackles (four solo), two QB hits and two QB pressures.

►At L.A. Chargers (Nov. 3): Started and played 56 snaps, recording a career-high nine tackles (six solo), a sack and three QB pressures...Late in the first quarter, beat RT Trey Pipkins III to bring down QB Philip Rivers for a 9-yard sack.

▶Vs. Carolina (Nov. 10): Started and played 62 snaps, matching his career high with nine tackles (seven solo) along with two sacks, two QB hits and two QB pressures...On a third-and-7 in the second quarter, blew by LT Dennis Daley to bring down QB Kyle Allen for a 7-yard sack... Midway through the fourth quarter, beat LT Taylor Moton to get to Allen for another third-down sack, this time for an 11-yard loss on third-and-8... On the final play of the game, went low to make a tackle of RB Christian McCaffrey for just a 1-yard gain on second-and-goal from the 2 to seal the Packers' 24-16 win.

►At San Francisco (Nov. 24): Started and played 40 of 48 snaps, finishing with four tackles (two solo), a half-sack and a QB pressure...Freed himself from a RT Mike McGlinchey block early in the third quarter for a shared 9-yard sack of QB Jimmy Garoppolo with Za'Darius Smith.

► At N.Y. Giants (Dec. 1): Started and played 57 of 67 snaps, posting two tackles (one solo), four QB pressures and two QB hits.

▶Vs. Washington (Dec. 8): Started and appeared on 59 of 65 plays,

recording three tackles (two solo), a sack, four QB pressures and three QB hits...Early in the second quarter, knocked back LT Donald Penn on his way to bringing down QB Dwayne Haskins Jr. for a 5-yard sack on third down to force a Washington punt.

▶Vs. Chicago (Dec. 15): Started and played 72 of 84 snaps, posting six tackles (four solo), a tackle for a loss, a team-high six QB pressures and a QB hit...Late in the first quarter, fought off a block from RT Cornelius Lucas III to bring down RB David Montgomery for a 1-yard loss on a run to the right side.

► At Minnesota (Dec. 23): Started and played 53 of 54 snaps, finishing with four tackles (one solo), a half-sack, four QB pressures and a QB hit... Late in the fourth quarter, fought off a block from RG Josh Kline to bring down Cousins for a shared 4-yard sack with Za'Darius Smith.

►At Detroit (Dec. 29): Started and played 41 of 60 snaps, registering an assisted tackle, a pass defensed and two QB pressures...With just under 10 minutes remaining in the third quarter, batted down a QB David Blough pass.

▶Vs. Seattle (NFC Divisional, Jan. 12): Started and played 48 of 64 snaps, posting four tackles (two solo), two sacks, four QB pressures and three QB hits...Early in the fourth quarter, shed a block from TE Jacob Hollister before beating RT Germain Ifedi on his way to a zero-yard sack of QB Russell Wilson...With the Packers leading, 28-23, late in the fourth quarter, blew by Hollister and Ifedi to bring down Wilson for a 6-yard sack on third down, forcing the Seahawks to punt as the Green Bay offense was able to run out the clock in the win...Teamed with LB Za'Darius Smith (two sacks) to become just the second duo in franchise history (LBs Mike Neal and Nick Perry at Washington in 2016 playoffs) to both register two-plus sacks in the same postseason game.

▶ At San Francisco (NFC Championship, Jan. 19): Started and played 52 of 55 snaps, recording two tackles (both solo).

# 55 Za'Darius Smith, LB, 5th Year, Kentucky

- Appeared in all 16 games with eight starts for the Ravens in 2018 and posted 45 tackles (26 solo) and a team-leading 8½ sacks for a Baltimore defense that finished No. 1 in the NFL in overall defense (292.9 ypg) and No. 2 in scoring defense (17.9 ppg).
- According to Sportradar, ranked No. 3 among NFL linebackers with 25 QB hits and was tied for No. 6 in total pressures (sacks/hurries/knockdowns) with 35 in 2018.
- Of his 18½ sacks with Baltimore, 12½ came on third down, the most on the Ravens from 2015-18.
- During his four seasons in Baltimore (2015-18), helped the Ravens rank in the top five in the league in overall defense (No. 3, 319.4 ypg), run defense (No. 2, 96.8 ypg) and scoring defense (No. 5, 20.5 ppg) over that span.

2019 SEASON: Started all 16 games and posted a career-best 78 tackles (44 solo), a career-high and team-leading 13½ sacks, a team-best 51 QB hits and a team-high 65 QB pressures...Ranked No. 6 in the league in sacks, and his sack total ranks tied for No. 5 in single-season team history...Posted the most sacks in franchise history by a player in his first season with the Packers...Was named to his first career Pro Bowl when he was added to the roster as an injury replacement for Bears LB Khalil Mack...Posted four games with two-plus sacks, tied with Cardinals DE Chandler Jones and Buccaneers LB Shaquil Barrett for the most in the league...Was the first Packer to have four games with two-plus sacks in a season since DE Aaron Kampman in 2006...Joined LB Preston Smith as the only teammate duo in the league this season with 12-plus sacks each... The duo became the first in team history (since 1982) to both register 12-plus sacks in the same season.

**2019 POSTSEASON:** Started both games and registered eight tackles (five solo) and two sacks.

► At Chicago (Sept. 5): Started and played 67 of 73 snaps, posting five tackles (four solo), a sack, a team-best four QB pressures and a team-high six QB hits...Late in the second quarter, drove back RT Bobby Massie to get to QB Mitchell Trubisky for a 1-yard sack, his first in a Green Bay uniform.

▶Vs. Minnesota (Sept. 15): Started and appeared on 56 of 65 defen-

sive plays, finishing with seven tackles (three solo), a team-high six QB pressures and two QB hits.

▶Vs. Denver (Sept. 22): Started and played 59 of 73 snaps, finishing with five tackles (two solo), seven QB pressures, two QB hits and two sacks, the fourth game of his career with two-plus sacks...On a third-and-goal from the 2 late in the first half, beat LT Garett Bolles to bring down QB Joe Flacco for a 10-yard sack as the Broncos were forced to settle for a field goal...On the final play of the game, shed a block from LG Dalton Risner to bring down Flacco for a 12-yard sack.

►Vs. Philadelphia (Sept. 26): Started and played 47 of 62 snaps, recording an assisted tackle, two QB pressures and a QB hit.

▶At Dallas (Oct. 6): Started and played 52 of 71 snaps, posting four tackles (three solo), two sacks, a team-high six QB hits and three QB pressures...In the first quarter, drove back LT Cameron Fleming on his way to a 10-yard sack of QB Dak Prescott on third down to force a Dallas punt... On a second-and-goal from the Green Bay 9 in the third quarter, tossed aside Fleming to get to Prescott as he tripped him up for a 9-yard sack.

▶Vs. Detroit (Oct. 14): Started and played 50 of 59 snaps, tying for the team lead with seven tackles (three solo) while adding a sack, five QB pressures and three QB hits...Late in the first half on a third-and-13, beat LG Kenny Wiggins and then shed a block from RB Kerryon Johnson to get to QB Matthew Stafford for a 5-yard sack to force a punt.

►Vs. Oakland (Oct. 20): Started and played 49 snaps, posting four tackles (two solo), three QB pressures and a QB hit.

▶ At Kansas City (Oct. 27): Started and appeared on 46 plays, recording three tackles (two solo), two sacks, three QB hits and a QB pressure... On the first play of the second quarter, blew by LT Cam Erving to get to QB Matt Moore for a 6-yard sack...On the Chiefs' first drive of the second half, beat LG Martinas Rankin to bring down Moore for a 12-yard sack on third-and-7 and force a Kansas City punt.

▶At L.A. Chargers (Nov. 3): Started and played 56 snaps, finishing with a career-high 10 tackles (five solo), a sack, two QB hits and two QB pressures...On the Chargers' opening drive on second-and-goal from the 9, drove back RT Sam Tevi to get to QB Philip Rivers for a shared 2-yard sack with DL Tyler Lancaster.

►Vs. Carolina (Nov. 10): Started and played 64 snaps, posting season highs for QB hits (eight) and QB pressures (seven) along with two tackles (one solo).

▶At San Francisco (Nov. 24): Started and played 40 of 48 snaps, finishing with seven tackles (five solo), 1½ sacks, two QB pressures and a QB hit...Early in the second quarter, drove back LT Justin Skule to get to QB Jimmy Garoppolo for a 10-yard sack...Shed a block from Skule early in the third quarter for a shared 9-yard sack of Garoppolo with Preston Smith...Posted an additional tackle for a loss in the first quarter when he brought down RB Tevin Coleman after Coleman recovered a Garoppolo fumble at the Green Bay 47.

▶ At N.Y. Giants (Dec. 1): Started and played 58 of 67 snaps, posting four tackles (two solo), a tackle for a loss, five QB pressures and a teamhigh six QB hits...Brought down QB Daniel Jones for a 4-yard loss in the third quarter on a run up the middle.

▶Vs. Washington (Dec. 8): Started and appeared on 61 of 65 plays, recording five tackles (four solo), a tackle for a loss, a forced fumble, three QB pressures and two QB hits...In the second quarter, came up the middle to drill RB Adrian Peterson in the backfield and force a fumble, one that was recovered by Peterson at the Green Bay 32 for a loss of 3 yards...Late in the third quarter, tackled QB Dwayne Haskins Jr. for a 1-yard loss on a run to the left.

►Vs. Chicago (Dec. 15): Started and played 77 of 84 snaps, finishing with three tackles (one solo), four QB pressures and two QB hits.

▶At Minnesota (Dec. 23): Started and played 47 of 54 snaps, posting a career-high 3½ sacks to become the first Packer to do so since LB Clay Matthews registered 3½ vs. Chicago on Sept. 13, 2012...Finished the game with eight tackles (six solo), five tackles for a loss, a team-high six QB pressures and two QB hits...Late in the first quarter, got into the backfield to bring down RB Mike Boone for a 2-yard loss on a run to the left... Midway through the second quarter, beat LT Riley Reiff to get to Cousins

for a 13-yard sack...Late in the second quarter, shed a block from RG Josh Kline to bring Boone down in the backfield for a 2-yard loss...In the third quarter, came up the middle and blew by C Garrett Bradbury to trip up Cousins for an 8-yard sack...Late in the fourth quarter, drove back Reiff to bring down Cousins for a shared 4-yard sack with Preston Smith...With just over two minutes remaining in the game, came on a stunt and drove back Bradbury on his way to bringing down Cousins for a 9-yard sack.

▶At Detroit (Dec. 29): Started and played 54 of 60 snaps, recording three tackles (one solo), a tackle for a loss, a team-high five QB pressures and a team-best four QB hits...On Detroit's first drive, knifed through the line to bring down RB Bo Scarbrough for a 3-yard loss on a run to the left.

▶Vs. Seattle (NFC Divisional, Jan. 12): Started and played 57 of 64 snaps, posting three tackles (two solo), two sacks, a team-high five QB pressures and three QB hits...On Seattle's opening drive of the game, got past LT Duane Brown to trip up QB Russell Wilson for a zero-yard sack...Midway through the second quarter, blew by RT Germain Ifedi to bring down Wilson for a 4-yard sack...Teamed with LB Preston Smith (two sacks) to become just the second duo in franchise history (LBs Mike Neal and Nick Perry at Washington in 2016 playoffs) to both register two-plus sacks in the same postseason game.

►At San Francisco (NFC Championship, Jan. 19): Started and played 51 of 55 snaps, recording five tackles (three solo).

# 87 Jace Sternberger, TE, Rookie, Texas A&M

- Finished No. 1 in the country among tight ends in 2018 in receiving TDs (10) and ranked No. 2 in receiving yards (832) and yards per catch (17.3).
- Earned first-team All-Southeastern Conference honors from the coaches and media in his lone season at Texas A&M after playing at Kansas (2015-16) and Northeast Oklahoma A&M (2017).
- Set single-school records at A&M for tight ends in receiving yards and receiving TDs.

**2019 SEASON:** Appeared in six games with one start and posted two tackles on special teams...Was inactive (healthy scratch) for two contests... Was on injured reserve (ankle) for the first eight games before being activated on Nov. 2...Was placed on injured reserve on Sept. 3.

**2019 POSTSEASON:** Played in both games with one start and had three receptions for 15 yards (5.0 avg.) and a TD.

►At L.A. Chargers (Nov. 3): Made his NFL debut, appearing on one snap on offense and 11 on special teams.

►Vs. Carolina (Nov. 10): Played 15 snaps on offense and 10 on special teams...Posted a tackle on special teams.

► At San Francisco (Nov. 24): Inactive (healthy scratch).

► At N.Y. Giants (Dec. 1): Played 16 snaps on offense and 10 on special teams...Registered a tackle on special teams.

►Vs. Washington (Dec. 8): Made his first NFL start as the Packers opened with three TEs...Played six snaps on offense and three on special teams.

►Vs. Chicago (Dec. 15): Played 14 snaps on offense and four on special teams

► At Minnesota (Dec. 23): Inactive (healthy scratch).

►At Detroit (Dec. 29): Played 12 snaps on offense and nine snaps on special teams.

▶Vs. Seattle (NFC Divisional, Jan. 12): Played 28 snaps on offense and eight on special teams...Made a 2-yard reception near the sideline late in the second quarter and drew a face-mask penalty on DE Jadeveon Clowney...Added a tackle on special teams.

▶At San Francisco (NFC Championship, Jan. 19): Started as the Packers opened up with two tight ends, appearing on 11 plays and posting two receptions for 13 yards (6.5 avg.) and a TD...Midway through the third quarter, freed himself from LB Fred Warner in the back of the end zone to make a 9-yard TD catch from QB Aaron Rodgers as Rodgers rolled to his right...Became just the second rookie tight end in franchise history (Richard Rodgers, 2014 postseason vs. Dallas) to catch a TD pass in a playoff game.

#### 39 Chandon Sullivan, CB, 2nd Year, Georgia State

- Originally entered the NFL as an undrafted free agent with Philadelphia on May 11, 2018. Spent the first seven weeks of the season on the Eagles' practice squad before being promoted to the active roster on Oct. 26.
- Appeared in five games with one start for the Eagles last season, totaling 12 tackles (eight solo) and a pass defensed. Made his first NFL start in Week 12, recording four tackles (three solo) and a pass defensed vs. the N.Y. Giants (Nov. 25).
- Played in every game for Georgia State from 2014-17, a school-record 49 games, with 44 starts, and totaled 182 tackles (144 solo), seven INTs, 25 passes defensed, seven tackles for a loss, two sacks, two fumble recoveries, two defensive TDs, a forced fumble and a blocked kick.
- **2019 SEASON:** Played in all 16 games, seeing time on defense and special teams...Posted 26 tackles (17 solo), an interception, a forced fumble, a QB hit and eight passes defensed...Returned three kickoffs for 48 yards (16.0 avg.) and posted two tackles on special teams.
- **2019 POSTSEASON:** Played in both games with one start.
- ► At Chicago (Sept. 5): Appeared on eight plays on special teams.
- ▶Vs. Minnesota (Sept. 15): Played five snaps on special teams.
- ▶Vs. Denver (Sept. 22): Appeared on 10 plays on special teams.
- ▶Vs. Philadelphia (Sept. 26): Saw his first defensive action of the season, appearing on five plays along with 15 snaps on special teams.
- ►At Dallas (Oct. 6): With injuries in the secondary, saw his most significant action of the season by playing 38 snaps...Early in the second quarter, made his first career interception, dropping back to make a leaping grab of a QB Dak Prescott pass intended for WR Randall Cobb at the Green Bay 21...Got back up to return the INT out to the Green Bay 28... Added three tackles (two solo).
- ►Vs. Detroit (Oct. 14): Appeared on 22 plays on defense and recorded two tackles (both solo)...Also played 22 snaps on special teams.
- ►Vs. Oakland (Oct. 20): Played 19 snaps on defense and 12 on special teams...Posted two tackles (both solo) on defense.
- ▶ At Kansas City (Oct. 27): Appeared on 35 plays on defense and 13 on special teams...With just over five minutes remaining in the game, had a perfectly timed breakup of a pass over the middle from QB Matt Moore intended for TE Travis Kelce on third-and-3, forcing the Chiefs to punt as the Packers took over before running the clock out to win the game... Posted his first career kickoff returns, returning three for 48 yards (16.0 avg.).
- ►At L.A. Chargers (Nov. 3): Appeared on 36 plays on defense and 11 on special teams...Recorded four tackles (one solo).
- ▶Vs. Carolina (Nov. 10): Played 10 snaps on special teams, taking over as the kickoff returner (did not have any returns) after WR Tremon Smith departed the game in the second quarter due to a concussion... Added a tackle on special teams.
- ► At San Francisco (Nov. 24): Appeared on 20 plays on defense and registered four tackles (two solo)... Also played 14 snaps on special teams. ► At N.Y. Giants (Dec. 1): Played 28 snaps on defense, finishing with three tackles (two solo) and a pass defensed...On the Giants' final offensive play of the game, got his left hand into break up QB Daniel Jones' pass intended for WR Sterling Shepard on fourth down to force a turnover on downs...Added a tackle on special teams.
- ▶Vs. Washington (Dec. 8): Played 49 snaps on defense, posting two solo tackles and a pass defensed...Late in the first quarter on a third-and-1, came on a blitz and got both hands up to break up a QB Dwayne Haskins Jr. pass and force a three-and-out...Also appeared on 14 plays on special teams.
- ▶Vs. Chicago (Dec. 15): Played 56 snaps on defense, recording three tackles (two solo), a pass defensed, a QB hit and the first forced fumble of his career...Midway through the second quarter, broke up a deep pass from QB Mitchell Trubisky intended for WR Anthony Miller near the goal line...Helped clinch the win on the final play of the game when he forced a fumble by TE Jesper Horsted at the Green Bay 7 after Horsted took a lateral from Trubisky, with the fumble recovered by CB Tramon Williams at the Green Bay 2...Also appeared on 11 plays on special teams.
- ▶At Minnesota (Dec. 23): Played 26 snaps on defense and posted

- a pass defensed, breaking up a QB Kirk Cousins pass down the middle intended for TE Irv Smith Jr. late in the fourth quarter...Also appeared on 15 plays on special teams.
- ▶At Detroit (Dec. 29): Appeared on 22 plays on defense and 14 on special teams...Posted three tackles (two solo) and a team-high two passes defensed.
- ►Vs. Seattle (NFC Divisional, Jan. 12): Started as the third CB and played 23 snaps on defense...Also appeared on 12 plays on special teams. ►At San Francisco (NFC Championship, Jan. 19): Appeared on eight plays on defense and 14 on special teams.

# 44 Ty Summers, LB, Rookie, Texas Christian

- Played in 51 games with 32 starts for Texas Christian (2014-18) and recorded 319 tackles (168 solo), the second most by a Horned Frog in the first 18 seasons of the tenure of Head Coach Gary Patterson.
- Tallied 14 games with 10-plus tackles from 2015-18, ranking No. 3 in the Big 12 over that time span (Kansas LB Joe Dineen, 22 and TCU LB Travin Howard, 17), according to sports-reference.com.
- Earned second-team All-Big 12 honors in 2016 after ranking No. 2 on the team and in the conference with 121 tackles (59 solo).
- His eight games with 10-plus tackles in 2016 were tied for the most in the Power 5 conferences (ACC, Big 10, Big 12, SEC, Pac-12), according to sports-reference.com.
- **2019 SEASON:** Played in all 16 games on special teams and registered seven tackles (tied for No. 3 on the team).
- **2019 POSTSEASON:** Appeared in both games on special teams and posted two tackles.
- ►At Chicago (Sept. 5): Played 19 snaps on special teams in his NFL debut and registered a tackle.
- ►Vs. Minnesota (Sept. 15): Appeared on 20 plays on special teams and posted two tackles.
- ►Vs. Denver (Sept. 22): Played 14 snaps on special teams and registered a tackle for the third straight game.
- ►Vs. Philadelphia (Sept. 26): Appeared on 17 plays on special teams. ►At Dallas (Oct. 6): Played 18 snaps on special teams.
- ►Vs. Detroit (Oct. 14): Appeared on 25 plays on special teams, tied for the most on the team.
- ▶Vs. Oakland (Oct. 20): Played 19 snaps on special teams.
- ►At Kansas City (Oct. 27): Appeared on 20 plays on special teams and registered a tackle.
- ► At L.A. Chargers (Nov. 3): Played 25 snaps on special teams, tied for the most on the team, and posted a tackle.
- ►Vs. Carolina (Nov. 10): Played nine snaps on special teams, but departed the game in the second quarter (concussion).
- ▶At San Francisco (Nov. 24): Appeared on 26 plays on special teams, tied for the team lead.
- ► At N.Y. Giants (Dec. 1): Played 17 snaps on special teams.
- ▶Vs. Washington (Dec. 8): Appeared on 18 plays on special teams.
- ►Vs. Chicago (Dec. 15): Played 20 snaps on special teams and recorded a tackle.
- ► At Minnesota (Dec. 23): Appeared on 21 plays on special teams.
- ► At Detroit (Dec. 29): Played 22 snaps on special teams.
- ►Vs. Seattle (NFC Divisional, Jan. 12): Appeared on 20 plays on special teams and registered two tackles.
- ►At San Francisco (NFC Championship, Jan. 19): Played 22 snaps on special teams.

#### 65 Lane Taylor, G, 7th Year, Oklahoma State

- Has started games at three different spots on the offensive line (46 at left quard, two at left tackle, one at right guard) during his career.
- In his first three seasons as a starter (2016-18), helped the Packers rank No. 1 in the NFL over that span with an average of 4.66 yards per carry, the best three-year mark by the team since 1961-63 (4.72 avg.)
- Helped clear holes for RB Aaron Jones in 2018, who became the first Packer to lead the league in yards per carry (5.47) since the NFL went to a 16-game schedule in 1978.

- **2019 SEASON:** Started the first two games at LG...Was placed on injured reserve (biceps) on Sept. 21 after sustaining the injury in practice on Sept. 19.
- ► At Chicago (Sept. 5): Started at LG and played all 64 snaps, helping to protect QB Aaron Rodgers as he connected on 18 of 30 passes for 203 yards and a TD with no INTs for a 91.4 rating.
- ▶Vs. Minnesota (Sept. 15): Started at LG and played 56 of 74 snaps with rookie G Elgton Jenkins rotating in for him periodically during the game...Helped the offense rack up 144 yards on the ground on 33 attempts (4.4 avg.), highlighted by Jones' 116 yards and a TD on 23 carries (5.0 avg.).

# 85 Robert Tonyan, TE, 2nd Year, Indiana State

- Played in all 16 games with one start in 2018, posting four catches for 77 yards (19.3 avg.) and a touchdown.
- Caught a 54-yard TD pass from QB Aaron Rodgers at Seattle last season in Week 11, becoming the first Packer to post a TD catch of 50-plus yards on his first career reception since WR Jessie Clark (75-yard TD catch) vs. Tampa Bay on Oct. 2, 1983.
- Joined the Packers in December 2017 and spent the final four weeks that season on Green Bay's practice squad. Originally entered the NFL with the Detroit Lions in May 2017 as an undrafted free agent.
- **2019 SEASON:** Played in 11 games with one start and had 10 receptions for 100 yards (10.0 avg.) and a TD...Was inactive (hip) for five contests (Weeks 6-10).

**2019 POSTSEASON:** Appeared in both games.

- ►At Chicago (Sept. 5): Appeared on 20 plays on offense and posted a 28-yard reception in the fourth quarter...Found an opening in the middle of the field to haul in the pass from Rodgers and take it to the Chicago 40... Also played 13 snaps on special teams and recorded a tackle.
- ►Vs. Minnesota (Sept. 15): Started as the Packers opened up with two TEs and played 21 snaps...Also appeared on 16 plays on special teams. ►Vs. Denver (Sept. 22): Played 15 snaps on offense and had a 4-yard reception...Also saw action on 14 plays on special teams.
- ►Vs. Philadelphia (Sept. 26): Appeared on 19 plays on offense and 16 on special teams...Made an 11-yard catch down the seam down to the Philadelphia 7 late in the fourth quarter between S Andrew Sendejo and CB Avante Maddox.
- ►At Dallas (Oct. 6): Played seven snaps on offense and hauled in a 22-yard catch...Made a leaping grab over S Xavier Woods and got both feet in bounds at the Dallas 26...Sustained a hip injury on the catch and left the game after the next play.
- ▶Vs. Detroit (Oct. 14): Inactive (hip).
- ►Vs. Oakland (Oct. 20): Inactive (hip).
- ►At Kansas City (Oct. 27): Inactive (hip).
- ► At L.A. Chargers (Nov. 3): Inactive (hip).
- ►Vs. Carolina (Nov. 10): Inactive (hip).
- ►At San Francisco (Nov. 24): Returned to action after missing five games, appearing on 27 snaps and hauling in two passes for 8 yards (4.0 avg.)...Also played eight snaps on special teams.
- ►At N.Y. Giants (Dec. 1): Appeared on 20 plays on offense and 10 on special teams.
- ▶Vs. Washington (Dec. 8): Played 20 snaps on offense and posted his first TD catch of the season when he hauled in a 12-yard pass in the back of the end zone late in the first quarter.
- ►Vs. Chicago (Dec. 15): Appeared on nine plays on offense and 15 on special teams, posting a 5-yard reception.
- ►At Minnesota (Dec. 23): Played 23 snaps on offense and 13 on special teams.
- ►At Detroit (Dec. 29): Appeared on 16 plays on offense and posted two receptions for 9 yards (4.5 avg.).
- ►Vs. Seattle (NFC Divisional, Jan. 12): Played 21 snaps on offense and 16 on special teams.
- ► At San Francisco (NFC Championship, Jan. 19): Appeared on 18 plays on offense and 16 on special teams.

#### 77 Billy Turner, G/T, 6th Year, North Dakota State

- Played in 42 games with 27 starts from 2014-18 and started games at four positions (14 at right guard, eight at left guard, four at right tackle, one at left tackle).
- Appeared in 20 games with 11 starts for Denver from 2016-18, highlighted by a career-high 16 games played with 11 starts for the Broncos last season.
- Helped block for RB Phillip Lindsay in '18, who ranked No. 3 in the league in yards per carry (5.40), the third-best average among running backs in franchise history behind only Clinton Portis (5.52 in 2002, 5.49 in 2003).
- Played in 20 games with 14 starts for the Miami Dolphins from 2014-16, including a 2015 campaign that saw him start a career-high 12 games (all at RG).
- **2019 SEASON:** Started all 16 games for the first time in his career, opening every contest at RG...Part of an offense that ranked No. 2 in the league in giveaways (13, tied single-season franchise record), No. 1 in zero-turnover games (team-record nine) and No. 8 in red-zone TD percentage (64.0)...Helped the offense register 18 rushing TDs on the season (tied for No. 7 in the NFL), the most by the Packers since 2009 (20)...Part of a line that helped the Packers register 10 games with two or fewer sacks, tied for No. 9 in the NFL.

2019 POSTSEASON: Started both games at RG.

- ► At Chicago (Sept. 5): Started at RG and played all 64 snaps, helping to protect QB Aaron Rodgers as he connected on 18 of 30 passes for 203 yards and a TD with no INTs for a 91.4 rating.
- ▶ Vs. Minnesota (Sept. 15): Started at RG and played all 74 snaps, helping the offense rack up 144 yards on the ground on 33 attempts (4.4 avg.), highlighted by RB Aaron Jones' 116 yards and a TD on 23 carries (5.0 avg.).
- ►Vs. Denver (Sept. 22): Started at RG and appeared on all 57 snaps, helping the Packers post their first game with zero sacks allowed since Nov. 28, 2016, at Philadelphia...Helped provide time for Rodgers to complete 17 of 29 passes for 235 vards and a TD for a 96.2 rating.
- ▶Vs. Philadelphia (Sept. 26): Started at RG and played all 81 snaps, helping to protect Rodgers as he threw for 422 yards and two TDs on 34-of-53 passing...Part of an offense that registered season highs for total net yards (491) and first downs (31)...Part of a line that allowed one sack/zero sacks in back-to-back games for the first time since a three-game streak in 2016 (Weeks 12-14).
- ▶At Dallas (Oct. 6): Started at RG and played all 74 snaps, helping to clear the way for Jones' 182 yards from scrimmage (107 rushing, 75 receiving) along with four rushing TDs as Jones matched the single-game franchise record for rushing TDs...Sealed off LB Jaylon Smith to create a lane up the middle on Jones' 18-yard TD run in the first quarter...Helped the offense control the clock for 36:43, the Packers' top mark in a 60-minute game since Week 1 of 2017 vs. Seattle (39:13).
- ▶Vs. Detroit (Oct. 14): Started at RG and played all 74 snaps, helping to clear the way for the offense to rack up 170 rushing yards on 29 carries (5.9 avg.), highlighted by RB Jamaal Williams' 104 yards on 14 attempts (7.4 avg.), the fewest carries needed by a Packer in a 100-yard rushing game since RB James Starks (10-112) vs. San Diego on Oct. 18, 2015... Part of a line that allowed just one sack, giving the Packers a streak of five consecutive games with two or fewer sacks allowed, the longest single-season streak by Green Bay since a 10-game streak in 2007.
- ▶Vs. Oakland (Oct. 20): Started at RG and played all 60 snaps, helping the offense register a season-high 42 points and 481 total yards, highlighted by Rodgers' season-high 429 passing yards and five TDs with no INTs on 25-of-31 passing as he set a single-game franchise record with a perfect 158.3 passer rating...Part of a line that allowed just one sack, giving the Packers a streak of six consecutive games with two or fewer sacks allowed, the longest single-season streak by Green Bay since a 10-game streak in 2007.
- ► At Kansas City (Oct. 27): Started at RG and played all 69 snaps, helping to protect Rodgers as he threw for 305 yards and three TDs with no INTs on 23-of-33 passing for a 129.0 rating...Also blocked for Jones, who racked up a career-best 226 yards from scrimmage (67 rushing, 159)

receiving), the fourth-best mark in team history and the top total since RB Ahman Green registered 227 scrimmage yards vs. Denver on Dec. 28, 2003

▶ At L.A. Chargers (Nov. 3): Started at RG and played all 54 snaps. ▶ Vs. Carolina (Nov. 10): Started at RG and played all 68 snaps, helping the offense rush for 163 yards and three TDs on 27 carries (6.0 avg.)... Cleared holes for Jones (13-93) and Williams (13-63), the first Green Bay duo to both rush for 60-plus yards on 15 or fewer carries since RB Paul Ott Carruth and FB Gerry Ellis did so vs. Minnesota on Dec. 7, 1986... Blocked for Jones as he scored three rushing TDs, his second game this season with three-plus rushing TDs as he became the first Packer to do so since FB Jim Taylor in 1962...Part of a line that allowed only two sacks to a Carolina defense that entered are game ranked No. 1 in the league in sacks.

► At San Francisco (Nov. 24): Started at RG and played all 80 snaps. ► At N.Y. Giants (Dec. 1): Started at RG and played all 67 snaps as the line did not allow a sack and protected Rodgers as he threw for 243 yards and four TDs on 21-of-33 passing.

▶Vs. Washington (Dec. 8): Started at RG and played 60 of 62 snaps, helping to clear the way for the Packers' 174 yards rushing on 28 carries (8.4), highlighted by Jones' 134 yards and a TD on just 16 attempts (8.4 avg.)...Did not play the final two snaps of the game as the Packers ran out the clock on kneeldowns.

►Vs. Chicago (Dec. 15): Started at RG and played all 59 snaps...Was part of a line that allowed just one sack on the afternoon.

▶At Minnesota (Dec. 23): Started at RG and played all 77 snaps, helping to clear the way as the Packers posted season highs for rushing yards (184 yards on 32 carries, 5.8 avg.) and time of possession (37:32)... Blocked for Jones as he registered a career-high 154 rushing yards and two TDs on 23 carries (6.7 avg.).

▶At Detroit (Dec. 29): Started at RG and played all 86 snaps, helping the Packers rack up 432 total yards as they featured a 300-yard passer (Rodgers, 323) and a 100-yard rusher (Jones, 100) for the first time on the season...Part of a line that allowed just one sack of Rodgers on the afternoon, the third time in five games that the Packers allowed zero sacks/one sack.

▶Vs. Seattle (NFC Divisional, Jan. 12): Started at RG and played all 64 snaps, helping to protect Rodgers as he connected on 16 of 27 passes for 243 yards and two TDs with no INTs for a 113.7 rating...Helped the offense convert 9 of 14 third downs (64.3 percent), the top percentage by Green Bay in a playoff game since posting the same number (9 of 14) vs. Dallas in the 2014 postseason.

► At San Francisco (NFC Championship, Jan. 19): Started at RG and appeared on all 63 plays, helping to block for Rodgers as he completed 31 of 39 passes for 326 yards and two TDs with two INTs.

# 83 Marquez Valdes-Scantling, WR, 2nd Year, South Florida

- Has averaged 16.4 yards per catch since entering the league in 2018, No. 6 in the league over that span among players with 60-plus catches.
- Posted 38 catches for 581 yards and two TDs in 2018, an average of 15.3 yards per catch that was the top mark posted by a Green Bay rookie (min. 25 rec.) since WR James Lofton's 17.8-yard average in 1978.
- Ranked No. 6 among NFL rookies in receiving yards and had four receptions of 40-plus yards, tied for the most among league rookies (Falcons WR Calvin Ridley, Bills WR Robert Foster).
- Registered two 100-yard receiving games last season, tied for No. 2 in franchise history among rookies behind only Billy Howton (six in 1952).
- Became the first Packer since WR Max McGee in 1959 to register two 100-yard receiving games on three or fewer catches in a season, and was only the third NFL player to accomplish that feat since the 1970 AFL-NFL merger (Rams WR Drew Hill, 1980; Patriots WR Stanley Morgan, 1978, 1980, 1984).

**2019 SEASON:** Played in all 16 games with 10 starts and posted 26 receptions for 452 yards (17.4 avg.) and two TDs...Among players with 25-plus receptions, ranked No. 8 in the NFL in yards per catch...Ranked tied for No. 7 in the NFL with five receptions of 40-plus yards...Has posted nine 40-yard catches since Week 6 last season, tied for No. 3 in the NFL

over that span behind only Buccaneers WR Mike Evans (11) and Chiefs WR Tyreek Hill (11)...His nine catches of 40-plus yards in 2018-19 were the most by a Packer in his first two NFL seasons since WR Greg Jennings recorded nine in 2006-07...Registered 9 rushing yards on two carries (4.5 avg.).

**2019 POSTSEASON:** Appeared in both games and had one reception for 8 yards.

▶At Chicago (Sept. 5): Started and played 42 snaps, pacing the team with 52 yards receiving on four catches (13.0 avg.)...On Green Bay's first offensive play of the second quarter, caught a deep pass down the middle of the field for a 47-yard gain to the Chicago 27 with CB Prince Amukamara in coverage, helping to set up QB Aaron Rodgers' 8-yard TD pass to TE Jimmy Graham three plays later that would turn out to be the game-winning TD.

▶Vs. Minnesota (Sept. 15): Started and played 65 of 74 snaps, posting three receptions for 19 yards (6.3 avg.)...Had a 14-yard catch over the middle on third down on Green Bay's second series with CB Trae Waynes in coverage.

▶Vs. Denver (Sept. 22): Started and appeared on 50 of 57 plays, pacing the offense with six receptions for 99 yards (16.5 avg.) and a TD... Scored on a 40-yard TD pass in the first quarter, matching the longest TD reception of his career...With the Broncos jumping offside and giving the Packers a free play, beat S Kareem Jackson down the middle of the field to make the catch in the end zone for the score...On the next series, made a 27-yard catch near the sideline, tapping both feet in bounds at the Denver 40 to convert a third-and-15.

▶Vs. Philadelphia (Sept. 26): Started and played 70 of 81 snaps, finishing with three receptions for 47 yards (15.7 avg.)...Late in the third quarter, beat CB Avante Maddox to make a catch over the middle for a 26-yard gain to the Philadelphia 29 on third-and-7...Beat Maddox on a slant late in the fourth quarter for a 17-yard pickup to the Philadelphia 18.

▶At Dallas (Oct. 6): Started and appeared on 70 of 74 snaps, recording an 18 yard recention on Crean Pay's second drive. Cet both feet in

ing an 18-yard reception on Green Bay's second drive...Got both feet in bounds near the sideline with CB Byron Jones in tight coverage for the 18-yard pickup to the Dallas 29.

▶Vs. Detroit (Oct. 14): Started and played 57 snaps, posting two receptions for 48 yards (24.0 avg.), highlighted by his 46-yard grab on the first play of the fourth quarter...Made the catch down the right sideline with CB Rashaan Melvin draped all over him, hauling in the pass at the Detroit 15...Added a 9-yard carry late in the third quarter...Left the game late in the first half due to injury, but did return.

▶Vs. Oakland (Oct. 20): Was limited to just 20 snaps due to ankle/ knee injuries, but posted a career-high 133 yards and a TD on two catches (66.5 avg.), setting a single-game franchise record for the most receiving yards in a game on two or fewer receptions (RB Paul Hornung, two catches for 115 yards at Baltimore on Dec. 12, 1965)...His 133 yards receiving were the most by an NFL player on two or fewer receptions since Rams WR Tavon Austin (2-138) on Nov. 10, 2013...Became the first Packer to post a pair of 50-yard catches in a game since Jennings at St. Louis on Sept. 27, 2009...Tied a career franchise record with his third career 100vard receiving game on three or fewer catches...On the opening play from scrimmage in the second half, beat CB Gareon Conley on a play-action pass for a 59-yard catch to the Oakland 19, which set up Rodgers' 3-yard TD run four plays later...With just under 6:30 remaining in the game, caught a pass from Rodgers on an out route at the Green Bay 31, making CB Gareon Conley miss on his tackle attempt right after the catch before taking it down the sideline for a 74-yard TD, the longest reception of his career.

►At Kansas City (Oct. 27): Started and played 43 snaps, posting a 10-vard reception.

► At L.A. Chargers (Nov. 3): Started and played 37 snaps.

▶Vs. Carolina (Nov. 10): Played 11 snaps on offense.

► At San Francisco (Nov. 24): Played 30 snaps and posted a 7-yard reception.

►At N.Y. Giants (Dec. 1): Appeared on 18 plays on offense.

►Vs. Washington (Dec. 8): Played 10 snaps on offense.

- ► Vs. Chicago (Dec. 15): Started and played seven snaps on offense. ► At Minnesota (Dec. 23): Played 11 snaps on offense and had a 6-vard reception.
- ► At Detroit (Dec. 29): Started and played 20 snaps, posting two receptions for 19 yards (9.5 avg.).
- ►Vs. Seattle (NFC Divisional, Jan. 12): Played five snaps on offense and 11 on special teams...Posted an 8-yard reception.
- ► At San Francisco (NFC Championship, Jan. 19): Appeared on one play on offense.

#### 68 Jared Veldheer, T, 10th Year, Hillsdale

- Originally selected by the Oakland Raiders in the third round (No. 69 overall) of the 2010 NFL Draft.
- Played in 118 regular-season games with 113 starts for the Raiders (2010-13), Arizona Cardinals (2014-17) and Denver Broncos (2018).
- Has started 91 games at left tackle, 21 at right tackle and one at center. Has started every game he has played in since Week 7 of his rookie season. **2019 SEASON:** Played in two games, seeing action on offense and special teams, and was inactive for one contest...Was activated from the exempt/commissioner permission list on Dec. 9...Was claimed off waivers from the New England Patriots on Nov. 29.
- **2019 POSTSEASON:** Appeared in both games with one start at RT. ►Vs. Chicago (Dec. 15): Inactive (healthy scratch).
- ►At Minnesota (Dec. 23): Made his debut with the Packers, appearing on four plays on special teams.
- ►At Detroit (Dec. 29): Saw his first action on offense with the Packers, taking over at RT for an injured Bryan Bulaga (concussion) late in the third quarter...Played the final 35 snaps of the game and was part of a line that allowed only one sack of QB Aaron Rodgers on the afternoon.
- ▶Vs. Seattle (NFC Divisional, Jan. 12): Started at RT in place of Bulaga (illness) and played all 64 snaps, helping to protect Rodgers as he connected on 16 of 27 passes for 243 yards and two TDs with no INTs for a 113.7 rating...Helped the offense convert 9 of 14 third downs (64.3 percent), the top percentage by Green Bay in a playoff game since posting the same number (9 of 14) vs. Dallas in the 2014 postseason.
- ►At San Francisco (NFC Championship, Jan. 19): Played two snaps on special teams.

# 45 Danny Vitale, FB, 4th Year, Northwestern

- Appeared in the final five games of the season for the Packers in 2018 after being signed to the active roster from the practice squad on Dec. 1.
- Played in 24 games with nine starts for the Cleveland Browns in 2016-17, hauling in seven passes for 46 yards (6.6 avg.). Led the Browns with nine tackles on special teams in 2017.
- Was selected by the Tampa Bay Buccaneers in the sixth round (No. 197 overall) of the 2016 NFL Draft.
- **2019 SEASON:** Played in 15 games with four starts and posted seven receptions for 97 yards (13.9 avg.) and a 3-yard carry...Among fullbacks/ running backs with five-plus receptions, ranked No. 1 in the league in yards per catch...Had three receptions of 20-plus yards on the season... Was named an alternate for the Pro Bowl...Was tied for No. 3 on the team with seven tackles on special teams...Was inactive for one contest in the regular season and both playoff contests.
- ►At Chicago (Sept. 5): Started and played 11 snaps on offense...Also appeared on 19 plays on special teams.
- ►Vs. Minnesota (Sept. 15): Appeared on eight plays on offense and 20 on special teams...Registered a tackle on special teams.
- ▶Vs. Denver (Sept. 22): Started and played 19 snaps on offense... Posted a career-long 27-yard reception in the third quarter, setting up RB Aaron Jones' 1-yard TD run two plays later...Got behind LB Josey Jewell on a wheel route to make the catch before getting tripped up at the 1-yard line.
- ▶Vs. Philadelphia (Sept. 26): Played 20 snaps on offense and 17 on special teams...Posted his first NFL carry, picking up 3 yards on a run up the middle early in the second quarter, and added two receptions for 15 yards (7.5 avg.).

- ►At Dallas (Oct. 6): Played 12 snaps on offense and 19 on special teams...Had a 9-yard reception early in the third guarter.
- ►Vs. Detroit (Oct. 14): Started, appearing on 10 plays on offense and 19 on special teams...Posted a tackle on special teams.
- ▶Vs. Oakland (Oct. 20): Played 17 snaps on offense and 16 on special teams, posting a career-high 43 receiving yards on two receptions (21.5 avg.)...Came out of the backfield to find an opening down the sideline on the Packers' second drive, hauling in the pass from QB Aaron Rodgers for 22 yards to the Green Bay 42...Early in the second quarter, caught a pass in the flat and picked up 21 yards to the Green Bay 43.
- ►At Kansas City (Oct. 27): Appeared on 14 plays on offense and 15 on special teams...Led the team with a season-high three tackles on special teams.
- ► At L.A. Chargers (Nov. 3): Played four snaps on offense and 12 on special teams...Recorded a tackle on special teams.
- ►Vs. Carolina (Nov. 10): Appeared on 13 plays on offense and nine on special teams.
- ►At San Francisco (Nov. 24): Played nine snaps on offense and posted a 3-yard reception...Also appeared on 18 plays on special teams.
- ►At N.Y. Giants (Dec. 1): Started and played 12 snaps on offense... Also appeared on eight plays on special teams and posted a tackle.
- ►Vs. Washington (Dec. 8): Played 12 snaps on offense and 11 on special teams.
- ►Vs. Chicago (Dec. 15): Appeared on five snaps on offense and 13 on special teams.
- ►At Minnesota (Dec. 23): Played eight snaps on offense and 17 on special teams.
- ►At Detroit (Dec. 29): Inactive (knee).
- ▶ Vs. Seattle (NFC Divisional, Jan. 12): Inactive (knee/illness).
- ►At San Francisco (NFC Championship, Jan. 19): Inactive (knee).

# 22 Dexter Williams, RB, Rookie, Notre Dame

- Led Notre Dame in rushing as a senior in 2018 with a career-high 995 yards on 158 carries (6.3 avg.), an average of 110.6 rushing yards per game.
- Also paced the Fighting Irish in rushing touchdowns with 12 in just nine games, the most by a Notre Dame RB since Jonas Gray posted the same number in 11 games in 2011. Registered a 97-yard TD run at Virginia Tech last season, the second-longest run in school history.
- Posted four games with 140-plus rushing yards in '18, highlighted by his career-high 202-yard output vs. Florida State.
- Was one of only eight FBS players in 2018 to average at least 6.3 yards per attempt (min. 150 carries) with 12-plus rushing TDs.
- **2019 SEASON:** Appeared in four games and had five carries for 11 yards (2.2 avg.)...Was inactive (healthy scratch) for 12 contests (Weeks 1-6, 10, 12-16) and both playoff games.
- ▶Vs. Oakland (Oct. 20): Made his NFL debut, appearing on six plays on offense and 11 on special teams...Had three carries for 2 yards (0.7 avg.) late in the fourth quarter with the Packers leading, 42-17.
- ► At Kansas City (Oct. 27): Played 11 snaps on special teams.
- ► At L.A. Chargers (Nov. 3): Appeared on six plays on special teams. ► At Detroit (Dec. 29): With RB Jamaal Williams and FB Danny Vitale both sidelined due to injuries, played four snaps on offense and had two carries for 9 yards (4.5 avg.).

# 30 Jamaal Williams, RB, 3rd Year, Brigham Young

- Is the only player in franchise history to register 400-plus rushing yards and 200-plus receiving yards in each of his first three seasons in the NFL.
- Posted 95 rushing yards and 61 receiving yards at the N.Y. Jets last season in Week 16, becoming just the third Packer since the 1970 AFL-NFL merger to have 95-plus rushing yards and 60-plus receiving yards in a game (RB John Brockington, Nov. 17, 1974, at Minnesota; RB Dorsey Levens, Nov. 16, 1997, at Indianapolis).
- Rushed for a team-high 556 yards in 2017, the fourth most by a Green Bay rookie in team history, and four touchdowns on 153 carries (3.6 avg.). Added 262 receiving yards and two TDs on 25 catches (10.5 avg.), the

most receiving yards by a Green Bay rookie RB since Keith Woodside totaled 352 yards in 1988.

• After moving into the starting lineup in Week 11 as a rookie, posted 672 yards from scrimmage over that span (No. 11 in the NFL) and 455 rushing yards (No. 10). Registered 100-plus yards from scrimmage in four of the final six games.

**2019 SEASON:** Played in 14 games with two starts and rushed for 460 yards and a TD on 107 carries (4.3 avg.)...Posted a career-high 39 receptions for 253 yards (6.5 avg.) and was tied for the team lead with a career-high five receiving TDs...Ranked tied for No. 2 in the league among RBs in receiving TDs (Chargers RB Austin Ekeler, eight)...His five receiving TDs were tied for the second most by a Green Bay RB in a single season (Johnny McNally, 10 in 1931)...Added five tackles on special teams...Was inactive for two contests.

**2019 POSTSEASON:** Played in both games and had four carries for 9 yards (2.3 avg.)...Added three receptions for 10 yards (3.3 avg.).

►At Chicago (Sept. 5): Played 26 snaps on offense and carried the ball five times for 0 yards (0.0 avg.)...Added a pair of receptions for 15 yards (7.5 avg.).

▶Vs. Minnesota (Sept. 15): Appeared on 35 plays on offense and rushed for 28 yards on nine attempts (3.1 avg.)...Added three catches for 13 yards (4.3 avg.) and a TD...Capped off Green Bay's opening drive with a 15-yard TD reception on a screen pass from QB Aaron Rodgers.

▶Vs. Denver (Sept. 22): Led the team with a season-high 59 yards rushing on 12 carries (4.9 avg.) while adding two receptions for 27 yards (13.5 avg.)...Registered five rushing first downs and three runs of 10-plus yards.

▶Vs. Philadelphia (Sept. 26): Made his first start of the season as the Packers opened the game with two RBs...Caught a pass on the Packers' first play from scrimmage, but sustained a concussion on a late hit by Eagles DE Derek Barnett and did not return to the game.

▶At Dallas (Oct. 6): Inactive (concussion), his first game missed due to injury in his career as his streak of games played came to an end at 36. ▶Vs. Detroit (Oct. 14): Returned to action and paced the team with 104 rushing yards on just 14 carries (7.4 avg.), the fewest attempts by a Green Bay player in a 100-yard rushing game since RB James Starks (10-112) vs. San Diego on Oct. 18, 2015...Posted a career-long 45-yard run in the second quarter, Green Bay's longest carry of the season, as he took it up the middle and made a cut to make S Tavon Wilson miss on his way to the Detroit 10 to help set up a 37-yard Mason Crosby FG just before halftime... Added four receptions for 32 yards (8.0 avg.) and a TD, scoring from 5 yards out as he came in motion and took the pass from QB Aaron Rodgers out of the shotgun midway through the second quarter...His 136 yards from scrimmage was the second-highest single-game output of his career behind only his 156-yard effort at the N.Y. Jets in Week 16 last season.

▶Vs. Oakland (Oct. 20): Was tied for the team lead with four receptions for 26 yards (6.5 avg.) and a TD, scoring from 2 yards out on a pass in the flat from Rodgers late in the first half for his career-high third TD catch of the season...Rushed three times for 5 yards (1.7 avg.).

▶At Kansas City (Oct. 27): Rushed for 22 yards and a TD on seven carries (3.1 avg.) and added three catches for 14 yards (4.7 avg.) and a score, his third career game with a rushing TD/receiving TD (two in 2017)...Late in the first quarter, took the shotgun handoff from Rodgers for a 1-yard TD run up the middle...Early in the fourth quarter on third-and-1 from the Kansas City 3, initially came across the middle before circling to the back corner of the end zone to make a diving TD catch with LB Ben Niemann in coverage.

▶At L.A. Chargers (Nov. 3): Started as the Packers opened with two RBs, finishing with 10 rushing yards on two carries (5.0 avg.) and six receptions for 39 yards (6.5 avg.) and a TD...Caught a 10-yard TD pass with 6:21 remaining in the game, giving him a TD reception for the fourth consecutive game as he tied Green (2003) for the longest single-season streak by a RB in team history.

►Vs. Carolina (Nov. 10): Rushed for 63 yards on 13 carries (4.8 avg.), picking up a season-high five first downs.

▶ At San Francisco (Nov. 24): Led the team with 45 rushing yards on

11 carries (4.1 avg.) and was tied for the team lead with seven receptions for 35 yards (5.0 avg.), matching his single-game career high for catches... Added a tackle on special teams.

► At N.Y. Giants (Dec. 1): Led the team with 41 yards rushing on 10 carries (4.1 avg.) and added four receptions for 26 yards (6.5 avg.)...Also posted a tackle on special teams.

►Vs. Washington (Dec. 8): Rushed for 24 yards on seven carries (3.4 avg.).

►Vs. Chicago (Dec. 15): Posted 26 rushing yards on eight carries (3.3 avg.) and added a 7-yard reception...Registered a tackle on special teams.

►At Minnesota (Dec. 23): Rushed for 33 yards on six carries (5.5 avg.) with two receptions for 19 yards (9.5 avg.) before exiting the game in the fourth quarter with a shoulder injury.

► At Detroit (Dec. 29): Inactive (shoulder).

▶Vs. Seattle (NFC Divisional, Jan. 12): Rushed once for 3 yards and added a 9-yard reception in nine plays on offense...Also appeared on 10 plays on special teams.

►At San Francisco (NFC Championship, Jan. 19): Had 6 yards rushing on three carries (2.0 avg.) and had two receptions for 1 yard (0.5 avg.).

# 38 Tramon Williams, CB, 13th Year, Louisiana Tech

- Has appeared in 159 of a possible 160 regular-season games for the Packers (2007-14, 2018), the third most among defensive backs in franchise history behind only LeRoy Butler (181) and Willie Wood (166).
- Has 38 career interceptions (including playoffs), No. 2 among active NFL players behind only 49ers CB Richard Sherman (39).
- Returned to the Packers and started all 16 games in 2018 after spending three seasons with the Cleveland Browns (2015-16) and Arizona Cardinals (2017).
- Has three career TDs, including INT returns of 43 yards (2011) and 70 yards (2010 postseason) and a 94-yard punt return (2007).
- Ranked No. 1 in the NFL with a combined nine interceptions in 2010 (six in regular season, three in postseason) and was chosen for the Pro Bowl as an injury replacement.
- Was one of only two NFL players (CB Terence Newman) to register at least one interception each season from 2007-17.

**2019 SEASON:** Played in all 16 games with seven starts and posted 41 tackles (18 solo), a tackle for a loss, two interceptions, a forced fumble, a team-high two fumble recoveries and 11 passes defensed (No. 3 on the team).

**2019 POSTSEASON:** Appeared in both games and registered two tackles (one solo).

▶ At Chicago (Sept. 5): Started at CB and played all 73 snaps, finishing with three tackles (all solo) and two passes defensed...Early in the second quarter, got his right hand in to break up a pass from QB Mitchell Trubisky intended for WR Allen Robinson...Late in the third quarter, came over to drill Robinson as he made a leaping catch near the pylon but landed out of bounds.

▶Vs. Minnesota (Sept. 15): Appeared on 21 plays on defense...On the final play of the game, knocked down a WR Stefon Diggs lateral to force a fumble, one that he also recovered at the Minnesota 37 to seal the victory with no time remaining...It marked his first game with a forced fumble and a fumble recovery since Nov. 10, 2013, vs. Philadelphia.

►Vs. Denver (Sept. 22): Played 45 snaps on defense and posted two assisted tackles.

►Vs. Philadelphia (Sept. 26): Appeared on 48 snaps and registered three tackles (one solo).

►At Dallas (Oct. 6): Played 65 of 72 snaps and registered four tackles (one solo) and two passes defensed.

▶Vs. Detroit (Oct. 14): Appeared on 33 snaps and posted two tackles (one solo), a QB hit and a pass defensed...With the Packers trailing, 22-20, made a diving breakup of QB Matthew Stafford's pass over the middle intended for TE T.J. Hockenson.

▶Vs. Oakland (Oct. 20): Appeared on 37 plays on defense.

▶ At Kansas City (Oct. 27): Started as the third CB and played 53 of

59 snaps, posting two tackles (one solo).

- ► At L.A. Chargers (Nov. 3): Started as the third CB and appeared on 69 of 71 snaps, finishing with six tackles (one solo).
- ▶Vs. Carolina (Nov. 10): Played 53 snaps on defense and registered two tackles (both solo) and an interception....Midway through the third quarter, picked off a QB Kyle Allen pass in the end zone intended for WR Jarius Wright, catching the deflection as Amos nearly intercepted the pass himself...The pick gave him an INT in 12 of his 13 seasons in the NFL.
- ►At San Francisco (Nov. 24): Played 33 snaps on defense and posted two assisted tackles and a pass defensed.
- ▶At N.Y. Giants (Dec. 1): Started as the third CB, appearing on 44 snaps and recording three tackles (all assisted), an interception and two passes defensed...Midway through the fourth quarter, ran stride for stride with WR Darius Slayton and made a leaping interception of QB Daniel Jones' pass at the Green Bay 38.
- ▶Vs. Washington (Dec. 8): Started in place of CB Kevin King (shoulder) and played 60 of 65 snaps...Registered three tackles (one solo).
- ▶Vs. Chicago (Dec. 15): Started as the third CB, appearing on 63 of 84 snaps, and posted four tackles (all solo), a fumble recovery and a pass defensed...With just under two minutes remaining in the game, broke up a QB Mitchell Trubisky pass over the middle intended for WR Anthony Miller...Clinched the win on the final play of the game when he recovered a TE Jesper Horsted fumble at the Green Bay 2 after two laterals by the Bears.
- ►At Minnesota (Dec. 23): Played 30 snaps and registered three tackles (one solo) and a pass defensed...Late in the first half, broke up a QB Kirk Cousins pass intended for WR Laquon Treadwell in the flat to force a three-and-out, nearly making the interception on the play.
- ▶At Detroit (Dec. 29): Started as the third CB and played 45 of 60 snaps, posting two tackles (both solo)...Late in the third quarter, came up to bring down CB Jamal Agnew for a 2-yard loss on a screen pass...On the next play, broke up a pass from QB David Blough intended for WR Chris Lacy near the sideline, nearly picking off the pass as the Packers forced a three-and-out.
- ► Vs. Seattle (NFC Divisional, Jan. 12): Played 41 snaps on defense. ► At San Francisco (NFC Championship, Jan. 19): Appeared on 24 plays on defense and recorded two tackles (one solo).

# NFC Championship Game National Football League Game Summary

NFL Copyright © 2019 by The National Football League. All rights reserved. This summary and play-by-play is for the express purpose of assisting media in their coverage of the game; any other use of this material is prohibited without the written permission of the National Football League.

Updated: 1/20/2020

Date: Sunday, 1/19/2020 Green Bay Packers at San Francisco 49ers Start Time: 3:41 PM PST

at Levi's Stadium, Santa Clara, CA

— Game Day Weather -

Game Weather: Cloudy

Temp: 58° F (14.4° C) Humidity: 56%, Wind: North N/W 5 mph

Outdoor Weather: Cloudy, Wind Chill: N/A

Played Outdoor on Turf: Natural Grass

#### Officials -

Referee: Hussey, John (35) Umpire: Ellison, Roy (81) Down Judge: Bowers, Derick (74) Line Judge: Baynes, Rusty (59) Field Judge: Hill, Tom (97) Side Judge: Hall, Eugene (103)

Back Judge: Miles, Terrence (111) Replay Official: Smith, Billy (0)

#### - Lineups

		<b>Green Bay Packers</b>					San Franci	sco 49ers		
	Offense			Defense			Offense			Defense
WR	17 D.Adams	DE	94	D.Lowry	WR	19	D.Samuel	LDE	91	A.Armstead
LT	69 D.Bakhtiari	NT	97	K.Clark	LT	74	J.Staley	LDT	99	D.Buckner
LG	74 E.Jenkins	DE	95	T.Lancaster	LG	75	L.Tomlinson	RDT	96	S.Day
С	63 C.Linsley	OLB	91	P.Smith	С	63	B.Garland	RDE	97	N.Bosa
RG	77 B.Turner	ILB	50	B.Martinez	RG	68	M.Person	SAM	56	K.Alexander
RT	75 B.Bulaga	ILB	93	B.Goodson	RT	69	M.McGlinchey	MIKE	54	F.Warner
TE	87 J.Sternberger	OLB	55	Z.Smith	TE	85	G.Kittle	WILL	57	D.Greenlaw
TE	89 M.Lewis	СВ	23	J.Alexander	WR	17	E.Sanders	LCB	25	R.Sherman
WR	13 A.Lazard	СВ	20	K.King	QB	10	J.Garoppolo	RCB	41	E.Moseley
QB	12 A.Rodgers	S	31	A.Amos	RB	26	T.Coleman	FS	20	J.Ward
RB	33 A.Jones	S	26	D.Savage	FB	44	K.Juszczyk	SS	29	J.Tartt

Substitutions —

#### Substitutions -

K 2 M.Crosby, P 6 J.Scott, WR 16 J.Kumerow, S 25 W.Redmond, RB 30 J.Williams, RB 32 T.Ervin, S 35 I.Campbell, CB 37 J.Jackson, CB 38 T.Williams, CB 39 C.Sullivan, LB 42 O.Burks, LS 43 H.Bradley, LB 44 T.Summers, LB 51 K.Fackrell, LB 52 R.Gary, G 62 L.Patrick, T 68 J.Veldheer, TE 80 J.Graham, WR 81 G.Allison, WR 83 M.Valdes-Scantling, TE 85 R.Tonyan, DL 90 M.Adams, DL 96 K.Keke

P 6 M.Wishnowsky, K 9 R.Gould, WR 13 R.James Jr., RB 22 M.Breida, CB 23 A.Witherspoon, CB 24 K.Williams, RB 31 R.Mostert, DB 32 D.Reed Jr., DB 33 T.Moore, S 36 M.Harris, LB 47 E.Lee, LB 53 M.Nzeocha, DL 55 D.Ford, OL 60 D.Brunskill, OL 67 J.Skule, TE 82 R.Dwelley, TE 83 L.Toilolo, WR 84 K.Bourne, LS 86 K.Nelson, DL 92 A.Zettel, DT 93 E.Mitchell, DL 94 S.Thomas

Did Not Play — Did Not Play — Did Not Play — OB 4 N.Mullens, WR 18 D.Pettis

QB 8 T.Boyle QB 4 N.Mullens, WR 18 D.Pettis

Not Active

Not Active — Not Active

WR 11 R.Grant, RB 22 D.Williams, DB 24 R.Greene, CB 29 K.Hollman, FB 45 D.Vitale, T/G 70 A.Light, T 79 J.Leglue

QB 3 C.Beathard, RB 30 J.Wilson, CB 35 D.Johnson, TE 43 D.Helm, LB 51 A.Al-Shaair, WR 81 J.Matthews, DL 90 K.Givens

# \_ Field Goals (made ( ) & missed) -

		R.Gould			(54) (27)	(42)	
		1	2	3	4	ОТ	Total
VISITOR:	Green Bay Packers	0	0	7	13	0	20
HOME:	San Francisco 49ers	7	20	7	3	0	37

# Scoring Plays -

Team	Qtr	Time	Play Description (Extra Point) (Drive Info)	Visitor	Home
49ers	1	5:55	R.Mostert 36 yd. run (R.Gould kick) (6-89, 3:38)	0	7
49ers	2	14:55	R.Gould 54 yd. Field Goal (5-15, 2:21)	0	10
49ers	2	9:12	R.Mostert 9 yd. run (R.Gould kick) (6-37, 3:20)	0	17
49ers	2	1:57	R.Gould 27 yd. Field Goal (8-66, 3:42)	0	20
49ers	2	0:45	R.Mostert 18 yd. run (R.Gould kick) (3-30, 0:16)	0	27
Packers	3	8:44	A.Jones 9 yd. pass from A.Rodgers (M.Crosby kick) (11-75, 6:16)	7	27
49ers	3	4:49	R.Mostert 22 yd. run (R.Gould kick) (7-79, 3:55)	7	34
Packers	4	14:35	A.Jones 1 yd. run (pass failed) (10-75, 5:14)	13	34
Packers	4	8:13	J.Sternberger 8 yd. pass from A.Rodgers (M.Crosby kick) (7-92, 3:12)	20	34

# NFC Championship Game National Football League Game Summary

NFL Copyright © 2019 by The National Football League. All rights reserved. This summary and play-by-play is for the express purpose of assisting media in their coverage of the game; any other use of this material is prohibited without the written permission of the National Football League.

Updated: 1/20/2020

49ers 4 3:31 R.Gould 42 yd. Field Goal (10-49, 4:42) 20 37

Paid Attendance: 72,211 Time: 3:03

# **Final Individual Statistics**

	Gree	en Bay	y Pac	kers							San	Franc	isco 4	49ers			
RUSHING			ATT	YDS	AVG	LG	TD	RUSH	ING				ATT	YDS	AVG	LG	TD
A.Jones			12	56	4.7	11	1	R.Mos	tert				29	220	7.6	36	4
J.Williams			3	6	2.0	4	0	D.Sam	nuel				2	43	21.5	32	0
A.Rodgers			1	0	0.0	0	0	T.Cole	man				6	21	3.5	5	0
								M.Brei	da				1	2	2.0	2	0
								J.Garo	ppolo				4	-1	-0.3	2	0
Total			16	62	3.9	11	1	Total					42	285	6.8	36	4
PASSING	ATT	СМР	YDS	SK/YD	TD LG	IN	RT	PASS	ING		ATT	СМР	YDS	SK/YD	TD I	G IN	RT
A.Rodgers	39	31	326	3/30	2 65	2	97.2	J.Garo	ppolo		8	6	77	1/8	0	30 0	104.7
Total	39	31	326	3/30	2 65	2	97.2	Total	•		8	6	77	1/8	0	30 0	104.7
PASS RECEIVING		TAR	REC	YDS	AVG	LG	TD	PASS	RECE	IVING		TAR	REC	YDS	AVG	LG	TD
D.Adams		11	9	138	15.3	65	0	D.Sam	nuel			3	2	46	23.0	30	0
A.Jones		5	5	27	5.4	9	1	R.Mos	tert			2	2	6	3.0	10	0
J.Graham		5	4	59	14.8	42	0	G.Kittl	е			1	1	19	19.0	19	0
A.Lazard		4	3	36	12.0	19	0	K.Bou	rne			1	1	6	6.0	6	0
M.Lewis		2	2	14	7.0	11	0	E.Sano	ders			1	0	0	0.0	0	0
J.Sternberger		2	2	13	6.5	8	1										
G.Allison		3	2	8	4.0	7	0										
J.Williams		3	2	1	0.5	2	0										
J.Kumerow		1	1	23	23.0	23	0										
T.Ervin		1	1	7	7.0	7	0										
Total		37	31	326	10.5	65	2	Total				8	6	77	12.8	30	0
INTERCEPTIONS			NO	YDS	AVG	LG	TD	INTE	RCEPT	TIONS			NO	YDS	AVG	LG	TD
								E.Mos	-				1	9	9.0	9	0
Total			0	0	0	0	0	R.Sher Total	rman				1 2	3 12	3.0 6.0	3 9	0
		VDC							<b>TN</b>			<b>VD</b> 6					
J.Scott	<b>NO</b> 4	<b>YDS</b> 172	<b>AVG</b> 43.0	<b>NET</b> 36.5	<b>TB</b> 3	<b>EN20</b>	<b>LG</b> 62	PUNT M.Wis		by.	<b>NO</b> 2	<b>YDS</b> 77	<b>AVG</b> 38.5	<b>NET</b> 38.5	<b>TB</b>	<b>IN20</b>	<b>LG</b> 41
Total	4	172	43.0	36.5	0	2	62	Total	HHOWS	ку	2	77	38.5	38.5	0	1	41
PUNT RETURNS		NO	YDS	AVG	FC	LG	TD	PUNT	DETI	IDNC		NO	YDS	AVG	FC	LG	TD
T.Ervin		0	0	0.0	2	0	0	R.Jam		, KN3		1	26	26.0	1	26	0
I.EIVIII		U	U	0.0	2	U	U	[DOW				1	20	0.0	0	26 0	0
								_	_	UNDS]		1	0	0.0	0	0	0
Total		0	0	0.0	2	0	0	Total	OF BO	נכטאוט		1	26	26.0	1	26	0
KICKOFF RETURNS		NO	YDS	AVG	FC	LG	TD		OEE D	ETURNS		NO	YDS	AVG	FC	LG	TD
T.Ervin		2	29	14.5	0	23	0	R.Jam		LIUKIIS		2	29	14.5	0	18	0
[TOUCHBACK]		6	0	0.0	0	0	0	[TOUC		K1		1	0	0.0	0	0	0
Total		2	29	14.5	0	23	0	Total	or ibi to	. ( )		2	29	14.5	0	18	0
Green Bay	Dackers																
FUMBLES	rackers			FUM	LOST	OV	VN-REC	YDS	TD	FORCED	ОРР	-REC	YDS	TD	OUT-	BDS	
A.Rodgers				3	1		0	0	0	0		0	0	0		0	
B.Turner				C	0		2	0	0	0		0	0	0		0	
Total				3	1		2	0	0	0		0	0	0		0	
San Francis	sco 49er	s															
FUMBLES				FUM		OV	VN-REC		TD	FORCED	OPP	-REC	YDS	TD	OUT-		
A.Armstead				C			0		0	1		0	0	0		0	
K.Williams				C			0		0	1		0	0	0		0	
D.Buckner				C			0		0	0		1	0	0		0	
Total				C	0		0	0	0	2		1	0	0		0	

# **Final Team Statistics**

	Visitor	Home
TOTAL FIRST DOWNS	Packers	<b>49ers</b>
	21	13
By Rushing	16	_
By Passing	1	3
By Penalty THIRD DOWN EFFICIENCY	·	
FOURTH DOWN EFFICIENCY	3-9-33% 2-2-100%	4-10-40% 0-0-0%
TOTAL NET YARDS		
	358	354
Total Offensive Plays (inc. times thrown passing)	58	51
Average gain per offensive play	6.2	6.9
NET YARDS RUSHING	62	285
Total Rushing Plays	16	42
Average gain per rushing play	3.9	6.8
Tackles for a loss-number and yards	0-0	2-2
NET YARDS PASSING	296	69
Times thrown - yards lost attempting to pass	3-30	1-8
Gross yards passing	326	77
PASS ATTEMPTS-COMPLETIONS-HAD INTERCEPTED	39-31-2	8-6-0
Avg gain per pass play (inc.# thrown passing)	7.0	7.7
KICKOFFS Number-In End Zone-Touchbacks	4-1-1	8-6-6
PUNTS Number and Average	4-43.0	2-38.5
Had Blocked	0	0
FGs - PATs Had Blocked	0-0	0-0
Net Punting Average	36.5	38.5
TOTAL RETURN YARDAGE (Not Including Kickoffs)	0	38
No. and Yards Punt Returns	0-0	1-26
No. and Yards Kickoff Returns	2-29	2-29
No. and Yards Interception Returns	0-0	2-12
PENALTIES Number and Yards	6-46	2-10
FUMBLES Number and Lost	3-1	0-0
TOUCHDOWNS	3	4
Rushing	1	4
Passing	2	0
EXTRA POINTS Made-Attempts	2-3	4-4
Kicking Made-Attempts	2-2	4-4
Passing Made-Attempts	0-1	0-0
FIELD GOALS Made-Attempts	0-0	3-3
RED ZONE EFFICIENCY	3-3-100%	2-3-67%
GOAL TO GO EFFICIENCY	3-3-100%	0-0-0%
SAFETIES	0	0
FINAL SCORE	20	37
TIME OF POSSESSION	31:13	28:47

# **Ball Possession And Drive Chart**

# **Green Bay Packers**

#	Time Recd	Time Lost		How Ball Obtained	Drive Began	# Play	Yds Gain	Yds Pen	Net Yds	1st Down	Last Scrm	How Given Up
1	13:05	9:33	3:32	Punt	GB 25	5	25	0	25	1	50	Punt
2	5:55	2:16		Kickoff	GB 25	5	4	0	4	1	GB 29	Punt
3	14:55	12:32		Kickoff	GB 25	3	-11	0	-11	0	GB 14	Punt
4	9:12	5:39	3:33	Kickoff	GB 25	6	50	0	50	3	SF 25	Fumble
5	1:57	1:01	0:56	Kickoff	GB 8	3	19	-5	14	1	GB 22	Interception
6	0:45	0:00	0:45	Kickoff	GB 25	3	1	0	1	0	GB 26	Punt
7	15:00	8:44	6:16	Kickoff	GB 25	11	80	-5	75	6	* SF 9	Touchdown
8	4:49	14:35	5:14	Kickoff	GB 25	10	80	-5	75	5	* SF 1	Touchdown
9	11:25	8:13	3:12	Punt	GB 8	7	92	0	92	3	* SF 8	Touchdown
10	3:31	1:48	1:43	Kickoff	GB 25	5	13	0	13	1	GB 38	Interception

(216) Average GB 22

# San Francisco 49ers

#	Time Recd	Time Lost		How Ball Obtained	Drive Began	# Play	Yds Gain	Yds Pen	Net Yds	1st Down	Last Scrm	How Given Up
1	15:00	13:05	1:55	Kickoff	SF 25	3	9	0	9	0	SF 34	Punt
2	9:33	5:55	3:38	Punt	SF 11	6	89	0	89	3	GB 36	Touchdown
3	2:16	14:55	2:21	Punt	SF 49	5	0	15	15	1	GB 36	Field Goal
4	12:32	9:12	3:20	Punt	GB 37	6	37	0	37	3	* GB 9	Touchdown
5	5:39	1:57	3:42	Fumble	SF 25	8	60	6	66	3	* GB 9	Field Goal
6	1:01	0:45	0:16	Interception	GB 30	3	30	0	30	2	* GB 18	Touchdown
7	8:44	4:49		Kickoff	SF 21	7	79	0	79	4	GB 22	Touchdown
8	14:35	11:25	3:10	Kickoff	GB 48	3	9	-5	4	0	GB 44	Punt
9	8:13	3:31	4:42	Kickoff	SF 27	10	44	5	49	3	GB 24	Field Goal
10	1:48	0:00	1:48	Interception	SF 7	3	-3	0	-3	0	SF 5	End of Game

(350) Average SF 35

# \* inside opponent's 20

Time of	Possession by Quarter	1st	2nd	3rd	4th	ОТ	Total
Visitor	Green Bay Packers	7:11	7:37	11:05	5:20		31:13
Home	San Francisco 49ers	7:49	7:23	3:55	9:40		28:47

**Kickoff Drive No.-Start Average** Packers: 8 - GB 23 49ers: 3 - SF 24

# **Final Defensive Statistics**

Green Bay Packers			R	egular	Defens	ive P	lays					S	pecial <sup>-</sup>	Team	ıs			Misc		
	TKL	AST	СОМВ	SK	/ YDS	TFL	Q	IN	PD	FF	FR	TKL	AST	FF	FR	BL	TKL	AST	FF	FR
B.Martinez	6	3	9	0	0	0	0	0	0	0	0	0	0	0	0	0	0	0	0	0
D.Savage	5	3	8	0	0	1	0	0	0	0	0	0	0	0	0	0	0	0	0	0
B.Goodson	4	1	5	0	0	1	0	0	0	0	0	0	0	0	0	0	0	0	0	0
Z.Smith	3	2	5	0	0	0	0	0	0	0	0	0	0	0	0	0	0	0	0	0
A.Amos	1	3	4	0	0	0	0	0	0	0	0	0	0	0	0	0	0	0	0	0
J.Alexander	3	0	3	0	0	0	0	0	0	0	0	0	0	0	0	0	0	0	0	0
K.Keke	2	1	3	0	0	1	0	0	0	0	0	0	0	0	0	0	0	0	0	0
K.Fackrell	2	0	2	1	8	1	1	0	0	0	0	0	0	0	0	0	0	0	0	0
P.Smith	2	0	2	0	0	0	0	0	0	0	0	0	0	0	0	0	0	0	0	0
T.Lancaster	2	0	2	0	0	0	0	0	0	0	0	0	0	0	0	0	0	0	0	0
K.Clark	2	0	2	0	0	0	0	0	0	0	0	0	0	0	0	0	0	0	0	0
T.Williams	1	1	2	0	0	0	0	0	0	0	0	0	0	0	0	0	0	0	0	0
K.King	1	0	1	0	0	0	0	0	2	0	0	0	0	0	0	0	0	0	0	0
I.Campbell	1	0	1	0	0	0	0	0	0	0	0	1	0	0	0	0	0	0	0	0
W.Redmond	1	0	1	0	0	0	0	0	0	0	0	1	0	0	0	0	0	0	0	0
D.Lowry	1	0	1	0	0	0	0	0	0	0	0	0	0	0	0	0	0	0	0	0
J.Jackson	0	0	0	0	0	0	0	0	0	0	0	1	0	0	0	0	0	0	0	0
J.Graham	0	0	0	0	0	0	0	0	0	0	0	0	0	0	0	0	1	0	0	0
A.Lazard	0	0	0	0	0	0	0	0	0	0	0	0	0	0	0	0	1	0	0	0
B.Turner	0	0	0	0	0	0	0	0	0	0	0	0	0	0	0	0	0	0	0	2
Total	37	14	51	1	8	4	1	0	2	0	0	3	0	0	0	0	2	0	0	2

TKL = Tackle AST = Assist COMB = Combined QH=QB Hit IN = Interception PD = Pass Defense FF = Forced Fumble FR = Fumble Recovery

San Francisco 49ers			R	egular	Defensi	ive Pla	ys					9	Special '	Team	ıs			Misc		
	TKL	AST	СОМВ	SK	/ YDS	TFL (	ЭH	IN	PD	FF	FR	TKL	AST	FF	FR	BL	TKL	AST	FF	FR
J.Tartt	5	3	8	0	0	0	0	0	0	0	0	0	0	0	0	0	0	0	0	0
K.Williams	7	0	7	1	10	1	0	0	0	1	0	0	0	0	0	0	0	0	0	0
D.Greenlaw	5	1	6	0	0	0	0	0	0	0	0	0	0	0	0	0	0	0	0	0
F.Warner	2	4	6	0	0	0	0	0	1	0	0	0	0	0	0	0	0	0	0	0
E.Moseley	4	0	4	0	0	1	0	1	1	0	0	0	0	0	0	0	0	0	0	0
D.Buckner	4	0	4	0	0	0	0	0	0	0	1	0	0	0	0	0	0	0	0	0
J.Ward	3	1	4	0	0	0	0	0	0	0	0	0	0	0	0	0	0	0	0	0
N.Bosa	2	2	4	1	13	1	1	0	0	0	0	0	0	0	0	0	0	0	0	0
A.Armstead	3	0	3	1	7	0	1	0	0	1	0	0	0	0	0	0	0	0	0	0
R.Sherman	2	1	3	0	0	0	0	1	1	0	0	0	0	0	0	0	0	0	0	0
K.Alexander	2	0	2	0	0	1	0	0	0	0	0	0	0	0	0	0	0	0	0	0
E.Mitchell	1	0	1	0	0	0	0	0	0	0	0	0	0	0	0	0	0	0	0	0
D.Ford	1	0	1	0	0	0	0	0	0	0	0	0	0	0	0	0	0	0	0	0
S.Thomas	1	0	1	0	0	0	0	0	0	0	0	0	0	0	0	0	0	0	0	0
A.Zettel	0	1	1	0	0	0	0	0	0	0	0	0	0	0	0	0	0	0	0	0
A.Witherspoon	0	0	0	0	0	0	0	0	0	0	0	1	1	0	0	0	0	0	0	0
E.Lee	0	0	0	0	0	0	0	0	0	0	0	0	1	0	0	0	0	0	0	0
Total	42	13	55	3	30	4	2	2	3	2	1	1	2	0	0	0	0	0	0	0

# **First Half Summary**

PERIOD SCORES

TIME OF POSSESSION

		——— Scoring Plays —	
		———— Scoring Plays —	
49ers	7 20 = 27	49ers	15:12
Packers	0 0 = 0	Packers	14:48

Team	Qtr	Time	Play Description (Extra Point) (Drive Info)		Visitor	Home
49ers	1	5:55	R.Mostert 36 yd. run (R.Gould kick) (6-89, 3:38)		0	7
49ers	2	14:55	R.Gould 54 yd. Field Goal (5-15, 2:21)		0	10
49ers	2	9:12	R.Mostert 9 yd. run (R.Gould kick) (6-37, 3:20)		0	17
49ers	2	1:57	R.Gould 27 yd. Field Goal (8-66, 3:42)		0	20
49ers	2	0:45	R.Mostert 18 yd. run (R.Gould kick) (3-30, 0:16)		0	27
				Green Bay Packers	San Francisco	49ers
TOTAL FIR	ST DOWN	S		6		12
First [	Downs Rush	hing-Pass	sing-by Penalty	2 - 4 - 0	8	- 2 - 2
THIRD DO	WN EFFICI	ENCY		0-4-0%	3-6	6-50%
TOTAL NE	T YARDS			93		225
Total	Offensive P	Plays		25		29
NET YARD	S RUSHIN	G		51		185
NET YARD	S PASSING	G		42		40
Gross	Yards Pas	sing		65		48
Times	thrown-yai	rds lost a	ttempting to pass	2-23		1-8
Pass Atten	npts-Comp	letions-H	lad Intercepted	12 - 9 - 1	6	- 4 - 0
Punts-Nun	nber and A	verage		4 - 43		1 - 41
Penalties-l	Number and	d Yards		3 - 26		0 - 0
Fumbles-N	lumber and	l Lost		2 - 1		0 - 0
Red Zone	Efficiency			0-0-0%	2-3	3-67%
Average D	rive Start			GB 22	;	SF 40

	Gr	een Ba	y Pack	ers						San	Francis	sco 49	ers				
RUSHING			ATT	YDS	AVG	1	LG	TD	RUSHING			ATT	YDS	AV	3	LG	TD
A.Jones			9	49	5.4		11	0	R.Mostert			14	160	11.	4	36	3
J.Williams			1	2	2.0	)	2	0	T.Coleman			6	21	3.	5	5	0
A.Rodgers			1	0	0.0	)	0	0	M.Breida			1	2	2.	0	2	0
									J.Garoppolo			1	2	2.	0	2	0
Total			11	51	4.6	1	11	0	Total			22	185	8.	4	36	3
PASSING	ATT	СМР	YDS	SK/YD	TD	LG	IN	RT	PASSING	ATT	СМР	YDS	SK/YD	TD	LG	IN	RT
A.Rodgers	12	9	65	2/23	0	23	1	52.4	J.Garoppolo	6	4	48	1/8	0	30	0	91.0
Total	12	9	65	2/23	0	23	1	52.4	Total	6	4	48	1/8	0	30	0	91.0
PASS RECEIVING		TAR	REC	YDS	AVG	i	LG	TD	PASS RECEIVING		TAR	REC	YDS	AV	G	LG	TD
A.Lazard		2	2	32	16.0	)	19	0	D.Samuel		3	2	46	23.	0	30	0
J.Williams		3	2	1	0.5		2	0	K.Bourne		1	1	6	6.	0	6	0
J.Kumerow		1	1	23	23.0	1	23	0	R.Mostert		1	1	-4	-4.	0	-4	0
D.Adams		1	1	7	7.0	)	7	0	E.Sanders		1	0	0	0.	0	0	0
M.Lewis		1	1	3	3.0	)	3	0									
G.Allison		2	1	1	1.0	)	1	0									
A.Jones		1	1	-2	-2.0	)	-2	0									
Total		11	9	65	7.2	!	23	0	Total		6	4	48	12.	0	30	0
Green Bay Packers				Regu	lar De	efen	sive F	Plavs		Special	Teams				1isc		

Green Bay Packers			R	egular	Defensi	ve Pi	ays					Spe	eciai ie	ams				MISC		
	TKL	AST	СОМВ	SK	/ YDS	TFL	Q	IN	PD	FF	FR	TKL	AST	FF	FR	BL	TKL	AST	FF	FR
D.Savage	4	1	5	0	0	1	0	0	0	0	0	0	0	0	0	0	0	0	0	0
A.Amos	1	3	4	0	0	0	0	0	0	0	0	0	0	0	0	0	0	0	0	0
B.Martinez	3	0	3	0	0	0	0	0	0	0	0	0	0	0	0	0	0	0	0	0
B.Goodson	2	1	3	0	0	0	0	0	0	0	0	0	0	0	0	0	0	0	0	0
Total	10	5	15	0	0	1	0	0	0	0	0	0	0	0	0	0	0	0	0	0

# **First Half Summary**

San Francisco 49ers			R	egular	Defens	ive Pla	ays					S	Special '	Team	ıs			Misc		
	TKL	AST	СОМВ	SK	/ YDS	TFL	QН	IN	PD	FF	FR	TKL	AST	FF	FR	BL	TKL	AST	FF	FR
D.Buckner	3	0	3	0	0	0	0	0	0	0	1	0	0	0	0	0	0	0	0	0
E.Moseley	3	0	3	0	0	1	0	1	1	0	0	0	0	0	0	0	0	0	0	0
K.Williams	3	0	3	1	10	1	0	0	0	1	0	0	0	0	0	0	0	0	0	0
J.Tartt	2	1	3	0	0	0	0	0	0	0	0	0	0	0	0	0	0	0	0	0
Total	11	1	12	1	10	2	0	1	1	1	1	0	0	0	0	0	0	0	0	0

First Quarter **Play By Play** 1/19/2020

GB wins the coin toss and elects to defer. SF elects to Receive, and GB elects to defend the south goal.

M.Crosby kicks 65 yards from GB 35 to end zone, Touchback.

Con	From	ncisco	100rc	of '	15.00
San	r rai	ncisco	49ers	ж	12:111

1-10-SF 25	(15:00) (Shotgun) T.Coleman left end to SF 30 for 5 yards (P.Smith).
2-5-SF 30	(14:23) T.Coleman left guard to SF 34 for 4 yards (Z.Smith).
3-1-SF 34	(13:59) (No Huddle) T.Coleman right tackle to SF 34 for no gain (Z.Smith, B.Goodson).
4-1-SF 34	(13:13) M.Wishnowsky punts 41 yards to GB 25, Center-K.Nelson, fair catch by T.Ervin.

# **Green Bay Packers at 13:05**

1-10-GB 25	(13:05) A.Jones right end to GB 34 for 9 yards (J.Tartt).	
2-1-GB 34	(12:30) (Shotgun) A.Rodgers pass short left to D.Adams pushed ob at GB 41 for 7 yards (E.Moseley). Caught at GB 34. 7-yac	P1
<u>1-10-GB 41</u>	(11:58) A.Rodgers pass short right to M.Lewis to GB 44 for 3 yards (K.Alexander). Caught at GB 41. 3-yac	
2-7-GB 44	(11:20) A.Jones left guard to GB 48 for 4 yards (D.Buckner).	
3-3-GB 48	(10:38) (Shotgun) A.Rodgers pass short left to J.Williams to 50 for 2 yards (D.Greenlaw). Caught at GB 49. 1-yac	
4-1-50	(9:40) J.Scott punts 39 yards to SF 11, Center-H.Bradley, fair catch by R.James Jr	

#### San Francisco 49ers at 9:33

1-10-SF 11	(9:33) J.Garoppolo pass short left to D.Samuel to SF 27 for 16 yards (D.Savage). Caught at SF 9. 18-yac	P1
<u>1-10-SF 27</u>	(8:53) (Shotgun) R.Mostert right end to SF 32 for 5 yards (T.Lancaster).	
2-5-SF 32	(8:12) J.Garoppolo pass deep middle to D.Samuel to GB 38 for 30 yards (D.Savage). Caught at SF 48. 14-yac	P2
<u>1-10-GB 38</u>	(7:29) R.Mostert up the middle to GB 32 for 6 yards (B.Goodson).	
2-4-GB 32	(6:48) J.Garoppolo pass short left to R.Mostert to GB 36 for -4 yards (D.Savage). Caught at GB 36. 0-yac	
3-8-GB 36	(6:01) (Shotgun) R.Mostert left tackle for 36 yards, TOUCHDOWN.	R3
	R.Gould extra point is GOOD, Center-K.Nelson, Holder-M.Wishnowsky.	

# GB 0 SF 7, 6 plays, 89 yards, 3:38 drive, 9:05 elapsed

M.Wishnowsky kicks 65 yards from SF 35 to end zone, Touchback.

# Green Bay Packers at 5:55

Sa	n Francisco 49ers a	at 2:16	
	4-20-GB 29	(2:31) J.Scott punts 48 yards to SF 23, Center-H.Bradley. R.James Jr. ran ob at SF 49 for 26 yards (J.Jackson).	
	3-7-GB 42	(3:17) (Shotgun) A.Rodgers sacked at GB 29 for -13 yards (N.Bosa).	
	2-7-GB 42	(4:00) A.Jones left guard to GB 42 for no gain (N.Bosa).	
	<u>1-10-GB 39</u>	(4:44) A.Jones up the middle to GB 42 for 3 yards (D.Buckner).	
	2-9-GB 26	(5:19) A.Rodgers pass short left to A.Lazard pushed ob at GB 39 for 13 yards (F.Warner). Caught at GB 39. 0-yac	P2
	1-10-GB 25	(5:55) (Shotgun) A.Rodgers pass short left to G.Allison to GB 26 for 1 yard (K.Williams). Caught at GB 26. 0-yac	

#### San Francisco 49ers at 2:16

3-6-GB 28

1-10-SF 49	(2:16) T.Coleman left tackle to GB 47 for 4 yards (K.Clark).	
2-6-GB 47	(1:34) J.Garoppolo pass incomplete short right to E.Sanders [K.Clark].	
	PENALTY on GB-K.Clark, Roughing the Passer, 15 yards, enforced at GB 47 - No Play.	X4
<u>1-10-GB 32</u>	(1:29) T.Coleman left tackle to GB 28 for 4 yards (Z.Smith; A.Amos).	
2-6-GB 28	(:45) (Shotgun) J.Garoppolo pass incomplete short right to E.Sanders (K.King).	

END OF QUARTER		Time	F.	irst D	owns		Effici	encies
	Score	Poss	R	P	X	T	3 Down	4 Down
Green Bay Packers	0	7:11	0	2	0	2	0/2	0/0
San Francisco 49ers	7	7:49	1	2	1	4	1/3	0/0

(:40) (Shotgun) J.Garoppolo sacked at GB 36 for -8 yards (K.Fackrell).

Play By Play

# Second Quarter

San Francisco 49ers continued.

4-14-GB 36 (15:00) R.Gould 54 yard field goal is GOOD, Center-K.Nelson, Holder-M.Wishnowsky.

#### GB 0 SF 10, 5 plays, 15 yards, 1 penalty, 2:21 drive, 0:05 elapsed

M.Wishnowsky kicks 65 yards from SF 35 to end zone, Touchback.

Green	Bav	<b>Packers</b>	at	14:55
-------	-----	----------------	----	-------

1-10-GB 25 (	14:55)	A.Jones left end to GB 31 for 6 yards (E.Mitchell).

2-4-GB 31 (14:08) (Shotgun) A.Rodgers pass short left to A.Jones to GB 29 for -2 yards (E.Moseley). Caught at GB 25. 4-yac

(13:24) (Shotgun) A.Rodgers sacked at GB 20 for -9 yards (K.Williams). FUMBLES (K.Williams), touched at GB 19, recovered by GB-B.Turner 3-6-GB 29

4-21-GB 14 (12:39) J.Scott punts 23 yards to GB 37, Center-H.Bradley, out of bounds.

#### San Francisco 49ers at 12:32

1-10-GB 37	(12:32) R.Mostert right end to GB 24 for 13 yards (D.Savage).	R

1-10-GB 24 (11:49) (Shotgun) R.Mostert right tackle to GB 15 for 9 yards (J.Alexander).

2-1-GB 15 (11:04) (Shotgun) R.Mostert left guard to GB 15 for no gain (K.Clark, A.Amos). 3-1-GB 15

(10:26) J.Garoppolo up the middle to GB 13 for 2 yards (B.Martinez). (9:44) T.Coleman left tackle to GB 9 for 4 yards (A.Amos). SF-T.Coleman was injured during the play. He is Out.

1-10-GB 13

2-6-GB 9 (9:17) (Shotgun) R.Mostert left end for 9 yards, TOUCHDOWN.

R.Gould extra point is GOOD, Center-K.Nelson, Holder-M.Wishnowsky.

#### GB 0 SF 17, 6 plays, 37 yards, 3:20 drive, 5:48 elapsed

M.Wishnowsky kicks 65 yards from SF 35 to end zone, Touchback.

#### Green Bay Packers at 9:12

1-10-GB 25	(9:12) A.Rodgers pass deep middle to J.Kumerow to GB 48 for 23 yards (E.Moseley). Caught at GB 41. 7-yac	P3
------------	--	----

1-10-GB 48 (8:30) A.Jones up the middle to SF 41 for 11 yards (J.Tartt).

1-10-SF 41 (7:47) A.Jones left tackle to SF 34 for 7 yards (J.Ward).

2-3-SF 34 (7:03) A.Jones right end to SF 30 for 4 yards (R.Sherman, J.Tartt).

1-10-SF 30 (6:25) A.Jones right guard to SF 25 for 5 yards (D.Buckner).

2-5-SF 25 (5:45) A.Rodgers FUMBLES (Aborted) at SF 25, RECOVERED by SF-D.Buckner at SF 25. D.Buckner to SF 25 for no gain (J.Graham).

# San Francisco 49ers at 5:39

1-10-SF 25 (5:39) (Shotgun) J.Garoppolo pass incomplete short left to D.Samuel.

PENALTY on GB-K.King, Defensive Pass Interference, 6 yards, enforced at SF 25 - No Play.

1-10-SF 31 (5:35) R.Mostert right tackle to GB 35 for 34 yards (J.Alexander).

(4:57) R.Mostert left end to GB 28 for 7 yards (T.Lancaster). 1-10-GB 35

2-3-GB 28 (4:20) R.Mostert left tackle to GB 27 for 1 yard (B.Martinez).

Timeout #1 by SF at 03:34.

3-2-GB 27 (3:34) (Shotgun) R.Mostert up the middle to GB 17 for 10 yards (A.Amos; D.Savage).

1-10-GB 17 (2:54) M.Breida up the middle to GB 15 for 2 yards (B.Goodson).

2-8-GB 15 (2:13) J.Garoppolo pass incomplete short middle to D.Samuel (K.King).

3-8-GB 15 (2:10) (Shotgun) J.Garoppolo pass short left to K.Bourne to GB 9 for 6 yards (T.Williams). Caught at GB 9. 0-yac

#### Two-Minute Warning

4-2-GB 9 (2:00) R.Gould 27 yard field goal is GOOD, Center-K.Nelson, Holder-M.Wishnowsky.

# GB 0 SF 20, 8 plays, 66 vards, 1 penalty, 3:42 drive, 13:03 elapsed

M.Wishnowsky kicks 63 yards from SF 35 to GB 2. T.Ervin MUFFS catch, and recovers at GB 2. T.Ervin to GB 8 for 6 yards (A.Witherspoon).

#### Green Bay Packers at 1:57, (1st play from scrimmage 1:51)

1-10-GB 8	:51) (Shotgun) A.Rodgers pass short middle to A.Lazard to GB 27 for 19 yards (J.Ward).
1-10-OD 6	.51) (Shotgun) A.Rougers pass short initiale to A.Lazara to GD 27 for 19 yards (3. Ward).

1-10-GB 27 (1:25) (No Huddle, Shotgun) PENALTY on GB-B.Bulaga, False Start, 5 yards, enforced at GB 27 - No Play.

1-15-GB 22 (1:12) (Shotgun) A.Rodgers pass incomplete short middle to J.Williams.

2-15-GB 22 (1:08) (Shotgun) A.Rodgers pass deep left intended for G.Allison INTERCEPTED by E.Moseley at GB 39. E.Moseley to GB 30 for 9 yards (A.Lazard).

#### San Francisco 49ers at 1:01

1-10-GB 30 (1:01) (Shotgun) R.Mostert right tackle to GB 19 for 11 yards (I.Campbell, T.Williams).

Timeout #1 by GB at 00:54.

1-10-GB 19 (:54) (Shotgun) R.Mostert left tackle to GB 18 for 1 yard (B.Martinez).

1/19/2020

R5

**R6** 

R7

R4

R5

X8

R9

R10

P6

R11

Timeout #2 by GB at 00:50.

Timeout #2 by SF at 00:50.

# 2-9-GB 18 (:50) R.Mostert up the middle for 18 yards, TOUCHDOWN.

R.Gould extra point is GOOD, Center-K.Nelson, Holder-M.Wishnowsky.

# GB 0 SF 27, 3 plays, 30 yards, 0:16 drive, 14:15 elapsed

M.Wishnowsky kicks 65 yards from SF 35 to end zone, Touchback.

# Green Bay Packers at 0:45

1-10-GB 25	(:45) (Shotgun) A.Rodgers pass short right to J.Williams to GB 24 for -1 yards (K.Williams). Caught at GB 20. 4-yac
2-11-GB 24	(:23) (No Huddle, Shotgun) A.Rodgers pass incomplete short right.
	Penalty on GB-C.Linsley, Ineligible Downfield Pass, declined.
3-11-GB 24	(:19) (Shotgun) J.Williams up the middle to GB 26 for 2 yards (D.Ford).
	Timeout #3 by SF at 00:14.

4-9-GB 26 (:14) J.Scott punts 62 yards to SF 12, Center-H.Bradley, downed by GB-W.Redmond.

END OF QUARTER	Time			irst D	owns		Efficiencies		
	Score	Poss	R	P	X	T	3 Down	4 Down	
<b>Green Bay Packers</b>	0	7:37	2	2	0	4	0/2	0/0	
San Francisco 49ers	27	7:23	7	0	1	8	2/3	0/0	
San Francisco 49ers	27	7:23	7	0	1	8	2/3		

R12

Play By Play Third Quarter 1/19/2020

GB elects to Receive, and SF elects to defend the North goal.

M.Wishnowsky kicks 65 yards from SF 35 to end zone, Touchback.

Green	Bay	<b>Packers</b>	at	15:00

1-10-GB 25	(15:00) A.Rodgers pass deep left to D.Adams pushed ob at GB 41 for 16 yards (K.Williams). Caught at GB 41. 0-yac	P7
<u>1-10-GB 41</u>	(14:36) (Shotgun) A.Rodgers pass incomplete deep left to D.Adams.	
2-10-GB 41	(14:33) (Shotgun) A.Rodgers pass short right to D.Adams pushed ob at SF 45 for 14 yards (J.Tartt). Caught at GB 40. 15-yac	P8
<u>1-10-SF 45</u>	(14:00) A.Rodgers pass short middle to A.Jones to SF 37 for 8 yards (F.Warner). Caught at SF 43. 6-yac	
2-2-SF 37	(13:11) A.Jones right tackle to SF 34 for 3 yards (D.Greenlaw; J.Tartt).	R9
1-10-SF 34	(12:30) A.Rodgers pass short left to J.Graham pushed ob at SF 32 for 2 yards (D.Greenlaw). Caught at SF 37. 5-yac	
2-8-SF 32	(11:52) (Shotgun) A.Rodgers pass short left to D.Adams to SF 28 for 4 yards (A.Zettel; J.Ward). Caught at SF 32. 4-yac	
3-4-SF 28	(11:10) (Shotgun) A.Rodgers pass short left to A.Jones to SF 22 for 6 yards (D.Greenlaw). Caught at 27. 5-yac	P10
<u>1-10-SF 22</u>	(10:33) (Shotgun) PENALTY on GB-R.Tonyan, False Start, 5 yards, enforced at SF 22 - No Play.	
1-15-SF 27	(10:09) (Shotgun) A.Rodgers pass short right to G.Allison to SF 20 for 7 yards (K.Williams, R.Sherman). Caught at SF 21. 1-yac	
2-8-SF 20	(9:30) A.Rodgers pass short middle to M.Lewis to SF 9 for 11 yards (A.Armstead). Caught at SF 22. 13-yac	P11
<u>1-9-SF 9</u>	(8:49) (Shotgun) A.Rodgers pass short right to A.Jones for 9 yards, TOUCHDOWN. Caught at SF 13. 13-yac	P12
	M.Crosby extra point is GOOD, Center-H.Bradley, Holder-J.Scott.	

# GB 7 SF 27, 11 plays, 75 yards, 6:16 drive, 6:16 elapsed

M.Crosby kicks 62 yards from GB 35 to SF 3. R.James Jr. to SF 21 for 18 yards (W.Redmond).

# San Francisco 49ers at 8:44, (1st play from scrimmage 8:40)

1-10-SF 21	(8:40) R.Mostert left end to SF 28 for 7 yards (K.King).	
2-3-SF 28	(8:03) R.Mostert right end to SF 33 for 5 yards (J.Alexander).	R13
<u>1-10-SF 33</u>	(7:18) D.Samuel left end pushed ob at SF 44 for 11 yards (D.Savage, B.Martinez). GB-J.Alexander was injured during the play. He is Out.	R14
<u>1-10-SF 44</u>	(6:41) (Shotgun) R.Mostert up the middle to SF 46 for 2 yards (K.Fackrell).	
2-8-SF 46	(6:07) D.Samuel right end to GB 22 for 32 yards (D.Lowry).	R15
<u>1-10-GB 22</u>	(5:21) R.Mostert left end to GB 22 for no gain (Z.Smith). GB-Z.Smith was injured during the play.	
2-10-GB 22	(4:56) R.Mostert left end for 22 yards, TOUCHDOWN.	R16
	R.Gould extra point is GOOD, Center-K.Nelson, Holder-M.Wishnowsky.	

# GB 7 SF 34, 7 plays, 79 yards, 3:55 drive, 10:11 elapsed

M.Wishnowsky kicks 65 yards from SF 35 to end zone, Touchback.

# Green Bay Packers at 4:49

1-10-GB 25	(4:49) A.Rodgers pass short left to T.Ervin pushed ob at GB 32 for 7 yards (J.Tartt). Caught t GB 20. 12-yac	
2-3-GB 32	(4:13) (Shotgun) A.Rodgers pass short left to J.Sternberger to GB 37 for 5 yards (D.Greenlaw). Caught at GB 34. 3-yac	P13
<u>1-10-GB 37</u>	(3:31) (Shotgun) A.Rodgers pass incomplete deep middle to J.Graham (F.Warner).	
2-10-GB 37	(3:26) (Shotgun) A.Jones left guard to GB 40 for 3 yards (D.Greenlaw).	
3-7-GB 40	(2:43) (Shotgun) A.Rodgers pass short middle to A.Jones to GB 46 for 6 yards (K.Williams).	
	PENALTY on SF-D.Ford, Illegal Use of Hands, 5 yards, enforced at GB 40 - No Play.	X14
<u>1-10-GB 45</u>	(2:24) (Shotgun) A.Jones left tackle to 50 for 5 yards (D.Greenlaw, E.Moseley).	
	PENALTY on GB-E.Jenkins, Offensive Holding, 10 yards, enforced at GB 45 - No Play.	
1-20-GB 35	(1:59) (Shotgun) A.Rodgers pass short right to D.Adams to GB 37 for 2 yards (D.Buckner, F.Warner). Caught at GB 34. 3-yac	
2-18-GB 37	(1:26) (Shotgun) A.Rodgers pass short left to D.Adams to GB 43 for 6 yards (E.Moseley, F.Warner). Caught at GB 42. 1-yac	
3-12-GB 43	(:39) (Shotgun) A.Rodgers pass short right to J.Graham to SF 47 for 10 yards (N.Bosa; F.Warner). SF-D.Greenlaw was injured during the play.	
4-2-SF 47	Caught at GB 45. 8-vac (:05) (Shotgun) A.Rodgers pass short middle to A.Lazard to SF 43 for 4 yards (K.Williams). SF-K.Williams was injured during the play. Caught at SF 43. 0-vac	P15

END OF QUARTER		First Downs				Efficiencies		
	Score	Poss	R	P	X	T	3 Down	4 Down
Green Bay Packers	7	11:05	1	7	1	9	1/2	1/1
San Francisco 49ers	34	3:55	4	0	0	4	0/0	0/0

Play By Play
Green Bay Packers continued.

Fourth Quarter

1/19/2020

1-10-SF 43	(15:00) (Shotgun) A.Rodgers pass deep right to J.Graham for 43 yards, TOUCHDOWN. Caught at SF 16. 16-yac	P16
	The Replay Official reviewed the runner broke the plane ruling, and the play was REVERSED.	

R17

(Shotgun) A.Rodgers pass deep right to J.Graham to SF 1 for 42 yards (J.Ward). Caught at SF 16. 15-yac (14:45) A.Jones up the middle for 1 yard, TOUCHDOWN.

TWO-POINT CONVERSION ATTEMPT. A.Rodgers pass to D.Adams is incomplete. ATTEMPT FAILS.

# GB 13 SF 34, 10 plays, 75 yards, 1 penalty, 5:14 drive, 0:25 elapsed

M.Crosby kicks onside 13 yards from GB 35 to GB 48. M.Nzeocha (didn't try to advance) to GB 48 for no gain.

#### San Francisco 49ers at 14:35, (1st play from scrimmage 14:34)

1-10-GB 48	(14:34) R.Mostert right end to GB 44 for 4 yards (W.Redmond).
2-6-GB 44	(13:52) R.Mostert right end to GB 41 for 3 yards (K.Keke; Z.Smith).
3-3-GB 41	(13:05) (Shotgun) R.Mostert up the middle to GB 39 for 2 yards (P.Smith).
4-1-GB 39	(12:17) (Run formation) Penalty on SF, Delay of Game, declined.
4-1-GB 39	(11:54) (Punt formation) PENALTY on SF-M.Nzeocha, False Start, 5 yards, enforced at GB 39 - No Play.

# 4-6-GB 44 (11:32) M.Wishnowsky punts 36 yards to GB 8, Center-K.Nelson, fair catch by T.Ervin.

#### **Green Bay Packers at 11:25**

1-1-SF 1

1-10-GB 8	(11:25) (Shotgun) A.Rodgers pass short right to J.Graham to GB 13 for 5 yards (R.Sherman, J.Tartt). Caught at GB 8. 5-yac	
2-5-GB 13	(10:55) (Shotgun) A.Rodgers pass incomplete short left.	
3-5-GB 13	(10:48) (Shotgun) A.Rodgers pass deep right to D.Adams to SF 22 for 65 yards (J.Tartt). Caught at SF 44. 22-yac	P18
<u>1-10-SF 22</u>	(10:01) J.Williams right end to SF 22 for no gain (S.Thomas).	
2-10-SF 22	(9:28) (Shotgun) A.Rodgers pass short left to D.Adams ran ob at SF 14 for 8 yards. Caught at SF 15. 1-yac	
3-2-SF 14	(8:57) A.Rodgers pass short left to A.Jones pushed ob at SF 8 for 6 yards (N.Bosa; F.Warner). Caught at SF 20. 12-yac	P19
<u>1-8-SF 8</u>	(8:21) (Shotgun) A.Rodgers pass short right to J.Sternberger for 8 yards, TOUCHDOWN.	P20
	M.Crosby extra point is GOOD, Center-H.Bradley, Holder-J.Scott.	

# GB 20 SF 34, 7 plays, 92 yards, 3:12 drive, 6:47 elapsed

M.Crosby kicks 49 yards from GB 35 to SF 16. R.James Jr. ran ob at SF 27 for 11 yards (I.Campbell).

# San Francisco 49ers at 8:13, (1st play from scrimmage 8:10)

1-10-SF 27	(8:10) (Shotgun) J.Garoppolo pass short left to G.Kittle to SF 46 for 19 yards (B.Martinez; D.Savage). Caught at SF 30. 16-yac	P17
1-10-SF 46	(7:24) R.Mostert right end to GB 49 for 5 yards (B.Martinez; D.Savage).	
2-5-GB 49	(6:40) R.Mostert left end to GB 47 for 2 yards (B.Goodson).	
3-3-GB 47	(5:56) (Shotgun) J.Garoppolo pass incomplete short left to G.Kittle.	
	PENALTY on GB-W.Redmond, Defensive Pass Interference, 5 yards, enforced at GB 47 - No Play.	X18
<u>1-10-GB 42</u>	(5:53) R.Mostert up the middle to GB 43 for -1 yards (B.Goodson).	
	Timeout #1 by GB at 05:47.	
2-11-GB 43 3-1-GB 33	(5:47) (Shotgun) J.Garoppolo pass short right to R.Mostert to GB 32 for 11 yards (B.Martinez). Green Bay challenged the first down ruling, and the play was REVERSED. (Shotgun) J.Garoppolo pass short right to R.Mostert to GB 33 for 10 yards (B.Martinez). Caught at GB 47. 14-yac (5:23) (Shotgun) R.Mostert left end to GB 31 for 2 yards (B.Martinez).	R19
	Timeout #2 by GB at 05:13.	
<u>1-10-GB 31</u>	(5:13) R.Mostert left end to GB 29 for 2 yards (B.Martinez).	
	Timeout #3 by GB at 05:08.	
2-8-GB 29	(5:08) R.Mostert up the middle to GB 23 for 6 yards (K.Keke).	
3-2-GB 23	(4:22) (Shotgun) R.Mostert right guard to GB 24 for -1 yards (K.Keke).	
	Timeout #1 by SF at 03:36.	

# GB 20 SF 37, 10 plays, 49 yards, 1 penalty, 4:42 drive, 11:29 elapsed

(3:36) R.Gould 42 yard field goal is GOOD, Center-K.Nelson, Holder-M.Wishnowsky.

M. Wishnowsky kicks 63 yards from SF 35 to GB 2. T.Ervin to GB 25 for 23 yards (E.Lee; A.Witherspoon).

#### Green Bay Packers at 3:31, (1st play from scrimmage 3:26)

4-3-GB 24

1-10-GB 25	(3:26) (Shotgun) J.Williams up the middle to GB 29 for 4 yards (A.Armstead).
2-6-GB 29	(3:01) (No Huddle, Shotgun) A.Rodgers sacked at GB 20 for -9 yards (A.Armstead). FUMBLES (A.Armstead) [A.Armstead], recovered by GB-B.Turner at GB 22. B.Turner to GB 22 for no gain (K.Alexander).
3-13-GB 22	(2:15) (Shotgun) A.Rodgers pass incomplete deep right to A.Lazard.
	Timeout #2 by SF at 02:08.

4-13-GB 22 (2:08) (Shotgun) A.Rodgers pass deep left to D.Adams to GB 38 for 16 yards (K.Williams). Caught at GB 38. 0-yac

Two-Minute Warning

1-10-GB 38 (1:59) (Shotgun) A.Rodgers pass deep middle intended for D.Adams INTERCEPTED by R.Sherman at SF 4. R.Sherman to SF 7 for 3 yards.

# San Francisco 49ers at 1:48

1-10-SF 7 (1:48) J.Garoppolo kneels to SF 6 for -1 yards.
2-11-SF 6 (1:06) J.Garoppolo kneels to SF 5 for -1 yards.
3-12-SF 5 (:34) J.Garoppolo kneels to SF 4 for -1 yards.

END OF QUARTER		Time	F	irst D	owns		Efficiencies		
	Score	Poss	R	P	X	T	3 Down	4 Down	
Green Bay Packers	20	5:20	1	5	0	6	2/3	1/1	
San Francisco 49ers	37	9:40	1	1	1	3	1/4	0/0	

P21

# **Miscellaneous Statistics Report**

# Green Bay Packers vs San Francisco 49ers 1/19/2020 at Levi's Stadium

T 1		Diarra	£ C	·	D	<b>Packers</b>
ı en ı	Lonuest	PIAVS	IOF C	areen	Dav	Packers

Yards	Qtr	Play Start	Play Description
65	4	3-5-GB 13	(10:48) (Shotgun) A.Rodgers pass deep right to D.Adams to SF 22 for 65 yards (J.Tartt). Caught at SF 44. 22-yac
42	4	1-10-SF 43	(15:00) (Shotgun) A.Rodgers pass deep right to J.Graham for 43 yards, TOUCHDOWN. Caught at SF 16. 16-yac The Replay Official reviewed the runner broke the plane ruling, and the play was REVERSED. (Shotgun) A.Rodgers pass deep right to J.Graham to SF 1 for 42 yards (J.Ward). Caught at SF 16. 15-yac
23	2	1-10-GB 25	(9:12) A.Rodgers pass deep middle to J.Kumerow to GB 48 for 23 yards (E.Moseley). Caught at GB 41. 7-yac
19	2	1-10-GB 8	(1:51) (Shotgun) A.Rodgers pass short middle to A.Lazard to GB 27 for 19 yards (J.Ward).
16	3	1-10-GB 25	(15:00) A.Rodgers pass deep left to D.Adams pushed ob at GB 41 for 16 yards (K.Williams). Caught at GB 41. 0-yac
16	4	4-13-GB 22	(2:08) (Shotgun) A.Rodgers pass deep left to D.Adams to GB 38 for 16 yards (K.Williams). Caught at GB 38. 0-yac
14	3	2-10-GB 41	(14:33) (Shotgun) A.Rodgers pass short right to D.Adams pushed ob at SF 45 for 14 yards (J.Tartt). Caught at GB 40. 15-yac
13	1	2-9-GB 26	(5:19) A.Rodgers pass short left to A.Lazard pushed ob at GB 39 for 13 yards (F.Warner). Caught at GB 39. 0-yac
11	2	1-10-GB 48	(8:30) A.Jones up the middle to SF 41 for 11 yards (J.Tartt).
11	3	2-8-SF 20	(9:30) A.Rodgers pass short middle to M.Lewis to SF 9 for 11 yards (A.Armstead). Caught at SF 22. 13-yac

# **Ten Longest Plays for San Francisco 49ers**

Yards	Qtr	Play Start	Play Description
36	1	3-8-GB 36	(6:01) (Shotgun) R.Mostert left tackle for 36 yards, TOUCHDOWN.
34	2	1-10-SF 31	(5:35) R.Mostert right tackle to GB 35 for 34 yards (J.Alexander).
32	3	2-8-SF 46	(6:07) D.Samuel right end to GB 22 for 32 yards (D.Lowry).
30	1	2-5-SF 32	(8:12) J.Garoppolo pass deep middle to D.Samuel to GB 38 for 30 yards (D.Savage). Caught at SF 48. 14-yac
22	3	2-10-GB 22	(4:56) R.Mostert left end for 22 yards, TOUCHDOWN.
19	4	1-10-SF 27	(8:10) (Shotgun) J.Garoppolo pass short left to G.Kittle to SF 46 for 19 yards (B.Martinez; D.Savage). Caught at SF 30. 16-
18	2	2-9-GB 18	(:50) R.Mostert up the middle for 18 yards, TOUCHDOWN.
16	1	1-10-SF 11	(9:33) J.Garoppolo pass short left to D.Samuel to SF 27 for 16 yards (D.Savage). Caught at SF 9. 18-yac
13	2	1-10-GB 37	(12:32) R.Mostert right end to GB 24 for 13 yards (D.Savage).
11	2	1-10-GB 30	(1:01) (Shotgun) R.Mostert right tackle to GB 19 for 11 yards (I.Campbell, T.Williams).

Touchdown Sco	oring Information	Offense	Defense	Special Teams
VISITOR	Green Bay Packers	3	0	0
HOME	San Francisco 49ers	4	0	0

# **Player Scoring Information**

Club	Player	TD	Rush TD	Rec K TD	O TD	Punt In	t TD	Fum TD	Misc TD	FG	XP	2Pt Rush	2Pt Rec	Sfty	Points
GB	A.Jones	0	1	1	0	0	0	0	0	0	0	0	0	0	12
GB	J.Sternberger	0	0	1	0	0	0	0	0	0	0	0	0	0	6
GB	M.Crosby	0	0	0	0	0	0	0	0	0	2	0	0	0	2
SF	R.Mostert	0	4	0	0	0	0	0	0	0	0	0	0	0	24
SF	R.Gould	0	0	0	0	0	0	0	0	3	4	0	0	0	13

Possession Detail	First H	alf	Second I	Half	Game			
	Visitor	Home	Visitor	Home	Visitor	Home		
Largest Lead	0	27	0	27	0	27		
Drives Leading	0	4	0	4	0	8		
Time of Possession Leading	0:00	9:39	0:00	13:35	0:00	23:14		
Largest Deficit	-27	0	-27	0	-27	0		
Drives Trailing	5	0	4	0	9	0		
Time of Possession Trailing	11:16	0:00	16:25	0:00	27:41	0:00		
Times Score Tied Up		0		0		0		
Lead Changes		1		0		1		

# **Playtime Percentage**

Percent of playtime per player on offense, defense and special teams

	Green Bay Packers								San Francisco 49ers							
		Offense	Defens	se Specia	al Teams	•		Off	ense	Def	ense	Special	Teams			
B Bulaga	Т	63 100%		2	7%	L Tomlinson	G	55	100%			7	25%			
E Jenkins	G	63 100%		2	7%	J Staley	Т	55	100%			7	25%			
D Bakhtiari	T	63 100%		2	7%	B Garland	С	55	100%			7	25%			
B Turner	G	63 100%		2	7%	M McGlinchey	Т	55	100%			7	25%			
C Linsley	С	63 100%				J Garoppolo	QB	55	100%							
A Rodgers	QB	63 100%				M Person	G	55	100%							
D Adams	WR	61 97%				G Kittle	TE	53	96%			1	4%			
A Lazard	WR	58 92%		12	43%	R Mostert	RB	45	82%			2	7%			
A Jones	RB	41 65%				D Samuel	WR	44	80%							
G Allison	WR	34 54%		1	4%	E Sanders	WR	41	75%							
J Graham	TE	27 43%				K Juszczyk	FB	40	73%			4	14%			
J Williams	RB	20 32%		13	46%	L Toilolo	TE	15	27%			8	29%			
J Kumerow	WR	19 30%		12	43%	K Bourne	WR	14	25%			12	43%			
R Tonyan	TE	18 29%		16	57%	R Dwelley	TE	8	15%			10	36%			
M Lewis	TE	14 22%				T Coleman	RB	8	15%			1	4%			
T Ervin	RB	11 17%		11	39%	R James	WR	5	9%			18	64%			
J Sternberger	TE	11 17%		8	29%	M Breida	RB	2	4%			8	29%			
M Valdes-Scantling	WR	1 2%				J Ward	FS			63	100%	11	39%			
D Savage	SS		55 100	)% 11	39%	J Tartt	SS				100%	9	32%			
K King	CB		53 96	5% 3	11%	E Moseley	СВ			63	100%	4	14%			
B Martinez	LB		52 95	5% 9	32%	F Warner	LB				100%	2	7%			
P Smith	LB		52 95	5% 3	11%	R Sherman	СВ				100%	_				
Z Smith	LB		51 93	8% 6	21%		СВ			53	84%	1	4%			
K Clark	NT		50 9	10	36%	N Bosa	DE			51	81%	1	4%			
D Lowry	DE		49 89	9% 5	18%	D Buckner	DT			49	78%	10	36%			
B Goodson	LB		39 7	13	46%	A Armstead	DE			49	78%	10	36%			
T Lancaster	NT		35 64	1% 8	29%	D Greenlaw	LB			47	75%	1	4%			
J Alexander	СВ		34 62	2% 1		D Ford	LB			34	54%	1	4%			
A Amos	FS		31 56	5% 3	11%	S Thomas	DE			23	37%	2	7%			
W Redmond	SS			18	64%	S Day	DT			22	35%	2	7%			
T Williams	СВ			1%		K Alexander	LB			20	32%	_	, , ,			
K Fackrell	LB			5% 7		A Zettel	DT			13	21%	8	29%			
K Keke	DE			)% 2		E Mitchell	DT			13	21%	Ü	2770			
C Sullivan	CB			5% 14		D Reed	FS			3	5%	15	54%			
M Adams	DE			1% 9		T Moore	СВ			1	2%	19	68%			
I Campbell	FS			9% 20		E Lee	LB			·	270	20	71%			
O Burks	LB			5% 23		M Nzeocha	LB					20	71%			
R Gary	LB		3 !	5% 4		M Wishnowsky	P					18	64%			
T Summers	LB			22		M Harris	SS					18	64%			
J Jackson	СВ			14		A Witherspoon	CB					13	46%			
J Scott	P			6			LS					10	36%			
M Crosby	K			6			K					7	25%			
H Bradley	LS			6			G					7	25%			
L Patrick	C			2		J Skule	T					7	25%			
J Veldheer	Τ			2	/%	J SKUIC	ı					/	2370			