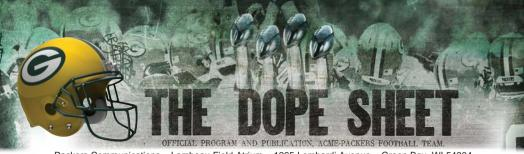


GREEN BAY PACKERS VS. LOS ANGELES RAMS

## **WEEK 15**

MONDAY, DEC. 19, 2022 7:15 P.M. CT LAMBEAU FIELD



Packers Communications • Lambeau Field Atrium • 1265 Lombardi Avenue • Green Bay, WI 54304 920/569-7500 • 920/569-7201 fax

Jason Wahlers, Sarah Quick, Tom Fanning, Nate LoCascio

#### VOL. XXIV: NO. 19

#### PACKERS HOST RAMS IN PRIME TIME

The Green Bay Packers (5-8) will host the Los Angeles Rams (4-9) on Monday Night Football, marking the latest MNF contest pever at Lambeau Field.



- ▶ It will be the first time the Packers have hosted the defending Super Bowl champions since Oct. 14, 2001, vs. Baltimore.
- ▶ It will be the first prime-time matchup between the teams since they met on MNF at Lambeau Field (Nov. 29, 2004). It was the only times the two teams met on MNF.
- ▶ It will be the latest regular-season visit for the Rams to Lambeau Field since 1992, a 28-13 victory by Green Bay on Dec. 20.
- Green Bay has won six of the last seven regular-season matchups with the Rams and 13 of the last 18.
- ▶ Including the postseason, the Packers have won each of the last four home games against the Rams, outscoring them, 116-59.
- ▶ During the regular season, the series between the Packers and Rams is 46-46-2 while Green Bay holds a 2-1 advantage in the postseason.
- ▶ This will be the third time Head Coach Matt LaFleur will lead the Packers against the Rams, which he was the offensive coordinator for in 2017. Green Bay has beaten Los Angeles in the 2020 postseason and 2021 regular season, scoring 30-plus points in both contests.
- P QB Aaron Rodgers has started against the Rams seven times (including postseason) with the Packers winning six of those contests and scoring 24-plus points in all seven games.
- ▶ Rodgers has thrown for 15 TDs, three INTs and a passer rating of 109.6 against the Rams.
- ▶ Rodgers has posted a passer rating of 100-plus in five of the seven contests.
- ▶ This will be the Packers' first home game in over a month, having last played at Lambeau Field against Tennessee on Nov. 17.
- ➤ The Packers are coming off a victory at Chicago in Week 13 that gave Green Bay 787 victories, the most in the regular season in the history of the NFL. It is the first time since December 1921 (Buffalo All-Americans) that the Bears franchise (786) does not lead the NFL or have a share of the lead in all-time regular-season wins.
- ▶ Under LaFleur, Green Bay is 14-1 (.933) at home in Week 10 or later, marking the best record in the NFL since 2019 (Kansas City, 11-1, .917).
- ► Green Bay will end the regular season with three of its last four at home for the first time since 2011.
- ▶ In Week 16, Green Bay will travel to Miami to play the Dolphins, marking the second straight year and the fourth time in franchise history that the Packers will play on Christmas. It will be the first time Green Bay will play on the road on the holiday.

#### REGULAR SEASON - WEEK 15

WITH THE CALL ESPN will broadcast the

ESPN will broadcast the game to a national audience. Play-by-play man **Joe Buck** joins analyst **Troy Aikman** in the booth with **Lisa Salters** reporting from the sidelines.

- Westwood One Sports will broadcast the game on radio to a national audience, with Kevin Harlan (playby-play) and Ross Tucker (analyst) calling the action and Rich Eisen hosting the pregame and halftime shows.
- ▶ All Packers games can be heard on the Packers Radio Network, which is made up of 49 stations in Wisconsin, Michigan, Minnesota, Illinois and South Dakota. This year, the Packers transitioned to a new flagship station in Milwaukee, iHeartRadio Milwaukee's 97.3 The Game WRNW. For a full listing of radio affiliates, go to packers.com/video/radio-network. Wayne Larrivee (play-by-play) and two-time Packers Pro Bowler Larry McCarren (analyst) call the action. McCarren first joined the team's broadcasts in 1995 and enters his 28th season calling Packers games. After originally being paired together in 1999, McCarren and Larrivee enter their 24th season of broadcasts together. They surpassed Jim Irwin and Max McGee for the most regular-season and postseason games broadcast for the Packers with 313 at the 2018 season opener against Chicago.
- ► The Packers' radio broadcast is also available on a mobile device through the Packers app or packers.com for anyone that lives in the state of Wisconsin. If you live outside the state, you can stream the game broadcast from a desktop computer through packers.com. It is also available via subscription on Sirius Satellite Radio or NFL Plus (nfl.com/plus).
- You can also find the Packer's radio broadcast on SiriusXM channels 83 or 225, and on the SXM App under the "NFL Play-by-Play" tab.

REGULAR SEASON			
Date	Opponent	Time (CT)	TV/Att.
Sun., Sept. 11	at Minnesota Vikings	L, 23-7	66,959
Sun., Sept. 18	CHICAGO BEARS	W, 27-10	78,350
Sun., Sept. 25	at Tampa Bay Buccaneers	W, 14-12	69,197
Sun., Oct. 2	NEW ENGLAND PATRIOTS (Gold Pkg.)	W, 27-24 (OT)	78,317
Sun., Oct. 9	vs. NEW YORK GIANTS (Tottenham)	L, 22-27	61,024
Sun., Oct. 16	NEW YORK JETS	L, 10-27	78,343
Sun., Oct. 23	at Washington Commanders	L, 21-23	60,427
Sun., Oct. 30	at Buffalo Bills	L, 17-27	70,863
Sun., Nov. 6	at Detroit Lions	L, 9-15	63,379
Sun., Nov. 13	DALLAS COWBOYS	W, 31-28 (OT)	78,433
Thu., Nov. 17	TENNESSEE TITANS (Gold Pkg.)	L, 17-27	77,506
Sun., Nov. 27	at Philadelphia Eagles	L, 33-40	68,879
Sun., Dec. 4	at Chicago Bears	W, 28-19	61,233
Sun., Dec. 11	BYE		
Mon., Dec. 19	LOS ANGELES RAMS	7:15 p.m. ES	PN/ABC
Sun., Dec. 25	at Miami Dolphins	12 p.m.	FOX
Sun., Jan. 1	MINNESOTA VIKINGS	*3:25 p.m.	CBS
Sat./Sun., Jan. 7/8	DETROIT LIONS	TBD	TBD
*—Start time and broadcast may shift due to NFL flexible scheduling			

#### **NFL POSTSEASON DATES**

Jan. 14-16	AFC and NFC Wild Card Playoffs
Jan. 21-22	AFC and NFC Divisional Playoffs
Jan. 29	AFC and NFC Championship Games
Feb. 12	Super Bowl LVII, State Farm Stadium, Glendale, Ariz.



#### **HEAD COACH MATT LAFLEUR**

#### LAFLEUR LEADS THE PACK

Head Coach Matt LaFleur (la-flew-er) has led the Packers to three straight NFC North titles, is the only coach in franchise history to post 10-plus wins in each of his first three seasons with the team and is the only coach in NFL history to win at least 12 games (13) in each of his first three seasons as an NFL head coach (Elias Sports Bureau).

▶ Dating back to 2019, the Packers are tied for the second-best regular-season record in the NFL:

	Regular-Season
<u>Team</u>	Record (Since 2019)
<ol> <li>Kansas City</li> </ol>	48-14 (.774)
2t. Green Bay	44-18 (.710)
2t. Buffalo	44-18 (.710)
4. Baltimore	42-20 (.677)
5. Tennessee	39-23 (.629)

- ► The Packers are 21-10 in one-score games under LaFleur, a .677 winning percentage that is tied for No. 1 in the NFL (Tennessee) since 2019 (Kansas City, is No. 3 at 23-11, .676).
- ► LaFleur has guided the Packers to a 25-5 record at home (.833) in the regular season, the top home mark in the NFL since 2019 (No. 2 is Kansas City, 23-8, .742).
- ▶ LaFleur (23-2) tied Guy Chamberlin (23-1-1) for the most wins in NFL history by a head coach in his first 25 regular-season home games (Elias).
- ▶ 2019-21 was the first time Green Bay won seven-plus games in three straight seasons at Lambeau Field since doing it in three straight years from 2010-12.
- ► LaFleur (39-10, .796, 2019-21) passed George Seifert (38-10, .791, 1989-91) for the most wins by an NFL head coach in his first three seasons in the league (per the Elias Sports Bureau).
- ► LaFleur's 39 wins from 2019-21 tied for the second most by a coach over any three-season span in league history behind only Mike Ditka's 40 wins with Chicago from 1985-87 (Elias).
- Lafleur is the **only head coach in NFL history** to post 13-plus wins in three straight seasons (Elias).
- ► LaFleur tied Seifert for the **third fastest to 40 wins** by a head coach in NFL history (51 games) behind only Paul Brown (47) and Chuck Knox (50).
- ► LaFleur (33) tied for the second-most wins by a head coach in his first 40 regular-season games (Chamberlin, 34: Brown, 33).
- ▶ LaFleur reached 30 wins in his first 37 games as a head coach, tied for the third fastest in NFL history (Brown, 37) to reach the 30-win mark (Elias), trailing Seifert (36) and Chamberlin (35).
- ▶ LaFleur led Green Bay to a 20-5 record in his first 25 regular-season games, which tied for No. 4 in NFL history for the most wins by a head coach in his first 25 regular-season games (Elias).
- According to Elias, LaFleur was the sixth head coach since 1970 to lead his team to the conference championship game in both of his first two seasons as a head coach (2019-20), joining Jim Harbaugh (2011-12), Rex Ryan (2009-10), Barry Switzer (1994-95), Seifert (1989-90) and Don McCafferty (1970-71).
- ▶ LaFleur became just the second NFL head coach since the league went to a divisional format in 1967 to win 13-plus games and a division title in both of his first two seasons (2019-20), joining Seifert (1989-90).
- LaFleur (26) posted the second-most wins in NFL history by a coach in his first two seasons (2019-20) behind only Seifert (28 in 1989-90).
- ▶ LaFleur guided the Packers to 26 wins in 2019-20 after the Packers won 13 games in 2017-18. That was the biggest two-season win improvement by a head coach in franchise history from the two seasons prior to him taking over, eclipsing the previous mark held

- by Vince Lombardi (15 victories in 1959-60 after the Packers won four games in 1957-58).
- ► LaFleur led the biggest one-year win improvement in franchise history in 2019:

<u>Seasons</u> 1. 2018 (6) to 2019 (13) 2t. 1928 (6) to 1929 (12)	Win Improvement +7 +6
2t. 1958 (1) to 1959 (7)	+6
2t. 1971 (4) to 1972 (10)	+6
2t. 1988 (4) to 1989 (10)	+6

► LaFleur is 17-5 (.773) against the NFC North, giving him the **best record in the NFC North/Central** (min. 10 games) according to Elias:

Coach 1. Matt LaFleur	NFC North/Central Record 17-5 (.773)
2. Mike Ditka	58-25 (.699)
3. Bud Grant	80-36-3 (.688)
4. Mike McCarthy	51-23-2 (.684)
5. Jim Caldwell	16-8 (.667)

- The Packers' .773 winning percentage in division games ranks No. 2 in the NFL since 2019 (Kansas City, 19-3, .864).
- ▶ LaFleur's winning percentage of .917 (11-1) against division opponents in 2019-20 tied for the second best by a coach in his first two seasons as head coach, dating back to 1970 (Mike Tomlin, 11-1, .917 in 2007-08 / Mariucci, 15-1, .938 in 1997-98).
- ▶ Among head coaches who began their career since 1970, LaFleur was the **first one** to win their first seven road divisional games (Elias).
- ▶ LaFleur is the **only coach in NFL history** (Elias) to win his first eight games against the Bears (Dennis Green won his first six for Minnesota in 1992-94).
- Under LaFleur, Green Bay is 39-6 when forcing at least one turnover, an .867 winning percentage that ranks No. 1 in the NFL since 2019 (TruMedia):

	Record When Forcing At Least
<u>Team</u>	One Turnover (Since 2019)
1. Green Bay	39-6 (.867)
2. Kansas City	39-8 (.830)
3. Buffalo	38-12 (.760)
4. Tennessee	34-12 (.739)
5. Baltimore	37-14 (.725)

- ► The Packers have posted at least one takeaway in seven consecutive games (Weeks 7-13), tied for the longest single-season streak in the LaFleur era (since 2019) with a seven-game streak in 2021.
- In Week 13, Green Bay posted a season-high plus-3 turnover differential and improved to 9-0 under LaFleur when finishing with a turnover margin of plus-3 or better.
- ▶ Under LaFleur, the Packers are 24-2 (.923, tied for No. 3 in the NFL) when posting two-plus takeaways in a game and have a plus-47 turnover margin (65/18) in those contests.
- ► The Packers are 31-2 (.939) under LaFleur when they win the takeaway battle. In those wins, Green Bay has

turned the ball over a total of 10 times and created 69 turnovers for a turnover differential of plus-59. The Packers have scored 975 points in those wins (29.5 ppg) while allowing 640 points (19.4 ppg), and have scored 30-plus points in 17 of those games.



# THE DOPE SHEET (YAT

#### GREEN BAY ON MONDAY NIGHT FOOTBALL

- It is the 30th consecutive season (1993-2022) that Green Bay is appearing on MNF, the longest streak in the NFL Prior to the current 30-year string, the Packers did not appear on MNF for six straight seasons (1987-92).
- ► Green Bay has won five straight MNF games (2018-21), tied for the longest streak in team history (2001-03).
- ➤ The Packers have scored 20-plus points in each of the last five MNF games and in nine of the last 10.
- Green Bay is 36-32-1 in the regular season on MNF.
   The Packers have won eight of their last nine games on
- MNF.

  ► It is the ninth time in the last 10 seasons that Green
- Bay has played at Lambeau Field on MNF.

  The Packers have won nine of their last 11 home games on MNF.
- Green Bay has scored 23-plus points in eight of the last nine MNF games it has played (35, 30, 23, 23, 33, 17, 27, 38, 43), recording a win in each of those eight contests.
- ► The Packers' .889 winning percentage (8-1) on *MNF* since 2014 is **No. 2** in the NFL over that span (Pittsburgh, 12-1, .923).
- (Pittsburgh, 12-1, 923).

  Green Bay's eight wins on MNF since 2014 are tied for the fourth most in the league.
- ▶ Dating back to 2014, Green Bay is **No. 2 in the NFL** with an average of 29.9 points per game on *MNF*.
- an average of 29.9 points per game on MNF.
   Green Bay ranks No. 4 in the NFL with a 7.33 points per game differential on MNF since 2014.
- Överall, QB Aaron Rodgers has played in 19 MNF games (18 starts), recording a passer rating of 103.7 that ranks No. 2 among players who have played a minimum of 10 MNF games (Drew Brees, 104.6).
- ► The Packers have won eight MNF games in a row with Rodgers as the starter (missed 2017 due to injury). In those eight games, he has completed 202 of 295 passes (68.5 pct.) for 2,479 yards (309.9 per game) and 22 TDs with two INTs for a 116.2 rating.
- Rodgers has recorded his two highest MNF passer ratings in each of the last two years. Last season, he completed 22 of 27 passes (81.5 pct.) for 255 yards, four TDs and zero INTs for a passer rating of 145.6 vs. Detroit. In 2020 vs. Atlanta, Rodgers completed 27 of 33 passes (81.8 pct.) for 327 yards, four TDs, zero INTs and a passer rating of 147.5, the second-highest passer rating (min. 15 pass att.) by a Packer on MNF (Brett Favre, 154.9, 12/22/03 at Oakland).
- Rodgers has registered a passer rating of 100-plus nine times on MNF.
- ▶ Rodgers has thrown multiple TD passes in 12 MNF games, including in seven of the last eight he has played in
- Rodgers threw for 300-plus yards and a passer rating of 100-plus in four consecutive MNF games (2015-18). According to the Elias Sports Bureau, that was the longest streak in MNF history. In those four games (Packers were 4-0), Rodgers completed 103 of 156 passes (66.0 percent) for 1,398 yards (349.5 per game), 12 TDs and no INTs for a 120.1 passer rating.

#### IN AND OUT OF THE BYE

- ▶ The Packers won the game heading into their bye week for the fifth straight season and for the seventh time in the last eight years.
- ➤ Since 2007, the Packers have won the game going into the bye and coming out of the bye six times (2021, 2016, 2012, 2011, 2010, 2007).
- It was the latest bye ever for Green Bay, and just the fifth time since 1990 that the Packers have had a bye in Week 10 or later (Week 13 in 2021, Week 11 in 2019, Week 10 in 2012 and 2010).
- ► The Packers are playing at home following the bye for the third straight year.
- ► The Packers will play in prime time the week after the bye for the third time in the last four years.

- ► Green Bay will face an NFC opponent (Los Angeles Rams) for the seventh consecutive year after the bye and for the 12th time since 2009. The Packers last faced the Rams coming out of the bye in 2018.
- ▶ The Packers have won seven of the last 11 matchups against NFC teams in the week after the bye.
- Green Bay will be looking to win the week following the bye for the second consecutive year, having beaten Chicago after the bye in 2021 to snap a four-game losing streak in games following the bye week.
- ▶ In games immediately following its bye week, Green Bay has won 17 of its last 26 (.654), including wins in eight of the last 13.
- ▶ Since 2009, Green Bay is 76-44-1 (.625) overall after the bye, including a 4-1 record last season, a 9-2 record in 2020 and a 5-1 record in 2019.

#### JONES NOMINATED FOR TWO AWARDS

- ▶ RB Aaron Jones was named as one of eight finalists for the 2022 Art Rooney Sportsmanship Award. The award is presented each year to an NFL player who best demonstrates the qualities of on-field sportsmanship, including fair play, respect for the game and opponents, and integrity in competition.
- ► This marks Jones' first year as a finalist but second year as the Packers' nominee.
- ▶ A panel of former players from the NFL Legends Community (Warrick Dunn, Larry Fitzgerald, Curtis Martin and Leonard Wheeler) selected the eight finalists from the 32 NFL club nominees.
- For the second consecutive year, Jones was the team's nominee for the NFL's Walter Payton Man of the Year Award. Considered one of the league's most prestigious honors, the award recognizes an NFL player for outstanding community service activities off the field, as well as excellence on the field.
- ▶ All 32 team winners will be highlighted as nominees and recognized for their important work during the weekend leading up to Super Bowl LVII. The 2022 Walter Payton NFL Man of the Year will be announced during NFL Honors, a prime-time awards special to air the Thursday before Super Bowl LVII, on NBC. All 32 nominees will receive up to a \$40,000 donation in their name to their charity of choice. The winner of the Walter Payton NFL Man of the Year award will receive a \$250,000 donation to the charity of his choice.
- ▶ Jones has been a constant presence in the community dating back to his time in high school and college, and especially since coming to Green Bay in 2017. Having grown up with two parents in the U.S. Army and with other loved ones who have served, causes affiliated with the military are particularly important to Jones. During his time in Green Bay, he's been a big part of the Packers' Salute to Service efforts, from sending videos to veterans to speaking to youth at military academies and taking part in events like the team's Huddle for Heroes aimed at honoring veterans. He's visited servicemembers in the hospital and visited military bases.
- ▶ Jones also has been involved with numerous programs and charities that benefit kids including events at the Boys & Girls Club, both in Green Bay and in Milwaukee, and he hosts football camps during the offseason in El Paso and Wisconsin. Jones also visits children in the hospital or those who are facing health issues, whether in person or over video chat, and has highlighted them and their courage through the My Cause My Cleats campaign.
- ▶ He has taken his community involvement to the next level in recent years by building upon the work of his foundation, the A&A All the Way Foundation, with his twin brother, Alvin. The A&A All the Way Foundation is dedicated to making an impact in the lives of children through charitable giving and action and executes events that inspire, educate and promote unity and diversity across multiple communities.

# THE DOPE SHEET

#### **NOTES AFTER WEEK 14**

- WR Christian Watson (Weeks 10-13) joins Randy Moss (1998) as the only NFL rookie WRs with eight scrimmage TDs over a four-game span, per the Elias Sports Bureau.
- ▶ Watson is the sixth rookie in the Super Bowl era with at least eight scrimmage touchdowns in a fourgame span (Weeks 10-13), joining Moss and RBs Eric Dickerson (1983), Edgerrin James (1999), Mike Anderson and Clinton Portis (2002).
- ▶ Watson is the third rookie in the Super Bowl era with at least seven TD receptions in a four-game span (Weeks 10-13), joining Moss (eight in 1998) and Odell Beckham Jr. (seven TD receptions in 2014).
- ▶ Watson is the first Packers rookie to record a TD reception in four straight games (Weeks 10-13) since WR Billy Howton (five) in 1952.
- ► Watson joined Johnny (Blood) McNally (1931) and Don Hutson (1941) as the only Packers with seven-plus receiving TDs and multiple rushing TDs in a season.
- According to Stathead.com, Watson is the second NFL rookie since the merger to post seven-plus receiving TDs and multiple rushing TDs (Chase Claypool, 2020).
- ▶ Watson is the only NFL player to have seven-plus receiving TDs (seven) and multiple rushing TDs (two) this season.
- ▶ In Week 13, Watson posted three receptions for 48 yards (16.0 avg.) and a TD and also ran for a 46-yard TD. He joined Joey Galloway (Nov. 12, 1995) as the only rookie WRs to record 45-plus rushing yards and a rushing TD and 45-plus receiving yards and a receiving TD in a game (Elias Sports Bureau).
- Watson finished with four receptions for 110 yards (27.5 avg.) in Week 12, including a career-long 63-yard touchdown.
- Watson posted two TD catches (14, 8 yards) in Week 11, becoming the first Green Bay rookie to register multiple TD catches in back-to-back games since WR Max McGee in 1954 (Oct. 30-Nov. 7).
- ▶ Watson tied the single-game rookie record against Dallas in Week 10 with the three TD receptions, joining WR James Lofton, Howton (Nov. 27, 1952) and McGee (Oct. 30, 1954).
- ▶ Watson posted a team-high 107 yards on four receptions (26.8 avg.) to go with the three TDs in Week 10, becoming the first Green Bay rookie to post 100-plus receiving yards and three receiving TDs in a game since Lofton on Sept. 10, 1978.
- Watson has posted a 58-yard TD reception and a 63-yard TD reception, both the longest TD catches by a Green Bay rookie since WR James Jones' 79-yarder at Denver on Oct. 29, 2007.
- ► Watson is the first Packers rookie with multiple 50-yard TD receptions in a season since Howton posted six in 1952
- Watson (58, 39) became the first Packer with two receiving TDs of 35-plus yards in a game (Week 10) since WR Jordy Nelson (73, 40) vs. Chicago on Oct. 9, 2014.
- Watson has the third-most TD receptions by a Packer rookie in team history:

Packers Rookie	Receiving TDs
1. Billy Howton, 1952	13
2. Max McGee, 1954	9
3. Christian Watson, 20	022 7
4t. James Lofton, 1978	6
4t. Don Hutson, 1935	6

Watson and WR Romeo Doubs are both ranked in the top five among NFL rookies in TD receptions this season:

<u>Rookie</u>	Receiving TDs
1. Christian Watson, Gl	3 7
2. Jahan Dotson, WAS	5
3t. Drake London, ATL	4
3t. Garrett Wilson, NYJ	4
5t. Romeo Doubs, GB	3
5t. Chris Olave, NO	3
5t. Jelani Woods, IND	3

- ▶ The only other time the Packers have had two rookies with three-plus TD catches was in 1951 (Carlton Elliott and Ray Pelfrey each had five).
- Green Bay has had 11 TD receptions by rookies this season, the third most for a single season in team history (12 in 1954 and 13 in 1952) and the most in the league this season (Washington, six).
- Green Bay is tied for No. 2 in the league in games with 175-plus rushing yards this season (Chicago, seven).
- ▶ Dating back to the 1970 merger, the Packers' five games with 175-plus rushing yards are tied for the second most (2013, 1972, 1971) in a single season (eight in 2003).
- The Packers rank No. 7 in the league in yards per carry (4.87) this season. Among Green Bay teams, it is the third-highest yards-per-carry average in the team's first 13 games (5.01 in 2018 and 5.05 in 2003).
- ▶ RB Aaron Jones joins Los Angeles Chargers RB Austin Ekeler as the only NFL running backs with 45-plus receptions and four-plus receiving TDs in both 2021 and 2022. Jones and Edgar Bennett (1994-95) are the only RBs in team history to do it in back-to-back seasons.
- ▶ Jones is the fourth player in franchise history to reach 5,000 rushing yards:

<u>Packers</u>	Rushing Yards
1. Ahman Green	8,322
2. Jim Taylor	8,207
3. John Brockington	5,024
4. Aaron Jones	5,010

▶ Jones has three games with with 130-plus rushing yards this season, tied for No. 2 in the NFL:

	es With 130-Plus Rushing Yards
1. Josh Jacobs, LV	5
2t. Aaron Jones, GB	3
2t. Saquon Barkley, NYG	3
2t. Miles Sanders, PHI	3
5t. Four players	2

- ▶ Dating back to 1950, the three games of 130-plus rushing yards by Jones are tied for the third most by a Packer in a single regular season, trailing Jim Taylor (four in 1962) and Ahman Green (seven in 2003), according to Stathead.com.
- ▶ Jones (5.16) ranks No. 7 among running backs in yards per carry this season (min. 100 att.).
- ▶ Jones is the seventh player in NFL history with 40-plus rushing TDs and 15-plus receiving TDs in his first six NFL seasons:

Rus	shing TDs/Receiving TDs
<u>Player</u>	In First Six Seasons
Marcus Allen, LAR	54/15
Roger Craig, SF	43/15
Chuck Foreman, MIN	1 50/23
Abner Hayes, KC/DEN	N 42/19
Aaron Jones, GB	43/16
Alvin Kamara, NO	48/22
Thurman Thomas, Bl	JF 41/16

# THE DOPE SHEET (74)

#### MORE NOTES AFTER WEEK 14

- QB Aaron Rodgers posted his eighth consecutive game against the Bears without an interception in Week 13. It is tied for the second-longest streak in the NFL against a single opponent (min. 15 pass att.) behind Derek Carr (nine vs. Denver).
- ► Rodgers ranks in the top 10 in the NFL this season in TD passes (22, t-No. 5) and touchdown percentage (5.4, No. 9).
- ▶ Rodgers is **tied for No. 7 in the NFL** with 42 completions of 20-plus yards this season (Stats Pass).
- Rodgers ranks No. 6 in the NFL in TD passes of 20-plus yards (Stats Pass):

Player	Passing TDs of 20-Plus Yards	
1. Jalen Hurts, PHI	13	
2. Geno Smith, SEA	12	
3. Derek Carr, LV	11	
4. Joe Burrow, CIN	10	
5. Josh Allen, BUF	9	
6. Aaron Rodgers, GB	8	

► Rodgers is **tied for No. 2 in the NFL** in games with multiple TD passes this season:

Gam	es With Multiple
<u>Player</u>	TD Passes
1. Geno Smith, SEA	11
2t. Aaron Rodgers, GB	9
2t. Joe Burrow, CIN	9
2t. Derek Carr, LV	9
2t. Patrick Mahomes, KC	9
6t. Josh Allen, BUF	8
6t. Jalen Hurts, PHI	8

- ▶ Dating back to 2020, Rodgers has thrown multiple TD passes in 37 of the 45 regular-season games he has played, No. 1 in the NFL over that span (Josh Allen and Patrick Mahomes are tied for No. 2 with 34).
- ▶ Rodgers has thrown multiple TD passes in nine of his last 10 home starts. He has thrown 12 TD passes with just one INT in six home games this season.
- ▶ In Week 13, RB AJ Dillon tied his season high with 18 carries and led the team with a season-best 93 rushing yards (5.2 avg.) and a TD.
- ▶ Dillon ranks No. 4 in the NFL in third-down rushconversion rate percentage (TruMedia):

Running Back Tl	nird-Down Conversion Rate
<ol> <li>Rachaad White, TB</li> </ol>	83.3
2. Derrick Henry, TEN	81.8
<ol><li>Cam Akers, LAR</li></ol>	80.0
4. AJ Dillon, GB	76.9

- WR Allen Lazard ranks No. 3 in the NFL this season in percentage of receptions for first down or TD (80.0).
- ► CB Keisean Nixon registered the first interception of his career in Week 13, picking off QB Justin Fields at the GB 5-yard line with under a minute to play.
- ▶ Nixon ranks No. 2 in the NFL with 617 kickoff return yards this season and is No. 4 in the league (min. 20 att.) with a kickoff return average of 24.7.
- According to Stathead, Nixon's streak of four consecutive games with 100-plus yards on kickoff returns (Weeks 10-13) is tied for the longest by a Packer (WR Steve Odom, four straight, 1975) since 1941.
- ▶ Nixon is the **first NFL player** to have four straight games with 100-plus yards on kickoff returns on five or fewer returns each game since Chargers RB Darren Sproles did it in four consecutive games in 2010.

- Nixon is tied for No. 3 in the NFL with 14 kickoff returns of 20-plus yards this season (Stats Pass).
- ▶ Nixon has posted at least one kickoff return of 30-plus yards in each of the last three games (Weeks 11-13). He is the first Packer to have a 30-plus-yard kickoff return in three straight games since WR Randall Cobb in 2012.
- ▶ Dating back to 2000, Nixon is tied for the third-most kickoff returns of 30-plus yards in a season by a Packer:

Packer	Kickoff Returns of 30-Plus Yards
1. Randall Cobb, 2011	9 (34 returns)
2. Randall Cobb, 2012	8 (38 returns)
3t. Keisean Nixon, 2022	7 (25 returns)
3t. Will Blackmon, 2008	7 (55 returns)
3t. Allen Rossum, 2000	7 (50 returns)

- Nixon has four games this season with 100-plus yards on kickoff returns. Dating back to 1950, that is tied for the fifth most by a Packer in one season. Dave Hamption set the mark in 1971 with six.
- In Week 12, Nixon registered five kickoff returns for 172 yards (34.4 avg.), including returns of 38, 52 and 53 yards. Nixon was the first Packer to register two kickoff returns of 50-plus yards in a game over the last 40 seasons.
- ▶ Nixon became the first NFL player with two kickoff returns of 50-plus yards in a game since Jets WR Andre Roberts on Dec. 23, 2018, vs. the Packers.
- ▶ P Pat O'Donnell is tied for No. 8 in the NFL in punts landed inside the 20-yard line this season (22).
- ▶ O'Donnell is **tied for No. 2 in the league** in fewest touchbacks this season (one).
- ► The Packers have not allowed 30-plus points in 12 games this season, tied for No. 1 in the NFL.
- ► Since Week 7, Green Bay is tied for No. 2 in the NFL in sacks allowed (nine).
- ► The Packers have averaged 1.57 takeaways per game since Week 7, tied for No. 5 in the NFL over that span.
- ► The Green Bay defense ranks No. 6 in the NFL in goalto-go efficiency this season (64.0 pct.).
- ► The Packers rank No. 5 in the NFL in net passing yards allowed per game this season:

Team	Net Passir	ng Yards Allowed Per Game			
1. Philad	delphia	178.7			
2. Dalla:	S	182.4			
3. India	napolis	188.6			
4. N.Y. J	ets	189.4			
5. Gree	n Bay	192.9			

- ▶ The Packers are one of five teams to have held an opponent to less than 100 net yards passing in two games this season (Bears, Chiefs, Patriots and Texans).
- ► Green Bay has allowed 122 passing first downs this season, No. 1 in the NFL.
- ▶ Dating back to 2021, the Packers have allowed fewer than 300 net passing yards in 27 of 30 games, tied for No. 3 in the NFL over that span (Indianapolis and Tampa Bay lead with 28).
- Despite missing almost two games due to injury, CB Jaire Alexander is tied for No. 4 in the league in interceptions (four) and tied for No. 5 in the NFL in passes defensed (12) this season.
- The Packers rank No. 2 in the NFL in percentage of runs gaining 4-plus yards (52.24) this season.

# THE DOPE SHEET

# THE DOPE ON THIS WEEK'S OPPONENT:

Packers vs Rams:

Regular season, all-time: 46-46-2

All-time, postseason: 2-1

All-time, at home (regular season): 29-19 (11-5 at Lambeau Field)

Streaks: Green Bay has won seven of the last eight

meetings (including playoffs). **Last meeting, regular season:** 

Nov. 28, 2021, Lambeau Field, Packers won, 36-28

#### **COACHES CAPSULES**

Matt LaFleur: 46-21-0, .687; (2-3 postseason); 4th NFL season

Sean McVay: 66-38-0, .635; (7-3 postseason); 6th NFL

season

Head to Head: LaFleur 2-0 vs. McVay

vs. Opponent: LaFleur 2-0 vs. Rams; McVay 0-2 vs.

Packers

MATT LaFLEUR...In his fourth season as the Packers' 15th head coach.

- ▶ In his 14th season in the NFL, having previously served as an offensive coordinator for two seasons (L.A. Rams, 2017; Tennessee, 2018), a quarterbacks coach for six seasons (Washington, 2010-13; Atlanta, 2015-16), and an offensive assistant for two seasons (Houston, 2008-09).
- ▶ With a 13-4 record in 2021, led the Packers to a third straight NFC North crown while also earning the No. 1 seed in the NFC for the second consecutive season.
- ▶ Became the first coach in NFL history to post 13-plus wins in three straight seasons and his 39 wins from 2019-21 passed George Seifert (38) for the most wins by a head coach in his first three seasons in the league (Elias Sports Bureau). His 39 wins are also tied for the second most by a coach over any three-season span in NFL history, trailing only Mike Ditka's 40 wins with the Chicago Bears 1985-87.
- ▶ Guided the Packers to a 22-2 record (.917) in the regular season at Lambeau Field in 2019-21, the top mark in the NFL over that span and the best home winning percentage by a Packers head coach in his first three seasons. His 22 wins at home were also the most in NFL history by a coach in his first three seasons.
- ▶ In 2019, became the first coach in club history to lead the team to the playoffs in his debut season. Also led the largest one-year win improvement in team history (plus-seven).

**SEAN McVAY**...In his sixth season as the Rams' 23th head coach.

- ▶ Became the youngest head coach in NFL history to win a Super Bowl as he led the Rams to a 23-20 victory over the Cincinnati Bengals in Super Bowl LVI in 2022.
- ▶ In 2018, led the Rams to 13 wins, tied for the second most in a season in team history, and an appearance in Super Bowl ??
- Prior to joining Los Angeles, served as Washington's offensive coordinator (2014-16), tight ends coach (2011-13) and offensive assistant (2010). Also coached tight ends for the Florida Tuskers of the UFL (2009) and was a coaching assistant for the Tampa Bay Buccaneers in 2008.

#### THE PACKERS-RAMS SERIES

- ► The two franchises first met in 1937 while the Rams were located in Cleveland. The teams would meet every year from 1937-71 with the exception of 1943, when the Rams didn't field a team.
- ► Green Bay went 12-1-1 in the first 14 meetings between the teams from 1937-44.
- ▶ The teams have met three times in the postseason, with the Packers winning the 1967 Western Conference Championship, 28-7, the Rams taking a 2001 Divisional playoff contest, 45-17, and the Packers winning a 2020 Divisional playoff contest, 32-18.

#### NOTABLE CONNECTIONS

Packers head coach Matt LaFleur served as the Rams' offensive coordinator in 2017...Packers defensive coordinator Joe Barry served as the assistant head coach/ linebackers coach for the Rams from 2017-20...Packers LB Justin Hollins played for the Rams from 2020-22...Packers WR Sammy Watkins played for the Rams in 2017...Packers running backs coach Ben Sirmans coached running backs for the Rams from 2012-15...Green Bay defensive backs coach Jerry Gray was selected by the Rams in the first round of the 1985 NFL Draft and played seven seasons (1985-91) for the team, earning four Pro Bowl selections... Packers players with connections to California include: T David Bakhtiari (San Mateo), LB Krys Barnes (Bakersfield, UCLA), DL Kenny Clark (Rialto, UCLA), TE Josiah Deguara (Folsom), WR Romeo Doubs (Los Angeles), TE Marcedes Lewis (Long Beach, UCLA), QB Jordan Love (Bakersfield), CB Keisean Nixon (Compton) and QB Aaron Rodgers (Chico, California-Berkeley, Butte CC)...Packers defensive line/running game coordinator Jerry Montgomery was born in Los Angeles...Packers offensive quality control coach Ramsen Golpashin was born in Culver City, Calif., and coached four seasons (2018-21) at UCLA...Rams head coach Sean McVay coached for Washington from 2010-16 while Packers LB Preston Smith (2015-16), LaFleur (2010-13), Barry (2015-16), and Packers inside linebackers coach Kirk Olivadotti (2010, 2014-16) were with the organization... LaFleur coached with Rams defensive coordinator Raheem Morris in Washington and Atlanta...Morris coached on the staff in Tampa Bay with Barry and Packers special teams coordinator Rich Bisaccia...LaFleur also coached with Rams defensive assistant Lance Schulters with the Falcons...Rams senior offensive assistant Greg Olson coached with Barry and Bisaccia in Tampa Bay and with Bisaccia in Oakland/ Las Vegas...Rams assistant head coach and tight ends coach Thomas Brown coached running backs at the University of Wisconsin in 2014...Rams G David Edwards (2015-18) and T Rob Havenstein (2010-14) both played at the University of Wisconsin...Former NFL teammates include: Packers DL Jarran Reed and Rams LB Bobby Wagner (Seahawks); Packers S Adrian Amos and P Pat O'Donnell and Rams LB Leonard Floyd (Bears); Packers TE Marcedes Lewis and Rams CB Jalen Ramsey (Jaguars)...Former college teammates include: Packers DL Jarran Reed and Rams DL A'Shawn Robinson (Alabama); Packers CB Shemar Jean-Charles and Rams DB Shaun Jolly (Appalachian State); Packers TE Josiah Deguara, LB Eric Wilson and Rams DL Marquise Copeland (Cincinnati); Packers DL T.J. Slaton, Rams WR Van Jefferson and WR Brandon Powell (Florida); Packers LB Quay Walker and DL Devonte Wyatt and Rams CB Derion Kendrick (Georgia); Packers G Jon Runyan and Rams DB David Long Jr. (Michigan); Packers LB Kingsley Enagbare and CB Keisean Nixon and Rams LB Ernest Jones (South Carolina); Packers S Innis Gaines and Rams LB Travin Howard (TCU); Packers LB Krys Barnes and Rams S Quentin Lake (UCLA).

#### LAST MEETING, REGULAR SEASON

Nov. 28, 2021, Lambeau Field, Packers won, 36-28

- ▶ Packers QB Aaron Rodgers threw for 307 yards and two TDs while adding a rushing TD, his 20th career game with multiple passing TDs and a rushing TD, the second most in NFL history (Cam Newton, 22).
- WR Davante Adams posted eight catches for 104 yards (13.0 avg.) as he hit the 1,000-yard receiving mark for the second straight season.
- CB Rasul Douglas posted his first career touchdown when he picked off QB Matthew Stafford and returned the pick 33 yards for the score late in the third quarter.
- The Packers posted a season-high time of possession of 39:40 and forced three turnovers.

# THE DOPE SHEET (

#### A LOOK AT THE SCHEDULE

The Green Bay Packers' 2022 NFL schedule will feature 17 regular-season games and three preseason games. It is highlighted by five prime-time contests (subject to flexible scheduling) on the original schedule for the ninth straight year (2014-22), seven games against 2021 playoff teams and five contests versus division winners from last year.

- ▶ With the three-game preseason schedule implemented last season, the Packers will alternate between hosting one and two preseason games each year. This year, the Packers hosted only one preseason game and it was designated as the Packers Give Back Game, with a benefiting charity to be highlighted through the game and surrounding activities.
- ▶ The Packers opened the season at the Minnesota Vikings, marking the fourth straight year and the eighth time in the last 10 seasons that Green Bay has started the season on the road. It was also just the second time ever that Green Bay played at Minnesota in Week 1 (2020).
- ▶ Week 2 bought a division opponent at home for the fifth consecutive season when the Packers and Chicago Bears faced off. The game was played on Sunday night, marking the second straight year the home opener was in prime time and the 17th consecutive regular season that the Packers and Bears squared off in a prime-time game.
- ► It was the third time in the last four seasons that Green Bay has opened up with two division opponents (2019-20).
- ► The Packers went back on the road in Week 3 as they traveled to face the Tampa Bay Buccaneers, marking the third straight year that Green Bay opened the season with two of the first three games on the road.
- Week 4 brought the Packers back to Lambeau Field for a matchup with the New England Patriots. Green Bay won the game, giving them their second straight victory over the Patriots at Lambeau Field (2014).
- ► For the first time in franchise history, Green Bay traveled to London, where it faced off against the New York Giants in Week 5.
- ► The Packers returned to the states to host the New York Jets in Week 6. It marked the first time since 2010 that Green Bay played both New York teams in the same season.
- ► The Packers finish October and start November with three straight road games, marking just the third time this century (2012 and 2016) that Green Bay plays three straight contests on the road. The Packers traveled to play the Washington Commanders in Week 7, then the Buffalo Bills in Week 8 and the Detroit Lions in Week 9. The Week 8 matchup was the first prime-time game between the Packers and Bills.
- ▶ Green Bay returned to Lambeau for back-to-back home games in Weeks 10-11, first hosting the Dallas Cowboys and then playing on Thursday night against the Tennessee Titans. It was the first time Green Bay played an AFC opponent in a Thursday night contest.
- ▶ Weeks 12 and 13 ended a run of a five road trips in seven games.

- ► The Packers first went east to play the Philadelphia Eagles in the first Sunday night matchup between the two teams and then traveled to Chicago to take on the Bears.
- ► For the first time since 2014, Green Bay entered its bye (Week 14) after a road game. It was the latest bye ever for Green Bay, and it was just the fifth time since 1990 that the Packers have had a bye in Week 10 or later (Week 13 in 2021, Week 11 in 2019, Week 10 in 2012 and 2010).
- ► Green Bay will end the regular season with three of its last four at home for the first time since 2011.
- In Week 15, the Packers host the Los Angeles Rams on Monday Night Football, marking the latest MNF contest ever at Lambeau Field.
- ► For the second straight year and for the fourth time in franchise history, the Packers will play on Christmas. It will be the first time Green Bay will play on the road on the holiday, as it travels to Florida to face the Miami Dolphins.
- ► The Packers will finish the regular season the same way they started it, against two division opponents. Green Bay will end the regular season with back-toback NFC North games for the fifth time in the last seven seasons. It is the first time ever that Green Bay will play two regular-season home games in January.
- ▶ In Week 17, the Minnesota Vikings come to town and the regular season will end on either Saturday or Sunday with a visit from the Detroit Lions in Week 18.
- ► A closer look at the 2022 opponents:

		Last Overall	Last Lambeau Field
Home Games	'21 Record	Meeting/Result	Meeting/Result
Bears	6-11	12/12/21, W, 45-30	12/12/21, W, 45-30
Patriots	10-7	11/4/18, L, 31-17	11/30/14, W, 26-21
New York Jets	4-13	12/23/18, W, 44-38OT	9/14/14, W, 31-24
Cowboys	12-5	10/6/19, W, 34-24	10/16/16, L, 30-16
Titans	12-5	12/27/20, W, 40-14	12/27/20, W, 40-14
Los Angeles Rams	12-5	11/28/21, W, 36-28	11/28/21, W, 36-28
Vikings	8-9	1/2/22, W, 37-10	1/2/22, W, 37-10
Lions	3-13-1	1/9/22, L, 37-30	9/20/21, W, 35-17
Totals	67-68-1	(.496)	

		Last Overall	Last Meeting
Road Games	'21 Record	Meeting/Result	at Site/Result
Vikings	8-9	1/2/22, W, 37-10	11/21/21, L, 34-31
Buccaneers	13-4	1/24/21, L, 31-26	10/18/20, L, 38-10
New York Giants	4-13	12/1/19, W, 31-13	12/1/19, W, 31-13
Commanders	7-10	10/24/21, W, 24-10	9/23/18, L, 31-17
Bills	11-6	9/30/18, W, 22-0	12/14/14, L, 21-13
Lions	3-13-1	1/9/22, L, 37-30	1/9/22, L, 37-30
Eagles	9-8	12/6/20, W, 30-16	11/28/16, W, 27-13
Bears	6-11	12/12/21, W, 45-30	10/17/21, W 24-14
Dolphins	9-8	11/11/18, W, 31-12	10/12/14, W, 27-14
Totals	70-82-1	(.461)	

137-150-2 (478)

- + NFC Wild Card Playoff
- ^ NFC Divisional Playoff
- \* NFC Championship

#### CONSECUTIVE-SELLOUT STREAK

Due to health-and-safety concerns, the Packers made the decision to first not have fans at home games and then to sell a limited number tickets to a few home games in 2020 due to the pandemic, which put a pause to the franchise's sellout streak. The Packers were happy to welcome back full crowds for the 2021 season and after Week 11 against the Tennessee Titans in 2022, the sellout streak moved to 362 regular-season games at Lambeau Field (not including replacement games).

- ▶ The league's longest-tenured stadium, Lambeau Field is hosting its 66th season of football in 2022. For the victory over Seattle in the Divisional round of the 2019 playoffs, 78,998 Packers fans filled Lambeau Field for the second-highest paid attendance in stadium history (79,704 in the Divisional round of the 2014 playoffs versus Dallas).
- Across American professional sports, only Boston's Fenway Park (1912) and Chicago's Wrigley Field (1914) have longer tenures.

#### PACKERS IN WEEKLY 2022 TEAM RANKINGS

After		NFI	Offen	se	NFL Defense				
Week	Орр.	Total	Rush	Pass	Total	Rush	Pass		
1	@MIN	19	15	16	25	21	24		
2	CHI	11	6	20	10	27	4		
3	@TB	12	9	19	6	18	7		
4	NE	6	7	16	5	22	3		
5	NYG	9	11	20	5	21	2		
6 7	NYJ	15	13	17	5	27	1 1		
8	@WAS @BUF	20 17	18 15	17t 22	8 8	27 29	2		
9	@DET	14	14	15	6	26	2		
10	DAL	13	12	16	9	26	3		
11	TEN	15	14	19	14	24	5		
12	@PHI	16	14	14	16	31	4		
13	@CHI	16	12	16	18	30	6		
14	BYE	15	12	16	18	30	5		
GB in	2021	10	18	8	9	11	10		
GB in	2020	5	8	9	9	13t	7		
GB in		18	15	17	18	23	14		
GB in		12	22	9	18	22	12		
GB in		26	17	25	22	17	23		
GB in		8	20	7	22	8	31		
GB in		23	12	25t	15	21	6		
GB in		6 3	11 7	8 6	15 25	23 25	10 24		
GB in 3		3 13	20	9	25 11	25 17	11		
GB in 3		3	27	3	32	14	32		
GB in		9	24	5	5	18	5		
GB in		6	14	7	2	1	5		
GB in		8	17	8	20	26	12		
GB in		2	21	2	11	14	12		
GB in	2006	9	23	8	12	13	17		
GB in	2005	18	30	7	7	23	1		
GB in	2004	3	10	3	25	14	25		
GB in		4	3	16	17	10	23		
GB in		12	12	10	12	21	3		
GB in		6	21	3	12	16	15		
GB in		15	23	8	15	8	19		
GB in		9	21	7	19	22	18		
GB in		5	25	3	4	4	10		
GB in :		4 5	12 11	3 5	7 1	20 4	8 1		
GB in :		5 7	26	3	14	7	21		
GB in :		9	26 19	9	6	3	15		
GB in		19	22	18	2	8	7		
GB in		15	21	9	23	16	23		
32				_					

#### PLAYERS OF THE WEEK/MONTH

WR Christian Watson was named NFL Offensive rookie of the Month for the month of November.

Watson registered 14 receptions for 289 yards (20.6 avg.) and six TDs in the month of November, the most touchdown receptions among all players this month.

- Watson is the third Green Bay rookie to win Offensive Rookie of the Month honors, joining running backs Samkon Gado (November 2005) and Eddie Lacy (October 2013).
- Watson becomes the second former North Dakota State player to win a Rookie of the Month award, joining QB Carson Wentz (September 2016)
- Watson was named Pepsi NFL Rookie of the Week for Week 10 after recording four receptions for 107 yards (26.8 avg.) and three touchdowns.
- Watson was the fourth Packers wide receiver to win the honor, joining Greg Jennings (Week 3, 2006), James Jones (Week 8, 2007) and Romeo Doubs (Week 3. 2022
- P Pat O'Donnell was named NFC Special Teams Player of the Week for games played in Week 3. O'Donnell punted seven times with a 48.4-yard average (44.7 net) and placed a career-high five punts inside the 20-yard line in the Packers' win over Tampa Bay.
- ► This was O'Donnell's first career Special Teams Player of the Week award and he joined Craig Hentrich (Week 11, 1994) and Tim Masthay (Week 8, 2010; Week 13, 2011; Week 2, 2012) as the third Packers punter to earn the honor.
- Doubs was named Pepsi NFL Rookie of the Week for Week 3. Doubs posted eight receptions on eight targets for 73 yards (9.1 avg.) and his first career TD.
- Doubs was the first player out of the University of Nevada to be named rookie of the week.
- RB **Aaron Jones** was voted the FedEx Ground NFL Player of the Week for Week 2 via fan vote.
- It was the fifth time Jones won the award, tying Ahman Green for the most Ground awards by a Packer.
- Since 2017, when Jones entered the league, he is tied for fourth-most Ground wins with Alvin Kamara and Joe Mixon. Only Derrick Henry (15), Dalvin Cook (six) and Jonathan Taylor (six) have more in that timeframe.

#### PRONUNCIATION GUIDE

PLAYERS	
Ramiz Ahmed	ruh-MEEZ ah-med
Jaire Alexander	
Adrian Amos	AY-miss
David Bakhtiari	bock-tee-R-ee
Corey Ballentine	bal-en-tine
De'Vondre Campbell	
Josiah Deguara	
Romeo Doubs	
Rasul Douglas	rah-sool
Kingsley Enagbare	
Travis Fulgham	
Tipa Galeai	
La'Darius Hamilton	
Shemar Jean-Charles	
Elgton Jenkins	
Dallin Leavitt	
Allen Lazard	
Yosh Nijman	
Keisean Nixon	
Jarran Reed	
Kiondre Thomas	
Robert Tonyan	
Samori Toure	
Juwann Winfree	Jun-wann

COACHES/FRONT OFFICE
Rich Bisaccia bis-SOTCH-ee-u Tom Clements KLEMM-int
Tom Clements
Wendel Davis
Ryan Downard DOWN-er
Ryan Downard DOWN-er Brian Gutekunst GOO-tuh-kuns Matt LaFleur la-flew-e
Mark Lovatluh-VOT
Ryan Mahaffey
Kirk Olivadottiah-luh-vuh-DOT-e
Jason Rebrovich reb-row-vitc
Adam Stenavich STEN-uh-vito

# THE DOPE SHEET (74)

#### **BRIAN GUTEKUNST INTERVIEWS**

▶ One-on-one interviews with Gutekunst should be arranged through Jason Wahlers (920-569-7210).

#### MATT LaFLEUR PRESS CONFERENCES

- During the regular season, LaFleur generally will be available in-person to media in the media auditorium on Monday, Wednesday, Thursday, Friday and after games.
- ▶ One-on-one interviews with LaFleur should be arranged through Jason Wahlers (920-569-7210).

#### PLAYER INTERVIEWS

- During the regular season, players on the active roster will be availble in-person to media in the locker room generally on Monday, Wednesday, Thursday, Friday and following games.
- ▶ All interviews with players on the practice squad or injured reserve need to be requested and approved through the communications department.
- At the conclusion of all games, players will be made available following the NFL's standard "cooling-off" period.
- ➤ Any requests to interview players other than on the aforementioned days should be directed to a member of the Packers' communications department.

#### ASSISTANT COACH AVAILABILITY

- Coordinators Adam Stenavich (offense), Joe Barry (defense) and Rich Bisaccia (special teams) – will continue to serve as primary spokesmen in their respective areas.
- During the regular season, coordinators will be available in-person to a limited number of media in the media auditorium once a week. Offensive and defensive position coaches generally will be available inperson. Specific availability will be included in our weekly advisory.
- Following games, LaFleur will be the only coach available to the media.
- ▶ Position coaches are available for questions on specific players and their position group only. Broader interview topics need to be directed to the respective coordinators.
- No assistant coach should be contacted directly by telephone (at his desk, home or on his cell phone), or by email. All interviews must be arranged through the communications department.
- Sarah Quick (920-569-7213) serves as the primary contact for assistant coaches. In her absence, feel free to contact another member of the communications staff.

## PRACTICE ACCESS, PHOTOGRAPHY AND SOCIAL-MEDIA GUIDELINES

- During the regular season, practices will be open to local media who regularly cover the team for designated periods during the beginning of each session. Also as in prior years, photo/video opportunities will be limited to the beginning portions of practice.
- ► The team reserves the right to limit photography/ video to certain periods for competitive reasons. This restriction applies to both training-camp and regularseason practices.
- During practice periods in which B-roll and still photography are NOT permitted, the media may not utilize camera phones, either. The communications staff will alert the media of the permissible "shooting" periods before and during each practice.
- ► Video of practice or press conferences by an individual

- or media outlet can be posted on social-media sites in compliance with the NFL online-content policy.
- ▶ No live-streaming or live broadcast of practice or press conferences or open locker room is permitted by an individual or media outlet at any time on any platform.
- NO entries about specific schemes, personnel groupings or anything that might be related in any way to game planning. If you have ANY questions about this, please ask a member of the Packers' communications staff before posting.
- ▶ NO entries regarding "football communications," including specific exchanges between coaches and players that might be overheard. Acknowledgement that the conversation occurred is acceptable, but we ask that the details of the conversation be withheld.
- ▶ NO detailed speculation as to the potential nature or severity of an injury. Once again, acknowledging that an injury occurred and providing general details (i.e., "right leg ..." or "left wrist ...") is permitted, but anything beyond that would be purely speculative and possibly inaccurate.
- Media are NOT permitted to photograph or shoot b-roll of injured players rehabbing on the practice field.
- ▶ Photographers (video and still) are asked to avoid filming, photographing, printing and/or airing any shots of any injury situation, while the injury occurs, while trainers attend to/treat the injured player, and while the player is leaving the field, either on his own or with aid. This includes minor injuries.

#### **ONLINE-CONTENT POLICY**

Accredited Organizations may supplement its traditional media distribution platform (e.g., newspaper, television, radio) with other new media distribution platforms that it controls (e.g., websites, official social media accounts, applications, podcasts), provided that, with respect to such new media distribution platforms: (i) any use of film or video or digital still images is limited to a reasonable amount or number (as applicable), and used only to illustrate or support news and editorial coverage of the Game or Event (as opposed to use in connection with or on commercial products (e.g., apparel, posters, commemorative programs, or other types of souvenir or other merchandise, or sponsored content) purposes; (ii) any use of film or video or digital still images is not used to create Simulated Video of game action; (iii) no video of game action is used (except that, if the Accredited Organization is a television broadcaster. Game or Event highlights may be shown as part of a single, non-archived, online "simulcast" of any regularly scheduled television news programming the Accredited Organization may broadcast, provided it adheres to the limits on such broadcasts set forth below); and (iv) use of non-game audio and video content obtained as a result of credentialed card access (e.g., press conferences, training camp, practice and/or interviews at NFL venues or events): (1) must be limited to 90 seconds maximum per day (180 seconds maximum -- 90 seconds per Member Club -- in two-Member Club markets), (2) may not be posted or streamed "live" or in real time in any form or medium and may not be archived (i.e., made available for on-demand public access for more than 24 hours after posting, etc.), (3) may appear only in an editorial context (i.e., no sponsorship, merchandising or advertising integrated with or around the content, including digital advertising, etc.), and (4) must be accompanied by links back to NFL.com and to the applicable Member Club's web site.

# THE DOPE SHEET

#### INJURY INFORMATION

All injury information will be issued by Head Coach Matt LaFleur. Please do not address injury questions to another coach or staff member.

#### **CELL PHONES**

► The team does not tolerate cell-phone distractions at practice. Please set all phones to off or vibrate. Phone conversations are strongly discouraged, but if necessary, should be conducted well away from the field.

#### POOL REPORTER

► As assigned by the Professional Football Writers of America (PFWA), the Green Bay pool reporter for the 2022 season is Rob Demovsky of ESPN.com. Pete Dougherty of the *Green Bay Press-Gazette* is the alternate.

#### MISCELLANEOUS

- All items brought to practice (cameras, bags, tripods, equipment, etc.) should be stored against the wall, away from the field, for safety reasons.
- ► Food is not allowed during practice.
- Any equipment not stored should be held at all times; when avoiding oncoming action, it is important that anything in your possession moves as you move.
- No players or coaches may be actively engaged in conversation or interviewed while practice is in progress.

#### **CREDENTIALS**

▶ All credential requests may be requested through Sarah Quick, assistant director of communications, via email: quicks@packers.com. Credentials will not be mailed, unless the requesting outlet provides a Federal Express or UPS number, and if scheduled in advance, should be picked up in person at the Packers' corporate offices, located in the Lambeau Field Atrium. Credentials not obtained prior to gameday will be left at Media Will Call on the south side of the stadium near the Invisalign Gate. Media Will Call opens three hours prior to kickoff.

#### PHOTO CREDENTIALS

Photo credentials will not be issued to freelance photographers unless on a specific assignment from an accredited organization. Credentials are not provided to "grips" due to space limitations.

#### GAME-CREDENTIAL DEADLINES

- ► Following are credential application deadlines for the Packers' regular-season games. All written requests should be directed to Sarah Quick via email at quicks@ packers.com.
- vs. Los Angeles Rams Wednesday, Dec. 14 by 5 p.m.
- ▶ at Miami Dolphins Monday, Dec. 19 by 10 a.m.
- vs. Minnesota Vikings Wednesday, Dec. 28 by 5 p.m.
- ▶ vs. Detroit Lions Tuesday, Jan. 3 by 5 p.m.

# ROSTER/ALPHABETICAL

NO.	NAME	POS		WT	DOB	EXP	COLLEGE	HOMETOWN	HOW ACQ
23 31	Alexander, Jaire	CB S	5-10	196 214	2/9/1997 4/29/1993	5	Louisville	Charlotte, N.C.	D1-18
69	Amos, Adrian Bakhtiari, David	o T	6-4	310	9/30/1991	8 10	Penn State Colorado	Baltimore, Md. San Mateo, Calif.	UFA (Chi.)-19 D4a-13
35	Ballentine, Corey	CB	5-11		4/13/1996	4	Washburn	Topeka, Kan.	FA-22
51	Barnes, Krys	LB		229	4/2/1998	3	UCLA	Bakersfield, Calif.	FA-20
59	Campbell, De'Vondre	LB	6-3	232	7/1/1993	7	Minnesota	Fort Myers, Fla.	FA-21
24	Carpenter, Tarig	S	6-3	230	12/28/1998	R	Georgia Tech	Ludowici, Ga.	D7a-22
97	Clark, Kenny	DL	6-3	314	10/4/1995	7	UCLA	Rialto, Calif.	D1-16
18	Cobb, Randall	WR	5-10	192	8/22/1990	12	Kentucky	Alcoa, Tenn.	T-21 (Hou.)
56	Coco, Jack	LS	6-2	248	10/9/1998	R	Georgia Tech	Johns Creek, Ga.	FA-22
2	Crosby, Mason	K	6-1	207	9/3/1984	16	Colorado	Georgetown, Texas	D6c-07
84	Davis, Tyler	TE	6-4	252	4/2/1997	3	Georgia Tech	Bellmore, N.Y.	FA-21 (PS-Ind.)
81	Deguara, Josiah	TE	6-2	238	2/14/1997	3	Cincinnati	Folsom, Calif.	D3-20
28	Dillon, AJ	RB	6-0	247	5/2/1998	3	Boston College	Groton, Mass.	D2-20
87	Doubs, Romeo	WR		204	4/13/2000	R	Nevada	Los Angeles, Calif.	D4a-22
29 55	Douglas, Rasul	CB LB	6-2 6-4	209 258	8/29/1994 1/18/2000	6 R	West Virginia	East Orange, N.J.	FA-21 (PS-Ari.) D5-22
99	Enagbare, Kingsley Ford, Jonathan	DL	6-5	338	9/29/1998	R	South Carolina Miami (Fla.)	Atlanta, Ga. Fort Lauderdale, Fla.	D7b-22
20	Ford, Rudy	S	6-0	210	11/1/1994	6	Auburn	New Hope, Ala.	FA-22
38	Gaines, Innis	S	6-1	202	8/29/1998	1	TCU	Beaumont, Texas	FA-21
53	Garvin, Jonathan	LB	6-4	257	7/28/1999	3	Miami (Fla.)	Lake Worth, Fla.	D7b-20
47	Hollins, Justin	LB	6-5	248	1/15/1996	4	Oregon	Arlington, Texas	W-22 (LAR)
22	Jean-Charles, Shemar	CB	5-10		6/20/1998	2	Appalachian State	Miramar, Fla.	D5b-21
74	Jenkins, Elgton	G/T	6-5	311	12/26/1995	4	Mississippi State	Clarksdale, Miss.	D2-19
33	Jones, Aaron	RB	5-9	208	12/2/1994	6	Texas-El Paso	El Paso, Texas	D5b-17
13	Lazard, Allen	WR		227	12/11/1995	4	Iowa State	Urbandale, Iowa	FA-18 (PS-Jax.)
6	Leavitt, Dallin	S	5-10		8/8/1994	4	Utah State	Portland, Ore.	FA-22
89	Lewis, Marcedes	TE	6-6		5/19/1984	17	UCLA	Long Beach, Calif.	FA-18
10	Love, Jordan	QB	6-4	219	11/2/1998	3	Utah State	Bakersfield, Calif.	D1-20
94	Lowry, Dean	DL	6-6	296	6/9/1994	7	Northwestern	Rockford, III.	D4b-16
58	McDuffie, Isaiah	LB	6-1	227	7/21/1999	2	Boston College	Buffalo, N.Y.	D6b-21
71 70	Myers, Josh Newman, Royce	C/G G/T	6-5 6-5	310 310	7/16/1998 8/17/1997	2	Ohio State	Miamisburg, Ohio	D2-21 D4-21
73	Nijman, Yosh	T	6-7	314	1/2/1996	3	Mississippi Virginia Tech	Nashville, III. Maplewood, N.J.	FA-19
25	Nixon, Keisean	CB	5-10		6/22/1997	4	South Carolina	Compton, Calif.	FA-19
16	O'Donnell, Pat	P		220	2/22/1991	9	Miami (Fla.)	Lake Worth, Fla.	UFA (Chi.)-22
90	Reed, Jarran	ĎL	6-3	307	12/16/1992	7	Alabama	Goldsboro, N.C.	UFA (KC)-22
12	Rodgers, Aaron	QB	6-2	225	12/2/1983	18	California	Chico, Calif.	D1-05
76	Runyan, Jon	G	6-4	307	8/8/1997	3	Michigan	Philadelphia, Pa.	D6a-20
26	Savage, Darnell	S	5-11	198	7/30/1997	4	Maryland	Bear, Del.	D1b-19
93	Slaton, T.J.	DL	6-4	330	10/3/1997	2	Florida	Plantation, Fla.	D5a-21
91	Smith, Preston	LB	6-5	265	11/17/1992	8	Mississippi State	Stone Mountain, Ga.	UFA (Was.)-19
78	Tenuta, Luke	T	6-8	314	9/1/1999	R	Virginia Tech	Crozet, Va.	W-22 (Ind.)
50	Tom, Zach	0L	6-4	304	3/26/1999	R	Wake Forest	Baton Rouge, La.	D4b-22
85	Tonyan, Robert	TE	6-5	240	4/30/1994	5	Indiana State	McHenry, III.	FA-17
83	Toure, Samori	WR		191	3/24/1998	R	Nebraska	Portland, Ore.	D7d-22
7 63	Walker, Quay	LB	6-4 6-6	241 324	5/8/2000	R R	Georgia Penn State	Cordele, Ga.	D1a-22
11	Walker, Rasheed Watkins, Sammy	T WR	6-1	211	2/13/2000 6/14/1993	9	Clemson	Waldorf, Md. Fort Myers, Fla.	D7c-22 UFA (Bal.)-22
9	Watson, Christian	WR		208	5/12/1999	R	North Dakota State	Tampa, Fla.	D2-22
45	Wilson, Eric	LB	6-1	230	9/26/1994	6	Cincinnati	Redford, Mich.	FA-22 (PS-NO)
95	Wyatt, Devonte	DL	6-3	304	3/31/1998	R	Georgia	Decatur, Ga.	D1b-22
	, .						•		
Injured	Reserve (4)						•		
40	Galeai, Tipa	LB	6-5	229	2/26/1997	2	Utah State	Euless, Texas	FA-20
52	Gary, Rashan	LB	6-5	277	12/3/1997	4	Michigan	Paramus, N.J.	D1a-19
67	Hanson, Jake	C/G	6-4	296	4/29/1997	2	Oregon	Eureka, Calif.	D6b-20
21	Stokes, Eric	CB		194	3/1/1999	2	Georgia	Covington, Ga.	D1-21
								-	
Non-Fo	otball Illness (NFI) (1)								
72	Jones, Caleb	T	6-9	370	2/10/1999	R	Indiana	Indianapolis, Ind.	FA-22
							-		
Practice	e Squad (16)								
34	Abernathy, Micah	S		195	2/10/1997	1	Tennessee	Norcross, Ga.	FA-22
17	Ahmed, Ramiz	K	5-11		7/27/1995	1	Nevada	Las Vegas, Nev.	FA-22
82	Cotton, Jeff	WR		206	4/17/1997	1	Idaho	Tucson, Ariz.	FA-22
79	Delance, Jean	0L	6-4	303	1/14/1998	R	Florida	Mesquite, Texas	FA-22
19	Etling, Danny	QB	6-3	220	7/22/1994	1	Louisiana State	Terre Haute, Ind.	FA-21
86	Fulgham, Travis	WR	6-2		9/13/1995	3	Old Dominion	Ashburn, Va.	W-22 (Den.)
39 46	Goodson, Tyler	RB TE		197	11/10/2000 12/17/1995	R R	lowa St. Thomas	Suwanee, Ga. St. Louis Park, Minn.	FA-22 FA-22
46 54	Guggemos, Nick Hamilton, La'Darius	LB	6-2	247 261	1/18/1998	н 2	North Texas	St. Louis Park, Minn. Corrigan, Texas	FA-22 FA-21 (PS-TB)
65	Menet, Michal	C	6-4	301	8/8/1997	1	Penn State	Reading, Pa.	FA-21 (FS-1B) FA-22
98	Slavton, Chris	DL	6-4	307	8/6/1996	i	Syracuse	Crete, III.	W-21 (SF)
27	Taylor, Patrick	RB	6-2	217	4/29/1998	2	Memphis	Humble, Texas	FA-20
48	Thomas, DQ	LB	6-2	216	12/4/1998	R	Middle Tennessee	Oxford, Miss.	FA-22
43	Thomas, Kiondre	CB	6-0	185	2/7/1998	1	Kansas State	Fort Smith, Ark.	FA-22
57	Ward, Tim	LB		255	8/11/1997	3	Old Dominion	High Point, N.C.	FA-22
88	Winfree, Juwann		6-1		9/4/1996	3	Colorado	Englewood, N.J.	FA-20
	e/League Susp. (1)								
75	Rhyan, Sean	T/G	6-5	321	9/15/2000	R	UCLA	San Juan Capistrano, Calif.	D3-22

## ROSTER/NUMERICAL

NO.	NAME Mason Croshy	POS		WT	DOB	EXP	Colorado	HOMETOWN Toyon	HOW ACQ
2 6	Mason Crosby Dallin Leavitt	K S	6-1 5-10	207 195	9/3/1984 8/8/1994	16 4	Colorado Utah State	Georgetown, Texas Portland, Ore.	D6c-07 FA-22
7	Quay Walker	LB		241	5/8/2000	Ř	Georgia	Cordele, Ga.	D1a-22
9	Christian Watson		6-4		5/12/1999	R	North Dakota State	Tampa, Fla.	D2-22
10 11	Jordan Love Sammy Watkins		6-4 6-1		11/2/1998 6/14/1993	3 9	Utah State Clemson	Bakersfield, Calif. Fort Myers, Fla.	D1-20 UFA (Bal.)-22
12	Aaron Rodgers		6-2		12/2/1983	18	California	Chico, Calif.	D1-05
13	Allen Lazard	WR	6-5		12/11/1995	4	Iowa State	Urbandale, Iowa	FA-18 (PS-Jax.)
16	Pat O'Donnell	Р		220	2/22/1991	9	Miami (Fla.)	Lake Worth, Fla.	UFA (Chi.)-22
18 20	Randall Cobb	WR S	5-10	192 210	8/22/1990 11/1/1994	12 6	Kentucky Auburn	Alcoa, Tenn.	T-21 (Hou.)
22	Rudy Ford Shemar Jean-Charles		5-10		6/20/1998	2	Appalachian State	New Hope, Ala. Miramar, Fla.	FA-22 D5b-21
23	Jaire Alexander		5-10		2/9/1997	5	Louisville	Charlotte, N.C.	D1-18
24	Tariq Carpenter	S		230		R	Georgia Tech	Ludowici, Ga.	D7a-22
25 26	Keisean Nixon		5-10 5-11		6/22/1997	4	South Carolina	Compton, Calif.	FA-22
28	Darnell Savage AJ Dillon	S RB	6-0		7/30/1997 5/2/1998	3	Maryland Boston College	Bear, Del. Groton, Mass.	D1b-19 D2-20
29	Rasul Douglas		6-2	209	8/29/1994	6	West Virginia	East Orange, N.J.	FA-21 (PS-Ari.)
31	Adrian Amos	S		214	4/29/1993	8	Penn State	Baltimore, Md.	UFA (Chi.)-19
33 35	Aaron Jones Corey Ballentine		5-9 5-11		12/2/1994 4/13/1996	6 4	Texas-El Paso Washburn	El Paso, Texas Topeka, Kan.	D5b-17 FA-22
38	Innis Gaines	S		202	8/29/1998	1	TCU	Beaumont, Texas	FA-21
45	Eric Wilson	LB	6-1	230	9/26/1994	6	Cincinnati	Redford, Mich.	FA-22 (PS-NO)
47	Justin Hollins		6-5		1/15/1996	4	Oregon	Arlington, Texas	W-22 (LAR)
50 51	Zach Tom Krys Barnes		6-4 6-2		3/26/1999 4/2/1998	R 3	Wake Forest UCLA	Baton Rouge, La. Bakersfield, Calif.	D4b-22 FA-20
53	Jonathan Garvin		6-4		7/28/1999	3	Miami (Fla.)	Lake Worth, Fla.	D7b-20
55	Kingsley Enagbare	LB	6-4	258	1/18/2000	Ř	South Carolina	Atlanta, Ga.	D5-22
56	Jack Coco		6-2		10/9/1998	R	Georgia Tech	Johns Creek, Ga.	FA-22
58 59	Isaiah McDuffie De'Vondre Campbell	LB LB	6-1	227 232	7/21/1999 7/1/1993	2 7	Boston College Minnesota	Buffalo, N.Y. Fort Myers, Fla.	D6b-21 FA-21
63	Rasheed Walker	T		324	2/13/2000	Ŕ	Penn State	Waldorf, Md.	D7c-22
69	David Bakhtiari	T	6-4	310	9/30/1991	10	Colorado	San Mateo, Calif.	D4a-13
70	Royce Newman	G/T		310	8/17/1997	2	Mississippi	Nashville, III.	D4-21
71 73	Josh Myers Yosh Nijman	C/G T	6-5 6-7		7/16/1998 1/2/1996	2	Ohio State Virginia Tech	Miamisburg, Ohio Maplewood, N.J.	D2-21 FA-19
74	Elgton Jenkins		6-5	311	12/26/1995	4	Mississippi State	Clarksdale, Miss.	D2-19
76	Jon Runyan	G	6-4		8/8/1997	3	Michigan	Philadelphia, Pa.	D6a-20
78	Luke Tenuta	T		314	9/1/1999	R	Virginia Tech	Crozet, Va.	W-22 (Ind.)
81 83	Josiah Deguara Samori Toure	TE	6-1	238 191	2/14/1997 3/24/1998	3 R	Cincinnati Nebraska	Folsom, Calif. Portland, Ore.	D3-20 D7d-22
84	Tyler Davis		6-4		4/2/1997	3	Georgia Tech	Bellmore, N.Y.	FA-21 (PS-Ind.)
85	Robert Tonyan		6-5		4/30/1994	5	Indiana State	McHenry, III.	FA-17
87	Romeo Doubs		6-2		4/13/2000	R	Nevada	Los Angeles, Calif.	D4a-22
89 90	Marcedes Lewis Jarran Reed		6-6 6-3		5/19/1984 12/16/1992	17 7	UCLA Alabama	Long Beach, Calif. Goldsboro, N.C.	FA-18 UFA (KC)-22
91	Preston Smith			265		8	Mississippi State	Stone Mountain, Ga.	UFA (Was.)-19
93	T.J. Slaton		6-4		10/3/1997	2	Florida	Plantation, Fla.	D5a-21
94 95	Dean Lowry Devonte Wyatt		6-6 6-3		6/9/1994 3/31/1998	7 R	Northwestern Georgia	Rockford, III. Decatur, Ga.	D4b-16 D1b-22
97	Kenny Clark		6-3		10/4/1995	7	UCLA	Rialto, Calif.	D1-16
99	Jonathan Ford		6-5		9/29/1998	R	Miami (Fla.)	Fort Lauderdale, Fla.	D7b-22
	Reserve (4)								
21	Eric Stokes	CB		194	3/1/1999	2	Georgia	Covington, Ga.	D1-21
40 52	Tipa Galeai Rashan Gary	LB LB	6-5 6-5		2/26/1997 12/3/1997	2 4	Utah State Michigan	Euless, Texas Paramus, N.J.	FA-20 D1a-19
67	Jake Hanson		6-4		4/29/1997	2	Oregon	Eureka, Calif.	D6b-20
Non-Fo	otball Illness (NFI) (1)								
72	Caleb Jones	T	6-9	370	2/10/1999	R	Indiana	Indianapolis, Ind.	FA-22
							-		
	e Squad (16)	1/	E 44	100	7/07/4005		Nevede	Lee Venne Nove	E4 00
17 19	Ramiz Ahmed Danny Etling		5-11 6-3		7/27/1995 7/22/1994	1	Nevada Louisiana State	Las Vegas, Nev. Terre Haute, Ind.	FA-22 FA-21
27	Patrick Taylor	RB		217	4/29/1998	2	Memphis	Humble, Texas	FA-20
34	Micah Abernathy	S	6-0	195	2/10/1997	1	Tennessee	Norcross, Ga.	FA-22
39 43	Tyler Goodson	RB CB		197 185	11/10/2000	R	lowa Kanaga Stata	Suwanee, Ga. Fort Smith, Ark.	FA-22 FA-22
43 46	Kiondre Thomas Nick Guggemos	TE			2/7/1998 12/17/1995	1 R	Kansas State St. Thomas	St. Louis Park, Minn.	FA-22 FA-22
48	DQ Thomas	LB	6-2	216	12/4/1998	R	Middle Tennessee	Oxford, Miss.	FA-22
54	La'Darius Hamilton	LB		261	1/18/1998	2	North Texas	Corrigan, Texas	FA-21 (PS-TB)
57 65	Tim Ward Michal Menet	LB C	6-6 6-4	255 301	8/11/1997 8/8/1997	3 1	Old Dominion Penn State	High Point, N.C. Reading, Pa.	FA-22 FA-22
79	Jean Delance	OL.	6-4	303	1/14/1998	R	Florida	Mesquite, Texas	FA-22 FA-22
82	Jeff Cotton	WR	6-2	206	4/17/1997	1	Idaho	Tucson, Ariz.	FA-22
86	Travis Fulgham	WR			9/13/1995	3	Old Dominion	Ashburn, Va.	W-22 (Den.)
88 98	Juwann Winfree Chris Slayton	WR DL	6-1 6-4	210 307	9/4/1996 8/6/1996	3 1	Colorado Syracuse	Englewood, N.J. Crete, III.	FA-20 W-21 (SF)
	o o.u.y ton	DL	5 4	551	5, 5, 1550			0.000,	** 21 (01)
Reserv	e/League Susp. (1)						-		
75	Sean Rhyan	T/G	6-5	321	9/15/2000	R	UCLA	San Juan Capistrano, Calif.	D3-22

#### ROSTER/POSITIONAL

	ROSTER/TOSTITORAL									
NO.	NAME	POS.	HT.	WT.	AGE	EXP.	COLLEGE	HOMETOWN	HOW ACQ.	
					ПІЛВТ	rede/	ACKS (2)			
10	Jordan Love	QB	6-4	219	24	3	Utah State	Bakersfield, Calif.	D1-20	
12	Aaron Rodgers	QB	6-2	225	39	18	California	Chico, Calif.	D1-05	
	- v				RUNNI	NG B	ACKS (2)			
28	AJ Dillon	RB	6-0	247	24	3	Boston College	Groton, Mass.	D2-20	
33	Aaron Jones	RB	5-9	208	28	6	Texas-El Paso	El Paso, Texas	D5b-17	
				1	WIDE F	RECEI	VERS (6)			
9	Christian Watson	WR	6-4	208	23	R	North Dakota State	Tampa, Fla.	D2-22	
11	Sammy Watkins	WR	6-1	211	29	9	Clemson	Fort Myers, Fla.	UFA (Bal.)-22	
13	Allen Lazard	WR WR	6-5	227	27	4	Iowa State	Urbandale, Iowa	FA-18 (PS-Jax.)	
18 83	Randall Cobb Samori Toure	WR WR	5-10 6-1	192 191	32 24	12 R	Kentucky Nebraska	Alcoa, Tenn. Portland, Ore.	T-21 (Hou.) D7d-22	
87	Romeo Doubs	WR	6-2	204	22	R	Nevada	Los Angeles, Calif.	D4a-22	
0.	Homes Boass				TIGH		DS (4)	Loo rangoloo, oann	514 22	
81	Josiah Deguara	TE	6-2	238	25	3	Cincinnati	Folsom, Calif.	D3-20	
84	Tyler Davis	TE	6-4	252	25	3	Georgia Tech	Bellmore, N.Y.	FA-21 (PS-Ind.)	
85	Robert Tonyan	TE	6-5	240	28	5	Indiana State	McHenry, III.	FA-17	
89	Marcedes Lewis	TE	6-6	267	38	17	UCLA	Long Beach, Calif.	FA-18	
							LINE (9)			
50	Zach Tom	OL T	6-4	304	23	R	Wake Forest	Baton Rouge, La.	D4b-22	
63 69	Rasheed Walker David Bakhtiari	T T	6-6 6-4	324 310	22 31	R 10	Penn State Colorado	Waldorf, Md. San Mateo, Calif.	D7c-22 D4a-13	
70	Royce Newman	G/T	6-5	310	25	2	Mississippi	Nashville, III.	D4a-13 D4-21	
71	Josh Myers	C/G	6-5	310	24	2	Ohio State	Miamisburg, Ohio	D2-21	
73	Yosh Nijman	T	6-7	314	26	3	Virginia Tech	Maplewood, N.J.	FA-19	
74	Elgton Jenkins	G/T	6-5	311	26	4	Mississippi State	Clarksdale, Miss.	D2-19	
76	Jon Runyan	G T	6-4	307	25	3	Michigan	Philadelphia, Pa.	D6a-20	
78	Luke Tenuta		6-8	314	23	R	Virginia Tech	Crozet, Va.	W-22 (Ind.)	
7	Quay Walker	LB	6-4	241	22	R R	RS (9) Georgia	Cordele, Ga.	D1a-22	
45	Eric Wilson	LB	6-1	230	28	6	Cincinnati	Redford, Mich.	FA-22 (PS-NO)	
47	Justin Hollins	LB	6-5	248	26	4	Oregon	Arlington, Texas	W-22 (LAR)	
51	Krys Barnes	LB	6-2	229	24	3	UCLA	Bakersfield, Calif.	FA-20	
53	Jonathan Garvin	LB	6-4	257	23	3	Miami (Fla.)	Lake Worth, Fla.	D7b-20	
55 58	Kingsley Enagbare	LB LB	6-4 6-1	258 227	22 23	R 2	South Carolina	Atlanta, Ga.	D5-22	
58 59	Isaiah McDuffie De'Vondre Campbell	LB	6-3	232	23 29	7	Boston College Minnesota	Buffalo, N.Y. Fort Myers, Fla.	D6b-21 FA-21	
91	Preston Smith	LB	6-5	265	30	8	Mississippi State	Stone Mountain, Ga.	UFA (Was.)-19	
				D	FFFNS	IVF B	ACKS (11)		, , , ,	
6	Dallin Leavitt	S	5-10	195	28	4	Utah State	Portland, Ore.	FA-22	
20	Rudy Ford	S	6-0	210	28	6	Auburn	New Hope, Ala.	FA-22	
22	Shemar Jean-Charles	CB	5-10	184	24	2	Appalachian State	Miramar, Fla.	D5b-21	
23	Jaire Alexander	CB S	5-10 6-3	196 230	25 23	5 R	Louisville	Charlotte, N.C.	D1-18	
24 25	Tariq Carpenter Keisean Nixon	CB	5-10	200	25 25	4	Georgia Tech South Carolina	Ludowici, Ga. Compton, Calif.	D7a-22 FA-22	
26	Darnell Savage	S	5-11	198	25	4	Maryland	Bear, Del.	D1b-19	
29	Rasul Douglas	CB	6-2	209	28	6	West Virginia	East Orange, N.J.	FA-21 (PS-Ari.)	
31	Adrian Amos	S	6-0	214	29	8	Penn State	Baltimore, Md.	UFA (Chi.)-19	
35	Corey Ballentine	CB	5-11	196	26	4	Washburn	Topeka, Kan.	FA-22	
38	Innis Gaines	S	6-1	202	24	1	TCU	Beaumont, Texas	FA-21	
00	James Band	DL	6-3	307	DEFEN 29	SIVE 7	LINE (6)	Oaldahana N.O.	HEA ((/2): 22	
90 93	Jarran Reed T.J. Slaton	DL DL	6-4	330	29 25	2	Alabama Florida	Goldsboro, N.C. Plantation, Fla.	UFA (KC)-22 D5a-21	
94	Dean Lowry	DL	6-6	296	28	7	Northwestern	Rockford, III.	D3a-21 D4b-16	
95	Devonte Wyatt	DL	6-3	304	24	R	Georgia	Decatur, Ga.	D1b-22	
97	Kenny Clark	DL	6-3	314	27	7	UCLĂ	Rialto, Calif.	D1-16	
99	Jonathan Ford	DL	6-5	338	24	R	Miami (Fla.)	Fort Lauderdale, Fla.	D7b-22	
							STS (3)			
2	Mason Crosby	K P	6-1 6-4	207 220	38 31	16 9	Colorado	Georgetown, Texas	D6c-07	
16 56	Pat O'Donnell Jack Coco	LS	6-4 6-2	248	24	9 R	Miami (Fla.) Georgia Tech	Lake Worth, Fla. Johns Creek, Ga.	UFA (Chi.)-22 FA-22	
50	Jack 6060	2.0	0 2	2-10	2-1		acorgia i cui	JUIIIS DICCK, Ud.	FA-22	

### **ROSTER/HOW BUILT**

		KOSIL	MION DO	161	
YEAR	DRAFTEES (29)	FREE AGENTS (12)	COLLEGE FREE AGENTS (3)	TRADES/WAIVERS (3)	PRACTICE SQUAD (5)
2005	QB A. Rodgers (1)				
2007	K M. Crosby (6c)				
2013	T D. Bakhtiari (4a)				
2016	DL K. Clark (1) DL D. Lowry (4b)				
2017	RB A. Jones (5b)	TE R. Tonyan (FA-17)			
2018	CB J. Alexander (1)	TE M. Lewis (FA-18)			WR A. Lazard (FA-18 PS- Jax.)
2019	S D. Savage (1b) G/T E. Jenkins (2)	S A. Amos (UFA Chi19) LB P. Smith (UFA Was19)	T Y. Nijman (FA-19)		
2020	QB J. Love (1) RB A. Dillon (2) TE J. Deguara (3) G J. Runyan (6a) LB J. Garvin (7b)		LB K. Barnes (FA-20)		
2021	C/G J. Myers (2) G/T R. Newman (4) DL T. Slaton (5a) CB S. Jean-Charles (5b) LB I. McDuffie (6b)	LB D. Campbell (FA-21) S I. Gaines (FA-21)		WR R. Cobb (T-21 Hou.)	TE T. Davis (FA-21 PS-Ind.) CB R. Douglas (FA-21 PS- Ari.)
2022	LB 0. Walker (1a) DL D. Wyatt (1b) WR C. Watson (2) WR R. Doubs (4a) OL Z. Tom (4b) LB K. Enagbare (5) S.T. Carpenter (7a) DL J. Ford (7b) T. R. Walker (7c) WR S. Toure (7d)	S R. Ford (FA-22) S D. Leavitt (FA-22) CB K. Nixon (FA-22) P P. O'Donnell (UFA Chi22) D. J. Reed (UFA KC -22) WR S. Watkins (UFA Bal22)	LS J. Coco (FA-22)	LB J. Hollins (W-22 LAR) T L. Tenuta (W-22 Ind.)	CB C. Ballentine (FA-22) LB E. Wilson (FA-22 PS-NO)

#### **DEPTH CHART**

Unofficial, Dec. 13, 2022

0	F	F	E	N	S	E
---	---	---	---	---	---	---

				OFFENSE		
WR:	13	Allen Lazard	<u>87</u>	Romeo Doubs		
WR:	9	Christian Watson	11	Sammy Watkins		
LT:	69	David Bakhtiari	<u>50</u>	Zach Tom	<u>78</u>	<u>Luke Tenuta</u>
LG:	74	Elgton Jenkins	70	Royce Newman		
C:	71	Josh Myers	<u>50</u>	Zach Tom		
RG:	76	Jon Runyan	70	Royce Newman		
RT:	73	Yosh Nijman	<u>63</u>	Rasheed Walker	<u>78</u>	<u>Luke Tenuta</u>
TE:	89	Marcedes Lewis	85	Robert Tonyan	81	Josiah Deguara
					84	Tyler Davis
WR:	18	Randall Cobb	<u>83</u>	Samori Toure		
QB:	12	Aaron Rodgers	10	Jordan Love		
RB:	33	Aaron Jones	28	AJ Dillon		
				DEFENSE		
DE:	94	Dean Lowry	<u>95</u>	Devonte Wyatt		
NT:	97	Kenny Clark	93	T.J. Slaton	99	Jonathan Ford
DE:	90	Jarran Reed	<u>95</u>	Devonte Wyatt		
OLB:	91	Preston Smith	53	Jonathan Garvin		
ILB:	59	De'Vondre Campbell	58	Isaiah McDuffie	45	Eric Wilson
ILB:	<u>7</u>	Quay Walker	51	Krys Barnes		
OLB:	<u>55</u>	Kingsley Enagbare	47	Justin Hollins		
CB:	23	Jaire Alexander	25	Keisean Nixon	35	Corey Ballentine
CB:	29	Rasul Douglas	22	Shemar Jean-Charles		
S:	31	Adrian Amos	6	Dallin Leavitt	<u>24</u>	Tariq Carpenter
S:	26	Darnell Savage	20	Rudy Ford	38	Innis Gaines
			SP	ECIAL TEAMS		
K:	2	Mason Crosby				

	_	Widson Crosby		
P:	16	Pat O'Donnell		
H:	16	Pat O'Donnell		
PR:	18	Randall Cobb	25	Keisean Nixon
KR:	25	Keisean Nixon	35	Corey Ballentine
LS:	<u>56</u>	Jack Coco		

#### **COACH LOCATIONS AT LAMBEAU FIELD**

## Rookies are underlined ##

- ▶ Coaches' Box: Ryan Downard (safeties), Ryan Mahaffey (assistant offensive line), Wendel Davis (defensive quality control), John Donovan (senior analyst), Ramsen Golpashin (offensive quality control), Justin Hood (defensive quality control), Connor Lewis (assistant quarterbacks) and Quinshon Odom (coaching assistant - minority fellowship).
- ▶ Sideline: Joe Barry (defensive coordinator), Rich Bisaccia (special teams coordinator), Adam Stenavich (offensive coordinator), Chris Gizzi (strength & conditioning coordinator), Jerry Gray (defensive backs/ passing game coordinator), Jerry Montgomery (defensive line/running game coordinator), Jason Vrable (wide receivers/passing game coordinator), Luke Butkus (offensive line), Tom Clements (quarterbacks), John Dunn (tight ends), Kirk Olivadotti (inside linebackers), Jason Rebrovich (outside linebackers), Ben Sirmans (running backs), Byron Storer (assistant special teams) and Micheal Spurlock (special teams quality control).

# **GAME-BY-GAME STARTERS**

						2022 REGU	JLAR SEA	SON						
						OFI	FENSE							
DATE	OPPONENT	WR	TE	WR	LT	LG	С	RG	RT	TE	WR	QB	TE	RB
9/11	at Minnesota	S. Watkins	R. Tonyan		Y. Nijman	J. Runyan	J. Myers	J. Hanson	R. Newman	M. Lewis	C. Watson	A. Rodgers	-	A. Jones
9/18	Chicago	S. Watkins/	-		Y. Nijman	J. Runyan	J. Myers	R. Newman	E. Jenkins	M. Lewis	A. Lazard	A. Rodgers	-	A. Jones
9/25	at Tampa Bay	R. Doubs	-		D. Bakhtiari	J. Runyan	J. Myers	R. Newman	E. Jenkins	M. Lewis/ R. Tonyan	A. Lazard	A. Rodgers	-	A. Jones
10/2	New England	A. Lazard	-		D. Bakhtiari	J. Runyan	J. Myers	R. Newman	E. Jenkins	M. Lewis	R. Doubs	A. Rodgers	-	A. Dillon/ A. Jones
10/9	N.Y. Giants	A. Lazard/	-		D. Bakhtiari	J. Runyan	J. Myers	R. Newman	E. Jenkins	M. Lewis/ T. Davis	-	A. Rodgers		A. Jones
10/16	N.Y. Jets	R. Doubs/ A. Lazard	-		D. Bakhtiari	J. Runyan	J. Myers	R. Newman	E. Jenkins	M. Lewis		A. Rodgers	-	A. Dillon/ A. Jones
10/23	at Washington	S. Toure/ R. Doubs	-		Z. Tom	E. Jenkins	J. Myers	J. Runyan	Y. Nijman	M. Lewis	A. Lazard	A. Rodgers	-	A. Jones
10/30	at Buffalo	S. Watkins/	-		D. Bakhtiari	Z. Tom	J. Myers	J. Runyan	Y. Nijman	M. Lewis	R. Doubs	A. Rodgers	-	A. Jones
11/6	at Detroit	-	M. Lewis	C. Watson	D. Bakhtiari	E. Jenkins	J. Myers	J. Runyan	Y. Nijman	A. Lazard/		A. Rodgers	-	A. Jones
11/13	Dallas	-	R. Tonyan/ M. Lewis		D. Bakhtiari	E. Jenkins	J. Myers	J. Runyan	Y. Nijman	A. Lazard/		A. Rodgers	-	A. Jones
11/17	Tennessee	-	-	C. Watson	D. Bakhtiari	E. Jenkins	J. Myers	J. Runyan	Y. Nijman	M. Lewis	A. Lazard	A. Rodgers	J. Deguara	A. Jones
11/27	at Philadelphia	C. Watson	M. Lewis		D. Bakhtiari	E. Jenkins	J. Myers	J. Runyan	Y. Nijman	-	A. Lazard/	A. Rodgers	-	A. Jones
12/4	at Chicago	C. Watson	-		Z. Tom	E. Jenkins	J. Myers	J. Runyan	Y. Nijman	M. Lewis	A. Lazard	A. Rodgers	-	A. Dillon/ A. Jones
12/19	L.A. Rams	-	-			-		-	-		-	-	-	-
12/25	at Miami	-	-		-							-	-	-
1/1	Minnesota	-	-			-		-	-	-	-		-	-
1/8	Detroit	_							-			-		-

# **GAME-BY-GAME STARTERS**

						2022 REGULAR SE	ASON			
						DEFENSE				
DATE	OPPONENT	DE	NT	DE	OLB	ILB	OLB	ILB	СВ	s
9/11	at Minnesota	D. Lowry	K. Clark	J. Reed	P. Smith	D. Campbell/ Q. Walker	R. Gary	-	J. Alexander/ E. Stokes	A. Amos/ D. Savage
9/18	Chicago	D. Lowry	K. Clark	-	P. Smith	D. Campbell/ Q. Walker	R. Gary	-	J. Alexander/ E. Stokes/ R. Douglas	A. Amos/ D. Savage
9/25	at Tampa Bay	D. Lowry	K. Clark	J. Reed	P. Smith	D. Campbell	R. Gary	-	J. Alexander/ E. Stokes/ R. Douglas	A. Amos/ D. Savage
10/2	New England	D. Lowry	K. Clark	-	P. Smith	D. Campbell/ Q. Walker	R. Gary	-	R. Douglas/ E. Stokes/ K. Nixon	A. Amos/ D. Savage
10/9	N.Y. Giants	D. Lowry	K. Clark	J. Reed	P. Smith	D. Campbell/ Q. Walker	R. Gary		J. Alexander/ E. Stokes	A. Amos/ D. Savage
10/16	N.Y. Jets	D. Lowry	K. Clark	J. Reed	P. Smith	D. Campbell/ Q. Walker	R. Gary	-	J. Alexander/ E. Stokes	A. Amos/ D. Savage
10/23	at Washington	D. Lowry	K. Clark	J. Reed	P. Smith	D. Campbell/ Q. Walker	R. Gary	-	J. Alexander/ E. Stokes	A. Amos/ D. Savage
10/30	at Buffalo	-	K. Clark	D. Lowry	R. Gary	D. Campbell/ Q. Walker	P. Smith	-	E. Stokes/ R. Douglas/ J. Alexander	A. Amos/ D. Savage
11/6	at Detroit	D. Lowry	K. Clark	J. Reed	P. Smith	I. McDuffie/ Q. Walker	R. Gary		J. Alexander/ E. Stokes	A. Amos/ D. Savage
11/13	Dallas	D. Lowry	K. Clark	J. Reed	P. Smith	Q. Walker	K. Enagbare		R. Douglas/ J. Alexander	R. Ford/ A. Amos/ D. Savage
11/17	Tennessee	D. Lowry	K. Clark	J. Reed	P. Smith	Q. Walker	K. Enagbare	-	R. Douglas/ J. Alexander	R. Ford/ A. Amos/ D. Savage
11/27	at Philadelphia	-	K. Clark	J. Reed	P. Smith	K. Barnes	K. Enagbare	Q. Walker	R. Douglas/ J. Alexander/ K. Nixon	R. Ford/ A. Amos
12/4	at Chicago	-	K. Clark	J. Reed	K. Enagbare	Q. Walker/ D. Campbell	P. Smith	-	R. Douglas/ J. Alexander/ K. Nixon	R. Ford/ A. Amos
12/19	L.A. Rams	-	-	-		-	-	-		-
12/25	at Miami	-	-	-		-	-	-		-
1/1	Minnesota	-	-	-		-	-	-		-
1/8	Detroit	-	-	-		-	-	-		-

Rookies <u>underlined</u>.

## **PLAYER PARTICIPATION**

				-	A I					•••	•		•								
	@ MIN	СНІ	@ TB	2022 R NE	EGULAR NYG	SEASO NYJ	N GREEN @ WAS	BAY PA @ BUF	CKERS I @ Det	PLAYER DAL	PARTI TEN	CIPATIO @ PHI	N @ CHI	LAR	@ MIA	MIN	DET				
PLAYERS	9/11	9/18	9/25	10/2	10/9	10/16	10/23	10/30	11/6	11/13	11/17	11/27	12/4	12/19	12/25	1/1	1/8	GP	GS	DNP	11
M. Abernathy	Р.	PS	PS	PS	PS	PS	PS	PS	PS	PS	PS	PS	P	-	-	-	-	2	0	0	(
J. Abram	NOT	NOT	NOT	NOT	NOT	NOT	NOT	NOT	NOT	P	P	N	NOT	-	-	-	-	2	0	0	1
R. Ahmed	PS	PS	PS	PS	PS	PS	PS	PS	PS	P	PS	PS	PS	-		-	-	1	0	0	0
J. Alexander	СВ	СВ	СВ	N	CB	СВ	СВ	СВ	СВ	СВ	СВ	СВ	СВ				-	12	12	0	1
A. Amos	S	S	S	S	S	S	S	S	S	S	S	S	S	-		-		13	13	0	0
D. Bakhtiari	N	N	LT	LT	LT	LT	N	LT	LT	LT	LT	LT	N	-	-	-	-	9	9	0	4
C. Ballentine	NOT	NOT	NOT	PS	PS	PS	PS	PS	PS	P	P	P	P	-	-	-	-	4	0	0	0
K. Barnes	P	IR	IR	IR	IR	IR	IR	IR	P	N	P	ILB	N	-		-		4	1	0	2
S. Beyer	NOT	NOT	NOT	NOT	NOT	NOT	PS	NOT	NOT	NOT	NOT	NOT	NOT		-	-	-	0	0	0	0
M. Brown	NOT	PS	NOT	NOT	NOT	NOT	NOT	NOT	NOT	NOT	NOT	NOT	NOT	-	-	-	-	0	0	0	0
D. Campbell	LB	ILB	LB	ILB	ILB	ILB	ILB	ILB	N	N	N	N	ILB			-	-	9	9	0	4
T. Carpenter	N	N	X	P	P	P	P	P	P	P	P	P	P	-				10	0	1	2
K. Clark	DL	NT	NT	NT	NT	NT	NT	NT	NT	NT	NT	NT	NT	-	-	-	-	13	13	0	0
R. Cobb	P	WR	P	P	P	P	IR	IR	IR	IR	P	P	P	-	-		-	9	1	0	0
J. Coco	-	_	_	-	_	-	P	_		_			-	-	-	-	-	-	_	-	+
	P	P	P	Р	P	P		P	P	P	P	P	P	-	-		-	13	0	0	0
J. Cotton	NOT	NOT	NOT	NOT	NOT	NOT	NOT	NOT	NOT	NOT	NOT	NOT	PS	-		-		0	0	0	0
M. Crosby	P	P	P	P	P	P	P	P	P	P	P	P	P	-	-	-	-	13	0	0	0
T. Davis	P	P	Р	P	TE	Р	P	P	Р	Р	Р	P	P	-	-	-	-	13	1	0	0
J. Deguara	P	P	P	P	P	P	P	P	P	P	TE	P	P	-	-	-	-	13	1	0	0
A. Dillon	P	P	P	RB	P	RB	P	P	Р	Р	Р	P	RB	-	-	-	-	13	3	0	0
R. Doubs	P	P	WR	WR	WR	WR	WR	WR	WR	N	N	N	N	-	-	-	-	9	7	0	4
R. Douglas	P	CB	CB	CB	Р	Р	Р	CB	Р	CB	СВ	CB	СВ	-	-	-	-	13	8	0	0
K. Enagbare	Р	Р	Р	Р	Р	Р	Р	Р	Р	OLB	OLB	OLB	OLB	-	-	-	-	13	4	0	0
D. Etling	PS	PS	PS	PS	PS	PS	PS	PS	PS	PS	PS	PS	PS	-	-	-	-	0	0	0	0
J. Ford	N	N	N	N	N	N	N	N	N	N	N	N	N	-	-	-	-	0	0	0	13
R. Ford	P	Р	Р	Р	Р	Р	P	Р	Р	S	S	S	S	-	-	-	-	13	4	0	0
T. Fulgham	NOT	NOT	NOT	NOT	NOT	NOT	NOT	NOT	PS	NOT	NOT	NOT	NOT	-	-	-	-	0	0	0	0
I. Gaines	NOT	NOT	NOT	NOT	NOT	NOT	PS	Р	PS	PS	PS	Р	Р	-	-	-	-	3	0	0	0
T. Galeai	Р	Р	Р	Р	Р	IR	IR	IR	IR	IR	IR	IR	IR	-		-	-	5	0	0	0
J. Garvin	P	Р	Р	Р	Р	Р	N	N	Р	Р	Р	Р	Р	-		-	-	11	0	0	2
R. Gary	OLB	OLB	OLB	OLB	OLB	OLB	OLB	OLB	OLB	IR	IR	IR	IR	-	-	-	-	9	9	0	0
T. Goodson	PS	PS	PS	PS	PS	PS	PS	PS	PS	PS	PS	PS	PS	-				0	0	0	0
N. Guggemos	NOT	NOT	NOT	NOT	NOT	NOT	NOT	NOT	NOT	NOT	NOT	NOT	PS	-	-	-	-	0	0	0	0
L. Hamilton	PS	PS	PS	PS	PS	PS	P	PS	PS	P	P	PS	PS		-			3	0	0	0
J. Hanson	RG	P	P	P	P	P	IR	IR	IR	IR	IR	IR	IR	-	-	-	Ė	6	1	0	0
	_	_	_											-	-	-	-	-	-	_	-
J. Heflin	PS R/PUP	PS	PS	PS	PS	PS	PS	PS	PS	PS P	PS	PS	PS	-	-	-	-	0	0	0	0
K. Hill		R/PUP	R/PUP	R/PUP	R/PUP	R/PUP	R/PUP	R/PUP	Р		NOT	NOT	NOT			_		2	0	0	0
J. Hollins	NOT	NOT	NOT	NOT	NOT	NOT	NOT	NOT	NOT	NOT	NOT	P	P	-	-	-	-	2	0	0	0
S. Jean-Charles	N	P	Р	Р	P	Р	Р	N	N	N	N	N	N	-	-	-	-	6	0	0	7
E. Jenkins	N	G	RT	RT	RT	RT	RT	N	LG	LG	LG	LG	LG	-	-	-	-	11	11	0	2
A. Jones	RB	RB	RB	RB	RB	RB	RB	RB	RB	RB	RB	RB	RB	-	-	-	-	13	13	0	0
C. Jones	PS	N	N	NFI	NFI	NFI	NFI	NFI	NFI	NFI	NFI	NFI	NFI	-	-	-	-	0	0	0	2
K. Jones	PS	PS	PS	PS	PS	PS	PS	P	NOT	NOT	NOT	NOT	NOT	-	-	-	-	1	0	0	0
A. Lazard	N	WR	WR	WR	WR	WR	WR	N	WR	WR	WR	WR	WR	-	-	-	-	11	11	0	2
D. Leavitt	P	P	P	P	P	P	P	P	Р	P	Р	P	P	-	-	-	-	13	0	0	0
M. Lewis	TE	TE	TE	TE	TE	TE	TE	TE	TE	TE	TE	TE	TE	-	-	-	-	13	13	0	0
J. Love	P	Х	Х	Х	Х	Р	Х	Х	Х	Х	Χ	Р	Х	-	-	-	-	3	0	10	0
D. Lowry	DE	DE	DL	DE	DE	DE	DL	DE	DE	DE	DE	Р	Р	-	-	-	-	13	11	0	0
I. McDuffie	Р	Р	Р	Р	Р	Р	P	Р	ILB	Р	Р	Р	Р	-	-	-	-	13	1	0	0
G. Moore	NOT	NOT	NOT	NOT	NOT	NOT	NOT	NOT	NOT	PS	NOT	NOT	NOT	-	-	-	-	0	0	0	0
J. Myers	C	C	C	C	C	C	C	C	C	С	C	C	C	-	-	-	-	13	13	0	0
R. Newman	RT	RT	RG	RG	RG	RG	P	P	P	P	P	P	P	-	-	-	-	13	6	0	0
Y. Nijman	LT	LT	Р	P	Р	P	LT	RT	RT	RT	RT	RT	RT	-	-	-	-	13	9	0	0
K. Nixon	P	P	P	СВ	P	P	Р.	P	P	P	P	СВ	СВ	-	-	-	-	13	3	0	0
P. O'Donnell	P	P	P	P	P	P	P	P	P	P	P	P	P	-	-	-	-	13	0	0	0
J. Reed	DL	P	DE	P	DE	DE	DE	P	DE	DE	DE	DE	DE	-	-	-	-	13	10	0	0
S. Rhyan	X	N	N	N	N	N	Х	X	P	Х	Х	Active	R/SUS	-	-		-	1	0	5	5
	_	_	_							_					-	-	-	_	-	0	
Aaron Rodgers	QB	QB	QB	QB	QB	QB	QB	QB	QB	QB	QB	QB	QB	÷	-	-	-	13	13	-	0
Amari Rodgers	10	10	10	10	10	10	10	P0	P.0	P0	NOI	NOI	NOI	-	-	-		10	12	0	0
J. Runyan	LG	LG	LG	LG	LG	LG	LG	RG	RG	RG	RG	RG	RG	-	-	-	-	13	13	0	0
D. Savage	S	S	S	S	S	S	S	S	S	S	S	P	N	-	-	-	-	12	11	0	1
T. Slaton	P	P	P	P	P	P	P	P	P	P	P	P	P	-	-	-	-	13	0	0	0
C. Slayton	PS	PS	PS	PS	PS	PS	PS	PS	PS	PS	PS	PS	PS	-	-	-	-	0	0	0	0
P. Smith	LB	LB	OLB	OLB	OLB	OLB	OLB	OLB	OLB	OLB	OLB	OLB	OLB	-	-	-	-	13	13	+	0
E. Stokes	CB	CB	CB	CB	СВ	CB	CB	CB	CB	IR	IR	IR	IR	-	-	-	-	9	9	0	0
P. Taylor	PS	P	P	P	Р	P	Р	Р	PS	PS	Р	P	Р	-	-	-	-	10	0	0	0
L. Tenuta	NOT	NOT	NOT	NOT	NOT	NOT	N	N	N	N	N	Х	Х	-	-	-	-	0	0	2	5
D. Thomas	NOT	NOT	PS	PS	PS	PS	PS	PS	PS	PS	PS	PS	PS	-	-	-	-	0	0	0	0
K. Thomas	PS	PS	PS	Х	PS	PS	PS	PS	PS	PS	PS	PS	PS	-	-	-	-	0	0	1	0
Z. Tom	Р	Х	Х	Х	Х	Х	LG	LG	Р	Х	Х	Х	LT	-	-	-	-	5	3	8	0
R. Tonyan	TE	P	TE	P	P	P	P	P	P	TE	Р	Р	P	-	-	-	-	13	3	0	0
S. Toure	N	N	N	N	N	N	WR	Р	Р	Р	Р	WR	Р	-	-	-	-	7	2	0	6


#### R. Walker Y Y M M N N Y Х M M N M Y - | 0 | 0 | 5 | 8 T. Ward NOT PS PS PS 0 0 0 0 S. Watkins Р 9 3 0 0 WR IR IR IR IR WR Р Р Р Р WR C. Watson WR Р Р Р N N WR WR WR WR WR WR - 10 7 0 3 0 0 0 0 D. Westbrook NOT PS PS PS R. Wilborn PS PS PS PS PS PS NOT NOT NOT NOT NOT NOT NOT 0 0 0 0 F Wilson 9 0 0 0 NOT NOT NOT NOT Р Р Р Р Р Р Р Р Р J. Winfree PS 3 0 0 0 - 12 0 0 1 D. Wyatt Р Р Р Р N Р Р Р Р Р Р Р Р

LEGEND:

CAPS=Starter, P=Player was a substitution, N=On Inactive List, X=Did Not Play (Non-injury), IR=Injured Reserve, R/PUP=Reserve/PUP, NOT=Not on Roster, PS=Practice Squad, NFI=Non-Football Illness (NFI), R/SUS=Reserve/League Susp.

## **WEEKLY INACTIVES**

9/11/22	at	Minnesota:	D.Bakhtiari, T.Carpenter, J.Ford, S.Jean-Charles, E.Jenkins,
			A.Lazard, S.Toure
9/18/22	VS.	Chicago:	D.Bakhtiari, T.Carpenter, J.Ford, C.Jones, S.Rhyan, S.Toure
9/25/22	at	Tampa Bay:	J.Ford, C.Jones, S.Rhyan, S.Toure, R.Walker, C.Watson
10/2/22	vs.	New England:	J.Alexander, J.Ford, S.Rhyan, S.Toure, R.Walker
10/9/22	VS.	N.Y. Giants:	J.Ford, S.Rhyan, S.Toure, R.Walker, D.Wyatt
10/16/22	VS.	N.Y. Jets:	J.Ford, S.Rhyan, S.Toure, R.Walker, C.Watson
10/23/22	at	Washington:	D.Bakhtiari, J.Ford, J.Garvin, L.Tenuta, C.Watson
10/30/22	at	Buffalo:	J.Ford, J.Garvin, S.Jean-Charles, E. Jenkins, A.Lazard, L.Tenuta
11/6/22	at	Detroit:	D.Campbell, J.Ford, S.Jean-Charles, L.Tenuta, R.Walker
11/13/22	VS.	Dallas:	K.Barnes, D.Campbell, R.Doubs, J. Ford, S.Jean-Charles, L.Tenuta, R.
			Walker
11/17/22	VS.	Tennessee	D.Campbell, R.Doubs, J.Ford, S.Jean-Charles, L.Tenuta, R.Walker
11/27/22	at	Philadelphia	J.Abram, D.Campbell, R.Doubs, J.Ford, S.Jean-Charles, R.Walker
12/4/22	at	Chicago	D.Bakhtiari, K.Barnes, R.Doubs, J.Ford, S.Jean-Charles, D.Savage
SEASON TO	OTALS:	J.Ford (13), R.V	Valker (8), S.Jean-Charles (7), S.Toure (6), S.Rhyan (5), L.Tenuta (5),
		D.Bakhtiari (4),	D.Campbell (4), R.Doubs (4), C.Watson (3), T.Carpenter (2), J.Garvin (2),
		E.Jenkins (2), C	Jones (2), A.Lazard (2), J.Abram (1), J.Alexander (1), K.Barnes (1),
		D.Savage (1), D	.Wyatt (1)



# **Supplemental Stats**



## **TEAM STATS**

REEN BAY	PACKER	RS / REG	ULAR	SEAS	ON V	VEEK 13	/ THR	OUG	H SUN	IDAY, [	ECEMBER 4, 2022						
ON 5, LOST											RUSHING	NO.	YDS		VG	LONG	
9/11	L	7-23				nesota			66,		Aaron Jones	164	847		.2	36	
9/18	W	27-10			Chicag				78,		AJ Dillon	143	624		.4	27	
/25	W	14-12				pa Bay			69,		Christian Watson	5	68		3.6	46t	
/02	W	27-24 (	OT)			ngland			78,		Aaron Rodgers	20	67		.4	18	
/09	L	22-27		1	N.Y. G	iants			61,	024	Romeo Doubs	1	11		1.0	11	
/16	L	10-27			N.Y. Je	ets			78,	343	Kylin Hill	1	7		.0	7	
1/23	L	21-23		a	at Was	hington			60,	427	Patrick Taylor	1	6		.0	6	
/30	L	17-27			t Buff				70,		TEAM	335	1,630		.9	46t	
1/06	L	9-15		a	at Detr	oit			63,	379	OPPONENTS	399	2,012	5	.0	55t	
1/13	W	31-28 (	OT)		Dallas				78,			740		1/00	****		
/17	L	17-27	,	1	Tenne:	SSEE			77,		RECEIVING	TAR	NO.	YDS	AVG	LONG	
/27	Ē	33-40				adelphia			69.		Allen Lazard	75	45	620	13.8	47	
/04	w	28-19			t Chic				61,		Aaron Jones	58	48	328	6.8	30	
704						-			01,	200	Robert Tonyan	56	45	372	8.3	23	
		21	122 TE	AM ST	ATIST	ICS					Romeo Doubs	50	31	314	10.1	26	
								GB		PP.	Christian Watson	41	25	401	16.0	63t	
RST DOWN:	S							253	2	254	Randall Cobb	40	26	349	13.4	40	
	Rushing	1						88		109	AJ Dillon	33	23	159	6.9	12	
	Passino							141		122	Sammy Watkins	22	13	206	15.8	55	
	Penalty							24		23	Josiah Deguara	13	11	106	9.6	25	
		own-Mad	o/Δtt				65	/153	58/1		Samori Toure	10	5	82	16.4	37t	
		own-iviau own Effici						0.5%	38.		Amari Rodgers	8	4	50	12.5	22	
		Down-Ma						6/21		/14	Tyler Davis	7	4	26	6.5	23	
											Marcedes Lewis	4	3	20	6.7	19	
TAL MET **		Down Effi	ciency					3.6%	50.			4	1	17	17.0	17	
TAL NET Y		_						,493	4,5		Juwann Winfree	1					
	Avg. Pe						3	45.6	34		David Bakhtiari		0	0	0.0	0	
	Total Pl							800		786	TEAM	422		3,050	10.7	63t	
	Avg. Pe	r Play						5.6		5.8	OPPONENTS	347	241	2,646	11.0	64	
T YARDS R								,630	2,0		INTERCEPTIONS	NO.	YDS	. 61	VG	LONG	
	Avg. Pe						1	25.4	15	4.8		NU. 4	36		.0	29	-
	Total Ru							335		399	Jaire Alexander	2	68		1.0	29 34	
	Avg. Pe							4.9		5.0	Rudy Ford						
T YARDS P	PASSING						2	,863	2.5		Rasul Douglas	2	21		0.5	22	
	Avg. Pe	r Game						20.2		2.9	De'Vondre Campbell	1	63		3.0	63t	
		Yards Lo	et					/187	24/1		Keisean Nixon	1	1		.0	1	
	Gross Y		ot.					.050	2.6		TEAM	10	189	18	3.9	63t	
			tiono								OPPONENTS	10	88	8	.8	40t	
		s/Comple						/284	363/2								
		Completic	n				6	1.4%	66.		FUMBLES	FUM	LST		F	REC	
		ercepted						9		10	Aaron Rodgers	7	4		0	0	
JNTS/AVER								44.9	49/4		Amari Rodgers	5	2		0	1	
	Net Pun	ting Aver	age					39.8		1.7	Romeo Doubs	2	1		0	1	
INT RETUR	N/AVG.						21	6.8/	18/1	0.1	Aaron Jones	3	1		0	2	
CKOFF RET	URN/AV	ì.					33/	23.5	40/2	4.0	Zach Tom	0	0		0	1	
TERCEPTIO	N RETUR	N/AVG.					10	18.9	9/	5.9	Randall Cobb	1	0		0	1	
NALTIES/Y								/562	73/6		AJ Dillon	1	0		0	1	
MBLES/BA								21/8		1/5	Isaiah McDuffie	ò	ŏ		ŏ	i	
UCHDOWN								31		35	Elgton Jenkins	ő	Õ		ñ	i	
	Rushing							7		15	Samori Toure	1	0		0	ò	
	Passing							23		18	Jon Runyan	ó	0		0	1	
												1				0	
TD 4 DOI:	Returns							1		2	Josh Myers		0		0		
TRA POINT							2	6/28		/33	TEAM	21	8		0	10	
O POINT C								2/3		1/2	OPPONENTS	11	5		0	2	
LD GOALS								5/18	20,		PUNTING	NO.	YDS AVG	NET	TB	IN LG	
G. TIME OF	F POSSES	SSION					3	0:37	29	:23	Pat O'Donnell		2.112 44.9		1	22 72	
ORE BY PE	RIODS		Q1	- 1	12	Q3	Q4		OT TO	PTS	TEAM		2,112 44.9		1	22 72	
AM			47		92	47	71		6	263			2,112 44.9 2,299 46.9		2	17 68	
PONENTS			63		92 00	76	63		0	302	OPPONENTS	49 2	.,299 40.9	41./	2	11 08	,
											PUNT RETURNS	RET	FC	YDS	AVG	LONG	
ORING		TD		PA	RT	K-PAT		2PT	S	PTS	Amari Rodgers	20	15	139	7.0	20	
son Crosby	V	0	0	0	0	26/28	15/18	0	0	71	Keisean Nixon	4	0	56	14.0	24	
istian Wats		9	2	7	0	0/0	0/0	0	0	54	Randall Cobb	2	ő	20	10.0	15	
on Jones		6	2	4	ō	0/0	0/0	1	ō	38		26	15	215	8.3	24	
n Lazard		5	0	5	ō	0/0	0/0	Ó	ō	30	TEAM					29	
Dillon		3	3	ő	Ö	0/0	0/0	Ö	Ö	18	OPPONENTS	18	16	182	10.1	29	
neo Doubs		3	0	3	Ö	0/0	0/0	Ö	Ö	18	KICKOFF RETURNS	NO.	YDS	A.	VG	LONG	
		1	0	1	0			1	0		Keisean Nixon	25	617	2.	1.7	53	-
rcedes Lew						0/0	0/0			8		6	122		1.7 0.3	34	
Vondre Ca	mpbell	1	0	0	1	0/0	0/0	0	0	6	Amari Rodgers	b 2					
ndall Cobb		- 1	0	1	0	0/0	0/0	0	0	6	Christian Watson		35		7.5	18	
		1	0	1	0	0/0	0/0	0	0	6	TEAM	33	774		3.5	53	
bert Tonyar		1	0	1	0	0/0	0/0	0	0	6	OPPONENTS	40	959	24	1.0	42	
bert Tonyar		0	0	0	0	0/0	0/0	0	1	2	FIELD GOALS	4.00	00.00		20	40.40	
bert Tonyar mori Toure	ra		7	23	- 1	26/28	15/18	2	1	263		1-19 0/0	20-29 6/6		- <b>39</b> /6	<b>40-49</b> 3/4	
bert Tonyar mori Toure siah Deguar AM	ra	31	- /								Mason Crosby		0/6	6	/D		
bert Tonyar mori Toure siah Deguar	ra	31 36		18	3	30/33	20/23	1	0	302	TEAM	0/0	6/6	_	/6	3/4	_

2-Pt Conv: Marcedes Lewis 1, Aaron Jones 1, TM 2-3, OPP 1-2
\$AGKS: Rashan Gary 6.0, Preston Smith 5.5, Kenny, Clark 3.0, Kingsley Enagbare
2.0, Jarran Reed 1.5, Justin Hollins 1.0, Eric Wilson 1.0, Kirys Barnes 1.0, Adrian
Amos 1.0, Rasul Douglas 1.0, Clary Walker 0.5, Dean Lowry 0.5, TM 24.0, OPP 4.0
PUMLOST: Aeron Rodges 7/4, Amar Rodges 7/2, Aeron Jones 3/7, Romeo Douto
2/1, AJ Dillon 1/0, Randall Cobb 1/0, Samori Toure 1/0, Josh Myers 1/0, TM 21/8,
OPP 1.1/5

Mason Crosby: (-) (406, 286) (-) (386, 316) (466, 486) (478, 296) (-) (386, 55WL) (256) (545H, 286) (396) (296, 336) (246, 326) (972, 286, 296) (446) (456, 456) (376) (486, 376) (326, 53WL, 236) (226, 47RU, 316, 196) (426, 386) (316, 546) (406, 286, 408)

PASSING	ATT	CMP	YDS	CMP%	YDS/ATT	TD	TD%	INT	INT%	LONG	SACK	LOST	RATING
Aaron Rodgers	423	272	2,864	64.3	6.8	22	5.2	9	2.1	58t	24	187	92.4
Jordan Love	18	12	186	66.7	10.3	- 1	5.6	0	0.0	63t	0	0	119.2
TEAM	441	284	3,050	64.4	6.9	23	5.2	9	2.0	63t	24	187	93.4
ODDONENTS	363	2/11	2 6/16	66.4	7.3	18	5.0	10	2.8	64	24	138	02.8

## **DEFENSIVE STATS**

	202	22 REGUL			N BAY PACKERS DEFE	NSIVE ST	ATS			
PLAYER	TKL.	AST.	COMB	TFL	SACKS/SK. YDS.	QBH	FR	FF	INT./YDS.	PD
Q. Walker	57	41	98	4	0.5/4.5	3	1	2	0/0	3
D. Campbell	44	30	74	6	0.0/0.0	1	0	0	1/63	2
A. Amos	48	22	70	5	1.0/2.0	2	0	0	0/0	2
R. Douglas	47	12	59	4	1.0/0.0	1	0	1	2/21	8
J. Alexander	36	12	48	4	0.0/0.0	0	0	0	4/35	12
P. Smith	29	18	47	7	5.5/40.0	13	0	0	0/0	1
K. Clark	23	22	45	4	3.0/15.0	7	0	0	0/0	0
D. Lowry	23	20	43	1	0.5/3.0	5	0	0	0/0	1
D. Savage	32	10	42	1	0.0/0.0	0	1	0	0/0	2
J. Reed	23	18	41	4	1.5/14.5	9	1	0	0/0	0
R. Ford	25	7	32	0	0.0/0.0	0	1	1	2/68	2
R. Gary	21	11	32	7	6.0/45.0	12	1	1	0/0	1
K. Enagbare	16	10	26	4	2.0/7.0	4	0	0	0/0	1
K. Barnes	14	12	26	0	1.0/0.0	1	0	0	0/0	0
E. Stokes	20	5	25	0	0.0/0.0	0	0	0	0/0	0
I. McDuffie	16	9	25	0	0.0/0.0	0	0	0	0/0	0
T. Slaton	8	11	19	0	0.0/0.0	0	0	0	0/0	0
K. Nixon	11	3	14	1	0.0/0.0	0	0	1	1/1	2
D. Wyatt	5	5	10	0	0.0/0.0	0	0	0	0/0	1
J. Garvin	0	7	7	0	0.0/0.0	2	0	0	0/0	2
J. Hollins	2	1	3	2	1.0/5.0	1	0	0	0/0	0
E. Wilson	2	1	3	1	1.0/2.0	0	0	0	0/0	0
J. Deguara	1	0	1	1	0.0/0.0	0	0	0	0/0	0
L. Hamilton	0	1	1	0	0.0/0.0	0	0	0	0/0	0
TOTALS	503	288	791	56	24.0/138.0	61	5	6	10/188	40

#### **DEFENSIVE SCORES**

INT (1) (13:42) (Shotgun) T.Heinicke pass short right intended for J.McKissic INTERCEPTED by D.Campbell [R.Gary] at GB 37. D.Campbell for 63 yards. @ WAS (10/23/22)

FR (0)

Safety (1) (:15) (Punt formation) J.Gillan left end ran ob in End Zone for -3 yards, SAFETY

(J.Deguara). Penalty on NYG-J.Pinnock, Offensive Holding, declined. vs. NYG (10/09/22)

SPECIAL TEAMS BIG PLAYS

FR (0)

REGULAR SEASON DEFENSIVE AND SPECIAL TEAMS STATISTICS ARE BASED ON PRESS BOX STATISTICS.

## **SPECIAL TEAMS STATS**

			2022 REGI	ILAR SEASON SPECIAL T	FAMS STATS			
PLAYER	TACKLES	SOLO	ASSISTS	FOR FUMBLES	FUMBLE REC	BLKD FG	BLKD PAT	BLKD PUNT
Dallin Leavitt	10	7	3	0	0	0	0	0
Isaiah McDuffie	9	5	4	0	1	0	0	0
Eric Wilson	8	5	3	0	0	0	0	0
Rasul Douglas	6	5	1	0	0	0	0	0
Keisean Nixon	6	4	2	0	0	0	0	0
Adrian Amos	5	2	3	0	0	0	0	0
Tariq Carpenter	4	2	2	0	0	0	0	0
Tyler Davis	4	2	2	0	0	0	0	0
Rudy Ford	4	2	2	0	0	0	0	0
Tipa Galeai	4	2	2	0	0	0	0	0
Corey Ballentine	3	3	0	1	0	0	0	0
Shemar Jean-Charles	3	2	1	0	0	0	0	0
Johnathan Abram	2	1	1	0	0	0	0	0
Patrick Taylor	2	1	1	0	0	0	0	0
Quay Walker	2	2	0	0	0	0	0	0
Micah Abernathy	1	0	1	0	0	0	0	0
Ramiz Ahmed	1	0	1	0	0	0	0	0
Jack Coco	1	0	1	0	0	0	0	0
Eric Stokes	1	1	0	0	0	0	0	0
Dean Lowry	0	0	0	0	0	1	0	0
Amari Rodgers	0	0	0	0	1	0	0	0
2022 TOTALS	76	46	30	1	2	1	0	0
OPPONENTS	70	51	19	2	2	1	1	1

LOS ANGELES	SRAMS	/ REGULAI	SEASO	N W	<b>EEK 14</b>	/ THRO	UGH	THUI	RSDAY	7, DECEMBER 8, 2022								
WON 4, LOST										RUSHING	NO		DS	AV		LONG		TI
09/08	L	10-31	Buffa						,846	C. Akers	113		376	3.		15		
09/18	W	31-27	Atlar						802	D. Henderson Jr.	70 25		283 108	4.		23 17		3
09/25 10/03	W	20-12 9-24		rizona	encisco				243 597	K. Williams B. Perkins	18		92	4. 5.		23		(
10/03	Ĺ	9-24 10-22	Dalla		Incisco				.154	B. Powell	12		53	4.		20		Ċ
10/16	w	24-10	Caro						482	C. Kupp	9		52	5.		20t		
10/30	Ĺ	14-31		Franc	isco				505	M. Brown	15		39	2.		10		-
11/06	L	13-16	at Ta	ampa	Bay			69,	019	J. Wolford	8		32	4.		14		-
11/13	L	17-27	Arizo	ona				71,	752	T. Atwell	7		27	3.		9		-
11/20	L	20-27	at Ne	ew Or	rleans			70,	,025	R. Rivers	9		21	2.		5		-
11/27	L	10-26		ansas	City				,557	B. Skowronek	1 4		17 10	17		17t		
12/04	L	23-27	Seat						802	B. Mayfield	13		q	2.		6		
12/08	W	17-16	Las	Vegas	5			74,	,738	M. Stafford TEAM	30		.119	3.		23		1
		2022	EAM ST	ATIST	TICS					OPPONENTS	33		,325	4.		57t		- 1
FIRST DOWNS							LAR 228		PP. 242	RECEIVING	TAR	NO.		YDS	AVG	LON	C.	TI
	Rushina						62		70	C. Kupp	98	75		812	10.8	75t		- 1
	Passing						148		155	T. Higbee	81	52		455	8.8	26		
	Penalty						18		17	B. Skowronek	58	38		373	9.8	32		
		wn-Made/Att				65	/165	68/	165	A. Robinson II	52	33		339	10.3	29		
	Third Do	wn Efficiency				39	9.4%	41.	2%	V. Jefferson	27	13		180	13.8	23t		3
	Fourth Do	own-Made/A	t				3/17		9/14	B. Powell	22	18		135	7.5	16		(
	Fourth Do	own Efficiend	у				6.5%		.3%	D. Henderson Jr.	22	17		102	6.0	15		- 1
TOTAL NET YA		_					,679		297	T. Atwell	21	11		237	21.5	62t		
	Avg. Per	Game				2	83.0		30.5	K. Williams	11 8	8		73 19	9.1 4.8	15 10		
	Total Play						787 4.7		788 5.5	C. Akers B. Hopkins	6	3		31	10.3	12		
NET YARDS RU	Avg. Per	ridy					4.7 ,119		5.5 <b>325</b>	B. Hopkins R. Rivers	5	5		29	5.8	14		
	Ava. Per	Game					86.1		11.9	M. Brown	4	4		35	8.8	13		
	Total Rus						304		333	A. Trammell	4	2		13	6.5	8		
	Avg. Per						3.7		4.0	L. McCutcheon	4	0		0	0.0	0		-
NET YARDS PA	ASSING					2	,560	2,	972	K. Blanton	2	2		35	17.5	28		-
	Avg. Per	Game				1	96.9	22	28.6	J. Gervase	1	1		12	12.0	12		-
		ards Lost					/326	26/		J. Harris	1	1		6	6.0	6		(
	Gross Ya					2	,886		152	TEAM	427	287		,886	10.1	75t		13
		/Completion:	3				/287	429/		OPPONENTS	409	291	3	,152	10.8	57t		18
	Pct. of Co					65	5.7%	67.	.8% 9	INTERCEPTIONS	NO	. )	DS	A۷		LONG		TE
PUNTS/AVERA	Had Inter	сергед				EF.	13 <b>49.6</b>	47/4		N. Scott	2		0	0.		0		(
		ng Average					<b>49.0</b> 42.2		12.9	C. Durant	1		51	51		51		(
PUNT RETURN	/AVG	ily Avelaye					1/6.8		9.9	J. Ramsey	1		25	25		25		(
KICKOFF RETU							20.8		1.3	T. Hill	1		5	5.		5		(
INTERCEPTION		I/AVG.					9/9.0	13/1		E. Jones	1		0	0. 0.		0		(
PENALTIES/YA							/516	66/		T. Lewis	1		0	0.		0		
FUMBLES/BAL	L LOST						13/7		3/5	T. Rapp	1		0	0.		0		(
TOUCHDOWNS							23		30	B. Wagner TEAM	9		81	9.		51		
	Rushing						10		8	OPPONENTS	13		239	18		53		- 2
	Passing						13		18									
EXTRA POINTS	Returns	те					0 3/23	-	4	FUMBLES M. Stofford	FUI 5	M	ST 3	F		REC 2		TI
TWO POINT CO						2	3/23 0/0		3/28 1/2	M. Stafford	2		2	(		0		0
FIELD GOALS/						1	9/21		1/2 3/31	C. Akers C. Kupp	2		1	(		0		(
AVG. TIME OF							9:58		1:02	J. Wolford	3		i	Č		0		Ċ
				10						B. Powell	1		ò	Ċ		2		Ċ
SCORE BY PER	เเบบร	Q		22	Q3	Q4		<b>OT</b>	PTS	D. Henderson Jr.	Ö		0	Ċ	)	ī		(
TEAM OPPONENTS		5 5	) /	71 33	40 51	54 103		0	218 296	T. Higbee	0		0	(		1		(
								-		TEAM	13		7	(		6		- (
SCORING		TD F		RT	K-PAT		2PT 0	S	PTS	OPPONENTS	13	3	5	(	)	4		- (
M. Gay C. Kupp		0 7		0	23/23	19/21 0/0	0	0	80 42	PUNTING	NO.	YDS	AVG	NET	TB	IN	LG	Е
		4		0	0/0		0	0	42 24	R. Dixon	56		49.6	42.2	2	14	65	2
C. Akers D. Henderson	lr.	3		0	0/0	0/0	0	0	18	TEAM	56		49.6	42.2	2	14	65	- :
V. Jefferson		3		0	0/0	0/0	0	0	18	OPPONENTS	47		48.5	42.9	6	21	74	-
A. Robinson II			3	ő	0/0	0/0	Ö	Ö	18	PUNT RETURNS	RET	FC		YDS	AVG	LON	r .	TE
T. Atwell		1		0	0/0	0/0	0	0	6	B. Powell	19	15		135	7.1	22 22	u	(
B. Skowronek		1		0	0/0	0/0	0	0	6	J. Gervase	19	0		1	1.0	1		(
M. Stafford		1		0	0/0	0/0	0	0	6	TEAM	20	15		136	6.8	22		(
TEAM			0 13	0	23/23	19/21	0	0	218	OPPONENTS	29	12		286	9.9	22		ď
OPPONENTS		30	3 18	4	28/28	28/31	1	1	296									
2-Pt Conv: TM	0-0. <b>OPP</b>	1-2								KICKOFF RETURNS	NO		DS 190	AV 20		LONG		TI.
SACKS: B. Wag			). L. Flovi	d 5.0	. G. Gair	es 3.0 I	M. Ho	echt 2	.0. J.	B. Powell R. Yeast	24		189 29	20 29		34 29		
Ramsey 2.0, M	<ul> <li>Copelan</li> </ul>	d 1.0, J. Hol	lins 1.0, 1	T. Lev	vis 1.0,	C. Durar	it 1.0,	TM 26	6.0,	M. Hoecht	1		29 22	29		22		(
OPP 46.0 FUM	/LOST: M	Stafford 5/	3, J. Wolf	tord 3	3/1, C. A	kers 2/2	, C. Kı	upp 2/	1, B.	TEAM	26		540	20		34		-
Powell 1/0, TM	13//, <b>UP</b>	r 10/0								OPPONENTS	9		192	21		39		
										FIELD GOALS	1-1		<b>)-29</b>	30-		40-49		50-
										M. Gay	0/0 <b>0/</b> 0		7/7 7/7	5/ 5/		3/3 3/3		4/6
										TEAM	U/L 0/C		// <i>/</i> D/10	8/		3/3 8/10		4/6
										OPPONENTS	U/L	, 1	J/ 1 U	ď/	U	0/10		2/3

OPPONENTS 2/3 M. Gay: (57G) (20G) (22G, 40G) (39G, 29G, 26G) (29G, 51WR) (21G) (-) (26G, 35G) (36G) (33G, 58G) (47G) (40G, 54G, 32G) (55G, 61WL) (97P; (41G) (44WL, 26G) (23G, 43G, 49G, 31G) (25G, 42WL) (33G, 40G, 36G) (42G) (29G) (20G, 52G, 38G, 50G) (36G, 46G) (46G, 25G) (27G, 32G, 22G, 22G) (41G, 25G) (52G, 33G, 36G)

PASSING	ATT	CMP	YDS	CMP%	YDS/ATT	TD	TD%	INT	INT%	LONG	SACK	LOST	RATING
M. Stafford	303	206	2,087	68.0	6.9	10	3.3	8	2.6	75t	29	208	87.4
J. Wolford	62	38	390	61.3	6.3	1	1.6	3	4.8	30	7	49	64.6
B. Mayfield	35	22	230	62.9	6.6	1	2.9	0	0.0	32	4	19	91.4
B. Perkins	34	19	161	55.9	4.7	1	2.9	2	5.9	20	6	50	53.7
R. Dixon	2	2	18	100.0	9.0	0	0.0	0	0.0	12	0	0	104.2
C. Kupp	1	0	0	0.0	0.0	0	0.0	0	0.0	0	0	0	39.6
TEAM	437	287	2,886	65.7	6.6	13	3.0	13	3.0	75t	46	326	81.9
OPPONENTS	429	291	3.152	67.8	7.3	18	4.2	9	2.1	57t	26	180	94.5

## **OFFENSE - TEAM STATS - GAME-BY-GAME**

									55.1								
			2	2022 RE	GULAR	SEASO	N PAC	KERS (	GAME-E		E OFFEI	NSE					
	09/11	09/18	09/25	10/02	10/09	10/16	10/23	10/30	11/06	11/13	11/17	11/27	12/04	12/19	12/25	01/01	01/08
	@		@				@	@	@			@	@		@		
	MIN	CHI	TB	NE	NYG	NYJ	WAS	BUF	DET	DAL	TEN	PHI	CHI	LAR	MIA	MIN	DET Totals
FIRST DOWNS																	
Total	21	26	14	24	22	15	16	21	19	20	15	19	21				253
Rushing	8	13	3	10	5	3	2	12	6	9	4	5	8				88
Passing	13	10	11	12	15	9	10	8	11	8	11	12	11				141
Penalty	0	3	0	2	2	3	4	1	2	3	0	2	2				24
THIRD DOWNS																	
Attempts	9	9	15	14	10	16	6	12	15	13	14	7	13				153
Converted	3	5	6	6	4	4	0	6	8	6	7	1	6				62
Percentage	33.3%	55.6%	40.0%	42.9%	40.0%	25.0%	0.0%	50.0%	53.3%	46.2%	50.0%	14.3%	46.2%				40.5%
FOURTH DOWNS																	
Attempts	2	0	0	1	1	4	1	2	4	1	2	1	2				21
Converted	0	0	0	1	0	1	0	0	1	1	0	1	1				6
Percentage	0.0%	0	0	100.0%	0.0%	25.0%	0.0%	0.0%	25.0%	100.0%	0.0%	100.0%	50.0%				28.6%
TOT. OFFENSE																	
Net Yards	338	414	315	443	301	278	232	398	389	415	271	342	357				4,493
Plays	61	66	61	71	61	69	47	63	69	61	59	49	63				800
Avg./Play	5.5	6.3	5.2	6.2	4.9	4.0	4.9	6.3	5.6	6.8	4.6	7.0	5.7				5.6
RUSHING																	
Net Yards	111	203	67	199	94	60	38	208	106	207	56	106	175				1,630
Rush. Att.	18	38	25	35	20	20	12	31	25	39	19	21	32				335
Avg./Att.	6.2	5.3	2.7	5.7	4.7	3.0	3.2	6.7	4.2	5.3	2.9	5.0	5.5				4.9
PASSING																	
Net Yards	227	211	248	244	207	218	194	190	283	208	215	236	182				2,863
Attempts	39	25	35	35	39	45	35	30	43	20	39	25	31				441
Completions	26	19	27	21	25	28	23	19	23	14	24	17	18				284
Intercepted	1	0	1	1	0	0	0	1	3	0	0	2	0				9
Gross Yards	260	234	255	251	222	254	194	203	291	224	227	253	182				3,050
Sacked	4.0	3.0	1.0	1.0	2.0	4.0	0.0	2.0	1.0	2.0	1.0	3.0	0.0				24.0
Yards Lost	33	23	7	7	15	36	0	13	8	16	12	17	0				187
ADVANCES																	
Rushes	18	38	25	35	20	20	12	31	25	39	19	21	32				335
Completions	26	19	27	21	25	28	23	19	23	14	24	17	18				284
Totals	44	57	52	56	45	48	35	50	48	53	43	38	50				619
Total Drives	11	9	12	14	9	13	10	9	9	12	10	11	10				139
PENALTIES	0				7	7			0	_	-		0				70
Number	2 10	3 25	8 65	4 40	7 37	7 42	9 69	8 58	8 81	6 40	5 40	4 35	2 20				73 562
Yards	10	20	00	40	31	42	09	00	01	40	40	33	20				302
FUMBLES	1		_		_	_		_			1	0					0.4
Number	1	3	2	2	2	2	3	0	2	3 2	0	0	0				21 8
Lost	- 1	'		'	U	'		U	U		U	U	U				0
PUNTING	170	100	220	010	104	044	000	00	04	100	100	00	104				0.440
Yards	179 4	122	339 7	210 5	124	244	208	89 2	31 1	160 4	189 4	83 2	134				2,112 48
Punts Not Ava	43.0	51.0	44.7	32.2	41.3	30.0	40.0	36.0	31.0	37.3	44.3	41.5	38.7				48 39.8
Net Avg. Gross Avg.	44.8	61.0	44.7	42.0	41.3	40.7	41.6	36.0 44.5	31.0	40.0	44.3	41.5	38.7 44.7				39.8 44.0
SCORING	11.0	01.0	-10.4	72.0	77.0	70.1	47.0	17.0	01.0	70.0	17.0	71.0	7-7.7				77.0
Points	7	27	14	27	22	10	21	17	9	31	17	33	28				263
Q1	0	3	7	0	10	0	7	0	0	0	6	14	0				47
Q2	0	21	7	7	10	3	7	7	0	14	0	6	10				92
Q3	7	0	ó	10	0	7	0	3	6	0	11	3	0				47
04	0	3	0	7	2	Ó	7	7	3	14	0	10	18				71
OT	0	0	Ö	3	0	Ö	0	0	0	3	0	0	0				6
TD Rushing	1	1	0	1	0	0	0	0	0	1	0	1	2				7
TD Passing	0	2	2	2	2	1	2	2	1	3	2	3	1				23
TD KO Returns	0	0	0	0	0	0	0	0	0	0	0	0	0				0
TD Punt Returns	0	0	0	0	0	0	0	0	0	0	0	0	0				0
TD Sp. Teams	0	0	0	0	0	0	0	0	0	0	0	0	0				0
TD Def. Returns	0	0	0	0	0	0	1	0	0	0	0	0	0				1
FG Attempts	0	2	0	2	2	2	0	2	1	2	1	2	2				18
FG Made	0	2	0	2	2	1	0	1	1	1	1	2	2				15
Safety	0	0	0	0	1	0	0	0	0	0	0	0	0				1
2-Pt Attempts	0	0	0	0	0	0	0	0	1	0	1	0	1				3
2-Pt Made	0	0	0	0	0	0	0	0	0	0	1	0	1				2
TOP .	28:37	37:15	33:25	36:49	27:49	31:12	22:53	33:48	34:42	35:55	27:32	24:26	32:28				31:17

## **DEFENSE - TEAM STATS - GAME-BY-GAME**

									W.						
			2022 R									_			
	09/11	09/18	09/25	10/02	10/09	10/16	10/23	10/30	11/06	11/13	11/17	11/27		12/1912/2501	/0101/08
	@	0111	@ TB	NE	NIVO	NIV/ I	@	@	@	DAI	TEN	@ PHI	@	@ LAD MIA M	IN DET Takala
FIRST DOWNS	MIN	CHI	ID	NE	NYG	NYJ	WAS	BUF	DET	DAL	TEN	РПІ	CHI	LAN IVIIA IVI	IN DET Totals
Total	19	11	19	17	24	14	22	20	19	24	21	29	15		254
Rushing	7	9	1	10	8	9	8	9	5	10	5	21	7		109
Passing	12	2	15	6	12	4	11	8	10	13	15	6	8		122
Penalty	0	0	3	1	4	1	3	3	4	1	1	2	Ō		23
THIRD DOWNS	-	_													
Attempts	13	7	11	11	11	11	16	7	11	15	13	15	11		152
Converted	4	1	2	3	6	1	7	2	6	5	7	8	6		58
Percentage	30.8%	14.3%	18.2%	27.3%	54.5%	9.1%	43.8%	28.6%	54.5%	33.3%	53.8%	53.3%	54.5%		38.2%
FOURTH DOWNS															
Attempts	1	1	1	0	1	0	0	0	2	3	2	3	0		14
Converted	1	0	1	0	0	0	0	0	0	2	1	2	0		7
Percentage	100.0%	0.0%	100.0%	0	0.0%	0	0	0	0.0%	66.7%	50.0%	66.7%	0		50.0%
TOT. OFFENSE															
Net Yards	395	228	285	271	338	278	364	369	254	421	408	500	409		4,520
Plays	61	41	59	58	59	53	72	54	57	79	64	79	50		786
Avg./Play	6.5	5.6	4.8	4.7	5.7	5.2	5.1	6.8	4.5	5.3	6.4	6.3	8.2		5.8
RUSHING	400	400		4.0-	40-	4	400	450	4.7-	450		000	455		
Net Yards	126	180	34	167	125	179	166	153	117	159	88	363	155		2,012
Rush. Att.	28	27	14	33	31	33 5.4	38	27 5.7	31	31	32 2.8	49 7.4	25		399
Avg./Att.	4.5	6.7	2.4	5.1	4.0	5.4	4.4	5.7	3.8	5.1	2.8	1.4	6.2		5.0
PASSING	260	10	251	104	213	99	198	216	137	262	320	127	254		2 500
Net Yards	269 32	48 11	251 42	104 21	213	18	198	216	137 26	262 46	29	137 28	254		2,508 363
Attempts Completions	23	7	31	15	21	10	20	13	14	27	29	16	20		241
Intercepted	0	í	0	0	0	0	1	2	1	2	1	0	2		10
Gross Yards	277	70	271	136	217	110	201	218	137	265	337	153	254		2.646
Sacked	1.0	3.0	3.0	4.0	1.0	2.0	1.0	2.0	0.0	2.0	3.0	2.0	0.0		24.0
Yards Lost	8	22	20	32	4	11	3	2	0	3	17	16	0		138
ADVANCES															
Rushes	28	27	14	33	31	33	38	27	31	31	32	49	25		399
Completions	23	7	31	15	21	10	20	13	14	27	24	16	20		241
Totals	51	34	45	48	52	43	58	40	45	58	56	65	45		640
Total Drives	10	9	12	11	8	12	11	10	9	13	10	11	10		136
PENALTIES															
Number	3	7	6	7	6	7	7	4	7	9	2	3	5		73
Yards	20	50	40	75	63	79	54	35	62	83	19	25	63		668
FUMBLES	_		_			_	_		_		_	_			
Number	0	1	3	1	1	0	0	1	0	1	0	2	1		11
Lost	0	0	2	1	0	0	0	0	0	0	0	1	1		5
PUNTING	000	400	007		400	000	400	70	400	0.10	450		00		
Yards	232	198	297	314	100	268	192	73	136	246	152	52	39		2,299
Punts Not Ava	5	4	6	7	2	6	4	25.0	3	5	3	1 52.0	1		49
Net Avg.	44.0 46.4	44.5 49.5	46.0 49.5	37.6 44.9	44.5 50.0	41.0 44.7	44.0 48.0	35.0 36.5	42.0 45.3	42.8 49.2	36.7 50.7	52.0 52.0	24.0 39.0		41.7 46.9
Gross Avg.	40.4	+3.5	40.0	-14.0	30.0	-1-1./	+0.0	30.3	+0.0	+3.∠	30.7	JZ.U	33.0		40.3
SCORING Points	23	10	12	24	27	27	23	27	15	28	27	40	19		302
Q1	7	7	3	3	3	0	3	7	0	0	7	13	10		63
Q2	10	ó	ő	7	7	3	7	17	8	14	7	14	6		100
Q3	3	3	3	7	3	14	10	3	Ö	14	6	7	3		76
Q4	3	0	6	7	14	10	3	0	7	0	7	6	0		63
ŌT	0	0	0	0	0	0	0	0	0	0	0	0	0		0
TD Rushing	0	1	0	1	3	2	0	1	0	1	1	3	2		15
TD Passing	2	0	1	1	0	0	2	2	2	3	3	2	0		18
TD KO Returns	0	0	0	0	0	0	0	0	0	0	0	0	0		0
TD Punt Returns	0	0	0	0	0	0	0	0	0	0	0	0	0		0
TD Sp. Teams	0	0	0	0	0	1	0	0	0	0	0	0	0		1
TD Def. Returns	0	0	0	1	0	0	0	0	0	0	0	0	0		1
FG Attempts	3	1	2	1	2	3	4	2	0	0	0	2	3		23 20
FG Made Safety	0	0	0	0	0	0	0	0	0	0	0	0	0		20 0
2-Pt Attempts	0	0	1	0	0	0	0	0	1	0	0	0	0		2
2-Pt Made	0	ő	Ó	0	0	ő	0	0	i	0	0	ő	0		1
TOP	31:23								25:18			35:34			30:00
													02		55.50

# SACKS / QB HITS / PASSES DEFENSED

				2022 REGULAR SEASON
				QUARTERBACK SACKS
DATE	OPPONENT	SACKS	YARDS	PLAYERS
09/11	at Minnesota	1.0	8	Rashan Gary 1.0-8.0
09/18	Chicago	3.0	22	Preston Smith 2.0-15.0, Rashan Gary 1.0-7.0
09/25	at Tampa Bay	3.0	20	Kenny Clark 2.0-14.0, Rashan Gary 1.0-6.0
10/02	New England	4.0	32	Rashan Gary 2.0-17.0, Jarran Reed 1.0-9.0, Dean Lowry 0.5-3.0, Preston Smith 0.5-3.0
10/09	N.Y. Giants	1.0	4	Preston Smith 1.0-4.0
10/16	N.Y. Jets	2.0	11	Kingsley Enagbare 1.0-4.0, Rashan Gary 1.0-7.0
10/23	at Washington	1.0	3	Kingsley Enagbare 1.0-3.0
10/30	at Buffalo	2.0	2	Rasul Douglas 1.0-0.0, Eric Wilson 1.0-2.0
11/06	at Detroit	0.0	0	
11/13	Dallas	2.0	3	Adrian Amos 1.0-2.0, Kenny Clark 1.0-1.0
11/17	Tennessee	3.0	17	Preston Smith 1.5-12.5, Krys Barnes 1.0-0.0, Quay Walker 0.5-4.5
11/27	at Philadelphia	2.0	16	Justin Hollins 1.0-5.0, Jarran Reed 0.5-5.5, Preston Smith 0.5-5.5
12/04	at Chicago	0.0	0	
12/19	L.A. Rams			
12/25	at Miami			
01/01	Minnesota			
01/08	Detroit			
TOTAL	S	24.0	138	RASHAN GARY 6.0-45.0, PRESTON SMITH 5.5-40.0, KENNY CLARK 3.0-15.0, KINGSLEY ENAGBARE 2.0-7.0, JARRAN REED 1.5-14.5, KRYS BARNES 1.0-0.0, RASUL DOUGLAS 1.0-0.0, ADRIAN AMOS 1.0-2.0, ERIC WILSON 1.0-2.0, JUSTIN HOLLINS 1.0-5.0, DEAN LOWRY 0.5-3.0, QUAY WALKER 0.5-4.5

			QUARTERBACK HITS
DATE	OPPONENT	QBH	PLAYERS
09/11	at Minnesota	8	Kenny Clark 2, Rashan Gary 2, Dean Lowry 2, Preston Smith 2
09/18	Chicago	5	Preston Smith 3, Kenny Clark 1, Rashan Gary 1
09/25	at Tampa Bay	4	Kenny Clark 2, Adrian Amos 1, Rashan Gary 1
10/02	New England	6	Rashan Gary 2, Jonathan Garvin 1, Dean Lowry 1, Jarran Reed 1, Preston Smith 1
10/09	N.Y. Giants	4	Preston Smith 3, Adrian Amos 1
10/16	N.Y. Jets	2	Kingsley Enagbare 1, Rashan Gary 1
10/23	at Washington	9	Rashan Gary 4, Kingsley Enagbare 2, Quay Walker 2, De'Vondre Campbell 1
10/30	at Buffalo	3	Jarran Reed 2, Rasul Douglas 1
11/06	at Detroit	3	Jonathan Garvin 1, Rashan Gary 1, Jarran Reed 1
11/13	Dallas	6	Jarran Reed 3, Kenny Clark 1, Kingsley Enagbare 1, Preston Smith 1
11/17	Tennessee	5	Preston Smith 2, Krys Barnes 1, Dean Lowry 1, Quay Walker 1
11/27	at Philadelphia	3	Justin Hollins 1, Jarran Reed 1, Preston Smith 1
12/04	at Chicago	3	Kenny Clark 1, Dean Lowry 1, Jarran Reed 1
12/19	L.A. Rams		
12/25	at Miami		••
01/01	Minnesota		
01/08	Detroit		
TOTAL	S	61	PRESTON SMITH 13, RASHAN GARY 12, JARRAN REED 9, KENNY CLARK 7, DEAN LOWRY 5, KINGSLEY ENAGBARE 4, QUAY WALKER 3, ADRIAN AMOS 2, JONATHAN GARVIN 2, KRYS BARNES 1, DE'VONDRE CAMPBELL 1, RASUL DOUGLAS 1, JUSTIN HOLLINS 1

			PASSES DEFENSED
DATE	OPPONENT	PD	PLAYERS
09/11	at Minnesota	1	Adrian Amos 1
09/18	Chicago	2	Jaire Alexander 1, Quay Walker 1
09/25	at Tampa Bay	3	Rasul Douglas 2, De'Vondre Campbell 1
10/02	New England	0	
10/09	N.Y. Giants	1	Jonathan Garvin 1
10/16	N.Y. Jets	5	Jaire Alexander 3, Dean Lowry 1, Darnell Savage 1
10/23	at Washington	6	Rasul Douglas 3, Adrian Amos 1, De'Vondre Campbell 1, Quay Walker 1
10/30	at Buffalo	6	Jaire Alexander 4, Rasul Douglas 1, Rashan Gary 1
11/06	at Detroit	4	Jaire Alexander 1, Keisean Nixon 1, Preston Smith 1, Devonte Wyatt 1
11/13	Dallas	6	Rudy Ford 2, Jaire Alexander 1, Jonathan Garvin 1, Darnell Savage 1, Quay Walker 1
11/17	Tennessee	1	Rasul Douglas 1
11/27	at Philadelphia	3	Jaire Alexander 1, Rasul Douglas 1, Kingsley Enagbare 1
12/04	at Chicago	2	Jaire Alexander 1, Keisean Nixon 1
12/19	L.A. Rams		
12/25	at Miami		
01/01	Minnesota		
01/08	Detroit		-
TOTAL			JAIRE ALEXANDER 12, RASUL DOUGLAS 8, QUAY WALKER 3, ADRIAN AMOS 2, DARNELL SAVAGE 2, Jonathan Garvin 2, De'Vondre Campbell 2, Keisean Nixon 2, Rudy Ford 2, Dean Lowry 1, Preston Smith 1, Rashan Gary 1, Devonte Wyatt 1, Kingsley Enagbare 1

## **INTERCEPTIONS - FUMBLES**

INTERCEPTIONS		(A	S OF DEC 13, 20	)22, 3:15 Al	M PST) 2022 : REGULAR SEASON								
PACKERS INTERCEPTIONS													
PLAYERS	TIMES	WHERE/WHE	N										
Jaire Alexander	4	l Chicago - (9	/18); 1 at Buffalo - (10/3	0); 1 at Detroit - (	(11/6); 1 at Chicago - (12/4)								
Rasul Douglas	2	l at Buffalo -	(10/30); 1 Tennessee - (1	11/17)									
Rudy Ford	2 2	2 Dallas - (11	13)										
De'Vondre Campbell	1	I at Washingt	on - (10/23)										
Keisean Nixon	1 1	at Chicago	(12/4)										
2022 TOTALS													
(AS OF DEC 13, 2022, 3:15 AM PST) 2022 : REGULAR SEAS													
PLAYER	FUMBLED GAMES												
AJ Dillon	1	0	1	0	0 - vs Chicago (9/18); 0 - at Detroit (11/6);								
Josh Myers	1	0	0	-13	0 - vs Chicago (9/18);								
Aaron Rodgers	7	4	0	6	1 - at Minnesota (9/11); 1 - vs Chicago (9/18); 0 - vs N.Y. Giants (10/9); 1 - vs N.Y. Jets (10/16); 0 - at Washington (10/23); 1 - vs Dallas (11/13);								
Amari Rodgers	5	2	1	0	0 - vs Chicago (9/18); 0 - vs N.Y. Giants (10/9); 1 - at Washington (10/23); 1 - vs Dallas (11/13);								
Aaron Jones	3	1	2	0	1 - at Tampa Bay (9/25); 0 - vs N.Y. Jets (10/16); 0 - vs Dallas (11/13); 0 - vs Tennessee (11/17);								
Samori Toure	1	0	0	11	0 - at Washington (10/23); 0 - at Detroit (11/6);								
Romeo Doubs	2	1	1	0	0 - at Tampa Bay (9/25); 1 - vs New England (10/2);								
Elgton Jenkins	0	0	1	0	0 - vs New England (10/2);								
Randall Cobb	1	0	1	0	0 - vs New England (10/2); 0 - vs Tennessee (11/17);								
Jon Runyan	0	0	1	0	0 - vs N.Y. Giants (10/9);								
Isaiah McDuffie	0	0	1	0	0 - vs N.Y. Giants (10/9);								
Zach Tom	0	0	1	-2	0 - at Washington (10/23);								
ODDO TOTAL C	04		10	0									

## **INDIVIDUAL GXG STATS: PASSING**

			2022	REGUL	AR SEAS	ON INDI	VIDUAL (	AME-I	BY-GAME	STATS					
PASS	ING:						JOF	DAN L	OVE						
DATE	OPP.	ATT	CMP	YDS	CMP%	Y/A	Y/C	TD	TD%	INT	INT%	LG	SK/YD	RATE	
09/11	at Minnesota	5	4	65	80.0%	13.0	16.3	0	0.0%	0	0.0%	25	0/0	118.8	
09/18	Chicago						DID NOT	PLAY (NO	N-INJURY)						
09/25	at Tampa Bay						DID NOT	PLAY (NO	N-INJURY)						
10/02	New England						DID NOT	PLAY (NO	N-INJURY)						
10/09	N.Y. Giants						DID NOT	PLAY (NO	N-INJURY)						
10/16	N.Y. Jets	4	2	8	50.0%	2.0	4.0	0	0.0%	0	0.0%	8	0/0	56.2	
10/23	at Washington	DID NOT PLAY (NON-INJURY)													
10/30	at Buffalo	DID NOT PLAY (NON-INJURY)													
11/06	at Detroit						DID NOT	PLAY (NO	N-INJURY)						
11/13	Dallas						DID NOT	PLAY (NO	N-INJURY)						
11/17	Tennessee						DID NOT	PLAY (NO	N-INJURY)						
11/27	at Philadelphia	9	6	113	66.7%	12.6	18.8	1	11.1%	0	0.0%	63t	0/0	146.8	
12/04	at Chicago						DID NOT	PLAY (NO	N-INJURY)						
12/19	L.A. Rams														
12/25	at Miami														
01/01	Minnesota														
01/08	Detroit														
TOTA	LS	18	12	186	66.7%	10.3	15.5	1	5.6%	0	0.0%	63t	0/0	119.2	
CARE	ER TOTALS	80	48	597	60.0%	7.5	0.0	3	3.8%	3	3.8%	63t	3/23	80.1	

PASSING:			AARON RODGERS												
DATE OPP.	ATT	CMP	YDS	CMP%	Y/A	Y/C	TD	TD%	INT	INT%	LG	SK/YD	RATE		
09/11 at Minnesota	34	22	195	64.7%	5.7	8.9	0	0.0%	1	2.9%	23	4/33	67.6		
09/18 Chicago	25	19	234	76.0%	9.4	12.3	2	8.0%	0	0.0%	55	3/23	131.1		
09/25 at Tampa Bay	35	27	255	77.1%	7.3	9.4	2	5.7%	1	2.9%	40	1/7	103.9		
10/02 New England	35	21	251	60.0%	7.2	12.0	2	5.7%	1	2.9%	32	1/7	89.1		
10/09 N.Y. Giants	39	25	222	64.1%	5.7	8.9	2	5.1%	0	0.0%	35	2/15	96.3		
10/16 N.Y. Jets	41	26	246	63.4%	6.0	9.5	1	2.4%	0	0.0%	35	4/36	88.1		
10/23 at Washington	35	23	194	65.7%	5.5	8.4	2	5.7%	0	0.0%	28	0/0	99.0		
10/30 at Buffalo	30	19	203	63.3%	6.8	10.7	2	6.7%	1	3.3%	37t	2/13	91.4		
11/06 at Detroit	43	23	291	53.5%	6.8	12.7	1	2.3%	3	7.0%	47	1/8	53.5		
11/13 Dallas	20	14	224	70.0%	11.2	16.0	3	15.0%	0	0.0%	58t	2/16	146.7		
11/17 Tennessee	39	24	227	61.5%	5.8	9.5	2	5.1%	0	0.0%	28	1/12	94.7		
11/27 at Philadelphia	16	11	140	68.8%	8.8	12.7	2	12.5%	2	12.5%	30	3/17	95.8		
12/04 at Chicago	31	18	182	58.1%	5.9	10.1	1	3.2%	0	0.0%	21	0/0	85.7		
12/19 L.A. Rams															
12/25 at Miami															
01/01 Minnesota															
01/08 Detroit															
TOTALS	423	272	2,864	64.3%	6.8	10.5	22	5.2%	9	2.1%	58t	24/187	92.4		
CAREER TOTALS	7,541	4,923	58,224	65.3%	7.7	0.0	471	6.2%	102	1.4%	93t	522/3,525	103.8		

# INDIVIDUAL GXG STATS: RUSHING

2022 REGULAR SEASON INDIVIDUAL GAME-BY-GAME STATS															
RUSHING:		AJ	DILLO	ON			RON	1E0 D0	UBS			K١	LIN HI	LL	
DATE OPP.	NO.	YDS	AVG	LG	TD	NO.	YDS	AVG	LG	TD	NO.	YDS	AVG	LG	TD
09/11 at Minnesota	10	45	4.5	14	1	1	11	11.0	11	0		A	ESERVE/PU	IP.	
09/18 Chicago	18	61	3.4	11	0	0	0	0.0		0		F	ESERVE/PU	P	
09/25 at Tampa Bay	12	32	2.7	7	0	0	0	0.0		0		F	ESERVE/PU	P	
10/02 New England	17	73	4.3	13	0	0	0	0.0		0		F	ESERVE/PU	P	
10/09 N.Y. Giants	6	34	5.7	11	0	0	0	0.0		0		F	ESERVE/PU	P	
10/16 N.Y. Jets	10	41	4.1	19	0	0	0	0.0		0		F	ESERVE/PU	P	
10/23 at Washington	4	15	3.8	7	0	0	0	0.0		0		F	ESERVE/PU	P	
10/30 at Buffalo	10	54	5.4	27	0	0	0	0.0		0		F	ESERVE/PU	P	
11/06 at Detroit	11	34	3.1	9	0	0	0	0.0		0	1	7	7.0	7	0
11/13 Dallas	13	65	5.0	17	0		ON	INACTIVE L	.IST		0	0	0.0		0
11/17 Tennessee	6	13	2.2	5	0		ON	INACTIVE L	.IST			NO	T ON ROST	ER	
11/27 at Philadelphia	8	64	8.0	20t	1		ON	INACTIVE L	.IST			NO	T ON ROST	ER	
12/04 at Chicago	18	93	5.2	21t	1		ON	INACTIVE L	IST			NO	T ON ROST	ER	
12/19 L.A. Rams															
12/25 at Miami															
01/01 Minnesota															
01/08 Detroit															
TOTALS	143	624	4.4	27	3	1	11	11.0	11	0	1	7	7.0	7	0
CAREER TOTALS	376	1,669	4.4	36	10	1	11	11.0	11	0	11	31	2.8	8	0

RUSHING:							AARO	N ROD	GERS			CHRIS	TIAN W	ATSON	ı
DATE OPP.	NO.	YDS	AVG	LG	TD	NO.	YDS	AVG	LG	TD	NO.	YDS	AVG	LG	TD
09/11 at Minnesota	5	49	9.8	29	0	1	-1	-1.0	-1	0	1	7	7.0	7	0
09/18 Chicago	15	132	8.8	36	1	5	10	2.0	7	0	0	0	0.0		0
09/25 at Tampa Bay	12	36	3.0	10	0	1	-1	-1.0	-1	0		ON	INACTIVE L	.IST	
10/02 New England	16	110	6.9	20	0	1	1	1.0	1	0	1	15	15.0	15t	1
10/09 N.Y. Giants	13	63	4.8	11	0	0	0	0.0		0	1	-3	-3.0	-3	0
10/16 N.Y. Jets	9	19	2.1	7	0	1	0	0.0		0	ON INACTIVE LIST				
10/23 at Washington	8	23	2.9	8	0	0	0	0.0		0	ON INACTIVE LIST				
10/30 at Buffalo	20	143	7.2	32	0	1	11	11.0	11	0	0 0 0.0				0
11/06 at Detroit	9	25	2.8	9	0	4	40	10.0	18	0	0	0	0.0		0
11/13 Dallas	24	138	5.8	30	1	2	4	2.0	7	0	0	0	0.0		0
11/17 Tennessee	12	40	3.3	14	0	0	0	0.0		0	1	3	3.0	3	0
11/27 at Philadelphia	12	43	3.6	10	0	1	-1	-1.0	-1	0	0	0	0.0		0
12/04 at Chicago	9	26	2.9	11	0	3	4	1.3	6	0	1	46	46.0	46t	1
12/19 L.A. Rams															
12/25 at Miami															
01/01 Minnesota															
01/08 Detroit															
TOTALS	164	847	5.2	36	2	20	67	3.4	18	0	5	68	13.6	46t	2
CAREER TOTALS	986	5,010	5.1	77t	43	705	3,439	4.9	35	34	5	68	13.6	46t	2

# INDIVIDUAL GXG STATS: RECEIVING

		20	22 REG	ULAR S	SEASON	INDIV	IDUAL (	GAME-B	Y-GAN	IE STAT	S				
RECEIVING:		RAN	DALL C	OBB			TY	LER DA	VIS			JOSI/	AH DEG	UARA	
DATE OPP.	NO.	YDS	AVG	LG	TD	NO.	YDS	AVG	LG	TD	NO.	YDS	28 14.0 0 0.0 0 0.0 0 0.0 19 9.5		TD
09/11 at Minnesota	2	14	7.0	8	0	1	3	3.0	3	0	2	28	14.0	15	0
09/18 Chicago	3	37	12.3	20	0	0	0	0.0		0	0	0	0.0		0
09/25 at Tampa Bay	2	57	28.5	40	0	2	26	13.0	23	0	0	0	0.0		0
10/02 New England	3	42	14.0	24	0	0	0	0.0		0	0	0	0.0		0
10/09 N.Y. Giants	7	99	14.1	35	0	1	-3	-3.0	-3	0	2	19	0 0.0 19 9.5 12 9 9.0 9		0
10/16 N.Y. Jets	1	8	8.0	8	0	0	0	0.0		0	1	9	9.0	9	0
10/23 at Washington		INJ	URED RESE	RVE		0	0	0.0		0	0	0	0.0		0
10/30 at Buffalo		INJ	URED RESE	RVE		0	0	0.0		0	1	9	9.0	9	0
11/06 at Detroit		INJ	URED RESE	RVE		0	0	0.0		0	5	41	8.2	25	0
11/13 Dallas		INJ	URED RESE	RVE		0	0	0.0		0	0	0	0.0		0
11/17 Tennessee	6	73	12.2	28	0	0	0	0.0		0	0	0	0.0		0
11/27 at Philadelphia	2	19	9.5	11t	1	0	0	0.0		0	0	0	0.0		0
12/04 at Chicago	0	0	0.0		0	0	0	0.0		0	0	0	0.0		0
12/19 L.A. Rams															
12/25 at Miami															
01/01 Minnesota															
01/08 Detroit															
TOTALS	26	349	13.4	40	1	4	26	6.5	23	0	11	106	9.6	25	0
CAREER TOTALS	617	7,517	12.2	75t	53	8	61	7.6	23	0	37	363	9.8	62t	2

RECEIVING:		A	J DILLO	N			RON	/IEO DO	UBS			AAR	ON JOI	NES	
DATE OPP.	NO.	YDS	AVG	LG	TD	NO.	YDS	AVG	LG	TD	NO.	YDS	AVG	LG	TD
09/11 at Minnesota	5	46	9.2	12	0	4	37	9.3	23	0	3	27	9.0	22	0
09/18 Chicago	1	6	6.0	6	0	2	27	13.5	20	0	3	38	12.7	15	1
09/25 at Tampa Bay	2	6	3.0	7	0	8	73	9.1	21	1	3	11	3.7	8	0
10/02 New England	1	11	11.0	11	0	5	47	9.4	16	1	3	5	1.7	4	0
10/09 N.Y. Giants	0	0	0.0		0	3	29	9.7	22	0	2	17	8.5	9	0
10/16 N.Y. Jets	4	11	2.8	7	0	4	21	5.3	8	0	3	25	8.3	14	0
10/23 at Washington	0	0	0.0		0	0	0	0.0		0	9	53	5.9	21t	2
10/30 at Buffalo	1	9	9.0	9	0	4	62	15.5	26	1	4	14	3.5	7	0
11/06 at Detroit	2	10	5.0	7	0	1	18	18.0	18	0	2	20	10.0	15	0
11/13 Dallas	0	0	0.0		0		ON	INACTIVE I	LIST		2	18	9.0	11	0
11/17 Tennessee	1	10	10.0	10	0		ON	INACTIVE I	LIST		6	20	3.3	11	0
11/27 at Philadelphia	3	24	8.0	11	0		ON	INACTIVE I	LIST		3	56	18.7	30	1
12/04 at Chicago	3	26	8.7	11	0		ON	INACTIVE I	LIST		5	24	4.8	9	0
12/19 L.A. Rams															
12/25 at Miami															
01/01 Minnesota															
01/08 Detroit															
TOTALS	23	159	6.9	12	0	31	314	10.1	26	3	48	328	6.8	30	4
CAREER TOTALS	59	493	8.4	50	2	31	314	10.1	26	3	231	1,776	7.7	67t	16

RECEIVING:		ALL	EN LAZ	ARD			MARC	EDES L	EWIS			AMA	RI RODO	GERS	
DATE OPP.	NO.	YDS	AVG	LG	TD	NO.	YDS	AVG	LG	TD	NO.	YDS	AVG	LG	TD
09/11 at Minnesota		ON	INACTIVE I	.IST		0	0	0.0		0	0	0	0.0		0
09/18 Chicago	2	13	6.5	8	1	0	0	0.0		0	0	0	0.0		0
09/25 at Tampa Bay	4	45	11.3	26	1	0	0	0.0		0	0	0	0.0		0
10/02 New England	6	116	19.3	32	0	0	0	0.0		0	0	0	0.0		0
10/09 N.Y. Giants	4	35	8.8	17	1	1	2	2.0	2t	1	0	0	0.0		0
10/16 N.Y. Jets	4	76	19.0	35	1	0	0	0.0		0	1	14	14.0	14	0
10/23 at Washington	6	55	9.2	17	0	0	0	0.0		0	2	14	7.0	11	0
10/30 at Buffalo		ON	INACTIVE I	.IST		0	0	0.0		0	1	22	22.0	22	0
11/06 at Detroit	4	87	21.8	47	1	1	19	19.0	19	0	0	0	0.0		0
11/13 Dallas	3	45	15.0	36	0	1	-1	-1.0	-1	0	0	0	0.0		0
11/17 Tennessee	5	57	11.4	23	0	0	0	0.0		0			Texans		
11/27 at Philadelphia	2	24	12.0	17	0	0	0	0.0		0			Texans		
12/04 at Chicago	5	67	13.4	21	0	0	0	0.0		0			Texans		
12/19 L.A. Rams															
12/25 at Miami															
01/01 Minnesota															
01/08 Detroit															
TOTALS	45	620	13.8	47	5	3	20	6.7	19	1	4	50	12.5	22	0
CAREER TOTALS	154	2,068	13.4	72	19	429	5,038	11.7	63t	38	12	152	12.7	28t	1

# INDIVIDUAL GXG STATS: RECEIVING

RECEIVING:		ROBE	RT TO	NAYI			SAN	10RI TO	URE			SAMI	/IY WAT	KINS	
DATE OPP.	NO.	YDS	AVG	LG	TD	NO.	YDS	AVG	LG	TD	NO.	YDS	AVG	LG	TD
09/11 at Minnesota	3	36	12.0	23	0		ON	INACTIVE I	.IST		3	18	6.0	9	0
09/18 Chicago	2	11	5.5	9	0		ON	INACTIVE I	.IST		3	93	31.0	55	0
09/25 at Tampa Bay	6	37	6.2	9	0		ON	INACTIVE I	IST			INJU	IRED RESE	RVE	
10/02 New England	2	22	11.0	20t	1		ON	INACTIVE I	.IST			INJU	IRED RESE	RVE	
10/09 N.Y. Giants	4	23	5.8	14	0		ON	INACTIVE I	IST			INJL	IRED RESE	RVE	
10/16 N.Y. Jets	10	90	9.0	16	0		ON	INACTIVE I	IST			INJU	IRED RESE	RVE	
10/23 at Washington	3	32	10.7	21	0	1	4	4.0	4	0	2	36	18.0	28	0
10/30 at Buffalo	5	35	7.0	15	0	1	37	37.0	37t	1	1	3	3.0	3	0
11/06 at Detroit	3	29	9.7	17	0	2	34	17.0	32	0	1	9	9.0	9	0
11/13 Dallas	1	8	8.0	8	0	0	0	0.0		0	3	47	15.7	23	0
11/17 Tennessee	2	19	9.5	10	0	0	0	0.0		0	0	0	0.0		0
11/27 at Philadelphia	3	20	6.7	17	0	0	0	0.0		0	0	0	0.0		0
12/04 at Chicago	1	10	10.0	10	0	1	7	7.0	7	0	0	0	0.0		0
12/19 L.A. Rams															
12/25 at Miami															
01/01 Minnesota															
01/08 Detroit															
TOTALS	45	372	8.3	23	1	5	82	16.4	37t	1	13	206	15.8	55	0
CAREER TOTALS	129	1,339	10.4	54t	16	5	82	16.4	37t	1	361	5,265	14.6	84	34

RECEI	VING:		CHRIS	TIAN W	ATSON	
DATE	OPP.	NO.	YDS	AVG	LG	TD
09/11	at Minnesota	2	34	17.0	25	0
09/18	Chicago	3	9	3.0	9	0
09/25	at Tampa Bay		ON	INACTIVE L	IST	
10/02	New England	1	8	8.0	8	0
10/09	N.Y. Giants	1	1	1.0	1	0
10/16	N.Y. Jets		ON	INACTIVE L	IST	
10/23	at Washington		ON	INACTIVE L	IST	
10/30	at Buffalo	1	12	12.0	12	0
11/06	at Detroit	2	24	12.0	18	0
11/13	Dallas	4	107	26.8	58t	3
11/17	Tennessee	4	48	12.0	18	2
11/27	at Philadelphia	4	110	27.5	63t	1
12/04	at Chicago	3	48	16.0	19	1
12/19	L.A. Rams					
12/25	at Miami					
01/01	Minnesota					
01/08	Detroit					
TOTAL	_S	25	401	16.0	63t	7
CARE	ER TOTALS	25	401	16.0	63t	7

## **INDIVIDUAL GXG STATS: DEFENSIVE**

													-																								
								202	22 R	EGU	LAR	SEA	SON	INDI	VIDU	JAL I	DEFE	NSIVI	GAN	1E-B	Y-GA	ME	STAT	S													
						JAIR	E AL	LEXAN	DER									ΑI	RIAN	I AM	08									KR	YS B	ARNE	S				
DATE	OPP.	S	Α	TK	TFL	TFLY	SI	K SKY	INT	FR	FF	PR	PD	S	Α	TK	TFL	TFLY	SK	SKY	INT	FF	FF	PR	PD	S	A	TK	TFL	TFLY	SK	SKY	INT	FR	FF	PR	PD
09/11	at Minnesota	4	1	5	0	0	0.0	0.0	0	0	0	0	0	2	1	3	0	0	0.0	0.0	0	0	0	0	1	0	0	0	0		0.0		0	0	0	0	0
09/18	Chicago	2	1	3	1	3	0.0	0.0	1	0	0	0	1	3	2	5	0	0	0.0	0.0	0	0	0	0	0					INJU	RED	RESE	RVE				
09/25	at Tampa Bay	0	0	0	0	0		0.0	0	0	0	0	0	1	2	3	1	3	0.0	0.0	0	0	0	1	0					INJU							
10/02	New England					ON I	INAC	CTIVE L	IST					2	0	2	1	2	0.0	0.0	0	0	0	0	0					INJU	RED	RESE	RVE				
10/09	N.Y. Giants	4	1	5	1	4	0.0	0.0	0	0	0	0	0	3	0	3	0	0	0.0	0.0	0	0	0	1	0					INJU	RED	RESE	RVE				
10/16	N.Y. Jets	3	0	3	0	0	0.0	0.0	0	0	0	0	3	4	2	6	1	0	0.0	0.0	0	0	0	0	0					INJU	RED	RESE	RVE				
10/23	at Washington	2	1	3	0	0	0.0	0.0	0	0	0	0	0	4	5	9	0	0	0.0	0.0	0	0	0	0	1					INJU	RED	RESE	RVE				
10/30	at Buffalo	0	1	1	0	0	0.0	0.0	1	0	0	0	4	4	1	5	0	0	0.0	0.0	0	0	0	0	0					INJU	RED	RESE	RVE				
11/06	at Detroit	2	0	2	0	0	0.0	0.0	1	0	0	0	1	3	0	3	0	0	0.0	0.0	0	0	0	0	0	4	4	8	0	0	0.0	0.0	0	0	0	0	0
11/13	Dallas	7	2	9	0	0	0.0	0.0	0	0	0	0	1	8	1	9	1	2	1.0	2.0	0	0	0	0	0					ON II	NACT	TIVE L	IST				
11/17	Tennessee	2	2	4	0	0	0.0	0.0	0	0	0	0	0	5	4	9	0	0	0.0	0.0	0	0	0	0	0	5	7	12	0	0	1.0	0.0	0	0	0	1	0
11/27	at Philadelphia	4	2	6	0	0	0.0	0.0	0	0	0	0	1	5	4	9	0	0	0.0	0.0	0	0	0	0	0	5	1	6	0	0	0.0	0.0	0	0	0	0	0
12/04	at Chicago	6	-1	7	2	4	0.0	0.0	1	0	0	0	1	4	0	4	1	2	0.0	0.0	0	0	0	0	0					ON II	NACI	TIVE L	IST				
12/19	L.A. Rams				_							_		Г										_													
12/25	at Miami																																				
01/01	Minnesota																																				
01/08	Detroit																																				
TOTALS		36	12	48	4	11	0.0	0.0	4	0	0	0	12	48	22	70	5	9	1.0	2.0	0	0	0	2	2	14	12	26	0	0	1.0	0.0	0	0	0	1	0
CAREER	TOTALS	187	64	251	11	48	1.5	5 7.0	9	1	2	2	66	496	142	638	28	65	6.0	27.0	9	4	3	8	44	117	66	183	9	28	3.0	13.0	0	1	1	3	4

			_			E'VOI	IDDE	CAMI	DREI	_	_		_		_		_	K	NNV	CLARI	,		_	_			_	_	_	ınsı	лы г	DEGU	IDA	_	_	_	$\neg$
DATE	OPP.	•	Λ	TK	_	TFLY	_	SKY		_	FF	PR	ΡN	S	Λ	TK	TEL	TFLY	SK	SKY	INT	FR	FF	DD	PD	S	٨	TK	TEI	TFLY		SKY		ED	EE	DD I	an a
09/11	at Minnesota	5	6	11	1	0	0.0		0	0	0	0	0	3	1	4	1	0	0.0	0.0	0	0	0	2	0	0	0	0	0	0		0.0	0	0	0		0
09/18	Chicago	2	2	4	0	0	0.0	0.0	0	0	0	0	0	0	1	1	0	0	0.0	0.0	0	0	0	1	0	0	0	0	0	0	0.0	0.0	0	0	0	0	0
09/25	at Tampa Bay	8	6	14	1	1	0.0	0.0	0	0	0	0	1	3	1	4	2	14	2.0	14.0	0	0	0	2	0	0	0	0	0	0	0.0	0.0	0	0	0	0	0
10/02	New England	6	1	7	0	0	0.0	0.0	0	0	0	0	0	2	4	6	0	0	0.0	0.0	0	0	0	0	0	0	0	0	0	0	0.0	0.0	0	0	0	0	0
10/09	N.Y. Giants	5	0	5	1	1	0.0	0.0	0	0	0	0	0	2	1	3	0	0	0.0	0.0	0	0	0	0	0	1	0	1	1	3	0.0	0.0	0	0	0	0	0
10/16	N.Y. Jets	3	5	8	0	0	0.0	0.0	0	0	0	0	0	0	3	3	0	0	0.0	0.0	0	0	0	0	0	0	0	0	0	0	0.0	0.0	0	0	0	0	0
10/23	at Washington	7	5	12	3	5	0.0	0.0	1	0	0	1	1	1	1	2	0	0	0.0	0.0	0	0	0	0	0	0	0	0	0	0	0.0	0.0	0	0	0	0	0
10/30	at Buffalo	2	1	3	0	0	0.0	0.0	0	0	0	0	0	1	3	4	0	0	0.0	0.0	0	0	0	0	0	0	0	0	0	0	0.0	0.0	0	0	0	0	0
11/06	at Detroit					ON I	NACT	IVE L	IST					4	3	7	0	0	0.0	0.0	0	0	0	0	0	0	0	0	0	0	0.0	0.0	0	0	0	0	0
11/13	Dallas						NACT							2	2	4	1	1	1.0	1.0	0	0	0	1	0	0	0	0	0	0	0.0	0.0	0	0	0	0	0
11/17	Tennessee					ON I	NACT	TVE L	IST					2	1	3	0	0	0.0	0.0	0	0	0	0	0	0	0	0	0	0	0.0	0.0	0	0	0	0	0
11/27	at Philadelphia					ON I	NACT	IVE L	IST					1	0	1	0	0	0.0	0.0	0	0	0	0	0	0	0	0	0	0	0.0	0.0	0	0	0	0	0
12/04	at Chicago	6	4	10	0	0	0.0	0.0	0	0	0	0	0	2	1	3	0	0	0.0	0.0	0	0	0	1	0	0	0	0	0	0	0.0	0.0	0	0	0	0	0
12/19	L.A. Rams																																				
12/25	at Miami																																				
01/01	Minnesota																																				
01/08	Detroit																																				
TOTALS			30		6	7	0.0		1	0	0	1	2	23	22		4	15		15.0	0	0	0	7	0	1	0	1	1	3		0.0	0	0	0	0	0
CAREER	TOTALS	448	233	681	37	131	9.5	69.5	6	2	8	20	26	229	179	408	42	170	25.5	179.0	0	5	4	71	6	1	0	1	1	3	0.0	0.0	0	0	0	0	0

		Г				RAS	UL	DOUGI	LAS								К	INGS	LEY	ENA	GBAF	RE								R	UDY	FORE	)	_	_	_	$\neg$
DATE	OPP.	S	Α	TK	TFL	TFLY	SI	SKY	INT	FR	FF	PR	PD	S	Α	TK	TFL	TFLY	SK	SKY	( INT	FF	FF	PR	PD	S	Α	TK	TFL	TFLY	SK	SKY	INT	FR	FF	PR	PD
09/11	at Minnesota	4	0	4	0	0	0.	0.0	0	0	0	0	0	2	0	2	0	0	0.0	0.0	0	0	0	0	0	0	0	0	0	0	0.0	0.0	0	0	0	0	0
09/18	Chicago	2	0	2	1	4	0.	0.0	0	0	0	0	0	0	0	0	0	0	0.0	0.0	0	0	0	0	0	0	0	0	0	0	0.0	0.0	0	0	0	0	0
09/25	at Tampa Bay	8	0	8	0	0	0.	0.0	0	0	0	0	2	0	0	0	0	0	0.0	0.0	0	0	0	0	0	0	0	0	0	0	0.0	0.0	0	0	0	0	0
10/02	New England	2	1	3	1	- 1	0.	0.0	0	0	0	0	0	0	0	0	0	0	0.0	0.0	0	0	0	0	0	6	1	7	0	0	0.0	0.0	0	0	0	0	0
10/09	N.Y. Giants	1	0	1	0	0	0.	0.0	0	0	0	0	0	1	0	1	0	0	0.0	0.0	0	0	0	0	0	0	0	0	0	0	0.0	0.0	0	0	0	0	0
10/16	N.Y. Jets	2	0	2	0	0	0.	0.0	0	0	0	0	0	2	0	2	1	4	1.0	4.0	0	0	0	1	0	2	0	2	0	0	0.0	0.0	0	0	0	0	0
10/23	at Washington	5	5	10	0	0	0.	0.0	0	0	0	0	3	1	2	3	1	3	1.0	3.0	0	0	0	2	0	2	2	4	0	0	0.0	0.0	0	0	0	0	0
10/30	at Buffalo	5	0	5	0	0	1.	0.0	1	0	0	1	1	2	0	2	2	9	0.0	0.0	0	0	0	0	0	0	0	0	0	0	0.0	0.0	0	0	0	0	0
11/06	at Detroit	4	1	5	0	0	0.	0.0	0	0	0	0	0	1	0	1	0	0	0.0	0.0	0	0	0	0	0	0	1	1	0	0	0.0	0.0	0	0	0	0	0
11/13	Dallas	2	0	2	0	0	0.	0.0	0	0	0	0	0	3	2	5	0	0	0.0	0.0	0	0	0	1	0	4	0	4	0	0	0.0	0.0	2	0	0	0	2
11/17	Tennessee	3	1	4	1	1	0.	0.0	1	0	0	0	1	0	1	1	0	0	0.0	0.0	0	0	0	0	0	3	0	3	0	0	0.0	0.0	0	0	0	0	0
11/27	at Philadelphia	6	2	8	0	0	0.	0.0	0	0	0	0	1	3	4	7	0	0	0.0	0.0	0	0	0	0	1	6	3	9	0	0	0.0	0.0	0	0	1	0	0
12/04	at Chicago	3	2	5	1	1	0.	0.0	0	0	1	0	0	1	1	2	0	0	0.0	0.0	0	0	0	0	0	2	0	2	0	0	0.0	0.0	0	1	0	0	0
12/19	L.A. Rams																																				$\neg$
12/25	at Miami																																				
01/01	Minnesota																																				
01/08	Detroit																																				
TOTALS		47	12	59	4	7	1.	0.0	2	0	1	1	8	16	10	26	4	16	2.0	7.0	0	0	0	4	1	25	7	32	0	0	0.0	0.0	2	1	1	0	2
CAREER	TOTALS	239	50	289	15	31	1.	0.0	12	0	2	2	55	16	10	26	4	16	2.0	7.0	0	0	0	4	1	68	24	92	2	2	0.5	2.5	3	1	1	2	5

						JONA	ATHA	N GAF	RVIN									В	ASHA	N GAR	Υ								L	A'DA	RIU	S HA	VILT	ON			
						TFL												TFL												TFL							
DATE	OPP.	S					SK		INT			PR	PD				TFL		SK	SKY	INT			PR	PD	8			TFL						FF	PR	PD
09/11	at Minnesota	0	0	0	0	0	0.0	0.0	0	0	0	0	0	3	4	7	1	8	1.0	8.0	0	0	0	2	0					PRA	1CTI	CE S	QUAL	)			
09/18	Chicago	0	0	0	0	0	0.0	0.0	0	0	0	0	0	2	0	2	2	12	1.0	7.0	0	0	0	1	0	П				PRA	1CTI	CE S	QUAL	)			
09/25	at Tampa Bay	0	0	0	0	0	0.0	0.0	0	0	0	0	0	2	1	3	1	6	1.0	6.0	0	0	0	1	0					PRA	1CTI	CE S	QUAL	)			
10/02	New England	0	0	0	0	0	0.0	0.0	0	0	0	1	0	4	3	7	1	8	2.0	17.0	0	1	1	2	0					PRA	1CTI	CE S	QUAL	)			
10/09	N.Y. Giants	0	0	0	0	0	0.0	0.0	0	0	0	0	1	3	0	3	0	0	0.0	0.0	0	0	0	0	0					PRA	1CTI	CE S	QUAL	)			
10/16	N.Y. Jets	0	2	2	0	0	0.0	0.0	0	0	0	0	0	4	0	4	2	7	1.0	7.0	0	0	0	1	0					PRA	1CTI	CE S	QUAL	)			
10/23	at Washington					ON.	INAC	TIVE L	IST					0	2	2	0	0	0.0	0.0	0	0	0	4	0					PRA	1CTI	CE S	QUAL	)			
10/30	at Buffalo					ON.	INAC	TIVE L	IST					1	0	1	0	0	0.0	0.0	0	0	0	0	1					PRA	1CTI	CE S	QUAL	)			
11/06	at Detroit	0	1	1	0	0	0.0	0.0	0	0	0	1	0	2	1	3	0	0	0.0	0.0	0	0	0	1	0					PRA	ACT I	CE S	QUAL	)			$\neg$
11/13	Dallas	0	1	1	0	0	0.0	0.0	0	0	0	0	1					INJ	ÜREL	RESE	RVE									PRA	1CTI	CE S	QUAL	)			
11/17	Tennessee	0	2	2	0	0	0.0	0.0	0	0	0	0	0					INJ	UREC	RESE	RVE					0	1	1	0	0	0.0	0.0	0	0	0	0	0
11/27	at Philadelphia	0	0	0	0	0	0.0	0.0	0	0	0	0	0					INJ	UREL	RESE	RVE									PRA	CTI	CE S	QÙAL	)			
12/04	at Chicago	0	1	1	0	0	0.0	0.0	0	0	0	0	0					INJ	UREC	RESE	RVE									PRA	1CTI	CE S	QUAL	)			
12/19	L.A. Rams																																				$\neg$
12/25	at Miami																																				
01/01	Minnesota																																				$\neg$
01/08	Detroit																																				
TOTALS		0	7	7	0	0	0.0	0.0	0	0	0	2	2	21	11	32	7	41	6.0	45.0	0	1	1	12	1	0	1	1	0	0	0.0	0.0	0	0	0	0	0
CAREER	TOTALS	17	14	31	1	4	1.5	7.5	0	0	0	7	2	81	63	144	23	136	22.5	160. N	0	4	3	58	2	2	2	4	0	0	0.1	0.0	0	0	0	2	0
												_								U																_	

# INDIVIDUAL GXG STATS: DEFENSIVE

							JUS	TIN	HOL	LIN	s	_	_	_	_	Т	_	_	_	_	D	FAN I	.OWR	Y	_		_		П				ISAI	AH	MCDU	FFIE		_		
DATE	OPP.	S	Α	TI	( TF				SK			FR	FF	PF	R PI	) S		\ T	κľ	TFL	TFLY		SKY	_	FR	FF	PR	PD	S	Α	TK	TFL	TFL		K SKY			FF	PR	PD
09/11	at Minnesota	г						Ra	ams							2		. :	3	0	0	0.0	0.0	0	0	0	2	0	1	0	1	0	0	0.	0.0	0	0	0	0	0
09/18	Chicago							Ra	ams							4			5	0	0	0.0	0.0	0	0	0	0	0	0	0	0	0	0	0.	0.0	0	0	0	0	0
09/25	at Tampa Bay							Ra	ams							1		2 :	3	0	0	0.0	0.0	0	0	0	0	0	0	0	0	0	0	0.	0.0	0	0	0	0	0
10/02	New England							Ra	ams							2		3 :	5	0	0	0.5	3.0	0	0	0	1	0	0	0	0	0	0	0.	0.0	0	0	0	0	0
10/09	N.Y. Giants	П						Ra	ams							2			3	0	0	0.0	0.0	0	0	0	0	0	0	0	0	0	0	0.	0.0	0	0	0	0	0
10/16	N.Y. Jets	П						Ra	ams							2	-	) ;	2	0	0	0.0	0.0	0	0	0	0	1	0	0	0	0	0	0.	0.0	0	0	0	0	0
10/23	at Washington	П						Ra	ams							1	- ;	3 4	4	0	0	0.0	0.0	0	0	0	0	0	0	0	0	0	0	0.	0.0	0	0	0	0	0
10/30	at Buffalo								ams							1		:	2	0	0	0.0	0.0	0	0	0	0	0	3	1	4	0	0	0.	0.0	0	0	0	0	0
11/06	at Detroit							Ra	ams							2			3	1	2	0.0	0.0	0	0	0	0	0	2	2	4	0	0	0.	0.0	0	0	0	0	0
11/13	Dallas								ams							1		3 4	4	0	0	0.0	0.0	0	0	0	0	0	7	5	12	0	0	0.	0.0	0	0	0	0	0
11/17	Tennessee							Ra	ams							2	:	2 4	4	0	0	0.0	0.0	0	0	0	1	0	1	0	1	0	0	0.	0.0	0	0	0	0	0
11/27	at Philadelphia	2	0	2	2	!	5	1.0	5.0	)	0	0	0	1	0	1		:	2	0	0	0.0	0.0	0	0	0	0	0	2	1	3	0	0	0.	0.0	0	0	0	0	0
12/04	at Chicago	0	1	-1	(	)	0	0.0	0.0	)	0	0	0	0	0	2			3	0	0	0.0	0.0	0	0	0	1	0	0	0	0	0	0	0.	0.0	0	0	0	0	0
12/19	L.A. Rams																																							
12/25	at Miami																																							
01/01	Minnesota																																							
01/08	Detroit																																							
TOTALS		2	1	3	2	! _	5	1.0	5.0	0	0	0	0	1	0	23	3 2	0 4	3	1	2	0.5	3.0	0	0	0	5	1	16	9	25	0	0	0.	0.0	0	0	0	0	0
CAREER	TOTALS	58	37	98	5 8		46	8.0	79.	0	0	1	3	12	2 3	16	3 12	25 21	88	27	138	15.5	127.0	1	4	1	38	16	16	9	25	0	0	0.	0.0	0	0	0	0	0

		_	_	_				_	_			_	_	_							_		_		_									_		_
		_				KEI	SEAN NIX	ON					_				JA	ARRAI	REE	)					_				DAR	NELL	SAVA	AGE		_	_	
DATE	OPP.	8	A	TK	TFL	TFLY	SK SKY	INT	FR	FF	PR	PD	8	A	TK	TFL	TFLY	SK	SKY	INT	FR	FF	PR	PD	8	A	TK	TFL	TFLY	SK	SKY	INT		FF	PR	PD
09/11	at Minnesota	1	0	1	0	0	0.0 0.0	0	0	0	0	0	3	1	4	1	0	0.0	0.0	0	0	0	0	0	2	0	2	0	0	0.0	0.0	0	0	0	0	0
09/18	Chicago	0	0	0	0	0	0.0 0.0	0	0	0	0	0	2	1	3	0	0	0.0	0.0	0	0	0	0	0	6	0	6	0	0	0.0	0.0	0	0	0	0	0
09/25	at Tampa Bay	5	1	6	0	0	0.0 0.0	0	0	1	0	0	1	0	1	0	0	0.0	0.0	0	1	0	0	0	1	0	1	0	0	0.0	0.0	0	1	0	0	0
10/02	New England	0	0	0	0	0	0.0 0.0	0	0	0	0	0	4	4	8	1	9	1.0	9.0	0	0	0	1	0	2	2	4	1	2	0.0	0.0	0	0	0	0	0
10/09	N.Y. Giants	0	0	0	0	0	0.0 0.0	0	0	0	0	0	2	1	3	1	0	0.0	0.0	0	0	0	0	0	3	0	3	0	0	0.0	0.0	0	0	0	0	0
10/16	N.Y. Jets	0	0	0	0	0	0.0 0.0	0	0	0	0	0	3	1	4	0	0	0.0	0.0	0	0	0	0	0	3	0	3	0	0	0.0	0.0	0	0	0	0	1
10/23	at Washington	0	0	0	0	0	0.0 0.0	0	0	0	0	0	2	1	3	1	1	0.0	0.0	0	0	0	0	0	0	4	4	0	0	0.0	0.0	0	0	0	0	0
10/30	at Buffalo	0	0	0	0	0	0.0 0.0	0	0	0	0	0	2	1	3	0	0	0.0	0.0	0	0	0	2	0	4	0	4	0	0	0.0	0.0	0	0	0	0	0
11/06	at Detroit	1	1	2	0	0	0.0 0.0	0	0	0	0	1	0	2	2	0	0	0.0	0.0	0	0	0	1	0	3	1	4	0	0	0.0	0.0	0	0	0	0	0
11/13	Dallas	0	0	0	0	0	0.0 0.0	0	0	0	0	0	1	1	2	0	0	0.0	0.0	0	0	0	3	0	6	2	8	0	0	0.0	0.0	0	0	0	0	1
11/17	Tennessee	1	0	1	0	0	0.0 0.0	0	0	0	0	0	3	2	5	0	0	0.0	0.0	0	0	0	0	0	2	1	3	0	0	0.0	0.0	0	0	0	0	0
11/27	at Philadelphia	3	0	3	1	2	0.0 0.0	0	0	0	0	0	0	2	2	0	0	0.5	5.5	0	0	0	1	0	0	0	0	0	0	0.0	0.0	0	0	0	0	0
12/04	at Chicago	0	1	1	0	0	0.0 0.0	1	0	0	0	1	0	1	1	0	0	0.0	0.0	0	0	0	1	0					ON I	NAC7	IVE L	IST				
12/19	L.A. Rams																																			
12/25	at Miami																																			
01/01	Minnesota																																			
01/08	Detroit																																			
TOTALS		11	3	14	1	2	0.0 0.0	1	0	1	0	2	23	18	41	4	10	1.5	14.5	0	1	0	9	0	32	10	42	1	2	0.0	0.0	0	1	0	0	2
CAREER	TOTALS	26	8	34	1	2	0.0 0.0	1	0	1	2	3	146	132	278	28	135	26.0	169.5	0	4	5	79	7	177	64	241	7	19	1.0	10.0	8	2	2	3	30

						1	.J. 8	LATO	4									PR	ESTOP	SMI	ſΗ									E	RIC S	TOKE	S				
						TFL												TFL												TFL							
DATE	OPP.	8	<u>A</u>	TK	TFL		SK	SKY	INT			PR	PD	s	<u> </u>	TK	TFL	Υ_	SK	SKY	INT		FF	PR		8	<u>A</u>	TK	TFL	<u> Y</u>	SK	SKY	INT		FF	PR	PD
09/11	at Minnesota	0	-1	1	0	0	0.0	0.0	0	0	0	0	0	2	1	3	0	0	0.0	0.0	0	0	0	2	0	3	1	4	0	0	0.0	0.0	0	0	0	0	0
09/18	Chicago	0	0	0	0	0	0.0	0.0	0	0	0	0	0	4	3	7	2	15	2.0	15.0	0	0	0	3	0	1	1	2	0	0	0.0	0.0	0	0	0	0	0
09/25	at Tampa Bay	0	0	0	0	0	0.0	0.0	0	0	0	0	0	0	0	0	0	0	0.0	0.0	0	0	0	0	0	1	0	1	0	0	0.0	0.0	0	0	0	0	0
10/02	New England	1	0	1	0	0	0.0	0.0	0	0	0	0	0	1	2	3	0	0	0.5	3.0	0	0	0	1	0	5	0	5	0	0	0.0	0.0	0	0	0	0	0
10/09	N.Y. Giants	2	2	4	0	0	0.0	0.0	0	0	0	0	0	3	1	4	1	4	1.0	4.0	0	0	0	3	0	5	1	6	0	0	0.0	0.0	0	0	0	0	0
10/16	N.Y. Jets	0	1	1	0	0	0.0	0.0	0	0	0	0	0	2	0	2	0	0	0.0	0.0	0	0	0	0	0	3	0	3	0	0	0.0	0.0	0	0	0	0	0
10/23	at Washington	0	3	3	0	0	0.0	0.0	0	0	0	0	0	2	2	4	1	3	0.0	0.0	0	0	0	0	0	2	1	3	0	0	0.0	0.0	0	0	0	0	0
10/30	at Buffalo	0	2	2	0	0	0.0	0.0	0	0	0	0	0	4	1	5	1	4	0.0	0.0	0	0	0	0	0	0	0	0	0	0	0.0	0.0	0	0	0	0	0
11/06	at Detroit	1	0	1	0	0	0.0	0.0	0	0	0	0	0	0	1	1	0	0	0.0	0.0	0	0	0	0	1	0	1	1	0	0	0.0	0.0	0	0	0	0	0
11/13	Dallas	0	0	0	0	0	0.0	0.0	0	0	0	0	0	2	0	2	0	0	0.0	0.0	0	0	0	1	0				_	INJU	İRED	RESE	RVE				
11/17	Tennessee	2	0	2	0	0	0.0	0.0	0	0	0	0	0	2	3	5	1	8	1.5	12.5	0	0	0	2	0					INJU	IRED	RESE	RVE				_
11/27	at Philadelphia	1	2	3	0	0	0.0	0.0	0	0	0	0	0	3	3	6	1	1	0.5	5.5	0	0	0	1	0					INJU	IRED	RESE	RVE				
12/04	at Chicago	1	0	1	0	0	0.0	0.0	0	0	0	0	0	4	1	5	0	0	0.0	0.0	0	0	0	0	0					INJL	IRED	RESE	RVE				
12/19	L.A. Rams																																				
12/25	at Miami																																				
01/01	Minnesota																																				
01/08	Detroit																																				
TOTALS		8	11	19	0	0	0.0	0.0	0	0	0	0	0	29	18	47	7	35	5.5	40.0	0	0	0	13	1	20	5	25	0	0	0.0	0.0	0	0	0	0	0
CAREER	TOTALS	22	20	42	0	0	1.0	4.5	0	0	0	2	0	228	137	365	63	334	55.0	398. 5	5	5	6	129	22	63	17	80	0	0	0.0	0.0	1	0	0	0	14

		QUAY WALKER										ERIC WILSON										DEVONTE WYATT															
DATE	OPP.	S	Α	TK	TFL	TFLY	SK	SKY	INT	FR	FF	PR	PD	S	A	ΤK	TFL'	TFLY	SK	SKY	INT	FR	FF	PR	PD	S	A	TK	TFL	TFLY	SK	SKY	INT	FR	FF	PR	PD
09/11	at Minnesota	7	1	8	0	0	0.0	0.0	.0 0 0 0 0 0 Saints											0	1	1	0	0	0.0	0.0	0	0	0	0	0						
09/18	Chicago	3	2	5	0	0	0.0	0.0	0	0	0	0	1											0	0	0	0	0	0.0	0.0	0	0	0	0	0		
09/25	at Tampa Bay	3	2	5	0	0	0.0	0.0	0	0	1	0	0													0	0	0	0	0	0.0	0.0	0	0	0	0	0
10/02	New England	4	2	6	1	2	0.0	0.0	0	0	0	0	0													1	0	1	0	0	0.0	0.0	0	0	0	0	0
10/09	N.Y. Giants	5	3	8	0	0	0.0	0.0	0	0	0	0	0	0 0 0 0 0 0.0 0.0 0 0 0 0									0		ON INACTIVE LIST												
10/16	N.Y. Jets	3	3	6	0	0	0.0	0.0	0	0	0	0	0	0	0	0	0	0	0.0	0.0	0	0	0	0	0	0	0	0	0	0	0.0	0.0	0	0	0	0	0
10/23	at Washington	6	7	13	0	0	0.0	0.0	0	0	0	2	1	0	0	0	0	0	0.0	0.0	0	0	0	0	0	2	0	2	0	0	0.0	0.0	0	0	0	0	0
10/30	at Buffalo	4	-1	5	0	0	0.0	0.0	0	0	1	0	0	2	1	3	1	2	1.0	2.0	0	0	0	0	0	0	0	0	0	0	0.0	0.0	0	0	0	0	0
11/06	at Detroit	4	1	5	1	2	0.0	0.0	0	0	0	0	0	0	0	0	0	0	0.0	0.0	0	0	0	0	0	0	2	2	0	0	0.0	0.0	0	0	0	0	1
11/13	Dallas	4	4	8	1	2	0.0	0.0	0	0	0	0	1	0	0	0	0	0	0.0	0.0	0	0	0	0	0	1	0	1	0	0	0.0	0.0	0	0	0	0	0
11/17	Tennessee	7	4	11	1	0	0.5	4.5	0	0	0	1	0	0	0	0	0	0	0.0	0.0	0	0	0	0	0	0	1	1	0	0	0.0	0.0	0	0	0	0	0
11/27	at Philadelphia	4	7	11	0	0	0.0	0.0	0	1	0	0	0	0	0	0	0	0	0.0	0.0	0	0	0	0	0	1	0	1	0	0	0.0	0.0	0	0	0	0	0
12/04	at Chicago	3	4	7	0	0	0.0	0.0	0	0	0	0	0	0	0	0	0	0	0.0	0.0	0	0	0	0	0	0	1	1	0	0	0.0	0.0	0	0	0	0	0
12/19	L.A. Rams																																				
12/25	at Miami																																				П
01/01	Minnesota																																				
01/08	Detroit																																				
TOTALS		57	41	98	4	6	0.5	4.5	0	1	2	3	3	2	1	3	1	2	1.0	2.0	0	0	0	0	0	5	5	10	0	0	0.0	0.0	0	0	0	0	1
CAREER TOTALS		57	41	98	4	6	0.5	4.5	0	1	2	3	3	138	119	257	20	87	9.0	53.5	4	2	1	20	9	5	5	10	0	0	0.0	0.0	0	0	0	0	1

# **INDIVIDUAL GXG STATS: PUNTING**

			2022 REGUL	AR SEASON IND	IVIDUAL GAME	-BY-GAME STATS	3		
PUNTI	NG:				PAT O'I	ONNELL			
DATE	OPP.	NO.	YDS	AVG	ТВ	IN 20	LG	NET	BLK
09/11	at Minnesota	4	179	44.8	0	3	53	43.0	0
09/18	Chicago	2	122	61.0	1	1	72	51.0	0
09/25	at Tampa Bay	7	339	48.4	0	5	63	44.7	0
10/02	New England	5	210	42.0	0	2	48	32.2	0
10/09	N.Y. Giants	3	124	41.3	0	1	50	41.3	0
10/16	N.Y. Jets	5	244	48.8	0	2	62	35.0	1
10/23	at Washington	5	208	41.6	0	2	55	40.0	0
10/30	at Buffalo	2	89	44.5	0	0	46	36.0	0
11/06	at Detroit	1	31	31.0	0	1	31	31.0	0
11/13	Dallas	4	160	40.0	0	3	42	37.3	0
11/17	Tennessee	4	189	47.3	0	1	55	44.3	0
11/27	at Philadelphia	2	83	41.5	0	1	42	41.5	0
12/04	at Chicago	3	134	44.7	0	0	52	38.7	0
12/19	L.A. Rams								
12/25	at Miami								
01/01	Minnesota								
01/08	Detroit								
TOTAL	.S	47	2,112	44.9	1	22	72	39.8	1

# INDIVIDUAL GXG STATS: KICKOFF RETURNS

	2022 REGULAR SEASON INDIVIDUAL GAME-BY-GAME S										ME STA	TS							
KICKOFF RETURNS:			ŀ	EISEAN	NIXO	N			Α	MARI R	ODGEF	RS			СН	RISTIAN	WATS	ON	
DATE OPP.	N	D. Y	DS	AVG	LG	FC	TD	NO.	YDS	AVG	LG	FC	TD	NO.	YDS	AVG	LG	FC	TD
09/11 at Minnesota	(	)	0	0.0	0	0	0	1	14	14.0	14	0	0	0	0	0.0	0	0	0
09/18 Chicago	(	)	0	0.0	0	0	0	1	24	24.0	24	0	0	0	0	0.0	0	0	0
09/25 at Tampa Bay	(	)	0	0.0	0	0	0	0	0	0.0	0	0	0			ON INAC	TIVE LIST		
10/02 New England	(	)	0	0.0	0	0	0	3	66	22.0	34	0	0	0	0	0.0	0	0	0
10/09 N.Y. Giants	(	)	0	0.0	0	0	0	1	18	18.0	18	0	0	2	35	17.5	18	0	0
10/16 N.Y. Jets	1	1 3	32	32.0	32	0	0	0	0	0.0	0	0	0			ON INAC	TIVE LIST		
10/23 at Washington	(	)	0	0.0	0	0	0	0	0	0.0	0	0	0			ON INAC	TIVE LIST		
10/30 at Buffalo	- 4	1 6	67	16.8	20	0	0	0	0	0.0	0	0	0	0	0	0.0	0	0	0
11/06 at Detroit	1	1 3	33	33.0	33	0	0	0	0	0.0	0	0	0	0	0	0.0	0	0	0
11/13 Dallas		5 1	03	20.6	26	0	0	0	0	0.0	0	0	0	0	0	0.0	0	0	0
11/17 Tennessee		5 1	08	21.6	32	0	0			Tex	ans			0	0	0.0	0	0	0
11/27 at Philadelphia		5 1	72	34.4	53	0	0			Tex	ans			0	0	0.0	0	0	0
12/04 at Chicago	- 4	1 1	02	25.5	35	0	0			Tex	ans			0	0	0.0	0	0	0
12/19 L.A. Rams																			
12/25 at Miami																			
01/01 Minnesota																			
01/08 Detroit																			
TOTALS	2	5 6	17	24.7	53	0	0	6	122	20.3	34	0	0	2	35	17.5	18	0	0

# INDIVIDUAL GXG STATS: PUNT RETURNS

	2022 REGULAR SEASON INDIVIDUAL GAME-BY-GAME STATS  IT RETURNS: RANDALL COBB KEISEAN NIXON AMARI RODGERS																		
PUNT	RETURNS:			RANDAL	L COBI	3			ŀ	(EISEAN	IOXIN I	N			A	MARI R	ODGEF	S	
DATE	OPP.	NO.	YDS	AVG	LG	FC	TD	NO.	YDS	AVG	LG	FC	TD	NO.	YDS	AVG	LG	FC	TD
09/11	at Minnesota	0	0	0.0	0	0	0	0	0	0.0	0	0	0	1	12	12.0	12	4	0
09/18	Chicago	0	0	0.0	0	0	0	0	0	0.0	0	0	0	3	20	6.7	20	1	0
09/25	at Tampa Bay	0	0	0.0	0	0	0	0	0	0.0	0	0	0	2	21	10.5	14	3	0
10/02	New England	0	0	0.0	0	0	0	0	0	0.0	0	0	0	2	11	5.5	7	2	0
10/09	N.Y. Giants	0	0	0.0	0	0	0	0	0	0.0	0	0	0	1	11	11.0	11	1	0
10/16	N.Y. Jets	0	0	0.0	0	0	0	0	0	0.0	0	0	0	5	22	4.4	8	0	0
10/23	at Washington		INJURED RESERVE					0	0	0.0	0	0	0	2	16	8.0	16	1	0
10/30	at Buffalo		INJURED RESERVE					0	0	0.0	0	0	0	1	3	3.0	3	1	0
11/06	at Detroit			INJURED	RESERVI	Ē.		0	0	0.0	0	0	0	1	10	10.0	10	1	0
11/13	Dallas			INJURED	RESERV	-		2	19	9.5	13	0	0	2	13	6.5	11	1	0
11/17	Tennessee	1	5	5.0	5	0	0	2	37	18.5	24	0	0			Tex	ans		
11/27	at Philadelphia	0	0	0.0	0	0	0	0	0	0.0	0	0	0			Tex	ans		
12/04	at Chicago	1	15	15.0	15	0	0	0	0	0.0	0	0	0			Tex	ans		
12/19	L.A. Rams																		
12/25	at Miami																		
01/01	Minnesota																		
01/08	Detroit																		
TOTAL	S	2	20	10.0	15	0	0	4	56	14.0	24	0	0	20	139	7.0	20	15	0

### **SCORING DRIVES**

			DAONE	00000	DECILI A	0.000000000	ODINO DDI	150		
			DRIVE	18 2022	REGULA	R SEASON SC	FIRST	IES		
DATE	OPPONENT	ACQUIRED		PLAYS	YARDS	QITIME	DOWNS	SCORING PLAY	GB	OPP
09/11	at Minnesota	Kickoff	GB 25	7	75	Q3 4:30	4	A. Dillon: 2-yard run	7	20
09/18	Chicago	Kickoff	GB 25	13	53	Q1 6:27	4	M. Crosby: 40-yard FG	3	0
00,10	omougo	Kickoff	GB 25	9	75	Q1 4:43	5	Q2: A. Jones: 15-yard run	10	7
		Punt Punt	GB 46 GB 33	9 7	54 67	Q2 5:35 Q2 2:38	4	A. Jones: 8-yard pass from A. Rodgers	17 24	7 7
		Downs	GB 1	10	89	Q4 5:39	3	A. Lazard: 5-yard pass from A.	27	10
								Rodgers M. Crosby: 28-yard FG		
09/25	at Tampa Bay	Kickoff	GB 25	10	75	01 6:04	4	R. Doubs: 5-yard pass from A.	7	3
		Punt	GB 29	12	71	Q1 6:49	5	Rodgers Q2: A. Lazard: 6-yard pass from A. Rodgers	14	3
10/02	New England	Punt	50	6	50	01 3:03	4	Q2: C. Watson: 15-yard run	7	3
		Kickoff Kickoff	yard line	10 8	81 59	Q3 5:40 Q3 4:47	4	R. Tonyan: 20-yard pass from A. Rodgers	14 17	10 17
		Kickoff	GB 19	9	75	Q4 5:00	4	M. Crosby: 38-yard FG	24	24
		Punt	GB 21 GB 25 GB 10	12	77	OT 6:47	4	R. Doubs: 13-yard pass from A. Rodgers M. Crosby: 31-yard FG	27	24
10/09	N.Y. Giants	Kickoff	GB 24	9	49	Q1 3:55	2	M. Crosby: 46-yard FG	3	0
		Punt	GB 40	5	60	01 2:15	3	A. Lazard: 4-yard pass from A.	10	0
		Kickoff Kickoff	GB 25 GB 25	13 8	75 45	Q1 7:44 Q2 1:15	6 3	Rodgers Q2: M. Lewis: 2-yard pass from A.	17 20	3 10
		Tuolion	45 25			uz 0		Rodgers M. Crosby: 48-yard FG		
10/16	N.Y. Jets	Missed FG Kickoff	GB 43 GB 25	6 6	46 75	Q2 0:31 Q3 3:08	3 4	M. Crosby: 29-yard FG A. Lazard: 25-yard pass from A.	3 10	3 17
		KICKUII	GB 23	U	73	u3 3.00	*	Rodgers	10	17
10/23	at Washington	Punt	WAS	7	42	01 4:22	4	A. Jones: 4-yard pass from A.	7	0
		Kickoff	42 GB 25	8	75	Q4 3:14	5	Rodgers A. Jones: 21-yard pass from A. Rodgers	21	23
10/30	at Buffalo	Kickoff	GB 20	12	80	Q2 8:38	6	R. Doubs: 19-yard pass from A.	7	14
		Kickoff Interception	GB 8 GB 5	8 8	72 95	Q3 4:40 Q4 3:33	3 4	Rodgers M. Crosby: 38-yard FG	10 17	24 27
		шесерион	db 5	0	90	Q4 3.33	4	S. Toure: 37-yard pass from A. Rodgers	17	21
11/06	at Detroit	Punt	GB 46	7	54	03 3:22	3	A. Lazard: 20-yard pass from A.	6	8
		Kickoff	GB 25	14	68	Q4 8:15	5	Rodgers M. Crosby: 25-yard FG	9	15
11/13	Dallas	Interception	GB 33	3	67	Q2 2:03	1	C. Watson: 58-yard pass from A.	7	7
		Interception Kickoff	DAL 24	3 9	24 76	Q2 0:38 Q3 4:24	2	Rodgers A. Jones: 12-yard run	14 21	7 28
		Punt	GB 24	10	89	Q4 6:28	5	Q4: C. Watson: 39-yard pass from A.	28	28
		Downs	GB 11	6	55	OT 3:09	2	Rodgers	31	28
			GB 35					C. Watson: 7-yard pass from A. Rodgers		
11/17	Tennessee	Punt	GB 22	11	78	Q1 7:01	5	M. Crosby: 28-yard FG C. Watson: 14-yard pass from A.	6	7
, .,	Tomicssoc	Kickoff	GB 28	13	51	Q3 6:35	4	Rodgers	9	14
		Kickoff	GB 31	7	69	Q3 3:13	3	M. Crosby: 39-yard FG C. Watson: 8-yard pass from A.	17	20
11/27	at Philadelphia	Kickoff	GB 41	4	59	Q1 2:22	3	Rodgers A. Dillon: 20-yard run	7	13
		Downs	PHI 37	5	37	Q1 1:51	2	R. Cobb: 11-yard pass from A.	14	13
		Fumble Kickoff	PHI 13 GB 25	3 10	13 64	Q2 0:57 Q3 5:16	1 5	Rodgers A. Jones: 23-yard pass from A.	20 23	20 34
		Kickoff	GB 25	4	75	Q4 2:11	2	Rodgers	30	37
		Kickoff	GB 47	7	38	Q4 1:08	2	M. Crosby: 29-yard FG C. Watson: 63-yard pass from J.	33	40
								Love M. Crosby: 33-yard FG		
12/04	at Chicago	Kickoff	GB 30	13	64	Q1 7:38	4	Q2: M. Crosby: 24-yard FG	3	10
	<u> </u>	Kickoff	GB 25	13	75	Q2 5:52	5	C. Watson: 14-yard pass from A.	10	16
		Kickoff Missed FG	GB 18 GB 30	4 13	82 56	Q3 2:09 Q4 6:51	4	Rodgers Q4: A. Dillon: 21-yard run	17 20	19
		Interception	GB 32	3	68	Q4 1:01	2	M. Crosby: 32-yard FG C. Watson: 46-yard run	28	19
12/19	L.A. Rams									
12/25	at Miami									
01/01	Minnesota									
01/08	Detroit									
	AVG			8.3	63.9 4	l:17	3.6			
	TOTALS			374	2,877 1	193:21	162			

# **DRIVE CHARTS - OPENING DRIVES**

						20	22 RI	EGULA	R SEAS	ON							
					PACK	(ERS							OPPO	NENT			
			FIRS	T HALF			SECO	ND HAL	F		FIRS	T HALF			SECO	ND HAL	.F
DATE	OPPONENT	PLAYS	YDS	TIME	RESULT	PLAYS	YDS	TIME	RESULT	PLAYS	YDS	TIME	RESULT	PLAYS	YDS	TIME	RESULT
09/11	at Minnesota	5	13	1:49	Punt	5	15	2:54	FUM	10	78	5:43	TD	4	-5	2:20	FG
09/18	Chicago	13	53	6:27	FG	6	55	3:47	FUM	7	71	3:56	TD	3	7	2:00	Punt
09/25	at Tampa Bay	10	75	6:04	TD	4	7	2:14	Punt	10	48	5:55	FG	5	29	1:28	FUM
10/02	New England	2	25	0:53	FUM	10	81	5:40	TD	10	56	5:15	FG	7	75	4:28	TD
10/09	N.Y. Giants	9	49	3:55	FG	7	46	4:42	Punt	3	6	1:37	Punt	11	56	7:03	FG
10/16	N.Y. Jets	3	1	0:57	Punt	6	11	3:34	Punt	3	9	1:35	Punt	3	1	1:05	Punt
10/23	at Washington	5	17	2:54	Punt	5	22	2:53	Punt	3	0	1:06	Punt	5	74	3:11	TD
10/30	at Buffalo	9	34	5:15	Downs	8	72	4:40	FG	3	6	0:58	Punt	8	51	4:21	FG
11/06	at Detroit	13	88	6:32	INT	6	23	3:08	Punt	9	55	4:09	Downs	3	22	1:46	INT
11/13	Dallas	10	48	4:47	Miss FG	6	23	4:21	Punt	3	1	0:45	Punt	3	7	2:10	Punt
11/17	Tennessee	3	4	1:29	Punt	13	51	6:35	FG	8	83	4:29	TD	6	91	3:08	TD
11/27	at Philadelphia	3	6	0:56	INT	3	-2	2:18	Punt	10	75	3:41	TD	11	86	5:23	TD
12/04	at Chicago	6	14	3:44	Punt	3	9	1:44	Punt	11	53	5:37	FG	3	1	2:25	Punt

### **DRIVE EFFICIENCY - GAME-BY-GAME**

			2022	REGULAI		I GREEN B (THROUG)			S ENDED	ВҮ				
DATE	TEAMS	DRIVES	3/0UT	TD	FGA	FGM	PNT	DWN	TRN	SAF	CLK	POINTS	PTS/DRV	EFF
9/11	Green Bay	11	3	1	0	0	4	2	2	0	2	7	0.64	0.091
	at Minnesota	10	2	2	3	3	5	0	0	0	0	23	2.30	0.500
9/18	Green Bay	9	1	3	2	2	2	0	1	0	1	27	3.00	0.556
	Chicago	9	6	1	1	1	4	1	1	0	1	10	1.11	0.222
9/25	Green Bay	12	7	2	0	0	7	0	2	0	1	14	1.17	0.167
	at Tampa Bay	12	5	1	2	2	6	0	2	0	1	12	1.00	0.250
10/2	Green Bay	14	5	3	2	2	5	0	2	0	2	27	1.93	0.357
	New England	11	4	2	1	1	7	0	1	0	0	17	1.55	0.273
10/9	Green Bay	9	3	2	2	2	3	1	0	1	1	20	2.22	0.444
	N.Y. Giants	8	2	3	2	2	2	0	0	0	0	27	3.38	0.750
10/16	Green Bay	13	5	1	2	1	6	3	1	0	0	10	0.77	0.154
	N.Y. Jets	12	6	2	3	2	6	0	0	0	1	20	1.67	0.333
10/23	Green Bay	10	3	2	0	0	5	1	0	0	2	14	1.40	0.200
	at Washington	11	3	2	4	3	4	0	1	0	0	23	2.09	0.455
10/30	Green Bay	9	2	2	2	1	2	2	1	0	0	17	1.89	0.333
	at Buffalo	10	2	3	2	2	2	0	2	0	1	27	2.70	0.500
11/6	Green Bay	9	2	1	1	1	1	2	3	0	1	9	1.00	0.222
	at Detroit	9	3	2	0	0	3	2	1	0	1	15	1.67	0.222
11/13	Green Bay	12	3	4	2	1	4	0	1	0	0	31	2.58	0.417
	Dallas	13	5	4	0	0	5	1	2	0	1	28	2.15	0.308
11/17	Green Bay	10	5	2	1	1	4	2	0	0	1	17	1.70	0.300
	Tennessee	10	3	4	0	0	3	1	1	0	1	27	2.70	0.400
11/27	Green Bay	11	3	4	2	2	2	0	2	0	1	33	3.00	0.545
	at Philadelphia	11	2	5	2	2	1	1	1	0	1	40	3.64	0.636
12/4	Green Bay	10	3	3	2	2	3	1	0	0	1	28	2.80	0.500
	at Chicago	10	2	2	3	2	1	0	3	0	1	19	1.90	0.400
12/19	Green Bay										-			
	L.A. Rams													
12/25	Green Bay										-			
	at Miami													
1/1	Green Bay													
	Minnesota													
1/8	Green Bay													
	Detroit													
TOTALS	PACKERS	139	45	30	18	15	48	14	15	1	13	254	1.83	0.324
	OPPONENTS	136	45	33	23	20	49	6	15	0	9	288	2.12	0.397

### YARDS GAINED BY DOWN

													ST.			•									
									REGL	JLAR S	SEAS	ON Y	ARDS	GAIN	ED BY	DOW	N								
							PACKE												PPON						
		_	ST DOV	VN	21	ID DO		_	RD DO			TH DO			ST DOV			ND DO			D DO			TH DO	
Date	Opponent	Att	Yds	Avg	Att		Avg	Att	Yds	Avg	Att		Avg	Att	Yds		Att	Yds	Avg	Att	Yds	Avg	Att	Yds	Avg
09/11	at Minnesota	30	146	4.9	20	173	8.7	9	19	2.1	2	0	0.0	27	232	8.6	20	100	5.0	13	58	4.5	1	5	5.0
09/18	Chicago	32	163	5.1	25	212	8.5	9	39	4.3	0	0	0.0	19	97	5.1	14	98	7.0	7	61	8.7	1	0	0.0
09/25	at Tampa Bay	26	132	5.1	20	122	6.1	15	64	4.3	0	0	0.0	28	161	5.8	19	106	5.6	11	14	1.3	1	4	4.0
10/02	New England	34	201	5.9	22	136	6.2	14	89	6.4	1	17	17.0	26	116	4.5	21	131	6.2	11	24	2.2	0	0	0.0
10/09	N.Y. Giants	29	141	4.9	21	102	4.9	10	58	5.8	1	0	0.0	27	110	4.1	20	173	8.7	11	58	5.3	0	0	0.0
10/16	N.Y. Jets	27	151	5.6	22	86	3.9	16	56	3.5	4	3	0.8	24	178	7.4	18	86	4.8	11	14	1.3	0	0	0.0
10/23	at Washingto	24	145	6.0	16	71	4.4	6	16	2.7	1	0	0.0	30	145	4.8	26	137	5.3	16	82	5.1	0	0	0.0
10/30	at Buffalo	27	149	5.5	22	171	7.8	12	79	6.6	2	-1	-0.5	25	150	6.0	22	185	8.4	7	34	4.9	0	0	0.0
11/06	at Detroit	27	87	3.2	23	111	4.8	15	159	10.6	4	32	8.0	25	130	5.2	19	64	3.4	11	61	5.5	2	0	0.0
11/13	Dallas	26	90	3.5	21	189	9.0	13	97	7.5	1	39	39.0	33	163	4.9	28	210	7.5	15	61	4.1	3	2	0.7
11/17	Tennessee	23	72	3.1	20	106	5.3	14	93	6.6	2	0	0.0	27	162	6.0	22	147	6.7	13	100	7.7	2	-1	-0.5
11/27	at Philadelphi a	26	185	7.1	15	149	9.9	7	-3	-0.4	1	21	21.0	33	155	4.7	28	170	6.1	15	169	11.3	3	6	2.0
12/04	at Chicago	26	139	5.3	22	147	6.7	13	57	4.4	2	14	7.0	23	179	7.8	16	139	8.7	11	91	8.3	0	0	0.0
12/19	L.A. Rams					-									-										
12/25	at Miami																								
01/01	Minnesota		-			-			-									-							
01/08	Detroit																								
	TOTALS	357	1,801	5.0	269	1,775	6.6	153	823	5.4	21	125	6.0	347	1,978	5.7	273	1,746	6.4	152	827	5.4	13	16	1.2

### THIRD-DOWN EFFICIENCY

			D401	VEDO 0000	DEOULAR O	CAOON TIME	D DOUBLE	FEIGUENOV				
			PACI	KERS 2022			KD-DOWN E	FFICIENCY				
		3rd & 1	3rd & 2	3rd & 3	3rd & 4	ACKERS 3rd & 5	3rd & 6	3rd & 7	3rd & 8	3rd & 9	3rd & 10+	Total
Date	Opponent											
09/11	at Minnesota	1/2	0/0	0/0	1/1	1/1	0/0	0/4	0/1	0/0	0/0	3/9
09/18	Chicago	0/0	1/1	0/0	1/1	0/0	0/0	1/1	1/1	0/0	1/5	5/9
09/25	at Tampa Bay	1/1	0/2	1/2	1/2	0/3	1/1	1/2	1/1	0/0	0/1	6 / 15
10/02	New England	1/1	1/2	2/3	0/1	0/0	1/1	0/1	0/2	0/2	1/1	6/14
10/09	N.Y. Giants	0/1	1/1	0/0	2/2	0/1	0/0	0/0	1/2	0/0	0/3	4 / 10
10/16	N.Y. Jets	1/3	1/2	0/1	1/2	0/1	0/0	1/1	0/2	0/2	0/2	4 / 16
10/23	at Washington	0/0	0/1	0/0	0/1	0/0	0/0	0/0	0/0	0/0	0/4	0/6
10/30	at Buffalo	2/2	2/2	0/0	1/1	1/1	0/0	0/2	0/0	0/0	0/4	6 / 12
11/06	at Detroit	2/3	0/0	0/1	1/1	1/2	0/0	1/1	0/1	0/0	3/6	8 / 15
11/13	Dallas	2/3	3 / 4	1/2	0/2	0/1	0/0	0/1	0/0	0/0	0/0	6 / 13
11/17	Tennessee	2/2	1/1	1/2	0/0	0/0	0/2	0/1	0/0	1/1	2/5	7 / 14
11/27	at Philadelphia	0/0	0/0	0/0	0/3	1/2	0/0	0/1	0/1	0/0	0/0	1/7
12/04	at Chicago	2/3	0/0	1/2	1/1	0/2	0/0	1/2	1/1	0/0	0/2	6 / 13
12/19	L.A. Rams											
12/25	at Miami											
01/01	Minnesota											
01/08	Detroit											
	TOTALS	14 / 21	10 / 16	6 / 13	9 / 18	4 / 14	2/4	5 / 17	4 / 12	1/5	7 / 33	62 / 153
		66.7%	62.5%	46.2%	50.0%	28.6%	50.0%	29.4%	33.3%	20.0%	21.2%	40.5%
		3RD & 1	-3: 30 / 50 :	= 60.0%	3RD & 4	-6: 15 / 36	= 41.7%	3RI	0 & 7-10+: 1	17 / 67 = 25	.4%	

			OPPO	NENT 2022	REGULAR S	SEASON THI	RD-DOWN I	EFFICIENCY				
						PONENT						
Date	Opponent	3rd & 1	3rd & 2	3rd & 3	3rd & 4	3rd & 5	3rd & 6	3rd & 7	3rd & 8	3rd & 9	3rd & 10+	Total
09/11	at Minnesota	2/2	0/2	0/0	0/0	1/1	0/1	1/2	0/1	0/1	0/3	4 / 13
09/18	Chicago	0/0	0/1	0/0	0/0	1/1	0/1	0/0	0/0	0/0	0/4	1/7
09/25	at Tampa Bay	2/3	0/0	0/0	0/0	0/1	0/0	0/1	0/0	0/1	0/5	2/11
10/02	New England	1/1	0/0	2/3	0/0	0/1	0/0	0/0	0/2	0/0	0/4	3 / 11
10/09	N.Y. Giants	0/0	0/0	2/2	2/3	0/0	0/0	0/1	0/1	1/1	1/3	6/11
10/16	N.Y. Jets	1/3	0/1	0/0	0/0	0/0	0/3	0/0	0/0	0/1	0/3	1/11
10/23	at Washington	2/2	1/2	0/3	0/0	0/2	0/1	0/2	2/2	1/1	1/1	7 / 16
10/30	at Buffalo	1/1	0/0	0/1	0/1	0/0	0/0	0/1	0/0	0/1	1/2	2/7
11/06	at Detroit	2/3	0/0	1/2	1/1	0/0	1/1	0/0	0/1	1/1	0/2	6/11
11/13	Dallas	3/3	0/0	0/1	0/1	0/0	1/4	0/1	0/0	1/3	0/2	5 / 15
11/17	Tennessee	2/3	1/1	1/1	0/0	0/1	0/0	2/3	0/0	1/1	0/3	7 / 13
11/27	at Philadelphia	0/1	1/1	1/1	2/2	0/0	2/2	0/2	0/2	0/1	2/3	8 / 15
12/04	at Chicago	2/3	0/0	0/0	0/0	2/4	0/0	1/1	0/0	0/1	1/2	6 / 11
12/19	L.A. Rams											
12/25	at Miami											
01/01	Minnesota											
01/08	Detroit											
	TOTALS	18 / 25	3/8	7 / 14	5/8	4 / 11	4 / 13	4 / 14	2/9	5 / 13	6/37	58 / 152
		72.0%	37.5%	50.0%	62.5%	36.4%	30.8%	28.6%	22.2%	38.5%	16.2%	38.2%
		3RD & 1	1-3: 28 / 47 :	= 59.6%	3RD & 4	-6: 13 / 32 :	= 40.6%	3RI	0 & 7-10+: 1	7 / 73 = 23	.3%	

# FOURTH-DOWN EFFICIENCY

				วกวว D	ECHLAD C	EASON FOU	рти пом	M EEEICIEM	CV				
				PACI		EMOUN FUU	איטע-חוחו	IN EFFICIEN	UI	OPPO	NENT		
Date	Opponent	4th & 1	4th & 2	4th & 3	4th & 4	4th & 5+	Total	4th & 1	4th & 2	4th & 3	4th & 4	4th & 5+	Total
09/11	at Minnesota	0/2	0/0	0/0	0/0	0/0	0/2	1/1	0/0	0/0	0/0	0/0	1/1
09/18	Chicago	0/0	0/0	0/0	0/0	0/0	0/0	0/1	0/0	0/0	0/0	0/0	0/1
09/25	at Tampa Bay	0/0	0/0	0/0	0/0	0/0	0/0	1/1	0/0	0/0	0/0	0/0	1/1
10/02	New England	1/1	0/0	0/0	0/0	0/0	1/1	0/0	0/0	0/0	0/0	0/0	0/0
10/09	N.Y. Giants	0/1	0/0	0/0	0/0	0/0	0/1	0/0	0/0	0/0	0/0	0/1	0/1
10/16	N.Y. Jets	1/1	0/1	0/1	0/0	0/1	1/4	0/0	0/0	0/0	0/0	0/0	0/0
10/23	at Washington	0/1	0/0	0/0	0/0	0/0	0/1	0/0	0/0	0/0	0/0	0/0	0/0
10/30	at Buffalo	0/1	0/0	0/1	0/0	0/0	0/2	0/0	0/0	0/0	0/0	0/0	0/0
11/06	at Detroit	0/1	1/1	0/1	0/0	0/1	1/4	0/1	0/0	0/1	0/0	0/0	0/2
11/13	Dallas	0/0	0/0	0/0	0/0	1/1	1/1	2/2	0/0	0/1	0/0	0/0	2/3
11/17	Tennessee	0/1	0/0	0/1	0/0	0/0	0/2	1/2	0/0	0/0	0/0	0/0	1/2
11/27	at Philadelphia	0/0	0/0	0/0	0/0	1/1	1/1	1/2	1/1	0/0	0/0	0/0	2/3
12/04	at Chicago	0/0	0/0	0/0	1/1	0/1	1/2	0/0	0/0	0/0	0/0	0/0	0/0
12/19	L.A. Rams												
12/25	at Miami												
01/01	Minnesota												
01/08	Detroit												
	TOTALS	2/9	1/2	0/4	1/1	2/5	6 / 21	6/10	1/1	0/2	0/0	0/1	7 / 14
		22.2%	50.0%	0.0%	100.0%	40.0%	28.6%	60.0%	100.0%	0.0%	0.0%	0.0%	50.0%

### **INSIDE THE 20**

DATE	OPPONENT	OFFENSE	DEFENSE
09/11	at Minnesota	Downs TD - Run Downs	TD - Pass FG - 28 yards FG - 29 yards
09/18	Chicago	FG - 40 yards TD - Run TD - Pass TD - Pass FG - 28 yards	TD - Run Downs
09/25	at Tampa Bay	TD - Pass TD - Pass Fumble	TD - Pass
10/02	New England	TD - Run TD - Pass TD - Pass FG - 31 yards	FG - 37 yards TD - Run
10/09	N.Y. Giants	TD - Pass TD - Pass Downs	TD - Run FG - 37 yards TD - Run TD - Run
10/16	N.Y. Jets	FG - 29 yards	FG - 32 yards FG - 23 yards
10/23	at Washington	TD - Pass	FG - 22 yards TD - Pass FG - 31 yards FG - 19 yards
10/30	at Buffalo	TD - Pass FG - 38 yards	TD - Pass TD - Run FG - 38 yards Interception
11/06	at Detroit	Interception Interception FG - 25 yards Downs	Downs TD - Pass TD - Pass
11/13	Dallas	TD - Run TD - Pass FG - 28 yards	TD - Pass Interception TD - Pass TD - Run
11/17	Tennessee	TD - Pass FG - 39 yards TD - Pass	TD - Pass Downs TD - Run TD - Pass TD - Pass End of Game
11/27	at Philadelphia	TD - Pass TD - Pass FG - 29 yards FG - 33 yards	TD - Run TD - Run TD - Rus TD - Pass FG - 31 yards
12/04	at Chicago	FG - 24 yards TD - Pass FG - 32 yards	TD - Run FG - 28 yards
12/19	L.A. Rams		
12/25	at Miami		
01/01	Minnesota		
01/08	Detroit		

	OFFENSE	DEFENSE
Inside the 20	39	42
Scores	32	36
Touchdowns	20	24
Field Goals	12	12
Total Points in 20	175	201
Fumbles	1	0
Interceptions	2	2
Missed Field Goals	0	0
Lost on Downs	4	3
End of Half/Game	0	1
TDs Outside	10	9
Red-Zone Percentage	51.3	57.1

# GOAL-TO-GO SITUATIONS

DATE	OPPONENT	OFFENSE	DEFENSE
09/11	at Minnesota	Lost on Downs	Field Goal - 29 yards
09/18	Chicago	NONE	Lost on Downs
09/25	at Tampa Bay	TD - Pass Fumble	TD - Pass
10/02	New England	NONE	TD - Run
10/09	N.Y. Giants	TD - Pass	TD - Run TD - Run TD - Run
10/16	N.Y. Jets	NONE	Field Goal - 23 yards
10/23	at Washington	TD - Pass	Field Goal - 22 yards Field Goal - 19 yards
10/30	at Buffalo	NONE	TD - Pass Interception
11/06	at Detroit	Interception Interception	TD - Pass TD - Pass
11/13	Dallas	TD - Pass Field Goal - 28 yards	TD - Pass Interception TD - Pass
11/17	Tennessee	TD - Pass	TD - Run TD - Pass End of Game
11/27	at Philadelphia	NONE	TD - Run TD - Run TD - Pass
12/04	at Chicago	NONE	TD - Run Field Goal - 28 yards
12/19	L.A. Rams		
12/25	at Miami		
01/01	Minnesota		-
01/08	Detroit		

	OFFENSE	DEFENSE
Goal-To-Go Situations	10	25
Scores	6	21
Touchdowns	5	16
Field Goals	1	5
Total Points	39	125
Fumbles	1	0
Interceptions	2	2
Missed Field Goals	0	0
Missed Field Goals (G2G)	0	0
Lost on Downs	1	1
End of Half/Game	0	1
Goal-to-Go Percentage	50.0	64.0

# **BIG PLAYS OF 20+ YARDS**

DATE	OPPONENT	QTR	PACKERS PLAYER	RUN	PASS	DOWN	RESULT	QTR	OPP. PLAYER	RUN	PASS	DOWN	RESUL
19/11	at Minnesota	2	Aaron Rodgers -> Robert Tonyan		23	1-10-GB 20	Downs	1	Kirk Cousins -> Justin Jefferson		20	3-5-MIN 39	TD
(a) 1 1	at milliosota	2	Aaron Rodgers -> Aaron Jones		22	2-7-GB 46	Downs	1	Kirk Cousins -> Justin Jefferson		22	2-5-GB 36	TD
		3	Aaron Jones run	29	22	2-6-GB 29	TD	2	Kirk Cousins -> Justin Jefferson		64	1-10-MIN 23	FG
		4	Aaron Rodgers -> Romeo Doubs	20	23	2-19-GB 22	Punt	2	Kirk Cousins -> Justin Jefferson		361	1-10-GB 36	TD
		4	Jordan Love -> Christian Watson		25	2-19-GB 22 2-10-GB 48	Game	4	Kirk Cousins -> Justin Jenerson  Kirk Cousins -> Adam Thielen		22	1-10-0B 36	FG
		"	Jordan Eove -> Cillistian Watson		23	2-10-00 40	Gallie	4	Kirk Cousins -> Auam Thleien  Kirk Cousins -> Justin Jefferson		21	3-7-MIN 41	FG
9/18	Chicago	1	Aaron Rodgers -> Sammy Watkins		24	1-10-CHI 38	TD	1	Justin Fields -> Equanimeous St. Brown		30	2-10-CHI 45	TD
19/18	unicago	2	Aaron Rodgers -> Sammy Watkins Aaron Rodgers -> Romeo Doubs		20	2-28-CHI 42	TD	4	David Montgomery run	28	30	2-10-CHI 45 2-20-CHI 25	Dow
		2	Aaron Rodgers -> Randall Cobb		20	2-7-CHI 34	TD	4	Khalil Herbert run	20		1-10-GB 47	Dow
		3	Aaron Koogers -> Kanoaii Coob  Aaron Jones run	36	20	1-10-GB 26	FUM	4	Knaiii Herbert run	21		1-10-GB 47	DOW
		4	Aaron Jones run  Aaron Rodgers -> Sammy Watkins	36	55	2-11-GB 12	FG						
					00								
09/25	at Tampa Bay	1	Aaron Rodgers -> Romeo Doubs		21	2-2-GB 46	TD	1	Tom Brady -> Breshad Perriman		24	1-10-TB 25	FG
		2	Aaron Rodgers -> Tyler Davis		23	3-1-TB 29	TD	4	Tom Brady -> Jaelon Darden		25	1-10-TB 25	Pun
		2	Aaron Rodgers -> Randall Cobb		40	1-10-GB 38	FUM						
	_	4	Aaron Rodgers -> Allen Lazard		26	2-4-GB 32	Punt						
10/02	New England	1	Aaron Rodgers -> Allen Lazard		24	1-10-GB 25	FUM	1	Brian Hoyer -> Nelson Agholor		27	2-4-GB 46	FG
		1	Aaron Jones run	20		2-5-GB 25	Punt	3	Bailey Zappe -> DeVante Parker		25t	1-15-GB 25	TD
		3	Aaron Rodgers -> Allen Lazard		32	3-10-GB 19	TD	4	Bailey Zappe -> Nelson Agholor		21	2-8-GB 30	TD
		3	Aaron Rodgers -> Robert Tonyan		20t	2-19-NE 20	TD						
		4	Aaron Rodgers -> Randall Cobb		24	3-6-GB 29	TD						
		5	Aaron Rodgers -> Allen Lazard		22	2-7-GB 13	FG						
10/09	N.Y. Giants	1	Aaron Rodgers -> Randall Cobb		35	3-8-GB 26	FG	1	Daniel Jones -> Darius Slayton		26	1-10-NYG 24	FG
10/00	re. I. Uldillo	1	Aaron Rodgers -> Ramoan Coob  Aaron Rodgers -> Romeo Doubs		22	2-6-GB 44	TD	2	Saguon Barkley run	40	20	2-7-NYG 22	TD
		2	Aaron Rodgers -> Romeo Doubs  Aaron Rodgers -> Randall Cobb		20	1-10-NYG 49	FG	4	Daniel Jones -> Saguon Barkley	40	41	2-7-NYG 22 2-10-NYG 40	TD
					_			_					
10/16	N.Y. Jets	1	Aaron Rodgers -> Allen Lazard		35	3-7-GB 30	Miss FG	3	Zach Wilson -> Corey Davis		41	1-10-NYJ 39	TD
		3	Aaron Rodgers -> Allen Lazard		25t	1-10-NYJ 25	TD	3	Braxton Berrios run	20t		1-10-GB 20	TD
								4	Breece Hall run	34t		1-10-GB 34	TD
								4	Michael Carter run	25		1-10-GB 38	FG
0/23	at Washington	4	Aaron Rodgers -> Aaron Jones		21t	1-10-WAS 21	TD	2	Antonio Gibson run	20		2-10-WAS 30	TD
		4	Aaron Rodgers -> Sammy Watkins		28	1-10-GB 18	Game	2	Brian Robinson Jr. run	24		1-10-GB 35	TD
								3	Taylor Heinicke -> Terry McLaurin		37t	1-10-GB 37	TD
								4	Taylor Heinicke -> Curtis Samuel		26	3-8-WAS 39	FG
0/30	at Ruffalo	3	Aaron Jones run	32		1-5-GB 13	FG	1	Devin Singletary run	30		1-10-GB 47	TD
10/30	at bullato	3	A.I Dillon run	27		2-10-BUF 44	FG	1	Josh Allen run	20		3-14-GB 21	TD
		4	Aaron Rodgers -> Romeo Doubs	21	26	1-10-GB 26	TD	2	Josh Allen -> Stefon Diggs	20	26t	2-1-GB 26	TD
		4	-		20 37t	2-10-BHF 37	TD	2	Josh Allen -> Stefon Diggs		53	1-10-BUF 20	FG
		4	Aaron Rodgers -> Samori Toure  Aaron Rodgers -> Amari Rodgers		22	3-5-GB 41	Miss FG	3	Josh Allen -> Steron Diggs Josh Allen -> Gahe Davis		29	2-10-BUF 20	FG.
		4	Aaron Koogers -> Amari Koogers		22	3-3-68 41	MISS FG	-	JOSH Allen -> Gade Davis Josh Allen -> James Cook		41	2-10-BUF 35 2-14-GR 48	INT
								4					
11/06	at Detroit	1	Aaron Rodgers -> Allen Lazard		47	3-10-DET 48	INT	1	Jared Goff -> D'Andre Swift		20	1-10-GB 36	Dowr
		2	Aaron Rodgers -> Josiah Deguara		25	2-3-GB 19	Downs	3	Jared Goff -> Amon-Ra St. Brown		25	3-6-GB 41	TD
		3	Aaron Rodgers -> Allen Lazard		20t	2-3-DET 20	TD						
		4	Aaron Rodgers -> Samori Toure		32	4-2-DET 49	Downs						
11/13	Dallas	2	Aaron Rodgers -> Christian Watson		58t	3-1-GB 42	TD	1	Dak Prescott -> CeeDee Lamb		21	1-10-DAL 39	TD
		3	Aaron Rodgers -> Sammy Watkins		23	2-22-GB 29	Punt	2	Dak Prescott -> Michael Gallup		23	3-1-GB 28	TD
		4	Aaron Rodgers -> Christian Watson		39t	4-7-DAL 39	TD	3	Dak Prescott -> CeeDee Lamb		30	2-8-GB 43	TD
		4	Aaron Jones run	30		2-6-DAL 48	TD	3	Dak Prescott -> CeeDee Lamb		35t	1-10-GB 35	TD
		5	Aaron Rodgers -> Allen Lazard		36	3-1-GB 44	FG	ĺ					
11/17	Tennessee	1	Aaron Rodgers -> Randall Cobb		24	2-9-GB 36	TD	1	Ryan Tannehill -> Treylon Burks		43	3-7-TEN 20	TD
	40111103588	3	Aaron Rodgers -> Randall Cobb		28	2-9-GB 36 2-7-GB 34	TD	3	Ryan Tannehill -> Chig Okonkwo		43 31	2-7-TEN 12	TD
		3			28	3-3-TEN 31	TD	3			42	2-7-TEN 12 2-4-TEN 49	
		3	Aaron Rodgers -> Allen Lazard		23	3-3-1EN 31	IU		Ryan Tannehill -> Derrick Henry		42 32		TD
								3	Ryan Tannehill -> Robert Woods			2-7-TEN 40	TD
								-	Ryan Tannehill -> Treylon Burks		51	1-10-TEN 44	Gam
11/27	at Philadelphia	1	Aaron Rodgers -> Aaron Jones		30	2-11-50	TD	1	Jalen Hurts run	24		3-10-PHI 25	TD
		1	AJ Dillon run	20t		1-10-PHI 20	TD	1	Jalen Hurts run	28		3-6-GB 34	TD
		1	Aaron Rodgers -> Christian Watson		21	4-5-PHI 32	TD	1	Jalen Hurts -> A.J. Brown		23	2-11-PHI 24	TD
		2	Aaron Rodgers -> Aaron Jones		23t	2-20-PHI 23	TD	1	Jalen Hurts run	42		3-2-GB 45	TD
		4	Jordan Love -> Christian Watson		63t	1-10-GB 37	TD	2	Jalen Hurts -> Quez Watkins		30t	2-10-GB 30	TD
								3	Miles Sanders run	21		2-10-PHI 14	TD
								3	Miles Sanders run	28		2-2-PHI 43	TD
2/04	at Chicago	1	Aaron Rodgers -> Allen Lazard		20	2-10-GB 30	FG	1	Justin Fields -> Equanimeous St. Brown		24	1-10-CHI 37	FG
		2	Aaron Rodgers -> Allen Lazard		21	1-10-GB 40	Downs	1	Justin Fields run	55t		2-10-CHI 45	TD
		4	AJ Dillon run	211		1-10-CHI 21	TD	2	Justin Fields -> Equanimeous St. Brown		56	1-10-CHI 37	TD
		4	Christian Watson run	461		2-7-CHI 46	TD	3	Justin Fields -> Cole Kmet		24	3-10-CHI 43	FG
		,	VIII.OLIONI TTOLOGII IUII	401		2-7-011140	10	3	Darrynton Evans run	21	24	3-7-GB 30	FG
								4		21	49	1-10-CHI 23	
								_	Justin Fields -> N'Keal Harry				
2/19	L.A. Rams		-						-				
2/25	at Miami		-										
01/01	Minnesota		-	-					-				
1/01													

TOTALS 53 - 1,509 (28.5), 12 TDS (9 RUNS, 3 TDS, 44 PASSES, 9 TDS)

55 - 1,703 (31.0), 9 TDS (17 RUNS, 3 TDS, 38 PASSES, 6 TDS)

# BIG PLAYS: RUSH 10+, RECEPTIONS 20+, RETURNS 30+

			RUSHE	S			RECEPTIONS	S			RETURNS		
DATE	OPPONENT		PLAYER	QTR	RESULT	GAIN	PLAYER	QTR		GAIN	PLAYER	QTR	RESULT
09/11	at Minnesota	10	Aaron Jones	1	Punt	23	Robert Tonyan	2'	Downs				
		14	AJ Dillon	3	Fumble	22	Aaron Jones	2'	Downs				
		29	Aaron Jones	3'	TD	23	Romeo Doubs	4	Punt				
		11	AJ Dillon	3'	TD	25	Christian Watson	4	Game				
		11	Romeo Doubs	3	TD								
09/18	Chicago	15t	Aaron Jones	2	TD	24	Sammy Watkins	1	TD				
		14	Aaron Jones	2	TD	20	Romeo Doubs	2	TD				
		36	Aaron Jones	3'	Fumble	20	Randall Cobb	2	TD				
		11	AJ Dillon	3'	Fumble	55	Sammy Watkins	4	FG				
		18	Aaron Jones	4	FG								
09/25	at Tampa Bay	10	Aaron Jones	1	TD	21	Romeo Doubs	1	TD				
						23	Tyler Davis	2	TD				
						40	Randall Cobb	2	Fumble				
						26	Allen Lazard	4	Punt				
10/02	New England	20	Aaron Jones	1	Punt	24	Allen Lazard	1	Fumble	34	Amari Rodgers (KR)	2	Half
		10	Aaron Jones	1"	TD	32	Allen Lazard	3'	TD				
		10	Aaron Jones	2'	TD	20t	Robert Tonyan	3'	TD				
		15t	Christian Watson	2'	TD	24	Randall Cobb	4	TD				
		12	Aaron Jones	3'	TD	22	Allen Lazard	5	FG				
		17	Aaron Jones	3'	TD								
		13	AJ Dillon	4	TD								
10/09	N.Y. Giants	11	Aaron Jones	2	FG	35	Randall Cobb	1	FG				
		11	AJ Dillon	3	Punt	22	Romeo Doubs	1	TD				
						20	Randall Cobb	2	FG				
10/16	N.Y. Jets	19	AJ Dillon	3	Blocked Punt	35	Allen Lazard	1	Miss FG	32	Keisean Nixon (KR)	3	Blocked Pun
						25t	Allen Lazard	3	TD		. ,		
10/23	at Washington					21t	Aaron Jones	4	TD	63t	De'Vondre Campbell (INT)	2	INT
	-					28	Sammy Watkins	4	Game		, , ,		
10/30	at Buffalo	13	Aaron Jones	2	TD	26	Romeo Doubs	4'	TD				
		11	Aaron Jones	2	Punt	37t	Samori Toure	4'	TD				
		32	Aaron Jones	3'	FG	22	Amari Rodgers	4	Miss FG				
		11	Aaron Jones	3'	FG								
		27	AJ Dillon	3'	FG								
		11	Aaron Rodgers	4	TD								
11/06	at Detroit	16	Aaron Rodgers	1	INT	47	Allen Lazard	1	INT	33	Keisean Nixon (KR)	3	Punt
,		18	Aaron Rodgers	4	FG	25	Josiah Deguara	2	Downs		(,		
			/ Laton Hougoto	'		20t	Allen Lazard	3	TD				
						32	Samori Toure	4	Downs				
11/13	Dallas	17	Aaron Jones	1	Punt	58t	Christian Watson	2	TD	34	Rudy Ford (INT)	2	INT
11,10	Danao	12t	Aaron Jones	2	TD	23	Sammy Watkins	3	Punt	34	Rudy Ford (INT)	2	INT
		17	AJ Dillon	4'	TD	39t	Christian Watson	4	TD		riddy rord (iivr)	-	
		30	Aaron Jones	4	TD	36	Allen Lazard	5	FG				
11/17	Tennessee	14	Aaron Jones	3	FG	24	Randall Cobb	1	TD	32	Keisean Nixon (KR)	3	TD
,	10111100000		/ Wilding College	-		28	Randall Cobb	3'	TD		Troisean reson (ren)	-	
						23	Allen Lazard	3	TD				
11/27	at Philadelphia	10	Aaron Jones	1'	TD	30	Aaron Jones	1	TD	38	Keisean Nixon (KR)	1	TD
	1	20t	AJ Dillon	1'	TD	21	Christian Watson	1	TD	63	Quay Walker (FR)	2	Fumble
		12	AJ Dillon	2	INT	23t	Aaron Jones	2	TD	52	Keisean Nixon (KR)	3	Punt
		10	AJ Dillon	3	FG	63t	Christian Watson	4	TD	53	Keisean Nixon (KR)	4	FG
12/04	at Chicago	16	AJ Dillon	2'	TD	20	Allen Lazard	1	FG	35	Keisean Nixon (KR)	1	FG
12/04	at Ullicayu	11	Aaron Jones	2'	TD	21	Allen Lazard	2	Downs	"	INGISCALI INIXUII (NN)	Ι.	''
		21t	Aaron Jones AJ Dillon	4	TD	21	AUGU FASALO	4	DOWIIS				
		46t		4	TD								
12/19	I A De	401	Christian Watson				-	-				+	
	L.A. Rams		-	-		_	-	+		_	-	+	
12/25	at Miami												
01/01	Minnesota			-		-		-		_		+	
01/08	Detroit												

<sup>01/08</sup> Detroit
- result within the same drive

### **BIG-YARDAGE GAMES**

		2022 REGULAR SEASON BIG-YARDA	AGE GAMES				
		100-YARD PASS RECEIVER	RS				
DATE	OPPONENT	PLAYER	REC.	YDS.	AVG.	LG	TD
10/2	vs. New England	Allen Lazard	6	116	19.3	32	0
11/13	vs. Dallas	Christian Watson	4	107	26.8	58t	3
11/27	at Philadelphia	Christian Watson	4	110	27.5	63t	1
		100-YARD RUSHERS					
DATE	OPPONENT	PLAYER	ATT.	YDS.	AVG.	LG	TD
9/18	vs. Chicago	Aaron Jones	15	132	8.8	36	- 1
10/2	vs. New England	Aaron Jones	16	110	6.9	20	0
10/30	at Buffalo	Aaron Jones	20	143	7.2	32	0
11/13	vs. Dallas	Aaron Jones	24	138	5.8	30	1
		2022 OPPONENTS BIG-YARDAGE	CABIFO				
		100-YARD PASS RECEIVER					
DATE	OPPONENT	PLAYER	REC.	YDS.	AVG.	LG	TD
9/11	at Minnesota	Justin Jefferson	9	184	20.4	64	2
10/30	at Buffalo	Stefon Diggs	6	108	18.0	53	1
11/13	vs. Dallas	CeeDee Lamb	11	150	13.6	35t	2
11/17	vs. Tennessee	Treylon Burks	7	111	15.9	51	0
		100-YARD RUSHERS					
DATE	OPPONENT	PLAYER	ATT.	YDS.	AVG.	LG	TD
9/18	vs. Chicago	David Montgomery	15	122	8.1	28	0
10/16	vs. N.Y. Jets	Breece Hall	20	116	5.8	34t	1
11/13	vs. Dallas	Tony Pollard	22	115	5.2	14	1
11/27	at Philadelphia	Jalen Hurts	17	157	9.2	42	0
11/27	at Philadelphia	Miles Sanders	21	143	6.8	28	2

300-YARD PASSERS

Ryan Tannehill

**ATT.** 27

YDS. 333

11/17

vs. Tennessee

**LG** 51

**COMP.** 22

# COMPLETIONS BY DISTANCE

				2022 RE	GULAR SE	ASON			
DATE	OPPONENT	QUARTERBACK	LOSS	0-9	10-19	20-29	30-39	40-49	50+
09/11	at Minnesota	Love			3	1			
09/11	at willinesota	Rodgers		17	2	3			
09/18	Chicago	Rodgers	1	11 (2)	3	3			1
09/25	at Tampa Bay	Rodgers	2	19 (2)	2	3		1	
10/02	New England	Rodgers		10	6 (1)	4 (1)	1		
10/09	N.Y. Giants	Rodgers	3	15 (2)	4	2	1		
10/16	N.Y. Jets	Rodgers		18	6		1	1 (1)	
10/16	IV.T. Jets	Love		2					
10/23	at Washington	Rodgers	3	12 (1)	6	2 (1)			
10/30	at Buffalo	Rodgers		12	4 (1)	2	1 (1)		
11/06	at Detroit	Rodgers		13	6	2 (1)	1	1	
11/13	Dallas	Rodgers	1	7 (1)	2	1	2 (1)		1 (1)
11/17	Tennessee	Rodgers	1	13 (1)	7 (1)	3			
11/27	at Philadelphia	Love		3	2				1 (1)
11/2/	at Fillaueipilla	Rodgers	1	3	3 (1)	3 (1)	1		
12/04	at Chicago	Rodgers		9	7 (1)	2			
12/19	L.A. Rams								
12/25	at Miami								
01/01	Minnesota								
01/08	Detroit								
D.	LAYER TOTALS	Love		5	5	1			1 (1)
PI	LATER IUTALS	Rodgers	12	159 (9)	58 (5)	30 (4)	8 (2)	3 (1)	2 (1)
		TEAM TOTALS	12	164 (9)	63 (5)	31 (4)	8 (2)	3 (1)	3 (2)

### **WEEKLY INDIVIDUAL STATISTICAL LEADERS**

				2022 RE	GULA	R SEASON	GR	EEN BAY PA	CKERS	WEEK-BY-	WEE	K LEADERS (THE	OUGH	H WEEK 13)					
		SCORING	G	PASSING YA	ARDS	CARRIE	S	RUSHING Y	ARDS	RECEPTIO	NS	RECEIVING YA	RDS	TACKLES		SOLO TACKLE	3	SACKS	3
DATE	OPPONENT	PLAYER	NO.	PLAYER	NO.	PLAYER	NO.	PLAYER	NO.	PLAYER	NO.	PLAYER	NO.	PLAYER	NO	PLAYER	NO.	PLAYER	NO.
09/11	at Vikings	A. Dillon	6	A. Rodgers	195	A. Dillon	10	A. Jones	49	A. Dillon	5	A. Dillon	46	D. Campbell	11	Q. Walker	7	R. Gary	1.0
09/18	Bears	A. Jones	12	A. Rodgers	234	A. Dillon	18	A. Jones	132	C. Watson R. Cobb A. Jones S. Watkins	3	S. Watkins	93	P. Smith	7	D. Savage	6	P. Smith	2.0
09/25	at Buccaneers	A. Lazard R. Doubs	6	A. Rodgers		A. Dillon A. Jones	12	A. Jones	36	R. Doubs	8	R. Doubs	73	D. Campbell	14	D. Campbell R. Douglas	8	K. Clark	2.0
10/02	Patriots	M. Crosby	9	A. Rodgers	251	A. Dillon	17	A. Jones	110	A. Lazard	6	A. Lazard	116	J. Reed	8	D. Campbell R. Ford	6	R. Gary	2.0
10/09	Giants	M. Crosby	8	A. Rodgers	222	A. Jones	13	A. Jones	63	R. Cobb	7	R. Cobb	99	Q. Walker	8	Q. Walker E. Stokes D. Campbell	5	P. Smith	1.0
10/16	Jets	A. Lazard	6	A. Rodgers	246	A. Dillon	10	A. Dillon	41	R. Tonyan	10	R. Tonyan	90	D. Campbell	8	A. Amos R. Gary	4	R. Gary K. Enagbar	1.0 e
10/23	at Commanders	A. Jones	12	A. Rodgers	194	A. Jones	8	A. Jones	23	A. Jones	9	A. Lazard	55	Q. Walker	13	D. Campbell	7	K. Enagbar	e 1.0
10/30	at Bills	R. Doubs S. Toure	6	A. Rodgers	203	A. Jones	20	A. Jones	143	R. Tonyan	5	R. Doubs	62	R. Douglas A. Amos P. Smith Q. Walker	5	R. Douglas	5	R. Douglas E. Wilson	1.0
11/06	at Lions	A. Lazard	6	A. Rodgers	291	A. Dillon	11	A. Rodgers	40	J. Deguara	5	A. Lazard	87	K. Barnes	8	K. Barnes K. Clark R. Douglas Q. Walker	4		
11/13	Cowboys	C. Watson	18	A. Rodgers	224	A. Jones	24	A. Jones	138	C. Watson	4	C. Watson	107	I. McDuffie	12	A. Amos	8	A. Amos K. Clark	1.0
11/17	Titans	C. Watson	12	A. Rodgers	227	A. Jones	12	A. Jones	40	A. Jones R. Cobb	6	R. Cobb	73	K. Barnes	12	Q. Walker	7	P. Smith	1.5
11/27	at Eagles	M. Crosby	9	A. Rodgers	140	A. Jones	12	A. Dillon	64	C. Watson	4	C. Watson	110	Q. Walker	11	R. Ford R. Douglas	6	J. Hollins	1.0
12/04	at Bears	C. Watson	12	A. Rodgers	182	A. Dillon	18	A. Dillon	93	A. Jones A. Lazard	5	A. Lazard	67	D. Campbell	10	D. Campbell J. Alexander	6	-	
12/19	Rams																		
12/25	at Dolphins													-					
01/01	Vikings									-						-		-	
01/08	Lions									-						-			
MOST TIN (INCLUDII		A. LAZARD M. CROSBY C. WATSON		A. RODGERS		A. JONES A. DILLON		A. JONES	9	A. JONES	4	A. LAZARD	4	D. CAMPBELL Q. WALKER	4	D. CAMPBELL	5	R. GARY P. SMITH	3

								OPPOI	IEN	TS									
		SCORING		PASSING YA	ARDS	CARRIES		RUSHING YAR	DS	RECEPTIONS	;	RECEIVING YARD	S	TACKLES		SOLO TACKI	ES	SACKS	
DATE	OPPONENT	PLAYER	NO.	PLAYER	NO.	PLAYER	NO.	PLAYER	NO.	PLAYER	NO.	PLAYER N	0.	PLAYER	NO.	PLAYER	NO.	PLAYER	NO.
09/11	at Vikings	J. Jefferson	12	K. Cousins	277	D. Cook	20	D. Cook	90	J. Jefferson	9	J. Jefferson 1	84	J. Hicks	14	J. Hicks	9	J. Hicks D. Hunter Z. Smith D. Wonnum	1.0
09/18	Bears	J. Fields	6	J. Fields	70	D. Montgomery	15	D. Montgomery		D. Montgomery E. St. Brown	2	E. St. Brown 3		N. Morrow R. Smith	11	N. Morrow J. Brisker	7	T. Gipson	2.0
09/25	at Buccaneers	R. Gage Jr. R. Succop	6	T. Brady	271	L. Fournette	12	L. Fournette	35	R. Gage Jr.	12	R. Gage Jr. 8	37	M. Edwards	13	M. Edwards	9	L. Hall	1.0
10/02	Patriots	D. Harris D. Parker J. Jones N. Folk	6	B. Zappe	99	D. Harris	18	D. Harris	86	R. Stevenson	4	N. Agholor 4	16	J. Bentley	10	A. Phillips D. McCourty		M. Judon	1.0
10/09	Giants	G. Gano	9	D. Jones	217	S. Barkley	13	S. Barkley	70	D. Slayton	6	D. Slayton 7	9	A. Jackson	7	A. Jackson J. Love	5	D. Lawrence II O. Ximines	1.0
10/16	Jets	G. Zuerlein	9	Z. Wilson	110	B. Hall	20	B. Hall	116	C. Uzomah C. Davis B. Hall	2	C. Davis 5	52	Q. Williams	14	Q. Williams	8	Q. Williams	2.0
10/23	at Commanders	J. Slye	11	T. Heinicke	201	B. Robinson Jr.	20	B. Robinson Jr.		C. Samuel T. McLaurin	5	T. McLaurin 7	3	C. Holcomb	9	C. Holcomb K. Curl	5	-	
10/30	at Bills	T. Bass	9	J. Allen	218	D. Singletary	14	D. Singletary	67	S. Diggs	6	S. Diggs 1	08	T. Edmunds	16	T. Edmunds	13	G. Rousseau T. Settle	1.0
11/06	at Lions	S. Zylstra J. Mitchell	6	J. Goff	137	J. Williams	24	J. Williams	81	A. St. Brown	4	A. St. Brown 5	5	D. Barnes	12	K. Joseph D. Elliott J. Okudah	5	D. Barnes	1.0
11/13	Cowboys	C. Lamb	12	D. Prescott	265	T. Pollard	22	T. Pollard	115	C. Lamb	11	C. Lamb 1	50	D. Wilson	9	M. Parsons	6	D. Lawrence S. Williams	1.0
11/17	Titans	A. Hooper	12	R. Tannehill	333	D. Henry	28	D. Henry	87	T. Burks	7	T. Burks 1	11	D. Long Jr.		D. Long Jr. K. Byard J. Kalu	6	J. Simmons	1.0
11/27	at Eagles	M. Sanders	12	J. Hurts	153	M. Sanders	21	J. Hurts	157	A. Brown D. Smith	4	D. Smith 5	0	T. Edwards	7	D. Slay	4	J. Sweat F. Cox	1.0
12/04	at Bears	C. Santos	7	J. Fields	254	D. Montgomery	14	J. Fields	71	C. Kmet	6	E. St. Brown 8	35	J. Sanborn	10	J. Sanborn	8		
12/19	Rams			-		-		-		-		-		-		-		-	
12/25	at Dolphins							-				-							
01/01	Vikings			-								-							
01/08	Lions			-				-				-							

# TURNOVER CHART

		2022 REGULAR SEASON - DEFENSIVE TAKEAWAYS				
DATE		TAKEAWAY	QTR.	SCORE	YD-LINE	RESULT
09/11	at Minnesota	None				
09/18	Chicago	J. Alexander INT (J. Fields)	4	27-10	CHI-39	EOG
09/25	at Tampa Bay	D. Savage FR (Q. Walker FF) J. Reed FR (K. Nixon FF)	2 3	14-3 14-3	GB-25 GB-49	Punt Punt
10/02	New England	R. Gary FR (R. Gary FF)	2	7-3	GB-31	INT
10/09	N.Y. Giants	None				
10/16	N.Y. Jets	None				
10/23	at Washington	D. Campbell INT (T. Heinicke)	2	14-3	GB-37	TD
10/30	at Buffalo	R. Douglas INT (J. Allen) J. Alexander INT (J. Allen)	4	10-27 10-27	GB-47 GB-3	INT TD
11/06	at Detroit	J. Alexander INT (J. Goff)	3	0-8	GB-48	INT
11/13	Dallas	R. Ford INT (D. Prescott) R. Ford INT (D. Prescott)	2	0-7 7-7	GB-(-1) GB-42	TD TD
11/17	Tennessee	R. Douglas INT (R. Tannehill)	4	17-27	GB-12	Punt
11/27	at Philadelphia	Q. Walker FR (R. Ford FF)	2	14-20	GB-24	TD
12/04	at Chicago	R. Ford FR (R. Douglas FF)	2	3-10	GB-39	Downs
		J. Alexander INT (J. Fields) K. Nixon INT (J. Fields)	4 4	20-19 28-19	GB-28 GB-5	TD EOG
12/19	L.A. Rams					
12/25	at Miami					
01/01	Minnesota					
01/08	Detroit					

		2022 REGULAR SEASON - OFFENSIVE GIVEAWAYS				
DATE	OPPONENT	TAKEAWAY	QTR.	SCORE	YD-LINE	RESULT
09/11	at Minnesota	A. Rodgers INT (H. Smith) A. Rodgers fumble (J. Hicks FF; D. Tomlinson FR)	2 3	0-17 0-17	MIN-30 GB-33	Punt FG
09/18	Chicago	A. Rodgers fumble (M. Pennel Jr. FR)	3	24-7	CHI-31	FG
09/25	at Tampa Bay	A. Jones fumble (V. Vea FF; L. Ryan FR: touchback) A. Rodgers INT (L. Ryan)	2	14-3 14-3	TB-0 GB-47	Fumble FG
10/02	New England	R. Doubs fumble (J. Jones FF; J. Jones FR) A. Rodgers INT (J. Jones)	1 2	0-3 7-10	GB-49 GB-40	Punt TD
10/09	N.Y. Giants	None				
10/16	N.Y. Jets	A. Rodgers fumble (L. Joyner FR)	2	0-0	GB-34	FG
10/23	at Washington	None				
10/30	at Buffalo	A. Rodgers INT (M. Milano)	4	10-27	GB-44	INT
11/06	at Detroit	A. Rodgers INT (K. Joseph: touchback) A. Rodgers INT (A. Hutchinson: touchback) A. Rodgers INT (K. Joseph)	1 2 3	0-0 0-0 0-8	DET-(-5) End Zone DET-3	Punt Punt Punt
11/13	Dallas	A. Rodgers fumble (D. Lawrence FF: J. Kearse FR)	2	0-7	GB-10	INT
11/17	Tennessee	None				
11/27	at Philadelphia	A. Rodgers INT (J. Scott) A. Rodgers INT (R. Blankenship)	1 2	0-7 14-20	GB-29 PHI-18	TD Fumble
12/04	at Chicago	None				
12/19	L.A. Rams					
12/25	at Miami					
01/01	Minnesota					
01/08	Detroit					

	2022 REGULAR SEASON - SPECIAL TEAMS/MISC GIVE	WAYS			
DATE OPPONENT	TAKEAWAY	QTR.	SCORE	YD-LINE	RESULT
10/23 at Washington	A. Rodgers; P. Butler FR	1	7-0	GB-17	FG
11/13 Dallas	A. Rodgers fumble (C. Goodwin FF; S. McKeon FR)	3	14-14	GB-45	TD

	2022 REGULAR SEAS	SON - TURNOVERS
Offense:	15 Giveaways 25 Points (2 TD, 4 FG)	Ratio
Defense:	15 Takeaways 42 Points (6 TD, 0 FG)	-2 (15 takes, 17 gives)
Special Teams:	2 Giveaways 10 Points (1 TD, 1 FG) 0 Takeaways 0 Points (0 TD, 0 FG)	Points Off Turnovers Ratio +7 (42 scored, 35 allowed)

# TAKEAWAY/GIVEAWAY CHART

DATE	OPPONENT	GB +/- RATIO	GB TAKES	POINTS OFF TAKES	GB GIVES	POINTS OFF GIVES	POINTS OFF TO RATIO
09/11	at Minnesota	-2	0 (0 FUM, 0 INT)	0	2 (1 FUM, 1 INT)	3	-3
09/18	Chicago	0	1 (0 FUM, 1 INT)	0	1 (1 FUM, 0 INT)	3	-3
09/25	at Tampa Bay	0	2 (2 FUM, 0 INT)	0	2 (1 FUM, 1 INT)	3	-3
10/02	New England	-1	1 (1 FUM, 0 INT)	0	2 (1 FUM, 1 INT)	7	-7
10/09	N.Y. Giants	0	0 (0 FUM, 0 INT)	0	0 (0 FUM, 0 INT)	0	0
10/16	N.Y. Jets	-1	0 (0 FUM, 0 INT)	0	1 (1 FUM, 0 INT)	3	-3
10/23	at Washington	0	1 (0 FUM, 1 INT)	7	1 (1 FUM, 0 INT)	3	+4
10/30	at Buffalo	+1	2 (0 FUM, 2 INT)	7	1 (0 FUM, 1 INT)	0	+7
11/06	at Detroit	-2	1 (0 FUM, 1 INT)	0	3 (0 FUM, 3 INT)	0	0
11/13	Dallas	0	2 (0 FUM, 2 INT)	14	2 (2 FUM, 0 INT)	7	+7
11/17	Tennessee	+1	1 (0 FUM, 1 INT)	0	0 (0 FUM, 0 INT)	0	0
11/27	at Philadelphia	-1	1 (1 FUM, 0 INT)	6	2 (0 FUM, 2 INT)	6	0
12/04	at Chicago	+3	3 (1 FUM, 2 INT)	8	0 (0 FUM, 0 INT)	0	+8
12/19	L.A. Rams						
12/25	at Miami						
01/01	Minnesota						
01/08	Detroit						
	TOTALS	-2	15 (5 FUM, 10 INT)	42	17 (8 FUM, 9 INT)	35	+7

### **INDIVIDUAL SINGLE-GAME HIGHS**

022 REGULAR SEASON PACKE ouchdowns	3	Christian Watson	vs. Cowboys	11/13	2	Miles Sanders	at Eagles	11
040114011110		Omiodan Watson	10. 00110030	11/10	-	Austin Hooper	vs. Titans	11
						CeeDee Lamb	vs. Cowboys	11
						Justin Jefferson	at Vikings	09
asses Attempted	43	Aaron Rodgers	at Lions	11/06	46	Dak Prescott	vs. Cowboys	11
asses Completed	27	Aaron Rodgers	at Buccaneers	09/25	31	Tom Brady	at Buccaneers	09
ompletion Percentage	77.1	Aaron Rodgers	at Buccaneers	09/25	81.4	Ryan Tannehill	vs. Titans	11
assing Yards	291	Aaron Rodgers	at Lions	11/06	333	Ryan Tannehill	vs. Titans	11
ards Per Attempt	13.0	Jordan Love	at Vikings	09/11	12.3	Ryan Tannehill	vs. Titans	11
ouchdown Passes	3	Aaron Rodgers	vs. Cowboys	11/13	3	Dak Prescott	vs. Cowboys	11
ass Receptions	10	Robert Tonyan	vs. Jets	10/16	12	Russell Gage Jr.	at Buccaneers	09
eceiving Yards	116	Allen Lazard	vs. Patriots	10/10	184	Justin Jefferson	at Vikings	09
ouchdown Receptions	3	Christian Watson	vs. Cowboys	11/13	2	Austin Hooper	vs. Titans	11
outhiown neceptions	- 0	Ollistiali Watsoli	vs. Guwbuys	11/13	2	CeeDee Lamb	vs. Cowboys	11
						Justin Jefferson	at Vikings	09
ushing Yards	143	Aaron Jones	at Bills	10/30	157		at Vikings at Eagles	11
		Aaron Jones				Jalen Hurts		
ushing Attempts	24 8.8	Aaron Jones	vs. Cowboys	11/13	28 9.2	Derrick Henry	vs. Titans	1
ushing Average		Aaron Jones AJ Dillon	vs. Bears	09/18 12/04		Jalen Hurts	at Eagles	1
ushing Touchdowns	1		at Bears		2	Miles Sanders	at Eagles	1
		Christian Watson	at Bears	12/04				
		AJ Dillon	at Eagles	11/27				
		Aaron Jones	vs. Cowboys	11/13				
		Christian Watson	vs. Patriots	10/02				
		Aaron Jones	vs. Bears	09/18				
		AJ Dillon	at Vikings	09/11				
ords From Scrimmage	170	Aaron Jones	vs. Bears	09/18	184	Justin Jefferson	at Vikings	0
mbined Net Yards	172	Keisean Nixon	at Eagles	11/27	184	Justin Jefferson	at Vikings	0
terceptions Made	2	Rudy Ford	vs. Cowboys	11/13	2	Kerby Joseph	at Lions	1
terceptions Thrown	3	Aaron Rodgers	at Lions	11/06	2	Justin Fields	at Bears	1
•						Dak Prescott	vs. Cowboys	1
						Josh Allen	at Bills	1
T Return Yards	68	Rudy Ford	vs. Cowboys	11/13	40	Jack Jones	vs. Patriots	10
ickles	14	De'Vondre Campbell	at Buccaneers	09/25	16	Tremaine Edmunds	at Bills	10
icks	2.0	Rashan Gary	vs. Patriots	10/02	2.0	Quinnen Williams	vs. Jets	1
iono	2.0	Kenny Clark	at Buccaneers	09/25	2.0	Trevis Gipson	vs. Bears	0
		Preston Smith	vs. Bears	09/18		Trovio dipoon	10. Doulo	
ints	7	Pat O'Donnell	at Buccaneers	09/25	7	Jake Bailey	vs. Patriots	10
unts Inside the 20	5	Pat O'Donnell	at Buccaneers	09/25	3	Bryan Anger	vs. Cowboys	11
unts maide the 20	J	T at O Dollileii	at Duccancers	03/23	J	Tress Way	at Commanders	10
					-	Ryan Wright	at Vikings	09
unting Average	61.0	Pat O'Donnell	un Pooro	00/10	52.0			
unting Average			vs. Bears	09/18		Arryn Siposs	at Eagles	11
ınt Returns	5	Amari Rodgers	vs. Jets	10/16	3	Braxton Berrios	vs. Jets	10
	07	Mariana Albana	- Th	44/47	40	Jaelon Darden	at Buccaneers	09
ınt Return Yards	37	Keisean Nixon	vs. Titans	11/17	49	Marcus Jones	vs. Patriots	10
ckoff Returns	5	Keisean Nixon	at Eagles	11/27	4	Velus Jones Jr.	at Bears	1
		Keisean Nixon	vs. Titans	11/17		Boston Scott	at Eagles	1
		Keisean Nixon	vs. Cowboys	11/13		Hassan Haskins	vs. Titans	_1
						Marcus Jones	vs. Patriots	1
						Trestan Ebner	vs. Bears	0
ckoff Return Yards	172	Keisean Nixon	at Eagles	11/27	114	Velus Jones Jr.	at Bears	1
eld Goals Attempted	2	Mason Crosby	at Bears	12/04	4	Joey Slye	at Commanders	- 1
		Mason Crosby	at Eagles	11/27				
		Mason Crosby	vs. Cowboys	11/13				
		Mason Crosby	at Bills	10/30				
		Mason Crosby	vs. Jets	10/16				
		Mason Crosby	vs. Giants	10/09				
		Mason Crosby	vs. Patriots	10/02				
		Mason Crosby	vs. Bears	09/18				
eld Goals Made	2	Mason Crosby	at Bears	12/04	3	Joey Slye	at Commanders	1
na acute muuc		Mason Crosby	at Eagles	11/27	-	Greg Joseph	at Vikings	0
		Mason Crosby	vs. Giants	10/09	<del>                                     </del>	areg eesepti	at viviliya	U
		Mason Crosby	vs. Patriots	10/09	_			-
			vs. Patriots vs. Bears	09/18	_			
	-	Mason Crosby	vS. DediS	09/10				_
22 REGULAR SEASON GREEN	RAV DAO	VEDS I UNGEST DI AVO						
n Erom Parimerana			at Pan	10/04		Justin Fields	ot Danna	
n From Scrimmage	46	Christian Watson	at Bears	12/04	55	Justin Fields	at Bears	1
uchdown Run	46	Christian Watson	at Bears	12/04	55	Justin Fields	at Bears	_1
ssing Long	63	Jordan Love	at Eagles	11/27	64	Kirk Cousins	at Vikings	0
uchdown Pass Long	63	Jordan Love	at Eagles	11/27	37	Taylor Heinicke	at Commanders	_1
ss Reception	63	Christian Watson	at Eagles	11/27	64	Justin Jefferson	at Vikings	0
uchdown Reception	63	Christian Watson	at Eagles	11/27	37	Terry McLaurin	at Commanders	_1
erception Return	63	De'Vondre Campbell	at Commanders	10/23	40	Jack Jones	vs. Patriots	1
ngest INT Return for TD	63	De'Vondre Campbell	at Commanders	10/23	40	Jack Jones	vs. Patriots	1
ngest Own Fumble Return	11	Samori Toure	at Commanders	10/23				
	63	Quay Walker	at Eagles	11/27				
naest Opponent's Fumble					1			
ngest Opponent's Fumble								
ngest Opponent's Fumble turn	24	Keisean Nixon	vs. Titans	11/17	29	Marcus Jones	vs. Patriots	- 1
ngest Opponent's Fumble sturn int Return		Keisean Nixon Keisean Nixon	vs. Titans at Fagles	11/17		Marcus Jones Velus Jones Jr.	vs. Patriots at Bears	1
ngest Opponent's Fumble turn nt Return ckoff Return	53	Keisean Nixon	at Eagles	11/27	42	Velus Jones Jr.	at Bears	1
ngest Opponent's Fumble turn nt Return								1

# TEAM RECORD WHEN...

	PACK	ERS REGULAR S	EASON RECORD WHEN		
	2022			2022	
	SEASON	FROM 1992		SEASON	FROM 1992
CATEGORY	W-L-T	W-L-T	CATEGORY	W-L-T	W-L-T
PACKERS AT HOME	3-2	186-57-2	ON SUNDAY NIGHT	1-2	34-17
PACKERS ON THE ROAD	2-5	125-123	ON THURSDAY NIGHT	0-1	14-11
PACKERS ON GRASS	5-4	256-106-2	ON MONDAY NIGHT	0-0	29-22
PACKERS ON ARTIFICIAL TURF	0-4	55-75	ON SATURDAY	0-0	6-1
PACKERS IN DOMES	0-0	44-43			
PACKERS OUTDOORS	0-0	251-126-2	KICKOFF AT 12:00 CST	1-3	160-89-2
			KICKOFF AT 3:00/3:05/3:15/3:35 CST	3-1	68-40
PACKERS SCORE FIRST	1-2	199-69-2			
OPPONENT SCORES FIRST	4-6	110-112	VS. NFC	4-5	236-131-2
			VS. OWN DIVISION OVERALL	2-2	135-67-2
PACKERS LEAD AFTER 1ST QUARTER	1-3	171-47-1	VS. OWN DIVISION AT HOME	1-0	78-21-2
PACKERS TRAIL AFTER 1ST QUARTER	3-3	66-86	VS. OWN DIVISION ON THE ROAD	1-2	57-46
PACKERS LEAD AT HALFTIME	2-2	238-44-2	VS. AFC	1-3	75-50
PACKERS TRAIL AT HALFTIME	2-5	57-117-1			
SCORE TIED AT HALFTIME	1-1	16-19	OPPONENTS HAVE 100-YARD RUSHER	2-2	55-58-1
PACKERS LEAD AFTER 3RD QUARTER	2-1	261-30-2	WITH A 300-YARD PASSER	0-0	85-41
PACKERS TRAIL AFTER 3RD QUARTER	2-7	33-143-1	VERSUS A 100-YARD RECEIVER	1-3	95-69-2
GAME GOES TO OVERTIME	2-0	13-9-2	VERSUS A 300-YARD PASSER	0-1	48-34-2
			WITH A 100-YARD RECEIVER	2-1	65-42
PACKERS HAVE 100-YARD RUSHER	3-1	86-21-1	OPPONENTS HAVE 100-YARD RECEIVER	1-3	40-49
PACKERS HAVE 300 NET PASSING YARDS	0-0	85-41			
PACKERS HAVE 100-YARD RECEIVER	2-1	147-59			

56

### THE LAST TIME

BY PACKERS	D4000	BY OPPONENT
	PASSING	
* Never Has Happened *	500 YARDS PASSING	503 yards, Philip Rivers vs. San Diego, 10/18/
43 att., Aaron Rodgers @ Detroit, 11/06/22	40+ PASS ATTEMPTS	46 att., Dak Prescott vs. Dallas, 11/13/2
55 att., Aaron Rodgers @ Detroit, 12/29/19	50+ PASS ATTEMPTS	53 att., Mitchell Trubisky vs. Chicago, 12/15/
129 yards, Aaron Rodgers vs. Oakland, 10/20/19	400 YARDS PASSING	463 yards, Dak Prescott @ Dallas, 10/06/
341 yards, Aaron Rodgers vs. Chicago, 12/12/21	300 YARDS PASSING SEVEN TOUCHDOWN PASSES	333 yards, Ryan Tannehill vs. Tennessee, 11/17/
* Never Has Happened *		* Never Has Happened
6 tds, Aaron Rodgers (1, 4, 73, 40, 56, 18) vs. Chicago, 11/09/14	SIX TOUCHDOWN PASSES	6 tds, Tommy Kramer (23, 13, 36, 2, 17, 7) Minnesota, 09/28/8
5 tds, Aaron Rodgers vs. Oakland, 10/20/19	FIVE+ TOUCHDOWN PASSES	5 tds, Jameis Winston @ New Orleans, 09/12/
5 tds, Aaron Rodgers: (21, 2, 37, 3, 74) vs. Oakland, 10/20/19	FIVE TOUCHDOWN PASSES	5 tds, Jameis Winston: (3, 1, 10, 8, 55) @ New Orlear 09/12/
4 tds, Aaron Rodgers: (2, 38, 23, 3) vs. Chicago, 12/12/21	FOUR TOUCHDOWN PASSES	4 tds, Kirk Cousins: (14, 3, 75, 22) vs. Minnesot 09/16/
3 tds, Aaron Rodgers: (58, 39, 7) vs. Dallas, 11/13/22	THREE TOUCHDOWN PASSES	3 tds, Dak Prescott: (3, 5, 35) vs. Dallas, 11/13/2
* Never Has Happened *	SEVEN+ INTERCEPTIONS THROWN	* Never Has Happened
5, Tom O'Malley vs. Detroit, 09/17/50	SIX INTERCEPTIONS THROWN	6, Don Horn vs. Denver, 09/26/
5 ints, Brett Favre @ Cincinnati, 10/30/05	FIVE INTERCEPTIONS THROWN	5 ints, Russell Wilson vs. Seattle, 12/11/
4 ints, Brett Favre vs. Chicago, 12/25/05	FOUR INTERCEPTIONS THROWN	4 ints, Baker Mayfield vs. Cleveland, 12/25/
3 ints, Aaron Rodgers @ Detroit, 11/06/22	THREE INTERCEPTIONS THROWN	3 ints, Daniel Jones @ N.Y. Giants, 12/01/
2 ints, Aaron Rodgers @ Philadelphia, 11/27/22	TWO INTERCEPTIONS THROWN	2 ints, Justin Fields @ Chicago, 12/04/
	RUSHING	
Never Has Happened *	300 YARDS RUSHING	* Never Has Happened
218 yards, Ahman Green vs. Denver, 12/28/03	200+ YARDS RUSHING	210 yards, Adrian Peterson vs. Minnesota, 12/02/
218 yards, Ahman Green vs. Denver, 12/28/03	200 YARDS RUSHING	210 yards, Adrian Peterson vs. Minnesota, 12/02/
168 yards, Aaron Jones vs. Detroit, 09/20/20	150-199 YARDS RUSHING	157 yards, Jalen Hurts @ Philadelphia, 11/27/
138 yards, Aaron Jones vs. Dallas, 11/13/22	100 YARDS RUSHING	157 yards/143 yards, Jalen Hurts/Miles Sanders Philadelphia, 11/27/
138 yards, Aaron Jones vs. Dallas, 11/13/22	100-149 YARDS RUSHING	143 yards, Miles Sanders @ Philadelphia, 11/27/
106 yards/106 yards, DeShawn Wynn/Ryan Grant vs. Detroit, 12/28/08	TWO 100-YARD RUSHERS	149 yards/101 yards, Tony Dorsett/Robo Newhouse vs. Dallas, 11/12/
* Never Has Happened *	FIVE TOUCHDOWNS RUSHING	* Never Has Happened
4 tds, Aaron Jones: (18, 3, 5, 1) @ Dallas, 10/06/19	FOUR TOUCHDOWNS RUSHING	4 tds, DeAngelo Williams: (1, 1, 1, 1) vs. Carolir 11/30/
3 tds, Aaron Jones: (5, 1, 13) vs. Carolina, 11/10/19	THREE TOUCHDOWNS RUSHING	3 tds, Dalvin Cook: (21, 1, 1) vs. Minnesota, 11/01/
2 tds, AJ Dillon: (4, 7) vs. Minnesota, 01/02/22	TWO TOUCHDOWNS RUSHING	2 tds, Miles Sanders: (15, 2) @ Philadelphia, 11/27/
Brandon Jackson: (6, 4)/Ryan Grant: (3, 56) vs. Seattle, 12/27/09	TWO PLAYERS WITH TWO TD RUSHING	Tony Dorsett (9, 33)/Robert Newhouse (14, 3) v Dallas, 11/12/
I td, Edgar Bennett (3, 1, 13)/Reggie Cobb (9)/ Brett Favre (36) @ Chicago, 10/31/94	THREE PLAYERS WITH ONE TD RUSHING	1 td, Alfred Anderson (8)/Ted Brown (12)/Dar Nelson (12) vs. Minnesota, 12/07/
168 yards, Aaron Jones vs. Detroit, 09/20/20	150 YARDS RUSHING	157 yards, Jalen Hurts @ Philadelphia, 11/27/
31 att., Ryan Grant vs. Indianapolis, 10/19/08	30+ RUSHING ATTEMPTS	30 att., Dalvin Cook vs. Minnesota, 11/01/
64 yards, AJ Dillon @ Philadelphia, 11/27/22	50-74 YARDS RUSHING	71 yards/61 yards, Justin Fields/David Montgome @ Chicago, 12/04/
33 yards, AJ Dillon @ Chicago, 12/04/22	75+ YARDS RUSHING	157 yards/143 yards, Jalen Hurts/Miles Sanders Philadelphia, 11/27/
31 att., Ryan Grant vs. Indianapolis, 10/19/08	30-39 RUSHING ATTEMPTS	30 att., Dalvin Cook vs. Minnesota, 11/01/
* Never Has Happened *	40+ RUSHING ATTEMPTS	40 att., Shaun Alexander @ Seattle, 11/27/
* Never Has Happened *	400 YARDS RUSHING (TEAM)	* Never Has Happened
803 yards, Green Bay 37, Baltimore Colts 14 @ Green Bay, 10/18/53	300 YARDS RUSHING (TEAM)	313 yards, Dallas 42, Green Bay 14 @ Milwauke 11/12/
207 yards, Green Bay 31, Dallas 28 vs. Dallas,	200 YARDS RUSHING (TEAM)	219 yards, Green Bay 24, Cleveland 22 vs. Clevelar 12/25/
11/13/22		12/20/

	THE LAST TIME	
207 yards, Green Bay 31, Dallas 28 vs. Dallas, 11/13/22	200+ YARDS RUSHING (TEAM)	363 yards, Philadelphia 40, Green Bay 33 @ Philadelphia, 11/27/22
* Never Has Happened *	300+ YARDS RUSHING (TEAM)	363 yards, Philadelphia 40, Green Bay 33 @ Philadelphia, 11/27/22
	RECEIVING	1 madeipma, 11/21/22
123 yards/115 yards, Marquez Valdes- Scantling/Davante Adams @ Minnesota, 11/21/21	TWO 100-YARD RECEIVERS	109 yards/101 yards, Amon-Ra St. Brown/Kalii Raymond @ Detroit, 01/09/22
* Never Has Happened *	FIVE TOUCHDOWN RECEPTIONS	* Never Has Happened *
4 tds, Sterling Sharpe (1, 36, 30, 5) @ Dallas, 11/24/94	FOUR TOUCHDOWN RECEPTIONS	* Never Has Happened *
3 tds, Christian Watson: (58, 39, 7) vs. Dallas, 11/13/22	THREE TOUCHDOWN RECEPTIONS	3 tds, Vincent Jackson: (23, 5, 29) @ San Diego, 11/06/11
2 tds, Christian Watson: (14, 8) vs. Tennessee, 11/17/22	TWO TOUCHDOWN RECEPTIONS	2 tds, Austin Hooper: (3, 16) vs. Tennessee, 11/17/22
Randall Cobb: (22, 3)/Jordy Nelson: (3, 11) @ Chicago, 09/28/14	TWO PLAYERS WITH TWO TD RECEPTIONS	Hassan Jones (36, 17)/Steven Jordan (23, 2) @ Minnesota, 09/28/86
206 yards, Davante Adams @ Cincinnati, 10/10/21	150 YARDS RECEIVING	150 yards, CeeDee Lamb vs. Dallas, 11/13/22
10 , Robert Tonyan vs. N.Y. Jets, 10/16/22	10 OR MORE RECEPTIONS	11 , CeeDee Lamb vs. Dallas, 11/13/22
110 yards, Christian Watson @ Philadelphia, 11/27/22	100-149 YARDS RECEIVING	111 yards, Treylon Burks vs. Tennessee, 11/17/22
173 yards, Davante Adams @ San Francisco, 11/05/20	150-199 YARDS RECEIVING	150 yards, GeeDee Lamb vs. Dallas, 11/13/22
206 yards, Davante Adams @ Cincinnati, 10/10/21	200-299 YARDS RECEIVING	226 yards, Amari Cooper @ Dallas, 10/06/19
* Never Has Happened *	300+ YARDS RECEIVING	* Never Has Happened *
	COMBINED YARDS	
103 yards/344 yards, Aaron Jones/Aaron Rodgers @ Cincinnati, 10/10/21	100-YARD RUSHER AND 300-YARD PASSER	108 yards/307 yards, Christian McCaffrey/Kyle Allen vs. Carolina, 11/10/19
121 yards/341 yards, Davante Adams/Aaron Rodgers vs. Chicago, 12/12/21	100-YARD RECEIVER AND 300-YARD PASSER	111 yards/333 yards, Treylon Burks/Ryan Tannehill vs. Tennessee, 11/17/22
138 yards/107 yards, Aaron Jones/Christian Watson vs. Dallas, 11/13/22	100-YARD RUSHER AND 100-YARD RECEIVER	115 yards/150 yards, Tony Pollard/CeeDee Lamb vs. Dallas, 11/13/22
103 yards/344 yards/206 yards, Aaron Jones/Aaron Rodgers Davante Adams @ Cincinnati, 10/10/21	100-YARD RUSHER, 300-YARD PASSER, 100-YARD RECEIVER	108 yards/307 yards/120 yards, Christian McCaffrey/Kyle Allen DJ Moore vs. Carolina, 11/10/19
132 yards/178/128 yards, James Starks/James Jones/Randall Cobb vs. Washington, 09/15/13	100-YARD RUSHER/TWO 100-YARD RECEIVERS	137 yards/116/102 yards, Rob Kelley/Pierre Garcon/Jamison Crowder @ Washington, 11/20/16
123/115 yards/385 yards, Marquez Valdes- Scantling/Davante Adams/Aaron Rodgers @ Minnesota, 11/21/21	TWO 100-YARD RECEIVERS/300-YARD PASSER	125/118 yards/334 yards, Allen Robinson II/Anthony Miller/Mitchell Trubisky vs. Chicago, 12/15/19
William 17/21/21	DEFENSE	
63 yards, De'Vondre Campbell: (13:42) (Shotgun) 4- T.Heinicke pass short right intended for 23-J.McKissic INTERCEPTED by 59-D.Campbell [52-R.Gary] at 68 37. 59- D.Campbell for 63 yards, TOUCHDOWN. @ Washington, 10/23/22	INTERCEPTED PASS RETURNED FOR A TOUCHDOWN	40 yards, Jack Jones: (22) (No Huddle, Shotgun) 12- ARodgers pass short right intended for 13-A Lazard INTERCEPTED by 13-Ja Jones at 68 40, 13-Ja Jones for 40 yards, TOUCHDOWN. vs. New England, 10/02/22
14 yards, Preston Smith: (3:20) (Shotgun) 10-M.Trubisky sacked at CHI 11 for -7 yards (55-2 Smith), FUMBLES (55-2 Smith), FSC-2 Smith), FSC-2 Smith at CHI 14. 91-P. Smith for 14 yards, TOUCHDOWN. Vs. Chicago, 11/29/20	FUMBLE RETURNED FOR A TOUCHDOWN	15 yards, Desmond Trufant: (14:17) (Shotgun) 12- A Rodgers sacked at 68 21 for -9 yards (44-V Beasley), FUMBLES: (44-V Beasley), FUMBLES: 44-V Beasley), FUNDED: 12-10 Trufant at 68 15: 21-0. Trufant for 15 yards, TOUCHDOWN. The Repsy Official reviewed the backward pass rulling, and the play was Upheld. The rulling on the field stands. @ Atlanta, 09/17/17
Josiah Deguara: (:15) (Punt formation) 6-J.Gillan left end ran ob in End Zone for -3 yards, SAFETY (81-J.Deguara), Penalty on NYG-27-J.Pinnock, Offensive Holding, declined. VS. N.Y. Giants, 10/09/22	SAFETY SCORED	Mark Barron: (2:54) 33-A.Jones up the middle tackled in End Zone for -1 yards, SAFETY (26-M.Barron). @ L.A. Rams, 10/28/18
Green Bay 17, Seattle 0 vs. Seattle, 11/14/21	SHUTOUT	Detroit 31, Green Bay 0 vs. Detroit, 12/30/18
5.0 sk, Vonnie Holliday vs. Buffalo, 12/22/02	FIVE+ SACK GAME	5.0 sk, Antwan Odom vs. Cincinnati, 09/20/09
* Never Has Happened *	SIX+ SACK GAME	* Never Has Happened *
5.0 sk, Vonnie Holliday vs. Buffalo, 12/22/02	FIVE-SACK GAME	5.0 sk, Antwan Odom vs. Cincinnati, 09/20/09
4.0 sk, Kabeer Gbaja-Biamila @ Chicago, 01/02/05	FOUR-SACK GAME	4.0 sk, Chris Clemons @ Seattle, 09/24/12
3.0 sk, Za'Darius Smith vs. Atlanta, 10/05/20	THREE-SACK GAME	3.0 sk, Ezekiel Ansah @ Detroit, 12/31/17
2.0 sk, Rashan Gary vs. New England, 10/02/22	TWO-SACK GAME	2.0 sk, Quinnen Williams vs. N.Y. Jets, 10/16/22
* Never Has Happened *	TWO INTERCEPTIONS BY TEAMMATES	Odell Thurman: (0, 10)/Deltha O'Neal: (0, 21) @ Cincinnati, 10/30/05
2 fr, Morgan Burnett @ Detroit, 11/28/13	TWO OPPONENT FUMBLE RECOVERIES	2 fr, Eric Kendricks @ Minnesota, 12/23/19
82t yards, Casey Hayward vs. Chicago, 11/09/14	70+ YARD INTERCEPTION RETURN	75t yards, William Jackson III vs. Cincinnati, 09/24/17

		LAST		
_	_	A 6	DV4 1-	4
		W - VO H		

	THE LAST TIME	
2 ints, Rudy Ford vs. Dallas, 11/13/22	TWO INTERCEPTIONS	2 ints, Kerby Joseph @ Detroit, 11/06/22
3 ints, Tom Flynn vs. Detroit, 10/28/84	THREE INTERCEPTIONS	3 ints, Vencie Glenn @ Minnesota, 12/27/92
4 ints, Willie Buchanon @ San Diego, 09/24/78	FOUR INTERCEPTIONS	* Never Has Happened *
24 yards, Detroit 40, Green Bay 10 @ Detroit, 11/28/13	LESS THAN 25 RUSHING YARDS	16 yards, Green Bay 20, Tampa Bay 3 @ Tampa Bay, 12/21/14
38 yards, Washington 23, Green Bay 21 @ Washington, 10/23/22	LESS THAN 50 RUSHING YARDS	34 yards, Green Bay 14, Tampa Bay 12 @ Tampa Bay, 09/25/22
88 yards, Tennessee 27, Green Bay 17 vs. Tennessee, 11/17/22	LESS THAN 100 RUSHING YARDS	56 yards, Tennessee 27, Green Bay 17 vs. Tennessee, 11/17/22
* Never Has Happened *	LESS THAN 50 NET PASSING YARDS	48 yards, Green Bay 27, Chicago 10 vs. Chicago, 09/18/22
96 yards, Green Bay 24, Carolina 16 vs. Carolina, 12/19/20	LESS THAN 100 NET PASSING YARDS	99 yards, N.Y. Jets 27, Green Bay 10 vs. N.Y. Jets, 10/16/22
137 yards, Philadelphia 40, Green Bay 33 @ Philadelphia, 11/27/22	LESS THAN 150 NET PASSING YARDS	96 yards, Green Bay 24, Carolina 16 vs. Carolina, 12/19/20
139 yards, Green Bay 23, Minnesota 10 @ Minnesota, 12/23/19	LESS THAN 150 YARDS NET OFFENSE	140 yards, Denver 29, Green Bay 10 @ Denver, 11/01/15
139 yards, Green Bay 23, Minnesota 10 @ Minnesota, 12/23/19	LESS THAN 200 YARDS NET OFFENSE	198 yards, San Francisco 37, Green Bay 8 @ San Francisco, 11/24/19
254 yards, Detroit 15, Green Bay 9 @ Detroit, 11/06/22	LESS THAN 300 YARDS NET OFFENSE	271 yards, Tennessee 27, Green Bay 17 vs. Tennessee, 11/17/22
3 to, Green Bay 28, Chicago 19 @ Chicago, 12/04/22	FORCED THREE+ TURNOVERS	3 to, Detroit 15, Green Bay 9 @ Detroit, 11/06/22
4 to, Indianapolis 34, Green Bay 31 @ Indianapolis, 11/22/20	FORCED FOUR TURNOVERS	4 to, Green Bay 24, Cleveland 22 vs. Cleveland, 12/25/21
5 to, Baltimore 23, Green Bay 0 vs. Baltimore, 11/19/17	FORCED FIVE+ TURNOVERS	6 to, Green Bay 38, Seattle 10 vs. Seattle, 12/11/16
2 to, Philadelphia 40, Green Bay 33 @ Philadelphia, 11/27/22	AT LEAST ONE TURNOVER	3 to, Green Bay 28, Chicago 19 @ Chicago, 12/04/22
	SPECIAL TEAMS	
108 yards, Randall Cobb: 6-T.Morstead kicks 73 yards from NO 35 to GB -8. 18-R.Cobb for 108 yards, TOUCHDOWN. VS. New Orleans, 09/08/11	KICKOFF RETURNED FOR A TOUCHDOWN	99 yards, Andre Roberts: 2-M.Crosby kicks 64 yards from GB 35 to NYJ 1. 19-A.Roberts for 99 yards, TOUCHDOWN. @ N.Y. Jets, 12/23/18
55 yards, Micah Hyde: (5:04) 6-8.Martin punts 45 yards to GB 45, Center-48-D.Muhlbach. 33-M.Hyde for 55 yards, TOUCHDOWN. vs. Detroit, 12/28/14	PUNT RETURNED FOR A TOUCHDOWN	97 yards, Jakeem Grant Sr.: (1:54) 7-C.Bojorquez punts 47 yards to CHI 3, Center-46-S.Wirtel. 17-J.Grant for 97 yards, TOUCHDOWN. vs. Chicago, 12/12/21
57 yards, Willie Buchanon (Chester Marcol, Kicker) @ New Orleans, 12/17/72	BLOCKED FIELD GOAL RETURNED FOR A TOUCHDOWN	Quinnen Williams: (15:00) 2-M.Crosby 47 yard field goal is BLOCKED (95-Q.Williams), Center-56-J.Coco, Holder-16- P.O'Donnell. VS. N.Y. Jets, 10/16/22
Geronimo Allison: (7:33) 6-M.Wile punt is BLOCKED by 81- G.Allison, Center-47-K.McDermott, RECOVERED by GB-37- J.Jackson at MIN -1. TOUCHDOWN. vs. Minnesota, 09/16/18	BLOCKED PUNT RETURNED FOR A TOUCHDOWN	Micheal Clemons: (5:52) 16-P.0'Donnell punt is BLOCKED by 72-M.Clemons, Center-56-J.Coco, RECOVERED by NVJ-39- W.Parks at GB 20. 39-W.Parks for 20 yards, TOUCHDOWN, VS. N.Y. Jets, 10/16/22
54 yards, Mason Crosby: (13:22) 2-M.Crosby 54 yard field goal is GOOD, Center-46-S.Wirtel, Holder-7-C.Bojorquez. @ Minnesota, 11/21/21	MADE FIELD GOAL OF 50 YARDS OR LONGER	54 yards, Jake Elliott: (2:21) 4-J.Elliott 54 yard field goal is GOOD, Center-45-R.Lovato, Holder-8-A.Siposs. @ Philadelphia, 11/27/22
47 yards, Mason Crosby: (15:00) 2-M.Crosby 47 yard field goal is BLOCKED (95-0.Williams), Center-56-J.Coco, Holder-16-P.O'Donnell. Vs. N.Y. Jets, 10/16/22	BLOCKED FIELD GOAL	40 yards, Cairo Santos: (11:44) 2-C.Santos 40 yard field goal is BLOCKED (94-D.Lowry), Center-48-P.Scales, Holder-16- T.Gill. @ Chicago, 12/04/22
Pat O'Donnell: (6:52) 16-P.O'Donnell punt is BLOCKED by 72- M.Clemons, Center-66-J.Coco, RECOVERED by NYJ-39-W. Parks at GB 20. 39-W. Parks for 20 yards, TOUCHDOWN. VS. N.Y. Jets, 10/16/22	BLOCKED PUNT	Matt Wile: (7:33) 6-M.Wile punt is BLOCKED by 81-G.Alison, Center-47-K.McDermott, RECOVERED by GB-37-J.Jackson at MIN -1. TOUCHDOWN. vs. Minnesota, 09/16/18
Mason Crosby: 2-M.Crosby extra point is No Good, Wide Right, Center-56-J.Coco, Holder-16-P.O'Donnell. @ Philadelphia, 11/27/22	MISSED POINT AFTER TOUCHDOWN ATTEMPT	Cairo Santos: 2-C.Santos extra point is No Good, Wide Right, Center-48-P.Scales, Holder-16-T.Gill. @ Chicago, 12/04/22
Dan Bailey [Tony Brown blocked]: 5-D.Bailey extra point is Blocked (28-T.Brown), Center-58-A.Cutting, Holder-2-B.Colquitt. vs. Minnesota, 09/15/19	POINT AFTER TOUCHDOWN ATTEMPT BLOCKED	Mason Crosby [Denico Autry blocked]: 2-M.Crosby extra point is Blocked (96-D.Autry), Center-56-J.Coco, Holder-16- P.O.Donnell. DEFENSIVE TWO-POINT ATTEMPT. 35-D.Cole recovered the blocked kick. ATTEMPT FAILS. VS. Tennessee, 11/17/22
Jermaine Whitehead: 2-M.Crosby kicks onside 14 yards from GB 35 to GB 49. RECOVERED by GB-35-J.Whitehead. @ Detroit, 12/31/17	SUCCESSFUL ONSIDE KICK	Khalil Herbert: 2-C.Santos kicks onside 19 yards from CHI 35 to GB 46. RECOVERED by CHI-24-K.Herbert. Vs. Chicago, 12/12/21
5 fg, Mason Crosby: (37, 40, 31, 48, 36) vs. Minnesota, 09/16/18	FIVE FIELD GOALS	5 fg, Matt Prater: (26, 22, 41, 51, 54) vs. Detroit, 10/14/19
* Never Has Happened *	SIX FIELD GOALS	* Never Has Happened *
54 yards, Mason Crosby: (13:22) 2-M.Crosby 54 yard field goal is GOOD, Center-46-S.Wirtel, Holder-7-C.Bojorquez. @ Minnesota, 11/21/21	50-59 YARD FIELD GOAL	54 yards, Jake Elliott: (2:21) 4-J.Elliott 54 yard field goal is GOOD, Center-45-R.Lovato, Holder-8-A.Siposs. @ Philadelphia, 11/27/22
4 fg, Mason Crosby: (44, 44, 22, 49) @ Cincinnati, 10/10/21	FOUR FIELD GOALS	4 fg, Rodrigo Blankenship: (37, 32, 43, 39) @ Indianapolis, 11/22/20

### THE LAST TIME

* Never Has Happened *	60+ YARD FIELD GOAL	63 yards, David Akers: (:02) 2-D.Akers 63 yard field goal is GOOD, Center-86-B.Jennings, Holder-4-A.Lee. VS. San Francisco, 09/09/12
3 fg, Mason Crosby: (35, 36, 37) vs. Minnesota, 01/02/22	THREE FIELD GOALS	3 fg, Joey Slye: (22, 31, 19) @ Washington, 10/23/22
65 yards, Trevor Davis @ Cleveland, 12/10/17	50-69 YARD PUNT RETURN	62t yards, Devin Hester @ Chicago, 09/27/10
75t yards, Micah Hyde vs. Philadelphia, 11/16/14	70-89 YARD PUNT RETURN	73t yards, Jalen Reagor vs. Philadelphia, 12/06/20
62 yds, Pat O'Donnell vs. N.Y. Jets, 10/16/22	60-69 YARD PUNT	68 yds, Tress Way @ Washington, 10/23/22
93t yards, Micah Hyde @ Minnesota, 10/27/13	90+ YARD PUNT RETURN	97t yards, Jakeem Grant Sr. vs. Chicago, 12/12/21
72 yds, Pat O'Donnell vs. Chicago, 09/18/22	70+ YARD PUNT	73 yds, Jon Ryan @ Seattle, 09/24/12
53 yards, Keisean Nixon @ Philadelphia, 11/27/22	50-69 YARD KICKOFF RETURN	68 yards, Trenton Cannon @ San Francisco, 09/26/21
10 punts, Jon Ryan vs. New England, 11/19/06	PUNTED 10+ TIMES	10 punts, Chris Kluwe vs. Minnesota, 12/21/06
70 yards, Jeff Janis @ Minnesota, 11/22/15	70-89 YARD KICKOFF RETURN	71 yards, Jamal Agnew @ Detroit, 12/13/20
108t yards, Randall Cobb vs. New Orleans, 09/08/11	90+ YARD KICKOFF RETURN	99t yards, Andre Roberts @ N.Y. Jets, 12/23/18
	TEAM/MISCELLANEOUS	
522 yards, Green Bay 522, Minnesota 382 @ Minnesota, 09/13/20	500 TOTAL YARDS OF OFFENSE	500 yards, Philadelphia 500, Green Bay 342 @ Philadelphia, 11/27/22
415 yards, Dallas 421, Green Bay 415 vs. Dallas, 11/13/22	400 TOTAL YARDS OF OFFENSE	409 yards, Chicago 409, Green Bay 357 @ Chicago, 12/04/22
ST: (6.07) (No Huddle, Shotgun) M. Sanchez pass short right intended for 8. Celek INTERCEPTED by J. Peppers at G8 48, J. Peppers for 52 yards, TOUCHOOWN, PEMALTY on PH-M. Sanchez, Low Block, 15 yards, enforced between downs. ST: (10-49) (No Huddle, Shotgun) M. Sanchez FUMBLES, Khoharde) at G8 39, RECOVERED by G8-C-Hayward at PHI 49. C. Hayward for B9 yards, TOUCHOWN, DEF: (2014). L. Taylor and J. Tretter reported in as eligible. E. Lacy right tackle for 1 yard, TOUCHOWN, DEF: (338) (Shotgun) A Rodgers pass short right to D. Adams for 6 yards, TOUCHOWN, DEF: (10-45) (No Huddle, Shotgun) A Rodgers pass deep right to J. Delson for 57 yards, TOUCHOWN, DEF: (14-52) (Shotgun) A Rodgers sass short left to Lacy for 32 yards, TOUCHOWN, DEF: (14-52) (Shotgun) A Rodgers sass short left to Lacy for 32 yards, TOUCHOWN, DEF: (14-52) (Shotgun) A Rodgers pass short left to ELacy for 32 yards, TOUCHOWN, DEF: (14-52) (Shotgun) A Rodgers pass short left TOUCHOWN, PENALTY on GB, Lungsortsmanike Conduct, 15 yards, enforced between downs. vs. Philadelphia, 11/16/14	TOUCHDOWN ON OFFENSE, DEFENSE AND SPECIAL TEAMS	ST: (4:20) (Shottgun) J.Freeman pass short right to S. Stroughter for 7 yards, TOUCHODWINST: (8:22) (Shottgun) J. Freeman pass short fight to D. Ward for 6 yasts, TOUCHODWINST: (17:44) (Shottgun) J.Freeman pass short left to K.Winslow for 7 yards, TOUCHODWINDEF: (52) (Shottgun) A. Rodgers pass deep left intended for D.Driver INTERCEPTED by T.Jackson at 68 35. T.Jackson for 63 yards, TOUCHODWINDEF: (12:29) (Point formation) J.Käpinos punt is BLOCKED by 6.Hayes, Center-8. Geode, RECOVERED by TR-Bagber at 68 31. Rabrefor 63 yards, TOUCHDOWN. @ Tampa Bay, 11/08/09
Aaron Rodgers: TWO-POINT CONVERSION ATTEMPT. 12- A.Rodgers pass to 89-M.Lewis is complete. ATTEMPT SUCCEEDS. @ Chicago, 12/04/22	MADE TWO-POINT CONVERSION	Jamaal Williams: (Run formation) TWO-POINT CONVERSION ATTEMPT. 30-Ja.Williams rushes left end. ATTEMPT SUCCEEDS.  @ Detroit, 11/06/22
Aaron Rodgers: (Pass formation) TWO-POINT CONVERSION ATTEMPT. 12-A.Rodgers pass to 13-A.Lazard is incomplete. ATTEMPT FAILS. @ Detroit, 11/06/22	FAILED TWO-POINT CONVERSION	Tom Brady: TWO-POINT CONVERSION ATTEMPT. 12-T.Brady pass to 17-R.Gage is incomplete. ATTEMPT FAILS. @ Tampa Bay, 09/25/22
Green Bay 53, Philadelphia 20 vs. Philadelphia, 11/16/14	50 POINTS	New Orleans 51, Green Bay 29 @ New Orleans, 11/24/08
Green Bay 45, Chicago 30 vs. Chicago, 12/12/21	40 POINTS	Philadelphia 40, Green Bay 33 @ Philadelphia, 11/27/22
Green Bay 31, Dallas 28 VS. Dallas, 11/13/22	OVERTIME WIN	Indianapolis 34, Green Bay 31 @ Indianapolis, 11/22/20
Indianapolis 34, Green Bay 31 @ Indianapolis, 11/22/20	OVERTIME LOSS	Green Bay 31, Dallas 28 vs. Dallas, 11/13/22
Minnesota 29, Green Bay 29 vs. Minnesota, 09/16/18	OVERTIME TIE	Minnesota 29, Green Bay 29 vs. Minnesota, 09/16/18
Green Bay 21, Carolina 0 vs. Carolina, 10/19/14	20 FIRST-QUARTER POINTS	Tennessee 21, Green Bay 0 @ Tennessee, 11/13/16
Green Bay 21, Chicago 0 vs. Chicago, 09/18/22	20 SECOND-QUARTER POINTS	Chicago 24, Green Bay 21 VS. Chicago, 12/12/21
Green Bay 20, Minnesota 0 @ Minnesota, 10/23/11	20 THIRD-QUARTER POINTS	Arizona 21, Green Bay 8 @ Arizona, 12/27/15
Green Bay 21, Chicago 3 VS. Chicago, 09/09/18	20 FOURTH-QUARTER POINTS	Minnesota 24, Green Bay 14 @ Minnesota, 09/13/20
Green Bay 17, Seattle 0 vs. Seattle, 11/14/21	SHUTOUT AT HOME	Detroit 31, Green Bay 0 vs. Detroit, 12/30/18
Green Bay 9, N.Y. Jets 0 @ N.Y. Jets, 10/31/10	SHUTOUT ON THE ROAD	* Never Has Happened *
Green Bay 31, Dallas 28 Vs. Dallas, 11/13/22	OVERTIME WIN AT HOME	Miami 23, Green Bay 20 VS. Miami, 10/17/10
Green Bay 25, Cincinnati 22 @ Cincinnati, 10/10/21	OVERTIME WIN ON THE ROAD	Indianapolis 34, Green Bay 31 @ Indianapolis, 11/22/20
12 pen, Green Bay 31, Detroit 24 @ Detroit, 12/13/20	10 PENALTIES	11 pen, Green Bay 34, Dallas 24 @ Dallas, 10/06/19
3 td, Green Bay 28, Chicago 19 (:23) (Shotgun) A.Rodgers pass short right to C.Watson for 14 yards, TOUCHDOWN. (1447) (Shotgun) A.Dillon left end for 21 yards, TOUCHDOWN. (2:00) C.Watson left end for 46 yards, TOUCHDOWN.	THREE TOTAL TOUCHDOWNS	3 td, Buffalo 27, Green Bay 17 (3:40) J.Allen pass short left to D.Knox for 1 yard, TOUCHDOWN. (15:00) (Shotgun) J.Allen pass deep right to S.Digos for 26 yards, TOUCHDOWN [J.Reed], (2:00) I.McKenzie left end for 7 yards, TOUCHDOWN. @ Buffalo, 10/30/22
0 pen, Detroit 37, Green Bay 30 @ Detroit, 01/09/22	NO PENALTIES	0 pen, Tampa Bay 38, Green Bay 10 @ Tampa Bay, 10/18/20
0 to, Green Bay 28, Chicago 19 @ Chicago, 12/04/22	NO TURNOVERS	0 to, N.Y. Jets 27, Green Bay 10 vs. N.Y. Jets, 10/16/22

### THE LAST TIME

4 td, Tennessee 27, Green Bay 17
(10:36) (Shotgum) R. Tannehilli pass short left to
D. Hilliard for 14 yards, TOUCHDOWN.
(:36) D.Henry left tackle for 4 yards, TOUCHDOWN.
(5:21) (Shotgum) D.Henry pass short middle to
Hooper for 3 yards, TOUCHDOWN.
(15:00) (Shotgum) R. Tannehilli pass deep middle to
A. Hooper for 16 yards, TOUCHDOWN. vs.
Tennessee, 11/17/22 4 td, Philadelphia 40, Green Bay 33 (6:51) A.Dillon left guard for 20 yards, TOUCHDOWN. 10UCHDOWN.
(3:16) A Rodgers pass short middle to R.Cobb for 11 yards, TOUCHDOWN.
(7:50) (Shotguni) A Rodgers pass deep middle to A.Jones for 23 yards, TOUCHDOWN.
(9:10) J.Love pass short middle to C.Watson for 63 yards, TOUCHDOWN.
(2) Philadelphia, 11/27/22 FOUR TOTAL TOUCHDOWNS 40:26 TOP, Detroit 40, Green Bay 10 @ Detroit, 11/28/13 41:16 TOP, Green Bay 43, Minnesota 34 @ Minnesota, 09/13/20 OVER 40:00 TIME OF POSSESSION (NON-OT) NO SACKS/NO INTERCEPTIONS ALLOWED @ New Orleans, 09/12/21 @ Chicago, 12/04/22 (7, 7, 14, 7 Points), Green Bay 35, Detroit 17 vs. Detroit, 09/20/21 (7, 7, 6, 7 Points), Tennessee 27, Green Bay 17 vs. Tennessee, 11/17/22 SCORE TOUCHDOWN IN EACH QUARTER 31 (first half), Green Bay 34, Detroit 27 vs. Detroit, 09/25/16 35 (first half), Tennessee 47, Green Bay 25 @ Tennessee, 11/13/16 30 ONE-HALF POINTS New Orleans 38, Green Bay 3 @ New Orleans, 09/12/21 Green Bay 37, Minnesota 10 vs. Minnesota, 01/02/22 WON GAME BY 20+ POINTS

### TRANSACTIONS BY DATE

		. PLAYER	TRANSACTION	8/31	S	Micah Abernathy	Released
12/3	S	Micah Abernathy	Elevated from the practice squad to the	8/31	QB	Danny Etling	Signed to practice squad
12/3	RR	Patrick Taylor	active roster for gameday Elevated from the practice squad to the	8/31	S	Rudy Ford	Signed to practice agued
12/0	110	Tatrick raylor	active roster for gameday	8/31	WR CB	Travis Fulgham Rico Gafford	Signed to practice squad Signed to practice squad
1/29		Johnathan Abram	Released	8/31	RB	Tyler Goodson	Signed to practice squad
11/29		Innis Gaines	Signed to active roster from practice squad	8/31	LB	La'Darius Hamilton	Signed to practice squad
11/29 11/26		Nick Guggemos	Signed to practice squad	8/31	DL	Jack Heflin	Signed to practice squad
11/20	5	Innis Gaines	Elevated from the practice squad to the active roster for gameday	8/31	T	Caleb Jones	Signed to practice squad
11/26	RB	Patrick Taylor	Elevated from the practice squad to the	8/31	LB	Kobe Jones	Signed to practice squad
			active roster for gameday	8/31	DL	Chris Slayton	Signed to practice squad
11/25		Josh Babicz	Released from practice squad	8/31	RB CB	Patrick Taylor Kiondre Thomas	Signed to practice squad Signed to practice squad
11/25		Sean Rhyan	Placed on reserve/suspended	8/31	LB	Ray Wilborn	Signed to practice squad
11/25 11/24		Patrick Taylor Justin Hollins	Signed to practice squad Claimed off waivers from the Los Angeles	8/30	K	Ramiz Ahmed	Released
		Oddin Honnio	Rams	8/30	TE	Nate Becker	Waived/Injured
11/23		Patrick Taylor	Released	8/30	DL	Akial Byers	Waived/Injured
11/17		Randall Cobb	Activated off injured reserve	8/30	TE	Sal Cannella	Released
11/17	LB	La'Darius Hamilton	Elevated from the practice squad to the active roster for gameday	8/30	S	De'Vante Cross	Released Waived/Injured
11/15	RB	Kylin Hill	Released	8/30	S CB	Shawn Davis Kabion Ento	Released
11/15		Amari Rodgers	Released	8/30	QB	Danny Etling	Released
11/15		Patrick Taylor	Signed to active roster from practice squad	8/30	WR	Travis Fulgham	Released
11/15	LB	Tim Ward	Signed to practice squad	8/30	CB	Rico Gafford	Released
11/15		Dede Westbrook	Signed to practice squad	8/30	S	Innis Gaines	Waived/Injured
11/12	K	Ramiz Ahmed	Elevated from the practice squad to the	8/30	RB	Tyler Goodson	Released
11/12	CB	Corey Ballentine	active roster for gameday Signed to active roster from practice squad	8/30	LB	La'Darius Hamilton	Released
11/12		La'Darius Hamilton	Elevated from the practice squad to the	8/30	DL	Jack Heflin	Released
			active roster for gameday	8/30	WR	Ishmael Hyman	Waived/Injured
11/12		Eric Stokes	Placed on injured reserve	8/30	T LB	Caleb Jones Kobe Jones	Released Released
11/10	S	Johnathan Abram	Claimed off waivers from the Las Vegas Raiders	8/30	TE	Alizé Mack	Waived/Injured
11/9	WR	Jeff Cotton	Signed to practice squad	8/30	C	Michal Menet	Released
11/9	LB	Rashan Gary	Placed on injured reserve	8/30	DL	Chris Slayton	Released
11/8	WR	Kawaan Baker	Released from practice squad	8/30	RB	Patrick Taylor	Released
11/5	LB	Krys Barnes	Activated off injured reserve	8/30	CB	Kiondre Thomas	Released
11/3	RB	Patrick Taylor	Signed to practice squad	8/30	LB	Ray Wilborn	Released
11/2	RB	Kylin Hill	Activated off reserve/physically unable to	8/30	RB	Dexter Williams	Released
1 1 /1	LD	Vaha lanas	perform	8/30	WR	Juwann Winfree	Released Released
11/1 11/1	LB RB	Kobe Jones	Released from practice squad Released	8/28	LB T/G	Ty Summers Cole Van Lanen	
10/29		Patrick Taylor Innis Gaines	Elevated from the practice squad to the	8/23	WR	Danny Davis	Traded to the Jacksonville Jaguars Released
10/23	J	IIIII3 Gailles	active roster for gameday	8/23	RB	Kylin Hill	Placed on reserve/PUP list
10/29	LB	Kobe Jones	Elevated from the practice squad to the	8/23	S	Vernon Scott	Released
40.05	T		active roster for gameday	8/21	С	Ty Clary	Released
10/25 10/25		Josh Babicz	Signed to practice squad	8/21	LB	Chauncey Manac	Released
10/23		Shaun Beyer Randall Cobb	Released from practice squad Placed on injured reserve	8/18	WR	Travis Fulgham	Claimed off waivers from the Denver
10/22		La'Darius Hamilton	Elevated from the practice squad to the	8/17	S	De'Vante Cross	Broncos Signed
			active roster for gameday	8/17	WR	Malik Taylor	Released
10/22		Jake Hanson	Placed on injured reserve	8/16	RB	BJ Baylor	Released
10/22		Sammy Watkins	Activated off injured reserve	8/16	TE	Nate Becker	Claimed off waivers from the Carolina
10/19 10/18		Kawaan Baker Benjie Franklin	Signed to practice squad Released from practice squad	040		5111 B 1	Panthers
10/18		Innis Gaines	Signed to practice squad	8/16 8/16	LB TE	Ellis Brooks	Released
10/18		Luke Tenuta	Claimed off waivers from the Indianapolis	8/16	G	Dominique Dafney George Moore	Released Released
			Colts	8/16	LB	Randy Ramsey	Released
10/18		Ray Wilborn	Released from practice squad	8/15	С	Cole Schneider	Released
10/15		Tipa Galeai	Placed on injured reserve	8/15	CB	Donte Vaughn	Released
10/15	WH	Juwann Winfree	Elevated from the practice squad to the active roster for gameday	8/14		Ramiz Ahmed	Signed
10/4	LB	Eric Wilson	Signed off the New Orleans Saints' practice	8/14	K	Gabe Brkic	Released
			squad	8/10	S	Micah Abernathy	Signed
10/1	T	Caleb Jones	Placed on reserve/non-football illness	8/10	WR RB	Osirus Mitchell Dexter Williams	Released
10/1	CB	Kiondre Thomas	Elevated from the practice squad to the active roster for gameday	8/10	LS	Steven Wirtel	Signed Released
9/28	СВ	Corey Ballentine	Signed to practice squad	7/28	WR	Ishmael Hyman	Signed
9/24	RB	Patrick Taylor	Signed to active roster from practice squad	7/27	LB	Caliph Brice	Released
9/24	WR	Sammy Watkins	Placed on injured reserve	7/26	С	Ty Clary	Signed
9/24	WR	Juwann Winfree	Elevated from the practice squad to the	7/26	WR	Osirus Mitchell	Signed
0/00		Mile Draw	active roster for gameday	7/26	DL	Hauati Pututau	Released
9/22	S	Mike Brown Travis Fulgham	Released from practice squad	7/26	S	Tre Sterling	Released
9/22 9/20	WR	Travis Fulgham	Signed to practice squad  Released from practice squad	7/26	CB	Raleigh Texada	Released
9/20	LB	DQ Thomas	Signed to practice squad	7/26 7/25	CB S	Donte Vaughn Dallin Leavitt	Signed Signed
9/17	RB	Patrick Taylor	Elevated from the practice squad to the	7/25	TE	Eli Wolf	Released
			active roster for gameday	7/21	TE	Sal Cannella	Signed
9/14	S	Mike Brown	Signed to practice squad	7/20	WR	Christian Watson	Signed
9/13	LB	Krys Barnes	Placed on injured reserve	6/17	QB	Kurt Benkert	Released
9/13 9/11	T S	Caleb Jones Micah Abernathy	Signed to active roster from practice squad	6/14	K	Gabe Brkic	Claimed off waivers from the Minnesota
9/ I I	5	wiican Abernatny	Elevated from the practice squad to the active roster for gameday	014.	V	Deminik Floris	Vikings
9/11	WR	Juwann Winfree	Elevated from the practice squad to the	6/14	K WR	Dominik Eberle Allen Lazard	Released
			active roster for gameday	5/26	WR	Romeo Doubs	Re-signed Signed
9/5	K	Ramiz Ahmed	Signed to practice squad	5/26	0L	Zach Tom	Signed
9/2	S	Micah Abernathy	Signed to practice squad	5/25	DL	Chris Slayton	Claimed off waivers from the San Francisc
	CB	Rico Gafford	Released from practice squad Signed to practice squad				49ers
9/2	TE				K	JJ Molson	Released
9/2 9/1 9/1	TE CB	Shaun Beyer Benjie Franklin	Signed to practice squad	5/20 5/18	CB	Jaire Alexander	Signed contract extension

62

# TRANSACTIONS BY DATE

5/18	LS	Jack Coco	Signed	4/14	WR	Sammy Watkins	Signed
5/18	T	Yosh Nijman	Re-signed	3/26	CB	Keisean Nixon	Signed
5/18	T	Jahmir Johnson	Released	3/23	DL	Jarran Reed	Signed
5/12	WR	Chris Blair	Released	3/21	CB	Rasul Douglas	Re-signed
5/12	TE	Eli Wolf	Claimed off waivers from the Indianapolis	3/21	TE	Robert Tonyan	Re-signed
			Colts	3/18	WR	Davante Adams	Traded to the Las Vegas Raiders in
5/9	LB	Kobe Jones	Signed				exchange for a 2022 first-round pick and a
5/9	T	Rasheed Walker	Signed	0.14.0	_	D + 0/D //	second-round pick
5/6	RB	BJ Baylor	Signed	3/18	P	Pat O'Donnell	Signed
5/6	LB	Caliph Brice	Signed	3/17	LB	De'Vondre Campbell	
5/6	LB	Ellis Brooks	Signed	3/15	QB	Aaron Rodgers	Signed contract extension
5/6	DL	Akial Byers	Signed	3/14	LB	Preston Smith	Signed contract extension
5/6	S	Tariq Carpenter	Signed	3/14	LB	Za'Darius Smith	Released
5/6	WR	Danny Davis	Signed	3/14	G/T	Billy Turner	Released
5/6	LB	Kingsley Enagbare	Signed	2/22	K	Dominik Eberle	Signed
5/6	DI	Jonathan Ford	Signed	2/7	TE	Alizé Mack	Signed
5/6	RB	Tyler Goodson	Signed	1/27	DL	Jack Heflin	Signed
5/6	T	Jahmir Johnson	Signed	1/26	WR	Rico Gafford	Signed
5/6	T	Caleb Jones	Signed	1/26	CB	Kiondre Thomas	Signed
5/6	LB	Chauncey Manac	Signed	1/25	QB	Kurt Benkert	Signed
5/6	G	George Moore	Signed	1/25	WR	Chris Blair	Signed
5/6	DI	Hauati Pututau	Signed	1/25	CB	Kabion Ento	Signed
5/6	T/G	Sean Rhyan	Signed	1/25	QB	Danny Etling	Signed
5/6	C	Cole Schneider	Signed	1/25	S	Innis Gaines	Signed
5/6	S	Tre Sterling	Signed	1/25	LB	La'Darius Hamilton	Signed
5/6	CB	Raleigh Texada	Signed	1/25	С	Michal Menet	Signed
5/6	WR	Samori Toure	Signed	1/25	K	JJ Molson	Signed
5/6	LB	Quay Walker	Signed	1/25	T/G	Cole Van Lanen	Signed
5/6	DI	Devonte Wyatt	Signed	1/25	LB	Ray Wilborn	Signed
5/6	υL	Devonte Wyatt	Signed	1/20	LU	ridy wilborn	Olgilou

### TRANSACTIONS BY PLAYER

Ento, Kabion - CB

8/31/22 Signed to practice squad

tice squad to the active

tice squad to the active

roster for gameday

roster for gameday

roster for gameday

10/22/22 Elevated from the prac-

11/12/22 Elevated from the practice squad to the active

11/17/22 Elevated from the prac-

Brice, Caliph - LB

Abernathy, Micah - S

6/17/22 Released

9/1/22 Signed to practice squad

10/25/22 Released from practice

squad

Beyer, Shaun - TE

Blair. Chris - WR

1/25/22 Signed

5/12/22 Released

8/10/22 Signed 5/6/22 Signed 1/25/22 Signed 8/31/22 Released 7/27/22 Released 8/30/22 Released 9/2/22 Signed to practice squad 9/11/22 Elevated from the prac-Brkic. Gabe - K Etling, Danny - QB tice squad to the active 6/14/22 Claimed off waivers from 1/25/22 Signed roster for gameday the Minnesota Vikings 8/30/22 Released 12/3/22 Elevated from the prac-8/14/22 Released 8/31/22 Signed to practice squad tice squad to the active Brooks, Ellis - LB Ford, Jonathan - DL roster for gameday 5/6/22 Signed 5/6/22 Signed 8/16/22 Released Abram, Johnathan - S 11/10/22 Claimed off waivers from Ford, Rudy - S the Las Vegas Raiders Brown, Mike - S 8/31/22 Signed 9/14/22 Signed to practice squad 11/29/22 Released 9/22/22 Released from practice Franklin, Beniie - CB 9/1/22 Signed to practice squad Adams, Davante - WR sauad 3/18/22 Traded to the Las Vegas 10/18/22 Released from practice Raiders in exchange for a Byers, Akial - DL squad 2022 first-round pick and 5/6/22 Signed 8/30/22 Waived/Injured a second-round pick Fulgham, Travis - WR 8/18/22 Claimed off waivers from Ahmed. Ramiz - K Campbell, De'Vondre - LB the Denver Broncos 8/14/22 Signed 3/17/22 Re-signed 8/30/22 Released 8/30/22 Released 8/31/22 Signed to practice squad 9/5/22 Signed to practice squad Cannella, Sal - TE 9/20/22 Released from practice 11/12/22 Elevated from the prac-7/21/22 Signed squad 8/30/22 Released tice squad to the active 9/22/22 Signed to practice squad roster for gameday Carpenter, Tariq - S Gafford, Rico - WR Alexander, Jaire - CB 5/6/22 Signed 1/26/22 Signed 5/18/22 Signed contract exten-8/30/22 Released 8/31/22 Signed to practice squad sion Clary, Ty - C 7/26/22 Signed 9/2/22 Released from practice 8/21/22 Released Babicz, Josh - TE squad 10/25/22 Signed to practice squad 11/25/22 Released from practice Cobb. Randall - WR Gaines, Innis - S squad 10/22/22 Placed on injured reserve 1/25/22 Signed 11/17/22 Activated off injured 8/30/22 Waived/Injured Baker, Kawaan - WR 10/18/22 Signed to practice squad reserve 10/19/22 Signed to practice squad 10/29/22 Elevated from the prac-11/8/22 Released from practice tice squad to the active Coco, Jack - LS squad 5/18/22 Signed roster for gameday 11/26/22 Elevated from the prac-Ballentine, Corey - CB Cotton, Jeff - WR tice squad to the active 9/28/22 Signed to practice squad 11/9/22 Signed to practice squad roster for gameday 11/12/22 Signed to active ros-11/29/22 Signed to active roster ter from practice Cross, De'Vante - S from practice squad squad 8/17/22 Signed 8/30/22 Released Galeai, Tipa - LB 10/15/22 Placed on injured reserve Barnes, Krys - LB Dafney, Dominique - TE 9/13/22 Placed on injured reserve 11/5/22 Activated off injured 8/16/22 Released Garv. Rashan - LB 11/9/22 Placed on injured reserve reserve Davis, Danny - WR Baylor, BJ - RB 5/6/22 Signed Goodson, Tyler - RB 5/6/22 Signed 8/16/22 Released 8/23/22 Released 5/6/22 Signed 8/30/22 Released Davis, Shawn - S 8/31/22 Signed to practice squad Becker, Nate - TE 8/30/22 Waived/Injured 8/16/22 Claimed off waivers from Guggemos, Nick - TE the Carolina Panthers Doubs, Romeo - WR 11/29/22 Signed to practice squad 8/30/22 Waived/Injured 5/26/22 Signed Hamilton, La'Darius - LB Benkert, Kurt - QB Douglas, Rasul - CB 1/25/22 Signed 1/25/22 Signed 3/21/22 Re-signed 8/30/22 Released

Eberle, Dominik - K

2/22/22 Signed

6/14/22 Released

Enagbare, Kingsley - LB 5/6/22 Signed

Hanson, Jake - C/G 10/22/22 Placed on injured reserve

Heflin, Jack - DL 1/27/22 Signed 8/30/22 Released 8/31/22 Signed to practice squad

Hill, Kylin - RB

8/23/22 Placed on reserve/PUP 11/2/22 Activated off reserve/ PUP

11/15/22 Released

Hyman, Ishmael - WR 7/28/22 Signed 8/30/22 Waived/Injured

Johnson, Jahmir - T 5/6/22 Signed 5/18/22 Released

Jones, Caleb - T 5/6/22 Signed 8/30/22 Released 8/31/22 Signed to practice squad 9/13/22 Signed to active roster

from practice squad 10/1/22 Placed on reserve/ non-football illness

Jones, Kobe - LB
5/9/22 Signed
8/30/22 Released
8/31/22 Signed to practice squad
10/29/22 Elevated from the practice squad to the active roster for gameday
11/1/22 Released from practice

Lazard, Allen - WR 6/13/22 Re-signed

squad

Leavitt, Dallin - S 7/25/22 Signed

Mack, Alizé - TE 2/7/22 Signed 8/30/22 Waived/Injured

Manac, Chauncey - LB 5/6/22 Signed 8/21/22 Released

Menet, Michal - C 1/25/22 Signed 8/30/22 Released

Mitchell, Osirus - WR 7/26/22 Signed 8/10/22 Released

Molson, JJ - K 1/25/22 Signed 5/20/22 Released

Moore, George - G 5/6/22 Signed 8/16/22 Released

Nijman, Yosh - T 5/18/22 Re-signed Nixon, Keisean - CB 3/26/22 Signed

O'Donnell, Pat - P 3/18/22 Signed

Pututau, Hauati - DL 5/6/22 Signed 7/26/22 Released

Ramsey, Randy - LB 8/16/22 Released

Reed, Jarran - DL 3/23/22 Signed

Rhyan, Sean - T/G 5/6/22 Signed 11/25/22 Placed on Placed on reserve/suspended

Rodgers, Aaron - QB 3/15/22 Signed contract extension

Rodgers, Amari - WR 11/15/22 Released

Schneider, Cole - C 5/6/22 Signed 8/15/22 Released

Scott, Vernon - S 8/23/22 Released

Slayton, Chris - DL 5/25/22 Claimed off waivers from the San Francisco 49ers

8/30/22 Released 8/31/22 Signed to practice squad

Smith, Preston - LB 3/14/22 Signed contract extension

Smith, Za'Darius - LB 3/14/22 Released

Sterling, Tre - S 5/6/22 Signed 7/26/22 Released

Stokes, Eric - CB 11/12/22 Placed on injured reserve

Summers, Ty - LB 8/28/22 Released

Taylor, Malik - WR 8/17/22 Released tice squad to the active roster for gameday
9/24/22 Signed to active roster from practice squad
11/1/22 Released
11/3/22 Signed to practice squad
11/15/22 Signed to active roster from practice squad
11/23/22 Released
11/23/22 Signed to practice

8/31/22 Signed to practice

9/17/22 Elevated from the prac-

squad

Taylor, Patrick - RB

8/30/22 Released

squad
11/26/22 Elevated from the practice squad to the active roster for gameday
12/3/22 Elevated from the prac-

tice squad to the active roster for gameday

Tenuta, Luke - T

10/18/22 Claimed off waivers from the Indianapolis Colts

**Texada, Raleigh - CB** 5/6/22 Signed 7/26/22 Released

Thomas, Kiondre - CB

Thomas, DQ - LB 1/26/22 Signed 9/20/22 Signed to practice squad

1/26/22 Signed 8/30/22 Released 8/31/22 Signed to practice squad 10/1/22 Elevated from the practice squad to the active roster for gameday

Tom, Zach - OL 5/26/22 Signed

Tonyan, Robert - TE 3/21/22 Re-signed

Toure, Samori - WR 5/6/22 Signed

Turner, Billy - G/T 3/14/22 Released

Van Lanen, Cole - T/G 1/25/22 Signed 8/24/22 Traded to the Jacksonville Jaguars

Vaughn, Donte - CB 7/26/22 Signed 8/15/22 Released

Walker, Quay - LB 5/6/22 Signed

Walker, Rasheed - T 5/9/22 Signed

Ward, Tim - LB 11/15/22 Signed to practice squad Watkins, Sammy - WR 4/14/22 Signed 9/24/22 Placed on injured reserve 10/22/22 Activated off injured reserve

Watson, Christian - WR 7/20/22 Signed

Westbrook, Dede - WR 11/15/22 Signed to practice squad

Wilborn, Ray - LB 1/25/22 Signed 8/30/22 Released 8/31/22 Signed to practice squad 10/18/22 Released from practice squad

Williams, Dexter - RB 8/10/22 Signed 8/30/22 Released

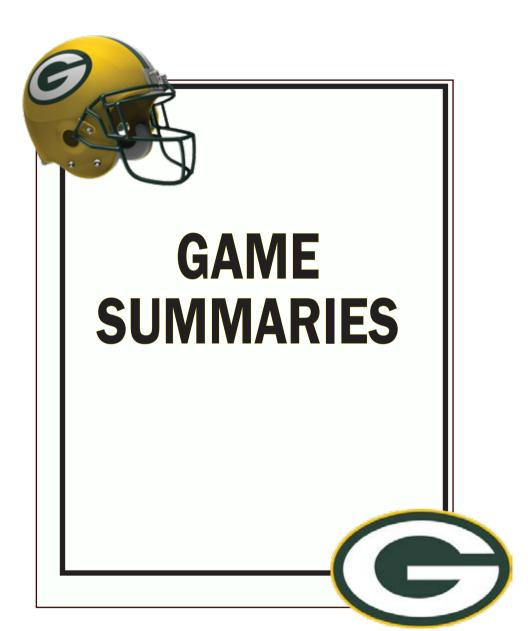
Wilson, Eric - LB 10/4/22 Signed off the New Orleans Saints' practice

Winfree, Juwann - WR
8/30/22 Released
9/1/22 Signed to practice squad
9/11/22 Elevated from the practice squad to the active roster for gameday
9/24/22 Elevated from the practice squad to the active roster for gameday
10/15/22 Elevated from the practice squad to the active roster for gameday
10/15/22 Elevated from the practice squad to the active roster for gameday

Wirtel, Steven - LS 8/10/22 Released

Wolf, Eli - TE 5/12/22 Claimed off waivers from the Indianapolis Colts 7/22/22 Released

Wyatt, Devonte - DL 5/6/22 Signed





### WEEK 1

Minnesota Vikings 23, Green Bay Packers 7 66.959 > U.S. Bank Stadium > Sep 11, 2022



Green Bay Packers Minnesota Vikings 10

Minnesota	<b>Vikings</b>	Starters
-----------	----------------	----------

OFFENS	E		DEFENSE			
TE	86	J. Mundt	OLB	99	D. Hunter	
LT	71	C. Darrisaw	DE	93	J. Bullard	
LG	72	E. Cleveland	NT	97	H. Phillips	
C	56	G. Bradbury	DE	94	D. Tomlinson	
RG	67	E. Ingram	OLB	55	Z. Smith	
RT	75	B. O'Neill	WLB	58	J. Hicks	
WR	17	K. Osborn	MLB	54	E. Kendricks	
WR	18	J. Jefferson	CB	3	C. Dantzler Sr.	
WR	19	A. Thielen	CB	7	P. Peterson	
QB	8	K. Cousins	S	22	H. Smith	
RB	4	D. Cook	S	24	C. Bynum	

### **Green Bay Packers Starters**

OFFENS	SE		DEFENS	SE .	
WR	11	S. Watkins	DE	94	D. Lowry
TE	85	R. Tonyan	NT	97	K. Clark
LT	73	Y. Nijman	DE	90	J. Reed
LG	76	J. Runyan	OLB	91	P. Smith
C	71	J. Myers	ILB	59	D. Campbell
RG	67	J. Hanson	ILB	7	Q. Walker
RT	70	R. Newman	OLB	52	R. Gary
TE	89	M. Lewis	CB	23	J. Alexander
WR	9	C. Watson	CB	21	E. Stokes
QB	12	A. Rodgers	S	31	A. Amos
RB	33	A. Jones	S	26	D. Savage

### SCORING DRIVES

QTR	TIME	SCORING PLAY	GB	MIN
1	09:17	J.Jefferson 5 yd. pass from K.Cousins (G.Joseph kick) (10-78, 5:43)	0	7
2	03:54	G.Joseph 28 yd. Field Goal (8-89, 4:04)	0	10
2	00:35	J.Jefferson 36 yd. pass from K.Cousins (G.Joseph kick) (7-74, 2:23)	0	17
3	09:46	G.Joseph 56 yd. Field Goal (45, 2:20)	0	20
3	05:16	A.Dillon 2 yd. run (M.Crosby kick) (7-75, 4:30)	7	20
4	06:48	G.Joseph 29 yd. Field Goal (12-74, 5:04)	7	23
	QTR 1 2 2 3 3 4	1 09:17 2 03:54 2 00:35 3 09:46 3 05:16	1 09:17 J.Jefferson 5 yd, pass from K.Cousins (G.Joseph kick) (10-78, 5:43) 2 03:54 G.Joseph 28 yd. Field Goal (8-89, 4:04) 2 00:35 J.Jefferson 36 yd, pass from K.Cousins (G.Joseph kick) (7-74, 2:23) 3 09:46 G.Joseph 55 yd, Field Goal (4-5, 2:20) 3 05:16 A.Dillon 2 yd. run (M.Crosyk kick) (77-75, 4:30)	1         09:17         J.Jefferson 5 yd, pass from K. Cousins (G. Joseph kick) (10-78, 5:43)         0           2         03:54         G. Joseph 28 yd. Field Goal (8-89, 4:04)         0           2         00:35         J.Jefferson 36 yd. pass from K. Cousins (G. Joseph kick) (7-74, 2:23)         0           3         09:46         G. Joseph 56 yd. Field Goal (4-5, 2:20)         0           3         05:16         A. Dillion 2yd. run (M. Crosby kick) (7-75, 4:30)         7

GREE	N BAY	MINNESOTA VIKINGS															
PASSING	ATT	CP	YDS	SK/YD	TD	LG	INT	RTG	PASSING	ATT	CP	YDS S	K/YD	TD	LG	INT	RTG
Aaron Rodgers	34	22	195	4/33	0	23	1	67.6	Kirk Cousins	32	23	277	1/8	2	64	0	118.9
Jordan Love	5	4	65	0/0	0	25	0	118.8	TOTAL	32	23	277	1/8	2	64	0	118.9
TOTAL	39	26	260	4/33	0	25	1	74.7									
RUSHING		ATT	YD		AVG		LG	TD	RUSHING	,	ATT	YD		AVG		LG	TD
Aaron Jones		5		19	9.8		29	0	Dalvin Cook		20	9	-	4.5		16	0
AJ Dillon		10		15	4.5		14	1	Alexander Mattison		8	3		4.5		10	0
Romeo Doubs		1			11.0		11	0	TOTAL		28	12	6	4.5		16	0
Christian Watson		1		7	7.0		7	0									
Aaron Rodgers		1			-1.0		-1	0									
TOTAL		18	11	11	6.2		29	1									
RECEIVING		NO	YD	s .	AVG		LG	TD	RECEIVING		00	YDS		AVG		LG	TD
AJ Dillon		5	4		9.2		12	0	Justin Jefferson		9	184		20.4		64	2
Romeo Doubs		4	3		9.3		23	0	Adam Thielen		3	36		12.0		22	0
Robert Tonyan		3	3		12.0		23	0	Dalvin Cook		3	18		6.0		10	0
Aaron Jones		3	2		9.0		22	0	Johnny Mundt		3	17		5.7		12	0
Sammy Watkins		3	1	-	6.0		9	0	K.J. Osborn		3	14		4.7		7	0
Christian Watson		2	3		17.0		25	0	C.J. Ham		1	6		6.0		6	0
Josiah Deguara		2	2	-	14.0		15	0	Ben Ellefson		1	2		2.0		2	0
Randall Cobb		2	1		7.0		8	0	TOTAL		23	277		12.0		64	2
Juwann Winfree		1	1		17.0		17	0									
Tyler Davis		1		3	3.0		3	0									
TOTAL		26	26	0 .	10.0		25	0									
TOP DEFENSE	TO	Т	SOLO	AST	SC	CK	YDS	INT	TOP DEFENSE	TO	Т	SOLO	AST	SC	K	YDS	INT
De'Vondre Campbell	1	1	5	6	0	.0	0.0	0	Jordan Hicks	1	4	9	5	1.	.0	11.0	0
Quay Walker		8	7	1	0	.0	0.0		Harrison Smith		7	5	2	0.	.0	0.0	
Rashan Gary		7	3	4	1	.0	8.0	0	Camryn Bynum		7	4	3	0.	.0	0.0	0
FIELD GOALS		FGM,	/FGA	PER	CEN	Т	RE	SULTS	ULTS FIELD GOALS FGM/FG		GA F	PERCE	NT		RE	SULTS	

Greg Joseph

TOTAL

MINNEAPOLIS (AP) — Having boldly stated before the season his goal to be the best receiver in the league, Minnesota's Justin Jefferson can already stake a claim to this subjective yet coveted status. Jefferson posted 184 receiving yards and two touchdowns in a record-setting first half, giving new Vikings coach Kevin O'Connell a 23-7 win in his first game Sunday. After Vikings coach Kevin U Connell a 23-7 win in his first game Sunday. After accumulating the most receiving yards (3,016) in a player's first two years in the NFL, Jefferson set an all-time Vikings receiving record with 158 yards in the first half. Kirk Cousins completed 23 of 32 passes for 277 yards without a turnover. O'Connell, who served as offensive coordinator of the Super Bowl champion Los Angeles Rams last season, had Jefferson moving all over the foresting to be let keep him away from state Packers compands. Jains over the formation to help keep him away from star Packers cornerback Jaire Alexander. Aaron Rodgers went 22 for 34 for 195 yards, and Matt LaFleur blamed himself for Aaron Jones only getting five carries and three catches. Rodgers even had his NFL-record streak against division opponents of 38 touchdown passes without an interception stopped near the end of the second quarter when his see-what-happens heave was picked off by Harrison Smith. The last one was snagged by Detroit's Amani Oruwariye on Dec. 29, 2019.

No Field Goals

Team Statistics	Packers	Vikings
First Downs	21	19
3rd-Down Eff. (Made/Att/Pct)	3/9/33%	4/13/31%
4th-Down Eff. (Made/Att/Pct)	0/2/0%	1/1/100%
Total Net Yards	338	395
Total Plays	61	61
Yards Per Play	5.5	6.5
Rushes/Net Yards	18/111	28/126
Net Passing	227	269
Pass Attempts/Completions	39/26	32/23
Had Intercepted	1	0
Sacked/Yards Lost	4/33	1/8
Punts/Average	4/44.8	5/46.4
Penalties/Yards	2/10	3/20
Fumbles/Lost	1/1	0/0
Possession Time	28:37	31:23

3-3

3-3

100.0

100 0

28G, 56G, 29G



#### WEEK 2

#### Green Bay Packers 27, Chicago Bears 10 78,350 🕞 Lambeau Field 🅞 Sep 18, 2022



Chicago Bears Green Bay Packers

21

Chicago	Doore	Startora
Chicago	Bears	Starters

OFFEN	SE		DEFEN	SE		
WR	11	D. Mooney	DE	94	R. Quinn	
WR	19	E. St. Brown	DT	93	J. Jones	
WR	18	D. Pettis	DT	90	A. Blackson	
LT	70	B. Jones	LDE	55	A. Muhammad	
LG	65	C. Whitehair	LB	53	N. Morrow	
C	67	S. Mustipher	LB	58	R. Smith	
RG	76	T. Jenkins	CB	22	K. Vildor	
RT	75	L. Borom	CB	33	J. Johnson	
TE	85	C. Kmet	CB	6	K. Gordon	
QB	1	J. Fields	S	9	J. Brisker	
RR	32	D Montgomery	S	4	F Jackson	

# **Green Bay Packers Starters**

OFFENSE			DEFENSE		
WR	11	S. Watkins	DE	94	D. Lowry
WR	18	R. Cobb	NT	97	K. Clark
LT	73	Y. Nijman	OLB	91	P. Smith
LG	76	J. Runyan	ILB	59	D. Campbell
C	71	J. Myers	ILB	7	Q. Walker
RG	70	R. Newman	OLB	52	R. Gary
RT	74	E. Jenkins	CB	23	J. Alexander
TE	89	M. Lewis	CB	21	E. Stokes
WR	13	A. Lazard	CB	29	R. Douglas
QB	12	A. Rodgers	S	31	A. Amos
RB	33	A. Jones	S	26	D. Savage

### SCORING DRIVES

			3CORING DRIVES		
TEAM	QTR	TIME	SCORING PLAY	CHI	GB
Packers	1	08:33	M.Crosby 40 yd. Field Goal (13-53, 6:27)	0	3
Bears	1	04:37	J.Fields 3 yd. run (C.Santos kick) (7-71, 3:56)	7	3
Packers	2	14:54	A.Jones 15 yd. run (M.Crosby kick) (9-75, 4:43)	7	10
Packers	2	04:36	A.Jones 8 yd. pass from A.Rodgers (M.Crosby kick) (9-54, 5:35)	7	17
Packers	2	00:32	A.Lazard 5 yd. pass from A.Rodgers (M.Crosby kick) (7-67, 2:38)	7	24
Bears	3	05:11	C.Santos 44 yd. Field Goal (7-43, 4:02)	10	24
Packers	4	02:28	M.Crosby 28 yd. Field Goal (10-89, 5:39)	10	27

СНІС	AGO I	BEA	RS					GREEN BAY PACKERS								
PASSING	ATT C	P YDS	SK/YD	TD	LG I	NT	RTG	PASSING	ATT	CP	YDS 3	SK/YD	TD	LG IN	T RTG	
Justin Fields	11	7 70	3/22	0	30	1	43.8	Aaron Rodgers	25	19	234	3/23	2	55	131.1	
TOTAL	11	7 70	3/22	0	30	1	43.8	TOTAL	25	19	234	3/23	2	55	131.1	
RUSHING	AT	г үр	S.	AVG	L		TD	RUSHING	,	ATT	YD		AVG	LG		
David Montgomery	15	5 12	22	8.1	2	8	0	Aaron Jones		15	13	2	8.8	36	1	
Khalil Herbert		1 3	88	9.5	2	7	0	AJ Dillon		18	6	1	3.4	- 11	0	
Justin Fields		3 2	20	2.5		7	1	Aaron Rodgers		5	1	0	2.0	7	0	
TOTAL	2	7 18	80	6.7	2	8	1	TOTAL		38	20	3	5.3	36	1	
RECEIVING	NO	YD	s i	AVG	L	G	TD	RECEIVING		00	YDS		AVG	LG	TD	
Equanimeous St. Brown	2	3	9 .	19.5	3	0	0	Sammy Watkins		3	93	: :	31.0	55	0	
David Montgomery	2	1	4	7.0		7	0	Aaron Jones		3	38		12.7	15	1	
Ryan Griffin	1	1	8 .	18.0	18	8	0	Randall Cobb		3	37	,	12.3	20	0	
Khalil Herbert	1		3	3.0	:	3	0	Christian Watson		3	ç	)	3.0	9	0	
Darnell Mooney	1	-	4	-4.0		4	0	Romeo Doubs		2 27		,	13.5	20	0	
TOTAL	7	7	0 1	0.0	3	0	0	Allen Lazard		2	13	1	6.5	8	1	
								Robert Tonyan		2	11		5.5	9	0	
								AJ Dillon		1	6	i	6.0	6	0	
								TOTAL		19	234	1	2.3	55	2	
TOP DEFENSE	TOT	SOLO	AST	SCI	K Y	DS	INT	TOP DEFENSE	T0	Т	SOLO	AST	SCI	K YE	S INT	
Nicholas Morrow	11	7	4	0.0	0 (	0.0	0	Preston Smith		7	4	3	2.0	0 15	.0 0	
Roguan Smith	11	5	6	0.0	0 (	0.0	0	Darnell Savage		6	6	0	0.0	0 0	.0 0	
Jaquan Brisker	10	7	3	0.0	0 (	0.0	0	Dean Lowry		5	4	1	0.0	0 0	.0 0	
FIELD GOALS	FG	M/FGA		CENT		RES	ULTS	FIELD GOALS		FGM.	/FGA	PER	CENT	·	ESULTS	
Cairo Santos		1-1		100.0			44G	Mason Crosby			2-2	100.0			40G, 28G	

GREEN BAY, Wis. (AP) - Aaron Jones made sure the Green Bay Packers' promise to get him the ball more often paid off. Jones rushed for 132 yards and a touchdown and caught a scoring pass from Aaron Rodgers, who continued his domination of the Chicago Bears by leading Green Bay to a 27-10 victory on Sunday night. Jones came through, gaining 8.8 yards per rush and leading the Packers' 203-yard ground attack. He had 15 carries as well as three catches for 38 yards. Green Bay beat the Bears for a seventh straight time, matching its second-longest win streak in the 205-game history of the NFL's oldest rivalry. The Packers built a 24-7 halftime lead by dominating the second quarter, then made a goal-line stand in the fourth quarter to thwart a Bears comeback attempt. The Packers outscored the Bears, 21-0, in the second quarter. Jones scored twice, both times catching pitches from Rodgers in the backfield and reaching the end zone. Jones' second score was Rodgers' 450th career touchdown pass. The only other players to reach that mark are Tom Brady, Drew Brees, Peyton Manning and Brett Favre.

100.0

Team Statistics	Bears	<b>Packers</b>
First Downs	11	26
3rd-Down Eff. (Made/Att/Pct)	1/7/14%	5/9/56%
4th-Down Eff. (Made/Att/Pct)	0/1/0%	0/0/0%
Total Net Yards	228	414
Total Plays	41	66
Yards Per Play	5.6	6.3
Rushes/Net Yards	27/180	38/203
Net Passing	48	211
Pass Attempts/Completions	11/7	25/19
Had Intercepted	1	0
Sacked/Yards Lost	3/22	3/23
Punts/Average	4/49.5	2/61.0
Penalties/Yards	7/50	3/25
Fumbles/Lost	1/0	3/1
Possession Time	22:45	37:15

2-2

100.0

TOTAL



#### WEEK 3

Green Bay Packers 14, Tampa Bay Buccaneers 12 69,197 🐬 Raymond James Stadium 🐬 Sep 25, 2022



**Green Bay Packers** 

Tampa Bay Buccaneers ...

1 5	տր	іа вау	Buccane	<b>G12</b>	Starters	GI	een	Day Pack	ers sta	rte	15
OFFEN	ISE		DEFEN	SE		OFFENS	SE		DEFENSI		
WR	17	R. Gage Jr.	OLB	58	S. Barrett	WR	87	R. Doubs	DE	94	D. Lowry
TE	41	K. Kieft	DL	92	W. Gholston	LT	69	D. Bakhtiari	NT	97	K. Clark
LT	73	B. Walton	DL	56	R. Nuñez-Roches	LG	76	J. Runyan	DE	90	J. Reed
LG	67	L. Goedeke	NT	50	V. Vea	C	71	J. Myers	OLB	91	P. Smith
C	70	R. Hainsey	OLB	9	J. Tryon-Shoyinka	RG	70	R. Newman	ILB	59	D. Campbell
RG	69	S. Mason	ILB	45	D. White	RT	74	E. Jenkins	OLB	52	R. Gary
RT	78	T. Wirfs	ILB	54	L. David	TE	89	M. Lewis	CB	23	J. Alexander
WR	16	B. Perriman	CB	35	J. Dean	TE	85	R. Tonyan	CB	21	E. Stokes
WR	10	S. Miller	CB	24	C. Davis III	WR	13	A. Lazard	CB	29	R. Douglas
QB	12	T. Brady	S	31	A. Winfield Jr.	QB	12	A. Rodgers	S	31	A. Amos
RB	7	L. Fournette	S	32	M. Edwards	RB	33	A. Jones	S	26	D. Savage

#### SCORING DRIVES

TEAM	QTR	TIME	SCORING PLAY	GB	TB
Buccaneers	1	09:05	R.Succop 45 yd. Field Goal (10-48, 5:55)	0	3
Packers	1	03:01	R.Doubs 5 yd. pass from A.Rodgers (M.Crosby kick) (10-75, 6:04)	7	3
Packers	2	08:44	A.Lazard 6 yd. pass from A.Rodgers (M.Crosby kick) (12-71, 6:49)	14	3
Buccaneers	3	06:22	R.Succop 45 yd. Field Goal (5-20, 1:30)	14	6
Buccaneers	4	00:14	B Gane 1 vd. pass from T Brady (pass failed) (13-89, 2:50)	14	12

GI	REEN BAY	PA	CK	(ER	S				TAMPA BAY	В	UC	CA	NEI	ER	S		
PASSING	ATT	CP 1	DS S	SK/YD	TD	LG	INT	RTG	PASSING	ATT	CP	YDS	SK/YD	TD	LG	INT	RTG
Aaron Rodgers	35	27	255	1/7	2	40	- 1	103.9	Tom Brady	42	31	271	3/20	- 1	25	0	98.4
TOTAL	35	27	255	1/7	2	40	1	103.9	TOTAL	42	31	271	3/20	1	25	0	98.4
RUSHING		ATT	YDS	S	AVG		LG	TD	RUSHING	ı	ΙTΤ	YD	S	AVG		LG	TD
Aaron Jones		12	36	6	3.0		10	0	Leonard Fournette		12	3	5	2.9		6	0
AJ Dillon		12	32	2	2.7		7	0	Breshad Perriman		1		0	0.0		0	0
Aaron Rodgers		1	-		-1.0		-1	0	Tom Brady		1	-		-1.0		-1	0
TOTAL		25	67	7	2.7		10	0	TOTAL		14	3	4	2.4		6	0
RECEIVING	i	NO	YDS	3	AVG		LG	TD	RECEIVING	1	10	YDS		AVG		LG	TD
Romeo Doubs		8	73	3	9.1		21	1	Russell Gage Jr.		12	87	7	7.3		15	1
Robert Tonyan		6	37	7	6.2		9	0	Cameron Brate		5	52	2 1	10.4		19	0
Allen Lazard		4	45	5 '	11.3		26	1	Leonard Fournette		5	35	5	7.0		17	0
Aaron Jones		3	11		3.7		8	0	Breshad Perriman		3	44	1 1	14.7		24	0
Randall Cobb		2	57	7 2	28.5		40	0	Cole Beasley		3	12	2	4.0		5	0
Tyler Davis		2	26	3 .	13.0		23	0	Jaelon Darden		1	25	5 2	25.0		25	0
AJ Dillon		2	6	6	3.0		7	0	Kyle Rudolph		1	12	2 1	12.0		12	0
TOTAL		27	255	5	9.4		40	2	Scotty Miller		1	4	ļ	4.0		4	0
									TOTAL		31	271	l	8.7		25	1
TOP DEFENSE	то	T S	OLO	AST	SC	CK	YDS	INT	TOP DEFENSE	TO	т :	SOLO	AST	SC	K	YDS	INT
De'Vondre Campbell	1	4	8	6	0	1.0	0.0	0	Mike Edwards	13	3	9	4	0.	0	0.0	0
Rasul Douglas		8	8	0	0	0.0	0.0	0	Lavonte David		7	3	4	0.	0	0.0	0
Keisean Nixon		6	5	1	0	1.0	0.0	0	Antoine Winfield Jr.		6	6	0	0.	0	0.0	0
FIELD GOALS	ı	FGM/F	GA	PER	CEN	Т	RE	SULTS	FIELD GOALS	F	GM/	FGA	PER	CENT		RES	ULTS
	No Field	Goals							Ryan Succop			2-2		100.0	)	450	i, 45G
									TOTAL			2-2		100.0	1		

TAMPA, Fla. (AP) — Aaron Rodgers and the Green Bay Packers did just enough to beat Tom Brady and the short-handed Tampa Bay Buccaneers. The NFL MVP threw for 255 yards and two touchdowns, and the Packers withstood a late rally led by Brady to hold off the Bucs for a 14-12 victory in the first meeting between the teams since Tampa Bay won the NFC title game two seasons ago. Rodgers tossed TD passes of 5 yards to Romeo Doubs and 6 yards to Allen Lazard on his team's first two possessions, while the and b yards to Aulen Lazard on in steam's first two possessions, while the Bucs' offense sputtered much of the day without star receivers Mike Evans, Chris Godwin and Julio Jones. Tampa Bay's bid to force overtime with a two-point conversion was thwarted, first by a delay-of-game penalty and then an incomplete pass that was tipped by Packers linebacker De Vondre Campbell, who also had 14 tackles.

Team Statistics	Packers Bu	ccaneers
First Downs	14	19
3rd-Down Eff. (Made/Att/Pct)	6/15/40%	2/11/18%
4th-Down Eff. (Made/Att/Pct)	0/0/0%	1/1/100%
Total Net Yards	315	285
Total Plays	61	59
Yards Per Play	5.2	4.8
Rushes/Net Yards	25/67	14/34
Net Passing	248	251
Pass Attempts/Completions	35/27	42/31
Had Intercepted	1	0
Sacked/Yards Lost	1/7	3/20
Punts/Average	7/48.4	6/49.5
Penalties/Yards	8/65	6/40
Fumbles/Lost	2/1	3/2
Possession Time	33:25	26:35



#### WEEK 4

Green Bay Packers 27, New England Patriots 24 (OT) 78,317 ← Lambeau Field ← Oct 2, 2022



27

 New England Patriots
 3
 7
 7
 0
 —
 24

 Green Bay Packers
 0
 7
 10
 7
 3
 —
 27

Ne	New England Patriots Starters								Green Bay Packers Starters								
OFFENS	E		DEFEN	SE		OF	ENSE			DEFENSE							
WR	83	L. Humphrey	DL	91	D. Wise Jr.	WF		13	A. Lazard	DE	94	D. Lowry					
LT	77	T. Brown	DL	92	D. Godchaux	LT		69	D. Bakhtiari	NT	97	K. Clark					
LG	69	C. Strange	DL	90	C. Barmore	LG		76	J. Runyan	OLB	91	P. Smith					
C	60	D. Andrews	LB	9	M. Judon	C		71	J. Myers	ILB	59	D. Campbell					
RG	71	M. Onwenu	LB	8	J. Bentley	RG		70	R. Newman	ILB	7	Q. Walker					
RT	76	I. Wynn	LB	30	M. Wilson Sr.	RT		74	E. Jenkins	OLB	52	R. Gary					
TE	81	J. Smith	CB	31	J. Jones	TE		89	M. Lewis	CB	29	R. Douglas					
WR	15	N. Agholor	CB	13	J. Jones	WF		87	R. Doubs	CB	21	E. Stokes					
WR	1	D. Parker	S	23	K. Dugger	QB		12	A. Rodgers	CB	25	K. Nixon					
QB	5	B. Hoyer	S	32	D. McCourty	RB		28	A. Dillon	S	31	A. Amos					
RB	37	D. Harris	DB	21	A. Phillips	RB		33	A. Jones	S	26	D. Savage					

#### SCORING DRIVES

	SCORING DRIVES									
TEAM	QTR	TIME	SCORING PLAY	NE	GB					
Patriots	1	09:45	N.Folk 37 yd. Field Goal (10-56, 5:15)	3	0					
Packers	2	13:00	C.Watson 15 yd. run (M.Crosby kick) (6-50, 3:03)	3	7					
Patriots	2	00:13	Ja.Jones 40 yd. interception return (N.Folk kick)	10	7					
Packers	3	09:20	R.Tonyan 20 yd. pass from A.Rodgers (M.Crosby kick) (10-81, 5:40)	10	14					
Patriots	3	04:52	D.Parker 25 yd. pass from B.Zappe (N.Folk kick) (7-75, 4:28)	17	14					
Packers	3	00:05	M.Crosby 38 yd. Field Goal (8-59, 4:47)	17	17					
Patriots	4	11:14	D.Harris 5 yd. run (N.Folk kick) (7-66, 3:51)	24	17					
Packers	4	06:14	R.Doubs 13 yd. pass from A.Rodgers (M.Crosby kick) (9-75, 5:00)	24	24					
Packers	OT	00:00	M.Crosby 31 yd. Field Goal (12-77, 6:47)	24	27					

#### **NEW ENGLAND PATRIOTS GREEN BAY PACKERS** PASSING CP LG PASSING CP SK/YD TD LG YDS SK/YD ATT TD ATT YDS Aaron Rodgers Bailey Zappe 15 10 99 3/24 1 25t 0 107.4 35 21 251 1/7 2 32 Brian Hoyer 6 5 37 1/8 Λ 27 Λ 92 4 ΤΩΤΔΙ 35 21 251 1/7 2 32 89 1 TOTAL 21 15 136 4/32 1 27 0 104.5 RUSHING ATT YDS AVG LG TD RUSHING ATT YDS AVG LG TD Damien Harris 18 86 48 14 Aaron Jones 16 110 69 20 Λ Rhamondre Stevenson 14 66 4.7 17 0 AJ Dillon 17 73 4.3 13 Ó Kendrick Bourne 15.0 15 Christian Watson 15 15.0 15t TOTAL 33 167 5.1 17 Aaron Rodgers 1.0 0 TOTAL 35 199 5.7 20 1 RECEIVING RECEIVING NO YDS AVG LG TD NO YDS AVG LG TD Rhamondre Stevenson 0 23 5.8 Allen Lazard 116 19.3 8 6 32 Nelson Agholor 15.3 27 Romeo Doubs 47 9.4 16 DeVante Parker 2 24 12.0 25t Randall Cobb 42 14.0 24 0 Kendrick Bourne 23 11.5 16 0 Aaron Jones 3 5 1.7 4 0 Robert Tonyan Hunter Henry 13 6.5 0 22 11.0 20t Lil'Jordan Humphrey 11.0 11 Damien Harris -2.0 -2 0 Christian Watson 8.0 0 TOTAL 15 136 9.1 27 TOTAL 21 251 12.0 32 2 TOP DEFENSE TOT SOLO AST SCK YDS INT TOP DEFENSE TOT SOLO AST SCK yns INT Ja'Whaun Bentley 10 0.0 0.0 0 Jarran Reed 4 1.0 9.0 Adrian Phillips 0.0 0.0 De'Vondre Campbell 0.0 0.0 8 Jahlani Tavai 8 5 3 0.0 0.0 Λ Rudy Ford 0.0 0.0 Λ FIELD GOALS FGM/FGA PERCENT RESULTS FIELD GOALS FGM/FGA PERCENT RESULTS Nick Folk 1-1 100.0 37G Mason Crosby 2-2 100.0 38G. 31G

TOTAL

GREEN BAY, Wis. (AP) — Aaron Rodgers rebounded from a tough start and helped the Green Bay Packers spoil Balley Zappe's unexpected NFL debut with the New England Patriots. Rodgers threw two second-half touchdown passes and led an overtime drive that resulted in Mason Crossby 3-1-yard field goal as time expired, lifting the Packers to a 27-24 victory on Sunday. The dramatic finish came after Rodgers went 4 of 11 for 44 yards for an 11.2 passer rating in a first-half performance that included New England's Jack Jones scoring on a 40-yard interception return, lifting the Patriots to a 10-7 halftime lead. After the Packers forced a three-and-out and the Patriots punted, Green Bay marched 77 yards in a 12-play drive that lasted nearly seven minutes before Crossby made his winning kick. Aaron Jones rushed for 110 yards to lead Green Bay's 199-yard attack on the ground. Allen Lazard had six catches for 116 vards.

100.0

Team Statistics	Patriots	Packers
First Downs	17	24
3rd-Down Eff. (Made/Att/Pct)	3/11/27%	6/14/43%
4th-Down Eff. (Made/Att/Pct)	0/0/0%	1/1/100%
Total Net Yards	271	443
Total Plays	58	71
Yards Per Play	4.7	6.2
Rushes/Net Yards	33/167	35/199
Net Passing	104	244
Pass Attempts/Completions	21/15	35/21
Had Intercepted	0	1
Sacked/Yards Lost	4/32	1/7
Punts/Average	7/44.9	5/42.0
Penalties/Yards	7/75	4/40
Fumbles/Lost	1/1	2/1
Possession Time	33:11	36:49

2-2

100.0

TOTAL



#### WEEK 5

New York Giants 27, Green Bay Packers 22 61,024 Tottenham Hotspur Stadium Oct 9, 2022



### Green Bay Packers

Nε	w '	York Giants	Start	ers		Gre	en	<b>Bay Packers</b>	Sta	rte	rs
OFFEN	SE		DEFENSE			OFFENS	E		DEFENSE		
WR	13	D. Sills V	DL	71	J. Ellis	WR	13	A. Lazard	DE	94	D. Lowry
WR	84	M. Johnson	DL	97	D. Lawrence II	WR	87	R. Doubs	NT	97	K. Clark
TE	82	D. Bellinger	DL	93	N. Williams	LT	69	D. Bakhtiari	DE	90	J. Reed
LT	78	A. Thomas	DE	55	J. Ward	LG	76	J. Runyan	OLB	91	P. Smith
LG	68	B. Bredeson	RUSH	5	K. Thibodeaux	C	71	J. Myers	ILB	59	D. Campbell
C	76	J. Feliciano	MLB	48	T. Crowder	RG	70	R. Newman	ILB	7	Q. Walker
RG	64	M. Glowinski	WILL	54	J. Smith	RT	74	E. Jenkins	OLB	52	R. Gary
RT	73	E. Neal	LCB	22	A. Jackson	TE	89	M. Lewis	CB	23	J. Alexander
QB	8	D. Jones	RCB	37	F. Moreau	TE	84	T. Davis	CB	21	E. Stokes
FB	85	C. Myarick	SS	20	J. Love	QB	12	A. Rodgers	S	31	A. Amos
RB	26	S. Barkley	FS	29	X. McKinney	RB	33	A. Jones	S	26	D. Savage

#### CCODING DRIVES

			SCOKING DRIVES		
TEAM	QTR	TIME	SCORING PLAY	NYG	GB
Packers	1	11:05	M.Crosby 46 yd. Field Goal (9-49, 3:55)	0	3
Packers	1	03:19	A.Lazard 4 yd. pass from A.Rodgers (M.Crosby kick) (5-60, 2:15)	0	10
Giants	1	00:09	G.Gano 48 yd. Field Goal (8-45, 3:10)	3	10
Packers	2	07:25	M.Lewis 2 yd. pass from A.Rodgers (M.Crosby kick) (13-75, 7:44)	3	17
Giants	2	01:15	D.Bellinger 2 yd. run (G.Gano kick) (11-86, 6:10)	10	17
Packers	2	00:00	M.Crosby 48 yd. Field Goal (8-45, 1:15)	10	20
Giants	3	07:57	G.Gano 37 yd. Field Goal (11-56, 7:03)	13	20
Giants	4	10:08	G.Brightwell 2 yd. run (G.Gano kick) (15-91, 8:07)	20	20
Giants	4	06:08	S.Barkley 2 yd. run (G.Gano kick) (6-60, 3:34)	27	20
Packers	4	00:11	J.Gillan OB in end zone, forced by J.Deguara, for a Safety	27	22

NEW YORK GIANTS	GREEN BAY PACKERS

	HEW LOKK	017	11416					GREEN			7011	EKS			
PASSING	ATT C	P YDS	SK/YD	TD	LG	INT	RTG	PASSING	ATT	CP	YDS S	SK/YD TI	) LG	INT	RTG
Daniel Jones	27 2	21 217	1/4	0	41	0	100.2	Aaron Rodgers	39	25	222	2/15	2 35	0	96.3
TOTAL	27 2	217	1/4	0	41	0	100.2	TOTAL	39	25	222	2/15	2 35	0	96.3
RUSHING	AT			AVG		LG	TD	RUSHING	,	ATT	YDS			LG	TD
Saquon Barkley	1:		70	5.4		40	1	Aaron Jones		13	63			11	0
Daniel Jones	1	0	37	3.7		14	0	AJ Dillon		6	34		7	11	0
Matt Breida		4	14	3.5		10	0	Christian Watson		1	-3	3 -3.0	)	-3	0
Gary Brightwell		2	5	2.5		3	1	TOTAL		20	94	4.	7	11	0
Daniel Bellinger		1	2	2.0		2t	1								
Jamie Gillan		1	-3	-3.0		-3	0								
TOTAL	3	1 1	125	4.0		40	3								
RECEIVING	NO	Y	DS	AVG		LG	TD	RECEIVING		NO.	YDS	AVG		LG	TD
Darius Slayton	6	i	79	13.2		26	0	Randall Cobb		7	99	14.1		35	0
Saquon Barkley	3		36	12.0		41	0	Allen Lazard		4	35	8.8	1	17	1
Marcus Johnson	3		35	11.7		16	0	Robert Tonyan		4	23	5.8	1	14	0
Daniel Bellinger	2		22	11.0		11	0	Romeo Doubs		3	29	9.7		22	0
Richie James	2		16	8.0		15	0	Josiah Deguara		2	19	9.5		12	0
Matt Breida	2		13	6.5		13	0	Aaron Jones		2	17	8.5		9	0
David Sills V	2		12	6.0		7	0	Marcedes Lewis		1	2	2.0	)	2t	1
Chris Myarick	1		4	4.0		4	0	Christian Watson		1	1	1.0	)	1	0
TOTAL	21	2	17	10.3		41	0	Tyler Davis		1	-3	-3.0	)	-3	0
								TOTAL		25	222	8.9	1	35	2
TOP DEFENSE	тот	SOLO	) AST	SC	K	YDS	INT	TOP DEFENSE	TO	т :	SOLO	AST S	CK	YDS	INT
Adoree' Jackson	7	5	5 2	0	.0	0.0	0	Quay Walker		8	5	3	0.0	0.0	0
Julian Love	6	5	5 1	0	.0	0.0	0	Eric Stokes		6	5	1	0.0	0.0	0
Jaylon Smith	6	2	2 4	0	.0	0.0	0	De'Vondre Campbell		5	5	0	0.0	0.0	0
FIELD GOALS	FG	M/FGA	PEF	RCEN'	Т	RE	SULTS	FIELD GOALS		FGM/	FGA	PERCEI	IT.	RES	SULTS
Graham Gano		2-2		100.	0	48	G, 37G	Mason Crosby			2-2	100	.0	460	G, 48G
TOTAL		2-2		100.	0			TOTAL			2-2	100	.0		

LONDON — Daniel Jones and Saquon Barkley spoiled the Green Bay Packers' international debut. Aaron Rodgers and the Packers set the stage by jumping out to an early lead over the New York Giants. Barkley took a direct snap and ran for a 2-yard touchdown in the forurth quarter to cap New York's comeback. Rodgers then drove the Packers to the Giants' 6-yard line, but his comeasck. Hodgers einen drove the Packers to the ladits 6-yard line, but nis pass on fourth-and-1 was swatted down at the line of scrimmage by safety Xavier McKinney with just over a minute left. The Giants (4-1) scored 17 unanswered points in the second half as Jones, playing on a sprained ankle, led three scoring drives to erase a 20-10 halftime deficit. Rodgers threw for 222 yards and two touchdowns, but couldn't get any points on the board in the second half. Rodgers connected with Allen Lazard and Marcedes Lewis for first-half scoring strikes. Randall Cobb led Green Bay with seven receptions for 99 yards

Team Statistics	Giants	<b>Packers</b>
First Downs	24	22
3rd-Down Eff. (Made/Att/Pct)	6/11/55%	4/10/40%
4th-Down Eff. (Made/Att/Pct)	0/1/0%	0/1/0%
Total Net Yards	338	301
Total Plays	59	61
Yards Per Play	5.7	4.9
Rushes/Net Yards	31/125	20/94
Net Passing	213	207
Pass Attempts/Completions	27/21	39/25
Had Intercepted	0	0
Sacked/Yards Lost	1/4	2/15
Punts/Average	2/50.0	3/41.3
Penalties/Yards	6/63	7/37
Fumbles/Lost	1/0	2/0
Possession Time	32:11	27:49



#### WEEK 6

New York Jets 27, Green Bay Packers 10 78,343 🕞 Lambeau Field 🕞 Oct 16, 2022



#### Green Bay Packers Now York Late Startors Groon Boy Bookers Storters

ME	·VV	TOIR JELS SL	artei	5		,	GIE	en	Day Pack	ers ota	LE	15
OFFEN	SE		DEFENSE			0	FFENSI	E		DEFENSE		
WR	8	E. Moore	EDGE	91	J. Franklin-Myers	W	R	87	R. Doubs	DE	94	D. Lowry
LT	71	D. Brown	DL	98	S. Rankins	W	R	13	A. Lazard	NT	97	K. Clark
LG	78	L. Tomlinson	DL	95	Q. Williams	Ľ	Γ	69	D. Bakhtiari	DE	90	J. Reed
C	60	C. McGovern	EDGE	58	C. Lawson	Li	3	76	J. Runyan	OLB	91	P. Smith
RG	65	N. Herbig	LB	56	Q. Williams	C		71	J. Myers	ILB	59	D. Campbell
RT	75	A. Vera-Tucker	LB	57	C. Mosley	R	G	70	R. Newman	ILB	7	Q. Walker
TE	83	T. Conklin	LB	9	K. Alexander	R	T	74	E. Jenkins	OLB	52	R. Gary
TE	87	C. Uzomah	CB	4	D. Reed	TI	Ε	89	M. Lewis	CB	23	J. Alexander
WR	84	C. Davis	CB	1	S. Gardner	Q	В	12	A. Rodgers	CB	21	E. Stokes
QB	2	Z. Wilson	S	29	L. Joyner	R	В	28	A. Dillon	S	31	A. Amos
RB	20	B. Hall	S	3	J. Whitehead	R	В	33	A. Jones	S	26	D. Savage

#### SCORING DRIVES

		SCOKING DKIVES		
QTR	TIME	SCORING PLAY	NYJ	GB
2	05:46	G.Zuerlein 32 yd. Field Goal (6-20, 2:58)	3	0
2	00:00	M.Crosby 29 yd. Field Goal (6-46, 0:31)	3	3
3	08:11	B.Berrios 20 yd. run (G.Zuerlein kick) (4-74, 2:10)	10	3
3	05:43	W.Parks 20 yd. return of blocked punt (G.Zuerlein kick)	17	3
3	02:35	A.Lazard 25 yd. pass from A.Rodgers (M.Crosby kick) (6-75, 3:08)	17	10
4	14:52	Br.Hall 34 yd. run (G.Zuerlein kick) (5-66, 2:43)	24	10
4	02:34	G.Zuerlein 23 yd. Field Goal (13-58, 6:38)	27	10
	2 2 3 3 3 4	2 05:46 2 00:00 3 08:11 3 05:43 3 02:35 4 14:52	QTR         TIME         SCORING PLAY           2         05:46         G. Zuerlein 32 yd. Field Goal (6-20, 2:58)           2         00:00         M. Crosby 29 yd. Field Goal (6-46, 0:31)           3         08:11         B. Berrios 20 yd. run (G. Zuerlein kick) (4-74, 2:10)           3         05:43         W. Parks 20 yd. return of blocked punt (6 Zuerlein kick)           3         02:35         A Lazard 25 yd. pass from A. Rodgers (M. Crosby kick) (6-75, 3:08)           4         14:52         Br. Hall 34 yd. run (6 Zuerlein kick) (5-66, 2:43)	OTR         TIME         SCORING PLAY         NYJ           2         05:46         G Zuerlein 32 yd. Field Goal (6-20, 2:58)         3           2         00:00         M. Crosby 29 yd. Field Goal (6-46, 0:31)         3           3         08:11         B. Berrios 20 yd. run (G. Zuerlein kick) (4-74, 2:10)         10           3         05:43         W. Parks 20 yd. return of blocked punt (G. Zuerlein kick)         17           3         02:35         A Lazard 25 yd. pass from A. Rodgers (M. Crosby kick) (6-75, 3:08)         17           4         14:52         Br. Hall 34 yd. run (G. Zuerlein kick) (5-66, 2:43)         24

NE	W YORK	<b>JETS</b>				GREE	N BAY	PACI	KERS			
PASSING	ATT CP	YDS SK/	'D TD	LG INT	RTG	PASSING	ATT	CP YDS	SK/YD TD	LG	INT	RTG
Zach Wilson	18 10	110 2/	11 0	41 0	73.8	Aaron Rodgers	41	26 246	4/36 1	35	0	88.1
TOTAL	18 10	110 2/	11 0	41 0	73.8	Jordan Love	4	2 8	0/0 0	8	0	56.2
						TOTAL	45	28 254	4/36 1	35	0	84.9
RUSHING	ATT	YDS	AVG	LG	TD	RUSHING	,	TT YE	OS AVG	L	.G	TD
Breece Hall	20	116	5.8	34t	- 1	AJ Dillon		10	41 4.1	1	19	0
Michael Carter	6	41	6.8	25	0	Aaron Jones		9 .	19 2.1		7	0
Braxton Berrios	1	20	20.0	20t	1	Aaron Rodgers		1	0.0		0	0
Zach Wilson	5	1	0.2	4	0	TOTAL		20 (	50 3.0	1	19	0
Tyler Conklin	1	1	1.0	1	0							
TOTAL	33	179	5.4	34t	2							
RECEIVING	NO	YDS	AVG	LG	TD	RECEIVING		10 YD	S AVG	L	.G	TD
Corey Davis	2	52	26.0	41	0	Robert Tonyan		10 9	0 9.0	1	6	0
C.J. Uzomah	2	17	8.5	14	0	Allen Lazard		4 7	6 19.0	3	35	- 1
Breece Hall	2	5	2.5	3	0	Romeo Doubs		4 2	1 5.3		8	0
Tyler Conklin	1	16	16.0	16	0	AJ Dillon		4 1	1 2.8		7	0
Garrett Wilson	1	8	8.0	8	0	Aaron Jones		3 2	5 8.3	1	4	0
Braxton Berrios	1	6	6.0	6	0	Amari Rodgers		1 1	4 14.0	1	4	0
Michael Carter	1	6	6.0	6	0	Josiah Deguara		1	9 9.0		9	0
TOTAL	10	110	11.0	41	0	Randall Cobb		1	8 8.0		8	0
						TOTAL		28 25	4 9.1	3	35	1
TOP DEFENSE		SOLO AS	T SCI		INT	TOP DEFENSE	TO	r solo	AST S		DS	INT
Quincy Williams	14	8	6 0.0	0.0	0	De'Vondre Campbell		3	5 (	0.0	0.0	0
C.J. Mosley	11	7	4 0.0	0.0	0	Adrian Amos		3 4	2 (	0.0	0.0	0
Jordan Whitehead	7	5	2 0.0	0.0	0	Quay Walker		3	3 (	0.0	0.0	0
FIELD GOALS	FGM/FGA P	PERCENT		RES	ULTS	FIELD GOALS	F	GM/FGA	PERCEN	Т	RES	ULTS
Greg Zuerlein	2-3	66.7	3	2G, 53WL	. 23G	Mason Crosby		1-2	50	0	47B	. 29G
TOTAL	2-3	66.0				TOTAL		1-2	50.	0		

GREEN BAY, Wis. — Breece Hall, Quinnen Williams and the young New York Jets are making a convincing statement to the rest of the NFL. Hall ran for 116 yards, including a 34-yard touchdown, and Williams had two of New York's four sacks against Aaron Rodgers as the Jets won their third straight, 27-10, over the Green Bay Packers on Sunday, Green Bay (3-3) lost consecutive regular-season games within the same season for the first time store and the Market Sunday. since coach Matt LaFleur's arrival in 2019. Jets WR Braxton Berrios gave the Jets the lead by scoring on a 20-yard end-around. After New York stopped Green Bay on its next possession, DE Michael Clemons blocked a punt and S Will Parks got the ball and raced 20 yards into the end zone. The Packers got back in the game as Rodgers threw a 25-yard touchdown pass to WR Allen Lazard later in the third. Hall scored on his 34-yard burst to pen the fourth quarter to make it 24-10. Rodgers finished 26 of 41 for 246 yards with a touchdown.

Team Statistics	Jets	Packers
First Downs	14	15
3rd-Down Eff. (Made/Att/Pct)	1/11/9%	4/16/25%
4th-Down Eff. (Made/Att/Pct)	0/0/0%	1/4/25%
Total Net Yards	278	278
Total Plays	53	69
Yards Per Play	5.2	4.0
Rushes/Net Yards	33/179	20/60
Net Passing	99	218
Pass Attempts/Completions	18/10	45/28
Had Intercepted	0	0
Sacked/Yards Lost	2/11	4/36
Punts/Average	6/44.7	6/40.7
Penalties/Yards	7/79	7/42
Fumbles/Lost	0/0	2/1
Possession Time	28:48	31:12



Commanders

Rasul Douglas

FIELD GOALS

#### WEEK 7 Washington Commanders 23, Green Bay Packers 21



21 23

> 0.0 0

22G, 47RU, 31G, 19G

RESULTS

60.427 W FedExField W Oct 23, 2022

21 Green Bay Packers 10 Washington Commanders 23

W	ash	ington Co	mmand	ers	Starters	Gr	een	<b>Bay Pac</b>	kers Sta	rte	rs
OFFEN	ISE		DEFENS	Ε		OFFENS	E		DEFENS	E	
WR	15	D. Milne	DE	90	M. Sweat	WR	83	S. Toure	DE	94	D. Lowry
WR	17	T. McLaurin	DT	94	D. Payne	WR	87	R. Doubs	NT	97	K. Clark
TE	88	A. Rogers	DT	93	J. Allen	LT	50	Z. Tom	DE	90	J. Reed
LT	72	C. Leno Jr.	DE	96	J. Smith-Williams	LG	74	E. Jenkins	OLB	91	P. Smith
1.0	69	A Moranil	OI P	62	I Davie	r	71	I Muore	II D	50	D. Campbell

T. Larsen C RG RT TE QB 69 77 78 MI B C. Holcomb II B O Walk 55 29 25 31 20 76 73 89 13 12 52 S. Charles CB CB K. Fuller Y. Niiman OLB CB R. Garv C. Lucas B. St-Juste M. Lewis J. Alexander A. Lazard A. Rodger CB S 21 F Stokes B. Robinson Jr R. Wildgoos D. Savage

#### **SCORING DRIVES** TEAM QTR TIME SCORING PLAY GB WAS Packers 06:38 A.Jones 4 yd. pass from A.Rodgers (M.Crosby kick) (7-42, 4:22) 0 Commanders n2·n4 J.Slye 22 yd. Field Goal (6-14, 2:51) 2 13:29 14 Packers 2 D.Campbell 63 yd. interception return (M.Crosby kick) 3 14 07:21 A.Gibson 9 yd. pass from T.Heinicke (J.Slye kick) (12-83, 6:08) 10 Commanders 2 3 11:49 T.Mcl aurin 37 vd. pass from T.Heinicke (J.Slve kick) (5-74, 3:11) 14 17 Commanders 00:08 J.Slye 31 yd. Field Goal (16-72, 8:48) 14 Commanders 20 J.Slye 19 yd. Field Goal (9-61, 4:42) 23

Packers A.Jones 21 yd. pass from A.Rodgers (M.Crosby kick) (8-75, 3:14) **GREEN BAY PACKERS WASHINGTON COMMANDERS** PASSING YDS SK/YD TD LG INT RTG PASSING ATT CP ATT CP YDS SK/YD TD LG INT Aaron Rodgers 35 23 194 0/0 2 28 0 99.0 Taylor Heinicke 33 20 201 1/3 2 37t TOTAL 35 23 194 0/0 2 28 n 99.0 TOTAL 33 20 201 1/3 2 37t 1 85.5 RUSHING ATT YDS AVG LG TD RUSHING ATT YDS AVG LG TD Aaron Jones 23 2.9 8 0 Brian Robinson Jr. 20 73 3.7 24 0 8 Antonio Gibson A.I Dillon 15 3.8 0 10 59 5.9 20 0 Ö Curtis Samuel ō TOTAL 12 38 26 5.2 16 Taylor Heinicke 2 4 2.0 5 0 J.D. McKissic 4 4 0 4 0 TOTAL 38 166 4.4 24 0 RECEIVING NO YDS AVG LG TD RECEIVING NO YDS AVG TD LG Aaron Jones 9 53 5.9 21t Terry McLaurin 5 73 14.6 37t Allen I azard 6 55 0.2 17 Λ Curtis Samuel 5 53 10.6 26 Robert Tonyan 3 32 10.7 21 0 Armani Rogers 3 28 9.3 0 Sammy Watkins 36 18.0 28 0 Antonio Gibson 3 18 6.0 9t ō Brian Robinson Jr. 0 Amari Rodgers 14 7.0 11 2 13 6.5 Samori Toure 4.0 0 Cam Sims 12.0 12 0 12 TOTAL 23 194 28 Dax Milne 4.0 0 TOTAL 20 10.1 TOP DEFENSE TOT AST INT TOP DEFENSE TOT INT SOLO SCK YDS SOLO AST SCK YDS Quay Walker 13 0.0 0.0 0 Cole Holcomb 0.0 0.0 0 6 5 De'Vondre Campbell 12 0.0 0.0 Kamren Curl 0.0 0.0

Jamin Davis

FIELD GOALS

Joey Slye

TOTAL

LANDOVER, Md. — Aaron Rodgers finished the game face down on the turf after sailing a lateral out of bounds on a frantic, failed final play. Rodgers and the offense sputtered, penalties piled up at the most inopportune moments and the Packers lost their third game in a row, 23-21, to the Washington Commanders on Sunday for their longest skid since 2018. Nursing a sore thumb, Rodgers was 23 of 35 for 194 yards and the Packers went 0 of 6 on third down. Green Bay (3-4) had just 232 total yards of offense to Washington's 364. The negatives outweighed the few positives: a 63-yard pick-6 of Taylor Heinicke by De'Vondre Campbell and two touchdown passes from Rodgers to Aaron Jones — the second of which completed a 75-yard drive aided by Washington penalties that pulled the Packers within two with 3:26 left in the fourth quarter and gave them one final chance to end the skid before falling short.

10

No Field Goals

FGM/FGA

5 0.0 0.0 0

PERCENT

RESULTS

03:26

Team Statistics	Packers Com	ımanders
First Downs	16	22
3rd-Down Eff. (Made/Att/Pct)	0/6/0%	7/16/44%
4th-Down Eff. (Made/Att/Pct)	0/1/0%	0/0/0%
Total Net Yards	232	364
Total Plays	47	72
Yards Per Play	4.9	5.1
Rushes/Net Yards	12/38	38/166
Net Passing	194	198
Pass Attempts/Completions	35/23	33/20
Had Intercepted	0	1
Sacked/Yards Lost	0/0	1/3
Punts/Average	5/41.6	4/48.0
Penalties/Yards	9/69	7/54
Fumbles/Lost	3/1	0/0
Possession Time	22:53	37:07

5 3 2

FGM/FGA PERCENT

75.0



#### WEEK 8

Buffalo Bills 27, Green Bay Packers 17 70,863 A Highmark Stadium P Oct 30, 2022



GB 0 BUF

ō 14

Green Bay Packers

OTR TIME

2 14:53

03:34

SCORING PLAY

D.Knox 1 yd. pass from J.Allen (T.Bass kick) (8-61, 5:13) S.Diggs 26 yd. pass from J.Allen (T.Bass kick) (4-51, 1:48)

TEΔM

Bills

Rills

Buffalo Bills Buffalo Bills Startors

Dи	ша	io bilis Starte	rs			Gre	een	Day Packe	ers ota	irte	rs
OFFEN	SE		DEFENSE			OFFENS	E		DEFENS	E	
WR	6	I. McKenzie	EDGE	50	G. Rousseau	WR	11	S. Watkins	NT	97	K. Clark
WR	13	G. Davis	DT	91	E. Oliver	WR	9	C. Watson	DE	94	D. Lowry
WR	14	S. Diggs	DT	92	D. Jones	LT	69	D. Bakhtiari	OLB	52	R. Gary
LT	73	D. Dawkins	EDGE	40	V. Miller	LG	50	Z. Tom	ILB	59	D. Campbell
LG	76	R. Saffold	SLB	58	M. Milano	C	71	J. Myers	ILB	7	Q. Walker
C	60	M. Morse	MLB	49	T. Edmunds	RG	76	J. Runyan	OLB	91	P. Smith
RG	71	R. Bates	NCB	7	T. Johnson	RT	73	Y. Nijman	CB	21	E. Stokes
RT	77	D. Quessenberry	CB	24	K. Elam	TE	89	M. Lewis	CB	29	R. Douglas
TE	88	D. Knox	CB	30	D. Jackson	WR	87	R. Doubs	CB	23	J. Alexander
QB	17	J. Allen	S	21	J. Poyer	QB	12	A. Rodgers	S	31	A. Amos
RB	26	D. Singletary	S	3	D. Hamlin	RB	33	A. Jones	S	26	D. Savage

OFFICIALS: Referee: Ronald Torbert (62), Umpire: Mark Pollis (131), Down Judge: Max Causey (84), Line Judge: Tim Podraza (47), Field Judge: Ryan Dickson (25), Side Judge: Keith Washington (7), Back Judge: Tony Josselyn (67), Replay Official: Denise Crudup, Replay Assistant: Gerald Fye **SCORING DRIVES** 

Bills	2	14:53	S.Digg	s 26 y	/d. pa:	ss from	J.Alle	en (T.	Bass	kick) (	4-51, 1:48)						U		14
Packers	2	06:15	R.Dou	bs 19	yd. pa	ass fron	A.R	odger	s (M	.Crosby	/ kick) (12-80, 8:38)						7		14
Bills	2	01:54	I.McKe	enzie 7	7 vd. r	un (T.B	ass ki	ick) (	B-80.	4:21)							7		21
Bills	2	00:00				d Goal (				,							7		24
Packers	3	10:20				ield Go											10		24
Bills	3	05:59				d Goal (											10		27
Packers	4	06:32								Crosby	kick) (8-95, 3:33)						17		27
				,	, р			-5	(	,	, (= ==, =:==,								
	GF	REEN	BAY	PA	/CI	<b>(ER</b>	S					BUFFAL	O E	BILLS	5				
PASSING			ATT	CP	YDS	SK/YD	TD	LG	INT	RTG	PASSING	AT	CP	YDS S	K/YD	TD	LG I	NT	RTG
Aaron Rodgers			30	19	203	2/13	2	37t	- 1	91.4	Josh Allen	25	13	218	2/2	2	53	2	75.1
TOTAL			30	19	203	2/13	2	37t	1	91.4	TOTAL	25	13	218	2/2	2	53	2	75.1
														vno					
RUSHING			,	ATT	YD		AVG		LG	TD	RUSHING		ATT	YDS		VG	L		TD
Aaron Jones				20	14		7.2		32	0	Devin Singletary		14	67		4.8	31		0
AJ Dillon				10		54	5.4		27	0	Josh Allen		6	49		8.2	21		0
Aaron Rodgers				1			11.0		11	0	James Cook		5	35		7.0	17		0
TOTAL				31	20	18	6.7		32	0	Isaiah McKenzie		2	2		1.0	7		1
											TOTAL		27	153	;	5.7	31	0	1
RECEIVING				10	YD	s i	AVG		LG	TD	RECEIVING		NO	YDS	A	VG	L	G	TD
Robert Tonyan				5	3	5	7.0		15	0	Stefon Diggs		6	108	18	B.0	50	3	1
Romeo Doubs				4	6	2 1	5.5		26	1	Gabe Davis		2	35	13	7.5	29	9	0
Aaron Jones				4	1.	4	3.5		7	0	Dawson Knox		2	10		5.0		9	1
Samori Toure				1	3		37.0	3	7t	1	James Cook		1	41		1.0	4		Ó
Amari Rodgers				1	2		22.0		22	Ó	Devin Singletary		1	16		6.0	10		0
Christian Watso	n			1	1		2.0		12	ō	Isaiah McKenzie		1	8		B.O		8	0
Josiah Deguara				1			9.0		9	ō	TOTAL		13	218		6.8	5		2
AJ Dillon				1		9	9.0		9	ő	101112			2.0			-		-
Sammy Watkins	:			1		3	3.0		3	ō									
TOTAL				19	20		0.7	3	7t	2									
												_							
TOP DEFENSE			TO		OLO	AST	SC		YDS	INT	TOP DEFENSE	T			AST	SCK		DS	INT
Rasul Douglas				5	5	0	1.		0.0	1	Tremaine Edmunds		16	13	3	0.0		0.0	0
Adrian Amos				5	4	1	0.		0.0	0	Damar Hamlin		10	4	6	0.0		0.0	0
Preston Smith				5	4	1	0.	.0	0.0	0	Taron Johnson		7	6	1	0.0	. (	0.0	0
FIELD GOALS			F	GM/F	GA	PERC	ENT		RES	ULTS	FIELD GOALS		FGM,	/FGA	PERC	ENT		RES	ULTS
Mason Crosby				. 1	1-2		50.0		38G.	55WL	Tyler Bass			2-2	1	0.00		42G	. 38G
TOTAL					1-2		50.0		-,		TOTAL			2-2		00.0			,
					-														

ORCHARD PARK, N.Y. — Bills WR Stefon Diggs had a game-high six catches for 108 yards in a 27-17 win over the Packers, who are off to their catches for 109 yards in a 27-17 win over the Packets, who are on to their worst start eight games into a season under Aaron Rodgers. Bills OB Josh Allen finished 13 of 25 for 218 yards and two touchdowns with two interceptions. Rodgers finished 19 of 30 for 203 yards with two touchdowns and an interception. Rookie WR Romeo Doubs had a 19-yard TD catch in the second quarter, and fellow rookie WR Samori Toure caught a 37-yard TD pass — the second catch of his career — with 6:32 remaining.

Team Statistics	Packers	Bills
First Downs	21	20
3rd-Down Eff. (Made/Att/Pct)	6/12/50%	2/7/29%
4th-Down Eff. (Made/Att/Pct)	0/2/0%	0/0/0%
Total Net Yards	398	369
Total Plays	63	54
Yards Per Play	6.3	6.8
Rushes/Net Yards	31/208	27/153
Net Passing	190	216
Pass Attempts/Completions	30/19	25/13
Had Intercepted	1	2
Sacked/Yards Lost	2/13	2/2
Punts/Average	2/44.5	2/36.5
Penalties/Yards	8/58	4/35
Fumbles/Lost	0/0	1/0
Possession Time	33:48	26:12



#### WEEK 9 Detroit Lions 15, Green Bay Packers 9 63.379 A Ford Field A Nov 6, 2022



Green Bay Packers Detroit Lions .

# **Detroit Lions Starters**

OFFEN	ISE		DEFEN	SE		
WR	14	A. St. Brown	DL	97	A. Hutchinson	
WR	11	K. Raymond	DL	96	I. Buggs	
LT	68	T. Decker	DL	54	A. McNeill	
LG	73	J. Jackson	DL	93	J. Paschal	
C	77	F. Ragnow	LB	44	M. Rodriguez	
RG	63	E. Brown	LB	34	A. Anzalone	
RT	58	P. Sewell	CB	25	W. Harris	
TE	89	B. Wright	CB	1	J. Okudah	
QB	16	J. Goff	CB	23	M. Hughes	
RB	30	J. Williams	S	31	K. Joseph	
T	70	D Skinner	8	5	D. Elliott	

# **Green Bay Packers Starters**

OFFENSE			DEFENSE		
TE	89	M. Lewis	DE	94	D. Lowry
WR	9	C. Watson	NT	97	K. Clark
LT	69	D. Bakhtiari	DE	90	J. Reed
LG	74	E. Jenkins	OLB	91	P. Smith
C	71	J. Myers	ILB	58	I. McDuffie
RG	76	J. Runyan	ILB	7	Q. Walker
RT	73	Y. Nijman	OLB	52	R. Gary
TE	13	A. Lazard	CB	23	J. Alexander
TE	87	R. Doubs	CB	21	E. Stokes
QB	12	A. Rodgers	S	31	A. Amos
RB	33	A. Jones	S	26	D. Savage

DETPOIT LIONS

#### **SCORING DRIVES**

TEAM	QTR	TIME	SCORING PLAY	GB	DET
Lions	2	00:15	S.Zylstra 1 yd. pass from J.Goff (Ja.Williams run) (8-61, 2:20)	0	6
Packers	3	04:53	A.Lazard 20 yd. pass from A.Rodgers (pass failed) (7-54, 3:22)	6	8
Lions	4	14:51	J.Mitchell 3 yd. pass from J.Goff (M.Badgley kick) (13-70, 5:02)	6	15
Packers	4	06:36	M.Crosby 25 yd. Field Goal (14-68, 8:15)	9	15

#### GPEEN BAY DACKEDS

G	KEEN BAT		ACI	<u> Yek</u>	<u> </u>					DEIROI	<u> </u>	<u>IUN</u>	3				
PASSING	ATT	CF	P YDS	SK/YD	TD	LG	INT	RTG	PASSING	AT	CP	YDS	SK/YD	TD	LG	INT	RTG
Aaron Rodgers	43	23	3 291	1/8	- 1	47	3	53.5	Jared Goff	26	14	137	0/0	2	25	- 1	78.5
TOTAL	43	23	3 291	1/8	1	47	3	53.5	TOTAL	26	14	137	0/0	2	25	1	78.5
RUSHING	1	ATT			AVG		LG	TD	RUSHING		ATT	YD		AVG		LG	TD
Aaron Rodgers		4	4	10	10.0		18	0	Jamaal Williams		24	8		3.4		14	0
AJ Dillon		11		34	3.1		9	0	Justin Jackson		4	2	7	6.8		11	0
Aaron Jones		9		25	2.8		9	0	D'Andre Swift		2	1		5.0		7	0
Kylin Hill		- 1		7	7.0		7	0	Jared Goff		1			-1.0		-1	0
TOTAL		25	10	16	4.2		18	0	TOTAL		31	11	7	3.8		14	0
RECEIVING	1	NO	YDS	s i	AVG		LG	TD	RECEIVING		NO	YD		WG		LG	TD
Josiah Deguara		5	4	1	8.2		25	0	Amon-Ra St. Brown		4	5		3.8		25	0
Allen Lazard		4	87		21.8		47	1	D'Andre Swift		3	4		3.3		20	0
Robert Tonyan		3	29		9.7		17	0	Kalif Raymond		3	1	7	5.7		9	0
Samori Toure		2	34	4 .	17.0		32	0	James Mitchell		2		В	4.0		5	- 1
Christian Watson		2	24	4 .	12.0		18	0	Tom Kennedy		1	1	6 1	6.0		16	0
Aaron Jones		2	20	0 .	10.0		15	0	Shane Zylstra		1			1.0		1t	- 1
AJ Dillon		2	10		5.0		7	0	TOTAL		14	13	7	9.8		25	2
Marcedes Lewis		1	19		19.0		19	0									
Romeo Doubs		1	18	8 .	18.0		18	0									
Sammy Watkins		1		9	9.0		9	0									
TOTAL		23	29	1 1	12.7		47	1									
TOP DEFENSE	то	т	SOLO	AST	SC	K	YDS	INT	TOP DEFENSE	T	DΤ	SOLO	AST	SC	K	YDS	INT
Krys Barnes		8	4	4	0.	.0	0.0	0	Derrick Barnes		12	4	8	1.	0	8.0	0
Kenny Clark		7	4	3	0.	.0	0.0	0	Kerby Joseph		10	5	5	0.	0	0.0	2
Rasul Douglas		5	4	1	0.	.0	0.0	0	DeShon Elliott		7	5	2	0.	0	0.0	0
FIELD GOALS	ı	FGN	//FGA		CENT		RES	SULTS	FIELD GOALS		FGM.		PER	CENT	1	RES	SULTS
Mason Crosby			1-1		100.0	)		25G		No Field	Goal	S					

DETROIT (AP) - Packers QB Aaron Rodgers matched a career high with DETROIT (AF) — PACKERS US AGAIN ROUGHS INACINE A LEGEBRA THE BEAUTH AND THE BEAUT Detroit 17, Rodgers threw four straight incomplete passes to end the game. He was 23 of 42 for 291 yards with a TD and three interceptions. WR Allen Lazard caught his fifth touchdown in seven games.

100.0

Team Statistics	Packers	Lions
First Downs	19	19
3rd-Down Eff. (Made/Att/Pct)	8/15/53%	6/11/55%
4th-Down Eff. (Made/Att/Pct)	1/4/25%	0/2/0%
Total Net Yards	389	254
Total Plays	69	57
Yards Per Play	5.6	4.5
Rushes/Net Yards	25/106	31/117
Net Passing	283	137
Pass Attempts/Completions	43/23	26/14
Had Intercepted	3	1
Sacked/Yards Lost	1/8	0/0
Punts/Average	1/31.0	3/45.3
Penalties/Yards	8/81	7/62
Fumbles/Lost	2/0	0/0
Possession Time	34:42	25:18

TOTAL



#### WEEK 10

Green Bay Packers 31, Dallas Cowboys 28 (OT) 78,433 👄 Lambeau Field 👄 Nov 13, 2022



Dallas Cowbovs Green Bay Packers

Da	llas	Cowboys S	tarteı	'S		Gr	een	Bay Pack	ers Star	ters	5
OFFENS	Ε		DEFENS	E		OFFEN:	SE		DEFENSE		
WR	88	C. Lamb	DE	90	D. Lawrence	TE	85	R. Tonyan	DE	94	D. Lowry
LT	73	T. Smith	DT	98	Q. Bohanna	TE	89	M. Lewis	NT	97	K. Clark
LG	66	C. McGovern	DT	97	O. Odighizuwa	LT	69	D. Bakhtiari	DE	90	J. Reed
C	63	T. Biadasz	DE	92	D. Armstrong	LG	74	E. Jenkins	OLB	91	P. Smith
RG	70	Z. Martin	LB	55	L. Vander Esch	C	71	J. Myers	ILB	7	Q. Walker
RT	78	T. Steele	LB	11	M. Parsons	RG	76	J. Runyan	OLB	55	K. Enagbare
TE	86	D. Schultz	CB	3	A. Brown	RT	73	Y. Nijman	CB	29	R. Douglas
WR	85	N. Brown	NCB	26	D. Bland	TE	13	A. Lazard	CB	23	J. Alexander
WR	13	M. Gallup	CB	7	T. Diggs	TE	9	C. Watson	S	20	R. Ford
QB	4	D. Prescott	S	27	J. Kearse	QB	12	A. Rodgers	S	31	A. Amos
RB	20	T. Pollard	S	6	D. Wilson	RB	33	A. Jones	S	26	D. Savage

#### **SCORING DRIVES**

			COCILITO DILITE		
TEAM	QTR	TIME	SCORING PLAY	DAL	GB
Cowboys	2	09:52	C.Lamb 3 yd. pass from D.Prescott (B.Maher kick) (17-83, 8:21)	7	0
Packers	2	04:54	C.Watson 58 yd. pass from A.Rodgers (M.Crosby kick) (3-67, 2:03)	7	7
Packers	2	01:42	A.Jones 12 yd. run (M.Crosby kick) (3-24, 0:38)	7	14
Cowboys	2	80:00	D.Schultz 5 yd. pass from D.Prescott (B.Maher kick) (8-66, 1:34)	14	14
Cowboys	3	07:14	T.Pollard 13 yd. run (B.Maher kick) (4-45, 1:15)	21	14
Cowboys	3	02:47	C.Lamb 35 yd. pass from D.Prescott (B.Maher kick) (7-86, 2:47)	28	14
Packers	4	13:23	C.Watson 39 yd. pass from A.Rodgers (M.Crosby kick) (9-76, 4:24)	28	21
Packers	4	02:29	C.Watson 7 yd. pass from A.Rodgers (M.Crosby kick) (10-89, 6:28)	28	28
Packers	OT	03:06	M.Crosby 28 yd. Field Goal (6-55, 3:09)	28	31

-		, ,		(	-,,									
DA	LLAS CO	NBO	YS				G	REEN BA	Y F	ACI	(ER	S		
PASSING	ATT CI	P YDS	SK/YD	TD	LG INT	RTG	PASSING		ATT C	P YDS	SK/YD	TD L	G INT	RTG
Dak Prescott	46 2	7 265	2/3	3	35t 2	78.6	Aaron Rodgers		20 1	4 224	2/16	3 5	Bt 0	146.7
TOTAL	46 2	7 265	2/3	3	35t 2	78.6	TOTAL		20 1	4 224	2/16	3 5	Bt O	146.7
RUSHING	ATT	YD	S	AVG	LG	TD	RUSHING		AT	Y	os	AVG	LG	TD
Tony Pollard	22	11	5	5.2	14	1	Aaron Jones		24	1 1	38	5.8	30	1
Malik Davis	5	3	18	7.6	17	0	AJ Dillon		13	3	65	5.0	17	0
Dak Prescott	4		6	1.5	2	0	Aaron Rodgers		2	<u> </u>	4	2.0	7	0
TOTAL	31	15	i9	5.1	17	1	TOTAL		39	2	07	5.3	30	1
RECEIVING	NO	YDS	3	AVG	LG	TD	RECEIVING		NO	YD	S .	AVG	LG	TD
CeeDee Lamb	11	150	) .	13.6	35t	2	Christian Watson		4	10	7	26.8	58t	3
Dalton Schultz	6	5	4	9.0	16	1	Sammy Watkins		3	4	7	15.7	23	0
Michael Gallup	4	3	5	8.8	23	0	Allen Lazard		3	4	5	15.0	36	0
Tony Pollard	3	10	3	4.3	9	0	Aaron Jones		2	1	8	9.0	11	0
KaVontae Turpin	1	9	9	9.0	9	0	Robert Tonyan		1		8	8.0	8	0
Noah Brown	1		3	3.0	3	0	Marcedes Lewis		1		1	-1.0	-1	0
Sean McKeon	1		1	1.0	1	0	TOTAL		14	22	4	16.0	58t	3
TOTAL	27	26	5	9.8	35t	3								
TOP DEFENSE	TOT	SOLO	AST	SCK	YDS	INT	TOP DEFENSE		TOT	SOLO	AST	SCK	YDS	INT
Donovan Wilson	9	5	4	0.0	0.0	0	Isaiah McDuffie		12	7	5	0.0	0.0	) 0
Leighton Vander Esch	8	5	3	0.0	0.0	0	Adrian Amos		9	8	1	1.0	2.0	) 0
Micah Parsons	7	6	1	0.0	0.0	0	Jaire Alexander		9	7	2	0.0	0.0	0
FIELD GOALS		W/FGA	PEF	CENT	RE	SULTS	FIELD GOALS		FGI	W/FGA	PER	CENT	RI	ESULTS
	No Field Goa	ls					Mason Crosby			1-2		50.0	548	SH, 28G

TOTAL

GREEN BAY, Wis.— Aaron Rodgers threw three touchdown passes to rookie WR Christian Watson and led a 55-yard drive in overtime to set up K Mason Crosby's game-winning 28-yard field goal as the Packers stopped a five-game losing streak with a 31-28 win over former coach Mike McCarthy and the Dallas Cowboys on Sunday, Trailing 28-14 in the fourth quarter, Rodgers led two long drives that ended with scorring passes to Watson. Watson caught four passes for 107 yards, including touchdowns of 58, 39 and 7 yards. The Packers had third-and-1 from their own 44 after stopping Dallas' opening drive in overtime when Rodgers threw across the middle to WR Allen Lazard, who caught the ball just beyond midfield and raced to the 20 for a 36-yard gain, helping set things up for Crosby's game-winning kick. RB Aaron Jones also added 138 rushing yards and a touchdown as the Packers totaled 207 yards on the ground.

Team Statistics	Cowboys	Packers
First Downs	24	20
3rd-Down Eff. (Made/Att/Pct)	5/15/33%	6/13/46%
4th-Down Eff. (Made/Att/Pct)	2/3/67%	1/1/100%
Total Net Yards	421	415
Total Plays	79	61
Yards Per Play	5.3	6.8
Rushes/Net Yards	31/159	39/207
Net Passing	262	208
Pass Attempts/Completions	46/27	20/14
Had Intercepted	2	0
Sacked/Yards Lost	2/3	2/16
Punts/Average	5/49.2	4/40.0
Penalties/Yards	9/83	6/40
Fumbles/Lost	1/0	3/2
Possession Time	30:59	35:55

1-2

50.0



#### WEEK 11

Tennessee Titans 27, Green Bay Packers 17 77,506 🕞 Lambeau Field 🕞 Nov 17, 2022



# Green Bay Packers

16	nn	essee litans 5	tarte	ers		Gr	een	і вау Раск	ers <b>S</b> ta	rτe	rs
OFFE	ISE		DEFEN	SE		OFFENS	E		DEFENS	E	
WR	2	R. Woods	DL	95	D. Walker	WR	9	C. Watson	DE	94	D. Lowry
TE	85	C. Okonkwo	DT	98	J. Simmons	LT	69	D. Bakhtiari	NT	97	K. Clark
LT	71	D. Daley	NT	93	T. Tart	LG	74	E. Jenkins	DE	90	J. Reed
LG	75	D. Radunz	OLB	96	D. Autry	C	71	J. Myers	OLB	91	P. Smith
C	55	A. Brewer	ILB	51	D. Long Jr.	RG	76	J. Runyan	ILB	7	Q. Walker
RG	64	N. Davis	ILB	56	M. Rice	RT	73	Y. Nijman	OLB	55	K. Enagbare
RT	78	N. Petit-Frere	OLB	52	J. Schobert	TE	89	M. Lewis	CB	29	R. Douglas
FB	15	N. Westbrook-Ikhine	CB	21	R. McCreary	WR	13	A. Lazard	CB	23	J. Alexander
FB	16	T. Burks	CB	26	K. Fulton	QB	12	A. Rodgers	S	20	R. Ford
QB	17	R. Tannehill	S	31	K. Byard	TE	81	J. Deguara	S	31	A. Amos
RR	22	D Henry	S	47	A Arlams	RB	33	A Jones	S	26	D Savage

#### SCORING DRIVES

			SCOKING DRIVES		
TEAM	QTR	TIME	SCORING PLAY	TEN	GB
Titans	1	10:31	D.Hilliard 14 yd. pass from R.Tannehill (J.Lambo kick) (8-83, 4:29)	7	0
Packers	1	00:00	C.Watson 14 yd. pass from A.Rodgers (kick blocked) (11-78, 7:01)	7	6
Titans	2	00:32	D.Henry 4 yd. run (J.Lambo kick) (9-41, 2:49)	14	6
Packers	3	08:25	M.Crosby 39 yd. Field Goal (13-51, 6:35)	14	9
Titans	3	05:17	A.Hooper 3 yd. pass from D.Henry (kick failed, hru) (6-91, 3:08)	20	9
Packers	3	02:04	C.Watson 8 yd. pass from A.Rodgers (A.Rodgers-A.Jones pass) (7-69, 3:13)	20	17
Titans	4	14:55	A.Hooper 16 yd. pass from R.Tannehill (J.Lambo kick) (5-63, 2:09)	27	17

TEN	NESSEE	TIT	ANS	;			GREEN BAY PACKERS							
PASSING	ATT C	P YDS	SK/YD	TD L	G INT	RTG	PASSING	ATT	CP YDS	SK/YD TD	LG IN	RTG		
Ryan Tannehill	27 2	2 333	3/17	2 5	1 1	127.3	Aaron Rodgers	39	24 227	1/12 2	28	94.7		
Derrick Henry	2	2 4	0/0	1 3	3t 0	118.8	TOTAL	39	24 227	1/12 2	28	94.7		
TOTAL	29 2	4 337	3/17	3 5	1 1	135.2								
RUSHING	ATT	YD	S I	IVG	LG	TD	RUSHING	AT	T YDS	S AVG	LG	TD		
Derrick Henry	28	8	7	3.1	9	1	Aaron Jones	1	2 40	3.3	14	0		
Dontrell Hilliard	1		4	4.0	4	0	AJ Dillon		6 13	3 2.2	5	0		
Ryan Tannehill	3	3 -	3 -	1.0	-1	0	Christian Watson		1 3	3.0	3	0		
TOTAL	32	2 8	8	2.8	9	1	TOTAL	1	9 50	6 2.9	14	0		
RECEIVING	NO	YDS	S A	VG	LG	TD	RECEIVING	N	) YDS	AVG	LG	TD		
Treylon Burks	7	111	1 1	5.9	51	0	Randall Cobb		6 73	12.2	28	0		
Robert Woods	6	69	) 1	1.5	32	0	Aaron Jones		6 20	3.3	11	0		
Austin Hooper	4	36	6	9.0	16t	2	Allen Lazard		5 57	11.4	23	0		
Derrick Henry	2	45	5 2	2.5	42	0	Christian Watson		4 48	12.0	18	2		
Nick Westbrook-Ikhine	2	28	3 1	4.0	19	0	Robert Tonyan		2 19	9.5	10	0		
Chig Okonkwo	1	31	1 3	1.0	31	0	AJ Dillon		1 10	10.0	10	0		
Dontrell Hilliard	1	14	1 1	4.0	14t	1	TOTAL	2	4 227	9.5	28	2		
Geoff Swaim	1	3	3	3.0	3	0								
TOTAL	24	337	7 1	4.0	51	3								
TOP DEFENSE	тот	SOLO	AST	SCK	YDS	INT	TOP DEFENSE	TOT	SOLO	AST SO	K YDS	INT		
David Long Jr.	9	6	3	0.0	0.0	0	Krys Barnes	12	5	7 1	.0 0.0	0 (		
Kevin Byard	6	6	0	0.0	0.0	0	Quay Walker	11	7	4 0	.5 4.5	0		
Joshua Kalu	6	6	0	0.0	0.0	0	Adrian Amos	9	5	4 0	.0 0.0	0		
FIELD GOALS	FGI No Field Go	M/FGA	PER	CENT	RE	SULTS	FIELD GOALS Mason Crosby	FC	iM/FGA 1-1	PERCEN 100		SULTS 39G		

GREEN BAY, Wis .- Ryan Tannehill and the Tennessee Titans showed they GHEEN BAY, WIS.— Hyan I annenili and the Lennessee Litans showed they don't have to rely exclusively on their bruising ground attack. Transhill threw for 333 yards and two touchdowns as the Titans beat the Packers, 27-17, on Thursday night. Aaron Rodgers went 24 of 39 for 227 yards with two touchdown passes to rookie Christian Watson, a 14-yarder to close the first quarter and an 8-yarder in the third quarter. The Packers limited Henry to 87 yards and a touchdown on 28 carries, a 3.1-yard average, and Watson's second touchdown of the night helped Green Bay narrow Tennessee's advantage to 20-17 late in the third quarter. But in the end, the Packers could not complete the comeback.

Team Statistics	Titans	Packers
3rd-Down Eff. (Made/Att/Pct)	7/13/54%	7/14/50%
4th-Down Eff. (Made/Att/Pct)	1/2/50%	0/2/0%
Total Net Yards	408	271
Total Plays	64	59
Yards Per Play	6.4	4.6
Rushes/Net Yards	32/88	19/56
Net Passing	320	215
Pass Attempts/Completions	29/24	39/24
Had Intercepted	1	0
Sacked/Yards Lost	3/17	1/12
Punts/Average	3/50.7	4/47.3
Penalties/Yards	2/19	5/40
Fumbles/Lost	0/0	1/0
Possession Time	32:28	27:32

100.0



#### WEEK 12

#### Philadelphia Eagles 40, Green Bay Packers 33 69,879 Juncoln Financial Field Mov 27, 2022



**Green Bay Packers** Philadelphia Eagles

Ph	ila	delphia Eag	les S	itai	rters	G	reen	Bay Packe	ers Sta	rte	rs
OFFEN	SE		DEFENSI	E		OFF	ENSE		DEFENSI		
WR	11	A. Brown	DE	94	J. Sweat	WR	9	C. Watson	NT	97	K. Clark
TE	89	J. Stoll	DT	97	J. Hargrave	TE	89	M. Lewis	DE	90	J. Reed
LT	68	J. Mailata	DT	72	L. Joseph	LT	69	D. Bakhtiari	OLB	91	P. Smith
LG	69	L. Dickerson	DT	91	F. Cox	LG	74	E. Jenkins	ILB	51	K. Barnes
C	62	J. Kelce	SAM	7	H. Reddick	C	71	J. Myers	OLB	55	K. Enagbare
RG	56	I. Seumalo	MIKE	57	T. Edwards	RG	76	J. Runyan	ILB	7	Q. Walker
RT	65	L. Johnson	CB	33	J. Scott	RT	73	Y. Nijman	CB	29	R. Douglas
WR	6	D. Smith	CB	24	J. Bradberry	WR	13	A. Lazard	CB	23	J. Alexander
WR	16	Q. Watkins	CB	2	D. Slay	WR	83	S. Toure	CB	25	K. Nixon
QB	1	J. Hurts	S	22	M. Epps	QB	12	A. Rodgers	S	20	R. Ford
RB	35	B. Scott	S	23	C. Gardner-Johnson	RB	33	A. Jones	S	31	A. Amos

#### SCOPING PRIVES

			SCORING DRIVES		
TEAM	QTR	TIME	SCORING PLAY	GB	PHI
Eagles	1	11:19	K.Gainwell 4 yd. run (J.Elliott kick) (10-75, 3:41)	0	7
Eagles	1	09:02	M.Sanders 15 yd. run (kick failed, wr) (3-29, 1:21)	0	13
Packers	1	06:40	A.Dillon 20 yd. run (M.Crosby kick) (4-59, 2:22)	7	13
Packers	1	03:09	R.Cobb 11 yd. pass from A.Rodgers (M.Crosby kick) (5-37, 1:51)	14	13
Eagles	2	14:54	M.Sanders 2 yd. run (J.Elliott kick) (7-75, 3:15)	14	20
Packers	2	07:41	A.Jones 23 yd. pass from A.Rodgers (kick failed, wr) (3-13, 0:57)	20	20
Eagles	2	00:13	Q.Watkins 30 yd. pass from J.Hurts (J.Elliott kick) (9-71, 2:03)	20	27
Eagles	3	07:19	A.Brown 6 yd. pass from J.Hurts (J.Elliott kick) (11-86, 5:23)	20	34
Packers	3	02:03	M.Crosby 29 yd. Field Goal (10-64, 5:16)	23	34
Eagles	4	11:11	J.Elliott 31 yd. Field Goal (14-61, 5:52)	23	37
Packers	4	09:00	C.Watson 63 yd. pass from J.Love (M.Crosby kick) (4-75, 2:11)	30	37
Eagles	4	02:16	J.Elliott 54 yd. Field Goal (10-43, 6:44)	30	40
Packers	4	01:08	M.Crosby 33 yd. Field Goal (7-38, 1:08)	33	40

GREEN	N BAY PAC	KERS		PHILAD	DELPHIA E	AGLES	
PASSING	ATT CP YDS	SK/YD TD L	G INT RTG	PASSING	ATT CP YDS	SK/YD TD	LG INT RTG
Aaron Rodgers	16 11 140	3/17 2 3	0 2 95.8	Jalen Hurts	28 16 153	2/16 2	30t 0 96.3
Jordan Love	9 6 113	0/0 1 6	3t 0 146.8	TOTAL	28 16 153	2/16 2	30t 0 96.3
TOTAL	25 17 253	3/17 3 6	3t 2 107.2				
RUSHING	ATT Y	DS AVG	LG TD	RUSHING	ATT Y	DS AVG	LG TD
AJ Dillon	8	64 8.0	20t 1	Jalen Hurts	17	157 9.2	42 0
Aaron Jones	12	43 3.6	10 0	Miles Sanders	21	143 6.8	28 2
Aaron Rodgers	1	-1 -1.0	-1 0	Kenneth Gainwell	8	39 4.9	10 1
TOTAL	21 1	06 5.0	20t 1	Boston Scott	3	24 8.0	19 0
				TOTAL	49	363 7.4	42 3
RECEIVING	NO YI	S AVG	LG TD	RECEIVING	NO Y	DS AVG	LG TD
Christian Watson	4 1	10 27.5	63t 1	DeVonta Smith	4	50 12.5	17 0
Aaron Jones	3	6 18.7	30 1	A.J. Brown	4	46 11.5	23 1
AJ Dillon	3	24 8.0	11 0	Quez Watkins	3	35 11.7	30t 1
Robert Tonyan	3	20 6.7	17 0	Miles Sanders	3	17 5.7	7 0
Allen Lazard	2	24 12.0	17 0	Kenneth Gainwell	1	7 7.0	7 0
Randall Cobb	2	19 9.5	11t 1	Grant Calcaterra	1	-2 -2.0	-2 0
TOTAL	17 2	3 14.9	63t 3	TOTAL	16 1	53 9.6	30t 2
TOP DEFENSE	TOT SOLO	AST SCK	YDS INT	TOP DEFENSE	TOT SOLO	AST SCI	K YDS INT
Quay Walker	11 4	7 0.0	0.0	T.J. Edwards	7 3	4 0.0	0.0 0
Rudy Ford	9 6	3 0.0	0.0 0	Reed Blankenship	6 3	3 0.0	0 0.0 1
Adrian Amos	9 5	4 0.0	0.0 0	Darius Slay	4 4	0 0.0	0.0 0
FIELD GOALS	FGM/FGA	PERCENT	RESULTS	FIELD GOALS	FGM/FGA	PERCENT	RESULTS
Mason Crosby	2-2	100.0	29G, 33G	Jake Elliott	2-2	100.0	31G, 54G
TOTAL	2-2	100.0		TOTAL	2-2	100.0	

PHILADELPHIA — Jalen Hurts ran for 157 yards to set an Eagles record for a quarterback and Packers QB Aaron Rodgers suffered an injury to his ribs that sidelined him for the fourth quarter in Philadelphia's 40-33 victory over Green Bay on Sunday night. After the Eagles jumped out to a 13-0 lead, RB AJ Dillon scored on a 20-yard run and then Rodgers hit WR Randall Cobb for an 11-yard score late in the first quarter. Rodgers' replacement, Jordan Love, kept the Packers in the game by connecting with WR Christian Watson for a 63-yard catch-and-run touchdown that cut Philly's lead to 37-30 with nine minutes remaining. The Packers ran out of time against Philadelphia after a first down late in the fourth quarter put the game away.

Team Statistics	Packers	Eagles
First Downs	19	29
3rd-Down Eff. (Made/Att/Pct)	1/7/14%	8/15/53%
4th-Down Eff. (Made/Att/Pct)	1/1/100%	2/3/67%
Total Net Yards	342	500
Total Plays	49	79
Yards Per Play	7.0	6.3
Rushes/Net Yards	21/106	49/363
Net Passing	236	137
Pass Attempts/Completions	25/17	28/16
Had Intercepted	2	0
Sacked/Yards Lost	3/17	2/16
Punts/Average	2/41.5	1/52.0
Penalties/Yards	4/35	3/25
Fumbles/Lost	0/0	2/1
Possession Time	24:26	35:34



OTR TIME

> 2 10:22

> 2 00:17

09:23

03:00

06:09

TEΔM

Bears

Rears

Bears

Packers

Packers

#### WEEK 13 Green Bay Packers 28, Chicago Bears 19 61,233 C Soldier Field C Dec 4, 2022



GB 0 CHI

0 10

3 10

10 16

16

Green Bay Packers

SCORING PLAY

C.Santos 40 yd. Field Goal (11-53, 5:37)

M.Crosby 24 yd. Field Goal (13-64, 7:38)

J.Fields 55 vd. run (C.Santos kick) (5-70, 2:39)

D.Montgomery 7 yd. run (kick failed, wr) (2-63, 0:57)

C.Watson 14 yd. pass from A.Rodgers (M.Crosby kick) (13-75, 5:52)

Chicago Bears ... 10

Ch	ica	go Bears S	tarters			Gre	een	Bay Pack	ers Sta	rte	rs
OFFENS	SE		DEFENS	E		OFFENS	E		DEFENSE		
WR	18	D. Pettis	DE	99	T. Gipson	WR	9	C. Watson	NT	97	K. Clark
WR	19	E. St. Brown	DT	93	J. Jones	LT	50	Z. Tom	DE	90	J. Reed
WR	10	C. Claypool	DT	96	A. Watts	LG	74	E. Jenkins	OLB	55	K. Enagbare
LT	70	B. Jones	LDE	91	D. Robinson	C	71	J. Myers	ILB	7	Q. Walker
LG	65	C. Whitehair	LB	57	J. Sanborn	RG	76	J. Runyan	ILB	59	D. Campbell
C	67	S. Mustipher	LB	53	N. Morrow	RT	73	Y. Nijman	OLB	91	P. Smith
RG	76	T. Jenkins	CB	39	J. Blackwell	TE	89	M. Lewis	CB	29	R. Douglas
RT	71	R. Reiff	CB	33	J. Johnson	WR	13	A. Lazard	CB	23	J. Alexander
TE	85	C. Kmet	CB	31	J. Jones	QB	12	A. Rodgers	CB	25	K. Nixon
QB	1	J. Fields	S	37	E. Hicks	RB	28	A. Dillon	S	20	R. Ford
RB	32	D. Montgomery				RB	33	A. Jones	S	31	A. Amos

OFFICIALS: Referee: Scott Novak (1), Umpire: Ramon George (128), Down Judge: Derick Bowers (74), Line Judge: Walt Coleman IV (65), Field Judge: Trawick Boger (2), Side Judge: David Meslow (118), Back Judge
Terrence Miles (111), Replay Official: Matt Sumstine, Replay Assistant: Tim England **SCORING DRIVES** 

Bears	3	01:50	C.Sar	ntos 2	28 yd. I	Field Go	al (1:	2-62	8:01	)	. , , , ,						10	19
Packers	4	14:41	A.Dill	on 21	1 yd. ri	ın (M.C	rosby	/ kick	() (4-8	32, 2:09							17	19
Packers	4	04:49	M.Cr	osbv	32 vd.	Field G	oal (1	3-56	6:51	D .							20	19
Packers	4	01:51	C.Wa	tson	46 yd.	run (A.	Rodg	ers-I	M.Lev	is pass)	(3-68, 1:01)						28	19
	GR	REEN	RAY	D	۸CI	(FR	S				CI	HICAGO	R	FΔR	S			
PASSING	-		ATT			SK/YD		LC	IMT	RTG	PASSING			YDS		TD	LG INT	RTG
Aaron Rodgers			31		182	0/0		21	0	85.7	Justin Fields	25	20	254	0/0			75.7
TOTAL				18	182	0/0		21		85.7	TOTAL	25	20	254	0/0			75.7
TOTAL			31	10	102	0/0		21	U	00.7	TOTAL	23	20	204	0/0	U	JU 2	13.1
RUSHING			ı	ATT	YD	S	AVG		LG	TD	RUSHING		TT	YDS		VG	LG	TD
AJ Dillon				18	9	13	5.2		21t	1	Justin Fields		6	71	1	1.8	55t	1
Christian Watsor	1			1	4	6	46.0		46t	1	David Montgomery		14	61		4.4	9	1
Aaron Jones				9	2	16	2.9		11	0	Darrynton Evans		3	21		7.0	21	0
Patrick Taylor				1		6	6.0		6	0	Velus Jones Jr.		1	1		1.0	1	0
Aaron Rodgers				3		4	1.3		6	0	Equanimeous St. Brown		1	1		1.0	1	0
TOTAL				32	17	5	5.5		46t	2	TOTAL		25	155		6.2	55t	2
RECEIVING				NO	YD	s	AVG		LG	TD	RECEIVING		10	YDS	,	VG	LG	TD
Allen Lazard				5	6	7	13.4		21	0	Cole Kmet		6	72	1	2.0	24	0
Aaron Jones				5	2	4	4.8		9	0	Chase Claypool		5	28		5.6	15	0
Christian Watson	1			3	4	8	16.0		19	1	David Montgomery		4	6		1.5	7	0
AJ Dillon				3	2	6	8.7		11	0	Equanimeous St. Brown		3	85	2	8.3	56	0
Robert Tonyan				1	1	0	10.0		10	0	N'Keal Harry		1	49	4	9.0	49	0
Samori Toure				1		7	7.0		7	0	Dante Pettis		1	14	1	4.0	14	0
TOTAL				18	18	2	10.1		21	1	TOTAL		20	254	1	2.7	56	0
TOP DEFENSE			TO	т :	SOLO	AST	sc	K	YDS	INT	TOP DEFENSE	TO:	r :	SOLO	AST	SCK	YDS	INT
De'Vondre Camp	bell		1		6	4	0.		0.0	0	Jack Sanborn	1	)	8	2	0.0		0
Jaire Alexander				7	6	1	0.		0.0	1	Jaylon Jones		3	6	2	0.0		
Quay Walker				7	3	4	0.	0	0.0	0	Nicholas Morrow		3	5	1	0.0	0.0	
FIELD GOALS				FGM/	FGΔ	DEC	CENT	г	RES	ULTS	FIELD GOALS	EC	M/F	CA E	ERCEN	IT	pc	SULTS
Mason Crosby				GIWI/	2-2	r Li	100.0			6. 32G	Cairo Santos	10		1-3	66		40G. 28	
TOTAL					2-2		100.0		240	, o.u	TOTAL			-3	66		100, 20	G, .0D

CHICAGO — Aaron Rodgers figured the Green Bay Packers were in a good spot and would find a way to pull out the win. Given his history against the Spot and would find a way to pin out the win. Given his history against the Chicago Bears, it wasn't exactly a big leap of faith. Rodgers led three fourth-quarter scoring drives, WR Christian Watson took an end-around 46 yards for a touchdown in the closing minutes after CB Jaire Alexander intercepted Bears OB Justin Fields, and Green Bay rallied to beat Chicago, 28-19, on Sunday. The Packers trailed by 13 in the second quarter and were down 19-10 through three before outscoring Chicago 18-0 in the fourth on the way to their eighth straight win over their rival. Packers RB AJ Dillon ran for a 21yard touchdown in the opening minute of the fourth. K Mason Crosby kicked a 32-yard field goal to give Green Bay a 20-19 lead with just under five minutes left after Chicago's K Cairo Santos had a 40-yard attempt blocked. After Green Bay opted to go for 2, Rodgers completed a pass to TE Mercedes Lewis, making it 28-19 with 1:51 remaining. Fields was intercepted at the Green Bay 5 by CB Keisean Nixon on the ensuing drive to finish the game.

Team Statistics	Packers	Bears
First Downs	21	15
3rd-Down Eff. (Made/Att/Pct)	6/13/46%	6/11/55%
4th-Down Eff. (Made/Att/Pct)	1/2/50%	0/0/0%
Total Net Yards	357	409
Total Plays	63	50
Yards Per Play	5.7	8.2
Rushes/Net Yards	32/175	25/155
Net Passing	182	254
Pass Attempts/Completions	31/18	25/20
Had Intercepted	0	2
Sacked/Yards Lost	0/0	0/0
Punts/Average	3/44.7	1/39.0
Penalties/Yards	2/20	5/63
Fumbles/Lost	0/0	1/1
Possession Time	32:28	27:32

## **National Football League Game Summary**

NFL Copyright © 2022 by The National Football League. All rights reserved. This summary and play-by-play is for the express purpose of assisting media in their coverage of the game; any other use of this material is prohibited without the written permission of the National Football League. **Green Bay Packers at Chicago Bears** 

Start Time: 12:02 PM CST

at Soldier Field, Chicago, IL - Game Day Weather -Game Weather: Sunny Temp: 34° F (1.1° C) Humidity: 48%, Wind: NE 14 mph Played Open Stadium on Turf: Natural Grass Wind Chill: 24 Officials Referee: Novak, Scott (1) Umpire: George, Ramon (128) Down Judge: Bowers, Derick (74) Line Judge: Coleman IV, Walt (65) Field Judge: Boger, Trawick (2) Side Judge: Meslow, David (118) Back Judge: Miles, Terrence (111) Replay Official: Sumstine, Matt (0) Lineups **Green Bay Packers** Chicago Bears Offense Offense Defense Defense WR 9 C Watson NT 97 K.Clark WR 19 E.St. Brown DE 99 T.Gipson LT 50 Z.Tom DE 90 1.Reed WR 18 D.Pettis DT 93 Ju. Jones I.G. 74 F lenkins OLB 55 K.Enagbare WR 10 C.Clavpool DT 96 A Watts C. 71 J.Myers TLB 7 O.Walker LT 70 B. Jones DE 91 D.Robinson RG 76 J.Runyan ILB 59 D.Campbell LG 65 C.Whitehair LB 53 N.Morrow RT 73 Y.Niiman OLB 91 P.Smith С 67 S.Mustipher LB 57 J.Sanborn TE 89 M.Lewis CB 29 R.Douglas RG 76 T. Jenkins CR 31 la lones WR 13 A.Lazard CB 23 1.Alexander RT 71 R.Reiff CB 33 1.Johnson OB 12 A.Rodgers CB 25 K.Nixon TE 85 C.Kmet CB 39 J.Blackwell RB 33 A.Jones S 20 R.Ford QB 1 J.Fields S 36 D.Houston-Carson RB 28 A.Dillon S 31 A.Amos RB 32 D.Montgomery S 37 E.Hicks Substitutions Substitutions K 2 M.Crosby, S 6 D.Leavitt, WR 11 S.Watkins, P 16 P.O'Donnell, WR 18 K 2 C.Santos, WR 8 N.Harry, WR 12 V.Jones, WR 13 B.Pringle, P 16 T.Gill, RB R.Cobb, S 24 T.Carpenter, RB 27 P.Taylor, S 34 M.Abernathy, CB 35 21 D.Evans, DB 23 A.Colbert, RB 25 T.Ebner, DB 26 J.Layne, DB 30 H.Hand, C.Ballentine, S 38 I.Gaines, LB 45 E.Wilson, LB 47 J.Hollins, LB 53 J.Garvin, LS DB 38 A.Thomas, LB 44 M.Adams, LB 45 J.Thomas, LS 48 P.Scales, LB 50 56 J.Coco, LB 58 I.McDuffie, G/T 70 R.Newman, TE 81 J.Deguara, WR 83 S.Weatherford, DL 55 A.Muhammad, OL 60 D.Eiselen, DL 64 M.Pennel, OL 72 A.Leatherwood, OL 79 M.Schofield, TE 84 R.Griffin, TE 88 T.Wesco, DL 90 S.Toure, TE 84 T.Davis, TE 85 R.Tonyan, DL 93 T.Slaton, DL 94 D.Lowry, DL A.Blackson, DL 94 A.Brown, DL 97 T.Charlton 95 D.Wvatt Did Not Play Did Not Play -OB 10 J.Love, T 63 R.Walker, T 78 L.Tenuta OB 14 N.Peterman

Not Active

Date: Sunday, 12/4/2022

CB 22 S.Jean-Charles, S 26 D.Savage, LB 51 K.Barnes, T 69 D.Bakhtiari, WR DB 6 K.Gordon, DB 9 J.Brisker, QB 17 T.Boyle, DB 22 K.Vildor, FB 35 K.Blasingame, OL 69 J.Carter, OL 75 L.Borom

Not Active

87 R.Doubs, DL 99 J.Ford Field Goals (made () & missed).

M.Crosby	(24) (32)	C.Santos			(40) (28) 40B		
		1	2	3	4	ОТ	Total
VISITOR:	Green Bay Packers	0	10	0	18	0	28
HOME:	Chicago Bears	10	6	3	0	0	19

			Scoring Plays		
Team	Qtr	Time	Play Description (Extra Point) (Drive Info)	Visitor	Home
Bears	1	9:23	C.Santos 40 yd. Field Goal (11-53, 5:37)	0	3
Bears	1	3:00	J.Fields 55 yd. run (C.Santos kick) (5-70, 2:39)	0	10
Packers	2	10:22	M.Crosby 24 yd. Field Goal (13-64, 7:38)	3	10
Bears	2	6:09	D.Montgomery 7 yd. run (kick failed, wr) (2-63, 0:57)	3	16
Packers	2	0:17	C.Watson 14 yd. pass from A.Rodgers (M.Crosby kick) (13-75, 5:52)	10	16
Bears	3	1:50	C.Santos 28 yd. Field Goal (12-62, 8:01)	10	19
Packers	4	14:41	A.Dillon 21 yd. run (M.Crosby kick) (4-82, 2:09)	17	19
Packers	4	4:49	M.Crosby 32 yd. Field Goal (13-56, 6:51)	20	19
Packers	4	1:51	C.Watson 46 yd. run (3-68, 1:01)	26	19

# **National Football League Game Summary**

NFL Copyright © 2022 by The National Football League. All rights reserved. This summary and play-by-play is for the express purpose of assisting media in their coverage of the game; any other use of this material is prohibited without the written permission of the National Football League.

Paid Attendance: 61,233 Time: 2:55

# **Final Individual Statistics**

	Gree	n Bay	/ Pac	kers					С	hicag	o Bea	rs			
RUSHING			ATT	YDS	AVG	i L	G TD	RUSHING		_	ATT	YDS	AVG	LG	TD
A.Dillon			18	93	5.2	2	<b>1</b> 1	J.Fields			6	71	11.8	55	1
C.Watson			1	46	46.0	4	<b>5</b> 1	D.Montgomery			14	61	4.4	9	1
A.Jones			9	26	2.9	) 1	1 0	D.Evans			3	21	7.0	21	0
P.Taylor			1	6	6.0	)	6 0	E.St. Brown			1	1	1.0	1	0
A.Rodgers			3	4	1.3	3	6 0	V.Jones			1	1	1.0	1	0
Total			32	175	5.5	5 4	6 2	Total			25	155	6.2	55	2
PASSING	ATT	СМР	YDS	SK/YD	TD	LG IN	RT	PASSING	ATT	СМР	YDS	SK/YD	TD L	G IN	RT
A.Rodgers	31	18	182	0/0	1	21	85.7	J.Fields	25	20	254	0/0	0 :	56 2	75.7
Total	31	18	182	0/0	1	21	85.7	Total	25	20	254	0/0	0	56 2	75.7
PASS RECEIVING		TAR	REC	YDS	AVG	i L	з тр	PASS RECEIVING		TAR	REC	YDS	AVG	LG	TD
A.Lazard		6	5	67	13.4	2	1 0	C.Kmet		7	6	72	12.0	24	0
A.Jones		5	5	24	4.8	3	9 0	C.Claypool		6	5	28	5.6	15	0
C.Watson		6	3	48	16.0	) 1	9 1	D.Montgomery		5	4	6	1.5	7	0
A.Dillon		3	3	26	8.7	' 1	1 0	E.St. Brown		4	3	85	28.3	56	0
R.Tonyan		2	1	10	10.0	) 1	0 0	N.Harry		1	1	49	49.0	49	0
S.Toure		1	1	7	7.0	)	7 0	D.Pettis		2	1	14	14.0	14	0
R.Cobb		4	0	0	0.0	)	0 0								
J.Deguara		1	0	0	0.0	)	0 0								
M.Lewis		1	0	0	0.0	)	0 0								
Total		29	18	182	10.1	. 2	1 1	Total		25	20	254	12.7	56	0
INTERCEPTIONS			NO	YDS	AVG	i L	TD	INTERCEPTIONS			NO	YDS	AVG	LG	TD
J.Alexander			1	4	4.0	)	4 0								
K.Nixon			1	1	1.0	)	1 0								
Total			2	5	2.5	5	4 0	Total			0	0	0	0	C
PUNTING	NO	YDS	AVG	NET	ТВ	IN2	) LG	PUNTING	NO	YDS	AVG	NET	ТВ	IN20	LG
P.O'Donnell	3	134	44.7	38.7	0	)	52	T.Gill	1	39	39.0	24.0	0	0	39
Total	3	134	44.7	38.7	0	)	52	Total	1	39	39.0	24.0	0	0	39
PUNT RETURNS		NO	YDS	AVG	FC	: Lo	TD	PUNT RETURNS		NO	YDS	AVG	FC	LG	TD
R.Cobb		1	15	15.0	0	) 1	5 0	D.Pettis		1	18	18.0	2	18	C
Total		1	15	15.0	0	) 1	5 0	Total		1	18	18.0	2	18	C
KICKOFF RETURNS		NO	YDS	AVG	FC	: L	TD	KICKOFF RETURNS		NO	YDS	AVG	FC	LG	TD
K.Nixon		4	102	25.5	0	) 3	5 0	V.Jones		4	114	28.5	0	42	C
[TOUCHBACK]		1	0	0.0	0	)	0 0	T.Ebner		1	28	28.0	0	28	C
=								[TOUCHBACK]		1	0	0.0	0	0	C
Total		4	102	25.5	0	3	5 0	Total		5	142	28.4	0	42	0
Green Bay P	ackers														
FUMBLES				FUM			WN-RE			P-REC	YDS	TD	OUT-		
R.Douglas				(	)	0		0 0 0	1	0	0	0		0	

Green Bay Packers										
FUMBLES	FUM	LOST	OWN-REC	YDS	TD	FORCED	OPP-REC	YDS	TD	OUT-BDS
R.Douglas	0	0	0	0	0	1	0	0	0	0
R.Ford	0	0	0	0	0	0	1	1	0	0
Total	0	0	0	0	0	1	1	1	0	0
Chicago Bears										
FUMBLES	FUM	LOST	OWN-REC	YDS	TD	FORCED	OPP-REC	YDS	TD	OUT-BDS
C.Claypool	1	1	0	0	0	0	0	0	0	0
Total	1	1	0	0	0	0	0	0	0	0

# **Final Team Statistics**

	Visitor Packers	Home Bears
TOTAL FIRST DOWNS	Packers 21	15
By Rushing	8	7
By Passing	11	8
By Penalty	2	0
THIRD DOWN EFFICIENCY	6-13-46.2%	6-11-54.5%
FOURTH DOWN EFFICIENCY	1-2-50.0%	0-0-0.0%
TOTAL NET YARDS	357	409
Total Offensive Plays (inc. times thrown passing)	63	50
Average gain per offensive play	5.7	8.2
NET YARDS RUSHING	175	155
Total Rushing Plays	32	25
Average gain per rushing play	5.5	6.2
Tackles for a loss-number and yards	4-11	1-5
NET YARDS PASSING	182	254
Times thrown - yards lost attempting to pass	0-0	0-0
Gross yards passing	182	254
PASS ATTEMPTS-COMPLETIONS-HAD INTERCEPTED	31-18-0	25-20-2
Avg gain per pass play (inc.# thrown passing)	5.9	10.2
KICKOFFS Number-In End Zone-Touchbacks	6-1-1	5-5-1
PUNTS Number and Average	3-44.7	1-39.0
Had Blocked	0	0
FGs - PATs Had Blocked	0-0	1-0
Net Punting Average	38.7	24.0
TOTAL RETURN YARDAGE (Not Including Kickoffs)	20	18
No. and Yards Punt Returns	1-15	1-18
No. and Yards Kickoff Returns	4-102	5-142
No. and Yards Interception Returns	2-5	0-0
PENALTIES Number and Yards	2-20	5-63
FUMBLES Number and Lost	0-0	1-1
TOUCHDOWNS	3	2
Rushing	2	2
Passing	1	0
EXTRA POINTS Made-Attempts	3-3	1-2
Kicking Made-Attempts	2-2	1-2
Passing Made-Attempts	1-1	0-0
FIELD GOALS Made-Attempts	2-2	2-3
RED ZONE EFFICIENCY	1-3-33%	1-2-50%
GOAL TO GO EFFICIENCY	0-0-0%	1-2-50%
SAFETIES	0	0
FINAL SCORE	28	19
TIME OF POSSESSION	32:28	27:32

# **Ball Possession And Drive Chart**

Green	Ray	Packer	
Green	Dav	Packer	3

#	Time Recd	Time Lost		How Ball Obtained	Drive Began	# Play	Yds Gain	Yds Pen	Net Yds	1st Down	Last Scrm	How Given Up
1	9:23	5:39	3:44	Kickoff	GB 18	6	14	0	14	1	GB 32	Punt
2	3:00	10:22	7:38	Kickoff	GB 30	13	64	0	64	4	* CHI 6	Field Goal
3	8:51	7:06	1:45	Fumble	GB 40	5	24	0	24	1	CHI 36	Downs
4	6:09	0:17	5:52	Kickoff	GB 25	13	75	0	75	5	* CHI 14	Touchdown
5	15:00	13:16	1:44	Kickoff	GB 20	3	9	0	9	0	GB 29	Punt
6	10:51	9:51	1:00	Punt	GB 33	3	10	-5	5	0	GB 38	Punt
7	1:50	14:41	2:09	Kickoff	GB 18	4	39	43	82	4	CHI 21	Touchdown
8	11:40	4:49	6:51	Missed FG	GB 30	13	56	0	56	4	* CHI 14	Field Goal
9	2:52	1:51	1:01	Interception	GB 32	3	68	0	68	2	CHI 46	Touchdown
10	0:44	0:00	0:44	Interception	GB 6	2	-2	0	-2	0	GB 5	End of Game

(252) Average GB 25

Ch	icago	Bears
----	-------	-------

#	Timo	Time	Time Hov	w Pall	Drive	#	Yds	Yds	Net	1st	Last	How Given
#	Time Recd	Lost	Poss Obt		Began	Play	Gain	Pen	Yds	Down	Scrm	Up
1	15:00	9:23	5:37 Kick	coff	CHI 25	11	53	0	53	3	GB 22	Field Goal
2	5:39	3:00	2:39 Pun	nt	CHI 30	5	70	0	70	2	CHI 45	Touchdown
3	10:22	8:51	1:31 Kick	coff	CHI 26	4	35	0	35	1	CHI 46	Fumble
4	7:06	6:09	0:57 Dow	wns	CHI 37	2	63	0	63	2	* GB 7	Touchdown
5	0:17	0:00	0:17 Kick	coff	CHI 37	1	-1	0	-1	0	CHI 37	End of Half
6	13:16	10:51	2:25 Pun	nt	CHI 42	3	6	-5	1	0	CHI 43	Punt
7	9:51	1:50	8:01 Pun	nt	CHI 28	12	72	-10	62	3	* GB 10	Field Goal
8	14:41	11:40	3:01 Kick	coff	CHI 23	5	55	0	55	1	GB 22	Missed FG
9	4:49	2:52	1:57 Kick	coff	CHI 31	5	26	0	26	2	GB 43	Interception
10	1:51	0:44	1:07 Kick	coff	CHI 47	5	30	-5	25	1	GB 28	Interception

(326) Average CHI 33

<sup>\*</sup> inside opponent's 20

Time of	Possession by Quarter	1st	2nd	3rd	4th	ОТ	Total
Visitor	Green Bay Packers	6:44	12:15	4:34	8:55		32:28
Home	Chicago Bears	8:16	2:45	10:26	6:05		27:32

Kickoff Drive No.-Start Average Packers: 5 - GB 22 Bears: 6 - CHI 32

# **Final Defensive Statistics**

Green Bay Packers			Re			9	special '	Team	ıs		Misc									
	TKL	AST	сомв	SK	/ YDS	TFL	Q	IN	PD	FF	FR	TKL	AST	FF	FR	BL	TKL	AST	FF	FR
D.Campbell	7	4	11	0	0	0	0	0	0	0	0	0	0	0	0	0	0	0	0	0
J.Alexander	6	1	7	0	0	2	0	1	1	0	0	0	0	0	0	0	0	0	0	0
Q.Walker	3	4	7	0	0	0	0	0	0	0	0	0	0	0	0	0	0	0	0	0
P.Smith	4	1	5	0	0	0	0	0	0	0	0	0	0	0	0	0	0	0	0	0
R.Douglas	3	2	5	0	0	1	0	0	0	1	0	1	0	0	0	0	0	0	0	0
A.Amos	3	0	3	0	0	1	0	0	0	0	0	0	0	0	0	0	0	0	0	0
D.Lowry	2	1	3	0	0	0	1	0	0	0	0	0	0	0	0	1	0	0	0	0
K.Clark	2	1	3	0	0	0	0	0	0	0	0	0	0	0	0	0	0	0	0	0
R.Ford	2	0	2	0	0	0	0	0	0	0	1	0	0	0	0	0	0	0	0	0
K.Enagbare	1	1	2	0	0	0	0	0	0	0	0	0	0	0	0	0	0	0	0	0
T.Slaton	1	0	1	0	0	0	0	0	0	0	0	0	0	0	0	0	0	0	0	0
J.Reed	0	1	1	0	0	0	1	0	0	0	0	0	0	0	0	0	0	0	0	0
K.Nixon	0	1	1	0	0	0	0	1	1	0	0	0	1	0	0	0	0	0	0	0
J.Garvin	0	1	1	0	0	0	0	0	0	0	0	0	0	0	0	0	0	0	0	0
J.Hollins	0	1	1	0	0	0	0	0	0	0	0	0	0	0	0	0	0	0	0	0
D.Wyatt	0	1	1	0	0	0	0	0	0	0	0	0	0	0	0	0	0	0	0	0
E.Wilson	0	0	0	0	0	0	0	0	0	0	0	1	1	0	0	0	0	0	0	0
C.Ballentine	0	0	0	0	0	0	0	0	0	0	0	1	0	0	0	0	0	0	0	0
D.Leavitt	0	0	0	0	0	0	0	0	0	0	0	1	0	0	0	0	0	0	0	0
I.McDuffie	0	0	0	0	0	0	0	0	0	0	0	0	1	0	0	0	0	0	0	0
T.Carpenter	0	0	0	0	0	0	0	0	0	0	0	0	1	0	0	0	0	0	0	0
M.Abernathy	0	0	0	0	0	0	0	0	0	0	0	0	1	0	0	0	0	0	0	0
Total	34	20	54	0	0	4	2	2	2	1	1	4	5	0	0	1	0	0	0	0

TKL = Tackle AST = Assist COMB = Combined QH=QB Hit IN = Interception PD = Pass Defense FF = Forced Fumble FR = Fumble Recovery

Chicago Bears			R	egular	Defens	ive Pla	iys					5	pecial '	Team	s			Misc		
	TKL	AST	сомв	SK	/ YDS	TFL	QН	IN	PD	FF	FR	TKL	AST	FF	FR	BL	TKL	AST	FF	FR
J.Sanborn	8	2	10	0	0	1	0	0	0	0	0	1	0	0	0	0	0	0	0	0
Ja.Jones	6	2	8	0	0	0	0	0	0	0	0	0	0	0	0	0	0	0	0	0
N.Morrow	5	1	6	0	0	0	0	0	0	0	0	0	0	0	0	0	0	0	0	0
D.Robinson	4	1	5	0	0	0	0	0	0	0	0	0	0	0	0	0	0	0	0	0
D.Houston-Carson	3	2	5	0	0	1	0	0	0	0	0	0	0	0	0	0	0	0	0	0
J.Blackwell	4	0	4	0	0	0	0	0	0	0	0	1	0	0	0	0	0	0	0	0
A.Muhammad	3	0	3	0	0	0	0	0	0	0	0	0	0	0	0	0	0	0	0	0
E.Hicks	0	3	3	0	0	0	0	0	0	0	0	1	0	0	0	0	0	0	0	0
M.Adams	2	0	2	0	0	1	0	0	0	0	0	0	0	0	0	0	0	0	0	0
A.Watts	1	1	2	0	0	1	0	0	0	0	0	0	0	0	0	0	0	0	0	0
J.Johnson	1	1	2	0	0	0	0	0	0	0	0	0	0	0	0	0	0	0	0	0
T.Gipson	1	1	2	0	0	0	0	0	0	0	0	0	0	0	0	0	0	0	0	0
Ju.Jones	0	2	2	0	0	0	0	0	0	0	0	0	0	0	0	0	0	0	0	0
A.Brown	1	0	1	0	0	0	0	0	0	0	0	0	0	0	0	0	0	0	0	0
T.Charlton	0	1	1	0	0	0	0	0	0	0	0	0	0	0	0	0	0	0	0	0
J.Thomas	0	0	0	0	0	0	0	0	0	0	0	1	0	0	0	0	0	0	0	0
A.Thomas	0	0	0	0	0	0	0	0	0	0	0	1	0	0	0	0	0	0	0	0
E.St. Brown	0	0	0	0	0	0	0	0	0	0	0	0	0	0	0	0	1	0	0	0
D.Evans	0	0	0	0	0	0	0	0	0	0	0	0	0	0	0	0	0	1	0	0
T.Jenkins	0	0	0	0	0	0	0	0	0	0	0	0	0	0	0	0	0	1	0	0
Total	39	17	56	0	0	4	0	0	0	0	0	5	0	0	0	0	1	2	0	0

# First Half Summary TIME OF POSSESSION

SCORES

		Cooring Diseas	
Bears	10 6 = 16	Bears	11:01
Packers	0 10 = 10	Packers	18:59

Team	Qtr	Time	Play Description (Extra Point) (Drive Info)	Visitor	Home
Bears	1	9:23	C.Santos 40 yd. Field Goal (11-53, 5:37)	0	3
Bears	1	3:00	J.Fields 55 yd. run (C.Santos kick) (5-70, 2:39)	0	10
Packers	2	10:22	M.Crosby 24 yd. Field Goal (13-64, 7:38)	3	10
Bears	2	6:09	D.Montgomery 7 yd. run (kick failed, wr) (2-63, 0:57)	3	16
Packers	2	0:17	C.Watson 14 yd. pass from A.Rodgers (M.Crosby kick) (13-75, 5:52)	10	16

Packers 2 0:17 C.Watson 14 yu. pass from A.Rougers (M.Cr	USDY KICK) (13-75, 5:52)	10 16
	Green Bay Packers	Chicago Bears
TOTAL FIRST DOWNS	11	8
First Downs Rushing-Passing-by Penalty	4 - 7 - 0	4 - 4 - 0
THIRD DOWN EFFICIENCY	4-8-50.0%	4-5-80.0%
TOTAL NET YARDS	177	220
Total Offensive Plays	36	22
NET YARDS RUSHING	65	94
NET YARDS PASSING	112	126
Gross Yards Passing	112	126
Times thrown-yards lost attempting to pass	0-0	0-0
Pass Attempts-Completions-Had Intercepted	20 - 12 - 0	9 - 7 - 0
Punts-Number and Average	1 - 38.0	0 - 0.0
Penalties-Number and Yards	0 - 0	0 - 0
Fumbles-Number and Lost	0 - 0	1 - 1
Red Zone Efficiency	1-2-50%	1-1-100%
Average Drive Start	GB 28	CHI 31

	Gr	een Ba	y Pack	ers						C	hicago	Bears					
RUSHING			ATT	YDS	AV	3	LG	TD	RUSHING			ATT	YDS	AV	G	LG	TD
A.Dillon			8	38	4.	8	16	0	J.Fields			5	70	14.	0	55	1
A.Jones			7	21	3.	0	11	0	D.Montgomery			6	23	3.	8	8	1
A.Rodgers			1	6	6.	0	6	0	E.St. Brown			1	1	1.	0	1	0
									D.Evans			1	0	0.	0	0	0
Total			16	65	4.	1	16	0	Total			13	94	7.	2	55	2
PASSING	ATT	СМР	YDS	SK/YD	TD	LG	IN	RT	PASSING	ATT	СМР	YDS	SK/YD	TD	LG	IN	RT
A.Rodgers	20	12	112	0/0	1	21	0	92.1	J.Fields	9	7	126	0/0	0	56	0	118.8
Total	20	12	112	0/0	1	21	0	92.1	Total	9	7	126	0/0	0	56	0	118.8
PASS RECEIVING		TAR	REC	YDS	AV	3	LG	TD	PASS RECEIVING		TAR	REC	YDS	AV	G	LG	TD
A.Jones		5	5	24	4.	8	9	0	E.St. Brown		3	3	85	28.	3	56	0
A.Lazard		4	4	59	14.	8	21	0	C.Claypool		3	2	30	15.	0	15	0
A.Dillon		2	2	15	7.	5	10	0	C.Kmet		2	1	10	10.	0	10	0
C.Watson		4	1	14	14.	0	14	1	D.Montgomery		1	1	1	1.	0	1	0
R.Cobb		2	0	0	0.	0	0	0									
M.Lewis		1	0	0	0.	0	0	0									
Total		18	12	112	9.	3	21	1	Total		9	7	126	18.	0	56	0

Green Bay Packers			Re	egular	Defens	ive Pl	ays					Spe	cial Te	ams				Misc		
	TKL	AST	сомв	SK	/ YDS	TFL	Q	IN	PD	FF	FR	TKL	AST	FF	FR	BL	TKL	AST	FF	FR
Q.Walker	1	2	3	0	0	0	0	0	0	0	0	0	0	0	0	0	0	0	0	0
K.Clark	2	0	2	0	0	0	0	0	0	0	0	0	0	0	0	0	0	0	0	0
R.Douglas	2	0	2	0	0	0	0	0	0	1	0	0	0	0	0	0	0	0	0	0
R.Ford	2	0	2	0	0	0	0	0	0	0	1	0	0	0	0	0	0	0	0	0
Total	7	2	9	0	0	0	0	0	0	1	1	0	0	0	0	0	0	0	0	0

# **First Half Summary**

Chicago Bears			R	egular	Defens	ive Pla	ays					5	Special '	Team	ıs			TKL         AST         FF           0         0         0							
	TKL	AST	СОМВ	SK	/ YDS	TFL (	QН	IN	PD	FF	FR	TKL	AST	FF	FR	BL	TKL	AST	FF	FR					
J.Sanborn	7	2	9	0	0	1	0	0	0	0	0	0	0	0	0	0	0	0	0	0					
Ja.Jones	3	1	4	0	0	0	0	0	0	0	0	0	0	0	0	0	0	0	0	0					
D.Robinson	3	1	4	0	0	0	0	0	0	0	0	0	0	0	0	0	0	0	0	0					
D.Houston-Carson	2	2	4	0	0	1	0	0	0	0	0	0	0	0	0	0	0	0	0	0					
Total	15	6	21	0	0	2	0	0	0	0	0	0	0	0	0	0	0	0	0	0					

	Green Bay Packers Vs Unicago Bears at Soldier Field						
Play By Play	First Quarter	12/4/2022					
CHI wins toss, elects to Receive, and GB elects to defend the South goal.							
M.Crosby kicks 65 ya	ards from GB 35 to end zone, Touchback.						
Chicago Bears at 15	:00						
1-10-CHI 25	(15:00) (Shotgun) J.Fields pass short right to D.Montgomery pushed ob at CHI 26 for 1 yard (Q.Walker).						
2-9-CHI 26	(14:27) D.Montgomery left tackle to CHI 34 for 8 yards (P.Smith).						
3-1-CHI 34	(13:58) D.Montgomery right guard to CHI 37 for 3 yards (D.Lowry). CHI-T.Wesco was injured during the play. His return is Doubtful.	R1					
Timeout at 13:41.							
1-10-CHI 37	(13:31) (Shotgun) J.Fields pass deep right to E.St. Brown pushed ob at GB 39 for 24 yards (R.Ford).	P2					
1-10-GB 39	(12:54) J.Fields pass incomplete short left to C.Kmet.						
2-10-GB 39	(12:49) (Shotgun) J.Fields right end to GB 30 for 9 yards (A.Amos).						
3-1-GB 30	(12:11) J.Fields right guard to GB 29 for 1 yard (K.Enagbare; Q.Walker).	R3					
	Timeout #1 by CHI at 11:27.						
1-10-GB 29	(11:27) E.St. Brown scrambles right end pushed ob at GB 28 for 1 yard (D.Lowry).						
2-9-GB 28	(10:52) (Shotgun) D.Evans left guard to GB 28 for no gain (K.Clark, K.Nixon).						
3-9-GB 28	(10:12) (Shotgun) J.Fields scrambles left end to GB 22 for 6 yards (J.Alexander; Q.Walker).						
4-3-GB 22	(9:27) C.Santos 40 yard field goal is GOOD, Center-P.Scales, Holder-T.Gill.						
Timeout at 09:23.							
	GB 0 CHI 3, 11 plays, 53 yards, 5:37 drive, 5:37 elapsed						
T.Gill kicks 65 yards	from CHI 35 to GB 0. K.Nixon to GB 18 for 18 yards (J.Blackwell).						
Green Bay Packers	at 9:23, (1st play from scrimmage 9:17)						
1-10-GB 18	(9:17) (Shotgun) A.Rodgers pass incomplete short middle to M.Lewis.						
2-10-GB 18	(9:13) A.Rodgers pass short left to A.Jones to GB 27 for 9 yards (J.Sanborn).						
3-1-GB 27	(8:34) A.Dillon left guard to GB 29 for 2 yards (J.Sanborn; D.Robinson).	R1					
1-10-GB 29	(7:52) (Shotgun) A.Jones right guard to GB 34 for 5 yards (D.Robinson).						
2-5-GB 34	(7:06) A.Jones left end to GB 27 for -7 yards (D.Houston-Carson).						
3-12-GB 27	(6:22) (Shotgun) A.Rodgers pass short middle to A.Jones to GB 32 for 5 yards (J.Sanborn, A.Watts).						
4-7-GB 32	(5:46) P.O'Donnell punts 38 yards to CHI 30, Center-J.Coco, fair catch by D.Pettis.						
Timeout at 05:39.							
Chicago Bears at 5:	39						
1-10-CHI 30	(5:39) (Shotgun) Direct snap to D.Montgomery. D.Montgomery right tackle to CHI 33 for 3 yards (J.Reed; J.Garvin).						
2-7-CHI 33	(5:01) (Shotgun) D.Montgomery left guard to CHI 35 for 2 yards (T.Slaton, D.Campbell).						
3-5-CHI 35	(4:25) (Shotgun) J.Fields pass short right to C.Kmet pushed ob at CHI 45 for 10 yards (D.Campbell).	P4					
1-10-CHI 45	(3:47) M.Schofield reported in as eligible. D.Montgomery left tackle to CHI 45 for no gain (K.Clark, J.Hollins).						
2-10-CHI 45	(3:10) (Shotgun) J.Fields right end for 55 yards, TOUCHDOWN.	R5					
	C.Santos extra point is GOOD, Center-P.Scales, Holder-T.Gill.						
Timeout at 03:00.							
	GB 0 CHI 10, 5 plays, 70 yards, 2:39 drive, 12:00 elapsed	$\neg$					
T.Gill kicks 70 yards	from CHI 35 to GB -5. K.Nixon to GB 30 for 35 yards (E.Hicks).						
Green Bay Packers	at 3:00, (1st play from scrimmage 2:54)						
1-10-GB 30	(2:54) A.Rodgers pass incomplete deep right to C.Watson.						
2-10-GB 30	(2:46) (Shotgun) A.Rodgers pass short middle to A.Lazard to 50 for 20 yards (N.Morrow).	P2					
1-10-50	(1:47) (Shotgun) A.Rodgers pass short left to A.Dillon to CHI 45 for 5 yards (A.Muhammad).						
2-5-CHI 45	2-5-CHI 45 (1:02) (Shotgun) A.Rodgers pass short left to A.Dillon to CHI 35 for 10 yards (N.Morrow, Ja.Jones).						
1-10-CHI 35	(:17) (Shotgun) A.Dillon left tackle to CHI 34 for 1 yard (Ja.Jones).						
END OF QUARTER							
	Score Poss R P X T 3 Down 4 Down						
Green Bay Packers	0 6:44 1 2 0 3 1/2 0/0						
Chicago Bears	10 8:16 3 2 0 5 3/4 0/0						

	oreal bay a action of change bears at soluter retu	
Play By Play	Second Quarter	12/4/2022
Green Bay Packers c	ontinued.	
2-9-CHI 34	(15:00) (Shotgun) A.Dillon right end to CHI 26 for 8 yards (D.Houston-Carson; J.Sanborn).	
3-1-CHI 26	(14:15) A.Dillon right guard to CHI 24 for 2 yards (D.Robinson).	R4
1-10-CHI 24	(13:32) A.Jones right end pushed ob at CHI 17 for 7 yards (J.Johnson).	
2-3-CHI 17	(12:52) (Shotgun) A.Rodgers pass short middle to A.Jones to CHI 11 for 6 yards (J.Sanborn).	P5
	Timeout #1 by GB at 12:04.	
1-10-CHI 11	(12:04) (Shotgun) A.Jones right end pushed ob at CHI 12 for -1 yards (J.Sanborn).	
2-11-CHI 12	(11:18) (Shotgun) A.Rodgers scrambles left end pushed ob at CHI 6 for 6 yards (M.Adams).	
3-5-CHI 6	(10:34) (Shotgun) A.Rodgers pass incomplete short left.	
4-5-CHI 6	(10:25) M.Crosby 24 yard field goal is GOOD, Center-J.Coco, Holder-P.O'Donnell.	
Timeout at 10:22.		
	GB 3 CHI 10, 13 plays, 64 yards, 7:38 drive, 4:38 elapsed	
M.Crosby kicks 61 y	ards from GB 35 to CHI 4. V.Jones to CHI 26 for 22 yards (C.Ballentine).	
Chicago Bears at 10	2:22, (1st play from scrimmage 10:16)	
1-10-CHI 26	(10:16) (Shotgun) J.Fields pass short right to E.St. Brown to CHI 31 for 5 yards (R.Ford).	
2-5-CHI 31	(9:45) J.Fields pass incomplete short right to C.Claypool.	
3-5-CHI 31	(9:44) (Shotgun) J.Fields pass short right to C.Claypool to CHI 46 for 15 yards (R.Douglas).	P6
<u>1-10-CHI 46</u>	(9:01) (Shotgun) J.Fields pass short middle to C.Claypool to GB 37 for 17 yards (R.Douglas), FUMBLES (R.Douglas), RECOVERED by GB. R.Ford at GB 39, Ford to GB 40 for 1 yard (D.Evans; T.Jenkins). CHI-C.Claypool was injured during the play.  The Replay Official reviewed the runner was not down by contact ruling, and the play was Upheld. The ruling on the field stands.	-
Timeout at 08:51.		
Green Bay Packers		
1-10-GB 40	(8:51) A.Rodgers pass short middle to A.Lazard to CHI 39 for 21 yards (Ja.Jones).	P6
1-10-CHI 39	(8:10) A.Dillon left tackle to CHI 36 for 3 yards (J.Sanborn, T.Gipson).	
2-7-CHI 36	(7:26) A.Rodgers pass incomplete deep right.	
3-7-CHI 36	(7:17) (Shotgun) A.Rodgers pass incomplete short left to C.Watson.	
4-7-CHI 36	(7:13) (Shotgun) A.Rodgers pass incomplete deep left to R.Cobb.	
Timeout at 07:06.		
Chicago Bears at 7:	06	
1-10-CHI 37	(7:06) (Shotgun) J.Fields pass deep left to E.St. Brown to GB 7 for 56 yards (J.Alexander) [D.Lowry].	P7
	Timeout #2 by CHI at 06:15.	
1-7-GB 7	(6:15) (Shotgun) D.Montgomery left tackle for 7 yards, TOUCHDOWN.	R8
	C.Santos extra point is No Good, Wide Right, Center-P.Scales, Holder-T.Gill.	
Timeout at 06:09.		
	GB 3 CHI 16, 2 plays, 63 yards, 0:57 drive, 8:51 elapsed	
T.Gill kicks 65 yards	from CHI 35 to end zone, Touchback.	
Green Bay Packers	at 6:09	
1-10-GB 25	(6:09) A.Rodgers pass incomplete deep left to C.Watson.	
2-10-GB 25	(6:02) (Shotgun) A.Dillon left guard to GB 27 for 2 yards (A.Muhammad, Ju.Jones).	
3-8-GB 27	(5:21) (Shotgun) A.Rodgers pass short right to A.Lazard to GB 38 for 11 yards (J.Sanborn).	P7
1-10-GB 38	(4:41) A.Dillon left guard to CHI 46 for 16 yards (D.Houston-Carson).	R8
1-10-CHI 46	(4:01) A.Dillon left guard to CHI 42 for 4 yards (Ju.Jones; T.Charlton).	
2-6-CHI 42	(3:20) (Shotgun) A.Rodgers pass short right to A.Jones to CHI 40 for 2 yards (J.Sanborn).	
3-4-CHI 40	(2:38) (Shotgun) A.Rodgers pass short middle to A.Lazard to CHI 33 for 7 yards (Ja.Jones).	P9
Two-Minute Warning	g	
1-10-CHI 33	(2:00) (Shotgun) A.Rodgers pass short right to A.Jones pushed ob at CHI 31 for 2 yards (J.Blackwell).	
2-8-CHI 31	(1:54) (Shotgun) A.Jones right tackle to CHI 20 for 11 yards (D.Robinson).	R10
1-10-CHI 20	(1:14) (Shotgun) A.Jones right end to CHI 13 for 7 yards (D.Houston-Carson; E.Hicks).	
2-3-CHI 13	(:36) (Shotgun) A.Rodgers pass incomplete short left to R.Cobb.	
	Timeout #2 by GB at 00:30.	
3-3-CHI 13	(:30) (Shotgun) A.Jones right guard to CHI 14 for -1 yards (A.Watts).	

Timeout #3 by CHI at 00:23.

4-4-CHI 14 (:23) (Shotgun) A.Rodgers pass short right to C.Watson for 14 yards, TOUCHDOWN.

M.Crosby extra point is GOOD, Center-J.Coco, Holder-P.O'Donnell.

GB 10 CHI 16, 13 plays, 75 yards, 5:52 drive, 14:43 elapsed

M.Crosby kicks 56 yards from GB 35 to CHI 9. T.Ebner to CHI 37 for 28 yards (D.Leavitt, I.McDuffie).

Chicago Bears at 0:17, (1st play from scrimmage 0:09)

1-10-CHI 37 (:09) J.Fields kneels to CHI 36 for -1 yards.

END OF QUARTER		Time	First Downs				Efficiencies	
	Score	Poss	R	P	X	T	3 Down	4 Down
Green Bay Packers	10	12:15	3	5	0	8	3/6	1/2
Chicago Bears	16	2:45	1	2	0	3	1/1	0/0

P11

Play By Play Third Quarter 12/4/2022

GB elects to Receive, and CHI elects to defend the North goal.

T.Gill kicks 70 yards from CHI 35 to GB -5. K.Nixon to GB 20 for 25 yards (J.Thomas).

#### Green Bay Packers at 15:00, (1st play from scrimmage 14:56)

1-10-GB 20	(14:56) A.Dillon right guard to GB 27 for 7 yards (J.Johnson; E.Hicks).
2-3-GB 27	(14:18) A.Dillon right guard to GB 29 for 2 yards (D.Robinson).
3-1-GB 29	(13:32) (Shotgun) A.Rodgers pass incomplete deep left to A.Lazard.

4-1-GB 29 (13:26) P.O'Donnell punts 44 yards to CHI 27, Center-J.Coco, fair catch by D.Pettis.

PENALTY on GB-I.Gaines, Fair Catch Interference, 15 yards, enforced at CHI 27.

#### Timeout at 13:16.

#### Chicago Bears at 13:16

1-10-CHI 42	(13:16) (Shotgun) V.Jones left end to CHI 43 for 1 yard (D.Campbell).
2-9-CHI 43	(12:37) PENALTY on CHI-C.Kmet, False Start, 5 yards, enforced at CHI 43 - No Play.
2-14-CHI 38	(12:25) (Shotgun) D.Montgomery right guard to CHI 47 for 9 yards (P.Smith; D.Campbell).
3-5-CHI 47	(11:38) (Shotgun) J.Fields pass short left to C.Claypool to CHI 43 for -4 yards (J.Alexander).
4-9-CHI 43	(11:04) T.Gill punts 39 yards to GB 18, Center-P.Scales. R.Cobb to GB 33 for 15 yards (J.Sanborn).

#### Timeout at 10:51.

#### Green Bay Packers at 10:51

•	cen bay I ackers a	10.51
	1-10-GB 33	(10:51) PENALTY on GB-Y.Nijman, False Start, 5 yards, enforced at GB 33 - No Play.
	1-15-GB 28	(10:51) (Shotgun) A.Rodgers pass incomplete short left to R.Cobb.
	2-15-GB 28	(10:45) (Shotgun) A.Rodgers pass incomplete short left to J.Deguara.
	3-15-GB 28	(10:39) (Shotgun) A.Rodgers pass short left to R.Tonyan to GB 38 for 10 yards (J.Blackwell, Ja.Jones).
	4-5-GB 38	$(10:03)\ P.O'Donnell\ punts\ 52\ yards\ to\ CHI\ 10, Center-J.Coco.\ D.Pettis\ pushed\ ob\ at\ CHI\ 28\ for\ 18\ yards\ (E.Wilson).$

#### Timeout at 09:51.

#### Chicago Bears at 9:51

1-10-CHI 28	(9:51) D.Montgomery right guard to CHI 36 for 8 yards (D.Campbell).	
2-2-CHI 36	(9:10) D.Montgomery right tackle to CHI 43 for 7 yards (Q.Walker, D.Campbell).	R9
1-10-CHI 43	(8:31) (Shotgun) J.Fields pass short right to C.Claypool to CHI 42 for -1 yards (R.Douglas).	
	Penalty on CHI-S.Mustipher, Ineligible Downfield Pass, declined.	
2-11-CHI 42	(8:02) (Shotgun) J.Fields scrambles left end to CHI 43 for 1 yard (Q.Walker).	
3-10-CHI 43	(7:14) (Shotgun) J.Fields pass deep left to C.Kmet to GB 33 for 24 yards (D.Campbell).	P10
1-10-GB 33	(6:27) (Shotgun) D.Montgomery right end to GB 30 for 3 yards (K.Enagbare).	
2-7-GB 30	(5:51) D.Evans right guard to GB 30 for no gain (P.Smith).	
3-7-GB 30	(5:19) (Shotgun) D.Evans left guard to GB 9 for 21 yards (J.Alexander).	R11
1-9-GB 9	(4:32) (Shotgun) M.Schofield reported in as eligible. Direct snap to D.Evans. D.Montgomery left guard to GB 9 for no gain (P.Smith).	
	PENALTY on CHI-T.Jenkins, Offensive Holding, 10 yards, enforced at GB 9 - No Play.	
1-19-GB 19	(4:10) D.Montgomery left guard to GB 24 for -5 yards (J.Alexander, D.Lowry).	
2-24-GB 24	(3:23) (Shotgun) J.Fields pass short middle to D.Montgomery to GB 24 for no gain (P.Smith, K.Clark).	
3-24-GB 24	(2:37) (Shotgun) J.Fields pass short middle to D.Pettis to GB 10 for 14 yards (A.Amos).	
4-10-GB 10	(1:53) C.Santos 28 yard field goal is GOOD, Center-P.Scales, Holder-T.Gill.	
Timeout at 01:50.		

P12

## GB 10 CHI 19, 12 plays, 62 yards, 8:01 drive, 13:10 elapsed

T.Gill kicks 71 yards from CHI 35 to GB -6. K.Nixon to GB 18 for 24 yards (A.Thomas).

## Green Bay Packers at 1:50, (1st play from scrimmage 1:44)

1-10-GB 18	(1:44) (Shotgun) A.Dillon left tackle to GB 18 for no gain (A.Brown).
2-10-GB 18	(1:07) (Shotgun) A.Dillon right tackle to GB 21 for 3 yards (E.Hicks; N.Morrow).

3-7-GB 21 (:25) (Shotgun) A.Rodgers pass short left to C.Watson pushed ob at GB 36 for 15 yards (J.Blackwell).

END OF QUARTER		Time First Downs					Efficiencies		
	Score	Poss	R	P	X	T	3 Down	4 Down	
Green Bay Packers	10	4:34	0	1	0	1	1/3	0/0	
Chicago Bears	19	10:26	2	1	0	3	2/4	0/0	

	Green Bay Packers vs Chicago Bears at Soldier Field					
Play By Play	Fourth Quarter	12/4/2022				
Green Bay Packers of	ontinued.					
1-10-GB 36	(15:00) (Shotgun) A.Rodgers pass incomplete deep left to C.Watson (Ja.Jones).					
	PENALTY on CHI-Ja. Jones, Defensive Pass Interference, 38 yards, enforced at GB 36 - No Play.	X13				
1-10-CHI 26	(14:53) A.Rodgers pass incomplete short right [T.Charlton].					
	PENALTY on CHI-J.Johnson, Defensive Holding, 5 yards, enforced at CHI 26 - No Play.	X14				
1-10-CHI 21	(14:47) (Shotgun) A.Dillon left end for 21 yards, TOUCHDOWN.	R15				
	M.Crosby extra point is GOOD, Center-J.Coco, Holder-P.O'Donnell.					
Timeout at 14:41.						
	GB 17 CHI 19, 4 plays, 82 yards, 2 penalties, 2:09 drive, 0:19 elapsed					
M.Crosby kicks 64 y	ards from GB 35 to CHI 1. V.Jones to CHI 23 for 22 yards (T.Carpenter, K.Nixon).	'				
Chicago Bears at 14	4:41, (1st play from scrimmage 14:35)					
1-10-CHI 23	(14:35) (Shotgun) J.Fields pass deep left to N.Harry to GB 28 for 49 yards (J.Alexander).	P12				
1-10-GB 28	(13:46) (Shotgun) J.Fields pass short left to D.Montgomery to GB 30 for -2 yards (A.Amos).					
2-12-GB 30	(13:06) D.Montgomery right tackle to GB 23 for 7 yards (R.Douglas; Q.Walker).					
3-5-GB 23	(12:32) (Shotgun) D.Montgomery right guard to GB 22 for 1 yard (D.Wyatt; Q.Walker).					
4-4-GB 22	(11:44) C.Santos 40 yard field goal is BLOCKED (D.Lowry), Center-P.Scales, Holder-T.Gill.					
Green Bay Packers	at 11:40					
1-10-GB 30	(11:40) A.Dillon left guard to GB 34 for 4 yards (A.Muhammad).					
2-6-GB 34	(10:54) A.Rodgers pass short middle to A.Lazard to GB 42 for 8 yards (N.Morrow).	P16				
1-10-GB 42	(10:12) (Shotgun) A.Dillon left end to GB 45 for 3 yards (J.Sanborn).					
2-7-GB 45	(9:30) (Shotgun) A.Rodgers pass short left to A.Dillon to CHI 44 for 11 yards (Ja.Jones).	P17				
1-10-CHI 44	(8:41) A.Dillon right end to CHI 38 for 6 yards (T.Gipson).					
2-4-CHI 38	(7:58) P.Taylor right guard to CHI 32 for 6 yards (N.Morrow).	R18				
1-10-CHI 32	(7:14) A.Rodgers pass incomplete short left to R.Cobb.					
2-10-CHI 32	(7:08) (Shotgun) A.Rodgers pass short middle to S.Toure to CHI 25 for 7 yards (D.Houston-Carson).					
3-3-CHI 25	(6:23) (Shotgun) A.Dillon right guard to CHI 19 for 6 yards (Ja.Jones).	R19				
1-10-CHI 19	(5:43) (Shotgun) A.Jones left tackle to CHI 12 for 7 yards (N.Morrow).					
2-3-CHI 12	(5:01) A.Jones left guard pushed ob at CHI 14 for -2 yards (M.Adams). CHI-Ja.Jones was injured during the play.					
Timeout at 04:57.						
3-5-CHI 14	(4:57) (Shotgun) A.Rodgers pass incomplete short middle to R.Tonyan.					
4-5-CHI 14	(4:53) M.Crosby 32 yard field goal is GOOD, Center-J.Coco, Holder-P.O'Donnell.					
	GB 20 CHI 19, 13 plays, 56 yards, 6:51 drive, 10:11 elapsed					
M.Crosby kicks 62 y	ards from GB 35 to CHI 3. V.Jones to CHI 31 for 28 yards (E.Wilson; M.Abernathy).					
Chicago Bears at 4:	49, (1st play from scrimmage 4:41)					
1-10-CHI 31	(4:41) (Shotgun) J.Fields pass short right to C.Kmet to CHI 36 for 5 yards (D.Campbell).					
2-5-CHI 36	(4:06) (Shotgun) D.Montgomery left guard to CHI 44 for 8 yards (P.Smith).	R13				
1-10-CHI 44	(3:33) (Shotgun) J.Fields pass incomplete short left to D.Montgomery.					
2-10-CHI 44	(3:29) (Shotgun) J.Fields pass short middle to C.Kmet to GB 43 for 13 yards (D.Campbell).	P14				
1-10-GB 43	(2:57) (Shotgun) J.Fields pass short left intended for E.St. Brown INTERCEPTED by J.Alexander at GB 28. J.Alexander to GB 32 for 4 yards					
Green Bay Packers	(E.St. Brown).					
1-10-GB 32	(2:52) A.Rodgers pass deep middle to C.Watson to CHI 49 for 19 yards (J.Blackwell).	P20				
1-10-GB 32	(2:05) A.Dillon left guard to CHI 46 for 3 yards (Ja.Jones).	120				
Two-Minute Warnin						
2-7-CHI 46	(2:00) C.Watson left end for 46 yards, TOUCHDOWN.	R21				
2-7-0111 40	Timeout #1 by GB at 01:51.	KZI				
	TWO-POINT CONVERSION ATTEMPT. A.Rodgers pass to M.Lewis is complete. ATTEMPT SUCCEEDS.					
	GB 28 CHI 19, 3 plays, 68 yards, 1:01 drive, 13:09 elapsed					
M Crosby bioles 60 -	ards from GB 35 to CHI 5. V.Jones pushed ob at CHI 47 for 42 yards (R.Douglas).					
	ards from GB 35 to CHI 5. V.Jones pushed of at CHI 47 for 42 yards (R.Douglas).  51, (1st play from scrimmage 1:43)					
1-10-CHI 47	(1:43) (Shotgun) J.Fields pass short left to C.Claypool to 50 for 3 yards (D.Campbell) [J.Reed].					
1-10-01114/	(1.12) (2.10) Samper some pass short tert to C.C. aspects to 20 tot 2 yards (D.C. ampoch) [J.R.C. a.].					

# Green Bay Packers vs Chicago Bears at Soldier Field (1:19) (No Huddle, Shotgun) J. Fields pass short right to C. Kmet to GB 37 for 13 yards (D. Campbell: R. Douglas).

	Green Day 1 meners 15 Chicago Dears at Soluter 1 fett
2-7-50	(1:19) (No Huddle, Shotgun) J.Fields pass short right to C.Kmet to GB 37 for 13 yards (D.Campbell; R.Douglas).
	Timeout #1 by CHI at 01:11.
1-10-GB 37	(1:11) (Shotgun) J.Fields pass short right to D.Evans ran ob at GB 35 for 2 yards (R.Douglas).
	PENALTY on CHI, Illegal Shift, 5 yards, enforced at GB 37 - No Play.
1-15-GB 42	(1:03) (Shotgun) J.Fields pass short left to C.Kmet ran ob at GB 35 for 7 yards.
2-8-GB 35	(:57) (Shotgun) J.Fields pass short left to D.Montgomery ran ob at GB 28 for 7 yards (J.Alexander).
3-1-GB 28	(:51) (Shotgun) J.Fields pass deep left intended for D.Pettis INTERCEPTED by K.Nixon at GB 5. K.Nixon ran ob at GB 6 for 1 yard.

#### Green Bay Packers at 0:44

1-10-GB 6 (:44) A.Rodgers kneels to GB 5 for -1 yards.
2-11-GB 5 (:03) A.Rodgers kneels to GB 4 for -1 yards.
END OF OUARTER Time

END OF QUARTER		Time First Downs					Emci	Efficiencies	
	Score	Poss	R	P	X	T	3 Down	4 Down	
Green Bay Packers	28	8:55	4	3	2	9	1/2	0/0	
Chicago Bears	19	6:05	1	3	0	4	0/2	0/0	

P15

# **Miscellaneous Statistics Report**

Green Bay Packers vs Chicago Bears 12/4/2022 at Soldier Field

## Ten Longest Plays for Green Bay Packers

Yards	Qtr	Play Start	Play Description
46	4	2-7-CHI 46	(2:00) C.Watson left end for 46 yards, TOUCHDOWN.
21	2	1-10-GB 40	(8:51) A.Rodgers pass short middle to A.Lazard to CHI 39 for 21 yards (Ja.Jones).
21	4	1-10-CHI 21	(14:47) (Shotgun) A.Dillon left end for 21 yards, TOUCHDOWN.
20	1	2-10-GB 30	(2:46) (Shotgun) A.Rodgers pass short middle to A.Lazard to 50 for 20 yards (N.Morrow).
19	4	1-10-GB 32	(2:52) A.Rodgers pass deep middle to C.Watson to CHI 49 for 19 yards (J.Blackwell).
16	2	1-10-GB 38	(4:41) A.Dillon left guard to CHI 46 for 16 yards (D.Houston-Carson).
15	3	3-7-GB 21	(:25) (Shotgun) A.Rodgers pass short left to C.Watson pushed ob at GB 36 for 15 yards (J.Blackwell).
14	2	4-4-CHI 14	(:23) (Shotgun) A.Rodgers pass short right to C.Watson for 14 yards, TOUCHDOWN.
11	2	3-8-GB 27	(5:21) (Shotgun) A.Rodgers pass short right to A.Lazard to GB 38 for 11 yards (J.Sanborn).
11	2	2-8-CHI 31	(1:54) (Shotgun) A.Jones right tackle to CHI 20 for 11 yards (D.Robinson).
Ten I o	naoct	Dlave for Chic	ago Rears

## Ten Longest Plays for Chicago Bears

ards/	Qtr	Play Start	Play Description
56	2	1-10-CHI 37	(7:06) (Shotgun) J.Fields pass deep left to E.St. Brown to GB 7 for 56 yards (J.Alexander) [D.Lowry].
55	1	2-10-CHI 45	(3:10) (Shotgun) J.Fields right end for 55 yards, TOUCHDOWN.
49	4	1-10-CHI 23	(14:35) (Shotgun) J.Fields pass deep left to N.Harry to GB 28 for 49 yards (J.Alexander).
24	1	1-10-CHI 37	(13:31) (Shotgun) J.Fields pass deep right to E.St. Brown pushed ob at GB 39 for 24 yards (R.Ford).
24	3	3-10-CHI 43	(7:14) (Shotgun) J.Fields pass deep left to C.Kmet to GB 33 for 24 yards (D.Campbell).
21	3	3-7-GB 30	(5:19) (Shotgun) D.Evans left guard to GB 9 for 21 yards (J.Alexander).
15	2	3-5-CHI 31	(9:44) (Shotgun) J.Fields pass short right to C.Claypool to CHI 46 for 15 yards (R.Douglas).
14	3	3-24-GB 24	(2:37) (Shotgun) J.Fields pass short middle to D.Pettis to GB 10 for 14 yards (A.Amos).
13	4	2-10-CHI 44	(3:29) (Shotgun) J.Fields pass short middle to C.Kmet to GB 43 for 13 yards (D.Campbell).
13	4	2-7-50	(1:19) (No Huddle, Shotgun) J.Fields pass short right to C.Kmet to GB 37 for 13 yards (D.Campbell; R.Douglas).

Touchdown So	coring Information	Offense	Defense	Special Teams	
VISITOR	Green Bay Packers	3	0	0	
HOME	Chicago Bears	2	0	0	
Player Scoring	g Information				

,	a Scoring Intermediation															
Club	Player	TD	Rush TD	Rec Ki	O TD	Punt In	t TD	Fum TD	Misc TD	FG	ХP	2Pt Rush	2Pt Rec	Sfty	Points	
GB	C.Watson	0	1	1	0	0	0	0	0	0	0	0	0	0	12	
GB	M.Crosby	0	0	0	0	0	0	0	0	2	2	0	0	0	8	
GB	A.Dillon	0	1	0	0	0	0	0	0	0	0	0	0	0	6	
GB	M.Lewis	0	0	0	0	0	0	0	0	0	0	0	1	0	2	
CHI	C.Santos	0	0	0	0	0	0	0	0	2	1	0	0	0	7	
CHI	J.Fields	0	1	0	0	0	0	0	0	0	0	0	0	0	6	
CHI	D.Montgomery	0	1	0	0	0	0	0	0	0	0	0	0	0	6	

Possession Detail	First H	alf	Second I	Half	Game				
	Visitor	Home	Visitor	Home	Visitor	Home			
Largest Lead	0	13	7	9	7	13			
Drives Leading	0	4	2	3	2	7			
Time of Possession Leading	0:00	5:24	1:45	13:27	1:45	18:51			
Largest Deficit	-13	0	-9	-7	-13	-7			
Drives Trailing	4	0	4	2	8	2			
Time of Possession Trailing	18:59	0:00	11:44	3:04	30:43	3:04			
Times Score Tied Up		0		0		0			
Lead Changes		1		1		2			

# **Playtime Percentage**

Percent of playtime per player on offense, defense and special teams (Unofficial)

Green Bay Packers

	Gra	Percent of en Bay Pack		er player on	offens	se, defense and special t		<i>Unofficial)</i> Chicago Bear			
	Gie	Offense		Special T			•	Offense	Defense	Special	T
10	_		Derense	•			_		Derense	•	
J Runyan	G	66 100%		4		B Jones	T	52 100%		5	21%
J Myers	C	66 100%		4		C Whitehair	G –	52 100%		5	21%
Y Nijman	T _	66 100%		4	1/%	T Jenkins	Т	52 100%		5	21%
Z Tom	T	66 100%				S Mustipher	С	52 100%			
E Jenkins	G	66 100%				C Kmet	TE	52 100%			
A Rodgers	QB	66 100%				J Fields	QB	52 100%			
A Lazard	WR	62 94%				R Reiff	Т	42 81%			
C Watson	WR	61 92%				D Montgomery	RB	40 77%			
A Dillon	RB	45 68%				D Pettis	WR	34 65%		3	12%
R Tonyan	TE	34 52%				C Claypool	WR	33 63%			
R Cobb	WR	33 50%		1	4%	E St. Brown	WR	30 58%			
M Lewis	TE	28 42%		4	17%	B Pringle	WR	20 38%		7	29%
A Jones	RB	25 38%				R Griffin	TE	16 31%		12	50%
S Toure	WR	12 18%				D Evans	RB	13 25%		13	54%
J Deguara	TE	10 15%		12	50%	V Jones	WR	12 23%		13	54%
T Davis	TE	7 11%		19	79%	A Leatherwood	Т	10 19%		5	21%
S Watkins	WR	7 11%				N Harry	WR	5 10%		2	8%
P Taylor	RB	6 9%		8	33%	M Schofield	G	2 4%		5	21%
R Douglas	CB		52 100%		46%	T Wesco	TE	2 4%		1	4%
A Amos	FS		52 100%		21%	T Ebner	RB	1 2%		13	54%
D Campbell	LB		52 100%		21%	E Hicks	FS		66 100%	9	38%
J Alexander	CB		52 100%		21%	D Houston-Carson	FS		66 100%	6	25%
Q Walker	LB		52 100%	3	12%	N Morrow	LB		66 100%	5	21%
R Ford	SS		52 100%			J Sanborn	LB		66 100%	2	8%
P Smith	LB		41 79%		21%	J Johnson	СВ		66 100%	1	4%
K Clark	NT		39 75%	5	21%	J Jones	СВ		65 98%	5	21%
K Nixon	CB		37 71%		33%	J Blackwell	СВ		51 77%	11	46%
J Reed	DT		36 69%		21%	J Jones	DT		49 74%	5	21%
K Enagbare	LB		29 56%		33%	A Watts	NT		37 56%	1	4%
D Lowry	DE		26 50%	9	38%	A Muhammad	DE		36 55%	-	170
J Garvin	LB		19 37%		25%	D Robinson	DE		34 52%	6	25%
J Hollins	LB		14 27%		8%	T Gipson	LB		33 50%	5	21%
T Slaton	DT		9 17%	9	38%	M Pennel	NT		26 39%	3	2170
D Wyatt	DT		9 17%			A Brown	NT		23 35%		
M Abernathy	FS		1 2%	7	29%						
D Leavitt	FS			20	83%	T Charlton	DE		23 35%	10	750/
E Wilson	LB			15	62%	M Adams	LB		15 23%	18	75%
I Gaines	SS			15	62%	A Blackson	DT		3 5%	9	38%
I McDuffie	LB			15	62%	H Hand	CB		1 2%	2	8%
C Ballentine	CB			12	30 70	J Thomas	LB			18	75%
M Crosby	K			10	,0	S Weatherford	LB			14	58%
T Carpenter	SS			10	,,	A Thomas	DB			13	54%
P O'Donnell	Р			7		T Gill	Р			11	46%
J Coco	LS			7		A Colbert	FS			10	42%
R Newman	Т			4	17%	J Layne	CB			8	33%

P Scales	LS	6	25%
C Santos	K	5	21%
D Eiselen	G	5	21%



# UPDATED BIOGRAPHIES



- In 2021, was voted a captain by his teammates for the first time in his career, but a shoulder injury in Week 4 limited him to four regular-season games and one postseason contest
- After leading the team in passes defensed for the third straight season (13 in 2020, 23 in 2019, 15 in 2018), was named to his first career Pro Bowl, earned second-team All-Pro honors from The Associated Press and was selected to the All-NFC team by the Pro Football Writers of America in 2020.
- Named a Pro Bowl alternate after starting all 16 games and posting a career-high 23 passes defensed in 2019. Also started both postseason contests and ranked No. 2 on the team with 13 tackies (10 solo).

  Was named to the PFWA's All-Rookie team in 2018, becoming just the second Packers CB to be honored since 1974 (CB
- Casey Hayward, 2012).
- Appeared in 13 games with 11 starts as a rookie and ranked No. 2 on the team with 76 tackles (61 solo) while adding a half-sack, three tackles for a loss, an interception and a OB pressure. Earned second-team All-Atlantic Coast Conference recognition as a sophomore in 2016 after posting a team-high five INTs (tied for No. 11 in the country) along with a career-best 39 tackles (31 solo) and 14 passes defensed.

2022 SEASON: Has started 12 games, missing most of Week 3 and all of Week 4 with a groin injury...Has recorded 48 tackles (36 solo), four tackles for a loss and 12 passes defensed (No. 1 on the team, tied for No. 4 in the NFL)...Leads the team with a career-high four interceptions (t-No. 5 in the league)...At Minnesota (Sept. 11): Registered five tackles (four solo)...Vs. Chicago (Sept. 18): Posted three tackles (two solo), a tackle for a loss, a pass defensed and with just over wo minutes left in the game, cut in front of WR Equanimeous St. Brown to pick off a OB Justin Fields pass at the Chicago 39-yard line...At Tampa Bay (Sept. 25): Played six snaps before a groin injury ended his day...Vs. New England (Oct. 2): Inactive (groni)...Vs. N.Y. Giants (Oct. 9): One of five players to play all 61 defensive snaps, recording five tackles (four solo) and a tackle for a loss when took down RB Saquon Barkley for a loss of 4 yards on a screen pass on third-and-13 in the first quarter. Later in the first quarter, chased Barkley down to knock him out of bounds on a grain of a ward. Vs. N.Y. Just (Oct. 18): One of five Packers to play all 56 defensive snaps, recording three tackles (all bounds on a gain of a yard...Vs. N.Y. Jets (Oct. 16): One of five Packers to play all 55 defensive snaps, recording three tackles (all solo) and a game-high three passes defensed to tie for the third most in a single game in his career. Two of the three passes defensed came on third down, forcing a 53-yard field goal that was missed and a punt...At Washington (Oct. 23): One of three players to play all 74 defensive snaps, posting four tackles (two solo)...At Buffalo (Oct. 30): Played in 58 of 59 defensive snaps, recording a tackle (assist), a team-best four passes defensed (tied for second most in a single game in his career) and intercepted QB Josh Allen at the GB 3-yard line with just over 10 minutes left in the fourth quarter...At Detroit (Nov. 6): Played on 61 of 62 defensive snaps, recording two tackles (both solo), a pass defensed and picked off QB Jared Goff just across midfield early in the third quarter and returned it 29 yards to the Detroit 29-yard line. It marked the first time he registered INTs in back-to-back games...Vs. Dallas (Nov. 13): Played on an os uerensive snaps and ueo for No. 2 on the team with nine tackles (seven solo) and registered a pass defensed. The nine total tackles are the third most in a game in his career and the seven solo tackles tied for the second most he registered in a game...Vs. Tennessee (Nov. 17): One of three Packers to play all 66 defensive snaps and posted four tackles (two solo)...At Philadelphia (Nov. 27): Posted six tackles (four solo) and a pass defensed when he cut off an in-route to WR DeVonta Smith early in the third quarter...At Chicago (Dec. 4): Played all 52 defensive snaps and finished tied for No. 2 on the team with seven tackles (six solo) and led the team with two tackles for a loss. Also recorded an INT when he picked off Fields for the second time this season after he stepped in front of St. Brown at the 68 29-yard line on a first down with just under three minutes to play. Became the first Packer since S Nick Collins in 2009 to have an INT in both games against the Bears. all 83 defensive snaps and tied for No. 2 on the team with nine tackles (seven solo) and registered a pass defensed. The nine total

#### REGULAR-SEASON COMPARISON: DEFENSIVE - LOS ANGELES RAMS

	TACKLES														
DATE OI	PP W	I/L	GP/GS	TOT	SOLO	ASST	SACK	YDS.	INT	TFL	PD	QBH	TD	FF	FR
10/28/18 GI	B@LA I	Ĺ	S	8	7	1	0.0	0.0	0	0	5	0	0	0	0
TOTALS	0,	/1	1/1	8	7	1	0.0	0.0	0	0	5	0	0	0	0

#### POSTSEASON COMPARISON: DEFENSIVE - LOS ANGELES RAMS

				1	TACKLES									AISC .	
DATE	OPP	W/L	GP/GS	TOT	SOLO	ASST	SACK	YDS.	INT	TFL	PD	QBH	TD	FF	FR
1/16/21	GB vs. LA	W	S	1	1	0	0.0	0.0	0	1	0	0	0	0	0
TOTALS	3	1/0	1/1	1	1	Ω	0.0	0.0	U	- 1	Π	0	Ω	Π	Π

JAIR	E ALEXA	NDER'S NI	LR	EG	UL	AF	R-SE	AS	NC	DEF	ENS	IV	E ST	ΓΑΤ	ΓIS	TIC	S									
							TAC	KLE	S			IN	TERC	EPT	101	IS						S	Т		MI	SC
YEAR	TEAM	GP	GS	TK	S	Α	TFL	YDS	SK	YDS	QBH	NO	YDS	LG	TD	PD	FF	FR	TD	YDS	ΤK	SA	FF	FR	S	Α
2018	Packers	13	11	76	61	15	3	27	0.5	3.0	1	1	27	27	0	15	0	0	0	0	2	2 0	0	2	0	0
2019	Packers	16	16	63	41	22	2	4	0.0	0.0	0	2	37	37	0	23	1	1	0	0	0	0 0	0	0	0	0
2020	Packers	15	15	51	40	11	2	6	1.0	4.0	1	1	-4	0	0	13	1	0	0	0	0	0 0	0	0	0	0
2021	Packers	4	4	13	9	4	0	0	0.0	0.0	0	1	30	30	0	3	0	0	0	0	0	0 0	0	0	0	0
2022	Packers	12	12	48	36	12	4	11	0.0	0.0	0	4	36	29	0	12	0	0	0	0	0	0 0	0	0	0	0
NFL TO	OTALS	60	58 2	51	187	64	11	48	1.5	7.0	2	9	126	37	0	66	2	1	0	0	2	2 0	0	2	0	0

#### JAIRE ALEXANDER'S NFL POSTSEASON DEFENSIVE STATISTICS YEAR TEAM GP S A TFL YDS SK YDS OBH NO YDS LG TD PD FF FR TD YDS TK S A FF FR 2019 Packers 2 2 13 10 3 0 0.0 0.0 0 0 0 0 0 1 0 0 0 0 0 0 0 0 0 0 2 2 3 1 3 0.0 0 2 16 16 0 3 0 0 0 0 ololol 0 0 0 0 2020 Packers 4 1 0.0 0 0 0 0 0 0 0 0 0 0 0 ol 0 0 0 0 0 0 0 2021 Packers 1 0 0.0 0.0 0 0 2 0 0 0 0 0 0 0 0 4 17 13 4 3 0.0 0.0 0 16 16 0 0 0 0 **NFL TOTALS** 5 4

Interceptions

#### SINGLE-GAME HIGHS: DEFENSIVE

Total Tackles 12 vs. Atlanta Falcons, Dec 09, 2018 10 vs. Minnesota Vikings, Sep 16, 2018 Solo Tackles 10 vs. Atlanta Falcons, Dec 09, 2018 7 vs. Dallas Cowboys, Nov 13, 2022

..2 more at 7.

 Sacks
 1.0 at Minnesota Vikings, Sep 13, 2020

 0.5 vs. Minnesota Vikings, Sep 16, 2018

 Passes Defensed
 5 at Los Angeles Rams, Oct 28, 2018

 4 at Buffalo Bills, Oct 30, 2022

...1 more at 4.

Forced Fumbles 1 at Chicago Bears, Jan 03, 2021 1 vs. Denver Broncos, Sep 22, 2019 Fumble Recoveries 1 vs. Denver Br Tackles For Loss 2 at Chicago Be

1 vs. Denver Broncos, Sep 22, 2019 2 at Chicago Bears, Dec 04, 2022 1 vs. New York Giants, Oct 09, 2022 ...8 more at 1. 1 at Chicago Bears, Dec 04, 2022

1 at Detroit Lions, Nov 06, 2022

Interception Return Yards 37 at Dallas Cowboys, Oct 06, 2019
30 at San Francisco 49ers, Sep 26, 2021
Safeties 1 at Minnesota Vikings, Sep 13, 2020

2022 GXG REGULAR SEASON (PACKERS)

DATE	OPPONENT	P/S	TK	S	A S	K	YDS	INT	PD	FF	FR
09/11	at Vikings	S	5	4	1 0	0	0.0	0	0	0	0
09/18	Bears	S	3	2	1 0	0.	0.0	1	1	0	0
09/25	at Buccaneers	S	0	0	0.0	0.	0.0	0	0	0	0
10/02	Patriots				ON I	N	<b>ACTIV</b>	VE L	IST		
10/09	Giants	S	5	4	1 0	0.	0.0	0	0	0	0
10/16	Jets	S	3	3	0.0	0.	0.0	0	3	0	0
10/23	at Commanders	S	3	2	1 0	0.	0.0	0	0	0	0
10/30	at Bills	S	1	0	1 0	0.	0.0	1	4	0	0
11/06	at Lions	S	2	2	0 0	0	0.0	1	1	0	0
11/13	Cowboys	S	9	7	20	0.	0.0	0	1	0	0
11/17	Titans	S	4	2	20	0.	0.0	0	0	0	0
11/27	at Eagles	S	6	4	20	0	0.0	0	1	0	0
12/04	at Bears	S	7	6	10	.0	0.0	1	1	0	0
2022 T	OTALS	12-12	48	36	120.	0	0.0	4	12	0	0

#### AT A GLANCE

- » One of three safeties in the NFL (Bills S Jordan Poyer and Broncos S Justin Simmons) with multiple interceptions and 70-plus tackles each season from 2018-21.
- Was tied for No. 1 in the NFL with three INTs in the postseason from 2018-21 (Buccaneers CB Sean Murphy-Bunting)
- In each of his first three years with the Packers (2019-21), registered 80-plus tackles (81, 83, 93), 60-plus solo tackles (65, 65, 75), eight-plus passes defensed (eight, nine, eight) and multiple interceptions (two, two, two) while starting all 49 contacts.
- contests.

  Played in 60 games with 56 starts for the Chicago Bears over four seasons (2015-18), recording 305 tackles (244 solo), 17 passes defensed, three interceptions, three forced fumbles, three fumble recoveries, 13 tackles for a loss, two sacks and six tackles on special teams. The Bears finished in the top 10 in the NFL in points allowed in each of his final two seasons (No. 1 in 2018 and No. 9 in 2017).
- In 49 career games (38 starts) at Penn State, notched 149 tackles, seven interceptions, 19 pass breakups, three sacks and nine tackles for a loss and earned All-Bio Ten honorable mention three times.

2022 SEASON: Has started all 13 games, registering 69 tackles (47 solo), five tackles for a loss, two QB hits, a sack and two passes defensed...Ranks No. 3 on the team in tackles and is tied for No. 2 in solo tackles...Ranks No. 6 on the team with five tackles on special teams...At Minnesota (Sept. 11): Finished with three tackles (two solo) and a pass defensed when he covered WR Justin Jefferson on a third-and-2 at the Minnesota 5-yard line...Vs. Chicago (Sept. 18): Tied for No. 3 on the team with five tackles (three solo)...At Tampa Bay (Sept. 25): Posted three tackles (one solo), a QB hit and a tackle for a loss when he came up to tackle RB Leonard Fournette for a loss of 3 yards in the flat late in the third quarter...Vs. New England (Oct. 22): Played 14 plays on defense, recording two tackles (both solo) and a tackle for a loss, before suffering a concussion...Vs. N.Y. Giants (Oct. 9): One of five players to play all 61 defensive snaps, recording three tackles (all solo) and a DB hit...Vs. N.Y. Jets (Oct. 16): One of five Packers to play all 55 defensive snaps, posting six tackles (team-best four solo) and a tackle for a loss. Sorbined with LB De Vondre Campbell to tackle RB Breece Hall for a loss of 3 yards on a run up the middle late in the fourth quarter...At Washington (Oct. 23): Finished No. 4 on the team with nine tackles (four solo) and a pass defensed. Teamed with S Rudy Ford to stop RB Brian Robinson Jr. for no gain on third-and-3 in the final minutes of the game, forcing a punt...At Buffalo (Oct. 30): One of two players to play all 59 defensive snaps and tied for the team lead with five tackles (four solo)...At Detroit (Nov. 6): Played all 82 defensive plays, recording three tackles (all solo), and posted two special teams tackles on six snaps. Early in the third quarter, beat a block to stop WR Kalif Raymond for no gain on a throw to the flat...Vs. Dallas (Nov. 13): Played all 83 defensive snaps and tied for No. 2 on the team with nine tackles while leading the team with eight solo tackles. Also

#### REGULAR-SEASON COMPARISON: DEFENSIVE - LOS ANGELES RAMS

	TACKLES														
DATE	OPP	W/L	GP/GS	TOT	SOLO	ASST	SACK	YDS.	INT	TFL	PD	QBH	TD	FF	FR
11/28/21	GB vs. LA	W	S	4	4	0	0.0	0.0	0	0	0	0	0	0	0
ZIATOT		1/0	1/1	Λ	4	n	0.0	0.0	Π	n	n	n	n	n	n

#### **POSTSEASON COMPARISON: DEFENSIVE - LOS ANGELES RAMS**

				1	TACKLES								Λ	AISC	
DATE	OPP	W/L	GP/GS	TOT	SOLO	ASST	SACK	YDS.	INT	TFL	PD	QBH	TD	FF	FR
1/16/21	GB vs. LA	W	S	5	4	1	0.0	0.0	0	0	0	0	0	0	0
TOTALS		1/0	1/1	5	4	- 1	0.0	0.0	0	0	0	0	0	0	0

ADRI	AN AMO	S' NFL RE	GUI	LAR	-SE	AS	ON	DEF	EN	ISIV	E S	ΓΑΊ	ΓIST	TIC:	5											
							TAC	KLES				IN	TERC	EPT	101	IS						S	T		MI	SC
YEAR	TEAM	GP	GS	TK	S	Α	TFL	YDS	SK	YDS	QBH	NO	YDS	LG	TD	PD	FF	FR	TD	YDS	TK	S	FF	FR	S	Α
2015	Bears	16	16	108	78	30	2	8	1.0	7.0	1	0	0	0	0	2	0	0	0	0	0	0 0	0	0	0	0
2016	Bears	15	14	60	50	10	3	8	0.0	0.0	0	0	0	0	0	4	1	1	0	21	3	3 (	0	0	0	0
2017	Bears	13	10	66	59	7	6	11	0.0	0.0	0	1	90	90t	1	3	2	1	0	4	2	2 0	0	0	0	0
2018	Bears	16	16	71	57	14	2	4	1.0	2.0	1	2	27	26	0	8	0	1	0	15	1	1 0	0	0	0	0
2019	Packers	16	16	87	64	23	6	8	1.0	4.0	1	2	12	9	0	8	0	0	0	0	3	3 (	0	0	0	0
2020	Packers	16	16	83	65	18	4	17	2.0	12.0	3	2	47	24	0	9	0	1	0	0	0	0 0	0	0	0	0
2021	Packers	17	17	93	75	18	0	0	0.0	0.0	0	2	0	0	0	8	0	0	0	0	0	0 0	0	0	0	0
2022	Packers	13	13	70	48	22	5	9	1.0	2.0	2	0	0	0	0	2	0	0	0	0	5	2 3	0	0	0	0
NFL TO	OTALS	122	118	638	496	142	28	65	6.0	27.0	8	9	176	90t	1	44	3	4	0	40	14	11 3	0	0	0	0

# ADRIAN AMOS' NFL POSTSEASON DEFENSIVE STATISTICS

							T	ACKL	ES			IN	TERC	EPT	TION	IS							ST			MI	SC
YEAR	TEAM	GP	GS	TK	S	Α	TFL	YDS	SK	YDS	QBH	NO	YDS	LG	TD	PD	FF	FR	TD	YDS	TK	S	Α	FF	FR	S	Α
2018	Bears	1	1	6	5	1	0	0	0.0	0.0	0	1	0	0	0	2	0	0	0	0	0	0	0	0	0	0	0
2019	Packers	2	2	6	3	3	0	0	0.0	0.0	0	0	0	0	0	1	0	0	0	0	0	0	0	0	0	0	0
2020	Packers	2	2	8	6	2	0	0	0.0	0.0	0	1	0	0	0	1	0	0	0	0	0	0	0	0	0	0	0
2021	Packers	1	1	5	3	2	0	0	0.0	0.0	1	1	0	0	0	1	0	0	0	0	0	0	0	0	0	0	0
NFL TO	OTALS	6	6	25	17	8	0	0	0.0	0.0	1	3	0	0	0	5	0	0	0	0	0	0	0	0	0	0	0

#### SINGLE-GAME HIGHS: DEFENSIVE

Total Tackles 11 at Minnesota Vikings, Dec 31, 2017 11 vs. Detroit Lions, Oct 02, 2016 ...1 more at 11.

 Solo Tackles
 9 vs. Detroit Lions, Sep 20, 2021

 9 vs. Washington Redskins, Dec 13, 2015

 Sacks
 1.0 vs. Dallas Cowboys, Nov 13, 2022

 1.0 vs. Carolina Panthers, Dec 19, 2020

...4 more at 1.0.

| Passes Defensed | 3 vs. Seattle Seahawks, Nov 14, 2021 | 3 vs. Carolina Panthers, Dec 19, 2020 | Forced Fumbles | 1 at Philadelphia Eagles, Nov 26, 2017 | 1 at New Orleans Saints, Oct 29, 2017 |

...1 more at 1.

Fumble Recoveries 1 at Houston Texans, Oct 25, 2020

1 vs. Detroit Lions, Nov 11, 2018 ...2 more at 1.

Tackles For Loss 2 vs. Minnesota Vikings, Sep 15, 2019 2 at Minnesota Vikings, Dec 31, 2017 ...1 more at 2.

Interceptions 1 vs. Seattle Seahawks, Nov 14, 2021 1 at Cincinnati Bengals, Oct 10, 2021

... 7 more at 1.

Interception Return Yards
90 at Baltimore Ravens, Oct 15, 2017
26 vs. Minnesota Vikings, Nov 18, 2018
Special Teams Tackles
2 at Detroit Lions, Nov 06, 2022
2 at Chicago Bears, Sep 05, 2019

#### 2022 GXG REGULAR SEASON (PACKERS)

DATE	OPPONENT	P/S	TK	S	A SK	YDS	INT	PD	FF	FR
09/11	at Vikings	S	3	2	1 0.0	0.0	0	1	0	0
09/18	Bears	S	5	3	2 0.0	0.0	0	0	0	0
09/25	at Buccaneers	S	3	1	2 0.0	0.0	0	0	0	0
10/02	Patriots	S	2	2	0.0	0.0	0	0	0	0
10/09	Giants	S	3	3	0.00	0.0	0	0	0	0
10/16	Jets	S	6	4	2 0.0	0.0	0	0	0	0
10/23	at Commanders	S	9	4	5 0.0	0.0	0	1	0	0
10/30	at Bills	S	5	4	1 0.0	0.0	0	0	0	0
11/06	at Lions	S	3	3	0.0	0.0	0	0	0	0
11/13	Cowboys	S	9	8	1 1.0	2.0	0	0	0	0
11/17	Titans	S	9	5	4 0.0	0.0	0	0	0	0
11/27	at Eagles	S	9	5	4 0.0	0.0	0	0	0	0
12/04	at Bears	S	4	4	0.00	0.0	0	0	0	0
2022 T	OTALS	13-13	70	48	221.0	2.0	0	2	0	0

Ht: 6-4 | Wt: 310 | Born: September 30, 1991 | NFL Games Played/Started: 128/128 | Acquired: D4a-13

- Last name is pronounced bock-tee-R-ee
- » Earned first-team All-Pro honors from The Associated Press in 2020 as he became the only tackle in the league to earn firstteam or second-team recognition each season from 2016 to 2020.
- Is one of just two Green Bay offensive tackles in team history (Forrest Gregg, 1962-67) to earn AP All-Pro recognition in fiveplus consecutive seasons
- Was named to his third career Pro Bowl in 2020 (also 2016 and 2019), his second straight year as an original selection.

  When he earned first-team AP All-Pro honors in 2018, became the first Packers offensive tackle to earn first-team recognition since Gregg in 1967
- Has started all 127 regular-season games he has appeared in at LT since entering the league in 2013.
- In 2013, became the first rookie to start every game at LT for Green Bay since the league went to a 16-game schedule in 1978.

2022 SEASON: Has started all nine games he has appeared in and has been inactive for four contests... Part of a line that has helped the Packers to a No. 7 ranking in the NFL in yards per carry (4.87) and a No. 8 ranking in sacks allowed (24)...At Minnesota (Sept. 11): Inactive (knee)...Vs. Chicago (Sept. 18): Inactive (knee)...At Tampa Bay (Sept. 25): Made his season debut, starting at LT and playing 35 snaps as he rotated series with T Yosh Nijman. Part of a line that allowed only one sack of 0B Aaron Rodgers...Vs. New England (Oct. 2): Started at LT and played all but one series, appearing on 70 of 73 snaps as the line helped the offense rack up a season-high 443 yards and allowed only one sack of Rodgers for the second straight game...Vs. N.Y. Giants (Oct. 9): Started and played 25 of 53 snaps as he rotated series at LT with Nijman. Part of a line that protected Rodgers as he threw for 222 yards and two TDs with no INTs...Vs. N.Y. Jets (Oct. 16): Started at LT and played all but the final series (69 of 73 snaps)...At Washington (Oct. 23): Inactive (knee)...At Buffalo (Oct. 30): Started at LT and played all 66 snaps as the Packers racked up a season-high 208 yards rushing on 31 carries (6.7 avg.)...Al Detroit (Nov. 6): Started at LT and played 42 of 74 snaps, missing the entire third quarter and all but the final series (6.7 avg.)...All Detroit (Nov. 6): Started at LT and played 42 of 74 snaps, missing the entire third quarter and all but the final series (6.7 avg.)...All Detroit (Nov. 6): Started at LT and played 42 of 74 snaps, missing the entire third quarter and all but the final series (6.7 avg.)...All Detroit (Nov. 6): Started at LT and played 42 of 74 snaps, missing the entire third quarter and all but the final series (6.7 avg.)...All Detroit (Nov. 6): Started at LT and played 42 of 74 snaps, missing the entire third quarter and all but the final series (6.7 avg.)...All Detroit (Nov. 6): Started at LT and played all 64 snaps, helping feren Bay post on the series of the final played all 64 snaps...All 2022 SEASON: Has started all nine games he has appeared in and has been inactive for four contests... Part of a line that has helped Philadelphia (Nov. 27): Started at LT and played all 49 snaps... At Chicago (Dec. 4): Was inactive after undergoing an appendectomy two days before the game.

#### **DAVID BAKHTIARI'S NFL REGULAR-SEASON STATISTICS** DATE GP 2013 16 16 Packers 2014 16 16 **Packers** 2015 **Packers** 14 14 2016 **Packers** 16 16 2017 **Packers** 12 12 2018 Packers 16 16 2019 **Packers** 16 16 2020 **Packers** 12 12 2021 1 1 Packers 9 9 2022 Packers NFL TOTALS 128 128

DAV	D BAKH	ΓIARI'S I	NFL PO	STSEASON STATISTICS	5
DATE	TEAM	GP	GS		
2013	Packers	1	1		
2014	Packers	2	2		
2015	Packers	1	1		
2016	Packers	3	3		
2019	Packers	2	2		
NFL T	OTALS	9	9		

2022 G	XG REGULAR	SEA	SON (PACKERS)		
DATE	OPPONENT	P/S	· · · · · · · · · · · · · · · · · · ·	W/L	SCORE
09/11	at Vikings		ON INACTIVE LIST	L	7-23
09/18	Bears		ON INACTIVE LIST	W	27-10
09/25	at Buccaneers	S		W	14-12
10/02	Patriots	S		W	27-24+
10/09	Giants	Š		L	22-27
10/16	Jets			L	10-27
10/23	at Commanders		ON INACTIVE LIST	L	21-23
10/30	at Bills	S		L	17-27
11/06	at Lions	Š		L	9-15
11/13	Cowboys	S		W	31-28+
11/17	Titans	S		L	17-27
11/27	at Eagles	S		L	33-40
12/04	at Bears		ON INACTIVE LIST	W	28-19
2022 TO	TALS	9-9		5-8	

Ht: 5-11 | Wt: 196 | Born: April 13, 1996 | NFL Games Played/Started: 36/4 | Acquired: FA-22

Was originally selected by the New York Giants in the sixth round (No. 180 overall) of the 2019 NFL Draft.

- 33
- Has played for the Giants (2019-20), New York Jets (2020) and Detroit Lions (2021), appearing in 32 games with four starts before joining the Packers.
- berote joining the Fackers.
  From 2019-21, recorded 35 tackles (28 solo), two passes defensed, a QB hit and 11 special teams tackles. Also returned 35 kickoffs for 855 yards (24.4 avg.) with a long of 66 yards.
  In 2022, spent the offseason with the Atlanta Falcons before being released after training camp and spent part of the regular
- season on the Arizona Cardinals' practice squad.

2022 SEASON: Has appeared in four games after being signed to the active roster from the practice squad on Nov. 12...Has posted three tackles and a forced fumble on special teams...Vs. Dallas (Nov. 13): Appeared on four defensive snaps and on 14 special teams snaps in his Green Bay debut. Registered tackle on special teams and forced a fumble on a second-quarter kickoff return, one that Dallas recovered at its 34...**Vs. Tennessee (Nov. 17)**: Appeared on 11 special teams snaps...**At Philadelphia (Nov. 27)**: Appeared on one defensive snap and on 17 special teams snaps, recording a tackle and downing a 41-yard P Pat O'Donnell punt at the Philadelphia 14 early in the third quarter...**At Chicago (Dec. 4)**: Appeared on 12 special teams snaps and posted a tackle.

#### **COREY BALLENTINE'S NFL REGULAR-SEASON DEFENSIVE STATISTICS** GS TK S A TFL YDS SK YDS QBH NO YDS LG TD PD FF FR TD YDS TK **YFAR** TFΔM GP S A FF FR S A 25 20 5 n 0 0.0 0.0 N 0 0 0 2 0 n 0 0 1 0 0 0 0 0 2019 Giants 13 2 1 1 n 2 10 8 2 0.00 0.0 0 0 0 0 0 0 0 0 0 0 2020 Giants 9 0 0 n 0 6 5 1 6 0 0 0 0 0 0 0.0 0.0 0 0 0 0 0 0 0 0 0 0 4 4 0 0 0 0 0 2020 Jets 2 0 0.0 0 0 0 0 0 0 0 0 0 0 0 0 0 2020 TOTAL 15 2 10 8 0.0 10 9 1 Ω 4 0 0 0 0 0 0.0 0.0 0 0 0 0 0 0 0 0 0 0 0 0 0 0 0 0 2021 Lions 0 0 0 0 0 0.00 0 0 0 0 0 0 0 0 0 0 3 3 0 0 0 0 2022 Packers 4 0.0 1 4 35 28 7 0 0.0 0.0 1 0 0 0 0 2 0 0 0 0 14 13 1 1 0 0 0 NEL TOTALS 36

COR	EY BALLE	NTINE'S N	FL REGL	JLAR-SE	ASON	RETUR	RN STAT	ISTIC:	5			
			KICKOFF	RETURNS					PUNT RETU	IRNS		
DATE	TEAM	RET.	YDS.	AVG.	LG	TD	NO.	FC	YDS.	AVG.	LG	TD
2019	Giants	10	256	25.6	52	0	0	0	0	0.0	0	0
2020	Giants	9	191	21.2	28	0	0	0	0	0.0	0	0
2020	Jets	12	314	26.2	66	0	0	0	0	0.0	0	0
2020	TOTAL	21	505	24.0	66	0	0	0	0	0.0	0	0
2021	Lions	4	94	23.5	26	0	0	0	0	0.0	0	0
2022	Packers	0	0	0.0	0	0	0	0	0	0.0	0	0
NFL TO	OTALS	35	855	24.4	66	0	0	0	0	0.0	0	0

#### SINGLE-GAME HIGHS: DEFENSIVE

Total Tackles 9 vs. Pittsburgh Steelers, Sep 14, 2020 9 at Chicago Bears, Nov 24, 2019 8 at Chicago Bears, Nov 24, 2019 Solo Tackles

3 vs. Cleveland Browns, Dec 27, 2020 Special Teams Tackles 3 vs. Washington Football Team, Oct 18, 2020 7 vs. Pittsburgh Steelers, Sep 14, 2020

Passes Defensed

#### SINGLE-GAME HIGHS: RUSHING

Kickoff Returns 4 at Chicago Bears, Oct 03, 2021 3 at Seattle Seahawks, Dec 13, 2020

.1 more at 3. Kickoff Return Yards 100 at Seattle Seahawks, Dec 13, 2020

94 at Chicago Bears, Oct 03, 2021 Longest Kickoff Return 66 at Seattle Seahawks, Dec 13, 2020 52 vs. Minnesota Vikings, Oct 06, 2019 Kickoff Return Average 33.3 at Seattle Seahawks, Dec 13, 2020 23.5 at Chicago Bears, Oct 03, 2021

Special Teams Tackles 3 vs. Cleveland Browns, Dec 27, 2020 3 vs. Washington Football Team, Oct 18, 2020

1 vs. Miami Dolphins, Dec 15, 2019

1 vs. Dallas Cowboys, Nov 04, 2019

2022 GREEN BAY PACKERS PLAYERS

# 2022 GXG REGULAR SEASON (PACKERS)

2022	GAG KEGULA		IJON (PACKERS)	
DATE	OPPONENT	P/S	TK S A SK YDS INT PD FF FR	
09/11	at Vikings		NOT ON ROSTER	
09/18	Bears		NOT ON ROSTER	
09/25	at Buccaneers		NOT ON ROSTER	
10/02	Patriots		PRACTICE SQUAD	
10/09	Giants		PRACTICE SQUAD	
10/16	Jets		PRACTICE SQUAD	
10/23	at Commanders		PRACTICE SQUAD	
10/30	at Bills		PRACTICE SQUAD	
11/06	at Lions		PRACTICE SQUAD	
11/13	Cowboys	Р	0 0 0 0.0 0.0 0 0 0 0	
11/17	Titans	Р	0 0 0 0.0 0.0 0 0 0 0	
11/27	at Eagles	Р	0 0 0 0.0 0.0 0 0 0 0	
12/04	at Bears	Р	0 0 0 0.0 0.0 0 0 0	
2022 T	OTALS	4-0	0 0 0 0 0 0 0 0 0	

Ht: 6-2 | Wt: 229 | Born: April 2, 1998 | NFL Games Played/Started: 33/24 | Acquired: FA-20

- » Played in 29 contests with 23 starts in his first two seasons, recording 157 tackles (103 solo), nine tackles for a loss, two
- sacks, two QB hits, four passes defensed, a forced fumble and a fumble recovery.

  Has started all three playoff games over the last two seasons and finished No. 1 on the team in the 2020 postseason with 13 tackles (eight solo).
- Became just the third undrafted player since 2000 to record 75-plus tackles as a rookie (Paul Worrilow and Joplo Bartu, 2013).
   Played in 43 games with 31 starts in his four seasons at UCLA, recording 212 tackles (139 solo), 21 tackles for a loss, five sacks, a forced fumble, two interceptions and 15 passes defensed.
- Attended Liberty High School in Bakersfield, Calif., where he was a teammate of Packers QB Jordan Love. Was named to the Dream Team by PrepStar and was selected to the Western 100 by the Tacoma News-Tribune as a senior.

**ZUZZ SEASON:** Has appeared in four games with one start and has been inactive for two contests...Has registered 26 tackles (14 solo), a sack and a QB hit...Was placed on injured reserve (ankle) on Sept. 13 and was activated on Nov. 5...At **Minnesota (Sept. 11):** Played nine snaps on defense and 15 on special teams before an ankle injury ended to day in the fourth quarter...**Al Detroit (Nov. 6):** Appeared on 25 defensive snaps and led the team with eight tackles (four solo) before sustaining a concussion late in the fourth quarter...**Vs. Dallas (Nov. 13):** Inactive (concussion)...**Vs. Tennessee (Nov. 17):** Appeared on 44 defensive snaps and led the team with 12 tackles (five solo), a sack and a QB hit. Posted his first sack of the season as he brought down QB Ryan Tannehill for no gain on a third down midway through the fourth quarter...**Al Philadelphia (Nov. 27):** Started and played 51 snaps, finishing with six tackles (five solo)...**At Chicago (Dec. 4):** Inactive. 2022 SEASON: Has appeared in four games with one start and has been inactive for two contests...Has registered 26 tackles (14

#### **REGULAR-SEASON COMPARISON: DEFENSIVE - LOS ANGELES RAMS**

				- 1	TACKLES								Λ	/IISC	
DATE	OPP	W/L	GP/GS	TOT	SOLO	ASST	SACK	YDS.	INT	TFL	PD	QBH	TD	FF	FR
11/28/21	GB vs. LA	W	S	9	7	2	0.0	0.0	0	0	1	0	0	0	0
TOTALS		1/0	1/1	9	7	2	0.0	0.0	Π	Π	- 1	Π	Π	Π	Ω

#### **POSTSEASON COMPARISON: DEFENSIVE - LOS ANGELES RAMS**

				1	<b>TACKLES</b>								- 1	VIISC	
DATE	OPP	W/L	GP/GS	TOT	SOLO	ASST	SACK	YDS.	INT	TFL	PD	QBH	TD	FF	FR
1/16/21	GB vs. LA	W	S	10	7	3	0.0	0.0	0	0	1	0	0	0	0
TOTALS		1/0	1/1	10	7	3	0.0	0.0	0	0	1	0	0	0	0

#### KRYS BARNES' NFL REGULAR-SEASON DEFENSIVE STATISTICS

							TAC	CKLE	S			IN	TERC	EPT	101	IS						5	T		MI	SC
YEAR	TEAM	GP	GS	TK	S	Α	TFL	YDS	SK	YDS	QBH	NO	YDS	LG	TD	PD	FF	FR	TD	YDS	ΤK	S	FF	FR	S	Α
2020	Packers	13	10	78	47	31	5	15	1.0	5.0	1	0	0	0	0	0	1	0	0	0	2	2 0	0	0	0	0
2021	Packers	16	13	79	56	23	4	13	1.0	8.0	1	0	0	0	0	4	0	1	0	1	2	2 0	0	1	0	0
2022	Packers	4	1	26	14	12	0	0	1.0	0.0	1	0	0	0	0	0	0	0	0	0	0	00	0	0	0	0
NFL TO	OTALS	33	24	183	117	66	9	28	3.0	13.0	3	0	0	0	0	4	1	1	0	1	4	4 0	0	1	0	0

#### (RYS BARNES' NFL POSTSEASON DEFENSIVE STATISTICS

							T	ACKL	ES			IN	TERC	EPT	TION	S							ST			МІ	SC
YEAR	TEAM	GP	GS 1	ĸ	S	Α	TFL	YDS	SK	YDS	QBH	NO	YDS	LG	TD	PD	FF	FR	TD	YDS	TK	S	Α	FF	FR	S	Α
2020	Packers	2	2	13	8	5	0	0	0.0	0.0	0	0	0	0	0	1	0	0	0	0	0	0	0	0	0	0	0
2021	Packers	1	1	7	4	3	1	1	0.0	0.0	0	0	0	0	0	0	0	0	0	0	0	0	0	0	0	0	0
NFL T	OTALS	3	3 2	20	12	8	1	- 1	0.0	0.0	0	0	0	0	0	1	0	0	0	0	0	0	0	0	0	0	0

#### SINGLE-GAME HIGHS: DEFENSIVE

Total Tackles 14 at Chicago Bears, Jan 03, 2021 12 vs. Tennessee Titans, Nov 17, 2022 Solo Tackles 8 at Chicago Bears, Jan 03. 2021 7 vs. Los Angeles Rams, Nov 28, 2021

.3 more at 7.

1.0 vs. Tennessee Titans, Nov 17, 2022 1.0 at Cincinnati Bengals, Oct 10, 2021

..1 more at 1.0.

Passes Defensed 2 vs. Minnesota Vikings, Jan 02, 2022 1 vs. Chicago Bears, Dec 12, 2021

...1 more at 1.

Forced Fumbles 1 vs. Carolina Panthers, Dec 19, 2020 **Fumble Recoveries** 1 vs. Detroit Lions, Sep 20, 2021 2 at Minnesota Vikings, Sep 13, 2020 Tackles For Loss

1 at Detroit Lions, Jan 09, 2022 .6 more at 1

Special Teams Tackles 1 at Minnesota Vikings, Nov 21, 2021

1 vs. Washington Football Team, Oct 24, 2021

...2 more at 1.

2022 GREEN BAY PACKERS

# 2022 GXG REGULAR SEASON (PACKERS)

2022	GAG REGULA	IK SEA	Ur	. (	-	LOF	LEK	ວ)			
DATE	OPPONENT	P/S	TK	S	A	SK	YDS	INT	PD	FF	FR
09/11	at Vikings	Р	0	0			0.0		0		0
09/18	Bears				INJ	IURI	ED RI	ESEF	RVE		
09/25	at Buccaneers				INJ	IURI	ED RI	ESEF	RVE		
10/02	Patriots						ED RI				
10/09	Giants				INJ	IURI	ED RI	ESEF	RVE		
10/16	Jets						ED RI				
10/23	at Commanders				INJ	IURI	ED RI	ESEF	RVE		
10/30	at Bills						ED RI				
11/06	at Lions	P	8	4			0.0			0	0
11/13	Cowboys				01	IIN	<b>ACTIV</b>	√E LI			
11/17	Titans	P					0.0		0	0	0
11/27	at Eagles	S	6	5			0.0		0	0	0
12/04	at Bears						<b>ACTI</b>		ST		
2022 T	4-1	26	14	12	1.0	0.0	0	0	0	0	

- First name is pronounced duh-VONN-dray.
- 33 Named first-team All-Pro by The Associated Press in 2021, becoming the first Green Bay inside linebacker to earn AP firstteam All-Pro honors since Ray Nitschke in 1966.
- Has played in 93 career regular-season games with 88 starts over six-plus seasons, appearing in 16 games and posting 90plus tackles in all but his rookie year
- » Ranked No. 7 in the NFL among all defenders in tackles (career-high 145) last season and was the only player in the league with 120-plus tackles and multiple INTs (two), sacks (two) and forced fumbles (two).
- Prior to joining Green Bay in 2021, played four seasons for the Atlanta Falcons (2016-19), who originally drafted him in the fourth round, and a season for the Arizona Cardinals (2020).

  After a season (2012) at Hutchinson (Kan.) Community College, played in 39 games with 27 starts during his three years (2013-15) at the University of Minnesota, earning All-Big Ten honorable mention as a senior.

2022 SEASON: Has started nine games, missing Weeks 9-12 due to a knee injury...Is No. 2 on the team with 75 tackles (45 solo), two passes defensed, a 0B hit and six tackles for a loss (No. 3 on the team)...Returned in INT 63 yards for his first career TD in Week 7...At Minnesota (Sept. 11): Led the team with 11 tackles (five solo) and a tackle for a loss...Vs. Chicago (Sept. 18): Finished with four tackles (two solo)...At Tampa Bay (Sept. 25): One of four Packers to play all 65 defensive snaps, led the team with 14 tackles (eight solo), a tackle for a loss and a pass defensed. It marked his 15th 10-plus-tackle game, including his eighth since the start of last season. With Tampa Bay at the 6B 20-yard line early in the first quarter, took down RB Leonard Fournette in the flat for a loss of a yard on second-and-4. The Bucs settled for a field goal after a sack by DL Kenny Clark on the next play...Vs. New England (Oct. 2): Tied for No. 2 on the team with seven tackles while tying for the team lead with six solo tackles...Vs. N.Y. Giants (Oct. 9): Posted five tackles (all solo to tie for the team lead) and a tackle for a loss. Tracked RB Saquon Barkley to the flat and tackled him for a loss of a yard late in the third quarter...Vs. N.Y. Jets (Oct. 16): Led the team with eight tackles (four solo). Teamed with S Adrian Amos and then LB Rashan Gary to bring down RB Breece Hall for a loss of 3 yards on back-to-back plays late in the fourth quarter...At Washington (Oct. 23): Finished No. 2 on the team with 13 tackles (seven solo) while recording a career-best three tackles for a loss, a QB hit and a pass defensed. Returned an interception 63 yards for a TD early in the second quarter, the longest INT return of his a QB hit and a pass defensed. Returned an interception 63 yards for a TD early in the second quarter, the longest INT return of his career and his first career TD. It marked the longest INT return for a TD by a Packers LB since Nick Barnett went 95 yards on Oct. 9, 2005... At Buffalo (Oct. 30): Recorded three tackles (two solo) on 23 defensive plays before a knee injury ended his night late in the first half...At Detroit (Nov. 6): Inactive (knee)...Vs. Dallas (Nov. 13): Inactive (knee)...Vs. Tennessee (Nov. 17): Inactive (knee)...At Philadelphia (Nov. 27): Inactive (knee)...At Chicago (Dec. 4): Returned to action for the first time since Week 8 and played all 52 defensive snaps, leading the team with 11 tackles (seven solo).

#### **REGULAR-SEASON COMPARISON: DEFENSIVE - LOS ANGELES RAMS**

	TACKLES														
DATE	OPP	W/L	GP/GS	TOT	SOLO	ASST	SACK	YDS.	INT	TFL	PD	QBH	TD	FF	FR
12/11/16	ATL @ LA	Ŵ	S	1	1	0	0.0	0.0	0	1	1	0	0	0	0
10/20/19		L	S	6	3	3	0.0	0.0	0	0	0	0	0	0	0
12/6/20	ARZ vs. LA	L	S	7	6	1	0.0	0.0	0	0	0	0	0	0	0
1/3/21	ARZ @ LA	L	S	7	6	1	0.0	0.0	0	1	1	0	0	0	0
11/28/21	GB vs. LA	W	S	4	4	0	0.0	0.0	0	0	0	0	0	0	0
TOTALS		2/3	5/5	25	20	5	0.0	0.0	0	2	2	0	0	0	0

#### **POSTSEASON COMPARISON: DEFENSIVE - LOS ANGELES RAMS**

TACKLES															
DATE	OPP	W/L	GP/GS	TOT	SOLO		SACK	YDS.	INT	TFL	PD	QBH	TD	FF	FR
1/6/18	ATL @ LA	W	S	2	2	0	1.0	7.0	0	1	0	2	0	0	0
TOTALS		1/0	1/1	2	2	0	1.0	7.0	0	- 1	0	2	0	0	0

DE'VONDRE CAMPBELL'S NFL REGULAR-SEASON DEFENSIVE STATISTICS																										
								TACKLES IN					INTERCEPTIONS						ST MIS							
YEAR	TEAM	GP	GS	TK	S	Α	TFL	YDS	SK	YDS	QBH	NO	YDS	LG	TD	PD	FF	FR	TD	YDS	TK	SA	FF	FR	S	Α
2016	Falcons	11	10	48	35	13	5	19	0.0	0.0	0	1	7	7	0	7	1	0	0	0	0	0 0	0	0	0	0
2017	Falcons	16	16	92	61	31	3	17	2.0	15.0	6	0	0	0	0	4	1	0	0	0	0	0 0	0	0	0	0
2018	Falcons	16	13	94	63	31	4	11	1.5	13.5	3	0	0	0	0	0	0	0	0	0	0	0 0	0	0	0	0
2019	Falcons	16	15	129	75	54	6	38	2.0	18.0	2	2	-5	0	0	5	3	1	0	0	0	0 0	0	0	0	0
2020	Cardinals	16	16	99	69	30	7	23	2.0	15.0	2	0	0	0	0	3	1	0	0	0	0	0 0	0	0	0	0
2021	Packers	16	16	145	101	44	6	16	2.0	8.0	6	2	15	13	0	5	2	1	0	3	1	1 0	0	0	0	0
2022	Packers	9	9	74	44	30	6	7	0.0	0.0	1	1	63	63t	1	2	0	0	0	0	0	0 0	0	0	0	0
NFL TO	OTALS	100	95 (	681	448	233	37	131	9.5	69.5	20	6	80	63t	1	26	8	2	0	3	1	1 0	0	0	0	0

#### YEAR TEAM GP S A TFL YDS SK YDS QBH NO YDS LG TD PD FF FR TD YDS TK S A FF FR 2016 Falcons 3 3 11 8 3 0 0.0 0.0 1 0 0 0 0 0 0 0 0 0 0 0 0 0 0 2 2 8 8 0 2 0 ol 0 0 0 0 0 0 0 ololol 0 0 0 0 2017 Falcons 2 14 1.0 7.0

0 0 ol 0

3 0 0 0 1 0 0

0 ol 0 ol 0 0 0 0 0

0 0 0 0 0

0 1

0

### SINGLE-GAME HIGHS: DEFENSIVE

1 1

6

2021

**NFL TOTALS** 

Forced Fumbles

Packers

7 6 0

6 26 22 4

1

2

Total Tackles 17 vs. Tennessee Titans. Sep 29, 2019 Fumble Recoveries 1 at San Francisco 49ers, Sep 26, 2021 16 vs. Chicago Bears, Dec 12, 2021 1 at San Francisco 49ers, Dec 15, 2019 Solo Tackles 12 vs. Cleveland Browns, Dec 25, 2021 **Tackles For Loss** 3 at Washington Commanders, Oct 23, 2022 11 vs. Washington Football Team, Oct 24, 2021 2 at Arizona Cardinals, Oct 28, 2021 ..1 more at 11. ...4 more at 2.

0.0 0.0

14 1.0 7.0

1.0 at Baltimore Ravens, Dec 19, 2021 Interceptions 1 at Washington Commanders, Oct 23, 2022 Sarks 1 at Cincinnati Bengals, Oct 10, 2021 1.0 at Arizona Cardinals, Oct 28, 2021 .7 more at 1.0. ..4 more at 1.

3 vs. Arizona Cardinals. Nov 27, 2016 Interception Return Yards 63 at Washington Commanders, Oct 23, 2022 Passes Defensed 2 vs. Washington Football Team, Sep 20, 2020 13 at Cincinnati Bengals, Oct 10, 2021 ..2 more at 2.

2022	<b>GXG REGULA</b>	R SEAS	108							
DATE	OPPONENT	P/S	TK	S	A SK	YDS	IŃT	PD	FF	FR
09/11	at Vikings	S	11	5	6 0.0	0.0	0	0	0	0
09/18	Bears	S	4	2	2 0.0	0.0	0	0	0	0
09/25	at Buccaneers	S	14	8	6 0.0	0.0	0	1	0	0
10/02	Patriots	S	7	6	1 0.0	0.0	0	0	0	0
10/09	Giants	S	5	5	0.00	0.0	0	0	0	0
10/16	Jets	S	8	3	5 0.0	0.0	0	0	0	0
10/23	at Commanders	S	12	7	5 0.0	0.0	- 1	1	0	0
10/30	at Bills	S	3	2	1 0.0	0.0		0	0	0
11/06	at Lions				ON INA	<b>ICTI</b>	/E LI	ST		
11/13	Cowboys				ON INA	(CTI	/E LI	ST		
11/17	Titans				ON INA	\CTI\	/E LI	ST		
11/27	at Eagles				ON INA	\CTI\	/E LI	ST		
12/04	at Bears	S	10	6	4 0.0	0.0	0	0	0	0
2022 T	OTALS	9-9	74	44	30 0.0	0.0	1	2	0	0

2 vs. Washington Football Team, Oct 24, 2021 2 vs. Tennessee Titans, Sep 29, 2019

0

0

0

0 0 0

Ht: 6-3 | Wt: 230 | Born: December 28, 1998 | NFL Games Played/Started: 10/0 | Acquired: D7a-22

- » First name is pronounced tuh-REEK.
- 33 Appeared in 52 games in five collegiate seasons, including 50 straight contests to close his career, and made 41 starts.
- Totaled 223 tackles (153 solo), 6½ tackles for a loss, four interceptions, 22 passes defensed and three forced fumbles.
   Recorded a career-best 65 tackles (40 solo) in 2021, ranking No. 5 on the team and No. 2 among defensive backs.
- >> Was the first defensive player drafted out of Georgia Tech since DT Adam Gotsis was selected by the Denver Broncos in the second round (No. 63 overall) in 2016.
- Was a four-year letterwinner and three-year captain at Long County High School (Ludowici, Ga.), earning first-team all-state honors as a senior from RecruitGeorgia.com.

2022 SEASON: Has appeared in 10 games and has posted four tackles on special teams...Was inactive (healthy scratch) for two contests and dressed but did not play in another...Has recorded four special teams tackles... 41 Minnesota (Sept. 11): Inactive (healthy scratch)... Vs. Chicago (Sept. 18): Inactive (healthy scratch)... Vs. Chicago (Sept. 18): Inactive (healthy scratch)... Vs. Tranga Bay (Sept. 25): Was active, but did not play... Vs. New England (Oct. 2): Appeared on six special teams snaps... Vs. N.Y. Giants (Oct. 9): Appeared on three special teams snaps... Vs. N.Y. Jets (Oct. 16): Appeared on six special teams snaps... At Detroit (Nov. 6): Appeared on or special teams snaps... At Detroit (Nov. 6): Appeared on eight snaps on special teams... Vs. Dallas (Nov. 13): Appeared on 14 special teams snaps and recorded his first career tackle... Vs. Tennessee (Nov. 17): Appeared on seven special teams snaps and registered a tackle... At Philadelphia (Nov. 2), Appeared on eight special teams snaps and recorded a tackle... At Chicago (Dec. 4): Appeared on 10 special teams snaps and posted a tackle.

# TARIQ CARPENTER'S NFL REGULAR-SEASON DEFENSIVE STATISTICS

					1	ACKL	.ES			IN	ITERC	EPT	ION	S							ST			MI	SC
YEAR TEAM	GP	GS	ΤK	SA	TFL	YDS	SK	YDS	QBH	NO	YDS	LG	TD	PD	FF	FR	TD	YDS	TK	S	Α	FF	FR	S	Α
2022 Packers	10	0	0	0 0	0	0	0.0	0.0	0	0	0	0	0	0	0	0	0	0	4	2	2	0	0	0	0
NFL TOTALS	10	0	0	0 0	0	0	0.0	0.0	0	0	0	0	0	0	0	0	0	0	4	2	2	0	0	0	0

### SINGLE-GAME HIGHS: DEFENSIVE

Special Teams Tackles 1 at Chicago Bears, Dec 04, 2022

1 at Philadelphia Eagles, Nov 27, 2022

...2 more at 1.

DATE	OPPONENT	P/S	TK S A SK	YDS	NT I	PD	FF I	FR
09/11	at Vikings		ON IN	ACTI	VE L	IST		
09/18	Bears		ON IN	ACTI	VE L	IST		
09/25	at Buccaneers		DID NO	T PL	I) YA	101	٧-	
				NJUF	₹Y) `			
10/02	Patriots	Р	0.0 0 0.0	0.0	0	0	0	0
10/09	Giants	Р	0.0 0.0	0.0	0	0	0	0
10/16	Jets	Р	0.0 0.0	0.0	0	0	0	0
10/23	at Commanders	Р	0.0 0.0	0.0	0	0	0	0
10/30	at Bills	Р	0.0 0.0	0.0	0	0	0	0
11/06	at Lions	Р	0.0 0 0.0	0.0	0	0	0	0
11/13	Cowboys	Р	0.0 0.0	0.0	0	0	0	0
11/17	Titans	Р	0.0 0.0	0.0	0	0	0	0
11/27	at Eagles	Р	0.0 0.0	0.0	0	0	0	0
12/04	at Bears	Р	0.0 0.0	0.0	0	0	0	0
2022 T	OTALS	10-0	0.000.0	0.0	0	0	0	0

Ht: 6-3 | Wt: 314 | Born: October 4, 1995 | NFL Games Played/Started: 102/88 | Acquired: D1-16

- Has earned two trips to the Pro Bowl (2019, 2021), joining Henry Jordan (1960-61, 1963, 1966) and Dave Hanner (1953-54) as the only Packers defensive tackles to make multiple Pro Bowls.
- With 22½ sacks from 2016-21, ranked No. 1 among Green Bay defensive linemen and No. 3 on the team over that span, while his four forced fumbles ranked No. 2 on the team.

- Has led or tied for the lead on the defensive line in tackles (48, 41, 89, 72, 78, 33) all six years he has been with the Packers. Has 4½ career postseason sacks, tied for No. 4 in team history (since 1982) and tied for No. 5 in the NFL from 2019-21. Earned third-team All-America honors from The Associated Press and first-team All-Pacific-12 recognition from the coaches and media as a junior at UCLA in 2015.

2022 SEASON: Has started all 13 contests and is No. 3 on the team with three sacks while also recording 45 tackles (23 solo), six QB hits (No. 4 on the team) and four tackles for a loss...At Minnesota (Sept. 11): Posted four tackles (three solo), a tackle for a loss and hits (No. 4 on the team) and four tackles for a loss...At Minnesota (Sept. 11): Posted four tackles (three solo), a tackle for a loss and two QB hits. Teamed with LB Rashan Gary to take down RB Dalvin Cook for a loss of a yard late in the third quarter. Helped force incompletions on both of his QB hits...Vs. Chicago (Sept. 18): Finished with an assisted tackle and a QB hit. At Tampa Bay (Sept. 25): Tallied four tackles (three solo) and led the team in sacks (two), tackles for a loss (two) and QB hits (two), It was the fifth two-sack game of his career. On the first drive of the game, sacked QB Tom Brady for a loss of 6 yards on third down to force a field goal... Vs. New England (Oct. 2): Played on 50 of 58 possible defensive snaps, recording six tackles (two solo). Teamed with DL Jarran Reed to stop RB Rhamondre Stevenson a yard short on third-and-3 with just under a minute to play in the fourth quarter...Vs. N. V. Giants (Oct. 9): Led the line in snaps played on defense, (51) and registered three tackles (two solo)...Vs. N. Y. Jets (Oct. 16): Led the line with 46 snaps played on defense, recording two tackles (one solo)...At Buffalo (Oct. 30): Led the defensive line with four tackles (one solo)...At Duffalo (Oct. 30): Led the defensive line with four tackles (one solo)...At Duffalo (Oct. 30): Led the defensive line with four tackles (one solo)...At Pure tackles (two solo)...At Duffalo (Oct. 30): Led the defensive line with four tackles (two solo)...At Pure tackles (two

#### REGULAR-SEASON COMPARISON: DEFENSIVE - LOS ANGELES RAMS

					AUKLES									WIIOU	
DATE	OPP	W/L	GP/GS	TOT	SOLO	ASST	SACK	YDS.	INT	TFL	PD	QBH	TD	FF	FR
10/28/18	GB @ LA	Ĺ	S	8	5	3	2.0	12.0	0	4	0	3	0	0	0
11/28/21	GB vs. LA	W	S	6	3	3	1.0	8.0	0	1	0	2	0	0	0
TOTALS		1/1	2/2	14	8	6	3.0	20.0	0	5	0	5	0	0	0

### POSTSEASON COMPARISON: DEFENSIVE - LOS ANGELES RAMS

					ACKLES								- 1	/IIOU	
DATE	OPP	W/L	GP/GS	TOT	SOLO	ASST	SACK	YDS.	INT	TFL	PD	QBH	TD	FF	FR
1/16/21	GB vs. LA	W	S	3	1	2	1.5	10.5	0	1	0	2	0	0	0
TOTALS		1/0	1/1	3	1	2	1.5	10.5	0	1	0	2	0	0	0

KENI	NY CLAR	K'S NFL	REGI	JLAI	R-SE	ASC	N D	EFEI	NSIV	E STA	TIST	ICS								
							TA	CKLES				I	NTERO	EPTI	IONS					
YEAR	TEAM	GP	GS	TK	S	Α	TFL	YDS	SK	YDS	QBH	NO	YDS	LG	TD	PD	FF	FR	TD	YDS
2016	Packers	16	2	33	14	19	1	1	0.0	0.0	2	0	0	0	0	2	0	2	0	2
2017	Packers	15	15	78	39	39	6	24	4.5	26.5	6	0	0	0	0	1	2	0	0	0
2018	Packers	13	13	73	46	27	11	48	6.0	43.0	9	0	0	0	0	3	1	2	0	0
2019	Packers	16	16	89	52	37	11	34	6.0	36.5	28	0	0	0	0	0	1	0	0	0
2020	Packers	13	13	42	28	14	3	14	2.0	12.0	6	0	0	0	0	0	0	0	0	0
2021	Packers	16	16	48	27	21	6	34	4.0	46.0	13	0	0	0	0	0	0	1	0	0
2022	Packers	13	13	45	23	22	4	15	3.0	15.0	7	0	0	0	0	0	0	0	0	0
NFL TO	DTALS	102	88	408	229	179	42	170	25.5	179.0	71	0	0	0	0	6	4	5	0	2

KENI	NY CLAR	RK'S NFL	POST	ΓSE	ASC	I NC	DEFE	ENSI\	/E S	TATI	STIC	S								
							T <i>I</i>	CKLES	3				INTERC	EPTI	ONS					
YEAR	TEAM	GP	GS	TK	S	Α	TFL	YDS	SK	YDS	QBH	NO	YDS	LG	TD	PD	FF	FR	TD	YDS
2016	Packers	3	0	9	5	4	1	2	0.0	0.0	0	0	0	0	0	0	0	0	0	0
2019	Packers	2	2	7	5	2	1	2	1.0	2.0	3	0	0	0	0	0	0	0	0	0
2020	Packers	2	2	11	6	5	2	11	2.5	15.5	3	0	0	0	0	0	0	0	0	0
2021	Packers	1	1	6	4	2	1	6	1.0	6.0	2	0	0	0	0	0	0	0	0	0
NFL TO	DTALS	8	5	33	20	13	5	21	4.5	23.5	8	0	0	0	0	0	0	0	0	0

#### SINGLE-GAME HIGHS: DEFENSIVE

**Total Tackles** 10 at Washington Redskins, Sep 23, 2018 10 at Minnesota Vikings, Oct 15, 2017

Solo Tackles 7 vs. Arizona Cardinals, Dec 02, 2018

7 at Washington Redskins, Sep 23, 2018

...1 more at 7.
2.0 at Tampa Bay Buccaneers, Sep 25, 2022
2.0 at Chicago Bears, Oct 17, 2021
...3 more at 2.0. Sacks

Passes Defensed 1 vs. Arizona Cardinals, Dec 02, 2018

1 at Washington Redskins, Sep 23, 2018

...4 more at 1.

2022 GVG DEGILI AD SEASON (DACKEDS)

2022	GXG REGULA	IK SEAS	UN	1 (1	PACE					
DATE	OPPONENT	P/S	TK	S	A SK	YDS	INT	PD	FF	FR
09/11	at Vikings	S	4	3	1 0.0	0.0	0	0	0	0
09/18	Bears	S	1	0	1 0.0	0.0	0	0	0	0
09/25	at Buccaneers	S	4	3	1 2.0	14.0	0	0	0	0
10/02	Patriots	S	6	2	4 0.0	0.0	0	0	0	0
10/09	Giants	S	3	2	1 0.0	0.0	0	0	0	0
10/16	Jets	S	3	0	3 0.0	0.0	0	0	0	0
10/23	at Commanders	S	2	1	1 0.0	0.0	0	0	0	0
10/30	at Bills	S	4	1	3 0.0	0.0	0	0	0	0
11/06	at Lions	S	7	4	3 0.0	0.0	0	0	0	0
11/13	Cowboys	S	4	2	2 1.0	1.0	0	0	0	0
11/17	Titans	S	3	2	1 0.0	0.0	0	0	0	0
11/27	at Eagles	S	1	1	0.0	0.0	0	0	0	0
12/04	at Bears	S	3	2	1 0.0	0.0	0	0	0	0
2022 T	OTALS	13-13	45	23	22 3.0	15.0	0	0	0	0

Forced Fumbles 1 vs. Minnesota Vikings, Sep 15, 2019 1 vs. Buffalo Bills, Sep 30, 2018

...2 more at 1.

**Fumble Recoveries** 1 vs. Pittsburgh Steelers, Oct 03, 2021 1 vs. Buffalo Bills, Sep 30, 2018

...3 more at 1. 4 at Los Angeles Rams, Oct 28, 2018 3 vs. Chicago Bears, Dec 15, 2019 Tackles For Loss

Longest Opponent's Fumble Return 2 vs. New York Giants, Oct 09, 2016

Ht: 5-10 | Wt: 192 | Born: August 22, 1990 | NFL Games Played/Started: 151/85 | Acquired: T-21 (Hou.)

#### AT A GLANCE

- Ranks No. 6 in franchise history in receptions (524), No. 11 in receiving yards (6,248) and No. 10 in TD catches (47). Was one of only three players in the NFL (WR T.Y. Hilton, TE Jimmy Graham) to post multiple TD receptions in each of the last 10 seasons (2012-21)
- IU seasOns (2U12-21).

  Is one of only five players in NFL history with 600-plus catches, 7,000-plus receiving yards, 50-plus receiving TDs and a TD on a kickoff return and a punt return (Antonio Brown, Tim Brown, Derrick Mason, Steve Smith).

  Posted career highs in catches (91), receiving yards (1,287) and receiving TDs (12) with the Packers in 2014 on the way to earning his first career Pro Bowl selection (injury replacement for WR Dez Bryant).

  Set a franchise single-season record with a league-high 2,342 combined net yards in 2012, topping the previous team mark of 2,250 yards by RB Ahman Green in 2003.

With 954 receiving yards and 964 kickoff return yards in 2012, is the only player in NFL history to post 900-plus yards in each category in the same season.

Category in the same season.

Ranked No. 2 in the NFL in kickoff return average (27.7) in 2011, setting a franchise rookie record with 941 kickoff return yards on the season, and was named to the All-Rookie team by Pro Football Weekly/PFWA.

Set the SEC single-season record for all-purpose yards with 2,396 in 2010, breaking the previous mark of 2,310 yards by Arkansas RB Darren McFadden in 2007, on his way to earning first-team All-America honors from The Associated Press, ESPN.com and SportsIllustrated.com.

2022 SEASON: Has played in eight games with one start and has 26 receptions for 349 yards (13.4 avg.) and a TD with 16 of the receptions picking up first downs...Has six catches for 102 yards (17.0 avg.) on third down, with all six receptions picking up first downs...Has returned two punts for 20 yards (10.0 avg.)...Was placed on injured reserve (ankle) on Oct. 22 and was activated on Nov. 17...At Minnesota (Sept. 11): Appeared on 37 snaps and caught two passes for 14 yards (7.0 avg.). His second reception gave him 500 catches as a Packer...Vs. Chicago (Sept. 18): Started and played 20 snaps, hauling in three passes for 37 yards (12.3 avg.), including a 9-yard grab to the Chicago 15 on a third-and-8 in the second quarter that helped lead to a Green Bay TD two plays later...At Tampa Bay (Sept. 25): Played 25 snaps despite missing the week of practice (filmess), finishing with two receptions for 57 yards (28.5 avg.), highlighted by a 40-yard reception in the second quarter down to the Tampa Bay 22...Vs. New England (0ct. 2): Played 25 snaps and posted three receptions for 42 yards (14.0 avg.), including a 24-yard catch on a third-and-6 in the fourth quarter to the New England on Green Bay's game-tying drive that was the 600th catch of his career. Had another key third-down grab in overtime, hauling in an 11-yard pass over the middle on third-and-1 to the New England 45 on the Packers' game-winning drive...Vs. N.Y. Giants (0ct. 9): Led the team with 99 receiving yards on seven receptions (14.1 avg.), his top receiving-yardage total since Nov. 17, 2019, at Detroit (115 yards) when he was with the Cowboys...Vs. N.Y. Jets (0ct. 16): Played 26 snaps and had an 8-yard reception, but sustained an ankle injury in the third quarter that would sideline him for the remainder of the qame...Vs. Tennessee reception, but sustained an ankle injury in the third quarter that would sideline him for the remainder of the game... Vs. Tennessee (Nov. 17): Returned to a cition, appearing on 34 snaps and posting a team-high 73 receiving yards on six catches (12.2 avg.)...At Philadelphia (Nov. 27): Played 22 snaps and caught two passes for 19 yards (9.5 avg.), including an 11-yard TD grab over the middle late in the first quarter...At Chicago (Dec. 4): Appeared on 33 plays on offense and returned one punt for 15 yards.

#### **REGULAR-SEASON COMPARISON: RECEIVING - LOS ANGELES RAMS**

DATE	OPP	W/L	GP/GS	REC	YDS.	AVG.	TD	LG	TGTS	YAC
10/16/11	GB vs. SL	W	Р	1	6	6.0	0	6	1	8
10/21/12	GB @ SL	W	S	8	89	11.1	2	39t	8	22
10/11/15	GB vs. SL	W	S	3	23	7.7	0	10	6	21
10/28/18	GB @ LA	L	Р	4	40	10.0	0	18	5	31
12/15/19	DAL vs. LA	W	Р	1	-3	-3.0	0	-3	2	-1
11/28/21	GB vs. LA	W	Р	4	95	23.8	1	54	5	69
TOTALS		5/1	6/2	21	250	11.9	3	54	27	150

<b>RANDALL COBB'S I</b>	NFL REGULAR-SEASON RUSI	HING/RECEIVING STATISTICS

					RECI	EIVING				RUS	SHING		
DATE	TEAM	GP	GS	NO.	YDS.	AVG.	LG	TD	NO.	YDS.	AVG.	LG	TD
2011	Packers	15	0	25	375	15.0	61	1	2	5	2.5	4	0
2012	Packers	15	8	80	954	11.9	39t	8	10	132	13.2	28	0
2013	Packers	6	4	31	433	14.0	48t	4	4	78	19.5	67	0
2014	Packers	16	16	91	1,287	14.1	70t	12	11	37	3.4	12	0
2015	Packers	16	15	79	829	10.5	53t	6	13	50	3.8	12	0
2016	Packers	13	10	60	610	10.2	47	4	10	33	3.3	14	0
2017	Packers	15	14	66	653	9.9	46	4	9	17	1.9	10	0
2018	Packers	9	6	38	383	10.1	75t	2	0	0	0.0	0	0
2019	Cowboys	15	6	55	828	15.1	59	3	3	11	3.7	7	0
2020	Texans	10	2	38	441	11.6	34	3	0	0	0.0	0	0
2021	Packers	12	3	28	375	13.4	54	5	1	1	1.0	1	0
2022	Packers	9	1	26	349	13.4	40	1	0	0	0.0	0	0
NFL TO	OTALS	151	85	617	7,517	12.2	75t	53	63	364	5.8	67	0

RANI	DALL CO	BB'S NFL	L POS	TSEAS	ON RUS	HING/RI	ECEIVI	ING ST	<b>TATISTI</b>	CS			
					REC	EIVING				RU	SHING		
DATE	TEAM	GP	GS	NO.	YDS.	AVG.	LG	TD	NO.	YDS.	AVG.	LG	TD
2011	Packers	1	0	3	38	12.7	21	0	0	0	0.0	0	0
2012	Packers	2	2	6	31	5.2	8	0	4	29	7.3	19	0
2013	Packers	1	1	2	51	25.5	26	0	1	1	1.0	1	0
2014	Packers	2	2	15	178	11.9	31	1	2	5	2.5	3	0
2015	Packers	2	2	3	38	12.7	15	1	5	24	4.8	9	0
2016	Packers	3	3	18	260	14.4	42t	3	0	0	0.0	0	0
2021	Packers	1	0	0	0	0.0	0	0	0	0	0.0	0	0
NFL TO	OTALS	12	10	47	596	12.7	42t	5	12	59	4.9	19	0

RANI	DALL COE	B'S NFL	REGULAI	R-SEAS	ON RET	URN S	TATIST	ICS				
			KICKO	F RETURN	NS				PUNT RE	TURNS		
DATE	TEAM	RET.	YDS.	AVG.	LG	TD	NO.	FC	YDS.	AVG.	LG	TD
2011	Packers	34	941	27.7	108t	1	26	18	295	11.3	80t	1
2012	Packers	38	964	25.4	46	0	31	21	292	9.4	75t	1
2013	Packers	1	10	10.0	10	0	3	5	23	7.7	16	0
2014	Packers	1	0	0.0	0	0	14	9	112	8.0	24	0
2015	Packers	0	0	0.0	0	0	4	4	10	2.5	10	0
2016	Packers	0	0	0.0	0	0	4	4	54	13.5	23	0
2017	Packers	0	0	0.0	0	0	0	0	0	0.0	0	0
2018	Packers	0	0	0.0	0	0	7	6	46	6.6	17	0
2019	Cowboys	2	11	5.5	11	0	4	9	34	8.5	14	0
2020	Texans	0	0	0.0	0	0	0	0	0	0.0	0	0
2021	Packers	0	0	0.0	0	0	1	0	0	0.0	0	0
2022	Packers	0	0	0.0	0	0	2	0	20	10.0	15	0
NFL TO	DTALS	76	1,926	25.3	108t	1	96	76	886	9.2	80t	2

RANI	DALL COB	B'S NFL PO	OSTSEA:	SON RET	STATIS	STICS						
			KICKOFF	RETURNS					PUNT RETU	IRNS		
DATE	TEAM	RET.	YDS.	AVG.	LG	TD	NO.	FC	YDS.	AVG.	LG	TD
2011	Packers	2	51	25.5	27	0	1	0	16	16.0	16	0
2012	Packers	4	71	17.8	27	0	5	0	17	3.4	6	0
2013	Packers	4	87	21.8	23	0	0	0	0	0.0	0	0
2014	Packers	2	28	14.0	23	0	0	0	0	0.0	0	0
2015	Packers	0	0	0.0	0	0	0	0	0	0.0	0	0
2016	Packers	0	0	0.0	0	0	0	2	0	0.0	0	0
2021	Packers	0	0	0.0	0	0	0	0	0	0.0	0	0
NFL TO	OTALS	12	237	19.8	27	0	6	2	33	5.5	16	0

# SINGLE-GAME HIGHS: RUSHING/RECEIVING/RETURNS

Rush Attempts	5 vs. Chicago Bears, Oct 20, 2016	Receiving TDs	3 vs. Kansas City Chiefs, Sep 28, 2015
	4 at Chicago Bears, Nov 12, 2017		2 at Arizona Cardinals, Oct 28, 2021
	1 more at 4.		7 more at 2.
Rushing Yards	72 vs. Detroit Lions, Oct 06, 2013	All-Purpose Yards	230 vs. San Francisco 49ers, Sep 09, 2012
	29 vs. Arizona Cardinals, Nov 04, 2012		227 at New York Giants, Nov 25, 2012
Longest Runs	67 vs. Detroit Lions, Oct 06, 2013	Punt Return Yards	80 vs. San Francisco 49ers, Sep 09, 2012
	28 vs. Chicago Bears, Sep 13, 2012		80 vs. Minnesota Vikings, Nov 14, 2011
Receptions	11 vs. Chicago Bears, Oct 20, 2016	Longest Punt Return	80t vs. Minnesota Vikings, Nov 14, 2011
	11 at Tampa Bay Buccaneers, Dec 21, 2014		75t vs. San Francisco 49ers, Sep 09, 2012
Receiving Yards	142 vs. Chicago Bears, Sep 09, 2018	Punt Returns	5 at Chicago Bears, Sep 25, 2011
	131 at Tampa Bay Buccaneers, Dec 21, 2014		4 at Washington Redskins, Sep 23, 2018
Longest Receptions	75t vs. Chicago Bears, Sep 09, 2018		2 more at 4.
	70t at New Orleans Saints, Oct 26, 2014	Punt Return TDs	1 vs. San Francisco 49ers, Sep 09, 2012
			1 vs. Minnesota Vikings, Nov 14, 2011

100-YARD RECEIVING GAMES (15): REGULAR-SEASON

DATE	TEAM	NO.	YDS.	AVG.	LG	TD
10/14/12	at Texans	7	102	14.6	24	0
12/09/12	LIONS	7	102	14.6	38	0
12/16/12	at Bears	6	115	19.2	31	0
09/08/13	at 49ers	7	108	15.4	38	1
09/15/13	COMMANDERS	9	128	14.2	35t	1
09/28/14	at Bears	7	113	16.1	46	2
10/19/14	PANTHERS	6	121	20.2	47	1
10/26/14	at Saints	5	126	25.2	70t	1
11/16/14	EAGLES	10	129	12.9	22	0
12/21/14	at Buccaneers	11	131	11.9	30	0
09/20/15	SEAHAWKS	8	116	14.5	25	0
10/09/16	GIANTS	9	108	12.0	21	0
09/09/18	BEARS	9	142	15.8	75t	1
11/10/19	VIKINGS	6	106	17.7	24	1
11/17/19	at Lions	4	115	28.8	49	1
100-YAF	RD RECEIVING G	AMES (2): POST	<b>TSEASON</b>			
DATE	TEAM	NO.	YDS.	AVG.	LG	TD
01/11/15	COWBOYS	8	116	14.5	31	0
01/08/17	GIANTS	5	116	23.2	42t	3

				REC	EIVING				RUS	SHING		
DATE	OPPONENT	P/S	NO.	YDS.	AVG.	LG	TD	NO.	YDS.	AVG.	LG	TD
09/11	at Vikings	Р	2	14	7.0	8	0	0	0	0.0	0	0
09/18	Bears	S	3	37	12.3	20	0	0	0	0.0	0	0
09/25	at Buccaneers	Р	2	57	28.5	40	0	0	0	0.0	0	0
10/02	Patriots	Р	3	42	14.0	24	0	0	0	0.0	0	0
10/09	Giants	Р	7	99	14.1	35	0	0	0	0.0	0	0
10/16	Jets	Р	1	8	8.0	8	0	0	0	0.0	0	0
10/23	at Commanders					INJL	JRED R	ESERVE				
10/30	at Bills					INJL	JRED R	ESERVE				
11/06	at Lions					INJL	JRED R	ESERVE				
11/13	Cowboys					INJL	JRED R	ESERVE				
11/17	Titans	Р	6	73	12.2	28	0	0	0	0.0	0	0
11/27	at Eagles	Р	2	19	9.5	11t	1	0	0	0.0	0	0
12/04	at Bears	Р	0	0	0.0	0	0	0	0	0.0	0	0
2022 TOTALS		9-1	26	349	13.4	40	1	0	0	0.0	0	0



Ht: 6-2 | Wt: 248 | Born: October 9, 1998 | NFL Games Played/Started: 13/0 | Acquired: FA-22

2022 SEASON: Has played in all 13 games, handling snapping duties on all punts and placements...Has recorded a tackle on special teams...At Minnesota (Sept. 11): Appeared on five special teams snaps in his NFL debut...Vs. Chicago (Sept. 18): Appeared on seven special teams snaps...Vs. New England (Oct. 2): Played 10 special teams snaps...Vs. N.Y. Giants (Oct. 9): Appeared on seven special teams snaps...Vs. N.Y. Giants (Oct. 9): Appeared on seven special teams snaps...Vs. N.Y. Jets (Oct. 16): Played nine special teams snaps and registered a tackle...At Washington (Oct. 23): Appeared on eight special teams snaps...At Butroil (Nov. 6): Played two snaps on special teams...Vs. Dallas (Nov. 13): Appeared on 10 special teams snaps...Vs. Tennessee (Nov. 17): Appeared on six special teams...ys. Dallas (Nov. 27): Appeared on eight special teams snaps...At Chicago (Dec. 4): Appeared on seven special teams snaps...At Chicago (Dec. 4): Appeared on seven special teams snaps...

#### JACK COCO'S NFL REGULAR-SEASON STATISTICS

DATE	TEAM	GP
2022	Packers	13
NFL TO	TALS	13

2022 GXG REGULAR SEASON (PACKERS)

DATE	OPPONENT		,	W/L	SCORE
09/11	at Vikings	Р		L	7-23
09/18	Bears	P		W	27-10
09/25	at Buccaneers	P		W	14-12
10/02	Patriots	P		W	27-24+
10/09	Giants	P		L	22-27
10/16	Jets	P		L	10-27
10/23	at Commanders	P		L	21-23
10/30	at Bills	P		L	17-27
11/06	at Lions	P		L	9-15
11/13	Cowboys	P		W	31-28+
11/17	Titans	P		L	17-27
11/27	at Eagles	P		L	33-40
12/04	at Bears	P		W	28-19
2022 T	OTALS	13		5-8	

+ - Overtime

Ht: 6-1 | Wt: 207 | Born: September 3, 1984 | NFL Games Played/Started: 254/0 | Acquired: D6c-07

- With 1,877 career points, ranks No. 1 on the all-time franchise scoring list, having surpassed K Ryan Longwell (1,054) in 2015. Ranks No. 13 in NFL history in scoring.

  Is the all-time franchise leader in field goals (385), 50-yard field goals (42) and extra points (722).

  Has not missed a game in his career, playing in 254 straight contests in the regular season, the longest streak in NFL history by a placekicker. Ranks No. 2 in team history for games played and consecutive games played (QB Brett Favre, 255).

- by a placekicker. Ranks No. 2 in team history for games played and consecutive games played (QB Brett Favre, 255).

  Has kicked the eight longest field goals in franchise history (58-yarder in 2011, two 57-yarders in 2013 and one in 2020, 56-yarders in 2010, 2011 and 2015, 55-yarder in 2014).

  Among kickers with 100-plus career attempts, ranks No. 2 in franchise history with a field-goal percentage of 81.22 (385/474).

  Set a club record with 27 consecutive field goals made (2020-21), topping his own mark of 23 straight in 2010-11.

  Set a single-season franchise record (min. one attempt per game) for FG percentage when he connected on all 16 attempts in 2020 (100.0 pct.), eclipsing his mark (2019) and K Jan Stenerud's mark (1981) of 91.67 pct. (22 of 24).

  Registered a team-record 10 straight 100-point seasons (2007-16), one of only four players in NFL history to post 100-plus points in 10-plus consecutive seasons (Jason Elam, 16, 1993-2008; Adam Vinatieri, 13, 1996-2008; Justin Tucker, 10, 2012-21). 2012-21)
- 2012-21). Its the only player in franchise history to record five FGs in a game three times in his career (Week 5 vs. Detroit in 2013, Week 11 at Minnesota in 2015, Week 2 vs. Minnesota in 2018). Holds the NFL postseason record for most consecutive FGs made with 23 straight from 2010-16.
- " Has scored 163 points during his career in the postseason, No. 1 in team history and No. 4 in NFL playoff annals.

2022 SEASON: Has played in all 13 games, converting on 15 of 18 field goal attempts (83.3 pct.) and 26 of 28 extra points (92.9 pct.).. At Minnesota (Sept. 11): Connected on his lone extra point of the afternoon and posted one touchback on two kickoffs...Vs. Chicago (Sept. 18): Made both of his FG attempts, connecting from 40 and 28 yards out. His third extra point of the night was the 700th of his career as he became just the fifth kicker in league history to connect on 700-plus extra points...At Tampa Bay (Sept. Toolh of his career as he became just the fifth kicker in league history to connect on 700-plus extra points...At Tampa Bay (Sept. 25): Connected on both of his extra point attempts, connecting from 38 and 31 yards out. His second field goal attempts, connecting from 38 and 31 yards out. His second field goal to the night was 31-yard game winner as time expired in overtime. ..Vs. N.Y. Giants (Oct. 9): Connected on both of his FG attempts (46, 48 yards), his first game with two FGs of 45-plus yards since at New Orleans in Week 3 of 2020. Also made both extra point attempts. ..Vs. N.Y. Jets (Oct. 16): Made 1 of 2 FG attempts, with his lone FG coming from 29 yards out. Converted on his lone extra point and also logged one touchback... At Washington (Oct. 23): Converted on all three extra point attempts and logged a touchback... At Buffalo (Oct. 30): Converted on 1 of 2 field goal attempts, with his lone FG coming from 38 yards out. Converted on his his extra points and also logged a touchback... At Detroit (Nov. 6): Converted on his lone field goal attempt from 25 yards out midway through the fourth quarter... Vs. Dallas (Nov. 13): Converted on 1 of 2 field goal attempts and made all four of his extra points. His second FG attempt of the night was a 28-yard game winner with 3:06 remaining in overtime, his second game-winning kick in OT this season... Vs. Tennessee (Nov. 17): Converted on his lone FG attempt of the night when he made a 39-yarder late in the third quarter... At Philadelphia (Nov. 27): Made both of his FG attempts, connecting from 29 and 31 yards out. Also converted on 3 of 4 extra points and repoints and recorded two touchbacks on kickoffs... At Chicago (Dec. 4): Connected on both of his FG attempts and posted a touchback on a kickoffs... At Chicago (Dec. 4): Connected on both of his FG attempts and posted a touchback on a kickoff.

## **REGULAR-SEASON COMPARISON: KICKING - LOS ANGELES RAMS**

DATE	OPP	W/L	GP/GS	FGM	FGA	PCT	LONG	XPM	XPA	PTS	1-19	20-29	30-39	40-49	50+	K0	TB
12/16/07	GB @ SL	W	Р	4	4	100%	50	3	3	15	0-0	1-1	0-0	0-0	0-0	8	2
9/27/09	GB @ SL	W	Р	3	3	100%	48	3	4	12	0-0	1-1	0-0	0-0	0-0	8	0
10/16/11	GB vs. SL	W	Р	1	1	100%	32	3	3	6	0-0	0-0	1-1	0-0	0-0	5	3
10/21/12	GB @ SL	W	Р	3	4	75%	48	3	3	12	0-0	0-0	0-0	1-1	0-0	7	3
10/11/15	GB vs. SL	W	Р	1	1	100%	35	3	3	6	0-0	0-0	1-1	0-0	0-0	5	4
10/28/18	GB @ LA	L	Р	2	2	100%	53	3	3	9	0-0	0-0	0-0	1-1	0-0	6	3
11/28/21	GB vs. LA	W	Р	3	4	75%	45	3	3	12	0-0	1-1	0-0	0-0	0-0	8	3
TOTALS		6/1	7/0	17	19	89.5%	53	21	22	72	0-0	3-3	2-2	2-2	0-0	47	18

#### DOSTSEASON COMPARISON, VICKING I OS ANGELES BAMS

-0010	LACOIT OC																
DATE	OPP	W/L	GP/GS	FGM	FGA	PCT	LONG	XPM	XPA	PTS	1-19	20-29	30-39	40-49	50+	KO	TB
1/16/21	GB vs. LA	Ŵ	Р	2	2	100%	39	2	2	8	0-0	1-1	0-0	0-0	0-0	6	2
ZIATOT		1/0	1/0	2	2	100%	30	2	2	8	0-0	1-1	0-0	0-0	N-N	6	2

MAS	ON CROS	BY'S NE	L REGUL	AR-SEAS	SON KICK	(ING S	STATIST	ICS			
DATE	TEAM	GP	FGM	FGA	PCT.	LG	XP	XPA	PCT.	BLK	PTS
2007	Packers	16	31	39	79.5	53	48	48	100.0	1	141
2008	Packers	16	27	34	79.4	53	46	46	100.0	2	127
2009	Packers	16	27	36	75.0	52	48	49	98.0	0	129
2010	Packers	16	22	28	78.6	56	46	46	100.0	2	112
2011	Packers	16	24	28	85.7	58	68	69	98.6	0	140
2012	Packers	16	21	33	63.6	54	50	50	100.0	0	113
2013	Packers	16	33	37	89.2	57	42	42	100.0	0	141
2014	Packers	16	27	33	81.8	55	53	55	96.4	3	134
2015	Packers	16	24	28	85.7	56	36	36	100.0	1	108
2016	Packers	16	26	30	86.7	53	44	47	93.6	1	122
2017	Packers	16	15	19	78.9	50	33	35	94.3	1	78
2018	Packers	16	30	37	81.1	53	34	36	94.4	0	124
2019	Packers	16	22	24	91.7	54	40	41	97.6	0	106
2020	Packers	16	16	16	100.0	57	59	63	93.7	0	107
2021	Packers	17	25	34	73.5	54	49	51	96.1	2	124
2022	Packers	13	15	18	83.3	48	26	28	92.9	1	71
NFL TO	OTALS	254	385	474	81.2	58	722	742	97.3	14	1,877

MAS	ON CROS	BY'S N	FL POSTS	<b>EASON</b>	KICKING	STATI	STICS				
DATE	TEAM	GP	FGM	FGA	PCT.	LG	XP	XPA	PCT.	BLK	PTS
2007	Packers	2	2	2	100.0	37	8	8	100.0	0	14
2009	Packers	1	1	2	50.0	20	6	6	100.0	0	9
2010	Packers	4	3	4	75.0	43	16	16	100.0	0	25
2011	Packers	1	2	2	100.0	47	2	2	100.0	0	8
2012	Packers	2	2	2	100.0	31	7	7	100.0	0	13
2013	Packers	1	2	2	100.0	34	2	2	100.0	0	8
2014	Packers	2	7	7	100.0	48	3	3	100.0	0	24
2015	Packers	2	4	4	100.0	43	5	5	100.0	0	17
2016	Packers	3	3	4	75.0	56	10	10	100.0	0	19
2019	Packers	2	0	0	0.0	0	6	6	100.0	0	6
2020	Packers	2	4	4	100.0	39	4	4	100.0	0	16
2021	Packers	1	1	2	50.0	33	1	1	100.0	1	4
NFL TO	DTALS	23	31	35	88.6	56	70	70	100.0	1	163

MAS	ON CROS	BY'S NFL	REGUL	AR-SEASO	N FIEL	D-GOAL A	CCURA	CY STAT	ISTICS		
DATE	TEAM	1-19	PCT.	20-29	PCT.	30-39	PCT.	40-49	PCT.	50÷	PCT.
2007	Packers	1-1	100.0	8-8	100.0	10-11	90.9	9-14	64.3	3-5	60.0
2008	Packers	1-1	100.0	8-8	100.0	10-13	76.9	5-6	83.3	3-6	50.0
2009	Packers	1-1	100.0	13-13	100.0	7-9	77.8	4-7	57.1	2-6	33.3
2010	Packers	1-1	100.0	7-8	87.5	4-5	80.0	8-10	80.0	2-4	50.0
2011	Packers	1-1	100.0	4-5	80.0	14-14	100.0	3-5	60.0	2-3	66.7
2012	Packers	0-0	0.0	5-5	100.0	5-7	71.4	9-12	75.0	2-9	22.2
2013	Packers	1-1	100.0	13-13	100.0	8-8	100.0	6-8	75.0	5-7	71.4
2014	Packers	0-0	0.0	7-7	100.0	11-12	91.7	5-7	71.4	4-7	57.1
2015	Packers	1-1	100.0	7-7	100.0	4-4	100.0	8-11	72.7	4-5	80.0
2016	Packers	1-1	100.0	6-6	100.0	13-15	86.7	5-6	83.3	1-2	50.0
2017	Packers	0-0	0.0	8-8	100.0	2-4	50.0	4-4	100.0	1-3	33.3
2018	Packers	0-0	0.0	4-4	100.0	10-11	90.9	11-15	73.3	5-7	71.4
2019	Packers	1-1	100.0	2-2	100.0	11-11	100.0	7-8	87.5	1-2	50.0
2020	Packers	1-1	100.0	1-1	100.0	5-5	100.0	5-5	100.0	4-4	100.0
2021	Packers	0-0	0.0	9-9	100.0	9-13	69.2	4-8	50.0	3-4	75.0
2022	Packers	0-0	0.0	6-6	100.0	6-6	100.0	3-4	75.0	0-2	0.0
NFL TO	DTALS	10-10	100.0	108-110	98.2	129-148	87.2	96-130	73.8	42-76	55.3

MAS	ON CROS	BY'S NFL	POSTSE	ASON FI	ELD-GOA	L ACCU	RACY S	<b>FATISTIC</b>	S		
DATE	TEAM	1-19	PCT.	20-29	PCT.	30-39	PCT.	40-49	PCT.	50+	PCT.
2007	Packers	0-0	0.0	0-0	0.0	2-2	100.0	0-0	0.0	0-0	0.0
2009	Packers	0-0	0.0	1-1	100.0	0-0	0.0	0-0	0.0	0-1	0.0
2010	Packers	0-0	0.0	1-1	100.0	1-1	100.0	1-1	100.0	0-1	0.0
2011	Packers	0-0	0.0	0-0	0.0	1-1	100.0	1-1	100.0	0-0	0.0
2012	Packers	0-0	0.0	1-1	100.0	1-1	100.0	0-0	0.0	0-0	0.0
2013	Packers	0-0	0.0	1-1	100.0	1-1	100.0	0-0	0.0	0-0	0.0
2014	Packers	2-2	100.0	0-0	0.0	1-1	100.0	4-4	100.0	0-0	0.0
2015	Packers	0-0	0.0	2-2	100.0	1-1	100.0	1-1	100.0	0-0	0.0
2016	Packers	0-0	0.0	0-0	0.0	1-1	100.0	0-1	0.0	2-2	100.0
2019	Packers	0-0	0.0	0-0	0.0	0-0	0.0	0-0	0.0	0-0	0.0
2020	Packers	0-0	0.0	3-3	100.0	1-1	100.0	0-0	0.0	0-0	0.0
2021	Packers	0-0	0.0	0-0	0.0	1-2	50.0	0-0	0.0	0-0	0.0
NFL TO	OTALS	2-2	100.0	9-9	100.0	11-12	91.7	7-8	87.5	2-4	50.0

### SINGLE-GAME HIGHS: KICKER

5 vs. Minnesota Vikings, Sep 16, 2018 5 at Minnesota Vikings, Nov 22, 2015 Field Goals Made

1.1 more at 5.

7 at Cincinnati Bengals, Oct 10, 2021

6 vs. Minnesota Vikings, Sep 16, 2018

58 at Minnesota Vikings, Oct 23, 2011 Field Goal Attempts Longest Field Goals Made

57 at Detroit Lions, Dec 13, 2020 ...2 more at 57. PATs Made

7 vs. Chicago Bears, Nov 09, 2014 7 vs. Tennessee Titans, Dec 23, 2012 ...1 more at 7.

PAT Attempts 7 vs. Chicago Bears, Nov 09, 2014 7 vs. Tennessee Titans, Dec 23, 2012

...1 more at 7. 17 vs. Minnesota Vikings, Sep 16, 2018 16 at Minnesota Vikings, Nov 22, 2015 Points

...2 more at 16.

Special Teams Tackles 2 at Dallas Cowboys, Nov 29, 2007 1 at San Francisco 49ers, Sep 26, 2021

...25 more at 1.

# 2022 GVG PEGIJI AD SEASON (DACKEDS)

2022	GXG REGUL	AR SE	:ASON (PA								
				FIELD GO	ALS			EXT	RA POINTS		
DATE	OPPONENT		FGM	FGA	PCT	LG	XP	XPA	PCT	BLK	PTS
09/11	at Vikings	Р	0	0	0.0	0	1	1	100.0	0	1
09/18	Bears	Р	2	2	100.0	40	3	3	100.0	0	9
09/25	at Buccaneers	Р	0	0	0.0	0	2	2	100.0	0	2
10/02	Patriots	Р	2	2	100.0	38	3	3	100.0	0	9
10/09	Giants	Р	2	2	100.0	48	2	2	100.0	0	8
10/16	Jets	Р	1	2	50.0	29	1	1	100.0	0	4
10/23	at Commanders	Р	0	0	0.0	0	3	3	100.0	0	3
10/30	at Bills	Р	1	2	50.0	38	2	2	100.0	0	5
11/06	at Lions	Р	1	1	100.0	25	0	0	0.0	0	3
11/13	Cowboys	Р	1	2	50.0	28	4	4	100.0	0	7
11/17	Titans	Р	1	1	100.0	39	0	1	0.0	1	3
11/27	at Eagles	Р	2	2	100.0	33	3	4	75.0	0	9
12/04	at Bears	Р	2	2	100.0	32	2	2	100.0	0	8
2022 T	022 TOTALS 13			18	83.3	48	26	28	92.9	1	71

Ht: 6-4 | Wt: 252 | Born: April 2, 1997 | NFL Games Played/Started: 35/1 | Acquired: FA-21 (PS-Ind.)

- Appeared in 14 games for the Packers last season, recording four catches for 35 yards (8.8 avg.) along with five tackles on special teams.
- Was signed by Green Bay on Sept. 28 off the Indianapolis Colts' practice squad
- Played in eight games as a rookie for the Jacksonville Jaguars in 2020, seeing time primarily on special teams.

  Appeared in 48 games with 26 starts during his collegiate career (Connecticut, 2016-18; Georgia Tech, 2019), posting 64 catches for 648 yards (10.1 avg.) and eight TDs.
- Posted six TD receptions as a junior at Connecticut in 2018, tied for the second most in a season in school history by a tight
- Was a three-year starter at quarterback at Mepham High School (Bellmore, N.Y.), throwing for 1,092 yards and 13 TDs as a senior while rushing for 1,553 yards and 22 TDs.

2022 SEASON: Has played in all 13 games with one start, seeing time on offense and special teams...Has registered four receptions for 26 yards (6.5 avg.) and four tackles on special teams...At Minnesota (Sept. 11): Played 15 snaps on offense and 17 on special teams and posted a 3-yard reception... Vs. Chicago (Sept. 18): Appeared on 21 plays on offense and 20 on special teams. Registered a tackle on a fourth-quarter kickoff return... At Tampa Bay (Sept. 25): Played 19 snaps on offense and a team-high 23 on special teams, hauling in two passes for 26 yards (13.0 avg.), including a career-long 23-yard grad down to the Tampa Bay 6 on a third down in the second quarter... Vs. New England (Oct. 2): Appeared on 21 plays on offense and a team-high 26 on special teams, leading the team with two tackles... Vs. N. V. Ginsta (Oct. 9): Made his first start of the season as the Ackers opened with two TEs and played eight snaps on offense, posting one reception for -3 yards. Also played a team-high 21 snaps on special teams... Vs. N. V. Jets (Oct. 16): Appeared on a team-high 22 snaps on special teams and posted a tackle and also appeared on offense... At Washington (Oct. 30): Appeared on a team-high 17 snaps on special teams and three on offense... At Detroit (Nov. 6): Played five snaps on offense and 10 on special teams... Vs. Tennessee (Nov. 17): Played three snaps on offense and 18 on special teams... At Chicago (Dec. 4): Played seven snaps on offense and 24 on special teams... At Chicago (Dec. 4): Played seven snaps on special teams... At Philadelphia (Nov. 27): Appeared on nine plays on offense and 24 on special teams... At Played seven snaps on special teams... At One special teams.... At 2022 SEASON: Has played in all 13 games with one start, seeing time on offense and special teams... Has registered four receptions special teams... At Chicago (Dec. 4): Played seven snaps on offense and 19 on special teams.

TYLE	TYLER DAVIS' NFL REGULAR-SEASON RECEIVING STATISTICS													
	RECEIVING													
DATE	TEAM	GP	GS	NO.	YDS.	AVG.	LG	TD						
2020	Jaguars	8	0	0	0	0.0	0	0						
2021	Packers	14	0	4	35	8.8	22	0						
2022	Packers	13	1	4	26	6.5	23	0						
NFL TO	OTALS	35	1	8	61	7.6	23	0						

TYLE	TYLER DAVIS' NFL POSTSEASON RECEIVING STATISTICS												
						RECEIVING							
DATE	TEAM	GP	GS	NO.	YDS.	AVG.	LG	TD					
2021	Packers	1	0	0	0	0.0	0	0					
NFL T	OTALS	1	0	0	0	0.0	0	0					

## SINGLE-GAME HIGHS: RECEIVING

Receptions 2 at Tampa Bay Buccaneers, Sep 25, 2022 2 vs. Minnesota Vikings, Jan 02, 2022 26 at Tampa Bay Buccaneers, Sep 25, 2022 Receiving Yards

22 at Baltimore Ravens, Dec 19, 2021

Special Teams Tackles

Longest Receptions 23 at Tampa Bay Buccaneers, Sep 25, 2022 22 at Baltimore Ravens, Dec 19, 2021 2 vs. New England Patriots, Oct 02, 2022 1 vs. Chicago Bears, Sep 18, 2022

...5 more at 1.

				KEU	EIVING			HUSHING					
DATE	OPPONENT	P/S	NO.	YDS.	AVG.	LG	TD	NO.	YDS.	AVG.	LG	TD	
09/11	at Vikings	Р	1	3	3.0	3	0	0	0	0.0	0	0	
09/18	Bears	Р	0	0	0.0	0	0	0	0	0.0	0	0	
09/25	at Buccaneers	Р	2	26	13.0	23	0	0	0	0.0	0	0	
10/02	Patriots	Р	0	0	0.0	0	0	0	0	0.0	0	0	
10/09	Giants	S	1	-3	-3.0	-3	0	0	0	0.0	0	0	
10/16	Jets	Р	0	0	0.0	0	0	0	0	0.0	0	0	
10/23	at Commanders	Р	0	0	0.0	0	0	0	0	0.0	0	0	
10/30	at Bills	Р	0	0	0.0	0	0	0	0	0.0	0	0	
11/06	at Lions	Р	0	0	0.0	0	0	0	0	0.0	0	0	
11/13	Cowboys	Р	0	0	0.0	0	0	0	0	0.0	0	0	
11/17	Titans	Р	0	0	0.0	0	0	0	0	0.0	0	0	
11/27	at Eagles	Р	0	0	0.0	0	0	0	0	0.0	0	0	
12/04	at Bears	Р	0	0	0.0	0	0	0	0	0.0	0	0	
2022 TOTALS		13-1	4	26	6.5	23	0	0	0	0.0	0	0	

Ht: 6-2 | Wt: 238 | Born: February 14, 1997 | NFL Games Played/Started: 31/4 | Acquired: D3-20

- Last name is pronounced duh-gwa-rah.
- Appeared in 16 games with two starts last season and had 25 receptions for 245 yards (9.8 avg.) and two TDs.
  Posted a career-long 62-yard TD catch last season in Week 18 at Detroit, the longest TD catch by a Green Bay TE since Tom 33 Crabtree's 72-yard score vs. Arizona on Nov. 4, 2012
- Played in two games with one start as a rookle in 2020 and had one reception for 12 yards before sustaining a season-ending knee injury in Week 4 vs. Atlanta.
- Started the season opener in 2020, becoming just the second rookie TE to start for the Packers in Week 1 since the 1970 AFL-
- "Started the Season opener in 2020, becoming just the second roome Le to start or the Laser's in Week 1 since the 1970 AL.

  NFL merger (Richard Roodgers, 2014).

  Posted 1,117 receiving yards at the University of Cincinnati, joining Brent Celek (1,135 yards) as the only tight ends in school history to post 1,000-plus receiving yards, and 92 career receptions, the most by a TE in school annals.

  Was selected by the Packers in the third round (No. 94 overall), becoming the highest-drafted player from the University of
- Cincinnati since Chiefs TE Travis Kelce in 2013 (No. 61 overall).

2022 SEASON: Has played in all 13 games with one start and has 11 catches for 106 yards (9.6 avg.)...At Minnesota (Sept. 11):
Appeared on 15 plays on offense and 11 on special teams, posting two receptions for 28 yards (14.0 avg.), with both catches picking up first downs...Vs. Chicago (Sept. 18): Played on 15 snaps on offense and 12 on special teams...At Tampa Bay (Sept. 25): Appeared on nine plays on offense and 15 on special teams...Vs. New England (Oct. 2): Played 11 snaps on offense and 12 on special teams...Ws. N.Y. Jets (Oct. 6): Appeared on nine snaps on offense and 13 on special teams and posted two receptions for 19 yards (9.5 avg.). Vs. N.Y. Jets (Oct. 16): Appeared on five plays on offense, posting a yard reception, and 18 plays on special teams...At Washington (Oct. 23): Played seven snaps on offense and 15 on special teams... At Buffalo (Oct. 30): Appeared on 30 plays on offense and nine on special teams and posted a 9-yard reception... At Detroit (Nov. 6): Played 28 snaps on offense and led the team with a career-high five catches for 41 yards (8.2 avg.), including a season-long 25-yard grab midway through the second quarter...Vs. Dallas (Nov. 13): Appeared on 13 plays on offense and 20 on special teams...Vs. Tennessee (Nov. 17): Made his first start of the season as the Packers opened with two tight ends, appearing on 16 plays on offense and 12 on special teams... At Philadelphia (Nov. 27): Appeared on 14 plays on offense and 11 on special teams...At Chicago (Dec. 4): Played 10 snaps on offense and 20 on special teams... offense and 12 on special teams.

REGULAR-SEASON COMPARISON: RECEIVING - LOS ANGELES RAMS

DATE OP	P W/L	GP/GS	REC	YDS.	AVG.	TD	LG	TGTS	YAC
11/28/21 GB	vs. LA W	Р	2	13	6.5	0	12	4	7
TOTALS	1/0	1/0	2	13	6.5	0	12	4	7

JOSI	JOSIAH DEGUARA'S NFL REGULAR-SEASON RECEIVING STATISTICS													
	RECEIVING													
DATE	TEAM	GP	GS	NO.	YDS.	AVG.	LG	TD						
2020	Packers	2	1	1	12	12.0	12	0						
2021	Packers	16	2	25	245	9.8	62t	2						
2022	Packers	13	1	11	106	9.6	25	0						
NFL TO	OTALS	31	4	37	363	9.8	62t	2						

JOSIAH DEGUARA'S NFL POSTSEASON RECEIVING STATISTICS											
						RECEIVING					
DATE	TEAM	GP	GS	NO.	YDS.	AVG.	LG	TD			
2021	Packers	1	0	0	0	0.0	0	0			
NFL TO	OTALS	1	0	0	0	0.0	0	0			

### SINGLE-GAME HIGHS: RECEIVING

Receptions 5 at Detroit Lions, Nov 06, 2022 3 at Detroit Lions, Jan 09, 2022

.2 more at 3. 66 at Detroit Lions, Jan 09, 2022 Receiving Yards

44 vs. Chicago Bears, Dec 12, 2021 Receiving Average 22.0 at Detroit Lions, Jan 09, 2022

14.7 vs. Chicago Bears, Dec 12, 2021

**Longest Receptions** 62t at Detroit Lions, Jan 09, 2022 25 at Detroit Lions, Nov 06, 2022

...2 more at 25.

1 at Detroit Lions Jan 09 2022

1 at Minnesota Vikings, Nov 21, 2021

2022 GXG REGULAR SEASON (PACKERS)

				REC	EIVING			RUSHING					
DATE	OPPONENT	P/S	NO.	YDS.	AVG.	LG	TD	NO.	YDS.	AVG.	LG	TD	
09/11	at Vikings	Р	2	28	14.0	15	0	0	0	0.0	0	0	
09/18	Bears	Р	0	0	0.0	0	0	0	0	0.0	0	0	
09/25	at Buccaneers	Р	0	0	0.0	0	0	0	0	0.0	0	0	
10/02	Patriots	Р	0	0	0.0	0	0	0	0	0.0	0	0	
10/09	Giants	Р	2	19	9.5	12	0	0	0	0.0	0	0	
10/16	Jets	Р	1	9	9.0	9	0	0	0	0.0	0	0	

Receiving TDs

10/00	-+ 0	D	١ ٥		0.0		ام	0	0	0.0	0	0
10/23	at Commanders	Р	0	U	0.0	U	0	U	U	0.0	0	0
10/30	at Bills	Р	1	9	9.0	9	0	0	0	0.0	0	0
11/06	at Lions	Р	5	41	8.2	25	0	0	0	0.0	0	0
11/13	Cowboys	Р	0	0	0.0	0	0	0	0	0.0	0	0
11/17	Titans	S	0	0	0.0	0	0	0	0	0.0	0	0
11/27	at Eagles	Р	0	0	0.0	0	0	0	0	0.0	0	0
12/04	at Bears	Р	0	0	0.0	0	0	0	0	0.0	0	0
2022 TOTAL	S	13-1	11	106	9.6	25	0	0	0	0.0	0	0

Led the team with 803 rushing yards and a team-high five TDs on 187 carries (4.3 avg.) and added 34 receptions for 313 yards (9.2 avg.) and two TDs last season.

Ht: 6-0 | Wt: 247 | Born: May 2, 1998 | NFL Games Played/Started: 41/5 | Acquired: D2-20

Ranked No. 3 on the team with 1,116 yards from scrimmage in 2021, teaming with RB Aaron Jones (1,190) to become just the second RB duo in franchise history to both eclipse 1,100 yards from scrimmage in the same season (John Brockington/MacArthur Lane in 1972)

Posted a career-best 124 yards rushing and a career-high two TDs on 21 carries (5.9 avg.) in 2020 vs. Tennessee in Week 16, becoming the first rookie in franchise history to rush for 120-plus yards and two TDs in a game.

Deconning the ITEX TOOKE IN TRACENSE INSTOY TO TUSH TOF 12U-PIUS YARDS AND WO IDS IN a game.

Was a three-time All-Atlantic Coast Conference first-team selection and finished his career as Boston College's all-time leader in rushing yards (4,238), rushing touchdowns (38) and all-purpose yards (4,618).

Was one of only two FBS players (Wisconsin RB Jonathan Taylor) to finish in the top 15 in the country in rushing yards per game each season from 2017-19.

Earned third-team All-America recognition from The Associated Press as a junior in 2019 after rushing for a career-high 1,685 yards and tying his career best with 14 rushing TDs.

2022 SEASON: Has appeared in all 13 games with three starts, posting 143 carries for 624 yards (4.4 avg.) and a team-high three TDs and 23 receptions for 159 yards (6.9 avg.)...At Minnesota (Sept. 11): Rushed for 45 yards and a TD (2-yarder in third quarter) on 10 carries (4.5 avg.) and led the team with five receptions for 46 yards (9.2 avg.). It marked just his second career game with 45-plus rushing yards and 45-plus receiving yards (Week 10 vs. Seattle in 2021)... Vs. Chicago (Sept. 18): Rushed for 61 yards on 18 attempts (3.4 avg.) and added a 6-yard reception...At Tampa Bay (Sept. 25): Posted 32 rushing yards on 12 carries (2.7 avg.) and added two catches for 6 yards (3.0 avg.)... Vs. New England (Oct. 2): Made his first start of the season with the Packers opening the game with two RBs and posted a season-high 73 yards on 17 carries (4.3 avg.). Added an 11-yard reception to give him 84 yards from scrimmage... Vs. N.Y. Giants (Oct. 9): Posted 34 rushing yards on six carries (5.7 avg.)... Vs. N.Y. Jets (Oct. 16): Started as the Packers opened with two RBs and paced the team with 41 rushing yards on 10 carries (4.1 avg.), including a season-long 19-yard run midway through the third quarter. Added four receptions for 11 yards (2.8 avg.)... At Washington (Oct. 23): Rushed for 15 yards on four carries (3.8 avg.)... At Buffalo (Oct. 30): Rushed for 54 yards on 10 carries (5.4 avg.), and added a 9-yard reception...At Detroit (Nov. 6): Posted 34 rushing yards on 11 carries (3.1 avg.) and added a 9-yard reception... At Detroit (Nov. 6): Posted 34 rushing yards on 11 carries (5.1 avg.). and added and 9-yard reception... At Detroit (Nov. 6): Posted 34 rushing yards on 10 carries (5.0 avg.), the ninth time in his last 10 games that he posted 50-plus yards from scrimmage... Vs. Tennessee (Nov. 17): Carried the ball six times for 13 yards (2.2 avg.) and added a 10-yard reception... At Philadelphia (Nov. 27): Posted a team-high 64 yards on eight carries (8.0 avg.), highlighted by a 20-yard TD run in the first quarter, a highlighted by a 20-yard TD run in the first quarter, and added three receptions for 24 yards (8.0 avg.)... At Chicago (Dec. 4): Tied his season high with 18 carries and led the team with a season-best 93 rushing yards (5.2 avg.), highlighted by his 21-yard TD run early in the fourth quarter that cut the Bears' lead to 19-17.

### REGULAR-SEASON COMPARISON: RECEIVING/RUSHING - LOS ANGELES RAMS

	RUSHING								RECEIVING						
DATE	OPP	W/L	GP/GS	NO.	YDS.	AVG.	LG	TD	NO.	YDS.	AVG.	LG	TD	TGTS	YAC
11/28/21	GB vs. LA	W	Р	20	69	3.5	8	0	5	21	4.2	8	1	5	28
TOTALS		1/0	1/0	20	69	3.5	8	0	5	21	4.2	8	- 1	5	28

### POSTSEASON COMPARISON: RECEIVING/RUSHING - LOS ANGELES RAMS

					KU	RECEIVING									
DATE	OPP	W/L	GP/GS	NO.	YDS.	AVG.	LG	TD	NO.	YDS.	AVG.	LG	TD	TGTS	YAC
1/16/21	GB vs. LA	W	Р	6	27	4.5	9	0	0	0	0	0	0	0	0
TOTALS		1/0	1/0	6	27	4.5	9	0	0	0	0	0	0	0	0

#### AJ DILLON'S NFL REGULAR-SEASON RUSHING/RECEIVING STATISTICS DATE TEAM NO AVG NO AVG 0 n 242 30t 21 10.5 **Packers** 11 46 5.3 2 2 16 2021 Packers 17 2 187 803 4.3 36 5 34 313 9.2 50 2 13 3 143 624 44 27 3 23 6.9 12 0 2022 **Packers** 159 NFL TOTALS 41 5 376 1,669 4.4 36 10 59 493 8.4 50 2

AJ D	ILLON'S N	FL POS	TSEAS	ON RU	JSHING/	RECEIV	ING S	TATIS	TICS				
					RUS	SHING				REC	EIVING		
DATE	TEAM	GP	GS	NO.	YDS.	AVG.	LG	TD	NO.	YDS.	AVG.	LG	TD
2020	Packers	2	0	9	44	4.9	9	0	1	13	13.0	13	0
2021	Packers	1	0	7	25	3.6	6t	1	0	0	0.0	0	0
NFL TO	2020 Packers		0	16	69	4.3	9	1	1	13	13.0	13	0

#### SINGLE-GAME HIGHS: RUSHING/RECEIVING

Rush Attempts 21 vs. Seattle Seahawks, Nov 14, 2021 21 vs. Tennessee Titans, Dec 27, 2020 Rushing Yards 124 vs. Tennessee Titans, Dec 27, 2020

93 at Chicago Bears, Dec 04, 2022 Rushing Average 8.0 at Philadelphia Eagles, Nov 27, 2022 5.9 vs. Tennessee Titans, Dec 27, 2020

Longest Runs 36 at Chicago Bears, Oct 17, 2021 30t vs. Tennessee Titans, Dec 27, 2020 Rushing TDs 2 vs. Minnesota Vikings, Jan 02, 2022 2 vs. Seattle Seahawks, Nov 14, 2021

...1 more at 2.

Receptions 6 at Minnesota Vikings, Nov 21, 2021 5 at Minnesota Vikings, Sep 11, 2022

...1 more at 5.

Receiving Yards
Receiving Average

Longest Receptions
Receiving TDs

All-Purpose Yards
Most TDs

62 vs. Seattle Seahawks, Nov 14, 2021 19.3 at Cincinnati Bengals, Oct 10, 2021 12.3 at Cincinnati Bengals, Oct 10, 2021 11.0 at Kansas City Chiefs, Nov 07, 2021 50 vs. Seattle Seahawks, Nov 14, 2021 1 vs. Los Angeles Rams, Nov 28, 2021 1 at Cincinnati Bengals, Oct 10, 2021 1 at Cincinnati Bengals, Oct 10, 2021 129 vs. Tennessee Titans, Dec 27, 2020 128 vs. Seattle Seahawks, Nov 14, 2021

2 vs. Minnesota Vikings, Jan 02, 2022 2 vs. Seattle Seahawks, Nov 14, 2021

...1 more at 2.

100-YARD RUSHING GAMES (1): REGULAR-SEASON

DA	TE	TEAM	 ATT.	YDS.	AVG.	LG	TD
12	/27/20	TITANS	21	124	5.9	30t	2

				RU	SHING				REC	EIVING		
DATE	OPPONENT	P/S	NO.	YDS.	AVG.	LG	TD	NO.	YDS.	AVG.	LG	TD
09/11	at Vikings	Р	10	45	4.5	14	1	5	46	9.2	12	0
09/18	Bears	Р	18	61	3.4	11	0	1	6	6.0	6	0
09/25	at Buccaneers	Р	12	32	2.7	7	0	2	6	3.0	7	0
10/02	Patriots	S	17	73	4.3	13	0	1	11	11.0	11	0
10/09	Giants	Р	6	34	5.7	11	0	0	0	0.0	0	0
10/16	Jets	S	10	41	4.1	19	0	4	11	2.8	7	0
10/23	at Commanders	Р	4	15	3.8	7	0	0	0	0.0	0	0
10/30	at Bills	Р	10	54	5.4	27	0	1	9	9.0	9	0
11/06	at Lions	Р	11	34	3.1	9	0	2	10	5.0	7	0
11/13	Cowboys	Р	13	65	5.0	17	0	0	0	0.0	0	0
11/17	Titans	Р	6	13	2.2	5	0	1	10	10.0	10	0
11/27	at Eagles	Р	8	64	8.0	20t	1	3	24	8.0	11	0
12/04	at Bears	S	18	93	5.2	21t	1	3	26	8.7	11	0
2022 TOTALS		13-3	143	624	4.4	27	3	23	159	6.9	12	0

three consecutive seasons.

- Played in 45 games with 41 starts in four seasons with the Wolf Pack, finishing his career with 225 receptions for 3,322 yards 14.8 avg.) and 26 TDs.
- Finished his career ranked No. 4 in school history in receiving yards and tied for No. 5 in TD catches.

  Earned first-team All-Mountain West honors as a senior in 2021 after tying for the conference lead with 11 receiving TDs and
- ranking No. 2 in receiving yards per game (100.8).
  Posted 19 receptions at Fresno State in 2021, tying the single-game school record set by WR Nate Burleson vs. Texas-El Paso n 2003
- Led the Mountain West in receiving yards (1,002) as a junior in 2020 and was tied for the conference lead with nine TD catches. Among players with 50-plus catches, ranked No. 3 in the nation in yards per catch (17.3). Returned 37 punts for 463 yards (12.5 avg.) during his career, highlighted by an 80-yard return for a TD on his first collegiate
- Was a two-time all-city selection at Thomas Jefferson High School (Los Angeles, Calif.), helping his team to a league title in

2022 SEASON: Has played in nine games with seven starts and ranks No. 4 on the team with 31 catches for 314 yards (10.1 avg.) and three TDs (No. 4 on the team)...Among rookies, ranks tied for No. 5 in the NFL in TD catches and No. 8 in receptions...At Minnesota (Sept. 11): Appeared on 35 plays on offense in his NFL debut, finishing with four catches for 37 yards (9.3 avg.)...Vs. Chicago (Sept. 18): Played 25 snaps on offense and posted two receptions for 27 yards (13.5 avg.), including a 20-yard grab in the second quarter...At Tampa Bay (Sept. 25): Made his first NFL start, appearing on 55 of 62 snaps and posting a career-high eight catches for 73 yards (9.1 avg.) and a TD, tied for the second-most catches by a Green Bay rookie in a game behind only Max McGee's nine receptions at the L. A. Rams on Dec. 12, 1954. Soored his first NFL touchdown when he hauled in a 5-yard pass from GB Aaron Rodgers late in the first quarter. Posted a 21-yard reception earlier in the first quarter, giving him a catch of 20-plus yards in each of his first three games, the first Green Bay rookie to do so since RB LeShon Johnson in 1994...Vs. New England (Oct. 2): Started and played 70 of 73 snaps, posting five receptions for 47 yards (9.4 avg.) and a TD. Made a back-shoulder grab for a 13-yard TD to tie the game at 24 with 6-14 remaining in the fourth quarter. It gave him a TD reception in back-to-back games, the first Green Bay rookie WR to accomplish that feat since Greg Jennings in 2006...Vs. N.Y. Giants (Oct. 9): Started and played 54 of 63 snaps, hauling in three passes for 29 yards (9.7 avg.)...Vs. NY. Jets (Oct. 16): Started and played 70 of 73 snaps, posting four receptions for 21 yards (5.3 avg.)...At Washington (Oct. 23): Appeared on 48 snaps on offense...At Buffalo (Oct. 30): Started and played 54 of 66 snaps, finishing with a team-high 62 yards on four catches (15.5 avg.), highlighted by his 19-yard TD grab in the end zone in the second quarter...At Detroit (Nov. 6): Started and played 54 of 66 snaps, finishing with a tea

ROM	EO DOUB	S' NFL R	EGUL	AR-SE	SON RI	JSHING	RECE	IVING	STATI	STICS			
					REC	EIVING				RU	SHING		
DATE	TEAM	GP	GS	NO.	YDS.	AVG.	LG	TD	NO.	YDS.	AVG.	LG	TD
2022	Packers	9	7	31	314	10.1	26	3	1	11	11.0	11	0
NFL TO	OTALS	9	7	31	314	10.1	26	3	1	11	11.0	11	0

### SINGLE-GAME HIGHS: RUSHING/RECEIVING

Longest Runs 11 at Minnesota Vikings, Sep 11, 2022 26 at Buffalo Bills, Oct 30, 2022 Longest Receptions 8 at Tampa Bay Buccaneers, Sep 25, 2022 23 at Minnesota Vikings, Sep 11, 2022 Receptions 5 vs. New England Patriots, Oct 02, 2022 Receiving TDs 1 at Buffalo Bills, Oct 30, 2022 Receiving Yards 73 at Tampa Bay Buccaneers, Sep 25, 2022 1 vs. New England Patriots, Oct 02, 2022 62 at Buffalo Bills, Oct 30, 2022 15.5 at Buffalo Bills, Oct 30, 2022 All-Purpose Yards 73 at Tampa Bay Buccaneers, Sep 25, 2022 Receiving Average 9.7 vs. New York Giants, Oct 09, 2022 62 at Buffalo Bills, Oct 30, 2022

				REC	EIVING				RU	SHING			
DATE	OPPONENT	P/S	NO.	YDS.	AVG.	LG	TD	NO.	YDS.	AVG.	LG	TD	
09/11	at Vikings	Р	4	37	9.3	23	0	1	11	11.0	11	0	
09/18	Bears	Р	2	27	13.5	20	0	0	0	0.0	0	0	
09/25	at Buccaneers	S	8	73	9.1	21	1	0	0	0.0	0	0	
10/02	Patriots	S	5	47	9.4	16	1	0	0	0.0	0	0	
10/09	Giants	S	3	29	9.7	22	0	0	0	0.0	0	0	
10/16	Jets	S	4	21	5.3	8	0	0	0	0.0	0	0	
10/23	at Commanders	S	0	0	0.0	0	0	0	0	0.0	0	0	
10/30	at Bills	S	4	62	15.5	26	1	0	0	0.0	0	0	
11/06	at Lions	S	1	18	18.0	18	0	0	0	0.0	0	0	
11/13	Cowboys					ON	INACTI	/E LIST					
11/17	Titans					ON	INACTIV	/E LIST					
11/27	at Eagles	P 2 27 13.5 20 0 0 0 0.0 0 0 0 0 0 0 0 0 0 0 0 0 0											
12/04	at Bears					ON	INACTI	/E LIST					
2022 TOTALS		9-7	31	314	10.1	26	3	1	11	11.0	11	0	

First name is pronounced rah-sool

- >> Named a Pro Bowl alternate in his first season with Green Bay (2021) after leading the team in interceptions (five) and finishing No. 2 in passes defensed (13), which were both career highs.
- His two INTs returned for touchdowns tied for the NFL lead in 2021, tied for fourth most in a season in team history and were the first two of his career.
- Last season he became only the second Packer in team history to post an INT return for a TD in back-to-back games (CB Herb Adderley, Sept. 19-26, 1965).
- Started a career-high 11 of 14 games played for the Carolina Panthers in 2020, posting a career-best 62 tackles (50 solo). Played for Philadelphia for three seasons after originally being drafted by the Eagles in the third round (No. 99 overall) of the 2017 NFL Draft out of West Virginia University, where he was named first-team All-Big 12 as a senior when he tied for the NCAA lead with eight INTs.

2022 SEASON: Has played in all 13 games with eight starts and is No. 2 in the secondary with 59 tackles (47 solo), a sack, four tackles for a loss, a 0B hit, eight passes defensed (No. 2 on the team), a forced fumble and two interceptions (tied for No. 2 on the team). Has added six tackles on special teams (tied for No. 4 on the team). All Minnesota (Sept. 11): Appeared on 41 snaps on defense, finishing with four tackles (all solo). Made a third-down stop for no gain on WR Justin Jefferson to force a field-goal attempt. Also played 12 snaps on special teams...Vs. Chicago (Sept. 18): Played 26 snaps on defense and recorded two tackles (both solo), including a tackle for a loss when he brought down WR Darnell Mooney for a 4-yard loss on a pass early in the second quarter. Also appeared on six plays on special teams and posted a tackle. At Tampa Bay (Sept. 25): Started and played on 63 defensive snaps, leading the secondary with eight tackles (all solo) and a team-high two passes defensed. Vs. New England (Oct. 2): Started and played all 58 defensive snaps, recording three tackles (two solo), a tackle for a loss on a WR DeVante Parker reception early in the first quarter and a special teams tackle. .Vs. N.Y. Glants (Oct. 9): Played 29 defensive snaps and recorded a solo tackle. Also appeared on seven special teams snaps and logged a tackle. .Vs. N.Y. Jets (Oct. 16): Appeared on 36 defensive snaps and recorded two tackles (both solo). Also appeared on nine special teams snaps. .At Washington (Oct. 23): Played 59 defensive snaps and led the secondary with a season-high 10 dans a season-best three assess defensed. Also appeared on nine season has appeared on sine special teams and led the secondary with a season-high 10 dans a season-best three assess defensed. Also appeared on nine season descorded the secondary with a season-high 10 dans a season-best three assess defensed. Also appeared on nine season descorded the secondary with a season-high 10 dans a season-best three assess defensed. and led the secondary with a season-high 10 tackles (five solo) and a season-best three passes defensed. Also appeared on nine plays on special teams...At Buffalo (Oct. 30): Started and played 47 defensive snaps, recording a team-high five tackles (all solo), a sack, a QB hit, an interception and a pass defensed. Recorded his first career sack when he brought down QB Josh Allen for no gáin late in the first quarter. Also posted his first INT of the season when he picked off a pass intended for WR Gabriel Davis early in the late in the first quarter. Also posted his first INT of the season when he picked off a pass intended for WR Gabriel Davis early in the fourth quarter, becoming the first Green Bay defensive back since CB Jaire Alexander in 2020 (Week 1 at Minnesota) to record a sack and interception in the same game... At Detroit (Nov. 6): Appeared on 59 defensive snaps and recorded five tackles (four solo). Also played nine snaps on special teams... Vs. Dallas (Nov. 13): Started and played all 83 snaps, posting two tackles (both solo). Also appeared on 10 special teams plays... Vs. Tennessee (Nov. 17): Started and played all 83 snaps, posting two tackles (both solo). Also appeared on 10 special teams plays... Vs. Tennessee (Nov. 17): Started and played all 60 sans, posting four tackles (three solo), a tackle for a loss and an interception. Brought down WR Treylon Burks for a 1-yard loss early in the second quarter. Recorded his second INT of the season when he picked off OB Ryan Tannehill's pass intended for Burks early in the fourth quarter, returning it to the Green Bay 34. Also played eight snaps on special teams and recorded a tackle on the opening kickoff... At Philadelphia (Nov. 27): Started and played all 80 defensive snaps, recording eight tackles (six solo) and a pass defensed... At Chicago (Dec. 4): Started and played all 52 snaps, finishing with five tackles (three solo), a tackle for a loss and a forced fumble. Forced the second fumble of his career when he stripped WR Chase Claypool after he made a catch over the middle in the second quarter, a fumble that S Rudy Ford recovered at the Green Bay 39. Brought down Claypool for a 1-yard loss on a reception midway through the third quarter. Also appeared on 11 special teams snaps and recorded a tackle. appeared on 11 special teams snaps and recorded a tackle.

### REGULAR-SEASON COMPARISON: DEFENSIVE - LOS ANGELES RAMS

				1	<b>TACKLES</b>									MISC	
DATE	OPP	W/L	GP/GS	TOT	SOLO	ASST	SACK	YDS.	INT	TFL	PD	QBH	TD	FF	FR
12/16/18	PHI @ LA	W	S	14	11	3	0.0	0.0	0	- 1	0	0	0	0	0
11/28/21	GB vs. LA	W	S	5	3	2	0.0	0.0	1	0	4	0	1	0	0
TOTALS		2/0	2/2	19	14	5	0.0	0.0	1	1	4	0	1	0	0

	PASIII DOUGLAS	' NFL REGULAR-SEASON D	SEEENSIVE STATISTICS
--	----------------	------------------------	----------------------

							TAC	WI E	,			IN	TED	EDT	101	10							о т			A III	20
			-				IAL	KLE			_	IIV		EPT	IUN	_	_	_	_	_		_	ST	_		MI	
YEAR	TEAM	GP	GS	TK	S	Α	TFL	YDS	SK	YDS	QBH	NO	YDS	LG	TD	PD	FF	FR	TD	YDS	TK	S	Α	FF	FR	S	Α
2017	Eagles	14	5	24	22	2	0	0	0.0	0.0	0	2	7	7	0	11	0	0	0	0	1	1	0	0	0	0	0
2018	Eagles	16	7	57	48	9	6	14	0.0	0.0	0	3	14	17	0	4	0	0	0	0	1	0	1	0	0	0	0
2019	Eagles	16	6	35	24	11	3	5	0.0	0.0	1	0	0	0	0	10	0	0	0	0	0	0	0	0	0	0	0
2020	Panthers	14	11	62	50	12	1	1	0.0	0.0	0	0	0	0	0	9	0	0	0	0	0	0	0	0	0	0	0
2021	Packers	12	9	52	48	4	1	4	0.0	0.0	0	5	105	55t	2	13	1	0	0	0	5	4	1	0	0	0	0
2022	Packers	13	8	59	47	12	4	7	1.0	0.0	1	2	21	22	0	8	1	0	0	0	6	5	1	0	0	0	0
NFL TO	OTALS	85	46	289	239	50	15	31	1.0	0.0	2	12	147	55t	2	55	2	0	0	0	13	10	3	0	0	0	0

#### RASUL DOUGLAS' NFL POSTSEASON DEFENSIVE STATISTICS YEAR TEAM GP S A TFL YDS SK YDS OBH NO YDS LG TD PD FF FR TD YDS TK S A FF FR Eagles 0 0 0 0.0 0.0 0 0 0 0 10 10 0 0 0.0 ololol Eagles 0.0 0 0 ol ol 0 0 0 0 0.0 0.0 Eagles 0.0 ol 1 0 0.0 2021 Packers **NFL TOTALS** 3 14 0.0 0.0 1 0

#### SINGLE-GAME HIGHS: DEFENSIVE

Passes Defensed 4 vs. Los Angeles Rams, Nov 28, 2021
3 at Washington Commanders, Oct 23, 2022

...3 more at 3.
Forced Fumbles 1 at Chicago Bears, Dec 04, 2022

1 vs. Washington Football Team. Oct 24, 2021

Tackles For Loss 2 vs. Detroit Lions, Sep 22, 2019 1 at Chicago Bears, Dec 04, 2022

...12 more at 1.

Interceptions 2 vs. Cleveland Browns, Dec 25, 2021
1 vs. Tennessee Titans, Nov 17, 2022

...9 more at 1.

Interception Return Yards 55 vs. Chicago Bears, Dec 12, 2021
33 vs. Los Angeles Rams, Nov 28, 2021
33 vs. Los Angeles Rams, Nov 28, 2021
2 vs. Cleveland Browns, Dec 25, 2021
1 at Chicago Bears, Dec 04, 2022

...10 more at 1.

DATE	OPPONENT	P/S	TK	S	A SK	YDS	IŃT	PD	FF	FR
09/11	at Vikings	Р	4	4	0.00	0.0	0	0	0	0
09/18	Bears	S	2	2	0.0	0.0	0	0	0	0
09/25	at Buccaneers	S	8	8	0.00	0.0	0	2	0	0
10/02	Patriots	S	3	2	1 0.0	0.0	0	0	0	0
10/09	Giants	Р	1	1	0.0	0.0	0	0	0	0
10/16	Jets	Р	2	2	0.0	0.0	0	0	0	0
10/23	at Commanders	Р	10	5	5 0.0	0.0	0	3	0	0
10/30	at Bills	S	5	5	0 1.0	0.0	- 1	1	0	0
11/06	at Lions	Р	5	4	1 0.0	0.0	0	0	0	0
11/13	Cowboys	S	2	2	0.0	0.0	0	0	0	0
11/17	Titans	S	4	3	1 0.0	0.0		1	0	0
11/27	at Eagles	S	8	6	2 0.0	0.0	0	1	0	0
12/04	at Bears	S	5	3	2 0.0	0.0	0	0	1	0
2022 T	OTALS	13-8	59	47	12 1.0	0.0	2	8	1	0

ast name is pronounced ee-nag-BAR-ee.

Played in 44 games with 21 starts in four seasons with the Gamecocks, finishing his career with 121 tackles (73 solo), 24 tackles for a loss, 15 sacks, 19 QB hurries, four passes defensed, four forced fumbles and a fumble recover

Earned first-team All-Southeastern Conference honors and third-team All-America recognition from Pro Football Focus as a

Zarrieu Inst-team All-America recognition from Pro Football Focus as a senior in 2021 after leading the team in tackles for a loss (seven), sacks (4½) and QB hurries (11).
 Posted a career-high six sacks in eight games as a junior in 2020 on his way to earning first-team All-SEC honors from the coaches and second-team recognition from The Associated Press.
 Selected by the Packers in the fifth round (No. 179 overall) of the 2022 NFL Draft, just the second defensive player out of the University of South Carolina to be picked by Green Bay (LB Ed Holler, 14th round in 1963).
 Was named the Class AA Defensive Player of the Year and earned first-team all-state honors as a senior at Hapeville Charter Academy (Albarto, Ca).

Academy (Atlanta, Ga.).

2022 SEASON: Has played in all 13 games with four starts and has registered 26 tackles (16 solo), two sacks, four tackles for a loss, four QB hits and a pass defensed...At Minnesota (Sept. 11): Appeared on 10 plays on defense in his NFL debut, where he registered two tackles (both solo). Also played one snap on special teams...Vs. Chicago (Sept. 18): Appeared on four defensive snaps...At Tampa Bay (Sept. 25): Appeared on 23 defensive snaps and one on special teams...Vs. New England (Oct. 2): Appeared on 11 plays on defense and five on special teams...Vs. N.Y. Jets (Oct. 16): Appeared on 13 defensive snaps, recording a solo tackle, and played two special teams snaps...Vs. N.Y. Jets (Oct. 16): Appeared on 11 defensive snaps and recorded two solo tackles and a sack. Brought down OB Zach Wilson for a 4-yard loss early in the second quarter for the first of his career. Also played six special teams snaps...At Washington (Oct. 23): Played 31 snaps on defense and registered three tackles (one solo), a sack and two OB hits. Sacked QB Taylor Heinicke for a 3-yard loss early in the fourth quarter, giving him a sack in back-to-back games as he became the first Green Bay rookie to do so since DL Dean Lown (Weeks 13-14) in 2016. Alt Buffalo (Oct. 30): Appeared on 21 defensive snaps and recorded two solo tackles, both for a loss. Brought down WR Isaiah McKenzie for a 5-yard loss on a first-quarter run and brought down RB Devin Singletary for a 4-yard loss on a run early in the fourth quarter. Also played five special teams snaps....Vs. Dallas (Nov. 6): Appeared on 26 defensive snaps and recorded a solo tackle. Also appeared on three plays on special teams....Vs. Dallas (Nov. 6): Appeared on 26 defensive snaps and recorded a solo tackle. Also appeared on three plays on special teams... Vs. Dallas (Nov. 13): Appeared on 20 detensive snaps and recorded a solio tackie. Also appeared on three plays on special teams...V. Datas (Nov. 13): Made his first NFL start, playing 62 snaps on defense and recording a career-high five tackles (three solo) and a QB hit. Also appeared on four special teams snaps...Vs. Tennessee (Nov. 17): Started and played 36 defensive snaps, recording a assisted tackle. Also appeared on four plays on special teams...At Philadelphia (Nov. 27): Started and played 63 snaps, recording a career-high seven tackles (three solo) and a pass defensed. Stopped 0B Jalen Hurts for no gain on a run on third-and-1 that led to a turnover on downs...At Chicago (Dec. 4): Started and played 29 snaps on defense, posting two tackles (one solo). Also appeared on eight plays on special teams.

#### KINGSLEY ENAGBARE'S NFL REGULAR-SEASON DEFENSIVE STATISTICS GS TK S A TFL YDS SK YDS QBH NO YDS LG TD PD FF FR TD YDS TK S A FF FR S A YFAR. TFΔM 4 26 16 10 16 2.0 7.0 0 0 0 0 1 0 0 0 0 0 0 0 0 0 0 2022 Packers 13 4 4 0 0 0 0 0 0 0 0 0 0 0 0 0 0 4 26 16 10 16 2.0 7.0 0 1 NFL TOTALS 13 4

Sacks

### SINGLE-GAME HIGHS: DEFENSIVE

Total Tackles 7 at Philadelphia Eagles, Nov 27, 2022 5 vs. Dallas Cowboys, Nov 13, 2022 Solo Tackles 3 at Philadelphia Eagles, Nov 27, 2022

3 vs. Dallas Cowboys, Nov 13, 2022

1.0 vs. New York Jets, Oct 16, 2022 **Tackles For Loss** 2 at Buffalo Bills, Oct 30, 2022

1 at Washington Commanders, Oct 23, 2022

1.0 at Washington Commanders, Oct 23, 2022

...1 more at 1.

#### 2022 GYG REGIII AR SEASON (PACKERS)

2022	GAG KEGULA	IN SEAS	Oi	. (	PACE	LL	J)				
DATE	OPPONENT	P/S	TK	S	A SK	YDS	INT	PD	FF	FR	
09/11	at Vikings	Р	2	2	0.00	0.0	0	0	0	0	
09/18	Bears	P	0	0	0.00	0.0	0	0	0	0	
09/25	at Buccaneers	Р	0	0	0.0	0.0	0	0	0	0	
10/02	Patriots	Р	0	0	0.00	0.0	0	0	0	0	
10/09	Giants	P	1	1	0.00	0.0	0	0	0	0	
10/16	Jets	Р	2	2	0 1.0	4.0	0	0	0	0	
10/23	at Commanders	P	3	1	2 1.0	3.0	0	0	0	0	
10/30	at Bills	Р	2	2	0.0	0.0	0	0	0	0	
11/06	at Lions	Р	1	1	0.00	0.0	0	0	0	0	
11/13	Cowboys	S	5	3	2 0.0	0.0	0	0	0	0	
11/17	Titans	S	1	0	1 0.0	0.0	0	0	0	0	
11/27	at Eagles	S	7	3	4 0.0	0.0	0	1	0	0	
12/04	at Bears	S	2	1	1 0.0	0.0	0	0	0	0	
2022 T	OTALS	13-4	26	16	102.0	7.0	0	1	0	0	

- Appeared in 50 games with 30 starts in five seasons with the Hurricanes, recording 60 tackles (21 solo), eight tackles for a
- Appeared in 30 starts in live Seasons with the nurricanes, recording to tackies (21 solo), eight tackies for a loss, three sacks, a pass defensed and a forced fumble.
   Started all 13 contests as a junior in 2019, finishing with career highs in tackles for a loss (3½) and sacks (three) as he helped Miami rank No. 17 in the nation in rushing defense (114.6 ypg) and No. 10 in yards allowed per carry (3.17 avg.).
   Selected by the Packers with the second of four picks in the seventh round (No. 234 overall) of the 2022 NFL Draft, a pick acquired from Denver along with a fifth-round selection (No. 179 overall) in exchange for Green Bay's fifth-round pick (No. 171 overall) overall).
- Became just the second defensive player from the University of Miami (Fla.) to be drafted by the Packers, joining LB Jonathan Garvin (seventh round in 2020).
   Earned first-team all-county recognition from the Sun-Sentinel as a senior at Dillard High School (Fort Lauderdale, Fla.).

2022 SEASON: Has been inactive (healthy scratch) for all 13 games.

2022 GVG DEGILI AD SEASON (DACKEDS)

ZUZZ GAG KEGULA	IN SEA	JOH (PACKERS)
DATE OPPONENT	P/S	TK S A SK YDS INT PD FF FR
09/11 at Vikings		ON INACTIVE LIST
09/18 Bears		ON INACTIVE LIST
09/25 at Buccaneers		ON INACTIVE LIST
10/02 Patriots		ON INACTIVE LIST
10/09 Giants		ON INACTIVE LIST
10/16 Jets		ON INACTIVE LIST
10/23 at Commanders		ON INACTIVE LIST
10/30 at Bills		ON INACTIVE LIST
11/06 at Lions		ON INACTIVE LIST
11/13 Cowboys		ON INACTIVE LIST
11/17 Titans		ON INACTIVE LIST
11/27 at Eagles		ON INACTIVE LIST
12/04 at Bears		ON INACTIVE LIST
2022 TOTALS		0 0 0 0 0 0 0 0 0

AT A CLANCE

Was originally drafted by the Arizona Cardinals in the sixth round (No. 208 overall) in 2017.

- After two seasons with the Cardinals (2017-18), played for the Philadelphia Eagles for two seasons (2019-20) and spent last season with the Jacksonville Jaguars (2021).
- Played in 56 games with six starts for the Cardinals, Eagles and Jaguars, registering 59 tackles (42 solo), two tackles for a loss, three passes defensed, two QB hits, a half-sack and an interception. Also posted 29 tackles on special teams, including a career-high 11 for the Eagles in 2020.

2022 SEASON: Has appeared in all 13 games with four starts and has recorded 32 tackles (25 solo), two interceptions (tied for No. 2 on the team), a forced fumble, a fumble recovery and two passes defensed... Has added four tackles on special teams... At Minnesota (Sept. 11): Played seven special teams anaps in his Green Bay debut... Vs. Chicago (Sept. 18): Appeared on eight plays on special teams... At Tampa Bay (Sept. 25): Appeared on 17 snaps on special teams and logged a tackle... Vs. New England (Oct. 2): Saw significant action on defense in place of an injured Adrian Amos (concussion), appearing on 44 of 58 defensive snaps and leading the secondary with a career-high seven tackles (six solo)... Vs. N.Y. Giants (Oct. 9): Played 10 special teams snaps and recorded a tackle... Vs. N.Y. Jets (Oct. 16): Appeared on four plays on defense and recorded two tackles (both solo). Also played 14 snaps on special teams...At Washington (Oct. 23): Appeared on nine defensive snaps and recorded four tackles (two solo). Also appeared on 10 special teams plays and registered a tackle... At Buffalo (Oct. 30): Appeared on six snaps on defense and five on special teams... Vs. Dallas (Nov. 13): Made his first start for Green Bay, playing 63 snaps on defense and recording four tackles (all solo), two passes defensed and a career-high two interceptions. Logged his first INT of QB Dak Prescott in the end zone with 6:57 left in the second quarter after Dallas drove the ball down to Green Bay's 11-yard line, returning it 34 yards to Green Bay 3. His second INT came on the Cowboys' next possession in the second quarter as he picked Prescott off again and returned it 34 yards to the Dallas 24. Became the first Packer with INTs on back-to-back possessions since S Ha Ha Clinton-Dix recorded INTs on back-to-back drives in the third quarter at Chicago on Dec. 18, 2016. Became the first Packer with two INT rems of 30-plus yards in a game since S Charlie Peprah (76, 40) at San Diego on Nov. 6, 2011... Vs. Tennessee (Nov. 17): Started and pla

RUD	Y FORD'S	NFL REG	UL	٩R	-SE	A	SON	I DE	FEI	NSI	/E S	TA	TIS	TIC	S												
							TA	CKLE	S			IN	TERC	EPT	TION	IS							ST			MI	sc
YEAR	TEAM	GP	GS	TK	S	Α	TFL	YDS	SK	YDS	QBH	NO	YDS	LG	TD	PD	FF	FR	TD	YDS	TK	S	Α	FF	FR	S	I
2017	Cardinals	10	0	0	0	0	0	0	0.0	0.0	0	0	0	0	0	0	0	0	0	0	5	5	0	0	0	0	(
2018	Cardinals	13	1	4	2	2	0	0	0.0	0.0	0	0	0	0	0	0	0	0	0	0	8	7	1	0	0	0	(
2019	Eagles	10	0	2	1	1	0	0	0.0	0.0	0	0	0	0	0	0	0	0	0	0	4	2	2	0	0	0	(
2020	Eagles	8	1	4	3	1	1	1	0.0	0.0	0	0	0	0	0	0	0	0	0	0	11	10	1	0	0	0	(
2021	Jaguars	15	4	50	37	13	1	1	0.5	2.5	2	1	8	8	0	3	0	0	0	0	3	2	1	0	0	0	(
2022	Packers	13	4	32	25	7	0	0	0.0	0.0	0	2	68	34	0	2	1	1	0	1	4	2	2	0	0	0	(
NFL TO	OTALS	69	10	92	68	24	2	2	0.5	2.5	2	3	76	34	0	5	1	1	0	- 1	35	28	7	0	0	0	0

## SINGLE-GAME HIGHS: DEFENSIVE

Total Tackles 9 at Philadelphia Eagles, Nov 27, 2022 7 vs. New England Patriots, Oct 02, 2022

...1 more at 7.

Solo Tackles 6 at Philadelphia Eagles, Nov 27, 2022 6 vs. New England Patriots, Oct 02, 2022

...1 more at 6.

 Sacks
 0.5 at Los Angeles Rams, Dec 05, 2021

 Passes Defensed
 3 vs. Buffalo Bills, Nov 07, 2021

 Forced Fumbles
 2 vs. Dallas Cowboys, Nov 13, 2022

 1 at Philadelphia Eagles, Nov 27, 2022

Fumble Recoveries 1 at Chicago Bears, Dec 04, 2022

Tackles For Loss 1 at Los Angeles Rams, Dec 05, 2021 1 at Dallas Cowboys, Dec 27, 2020

| Interceptions | 2 vs. Dallas Cowboys, Nov 13, 2022 | 1 vs. Buffalo Bills, Nov 07, 2021 | Interception Return Yards | 68 vs. Dallas Cowboys, Nov 13, 2022 | 8 vs. Buffalo Bills, Nov 07, 2021 | 8 vs. Buffalo Bills, Nov 07, 2021 |

Special Teams Tackles 3 at Washington Football Team, Sep 13, 2020

2 at New York Giants, Nov 15, 2020

...4 more at 2.

Longest Opponent's Fumble Return 1 at Chicago Bears, Dec 04, 2022

DATE	OPPONENT	P/S	TK	S	À	SK	YDS	INT	PD	FF	FR	
09/11	at Vikings	Р	0	0	0	0.0	0.0	0	0	0	0	
09/18	Bears	Р	0	0	0	0.0	0.0	0	0	0	0	
09/25	at Buccaneers	Р	0	0	0	0.0	0.0	0	0	0	0	
10/02	Patriots	Р	7	6	1	0.0	0.0	0	0	0	0	
10/09	Giants	Р	0	0	0	0.0	0.0	0	0	0	0	
10/16	Jets	Р	2	2	0	0.0	0.0	0	0	0	0	
10/23	at Commanders	Р	4	2	2	0.0	0.0	0	0	0	0	
10/30	at Bills	Р	0	0	0	0.0	0.0	0	0	0	0	
11/06	at Lions	Р	1	0	1	0.0	0.0	0	0	0	0	
11/13	Cowboys	S	4			0.0	0.0	2	2	0	0	
11/17	Titans	S	3	3	0	0.0	0.0	0	0	0	0	
11/27	at Eagles	S	9	6	3	0.0	0.0	0	0	1	0	
12/04	at Bears	S	2	2	0	0.0	0.0	0	0	0	1	
2022 T	OTALS	13-4	32	25	7	0.0	0.0	2	2	1	1	

Ht: 6-1 | Wt: 202 | Born: August 29, 1998 | NFL Games Played/Started: 4/0 | Acquired: FA-21

2022 SEASON: Has appeared in three games on the season, seeing time on special teams...Was signed to the practice squad on Oct. 18 and then was a gameday elevation in Week 8 and Week 12...Was signed to the active roster from the practice squad on Nov. 29...At Buffalo (Oct. 30): Appeared on nine snaps on special teams in his season debut...At Philadelphia (Nov. 27): Played 18 snaps on special teams...At Chicago (Dec. 4): Appeared on 15 plays on special teams.

#### INNIS GAINES' NFL REGULAR-SEASON DEFENSIVE STATISTICS GP GS TK S A TFL YDS SK YDS QBH NO YDS LG TD PD FF FR TD YDS TK S A FF FR S YEAR TEAM 0 0 0 0 1 0 1 0 0 0 0 0.0 0.0 2021 Packers 1 000 0 0 0 0 0 0 0 0 0 0 2022 Packers 3 0.0 0.0 0 0 0 0 NFL TOTALS 4 0 0.0 0.0 0 0 0 0 0 0 0 0 0 0 1 0 1 0 0 0 0

LULL	ONO ILLOOL	711 OF	DOIN (FAU		,		
DATE	OPPONENT	P/S	TK S A SK Y	DS IN	T PD	FF	FR
09/11	at Vikings		NOT 0	N RO	STEF	l	
09/18	Bears		NOT 0	N RO	STEF	ł	
09/25	at Buccaneers		NOT 0	N RO	STEF	ł	
10/02	Patriots		NOT 0	N RO	STEF	ł	
10/09	Giants		NOT 0	N RO	STEF	ł	
10/16	Jets		NOT 0	N RO	STEF	ł	
10/23	at Commanders		PRACT	ICE S	QUAI	)	
10/30	at Bills		PRACT	ICE S	QUAI	)	
11/06	at Lions		PRACT	ICE S	QUAI	)	
11/13	Cowboys		PRACT	ICE S	QUAI	)	
11/17	Titans		PRACT	ICE S	QUAI	)	
11/27		Р	0.000.0	0.0	0 0	0	0
12/04	at Bears	Р		0.0	0 0	0	0
2022 T	OTALS	2-0	0.000.0	0.0	0 0	0	0

Ht: 6-5 | Wt: 229 | Born: February 26, 1997 | NFL Games Played/Started: 13/0 | Acquired: FA-20

- Signed to the 53-man roster on Nov. 16, 2021

- Appeared in seven games in 2021, logging 11 tackles (six solo) and a sack.
   Spent his entire rookie season in 2020 on the Packers' practice squad, appearing in one contest.
   Was a gameday elevation to the active roster in Week 1, making his NFL debut at Minnesota (Sept. 13) and appeared on nine
- Originally signed by Green Bay as an undrafted free agent on April 30, 2020.

2022 SEASON: Played in five games on special teams before being placed on injured reserve (hamstring) on Oct. 15...At Minnesota (Sept. 11): Appeared on 16 plays on special teams and registered a tackle...Vs. Chicago (Sept. 18): Played 15 special teams snaps and posted a tackle...At Tampa Bay (Sept. 25): Appeared on 20 special teams snaps and registered a tackle...Vs. New England (Oct. 2): Appeared on 21 special teams snaps and recorded a tackle...Vs. N.Y. Giants (Oct. 9): Appeared on 13 special teams snaps and recorded a tackle.

## **REGULAR-SEASON COMPARISON: DEFENSIVE - LOS ANGELES RAMS**

				1	TACKLES								- 1	MISC	
DATE	OPP	W/L	GP/GS	TOT	SOLO	ASST	SACK	YDS.	INT	TFL	PD	QBH	TD	FF	FR
11/28/21	GB vs. LA	W	Р	1	1	0	0.0	0.0	0	0	0	0	0	0	0
TOTALS		1/0	1/0	1	1	0	0.0	0.0	0	0	0	0	0	0	0

### **TIPA GALEAI'S NFL REGULAR-SEASON DEFENSIVE STATISTICS**

							Т	ACKL	.ES			IN	TERC	EPT	101	IS							ST			MI	SC
YEAR	TEAM	GP	GS T	κ	S	Α	TFL	YDS	SK	YDS	QBH	NO	YDS	LG	TD	PD	FF	FR	TD	YDS	TK	S	Α	FF	FR	S	Α
2020	Packers	1	0	0	0	0	0	0	0.0	0.0	0	0	0	0	0	0	0	0	0	0	0	0	0	0	0	0	0
2021	Packers	7	0 1	11	6	5	- 1	3	1.0	3.0	1	0	0	0	0	0	0	0	0	0	1	1	0	0	0	0	0
2022	Packers	5	0	0	0	0	0	0	0.0	0.0	0	0	0	0	0	0	0	0	0	0	4	2	2	0	0	0	0
NFL T	OTALS	13	0 1	11	6	5	- 1	3	1.0	3.0	- 1	0	0	0	0	0	0	0	0	0	5	3	2	0	0	0	0

## TIPA GALEAUS NEL POSTSEASON DEFENSIVE STATISTICS

				_	_	_	_				•			_										-	_		_
							Ţ	ACKL	.ES			IN	ITERC	EPT	101	IS							<b>S</b> 1			MI	SC
YEAR	TEAM	GP	GS	TK	S	Α	TFL	YDS	SK	YDS	QBH	NO	YDS	LG	TD	PD	FF	FR	TD	YDS	ΤK	S	Α	FF	FR	S	Α
2021	Packers	1	0	0	0	0	0	0	0.0	0.0	0	0	0	0	0	0	0	0	0	0	0	0	0	0	0	0	0
NFL TO	DTALS	1	0	0	0	0	0	0	0.0	0.0	0	0	0	0	0	0	0	0	0	0	0	0	0	0	0	0	0

## SINGLE-GAME HIGHS: DEFENSIVE

3 vs. Chicago Bears, Dec 12, 2021 **Total Tackles** 3 at Minnesota Vikings, Nov 21, 2021 Solo Tackles 2 vs. Cleveland Browns, Dec 25, 2021

2 at Minnesota Vikings, Nov 21, 2021 Sacks 1.0 vs. Cleveland Browns, Dec 25, 2021 Tackles For Loss 1 vs. Cleveland Browns, Dec 25, 2021 Special Teams Tackles 1 vs. Minnesota Vikings, Jan 02, 2022

2022	GXG REGUL	AR SEA							
DATE	OPPONENT	P/S	TK S	A SK	YDS	INT	PD	FF	FR
09/11	at Vikings	Р	0.0	0.0	0.0	0	0	0	0
09/18	Bears	Р	0.0	0.0	0.0	0	0	0	0
09/25	at Buccaneers	Р	0.0	0.0	0.0	0	0	0	0
10/02	Patriots	Р	0.0	0.0	0.0	0	0	0	0
10/09	Giants	Р	0.0	0.0	0.0	0	0	0	0
10/16	Jets			INJUF	RED F	RESE	RV	Ε	
10/23	at Commanders			INJUF	RED F	RESE	RVI	Ε	
10/30	at Bills			INJUF	RED F	RESE	RVI	Ε	
11/06	at Lions			INJUF	RED F	RESE	RVI	Ε	
11/13	Cowboys			INJUF	RED F	RESE	RVI	Ε	
11/17	Titans			INJUF	RED F	RESE	RVI	Ε	
11/27	at Eagles			INJUF	RED F	RESE	RVI	Ε	
12/04	at Bears			INJUF	RED F	RESE	RV	Ε	
2022 T	OTALS	5-0	0 0	0.0	0.0	0	0	0	0

Ht: 6-4 | Wt: 257 | Born: July 28, 1999 | NFL Games Played/Started: 35/1 | Acquired: D7b-20

- Played in 16 games with one start in 2021, posting 19 tackles (15 solo), 1½ sacks, a tackle for a loss and five QB hits. Played in eight contests for the Packers as a rookie in 2020, recording five tackles (two solo).
- Selected by the Packers with the second of two selections in the seventh round (No. 242 overall) of the 2020
- NFL Draft, a pick obtained from Baltimore in 2018 in exchange for RB Ty Montgomery.

  Appeared in 38 games with 24 starts at defensive end during his three seasons at the University of Miami (Fla.), recording 106 tackles (46 solo), 29 tackles for a loss, 12½ sacks, four fumble recoveries, four forced fumbles and five passes defensed.

2022 SEASON: Has appeared in 11 games and has been inactive for two contests...Has posted seven tackles (all assisted), two QB 2022 SEASON: Has appeared in 11 games and has been inactive for two contests. Has posted seven tackles (all assisted), two OB hits and two passes defensed...At Minnesota (Sept. 11): Played 12 snaps on defense and 10 snaps on special teams...Vs. Chicago (Sept. 18): Appeared three plays on defense and seven on special teams...At Tampa Bay (Sept. 25): Appeared on 12 snaps on defense and 10 on special teams...Vs. New England (Oct. 2): Appeared on 13 defensive snaps, recording a OB hit, and played 11 special teams snaps...Vs. N. Y. Giants (Oct. 9): Appeared on 12 defensive snaps, registering a pass defensed, and played 10 special teams snaps...Vs. N. Y. Jets (Oct. 16): Appeared on 10 defensive snaps and recorded two tackles. Also played 12 special teams snaps...At Washington (Oct. 2): Inactive (healthy scratch)...At Buffalo (Oct. 30): Inactive (healthy scratch)...At Detroit (Nov. 6): Appeared on 20 defensive snaps and recorded an assisted tackle and a OB hit. Also appeared on four plays on special teams...Vs. Dallas (Nov. 13): Appeared on 28 defensive snaps, recording an assisted tackle and a pass defensed. Also appeared on 10 special teams snaps...Vs. Tennessee (Nov. 17): Appeared on 25 defensive snaps and posted two tackles (both assisted). Also played eight snaps on special teams...At Chicago (Dec. 4): Appeared on 19 defensive snaps and posted an assisted tackle. Also appeared on six plays on special teams...

JON/	ATHAN (	SARVIN'S N	NFL	RE	G	UL	AR-	SEA	SO	N D	EFE	NSI	VE:	ST.	AT	IST	IC	S								
							TA	CKLE	S			IN	TERC	EPT	TION	IS							ST		M	ISC
YEAR	TEAM	GP	GS	TK	S	Α	TFL	YDS	SK	YDS	QBH	NO	YDS	LG	TD	PD	FF	FR	TD	YDS	TK	S	A FE	FR	S	Α
2020	Packers	8	0	5	2	3	0	0	0.0	0.0	0	0	0	0	0	0	0	0	0	0	0	0	0 0	0	0 (	0
2021	Packers	16	1	19	15	4	1	4	1.5	7.5	5	0	0	0	0	0	0	0	0	0	0	0	0 0	0 (	0 (	0
2022	Packers	11	0	7	0	7	0	0	0.0	0.0	2	0	0	0	0	2	0	0	0	0	0	0	0 0	0	0 (0	0
NFL TO	OTALS	35	1 3	31	17	14	- 1	4	1.5	7.5	7	0	0	0	0	2	0	0	0	0	0	0	0 0	0 (	0 (	0

### SINGLE-GAME HIGHS: DEFENSIVE

Total Tackles 6 at Detroit Lions, Jan 09, 2022 3 vs. Seattle Seahawks, Nov 14, 2021

...1 more at 3.

Solo Tackles 4 at Detroit Lions, Jan 09, 2022 3 vs. Seattle Seahawks, Nov 14, 2021

Sacks 1.0 at Chicago Bears, Oct 17, 2021

0.5 at San Francisco 49ers, Sep 26, 2021

Passes Defensed

1 vs. Dallas Cowboys, Nov 13, 2022 1 vs. New York Giants, Oct 09, 2022

**Tackles For Loss** 

1 at Chicago Bears, Oct 17, 2021

2022	GXG REGUL	AR SEA	SON	(PA	CK	ERS	6)		
DATE	OPPONENT	P/S	TK S A	SK	YDS	INT	ΡD	FF	FR
09/11	at Vikings	Р	0 0 0	0.0	0.0	0	0	0	0
09/18	Bears	Р	000	0.0	0.0	0	0	0	0
09/25	at Buccaneers	Р	000	0.0	0.0	0	0	0	0
10/02	Patriots	Р	0 0 0	0.0	0.0	0	0	0	0
10/09	Giants	Р	0 0 0	0.0	0.0	0	1	0	0
10/16	Jets	Р	202	0.0	0.0	0	0	0	0
10/23	at Commanders		(	AI NC	ACT	IVE L	IS1	Γ	
10/30	at Bills		(	AI NC	ACT	IVE L	IS1	Γ	
11/06	at Lions	Р	101	0.0	0.0	0	0	0	0
11/13	Cowboys	Р	101	0.0	0.0	0	1	0	0
11/17	Titans	Р	202	0.0	0.0	0	0	0	0
11/27	at Eagles	Р	0 0 0	0.0	0.0	0	0	0	0
12/04	at Bears	Р	101	0.0	0.0	0	0	0	0
2022 T	OTALS	11-0	707	0.0	0.0	0	2	0	0

AT A GLANCE

- Among NFL linebackers, ranked No. 3 in QB hits (39), No. 6 in pressures (84) and No. 8 in sacks (141/2) over the last two seasons (2020-21), according to TruMedia.
- In 2021, teamed with Preston Smith to become just the second linebacker duo in team history (since 1982) to both register nine-plus sacks in the same season (Preston Smith and Za'Darius Smith in 2019)
- Led the team with 28 QB hits (No. 7 in the NFL) in 2021 and finished No. 5 among NFL LBs with 53 QB pressures according to NFL Next Gen Stats.
- Finished No. 2 on the team with five sacks and tied for No. 2 on the team with 11 QB hits in 2020. Also appeared in both postseason contests, finishing with 1½ sacks (No. 2 on the team), and three QB hits (lied for No. 1 on the team). Earned first-team All-Big Ten recognition from the league's coaches as a sophomore and as a junior at the University of
- Michigan, also earning second-team honors from The Associated Press in both of those seasons.

2022 SEASON: Started nine contests before a knee injury ended his season (placed on injured reserve on Nov. 9)...Posted a teambest six sacks while also registering 32 tackles (21 solo), 12 QB hits (No. 2 on the team) and seven tackles for a loss...Registered 12 sacks in his last 11 home games and posted at least one in five straight contests at Lambeau Field...His streak of five straight games at Lambeau with a sack is tied for the longest streak in the history of the stadium (LB Za'Darius Smith, 2020)...At Minnesota (Sept. 11): Finished No. 3 on the team with seven tackles (three solo), while also recording a tackle for a loss, two QB hits and a sack, bringing QB Kirk Cousins down for a loss of 8 yards on third-and-7 in the first quarter. Dating back to 2021, he has six sacks and eight tackles for a loss, a QB hit and helped collapse the pocket and sack QB Justin Fields for a loss of 7 yards on second-and-3 early in the third quarter to help force a three-and-out. In the second quarter, darted through the line to take RB David Montgomery down for a loss of 5 yards to force a three-and-out. In the second quarter, darted through the line to take RB David Montgomery down for a loss of 5 yards to force a three-and-out. But on the control of the control of the provided of the control of the con 2022 SEASON: Started nine contests before a knee injury ended his season (placed on injured reserve on Nov. 9)... Posted a teamtheir own 22-yard line. Was the first Packer to register at least one sack in each of the first four games of the season since DE Cullen Jenkins in 2010. His streak of four straight games with a sack tied for No. 3 in team history behind only five-game streaks by LB Tim Harris (1989) and DE Kabeer Gbaja-Biamila (2000-01)...Vs. N.Y. Giants (Oct. 9): Posted three tackles (all solo) on 43 defensive snaps...Vs. N.Y. Jets (Oct. 16): Finished with four tackles (all solo to tie for team lead), two tackles for a loss, a QB hit and a sack when he took down QB Zach Wilson for a loss of 7 yards on third-and-6, forcing a punt. There of his four tackles went for no gain or a loss and the fourth was a gain of a yard...Al Washington (Oct. 23): Posted two tackles (both assists) and a team-best three QB hits on 45 defensive snaps before a concussion ended his day. Two his QB hits led to incompletions and the other one came when he hit QB Taylor Heinicke as he released the ball that was intercepted and returned for a TD by LB De Vondre Campbell...Al Buffalo (Oct. 30): Registered a tackle (solo) and a pass defensed when he deflected a pass coming out of QB Josh Allen's hand early in the third quarter...Alt Detroit (Nov. 6): Recorded three tackles (two solo) and a QB hit on 28 defensive plays before a knee injury ended his day in the third quarter.

RASI	HAN GAF	RY'S NFL I	REGI	ULA	۱R	-SE	EAS	ON	DEF	ENSI	VE :	ST/	ATIS	TI	cs												
							T	ACKL	.ES			IN.	TERC	EPT	101	IS							ST		IN	AIS	C
YEAR	TEAM	GP	GS	TK	S	Α	TFL	YDS	SK	YDS	QBH	NO	YDS	LG	TD	PD	FF	FR	TD	YDS	ΤK	S	Α	FF F	R	S	Α
2019	Packers	16	0	30	14	16	3	16	2.0	13.0	7	0	0	0	0	0	0	1	0	0	0	0	0	0	0	0	0
2020	Packers	15	4	35	19	16	5	27	5.0	31.0	11	0	0	0	0	1	0	1	0	1	0	0	0	0	0	0	0
2021	Packers	16	16	47	27	20	8	52	9.5	71.0	28	0	0	0	0	0	2	1	0	0	0	0	0	0	0	0	0
2022	Packers	9	9	32	21	11	7	41	6.0	45.0	12	0	0	0	0	1	1	1	0	0	0	0	0	0	0	0	0
NFL TO	OTALS	56	29	144	81	63	23	136	22.5	160.0	58	0	0	0	0	2	3	4	0	1	0	0	0	0	0	0	0

RASH	HAN GAF	RY'S NFL I	POST	TS	ΕA	SC	ON DE	FEN	ISIV	E ST	ΆΤ	ISTI	CS													
							TAC	(LES			IN	ITERC	EPT	ION	S							ST			MI	SC
YEAR	TEAM	GP	GS	TK	S	A T	TFL YD	SK	YDS	QBH	NO	YDS	LG	TD	PD	FF	FR	TD	YDS	TK	S	Α	FF	FR	S	Α
2019	Packers	2	0	2	0	2	0	0.0	0.0	0	0	0	0	0	0	0	0	0	0	0	0	0	0	0	0	0
2020	Packers	2	0	5	3	2	1	4 1.5	8.5	3	0	0	0	0	0	0	0	0	0	0	0	0	0	0	0	0
2021	Packers	1	1	4	4	0	3 1	0 2.0	10.0	3	0	0	0	0	0	0	0	0	0	0	0	0	0	0	0	0
NFL TO	OTALS	5	1	11	7	4	4 1	4 3.5	18.5	6	0	0	0	0	0	0	0	0	0	0	0	0	0	0	0	0

#### SINGLE-GAME HIGHS: DEFENSIVE 7 vs. New England Patriots, Oct 02, 2022 Total Tackles Forced Fumbles 1 vs. New England Patriots, Oct 02, 2022 7 at Minnesota Vikings, Sep 11, 2022 1 vs. Los Angeles Rams, Nov 28, 2021 .1 more at 7. ..1 more at 1. Solo Tackles 4 vs. New York Jets, Oct 16, 2022 Fumble Recoveries 1 vs. New England Patriots, Oct 02, 2022 4 vs. New England Patriots, Oct 02, 2022 1 vs. Chicago Bears, Dec 12, 2021 1 more at 4 .2 more at 1 2 vs. New York Jets, Oct 16, 2022 Sacks 2.0 vs. New England Patriots, Oct 02, 2022 Tackles For Loss 2 vs. Chicago Bears, Sep 18, 2022 2.0 vs. Cleveland Browns, Dec 25, 2021

.1 more at 2.0. .2 more at 2 Passes Defensed 1 at Indianapolis Colts, Nov 22, 2020 Longest Opponent's Fumble Return 1 at Chicago Bears, Jan 03, 2021

## 2022 GXG REGULAR SEASON (PACKERS)

DATE	OPPONENT	P/S	TK	S	A SK	YDS	INT	PD	FF	FR
09/11	at Vikings	S	7	3	4 1.0	8.0	0	0	0	0
09/18	Bears	S	2	2	0 1.0	7.0	0	0	0	0
09/25	at Buccaneers	S	3	2	1 1.0	6.0	0	0	0	0
10/02	Patriots	S	7	4	3 2.0	17.0	0	0	1	1
10/09	Giants	S	3	3	0.00	0.0	0	0	0	0
10/16	Jets	S	4	4	0 1.0	7.0	0	0	0	0
10/23	at Commanders	S	2	0	2 0.0	0.0	0	0	0	0
10/30	at Bills	S	1	1	0.00	0.0	0	1	0	0
11/06	at Lions	S	3	2	1 0.0	0.0	0	0	0	0
11/13	Cowboys				INJURI	ED RE	SEF	RVE		
11/17	Titans				INJURI	ED RE	SEF	RVE		
11/27	at Eagles				INJURI	ED RE	SEF	RVE		
12/04	at Bears				INJURI	ED RE	SEF	RVE		
2022 T	OTALS	9-9	32	21	11 6.0	45.0	0	1	1	1

38

- Appeared in five games as a reserve, was inactive for three games and dressed but did not play in nine contests for the Packers in 2021
- Spent the first five weeks of the 2020 regular season on the Packers' practice squad before being placed on injured reserve-
- Practice squad on Oct. 13.

  Was selected by the Packers with the second of three picks in the sixth round (No. 208 overall) of the 2020 NFL Draft.

  Started 49 games at center over four years at Oregon, earning second-team All-Pacific-12 honors from *The Associated Press* his final two seasons and honorable mention from the conference's coaches all four seasons.

2022 SEASON: Has appeared in six games with one start, seeing time on offense and special teams...Was placed on injured reserve (biceps) on Oct. 22...At Minnesota (Sept. 11): Made his first NFL start, opening at RG and playing all 61 snaps. Helped the Packers rack up 111 rushing yards on just 18 carries (6.2 avg.)...Vs. Chicago (Sept. 18): Appeared on five plays on special teams...At Tampa Bay (Sept. 25): Took over at center for an injured Josh Myers (cramps) for the final three snaps of the game. Also appeared on two plays on special teams...Vs. New England (Oct. 2): Played five snaps on special teams...Vs. N.Y. Jets (Oct. 16): Took over at RG for the final series (five plays) of the first half, but sustained a biceps injury that would sideline him for the remainder of the game.

JAKE	HANSON	'S NFL I	REGUL	AR-SEASON STATISTICS
DATE	TEAM	GP	GS	
2021	Packers	5	0	
2022	Packers	6	1	
NFL TO	TALS	11	1	

Was selected by the Denver Broncos in the fifth round (No. 156 overall) of the 2019 NFL Draft

 Played one season with the Broncos (2019) before being claimed off waivers by the Rams on Sept. 7, 2020.
 For his career, has played in 49 regular-season games with seven starts, including five this season, and registered 92 tackles (56 solo), seven sacks, six tackles for a loss, 11 QB hits, three passes defensed, three forced fumbles and a fumble recovery while also posting five tackles on special teams.

" Has played in six postseason contests (2020-21), recording eight tackles (five solo) and two QB hits.

2022 SEASON: Has appeared in two games since being claimed off waivers from the Los Angeles Rams on Nov. 24...Has recorded three tackles (two solo), a sack, two tackles for a loss and a QB hit... At Philadelphia (Nov. 27): Appeared on 21 defensive snaps and posted two tackles (both solo), a sack, two tackles for a loss and a QB hit. Brought down RB Miles Sanders for a 2-yard loss on a first-quarter run and sacked QB Jalen Hurts for a 5-yard loss in the second quarter... At Chicago (Dec. 4): Appeared on 14 defensive snaps and recorded an assisted tackle. Also played two snaps on special teams

JUS1	IN HOLL	INS' NFL F	REGI	JLA	R-S	SEA	SON	l Di	EFEI	VISIV	E S	TAT	ΓIS	TI	cs										
						T/	CKLE	S			IN	TERC	EPT	TION	IS							T		MI	SC
YEAR	TEAM	GP	GS T	K S	Α	TFL	YDS	SK	YDS	QBH	NO	YDS	LG	TD	PD	FF	FR	TD	YDS	TK	S	FI	F FR	S	A
2019	Broncos	15	0 2	1 12	9	1	7	1.0	7.0	2	0	0	0	0	2	0	0	0	0	0	0 (	) (	0 0	0 (	0
2020	Rams	16	0 2	5 16	9	3	15	3.0	37.0	5	0	0	0	0	1	1	0	0	0	3	2	1 (	0 0	0	0
2021	Rams	8	2 2	2 14	8	1	15	2.0	19.0	1	0	0	0	0	0	1	0	0	0	0	0 0	) (	0 0	0 (	0
2022	Rams	10	5 2	4 14	10	1	4	1.0	11.0	3	0	0	0	0	0	1	1	0	0	2	1	1 (	0 0	0	0
2022	Packers	2	0	3 2	1	2	5	1.0	5.0	1	0	0	0	0	0	0	0	0	0	0	0 0	) (	0 0	0	0
2022	TOTAL	12	5 2	7 16	11	3	9	2.0	16.0	4	0	0	0	0	0	1	1	0	0	2	1	1	0 0	0	0
NFL TO	OTALS	51	7 9	5 58	37	8	46	8.0	79.0	12	0	0	0	0	3	3	1	0	0	5	3 2	2 (	0 0	0	0

JUST	TIN HO	LLINS' NF	L PO	ST	SE	A٥	SON	I DE	FEI	NSI\	/E S	TA'	TIST	IC	S												
							T	ACKL	.ES			IN	TERC	EPT	TION	IS							ST			MI	SC
YEAR	TEAM	GP	GS	TK	S	Α	TFL	YDS	SK	YDS	QBH	NO	YDS	LG	TD	PD	FF	FR	TD	YDS	TK	S	Α	FF	FR	S	Α
2020	Rams	2	0	6	4	2	0	0	0.0	0.0	1	0	0	0	0	0	0	0	0	0	0	0	0	0	0	0	0
2021	Rams	4	0	2	1	1	0	0	0.0	0.0	1	0	0	0	0	0	0	0	0	0	0	0	0	0	0	0	0
NFL TO	OTALS	6	0	8	5	3	0	0	0.0	0.0	2	0	0	0	0	0	0	0	0	0	0	0	0	0	0	0	0

Forced Fumbles

Tackles For Loss

Special Teams Tackles

#### SINGLE-GAME HIGHS: DEFENSIVE

Total Tackles 8 vs. Chicago Bears, Sep 12, 2021 6 vs. Jacksonville Jaguars, Sep 29, 2019 6 vs. Chicago Bears, Sep 12, 2021 Solo Tackles 4 vs. Atlanta Falcons, Sep 18, 2022 .1 more at 4. Sacks 2.0 vs. Chicago Bears, Sep 12, 2021

1.0 at Philadelphia Eagles, Nov 27, 2022 .5 more at 1.0.

Passes Defensed 1 at Seattle Seahawks, Dec 27, 2020 1 vs. Oakland Raiders, Dec 29, 2019 1 more at 1

SINGLE-GAME HIGHS - POSTSEASON: DEFENSIVE

4 at Green Bay Packers, Jan 16, 2021 Total Tackles Solo Tackles 2 at Green Bay Packers, Jan 16, 2021 2 at Seattle Seahawks Jan 09, 2021 2 at Seattle Seahawks Jan 09 2021

2022	<b>GXG REGULA</b>	R SEAS	ON	I (I	RAMS	S/PA	CK	ER	S)	
DATE	OPPONENT	P/S	TK	S	A SK	YDS	INT	PD	FÉ	FR
09/08	Bills	Р	2	2	0.00	0.0	0	0	0	1
09/18	Falcons	S	5	4	1 1.0	11.0	0	0	1	0
09/25	at Cardinals	S	4	2	2 0.0	0.0	0	0	0	0
10/03	at 49ers	S	3	1	2 0.0	0.0	0	0	0	0
10/09	Cowboys	Р	2	1	1 0.0	0.0	0	0	0	0
10/16	Panthers	S	3	2	1 0.0	0.0	0	0	0	0
10/30	49ers	Р	1	1	0.00	0.0	0	0	0	0
11/06	at Buccaneers	S	1	0	1 0.0	0.0	0	0	0	0
11/13	Cardinals	Р	2	0	2 0.0	0.0	0	0	0	0
11/20	at Saints	Р	1	1	0.0	0.0	0	0	0	0
			W	ent	from	Rams	to F	ac	kers	ŝ.
11/27	at Eagles	Р	2	2	0 1.0	5.0	0	0	0	0
12/04	at Bears	Р	1	0	1 0.0	0.0	0	0	0	0
2022 T	OTALS	12-5	27	16	11 2.0	16.0	0	0	1	1

1 vs. Chicago Bears, Sep 12, 2021

1 at Arizona Cardinals, Dec 06, 2020 1 vs. Atlanta Falcons, Sep 18, 2022

2 vs. New England Patriots, Dec 10, 2020

1 vs. San Francisco 49ers, Nov 29, 2020

1 vs. Chicago Bears, Sep 12, 2021

...4 more at 1.

Ht: 5-10 | Wt: 184 | Born: June 20, 1998 | NFL Games Played/Started: 20/0 | Acquired: D5b-21

ast name is pronounced john charles

"Played in 14 games as a rookie in 2021 as a reserve and posted two tackles (both solo) on defense and six tackles on special teams, the fourth most on the team,

In four years as an active player (2017-20), helped Appalachian State go 42-10 with four bowl wins and three Sun Belt Conference championships.

Named a first-team All-American by the Walter Camp Football Foundation, second-team All-American by Sporting News and Pro Football Focus College and third-team All-American by Phil Steele's College Football after leading the nation with 17 passes defensed in 2020.

Also earned first-team All-Sun Belt honors, was named PFF's Sun Belt Player of the Year and was a semifinalist for the Bednarik Award (nation's top defender) and the Thorpe Award (nation's top defensive back) as a senior.

2022 SEASON: Has appeared in six games and has been inactive for seven contests... Has posted three tackles on special teams... At ZUZZ SEASUN: 183 appeared in Six games and has been inactive for seven contests... Has posted time tackes on special teams... At Minnesota (Sept. 11): Inactive (healthy scratch)... Vs. Chicago (Sept. 18): Appeared on 3 special teams snaps in his season debut... At Tampa Bay (Sept. 25): Appeared on two defensive snaps and on 17 special teams snaps... Vs. New England (Oct. 2): Played on 16 special teams snaps and recorded a tackle... Vs. N.Y. Jets (Oct. 16): Appeared on eight special teams snaps... At Washington (Oct. 23): Appeared on seven special teams plays and recorded a tackle... At Buffalo (Oct. 30): Inactive (ankle)... At Detroit (Nov. 6): Inactive (ankle)... At Datas (Nov. 13): Inactive (ankle)... Vs. Tennessee (Nov. 17): Inactive (ankle)... At Philadelphia (Nov. 27): Inactive (ankle)... At Chicago (Dec. 4): Inactive (ankle).

#### SHEMAR JEAN-CHARLES' NFL REGULA YFΔR TFΔM GP GS TK S A TFL YDS SK YDS QBH NO YDS LG TD PD FF FR TD YDS TK S A FF FR 14 2 2 0 0 0.0 0.0 0 0 0 0 0 0 0 0 0 0 6 3 3 0 0 0 2021 Packers ololol 0 0 0 ol 0 0 3 2 1 0 0 0 0.0 0.0 0 0 0 0 0 0 0 2022 Packers 6 2 2 0 0 NFL TOTALS 20 0 0 0.0 0.0 n 0 0 0 0 0 0 0 0 9 5 4 0 0 0

SHE	MAR JEA	N-CHARL	ES'	NF	L	PC	DST	SEA	SO	N D	EFEI	NSI	VE S	ST/	<b>ΛΤΙ</b>	ST	ICS	5									
							T	ACKL	.ES			IN	TERC	EPT	TION	S							ST			MI	SC
YEAR	TEAM	GP	GS	TK	S	Α	TFL	YDS	SK	YDS	QBH	NO	YDS	LG	TD	PD	FF	FR	TD	YDS	TK	S	Α	FF	FR	S	Α
2021	Packers	1	0	0	0	0	0	0	0.0	0.0	0	0	0	0	0	0	0	0	0	0	0	0	0	0	0	0	0
NFL TO	OTALS	1	0	0	0	0	0	0	0.0	0.0	0	0	0	0	0	0	0	0	0	0	0	0	0	0	0	0	0

#### SINGLE-GAME HIGHS: DEFENSIVE

1 vs. Minnesota Vikings, Jan 02, 2022 Total Tackles 1 vs. Pittsburgh Steelers, Oct 03, 2021

Solo Tackles

1 vs. Minnesota Vikings, Jan 02, 2022 1 vs. Pittsburgh Steelers, Oct 03, 2021 Special Teams Tackles 1 at Washington Commanders, Oct 23, 2022

1 vs. New England Patriots, Oct 02, 2022

...6 more at 1.

DATE	OPPONENT	P/S	TK S A SK YDS INT PD FF FR
09/11	at Vikings		ON INACTIVE LIST
09/18	Bears	Р	0 0 0 0.0 0.0 0 0 0 0
09/25	at Buccaneers	Р	0 0 0 0.0 0.0 0 0 0 0
10/02	Patriots	Р	0 0 0 0 0 0 0 0 0 0
10/09	Giants	Р	0 0 0 0 0 0 0 0 0 0
10/16	Jets	Р	0 0 0 0.0 0.0 0 0 0 0
10/23	at Commanders	Р	0 0 0 0.0 0.0 0 0 0 0
10/30	at Bills		ON INACTIVE LIST
11/06	at Lions		ON INACTIVE LIST
11/13	Cowboys		ON INACTIVE LIST
11/17	Titans		ON INACTIVE LIST
11/27	at Eagles		ON INACTIVE LIST
12/04	at Bears		ON INACTIVE LIST
2022 T	OTALS	6-0	0 0 0 0 0 0 0 0 0

Ht: 6-5 | Wt: 311 | Born: December 26, 1995 | NFL Games Played/Started: 51/49 | Acquired: D2-19

- Has appeared in 51 games with 49 starts in his career and has started games at four different positions on the line (32 at LG.
- eight at LT, six at RT, three at C). Started at LT in all eight games he appeared in last season (Weeks 1-2, 6-11) before sustaining a season-ending knee injury at Minnesota in Week 11
- Was selected to his first career Pro Bowl in 2020, becoming just the third offensive lineman in team history to be named to the
- was selected to the list category for bown in the NFL (Derel Teteak, 1952; Charley Brock, 1940).

  Started games at three different positions in 2020 (12 at LG, three at C, one at RT), becoming the first Green Bay offensive lineman to start a game at guard, center and tackle in the same season since the 1970 AFL-NFL merger.

  Was part of a line that allowed one sack or zero sacks in a league-best 13 games in 2020, tied for the most in a season in team history (2004)
- Was named to the PFWA All-Rookie team in 2019, only the second Packers guard to be selected since 1974 (Daryn Colledge,
- 2006), after appearing in all 16 games with 14 starts at LG.
  Selected by the Packers in the second round (No. 44 overall) of the 2019 NFL Draft out of Mississippi State, where he opened games at four different spots on the line (26 at C, five at LT, two at LG, one at RT).

2022 SEASON: Has started all 11 games he has appeared in, making six starts at LG and five at RT...Has been inactive for two contests (Week 1, Week 8)...Part of a line that has helped the Packers to a No. 7 ranking in the NE. in yards per carry (4.87) and a No. 8 ranking in sacks allowed (24)...At Minnesota (Sept. 11): Inactive (knee/pec)...Vs. Chicago (Sept. 18): Made his second career start at RT and appeared on all 68 snaps in his first action since Week 11 last season. Helped the Packers rack up 203 yards on 38 carries (5.3 ayu), their first 200-yard rushing game since Dec. 27, 2020, vs. Tennessee (37-234)...At Tampa Bay (Sept. 25): Started at RT and played all 62 snaps, part of a line that allowed only one sack of Ab Aaron Rodgers...Vs. New England (Oct. 2): Started at RT and played all 73 snaps...as as the line helped the Packers ack up 203 yards on 38 certain the played all 73 snaps...At Washington (Oct. 23): Started at LG and played all 75 snaps...At Washington (Oct. 32): Started at LG and played all 75 snaps...At Washington (Oct. 32): Started at LG and played all 74 snaps...At Washington (Oct. 32): Started at LG and played all 74 snaps...At Washington (Oct. 32): Started at LG and played all 74 snaps...At Washington (Oct. 32): Started at LG and played all 64 snaps, helping Green Bay post 30-plus points (31), 400-plus total yards (415) and 200-plus starting yards (207) for the first time since Dec. 27, 2020, vs. Tennessee (Nov. 17): Started at LG and played all 61 snaps as the line allowed just one sack on the evening....At Philadelphia (Nov. 27): Started at LG and played all 64 snaps, hard of a line that did not allow a sack of Rodgers and cleared the way for the team's 175 rushing yards (207) for the first time since Dec. 27, 2020, vs. Tennessee (Nov. 17): Started at LG and played all 64 snaps, part of a line that did not allow a sack of Rodgers and 2022 SEASON: Has started all 11 games he has appeared in, making six starts at LG and five at RT...Has been inactive for two

ELG1	ON JENK	(INS' NFL	. REG	ULAR-SEASON STATISTICS
DATE	TEAM	GP	GS	
2019	Packers	16	14	
2020	Packers	16	16	
2021	Packers	8	8	
2022	Packers	11	11	
NFL TO	DTALS	51	49	

ELG1	TON JEN	(INS' NFL	. POS	TSEASON STATISTICS
DAIL	TEAM	GP	GS	
2019	Packers	2	2	
2020	Packers	2	2	
NFL TO	OTALS	4	4	

2022	<b>GXG REGULAR</b>	SEAS	ON (PACKERS)		
DATE	OPPONENT	P/S		W/L	SCORE
09/11	at Vikings		ON INACTIVE LIST	L	7-23
09/18	Bears	S		W	27-10
09/25	at Buccaneers	S		W	14-12
10/02	Patriots	S		W	27-24+
10/09	Giants	S		L	22-27
10/16	Jets	S		L	10-27
10/23	at Commanders	S		L	21-23
10/30	at Bills		ON INACTIVE LIST	L	17-27
11/06	at Lions	S		L	9-15
11/13	Cowboys	S		W	31-28+
11/17	Titans	S		L	17-27
11/27	at Eagles	S		L	33-40
12/04	at Bears	S		W	28-19
2022 T	OTALS	11-11		5-8	
. Owner	imo				

Ht: 5-9 | Wt: 208 | Born: December 2, 1994 | NFL Games Played/Started: 82/70 | Acquired: D5b-17

- Became just the third player in NFL history to post 4,000-plus rushing yards (4,163) and 40-plus rushing TDs (41) with an average of 5.00-plus yards per carry (5.06) in their first five seasons (2017-21), joining RB Jim Brown (1957-61) and FB Jim Taylor (1958-62)
- Among RBs with 850-plus career carries, ranks No. 4 in league history with an average of 5.08 yards per carry. Is one of only seven players in NFL history to post 40-plus rushing TDs (43) and 15-plus receiving TDs (16) in his first six seasons in the league (Marcus Allen, Roger Craig, Chuck Foreman, Abner Hayés, Alvin Kamara, Thurman Thomas). Was one of only two players in the NFL (Titans RB Derrick Henry) to post 1,000-plus yards from scrimmage and 10-plus
- was one of only two players in the NPL (trails no Detrick Heiny) to post 1,000-plus yards from scrimmage and 10-plus scrimmage TDs each of the last three seasons (2019-21).

  Joins Taylor (1960-64) and WR Sterling Sharpe (1992-94) as the only players in team history with 1,000-plus yards from scrimmage and 10-plus scrimmage TDs in three-plus straight seasons.

  Ranks No. 4 in franchise history in rushing yards (5,010) and rushing TDs (43).

  His 41 career rushing TDs from 2017-21 were the second most in team history by a player in his first five seasons in the NFL
- (Taylor, 52).
- Ranked No. 4 in the league in rushing yards with a career-high 1,104 yards and nine TDs on 201 carries (5.49 avg.) in 2020, setting a single-season franchise mark for yards per carry (min. 200 att.) as he surpassed Taylor's mark of 5.42 yards per carry in 1962 (272-1,474).
- Was tied for the NFL lead in rushing TDs (16) in 2019, the second most in team history behind only Taylor (19 in 1962), and was tied for the league lead with 19 total TDs, which tied for the second most in franchise annals behind only RB Ahman Green

2022 SEASON: Has started all 13 games and leads the team with 847 rushing yards and two TDs on 164 carries (5.2 avg.)...Ranks No. 11 in the NFL in rushing yards and yards per carry (min. 75 att.)... Is tied for No. 2 in the NFL with three games of 130-plus rushing yards this season...Has 23 runs of 10-plus yards, No. 11 in the NFL...Ranks No. 1 on the team with 48 receptions for 328 yards (6.8 avg.) and four TDs (No. 3 on the team)...Ranks No. 6 in the league among RBs in receptions...At Minnesota (Sept. 11): rushing yards this season...Has 23 runs of 10-plus yards, No. 11 in the NFL...Ranks No. 1 on the team with 48 receptions for 328 yards (6 8 avg.) and four TDs (No. 3 on the team)...Ranks No. 6 in the league among R8s in receptions...At Minnesota (Sept. 11): Led the team with 49 rushing yards on just five carries (9.8 avg.), including a 29-yard run early in the third quarter. Brought his career rushing total to 4,212 yards as he moved past Tony Canadeo (4,197) for No. 4 on the team's all-time rushing list. Added three receptions for 27 yards (9.0 avg.)...Vs. Chicago (Sept. 18): Posted a team-high 132 rushing yards and a TD on just 15 carries (8.8 avg.) as he became the first Packer in team history (since 1950) to register three career games with 130-plus rushing yards on 15 or fewer carries. Added three receptions for 38 yards (12.7 avg.), including an 8-yard TD grain the second quarter. It marked just his second career game with 125-plus rushing yards, a rushing TD and a receiving TD (vs. Detroit, Sept. 20, 2020)...At Tampa Bay (Sept. 25): Rushed for 36 yards on 12 carries (3.0 avg.), and added three receptions for 11 yards (3.7 avg.)...Vs. New England (0t. 2): Led the team with 110 rushing yards on 16 carries (6.9 avg.), his 11th career 100-yard rushing game on 20 or fewer attempts, the most in team history (since 1950) as he moved past Taylor (10). Matched his season high (Week 2) with seven rushing first downs...Vs. N.Y. Giants (0t. 9): Led the Packers with 63 yards on 13 carries (4.8 avg.) and added two receptions for 73 yards (8.5 avg.)... Vs. N.Y. Jets (0t. 16): Rushed for 19 yards on nine carries (2.1 avg.) and caught three passes for 25 yards (8.3 avg.)... At Washington (0t. 23): Led the team with a career-high nine receptions for 53 yards (5.9 avg.) and two TDs (4, 21 yards), becoming the first RB in team history to post multiple receiving TDs and nine-plus catches in a game. His nine receptions were the most by a Green Bay RB in a game since Ahman Green registered nine vs. Tampa Bay on Dec. 24, 2000..

KEGUL	AK-SEASL	JN COI	WPAKI	SUN: P	KECEIN	ING/R	ОЭПІ	NG -	LUS F	MGEL	ES KAI	vi ə			
					RU	SHING					RECE	IVING			
DATE	OPP	W/L	GP/GS	NO.	YDS.	AVG.	LG	TD	NO.	YDS.	AVG.	LG	TD	TGTS	YAC
10/28/18	GB @ LA	Ĺ	S	12	86	7.2	33t	1	2	0	0.0	1	0	2	3
11/28/21	GB vs. LA	W	S	10	23	2.3	8	0	0	0	0	0	0	1	0
TOTALS		1/1	2/2	22	109	5.0	33t	1	2	0	0.0	- 1	0	3	3

### POSTSEASON COMPARISON: RECEIVING/RUSHING - LOS ANGELES RAMS

					RU	SHING					REC	EIVING			
DATE	OPP	W/L	GP/GS	NO.	YDS.	AVG.	LG	TD	NO.	YDS.	AVG.	LG	TD	TGTS	YAC
1/16/21	GB vs. LA	Ŵ	S	14	99	7.1	60	1	1	14	14.0	14	0	2	20
TOTALS		1/0	1/1	14	99	7.1	60	1	1	14	14.0	14	0	2	20

AAR	ON JONE	S' NFL R	EGUL	AR-SEA	SON RU	ISHING/	RECEI	VING	STATIS	STICS			
					RUS	SHING				RECI	EIVING		
DATE	TEAM	GP	GS	NO.	YDS.	AVG.	LG	TD	NO.	YDS.	AVG.	LG	TD
2017	Packers	12	4	81	448	5.5	46t	4	9	22	2.4	9	0
2018	Packers	12	8	133	728	5.5	67	8	26	206	7.9	24t	1
2019	Packers	16	16	236	1,084	4.6	56t	16	49	474	9.7	67t	3
2020	Packers	14	14	201	1,104	5.5	77t	9	47	355	7.6	30	2
2021	Packers	15	15	171	799	4.7	57	4	52	391	7.5	26	6
2022	Packers	13	13	164	847	5.2	36	2	48	328	6.8	30	4
NFL TO	DTALS	82	70	986	5,010	5.1	77t	43	231	1,776	7.7	67t	16

AAR	ON JONES	S' NFL PO	OSTSE	EASON	RUSHIN	IG/RECE	EIVING	STA'	TISTICS				
					RUS	SHING				REC	EIVING		
DATE	TEAM	GP	GS	NO.	YDS.	AVG.	LG	TD	NO.	YDS.	AVG.	LG	TD
2019	Packers	2	2	33	118	3.6	23	3	6	31	5.2	9t	1
2020	Packers	2	2	20	126	6.3	60	1	5	21	4.2	14	0
2021	Packers	1	1	12	41	3.4	14	0	9	129	14.3	75	0
NFL TO	OTALS	5	5	65	285	4.4	60	4	20	181	9.1	75	1

### SINGLE-GAME HIGHS: RUSHING/RECEIVING

 Rush Attempts
 25 at Detroit Lions, Dec 29, 2019

 Rushing Yards
 168 vs. Detroit Lions, Sep 20, 2020

 168 vs. Detroit Lions, Sep 20, 2020

 Longest Runs
 771 vs. Philadelphia Eagles, Dec 06, 2020

 75t vs. Detroit Lions, Sep 20, 2020

 Rushing TDs
 4 at Dallas Cowboys, Oct 06, 2019

 3 vs. Carolina Panthers, Nov 10, 2019

 Receptions
 9 at Washington Commanders, Oct 23, 2022

7 at Arizona Cardinals, Oct 28, 2021 ...2 more at 7.

Receiving Yards 159 at Kansas City Chiefs, Oct 27, 2019 75 at Dallas Cowboys, Oct 06, 2019

Receiving Average 22 18 Longest Receptions 67

Receiving TDs

All-Purpose Yards
Most TDs

22.7 at Kansas City Chiefs, Oct 27, 2019 18.7 at Philadelphia Eagles, Nov 27, 2022 67t at Kansas City Chiefs, Oct 27, 2019 50 at Kansas City Chiefs, Oct 27, 2019 3 vs. Detroit Lions, Sep 20, 2021

2 at Washington Commanders, Oct 23, 2022 ...1 more at 2. 236 vs. Detroit Lions, Sep 20, 2020 226 at Kansas City Chiefs, Oct 27, 2019 4 vs. Detroit Lions, Sep 20, 2021

4 at Dallas Cowboys, Oct 06, 2019

100-YARD RECEIVING GAMES (1): REGULAR-SEASON

DATE	TEAM	NO.	YDS.	AVG.	LG	TD					
10/27/19	at Chiefs	7	159	22.7	67t	2					
100-YARD RUSHING GAMES (16): REGULAR-SEASON											
DATE	TEAM	ATT.	YDS.	AVG.	LG	TD					
10/08/17	at Cowboys	19	125	6.6	22	1					
10/22/17	SAINTS	17	131	7.7	46t	1					
11/11/18	DOLPHINS	15	145	9.7	67	2					
09/15/19	VIKINGS	23	116	5.0	15	1					
10/06/19	at Cowboys	19	107	5.6	18t	4					
12/08/19	COMMANDERS	16	134	8.4	42	1					
12/23/19	at Vikings	23	154	6.7	56t	2					
12/29/19	at Lions	25	100	4.0	14	0					
09/20/20	LIONS	18	168	9.3	75t	2					
12/06/20	EAGLES	15	130	8.7	77t	1					
12/19/20	PANTHERS	20	145	7.3	46	1					
10/10/21	at Bengals	14	103	7.4	57	0					
09/18/22	BEARS	15	132	8.8	36	1					
10/02/22	PATRIOTS	16	110	6.9	20	0					
10/30/22	at Bills	20	143	7.2	32	0					
11/13/22	COWBOYS	24	138	5.8	30	1					
100-YARD RECEIVING GAMES (1): POSTSEASON											
DATE	TEAM	NO.	YDS.	AVG.	LG	TD					
01/22/22	49ERS	9	129	14.3	75	0					

			RUSHING					RECEIVING					
DATE	OPPONENT	P/S	NO.	YDS.	AVG.	LG	TD	NO.	YDS.	AVG.	LG	TD	
09/11	at Vikings	S	5	49	9.8	29	0	3	27	9.0	22	0	
09/18	Bears	S	15	132	8.8	36	1	3	38	12.7	15	1	
09/25	at Buccaneers	S	12	36	3.0	10	0	3	11	3.7	8	0	
10/02	Patriots	S	16	110	6.9	20	0	3	5	1.7	4	0	
10/09	Giants	S	13	63	4.8	11	0	2	17	8.5	9	0	
10/16	Jets	S	9	19	2.1	7	0	3	25	8.3	14	0	
10/23	at Commanders	S	8	23	2.9	8	0	9	53	5.9	21t	2	
10/30	at Bills	S	20	143	7.2	32	0	4	14	3.5	7	0	
11/06	at Lions	S	9	25	2.8	9	0	2	20	10.0	15	0	
11/13	Cowboys	S	24	138	5.8	30	1	2	18	9.0	11	0	
11/17	Titans	S	12	40	3.3	14	0	6	20	3.3	11	0	

11/27	at Eagles	S	12	43	3.6	10	0	3	56	18.7	30	1
12/04	at Bears	S	9	26	2.9	11	0	5	24	4.8	9	0
2022 TOTALS		13-13	164	847	5.2	36	2	48	328	6.8	30	4

45

Ht: 6-9 | Wt: 370 | Born: February 10, 1999 | Acquired: FA-22

- Signed by Green Bay as an undrafted free agent on May 6, 2022.
   Appeared in 41 games for the Hoosiers and started the final 30 contests, making 24 starts at right tackle and six at left tackle.
   Started all 12 games at RT as a senior in 2021.
   As a junior in 2020, was part of a line that helped the Hoosiers rank No. 1 in the Big Ten in sacks allowed per game (1.25).

2022 SEASON: Has been inactive (healthy scratch) for two games...Was placed on reserve/non-football illness on Oct. 1...Was signed to the active roster from the practice squad on Sept. 13...Vs. Chicago (Sept. 18): Inactive (healthy scratch)...At Tampa Bay (Sept. 25): Inactive (healthy scratch)

**PLAYERS** 

Ht: 6-5 | Wt: 227 | Born: December 11, 1995 | NFL Games Played/Started: 53/36 | Acquired: FA-18 (PS-Jax.)

- Was one of only five players in the NFL (WRs A.J. Brown, Mike Evans, Terry McClaurin and DK Metcalf) to post 30-plus catches, 450-plus receiving yards and three-plus receiving TDs and average 12.5-plus yards per catch each of the last three seasons (2019-21).
- Played in 15 games with a career-high 13 starts in 2021 and posted career bests in receptions (40), receiving yards (513) and receiving TDs (eight)
- receiving TDs (eight).

  Posted all eight of his receiving TDs in Weeks 6-18 last season, tied for No. 5 in the NFL over that span.

  Registered 34 receptions for 554 yards on third down over the past three seasons, an average of 16.3 yards per catch that ranks No. 6 in the NFL among players with 30-plus third-down catches.

  Ranked No. 2 on the team in receiving yards in 2019 with 477 yards and three TDs on 35 receptions (13.6 avg.), with all of his catches coming in the final 11 contests.

  Entered the NFL as an undrafted free agent with the Jacksonville Jaguars in May 2018, spending the first 15 weeks of that season on Jacksonville's practice squad before being signed to Green Bay's active roster on Dec. 18, 2018.

  Appeared in 48 games with 45 starts at lows State and finished his career as the school's all-time leader in receptions (241), receiving yards (3,360) and 100-yard receiving games (12).

2022 SEASON: Has started all 11 games he has appeared in and ranks No. 2 on the team with a career-high 45 catches for a teamhigh and career-best 620 yards (13.8 avg.) and five TDs (No. 2 on the team)... Has picked up first downs on 36 of his 45 receptions, an 80.0 percentage that ranks No. 3 in the NFL...Has been inactive for two games (Week 1, Week 8)... At Minnesota (Sept. 11): Inactive (ankle)... Vs. Chicago (Sept. 18): Started and played 55 snaps, posting two receptions for 13 yards (6.5 avg.), including a 5-yard TD grab with 32 seconds remaining in the second quarter to give Green Bay a 24-7 lead. It marked his fourth straight regular-season game with a TD catch, the longest streak of his career... At Tampa Bay (Sept. 25): Started and played 56 of 62 snaps, posting four receptions for 45 yards (11.3 avg.) and a TD as he extended his streak of consecutive regular-season games with a TD catch to five. Capped off Green Bay's second drive with a 6-yard TD catch on a slant from QB Aaron Rodgers midway through the second quarter... Vs. New England (Oct. 2): Started and played 70 of 73 snaps, leading the team with 116 yards on six grabs (19.3 avg.), the second-best yardage output of his career (146 at New Orleans in 2020). Picked up first downs on five of his six catches, including a 32-yard roath to the New England 49 on the third play of the second half on third-and-10... Vs. N. V. Giants (Oct. 9): Started and played 59 of 63 snaps, posting four receptions for 35 yards (8.8 avg.), including a 4-yard TD grab late in the first quarter... Vs. N.Y. Jets (Oct. 16): Started and played 71 of 73 snaps, registering four catches for 76 yards (19 avg), including a 25-yard TD grab late in the first quarter for 10 grab late in the first quarter for 10 grab late in the fourth quarter. Posted six receptions for 55 yards (9.2 avg.)... At Buffalo (Oct. 30): Inactive (shoulder)...At Detroit (Nov. 6): Started and played 65 of 74 snaps, pacing the team with 87 receiving yards on four catches for 10 pas has finishing with two rece 2022 SEASON: Has started all 11 games he has appeared in and ranks No. 2 on the team with a career-high 45 catches for a team-

## PEGLI AP-SEASON COMPARISON: PECEIVING - LOS ANGELES PAMS

DATE	OPP	W/L	GP/GS	REC	YDS.	AVG.	TD	LG	TGTS	YAC
11/28/21	GB vs. LA	W	Р	2	13	6.5	0	7	6	7
TOTALS		1/0	1/0	2	13	6.5	Π	7	6	7

# POSTSEASON COMPARISON: PECEIVING - LOS ANGELES PAMS

DATE	OPP	W/L	GP/GS	REC	YDS.	AVG.	TD	LG	TGTS	YAC
1/16/21	GB vs. LA	Ŵ	S	4	96	24.0	1	58t	8	36
TOTALS		1/0	1/1	4	96	24.0	1	58t	8	36

## ALLEN LAZARD'S NFL REGULAR-SEASON RUSHING/RECEIVING STATISTICS

					RECI	EIVING				RUS	SHING		
DATE	TEAM	GP	GS	NO.	YDS.	AVG.	LG	TD	NO.	YDS.	AVG.	LG	TD
2018	Packers	1	0	1	7	7.0	7	0	0	0	0.0	0	0
2019	Packers	16	3	35	477	13.6	43	3	1	21	21.0	21	0
2020	Packers	10	9	33	451	13.7	72	3	2	17	8.5	19	0
2021	Packers	15	13	40	513	12.8	42	8	3	32	10.7	14	0
2022	Packers	11	11	45	620	13.8	47	5	0	0	0.0	0	0
NFL T	OTALS	53	36	154	2,068	13.4	72	19	6	70	11.7	21	0

# ALLEN LAZARD'S NFL POSTSEASON RECEIVING STATISTICS

						RECEIVING		
DATE	TEAM	GP	GS	NO.	YDS.	AVG.	LG	TD
2019	Packers	2	2	3	36	12.0	19	0
2020	Packers	2	1	7	158	22.6	58t	1
2021	Packers	1	1	1	6	6.0	6	0
NFL TO	OTALS	5	4	11	200	18.2	58t	1

#### SINGLE-GAME HIGHS: RUSHING/RECEIVING

1 vs. Cleveland Browns, Dec 25, 2021

1 at Baltimore Ravens, Dec 19, 2021

...4 more at 1.

**Rushing Yards** 21 at San Francisco 49ers, Nov 24, 2019 19 at Minnesota Vikings, Sep 13, 2020 21 at San Francisco 49ers, Nov 24, 2019 Longest Runs

19 at Minnesota Vikings, Sep 13, 2020 6 at Washington Commanders, Oct 23, 2022 Receptions

6 vs. New England Patriots, Oct 02, 2022

...3 more at 6.

Receiving Yards 146 at New Orleans Saints, Sep 27, 2020

116 vs. New England Patriots, Oct 02, 2022

Receiving Average 34.3 at New York Giants, Dec 01, 2019 24.3 at New Orleans Saints, Sep 27, 2020

Longest Receptions 72 at New Orleans Saints, Sep 27, 2020 48 at New Orleans Saints, Sep 27, 2020

Receiving TDs 2 at Detroit Lions, Jan 09, 2022 1 at Detroit Lions, Nov 06, 2022

...16 more at 1. 144 at New Orleans Saints, Sep 27, 2020 All-Purpose Yards 116 vs. New England Patriots, Oct 02, 2022

2 at Detroit Lions, Jan 09, 2022 1 at Detroit Lions, Nov 06, 2022

...16 more at 1.

100-YARD RECEIVING GAMES (3): REGULAR-SEASON

DATE	TEAM	NO.	YDS.	AVG.	LG	TD
12/01/19	at Giants	3	103	34.3	43	1
09/27/20	at Saints	6	146	24.3	72	1
10/02/22	PATRIOTS	6	116	19.3	32	0

Most TDs

				REC	EIVING				RUS	SHING		
DATE	OPPONENT	P/S	NO.	YDS.	AVG.	LG	TD	NO.	YDS.	AVG.	LG	TD
09/11	at Vikings					ON	INACTI	/E LIST				
09/18	Bears	S	2	13	6.5	8	1	0	0	0.0	0	0
09/25	at Buccaneers	S	4	45	11.3	26	1	0	0	0.0	0	0
10/02	Patriots	S	6	116	19.3	32	0	0	0	0.0	0	0
10/09	Giants	S	4	35	8.8	17	1	0	0	0.0	0	0
10/16	Jets	S	4	76	19.0	35	1	0	0	0.0	0	0
10/23	at Commanders	S	6	55	9.2	17	0	0	0	0.0	0	0
10/30	at Bills					ON	INACTIV	/E LIST				
11/06	at Lions	S	4	87	21.8	47	1	0	0	0.0	0	0
11/13	Cowboys	S	3	45	15.0	36	0	0	0	0.0	0	0
11/17	Titans	S	5	57	11.4	23	0	0	0	0.0	0	0
11/27	at Eagles	S	2	24	12.0	17	0	0	0	0.0	0	0
12/04	at Bears	S	5	67	13.4	21	0	0	0	0.0	0	0
2022 TOTALS		11-11	45	620	13.8	47	5	0	0	0.0	0	0

AT A CLANCE

Was originally signed by the Oakland Raiders as an undrafted free agent in 2018.

After spending most of his rookie season on the Raiders' practice squad, was promoted to the active roster for the final two games in 2018.

From 2018-21, played in 42 games with one start for Oakland/Las Vegas, registering 32 tackles (16 solo), four passes defensed and a fumble recovery on defense while totaling 24 tackles and a fumble recovery on special teams. Also appeared in a postseason contest for the Raiders, recording two tackles (one solo) on defense.

Appeared in 16 games with one start in 2021 and led the Raider's with a career-high 12 tackles on special teams.

2022 SEASON: Has played in all 13 games and ranks No. 1 on the team with 10 special teams tackles...At Minnesota (Sept. 11): Appeared on 16 plays on special teams in his Green Bay debut...Vs. Chicago (Sept. 18): Appeared on 15 special teams snaps and posted a team-high three tackles...At Yampa Bay (Sept. 25): Appeared on 20 special teams snaps snaps and registered a special teams tackle...Vs. New England (Oct. 2): Played 24 special teams snaps...Vs. N.Y. Giants (Oct. 9): Played 17 special teams snaps...Vs. N.Y. dets (Oct. 16): Appeared on 20 snaps on special teams and recorded a tackle...At Washington (Oct. 32): Played 19 special teams snaps...At Defroit (Nov. 6): Appeared on nine special teams snaps...Vs. Dallas (Nov. 13): Appeared on 20 special teams snaps and registered two tackles...Vs. Tennessee (Nov. 17): Appeared on 16 special teams snaps and recorded a tackle...At Philadelphia (Nov. 27): Appeared on 25 special teams snaps and recorded a tackle...At Philadelphia (Nov. 27): Appeared on 25 special teams snaps and recorded a tackle...

DALL	IN LEAV	ITT'S NFL	REG	UL	AR	-SE	ASO	N I	DEFI	ENS	VE	ST	ΑT	IST	ПС	S										
						T/	CKLE	S			IN	TERC	EPT	ION	IS							ST			MIS	SC
YEAR	TEAM	GP	GS TH	S	Α	TFL	YDS	SK	YDS	QBH	NO	YDS	LG	TD	PD	FF	FR	TD	YDS	TK	S	Α	FF	FR	S	Α
2018	Raiders	2	0 0	0	0	0	0	0.0	0.0	0	0	0	0	0	0	0	0	0	0	1	0	1	0	0	0	0
2019	Raiders	15	0 2	2	0	0	0	0.0	0.0	0	0	0	0	0	0	0	0	0	0	8	4	4	0	0	0	0
2020	Raiders	9	0 7	2	5	0	0	0.0	0.0	0	0	0	0	0	2	0	0	0	0	3	2	1	0	0	0	0
2021	Raiders	16	1 23	12	11	0	0	0.0	0.0	0	0	0	0	0	2	0	1	0	30	12	5	7	0	1	0	0
2022	Packers	13	0 0	0	0	0	0	0.0	0.0	0	0	0	0	0	0	0	0	0	0	10	7	3	0	0	0	0
NFL TO	DTALS	55	1 32	16	16	0	0	0.0	0.0	0	0	0	0	0	4	0	1	0	30	34	18	16	0	1	0	0

DALI	IN LEA	VITT'S NE	L PO	<b>S</b> 1	rsi	E	450	N D	EFE	ENSI	VE S	ST/	ATIS	TIC	cs												
							1	ACKL	_ES			IN	ITERC	EPT	TION	IS							ST			MIS	SC
YEAR	TEAM	GP	GS	TK	S	Α	TFL	YDS	SK	YDS	QBH	NO	YDS	LG	TD	PD	FF	FR	TD	YDS	ΤK	S	Α	FF	FR	S	Α
2021	Raiders	1	0	2	1	1	0	0	0.0	0.0	0	0	0	0	0	0	0	0	0	0	0	0	0	0	0	0	0
NFL T	OTALS	1	0	2	1	1	0	0	0.0	0.0	0	0	0	0	0	0	0	0	0	0	0	0	0	0	0	0	0

## SINGLE-GAME HIGHS: DEFENSIVE

| Total Tackles | 5 vs. Kansas City Chiefs, Nov 14, 2021 | Special Teams Tackles | 3 vs. Chicago Bears, Sep 18, 2022 | S vs. Philadelphia Eagles, Oct 24, 2021 | S pecial Teams Tackles | 3 vs. Chicago Bears, Sep 18, 2022 | 3 at Denver Broncos, Oct 17, 2021 | S pecial Teams Fumble Recoveries 1 at Mew York Giants, Nov 07, 2021 | Longest Opponent's Fumble Return | 30 vs. Cincinnati Bengals, Nov 21, 2021 | 1 at Cleveland Browns, Dec 20, 2021 | 1 at Cleveland Browns, Sep 19, 2021 | S pecial Teams Fumble Recurring | 30 vs. Cincinnati Bengals, Nov 21, 2021 | S pecial Teams Fumble Recurring | 30 vs. Cincinnati Bengals, Nov 21, 2021 | S pecial Teams Fumble Recurring | 30 vs. Cincinnati Bengals, Nov 21, 2021 | S pecial Teams Tackles | 3 vs. Chicago Bears, Sep 18, 2022 | 3 at Denver Broncos, Oct 17, 2021 | S pecial Teams Tackles | 3 vs. Chicago Bears, Sep 18, 2022 | 3 at Denver Broncos, Oct 17, 2021 | S pecial Teams Tackles | 3 vs. Chicago Bears, Sep 18, 2022 | 3 at Denver Broncos, Oct 17, 2021 | S pecial Teams Tackles | 3 vs. Chicago Bears, Sep 18, 2022 | 3 at Denver Broncos, Oct 17, 2021 | S pecial Teams Fumble Recoveries | 3 vs. Chicago Bears, Sep 18, 2022 | 3 at Denver Broncos, Oct 17, 2021 | S pecial Teams Fumble Recoveries | 3 vs. Chicago Bears, Sep 18, 2022 | 3 at Denver Broncos, Oct 17, 2021 | S pecial Teams Fumble Recoveries | 3 vs. Chicago Bears, Sep 18, 2022 | 3 at Denver Broncos, Oct 17, 2021 | S pecial Teams Fumble Recoveries | 3 vs. Chicago Bears, Sep 18, 2022 | 3 at Denver Broncos, Oct 17, 2021 | 3 at Denver Bronc

...2 more at 1.

Fumble Recoveries 1 vs. Cincinnati Bengals, Nov 21, 2021

# SINGLE-GAME HIGHS - POSTSEASON: DEFENSIVE

Total Tackles 2 at Cincinnati Bengals, Jan 15, 2022 Solo Tackles 1 at Cincinnati Bengals, Jan 15, 2022

DATE	OPPONENT	P/S	TK S A	SK	YDS	INT	ΡD	FF	FR
09/11	at Vikings	Р	000		0.0	0	0	0	0
09/18	Bears	Р	000	0.0	0.0	0	0	0	0
09/25	at Buccaneers	Р	000	0.0	0.0	0	0	0	0
10/02	Patriots	Р	000	0.0	0.0	0	0	0	0
10/09	Giants	Р	000	0.0	0.0	0	0	0	0
10/16	Jets	Р	000		0.0	0	0	0	0
10/23	at Commanders	Р	000	0.0	0.0	0	0	0	0
10/30	at Bills	Р	000	0.0	0.0	0	0	0	0
11/06	at Lions	Р	000	0.0	0.0	0	0	0	0
11/13	Cowboys	Р	000	0.0	0.0	0	0	0	0
11/17	Titans	Р	000		0.0	0	0	0	0
11/27	at Eagles	Р	000	0.0	0.0	0	0	0	0
12/04	at Bears	Р	000	0.0	0.0	0	0	0	0
2022 T	OTALS	13-0	0 0 0	0.0	0.0	0	0	0	0

Ht: 6-6 | Wt: 267 | Born: May 19, 1984 | NFL Games Played/Started: 247/217 | Acquired: FA-18

- Is one of only three tight ends in NFL history (Tony Gonzalez, Jason Witten) to start 200-plus regular-season games (217) and post 400-plus receptions (429)
- Has played 17 seasons in the NFL, tied with Gonzalez and Witten for the most in NFL history among tight ends.
- Has played in 247 career regular-season games, No. 3 among tight ends in league history.
   Has appeared in 15-plus regular-season games in 13 of his 16 seasons in the league. Is one of only four TEs in NFL history to do so in 13-plus seasons (Gonzalez, Witten, Howard Cross).
- do so in 13-plus seasons (Gonzalez, Witten, Howard Cross).

  Finished his career with the Jacksonville Jaquars (2006-17) ranked No. 3 in team history in receiving yards (4,502), receptions (375) and games played (170) and No. 2 in receiving TDs (33).

  Was named to the Pro Bowl in 2010, the first tight end in Jaguars history to be honored, after posting career highs in receptions (58), receiving yards (700) and receiving TDs (10).

  Ranked No. 1 among NFL tight ends with an average of 16.2 yards per catch in 2009, the top mark by an NFL tight end (min. 32 rec.) since Jaguars TE Ernest Wilford registered a 16.6-yard average in 2005.

  Helped block for the top four single-season rushing-yardage totals in franchise history (2006-07, 2010, 2017).

  In 2017, helped the Jaguars lead the league in rushing (1414 kyp) for the first time in franchise history.

  Won the Mackey Award in 2005, given to the nation's top tight end, after catching 59 passes for 741 yards (12,6 avg.) and 10

- TDs as a senior at UCLA. Is the only tight end in school history to be selected in the first round of the NFL Draft.

2022 SEASON: Has started all 12 games and has three receptions for 20 yards (6.7 avg.) and a TD...At Minnesota (Sept. 11): Started and played 23 snaps on offense, helping clear the way for the Packers to rush for 111 yards on just 18 carries (6.2 avg.)...Vs. Chicago (Sept. 18): Started and played 31 snaps, Helped the Packers rack up 203 yards on 38 carries (5.3 avg.), their first 200-yard rushing game since Dec. 27, 2020, vs. Tennessee (37-234)...At Tampa Bay (Sept. 25): Started and played 22 snaps on offense...Vs. New England (Oct. 2): Started and played 31 snaps, helping the offense register 199 rushing yards on 35 carries (5.7 avg.)...Vs. N.Y. Giants (Oct. 9): Started and played 32 snaps, posting a 2-yard TD reception midway through the second quarter, his first receiving TD since Nov. 29, 2020, vs. Chicago...Vs. N.Y. Jets (Oct. 16): Started and played 27 snaps...At Washington (Oct. 23): Started and appeared on 23 plays on offense...At Buffalo (Oct. 30): Started and played 22 snaps, helping the Packers rack up a season-high 208 yards rushing on 31 carries (6.7 avg.)...At Detroit (Nov. 6): Started and played 32 snaps, posting a 19-yard reception...Vs. Dallas (Nov. 13): Started and played 37 snaps, posting one reception for a loss of a yard. Helped clear the way for Green Bay's 207 rushing yards on 39 carries (5.3 avg.)...Vs. Tennessee (Nov. 17): Started and played 19 snaps...At Philadelphia (Nov. 27): Started and played 30 snaps...At Philadelphia (Nov. 27): While set Markey (Dec. 4): Appeared on 28 plays on offense, helping to clear the way for the Packers' 175 rushing yards on 32 carries (5.3 avg.)...Vs. Tennessee (Nov. 17): Started and played on a two-point conversion that gave Green Bay's a two-score lead (28-19) with less than two minutes remaining, the second two-point conversion of his carreer (vs. Green Bay a two-score lead (28-19) with less than two minutes remaining, the second two-point conversion of his career (vs. Indianapolis on Dec. 3, 2017).

**REGULAR-SEASON COMPARISON: RECEIVING - LOS ANGELES RAMS** 

DATE	OPP	W/L	GP/GS	REC	YDS.	AVG.	TD	LG	TGTS	YAC
10/18/09	JAX vs. SL	W	S	1	5	5.0	0	5	3	0
10/15/17	JAX vs. LA	L	S	0	0	0	0	0	2	0
11/28/21	GB vs. LA	W	S	2	4	2.0	0	2	3	6
TOTALS		2/1	3/3	3	9	3.0	0	5	8	6

MAR	CEDES LE	FWIS' NE	I RFO	GULAR-SEASO	N RECEIVING	STATISTICS		
				JOEAN CEACO	N KESEI VIIIG			
						RECEIVING		
DATE	TEAM	GP	GS	NO.	YDS.	AVG.	LG	TD
2006	Jaguars	15	3	13	126	9.7	31	1
2007	Jaguars	16	16	37	391	10.6	25	2
2008	Jaguars	16	16	41	489	11.9	30t	2
2009	Jaguars	15	15	32	518	16.2	47	2
2010	Jaguars	16	16	58	700	12.1	42t	10
2011	Jaguars	15	15	39	460	11.8	62	0
2012	Jaguars	16	15	52	540	10.4	26	4
2013	Jaguars	11	11	25	359	14.4	41	4
2014	Jaguars	8	8	18	206	11.4	63t	2
2015	Jaguars	16	16	16	226	14.1	45	0
2016	Jaguars	10	10	20	169	8.5	37	1
2017	Jaguars	16	16	24	318	13.3	37	5
2018	Packers	16	4	3	39	13.0	30	0
2019	Packers	16	11	15	156	10.4	25	1
2020	Packers	15	15	10	107	10.7	36	3
2021	Packers	17	17	23	214	9.3	23	0
2022	Packers	13	13	3	20	6.7	19	1
NFL TO	DTALS	247	217	429	5,038	11.7	63t	38

MAR	CEDES LI	EWIS' NF	L POS	STSEASON RECEI	VING STATIST	ICS		
					REC	EIVING		
DATE	TEAM	GP	GS	NO.	YDS.	AVG.	LG	TD
2007	Jaguars	2	2	6	90	15.0	34	0
2017	Jaguars	3	3	4	21	5.3	16	1
2019	Packers	2	2	2	14	7.0	11	0
2020	Packers	2	2	3	28	9.3	14	0
2021	Packers	1	1	1	0	0.0	0	0
NFL TO	OTALS	10	10	16	153	9.6	34	1

# SINGLE-GAME HIGHS: RECEIVING

| Receptions | 7 at Tennessee Titans, Dec 30, 2012 | 7 at Cleveland Browns, Nov 20, 2011 | 7 at Cleveland Browns, Nov 20, 2011 | 103 at Tennessee Titans, Dec 30, 2012 | 77 vs. Tampa Bay Buccaneers, Dec 11, 2011 | Receiving Average | 23.3 at Indianapolis Colts, Dec 29, 2013 | 23.3 vs. Buffalo Bills, Nov 22, 2009 |

Longest Receptions 63t at Washington Redskins, Sep 14, 2014 62 vs. Tampa Bay Buccaneers, Dec 11, 2011 3 vs. Baltimore Ravens, Sep 24, 2017 2 at Houston Texans, Nov 18, 2012

...3 more at 2.

100-YARD RECEIVING GAMES (1): REGULAR-SEASON

DATE	TEAM	NO.	YDS.	AVG.	LG	TD
12/30/12	at Titans	7	103	14.7	25	0

				REC	EIVING				RU	SHING		
DATE	OPPONENT	P/S	NO.	YDS.	AVG.	LG	TD	NO.	YDS.	AVG.	LG	TD
09/11	at Vikings	S	0	0	0.0	0	0	0	0	0.0	0	0
09/18	Bears	S	0	0	0.0	0	0	0	0	0.0	0	0
09/25	at Buccaneers	S	0	0	0.0	0	0	0	0	0.0	0	0
10/02	Patriots	S	0	0	0.0	0	0	0	0	0.0	0	0
10/09	Giants	S	1	2	2.0	2t	1	0	0	0.0	0	0
10/16	Jets	S	0	0	0.0	0	0	0	0	0.0	0	0
10/23	at Commanders	S	0	0	0.0	0	0	0	0	0.0	0	0
10/30	at Bills	S	0	0	0.0	0	0	0	0	0.0	0	0
11/06	at Lions	S	1	19	19.0	19	0	0	0	0.0	0	0
11/13	Cowboys	S	1	-1	-1.0	-1	0	0	0	0.0	0	0
11/17	Titans	S	0	0	0.0	0	0	0	0	0.0	0	0
11/27	at Eagles	S	0	0	0.0	0	0	0	0	0.0	0	0
12/04	at Bears	S	0	0	0.0	0	0	0	0	0.0	0	0
2022 TOTALS		13-13	3	20	6.7	19	1	0	0	0.0	0	0

passing games (seven).

- Played in six games with one start last season, completing 36 of 62 passes (58.1 pct.) for 411 yards with two TDs and three INTs (68.7 rating)
- Was inactive (third QB) for all 16 games and both postseason contests as a rookie in 2020

- Was inactive (linird us) for all 16 games and born possessor commens as a rooke in 2020.
   Became just the fifth Utah State player in school history to be selected in the first round.
   (L.A. Rams, 1964, No. 7 overall) as the only QBs in school history to be picked in the first round.
   Finished his career at Utah State ranked No. 2 in school history in passing yards (8,600), completions (689) and attempts (1,125), tied for No. 2 in TD passes (60), and No. 3 in completion percentage (61.2) despite playing just three seasons.
   Earned honorable mention All-Mountain West recognition as a junior in 2019 after setting a single-season school record with 293 completions and posting 3.402 passing yards, the second most in a season in school history.
   As a sophomore in 2018, set Utah State single-season records for TD passes (32), passing yards (3,567) and 300-yard

2022 SEASON: Has appeared in three games and has completed 12 of 18 passes (66.7 pct.) for 186 yards and a TD with no INTs for a 119.2 rating...Has dressed but did not see any action in the other 10 contests...At Minnesota (Sept. 11): Took over at QB for the final series with the Packers trailing, 23-7, and connected on 4 of 5 passes (80.0 pct.) for 65 yards (118.8 rating)...Vs. Chicago (Sept. 18): Served as the No. 2 QB, but did not see any action...At Tampa Bay (Sept. 25): Was the No. 2 QB, but did not see any action...Vs. New England (Oct. 2): Served as the No. 2 QB, but did not play...Vs. N.Y. Jets (Oct. 16): Took over at QB for the final series with the Packers trailing, 27-10. Completed 2 of 4 passes for 8 yards (56.2 rating)...At Washington (Oct. 23): Served as the No. 2 QB, but did not see any action... At Detroit (Nov. 6): Served as the No. 2 QB, but did not play...Vs. Dallas (Nov. 13): Was the No. 2 QB, but did not see any action....Vs. Tennessee (Nov. 17): Dressed, but did not see any action....At Philadelphia (Nov. 27): Took over for an injured Aaron Rodgers (ribs) in the fourth quarter, connecting on 6 of 9 passes (66.7 pct.) for 113 yards and a TD for a 146.8 rating. On his found WR Christian Watson on a short pass over the middle that went for a 63-yard TD...At Chicago (Dec. 4): Served as the No. 2 QB, but did not see any action...

JORI	DAN LOVI	E'S NFL R	EGL	JLAR	-SEAS	SON	PAS	SING	RU	SHIN	IG S	TA	TIST	ICS					
								PASS	ING							RUS	SHING		
DATE	TEAM	GP	GS	ATT.	CMP.	PCT.	YDS	AVG.	TD	INT.	LG	SK	LST	RATE	NO.	YDS.	AVG.	LG	TD
2021	Packers	6	1	62	36	58.1	411	6.6	2	3	62t	3	23	68.7	12	27	2.3	10	0
2022	Packers	3	0	18	12	66.7	186	10.3	1	0	63t	0	0	119.2	0	0	0.0	0	0
TOTAL	.S	9	1	80	48	60.0	597	7.5	3	3	63t	3	23	80.1	12	27	2.3	10	0

## SINGLE-GAME HIGHS: QUARTERBACK

OIIIOLL-OAII	L IIIOIIO. QUARTERDAOR		
Pass Attempts	34 at Kansas City Chiefs, Nov 07, 2021	Completion Percentage	58.8 at Detroit Lions, Jan 09, 2022
	17 at Detroit Lions, Jan 09, 2022		55.9 at Kansas City Chiefs, Nov 07, 2021
Pass Completions	19 at Kansas City Chiefs, Nov 07, 2021	Passer Rating	146.8 at Philadelphia Eagles, Nov 27, 2022
	10 at Detroit Lions, Jan 09, 2022		118.8 at Minnesota Vikings, Sep 11, 2022
Yards Passing	190 at Kansas City Chiefs, Nov 07, 2021	Rush Attempts	5 at Kansas City Chiefs, Nov 07, 2021
	134 at Detroit Lions, Jan 09, 2022		3 vs. Detroit Lions, Sep 20, 2021
TD Passes	1 at Philadelphia Eagles, Nov 27, 2022	Rushing Yards	23 at Kansas City Chiefs, Nov 07, 2021
	1 at Detroit Lions, Jan 09, 2022		9 vs. Minnesota Vikings, Jan 02, 2022
	1 more at 1.	Longest Runs	10 vs. Minnesota Vikings, Jan 02, 2022
Long Passes	63t at Philadelphia Eagles, Nov 27, 2022		8 at Kansas City Chiefs, Nov 07, 2021
	62t at Detroit Lions, Jan 09, 2022		

2022	GXG REGULA	R SEA	SON	(PACI	KERS	)											
							P.	SSING						- 1	RUSHI	NG	
DATE	OPPONENT	P/S	ATT	CMP	YDS	PCT	Y/A	Y/C	TD	INT	LG	SK/YD	RATE	ATT	YDS	LG	TD
09/11	at Vikings	Р	5	4	65	80.0	13.0	16.3	0	0	25	0/0	118.8	0	0	0	0
09/18	Bears						D	ID NO	ΓPLA	Y (NO	N-IN.	JURY)					
09/25	at Buccaneers						D	ID NO	ΓPLA	Y (NO	N-IN.	JURY)					
10/02	Patriots							ID NO	ΓPLA	Y (NO	N-IN	JURY)					
10/09	Giants			DID NOT PLAY (NON-INJURY) 4 2 8 500 20 40 0 0 8 0/0 562 0 0 0 0													
10/16	Jets	Р	4	2	8	50.0	2.0	4.0	0	0	8	0/0	56.2	0	0	0	0
10/23	at Commanders						D	ID NO	ΓPLA	Y (NO	N-IN.	JURY)					
10/30	at Bills						D	ID NO	ΓPLA	Y (NO	N-IN.	JURY)					
11/06	at Lions						D	ID NO	ΓPLA	Y (NO	N-IN.	JURY)					
11/13	Cowboys							ID NO	Γ PLA	Y (NO	N-IN.	JURY)					
11/17	Titans						D	ID NO	ΓPLA	Y (NO	N-IN.	JURY)					
11/27	at Eagles	Р	9	6	113	66.7	12.6	18.8	1	0	63t	0/0	146.8	0	0	0	0
12/04	at Bears							ID NO	Γ PLA	Y (NO	N-IN.	JURY)					
2022 T	OTALS	3-0	18	12	186	66.7	10.3	15.5	1	0	63t	0/0	119.2	0	0	0	0

- Has only missed one game (Week 12 of 2016) in his first six seasons. Ranks No. 2 on the Packers in regular-season games played (96) and No. 6 in starts (68) from 2016-21. Joins K Mason Crosby as the only Packers to play in all 81 regular-season games since 2017
- His 96 games played were tied for No. 2 in the NFL among defensive linemen from 2016-21, trailing only Ndamukong Suh (97)
- Was No. 2 among Packers defensive linemen in sacks (15) from 2016-21. Set or tied career highs in sacks (five), QB hits (nine) and passes defensed (four) in 2021.
- Has appeared in eight postseason contests with five starts. recording 18 tackles (seven solo)

2022 SEASON: Has played in all 13 games with 11 starts and is No. 2 on the defensive line with 43 tackles (23 solo)...Has added a half-sack, a tackle for a loss, a pass defensed, five OB hits and a blocked field goal...At Minnesota (Sept. 11): Started and played 38 snaps, finishing with three tackles (two solo) and two OB hits...Vs. Chicago (Sept. 18): Started and played 25 snaps, recording five tackles (four solo)...At Tampa Bay (Sept. 25): Started and played 33 defensive snaps, recording three tackles (one solo). Tackled RB Leonard Fournette for no gain late in the first quarter on a drive that resulted in a Tampa Bay punt...Vs. New England (Oct. 2): Started and played 40 defensive snaps, posting five tackles (one solo), 0.5 sacks and a OB hit...Vs. N.Y. Giants (Oct. 9): Started and played 40 defensive snaps, registering three tackles (two solo). Also appeared on nine special teams snaps...Vs. N.Y. 4 started and played 32 defensive snaps, recording two tackles (both solo) and a pass defensed. Also appeared on nine special teams snaps...At Washington (Oct. 23): Started and played 42 defensive snaps, logging four tackles (one solo). Also appeared on 10 plays on special teams...At Buffalo (Oct. 30): Started and played 33 defensive snaps, recording three tackles (two solo). Brought down RB Jamaau Williams for a 2-yard loss midway through the third quarter. Also appeared on special teams...Vs. Dallas (Nov. 11): Started and played 39 defensive snaps and recorded four tackles (one solo). Also appeared on 10 plays on special Dallas (Nov. 11): Started and played 39 defensive snaps and recorded four tackles (one solo). Also appeared on 10 plays on special teams...Vs. Dallas (Nov. 11): Started and played 39 defensive snaps, recording four tackles (two solo) and a OB hit. Also appeared on six special teams snaps...At Philadelphia (Nov. 27): Appeared on 39 defensive snaps, posting two tackles (one solo). Also appeared on 13 plays on special teams...At Chicago (Dec. 4): Appeared on 26 snaps on defense, posting three tackles (two solo) and a QB hit. Also registered the first blocked field goal of his career when he blocked a 40-yard FG attempt by K Cairo Santos with 11:40 remaining in the game and the Packers trailing, 19-17.

### **REGULAR-SEASON COMPARISON: DEFENSIVE - LOS ANGELES RAMS**

				1	TACKLES								I I	NISC	
DATE	OPP	W/L	GP/GS	TOT	SOLO	ASST	SACK	YDS.	INT	TFL	PD	QBH	TD	FF	FR
10/28/18	GB @ LA	Ĺ	Р	4	1	3	0.0	0.0	0	0	0	1	0	0	0
11/28/21	GB vs. LA	W	S	0	0	0	0.0	0.0	0	0	0	1	0	0	0
TOTALS		1/1	2/1	4	1	3	0.0	0.0	0	0	0	2	0	0	0

#### POSTSEASON COMPARISON: DEFENSIVE - LOS ANGELES RAMS

					1	TACKLES								l l	MISC	
E	DATE	OPP	W/L	GP/GS	TOT	SOLO	ASST	SACK	YDS.	INT	TFL	PD	QBH	TD	FF	FR
1	1/16/21	GB vs. LA	Ŵ	S	2	1	1	0.0	0.0	0	0	0	0	0	0	0
1	CIATOT		1/0	1/1	2	1	1	0.0	0.0	N	U	Π	n	Π	Π	Π

DEAN LOWRY'S NFL REGULA	AR-SEASON DEFENSIV	/E STATISTICS
	TACKLES	INTERCEPTION

							IA	CKLE	S			IN	IEKC	EPI	IUI	18						- 3	il -		MI	SU
YEAR	TEAM	GP	GS	TK	S	Α	TFL	YDS	SK	YDS	QBH	NO	YDS	LG	TD	PD	FF	FR	TD	YDS	TK	S	\ FF	FR	S	Α
2016	Packers	15	0	14	8	6	3	20	2.0	19.0	2	0	0	0	0	1	0	0	0	0	0	0 0	0 0	0	0	0
2017	Packers	16	11	34	22	12	5	28	2.0	21.0	5	0	0	0	0	2	0	1	1	62	0	0 0	) (	0	0	0
2018	Packers	16	8	57	39	18	6	27	3.0	23.0	4	0	0	0	0	4	1	1	0	0	0	0 0	) (	0	0	0
2019	Packers	16	16	62	33	29	5	2	0.0	0.0	9	1	7	7	0	2	0	1	0	0	0	0 0	) (	0	0	0
2020	Packers	16	16	36	14	22	2	19	3.0	19.0	4	0	0	0	0	2	0	0	0	0	0	0 0	) (	0	0	0
2021	Packers	17	17	42	24	18	5	40	5.0	42.0	9	0	0	0	0	4	0	1	0	0	0	0 0	) (	0	0	0
2022	Packers	13	11	43	23	20	1	2	0.5	3.0	5	0	0	0	0	1	0	0	0	0	0	0 0	) (	0	0	0
NFL TO	DTALS	109	79	288	163	125	27	138	15.5	127.0	38	1	7	7	0	16	1	4	1	62	0	0 0	0	0	0	0

## DEAN LOWRY'S NFL POSTSEASON DEFENSIVE STATISTICS

							T	ACKL	ES			IN	TERC	EPT	TION	IS							ST			MI	SC
YEAR	TEAM	GP	GS	ΤK	S	Α	TFL	YDS	SK	YDS	QBH	NO	YDS	LG	TD	PD	FF	FR	TD	YDS	TK	S	Α	FF	FR	S	Α
2016	Packers	3	0	2	1	1	0	0	0.0	0.0	0	0	0	0	0	0	0	0	0	0	0	0	0	0	0	0	0
2019	Packers	2	2	5	2	3	0	0	0.0	0.0	0	0	0	0	0	0	0	0	0	0	0	0	0	0	0	0	0
2020	Packers	2	2	7	3	4	0	0	0.0	0.0	0	0	0	0	0	0	0	0	0	0	0	0	0	0	0	0	0
2021	Packers	1	1	4	1	3	0	0	0.0	0.0	0	0	0	0	0	1	0	0	0	0	0	0	0	0	0	0	0
NFL TO	DTALS	8	5	18	7	11	0	0	0.0	0.0	0	0	0	0	0	1	0	0	0	0	0	0	0	0	0	0	0

#### SINGLE-GAME HIGHS: DEFENSIVE

**Total Tackles** 9 vs. Denver Broncos, Sep 22, 2019 7 at Minnesota Vikings, Dec 23, 2019 Solo Tackles

6 vs. Miami Dolphins, Nov 11, 2018 5 vs. Denver Broncos, Sep 22, 2019 Sacks

1.0 at Detroit Lions, Jan 09, 2022 1.0 vs. Cleveland Browns, Dec 25, 2021

Passes Defensed

1.0 vs. Olevelanta Browns, Dec 20, 20.
1.1 more at 1.0.
2 at Cincinnati Bengals, Oct 10, 2021
2 vs. Detroit Lions, Dec 30, 2018
1 at Chicago Bears, Dec 16, 2018

Forced Fumbles

Fumble Recoveries 1 vs. Washington Football Team, Oct 24, 2021

1 vs. Minnesota Vikings, Sep 15, 2019

...2 more at 1.

3 vs. Denver Broncos, Sep 22, 2019 2 at Detroit Lions, Jan 09, 2022

...2 more at 2.

Interceptions 1 vs. Chicago Bears, Dec 15, 2019
Interception Return Yards 7 vs. Chicago Bears, Dec 15, 2019

Tackles For Loss

DATE	OPPONENT	P/S	TK	S	A SK	YDS	INT	PD	FF	FR
09/11	at Vikings	S	3	2	1 0.0	0.0	0	0	0	0
09/18	Bears	S	5	4	1 0.0	0.0	0	0	0	0
09/25	at Buccaneers	S	3	1	2 0.0	0.0	0	0	0	0
10/02	Patriots	S	5	2	3 0.5	3.0	0	0	0	0
10/09	Giants	S	3	2	1 0.0	0.0	0	0	0	0
10/16	Jets	S	2	2	0.00	0.0	0	1	0	0
10/23	at Commanders	S	4	1	3 0.0	0.0	0	0	0	0
10/30	at Bills	S	2	1	1 0.0	0.0	0	0	0	0
11/06	at Lions	S	3	2	1 0.0	0.0	0	0	0	0
11/13	Cowboys	S	4	1	3 0.0	0.0	0	0	0	0
11/17	Titans	S	4	2	2 0.0	0.0	0	0	0	0
11/27	at Eagles	Р	2	1	1 0.0	0.0	0	0	0	0
12/04	at Bears	P	3	2	1 0.0	0.0	0	0	0	0
2022 T	OTALS	13-11	43	23	20 0.5	3.0	0	1	0	0

Ht: 6-1 | Wt: 227 | Born: July 21, 1999 | NFL Games Played/Started: 26/1 | Acquired: D6b-21

#### AT A GLANCE

- » Played in 13 games as a rookie and registered two tackles on special teams while also appearing in the postseason contest, where he recorded a special teams tackle.
- Earned second-team All-Atlantic Coast Conference honors in 2020 after ranking No. 5 in the nation and No. 2 in the ACC with a career-best 107 tackles (54 solo).
- » According to Stathead.com, was one of three players in the FBS to post at least 100 tackles (107), three sacks (three) and six tackles for a loss (6½) in 2020.
- A two-way performer at linebacker and running back who played for his dad, head coach Stevenson McDuffie, at Bennett High School in Buffalo, N.Y. Was a three-time captain and finished with school records for single-season tackles (161), single-game tackles (29), career touchdowns (70) and career rushing yards (5,529).

2022 SEASON: Has played in all 13 games with one start, recording 25 tackles (16 solo) on defense...Ranks No. 2 on the team with nine tackles on special teams and has added a fumble recovery...At Minnesota (Sept. 11): Appeared on six snaps on defense, posting a solo tackle, and 16 snaps on special teams...Vs. Chicago (Sept. 18): Played 15 special teams snaps and registered a tackle...At Tampa Bay (Sept. 25): Appeared on 20 special teams snaps and logged a tackle...Vs. New England (Oct. 2): Played 21 special teams snaps and recorded one tackle...Vs. N.Y. Giants (Oct. 9): Appeared on 17 special teams snaps. Recovered a fumble by WR Amari Rodgers on a first-quarter punt return to maintain possession for Green Bay...Vs. N.Y. Jets (Oct. 16): Played 20 special teams snaps and recorded a tackle...At Washington (Oct. 23): Appeared on 19 special teams snaps and recorded a tackle...At Washington (Oct. 23): Appeared on 19 special teams snaps and recorded a tackle...At Washington (Oct. 23): Appeared on 19 special teams snaps and recorded a tackle...At Washington (Oct. 23): Appeared on 19 special teams snaps and recorded tackle...At Ostroit (Nov. 6): Made his first NFL start, opening in place of an injured De Vondre Campbell (knee) and appearing on 15 snaps. Posted four tackles (two solo) and added a tackle on special teams...At Special teams snaps and posted a tackle...At Philadelphia (Nov. 27): Appeared on 19 defense and recorded a solo tackle. Also played 16 snaps on special teams and posted a tackle...At Philadelphia (Nov. 27): Appeared on 19 defensive snaps, posting three tackles (two solo). Also played 18 special teams snaps, and recorded a tackle...At Philadelphia (Nov. 27): Appeared on 19 defensive snaps, posting three tackles (two solo).

ISAL	AH MCDU	JFFIE'S NF	L RE	GUI	LA	R-S	EAS	ON	I DE	FEN	SIV	E S	TA	TIS	TI	cs										
						T	ACKL	ES			IN	TERC	EPT	TION	S							ST			MIS	SC
YEAR	TEAM	GP	GS TK	S	Α	TFL	YDS	SK	YDS	QBH	NO	YDS	LG	TD	PD	FF	FR	TD	YDS	ΤK	S	Α	FF	FR	S	Α
2021	Packers	13	0 0	0	0	0	0	0.0	0.0	0	0	0	0	0	0	0	0	0	0	2	0	2	0	0	0	0
2022	Packers	13	1 25	16	9	0	0	0.0	0.0	0	0	0	0	0	0	0	0	0	0	9	5	4	0	1	0	0
NFL T	OTALS	26	1 25	16	9	0	0	0.0	0.0	0	0	0	0	0	0	0	0	0	0	11	5	6	0	1	0	0

ISAIA	ISAIAH MCDUFFIE'S NFL POSTSEASON DEFENSIVE STATISTICS																										
	TACKLES INTERCEPTIONS												ST			MIS	SC										
YEAR	TEAM	GP	GS	TK	S	Α	TFL	YDS	SK	YDS	QBH	NO	YDS	LG	TD	PD	FF	FR	TD	YDS	TK	S	Α	FF	FR	S	Α
2021	Packers	1	0	0	0	0	0	0	0.0	0.0	0	0	0	0	0	0	0	0	0	0	1	1	0	0	0	0	0
NFL TO	TALS	1	0	0	0	0	0	0	0.0	0.0	0	0	0	0	0	0	0	0	0	0	1	1	0	0	0	0	0

#### SINGLE-GAME HIGHS: DEFENSIVE

Total Tackles 12 vs. Dallas Cowboys, Nov 13, 2022

4 at Detroit Lions, Nov 06, 2022

...1 more at 4.

Solo Tackles 7 vs. Dallas Cowboys, Nov 13, 2022

3 at Buffalo Bills, Oct 30, 2022

Special Teams Tackles

2 vs. Los Angeles Rams, Nov 28, 2021 1 vs. Tennessee Titans, Nov 17, 2022

...7 more at 1.

DATE	OPPONENT	P/S	TK	S A	SK	YDS	INT	PD	FF	FR
09/11	at Vikings	Р	1	10	0.0	0.0	0	0	0	0
09/18	Bears	Р	0	0 0	0.0	0.0	0	0	0	0
09/25	at Buccaneers	Р	0	0 0	0.0	0.0	0	0	0	0
10/02	Patriots	Р	0	0 0	0.0	0.0	0	0	0	0
10/09	Giants	Р	0	0 0	0.0	0.0	0	0	0	0
10/16	Jets	Р	0	0 0	0.0	0.0	0	0	0	0
10/23	at Commanders	Р	0	0 0	0.0	0.0	0	0	0	0
10/30	at Bills	Р	4	3 1	0.0	0.0	0	0	0	0
11/06	at Lions	S	4	22	0.0	0.0	0	0	0	0
11/13	Cowboys	Р	12	75	0.0	0.0	0	0	0	0
11/17	Titans	Р	1	10	0.0	0.0	0	0	0	0
11/27	at Eagles	Р	3	2 1	0.0	0.0	0	0	0	0
12/04	at Bears	Р	0	0 0	0.0	0.0	0	0	0	0
2022 TOTALS		13-1	25	16 9	0.0	0.0	0	0	0	0

- Started at center in all six games he appeared in as a rookie last season, missing 10 contests due to a knee injury and one due
- Joined Corey Linsley (2014) as the only rookies to start at center for the Packers in the season opener since the 1970 AFL-NFL
- Played in 31 games in three years (2018-20) at Ohio State and started his final 21 contests at center for the Buckeyes
- Was a part of teams that only lost one game each season he played, won three Big Ten titles with an overall record of 23-1, appeared in back-to-back College Football Playoffs for the first time in school history (2019-20), finished in the top three in the final poll by The Associated Press all three years and won a Rose Bowl (2018) and Sugar Bowl (2020).

  In 2020, was a team captain, was named second-team All-American by Sporting News and first-team All-Big Ten by the coaches, and was a Rimington Trophy finalist, an award given to the nation's best center.

  Part of a 2019 line that blocked for RB J.K. Dobbins, who set a single-season school record for rushing yards (2,049), and QB Justin Fields, who was a Heisman Trophy finalist after finishing No. 3 in the nation with 51 total TDs.

2022 SEASON: Has started all 13 games at C...Part of a line that has helped the Packers to a No. 7 ranking in the NFL in yards per carry (4.87) and a No. 8 ranking in sacks allowed (24)...At Minnesota (Sept. 11): Started at C and played all 61 snaps, helping the Packers rack up 111 rushing yards on just 18 carries (6.2 avg.)... Vs. Chicago (Sept. 18): Started at C and played all 68 snaps as part of a line that cleared the way for Green Bay to rack up 203 yards on 38 carries (5.3 avg.), its first 200-yard rushing game since Dec. 27, 2020, vs. Tennessee (37-234)...At Tampa Bay (Sept. 25): Started at C and played 59 of 62 snaps, leaving the game during the final series (cramps). Was part of a line that allowed only one sack of 0B Aaron Rodgers...Vs. New England (Oct. 2): Started at C and played all 73 snaps as the line helped the offense rack up a season-high 443 yards and allowed only one sack of Rodgers for the second straight game...Vs. N.Y. Giants (Oct. 9): Started at C and played all 63 snaps, part of a line that protected Rodgers as he threw for 222 yards and two TDs with no INTs...Vs. N.Y. Jets (Oct. 16): Started at C and played all 73 snaps...At Washington (Oct. 23): Started at C and played all 64 snaps as the Packers, racked un a season-high 208 var(stread to C and played all 66 snaps as the Packers racked up a season-high 208 var(stread sushing on 31 carries (6.7 avg.) At Defroit (Nnv. 6): 23): Started at C and played all 54 snaps, part of a line that did not allow a sack on the atternoon... At Burlalo (Uct. 30): Started at C and played all 64 snaps as the Packers racked up a season-high 208 yards rushing on 31 carries (6.7 avg.)... At Detroit (Nov. 6): Started and played all 64 snaps, helping Green Bay post 30-plus points (31), 400-plus total yards (415) and 200-plus rushing yards (207) for the first time since Dec. 27, 2020, vs. Tennessee... Vs. Tennessee. (Nov. 17): Started at C and played all 61 snaps as the line allowed just one sack on the evening... At Philadelphia (Nov. 27): Started at C and played all 49 snaps...At Chicago (Dec. 4): Started at C and played all 66 snaps, part of a line that did not allow a sack of Rodgers and cleared the way for the team's 175 rushing yards and two TDs on 32 carries (5.5 avg.).

JOSE	I MYERS'	NFL REC	GULAF	R-SEASON STATISTICS
DATE	TEAM	GP	GS	
2021	Packers	6	6	
2022	Packers	13	13	
NFL TO	OTALS	19	19	

JOSH MYERS' NFL POSTSEASON STATISTICS												
DATE	TEAM	GP	GS									
2021	Packers	1	1									
NFL TO	OTALS	1	1									

2022 G	XG REGULAR	SEAS	SON (PACKERS)		
DATE	OPPONENT	P/S	· · · · · · · · · · · · · · · · · · ·	W/L	SCORE
09/11	at Vikings	S		L	7-23
09/18	Bears	S		W	27-10
09/25	at Buccaneers	\$ \$ \$		W	14-12
10/02	Patriots	S		W	27-24+
10/09	Giants	S		L	22-27
10/16	Jets	Š		L	10-27
10/23	at Commanders	S		L	21-23
10/30	at Bills	S		L	17-27
11/06	at Lions	S		L	9-15
11/13	Cowboys	S		W	31-28+
11/17	Titans	S S S		L	17-27
11/27	at Eagles	S		L	33-40
12/04	at Bears	S		W	28-19
2022 TO	TALS	13-13		5-8	
+ - Overtim	ne				

- Appeared in all 17 games with 16 starts at right guard last season, the most starts by a rookie guard for the Packers since the 1970 AFL-NFL merger.
- Started in the season opener at New Orleans last season, becoming just the third Green Bay rookie to start at right guard in Week 1 since the 1970 AFL-NFL merger (William Whitticker, 2005; Tony Moll, 2006).
  Played in 43 games over four seasons at Mississippi, starting the final 22 games in his last two seasons.
- Started all 10 games at RT in 2020 and helped Mississippi reach the Outback Bowl, its first bowl appearance since the 2015
- In 2019, started all 12 games at LG and allowed just one sack on 416 pass blocks.

2022 SEASON: Has played in all 13 games with six starts, opening five contests at RG and one at RT...At Minnesota (Sept. 11): Made his first career start at RT, appearing on all 61 snaps and helping the Packers rack up 111 rushing yards on just 18 carries (6.2 avg.)... Vs. Chicago (Sept. 18): Started at RG and played all 68 snaps as part of a line that cleared the way for Green Bay to register avg.)...Vs. Chicago (Sept. 18): Started at RG and played all 68 snaps as part of a line that cleared the way for Green Bay to register 203 yards on 38 carries (5.3 avg.), its first 200-yard rushing game since Dec. 27, 2020, vs. Tennessee (37-234)...At Tampa Bay (Sept. 25): Started at RG and played all 62 snaps, part of a line that allowed only one sack of OB Aaron Rodgers...Vs. New England (Oct. 2): Started at RG and played all 73 snaps as the line helped the offense rack up a season-light 443 yards and allowed only one sack of Rodgers for the second straight game...Vs. N. Y. Giants (Oct. 9): Started at RG and played all 63 snaps, part of a line that protected Rodgers as he threw for 222 yards and two TDs with no INTs...Vs. N. Y. Jets (Oct. 16): Started at RG and played all 80 snaps, part of a line that one series (88 of 73 snaps)... At Washington (Oct. 23): Appeared on three plays on special tams.... At Betroit (Nov. 6): Appeared on one play on offense, coming in as an extra lineman on fourth-and-goal from the 1 on the opening play of the second quarter. Also appeared on one play on special teams...Vs. Dallas (Nov. 13): Played of synaps on special teams...Vs. Tennessee (Nov. 17): Appeared on two plays on special teams....Vs. Dallas (Nov. 27): Played six snaps on special teams...At Chicago (Dec. 4): Appeared on four plays on special teams....At Philadelphia (Nov. 27):

ROY	CE NEWM	IAN'S NFI	L REG	GULAR-SEASON STATISTICS
DATE	TEAM	GP	GS	
2021	Packers	17	16	
2022	Packers	13	6	
NFL T	OTALS	30	22	

ROYCE NEWMAN'S NFL POSTSEASON STATISTICS											
DATE	TEAM	GP	GS								
2021	Packers	1	0								
NFL T	OTALS	1	0								

2022 G	XG REGULAR	SEAS	SON (PACKERS)		
DATE	OPPONENT	P/S		W/L	SCORE
09/11	at Vikings	S		L	7-23
09/18	Bears	S		W	27-10
09/25	at Buccaneers	S S S		W	14-12
10/02	Patriots			W	27-24+
10/09	Giants	S S P		L	22-27
10/16	Jets	S		L	10-27
10/23	at Commanders			L	21-23
10/30	at Bills	P		L	17-27
11/06	at Lions	P		L	9-15
11/13	Cowboys	P		W	31-28+
11/17	Titans	P		L	17-27
11/27	at Eagles	P		L	33-40
12/04	at Bears	P		W	28-19
2022 T01 + - Overtim		13-6		5-8	

Ht: 6-7 | Wt: 314 | Born: January 2, 1996 | NFL Games Played/Started: 46/17 | Acquired: FA-19

- First name rhymes with Josh and last name is pronounced NY-man.
- Played in all 17 games with eight starts at left tackle last season (Weeks 3-5, 12, 14-17).
- Helped the Packers go 8-0 in the eight games he started last season as Green Bay averaged 395.3 yards per game and 31.9 points per game in those eight contests
- Appeared in all 16 regular-season games and both playoff contests in 2020, seeing limited action on offense and special
- Was inactive for three games (Weeks 13-15) in 2019 before being placed on injured reserve (elbow) on Dec. 21. Spent the first
- 11 games of the season on Green Bay's practice squad.
  Plaved in 45 games with 32 starts over four seasons at Virginia Tech, lining up as a starter at left tackle for two seasons (2016-17) before moving to right tackle for his senior season in 2018.

2022 SEASON: Has played in all 13 games with nine starts (seven at RT, two at LT)...Part of a line that has helped the Packers to a No. 7 ranking in the NFL in yards per carry (4.87) and a No. 8 ranking in sacks allowed (24)...Alt Minnesota (Sept. 11): Started at LT and played all 61 snaps, helping the Packers rack up 111 rushing yards on just 18 carries (6.2 avg)...Vs. Chicago (Sept. 18): Started at LT and played all 68 snaps as part of a line that cleared the way for Green Bay to register 203 yards on 38 carries (5.3 avg.), its first 200-yard rushing game since Dec. 27, 2020, vs. Tennessee (37-234)...At Tampa Bay (Sept. 25): Played 27 snaps on offense as part of a rotation at LT with David Bakhtiari. Was part of a line that allowed only one sack of QB Aaron Rodgers...Vs. New England (Oct. 2): Played three snaps on offense, taking over at LT for David Bakhtiari for the fourth series of the game. Also played five snaps on special teams...Vs. N.Y. Giants (Oct. 9): Appeared on 38 of 63 offensive snaps as he rotated series with Bakhtiari at LT. Was part of a line that protected Rodgers as he threw for 222 yards and two TDs with no INTs...Vs. N.Y. Jets (Oct. 16): Took over for Bakhtiari at LT for the final series (four snaps) with the Packers trailing, 27-10...Vs. Machins first career start at RT, appearing on all 54 snaps as part of a line that did not allow a sack on the afternoon...At Buffalo (Oct. 30): Started at RT and played all 66 snaps as the Packers racked up a season-high 208 yards rushing on 31 carries (6.7 avg.)...At Detroit (Nov. 6): Started at RT and played all 74 snaps...Vs. Dallas (Nov. 13): Started at RT and played all 64 snaps, helping Green Bay post 30-plus points (31), 400-plus total yards (415) and 200-plus rushing yards (207) for the first time since Dec. 27, 2020, vs. Tennessee...Vs. Tennessee (Nov. 77): Started at RT and played all 66 snaps, part of a line that did not allow a sack on the evening...At Philadelphia (Nov. 27): Started at RT and played all 64 snaps, part of a line that did not 2022 SEASON: Has played in all 13 games with nine starts (seven at RT, two at LT)... Part of a line that has helped the Packers to a

YOSI	H NIJMA	N'S NFL F	REGUL	AR-SEASON STATISTICS
DATE	TEAM	GP	GS	
2020	Packers	16	0	
2021	Packers	17	8	
2022	Packers	13	9	
NFL TO	OTALS	46	17	

YOSI	H NIJMAN	I'S NFL F	POSTS	EASON STATISTICS
DATE	TEAM	GP	GS	
2020	Packers	2	0	
2021	Packers	1	0	
NFL T	OTALS	3	0	

DATE	OPPONENT	P/S	W/L	SCOR
09/11	at Vikings	S	L	7-23
09/18	Bears	S	W	27-10
09/25	at Buccaneers	P	W	14-12
10/02	Patriots	P	W	27-24
0/09	Giants	P	L	22-27
0/16	Jets	P	L	10-27
0/23	at Commanders	S	L	21-23
0/30	at Bills	S	L	17-27
1/06	at Lions	S	L	9-15
1/13	Cowboys	S	W	31-28
11/17	Titans	S	L	17-27
11/27	at Eagles	S S S	L	33-40
12/04	at Bears		W	28-19
2022 TO	TALS	13-9	5-8	

First name is pronounced KEY-shawn.

- The former undrafted free agent spent the first three years of his career (2019-21) with the Oakland/Las Vegas Raiders,
- appearing in 40 games with two starts. Has registered 20 tackles (15 solo), two QB hits and a pass defensed on defense while posting 18 tackles on special teams.
- Led the Raiders and finished No. 5 in the league among rookies with a career-best nine special teams tackles in 2019. Played two years at the University of South Carolina after transferring from Arizona Western College (Yuma, Ariz.), where he earned second-team All-America honors.

2022 SEASON: Has appeared in all 13 games with three starts and has registered 14 tackles (11 solo), a tackle for a loss, an interception, a pass defensed and a forced fumble on defense...Is tied for No. 4 on the team with six tackles on special teams... Ranks No. 5 in the NFL with an average of 24.7 yards on 25 kickoff returns... Leath the league with seven kickoff returns of 30-plus yards, the most by a Packer in a season since WR Randall Cobb posted eight in 2012...Also has returned four punts for 56 James N. Marks view of the season since WR Randall Cobb posted eight in 2012...Also has returned four punts for 56 yards (14.0 avg.)...At Minnesota (Sept. 11): Appeared on one snap on defense, where he recorded a solo tackle, and 13 special teams snaps in his Green Bay debut. Vs. Chicago (Sept. 18): Appeared on 15 special teams snaps...At Tampa Bay (Sept. 25): Saw significant action on defense in place of an injured Jaire Alexander (groin), appearing on 57 of 65 defensive snaps and recording a career-high six tackles (five solo). Forced a fumble by WR Russell Gage early in the third quarter, the first forced fumble of his career, that was recovered by DL Jarran Reed at midfield. Downed a punt at the 2-yard line in the third quarter that would lead to a Tampa Bay punt...Vs. New England (Oct. 2): Started and played 31 snaps on defense and 21 snaps on special teams...Vs. N.Y. Giants (Oct. 9): Appeared on 17 special teams snaps...Vs. N.Y. Jets (Oct. 16): Appeared on 20 special teams snaps and rejectered a tackle. Logged a 32-yard kickoff return midway through the third quarter... At Washington (Oct. 23): Appeared on 19 special teams snaps and led the team with two tackles. Also played two defensive snaps...At Buffalo (Oct. 30): Appeared on 19 special teams snaps snaps and efense and recorded two tackles (one solo) and a pass defensed. Also appeared on in in special teams snaps and posted a 33-yard kickoff return...Vs. Dallas (Nov. 13): Appeared on 20 playes on special teams snaps. and posted a 39-yard kickoffs for 103 yards (20.6 avg.). Also played two snaps on defense...Vs. Tennessee (Nov. 17): Appeared one defensive play and logged a solo tackle. Also appeared on 16 special teams plays, returning two punts for 19 yards (5.5 avg.) and five kickoffs for 103 yards (21.6 avg.). Posted a 24-yard punt return midway through the fourth quarter, the longest punt return of the season by the Packers...At Philadelphia (Nov. 27): Started and played 66 defensive snaps, recording three tackles (all solo) and a tackle for a loss tackle for a loss. Brought down It Grant Calcaterra for a 2-yard loss on a third-quarter reception. Also returned five kickoffs for 172 yards (34.4 avg.). He became the first Packer to register two kickoff returns of 50-plus yards in a game over the last 40 seasons, became the first NFL player with two kickoff returns of 50-plus yards in a game since Jets WR Andre Roberts on Dec. 23, 2018, vs. the Packers and dating back to 2000. Week 12 was the first time the Packers had three kickoff returns of 35-plus yards in a game. Alt Chicago (Dec. 4): Started and played 37 defensive snaps, posting an assisted tackle and an interception. Posted the first INT of his career when he picked off QB Justin Fields at the Chicago 5 with 44 seconds remaining to clinch the 28-19 win. Also posted a tackle on special teams and returned four kickoffs for 102 yards (25.5 avg.), including a 35-yards. It marked his third consecutive game with a kickoff return of 30-plus yards, the first player in the NFL to do so this season and the first Packer to accomplish the feat since Cobb in 2012 Cohh in 2012

KEIS	EAN NIX	ON'S NFL I	REC	GU	LA	١R	-SE	ASO	N	DEFI	ENS	IVE	ST	ATI	ST	IC:	3										
	TACKLES INTERCEPTIONS														ST		MISC										
YEAR	TEAM	GP	GS	TK	S	Α	TFL	YDS	SK	YDS	QBH	NO	YDS	LG	TD	PD	FF	FR	TD	YDS	TK	S	Α	FF	FR	S	Α
2019	Raiders	14	0	3	3	0	0	0	0.0	0.0	0	0	0	0	0	1	0	0	0	0	9	9	0	0	0	0	0
2020	Raiders	15	1	9	6	3	0	0	0.0	0.0	1	0	0	0	0	0	0	0	0	0	5	3	2	0	0	0	0
2021	Raiders	11	1	8	6	2	0	0	0.0	0.0	1	0	0	0	0	0	0	0	0	0	4	1	3	0	0	0	0
2022	Packers	13	3	14	11	3	1	2	0.0	0.0	0	1	1	1	0	2	1	0	0	0	6	4	2	0	0	0	0
NFL TO	OTALS	53	5	34	26	8	1	2	0.0	0.0	2	1	1	1	0	3	1	0	0	0	24	17	7	0	0	0	0

KEIS	EAN NI	(ON'S NFL	POS	ST	SE	AS	ON	I DE	EFE	NSI	VE S	TA	TIST	ГІС	S									,			
							TA	CKL	ES			IN	TERC	EPT	ION	S							ST			MI	SC
YEAR	TEAM	GP	GS	ΤK	S	A T	FL	YDS	SK	YDS	QBH	NO	YDS	LG	TD	PD	FF	FR	TD	YDS	TK	S	Α	FF	FR	S	Α
2021	Raiders	1	0	0	0	0	0	0	0.0	0.0	0	0	0	0	0	0	0	0	0	0	2	0	2	0	0	0	0
NFL TO	OTALS	1	0	0	0	0	0	0	0.0	0.0	0	0	0	0	0	0	0	0	0	0	2	0	2	0	0	0	0

#### SINGLE-GAME HIGHS: DEFENSIVE

Total Tackles 6 at Tampa Bay Buccaneers, Sep 25, 2022 4 at Cleveland Browns, Dec 20, 2021

5 at Tampa Bay Buccaneers, Sep 25, 2022 Solo Tackles 3 at Philadelphia Eagles, Nov 27, 2022

.. 3 more at 3.

Passes Defensed 1 at Chicago Bears, Dec 04, 2022 1 at Detroit Lions, Nov 06, 2022

...1 more at 1.

Forced Fumbles Intercentions Special Teams Tackles

1 at Tampa Bay Buccaneers, Sep 25, 2022 1 at Chicago Bears, Dec 04, 2022

3 at Los Angeles Chargers, Dec 22, 2019 2 at Washington Commanders, Oct 23, 2022

...3 more at 2.

DATE	OPPONENT	P/S	TK	SA	SK	YDS	INT	PD	FF	FR
09/11	at Vikings	Р	1	10	0.0	0.0	0	0	0	0
09/18	Bears	Р	0	0.0	0.0	0.0	0	0	0	0
09/25	at Buccaneers	Р	6	5 1	0.0	0.0	0	0	1	0
10/02	Patriots	S	0	0.0	0.0	0.0	0	0	0	0
10/09	Giants	Р	0	0.0	0.0	0.0	0	0	0	0
10/16	Jets	Р	0	0.0	0.0	0.0	0	0	0	0
10/23	at Commanders	Р	0	0.0	0.0	0.0	0	0	0	0
10/30	at Bills	Р	0	0.0	0.0	0.0	0	0	0	0
11/06	at Lions	Р	2	11	0.0	0.0	0	- 1	0	0
11/13	Cowboys	Р	0	0.0	0.0	0.0	0	0	0	0
11/17	Titans	Р	1	10	0.0	0.0	0	0	0	0
11/27	at Eagles	S	3	3 0	0.0	0.0	0	0	0	0
12/04	at Bears	S	1	0 1	0.0	0.0	1	1	0	0
2022 T	OTALS	13-3	14	11 3	0.0	0.0	1	2	1	0

#### AT A CLANCE

Signed with the Packers as an unrestricted free agent on March 18, 2022, after spending his first eight NFL seasons (2014-21) with the Chicago Bears.

Ht: 6-4 | Wt: 220 | Born: February 22, 1991 | NFL Games Played/Started: 141/0 | Acquired: UFA (Chi.)-22

- Finished his career in Chicago ranked No. 1 in franchise history in punting average (45.1) and net punting average (since 1976) with an average of 39.3 yards
- 1976) with an average of 39.3 yards.

  Placed 200 punts inside the 20-yard line during his time with the Bears, good for No. 2 in team history
- Was tied for No. 3 in the NFL among punters in games played from 2014-21 with 128, trailing only Johnny Hekker and Kevin Huber (129 each).
- Was selected by the Bears in the sixth round (No. 191 overall) of the 2014 NFL Draft, the first punter to be drafted by Chicago since Todd Sauerbrun in 1995.
- Second-team All-America honors from USA Today as a graduate senior at the University of Miami (Fla.) in 2012 after ranking No. 2 in the country with a school-record average of 47.1 vards per punt.

2022 SEASON: Has played in all 13 games and has punted 47 times for 2,112 yards (44.9-yard gross average, 39.8-yard net average) with 22 punts downed inside the 20 (No. 8 in the NFL)...At Minnesota (Sept. 11): Punted four times, finishing with a 44.8-yard average (43.0-yard net average) while placing three of four inside the 20 with a long of 53 yards...Vs. Chicago (Sept. 18): Punted two times and posted a 61.0-yard average (51.0-yard net average), with his 72-yard punt he second quarter trying for the second longest of his career...At Tampa Bay (Sept. 25): Punted seven times and finished with a 48.4-yard average (44.7-yard net average) while placing five of seven inside the 20 with a long of 63 yards...Vs. New England (Oct. 2): Punted five times, finishing with a 42.0-yard gross average (32.2-yard net average) while placing two punts inside the 20...Vs. N.Y. Giants (Oct. 9): Punted three times, finishing with a 43.8-yard gross average (41.3-yard net average) while placing one punt inside the 20...Vs. N.Y. Jets (Oct. 16): Punted five times, finishing with a 48.8-yard gross average (30.0-yard net average) unto fine first quarter, the first quarter, the first time in his career that he registered two punts of 60-plus yards in a single quarter...At Washington (Oct. 32): Punted five times, finishing with a 44.5-yard gross average (40.0-yard net average) while placing two punts inside the 20, including a 55-yarder that went out bounds at the Washington 3 early in the first quarter...At Buffalo (Oct. 30): Punted two times and finished with a 44.5-yard gross average (36.0-yard net average)...At Detroit (Nov. 6): Downed his lone punt of the day, a 31-yarder in the third quarter, at the Detroit 13...Vs. Dallas (Nov. 13): Punted four times, finishing with a 47.3-yard gross average (44.3-yard net average) while downing a punt inside the 20 and way through the fourth quarter...At Chicago (Dec. 4): Punted three times, finishing with a 44.7-yard gross average (38.7-yard net average) while downing a punt in the third quarter.

PAT	O'DONNE	ELL'S NI	FL REG	ULAR-SI	EASON	PUNTI	NG STA	TISTICS					
						OPP.		NET					
DATE	TEAM	GP	NO.	YDS.	AVG.	RET.	YDS.	YDS.	AVG.	TB	IN20	LG	BK
2014	Bears	16	71	3,107	43.8	31	335	2,712	37.7	3	20	61	1
2015	Bears	15	70	3,097	44.2	25	197	2,820	39.7	4	28	72	1
2016	Bears	16	68	2,994	44.0	18	282	2,612	38.4	5	24	67	0
2017	Bears	16	87	4,087	47.0	40	512	3,455	39.7	6	27	69	0
2018	Bears	16	62	2,791	45.0	19	150	2,501	39.7	7	28	65	1
2019	Bears	16	80	3,586	44.8	35	247	3,299	40.7	2	26	75	1
2020	Bears	16	64	2,924	45.7	25	294	2,530	39.5	5	28	64	0
2021	Bears	17	62	2,865	46.2	34	375	2,390	38.5	5	19	72	0
2022	Packers	13	47	2,112	44.9	18	182	1,910	39.8	1	22	72	1
NFL TO	OTALS	141	611	27,563	45.1	245	2,574	24,229	39.3	38	222	75	5

PAT	O'DONI	NELL'S N	IFL POS	TSEASO	ON PUN	TING ST	TATIST	rics					
DATE	TEAM	GP	NO.	YDS.	AVG.	OPP. RET.	YDS.	NET YDS.	AVG.	ТВ	IN20	LG	ВК
2018	Bears	1	6	243	40.5	1	-1	244	40.7	0	4	49	0
2020	Bears	1	7	281	40.1	3	22	259	37.0	0	2	49	0
NFL TO	OTALS	2	13	524	40.3	4	21	503	38.7	0	6	49	0

#### SINGLE-GAME HIGHS: PUNTER

Punts 10 at Seattle Seahawks, Sep 27, 2015 9 vs. Detroit Lions, Nov 10, 2019

...2 more at 9.

477 at Seattle Seahawks, Sep 27, 2015 420 at Baltimore Ravens, Oct 15, 2017 **Gross Punting Yards** 

61.0 vs. Chicago Bears, Sep 18, 2022 57.4 at Denver Broncos, Sep 15, 2019 384 at Seattle Seahawks, Sep 27, 2015 Gross Punting Avg Net Punting Yards

360 vs. Detroit Lions, Nov 10, 2019

Net Punting Avg 50.4 at Denver Broncos, Sep 15, 2019 46.5 vs. Carolina Panthers, Oct 22, 2017 Longest Punts

75 at Denver Broncos, Sep 15, 2019 72 vs. Chicago Bears, Sep 18, 2022

... 3 more at 72.
5 at Tampa Bay Buccaneers, Sep 25, 2022
4 vs. Dallas Cowboys, Dec 05, 2019
... 4 more at 4.

1 at Tampa Bay Buccaneers, Oct 24, 2021 1 at Washington Redskins, Sep 23, 2019

...5 more at 1.

## 2022 GXG REGULAR SEASON (PACKERS)

						OPP.		NET					
DATE	OPPONENT		NO.	YDS.	AVG.	RET.	YDS.	YDS.	AVG	TB	IN20	LG	BK
09/11	at Vikings	Р	4	179	44.8	1	7	172	43.0	0	3	53	0
09/18	Bears	Р	2	122	61.0	0	0	102	51.0	1	1	72	0
09/25	at Buccaneers	Р	7	339	48.4	3	26	313	44.7	0	5	63	0
10/02	Patriots	Р	5	210	42.0	2	49	161	32.2	0	2	48	0
10/09	Giants	Р	3	124	41.3	1	0	124	41.3	0	1	50	0
10/16	Jets	Р	5	244	48.8	3	34	210	35.0	0	2	62	1
10/23	at	Р	5	208	41.6	2	8	200	40.0	0	2	55	0
	Commanders												
10/30	at Bills	Р	2	89	44.5	1	17	72	36.0	0	0	46	0
11/06	at Lions	Р	1	31	31.0	0	0	31	31.0	0	1	31	0
11/13	Cowboys	Р	4	160	40.0	2	11	149	37.3	0	3	42	0
11/17	Titans	Р	4	189	47.3	2	12	177	44.3	0	1	55	0
11/27	at Eagles	Р	2	83	41.5	0	0	83	41.5	0	1	42	0
12/04	at Bears	Р	3	134	44.7	1	18	116	38.7	0	0	52	0
2022 T	OTALS	13	47	2,112	44.9	18	182	1,910	39.8	1	22	72	1

Inside the 20

Special Teams Tackles

Ht: 6-3 | Wt: 307 | Born: December 16, 1992 | NFL Games Played/Started: 102/90 | Acquired: UFA (KC)-22

- First name is pronounced JAIR-in.
- Joins the Packers after spending last season with the Kansas City Chiefs (2021) and the first five years of his career with the Seattle Seahawks (2016-20).

  Was one of four NFL players listed as a DT on Stathead.com to record more than one sack in each season from 2016-21 33
- (Fletcher Cox, Javon Hargrave, Sheldon Rankins). Since entering the league in 2016, ranks No. 6 in QB hits (70) and No. 7 in sacks (24½) among players listed as a defensive tackle on Stathead.com.
- Finished No. 2 on the Seahawks with a career-high 10½ sacks in 2018, the third-most sacks by a defensive tackle in a single-season in team history (Hall of Famers Cortez Kennedy, John Randle). Also set a career high with 50 tackles (34 solo). During his four college seasons, was part of teams at East Mississippi Community College and the University of Alabama that combined for a 46-5 record, including an NJCAA championship and an FBS national championship.

2022 SEASON: Has played in all 13 games with 10 starts and ranks No. 3 on the defensive line with 41 tackles (23 solo)...Has added 1.5 sacks, four tackles for a loss, eight QB hits (No. 3 on the team) and a fumble recovery...At Minnesota (Sept. 11): Started and played 42 snaps, finishing with four tackles (three solo), including a tackle for a loss. Brought down RB Alexander Mattison for a 1-yard loss on a fourth-quarter run...Vs. Chicago (Sept. 18): Played 31 snaps and totaled three tackles (two solo). Helped prevent QB Justin Fields from scoring on fourth-and-goal from the 1-yard line midway through the fourth quarter...At Tampa Bay (Sept. 25): Started and played 40 defensive snaps, posting a tackle (solo) and a fumble recovery in the third quarter when he recovered a WR Russell Gage fumble at midfield that was forced by CB Keisean Nixon...Vs. New England (Oct. 2): Appeared on 41 defensive snaps, leading the team with a career-high eight tackles (four solo), a sack and a QB hit. Brought down QB Bailey Zappe for a 9-yard sack in the fourth quarter on second down as the defense forced a three-and-out with the game tied at 24...Vs. N.Y. Giants (Oct. 9): Started and played 47 defensive snaps, registering three tackles (two solo) and a tackle for a loss. Brought down RB Matt Breidd for a 1-yard loss on a run late in the third quarter. Also appeared on five special teams snaps... Vs. N.Y. Jets (Oct. 16): Started and played 37 defensive snaps, recording four tackles (two solo). Also appeared on six special teams snaps.s. Also aplayed seven special teams snaps. Also aplayed seven special teams snaps. and played 48 defensive snaps, registering three tackles (two solo) and a tackle for a loss. Also played seven special teams snaps. Brought down RB Brian Robinson for a 1-yard lost on a run late in the third quarter that would help force a FG attempt... At Buffalo (Oct. 30): Appeared on 40 defensive snaps, recording three tackles (two solo) and two QB hits. Also played five special teams (Uct. 30): Appeared on 4U detensive snaps, recording three tackles (two solo) and two UB hits. Also played twe special teams snaps...At Detroit (Nov. 6): Started and played 45 defensive snaps and registered two tackles (both assisted) and a QB hit. Also appeared on three plays on special teams...Vs. Dallas (Nov. 13): Started and played 57 defensive snaps, recording two tackles (one solo) and three QB hits, his most in a game since at Buffalo on Nov. 8, 2020 (three). Forced an incomplete pass from QB Dak Prescott intended for RB Tony Pollard on fourth-and-3 with 6:15 left in overtime, which eventually led to a 28-yard game-winning FG from K Mason Crosby...Vs. Tennessee (Nov. 17): Started and played 53 defensive snaps, recording five tackles (three solo)...At Philadelphia (Nov. 27): Started and played 46 defensive snaps, posting two tackles (both assisted), a half-sack and a QB hit. Along with LB Preston Smith, brought down QB Jalen Hurts for an 11-yard loss late in the second quarter...At Chicago (Dec. 4): Started and played 58 snaps on defense assisting on a tackle. Also anneared on five plays on special teams. and played 36 snaps on defense, assisting on a tackle. Also appeared on five plays on special teams.

# REGULAR-SEASON COMPARISON: DEFENSIVE - LOS ANGELES RAMS

				1	ACKLES									MISC	
DATE	OPP	W/L	GP/GS	TOT	SOLO	ASST	SACK	YDS.	INT	TFL	PD	QBH	TD	FF	FR
9/18/16	SEA @ LA	Ĺ	S	2	1	1	0.0	0.0	0	0	0	0	0	0	0
12/15/16		W	S	2	0	2	0.0	0.0	0	0	0	0	0	0	0
10/8/17	SEA @ LA	W	S	1	0	1	0.0	0.0	0	0	0	0	0	0	0
12/17/17		L	S	5	1	4	0.0	0.0	0	0	0	0	0	0	0
10/7/18	SEA vs. LA	L	S	5	2	3	0.0	0.0	0	0	0	0	0	0	0
11/11/18	SEA @ LA	L	S	1	1	0	0.0	0.0	0	1	0	0	0	0	0
12/8/19	SEA @ LA	L	S	5	4	1	0.0	0.0	0	0	0	1	0	0	0
11/15/20	SEA @ LA	L	S	1	0	1	0.0	0.0	0	0	0	0	0	0	0
12/27/20	SEA vs. LA	W	S	3	3	0	2.0	11.0	0	2	0	2	0	0	0
ZIATOT		3/6	9/9	25	12	13	2 በ	11 በ	U	3	n	3	n	n	Π

# POSTSEASON COMPARISON: DEFENSIVE - LOS ANGELES RAMS

				1	<b>TACKLES</b>								- 1	MISC	
DATE	OPP	W/L	GP/GS	TOT	SOLO	ASST	SACK	YDS.	INT	TFL	PD	QBH	TD	FF	FR
1/9/21	SEA vs. LA	Ĺ	S	5	4	1	2.0	15.0	0	3	0	3	0	0	0
TOTALS		0/1	1/1		4	- 4	2.0	15.0	n	2	n	2	n	n	n

JAR	RAN REED	'S NFL R	REGL	JLA	R-S	EA	SOI	N DI	EFEI	NSIV	E S1	Α	ΓIST	'IC	S											
							TA	CKLE	S			IN.	TERC	EPT	101	NS						Ş	ST		MI	SC
YEAR	TEAM	GP	GS	TK	S	Α	TFL	YDS	SK	YDS	QBH	NO	YDS	LG	TD	PD	FF	R	TD	/DS	TK	S	\ FF	FR	S	Α
2016	Seahawks	15	6	34	13	21	1	1	1.5	3.5	4	0	0	0	0	3	0	0	0	0	0	0 0	0	0	0	0
2017	Seahawks	15	15	45	23	22	4	8	1.5	7.5	8	0	0	0	0	1	1	0	0	0	0	0 0	) (c	) o	0 0	0
2018	Seahawks	16	16	50	34	16	12	77	10.5	74.0	24	0	0	0	0	0	0	2	0	2	0	0 0	) (c	0	0	0
2019	Seahawks	10	10	27	10	17	0	0	2.0	19.0	8	0	0	0	0	1	1	0	0	0	0	0 0	0 0	0	0	0
2020	Seahawks	16	16	38	20	18	5	24	6.5	35.0	14	0	0	0	0	1	1	0	0	0	0	0 0	) (c	0	0	0
2021	Chiefs	17	17	43	23	20	2	15	2.5	16.0	12	0	0	0	0	1	2	1	0	10	0	0 0	) (c	0	0 0	0
2022	Packers	13	10	41	23	18	4	10	1.5	14.5	9	0	0	0	0	0	0	1	0	0	0	0 0	) (c	) o	0 0	0
NFL TO	OTALS	102	90	278	146	132	28	135	26.0	169.5	79	0	0	0	0	7	5	4	0	12	0	0 0	) (	0	0	0

#### JARRAN REED'S NFL POSTSEASON DEFENSIVE STATISTICS YEAR TEAM GP A TEL YDS SK YDS OBH NO YDS LG TD PD FF FR TD YDS TK S A FF FR S A Seahawks 0.0 0.0 0 0 0 0 0 0 0 0 0.0 ololol Seahawks 0.0 0 0.0 ololol 0 0 Seahawks 0.0 ol 0 0 18 2.0 15.0 Seahawks 0 0 Chiefs 1.0 5.0 **NFL TOTALS** 9 28 23 3.0 20.0 0 0 0 0 0

#### SINGLE-GAME HIGHS: DEFENSIVE

Total Tackles	8 vs. New England Patriots, Oct 02, 202
	7 at New York Giants, Oct 22, 2017
Solo Tackles	7 at New York Giants, Oct 22, 2017

5 vs. Tampa Bay Buccaneers, Nov 03, 2019 ...2 more at 5.

Sacks 2.0 vs. Los Angeles Rams, Dec 27, 2020

2.0 at Buffalo Bills, Nov 08, 2020 .3 more at 2.0.

2 vs. Miami Dolphins, Sep 11, 2016 1 at Denver Broncos, Jan 08, 2022 ...4 more at 1.

Passes Defensed

Forced Fumbles 1 vs. Las Vegas Raiders, Dec 12, 2021 1 vs. Denver Broncos, Dec 05, 2021

**Fumble Recoveries** 

**Tackles For Loss** 

...3 more at 1.

1 vs. Pittsburgh Steelers, Dec 26, 2021 1 vs. Kansas City Chiefs, Dec 23, 2018

...1 more at 1.

2 vs. Los Angeles Rams, Dec 27, 2020 2 vs. Arizona Cardinals, Dec 30, 2018

...4 more at 2.

DATE	OPPONENT	P/S	TK	S	A SK	YDS	INT	PD	FF	FR
09/11	at Vikings	S	4	3	1 0.0	0.0	0	0	0	0
09/18	Bears	Р	3	2	1 0.0	0.0	0	0	0	0
09/25	at Buccaneers	S	1	1	0.00	0.0	0	0	0	1
10/02	Patriots	Р	8	4	4 1.0	9.0	0	0	0	0
10/09	Giants	S	3	2	1 0.0	0.0	0	0	0	0
10/16	Jets	S	4	3	1 0.0	0.0	0	0	0	0
10/23	at Commanders	S	3	2	1 0.0	0.0	0	0	0	0
10/30	at Bills	Р	3	2	1 0.0	0.0	0	0	0	0
11/06	at Lions	S	2	0	2 0.0	0.0	0	0	0	0
11/13	Cowboys	S	2	1	1 0.0	0.0	0	0	0	0
11/17	Titans	S	5	3	2 0.0	0.0	0	0	0	0
11/27	at Eagles	S	2	0	2 0.5	5.5	0	0	0	0
12/04	at Bears	S	1	0	1 0.0	0.0	0	0	0	0
2022 T	OTALS	13-10	41	23	18 1.5	14.5	0	0	0	1

Ht: 6-5 | Wt: 321 | Born: September 15, 2000 | NFL Games Played/Started: 1/0 | Acquired: D3-22

Started all 31 games he played in during his three years at UCLA.

- Earned first-team All-Pac-12 honors as a junior in 2021 from the league's coaches and Phil Steele's College Football and second-team recognition from The Associated Press and Pro Football Focus.
   Blocked for an offense that rushed for at least 200 yards in 12 of his last 19 contests and scored a rushing TD in each of his
- \*\* Helped UCLA average 200-plus rushing yards per game in both 2020 and 2021, the first time the Bruins had done so in back-to-back years since 1985-87.
- \*\* Earned Freshman All-America recognition from The Athletic, the Football Writers Association of America, Pro Football Focus and USA Today in 2019.
- Lettered four times in football and three times in track and field (shot put and discus) at San Juan Hills High School (San Juan Capistrano, Calif.), also qualifying to play for the high school feeder team for the Olympic USA Eagles rugby team.

2022 SEASON: Has played in one contest...Has dressed, but did not play in five contests and has been inactive for the other five games...Was placed on reserve/suspended for the violating the NFL policy on performance-enhancing substances... At Minnesota (Sept. 11): Dressed, but did not see any action...Vs. Chicago (Sept. 18): Inactive (healthy scratch)....At Tampa Bay (Sept. 25): Inactive (healthy scratch)...Vs. New England (Oct. 2): Inactive (healthy scratch)...Vs. N.Y. Giants (Oct. 9): Inactive (healthy scratch)...Vs. N.Y. Giants (Oct. 9): Inactive (healthy scratch)...Vs. N.Y. Giants (Oct. 9): Inactive (healthy scratch)...At Washington (Oct. 23): Dressed, but did not see any action...At Buffalo (Oct. 30): Dressed, but did not play...At Detroit (Nov. 6): Made his NFL debut, appearing on one play on special teams...Vs. Dallas (Nov. 13): Was active, but did not play...Vs. Tennessee (Nov. 17): Was active, but did not see any action.

SEAP	N RHYAN'	S NFL RE	EGUL	AR-SEASON STATISTICS
DATE	TEAM	GP	GS	
2022	Packers	1	0	
NFL TO	OTALS	1	0	

Ht: 6-2 | Wt: 225 | Born: December 2, 1983 | NFL Games Played/Started: 226/219 | Acquired: D1-05

#### AT A GLANCE

- Ranks No. 1 in NFL history in TD/INT ratio (4.62, 471/102) and interception percentage (1.35) and No. 3 (min. 1,500 attempts) in career passer rating (103.8).

  Has been named the NFL's Most Valuable Player by The Associated Press four times in his career (2011, 2014, 2020-21), the
- second most in league history (QB Peyton Manning, five)

Has posted the top two single-season marks for passer rating in league history (122.5 in 2011, 121.5 in 2020). Was named to the 2010s All-Decade Team by the Pro Football Hall of Fame, one of two QBs (Tom Brady) selected to the team by the HOF's 48-member selection committee.

- by the HOFs 48-member selection committee.

  Has been selected to the Pro Bowl a franchise-record 10 times in his career (2009, 2011-12, 2014-16, 2018-21) and has earned first-team All-Pro honors from The Associated Press four times (2011, 2014, 2020-21).

  Ranks No. 5 in NFL history with a franchise-record 471 TD passes.

  Has posted five of the eight seasons in league history with 500-plus passing attempts and five or fewer INTs (2014, 2018-21).

  Among QBs with 30-plus passing TDs in a season, holds four of the top five single-season marks in NFL history for TD/INT ratio, including a league-record 9.60 mark (48/5) in 2020. Among QBs with 500-plus attempts in a season, holds the top six
- single-season marks for TD/INT ratio.
- Has the only three seasons in NFL history with 40-plus TD passes and seven or fewer INTs (45/6 in 2011, 40/7 in 2016 and 48/5 in 2020). His three seasons with 40-plus TD passes rank tied with Brady for No. 1 in league annals. Has led the league in INT percentage an NFL-record six times in his career (2009, 2014, 2018-21), with his streak of four straight seasons (2018-21) the longest streak in league history.

Among QBs with 500-plus attempts, holds the top three single-season marks for INT percentage in NFL history (0.34 in 2018, 0.70 in 2019, 0.75 in 2021) and five of the top six marks

Holds nine of the top 10 single-season marks in team history for passer rating (2009-14, 2016, 2020-21), six of the top eight for passing TDs (2011-12, 2014, 2016, 2020-21), eight of the top nine for completion percentage (2010-14, 2016, 2020-21) and seven of the top 10 for passing yards (2009, 2011-12, 2014, 2016, 2018, 2020).

2022 SEASON: Has started all 13 games and has completed 272 of 423 passes (64.3 pct.) for 2,864 yards and 22 TDs with nine INTs 2022 SEASON: Has Started an 13 garnes and nas completed 272 of 425 passes (64.3 pct.) for 2,04 yards and 22 IDs with nine MTs for a 92.4 passer rating...Ranks tied for No. 5 in the NFL in TD passes and has thrown multiple TD passes in nine games this season, tied for No. 2 in the NFL...Ranks No. 11 in the league in completions and is tied for No. 7 in the league in completions of 20-plus yards (40) and No. 6 in TD passes of 20-plus yards (eight)...At Minnesota (Sept. 11): Completed 22 of 34 passes (64.7 pct.) for 195 yards with one INT (67.6 rating). Saw his NFL-record streak of consecutive attempts without an INT in division games come to an end at 394 late in the first half...Vs. Chicago (Sept. 18): Connected on 19 of 25 passes (76.0 pct.) for 234 yards and two TDs with no INTs for a 131.1 rating, his fifth straight game with a 125-plus rating and multiple TD passes against Chicago as he became the first leave in the passes in the accomplish text fort a recomplish text forth agree activate a passes the accomplish agree NITA rate accomplish that forth agree activate in the passes in the passes against the passes against a passes against the passes the accomplish agree NITA rate activates a passes against the passes against a passes against the pa at 394 late in the first half...Vs. Chicago (Sept. 18): Connected on 19 of 25 passes (76.0 pct.) for 234 yards and two TDs with no INTs for a 131-1 rating, his fifth straight game with a 125-plus rating and multiple TD passe against Chicago as he became the first player in league history to accomplish that feat against a single opponent. Registered his seventh consecutive zero-INT game against the Bears, the longest streak vs. Chicago by a 08 in league history. Posted the 450th TD pass of his career when he connected with RB Aaron Jones for an 8-yard TD pass in the second quarter, just the fifth 08 in league history with 450-plus TD passes...At Tampa Bay (Sept. 25): Connected on 27 of 35 passes (77.1 pct.) for 255 yards and two TDs with one INT (103.9 rating). Led the Packers on TD drives on their first two possessions, capping off a 10-play, 75-yard drive with a 5-yard TD pass to WR Romeo Doubs and finishing off a 12-play, 71-yard drive with a 6-yard TD throw to WR Allen Lazard. Completed 15 of 18 passes (83.3 pct.) for 171 yards and two TDs for a 143.3 passer rating in the first half...Vs. New England (Oct. 2): Threw for 251 and yards and two TDs with one INT one INT one 150 passes (60.0 pct.) for an 89.1 passer rating, His 13-yard TD pass to Doubs with 6:14 remaining in the fourth quarter was the 500th of his career (including playoffs) as he became the fifth 08 in league history to reach that mark...Vs. N.Y. Giants (Oct. 9): Completed 25 of 39 passes (64.1 pct.) for 224 yards and two TDs with one INTs (96.3 rating), his fourth consecutive game with multiple TD passes. It marked his 100th career game with multiple TD passes/cero INTs as he joined Tom Brady (120) as the only 08s in league history with 100-plus games...Vs. N.Y. Jets (Oct. 16): Connected on 26 of 41 passes (63.4 pct.) for 240 yards and two TDs with no INTs (88.1 rating)... Alt Washington (Oct. 23): Completed 23 of 35 passes (65.7 pct.) for 194 yards and two TDs with no INTs (or a season-high 140 yards and two TDs with no INTs (or a season-high

KEGOL	AN-SEASI		VIP AIL	JUIN. FA	221140	- LOS A	HAGEFE'	2 IVAII	13				
DATE	OPP	W/L	GP/GS	C	ATT	YDS.	AVG.	TD	LG	INT	SK	SKYD	RTG
9/27/09	GB @ SL	W	S	13	23	269	11.7	2	53	0	2	19	126.9
10/16/11	GB vs. SL	W	S	18	29	316	10.9	3	93	1	1	7	119.3
10/21/12	GB @ SL	W	S	30	37	342	9.2	3	52	0	3	10	132.2
10/11/15	GB vs. SL	W	S	19	30	241	8.0	2	65	2	2	5	82.8
10/28/18	GB @ LA	L	S	18	30	286	9.5	1	48	0	3	33	102.9
11/28/21	GB vs. LA	W	S	28	45	307	6.8	2	54	0	1	0	97.2
ZIATOT		5/1	6/6	126	10/	1 761	0.1	13	0.3	3	12	7/1	

## **POSTSEASON COMPARISON: PASSING - LOS ANGELES RAMS**

DATE	OPP	W/L	GP/GS	C	ATT	YDS.	AVG.	TD	LG	INT	SK	SKYD	RTG
1/16/21	GB vs. LA	Ŵ	S	23	36	296	8.2	2	58	0	0	0	108.1
TOTALS		1/0	1/1	23	36	296	8.2	2	58	0	0	0	

AAR	ON RODO	GERS' NFL	. RE	GULA	R-SE	ASO	N PAS	SINC	3/RU	ISH	ING	ST.	ATIS'	TICS					
								PASS	ING							RUS	HING		
DATE	TEAM	GP	GS	ATT.	CMP.	PCT.	YDS	AVG.	TD	INT.	LG	SK	LST	RATE	NO.	YDS.	AVG.	LG	TD
2005	Packers	3	0	16	9	56.3	65	4.1	0	- 1	16	3	28	39.8	2	7	3.5	8	0
2006	Packers	2	0	15	6	40.0	46	3.1	0	0	16	3	18	48.2	2	11	5.5	6	0
2007	Packers	2	0	28	20	71.4	218	7.8	1	0	43	3	24	106.0	7	29	4.1	13	0
2008	Packers	16	16	536	341	63.6	4,038	7.5	28	13	71t	34	231	93.8	56	207	3.7	21	4
2009	Packers	16	16	541	350	64.7	4,434	8.2	30	7	83t	50	306	103.2	58	316	5.4	35	5
2010	Packers	15	15	475	312	65.7	3,922	8.3	28	11	86t	31	193	101.2	64	356	5.6	27	4
2011	Packers	15	15	502	343	68.3	4,643	9.2	45	6	93t	36	219	122.5	60	257	4.3	25	3
2012	Packers	16	16	552	371	67.2	4,295	7.8	39	8	73	51	293	108.0	54	259	4.8	27t	2
2013	Packers	9	9	290	193	66.6	2,536	8.7	17	6	83t	21	117	104.9	30	120	4.0	18	0
2014	Packers	16	16	520	341	65.6	4,381	8.4	38	5	80t	28	174	112.2	43	269	6.3	19	2
2015	Packers	16	16	572	347	60.7	3,821	6.7	31	8	65t	46	314	92.7	58	344	5.9	18	1
2016	Packers	16	16	610	401	65.7	4,428	7.3	40	7	66t	35	246	104.2	67	369	5.5	23	4
2017	Packers	7	7	238	154	64.7	1,675	7.0	16	6	72	22	168	97.2	24	126	5.3	18	0
2018	Packers	16	16	597	372	62.3	4,442	7.4	25	2	75t	49	353	97.6	43	269	6.3	23	2
2019	Packers	16	16	569	353	62.0	4,002	7.0	26	4	74t	36	284	95.4	46	183	4.0	17	1
2020	Packers	16	16	526	372	70.7	4,299	8.2	48	5	78t	20	182	121.5	38	149	3.9	14	3
2021	Packers	16	16	531	366	68.9	4,115	7.7	37	4	75t	30	188	111.9	33	101	3.1	18	3
2022	Packers	13	13	423	272	64.3	2,864	6.8	22	9	58t	24	187	92.4	20	67	3.4	18	0
TOTAL	.S	226	219	7,541	4,923	65.3	58,224	7.7	471	102	93t	522	3,525	103.8	705	3,439	4.9	35	34

AAR	ON RODG	<b>ERS' NFL</b>	PO	STSE	ASOI	N PA	SSINC	/RUS	НІ	NG S	TA	TIS	TICS	5					
								PASSI	NG							RUS	HING		
DATE	TEAM	GP	GS	ATT.	CMP.	PCT.	YDS	AVG.	TD	INT.	LG	SK	LST	RATE	NO.	YDS.	AVG.	LG	TD
2007	Packers	1	0	0	0	0.0	0	0.0	0	0	0	0	0	0.0	0	0	0.0	0	0
2009	Packers	1	1	42	28	66.7	423	10.1	4	1	44	5	19	121.4	3	13	4.3	13	1
2010	Packers	4	4	132	90	68.2	1,094	8.3	9	2	38	8	53	109.8	14	54	3.9	25	2
2011	Packers	1	1	46	26	56.5	264	5.7	2	1	21	4	23	78.5	7	66	9.4	16	0
2012	Packers	2	2	72	49	68.1	531	7.4	3	1	44	4	33	97.6	5	40	8.0	17	0
2013	Packers	1	1	26	17	65.4	177	6.8	1	0	26	4	20	97.8	2	11	5.5	9	0
2014	Packers	2	2	69	43	62.3	494	7.2	4	2	46t	3	26	91.1	4	8	2.0	12	0
2015	Packers	2	2	80	45	56.3	471	5.9	4	1	60	2	15	84.9	3	20	6.7	19	0
2016	Packers	3	3	128	80	62.5	1,004	7.8	9	2	42t	10	79	103.8	8	62	7.8	28	0
2019	Packers	2	2	66	47	71.2	569	8.6	4	2	65	5	38	104.9	6	14	2.3	14	0
2020	Packers	2	2	84	56	66.7	642	7.6	5	1	58t	5	32	104.4	4	-3	-0.8	1t	1
2021	Packers	1	1	29	20	69.0	225	7.8	0	0	75	5	29	91.9	0	0	0.0	0	0
TOTAL	S	22	21	774	501	64.7	5,894	7.6	45	13	75	55	367	100.1	56	285	5.1	28	4

## SINGLE-GAME HIGHS: QUARTERBACK

SINGLE-GAME	HIGHS: QUARTERBACK		
Pass Attempts	61 vs. Detroit Lions, Nov 15, 2015	Passer Rating	158.3 vs. Oakland Raiders, Oct 20, 2019
	56 vs. Chicago Bears, Oct 20, 2016		155.4 at Cleveland Browns, Oct 25, 2009
Pass Completions	39 vs. Chicago Bears, Oct 20, 2016	Rush Attempts	12 at Atlanta Falcons, Nov 28, 2010
	37 at New York Jets, Dec 23, 2018		10 at Detroit Lions, Jan 01, 2017
Yards Passing	480 vs. Washington Redskins, Sep 15, 2013	Rushing Yards	60 at Atlanta Falcons, Oct 30, 2016
	442 at New York Jets, Dec 23, 2018		57 at Indianapolis Colts, Oct 07, 2012
	1 more at 442.	Longest Runs	35 vs. Minnesota Vikings, Nov 01, 2009
TD Passes	6 vs. Chicago Bears, Nov 09, 2014		27t vs. Detroit Lions, Dec 09, 2012
	6 at Houston Texans, Oct 14, 2012		1 more at 27.
Long Passes	93t vs. St. Louis Rams, Oct 16, 2011	Rushing TDs	2 at New York Jets, Dec 23, 2018
	86t vs. Miami Dolphins, Oct 17, 2010		2 vs. Denver Broncos, Oct 02, 2011
Completion Percentage	86.4 vs. Carolina Panthers, Oct 19, 2014		
	84.0 vs. Tennessee Titans, Dec 27, 2020		

# SINGLE-GAME HIGHS - POSTSEASON: QUARTERBACK

Pass Attempts	48 vs. Tampa Bay Buccaneers, Jan 24, 2021	Passer Rating	136.8 at Atlanta Falcons, Jan 15, 2011
	46 vs. New York Giants, Jan 15, 2012		125.4 vs. Dallas Cowboys, Jan 11, 2015
Pass Completions	33 vs. Tampa Bay Buccaneers, Jan 24, 2021	Rush Attempts	7 vs. New York Giants, Jan 15, 2012
	31 at San Francisco 49ers, Jan 19, 2020		7 at Chicago Bears, Jan 23, 2011
	1 more at 31.	Rushing Yards	66 vs. New York Giants, Jan 15, 2012
Yards Passing	423 at Arizona Cardinals, Jan 10, 2010		46 at Atlanta Falcons, Jan 22, 2017
	366 at Atlanta Falcons, Jan 15, 2011	Rushing Average	9.4 vs. New York Giants, Jan 15, 2012
TD Passes	4 vs. New York Giants, Jan 08, 2017		5.6 at Chicago Bears, Jan 23, 2011
	4 at Arizona Cardinals, Jan 10, 2010	Longest Runs	28 at Atlanta Falcons, Jan 22, 2017
Long Passes	75 vs. San Francisco 49ers, Jan 22, 2022		25 at Chicago Bears, Jan 23, 2011
	65 at San Francisco 49ers, Jan 19, 2020	Rushing TDs	1 vs. Los Angeles Rams, Jan 16, 2021
Completion Percentage	86.1 at Atlanta Falcons, Jan 15, 2011		1 at Chicago Bears, Jan 23, 2011
	79 5 at San Francisco 49ers I an 19, 2020		2 more at 1

	RD PASSING GA			_	_	
DATE	TEAM	NO.	YDS.	AVG.	LG	TD
09/14/08	at Lions	24	328	13.7	62	3
10/05/08	FALCONS	25	313	12.5	44t	3
11/02/08	at Titans	22	314	14.3	52	1
12/28/08	LIONS	21	308	14.7	71t	3
10/05/09	at Vikings	26	384	14.8	62t	2
10/18/09	LIONS	29	358	12.3	47t	2
11/22/09	49ERS	32	344	10.8	64t	2
11/26/09	at Lions	28	348	12.4	68	3
12/20/09	at Steelers	26	383	14.7	83t	3
09/27/10	at Bears	34	316	9.3	28	1
10/17/10	DOLPHINS	18	313	17.4	86t	1
11/21/10	at Vikings	22	301	13.7	47	4
11/28/10	at Falcons	26	344	13.2	35	1
12/26/10	GIANTS	25	404	16.2	80t	4
09/08/11	SAINTS	27	312	11.6	36	3
09/18/11	at Panthers	19	308	16.2	84t	2
10/02/11	BRONCOS	29	408	14.1	61	4
10/09/11	at Falcons	26	396	15.2	70t	2
10/16/11	RAMS	18	316	17.6	93t	3
10/23/11	at Vikings	24	335	14.0	79t	3
11/24/11	at Lions	22	307	14.0	65t	2
12/04/11	at Giants	28	369	13.2	33	4
09/09/12	49ERS	30	303	10.1	49	2
09/30/12	SAINTS	31	319	10.3	20	4
10/14/12	at Texans	24	338	14.1	48t	6
10/21/12	at Rams	30	342	11.4	52	3
12/23/12	TITANS	27	342	12.7	34	3
12/30/12	at Vikings	28	365	13.0	73	4
09/08/13	at 49ers	21	333	15.9	38	3
09/15/13	COMMANDERS	34	480	14.1	57	4
10/13/13	at Ravens	17	315	18.5	64t	1
12/29/13	at Bears	25	318	12.7	48t	2
09/14/14	JETS	25	346	13.8	80t	3
09/28/14	at Bears	22	302	13.7	46	4
10/26/14	at Saints	28	418	14.9	70t	1
11/09/14	BEARS	18	315	17.5	73t	6
11/16/14	EAGLES	22	341	15.5	64	3
11/30/14	PATRIOTS	24	368	15.3	45t	2
12/08/14	FALCONS	24	327	13.6	60t	3
12/21/14	at Buccaneers	31	318	10.3	30	1
09/28/15	CHIEFS	24	333	13.9	52	5
11/08/15	at Panthers	25	369	14.8	53t	4
11/15/15	LIONS	35	333	9.5	32	2
10/20/16	BEARS	39	326	8.4	25	3
11/13/16	at Titans	31	371	12.0	46	2
11/20/16	at Commanders	26	351	13.5	47	3
11/28/16	at Eagles	30	313	10.4	50	2
12/24/16	VIKINGS	28	347	12.4	48	4
01/01/17	at Lions	27	300	11.1	39	4
09/10/17	SEAHAWKS	28	311	11.1	32t	1
09/17/17	at Falcons	33	343	10.4	33t	2
09/24/17	BENGALS	28	313	11.2	72	3
10/07/18	at Lions	32	442	13.8	54	3
10/15/18	49ERS	25	425	17.0	60	2

11/15/	18 at Seahawks	21	332	15.8	57	2
12/23/	18 at Jets	37	442	11.9	49t	2
09/26/	19 EAGLES	34	422	12.4	58	2
10/20/	19 RAIDERS	25	429	17.2	74t	5
10/27/	19 at Chiefs	23	305	13.3	67t	3
12/29/	19 at Lions	27	323	12.0	33	2
09/13/	20 at Vikings	32	364	11.4	45t	4
10/05/	20 FALCONS	27	327	12.1	29	4
11/05/	20 at 49ers	25	305	12.2	52t	4
11/15/	20 JAGUARS	24	325	13.5	78t	2
11/22/	20 at Colts	27	311	11.5	47	3
10/10/	21 at Bengals	27	344	12.7	59	2
11/21/	21 at Vikings	23	385	16.7	75t	4
11/28/	21 RAMS	28	307	11.0	54	2
12/12/	21 BEARS	29	341	11.8	38t	4
300-1	ARD PASSING GA	AMES (8): POSTS	EASON			
DATE	TEAM	NO.	YDS.	AVG.	LG	TD
01/10/	10 at Cardinals	28	423	15.1	44	4
01/15/	11 at Falcons	31	366	11.8	34	3
02/06/	11 STEELERS	24	304	12.7	38	3
01/11/	15 COWBOYS	24	316	13.2	46t	3
01/08/	17 GIANTS	25	362	14.5	42t	4
01/15/	17 at Cowboys	28	355	12.7	35	2
01/19/	20 at 49ers	31	326	10.5	65	2
01/24/	21 BUCCANEERS	33	346	10.5	50t	3

2022 GYG	<b>PEGIII AR</b>	SEASON	(PACKERS)

							PA	SSING							RUSHI	NG	
DATE	OPPONENT	P/S	ATT	CMP	YDS	PCT	Y/A	Y/C	TD	INT	LG	SK/YD	RATE	ATT	YDS	LG	TD
09/11	at Vikings	S	34	22	195	64.7	5.7	8.9	0	1	23	4/33	67.6	1	-1	-1	0
09/18	Bears	S	25	19	234	76.0	9.4	12.3	2	0	55	3/23	131.1	5	10	7	0
09/25	at Buccaneers	S	35	27	255	77.1	7.3	9.4	2	1	40	1/7	103.9	1	-1	-1	0
10/02	Patriots	S	35	21	251	60.0	7.2	12.0	2	1	32	1/7	89.1	1	1	1	0
10/09	Giants	S	39	25	222	64.1	5.7	8.9	2	0	35	2/15	96.3	0	0	0	0
10/16	Jets	S	41	26	246	63.4	6.0	9.5	1	0	35	4/36	88.1	1	0	0	0
10/23	at Commanders	S	35	23	194	65.7	5.5	8.4	2	0	28	0/0	99.0	0	0	0	0
10/30	at Bills	S	30	19	203	63.3	6.8	10.7	2	1	37t	2/13	91.4	1	11	11	0
11/06	at Lions	S	43	23	291	53.5	6.8	12.7	1	3	47	1/8	53.5	4	40	18	0
11/13	Cowboys	S	20	14	224	70.0	11.2	16.0	3	0	58t	2/16	146.7	2	4	7	0
11/17	Titans	S	39	24	227	61.5	5.8	9.5	2	0	28	1/12	94.7	0	0	0	0
11/27	at Eagles	S	16	11	140	68.8	8.8	12.7	2	2	30	3/17	95.8	1	-1	-1	0
12/04	at Bears	S	31	18	182	58.1	5.9	10.1	1	0	21	0/0	85.7	3	4	6	0
2022 T	OTALS	13-13	423	272	2.864	64.3	6.8	10.5	22	9	58t	24/187	92.4	20	67	18	0

- Appeared in all 17 games with 16 starts at left guard (Weeks 2-12, 14-18) last season, one of only two Green Bay offensive linemen (G/T Royce Newman) to start 16-plus games in 2021
- Did not commit a penalty last season, one of only four offensive linemen in the NFL to play 800-plus snaps and not be penalized in 2021.
  Played in all 16 contests in 2020, the only Green Bay rookie to appear in every game, seeing time at both guard spots
- Earned first-team All-Big Ten honors from the conference's coaches as both a junior and a senior, also taking home first-team recognition from the media as a senior in 2019.
- Was a two-time recipient (2018-19) of the Hugh R. Radar Award as the University of Michigan's top offensive lineman and was named to the watch list for the Outland Trophy in 2019.
- Appeared in 32 career games with 25 starts for the Wolverines, opening 24 contests at left tackle and one at right tackle.

2022 SEASON: Has started all 13 games, opening seven at RG and six at LG...Part of a line that has helped the Packers to a No. 7 ranking in the NFL in yards per carry (4.87) and a No. 8 ranking in sacks allowed (24)...At Minnesota (Sept. 11): Started at LG and played 31 snaps, but sustained a concussion early in the third quarter and was sidelined for the remainder of the game...Vs. Chicago (Sept. 18): Started at LG and played all 68 snaps as part of a line that cleared the way for Green Bay to rack up 203 yards on 38 carries (5.3 avg.), its first 200-yard ushing game since Dec. 27, 2020, vs. Tennessee (37-20.1. Alt Tampa Bay (Sept. 25): Started at LG and played all 62 snaps, part of a line that allowed only one sack of 0B Aaron Rodgers...Vs. New England (Oct. 2): Started at LG and played all 63 snaps, snaps as the line helped the offense rack up a season-high 443 yards and allowed only one sack of Rodgers for the second straight game...Vs. N.Y. Giants (Oct. 9): Started at LG and played all 63 snaps, part of a line that protected Rodgers as he threw for 222 yards and two TDs with no INTs...Vs. N.Y. Jets (Oct. 16): Started at LG and played all 73 snaps...At Washington (Oct. 23): Made his first career start at RG, appearing on all 54 snaps as part of a line that dior allow a sack on the afternoon...At Butfalo (Oct. 30): Started at RG and played all 66 snaps as the Packers racked up a season-high 208 yards rushing on 31 carries (6.7 avg.)...At Detroit (Nov. 6): Started at RG and played all 64 snaps, helping Green Bay post 30-plus points (31), 400-plus total yards (415) and 200-plus rushing yards (207) for the first time since Dec. 27, 2020, vs. Tennessee...Vs. Tennessee (Nov. 17): Started at RG and played all 64 snaps, sapt of the evening...At Chicago (Dec. 4): Started at RT and played all 66 snaps, part of a line that did not allow a sack of Rodgers and cleared the way for the team's 175 rushing yards and two TDs on 32 carries (5.5 avg.). 2022 SEASON: Has started all 13 games, opening seven at RG and six at LG...Part of a line that has helped the Packers to a No. 7

JON	RUNYAN	'S NFL RE	EGUL	AR-SEASON STATISTICS
DATE	TEAM	GP	GS	
2020	Packers	16	0	
2021	Packers	17	16	
2022	Packers	13	13	
NFL TO	OTALS	46	29	

JON	RUNYAN'	S NFL P	OSTSE	ASON STATISTICS
DATE	TEAM	GP	GS	
2020	Packers	2	0	
2021	Packers	1	1	
NFL TO	DTALS	3	1	

2022 6	XG REGULAR	SEAS	SON (PACKERS)		
DATE	OPPONENT	P/S	, , ,	W/L	SCORE
09/11	at Vikings	S		L	7-23
09/18	Bears	Š		W	27-10
09/25	at Buccaneers	S		W	14-12
10/02	Patriots	S		W	27-24+
10/09	Giants	S S		L	22-27
10/16	Jets	S		L	10-27
10/23	at Commanders	S		L	21-23
10/30	at Bills	S		L	17-27
11/06	at Lions	S		L	9-15
11/13	Cowboys	S		W	31-28+
11/17	Titans	S		L	17-27
11/27	at Eagles	S		L	33-40
12/04	at Bears	Š		W	28-19
2022 TO	TALS	13-13		5-8	
+ - Overtin	ne				

- Is one of six NFL safeties, including teammate Adrian Amos, who have posted 55-plus tackles, five-plus passes defensed and two-plus interceptions each season from 2019-21 (Stathead.com).

  Posted a team-high eight interceptions from 2019-21, No. 10 among NFL safeties over that span (Stathead.com).
- Has registered multiple INTs in each of his first three seasons in the NFL (2019-21), the only Green Bay safety to do so since
- Among NFL safeties, is tied for No. 1 (Justin Simmons) in passes defensed (21) and tied for No. 5 in interceptions (six) over the past two seasons (2020-21), according to Stathead.com.
- Earned All-Big Ten honors from media and coaches in each of his final two seasons at Maryland, being named honorable mention in 2017 and second team in 2018.

2022 SEASON: Has played in 12 games with 11 starts and has been inactive for one contest. ..Has recorded 42 tackles (32 solo), a tackle for a loss, two passes defensed and a fumble recovery...At Minnesota (Sept. 11): Started and played all 62 snaps, finishing with two tackles (both solo)...Vs. Chicago (Sept. 18): Started and played all 41 snaps, leading the secondary with six tackles (all solo)...At Tampa Bay (Sept. 25): Started and played all 65 defensive snaps, recording an assisted tackle and recovered a WR Breshad Perriman fumble that was forced by LB Quay Walker with under a minute remaining in the first half...Vs. New England (Oct. 2): Started and played all 58 defensive snaps, logging four tackles (two solo) and a tackle for a loss when he brought down WR Nelson Agholor for a 2-yard loss on a reception early in the second quarter. Also played seven snaps on special teams...Vs. N.Y. Giants (Oct. 9): Started and played all 61 defensive snaps, recording three tackles (all solo). Also played five snaps on special teams...Vs. N.Y. Jets (Oct. 16): Started and played all 55 snaps, recording three tackles (all solo) and a pass defensed. Also played six special teams snaps...At Washington (Oct. 23): Started and played 67 defensive snaps, registering four tackles (all solo). Also appeared on five special teams snaps...At Detroit (Nov. 6): Started and played all 62 defensive snaps, recording four tackles (all solo) and a pass defensed. Also appeared on four plays on special teams...Vs. Dalas (Nov. 13): Started and played all 82 defensive snaps, recording four tackles (wo solo). Also appeared on four played all 82 defensive snaps, recording three tackles (two solo). Also appeared on one special teams plays...Vs. Temmessee (Nov. 17): Started and played 65 of 66 defensive snaps, recording three tackles (two solo). Also appeared on one special teams plays...Vs. Temmessee (Nov. 17): Started and played 65 of 66 defensive snaps, recording three tackles (two solo). Also appeared on one special teams plays...At Philadelphia 2022 SEASON: Has played in 12 games with 11 starts and has been inactive for one contest... Has recorded 42 tackles (32 solo), a Appeared on one special teams play and on one defensive snap before a foot injury sustained on the third play from scrimmage ended his night... At Chicago (Dec. 4): Inactive (foot).

### **REGULAR-SEASON COMPARISON: DEFENSIVE - LOS ANGELES RAMS**

			1	TACKLES									/IISC	
DATE OPP	W/L	GP/GS	TOT	SOLO	ASST	SACK	YDS.	INT	TFL	PD	QBH	TD	FF	FR
11/28/21 GB v	s. LA W	S	2	0	2	0.0	0.0	0	0	0	0	0	0	0
TOTALS	1/0	1/1	2	0	2	0.0	0.0	0	0	0	0	0	0	0

#### POSTSEASON COMPARISON: DEFENSIVE - LOS ANGELES RAMS

					<b>TACKLES</b>								- 1	VIISC	
DATE	OPP	W/L	GP/GS	TOT	SOLO	ASST	SACK	YDS.	INT	TFL	PD	QBH	TD	FF	FR
1/16/21	GB vs. LA	W	S	2	1	1	0.0	0.0	0	0	0	0	0	0	0
TOTALS		1/0	1/1	2	1	1	0.0	0.0	0	0	0	0	0	0	0

## **DARNELL SAVAGE'S NFL REGULAR-SEASON DEFENSIVE STATISTICS**

							TA	CKLE	S			IN	TERC	EPT	101	IS							ST			MIS	SC
YEAR	TEAM	GP	GS	TK	S	Α	TFL	YDS	SK	YDS	QBH	NO	YDS	LG	TD	PD	FF	FR	TD	YDS	ΤK	S	Α	FF	FR	S	Α
2019	Packers	14	14	61	41	20	1	2	0.0	0.0	- 1	2	37	28	0	7	2	0	0	0	0	0	0	0	0	0	0
2020	Packers	15	15	75	56	19	3	14	1.0	10.0	2	4	13	9	0	12	0	1	0	0	0	0	0	0	0	0	0
2021	Packers	17	17	63	48	15	2	1	0.0	0.0	0	2	0	0	0	9	0	0	0	0	0	0	0	0	0	0	0
2022	Packers	12	11	42	32	10	1	2	0.0	0.0	0	0	0	0	0	2	0	1	0	2	0	0	0	0	0	0	0
NFL TO	OTALS	58	57	241	177	64	7	19	1.0	10.0	3	8	50	28	0	30	2	2	0	2	0	0	0	0	0	0	0

# DARNELL SAVAGE'S NFL POSTSEASON DEFENSIVE STATISTICS

							T	ACKL	ES			IN	TERC	EPT	101	IS							ST			MI	SC
YEAR	TEAM	GP	GS	TK	S	Α	TFL	YDS	SK	YDS	QBH	NO	YDS	LG	TD	PD	FF	FR	TD	YDS	TK	S	Α	FF	FR	S	Α
2019	Packers	2	2	12	9	3	1	4	0.0	0.0	0	0	0	0	0	0	0	0	0	0	0	0	0	0	0	0	0
2020	Packers	2	2	4	3	1	0	0	0.0	0.0	1	0	0	0	0	0	0	0	0	0	0	0	0	0	0	0	0
2021	Packers	1	1	0	0	0	0	0	0.0	0.0	0	0	0	0	0	0	0	0	0	0	0	0	0	0	0	0	0
NFL T	OTALS	5	5	16	12	4	1	4	0.0	0.0	1	0	0	0	0	0	0	0	0	0	0	0	0	0	0	0	0

#### SINGLE-GAME HIGHS: DEFENSIVE

**Total Tackles** 10 at Chicago Bears, Jan 03, 2021 8 vs. Dallas Cowboys, Nov 13, 2022

...2 more at 8.

8 at Chicago Bears, Jan 03, 2021 Solo Tackles

8 at Detroit Lions, Dec 13, 2020 1.0 at Detroit Lions, Dec 13, 2020 3 vs. Tennessee Titans, Dec 27, 2020 2 at Minnesota Vikings, Nov 21, 2021 Sacks Passes Defensed

...4 more at 2.

Forced Fumbles 1 vs. Washington Redskins, Dec 08, 2019

1 vs. Minnesota Vikings, Sep 15, 2019

Fumble Recoveries Tackles For Loss

Interception Return Yards

Interceptions

1 at Indianapolis Colts, Nov 22, 2020 1 at Kansas City Chiefs, Nov 07, 2021 1 at San Francisco 49ers, Sep 26, 2021

.4 more at 1.

2 vs. Chicago Bears, Nov 29, 2020 1 vs. Cleveland Browns, Dec 25, 2021

...5 more at 1. 28 at New York Giants, Dec 01, 2019 9 vs. Tennessee Titans, Dec 27, 2020

...1 more at 9.

DATE	OPPONENT	P/S	TK	S	A SK	YDS	IŃT	PD	FF	FR
09/11	at Vikings	S	2	2	0.0	0.0	0	0	0	0
09/18	Bears	S	6	6	0.0	0.0	0	0	0	0
09/25	at Buccaneers	S	1	1	0.0	0.0	0	0	0	1
10/02	Patriots	S	4	2	2 0.0	0.0	0	0	0	0
10/09	Giants	S	3	3	0.0	0.0	0	0	0	0
10/16	Jets	S	3	3	0.0	0.0	0	1	0	0
10/23	at Commanders	S	4	0	4 0.0	0.0	0	0	0	0
10/30	at Bills	S	4	4	0.0	0.0	0	0	0	0
11/06	at Lions	S	4	3	1 0.0	0.0	0	0	0	0
11/13	Cowboys	S	8	6	2 0.0	0.0	0	1	0	0
11/17	Titans	S	3	2	1 0.0	0.0	0	0	0	0
11/27	at Eagles	Р	0	0	0.0	0.0	0	0	0	0
12/04	at Bears				ON IN	ACTI	√E L	ST		
2022 T	OTALS	12-11	42	32	100.0	0.0	0	2	0	1

Played in all 17 games as a rookie, posting 23 tackles (14 solo), a sack, two QB hits and a blocked FG. Also appeared in the Divisional Playoff and registered a tackle for a loss.

Played in 45 games with 14 starts in four seasons at Florida (2017-20), recording 98 tackles (34 solo), 3½ sacks, 10 tackles for a loss, nine QB hurries, a pass defensed and a fumble recovery

Selected by the Packers as the first of two picks in the fifth round (No. 173 overall) of the 2021 NFL Draft, the first defensive

lineman drafted out of the University of Florida in franchise history.

Was selected to the 2017 U.S. Army All-American Bowl as an offensive lineman following his senior season at American Heritage School (Plantation, Fla.), where he was coached by former NFL cornerback Patrick Surtain Sr.

2022 SEASON: Has played in all 13 games and has posted 19 tackles (six solo)...At Minnesota (Sept. 11): Appeared on 18 snaps on defense, recording an assisted tackle, and six plays on special teams...Vs. Chicago (Sept. 18): Appeared on 14 plays on defense and seven on special teams...At Tampa Bay (Sept. 25): Appeared on 13 defensive snaps and four on special teams...Vs. New England (Oct. 2): Posted a solo tackle in 14 snaps of work on defense and also played nine special teams snaps...Vs. N.Y. Giants (Oct. 9): (Uct. 2): Posted a solo tackle in 14 snaps of work on defense and also played nine special teams snaps... Vs. N.Y. Giants (Uct. 9): Appeared on 25 defensive snaps, leading the defensive line with four tackles (two solo), and played nine special teams snaps... Ns. N.Y. Jets (Oct. 16): Played 20 defensive snaps and recorded an assisted tackle. Also appeared on nine special teams snaps... At Washington (Oct. 23): Appeared on 24 defensive snaps and recorded three tackles (all assisted). Also played nine snaps on special teams... At Butfalo (Oct. 30): Appeared on 22 defensive snaps and logged two tackles (both assisted). Also played nine snaps on special teams... As Detroit (Nov. 6): Appeared on 18 defensive snaps and recorded a solo tackle. Also played three snaps on special teams... Vs. Dallas (Nov. 11): Appeared on 21 plays on defense and 10 on special teams... Vs. Tennessee (Nov. 17): Appeared on 22 defensive snaps, posting two tackles (both solo). Also played six snaps on special teams... At Philadelphia (Nov. 27): Appeared on 27 defensive snaps, recording three tackles (one solo). Also played 13 snaps on special teams... At Chicago (Dec. 4): Appeared on played snaps, posting a solo tackle. Also appeared on pine snaps on special teams... At Chicago (Dec. 4): Appeared on played snaps, posting a solo tackle. Also played 13 snaps on special teams... nine snaps on defense, posting a solo tackle. Also appeared on nine plays on special teams.

T.J. 9	SLATON'	S NFL REG	ULA	R-S	EΑ	SOI	N DE	FE	NSI	VE S	TA	TIS	TIC	S												
						TA	CKLE	S			IN	TERO	EPT	ION	S							ST			MIS	SC
YEAR	TEAM	GP	GS TH	S	Α	TFL	YDS	SK	YDS	QBH	NO	YDS	LG	TD	PD	FF	FR	TD	YDS	TK	S	А	FF	FR	S	Α
2021	Packers	17	0 23	14	9	0	0	1.0	4.5	2	0	0	0	0	0	0	0	0	0	0	0	0	0	0	0	0
2022	Packers	13	0 19	8	11	0	0	0.0	0.0	0	0	0	0	0	0	0	0	0	0	0	0	0	0	0	0	0
NFL TO	OTALS	30	0 42	22	20	0	0	1.0	4.5	2	0	0	0	0	0	0	0	0	0	0	0	0	0	0	0	0

T.J	. SLATON	'S NFL PO	STS	EΑ	S	01	N D	EFE	NSI	VE S	STAT	ΓIS	TICS	•													
							1	ACKL	.ES			IN	TERC	EPT	TION	S							ST			MIS	SC
YEA	R TEAM	GP	GS	ΤK	S	Α	TFL	YDS	SK	YDS	QBH	NO	YDS	LG	TD	PD	FF	FR	TD	YDS	TK	S	Α	FF	FR	S	Α
2021	Packers	1	0	1	1	0	1	2	0.0	0.0	0	0	0	0	0	0	0	0	0	0	0	0	0	0	0	0	0
NFL	TOTALS	1	0	1	1	0	1	2	0.0	0.0	0	0	0	0	0	0	0	0	0	0	0	0	0	0	0	0	0

Sacks

0.5 at Cincinnati Bengals, Oct 10, 2021

0.5 at San Francisco 49ers, Sep 26, 2021

## SINGLE-GAME HIGHS: DEFENSIVE

Total Tackles 4 vs. New York Giants, Oct 09, 2022 4 at Baltimore Ravens, Dec 19, 2021

...1 more at 4.

Solo Tackles 3 at Kansas City Chiefs, Nov 07, 2021 2 vs. Tennessee Titans, Nov 17, 2022

...4 more at 2.

DATE	OPPONENT	P/S	TK S	Á	SK	YDS	INT	PD	FF	FR
09/11	at Vikings	Р	10	1	0.0	0.0	0	0	0	0
09/18	Bears	Р	0.0	0	0.0	0.0	0	0	0	0
09/25	at Buccaneers	Р	0.0	0	0.0	0.0	0	0	0	0
10/02	Patriots	Р	11	0	0.0	0.0	0	0	0	0
10/09	Giants	Р	4 2	2	0.0	0.0	0	0	0	0
10/16	Jets	Р	10	1	0.0	0.0	0	0	0	0
10/23	at Commanders	Р	3 0	3	0.0	0.0	0	0	0	0
10/30	at Bills	Р	20	2	0.0	0.0	0	0	0	0
11/06	at Lions	Р	11	0	0.0	0.0	0	0	0	0
11/13	Cowboys	Р	0.0	0	0.0	0.0	0	0	0	0
11/17	Titans	Р	2 2	0	0.0	0.0	0	0	0	0
11/27	at Eagles	Р	3 1	2	0.0	0.0	0	0	0	0
12/04	at Bears	Р	11	0	0.0	0.0	0	0	0	0
2022 T	OTALS	13-0	19 8	11	0.0	0.0	0	0	0	0

Ht: 6-5 | Wt: 265 | Born: November 17, 1992 | NFL Games Played/Started: 125/108 | Acquired: UFA (Was.)-19

#### AT A GLANCE

- Was the only player in the NFL with 25-plus sacks (49.5), five-plus INTs (five) and four-plus forced fumbles (seven) from 2015-21
- Joined with Rashan Gary in 2021 to become just the second linebacker duo in team history (since 1982) to both register nineplus sacks in the same season
- In 2019, teamed with LB Za Darius Smith (13½) as the only duo in NFL history with 12-plus sacks each in their first season as teammates
- Was named a Pro Bowl alternate in 2019 in his first season with the Packers after ranking No. 8 in the NFL with a career-best 12 sacks and finishing No. 2 on the team with 29 QB hits and 43 QB pressures.
  Played in 64 games with 50 starts for the Washington Redskins (2015-18), including starts in all 48 games over his final three
- seasons with the team
- Played collegiately at Mississippi State from 2011-14. As a senior, earned first-team All-SEC honors from the league's coaches and became the first player in conference history to be named SEC Defensive Lineman of the Week for three consecutive

2022 SEASON: Has started all 13 contests, registering 47 tackles (29 solo), 5.5 sacks (No. 2 on the team), seven tackles for a loss (tied for No. 1 on the team) and a team-best 13 QB hits...At Minnesota (Sept. 11): Led the OLBs with 53 defensive snaps and registered three tackles (two solo) as well as two QB hits. Took down RB Dalvin Cook for no gain midway through the first quarter and teamed with DL Jarran Reed to stop RB Alexander Mattison for a loss of a yard in the fourth quarter...Vs. Checago (Sept. 18): Led the defense with seven tackles (four solo), two sacks, two tackles for a loss and three QB hits. Took QB Justin Flelds down early in the second quarter for a loss of 5 yards and early in the fourth quarter for a loss of 10 yards. It was his eighth career game with two-plus sacks and his fifth as a Packer...At Tampa Bay (Sept. 25): Played 51 snaps on defense and two on special teams...Vs. New England (Oct. 4): Posted three tackles (one solo) and a QB hit and teamed with DL Dean Lowry to sack QB Bradley Zappe in the third quarter...Vs. N.Y. Giants (Oct. 9): Finished with four tackles (three solo), a team-high three QB hits, a tackle for a loss and sacked QB Daniel Jones for a loss of 4 yards in the second quarter. Early in the third quarter, fought off a block to stop RB Saquon Barkley for no gain...Vs. N.Y. Jets (Oct. 16): Played 43 snaps on defense and posted two tackles (both solo)...At Washington (Oct. 23): Finished with four tackles (two solo), a QB hit and a tackle for a loss when he dropped WR Curits Samuel for a loss of 3 yards on a end-around in the third quarter...At Buffalo (Oct. 30): Tied for the team lead with five tackles (four solo) and a tackle for a loss when he beat a pulling block by C Mitch Morse and dropped RB Devin Singletary for a loss of 4 yards early in the fourth quarter...At Detroit a end-around in the filling diparter...At Burland (Dct. 30): The lot of the team lead with live tackies (our solo) and a darkle for a loss when he beat a pulling block by C Mitch Morse and dropped RB Devin Singletary for a loss of 4 yards early in the fourth quarter...At Detroit (Nov. 6): Registered a tackle (assist) and a pass defensed on 50 defensive snaps. Batted a OB Jared Goff pass in the air late in the first quarter that was nearly picked off by him and LB Rashan Gary...Vs. Dallas (Nov. 13): Posted two tackles (both solo) and a OB hit...Vs. Tennessee (Nov. 17): Posted five tackles (two solo), two OB hits, a tackle for a loss and 1.5 sacks. Combined with LB Quay Walker to drop OB Ryan Tannehill for a loss of 9 yards on second-and-8 in the first quarter, forcing a third-and-17 the Titans did not convert. Sacked Tannehill again in the fourth quarter on third-and-5 to force a punt. Marked his 20th game recording at least one sack since joining the Packers in 2019, the most on the team over that span. It was the 12th game of his career and the second this season with more than one sack...At Philadelphia (Nov. 27): Finished with six tackles (three solo), a tackle for a loss, a QB hit and split a sack with DL Jarran Reed late in the second quarter when they brought QB Jalen Hurts down for a loss of 11 yards on second-and-3...At Chicago (Dec. 4): Tied for No. 4 on the team with five tackles (four solo), including two tackles for no gain.

# **REGULAR-SEASON COMPARISON: DEFENSIVE - LOS ANGELES RAMS**

				- 1	TACKLES								- 1	ЛISC	
DATE	OPP	W/L	GP/GS	TOT	SOLO	ASST	SACK	YDS.	INT	TFL	PD	QBH	TD	FF	FR
9/20/15	WAS vs. SL	Ŵ	Р	0	0	0	0.0	0.0	0	0	1	0	0	0	0
9/17/17	WAS @ LA	W	S	3	2	1	1.0	7.0	0	1	0	2	0	0	0
11/28/21	GB vs. LA	W	S	2	2	0	0.0	0.0	0	0	1	0	0	0	1
TOTALS		3/0	3/2	5	4	1	1.0	7.0	0	- 1	2	2	0	0	- 1

#### POSTSEASON COMPARISON: DEFENSIVE - LOS ANGELES RAMS

				- 1	TACKLES								I	MISC	
DATE	OPP	W/L	GP/GS	TOT	SOLO	ASST	SACK	YDS.	INT	TFL	PD	QBH	TD	FF	FR
1/16/21	GB vs. LA	Ŵ	S	3	2	1	0.0	0.0	0	0	2	1	0	0	0
TOTALS		1/0	1/1	3	2	1	0.0	0.0	0	0	2	- 1	0	0	0

PRES	STON SMI	TH'S NF	L RE	GU	LAI	R-SI	EAS	ON	DEF	ENS	IVE	ST	ATI	ST	IC	5								١.,		
							TA	CKLE	S			IN.	TERC	EPT	ION	S						S	T		MIS	SC
YEAR	TEAM	GP	GS	TK	S	Α	TFL	YDS	SK	YDS	QBH	NO	YDS	LG	TD	PD	FF	FR	TD Y	/DS	ГΚ	SA	FF	FR	S	Α
2015	Redskins	16	2	30	20	10	6	39	8.0	77.0	10	0	0	0	0	4	2	1	0	0	5	4 1	1	0	0	0
2016	Redskins	16	16	38	22	16	8	37	4.5	31.5	12	1	22	22	0	3	0	0	0	0	0	0 0	0	0	0	0
2017	Redskins	16	16	42	31	11	10	48	8.0	40.5	21	2	26	18	0	3	1	1	0	12	0	0 0	0	0	0	0
2018	Redskins	16	16	53	30	23	5	26	4.0	32.5	16	1	3	3	0	3	0	1	1	1	0	0 0	0	0	0	0
2019	Packers	16	16	75	42	33	11	69	12.0	88.0	29	1	5	5	0	3	1	0	0	0	0	0 0	0	0	0	0
2020	Packers	16	13	42	29	13	7	25	4.0	24.0	11	0	0	0	0	3	0	1	1	14	0	0 0	0	0	0	0
2021	Packers	16	16	38	25	13	9	55	9.0	65.0	17	0	0	0	0	2	2	1	0	6	0	0 0	0	0	0	0
2022	Packers	13	13	47	29	18	7	35	5.5	40.0	13	0	0	0	0	1	0	0	0	0	0	0 0	0	0	0	0
NFL TO	DTALS	125	108	365	228	137	63	334	55.0	398.5	129	5	56	22	0	22	6	5	2	33	5	4 1	1	0	0	0

#### PRESTON SMITH'S NFL POSTSEASON DEFENSIVE STATISTICS YEAR TEAM GP S A TFL YDS SK YDS QBH NO YDS LG TD PD FF FR TD YDS TK S A FF FR S Redskins 2 1 5 1.0 5.0 0 0 0 0 0 0 0 0 4 3 0 0 0 Packers 6 2.0 6.0 4 2 0 0 0 Packers ol 0.0 0.0 0.0 ol 0 0 0 0.0 Packers 0 0 0 0 0 **NFL TOTALS** 5 25 11 3.0 11.0

#### SINGLE-GAME HIGHS: DEFENSIVE

| Total Tackles | 9 vs. Carolina Panthers, Nov 10, 2019 | 9 at Los Angeles Chargers, Nov 03, 2019 | 7 vs. Carolina Panthers, Nov 10, 2019 | 6 at Los Angeles Chargers, Nov 03, 2019 |

...1 more at 6.

 Sacks
 3.0 vs. Denver Broncos, Sep 22, 2019

 3.0 at Philadelphia Eagles, Dec 26, 2015

 Passes Detensed
 1 vs. Minnesota Vikings, Jan 02, 2022

 vs. Los Angeles Rams, Nov 28, 2021

...19 more at 1.

Forced Fumbles 1 vs. Chicago Bears, Dec 12, 2021 1 at Minnesota Vikings, Nov 21, 2021

...4 more at 1.

Fumble Recoveries 1 vs. Los Angeles Rams, Nov 28, 2021 1 vs. Chicago Bears, Nov 29, 2020

...3 more at 1.

Tackles For Loss 2 vs. Chicago Bears, Sep 18, 2022
2 vs. Minnesota Vikings, Jan 02, 2022

...11 more at 2.
Interceptions 1 vs. Minnesota Vikings, Sep 15, 2019
1 vs. Houston Texans, Nov 18, 2018

...3 more at 1.

Interception Return Yards 22 vs. Minnesota Vikings. Nov 13, 2016

18 vs. Arizona Cardinals, Dec 17, 2017

DATE	OPPONENT	P/S	TK	S	A SK	YDS	INT	PD	FF	FR
09/11	at Vikings	S	3	2	1 0.0	0.0	0	0	0	0
09/18	Bears	S	7	4	3 2.0	15.0	0	0	0	0
09/25	at Buccaneers	S	0	0	0.0	0.0	0	0	0	0
10/02	Patriots	S	3	1	2 0.5	3.0	0	0	0	0
10/09	Giants	S	4	3	1 1.0	4.0	0	0	0	0
10/16	Jets	S	2	2	0.0	0.0	0	0	0	0
10/23	at Commanders	S	4	2	2 0.0	0.0	0	0	0	0
10/30	at Bills	S	5	4	1 0.0	0.0	0	0	0	0
11/06	at Lions	S	1	0	1 0.0	0.0	0	1	0	0
11/13	Cowboys	S	2	2	0.0	0.0	0	0	0	0
11/17	Titans	S	5	2	3 1.5	12.5	0	0	0	0
11/27	at Eagles	S	6	3	3 0.5	5.5	0	0	0	0
12/04	at Bears	S	5	4	1 0.0	0.0	0	0	0	0
2022 T	OTALS	13-13	47	29	18 5.5	40.0	0	1	0	0

#### AT A GLANCE

- Played in 16 games with 14 starts as a rookie and recorded a team-high 14 passes defensed, tied for No. 11 overall and tied for No. 1 among NFL rookies last season.
- For all NFL defensive backs targeted over 45 times, ranked No. 4 in the league in lowest completion percentage (49.5) when targeted (Stathead.com).
- Started at CB in all nine regular-season games as a junior in 2020, earning first-team All-Southeastern Conference honors from
  The Associated Press after finishing tied for No. 2 in the conference and tied for No. 8 in the nation with four interceptions.
   Was tied for No. 2 in the country in 2020 with two INT returns for TDs, posting a 30-yard TD at Arkansas and a 37-yard TD vs.
- Was tied for No. 2 in the country in 2020 with two INT returns for TDs, posting a 30-yard TD at Arkansas and a 37-yard TD vs. Florida.
  Earned Class 4A honorable mention from the Atlanta Journal-Constitution as a senior at Eastside High School (Covington, Ga.) in 2016 after posting 20 tackles, two INTs and five passes defensed.

2022 SEASON: Started the first nine games before ankle/knee injuries ended his season... Was placed on injured reserve on Nov. 12...Posted 25 tackles (20 solo) while also contributing on special teams, registering a tackle...At Minnesota (Sept. 11): Recorded four tackles (three solo) on defense and also appeared on 12 special teams plays, resistering a tackle...Vs. Chicago (Sept. 18): Finished with two tackles (one solo) on defense and logged 12 snaps on special teams...At Tampa Bay (Sept. 25): One of four players to play all 65 defensive snaps, posting a tackle (solo)...Vs. New England (Oct. 2): Finished with five tackles (all solo). Made two tackles within 3 yards of the line of scrimmage and two tackles on third down that were short of the yard to gain, forcing a punt both times...Vs. N.Y. Giants (Oct. 9): Played all 61 snaps and finished No. 2 on the team with six tackles (five solo, tied for the team lead)...Vs. N.Y. Jets (Oct. 16): Was one of five Packers to play all 55 defensive snaps and posted three tackles (all solo)...At Washington (Oct. 23): Played 67 of 74 defensive snaps, posting three tackles (two solo)...At Buffalo (Oct. 30): Played 58 of 59 defensive snaps and eight plays on special teams...At Detroit (Nov. 6): Posted a tackle (assist) on 10 defensive snaps before ankle/knee injuries ended his day.

#### ERIC STOKES' NFL REGULAR-SEASON DEFENSIVE STATISTICS YEAR **TEAM** GS|TK| S| A|TFL|YDS| SK|YDS|QBH|NO|YDS|LG|TD|PD|FF|FR|TD|YDS|TK|S|A|FF|FR|S| A GP 2021 **Packers** 16 14 55 43 12 0 0 0.0 0.0 0 0 0 0 14 0 0 0 0 0 0 0 0 9 25 20 5 0 0 0.0 0 0 0 0 ol 0 0 0 0 0 1 1 0 0 0 0 0 2022 Packers 9 0.0 NFL TOTALS 25 23 80 63 17 0 0.0 0.0 0 0 0 0 14 0 0 0 0 1 1 0 0 0 0 0

E	ERIC	STOKE	S' NFL	PC	STS	EΑ	S	10	l Di	EFEI	NSI	VE S	STAT	ris'	TICS	•													
П									1	ACKI	LES			IN	ITERO	EPT	TION	IS							ST			MIS	SC
Y	/EAR	TEAM	0	Р	GS	TK	S	Α	TFL	YDS	SK	YDS	QBH	NO	YDS	LG	TD	PD	FF	FR	TD	YDS	TK	S	Α	FF	FR	S	Α
2	2021	Packers		1	1	4	3	1	0	0	0.0	0.0	0	0	0	0	0	0	0	0	0	0	0	0	0	0	0	0	0
N	IFL TO	TALS		1	1	4	3	1	0	0	0.0	0.0	0	0	0	0	0	0	0	0	0	0	0	0	0	0	0	0	0

Interceptions

## SINGLE-GAME HIGHS: DEFENSIVE

Passes Defensed 2 vs. Los Angeles Rams, Nov 28, 2021 2 vs. Pittsburgh Steelers, Oct 03, 2021

...1 more at 2.

1 vs. Pittsburgh Steelers, Oct 03, 2021

DATE	OPPONENT	P/S	TK	SÁ	SK	YDS	INT	PD	FF	FR
09/11	at Vikings	S	4	3 1	0.0	0.0	0	0	0	0
09/18	Bears	S	2	11	0.0	0.0	0	0	0	0
09/25	at Buccaneers	S	1	10	0.0	0.0	0	0	0	0
10/02	Patriots	S	5	50	0.0	0.0	0	0	0	0
10/09	Giants	S	6	5 1	0.0	0.0	0	0	0	0
10/16	Jets	S	3	30	0.0	0.0	0	0	0	0
10/23	at Commanders	S	3	2 1	0.0	0.0	0	0	0	0
10/30	at Bills	S	0	0 0	0.0	0.0	0	0	0	0
11/06	at Lions	S	1	0 1	0.0	0.0	0	0	0	0
11/13	Cowboys			IN.	JUR	ED R	ESE	RVE	È	
11/17	Titans			IN.	JUR	ED R	ESE	RV	Ξ	
11/27	at Eagles			IN.	JUR	ED R	ESE	RVE		
12/04	at Bears			IN.	JUR	ED R	ESE	RV	Ξ	
2022 T	OTALS	9-9	25	20 5	0.0	0.0	0	0	0	0



Ht: 6-8 | Wt: 314 | Born: September 1, 1999 | Acquired: W-22 (Ind.)

- Was selected in the sixth round (No. 209 overall) by the Buffalo Bills in the 2022 NFL Draft.
   Spent the 2022 preseason with the Bills before being waived after the preseason and then spent the first five weeks of the season with the Indianapolis Colts (gameday inactive for all five games).
   Appeared in 34 games with 26 starts at Virginia Tech, earning Alf-Atlantic Coast Conference honorable mention in 2021 and
- third-team honors in 2020.

2022 SEASON: Has been active for two games, but did not see any action...Was inactive for the other five games since joining the team...Was claimed by Green Bay off waivers from the Indianapolis Colts on Oct. 18...At Washington (Oct. 23): Inactive (healthy scratch)...At Buffalo (Oct. 30): Inactive (healthy scratch)...Vs. Tennessee (Nov. 17): Inactive (healthy scratch)...Vs. Tennessee (Nov. 17): Inactive (healthy scratch)...At Chicago (Dec. 4): Was active, but did not play...At Chicago (Dec. 4): Was active, but did not play.

Ht: 6-4 | Wt: 304 | Born: March 26, 1999 | NFL Games Played/Started: 5/3 | Acquired: D4b-22

#### AT A GLANCE

- » Appeared in 48 games with 37 starts (23 at left tackle, 14 at center) over the course of four seasons at Wake Forest (2018-21), including all 36 games over the last three seasons.
- Played on 3,107 snaps over the course of his career and gave up just two sacks.
- » In 2021, earned second-team All-America honors from Phil Steele's College Football, The Athletic and the Football Writers Association of America and earned first-team All-Atlantic Coast Conference honors from the coaches and media.
- Started all 13 games in 2019 and was named honorable mention All-ACC
- Searned first-team all-state honors from the Louisiana Sports Writers Association and first-team All-District 5-5A recognition as a senior as he helped Catholic High School (Baton Rouge, La.) to an undefeated regular season.

2022 SEASON: Has appeared in five games with three starts (two at LT, one at L6)... Dressed, but did not play in the other eight contests... At Minnesota (Sept. 11): Took over at LG early in the third quarter for an injured Jon Runyan (concussion) and played the final 30 snaps of the game in his NFL debut... Vs. Chicago (Sept. 18): Dressed, but did not see any action... At Tampa Bay (Sept. 25): Was active, but did not see any action... Vs. New England (Oct. 2): Dressed, but did not play... Vs. N.Y. Giants (Oct. 9): Was active, but did not play... Vs. N.Y. Giants (Oct. 9): Was active, but did not play... Vs. N.Y. Giants (Oct. 9): Was active, but did not play... At Washington (Oct. 23): Made his first NFL start, opening at LT in place of an injured David Bakhtiari (knee), becoming the first Green Bay rookie to start a game at LT since Bakhtiari in 2013. Appeared on all 54 snaps as part of a line that did not allow a sack on the afternoon... At Buffalo (Oct. 30): Started for the second straight week, this time opening at LG for the first time in his career in place of an injured Del John John Started for the second straight week, this time opening at LG for the first time in his career in place of an injured Del John John Started for the second straight week, this time opening at LG for the first time in his career in place of an injured Del Del John John Started of the first time in his career in place of an injured Del Del John Started of the first time in his career in place of an injured John Started of the first time in his career in place of an injured John Started of the first time in his career in place of an injured Del Del John Started of the first time in his career in place of an injured John Started of the first time in his career in place of an injured John Started of the first time in his career in place of an injured John Started of the first time in his career in place of an injured John Started of the first time of the second half of the first time of the hin the second half of the first time of

# ZACH TOM'S NFL REGULAR-SEASON STATISTICS DATE TEAM GP GS 2022 Packers 5 3 NFL TOTALS 5 3

DATE	OPPONENT	P/S		W/L	SCORE
09/11	at Vikings	Р		L	7-23
09/18	Bears		DID NOT PLAY (NON-INJURY)	W	27-10
09/25	at Buccaneers		DID NOT PLAY (NON-INJURY)	W	14-12
10/02	Patriots		DID NOT PLAY (NON-INJURY)	W	27-24+
10/09	Giants		DID NOT PLAY (NON-INJURY)	L	22-27
10/16	Jets		DID NOT PLAY (NON-INJURY)	L	10-27
10/23	at Commanders	S	i '	L	21-23
10/30	at Bills	S S P		L	17-27
11/06	at Lions	P		L	9-15
11/13	Cowboys		DID NOT PLAY (NON-INJURY)	W	31-28+
11/17	Titans		DID NOT PLAY (NON-INJURY)	L	17-27
11/27	at Eagles		DID NOT PLAY (NON-INJURY)	L	33-40
12/04	at Bears	S	i '	W	28-19
2022 TO	TALS	5-3		5-8	

AT A GLANCE

Last name is pronounced TUN-yin.

Tied the single-season franchise record (Paul Coffman, 1984) for the most TD receptions by a tight end with 11 in 2020, which was also tied with Chiefs TE Travis Kelce for the league lead among TEs.

Became the first Green Bay TE to lead the NFL in TD receptions since Bubba Franks in 2002 (tied for No. 1 with seven)

\*\* Becards the Irist Green Bay I: to lead the MFL III I'D receptions Since Bubba Franks III 2002 (fleet or No. 1 Will seven).
Posted career highs for receptions (52) and receiving yards (586) in 2020, joining Coffman (54-814-11 in 1983) as the only TEs in team history to register 45-plus catches, 500-plus receiving yards and nine-plus receiving TDs in a season.
Registered a TD catch in five straight games in 2020 (Weeks 11-15), the longest streak by a TE in franchise history.
Joined the Packers in December 2017 and spent the final four weeks that season on Green Bay's practice squad. Originally entered the NFL with the Detroit Lions in May 2017 as an undrafted free agent.
Played WR for his final three seasons at Indiana State, where he finished as the school's leader in career TD receptions (20), single-season TD receptions (10, 2016) and most consecutive games with a reception (21, 2015-16).

2022 SEASON: Has appeared in all 13 games with three starts and ranks tied for No. 2 on the team with 45 receptions for 372 yards (8.3 avg.) and a TD...At Minnesota (Sept. 11): Started and played 22 snaps in his first game action since Week 8 last season and posted three receptions for 36 yards (12.0 avg.)...Vs. Chicago (Sept. 18): Appeared on 27 snaps and caught two passes for 11 yards (5.5 avg.)...At Tampa Bay (Sept. 25): Started and played 36 snaps, ranking No. 2 on the team with a season-high six receptions for 37 yards (6.2 avg.)...Vs. New England (Oct. 2): Played 32 snaps and caught two passes for 22 yards (11.0 avg.), highlighted by a 20-yard TD reception over the middle early in the thirt quarter...Vs. N.Y. Glants (Oct. 9): Played 28 snaps and posted four receptions for 23 yards (5.8 avg.)...Vs. N.Y. Jets (Oct. 16): Led the team with 10 receptions for 90 yards (9.0 avg.), as he set the single-game team record for the most receptions by a TE, eclipsing the previous high of nine (four players)...At Washington (Oct. 23): Appeared on 30 snaps and caught three passes for 33 yards (11.0 avg.)...At Buffalo (Oct. 30): Played 49 snaps and led the team with five receptions for 35 yards (7.0 avg.)...At Detroit (Nov. 6): Appeared on 34 yards (9.5 avg.)...At Philadelphia (Nov. 27): Played 25 snaps and caught three passes for 20 yards (6.7 avg.)...At Philadelphia (Nov. 27): Alpeared on 34 snaps and posting an 8-yard reception...Vs. Tennessee (Nov. 17): Appeared on 36 snaps and caught two passes for 19 yards (9.5 avg.)...At Philadelphia (Nov. 27): Played 25 snaps and caught three passes for 20 yards (6.7 avg.)...At Chicago (Dec. 4): Appeared on 34 snaps and posted a 10-yard reception. vard recention

PEGII AP-SEASON COMPARISON: PECEIVING - LOS ANGELES PAMS

DATE	OPP	W/L	GP/GS	REC	YDS.	AVG.	TD	LG	TGTS	YAC
10/28/18	GB @ LA	Ĺ	Р	0	0	0	0	0	1	0
TOTALS		0/1	1/0	0	0	0	0	0	1	0

POSTSEASON COMPARISON: PECEIVING - LOS ANGELES PAMS

DATE	OPP	W/L	GP/GS	REC	YDS.	AVG.	TD	LG	TGTS	YAC
1/16/21	GB vs. LA	Ŵ	Р	4	60	15.0	0	33	4	32
TOTALS		1/0	1/0	4	60	15.0	0	33	4	32

ROB	ERT TONY	'AN'S NI	FL REG	ULAR-SEASON F	RECEIVING STA	ATISTICS		
					REC	EIVING		
DATE	TEAM	GP	GS	NO.	YDS.	AVG.	LG	TD
2018	Packers	16	1	4	77	19.3	54t	1
2019	Packers	11	1	10	100	10.0	28	1
2020	Packers	16	8	52	586	11.3	45	11
2021	Packers	8	5	18	204	11.3	33	2
2022	Packers	13	3	45	372	8.3	23	1
NFL T	OTALS	64	18	129	1,339	10.4	54t	16

ROBI	ERT TON	AN'S NE	L POS	STSEASON RECEI	VING STATIST	rics		
					REC	EIVING		
DATE	TEAM	GP	GS	NO.	YDS.	AVG.	LG	TD
2019	Packers	2	0	0	0	0.0	0	0
2020	Packers	2	0	8	82	10.3	33	1
NFL TO	OTALS	4	0	8	82	10.3	33	1

## SINGLE-GAME HIGHS: RECEIVING

10 vs. New York Jets, Oct 16, 2022 Receptions 6 at Tampa Bay Buccaneers, Sep 25, 2022 1 more at 6

Receiving Yards 98 vs. Atlanta Falcons, Oct 05, 2020 90 vs. New York Jets. Oct 16, 2022 17.3 vs. Detroit Lions, Sep 20, 2021 Receiving Average

16.3 at Arizona Cardinals, Oct 28, 2021 ...1 more at 16.3.

Longest Receptions 54t at Seattle Seahawks, Nov 15, 2018 45 vs. Minnesota Vikings, Nov 01, 2020 Receiving TDs 3 vs. Atlanta Falcons, Oct 05, 2020 1 vs. Washington Football Team, Oct 24, 2021

...11 more at 1.

## 2022 GXG REGULAR SEASON (PACKERS)

2022 GREEN BAY PACKERS

				REC	EIVING			RUS	SHING			
DATE	OPPONENT	P/S	NO.	YDS.	AVG.	LG	TD	NO.	YDS.	AVG.	LG	TD
09/11	at Vikings	S	3	36	12.0	23	0	0	0	0.0	0	0
09/18	Bears	Р	2	11	5.5	9	0	0	0	0.0	0	0
09/25	at Buccaneers	S	6	37	6.2	9	0	0	0	0.0	0	0
10/02	Patriots	Р	2	22	11.0	20t	1	0	0	0.0	0	0
10/09	Giants	Р	4	23	5.8	14	0	0	0	0.0	0	0
10/16	Jets	Р	10	90	9.0	16	0	0	0	0.0	0	0
10/23	at Commanders	Р	3	32	10.7	21	0	0	0	0.0	0	0
10/30	at Bills	Р	5	35	7.0	15	0	0	0	0.0	0	0
11/06	at Lions	Р	3	29	9.7	17	0	0	0	0.0	0	0
11/13	Cowboys	S	1	8	8.0	8	0	0	0	0.0	0	0
11/17	Titans	Р	2	19	9.5	10	0	0	0	0.0	0	0
11/27	at Eagles	Р	3	20	6.7	17	0	0	0	0.0	0	0
12/04	at Bears	Р	1	10	10.0	10	0	0	0	0.0	0	0
2022 TOTALS		13-3	45	372	8.3	23	1	0	0	0.0	0	0

- Name is pronounced suh-MORE-ee too-ray As a senior at Nebraska in 2021, led the Big Ten in yards per reception (19.5 avg), the second-best single-season mark (min. 40 rec.) in school history.
- Ranked No. 6 in the Big Ten in 2021 with 898 receiving yards and matched the single-season school record with five 100-yard
- As a junior at Montana in 2019, ranked No. 2 in the FCS with a school-record 1,495 receiving yards and 13 TDs on a school-record 87 receptions (17.2 avg.).
- Set a single-game school record with 303 receiving yards vs. Southeast Louisiana in 2019, also topping the mark set by Marshall WR Randy Moss (288 yards vs. Delaware in 1996) for the most receiving yards in an FCS playoff game. Selected by the Packers with the fourth of four picks in the seventh round (No. 258 overall) of the 2022 NFL Draft, becoming the first wide receiver from the University of Nebraska to be selected by Green Bay since Frank Lockett in 1979 (10th round).

2022 SEASON: Has appeared in seven games with two starts and has posted five catches for 82 yards (16.4 avg.) and a TD...Has been inactive for the other six games...At Minnesota (Sept. 11): Inactive (healthy scratch)...Vs. Chicago (Sept. 18): Inactive (healthy scratch)...Vs. New England (Oct. 2): Inactive (healthy scratch)...Vs. N.Y. Giants (Oct. 9): Inactive (healthy scratch)...Vs. N.Y. Giants (Oct. 16): Inactive (healthy scratch)...Vs. N.Y. Set (Oct. 16): Inactive (healthy scratch)...Vs. Manguer (healthy scratch)...Vs. N.Y. Giants (Oct. 41): Place (healthy scratch)...Vs. N.Y. Giants (Oct. 41): All Place (healthy scratch)...Vs. N.Y. Giants (Oct. 41): All Place (healthy scratch)...At Washington (Oct. 23): Made his first career reception when he hauled in a 4-yard pass from OB Aaron Rodgers in the fourth quarter...At Buffalo (Oct. 30): Played 14 snaps on offense and posted his first NFL touchdown, hauling in a 37-yard pass in the end zone from OB Aaron Rodgers with 6:32 remaining in the game...At Detroit (Nov. 6): Appeared on 28 snaps and recorded two receptions for 34 yards (17.0 avg.), including a 32-yard grab to the Detroit 17 on fourth-and-2 on the Packers' final drive...Vs. Dallas (Nov. 13): Played 12 snaps on offense...Vs. Tennessee (Nov. 17): Appeared on four plays on offense...At Philadelphia (Nov. 27): Started and played two snaps...At Chicago (Dec. 4): Played 12 snaps on offense and posted 3 -7-yard reception and posted a 7-vard reception.

SAM	SAMORI TOURE'S NFL REGULAR-SEASON RUSHING/RECEIVING STATISTICS														
				RUS	SHING										
DATE	TEAM	GP	GS	NO.	YDS.	AVG.	LG	TD	NO.	YDS.	AVG.	LG	TD		
2022	Packers	7	2	5	82	16.4	37t	1	0	0	0.0	0	0		
NFL TO	DTALS	7	2	5	82	16.4	37t	1	0	0	0.0	0	0		

SAM	ORI TOUR	E'S NFL RI	EGULAR	-SEASOI	N RETU	IRN S	TATISTI	CS				
			KICKOFF	RETURNS				PUNT RETU	JRNS			
DATE	TEAM	RET.	YDS.	AVG.	LG	TD	NO.	FC	YDS.	AVG.	LG	TD
2022	Packers	0	0	0.0	0	0	0	0	0	0.0	0	0
NFL TO	OTALS	0	0	0.0	0	0	0	0	0	0.0	0	0

2022 GXG F	REGULAR SEASO	N (PACK	ERS)									
				REC	EIVING				RU	SHING		
DATE	OPPONENT	P/S	NO.	YDS.	AVG.	LG	TD	NO.	YDS.	AVG.	LG	TD
09/11	at Vikings					ON I	NACTIV	'E LIST				
09/18	Bears					ON I	NACTIV	E LIST				
09/25	at Buccaneers					ON I	NACTIV	E LIST				
10/02	Patriots					ON I	NACTIV	E LIST				
10/09	Giants					ON I	NACTIV	E LIST				
10/16	Jets					ON I	NACTIV	E LIST				
10/23	at Commanders	S	1	4	4.0	4	0	0	0	0.0	0	0
10/30	at Bills	Р	1	37	37.0	37t	1	0	0	0.0	0	0
11/06	at Lions	Р	2	34	17.0	32	0	0	0	0.0	0	0
11/13	Cowboys	Р	0	0	0.0	0	0	0	0	0.0	0	0
11/17	Titans	Р	0	0	0.0	0	0	0	0	0.0	0	0
11/27	at Eagles	S	0	0	0.0	0	0	0	0	0.0	0	0
12/04	at Bears	Р	1	7	7.0	7	0	0	0	0.0	0	0
2022 TOTALS		7-2	5	82	16.4	37t	1	0	0	0.0	0	0

Ht: 6-4 | Wt: 241 | Born: May 8, 2000 | NFL Games Played/Started: 13/12 | Acquired: D1a-22

## AT A GLANCE

- Started at LB in all 15 games as a senior in 2021, tying for No. 3 on the team with a career-high 67 tackles (39 solo) while adding 5½ tackles for a loss, 1½ sacks and 25 QB pressures.

  Was part of a Georgia defense that ranked No. 1 in the country in 2021 in points allowed (10.2 ppg), the top mark posted since
- Alabama (8.2 ppg) in 2011, and helped the Bulldogs win their first national championship since 1980
- Posted a team-high eight tackles (seven solo) and a career-high six QB pressures vs. Alabama in the College Football Playoff

- Selected by the Packers with the first of two picks in the first round (No. 22 overall) of the 2022 NFL Draft, the first University of Georgia linebacker to be drafted in the first round since Roquan Smith in 2018 (Chicago, No. 8 overall).

  Became the first inside LB to be selected by the Packers in the first round since LB A.J. Hawk in 2006 (No. 5 overall).

  Earned Class 3A first-team all-state honors from the Atlanta Journal-Constitution as a senior at Crisp County High School (Cordele, Ga.) in 2017 after posting 76 tackles, 10 tackles for a loss and five passes defensed.

2022 SEASON: Has played in all 13 games with 12 starts and leads the team and all NFL rookies with 98 tackles (57 solo, also No. 1 on the team), four tackles for a loss, two forced fumbles, three DB hits, a half-sack, three passes defensed and a fumble recovery he returned 63 yards...Has a tackle on special teams...Is the only rookie with five-plus tackles in 13 games this season (Stathead.com)...At Minnesota (Sept. 11): Started in his NFL debut and played 38 snaps on defense before a shoulder injury ended his day in the third quarter. Finished with eight tackles, including a team-high seven solo tackles...Vs. Chicago (Sept. 18): Tied for No. 3 on the team with five tackles (three solo) and a pass defensed...At Tampa Bay (Sept. 25): Finished No. 4 on the team with five tackles (three solo) and in the final minute of the second quarter, forced a fumble (first of his career) by WR Breshad Perriman at the 68 26-yard line that was recovered by S Darnell Savage...Vs. New England (Oct. 2): Tied No. 2 on the team with seven tackles (four solo) and a tackle for loss while also recording a tackle on special teams. Early in the second quarter, tracked RB Rhamondre Stevenson to the outside and tackled him for a loss of 2 yards...Vs. N.Y. Giants (Oct. 9): Led the team with eight tackles (five solo)...Vs. N.Y. Jets (Oct. 16): Finished No. 2 on the team with seven tackles (three solo)...At Washington (Oct. 23): Led the team with a career-best 13 tackles (five solo), two OB hits and a pass defensed. Made eight tackles within 3 yards of the line of scrimmage...At Buffalo (Oct. 30): Tied for the team lead with five tackles (four solo) and eight tackles within 3 yards of the line of scrimmage...At Buffalo (Oct. 30): Tele for the team lead with five tackles (four solo) and eight tackles within 3 yards of the line of scrimmage...At Buffalo (Oct. 30): Tied for the team lead with five tackles (four solo) and eight tackles or a loss when he beat a block and took down RB Jamaal Williams for a loss of 2 yards on third-and-1 tate in the 2022 SEASON: Has played in all 13 games with 12 starts and leads the team and all NFL rookies with 98 tackles (57 solo, also No. 1 defensive snaps and posted five tackles, including four solo to tie for the team lead, and a tackle for a loss when he beat a block and took down RB Jamaal Williams for a loss of 2 yards on third-and-1 tate in the fourth quarte. It forced a fourth-and-3 that Detroit did not convert. Vs. Dallas (Nov. 13): Recorded eight tackles (four solo), a tackle for a loss and a pass defensed...Vs. Tennessee (Nov. 17): Finished No. 2 on the team with 11 tackles (seven solo), a OB hit, a tackle for a loss and combined with LB Preston Smith to sack OB Ryan Tannehill for a loss of 9 yards on second-and-8 in the first quarter, forcing a third-and-17 the Titans did not convert. It was the first time he was in on a sack...Al Philadelphia (Nov. 27): Served as the defensive play-caller for the fourth straight week with LB De'Vondre Campbell out due to injury. Posted a team-best 11 tackles (four solo) and recorded his first career fumble recovery. Scooped up a fumble that S Rudy Ford forced on WR A.J. Brown and returned it 63 yards in the second quarter. It tied LB Clay Matthews (2017) as the longest fumble return by the Packers since 2000...At Chicago (Ce.). El Paley all all 52 defensive snaps and tied for No. 2 on the team with seven tackles (three solo). Four of his seven tackles only went for a gain of a yard.

QUA'	Y WALK	ER'S NFL	REGU	LA	R-S	EAS	SON	DE	FEN	SIV	E S	TAT	IS.	TIC	S											
						T/	ACKLE	S			IN	TERO	EPT	101	IS							ST			MIS	SC
YEAR	TEAM	GP	GS T	K S	Α	TFL	YDS	SK	YDS	QBH	NO	YDS	LG	TD	PD	FF	FR	TD	YDS					FR	S	Α
2022	Packers	13	12 9	8 57	41	4	6	0.5	4.5	3	0						1			2	2	0				
NFL TO	OTALS	13	12 9	8 57	41	4	6	0.5	4.5	3	0	0	0	0	3	2	1	0	63	2	2	0	0	0	0	0

## SINGLE-GAME HIGHS: DEFENSIVE

Total Tackles 13 at Washington Commanders, Oct 23, 2022

11 at Philadelphia Eagles, Nov 27, 2022

...1 more at 11.

Solo Tackles 7 vs. Tennessee Titans, Nov 17, 2022

Passes Defensed

7 at Minnesota Vikings, Sep 11, 2022 1 vs. Dallas Cowboys, Nov 13, 2022 1 at Washington Commanders, Oct 23, 2022

...1 more at 1.

Forced Fumbles 1 at Buffalo Bills, Oct 30, 2022

1 at Tampa Bay Buccaneers, Sep 25, 2022

**Fumble Recoveries** Tackles For Loss

1 at Philadelphia Eagles, Nov 27, 2022

1 vs. Tennessee Titans, Nov 17, 2022 1 vs. Dallas Cowboys, Nov 13, 2022

..2 more at 1.

Special Teams Tackles

1 vs. Tennessee Titans, Nov 17, 2022 1 vs. New England Patriots, Oct 02, 2022

DATE	OPPONENT	P/S	TK	S	A SK	YDS	IŃT	PD	FF	FR	
09/11	at Vikings	S	8	7	1 0.0	0.0	0	0	0	0	
09/18	Bears	S	5	3	2 0.0	0.0	0	1	0	0	
09/25	at Buccaneers	Р	5	3	2 0.0	0.0	0	0	1	0	
10/02	Patriots	S	6	4	2 0.0	0.0	0	0	0	0	
10/09	Giants	S	8	5	3 0.0	0.0	0	0	0	0	
10/16	Jets	S	6	3	3 0.0	0.0	0	0	0	0	
10/23	at Commanders	S	13	6	7 0.0	0.0	0	1	0	0	
10/30	at Bills	S	5	4	1 0.0	0.0	0	0	1	0	
11/06	at Lions	S	5	4	1 0.0	0.0	0	0	0	0	
11/13	Cowboys	S	8	4	4 0.0	0.0	0	1	0	0	
11/17	Titans	S	11	7	4 0.5	4.5	0	0	0	0	
11/27	at Eagles	S	11	4	7 0.0	0.0	0	0	0	1	
12/04	at Bears	S	7	3	4 0.0	0.0	0	0	0	0	
2022 T	OTALS	13-12	98	57	41 0.5	4.5	0	3	2	1	

# AT A GLANCE

Played in 36 games over four seasons at Penn State, starting the final 32 contests at left tackle.

» Earned third-feam All-Big Ten honors from the media and honorable mention from the coaches in both of his final two seasons

Helped Penn State rank No. 3 in the Big Ten in scoring in 2020 (29.8 ppg) and No. 2 in 2019 (35.8 ppg). Selected by the Packers with the third of four picks in the seventh round (No. 249 overall), becoming the first offensive lineman drafted by Green Bay out of Penn State since G Marco Rivera (sixth round, No. 208 overall) in 1996. Earned first-team All-USA Maryland Football Team honors from USA Today as a senior at North Point High School (Waldorf, Md.) and was selected to the U.S. Army All-American Bowl.

2022 SEASON: Has been active for five games, but has not seen any action...Has been inactive for the other eight contests...At Minnesota (Sept. 11): Dressed, but did not see any action...Vs. Chicago (Sept. 18): Was active, but did not play...At Tampa Bay (Sept. 25): Inactive (healthy scratch)...Vs. N.Y. Glants (Oct. 9): Inactive (healthy scratch)...Vs. N.Y. Glants (Oct. 9): Inactive (healthy scratch)...Vs. N.Y. Jets (Oct. 16): Inactive (healthy scratch)...At Washington (Oct. 23): Dressed, but did not see any action...At Buffalo (Oct. 30): Dressed, but did not play...At Detroit (Nov. 6): Inactive (healthy scratch)...Vs. Tannessee (Nov. 17): Inactive (healthy scratch)...At Philadelphia (Nov. 27): Inactive (healthy scratch)...At Chicago (Dec. 4): Was active, but did not play.

2022 GXG REGULAR SEASON (PACKERS)

DATE	OPPONENT	P/S	· · · · · · · · · · · · · · · · · · ·	W/L	SCORE
09/11	at Vikings		DID NOT PLAY (NON-INJURY)	L	7-23
09/18	Bears		DID NOT PLAY (NON-INJURY)	W	27-10
09/25	at Buccaneers		ON INACTIVE LIST	W	14-12
10/02	Patriots		ON INACTIVE LIST	W	27-24+
10/09	Giants		ON INACTIVE LIST	L	22-27
10/16	Jets		ON INACTIVE LIST	L	10-27
10/23	at Commanders		DID NOT PLAY (NON-INJURY)	L	21-23
10/30	at Bills		DID NOT PLAY (NON-INJURY)	L	17-27
11/06	at Lions		ON INACTIVE LIST	L	9-15
11/13	Cowboys		ON INACTIVE LIST	W	31-28+
11/17	Titans		ON INACTIVE LIST	L	17-27
11/27	at Eagles		ON INACTIVE LIST	L	33-40
12/04	at Bears		DID NOT PLAY (NON-INJURY)	W	28-19
2022 TO	TALS	N-N		5-8	

2022 TOTALS + - Overtime

- Was one of five wide receivers in the NFL with 300-plus receptions, 5,000-plus receiving yards, 30-plus receiving TDs and an average of 14.5-plus yards per catch from 2014-21 (Mike Evans, A.J. Green, T.Y. Hilton, Julio Jones).
   Ranks No. 6 in the league in yards per reception (14.58) since 2014 among players with 300-plus catches.
   Recorded 125 receptions for 2,029 yards (16.2 avg.) and 15 TDs in 2014-15 with the Bills, joining Jerry Rice, Randy Moss, Calvin Johnson and Julio Jones as the only players since the 1970 merger to post 125-plus catches, 2,000-plus receiving yards, 15-plus receiving TDs and an average of 16-plus yards per catch in their first two seasons.
   Was one of only two players in the league (Hilton) to register 25-plus catches and an average of 15-plus yards per catch each season from 2014-17.
- season from 2014-17
- Played three seasons at Clemson (2011-13), finishing his career ranked No. 1 in receptions (240), receiving yards (3,391) and

100-yard receiving games (15).

Was selected by the Bills in the first round with the No. 4 overall pick in 2014, the highest-drafted WR in Clemson history.

2022 SEASON: Has played in nine games with three starts and has posted 13 receptions for 206 yards (15.8 avg.)...Was placed on injured reserve (hamstring) on Sept. 24 and was activated on Oct. 22...At Minnesota (Sept. 11): Appearing in his 100th career NFL regular-season game, started and hauled in three passes for 18 yards (6.0 avg.) in 41 snaps of work in his Green Bay debut...Vs. Chicago (Sept. 18): Started and played 44 snaps, pacing the team with 93 yards receiving on three catches (31.0 avg.). Posted a 55-yard grab in the fourth quarter, his longest reception since a 68-yard TD at Jacksonville on Sept. 8, 2019...At Washington (Oct. 23): Played 28 snaps and posted two receptions for 36 yards (18.0 avg.), including a 25-yarder over the middle on Green Bay's final drive...At Buffalo (Oct. 30): Started and played 52 snaps, posting a 3-yard reception...At Detroit (Nov. 6): Appeared on 60 plays and registered a 9-yard reception...Vs. Dallas (Nov. 13): Played 21 snaps and caught three passes for 47 yards (15.7 avg.)...Vs. Tennessee (Nov. 17): Appeared on 22 snaps on offense...At Philadelphia (Nov. 27): Played four snaps on offense...At Chicago (Dec. 4): Appeared on seven snaps on offense and posted key blocks on both of the Packers' TD runs, first on RB AJ Dillon's 21-yard score early in the fourth quarter and then on WR Christian Watson's game-clinching 46-yarder with 1:51 remaining in the game.

SAM	MY WATK	(INS' NFI	L REG	ULAR-S	EASON	RUSHIN	IG/REC	EIVIN	IG STA	TISTICS	;		
						RUS	SHING						
DATE	TEAM	GP	GS	NO.	YDS.	AVG.	LG	TD	NO.	YDS.	AVG.	LG	TD
2014	Bills	16	16	65	982	15.1	84	6	2	8	4.0	5	0
2015	Bills	13	13	60	1,047	17.5	63	9	1	1	1.0	1	0
2016	Bills	8	8	28	430	15.4	62	2	0	0	0.0	0	0
2017	Rams	15	14	39	593	15.2	67t	8	0	0	0.0	0	0
2018	Chiefs	10	9	40	519	13.0	50	3	5	52	10.4	31	0
2019	Chiefs	14	13	52	673	12.9	68t	3	2	12	6.0	11	0
2020	Chiefs	10	9	37	421	11.4	37	2	1	3	3.0	3	0
2021	Ravens	13	9	27	394	14.6	49	1	0	0	0.0	0	0
2022	Packers	9	3	13	206	15.8	55	0	0	0	0.0	0	0
NFL TO	OTALS	108	94	361	5,265	14.6	84	34	11	76	6.9	31	0

SAMI	MY WAT	'KINS' NF	L POS	TSEAS	ON RUS	HING/RI	ECEIVI	NG S	TATIST	ICS				
	RECEIVING RUSHING													
DATE	TEAM	GP	GS	NO.	YDS.	AVG.	LG	TD	NO.	YDS.	AVG.	LG	TD	
2017	Rams	1	1	1	23	23.0	23	0	0	0	0.0	0	0	
2018	Chiefs	2	2	10	176	17.6	54	0	1	-2	-2.0	-2	0	
2019	Chiefs	3	3	14	288	20.6	60t	1	1	14	14.0	14	0	
2020	Chiefs	1	0	1	13	13.0	13	0	0	0	0.0	0	0	
NFL TO	OTALS	7	6	26	500	19.2	60t	1	2	12	6.0	14	0	

### SINGLE-GAME HIGHS: RUSHING/RECEIVING

OIIIOLL OA	ME INIONON NOONING/NEGE
Rush Attempts	2 at Tennessee Titans, Nov 10, 2019 2 vs. San Francisco 49ers, Sep 23, 2018
Rushing Yards	31 at Pittsburgh Steelers, Sep 16, 2018 20 vs. San Francisco 49ers. Sep 23, 2018
Longest Runs	31 at Pittsburgh Steelers, Sep 16, 2018 11 at Tennessee Titans, Nov 10, 2019 1 more at 11.
Receptions	11 vs. New York Jets, Jan 03, 2016 9 at Jacksonville Jaguars, Sep 08, 2019

1 more at 9 Receiving Yards 198 at Jacksonville Januars, Sen 08, 2019

168 vs. Miami Dolphins, Nov 08, 2015

52.3 at New York Jets, Oct 26, 2014 36.3 vs. Houston Texans. Dec 06, 2015 Receiving Average 84 at New York Jets. Oct 26, 2014 **Longest Receptions** 68t at Jacksonville Jaguars, Sep 08, 2019 Receiving TDs 3 at Jacksonville Jaguars, Sep 08, 2019 2 vs. Denver Broncos, Oct 28, 2018 .4 more at 2. **All-Purpose Yards** 198 at Jacksonville Jaguars, Sep 08, 2019 168 vs. Miami Dolphins, Nov 08, 2015 Most TDs 3 at Jacksonville Jaguars, Sep 08, 2019

2 vs. Denver Broncos, Oct 28, 2018 ...4 more at 2.

100-YARD RECEIVING GAMES (14): REGULAR-SEASON

DATE	TEAM	NO.	YDS.	AVG.	LG	TD
09/14/14	DOLPHINS	8	117	14.6	30	1
10/19/14	VIKINGS	9	122	13.6	26t	2
10/26/14	at Jets	3	157	52.3	84	1
12/07/14	at Broncos	7	127	18.1	35	0
11/08/15	DOLPHINS	8	168	21.0	63	1
11/29/15	at Chiefs	6	158	26.3	48	2
12/06/15	TEXANS	3	109	36.3	53	1
12/20/15	at Commanders	5	111	22.2	48t	2
01/03/16	JETS	11	136	12.4	38	0
12/24/16	DOLPHINS	7	154	22.0	53	1
09/21/17	at 49ers	6	106	17.7	47	2
09/16/18	at Steelers	6	100	16.7	40	0
10/28/18	BRONCOS	8	107	13.4	24	2
09/08/19	at Jaguars	9	198	22.0	68t	3
100-YAI	RD RECEIVING G	AMES (2): POSTSE	ASON			
DATE	TEAM	NO.	YDS.	AVG.	LG	TD
01/20/19	PATRIOTS	4	114	28.5	54	0
01/19/20	TITANS	7	114	16.3	60t	1

2022 GAG	<b>REGULAR SEASU</b>	N (PACK	EK3)									
				REC	EIVING				RU	SHING		
DATE	OPPONENT	P/S	NO.	YDS.	AVG.	LG	TD	NO.	YDS.	AVG.	LG	TD
09/11	at Vikings	S	3	18	6.0	9	0	0	0	0.0	0	0
09/18	Bears	S	3	93	31.0	55	0	0	0	0.0	0	0
09/25	at Buccaneers					INJU	JRED R	ESERVE				
10/02	Patriots					INJU	JRED R	ESERVE				
10/09	Giants					INJU	JRED R	ESERVE				
10/16	Jets					INJU	JRED R	ESERVE				
10/23	at Commanders	Р	2	36	18.0	28	0	0	0	0.0	0	0
10/30	at Bills	S	1	3	3.0	3	0	0	0	0.0	0	0
11/06	at Lions	Р	1	9	9.0	9	0	0	0	0.0	0	0
11/13	Cowboys	Р	3	47	15.7	23	0	0	0	0.0	0	0
11/17	Titans	Р	0	0	0.0	0	0	0	0	0.0	0	0
11/27	at Eagles	Р	0	0	0.0	0	0	0	0	0.0	0	0
12/04	at Bears	P	0	0	0.0	0	0	0	0	0.0	0	0
2022 TOTALS		9-3	13	206	15.8	55	0	0	0	0.0	0	0

Ht: 6-4 | Wt: 208 | Born: May 12, 1999 | NFL Games Played/Started: 10/7 | Acquired: D2-22

- Finished his career at North Dakota State ranked No. 2 in school history (min. 50 rec.) in yards per reception (20.4 avg.) and yards per kickoff return (26.4 avg.), No. 8 in receiving yards (2,140) and No. 10 in receptions (105).

  Earned second-team All-America honors at wide receiver from The Associated Press as a senior in 2021 after leading the team
- with a career-high 43 catches for a career-best 801 yards (18.6 avg.) and seven TDs.

  Earned first-team AP All-America recognition at kickoff returner as a junior in 2020 after averaging 33.8 yards on 10 kickoff returns. Was the only FCS player to register two kickoff return TDs (100, 94 yards) in 2020 as he tied the NDSU single-season and career records.
- Played for NDSU teams that won the FCS national championship in 2018, 2019 and 2021, with the Bison posting a 52-4 record during his four seasons
- during his four seasons.

  Selected by the Packers in the second round (No. 34 overall) of the 2022 NFL Draft, becoming the highest-drafted WR out of North Dakota State (Stacy Robinson, No. 46 overall in 1985).
  His father, Tim, was drafted by the Packers in the sixth round of the 1993 NFL Draft and went on to play DB for the Kansas City Chiefs (1993-95), N.Y. Glants (1995) and Philadelphia Eagles (1997).

2022 SEASON: Has played in 10 games with seven starts and has posted 25 receptions for 353 yards (16.0 avg.) and six TDs (No. 1 on the team)...Leads all NFL rookies in TD catches and ranks tied for No. 5 in the league among all players...Ranks No. 6 among rookies in receiving yards...Ranks No. 6 among rookies in receiving yards...Ranks No. 6 among rookies in receiving yards...Ranks No. 6 among rookies behind only Billy Howton (13 in 1952) and Max McGee (nine in 1954)...Is the first Green Bay rookie to post multiple TD receptions of 50-plus yards since Howton (six) in 1952...Also has five carries for 68 yards (13.6 avg.) and two TDs...Is one of only three players in franchise history to post seven-plus receiving TDs and multiple rushing TDs in a season, joining Don Hutson (1941) and Johnny "Blood" McNally (1931)...Is just the second NFL rookie WR to accomplish that feat (Chase Claypool, 2020)...Has been inactive (hamstring) for the other three contests...Al Minnesota (Sept. 11): Started and played 40 snaps, the first rookie WR to start for the Packers in Week 1 since James Jones in 2007. Posted two receptions for 34 yards (17.0 avg.) and a 7-yard run... Vs. Chicago (Sept. 18): Appeared on 22 plays on offense and caught three passes for 9 yards (3.0 avg.)... At Tampa Bay (Sept. 25): Inactive (hamstring). Ns. New England (Oct. 2): Posted his first NFL touchdown, scoring on a 15-yard run early in the second quarter. Appeared on 18 snaps and added an 8-yard reception...Vs. N.Y. Giants (Oct. 9): Played 18 snaps on offense, posting a 1-yard reception and one carry for -3 yards before departing the game in the third quarter (hamstring). Also posted the first kickoff returns of his career, returning two for 35 yards (17.5 avg.)...Vs. N.Y. Jets (Oct. 16): Inactive (hamstring). Als posted the first kickoff returns of his career, returning two for 35 yards (17.5 avg.)...Vs. N.Y. Jets (Oct. 16): Inactive (hamstring). Als posted the first kickoff returns of his career, returning two for 35 yards (17.5 avg.)...Vs. N.Y. Jets ( matched McGee's mark for the most by a Green Bay rookie over a two-game span and were tied for the most by an NFL rookie over a two-game span since 2000 with Falcons WR Calvin Ridley (2018) and Giants WR Odell Beckham Jr. (2014)... At Philadelphia (Nov. 2015 Marted and played 45 of 49 snaps, leading the team with a career-high 110 receiving yards and a TD on four receptions (27.5 avg.). With nine minutes remaining in the game, caught a short pass over the middle from QB Jordan Love and took it 63 yards for a TD, his longest reception as a pro and the longest by a Green Bay rookie since Jones '79-yard TD catch at Denver on Oct. 29, 2007... At Chicago (Dec. 4): Started and played 61 of 66 snaps, posting three receptions for 48 yards (16.0 avg.) and a TD while adding a 46-yard rushing TD with 1:51 remaining that clinched the win. Became only the second rookie WR in NFL history to post 45plus rushing yards, a rushing TD, 45-plus receiving yards and a receiving TD in a game (Joey Galloway on Nov. 12, 1995). His two TDs on the day gave him eight from scrimmage over his last four games, tied for the most over a four-game span by a rookie WR in NFL history (Moss, 1988). Became the first rookie in team history with seven TD catches over a four-game span and the first NFL rookie to do so since Beckham in 2014. Brought his streak of consecutive games with a TD catch to four, the second-longest streak by a rookie in team history behind Howton (five in 1952).

CHR	ISTIAN W	ATSON'S	NFL	REGUL	AR-SEA	SON RL	JSHING	G/REC	EIVING	STATIS	TICS		
					REC	EIVING				RU	SHING		
DATE	TEAM	GP	GS	NO.	YDS.	AVG.	LG	TD	NO.	YDS.	AVG.	LG	TD
2022	Packers	10	7	25	401	16.0	63t	7	5	68	13.6	46t	2
NFL T	OTALS	10	7	25	401	16.0	63t	7	5	68	13.6	46t	2

CHR	CHRISTIAN WATSON'S NFL REGULAR-SEASON RETURN STATISTICS												
			KICKOFF	PUNT RETURNS									
DATE	TEAM	RET.	YDS.	AVG.	LG	TD	NO.	FC	YDS.	AVG.	LG	TD	
2022	Packers	2	35	17.5	18	0	0	0	0	0.0	0	0	
NFL TO	OTALS	2	35	17.5	18	0	0	0	0	0.0	0	0	

100-YAI	RD RECEIVING	GAMES (2): RE	<b>GULAR-SEASON</b>			
DATE	TEAM	NO.	YDS.	AVG.	LG	TD
11/13/22	COWBOYS	4	107	26.8	58t	3
11/27/22	at Eagles	4	110	27.5	63t	1

		AL (BACK	,	REC	EIVING				RUS	SHING		
DATE	OPPONENT	P/S	NO.	YDS.	AVG.	LG	TD	NO.	YDS.	AVG.	LG	TD
09/11	at Vikings	S	2	34	17.0	25	0	1	7	7.0	7	0
09/18	Bears	Р	3	9	3.0	9	0	0	0	0.0	0	0
09/25	at Buccaneers					ON	INACTI	VE LIST				
10/02	Patriots	Р	1	8	8.0	8	0	1	15	15.0	15t	1
10/09	Giants	P	1	1	1.0	1	0	1	-3	-3.0	-3	0
10/16	Jets					ON	INACTI'	VE LIST				
10/23	at Commanders					ON	INACTI	VE LIST				
10/30	at Bills	S	1	12	12.0	12	0	0	0	0.0	0	0
11/06	at Lions	S	2	24	12.0	18	0	0	0	0.0	0	0
11/13	Cowboys	S	4	107	26.8	58t	3	0	0	0.0	0	0
11/17	Titans	S	4	48	12.0	18	2	1	3	3.0	3	0
11/27	at Eagles	S	4	110	27.5	63t	1	0	0	0.0	0	0
12/04	at Bears	S	3	48	16.0	19	1	1	46	46.0	46t	1
2022 TOTALS		10-7	25	401	16.0	63t	7	5	68	13.6	46t	2

Ht; 6-1 | Wt; 230 | Born; September 26, 1994 | NFL Games Played/Started; 87/27 | Acquired; FA-22 (PS-NO)

- Was originally signed as an undrafted free agent by the Minnesota Vikings in 2017.
- >> Spent the past offseason with the New Orleans Saints before being waived after training camp and was on the Saints' practice squad for the first four weeks of the season.
- In five seasons with the Vikings (2017-20), Philadelphia Eagles (2021) and Houston Texans (2021), appeared in 78 regularseason games with 27 starts and recorded 254 tackles (136 solo), eight sacks, four interceptions, nine passes defensed, a forced fumble and two fumble recoveries.
- On special teams, posted 26 tackles, a forced fumble, a fumble recovery, a blocked punt and a blocked extra point.
   Has appeared in four postseason games with two starts, recording 13 tackles (nine solo), a QB hit and a special teams tackle.

2022 SEASON: Has played in nine games, contributing on special teams and defense... Has recorded three tackles (two solo) and a sack on defense and ranks No. 3 on the team with eight tackles on special teams...Was signed by Green Bay off the New Orleans Saints' practice squad on Oct. 4...Vs. N.Y. Giants (Oct. 9): Played on 13 special teams snaps in his Packers debut...Vs. N.Y. Jets Saints' practice squad on Oct. 4...Vs. N.Y. Giants (Oct. 9): Played on 13 special teams snaps in his Packers debut...Vs. N.Y. Jets (Oct. 16): Appeared on 17 special teams snaps and forced a 6-yard punt early in the second quarter after getting a piece of P Braden Mann's punt...At Washington (Oct. 23): Appeared on 19 special teams snaps...At Buffalo (Oct. 30): Saw his most significant action on defense as a Packer with LBs Quay Walker (ejected) and De'Vondre Campbell (knee) out of the game. Played 23 snaps and recorded three tackles (two solo) and a sack, pushing OB Josh Allen out of bounds for a 2-yard loss with 17 seconds left in the first half. Also appeared on 13 plays on special teams and posted a tackle...At Detroit (Nov. 6): Appeared on nine special teams snaps and led the team with a season-high three tackles...Vs. Dallas (Nov. 13): Appeared on 17 special teams snaps...Vs. Tennessee (Nov. 17): Appeared on 16 special teams plays and recorded a tackle...At Philadelphia (Nov. 27): Appeared on 18 special teams snaps and posted a tackle...At Chicago (Dec. 4): Appeared on 15 special teams snaps and recorded a team-high two tackles.

ERIC	WILSON	'S NFL RE	GU	LAF	R-SI	EAS	ON	DE	FEI	NSI\	/E S	TA	TIS	TIC	S												
							TAC	KLES				IN.	TERC	EPT	101	IS							ST			MI	SC
YEAR	TEAM	GP	GS	TK	S	Α	TFL	YDS	SK	YDS	QBH	NO	YDS	LG	TD	PD	FF	FR	TD	YDS	ΤK	S	Α	FF	FR	S	Α
2017	Vikings	16	0	0	0	0	0	0	0.0	0.0	0	0	0	0	0	0	0	0	0	0	8	5	3	1	0	0	0
2018	Vikings	16	4	32	23	9	4	18	2.0	13.0	5	0	0	0	0	0	0	0	0	0	10	8	2	0	0	0	0
2019	Vikings	16	6	57	32	25	6	28	3.0	24.0	5	0	0	0	0	0	0	0	0	0	5	4	1	0	1	0	0
2020	Vikings	16	15	121	62	59	8	36	3.0	14.5	9	3	23	16	0	8	1	2	0	7	1	0	1	0	0	0	0
2021	Eagles	7	2	43	18	25	1	3	0.0	0.0	1	1	7	7	0	1	0	0	0	0	0	0	0	0	0	0	0
2021	Texans	7	0	1	1	0	0	0	0.0	0.0	0	0	0	0	0	0	0	0	0	0	2	1	1	0	0	0	0
2021	TOTAL	14	2	44	19	25	1	3	0.0	0.0	- 1	1	7	7	0	1	0	0	0	0	2	1	1	0	0	0	0
2022	Packers	9	0	3	2	1	1	2	1.0	2.0	0	0	0	0	0	0	0	0	0	0	8	5	3	0	0	0	0
NFL T	OTALS	87	27	257	138	119	20	87	9.0	53.5	20	4	30	16	0	9	1	2	0	7	34	23	11	1	1	0	0

ERIC	ERIC WILSON'S NFL POSTSEASON DEFENSIVE STATISTICS																										
	TACKLES INTERCEPTIONS															ST			MISC								
YEAR	TEAM	GP	GS	TK	S	Α	TFL	YDS	SK	YDS	QBH	NO	YDS	LG	TD	PD	FF	FR	TD	YDS	TK	S	Α	FF	FR	S	Α
2017	Vikings	2	0	0	0	0	0	0	0.0	0.0	0	0	0	0	0	0	0	0	0	0	1	0	1	0	0	0	0
2019	Vikings	2	2	13	9	4	0	0	0.0	0.0	1	0	0	0	0	0	0	0	0	0	0	0	0	0	0	0	0
NFL TO	OTALS	4	2	13	9	4	0	0	0.0	0.0	1	0	0	0	0	0	0	0	0	0	1	0	1	0	0	0	0

#### SINGLE-GAME HIGHS: DEFENSIVE

OHIOLE-OAML	IIIOIIO. DEI EIVOIVE						
Total Tackles	13 vs. Detroit Lions, Nov 08, 2020						
	12 vs. Chicago Bears, Dec 29, 2019						
Solo Tackles	8 vs. Detroit Lions, Nov 08, 2020						
	7 vs. Chicago Bears, Dec 29, 2019						
	1 more at 7.						
Sacks	2.0 vs. Oakland Raiders, Sep 22, 2019						
	1.0 at Buffalo Bills, Oct 30, 2022						
	5 more at 1.0.						
Passes Defensed	2 at New Orleans Saints, Dec 25, 2020						
	1 vs. Kansas City Chiefs, Oct 03, 2021 6 more at 1.						
Forced Fumbles	1 vs. Green Bay Packers, Sep 13, 2020						
Fumble Recoveries	1 at Green Bay Packers, Nov 01, 2020 1 vs. Atlanta Falcons, Oct 18, 2020						

3 at Detroit Lions, Dec 23, 2018 2 at Detroit Lions, Jan 03, 2021

3 more at 2

Intercentions

1 vs. Kansas City Chiefs, Oct 03, 2021 1 vs. Detroit Lions, Nov 08, 2020

.2 more at 1.

16 vs. Detroit Lions, Nov 08, 2020 Interception Return Yards 7 vs. Kansas City Chiefs, Oct 03, 2021

..1 more at 7.

Special Teams Tackles 3 at Detroit Lions, Nov 06, 2022 2 at Chicago Bears, Dec 04, 2022

5 more at 2

Special Teams Forced Fumbles

1 vs. Cincinnati Bengals, Dec 17, 2017 1 vs. Denver Broncos, Nov 17, 2019 Special Teams Fumble Recoveries Longest Opponent's Fumble Return 4 at Green Bay Packers, Nov 01, 2020

3 vs. Atlanta Falcons, Oct 18, 2020

Tackles For Loss

- » Played in 49 games with 25 starts in four years at Georgia, recording 113 tackles (49 solo), five sacks, 70 QB pressures, 12 tackles for a loss, three passes defensed, two forced fumbles and two fumble recoveries
- » Earned second-team All-America honors from The Associated Press, first-team All-SEC recognition from the coaches and second-team AP All-SEC honors in 2021.

- second-team AP AII-SEC honors in 2021.

  Was part of a Georgia defense that ranked No. 1 in the country in 2021 in points allowed (10.2 ppg), the top mark posted since Alabama (8.2 ppg) in 2011, and helped the Bulldogs win their first national championship since 1980.

  Selected by the Packers as the second of two picks in the first round (No. 28 overall), teaming with LB Quay Walker (No. 22 overall) to mark the first time the Packers drafted two players in the first round from the same school.

  Attended Towers High School (Decatur, Ga.) and earned Class 3A all-state honors as a senior in 2016 from the Atlanta Journal-Constitution and the Georgia Sportswriters Association.

2022 SEASON: Has appeared in 12 games and has been inactive for one contest... Has recorded 10 tackles (five solo) and a pass 2022 SEASON: Has appeared in 12 games and has been inactive for one contest...Has recorded 10 tackles (five solo) and a pass defensed...At Minnesota (Sept. 11): Appeared on 12 snaps, recording an assisted tackle ins NFL debut...Vs. Chicago (Sept. 18): Played four snaps on defense and four on special teams...At Tampa Bay (Sept. 25): Appeared on seven defensive snaps and six on special teams...Vs. New England (Oct. 2): Played five snaps on defense and recorded a solo tackle...Vs. N.Y. Giants (Oct. 9): Inactive (quadricep)...Vs. N.Y. Jets (Oct. 16): Appeared on seven snaps on defense and three on special teams...At Washington (Oct. 23): Played 12 defensive snaps and recorded two tackles (both solo). Also appeared on one play on special teams...At Buffalo (Oct. 30): Appeared on 10 defensive snaps and tied his career high with two tackles (both assisted) and logged a pass defensed...Vs. Dallas (Nov. 11): Appeared on 14 defensive snaps and recorded a solo tackle...Vs. Tennessee (Nov. 77): Appeared on 5 snaps on defense and posted an assisted tackle...At Philadelphia (Nov. 27): Appeared on 20 snaps on defense and posted a solo tackle...At Chicago (Dec. 4): Appeared on nine defensive snaps, assisting on a tackle. tackle

#### **DEVONTE WYATT'S NFL REGULAR-SEASON DEFENSIVE STATISTICS** YEAR TEAM GP GS TK S A TFL YDS SK YDS QBH NO YDS LG TD PD FF FR TD YDS TK S A FF FR 0 10 5 5 0 0 0 1 0 0 0 0 0 0 0 0 0 0 0 2022 Packers 12 0 0 0.0 0.0 0 0 0 10 5 5 0 0 0 0 0 1 0 0 0 0 0 0 0 NFL TOTALS 12 0.0 0.0 0 0

#### SINGLE-GAME HIGHS: DEFENSIVE

Total Tackles 2 at Detroit Lions, Nov 06, 2022

2 at Washington Commanders, Oct 23, 2022

Solo Tackles 2 at Washington Commanders, Oct 23, 2022 1 at Philadelphia Eagles, Nov 27, 2022

...2 more at 1.

2022 GYG PEGIJI AP SEASON (PACKEPS)

7077	OVO KEOOF		, (1-7-									
DATE	OPPONENT	P/S	TK S	A SK	YDS	INT	PD	FF	FR			
09/11	at Vikings	Р	10	1 0.0	0.0	0	0	0	0			
09/18	Bears	Р	0 0	0.0	0.0	0	0	0	0			
09/25	at Buccaneers	Р	0.0	0.0	0.0	0	0	0	0			
10/02	Patriots	Р	11	0.0	0.0	0	0	0	0			
10/09	Giants			IACT	TIVE LIST							
10/16	Jets	Р	0.0	0.0	0.0	0	0	0	0			
10/23	at Commanders	Р	2 2	0.0	0.0	0	0	0	0			
10/30	at Bills	Р	0.0	0.0	0.0	0	0	0	0			
11/06	at Lions	Р	2 0	2 0.0	0.0	0	1	0	0			
11/13	Cowboys	Р	11	0.0	0.0	0	0	0	0			
11/17	Titans	Р	10	1 0.0	0.0	0	0	0	0			
11/27	at Eagles	Р	11	0.0	0.0	0	0	0	0			
12/04	at Bears	Р	1 0	1 0.0	0.0	0	0	0	0			
2022 T	OTALS	12-0	10 5	5 0.0	0.0	0	1	0	0			