

# WEEKLY MEDIA INFORMATION PACKET

GREEN BAY PACKERS AT CINCINNATI BENGALS

SUNDAY, OCT. 10, 2021 12 P.M. CDT PAUL BROWN STADIUM



Packers Communications • Lambeau Field Atrium • 1265 Lombardi Avenue • Green Bay, WI 54304 920/569-7500 • 920/569-7201 fax

Jason Wahlers, Sarah Quick, Tom Fanning, Nathan LoCascio

#### VOL. XXIII; NO. 9



GREEN BAY (3-1) VS CINCINNATI (3-1) Sunday • Oct. 10 • 12 p.m. CDT Paul Brown Stadium



PACKERS AND BENGALS SQUARE OFF ON SUNDAY

The Green Bay Packers travel to Ohio to take on the Cincinnati Bengals in the first of four road contests in five weeks

- It will be the sixth visit for Green Bay to Cincinnati and the first since 2013. Each of the last three games at the Bengals have been
- decided by seven points or less.
- The Packers are looking for their first victory in Cincinnati since 1998.
- The two teams last met in 2017, a 27-24 overtime victory by Green Bay at Lambeau Field in Week 3.
- This will be the 14th matchup between the two teams
- and the seventh time they will play in October. The Packers have started the season with a 3-1 record, marking the third consecutive season Green Bay has opened the season with at least three wins in its first four games (3-1, 4-0, 3-1). Since 2019, the Packers have a combined record of 10-2 in the first four games of the season, a .833 winning percentage that is tied for the **best in the NFL** (Buffalo and Kansas City) over that span (stathead.com)
- Sunday will be the first time the Packers have played at 2 p.m. CT this season, the first of three consecutive early-Sunday slots for Green Bay. The Packers are 11-1 under Head Coach **Matt LaFleur** in games played at 12 p.m. CT, a .917 winning percentage that ranks **No. 1 in the NFL** since 2019.

#### AGAINST THE AFC

- The Packers faced their first AFC opponent of the season last week, beating the Pittsburgh Steelers, 27-17, at
- Iast Week, beating the Pittsburgh Stelers, 27-17, at home. Dating back to 2020, Green Bay is 4-1 against AFC opponents, an .800 winning percentage that is tied for No. 1 in the NFL (Buffalo and Tampa Bay).
   Under Head Coach Matt LaFleur, Green Bay is 7-2 against AFC opponents, a .778 winning percentage that is tied for No. 1 in the NFL (New Orleans) from 2019-21 (stathead.com).
   The Packers baye scored over 30 points in five of their
- The Packers have scored over 30 points in five of their last eight games against AFC teams.
- Green Bay ranks No. 7 in the NFL and No. 2 in the NFC in point differential (plus-73) against AFC oppo-nents since 2019.
- 0B Aaron Rodgers has registered a passer rating of 100-plus in eight of the last 11 games he has played against AFC teams, including in four of his last five games (128.1, 110.7, 108.1, 132.4, 95.6). In his last 11 games against the AFC, Rodgers has the area of the second second second second second second the second secon
- thrown 29 TDs and three interceptions, while recording five 300-yard games (including two 400-yard games). The Packers are 9-2 in Rodgers' last 11 starts against AFC opponents.
- Over the last 13 games he has played against AFC teams, WR Davante Adams has tallied 14 receiving TDs. In 13 games played versus AFC opponents, RB Aaron Jones has recorded ning TDs (six rushing and three receiving) and averaged 5.0 yards per carry and 11.9 vards per reception.

#### WITH THE CALL

FOX Sports, now in its 28th season as an NFL network television partner, will broadcast the game



- Play-by-play man Kenny Albert joins ana-lyst Jonathan Vilma and sideline reporter
- Lindsay Czarniak.
   DIRECTV subscribers can watch the game with NFL Sunday Ticket on Channel 710.
   Sports USA Radio will be broadcasting to a national

**REGULAR-SEASON WEEK 5** 

- audience with Josh Appel (play-by-play) and Mark
- Carrier (analyst) on the call. Milwaukee's WTMJ (620 AM), airing Green Bay games since November 1929, heads up the Packers Radio Network that is made up of 49 stations in four states. For Network that is made up of 49 stations in four states. For a full listing of radio affiliates, go to www.packers.com. **Wayne Larrivee** (play-by-play) and two-time Packers Pro Bowler Larry McCarren (analyst) call the action. McCarren first joined the team's broadcasts in 1995 and enters his 26th season calling Packers games. After originally being paired together in 1999. McCarren and Larrivee enter their 23rd season of broadcasts together. They surpassed Jim Irwin and Max McGee for the most regular-season and nocteaseon games broadcast for the regular-season and postseason games broadcast for the Packers with 313 at the 2018 season opener against Chicago. Both McCarren and Larrivee are members of the Wisconsin Broadcasters Hall of Fame.
- The broadcast is also available on Sirius Satellite Radio (WTMJ feed).

### **REGULAR SEASON**

Date	Opponent	Time (CT	) TV/Att.
Sun., Sept. 12	at New Orleans Saints (in Jax.)	L, 3-38	35,242
Mon., Sept. 20	DETROIT LIONS	W, 35-17	77,240
Sun., Sept. 26	at San Francisco 49ers	W, 30-28	69,853
Sun., Oct. 3	PITTSBURGH STEELERS	W, 27-17	78,281
Sun., Oct. 10	at Cincinnati Bengals	12 p.m.	FOX
Sun., Oct. 17	at Chicago Bears	*12 p.m.	FOX
Sun., Oct. 24	WASHINGTON	*12 p.m.	FOX
Thu., Oct. 28	at Arizona Cardinals	7:20 p.m.	FOX/NFLN
Sun., Nov. 7	at Kansas City Chiefs	*3:25 p.m.	FOX
Sun., Nov. 14	SEATTLE SEAHAWKS	*3:25 p.m.	CBS
Sun., Nov. 21	at Minnesota Vikings	*12 p.m.	FOX
Sun., Nov. 28	LOS ANGELES RAMS	*3:25 p.m.	FOX
	BYE WEEK		
Sun., Dec. 12	CHICAGO BEARS	*7:20 p.m.	NBC
Sun., Dec. 19	at Baltimore Ravens	*12 p.m.	FOX
Sun., Dec. 25	CLEVELAND BROWNS	3:30 p.m.	FOX/NFLN
Sun., Jan. 2	MINNESOTA VIKINGS	*7:20 p.m.	NBC
Sun., Jan. 9	at Detroit Lions	*12 p.m.	FOX
		- a. a	

-Start time and broadcast may shift due to NFL flexible scheduling

#### NFL POSTSEASON DATES

Jan. 15-16	AFC and NFC Wild Card Playoffs
Jan. 22-23	AFC and NFC Divisional Playoffs
Jan. 30	AFC and NFC Championship Games
Feb. 6	Pro Bowl, Allegiant Stadium, Las Vegas
Jan. 15-16 Jan. 22-23 Jan. 30 Feb. 6 Feb. 13	Super Bowl LVI, SoFi Stadium, Inglewood, Calif.

# THE DOPE SHEET

### HEAD COACH MATT LAFLEUR

#### LAFLEUR LEADS THE PACK

Head Coach **Matt LaFleur** (la-flew-er) has led the Packers to back-to-back NFC North titles.

- According to the Elias Sports Bureau, LaFleur was the sixth head coach since 1970 to lead their team to the conference championship game in both of his first two seasons as a head coach, joining Jim Harbaugh (2011-12), Rex Ryan (2009-10), Barry Switzer (1994-95), George Seifert (1989-90) and Don McCafferty (1970-71).
- LaFleur is just the second NFL head coach since the league went to a divisional format in 1967 to win 13-plus games and a division title in both of his first two seasons (2019-20), joining Seifert (1989-90).
- LaFleur (26-6) posted the most regular-season wins by a Packer head coach in his first two seasons (Mike Sherman and Mike McCarthy, 21 each).
- LaFleur (26) posted the second-most wins in NFL history by a coach in his first two seasons behind only Seifert (28 in 1989-90).
- LaFleur guided the Packers to 26 wins in 2019-20 after the Packers won 13 games in 2017-18. That was the biggest two-season win improvement by a head coach in franchise history from the two seasons prior to him taking over, eclipsing the previous mark held by Vince Lombardi (15 victories in 1959-60 after the Packers won four games in 1957-58).
- ► LaFleur led the biggest one-year win improvement in franchise history in 2019:

Seasons	Win Improvement
1. 2018 (6) to 2019 (13	3) +7
2t. 1928 (6) to 1929 (12)	+6
2t. 1958 (1) to 1959 (7)	+6
2t. 1971 (4) to 1972 (10)	+6
2t. 1988 (4) to 1989 (10)	+6

- LaFleur is now 12-1 in the NFC North (.923) after a victory over Detroit in Week 2.
- LaFleur's winning percentage of .917 (11-1) against division opponents in 2019-20 tied for the second best by a coach in his first two seasons as head coach, dating back to 1970 (Mike Tomlin, 11-1, .917 in 2007-08 / Steve Mariucci, 15-1, .938 in 1997-98).
- ► LaFleur has not lost back-to-back games as a head coach.
- Dating back to 2019 (including playoffs), LaFleur has led the Packers to a 15-4 record (.789) in games decided by single digits.
- Dating back to 2019, the Packers have the best regular-season record in the NFL:

	Regular-Season
<u>Team</u>	Record (Since 2019)
1. Green Bay	29-7 (.806)
2t. Baltimore	28-8 (.778)
2t. Kansas City	28-8 (.778)
4. New Orleans	27-9 (.750)
5. Buffalo	26-10 (.722)

Dating back to 2019, Green Bay ranks in the top 10 in the NFL in the regular season in point differential (plus-198, No. 5), points per game (27.2, No. 6) and points allowed (21.7, No. 8).

- Green Bay has forced two turnovers in each of its last three games. Under LaFleur, the Packers are 14-1 (.933) when posting two-plus takeaways in a game and have a plus-28 turnover margin (37/9) in those 15 contests.
- The Packers are 22-0 under LaFleur when they win the takeaway battle. In those 22 wins, Green Bay has turned the ball over a total of five times and created 43 turnovers for a turnover differential of plus-38. The Packers have scored 694 points in those 22 wins (31.5 ppg) while allowing 420 points (19.1 ppg), and have scored 30-plus points in 15 of those 22 games.
- Under LaFleur, Green Bay is 26-1 when forcing at least one turnover, a .963 winning percentage that ranks No. 1 in the NFL since 2019.
- Under LaFleur, the Packers had six players register 30-plus receptions in 2019-20, marking the first time in franchise history that Green Bay had six players with 30-plus catches in back-to-back seasons.
- LaFleur tied for the fifth-best record by a head coach in his first 36 games (Elias Sports Bureau):

	Best Record in First 36
Head Coach	Regular-Season Games
1. Guy Chamberlin	31-1-4 (.969)
2. George Seifert	30-6 (.833)
3. George Halas	28-5-3 (.848)
4. John Madden	25-6-5 (.8064)
5t. Matt LaFleur	29-7 (.8055)
5t. Paul Brown	29-7 (.8055)

- LaFleur led Green Bay to a 20-5 record in his first 25 regular-season games, which tied for No. 4 in NFL history for the most wins by a head coach in his first 25 regular-season games (Elias Sports Bureau).
- LaFleur recorded the best home winning percentage by a Packers head coach in his first two seasons since 1921:

	Home Record
Head Coach	In First Two Seasons
1. Matt LaFleur, 201	9-20 14-2 (.875)
2. Mike Sherman, 2000-	-01 13-3 (.813)
3. Mike Holmgren, 1992	2-93 12-4 (.750)

- 2019-20 was the first time Green Bay won seven-plus games in back-to-back seasons at Lambeau Field since doing it in three straight seasons from 2010-12.
- LaFleur (13-3) finished with the most NFL wins by a Packer head coach in their first season:

	Regular-Season
Head Coach, 1st Season	Record
1. Matt LaFleur, 2019	13-3
2t. Mike Holmgren, 1992	9-7
2t. Mike Sherman, 2000	9-7

- LaFleur (13-3) tied for the third-most wins by an NFL head coach in their first season (Jim Caldwell, IND, 2009, 14-2 / George Seifert, SF, 1989, 14-2 / Jim Harbaugh, SF, 2011, 13-3 / Steve Mariucci, SF, 1997, 13-3).
- LaFlerr joined Jim Caldwell and Mariucci as the only head coaches with 13-plus wins to go undefeated in their division in their first season.
- LaFleur became the first Packer head coach to start both of his first two seasons 3-0 (2019-20).



Two years after he co-founded the Packers with Curly Lambeau, George Calhoun began writing a piece called The Dope Sheet, which served as the official press release from 1921-24.

### **NOTES FROM WEEK 4 VS. PITTSBURGH**

- The Packers improved to 3-1 on the season with a 27-17 victory over the Pittsburgh Steelers last Sunday at Lambeau Field. It marked Green Bay's first regularseason win over the Steelers since Dec. 24, 1995 (also at Lambeau Field).
- With the win, Green Bay is now 16-2 (.889) under Head Coach Matt LaFleur in the regular season at Lambeau Field, the top winning percentage in the league at home since 2019.

	Record At	
<u>Team</u>	Home (Since 2019)	Pct.
1. Green Bay	16-2	.889
<ol><li>Baltimore</li></ol>	13-4	.765
3. New Orleans	13-5	.722
4t. Buffalo	13-6	.684
4t. L.A. Rams	13-6	.684

- Green Bay registered a season-high 131 rushing yards on 33 carries (4.0 avg.).
- The Packers finished with a turnover differential of plus-1, improving to 22-0 under LaFleur when winning the turnover battle (4-1 when even and 3-6 when minus). Green Bay's 22 games with a positive turnover differential since 2019 rank No. 1 in the NFL over that span (Pittsburgh, 21 / Seattle, 20).
- Green Bay is tied for No. 8 in the NFL this season in turnover differential (plus-2). Since 2019, the Packers rank No. 3 in the NFL in turnover differential:

Team Turnove	r Differential (Since 2019)
1. New Orleans	plus-29
2. New England	plus-22
3. Green Bay	plus-21
4. Seattle	plus-19
5. Indianapolis	plus-16

Week 4 marked the third game this season the Packers have won the turnover differential, tied for No. 2 in the NFL:

Games With A Positive	
Turnover Differential	
4	
3	
3	
3	

- Through four weeks in the NFL, teams that win the turnover differenetial are 37-11 (.771), via stathead.com.
- Green Bay converted on 9 of 15 third downs, a seasonhigh 60.0 percent. The Packers rank No. 7 in the NFL in third-down percentage (44.4 pct.) this season.
- Dating back to last season, the Packers have held their opponents to 17 or fewer points in five consecutive regular-season games at Lambeau Field, the longest current home streak in the league and tied for the longest home streak since 1970:

Consecutive Home Games With		
Season(s)	17 Or Fewer Points Allowed	
1t. 2020-21	5	
1t. 2007	5	
1t. 1994-95	5	
1t. 1985	5	

Green Bay has held two of four opponents to 17 points this season (Weeks 2 and 4) and is tied for No. 3 in games allowing 17 of fewer points. Carolina and Denver lead the league with three games each (stathead.com).

- The Packers defense gave up just 258 yards on 58 plays (4.9 avg.) to the Steelers while forcing two turnovers.
- Green Bay has multiple takeaways in each of the last three games (Weeks 2-4), its longest streak since a four-game streak in 2017 (Weeks 4-7).
- Green Bay ranks in the top 10 in the NFL in total yards allowed/game:

Team Total Y	ards Allowed Per Game
1. Buffalo	216.8
<ol><li>Cleveland</li></ol>	250.3
<ol><li>Carolina</li></ol>	251.5
<ol><li>Denver</li></ol>	267.8
5. New England	306.8
6. Green Bay	311.5

- The Packers also rank in the top 10 in the league in yards per play allowed (5.21, No. 8), pass yards per game allowed (209.5, No. 8) and pass yards per play allowed (6.12, No. 9).
- Green Bay has allowed the second-fewest yards on defense through the first four games that it has in the last 10 seasons:

Yards Allowed In First Four		
<u>Season</u>	Games Of A Season (Since 2012)	
1.2017	1,198	
2. 2021	1,246	
3. 2015	1,248	

- WR Davante Adams has 31 catches on the season, the second most in team history by a player in the first four games of a season behind only WR Jordy Nelson (33 in 2014).
- Adams leads the NFL in receptions and ranks No. 5 in receiving yards this season:

Player 1. Davante Adams, ( 2t. Tyreek Hill, KC 2t. Cooper Kupp, LAR 2t. DJ Moore, CAR	Receptions           GB         31           30         30           30         30           30         30
<u>Player</u>	Receiving Yards
1. Deebo Samuel, SF	490
2. Tyreek Hill, KC	453
3. Cooper Kupp, LAR	431

WR Randall Cobb had two receiving TDs, his first game with multiple receiving TDs since he posted three vs. Kansas City on Sept. 28, 2015.

398

373

4. DJ Moore, CAR

5. Davante Adams. GB

- Rodgers has now thrown 41 TD passes to Cobb, putting them into a tie for the fourth-most productive TD combination in team history (41 from Brett Favre to Sterling Sharpe, 41 from Rodgers to James Jones).
- Cobb has nine receptions on the season, including eight that have picked up first downs for an 88.9 percentage that leads the NFL this season (min. two rec. per team game, Stats Pass).
- CB Eric Stokes posted his first career interception when he picked off QB Ben Roethlisberger in the fourth quarter. Stokes is tied for No. 2 in the NFL with six passes defensed.
- LB Preston Smith played in his 100th game and joins New Orleans LB Demario Davis (148) as the only NFL linebackers to have an active streak of at least 70 consecutive games played.
- DL Kingsley Keke's forced fumble on his secondquarter sack of Roethlisberger was the second forced fumble of his career.

# THE DOPE SHEET

### **MORE FROM WEEK 4 VS. PITTSBURGH**

With two TD passes, QB Aaron Rodgers brought his career passing-TD total to 420, tying QB Dan Marino for No. 6 in NFL history:

Player To	uchdown Passes
1. Tom Brady, NE/TB	591
2. Drew Brees, SD/NO	571
3. Peyton Manning, IND/DE	N 539
4. Brett Favre, ATL/GB/NYJ	/MIN 508
5. Philip Rivers, LAC	421
6t. Aaron Rodgers, GB	420
6t. Dan Marino, MIA	420

Rodgers also ran for a TD, marking the 18th time he has posted two-plus passing TDs and at least one rushing TD in the same game, the second most all-time (Elias Sports Bureau):

Games With Two-Plus Passing				
<u>Season</u>	TDs And	A Rush	ing ID	
1. Cam Newton,	CAR/NE	21		
2. Aaron Rodg	ers, GB	18		
3. Steve Young, 7	fb/Sf	17		
4. Fran Tarkentor	n, MIN	16		
5. Russell Wilson	i, SEA	14		

- With two field goals (26, 29) made in Week 4, K Mason Crosby brought his streak of consecutive FGs made to 24, which set a new franchise record (Crosby, 23, 2010-11).
- Crosby is one of five NFL players to not miss a field goal this season (min. four att.).
- P Corey Bojorquez recorded three punts for 138 yards (46.0 avg., 41.3 net avg.), including landing one punt at the PIT 4-yard line and another he launched 57 yards from the end zone that resulted in a fair catch by the Steelers at the PIT 37-yard line.
- Bojorquez is tied for No. 8 in the NFL in net punting average (42.9 avg.).

#### **ON THE ROAD**

Green Bay has performed well on the road over the last few years. So far this season, the Packers are 1-1 (.500).

- Green Bay went 6-2 in each of the first two seasons (2019-20) under Head Coach Matt LaFleur, marking the first time in franchise history that the Packers won six-plus road games in back-to-back seasons.
- The 6-2 (.750) road records by Green Bay in 2019-20 marked just the fourth and fifth times since 1978 (7-1 in 2011 / 6-2 in 2007 and 2004), when the NFL went to a 16-game schedule, that Green Bay won six-plus road games in the regular season (pro-football-reference.com).
- The Packers were one of five NFL teams (Baltimore, Buffalo, Kansas City, New Orleans) to win at least six road games in 2019 and in 2020.
- Green Bay has scored 30-plus points in eight of the last 10 road contests, including in one of two road games this season.
- In 2019-20, the Packers had a regular-season road winning streak of five, the team's longest since 2011 and tied for the third longest since the NFL/AFL merger.

QB Aaron Rodgers has a career passer rating of 103.9 on the road, ranking No. 3 among active players (min. 1500 pass att.):

Player	Road Passer Rating
1. Patrick Mahomes, K	C 109.5
2. Deshaun Watson, HO	DU 104.5
3. Aaron Rodgers,	GB 103.9
4. Russell Wilson, SEA	102.4
5. Dak Prescott, DAL	98.4

Rodgers has thrown for a passer rating of 100-plus in eight of the last 10 regular-season road games, ranking No. 1 in the NFL since the start of the 2020 season:

Road Games With 100-Plus Season Passer Rating (Since 2020)			
1. Aaron R	odgers, GB	8	
2t. Tom Brad	2t. Tom Brady, TB		
2t. Patrick Mahomes, KC		7	
4t. Four play	ers	6	

Rodgers has thrown three-plus TD passes in seven of the last 10 road contests, the most in the NFL since the start of the 2020 season:

Road Games With Three-Plus			
Season	Season TD Passes (Since 2020)		
1. Aaron Ro	dgers, GB	7	
2t. Justin Herb	pert, LAC	5	
2t. Patrick Mahomes, KC		5	
4. Tom Brady,	ТВ	4	

Dating back to 2019, the Packers rank No. 7 in the NFL in road winning percentage:

Team Road W-L	Record (Since 2019)	Pct.
1. Kansas City	16-2	.889
2. Baltimore	15-4	.789
3t. New Orleans	14-4	.778
3t. San Francisco	14-4	.778
5. Buffalo	13-4	.765
6. Seattle	14-5	.737
7. Green Bay	13-5	.722
8t. Tampa Bay	12-6	.667
8t. Tennessee	12-6	.667
10t. Two teams	9-8	.529

- Green Bay was tied for No. 2 in the NFL with a 6-2 record on the road in 2020.
- The Packers finished No. 2 in the NFL in points per game scored on the road last season (32.0).
- Green Bay's 6-2 road mark in 2019 was tied for No. 6 in the NFL.
- Since 2000, Green Bay is one of only six NFL teams to have a regular-season road record above .500:

W-L Record	Pct.
110-59-0	.651
98-71-1	.579
97-73-0	.571
95-74-1	.562
94-76-0	.553
90-80-0	.529
82-88-0	.482
81-89-1	.477
81-89-0	.476
80-90-0	.471
80-90-0	.471
80-89-0	.471
	110-59-0 98-71-1 97-73-0 95-74-1 94-76-0 <b>90-80-0</b> 82-88-0 81-89-1 81-89-0 80-90-0 80-90-0

### THE DOPE ON THIS WEEK'S **OPPONENT:** Packers at Bengals:

HE DOPE SHEE



Regular season, all-time: 6-7 All-time, at Cincinnati (regular season): 1-4 Streaks: Cincinnati has won three out of the last four, dating back to 2005. Last meeting, regular season: Sept. 24, 2017, Lambeau Field, Packers won, 27-24, OT

#### COACHES CAPSULES

Matt LaFleur: 29-7-0, .806; (2-2 postseason); 3rd NFL season

Zac Taylor: 9-26-1, 264; 3rd NFL Season

Head to Head: LaFleur 0-0 vs. Taylor

vs. Opponent: LaFleur 0-0 vs. Bengals, Taylor 0-0 vs. Packers

MATT LaFLEUR...In his third season as the Packers' 15th head coach.

- In his 13th season in the NFL, having previously served as an offensive coordinator for two seasons (Los Angeles Rams, 2017; Tennessee Titans, 2018), a quarterbacks coach for six seasons (Washington Football Team, 2010-13; Atlanta Falcons, 2015-16), and an offensive assistant for two seasons (Houston Texans, 2008-09).
- In his first two seasons leading the Packers, has authored one of the greatest starts to a head-coaching career in NFL history. For the second consecutive season in 2020, led Green Bay to a 13-3 record and captured the NFC North crown while also earning the No. 1 seed in the NFC for the first time since 2011. It was just the second time in team history that the Packers had won 13-plus games in back-to- back seasons (13-3 in 1996 and Ĭ997)
- According to the Elias Sports Bureau, was the sixth head coach since 1970 to lead his team to the conference championship game in both of his first two seasons as a head coach, joining Jim Harbaugh (2011-12), Rex Ryan (2009-10), Barry Switzer (1994-95), George Seifert (1989-90) and Don McCafferty (1970-71)
- Became just the second NFL head coach since the league went to a divisional format in 1967 to win 13-plus games and a division title in both of his first two seasons, joining Seifert (1989-90)
- In his first season leading the Packers in 2019, became the first coach in club history to lead the team to the playoffs in his debut season. Also led the largest one-year win improvement in team history (plus-seven wins).

ZAC TAYLOR...In his third season as the Bengals' 10th head coach.

- In 2020, Taylor helped QB Joe Burrow to one of the most productive starts to a career by a QB in NFL history before a knee injury ended the rookie's season after 10 games. Burrow's 264 completions were the most ever by an NFL QB through their first 10 career dames.
- Čame to Cincinnati after two seasons (2017-18) with the L.A. Rams, where he served as assistant wide receivers coach in 2017 and guarterbacks coach in '18. In 2018, he helped guide Rams QB Jared Goff to career highs in every major passing category. Los Angeles won the NFC West with a 13-3 regular-season record and advanced to Super Bowl LIII against the New England Patriots.

#### THE PACKERS-BENGALS SERIES

- The Bengals have won three of the last four regular-season meetings (2005, 2009 and 2013), with the Packers winning most recently in 2017. Prior to 2005, Green Bay owned a three-game winning streak in the series (24-23 in 1992 and 24-10 in 1995, both in Green Bay, and 13-6 in 1998 at
- In 1995, both in Green Bay, and 15-6 m 1995, at Cincinnati). Perhaps the most memorable game in the series came in 1992 when Brett Favre, summoned to replace an injured Don Majkowski at quarterback in the first quarter, proceeded to direct the Packers to an electrifying, 24-23 come-from-behind victory, forged when he hit wide receiver Kitrick Taylor for 35-yard TD pass with only 13 seconds remaining a 35-yard TD pass with only 13 seconds remaining in the game.
- The series launched at Lambeau Field in 1971, when the legendary Paul Brown was head coach of the Bengals, a team he had founded three years earlier as a member of the then American Football League. The Packers posted a 20-17 victory in their ford machine with 2 low Micheel field rade unrough first meeting, with a Lou Michaels field goal provid-ing the victory margin.

#### LAST MEETING, REGULAR SEASON

- LAST IVICE 11N05, KEGULAR SEASON
  Sept. 24, 2017, Lambeau Field, Packers won, 27-24, OT
  Green Bay trailed, 21-7, at halftime, but were led to a second-half comeback by QB Aaron Rodgers, who threw for 313 yards and three TDS.
  The Packers tied the game at 24 when Rodgers found WR Jordy Nelson for his second To of the game, a 3 yard pass with 17 seconds remaining in the game.
  In overtime following a threa and out by Conjunct.
- In overtime, following a three-and-out by Cincinnati, Rodgers hit WR Geronimo Allison for a gain of 72 yards, which set up a game-winning 27-yard FG by K Mason Crosby to give Green Bay its first victory over Cincinnati since 1998.

#### NOTABLE CONNECTIONS

NOTABLE CONNECTIONS Packers head coach Matt LaFleur and Bengals head coach Zac Taylor coached on the Los Angeles Rams' staff together in 2017...Taylor coached at the University of Cincinnati in 2016 when Packers TE Josiah Deguara was a redshirt freshman for the Bearcats...LaFleur was on the Houston Texans' staff in 2009 when Bengals tight ends coach James Casey was a rookie tight end for the Texans...LaFleur and Bengals offensive line/run game coordinator Frank Pollack were on the Houston staff together in 2008-09...Packers C/G Josh Myers orew up in Miamisburg. Chino. and Daved Collece hall game coordinator Frank Pollack were on the Houston staff together in 2008-09...Packers C/G Josh Myers grew up in Miamisburg, Ohio, and played college ball at Ohio State University... Bengals strength and condi-tioning coach Joey Boese played defensive back at the University of Wisconsin (2008-11)...Packers quarter-backs/passing game coordinator Luke Getsy played at the University of Akron and was a graduate assistant there from 2007-08...Packers defensive quality con-trol coach Justin Hood is from Youngstown, Dhio... Packers offensive quality control coach Tim Zetts is also from Youngstown, Ohio...Bengals CB Trae Waynes is from Kenosha, Wis., ...Bengals practice squad CB Tony Brown played for Green Bay for two seasons (2018-19)...Bengals practice squad DT Mike Daniels played for the Packers from 2012-18...Bengals head coach Zar Taylor's wife Sarah, is the daughter of former Packers head coach Mike Sherman (2000-05)...Bengals senior defensive assistant Mark Duffner spent three seasons as the Packers' linebackers coach (2003-05), coaching under Sherman...LaFleur was the quarterbacks coach for the Washington Football Team (2010-13), where he coach Steve Jackson (2013)... Packers L Marcede Lewis and Pancker formany... Team (2010-13), where he coached alongside Bengals secondary/cornerbacks coach Steve Jackson (2013)... Packers TE Marcedes Lewis and Bengals offensive coordinator Brian Callahan (quarterback) were team-mates at UCLA...Packers OB Jordan Love was a redshirt freshman at Utah State in 2017 when Bengals assistant wide receivers coach Brad Kragthorpe was on the coaching staff...Packers WR Randall Cobb spent one season with the Dallas Cowboys, where he was teammates with Bengals G Xavier Su'a-Filo in 2019...Packers coaches who have coached in Ohio include: LaFleur (Ashland, 2007), Jason Vrable (Marietta College, 2007), and Ryan Downard (Toledo, 2013; Bowling Green, 2016-17).

THE DOPE SHEET

	NFL Reg Record	son Rank Defense	
at New Orleans Saints	(2-2)	28	11
Detroit Lions	(0-4)	18	21
at San Francisco 49ers	(2-2)	16	10
at Minnesota Vikings	(1-3)	15	25
Pittsburgh Steelers	(1-3)	27	16
Cincinnati Bengals	(3-1)	22	7
Chicago Bears	(2-2)	32	12
Washington Football Team	(2-2)	20	29
at Arizona Cardinals	(4-0)	1	15
at Kansas City Chiefs	(2-2)	2	31
Los Angeles Rams	(3-1)	10	27
at Baltimore Ravens	(3-1)	4	18
Cleveland Browns	(3-1)	12	2

### A LOOK AT THE SCHEDULE

The Green Bay Packers' 2021 NFL schedule features 17 regular-season games and three preseason games. It is highlighted by five prime-time contests (subject to flexible scheduling) on the original schedule for the eighth straight year (2014-21).

- Entering 2021, Green Bay had the fourth-highest strength of schedule (.542, 147-124-1) and leads the league with the most games (10) against 2020 playoff teams. The Packers face 10 teams who had a .500-or-better record in 2020, tied for the third most in the league.
- The Packers opened the season at the New Orleans Saints, marking the third straight year and the seventh time in the last nine seasons that Green Bay had started the season on the road.
- Week 2 brought a division opponent at home for the fourth consecutive season, and for the second straight year it was the Detroit Lions. The game was on *Monday Night Football* and was the first of three home primetime games against division opponents.
- The Packers went back on the road in Week 3 as they traveled to face the San Francisco 49ers on a Sunday night, marking the fourth consecutive season Green Bay faced the 49ers in a prime-time contest and the third consecutive year on the road.

- Over the next two weeks, Green Bay will play the first of two back-to-backs against the AFC North. The Packers welcomed the Pittsburgh Steelers to Lambeau Field in Week 4 and will travel to Cincinnati to take on the Bengals in Week 5. The Cincinnati game will be the first of four road contests in five weeks for the Packers.
- Week 6 brings a return to division play as Green Bay goes to Chicago and faces off with the Bears.
- The Packers then return to Lambeau for a Week 7 contest against the Washington Football Team before back-to-back road trips.
- ► The Packers will visit the Arizona Cardinals on a Thursday night in Week 8 to finish an October slate that will see them play five games for the first time since 2010, and then a trip to Kansas City to play the Chiefs in Week 9.
- Green Bay plays six of its final eight regular-season games against the NFC, starting with the Seattle Seahawks in Week 10 at home.
- After a trip to play the Minnesota Vikings in Week 11, Green Bay finishes the regular season with four of its last six games at home for the second straight year and the fourth time since 1940 (1969, 1977).
- Green Bay hosts the Los Angeles Rams before a Week 13 bye, marking the seventh straight season the Packers will play at home heading into their bye week. It is the latest bye ever for Green Bay, and it is the fourth time since 1990 that the Packers have had a bye in Week 10 or later (Week 11 in 2019, Week 10 in 2012 and 2010). It will be the first time since 2017 that Green Bay plays at home heading into the bye and coming out of the bye.
- The matchup versus Chicago on a Sunday night in Week 14 marks the 16th consecutive regular season that the Packers and Bears have squared off in a prime-time game.
- In Weeks 15-16, Green Bay will finish off its slate against the AFC North with a trip to face the Baltimore Ravens and then a home game on Christmas Day against the Cleveland Browns. It is just the third time the Packers will play on Christmas, having hosted the Bears in 2005 and 2011.
- Green Bay will end the regular season with back-to-back NFC North games for the fourth time in the last six seasons.
- The Packers' last regular-season home game is slated for a Sunday night versus the Vikings in Week 17.
- For the fourth time in the last six years, Green Bay will end the regular season in Detroit. The game at the Lions is scheduled for Sunday, but the league schedule does not list Saturday games or a Sunday night game in Week 18, and three games with playoff implications will be moved to those time slots no later than six days prior to January 9.

#### **BRIAN GUTEKUNST INTERVIEWS**

One-on-one interviews with Gutekunst should be arranged through Jason Wahlers (920-569-7210).

#### MATT LaFLEUR PRESS CONFERENCES

- During the regular season, LaFleur generally will be available in-person to a limited number of media and via Zoom on Monday, Wednesday, Thursday, Friday and after games.
- One-on-one interviews with LaFleur should be arranged through Jason Wahlers (920-569-7210).

#### PLAYER INTERVIEWS

HE DOPE SH

- During the regular season, players will be availble in-person to a limited number of media and via Zoom generally on Monday, Wednesday, Thursday, Friday and following games.
- All interviews with players on the practice squad or injured reserve need to be requested and approved through the communications department.
- At the conclusion of all games, players will be made available via following the NFL's standard "cooling-off" period.
- Any requests to interview players other than on the aforementioned days should be directed to a member of the Packers' communications department.

#### ASSISTANT COACH AVAILABILITY

- Coordinators Nathaniel Hackett (offense), Joe Barry (defense) and Maurice Drayton (special teams) – will continue to serve as primary spokesmen in their respective areas.
- During the regular season, coordinators will be available in-person to a limited number of media and via Zoom once a week. Position coaches generally will be available in-person and via Zoom every week with offensive and defensive assistant alternating weeks. Specific availability will be included in our weekly advisory.
- Following games, LaFleur will be the only coach available to the media.
- Position coaches are available for questions on specific players and their position group only. Broader interview topics need to be directed to the respective coordinators.
- No assistant coach should be contacted directly by telephone (at his desk, home or on his cell phone), or by email. All interviews must be arranged through the communications department.
- Sarah Quick (920-569-7213) serves as the primary contact for assistant coaches. In her absence, feel free to contact another member of the communications staff.

#### PRACTICE ACCESS, PHOTOGRAPHY AND Social-Media Guidelines

- During the regular season, practices will be open to 2M and 3-OA media who regularly cover the team for designated periods during the beginning of each session, similar to previous seasons. Also as in prior years, photo/video opportunities will be limited to the beginning portions of practice.
- The team reserves the right to limit photography/video to certain periods for competitive reasons. This restriction applies to both training-camp and regular-season practices.
- During practice periods in which B-roll and still photography are NOT permitted, the media may not utilize camera phones, either. The communications staff will alert the media of the permissible "shooting" periods before and during each practice.
- Video of practice or Zoom press conferences by an individual or media outlet can be posted on social-media sites in compliance with the NFL online-content policy.
- No live-streaming or live broadcast of practice or Zoom

press conferences is permitted by an individual or media outlet at any time on any platform.

- NO entries about specific schemes, personnel groupings or anything that might be related in any way to game planning. If you have ANY questions about this, please ask a member of the Packers' communications staff before posting.
- NO entries regarding "football communications," including specific exchanges between coaches and players that might be overheard. Acknowledgement that the conversation occurred is acceptable, but we ask that the details of the conversation be withheld.
- NO detailed speculation as to the potential nature or severity of an injury until LaFleur has addressed it following practice. Once again, acknowledging that an injury occurred and providing general details (i.e., "right leg..." or "left wrist...") is permitted, but anything beyond that would be purely speculative and possibly inaccurate.
- Photographers (video and still) are asked to avoid filming, photographing, printing and/or airing any shots of any injury situation, while the injury occurs, while trainers attend to/treat the injured player, and while the player is leaving the field, either on his own or with aid. This includes minor injuries. The team will allow shots of players after they've been treated. For instance, cameras are allowed to shoot a player on the sideline with ice on his knee, after trainers have left. However, cameras are not allowed to film a player on crutches, either on the field or in the locker room. If outlets choose not to respect this policy – or any other policy – the team will have no choice but to consider limiting access to the field and/or locker room.

#### **ONLINE-CONTENT POLICY**

Accredited Organizations may supplement its traditional media distribution platform (e.g., newspaper, television, radio) with other new media distribution platforms that it controls (e.g., websites, official social media accounts, applications, podcasts), provided that, with respect to such new media distribution platforms: (i) any use of film or video or digital still images is limited to a reasonable amount or number (as applicable), and used only to illustrate or support news and editorial coverage of the Game or Event (as opposed to use in connection with or on commercial products (e.g., apparel, posters, commemorative programs, or other types of souvenir or other merchandise, or sponsored content) purposes; (ii) any use of film or video or digital still images is not used to create Simulated Video of game action; (iii) no video of game action is used (except that, if the Accredited Organization is a television broadcaster, Game or Event highlights may be shown as part of a single, non-archived, online "simulcast" of any regularly scheduled television news programming the Accredited Organization may broadcast, provided it adheres to the limits on such broadcasts set forth below); and (iv) use of non-game audio and video content obtained as a result of credentialed card access (e.g., press conferences, training camp, practice and/or interviews at NFL venues or events): (1) must be limited to 90 seconds maximum per day (180 seconds maximum -- 90 seconds per Member Club -- in two-Member Club markets), (2) may not be posted or streamed "live" or in real time in any form or medium and may not be archived (i.e., made available for on-demand public access for more than 24 hours after posting, etc.), (3) may appear only in an editorial context (i.e., no sponsorship, merchandising or advertising integrated with or around the content, including digital advertising, etc.), and (4) must be accompanied by links back to NFL.com and to the applicable Member Club's web site.

THE DOPE SHEET

### INJURY INFORMATION

All injury information will be issued by Head Coach Matt LaFleur. Please do not address injury questions to another coach or staff member.

### **CELL PHONES**

The team does not tolerate cell-phone distractions at practice. Please set all phones to off or vibrate. Phone conversations are strongly discouraged, but if necessary, should be conducted well away from the field.

### POOL REPORTER

►As assigned by the Professional Football Writers of America (PFWA), the Green Bay pool reporter for the 2021 season is Rob Demovsky of ESPN.com. Pete Dougherty of the Green Bay Press-Gazette is the alternate.

### MISCELLANEOUS

- All items brought to practice (cameras, bags, tripods, equipment, etc.) should be stored against the wall, away from the field, for safety reasons.
- Food is not allowed during practice.
- Any equipment not stored should be held at all times; when avoiding oncoming action, it is important that anything in your possession moves as you move.
- No players or coaches may be actively engaged in conversation or interviewed while practice is in progress.

### CREDENTIALS

All credential requests may be requested through Sarah Quick, assistant director of communications, via email: quicks@packers.com. Credentials will not be mailed, unless the requesting outlet provides a Federal Express or UPS number, and if scheduled in advance, should be picked up in person at the Packers' corporate offices, located in the Lambeau Field Atrium. Credentials not obtained prior to gameday will be left at Media Will Call on the south side of the stadium near the South Gate. Media Will Call opens three hours prior to kickoff.

### PHOTO CREDENTIALS

Photo credentials will not be issued to freelance photographers unless on a specific assignment from an accredited organization. Credentials are not provided to "grips" due to space limitations.

### **GAME-CREDENTIAL DEADLINES**

- Following are credential application deadlines for the Packers' regular-season games. All written requests should be directed to Sarah Quick via email at quicks@ packers.com.
- ▶ at Cincinnati Monday, Oct. 4, by 10 a.m.
- ▶ at Chicago Monday, Oct. 11, by 10 a.m.
- ▶ vs. Washington Wednesday, Oct. 20, by 5 p.m.
- ▶ at Arizona Wednesday, Oct. 20, by 10 a.m.
- ▶ at Kansas City Monday, Nov. 1, by 10 a.m.
- ► vs. Seattle Wednesday, Nov. 10, by 5 p.m.
- ▶ at Minnesota Monday, Nov. 15, by 10 a.m.
- ▶ vs. L.A. Rams Wednesday, Nov. 24, by 5 p.m.
- ▶ vs. Chicago Wednesday, Dec. 8, by 5 p.m.
- ▶ at Baltimore Monday, Dec. 13, by 10 a.m.
- ▶ vs. Cleveland Tuesday, Dec. 21, by noon
- ▶ vs. Minnesota Wednesday, Dec. 29, by 5 p.m.
- ▶ at Detroit Monday, Jan. 3, by 10 a.m.

	PAC	KER	S II	NW	<b>VEE</b>	KĽ	Y
	2021						
	2021					-	-
Afte	ər	NFL	. Offei	nse	NF	L Defe	ense
	ek Opp.	Total	Rush	Pass	Total	Rush	Pass
1	@NO (Ja:		32	26	9t	30	3
2	DET	29	28	27	10	29	7
3	@SF	26	30	22	9	16	9
4	PIT	25	24	24	6	12	8
GB	in 2020	5	8	9	9	13t	7
GB	in 2019	18	15	17	18	23	14
GB	in 2018	12	22	9	18	22	12
GB	in 2017	26	17	25	22	17	23
GB	in 2016	8	20	7	22	8	31
GB	in 2015	23	12	25t	15	21	6
GB	in 2014	6	11	8	15	23	10
	in 2013	3	7	6	25	25	24
	in 2012	13	20	9	11	17	11
-	in 2011	3	27	3	32	14	32
-	in 2010	9	24	5	5	18	5
GB	in 2009	6	14	7	2	1	5
	in 2008	8	17	8	20	26	12
	in 2007	2	21	2	11	14	12
	in 2006	9	23	8	12	13	17
-	in 2005	18	30	7	7	23	1
-	in 2004	3	10	3	25	14	25
	in 2003	4	3	16	17	10	23
	in 2002	12	12	10	12	21	3
	in 2001	6	21	3	12	16	15
	in 2000	15	23	8	15	8	19
-	in 1999	9	21	7	19	22	18
	in 1998	5	25	3	4	4	10
	in 1997	4	12 11	3	7 1	20 4	8 1
-	in 1996	5		5 3	1 14	-	•
	in 1995	7	26 19	-		7	21
-	in 1994	9 10	19 22	9 18	6 2	3 8	15 7
-	in 1993 in 1992	19 15	22	18 9	23	8 16	23
GB	11 1992	15	21	9	23	10	23

### **CONSECUTIVE-SELLOUT STREAK**

HE DOPE SHE

Due to health and safety concerns, the Packers made the decision to first not have fans at home games and then to sell a limited number tickets to a few home games in 2020 due to the pandemic, which put a pause to the franchise's sellout streak. The Packers are happy to welcome back full crowds this season and after Week 4 against Pittsburgh, the sellout streak moved to 352 regular-season games (not including replacement games).

- The league's longest-tenured stadium, Lambeau Field is hosting its 65th season of football in 2021. For the victory over Seattle in the Divisional round of the 2019 playoffs, 78,998 Packers fans filled Lambeau Field for the second-highest paid attendance in stadium history (79,704 in the Divisional round of the 2014 playoffs versus Dallas).
- Across American professional sports, only Boston's Fenway Park (1912) and Chicago's Wrigley Field (1914) have longer tenures.

#### **BREAKING DOWN THE ROSTER**

The Packers enter Week 5 with a 51-man roster that is composed of 23 offensive players, 25 defensive players and three specialists.

- Of the 51 players on Green Bay's roster, 30 of them (58.8 percent) were draft picks of the Packers. Green Bay has eight players that were drafted in the first round, including seven that were selected by the Packers.
- Green Bay has 11 players on the roster that began their careers as undrafted free agents.
- 41.1 percent of the players (21 of 51) on Green Bay's roster entered the league as a sixth-round or seventhround pick or as an undrafted player.
- Of the 51 players on the roster, 45 of them (88.2 percent) are 28 years old or younger (as of Oct 5) and 24 players (47.0 percent) are 24 years old or younger.
- Of the 51 players on the roster, 11 of them (21.5 percent) played collegiately outside of the "Power Five" conferences (ACC, Big 10, Big 12, Pac-12 and SEC).
   Over 26 percent of the players (15 of 51, 29.4 percent)
- Over 26 percent of the players (15 of 51, 29.4 percent) attended high school in either California (9 players) or Texas (6 players). In total, Green Bay's roster is composed of players from 24 different states and two different countries (United States and Canada).

## PRONUNCIATION GUIDE

#### PLAYERS

Jaire Alexander	ji-air
Adrian Amos	AY-miss
David Bakhtiari	bock-tee-R-ee
Corey Bojorquez	buh-HOR-kez
De'Vondre Campbell	duh-VONN-dray
Josiah Deguara	duh-gwa-rah
Kabion Ento	kay-be-on N-toe
Tipa Galeai	tee-puh nah-lee-eye
Elgton Jenkins	EL-ton
Bronson Kaufusi	cow-FOO-see
Kingsley Keke	kee-kee
Allen Lazard	luh-ZARD
Yosh Nijman	rhymes with Josh NY-man
Za'Darius Smith	zuh-DAIR-ee-us
Equanimeous St. Brown	eck-wah-nihm-ee-ous
Chandon Sullivan	CHAN-din

### GREEN BAY'S ROSTER ...

### BY AGE (as of Oct. 5)

S

#### BY EXPERIENCE

R-1	12 players
2-3	18 players
4-5	9 players
6-9	8 players
10-plus	4 players

#### BY DRAFT ROUND

1st	8 players
2nd/3rd	14 players
4th/5th	9 players
6th/7th	9 players
Undrafted	11 players

#### BY COLLEGIATE CONFERENCE

SEC	11 players
Big Ten	9 players
ACC	9 players
Pac-12	6 players
Mountain West	4 players
Big 12	4 players
NCAA Division I FCS	3 players
Conference USA	2 player
American	1 players
Sun Belt	1 player
NCAA Division II/III	1 player

#### 

#### **COACHES/FRONT OFFICE**

Wendel Davis	WEN-del
Ryan Downard	DOWN-erd
Brian Gutekunst	GOO-tuh-kunst
Matt LaFleur	la-flew-er
Mark Lovat	luh-VOTT
Ryan Mahaffey	muh-haff-ee
Ruvell Martin	ROO-vell
Kirk Olivadotti	. ah-luh-vuh-DOT-ee
Justin Outten	OW-ten
Adam Stenavich	STEN-uh-vitch
Rayna Stewart	ruh-NAY

## **ROSTER/ALPHABETICAL**

NO.	NAME	POS		WT	DOB	EXP	COLLEGE	HOMETOWN	HOW ACQ
17	Adams, Davante				12/24/1992	8	Fresno State	Palo Alto, Calif.	D2-14
23 31	Alexander, Jaire Amos, Adrian	S	5-10	196 214	2/9/1997 4/29/1993	4 7	Louisville Penn State	Charlotte, N.C. Baltimore, Md.	D1-18 UFA (Chi.)-19
51	Barnes, Krys	LB		229	4/2/1993	2	UCLA	Bakersfield, Calif.	FA-20
41	Black, Henry	S		204	1/3/1997	2	Baylor	Shreveport, La.	FA-20
7	Bojorquez, Corey	Р		217	9/13/1996	4	New Mexico	Lakewood, Calif.	T-21 (via LAR)
43	Bradley, Hunter	LS		241	5/21/1994	4	Mississippi State	Collierville, Tenn.	D7b-18
42	Burks, Oren	LB		233	3/21/1995	4	Vanderbilt	Lorton, Va.	D3-18
59	Campbell, De'Vondre		6-3		7/1/1993	6	Minnesota	Fort Myers, Fla.	UFA-21
97 18	Clark, Kenny Cobb, Randall			314 192	10/4/1995 8/22/1990	6 11	UCLA Kentucky	Rialto, Calif. Alcoa, Tenn.	D1-16
2	Crosby, Mason	K		207	9/3/1984	15	Colorado	Georgetown, Texas	T-21 (via HOU) D6c-07
84	Davis, Tyler	TE		252	4/2/1997	2	Georgia Tech	North Bellmore, N.Y.	FA-21 (PS-IND.)
81	Deguara, Josiah	TE		238	2/14/1997	2	Cincinnati	Folsom, Calif.	D3-20
28	Dillon, AJ		6-0		5/2/1998	2	Boston College	Groton, Mass.	D2-20
53	Garvin, Jonathan			257	7/28/1999	2	Miami	Lake Worth, Fla.	D7b-20
52	Gary, Rashan	LB		277	12/3/1997	3	Michigan	Paramus, N.J.	D1a-19
54	Hamilton, La'Darius	LB		261	1/18/1998	1	North Texas	Corrigan, Texas.	FA-21 (PS-TB.)
67 90	Hanson, Jake Heflin, Jack	C	6-4 6-3	296	4/29/1997 3/8/1998	1 R	Oregon Iowa	Eureka, Calif. Prophetstown, III.	D6b-20 FA-21
32	Hill, Kylin			214	8/18/1998	R	Mississippi State	Columbus, Miss.	D7-21
22	Jean-Charles, Shemar			184	6/20/1998	R	Appalachian State	Miramar. Fla.	D5b-21
74	Jenkins, Elgton	G			12/26/1995	3	Mississippi State	Clarksdale, Miss.	D2-19
33	Jones, Aaron	RB	5-9	208	12/2/1994	5	Texas-El Paso	El Paso, Texas	D5b-17
96	Keke, Kingsley			288	9/26/1996	3	Texas A&M	Richmond, Texas	D5-19
79	Kelly, Dennis	T		321	1/16/1990	10	Purdue	Chicago Heights, III.	FA-21
20	King, Kevin		6-3		5/5/1995	5	Washington	Oakland, Calif.	D2a-17
13 89	Lazard, Allen Lewis, Marcedes			227 267	12/11/1995 5/19/1984	3 16	Iowa State UCLA	Urbandale, Iowa Long Beach, Calif.	FA-18 (PS-Jax.) FA-18
10	Love, Jordan			219	11/2/1998	2	Utah State	Bakersfield, Calif.	D1-20
94	Lowry, Dean	DL		296	6/9/1994	6	Northwestern	Rockford, III.	D4b-16
58	McDuffie, Isaiah	LB		227	7/21/1999	R	Boston College	Buffalo, N.Y.	D6b-21
71	Myers, Josh	C/G	6-5	310	7/16/1998	R	Ohio State	Miamisburg, Ohio	D2-21
70	Newman, Royce			310	8/17/1997	R	Mississippi	Nashville, III.	D4-21
73	Nijman, Yosh	T		314	1/2/1996	2	Virginia Tech	Maplewood, N.J.	FA-19
62	Patrick, Lucas Rivers, Chauncev	G		313	7/30/1993	5 1	Duke Mississippi State	Brentwood, Tenn.	FA-16 W-21 (via BAL)
47 12	Rodgers, Aaron	LB		259 225	6/12/1997 12/2/1983	17	California	Stone Mountain, Ga. Chico, Calif.	01-05
8	Rodgers, Amari			212		R	Clemson	Knoxville, Tenn.	D3-21
76	Runyan, Jon		6-4		8/8/1997	2	Michigan	Philadelphia, Pa.	D6a-20
26	Savage, Darnell	S		198	7/30/1997	3	Maryland	Bear, Del.	D1b-19
36	Scott, Vernon	S		202	9/11/1997	2	TCU	Arlington, Texas	D7a-20
93	Slaton, T.J.			330	10/3/1997	R	Florida	Plantation, Fla.	D5a-21
91	Smith, Preston				11/17/1992	7	Mississippi State	Stone Mountain, Ga.	UFA (Was.)-19
21	Stokes, Eric Sullivan, Chandon		6-0		3/1/1999	R	Georgia	Covington, Ga.	D1-21
39 44	Summers, Ty		5-11		8/7/1996 12/31/1995	4 3	Georgia State TCU	Winder, Ga. San Antonio, Texas	FA-19 D7-19
86	Taylor, Malik				12/21/1995	2	Ferris State	Montrose, Mich.	FA-19
85	Tonyan, Robert	TE		240	4/30/1994	4	Indiana State	McHenry, III.	FA-17
77	Turner, Billy				10/17/1991	8	North Dakota State	Arden Hills, Minn.	UFA (Den.)-19
24	Yiadom, Isaac	CB	6-1	188	2/20/1996	4	Boston College	Worcester, Mass.	T-21 (via NYG)
	e Squad (16)								
6	Benkert, Kurt			218	7/17/1995	2	Virginia	Cape Coral, Fla.	FA-21
16 64	Blair, Chris		6-2		10/6/1997	R 2	Alcorn State	Louisville, Miss.	FA-21 FA-20
30	Braden, Ben Davis, Shawn		6-6		3/9/1994 12/24/1998	R	Michigan Florida	Rockford, Mich. Miami, Fla.	FA-20 FA-21
48	Ento, Kabion		6-1		1/3/1996	2	Colorado	Pine Bluff, Ark.	FA-19
38	Gaines, Innis	S		202	8/29/1998	Ř	TCU	Beaumont, Texas	FA-21
50	Galeai, Tipa		6-5		2/26/1997	1	Utah State	Euless, Texas	FA-20
45	Kaufusi, Bronson	TE	6-6	270	7/6/1991	3	Brigham Young	Provo, Utah	FA-21
99	McIntosh, RJ		6-5		6/2/1996	4	Miami (Fla.)	Fort Lauderdale, Fla.	FA-21
9	Molson, JJ		5-11		4/3/1997	1	UCLA	Westmount, Quebec	FA-20
19	St. Brown, Equanimeous Tavlor, Patrick			214	9/30/1996	4	Notre Dame Memphis	Anaheim, Calif.	D6-18
27 78	Taylor, Patrick Van Lanen, Cole		6-2 6-4		4/29/1998 4/23/1998	1 R	Memphis Wisconsin	Humble, Texas Green Bay, Wis.	FA-20 D6a-21
78 57	Wilborn, Ray		6-4 6-3		4/23/1998 4/1/1997	к 1	Ball State	Lansing, Mich.	FA-21
88	Winfree, Juwann		6-1		9/4/1996	2	Colorado	Englewood, N.J.	FA-20
46	Wirtel, Steven	LS		228	10/3/1997	1	Iowa State	Orland Park, III.	FA-21
Reserv 69	e/PUP (1) Bakhtiari, David	T	6-4	310	9/30/1991	9	Colorado	San Mateo, Calif.	D4a-13
Injured	Reserve (5)								
49	Dafney, Dominique	TF	6-2	243	6/3/1997	1	Indiana State	West Des Moines, Iowa	FA-20
56	Ramsey, Randy			238	9/7/1995	2	Arkansas	Fort Lauderdale, Fla.	FA-19
25	Redmond, Will	S	5-11	186	12/28/1993	6	Mississippi State	Memphis, Tenn.	FA-18
55	Smith, Za'Darius			272	9/8/1992	7	Kentucky	Greenville, Ala.	UFA (Bal.)-19
83	Valdes-Scantling, Marquez	WR	6-4	206	10/10/1994	4	South Florida	St. Petersburg, Fla.	D5c-18
Reserv 95	e/COVID-19 (1) Lancaster, Tyler	DL	6-3	313	11/4/1994	4	Northwestern	Plainfield, III.	FA-18

## **ROSTER/NUMERICAL**

					200		0011505		
<b>NO.</b> 2	NAME Mason Crosby	POS K	HT 6-1	WT 207	DOB 9/3/1984	EXP 15	COLLEGE Colorado	HOMETOWN Georgetown, Texas	HOW ACC D6c-07
7	Corey Bojorquez	P		217	9/13/1996	4	New Mexico	Lakewood, Calif.	T-21 (via LAR
	Amari Rodgers	ŴR		212		Ř	Clemson	Knoxville, Tenn.	D3-2
0	Jordan Love		6-4			2	Utah State	Bakersfield, Calif.	D1-2
2	Aaron Rodgers		6-2		12/2/1983	17	California	Chico, Calif.	D1-0
3 7	Allen Lazard				12/11/1995 12/24/1992	3 8	Iowa State	Urbandale, Iowa	FA-18 (PS-Jax.
8	Davante Adams Randall Cobb		5-10			8 11	Fresno State Kentucky	Palo Alto, Calif. Alcoa, Tenn.	D2-1 T-21 (via HOU
0	Kevin King		6-3		5/5/1995	5	Washington	Oakland, Calif.	D2a-1
1	Eric Stokes		6-0		3/1/1999	Ř	Georgia	Covington, Ga.	D1-2
2	Shemar Jean-Charles	CB	5-10	184	6/20/1998	R	Appalachian State	Miramar, Fla.	D5b-2
3	Jaire Alexander		5-10		2/9/1997	4	Louisville	Charlotte, N.C.	D1-1
4	Isaac Yiadom		6-1		2/20/1996	4	Boston College	Worcester, Mass.	T-21 (via NYG
6	Darnell Savage	S			7/30/1997	3	Maryland	Bear, Del.	D1b-1
8	AJ Dillon Adrian Amos	нв S	6-0	247	5/2/1998	2	Boston College	Groton, Mass.	D2-2
2	Kylin Hill		5-10		4/29/1993 8/18/1998	7 R	Penn State Mississippi State	Baltimore, Md. Columbus, Miss.	UFA (Chi.)-1 D7-2
3	Aaron Jones		5-9		12/2/1994	5	Texas-El Paso	El Paso, Texas	D5b-1
6	Vernon Scott	S		202		2	TCU	Arlington, Texas	D7a-2
9	Chandon Sullivan		5-11		8/7/1996	4	Georgia State	Winder, Ga.	FA-1
1	Henry Black	S		204	1/3/1997	2	Baylor	Shreveport, La.	FA-2
2	Oren Burks		6-3			4	Vanderbilt	Lorton, Va.	D3-1
3	Hunter Bradley		6-3		5/21/1994	4	Mississippi State	Collierville, Tenn.	D7b-18
4	Ty Summers				12/31/1995	3	TCU	San Antonio, Texas	D7-1
7	Chauncey Rivers		6-2		6/12/1997	1	Mississippi State	Stone Mountain, Ga.	W-21 (via BAL
1 2	Krys Barnes		6-2		4/2/1998	2	UCLA	Bakersfield, Calif.	FA-2
23	Rashan Gary Jonathan Garvin		6-5 6-4		12/3/1997 7/28/1999	3 2	Michigan Miami	Paramus, N.J. Lake Worth, Fla.	D1a-1 D7b-2
3 4	La'Darius Hamilton		6-4 6-2		1/18/1999	2	North Texas	Corrigan, Texas.	FA-21 (PS-TB
8	Isaiah McDuffie		6-1		7/21/1999	Ŕ	Boston College	Buffalo, N.Y.	D6b-2
9	De'Vondre Campbell		6-3		7/1/1993	6	Minnesota	Fort Myers, Fla.	UFA-2
2	Lucas Patrick	G			7/30/1993	5	Duke	Brentwood, Tenn.	FA-1
7	Jake Hanson	С	6-4	296	4/29/1997	1	Oregon	Eureka, Calif.	D6b-2
0	Royce Newman		6-5			R	Mississippi	Nashville, III.	D4-2
1	Josh Myers				7/16/1998	R	Ohio State	Miamisburg, Ohio	D2-2
3	Yosh Nijman	T	6-7		1/2/1996	2	Virginia Tech	Maplewood, N.J.	FA-1
4	Elgton Jenkins	G			12/26/1995	3	Mississippi State	Clarksdale, Miss.	D2-1
6	Jon Runyan	G	6-4		8/8/1997 10/17/1991	2 8	Michigan North Delete State	Philadelphia, Pa.	D6a-2
7 9	Billy Turner Dennis Kelly	G/I T		310		8 10	North Dakota State Purdue	Arden Hills, Minn. Chicago Heights, III.	UFA (Den.)-1 FA-2
9 1	Josiah Deguara			238	2/14/1997	2	Cincinnati	Folsom, Calif.	D3-2
34	Tyler Davis		6-4		4/2/1997	2	Georgia Tech	North Bellmore, N.Y.	FA-21 (PS-IND.
35	Robert Tonyan				4/30/1994	4	Indiana State	McHenry, III.	FA-1
36	Malik Taylor		6-1		12/21/1995	2	Ferris State	Montrose, Mich.	FA-19
39	Marcedes Lewis		6-6		5/19/1984	16	UCLA	Long Beach, Calif.	FA-18
0	Jack Heflin		6-3		3/8/1998	R	Iowa	Prophetstown, III.	FA-2
91	Preston Smith				11/17/1992	7	Mississippi State	Stone Mountain, Ga.	UFA (Was.)-1
93	T.J. Slaton		6-4 6-6	330 296	10/3/1997	R	Florida	Plantation, Fla.	D5a-21
94 96	Dean Lowry Kingsley Keke		6-5 6-3		6/9/1994 9/26/1996	6 3	Northwestern Texas A&M	Rockford, III. Richmond, Texas	D4b-10 D5-19
97	Kenny Clark		6-3		10/4/1995	6	UCLA	Rialto, Calif.	D1-16
ractic	e Squad (16)								
5	Kurt Benkert	QB	6-3	218	7/17/1995	2	Virginia	Cape Coral, Fla.	FA-21
	JJ Molson	K	5-11	180	4/3/1997	1	UCĽA	Westmount, Quebec	FA-20
6	Chris Blair		6-2		10/6/1997	R	Alcorn State	Louisville, Miss.	FA-2
9	Equanimeous St. Brown		6-5		9/30/1996	4	Notre Dame	Anaheim, Calif.	D6-1
7	Patrick Taylor		6-2		4/29/1998	1	Memphis	Humble, Texas	FA-2
0	Shawn Davis	S			12/24/1998	R	Florida	Miami, Fla.	FA-2
8 5	Innis Gaines Bronson Kaufusi	S	6-1 6-6	202	8/29/1998	R 3	TCU Brigham Young	Beaumont, Texas Provo, Utab	FA-2
о 6	Bronson Kaufusi Steven Wirtel	TE LS	6-4		7/6/1991 10/3/1997	3	lowa State	Provo, Utah Orland Park, III.	FA-2 FA-2
8	Kabion Ento		6-1		1/3/1996	2	Colorado	Pine Bluff, Ark.	FA-2 FA-1
Ď	Tipa Galeai	LB		229	2/26/1997	1	Utah State	Euless, Texas	FA-2
7	Ray Wilborn	LB	6-3		4/1/1997	1	Ball State	Lansing, Mich.	FA-2
4	Ben Braden	G		329	3/9/1994	2	Michigan	Rockford, Mich.	FA-2
8	Cole Van Lanen			305	4/23/1998	R	Wisconsin	Green Bay, Wis.	D6a-2
8	Juwann Winfree		6-1		9/4/1996	2	Colorado	Englewood, N.J.	FA-2
19	RJ McIntosh	DL	6-5	286	6/2/1996	4	Miami (Fla.)	Fort Lauderdale, Fla.	FA-2
leserv 9	e/PUP (1) David Bakhtiari	т	6-4	310	9/30/1991	9	Colorado	San Mateo, Calif.	D4a-1
niured	Reserve (5)								
ijureu 5	Will Redmond	S	5-11	186	12/28/1993	6	Mississippi State	Memphis, Tenn.	FA-1
9	Dominique Dafney		6-2		6/3/1997	1	Indiana State	West Des Moines, Iowa	FA-2
5	Za'Darius Smith	LB		272	9/8/1992	7	Kentucky	Greenville, Ala.	UFA (Bal.)-1
6	Randy Ramsey		6-3		9/7/1995	2	Arkansas	Fort Lauderdale, Fla.	FA-1
33	Marquez Valdes-Scantling				10/10/1994	4	South Florida	St. Petersburg, Fla.	D5c-18
	e/COVID-19 (1)		0.5	0/12	44/4/100 -	,	Madhuuri	Distantiated IV	
95	Tyler Lancaster	DL	6-3	313	11/4/1994	4	Northwestern	Plainfield, III.	FA-1

			RO	ST	ER/	'PO	SITIONA		
NO.	NAME	POS.	HT.	WT.	AGE	EXP.	COLLEGE	HOMETOWN	HOW ACQ.
					QUAR <sup>-</sup>	TERB/	ACKS (2)		
10	Jordan Love	QB	6-4	219	22	2	Utah State	Bakersfield, Calif.	D1-20
12	Aaron Rodgers	QB	6-2	225	37	17	California	Chico, Calif.	D1-05
28	AJ Dillon	RB	6-0	247		2 NG B/	ACKS (3) Boston College	Groton, Mass.	D2-20
32	Kylin Hill	RB	5-10	214	23	R	Mississippi State	Columbus, Miss.	DZ-20 D7-21
33	Aaron Jones	RB	5-9	208	26	5	Texas-El Paso	El Paso, Texas	D5b-17
							VERS (5)		
8	Amari Rodgers	WR WR	5-9 6-5	212 227	22 25	R 3	Clemson	Knoxville, Tenn.	D3-21
13 17	Allen Lazard Davante Adams	WR	ю-э 6-1	227	25 28	3	Iowa State Fresno State	Urbandale, Iowa Palo Alto, Calif.	FA-18 (PS-Jax.) D2-14
18	Randall Cobb	WR	5-10	192	31	11	Kentucky	Alcoa, Tenn.	T-21 (via HOU)
86	Malik Taylor	WR	6-1	220	25	2	Ferris State	Montrose, Mich.	FA-19
					TIG		DS (4)		
81 84	Josiah Deguara	TE TE	6-2 6-4	238 252	24 24	2 2	Cincinnati Georgia Tech	Folsom, Calif.	D3-20 FA-21 (PS-IND.)
84 85	Tyler Davis Robert Tonyan	TE	6-5	232	24	4	Indiana State	North Bellmore, N.Y. McHenry, III.	FA-21 (PS-IND.) FA-17
89	Marcedes Lewis	TE	6-6	267	37	16	UCLA	Long Beach, Calif.	FA-18
					OFFEN	ISIVE	LINE (9)		
62	Lucas Patrick	G	6-3	313	28	5	Duke	Brentwood, Tenn.	FA-16
67 70	Jake Hanson Royce Newman	C T/G	6-4 6-5	296 310	24 24	1 R	Oregon Mississippi	Eureka, Calif. Nashville, III.	D6b-20 D4-21
70	Josh Myers	C/G	6-5	310	24	R	Ohio State	Miamisburg, Ohio	D4-21 D2-21
73	Yosh Nijman	Т	6-7	314	25	2	Virginia Tech	Maplewood, N.J.	FA-19
74	Elgton Jenkins	G	6-5	311	25	3	Mississippi State	Clarksdale, Miss.	D2-19
76 77	Jon Runyan	G G/T	6-4 6-5	307 310	24 29	2 8	Michigan	Philadelphia, Pa.	D6a-20
77 79	Billy Turner Dennis Kelly	T	6-8	321	29 31	0 10	North Dakota State Purdue	Arden Hills, Minn. Chicago Heights, III.	UFA (Den.)-19 FA-21
					LINEB	ACKE	RS (10)		
42	Oren Burks	LB	6-3	233	26	4	Vanderbilt	Lorton, Va.	D3-18
44 47	Ty Summers Chauncey Rivers	LB LB	6-1 6-2	241 259	25 24	3 1	TCU Mississippi State	San Antonio, Texas Stone Mountain, Ga.	D7-19 W-21 (via BAL)
47 51	Krys Barnes	LB	6-2	239	24	2	UCLA	Bakersfield, Calif.	W-21 (VIA BAL) FA-20
52	Rashan Gary	LB	6-5	277	23	3	Michigan	Paramus, N.J.	D1a-19
53	Jonathan Garvin	LB	6-4	257	22	2	Miami	Lake Worth, Fla.	D7b-20
54	La'Darius Hamilton	LB LB	6-2 6-1	261 227	23 22	1 R	North Texas	Corrigan, Texas.	FA-21 (PS-TB.)
58 59	Isaiah McDuffie De'Vondre Campbell	LB	6-3	232	28	6	Boston College Minnesota	Buffalo, N.Y. Fort Myers, Fla.	D6b-21 UFA-21
91	Preston Smith	LB	6-5	265	28	7	Mississippi State	Stone Mountain, Ga.	UFA (Was.)-19
				DI	EFENS	IVE B	ACKS (10)		
20	Kevin King	CB	6-3	200	26	5	Washington	Oakland, Calif.	D2a-17
21 22	Eric Stokes Shemar Jean-Charles	CB CB	6-0 5-10	194 184	22 23	R R	Georgia Appalachian State	Covington, Ga. Miramar, Fla.	D1-21 D5b-21
22	Jaire Alexander	CB	5-10	196	23	4	Appaiacrian State	Charlotte, N.C.	D5D-21 D1-18
24	Isaac Yiadom	CB	6-1	188	25	4	Boston College	Worcester, Mass.	T-21 (via NYG)
26	Darnell Savage	S	5-11	198	24	3	Maryland	Bear, Del.	D1b-19
31 36	Adrian Amos Vernon Scott	S S	6-0 6-2	214 202	28 24	7 2	Penn State TCU	Baltimore, Md.	UFA (Chi.)-19
36 39	Chandon Scott	CB	5-11	189	24	4	Georgia State	Arlington, Texas Winder, Ga.	D7a-20 FA-19
41	Henry Black	S	6-0	204	24	2	Baylor	Shreveport, La.	FA-20
							LINE (5)		
90	Jack Heflin	DL	6-3	304	23	R	lowa	Prophetstown, III.	FA-21
93 94	T.J. Slaton Dean Lowry	DL DL	6-4 6-6	330 296	24 27	R 6	Florida Northwestern	Plantation, Fla. Rockford, III.	D5a-21 D4b-16
94 96	Lowry Kingsley Keke	DL	6-3	288	27	3	Northwestern Texas A&M	Richmond, Texas	D40-16 D5-19
97	Kenny Clark	DL	6-3	314	26	6	UCLA	Rialto, Calif.	D1-16
							STS (3)		
2	Mason Crosby	K P	6-1 6-0	207 217	37 25	15 4	Colorado	Georgetown, Texas	D6c-07
7 43	Corey Bojorquez Hunter Bradley	LS	6-0 6-3	217	25 27	4	New Mexico Mississippi State	Lakewood, Calif. Collierville, Tenn.	T-21 (via LAR) D7b-18
	παπιστ σταυίσγ	20		2.11		-	mississippi otate	COMOLANIO, 101111.	D10-10

## **ROSTER/HOW BUILT**

			, and the second se		
YEAR	DRAFTEES (30)	FREE AGENTS (10)	<b>COLLEGE FREE AGENTS (5)</b>	TRADES/WAIVERS (4)	PRACTICE SQUAD (2)
2005	QB A. Rodgers (1)				
2007	K M. Crosby (6c)				
2014	WR D. Adams (2)				
2016	DL K. Clark (1) DL D. Lowry (4b)		G L. Patrick (FA-16)		
2017	CB K. King (2a) RB A. Jones (5b)	TE R. Tonyan (FA-17)			
2018	CB J. Alexander (1) LB O. Burks (3) LS H. Bradley (7b)	TE M. Lewis (FA-18)			WR A. Lazard (FA-18 PS- Jax.)
2019	LB R. Gary (1a) S D. Savage (1b) G E. Jenkins (2) DL K. Keke (5) LB T. Summers (7)	S A. Amos (UFA Chi19) LB P. Smith (UFA Was19) CB C. Sullivan (FA-19) WR M. Taylor (FA-19) G/T B. Turner (UFA Den19)	T Y. Nijman (FA-19)		
2020	QB J. Love (1) RB A. Dillon (2) TE J. Deguara (3) G J. Runyan (6a) C J. Hanson (6b) S V. Scott (7a) LB J. Garvín (7b)		LB K. Barnes (FA-20) S H. Black (FA-20)		
2021	CB E. Stokes (1) C/G J. Myers (2) WR A. Rodgers (3) T/G R. Newman (4) DL T. Slaton (5a) CB S. Jean-Charles (5b) LB I. McDuffie (6b) RB K. Hill (7)	LB D. Campbell (UFA-21) TE T. Davis (FA-21 PS-IND.) T D. Kelly (FA-21)	DL J. Hefiin (FA-21)	P C. Bojorquez (T-21 via LAR) WR R. Cobb (T-21 via HOU) LB C. Rivers (W-21 via BAL) CB I. Yiadom (T-21 via NYG)	LB L. Hamilton (FA-21 PS- TB.)

## **DEPTH CHART**

Unofficial, Oct. 5, 2021

			(	OFFENSE		
WR:	17	Davante Adams	86	Malik Taylor		
LT:	74	Elgton Jenkins	73	Yosh Nijman		
LG:	76	Jon Runyan	62	Lucas Patrick		
C:	<u>71</u>	Josh Myers	67	Jake Hanson		
RG:	<u>70</u>	Royce Newman	62	Lucas Patrick		
RT:	77	Billy Turner	79	Dennis Kelly		
TE:	89	Marcedes Lewis	81	Josiah Deguara		
TE:	85	Robert Tonyan	84	Tyler Davis		
WR:	13	Allen Lazard	18	Randall Cobb	<u>8</u>	<u>Amari Rodgers</u>
QB:	12	Aaron Rodgers	10	Jordan Love		
RB:	33	Aaron Jones	28	AJ Dillon	<u>32</u>	Kylin Hill
			I	DEFENSE		
DE:	94					
	94	Dean Lowry	<u>90</u>	Jack Heflin		
NT:	94 97	Dean Lowry Kenny Clark	<u>90</u> 93	<u>Jack Heflin</u> T.J. Slaton		
NT: DE:		,				
	97	Kenny Clark	<u>93</u>	T.J. Slaton	54	La'Darius Hamilton
DE:	97 96	Kenny Clark Kingsley Keke	<u>93</u> 90	<u>T.J. Slaton</u> Jack Heflin	54 <u>58</u>	La'Darius Hamilton Isaiah McDuffie
DE: OLB:	97 96 91	Kenny Clark Kingsley Keke Preston Smith	<u>93</u> <u>90</u> 47	<u>T.J. Slaton</u> <u>Jack Heflin</u> Chauncey Rivers		
DE: OLB: ILB:	97 96 91 51	Kenny Clark Kingsley Keke Preston Smith Krys Barnes	<u>93</u> <u>90</u> 47 42	T.J. Slaton Jack Heflin Chauncey Rivers Oren Burks		
DE: OLB: ILB: ILB:	97 96 91 51 59	Kenny Clark Kingsley Keke Preston Smith Krys Barnes De'Vondre Campbell	93 90 47 42 44	T.J. Slaton Jack Heflin Chauncey Rivers Oren Burks Ty Summers		
DE: OLB: ILB: ILB: OLB:	97 96 91 51 59 52	Kenny Clark Kingsley Keke Preston Smith Krys Barnes De'Vondre Campbell Rashan Gary	9 <u>3</u> 90 47 42 44 53	T.J. Slaton Jack Heflin Chauncey Rivers Oren Burks Ty Summers Jonathan Garvin	<u>58</u>	Isaiah McDuffie

### SPECIAL TEAMS

41 Henry Black

K:	2	Mason Crosby				
P:	7	Corey Bojorquez				
H:	7	Corey Bojorquez				
PR:	<u>8</u>	<u>Amari Rodgers</u>	18	Randall Cobb		
KR:	<u>32</u>	<u>Kylin Hill</u>	<u>8</u>	<u>Amari Rodgers</u>	39	Chandon Sullivan
LS:	43	Hunter Bradley				
## Ro	okies a	are underlined ##				

### COACH LOCATIONS AT LAMBEAU FIELD

- ►Coaches' Box: Luke Butkus (assistant offensive line), Wendel Davis (defensive quality control), Ryan Downard (assistant defensive backs), John Dunn (senior analyst), Nathaniel Hackett (offensive coordinator), Justin Hood (defensive quality control), Connor Lewis (special teams assistant/game management specialist), Ryan Mahaffey (offensive quality control) and Tim Zetts (offensive quality control).
- Sideline: Joe Barry (defensive coordinator), Maurice Drayton (special teams coordinator), Chris Gizzi (strength & conditioning coordinator), Luke Getsy (quarterbacks/passing game coordinator), Jerry Gray (defensive backs/passing game coordinator), Ruvell Martin (coaching assistant minority fellowship), Jerry Montgomery (defensive line), Kirk Olivadotti (inside linebackers), Justin Outten (tight ends), Ben Sirmans (running backs), Mike Smith (outside linebackers), Adam Stenavich (offensive line/run game coordinator), Jason Vrable (wide receivers) and Rayna Stewart (assistant special teams).

\*Locations may vary in away stadiums

S:

26 Darnell Savage

## **GAME-BY-GAME STARTERS**

	2021 REGULAR SEASON												
							OFFENSE						
DATE	OPPONENT	WR	LT	LG	c	RG	RT	TE	WR	WR	QB	RB	TE
9/12	at New Orleans	Allen Lazard	Elgton Jenkins	Lucas Patrick	Josh Myers	Royce Newman	Billy Turner	Marcedes Lewis	Marquez Valdes-Scantling	Davante Adams	Aaron Rodgers	Aaron Jones	
9/20	Detroit	Davante Adams	Elgton Jenkins	Jon Runyan	Josh Myers	Royce Newman	Billy Turner	Marcedes Lewis	Marquez Valdes-Scantling	Allen Lazard	Aaron Rodgers	Aaron Jones	-
9/26	at San Francisco	Davante Adams	Yosh Nijman	Jon Runyan	Josh Myers	Royce Newman	Billy Turner	Marcedes Lewis	Marquez Valdes-Scantling		Aaron Rodgers	Aaron Jones	Robert Tonyan
10/3	Pittsburgh	Davante Adams	Yosh Nijman	Jon Runyan	Josh Myers	Royce Newman	Billy Turner	Marcedes Lewis	Allen Lazard	-	Aaron Rodgers	Aaron Jones	Robert Tonyan
10/10	at Cincinnati	-						-					
10/17	at Chicago	-					-	-		-			
10/24	Washington	-	-				-	-		-			
10/28	at Arizona	-	-					-		-			
11/7	at Kansas City	-						-		-			
11/14	Seattle	-						-		-			
11/21	at Minnesota	-						-					
11/28	L.A. Rams	-	-				-	-					
12/12	Chicago	-					-	-					
12/19	at Baltimore	-	-					-		-			
12/25	Cleveland	-						-					
1/2	Minnesota	-	-				-	-		-			
1/9	at Detroit	-						-					

						2021 R	EGULAR SEA	SON					
							DEFENSE						
DATE	OPPONENT	DE	NT	DE	OLB	OLB	ILB	ILB	CB	СВ	s	s	CB
9/12	at New Orleans	Kingsley Keke	Kenny Clark	Dean Lowry	Preston Smith	Rashan Gary	Krys Barnes	De'Vondre Campbell	Jaire Alexander	Kevin King	Adrian Amos	Darnell Savage	
9/20	Detroit	Dean Lowry	Kenny Clark	Kingsley Keke	Preston Smith	Rashan Gary	Krys Barnes	De'Vondre Campbell	Jaire Alexander	Kevin King	Adrian Amos	Darnell Savage	
9/26	at San Francisco	Dean Lowry	Kenny Clark	Kingsley Keke	Preston Smith	Rashan Gary	Krys Barnes	De'Vondre Campbell	Jaire Alexander	Eric Stokes	Adrian Amos	Darnell Savage	
10/3	Pittsburgh	Dean Lowry	Kenny Clark	Kingsley Keke	Preston Smith	Rashan Gary		De'Vondre Campbell	Jaire Alexander	Eric Stokes	Adrian Amos	Darnell Savage	Chandon Sullivar
10/10	at Cincinnati												
10/17	at Chicago												
10/24	Washington												
10/28	at Arizona												
11/7	at Kansas City												
11/14	Seattle												
11/21	at Minnesota												
11/28	L.A. Rams												
12/12	Chicago												
12/19	at Baltimore												
12/25	Cleveland												
1/2	Minnesota												
1/9	at Detroit												

Rookies underlined.

## **PLAYER PARTICIPATION**

	@ NO	DET	@ SF		021 REG @ CIN			REEN B			CAYER I	PARTICII LAR	CHI	@ BAL	CLE	MIN	@ DET				
PLAYERS	9/12	9/20	9/26	10/3										12/19		1/2	1/9	CP	65	DNP	IN
					10/10	10/17	10/24	10/20	11/1	11/14	11/21	11/20	12/12	12/19	12/20	1/2	1/9				
D. Adams J. Alexander	WR CB	WR CB	WR CB	WR CB	•	-	•	-	•	•	•	-	•	-	•	•	•	4	4	0	0
A. Amos	S	S	S	S	-	-	-	-		-	-	-	-	-				4	4	0	0
D. Bakhtiari	R/PUP	R/PUP	R/PUP	R/PUP	-	-	-	-		-	-	-	-	-	-	-		0	0	0	0
K. Barnes	ILB	ILB	ILB	N	•	-	•	-	•	-	-	-	-	-	•	-	•	3	3	0	1
K. Benkert	PS	PS	PS	PS	-	-	-	-	-	-	-	-	-	-	-	-	-	0	0	0	0
H. Black	Р	Р	Р	Р	-	-	-	-	-	-	-	-	-	-	-	-	-	4	0	0	0
C. Blair	PS	PS	PS	PS	-	-	-	-	-	-	-	-	-	-	•	-	-	0	0	0	0
C. Bojorquez	P	P	P	P	-	-	-	-	•	-	-	-	-	-	•	-	-	4	0	0	0
B. Braden H. Bradley	PS P	PS P	PS P	PS P	•	-	•	-	•	-	-	-	-	•	•	•	-	0	0	0	0
O. Burks	P	P	P	P		-		-				-		-				4	0	0	0
D. Campbell	ILB	ILB	ILB	ILB		-		-	•	-	-	-	-	-		-		4	4	0	0
K. Clark	NT	NT	NT	NT	-	-	-	-	•	-	-	-	-	-	-	-		4	4	0	0
R. Cobb	Р	Р	Р	Р	-	-	-	-	•	-	-	-	-	-	-	-		4	0	0	0
M. Crosby	P	Р	Р	Р	-	-	-	-	-	-	-	-	-	-	-	-	-	4	0	0	0
D. Dafney	Р	Р	IR	IR	-	-	-	-	-	-	-	-	-	-	-	-	-	2	0	0	0
J. Deguara	P	N	P	P	•	-	•	-	•	-	-	-	-	-	•	-	-	3	0	0	1
A. Dillon	P	P PS	P	P	•	-	•	•	•	•	-	•	•	•	•	•	-	4	0	0	0
K. Ento I. Gaines	PS PS	PS	PS PS	PS PS	•	-	•	-	•	-	-	-	-	-	•	•	-	0	0	0	0
T. Galeai	PS	PS	PS	PS		-					-		-			•	-	0	0	0	0
J. Garvin	P	P	P	P	-	-	-	-	•	-	-	-	-	-	•	-	•	4	0	0	0
R. Gary	OLB	OLB	OLB	OLB	-	-	-	-		-	-	-	-	-	•	-	-	4	4	0	0
L. Hamilton	NOT	N	N	N	•	-	•	•	•	-	-	•	-	•	•	-	-	0	0	0	3
J. Hanson	N	N	Х	Х	-	-	-	-	-	-	-	-	-	-	-	-	-	0	0	2	2
J. Heflin	N	N	P	P	-	-	-	-	•	-	-	-	-	-	-	-	•	2	0	0	2
K. Hill	P	P	P	P	-	-	-	-	•	-	-	-	-	-	•	•	•	4	0	0	0
S. Jean-Charles E. Jenkins	N LT	N LT	P N	PN	•		•	•	•	•			•	•			•	2	0	0	2
A. Jones	RB	RB	RB	RB	-	-	-	-		-	-	-	-	-				4	4	0	0
B. Kaufusi	PS	PS	PS	PS	-	-	-	-		-	-	-	-	-	-	-		0	0	0	0
K. Keke	DE	DE	DE	DE	•	-	•	-	•	-	-	-	-	•	•	-	•	4	4	0	0
D. Kelly	Р	Р	Р	Р	-	-	-	-	•	-	-	-	-	-	-	-	-	4	0	0	0
K. King	CB	CB	N	N	-	-	-	-	-	-	-	-	-	-	-	-	-	2	2	0	2
T. Lancaster	P	Р	Р	R/C19	-	-	-	-	-	-	-	-	-	-	-	-	-	3	0	0	0
A. Lazard	WR	WR	Р	WR	•	-	•	-	•	-	-	•	-	•	•	-	-	4	3	0	0
M. Lewis	P TE	P TE	TE	TE	•	-	•	-	•	-	-	-	-	•	•	-	-	4	4	0	0
J. Love D. Lowry	DE	DE	X DE	X DE		-		-		-	-		-		•		-	4	4	0	0
I. McDuffie	N	P	P	P		-		-			-	-		-		-		3	4	0	1
J. Molson	PS	PS	PS	PS		-	-	-	-	-	-	-	-	-		-		0	0	0	0
J. Myers	C	C	C	C	-	-	-	-	•	-	-	-	-	-	-	-	•	4	4	0	0
R. Newman	RG	RG	RG	RG	-	-	-	-	-	-	-	-	-	-	-	-	-	4	4	0	0
Y. Nijman	Р	Р	LT	LT	-	-	-	-	-	-	-	-	-	-	-	-	-	4	2	0	0
L. Patrick	LG	Р	P	Р	-	-	-	-	•	-	-	-	-	-	-	-	-	4	1	0	0
R. Ramsey W. Redmond	IR	IR IR	IR	IR	•	-	-	-	•	-	-	-	-	•	•	-	-	0	0	0	0
C. Rivers	P	P	IR P	IR P	•	-	-	-	•	-	-	-	-	-	-	•	•	4	0	0	0
Aaron Rodgers	QB	QB	QB	QB		-												4	4	0	0
Amari Rodgers	P	P	P	P	•	-	•				-							4	4	0	0
J. Runyan	P	LG	LG	LG	-	-	-	-	-	-	-	-	-			-	-	4	3	0	0
D. Savage	S	S	S	S	-	-	-	-	•	-	-	-	-	•	•	-	-	4	4	0	0
V. Scott	N	N	N	Р	-	-	-	-	•	-	-	-	-	-	•	-	-	1	0	0	3
T. Slaton	P	P	P	P	•	-	•	-	•	•	-	•	•	•	•	-	-	4	0	0	0
P. Smith	OLB	OLB	OLB	OLB	-	-	-	•	•	-	-	-	-	-	•	•	-	4	4	0	0
Z. Smith E. St. Brown	P PS	IR P	IR PS	IR	•	-	•	•	•	•	-	-	-	•	•	•	-	1	0	0	0
E. Stokes	P5 P	P	CB	CB	-	-		-	-	-		-	-			•	-	4	2	0	0
C. Sullivan	P	P	Р	CB		-					-		-			-		4	1	0	0
T. Summers	P	P	P	P	•	-	•	•	•		-	•	-	•		-		4	0	0	0
M. Taylor	P	P	P	P		-		-		-	-	-	-		•	-	-	4	0	0	0
P. Taylor	PS	PS	PS	PS	-	-	-	-		-	-	-	-			-	-	0	0	0	0
R. Tonyan	P	Р	TE	TE	-	-	-	-	-	-	-	-	-	-	-	-	-	4	2	0	0
B. Turner	RT	RT	RT	RT	•	-	•	-	•	-	-	•	-	•	•	-	-	4	4	0	0
M. Valdes-Scantling	WR	WR	WR	IR	-	-	-	-	-	-	-	-	-	-	-	-	-	3	3	0	0
C. Van Lanen	PS	PS	PS	PS	•	-	•	•	•	•	-	•	•	•	•	-	-	0	0	0	0
R. Wilborn	PS	PS	PS	PS	•	-	•	-	•	-	-	-	-	-	•	-	-	0	0	0	0
J. Winfree	PS PS	PS PS	PS PS	PS PS	•	-	•	•	•	-	-	•	-	•	•	•	•	0	0	0	0
			10	1 13	- 1	-	- 1	-	-	-	-	- 1	-	-	-		-	U	U	0	I U
S. Wirtel I. Yiadom	PS	P	P	Р		-		-										4	0	0	0

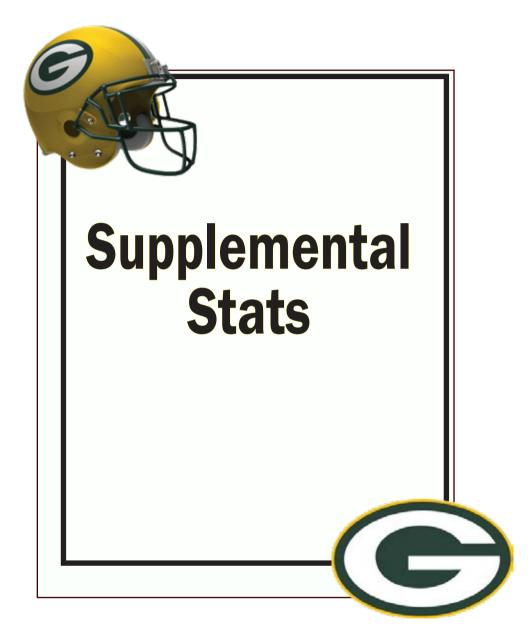
LEGEND:

CAPS=Starter, P=Player was a substitution, N=On Inactive List, X=Did Not Play (Non-injury), NOT=Not on Roster, PS=Practice Squad, IR=Injured Reserve, R/PUP=Reserve/PUP, R/C19=Reserve/COVID-19

## WEEKLY INACTIVES

9/12/21	at	New Orleans:	J. Hanson, J. Heflin, S. Jean-Charles, I. McDuffie, V. Scott
9/20/21	VS.	Detroit:	J. Deguara, L. Hamilton, J. Hanson, J. Heflin, S. Jean-Charles, V. Scott
9/26/21	at	San Francisco:	L. Hamilton, E. Jenkins, K. King, V. Scott
10/3/21	VS.	Pittsburgh:	K. Barnes, K. King, L. Hamilton, E. Jenkins
SEASON	I TOTA	LS: K. Barnes (	1), J. Deguara(1), L. Hamilton (3), J. Hanson (2), J. Heflin (2), E. Jenkins

(2), K. King (2), S. Jean-Charles (2), I. McDuffie (1), V. Scott (3).



## **TEAM STATS**

GREEN BAY	PACKEF	RS / REGL	ILAR	SEAS	ON V	VEEK 4 /	THR	DUGI	H SUN	DAY, OC
WON 3, LOS	T 1					MATT	LAFL	EUR	(4 G/	MES)
09/12	L	3-38		at Ne	w Or	leans				,242
09/20	W	35-17		Detro						,240
09/26 10/03	W	30-28 27-17		at Sa Pittst		incisco				,853 .281
10/03	vv								70	,201
		202	I IEA	M ST.	A112	1169		GB	0	PP.
FIRST DOWN	S							83	0	84
	Rushin	g						21		29
	Passin							51		47
	Penalty							11		8
		own-Mac Oown Effic					20 44.	/45	20 48.	/41
		Down-Ma						2/5		2/6
		Down Eff						0%	33.	
TOTAL NET Y				, ,			1,5	272	1,5	246
		er Game						8.0		1.5
	Total P							244 5.2		239 5.2
NET YARDS	Avg. Pe RUSHIN	er Play IG						370		5.2 408
		er Game						2.5		2.0
	Total R							104		95
		er Rush						3.6		4.3
NET YARDS		er Game						902 5.5		<b>838</b> 19.5
		er Garrie I/Yards Lo	nst					.5.5 /63		9.5
	Gross '							965		886
		ots/Compl		5			131		137	
		Completi	on				64.		67.	
PUNTS/AVEF		tercepted					13/4	2	11/4	3
FUNTS/AVER		nting Ave	rade					2.9		3.6
PUNT RETUR			9-					6.3	5/1	2.0
KICKOFF RE								9.6	8/3	
INTERCEPTIO		URN/AVG	•				3/1		2/4	
PENALTIES/ FUMBLES/B/		т					20/	3/2	24/	234 5/3
TOUCHDOW								11		13
	Rushin	q						3		3
	Passin							8		10
	Return							0		0
EXTRA POIN Two Point			т					/11 0/0		/13 0/0
FIELD GOALS			1.					6/6		3/3
AVG. TIME O	F POSS	SESSION					30	:55	29	:05
SCORE BY P	ERIODS		Q1	Q		Q3	Q4		OT	PTS
TEAM			17	3		24	20		0	95
OPPONENTS			17	3	4	14	35		0	100
SCORING		TD	RU	PA	RT	K-PAT	FG	2PT	S	PTS
Aaron Jones		5 0	2	3 0	0	0/0	0/0 6/6	0	0	30 29
Mason Crost Bandall Cobb		2	ő	2	0	11/11 0/0	0/0	0	0	29
Davante Ada		1	ŏ	1	Ő	0/0	0/0	Ő	ŏ	6
Aaron Rodge	rs	1	1	Ó	Ō	0/0	0/0	Ō	Ō	6
Robert Tonya	ın	1	0	1	0	0/0	0/0	0	0	6
Marquez Valo	les-	1	0	1	0	0/0	0/0	0	0	6
Scantling TEAM		11	3	8	0	11/11	6/6	0	0	95
OPPONENTS		13	3	10	Ö	13/13		Ö	Ö	100
			-			,	5,0			

<u>3ER 3, 2021</u>								
RUSHING	NO.		YDS	AV		LONG		TD
Aaron Jones	56		206	3.		15		2
AJ Dillon	30		136	4.		25		0
Kylin Hill	7		22	3.		8		0
Aaron Rodgers	7		8	1.		5		1
Randall Cobb	1		1	1.		1		0
Jordan Love	3		-3	-1.		-1		0
TEAM	104		370	3.		25		3
OPPONENTS	95		408	4.	3	26		3
RECEIVING	TAR	N		YDS	AVG	LON		TD
Davante Adams	45	3		373	12.0	50		1
Marquez Valdes-	16	6	6	76	12.7	47		1
Scantling	15	8		74	9.3	22		
Robert Tonyan	14		3	126	9.3	26		1
Aaron Jones Randall Cobb	11	9		120	14.1	32		3 2
Allen Lazard	8	į		91	18.2	42		0
Al Dillon	6	ě		39	7.8	16		0
Marcedes Lewis	3	2		26	13.0	19		0
Malik Taylor	3	2		14	7.0	7		0
Equanimeous St. Brown	2	1		0	0.0	ó		Ő
Amari Rodgers	1	-		19	19.0	19		Ő
Josiah Deguara	1	-		4	4.0	4		0
Aaron Rodgers	- i	-		-4	-4.0	-4		ő
TEAM	126	8		965	11.4	50		8
OPPONENTS	132	9		886	9.6	55		10
	-	5						TD
INTERCEPTIONS Jaire Alexander	NO. 1		<b>YDS</b> 30	AV 30		LONG 30		0
De'Vondre Campbell	i		2	2.		2		0
Eric Stokes	i		ō	0.		ō		0
TEAM	3		32	10		30		0
OPPONENTS	2		86	43		53		Ő
FUMBLES	FUN		LST	F	-	REC		TD
Aaron Jones	2		1	C C		0		0
Jordan Love	1		1	ŭ		ŏ		0
TEAM	3		2	ŭ		Ő		0
OPPONENTS	5		3	0		2		0
	-		-	-		-		-
PUNTING	NO. 13	<b>YDS</b> 618	AVG 47.5	NET 42.9	<b>TB</b> 0	IN 5	LG 63	<b>B</b>
Corey Bojorquez TEAM	13	618	47.5	42.9	0	5	63	0
OPPONENTS	11	525	47.7	42.9	1	5 7	59	0
								-
PUNT RETURNS	RET	F	C	YDS	AVG	LON	IG	TD
Amari Rodgers	4	2		25	6.3	17		0
TEAM	4	2		25	6.3	17		0
OPPONENTS	5	2	2	60	12.0	14		0
KICKOFF RETURNS	NO.		YDS	AV		LONG		TD
Kylin Hill	7		147	21		41		0
Aaron Jones	1		10	10		10		0
TEAM	8		157	19		41		0
OPPONENTS	8		257	32	.1	68		0
FIELD GOALS	1-19		20-29	30-	39	40-49		50+
Mason Crosby	0/0		2/2	2/	2	0/0		2/2
TEAM	0/0		2/2	2/	2	0/0		2/2
OPPONENTS	0/0		0/0	0/	0	2/2		1/1
	F 40 0	оо г.	0.0					,

Mason Crosby: (39G) (-) (54G, 38G, 51G) (26G, 29G) OPP: (44G) (43G) (52G)

#### 2-Pt Conv: TM 0-0, OPP 0-0

PASSING	ATT	CMP	YDS	CMP%	YDS/ATT	TD	TD%	INT	INT%	LONG	SACK	LOST	RATING
Aaron Rodgers	124	80	897	64.5	7.2	8	6.5	2	1.6	50	8.0	59	100.8
Jordan Love	7	5	68	71.4	9.7	0	0.0	0	0.0	32	1.0	4	102.1
TEAM	131	85	965	64.9	7.4	8	6.1	2	1.5	50	9	63	100.8
OPPONENTS	137	92	886	67.2	6.5	10	7.3	3	2.2	55t	7	48	100.2

## **DEFENSIVE STATS**

#### 2021 REGULAR SEASON GREEN BAY PACKERS DEFENSIVE STATS (THROUGH WEEK 4)

			(	nooun	WEEK 4)					
PLAYER	SOLO	ASST.	TOTAL	TFL	SACKS/YDS.	QBH	FR	FF	INT./YDS.	PD
D. Campbell	25	14	39	0	0.0/0.0	1	1	0	1/2	2
A. Amos	24	5	29	0	0.0/0.0	0	0	0	0/0	0
K. Clark	8	9	17	1	1.0/15.0	3	1	0	0/0	0
K. Barnes	12	3	15	0	0.0/0.0	0	1	0	0/0	0
E. Stokes	10	4	14	0	0.0/0.0	0	0	0	1/0	6
J. Alexander	9	4	13	0	0.0/0.0	0	0	0	1/30	3
D. Lowry	6	6	12	0	0.0/0.0	1	0	0	0/0	0
D. Savage	9	1	10	1	0.0/0.0	0	0	0	0/0	1
P. Smith	7	2	9	1	1.0/0.0	5	0	0	0/0	0
O. Burks	5	4	9	1	0.5/2.0	1	0	0	0/0	0
R. Gary	4	5	9	1	1.5/8.0	8	0	0	0/0	0
K. Keke	1	5	6	0	1.0/6.0	1	0	1	0/0	1
K. King	3	2	5	0	0.0/0.0	1	0	0	0/0	1
T. Slaton	3	2	5	0	0.5/3.5	1	0	0	0/0	0
C. Sullivan	3	2	5	0	0.0/0.0	0	0	0	0/0	1
T. Lancaster	2	3	5	0	0.0/0.0	0	0	0	0/0	0
T. Summers	4	0	4	0	0.0/0.0	0	0	0	0/0	0
J. Garvin	3	1	4	0	0.5/3.5	3	0	0	0/0	0
I. Yiadom	3	1	4	0	0.0/0.0	0	0	0	0/0	0
C. Rivers	2	0	2	0	0.0/0.0	0	0	0	0/0	0
S. Jean-Charles	1	0	1	0	0.0/0.0	0	0	0	0/0	0
Z. Smith	1	0	1	0	0.0/0.0	0	0	0	0/0	0
H. Black	0	1	1	0	0.0/0.0	0	0	0	0/0	0
TOTALS	145	74	219	5	6.0/38.0	25	3	1	3/32	15

**DEFENSIVE SCORES** 

INT (0)

FR (0) Safety (0)

Salety (U

FR (0)

SPECIAL TEAMS BIG PLAYS

Regular Season defensive and special teams statistics are based on press box statistics.

## SPECIAL TEAMS STATS

2021 REGULAR SEASON SPECIAL TEAMS STATS													
PLAYER	TACKLES	SOLO	ASSISTS	FOR FUMBLES	FUMBLE REC	BLKD FG	<b>BLKD PAT</b>	BLKD PUNT					
Henry Black	3	3	0	0	0	0	0	0					
Oren Burks	3	2	1	0	0	0	0	0					
Ty Summers	3	2	1	0	0	0	0	0					
Isaac Yiadom	2	2	0	0	0	0	0	0					
Equanimeous St. Brown	1	1	0	0	0	0	0	0					
De'Vondre Campbell	1	1	0	0	0	0	0	0					
Mason Crosby	1	1	0	0	0	0	0	0					
2021 TOTALS	14	12	2	0	0	0	0	0					
OPPONENTS	14	9	5	0	0	0	0	0					

## **OPPONENT STATS**

CINCINNATI E	BENGAL	S / REG	JLAR	SEAS	<mark>on v</mark>	VEEK 4	/ THR	OUGH	TH	JRSDAY	<mark>r, se</mark>
WON 3, LOST	1						ZAC T	AYLOF	4 (4 6	AMES)	
09/12	W	27-24 (	OT)		Minne					6,525	
09/19	L	17-20			at Chi					0,840	
09/26	W	24-10 24-21				sburgh				B,076	
09/30	vv					onville			0	3,198	
		20	21 TEA	M ST	ATIST	ICS		CIN		OPP.	
FIRST DOWNS								67		82	
	Rushina							17		25	
	Passing							45		47	
	Penalty							5		10	
		wn-Made						17/45		7/62	
		wn Efficie					3	7.8%	4	3.5%	
		own-Mad					_	2/4		3/7	
TOTAL NET YA		own Effic	iency					0.0%		2.9%	
	Avg. Per	Gamo						1,302 325.5		,292 23.0	
	Total Pla							220.0		268	
	Avg. Per							5.9		4.8	
NET YARDS RU		.,						392		374	
	Avg. Per	Game						98.0		93.5	
	Total Ru							102		101	
	Avg. Per	Rush						3.8		3.7	
NET YARDS PA								910		918	
	Avg. Per							227.5		29.5	
	Gross Ya	rds Los	t					11/78 988		1/82	
		s/Complet	ions				1	07/78		,000 6/107	
		ompletion						2.9%		8.6%	
	Had Inte							4		3	
PUNTS/AVERA	GE						17	/46.5	20/	45.8	
		ing Avera	ge					42.6		40.5	
PUNT RETURN								0/8.6		13.0	
KICKOFF RETU								/20.1		20.0	
INTERCEPTION PENALTIES/YA		N/AVG.						/10.3 3/199		'19.3 !/269	
FUMBLES/BAL							2	3/199	32	4/1	
TOUCHDOWNS								11		9	
	Rushing							2		4	
	Passing							9		4	
	Returns							0		1	
EXTRA POINTS								11/11		9/9	
TWO POINT CO								0/0		0/0	
FIELD GOALS// AVG. TIME OF								5/6 28:37		4/5 1:23	
		31014	0.1		•	0.0					
SCORE BY PER	RIUDS		<b>Q1</b> 7	2		03 34	Q4 27		<b>OT</b> 3	92	
OPPONENTS			14	2		7	33		0	75	
SCORING		TD	RU	PA	RT	K-PAT	FG	2PT	S	PTS	
E. McPherson		0	0	0	0	11/11	5/6	0	0	26	
J. Chase		4	0	4	0	0/0	0/0	0	0	24	
T. Higgins		2	0	2	0	0/0	0/0	0	0	12	
J. Mixon		2	2	0	0	0/0	0/0	0	0	12	
C. Uzomah		2	0	2	0	0/0	0/0	0	0	12	
T. Boyd TEAM		11	2	9	0	0/0	0/0 5/6	0	0	6 92	
OPPONENTS		9	4	4	1	9/9	5/0 4/5	0	0	92	
0.1000.010					·	3/3	-,0	-	-	10	

PTEMBER 30, 2021           RUSHING         NO.         YDS         AVG         LOV           J. Mixon         83         353         4.3         27           S. Perine         9         28         3.1         13           J. Burrow         9         13         1.4         8           J. Chase         1         -2         -2.0         -2           TFAM         102         392         3.8         27	
J. Mixon         83         353         4.3         27           S. Perine         9         28         3.1         1           J. Burrow         9         13         1.4         8           J. Chase         1         -2         -2.0         -2 <th></th>	
J. Burrow         9         13         1.4         8           J. Chase         1         -2         -2.0         -2	IG TO
J. Burrow 9 13 1.4 8 J. Chase 1 -2 -2.0 -2	
J. Chase 1 -2 -2.0 -2	
0.01450	(
TEAM 102 392 3.8 27	(
	2
OPPONENTS 101 374 3.7 20	4
RECEIVING TAR NO. YDS AVG L	ONG TO
T. Boyd 30 23 259 11.3	33 1
J. Chase 25 17 297 17.5	50t 4
T. Higgins 15 10 118 11.8	28 2
C. Uzomah 11 9 134 14.9	32 2
J. Mixon 9 7 29 4.1	12 (
M. Thomas 5 3 24 8.0	19 0
S. Perine 4 3 30 10.0	15 0
C. Evans 3 3 40 13.3	14 (
A. Tate 2 2 32 16.0	18 (
T. Irwin 1 1 25 25.0	25 (
TEAM 105 78 988 12.7	50t g
OPPONENTS 150 107 1.000 9.3	52 4
INTERCEPTIONS NO. YDS AVG LON	IG TO
L. Wilson 3 31 10.3 18	
TEAM 3 31 10.3 18	
OPPONENTS 4 77 19.3 53	
UT UNLARD	
FUMBLES FUM LST FF RE T Hingins 1 1 0 0	-
	(
TEAM 1 1 0 0	(
OPPONENTS 4 1 0 2	(
PUNTING NO. YDS AVG NET TB IN	LG E
K. Huber 17 790 46.5 42.6 2 7	61 (
K. Huber 17 790 40.5 42.0 2 7	61 (
TEAM 17 790 46.5 42.6 2 7	63 (
	03 L
TEAM         17         790         46.5         42.6         2         7           OPPONENTS         20         916         45.8         40.5         1         7	
TEAM         17         790         46.5         42.6         2         7           OPPONENTS         20         916         45.8         40.5         1         7	
TEAM         17         790         46.5         42.6         2         7           OPPONENTS         20         916         45.8         40.5         1         7           PUNT RETURNS         RET         FC         YDS         AVG         L	ONG TO
TEAM         17         790         46.5         42.6         2         7           OPPONENTS         20         916         45.8         40.5         1         7           PUNT RETURNS         RET         FC         YDS         AVG         L         0.         7           D.P.Nillips         10         7         86         8.6         5         1         7	<mark>ONG TE</mark> 16 ( 16 (
TEAM         17         790         46.5         42.6         2         7           OPPONENTS         20         916         45.8         40.5         1         7           PUNT RETURNS         RET         FC         YDS         AVG         L           D. Phillips         10         7         86         8.6	ONG TO 16 (0 16 (0 14 (0
TEAM         17         790         46.5         42.6         2         7           OPPONENTS         20         916         45.8         40.5         1         7           PUNT RETURNS         RET         FC         YOS         AVG         L           D. Phillips         10         7         86         8.6           DPPONENTS         2         8         26         13.0	ONG TE 16 ( 16 ( 14 ( 16 TE
TEAM         17         790         46.5         42.6         2         7           OPPONENTS         20         916         45.8         40.5         1         7           PUNT RETURNS         RET         FC         YDS         AVG         L           D.Philips         10         7         86         8.6           DEPONENTS         2         8         26         13.0           KICKOFF RETURNS         NO.         YDS         AVG         LOW	ONG TE 16 (C 16 (C 16 (C 14 (C 16 (C) 16 (C)
TEAM         17         790         46.5         42.6         2         7           OPPONENTS         20         916         45.8         40.5         1         7           PUNT RETURNS         RET         FC         YDS         AVG         L           D.P.NIIIps         10         7         86         8.6         0         0         7         86         8.6         0         0         7         86         8.6         1.0         0         XICKOFF RETURNS         2         8         26         13.0         VIIS         AVG         LD         0         0         1.0         0         1.0         0         1.0         0         1.0         1.0         1.0         1.0         1.0         1.0         1.0         1.0         1.0         1.0         1.0         1.0         1.0         1.0         1.0         1.0         1.0         1.0         1.0         1.0         1.0         1.0         1.0         1.0         1.0         1.0         1.0         1.0         1.0         1.0         1.0         1.0         1.0         1.0         1.0         1.0         1.0         1.0         1.0         1.0         1.0	ONG TE 16 (C 16 (C 14 (C 16 TE 16 (C)
TEAM         17         790         46.5         42.6         2         7           OPPONENTS         20         916         45.8         40.5         1         7           PUNT RETURNS         PE         FC         YOS         AVG         7           D. Phillips         10         7         86         8.6           OPPONENTS         2         8         26         13.0           OPPONENTS         2         8         26         13.0           KICKOFF RETURNS         NO.         YDS         AVG         LDM           B. Wilson         6         11.8         19.7         30           D. Phillips         2         43         21.5         24	ONG         TE           16         0           16         0           14         0           IG         TE           0         0
TEAM         17         790         46.5         42.6         2         7           OPPONENTS         20         916         45.8         40.5         1         7           PUNT RETURNS         RET         FC         YOS         AVG         L           D.Philips         10         7         86         8.6           DPPONENTS         2         8         26         13.0           KCKOFF RETURNS         NO.         YOS         AVG         LO           B. Wilson         6         118         19.7         30           D. Philips         2         43         21.5         24	ONG         TL           16         0           16         0           16         0           16         0           16         0           16         0           16         0           16         0           16         0           16         0           16         0           16         0           16         0           1         0           1         0           1         0
TEAM         17         790         46.5         42.6         2         7           OPPONENTS         20         916         45.8         40.5         1         7           PUNT RETURNS         RET         FC         YOS         AVG         L           D.Philips         10         7         86         8.6           DPPONENTS         2         8         26         13.0           KCKOFF RETURNS         NO.         YOS         AVG         LO           B. Wilson         6         118         19.7         30           D. Philips         2         43         21.5         24           TEAM         8         161         120.1         30           D.Philips         2         43         20.1         20	ONG TE 16 (C) 16
TEAM         17         790         46.5         42.6         2         7           OPPONENTS         20         916         45.8         40.5         1         7           PUNT RETURNS         PET         PC         VPOS         AVG         1         7           D. Phillips         10         7         86         8.6         5         1         3           OPPONENTS         2         8         26         13.0         1         3         3           OPPONENTS         2         43         21.5         2.4         21.5         2         3         3           Dephilips         2         43         21.5         2.0         27.5         3         3           Dephilips         2         43         2.0         2.0         2         3         3         40-7	ONG         TE           16         ()           16         ()           16         ()           16         ()           16         ()           16         ()           16         ()           16         ()           16         ()           16         ()           16         ()           16         ()           16         ()           16         ()           16         ()           16         ()           16         ()           16         ()           17         ()           18         ()           19         ()           10         ()           11         ()           12         ()
TEAM         17         790         46.5         42.6         2         7           OPPONENTS         20         916         45.8         40.5         1         7           PUNT RETURNS         RET         FC         YDS         AVC         L           DPNIDIPS         10         7         86         8.6         D           DPPONENTS         2         8         26         13.0         D           RCKOFF RETURNS         NO.         YDS         AVG         LOD           NUSION         6         118         19.7         30           D. Philips         2         43         21.5         24           D. Philips         2         43         12.5         30           OPPONENTS         4         80         20.0         27           FIELD GOALS         1-19         20-23         30-39         40-E	ONG         TI           16         1           16         1           14         1           IG         TI           IG <td< td=""></td<>

E. McPherson: (53G, 33G) (53G) (43G) (43WL, 35G) OPP: (53G) (28G, 22G) (42WL, 26G)

#### 2-Pt Conv: TM 0-0, OPP 0-0

PASSING	ATT	CMP	YDS	CMP%	YDS/ATT	TD	TD%	INT	INT%	LONG	SACK	LOST	RATING
J. Burrow	107	78	988	72.9	9.2	9	8.4	4	3.7	50t	11.0	78	113.8
TEAM	107	78	988	72.9	9.2	9	8.4	4	3.7	50t	11	78	113.8
OPPONENTS	156	107	1,000	68.6	6.4	4	2.6	3	1.9	52	11	82	86.5

## **OFFENSE - TEAM STATS - GAME-BY-GAME**

	00/10	00/00		1 REGU									10/10	10/10	10/05	01/02	01/00	
	09/12 @	09/20	09/26 @	10/03	10/10 @	10/17 @	10/24	10/28 @	11/07 @	11/14	11/21 @	11/28	12/12	12/19 @	12/25	01/02	01/09 @	
	NÖ	DET	SF	PIT	CIN	CHI	WAS	ARI	ĸĊ	SEA	~	LAR	CHI	BAL	CLE	MIN		Totals
FIRST DOWNS																		
Total	14	25	21	23														83
Rushing	2	5	5	9														21
Passing	9 3	16	13	13														51
Penalty	3	4	3	1														11
THIRD DOWNS	10	9	11	15														45
Attempts Converted	1	5	5	9														45 20
Percentage		55.6%	45.5%	60.0%														44.4%
FOURTH DOWNS	10.070	00.070	10.070	00.070														
Attempts	3	0	1	1														5
Converted	2	0	0	0														2
Percentage	66.7%	0	0.0%	0.0%														40.0%
TOT. OFFENSE																		
Net Yards	229	323	353	367														1,272
Plays	52	61	59	72														244
Avg./Play	4.4	5.3	6.0	5.1														5.2
RUSHING	40	00	100	101														270
Net Yards	43	96 31	100 25	131 33														370 104
Rush. Att. Avg./Att.	15 2.9	31	25 4.0	33 4.0														104 3.6
PASSING	2.5	0.1	-1.0	-1.U			_											0.0
Net Yards	186	227	253	236														902
Attempts	35	27	33	36														131
Completions	20	22	23	20														85
Intercepted	2	0	0	0														2
Gross Yards	201	255	261	248														965
Sacked	2.0	3.0	1.0	3.0														9.0
Yards Lost	15	28	8	12														63
ADVANCES	15	31	25	33														104
Rushes Completions	20	22	23	20														85
Totals	35	53	48	53														189
Total Drives	9	10	10	11														40
PENALTIES																		
Number	5	5	7	3														20
Yards	33	50	87	25														195
FUMBLES																		
Number	1	0	1	1														3
Lost	1	0	0	1														2
PUNTING	470		40.1	400														
Yards	176 4	140 3	164 3	138 3														618
Punts	4 40.8	3 43.3	3 47.0	3 41.3														13 42.9
Net Avg. Gross Avg.	40.8	45.5	47.0 54.7	41.5														42.9
SCORING																		
Points	3	35	30	27														95
Q1	0	7	10	0														17
Q2	3	7	7	17														34
Q3	0	14	0	10														24
Q4	0	7	13	0														20
OT	0	0	0 1	0 1														0 3
TD Rushing TD Passing	0	4	2	2														3 8
TD Fassing TD KO Returns	0	0	0	0														Ő
TD Punt Returns	Ő	0	Ő	Ő														ŏ
TD Sp. Teams	0	0	0	0														Ō
TD Def. Returns	0	0	0	0														0
FG Attempts	1	0	3	2														6
FG Made	1	0	3	2														6
Safety	0	0	0	0														0
2-Pt Attempts	0	0	0	0														0
2-Pt Made TOP	0 25:24	0 33:25	0 30:08	0 34:41														0 30:54
TUP	23.24	33.23	30.00	J4.41														00.04

## **DEFENSE - TEAM STATS - GAME-BY-GAME**

																-		
			021 RE															
	09/12 @	09/20	09/26 @	10/03	10/10 @	10/17 @	10/24	10/28 @	11/07 @	11/14	11/21 @	11/28	12/12	12/19 @	12/25	01/02	01/09 @	
	NO	DET	SF	PIT			WAS			SEA		LAR	СН		CLE	мім		Totals
FIRST DOWNS	110	DLI	01		on	0111		7.011	110	ULR	101114		0111	UAL	ULL		021	Totale
Total	22	19	26	17														84
Rushing	11	7	6	5														29
Passing	10	11	15	11														47
Penalty	1	1	5	1														8
THIRD DOWNS																		
Attempts	10	9	11	11														41
Converted	5 50.0%	4	7	4														20 48.8%
Percentage	50.0 %	44.4 /0	03.0 /0	30.4 /0														40.0/0
FOURTH DOWNS Attempts	2	2	0	2														6
Converted	2	0	Ő	Ō														2
Percentage	100.0%	0.0%	Ō	0.0%														33.3%
TOT. OFFENSE										-				-				
Net Yards	322	344	298	282														1,246
Plays	60	56	65	58														239
Avg./Play	5.4	6.1	4.6	4.9														5.2
RUSHING																		
Net Yards	171	108	67	62														408
Rush. Att.	39	19	21	16														95
Avg./Att.	4.4	5.7	3.2	3.9					_									4.3
PASSING Not Varda	151	236	231	220														838
Net Yards Attempts	21	230	40	40														030 137
Completions	15	26	25	26														92
Intercepted	0	1	1	1														3
Gross Yards	151	246	257	232														886
Sacked	0.0	1.0	4.0	2.0														7.0
Yards Lost	0	10	26	12														48
ADVANCES		10																
Rushes	39 15	19 26	21 25	16 26														95 92
Completions Totals	54	20 45	25 46	20 42														92 187
Total Drives	9	9	10	11														39
PENALTIES	-	-								-				-				
Number	6	9	4	5														24
Yards	36	78	86	34														234
FUMBLES																		
Number	0	2	2	1														5
Lost	0	1	1	1														3
PUNTING																		
Yards	103	107	213	102														525
Punts	2	2	4	3														11
Net Avg. Gross Avg	43.0 51.5	52.5 53.5	46.8 53.3	34.0 34.0														43.6 47.7
Gross Avg.	51.5	55.5	55.5	04.0						-				-				41.1
SCORING Points	38	17	28	17														100
01	3	7	0	7														17
Q2	14	10	7	3														34
Q3	7	0	7	0														14
Q4	14	0	14	7														35
OT	0	0	0	0														0
TD Rushing	0 5	0 2	2 2	1														3 10
TD Passing TD KO Returns	5 0	0	2	0														0
TD Punt Returns	0	0	0	0														ŏ
TD Sp. Teams	Ő	Ő	Ő	Ő														ŏ
TD Def. Returns	Ō	0	0	0														Ō
FG Attempts	1	1	0	1														3
FG Made	1	1	0	1														3
Safety	0	0	0	0														0
2-Pt Attempts	0 0	0 0	0 0	0 0														0 0
2-Pt Made TOP	34:36	26:35																0 29:05
101	01.00	20.00	20.02	20.15														20.00

## SACKS / QB HITS / PASSES DEFENSED

### **2021 REGULAR SEASON**

				QUARTERBACK SACKS
DATE	OPPONENT	SACKS	YARDS	PLAYERS
09/12	at New Orleans	0.0	0	
09/20	Detroit	0.0	0	
09/26	at San Francisco	4.0	26	Kenny Clark 1.0-15.0, Preston Smith 1.0-0.0, Oren Burks 0.5-2.0, Jonathan Garvin 0.5-3.5, Rashan Gary 0.5-2.0, T.J. Slaton 0.5-3.5
10/03	Pittsburgh	2.0	12	Rashan Gary 1.0-6.0, Kingsley Keke 1.0-6.0
10/10	at Cincinnati			**
10/17	at Chicago			
10/24	Washington			
10/28	at Arizona			
11/07	at Kansas City			
11/14	Seattle			
11/21	at Minnesota			
11/28	L.A. Rams			
12/12	Chicago			
12/19	at Baltimore			
12/25	Cleveland			
01/02	Minnesota			
01/09	at Detroit			**
TOTAL	S	6.0	38	RASHAN GARY 1.5-8.0, PRESTON SMITH 1.0-0.0, KINGSLEY KEKE 1.0-6.0, KENNY CLARK 1.0-15.0, OREN BURKS 0.5-2.0, JONATHAN GARVIN 0.5-3.5, T.J. SLATON 0.5-3.5

			QUARTERBACK HITS
DATE	OPPONENT	QBH	PLAYERS
09/12	at New Orleans	3	Rashan Gary 2, Preston Smith 1
09/20	Detroit	6	Rashan Gary 2, Kenny Clark 1, Jonathan Garvin 1, Kevin King 1, Preston Smith 1
09/26	at San Francisco	11	Preston Smith 3, Jonathan Garvin 2, Rashan Gary 2, Oren Burks 1, Kenny Clark 1, Dean Lowry 1, T.J. Slaton 1
10/03	Pittsburgh	5	Rashan Gary 2, De'Vondre Campbell 1, Kenny Clark 1, Kingsley Keke 1
10/10	at Cincinnati		
10/17	at Chicago		
10/24	Washington		
10/28	at Arizona		
11/07	at Kansas City		
11/14	Seattle		
11/21	at Minnesota		
11/28	L.A. Rams		
12/12	Chicago		
12/19	at Baltimore		
12/25	Cleveland		
01/02	Minnesota		
01/09	at Detroit		
TOTAL	S	25	RASHAN GARY 8, PRESTON SMITH 5, KENNY CLARK 3, JONATHAN GARVIN 3, DEAN LOWRY 1, KEVIN KING 1, Oren Burks 1, Kingsley keke 1, t.j. slaton 1, de'vondre campbell 1

			PASSES DEFENSED
DATE	OPPONENT	PD	PLAYERS
09/12	at New Orleans	1	Eric Stokes 1
09/20	Detroit	4	Eric Stokes 2, De'Vondre Campbell 1, Kevin King 1
09/26	at San Francisco	6	Jaire Alexander 3, Darnell Savage 1, Eric Stokes 1, Chandon Sullivan 1
10/03	Pittsburgh	4	Eric Stokes 2, De'Vondre Campbell 1, Kingsley Keke 1
10/10	at Cincinnati		
10/17	at Chicago		
10/24	Washington		
10/28	at Arizona		
11/07	at Kansas City		
11/14	Seattle		
11/21	at Minnesota		
11/28	L.A. Rams		
12/12	Chicago		
12/19	at Baltimore		
12/25	Cleveland		
01/02	Minnesota		
01/09	at Detroit		
TOTAL	S	15	ERIC STOKES 6, JAIRE ALEXANDER 3, DE'VONDRE CAMPBELL 2, KEVIN KING 1, KINGSLEY KEKE 1, DARNELL Savage 1, Chandon Sullivan 1

## **INTERCEPTIONS - FUMBLES**

INTERCEPTIONS			(AS OF OC	CT 5, 2021, 12:32	PM CDT)	2021 : REGULAR SEASON							
PACKERS INTERCEPTIONS													
PLAYERS	TIMES	WHERE/W	/HEN										
De'Vondre Campbell	1	1 Detroit -	(9/20)										
Eric Stokes	1	1 Pittsburg	gh - (10/3)										
Jaire Alexander	1 1 at San Francisco - (9/26)												
2021 TOTALS	3												
			(AS OF OC	CT 5, 2021, 12:32	PM CDT)	2021 : REGULAR SEASON							
PLAYER	FU	MBLES	LOST	OWN RECOVERED	OWN REC YARDS	FUMBLED GAMES							
Jordan Love		1	1	0	0	1 - at New Orleans (9/12);							
Aaron Jones		2	1	0	0	0 - at San Francisco (9/26); 1 - vs Pittsburgh (10/3);							
2021 TOTALS		3	2	0	0								

## **INDIVIDUAL GXG STATS: PASSING**

<b>DA00</b>	NO		2021	neuul	AN SEAS				BY-GAME	OTATO				
PASS								T BEN						
DATE		ATT	CMP	YDS	CMP%	Y/A	Y/C	TD	TD%	INT	INT%	LG	SK/YD	RATE
09/12	at New Orleans							ACTICE SO						
09/20	Detroit							ACTICE SO						
09/26	at San Francisco						PRA	ACTICE SO	UAD					
10/03	Pittsburgh						PR	ACTICE SQ	UAD					
10/10	at Cincinnati													
10/17	at Chicago													
10/24	Washington													
10/28	at Arizona													
11/07	at Kansas City													
11/14	Seattle													-
11/21	at Minnesota													
11/28	L.A. Rams													
12/12	Chicago													-
12/19	at Baltimore													
12/25	Cleveland													
01/02	Minnesota													-
01/09	at Detroit													
TOTAI	S	0	0	0	0.0%	0.0	0.0	0	0.0%	0	0.0%		0/0	0.0
CARE	ER TOTALS	0	0	0	0.0%	0.0	0.0	0	0.0%	0	0.0%	0	0/0	0.0

PASS	ING:						JOR	DAN L	OVE					
DATE	OPP.	ATT	CMP	YDS	CMP%	Y/A	Y/C	TD	TD%	INT	INT%	LG	SK/YD	RATE
09/12	at New Orleans	7	5	68	71.4%	9.7	13.6	0	0.0%	0	0.0%	32	1/4	102.1
09/20	Detroit	0	0	0	0.0%	0.0	0.0	0	0.0%	0	0.0%		0/0	0.0
09/26	at San Francisco						DID NOT	PLAY (NOI	V-INJURY)					
10/03	Pittsburgh						DID NOT	PLAY (NOI	V-INJURY)					
10/10	at Cincinnati													
10/17	at Chicago													
10/24	Washington													
10/28	at Arizona													
11/07	at Kansas City													
11/14	Seattle													
11/21	at Minnesota													
11/28	L.A. Rams													
12/12	Chicago													
12/19	at Baltimore													
12/25	Cleveland													
01/02	Minnesota													
01/09	at Detroit													
TOTA	LS	7	5	68	71.4%	9.7	13.6	0	0.0%	0	0.0%	32	1/4	102.1
CARE	ER TOTALS	7	5	68	71.4%	9.7	0.0	0	0.0%	0	0.0%	32	1/4	102.1

PASSING:						AAF	ION RO	DGERS					
DATE OPP.	ATT	CMP	YDS	CMP%	Y/A	Y/C	TD	TD%	INT	INT%	LG	SK/YD	RATE
09/12 at New Orleans	28	15	133	53.6%	4.8	8.9	0	0.0%	2	7.1%	31	1/11	36.8
09/20 Detroit	27	22	255	81.5%	9.4	11.6	4	14.8%	0	0.0%	50	3/28	145.6
09/26 at San Francisco	33	23	261	69.7%	7.9	11.3	2	6.1%	0	0.0%	47	1/8	113.3
10/03 Pittsburgh	36	20	248	55.6%	6.9	12.4	2	5.6%	0	0.0%	28	3/12	95.6
10/10 at Cincinnati													
10/17 at Chicago													
10/24 Washington													
10/28 at Arizona													
11/07 at Kansas City													
11/14 Seattle													
11/21 at Minnesota													
11/28 L.A. Rams													
12/12 Chicago													
12/19 at Baltimore													
12/25 Cleveland													
01/02 Minnesota													
01/09 at Detroit													
TOTALS	124	80	897	64.5%	7.2	11.2	8	6.5%	2	1.6%	50	8/59	100.8
CAREER TOTALS	6,711	4,365	52,142	65.0%	7.8	0.0	420	6.3%	91	1.4%	93t	476/3,209	103.9

## **INDIVIDUAL GXG STATS: RUSHING**

		2021	REGU		FASON			GAME-	RY-GA	MF ST	2TA				
RUSHING:			DALL (		LAUUN			J DILL				K)	LIN HI	LL	
DATE OPP.	NO.	YDS	AVG	LG	TD	NO.	YDS	AVG	LG	TD	NO.	YDS	AVG	LG	TD
09/12 at New Orleans	1	1	1.0	1	0	4	19	4.8	6	0	5	14	2.8	8	0
09/20 Detroit	0	0	0.0		0	5	18	3.6	8	0	2	8	4.0	5	0
09/26 at San Francisco	o 0	0	0.0		0	6	18	3.0	6	0	0	0	0.0		0
10/03 Pittsburgh	0	0	0.0		0	15	81	5.4	25	0	0	0	0.0		0
10/10 at Cincinnati															
10/17 at Chicago															
10/24 Washington															
10/28 at Arizona															
11/07 at Kansas City															
11/14 Seattle															
11/21 at Minnesota															
11/28 L.A. Rams															
12/12 Chicago															
12/19 at Baltimore															
12/25 Cleveland															
01/02 Minnesota															
01/09 at Detroit															
TOTALS	1	1	1.0	1	0	30	136	4.5	25	0	7	22	3.1	8	0
CAREER TOTALS	63	364	5.8	67	0	76	378	5.0	30t	2	7	22	3.1	8	0

RUSH	HING:		AAR	ON JO	NES			JOF	DAN L	OVE			AARO	N ROD	GERS	
DATE	OPP.	NO.	YDS	AVG	LG	TD	NO.	YDS	AVG	LG	TD	NO.	YDS	AVG	LG	TD
09/12	at New Orleans	5	9	1.8	3	0	0	0	0.0		0	0	0	0.0		0
09/20	Detroit	17	67	3.9	9	1	3	-3	-1.0	-1	0	4	6	1.5	5	0
09/26	at San Francisco	19	82	4.3	12	1		DID NOT	PLAY (NON	-INJURY)		0	0	0.0		0
10/03	Pittsburgh	15	48	3.2	15	0		DID NOT	PLAY (NON	-INJURY)		3	2	0.7	4t	1
10/10	at Cincinnati															
10/17	at Chicago															
10/24	Washington															
10/28	at Arizona															
11/07	at Kansas City															
11/14	Seattle															
11/21	at Minnesota															
11/28	L.A. Rams															
12/12	Chicago															
12/19	at Baltimore															
12/25	Cleveland															
01/02	Minnesota															
01/09	at Detroit															
TOTA		56	206	3.7	15	2	3	-3	-1.0	-1	0	7	8	1.1	5	1
CARE	ER TOTALS	707	3,570	5.0	77t	39	3	-3	-1.0	0	0	659	3,279	5.0	35	32

# INDIVIDUAL GXG STATS: RECEIVING

		20	21 REG	ULAR S	SEASON		IDUAL (	GAME-B	Y-GAN	IE STAT	S				
RECEIVING:		DAVA	NTE AD	AMS			RAN	DALL C	OBB			JOSI/	AH DEG	UARA	
DATE OPP.	NO.	YDS	AVG	LG	TD	NO.	YDS	AVG	LG	TD	NO.	YDS	AVG	LG	TD
09/12 at New Orleans	5	56	11.2	31	0	1	32	32.0	32	0	0	0	0.0		0
09/20 Detroit	8	121	15.1	50	0	3	26	8.7	14	0		ON	INACTIVE L	IST	
09/26 at San Francisco	12	132	11.0	25	1	0	0	0.0		0	1	4	4.0	4	0
10/03 Pittsburgh	6	64	10.7	21	0	5	69	13.8	25	2	0	0	0.0		0
10/10 at Cincinnati															
10/17 at Chicago															-
10/24 Washington															
10/28 at Arizona															
11/07 at Kansas City															
11/14 Seattle															
11/21 at Minnesota															
11/28 L.A. Rams															
12/12 Chicago															
12/19 at Baltimore															
12/25 Cleveland															
01/02 Minnesota															
01/09 at Detroit															
TOTALS	31	373	12.0	50	1	9	127	14.1	32	2	1	4	4.0	4	0
CAREER TOTALS	577	6,941	12.0	66t	63	572	6,920	12.1	75t	49	2	16	8.0	12	0

RECE	IVING:		A	J DILLO	N			AAR	ON JOI	NES			ALL	EN LAZ	ARD	
DATE	OPP.	NO.	YDS	AVG	LG	TD	NO.	YDS	AVG	LG	TD	NO.	YDS	AVG	LG	TD
09/12	at New Orleans	1	7	7.0	7	0	2	13	6.5	7	0	2	16	8.0	14	0
09/20	Detroit	1	8	8.0	8	0	6	48	8.0	13	3	0	0	0.0		0
09/26	at San Francisco	2	8	4.0	6	0	2	14	7.0	11	0	1	42	42.0	42	0
10/03	Pittsburgh	1	16	16.0	16	0	3	51	17.0	26	0	2	33	16.5	28	0
10/10	at Cincinnati															
10/17	at Chicago															
10/24	Washington															
10/28	at Arizona															
11/07	at Kansas City															
11/14	Seattle															
11/21	at Minnesota															
11/28	L.A. Rams															
12/12	Chicago															
12/19	at Baltimore															
12/25	Cleveland															
01/02	Minnesota															
01/09	at Detroit															
TOTA	LS	5	39	7.8	16	0	13	126	9.7	26	3	5	91	18.2	42	0
CARE	ER TOTALS	7	60	8.6	16	0	144	1,183	8.2	67t	9	74	1,026	13.9	72	6

<b>RECEI</b>	/ING:		MARC	EDES L	EWIS			AARC	N ROD	GERS			AMA	RI RODO	GERS	
DATE	OPP.	NO.	YDS	AVG	LG	TD	NO.	YDS	AVG	LG	TD	NO.	YDS	AVG	LG	TD
09/12 a	at New Orleans	1	19	19.0	19	0	0	0	0.0		0	1	19	19.0	19	0
09/20 I	Detroit	0	0	0.0		0	0	0	0.0		0	0	0	0.0		0
09/26 a	at San Francisco	0	0	0.0		0	1	-4	-4.0	-4	0	0	0	0.0		0
10/03 I	Pittsburgh	1	7	7.0	7	0	0	0	0.0		0	0	0	0.0		0
10/10 a	at Cincinnati															
10/17 a	at Chicago															
10/24	Washington															
10/28 a	at Arizona															
11/07 a	at Kansas City															
11/14 \$	Seattle															
11/21 a	at Minnesota															
11/28	L.A. Rams															
12/12 (	Chicago															
12/19 a	at Baltimore															
12/25	Cleveland															
01/02 I	Minnesota															
01/09 a	at Detroit															
TOTAL	S	2	26	13.0	19	0	1	-4	-4.0	-4	0	1	19	19.0	19	0
CAREE	R TOTALS	405	4,830	11.9	63t	37	3	-11	-3.7	0	0	1	19	19.0	19	0

# INDIVIDUAL GXG STATS: RECEIVING

RECEIVING:		MA	LIK TAY	LOR			ROB	ERT TO	NYAN		MAF	RQUEZ V	ALDES	SCANT	LING
DATE OPP.	NO.	YDS	AVG	LG	TD	NO.	YDS	AVG	LG	TD	NO.	YDS	AVG	LG	TD
09/12 at New Orleans	2	14	7.0	7	0	2	8	4.0	5	0	3	17	5.7	10	0
09/20 Detroit	0	0	0.0		0	3	52	17.3	22t	1	0	0	0.0		0
09/26 at San Francisco	0	0	0.0		0	1	6	6.0	6	0	3	59	19.7	47	1
10/03 Pittsburgh	0	0	0.0		0	2	8	4.0	6	0		INJ	URED RESE	RVE	
10/10 at Cincinnati															
10/17 at Chicago															
10/24 Washington															
10/28 at Arizona															
11/07 at Kansas City															
11/14 Seattle															
11/21 at Minnesota															
11/28 L.A. Rams															
12/12 Chicago															
12/19 at Baltimore															
12/25 Cleveland															
01/02 Minnesota															
01/09 at Detroit															
TOTALS	2	14	7.0	7	0	8	74	9.3	22t	1	6	76	12.7	47	1
CAREER TOTALS	7	80	11.4	26	1	74	837	11.3	54t	14	103	1,799	17.5	78t	11

# INDIVIDUAL GXG STATS: DEFENSIVE

								202	21 R	GUI	AR	SEAS	SON	INDI	/IDU	AL D	EFEN	ISIVE	GAM	E-BY-	GAN	1E S1	ATS														
						JAIR	E AL	EXAN	DER									AD	RIAN	AMO	s									KR	IYS E	ARNE	ES				
DATE	OPP.	S	A	TK	TFL	TFLY	SK	SKY	INT	FR	FF	PR	PD	S	A	TK	TFL	TFLY	SK	SKY	INT	FR	FF	PR	PD	S	A	TK	TFL	TFLY	SK	SKY	INT	FR	FF	PR	PD
09/12	at New Orleans	2	2	4	0	0	0.0	0.0	0	0	0	0	0	7	2	9	0	0	0.0	0.0	0	0	0	0	0	7	1	8	0	0	0.0	0.0	0	0	0	0	0
09/20	Detroit	3	1	4	0	0	0.0	0.0	0	0	0	0	0	9	1	10	0	0	0.0	0.0	0	0	0	0	0	4	0	4	0	0	0.0	0.0	0	1	0	0	0
09/26	at San Francisco	4	1	5	0	0	0.0	0.0	1	0	0	0	3	5	0	5	0	0	0.0	0.0	0	0	0	0	0	1	2	3	0	0	0.0	0.0	0	0	0	0	0
10/03	Pittsburgh	0	0	0	0	0	0.0	0.0	0	0	0	0	0	3	2	5	0	0	0.0	0.0	0	0	0	0	0					ON I	NAC	TIVE L	LIST				
10/10	at Cincinnati																																				
10/17	at Chicago																																				
10/24	Washington																																				
10/28	at Arizona																																				
11/07	at Kansas City																																				
11/14	Seattle																																				
11/21	at Minnesota																																				
11/28	L.A. Rams																																				
12/12	Chicago																																				
12/19	at Baltimore																																				
12/25	Cleveland																																				
01/02	Minnesota																																				
01/09	at Detroit																																				
TOTALS		9	4	13	0	0	0.0	0.0	1	0	0	0	3	24	5	29	0	0	0.0	0.0	0	0	0	0	0	12	3	15	0	0	0.0	0.0	0	1	0	0	0
CAREER	TOTALS	151	52	203	7	37	1.5	7.0	5	1	2	2	54	397	107	504	23	56	5.0	25.0	7	4	3	6	34	59	34	93	5	15	1.0	5.0	0	1	1	1	0

			_		_	Н	ENF	RY BL	AC	(	_	_	_	_		_	_		0	REN	BURK	s	_	_	_	_		_	_	D	E'V01	IDRE	CAM	PBEL	L	_		
DATE	OPP.	S	A	TK	TFL	TFL)	Y S	SK SK	(Y I	NT	FR	FF	PR	PD	S	A	TK	TFL	TFLY	SK	SKY	INT	FR	FF	PR	PD	S	A	TK	TFL	TFLY	SK	SKY	INT	FR	FF	PR	PD
09/12	at New Orleans	0	0	0	0	0	0	.0 0.	0	0	0	0	0	0	1	0	1	0	0	0.0	0.0	0	0	0	0	0	5	1	6	0	0	0.0	0.0	0	0	0	0	0
09/20	Detroit	0	0	0	0	0	0	.0 0.	0	0	0	0	0	0	0	0	0	0	0	0.0	0.0	0	0	0	0	0	10	3	13	0	0	0.0	0.0	1	0	0	0	1
09/26	at San Francisco	0	1	1	0	0	0	.0 0.	0	0	0	0	0	0	1	1	2	0	0	0.5	2.0	0	0	0	1	0	5	6	11	0	0	0.0	0.0	0	1	0	0	0
10/03	Pittsburgh	0	0	0	0	0	0	.0 0.	0	0	0	0	0	0	3	3	6	1	0	0.0	0.0	0	0	0	0	0	5	4	9	0	0	0.0	0.0	0	0	0	1	1
10/10	at Cincinnati																																					
10/17	at Chicago																																					
10/24	Washington																																					
10/28	at Arizona																																					
11/07	at Kansas City																																					
11/14	Seattle																																					
11/21	at Minnesota																																					
11/28	L.A. Rams																																					
12/12	Chicago																																					
12/19	at Baltimore																																					
12/25	Cleveland																																					
01/02	Minnesota																																					
01/09	at Detroit																																					
TOTALS		0	1	1	0	0	0	.0 0.	0	0	0	0	0	0	5	4	9	1	0	0.5	2.0	0	0	0	1	0	25	14	39	0	0	0.0	0.0	1	1	0	1	2
CAREER	TOTALS	3	1	4	0	0	0	.0 0.	0	0	0	1	0	0	30	14	44	2	1	0.5	2.0	0	0	1	1	0	328	173	501	25	108	7.5	61.5	4	2	6	14	21

						K	ENNY	CLAR	K								J	ONA	THAP	N GAI	RVIN									R/	SHA	N GAF	<u>IY</u>				
DATE	OPP.	S	A	TK	TFL	TFLY	SK	SKY	INT	FR	FF	PR	PD	S	A T	КΤ	IFL T	FLY	SK	SKY	INT	FR	FF	PR	PD	S	A	TK	TFL	TFLY	Sk	SKY	INT	FR	FF	PR	PD
09/12	at New Orleans	3	2	5	0	0	0.0	0.0	0	0	0	0	0	0	0 0	)	0	0	0.0	0.0	0	0	0	0	0	0	0	0	0	0	0.0	0.0	0	0	0	2	0
09/20	Detroit	2	3	5	0	0	0.0	0.0	0	0	0	1	0	1	0 1		0	0	0.0	0.0	0	0	0	1	0	0	2	2	0	0	0.0	0.0	0	0	0	2	0
09/26	at San Francisco	2	1	3	0	0	1.0	15.0	0	0	0	1	0	1	1 2	2	0	0	0.5	3.5	0	0	0	2	0	0	1	1	0	0	0.5	5 2.0	0	0	0	2	0
10/03	Pittsburgh	1	3	4	1	2	0.0	0.0	0	1	0	1	0	1	0 1		0	0	0.0	0.0	0	0	0	0	0	4	2	6	1	6	1.0	0.6	0	0	0	2	0
10/10	at Cincinnati																																				
10/17	at Chicago																																				
10/24	Washington																																				
10/28	at Arizona																																				
11/07	at Kansas City																																				
11/14	Seattle																																				
11/21	at Minnesota																																				
11/28	L.A. Rams																																				
12/12	Chicago																																				
12/19	at Baltimore																																				
12/25	Cleveland																																				
01/02	Minnesota																																				
01/09	at Detroit																																				
TOTALS		8	9	17	1	2	1.0	15.0	0	1	0	3	0	3	1 4	1	0	0	0.5	3.5	0	0	0	3	0	4	5	9	1	6	1.5	5 8.0	0	0	0	8	0
CAREER	TOTALS	187	145	332	33	123	19.5	133.0	0	5	4	54	6	5	4 9	)	0	0	0.5	3.5	0	0	0	3	0	37	37	74	9	49	8.5	5 52.0	0	2	0	26	1

						Sł	IEM	AR	JE/	N-CI	HAR	LES				1				KI	NGS	LEYK	EKE					Т					P	KEVI	N KI	NG					
DATE	OPP.	S	A	. 1	rk	TFL	TFL	Y.	SK	SKY	IN	FR	FF	PR	PD	S	A	TK	TFL	TFL	Y S	K SK	/ IN	IT F	R FF	E P	RP	D	s	A	ТΚ	TFL	TFL	( S	K SK	(Y I	NT	FR	FF	PR	PD
09/12	at New Orleans									TIVE						0	2	2	0	0	0	0 0.0	1	) (	0 0	(	) (	1	1	0	1	0	0	0.	0 0.	0	0	0	0	0	0
09/20	Detroit						ON	IIA	AC	IVE	LIST					0	1	1	0	0	0	0 0.0	10	) (	0 0	0	) (	) :	2	2	4	0	0	0.	0 0.	0	0	0	0	1	1
09/26	at San Francisco	0	0		0	0	0		0.0	0.0	0	0	0	0	0	0	2	2	0	0	0	0 0.0	1 0	) (	0 0	(	) (	1					ON								
10/03	Pittsburgh	1	0		1	0	0		0.0	0.0	0	0	0	0	0	1	0	1	0	0	1.	0 6.0	10	) (	1 1		1 1						ON	INAC	CTIV	E LI	ST				
10/10	at Cincinnati																																								
10/17	at Chicago																																								
10/24	Washington																																								
10/28	at Arizona																																								
11/07	at Kansas City																																								
11/14	Seattle																																								
11/21	at Minnesota																																								
11/28	L.A. Rams																																								
12/12	Chicago																																								
12/19	at Baltimore																																								
12/25	Cleveland																																								
01/02	Minnesota																																								
01/09	at Detroit																																								
TOTALS		1	0		1	0	0	Ι	0.0	0.0	0	0	0	0	0	1	5	6	0	0	1	0 6.0	1 0	) (	1	1	1 1		3	2	5	0	0	0.	0 0.	0	0	0	0	1	1
CAREER	TOTALS	1	0		1	0	0		0.0	0.0	0	0	0	0	0	20	18	38	3	21	5	0 33.	0 0	) (	12	1	0 3	1	32 4	12	174	6	10	1.	0 2.	0	6	2	2	2	35

## INDIVIDUAL GXG STATS: DEFENSIVE

						TYLE	RL	ANCAS	STER									D	EAN L	OWR	Y				-					CHA	UNCE	Y RIV	ERS				
DATE	OPP.	S	A	TK	TFL	TFLY	S	( SKY	INT	FR	FF	PR	PD	8	A	TK	TFL	. TFLY	SK	SKY	INT	FR	FF	PR	PD	S	A	TK	TFL	TFLY	' SK	SKY	INT	FR	FF	PR	PD
09/12	at New Orleans	1	1	2	0	0	0.	0.0	0	0	0	0	0	3	1	4	0	0	0.0	0.0	0	0	0	0	0	0	0	0	0	0		0.0		0	0	0	0
09/20	Detroit	0	1	1	0	0	0.	0.0	0	0	0	0	0	0	4	4	0	0	0.0	0.0	0	0	0	0	0					NO	T ON	ROST	TER				
09/26	at San Francisco	1	1	2	0	0		0.0	0	0	0	0	0	1	1	2	0	0	0.0	0.0	0	0	0	1	0	1	0	1	0	0	0.0	0.0	0	0	0	0	0
10/03	Pittsburgh					RESE	RV	E/COV	ID-15	9				2	0	2	0	0	0.0	0.0	0	0	0	0	0	1	0	1	0	0	0.0	0.0	0	0	0	0	0
10/10	at Cincinnati																																				
10/17	at Chicago																																				
10/24	Washington																																				
10/28	at Arizona																																				
11/07	at Kansas City																																				
11/14	Seattle																																				
11/21	at Minnesota																																				
11/28	L.A. Rams																																			_	
12/12	Chicago																																				
12/19	at Baltimore																																			_	
12/25	Cleveland																																				
01/02	Minnesota																																			_	
01/09	at Detroit																																			_	
TOTALS		2	3	5	0	0	0.	0.0	0	0	0	0	0	6	6	12	0	0	0.0	0.0	0	0	0	1	0	2	0	2	0	0	0.0	0.0	0	0	0	0	0
CAREER	TOTALS	50	47	97	6	13	1.	5 9.0	0	1	1	3	1	122	93	215	21	96	10.0	82.0	1	3	1	25	11	2	0	2	0	0	0.0	0.0	0	0	0	0	0

						DAR	NELL	SAV	AGE									T	J. SLAT	DN									PR	ESTO	N SMI	ſH				
DATE	OPP.	S	A	TK	TFL	TFLY	SK	SKY	INT	FR	FF	PR	PD	S	А	ТК	TFL	TFLY	SK SK	Y IN	IT FF	FF	PR	PD	S	A	ТΚ	TFL	TFLY	SK	SKY	INT	FR	FF	PR	PD
09/12	at New Orleans	0	1	1	0	0	0.0	0.0	0	0	0	0	0	2	0	2	0	0	0.0 0.	1 0	0 0	0	0	0	4	1	5	0	0	0.0	0.0	0	0	0	1	0
09/20	Detroit	2	0	2	0	0	0.0	0.0	0	0	0	0	0	1	0	1	0	0	0.0 0.	) (	0 0	0	0	0	0	0	0	0	0	0.0	0.0	0	0	0	1	0
09/26	at San Francisco	6	0	6	1	1	0.0	0.0	0	0	0	0	1	0	1	1	0	0	0.5 3.	i (	0 0	0	1	0	3	1	4	1	3	1.0	0.0	0	0	0	3	0
10/03	Pittsburgh	1	0	1	0	0	0.0	0.0	0	0	0	0	0	0	1	1	0	0	0.0 0.	) (	0 0	0	0	0	0	0	0	0	0	0.0	0.0	0	0	0	0	0
10/10	at Cincinnati																																			
10/17	at Chicago																																			
10/24	Washington																																			
10/28	at Arizona																																			
11/07	at Kansas City																																			
11/14	Seattle																																			
11/21	at Minnesota																																			
11/28	L.A. Rams																																			-
12/12	Chicago																																			
12/19	at Baltimore																																			
12/25	Cleveland																																			
01/02	Minnesota																																			
01/09	at Detroit																																			
TOTALS		9	1	10	1	1	0.0	0.0	0	0	0	0	1	3	2	5	0	0	0.5 3.	i (	0 1	0	1	0	7	2	9	1	3	1.0	0.0	0	0	0	5	0
CAREER	TOTALS	106	40	146	5	17	1.0	10.0	6	1	2	3	20	3	2	5	0	0	0.5 3.	i (	1 0	0	1	0	181	108	289	48	247	41.5	293.5	5	4	4	104	19

						1	ZA'D	ARIL	IS SM	ITH									E	RIC S	TOKE	S									CHAN	IDON	SULL	IVAN	(		_	_
DATE	OPP.			тк	-		FL Y	•	SKY	INT					s	A	тк	TEI	TFL		SKY	шт				PD	s	A	TV	TFL	TFL		SKY	INT			PR	BD
09/12	at New Orleans		0	1	1		-	0.0		0	0	0	0	0	0	0	0	0	0		0.0	0	0	0	0	1	1	0	1	0	0		0.0	0	0	0		0
09/20	Detroit	+÷	_	· ·	1.				RESE		-	-			1	0	1	0	0		0.0	0	0	0	0	2	0	1	1	0	0		0.0	0	0	0		0
09/26	at San Francisco	-				-	NJU	RED	RESE	RVE					1	4	5	0	0		0.0	0	0	0	0	1	0	0	0	0	0		0.0	0	0	0	0	1
10/03	Pittsburgh		-		-	1	NJU	IRED	RESE	RVE					8	0	8	0	0	0.0		1	0	0	0	2	2	1	3	0	0		0.0	0	0	0		0
10/10	at Cincinnati	1	_		_											-	-		-			-	-	-							-					-		-
10/17	at Chicago		_		_	_																																_
10/24	Washington		_		_																																	
10/28	at Arizona																																				_	_
11/07	at Kansas City																																					_
11/14	Seattle																																					
11/21	at Minnesota																																					
11/28	L.A. Rams																																					
12/12	Chicago																																					
12/19	at Baltimore																																					
12/25	Cleveland																																					
01/02	Minnesota																																					
01/09	at Detroit																																					
TOTALS		1	0	1	(				0.0	0	0	0	0	0		4		0	0		0.0	1	0	0	0	6	3	2	5	0	0		0.0	0	0	0	0	
CAREER	TOTALS	151	99	250	) 5	5 3	02	44.5	310. 5	0	2	8	126	7	10	4	14	0	0	0.0	0.0	1	0	0	0	6	58	24	82	0	0	0.0	0.0	2	0	1	1	16

						TY	SUN	IMEF	IS									ISA	AC Y	'IADO	M				
DATE	OPP.	8	A	ΤK	TFL	TFLY	SK	SKY	INT	FR	FF	PR	PD	S	A	TK	TFL	TFLY	SK	SKY	INT	FR	FF	PR	PD
09/12	at New Orleans	0	0	0	0	0	0.0	0.0	0	0	0	0	0	1	0	1	0	0	0.0	0.0	0	0	0	0	0
09/20	Detroit	0	0	0	0	0	0.0	0.0	0	0	0	0	0	0	0	0	0	0	0.0	0.0	0	0	0	0	0
09/26	at San Francisco	3	0	3	0	0	0.0	0.0	0	0	0	0	0	0	0	0	0	0	0.0	0.0	0	0	0	0	0
10/03	Pittsburgh	1	0	1	0	0	0.0	0.0	0	0	0	0	0	2	1	3	0	0	0.0	0.0	0	0	0	0	0
10/10	at Cincinnati																								
10/17	at Chicago																								
10/24	Washington																								
10/28	at Arizona																								
11/07	at Kansas City																								
11/14	Seattle																								
11/21	at Minnesota																								
11/28	L.A. Rams																								
12/12	Chicago																								
12/19	at Baltimore																								
12/25	Cleveland																								
01/02	Minnesota																								
01/09	at Detroit																								
TOTALS		4	0	4	0	0	0.0	0.0	0	0	0	0	0	3	1	4	0	0	0.0	0.0	0	0	0	0	0
CAREER	TOTALS	23	8	31	0	0	0.0	0.0	0	0	0	0	1	73	31	104	1	9	0.5	7.5	1	0	1	1	12

## INDIVIDUAL GXG STATS: FIELD GOALS

			2021	REGULAR SE	ASON INDIVI	DUAL GAME	-BY-GAME ST	ATS			
FIELD	GOALS:					MASON	CROSBY				
DATE	OPP.	0-19	20-29	30-39	40-49	50+	TOTAL	FGM	FGA	PCT	LG
09/12	at New Orleans	0/0	0/0	1/1	0/0	0/0	1/1	1	1	100.0%	39
09/20	Detroit	0/0	0/0	0/0	0/0	0/0	0/0	0	0	0.0%	0
09/26	at San Francisco	0/0	0/0	1/1	0/0	2/2	3/3	3	3	100.0%	54
10/03	Pittsburgh	0/0	2/2	0/0	0/0	0/0	2/2	2	2	100.0%	29
10/10	at Cincinnati										
10/17	at Chicago										
10/24	Washington										
10/28	at Arizona										
11/07	at Kansas City										
11/14	Seattle										
11/21	at Minnesota										
11/28	L.A. Rams										
12/12	Chicago										
12/19	at Baltimore										
12/25	Cleveland										
01/02	Minnesota										
01/09	at Detroit										
TOTAL	S	0/0	2/2	2/2	0/0	2/2	6/6	6	6	100.0%	54

## INDIVIDUAL GXG STATS: PUNTING

			2021 REGUL	AR SEASON IND	IVIDUAL GAME	-BY-GAME STATS			
PASSING:					COREY BO	<u>DJORQUEZ</u>			
DATE OPP.		NO.	YDS	AVG	TB	IN 20	LG	NET	BLK
09/12 at New C	Orleans	4	176	44.0	0	1	59	40.8	0
09/20 Detroit		3	140	46.7	0	2	56	43.3	0
09/26 at San Fr	rancisco	3	164	54.7	0	1	63	47.0	0
10/03 Pittsburg	gh	3	138	46.0	0	1	57	41.3	0
10/10 at Cincin	inati								
10/17 at Chicag	go								
10/24 Washing	ton								
10/28 at Arizon	na								
11/07 at Kansa	s City								
11/14 Seattle									
11/21 at Minne	isota								
11/28 L.A. Ram	ns								
12/12 Chicago									
12/19 at Baltim	nore								
12/25 Clevelan	d								
01/02 Minneso	ita								
01/09 at Detroi	it								
TOTALS		13	618	47.5	0	5	63	42.9	0

# INDIVIDUAL GXG STATS: KICKOFF RETURNS

2021 REGULAR SEASON INDIVIDUAL GAME-BY-GAME STATS													
KICKOFF RETURNS:		KYLIN HILL						AARON JONES					
DATE	OPP.	NO.	YDS	AVG	LG	FC	TD	NO.	YDS	AVG	LG	FC	TD
09/12	at New Orleans	2	29	14.5	17	0	0	0	0	0.0		0	0
09/20	Detroit	2	60	30.0	41	0	0	0	0	0.0		0	0
09/26	at San Francisco	1	21	21.0	21	0	0	0	0	0.0		0	0
10/03	Pittsburgh	2	37	18.5	21	0	0	1	10	10.0	10	0	0
10/10	at Cincinnati												
10/17	at Chicago												
10/24	Washington												
10/28	at Arizona												
11/07	at Kansas City												
11/14	Seattle												
11/21	at Minnesota												
11/28	L.A. Rams												
12/12	Chicago												
12/19	at Baltimore												
12/25	Cleveland												
01/02	Minnesota												
01/09	at Detroit												
TOTALS		7	147	21.0	41	0	0	1	10	10.0	10	0	0

# INDIVIDUAL GXG STATS: PUNT RETURNS

DUNT	DETUDNO.		2021 REGULAR SEASO				
	RETURNS:			AMARI R			
DATE		NO.	YDS	AVG	LG	FC	TD
09/12	at New Orleans	1	17	17.0	17	0	0
09/20	Detroit	1	2	2.0	2	1	0
09/26	at San Francisco	1	6	6.0	6	1	0
10/03	Pittsburgh	1	0	0.0		0	0
10/10	at Cincinnati						
10/17	at Chicago						
10/24	Washington						
10/28	at Arizona						
11/07	at Kansas City						
11/14	Seattle						
11/21	at Minnesota						
11/28	L.A. Rams						
12/12	Chicago						
12/19	at Baltimore						
12/25	Cleveland						
01/02	Minnesota						
01/09	at Detroit						
TOTAL	S	4	25	6.3	17	2	0

# INDIVIDUAL SINGLE-GAME HIGHS

Touchdowns	4	Aaron Jones	vs. Lions	09/2
Passes Attempted	36	Aaron Rodgers	vs. Steelers	10/0
Passes Completed	23	Aaron Rodgers	at 49ers	09/2
Completion Percentage	81.4	Aaron Rodgers	vs. Lions	09/2
Passing Yards	261	Aaron Rodgers	at 49ers	09/2
Yards Per Attempt	9.7	Jordan Love	at Saints	09/1
Fouchdown Passes	4	Aaron Rodgers	vs. Lions	09/2
Pass Receptions	12	Davante Adams	at 49ers	09/2
Receiving Yards	132	Davante Adams	at 49ers	09/2
Fouchdown Receptions	3	Aaron Jones	vs. Lions	09/2
Rushing Yards	82	Aaron Jones	at 49ers	09/2
Rushing Attempts	19	Aaron Jones	at 49ers	09/2
Rushing Average	5.4	AJ Dillon	vs. Steelers	10/2
				10/0
Rushing Touchdowns	1	Aaron Rodgers Aaron Jones	vs. Steelers at 49ers	10/0
				09/2
		Aaron Jones	vs. Lions	
ards From Scrimmage	132	Davante Adams	at 49ers	09/2
Combined Net Yards	132	Davante Adams	at 49ers	09/
nterceptions Made	1	Eric Stokes	vs. Steelers	10/
		Jaire Alexander	at 49ers	09/
		De'Vondre Campbell	vs. Lions	09/2
nterceptions Thrown	2	Aaron Rodgers	at Saints	09/
NT Return Yards	30	Jaire Alexander	at 49ers	09/2
lackles la	13	De'Vondre Campbell	vs. Lions	09/2
Sacks	1.0	Rashan Gary	vs. Steelers	10/0
		Kingsley Keke	vs. Steelers	10/0
		Kenny Clark	at 49ers	09/
		Preston Smith	at 49ers	09/2
Punts	4	Corey Bojorquez	at Saints	09/
Punts Inside the 20	2	Corey Bojorquez	vs. Lions	09/2
Punting Average	54.7	Corey Bojorquez	at 49ers	09/2
Punt Returns	1	Amari Rodgers	vs. Steelers	10/0
		Amari Rodgers	at 49ers	09/2
		Amari Rodgers	vs. Lions	09/2
		Amari Rodgers	at Saints	09/
Punt Return Yards	17	Amari Rodgers	at Saints	09/
Cickoff Returns	2	Kylin Hill	vs. Steelers	10/0
		Kylin Hill	vs. Lions	09/2
		Kylin Hill	at Saints	09/
Kickoff Return Yards	60	Kylin Hill	vs. Lions	09/2
Field Goals Attempted	3	Mason Crosby	at 49ers	09/2
Field Goals Made	3	Mason Crosby	at 49ers	09/2

2021 REGULAR SEASON GREEN BAY PACKE	RS LUNGEST PL	AYS		
Run From Scrimmage	25	AJ Dillon	vs. Steelers	10/03
Touchdown Run	4	Aaron Rodgers	vs. Steelers	10/03
Passing Long	50	Aaron Rodgers	vs. Lions	09/20
Touchdown Pass Long	23	Aaron Rodgers	vs. Steelers	10/03
Pass Reception	50	Davante Adams	vs. Lions	09/20
Touchdown Reception	23	Randall Cobb	vs. Steelers	10/03
Interception Return	30	Jaire Alexander	at 49ers	09/26
Longest Opponent's Fumble Return	3	De'Vondre Campbell	at 49ers	09/26
Punt Return	17	Amari Rodgers	at Saints	09/12
Kickoff Return	41	Kylin Hill	vs. Lions	09/20
Punt	63	Corey Bojorquez	at 49ers	09/26
Field Goal	54	Mason Crosby	at 49ers	09/26
Field Goal Attempt	54	Mason Crosby	at 49ers	09/26

## **SCORING DRIVES**

				15 ZU21	REGUL	AR SEASON SC		165		
			DRIVE				FIRST			
DATE	OPPONENT	ACQUIRED	START	PLAYS	YARDS	Q TIME	DOWNS	SCORING PLAY	GB	OPI
09/12	at New Orleans	Kickoff	GB 25	6	54	Q2 1:07	3	M. Crosby: 39-yard FG	3	17
09/20	Detroit	Kickoff	GB 25	11	75	Q1 6:51	6	A. Jones: 4-yard pass from A.	7	7
		Kickoff	GB 44	10	56	Q2 5:30	5	Rodgers	14	14
		Kickoff	GB 13	8	87	Q3 4:34	3	A. Jones: 1-yard pass from A.	21	17
		Downs	GB 25	11	75	Q3 5:46	6	Rodgers	28	17
		Fumble	DET 23	5	23	Q3 2:21	3	R. Tonyan: 22-yard pass from A. Rodgers A. Jones: 11-yard pass from A.	35	17
								Rodgers Q4: A. Jones: 1-yard run		
09/26	at San Francisco	Kickoff	GB 25	8	39	Q1 4:54	2	M. Crosby: 54-yard FG	3	0
		Punt	GB 20	7	80	Q1 4:06	4	D. Adams: 1-yard pass from A.	10	0
		Punt	GB 13	9	87	Q2 3:46	4	Rodgers	17	0
		Punt	GB 14	10	86	Q3 5:57	5	A. Jones: 3-yard run	24	14
		Fumble	SF 38	5	18	Q4 2:19	1	Q4: M. Valdes-Scantling: 12-yard	27	21
		Kickoff	GB 25	6	42	Q4 0:37	2	pass from A. Rodgers M. Crosby: 38-yard FG M. Crosby: 51-yard FG	30	28
10/03	Pittsburgh	Punt	GB 36	13	64	Q1 4:51	5	Q2: A. Rodgers: 4-yard run	7	7
		Fumble	PIT 23	4	23	Q2 1:33	1	R. Cobb: 23-yard pass from A.	14	7
		Kickoff	GB 16	13	76	Q2 5:36	5	Rodgers	17	10
		Kickoff	GB 25	12	64	Q3 5:29	4	M. Crosby: 26-yard FG	20	10
		Punt	PIT 40	4	40	Q3 2:15	3	M. Crosby: 29-yard FG R. Cobb: 1-yard pass from A. Rodgers	27	10
10/10	at Cincinnati									
10/17	at Chicago									
10/24	Washington									
10/28	at Arizona									
11/07	at Kansas City									
11/14	Seattle									
11/21	at Minnesota									
11/28	L.A. Rams									
12/12	Chicago									
12/19	at Baltimore									
12/25	Cleveland									
01/02	Minnesota									
01/09	at Detroit									
	AVG			8.4	58.2	3:58	3.6			
	TOTALS			142		67:32	62			

# **DRIVE CHARTS - OPENING DRIVES**

						202	1 RE	GULAF	R SEAS	ON							
					PAC	(ERS							<b>OPPO</b>	NENT			
			FIRS	T HALF			SECOI	ND HAL	F		FIRS	T HALF		:	SECO	ND HAL	F
DATE	OPPONENT	PLAYS	YDS	TIME	RESULT	PLAYS	YDS	TIME	RESULT	PLAYS	YDS	TIME	RESULT	PLAYS	YDS	TIME	RESULT
09/12	at New Orleans	7	13	3:51	Punt	10	66	5:30	INT	9	49	4:00	FG	6	10	3:19	Punt
09/20	Detroit	11	75	6:51	TD	8	87	4:34	TD	7	75	4:24	TD	8	50	4:33	Downs
09/26	at San Francisco	8	39	4:54	FG	3	8	1:43	Punt	5	16	2:41	Punt	13	83	7:19	TD
10/03	Pittsburgh	8	38	5:54	Punt	12	64	5:29	FG	8	75	4:56	TD	5	12	2:30	Punt
10/10	at Cincinnati																
10/17	at Chicago																
10/24	Washington																
10/28	at Arizona																
11/07	at Kansas City																
11/14	Seattle																
11/21	at Minnesota																
11/28	L.A. Rams																
12/12	Chicago																
12/19	at Baltimore																
12/25	Cleveland																
01/02	Minnesota																
01/09	at Detroit																

# **DRIVE EFFICIENCY - GAME-BY-GAME**

						(THROUG	H WEEK 4	)						
DATE	TEAMS	DRIVES	3/0UT	TD	FGA	FGM	PNT	DWN	TRN	SAF	CLK	POINTS	PTS/DRV	EFF
9/12	Green Bay	9	3	0	1	1	4	1	3	0	0	3	0.33	0.111
	at New Orleans	9	2	5	1	1	2	0	0	0	1	38	4.22	0.667
9/20	Green Bay	10	4	5	0	0	3	0	0	0	2	35	3.50	0.500
1	Detroit	9	1	2	1	1	2	2	2	0	0	17	1.89	0.333
9/26	Green Bay	10	2	3	3	3	3	1	0	0	0	30	3.00	0.600
	at San Francisco	10	3	4	0	0	4	0	2	0	0	28	2.80	0.400
10/3	Green Bay	11	2	3	2	2	3	1	1	0	1	27	2.45	0.455
	Pittsburgh	11	3	2	1	1	3	2	2	0	0	17	1.55	0.273
10/10	Green Bay													
	at Cincinnati													
10/17	Green Bay													
	at Chicago													
10/24	Green Bay													
	Washington													
10/28	Green Bay													
	at Arizona													
11/7	Green Bay													
	at Kansas City													
11/14	Green Bay													
	Seattle													
11/21	Green Bay													
	at Minnesota													
11/28	Green Bay													
	L.A. Rams													
12/12	Green Bay													
	Chicago													
12/19	Green Bay													
	at Baltimore													
12/25	Green Bay													
	Cleveland													
1/2	Green Bay													
	Minnesota													
1/9	Green Bay													
	at Detroit													
TOTALS	PACKERS	40	11	11	6	6	13	3	4	0	3	95	2.38	0.425
	OPPONENTS	39	9	13	3	3	11	4	6	0	1	100	2.56	0.410

2021 REGULAR SEASON GREEN BAY PACKERS DRIVES ENDED BY...

# YARDS GAINED BY DOWN

						PA			1 REG	ULAR	SEA	SON 1	ARDS	GAIN	ED BY	DOW	N		0000						
							PACK												OPPO						
Dete	0		ST DO									H DO			T DO									H DO	
Date	Opponent	Att		Avg			Avg			Avg	-	Yds		Att	Yds			Yds				Avg		Yds	
09/12	at New Orleans	22	87	4.0	17	98	5.8	10	39	3.9	3	5	1.7	26	122	4.7	22	153	7.0	10	34	3.4	2	13	6.5
09/20	Detroit	29	110	3.8	23	130	5.7	9	83	9.2	0	0	0.0	26	147	5.7	19	134	7.1	9	63	7.0	2	0	0.0
09/26	at San Francisco	28	156	5.6	19	100	5.3	11	97	8.8	1	0	0.0	32	128	4.0	22	88	4.0	11	82	7.5	0	0	0.0
10/03	Pittsburgh	31	134	4.3	25	150	6.0	15	83	5.5	1	0	0.0	25	111	4.4	20	121	6.1	11	49	4.5	2	1	0.5
10/10	at Cincinnati																								
10/17	at Chicago																								
10/24	Washington																								
10/28	at Arizona																								
11/07	at Kansas City																								
11/14	Seattle																								
11/21	at Minnesota																								
11/28	L.A. Rams																								
12/12	Chicago																								
12/19	at Baltimore																								
12/25	Cleveland																								
01/02	Minnesota																								
01/09	at Detroit																								
	TOTALS	110	487	4.4	84	478	5.7	45	302	6.7	5	5	1.0	109	508	4.7	83	496	6.0	41	228	5.6	6	14	2.3

# THIRD-DOWN EFFICIENCY

PACKERS 2021 REGULAR SASON THIRD-DOWN EFFICIENCY											
Opponent	3rd & 1	3rd & 2	3rd & 3	3rd & 4	3rd & 5	3rd & 6	3rd & 7	3rd & 8	3rd & 9	3rd & 10+	Total
at New Orleans	0/0	0/0	0/1	0/0	0/1	0/0	1/4	0/0	0/2	0/2	1/10
Detroit	1/1	0/1	0/0	0/0	0/1	1/1	1/1	0/0	0/0	2/4	5/9
at San Francisco	0/0	0/1	2/2	1/3	0/0	1/1	0/0	0/1	0/0	1/3	5/11
Pittsburgh	3/3	0/0	1/2	1/3	0/0	1/1	1/1	0/0	1/2	1/3	9/15
at Cincinnati											
at Chicago											
Washington											
at Arizona											
at Kansas City											
Seattle											
at Minnesota											
L.A. Rams											
Chicago											
at Baltimore											
Cleveland											
Minnesota											
at Detroit											
TOTALS	4/4	0/2	3/5	2/6	0/2	3/3	3/6	0/1	1/4	4/12	20 / 45
	100.0%	0.0%	60.0%	33.3%	0.0%	100.0%	50.0%	0.0%	25.0%	33.3%	44.4%
	3RD & 1	1-3:7/11=	63.6%	3RD & 4	4-6:5/11=	45.5%	3R	D & 7-10+:	8 / 23 = 34	.8%	
	at New Orleans Detroit at San Francisco Pittsburgh at Cincinnati at Chicago Washington at Arizona at Kansas City Seattle at Minnesota L.A. Rams Chicago at Baltimore Cleveland Minnesota at Detroit	at New Orleans         0 / 0           Detroit         1 / 1           at San Francisco         0 / 0           Pittsburgh         3 / 3           at Cincinati            at Cincinati            at Cincinati            at Cincinati            at Cincinati            at Arizona            at Arizona            at Minnesota            Cleveland            Minnesota            at Baltimore            at Detroit            4t Old.0%         4 / 4	Opponent         3rd & 1         3rd & 2           at New Orleans         0 / 0         0 / 0           Detroit         1 / 1         0 / 1           at San Francisco         0 / 0         0 / 1           at San Francisco         0 / 0         0 / 1           at San Francisco         0 / 0         0 / 1           at Gincinnati             at Chicago             dat Chicago             at Arizona             at Kansas City             at Minnesota             L A Rams             at Battimore             at Battimore             at Detroit             at Detroit	Opponent         3rd & 1         3rd & 2         3rd & 3           at New Orleans         0 / 0         0 / 0         0 / 1           Detroit         1 / 1         0 / 1         0 / 0           at San Francisco         0 / 0         0 / 1         2 / 2           Pittsburgh         3 / 3         0 / 0         1 / 2         2           Pittsburgh         3 / 3         0 / 0         1 / 2         2           at Cincinnati              at Cincinnati              at Arizona              at Arizona              Seattle              Seattle              LA Rams              Chicago              At Barms              Chicago              Olveland              Minnesota	Opponent         3rd & 1         3rd & 2         3rd & 3         3rd & 4           at New Orleans         0 / 0         0 / 0         0 / 0         0 / 0           Detroit         1 / 1         0 / 1         0 / 0         0 / 0           at San Francisco         0 / 0         0 / 1         2 / 2         1 / 3           at San Francisco         0 / 0         0 / 1         2 / 2         1 / 3           at Cincinnati               at Cincinnati               at Chicago               at Arizona               at Kansas City               Seattle               L A Rams               Clickago               Clickago               Clickago	PROKERS           Opponent         Grd & 1         3rd & 2         3rd & 4         3rd & 5           at New Orleans         0 / 0         0 / 0         0 / 1         0 / 0         0 / 1           Detroit         1 / 1         0 / 1         0 / 0         0 / 1         0 / 0         0 / 1           Detroit         1 / 1         0 / 1         0 / 0         0 / 1         2 / 0         0 / 1           at San Francisco         0 / 0         0 / 1         2 / 2         1 / 3         0 / 0           Pittsburgh         3 / 3         0 / 0         1 / 2         1 / 3         0 / 0           at Cincinati                 at Chicago                 da Kansas City                 Seattle                 L A Rams                 L A Battimore	PACKERS           Opponent         3rd & 1         3rd & 2         3rd & 4         3rd & 5         3rd & 65         3rd & 65	Opponent         3rd & 1         3rd & 2         3rd & 3rd & 3rd & 3rd & 4         3rd & 4         3rd & 5         3rd & 6         3rd & 7         3rd	PACKERS           Opponent         3rd & 1         3rd & 2         3rd & 3         3rd & 4         3rd & 5         3rd & 6         3rd & 7         3rd & 8           at New Orleans         0 / 0         0 / 0         0 / 1         0 / 0         0 / 1         0 / 0         0 / 1         0 / 0         1 / 1         0 / 0         0 / 1         0 / 0         0 / 1         1 / 1         0 / 0         0 / 0         1 / 1         1 / 1         0 / 0         0 / 0         1 / 1         1 / 1         0 / 0         0 / 0         1 / 1         1 / 1         0 / 0         0 / 0         0 / 1         1 / 1         1 / 1         0 / 0         0 / 0         0 / 0         0 / 0         1 / 1         1 / 1         0 / 0         0 / 0         0 / 0         1 / 1         1 / 1         0 / 0         0 / 0         0 / 0         0 / 0         1 / 1         1 / 1         0 / 0         0 / 0         1         1 / 1         0 / 0         0 / 0         1         1 / 1         0 / 0         0 / 0         0 / 0         1         1 / 1         1 / 1         0 / 0         0         0         0         0         0         0         0         0         0         0         0         0         0         0	Opponent         3rd & 1         3rd & 2         3rd & 3         3rd & 4         3rd & 5         3rd & 6         3rd & 7         3rd & 8         <	Opponent         3rd & 1         3rd & 2         3rd & 4         3rd & 4         3rd & 5         3rd & 6         3rd & 6         3rd & 8         3rd & 8         3rd & 10+           at New Orleans         0 / 0         0 / 0         0 / 1         0 / 0         0 / 1         0 / 0         1 / 4         0 / 0         0 / 2         0 / 2           Detroit         1 / 1         0 / 1         0 / 0         0 / 1         0 / 0         1 / 1         0 / 0         0 / 2         0 / 2           Detroit         1 / 1         0 / 1         0 / 0         0 / 1         1 / 1         1 / 1         0 / 0         0 / 0         2 / 4           at San Francisco         0 / 0         0 / 1         2 / 2         1 / 3         0 / 0         1 / 1         1 / 1         0 / 0         1 / 2         1 / 3           at Gincinnati <td< td=""></td<>

#### OPPONENT 2021 REGULAR SEASON THIRD-DOWN EFFICIENCY

			UFFUN		EUULAN SE	ASUN THIN	D-DOWN E	FFIGIENGI				
0PP0NENT Date Ownerset 3rd & 1 3rd & 2 3rd & 3 3rd & 5 3rd & 5 3rd & 5 3rd & 7 3rd & 8 3rd & 0 3rd & 10 To												
Date	Opponent	3rd & 1	3rd & 2	3rd & 3	3rd & 4	3rd & 5	3rd & 6	3rd & 7	3rd & 8	3rd & 9	3rd & 10+	Total
09/12	at New Orleans	2/2	1/2	0/0	0/0	0/0	0/0	0/1	2/2	0/0	0/3	5/10
09/20	Detroit	3/3	0/0	1/3	0/0	0/0	0/0	0/0	0/1	0/2	0/0	4/9
09/26	at San Francisco	2/4	0/0	0/1	1/1	0/0	0/1	0/0	1/1	1/1	2/2	7/11
10/03	Pittsburgh	1/1	1/1	1/1	1/3	0/2	0/1	0/0	0/1	0/0	0/1	4/11
10/10	at Cincinnati											
10/17	at Chicago											
10/24	Washington											
10/28	at Arizona											
11/07	at Kansas City											
11/14	Seattle											
11/21	at Minnesota											
11/28	L.A. Rams											
12/12	Chicago											
12/19	at Baltimore											
12/25	Cleveland											
01/02	Minnesota											
01/09	at Detroit											
	TOTALS	8 / 10	2/3	2/5	2/4	0/2	0/2	0/1	3/5	1/3	2/6	20 / 41
		80.0%	66.7%	40.0%	50.0%	0.0%	0.0%	0.0%	60.0%	33.3%	33.3%	48.8%
		3RD & 1	-3: 12 / 18	= 66.7%	3RD &	4-6:2/8=	25.0%	3R	D & 7-10+:	6 / 15 = 40.	.0%	

# FOURTH-DOWN EFFICIENCY

				2021 RE	GULAR SE	ASON FOUF	RTH-DOWN	<b>EFFICIEN</b>	CY				
				PAC							NENT		
Date	Opponent	4th & 1	4th & 2	4th & 3	4th & 4	4th & 5+	Total	4th & 1	4th & 2	4th & 3	4th & 4	4th & 5+	Total
09/12	at New Orleans	2/3	0/0	0/0	0/0	0/0	2/3	1/1	0/0	0/0	0/0	1/1	2/2
09/20	Detroit	0/0	0/0	0/0	0/0	0/0	0/0	0/1	0/0	0/1	0/0	0/0	0/2
09/26	at San Francisco	0/1	0/0	0/0	0/0	0/0	0/1	0/0	0/0	0/0	0/0	0/0	0/0
10/03	Pittsburgh	0/0	0/0	0/0	0/1	0/0	0/1	0/0	0/0	0/0	0/1	0/1	0/2
10/10	at Cincinnati												
10/17	at Chicago												
10/24	Washington												
10/28	at Arizona												
11/07	at Kansas City												
11/14	Seattle												
11/21	at Minnesota												
11/28	L.A. Rams												
12/12	Chicago												
12/19	at Baltimore												
12/25	Cleveland												
01/02	Minnesota												
01/09	at Detroit												
	TOTALS	2/4	0 / 0	0/0	0/1	0/0	2/5	1/2	0 / 0	0/1	0/1	1/2	2/6
		50.0%	0.0%	0.0%	0.0%	0.0%	40.0%	50.0%	0.0%	0.0%	0.0%	50.0%	33.3%

## **INSIDE THE 20**

DATE	OPPONENT	OFFENSE	DEFENSE
09/12	at New Orleans	Interception Fumble	TD - Pass TD - Pass TD - Pass TD - Pass TD - Pass
09/20	Detroit	TD - Pass TD - Pass TD - Pass TD - Run	TD - Pass TD - Pass
09/26	at San Francisco	FG - 54 yards TD - Pass Downs TD - Run TD - Pass	TD - Run TD - Pass TD - Run TD - Pass
10/03	Pittsburgh	TD - Run FG - 26 yards FG - 29 yards TD - Pass	TD - Run
10/10	at Cincinnati		
10/17	at Chicago		
10/24	Washington		
10/28	at Arizona		
11/07	at Kansas City		
11/14	Seattle		
11/21	at Minnesota		
11/28	L.A. Rams		
12/12	Chicago		
12/19	at Baltimore		
12/25	Cleveland		
01/02	Minnesota		
01/09	at Detroit		

	OFFENSE	DEFENSE
Inside the 20	15	11
Scores	12	11
Touchdowns	9	11
Field Goals	3	0
Total Points in 20	72	77
Fumbles	1	0
Interceptions	1	0
Missed Field Goals	0	0
Lost on Downs	1	0
End of Half/Game	0	0
TDs Outside	2	2
Red-Zone Percentage	60.0	100.0

## **GOAL-TO-GO SITUATIONS**

DATE	OPPONENT	OFFENSE	DEFENSE
09/12	at New Orleans	Fumble	TD - Pass
			TD - Pass
			TD - Pass
09/20	Detroit	TD - Pass	TD - Pass
		TD - Pass	TD - Pass
		TD - Run	
09/26	at San Francisco	TD - Pass	TD - Run
		TD - Run	TD - Pass
			TD - Run
10/03	Pittsburgh	TD - Run	TD - Run
		Field Goal - 29 yards	
		TD - Pass	
10/10	at Cincinnati		
10/17	at Chicago		
10/24	Washington		
10/28	at Arizona		
11/07	at Kansas City		
11/14	Seattle		
11/21	at Minnesota		
11/28	L.A. Rams		
12/12	Chicago		
12/19	at Baltimore	-	
12/25	Cleveland		
01/02	Minnesota		
01/09	at Detroit		

	OFFENSE	DEFENSE
Goal-To-Go Situations	9	9
Scores	8	9
Touchdowns	7	9
Field Goals	1	0
Total Points	52	63
Fumbles	1	0
Interceptions	0	0
Missed Field Goals	0	0
Lost on Downs	0	0
End of Half/Game	0	0
Goal-to-Go Percentage	77.8	100.0

# **BIG PLAYS OF 20+ YARDS**

2021 REC	ULAR SEASON -	BIG P	LAYS OF 20+ YARDS										
DATE	OPPONENT	QTR	PACKERS PLAYER	RUN	PASS	DOWN	RESULT	QTR	OPP. PLAYER	RUN	PASS	DOWN	RESULT
09/12	at New Orleans	2	Aaron Rodgers -> Davante Adams		31	1-10-GB 48	FG	4	Jameis Winston -> Deonte Harris		55t	2-10-NO 45	TD
		4	Jordan Love -> Randall Cobb		32	2-9-GB 38	FUM						
09/20	Detroit	3	Aaron Rodgers -> Davante Adams		50	3-12-GB 24	TD	1	Jared Goff -> Quintez Cephus		46	3-1-DET 34	TD
		3	Aaron Rodgers -> Robert Tonyan		22t	3-6-DET 22	TD	2	Jared Goff -> T.J. Hockenson		20	2-8-GB 45	FG
		3	Aaron Rodgers -> Davante Adams		22	2-5-DET 33	TD	4	Jared Goff run	26		2-10-DET 19	INT
								4	Jared Goff -> Trinity Benson		24	1-10-DET 21	Downs
09/26	at San	1	Aaron Rodgers -> Allen Lazard		42	3-3-GB 32	FG	4	Jimmy Garoppolo -> George Kittle		39	3-10-SF 25	TD
	Francisco	1	Aaron Rodgers -> Marquez Valdes-Scantling		47	2-8-GB 34	TD						
		4	Aaron Rodgers -> Davante Adams		25	1-10-GB 25	FG						
10/03	Pittsburgh	1	Aaron Rodgers -> Davante Adams		21	2-7-GB 38	Punt	1	Ben Roethlisberger -> Diontae Johnson		45t	3-4-GB 45	TD
		2	Aaron Rodgers -> Randall Cobb		23t	3-10-PIT 23	TD	4	Ben Roethlisberger -> James Washington		30	2-10-GB 39	TD
		3	Aaron Rodgers -> Randall Cobb		25	3-7-GB 28	FG						
		3	Aaron Rodgers -> Aaron Jones		26	2-10-PIT 37	FG						
		3	AJ Dillon run	25		2-7-PIT 26	TD						
		3	Aaron Rodgers -> Allen Lazard		28	1-10-GB 33	FUM						
10/10	at Cincinnati		-										
10/17	at Chicago		-						-				
10/24	Washington												
10/28	at Arizona												
11/07	at Kansas City												
11/14	Seattle								-				
11/21	at Minnesota		-						-				
11/28	L.A. Rams								-				
12/12	Chicago												
12/19	at Baltimore								-				
12/25	Cleveland												
01/02	Minnesota												
01/09	at Detroit								-				
TOTALS			14 - 419 (29.9), 2 TDS (1 RUN, 0	TDS. 13	PASSES	5. 2 TDS)			8 - 285 (35.6), 2 TDS (1 RUN, 0	TDS. 7 F	ASSES	2 TDS)	

# BIG PLAYS: RUSH 10+, RECEPTIONS 20+, RETURNS 30+

		RUSHES			RECEPTIONS					RETURNS				
DATE OPPONENT	GAIN	PLAYER	QTR	RESULT	GAIN	PLAYER	QTR	RESULT	GAIN	PLAYER	QTR	RESULT		
09/12 at New Orleans					31	Davante Adams	2	FG						
					32	Randall Cobb	4	Fumble						
09/20 Detroit					50	Davante Adams	3'	TD	41	Kylin Hill (KR)	2	TD		
					22t	Robert Tonyan	3'	TD						
					22	Davante Adams	3	TD						
09/26 at San Francisco	10	Aaron Jones	2	Downs	42	Allen Lazard	1	FG	30	Jaire Alexander (INT)	2	INT		
	12	Aaron Jones	3	TD	47	Marquez Valdes-Scantling	1	TD						
	12	Aaron Jones	4	FG	25	Davante Adams	4	FG						
10/03 Pittsburgh	15	Aaron Jones	2	FG	21	Davante Adams	1	Punt						
	25	AJ Dillon	3	TD	23t	Randall Cobb	2	TD						
					25	Randall Cobb	3'	FG						
					26	Aaron Jones	3'	FG						
					28	Allen Lazard	3	Fumble						
10/10 at Cincinnati														
10/17 at Chicago														
10/24 Washington														
10/28 at Arizona														
11/07 at Kansas City														
11/14 Seattle														
11/21 at Minnesota														
11/28 L.A. Rams														
12/12 Chicago														
12/19 at Baltimore														
12/25 Cleveland														
01/02 Minnesota														
01/09 at Detroit														

- result within the same drive

# **BIG-YARDAGE GAMES**

	2021 REGULAR SEASON BIG-YARDAGE GAMES											
100-YARD PASS RECEIVERS												
DATE	OPPONENT	PLAYER	REC.	YDS.	AVG.	LG	TD					
9/20	vs. Detroit	Davante Adams	8	121	15.1	50	0					
9/26	at San Francisco	Davante Adams	12	132	11.0	25	1					

2021 OPPONENTS BIG-YARDAGE GAMES [none]

# **COMPLETIONS BY DISTANCE**

				2021 REG	ULAR SEA	SON			
Date	Opponent	Quarterback	Loss	0-9	10-19	20-29	30-39	40-49	50+
09/12	at New Orleans	Love		3	1		1		
09/12	at new orieans	Rodgers		11	3		1		
09/20	Detroit	Rodgers		11 (2)	8 (1)	2 (1)			1
09/26	at San Francisco	Rodgers	1	11 (1)	8 (1)	1		2	
10/03	Pittsburgh	Rodgers	1	8 (1)	6	4 (1)	1		
10/10	at Cincinnati								
10/17	at Chicago								
10/24	Washington								
10/28	at Arizona								
11/07	at Kansas City								
11/14	Seattle								
11/21	at Minnesota								
11/28	L.A. Rams								
12/12	Chicago								
12/19	at Baltimore								
12/25	Cleveland								
01/02	Minnesota								
01/09	at Detroit								
	PLAYER TOTALS	Love		3	1		1		
	PLATER IUTALS	Rodgers	2	41 (4)	25 (2)	7 (2)	2	2	1
		TEAM TOTALS	2	44 (4)	26 (2)	7 (2)	3	2	1

# WEEKLY INDIVIDUAL STATISTICAL LEADERS

				2021 REGULAR	SEASON	GREE	N BAY PACKERS	WEEK-BY-WE	EK	LEADERS (THROUGH W	EEK 4)		
		SCORING		PASSING YARDS	CAR	RIES	RUSHING YARD	S RECEPTIO	NS	RECEIVING YARDS	TACKLES	SOLO TACKLES	SACKS
DATE	OPPONENT	PLAYER	NO.	PLAYER NO	. PLAYE	RNO	PLAYER NO	PLAYER	NO.	PLAYER NO.	PLAYER NO	PLAYER NO.	PLAYER NO
09/12	at Saints	M. Crosby	3	A. Rodgers 133	3 A. Jone	s 5	A. Dillon 19	D. Adams	5	D. Adams 56	A. Amos 9	A. Amos 7	
					K. Hill							K. Barnes	
09/20	Lions	A. Jones	24	A. Rodgers 25	5 A. Jone	s 17	A. Jones 67	D. Adams	8	D. Adams 121	D. Campbell 13	D. Campbell 10	
09/26	at 49ers	M. Crosby	12	A. Rodgers 26	I A. Jone	s 19	A. Jones 82	D. Adams	12	D. Adams 132	D. Campbell 11	D. Savage 6	P. Smith 1.0
													K. Clark
10/03	Steelers	R. Cobb	12	A. Rodgers 24			A. Dillon 81	D. Adams	6	R. Cobb 69	D. Campbell 9	E. Stokes 8	R. Gary 1.0
					A. Dillo	n							K. Keke
10/10	at Bengals												
10/17	at Bears												
10/24	Washington												
10/28	at Cardinals												
11/07	at Chiefs												
11/14	Seahawks												
11/21	at Vikings										-		
11/28	Rams												
12/12	Bears												
12/19	at Ravens												
12/25	Browns												
01/02	Vikings								-				
01/09	at Lions												
MOST TI		M. CROSBY	2	A. RODGERS 4	A. JON	ES 4	A. DILLON 2	D. ADAMS	4	D. ADAMS 3	D. CAMPBELL 3		P. SMITH 1
(INCLUDI	NG TIES)						A. JONES					K. BARNES	K. CLARK
												D. CAMPBELL	R. GARY
												D. SAVAGE	K. KEKE
												E. STOKES	

								OPPON	ENTS										
		SCORING		PASSING YARD	IS	CARRIES	5	RUSHING YARD:	S RE	CEPTIONS	;	RECEIVING YAF	RDS	TACKLES		SOLO TACKLE	S	SACKS	
DATE	OPPONENT	PLAYER I	١0.	PLAYER N	10.	PLAYER I	NO.	PLAYER NO.	PLAY	R I	10.	PLAYER	NO.	PLAYER	NO.	PLAYER	NO.	PLAYER	NO.
09/12	at Saints	J. Johnson	12	J. Winston 1	48	A. Kamara	20	A. Kamara 83	A. Kar J. Joh A. Tra	nson	3	D. Harris	72	Z. Baun	5	Z. Baun		M. Davenport T. Kpassagnon	1.0
09/20	Lions	T. Hockenson Q. Cephus	6	J. Goff 2	46	D. Swift	8	J. Goff 46	T. Hoo	kenson	8	T. Hockenson	66	A. Anzalone	10	A. Anzalone		M. Brockers C. Harris	1.0
09/26		T. Sermon T. Lance K. Juszczyk B. Aiyuk	6	J. Garoppolo 2	:57	T. Sermon	10	T. Sermon 31	G. Kitl	le	7	G. Kittle	92	A. Al-Shaair	10	A. Al-Shaair F. Warner E. Moseley	5	A. Armstead	1.0
10/03		N. Harris D. Johnson	6	B. 2 Roethlisberger	32	N. Harris	15	N. Harris 62	D. Jot	inson	9	D. Johnson		M. Fitzpatrick C. Heyward J. Schobert	8	M. Fitzpatrick T. Edmunds	6	T. Watt	2.0
10/10	at Bengals																		
10/17	at Bears																		
10/24	Washington																		
10/28	at Cardinals																		
11/07	at Chiefs																		
11/14	Seahawks																		
11/21	at Vikings																		
11/28	Rams																		
12/12	Bears																		
12/19	at Ravens																		
12/25	Browns																		
01/02	Vikings																		
01/09	at Lions																		

# TURNOVER CHART

		2021 REGULAR SEASON - DEFENSIVE TAKEAWAYS				
DATE	OPPONENT	TAKEAWAY	QTR.	SCORE	YD-LINE	RESULT
09/12	at New Orleans	None				
09/20	Detroit	K. Barnes FR (J. Goff fumble) D. Campbell INT (J. Goff)	3 4	28-17 35-17	DET-23 GB-43	TD Punt
09/26	at San Francisco	J. Alexander INT (J. Garoppolo) D. Campbell FR (J. Garoppolo fumble)	2 4	10-0 24-21	GB-38 SF-41	Downs FG
10/03	Pittsburgh	K. Clark FR (K. Keke FF) E. Stokes INT (B. Roethlisberger)	2 4	7-7 27-17	PIT-23 GB-42	TD EOG
10/10	at Cincinnati					
10/17	at Chicago					
10/24	Washington	-				
10/28	at Arizona					
11/07	at Kansas City					
11/14	Seattle	-				
11/21	at Minnesota					
11/28	L.A. Rams					
12/12	Chicago					
12/19	at Baltimore					
12/25	Cleveland	-				
01/02	Minnesota	-				
01/09	at Detroit					

		2021 REGULAR SEASON - OFFENSIVE GIVEAWAYS				
DATE	OPPONENT	TAKEAWAY	QTR.	SCORE	YD-LINE	RESULT
09/12	at New Orleans	A. Rodgers INT (P. Adebo) A. Rodgers INT (M. Williams) J. Love fumble (T. Kpassagnon FF; K. Elliss FR)	3 3 4	3-17 3-17 3-38	NO-7 NO-35 NO-2	Punt TD EOG
09/20	Detroit	None				
09/26	at San Francisco	None				
10/03	Pittsburgh	A. Jones fumble (C. Wormley FF; T. Watt FR)	3	27-10	PIT-35	Punt
10/10	at Cincinnati	-				
10/17	at Chicago	-				
10/24	Washington	-				
10/28	at Arizona					
11/07	at Kansas City					
11/14	Seattle	-				
11/21	at Minnesota					
11/28	L.A. Rams					
12/12	Chicago	-				
12/19	at Baltimore					
12/25	Cleveland					
01/02	Minnesota					
01/09	at Detroit					

		EASON - TURNOVERS
Offense:	4 Giveaways 7 Points (1 TD, 0 FG)	Ratio
Defense:	6 Takeaways 17 Points (2 TD, 1 FG)	+2 (6 takes, 4 gives)
Special Teams:	0 Giveaways 0 Points (0 TD, 0 FG)	Points Off Turnovers Ratio
	0 Takeaways 0 Points (0 TD, 0 FG)	+10 (17 scored, 7 allowed)

## TAKEAWAY/GIVEAWAY CHART

		GB +/-	GB	POINTS OFF	GB	POINTS OFF	POINTS OFF
DATE	OPPONENT	RATIO	TAKES	TAKES	GIVES	GIVES	TO RATIO
09/12	at New Orleans	-3	0 (0 FUM, 0 INT)	0	3 (1 FUM, 2 INT)	7	-7
09/20	Detroit	+2	2 (1 FUM, 1 INT)	7	0 (0 FUM, 0 INT)	0	+7
09/26	at San Francisco	+2	2 (1 FUM, 1 INT)	3	0 (0 FUM, 0 INT)	0	+3
10/03	Pittsburgh	+1	2 (1 FUM, 1 INT)	7	1 (1 FUM, 0 INT)	0	+7
10/10	at Cincinnati						
10/17	at Chicago						
10/24	Washington						
10/28	at Arizona						
11/07	at Kansas City						
11/14	Seattle						
11/21	at Minnesota						
11/28	L.A. Rams						
12/12	Chicago						
12/19	at Baltimore						
12/25	Cleveland						
01/02	Minnesota						
01/09	at Detroit						
	TOTALS	+2	6 (3 FUM, 3 INT)	17	4 (2 FUM, 2 INT)	7	+10

# **TEAM HIGHS AND LOWS**

HIGH		2021 neu	ULAR SEASON GREEN BAY PACKERS OFFENSIVE HIGHS	S AND LOWS		
піцп	DATE		(THROUGH WEEK 4)		DATE	LIOW
35	<b>DATE</b> 9/20	OPPONENT vs. Detroit	CATEGORY Points	at New Orleans	<b>DATE</b> 9/12	<b>LOW</b> 3
35 17	10/3	vs. Pittsburgh	Points in a Quarter	at New Orleans	9/12	3
				at San Francisco vs. Pittsburgh	9/26 10/3	
21	9/20	vs. Detroit	Points in a Half	at New Orleans	I 9/12	0
5 72	9/20 10/3	vs. Detroit vs. Pittsburgh	Total Touchdowns Total Plays	at New Orleans at New Orleans	9/12	0
367	10/3	vs. Pittsburgh	Total Net Yards	at New Orleans	9/12 9/12	229
25	9/20	vs. Detroit	Total First Downs	at New Orleans	9/12	14
9 16	10/3 9/20	vs. Pittsburgh vs. Detroit	First Downs Rushing First Downs Passing	at New Orleans at New Orleans	9/12 9/12	2 9
4	9/20	vs. Detroit	First-Down Penalties	vs. Pittsburgh	1 10/3	1
60.0%	10/3	vs. Pittsburgh	I NIRG-DOWN Efficiency	at New Orleans	9/12 9/12	10.0%
6 131	9/26	at San Francisco vs. Pittsburgh	Average Yards Per Pláy Total Net Yards Rushing	at New Orleans at New Orleans	9/12	4.4
33	10/3	vs. Pittsburgh	Rushing Attempts	at New Orleans	9/12 9/12	15
4	9/26 9/20	at San Francisco vs. Detroit	Rushing Average Yards	at New Orleans at New Orleans	9/12 9/12	2.9
253	9/26	at San Francisco	Rushing Touchdowns Total Net Yards Passing	at New Orleans	9/12	186
36	10/3	vs. Pittsburgh	Passing Attempts	vs. Detroit	9/20	27
23	9/26	at San Francisco	Passing Completions	at New Orleans vs. Pittsburgh	9/12 10/3	20
4	9/20	vs. Detroit	Passing Touchdowns	at New Orleans	I 9/12	0
7.6	9/20	vs. Detroit	Passing Yards Average	at New Orleans	9/12	5
2	9/12	at New Orleans	Passes Thrown for Interception	vs. Detroit at San Francisco	9/20 9/26	0
				vs. Pittsburgh	10/3	
3	9/20	vs. Detroit	Times Sacked	at San Francisco	9/26	1
3 28	9/20 9/20	vs. Detroit vs. Detroit	QB Sacks Sack Yards Lost	at San Francisco at San Francisco	9/26 9/26	1 8
4	9/12	at New Orleans	Total Punts	vs. Detroit	9/20	3
				at San Francisco	9/26 10/3	
176	9/12	at New Orleans	Total Punt Yards	vs. Pittsburgh vs. Pittsburgh	10/3	138
54.7	9/26	at San Francisco	Punt Gross Average Yards	at New Orleans	9/12 9/12	44
47	9/26 9/12	at San Francisco at New Orleans	Punt Net Average Yards Punt Returns	at New Orleans at New Orleans	9/12 9/12	40.8
1	5/12	at new orieans	r unit neturnis	vs. Detroit	9/20	1
				at San Francisco	9/26	
17	9/12	at New Orleans	Punt Return Yards	vs. Pittsburgh vs. Pittsburgh	10/3 10/3	0
17.0	9/12	at New Orleans	Punt Return Yards Average	vs. Pittsburgh	10/3	0.0
3	10/3	vs. Pittsburgh	Kickoff Returns	at San Francisco	9/26	1
60 7	9/20 9/26	vs. Detroit at San Francisco	Kickoff Return Yards Total Penalties	at San Francisco vs. Pittsburgh	9/26 10/3	21
87	9/26	at San Francisco	Penalty Yards	vs. Pittsburgh	10/3	25 0
1	9/12 9/12	at New Orleans at New Orleans	Total Fumbles Fumbles Lost	vs. Detroit vs. Detroit	9/20 9/20	0
	9/12	at new orieans	Fulliples Lost	at San Francisco	9/20	0
34:41	10/3	vs. Pittsburgh	Time of Possession	at New Orleans	9/12	25:24
04.41						
3	9/12	at New Orleans	Turnovers	vs. Detroit	9/20	0
3 78,281	9/12 10/3	at New Orleans vs. Pittsburgh	Turnovers Attendance	vs. Detroit at San Francisco at New Orleans	9/20 9/26 9/12	0 35,242
3		vs. Pittsburgh	Attendance SULAR SEASON GREEN BAY PACKERS DEFENSIVE HIGHS	vs. Detroit at San Francisco at New Orleans	9/20 9/26	
3 78,281	10/3	vs. Pittsburgh	Attendance SULAR SEASON GREEN BAY PACKERS DEFENSIVE HIGHS (TRROUGH WEEK 4)	vs. Detroit at San Francisco at New Orleans	9/20 9/26 9/12	35,242
3 78,281 HIGH	10/3	vs. Pittsburgh 2021 REG OPPONENT	Attendance ULAR SEASON GREEN BAY PACKERS DEFENSIVE HIGHS (THROUGH WEEK 4) CATEGORY	vs. Detroit at San Francisco at New Orleans S AND LOWS	9/20 9/26 9/12 DATE	35,242
3 78,281 <u>HIGH</u> 38	10/3	vs. Pittsburgh 2021 REG OPPONENT at New Orleans	Attendance SULAR SEASON GREEN BAY PACKERS DEFENSIVE HIGHS (THROUGH WEEK 4) CATEGORY Points	vs. Detroit at San Francisco at New Orleans S AND LOWS OPPONENT vs. Detroit vs. Pittsburgh	9/20 9/26 9/12 <b>DATE</b> 9/20 10/3	35,242
3 78,281 HIGH	10/3	vs. Pittsburgh 2021 REG OPPONENT	Attendance ULAR SEASON GREEN BAY PACKERS DEFENSIVE HIGHS (THROUGH WEEK 4) CATEGORY	vs. Detroit at San Francisco at New Orleans S AND LOWS OPPONENT vs. Detroit vs. Pittsburgh vs. Detroit	9/20 9/26 9/12 <b>DATE</b> 9/20 10/3	35,242
3 78,281 <u>HIGH</u> 38	10/3	vs. Pittsburgh 2021 REG OPPONENT at New Orleans	Attendance SULAR SEASON GREEN BAY PACKERS DEFENSIVE HIGHS (THROUGH WEEK 4) CATEGORY Points	vs. Detroit at San Francisco at New Orleans S AND LOWS OPPONENT vs. Detroit vs. Pittsburgh vs. Detroit at San Francisco vs. Pittsburgh	9/20 9/26 9/12 <b>DATE</b> 9/20 10/3 9/20 9/26	35,242
3 78,281 HIGH 38 14 21	10/3 DATE 9/12 9/12	vs. Pittsburgh 2021 REG OPPONENT at New Orleans at New Orleans at New Orleans	Attendance IULAR SEASON GREEN BAY PACKERS DEFENSIVE HIGHS (TROUCH WEEK 4) CATEGORY Points Points in a Quarter Points in a Half	vs. Detroit at San Francisco at New Orleans S AND LOWS OPPONENT vs. Detroit vs. Pittsburgh vs. Detroit at San Francisco vs. Pittsburgh	9/20 9/26 9/12 <b>DATE</b> 9/20 10/3 9/20 9/26 10/3 9/20	35,242
3 78,281 HIGH 38 14	10/3 DATE 9/12 9/12	vs. Pittsburgh 2021 REG OPPONENT at New Orleans at New Orleans	Attendance RULAR SEASON GREEN BAY PACKERS DEFENSIVE HIGHS (THROUGH WEEK 4) CATEGORY Points Points in a Quarter	vs. Detroit at San Francisco at New Orleans SAND LOWS OPPONENT vs. Detroit vs. Pittsburgh vs. Detroit at San Francisco vs. Pittsburgh vs. Detroit vs. Detroit	9/20 9/26 9/12 <b>DATE</b> 9/20 10/3 9/20 9/26 10/3 9/20 9/20	35,242
3 78,281 HIGH 38 14 21 5 65	10/3 <b>DATE</b> 9/12 9/12 9/12 9/12 9/26	vs. Pittsburgh 2021 REC OPPONENT at New Orleans at New Orleans at New Orleans at New Orleans at San Francisco	Attendance KULAR SEASON GREEN BAY PACKERS DEFENSIVE HIGHS (THROUGH WEEK 4) CATEGORY Points Points in a Quarter Points in a Half Total Touchdowns Total Plays	vs. Detroit at San Francisco at New Orleans 3 AND LOWS 0PPONENT vs. Detroit vs. Pittsburgh vs. Detroit vs. Detroit vs. Detroit vs. Detroit vs. Detroit	9/20 9/26 9/12 9/12 9/20 10/3 9/20 9/20 9/20 9/20 9/20 10/3 9/20	35,242
3 78,281 HIGH 38 14 21 5 65 344	10/3 DATE 9/12 9/12 9/12 9/12 9/12 9/26 9/20	vs. Pittsburgh 2021 REC OPPONENT at New Orleans at New Orleans at New Orleans at New Orleans at New Orleans at San Francisco vs. Detroit	Attendance ULAR SEASON GREEN BAY PACKERS DEFENSIVE HIGHS (THROUGH WEEK 4) CATEGORY Points Points in a Quarter Points in a Alalf Total Plays Total Plays Total Plays	vs. Detroit at San Francisco at New Orleans 3 AND LOWS OPPONENT vs. Detroit vs. Pittsburgh vs. Detroit vs. Detroit vs. Detroit vs. Detroit vs. Detroit vs. Detroit vs. Detroit vs. Detroit vs. Detroit vs. Detroit	9/20 9/26 9/12 <b>DATE</b> 9/20 10/3 9/20 9/20 9/20 10/3 9/20 10/3	35,242
3 78,281 HIGH 38 14 21 5 65 344 26	10/3 <b>DATE</b> 9/12 9/12 9/12 9/12 9/12 9/26 9/20 9/26	vs. Pittsburgh 2021 REG OPPONENT at New Orleans at New Orleans at New Orleans at New Orleans at San Francisco vs. Detroit at San Francisco	Attendance ULAR SEASON GREEN BAY PACKERS DEFENSIVE HIGHS (THROUGH WEEK 4) CATEGORY Points in a Quarter Points in a Alaff Total Plays Total First Downs Total First Downs First Downs Rushing	vs. Detroit at San Francisco at New Orleans SAND LOWS OPPONENT vs. Detroit vs. Potroit at San Francisco vs. Detroit vs. Detroit vs. Detroit vs. Detroit vs. Pittsburgh vs. Detroit vs. Pittsburgh vs. Pittsburgh	9/20 9/26 9/12 0/12 9/20 10/3 9/20 9/20 10/3 9/20 10/3 9/20 10/3 10/3	35,242
3 78,281 HIGH 38 14 21 5 65 344 26 11 15	10/3 9/12 9/12 9/12 9/12 9/12 9/26 9/20 9/26 9/26 9/26	vs. Pittsburgh 2021 REG OPPONENT at New Orleans at New Orleans at New Orleans at New Orleans at San Francisco vs. Detroit at San Francisco at San Francisco at San Francisco	Attendance WUAR SEASON GREEN BAY PACKERS DEFENSIVE HIGHS (THROUGH WEEK 4) CATEGORY Points Points in a Quarter Points in a Half Total Touchdowns Total Net Yards Total Net Yards Total Net Yards Total Net Yards Total Net Yards First Downs Rushing First Downs Passing	vs. Detroit at San Francisco at New Orleans SAND LOWS OPPONENT vs. Detroit vs. Potroit vs. Detroit at San Francisco vs. Detroit vs. Detroit vs. Detroit vs. Detroit vs. Pittsburgh vs. Pittsburgh vs. Pittsburgh vs. Pittsburgh vs. Pittsburgh at New Orleans	9/20 9/26 9/21 9/20 10/3 9/20 9/20 9/20 9/20 9/20 9/20 9/20 9/20	35,242 LOW 17 0 0 2 56 282 17 5 10
3 78,281 HIGH 38 14 21 5 65 344 26 11	10/3 9/12 9/12 9/12 9/12 9/12 9/20 9/20 9/20 9/22	vs. Pittsburgh 2021 REC OPPOHENT at New Orleans at New Orleans at New Orleans at New Orleans at New Orleans at San Francisco vs. Detroit at San Francisco at New Orleans	Attendance ULAR SEASON GREEN BAY PACKERS DEFENSIVE HIGHS (THROUGH WEEK 4) CATEGORY Points in a Quarter Points in a Alaff Total Plays Total First Downs Total First Downs First Downs Rushing	vs. Detroit at San Francisco at New Orleans 3 AND LOWS 0PPONENT vs. Detroit vs. Pittsburgh vs. Detroit at San Francisco vs. Pittsburgh vs. Detroit vs. Detroit vs. Detroit vs. Detroit vs. Detroit vs. Detroit vs. Detroit vs. Detroit at Saw Vittsburgh vs. Pittsburgh at New Orleans at New Orleans	9/20 9/26 9/29 9/20 10/3 9/20 9/20 9/20 9/20 10/3 9/20 10/3 10/3 10/3 10/3 10/3 9/12	35,242
3 78,281 HIGH 38 14 21 5 65 344 26 11 15 5	10/3 <b>DATE</b> 9/12 9/12 9/12 9/26 9/26 9/26 9/26	vs. Pittsburgh 2021 REC OPPONENT at New Orleans at New Orleans at New Orleans at New Orleans at New Orleans at New Orleans at San Francisco at San Francisco at San Francisco	Attendance	vs. Detroit at San Francisco at New Orleans 3 AND LOWS 0PPONENT vs. Detroit vs. Pittsburgh vs. Detroit vs. Detroit	9/20 9/21 9/12 9/20 10/3 9/20 10/3 9/20 9/20 9/20 10/3 10/3 10/3 10/3 10/3 9/12 9/12 9/12 9/12	35,242
3 78,281 16H 38 14 21 5 65 344 26 344 26 11 11 15 5 63.6%	10/3 <b>DATE</b> 9/12 9/12 9/12 9/12 9/26 9/20 9/26 9/26 9/26	vs. Pittsburgh 2021 REG OPPONENT at New Orleans at New Orleans at New Orleans at San Francisco vs. Detroit at San Francisco at San Francisco at San Francisco at San Francisco at San Francisco at San Francisco	Attendance WLAR SEASON GREEN BAY PACKERS DEFENSIVE HIGHS (THROUGH WEEK 4) CATEGORY Points Points in a Quarter Points in a Half Total Touchdowns Total First Downs First Downs Rushing First Downs Passing First Down Penalties Third-Down Efficiency	vs. Detroit at San Francisco at New Orleans SAND LOWS OPPONENT vs. Detroit vs. Pittsburgh vs. Detroit vs. Detroit vs. Detroit vs. Detroit vs. Detroit vs. Detroit vs. Detroit vs. Detroit vs. Detroit vs. Pittsburgh vs. Detroit vs. Pittsburgh vs. Pittsburgh vs. Pittsburgh vs. Pittsburgh vs. Pittsburgh vs. Pittsburgh vs. Pittsburgh vs. Pittsburgh	9/20 9/26 9/12 9/12 9/20 10/3 9/20 10/3 9/20 10/3 9/20 10/3 10/3 9/20 10/3 10/3 9/12 9/12 9/12 9/12 9/12 9/12	35,242
3 78,281 HIGH 38 14 21 5 65 344 26 11 15 5	10/3 <b>DATE</b> 9/12 9/12 9/12 9/26 9/26 9/26 9/26	vs. Pittsburgh 2021 REC OPPONENT at New Orleans at New Orleans at New Orleans at New Orleans at New Orleans at New Orleans at San Francisco at San Francisco at San Francisco at San Francisco ys. Detroit	Attendance WLAR SEASON GREEN BAY PACKERS DEFENSIVE HIGHS (THROUGH WEEK 4) CATEGORY Points Points in a Quarter Points in a Half Total Touchdowns Total First Downs First Downs Rushing First Downs Passing First Down Penalties Third-Down Efficiency	vs. Detroit at San Francisco at New Orleans Control Control Control vs. Pittsburgh vs. Pittsburgh	9/20 9/26 9/12 9/20 10/3 9/20 10/3 9/20 10/3 10/3 9/20 10/3 10/3 9/20 10/3 10/3 10/3 9/12 9/12 9/12 9/12 9/12 9/12 9/12	35,242
3 78,281 HIGH 38 14 21 5 65 344 26 5 5 5 63.6% 6.1 171 39	10/3 <b>DATE</b> 9/12 9/12 9/12 9/12 9/20 9/20 9/26 9/26 9/26 9/26 9/20 9/26 9/22 9/12	vs. Pittsburgh 2021 REC OPPONENT at New Orleans at New Orleans at New Orleans at New Orleans at New Orleans at New Orleans at San Francisco at San Francisco at San Francisco at San Francisco vs. Detroit at San Francisco vs. Detroit at San Francisco vs. Detroit at New Orleans at New Orleans at New Orleans	Attendance	vs. Detroit at San Francisco at New Orleans 3 AND LOWS 0PPONENT vs. Detroit vs. Pittsburgh vs. Detroit vs. Pittsburgh at New Orleans vs. Detroit vs. Pittsburgh vs. Pittsburgh vs. Pittsburgh	9/20 9/26 9/12 9/20 10/3 9/20 9/20 9/20 9/20 9/20 10/3 9/20 10/3 10/3 10/3 10/3 10/3 10/3 10/3 10/	35,242
3 78,281 HIGH 38 14 21 5 65 64 44 26 11 15 5 6 344 26 11 15 5 6 3.6% 6,1 171 39 9,5,7	10/3 9/12 9/12 9/12 9/12 9/26 9/26 9/26 9/26 9/26 9/26 9/26 9/2	vs. Pittsburgh 2021 REG OPPONENT at New Orleans at New Orleans at New Orleans at New Orleans at San Francisco at San Francisco at San Francisco at San Francisco at San Francisco at San Francisco at San Francisco ys. Detroit at New Orleans at New Orleans at New Orleans at New Orleans at New Orleans	Attendance	vs. Detroit at San Francisco at New Orleans SAND LOWS OPPONENT vs. Pittsburgh vs. Pittsburgh vs. Detroit vs. Pittsburgh vs. Detroit vs. Pittsburgh vs. Detroit vs. Pittsburgh vs. Detroit vs. Pittsburgh vs. Pittsburgh vs. Pittsburgh vs. Pittsburgh vs. Pittsburgh vs. Pittsburgh at New Orleans at New Orleans at New Orleans at San Francisco vs. Pittsburgh at San Francisco	9/20 9/26 9/12 9/20 10/3 9/20 9/20 9/20 9/20 9/20 9/20 9/20 9/20	35,242
3 78,281 HIGH 38 14 21 5 5 5 44 26 5 5 44 26 65 344 26 65 344 26 65 344 26 65 5 5 5 5 5 5 5 7 2	10/3 9/12 9/12 9/12 9/12 9/20 9/20 9/20 9/20 9/26 9/26 9/26 9/26 9/29 9/26 9/20 9/12 9/12 9/12	vs. Pittsburgh 2021 REC OPPONENT at New Orleans at New Orleans at New Orleans at New Orleans at New Orleans at New Orleans at San Francisco at San Francisco at San Francisco at San Francisco vs. Detroit at San Francisco vs. Detroit at San Francisco vs. Detroit at New Orleans at New Orleans at New Orleans	Attendance WLAR SEASON GREEN BAY PACKERS DEFENSIVE HIGHS (THROUGH WEEK 4) CATEGORY Points Points in a Quarter Points in a Half Total Touchdowns Total Net Yards Total Net Yards Total Net Yards Total Net Yards Total Net Yards Total Net Subshing First Downs Rushing First Downs Passing First-Down Penalties Third-Down Efficiency Average Yards For Play Total Net S Rushing	vs. Detroit at San Francisco at New Orleans SAND LOWS OPPONENT vs. Pittsburgh vs. Detroit vs. Pittsburgh vs. Detroit vs. Detroit vs. Detroit vs. Detroit vs. Detroit vs. Detroit vs. Detroit vs. Detroit vs. Detroit vs. Pittsburgh vs. Detroit vs. Pittsburgh vs. Pittsburgh at New Orleans at New Orleans at New Orleans at San Francisco vs. Pittsburgh at San Francisco at San Francisco at New Orleans vs. Detroit vs. Pittsburgh at San Francisco at New Orleans vs. Detroit vs. Pittsburgh at San Francisco at New Orleans vs. Detroit vs. Pittsburgh	9/20 9/26 9/12 9/20 10/3 9/20 10/3 9/26 10/3 9/20 9/20 10/3 10/3 10/3 10/3 10/3 10/3 10/3 10/	35,242           LOW           17           0           2           56           282           17           50           17           51           10           1           36.4%           4.6           16           3.2           0
3 78,281 HIGH 38 14 21 5 65 344 26 11 15 5 63.6% 6.1 171 39 5.7 2 236	10/3 <b>DATE</b> 9/12 9/12 9/26 9/26 9/26 9/26 9/26 9/26 9/26 9/26 9/26 9/26 9/26 9/26 9/26 9/26 9/26 9/26 9/26 9/26 9/26 9/26 9/26 9/26 9/26 9/26 9/26 9/26 9/26 9/26 9/26 9/26 9/26 9/26 9/26 9/26 9/26 9/26 9/26 9/26 9/26 9/26 9/26 9/26 9/26 9/26 9/26 9/26 9/26 9/26 9/26 9/26 9/26 9/26 9/26 9/26 9/26 9/26 9/26 9/26 9/26 9/26 9/26 9/26 9/26 9/26 9/26 9/26 9/26 9/26 9/26 9/26 9/26 9/26 9/26 9/26 9/26 9/26 9/26 9/26 9/26 9/26 9/26 9/26 9/26 9/26 9/26 9/26 9/26 9/26 9/26 9/26 9/26 9/26 9/26 9/26 9/26 9/26 9/26 9/26 9/26 9/26 9/26 9/26 9/26 9/26 9/26 9/26 9/26 9/26 9/26 9/26 9/26 9/26 9/26 9/26 9/26 9/26 9/26 9/26 9/26 9/26 9/26 9/26 9/26 9/26 9/26 9/26 9/26 9/26 9/26 9/26 9/20 9/26 9/20 9/20 9/20 9/20 9/20 9/20 9/20 9/20 9/20 9/20 9/20 9/20 9/20 9/20 9/20 9/20 9/20 9/20 9/20 9/20 9/20 9/20 9/20 9/20 9/20 9/20 9/20 9/20 9/20 9/20 9/20 9/20 9/20 9/20 9/20 9/20 9/20 9/20 9/20 9/20 9/20 9/20 9/20 9/20 9/20 9/20 9/20 9/20 9/20 9/20 9/20 9/20 9/20 9/20 9/20 9/20 9/20 9/20 9/20 9/20 9/20 9/20 9/20 9/20 9/20 9/20 9/20 9/20 9/20 9/20 9/20 9/20 9/20 9/20 9/20 9/20 9/20	vs. Pittsburgh 2021 REC OPPONENT at New Orleans at New Orleans at New Orleans at New Orleans at New Orleans at New Orleans at San Francisco vs. Detroit at San Francisco vs. Detroit at New Orleans at San Francisco vs. Detroit at New Orleans at New Orleans	Attendance	vs. Detroit at San Francisco at New Orleans SAND LOWS OPPONENT vs. Detroit vs. Pittsburgh vs. Detroit at San Francisco vs. Detroit vs. Detroit vs. Detroit vs. Detroit vs. Pittsburgh vs. Detroit vs. Pittsburgh vs. Pittsburgh at New Orleans at New Orleans at New Orleans at San Francisco at San Francisco at San Francisco at San Francisco	9/20 9/26 9/12 9/20 10/3 9/20 10/3 9/26 9/20 9/20 9/20 9/20 9/20 9/20 9/20 10/3 10/3 10/3 10/3 9/12 9/12 9/12 9/20 10/3 10/3 9/12 9/22 9/12	35,242
3 78,281 HIGH 38 14 21 5 5 5 344 26 5 5 4 4 15 5 5 63,6% 6,1 15 5 5 7 2 236 40	10/3 DATE 9/12 9/12 9/12 9/26 9/26 9/26 9/26 9/26 9/26 9/26 9/26	vs. Pittsburgh 2021 REC OPPONENT at New Orleans at New Orleans at New Orleans at New Orleans at San Francisco at San Francisco at San Francisco at San Francisco at San Francisco ys. Detroit at San Francisco ys. Detroit at San Francisco ys. Detroit at San Francisco	Attendance ULAR SEASON GREEN BAY PACKERS DEFENSIVE HIGHS (THROUGH WEEK 4) CATEGORY Points in a Quarter Points in a Quarter Points in a Half Total Touchdowns Total Plays Total First Downs Passing First Downs Passing First Downs Presities Third-Down Efficiency Average Yards Per Play Totatin Auth Panalites Third-Down Efficiency Average Yards Per Play Totatin Auth Panalites Rushing Touchdowns Total Net Yards Passing Totating Touchdowns Total Net Yards Passing	vs. Detroit at San Francisco at New Orleans AND LOWS OPPONENT vs. Pottsburgh vs. Detroit vs. Pittsburgh vs. Detroit vs. Pittsburgh vs. Pittsburgh at New Orleans at New Orleans at San Francisco vs. Pittsburgh at San Francisco at San Francisco at New Orleans vs. Detroit vs. Pittsburgh at San Francisco at New Orleans vs. Detroit at New Orleans vs. Detroit at New Orleans vs. Detroit at San Francisco	9/20 9/26 9/12 9/21 10/3 9/20 10/3 9/26 10/3 9/20 9/20 10/3 10/3 10/3 10/3 10/3 10/3 10/3 10/	35,242
3 78,281 HIGH 38 14 21 5 5 344 26 5 344 26 6,1 15 5 5 63,6% 6,1 15 5 7 2 236 6,1 171 39 5,7 2 236 6,2 171 2 26 5 5 5	10/3 DATE 9/12 9/12 9/12 9/26 9/26 9/26 9/26 9/26 9/26 9/26 9/26 9/26 9/26 9/20 9/26 9/20 9/26 9/26 9/20 9/26 9/26 9/26 9/26 9/26 9/26 9/26 9/26 9/26 9/26 9/26 9/26 9/26 9/26 9/26 9/26 9/26 9/26 9/26 9/26 9/26 9/26 9/26 9/26 9/26 9/26 9/26 9/26 9/26 9/26 9/26 9/26 9/26 9/26 9/26 9/26 9/26 9/26 9/26 9/26 9/26 9/26 9/26 9/26 9/26 9/26 9/26 9/26 9/26 9/26 9/26 9/26 9/26 9/26 9/26 9/26 9/26 9/26 9/26 9/26 9/26 9/26 9/26 9/26 9/26 9/26 9/26 9/26 9/26 9/26 9/26 9/26 9/26 9/26 9/26 9/26 9/26 9/26 9/26 9/26 9/26 9/26 9/26 9/26 9/26 9/26 9/26 9/26 9/26 9/26 9/26 9/26 9/26 9/26 9/26 9/26 9/26 9/26 9/26 9/26 9/26 9/26 9/26 9/26 9/26 9/26 9/26 9/26 9/26 9/26 9/26 9/26 9/26 9/26 9/26 9/26 9/26 9/26 9/26 9/26 9/26 9/26 9/26 9/26 9/26 9/26 9/26 9/26 9/26 9/26 9/26 9/26 9/26 9/26 9/26 9/26 9/26 9/26 9/26 9/26 9/26 9/26 9/26 9/26 9/26 9/26 9/26 9/26 9/26 9/26 9/26 9/26 9/26 9/26 9/26 9/26 9/26 9/26 9/26 9/26 9/26 9/26 9/26 9/26 9/26 9/26 9/26 9/26 9/26 9/26 9/26 9/26 9/26 9/26 9/26 9/26 9/26 9/26 9/26 9/26 9/26 9/26 9/26 9/26 9/26 9/26 9/26 9/26 9/26 9/26 9/26 9/26 9/26 9/26 9/26 9/26 9/26 9/26 9/26 9/26 9/26 9/26 9/26 9/26 9/26 9/26 9/26 9/26 9/26 9/26 9/26 9/26 9/26 9/26 9/26 9/26 9/26 9/26 9/26 9/26 9/26 9/26 9/26 9/26 9/26 9/26 9/26 9/26 9/26 9/26 9/26 9/26 9/26 9/26 9/26 9/26 9/26 9/26 9/26 9/26 9/26 9/26 9/26 9/26 9/26 9/26 9/26 9/26 9/26 9/26 9/26 9/26 9/26 9/26 9/26 9/26 9/26 9/26 9/26 9/26 9/26 9/26 9/26 9/26 9/26 9/26 9/26 9/26 9/26 9/26 9/26 9/26 9/26 9/26 9/26 9/26 9/26 9/26 9/26 9/26 9/26 9/26 9/26 9/26 9/26 9/26 9/26 9/26 9/26 9/26 9/26 9/26 9/26 9/26 9/26 9/26 9/26 9/26 9/26 9/26 9/26 9/26 9/26 9/26 9/26 9/26 9/26 9/26 9/26 9/26 9/26 9/26 9/26 9/26 9/26 9/26 9/26 9/26 9/26 9/26	vs. Pittsburgh 2021 REC OPPONENT at New Orleans at New Orleans at New Orleans at New Orleans at New Orleans at San Francisco vs. Detroit at San Francisco	Attendance	vs. Detroit at San Francisco at New Orleans Control of the second vs. Pittsburgh vs. Pittsburgh at New Orleans at New Orleans at San Francisco at San Francisco at San Francisco at San Francisco at New Orleans vs. Pittsburgh vs. Pittsburgh vs. Pittsburgh vs. Pittsburgh vs. Pittsburgh vs. Pittsburgh vs. Pittsburgh at San Francisco at New Orleans at New Orleans the Worleans at New Orleans at New Orleans at New Orleans at New Orleans	9/20 9/26 9/26 9/26 9/20 9/20 9/20 9/20 9/20 9/20 9/20 9/20	35,242 17 0 0 2 56 282 17 5 10 1 36,4% 4,8 6 3,2 0 151 1 1
3 78,281 HIGH 38 14 21 5 65 44 26 11 5 5 63,6% 61 171 15 5 63,6% 61 171 99 95,7 2 236 40 26 5 5 7,2	10/3 DATE 9/12 9/12 9/12 9/20 9/26 9/26 9/26 9/26 9/26 9/20 9/20 9/20 9/20 9/20 9/20 9/20 9/20 9/20 9/20 9/20 9/20 9/20 9/20 9/20 9/20 9/20 9/20 9/20 9/20 9/20 9/20 9/20 9/20 9/20 9/20 9/20 9/20 9/20 9/20 9/20 9/20 9/20 9/20 9/20 9/20 9/20 9/20 9/20 9/20 9/20 9/20 9/20 9/20 9/20 9/20 9/20 9/20 9/20 9/20 9/20 9/20 9/20 9/20 9/20 9/20 9/20 9/20 9/20 9/20 9/20 9/20 9/20 9/20 9/20 9/20 9/20 9/20 9/20 9/20 9/20 9/20 9/20 9/20 9/20 9/20 9/20 9/20 9/20 9/20 9/20 9/20 9/20 9/20 9/20 9/20 9/20 9/20 9/20 9/20 9/20 9/20 9/20 9/20 9/20 9/20 9/20 9/20 9/20 9/20 9/20 9/20 9/20 9/20 9/20 9/20 9/20 9/20 9/20 9/20 9/20 9/20 9/20 9/20 9/20 9/20 9/20 9/20 9/20 9/20 9/20 9/20 9/20 9/20 9/20 9/20 9/20 9/20 9/20 9/20 9/20 9/20 9/20 9/20 9/20 9/20 9/20 9/20 9/20 9/20 9/20	vs. Pittsburgh 2021 REC OPPONENT at New Orleans at New Orleans at New Orleans at New Orleans at New Orleans at New Orleans at San Francisco at San Francisco at San Francisco vs. Detroit at New Orleans at New Orleans	Attendance ULAR SEASON GREEN BAY PACKERS DEFENSIVE HIGHS (THROUGH WEEK 4) CATEGORY Points Points in a Quarter Points in a Alaff Total Touchdowns Total First Downs Passing First Downs Pushing First Downs Passing First Downs Passing Total Keenge Total Keenge Total Keenge Total Ale Yards Par Play Total Net Yards Par Play Total Net Yards Parsing Rushing Total Keenge Passing Councilous Passing Attempts Passing Attempts Passing Touchdowns Passing Touch	vs. Detroit at San Francisco at New Orleans SAND LOWS OPPONENT vs. Detroit vs. Pittsburgh vs. Detroit at San Francisco vs. Pittsburgh vs. Detroit vs. Detroit vs. Detroit vs. Pittsburgh vs. Detroit vs. Pittsburgh vs. Pittsburgh vs. Pittsburgh vs. Pittsburgh at New Orleans at New Orleans at San Francisco at San Verbang vs. Detroit vs. Pittsburgh vs. Pittsburgh at San Francisco at San Francisco at San Francisco at New Orleans at New Orleans	9/20 9/26 9/26 9/26 10/3 9/20 9/26 10/3 9/20 10/3 10/3 10/3 10/3 10/3 10/3 10/3 10/	35,242 17 0 0 2 56 282 17 5 10 1 36,4% 4,6 62 16 3,2 0 151 21 151 151 151 151 152
3 78,281 HIGH 38 14 21 5 65 44 26 11 15 5 63,6% 6,1 171 39 9,5,7 2 26 63,6% 6,171 171 35,7 2 236 40 26 5 5,72 14	10/3 9/12 9/12 9/12 9/26 9/26 9/26 9/26 9/26 9/26 9/26 9/2	vs. Pittsburgh 2021 REC OPPONENT at New Orleans at New Orleans at New Orleans at New Orleans at San Francisco at New Orleans at San Francisco at San Francisco at San Francisco at San Francisco at San Francisco at San Francisco ys. Detroit at San Francisco	Attendance ULAR SEASON GREEN BAY PACKERS DEFENSIVE HIGHS (THROUGH WEEK 4) CATEGORY Points in a Quarter Points in a Quarter Points in a Half Total Touchdowns Total Plays Total At Yards Total First Downs Rushing First Downs Passing First Downs Praities Third-Down Efficiency Average Yards Per Play Total Net Yards Passing Total Net Yards Passing Total Net Yards Passing Total Net Yards Passing Passing Completions Passing Ormpletions Passing Ormpletions Passing Varia Severage Passes Thrown for Interception	vs. Detroit at San Francisco at New Orleans Control of the second vs. Pittsburgh vs. Pittsburgh vs. Detroit vs. Pittsburgh vs. Detroit vs. Pittsburgh vs. Detroit vs. Detroit vs. Detroit vs. Detroit vs. Detroit vs. Detroit vs. Detroit vs. Pittsburgh vs. Pittsburgh vs. Pittsburgh vs. Pittsburgh at New Orleans at New Orleans at New Orleans at San Francisco vs. Pittsburgh vs. Pittsburgh at San Francisco at San Francisco at New Orleans at New Orleans	9/20 9/26 9/26 9/26 9/20 9/20 9/20 9/20 9/20 9/20 9/20 9/20	35,242 LOW 17 0 0 2 56 282 17 5 10 1 1 36,4% 4,6 62 62 15 10 1 1 1 151 21 5,2 0 0 0 151 15 15 0 0 17 17 17 17 17 17 17 17 17 17
3 78,281 HIGH 38 14 21 5 5 344 26 5 344 26 5 5 5 63,6% 6,1 15 5 5 7,2 236 6,1 15 5 7,2 226 6,1 171 39 5,7 2 236 6,1 14 4 4	10/3 9/12 9/12 9/12 9/26 9/26 9/26 9/26 9/26 9/26 9/26 9/2	vs. Pittsburgh 2021 REC OPPONENT at New Orleans at New Orleans at New Orleans at New Orleans at New Orleans at San Francisco vs. Detroit at San Francisco	Attendance ULAR SEASON GREEN BAY PACKERS DEFENSIVE HIGHS (THROUGH WEEK 4) CATERONY Points in a Quarter Points in a Quarter Points in a Alaff Total Touchdowns Total Plays Total Plays Total First Downs Rushing First Downs Rushing First Downs Passing First Down Penalties Third-Down Efficiency Average Yards Per Play Total Henyts Rushing Average Yards Rushing Rushing Average Yards Rushing Passing Oncertodowns Total Net Yards Passing Total Net Yards Passing Passing Oncertodowns Total Net Yards Passing Passing Oncertodowns Total Net Yards Passing Passing Oncertodowns Passing Yards Average Passes Thrown to Interception Times Sacked UB Sacks	vs. Detroit at San Francisco at New Orleans Control of the second vs. Pittsburgh vs. Pittsburgh vs. Detroit vs. Pittsburgh vs. Detroit vs. Pittsburgh vs. Detroit vs. Detroit vs. Detroit vs. Detroit vs. Detroit vs. Detroit vs. Pittsburgh vs. Pittsburgh vs. Pittsburgh vs. Pittsburgh at New Orleans at New Orleans at New Orleans at San Francisco vs. Pittsburgh vs. Pittsburgh vs. Pittsburgh at San Francisco at San Francisco at New Orleans at New Orleans	9/20 9/26 9/26 9/26 9/20 9/20 9/26 10/3 9/20 9/20 9/20 9/20 9/20 9/20 9/20 9/20	35,242 17 0 0 2 56 282 17 5 10 1 36,4% 4,6 62 62 15 1 1 3,2 0 151 151 151 151 0 0 0 0 0 0 0 0 0 0 0 0 0
3 78,281 HIGH 38 14 21 5 65 40 26 11 15 5 63,6% 6,1 171 39 9 5,7 2 236 63,6% 6,7 2 172 14 4 26	10/3 DATE 9/12 9/12 9/12 9/20 9/26 9/26 9/26 9/26 9/26 9/20 9/20 9/20 9/20 9/20 9/20 9/20 9/20	vs. Pittsburgh 2021 REC OPPONENT at New Orleans at New Orleans at New Orleans at New Orleans at New Orleans at San Francisco at San Francisco at San Francisco at San Francisco at San Francisco at San Francisco vs. Detroit at New Orleans at San Francisco at San Francisco at San Francisco at San Francisco at San Francisco	Attendance ULAR SEASON GREEN BAY PACKERS DEFENSIVE HIGHS (THROUGH WEEK 4) CATEGORY Points Points in a Quarter Points in a Quarter Total Plays Total First Downs Total First Downs First Downs Passing First Downs Passing First Downs Passing First Downs Passing Total Net Yards Par Play Total Net Yards Par Play Total Net Yards Par Sing Passing Attempts Passing Attempts Passing Touchdowns Total Net Yards Average Passes Thrown for Interception Times Sacked UB Sacks Sack Yards Last	vs. Detroit at San Francisco at New Orleans SAND LOWS OPPONENT vs. Detroit vs. Pittsburgh vs. Detroit at San Francisco vs. Pittsburgh vs. Detroit vs. Pittsburgh vs. Detroit vs. Pittsburgh vs. Detroit vs. Pittsburgh vs. Pittsburgh vs. Pittsburgh vs. Pittsburgh at New Orleans at New Orleans at New Orleans at San Francisco vs. Pittsburgh vs. Pittsburgh at New Orleans at New Orleans	9/20 9/26 9/26 9/27 9/20 9/20 9/26 10/3 9/20 9/20 10/3 9/20 10/3 10/3 10/3 10/3 10/3 10/3 10/3 10/	35,242 17 0 0 2 566 282 17 5 10 1 36,4% 4,6 62 15 1 1 3,2 0 151 215 15 15 15 0 0 0 0 0 0 0 0 0 0 0 0 0
3 78,281 HIGH 38 14 21 5 65 344 26 11 15 5 5 63,6% 6,1 17 15 5 7 2 26 63,6% 6,1 17 13 39 9,5,7 2 236 40 26 5 5,72 1 4 4 4 4 4 4 4 4 4 4 4 4 4 4 4 4 4 4	10/3 DATE 9/12 9/12 9/12 9/12 9/26 9/26 9/26 9/26 9/20 9/26 9/20 9/20 9/20 9/20 9/20 9/20 9/20 9/20 9/22 9/26 9/20 9/26 9/26 9/26 9/26 9/26 9/26 9/26 9/26 9/26 9/26 9/26 9/26 9/26 9/26 9/26 9/26 9/26 9/26 9/26 9/26 9/26 9/26 9/26 9/26 9/26 9/26 9/26 9/26 9/26 9/26 9/26 9/26 9/26 9/26 9/26 9/26 9/26 9/26 9/26 9/26 9/26 9/26 9/26 9/26 9/26 9/26 9/26 9/26 9/26 9/26 9/26 9/26 9/26 9/26 9/26 9/26 9/26 9/26 9/26 9/26 9/26 9/26 9/26 9/26 9/26 9/26 9/26 9/26 9/26 9/26 9/26 9/26 9/26 9/26 9/26 9/26 9/26 9/26 9/26 9/26 9/26 9/26 9/26 9/26 9/26 9/26 9/26 9/26 9/26 9/26 9/26 9/26 9/26 9/26 9/26 9/26 9/26 9/26 9/26 9/26 9/26 9/26 9/26 9/26 9/26 9/26 9/26 9/26 9/26 9/26 9/26 9/26 9/26 9/26 9/26 9/26 9/26 9/26 9/26 9/26 9/26 9/26 9/26 9/26 9/26 9/26 9/26 9/26 9/26 9/26 9/26 9/26 9/26 9/26 9/26 9/26 9/26 9/26 9/26 9/26 9/26 9/26 9/26 9/26 9/26 9/26 9/26 9/26 9/26 9/26 9/26 9/26 9/26 9/26 9/26 9/26 9/26 9/26 9/26 9/26 9/26 9/26 9/26 9/26 9/26 9/26 9/26 9/26 9/26	vs. Pittsburgh 2021 REC OPPONENT at New Orleans at New Orleans at New Orleans at New Orleans at San Francisco at San Francisco at San Francisco at San Francisco at San Francisco at San Francisco at San Francisco vs. Detroit at San Francisco at San Francisco	Attendance	vs. Detroit at San Francisco at New Orleans SAND LOWS OPPONENT vs. Detroit vs. Pittsburgh vs. Detroit vs. Detroit vs. Detroit vs. Detroit vs. Detroit vs. Detroit vs. Detroit vs. Pittsburgh vs. Detroit vs. Pittsburgh vs. Pittsburgh vs. Pittsburgh vs. Pittsburgh at New Orleans at New Orleans	9/20 9/26 9/26 9/26 10/3 9/20 9/26 10/3 9/20 10/3 9/20 10/3 10/3 10/3 10/3 10/3 10/3 10/3 10/	35,242 10 17 0 0 2 56 282 17 5 10 1 36.4% 4.6 62 62 15 1 1 1 1 5 2 0 0 0 2 2 2 2 2 2 2 2 2 2 2 2 2
3 78,281 HIGH 38 14 21 5 63,64 42 6 344 26 5 7,2 236 61 15 5 5 7,2 236 63,6% 61 15 5 5 7,2 2 236 61 171 173 9 5,7 2 236 65 40 40 4 4 4 4 4 213	10/3 <b>DATE</b> 9/12 9/12 9/12 9/26 9/26 9/26 9/26 9/26 9/26 9/26 9/26 9/26 9/26 9/26 9/26 9/26 9/26 9/26 9/26	vs. Pittsburgh 2021 REC OPPONENT at New Orleans at New Orleans at New Orleans at New Orleans at New Orleans at New Orleans at San Francisco at New Orleans at San Francisco at San Francisco at San Francisco at San Francisco vs. Detroit at San Francisco vs. Detroit at San Francisco vs. Detroit at San Francisco at San Francisco	Attendance ULAR SEASON GREEN BAY PACKERS DEFENSIVE HIGHS (TROUGH WEEK 4) CATERY Points in a Quarter Points in a Quarter Points in a Alal' Total Total Plays Total Plays Total Plays Total First Downs Rushing First Downs Passing First Downs Passing First Downs Passing First Downs Passing Total Alert Yards Rushing Rushing Average Yards Per Play Total Net Yards Passing Total Alert Yards Passing Total Alert Yards Passing Passing Completions Passing Varids Party Passing Completions Passing Varids Average Passes Thrown to Interception Times Sacked OB Sacks Sack Yards Lost Total Punt Yards Total Punt Yards	vs. Detroit at San Francisco at New Orleans Control of the second vs. Pittsburgh vs. Pittsburgh at New Orleans at New Orleans at New Orleans at San Francisco at San Francisco at San Francisco at San Versburgh vs. Pittsburgh vs. Pittsburgh	9/20 9/26 9/26 9/26 9/20 9/20 9/26 10/3 9/20 9/20 9/20 9/20 9/20 9/20 9/20 9/20	35,242 10 17 0 2 56 282 17 5 10 1 36.4% 4.6 62 61 62 61 62 61 62 61 1 1 5 2 0 0 0 2 15 15 15 15 15 15 15 15 15 15
3 78,281 HIGH 38 14 21 5 63,64 42 6 344 26 6 344 26 6 344 26 6 344 26 5 7,2 236 6 11 171 39 5,7 2 236 6 10 7,7 2 236 40 26 5 7,2 1 1 4 4 4 26 5 7,2 8 1 1 5 1 5 7,2 8 1 1 5 1 5 7,2 8 1 1 5 1 5 7,2 8 1 1 5 1 5 7,2 1 1 5 1 5 7,2 1 5 7,2 1 5 7,2 1 7,1 7,2 1 5 7,2 1 7,1 7,2 1 5 7,2 7,2 1 7,1 7,2 7,2 7,2 7,2 7,2 7,2 7,2 7,2 7,2 7,2	10/3 DATE 9/12 9/12 9/12 9/12 9/26 9/26 9/26 9/26 9/26 9/20 9/20 9/20 9/20 9/20 9/20 9/20 9/20	vs. Pittsburgh 2021 REC OPPONENT at New Orleans at New Orleans at New Orleans at New Orleans at San Francisco at San Francisco ys. Detroit at New Orleans at San Francisco at San Francisco	Attendance ULAR SEASON GREEN BAY PACKERS DEFENSIVE HIGHS (THROUGH WEEK 4) CATEGORY Points Points in a Quarter Points in a Quarter Total Touchdowns Total Touchdowns Total Net Yards First Downs Rushing Total Net Yards Per Play Variage Yards Per Play Total Net Yards Per Play Total Net Yards Per Play Total Net Yards Per Sesting Passing Antempts Rushing Touchdowns Total Net Yards Passing Passing Touchdowns Total Net Yards Passing Passing Antempts Passing Antempts Passing Touchdowns	vs. Detroit at San Francisco at New Orleans SAND LOWS OPPONENT vs. Detroit vs. Pittsburgh vs. Detroit vs. Detroit vs. Detroit vs. Detroit vs. Detroit vs. Detroit vs. Detroit vs. Pittsburgh vs. Detroit vs. Pittsburgh vs. Pittsburgh vs. Pittsburgh at New Orleans at New Orleans at New Orleans at New Orleans at San Francisco at New Orleans at San Francisco at New Orleans at New Orleans at New Orleans vs. Detroit vs. Pittsburgh at San Francisco at New Orleans at New Orleans	9/20 9/26 9/26 9/27 10/3 9/20 9/20 9/20 10/3 9/20 10/3 10/3 10/3 10/3 10/3 10/3 10/3 10/	35,242 17 0 0 2 56 282 17 5 10 1 36.4% 4.6 62 15 1 1 3.2 0 151 1 5.2 0 0 0 2 151 21 3.2 0 0 151 151 232 151 151 151 151 152 0 0 0 2 155 155 155 155 155 155 155
3 78,281 HIGH 38 14 21 5 65 344 26 11 15 5 5 63,6% 6,1 17 11 39 9 5,7 2 26 65,77 2 2366 40 26 5 5,72 1 4 4 4 26 4	10/3 <b>DATE</b> 9/12 9/12 9/12 9/26 9/26 9/26 9/26 9/26 9/26 9/26 9/26 9/26 9/26 9/26 9/26 9/26 9/26 9/26 9/26	vs. Pittsburgh 2021 REC OPPONENT at New Orleans at New Orleans at New Orleans at New Orleans at New Orleans at New Orleans at San Francisco at New Orleans at San Francisco at San Francisco at San Francisco at San Francisco vs. Detroit at San Francisco vs. Detroit at San Francisco vs. Detroit at San Francisco at San Francisco	Attendance ULAR SEASON GREEN BAY PACKERS DEFENSIVE HIGHS (TROUGH WEEK 4) CATERY Points in a Quarter Points in a Quarter Points in a Alal' Total Total Plays Total Plays Total Plays Total First Downs Rushing First Downs Passing First Downs Passing First Downs Passing First Downs Passing Total Alert Yards Rushing Rushing Average Yards Per Play Total Net Yards Passing Total Alert Yards Passing Total Alert Yards Passing Passing Completions Passing Varids Party Passing Completions Passing Varids Average Passes Thrown to Interception Times Sacked OB Sacks Sack Yards Lost Total Punt Yards Total Punt Yards	vs. Detroit at San Francisco at New Orleans AND LOWS OPPONENT vs. Detroit vs. Pittsburgh vs. Detroit vs. Detroit vs. Detroit vs. Detroit vs. Detroit vs. Detroit vs. Detroit vs. Pittsburgh vs. Detroit vs. Pittsburgh vs. Detroit vs. Pittsburgh vs. Pittsburgh at New Orleans at New Orleans at New Orleans at New Orleans at San Francisco at New Orleans at San Francisco at New Orleans at San Francisco at New Orleans at New Orleans at San Francisco at New Orleans at New Orleans	9/20 9/26 9/26 9/26 10/3 9/20 9/20 9/20 10/3 9/20 10/3 10/3 10/3 10/3 10/3 10/3 10/3 10/	35,242 10 17 0 2 56 282 17 5 10 1 36.4% 4.6 62 61 62 61 62 61 62 61 1 1 5 2 0 0 0 2 15 15 15 15 15 15 15 15 15 15
3 78,281 HIGH 38 14 21 5 63,64 426 41 15 5 5 2 63,6% 61 15 5 5 7,2 2 236 63,6% 61 171 39 5,7 2 236 6 40 26 5 7,2 1 4 4 4 26 5 7,2 1 1 1 1 1 1 1 1 1 1 1 1 1 1 1 1 1 1 1	10/3 9/12 9/12 9/12 9/12 9/26 9/26 9/26 9/26 9/26 9/29 9/26 9/20 9/26 9/20 9/26 9/20 9/26 9/20 9/26 9/26 9/26 9/26 9/26 9/26 9/26 9/26	vs. Pittsburgh 2021 REC OPPONENT at New Orleans at New Orleans at New Orleans at New Orleans at New Orleans at New Orleans at San Francisco vs. Detroit at San Francisco at San Francisco	Attendance ULAR SEASON GREEN BAY PACKERS DEFENSIVE HIGHS (THOUGH WEEK 4) Points in a Auarter Points in a Auarter Points in a Auarter Total Plays Total Attended Total First Downs Passing Total Attended Kushing Average Yards Pards Passing Attempts Passing Attempts Passing Attempts Passing Attempts Passing Attempts Passing Yards Pards Passing Yards Pards Passing Yards Pards Total Punt Sasks Pards Punt Kel Average Yards Passing Punt Season Passing Pards Passing Pards Punt Kel Average Yards Punt Kel Average Yards Punt Kel Average Yards Passing Pards Punt Kel Average Yards Passing Pards Punt Kel Average Yards Passing Pards Punt Kel Average Yards Passing Passing Pards Punt Kel Average Yards Passing Passing Pards Punt Kel Average Yards Passing Passing Pards Punt Kel Average Yards Punt Kel Average Yards Punt Kel Average Yards Passing Passing Pards Punt Kel Average Yards Passing Passing Pards Punt Kel Average Yards Passing Passing Pards Passing Passing Pards Punt Kel Average Yards Passing Passing Pards Punt Kel Average Yards Passing Passing Pards Passing Passing Pards Punt Kel Average Yards Passing Passing Pards Passing Passing Pards Passing Passing Pards Passing Passing Pards Passing Pards Passing Pards Passing Pards Passing Pards P	vs. Detroit at San Francisco at New Orleans Control of the second vs. Petrol of the second vs. Pittsburgh vs. Detroit vs. Pittsburgh vs. Detroit vs. Pittsburgh vs. Detroit vs. Pittsburgh vs. Detroit vs. Pittsburgh vs. Pittsburgh vs. Pittsburgh vs. Pittsburgh vs. Pittsburgh vs. Pittsburgh vs. Pittsburgh vs. Pittsburgh at New Orleans at New Orleans at New Orleans at New Orleans at San Francisco vs. Pittsburgh vs. Pittsburgh	9/20 9/26 9/26 9/26 9/26 9/20 9/20 9/20 9/20 9/20 9/20 9/20 9/20	35,242 17 0 2 56 282 17 5 10 1 36,4% 4,6 62 16 3,2 0 151 15 1 5,2 0 0 0 0 2 15 10 15 1 1 5,2 0 0 15 10 10 15 10 10 10 10 10 10 10 10 10 10
3 78,281 HIGH 38 14 21 5 65 344 26 11 15 5 5 63,6% 6,1 171 39 9,5,7 2 236 40 26 5,7,2 1 4 4 26 4 4 26 4 26 4 26 5,5,5 5,2,5 2	10/3 DATE 9/12 9/12 9/12 9/26 9/26 9/26 9/26 9/20 9/26 9/20 9/26 9/20 9/26 9/26 9/26 9/26 9/26 9/26 9/26 9/26 9/26 9/26 9/26 9/26 9/26 9/26 9/26 9/26 9/26 9/26 9/26 9/26 9/26 9/26 9/26 9/26 9/26 9/26 9/26 9/26 9/26 9/26 9/26 9/26 9/26 9/26 9/26 9/26 9/26 9/26 9/26 9/26 9/26 9/26 9/26 9/26 9/26 9/26 9/26 9/26 9/26 9/26 9/26 9/26 9/26 9/26 9/26 9/26 9/26 9/26 9/26 9/26 9/26 9/26 9/26 9/26 9/26 9/26 9/26 9/26 9/26 9/26 9/26 9/26 9/26 9/26 9/26 9/26 9/26 9/26 9/26 9/26 9/26 9/26 9/26 9/26 9/26 9/26 9/26 9/26 9/26 9/26 9/26 9/26 9/26 9/26 9/26 9/26 9/26 9/26 9/26 9/26 9/26 9/26 9/26 9/26 9/26 9/26 9/26 9/26 9/26 9/26 9/26 9/26 9/26 9/26 9/26 9/26 9/26 9/26 9/26 9/26 9/26 9/26 9/26 9/26 9/26 9/26 9/26 9/26 9/26 9/26 9/26 9/26 9/26 9/26 9/26 9/26 9/26 9/26 9/26 9/26 9/26 9/26 9/26 9/26 9/26 9/26 9/26 9/26 9/26 9/26 9/26 9/26 9/26 9/26 9/26 9/26 9/26 9/26 9/26 9/26 9/26 9/26 9/26 9/26 9/26 9/26 9/26 9/26 9/26 9/26 9/26 9/26 9/26 9/26 9/26 9/26 9/26 9/26 9/26 9/26 9/26 9/26 9/26 9/26 9/26 9/26 9/26 9/26 9/26 9/26 9/26 9/26 9/26 9/26 9/26 9/26 9/26 9/26 9/26 9/26 9/26 9/26 9/26 9/26 9/26 9/26 9/26 9/26 9/26 9/26 9/26 9/26 9/26 9/26 9/26 9/26 9/26 9/26 9/26 9/26 9/26 9/26 9/26 9/26 9/26 9/26 9/26 9/26 9/26 9/26 9/26 9/26 9/26 9/26 9/26 9/26 9/26 9/26 9/26 9/26 9/26 9/26 9/26 9/26 9/26 9/26 9/26 9/26 9/26 9/26 9/26 9/26 9/26 9/26 9/26 9/26 9/26 9/26 9/26 9/26 9/26 9/26 9/26 9/26 9/26 9/26 9/26 9/26 9/26 9/26 9/26 9/26 9/26 9/26 9/26 9/26 9/26 9/26 9/26 9/26 9/26 9/26 9/26 9/26 9/26 9/26 9/26 9/26 9/26 9/26 9/26 9/26 9/26 9/26 9/26 9/26 9/26 9/26 9/26 9/26 9/26 9/26 9/26 9/26 9/26 9/26 9/26 9/26 9/26 9/26 9/26 9/26 9/26 9/26 9/26 9/26 9/26 9/26 9/26 9/26 9/26 9/26 9/26 9/26 9/26 9/26 9/26	vs. Pittsburgh 2021 REC OPPONENT at New Orleans at New Orleans at New Orleans at New Orleans at San Francisco at New Orleans at San Francisco at New Orleans at San Francisco at San Francisco	Attendance ULAR SEASON GREEN BAY PACKERS DEFENSIVE HIGHS (THROUGH WEEK 4) CATEGORY Points Points in a Quarter Points in a Quarter Total Plays Total First Downs Total First Downs First Downs Passing First Downs Passing First-Down Penalties Third-Down Efficiency Average Yards Per Play Total Net Yards Parsing Rushing Total Attempts Passing Total Net Yards Passing Total Net Yards Passing Passing Attempts Passing At	vs. Detroit at San Francisco at New Orleans SAND LOWS OPPONENT vs. Detroit vs. Pittsburgh vs. Detroit vs. Detroit vs. Detroit vs. Detroit vs. Detroit vs. Detroit vs. Pittsburgh vs. Detroit vs. Pittsburgh vs. Detroit vs. Pittsburgh vs. Pittsburgh at New Orleans at New Orleans at New Orleans at New Orleans at San Francisco at San Francisco at New Orleans at San Francisco at New Orleans at San Francisco at New Orleans at New Orleans	9/20 9/26 9/26 9/26 10/3 9/20 9/20 9/20 10/3 9/20 10/3 10/3 10/3 10/3 10/3 10/3 10/3 9/20 10/3 10/3 10/3 10/3 9/20 9/20 9/20 9/20 9/20 9/20 9/20 9/20	35,242 17 0 2 56 282 17 5 10 1 36,4% 4,6 62 16 3,2 0 151 15 1 5,2 0 0 0 0 2 15 10 15 1 1 5,2 0 0 15 10 10 15 10 10 10 10 10 10 10 10 10 10
3 78,281 HIGH 38 14 21 5 65 344 26 11 15 5 5 63,6% 6,1 171 39 9,5,7 2 236 40 26 4 26 4 26 4 26 4 26 4 26 4 26 5,5,5 52,5 2 23 14,0	10/3 DATE 9/12 9/12 9/12 9/12 9/26 9/26 9/26 9/26 9/20 9/26 9/20 9/26 9/20 9/26 9/20 9/26 9/20 9/26 9/26 9/26 9/26 9/26 9/26 9/26 9/26	vs. Pittsburgh 2021 REC OPPONENT at New Orleans at New Orleans at New Orleans at New Orleans at San Francisco at San Francisco ys. Detroit at New Orleans at San Francisco at San Francisco	Attendance ULAR SEASON GREEN BAY PACKERS DEFENSIVE HIGHS (THROUGH WEEK 4) CATEGORY Points Points in a Quarter Points in a Quarter Total Touchdowns Total Touchdowns Total Touchdowns Total Net Yards Total Net Yards Total Net Yards First Downs Rushing First Rushing Average Passing Attempts Passing Part Seated IB Sacks Sack Yards Lost Total Punts Total Punts Total Punt S Punt Return Sacked Punt Return Yards	vs. Detroit at San Francisco at New Orleans SAND LOWS OPPONENT vs. Detroit vs. Pittsburgh vs. Detroit vs. Pittsburgh vs. Detroit vs. Pittsburgh vs. Detroit vs. Pittsburgh vs. Detroit vs. Pittsburgh vs. Pittsburgh vs. Pittsburgh at New Orleans at New Orleans at New Orleans at New Orleans at New Orleans at New Orleans at San Francisco at New Orleans at San Francisco at New Orleans at New Orleans at San Francisco at New Orleans at New Orlea	9/20 9/26 9/26 9/26 10/3 9/20 9/20 9/20 10/3 9/20 10/3 10/3 10/3 10/3 10/3 10/3 9/20 9/20 10/3 10/3 10/3 10/3 9/26 9/12 9/12 9/12 9/12 9/12 9/12 9/12 9/12	35,242 10 17 0 0 2 56 282 17 5 10 1 36,4% 4,6 62 15 1 1 36,4% 4,6 62 15 12 1 1 5 1 1 1 5 1 1 1 1 1 1 1 1 1 1 1 1 1
3 78,281 HIGH 14 21 5 5 63,6% 61 115 5 63,6% 61 171 15 5 7 2 236 40 6 6 177 17 2 236 40 26 5 5 7 2 236 40 26 5 5 2 2 2 2 3 14 0 3 8 3 8 3 8 3 8 3 8 3 8 3 8 3 8 3 8 3	10/3 9/12 9/12 9/12 9/12 9/26 9/26 9/26 9/26 9/26 9/20 9/20 9/20 9/20 9/20 9/20 9/20 9/20	vs. Pittsburgh 2021 REC OPPONENT at New Orleans at New Orleans at New Orleans at New Orleans at New Orleans at New Orleans at San Francisco vs. Detroit at San Francisco ta San Francisco vs. Detroit at San Francisco at San Francisco	Attendance ULAR SEASON GREEN BAY PACKERS DEFENSIVE HIGHS (THROUGH WEEK 4) CATEGORY Points Points in a Quarter Points in a Quarter Total Plays Total Plays Total First Downs Passing Total Net Yards Pary Total Net Yards Pary Total Net Yards Parsing Passing Attempts Passing Tuchdowns Total Net Yards Passing Passing Tuchdowns Total Punt Yards Punt Return Punt Punt Return Punt Punt Punt Punt Punt Punt Punt Pun	vs. Detroit at San Francisco at New Orleans Control of the second vs. Petrol of the second vs. Pittsburgh vs. Pittsburgh at New Orleans at New Orleans at New Orleans at New Orleans at New Orleans at New Orleans at San Francisco at San Francisco at San Francisco at New Orleans at New Orleans borloit vs. Pittsburgh vs. Detroit vs. Detroit vs. Detroit vs. Detroit vs. Detroit vs. Detroit vs. Detroit	9/20 9/21 9/26 9/26 10/3 9/20 9/20 9/20 10/3 9/20 10/3 10/3 10/3 10/3 10/3 10/3 10/3 10/	35,242 17 0 2 56 282 17 5 10 2 5 10 1 1 36.4% 4.6 62 61 1 3.2 0 151 215 1 5.2 0 0 0 2 155 1 1 1 1 1 1 1 1 1 1 1 1 1
3 78,281 HIGH 38 14 21 5 5 63,6% 61 171 15 5 63,6% 61 171 15 5 7 2 236 40 26 5 5 7 2 236 40 26 5 5 7 2 236 40 26 5 5 2 2 2 3 14 4 9 9	10/3 9/12 9/12 9/12 9/12 9/26 9/26 9/26 9/26 9/26 9/20 9/20 9/20 9/20 9/20 9/20 9/20 9/20	vs. Pittsburgh 2021 REC OPPONENT at New Orleans at New Orleans at New Orleans at New Orleans at New Orleans at New Orleans at San Francisco vs. Detroit at San Francisco at San Francisco	Attendance ULAR SEASON GREEN BAY PACKERS DEFENSIVE HIGHS (THROUGH WEEK 4) CATEGORY Points in a Quarter Points in a Quarter Total Plays Total Plays Total First Downs Rushing First Downs Passing First Downs Passing First Downs Passing First Downs Passing Total Net Yards Per Play Total Purt Yards Average Punt Return Yards Average Kickoff Returns Parts Kickoff Returns Parts Kickoff Returns Yards Yout Neturn Yards Yout Return Yards Yout Play Play Yout Return Yards Yout Play Play Yout Play Play Yout Play Play Yout Play Play Yout Play	vs. Detroit at San Francisco at New Orleans SAND LOWS OPPONENT vs. Detroit vs. Pittsburgh vs. Detroit at San Francisco vs. Pittsburgh vs. Detroit vs. Pittsburgh vs. Detroit vs. Pittsburgh vs. Pittsburgh vs. Pittsburgh vs. Pittsburgh vs. Pittsburgh vs. Pittsburgh vs. Pittsburgh vs. Pittsburgh at New Orleans at New Orleans at New Orleans at San Francisco at San Varbaurgh vs. Pittsburgh vs. Pittsburgh vs. Pittsburgh vs. Pittsburgh at San Francisco at New Orleans at New Orleans	9/20 9/21 9/26 9/26 10/3 9/20 9/20 9/20 10/3 9/20 10/3 10/3 10/3 10/3 10/3 10/3 10/3 10/	35,242 17 0 2 56 282 17 5 10 1 36.4% 4.6 62 15 1 1 3.6.4% 4.6 62 15 1 1 1 1 1 1 1 1 1 1 1 1 1
3 78,281 HIGH 38 14 21 5 65 344 61 11 5 5 63,6% 6,1 15 5 5 63,6% 6,1 15 5 5 63,6% 6,1 17 17 39 5,7 2 236 40 26 5 7,2 1 4 4 26 25 5 7,2 2 1 236 40 26 26 11 11 15 5 5 7 2 2 2 3 14 10 20 20 11 15 5 5 7 2 2 2 3 14 20 15 5 5 7 2 2 2 3 14 20 17 7 2 20 17 7 2 20 17 7 2 20 17 7 2 20 17 7 2 20 17 7 2 20 17 7 2 20 17 7 2 20 17 7 2 20 17 7 2 20 17 7 2 20 17 7 7 2 20 17 7 7 2 20 17 7 7 2 20 17 7 7 2 20 17 7 7 2 20 17 7 7 2 20 17 7 7 2 20 17 7 7 2 20 17 7 7 2 20 17 7 7 2 20 17 7 7 2 20 17 7 7 2 20 17 7 7 2 20 20 17 7 7 2 20 20 17 7 2 20 20 17 7 7 2 2 2 3 5 7 2 2 2 3 1 2 1 2 2 5 7 2 2 2 3 1 2 2 5 7 2 2 2 2 3 5 7 2 2 2 2 3 1 2 2 2 2 2 3 5 7 2 2 2 2 3 5 7 2 2 2 2 3 5 7 2 2 2 2 3 5 7 2 2 2 3 5 7 2 2 2 3 5 7 2 2 2 3 6 2 2 2 3 5 7 2 2 2 3 5 7 2 2 2 3 6 2 2 2 3 5 7 2 2 2 3 6 2 2 2 3 5 7 2 2 2 3 6 2 2 2 3 5 7 2 2 2 3 6 2 2 2 2 3 5 7 2 2 2 3 5 7 2 2 3 5 7 2 2 2 3 5 7 2 2 2 3 5 7 2 2 2 2 5 2 2 2 2 5 2 2 2 2 2 2 2 5 2 2 2 2 2 2 2 2 2 2 2 2 2 2 2 2 2 2 2 2	10/3 DATE 9/12 9/12 9/12 9/12 9/26 9/26 9/26 9/26 9/26 9/20 9/26 9/20 9/26 9/20 9/26 9/20 9/26 9/20 9/26 9/26 9/26 9/26 9/26 9/26 9/26 9/26 9/26 9/26 9/26 9/26 9/26 9/26 9/26 9/26 9/26 9/26 9/26 9/26 9/26 9/26 9/26 9/26 9/26 9/26 9/26 9/26 9/26 9/26 9/26 9/26 9/26 9/26 9/26 9/26 9/26 9/26 9/26 9/26 9/26 9/26 9/26 9/26 9/26 9/26 9/26 9/26 9/26 9/26 9/26 9/26 9/26 9/26 9/26 9/26 9/26 9/26 9/26 9/26 9/26 9/26 9/26 9/26 9/26 9/26 9/26 9/26 9/26 9/26 9/26 9/26 9/26 9/26 9/26 9/26 9/26 9/26 9/26 9/26 9/26 9/26 9/26 9/26 9/26 9/26 9/26 9/26 9/26 9/26 9/26 9/26 9/26 9/26 9/26 9/26 9/26 9/26 9/26 9/26 9/26 9/26 9/26 9/26 9/26 9/26 9/26 9/26 9/26 9/26 9/26 9/26 9/26 9/26 9/26 9/26 9/26 9/26 9/26 9/26 9/26 9/26 9/26 9/26 9/26 9/26 9/26 9/26 9/26 9/26 9/26 9/26 9/26 9/26 9/26 9/26 9/26 9/26 9/26 9/26 9/26 9/26 9/26 9/26 9/26 9/26 9/26 9/26 9/26 9/26 9/26 9/26 9/26 9/26 9/26 9/26 9/26 9/26 9/26 9/26 9/26 9/26 9/26 9/26 9/26 9/26 9/26 9/26 9/26 9/26 9/26 9/26 9/26 9/26 9/26 9/26 9/26 9/26 9/26 9/26 9/26 9/26 9/26 9/26 9/26 9/26 9/26 9/26 9/26 9/26 9/26 9/26 9/26 9/26 9/26 9/26 9/26 9/26 9/26 9/26 9/26 9/26 9/26 9/26 9/26 9/26 9/26 9/26 9/26 9/26 9/26 9/26 9/26 9/26 9/26 9/26 9/26 9/26 9/26 9/26 9/26 9/26 9/26 9/26 9/26 9/26 9/26 9/26 9/26 9/26 9/26 9/26 9/26 9/26 9/26 9/26 9/26 9/26 9/26 9/26 9/26 9/26 9/26 9/26 9/26 9/26 9/26 9/26 9/26 9/26 9/26 9/26 9/26 9/26 9/26 9/26 9/26 9/26 9/26 9/26 9/26 9/26 9/26 9/26 9/26 9/26 9/26 9/26 9/26 9/26 9/26 9/26 9/26 9/26 9/26 9/26 9/26 9/26 9/26 9/26 9/26 9/26 9/26 9/26 9/26 9/26 9/26 9/26 9/26 9/26 9/26 9/26 9/26 9/26 9/26 9/26 9/26 9/26 9/26 9/26 9/26 9/26 9/26 9/26 9/26 9/26 9/26 9/26 9/26 9/26 9/26 9/26 9/26 9/26 9/26 9/26 9/26 9/26 9/26 9/26 9/26	vs. Pittsburgh 2021 REC OPPONENT at New Orleans at New Orleans at New Orleans at New Orleans at New Orleans at San Francisco at San Francisco at San Francisco at San Francisco at San Francisco at San Francisco ys. Detroit at San Francisco ys. Detroit at San Francisco ys. Detroit at San Francisco ys. Detroit at San Francisco at San Francisco	Attendance ULAR SEASON GREEN BAY PACKERS DEFENSIVE HIGHS (THROUGH WEEK 4) CATEGORY Points Points in a Quarter Points in a Quarter Total Touchdowns Total Touchdowns Total Net Yards Total Touchdowns First Downs Rushing Total Attempts Average Yards Passing Attempts Part Attempts Passing Attempts Passin	vs. Detroit at San Francisco at New Orleans Control of the second second of the second of the second of the second second of the second	9/20 9/26 9/26 9/26 9/27 10/3 9/20 9/20 10/3 9/20 10/3 10/3 10/3 10/3 10/3 10/3 10/3 10/	35,242 <b>LOW</b> 17 0 0 2 56 282 17 5 10 1 1 36.4% 4.6 62 62 15 1 1 1 5.2 0 0 0 2 15 1 1 1 5.2 0 0 0 2 17 10 10 10 11 11 15 15 10 10 10 10 10 10 10 10 10 10
3 78,281 HIGH 38 14 21 5 5 65,6% 6,1 15 5 5,7 2 344 26 40 26 5,7 2 236 40 26 5,7 2 236 40 26 5,5 5,2 2 23 14,0 3 3 104 9	10/3 9/12 9/12 9/12 9/12 9/26 9/26 9/26 9/26 9/26 9/20 9/20 9/20 9/20 9/20 9/20 9/20 9/20	vs. Pittsburgh 2021 REC OPPONENT at New Orleans at New Orleans at New Orleans at New Orleans at New Orleans at New Orleans at San Francisco vs. Detroit at San Francisco at San Francisco	Attendance ULAR SEASON GREEN BAY PACKERS DEFENSIVE HIGHS (THROUGH WEEK 4) CATEGORY Points in a Quarter Points in a Quarter Total Plays Total Plays Total First Downs Rushing First Downs Passing First Downs Passing First Downs Passing First Downs Passing Total Net Yards Per Play Total Purt Yards Average Punt Return Yards Average Kickoff Returns Parts Kickoff Returns Parts Kickoff Returns Yards Yout Neturn Yards Yout Return Yards Yout Play Play Yout Return Yards Yout Play Play Yout Play Play Yout Play Play Yout Play Play Yout Play	vs. Detroit at San Francisco at New Orleans SAND LOWS OPPONENT vs. Detroit vs. Pittsburgh vs. Detroit at San Francisco vs. Pittsburgh vs. Detroit vs. Pittsburgh vs. Detroit vs. Pittsburgh vs. Pittsburgh vs. Pittsburgh vs. Pittsburgh vs. Pittsburgh vs. Pittsburgh vs. Pittsburgh vs. Pittsburgh at New Orleans at New Orleans at New Orleans at San Francisco at San Varbaurgh vs. Pittsburgh vs. Pittsburgh vs. Pittsburgh vs. Pittsburgh at San Francisco at New Orleans at New Orleans	9/20 9/21 9/26 9/26 10/3 9/20 9/20 9/20 10/3 9/20 10/3 10/3 10/3 10/3 10/3 10/3 10/3 10/	35,242 17 0 2 56 282 17 5 10 1 36.4% 4.6 62 15 1 1 3.6.4% 4.6 62 15 1 1 1 1 1 1 1 1 1 1 1 1 1

			TEAM HIGHS AND LOV	<b>VS</b>			
2 78,281	9/20 10/3	vs. Detroit vs. Pittsburgh	Turnovers Attendance		at New Orleans at New Orleans	9/12 9/12	0 35,242

# INDIVIDUAL SINGLE-GAME HIGHS

Touchdowns	4	Aaron Jones	vs. Lions	09/20	2	Juwan Johnson	at Saints	09/1
Passes Attempted	36	Aaron Rodgers	vs. Steelers	10/03	40	Ben Roethlisberger	vs. Steelers	10/
aboot hitemptou	00	Jaion Hougolo	10. 01001010	10/00	10	Jimmy Garoppolo	at 49ers	09/2
asses Completed	23	Aaron Rodgers	at 49ers	09/26	26	Ben Roethlisberger	vs. Steelers	10/0
	20	Haron Hougolo	41 10010	00/20	20	Jared Goff	vs. Lions	09/2
Completion Percentage	81.4	Aaron Rodgers	vs. Lions	09/20	72.2	Jared Goff	vs. Lions	09/2
Passing Yards	261	Aaron Rodgers	at 49ers	09/26	257	Jimmy Garoppolo	at 49ers	09/2
ards Per Attempt	9.7	Jordan Love	at Saints	09/12	7.4	Jameis Winston	at Saints	09/1
ouchdown Passes	4	Aaron Rodgers	vs. Lions	09/20	5	Jameis Winston	at Saints	09/
Pass Receptions	12	Davante Adams	at 49ers	09/26	9	Diontae Johnson	vs. Steelers	10/0
Receiving Yards	132	Davante Adams	at 49ers	09/26	92	Diontae Johnson	vs. Steelers	10/0
						George Kittle	at 49ers	09/2
Fouchdown Receptions	3	Aaron Jones	vs. Lions	09/20	2	Juwan Johnson	at Saints	09/1
Rushing Yards	82	Aaron Jones	at 49ers	09/26	83	Alvin Kamara	at Saints	09/1
Rushing Attempts	19	Aaron Jones	at 49ers	09/26	20	Alvin Kamara	at Saints	09/1
Rushing Average	5.4	AJ Dillon	vs. Steelers	10/03	4.6	D'Andre Swift	vs. Lions	09/2
Rushing Touchdowns	1	Aaron Rodgers	vs. Steelers	10/03	1	Najee Harris	vs. Steelers	10/0
		Aaron Jones	at 49ers	09/26		Trey Lance	at 49ers	09/2
		Aaron Jones	vs. Lions	09/20		Trey Sermon	at 49ers	09/2
Yards From Scrimmage	132	Davante Adams	at 49ers	09/26	101	George Kittle	at 49ers	09/2
Combined Net Yards	132	Davante Adams	at 49ers	09/26	115	Ray-Ray McCloud	vs. Steelers	10/0
nterceptions Made	1	Eric Stokes	vs. Steelers	10/03	1	Paulson Adebo	at Saints	09/
		Jaire Alexander	at 49ers	09/26		Marcus Williams	at Saints	09/
		De'Vondre Campbell	vs. Lions	09/20				
nterceptions Thrown	2	Aaron Rodgers	at Saints	09/12	1	Ben Roethlisberger	vs. Steelers	10/0
						Jimmy Garoppolo	at 49ers	09/2
						Jared Goff	vs. Lions	09/2
NT Return Yards	30	Jaire Alexander	at 49ers	09/26	53	Marcus Williams	at Saints	09/1
lackles 🛛	13	De'Vondre Campbell	vs. Lions	09/20	10	Azeez Al-Shaair	at 49ers	09/2
						Alex Anzalone	vs. Lions	09/2
Sacks	1.0	Rashan Gary	vs. Steelers	10/03	2.0	T.J. Watt	vs. Steelers	10/0
		Kingsley Keke	vs. Steelers	10/03				
		Kenny Clark	at 49ers	09/26				
-		Preston Smith	at 49ers	09/26				
Punts	4	Corey Bojorquez	at Saints	09/12	4	Mitch Wishnowsky	at 49ers	09/2
Punts Inside the 20	2	Corey Bojorquez	vs. Lions	09/20	3	Mitch Wishnowsky	at 49ers	09/2
Punting Average	54.7	Corey Bojorquez	at 49ers	09/26	53.5	Jack Fox	vs. Lions	09/2
Punt Returns	1	Amari Rodgers	vs. Steelers	10/03	2	Brandon Aiyuk	at 49ers	09/2
		Amari Rodgers	at 49ers	09/26				
		Amari Rodgers	vs. Lions	09/20				
		Amari Rodgers	at Saints	09/12				
Punt Return Yards	17	Amari Rodgers	at Saints	09/12	23	Brandon Aiyuk	at 49ers	09/2
Cickoff Returns	2	Kylin Hill	vs. Steelers	10/03	3	Ray-Ray McCloud	vs. Steelers	10/0
		Kylin Hill	vs. Lions	09/20		Trenton Cannon	at 49ers	09/
		Kylin Hill	at Saints	09/12	101	T	1.40	004
Kickoff Return Yards	60	Kylin Hill	vs. Lions	09/20	104	Trenton Cannon	at 49ers	09/2
Field Goals Attempted	3	Mason Crosby	at 49ers	09/26	1	Chris Boswell	vs. Steelers	10/
						Austin Seibert	vs. Lions	09/2
	-	M	1.40	00/00	-	Aldrick Rosas	at Saints	09/
Field Goals Made	3	Mason Crosby	at 49ers	09/26	1	Chris Boswell	vs. Steelers	10/0
						Austin Seibert	vs. Lions	09/2

2021 REGULAR SEASON GREEN	BAY PACK	ERS LONGEST PLAYS						
Run From Scrimmage	25	AJ Dillon	vs. Steelers	10/03	26	Jared Goff	vs. Lions	09/20
Touchdown Run	4	Aaron Rodgers	vs. Steelers	10/03	1	Najee Harris	vs. Steelers	10/03
						Trey Lance	at 49ers	09/26
						Trey Sermon	at 49ers	09/26
Passing Long	50	Aaron Rodgers	vs. Lions	09/20	55	Jameis Winston	at Saints	09/12
Touchdown Pass Long	23	Aaron Rodgers	vs. Steelers	10/03	55	Jameis Winston	at Saints	09/12
Pass Reception	50	Davante Adams	vs. Lions	09/20	55	Deonte Harris	at Saints	09/12
Touchdown Reception	23	Randall Cobb	vs. Steelers	10/03	55	Deonte Harris	at Saints	09/12
Interception Return	30	Jaire Alexander	at 49ers	09/26	53	Marcus Williams	at Saints	09/12
Longest Opponent's Fumble Re	turn 3	De'Vondre Campbell	at 49ers	09/26				
Punt Return	17	Amari Rodgers	at Saints	09/12	14	Ray-Ray McCloud	vs. Steelers	10/03
						Brandon Aiyuk	at 49ers	09/26
Kickoff Return	41	Kylin Hill	vs. Lions	09/20	68	Trenton Cannon	at 49ers	09/26
Punt	63	Corey Bojorquez	at 49ers	09/26	59	Mitch Wishnowsky	at 49ers	09/26
Field Goal	54	Mason Crosby	at 49ers	09/26	52	Chris Boswell	vs. Steelers	10/03
Field Goal Attempt	54	Mason Crosby	at 49ers	09/26	52	Chris Boswell	vs. Steelers	10/03

## **TEAM RECORD WHEN...**

#### PACKERS REGULAR SEASON RECORD WHEN 2021 2021 SEASON FROM 1992 SEASON FROM 1992 CATEGORY CATEGORY W-I -T W-I -T W-I -T W-I -T PACKERS AT LAMBEAU FIELD 2-0 177-55-2 ON SUNDAY NIGHT 1-0 31-15 PACKERS ON THE ROAD 1-1 119-115 ON THURSDAY NIGHT 0-0 13-10 29-22 PACKERS ON GRASS 3-0 242-101-2 ON MONDAY NIGHT 1-0 54-69 0-0 PACKERS ON ARTIFICIAL TURF 0-1 ON SATURDAY 5-1 PACKERS IN DOMES 0-0 44-43 0-0 249-126-2 KICKOFF AT 12:00 CDT 0-0 156-84-2 PACKERS OUTDOORS 1-1 61-38 KICKOFF AT 3:00/3:05/3:15/3:35 CDT 1-0 194-65-2 PACKERS SCORE FIRST 100-105 225-124-2 OPPONENT SCORES FIRST 2-1 2-1 VS. NFC 1-0 130-63-2 VS. OWN DIVISION OVERALL PACKERS LEAD AFTER 1ST QUARTER 1-0 167-44-1 1-0 75-21-2 VS. OWN DIVISION AT HOME PACKERS TRAIL AFTER 1ST QUARTER 1-1 58-81 VS. OWN DIVISION ON THE ROAD 0-0 55-42 PACKERS LEAD AT HALFTIME 2-0 228-42-2 VS. AFC 1-0 71-46 PACKERS TRAIL AT HALFTIME 1-1 54-109-1 52-56-1 SCORE TIED AT HALFTIME 0-0 14-18 **OPPONENTS HAVE 100-YARD RUSHER** 0-0 249-29-2 82-40 PACKERS LEAD AFTER 3RD QUARTER 3-0 WITH A 300-YARD PASSER 0-0 PACKERS TRAIL AFTER 3RD QUARTER 0-1 31-133-1 VERSUS A 100-YARD RECEIVER 0-0 91-64-2 0-0 47-32-2 0-0 10-9-2 GAME GOES TO OVERTIME VERSUS A 300-YARD PASSER 2-0 58-40 WITH A 100-YARD RECEIVER PACKERS HAVE 100-YARD RUSHER 0-0 82-20-1 OPPONENTS HAVE 100-YARD RECEIVER 0-0 36-45 PACKERS HAVE 300 NET PASSING YARDS 0-0 81-40 2-0 140-58 PACKERS HAVE 100-YARD RECEIVER

## THE LAST TIME

### **BY PACKERS**

### **BY OPPONENT**

BY PAUKERS		BY UPPUNENT
	PASSING	
* Never Has Happened *	500 YARDS PASSING	503 yards, Philip Rivers vs. San Diego, 10/18/15
41 att., Aaron Rodgers vs. Minnesota, 11/01/20	40+ PASS ATTEMPTS	40 att., Ben Roethlisberger vs. Pittsburgh, 10/03/21
55 att., Aaron Rodgers @ Detroit, 12/29/19	50+ PASS ATTEMPTS	53 att., Mitchell Trubisky vs. Chicago, 12/15/19
429 yards, Aaron Rodgers vs. Oakland, 10/20/19	400 YARDS PASSING	463 yards, Dak Prescott @ Dallas, 10/06/19
311 yards, Aaron Rodgers @ Indianapolis, 11/22/20	300 YARDS PASSING	309 yards, Deshaun Watson @ Houston, 10/25/20
* Never Has Happened *	SEVEN TOUCHDOWN PASSES	* Never Has Happened *
6 tds, Aaron Rodgers: (1, 4, 73, 40, 56, 18) vs. Chicago, 11/09/14	SIX TOUCHDOWN PASSES	6 tds, Tommy Kramer (23, 13, 36, 2, 17, 7) @ Minnesota, 09/28/86
5 tds, Aaron Rodgers: (21, 2, 37, 3, 74) vs. Oakland, 10/20/19	FIVE TOUCHDOWN PASSES	5 tds, Jameis Winston: (3, 1, 10, 8, 55) @ New Orleans, 09/12/21
4 tds, Aaron Rodgers: (4, 1, 22, 11) vs. Detroit, 09/20/21	FOUR TOUCHDOWN PASSES	4 tds, Kirk Cousins: (14, 3, 75, 22) vs. Minnesota, 09/16/18
3 tds, Aaron Rodgers: (56, 14, 4) @ Detroit, 12/13/20	THREE TOUCHDOWN PASSES	3 tds, Mitchell Trubisky: (1, 6, 3) vs. Chicago, 11/29/20
* Never Has Happened *	SIX INTERCEPTIONS THROWN	* Never Has Happened *
5 ints, Brett Favre @ Cincinnati, 10/30/05	FIVE INTERCEPTIONS THROWN	5 ints, Russell Wilson vs. Seattle, 12/11/16
4 ints, Brett Favre vs. Chicago, 12/25/05	FOUR INTERCEPTIONS THROWN	4 ints, Nick Foles vs. St. Louis, 10/11/15
3 ints, Aaron Rodgers @ Carolina, 12/17/17	THREE INTERCEPTIONS THROWN	3 ints, Daniel Jones @ N.Y. Giants, 12/01/19
2 ints, Aaron Rodgers @ New Orleans, 09/12/21	TWO INTERCEPTIONS THROWN RUSHING	2 ints, Ryan Tannehill vs. Tennessee, 12/27/20
* Never Has Happened *	300 YARDS RUSHING	* Never Has Happened *
218 yards, Ahman Green vs. Denver, 12/28/03	200 YARDS RUSHING	210 yards, Adrian Peterson vs. Minnesota, 12/02/12
124 yards, AJ Dillon vs. Tennessee, 12/27/20	100 YARDS RUSHING	103 yards, David Montgomery vs. Chicago, 11/29/20
106 yards/106 yards, DeShawn Wynn/Ryan Grant vs. Detroit, 12/28/08	TWO 100-YARD RUSHERS	149 yards/101 yards, Tony Dorsett/Robert Newhouse vs. Dallas, 11/12/78
* Never Has Happened *	FIVE TOUCHDOWNS RUSHING	* Never Has Happened *
4 tds, Aaron Jones: (18, 3, 5, 1) @ Dallas, 10/06/19	FOUR TOUCHDOWNS RUSHING	4 tds, DeAngelo Williams: (1, 1, 1, 1) vs. Carolina, 11/30/08
3 tds, Aaron Jones: (5, 1, 13) vs. Carolina, 11/10/19	THREE TOUCHDOWNS RUSHING	3 tds, Dalvin Cook: (21, 1, 1) vs. Minnesota, 11/01/20
2 tds, AJ Dillon: (30, 7) vs. Tennessee, 12/27/20	TWO TOUCHDOWNS RUSHING	2 tds, Ronald Jones II: (2, 1) @ Tampa Bay, 10/18/20
Brandon Jackson: (6, 4)/Ryan Grant: (3, 56) vs. Seattle, 12/27/09	TWO PLAYERS WITH TWO TD RUSHING	Tony Dorsett (9, 33)/Robert Newhouse (14, 3) vs. Dallas, 11/12/78
1 td, Edgar Bennett (3, 1, 13)/Reggie Cobb (9)/Brett Favre (36) @ Chicago, 10/31/94	THREE PLAYERS WITH ONE TD RUSHING	1 td, Alfred Anderson (8)/Ted Brown (12)/Darrin Nelson (12) vs. Minnesota, 12/07/86
67 yards, Aaron Jones vs. Detroit, 09/20/21	50-74 YARDS RUSHING	62 yards, Najee Harris vs. Pittsburgh, 10/03/21
81 yards, AJ Dillon vs. Pittsburgh, 10/03/21	75+ YARDS RUSHING	83 yards, Alvin Kamara @ New Orleans, 09/12/21
234 yards, Green Bay 40, Tennessee 14 vs. Tennessee, 12/27/20	200-299 YARDS RUSHING (TEAM)	235 yards, Green Bay 38, Chicago 17 @ Chicago, 09/28/14
234 yards, Green Bay 40, Tennessee 14 vs. Tennessee, 12/27/20	200+ YARDS RUSHING (TEAM)	235 yards, Green Bay 38, Chicago 17 @ Chicago, 09/28/14
303 yards, Green Bay 37, Baltimore Colts 14 @ Green Bay, 10/18/53	300+ YARDS RUSHING (TEAM)	313 yards, Dallas 42, Green Bay 14 @ Milwaukee, 11/12/78
122 varde/104/102 varde Devente Adame/lim	RECEIVING	19E vorde/119 vorde Alles Debisson II/A-th
132 yards/104/103 yards, Davante Adams/Jimmy Graham/Marquez Valdes-Scantling vs. San Francisco, 10/15/18	TWO 100-YARD RECEIVERS	125 yards/118 yards, Allen Robinson II/Anthony Miller vs. Chicago, 12/15/19
209 yards, Jordy Nelson vs. N.Y. Jets, 09/14/14	200 YARDS RECEIVING	226 yards, Amari Cooper @ Dallas, 10/06/19
132 yards, Davante Adams @ San Francisco, 09/26/21	100 YARDS RECEIVING	131 yards, DJ Moore vs. Carolina, 12/19/20
* Never Has Happened *	FIVE TOUCHDOWN RECEPTIONS	* Never Has Happened *
4 tds, Sterling Sharpe (1, 36, 30, 5) @ Dallas, 11/24/94	FOUR TOUCHDOWN RECEPTIONS	* Never Has Happened *
3 tds, Aaron Jones: (4, 1, 11) vs. Detroit, 09/20/21	THREE TOUCHDOWN RECEPTIONS	3 tds, Vincent Jackson: (23, 5, 29) @ San Diego, 11/06/11
2 tds, Randall Cobb: (23, 1) vs. Pittsburgh, 10/03/21	TWO TOUCHDOWN RECEPTIONS	2 tds, Juwan Johnson: (1, 8) @ New Orleans, 09/12/21
Jordy Nelson: (3, 11)/Randall Cobb: (22, 3) @ Chicago, 09/28/14	TWO PLAYERS WITH TWO TD RECEPTIONS	Hassan Jones (36, 17)/Steve Jordan (23, 2) @ Minnesota, 09/28/86

## THE LAST TIME

### **COMBINED YARDS**

	COMBINED YARDS	
100 yards/323 yards, Aaron Jones/Aaron Rodgers @ Detroit, 12/29/19	100-YARD RUSHER AND 300-YARD PASSER	108 yards/307 yards, Christian McCaffrey/Kyle Allen vs. Carolina, 11/10/19
106 yards/311 yards, Davante Adams/Aaron Rodgers @ Indianapolis, 11/22/20	100-YARD RECEIVER AND 300-YARD PASSER	125/118 yards/334 yards, Allen Robinson II/Anthony Miller/Mitchell Trubisky vs. Chicago, 12/15/19
124 yards/142 yards, AJ Dillon/Davante Adams vs. Tennessee, 12/27/20	100-YARD RUSHER AND 100-YARD RECEIVER	108 yards/120 yards, Christian McCaffrey/DJ Moore vs. Carolina, 11/10/19
120 yards/315 yards/113 yards, Eddie Lacy/Aaron Rodgers Jordy Nelson @ Baltimore, 10/13/13	100-YARD RUSHER, 300-YARD PASSER, 100-YARD Receiver	) 108 yards/307 yards/120 yards, Christian McCaffrey/Kyle Allen DJ Moore vs. Carolina, 11/10/19
	DEFENSE	
7 yards, Chandon Sullivan: (8:37) 9-M.Statford pass short left intended for 80-D.Amendola INTERCEPTED by 39-C.Sullivan at DET 7: 39-C.Sullivan for 7 yards, TOUCHDOWN. vs. Detroit, 09/20/20	INTERCEPTED PASS RETURNED FOR A Touchdown	32 yards, Jamel Dean: (12:50) (Shotgun) 12-A Rodgers pass short left intended for 17-D.Adams INTERCEPTED by 35-J.Dean at GB 32. 35-J.Dean for 32 yards, TOUCHDOWN. @ Tampa Bay, 10/18/20
14 yards, Preston Smith: (3:20) (Shotgun) 10-M.Trubisky sacked at CHI 11 for -7 yards (55-Z.Smith), FUMBLES (55- Z.Smith), IS5-Z.Smith), RECOVERED by GB-91-P.Smith at CHI 14. 91-P.Smith for 14 yards, TOUCHDOWN. vs. Chicago, 11/29/20	FUMBLE RETURNED FOR A TOUCHDOWN	0 yards, Leonard Floyd: (14:43) (Shotgun) 12-A.Rodgers sacked at GB 5 for -10 yards (94-L.Floyd), FUMBLES (94-L.Floyd) [94-L.Floyd], touched at GB 1, RECOVERED by CHI-94-L.Floyd at GB -4. TOUCHOUMW, Penalty on GB-9-D.Dathtain, Offensive Holding, declined. vs. Chicago, 10/20/16
Jaire Alexander: (11:43) 8-K.Cousins sacked in End Zone for -4 yards, SAFETY (23-J.Alexander). @ Minnesota, 09/13/20	SAFETY SCORED	Mark Barron: (2:54) 33-A.Jones up the middle tackled in End Zone for -1 yards, SAFETY (26-M.Barron). @ L.A. Rams, 10/28/18
Green Bay 22, Buffalo 0 VS. Buffalo, 09/30/18	SHUTOUT	Detroit 31, Green Bay 0 vS. Detroit, 12/30/18
4.0 sk, Kabeer Gbaja-Biamila @ Chicago, 01/02/05	FOUR-SACK GAME	4.0 sk, Chris Clemons @ Seattle, 09/24/12
3.0 sk, Za'Darius Smith vs. Atlanta, 10/05/20	THREE-SACK GAME	3.0 sk, Ezekiel Ansah @ Detroit, 12/31/17
2.0 sk, Kingsley Keke vs. Philadelphia, 12/06/20	TWO-SACK GAME	2.0 sk, T.J. Watt vs. Pittsburgh, 10/03/21
4 ints, Willie Buchanon @ San Diego, 09/24/78	FOUR-INTERCEPTION GAME	* Never Has Happened *
3 ints, Tom Flynn vs. Detroit, 10/28/84	THREE-INTERCEPTION GAME	3 ints, Vencie Glenn @ Minnesota, 12/27/92
2 ints, Darnell Savage vs. Chicago, 11/29/20	TWO-INTERCEPTION GAME	2 ints, Harrison Smith vs. Minnesota, 12/23/17
62 yards, Green Bay 27, Pittsburgh 17 vs. Pittsburgh, 10/03/21	LESS THAN 100 RUSHING YARDS	96 yards, Green Bay 35, Detroit 17 vs. Detroit, 09/20/21
104 yards, Green Bay 40, Tennessee 14 vs. Tennessee, 12/27/20	LESS THAN 150 NET PASSING YARDS	96 yards, Green Bay 24, Carolina 16 vs. Carolina, 12/19/20
139 yards, Green Bay 23, Minnesota 10 @ Minnesota, 12/23/19	LESS THAN 200 YARDS NET OFFENSE	198 yards, San Francisco 37, Green Bay 8 @ San Francisco, 11/24/19
282 yards, Green Bay 27, Pittsburgh 17 vs. Pittsburgh, 10/03/21	LESS THAN 300 YARDS NET OFFENSE	229 yards, New Orleans 38, Green Bay 3 @ New Orleans, 09/12/21
1 to, Green Bay 27, Pittsburgh 17 vs. Pittsburgh, 10/03/21	AT LEAST ONE TURNOVER	2 to, Green Bay 27, Pittsburgh 17 vs. Pittsburgh, 10/03/21
3 to, Green Bay 41, Chicago 25 vs. Chicago, 11/29/20	FORCED THREE+ TURNOVERS	3 to, New Orleans 38, Green Bay 3 @ New Orleans, 09/12/21
	SPECIAL TEAMS	
108 yards, Randall Cobb: 6-T.Morstead kicks 73 yards from N0 35 to GB -8. 18-R.Cobb for 108 yards, TOUCHDOWN. VS. New Orleans, 09/08/11	KICKOFF RETURNED FOR A TOUCHDOWN	99 yards, Andre Roberts: 2-M.Crosby kicks 64 yards from GB 35 to NYJ 1. 19-A.Roberts for 99 yards, TOUCHDOWN. @ N.Y. Jets, 12/23/18
55 yards, Micah Hyde: (5:04) 6-8.Martin punts 45 yards to GB 45, Center-48-D.Muhlbach. 33-MLHyde for 55 yards, TOUCHDOWN. vs. Detroit, 12/28/14	PUNT RETURNED FOR A TOUCHDOWN	73 yards, Jalen Reagor: (6:48) 6-J.Scott punts 52 yards to PHI 27, Center-43-H Bradley. 18-J.Reagor MUFFS catch, and recovers at PHI 27. 18-J.Reagor for 73 yards, TOUCHDOWN. GB-24-R.Greene was injured during the play. VS. Philadelphia. 12/06/20
57 yards, Willie Buchanon: Chester Marcol, kicker @ New Orleans, 12/17/72	BLOCKED FIELD GOAL RETURNED FOR A TOUCHDOWN	Lamar King: (8:10) 8-R.Longwell 50 yard field goal is BLOCKED (92-LKing), Centre-60-R.Davis, Holder-11-M.Hasselbeck, RECOVERED by ScA2-4S-Spring as ISEA 39.2-4S-Springs for 61 yards, TOUCHDOWN, PENALTY on GB-11-M.Hasselbeck, Unsportsmanlike Conduct, 15 yards, enforced between downs. vs. Seattle, 11/01/99
Geronimo Allison: (7:33) 6-M.Wile punt is BLOCKED by 81- G.Allison, Center-47-K.McDermott, RECOVERED by GB-37- J.Jackson at MIN -1. TOUCHDOWN. vs. Minnesota, 09/16/18	BLOCKED PUNT RETURNED FOR A TOUCHDOWN	Bryan Braman: (5:35) 8-T.Masthay punt is BLOCKED by 50- B.Braman, Center-61-B.Goode, RECOVERED by HST-11-D.Posey at GB 0. TOUCHDOWN. @ Houston, 10/14/12
51 yards, Mason Crosby: (:03) 2-M.Crosby 51 yard field goal is 600D, Center-43-H.Bradley, Holder-7-C.Bojorquez. @ San Francisco, 09/26/21	MADE FIELD GOAL OF 50 YARDS OR LONGER	52 yards, Chris Boswell: (5:46) 9-C.Boswell 52 yard field goal is GOOD, Center-46-C.Kuntz, Holder-6-P.Harvin. VS. Pittsburgh, 10/03/21
38 yards, Mason Crosby: (6:50) 2-M.Crosby 38 yard field goal is BLOCKED (91-A.Robinson), Center-54-D.Hart, Holder-8- J.Vogel. VS. Detroit, 11/06/17	BLOCKED FIELD GOAL	50 yards, Greg Zuerlein: (4:19) 4-G.Zuerlein 50 yard field goal is BLOCKED (95-D.Jones), Center-44-J.McCuaide, Holder-6- J.Hekker. vs. St. Louis, 10/11/15
JK Scott: (12:17) 6-J.Scott punt is BLOCKED by 38-B.Howell, Center-43-H.Bradley, RECOVERED by HST-51-D.Cole at GB 32. PENALTY on GB-29-K.Hollman, Illegal Use of Hands, 10 yards, enforced at GB 32. @ Houston, 10/25/20	BLOCKED PUNT	Matt Wile: (7:33) 6-M.Wile punt is BLOCKED by 81-G.Allison, Center-47-K.McDermott, RECOVERED by GB-37-J.Jackson at MIN -1. TOUCHDOWN. vs. Minnesota, 09/16/18

## THE LAST TIME

Mason Crosby: 2-M.Crosby extra point is No Good, Wide Left, Center-43-H.Bradley, Holder-6-J.Scott. VS. Tennessee, 12/27/20	MISSED POINT AFTER TOUCHDOWN ATTEMPT	Jake Elliott: 4-J.Elliott extra point is No Good, Wide Right Center-45-R.Lovato, Holder-1-C.Johnston. VS. Philadelphia, 12/06/20
Dan Bailey [Tony Brown blocked]: 5-D.Bailey extra point is Blocked (28-T.Brown), Center-58-A.Cutting, Holder-2- B.Colquitt. vs. Minnesota, 09/15/19	POINT AFTER TOUCHDOWN ATTEMPT BLOCKED	Mason Crosby [Ra'Shede Hageman blocked]: 2- M.Crosby extra point is Blocked (77-R.Hageman), Center-61- B.Goode, Holder-8-T.Masthay. vs. Atlanta, 12/08/14
Jermaine Whitehead: 2-M.Crosby kicks onside 14 yards from GB 35 to GB 49. RECOVERED by GB-35-J.Whitehead. @ Detroit, 12/31/17	SUCCESSFUL ONSIDE KICK	Michael Thomas: 7-K-Fairbairn kicks onside 18 yards from HST 35 to GB 47. RECOVERED by HST-28-M.Thomas. @ Houston, 10/25/20
5 fg, Mason Crosby: (37, 40, 31, 48, 36) vs. Minnesota, 09/16/18	FIVE FIELD GOALS	5 fg, Matt Prater: (26, 22, 41, 51, 54) vs. Detroit 10/14/19
4 fg, Mason Crosby: (29, 39, 51, 27) vs. San Francisco, 10/15/18	FOUR FIELD GOALS	4 fg, Rodrigo Blankenship: (37, 32, 43, 39) @ Indianapolis, 11/22/20
3 fg, Mason Crosby: (54, 38, 51) @ San Francisco, 09/26/21	THREE FIELD GOALS	3 fg, Cairo Santos: (30, 27, 20) @ Chicago, 01/03/21
	TEAM/MISCELLANEOUS	
522 yards, Green Bay 522, Minnesota 382 @ Minnesota, 09/13/20	500 TOTAL YARDS OF OFFENSE	563 yards, Dallas 563, Green Bay 335 @ Dallas, 10/06/19
448 yards, Green Bay 448, Tennessee 260 vs. Tennessee, 12/27/20	400 TOTAL YARDS OF OFFENSE	420 yards, Indianapolis 420, Green Bay 367 @ Indianapolis, 11/22/20
ST: (3-38) (Shotgun) A Rodgers pass short right to D Adams for 6 syrafs, TOUCHDOWN ST: (10-45) (No Huddle, Shotgun) A Rodgers base steep right to Allesion for 27 yasks, TOUCHDOWN ST: (14-52) (Shotgun) A Rodgers pass short left to E Lary for 32 yards, TOUCHDOWN ST: (20-4), LTaylor and J Tretter reported in as eligible. E.Lary right tacket for 1 yard, TOUCHDOWN DEF: (607) (No Huddle, Shotgun) M Sanchter pass short right interded for 8 Celek INTERCEPTED by J Peppers at GB 44, J Peppers for 52 yards, TOUCHDOWN, PENALT Yon PHI-M Sanchez, Low Block, 15 yards, enforced between downs. DEF: (10-49) (No Huddle, Shotgun) M. Sanchez FUMBLES (Abardta) at 68 39, REOVERED by GB-C. Hayward at PHI 49, CHayward for 49 yards, TOUCHDOWN OF: (21:8) O.Jones puints 50 yards to GB 25, Center-J Dorenhos. M. Hyde for 75 yards, TOUCHDOWN, DERJ PKILT Yon 68, Lingorstmanilk conduct, 15 yards, enforced between downs. vs. Philadelphia, 11/16/14	TOUCHDOWN ON OFFENSE, DEFENSE AND Special teams	ST: (8:52) (Shotgun) J.Freeman pass short right to D.Ward for 6 yards, T0UCHDOWLST: (11:44) (Shotgun) J.Freeman pass shor let to K.Misolvor 67 yards, T0UCHDOWLST: (4:20) (Shotgun J.Freeman pass short right to S.Stroughter for 7 yards T0UCHDOWLDF: (52) (Shotgun) A Rodgers pass deep lef intended for D.Driver INTERCE/TED by T.Jackson at 6B 35 T.Jackson for 35 yards, T0UCHDOWLOFF: (12:09) (Phun formation) J.Kapinos purit is BLOCKED by G.Hayes, Center B.Gode, RECOVERED by T.H.Raber at GB 31.R. Raber for 33 yards, T0UCHDOWN. @ Tampa Bay, 11/08/05
Jamaal Williams: TWO-POINT CONVERSION ATTEMPT. 30- Williams rushes up the middle. ATTEMPT FAILS. The Replay folicial reviewed the schort of the goal line ruing, and the play was REVERSED. TWO-POINT CONVERSION ATTEMPT. 30-J. Williams rushes up the middle. ATTEMPT SUCCEEDS. vs. Minnesota, 11/01/20	MADE TWO-POINT CONVERSION	Mitchell Trubisky: TWO-POINT CONVERSION ATTEMPT. 10 M.Trubisky pass to 11-D.Mooney is complete. ATTEMP SUCCEEDS. vs. Chicago, 11/29/20
Aaron Jones: TWO-POINT CONVERSION ATTEMPT. 33- A.Jones rushes right guard. ATTEMPT FAILS. VS. Tennessee, 12/27/20	FAILED TWO-POINT CONVERSION	Dwayne Haskins Jr.: TWO-POINT CONVERSION ATTEMPT 7-D.Haskins rushes left tackle. ATTEMPT FAILS. VS Washington, 12/08/19
Green Bay 53, Philadelphia 20 vs. Philadelphia, 11/16/14	50 POINTS	New Orleans 51, Green Bay 29 @ New Orleans, 11/24/08
Green Bay 40, Tennessee 14 vs. Tennessee, 12/27/20	40 POINTS	Washington 42, Green Bay 24 @ Washington, 11/20/16
Green Bay 44, N.Y. Jets 38 @ N.Y. Jets, 12/23/18	OVERTIME WIN	Indianapolis 34, Green Bay 31 @ Indianapolis, 11/22/20
Indianapolis 34, Green Bay 31 @ Indianapolis, 11/22/20	OVERTIME LOSS	Green Bay 44, N.Y. Jets 38 @ N.Y. Jets, 12/23/18
Minnesota 29, Green Bay 29 VS. Minnesota, 09/16/18	OVERTIME TIE	Minnesota 29, Green Bay 29 vs. Minnesota, 09/16/18
0 to, Green Bay 30, San Francisco 28 @ San Francisco, 09/26/21	NO TURNOVERS	0 to, New Orleans 38, Green Bay 3 @ New Orleans 09/12/21

## TRANSACTIONS BY DATE

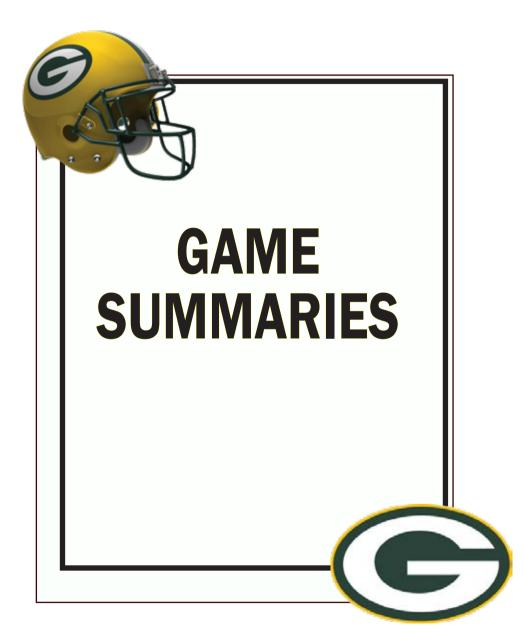
DATE	POS.	PLAYER	TRANSACTION	8/20	СВ	Do
10/2	WR	Equanimeous St. Brown	Elevated from the practice squad to the active roster for gameday as a COVID-19 replacement	8/18 8/18	QB CB	Jak Jos
10/2	WR	Marguez Valdes-Scantling	Placed on injured reserve	8/18	CB	Sta
9/28	TE	Tyler Davis	Signed off of Indinapolis Colts Practice Squad	8/18	CB	Isa
9/28	DL	Tyler Lancaster	Placed on reserve/COVID-19 list	8/17	G/T	Zad
9/25	TE	Dominique Dafney	Placed on injured reserve	8/17	TE	Isa
9/21 9/21	DL G/T	Abdullah Anderson	Released from practice squad	8/17	WR	De.
9/21	S S	Jacob Capra Shawn Davis	Released from practice squad Signed to practice squad	8/16 8/16	G/T P	Jor Ry:
9/21	DI	RJ McIntosh	Signed to practice squad	8/12	CB	Do
9/21	TE	Jace Sternberger	Released	8/12	LB	Ba
9/20	WR	Equanimeous St. Brown	Elevated from the practice squad to the active roster for gameday	8/6 8/5	LB	Ch
9/17	LB	La'Darius Hamilton	Signed off of Tampa Bay Buccaneers Practice Sqaud	8/4 8/4	DL	Jos
9/4	Ρ	Corey Bojorquez	Acquired from Los Angeles Rams in exchange for 2023 sixth-round draft pick	8/3 8/3	TE	Da Bai
9/2	DL	Willington Previlon	Released from practice squad	7/31	G	Sin
9/2	LS	Steven Wirtel	Signed to practice squad	7/29	T	De
9/1	DT	Abdullah Anderson	Signed to practice squad	7/28	WR	Ra
9/1	QB	Kurt Benkert	Signed to practice squad	7/27	QB	Bla
9/1	WR	Chris Blair	Signed to practice squad	7/27	QB	Jak
9/1 9/1	G G/T	Ben Braden Jacob Capra	Signed to practice squad Signed to practice squad	7/24	LB	Ra
9/1	CB	Kabion Ento	Signed to practice squad	7/23	WR	Am
9/1	S	Innis Gaines	Signed to practice squad	6/10	QB	Jał
9/1	LB	Tipa Galeai	Signed to practice squad	6/10	DL	An
9/1	TE	Bronson Kaufusi	Signed to practice squad	6/9	LB	De
9/1	К	JJ Molson	Signed to practice squad	6/9	RB CB	Mil
9/1	DL	Willington Previlon	Signed to practice squad	6/2 5/26	WR	Eri De
9/1	WR	Equanimeous St. Brown	Signed to practice squad	5/24	CB	Kei
9/1 9/1	RB T/G	Patrick Taylor Cole Van Lanen	Signed to practice squad	5/17	QB	Ku
9/1	I B	Ray Wilborn	Signed to practice squad	5/14	RB	Kyl
9/1	WR	Juwann Winfree	Signed to practice squad Signed to practice squad	5/14	CB	Sh
8/31	DT	Abdullah Anderson	Released	5/14	LB	lsa
8/31	Т	David Bakhtiari	Placed on reserve/physically unable to	5/14	C/G	Jos
0.04			perform	5/14	T/G DI	Ro
8/31 8/31	WR 0B	Reggie Begelton	Released	5/14 5/14	T/G	T.J Co
8/31	G	Kurt Benkert Ben Braden	Released	5/13	QB	Bla
8/31	G/T	Jacob Capra	Released	5/3	G/T	Jac
8/31	G/T	Coy Cronk	Released	5/3	G/T	Co
8/31	CB	Stephen Denmark	Released	5/3	G/T	Joi
8/31	CB	Kabion Ento	Released	5/3	WR	Bai
8/31	CB	Rojesterman Farris	Released	5/3	DL	Jac
8/31 8/31	S I B	Innis Gaines Tipa Galeai	Released	5/3 5/3	DL	Ca
8/31	LB	De'Jon Harris	Released	4/2	S	Wi
8/31	WR	Damon Hazelton	Released	3/30	DL	Tyl
8/31	TE	Bronson Kaufusi	Released	3/30	TE	Ma
8/31	DL	Carlo Kemp	Released	3/26	RB	Aa
8/31	К	JJ Molson	Released	3/26	СВ	Ke
8/31	DL	Willington Previlon	Released	3/24	LS	Joe
8/31	LB	Delontae Scott	Released	3/12 2/19	TE LB	Joi Ch
8/31 8/31	WR	JK Scott Equanimeous St. Brown	Released	2/19	T	Ric
8/31	TF	Jace Sternberger	Placed on reserve/suspended	1/26	WR	Re
8/31	RB	Patrick Taylor	Released	1/26	С	Jak
8/31	S	Christian Uphoff	Released	1/26	К	JJ
8/31	T/G	Cole Van Lanen	Released	1/26	СВ	Kei
8/31	LB	Ray Wilborn	Released	1/26	DL	De
8/31	RB	Dexter Williams	Released	1/26	WR	Ju
8/31	WR	Juwann Winfree	Released	1/25	LB	Tip De
8/27 8/27	QB CB	Jake Dolegala	Released	1/25	LB	De Zar
8/27	DL	Rojesterman Farris Abdullah Anderson	Signed Signed	1/25	TE	Isa
8/25	WR	Chris Blair	Released	1/25	DL	Wi
8/25	CB	Stephen Denmark	Signed	1/25	DL	An
8/25	WR	Devin Funchess	Placed on injured reserve	1/25	СВ	Sta
8/24	DL	Josh Avery	Released	1/25	RB	Mil
8/24	CB	Ka'dar Hollman	Traded to Houston Texans in exchange	1/25	RB	De
	I B	Kamal Martin	for a 2022 seventh-round pick	1/25	P	Ry
8/04			Released	1/25	DL	Bri
8/24		Will Redmond	Placed on injured reserve	1/05	CD	
8/24 8/24 8/23	S TE	Will Redmond Daniel Crawford	Placed on injured reserve Released	1/25 1/25	CB CB	Kei Tra

	8/20	CB	Dominique Martin	Released
ne	8/18	QB	Jake Dolegala	Signed
	8/18	CB	Josh Jackson	Traded to New York Giants in exchange for CB Isaac Yiadom
	8/18	CB	Stanford Samuels	Released
ce	8/18	CB	Isaac Yiadom	Acquired from New York Giants in
	0/47		Zaak Jahna	exchange for CB Josh Jackson
_	8/17	G/T	Zack Johnson	Released
	8/17 8/17	TE WR	Isaac Nauta DeAndre Thompkins	Placed on injured reserve Placed on injured reserve
_	8/16	G/T	Jon Dietzen	Released
	8/16	Ρ	Ryan Winslow	Released
_	8/12	СВ	Dominique Martin	Signed
	8/12	LB	Randy Ramsey	Placed on injured reserve
ne	8/6 8/5	LB	Chauncey Rivers Joe Fortunato	Claimed off waivers from BAL Released
	8/5	DL	Joe Fortunato Josh Avery	Signed
	8/4	LB	Ray Wilborn	Activated from reserve/COVID-19 list
	8/3	TE	Daniel Crawford	Signed
	8/3	WR	Bailey Gaither	Placed on reserve/retired list
	7/31	G	Simon Stepaniak	Placed on reserve/retired list
	7/29	T	Dennis Kelly	Signed
	7/28	WR	Randall Cobb	Acquired via Trade from Houston Texans
	7/27	QB	Blake Bortles	Released
	7/27	QB	Jake Dolegala	Released
	7/24	LB	Ray Wilborn	Placed on reserve/COVID-19 list
	7/23		Amari Rodgers	Signed
	6/10	QB	Jake Dolegala	Signed
	6/10 6/9	DL LB	Anthony Rush De'Vondre Campbell	Released Signed
	6/9	RB	Mike Weber	Released
_	6/2	CB	Eric Stokes	Signed
			DeAndre Thompkins	Signed
	5/24	CB	KeiVarae Russell	Released
_	5/17	QB	Kurt Benkert	Signed
	5/14	RB	Kylin Hill	Signed
_	5/14	CB	Shemar Jean-Charles	Signed
	5/14	LB	Isaiah McDuffie	Signed
0	5/14 5/14	C/G T/G	Josh Myers Royce Newman	Signed Signed
	5/14	DL	T.J. Slaton	Signed
_	5/14	T/G	Cole Van Lanen	Signed
	5/13	QB	Blake Bortles	Signed
	5/3	G/T	Jacob Capra	Agreed to terms
	5/3	G/T	Coy Cronk	Agreed to terms
_	5/3	G/I	Jon Dietzen	Agreed to terms
		DI	Bailey Gaither	Agreed to terms
	5/3 5/3	DL	Jack Heflin Carlo Kemp	Agreed to terms Agreed to terms
_	5/3	S	Christian Uphoff	Agreed to terms
	4/2	S	Will Redmond	Re-signed
	3/30	DL	Tyler Lancaster	Re-signed
	3/30		Marcedes Lewis	Re-signed
	3/26	RB	Aaron Jones	Re-signed
			Kevin King	Re-signed
	3/24 3/12	LS TE	Joe Fortunato John Lovett	Signed Released
	2/19	LB	Christian Kirksey	Released
	2/19	T	Rick Wagner	Released
	1/26	WR	Reggie Begelton	Signed
	1/26	С	Jake Hanson	Signed
_	1/26	K	JJ Molson	Signed
	1/26	CB	KeiVarae Russell	Signed
_	1/26	DL	Delontae Scott	Signed
	1/26	WR LB	Juwann Winfree Tipa Galeai	Signed Signed
	1/25	LB	De'Jon Harris	Signed
	1/25	G	Zack Johnson	Signed
	1/25	TE	Isaac Nauta	Signed
	1/25	DL	Willington Previlon	Signed
	1/25	DL	Anthony Rush	Signed
	1/25	CB	Stanford Samuels	Signed
_	1/25		Mike Weber Dexter Williams	Signed
	4/05		Lievter Williame	Signed
je	1/25	RB		
je	1/25 1/25	Ρ	Ryan Winslow	Signed
je	1/25			

### TRANSACTIONS BY PLAYER

Anderson, Abdullah - DL 8/25/21 Signed 8/31/21 Released 9/1/21 Signed to practice squad 9/21/21 Released from practice squad Avery, Josh - DL 8/4/21 Signed 8/24/21 Released Bakhtiari, David - T 8/31/21 Placed on reserve/physically unable to perform Begelton, Reggie - WR 1/26/21 Signed 8/31/21 Released Benkert, Kurt - QB 5/17/21 Signed 8/31/21 Released 9/1/21 Signed to practice squad Blair, Chris - WR 8/25/21 Released 9/1/21 Signed to practice squad Bojorquez, Corey - P 9/4/21 Acquired from Los Angeles Rams in exchange for 2023 sixth-round draft pick Bortles, Blake - QB 5/13/21 Signed 7/27/21 Released Braden, Ben - G 8/31/21 Released 9/1/21 Signed to practice squad Campbell, De'Vondre - LB 6/9/21 Signed Capra, Jacob - G/T 5/3/21 Agreed to terms 8/31/21 Released 9/1/21 Signed to practice squad 9/21/21 Released from practice squad Cobb, Randall - WR 7/28/21 Acquired via Trade from Houston Texans Crawford, Daniel - TE 8/3/21 Signed 8/23/21 Released Cronk, Coy - G/T 5/3/21 Agreed to terms 8/31/21 Released Davis, Tyler - TE 9/28/21 Signed off of Indianapolis Colts practice sqaud Davis, Shawn - S 9/21/21 Signed to practice squad Dafney, Dominique - TE 9/25/21 Placed on injured reserve Denmark, Stephen - CB 8/25/21 Signed 8/31/21 Released Dietzen, Jon - G/T 5/3/21 Agreed to terms 8/16/21 Released Dolegala, Jacob - QB 6/10/21 Signed 7/27/21 Released 8/18/21 Signed 8/27/21 Released Ento, Kabion - CB 8/31/21 Released 9/1/21 Signed to practice squad Farris, Rojesterman - CB 8/27/21 Signed 8/31/21 Released Fortunato, Joe - LS 3/24/21 Signed 8/15/21 Released Funchess, Devin - WR 8/25/21 Placed on injured reserve Gaines, Innis - S 8/31/21 Released 9/1/21 Signed to practice squad Gaither, Bailey - WR 5/3/21 Agreed to terms 8/3/21 Placed on reserve/retired list

Galeai, Tipa - LB 1/25/21 Signed 8/31/21 Released 9/1/21 Signed to practice squad --Hamilton, La'Darius - LB 9/20/21 Signed off of Tampa Bay Buccaneers practice sqaud Hanson, Jake - C 1/26/21 Signed Harris, De'Jon - LB 1/25/21 Signed 8/31/21 Released Hazelton, Damon - WR 8/20/21 Signed 8/31/21 Released Heflin, Jack - DL 5/3/21 Agreed to terms Hill, Kylin - RB 5/14/21 Signed rookie contract Hollman, Ka'dar - CB 8/24/21 Traded to Houston Texans in exchange for a 2022 sev-enth-round pick Jackson, Josh - CB 8/18/21 Traded to New York Giants in exchange for CB Isaac Yiadom Jean-Charles, Shemar - CB 5/14/21 Signed rookie contract Johnson, Zack - G/T 1/25/21 Signed 8/17/21 Released Jones, Aaron - RB 3/26/31 Re-signed Kaufusi, Bronson - TE 8/31/21 Released 9/1/21 Signed to practice squad Kelly, Dennis - T 7/29/21 Signed Kemp, Carlo - DL 5/3/21 Agreed to terms 8/31/21 Released King, Kevin - CB 3/26/31 Re-signed Kirksey, Christian - LB 2/19/21 Released Lancaster, Tyler - DL 3/30/31 Re-signed 9/28/21 Placed on reserve/COVID-19 list Lewis, Marcedes - TE 3/30/31 Re-signed Lovett, John - TE 3/12/21 Released Martin, Dominique -CB 8/12/21 Signed 8/20/21 Released Martin, Kamal - LB 8/24/21 Released McDuffie, Isaiah - LB 5/14/21 Signed rookie contract McIntosh, RJ - DL 9/21/21 Signed to practice squad Molson, JJ - K 1/26/21 Signed 8/31/21 Released 9/1/21 Signed to practice squad Myers, Josh - C/G 5/14/21 Signed rookie contract Newman, Royce - T/G 5/14/21 Signed rookie contract Nauta, Isaac - TE 1/25/21 Signed 8/17/21 Placed on injured reserve Previlon, Willlington - DL 1/25/21 Signed 8/31/21 Released 9/1/21 Signed to practice squad 9/2/21 Released from practice squad Ramsey, Randy - LB 8/12/21 Placed on injured reserve Redmond, Will - S 4/2/21 Re-signed 8/24/21 Placed on injured reserve Rivers, Chauncey - LB 8/6/21 Claimed off waivers from BAL Rodgers, Amari - WR 7/23/21 Signed rookie contract Russell, KeiVarae - CB 1/26/21 Signed 5/24/21 Released Rush, Anthony - DL 1/25/21 Signed 6/10/21 Released Samuels, Stanford - CB 1/25/21 Signed 8/18/21 Released Scott, Delontae - LB 1/26/21 Signed 8/31/21 Released Scott, JK - P 8/31/21 Released Slaton, T.J. - DL 5/14/21 Signed rookie contract St. Brown, Equanimeous - WR 8/31/21 Released 9/1/21 Signed to practice squad 9/20/21 Elevated from the practice squad to the active roster for gameday.
10/2/21 Elevated from the practice squad to the active roster for gameday as a COVID-19 replacement Stepaniak, Simon - G 7/31/21 Placed on reserve/retired list Sternberger, Jace - TE 8/31/21 Placed on reserve/suspended 9/21/21 Released Stokes, Eric - CB 6/2/21 Signed rookie contract Taylor, Patrick - RB 8/31/21 Released 9/1/21 Signed to practice squad Thompkins, DeAndre - WR 5/26/21 Signed 8/17/21 Placed on injured reserve Uphoff, Christian - S 5/3/21 Agreed to terms 8/31/21 Released Van Lanen, Cole - T/G 5/14/21 Signed rookie contract 8/31/21 Released 9/1/21 Signed to practice squad Wagner, Rick - T 2/19/21 Released Weber, MIke -RB 1/25/21 Signed 6/9/21 Released Wilborn, Ray - LB 7/24/21 Placed on reserve/COVID-19 list 8/4/21 Activated from reserve/ COVID-19 list 8/31/21 Released 9/1/21 Signed to practice squad Williams, Dexter - RB 1/25/21 Signed 8/31/21 Released Winfree, Juwann - WR 1/26/21 Signed 8/31/21 Released 9/1/21 Signed to practice squad Winslow, Ryan - P 1/25/21 Signed 8/16/21 Released Wirtel, Steven - LS 9/2/21 Signed to practice squad Valdes-Scantling, Marquez - WR 10/2/21 Placed on injured reserve Yiadom, Isaac - CB 8/18/21 Acquired from New York Giants in exchange for CB Josh Jackson



## **GAME SUMMARY [LAST MATCHUP]**



2017 WEEK 3 Green Bay Packers 27, Cincinnati Bengals 24 (0T) 78,323 Lambeau Field Green Bay Sep 24, 2017

14 0

0 7

3 10



Cir	ncin	nati Benga	ls Star	ter	5	Gr	eer	Bay Packer	s Star	ters	5
OFFE	NSE		DEFE	NSE		OFFE	NSE		DEFI	ENSE	
WR	83	T. Boyd	DE	96	C. Dunlap	WR	17	D. Adams	DE	94	D. Lowry
WR	18	A. Green	DE	90	M. Johnson	WR	81	G. Allison	DT	97	K. Clark
WR	11	B. LaFell	DE	75	J. Willis	WR	18	R. Cobb	DT	76	M. Daniels
WR	80	J. Malone	DT	97	G. Atkins	WR	87	J. Nelson	DT	91	Q. Dial
WR	11	J. Ross III	DT	99	A. Billings	G	73	J. Evans	LB	55	A. Brooks
G	65	C. Boling	DT	98	R. Glasgow	G	64	J. McCray	LB	51	K. Fackrell
G	66	T. Hopkins	DT	92	P. Sims	G	62	L. Patrick	LB	50	B. Martinez
G	63	C. Westerman	LB	50	J. Evans	G	65	L. Taylor	LB	52	C. Matthews
С	61	R. Bodine	LB	58	C. Lawson	С	63	C. Linsley	LB	53	N. Perry
С	60	T. Johnson	LB	51	K. Minter	TE	80	M. Bennett	LB	47	J. Ryan
0T	74	J. Fisher	LB	56	H. Nickerson	TE	84	L. Kendricks	LB	48	J. Thomas
0T	70	C. Ogbuehi	LB	57	V. Rey	TE	82	R. Rodgers	CB	28	J. Hawkins
0T	71	A. Smith	LB	59	N. Vigil	Т	69	D. Bakhtiari	CB	31	D. House
TE	85	T. Eifert	CB	21	D. Dennard	Т	75	B. Bulaga	CB	20	K. King
TE	81	T. Kroft	CB	22	W. Jackson III	Т	68	K. Murphy	CB	41	L. Pipkins
TE	87	C. Uzomah	CB	24	A. Jones	QB	7	B. Hundley	CB	23	D. Randall
QB	14	A. Dalton	CB	27	D. Kirkpatrick	QB	12	A. Rodgers	CB	24	Q. Rollins
HB	25	G. Bernard	CB	26	J. Shaw	RB	33	A. Jones	S	29	K. Brice
HB	32	J. Hill	S	42	C. Fejedelem	RB	88	T. Montgomery	S	42	M. Burnett
HB	28	J. Mixon	S	43	G. Iloka	RB	30	J. Williams	S	21	H. Clinton-Dix
			S	36	S. Williams	FB	22	A. Ripkowski	S	25	M. Evans
									S	24	J. Jones

SCORING DRIVES

TEAM Bengals Packers Bengals Bengals Packers Packers Bengals Packers Packers Packers	0TR 1 2 2 3 4 4 4 0T	TIME 09:40 07:46 12:29 10:20 09:54 14:43 03:46 00:17 06:22	L.Kendr G.Berna W.Jacks J.Nelso M.Crosl R.Bullo	10 yd. icks 1 rd 6 yd son 75 n 1 yd. by 28 y ck 46 y n 3 yd.	pass yd. pa l. pass yd. in pass d. Fiel d. Fiel pass	iss fron tercej from Id Goa Id Goa from	om A.F n A.Da otion r A.Rod al (8-5 al (11- A.Rod	Rodger Iton (F eturn ( gers (I 2, 2:58 63, 5:5 gers (I	s (M.Crosby I.Bullock kić R.Bullock k M.Crosby ki 3) 57) M.Crosby ki	<ul> <li>(10-79, 5:2)</li> <li>/ kick) (6-60, 4:4)</li> <li>(9-60, 4:4)</li> <li>(ck)</li> <li>(ck) (8-75, 5:2)</li> <li>(ck) (12-75, 3)</li> </ul>	, 1:54) !9) 06)					CIN 7 7 14 21 21 21 24 24 24 24	GB 0 7 7 14 17 17 24 27
	CIN	ICINN	ATI B								REEN						
PASSING Andy Dalton TOTAL				YDS SI 212 212 212	3/21	2 21	01	RTG 24.1 24.1	PASSI Aaron TOTAL	Rodgers		42 28	3 313	6/3	D TD LG 3 3 72 3 3 72	11	RTG 02.6 02.6
RUSHING Joe Mixon Giovani Berna Jeremy Hill Andy Dalton TOTAL	ard		ATT 18 3 7 2 30	YDS 62 27 23 -2 110		VG 3.4 9.0 3.3 1.0 3.7	LG 20 25 -1 25	<b>TD</b> 0 0 0 0 <b>0</b>	Aaron	ntgomery Rodgers I Williams		AT1 12 1 1 1 1 1		05 35 23 6 64	AVG 2.9 5.8 6.0 <b>3.8</b>	LG 8 13 6 13	<b>TD</b> 0 0 0 <b>0</b>
RECEIVING A.J. Green Joe Mixon Tyler Kroft Giovani Berna Tyler Boyd Jeremy Hill Brandon LaFe TOTAL			NO 10 3 2 1 1 1 21	YDS 111 39 28 12 11 6 5 212	11 13 9 11 11	VG 1.1 3.0 9.3 6.0 1.0 6.0 5.0 0.1	LG 20 21 14 6t 11 6 5 21	<b>TD</b> 1 0 1 0 0 0 <b>2</b>	Geroni Jordy I Davant Martell	ntgomery mo Allison Nelson te Adams lus Bennett Kendricks		NO 8 6 3 3 2 28	12 5 6 1	5 22 20 2 22 20 22	AVG 1.9 20.3 8.7 20.0 4.0 26.0 11.2	LG 5 72 23 41 6 51 72	TD 0 2 0 0 1 3
TOP DEFENSI Darqueze Den Nick Vigil Vincent Rey			<b>TOT</b> 5 10 7 6	50L0 7 3 3	<b>AST</b> 3 4 3	<b>SCK</b> 1.0 0.0 0.0	YDS 0.0 0.0 0.0	INT 0 0 0	Josh J	Martinez		<b>TOT</b> 12 11 7	<b>SOLO</b> 11 7 6		<b>T SCK</b> 1 2.0 4 0.0 1 0.0	<b>YDS</b> 14.0 0.0 0.0	INT 0 0 0
FIELD GOALS Randy Bullock TOTAL			FGM/	FGA 1-2 1-2		ENT 50.0 50.0	RESI (48	<b>JLTS</b> , 46)		GOALS Crosby		FGM	/FGA 2-2 2-2		RCENT 100.0 100.0	RESL (28	<b>JLTS</b> 5, 27)
		First 3rd- 4th- Tota Tota Yaro Rus Net Pass Had Sacl	EAM S1 Down Eff. (Made. Down Eff. (Made. I Net Yards I Plays is Per Play nes/Net Yards Passing a Attempts/Comp Intercepted wed/Yards Lost a Vacerace	Att/Pct) Att/Pct)	TICS	<u>.</u>		BENG	SALS         PA           21         4/12/33%           0/0/0%         301           60         5.0           30/110         191           27/21         0           3/21         5/40 3	CKERS 22 7/15/47% 0/0/0% 65 5.3 17/64 280 4/2/28 1 6/33 6/40,3							

Punts/Average Penalties/Yards Fumbles/Lost

Possession Time

5/21 6/49.3 7/68 1/1 34:17

6/49.3 4/33 0/0 29:21



#### WEEK 1 New Orleans Saints 38, Green Bay Packers 3

Π

3

3

14

7

14

35,242 🚸 TIAA Bank Field 🔶 Sep 12, 2021



Green Bay Packers ..... New Orleans Saints .....

Ne	w (	Orleans Sa	aints Sta	arte	ers		Gro	eer	Bay Packer	rs Start	ers	5
OFFEN	SE		DEFENSE			01	OFFENSE			DEFENS	E	
WR	1	M. Callaway	RDE	92	M. Davenport	W	R	13	A. Lazard	DE	96	K. Keke
WR	84	L. Humphrey	DT	70	C. Ringo	LT	Г	74	E. Jenkins	NT	97	K. Clark
LT	72	T. Armstead	DT	97	M. Roach	LG	3	62	L. Patrick	DE	94	D. Lowry
LG	75	A. Peat	LDE	94	C. Jordan	C		71	J. Myers	OLB	91	P. Smith
С	78	E. McCoy	WILL	5	K. Alexander	R	G	70	R. Newman	OLB	52	R. Gary
RG	51	C. Ruiz	MLB	56	D. Davis	RI	Т	77	B. Turner	ILB	51	K. Barnes
RT	71	R. Ramczyk	LCB	23	M. Lattimore	TE		89	M. Lewis	ILB	59	D. Campbell
TE	82	A. Trautman	FS	43	M. Williams	W	R	83	M. Valdes-Scantling	CB	23	J. Alexander
TE	45	G. Griffin	SS	27	M. Jenkins	W	R	17	D. Adams	CB	20	K. King
QB	2	J. Winston	RCB	29	P. Adebo	QE	В	12	A. Rodgers	S	31	A. Amos
RB	41	A. Kamara				RE	в	33	A. Jones	S	26	D. Savage

OFFICIALS: Referee: Carl Cheffers (51), Umpire: Tra Blake (33), Down Judge: Jerry Bergman (91), Line Judge: Jeff Seeman (45), Field Judge: Nathan Jones (42), Side Judge: Eugene Hall (103), Back Judge: Matt Edwards (96), Replay Official: Andrew Lambert, Replay Assistant: Kirt Shay

### **SCORING DRIVES**

TEAM	QTR	TIME	SCORING PLAY	GB	NO
Saints	1	11:00	A.Rosas 44 yd. Field Goal (9-49, 4:00)	0	3
Saints	2	14:18	A.Kamara 3 yd. pass from J.Winston (A.Rosas kick) (15-76, 7:51)	0	10
Saints	2	01:07	J.Johnson 1 yd. pass from J.Winston (A.Rosas kick) (15-80,10:00)	0	17
Packers	2	00:00	M.Crosby 39 yd. Field Goal (6-54, 1:07)	3	17
Saints	3	03:07	C.Hogan 10 yd. pass from J.Winston (A.Rosas kick) (3-12, 1:26)	3	24
Saints	4	14:54	J.Johnson 8 yd. pass from J.Winston (A.Rosas kick) (4-21, 1:41)	3	31
Saints	4	10:46	D.Harris 55 yd. pass from J.Winston (A.Rosas kick) (4-66, 2:14)	3	38

GREEN	I BAY	P	ACI	KEF	S			
PASSING	ATT	CP	YDS	SK/YD	TD	LG	INT	RTG
Aaron Rodgers	28	15	133	1/11	0	31	2	36.8
Jordan Love	7	5	68	1/4	0	32	0	102.1
TOTAL	35	20	201	2/15	0	32	2	49.8
RUSHING	1	١TT	YE	)S	AVG		LG	TD
AJ Dillon		4		19	4.8		6	0
Kylin Hill		5		14	2.8		8	0
Aaron Jones		5		9	1.8		3	0
Randall Cobb		1		1	1.0		1	0
TOTAL		15	4	13	2.9		8	0
RECEIVING	1	01	YD	S	AVG		LG	TD
Davante Adams		5	5	6	11.2		31	0
Marquez Valdes-Scantling		3	1	7	5.7		10	0
Allen Lazard		2	1	6	8.0		14	0
Malik Taylor		2	1	4	7.0		7	0
Aaron Jones		2	1	3	6.5		7	0
Robert Tonyan		2		8	4.0		5	0
Randall Cobb		1	3	2	32.0		32	0
Amari Rodgers		1	1	9	19.0		19	0
Marcedes Lewis		1	1	9	19.0		19	0
AJ Dillon		1		7	7.0		7	0
TOTAL		20	20	1	10.1		32	0
TOP DEFENSE	TO	Т	SOLO	AST	SC	K	YDS	INT
Adrian Amos		9	7	2	0	.0	0.0	0
Krys Barnes		8	7	1	0	.0	0.0	0
De'Vondre Campbell		6	5	1	0	.0	0.0	0
FIELD GOALS	1	GM	/FGA	PEF	CEN	Г	RE	SULTS
Mason Crosby			1-1		100.	D		39G
TOTAL			1-1		100.	0		

JACKSONVILLE, Fla. (AP) — Jameis Winston passed for five touchdowns and New Orleans intercepted reigning NFL MVP Aaron Rodgers twice, and the Saints kicked off the post-Drew Brees era with a 38-3 victory over the Green Bay Packers on Sunday. The game, originally scheduled for the Superdome, was moved while the New Orleans area continues to clean up wreckage left by Hurricane Ida, which struck southeast Louisiana as a Category 4 storm on Aug. 29, 16 years to the day after Hurricane Katrina devastated the same region. Winston, who led the NFL with 30 interceptions in his last season as a starter with Tampa Bay in 2019, was largely cautious and accurate in going an efficient 14 of 20 for 148 yards without an interception. New Orleans also rushed for 171 yards. Winston didn't take a sack, but did take off and run for a few key third-down conversions in the first half. The only risky throw that backfired on him — a deflected pass caught by Packers defensive back Darnell Savage in the end zone -- was negated by a contested roughing-the-passer penalty called against edge rusher Z'Darius Smith. The penalty set up the second touchdown catch of the game by Juwan Johnson, who came in with four career catches and was converted from receiver to a tight end this offseason. Opening the third quarter down 17-3, the Packers squandered a chance to trim their deficit when Rodgers' wobbly pass under pressure was intercepted by rookie defensive back Paulson Adebo at the New Orleans 7 early in the third quarter. On Green Bay's next drive, Marcus Williams intercepted Rodgers deep overthrow and returned it to the Packers 12, setting up Winston's 10yard TD to Chris Hogan.

NEW	ORLEA	NS	S SA	IN.	TS			
PASSING	ATT	CP	YDS S	SK/YD	TD	LG	INT	RTG
Jameis Winston	20	14	148	0/0	5	55t	0	130.8
Taysom Hill	1	1	3	0/0	0	3	0	79.2
TOTAL	21	15	151	0/0	5	55t	0	131.2
RUSHING		ATT	YD	S	AVG		LG	TD
Alvin Kamara		20	8		4.2		14	0
Tony Jones Jr.		11	5	0	4.5		9	0
Jameis Winston		6	3	7	6.2		15	0
Taysom Hill		2		1	0.5		2	0
TOTAL		39	17	1	4.4		15	0
RECEIVING	1	NO	YDS		AVG		LG	TD
Juwan Johnson		3	21		7.0		12	2
Adam Trautman		3	18		6.0		8	0
Alvin Kamara		3	8		2.7		3t	1
Deonte Harris		2	72		36.0		55t	1
Marquez Callaway		1	14		14.0		14	0
Chris Hogan		1	10		10.0		10t	1
Ty Montgomery II		1	5	i	5.0		5	0
Tony Jones Jr.		1	3	3	3.0		3	0
TOTAL		15	151		10.1		55t	5
TOP DEFENSE	то	т	0.102	AST	SI	n K	VDS	INT

TOP DEFENSE	TOT	SOLO	AST	SCK	YDS	INT
Zack Baun	5	5	0	0.0	0.0	0
Demario Davis	4	2	2	0.0	0.0	0
Albert Huggins	3	2	1	0.0	0.0	0
FIELD GOALS	FGI	W/FGA	PER	CENT	RES	ULTS
Aldrick Rosas		1-1		100.0		44G

1-1

100.0

<b>TEAM STATISTICS</b>	PACKERS	SAINTS
First Downs	14	22
3rd-Down Eff. (Made/Att/Pct)	1/10/10%	5/10/50%
4th-Down Eff. (Made/Att/Pct)	2/3/67%	2/2/100%
Total Net Yards	229	322
Total Plays	52	60
Yards Per Play	4.4	5.4
Rushes/Net Yards	15/43	39/171
Net Passing	186	151
Pass Attempts/Completions	35/20	21/15
Had Intercepted	2	0
Sacked/Yards Lost	2/15	0/0
Punts/Average	4/44.0	2/51.5
Penalties/Yards	5/33	6/36
Fumbles/Lost	1/1	0/0
Possession Time	25:24	34:36

TOTAL



#### WEEK 2 Green Bay Packers 35, Detroit Lions 17 77,240 C Lambeau Field Sep 20, 2021

7

10

0

14



Detroit Lions ..... Green Bay Packers .....

De	tro	it Lions St	tarters			Gr	eer	Bay Packer	s Start	ers	;
OFFEN	SE		DEFENS	E		OFFEN	SE		DEFENS	E	
WR	11	K. Raymond	DE	91	M. Brockers	WR	17	D. Adams	DE	94	D. Lowry
WR	87	Q. Cephus	DE	97	N. Williams	LT	74	E. Jenkins	NT	97	K. Clark
LT	58	P. Sewell	ILB	8	J. Collins Sr.	LG	76	J. Runyan	DE	96	K. Keke
LG	73	J. Jackson	ILB	34	A. Anzalone	С	71	J. Myers	OLB	91	P. Smith
С	77	F. Ragnow	CB	26	I. Melifonwu	RG	70	R. Newman	OLB	52	R. Gary
RG	72	H. Vaitai	CB	41	A. Parker	RT	77	B. Turner	ILB	51	K. Barnes
RT	67	M. Nelson	CB	24	A. Oruwariye	TE	89	M. Lewis	ILB	59	D. Campbell
TE	80	D. Fells	S	25	W. Harris	WR	83	M. Valdes-Scantling	CB	23	J. Alexander
TE	88	T. Hockenson	S	21	T. Walker	WR	13	A. Lazard	CB	20	K. King
QB	16	J. Goff	OLB	90	T. Flowers	QB	12	A. Rodgers	S	31	A. Amos
RB	30	J. Williams	OLB	95	R. Okwara	RB	33	A. Jones	S	26	D. Savage

OFFICIALS: Referent: Adrian Hill (29), Umpine: Roy Ellison (81), Line Judge: David Oliver (24), Line Judge: Mark Stewart (75), Side Judge: Mearl Robinson (31), Field Judge: Jim Quirk (5), Back Judge: Keith Ferguson (61), Replay Official: Roddy Ames, Replay Assistant: Joe Wollan

#### **SCORING DRIVES**

TEAM	QTR	TIME	SCORING PLAY	DET	GB
Lions	1	10:36	Q.Cephus 5 yd. pass from J.Goff (A.Seibert kick) (7-75, 4:24)	7	0
Packers	1	03:49	A.Jones 4 yd. pass from Aa.Rodgers (M.Crosby kick) (11-75, 6:51)	7	7
Lions	2	07:22	T.Hockenson 8 yd. pass from J.Goff (A.Seibert kick) (9-61, 4:59)	14	7
Packers	2	01:52	A.Jones 1 yd. pass from Aa.Rodgers (M.Crosby kick) (10-56, 5:30)	14	14
Lions	2	00:03	A.Seibert 43 yd. Field Goal (7-35, 1:49)	17	14
Packers	3	10:26	R.Tonyan 22 yd. pass from Aa.Rodgers (M.Crosby kick) (8-87, 4:34)	17	21
Packers	3	00:07	A.Jones 11 yd. pass from Aa.Rodgers (M.Crosby kick) (11-75, 5:46)	17	28
Packers	4	12:42	A.Jones 1 yd. run (M.Crosby kick) (5-23, 2:21)	17	35

	DETROIT	1	ION	IS				
PASSING	ATT	CP	YDS	SK/YD	TD	LG	INT	RTG
Jared Goff	36	26	246	1/10	2	46	1	97.7
TOTAL	36	26	246	1/10	2	46	1	97.7
RUSHING	1	ATT	YD	S .	AVG		LG	TD
Jared Goff		4	4	6	11.5		26	0
D'Andre Swift		8	3	7	4.6		12	0
Jamaal Williams		7	2	5	3.6		8	0
TOTAL		19	10	8	5.7		26	0
RECEIVING		NO	YDS		AVG		LG	TD
T.J. Hockenson		8	66	-	8.3		20	1
Quintez Cephus		4	63		15.8		46	1
D'Andre Swift		4	41		10.3		16	0
Amon-Ra St. Brown		3	18	-	6.0		7	0
Jamaal Williams		3	12	-	4.0		6	0
Kalif Raymond		2	18		9.0		10	0
Trinity Benson		1	24		24.0		24	0
Jason Cabinda		1	4		4.0		4	0
TOTAL		26	246	6	9.5		46	2
TOP DEFENSE	то	т	SOLO	AST	SC	ĸ	YDS	INT
Alex Anzalone	10		8	2	0.		0.0	0
Will Harris		6	6	0	0.		0.0	0
Jamie Collins Sr.		5	4	1	0.	-	0.0	0
dame comila of.			-		0.	-	0.0	0
FIELD GOALS	1	FGM	/FGA	PER	CENT		RES	ULTS
Austin Seibert			1-1		100.0	)		43G
TOTAL			1-1		100.0	1		

GREEN BAY, Wis. (AP) — RB Aaron Jones caught three of Aaron Rodgers' four TD passes and rushed for a fourth score, and the Packers had a welcome return to normal, dominating the second half in a 35-17 win over the division rival Lions on Monday night. Jones became the first Packers running back to catch three touchdown passes in a game since Andy Uram against the Chicago Cardinals in 1942. He had 17 carries for 67 yards and six catches for 48 yards. Rodgers went 22 of 27 for 255 yards and surpassed John Elway for 10th all-time in passing yards with 51,633. Rodgers has followed up each of the Packers' last five regular-season losses by throwing four touchdown passes and no interceptions in his next game. Detroit's Jared Goff completed 13 of his first 14 passes but struggled the rest of the way as the Lions (0-2) blew a 17-14 halftime lead. Goff finished 26 of 36 for 246 yards. He connected on touchdown passes to Quintez Cephus and T.J. Hockenson but also threw an interception and lost a fumble. The Packers faced third-and-12 on their opening series of the second half when Rodgers threw a 50-yard completion to Davante Adams, who ended the night with eight catches for 121 yards. Rodgers capped that drive with a 22-yard touchdown pass to Robert Tonyan. Detroit's next series ended when Goff threw an incompletion on fourth-and-1 from the Green Bay 25. Rodgers threw an 11-yard touchdown pass to Jones to extend the Packers' lead to 28-17. Green Bay's Krys Barnes recovered Goff's fumble at the Detroit 23 on the Lions' next snap. Jones scored on a 1-yard run and that was that.

	GREEN	BAY	P		KEF	S			
PASSING		ATT	CP	YDS	SK/YD	TD	LG	INT	RTG
Aaron Rodgers		27	22	255	3/28	4	50	0	145.6
TOTAL		27	22	255	3/28	4	50	0	145.6
RUSHING		1	ATT	YI	DS	AVG		LG	TD
Aaron Jones			17		67	3.9		9	
AJ Dillon			5		18	3.6		8	(
Kylin Hill			2		8	4.0		5	(
Aaron Rodgers			4		6	1.5		5	(
Jordan Love			3		-3	-1.0		-1	(
TOTAL			31	1	96	3.1		9	1
RECEIVING		1	NO	YD	S	AVG		LG	TC
Davante Adams			8	12	1	15.1		50	(
Aaron Jones			6	4	8	8.0		13	3
Robert Tonyan			3	5	2	17.3		22t	1
Randall Cobb			3	2	6	8.7		14	(
AJ Dillon			1		8	8.0		8	(
Equanimeous St. E	Brown		1		0	0.0		0	(
TOTAL			22	25	5	11.6		50	4
		то	Ŧ	010	ACT	80	214	VDO	INT

TOP DEFENSE	TOT	SOLO	AST	SCK	YDS	INT
De'Vondre Campbell	13	10	3	0.0	0.0	1
Adrian Amos	10	9	1	0.0	0.0	0
Kenny Clark	5	2	3	0.0	0.0	0
FIELD GOALS	FGI	M/FGA	PER	CENT	RES	ULTS
	No Field Goa	als				

TEAM STATISTICS	LIONS PA	CKERS
First Downs	19	25
3rd-Down Eff. (Made/Att/Pct)	4/9/44%	5/9/56%
4th-Down Eff. (Made/Att/Pct)	0/2/0%	0/0/0%
Total Net Yards	344	323
Total Plays	56	61
Yards Per Play	6.1	5.3
Rushes/Net Yards	19/108	31/96
Net Passing	236	227
Pass Attempts/Completions	36/26	27/22
Had Intercepted	1	0
Sacked/Yards Lost	1/10	3/28
Punts/Average	2/53.5	3/46.7
Penalties/Yards	9/78	5/50
Fumbles/Lost	2/1	0/0
Possession Time	26:35	33:25



### WEEK 3

10

Π

7

0 7

Green Bay Packers 30, San Francisco 49ers 28 69,853 🏟 Levi's Stadium 🚱 Sep 26, 2021



Green Bay Packers San Francisco 49ers

PASS

Aaro

Sa	n F	rancisco 4	9ers Sta	arte	rs	G	ree	n Bay Packe	rs Starl	ers	5
OFFENS	E		DEFENSE			OFFI	NSE		DEFENS	E	
WR	11	B. Aiyuk	LDE	91	A. Armstead	WR	17	D. Adams	DE	94	D. Lowry
WR	19	D. Samuel	LDT	99	J. Kinlaw	LT	73	Y. Nijman	NT	97	K. Clark
LT	71	T. Williams	RDT	93	D. Jones	LG	76	J. Runyan	DE	96	K. Keke
LG	75	L. Tomlinson	RDE	97	N. Bosa	C	71	J. Myers	OLB	91	P. Smith
С	50	A. Mack	SAM	51	A. Al-Shaair	RG	70	R. Newman	OLB	52	R. Gary
RG	60	D. Brunskill	MIKE	54	F. Warner	RT	77	B. Turner	ILB	51	K. Barnes
RT	69	M. McGlinchey	WILL	36	M. Harris	TE	89	M. Lewis	ILB	59	D. Campbel
TE	85	G. Kittle	LCB	26	J. Norman	WR	83	M. Valdes-Scantling	CB	23	J. Alexander
RB	28	T. Sermon	RCB	4	E. Moseley	QB	12	A. Rodgers	CB	21	E. Stokes
QB	10	J. Garoppolo	FS	1	J. Ward	RB	33	A. Jones	S	31	A. Amos
FB	44	K. Juszczyk	SS	3	J. Tartt	TE	85	R. Tonyan	S	26	D. Savage

OFFICIALS: Referee: Bill Vinovich (52), Down Judge: Jerry Bergman (91), Side Judge: David Meslow (118), Back Judge: Perry Paganelli (46), Umpire: Terry Killens Jr. (77), Line Judge: Jeff Seeman (45), Side Judge: Don

#### SCORING DRIVES

TEAM	QTR	TIME	SCORING PLAY	GB	SF
Packers	1	10:06	M.Crosby 54 yd. Field Goal (8-39, 4:54)	3	0
Packers	1	03:19	D.Adams 1 yd. pass from Aa.Rodgers (M.Crosby kick) (7-80, 4:06)	10	0
Packers	2	01:02	A.Jones 3 yd. run (M.Crosby kick) (9-87, 3:46)	17	0
49ers	2	00:00	T.Lance 1 yd. run (R.Gould kick) (8-32, 1:02)	17	7
49ers	3	07:41	B.Aiyuk 8 yd. pass from J.Garoppolo (R.Gould kick) (13-83, 7:19)	17	14
Packers	4	13:27	M.Valdes-Scantling 12 yd. pass from Aa.Rodgers (M.Crosby kick) (10-86, 5:57)	24	14
49ers	4	07:48	T.Sermon 1 yd. run (R.Gould kick) (9-81, 5:39)	24	21
Packers	4	02:39	M.Crosby 38 yd. Field Goal (5-18, 2:19)	27	21
49ers	4	00:37	K.Juszczyk 12 yd. pass from J.Garoppolo (R.Gould kick) (8-75, 2:02)	27	28
Packers	4	00:00	M.Crosby 51 yd. Field Goal (6-42, 0:37)	30	28

	GREEN	BAY	P	AC	KER	S			
SING		ATT	CP	YDS	SK/YD	TD	LG	INT	RTG
n Rodgers		33	23	261	1/8	2	47	0	113.3

TOTAL	33 23	261	1/8 2	47 0	113.3
RUSHING	ATT	YDS	AVG	LG	TD
Aaron Jones	19	82	4.3	12	1
AJ Dillon	6	18	3.0	6	0
TOTAL	25	100	4.0	12	1

RECEIVING	NO	YDS	A	VG	LG	TD
Davante Adams	12	132	! 1	1.0	25	1
Marquez Valdes-Scantling	3	59	) 1	9.7	47	1
Aaron Jones	2	14	l.	7.0	11	0
AJ Dillon	2	8		4.0	6	0
Allen Lazard	1	42	4	2.0	42	0
Robert Tonyan	1	6	;	6.0	6	0
Josiah Deguara	1	4		4.0	4	0
Aaron Rodgers	1	-4		4.0	-4	0
TOTAL	23	261	1	1.3	47	2
TOP DEFENSE	TOT	SOLO	AST	SCK	YDS	INT
De'Vondre Campbell	11	5	6	0.0	0.0	0
Darnell Savage	6	6	0	0.0	0.0	0
Adrian Amos	5	5	0	0.0	0.0	0
FIELD GOALS	FGM/	FGA F	PERCEN	Т	RES	ULTS
Mason Crosby		3-3	100.	0	54G, 38G	, 51G
TOTAL		3-3	100.	0		

SANTA CLARA, Calif. (AP) — With only seconds to play and no timeouts, Aaron Rodgers had no doubt where he'd look to drive the Green Bay Packers to a game-winning kick. Rodgers completed two deep passes to Davante Adams on a last-minute drive, setting up Mason Crosby's 51-yard field goal on the final play of the game that gave the Packers a 30-28 victory over guard in the man pay of the game that gave the racker's a 50-20 vectory over the San Francisco 49ers on Sunday night. Rodgers did it twice on passes of 25 and 17 yards to Adams after the Packers took over at their 25 with 37 seconds left and no timeouts following Jimmy Garoppolo's 12-yard TD pass to Kyle Juszczyk. Adams came back after taking a hard hit from Jimmie Ward that looked like it could knock him out of the game and finished with 12 catches for 132 yards. All that was left was for Crosby to make the kick and the Packers (2-1) to celebrate a win that came after they blew a 17-point lead. The comeback spoiled the first game for the 49ers (2-1) with fans since beating Green Bay in the 2019 NFC title game. San Francisco had rallied from 17 points down to take the lead before getting crushed by Rodgers. Rodgers threw for 261 yards and two touchdowns to lead the Packers to back-to-back wins after a season-opening 38-3 loss to New Orleans. Rodgers had six TD passes and no interceptions in wins over San Francisco (2-1) and Detroit.

JAN	INAIOI	90	· • ·	73 L	110			
PASSING	ATT	CP	YDS	SK/YD	D TD	LG	INT	RTG
Jimmy Garoppolo	40	25	257	4/26	62	39	1	87.2
TOTAL	40	25	257	4/26	i 2	39	1	87.2
RUSHING	4	ATT	YI	DS	AVG		LG	TD
Trey Sermon		10		31	3.1		16	1
Kyle Juszczyk		5		14	2.8		5	0
George Kittle		1		9	9.0		9	0
Brandon Aiyuk		1		8	8.0		8	0
Jimmy Garoppolo		1		4	4.0		4	0
Trey Lance		1		1	1.0		1t	1
Deebo Samuel		2		0	0.0		0	0
TOTAL		21	1	67	3.2		16	2
RECEIVING	h	10	YD	2	AVG		LG	TD
George Kittle		7			13.1		39	0
Deebo Samuel		5	-	-	10.4		19	Ő
Brandon Aivuk		4	-	17	9.3		16	1
Kyle Juszczyk		4		37	9.3		12t	1
Mohamed Sanu		3			12.0		16	0
Trey Sermon		2		3	1.5		3	0
TOTAL	:	25	25	57	10.3		39	2
TOP DEFENSE	TO	T	SOLO	AST	SC	K	YDS	INT
Azeez Al-Shaair	1	0	5	5	0.	0	0.0	0
Fred Warner		9	5	4	0.	0	0.0	0
Emmanuel Moseley		6	5	1	0.	0	0.0	0
FIELD GOALS		FGM/		PEI	RCENT	Г	RES	ULTS
	No Field (	Goals	6					

SAN FRANCISCO 49ERS

TEAM STATISTICS	PACKERS	49ERS
First Downs	21	26
3rd-Down Eff. (Made/Att/Pct)	5/11/45%	7/11/64%
4th-Down Eff. (Made/Att/Pct)	0/1/0%	0/0/0%
Total Net Yards	353	298
Total Plays	59	65
Yards Per Play	6.0	4.6
Rushes/Net Yards	25/100	21/67
Net Passing	253	231
Pass Attempts/Completions	33/23	40/25
Had Intercepted	0	1
Sacked/Yards Lost	1/8	4/26
Punts/Average	3/54.7	4/53.3
Penalties/Yards	7/87	4/86
Fumbles/Lost	1/0	2/1
Possession Time	30:08	29:52



### WEEK 4

7

n

3

17

0

10

Green Bay Packers 27, Pittsburgh Steelers 17 78,281 💿 Lambeau Field 💿 Oct 3, 2021



Pittsburgh Steelers ..... Green Bay Packers .....

Pit	tsl	burgh Steeler	s Star	ter	S	G	reer	Bay Pack	ers Sta	rte	rs
OFFEN	SE		DEFENSE			OFFI	NSE		DEFENS	E	
WR	18	D. Johnson	DT	97	C. Heyward	WR	17	D. Adams	DE	94	D. Lowry
LT	65	D. Moore Jr.	NT	96	I. Buggs	LT	73	Y. Nijman	NT	97	K. Clark
LG	69	K. Dotson	DL	95	C. Wormley	LG	76	J. Runyan	DE	96	K. Keke
С	53	K. Green	LOLB	90	T. Watt	C	71	J. Myers	OLB	91	P. Smith
RG	51	T. Turner	LILB	55	D. Bush	RG	70	R. Newman	OLB	52	R. Gary
RT	71	J. Haeg	RILB	93	J. Schobert	RT	77	B. Turner	ILB	59	D. Campbell
TE	88	P. Freiermuth	ROLB	56	A. Highsmith	TE	89	M. Lewis	CB	23	J. Alexander
RB	22	N. Harris	LCB	23	J. Haden	WR	13	A. Lazard	CB	21	E. Stokes
QB	7	B. Roethlisberger	FS	39	M. Fitzpatrick	QB	12	A. Rodgers	S	31	A. Amos
WR	19	J. Smith-Schuster	SS	34	T. Edmunds	RB	33	A. Jones	S	26	D. Savage
TE	85	E. Ebron	RCB	20	C. Sutton	TE	85	R. Tonyan	CB	39	C. Sullivan

OFFICIALS: Reference: Scott Novak (1). Umpine: Ramon George (128), Down Judge: Derick Bowers (74), Line Judge: Walt Coleman IV (65), Field Judge: Mike Weatherlord (116), Side Judge: David Meslow (118), Back Judge: Terrence Miles (111), Replay Official: Matt Sumstine, Replay Assistant: Lawrence Hill Jr.

#### **SCORING DRIVES**

TEAM	QTR	TIME	SCORING PLAY	PIT	GB
Steelers	1	10:04	D.Johnson 45 yd. pass from B.Roethlisberger (C.Boswell kick) (8-75, 4:56)	7	0
Packers	2	13:22	Aa.Rodgers 4 yd. run (M.Crosby kick) (13-64, 4:51)	7	7
Packers	2	10:55	R.Cobb 23 yd. pass from Aa.Rodgers (M.Crosby kick) (4-23, 1:33)	7	14
Steelers	2	05:41	C.Boswell 52 yd. Field Goal (10-41, 5:14)	10	14
Packers	2	00:05	M.Crosby 26 yd. Field Goal (13-76, 5:36)	10	17
Packers	3	09:31	M.Crosby 29 yd. Field Goal (12-64, 5:29)	10	20
Packers	3	04:46	R.Cobb 1 yd. pass from Aa.Rodgers (M.Crosby kick) (4-40, 2:15)	10	27
Steelers	4	04:04	N.Harris 1 yd. run (C.Boswell kick) (8-65, 2:53)	17	27

#### PITTSBURGH STEELERS

PASSING	ATT	CP	YDS	SK/YD	TD	LG	INT	RTG
Ben Roethlisberger	40	26	232	2/12	1	45t	1	78.3
TOTAL	40	26	232	2/12	1	45t	1	78.3
TUTAL	40	20	292	2/12		401		10.0
RUSHING	P	TT	Y	)S	AVG		LG	TD
Najee Harris		15		52	4.1		11	1
Benny Snell Jr.		1		0	0.0		0	0
TOTAL		16		52	3.9		11	1
RECEIVING	N	10	YD	S I	AVG		LG	TD
Diontae Johnson		9	9	2 1	10.2		45t	1
Najee Harris		6	2	9	4.8		9	0
James Washington		4	6	9 1	17.3		30	0
JuJu Smith-Schuster		2	1	1	5.5		9	0
Eric Ebron		2		8	4.0		4	0
Pat Freiermuth		1	1	1 1	11.0		11	0
Zach Gentry		1	1	0 1	10.0		10	0
Ray-Ray McCloud		1		2	2.0		2	0
TOTAL	:	26	23	2	8.9	4	45t	1
TOP DEFENSE	TO	T :	SOLO	AST	SC	K	YDS	INT
Cameron Heyward	;	В	5	3	0.	.0	0.0	0
Joe Schobert	;	В	5	3	0.	.0	0.0	0
Minkah Fitzpatrick	1	В	6	2	0	.0	0.0	0
FIELD GOALS	F	GM/	FGA	PER	CENT	r	RES	ULTS
Chris Boswell			1-1		100.0	)		52G
TOTAL			1-1		100.0	)		

GREEN BAY, Wis (AP) — Randall Cobb demonstrated why Aaron Rodgers wanted the veteran receiver back in Green Bay. Rodgers connected with Cobb for two touchdowns and ran for another score as the Packers won their third straight, 27-17 over the Pittsburgh Steelers on Sunday. Cobb caught a 23-yard touchdown pass in the second quarter to put the Packers (3-1) ahead for good and scored again on a 1-yard reception that made it 27-10 in the third period. That short throw was the 420th TD pass of Rodgers's caught, ying and Cobb connected on two third-down completions that set up Green Bay's touchdown. Cobb's go-ahead score also came on third down. Rodgers and Cobb connected on two third-down completions that set up Green Bay's touchdown. Cobb's go-ahead score also came on third down. Rodgers ward ush in his first home start against the Steelers, the only team he hadn't faced at Lambeau Field. After falling behind 7-0. Green Bay scored 27 of the next 30 points to seize control. It was the first time Rodgers and Ben Roethibsbreer had faced off as starting quarterbacks since Green Bay edged

	GREEN	BAY	P	AC	(ER	S			
PASSING	UNLERI	ATT	_	-	SK/YD	TD	LG	INT	RTG
Aaron Rodgers		36	20	248	3/12	2	28	0	95.6
TOTAL		36	20	248	3/12	2	28	0	95.6
RUSHING		1	ATT	YD	S	AVG		LG	TD
AJ Dillon			15	8	1	5.4		25	0
Aaron Jones			15	4	8	3.2		15	0
Aaron Rodgers			3		2	0.7		4t	1
TOTAL			33	13	1	4.0		25	1
RECEIVING		1	00	YDS	S .	AVG		LG	TD
Davante Adams			6	64	4	10.7		21	0
Randall Cobb			5	69	9	13.8		25	2
Aaron Jones			3	5	1	17.0		26	0
Allen Lazard			2	33	3	16.5		28	0
Robert Tonyan			2	1	3	4.0		6	0
AJ Dillon			1	16	6	16.0		16	0
Marcedes Lewis			1	1	7	7.0		7	0
TOTAL			20	24	в <sup>.</sup>	12.4		28	2
TOP DEFENSE		то	т	SOLO	AST	SC	К	YDS	INT
De'Vondre Camp	bell		9	5	4	0	0	0.0	0
Eric Stokes			8	8	0	0	0	0.0	1
Oren Burks			6	3	3	0	0	0.0	0
FIFI D GOALS			EGM	/FGA	PER	CENT	r	RES	

FIELD GOALS	FGM/FGA	PERCENT	RESULTS
Mason Crosby	2-2	100.0	26G, 29G
TOTAL	2-2	100.0	

### TEAM STATISTICS STEELERS PACKERS

First Downs	17	23
3rd-Down Eff. (Made/Att/Pct)	4/11/36%	9/15/60%
4th-Down Eff. (Made/Att/Pct)	0/2/0%	0/1/0%
Total Net Yards	282	367
Total Plays	58	72
Yards Per Play	4.9	5.1
Rushes/Net Yards	16/62	33/131
Net Passing	220	236
Pass Attempts/Completions	40/26	36/20
Had Intercepted	1	0
Sacked/Yards Lost	2/12	3/12
Punts/Average	3/34.0	3/46.0
Penalties/Yards	5/34	3/25
Fumbles/Lost	1/1	1/1
Possession Time	25:19	34:41

### **National Football League Game Summary**

NFL Copyright © 2021 by The National Football League. All rights reserved. This summary and play-by-play is for the express purpose of assisting media in their coverage of the game; any other use of this material is prohibited without the written permission of the National Football League.

	day,	10/3/202	1		Pi	ttsburgh Steele at Lambeau	<b>rs at Green I</b> Field, Green Bay,	-	Packers		Sta	rt Time: 3:25 I	PM CDT
						Game D	ay Weather —						
Game We Played Op		-	n Turf: S	SISGrass					Temp: 67	° F (19.4° C) Humid	ity: 8	7%, Wind: Eas	st 5 mph
						c	fficials						
1	Refer	ee: Nova	ak, Scot	t (1)		Umpire: Ge	orge, Ramon (12	8)		Down Judge: Bov	vers,	Derick (74)	
Line	e Jud	ge: Cole	man IV	Walt (65)		Field Judge: W	eatherford, Mike	(116)		Side Judge: Mes	low,	David (118)	
Bac	k Jud	ge: Miles	s, Terre	nce (111)		Replay Official: Su							
						I	ineups ———		_				
		Offense	Pit	tsburgh Steelers		Defense			Gi Offense	reen Bay Packers		Defense	
							1						
		D.Johnso				C.Heyward	WR LT		D.Adams	DE		D.Lowry	
		J.Smith-S D.Moore	cnuster	DE NT		C.Wormley	LG		Y.Nijman J.Runyan	DE		K.Clark K.Keke	
LG		K.Dotson		LOLB		I.Buggs T.Watt	C		J.Runyan J.Myers	OLB		P.Smith	
C		K.Green		ILB		D.Bush	RG		R.Newman			D.Campbell	
RG		T.Turner		RILB		J.Schobert	RT		B.Turner			R.Gary	
		J.Haeq		ROLB		A.Highsmith	TE		M.Lewis	CB		J.Alexander	
TE		E.Ebron		LCB		J.Haden	TE		R.Tonyan			E.Stokes	
TF		P.Freierm	uth	RCB		C.Sutton	WR		A.Lazard			C.Sullivan	
QB		B.Roethli		SS		Te.Edmunds	QB		Aa.Rodgers	S		A.Amos	
		N.Harris	sperger			M.Fitzpatrick	RB		A.Jones	S		D.Savage	
R.McCloud 28 M.Kille	i, WR brew,	R 15 C.WF , RB 29 K	gram, K nite, DB .Ballage	21 T.Norwood, RB , CB 31 J.Layne, C	24   B 35		S E.St. Brown K.Hill, S 36	CB /.Scc	22 S.Jean-Cha ott, S 41 H.Bla	- Substitutions — , WR 8 Am.Rodgers, Irles, CB 24 I.Yiadon ck, LB 42 O.Burks, L 3 53 L Garvin, LB 58	n, RB S 43	28 A.Dillon, RI H.Bradley, LB	B 32 44
R.McCloud 28 M.Kille R.Spillane 54 U.Gilbe	d, WR brew, , CB ert, C	R 15 C.Wr , RB 29 K 42 J.Pierr 60 J.Has	gram, K hite, DB .Ballage e, FB 4 senaue	9 C.Boswell, WR 1 21 T.Norwood, RB e, CB 31 J.Layne, C 4 D.Watt, LS 46 C.I. ; C/G 67 B.Finney, DE 99 H.Mondeaux	24   B 35 Kunt	B.Snell, LB 27 M.Allen, A.Maulet, LB 41 z, OLB 48 D.Tuszka, II	S E.St. Brown K.Hill, S 36 B T.Summers,	CB /.Scc LB 4 TE 81	22 S.Jean-Cha ott, S 41 H.Bla 7 C.Rivers, LE	, WR 8 Am.Rodgers, Irles, CB 24 I.Yiadon ck, LB 42 O.Burks, L 3 53 J.Garvin, LB 58 E 84 T.Davis, WR 86	n, RB S 43 I.Mc[	28 A.Dillon, RI H.Bradley, LB Juffie, G 62 L.F	B 32 44 Patrick,
R.McCloud 28 M.Killel R.Spillane 54 U.Gilbe Z.Gentry,	i, WR brew, , CB 4 ert, C DE 9	R 15 C.Wr , RB 29 K 42 J.Pierr 60 J.Has 2 I.Loude	gram, K hite, DB .Ballage e, FB 4 senaue	9 C.Boswell, WR 1 21 T.Norwood, RB c CB 31 J.Layne, C D.Watt, LS 46 C.I C/G 67 B.Finney,	24   B 35 Kunt	B.Snell, LB 27 M.Allen, A.Maulet, LB 41 z, OLB 48 D.Tuszka, II	S E.St. Brown, K.Hill, S 36 V B T.Summers, 79 D.Kelly, DL 93 T.Slat	CB /.Scc LB 4 TE 81 on	22 S.Jean-Cha ott, S 41 H.Bla 17 C.Rivers, LE 1 J.Deguara, T	, WR 8 Am.Rodgers, Irles, CB 24 I.Yiadon ck, LB 42 O.Burks, L 3 53 J.Garvin, LB 58	n, RB S 43 I.Mc[	28 A.Dillon, RI H.Bradley, LB Juffie, G 62 L.F	B 32 44 Patrick, <sup>*</sup>
R.McCloud 28 M.Kille R.Spillane 54 U.Gilbe	i, WR brew, , CB 4 ert, C DE 9	R 15 C.Wr , RB 29 K 42 J.Pierr 60 J.Has 2 I.Loude	gram, K hite, DB .Ballage e, FB 4 senaue	9 C.Boswell, WR 1 21 T.Norwood, RB , CB 31 J.Layne, C 4 D.Watt, LS 46 C.I. , C/G 67 B.Finney, E 99 H.Mondeaux <b>Did Not Play</b> —	24   B 35 Kunt	B.Snell, LB 27 M.Allen, A.Maulet, LB 41 z, OLB 48 D.Tuszka, II	S E.St. Brown K.Hill, S 36 B T.Summers, 79 D.Kelly,	CB /.Scc LB 4 TE 81 on	22 S.Jean-Cha btt, S 41 H.Bla 7 C.Rivers, LE 1 J.Deguara, T 67 J.Hanson	, WR 8 Am.Rodgers, Irles, CB 24 I.Yiadon ck, LB 42 O.Burks, L 3 53 J.Garvin, LB 58 E 84 T.Davis, WR 86 – <b>Did Not Play</b> —	n, RB S 43 I.Mc[	28 A.Dillon, RI H.Bradley, LB Juffie, G 62 L.F	B 32 44 Patrick, <sup>*</sup>
R.McCloud 28 M.Killel R.Spillane 54 U.Gilbe Z.Gentry, QB 2 M.Rt	i, WR brew, , CB 4 ert, C DE 9 udolp	R 15 C.Wr , RB 29 K 42 J.Pierr 60 J.Has 2 I.Loude	gram, K nite, DB .Ballage e, FB 4 senauer ermilk, E	9 C.Boswell, WR 1 21 T.Norwood, RB c, CB 31 J.Layne, C 4 D.Watt, LS 46 C.I. r, C/G 67 B.Finney, JE 99 H.Mondeaux Did Not Play — Not Active —	24   B 35 Kunt T 7	B.Snell, LB 27 M.Allen, A.Maulet, LB 41 Z, OLB 48 D.Tuszka, II 4 C.Green, TE 81	S E.St. Brown, K.Hill, S 36 1 B T.Summers, 79 D.Kelly, DL 93 T.Slat	CB /.Scc LB 4 FE 81 on	22 S.Jean-Cha htt, S 41 H.Bla 7 C.Rivers, LE I J.Deguara, T 67 J.Hanson	, WR 8 Am. Rodgers, Irles, CB 24 I. Yiadon ck, LB 42 O.Burks, L 53 J.Garvin, LB 58 E 84 T.Davis, WR 86 – <b>Did Not Play</b> — – <b>Not Active</b> —	n, RB S 43 I.McI 5 M.T	28 A.Dillon, RI H.Bradley, LB Duffie, G 62 L.f aylor, DL 90 J.	B 32 44 Patrick,
R.McCloud 28 M.Killel R.Spillane 54 U.Gilbe Z.Gentry, QB 2 M.Ru QB 2 D.Ru	i, WR brew, , CB 4 ert, C DE 9 udolp	R 15 C.Wr , RB 29 K 42 J.Pierr 60 J.Has 2 I.Loude h s, WR 11	gram, K nite, DB Ballage e, FB 4 senauer rmilk, E C.Clayp	9 C.Boswell, WR 1 21 T.Norwood, RB c, CB 31 J.Layne, C 4 D.Watt, LS 46 C.I. r, C/G 67 B.Finney, JE 99 H.Mondeaux Did Not Play — Not Active —	E 24   B 35 Kunt T 7	B.Snell, LB 27 M.Allen, A.Maulet, LB 41 z, OLB 48 D.Tuszka, II	S E.St. Brown, K.Hill, S 36 1 B T.Summers, 79 D.Kelly, DL 93 T.Slat	CB /.Scc LB 4 FE 81 on	22 S.Jean-Cha htt, S 41 H.Bla 7 C.Rivers, LE I J.Deguara, T 67 J.Hanson	, WR 8 Am.Rodgers, Irles, CB 24 I.Yiadon ck, LB 42 O.Burks, L 3 53 J.Garvin, LB 58 E 84 T.Davis, WR 86 – <b>Did Not Play</b> —	n, RB S 43 I.McI 5 M.T	28 A.Dillon, RI H.Bradley, LB Duffie, G 62 L.f aylor, DL 90 J.	B 32 44 Patrick,
R.McCloud 28 M.Killel R.Spillane 54 U.Gilbe Z.Gentry, QB 2 M.Ru QB 2 D.Ru	i, WR brew, , CB 4 ert, C DE 9 udolp	R 15 C.Wr , RB 29 K 42 J.Pierr 60 J.Has 2 I.Loude h s, WR 11	gram, K nite, DB Ballage e, FB 4 senauer rmilk, E C.Clayp	9 C.Boswell, WR 1 21 T.Norwood, RB , CB 31 J.Layne, C 4 D.Watt, LS 46 C.I. ; C/G 67 B.Finney, E 99 H.Mondeaux <b>Did Not Play</b> <b>Not Active</b> ool, CB 25 A.Withe	E 24   B 35 Kunt T 7	B.Snell, LB 27 M.Allen, A.Maulet, LB 41 z, OLB 48 D.Tuszka, II 4 C.Green, TE 81 	S E.St. Brown, K.Hill, S 36 1 B T.Summers, 79 D.Kelly, DL 93 T.Slat	CB : /.Scc LB 4 FE 81 on e, C	22 S.Jean-Cha htt, S 41 H.Bla 7 C.Rivers, LE J.Deguara, T 67 J.Hanson 51 K.Barnes,	, WR 8 Am. Rodgers, Irles, CB 24 I. Yiadon ck, LB 42 O.Burks, L 53 J.Garvin, LB 58 E 84 T.Davis, WR 86 – <b>Did Not Play</b> — – <b>Not Active</b> —	n, RB S 43 I.McI 5 M.T	28 A.Dillon, RI H.Bradley, LB Duffie, G 62 L.f aylor, DL 90 J.	B 32 44 Patrick,
R.McCloud 28 M.Killel R.Spillane 54 U.Gilbe Z.Gentry, QB 2 M.Ru QB 2 D.Ru	i, WR brew, , CB 4 ert, C DE 9 udolp	R 15 C.Wr , RB 29 K 42 J.Pierr 60 J.Has 2 I.Loude h s, WR 11	gram, K nite, DB Ballage e, FB 4 senauer rmilk, E C.Clayp	9 C.Boswell, WR 1 21 T.Norwood, RB , CB 31 J.Layne, C 4 D.Watt, LS 46 C.I. ; C/G 67 B.Finney, E 99 H.Mondeaux <b>Did Not Play</b> <b>Not Active</b> ool, CB 25 A.Withe	E 24   B 35 Kunt T 7	B.Snell, LB 27 M.Allen, A.Maulet, LB 41 z, OLB 48 D.Tuszka, II 4 C.Green, TE 81 	S E.St. Brown K.Hill, S 36 T.Summers, 79 D.Kelly, <sup>-</sup> D L 819, <sup>-</sup> QB 10 J.Lov CB 20 K.Kin made () & miss M.Crosby	CB : /.Scc LB 4 FE 81 on e, C	22 S.Jéan-Cha htt, S 41 H.Bla I J.Deguara, T 67 J.Hanson 51 K.Barnes,	, WR 8 Am.Rodgers, Irles, CB 24 I.Viadom 6x, LB 42 O.Burks, L 3 53 J.Garvin, LB 58 E 84 T.Davis, WR 86 - <b>Did Not Play</b> - <b>Not Active</b> LB 54 L.Hamilton, G (26) (29)	n, RB S 43 I.McI 5 M.T	28 A.Dillon, Ri H.Bradley, LB Juffie, G 62 L.I aylor, DL 90 J.	B 32 44 Patrick,
R.McClouc 28 M.Killel R.Spillane 54 U.Gilbe Z.Gentry, QB 2 M.Rt QB 3 D.Ha DT 73 C.D	i, WR brew, , CB 4 ert, C DE 9 udolp	₹ 15 C.WF , RB 29 K 42 J.Pierr 60 J.Has 2 I.Loude h s, WR 11 OL 76 C.	gram, K nite, DB Ballage e, FB 4 senauer rmilk, E C.Clayp Okorafe	9 C.Boswell, WR 1 21 T.Norwood, RB , CB 31 J.Layne, C 4 D.Watt, LS 46 C.I , C/G 67 B.Finney, Did Not Play — Not Active — ool, CB 25 A.Withe r, OL 79 R.Coward (52)	E 24   B 35 Kunt T 7	B.Snell, LB 27 M.Allen, A.Maulet, LB 41 z, OLB 48 D.Tuszka, II 4 C.Green, TE 81 	S E.St. Brown K.Hill, S 36 1 T.Summers, 79 D.Kelly, 7 D.Kelly, 7 D.B 10 J.Lov CB 20 K.Kin made () & miss M.Crosby	CB : /.Scc LB 4 FE 81 on e, C	22 S.Jéan-Cha bit, S 41 H.Bla I J.Deguara, T 67 J.Hanson 51 K.Barnes, 2	, WR 8 Am. Rodgers, Irles, CB 24 I.Viadom ck, LB 42 O.Burks, L 53 J.Garvin, LB 58 E 84 T.Davis, WR 86 - Did Not Play - Not Active LB 54 L.Hamilton, G (26) (29) 3 4	n, RB S 43 I.McI 5 M.T	28 A.Dillon, RI H.Bradley, LB Juffle, G 62 L. aylor, DL 90 J. .Jenkins	B 32 44 Patrick, Theflin,
R.McClouc 28 M.Killel R.Spillane 54 U.Gilbé Z.Gentry, QB 2 M.Rt QB 3 D.Ha DT 73 C.E C.Boswell VISITOR:	i, WR brew, , CB 4 ert, C DE 9 udolp	₹ 15 C.WF , RB 29 K 42 J.Pierr 60 J.Has 2 I.Loude h s, WR 11 OL 76 C. Pitts	pram, K hite, DB Ballage e, FB 4 senauee milk, E C.Clayp Okorafe	9 C.Boswell, WR 1 21 T.Norwood, RB v, CB 31 J.Layne, C 4 D.Watt, LS 46 C.I. , C/G 67 B.Finney, Die 99 H.Mondeaux Did Not Play — Not Active — ool, CB 25 A.Withe or, OL 79 R.Coward (52) teelers	E 24   B 35 Kunt T 7	B.Snell, LB 27 M.Allen, A.Maulet, LB 41 z, OLB 48 D.Tuszka, II 4 C.Green, TE 81 	S E.St. Brown K.Hill, S 36 T.Summers, 79 D.Kelly, DL 93 T.Slat QB 10 J.Lov CB 20 K.Kin made () & miss M.Crosby 1 7	CB : /.Scc LB 4 FE 81 on e, C	22 S.Jéan-Čhk bit, S 41 H.Bla T C.Rivers, LE J.Deguara, T 67 J.Hanson 51 K.Barnes, 2 3	, WR 8 Am. Rodgers, Irles, CB 24 I.Viadom ck, LB 42 O.Burks, L 53 J.Garvin, LB 58 E 84 T.Davis, WR 86 - <b>Did Not Play</b> - <b>Not Active</b> LB 54 L.Hamilton, G (26) (29) <b>3 4</b> 0 7	n, RB S 43 I.McI 5 M.T	28 A.Dillon, Ri H.Bradley, LB Juffle, G 62 L.I aylor, DL 90 J. .Jenkins OT 0	B 32 44 Patrick, Heflin, Heflin, <b>Total</b> 17
R.McClouc 28 M.Killel R.Spillane 54 U.Gilbe Z.Gentry, QB 2 M.Rt QB 3 D.Ha DT 73 C.D	i, WR brew, , CB 4 ert, C DE 9 udolp	₹ 15 C.WF , RB 29 K 42 J.Pierr 60 J.Has 2 I.Loude h s, WR 11 OL 76 C. Pitts	gram, K nite, DB Ballage e, FB 4 senauer rmilk, E C.Clayp Okorafe	9 C.Boswell, WR 1 21 T.Norwood, RB v, CB 31 J.Layne, C 4 D.Watt, LS 46 C.I. , C/G 67 B.Finney, Die 99 H.Mondeaux Did Not Play — Not Active — ool, CB 25 A.Withe or, OL 79 R.Coward (52) teelers	E 24   B 35 Kunt T 7	B.Snell, LB 27 M.Allen, A.Maulet, LB 41 A.C.Green, TE 81 d C.Green, TE 81	S E.St. Brown K.Hill, S 36 T.Summers, 79 D.Kelly, DL 93 T.Slat QB 10 J.Lov CB 20 K.Kinj made () & miss M.Crosby 1 7 0	CB : /.Scc LB 4 FE 81 on e, C	22 S.Jéan-Cha bit, S 41 H.Bla I J.Deguara, T 67 J.Hanson 51 K.Barnes, 2	, WR 8 Am. Rodgers, Irles, CB 24 I.Viadom ck, LB 42 O.Burks, L 53 J.Garvin, LB 58 E 84 T.Davis, WR 86 - Did Not Play - Not Active LB 54 L.Hamilton, G (26) (29) 3 4	n, RB S 43 I.McI 5 M.T	28 A.Dillon, RI H.Bradley, LB Juffle, G 62 L. aylor, DL 90 J. .Jenkins	B 32 44 Patrick, Heflin, Total
R.McClouc 28 M.Killel R.Spillane 54 U.Gilbé Z.Gentry, QB 2 M.Rt QB 3 D.Ha DT 73 C.E C.Boswell VISITOR:	I, WR brew, , CB 4 ert, C DE 9 udolp udolp	₹ 15 C.WF , RB 29 K 42 J.Pierr 60 J.Has 2 I.Loude h s, WR 11 OL 76 C. Pitts	gram, K hite, DB .Ballage e, FB 4 senaueu rrmilk, I C.Clayp Okorafo burgh S sn Bay F	9 C.Boswell, WR 1 21 T.Norwood, RB v, CB 31 J.Layne, C 4 D.Watt, LS 46 C.I. , C/G 67 B.Finney, Did Not Play — Not Active — ool, CB 25 A.Withe or, OL 79 R.Coward (52) teelers tackers	: 24   B 35 Kunt T 7-	B.Snell, LB 27 M.Allen, A.Maulet, LB 41 A.C.Green, TE 81 d C.Green, TE 81	S E.St. Brown K.Hill, S 36 1 T.Summers, 79 D.Kelly, 7 DL 93 T.Slat QB 10 J.Lov CB 20 K.Kin CB 20 K.Kin made () & miss M.Crosby 1 7 0 rring Plays —	CB : /.Scc LB 4 FE 81 on e, C	22 S.Jéan-Čhk bit, S 41 H.Bla T C.Rivers, LE J.Deguara, T 67 J.Hanson 51 K.Barnes, 2 3	, WR 8 Am. Rodgers, Irles, CB 24 I.Viadom ck, LB 42 O.Burks, L 53 J.Garvin, LB 58 E 84 T.Davis, WR 86 - <b>Did Not Play</b> - <b>Not Active</b> LB 54 L.Hamilton, G (26) (29) <b>3 4</b> 0 7	n, RB S 43 I.McI 5 M.T	28 A.Dillon, Ri H.Bradley, LB Juffle, G 62 L.I aylor, DL 90 J. .Jenkins OT 0	B 32 44 Patrick, Heflin, <b>Total</b> 17 27
R. McClouc 28 M. Killel R. Spillane 54 U. Gilbe Z. Gentry, QB 2 M. Rt QB 3 D. Hz DT 73 C. D C. Boswell VISITOR: HOME:	I, WR brew, , CB 4 ert, C DE 9 udolp udolp	R 15 C.WF , RB 29 K 42 J.Pierr 60 J.Has 2 I.Loude h h s, WR 11 OL 76 C. Pitts Gree	gram, K K hite, DB Ballagee, FB 4. er, FB 4. c. C.Clayp Okorafo burgh S hn Bay F Time	9 C.Boswell, WR 1 21 T.Norwood, RB v, CB 31 J.Layne, C 4 D.Watt, LS 46 C.I. , C/G 67 B.Finney, Did Not Play — Not Active — ool, CB 25 A.Withe or, OL 79 R.Coward (52) teelers tackers	1 24   B 35 Kunt T 7 erspo i	B.Snell, LB 27 M.Allen, A.Maulet, LB 41 A.C.Green, TE 81 Non, LB 45 B.Johnson, Field Goals (	S E.St. Brown K.Hill, S 36 T.Summers, 79 D.Kelly, DL 93 T.Slat QB 10 J.Lov CB 20 K.Kin made () & miss M.Crosby 1 7 0 rring Plays (fo)	CB :: /.Scc LB 4 FE 81 on e, C g, LB	22 S.Jean-Chae htt, S 41 H.Bla 7 C.Rivers, LE J.Deguara, T 67 J.Hanson 51 K.Barnes, 2 3 17	, WR 8 Am. Rodgers, Irles, CB 24 I.Viadom ck, LB 42 O.Burks, L 53 J.Garvin, LB 58 E 84 T.Davis, WR 86 - <b>Did Not Play</b> - <b>Not Active</b> LB 54 L.Hamilton, G (26) (29) <b>3 4</b> 0 7	n, RB S 43 I.McI 5 M.T	28 A.Dillon, Ri H.Bradley, LB Juffle, G 62 L.I aylor, DL 90 J. .Jenkins OT 0 0	B 32 44 Patrick, Heflin, Total 17 27 Home
R. McClouc 28 M. Killel R. Spillane 54 U. Gilbe Z. Gentry, QB 2 M. Rt QB 3 D. Hz DT 73 C. D C. Boswell VISITOR: HOME:	I, WR brew, , CB 4 ert, C DE 9 udolp udolp	2 15 C.WF , RB 29 K 42 J.Pierr 60 J.Has 2 I.Loude h s, WR 11 OL 76 C. Pitts Gree <b>Qtr</b>	gram, K k hite, DB Ballage e, FB 44 senauer rmilk, L C.Claypp C.C.Claypp C.C.Clayps C.C.Clayps C.C.Clayps C.C.Clayps C.C.Clayps C.C.Clayps C.C.Clayps C.C.Clayps C.C.Clayps C.C.Clayps C.C.Clayps C.C.Clayps C.C.Clayps C.C.Clayps C.C.Clayps C.C.Clayps C.C.Clayps C.C.Clayps C.C.Clayps C.C.Clayps C.C.Clayps C.C.Clayps C.C.Clayps C.C.Clayps C.C.Clayps C.C.Clayps C.C.Clayps C.C.Clayps C.C.Clayps C.C.Clayps C.C.Clayps C.C.Clayps C.C.Clayps C.C.Clayps C.C.Clayps C.C.Clayps C.C.Clayps C.C.Clayps C.C.Clayps C.C.Clayps C.C.Clayps C.C.Clayps C.C.Clayps C.C.Clayps C.C.Clayps C.C.Clayps C.C.Clayps C.C.Clayps C.C.Clayps C.C.Clayps C.C.Clayps C.C.Clayps C.C.Clayps C.C.Clayps C.C.Clayps C.C.Clayps C.C.Clayps C.C.Clayps C.C.Clayps C.C.Clayps C.C.Clayps C.C.Clayps C.C.Clayps C.C.Clayps C.C.Clayps C.C.Clayps C.C.Clayps C.C.Clayps C.C.Clayps C.C.Clayps C.C.Clayps C.C.Clayps C.C.Clayps C.C.Clayps C.C.Clayps C.C.Clayps C.C.Clayps C.C.Clayps C.C.Clayps C.C.Clayps C.C.Clayps C.C.Clayps C.C.Clayps C.C.Clayps C.C.Clayps C.C.Clayps C.C.Clayps C.C.Clayps C.C.Clayps C.C.Clayps C.C.Clayps C.C.Clayps C.C.Clayps C.C.Clayps C.C.Clayps C.C.Clayps C.C.Clayps C.C.Clayps C.C.Clayps C.C.Clayps C.C.Clayps C.C.Clayps C.C.Clayps C.C.Clayps C.C.Clayps C.C.Clayps C.C.Clayps C.C.Clayps C.C.Clayps C.C.Clayps C.C.Clayps C.C.Clayps C.C.Clayps C.C.Clayps C.C.Clayps C.C.Clayps C.C.Clayps C.C.Clayps C.C.Clayps C.C.Clayps C.C.Clayps C.C.Clayps C.C.Clayps C.C.Clayps C.C.Clayps C.C.Clayps C.C.Clayps C.C.Clayps C.C.Clayps C.C.Clayps C.C.Clayps C.C.Clayps C.C.Clayps C.C.Clayps C.C.Clayps C.C.Clayps C.C.Clayps C.C.Clayps C.C.Clayps C.C.Clayps C.C.Clayps C.C.Clayps C.C.Clayps C.C.Clayps C.C.Clayps C.C.Clayps C.C.Clayps C.C.Clayps C.C.Clayps C.C.Clayps C.C.Clayps C.C.Clayps C.C.Clayps C.C.Clayps C.C.Clayps C.C.Clayps C.C.Clayps C.C.Clayps C.C.Clayps C.C.Clayps C.C.Clayps C.C.Clayps C.C.Clayps C.C.Clayps C.C.Clayps C.C.Clayps C.C.Clayps C.C.Clayps C.C.Clayps C.C.Clayps C.C.Clayps C.C.Clayps C.C.Clayps C.C.Clayps C.C.Clayps C.C.Clayps C.C.Clayps C.C.Clayps C.C.Clayps C.C.	9 C.Boswell, WR 1 21 T.Norwood, RB , CB 31 J.Layne, C 1 D.Watt, LS 46 C.I , C/G 67 B.Finney, E 99 H.Mondeaux Did Not Play — Not Active — ool, CB 25 A.Withe r, OL 79 R.Coward (52) teelers ackers Play Descriptior D.Johnson 45 yd.	24   B 35 Kunt T 7 erspo i	B.Snell, LB 27 M.Allen, A.Maulet, LB 41 A.C.Green, TE 81 on, LB 45 B.Johnson, Field Goals ( Scottra Point) (Drive Ir	S E.St. Brown K.Hill, S 36 1 T.Summers, 79 D.Kelly, 7 D.Kelly, 7 D.Kelly, 7 D.Kelly, 7 D.Kelly, 7 D.Kelly, 7 CB 20 K.Kin, CB 20 K.Kin, T 0 rring Plays fo) r (C.Boswell kick)	CB :: /.Scc LB 4 FE 81 on e, C g, LB	22 S.Jean-Chae htt, S 41 H.Bla 7 C.Rivers, LE J.Deguara, T 67 J.Hanson 51 K.Barnes, 2 3 17	, WR 8 Am. Rodgers, Irles, CB 24 I.Viadom ck, LB 42 O.Burks, L 53 J.Garvin, LB 58 E 84 T.Davis, WR 86 - <b>Did Not Play</b> - <b>Not Active</b> LB 54 L.Hamilton, G (26) (29) <b>3 4</b> 0 7	n, RB S 43 I.McI 5 M.T	28 A.Dillon, Ri H.Bradley, LB Juffle, G 62 L.I aylor, DL 90 J. .Jenkins OT 0 0 Visitor	B 32 44 Patrick, Heflin, Total 17 27 Home
R.McClouc 28 M.Killel R.Spillane 54 U.Gilbe Z.Gentry, QB 2 M.Rt QB 3 D.Ha DT 73 C.D C.Boswell VISITOR: HOME:	I, WR brew, , CB 4 ert, C DE 9 udolp udolp	2 15 C.WF , RB 29 K 42 J.Pierr 60 J.Has 2 I.Loude h h s, WR 11 OL 76 C. Pitts Gree <b>Qtr</b> 1	gram, K K hite, DB Ballage, e, FB 44. e, FB 44. c.C.Claypf Okorafo Okorafo Durgh S in Bay F Time 10:04 13:22	9 C.Boswell, WR 1 21 T.Norwood, RB , CB 31 J.Layne, C 4 D.Watt, LS 46 C.I , C/G 67 B.Finney, E 99 H.Mondeaux Did Not Play — Not Active — ool, CB 25 A.Withe r, OL 79 R.Coward (52) teelers teelers ackers Play Description D.Johnson 45 yd. Aa.Rodgers 4 yd.	24   B 35 Kunt: T 7 erspo i	B.Snell, LB 27 M.Allen, A.Maulet, LB 41 z, OLB 48 D.Tuszka, II 4 C.Green, TE 81 on, LB 45 B.Johnson, Field Goals ( Scottra Point) (Drive Ir 5 from B.Roethilsberge	S E.St. Brown K.Hill, S 36 T.Summers, 79 D.Kelly, 7 D.Kelly, 7 D.K	(8-7	22 S.Jean-Chae htt, S 41 H.Bla 7 C.Rivers, LE J.Deguara, T 67 J.Hanson 51 K.Barnes, 2 3 17	, WR 8 Am. Rodgers, Irles, CB 24 I.Viadom ck, LB 42 O.Burks, L 53 J.Garvin, LB 58 E 84 T.Davis, WR 86 - <b>Did Not Play</b> - <b>Not Active</b> LB 54 L.Hamilton, G (26) (29) <b>3 4</b> 0 7	n, RB S 43 I.McI 5 M.T	28 A.Dillon, Ri H.Bradley, LB Juffle, G 62 LI, aylor, DL 90 J. Jenkins OT 0 0 Visitor 7	B 32 44 Patrick, Heflin, Total 17 27 Homo
R. McClouc 28 M. Killel R. Spillane 54 U. Gilbe Z. Gentry, QB 2 M. Rt QB 2 M. Rt QB 3 D. Ha DT 73 C. E C. Boswell VISITOR: HOME: 'eam iteelers 'ackers	I, WR brew, , CB 4 ert, C DE 9 udolp udolp	2 15 C.WF, , RB 29 K 42 J.Pierr 60 J.Has 2 I.Loude h h s, WR 11 OL 76 C. Pitts Gree <b>Qtr</b> 1 2	gram, K hite, DB Ballagg e, FB 4. senaueu rmilk, L C. Clayp Okorafo C. Clayp Okorafo Durgh S n Bay F Time 10:04 13:22 10:55	9 C.Boswell, WR 1 21 T.Norwood, RB , CB 31 J.Layne, C 4 D.Watt, LS 46 C.I , C/G 67 B.Finney, Did Not Play — Not Active — ool, CB 25 A.Withe r, OL 79 R.Coward (52) teelers teelers cackers Play Description D.Johnson 45 yd. A.a.Rodgers 4 yd. R.Cobb 23 yd. pas	24   B 35 Kunt: T 74 erspo f	B.Snell, LB 27 M.Allen, A.Maulet, LB 41 (2, OLB 48 D.Tuszka, II 4 C.Green, TE 81 oon, LB 45 B.Johnson, Field Goals ( Field Goals ( Common Common Common Sectors Point) (Drive Ir from B.Roethlisberge (M.Crosby kick) (13-64	S E.St. Brown K.Hill, S 36 T.Summers, 79 D.Kelly, 7 D.Kelly, 7 D.K	(8-7	22 S.Jean-Chae htt, S 41 H.Bla 7 C.Rivers, LE J.Deguara, T 67 J.Hanson 51 K.Barnes, 2 3 17	, WR 8 Am. Rodgers, Irles, CB 24 I.Viadom ck, LB 42 O.Burks, L 53 J.Garvin, LB 58 E 84 T.Davis, WR 86 - <b>Did Not Play</b>	n, RB S 43 I.McI 5 M.T	28 A.Dillon, Ri H.Bradley, LB Juffle, G 62 Lf. aylor, DL 90 J. Jenkins OT 0 0 Visitor 7 7	B 32 44 Patrick, Heflin, Total 17 27 Home ( 1
R.McClouc 28 M.Killel R.Spillane 54 U.Gilbe 54 U.Gilbe 54 U.Gilbe 54 U.Gilbe 54 U.Gilbe 54 U.Gilbe 54 U.Gilbe 73 C.D C.Boswell VISITOR: HOME: Teem teelers ackers teelers	I, WR brew, , CB 4 ert, C DE 9 udolp udolp	2 15 C.Wr , RB 29 K 42 J.Pierr 60 J.Has 2 I.Loude h s, WR 11 OL 76 C. Pitts Gree <b>Qtr</b> 1 2 2	gram, K k hite, DB B-Ballage senaueu rrmilk, E C.Clayp Okorafd Durgh S n Bay F Time 10:04 13:22 10:55 5:41	9 C.Boswell, WR 1 21 T.Norwood, RB , CB 31 J.Layne, C 4 D.Watt, LS 46 C.I. , C/G 67 B.Finney, Did Not Play — Not Active — ool, CB 25 A.Withe or, OL 79 R.Coward (52) teelers ackers Play Description D.Johnson 45 yd. A.a.Rodgers 4 yd. R.Cobb 23 yd. pa C.Boswell 52 yd. fa	erspool	B.Snell, LB 27 M.Allen, A.Maulet, LB 41 (C.Green, TE 81 ) oon, LB 45 B.Johnson, Field Goals ( CraPoint) (Drive Ir from B.Roethilsberge (M.Crosby kick) (13-64 ) m Aa.Rodgers (M.Cro	S E.St. Brown K.Hill, S 36 T.Summers, 79 D.Kelly, 7 D.Kelly, 7 D.K	(8-7	22 S.Jean-Chae htt, S 41 H.Bla 7 C.Rivers, LE J.Deguara, T 67 J.Hanson 51 K.Barnes, 2 3 17	, WR 8 Am. Rodgers, Irles, CB 24 I.Viadom ck, LB 42 O.Burks, L 53 J.Garvin, LB 58 E 84 T.Davis, WR 86 - <b>Did Not Play</b>	n, RB S 43 I.McI 5 M.T	28 A.Dillon, Ri H.Bradley, LB Juffle, G 62 LI, aylor, DL 90 J. Jenkins OT 0 0 Visitor 7 7 7 7	B 32 44 Patrick, Heflin, Total 17 27 Home 1. 1.
R.McClouc 28 M.Killel R.Spillane 54 U.Gilbb 27.Gentry, QB 2 M.Rt QB 3 D.H4 DT 73 C.D C.Boswell VISITOR: HOME: Team iteelers tackers tackers	I, WR brew, , CB 4 ert, C DE 9 udolp udolp	2 15 C.Wr , RB 29 K 42 J.Pierr 60 J.Has 2 1.Loude h h s, WR 11 OL 76 C. Pitts Gree Qtr 1 2 2 2	gram, K B. Hitle, DB. Ballage e, FB 4. senauerement c. C. Clayp Okorafe C. Clayp Okorafe Time 10:04 13:22 10:55 5:41 0:05	9 C.Boswell, WR 1 21 T.Norwood, RB , CB 31 J.Layne, C 4 D.Watt, LS 46 C.I , C/G 67 B.Finney, E 99 H.Mondeaux Did Not Play — Not Active — ool, CB 25 A.Withe r, OL 79 R.Coward (52) teelers ackers Play Description D.Johnson 45 yd. A.R.Odgers 4 yd. R.Cobb 23 yd. ga.	i 24   B 35 Kunt T 7 erspo f erspo f pass run (E) pass run f c ield	B.Snell, LB 27 M.Allen, A.Maulet, LB 41 A.Green, TE 81 on, LB 45 B.Johnson, Field Goals ( Scc ctra Point) (Drive Ir 6 from B.Roethilsberge (M.Crosby kick) (13-64 m Aa.Rodgers (M.Cro Goal (10-41, 5:14)	S E.St. Brown K.Hill, S 36 T.Summers, 79 D.Kelly, 7 D.Kelly, 7 D.K	(8-7	22 S.Jean-Chae htt, S 41 H.Bla 7 C.Rivers, LE J.Deguara, T 67 J.Hanson 51 K.Barnes, 2 3 17	, WR 8 Am. Rodgers, Irles, CB 24 I.Viadom ck, LB 42 O.Burks, L 53 J.Garvin, LB 58 E 84 T.Davis, WR 86 - <b>Did Not Play</b>	n, RB S 43 I.McI 5 M.T	28 A.Dillon, Ri H.Bradley, LB Juffle, G 62 L.I aylor, DL 90 J. .Jenkins OT 0 0 Visitor 7 7 7 10	B 32 44 Patrick, Heflin, Heflin, 17 27 Hom 1. 1. 1. 1. 1. 1.
R.McClouc R.Spillane S4 U.Gilbc Z.Gentry, QB 2 M.Rt QB 3 D.Ha DT 73 C.D C.Boswell VISITOR: HOME: visitoR: HOME: ceelers 'ackers 'ackers 'ackers 'ackers	I, WR brew, , CB 4 ert, C DE 9 udolp udolp	2 15 C.Wr , RB 29 K 42 J.Pierr 60 J.Has 2 I.Loude h h s, WR 11 OL 76 C. Pitts Gree <b>Qtr</b> 1 2 2 2 2	gram, K k hite, DB .Ballagee, FB 4. senauenermilk, E C.C.Claypp C.C.Claypp C.C.Claypt C.C.Claypt C.C.Claypt C.C.Claypt C.C.Claypt C.C.Claypt C.C.Claypt C.C.Claypt C.C.Claypt C.C.Claypt C.C.Claypt C.C.Claypt C.C.Claypt C.C.Claypt C.C.Claypt C.C.Claypt C.C.Claypt C.C.Claypt C.C.Claypt C.C.Claypt C.C.Claypt C.C.Claypt C.C.Claypt C.C.Claypt C.C.Claypt C.C.Claypt C.C.Claypt C.C.Claypt C.C.Claypt C.C.Claypt C.C.Claypt C.C.Claypt C.C.Claypt C.C.Claypt C.C.Claypt C.C.Claypt C.C.Claypt C.C.Claypt C.C.Claypt C.C.Claypt C.C.Claypt C.C.Claypt C.C.Claypt C.C.Claypt C.C.Claypt C.C.Claypt C.C.Claypt C.C.Claypt C.C.Claypt C.C.Claypt C.C.Claypt C.C.Claypt C.C.Claypt C.C.Claypt C.C.Claypt C.C.Claypt C.C.Claypt C.C.Claypt C.C.Claypt C.C.Claypt C.C.Claypt C.C.Claypt C.C.Claypt C.C.Claypt C.C.Claypt C.C.Claypt C.C.Claypt C.C.Claypt C.C.Claypt C.C.Claypt C.C.Claypt C.C.Claypt C.C.Claypt C.C.Claypt C.C.Claypt C.C.Claypt C.C.Claypt C.C.Claypt C.C.Claypt C.C.Claypt C.C.Claypt C.C.Claypt C.C.Claypt C.C.Claypt C.C.Claypt C.C.Claypt C.C.Claypt C.C.Claypt C.C.Claypt C.C.Claypt C.C.Claypt C.C.Claypt C.C.Claypt C.C.Claypt C.C.Claypt C.C.Claypt C.C.Claypt C.C.Claypt C.C.Claypt C.C.Claypt C.C.Claypt C.C.Claypt C.C.Claypt C.C.Claypt C.C.Claypt C.C.Claypt C.C.Claypt C.C.Claypt C.C.Claypt C.C.Claypt C.C.Claypt C.C.Claypt C.C.Claypt C.C.Claypt C.C.Claypt C.C.Claypt C.C.Claypt C.C.Claypt C.C.Claypt C.C.Claypt C.C.Claypt C.C.Claypt C.C.Claypt C.C.Claypt C.C.Claypt C.C.Claypt C.C.Claypt C.C.Claypt C.C.Claypt C.C.Claypt C.C.Claypt C.C.Claypt C.C.Claypt C.C.Claypt C.C.Claypt C.C.Claypt C.C.Claypt C.C.Claypt C.C.Claypt C.C.Claypt C.C.Claypt C.C.Claypt C.C.Claypt C.C.Claypt C.C.Claypt C.C.Claypt C.C.Claypt C.C.Claypt C.C.Claypt C.C.Claypt C.C.Claypt C.C.Claypt C.C.Claypt C.C.Claypt C.C.Claypt C.C.Claypt C.C.Claypt C.C.Claypt C.C.Claypt C.C.Claypt C.C.Claypt C.C.Claypt C.C.Claypt C.C.Claypt C.C.Claypt C.C.Claypt C.C.Claypt C.C.Claypt C.C.Claypt C.C.Claypt C.C.Claypt C.C.Claypt C.C.Claypt C.C.Claypt C.C.Claypt C.C.Claypt C.C.Claypt C.C.Claypt C.C.Claypt C.	9 C.Boswell, WR 1 21 T.Norwood, RB , CB 31 J.Layne, C 4 D.Watt, LS 46 C.I , C/G 67 B.Finney, E 99 H.Mondeaux Did Not Play — Not Active — ool, CB 25 A.Withe r, OL 79 R.Coward (52) teelers teelers teelers ackers Play Description D.Johnson 45 yd. A.Rodgers 4 yd. R.Cobb 23 yd. Fa M.Crosby 26 yd. F	Erspo d f f f f f f f f f f f f f f f f f f	B.Snell, LB 27 M.Allen, A.Maulet, LB 41 (2, OLB 48 D.Tuszka, II 4 C.Green, TE 81 	S E.St. Brown K.Hill, S 36 T.Summers, 79 D.Kelly, D. B 10 J.Lov CB 20 K.Kin CB 20 K.Kin CB 20 K.Kin CB 20 K.Kin CB 20 K.Kin CB 20 K.Kin fo 1 7 0 0 rring Plays fo 1 (C.Boswell kick) i, 4:51) sby kick) (4-23, 1	(8-7 :33)	22 S.Jean-Chae htt, S 41 H.Bla 7 C.Rivers, LE J.Deguara, T 67 J.Hanson 51 K.Barnes, 2 3 17	, WR 8 Am. Rodgers, Irles, CB 24 I.Viadom ck, LB 42 O.Burks, L 53 J.Garvin, LB 58 E 84 T.Davis, WR 86 - <b>Did Not Play</b>	n, RB S 43 I.McI 5 M.T	28 A.Dillon, RI H.Bradley, LA aylor, DL 90 J. Jenkins OT 0 0 Visitor 7 7 7 10 10	B 32 44 Patrick, Heflin, Total 17 17 27 Home (
R.McClouc 28 M.Killel R.Spillane 54 U.Gilbe 54 U.Gilbe 54 U.Gilbe 54 U.Gilbe 54 U.Gilbe 54 U.Gilbe 54 U.Gilbe 74 Rev 08 2 M.Rt 08 2 M.Rt 09 2 M.Rt 00 3 D.Há DT 73 C.E 00 00 3 D.Há DT 73 C.E 00 00 00 3 D.Há DT 73 C.E 00 00 00 00 00 00 00 00 00 00 00 00 00	I, WR brew, , CB 4 ert, C DE 9 udolp udolp	2 15 C.WF, RB 29 K 42 J.Pierr 60 J.Has 2 I.Loude h h s, WR 11 OL 76 C. Pitts Gree Qtr 1 2 2 3	gram, K k hite, DB .Ballagee, FB 4. senauenermilk, E C. C. Claypp Oktorafo C. Claypp Durgh S to C. C. Claypp C. C. Claypp Durgh S to C. C. C. Claype Durgh S S to C. C. Claype Durgh S S to C. Claype Durgh S to Claype Durgh S to	9 C.Boswell, WR 1 21 T.Norwood, RB , CB 31 J.Layne, C 4 D.Watt, LS 46 C.I , C/G 67 B.Finney, E 99 H.Mondeaux Did Not Play — Not Active — ool, CB 25 A.Withe r, OL 79 R.Coward (52) teelers 'ackers Play Description D.Johnson 45 yd. A.a.Rodgers 4 yd. R.Cobb 23 yd. pas C.Boswell 52 yd. F M.Crosby 26 yd. F R.Cobb 1 yd. pass	rspo f f f f f f f f f f f f f f f f f f f	8. Snell, "LB 27 M. Allen, A. Maulet, LB 41 (2, OLB 48 D. Tuszka, II 4 C. Green, TE 81 on, LB 45 B. Johnson, Field Goals ( Field Goals ( Coal (13-76, 5:36) Goal (13-76, 5:36) Goal (12-64, 5:29)	S E.St. Brown K.Hill, S 36 T.Summers, 79 D.Kelly, 7 D.Kelly, 7 D.Kelly, 7 D.Kelly, 7 O B 10 J.Lov CB 20 K.Kin made () & miss M.Crosby 1 7 0 vring Plays (C.Boswell kick) ; 4:51) sby kick) (4-40, 2:	(8-7 :33)	22 S.Jean-Chae htt, S 41 H.Bla 7 C.Rivers, LE J.Deguara, T 67 J.Hanson 51 K.Barnes, 2 3 17	, WR 8 Am. Rodgers, Irles, CB 24 I.Viadom ck, LB 42 O.Burks, L 53 J.Garvin, LB 58 E 84 T.Davis, WR 86 - <b>Did Not Play</b>	n, RB S 43 I.McI 5 M.T	28 A.Dillon, Ri H.Bradley, LB Huffle, G 62 Lf. aylor, DL 90 J. Jenkins OT 0 0 Visitor 7 7 7 7 10 10	B 32 44 Patrick, Heflin, <b>Total</b> 17

### Pittsburgh Steelers vs Green Bay Packers 10/3/2021 at Lambeau Field

## **Final Individual Statistics**

RUSHING N.Harris B.Snell Total PASSING	FILLS	burgl	ATT	YDS	AVG						Gle	en Ba	угас	LEI S			
N.Harris B.Snell Total PASSING							G TD	RUSH	TNG				ATT	YDS	AVG	LG	TD
B.Snell Total PASSING			15	62	4.1		1 1	A.Dillo					15	81	5.4	25	0
Total PASSING			1	02	0.0		0 0	A.Jone					15	48	3.4	15	0
PASSING				0	0.0		0 0	Aa.Ro					3	2	0.7	4	1
			16	62	3.9	1	1 1	Total	agoro				33	131	4.0	25	1
	ATT	СМР	YDS	SK/YD	TD L	.G IN	I RT	PASS	ING		ATT	СМР	YDS	SK/YD	TD	LG IN	RT
B.Roethlisberger	40	26	232	2/12		15	1 78.3	Aa.Ro	daers		36	20	248	3/12	2	28 0	95.6
Total	40	26	232	2/12			1 78.3	Total	agoro		36	20	248	3/12	2	28 0	95.6
									DECE					YDS	AVG		
PASS RECEIVING		TAR	<b>REC</b> 9	YDS	AVG	4				IVING		TAR	REC	-		LG	TD
D.Johnson		13		92	10.2			D.Ada				11	6	64	10.7	21	0 2
N.Harris		7	6	29 69	4.8		90 00	R.Cob				6 4	5	69	13.8 17.0	25 26	
J.Washington J.Smith-Schuster		5 8	4 2	69 11	17.3 5.5		00 90	A.Jone A.Laza				4	3 2	51 33	17.0	26	0 0
		2	2	8	5.5 4.0		9 0 4 0					3 7	2	33	4.0		0
E.Ebron		2	2	8 11				R.Ton A.Dillo	·				2	8 16	4.0	6	0
P.Freiermuth Z.Gentry		1	1	10	11.0 10.0		1 0 0 0	M.Lew				1 2	1	7	7.0	16 7	0
R.McCloud		1	1	2	2.0		2 0	E.St. E				2	0	0	0.0	0	0
B.Snell		1	0	2	0.0		2 0	E.SI. E	nown			1	0	0	0.0	0	0
Total		39	26	232	8.9		00 51	Total				35	20	248	12.4	28	2
TOTAL		39	20	232	0.9	4	5 1	TOLAI				30	20	240	12.4	20	2
INTERCEPTIONS			NO	YDS	AVG	L	G TD	INTE	RCEPT	TIONS			NO	YDS	AVG	LG	TD
								E.Stok	es				1	0	0.0	0	0
Total			0	0	0		0 0	Total					1	0	0.0	0	0
PUNTING	NO	YDS	AVG	NET	тв	IN2	0 LG	PUNT	ING		NO	YDS	AVG	NET	тв	IN20	LG
P.Harvin	3	102	34.0	34.0	0		1 45	C.Bojo	rquez		3	138	46.0	41.3	0	1	57
Total	3	102	34.0	34.0	0		1 45	Total			3	138	46.0	41.3	0	1	57
PUNT RETURNS		NO	YDS	AVG	FC	L	G TD	PUNT	RETU	JRNS		NO	YDS	AVG	FC	LG	TD
R.McCloud		1	14	14.0	1	1	4 0	Am.Rc	dgers			1	0	0.0	0	0	0
[DOWNED]		1	0	0.0	0		0 0	[DOW	NED]			1	0	0.0	0	0	0
								[OUT	OF BO	UNDS]		1	0	0.0	0	0	0
Total		1	14	14.0	1	1	4 0	Total				1	0	0.0	0	0	0
KICKOFF RETURNS		NO	YDS	AVG	FC	L	G TD	KICK	OFF R	ETURNS		NO	YDS	AVG	FC	LG	TD
R.McCloud		3	99	33.0	0	4		K.Hill				2	37	18.5	0	21	0
[TOUCHBACK]		3	0	0.0	0		0 0	A.Jone	es			1	10	10.0	0	10	0
								[TOUC	HBAC	K]		1	0	0.0	0	0	0
Total		3	99	33.0	0	4	0 0	Total				3	47	15.7	0	21	0
Pittsburgh St	eelers					_											
FUMBLES				FUM			OWN-REC		TD	FORCED	OPP	-REC	YDS	TD	OUT	-BDS	
B.Roethlisberge	er			1		1	C		0	0		0	0	0		0	
C.Wormley				0		0	C		0	1		0	0	0		0	
T.Watt				0		0	C		0	0		1	0	0		0	
Total				1		1	C	0 0	0	1		1	0	0		0	
Green Bay Pa	ckers																
FUMBLES				FUM	LOS	1 (	OWN-REC	YDS	TD	FORCED	OPP	-REC	YDS	TD	OUT	-BDS	
A.Jones				1		1	C	0 (	0	0		0	0	0		0	
K.Keke				0		0	C		0	1		0	0	0		0	
K.Clark				0		0	C		0	0		1	0	0		0	
				1		1	C	) ()	0	1		1	0	0		0	

Pittsburgh Steelers vs Green Bay Packers 10/3/2021 at Lambeau Field

## **Final Team Statistics**

	Visitor Steelers	Home Packers
TOTAL FIRST DOWNS	17	23
By Rushing	5	9
By Passing	11	13
By Penalty	1	1
THIRD DOWN EFFICIENCY	4-11-36.4%	9-15-60.0%
FOURTH DOWN EFFICIENCY	0-2-0.0%	0-1-0.0%
TOTAL NET YARDS	282	367
Total Offensive Plays (inc. times thrown passing)	58	72
Average gain per offensive play	4.9	5.1
NET YARDS RUSHING	62	131
Total Rushing Plays	16	33
Average gain per rushing play	3.9	4.0
Tackles for a loss-number and yards	1-2	4-7
NET YARDS PASSING	220	236
Times thrown - yards lost attempting to pass	2-12	3-12
Gross yards passing	232	248
PASS ATTEMPTS-COMPLETIONS-HAD INTERCEPTED	40-26-1	36-20-0
Avg gain per pass play (inc.# thrown passing)	5.2	6.1
KICKOFFS Number-In End Zone-Touchbacks	4-2-1	6-6-3
PUNTS Number and Average	3-34.0	3-46.0
Had Blocked	0	0
FGs - PATs Had Blocked	0-0	0-0
Net Punting Average	34.0	41.3
TOTAL RETURN YARDAGE (Not Including Kickoffs)	14	0
No. and Yards Punt Returns	1-14	1-0
No. and Yards Kickoff Returns	3-99	3-47
No. and Yards Interception Returns	0-0	1-0
PENALTIES Number and Yards	5-34	3-25
FUMBLES Number and Lost	1-1	1-1
TOUCHDOWNS	2	3
Rushing	1	1
Passing	1	2
EXTRA POINTS Made-Attempts	2-2	3-3
Kicking Made-Attempts	2-2	3-3
FIELD GOALS Made-Attempts	1-1	2-2
RED ZONE EFFICIENCY	1-1-100%	2-4-50%
GOAL TO GO EFFICIENCY	1-1-100%	2-3-67%
SAFETIES	0	0
FINAL SCORE	17	27
TIME OF POSSESSION	25:19	34:41

### Pittsburgh Steelers vs Green Bay Packers 10/3/2021 at Lambeau Field

## **Ball Possession And Drive Chart**

### **Pittsburgh Steelers**

#	Time Recd	Time Lost		How Ball Obtained	Drive Began	# Play	Yds Gain	Yds Pen	Net Yds	1st Down	Last Scrm	How Given Up
1	15:00	10:04	4:56	Kickoff	PIT 25	8	75	0	75	3	GB 45	Touchdown
2	4:10	3:13	0:57		PIT 4	3	5	0	5	0	PIT 9	Punt
3	13:22	12:28		Kickoff	PIT 25	3	-2	0	-2	0	PIT 29	Fumble
4	10:55	5:41	5:14	Kickoff	PIT 25	10	51	-10	41	3	GB 34	Field Goal
5	0:05	0:00	0:05	Kickoff		0	0	0	0	0		End of Half
6	9:31	7:01	2:30	Kickoff	PIT 8	5	12	0	12	1	PIT 20	Punt
7	4:46	2:33	2:13	Kickoff	PIT 36	7	31	0	31	2	GB 32	Downs
8	1:41	14:14	2:27	Fumble	PIT 35	6	28	-5	23	2	GB 42	Punt
9	12:35	10:05	2:30	Punt	PIT 37	7	18	0	18	1	GB 47	Downs
10	6:57	4:04	2:53	Downs	PIT 35	8	60	5	65	5	* GB 1	Touchdown
11	1:51	1:11	0:40	Punt	PIT 29	2	4	0	4	0	PIT 33	Interception

(259) Average PIT 26

### Green Bay Packers

#	Time Recd	Time Lost		How Ball Obtained	Drive Began	# Play	Yds Gain	Yds Pen	Net Yds	1st Down	Last Scrm	How Given Up
1	10:04	4:10	5:54	Kickoff	GB 22	8	38	0	38	2	PIT 40	Punt
2	3:13	13:22	4:51	Punt	GB 36	13	64	0	64	5	* PIT 4	Touchdown
3	12:28	10:55	1:33	Fumble	PIT 23	4	33	-10	23	1	PIT 23	Touchdown
4	5:41	0:05	5:36	Kickoff	GB 16	13	71	5	76	5	* PIT 8	Field Goal
5	15:00	9:31	5:29	Kickoff	GB 25	12	58	6	64	4	* PIT 11	Field Goal
6	7:01	4:46	2:15	Punt	PIT 40	4	40	0	40	3	* PIT 1	Touchdown
7	2:33	1:41	0:52	Downs	GB 33	2	29	0	29	1	PIT 39	Fumble
8	14:14	12:35	1:39	Punt	GB 5	3	1	0	1	0	GB 6	Punt
9	10:05	6:57	3:08	Downs	GB 45	7	20	0	20	1	PIT 35	Downs
10	4:04	1:51	2:13	Kickoff	GB 25	6	15	0	15	1	GB 40	Punt
11	1:11	0:00	1:11	Interception	GB 42	2	-2	0	-2	0	GB 41	End of Game

(386) Average GB 35

* inside opponent's 20												
Time of	Possession by Quarter	1st	2nd	3rd	4th	от	Total					
Visitor	Pittsburgh Steelers	5:53	6:13	6:24	6:49		25:19					
Home	Green Bay Packers	9:07	8:47	8:36	8:11		34:41					
Kickoff I	Drive NoStart Average	Steelers: 5	- PIT 24		Packers: 4	- GB 22						

## Pittsburgh Steelers vs Green Bay Packers 10/3/2021 at Lambeau Field

# **Final Defensive Statistics**

			-																	
C.Heyward J.Schobert Te.Edmunds D.Bush J.Haden A.Highsmith C.Wormley T.Watt A.Maulet I.Buggs M.Ingram			R	egular	Defens	ive Pl	ays					S	pecial	Team	s			Misc		
	TKL	AST	сомв	SK	/ YDS	TFL	Q	IN	PD	FF	FR	TKL	AST	FF	FR	BL	TKL	AST	FF	FR
M.Fitzpatrick	6	2	8	0	0	0	0	0	0	0	0	0	0	0	0	0	0	0	0	0
C.Heyward	5	3	8	0	0	1	1	0	0	0	0	0	0	0	0	0	0	0	0	0
J.Schobert	5	3	8	0	0	0	0	0	1	0	0	0	0	0	0	0	0	0	0	0
Te.Edmunds	6	1	7	0	0	0	0	0	0	0	0	0	0	0	0	0	0	0	0	0
D.Bush	5	1	6	1	6	1	2	0	0	0	0	0	0	0	0	0	0	0	0	0
J.Haden	2	3	5	0	0	0	0	0	1	0	0	0	0	0	0	0	0	0	0	0
A.Highsmith	2	3	5	0	0	0	0	0	0	0	0	0	0	0	0	0	j o	0	0	0
C.Wormley	4	0	4	0	0	0	0	0	0	1	0	0	0	0	0	0	0	0	0	0
T.Watt	3	1	4	2	6	2	2	0	0	0	1	0	0	0	0	0	0	0	0	0
A.Maulet	3	0	3	0	0	2	0	0	0	0	0	0	0	0	0	0	0	0	0	0
I.Buggs	1	1	2	0	0	1	0	0	0	0	0	0	0	0	0	0	0	0	0	0
M.Ingram	1	0	1	0	0	0	3	0	0	0	0	0	0	0	0	0	j o	0	0	0
C.Sutton	1	0	1	0	0	0	0	0	0	0	0	0	0	0	0	0	0	0	0	0
J.Pierre	1	0	1	0	0	0	0	0	0	0	0	0	0	0	0	0	0	0	0	0
H.Mondeaux	0	1	1	0	0	0	0	0	0	0	0	0	0	0	0	0	0	0	0	0
I.Loudermilk	0	0	0	0	0	0	0	0	1	0	0	0	0	0	0	0	0	0	0	0
M.Killebrew	0	0	0	0	0	0	0	0	0	0	0	1	1	0	0	0	0	0	0	0
R.Spillane	0	0	0	0	0	0	0	0	0	0	0	1	0	0	0	0	0	0	0	0
C.Kuntz	0	0	0	0	0	0	0	0	0	0	0	1	0	0	0	0	0	0	0	0
Total	45	19	64	3	12	7	8	0	3	1	1	3	1	0	0	0	0	0	0	0

Green Bay Packers			R	egular	Defens	ive Pla	ays					s	pecial	Team	s			Misc		
	TKL	AST	СОМВ	SK	/ YDS	TFL	QH	IN	PD	FF	FR	TKL	AST	FF	FR	BL	TKL	AST	FF	FR
D.Campbell	5	4	9	0	0	0	1	0	1	0	0	0	0	0	0	0	0	0	0	0
E.Stokes	8	0	8	0	0	0	0	1	2	0	0	0	0	0	0	0	0	0	0	0
R.Gary	4	2	6	1	6	1	2	0	0	0	0	0	0	0	0	0	0	0	0	0
O.Burks	3	3	6	0	0	1	0	0	0	0	0	0	0	0	0	0	0	0	0	0
A.Amos	3	2	5	0	0	0	0	0	0	0	0	0	0	0	0	0	0	0	0	0
K.Clark	1	3	4	0	0	1	1	0	0	0	1	0	0	0	0	0	0	0	0	0
I.Yiadom	2	1	3	0	0	0	0	0	0	0	0	2	0	0	0	0	0	0	0	0
C.Sullivan	2	1	3	0	0	0	0	0	0	0	0	0	0	0	0	0	0	0	0	0
D.Lowry	2	0	2	0	0	0	0	0	0	0	0	0	0	0	0	0	0	0	0	0
K.Keke	1	0	1	1	6	0	1	0	1	1	0	0	0	0	0	0	0	0	0	0
T.Summers	1	0	1	0	0	0	0	0	0	0	0	1	0	0	0	0	0	0	0	0
D.Savage	1	0	1	0	0	0	0	0	0	0	0	0	0	0	0	0	0	0	0	0
C.Rivers	1	0	1	0	0	0	0	0	0	0	0	0	0	0	0	0	0	0	0	0
J.Garvin	1	0	1	0	0	0	0	0	0	0	0	0	0	0	0	0	0	0	0	0
S.Jean-Charles	1	0	1	0	0	0	0	0	0	0	0	0	0	0	0	0	0	0	0	0
T.Slaton	0	1	1	0	0	0	0	0	0	0	0	0	0	0	0	0	0	0	0	0
E.St. Brown	0	0	0	0	0	0	0	0	0	0	0	1	0	0	0	0	0	0	0	0
Total	36	17	53	2	12	3	5	1	4	1	1	4	0	0	0	0	0	0	0	0

Pittsburgh Steelers vs Green Bay Packers 10/3/2021 at Lambeau Field

# First Half Commence

					First	tΗ	alf S	Summary								
		PERIOD S	CORES					TIME	OF POSSES	SION						
Steelers		7	3 = 10				Steelers		12:06							
Packers		0	17 = 1	7			Packers		17:54							
							— Scoriı	ng Plays ———								
Team Q	tr Time	e Play D	escript	ion (Ext	ra Point)	) (Dri	ve Info)	)					Vi	sitor	Но	me
Steelers	1 10:04	D.John	son 45	yd. pass f	from B.Ro	ethlisl	berger (C	Boswell kick) (8-75,	4:56)					7		0
Packers	2 13:22	Aa.Rod	gers 4	d. run (N	A.Crosby k	(kick	13-64, 4	:51)						7		7
Packers	2 10:5	R.Cobb	23 yd.	pass fron	n Aa.Rodg	gers (I	M.Crosby	kick) (4-23, 1:33)						7		14
Steelers	2 5:4	C.Bosw	ell 52 y	d. Field G	Goal (10-4	1, 5:1	4)							10		14
Packers	2 0:0	M.Cros	by 26 y	d. Field G	ioal (13-76	6, 5:3	6)							10		17
									Pittsburgh				Green	Bay Pa		
TOTAL FIRST D											6				13	
	s Rushing-Pa	ssing-by I	Penalty							2 - 4 -					7 - (	
THIRD DOWN E									3	-6-50.0				5-7-7		
TOTAL NET YAR										12					206	
Total Offen:	,										23				37	
NET YARDS RU										-	31				68	
NET YARDS PA											98				138	
Gross Yard	0	attamatia								10	-6				144	
	wn-yards lost									14 - 9 -				22 - 1	1-6	
Pass Attempts-0 Punts-Number a	-	-nad inte	rcepte	2						14 - 9 -					36.0	
	•									2 - 1					2 - 20	-
Penalties-Numb Fumbles-Numbe		5								2-1				4	2 - 20 0 - 0	
Red Zone Efficie										0-0-0				1-2	-50%	
Average Drive S	-									PIT 2					B 38	
Average Drive 5		ittsburg	h Steel	ers					Gre	en Bay		re		0	0.50	,
RUSHING			ATT	YDS	AVG	LG	і тр	RUSHING			ATT	YDS	AVG		G	т
N.Harris			7	31	4.4	10		A.Jones			9	39	4.3		15	
N.Harris B.Snell			/	31	4.4 0.0	10		A.Jones A.Dillon			4	39 25	4.3		9	
B.Shell			1	0	0.0	, c	0				4	25 4	0.3 4.0		4	
Total			8	31	3.9	10	) 0	Aa.Rodgers Total			14	4 68	4.0		4 15	
			8								14	08	4.9		5	
PASSING	AT		YDS	SK/YD		G IN	RT	PASSING	ATT	СМР	YDS	SK/YD		LG IN		R
B.Roethlisberger Total	1 1		104 104	1/6 1/6	1 <b>45</b>		110.4	Aa.Rodgers Total	22 22	13 13	144 144	1/6 1/6	1 1			93. 93.
TOTAL	i	4 9	104	1/0	1 43	5 0	110.4	TOLAI	22	13	144	1/0	I	23	J	93.
PASS RECEIVIN	NG	TAR	REC	YDS	AVG	LG		PASS RECEIVING	i	TAR	REC	YDS	AVG		-	Т
D.Johnson		5	4	62	15.5	45		D.Adams		6	4	42	10.5			
J.Washington		2	1	17	17.0	17		R.Cobb		4	3	43	14.3			
Z.Gentry		1	1	10	10.0	10		A.Jones		3	2	25	12.5		9	
J.Smith-Schuster		4	1	9	9.0	9	-	A.Dillon		1	1	16	16.0		6	
E.Ebron		1	1	4	4.0	4		M.Lewis		2	1	7	7.0		7	
R.McCloud		1	1	2	2.0	2	2 0	R.Tonyan		4	1 1	6 5	6.0 5.0		6 5	
								A.Lazard		1						
Total		14	9	104	11.6	45	5 1	E.St. Brown Total		1 22	0 13	0 144	0.0 11.1		0 23	
		14	9					i Utal			13	144			.3	
Pittsburgh Stee				-	ılar Defe	nsive	Plays		Special					isc		
	1	KL AS	т со	MB S	SK /YD	S TF	FL Q	IN PD FF FR	TKL AS	T FF	FR	BL TH	(LA	ST FI	f F	R

	TKL	AST	СОМВ	SK	/ YDS	TFL	Q	IN	PD	FF	FR	TKL	AST	FF	FR	BL	TKL	AST	FF	FR
D.Bush	5	0	5	1	6	1	1	0	0	0	0	0	0	0	0	0	0	0	0	0
M.Fitzpatrick	4	1	5	0	0	0	0	0	0	0	0	0	0	0	0	0	0	0	0	0
C.Heyward	1	3	4	0	0	0	0	0	0	0	0	0	0	0	0	0	0	0	0	0
Te.Edmunds	3	0	3	0	0	0	0	0	0	0	0	0	0	0	0	0	0	0	0	0
Total	13	4	17	1	6	1	1	0	0	0	0	0	0	0	0	0	0	0	0	0

Pittsburgh Steelers vs Green Bay Packers 10/3/2021 at Lambeau Field

# **First Half Summary**

Green Bay Packers			R	egular	Defens	ive Pl	ays					5	Special	Tean	ıs			Misc		
	TKL	AST	СОМВ	SK	/ YDS	TFL	QH	IN	PD	FF	FR	TKL	AST	FF	FR	BL	TKL	AST	FF	FR
E.Stokes	5	0	5	0	0	0	0	0	1	0	0	0	0	0	0	0	0	0	0	0
D.Lowry	2	0	2	0	0	0	0	0	0	0	0	0	0	0	0	0	0	0	0	0
D.Campbell	1	1	2	0	0	0	1	0	0	0	0	0	0	0	0	0	0	0	0	0
K.Clark	1	1	2	0	0	1	0	0	0	0	1	0	0	0	0	0	0	0	0	0
Total	9	2	11	0	0	1	1	0	1	0	1	0	0	0	0	0	0	0	0	0

	Pittsburgh Steelers vs Green Bay Packers at Lambeau Fie	ld
Play By Play	First Quarter	10/3/2021
	oss and elects to defer. PIT elects to Receive, and GB elects to defend the north goal.	
M.Crosby kicks 65 y	yards from GB 35 to end zone, Touchback.	
Pittsburgh Steelers	rs at 15:00	
1-10-PIT 25	(15:00) (Shotgun) B.Roethlisberger pass short left to D.Johnson pushed ob at PIT 28 for 3 yards	(E.Stokes).
2-7-PIT 28	(14:32) N.Harris right guard to PIT 38 for 10 yards (D.Savage).	RI
1-10-PIT 38	(13:44) (Shotgun) B.Snell left end to PIT 38 for no gain (R.Gary).	
2-10-PIT 38	(13:02) (Shotgun) B.Roethlisberger pass short left to J.Smith-Schuster to PIT 47 for 9 yards (E.S	tokes).
3-1-PIT 47	(12:21) N.Harris right guard to PIT 49 for 2 yards (D.Lowry).	R2
1-10-PIT 49	(11:41) (Shotgun) N.Harris left tackle to GB 47 for 4 yards (T.Summers).	
2-6-GB 47	(10:57) (Shotgun) B.Roethlisberger pass short right to R.McCloud to GB 45 for 2 yards (C.Sulli	van).
3-4-GB 45	(10:11) (Shotgun) B.Roethlisberger pass deep right to D.Johnson for 45 yards, TOUCHDO	WN. P3
	Penalty on GB-R.Gary, Defensive Offside, declined.	
	C.Boswell extra point is GOOD, Center-C.Kuntz, Holder-P.Harvin.	
	PIT 7 GB 0, 8 plays, 75 yards, 4:56 drive, 4:56 elapsed	
-	yards from PIT 35 to GB 1. K.Hill to GB 22 for 21 yards (R.Spillane, M.Killebrew).	
	rs at 10:04, (1st play from scrimmage 9:59)	
1-10-GB 22	(9:59) (Shotgun) Aa.Rodgers pass short left to A.Lazard to GB 27 for 5 yards (Te.Edmunds).	
2-5-GB 27	(9:29) (No Huddle) A.Jones left end to GB 31 for 4 yards (A.Highsmith, J.Schobert).	
3-1-GB 31	(8:49) (Shotgun) A.Jones up the middle to GB 35 for 4 yards (Te.Edmunds).	R1
<u>1-10-GB 35</u>	(8:08) (Shotgun) A.Jones left tackle to GB 38 for 3 yards (J.Schobert, I.Buggs).	
2-7-GB 38	(7:25) (Shotgun) Aa.Rodgers pass deep left to D.Adams to PIT 41 for 21 yards (C.Sutton).	P2
<u>1-10-PIT 41</u>	(6:44) (Shotgun) Aa.Rodgers pass short middle to D.Adams to PIT 34 for 7 yards (T.Watt).	
2-3-PIT 34	(6:05) A.Jones left end to PIT 34 for no gain (A.Highsmith; C.Heyward).	
3-3-PIT 34	(5:21) (Shotgun) Aa.Rodgers sacked at PIT 40 for -6 yards (D.Bush).	
4-9-PIT 40	(4:33) (Punt formation) Penalty on GB, Delay of Game, declined.	
4-9-PIT 40 Pittsburgh Steelers	(4:20) C.Bojorquez punts 36 yards to PIT 4, Center-H.Bradley, downed by GB-M.Taylor.	
1-10-PIT 4	(4:10) N.Harris right tackle to PIT 9 for 5 yards (O.Burks; R.Gary).	
2-5-PIT 9	(3:30) (Shotgun) B.Roethlisberger pass incomplete short left to D.Johnson.	
3-5-PIT 9	(3:27) (Shotgun) B.Roethlisberger pass incomplete short left to J.Smith-Schuster (E.Stokes) [D.I	<sup>T</sup> ampell1
4-5-PIT 9	(3:23) P.Harvin punts 45 yards to GB 46, Center-C.Kuntz. Am.Rodgers to PIT 45 for 9 yards (C	-
4-5-111 /	PENALTY on GB-E.St. Brown, Offensive Holding, 10 yards, enforced at GB 46.	Runz).
Green Bay Packers		
1-10-GB 36	(3:13) A.Dillon left tackle to GB 43 for 7 yards (M.Fitzpatrick).	
2-3-GB 43	(2:45) (No Huddle) Aa.Rodgers pass incomplete short right to R.Tonyan.	
3-3-GB 43	(2:41) (Shotgun) A.Dillon up the middle to GB 46 for 3 yards (C.Heyward; A.Highsmith).	R3
1-10-GB 46	(1:55) (Shotgun) Aa.Rodgers pass incomplete deep middle to R.Cobb.	
2-10-GB 46	(1:50) (Shotgun) Aa.Rodgers pass short left to A.Dillon pushed ob at PIT 38 for 16 yards (A.Ma	ulet). P4
1-10-PIT 38	(1:23) (No Huddle, Shotgun) Aa.Rodgers pass short right to D.Adams pushed ob at PIT 34 for 4	
2-6-PIT 34	(:52) (Shotgun) Aa.Rodgers pass incomplete deep right to M.Lewis.	
3-6-PIT 34	(:46) (Shotgun) Aa.Rodgers pass short middle to R.Cobb to PIT 26 for 8 yards (D.Bush).	Р5
1-10-PIT 26	(:05) (Shotgun) Aa.Rodgers pass incomplete short right to E.St. Brown.	
2-10-PIT 26	(:01) (Shotgun) A.Dillon right end to PIT 20 for 6 yards (C.Wormley, J.Haden).	
END OF QUARTE		
	Score Poss R P X T 3 Down 4 Down	
Pittsburgh Steelers	rs 7 5:53 2 1 0 3 2/3 0/0	

Green Bay Packers 0 9:07 2 3 0 5 3/4 0/0

Pittsburgh Steelers vs Green Bay Packers at Lambeau Field Second Ouarter Play By Play 10/3/2021 Green Bay Packers continued. 3-4-PIT 20 (15:00) (Shotgun) Aa.Rodgers pass short middle to R.Cobb to PIT 8 for 12 yards (M.Fitzpatrick). P6 1-8-PIT 8 (14:13) (Shotgun) A.Jones up the middle to PIT 4 for 4 yards (M.Fitzpatrick; C.Heyward). 2-4-PIT 4 (13:29) (No Huddle, Shotgun) Aa,Rodgers scrambles right end for 4 yards, TOUCHDOWN, R7 M.Crosby extra point is GOOD, Center-H.Bradley, Holder-C.Bojorquez. PIT 7 GB 7, 13 plays, 64 yards, 4:51 drive, 1:38 elapsed M.Crosby kicks 65 yards from GB 35 to end zone. Touchback. Pittsburgh Steelers at 13:22 1-10-PIT 25 (13:22) (Shotgun) N.Harris left tackle to PIT 29 for 4 yards (K.Clark; A.Amos). 2-6-PIT 29 (12:42) (Shotgun) B.Roethlisberger pass incomplete short middle to J.Smith-Schuster. 3-6-PIT 29 (12:38) (Shotgun) B.Roethlisberger sacked at PIT 23 for -6 vards (K.Keke). FUMBLES (K.Keke) [K.Keke], RECOVERED by GB-K.Clark at PIT Green Bay Packers at 12:28 1-10-PIT 23 (12:28) (Shotgun) Aa.Rodgers pass short left to A.Jones to PIT 17 for 6 yards (D.Bush). PENALTY on GB-J.Deguara, Illegal Block Above the Waist, 10 yards, enforced at PIT 17. 1-14-PIT 27 (12:05) (Shotgun) Aa.Rodgers pass short middle to R.Tonyan to PIT 21 for 6 yards (M.Ingram). 2-8-PIT 21 (11:18) (Shotgun) A.Jones left tackle to PIT 23 for -2 yards (A.Maulet). Timeout #1 by PIT at 11:03 3-10-PIT 23 (11:03) (Shotgun) Aa.Rodgers pass short left to R.Cobb for 23 vards, TOUCHDOWN, **P**8 M.Crosby extra point is GOOD, Center-H.Bradley, Holder-C.Bojorquez. PIT 7 GB 14, 4 plays, 23 yards, 1:33 drive, 4:05 elapsed M Crosby kicks 65 yards from GB 35 to end zone. Touchback Pittsburgh Steelers at 10:55 1-10-PIT 25 (10:55) (Shotgun) N.Harris left guard to PIT 33 for 8 yards (D.Lowry, T.Slaton). 2-2-PIT 33 (10:15) (Shotgun) B.Roethlisberger pass short left to D.Johnson to PIT 39 for 6 yards (E.Stokes). P4 1-10-PIT 39 (9:34) N.Harris right tackle to PIT 46 for 7 yards (D.Savage; K.Keke). PENALTY on PIT-D.Moore, Offensive Holding, 10 yards, enforced at PIT 39 - No Play. 1-20-PIT 29 (9:03) (Shotgun) B.Roethlisberger pass short left to D.Johnson ran ob at PIT 37 for 8 yards (E.Stokes). 2-12-PIT 37 (8:27) (Shotgun) B.Roethlisberger pass short middle to Z.Gentry to PIT 47 for 10 yards (E.Stokes, D.Campbell). Penalty on GB-P.Smith, Defensive Offside, declined. 3-2-PIT 47 (8:00) (Shotgun) B.Roethlisberger pass short middle to E.Ebron to GB 49 for 4 yards (A.Amos: O.Burks). P5 1-10-GB 49 (7:17) (Shotgun) B.Roethlisberger pass short left to J.Washington ran ob at GB 32 for 17 yards (D.Campbell). P6 1-10-GB 32 (6:39) (Shotgun) B.Roethlisberger pass incomplete deep right to J.Smith-Schuster. 2-10-GB 32 (6:34) N.Harris right guard to GB 34 for -2 yards (K.Clark). 3-12-GB 34 (5:50) (Shotgun) B.Roethlisberger pass incomplete short right to J.Washington. 4-12-GB 34 (5:46) C.Boswell 52 yard field goal is GOOD, Center-C.Kuntz, Holder-P.Harvin. PIT 10 GB 14, 10 plays, 41 yards, 5:14 drive, 9:19 elapsed C.Boswell kicks 65 yards from PIT 35 to GB 0. K.Hill to GB 16 for 16 yards (M.Killebrew). Green Bay Packers at 5:41, (1st play from scrimmage 5:36) 1-10-GB 16 (5:36) A.Jones right end to GB 31 for 15 yards (C.Wormley). R9 1-10-GB 31 (5:01) (Shotgun) Aa.Rodgers pass short middle to M.Lewis to GB 38 for 7 yards (J.Schobert, J.Haden). 2-3-GB 38 (4:20) A.Dillon right end to GB 47 for 9 yards (M.Fitzpatrick, H.Mondeaux). R10 Timeout #1 by GB at 03:33. 1-10-GB 47 (3:33) A.Jones left end to PIT 47 for 6 yards (C.Heyward). 2-4-PIT 47 (2:48) A.Jones up the middle to PIT 42 for 5 yards (D.Bush). R11 1-10-PIT 42 (2:02) (Shotgun) Aa.Rodgers pass incomplete deep middle to R.Tonyan [M.Ingram]. Two-Minute Warning 2-10-PIT 42 (1:57) (Shotgun) Aa.Rodgers pass short left to A.Jones to PIT 23 for 19 yards (Te.Edmunds). P12 1-10-PIT 23 (1:09) (Shotgun) Aa.Rodgers pass incomplete short left to D.Adams [M.Ingram]. 2-10-PIT 23 (1:06) (Shotgun) Aa.Rodgers pass short right to D.Adams to PIT 13 for 10 yards (M.Fitzpatrick). P13 1-10-PIT 13 (:31) (Shotgun) Aa.Rodgers pass incomplete short left to D.Adams.

## Pittsburgh Steelers vs Green Bay Packers at Lambeau Field

	ritisourgii Steelers vs Green bay rackers at Lambeau rieu
2-10-PIT 13	(:27) (Shotgun) Aa.Rodgers pass incomplete short middle to R.Tonyan. PIT-D.Bush was injured during the play.
	Timeout #2 by PIT at 00:24.
3-10-PIT 13	(:24) (Shotgun) Aa.Rodgers pass incomplete short left to A.Jones (J.Schobert).
4-10-PIT 13	(:20) M.Crosby 31 yard field goal is BLOCKED (M.Fitzpatrick), Center-H.Bradley, Holder-C.Bojorquez, RECOVERED by PIT-M.Fitzpatrick at PIT 25. M.Fitzpatrick for 75 yards, TOUCHDOWN NULLIFIED by Penalty. PENALTY on PIT-J.Haden, Defensive Offside, 5 yards, enforced at PIT 13 - No Play.
	Timeout #2 by GB at 00:08.
4-5-PIT 8	(:08) M.Crosby 26 yard field goal is GOOD, Center-H.Bradley, Holder-C.Bojorquez.
	PIT 10 GB 17, 13 plays, 76 yards, 1 penalty, 5:36 drive, 14:55 elapsed
M.Crosby kicks 73	yards from GB 35 to PIT -8. R.McCloud to PIT 30 for 38 yards (I.Yiadom).

END OF QUARTER		Time	F	irst D	owns		Efficiencies			
	Score	Poss	R	Р	х	Т	3 Down	4 Down		
Pittsburgh Steelers	10	6:13	0	3	0	3	1/3	0/0		
Green Bay Packers	17	8:47	4	4	0	8	2/3	0/0		

Pittsburgh Steelers vs Green Bay Packers at Lambeau Field

	Pittsburgh Steelers vs Green Bay Packers at Lambeau Field	
Play By Play	Third Quarter	10/3/2021
	e, and PIT elects to defend the South goal.	10/0/2021
	yards from PIT 35 to end zone, Touchback.	
Green Bay Packer	s at 15:00	
1-10-GB 25	(15:00) A.Jones right end to GB 28 for 3 yards (C.Wormley).	
2-7-GB 28	(14:21) Aa.Rodgers pass incomplete deep right [C.Heyward].	
3-7-GB 28	(14:15) (Shotgun) Aa.Rodgers pass deep middle to R.Cobb to PIT 47 for 25 yards (Te.Edmunds).	P14
1-10-PIT 47	(13:31) (Shotgun) A.Jones up the middle to PIT 41 for 6 yards (J.Haden, Te.Edmunds).	
2-4-PIT 41	(12:50) (Shotgun) A.Jones left end to PIT 38 for 3 yards (D.Bush; M.Fitzpatrick).	
3-1-PIT 38	(12:08) (Shotgun) A.Dillon left guard to PIT 37 for 1 yard (C.Heyward). PIT-C.Heyward was injured during the play.	R15
1-10-PIT 37	(11:26) Aa.Rodgers pass incomplete short middle to D.Adams [D.Bush].	
2-10-PIT 37	(11:23) (Shotgun) Aa.Rodgers pass short middle to A.Jones to PIT 11 for 26 yards (J.Schobert; A.Highsmith).	P16
	PENALTY on PIT-T.Watt, Roughing the Passer, 6 yards, enforced at PIT 11.	X17
1-5-PIT 5	(10:48) A.Jones left end to PIT 8 for -3 yards (A.Maulet).	
2-8-PIT 8	(10:05) (Shotgun) Aa.Rodgers sacked at PIT 11 for -3 yards (T.Watt).	
3-11-PIT 11	(9:39) (Shotgun) Aa.Rodgers pass incomplete short middle to A.Lazard [M.Ingram].	
4-11-PIT 11	(9:35) M.Crosby 29 yard field goal is GOOD, Center-H.Bradley, Holder-C.Bojorquez.	
	PIT 10 GB 20, 12 plays, 64 yards, 1 penalty, 5:29 drive, 5:29 elapsed	
M.Crosby kicks 70	yards from GB 35 to PIT -5. R.McCloud to PIT 22 for 27 yards (E.St. Brown).	
PENALTY on PIT-E	S.Snell, Offensive Holding, 8 yards, enforced at PIT 16.	
Pittsburgh Steelers	s at 9:31, (1st play from scrimmage 9:26)	
1-10-PIT 8	(9:26) (Shotgun) B.Roethlisberger pass short left to N.Harris to PIT 12 for 4 yards (E.Stokes).	
2-6-PIT 12	(8:45) (Shotgun) B.Roethlisberger pass short left to N.Harris to PIT 18 for 6 yards (A.Amos, D.Campbell).	P7
1-10-PIT 18	(8:03) N.Harris left guard to PIT 20 for 2 yards (K.Clark; D.Campbell).	
2-8-PIT 20	(7:17) (Shotgun) B.Roethlisberger pass incomplete deep left to J.Smith-Schuster.	
3-8-PIT 20	(7:12) (Shotgun) B.Roethlisberger pass incomplete short middle to B.Snell.	
4-8-PIT 20	(7:08) P.Harvin punts 20 yards to PIT 40, Center-C.Kuntz, out of bounds.	
Green Bay Packer		
1-10-PIT 40	(7:01) Aa.Rodgers pass short right to D.Adams to PIT 29 for 11 yards (Te.Edmunds).	P18
1-10-PIT 29	(6:22) A.Dillon right tackle to PIT 26 for 3 yards (J.Schobert).	
2-7-PIT 26	(5:40) (Shotgun) A.Dillon right tackle to PIT 1 for 25 yards (M.Fitzpatrick).	R19
<u>1-1-PIT 1</u>	(4:52) (Shotgun) Aa.Rodgers pass short right to R.Cobb for 1 yard, TOUCHDOWN.	P20
[	M.Crosby extra point is GOOD, Center-H.Bradley, Holder-C.Bojorquez.	
	PIT 10 GB 27, 4 plays, 40 yards, 2:15 drive, 10:14 elapsed	
	yards from GB 35 to PIT -4. R.McCloud to PIT 36 for 40 yards (I.Yiadom).	
1-10-PIT 36	s at 4:46, (1st play from scrimmage 4:40) (4:40) (Shotgun) N.Harris right tackle to PIT 39 for 3 yards (C.Rivers).	
2-7-PIT 39	(4.40) (Shorgun) N.Harris right tackle to F11 59101 5 yards (C.Rivers). (4:02) N.Harris left end to 50 for 11 yards (J.Garvin).	R8
1-10-50	(4.02) N.Frantis feit end to 50 for 11 yards (J.Carvin). (3:33) (No Huddle, Shotgun) B.Roethlisberger pass short left to D.Johnson ran ob at GB 38 for 12 yards (A.Amos).	ко Р9
<u>1-10-GB 38</u>	(3:15) (No Huddle, Shotgun) N.Harris left guard to GB 32 for 6 yards (O.Burks).	17
2-4-GB 32	(2:50) (No Huddle, Shotgun) B.Roethlisberger pass incomplete short left to D.Johnson.	
3-4-GB 32	(2:45) (Stotgun) B.Roethlisberger pass incomplete deep right to D.Johnson.	
510052	Timeout #1 by PIT at 02:40.	
4-4-GB 32	(2:40) (Shotgun) B.Roethlisberger pass short right to N.Harris to GB 33 for -1 yards (O.Burks, C.Sullivan). GB-J.Alexander was injured durin	σ
Green Bay Packer	the play.	5
1-10-GB 33	(2:33) Aa.Rodgers pass short middle to A.Lazard to PIT 39 for 28 yards (M.Fitzpatrick).	P21
1-10-PIT 39	(1:46) (Shotgun) A.Jones up the middle to PIT 38 for 1 yard (C.Wormley). FUMBLES (C.Wormley), RECOVERED by PIT-T.Watt at PIT 35	i.
Pittsburgh Steelers	s at 1:41	
1-10-PIT 35	(1:41) (Shotgun) B.Roethlisberger pass incomplete short middle to N.Harris.	
2-10-PIT 35	(1:37) (Shotgun) B.Roethlisberger pass short middle to P.Freiermuth to PIT 46 for 11 yards (D.Campbell).	P10
1-10-PIT 46	(1:11) (No Huddle, Shotgun) B.Roethlisberger pass short right to J.Washington to GB 43 for 11 yards (I.Yiadom).	P11

	Pittsburgh Steelers vs Green Bay Packers at Lambeau Field
1-10-GB 43	(:49) (No Huddle, Shotgun) N.Harris up the middle to GB 42 for 1 yard (K.Clark; R.Gary).
2-9-GB 42	(:10) (Shotgun) B.Roethlisberger pass short middle to D.Johnson to GB 37 for 5 yards (O.Burks).

	Time	F	irst D	owns		Efficiencies			
Score	Poss	R	Р	х	Т	3 Down	4 Down		
10	6:24	1	4	0	5	0/2	0/1		
27	8:36	2	5	1	8	2/3	0/0		
	10	Score Poss 10 6:24	Score Poss R 10 6:24 1	Score Poss R P 10 6:24 1 4	Score Poss R P X 10 6:24 1 4 0	Score Poss R P X T 10 6:24 1 4 0 5	Score         Poss         R         P         X         T         3 Down           10         6:24         1         4         0         5         0/2		

	Pittsburgh Steelers vs Green Bay Packers at Lambeau Field	
Play By Play	Fourth Quarter	10/3/2021
Pittsburgh Steelers	-	10/3/2021
3-4-GB 37	(15:00) (Shotgun) B.Roethlisberger pass short middle to D.Johnson to GB 37 for no gain (D.Campbell). GB-D.Savage was injured during the	e play.
4-4-GB 37	(14:24) (Shotgun) PENALTY on PIT-D.Johnson, False Start, 5 yards, enforced at GB 37 - No Play.	
4-9-GB 42	(14:24) P.Harvin punts 37 yards to GB 5, Center-C.Kuntz, downed by PIT-D.Tuszka.	
Green Bay Packer		
1-10-GB 5	(14:14) A.Dillon up the middle to GB 4 for -1 yards (C.Heyward).	
2-11-GB 4	(13:32) (Shotgun) Aa.Rodgers pass short right to R.Tonyan to GB 6 for 2 yards (J.Haden).	
3-9-GB 6	(12:48) (Shotgun) Aa.Rodgers pass incomplete deep left to D.Adams.	
4-9-GB 6	(12:43) C.Bojorquez punts 57 yards to PIT 37, Center-H.Bradley, fair catch by R.McCloud.	
Pittsburgh Steeler	rs at 12:35	
1-10-PIT 37	(12:35) (Shotgun) B.Roethlisberger pass short middle to E.Ebron to PIT 41 for 4 yards (C.Sullivan, O.Burks).	
2-6-PIT 41	(12:10) (No Huddle, Shotgun) N.Harris left guard to PIT 44 for 3 yards (R.Gary).	
3-3-PIT 44	(11:47) (No Huddle, Shotgun) N.Harris left tackle to PIT 48 for 4 yards (R.Gary).	R12
1-10-PIT 48	(11:12) (No Huddle, Shotgun) B.Roethlisberger sacked at PIT 42 for -6 yards (R.Gary).	
2-16-PIT 42	(10:39) (Shotgun) B.Roethlisberger pass short right to J.Washington to GB 47 for 11 yards (D.Campbell; I.Yiadom).	
3-5-GB 47	(10:15) (No Huddle, Shotgun) B.Roethlisberger pass incomplete short middle to J.Smith-Schuster (D.Campbell).	
4-5-GB 47	(10:12) (Shotgun) B.Roethlisberger pass short middle to J.Smith-Schuster to GB 45 for 2 yards (D.Campbell) [K.Clark]. PIT-K.Dotson was	
Green Bay Packer	injured during the play. rs at 10:05	
1-10-GB 45	(10:05) A.Dillon right guard to 50 for 5 yards (C.Heyward).	
2-5-50	(9:21) A.Dillon up the middle to PIT 46 for 4 yards (J.Schobert).	
3-1-PIT 46	(8:37) A.Dillon up the middle to PIT 41 for 5 yards (A.Highsmith).	R22
1-10-PIT 41	(7:54) A.Dillon up the middle to PIT 35 for 6 yards (J.Schobert).	
2-4-PIT 35	(7:11) Aa.Rodgers pass incomplete deep right to R.Tonyan (J.Haden).	
3-4-PIT 35	(7:06) (Shotgun) Aa.Rodgers pass incomplete short middle to R.Tonyan (I.Loudermilk).	
	Timeout #1 by GB at 07:01.	
4-4-PIT 35	(7:01) (Shotgun) Aa.Rodgers pass incomplete short left to D.Adams.	
Pittsburgh Steeler	rs at 6:57	
1-10-PIT 35	(6:57) (Shotgun) B.Roethlisberger pass short left to D.Johnson to PIT 45 for 10 yards (E.Stokes).	P13
1-10-PIT 45	(6:22) (No Huddle, Shotgun) B.Roethlisberger pass short middle to N.Harris to GB 48 for 7 yards (A.Amos).	
2-3-GB 48	(5:54) (No Huddle, Shotgun) B.Roethlisberger pass short middle to N.Harris to GB 39 for 9 yards (D.Campbell).	P14
1-10-GB 39	(5:24) (No Huddle, Shotgun) B.Roethlisberger pass incomplete short middle to J.Smith-Schuster (K.Keke).	
2-10-GB 39	(5:20) (No Huddle, Shotgun) B.Roethlisberger pass deep middle to J.Washington to GB 9 for 30 yards (I.Yiadom).	P15
<u>1-9-GB 9</u>	(4:50) (No Huddle, Shotgun) B.Roethlisberger pass short left to D.Johnson to GB 6 for 3 yards (E.Stokes).	
2-6-GB 6	(4:21) (No Huddle, Shotgun) B.Roethlisberger pass incomplete short middle.	
3-6-GB 6	(4:15) (Shotgun) B.Roethlisberger pass incomplete short left to D.Johnson.	
	PENALTY on GB-E.Stokes, Defensive Pass Interference, 5 yards, enforced at GB 6 - No Play.	X16
<u>1-1-GB 1</u>	(4:10) N.Harris up the middle for 1 yard, TOUCHDOWN.	R17
	C.Boswell extra point is GOOD, Center-C.Kuntz, Holder-P.Harvin.	
	PIT 17 GB 27, 8 plays, 65 yards, 1 penalty, 2:53 drive, 10:56 elapsed	
C.Boswell kicks 50	) yards from PIT 35 to GB 15. A.Jones to GB 25 for 10 yards.	
Green Bay Packer	rs at 4:04, (1st play from scrimmage 4:01)	
1-10-GB 25	(4:01) A.Dillon left end to GB 27 for 2 yards (Te.Edmunds, J.Schobert).	
	Timeout #2 by PIT at 03:55.	
2-8-GB 27	(3:55) A.Jones left end to GB 26 for -1 yards (I.Buggs).	
	Timeout #3 by PIT at 03:49.	
3-9-GB 26	(3:49) (Shotgun) Aa.Rodgers pass short left to D.Adams ran ob at GB 37 for 11 yards (J.Pierre).	P23
1-10-GB 37	(3:45) A.Dillon right guard to GB 40 for 3 yards (T.Watt; J.Haden).	

3-4-GB 43 Two-Minute Warning

2-7-GB 40

(3:00) A.Dillon right guard to GB 43 for 3 yards (C.Heyward).

(2:15) Aa.Rodgers sacked at GB 40 for -3 yards (T.Watt).

## Pittsburgh Steelers vs Green Bay Packers at Lambeau Field

4-7-GB 40 (2:00) C.Bojorquez punts 45 yards to PIT 15, Center-H.Bradley. R.McCloud ran ob at PIT 29 for 14 yards (T.Summers).

### Pittsburgh Steelers at 1:51

1-10-PIT 29 (1:51) (Shotgun) B.Roethlisberger pass short right to N.Harris to PIT 33 for 4 yards (S.Jean-Charles) [R.Gary].

2-6-PIT 33 (1:17) (Shotgun) B.Roethlisberger pass deep left intended for D.Johnson INTERCEPTED by E.Stokes at GB 42. E.Stokes to GB 42 for no gain.

## Green Bay Packers at 1:11

1-10-GB 42 (1:11) Aa.Rodgers kneels to GB 41 for -1 yards.

2-11-GB 41 (:33) Aa.Rodgers kneels to GB 40 for -1 yards.

END OF QUARTER		Time	First Downs				Efficiencies		
	Score	Poss	R	Р	х	Т	3 Down	4 Down	
Pittsburgh Steelers	17	6:49	2	3	1	6	1/3	0/1	
Green Bay Packers	27	8:11	1	1	0	2	2/5	0/1	

# **Miscellaneous Statistics Report**

### Pittsburgh Steelers vs Green Bay Packers 10/3/2021 at Lambeau Field

## Ten Longest Plays for Pittsburgh Steelers

16

Yards	Qtr	Play Start	Play Description
45	1	3-4-GB 45	(10:11) (Shotgun) B.Roethlisberger pass deep right to D.Johnson for 45 yards, TOUCHDOWN. Penalty on GB-R.Gary, Defensive Offside, declined.
30	4	2-10-GB 39	(5:20) (No Huddle, Shotgun) B.Roethlisberger pass deep middle to J.Washington to GB 9 for 30 yards (I.Yiadom).
17	2	1-10-GB 49	(7:17) (Shotgun) B.Roethlisberger pass short left to J.Washington ran ob at GB 32 for 17 yards (D.Campbell).
12	3	1-10-50	(3:33) (No Huddle, Shotgun) B.Roethlisberger pass short left to D.Johnson ran ob at GB 38 for 12 yards (A.Amos).
11	3	2-7-PIT 39	(4:02) N.Harris left end to 50 for 11 yards (J.Garvin).
11	3	2-10-PIT 35	(1:37) (Shotgun) B.Roethlisberger pass short middle to P.Freiermuth to PIT 46 for 11 yards (D.Campbell).
11	3	1-10-PIT 46	(1:11) (No Huddle, Shotgun) B.Roethlisberger pass short right to J.Washington to GB 43 for 11 yards (I.Yiadom).
11	4	2-16-PIT 42	(10:39) (Shotgun) B.Roethlisberger pass short right to J.Washington to GB 47 for 11 yards (D.Campbell; I.Yiadom).
10	1	2-7-PIT 28	(14:32) N.Harris right guard to PIT 38 for 10 yards (D.Savage).
10	2	2-12-PIT 37	(8:27) (Shotgun) B.Roethilsberger pass short middle to Z.Gentry to PIT 47 for 10 yards (E.Stokes, D.Campbell). Penalty on GB-P.Smith, Defensive Offside, declined.
Ten Lo	ngest	Plays for Gree	n Bay Packers
Yards	Qtr	Play Start	Play Description
32	3	2-10-PIT 37	(11:23) (Shotgun) Aa.Rodgers pass short middle to A.Jones to PIT 11 for 26 yards (J.Schobert; A.Highsmith).
28	3	1-10-GB 33	(2:33) Aa.Rodgers pass short middle to A.Lazard to PIT 39 for 28 yards (M.Fitzpatrick).
25	3	3-7-GB 28	(14:15) (Shotgun) Aa.Rodgers pass deep middle to R.Cobb to PIT 47 for 25 yards (Te.Edmunds).
25	3	2-7-PIT 26	(5:40) (Shotgun) A.Dillon right tackle to PIT 1 for 25 yards (M.Fitzpatrick).
23	2	3-10-PIT 23	(11:03) (Shotgun) Aa.Rodgers pass short left to R.Cobb for 23 yards, TOUCHDOWN.
21	1	2-7-GB 38	(7:25) (Shotgun) Aa.Rodgers pass deep left to D.Adams to PIT 41 for 21 yards (C.Sutton).
19	2	2-10-PIT 42	(1:57) (Shotgun) Aa.Rodgers pass short left to A.Jones to PIT 23 for 19 yards (Te.Edmunds).

1 2-10-GB 46 (1:50) (Shotgun) Aa.Rodgers pass short left to A.Dillon pushed ob at PIT 38 for 16 yards (A.Maulet).

2 1-10-GB 16 15 (5:36) A.Jones right end to GB 31 for 15 yards (C.Wormley).

2 3-4-PIT 20 (15:00) (Shotgun) Aa.Rodgers pass short middle to R.Cobb to PIT 8 for 12 yards (M.Fitzpatrick). 12

Touc	hdown Sco	oring Information				0	ffense	Def	ense	Special	Teams					
VISI	TOR	Pittsburgh Steelers					2		0		0					
ном	E	Green Bay Packers					3		0		0					
Playe	er Scoring	Information														
Club	Player		TD	Rush	Rec K	O TD	Punt In	t TD	Fum		FG	ХР	2Pt	2Pt	Sfty	Points
				TD	TD		TD		TD	TD			Rush	Rec		
PIT	N.Harris		0	1	0	0	0	0	0	0	0	0	0	0	0	6
PIT	D.Johnsor	ı	0	0	1	0	0	0	0	0	0	0	0	0	0	6
PIT	C.Boswell		0	0	0	0	0	0	0	0	1	2	0	0	0	5
GB	R.Cobb		0	0	2	0	0	0	0	0	0	0	0	0	0	12
GB	M.Crosby		0	0	0	0	0	0	0	0	2	3	0	0	0	9
GB	Aa.Rodger	rs	0	1	0	0	0	0	0	0	0	0	0	0	0	6

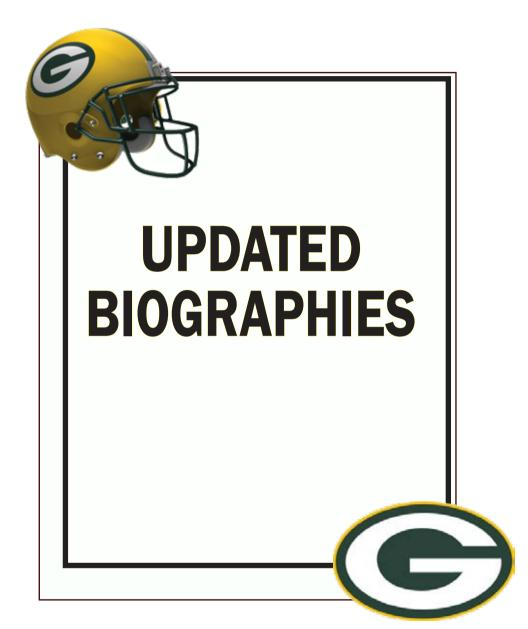
Possession Detail	First H	alf	Second I	Half	Game	e
	Visitor	Home	Visitor	Home	Visitor	Home
Largest Lead	7	7	0	17	7	17
Drives Leading	1	1	0	7	1	8
Time of Possession Leading	0:57	5:36	0:00	16:47	0:57	22:23
Largest Deficit	-7	-7	-17	0	-17	-7
Drives Trailing	2	2	6	0	8	2
Time of Possession Trailing	5:19	10:45	13:13	0:00	18:32	10:45
Times Score Tied Up		1		0		1
Lead Changes		2		0		2

# **Playtime Percentage**

Percent of playtime per player on offense, defense and special teams (Unofficial)

Pittsburgh Steelers						Green Bay Packers					
		Offense	Defense	Special	Teams			Offense	Defense	Special	Teams
D Moore	т	60 100%		3	12%	J Runyan	G	72 100%		6	24%
B Roethlisberger	QB	60 100%				R Newman	т	72 100%		6	24%
J Haeg	т	60 100%				Y Nijman	т	72 100%		6	24%
K Green	С	60 100%				J Myers	С	72 100%			
T Turner	G	60 100%				A Rodgers	QB	72 100%			
J Smith-Schuster	WR	57 95%				B Turner	т	72 100%			
D Johnson	WR	55 92%				D Adams	WR	63 88%		1	4%
K Dotson	G	49 82%		2	8%	A Lazard	WR	57 79%		2	8%
J Washington	WR	49 82%				R Tonyan	TE	56 78%		9	36%
N Harris	RB	48 80%				A Jones	RB	45 62%		1	4%
P Freiermuth	TE	32 53%		3	12%	M Lewis	TE	35 49%			
E Ebron	TE	28 47%				R Cobb	WR	33 46%			
Z Gentry	TE	11 18%		9	36%	A Dillon	RB	29 40%		7	28%
B Finney	С	11 18%		3	12%	J Deguara	TE	24 33%		10	40%
B Snell	RB	8 13%		16	64%	E St. Brown	WR	11 15%		10	40%
R McCloud	WR	4 7%		9	36%	A Rodgers	WR	7 10%		4	16%
K Ballage	RB	4 7%		6	24%	D Savage	SS		60 100%	3	12%
D Watt	FB	2 3%		16	64%	A Amos	FS		60 100%	3	12%
C White	WR	2 3%		1	4%	E Stokes	СВ		60 100%	1	4%
J Haden	CB		72 100%		24%	D Campbell	LB		60 100%	1	4%
M Fitzpatrick	SS		72 100%	6	24%	C Sullivan	СВ		50 83%	2	8%
T Edmunds	SS		72 100%		24%	K Clark	NT		50 83%	1	4%
J Schobert	LB		69 96%		24%	D Lowry	DE		38 63%	9	36%
D Bush	LB		65 90%	5 9	20%	R Gary	LB		38 63%	1	4%
C Sutton T Watt	CB LB		64 89%		36% 8%	O Burks	LB		36 60%	13	52%
	DT		61 85% 57 79%		8% 24%	P Smith	LB		36 60%	1	4%
C Heyward C Wormley	DE		57 79%	0 7	24% 28%	J Alexander	СВ		36 60%		
A Highsmith	LB		40 56%		12%	K Keke	DE		30 50%	4	16%
M Ingram	LB		35 49%		12%	J Garvin	LB		26 43%	7	28%
I Buggs	DE		34 47%		28%	C Rivers	LB		19 32%	9	36%
A Maulet	СВ		29 40%		52%	I Yiadom	CB		18 30%	16	64%
J Pierre	CB		18 25%		40%	H Black	SS		16 27%	16	64%
I Loudermilk	DE		17 24%		16%	T Summers	LB		9 15%	17	68%
H Mondeaux	DE		12 17%	1	4%	T Slaton	DT		9 15%	3	12%
T Norwood	FS		10 14%	10	40%	S Jean-Charles	CB		6 10%	12	48%
D Tuszka	LB		8 11%	10	40%	J Heflin	DT		3 5%	3	12%
R Spillane	LB			17	68%	I McDuffie	LB			14	56%
U Gilbert	LB			16	64%	M Taylor	WR			14	56%
M Killebrew	FS			16	64%	M Crosby	к			12	48%
M Allen	LB			11	44%	K Hill	RB			11	44%
J Layne	CB			10	40%	H Bradley	LS			9	36%
C Boswell	К			7	28%	C Bojorquez	Р			9	36%
C Kuntz	LS			6	24%	T Davis	TE			7	28%
P Harvin	Ρ			6	24%	D Kelly	Т			6	24%

J Hassenauer	С	3	12% L Patrick	G	6	24%
C Green	Т	1	4% V Scott	FS	3	12%





Ht: 6-1 | Wt: 215 | Born: December 24, 1992 | NFL Games Played/Started: 104/97 | Acquired: D2-14

### AT A GLANCE

- Set a franchise single-season record with 115 receptions in 2020 and tied WR Sterling Sharpe (1994) for the most receiving TDs in a season in team history with a league-best 18, becoming the first player in NFL history with 100-plus receptions and 18-plus receiving TDs in a season.
- Earned first-team All-Pro honors from *The Associated Press* last season, becoming the first Green Bay WR to receive first-team recognition since Antonio Freeman in 1998, and was selected to his fourth straight Pro Bowl (2017-20) as he joined
- team recognition since Antonio Freeman in 1998, and was selected to his fourth straight Pro Bowl (2017-20) as he joined James Lofton (1980-85) as the only WRs in team history to be selected in four-plus consecutive seasons. Led the NFL in receiving TDs, receiving yards per game (98.1) and receptions per game (8.2) in 2020, becoming the first NFL player to lead the league in all three categories since Sharpe in 1992. Leads the NFL in receiving TDs (59), red-zone receiving TDs (44) and games with at least one TD catch (44) since 2016. Was the only player in the league to rank in the top five in the NFL in receiving yards per game and receptions per game in each of the last three seasons (2018-20).
- »
- Has posted 10-plus catches in a game 15 times in his career, the most in team history (Sharpe and WR Donald Driver, seven » each)
- » Registered 546 receptions from 2014-20, the second most in franchise history by a player in his first seven NFL seasons behind only Sharpe (595). Reached 500 catches in his 95th career game, the fastest in team history (Sharpe, 96).
   Posted 62 receiving TDs in his first 100 games in the league, ited for No. 9 in league history.
   » Ranks No. 3 in franchise history in receptions (577), No. 4 in receiving TDs (63) and No. 6 in receiving yards (6,941).

**2021 SEASON:** Has started all four games and leads the team with 31 receptions for 373 yards (12.0 avg.) and a TD...Leads the league in receptions and his reception total is the second most through four games in franchise history behind only WR Jordy Nelson's 33 catches in 2014...Ranks No. 5 in the NFL in receiving yards and is tied for No. 3 in the league with 19 receiving first downs...Al New Orleans (Sept. 12): Started and 40 of 57 snaps, pacing the team with five receptions for 56 yards (11.2 avg.). Hauled in a 31-yard pass down to the New Orleans 21 with seven seconds remaining in the first half to set up K Mason Crosby's 39-yard field goal. With his five catches on the day, brought his career reception total to 551 as he moved past WR Jordy Nelson (550) for No. 3 in team history...Vs. Detroit (Sept. 20): Started and appeared on 57 of 65 snaps, leading the team with eight receptions for 121 yards (15.1 avg.), the 24th 100-yard receiving game of his career as he moved into a tie with WR Don Huston for the fourth most in team history. It also marked his 14th career game with eight-plus catches and 100-plus receiving yards, the second most by a Packer since 1930 (WR Sterling Shape, 17). Posted a 50-yard receiving yards. (12.0 avg.) the third guarter to the Detroit 26, his sixth straight season recording at least one catch of 50-plus yards... Al **San Francisco** (Sept. 26): Started and played 56 of 63 snaps, leading the team with 12 receptions for 132 yards (11.0 avg.) and a TD. It marked his sixth career game with 12-plus receiving in motion before coming back to make the wide-open catch in the flat. After being shaken up on a deep pass down the middle midway through the fourth quarter, returned to make two key receptions on Green Bay's game-winning drive, first hauling in a deep pass over the middle for 25 yards out to midfield and then a 17-yarder on third-and-10 to the San Francisco 33 to set up Crosby's game-winning 51-yard FG...Vs. Pittsburgh (Oct. 3): Started and played 63 of 72 snaps, posting a team-hi 2021 SEASON: Has started all four games and leads the team with 31 receptions for 373 yards (12.0 avg.) and a TD...Leads the

## **PEGULAR-SEASON COMPARISON: PECELVING - CINCINNATI BENGALS**

DATE OPP	W/L GP/GS	REC	YDS.	AVG.	TD	LG	TGTS	YAC
9/24/17 GB vs. CIN	W S	3	60	20.0	0	41	6	26
TOTALS	1/0 1/1	3	60	20.0	0	41	6	26

## DAVANTE ADAMS' NFL REGULAR-SEASON RECEIVING STATISTICS

		RECEIVING									
DATE	TEAM	GP	GS	NO.	YDS.	AVG.	LG	TD			
2014	Packers	16	11	38	446	11.7	45	3			
2015	Packers	13	12	50	483	9.7	40	1			
2016	Packers	16	15	75	997	13.3	66t	12			
2017	Packers	14	14	74	885	12.0	55t	10			
2018	Packers	15	15	111	1,386	12.5	57	13			
2019	Packers	12	12	83	997	12.0	58	5			
2020	Packers	14	14	115	1,374	11.9	56t	18			
2021	Packers	4	4	31	373	12.0	50	1			
NFL TO	DTALS	104	97	577	6,941	12.0	66t	63			

## **DAVANTE ADAMS' NFL POSTSEASON RECEIVING STATISTICS**

					REC	EIVING		
DATE	TEAM	GP	GS	NO.	YDS.	AVG.	LG	TD
2014	Packers	2	2	8	124	15.5	46t	1
2015	Packers	1	0	4	48	12.0	20	1
2016	Packers	3	3	16	217	13.6	32	2
2019	Packers	2	2	17	298	17.5	65	2
2020	Packers	2	2	18	133	7.4	21	2
NFL T	DTALS	10	9	63	820	13.0	65	8

## SINGLE-GAME HIGHS: RECEIVING

Receptions	14 at Minnesota Vikings, Sep 13, 2020 13 at Houston Texans, Oct 25, 2020	All-Purpose Yards	196 at Houston Texans, Oct 25, 2020 180 vs. Philadelphia Eagles, Sep 26, 2019
		Most TDs	3 vs. Tennessee Titans. Dec 27, 2020
Receiving Yards	196 at Houston Texans, Oct 25, 2020	most i bs	3 vs. Minnesota Vikings, Nov 01, 2020
noooning rated	180 vs. Philadelphia Eagles, Sep 26, 2019	Receiving Average	26.6 at Los Angeles Rams, Oct 28, 2018
Longest Receptions	66t vs. Seattle Seahawks, Dec 11, 2016	5	26.0 vs. Seattle Seahawks. Dec 11, 2016
	58 vs. Philadelphia Eagles, Sep 26, 2019		1 more at 26.0.
Receiving TDs	3 vs. Tennessee Titans, Dec 27, 2020		
	3 vs. Minnesota Vikings, Nov 01, 2020		
SINGLE-GAM	E HIGHS - POSTSEASON: RECEIV	VING	
Receptions	9 vs. Tampa Bay Buccaneers, Jan 24, 2021	Receiving TDs	2 vs. Seattle Seahawks. Jan 12, 2020
	9 vs. Los Angeles Rams, Jan 16, 2021	<b>,</b>	1 vs. Tampa Bay Buccaneers, Jan 24, 2021
	1 more et 0		E-mana at 1

	9 VS. LOS ANGEIES RAMS, JAN 16, 2021		TVS. Tampa Bay Buccaneers, Jan 24, 2021
	1 more at 9.		5 more at 1.
Receiving Yards	160 vs. Seattle Seahawks, Jan 12, 2020	All-Purpose Yards	160 vs. Seattle Seahawks, Jan 12, 2020
	138 at San Francisco 49ers, Jan 19, 2020		138 at San Francisco 49ers, Jan 19, 2020
Longest Receptions	65 at San Francisco 49ers, Jan 19, 2020	Most TDs	2 vs. Seattle Seahawks, Jan 12, 2020
	46t vs. Dallas Cowboys, Jan 11, 2015		1 vs. Tampa Bay Buccaneers, Jan 24, 2021
			5 more at 1.

## 100-YARD RECEIVING GAMES (25): REGULAR-SEASON

100-TAI	KD RECEIVIN	G GAIMES (25): REC	JULAK-SEASUN			
DATE	TEAM	NO.	YDS.	AVG.	LG	TD
11/30/14	PATRIOTS	6	121	20.2	45	0
10/20/16	BEARS	13	132	10.2	24	2
11/13/16	at Titans	6	156	26.0	46	0
11/28/16	at Eagles	5	113	22.6	50	2
12/11/16	SEAHAWKS	4	104	26.0	66t	1
11/19/17	RAVENS	8	126	15.8	33	0
10/07/18	at Lions	9	140	15.6	30	1
10/15/18	49ERS	10	132	13.2	38	2
10/28/18	at Rams	5	133	26.6	48	0
11/15/18	at Seahawks	10	166	16.6	57	0
12/16/18	at Bears	8	119	14.9	28	0
09/15/19	VIKINGS	7	106	15.1	39	0
09/26/19	EAGLES	10	180	18.0	58	0
11/10/19	PANTHERS	7	118	16.9	38	0
12/15/19	BEARS	7	103	14.7	34	1
12/23/19	at Vikings	13	116	8.9	18	0
09/13/20	at Vikings	14	156	11.1	40	2
10/25/20	at Texans	13	196	15.1	45t	2
11/05/20	at 49ers	10	173	17.3	49	1
11/22/20	at Colts	7	106	15.1	33	1
12/06/20	EAGLES	10	121	12.1	42	2
12/13/20	at Lions	7	115	16.4	56t	1
12/27/20	TITANS	11	142	12.9	32	3
09/20/21	LIONS	8	121	15.1	50	0
09/26/21	at 49ers	12	132	11.0	25	1
		G GAMES (4): POST				
DATE	TEAM	NO.	YDS.	AVG.	LG	TD
01/11/15	COWBOYS	7	117	16.7	46t	1
01/08/17	GIANTS	8	125	15.6	31	1
01/12/20	SEAHAWKS	8	160	20.0	40t	2
01/19/20	at 49ers	9	138	15.3	65	0

NFL debut: at Seattle, 9/4/14 First NFL start: vs. Minnesota, 10/2/14 First NFL reception: vs. NY. Jets, 9/14/14 (4 yards, A.Rodgers) First NFL TD reception: vs. Minnesota, 10/2/14 (11 yards, A.Rodgers)

CAREER TRANSACTIONS 2014 - Selected by Green Bay Packers in the second round (53rd overall) of '14 NFL Draft, May 9...Signed first contract, June 12. 2017 - Signed contract extension, Dec. 29.

## 2021 GXG REGULAR SEASON (PACKERS)

			REC	EIVING		
DATE OPPONENT	P/S	NO.	YDS.	AVG.	LG	TD
09/12 at Saints	S	5	56	11.2	31	0
09/20 Lions	S	8	121	15.1	50	0
09/26 at 49ers	S	12	132	11.0	25	1
10/03 Steelers	S	6	64	10.7	21	0
2021 TOTALS	4-4	31	373	12.0	50	1



AT A GLANCE

- » After leading the team in passes defensed for the third straight season (13, 23, 15), was named to his first career Pro Bowl, earned second-team All-Pro honors from The Associated Press and was selected to the All-NFC team by the Pro Football Writers of America in 2020.
- » Named a Pro Bow laternate after starting all 16 games and posting a career-high 23 passes defensed in 2019. Also started both postseason contests and ranked No. 2 on the team with 13 tackles (10 solo).
  » Was named to the PFWA's AII-Rookie team in 2018, becoming just the second Packers CB to be honored since 1974 (CB
- Casey Hayward, 2012).
- » Appeared in 13 games with 11 starts as a rookie and ranked No. 2 on the team with 76 tackles (61 solo) while adding a halfsack, three tackles for a loss, an interception and a QB pressure.
- In Week 8 at the Los Angeles Rams, finished with five passes defensed, the most by a Green Bay defender during the 2018 season
- » Earned second-team All-Atlantic Coast Conference recognition as a sophomore in 2016 after posting a team-high five INTs (tied for No. 11 in the country) along with a career-best 39 tackles (31 solo) and 14 passes defensed.

2021 SEASON: Has started all four contests, posting 13 tackles (nine solo), an interception and three passes defensed...Voted a captain by his teammates for the first time in his career...At New Orleans (Sept. 12): Started and tied for the second-most snaps played on defense (56), recording four tackles (two solo)...Vs. Detroit (Sept. 20): Tied for No. 4 on the team with four tackles (three solo)...At San Francisco (Sept. 26): Tied for No. 3 on the team with five tackles (four solo), led the team with a season-high three passes defensed and posted first interception of the season, picking of DB Jimmy Garroppolo and returning the INT 30 yards to the \$7.32-yard line in the second quarter. It was the second-longes INT return of his career (37 yards at Dallas, Oct. 6, 2019)...Vs. Pittsburgh (Oct. 3): Started and played 36 snaps before a shoulder injury sidelined him late in the third quarter.

### JAIRE ALEXANDER'S NFL REGULAR-SEASON DEFENSIVE STATISTIC

							TAC	KLE	S			IN	TERC	EPT		IS						8	Т		MI	SC
YEAR	TEAM	GP	GS	TK	S	Α	TFL	YDS	SK	YDS	QBH	NO	YDS	LG	TD	PD	FF	FR	TD	YDS	ТΚ	S /	FF	FR	S	Α
2018	Packers	13	11	76	61	15	3	27	0.5	3.0	1	1	27	27	0	15	0	0	0	0	2	20	) (	2	0	0
2019	Packers	16	16	63	41	22	2	4	0.0	0.0	0	2	37	37	0	23	1	1	0	0	0	00	) (	0	0	0
2020	Packers	15	15	51	40	11	2	6	1.0	4.0	1	1	-4	0	0	13	1	0	0	0	0	00	) (	0	0	0
2021	Packers	4	4	13	9	4	0	0	0.0	0.0	0	1	30	30	0	3	0	0	0	0	0	00		0	0	0
NFL TO	DTALS	48	46	203	151	52	7	37	1.5	7.0	2	5	90	37	0	54	2	1	0	0	2	2 0	) (	2	0	0

## JAIRE ALEXANDER'S NFL POSTSEASON DEFENSIVE STATISTICS

							T/	ACKL	ES			IN	TERC	EPT	LION	IS							\$1	ſ		MI	SC
YEAR	TEAM	GP	GS	TK	S	A	TFL	YDS	SK	YDS	QBH	NO	YDS	LG	TD	PD	FF	FR	TD	YDS	TK	S	Α	FF	FR	S	Α
2019	Packers	2	2	13	10	3	0	0	0.0	0.0	0	0	0	0	0	1	0	0	0	0	0	0	0	0	0	0	0
2020	Packers	2	2	4	3	1	1	3	0.0	0.0	0	2	16	16	0	3	0	0	0	0	0	0	0	0	0	0	0
NFL T	OTALS	4	4	17	13	4	1	3	0.0	0.0	0	2	16	16	0	4	0	0	0	0	0	0	0	0	0	0	0

Tackles For Loss

Interception Return Yards

Interceptions

Safeties

1 at New Orleans Saints, Sep 27, 2020 1 at Minnesota Vikings, Sep 13, 2020

1 at San Francisco 49ers, Sep 26, 2021 1 at Minnesota Vikings, Sep 13, 2020

27 vs. Buffalo Bills, Sep 30, 2018

1 at Minnesota Vikings, Sep 13, 2020

5 more at 1

.3 more at 1. 37 at Dallas Cowboys, Oct 06, 2019

### SINGLE-GAME HIGHS: DEFENSIVE

Total Tackles	12 vs. Atlanta Falcons, Dec 09, 2018 10 vs. Minnesota Vikings, Sep 16, 2018
Sacks	1.0 at Minnesota Vikings, Sep 13, 2020 0.5 vs. Minnesota Vikings, Sep 16, 2018
Passes Defensed	5 at Los Angeles Rams, Oct 28, 2018 4 vs. Minnesota Vikings, Sep 15, 2019
Forced Fumbles	1 at Chicago Bears, Jan 03, 2021 1 vs. Denver Broncos, Sep 22, 2019
Fumble Recoveries	1 vs. Denver Broncos, Sep 22, 2019

NFL debut: vs. Chicago, 9/9/18

First NFL start: at Washington, 9/23/18 First NFL sack: vs Minnesota, 9/16/18 (½, K.Cousins) First NFL interception: vs. Buffalo, 9/30/18 (J.Allen)

CAREER TRANSACTIONS 2018 - Selected by Green Bay Packers in the first round (18th overall) of '18 NFL Draft, April 26 (pick obtained from Seattle along with a seventh-round choice for Packers' first-round pick that was originally obtained from New Orleans and a third-round choice and sixth-round pick)...Signed first contract, May 7.

2021	GXG REGU	LAR SEA	SON	(PA	CK	ER	S)			
DATE	OPPONENT	P/S	TK S A	SK	YDS	INT	PD	FF	FR	TD
09/12	at Saints	S	422	0.0	0.0	0	0	0	0	0
09/20	Lions	S	431	0.0	0.0	0	0	0	0	0
09/26	at 49ers	S	541	0.0	0.0	1	3	0	0	0
10/03	Steelers		000				0	0	0	0
2021 T	OTALS	4-4	1394	0.0	0.0	1	3	0	0	0





Ht: 6-0 | Wt: 214 | Born: April 29, 1993 | NFL Games Played/Started: 96/92 | Acquired: UFA (Chi.)-19

#### AT A GLANCE

- » In both of his first two years with the Packers (2019-20), has registered 80-plus tackles (87, 83), 60-plus solo tackles (64, 65), eight-plus passes defensed (eight, nine) and multiple interceptions (two, two) while starting all 32 contests.
- 33 Finished the 2020 regular season ranked No. 1 on the team in both tackles (83) and solo tackles (65), tied for No. 2 and tied a career high in INTs (two), and ranked No. 3 on the team and set a career high in passes defensed (nine) while also posting
- career highs in sacks (two) and QB hits (three). » Named an alternate for the Pro Bowl in 2019 after starting all 16 games and finishing No. 3 on the team with 87 tackles (64 solo) in his first season with the Packers.
- Solo in this hist season with the rackets. Played in 60 games with 56 starts for the Chicago Bears over four seasons (2015-18), recording 305 tackles (244 solo), 17 passes defensed, three interceptions, three forced fumbles, three fumble recoveries, 13 tackles for a loss, two sacks and six tackles on special teams. The Bears finished in the top 10 in the NFL in points allowed in each of his final two seasons (No. 1 in 2018 and No. 9 in 2017).
- » Named to PFWA's All-Rookie team in 2015 after he became the first Bears rookie to lead the team in tackles (based on coaches' review) since LB Brian Urlacher in 2000.
- In 49 career games (38 starts) at Penn State, notched 149 tackles, seven interceptions, 19 pass breakups, three sacks and nine tackles for a loss and earned All-Big Ten honorable mention three times. »

2021 SEASON: Has started all four contests and ranks No. 2 on the team with 29 tackles (24 solo)...At New Orleans (Sept. 12): Started and set team highs in defensive snaps played (60) and total tackles (nine) while tying for the team lead in solo tackles (seven)...Vs. Detroit (Sept. 20): Finished No. 2 on the team with 10 tackles (nine solo) while playing all 57 defensive snaps. It was the fifth 10-plus tackle game of his career and second as a Packer...At San Francisco (Sept. 26): One of five GB defenders to play all 70 snaps on defense and tied for No. 3 on the team with five tackles (all solo)...Vs. Pittsburgh (Oct. 3): One of four GB defenders to play and Pide prese packer. (there care) play on all 60 snaps, posting five tackles (three solo).

#### ADRIAN AMOS' NFL REGULAR-SEASON DEFENSIVE STATISTIC

						TAC	KLES	;			IN	TERC	EPT	101	IS						8	т		MI	SC
YEAR	TEAM	GP	GS T	(S	A	TFL	YDS	SK	YDS	QBH	NO	YDS	LG	TD	PD	FF	FR	TD	YDS	TK	S A	FF	FR	S	Α
2015	Bears	16	16 10	3 78	30	2	8	1.0	7.0	1	0	0	0	0	2	0	0	0	0	0	00	0	0	0	0
2016	Bears	15	14 6	50	10	3	8	0.0	0.0	0	0	0	0	0	4	1	1	0	21	3	3 0	0	0	0	0
2017	Bears	13	10 6	59	7	6	11	0.0	0.0	0	1	90	90t	1	3	2	1	0	4	2	2 0	0	0	0	0
2018	Bears	16	16 7	57	14	2	4	1.0	2.0	1	2	27	26	0	8	0	1	0	15	1	1 0	0	0	0	0
2019	Packers	16	16 8	64	23	6	8	1.0	4.0	1	2	12	9	0	8	0	0	0	0	3	3 0	0	0	0	0
2020	Packers	16	16 8	65	18	4	17	2.0	12.0	3	2	47	24	0	9	0	1	0	0	0	olo	0	0	0	0
2021	Packers	4	4 2	24	5	0	0	0.0	0.0	0	0	0	0	0	0	0	0	0	0	0	olo	0	0	0	0
NFL TO	DTALS	96	92 50	1 397	107	23	56	5.0	25.0	6	7	176	90t	1	34	3	4	0	40	9	9 0	0	0	0	0

## ADRIAN AMOS' NFL POSTSEASON DEFENSIVE STATISTICS

							T/	ACKL	ES			IN	TERC	EPT		IS							ST			MI	SC
YEAR	TEAM	GP	GS	TK	S	A	TFL	YDS	SK	YDS	QBH	NO	YDS	LG	TD	PD	FF	FR	TD	YDS	TK	S	Α	FF	FR	S	Α
2018	Bears	1	1	6	5	1	0	0	0.0	0.0	0	1	0	0	0	2	0	0	0	0	0	0	0	0	0	0	0
2019	Packers	2	2	6	3	3	0	0	0.0	0.0	0	0	0	0	0	1	0	0	0	0	0	0	0	0	0	0	0
2020	Packers	2	2	8	6	2	0	0	0.0	0.0	0	1	0	0	0	1	0	0	0	0	0	0	0	0	0	0	0
NFL T	DTALS	5	5	20	14	6	0	0	0.0	0.0	0	2	0	0	0	4	0	0	0	0	0	0	0	0	0	0	0

## SINGLE-GAME HIGHS: DEFENSIVE

Total Tackles	11 at Minnesota Vikings, Dec 31, 2017 11 vs. Detroit Lions, Oct 02, 2016 1 more at 11.	Fumble Recoveries	1 at Houston Texans, Oct 25, 2020 1 vs. Detroit Lions, Nov 11, 2018 2 more at 1.
Sacks	1.0 vs. Carolina Panthers, Dec 19, 2020 1.0 at Houston Texans, Oct 25, 2020 3 more at 1.0.	Tackles For Loss	2 vs. Minnesota Vikings, Sep 15, 2019 2 at Minnesota Vikings, Dec 31, 2017 1 more at 2.
Passes Defensed	3 vs. Carolina Panthers, Dec 19, 2020 2 vs. Washington, Dec 08, 2019 3 more at 2.	Interceptions	1 at Chicago Bears, Jan 03, 2021 1 vs. Jacksonville Jaguars, Nov 15, 2020 5 more at 1.
Forced Fumbles	1 at Philadelphia Eagles, Nov 26, 2017 1 at New Orleans Saints, Oct 29, 2017 1 more at 1.	Interception Return Yards	90 at Baltimore Ravens, Oct 15, 2017 26 vs. Minnesota Vikings, Nov 18, 2018

NFL debut/first start: vs. Green Bay, 9/13/15 First NFL interception: at Baltimore, 10/15/17 (J.Flacco) First NFL sack: vs. Denver, 11/22/15 (B.Osweiler) Touchdowns: at Baltimore, 10/15/17, 90-yard INT return (J.Flacco)

CAREER TRANSACTIONS 2015 - Selected by Chicago Bears in the fifth round (142nd overall) of '15 NFL Draft, May 2...Signed first contract, May 8.

2019 - Signed by Green Bay Packers as unrestricted free agent, March 14.

2021	GXG	REGULA	R SEASON	(PACKERS)

DATE	OPPONENT	P/S	ΤK	SA	A SK	YDS	INT	PD	FF	FR	TD
09/12	at Saints					0.0					
09/20	Lions					0.0					
09/26	at 49ers	S	5	5 (	0.0 0	0.0	0	0	0	0	0
10/03	Steelers	S	5	32	2 0.0	0.0	0	0	0	0	0
2021 T	OTALS	4-4	29	24 5	50.0	0.0	0	0	0	0	0



AT A GLANCE

- Played in 13 games with 10 starts as a rookie in 2020, leading NFL undrafted rookies with 78 tackles (47 solo) and five tackles for a loss. Also started both of the team's playoff games, leading the Packers with 13 tackles (eight solo).
   Became just the third undrafted player since 2000 to record 75-plus tackles as a rookie (Paul Worrilow and Joplo Bartu, 2013).
   Played in 43 games with 31 starts in his four seasons at UCLA, recording 212 tackles (139 solo), 21 tackles for a loss, five sacks, a forced fumble, two interceptions and 15 passes defensed.
   When precented the Accenter & Meeter Outstanding Spring Award at U(A) tacent backung the 2010.
- » Was presented the Kenneth S. Washington Most Outstanding Senior Award at UCLA's team banquet following the 2019 season.
- » Attended Liberty High School in Bakersfield, Calif., where he was a teammate of Packers QB Jordan Love. Was named to the PrepStar Dream Team and was selected to the Tacoma News-Tribune's Western 100 as a senior.

2021 SEASON: Has started all three games he has appeared in at ILB, logging 15 tackles (12 solo) and one fumble recovery... At New 2021 SCRSUM: Has started and finished with eight tackles (seven solo), which was the third-highest total for his career and was good for second on the team behind S Adrian Amos' nine tackles...Vs. Detroit (Sept. 20): Started and recorded four solo tackles and recovered a fumbled snap from Lions QB Jared Goff late in the third quarter, which set the Green Bay offense up at the DET 23 yard-line and led to a Packers TD to extend the lead...At San Francisco (Sept. 20): Made three tackles (one solo) before exiting the game with a concussion in the second quarter...Vs. Pittsburgh (Oct. 3): Inactive (concussion).

0 0 0

0

KRY	S BARNES	' NFL RE	GUL	.AR	SE	ASO	N D	EFI	ENS	IVE	ST	ATIS	<b>STI</b>	cs									
						- T/	CKLE	S			IN	TERC	EPT	TION	S						- 1	ST	
YEAR	TEAM	GP	GS T	TK 🛛	S A	TFL	YDS	SK	YDS	QBH	NO	YDS	LG	TD	PD	FF	FR	TD	YDS	TK	S	\ FI	F
2020	Packers	13	10 7	78 4	7 31	5	15	1.0	5.0	1	0	0	0	0	0	1	0	0	0	2	2	) (	0
2021	Packers	3	3 1	15 1	2 3	0	0	0.0	0.0	0	0	0	0	0	0	0	1	0	0	0	0	alo	n

5 15 1.0 5.0

13 93 59 34

KRY	S BARNE	S' NFL PO	STSI	A	SC	N D	)EFE	NS	IVE	STA	TIS	TIC	S													
						1	ACKL	.ES			IN	TERC	EPT	101	S							ST			MI	SC
YEAR	TEAM	GP	GS T	K	S A	TFL	YDS	SK	YDS	QBH	NO	YDS	LG	TD	PD	FF	FR 1	D Y	'DS	ΤK	S	Α	FF	FR	S	Α
2020	Packers	2	2 1	3 8	3 5	0	0	0.0	0.0	0	0	0	0	0	1	0	0	0	0	0	0	0	0	0	0	0
NFL T	OTALS	2	2 1	3 8	3 5	0	0	0.0	0.0	0	0	0	0	0	1	0	0	0	0	0	0	0	0	0	0	0

1 0

0 0 0 0 1

1 0

0 2 2 0

### SINGLE-GAME HIGHS: DEFENSIVE

16

Total Tackles	14 at Chicago Bears, Jan 03, 2021	Fumble Recoveries	1 vs. Detroit Lions, Sep 20, 2021
	10 at Tampa Bay Buccaneers, Oct 18, 2020	Tackles For Loss	2 at Minnesota Vikings, Sep 13, 2020
Sacks	1.0 at Houston Texans, Oct 25, 2020		1 at Chicago Bears, Jan 03, 2021
Forced Fumbles	1 vs. Carolina Panthers, Dec 19, 2020		2 more at 1.
		Special Teams Tackles	1 at New Orleans Saints, Sep 27, 2020
			1 at Minnesota Vikings, Sep 13, 2020

NFL debut/first start: at Minnesota, 9/13/20 First NFL sack: at Houston, 10/25/20 (D.Watson)

NFL TOTALS

CAREER TRANSACTIONS 2020 - Signed by Green Bay Packers as undrafted free agent, April 30...Signed by Packers to practice squad, Sept. 6...Signed from practice squad to active roster, Sept. 12...Placed on reserve/COVID-19 list, Nov. 6...Activated from reserve/COVID-19 list, Dec. 2.

## 2021 GXG REGULAR SEASON (PACKERS)

DATE	OPPONENT	P/S	TK	S A	SK	YDS	INT	PD	FF	FR	TD	
09/12	at Saints					0.0						
09/20	Lions	S	4	40	0.0	0.0	0	0	0	1	0	
09/26	at 49ers	S	3	12	0.0	0.0	0	0	0	0	0	
10/03	Steelers					NAC						
2021 T	OTALS	3-3	15	12 3	0.0	0.0	0	0	0	1	0	



Ht: 6-0 | Wt: 204 | Born: January 3, 1997 | NFL Games Played/Started: 12/0 | Acquired: FA-20

#### AT A GLANCE

- » Appeared in eight regular-season games and both postseason contests as a rookie. Finished the regular season ranked No. 5 on the team with five special teams tackles and led the team with four special teams tackles in the playoffs.
- 33 Played in 52 games with 24 starts in four seasons (2016-19) at Baylor and registered 119 tackles (77 solo), four tackles for a loss, two sacks, two forced fumbles and eight passes defensed for his career
- Started all 14 contests as a senior in 2019, finishing with a career-high 62 tackles (40 solo), a tackle for a loss, a forced fumble, an INT and six passes defensed. » 33
- Earned Class 4A all-state honorable mention at CB as a senior in 2014 at Woodlawn High School (Shreveport, La.). Earned first-team all-district recognition at CB and second-team honors at WR as a senior.

2021 SEASON: Has appeared in all four games and has recorded three special teams tackles, which is tied for the team lead. At New Defease (Sept. 12): Appeared on a career-high 14 defensive snaps and also 19 plays on special teams...Vs. Detroit (Sept. 20): Logged 16 snaps on special teams and recorded a tackle...At San Francisco (Sept. 26): Played on 13 defensive snaps, recording one tackle (assist). Also logged two tackles on special teams...Vs. Pittsburgh (Oct. 3): Played on 16 defensive snaps and 16 on special teams

HENRY BLACK'S NFL REGULAR-SEASON DEFENSIVE STATISTICS
-------------------------------------------------------

						1	ACKL	.ES			IN	ITERC	EPT	ION	S							\$1			MI	SC
YEAR	TEAM	GP	GS	TK	S	A TFL	YDS	SK	YDS	QBH	NO	YDS	LG	TD	PD	FF	FR	TD	YDS	ΤK	S	A	FF	FR	S	Α
2020	Packers	8	0	3	3	0 0	0	0.0	0.0	0	0	0	0	0	0	1	0	0	0	5	3	2	0	0	0	0
2021	Packers	4	0	1	0	1 0	0	0.0	0.0	0	0	0	0	0	0	0	0	0	0	3	3	0	0	0	0	0
NFL T	OTALS	12	0	4	3	1 0	0	0.0	0.0	0	0	0	0	0	0	1	0	0	0	8	6	2	0	0	0	0

HENRY BLACK'S NFL POSTSEASON DEFENSIVE STATISTIC	S
--------------------------------------------------	---

						1	ACKL	.ES			IN	ITERC	EPT	101	S							<b>S</b> 1	ſ		MI	SC
YEAR	TEAM	GP	GS	TK	SA	TFL	YDS	SK	YDS	QBH	NO	YDS	LG	TD	PD	FF	FR	TD	YDS	ΤK	S	A	FF	FR	S	Α
2020	Packers	2	0	0	0 0	0 0	0	0.0	0.0	0	0	0	0	0	0	0	0	0	0	4	2	2	0	0	0	0
NFL T	DTALS	2	0	0	0 0	0	0	0.0	0.0	0	0	0	0	0	0	0	0	0	0	4	2	2	0	0	0	0

#### NFL Debut: at Houston, 10/25/21

CAREER TRANSACTIONS 2020 - Signed by Green Bay Packers as undrafted free agent, April 30...Released by Packers Sept. 5...Signed by Packers to practice squad, Sept. 6...Elevated from practice squad to active roster for gameday, Oct. 24...Elevated from practice squad to active roster for gameday, Oct. 31...Elevated from practice squad to active roster for gameday as a COVID-19 replacement, Nov. 5...Elevated from practice squad to active roster for gameday as a COVID-19 replacement, Nov. 5...Elevated from practice squad to active roster for gameday as a COVID-19 replacement, Nov. 14...Signed from practice squad to active roster, Dec. 8.

2021	GXG	REGUL/	AR SE	ASON	(PACK	ERS)	

DATE	OPPONENT	P/S	TK S A	SK	YDS	INT	PD	FF	FR	TD
09/12	at Saints		000							
09/20	Lions		000							
09/26	at 49ers	Р	101	0.0	0.0	0	0	0	0	0
10/03	Steelers	Р	000	0.0	0.0	0	0	0	0	0
2021 T	OTALS	4-0	101	0.0	0.0	0	0	0	0	0



Ht: 6-0 | Wt: 217 | Born: September 13, 1996 | NFL Games Played/Started: 44/0 | Acquired: T-21 (via LAR)

### AT A GLANCE

 Has played in 44 career games with the Buffalo Bills (40 games) and the Green Bay Packers.
 For his career, has a 45.2 avg. on 178 punts with 79 punts inside the 20 yard-line.
 In 2020, led the NFL in gross yards per punt (50.8), which was tied for fourth best mark in league history.
 Posted a career-long 72-yard punt last season against the Los Angeles Rams, which was tied for the longest punt in the NFL last season.

2021 SEASON: Has played in all four games and has punted 13 times for 618 yards (47.5 gross avg., 42.9 net avg.) with five punts downed inside the 20...His 42.9-yard net avg. ranks eighth among NFL punters...At New Orleans (Sept. 12): In his Packers debut, punted four times for 176 yards (44.0 gross avg., 40.8 net avg.), including a long of 59 and one punt inside the 20...Vs. Detroit (Sept. 20): Punted three times for 140 yards (46.7 avg.), with a long of 56 and two inside the 20...At San Francisco (Sept. 26): Punted three times for 164 yards (54.7 gross avg., 47.0 net avg.), including a season-long punt of 63 yards...Vs. Pittsburgh (Oct. 3): Punted three times for 138 yards (46.0 gross avg., 41.3 net avg.), including a long of 57 and one punt downed inside the 20.

## **REGULAR-SEASON COMPARISON: PUNTING - CINCINNATI BENGALS**

DATE OPP	W/L GP/GS	NO.	YDS.	AVG.	TB	120	LG
9/22/19 BUF vs. CIN	W P	5	173	34.6	0	3	42
TOTALS	1/0 1/0	5	173	34.6	0	3	42

## **COREY BOJORQUEZ'S NFL REGULAR-SEASON PUNTING STATISTICS**

DATE	TEAM	GP	NO.	YDS.	AVG.	OPP. Ret.	YDS.	NET Yds.	AVG.	тв	IN20	LG	BK
2018	Bills	8	46	2,028	44.1	20	137	1,811	38.5	4	22	60	1
2019	Bills	16	79	3,313	41.9	18	157	3,016	37.7	7	34	67	1
2020	Bills	16	41	2,082	50.8	16	138	1,804	44.0	7	18	72	0
2021	Packers	4	13	618	47.5	5	60	558	42.9	0	5	63	0
NFL T	OTALS	44	179	8,041	44.9	59	492	7,189	39.7	18	79	72	2

## COREY BOJORQUEZ'S NFL POSTSEASON PUNTING STATISTICS

_													
						OPP.		NET					
DATE	TEAM	GP	NO.	YDS.	AVG.	RET.	YDS.	YDS.	AVG.	TB	IN20	LG	BK
2019	Bills	1	4	179	44.8	1	11	148	37.0	1	1	56	0
2020	Bills	3	11	483	43.9	2	14	449	40.8	1	5	58	0
NFL T	OTALS	4	15	662	44.1	3	25	597	39.8	2	6	58	0

#### SINGLE-GAME HIGHS: PUNTER

Punts	8 at Green Bay Packers, Sep 30, 2018 8 at Baltimore Ravens, Sep 09, 2018	Longest Punts	72 vs. Los Angeles Rams, Sep 27, 2020 71 at Tennessee Titans, Oct 13, 2020
Gross Punting Yards	397 at Baltimore Ravens, Sep 09, 2018 348 at Green Bay Packers, Sep 30, 2018	Inside the 20	5 at Minnesota Vikings, Sep 23, 2018 4 vs. Kansas City Chiefs, Oct 19, 2020
Gross Punting Avg	53.5 vs. Miami Dolphins, Jan 03, 2021 53.3 vs. Kansas City Chiefs, Oct 19, 2020	Pass Attempts	3 more at 4. 1 vs. Tennessee Titans, Oct 07, 2018
Net Punting Yards	343 at Baltimore Ravens, Sep 09, 2018 328 at Green Bay Packers, Sep 30, 2018	Rush Attempts Special Teams Tack	1 at Baltimore Ravens, Sep 09, 2018
Net Punting Avg	52.8 vs. Kansas City Chiefs, Oct 19, 2020 49.8 at Cleveland Browns, Nov 10, 2019		
SINGLE-GAME	HIGHS - POSTSEASON: PUNTER		
Punts	4 vs. Baltimore Ravens, Jan 16, 2021 4 vs. Indianapolis Colts, Jan 09, 2021	Net Punting Avg	49.3 at Kansas City Chiefs, Jan 24, 2021 43.5 vs. Indianapolis Colts, Jan 09, 2021
	1 more at 4.	Longest Punts	58 vs. Indianapolis Colts, Jan 09, 2021
Gross Punting Yards	188 vs. Indianapolis Colts, Jan 09, 2021 179 at Houston Texans, Jan 04, 2020		56 at Kansas City Chiefs, Jan 24, 2021 1 more at 56.
Gross Punting Avg	49.3 at Kansas City Chiefs, Jan 24, 2021	Inside the 20	2 at Kansas City Chiefs, Jan 24, 2021
Net Punting Yards	47.0 vs. Indianapolis Colts, Jan 09, 2021 174 vs. Indianapolis Colts, Jan 09, 2021 148 at Kansas City Chiefs, Jan 24, 2021 1 more at 148.	Pass Attempts	2 vs. Baltimore Ravens, Jan 16, 2021 1 at Houston Texans, Jan 04, 2020

## 2021 GXG REGULAR SEASON (PACKERS)

						OPP.		NET					
DATE	OPPONENT		NO.	YDS.	AVG.	RET.	YDS.	YDS.	AVG	TB	IN20	LG	BK
09/12	at Saints	Р	4	176	44.0	1	13	163	40.8	0	1	59	0
09/20	Lions	Р	3	140	46.7	1	10	130	43.3	0	2	56	0
09/26	at 49ers	Р	3	164	54.7	2	23	141	47.0	0	1	63	0
10/03	Steelers	Р	3	138	46.0	1	14	124	41.3	0	1	57	0
2021 T	OTALS	4	13	618	47.5	5	60	558	42.9	0	5	63	0

## 2021 GXG REGULAR SEASON (PACKERS)

						OPP.		NET					
DATE	OPPONENT		NO.	YDS.	AVG.	RET.	YDS.	YDS.	AVG	TB	IN20	LG	BK
09/12	at Saints	Р	4	176	44.0	1	13	163	40.8	0	1	59	0
09/20	Lions	Р	3	140	46.7	1	10	130	43.3	0	2	56	0
09/26	at 49ers	Р	3	164	54.7	2	23	141	47.0	0	1	63	0
10/03	Steelers	Р	3	138	46.0	1	14	124	41.3	0	1	57	0
2021 T	OTALS	4	13	618	47.5	5	60	558	42.9	0	5	63	0



#### AT A GLANCE

- » Has handled snapping duties in all 52 regular-season games in his three-plus seasons (2018-21) while also appearing in four playoff contests.
- 33 Recorded one special teams tackle in each of his first three seasons (2018-20).
- Played in 41 career games for Mississippi State, serving as the primary long snapper since Week 2 of the 2015 season. The Buildogs went to a bowl game all six seasons he was at MSU.
   Participated in the 2018 East-West Shrine Game.
- » Entered college as a tight end, but suffered two knee injuries in his first two years and moved to long snapper.

2021 SEASON: Has handled the snapping duties on all FG and XP attempts this season...At New Orleans (Sept. 12): Handled all snapping duties, including K Mason Crosby's 39-yard FG...Vs. Detroit (Sept. 20): Delivered snaps on all five of Crosby's XP makes...At San Francisco (Sept. 26): Handled all snapping duties, including Crosby's game-winning 51-yard FG as time expired...Vs. Pittsburgh (Oct. 3): Handled all snapping duties.

HUN	TER BR/	ADLEY'S N	NFL F	RE	GU	LAR	-SE/	\SO	N D	EFE	NSI	VE :	ST/	<b>ATI</b>	ST	ICS	5									
							FACKL	.ES			IN	ITERC	EPT	10N	S							ST			MIS	SC
YEAR	TEAM	GP	GS	TK	S	A TFL	YDS	SK	YDS	QBH	NO	YDS	LG	TD	PD	FF	FR	TD	YDS	TK	S	Α	FF	FR	S	Α
2018	Packers	16	0	0	0	0 0	0	0.0	0.0	0	0	0	0	0	0	0	0	0	0	1	1	0	0	0	0	0
2019	Packers	16	0	0	0	o o	0	0.0	0.0	0	0	0	0	0	0	0	0	0	0	1	0	1	0	0	0	0
2020	Packers	16	0	0	0	o  c	0	0.0	0.0	0	0	0	0	0	0	0	0	0	0	1	0	1	0	0	0	0
2021	Packers	4	0	0	0	0 0	0	0.0	0.0	0	0	0	0	0	0	0	0	0	0	0	0	0	0	0	0	0
NFL T	OTALS	52	0	0	0	0 0	0	0.0	0.0	0	0	0	0	0	0	0	0	0	0	3	1	2	0	0	0	0

## HUNTER BRADLEY'S NFL POSTSEASON DEFENSIVE STATISTICS

						1	ACKL	.ES			IN	ITERC	EPT		S							<b>S</b> 1			MI	SC
YEAR	TEAM	GP	GS	ΤK	S /	TFL	YDS	SK	YDS	QBH	NO	YDS	LG	TD	PD	FF	FR	TD	YDS	TK	S	Α	FF	FR	S	Α
2019	Packers	2	0	0	0 0	0 (	0	0.0	0.0	0	0	0	0	0	0	0	0	0	0	0	0	0	0	0	0	0
2020	Packers	2	0	0	0 0	0 0	0	0.0	0.0	0	0	0	0	0	0	0	0	0	0	0	0	0	0	0	0	0
NFL T	OTALS	4	0	0	0 (	0 0	0	0.0	0.0	0	0	0	0	0	0	0	0	0	0	0	0	0	0	0	0	0

NFL debut: vs. Chicago, 9/9/18

CAREER TRANSACTIONS 2018 - Selected by Green Bay Packers as second of three choices in the seventh round (239th overall) of '18 NFL Draft, April 29...Signed first contract, May 4.

2021	GXG REG	<b>JULAR SEA</b>	SON	(PA	<b>\CK</b>	ER	5)			
DATE	OPPONENT	P/S	TK S A	SK	YDS	INT	РD	FF	FR	TI
09/12	at Saints	Р	000	0.0	0.0	0	0	0	0	۱

2021 TOT	ALS	4-0	0000.0	0.0	0	0	0	0	0
10/03 St	teelers	Р	0000.0	0.0	0	0	0	0	0
09/26 at	49ers	Р	0.0 0 0.0	0.0	0	0	0	0	0
09/20 Li	ons		0000.0						
03/12 at	oanna		0000.0	0.01	0	<b>U</b>	0	U	U



Ht: 6-3 | Wt: 233 | Born: March 21, 1995 | NFL Games Played/Started: 46/4 | Acquired: D3-18

## AT A GLANCE

» Has played in 46 games with four starts in his three-plus (2018-21) while also appearing in four playoff contests.

- Has posted 25 tackles on special teams in his first three seasons, the most on the team from 2018-21
- » In 2020, finished No. 2 on the team and set a career high (2018) with 10 special teams tackles during the regular season. Ranked No. 2 on the team in the postseason with three tackles on special teams.
- Tied for No. 4 on the team in special teams tackles for the 2019 regular season (five), led the team in the 2019 postseason 33 three) and ranked No. 2 on the team with eight tackles on special teams as a rookie in 2018 33
- Played in 45 games with 40 starts in four seasons with the Commodores and registered 237 tackles (136 solo), 151/2 tackles for a loss, 4½ sacks, five interceptions, 27 passes defensed, two forced fumbles and three fumble recoveries. Played various positions throughout his collegiate career: inside linebacker in 2017, linebacker/safety hybrid in 2016, free safety in 2015 and safety in 2014.
- Was a candidate for the Senior CLASS Award in 2017, a finalist for the Wooden Citizenship Cup in 2017 and a member of the Alstate-AFCA Good Works Team in 2016, which honored 12 Division I-A football players from across the country for their commitment to community service. Also served as president of the Vanderbilt Student-Athlete Advisory Committee in 2016-17.

2021 SEASON: Has played in all four games this season, recording nine tackles (five solo), a half-sack and three tackles on special teams (tied for team lead)...At New Orleans (Sept. 12): Appeared on seven defensive snaps and played 21 special teams snaps and logged one tackle... Vs. Detroit (Sept. 20): Played on 18 special teams snaps, logging a tackle...At San Francisco (Sept. 26): Was credited with a spilt sack of QB Jimmy Garoppolo with teammate Rashan Gary for a loss of 4 yards in the fourth quarter to force a third-and-long, marking his first career sack...Vs. Pittsburgh (Oct. 3): Played on 36 defensive snaps and logged a career-high six tackles (three solo), including a tackle for loss.

### OREN BURKS' NFL REGULAR-SEASON DEFENSIVE STATISTIC

							T/	CKLE	S			IN	TERC	EPT	101	VS							ST			MI	SC
YEAR	TEAM	GP	GS	TK	S	А	TFL	YDS	SK	YDS	QBH	NO	YDS	LG	TD	PD	FF	FR	TD	YDS	ΤK	S	Α	FF	FR	S	Α
2018	Packers	14	4	16	13	3	0	0	0.0	0.0	0	0	0	0	0	0	0	0	0	0	8	6	2	0	0	0	0
2019	Packers	12	0	8	4	4	0	0	0.0	0.0	0	0	0	0	0	0	0	0	0	0	5	4	1	0	0	0	0
2020	Packers	16	0	11	8	3	1	1	0.0	0.0	0	0	0	0	0	0	1	0	0	0	10	6	4	1	0	0	0
2021	Packers	4	0	9	5	4	1	0	0.5	2.0	1	0	0	0	0	0	0	0	0	0	3	2	1	0	0	0	0
NFL TO	DTALS	46	4	44	30	14	2	1	0.5	2.0	1	0	0	0	0	0	1	0	0	0	26	18	8	1	0	0	0

## **OREN BURKS' NFL POSTSEASON DEFENSIVE STATISTICS**

						1	TACKL	.ES			IN	ITERC	EPT	ION	IS							<b>S</b> 1	, i		MI	SC
YEAR	TEAM	GP	GS	ΤK	S	\ TFL	YDS	SK	YDS	QBH	NO	YDS	LG	TD	PD	FF	FR	TD	YDS	TK	S	Α	FF	FR	S	Α
2019	Packers	2	0	3	0	3 0	0	0.0	0.0	0	0	0	0	0	0	0	0	0	0	3	2	1	0	0	0	0
2020	Packers	2	0	0	0	0 0	0	0.0	0.0	0	0	0	0	0	0	0	0	0	0	3	2	1	0	0	0	0
NFL T	OTALS	4	0	3	0	3 0	0	0.0	0.0	0	0	0	0	0	0	0	0	0	0	6	4	2	0	0	0	0

#### SINGLE-GAME HIGHS: DEFENSIVE

#### Total Tackles 6 vs. Pittsburgh Steelers, Oct 03, 2021 5 at San Francisco 49ers, Nov 05, 2020 Sacks 0.5 at San Francisco 49ers. Sep 26, 2021 Forced Fumbles 1 at Houston Texans, Oct 25, 2020

Tackles For Loss Snecial Teams Tackles 1 vs. Pittsburgh Steelers, Oct 03, 2021 1 at San Francisco 49ers, Nov 05, 2020 2 vs. Detroit Lions, Sep 20, 2021 2 at Indianapolis Colts, Nov 22, 2020 4 more at 2.

Special Teams Forced Fumbles 1 at New Orleans Saints, Sep 27, 2020

NFL debut: at Washington, 9/23/18 First NFL start: at Detroit, 10/7/18

CAREER TRANSACTIONS 2018 - Selected by Green Bay Packers in the third round (88th overall) of '18 NFL Draft, April 27...Signed first contract, May 17.

2021	GXG REGU	LAR SEA	SON	(PA	CK	ER	S)			
DATE	OPPONENT	P/S	TK S A	SK	YDS	INT	PD	FF	FR	TD
09/12	at Saints	Р	110	0.0	0.0	0	0	0	0	0
09/20	Lions	Р	000	0.0	0.0	0	0	0	0	0
09/26	at 49ers	Р	211	0.5	2.0	0	0	0	0	0
10/03	Steelers	Р	633	0.0	0.0	0	0	0	0	0
2021 T	OTALS	4-0	954	0.5	2.0	0	0	0	0	0





Ht: 6-3 | Wt: 232 | Born: July 1, 1993 | NFL Games Played/Started: 79/74 | Acquired: UFA-21

#### AT A GLANCE

- First name pronounced "duh-VONN-dray
- » Started all 16 games and totaled 99 tackles, a career-high seven tackles for loss, a career-high-tying 2.0 sacks, six passes defensed and one forced fumble for the Cardinals in his lone season with the team in 2020.
- By the second one force or unitie for the caronials in this fole season with the team in 2020.
   Spent his first four seasons with Atlanta, playing in 59 games (54 starts) and had 363 tackles (234 solo), 5.5 sacks, five forced fumbles, three INTs, one fumble recovery and 18 tackles for loss. He also started five postseason games with the Falcons, including helping Atlanta win the NFC Championship and reach Super Bowl L1 following the 2016 season.
   In 2019, led the Falcons with a career-high 129 tackles (75 solo) and three forced fumbles to go along with two sacks, two INTs and one fumble recovery while playing all 16 games (15 starts).
   Signed by Green Bay on June 9, 2021.

- Originally selected by Atlanta in the fourth round (115th overall) of the 2016 NFL Draft out of the University of Minnesota.

2021 SEASON: Has started all four games at ILB and leads the defense with 39 tackles (25 solo)... Has one INT, two PDs and one **ZUC I SEASUM:** That started an lour games at LLB and leads the defense with 39 tackles (25 SOI)... Has one INI, two PDs and one FR...His 39 tackles are eighth in the NFL among all defenders... At New Orleans (Sept. 12): Started in his Packers debut, appearing in 56 of 60 snaps and posted six total tackles (five solo)... Vs. Detroit (Sept. 20): Led the Packers defense with a season-high 13 tackles (11 solo), tied for the second most in his career (17 tackles, 9/29/19), and intercepted Lions QB Jared Goff late in the fourth quarter. It was his fourth career INT, and his first since 2019. Joins Blake Martinez (2017) as the only Packers defenses to record 12-plus tackles and an INT in a game in the last 10 seasons..**At San Francisco (Sept. 26**): Logged a team-high 11 tackles (five solo) and had furthe fourth quarter when Garoppolo fumbled, which led to a Packers FG...**Vs. Pittsburgh (Oct. 3)**: Led the defense with nine tackles (five solo), and added one QB hit and a PD.

## **REGULAR-SEASON COMPARISON: DEFENSIVE - CINCINNATI BENGALS**

			1	ACKLES								Ν	/IISC	
DATE OPP	W/L	GP/GS	TOT	SOLO	ASST	SACK	YDS.	INT	TFL	PD	QBH	TD	FF	FR
9/30/18 ATL vs. CIN	L	S	5	5	0	0.0	0.0	0	0	0	0	0	0	0
TOTALS	0/1	1/1	5	5	0	0.0	0.0	0	0	0	0	0	0	0

## **DE'VONDRE CAMPBELL'S NFL REGULAR-SEASON DEFENSIVE STATISTICS**

							TAC	KLES	;			IN	TERC	EPŢ	101	IS						S	Т		MI	SC
YEAR	TEAM	GP	GS	ΤK	S	Α	TFL	YDS	SK	YDS	QBH	NO	YDS	LG	TD	PD	FF	FR	TD	YDS	TK	SA	FF	FR	S	Α
2016	Falcons	11	10	48	35	13	5	19	0.0	0.0	0	1	7	7	0	7	1	0	0	0	0	00	0	0	0	0
2017	Falcons	16	16	92	61	31	3	17	2.0	15.0	6	0	0	0	0	4	1	0	0	0	0	00	0	0	0	0
2018	Falcons	16	13	94	63	31	4	11	1.5	13.5	3	0	0	0	0	0	0	0	0	0	0	00	0	0	0	0
2019	Falcons	16	15	129	75	54	6	38	2.0	18.0	2	2	-5	0	0	5	3	1	0	0	0	00	0	0	0	0
2020	Cardinals	16	16	99	69	30	7	23	2.0	15.0	2	0	0	0	0	3	1	0	0	0	0	00	0	0	0	0
2021	Packers	4	4	39	25	14	0	0	0.0	0.0	1	1	2	2	0	2	0	1	0	3	1	10	0	0	0	0
NFL T	DTALS	79	74	501	328	173	25	108	7.5	61.5	14	4	4	7	0	21	6	2	0	3	1	10	0	0	0	0

## **DE'VONDRE CAMPBELL'S NFL POSTSEASON DEFENSIVE STATISTICS**

							T	ACKL	ES			IN	TERC	EPT	TION	S							<b>S</b> 1	Г		MI	SC
YEAR	TEAM	GP	GS	TK	S	A	TFL	YDS	SK	YDS	QBH	NO	YDS	LG	TD	PD	FF	FR	TD	YDS	ΤK	S	A	FF	FR	S	Α
2016	Falcons	3	3	11	8	3	0	0	0.0	0.0	1	0	0	0	0	0	0	0	0	0	0	0	0	0	0	0	0
2017	Falcons	2	2	8	8	0	2	14	1.0	7.0	2	0	0	0	0	0	0	0	0	0	0	0	0	0	0	0	0
NFL TO	DTALS	5	5	19	16	3	2	14	1.0	7.0	3	0	0	0	0	0	0	0	0	0	0	0	0	0	0	0	0

## SINGLE-GAME HIGHS: DEFENSIVE

Total Tackles	17 vs. Tennessee Titans, Sep 29, 2019
	13 vs. Detroit Lions, Sep 20, 2021
	1 more at 13.
Sacks	1.0 at New England Patriots, Nov 29, 2020
	1.0 vs. Miami Dolphins, Nov 08, 2020
	5 more at 1.0.
Passes Defensed	3 vs. Arizona Cardinals, Nov 27, 2016
	2 vs. Washington Football Team, Sep 20, 2020
	2 more at 2.
Forced Fumbles	2 vs. Tennessee Titans, Sep 29, 2019
	1 vs. Philadelphia Eagles, Dec 20, 2020
	3 more at 1.
Fumble Recoveries	1 at San Francisco 49ers, Sep 26, 2021
	1 at San Francisco 49ers, Dec 15, 2019

Tackles For Loss	2 at New England Patriots, Nov 29, 2020
	2 vs. Washington, Sep 20, 2020
	2 more at 2.
Interceptions	1 vs. Detroit Lions, Sep 20, 2021
	1 vs. Tampa Bay Buccaneers, Nov 24, 2019
	2 more at 1.
Interception Return Yards	7 vs. Arizona Cardinals, Nov 27, 2016
	2 vs. Detroit Lions, Sep 20, 2021
Special Teams Tackles	1 at San Francisco 49ers, Sep 26, 2021

NFL debut: vs. Tampa Bay, 9/11/16

First NFL start: vs. Tampa Bay, 9/11/16 First NFL sack: vs. Green Bay, 9/17/17 (A. Rodgers)

CAREER TRANSACTIONS 2016 - Selected by Atlanta Falcons in the fourth round (115th overall) of '16 NFL Draft, April 30...Signed first contract, May 5. 2020 - Signed as an unrestricted free agent by Arizona Cardinals, April 3. 2021 – Signed by Green Bay Packers, June 9.

2021	GXG REGULA										
DATE	OPPONENT	P/S	ΤK	S	A SK	YDS	INT	PD	FF	FR	TD
09/12	at Saints	S	6	5	1 0.0	0.0	0	0	0	0	0
09/20	Lions	S	13	10	3 0.0	0.0	1	1	0	0	0
09/26	at 49ers	S	11	5	6 0.0	0.0	0	0	0	1	0
10/03	Steelers	S	9	5	4 0.0	0.0	0	1	0	0	0
2021 T	OTALS	4-4	39	25	14 0.0	0.0	1	2	0	1	0



Ht: 6-3 | Wt: 314 | Born: October 4, 1995 | NFL Games Played/Started: 77/63 | Acquired: D1-16

### AT A GLANCE

- Started all 13 games he played in last season and led the defensive line with 41 tackles (28 solo). In two postseason contests, posted 11 tackles (six solo), a team-best 2½ sacks (eighth most by a GB player in the postseason since 1982), a team-high two tackles for a loss and tied for the team lead with three QB hits.
- Earned his first trip to the Pro Bowl (injury replacement for Rams DT Aaron Donald) after a 2019 season where he started all 16 games, ranked No. 2 on the team with a career-high 89 tackles (52 solo) and tied his career high with six sacks. Named a Pro Bowl alternate in 2018 after recording a career-high six sacks (No. 2 on the team) and finishing No. 3 on the
- team with 73 tackles (36 solo) despite missing three games. In 2017, started all 15 games he appeared in, leading the Green Bay defensive line in tackles (78) and ranking No. 2 in both sacks (4½) and solo tackles (39).
- Played in all 16 games with two starts as a rookie (2016) and became the youngest player to appear in a season opener for the Packers since Arnie Herber (20 years old) in 1930. Earned third-team All-America honors from *The Associated Press* and first-team All-Pacific-12 recognition from the coaches »
- and media as a junior in 2015.

2021 SEASON: Has started all four contests and is No. 3 on the team with 17 tackles (eight solo) and has also recorded a sack, a tackle for a loss, three QB hits and a fumble recovery...According to Stats Pass, leads the Packers with 12 QB hurries (tied for No. 5 among NFL players listed as DT on Stats Pass)...At New Orleans (Sept. 12): Led the defensive line with 41 snaps played and five total tackles (three solo...VS. Detroit (Sept. 20): Finished with five tackles (two solo) and a QB hit...At San Francisco (Sept. 26): Played on 62 defensive snaps, No. 1 among defensive lineman and No. 6 on the team with the B dB hit...At San Francisco (Sept. 26): Played on 62 defensive snaps, No. 1 among defensive lineman and No. 6 on the team. Recorded two tackles (one solo), a sack and a QB hit...At San Graven point lead with the team with the ball at the GB 44-yard line, sacked QB Jimmy Garoppolo for a loss of 10 yards. Garroppolo attempted to throw the ball but threw it backwards and it was recovered by LB De'Vondre Campbell and returned to the 53-yard line, K Mason Crosby hit a 38-yard field goal on the ensuing drive to give the Packers sit, point lead with under three minutes left **115burgh (Oct. 3)**: Finished with four tackles (one solo), a tackle for a loss, a QB hit and recovered a fumble forced by DL Kingsley Keke on QB Ben Roethilsberger that gave GB the ball at the PIT 23-yard line. The ensuind function point for a with under three solor 4... 27 lead in the second quarter line. The ensuing drive resulted in a TD to give the Packers a 14-7 lead in the second quarter.

## **REGULAR-SEASON COMPARISON: DEFENSIVE - CINCINNATI BENGALS**

			1	ACKLES								I	NISC	
DATE OPP	W/L	GP/GS	TOT	SOLO	ASST	SACK	YDS.	INT	TFL	PD	QBH	TD	FF	FR
9/24/17 GB vs. CIN	W	S	6	3	3	0.0	0.0	0	1	0	0	0	0	0
TOTALS	1/0	1/1	6	3	3	0.0	0.0	0	1	0	0	0	0	0

## **KENNY CLARK'S NFL REGULAR-SEASON DEFENSIVE STATISTICS**

							TA	CKLES	5				NTERO	EPT	IONS	5				
YEAR	TEAM	GP	GS	TK	S	Α	TFL	YDS	SK	YDS	QBH	NO	YDS	LG	TD	PD	FF	FR	TD	YDS
2016	Packers	16	2	33	14	19	1	1	0.0	0.0	2	0	0	0	0	2	0	2	0	2
2017	Packers	15	15	78	39	39	6	24	4.5	26.5	6	0	0	0	0	1	2	0	0	0
2018	Packers	13	13	73	46	27	11	48	6.0	43.0	9	0	0	0	0	3	1	2	0	0
2019	Packers	16	16	89	52	37	11	34	6.0	36.5	28	0	0	0	0	0	1	0	0	0
2020	Packers	13	13	42	28	14	3	14	2.0	12.0	6	0	0	0	0	0	0	0	0	0
2021	Packers	4	4	17	8	9	1	2	1.0	15.0	3	0	0	0	0	0	0	1	0	0
NFL TO	DTALS	77	63	332	187	145	33	123	19.5	133.0	54	0	0	0	0	6	4	5	0	2

### **KENNY CLARK'S NFL POSTSEASON DEFENSIVE STATISTICS**

							T/	CKLES	3				NTER	EPT	IONS					
YEAR	TEAM	GP	GS	TK	S	Α	TFL	YDS	SK	YDS	QBH	NO	YDS	LG	TD	PD	FF	FR	TD	YDS
2016	Packers	3	0	9	5	4	1	2	0.0	0.0	0	0	0	0	0	0	0	0	0	0
2019	Packers	2	2	7	5	2	1	2	1.0	2.0	3	0	0	0	0	0	0	0	0	0
2020	Packers	2	2	11	6	5	2	11	2.5	15.5	3	0	0	0	0	0	0	0	0	0
NFL T	DTALS	7	4	27	16	11	4	15	3.5	17.5	6	0	0	0	0	0	0	0	0	0

## SINGLE-GAME HIGHS: DEFENSIVE

Total Tackles	10 at Washington Football Team, Sep 23, 2018 10 at Minnesota Vikings, Oct 15, 2017	Forced Fumbles	1 vs. Minnesota Vikings, Sep 15, 2019 1 vs. Buffalo Bills, Sep 30, 2018
Sacks	2.0 vs. Chicago Bears, Dec 15, 2019		2 more at 1.
	2.0 at Los Angeles Rams, Oct 28, 2018	Fumble Recoveries	1 vs. Pittsburgh Steelers, Oct 03, 2021
	1 more at 2.0.		1 vs. Buffalo Bills, Sep 30, 2018
Passes Defensed	1 vs. Arizona Cardinals, Dec 02, 2018		3 more at 1.
	1 at Washington, Sep 23, 2018	Tackles For Loss	4 at Los Angeles Rams, Oct 28, 2018
	4 more at 1.		3 vs. Chicago Bears, Dec 15, 2019

NFL debut: at Jacksonville, 9/11/16

First NFL start: vs. Detroit, 9/25/16 First NFL sack: vs. Tampa Bay, 12/3/17 (J.Winston)

**CAREER TRANSACTIONS** 2016 - Selected by Green Bay Packers in the first round (27th overall) of '16 NFL Draft, April 28...Signed first contract, June 17. 2018 - Placed on injured reserve (elbow), Dec. 25. 2020 - Signed contract extension, Aug. 15.

2021	GXG REGU	LAR SEA	SON	(PA	CK	ERS	)			
DATE	OPPONENT	P/S	TK S A	SK	YDS	INT	Ρ́D	FF	FR	TD
09/12	at Saints	S	532	0.0	0.0	0	0	0	0	0
09/20	Lions	S	523	0.0	0.0	0	0	0	0	0
09/26	at 49ers	S	321	1.0	15.0	0	0	0	0	0
10/03	Steelers	S	413	0.0	0.0	0	0	0	1	0
2021 T	OTALS	4-4	1789	1.0	15.0	0	0	0	1	0



Ht: 5-10 | Wt: 192 | Born: August 22, 1990 | NFL Games Played/Started: 134/81 | Acquired: T-21 (via HOU)

### AT A GLANCE

- Was acquired by the Packers in July 2021 in a trade with Houston after playing one season for the Texans (2020) and one with the Dallas Cowboys. Played for Green Bay for the first eight seasons of his NFL career (2011-18). Ranks No. 7 in franchise history in receptions (479), No. 11 in receiving yards (5,651) and tied for No. 11 in touchdown 33
- 33 catches (43)
- catcutes (43).
   » Is one of just six players in team history to register 60-plus receptions in four consecutive seasons (2014-17).
   Posted career highs in catches (91), receiving yards (1,287) and receiving TDs (12) in 2014 on the way to earning his first career Pro Bowl selection (injury replacement for WR Dez Bryant).
   » Set a franchise single-season record with a league-high 2,342 combined net yards in 2012, topping the previous team mark of 2,250 yards by RB Ahman Green in 2003.
   » Posted 954 receiving yards and 964 kickoff return yards in 2012 and remains the only player in NFL history to register 900-plus yards in each category in the same season.
- plus yards in each category in the same season.

2021 SEASON: Has appeared in all four games and has posted nine receptions for 127 yards (14.1 avg.) and two TDs along with one carry for 1 yard...Has posted six receptions for 91 yards (15.2 avg.) and a TD on third down, with all six catches picking up first downs...Of his nine receptions on the season, eight have picked up first downs, an 88.9 percentage that leads the NFL...Al New Orleans (Sept. 12): Appeared on 15 offensive snaps and posted a 32-yard reception, hauling in a pass from QB Jordan Love to the New Orleans 30 with just over three minutes remaining in the game...Vs. Detroit (Sept. 20): Played 12 snaps on offense, posting three receptions for 26 yards (8.7 avg.), including a 14-yard grab over the middle to convert a third-and-14 to the Green Bay 35 in the third quarter...Al San Francisco (Sept. 26): Appeared on 21 snaps on offense...Vs. Pittsburgh (Oct. 3): Played 33 snaps and caught five passes for 69 yards (13.8 avg.) and two TDs, his first multi-1D game since he posted three TD catches with Green Bay vs. Kansas City on Sept. 28, 2015. His first four catches of the day came on third down, picking up first dawn on all four and racking up 68 receiving yards (17.0 avg.). On a third-and-10 with just under 11 minutes remaining in the first half, found an opening to haul in the pass from QB Aaron Rodgers and take it in for the 23-yard score. Found the end zone again with 4:46 remaining in the third quarter for a 1-yard TD pass from Rodgers.

## **REGULAR-SEASON COMPARISON: RECEIVING - CINCINNATI BENGALS**

DATE OPP	W/L G	GP/GS	REC	YDS.	AVG.	TD	LG	TGTS	YAC
9/22/13 GB @ CIN	L	S	5	54	10.8	0	26	11	20
TOTALS	0/1	1/1	5	54	10.8	0	26	11	20

RAN	DALL COE	B'S NFL	. REG	ULAR-S	EASON	RUSHIN	G/REC	EIVIN	G STAT	ISTICS			
					REC	EIVING				RUS	SHING		
DATE	TEAM	GP	GS	NO.	YDS.	AVG.	LG	TD	NO.	YDS.	AVG.	LG	TD
2011	Packers	15	0	25	375	15.0	61	1	2	5	2.5	4	0
2012	Packers	15	8	80	954	11.9	39t	8	10	132	13.2	28	0
2013	Packers	6	4	31	433	14.0	48t	4	4	78	19.5	67	0
2014	Packers	16	16	91	1,287	14.1	70t	12	11	37	3.4	12	0
2015	Packers	16	15	79	829	10.5	53t	6	13	50	3.8	12	0
2016	Packers	13	10	60	610	10.2	47	4	10	33	3.3	14	0
2017	Packers	15	14	66	653	9.9	46	4	9	17	1.9	10	0
2018	Packers	9	6	38	383	10.1	75t	2	0	0	0.0	0	0
2019	Cowboys	15	6	55	828	15.1	59	3	3	11	3.7	7	0
2020	Texans	10	2	38	441	11.6	34	3	0	0	0.0	0	0
2021	Packers	4	0	9	127	14.1	32	2	1	1	1.0	1	0
NFL T	DTALS	134	81	572	6,920	12.1	75t	49	63	364	5.8	67	0

#### RANDALL COBB'S NFL POSTSEASON RUSHING/RECEIVING STATISTICS

					REC	EIVING				RUS	SHING		
DATE	TEAM	GP	GS	NO.	YDS.	AVG.	LG	TD	NO.	YDS.	AVG.	LG	TD
2011	Packers	1	0	3	38	12.7	21	0	0	0	0.0	0	0
2012	Packers	2	2	6	31	5.2	8	0	4	29	7.3	19	0
2013	Packers	1	1	2	51	25.5	26	0	1	1	1.0	1	0
2014	Packers	2	2	15	178	11.9	31	1	2	5	2.5	3	0
2015	Packers	2	2	3	38	12.7	15	1	5	24	4.8	9	0
2016	Packers	3	3	18	260	14.4	42t	3	0	0	0.0	0	0
NFL T	DTALS	11	10	47	596	12.7	42t	5	12	59	4.9	19	0

## RANDALL COBB'S NFL REGULAR-SEASON RETURN STATISTICS

			KICKOF	F RETURNS		PUNT RETURNS						
DATE	TEAM	RET.	YDS.	AVG.	LG	TD	NO.	FC	YDS.	AVG.	LG	TD
2011	Packers	34	941	27.7	108t	1	26	18	295	11.3	80t	1
2012	Packers	38	964	25.4	46	0	31	21	292	9.4	75t	1
2013	Packers	1	10	10.0	10	0	3	5	23	7.7	16	0
2014	Packers	1	0	0.0	0	0	14	9	112	8.0	24	0
2015	Packers	0	0	0.0	0	0	4	4	10	2.5	10	0
2016	Packers	0	0	0.0	0	0	4	4	54	13.5	23	0
2017	Packers	0	0	0.0	0	0	0	0	0	0.0	0	0
2018	Packers	0	0	0.0	0	0	7	6	46	6.6	17	0
2019	Cowboys	2	11	5.5	11	0	4	9	34	8.5	14	0
2020	Texans	0	0	0.0	0	0	0	0	0	0.0	0	0
2021	Packers	0	0	0.0	0	0	0	0	0	0.0	0	0
NFL T	DTALS	76	1,926	25.3	108t	1	93	76	866	9.3	80t	2

## RANDALL COBB'S NFL POSTSEASON RETURN STATISTICS

			KICKOFI	F RETURNS	PUNT RETURNS							
DATE	TEAM	RET.	YDS.	AVG.	LG	TD	NO.	FC	YDS.	AVG.	LG	TD
2011	Packers	2	51	25.5	27	0	1	0	16	16.0	16	0
2012	Packers	4	71	17.8	27	0	5	0	17	3.4	6	0
2013	Packers	4	87	21.8	23	0	0	0	0	0.0	0	0
2014	Packers	2	28	14.0	23	0	0	0	0	0.0	0	0
2015	Packers	0	0	0.0	0	0	0	0	0	0.0	0	0
2016	Packers	0	0	0.0	0	0	0	2	0	0.0	0	0
NFL TO	DTALS	12	237	19.8	27	0	6	2	33	5.5	16	0

## SINGLE-GAME HIGHS: RUSHING/RECEIVING

Rush Attempts	5 vs. Chicago Bears, Oct 20, 2016 4 at Chicago Bears, Nov 12, 2017 1 more at 4.	Kickoff Return TDs Fair Catches	1 vs. New Orleans Saints, Sep 08, 2011 3 vs. Chicago Bears, Sep 09, 2018 3 at Minnesota Vikings, Nov 22, 2015
Rushing Yards	72 vs. Detroit Lions, Oct 06, 2013		2 more at 3.
Longest Runs	29 vs. Arizona Cardinals, Nov 04, 2012 67 vs. Detroit Lions, Oct 06, 2013	Punt Return Yards	80 vs. San Francisco 49ers, Sep 09, 2012 80 vs. Minnesota Vikings, Nov 14, 2011
	28 vs. Chicago Bears, Sep 13, 2012	Longest Punt Return	80t vs. Minnesota Vikings, Nov 14, 2011
Receptions	11 vs. Chicago Bears, Oct 20, 2016	Dural Distance	75t vs. San Francisco 49ers, Sep 09, 2012
Receiving Yards	11 at Tampa Bay Buccaneers, Dec 21, 2014 142 vs. Chicago Bears, Sep 09, 2018	Punt Returns	5 at Chicago Bears, Sep 25, 2011 4 at Washington, Sep 23, 2018
	131 at Tampa Bay Buccaneers, Dec 21, 2014		2 more at 4.
Longest Receptions	75t vs. Chicago Bears, Sep 09, 2018	Punt Return TDs	1 vs. San Francisco 49ers, Sep 09, 2012
	70t at New Orleans Saints, Oct 26, 2014		1 vs. Minnesota Vikings, Nov 14, 2011
Receiving TDs	3 vs. Kansas City Chiefs, Sep 28, 2015	Most TDs	3 vs. Kansas City Chiefs, Sep 28, 2015
	2 vs. Pittsburgh Steelers, Oct 03, 2021 6 more at 2.		2 vs. Pittsburgh Steelers, Oct 03, 2021 7 more at 2.
All-Purpose Yards	230 vs. San Francisco 49ers, Sep 09, 2012 227 at New York Giants, Nov 25, 2012	Receiving Average	28.8 at Detroit Lions, Nov 17, 2019 28.0 at Washington Football Team, Nov 20, 2016
Kickoff Returns	6 at New York Giants, Nov 25, 2012	Punt Return Average	26.7 vs. San Francisco 49ers, Sep 09, 2012
	5 at San Diego Chargers, Nov 06, 2011		20.0 vs. Minnesota Vikings, Nov 14, 2011
Kickoff Return Yards	156 at New York Giants, Nov 25, 2012	Kickoff Return Average	31.7 at Indianapolis Colts, Oct 07, 2012
	135 vs. New Orleans Saints, Sep 08, 2011		30.0 vs. Arizona Cardinals, Nov 04, 2012
Longest Kickoff Return	108t vs. New Orleans Saints, Sep 08, 2011		
	55 vs. Minnesota Vikings, Nov 14, 2011		

## **100-YARD RECEIVING GAMES (15): REGULAR-SEASON**

DATE	TEAM	NO.	YDS.	AVG.	LG	TD
		NU.				
10/14/12	at Texans	1	102	14.6	24	0
12/09/12	LIONS	7	102	14.6	38	0
12/16/12	at Bears	6	115	19.2	31	0
09/08/13	at 49ers	7	108	15.4	38	1
09/15/13	WASHINGTON	9	128	14.2	35t	1
09/28/14	at Bears	7	113	16.1	46	2
10/19/14	PANTHERS	6	121	20.2	47	1
10/26/14	at Saints	5	126	25.2	70t	1
11/16/14	EAGLES	10	129	12.9	22	0
12/21/14	at Buccaneers	11	131	11.9	30	0
09/20/15	SEAHAWKS	8	116	14.5	25	0
10/09/16	GIANTS	9	108	12.0	21	0
09/09/18	BEARS	9	142	15.8	75t	1
11/10/19	VIKINGS	6	106	17.7	24	1
11/17/19	at Lions	4	115	28.8	49	1

**100-YARD RECEIVING GAMES (2): POSTSEASON** 

DATE	TEAM	NO.	YDS.	AVG.	LG	TD
01/11/15	COWBOYS	8	116	14.5	31	0
01/08/17	GIANTS	5	116	23.2	42t	3

NFL debut: vs. New Orleans, 9/8/11 First NFL start: at Houston, 10/14/12 First NFL TD: vs. New Orleans, 9/8/11 (A. Rodgers)

CAREER TRANSACTIONS 2011 - Selected by Green Bay Packers in the second round (64th overall) of '11 NFL Draft, April 29...Signed first contract, July 29. 2015 - Resigned contract extension with Green Bay. 2019 - Signed as unrestricted free agent with Dallas Cowboys, March 21. 2020 - Signed as unrestricted free agent with Houston Texans, April 1. 2021 - Traded from the Houston Texans to Green Bay Packers, July 28.

### 2021 GXG REGULAR SEASON (PACKERS)

			REC	EIVING		
DATE OPPONENT	P/S	NO.	YDS.	AVG.	LG	TD
09/12 at Saints	Р	1	32	32.0	32	0
09/20 Lions	P	3	26	8.7	14	0
09/26 at 49ers	P	0	0	0.0	0	0
10/03 Steelers	Р	5	69	13.8	25	2
2021 TOTALS	4-0	9	127	14.1	32	2



Ht: 6-1 | Wt: 207 | Born: September 3, 1984 | NFL Games Played/Started: 228/0 | Acquired: D6c-07

## AT A GLANCI

- » With 1,711 career points, ranks No. 1 on the all-time franchise scoring list, having surpassed K Ryan Longwell (1,054) in
- With T/TT cater points, rains no. To in the another national control in the another national solution of the points (as a points) (as a points)
- » Has kicked the eight longest field goals in franchise history (58-yarder in 2011, two 57-yarders in 2013 and one in 2020, 56-yarders in 2010, 2011 and 2015, 55-yarder in 2014).
- Variets in 2010, 2011 and 2015, 35-yarder in 2014). Among kickers with 50-juic career attempts, ranks No. 1 in franchise history with a field-goal percentage of 82.0 (351/428). Set a single-season franchise record (min. one attempt per game) for FG percentage when he connected on all 16 attempts in 2020 (100.0 pct), eclipsing his mark (2019) and K Jan Stenerud's mark (1981) of 91.67 pct. (22 of 24). Registered a franchise-record 10 straight 100-point seasons (2007-16), one of only three players in NFL history to register 100-plus points in 10-plus consecutive seasons (Jason Elam, 16, 1993-2008; Adam Vinatieri, 13, 1996-2008). Set a new club record in Week 4 of 2021, with 24 consecutive field goals made (2019-21), breaking his own mark set from »
- »
- (2010-11, 23) 33
- Is the only player in franchise history to record five FGs in a game three times in his career (Week 5 vs. Detroit in 2013, Week 11 at Minnesota in 2015. Week 2 vs. Minnesota in 2018). 33
- Holds the NFL postseason record for most consecutive FGs made with 23 straight from 2010-16.
- Has scored 159 points during his career in the postseason, No. 1 in team history and No. 4 in NFL playoff annals.

2010-11 (23).

## **REGULAR-SEASON COMPARISON: KICKING - CINCINNATI BENGALS**

DATE OPP	W/L GP/	GS FGA	FGM	PCT	LONG	XPA	XPM	PTS	1-19	20-29	30-39	40-49	50+	KO	TB
9/20/09 GB vs. CIN	L P	1	2	50%	45	3	3	6	0-0	0-0	0-0	1-1	0-0	5	1
9/22/13 GB @ CIN	L P	3	3	100%	41	3	3	12	1-1	0-0	0-0	0-0	0-0	0	0
9/24/17 GB vs. CIN	W P	2	2	100%	28	3	3	9	0-0	1-1	0-0	0-0	0-0	6	5
TOTALS	1/2 3/0	) 6	7	116.7%	45	9	9	27	1-1	1-1	0-0	1-1	0-0	11	6

MAS	ON CROS	BY'S NF	L REGUL	AR-SEAS	ON KICK	ING S	TATISTI	CS			
DATE	TEAM	GP	FGM	FGA	PCT.	LG	ХР	XPA	PCT.	BLK	PTS
2007	Packers	16	31	39	79.5	53	48	48	100.0	1	141
2008	Packers	16	27	34	79.4	53	46	46	100.0	2	127
2009	Packers	16	27	36	75.0	52	48	49	98.0	0	129
2010	Packers	16	22	28	78.6	56	46	46	100.0	2	112
2011	Packers	16	24	28	85.7	58	68	69	98.6	0	140
2012	Packers	16	21	33	63.6	54	50	50	100.0	0	113
2013	Packers	16	33	37	89.2	57	42	42	100.0	0	141
2014	Packers	16	27	33	81.8	55	53	55	96.4	3	134
2015	Packers	16	24	28	85.7	56	36	36	100.0	1	108
2016	Packers	16	26	30	86.7	53	44	47	93.6	1	122
2017	Packers	16	15	19	78.9	50	33	35	94.3	1	78
2018	Packers	16	30	37	81.1	53	34	36	94.4	0	124
2019	Packers	16	22	24	91.7	54	40	41	97.6	0	106
2020	Packers	16	16	16	100.0	57	59	63	93.7	0	107
2021	Packers	4	6	6	100.0	54	11	11	100.0	0	29
NFL T	DTALS	228	351	428	82.0	58	658	674	97.6	11	1,711

MAS	ON CROS	SBY'S NE	EL POSTS	EASON	KICKING	STATI	STICS				
DATE	TEAM	GP	FGM	FGA	PCT.	LG	XP	XPA	PCT.	BLK	PTS
2007	Packers	2	2	2	100.0	37	8	8	100.0	0	14
2009	Packers	1	1	2	50.0	20	6	6	100.0	0	9
2010	Packers	4	3	4	75.0	43	16	16	100.0	0	25
2011	Packers	1	2	2	100.0	47	2	2	100.0	0	8
2012	Packers	2	2	2	100.0	31	7	7	100.0	0	13
2013	Packers	1	2	2	100.0	34	2	2	100.0	0	8
2014	Packers	2	7	7	100.0	48	3	3	100.0	0	24
2015	Packers	2	4	4	100.0	43	5	5	100.0	0	17
2016	Packers	3	3	4	75.0	56	10	10	100.0	0	19
2019	Packers	2	0	0	0.0	0	6	6	100.0	0	6
2020	Packers	2	4	4	100.0	39	4	4	100.0	0	16
NFL TO	DTALS	22	30	33	90.9	56	69	69	100.0	0	159

MAS	ON CROS	BY'S NFL	REGUL	AR-SEAS	ON FIE	LD-GOAL	ACCUR	ACY STA	TISTICS		
DATE	TEAM	1-19	PCT.	20-29	PCT.	30-39	PCT.	40-49	PCT.	50+	PCT.
2007	Packers	1-1	100.0	8-8	100.0	10-11	90.9	9-14	64.3	3-5	60.0
2008	Packers	1-1	100.0	8-8	100.0	10-13	76.9	5-6	83.3	3-6	50.0
2009	Packers	1-1	100.0	13-13	100.0	7-9	77.8	4-7	57.1	2-6	33.3
2010	Packers	1-1	100.0	7-8	87.5	4-5	80.0	8-10	80.0	2-4	50.0
2011	Packers	1-1	100.0	4-5	80.0	14-14	100.0	3-5	60.0	2-3	66.7
2012	Packers	0-0	0.0	5-5	100.0	5-7	71.4	9-12	75.0	2-9	22.2
2013	Packers	1-1	100.0	13-13	100.0	8-8	100.0	6-8	75.0	5-7	71.4
2014	Packers	0-0	0.0	7-7	100.0	11-12	91.7	5-7	71.4	4-7	57.1
2015	Packers	1-1	100.0	7-7	100.0	4-4	100.0	8-11	72.7	4-5	80.0
2016	Packers	1-1	100.0	6-6	100.0	13-15	86.7	5-6	83.3	1-2	50.0
2017	Packers	0-0	0.0	8-8	100.0	2-4	50.0	4-4	100.0	1-3	33.3
2018	Packers	0-0	0.0	4-4	100.0	10-11	90.9	11-15	73.3	5-7	71.4
2019	Packers	1-1	100.0	2-2	100.0	11-11	100.0	7-8	87.5	1-2	50.0
2020	Packers	1-1	100.0	1-1	100.0	5-5	100.0	5-5	100.0	4-4	100.0
2021	Packers	0-0	0.0	2-2	100.0	2-2	100.0	0-0	0.0	2-2	100.0
NFL TO	DTALS	10-10	100.0	95-97	97.9	116-131	88.5	89-118	75.4	41-72	56.9

MAS	ON CROS	SBY'S NFL	POSTSE	ASON FI	ELD-GOA	AL ACCU	RACY ST	FATISTIC	:s		
DATE	TEAM	1-19	PCT.	20-29	PCT.	30-39	PCT.	40-49	PCT.	50+	PCT.
2007	Packers	0-0	0.0	0-0	0.0	2-2	100.0	0-0	0.0	0-0	0.0
2009	Packers	0-0	0.0	1-1	100.0	0-0	0.0	0-0	0.0	0-1	0.0
2010	Packers	0-0	0.0	1-1	100.0	1-1	100.0	1-1	100.0	0-1	0.0
2011	Packers	0-0	0.0	0-0	0.0	1-1	100.0	1-1	100.0	0-0	0.0
2012	Packers	0-0	0.0	1-1	100.0	1-1	100.0	0-0	0.0	0-0	0.0
2013	Packers	0-0	0.0	1-1	100.0	1-1	100.0	0-0	0.0	0-0	0.0
2014	Packers	2-2	100.0	0-0	0.0	1-1	100.0	4-4	100.0	0-0	0.0
2015	Packers	0-0	0.0	2-2	100.0	1-1	100.0	1-1	100.0	0-0	0.0
2016	Packers	0-0	0.0	0-0	0.0	1-1	100.0	0-1	0.0	2-2	100.0
2019	Packers	0-0	0.0	0-0	0.0	0-0	0.0	0-0	0.0	0-0	0.0
2020	Packers	0-0	0.0	3-3	100.0	1-1	100.0	0-0	0.0	0-0	0.0
NFL TO	DTALS	2-2	100.0	9-9	100.0	10-10	100.0	7-8	87.5	2-4	50.0

## SINGLE-GAME HIGHS: KICKER

Field Goals Made	5 vs. Minnesota Vikings, Sep 16, 2018 5 at Minnesota Vikings, Nov 22, 2015 1 more at 5.
Field Goal Attempts	6 vs. Minnesota Vikings, Sep 16, 2018 5 at Detroit Lions, Oct 07, 2018 5 more at 5.
Longest Field Goals Made	58 at Minnesota Vikings, Oct 23, 2011 57 at Detroit Lions, Dec 13, 2020 2 more at 57.
PATs Made	7 vs. Chicago Bears, Nov 09, 2014 7 vs. Tennessee Titans, Dec 23, 2012 1 more at 7.
PAT Attempts	7 vs. Chicago Bears, Nov 09, 2014 7 vs. Tennessee Titans, Dec 23, 2012 1 more at 7.

Points	17 vs. Minnesota Vikings, Sep 16, 2018 16 at Minnesota Vikings, Nov 22, 2015
Special Teams Tackles	2 more at 16. 2 at Dallas Cowboys, Nov 29, 2007 1 at Detroit Lions, Dec 13, 2020 24 more at 1
Kickoff Average	70.8 vs. Minnesota Vikings, Sep 08, 2008 70.7 vs. San Diego Chargers, Sep 23, 2007
Extra Point Attempt Percentage	100.0 vs. Detroit Lions, Sep 20, 2021 100.0 at Chicago Bears, Jan 03, 2021 
Field Goal Percentage	100.0 vs. San Francisco 49ers, Oct 15, 2018 100.0 at Minnesota Vikings, Nov 22, 2015 7 more at 100.0.

NFL debut: vs. Philadelphia, 9/9/07 First NFL field goal: vs. Philadelphia, 9/9/07 (53 yards)

CAREER TRANSACTIONS 2007- Selected by Green Bay Packers as third of three choices in the sixth round (193rd overall) of '07 NFL Draft, April 29...Signed first contract, July 23. 2011 - Re-signed by Packers as unrestricted free agent, July 30. 2016 - Signed contract extension, March 2. 2020 - Signed contract extension, Feb. 24.

				FIELD GO	ALS			EXT	RA POINTS		
DATE	OPPONENT		FGM	FGA	PCT	LG	ХР	XPA	PCT	BLK	PTS
09/12	at Saints	Р	1	1	100.0	39	0	0	0.0	0	3
09/20	Lions	Р	0	0	0.0	0	5	5	100.0	0	5
09/26	at 49ers	Р	3	3	100.0	54	3	3	100.0	0	12
10/03	Steelers	Р	2	2	100.0	29	3	3	100.0	0	9
2021 T	2021 TOTALS 4		6	6	100.0	54	11	11	100.0	0	29



Ht: 6-2 | Wt: 243 | Born: June 3, 1997 | NFL Games Played/Started: 7/2 | Acquired: FA-20

### AT A GLANCE

- » Appeared in five games with two starts as a rookie for the Packers in 2020, posting two catches for 26 yards (13.0 avg.) and a TD and two tackles on special teams.
- » Was signed to Green Bay's practice squad on Oct. 12, 2020. Was a gameday elevation from the practice squad vs. Philadelphia in Week 13 and then was signed to the 53-man roster on Dec. 12. 33
- Entered the NFL as an undrafted free agent with the Indianapolis Colts on Aug. 26, 2020, before being waived on Sept. 5. Played in 35 games with six starts during his collegiate career, spending one season at Indiana State (2019) and two seasons at lowa (2017-18).

2021 SEASON: Has appeared in two games, seeing time on offense and special teams... Was placed on injured reserve (hip) on Sept. 25...At New Orleans (Sept. 12): Played 19 snaps on offense and 11 on special teams... Vs. Detroit (Sept. 20): Appeared on a career-high 29 plays on offense and 11 on special teams.

DOM	INIQUE D	AFNEY'S	NFL	REGUL	AR-SEA	SON RU	SHING	S/REC	EIVING	STATIS	TICS		
					RUS	SHING							
DATE	TEAM	GP	GS	NO.	YDS.	AVG.	LG	TD	NO.	YDS.	AVG.	LG	TD
2020	Packers	5	2	2	26	13.0	13t	1	0	0	0.0	0	0
2021	2021 Packers 2 0				0	0.0	0	0	0	0	0.0	0	0
NFL TO	DTALS	7	2	2	26	13.0	13t	1	0	0	0.0	0	0

## DOMINIQUE DAFNEY'S NFL POSTSEASON RUSHING/RECEIVING STATISTICS

						RUS	SHING						
DATE	TEAM	GP	GS	NO.	YDS.	AVG.	LG	TD	NO.	YDS.	AVG.	LG	TD
2020	Packers	2	0	0	0	0.0	0	0	0	0	0.0	0	0
NFL T	FL TOTALS 2			0	0	0.0	0	0	0	0	0.0	0	0

# SINGLE-GAME HIGHS: RECEIVING

Receptions	1 at Chicago Bears, Jan 03, 2021	All-Purpose Yards	13 at Chicago Bears, Jan 03, 2021
	1 vs. Tennessee Titans, Dec 27, 2020		13 vs. Tennessee Titans, Dec 27, 2020
Receiving Yards	13 at Chicago Bears, Jan 03, 2021	Special Teams Tackles	1 at Chicago Bears, Jan 03, 2021
	13 vs. Tennessee Titans, Dec 27, 2020		1 vs. Tennessee Titans, Dec 27, 2020
Longest Receptions	13t at Chicago Bears, Jan 03, 2021	Most TDs	1 at Chicago Bears, Jan 03, 2021
	13 vs. Tennessee Titans, Dec 27, 2020		
Receiving TDs	1 at Chicago Bears, Jan 03, 2021		

#### SINGLE-GAME HIGHS - POSTSEASON: RUSHING

Kickoff Returns 1 vs. Tampa Bay Buccaneers, Jan 24, 2021

Special Teams Tackles 1 vs. Los Angeles Rams, Jan 16, 2021



Ht: 6-4 | Wt: 252 | Born: April 2, 1997 | NFL Games Played/Started: 8/0 | Acquired: FA-21 (PS-IND.)

### AT A GLANCE

33 Originally selected by the Jacksonville Jaguars in the sixth round (No. 206 overall) of the 2020 NFL Draft.

- Played in eight games as a rookie for the Jaguars in 2020.
   After being released by Jacksonville following the 2021 training camp, was signed to the Colts' practice squad on Sept. 3.
   In college, appeared in 48 games at Connecticut (2016-18) and Georgia Tech (2019), registering 64 receptions for 648 yards
- (10.1 avg.) and eight touchdowns.

2021 SEASON: Has appeared in one game, seeing time on special teams...Was signed by Green Bay on Sept. 28 off the Indianapolis Colts' practice squad...Vs. Pittsburgh (Oct. 3): Appeared on seven plays on special teams in his Green Bay debut.

# TYLER DAVIS' NFL REGULAR-SEASON RUSHING/RECEIVING STATISTICS

					REC	EIVING				RUS	SHING		
DATE	DATE TEAM GP GS NO.					AVG.	LG	TD	NO.	YDS.	AVG.	LG	TD
2020	Jaguars	8	0	0	0	0.0	0	0	0	0.0	0	0	
NFL T	NFL TOTALS 8		0	0	0	0.0	0	0	0	0	0.0	0	0

# 2021 GXG REGULAR SEASON (COLTS)

			ACON (C		EIVING				RUS	SHING		
DATE	OPPONENT	P/S	NO.	YDS.	AVG.	LG	TD	NO.	YDS.	AVG.	LG	TD
09/12	Seahawks					PF	RACTICE	SQUAD				
09/19	Rams					PF	RACTICE S	SQUAD				
09/26	at Titans					PF	RACTICE	SQUAD				
10/03	at Dolphins					N	OT ON RC	STER				
2021 T	OTALS	0-0	0	0	0.0	0	0	0	0	0.0	0	0
2020	GXG REGU	JLAR SE	ASON (J									
					EIVING					SHING		
DATE	OPPONENT	P/S	NO.	YDS.	AVG.	LG	TD	NO.	YDS.	AVG.	LG	TD
09/13	Colts					/E						
09/20	at Titans						INACTI	/E				
09/24	Dolphins	Р	0	0	0.0	0	0	0	0	0.0	0	0
10/04	at Bengals	Р	0	0	0.0	0	0	0	0	0.0	0	0
10/11	at Texans	Р	0	0	0.0	0	0	0	0	0.0	0	0
10/18	Lions	Р	0	0	0.0	0	0	0	0	0.0	0	0
10/25	at Chargers						INACTIV	/E				
11/08	Texans	Р	0	0	0.0	0	0	0	0	0.0	0	0
11/15	at Packers	Р	0	0	0.0	0	0	0	0	0.0	0	0
11/22	Steelers						INACTI	/E				
11/29	Browns						INACTI	/E				
12/06	at Vikings						INACTI	/E				
12/13	Titans						INACTIV	/E				
12/20	at Ravens	Р	0	0	0.0	0	0	0	0	0.0	0	0
12/27	Bears						INACTI	/E				
01/03	at Colts	Р	0	0	0.0	0	0	0	0	0.0	0	0
2020 T	OTALS	8-0	0	0	0.0	0	0	0	0	0.0	0	0



Ht: 6-2 | Wt: 238 | Born: February 14, 1997 | NFL Games Played/Started: 5/1 | Acquired: D3-20

### AT A GLANCE

- ast name is pronounced duh-gwa-rah.
- » Played in two games with one start as a rookie in 2020 and had one reception for 12 yards before sustaining a season-ending knee injury in Week 4 vs. Atlanta.
- Started in Week 1, becoming just the second rookie TE to start for the Packers in the season opener since the 1970 AFL-NFL merger (Richard Rodgers, 2014). »
- » Posted 1,117 receiving yards at the University of Cincinnati, joining Brent Celek (1,135 yards) as the only tight ends in school history to post 1,000-plus receiving yards. Registered 92 career receptions for the Bearcats, the most in school history by a tight end, with 77 of those catches coming in
- his final two seasons
- His 504 receiving yards as a senior in 2019 were the second most in a season by a TE in school annals, trailing only Travis Kelce's 722 yards in 2012. »

2021 SEASON: Has appeared in three games and has one reception for 4 yards...At New Orleans (Sept. 12): Appeared on five snaps on offense and six on special teams, departing the game after sustaining a concussion on the second play from scrimmage of the second half...Vs. Detroit (Sept. 20): Inactive (concussion)...At San Francisco (Sept. 26): Played 17 snaps on offense, posting a 4-yard reception, and six snaps on special teams...V. N: Pittsburgh (Oct. 3): Appeared on 24 plays on offense and 10 plays on special teams

## JOSIAH DEGUARA'S NFL REGULAR-SEASON RECEIVING STATISTICS

			RECEIVING												
DATE	TEAM	GP	GS	NO.	YDS.	AVG.	LG	TD							
2020	Packers	2	1	1	12	12.0	12	0							
2021	Packers	3	0	1	4	4.0	4	0							
NFL T	OTALS	5	1	2	16	8.0	12	0							

## SINGLE-GAME HIGHS: RECEIVING

Receptions 1 at Minnesota Vikings, Sep 13, 2020 Longest Receptions Receiving Yards 12 at Minnesota Vikings, Sep 13, 2020 All-Purpose Yards

12 at Minnesota Vikings, Sep 13, 2020 4 at San Francisco 49ers, Sep 26, 2021 12 at Minnesota Vikings, Sep 13, 2020

NFL debut/first start: at Minnesota, 9/13/20

First NFL reception: at Minnesota, 9/13/20 (12 yards, A.Rodgers)

## CAREER TRANSACTIONS

2020 - Selected by Green Bay Packers in the third round (94th overall) of '20 NFL Draft, April 24...Signed first contract, July 21...Placed on injured reserve (knee), Oct. 13.



- Posted a career-best 124 yards rushing and a career-high two TDs on 21 carries (5.9 avg.) last season vs. Tennessee in Week 16, becoming the first rookie in franchise history to rush for 120-plus yards and two TDs in a game. Became the youngest player in franchise history to rush for 100-plus yards and two TDs in a game.
- 33 33
- Appeared in 11 games as a rookie last season and had 242 rushing yards and two TDs on 46 carries (5.3 avg.). » Was a three-time All-Atlantic Coast Conference first-team selection and finished his career as Boston College's all-time leader
- Was a time third Alf-Mainto Guard Software in a creating sector and ministration and ministration and sector software as boston concepts and time todare in rushing yards (4,238), rushing touchdowns (38) and all-purpose yards (4,618).
   Was one of only two FBS players (Wisconsin RB Jonathan Taylor) to finish in the top 15 in the country in rushing yards per game each season from 2017-19.
   Earned third-team All-America recognition from *The Associated Press* in 2019 after rushing for a career-high 1,685 yards and the season from the team All-America recognition from the Associated Press in 2019 after rushing for a career-high 1,685 yards and the season from the team All-America recognition from the Associated Press in 2019 after rushing for a career-high 1,685 yards and the team all-America recognition from the Associated Press in 2019 after rushing for a career-high 1,685 yards and the team all-America recognition from team and team all team al
- tying his career best with 14 rushing TDs.

2021 SEASON: Has played in all four games, rushing for 136 yards on 30 carries (4.5 avg.) with five receptions for 39 yards (7.8 2021 SEASUM: has played in all four games, fushing for 136 yards on 30 carries (4.3 avg.), with new receptions for 39 yards (7.6 avg.), avg.), at New Orleans (Sept. 12): Saw 16 snaps of action on offense, leading the team with 19 rushing yards on four carries (4.8 avg.) while adding a 7-yard reception... **Vs. Detroit (Sept. 20):** Appeared on 19 plays on offense, carrying the ball five times for 18 yards (3.6 avg.) with an 8-yard reception... **At San Francisco (Sept. 26):** Played 18 snaps on offense, carrying the ball five times for 18 yards (3.0 avg.) with two receptions for 8 yards (4.0 avg.)...**Vs. Pittsburgh (Oct. 3):** Appeared on 29 snaps on offense and led the team with a season-high 81 yards rushing on 15 carries (5.4 avg.). Recorded a season-high five rushing first downs and racked up 56 yards on to the Pittsburgh 1-yard line in the third quarter, the longest run by a Packer this season, setting up a QB Aaron Rodgers TD pass to WR Randall Cobb on the next play.

## AJ DILLON'S NFL REGULAR-SEASON RUSHING/RECEIVING STATISTICS

					RU	SHING		REC	EIVING				
DATE	TEAM	GP	GS	NO.	YDS.	AVG.	LG	TD	NO.	YDS.	AVG.	LG	TD
2020	Packers	11	0	46	242	5.3	30t	2	2	21	10.5	16	0
2021	Packers	4	0	30	136	4.5	25	0	5	39	7.8	16	0
NFL T	IFL TOTALS 15		0	76	378	5.0	30t	2	7	60	8.6	16	0

## AJ DILLON'S NFL POSTSEASON RUSHING/RECEIVING STATISTICS

						REC	EIVING						
DATE	TEAM	GP	GS	NO.	YDS.	AVG.	LG	TD	NO.	YDS.	AVG.	LG	TD
2020					44	4.9	9	0	1	13	13.0	13	0
NFL T	OTALS	2	0	9	44	4.9	9	0	1	13	13.0	13	0

## SINGLE-GAME HIGHS: RUSHING/RECEIVING

Rush Attempts	21 vs. Tennessee Titans, Dec 27, 2020 15 vs. Pittsburgh Steelers, Oct 03, 2021	Receiving Yards	16 vs. Minnesota Vikings, Nov 01, 2020 8 at San Francisco 49ers, Sep 26, 2021
Rushing Yards	124 vs. Tennessee Titans, Dec 27, 2020		1 more at 8.
	81 vs. Pittsburgh Steelers, Oct 03, 2021	Longest Receptions	16 vs. Pittsburgh Steelers, Oct 03, 2021
Longest Runs	30t vs. Tennessee Titans, Dec 27, 2020		16 vs. Minnesota Vikings, Nov 01, 2020
	25 vs. Pittsburgh Steelers, Oct 03, 2021	All-Purpose Yards	129 vs. Tennessee Titans, Dec 27, 2020
Rushing TDs	2 vs. Tennessee Titans, Dec 27, 2020		97 vs. Pittsburgh Steelers, Oct 03, 2021
Receptions	2 at San Francisco 49ers, Sep 26, 2021	Most TDs	2 vs. Tennessee Titans, Dec 27, 2020
	1 vs. Detroit Lions, Sep 20, 2021	Rushing Average	5.9 vs. Tennessee Titans, Dec 27, 2020
	3 more at 1.		5.4 vs. Pittsburgh Steelers, Oct 03, 2021

NFL debut: at Minnesota, 9/13/20 First NFL touchdown: vs. Tennessee, 12/27/20 (30-yard run)

First NFL 100-yard game: vs. Tennessee, 12/27/20 (124 yards)

## CAREER TRANSACTIONS

2020 - Selected by Green Bay Packers in the second round (62nd overall) of '20 NFL Draft, April 24...Signed first contract, July 1...Placed on reserve/COVID-19, Nov. 2...Activated from reserve/COVID-19, Dec. 10...Activated from exempt/COVID-19, Dec. 12.



- 33 Played in eight contests for the Packers in 2020, recording five tackles (two solo).
- Registered a career-best three tackles (two solo) at Tampa Bay (Oct. 18, 2020.
   Selected by the Packers with the second of two selections in the seventh round (No. 242 overall) of the 2020 NFL Draft, a pick obtained from Baltimore in 2018 in exchange for RB Ty Montgomery.

2021 SEASON: Has played in all four games as a reserve on defense and on special teams, logging four tackles, a half-sack and three OB hits...At New Orleans (Sept. 12): Played a career-high 26 defensive snaps...Vs. Detroit (Sept. 20): Played on 13 defensive snaps, logging one tackle and his first career OB hit...At San Francisco (Sept. 26): Had two tackles (one solo), while adding a spilt sack with T.J. Slaton and also added two OB hits, a career best in both categories...Vs. Pittsburgh (Oct. 3): Played on 26 defensive snaps, recording one solo tackle.

#### JONATHAN GARVIN'S NFL REGULAR-SEASON DEFENSIVE STATISTICS

TACKLES INTERCEPTIONS YEAR TEAM GP GSİTKİSİAİTELİYDSİ SKİYDSİOBHİNDİYDSİLGİTDİPDİFFİFRİTDİYDSİ											ST			MI	SC											
YEAR	TEAM	GP	GS	TK	SA	TFL	YDS	SK	YDS	QBH	NO	YDS	LG	TD	PD	FF	FR	TD	YDS	ТΚ	S	A	FF	FR	S	Α
2020	Packers	8	0	5	2 3	0	0	0.0	0.0	0	0	0	0	0	0	0	0	0	0	0	0	0	0	0	0	0
2021	Packers	4	0	4	3 1	0	0	0.5	3.5	3	0	0	0	0	0	0	0	0	0	0	0	0	0	0	0	0
NFL TO	DTALS	12	0	9	5 4	0	0	0.5	3.5	3	0	0	0	0	0	0	0	0	0	0	0	0	0	0	0	0

### SINGLE-GAME HIGHS: DEFENSIVE

Total Tackles 3 at Tampa Bay Buccaneers, Oct 18, 2020 2 at San Francisco 49ers, Sep 26, 2021

Sacks 0.5 at San Francisco 49ers, Sep 26, 2021

#### **2021 GXG REGULAR SEASON (PACKERS)** P/S TK S A SK YDS INT PD FF FR TD DATE OPPONENT

2021 TOTALS		4-0	4310.5	3.5	0	0	0	0	0	
10/03	Steelers	Р	1100.0	0.0	0	0	0	0	0	
09/26	at 49ers		2110.5							
09/20	Lions	Р	1100.0	0.0	0	0	0	0	0	
09/12	at Saints	Р	0000.0	0.0	0	0	0	0	0	



Ht: 6-5 | Wt: 277 | Born: December 3, 1997 | NFL Games Played/Started: 35/8 | Acquired: D1a-19

## AT A GLANCE

- » Finished No. 2 on the team with five sacks and tied for No. 2 on the team with 11 QB hits last season. Also appeared in both postseason contests, finishing with 11/2 sacks (No. 2 on the team) and three QB hits (tied for No. 1 on the team)
- Played in all 16 games as a rookie in 2019 and finished No. 5 on the team with 19 QB pressures. Also registered 30 tackles (14 solo), two sacks, three tackles for a loss, a fumble recovery and seven QB hits.
- » Earned first-team All-Big Ten recognition from the league's coaches as a sophomore and as a junior at the University of
- Was named the 2015 All-USA Defensive Player of the Year by USA Today following his senior season at Paramus (N.J.) Catholic High School and was rated as the top prospect in the nation by Rivals.com, Scout.com and ESPN.

2021 SEASON: Has started all four contests in place of injured LB Za'Darius Smith and leads the team with 1.5 sacks and eight QB 2021 SEASUM: has started an lour contests in place of injured LB 2a barlus Smint and teads the team with 1.5 stacks and eight OB hits (tied for No. 4 in the NFL) while also registering nine tackles (four solo) and a tackle for a loss...At New Orleans (Sept. 12): Played 37 snaps on defense and led the team with two QB hits...Vs. Detroit (Sept. 20): Played 44 snaps, registering two tackles (both solo) and led the team with two QB hits...At San Francisco (Sept. 26): Played on 51 defensive snaps, posting a tackle (assist), a half-sack and two QB hits. Early in the fourth quarter, combined with LB Oren Burks to sack QB Jimmy Garropolo for a loss of 4 yards to force a third-and-15...Vs. Pittsburgh (Oct. 3): Played on 38 snaps, tring his career high with six tackles while setting a career high with four solo tackles. Also led the team with two QB hits, registered a tackle for a loss and sacked QB Ben Roehtlisbegr for a loss of 6 yards in the fourth quarter. The sack forced a second-and-16, and two plays later the Steelers turned it over on downs as they failed to convert a fourth-and-5

## **RASHAN GARY'S NFL REGULAR-SEASON DEFENSIVE STATISTICS**

							T/	CKLI	ES			IN	TERC	EPT	101	IS						_	ST	ſ		MI	SC
YEAR	TEAM	GP	GS	ΤK	S	A	TFL	YDS	SK	YDS	QBH	NO	YDS	LG	TD	PD	FF	FR	TD	YDS	ΤK	S	Α	FF	FR	S	A
2019	Packers	16	0	30	14	16	3	16	2.0	13.0	7	0	0	0	0	0	0	1	0	0	0	0	0	0	0	0	0
2020	Packers	15	4	35	19	16	5	27	5.0	31.0	11	0	0	0	0	1	0	1	0	1	0	0	0	0	0	0	0
2021	Packers	4	4	9	4	5	1	6	1.5	8.0	8	0	0	0	0	0	0	0	0	0	0	0	0	0	0	0	0
NFL T	OTALS	35	8	74	37	37	9	49	8.5	52.0	26	0	0	0	0	1	0	2	0	1	0	0	0	0	0	0	0

# RASHAN GARY'S NFL POSTSEASON DEFENSIVE STATISTICS

						T	ACKL	.ES			IN	TERC	EPT		S							<b>S</b> 1			MIS	SC
YEAR	TEAM	GP	GS	TK	S A	TFL	YDS	SK	YDS	QBH	NO	YDS	LG	TD	PD	FF	FR	TD	YDS	TK	S	Α	FF	FR	S	Α
2019	Packers	2	0	2	0 2	0	0	0.0	0.0	0	0	0	0	0	0	0	0	0	0	0	0	0	0	0	0	0
2020	Packers	2	0	5	3 2	1	4	1.5	8.5	3	0	0	0	0	0	0	0	0	0	0	0	0	0	0	0	0
NFL T	DTALS	4	0	7	3 4	1	4	1.5	8.5	3	0	0	0	0	0	0	0	0	0	0	0	0	0	0	0	0

## SINGLE-GAME HIGHS: DEFENSIVE

Total Tackles	6 vs. Pittsburgh Steelers, Oct 03, 2021 6 at Chicago Bears, Jan 03, 2021 1 more at 6.
Sacks	1.5 vs. Philadelphia Eagles, Dec 06, 2020
Passes Defensed	1.5 vs. Detroit Lions, Sep 20, 2020 1 at Indianapolis Colts, Nov 22, 2020

Fumble Recoveries Tackles For Loss

1 at Chicago Bears, Jan 03, 2021 1 vs. Denver Broncos, Sep 22, 2019 1 vs. Pittsburgh Steelers, Oct 03, 2021 1 at Chicago Bears, Jan 03, 2021 ....7 more at 1.

NFL debut: at Chicago, 9/5/19 First NFL sack: vs. Denver, 9/22/19 (J.Flacco)

CAREER TRANSACTIONS 2019 - Selected by Green Bay Packers as first of two choices in the first round (12th overall) of '19 NFL Draft, April 25...Signed first contract. May 3.

2021	GXG REGU	LAR SEA	SON	(PA	<b>CK</b>	ER	5)			
DATE	OPPONENT	P/S	TK S A	SK	YDS	INT	PD	FF	FR	TD
09/12	at Saints	S	000	0.0	0.0	0	0	0	0	0
09/20	Lions	S	202	0.0	0.0	0	0	0	0	0
09/26	at 49ers	S	101	0.5	2.0	0	0	0	0	0
10/03	Steelers	S	642	1.0	6.0	0	0	0	0	0
2021 T	OTALS	4-4	945	1.5	8.0	0	0	0	0	0



- » Signed off Tampa Bay's practice sqaud on Sept. 17.
   » Orginally entered the NFL as an undrafted free agent with the Dallas Cowboys in 2020.
   » Played at North Texas (2016-19), totaling 67 tackles and 17 sacks.

2021 SEASON: Has been inactive for three games (healthy scratch)...Vs. Detroit (Sept. 20): Inactive (healthy scratch)...At San Francisco (Sept. 26): Inactive (healthy scratch)...Vs. Pittsburgh (Oct. 3): Inactive (healthy scratch).



- » Spent the first five weeks of the 2020 regular season on the Packers' practice squad before being placed on injured reserve-
- Was selected by the Packers with the second of three picks in the sixth round (No. 208 overall) of the 2020 NFL Draft.
   Started 49 games at center over four years at Oregon, earning second-team All-Pacific-12 honors from *The Associated Press*
- his final two seasons and honorable mention from the conference's coaches all four seasons.

2021 SEASON: Dressed, but did not play in two games and has been inactive (healthy scratch) for two games (Weeks 1-2)...At New Orleans (Sept. 12): Inactive (healthy scratch)...At San Francisco (Sept. 26): Was active on gameday for the first time in his career, but did not see any action...Vs. Pittsburgh (Oct. 3): Was active for the second straight week, but did not play.

DATE	OPPONENT	P/S		W/L	SCORE
09/12	at Saints		ON INACTIVE LIST	L	3-38
09/20	Lions		ON INACTIVE LIST	W	35-17
09/26	at 49ers		DID NOT PLAY (NON-INJURY)	W	30-28
10/03	Steelers		DID NOT PLAY (NON-INJURY)	W	27-17
2021 TO	TALS	0-0		3-1	



- 33
- Signed by Green Bay as an undrafted free agent on May 14, 2021. Played his graduate season at Iowa (2020), starting all eight games at defensive tackle after spending three seasons at Northern Illinois (2017-19), where he appeared in 39 games with 29 starts. »

2021 SEASON: Has played in two games as a reserve...At New Orleans (Sept. 12): Inactive (healthy scratch)...Vs. Detroit (Sept. 20): Inactive (healthy scratch)...At San Francisco (Sept. 26): Made his NFL debut, playing four snaps on special teams...Vs. Pittsburgh (Oct. 3): Played on three defensive snaps, the first defensive action of his career, and also saw three snaps on special teams.

JAC	K HEFLIN	'S NFL R	EGUI	LA	R-S	<b>BEA</b> S	SON	DE	FEN	SIV	E S'	TAT	IST	'IC	S											
						1	ACKL	.ES			IN	ITERC	EPT	101	IS							S1			MI	SC
YEAR	TEAM	GP	GS	TK	S	TFL	YDS	SK	YDS	QBH	NO	YDS	LG	TD	PD	FF	FR	TD	YDS	TK	S	A	FF	FR	S	Α
2021	Packers	2	0	0	0 0	0 (	0	0.0	0.0	0	0	0	0	0	0	0	0	0	0	0	0	0	0	0	0	0
NFL T	OTALS	2	0	0	0 (	) 0	0	0.0	0.0	0	0	0	0	0	0	0	0	0	0	0	0	0	0	0	0	0



- >> Selected by the Packers in the seventh round (No. 256 overall) of the 2021 NFL Draft, the first RB drafted out of Mississippi State by Green Bay since Ode Burrell (third round) in 1964.
- 33 As a senior in 2020, set the single-game school record for receiving yards by an RB with 158 at LSU and tied the school mark for catches in a game (WR Eric Moulds, 1995) with 15 at Kentucky. Earned first-team All-Southeastern Conference honors from *The Associated Press* as a junior in 2019 after posting a career-33
- high 1,350 rushing yards (No. 4 in school history) and a career-best 10 rushing TDs. Registered four 150-yard rushing games as a junior, the most in a single season in school history, and was the lone running
- » back in the SEC to average 100-plus rushing yards per game (103.9) in 2019.

2021 SEASON: Has appeared in all four games, seeing time on offense and special teams...Has rushed for 22 yards on seven carries 2021 SCASUM: has appeared in all four games, seeing lime on onense and special examis....has tunned for 22 yards on seven (arries (2.1 aug.) and has returned seven kickoffs for 147 yards (21.0 aug.)...**AI New Orleans (Sept. 12**): Rushed for 14 yards on five carries (2.8 aug.) in his NFL debut along with two kickoff returns for 29 yards (14.5 aug.)...**vis. Detroit (Sept. 20**): Returned two kickoffs for 60 yards (30.0 aug.), highlighted by a career-long 41-yarder out to the Green Bay 44 midway through the second quarter that helped set up a TD drive. The return was the longest by a Green Bay rookie since WR Ty Montgomery's 46-yard return at Chicago on Sept. 13, 2015. Added two carries for 8 yards (4.0 aug.)...**AI San Francisco (Sept. 26**): Posted one kickoff return for 21 yards...**Vs. Pittsburgh (Oct. 3**): Returned two kickoffs for 37 yards (18.5 aug.).

# KYLIN HILL'S NFL REGULAR-SEASON RUSHING/RECEIVING STATISTICS

					RUS	SHING				REC	EIVING		
DATE	TEAM	GP	GS	NO.	YDS.	AVG.	TD	NO.	YDS.	AVG.	LG	TD	
2021	Packers	4	0	7	22	3.1	8	0	0	0	0.0	0	0
NFL T	OTALS	4	0	7	22	3.1	8	0	0	0	0.0	0	0

## KYLIN HILL'S NFL REGULAR-SEASON RETURN STATISTICS

			KICKOFF	RETURNS					PUNT RETU	IRNS		
DATE	TEAM	RET.	YDS.	AVG.	LG	TD	NO.	FC	YDS.	AVG.	LG	TD
2021	Packers	7	147	21.0	41	0	0	0	0	0.0	0	0
NFL T	OTALS	7	147	21.0	41	0	0	0	0	0.0	0	0

## SINGLE-GAME HIGHS: RUSHING/RECEIVING

Rush Attempts	5 at New Orleans Saints, Sep 12, 2021	Kickoff Returns	2 vs. Pittsburgh Steelers, Oct 03, 2021
	2 vs. Detroit Lions, Sep 20, 2021		2 vs. Detroit Lions, Sep 20, 2021
Rushing Yards	14 at New Orleans Saints, Sep 12, 2021		1 more at 2.
	8 vs. Detroit Lions, Sep 20, 2021	Kickoff Return Yards	60 vs. Detroit Lions, Sep 20, 2021
Longest Runs	8 at New Orleans Saints, Sep 12, 2021		37 vs. Pittsburgh Steelers, Oct 03, 2021
	5 vs. Detroit Lions, Sep 20, 2021	Longest Kickoff Return	41 vs. Detroit Lions, Sep 20, 2021
All-Purpose Yards	68 vs. Detroit Lions, Sep 20, 2021		21 vs. Pittsburgh Steelers, Oct 03, 2021
	43 at New Orleans Saints, Sep 12, 2021		1 more at 21.

#### 2021 GXG REGULAR SEASON (PACKERS)

				RU	SHING				REC	EIVING		
DATE	OPPONENT	P/S	NO.	YDS.	AVG.	LG	TD	NO.	YDS.	AVG.	LG	TD
09/12	at Saints	Р	5	14	2.8	8	0	0	0	0.0	0	0
09/20	Lions	Р	2	8	4.0	5	0	0	0	0.0	0	0
09/26	at 49ers	Р	0	0	0.0	0	0	0	0	0.0	0	0
10/03	Steelers	Р	0	0	0.0	0	0	0	0	0.0	0	0
2021 T	OTALS	4-0	7	22	3.1	8	0	0	0	0.0	0	0

				KICKOFF	RETURI	NS			P	UNT RET	URNS				
DATE	OPPONENT	P/S	RET	YDS	AVG	LG	TD	NO	FC	YDS	AVG	LG	TD	W/L	SCORE
09/12	at Saints	Р	2	29	14.5	17	0	0	0	0	0.0	0	0	L	3-38
09/20	Lions	Р	2	60	30.0	41	0	0	0	0	0.0	0	0	W	35-17
09/26	at 49ers	Р	1	21	21.0	21	0	0	0	0	0.0	0	0	W	30-28
10/03	Steelers	Р	2	37	18.5	21	0	0	0	0	0.0	0	0	W	27-17
2021 T	OTALS	4-0	7	147	21.0	41	0	0	0	0	0.0	0	0	3-1	



- Last name is pronounced John Charles.
- Named a first team All American by the Walter Camp Football Foundation, second-team All American by Sporting News and PFF College and third-team All-American by Phil Steele's College Football after leading the nation with 17 passes defensed in 33 2020.
- 2020.
   Also earned first-team All-Sun Belt honors, was named PFF's Sun Belt Player of the Year and was a semifinalist for the Bednarik Award (nation's top defender) and the Thorpe Award (nation's top defensive back) as a senior.
   Appeared in all 14 games with 13 starts at cornerback in 2019 and was named third team All Sun Belt by PFF College.
   Saw action in 24 games over his first two seasons (2017-18), contributing on special teams and as the third cornerback.
   Named second team All Broward County by the Miami Heriald as a senior at Miramar (Fla.) High School and was selected to represent Pervended at the cappe.
- represent Broward County in the 2015 Dade vs. Broward all star game.

2021 SEASON: Has played in two games as a reserve...At New Orleans (Sept. 12): Inactive (healthy scratch)...Vs. Detroit (Sept. 20): Inactive (healthy scratch)...At San Francisco (Sept. 26): Made his NFL debut, playing 14 snaps on special teams...Vs. Pittsburgh (Oct. 3): Played on six defensive snaps, 12 special teams snaps and logged his first career solo tackle on defense.

SHEMAR JEAN-CHARLES' NFL REGULAR-SEASON DEFENSIVE STATISTICS

						1	FACKL	.ES			IN	ITERC	EPT	101	S							<b>S</b> 1	ſ		MI	SC
YEAR	TEAM	GP	GS	ТΚ	S	TFL	YDS	SK	YDS	QBH	NO	YDS	LG	TD	PD	FF	FR	TD	YDS	ΤK	S	A	FF	FR	S	A
2021	Packers	2	0	1	1 (	0 (	0	0.0	0.0	0	0	0	0	0	0	0	0	0	0	0	0	0	0	0	0	0
NFL TO	DTALS	2	0	1	1	) 0	0	0.0	0.0	0	0	0	0	0	0	0	0	0	0	0	0	0	0	0	0	0

DATE OPPONENT	P/S	TK S A SK YDS INT PD FF FR TD
09/12 at Saints		ON INACTIVE LIST
09/20 Lions		ON INACTIVE LIST
09/26 at 49ers	Р	0000.0 0.0 0 0 0 0 0
10/03 Steelers	Р	1100.0 0.0 0 0 0 0 0
2021 TOTALS	2-0	1100.0 0.0 0 0 0 0 0



Ht: 6-5 | Wt: 311 | Born: December 26, 1995 | NFL Games Played/Started: 34/32 | Acquired: D2-19

#### AT A GLANCE

- Was selected to his first career Pro Bowl last season, becoming just the third offensive lineman in team history to be named to the Pro Bowl within his first two seasons in the NFL (Derel Tetak, 1952; Charley Brock, 1940).
  Started games at three different positions in 2020 (12 at LG, three at C, one at RT), becoming the first Green Bay offensive lineman to start a game at guard, center and tackle in the same season since the 1970 AFL-NFL merger.
- » Was part of a line that allowed one sack or zero sacks in a league-best 13 games last season, tied for the most in a season in team history (2004)
- Was named to the PFWA All-Rookie team in 2019, only the second Packers guard to be selected since 1974 (Daryn Colledge,
- 2006), after appearing in all 16 games with 14 starts at LG. 2006, after appearing in all 16 games with 14 starts at LG. \* Helped clear the way for RB Aaron Jones, who posted 1,084 rushing yards and a career-best 16 rushing TDs, which was tied for the NFL lead in 2019 and was the second most in team history behind only FB Jim Taylor (19 in 1962).

2021 SEASON: Has started two games at LT (Weeks 1-2) and was inactive (ankle) in Weeks 3-4...At New Orleans (Sept. 12): Started a LT for the first time in his career and appeared on all 57 snaps. Made a tackle of UB Paulson Adebo at the New Orleans 40 early in the third quarter on a UB Aaron Rodgers interception...Vs. Detroit (Sept. 20): Started at LT and played all 65 snaps, protecting Rodgers as he connected on 22 of 27 passes for 255 yards and four TDs with no INTs (145.6 rating)...At San Francisco (Sept. 26): Inactive due to an ankle injury, his first NFL game missed due to injury as his streak of 34 consecutive games played came to an end...Vs. Pittsburgh (Oct. 3): Inactive (ankle).

## ELGTON JENKINS' NFL REGULAR-SEASON STATISTICS

DATE	TEAM	GP	GS
2019	Packers	16	14
2020	Packers	16	16
2021	Packers	2	2
NFL TO	DTALS	34	32

ELG	ON JENK	INS' NFL	. POS	TSEASON STATISTICS
DATE	TEAM	GP	GS	
2019	Packers	2	2	
2020	Packers	2	2	
NFL T	DTALS	4	4	

NFL debut: at Chicago, 9/5/19 NFL first start: vs. Denver, 9/22/19

CAREER TRANSACTIONS 2019 - Selected by Green Bay Packers in the second round (44th overall) of '19 NFL Draft, April 26...Signed first contract, May 13.

DATE	OPPONENT	P/S			W/L	SCORE
09/12	at Saints	S			L	3-38
09/20	Lions	S			W	35-17
09/26	at 49ers		ON INACTIVE LIS	T	W	30-28
10/03	Steelers		ON INACTIVE LIS	T I	W	27-17
2021 TO	TALS	2-2			3-1	



Ht: 5-9 | Wt: 208 | Born: December 2, 1994 | NFL Games Played/Started: 58/46 | Acquired: D5b-17

## AT A GLANCE

- Is one of only two players in NFL history to post 3,000-plus rushing yards (3,364) and 35-plus rushing TDs (37) with an average of 5.00-plus yards per carry (5.17) in their first four seasons, joining RB Jim Brown (1957-60).
- Among RBs with 600-plus career carries, ranks No. 9 in league history with an average of 5.05 yards per carry Ranks No. 3 in the NFL in rushing TDs (27) and No. 2 in total TDs (35) since 2019. 33
- 33
- Is one of only three players in the NFL to post 2,000-plus rushing yards and 25-plus rushing TDs over the past two seasons » (Derrick Henry, Dalvin Cook). Became the first Packer to hit those marks over a two-season span since FB Jim Taylor 1962-63)
- Ranked No. 4 in the NFL with 37 rushing TDs from 2017-20, the most in franchise history by a player in his first four seasons »
- \*\* Hanked No. 4 in the NFL with 37 rushing 1Ds from 2017-20, the most in franchise history by a player in his first four seasons in the league (Taylor, 33).
   \*\* Ranked No. 4 in the league in rushing yards with a career-high 1,104 yards and nine TDs on 201 carries (5.49 avg.) last season, setting a single-season franchise mark for yards per carry (min. 200 att.) as he surpassed Taylor's mark of 5.42 yards per carry in 1962 (272-1,474).
   \*\* Was tied for the NFL lead in rushing TDs (16) in 2019, the second most in team history behind only Taylor (19 in 1962), and was tied for the league lead with 19 total TDs, which tied for the second most in franchise annals behind only RB Ahman Green
- (20 in 2003).
- 33 Ranked No. 1 in the league in vards per carry (5.47) in 2018 (min. 100 att.), the first Packer to lead the league in the category since the NFL went to a 16-game schedule in 1978
- 33 Among players with 100-plus carries, holds two of the top three single-season marks in team history for yards per carry (5.49 in 2020 and 5.47 in 2018).

2021 SEASON: Has started all four games and has posted 206 rushing yards and two TDs on 56 carries (3.7 avg.)...Ranks No. 2 on the team with 13 receptions for 126 yards (9.7 avg.) and three TDs...Is tied for the league lead with five total TDs...Has posted five TDs in the first three games in each of the last two seasons (2020-21), becoming the first Packer since 1950 to register five total TDs in the first three games of a season in back-to-back years...At New Orteans (Sept. 12): Started at RB and carried the ball five times for 9 yards (1.8 avg.) along with two receptions for 13 yards (6.5 avg.)...Vs. Detroit (Sept. 20): Caught six passes for 48 yards (8.0 avg.) and a career-high three TDs along with 67 yards and a TD on 17 carries (3.9 avg.). Became the first Green Bay RB to register three receiving TDs in a game for the second time in his career (four rushing TD s at Dallas in 2019). Became the eighth NFL RB since 1950 with a rushing TD and three-plus receiving TDs in a game and only the threid (Jamaal Charles, 2013; Danny Woodhead, 2015) to also have six-plus receptions. With the four total TDs, Jones tied the single-game Lambeau Field record (last by Panthers RB DeAngelo Williams in 2008). It marked his fourth career game with three-plus total TDs, tied with RB Paul Hornung for No. 3 in team history behind only WR Don Hutson (nine) and FB Jim Taylor (eight)...At San Francisco (Sept. 26): Led the team with 82 rushing yards and a TD on 19 carries (4.3 avg.) along with two receptions for 14 yards (7.0 avg.), Scored from 3 yards out with just over a minute remaining in the first and to give Green Bay a 17.0 eta(..., Y. Starburgh (Oct. 3): Rushed for 48 yards on 5 attempts (2.3 avg.) at TDs and posted a season-long 26-yard grab over the middle in the thrid quarter down to the Pittsburgh 11. Posted his first career kickoff return, fielding Chris Boswell's kick at the Green Bay 15 an areturning 11 0 yards. returning it 10 vards.

## AARON JONES' NFL REGULAR-SEASON RUSHING/RECEIVING STATISTICS

					RU	SHING				REC	EIVING		
DATE	TEAM	GP	GS	NO.	YDS.	AVG.	LG	TD	NO.	YDS.	AVG.	LG	TD
2017	Packers	12	4	81	448	5.5	46t	4	9	22	2.4	9	0
2018	Packers	12	8	133	728	5.5	67	8	26	206	7.9	24t	1
2019	Packers	16	16	236	1,084	4.6	56t	16	49	474	9.7	67t	3
2020	Packers	14	14	201	1,104	5.5	77t	9	47	355	7.6	30	2
2021	Packers	4	4	56	206	3.7	15	2	13	126	9.7	26	3
NFL T	OTALS	58	46	707	3,570	5.0	77t	39	144	1,183	8.2	67t	9

## **AARON JONES' NFL POSTSEASON RUSHING/RECEIVING STATISTICS**

					RUS	SHING				REC	EIVING		
DATE	TEAM	GP	GS	NO.	YDS.	AVG.	LG	TD	NO.	YDS.	AVG.	LG	TD
2019	Packers	2	2	33	118	3.6	23	3	6	31	5.2	9t	1
2020	Packers	2	2	20	126	6.3	60	1	5	21	4.2	14	0
NFL T	OTALS	4	4	53	244	4.6	60	4	11	52	4.7	14	1

# SINGLE-GAME HIGHS: RUSHING/RECEIVING

ONICE OANNE			
Rush Attempts	25 at Detroit Lions, Dec 29, 2019	Receiving TDs	3 vs. Detroit Lions, Sep 20, 2021
	23 at Minnesota Vikings, Dec 23, 2019		2 at Kansas City Chiefs, Oct 27, 2019
	1 more at 23.	All-Purpose Yards	236 vs. Detroit Lions, Sep 20, 2020
Rushing Yards	168 vs. Detroit Lions, Sep 20, 2020		226 at Kansas City Chiefs, Oct 27, 2019
	154 at Minnesota Vikings, Dec 23, 2019	Longest Kickoff Return	10 vs. Pittsburgh Steelers, Oct 03, 2021
Longest Runs	77t vs. Philadelphia Eagles, Dec 06, 2020	Miscellaneous Tackles	1 at Minnesota Vikings, Dec 23, 2019
	75t vs. Detroit Lions, Sep 20, 2020	Most TDs	4 vs. Detroit Lions, Sep 20, 2021
Rushing TDs	4 at Dallas Cowboys, Oct 06, 2019		4 at Dallas Cowboys, Oct 06, 2019
	3 vs. Carolina Panthers, Nov 10, 2019	Rushing Average	9.7 vs. Miami Dolphins, Nov 11, 2018
Receptions	7 at Kansas City Chiefs, Oct 27, 2019		9.4 vs. Tennessee Titans, Dec 27, 2020
	7 at Dallas Cowboys, Oct 06, 2019	Receiving Average	22.7 at Kansas City Chiefs, Oct 27, 2019
Receiving Yards	159 at Kansas City Chiefs, Oct 27, 2019		17.0 vs. Pittsburgh Steelers, Oct 03, 2021
	75 at Dallas Cowboys, Oct 06, 2019		1 more at 17.0.
Longest Receptions	67t at Kansas City Chiefs, Oct 27, 2019		
	50 at Kansas City Chiefs, Oct 27, 2019		

# **100-YARD RECEIVING GAMES (1): REGULAR-SEASON**

TEAM	NO.	YDS.	AVG.	LG	TD
at Chiefs	7	159	22.7	67t	2
RD RUSHING GA	MES (11): REGUI	AR-SEASON			
TEAM	ATT.	YDS.	AVG.	LG	TD
at Cowboys	19	125	6.6	22	1
SAINTS	17	131	7.7	46t	1
DOLPHINS	15	145	9.7	67	2
VIKINGS	23	116	5.0	15	1
at Cowboys	19	107	5.6	18t	4
WASHINGTON	16	134	8.4	42	1
at Vikings	23	154	6.7	56t	2
at Lions	25	100	4.0	14	0
LIONS	18	168	9.3	75t	2
EAGLES	15	130	8.7	77t	1
PANTHERS	20	145	7.3	46	1
	at Chiefs <b>RD RUSHING GA</b> <b>TEAM</b> at Cowboys SAINTS DOLPHINS VIKINGS at Cowboys WASHINGTON at Vikings at Lions LIONS EAGLES	at Chiefs7RD RUSHING GAMES (11): REGUITEAMATT.at Cowboys19SAINTS17DDLPHINS15VIKINGS23at Cowboys19WASHINGTON16at Vikings23at Lions25LIONS18EAGLES15	at Chiefs         7         159           RD RUSHING GAMES (11): REGULAR-SEASON         TEAM         YDS.           at Cowboys         19         125           SAINTS         17         131           DDLPHINS         15         145           VIKINGS         23         116           at Cowboys         19         107           WASHINGTON         16         134           at Vikings         23         154           at Lions         25         100           LIONS         18         168           EAGLES         15         130	at Chiefs         7         159         22.7           RD RUSHING GAMES (11): REGULAR-SEASON         AVG.           TEAM         ATT.         YDS.         AVG.           at Cowboys         19         125         6.6           SAINTS         17         131         7.7           DOLPHINS         15         145         9.7           VIKINGS         23         116         5.0           at Cowboys         19         107         5.6           WASHINGTON         16         134         8.4           at Vikings         23         154         6.7           ut Lions         25         100         4.0           LIONS         18         168         9.3           EAGLES         15         130         8.7	at Chiefs         7         159         22.7         67t           RD RUSHING GAMES (11): REGULAR-SEASON           TEAM         ATT.         YDS.         AVG.         LG           at Cowboys         19         125         6.6         22           SAINTS         17         131         7.7         46t           DOLPHINS         15         145         9.7         67           VIKINGS         23         116         5.0         15           at Cowboys         19         107         5.6         18t           WASHINGTON         16         134         8.4         42           at Vikings         23         154         6.7         56t           at Lions         25         100         4.0         14           LIONS         18         168         9.3         75t           EAGLES         15         130         8.7         77t

NFL debut: at Atlanta, 9/17/17 First NFL start: at Dallas, 10/8/17 First NFL touchdown: vs. Chicago, 9/28/17 (2-yard run) First NFL 100-yard game: at Dallas, 10/8/17 (125 yards)

CAREER TRANSACTIONS 2017 - Selected by Green Bay Packers as second of two choices in the fifth round (182nd overall) of '17 NFL Draft, April 29 (free agency compensatory pick)...Signed first contract, May 5.

2021	GXG REGL	JLAR SE	ASON (PA	ACKERS	)							
				RU	SHING				REC	EIVING		
DATE	OPPONENT	P/S	NO.	YDS.	AVG.	LG	TD	NO.	YDS.	AVG.	LG	TD
09/12	at Saints	S	5	9	1.8	3	0	2	13	6.5	7	0
09/20	Lions	S	17	67	3.9	9	1	6	48	8.0	13	3
09/26	at 49ers	S	19	82	4.3	12	1	2	14	7.0	11	0
10/03	Steelers	S	15	48	3.2	15	0	3	51	17.0	26	0
2021 T	OTALS	4-4	56	206	3.7	15	2	13	126	9.7	26	3



Ht: 6-3 | Wt: 288 | Born: September 26, 1996 | NFL Games Played/Started: 33/13 | Acquired: D5-19

## AT A GLANCE

- Last name is pronounced kee-kee.
- » In 2020, tied for No. 3 on the team with four sacks and finished No. 4 with eight QB hits, leading Green Bay's defensive linemen in both categories.
- Played in 14 games as a rookie in 2019 and posted 11 tackles (seven solo) and a QB pressure. Also saw action in both playoff contests and recorded three tackles (all solo), including a tackle for a loss. 33
- Moved into the starting lineup early in his sophamore campaign and vent on to start the final 35 games of his career. Did not miss a game at Texas A&M, appearing in all 52 contests from 2015-18.
- Started all 13 games for the Aggies as a senior in 2018 and led the team with a career-high seven sacks. Ranked No. 2 on the team with a career-best 11 tackles for a loss.
- Earned all-state honors as a senior at George Ranch High School in Richmond, Texas, after recording 60 tackles, 10 tackles for a loss and five sacks. »

2021 SEASON: Has started all four contests at DE, logging six tackles (one solo), a sack, forced fumble and a PD on the season...At New Orleans (Sept. 12): Started and played 31 snaps, logging two tackles (both assists)...Vs. Detroit (Sept. 20): Started and appeared on 32 defensive snaps and had an assisted tackle...At San Francisco (Sept. 26): Started and played on 42 defensive snaps, logging two tackles (both assisted)...Vs. Pittsburgh (Oct. 3): Recorded a strip-sack on Steelers QB Ben Roethlisberger, which was recovered by DL Kenny Clark, his first sack of the season and the second forced fumble of his career. The turnover gave Green Bay the ball at the Steelers' 23-yard line, which led to a Packers TD to extend their lead to 14-7 early in the second quarter. Also added a PD.

KINC	SLEY KE	EKE'S NFL	. REC	GU	LA	R-	SE/	ASO	ND	)EFE	NSI	VE	STA	TI	STI	IC S	5										
							T/	CKLE	S			IN	TERC	EPT	ION	S							ST			MI	SC
YEAR	TEAM	GP	GS 1	ΓK	S	A	TFL	YDS	SK	YDS	QBH	NO	YDS	LG	TD	PD	FF	FR	TD	YDS	TK	S	A	FF	FR	S	A
2019	Packers	14	0 1	11	7	4	0	0	0.0	0.0	1	0	0	0	0	0	0	0	0	0	0	0	0	0	0	0	0
2020	Packers	15	9 2	21	12	9	3	21	4.0	27.0	8	0	0	0	0	2	1	0	0	0	0	0	0	0	0	0	0
2021	Packers	4	4	6	1	5	0	0	1.0	6.0	1	0	0	0	0	1	1	0	0	0	0	0	0	0	0	0	0
NFL T	DTALS	33	13 3	38	20	18	3	21	5.0	33.0	10	0	0	0	0	3	2	0	0	0	0	0	0	0	0	0	0

## KINGSLEY KEKE'S NFL POSTSEASON DEFENSIVE STATISTICS

								T/	ACKL	ES			IN	ITERC	EPT		S							<b>S</b> 1	1		MI	SC
YEAR	TEAM	0	βP	GS	ΤK	S	A '	TFL	YDS	SK	YDS	QBH	NO	YDS	LG	TD	PD	FF	FR	TD	YDS	TK	S	A	FF	FR	S	Α
2019	Packers		2	0	3	3	0	1	1	0.0	0.0	0	0	0	0	0	0	0	0	0	0	0	0	0	0	0	0	0
NFL TO	DTALS		2	0	3	3	0	1	1	0.0	0.0	0	0	0	0	0	0	0	0	0	0	0	0	0	0	0	0	0

### SINGLE-GAME HIGHS: DEFENSIVE

Total Tackles	5 at Tampa Bay Buccaneers, Oct 18, 2020 4 vs. Philadelphia Eagles, Dec 06, 2020 1 more at 4.
Sacks	2.0 vs. Philadelphia Eagles, Dec 06, 2020 2.0 at New Orleans Saints, Sep 27, 2020
Passes Defensed	1 vs. Pittsburgh Steelers, Oct 03, 2021 1 at Detroit Lions, Dec 13, 2020 1 more at 1.

Forced Fumbles Tackles For Loss 1 at New Orleans Saints, Sep 27, 2020 2 vs. Philadelphia Eagles, Dec 06, 2020 1 at New Orleans Saints, Sep 27, 2020

NFL debut: vs. Denver, 9/22/19 First NFL start: at Minnesota, 9/13/20 First NFL sack: at New Orleans, 9/27/20 (D.Brees)

CAREER TRANSACTIONS 2019 - Selected by Green Bay Packers in the fifth round (150th overall) of '19 NFL Draft, April 27...Signed first contract, May 3.

2021	<b>GXG REGU</b>									
DATE	OPPONENT	P/S	TK S A	SK	YDS	INT	PD	FF	FR	TD
09/12	at Saints	S	202	0.0	0.0	0	0	0	0	0
09/20	Lions	S	101	0.0	0.0					
09/26	at 49ers	S	202	0.0	0.0	0	0	0	0	0
10/03	Steelers	S	110	1.0	6.0	0	1	1	0	0
2021 1	OTALS	4-4	615	1.0	6.0	0	1	1	0	0



- Signed by the Packers as a free agent on July 29, 2021.
   Has played in 104 regular-season games with 47 starts with the Tennessee Titans (2016-20) and the Philadelphia Eagles (2012-15). Has started 30 games at RT, four at LT, four at RG, two at LG and seven as an extra tight end.
   Started all 16 regular-season games for the first time in his career in 2020, helping RB Derrick Henry lead the NFL and set a team record with 2,027 rushing yards. Was part of a line that helped Tennessee rank No. 2 in the NFL in rushing offense (166.1 yop) and tied for No. 2 in total offense (306.4 yop).
   Was originally selected by the Eagles in the fifth round (No. 153 overall) of the 2012 NFL Draft.

2021 SEASON: Has appeared in all four games on special teams...At New Orleans (Sept. 12): Appeared on one snap on special teams in his Green Bay debut...Vs. Detroit (Sept. 20): Played five snaps on special teams (extra points)...At San Francisco (Sept. 26): Appeared on six plays on special teams...Vs. Pittsburgh (Oct. 3): Played six snaps on special teams.

DEN	NIS KELL	Y'S NFL I	REGU	LAR-SEASON STATISTICS
DATE	TEAM	GP	GS	
2012	Eagles	13	10	
2014	Eagles	3	3	
2015	Eagles	14	2	
2016	Titans	16	6	
2017	Titans	16	1	
2018	Titans	11	5	
2019	Titans	15	4	
2020	Titans	16	16	
2021	Packers	4	0	
NFL TO	DTALS	108	47	

DEN	NIS KEL	LY'S NFL I	POSTS	EASON STATISTICS
DATE	TEAM	GP	GS	
2017	Titans	2	0	
2019	Titans	3	0	
2020	Titans	1	1	
NFL TO	TALS	6	1	

NFL debut: at Arizona, 9/23/2012 First NFL start: vs. Atlanta, 10/28/2012 First NFL TD: vs. Jacksonville, 11/24/2019 (R. Tannehill)

- CAREER TRANSACTIONS Originally selected by the Philadelphia Eagles in the fifth round (153rd overall) of the 2012 NFL Draft.
- Traded by the Eagles to the Titans in exchange for wide receiver Dorial Green-Beckham on Aug. 16, 2016.
- Signed as a free agent with Green Bay Packers, July 29.

DATE	OPPONENT	P/S	W/L	SCORE
09/12	at Saints	Р	L	3-38
09/20	Lions	Р	W	35-17
09/26	at 49ers	Р	W	30-28
10/03	Steelers	Р	W	27-17
2021 TO	TALS	4-0	3-1	





Ht: 6-3 | Wt: 200 | Born: May 5, 1995 | NFL Games Played/Started: 43/38 | Acquired: D2a-17

#### AT A GLANCE

- » Tied for No. 1 on the Packers with six interceptions from 2018-20 (Darnell Savage).
  » Among NFL cornerbacks who played 500-plus snaps during the 2020 regular season, was targeted the sixth-fewest times (51) and had the eighth-fewest burns with 32 (occurs when a targeted defensive player allows a completed pass), according to Sportradar.
- Appeared in 15 games with 14 starts in 2019 and posted career highs across the board with 59 tackles (45 solo), a sack, a team-leading five INTs (tied for No. 4 in the NFL) and 18 passes defensed (No. 2 on the team).
   Played in 15 games with 11 starts in his first two seasons (2017-18), recording 53 tackles (39 solo), an interception, two
- Played in all 48 games with 35 starts in his four seasons at Washington and registered 165 tackles (107 solo), 8½ tackles for a loss, six interceptions, 28 passes defensed, two forced fumbles and two fumble recoveries. Earned honorable mention All-
- Pacific-12 recognition as a junior and senior. Won the Tyee Sports Council Community Service Award at the team's postseason banquet and was an honorable mention Academic All-Pac-12 selection in 2016.

2021 SEASON: Has started two games at CB, recording four tackles (two solo), a PD and a QB hit...At New Orleans (Sept. 12): Started and played 56 of 60 snaps, posting one solo tackle...Vs. Detroit (Sept. 20): Started and played on 56 defensive snaps, logging a PD and a QB hit...At San Francisco (Sept. 26): Inactive (illness)...Vs. Pittsburgh (Oct. 3): Inactive (concussion).

## **REGULAR-SEASON COMPARISON: DEFENSIVE - CINCINNATI BENGALS**

		1	TACKLES								Ν	MISC	
DATE OPP	W/L GP/GS	тот	SOLO	ASST	SACK	YDS.	INT	TFL	PD	QBH	TD	FF	FR
9/24/17 GB vs. CIN	W S	7	6	1	0.0	0.0	0	0	0	0	0	0	0
TOTALS	1/0 1/1	7	6	1	0.0	0.0	0	0	0	0	0	0	0

#### (EVIN KING'S NFL REGULAR-SEASON DEFENSIVE STATISTICS

							TA	KLE	5			IN	TERC	EPI	101	IS							ST			MIS	SC
YEAR	TEAM	GP	GS	TK	S	A	TFL	YDS	SK	YDS	QBH	NO	YDS	LG	TD	PD	FF	FR	TD	YDS	TK	S	A	FF	FR	S	Α
2017	Packers	9	5	31	23	8	1	4	0.0	0.0	0	0	0	0	0	8	0	0	0	0	1	1	0	0	0	0	0
2018	Packers	6	6	22	16	6	1	2	0.0	0.0	0	1	0	0	0	3	0	1	0	0	1	1	0	0	0	0	0
2019	Packers	15	14	59	45	14	4	4	1.0	2.0	0	5	54	39	0	18	1	0	0	0	0	0	0	0	0	0	0
2020	Packers	11	11	57	45	12	0	0	0.0	0.0	1	0	0	0	0	5	1	1	0	48	0	0	0	0	0	0	0
2021	Packers	2	2	5	3	2	0	0	0.0	0.0	1	0	0	0	0	1	0	0	0	0	0	0	0	0	0	0	0
NFL T	DTALS	43	38	174	132	42	6	10	1.0	2.0	2	6	54	39	0	35	2	2	0	48	2	2	0	0	0	0	0

## **KEVIN KING'S NFL POSTSEASON DEFENSIVE STATISTICS**

							T	ACKL	ES			IN	TERC	EPT	ION	IS							<b>S</b> 1	[		MI	SC
YEAR	TEAM	GP	GS	TK	S	A	TFL	YDS	SK	YDS	QBH	NO	YDS	LG	TD	PD	FF	FR	TD	YDS	TK	S	A	FF	FR	S	Α
2019	Packers	2	2	7	5	2	0	0	0.0	0.0	0	0	0	0	0	3	0	0	0	0	0	0	0	0	0	0	0
2020	Packers	2	2	12	9	3	1	3	0.0	0.0	0	0	0	0	0	0	0	0	0	0	0	0	0	0	0	0	0
NFL TO	TALS	4	4	19	14	5	1	3	0.0	0.0	0	0	0	0	0	3	0	0	0	0	0	0	0	0	0	0	0

## SINGLE-GAME HIGHS: DEFENSIVE

Total Tackles	10 at Chicago Bears, Jan 03, 2021	Tackles For Loss	1 at Minnesota Vikings, Dec 23, 2019
	8 vs. Denver Broncos, Sep 22, 2019 1 more at 8.		1 vs. Carolina Panthers, Nov 10, 2019 4 more at 1.
Sacks	1.0 at Chicago Bears, Sep 05, 2019	Interceptions	1 at Minnesota Vikings, Dec 23, 2019
Passes Defensed	4 vs. Philadelphia Eagles, Sep 26, 2019		1 at New York Giants, Dec 01, 2019
	3 vs. Chicago Bears, Nov 29, 2020		4 more at 1.
	1 more at 3.	Interception Return Yards	39 at Minnesota Vikings, Dec 23, 2019
Forced Fumbles	1 vs. Carolina Panthers, Dec 19, 2020		15 at Dallas Cowboys, Oct 06, 2019
	1 at Dallas Cowboys, Oct 06, 2019	Special Teams Tackles	1 vs. San Francisco 49ers, Oct 15, 2018
Fumble Recoveries	1 vs. Carolina Panthers, Dec 19, 2020		1 vs. Chicago Bears, Sep 28, 2017
	1 vs. San Francisco 49ers, Oct 15, 2018		

NFL debut: vs. Seattle, 9/10/17

First NFL start: vs. Cincinnati, 9/24/17 First NFL interception: vs. San Francisco, 10/15/18 (C.Beathard) First NFL sack: at Chicago, 9/5/19 (M.Trubisky)

CAREER TRANSACTIONS 2017 - Selected by Green Bay Packers as first of two choices in the second round (33rd overall) of '17 NFL Draft, April 28 (pick obtained from Cleveland along with a fourth-round choice for Packers' first-round pick)...Signed first contract, May 11...Placed on injured reserve (shoulder), Dec. 6.

2018 - Placed on injured reserve (hamstring), Dec. 5.

2021	<b>GXG REGU</b>	LAR SEA	SON	(PACK	ERS	5)		
DATE	OPPONENT	P/S	TK S A	SK YDS	INT	PD FF	FR	TD
09/12	at Saints	S	110	0.0 0.0	0	0 0	0	0
09/20	Lions	S		0.0 0.0				0
09/26	at 49ers			ON INAC	CTIVE	LIST		
10/03	Steelers			ON INAC				
2021 T	OTALS	2-2	532	0.0 0.0	0	1 0	0	0



- » Appeared in 26 games with 12 starts over the last two seasons for Green Bay, posting 69 receptions for 935 yards (13.6 avg.) and six TDs, with 47 of his catches picking up first downs. Registered 22 receptions for 408 yards on third down over the past two seasons, an average of 18.5 yards per catch that ranks 33
- No. 2 in the NFL (min. 20 rec.).
- » Registered a career-high six receptions for a career-best 146 yards (24.3 avg.) and a TD at New Orleans last season in Week 3. His 146 receiving yards were the most by a Packer who entered the league as an undrafted player in the Common Draft Era (since 1966)
- Played in all 16 games with three starts in 2019, ranking No. 2 on the team in receiving yards with a career-high 477 yards and three TDs on a career-best 35 receptions (13.6 avg.), with all of his catches coming in the final 11 contests. Entered the NFL as an undrafted free agent with the Jacksonville Jaguars in May 2018, spending the first 15 weeks of that season on Jacksonville's practice squad before being signed to Green Bay's active roster on Dec. 18, 2018. »
- »

2021 SEASON: Has played in all four games with three starts and has posted five catches for 91 yards (18.2 avg.)...At New Orleans (Sept. 12): Started as the third WR and played 39 of 57 snaps, hauling in two passes for 16 yards (8.0 avg.)...Vs. Detroit (Sept. 20): Started as the third WR and played 42 of 65 snaps...At San Francisco (Sept. 26): Played 42 of 63 snaps and posted a 42-yard reception on Green Bay's opening drive, getting behind CB K'Waun Williams on third down for the big gain to the San Francisco 26...Vs. Pittsburgh (Oct. 3): Started and played 57 of 72 snaps, hauling in two passes for 33 yards (16.5 avg.).. Made a 28-yard catch over the middle to the Pittsburgh 39 late in the third quarter.

ALLE	N LAZARI	D'S NFL	REGU	AR-SEASON REC	CEIVING STAT	ISTICS		
					REC	EIVING		
DATE	TEAM	GP	GS	NO.	YDS.	AVG.	LG	TD
2018	Packers	1	0	1	7	7.0	7	0
2019	Packers	16	3	35	477	13.6	43	3
2020	Packers	10	9	33	451	13.7	72	3
2021	Packers	4	3	5	91	18.2	42	0
NFL T	DTALS	31	15	74	1,026	13.9	72	6

## ALLEN LAZARD'S NFL POSTSEASON RECEIVING STATISTICS

						RECEIVING		
DATE	TEAM	GP	GS	NO.	YDS.	AVG.	LG	TD
2019	Packers	2	2	3	36	12.0	19	0
2020	Packers	2	1	7	158	22.6	58t	1
NFL T	OTALS	4	3	10	194	19.4	58t	1

## SINGLE-GAME HIGHS: RUSHING/RECEIVING

Rush Attempts	1 at New Orleans Saints, Sep 27, 2020 1 at Minnesota Vikings, Sep 13, 2020 1 more at 1.	Receiving TDs	1 vs. Chicago Bears, Nov 29, 2020 1 at New Orleans Saints, Sep 27, 2020 4 more at 1.
Rushing Yards	21 at San Francisco 49ers, Nov 24, 2019 19 at Minnesota Vikings, Sep 13, 2020	All-Purpose Yards	144 at New Orleans Saints, Sep 27, 2020 103 at New York Giants, Dec 01, 2019
Longest Runs	21 at San Francisco 49ers, Nov 24, 2019 19 at Minnesota Vikings, Sep 13, 2020	Special Teams Tackles	2 at New York Giants, Dec 01, 2019 1 vs. Carolina Panthers, Nov 10, 2019
Receptions	6 at New Orleans Saints, Sep 27, 2020 5 vs. Carolina Panthers, Dec 19, 2020 2 more at 5.	Most TDs	3 more at 1. 1 vs. Chicago Bears, Nov 29, 2020 1 at New Orleans Saints. Sep 27, 2020
<b>Receiving Yards</b>	146 at New Orleans Saints, Sep 27, 2020		4 more at 1.
Longest Receptions	103 at New York Giants, Dec 01, 2019 72 at New Orleans Saints, Sep 27, 2020 48 at New Orleans Saints, Sep 27, 2020	Receiving Average	34.3 at New York Giants, Dec 01, 2019 24.3 at New Orleans Saints, Sep 27, 2020

## **100-YARD RECEIVING GAMES (2): REGULAR-SEASON**

DATE	TEAM	NO.	YDS.	AVG.	LG	TD
12/01/19	at Giants	3	103	34.3	43	1
09/27/20	at Saints	6	146	24.3	72	1

NFL debut: vs. Detroit, 12/30/18 First NFL start: vs. Oakland, 10/20/19 First NFL reception: vs. Detroit, 12/30/18 (7 yards, D.Kizer) First NFL TD reception: vs. Detroit, 10/14/19 (35 yards, A.Rodgers)

### CAREER TRANSACTIONS

2018 - Signed by Jacksonville Jaguars as undrafted free agent, May 11...Signed to Green Bay Packers' active roster from Jaguars' practice squad, Dec. 18.

2019 - Waived by Packers, Aug. 31...Signed by Packers to practice squad, Sept. 1...Signed from practice squad to active roster, Sept.

4. 2020 - Re-signed by Packers as exclusive-rights free agent, April 27.

			REC	EIVING		
DATE OPPONENT	P/S	NO.	YDS.	AVG.	LG	TD
09/12 at Saints	S	2	16	8.0	14	0
09/20 Lions	S	0	0	0.0	0	0
09/26 at 49ers	Р	1	42	42.0	42	0
10/03 Steelers	S	2	33	16.5	28	0
2021 TOTALS	4-3	5	91	18.2	42	0

2021 GXG REGULAR SEASON (PACKERS)

43





Ht: 6-6 | Wt: 267 | Born: May 19, 1984 | NFL Games Played/Started: 221/191 | Acquired: FA-18

### AT A GLANCE

- » Is one of only four tight ends in NFL history (Antonio Gates, Tony Gonzalez, Jason Witten) to play in 215-plus regular-season games (221) and post 400-plus receptions (405).
- Has played in 221 games since entering the NFL in 2006, the second most among tight ends over that span behind only Jason Witten (224).
- Appeared in either 15 or 16 regular-season games in 12 of his first 15 seasons in the league.
- Appeared in either 15 or 16 regular-season games in 12 of his first 15 seasons in the league. Finished his career with the Jacksonville Jaguars (2006-17) ranked No. 3 in team history in receiving yards (4,502), receptions (375) and games played (170) and No. 2 in receiving TDs (33). Was named to the Pro Bowl in 2010, the first tight end in Jaguars history to be honored, after posting career highs in receptions (58), receiving yards (700) and receiving TDs (10). Ranked No. 1 among NFL tight ends with an average of 16.2 yards per catch in 2009, the top mark by an NFL tight end (min. 32 rec.) since Jaguars TE Ernest Wilford registered a 16.6-yard average in 2005. Helped block for the top four single-season rushing-yardage totals in franchise history (2006-07, 2010, 2017). In 2017, helped the Jaguars lead the league in rushing (141.4 ypg) for the first time in franchise history. >>
- »
- »
- »

2021 SEASON: Has started all four games and has posted two receptions for 26 yards (13.0 avg.)...At New Orleans (Sept. 12): Started and played 15 snaps, posting a 19-yard reception on Green Bay's opening drive of the second half...Vs. Detroit (Sept. 20): Started and played 36 snaps...At San Francisco (Sept. 26): Started and appeared on 25 snaps...Vs. Pittsburgh (Oct. 3): Started and played 35 snaps, hauling in a 7-yard reception and helping to clear the way for the Packers' season-high 131 rushing yards on 33 carries (4.0 avg.).

## **PEGULAR-SEASON COMPARISON: PECEIVING - CINCINNATI RENGALS**

DATE OPP	W/L GP/	GS REC	YDS.	AVG.	TD	LG	TGTS	YAC
11/2/08 JAX @ CIN	LS	6 4	38	9.5	0	21	0	0
10/9/11 JAX vs. CIN	L 5	S 1	6	6.0	0	6	4	0
9/30/12 JAX vs. CIN	LF	3	32	10.7	1	23	3	30
11/5/17 JAX vs. CIN	W S	S 3	49	16.3	0	37	6	35
TOTALS	1/3 4/	/3 11	125	11.4	1	37	13	65

τп

#### MARCEDES LEWIS' NFL REGULAR-SEASON RECEIVING STATISTICS TFAM GP DATE NO AVG Jaguars Jaguars 10.6 Jaguars 11.9 30t Jaquars Jaquars 12.1 42t Jaquars 11.8 Jaguars 10.4 Jaguars Jaguars 63t Jaguars Jaguars laquare 12 2

2011	ouguuro	10	10		010	10.0	01	U
2018	Packers	16	4	3	39	13.0	30	0
2019	Packers	16	11	15	156	10.4	25	1
2020	Packers	15	15	10	107	10.7	36	3
2021	Packers	4	4	2	26	13.0	19	0
NFL TO	DTALS	221	191	405	4,830	11.9	63t	37

## MARCEDES LEWIS' NFL POSTSEASON RECEIVING STATISTIC

						RECEIVING		
DATE	TEAM	GP	GS	NO.	YDS.	AVG.	LG	TD
2007	Jaguars	2	2	6	90	15.0	34	0
2017	Jaguars	3	3	4	21	5.3	16	1
2019	Packers	2	2	2	14	7.0	11	0
2020	Packers	2	2	3	28	9.3	14	0
NFL T	DTALS	9	9	15	153	10.2	34	1

# SINGLE-GAME HIGHS: RECEIVING

Receptions	7 at Tennessee Titans, Dec 30, 2012	All-Purpose Yards	103 at Tennessee Titans, Dec 30, 2012
	7 at Cleveland Browns, Nov 20, 2011		77 vs. Tampa Bay Buccaneers, Dec 11, 2011
Receiving Yards	103 at Tennessee Titans, Dec 30, 2012	Miscellaneous Tackles	1 vs. Philadelphia Eagles, Sep 26, 2019
	77 vs. Tampa Bay Buccaneers, Dec 11, 2011		1 vs. Tennessee Titans, Dec 22, 2013
Longest Receptions	63t at Washington Football Team, Sep 14, 2014		10 more at 1.
	62 vs. Tampa Bay Buccaneers, Dec 11, 2011	Most TDs	3 vs. Baltimore Ravens, Sep 24, 2017
Receiving TDs	3 vs. Baltimore Ravens, Sep 24, 2017		2 at Houston Texans, Nov 18, 2012
•	2 at Houston Texans, Nov 18, 2012		3 more at 2.
	3 more at 2.	Receiving Average	23.3 at Indianapolis Colts. Dec 29, 2013
		5 5 .	23.3 vs. Buffalo Bills, Nov 22, 2009

## **100-YARD RECEIVING GAMES (1): REGULAR-SEASON**

DATE	TEAM	NO.	YDS.	AVG.	LG	TD
12/30/12	at Titans	7	103	14.7	25	0

NFL debut: vs. Pittsburgh, 9/18/06 First NFL start: vs. N.Y. Jets, 10/8/06 First NFL reception: at Washington, 10/1/06 (9 yards, B.Leftwich) First NFL touchdown: at Buffalo, 11/26/06 (1 yard, D.Garrard)

CAREER TRANSACTIONS 2006 - Selected by Jacksonville Jaguars in the first round (28th overall) of '06 NFL Draft, April 29...Signed first contract, July 28. 2011 - Signed by Jaguars as franchise player, March 3...Signed contract extension, Aug. 5. 2014 - Placed on injured reserve/designated for return (ankle), Sept. 16...Activated from injured reserve/designated for return, Nov.

Re-signed by Jaguars as unrestricted free agent, March 16...Placed on injured reserve (calf), Nov. 21.
 Released by Jaguars, March 20...Signed by Green Bay Packers as free agent, May 25.
 Pa- Re-signed by Packers as unrestricted free agent, March 18.
 2020 - Re-signed by Packers as unrestricted free agent, March 24.
 Re-signed by Packers as unrestricted free agent, March 30.

DATE OPPONENT	P/S	NO.	YDS.	AVG.	LG	TD							
09/12 at Saints	S	1	19	19.0	19	0							
09/20 Lions	S	0	0	0.0	0	0							
09/26 at 49ers	S	0	0	0.0	0	0							
10/03 Steelers	S	1	7	7.0	7	0							
2021 TOTALS	4-4	2	26	13.0	19	0							



Ht: 6-4 | Wt: 219 | Born: November 2, 1998 | NFL Games Played/Started: 2/0 | Acquired: D1-20

## AT A GLANCE

- Was inactive (third QB) for all 16 games and both postseason games as a rookie in 2020.
- » Became just the fifth Utah State player in school history to be selected in the first round of the NFL draft, joining Bill Munson (L.A. Rams, 1964, No. 7 overall) as the only QBs in school history to be picked in the first round. Became the ninth QB in franchise history and the fourth since the 1970 AFL-NFL merger to be selected in the first round by the
- 33 Packers
- Finished his career at Utah State ranked No. 2 in school history in passing yards (8,600), completions (689) and attempts (1,125), tied for No. 2 in TD passes (60), and No. 3 in completion percentage (61.2) despite playing just three seasons.
   Set school career records for total offense (9,003 yards), 300-yard passing games (12) and completions of 80-plus yards
- Earned honorable mention All-Mountain West recognition as a junior in 2019 after setting a single-season school record with 293 completions and posting 3,402 passing yards, the second most in a season in school history. As a sophomore in 2018, set Utah State single-season records for TD passes (32), passing yards (3,567) and 300-yard »
- » passing games (seven)

2021 SEASON: Has played in two games (Weeks 1-2), completing 5 of 7 passes for 68 yards (102.1 rating)...Dressed, but did not play in the other two contests...At New Orleans (Sept. 12): Made his NFL regular-season debut, taking over for DB Aaron Rodgers in the fourth quarter with the Packers trailing, 38-3. Completed 5 of 7 passes (71.4 pct.) for 68 yards (102.1 rating), including a 32-yarder to WR Randail Cobb down to the New Orleans 30 with just over three minutes remaining. His first career completion came on a third-and-7 throw to WR Amari Rodgers that picked up 19 yards...Vs. Detroit (Sept. 20): Came in for the final series of the game (three kneel-downs) with the Packers leading, 35-17...At San Francisco (Sept. 26): Served as the No. 2 QB, but did not see any action...Vs. Pittsburgh (Oct. 3): Was the backup QB, but did not play.

## JORDAN LOVE'S NFL REGULAR-SEASON PASSING/RUSHING STATISTICS

								PASS	ING							RUS	SHING		
DATE	TEAM	GP	GS	ATT.	CMP.	PCT.	YDS	AVG.	TD	INT.	LG	SK	LST	RATE	NO.	YDS.	AVG.	LG	TD
2021	Packers	2	0	7	5	71.4	68	9.7	0	0	32	1	4	102.1	3	-3	-1.0	0	0
TOTAL	.S	2	0	7	5	71.4	68	9.7	0	0	32	1	4	102.1	3	-3	-1.0	0	0

## CAREER TRANSACTIONS

2020 - Selected by Green Bay Packers in the first round (26th overall) of '20 NFL Draft, April 23...Signed first contract, July 1...Placed on reserve/COVID-19, Nov. 6...Activated from reserve/COVID-19, Nov. 10.

		PASSING RUSHING															
DATE	OPPONENT	P/S	ATT	CMP	YDS	PCT	Y/A	Y/C	TD	INT	LG	SK/YD	RATE	ATT	YDS	LG	TD
09/12	at Saints	Р	7	5	68	71.4	9.7	13.6	0	0	32	1/4	102.1	0	0	0	0
09/20	Lions	Р	0	0	0	0.0	0.0	0.0	0	0	0	0/0	0.0	3	-3	-1	0
09/26	at 49ers							DID NO	T PLA	AY (NC	)N-IN	JURY)					
10/03	Steelers			DID NOT PLAY (NON-INJURY)													
2021 T	OTALS	2-0	7	5	68	71.4	9.7	13.6	0	0	32	1/4	102.1	3	-3	-1	0



Ht: 6-6 | Wt: 296 | Born: June 9, 1994 | NFL Games Played/Started: 83/55 | Acquired: D4b-16

## AT A GLANCE

- » Has only missed one game in his first five-plus seasons. Ranks No. 2 on the Packers in regular-season games played (83) and
- <sup>27</sup> Has only missed of equater his interplus seasons. Fains No. 2 of the rackets in regular-season games played (65) and No. 7 in starts (54) since 2016.
   <sup>28</sup> Joins K Mason Crosby as the only Packers to play in all 68 regular-season games since 2017.
   <sup>29</sup> His 83 games played are tied for No. 3 in the NFL among defensive linemen since 2016, trailing only Cameron Jordan and Ndamukong Sun (64 each). » Was one of four players (Ádrian Amos, Aaron Rodgers, Za'Darius Smith) to start all 32 regular-season games for the Packers
- over the last two seasons. Set a career high with three sacks in both 2018 and 2020.
- »
- Has registered sacks in back-to-back games three times in his career (Weeks 13-14 in 2020, Weeks 12-13 in 2018 and Weeks 13-14 in 2016).
- » Has appeared in seven postseason contests with four starts, recording 14 tackles (six solo).

2021 SEASON: Has started all four contests at DE and has 12 tackles (six solo) and a QB hit on the season...At New Orleans (Sept. 12): Started and played 38 snaps, finishing with four tackles (three solo)...Vs. Detroit (Sept. 20): Started and played on 34 defensive snaps, logging three assisted tackles...At San Francisco (Sept. 26): Logged two tackles (one solo) and a QB hit in 44 defensive snaps of work...Vs. Pittsburgh (Oct. 3): Started and played on 38 snaps, logging two tackles (both solo).

## **REGULAR-SEASON COMPARISON: DEFENSIVE - CINCINNATI BENGALS**

			1	ACKLES								I	/IISC	
DATE OPP	W/L	GP/GS	TOT	SOLO	ASST	SACK	YDS.	INT	TFL	PD	QBH	TD	FF	FR
9/24/17 GB vs. CIN	W	S	2	2	0	0.0	0.0	0	1	0	0	0	0	0
TOTALS	1/0	1/1	2	2	0	0.0	0.0	0	1	0	0	0	0	0

## DEAN LOWRY'S NFL REGULAR-SEASON DEFENSIVE STATISTICS

							TA	CKLE	8			IN	TERC	EPT	101	IS						S	T		MI	SC
YEAR	TEAM	GP	GS	TK	S	A	TFL	YDS	SK	YDS	QBH	NO	YDS	LG	TD	PD	FF	FR	TD	YDS	TK	S A	FF	FR	S	Α
2016	Packers	15	0	14	8	6	3	20	2.0	19.0	2	0	0	0	0	1	0	0	0	0	0	00	0	0	0	0
2017	Packers	16	11	34	22	12	5	28	2.0	21.0	5	0	0	0	0	2	0	1	1	62	0	0 0	0	0	0	0
2018	Packers	16	8	57	39	18	6	27	3.0	23.0	4	0	0	0	0	4	1	1	0	0	0	0 0	0	0	0	0
2019	Packers	16	16	62	33	29	5	2	0.0	0.0	9	1	7	7	0	2	0	1	0	0	0	0 0	0	0	0	0
2020	Packers	16	16	36	14	22	2	19	3.0	19.0	4	0	0	0	0	2	0	0	0	0	0	0 0	0	0	0	0
2021	Packers	4	4	12	6	6	0	0	0.0	0.0	1	0	0	0	0	0	0	0	0	0	0	0 0	0	0	0	0
NFL TO	DTALS	83	55 2	215	122	93	21	96	10.0	82.0	25	1	7	7	0	11	1	3	1	62	0	0 0	0	0	0	0

## **DEAN LOWRY'S NFL POSTSEASON DEFENSIVE STATISTICS**

							T/	ACKL	ES			IN	ITERC	EPT	ION	S							ST			MI	SC
YEAR	TEAM	GP	GS	ΤK	S	A	TFL	YDS	SK	YDS	QBH	NO	YDS	LG	TD	PD	FF	FR	TD	YDS	ΤK	S	A	FF	FR	S	A
2016	Packers	3	0	2	1	1	0	0	0.0	0.0	0	0	0	0	0	0	0	0	0	0	0	0	0	0	0	0	0
2019	Packers	2	2	5	2	3	0	0	0.0	0.0	0	0	0	0	0	0	0	0	0	0	0	0	0	0	0	0	0
2020	Packers	2	2	7	3	4	0	0	0.0	0.0	0	0	0	0	0	0	0	0	0	0	0	0	0	0	0	0	0
NFL T	OTALS	7	4	14	6	8	0	0	0.0	0.0	0	0	0	0	0	0	0	0	0	0	0	0	0	0	0	0	0

## SINGLE-GAME HIGHS: DEFENSIVE

Total Tackles	9 vs. Denver Broncos, Sep 22, 2019
Sacks	7 at Minnesota Vikings, Dec 23, 2019 1.0 at Detroit Lions. Dec 13, 2020
outilo	1.0 vs. Philadelphia Eagles, Dec 06, 2020
	7 more at 1.0.
Passes Defensed	2 vs. Detroit Lions, Dec 30, 2018
	1 vs. Carolina Panthers, Dec 19, 2020
	8 more at 1.
Forced Fumbles	1 at Chicago Bears, Dec 16, 2018

NFL debut: at Jacksonville, 9/11/16 First NFL start: vs. Seattle, 9/10/17 First NFL sack: vs. Houston, 12/4/16 (B.Osweiler) First NFL interception: vs. Chicago, 12/15/19 (M.Trubisky) Touchdowns (1): vs. Tampa Bay, 12/3/17, 62-yard fumble return

## CAREER TRANSACTIONS

2016 - Selected by Green Bay Packers as second of two choices in the fourth round (137th overall) of '16 NFL Draft, April 30...Signed first contract. May 6.

**Fumble Recoveries** 

Tackles For Loss

Interceptions Interception Return Yards

1 vs. Minnesota Vikings, Sep 15, 2019 1 at Chicago Bears, Dec 16, 2018 ...1 more at 1. 3 vs. Denver Broncos, Sep 22, 2019 2 at Minnesota Vikings, Nov 25, 2018 ...1 more at 2. 1 vs. Chicago Bears, Dec 15, 2019 7 vs. Chicago Bears, Dec 15, 2019

2019 - Signed contract extension, July 23.

2021	<b>GXG REGUI</b>	AR SEA	SON	(PA	<b>CK</b>	ER	5)			
DATE	OPPONENT	P/S	TK S A	SK	YDS	INT	РD	FF	FR	TD
09/12	at Saints	S	431	0.0	0.0	0	0	0	0	0
09/20	Lions	S	404	0.0	0.0	0	0	0	0	0
09/26	at 49ers	S	211	0.0	0.0	0	0	0	0	0
10/03	Steelers	S	220	0.0	0.0	0	0	0	0	0
2021 T	OTALS	4-4	1266	0.0	0.0	0	0	0	0	0



- Earned second-team All-Atlantic Coast Conference honors in 2020 after ranking No. 5 in the nation and No. 2 in the ACC with a career-best 107 tackles (54 solo).
- According to stathead.com, was one of three players in the FBS to post at least 100 tackles (107), three sacks (three) and six tackles for a loss (61/2) in 2020.
- Was a preseason All-ACC selection by Athlon and Phil Steele's College Football, but missed all but the last four games of the 2019 season (starting three) due to injury and earned a redshirt.
- » Saw action in all 12 games with six starts at strongside linebacker in 2018, finishing No. 2 on the team with 85 tackles (48 solo).
- » Appeared in all 13 games on special teams and earned some playing time at linebacker as a freshman in 2017, finishing with 11 tackles (three solo) and a pass defensed.
- Was a three-time captain as a two-way performer at linebacker and running back at Bennett High School in Buffalo, N.Y., setting school records for single-season tackles (161), single-game tackles (29), career touchdowns (70) and career rushing yards (5,529).

2021 SEASON: Has played in three games...At New Orleans (Sept. 12): Inactive (healthy scratch)...Vs. Detroit (Sept. 20): Made his NFL debut, playing on 10 special teams snaps...Vs. Pittsburgh (Oct. 3): Played on 14 special teams snaps.

## **ISAIAH MCDUFFIE'S NFL REGULAR-SEASON DEFENSIVE STATISTICS**

						1	TACKL	.ES			IN	ITERC	EPT	ION	S							<b>S</b> 1	ſ		MI	SC
YEAR	TEAM	GP	GS	ТΚ	S /	TFL	YDS	SK	YDS	QBH	NO	YDS	LG	TD	PD	FF	FR	TD	YDS	ΤК	S	A	FF	FR	S	A
2021	Packers	3	0	0	0 0	0 0	0	0.0	0.0	0	0	0	0	0	0	0	0	0	0	0	0	0	0	0	0	0
NFL T	DTALS	3	0	0	0 0	0 0	0	0.0	0.0	0	0	0	0	0	0	0	0	0	0	0	0	0	0	0	0	0

DATE	OPPONENT	P/S	TKSA SK	YDS	INT	PD	FF	FR '	ГD
09/12	at Saints		ON	INAC	TIVE	LI	ST		
09/20	Lions	Р	0.000.0						
09/26	at 49ers	Р	0000.0	0.0	0	0	0	0	0
10/03	Steelers	Р	0.000.0	0.0	0	0	0	0	0
2021 T	2021 TOTALS 3-0 0 0 0 0.0 0 0 0							0	0



Ht: 6-5 | Wt: 310 | Born: July 16, 1998 | NFL Games Played/Started: 4/4 | Acquired: D2-21

#### AT A GLANCE

- Played in 31 games in three years (2018-20) at Ohio State and started his final 21 contests for the Buckeyes.
   Was a part of teams that only lost one game each season he played (2018-20), won three Big Ten titles with an overall record of 23-1, appeared in back-to-back College Football Playoffs for the first time in school history (2019-20), finished in the top three in the final poll by *The Associated Press* all three years and won a Rose Bowl (2018) and Sugar Bowl (2020).
   In 2020, was a team captain, was named second-team All-American by *Sporting News* and first-team All-Big Ten by the coaches, and was a Rimington Trophy finalist, an award given to the nation's best center.
- 33 Played over 900 offensive snaps in his first year as a starter (2019) and was named second-team All-Big Ten by the media and third team by the coaches.
- Fields, who was a Heisman Trophy finalist after finishing No. 3 in the nation with 51 total TDs.

2021 SEASON: Has started all four games at C ... At New Orleans (Sept. 12): Started and played all 57 snaps in his NFL debut, **ZUCI SEASUM:** Thas started an iour games at C...AI **New Urieans** (sept. 12): Started and played all 5/ snaps in his NFL debut, becoming just the second Green Bay center to start in Week 1 as a rookie since the 1970 AFL-NFL merger (Corey Linsley, 2014)...Vs. **Detroit (Sept. 20)**: Started at C and played all 65 snaps, protecting QB Aaron Rodgers as he connected on 22 of 27 passes for 255 yards and four TDs with no INTs (145.6 rating)...AI San Francisco (Sept. 26): Started and played all 63 snaps, protecting Rodgers as he was sacked just once on the evening and as he completed 23 of 33 passes for 261 yards and two TDs (113.3 rating)...Vs. **Pittsburgh (Oct. 3)**: Started and played all 72 snaps, helping to clear the way for the Packers' season-high 131 rushing yards on 33 carries (4.0 avg.). Protected Rodgers as he threw for 248 yards and two TDs on 20-of-36 passing.

# JOSH MYERS' NFL REGULAR-SEASON STATISTICS

DATE OPPONENT	P/S	W/L	SCORE
09/12 at Saints	S	L	3-38
09/20 Lions	S	W	35-17
09/26 at 49ers	S	W	30-28
10/03 Steelers	S	W	27-17
2021 TOTALS	4-4	3-1	



Ht: 6-5 | Wt: 310 | Born: August 17, 1997 | NFL Games Played/Started: 4/4 | Acquired: D4-21

# AT A GLANCE

- » Played in 43 games over four seasons at Mississippi, starting the final 22 games in his last two seasons.
- » Started all 10 games at right tackle in 2020 and helped Mississippi reach the Outback Bowl, its first bowl appearance since the 2015 season.
- » In 2019, started all 12 games at left guard and allowed just one sack in 416 pass blocks.
- » Appeared in 21 games as a reserve offensive lineman in his first two seasons (2017-18).

2021 SEASON: Has started all four games at RG...At New Orleans (Sept. 12): Started and played all 57 snaps in his NFL debut, becoming just the third Green Bay rookie to start at right guard in Week 1 since the 1970 AFL-NFL merger (William Whitticker, 2005; Tony Moll, 2006)... Vs. Detroit (Sept. 20): Started and played all 65 snaps, protecting QB Aaron Rodgers as he connected on 22 of 27 passes for 255 yards and four TDs with no INTs (145.6 rating)...At San Francisco (Sept. 26): Started and played all 63 snaps, blocking for Rodgers as he was sacked just once on the evening and as he completed 23 of 33 passes for 261 yards and two TDs (113.3 rating)...Vs. Pittburgh (Oct. 3): Started and played all 72 snaps, helping to clear the way for the Packers' season-high 131 rushing yards on 33 carries (4.0 avg.). Protected Rodgers as he threw for 248 yards and two TDs on 20-of-36 passing.

## **ROYCE NEWMAN'S NFL REGULAR-SEASON STATISTICS**

DATE	TEAM	GP	GS
2021	Packers	4	4
NFL TO	OTALS	4	4

DATE	OPPONENT	P/S	W/L	SCORE
09/12	at Saints	S	L	3-38
09/20	Lions	S	W	35-17
09/26	at 49ers	S	W	30-28
10/03	Steelers	S	W	27-17
2021 TO	TALS	4-4	3-1	



Ht: 6-7 | Wt: 314 | Born: January 2, 1996 | NFL Games Played/Started: 20/2 | Acquired: FA-19

### AT A GLANCE

- First name rhymes with Josh and last name is pronounced NY-man.
- >> Appeared in all 16 regular-season games and both playoff contests last season, seeing limited action on offense and special teams
- Saw his first NFL action from scrimmage vs. Detroit in Week 2, taking over at LT for David Bakhtiari for the final five plays of the game with the Packers leading, 42-21.
   Was inactive for three games (Weeks 13-15) in 2019 before being placed on injured reserve (elbow) on Dec. 21. Spent the first
- 11 games of the season on Green Bay's practice squad.
- »
- Played in 45 games with 32 starts over four seasons at Virginia Tech, lining up as a starter at left tackle for two seasons (2016-17) before moving to right tackle for his senior season in 2018. Started all 14 games at LT as a sophomer in 2016 and blocked for record-setting QB Jerod Evans, who set single-season school marks for completions (268), passing yards (3,542) and passing TDs (29). »

2021 SEASON: Has appeared in all four games with two starts at LT...At New Orleans (Sept. 12): Appeared on one snap on special teams...Vs. Detroit (Sept. 20): Played five snaps on special teams (extra points)...At San Francisco (Sept. 26): Made his first career NFL start, opening at LT in place of an injured Elgton Jenkins (ankle). Played all 63 snaps, protecting QB Aaron Rodgers as he was sacked just once on the evening and as he completed 23 of 33 passes for 261 yards and two TDs (113.3 rating)...Vs. Pittsburgh (Oct. 3): Started and played all 72 snaps, helping to clear the way for the Packers' season-high 131 rushing yards on 33 carries (4.0 avg.). Protected Rodgers as he threw for 248 yards and two TDs on 20-of-36 passing.

YOS	H NIJMAN	'S NFL R	REGUL	AR-SEASON STATISTICS
DATE	TEAM	GP	GS	
2020	Packers	16	0	
2021	Packers	4	2	
NFL TO	DTALS	20	2	

YOS	H NIJMAN	'S NFL P	OSTS	EASON STATISTICS
DATE	TEAM	GP	GS	
2020	Packers	2	0	
NFL T	DTALS	2	0	

NFL debut: at Minnesota, 9/13/20

CAREER TRANSACTIONS 2019 - Signed by Packers as undrafted free agent, May 3...Waived by Packers, Aug. 31...Signed by Packers to practice squad, Sept. 1...Signed from practice squad to active roster, Nov. 26...Placed on injured reserve (elbow), Dec. 21. 2021 - Re-signed by Packers as exclusive-rights free agent, May 6.

DATE	OPPONENT	P/S	W/L	SCORE
09/12	at Saints	Р	L	3-38
09/20	Lions	Р	w	35-17
09/26	at 49ers	S	W	30-28
10/03	Steelers	S	W	27-17
2021 TOT/	ALS	4-2	3-1	



- Appeared in all 16 games last season for the first time as a pro, starting a career-high 15 contests (11 at RG, four at LG).
   Helped the Packers rank tied for No. 2 in the NFL in sacks allowed (21) in 2020, the fourth fewest by Green Bay in a 16-game season, and was part of a line that allowed one sack or zero sacks in a league-best 13 games.
- Season, and was part of a line that allowed one sack of zero sacks in a readue-best. Is games.
  Played in 14 games in 2019, seeing significant time at center in relief of an injured Corey Linsley in Week 5 at Dallas (55 snaps) and in Week 17 at Detroit (68 snaps).
  Made four starts in 2018, opening two games at LG and two at RG.
  Spent the entire 2016 season on Green Bay's practice squad. Was originally signed by the Packers as an undrafted free agent on June 1, 2016, after participating in Green Bay's rockie orientation camp that May on a tryout basis.
  Appeared in 44 career games with 26 starts at Duke, closing out his career with 21 consecutive starts at LG.

2021 SEASON: Has played in all four games with one start, opening at LG in Week 1...At New Orleans (Sept. 12): Started at LG and played all 57 snaps...Vs. Detroit (Sept. 20): Was limited during the week due to a concussion sustained in Week 1, playing five snaps (extra points) on special teams...Vs. Pittsburgh (Oct. 3): Played six snaps on special teams.

LUC	AS PATRIC	CK'S NFI	L REG	ULAR-SEASON STATISTICS
DATE	TEAM	GP	GS	
2017	Packers	12	2	
2018	Packers	14	4	
2019	Packers	14	0	
2020	Packers	16	15	
2021	Packers	4	1	
NFL T	DTALS	60	22	

LUC/	AS PATRI	CK'S NFL	POS	TSEASON STATISTICS
DATE	TEAM	GP	GS	
2019	Packers	2	0	
2020	Packers	2	2	
NFL T	OTALS	4	2	

NFL debut: at Atlanta, 9/17/17 First NFL start: vs. Chicago, 9/28/17

CAREER TRANSACTIONS 2016 - Signed by Green Bay Packers as undrafted free agent, June 1...Waived by Packers, Sept. 3...Signed by Packers to practice squad, Sept. 4.

2017 - Re-signed by Packers, Jan. 24.

2018 - Re-signed by Packers as exclusive-rights free agent, April 17. 2019 - Re-signed by Packers as exclusive-rights free agent, March 15...Signed contract extension, Dec. 28.

DATE	OPPONENT	P/S	W/L	SCORE
09/12	at Saints	S	L	3-38
09/20	Lions	Р	W	35-17
09/26	at 49ers	Р	W	30-28
10/03	Steelers	Р	W	27-17
2021 TO	TALS	4-1	3-1	



- » Appeared in 12 games for the Packers in 2020, recording two tackles (one solo) on defense and nine tackles on special teams
- (No. 3 on the team). Also played in both postseason contests and registered a tackle on special teams.
  » Originally signed by Green Bay as an undrafted free agent on May 3, 2019 and spent the entire 2019 season on the Packers'

 Played in 41 games with 22 starts over four seasons at Arkansas (2014, 2016-18), seeing action at linebacker and at defensive end. Totaled 105 tackles (54 solo), 18½ tackles for a loss, 7½ sacks, 16 QB hurries, four forced fumbles, two fumble recoveries and two passes defensed.

2021 SEASON: Placed on injured reserve on Aug. 12.

## RANDY RAMSEY'S NFL REGULAR-SEASON DEFENSIVE STATISTICS

							1	ACKL	.ES			IN	ITERC	EPT	101	IS							<b>S</b> 1			MI	SC
YEAR	TEAM	GI	e GS	ΤK	S	S A	TFL	YDS	SK	YDS	QBH	NO	YDS	LG	TD	PD	FF	FR	TD	YDS	ТΚ	S	Α	FF	FR	S	Α
2020	Packers	12	2 0	2	1	1	0	0	0.0	0.0	0	0	0	0	0	0	0	0	0	0	9	4	5	0	0	0	0
NFL TO	DTALS	12	2 0	2	1	1	0	0	0.0	0.0	0	0	0	0	0	0	0	0	0	0	9	4	5	0	0	0	0

# RANDY RAMSEY'S NFL POSTSEASON DEFENSIVE STATISTICS

							TAC	KLES				IN	ITERC	EPT		IS							<b>S</b> 1	Г		MI	SC
YEAR	TEAM	GP	GS	TK	S	<b>A</b> 1	TFL YD	S S	K YI	DS (	QBH	NO	YDS	LG	TD	PD	FF	FR	TD	YDS	TK	S	Α	FF	FR	S	Α
2020	Packers	2	0	0	0	0	0	0 0.	0 0	0.0	0	0	0	0	0	0	0	0	0	0	1	0	1	0	0	0	0
NFL T	DTALS	2	0	0	0	0	0	0 0.	0 0	.0	0	0	0	0	0	0	0	0	0	0	1	0	1	0	0	0	0



- » In 2020, matched his career high with 13 games played, starting one, and posted 24 tackles (18 solo), two quarterback hits, one pass defensed and four special teams tackles. Also saw action on defense and special teams in both postseason contests. 33
- Set career highs in 2019 in games played (13), starts (four), total tackles (30), solo tackles (23) and passes defensed (one). Also led the team with a career-best eight tackles on special teams.
- Also led the team with a career-best eight tackles on special teams. After being released by the Kansas City Chiefs following the 2018 training camp, spent Weeks 2-9 on the Packers' practice squad before being elevated to Green Bay's active roster, where he would go on to play in five games before being placed on injured reserve (shoulder) on Dec. 22, 2018. Spent his entire rookie season (knee) and the first eight games of his second season (ankle) on injured reserve. After being released by the San Francisco 49ers on Oct. 31, 2017, was signed to the Kansas City Chiefs' practice squad on Nov. 9, 2017, where he would finish the season.
- Was selected by the San Francisco 49ers in the third round of the 2016 NFL Draft with the No. 68 overall pick.

2021 SEASON: Placed on injured reserve on Aug. 24.

#### WILL REDMOND'S NFL REGULAR-SEASON DEFENSIVE STATISTICS

							T/	CKLI	ES			IN	TERC	EPT	[0]	IS							ST			MI	SC
YEAR	TEAM	GP	GS	TK	S	A	TFL	YDS	SK	YDS	QBH	NO	YDS	LG	TD	PD	FF	FR	TD	YDS	TK	S	A	FF	FR	S	Α
2018	Packers	5	0	0	0	0	0	0	0.0	0.0	0	0	0	0	0	0	0	0	0	0	1	1	0	0	0	0	0
2019	Packers	13	4	30	23	7	1	2	0.0	0.0	0	0	0	0	0	1	0	0	0	0	8	6	2	0	0	0	0
2020	Packers	13	1	24	18	6	0	0	0.0	0.0	2	0	0	0	0	1	0	0	0	0	4	3	1	0	0	0	0
NFL T	OTALS	31	5	54	41	13	1	2	0.0	0.0	2	0	0	0	0	2	0	0	0	0	13	10	3	0	0	0	0

WILL REDMOND'S NFL POSTSEASON DEFENSIVE STATISTICS

						1	ACKL	.ES			IN	TERC	EPT	101	IS							<b>S</b> 1			MI	SC
YEAR	TEAM	GP	GS	ΤK	S A	TFL	YDS	SK	YDS	QBH	NO	YDS	LG	TD	PD	FF	FR	TD	YDS	TK	S	Α	FF	FR	S	Α
2019	Packers	2	0	1	1 0	0	0	0.0	0.0	0	0	0	0	0	0	0	0	0	0	1	1	0	0	0	0	0
2020	Packers	2	0	0	0 0	0	0	0.0	0.0	0	0	0	0	0	0	0	0	0	0	0	0	0	0	0	0	0
NFL T	DTALS	4	0	1	1 0	0	0	0.0	0.0	0	0	0	0	0	0	0	0	0	0	1	1	0	0	0	0	0

## SINGLE-GAME HIGHS: DEFENSIVE

Total Tackles 8 vs. Oakland Raiders, Oct 20, 2019 8 vs. Philadelphia Eagles, Sep 26, 2019 Passes Defensed 1 vs. Detroit Lions, Sep 20, 2020 1 vs. Detroit Lions, Oct 14, 2019

**Tackles For Loss Special Teams Tackles**  1 at Dallas Cowboys, Oct 06, 2019 3 at Los Angeles Chargers, Nov 03, 2019 3 at Dallas Cowboys, Oct 06, 2019

NFL debut: at Seattle, 11/15/18 First NFL start: vs. Philadelphia, 9/26/19

CAREER TRANSACTIONS 2016 - Selected by San Francisco 49ers in the third round of '16 NFL Draft (68th overall), April 29...Signed first contract, June 24...Placed on injured reserve (knee), Sept. 5.

2017 - Placed on injured reserve (ankle), Sept. 3...Released by 49ers, Oct. 31...Signed by Kansas City Chiefs to practice squad, Nov.

2018 - Released by Chiefs, Sept. 1...Signed by Green Bay Packers to practice squad, Sept. 11...Signed from practice squad to active roster, Nov. G...Placed on injured reserve (shoulder), Dec. 22. 2020 - Re-signed by Packers as unrestricted free agent, March 27. 2021 - Re-signed by Packers as unrestricted free agent, April 2.



- 33 Made his Packers debut in Week 1 against the New Orleans Saints.
- » Had logged one game in his career prior to this season when a member of Baltimore, seeing 15 defensive snaps at Pit.
- » Was one of the featured players on the Netflix docu-series "Last Chance U," which was filmed at East Mississippi Community College in Scooba, MS.

2021 SEASON: Has appeared in all four games, seeing time on defense and special teams...At New Orleans (Sept. 12): Made his Packers debut, playing 11 defensive snaps...Vs. Detroit (Sept. 20): Played on 11 defensive snaps and 19 special teams snaps...At San Francisco (Sept. 26): Played on 13 defensive snaps...Vs. Pittsburgh (Oct. 3): Played on 19 defensive snaps and logged one solo tackle.

#### CHAUNCEY RIVERS' NFL REGULAR-SEASON DEFENSIVE STATISTICS

						1	ACKL	.ES			IN	TERC	EPT	ION	S							ST			MI	SC
YEAR	TEAM	GP	GS	TK	S A	TFL	YDS	SK	YDS	QBH	NO	YDS	LG	TD	PD	FF	FR	TD	YDS	ТΚ	S	Α	FF	FR	S	Α
2020	Ravens	1	0	0	0 0	0 0	0	0.0	0.0	0	0	0	0	0	0	0	0	0	0	0	0	0	0	0	0	0
2021	Packers	4	0	2	2 0	0 0	0	0.0	0.0	0	0	0	0	0	0	0	0	0	0	0	0	0	0	0	0	0
NFL T	DTALS	5	0	2	2 0	0	0	0.0	0.0	0	0	0	0	0	0	0	0	0	0	0	0	0	0	0	0	0

## NFL debut: at Pittsburgh, 12/2/2020.

- CAREER TRANSACTIONS Signed with the Ravens as an undrafted rookie free agent on 5/4/20.
- Waived by Baltimore on 9/5/20.
- Signed to the Ravens' practice squad on 9/6/20.
- Was activated from the practice squad (COVID replacement elevation) on 12/2/20 at Pit.
   Signed a Reserve/Future contract with Baltimore on 1/18/21.
- Claimed off waivers by Green Bay on 8/6/21.

DATE	OPPONENT	P/S	TK S A	SK	YDS	INT F	Ď	FF	FR	TD
09/12	at Saints	Р	000	0.0	0.0	0	0	0	0	0
09/20	Lions			NO	T ON	ROS	TE	R		
09/26	at 49ers		110							
10/03	Steelers	Р	110	0.0	0.0	0	0	0	0	0
2021 T	OTALS	3-0	220	0.0	0.0	0	0	0	0	0



Ht: 6-2 | Wt: 225 | Born: December 2, 1983 | NFL Games Played/Started: 201/194 | Acquired: D1-05

## AT A GLANCI

- Ranks No. 3 in NFL history (min. 1,500 attempts) in career passer rating (103.9), No. 2 in TD/INT ratio (4.62, 420/91) and No.
- Hanks Wo. 3 In VPL Instory (fmin. 1,500 attempts) in Career passer rating (103.9), wo. 2 in 1D/INT ratio (4.62, 420/91) and No. 1 in interception percentage (1.36).
  Has been named the NFL's Most Valuable Player by *The Associated Press* three times in his career (2011, 2014, 2020), one of only four players (since 1961) to win the league MVP three-plus times (Peyton Manning, Tom Brady, Brett Favre).
  Has posted the top two single-season passer-rating marks in league history (122.5 in 2021).
  Was named to the 2010s All-Decade Team by the Pro Football Hall of Fame, one of two QBs (Brady) selected to the team by the 100F (100 100 100 100 100 100 100 100 100 100 100 100 100 100 100 100 100 100 100 100 100 100 100 100 100 100 100 100 100 100 100 100 100 100 100 100 100 100 100 100 100 100 100 100 100 100 100 100 100 100 100 100 100 100 100 100 100 100 100 100 100 100 100 100 100 100 100 100 100 100 100 100 100 100 100 100 100 100 100 100 100 100 100 100 100 100 100 100 100 100 100 100 100 100 100 100 100 100 100 100 100 100 100 100 100 100 100 100 100 100 100 100 100 100 100 100 100 100 100 100 100 100 100 100 100 100 100 100 100 100 100 100 100 100 100 100 100 100 100 100 100 100 100 100 100 100 100 100 100 100 100 100 100 100 100 100 100 100 100 100 100 100 100 100 100 100 100 100 100 100 100 100 100 100 100 100 100 100 100 100 100 100 100 100 100 100 100 100 100 100 100 100 100 100 100 100 100 100 100 100 100 100 100 100 100 100 100 100 100 100 100 100 100 100 100 100 100 100 100 100 100 100 100 100 100 100 100 100 100 100 100 100 100 33
- » the HOF's 48-member selection committee.
- the HDF's 48-member selection committee. Has been selected to the Pro Bowl in nine of the last 12 seasons (2009, 2011-12, 2014-16, 2018-20), with his nine career selections tied for No. 1 in team history with T Forrest Gregg and Favre. Is the only player in league history to register 500-plus passing attempts and single-digit INTs in three straight seasons, having done it twice in his career (2014-16, 2018-20). Among QBs with 30-plus passing TDs in a season, holds three of the top four single-season marks in NFL history for TD/INT ratio, including a league-record 9.60 mark (48/5) in 2020. Has the only three seasons in NFL history with 40-plus TD passes and seven or fewer INTs (45/6 in 2011, 40/7 in 2016 and
- »
- » 48/5 in 2020).
- Set an NFL single-season record in 2018 with his interception percentage of 0.34 (two INTs on 597 attempts), besting the previous mark held by Chiefs OB Damon Huard (0.41 in 2006). Also set a league record in 2018 for consecutive passing attempts without an INT (402). 33
- In 194 career regular-season starts (since 2008), has posted 65 games with 300-plus passing yards (No. 5 in the NFL over that span), 122 without an interception (No. 1, min. 15 attempts) and 106 with a 100-plus passer rating (No. 2). In the franchise record books, holds eight of the top nine single-season marks for passer rating (2009-14, 2016, 2020), five of the top seven for passing TDs (2011-12, 2014, 2016, 2020), seven of the top eight for completion percentage (2010-14, 2016, 2020) and five of the top seven for passing yards (2009, 2011, 2014, 2016, 2018). 33

**2021 SEASON:** Has started all four games and has completed 80 of 124 passes (64.5 pct.) for 897 yards and eight TDs with two INTs for a 100.8 rating...**AI New Orleans (Sept. 12):** Became the first player in franchise history to play in at least one regular-season game in 17 different seasons. Completed 15 of 28 passes (53.6 pct.) for 133 yards with two INTs (36.8 rating)...**Vs. Detroit (Sept. 20):** Threw for 255 yards and four TDs on 22-of-27 passing (81.5 pct.) with no INTs for a 145.6 rating. Found WR Davante Adams on a 50-yard completion early in the third quarter, moving past John Elway (51.475 yards) for No. 10 on the NFL's all-time passing-yardage list. It marked the seventh time in his career that he threw four-plus TD passes and completed 80-plus percent of his passes, good for No. 3 in league history behind only Peyton Manning and Drew Brees (eight games each). It marked his 25th career game with four-plus TD passes and zero INTs, one shy of the NFL all-time mark held by QBs Tom Brady and Brees (26 each)..**Af San Francisco (Sept. 26):** Connected on 23 of 33 passes (69.7 pct.) for 261 yards and two TDs with no INTs for a 113.3 rating. Found Adams for a 1-yard TD pass in the first quarter and then connected with MR arquez Valdes-Scantling for a 12-yard score early in the fourth quarter to put the Packers up, 24-14. After the 49ers took a 28-27 lead with 37 seconds remaining and Green Bay holding no timeouts, led the offense down the midled over the outstretched arm of L B Fred Warner for a 25-yard gain to midfield. After spiking the ball to stop the clock and an incompletion, connected with Adams again, this time for 17 yards to the San Francisco 30 to set up the game-winning kick...**Vs. Pittsburgh (Oct. 3)**. Threw for 248 yards and two TDs with no INTs on 20-of-36 passing (55.6 pct.) for a 95.6 rating and added a 4-yard rushing TD. It marked his 18th career game with multiple passing TDs and at least one rushing TD, the second most in NFL history behind only Care Merk was the 420th TD pass of the s 2021 SEASON: Has started all four games and has completed 80 of 124 passes (64.5 pct.) for 897 yards and eight TDs with two INTs TD pass of the game, a 1-varder to WR Randall Cobb late in the third quarter, was the 420th TD pass of his career as he moved into a tie for No. 6 all-time with QB Dan Marino.

# REGULAR-SEASON COMPARISON: PASSING - CINCINNATI BENGALS

DATE OPP	W/L	GP/GS	C	ATT	YDS.	AVG.	TD	LG	INT	SK	SKYD	RTG
9/20/09 GB vs. CIN	L	S	21	39	261	6.7	1	26	0	6	39	83.4
9/22/13 GB @ CIN	L	S	26	43	244	5.7	1	30	2	4	27	64.5
9/24/17 GB vs. CIN	W	S	28	42	313	7.5	3	72	1	6	33	102.6
TOTALS	1/2	3/3	75	124	818	6.6	5	72	3	16	99	

# AARON RODGERS' NFL REGULAR-SEASON PASSING/RUSHING STATISTICS

								PASS	ING						RUS	HING		
DATE	TEAM	GP	GS	ATT.	CMP.	PCT.	YDS	AVG.	TD	INT. LG	SK	LST	RATE	NO.	YDS.	AVG.	LG	TD
2005	Packers	3	0	16	9	56.3	65	4.1	0	1 16	3	28	39.8	2	7	3.5	8	0
2006	Packers	2	0	15	6	40.0	46	3.1	0	0 16	3	18	48.2	2	11	5.5	6	0
2007	Packers	2	0	28	20	71.4	218	7.8	1	0 43	3	24	106.0	7	29	4.1	13	0
2008	Packers	16	16	536	341	63.6	4,038	7.5	28	13 71t	34	231	93.8	56	207	3.7	21	4
2009	Packers	16	16	541	350	64.7	4,434	8.2	30	7 83t	50	306	103.2	58	316	5.4	35	5
2010	Packers	15	15	475	312	65.7	3,922	8.3	28	11 86t	31	193	101.2	64	356	5.6	27	4
2011	Packers	15	15	502	343	68.3	4,643	9.2	45	6 93t	36	219	122.5	60	257	4.3	25	3
2012	Packers	16	16	552	371	67.2	4,295	7.8	39	8 73	51	293	108.0	54	259	4.8	27t	2
2013	Packers	9	9	290	193	66.6	2,536	8.7	17	6 83t	21	117	104.9	30	120	4.0	18	0
2014	Packers	16	16	520	341	65.6	4,381	8.4	38	5 80t	28	174	112.2	43	269	6.3	19	2
2015	Packers	16	16	572	347	60.7	3,821	6.7	31	8 65t	46	314	92.7	58	344	5.9	18	1
2016	Packers	16	16	610	401	65.7	4,428	7.3	40	7 66t	35	246	104.2	67	369	5.5	23	4
2017	Packers	7	7	238	154	64.7	1,675	7.0	16	6 72	22	168	97.2	24	126	5.3	18	0
2018	Packers	16	16	597	372	62.3	4,442	7.4	25	2 75t	49	353	97.6	43	269	6.3	23	2
2019	Packers	16	16	569	353	62.0	4,002	7.0	26	4 74t	36	284	95.4	46	183	4.0	17	1
2020	Packers	16	16	526	372	70.7	4,299	8.2	48	5 78t	20	182	121.5	38	149	3.9	14	3
2021	Packers	4	4	124	80	64.5	897	7.2	8	2 50	8	59	100.8	7	8	1.1	5	1
TOTAL	S	201	194	6,711	4,365	65.0	52,142	7.8	420	91 93t	476	3,209	103.9	659	3,279	5.0	35	32

# AARON RODGERS' NFL POSTSEASON PASSING/RUSHING STATISTICS

								PASS	NG							RUS	SHING		
DATE	TEAM	GP	GS	ATT.	CMP.	PCT.	YDS	AVG.	TD	INT.	LG	SK	LST	RATE	NO.	YDS.	AVG.	LG	TD
2007	Packers	1	0	0	0	0.0	0	0.0	0	0	0	0	0	0.0	0	0	0.0	0	0
2009	Packers	1	1	42	28	66.7	423	10.1	4	1	44	5	19	121.4	3	13	4.3	13	1
2010	Packers	4	4	132	90	68.2	1,094	8.3	9	2	38	8	53	109.8	14	54	3.9	25	2
2011	Packers	1	1	46	26	56.5	264	5.7	2	1	21	4	23	78.5	7	66	9.4	16	0
2012	Packers	2	2	72	49	68.1	531	7.4	3	1	44	4	33	97.6	5	40	8.0	17	0
2013	Packers	1	1	26	17	65.4	177	6.8	1	0	26	4	20	97.8	2	11	5.5	9	0
2014	Packers	2	2	69	43	62.3	494	7.2	4	2	46t	3	26	91.1	4	8	2.0	12	0
2015	Packers	2	2	80	45	56.3	471	5.9	4	1	60	2	15	84.9	3	20	6.7	19	0
2016	Packers	3	3	128	80	62.5	1,004	7.8	9	2	42t	10	79	103.8	8	62	7.8	28	0
2019	Packers	2	2	66	47	71.2	569	8.6	4	2	65	5	38	104.9	6	14	2.3	14	0
2020	Packers	2	2	84	56	66.7	642	7.6	5	1	58t	5	32	104.4	4	-3	-0.8	1t	1
TOTAL	S	21	20	745	481	64.6	5,669	7.6	45	13	65	50	338	100.5	56	285	5.1	28	4

# SINGLE-GAME HIGHS: QUARTERBACK

Pass Attempts	61 vs. Detroit Lions, Nov 15, 2015 56 vs. Chicago Bears, Oct 20, 2016	Passer Rating	158.3 vs. Oakland Raiders, Oct 20, 2019 155.4 at Cleveland Browns, Oct 25, 2009
Pass Completions	39 vs. Chicago Bears, Oct 20, 2016 37 at New York Jets. Dec 23, 2018	Rush Attempts	12 at Atlanta Falcons, Nov 28, 2010 10 at Detroit Lions, Jan 01, 2017
Yards Passing	480 vs. Washington Football Team, Sep 15, 2013 442 at New York Jets, Dec 23, 2018	Rushing Yards	60 at Atlanta Falcons, Oct 30, 2016 57 at Indianapolis Colts, Oct 07, 2012
	1 more at 442.	Longest Runs	35 vs. Minnesota Vikings, Nov 01, 2009
TD Passes	6 vs. Chicago Bears, Nov 09, 2014 6 at Houston Texans, Oct 14, 2012		27t vs. Detroit Lions, Dec 09, 2012 1 more at 27.
Long Passes	93t vs. St. Louis Rams, Oct 16, 2011	Rushing TDs	2 at New York Jets, Dec 23, 2018
Completion Percentage	86t vs. Miami Dolphins, Oct 17, 2010 86.4 vs. Carolina Panthers, Oct 19, 2014 84.0 vs. Tennessee Titans, Dec 27, 2020	Rushing Average	2 vs. Denver Broncos, Oct 02, 2011 6.5 at San Diego Chargers, Nov 06, 2011 4.9 vs. St. Louis Rams, Oct 11, 2015 1 more at 4.9.
			I IIIUIU dl 4.3.

		AMES (65): REGULA				
DATE	TEAM	NO.	YDS.	AVG.	LG	TD
09/14/08	at Lions	24	328	13.7	62	3
10/05/08	FALCONS	25	313	12.5	44t	3
11/02/08	at Titans	22	314	14.3	52	1
12/28/08	LIONS	21	308	14.7	71t	3
10/05/09	at Vikings	26	384	14.8	62t	2
10/18/09	LIONS	29	358	12.3	47t	2
11/22/09	49ERS	32	344	10.8	64t	2
11/26/09	at Lions	28	348	12.4	68	3
12/20/09	at Steelers	26	383	14.7	83t	3
09/27/10	at Bears	34	316	9.3	28	1
10/17/10	DOLPHINS	18	313	17.4	86t	1
11/21/10	at Vikings	22	301	13.7	47	4
11/28/10	at Falcons	26	344	13.2	35	1
12/26/10	GIANTS	25	404	16.2	80t	4
09/08/11	SAINTS	27	312	11.6	36	3
09/18/11	at Panthers	19	308	16.2	84t	2
10/02/11	BRONCOS	29	408	14.1	61	4
10/09/11	at Falcons	26	396	15.2	70t	2
10/16/11	RAMS	18	316	17.6	93t	3
10/23/11	at Vikings	24	335	14.0	79t	3
11/24/11	at Lions	22	307	14.0	65t	2
12/04/11	at Giants	28	369	13.2	33	4
09/09/12	49ERS	30	303	10.1	49	2
09/30/12	SAINTS	31	319	10.3	20	4
10/14/12	at Texans	24	338	14.1	48t	6
10/21/12	at Rams	30	342	11.4	52	3
12/23/12	TITANS	27	342	12.7	34	3
12/30/12	at Vikings	28	365	13.0	73	4
09/08/13	at 49ers	21	333	15.9	38	3
09/15/13	WASHINGTON	34	480	14.1	57	4
10/13/13	at Ravens	17	315	18.5	64t	1
12/29/13	at Bears	25	318	12.7	48t	2
09/14/14	JETS	25	346	13.8	80t	3
09/28/14	at Bears	22	302	13.7	46	4
10/26/14	at Saints	28	418	14.9	70t	1
11/09/14	BEARS	18	315	17.5	73t	6
11/16/14	EAGLES	22	341	15.5	64	3
11/30/14	PATRIOTS	24	368	15.3	45t	2
12/08/14	FALCONS	24	327	13.6	60t	3
12/21/14	at Buccaneers	31	318	10.3	30	1
09/28/15	CHIEFS	24	333	13.9	52	5
11/08/15	at Panthers	25	369	14.8	53t	4
11/15/15	LIONS	35	333	9.5	32	2
10/20/16	BEARS	39	326	8.4	25	3
11/13/16	at Titans	31	371	12.0	46	2
11/20/16	at Washington	26	351	13.5	47	3
11/28/16	at Eagles	30	313	10.4	50	2
12/24/16	VIKINGS	28	347	12.4	48	4
01/01/17	at Lions	27	300	11.1	39	4
09/10/17	SEAHAWKS	28	311	11.1	32t	1
09/17/17	at Falcons	33	343	10.4	33t	2
09/24/17	BENGALS	28	313	11.2	72	3
10/07/18	at Lions	32	442	13.8	54	3
10/15/18	49ERS	25	425	17.0	60	2

11/15/18	at Seahawks	21	332	15.8	57	2
12/23/18	at Jets	37	442	11.9	49t	2
09/26/19	EAGLES	34	422	12.4	58	2
10/20/19	RAIDERS	25	429	17.2	74t	5
10/27/19	at Chiefs	23	305	13.3	67t	3
12/29/19	at Lions	27	323	12.0	33	2
09/13/20	at Vikings	32	364	11.4	45t	4
10/05/20	FALCONS	27	327	12.1	29	4
11/05/20	at 49ers	25	305	12.2	52t	4
11/15/20	JAGUARS	24	325	13.5	78t	2
11/22/20	at Colts	27	311	11.5	47	3
300-YAF	RD PASSING GA	MES (8): POSTSEAS	SON			
DATE	TEAM	NO.	YDS.	AVG.	LG	TD
01/10/10	at Cardinals	28	423	15.1	44	4
01/15/11	at Falcons	31	366	11.8	34	3
02/06/11	STEELERS	24	304	12.7	38	3
01/11/15	COWBOYS	24	316	13.2	46t	3
01/08/17	GIANTS	25	362	14.5	42t	4
01/15/17	at Cowboys	28	355	12.7	35	2
01/19/20	at 49ers	31	326	10.5	65	2
01/24/21	BUCCANEERS	33	346	10.5	50t	3

NFL debut: vs. New Orleans, 10/9/05 First NFL start: vs. Minnesota, 9/8/08 First passing TD: at Dallas, 11/29/07 (11 yds., G.Jennings) First ushing TD: vs. Minnesota, 9/8/08 (1 yd.) First INT: at Baltimore, 12/19/05 (C.Williams)

CAREER TRANSACTIONS 2005 - Selected by Green Bay Packers in the first round (24th overall) of '05 NFL Draft, April 23...Signed first contract, Aug. 1. 2006 - Placed on injured reserve (foot), Nov. 21. 2008 - Signed contract extension, Acril 26. 2017 - Placed on injured reserve (collarbone), Oct. 20...Activated from injured reserve/designated for return, Dec. 16...Placed on injured reserve (collarbone), Dec. 19. 2018 - Signed contract extension, Aug. 29.

							P	ASSING	1						RUSHII	NG	
DATE	OPPONENT	P/S	ATT	CMP	YDS	PCT	Y/A	Y/C	TD	INT	LG	SK/YD	RATE	ATT	YDS	LG	TD
09/12	at Saints	S	28	15	133	53.6	4.8	8.9	0	2	31	1/11	36.8	0	0	0	0
09/20	Lions	S	27	22	255	81.5	9.4	11.6	4	0	50	3/28	145.6	4	6	5	0
09/26	at 49ers	S	33	23	261	69.7	7.9	11.3	2	0	47	1/8	113.3	0	0	0	0
10/03	Steelers	S	36	20	248	55.6	6.9	12.4	2	0	28	3/12	95.6	3	2	4t	1
2021 T	OTALS	4-4	124	80	897	64.5	7.2	11.2	8	2	50	8/59	100.8	7	8	5	1



- Finished his career at Clemson ranked No. 6 in school history in receptions (181) and No. 12 in receiving yards (2,144). » Was one of only five players at Clemson from 2000-20 to record a rushing touchdown, a receiving TD and a TD on a punt return.
- » Earned first-team All-Atlantic Coast Conference honors as a senior in 2020 after recording career highs in receptions (77), receiving yards (1,020) and receiving TDs (seven).

- <sup>b</sup> During the 2020 season, became the first player in school history to register six-plus receptions in seven straight games.
   <sup>b</sup> Earned honorable mention All-ACC recognition at both WR and as an all-purpose player as a junior in 2019.
   <sup>b</sup> Was named Mr. Football at the 4A level in the state of Tennessee in both his junior and senior seasons, finishing his career at Knoxville (Tenn.) Catholic High School with 3,498 receiving yards and 47 TD catches.

2021 SEASON: Has appeared in all four games and has posted a 19-yard catch and four punt returns for 25 yards (8.3 avg.) with two fair catches...At New Orleans (Sept. 12): Played 15 snaps on offense and three on special teams in his NFL debut. Posted his first career reception with just over nine minutes remaining in the game, hauling in a 19-yard pass from QB Jordan Love to pick up a first down on a third-and-7. Added a 17-yard punt return later in the fourth quarter. ...**vs.** Detroit (Sept. 20): Posted a 2-yard punt return along with one fair catch...**Al** San Francisco (Sept. 26): Played two snaps on offense and four on special teams, recording a 6-yard punt return...**vs.** Pittsburgh (Oct. 3): Appeared on seven plays on offense and four on special teams, returning one punt for zero vards.

### AMARI RODGERS' NFL REGULAR-SEASON RUSHING/RECEIVING STATISTIC

					REC	EIVING				RUS	SHING		
DATE	TEAM	GP	GS	NO.	YDS.	AVG.	LG	TD	NO.	YDS.	AVG.	LG	TD
2021	Packers	4	0	1	19	19.0	19	0	0	0	0.0	0	0
NFL T	OTALS	4	0	1	19	19.0	19	0	0	0	0.0	0	0

## MARI RODGERS' NFL REGULAR-SEASON RETURN STATISTICS

			KICKOFF	RETURNS					PUNT RETU	JRNS		
DATE	TEAM	RET.	YDS.	AVG.	LG	TD	NO.	FC	YDS.	AVG.	LG	TD
2021	Packers	0	0	0.0	0	0	4	2	25	6.3	17	0
NFL T	OTALS	0	0	0.0	0	0	4	2	25	6.3	17	0

# 2021 GYG REGULAR SEASON (BACKERS)

				REC	EIVING				RUS	SHING		
DATE	OPPONENT	P/S	NO.	YDS.	AVG.	LG	TD	NO.	YDS.	AVG.	LG	TD
09/12	at Saints	Р	1	19	19.0	19	0	0	0	0.0	0	0
09/20	Lions	Р	0	0	0.0	0	0	0	0	0.0	0	0
09/26	at 49ers	Р	0	0	0.0	0	0	0	0	0.0	0	0
10/03	Steelers	Р	0	0	0.0	0	0	0	0	0.0	0	0
2021 1	OTALS	4-0	1	19	19.0	19	0	0	0	0.0	0	0

				KICKOFF	RETUR	NS			P	UNT RE1	URNS				
DATE	OPPONENT	P/S	RET	YDS	AVG	LG	TD	NO	FC	YDS	AVG	LG	TD	W/L	SCORE
09/12	at Saints	Р	0	0	0.0	0	0	1	0	17	17.0	17	0	L	3-38
09/20	Lions	Р	0	0	0.0	0	0	1	1	2	2.0	2	0	W	35-17
09/26	at 49ers	Р	0	0	0.0	0	0	1	1	6	6.0	6	0	W	30-28
10/03	Steelers	Р	0	0	0.0	0	0	1	0	0	0.0	0	0	W	27-17
2021	TOTALS	4-0	0	0	0.0	0	0	4	2	25	6.3	17	0	3-1	



Ht: 6-4 | Wt: 307 | Born: August 8, 1997 | NFL Games Played/Started: 20/3 | Acguired: D6a-20

### AT A GLANCE

- 33 Played in all 16 contests last season, the only Green Bay rookie to appear in every game, seeing time at both guard spots. » Became the first Green Bay OL to be drafted in the sixth round or later to appear in every game as a rookie since T Mark
- Tauscher (seventh round) in 2000. Saw significant action in Week 11 at Indianapolis and in Week 12 vs. Chicago due to injuries on the line, playing the final 50 snaps of each game at left guard as the line allowed a total of one sack in those two contests
- » Earned first-team All-Big Ten honors from the conference's coaches as both a junior and a senior, also taking home first-team recognition from the media as a senior in 2019.
- Was a two-time recipient (2018-19) of the Hugh R. Radar Award as the University of Michigan's top offensive lineman and was named to the watch list for the Outland Trophy in 2019.
- » Appeared in 32 career games with 25 starts for the Wolverines, opening 24 contests at left tackle and one at right tackle.

2021 SEASON: Has played in all four games with three starts at LG...At New Orleans (Sept. 12): Appeared on one snap on special teams...Vs. Detroit (Sept. 20): Made his first career NFL start, opening at LG with Lucas Patrick (concussion) limited during the practice week. Played all 65 snaps, protecting OB Aaron Rodgers as he connected on 22 of 27 passes for 255 yards and four TDs with no INTs (145.6 rating)...At San Francisco (Sept. 26): Started and played all 63 snaps, blocking for Rodgers as he was sacked just once on the evening and as he completed 23 of 33 passes for 261 yards and two TDs (113.3 rating)...Vs. Pittsburgh (Oct. 3): Started and played all 72 snaps, helping to clear the way for the Packers' season-high 131 rushing yards on 33 carries (4.0 avg.). Protected Rodgers as he threw for 248 yards and two TDs on 20-of-36 passing.

## JON RUNYAN'S NFL REGULAR-SEASON STATISTICS

DATE	TEAM	GP	GS
2020	Packers	16	0
2021	Packers	4	3
NFL T	OTALS	20	3

### JON RUNYAN'S NFL POSTSEASON STATISTICS

DATE TEA	GP	GS
2020 Pac	rs 2	0
NFL TOTALS	2	0

NFL debut: at Minnesota, 9/13/20

CAREER TRANSACTIONS 2020 - Selected by Green Bay Packers as first of three choices in the sixth round (192nd overall) of '20 NFL Draft, April 25...Signed first contract, June 5.

2021	I GXG R	EGU	LAR	SEAS	ON (	(PACK	ERS)	
DATE	OPPONENT	P/S					W/L	SCORE
09/12	at Saints	Р					L	3-38
09/20	Lions	S					W	35-17
09/26	at 49ers	S					W	30-28
10/03	Steelers	S					W	27-17
2021 TO	TALS	4-3					3-1	



Ht: 5-11 | Wt: 198 | Born: July 30, 1997 | NFL Games Played/Started: 33/33 | Acquired: D1b-19

### AT A GLANCE

- 33 Posted six interceptions in his first two seasons (2019-20), tied for No. 8 among NFL safeties over that span (stathead.com).
- >> His six INTs were the most by a Packers safety in their first two seasons since Tom Flynn (10) in 1984-85 (stathead.com).
   >> Became the first Packers safety to have two-plus interceptions in both of his first two NFL seasons since Aaron Rouse in
- 2007-08 » Among NFL safeties, finished the 2020 regular season No. 2 in passes defensed (12) and tied for No. 5 with four interceptions
- (stathead.com) 33 Earned PFWA All-Rookie team honors in 2019 after starting all 14 games he appeared in and recording 61 tackles (41 solo), a tackle for a loss, a team-high two forced fumbles, two INTs (tied for No. 2 on the team), seven passes defensed, a QB hit and
- two QB pressures.
- Earned All-Big Ten honors from media and coaches in each of his final two seasons at Maryland, being named honorable mention in 2017 and second team in 2018.

2021 SEASON: Has started all four contests and has posted 10 tackles (nine solo), a tackle for a loss and a pass defensed...At New Orleans (Sept. 12): Started and saw action on 51 defensive snaps, registering one tackle (assisted)...Vs. Detroit (Sept. 20): One of four players to play all 57 defensive snaps and finished with two tackles (both solo)...At San Francisco (Sept. 26): One of to play on all 70 defensive snaps and led the team with six solo tackles and recorded a tackle for a loss...Vs. Pitisburgh (Oct. 3): One of four players to appear on all 60 defensive snaps, recording one tackle (solo).

## **DARNELL SAVAGE'S NFL REGULAR-SEASON DEFENSIVE STATISTICS**

_																											
							TA	CKLE	S			IN	TERC	EPT	101	IS							ST			MIŞ	SC .
YEAR	TEAM	GP	GS	TK	S	A	TFL	YDS	SK	YDS	QBH	NO	YDS	LG	TD	PD	FF	FR	TD	YDS	ТΚ	s	A	F	FR	S	Α
2019	Packers	14	14	61	41	20	1	2	0.0	0.0	1	2	37	28	0	7	2	0	0	0	0	0	0	0	0	0	0
2020	Packers	15	15	75	56	19	3	14	1.0	10.0	2	4	13	9	0	12	0	1	0	0	0	0	0	0	0	0	0
2021	Packers	4	4	10	9	1	1	1	0.0	0.0	0	0	0	0	0	1	0	0	0	0	0	0	0	0	0	0	0
NFL T	OTALS	33	33	146	106	40	5	17	1.0	10.0	3	6	50	28	0	20	2	1	0	0	0	0	0	0	0	0	0

### **DARNELL SAVAGE'S NFL POSTSEASON DEFENSIVE STATISTICS**

			_	_	_		T	ACKL	ES	_	_	IN	TERC	EPT	101	S	_	_		_	_	_	<b>S</b> 1	[		MI	SC
YEAR	TEAM	GP	GS	TK	S	A	TFL	YDS	SK	YDS	QBH	NO	YDS	LG	TD	PD	FF	FR	TD	YDS	TK	S	A	FF	FR	S	Α
2019	Packers	2	2	12	9	3	1	4	0.0	0.0	0	0	0	0	0	0	0	0	0	0	0	0	0	0	0	0	0
2020	Packers	2	2	4	3	1	0	0	0.0	0.0	1	0	0	0	0	0	0	0	0	0	0	0	0	0	0	0	0
NFL TO	DTALS	4	4	16	12	4	1	4	0.0	0.0	1	0	0	0	0	0	0	0	0	0	0	0	0	0	0	0	0

### SINGLE-GAME HIGHS: DEFENSIVE

Total Tackles	10 at Chicago Bears, Jan 03, 2021	Fumble Recoveries
	8 at Detroit Lions, Dec 13, 2020	Tackles For Loss
Sacks	1.0 at Detroit Lions, Dec 13, 2020	
Passes Defense	3 vs. Tennessee Titans, Dec 27, 2020	
	2 vs. Chicago Bears, Nov 29, 2020 2 more at 2.	Interceptions
Forced Fumbles	1 vs. Washington, Dec 08, 2019	
	1 vs. Minnesota Vikings, Sep 15, 2019	Interception Return Yard

1 at Indianapolis Colts, Nov 22, 2020 1 at San Francisco 49ers, Sep 26, 2021 1 vs. Carolina Panthers, Dec 19, 2020 ..3 more at 1. 2 vs. Chicago Bears, Nov 29, 2020 1 vs. Tennessee Titans, Dec 27, 2020 ...3 more at 1. 28 at New York Giants, Dec 01, 2019 rds 9 vs. Tennessee Titans, Dec 27, 2020 ...1 more at 9.

NFL debut/first start: at Chicago, 9/5/19 First NFL interception: vs. Denver, 9/22/19 (J.Flacco) First NFL sack: at Detroit, 12/13/20 (M.Stafford)

CAREER TRANSACTIONS 2019 - Selected by Green Bay Packers in the first round (21st overall) of '19 NFL Draft, April 25 (pick obtained from Seattle for Packers' first-round pick and two fourth-round choices)...Signed first contract, May 3.

DATE	OPPONENT		TK S A							
09/12	at Saints		101							
09/20	Lions		220							
09/26	at 49ers	S	660	0.0	0.0	0	1	0	0	0
10/03	Steelers	S	110	0.0	0.0	0	0	0	0	0
2021 TO	TALS	4-4	1091	0.0	0.0	0	1	0	0	0



- » Appeared in 15 games as a rookie and finished No. 4 on the team with six special teams tackles. Also saw action in one postseason contest and recorded a tackle on special teams
- » Among players selected in the seventh round of the 2020 NFL Draft, was one of four players in the league to play in 15-plus games last season (Washington S Kamen Curl 16, Atlanta P Sterling Hofrighter 16, L.A. Chargers WR K.J. Hill 15), according to stathead.com.
- Saw action in 46 games with 12 starts in four seasons at TCU and posted 88 tackles (58 solo), two tackles for a loss, a sack, two interceptions, a fumble recovery, two forced fumbles and 12 passes defensed.
   Earned first-team all-district honors and all-state honorable mention as a junior and as a senior at Summit High School in
- Arlington, Texas.

2021 SEASON: Has played in one game ... At New Orleans (Sept. 12): Inactive (hamstring)... Vs. Detroit (Sept. 20): Inactive (hamstring)... At San Francisco (Sept. 26): Inactive... Vs. Pittsburgh (Oct. 3): Made his season debut and played three snaps on special teams.

### **VERNON SCOTT'S NFL REGULAR-SEASON DEFENSIVE STATISTICS**

						T	ACKL	.ES			IN	TERC	EPT	TION	S							ST			MI	SC
YEAR	TEAM	GP	GS	TK	S A	TFL	YDS	SK	YDS	QBH	NO	YDS	LG	TD	PD	FF	FR	TD	YDS	TK	S	Α	FF	FR	S	Α
2020	Packers	15	0	7	70	2	4	1.0	1.0	1	0	0	0	0	0	0	0	0	0	6	4	2	0	0	0	0
2021	Packers	1	0	0	0 0	0	0	0.0	0.0	0	0	0	0	0	0	0	0	0	0	0	0	0	0	0	0	0
NFL T	OTALS	16	0	7	7 0	2	4	1.0	1.0	1	0	0	0	0	0	0	0	0	0	6	4	2	0	0	0	0

# VERNON SCOTT'S NFL POSTSEASON DEFENSIVE STATISTICS

							FACKL	.ES			IN	ITERC	EPT	101	S							<b>S</b> 1	Г		MI	SC
YEAR	TEAM	GP	GS	TK	S	TFL	YDS	SK	YDS	QBH	NO	YDS	LG	TD	PD	FF	FR	TD	YDS	ΤK	S	Α	FF	FR	S	A
2020	Packers	1	0	0	0	) (	0	0.0	0.0	0	0	0	0	0	0	0	0	0						0		
NFL T	OTALS	1	0	0	0 (	) (	0	0.0	0.0	0	0	0	0	0	0	0	0	0	0	1	0	1	0	0	0	0

### SINGLE-GAME HIGHS: DEFENSIVE

Total Tackles Sacks

2 vs. Tennessee Titans, Dec 27, 2020 2 vs. Detroit Lions, Sep 20, 2020 1.0 vs. Detroit Lions, Sep 20, 2020

Tackle	es For Loss
Specia	al Teams Tackles

1 at Houston Texans, Oct 25, 2020 1 vs. Detroit Lions, Sep 20, 2020 2 vs. Chicago Bears, Nov 29, 2020 1 vs. Tennessee Titans, Dec 27, 2020 3 more at 1

NFL debut: at Minnesota, 9/13/20 First NFL sack: vs. Detroit, 9/20/20 (M.Stafford)

CAREER TRANSACTIONS 2020 - Selected by Green Bay Packers as the first of two choices in the seventh round (236th overall) of '20 NFL Draft, April 25...Signed first contract, June 1.

DATE	OPPONENT	P/S	TKSASKY	'DS INT	PD	FF	FR	ΓD
09/12	at Saints		ON II	NACTIV	ΕLI	ST		
09/20	Lions			NACTIV				
09/26	at 49ers			NACTIV				
10/03	Steelers	Р	0000.0					0
2021 T	OTALS	1-0	0000.0	0.0 0		0	0	0



Ht: 6-4 | Wt: 330 | Born: October 3, 1997 | NFL Games Played/Started: 4/0 | Acquired: D5a-21

### AT A GLANCE

- » Played in 45 games with 14 starts in four seasons at Florida (2017-20), recording 98 tackles (34 solo), 3½ sacks, 10 tackles for a loss, nine QB hurries, a pass defensed and a fumble recovery.
- 33 Started all 12 games at defensive tackle for the Gators in 2020, recording a career-high 37 tackles (13 solo), 31/2 tackles for a loss, 11/2 sacks and five QB hurries.
- » Appeared in 12 contests as a junior in 2019, posting 29 tackles (12 solo) and career highs in tackles for a loss (four) and sacks (two).
- Selected by the Packers in the fifth round (No. 173 overall) of the 2021 NFL Draft, the first defensive lineman drafted out of the »
- We be taken a manufacture intervention of the second second second second second second second second second second second second second second second second second second second second second second second second second second second second second second second second second second second second second second second second second second second second second second second second second second second second second second second second second second second second second second second second second second second second second second second second second second second second second second second second second second second second second second second second second second second second second second second second second second second second second second second second second second second second second second second second second second second second second second second second second second second second second second second second second second second second second second second second second second second second second second second second second second second second second second second second second second second second second second second second second second second second second second second second second second second second second second second second second second second second second second second second second second second second second second second second second second second second second second second second second second second second second second second second second second second second second second second second second second second second second second second second second second second second second second second second second second second second second second second second second second second second second second second second second second second second second second second second second second second second second second second second second second second second second second second second second second second second second second second second second second second second
- 2014 and 2016.

2021 SEASON: Has played in all four games on defense, posting five tackles (three solo) and a half-sack...At New Orleans (Sept. 12): Made his NFL debut and recorded two tackles (both solo) in 16 snaps of work. .Vs. Detroit (Sept. 20): Played on six snaps and had one solo tackle...At San Francisco (Sept. 26): Appeared in two defensive snaps and was credited with a spill sack with teammate Jonathan Garvin in the second quarter...Vs. Pittsburgh (Oct. 3): Played on nine defensive snaps and had one tackle (assist).

### **T.J. SLATON'S NFL REGULAR-SEASON DEFENSIVE STATISTICS**

						1	FACKL	.ES			IN	ITERC	EPT		IS							<b>S</b> 1	1		MI	SC
YEAR	TEAM	GP	GS	TK	SA	TFL	YDS	SK	YDS	QBH	NO	YDS	LG	TD	PD	FF	FR	TD	YDS	ΤК	S	Α	FF	FR	S	Α
2021	Packers	4	0	5	3 2	2 0	0	0.5	3.5	1	0	0	0	0	0	0	0	0	0	0	0	0	0	0	0	0
NFL TO	DTALS	4	0	5	3 2	2 0	0	0.5	3.5	1	0	0	0	0	0	0	0	0	0	0	0	0	0	0	0	0

DATE	OPPONENT		TK S A							
09/12	at Saints		220							
09/20	Lions		110							
09/26	at 49ers		101							
10/03	Steelers	Р	101	0.0	0.0	0	0	0	0	0
2021 T	OTALS	4-0	532	0.5	3.5	0	0	0	0	0



Ht: 6-5 | Wt: 265 | Born: November 17, 1992 | NFL Games Played/Started: 100/83 | Acquired: UFA (Was.)-19

## AT A GLANCE

- Was the only player in the NFL with 25-plus sacks (40.5), five-plus INTs (five) and four-plus forced fumbles (four) from 2015-20.
- Has never missed a game in his NFL career, joining Demario Davis as the only linebackers in the NFL to play all 100 regularseason games since 2015.
- » Ranked No. 2 on the team in tackles for a loss (seven), tied for No. 2 in QB hits (11) and tied for No. 3 in sacks (four) in 2020.
  » Was named a Pro Bowl alternate in 2019 in his first season with the Packers after ranking No. 8 in the NFL with a career-best 12 sacks and finishing No. 2 on the team with 29 QB hits and 43 QB pressures.
- 12 sacks and finishing No. 2 on the team with 29 QB hits and 43 QB pressures. In 2019, joined LB Za'Darius Smith (13½) as the only duo in NFL history with 12-plus sacks each in their first season as teammate
- Played in 64 games with 50 starts for the Washington Football Team (2015-18), including starts in all 48 games over his final three seasons with the team.
- Played collegiately at Mississippi State from 2011-14. As a senior, earned first-team All-SEC honors from the league's coaches and became the first player in conference history to be named SEC Defensive Lineman of the Week for three consecutive weeks.»

2021 SEASON: Has started all four contests, recording nine tackles (seven solo), a sack, a tackle for a loss and five QB hits (No. 2 on the team)...At New Orleans (Sept. 12): Started and played 38 defensive snaps, recording five tackles (four solo) and a QB hit...Vs. Detroit (Sept. 20): Started and led Packer OLBs with 46 snaps played, registering a QB hit and forcing QB Jared Goff into an intentional-grounding penalty on third-and-9 that sent Detroit back to a fourth-and-23 from its own 37-yard line early in the second quarter...At San Francisco (Sept. 26): Played on 57 defensive snaps, registering four tackles (three solo), a sack, a tackle for a loss and a game-high three QB hits...Vs. Pittsburgh (Oct. 3): Played on 36 defensive snaps in his 100th career game and missed some time due to a shoulder injury.

# **REGULAR-SEASON COMPARISON: DEFENSIVE - CINCINNATI BENGALS**

			1	<b>FACKLES</b>								Ν	AISC	
DATE OPP	W/L/T	GP/GS	TOT	SOLO	ASST	SACK	YDS.	INT	TFL	PD	QBH	TD	FF	FR
10/30/16 WAS @ CIN	Т	S	3	3	0	0.0	0.0	0	0	0	0	0	0	0
TOTALS	0/0/1	1/1	3	3	0	0.0	0.0	0	0	0	0	0	0	0

# PRESTON SMITH'S NFL REGULAR-SEASON DEFENSIVE STATISTICS

							TA	CKLE	S			IN	TERC	EPT	101	IS						S	Т		MIS	SC
YEAR	TEAM	GP	GS	TK	S	Α	TFL	YDS	SK	YDS	QBH	NO	YDS	LG	TD	PD	FF	FR	TD	YDS	TK	S A	FF	FR	S	Α
2015	Washington	16	2	30	20	10	6	39	8.0	77.0	10	0	0	0	0	4	2	1	0	0	5	4 1	1	0	0	0
2016	Washington	16	16	38	22	16	8	37	4.5	31.5	12	1	22	22	0	3	0	0	0	0	0	0 0	0	0	0	0
2017	Washington	16	16	42	31	11	10	48	8.0	40.5	21	2	26	18	0	3	1	1	0	12	0	0 0	0	0	0	0
2018	Washington	16	16	53	30	23	5	26	4.0	32.5	16	1	3	3	0	3	0	1	1	1	0	0 0	0	0	0	0
2019	Packers	16	16	75	42	33	11	69	12.0	88.0	29	1	5	5	0	3	1	0	0	0	0	0 0	0	0	0	0
2020	Packers	16	13	42	29	13	7	25	4.0	24.0	11	0	0	0	0	3	0	1	1	14	0	0 0	0	0	0	0
2021	Packers	4	4	9	7	2	1	3	1.0	0.0	5	0	0	0	0	0	0	0	0	0	0	0 0	0	0	0	0
NFL TO	DTALS	100	83	289	181	108	48	247	41.5	293.5	104	5	56	22	0	19	4	4	2	27	5	4 1	1	0	0	0

### PRESTON SMITH'S NFL POSTSEASON DEFENSIVE STATISTICS

							T	ACKL	ES			IN	TERC	EPT		IS							ST	Γ.		MI	SC
YEAR	TEAM	GP	GS	TK	S	A	TFL	YDS	SK	YDS	QBH	NO	YDS	LG	TD	PD	FF	FR	TD	YDS	TK	S	Α	FF	FR	S	A
2015	Washington	1	0	3	2	1	1	5	1.0	5.0	1	0	0	0	0	0	0	0	0	0	0	0	0	0	0	0	0
2019	Packers	2	2	7	4	3	1	6	2.0	6.0	3	0	0	0	0	0	0	0	0	0	0	0	0	0	0	0	0
2020	Packers	2	2	6	4	2	0	0	0.0	0.0	2	0	0	0	0	2	0	0	0	0	0	0	0	0	0	0	0
NFL TO	DTALS	5	4	16	10	6	2	11	3.0	11.0	6	0	0	0	0	2	0	0	0	0	0	0	0	0	0	0	0

### SINGLE-GAME HIGHS: DEFENSIVE

Total Tackles	9 vs. Carolina Panthers, Nov 10, 2019	Fumble Recoveries	1 vs. Chicago Bears, Nov 29, 2020
	9 at Los Angeles Chargers, Nov 03, 2019		1 vs. Dallas Cowboys, Oct 21, 2018
Sacks	3.0 vs. Denver Broncos, Sep 22, 2019		2 more at 1.
	3.0 at Philadelphia Eagles, Dec 26, 2015	Tackles For Loss	2 vs. Jacksonville Jaguars, Nov 15, 2020
Passes Defensed	1 vs. Tennessee Titans, Dec 27, 2020		2 vs. Carolina Panthers, Nov 10, 2019
	1 vs. Philadelphia Eagles, Dec 06, 2020		8 more at 2.
	17 more at 1.	Interceptions	1 vs. Minnesota Vikings, Sep 15, 2019
Forced Fumbles	1 vs. Denver Broncos, Sep 22, 2019		1 vs. Houston Texans, Nov 18, 2018
	1 vs. Denver Broncos, Dec 24, 2017		3 more at 1.
	2 more at 1.	Interception Return Yards	22 vs. Minnesota Vikings, Nov 13, 2016
			18 vs. Arizona Cardinals, Dec 17, 2017

NFL debut: vs. Miami, 9/13/15 First NFL start: at Chicago, 12/13/15 First NFL sack: vs. Miami, 9/13/15 (R.Tannehill) First NFL interception: vs. Minnesota, 11/13/16 (S.Bradford) Touchdowns (1): vs. Dallas, 10/21/18, 1-yard fumble return

CAREER TRANSACTIONS 2015 - Selected by Washington Football Team in the second round (38th overall) of '15 NFL Draft, May 1...Signed first contract, May 11. 2019 - Signed by Green Bay Packers as unrestricted free agent, March 14.

NENT P/S						
nts S						
S						
rs S						
rs S	0000	.0 0.0	0	0 0	) ()	0
4-4	9721.	0.0	0	0  0	) ()	0
	nts S S Irs S Irs S	nts S 5410 S 0000 ers S 4311 ers S 0000	nts S 5410.00.0 S 0000.00.00 nrs S 4311.00.0 nrs S 0000.00.00	nts S 5410.0 0.0 0 S 0000.0 0.0 0 vrs S 4311.0 0.0 0 vrs S 0000.0 0.0 0	nts S 5410.0 0.0 0 0 0 S 0000.0 0.0 0 0 0 rrs S 4311.0 0.0 0 0 0 rrs S 0000.0 0.0 0 0	nts S 5410.0 0.0 0 0 0 0 S 0000.0 0.0 0 0 0 0 rs S 4311.0 0.0 0 0 0 0 rs S 0000.0 0.0 0 0 0



Ht: 6-4 | Wt: 272 | Born: September 8, 1992 | NFL Games Played/Started: 91/48 | Acquired: UFA [Bal.]-19

### AT A GLANCE

- First name is pronounced zuh-DAIR-ee-us.
- In his first two years with the Packers, was named to the Pro Bowl twice (2019-20), earned second-team All-Pro honors from The Associated Press (2020) and was named to the All-NFC team by the Pro Football Writers of America (2020). 33
  - Was the first Packer defensive player to earn a Pro Bowl selection in consecutive years since LB Clay Matthews in 2014-15.
- » Posted the most sacks (26.0) by a player in his first two seasons (2019-20) with the Packers and tied for No. 3 in the NFL in sacks in 2019-20.

- sacks in 2019-20.
  With 13½ sacks in 2019 and 12½ in 2020, matched the longest streak in team history with back-to-back seasons with 12-plus sacks (five others), and was the first to do so since DE Aaron Kampman (2006-07).
  Was one of only three NFL players (Aaron Donald and T.J. Watt) with 12-plus sacks in both 2019 and 2020.
  Posted the most sacks in franchise history by a player in his first season with the Packers, with his 13½ sacks ranking No. 6 in the NFL in 2019 and tying for No. 5 for a single season in team history.
  Spent the first four seasons of his career in Baltimore (2015-18), helping the Ravens rank in the top five in the league in overall defense (No. 3, 319.4 ypg), run defense (No. 2, 68 ypg) and scoring defense (No. 5, 20.5 ppg) over that span.
  Started all 24 games in his two seasons at Kentucky, recording 120 tackles (50 solo), 14 tackles for a loss, 10½ sacks, three paceser defaneed and two furbule recoverias
- passes defensed and two fumble recoveries.

2021 SEASON: Played in Week 1 and was placed on injured reserve on Sept. 17 (back)...At New Orleans (Sept. 12): Limited due to a back injury, appeared on 18 defensive snaps and recorded a solo tackle.

ZA'D	ARIUS S	MITH'S N	FL R	EG	UL/	۱R-	-SE	ASO	N D	EFEN	ISIV	<u>'E</u> :	STA	TIS	STI	CS	5									
				_		_	T/	CKL	ES			IN	TERC	EPT		IS	_	_	_		_	S	т		MI	SC
YEAR	TEAM	GP	GS	TK	S	Α	TFL	YDS	SK	YDS	QBH	NO	YDS	LG	TD	PD	FF	FR	TD	YDS	ΤK	S A	FF	FR	S	Α
2015	Ravens	15	0	30	20	10	7	28	5.5	24.5	7	0	0	0	0	1	0	0	0	0	0	00	0	0 (	0	0
2016	Ravens	13	4	20	10	10	4	16	1.0	9.0	4	0	0	0	0	1	1	0	0	0	0	00	0	0 0	0	0
2017	Ravens	14	4	24	15	9	3	16	3.5	22.0	16	0	0	0	0	1	1	0	0	0	0	00	0 0	0 (	0	0
2018	Ravens	16	8	45	26	19	10	56	8.5	61.0	25	0	0	0	0	2	1	0	0	0	0	00	0	0 (	0	0
2019	Packers	16	16	78	44	34	19	126	13.5	112.5	51	0	0	0	0	0	1	0	0	0	0	00	0 0	0 0	0	0
2020	Packers	16	16	52	35	17	12	60	12.5	81.5	23	0	0	0	0	2	4	2	0	0	0	00	0 0	0 (	0	0
2021	Packers	1	0	1	1	0	0	0	0.0	0.0	0	0	0	0	0	0	0	0	0	0	0	00	0	0 0	0	0
NFL T	DTALS	91	48	250	151	99	55	302	44.5	310.5	126	0	0	0	0	7	8	2	0	0	0	0 0	0	0	0	0

# ZA'DARIUS SMITH'S NFL POSTSEASON DEFENSIVE STATISTICS

							T	ACKL	.ES			IN	ITERC	EPT		IS							ST			MI	SC
YEAR	TEAM	GP	GS	TK	S	A	TFL	YDS	SK	YDS	QBH	NO	YDS	LG	TD	PD	FF	FR	TD	YDS	ΤK	S	Α	FF	FR	S	A
2018	Ravens	1	1	1	1	0	0	0	0.0	0.0	0	0	0	0	0	0	0	0	0	0	0	0	0	0	0	0	0
2019	Packers	2	2	9	5	4	1	4	2.0	4.0	3	0	0	0	0	0	0	0	0	0	0	0	0	0	0	0	0
2020	Packers	2	2	5	3	2	1	7	1.0	7.0	2	0	0	0	0	0	0	0	0	0	0	0	0	0	0	0	0
NFL T	OTALS	5	5	15	9	6	2	11	3.0	11.0	5	0	0	0	0	0	0	0	0	0	0	0	0	0	0	0	0

# SINGLE-GAME HIGHS: DEFENSIVE

Total Tackles	10 at Los Angeles Chargers, Nov 03, 2019 8 vs. Atlanta Falcons, Oct 05, 2020 1 more at 8.
Sacks	3.5 at Minnesota Vikings, Dec 23, 2019 3.0 vs. Atlanta Falcons, Oct 05, 2020 1 more at 3.0.
Passes Defensed	1 at Detroit Lions, Dec 13, 2020 1 at Indianapolis Colts, Nov 22, 2020 5 more at 1.

Forced Fumbles	1 vs. Tennessee Titans, Dec 27, 2020 1 vs. Chicago Bears, Nov 29, 2020 6 more at 1.
Fumble Recoveries	1 at San Francisco 49ers, Nov 05, 2020
	1 at New Orleans Saints, Sep 27, 2020
Tackles For Loss	5 at Minnesota Vikings, Dec 23, 2019
	4 vs. Atlanta Falcons, Oct 05, 2020

NFL debut: at Oakland, 9/20/15 First NFL start: at N.Y. Giants, 10/16/16 First NFL sack: at Pittsburgh, 10/1/15 (M.Vick)

CAREER TRANSACTIONS 2015 - Selected by Baltimore Ravens as first of three choices in the fourth round (122nd overall) of '15 NFL Draft, May 2...Signed first contract, May 8.

2019 - Signed by Green Bay Packers as unrestricted free agent, March 14.



Ht: 6-0 | Wt: 194 | Born: March 1, 1999 | NFL Games Played/Started: 4/2 | Acquired: D1-21

### AT A GLANCE

- >> Was tied for No. 2 in the country in 2020 with two INT returns for TDs, posting a 30-yard TD at Arkansas and a 37-yard TD vs. Florida
- 33 Was named to the preseason watch lists for the Bednarik Award (collegiate defensive player of the year) and the Bronko Nagurski Trophy (nation's top defensive player) in 2020. » Earned second-team AP All-SEC honors as a sophomore in 2019 after leading the Bulldogs with nine passes defensed and
- helping Georgia to a No. 1 national ranking in scoring defense (12.6 ppg). » Selected by the Packers in the first round (No. 29 overall) of the 2021 NFL Draft, the first player drafted out of the University of
- Became the highest-drafted cornerback out of the University of Georgia since Champ Bailey, who was selected in the first round with the No. 4 overall pick by Washington in 1999.
   Earned Class 4A honorable mention from the Atlanta Journal-Constitution as a senior at Eastside High School (Covington, Ga.)
- in 2016 after posting 20 tackles, two INTs and five passes defensed.

**2021 SEASON:** Has played in all four games with two starts, logging 14 tackles, a team-high six PDs and an INT... His six PDs are tied for second in the NFL...His six PDs are the most by a Packers rookie through the first four games dating back to 1999 (stathead)... At **New Oreans (Sept. 12**): Made his MFL debut, playing eight defensive snaps. Recorded his first career pass defensed on a third-and-11, breaking up a pass intended for TE Adam Trautman to prevent the Saints from converting in the third quarter. Also played 17 snaps on special teams...**Vs. Detroit (Sept. 20**): Appeared as a reserve and played on 44 snaps, recording a tackle and two PDs. Also made a key defensive play in the third quarter, playing excellent coverage on a key stop on fourth-and-1. While Detroit was on the GB 25 yard-line...**At San Francisco (Sept. 26**): Made his first career start, playing on all 70 defensive snaps. Finished with five tackles (one solo) and a PD...**Vs.** Plits**burgh (Dat. 3**): Started and logged a career-high eight tackles (all solo), had two PDs and recorded his first career INT off of Roethlisberger in the fourth quarter.

# ERIC STOKES' NFL REGULAR-SEASON DEFENSIVE STATISTICS

							T	ACKL	ES			IN	ITERC	EPT	10N	S							<b>S</b> 1	Γ		MI	SC
YEAR	TEAM	GP	GS	TK	S	A	TFL	YDS	SK	YDS	QBH	NO	YDS	LG	TD	PD	FF	FR	ו סד	YDS	TK	S	A	FF	FR	S	A
2021	Packers	4	2	14	10	4	0	0	0.0	0.0	0	1	0	0	0	6	0	0	0	0	0	0	0	0	0	0	0
NFL T	DTALS	4	2	14	10	4	0	0	0.0	0.0	0	1	0	0	0	6	0	0	0	0	0	0	0	0	0	0	0

DATE	OPPONENT	P/S			A SK						
09/12	at Saints	P	0	0	0.00	0.0	0	1	0	0	0
09/20	Lions	P			0.00						
09/26	at 49ers	S	5	1	4 0.0	0.0	0	1	0	0	0
10/03	Steelers	S	8	8	0.0 0	0.0	1	2	0	0	0
2021 T	OTALS	4-2	14	10	40.0	0.0	1	6	0	0	0



Ht: 5-11 | Wt: 189 | Born: August 7, 1996 | NFL Games Played/Started: 41/12 | Acquired: FA-19

### AT A GLANCE

- » Saw action in all 16 regular-season contests for the Packers in 2020 for the second straight season and set career highs in games started (10), tackles (40) and solo tackles (31) while also scoring his first touchdown. Also started both postseason contests and tied for the team lead with nine solo tackles and finished tied for No. 2 on the Packers with 12 total tackles. 33 Played in all 16 regular-season games in 2019 for Green Bay, seeing time on defense and special teams, and started one of

- Prayed in all regular-season gaines in 2019 for Green Bay, seeing time on definee and special reality, and stated one of two playoff games he appeared in.
   In 2019, he posted 26 tackles (17 solo), an interception, a forced fumble, a QB hit and eight passes defensed on defense while returning three kickoffs for 48 yards (16.0 avg.) and adding two tackles on special teams.
   Originally entered the NFL as an undrafted free agent with Philadelphia in 2018 and spent the first seven weeks of the 2018 season on the Eagles' practice squad before being promoted to the active roster on Oct. 26, where he would appear in five appear in five names with one start

2021 SEASON: Has played in all four games with one start and has posted five tackles (three solo) and a PD...At New Orleans (Sept. 12): Played 35 defensive snaps and logged one solo tackle...Vs. Detroit (Sept. 20): Played on 18 defensive snaps and had one assisted tackle...At San Francisco (Sept. 26): Played on 44 defensive snaps, recording a PD...Vs. Pittsburgh (Oct. 3): Started as the third CB and played 50 snaps, totaling three tackles (two solo).

# **CHANDON SULLIVAN'S NFL REGULAR-SEASON DEFENSIVE STATISTICS**

							T/	CKLE	S			IN	TERC	EPT	101	IS							ST	ſ		MI	SC
YEAR	TEAM	GP	GS	ΤK	S	A	TFL	YDS	SK	YDS	QBH	NO	YDS	LG	TD	PD	FF	FR	TD	YDS	ΤK	S	Α	FF	FR	S	Α
2018	Eagles	5	1	11	7	4	0	0	0.0	0.0	0	0	0	0	0	1	0	0	0	0	0	0	0	0	0	0	0
2019	Packers	16	0	26	17	9	0	0	0.0	0.0	1	1	7	7	0	8	1	0	0	0	2	1	1	0	0	0	0
2020	Packers	16	10	40	31	9	0	0	0.0	0.0	0	1	7	7t	1	6	0	0	0	0	1	1	0	0	0	0	0
2021	Packers	4	1	5	3	2	0	0	0.0	0.0	0	0	0	0	0	1	0	0	0	0	0	0	0	0	0	0	0
NFL T	DTALS	41	12	82	58	24	0	0	0.0	0.0	1	2	14	7t	1	16	1	0	0	0	3	2	1	0	0	0	0

CHANDON SULLIVAN'S NFL POSTSEASON DEFENS	SIVE STATISTICS

							T/	ACKL	ES			IN	TERC	EPT	ION	IS							<b>S</b> 1	[		MI	SC
YEAR	TEAM	GP	GS	TK	S	Α	TFL	YDS	SK	YDS	QBH	NO	YDS	LG	TD	PD	FF	FR	TD	YDS	ΤK	S	A	FF	FR	S	A
2019	Packers	2	1	1	1	0	0	0	0.0	0.0	0	0	0	0	0	0	0	0	0	0	0	0	0	0	0	0	0
2020	Packers	2	2	12	9	3	0	0	0.0	0.0	0	0	0	0	0	0	0	0	0	0	1	1	0	0	0	0	0
NFL T	DTALS	4	3	13	10	3	0	0	0.0	0.0	0	0	0	0	0	0	0	0	0	0	1	1	0	0	0	0	0

# SINGLE-GAME HIGHS: DEFENSIVE

Total Tackles	6 at Chicago Bears, Jan 03, 2021 6 vs. Jacksonville Jaguars, Nov 15, 2020 1 more at 6.
Passes Defensed	2 vs. Detroit Lions, Sep 20, 2020
	2 at Detroit Lions, Dec 29, 2019
Forced Fumbles	1 vs. Chicago Bears, Dec 15, 2019

Intercentions

- Interception Return Yards
- Special Teams Tackles

1 vs. Detroit Lions, Sep 20, 2020 1 at Dallas Cowboys, Oct 06, 2019 7 vs. Detroit Lions, Sep 20, 2020 7 at Dallas Cowboys, Oct 06, 2019 1 vs. Carolina Panthers, Dec 19, 2020 1 at New York Giants, Dec 01, 2019 1 more at 1

NFL debut: at Jacksonville, 10/28/18 First NFL start: vs. N.Y. Giants, 11/25/18 First NFL interception: at Dallas, 10/6/19 (D.Prescott) Touchdowns (1): vs. Detroit, 9/20/20, 7-yard INT return (M.Stafford)

CAREER TRANSACTIONS 2018 - Selected by Philadelphia Eagles as undrafted free agent, May 11...Waived by Eagles, Sept. 2...Signed by Eagles to practice squad, Sept. 2...Signed from practice squad to active roster, Oct. 26...Waived by Eagles, Dec. 25...Signed by Eagles to practice squad, Dec 26

2019 - Re-signed by Eagles as reserve/future free agent, Jan. 14...Waived by Eagles, May 2...Signed by Green Bay Packers as free agent. May 6.

DATE	OPPONENT	P/S	TK S A	SK	YDS	INT	PD	FF	FR	TD
09/12	at Saints	Р	110	0.0	0.0	0	0	0	0	0
09/20	Lions	Р	101	0.0	0.0	0	0	0	0	0
09/26	at 49ers	Р	000	0.0	0.0	0	1	0	0	0
10/03	Steelers	S	321	0.0	0.0	0	0	0	0	0
2021 T	OTALS	4-1	532	0.0	0.0	0	1	0	0	0



- >> Played in all 32 regular-season games (one start) and all four postseason contests in 2019-20, contributing on defense (27 total tackles, 19 solo) and special teams (16 tackles) during the regular season.
- » Lead the Packers with 12 special teams tackles in 2020.
- » Joined LB Rashan Gary and G Elgton Jenkins as the only Green Bay rookies to play in all 16 games and both postseason contests in 2019.
- Played in 51 games with 32 starts for TCU (2014-18) and recorded 319 tackles (168 solo), the second most by a Horned Frog in the first 18 seasons of the tenure of head coach Gary Patterson.
   Tallied 14 games with 10-plus tackles from 2015-18, ranking No. 3 in the Big 12 over that time span (Kansas LB Joe Dineen,
- 22, and TCU LB Travin Howard, 17), according to sports-reference.com.

2021 SEASON: Has played in all four games, logging four tackles (all solo) on defense and three tackles on special teams (tied for team lead)...At New Orleans (Sept. 12): Appeared on 21 special teams snaps, tied for the team high and logged a special teams tackle...Vs. Detroit (Sept. 20): Played 18 special teams snaps with an assisted special teams tackle...At San Francisco (Sept. 26): Appeared on 20 defensive snaps, filling in for the injured Krys Barnes (concussion) and had three tackles (all solo)... Vs. Pittsburgh (Oct. 3): Played on nine defensive snaps and 17 special teams snaps, recording one solo tackle.

# TY SUMMERS' NFL REGULAR-SEASON DEFENSIVE STATISTICS

	TACKLES INTERCEPTIONS														ST			MI	SC								
YEAR	TEAM	GP	GS	TK	S	A	TFL	YDS	SK	YDS	QBH	NO	YDS	LG	TD	PD	FF	FR	TD	YDS	ТΚ	S	Α	FF	FR	S	Α
2019	Packers	16	0	0	0	0	0	0	0.0	0.0	0	0	0	0	0	0	0	0	0	0	4	2	2	0	0	0	0
2020	Packers	16	1	27	19	8	0	0	0.0	0.0	0	0	0	0	0	1	0	0	0	0	12	8	4	0	0	0	0
2021	Packers	4	0	4	4	0	0	0	0.0	0.0	0	0	0	0	0	0	0	0	0	0	3	2	1	0	0	0	0
NFL T	OTALS	36	1	31	23	8	0	0	0.0	0.0	0	0	0	0	0	1	0	0	0	0	19	12	7	0	0	0	0

### TY SUMMERS' NFL POSTSEASON DEFENSIVE STATISTICS

						1	ACKL	.ES			IN	TERC	EPT		IS							<b>S</b> 1	[		MI	SC
YEAR	TEAM	GP	GS	ΤK	S A	TFL	YDS	SK	YDS	QBH	NO	YDS	LG	TD	PD	FF	FR	TD	YDS	TK	S	A	FF	FR	S	Α
2019	Packers	2	0	0	0 0	0	0	0.0	0.0	0	0	0	0	0	0	0	0	0	0	2	0	2	0	0	0	0
2020	Packers	2	0	2	2 0	1	1	0.0	0.0	0	0	0	0	0	0	0	0	0	0	1	1	0	0	0	0	0
NFL T	DTALS	4	0	2	2 0	1	1	0.0	0.0	0	0	0	0	0	0	0	0	0	0	3	1	2	0	0	0	0

**Special Teams Tackles** 

3 vs. Carolina Panthers, Dec 19, 2020

2 vs. Tennessee Titans, Dec 27, 2020

...1 more at 2.

### SINGLE-GAME HIGHS: DEFENSIVE

Total Tackles 9 at New Orleans Saints, Sep 27, 2020 7 vs. Atlanta Falcons, Oct 05, 2020

Passes Defensed 1 vs. Tennessee Titans, Dec 27, 2020

NFL debut: at Chicago, 9/5/19 First NFL start: vs. Atlanta, 10/5/20

CAREER TRANSACTIONS 2019 - Selected by Green Bay Packers in the seventh round (226th overall) of '19 NFL Draft. April 27...Signed first contract. May 3.

DATE	OPPONENT	P/S	TK S A							
09/12	at Saints	Р	000	0.0	0.0	0	0	0	0	0
09/20	Lions	Р	000	0.0	0.0	0	0	0	0	0
09/26	at 49ers	Р	330	0.0	0.0	0	0	0	0	0
10/03	Steelers	Р	110	0.0	0.0	0	0	0	0	0
2021 T	OTALS	4-0	440	0.0	0.0	0	0	0	0	0



Ht: 6-1 | Wt: 220 | Born: December 21, 1995 | NFL Games Played/Started: 19/1 | Acquired: FA-19

### AT A GLANCE

- Appeared in 15 games with one start in 2020, posting five receptions for 66 yards (13.2 avg.) and a TD, one carry for 9 yards, three tackles on special teams and nine kickoff returns for 167 yards (18.6 avg.).
   With injuries to WRS Davante Adams and Allen Lazard, made his first career start in Week 4 vs. Atlanta, posting a 20-yard
- reception on a fourth down to set up a Green Bay TD late in the first half.
- » Spent the entire 2019 season on Green Bay's practice squad. Originally signed with the Packers on July 7, 2019, after a brief
- Spent the entire 2019 season on Green bay's practice squad. Originally signed with the Packers on July 7, 2019, after a brief stint with Tampa Bay in May 2019 as an undrafted free agent.
   Played in 45 games with 30 starts at Ferris State (2015-18) and posted 121 receptions for 2,091 yards (17.3 avg.) and 12 TDs, finishing his career ranked No. 7 in school history in receiving yards.
   Earned first-team All-Great Lakes Intercollegiate Athletic Conference honors as a junior in 2017 after he led the team in receptions (61), receiving yards (906) and receiving TDs (six) as the Bulldogs advanced to the NCAA Super Region 3 Championship.
- Posted 47 receptions for a career-high and team-leading 1,017 yards (21.6 avg.) and five TDs as a sophomore in 2016 for a Ferris State team that advanced to the national semifinals.

2021 SEASON: Has appeared in all four games and has registered two receptions for 14 yards (7.0 avg.)...At New Orleans (Sept. 12): Appeared on 15 snaps on offense and hauled in two passes for 14 yards (7.0 avg.). Also played 15 snaps on special teams...Vs. Detroit (Sept. 20): Appeared on three plays on offense and 14 on special teams....At San Francisco (Sept. 26): Played two snaps on offense and 17 on special teams...Vs. Pittsburgh (Oct. 3): Appeared on 14 plays on special teams...

MAL	MALIK TAYLOR'S NFL REGULAR-SEASON RUSHING/RECEIVING STATISTICS												
	RECEIVING RUSHING												
DATE	TEAM	GP	GS	NO.	YDS.	AVG.	LG	TD	NO.	YDS.	AVG.	LG	TD
2020	Packers	15	1	5	66	13.2	26	1	1	9	9.0	9	0
2021	Packers	4	0	2	14	7.0	7	0	0	0	0.0	0	0
NFL T	OTALS	19	1	7	80	11.4	26	1	1	9	9.0	9	0

# MALIK TAYLOR'S NFL POSTSEASON RUSHING/RECEIVING STATISTICS

					REC	EIVING				RUS	SHING		
DATE	TEAM	GP	GS	NO.	YDS.	AVG.	LG	TD	NO.	YDS.	AVG.	LG	TD
2020	Packers	2	0	0	0	0.0	0	0	0	0	0.0	0	0
NFL T	OTALS	2	0	0	0	0.0	0	0	0	0	0.0	0	0

# MALIK TAYLOR'S NFL REGULAR-SEASON RETURN STATISTICS

			KICKOFF	RETURNS					PUNT RETU	JRNS		
DATE	TEAM	RET.	YDS.	AVG.	LG	TD	NO.	FC	YDS.	AVG.	LG	TD
2020	Packers	9	167	18.6	24	0	0	0	0	0.0	0	0
2021	Packers	0	0	0.0	0	0	0	0	0	0.0	0	0
NFL T	OTALS	9	167	18.6	24	0	0	0	0	0.0	0	0

MAL	MALIK TAYLOR'S NFL POSTSEASON RETURN STATISTICS												
			KICKOFF	RETURNS			PUNT RETU	IRNS					
DATE	TEAM	RET.	YDS.	AVG.	LG	TD	NO.	FC	YDS.	AVG.	LG	TD	
2020	Packers	2	43	21.5	26	0	0	0	0	0.0	0	0	
NFL T	OTALS	2	43	21.5	26	0	0	0	0	0.0	0	0	

# SINGLE-GAME HIGHS: RUSHING/RECEIVING

ONICE-OANE			
Rush Attempts	1 at San Francisco 49ers, Nov 05, 2020	All-Purpose Yards	79 at Chicago Bears, Jan 03, 2021
Rushing Yards	9 at San Francisco 49ers, Nov 05, 2020		59 vs. Philadelphia Eagles, Dec 06, 2020
Longest Runs	9 at San Francisco 49ers, Nov 05, 2020	Kickoff Returns	4 at Chicago Bears, Jan 03, 2021
Receptions	2 at New Orleans Saints, Sep 12, 2021		2 vs. Tennessee Titans, Dec 27, 2020
	2 at Houston Texans, Oct 25, 2020		1 more at 2.
Receiving Yards	26 vs. Minnesota Vikings, Nov 01, 2020	Kickoff Return Yards	79 at Chicago Bears, Jan 03, 2021
	20 vs. Atlanta Falcons, Oct 05, 2020		45 vs. Philadelphia Eagles, Dec 06, 2020
Longest Receptions	26 vs. Minnesota Vikings, Nov 01, 2020	Longest Kickoff Return	24 vs. Tennessee Titans, Dec 27, 2020
	20 vs. Atlanta Falcons, Oct 05, 2020		23 at Chicago Bears, Jan 03, 2021
Receiving TDs	1 at Houston Texans, Oct 25, 2020		1 more at 23.
		Special Teams Tackles	1 at Chicago Bears, Jan 03, 2021
			1 vs. Chicago Bears, Nov 29, 2020
			1 more at 1.
		Miscellaneous Tackles	1 vs. Minnesota Vikings, Nov 01, 2020
		Most TDs	1 at Houston Texans, Oct 25, 2020

NFL debut: at Minnesota, 9/13/20 First NFL start: vs. Atlanta, 10/5/20 First NFL reception: vs. Atlanta, 10/5/20 (20 yards, A.Rodgers) First NFL TD reception: at Houston, 10/25/20 (1 yards, A.Rodgers)

CAREER TRANSACTIONS 2019 - Signed by Tampa Bay Buccaneers as undrafted free agent, May 10...Waived by Buccaneers, May 13...Signed by Green Bay Packers, July 7...Waived by Packers, Aug. 31...Signed by Packers to practice squad, Sept. 1. 2020 - Re-signed by Packers as exclusive-rights free agent, May 21.

			REC	EIVING		
DATE OPPONENT	P/S	NO.	YDS.	AVG.	LG	TD
09/12 at Saints	Р	2	14	7.0	7	0
09/20 Lions	P	0	0	0.0	0	0
09/26 at 49ers	P	0	0	0.0	0	0
10/03 Steelers	Р	0	0	0.0	0	0
2021 TOTALS	4-0	2	14	7.0	7	0



Ht: 6-5 | Wt: 240 | Born: April 30, 1994 | NFL Games Played/Started: 47/12 | Acquired: FA-17

### AT A GLANCI

- Last name is pronounced TUN-yin.
- Tied the single-season franchise record (Paul Coffman, 1984) for the most TD receptions by a tight end with 11 last season, which was also tied with Chiefs TE Travis Kelce for the league lead among TEs. 33
- 33 Became the first Green Bay TE to lead the NFL in TD receptions since Bubba Franks in 2002 (tied for No. 1 with seven). <sup>27</sup> Becardie the first Green Bay TE to fead the MFL in TD receptions Since Bubba Franks in 2002 (fied not No. 1 with seven). <sup>28</sup> Posted career highs for receptions (52) and receiving yards (586) in 2020, joining Coffman (54-814-11 in 1983) as the only <sup>28</sup> Registered a TD catch in five straight games last season (Weeks 11-15), the longest streak by a TE in franchise history. <sup>29</sup> Joined the Packers in December 2017 and spent the final four weeks that season on Green Bay's practice squad. Originally entered the NFL with the Detroit Lions in May 2017 as an undrafted free agent. <sup>20</sup> Played WR for his final three seasons at Indiana State, where he finished as the school's leader in career TD receptions (20), single-season TD receptions (10, 2016) and most consecutive games with a reception (21, 2015-16).

2021 SEASON: Has played in all four games with two starts and has posted eight receptions for 74 yards (9.3 avg.) and a TD...At New Orleans (Sept. 12): Appeared on 28 plays on offense and posted two receptions for 8 yards (4.0 avg.)...Vs. Detroit (Sept. 20): Played 28 snaps on offense and posted three receptions for 52 yards (17.3 avg.), highlighted by a 22-yard TD grab early in the third quarter...At San Francisco (Sept. 26): Started and played 46 of 63 snaps, hauling in a 6-yard reception and also drawing a 24-yard pass interference on LB Fred Warner to convert a third down late in the third quarter on a drive capped off by a WR Marquez Valdes-Scantling TD catch...Vs. Pittsburgh (Oct. 3): Started and played 56 of 72 snaps, posting two receptions for 8 yards (4.0 avg.).

ROB	ROBERT TONYAN'S NFL REGULAR-SEASON RECEIVING STATISTICS												
	RECEIVING												
DATE	TEAM	GP	GS	NO.	YDS.	AVG.	LG	TD					
2018	Packers	16	1	4	77	19.3	54t	1					
2019	Packers	11	1	10	100	10.0	28	1					
2020	Packers	16	8	52	586	11.3	45	11					
2021	Packers	4	2	8	74	9.3	22t	1					
NFL TO	DTALS	47	12	74	837	11.3	54t	14					

POR		VAN'S N		OSTSEASON RECE	IVING STATIST	105		
KODI				JUTULAUUN NEUL		100		
					RECI	EIVING		
DATE	TEAM	GP	GS	NO.	YDS.	AVG.	LG	
2019	Packers	2	0	0	0	0.0	0	
2020	Packers	2	0	8	82	10.3	33	

82

8

### SINGLE-GAME HIGHS: RECEIVING

Δ 0

Receptions	6 vs. Atlanta Falcons, Oct 05, 2020	All-Purpose Yar
	5 at Detroit Lions, Dec 13, 2020	
	4 more at 5.	Special Teams
Receiving Yards	98 vs. Atlanta Falcons, Oct 05, 2020	Most TDs
	79 vs. Minnesota Vikings, Nov 01, 2020	
Longest Receptions	54t at Seattle Seahawks, Nov 15, 2018	
	45 vs. Minnesota Vikings, Nov 01, 2020	Receiving Avera
Receiving TDs	3 vs. Atlanta Falcons, Oct 05, 2020	
•	1 vs. Detroit Lions, Sep 20, 2021	
	10 more at 1.	

ards Tackles ..10 more at 1. ane

10.3

98 vs. Atlanta Falcons, Oct 05, 2020 79 vs. Minnesota Vikings, Nov 01, 2020 1 at Chicago Bears, Dec 16, 2018 3 vs. Atlanta Falcons, Oct 05, 2020 1 vs. Detroit Lions, Sep 20, 2021 17.3 vs. Detroit Lions, Sep 20, 2021 16.3 vs. Atlanta Falcons. Oct 05, 2020

33

τп 0 1

1

NFL debut: vs. Chicago, 9/9/18

First NFL start: vs. Detroit, 12/30/18 First NFL reception/touchdown: at Seattle, 11/15/18 (54 yards, A.Rodgers)

NEL TOTALS

CAREER TRANSACTIONS 2017 - Signed by Detroit Lions as undrafted free agent, May 16...Waived by Lions, Sept. 2...Signed by Green Bay Packers to practice squad. Dec. 5.

2018 - Re-signed by Packers as reserve/future free agent. Jan. 2.

- 2019 Re-signed by Packers as exclusive-rights free agent, April 8
- 2020 Re-signed by Packers as exclusive-rights free agent, April 24.
- 2021 Re-signed by Packers as restricted free agent, May 27.

			REC	EIVING		
DATE OPPONENT	P/S	NO.	YDS.	AVG.	LG	TD
09/12 at Saints	Р	2	8	4.0	5	0
09/20 Lions	Р	3	52	17.3	22t	1
09/26 at 49ers	S	1	6	6.0	6	0
10/03 Steelers	S	2	8	4.0	6	0
2021 TOTALS	4-2	8	74	9.3	22t	1



Ht: 6-5 | Wt: 310 | Born: October 17, 1991 | NFL Games Played/Started: 74/59 | Acquired: UFA [Den.]-19

### AT A GLANCE

- » Has played in 74 games with 59 starts during his career and has started games at four different positions (34 at right guard, 12 at right tackle, eight at left guard, five at left tackle).
   » Helped the Packers rank tied for No. 2 in the NFL in sacks allowed (21) in 2020, the fourth fewest by Green Bay in a 16-game
- season, and was part of a line that allowed one sack or zero sacks in a league-best 13 games. » Started a career-high 16 games for Green Bay in 2019, opening every game at RG in his first season with the Packers.
- Appeared on 99.8 percent of the offensive snaps, the highest percentage on the team in '19. Appeared in 20 games with 11 starts for Denver from 2016-18, including 16 games played with 11 starts for the Broncos in
- 33 2018
- 2018. Played in 20 games with 14 starts for the Miami Dolphins from 2014-16, including a 2015 campaign that saw him start 12 games (all at RG). Was selected by the Dolphins in the third round (No. 67 overall) of the 2014 NFL Draft, the highest-drafted offensive lineman to that point out of North Dakota State.

2021 SEASON: Has started all four games at RT...At New Orleans (Sept. 12): Started at RT and played all 57 snaps...Vs. Detroit (Sept. 0): Started at R1 and played all 65 snaps, protecting OB Aaron Rodgers as he connected on 22 of 27 passes for 255 yards and four TDs with no INTs (145.6 rating)...At San Francisco (Sept. 26): Started and played all 63 snaps, protecting Rodgers as he was sacked just once on the evening and as he completed 23 of 33 passes for 261 yards and two TDs (113.3 rating)...Vs. Pittsburgh (Oct. 3): Started and R1 page all 72 snaps, helping to clear the way for the Packers' season-high 131 rushing yards on 33 carries (4.0 avg.). Protected Rodgers as he threw for 248 yards and two TDs on 20-of-36 passing.

# **BILLY TURNER'S NFL REGULAR-SEASON STATISTICS**

DATE	TEAM	GP	GS	
2014	Dolphins	2	0	
2015	Dolphins	13	12	
2016	Dolphins	5	2	
2016	Broncos	3	0	
2016	TOTAL	8	2	
2017	Broncos	1	0	
2018	Broncos	16	11	
2019	Packers	16	16	
2020	Packers	14	14	
2021	Packers	4	4	
2014Dolphins2015Dolphins2016Dolphins2016TOTAL2017Broncos2018Broncos2019Packers2020Packers	DTALS	74	59	

### **BILLY TURNER'S NFL POSTSEASON STATISTICS**

DATE	TEAM	GP	GS
2019	Packers	2	2
2020	Packers	2	2
NFL TO	DTALS	4	4

NFL debut: vs. Minnesota, 12/21/14 First NFL start: at Tennessee, 10/18/15

CAREER TRANSACTIONS 2014 - Selected by Miami Dolphins in the third round (67th overall) of '14 NFL Draft, May 9...Signed first contract, July 19. 2016 - Waived by Dolphins, Oct. 11...Claimed off waivers by Baltimore Ravens, Oct. 12...Waived by Ravens, Oct. 15...Claimed off waivers by Denver Broncos, Oct. 17.

2017 - Placed on injured reserve (hand), Oct. 17. 2018 - Re-signed by Broncos as unrestricted free agent, March 17.

2019 - Signed by Green Bay Packers as unrestricted free agent, March 14.

2021 TO	TALS	4-4	3-1	
10/03	Steelers	S	W	27-17
09/26	at 49ers	S	W	30-28
09/20	Lions	S	W	35-17
09/12	at Saints	S	L	3-38
DATE	OPPONENT	P/S	W/L	SCORE



- First name is pronounced mar-KWEZ
- » Led the NFL with an average of 20.9 yards per catch last season (33-690), the first Packer to lead the league in that category (min. two rec. per team game) since WR James Lofton (22.0) in 1984.
- mm. two rec. per team game) since WH James Lofton (22.0) in 1984.
  Has averaged 17.5 yards per catch since entering the league in 2018, No. 3 in the NFL over that span.
  Ranks No. 1 in the NFL with three TD receptions of 70-plus yards since 2019 and is tied for No. 2 in the league in receptions of 40-plus yards (seven) since 2018.
  His 15 receptions of 40-plus yards (rot 0-plus yards from 2018-20) were the second most by a Packer in his first three seasons among players whose careers began in the last 40 years, trailing only WR Greg Jennings (17).
  Is one of only three players in franchise history (WR Boyd Dowler and Lotton) to register 25-plus receptions and an average of 15-plus yards per catch in each of his first three NFL seasons.
  Has three career games with 100-plus receiving yards on three or fewer catches, the most in the NFL since 2018 and tied for the most in team bitory.

- the most in team history
- Posted 38 catches for 581 vards and two TDs in 2018, an average of 15.3 yards per catch that was the top mark posted by a Green Bay rookie (min. 25 rec.) since Lofton (17.8 in 1978).

2021 SEASON: Has started all three games he has played in and has recorded six catches for 76 yards (12.7 avg.) and a TD...Was placed on injured reserve (hamstring) on Oct. 2...At New Orleans (Sept. 12): Started and played 36 of 57 snaps, posting three receptions for 17 yards (5.7 avg.)...Vs. Detroit (Sept. 20): Started and played 40 of 63 snaps, hauling in three passes for 59 yards (19.7 avg.) and a TD...Has and played 40 of 63 snaps, hauling in three passes for 59 yards (19.7 avg.) and a TD. In the first quarter, came out of the slot and glabehind 5 Jaquiski Tartt to make a 47-yard reception to the San Francisco 19. Early in the fourth quarter, caught a 12-yard TD pass from OB Aaron Rodgers to put the Packers up. 24-14, getting behind CB Deommodore Lenoir to make the grab in the corner of the end zone. Left the game in the fourth quarter (hamstring).

### MARQUEZ VALDES-SCANTLING'S NFL REGULAR-SEASON RUSHING/RECEIVING STATISTICS

					REC	EIVING	RUSHING								
DATE	TEAM	GP	GS	NO.	YDS.	AVG.	LG	TD	NO.	YDS.	AVG.	LG	TD		
2018	Packers	16	10	38	581	15.3	60	2	2	29	14.5	21	0		
2019	Packers	16	10	26	452	17.4	74t	2	2	9	4.5	9	0		
2020	Packers	16	12	33	690	20.9	78t	6	4	13	3.3	9	0		
2021	Packers	3	3	6	76	12.7	47	1	0	0	0.0	0	0		
NFL T	DTALS	51	35	103	1,799	17.5	78t	11	8	51	6.4	21	0		

# MARQUEZ VALDES-SCANTLING'S NFL POSTSEASON RUSHING/RECEIVING STATISTICS

					REC	EIVING				RUS	SHING		
DATE	TEAM	GP	GS	NO.	YDS.	AVG.	LG	TD	NO.	YDS.	AVG.	LG	TD
2019	Packers	2	0	1	8	8.0	8	0	0	0	0.0	0	0
2020	Packers	2	2	8	148	18.5	50t	1	0	0	0.0	0	0
NFL TO	OTALS	4	2	9	156	17.3	50t	1	0	0	0.0	0	0

### SINGLE-GAME HIGHS: RUSHING/RECEIVING

Rush Attempts	2 vs. Arizona Cardinals, Dec 02, 2018	Longest Receptions	78t vs. Jacksonville Jaguars, Nov 15, 2020
	1 at Chicago Bears, Jan 03, 2021		74t vs. Oakland Raiders, Oct 20, 2019
	5 more at 1.	Receiving TDs	2 at San Francisco 49ers, Nov 05, 2020
Rushing Yards	29 vs. Arizona Cardinals, Dec 02, 2018		1 at San Francisco 49ers, Sep 26, 2021
	9 at Houston Texans, Oct 25, 2020		8 more at 1.
	1 more at 9.	All-Purpose Yards	149 vs. Jacksonville Jaguars, Nov 15, 2020
Longest Runs	21 vs. Arizona Cardinals, Dec 02, 2018		133 vs. Oakland Raiders, Oct 20, 2019
	9 at Houston Texans, Oct 25, 2020	Receiving Average	37.3 vs. Jacksonville Jaguars, Nov 15, 2020
	1 more at 9.		34.3 vs. San Francisco 49ers, Oct 15, 2018
Receptions	7 at Detroit Lions, Oct 07, 2018		
	6 at Detroit Lions, Dec 13, 2020		
	2 more at 6.		
Receiving Yards	149 vs. Jacksonville Jaguars, Nov 15, 2020		
	133 vs. Oakland Raiders, Oct 20, 2019		

### **100-YARD RECEIVING GAMES (4): REGULAR-SEASON**

DATE	TEAM	NO.	YDS.	AVG.	LG	TD
10/15/18	49ERS	3	103	34.3	60	0
11/04/18	at Patriots	3	101	33.7	51	0
10/20/19	RAIDERS	2	133	66.5	74t	1
11/15/20	JAGUARS	4	149	37.3	78t	1

# **100-YARD RECEIVING GAMES (1): POSTSEASON**

DATE	TEAM	NO.	YDS.	AVG.	LG	TD
01/24/21	BUCCANEERS	4	115	28.8	50t	1

NFL debut: vs. Chicago, 9/9/18 First NFL start: vs. Buffalo, 9/30/18 First NFL reception: vs. Minnesota, 9/16/18 (3 yards, A.Rodgers) First NFL TD reception: at Detroit, 10/7/18 (3 yards, A.Rodgers)

CAREER TRANSACTIONS 2018 - Selected by Green Bay Packers as third of three choices in the fifth round (174th overall) of '18 NFL Draft, April 28 (free agency compensatory pick)...Signed first contract, May 7.

			REC	EIVING		
DATE OPPONENT	P/S	NO.	YDS.	AVG.	LG	TD
09/12 at Saints	S	3	17	5.7	10	0
09/20 Lions	S	0	0	0.0	0	0
09/26 at 49ers	S	3	59	19.7	47	1
10/03 Steelers			INJURE	) RESER\	/E	
2021 TOTALS	3-3	6	76	12.7	47	1



Ht: 6-1 | Wt: 188 | Born: February 20, 1996 | NFL Games Played/Started: 49/19 | Acquired: T-21 (via NYG)

### AT A GLANCE

- 33 Has played in 49 games with 19 starts in three-plus NFL seasons.
- Totals include 104 tackles (73 solo), one interception, 12 passes defensed, one forced fumble and 10 special teams tackles. In his lone season with the Giants (2020), played in all 16 games with a career-high 10 starts and contributed 47 tackles (28 solo), a half-sack, five passes defensed and one forced fumble. 33 »

2021 SEASON: Has played in all four games, logging four tackles (three solo) and has two solo tackles on special teams...At New Orleans (Sept. 12): Made his Green Bay debut, playing six defensive snaps and recording a solo tackle. Also played 21 snaps on special teams, tied for the team high...Vs. Detroit (Sept. 20): Played on 18 special teams snaps...At San Francisco (Sept. 26): Played on 21 snaps on special teams...Vs. Pittsburgh (Oct. 3): Saw an increased workload on defense, filling in for an injured Jaire Alexander (shoulder). Played 18 defensive snaps, totaling three tackles (two solo), while also adding two solo tackles on special teams.

## **REGULAR-SEASON COMPARISON: DEFENSIVE - CINCINNATI BENGALS**

	TACKLES												MISC			
DATE OPP	W/L (	GP/GS	TOT	SOLO	ASST	SACK	YDS.	INT	TFL	PD	QBH	TD	FF	FR		
12/2/18 DEN @ CIN	W	Р	3	3	0	0.0	0.0	0	0	0	0	0	0	0		
11/29/20 NYG @ CIN	W	S	4	4	0	0.0	0.0	0	0	0	0	0	0	0		
TOTALS	2/0	2/1	7	7	0	0.0	0.0	0	0	0	0	0	0	0		

## **ISAAC YIADOM'S NFL REGULAR-SEASON DEFENSIVE STATISTICS**

	TACKLES INTERCEPTIONS													ST				MI	SC								
YEAR	TEAM	GP	GS	TK	S	A	TFL	YDS	SK	YDS	QBH	NO	YDS	LG	TD	PD	FF	FR	TD	YDS	ΤK	S	Α	FF	FR	S	Α
2018	Broncos	13	1	17	14	3	0	0	0.0	0.0	0	1	4	4	0	3	0	0	0	0	3	3	0	0	0	0	0
2019	Broncos	16	8	38	28	10	1	9	0.0	0.0	0	0	0	0	0	4	0	0	0	0	5	4	1	0	0	0	0
2020	Giants	16	10	45	28	17	0	0	0.5	7.5	1	0	0	0	0	5	1	0	0	0	1	1	0	0	0	0	0
2021	Packers	4	0	4	3	1	0	0	0.0	0.0	0	0	0	0	0	0	0	0	0	0	2	2	0	0	0	0	0
NFL T	DTALS	49	19	104	73	31	1	9	0.5	7.5	1	1	4	4	0	12	1	0	0	0	11	10	1	0	0	0	0

# SINGLE-GAME HIGHS: DEFENSIVE

Total Tackles	8 vs. Tampa Bay Buccaneers, Nov 02, 2020 8 vs. San Francisco 49ers, Sep 27, 2020 1 more at 8.
Sacks	0.5 at Washington, Nov 08, 2020
Passes Defensed	2 at Seattle Seahawks, Dec 06, 2020
	2 vs. Oakland Raiders, Dec 29, 2019
Forced Fumbles	1 at Los Angeles Rams, Oct 04, 2020

NFL debut: at Baltimore, 9/23/2018 First NFL start: at San Francisco, 12/9/2018 First NFL INT: vs. L.A. Chargers, 12/30/2018 (P. Rivers)

### CAREER TRANSACTIONS

Originally a third-round (99<sup>th</sup> pick overall) draft choice by the Denver Broncos in 2018.
 Traded to the Giants for a seventh-round draft choice on Sept. 3, 2020.
 Acquired from Giants for CB Josh Jackson on Aug 18, 2021.

# 2021 GXG REGULAR SEASON (PACKERS)

DATE	OPPONENT		TK S A							
09/12	at Saints	Р	110	0.0	0.0	0	0	0	0	0
09/20	Lions	Р	000	0.0	0.0	0	0	0	0	0
09/26	at 49ers	Р	000	0.0	0.0	0	0	0	0	0
10/03	Steelers	Р	321	0.0	0.0	0	0	0	0	0
2021 T	OTALS	4-0	431	0.0	0.0	0	0	0	0	0

Tackles For Loss Interceptions Interception Return Yards Special Teams Tackles

1 vs. Chicago Bears, Sep 15, 2019 1 vs. Los Angeles Chargers, Dec 30, 2018 4 vs. Los Angeles Chargers, Dec 30, 2018 2 vs. Pittsburgh Steelers, Oct 03, 2021 1 at Chicago Bears, Sep 20, 2020 ...8 more at 1.