


WEEKLY MEDIA INFORMATION PACKET

GREEN BAY PACKERS AT MINNESOTA VIKINGS

WEEK 1

SUNDAY, SEPT. 11, 2022 3:25 P.M. CT **U.S. BANK STADIUM**



Packers Communications • Lambeau Field Atrium • 1265 Lombardi Avenue • Green Bay, WI 54304 920/569-7500 • 920/569-7201 fax

Jason Wahlers, Sarah Quick, Tom Fanning, Nathan LoCascio

VOL. XXIV; NO. 6

PACKERS OPEN SEASON AT VIKINGS

The Green Bay Packers will travel a state over to take on the Minnesota Vikings in the regular-season opener.

- It is just the second time ever that Green Bay has played at Minnesota in Week 1 (2020).
- It is the fourth straight year and the eighth time in the last 10 seasons Green Bay has started the season on the road.
- It is the fourth time in the last five years that Green Bay has opened the season with an NFC North opponent.
- Of the past 39 regular-season meetings between the teams, 25 of those games have been decided by seven points or less.
- The Packers have a 30-30 record in away games against the Vikings, including wins at Minnesota in two of the last three seasons.
- Through 122 meetings, which includes two postseason contests (1-1), the Packers hold a 64-56-3 edge over the Vikings in the all-time series.
- Green Bay (eight) and Minnesota (four) have won 12 of the last 14 NFC North titles (2008-21).
- RB Aaron Jones (4,163) ranks No. 5 on the Packers all-time rushing list, trailing Tony Canadeo (4,197) for fourth place.
- QB Aaron Rodgers has posted a 100-plus passer rating in 12 straight divisional games. Over that span he has completed 277 of 377 (73.5 pct.) passes for 3,238 yards, 38 TDs, zero INTs and a passer rating of 132.7.

RODGERS AND THE VIKINGS

- Including the postseason, Green Bay is 16-10-1 against Minnesota with Rodgers as the starting quarterback.
- Rodgers is second to Brett Favre (17-15-1) for the most wins a starting quarterback has led the Packers to over the Vikings (including postseason).
- Including the playoffs, Rodgers has 57 TDs and seven INTs with a passer rating of 110.2 versus the Vikings. His passer rating is the highest of any opposing starting quarterback (min. 200 att.) vs. Minnesota (Russell Wilson, 105.0 / Drew Brees, 100.7), according to Stats Pass.
- Rodgers has thrown 56 TD passes during the regular season against the Vikings, the most in NFL history against Minnesota (Favre, 54).
- Rodgers has recorded a 100-plus passer rating in 17 of his 27 starts against the Vikings (including the postseason) and a rating of 94-plus in 20 contests.
- In the last 20 games versus Minnesota (including playoffs), Rodgers has thrown 35 touchdowns and four interceptions.
- Rodgers has six games with four-plus touchdown passes with zero interceptions against the Vikings. No other quarterback has more than two versus Minnesota.
- Rodgers owns the most games (nine vs. CHI and nine vs. MIN) with a 125-plus passer rating vs. a single team.

WITH THE CALL

FOX Sports, now in its 29th season as an NFL network television partner, will broadcast the game.

REGULAR SEASON WEEK 1

- Play-by-play man Kevin Burkhardt joins analyst Greg Olsen and sideline reporters Erin Andrews and Tom Rinaldi.
- DIRECTV subscribers can watch the game with NFL Sunday Ticket on Channel 716.
- ESPN Radio will be broadcasting to a national audience with Jay Alter (play-by-play) and Kirk Morrison (analyst) on the call.
- All Packers games can be heard on the Packers Radio Network, which is made up of 49 stations in Wisconsin, Michigan, Minnesota, Illinois and South Dakota. This year, the Packers transitioned to a new flagship station in Milwaukee, iHeartRadio Milwaukee's 97.3 The Game WRNW. For a full listing of radio affiliates, go to packers.com/video/radio-network. Wayne Larrivee (play-by-play) and two-time Packers Pro Bowler Larry McCarren (analyst) call the action. McCarren first joined the team's broadcasts in 1995 and enters his 28th season calling Packers games. After originally being paired together in 1999, McCarren and Larrivee enter their 24th season of broadcasts together. They surpassed Jim Irwin and Max McGee for the most regular-season and postseason games broadcast for the Packers with 313 at the 2018 season opener against Chicago.
- The broadcast is also available on Sirius Satellite Radio (WTMJ feed).

REGULAR SEASON			
Date	Opponent	Time (CT)	TV
Sun., Sept. 11	at Minnesota Vikings	3:25 p.m.	FOX
Sun., Sept. 18	CHICAGO BEARS	7:20 p.m.	NBC
Sun., Sept. 25	at Tampa Bay Buccaneers	3:25 p.m.	FOX
Sun., Oct. 2	NEW ENGLAND PATRIOTS (Gold Pkg.)	3:25 p.m.	CBS
Sun., Oct. 9	vs. NEW YORK GIANTS (Tottenham)	8:30 a.m.	NFLN
Sun., Oct. 16	NEW YORK JETS	*12 p.m.	FOX
Sun., Oct. 23	at Washington Commanders	*12 p.m.	FOX
Sun., Oct. 30	at Buffalo Bills	*7:20 p.m.	NBC
Sun., Nov. 6	at Detroit Lions	*12 p.m.	FOX
Sun., Nov. 13	DALLAS COWBOYS	*3:25 p.m.	FOX
Thu., Nov. 17	TENNESSEE TITANS (Gold Pkg.)	7:15 p.m. P	rime Video
Sun., Nov. 27	at Philadelphia Eagles	*7:20 p.m.	NBC
Sun., Dec. 4	at Chicago Bears	*12 p.m.	FOX
Sun., Dec. 11	BYE		
Mon., Dec. 19	LOS ANGELES RAMS	*7:15 p.m.	ESPN/ABC
Sun., Dec. 25	at Miami Dolphins	12 p.m.	FOX
Sun., Jan. 1	MINNESOTA VIKINGS	*3:25 p.m.	CBS
Sat./Sun., Jan. 7/8	DETROIT LIONS	TBD	TBD
*—Start time and b	roadcast may shift due to NFL flexib	le scheduling	
	NEL POSTSEASON DATES		

NFL POSTSEASON DATES

Jan. 14-16	AFC and NFC Wild Card Playoffs
Jan. 21-22	AFC and NFC Divisional Playoffs
Jan. 29	AFC and NFC Championship Games
Feb. 12	Super Bowl LVII, State Farm Stadium, Glendale, AZ

HEAD COACH MATT LAFLEUR

LAFLEUR LEADS THE PACK

Head Coach Matt LaFleur (la-flew-er) has led the Packers to three straight NFC North titles, is the only coach in franchise history to post 10-plus wins in each of his first three seasons with the team and is the only coach in NFL history to win at least 12 games (13) in each of his first three seasons as an NFL head coach (Elias Sports Bureau).

- LaFleur (39-10, .796) passed George Seifert (38-10, .791, 1989-91) for the most wins by an NFL head coach in his first three seasons in the league (per the Elias Sports Bureau).
- LaFleur's 39 wins from 2019-21 are tied for the second most by a coach over any three-season span in league history behind only Mike Ditka's 40 wins with Chicago from 1985-87 (Elias).
- LaFleur is the only head coach to in NFL history to post 13-plus wins in three straight seasons (Elias).
- With LaFleur as the head coach, Green Bay has not lost back-to-back games in the regular season (9-0 following a loss). LaFleur is the only head coach in NFL history who did not have a two-game losing streak in his first 49 games, per Elias.
- LaFleur has guided the Packers to a 22-2 record (.917) in the regular season at Lambeau Field, the top home mark in the NFL from 2019-21.
- LaFleur has posted the most wins by a coach at home in his first three seasons.
- LaFleur recorded the best home winning percentage by a Packers head coach in his first three seasons since 1921 (22-2, .916 in 2019-21).
- 2019-21 was the first time Green Bay won seven-plus games in three straight seasons at Lambeau Field since doing it in three straight years from 2010-12.
- Dating back to 2019, the Packers have the best regularseason record in the NFL:

	Regular-Season
Team	Record (Since 2019)
1. Green Bay	39-10 (.796)
2. Kansas City	38-11 (.776)
3t. Buffalo	34-15 (.694)
3t. New Orleans	34-15 (.694)
5. Baltimore	33-16 (.673)

- The Packers are 14-1 (.933) in the regular season in December/January under LaFleur, ranking No. 1 in the NFL in Dec./Jan. since 2019. Green Bay's 14-game winning streak (Week 13 of 2019 - Week 17 of 2021) was the second-longest winning streak in regular-season games played in December/January in NFL history behind only the 2006-09 Chargers (19 games).
- ► LaFleur (33) tied for the second-most wins by a head coach in his first 40 regular-season games (Guy Chamberlin, 34; Paul Brown, 33).
- LaFleur reached 30 wins in his first 37 games as a head coach, tied for the third fastest in NFL history (Brown, 37) to reach the 30-win mark (Elias), trailing Seifert (36) and Chamberlin (35).
- LaFleur led Green Bay to a 20-5 record in his first 25 regular-season games, which tied for No. 4 in NFL history for the most wins by a head coach in his first 25 regular-season games (Elias).
- According to Elias, LaFleur was the sixth head coach since 1970 to lead his team to the conference championship game in both of his first two seasons as a head coach, joining Jim Harbaugh (2011-12), Rex Ryan (2009-10), Barry Switzer (1994-95), Seifert (1989-90) and Don McCafferty (1970-71).
- LaFleur is just the second NFL head coach since the league went to a divisional format in 1967 to win 13-plus games and a division title in both of his first two seasons (2019-20), joining Seifert (1989-90).

- LaFleur (26) posted the second-most wins in NFL history by a coach in his first two seasons behind only Seifert (28 in 1989-90).
- LaFleur guided the Packers to 26 wins in 2019-20 after the Packers won 13 games in 2017-18. That was the biggest two-season win improvement by a head coach in franchise history from the two seasons prior to him taking over, eclipsing the previous mark held by Vince Lombardi (15 victories in 1959-60 after the Packers won four games in 1957-58).
- ► LaFleur led the biggest one-year win improvement in franchise history in 2019:

Seasons	Win Improvement
1. 2018 (6) to 2019 (13)	+7
2t. 1928 (6) to 1929 (12)	+6
2t. 1958 (1) to 1959 (7)	+6
2t. 1971 (4) to 1972 (10)	+6
2t. 1988 (4) to 1989 (10)	+6

LaFleur is 15-3 (.833) against the NFC North, giving him the best record in the NFC North/Central (min. 10 games) according to Elias:

Coach	NFC North/Central Record
1. Matt LaFleur	15-3 (.833)
2. Mike Ditka	58-25 (.699)
3. Bud Grant	80-36-3 (.688)
4. Mike McCarthy	51-23-2 (.684)
5. Jim Caldwell	16-8 (.667)

- LaFleur's winning percentage of .917 (11-1) against division opponents in 2019-20 tied for the second best by a coach in his first two seasons as head coach, dating back to 1970 (Mike Tomlin, 11-1, .917 in 2007-08 / Mariucci, 15-1, .938 in 1997-98).
- Among head coaches who began their career since 1970, LaFleur was the first one to win their first seven road divisional games (Elias).
- LaFleur is one of only two coaches in NFL history to win his first six games against the Bears (Dennis Green, 1992-94), according to Elias.
- Dating back to 2019 (including playoffs), LaFleur has led the Packers to a 20-7 record (.741) in games decided by single digits.
- Under LaFleur, the Packers are 21-1 (.955) when posting two-plus takeaways in a game and have a plus-43 turnover margin (56/13) in those contests.
- The Packers are 30-0 under LaFleur when they win the takeaway battle. In those wins, Green Bay has turned the ball over a total of nine times and created 63 turnovers for a turnover differential of plus-54. The Packers have scored 913 points in those wins (30.4 ppg) while allowing 567 points (18.9 ppg), and have scored 30-plus points in 17 of those games.
- Green Bay's 30 games with a positive turnover differential lead the NFL since 2019 and are the second most in team history over a three-season span (31 in 2009-11).
- Under LaFleur, Green Bay is 34-1 when forcing at least one turnover, a .971 winning percentage that ranks No. 1 in the NFL since 2019.
- Green Bay is 10-0 under LaFleur when forcing three-plus turnovers. The Packers have won 12 straight games when posting three-plus takeaways.
- The 28 zero-giveaway games by GB from 2019-21 rank No. 1 in NFL history over a three-season span (NE, 25, 2010-12).



Two years after he co-founded the Packers with Curly Lambeau, George Calhoun began writing a piece called The Dope Sheet, which served as the official press release from 1921-24.

KICKOFF WEEKEND

- Green Bay's 58 Kickoff Weekend wins are the most in the NFL. The Chicago Bears rank No. 2 with 55 wins on Kickoff Weekend.
- Green Bay has won 11 of its past 15 Kickoff Weekend games dating back to 2007.
- The Packers' .595 winning percentage (58-40-3) on Kickoff Weekend ranks No. 3 in the NFL:

Team Kickof	f-Weekend Record	Win Pct.
1. Denver	40-21-1	.656
2. Dallas	39-22-1	.639
3. Green Bay	58-40-3	.592
4. Minnesota	34-26-1	.567
5. Chicago	55-42-5	.567

- Prior to losing last year versus New Orleans, the Packers had won six consecutive Kickoff Weekend games (2015-20), the longest streak in team history. In those six games, QB Aaron Rodgers completed 136 of 203 passes (67.0 pct.) for 1,552 yards and 14 TDs with just one INT (110.7 rating).
- Under Head Coach Matt LaFleur, Green Bay has won two of three games on Kickoff Weekend. His .667 winning percentage is tied for No. 7 among active NFL head coaches:

<u>HC</u>	Kickoff-	Weekend Red	. Win Pct.
1t. Sean McVay	, LAR	5-0	1.000
1t. Nick Siriann	i, PHI	1-0	1.000
1t. Brandon Sta	ley, LAC	1-0	1.000
4. Kliff Kingsbu	y, ARI	2-0-1	.833
5. Doug Pederso	n, PHI/JA	X 4-1	.800
6. John Harbau	gh, BAL	10-4	.714
7t. Matt LaFleu	r, GB	2-1	.667
7t. Bill Belichick	, NE	18-9	.667

QB Aaron Rodgers has started every Week 1 game for the Packers since 2008, throwing for 27 touchdowns, eight interceptions and a passer rating of 100.2 that ranks No. 2 among active quarterbacks (min. 200 pass att.), according to Tru Media:

<u>Player</u>	Week 1 Passer R	ating (min. 200	pass att.)
1. Russell Wil	son, SEA/DEN	104.1	
2. Aaron Rod	gers, GB	100.2	
3. Tom Brady	, NE/TB	99.1	
4. Dak Presco	tt, DAL	97.8	
5. Derek Carr	, LV	95.3	

- In 2020, QB Aaron Rodgers set his career best in passing TDs, passing yards, completions and tied his highest mark in attempts in a season opener. Rodgers threw for 364 yards (32 of 44), and four TDs and posted a QB rating of 127.5 in the Packers' 43-34 win at Minnesota (9/13/20), which was also the most points Green Bay had scored in an NFL opener (since 1921).
- Rodgers' 364 passing yards was the most ever by a Packers QB in a season opener, surpassing the previous high of 333 yards, which was held by Lynn Dickey (1983), Brett Favre (1999) and Rodgers (2013).
- CB Jaire Alexander registered a sack, an interception and a safety in Week 1 of 2020 against Minnesota. He was the fifth NFL player to record a sack, interception and a safety in a single game since 2000.

PACKERS IN SEASON OPENERS

Below are Packers players' single-game highs in season openers:

QB Aaron Rodgers	
Comp. 32 Att. 44	at MIN, 9/13/20 vs. SF, 9/9/12; at MIN, 9/13/20
Com.% 81.8	vs. MIN, 9/8/08
Passing Yds. 364 TD Passes 4	at MIN, 9/13/20 at MIN, 9/13/20
Passer Rtg. 140.5	at CHI, 9/13/15
Yards/Att. 9.5	vs. CHI, 9/9/18
RB Aaron Jones	at MIN 0/12/20
Att. 16 Rush. Yds. 66	at MIN, 9/13/20 at MIN, 9/13/20
Yards/Att. 4.1	at MIN, 9/13/20 at MIN, 9/13/20 at MIN, 9/13/20 at MIN, 9/13/20
Rush. TDs 1	at MIN, 9/13/20
WR Randall Cobb Rec. 9	three times, last at CHI, 9/9/18
Rec. Yds. 142	at CHI, 9/9/18
Yards/Rec. 32.0	vs. NO (in Jac.), 9/12/21
Rec. TDs 1 KR TDs 1	six times, last vs. NYG, 9/8/19 vs. NO, 9/8/11
WR Allen Lazard Rec. 4	at MIN, 9/13/20
Rec. Yds. 63	at MIN, 9/13/20
Yards/Rec. 15.8 Rec. TDs 1	at MIN, 9/13/20 at MIN, 9/13/20
	at mini 9/ 19/ 20
WR Sammy Watkins Rec. 9	at JAC, 9/8/19
Rec. Yds. 198	at JAC, 9/8/19
Yards/Rec. 24.0 Rec. TDs 3	at LV, 9/13/21 at JAC, 9/8/19
TE Marcedes Lewis Rec. 6	at PHI, 9/7/14
Rec. Yds. 52	at MIN, 9/9/12
Yards/Rec. 24.0 Rec. TDs 2	vs. GB, 9/11/16 vs. DEN, 9/12/10
	v3. DEIV, 3/12/10
CB Jaire Alexander Sacks 1	at MIN, 9/13/20
Interceptions 1	at MIN, 9/13/20
Tackles 6 Solo Tackles 4	at CHI, 9/5/19 at MIN, 9/13/20
Passes Defensed 2	at CHI, 9/5/19
S Adrian Amos	
Interceptions 1	at CHI, 9/5/19 at NO, 9/12/21 at NO, 9/12/21 at CHI, 9/5/19
Tackles 9 Solo Tackles 7	at NO, 9/12/21 at NO. 9/12/21
Passes Defensed 1	at CHI, 9/5/19
DL Kenny Clark	
Tackles 8 Solo Tackles 3	at CHI, 9/5/19 at CHI, 9/5/19; at NO, 9/12/21
Sacks 0.5	at CHI, 9/5/19
Fumble Recoveries 1	vs. CHI, 9/9/18
	at CHI, 9/5/19
LB Preston Smith Sacks 1.5	at CHI, 9/5/19
Tackles 8	at CHI, 9/5/19
Solo Tackles 4	vs. PHI, 9/10/17; at NO/12/21
K Mason Crosby FG Made #3	
FG Made #3 XP Made ##6	vs. PHI, 9/9/07 vs. NO, 9/8/11
Points 11	at MIN, 9/13/20
[#] Tied with Ryan Long Packers player dating ^{##} Most by Packers pl	well and Chris Jacke for most by
##Most by Packers pl	ayer dating back to 1991.

THE FIRST MONTH

Green Bay has been one of the most successful teams in the league early in the season.

From 2008-21, the Packers finished the month of September with a record at or above .500 in 12 of 13 seasons, including each of the last seven:

<u>Season</u>	September Record	Winning Pct.
2021	2-1	.667
2020	3-0	1.000
2019	3-1	.750
2018	2-1-1	.625
2017	3-1	.750
2016	2-1	.667
2015	3-0	1.000
2014	2-2	.500
2013	1-2	.333
2012	2-2	.500
2011	3-0	1.000
2010	2-1	.667
2009	2-1	.667
2008	2-2	.500

Since 2008, the Packers have the most September wins in the NFC and the second most in the NFL:

Team	September Wins (Since 2008)
 New Englan 	d 33
2. Green Bay	32
Baltimore	31
4t. Denver	29
4t. Dallas	29
6t. Buffalo	28
6t. Kansas City	28

The Packers led the NFL with an average of 40.0 points per game in 2020 in the month of September. Green Bay ranks No. 3 in the NFL in points per game in the month of September since 2008:

Team	Points Scored in Sept. (2008-21)
1. New Orlea	ans 27.2
2. New Engla	and 26.9
3. Green Bay	y 26.7
4. Baltimore	26.0
5. Atlanta	25.8
6. Denver	25.5
7. Kansas Cit	zy 25.0

In 2015, QB Aaron Rodgers recorded a passer rating of 135.4 in the month of September. Dating back to 1948, it ranks No. 8 among NFL quarterbacks in the month of September (min. 40 pass attempts):

Quarterback	Passer Rating in Sept.
1. John Brodie, 1965	156.2
2. Tom Brady, 2007	141.8
3. Randall Cunningham,	1992 141.2
4. Russell Wilson, 2020	139.0
5. Peyton Manning, 2013	3 138.0
6. Don Meredith, 1968	137.6
7. Patrick Mahomes, 201	.8 137.4
8. Aaron Rodgers, 2015	135.4

- Rodgers recorded a passer rating of 100-plus for the month of September seven times from 2011-21.
- Rodgers has registered 25 September games with a passer rating of 100-plus since 2008, No. in the NFL over that span. Additionally, Green Bay has posted a nearly perfect 24-1 record (.960) in those games.

September Games With 100-Plus			
<u>Player</u>	Passer Rating (Since 2008)		
1. Aaron Rodgers,	GB	25	
2t. Philip Rivers, LA	C	24	
2t. Matt Ryan, ATL	/IND	24	
4. Drew Brees, NO		23	
5. Tom Brady, NE/1	ГВ	22	
6. Matthew Staffor	d, DET/LAR	20	

Dating back to 1948, Rodgers ranks in the top 10 in passing touchdowns thrown in the month of September (Stathead):

P	assing TDs	
<u>Quarterback</u>	in Sept.	GP
1. Brett Favre, GB/NYJ/MIN	136	69
2. Tom Brady, NE/TB	127	63
3. Peyton Manning, IND/DEN	120	56
4. Drew Brees, SD/NO	110	62
5. Dan Marino, MIA	103	57
6. Aaron Rodgers, GB	102	48
7. Philip Rivers, SD/LAC/IND	92	51
8. Matt Ryan, ATL/IND	91	48
9t. John Elway, DEN	80	62
9t. Eli Manning, NYG	80	50

Below are Rodgers' touchdown, interception and passer-rating numbers for each season he has been a starter in the month of September:

			Passer
Season	Passing TDs	<u>Ints</u>	Rating
2021	6	2	102.9
2020	9	0	121.1
2019	6	1	95.4
2018	7	1	97.4
2017	10	3	100.7
2016	7	1	98.6
2015	10	0	135.4
2014	9	1	109.1
2013	8	3	105.1
2012	7	3	95.7
2011	8	1	120.9
2010	5	3	93.3
2009	4	0	97.2
2008	6	3	91.4

COACHING-STAFF CHANGES

HE DOPE SH

Throughout the offseason, Head Coach **Matt LaFleur** saw some departures from the coaching staff and used a combination of promotions and new hires to fill those roles.

- Rich Bisaccia was hired as the special teams coordinator, bringing 38 years of coaching experience to the Packers, including 20 seasons in the NFL as a special teams coordinator with the Oakland/Las Vegas Raiders (2018-21), Dallas Cowboys (2013-17), San Diego Chargers (2011-12) and Tampa Bay Buccaneers (2002-10). Last season, Bisaccia was promoted to interim head coach for Las Vegas on Oct. 11 and led the Raiders to their first postseason appearance since 2017. Overall, he has held the title of associate head coach or assistant head coach for 11 years in the NFL, including each of the last seven seasons. In Bisaccia's five seasons with the Cowboys, he helped the special teams rank No. 5 in kickoff return average (24.2) after Dallas ranked No. 29 in 2012. He helped Tampa Bay win Super Bowl XXXVII in his first season as an NFL coach and guided three players to Pro Bowl honors (P Josh Bidwell, LS Dave Moore and KR Clifton Smith) in addition to 13 NFC Player of the Week awards and four NFC Player of the Month awards during his time with the Buccaneers
- Adam Stenavich was promoted to offensive coordinator after working as the offensive line/run game coordinator in 2021. He served as the offensive line coach for the Packers from 2019-20. Last season, he helped an offense that saw RBs Aaron Jones (1,190) and AJ Dillon (1,116) become only the second RB duo in team history to both register 1,100-plus yards from scrimmage in the same season (2021), joining John Brockington (1,270) and MacArthur Lane (1,106) in 1972. Green Bay led the NFL in time of possession in each of the last two seasons (2020-21) and tied for No. 1 in the NFL (Minnesota, Seattle) in turnovers (13) in 2021, becoming the first team in NFL history to have 13 or fewer giveaways in three consecutive seasons (2019-21).
- Jerry Montgomery was promoted to defensive line/ running game coordinator after coaching the defensive line for Green Bay for the past four seasons. He came to Green Bay in 2015 as the defensive front assistant, a position he held for three seasons. Montgomery joined the Packers after coaching at the collegiate level for 11 seasons, which included eight seasons coaching the defensive line at the University of Oklahoma (2013-14), the University of Michigan (2011-12), the University of Wyoming (2009-10) and the University of Northern Iowa (2007-08).
- Jason Vrable was promoted to wide receivers/passing game coordinator after coaching the wideouts for the Packers for the last two seasons. He joined Green Bay in 2019 as an offensive assistant after working in the same position for the New York Jets in 2017-18. Prior to his time with New York, Vrable spent four seasons with the Buffalo Bills, working as an offensive quality control coach from 2013-15 and then as an assistant quarterbacks coach in 2016.
- Tom Clements returns to Green Bay as quarterbacks coach He brings 26 years of coaching experience, including 22 seasons in the NFL and 11 seasons with Green Bay as quarterbacks coach (2006-11), offensive coordinator (2012-14) and associate head coach/ offense (2015-16). Clements most recently served as pass game coordinator/quarterbacks for the Arizona Cardinals in 2019-20.
- ▶ Luke Butkus is entering his fourth season with Green Bay and first as offensive line coach, having worked as the assistant offensive line coach from 2019-21. He came to Green Bay after serving as the offensive line coach for the University of Illinois for three seasons (2016-18), a position he also held for the Fighting Illini in 2012. Between the two stints at his alma mater, Butkus was the assistant offensive line coach for the

Jacksonville Jaguars (2013-15). He worked as a quality control assistant for the Seattle Seahawks (2010-11) and as an offensive assistant/assistant offensive line coach for the Bears (2007-09).

- ▶ Ryan Downard is entering his fifth season in Green Bay and first as safeties coach after serving as assistant defensive backs coach from 2019-21 and defensive quality control coach in 2018. He came to Green Bay after working at Bowling Green for two seasons, serving as the safeties coach in 2017 and the director of football operations in 2016. From 2014-15, Downard was a defensive coaching assistant with the Cleveland Browns, assisting with the defensive line in 2014 and the defensive backs in 2015.
- John Dunn was promoted to tight ends coach after one year as a senior analyst for the Packers. He is entering his sixth season in the NFL and second in Green Bay. He previously coached tight ends for the New York Jets (2019-20) and was a football assistant (2016) and offensive assistant with the Chicago Bears (2017), working with the wide receivers and quarterbacks as well as helping to install the offensive-line protections.
- Jason Rebrovich was hired to coach the outside linebackers, bringing 20 years of coaching experience to the Packers, including eight seasons in the NFL with the Buffalo Bills (2013-16) and the Jacksonville Jaguars (2017-20). He most recently served as Jacksonville's defensive line coach in 2019-20. Rebrovich held multiple positions with the Bills, serving as the defensive line coach in 2016, the outside linebackers coach in 2015, the assistant defensive line coach in 2014 and as a defensive quality control coach in 2013.
- Connor Lewis was promoted to assistant quarterbacks coach. He is entering his seventh season with the Packers and worked last year as special teams assistant/game management specialist. In 2020, he served as an offensive quality control coach. Lewis originally joined the Packers in 2016 as a football technology analyst intern before being promoted to football technology analyst in 2017. From 2016-19, he helped the offensive coaching staff in data analysis, playing rules and game management. Prior to joining the Packers, Lewis was an independent consultant for the Oakland Raiders (2015) and worked in the football analytics and information department for the New York Giants (2014).
- Ryan Mahaffey will be the assistant offensive line coach after joining the Packers last year as an offensive quality control coach. He came to Green Bay after coaching in college from 2013-20. The former tight end/fullback at Northern Iowa (2007-10) spent the 2019-20 seasons at his alma mater as the offensive coordinator. Mahaffey also worked as the recruiting coordinator/tight ends (2013) and co-offensive coordinator/wide receivers (2016) at UNI.
- Byron Storer was hired as assistant special teams coach, joining Green Bay after four seasons working in the same role with the Raiders (2018-21). He spent two years with the San Diego Chargers, first as a special teams assistant (2012) and then as an assistant linebackers coach (2013). He began his coaching career as an assistant special teams coach for the Tampa Bay Buccaneers (2010-11).
- ▶ John Donovan joins the Packers as a senior analyst, coming to Green Bay from the University of Washington, where he was the offensive coordinator and quarterbacks coach for the last two years (2020-21). Prior to his time with the Huskies, Donovan was an offensive assistant with the Jacksonville Jaguars from 2016-19, working with the tight ends in 2016, the quarterbacks in 2017-18 and the running backs in 2019.
- Green Bay hired Ramsen Golpashin as an offensive quality control coach, Quinshon Odom as a coaching assistant (minority fellowship) and Micheal Spurlock as a special teams quality control coach.

OFFSEASON MOVES

Packers General Manager **Brian Gutekunst** and his staff have made numerous moves that have helped Green Bay to a 39-10 record over the last three seasons, three straight division titles and appearances in two NFC title games. This offseason, Gutekunst and his staff worked to retain that roster.

- QB Aaron Rodgers signed a contract extension. He led the league for the fourth time in his career with a passer rating of 111.9 in 2021, joining Steve Young (six times), Roger Staubach (four) and Ken Anderson (four) as the only players to lead the NFL in rating at least four times since 1970. Rodgers was named NFL Most Valuable Player by The Associated Press and by the Pro Football Writers of America last season. He became the fifth player in NFL history to win consecutive MVPs and ranks No. 2 with four AP MVP awards (2011, 2014, 2020, 2021), trailing only Peyton Manning's five.
- CB Jaire Alexander and LB Preston Smith also both signed contract extensions. Alexander missed most of 2021 due to injury, but in 2020 he earned second-team All-Pro honors from AP, becoming the first Green Bay cornerback to earn All-Pro recognition since Charles Woodson in 2020, joining Herb Adderley (1963) and Willie Buchanon (1973) as the only CBs in team history to make the Pro Bowl within their first three seasons in the league. Smith was the only player in the NFL with 25-plus sacks (49-5), five-plus INTs (five) and four-plus forced fumbles (seven) from 2015-21. Last season, he (nine) teamed with Rashan Gary (9.5) to become just the second linebacker duo in team history (since 1982) to both register nine-plus sacks in the same season.
- LB De'Vondre Campbell and CB Rasul Douglas both re-signed. In his first season with Green Bay, Campbell was named first-team All-Pro by AP after leading the team with a career-high 145 tackles (101 solo). Douglas played in 12 games with nine starts for the Packers in 2021, registering a career-best five INTs, two of which he returned for TDs to tie for the fourth most in a single season in team history.
- TE Robert Tonyan, who missed half of last season with a knee injury, re-signed. In 2021, he tied the singleseason franchise record (Paul Coffman, 1984) for the most TD receptions by a tight end with 11, which was also tied with Chiefs TE Travis Kelce for the league lead among TEs.
- The Packers retained restricted free agent WR Allen Lazard, who was one of only five players in the NFL (WRs A.J. Brown, Mike Evans, Terry McClaurin and DK Metcalf) to post 30-plus catches, 450-plus receiving yards and three-plus receiving TDs and average 12.5plus yards per catch each of the last three seasons (2019-21).
- Green Bay also added P Pat O'Donnell, DL Jarran Reed and WR Sammy Watkins. O'Donnell came up from Chicago, where he played in 128 regular-season games, punting 564 times for a 45.1-yard gross average and a 39.3-yard net average, which ranks No. 1 in Bears history. Overall, Reed has played in 89 games with 80 starts over five seasons with the Seattle Seahawks (2016-20) and Kansas City Chiefs (2021). Watkins, originally the No. 4 overall pick by the Buffalo Bills in 2014, has played in 99 career regularseason games with 91 starts for the Bills (2014-16), Los Angeles Rams (2017), Kansas City Chiefs (2018-20) and Baltimore Ravens (2021). He is one of five wide receivers in the league with 300-plus receptions (348), 5,000-plus receiving yards (5,059), 30-plus receiving TDs (34) and an average of 14.5-plus yards per catch (14.5 avg.) since 2014.

MEET THE DRAFT PICKS

Training-camp storylines always hover around new players and just how they figure into the depth chart. The Packers added to an already talented roster with an 11-man draft class.

- ▶ LB Quay Walker (No. 22 overall) and DL Devonte Wyatt (No. 28 overall) out of the University of Georgia were both selected by the Packers in round one to mark the first time the Packers drafted two players in the first round from the same school. They were part of a Bulldog defense that ranked No. 1 in the country in 2021 in points allowed (10.2 pg), the top mark posted since Alabama (8.2 pg) in 2011, and helped Georgia win its first national championship since 1980.
- Green Bay traded up in the second round to draft WR Christian Watson (No. 34 overall) out of North Dakota State. He finished his career at NDSU ranked No. 2 in school history (min. 50 rec.) in yards per reception (20.4 avg.) and yards per kickoff return (26.4 avg.), No. 8 in receiving yards (2,140) and No. 10 in receptions (105).
- T/G Sean Rhyan was drafted by the Packers in the third round (No. 92 overall) out of UCLA. He earned first-team All-Pac-12 honors as a junior in 2021 from the league's coaches and Phil Steele's College Football and second-team recognition from AP and Pro Football Focus.
- In the fourth round, the Packers selected WR Romeo Doubs (No. 132 overall) out of the University of Nevada and OL Zach Tom (No. 140 overall) from Wake Forest. Doubs finished his career ranked No. 4 in school history in receiving yards (3,322) and tied for No. 5 in TD catches (26). In 2021, Tom earned second-team All-America honors from *Phil Steele's College Football*, The Athletic and the Football Writers Association of America and earned first-team All-Atlantic Coast Conference honors from the coaches and media.
- ▶ LB Kingsley Enagbare out of the University of South Carolina was selected by the Packers in the fifth round (No. 179 overall). He earned first-team All-Southeastern Conference honors and third-team All-America recognition from Pro Football Focus as a senior after leading the team in tackles for a loss (seven), sacks (4%) and QB hurries (11).
- Green Bay drafted four players in the seventh round: S Tariq Carpenter (No. 228 overall) out of Georgia Tech, DL Jonathan Ford (No. 234 overall) out of the University of Miami (Fla.), T Rasheed Walker (No. 249 overall) from Penn State and WR Samari Toure (No. 258 overall) from Nebraska. Carpenter played in 52 games with 50 starts in five seasons at GT. Ford appeared in 50 games with 30 starts in five seasons with the Hurricanes. Walker played in 36 games over four seasons with the Nittany Lions, starting the final 32 contests at left tackle. Toure played for three seasons at the University of Montana before transferring to the Cornhuskers for 2021 and leading the Big Ten in yards per reception (19.5 avg).

PERSONNEL-STAFF PROMOTIONS

General Manager **Brian Gutekunst** promoted a few people on his staff as well in the offseason.

- Jon-Eric Sullivan, who is entering his 19th season with the club, was promoted to vice president of player personnel after serving as the co-director of player personnel since 2018. He spent 2016-17 as the director of college scouting after working as a college scout for 12 years.
- Chris Gaines has worked as a scouting assistant for Green Bay since 2019 and has been promoted to college scout. He originally joined the Packers in 2016 as a football technology assistant.
- Sean Linton was promoted to college scout after working as a scouting assistant over the last couple years. He originally joined the Packers in 2019 as a trainingcamp scouting intern and returned to Green Bay as a full-season scouting intern in 2020 before being promoted to scouting assistant mid-season.

THE DOPE ON THIS WEEK'S OPPONENT: Packers at Vikings:



Regular season, all-time: 63-55-3

All-time, postseason: 1-1 All-time, at Minnesota (regular season): 30-30-0 Streaks: The Packers have won four of the last six meetings.

Last meeting, regular season: Jan. 2, 2022, Lambeau Field, Packers won, 37-10

COACHES CAPSULEs

Matt LaFleur: 41-13-0, .796; (2-3 postseason); 4th NFL season

Kevin O'Connell: 0-0-0, .000; (0-0 postseason); 1st NFL season

Head to Head: LaFleur 0-0 vs. O'Connell

vs. Opponent: LaFleur 4-2 vs. Vikings; O'Connell 0-0 vs. Packers

MATT LaFLEUR...In his fourth season as the Packers' 15th head coach.

- In his 14th season in the NFL, having served as an offensive coordinator for two seasons (L.A. Rams, 2017; Tennessee, 2018), a quarterbacks coach for six seasons (Washington, 2010-13; Atlanta, 2015-16), and an offensive assistant for two seasons (Houston, 2008-09).
- In his first three seasons leading the Packers, has authored one of the greatest starts to a head-coaching career in NFL history. With a 13-4 record in 2021, led the Packers to a third straight NFC North crown while also earning the No. 1 seed in the NFC for the second consecutive season.
- Became the first coach in NFL history to post 13-plus wins in three straight seasons and his 39 wins from 2019-21 passed George Seifert (38) for the most wins by an NFL head coach in his first three seasons in the league (Elias Sports Bureau). His 39 wins are also tied for the second most by a coach over any three-season span in league history, trailing only Mike Ditka's 40 wins with the Chicago Bears from 1985-87 (Elias).
- Has guided the Packers to a 22-2 record (.917) in the regular season at Lambeau Field, the top home mark in the NFL from 2019-21 and the best home winning percentage by a Packers head coach in his first three seasons. His 22 wins at home are also the most in NFL history by a coach in his first three seasons.
- In his first season leading the Packers in 2019, became the first coach in club history to lead the team to the playoffs in his debut season. Also led the largest oneyear win improvement in team history (plus-seven).

KEVIN O'CONNELL...In his first season as the Vikings' 10th head coach.

- Joined the Vikings after serving as the offensive coordinator for the Los Angeles Rams the past two seasons.
- Led the Rams to a No. 9 ranking in total offense (372.1 ypg.) last season while also helping his unit rank No. 2 in plays of 50-plus yards (10), No. 4 in yards per play (5.98) and No. 8 in offensive touchdowns (51).
- Helped guide Rams QB Matthew Stafford and WR Cooper Kupp to prolific years in 2021, with Stafford setting the single-season team record for passing yards (4,886) and Kupp earning NFL Offensive Player of the Year honors from *The Associated Press* after leading the NFL in receptions (145), receiving yards (1,947) and receiving TDs (16).
- Prior to joining the Rams, worked in Washington, serving as the quarterbacks coach in 2017-18 and the offensive coordinator in 2019.

THE PACKERS-VIKINGS SERIES

- The Packers began the series with six straight wins before Minnesota rattled off 22 victories in 32 contests from 1964-79.
- Green Bay started a run of its own in 1979 that generated 16 wins over 21 games and lasted until 1990.
- Since 2000, the Packers are 26-16-2 (.614) in regularseason contests versus the Vikings.
- Green Bay is 16-10-1 against Minnesota with QB Aaron Rodgers as the starter.
- The Packers are 30-30 on the road all-time versus the Vikings.

NOTABLE CONNECTIONS

Packers LB De'Vondre Campbell played at the University of Minnesota from 2013-15...Vikings LB Za'Darius Smith played for Green Bay for three seasons (2019-21) and was a two-time Pro Bowl selection...Vikings CB Chandon Sullivan played for the Packers from 2019-21...Packers defensive backs/passing game coordinator Jerry Gray coached the defensive backs in Minnesota from 2014-19...Packers inside linebackers coach Kirk Olivadotti's father, Tom, coached on the Vikings' staff from 1996-99...Vikings assistant head coach Mike Pettine was the Packers' defensive coordinator from 2018-20...Vikings defensive coordinator Ed Donatell held the same position with Green Bay from 2000-03...Vikings tight ends/passing game coordinator Brian Angelichio served as the Packers' tight ends coach from 2016-18...Vikings outside linebackers coach/pass rush specialist Mike Smith coached outside linebackers for Green Bay from 2019-21...Vikings assistant linebackers coach Sam Siefkes was born in Oconomowoc, Wis., and coached at the University of Wisconsin-La Crosse (2012-14), the University of Wisconsin-Madison (2015) and the University of Wisconsin-Platteville (2016-17)... Vikings defensive backs coach Daronte Jones coached the same position at the University of Wisconsin in 2015... Packers general manager Brian Gutekunst attended high school at Robbinsdale Armstrong in Plymouth, Minn., and Totino-Grace in Fridley, Minn...Gutekunst's father, John, served as the head coach at the University of Minnesota from 1985-91...Packers executive V.P./director of football operations Russ Ball served as senior football administrator for the Vikings from 1999-2000...Packers head coach Matt LaFleur was Vikings QB Kirk Cousins' position coach in Washington for two seasons (2012-13)...LaFleur and Vikings wide receivers coach Keenan McCardell coached on the staff in Washington together in 2010-11... Cousins and Packers LB Preston Smith played together in Washington from 2015-17...Packers defensive coordinator Joe Barry and special teams coordinator Rich Bisaccia were both on the coaching staff in San Diego in 2012 when Vikings head coach Kevin O'Connell was with the Chargers as a guarterback during the 2012 preseason... Kirk Olivadotti coached with O'Connell on the staff in Washington in 2017-18 and with Vikings offensive coordinator Wes Phillips in Washington from 2014-18...Packers player personnel executive Lee Gissendaner spent time on the Vikings' practice squad in 1996.

LAST MEETING, REGULAR SEASON

Jan. 2, 2022, Lambeau Field, Packers won, 37-10

- Packers QB Aaron Rodgers completed 29 of 38 passes for 288 yards and two touchdowns.
- WR Davante Adams recorded 11 receptions for 136 yards and a TD.
- The win gave Green Bay an 8-0 mark at Lambeau Field on the season, the only NFL team to go undefeated at home in 2021.

CONSECUTIVE-SELLOUT STREAK

Due to health and safety concerns, the Packers made the decision to first not have fans at home games and then to sell a limited number tickets to a few home games in 2020 due to the pandemic, which put a pause to the franchise's sellout streak. The Packers were happy to welcome back full crowds for the 2021 season and after Week 17 against the Minnesota Vikings, the sellout streak moved to 357 regular-season games (not including replacement games).

- The league's longest-tenured stadium, Lambeau Field is hosting its 66th season of football in 2022. For the victory over Seattle in the Divisional round of the 2019 playoffs, 78,998 Packers fans filled Lambeau Field for the second-highest paid attendance in stadium history (79,704 in the Divisional round of the 2014 playoffs versus Dallas).
- Across American professional sports, only Boston's Fenway Park (1912) and Chicago's Wrigley Field (1914) have longer tenures.

BREAKING DOWN THE ROSTER

The Packers enter Week 1 with a 53-man roster that is composed of 25 offensive players, 25 defensive players and three specialists.

- Of the 53 players on Green Bay's roster, 33 of them (62.3 percent) were draft picks of the Packers. Green Bay has 11 players that were drafted in the first round, including 10 that were selected by the Packers.
- Of the 11 first-round draft picks on the roster, six (54.5 percent) of them went to school in North/South Carolina or Georgia.
- Green Bay has eight players on the roster that began their careers as undrafted free agents.
- 37.7 percent of the players (20 of 53) on Green Bay's roster entered the league as a sixth-round or seventhround pick or as an undrafted player.
- Of the 53 players on the roster, 43 of them (81.1 percent) are 28 years old or younger (as of Sept. 11) and 24 players (45.3 percent) are 24 years old or younger.

PRONUNCIATION GUIDE

PLAYERS

Ramiz Ahmed	ruh-MEEZ ah-med
Jaire Alexander	ji-air
Adrian Amos	AY-miss
David Bakhtiari	bock-tee-R-ee
De'Vondre Campbell	duh-VONN-dray
Josiah Deguara	duh-gwa-rah
Romeo Doubs	DOBBS
Rasul Douglas	rah-sool
Kingsley Enagbare	ee-nag-BAR-ee
Travis Fulgham	full-gum
Tipa Galeai	tee-puh nah-lee-eye
La'Darius Hamilton	luh-DAIR-ee-us
Shemar Jean-Charles	john charles
Elgton Jenkins	EL-ton
Allen Lazard	luh-ZARD
Yosh Nijman	rhymes with Josh NY-man
Keisean Nixon	KEY-shawn

- Of the 53 players on the roster, nine of them (17.0 percent) played collegiately outside of the "Power Five" conferences (ACC, Big 10, Big 12, Pac-12 and SEC).
- The Packers have a team high six players from the state of Georgia, with California (five) checking in at No. 2.

GREEN BAY'S ROSTER		
BY AGE (as of Sept. 11)		
21-24	24 players	
25-28	19 players	
29-32	7 players	
33-plus	3 players	
BY EXPERIENCE		
R-1	12 players	
2-3	17 players	
4-5	8 players	
6-9	11 players	
10-plus	5 players	
BY DRAFT ROUND		
1st	11 players	
2nd/3rd	10 players	
4th/5th	12 players	
6th/7th	12 players	
Undrafted	8 players	
BY COLLEGIATE CONFERENCE		
ACC	13 players	
SEC	12 players	
Big Ten	9 players	
Pac-12	8 players	
Mountain West	4 players	
Big 12	2 players	
NCAA Division I FCS	2 players	
Conference USA	1 player	
Americam Athletic	1 player	
Sun Belt	1 player	

larran ReedJAIR-in
Kiondre Thomaskee-ON-dray
Robert TonyanTUN-yin
Samori Toure suh-MORE-ee too-ray
luwann Winfree juh-wann

COACHES/FRONT OFFICE

Rich Bisaccia bis-SOTCH-ee-uh
Tom Clements KLEMM-ints
Wendel Davis WEN-del
Ryan Downard DOWN-erd
Brian Gutekunst
Matt LaFleur la-flew-er
Mark Lovatluh-VOTT
Ryan Mahaffey muh-HAFF-ee
Kirk Olivadottiah-luh-vuh-DOT-ee
Jason Rebrovich reb-row-vitch
Adam StenavichSTEN-uh-vitch

A LOOK AT THE SCHEDULE

The Green Bay Packers' 2022 NFL schedule will feature 17 regular-season games and three preseason games. It is highlighted by five prime-time contests (subject to flexible scheduling) on the original schedule for the ninth straight year (2014-22), seven games against 2021 playoff teams and five contests versus division winners from last year.

- With the three-game preseason schedule implemented last season, the Packers will alternate between hosting one and two preseason games each year. This year, with the Packers hosting only one preseason game, the matchup is designated as the Packers Give Back Game, with a benefiting charity to be highlighted through the game and surrounding activities.
- The Packers will open the season at the Minnesota Vikings, marking the fourth straight year and the eighth time in the last 10 seasons that Green Bay has started the season on the road. It is also just the second time ever that Green Bay has played at Minnesota in Week 1 (2020).
- Week 2 brings a division opponent at home for the fifth consecutive season when the Packers and Chicago Bears face off. The game will be played on Sunday night, marking the second straight year the home opener is in prime time and the 17th consecutive regular season that the Packers and Bears have squared off in a prime-time game.
- It is the third time in the last four seasons that Green Bay has opened up with two division opponents (2019-20).
- The Packers go back on the road in Week 3 as they travel to face the Tampa Bay Buccaneers, marking the third straight year that Green Bay opens the season with two of the first three games on the road.
- Week 4 brings the Packers back to Lambeau Field for a matchup with the New England Patriots. They have split the last two matchups (2014, 2018), with both teams winning at home.
- For the first time in franchise history, Green Bay will travel to London, where it will face off against the New York Giants in Week 5.
- The Packers return to the states to host the New York Jets in Week 6, marking the first time since 2010 that Green Bay plays both New York teams in the same season.
- The Packers finish October and start November with three straight road games, marking just the third time this century (2012 and 2016) that Green Bay plays three straight contests on the road. The Packers travel to play the Washington Commanders in Week 7, the Buffalo Bills in Week 8 and the Detroit Lions in Week 9. The Week 8 matchup is the first prime-time game between the Packers and Bills.
- Green Bay will return to Lambeau for back-to-back home games in Weeks 10-11, first hosting the Dallas Cowboys and then playing on Thursday night against the Tennessee Titans. It is the first time Green Bay will play an AFC opponent in a Thursday night contest.
- Weeks 12 and 13 will be on the road to end a run of a five road trips in seven games.
- The Packers first go east to play the Philadelphia Eagles in the first Sunday night matchup between the two teams and then travel to Chicago to take on the Bears.
- ► For the first time since 2014, Green Bay enters its bye (Week 14) after a road game. It is the latest bye ever for Green Bay, and it is just the fifth time since 1990 that the Packers have had a bye in Week 10 or later (Week 13 in 2021, Week 11 in 2019, Week 10 in 2012 and 2010).
- Green Bay will end the regular season with three of its last four at home for the first time since 2011.
- In Week 15, the Packers host the Los Angeles Rams on Monday Night Football, marking the latest MNF contest ever at Lambeau Field.
- For the second straight year and for the fourth time in franchise history, the Packers will play on Christmas. It

will be the first time Green Bay will play on the road on the holiday, as it travels to Florida to face the Miami Dolphins.

- The Packers will finish the regular season the same way they started it, against two division opponents. Green Bay will end the regular season with back-toback NFC North games for the fifth time in the last seven seasons. It is the first time ever that Green Bay will play two regular-season home games in January.
- In Week 17, the Minnesota Vikings come to town and the regular season will end on either Saturday or Sunday with a visit from the Detroit Lions in Week 18.

A closer look at the 2022 opponents:

		Last Overall	Last Lambeau Field
Home Games	'21 Record	Meeting/Result	Meeting/Result
Bears	6-11	12/12/21, W, 45-30	12/12/21, W, 45-30
Patriots	10-7	11/4/18, L, 31-17	11/30/14, W, 26-21
New York Jets	4-13	12/23/18, W, 44-380T	9/14/14, W, 31-24
Cowboys	12-5	10/6/19, W, 34-24	10/16/16, L, 30-16
Titans	12-5	12/27/20, W, 40-14	12/27/20, W, 40-14
Los Angeles Rams	12-5	11/28/21, W, 36-28	11/28/21, W, 36-28
Vikings	8-9	1/2/22, W, 37-10	1/2/22, W, 37-10
Lions	3-13	1/9/22, L, 37-30	9/20/21, W, 35-17
Totals	67-68	(.496)	

		Last Overall	Last Meeting
Road Games	'21 Record	Meeting/Result	at Site/Result
Vikings	8-9	1/2/22, W, 37-10	11/21/21, L, 34-31
Buccaneers	13-4	1/24/21, L, 31-26	10/18/20, L, 38-10
New York Giants	4-13	12/1/19, W, 31-13	12/1/19, W, 31-13
Commanders	7-10	10/24/21, W, 24-10	9/23/18, L, 31-17
Bills	11-6	9/30/18, W, 22-0	12/14/14, L, 21-13
Lions	3-13	1/9/22, L, 37-30	1/9/22, L, 37-30
Eagles	9-8	12/6/20, W, 30-16	11/28/16, W, 27-13
Bears	6-11	12/12/21, W, 45-30	10/17/21, W 24-14
Dolphins	9-8	11/11/18, W, 31-12	10/12/14, W, 27-14
Totals	70-82	(.519)	
Overall	137-150	(.477)	
+ - NFC Wild Card	Playoff		
^ – NFC Divisional	^ – NFC Divisional Playoff		

* – NEC Championship

IN THE LEAGUE RANKINGS 2021 REGULAR SEASON

GREEN BAY (Team)	
CategoryNFC	NFL
Turnover Margin (+13) 2	3
Points Scored (26.5) 4	10
Points Allowed (21.8) 5	9t
Total Offense (365.6) 6	10
Rushing (111.8) 10	18
Passing (253.8) 4	8
Total Defense (328.2)5	9
vs. Rush (109.1)7	11
vs. Pass (219.1) 5	10
Third-Down Offense (43.56%)5	9
Third-Down Defense (42.86%)7	23t
Red-Zone Offense (59.1%)1	9
Red-Zone Defense (66.0%)13	28
GREEN BAY (Individual)	
CategoryNFC	NFL
Passing: Rodgers (111.9)1	1
Rushing: Dillon (803)	20
Rec.: Adams (123) 2	2
Rec. Yds.: Adams (1,553) 3	3
INTs: Douglas (5) 3t	4t
Sacks: Gary (9.5)	18

PACKERS EARN THIRD STRAIGHT DIVISION TITLE The Green Bay Packers finished the 2021 regular season

with a 13-4 (.765) record, tied for the best record in the NFL (Tampa Bay Buccaneers).

- Green Bay won the NFC North for the third straight season (2019-21).
- It was the sixth time in franchise history that the Packers have won at least three consecutive division titles (1960-62, 1965-67, 1995-97, 2002-04, 2011-14).
 Green Bay became the first team in NFL history to
- Green Bay became the first team in NFL history to win 13-plus regular-season games in three straight seasons.
- It was the Packers' fourth season with 13-plus wins since 2011, the most in the NFL from 2011-21.
- The Packers' 39 wins since 2019 are the most in franchise history over a three-season span, passing the 37 from 1995-97 and 1996-98.
- This was the eighth time Green Bay won 13-plus regular-season games (2020, 2019, 2011, 2007, 1997, 1996, 1962).
- It was Green Bay's fifth season with 12-plus regularseason wins from 2011-21, No. 2 in the NFL over that span (New England, eight).
- It was Green Bay's 10th regular season with 10-plus wins since 2009, No. 2 in the NFL over that span behind only New England (11).

ANOTHER TRIP TO THE POSTSEASON

- For the fourth time since 1990, the Packers earned the No. 1 seed in the postseason in the NFC in 2021 (2019, 2011, 1996).
- Dating back to realignment (2002), Green Bay leads the NFC with 15 playoff appearances.
- It was the 35th playoff appearance for the Packers, the most in NFL history (Dallas, 34 / Pittsburgh, 33 / N.Y. Giants, 32).
- It was the franchise's 22nd playoff appearance in the last 29 seasons (1993-2021).
- The Packers were the only team in the NFC and one of four teams in the league to make the playoffs in each of the last three seasons (Buffalo, Kansas City, Tennessee).
- The run of three straight postseason appearances from 2019-21 for the Packers was the sixth time the franchise made the playoffs in at least three consecutive seasons (eight - 2009-16 / six, 1993-98 / four, 2001-04 / three, 1960-62 and 1965-67)
- Green Bay (36) is tied with Pittsburgh for the secondmost postseason wins in league history behind New England (37).
- The Packers have a 36-25 all-time record in the postseason, a .590 winning percentage that ranks No. 4 in the NFL (New England, 37-22, .627 / San Francisco, 34-22, .607 / Baltimore Ravens, 16-11, .593 / Pittsburgh Steelers, 36-27, .571).
 Green Bay has scored 1,523 points in the postseason,
- Green Bay has scored 1,523 points in the postseason, the most in NFL history (Pittsburgh, 1,499).
- The Packers have played (61) the third-most postseason games in league history (Dallas, 64 / Pittsburgh, 63 / New England, 59).
- Green Bay has been the home team for 27 postseason games (20-7, .741), marking the fifth most in the NFL (Pittsburgh, 33 / Dallas and San Francisco, 31 / New England, 28).

REMARKABLE RODGERS

- QB Aaron Rodgers has 24 games with multiple TD passes/zero INTs since 2020, topping Tom Brady (19 in 2010-11) for the most over a two-season span in NFL history.
- Rodgers led the NFL with 50 zero-INT games from 2018-21, the most zero-INT games in NFL history over a four-season span.
- Rodgers set the NFL mark for the most games with multiple TD passes/zero INTs in a single season:

	es With Multiple TD asses/Zero INTs
1. Aaron Rodgers, 2021	13
2t. Aaron Rodgers, 2020	11
2t. Aaron Rodgers, 2014	11
2t. Tom Brady, 2010	11

- Rodgers posted multiple TD passes and zero INTs in seven straight regular-season games, the longest streak in franchise history and tied for the secondlongest streak in NFL history behind only Brady (nine in 2010).
- Rodgers has 449 career passing TDs, passing Brett Favre (442) in Week 16 for the most in team history. His 449 TD passes as a Packer are the third most in NFL history by a QB with a single franchise (Tom Brady, 541 with New England; Drew Brees, 491 with New Orleans) and the fifth-most overall in league history.
- It was Rodgers' eighth regular season with at least 30 touchdown passes (37), the fifth most in NFL history (Brady, Favre and Peyton Manning, nine / Brees, 10).
- Rodgers has won 10-plus starts in 10 seasons, tied with Favre for the third-most all-time (Manning, 14 / Brady, 19).
- Rodgers passed himself (2020) and Brees (2018) for the most games in a single season (eight) with mulitple TD passes/zero INTs/completion percentage of 70-plus. Rodgers leads the NFL since 2020 with 15 such games.
- Rodgers finished in the top five in the NFL for the 2021 regular season in passer rating and third-down passer rating:

<u>Player</u> 1. Aaron Rodgers, GB	Passer Rating 111.9
2. Joe Burrow, CIN	108.3
3. Dak Prescott, DAL	104.2
4. Kirk Cousins, MIN	103.1

<u>Player</u>	Third-Down Passer Rating
1. Kyler Murray,	ARI 118.5
2. Aaron Rodger	rs, GB 112.2
3. Tom Brady, TB	3 110.9
4. Joe Burrow, Cl	IN 109.3

- Rodgers (four times) joined Steve Young (six times) and Roger Staubach (four) as well as Ken Anderson (four) as the only players to lead the league in passer rating at least four times since 1970.
- Rodgers was also tied for No. 4 in the league in TD passes (37) and ranked No. 5 in passes of 25-plus yards (40) in 2021.
- Rodgers is one of two NFL quarterbacks (Patrick Mahomes) with at least 4,000 passing yards and 25 touchdown passes in each of the past four seasons (2018-21).
- Rodgers had 25 games with a 100-plus passer rating from 2020-2021, the most over a two-season span in NFL history:

	Most Games With A 100-Plus									
Player	Passer Rating	g (2-Season Span)								
1. Aaron Rodgers, G		25								
2. Tom Brady, N		24								
3t. Tom Brady, N	IE, 2011-12	21								
3t. Aaron Rodgers		21								
3t. Drew Brees, I	NO, 2017-18	21								

- Rodgers has 117 career regular-season games with a passer rating of 100-plus, No. 3 in NFL history (Brady, 152 / Brees, 141).
- Rodgers has 74 career games with at least three TD passes and a passer rating of 100-plus, becoming the fourth QB in NFL history with 70-plus career games with at least three touchdown passes and a passer rating of 100-plus, joining Brady (89 games), Brees (80) and Manning (76).
- Rodgers has 61 career games with at least 300 passing yards and two TD passes and joined Brees (97 games), Brady (88) and Manning (70) as the only players alltime with at least 60 career games.
- Rodgers has 14 career games with at least four TD passes and a 140-plus passer rating, tied with Brady (14) for the second-most games all-time (Brees, 15).

ALL-PRO CAMPBELL

DOPE SH

LB De'Vondre Campbell, voted first-team All-Pro by The Associated Press, finished the 2021 regular season No. 7 in the NFL in total tackles and as one of five players in the league with 100-plus solo tackles:

<u>Player</u>	Solo Tackles
1. Jordyn Brooks, SEA	108
2. C.J. Mosley, NYJ	103
3t. Foyesade Oluokun, ATL	102
3t. Denzel Perryman, LV	102
5. De'Vondre Campbell, GB	101

- Campbell was the first player in the league with 145plus tackles (145), multiple INTs (two), multiple sacks (two) and multiple FFs (two) in a season since Colts LB Darius Leonard in 2018.
- Campbell was one of three NFL players (LAC Derwin James and TB Antoine Winfield Jr.) with multiple INTs, sacks and forced fumbles during the 2021 regular season. Campbell was the first Packers LB to do it since Julius Peppers in 2014.

JONES AND DILLON

- RB Aaron Jones (1,190) posted his third straight campaign with 1,000-plus scrimmage yards. It is the longest streak by a Green Bay RB since Ahman Green (five, 2000-04).
- Jones (4,163) moved past Ryan Grant (4,143) for No. 5 on the team's all-time rushing list.
- Jones has 4,163 rushing yards, an average of 5.06 yards per carry and 41 rushing TDs (2017-21). He joined Jim Brown (1957-61) and Jim Taylor (1958-62) as the only players in NFL history to reach 4,000-plus rushing yards and 40-plus rushing TDs and average 5-plus yards per carry in their first five seasons.
- Jones is one of two players in the NFL (RB Derrick Henry) with at least 1,000 scrimmage yards and 10-plus TDs in each of the past three seasons.
- In Week 17, Jones (8-76) became the first Packer with 75-plus rushing yards on eight or fewer carries since RB DeShawn Wynn (7-106) vs. Detroit on Dec. 28, 2008.
- Jones' six receiving TDs on the season were the most by a Green Bay RB since Johnny Blood McNally had 11 in 1931.
- In 2021, Jones became the first player in team history to record four-plus rushing TDs (four) and six-plus receiving TDs (six) in a single regular season.
- In the 2021 regular season, Jones (52) registered the most catches by a Green Bay RB since Green (57) in 2002.
- Jones reached 40 receptions for the third consecutive season (2019-21) to tie Edgar Bennett (1993-95) for the second-most consecutive seasons with 40-plus receptions by a running back in team history (Green, five, 2000-04).
- Jones (2019-21) became one of only two RBs in team history to post three straight seasons with 45-plus receptions and multiple receiving TDs (Green, 2000-03).
- Jones is one of five players in NFL history with 4,000-plus rushing yards/40-plus rushing TDs/150plus receptions/12-plus receiving TDs in his first five seasons, joining Marcus Allen, Chuck Foreman, Todd Gurley and Alvin Kamara.
- Jones' (1,190) and AJ Dillon (1,116) became only the second RB duo in team history to both register 1,100plus yards from scrimmage in the same season (2021), joining John Brockington (1,270) and MacArthur Lane (1,106) in 1972.
- In 2021, Jones and Dillon were also just the fourth running-back duo in team history and the first since Eddie Lee Ivery/Gerry Ellis in 1980 to both post 1,000plus yards from scrimmage in the same season.
- Jones and Dillon were the only RB duo in the league with 1,000-plus yards from scrimmage, 30-plus receptions and seven-plus TDs each during the 2021 regular season. They were the first RB duo in team history to hit those marks and the first in the NFL since Mark Ingram/Kamara did it in 2017.

MORE REGULAR-SEASON NOTES

- Green Bay finished the 2021 regular season in the top 10 in both total offensive yards per game (365.6, No. 10) and total defensive yards per game (328.2, No. 9) for the eighth time since 1970 (2020, 2010, 2009, 1998, 1997, 1996, 1994).
- The Packers tied for No. 1 in the NFL (Minnesota, Seattle) in turnovers (13) during the 2021 regular season, becoming the first team in NFL history to have 13 or fewer giveaways in three consecutive seasons (2019-21).
- Green Bay had 37 giveaways over the last three years (2019-21), tied for the fewest giveaways over a threeseason span in NFL history (37 by New England from 2015-17 / 38 by the Patriots from 2014-16 and 39 by the Packers from 2018-20).
- The Packers' six fumbles lost during the 2021 regular eason tied for the fewest in team history (six in 1943, 1995, 2011, 2020).
- Green Bay did not allow any sacks in back-to-back games (Weeks 16-17) for the first time since 2010 (Weeks 2-3). The Packers allowed one or fewer sacks in seven games during the 2021 regular season, tied for No. 8 in the NFL.
- Green Bay tied for No. 5 in the league with eight 30-plus point games during the 2021 regular season (Tampa Bay led the NFL with 10).
- The Packers scored 20-plus points in 14 of 17 regularseason games in 2021, tied for No. 4 in the NFL (three teams tied for the league lead with 15 games).
- Green Bay allowed 10 points or less in three games during the 2021 regular season, tied for No. 7 in the NFL. It was the most in one season for the Packers since 2015 (three).
- For the 2021 regular season, Green Bay's defense finished in the top 10 in the NFL in yards allowed per game (328.2, No. 9), passing yards allowed per game (219.1, No. 10), passing yards per play (6.18, No. 5), takeaways (26, t-No. 8), interceptions (18, t-No. 6) and interception rate (2.99 pct., No. 8).
- Green Bay allowed 26 points off of turnovers during the 2021 regular season, No. 1 in the NFL. It was the fewest points allowed off of turnovers by Green Bay in a season dating back to 2000 and the fewest allowed by an NFL team since the 2017 Kansas City Chiefs (22).
- The Packers led the NFL from 2019-21 with 98 points allowed off turnovers. Dating back to 2000, it was the fewest allowed by an NFL team over a three-season span.
- The Packers led the NFL in time of possession (32:43) for the second straight regular season (2020-21). It was the best mark posted by the Packers since 2009 (33:03), which was also the last time Green Bay led the league in the category prior to 2020.
- Green Bay had 69 penalties last season, the fewest by the Packers in a season with 16-plus games in team history. It was the first time Green Bay led the league in the category since tying for No. 1 in 2011 with 76, which was the previous record by the Packers in a season with 16-plus games.
- Per the Elias Sports Bureau, Weeks 17-18 (2021) marked the first time the Packers had one/zero penalties in back-to-back regular-season games since Nov. 15-22, 1959.
- The Packers' nine games with three or fewer penalties during the 2021 regular season were the most by an NFL team since the 2012 Atlanta Falcons (11).
- The 253 penalties from 2019-21 were the fewest by Green Bay over a three-season span since the NFL went to 16 games in 1978 (not including the 1982 strike-shortened year).
- In 2021, LBs Preston Smith (9.0) and Rashan Gary (9.5) became just the second LB duo in team history (since 1982) to both register nine-plus sacks in the same season (Preston Smith and Za'Darius Smith in 2019).
- According to Stathead.com, the Packers were one of two teams to have two LBs with nine-plus sacks during the 2021 regular season (Arizona Cardinals LBs Chandler Jones, 10.5; Markus Golden, 11.0).
- From Weeks 14-18 of 2021, WR Allen Lazard was tied for No. 2 in the NFL with five receiving TDs.

PRIME TIME

- The Packers were one of five teams to be undefeated in night games during the 2021 regular season (5-0) and the only one of those to have more than three wins.
- Green Bay went 6-0 in prime-time games during the 2020 regular season, the first time Green Bay has ever gone undefeated in a season that they played five-plus games in prime time (previous best was 4-2 in both 2016 and 2019).
- The Packers have won 12 consecutive prime-time games during the regular season, tied for the longest winning streak by an NFL team since 2000 with the 2004-07 Colts and the 2007-09 Steelers.
- Among teams to play at least five prime-time games, the Packers have the **best record in the NFL** since 2020 (11-0, 1.00).
- In the 2021 regular season, QB Aaron Rodgers led the NFL in passer rating (122.0) and pass TD/INT ratio (14/0) among players that played multiple prime-time games.
- Rodgers tied for No. 2 in the NFL with 14 TD passes in prime-time games in 2021 (Patrick Mahomes, 14 / Dak Prescott, 16).
- Over the 2020-21 seasons, Rodgers led the league with a passer rating of 128.5 in prime-time games (min. 50 pass att.) according to Stathead.com.
- Rodgers has thrown four TDs in six of the last 10 primetime games he has played in. During the 2020-21 regular seasons, Rodgers threw 32 TDs and one INT in prime-time contests.
- In 2020-21, Rodgers registered a passer rating of 110plus in nine of 11 prime-time contests (124.9, 147.5, 147.2, 132.3, 91.6, 128.1, 145.6, 113.3, 90.4, 141.1, 114.8).
- From 2000-21, Rodgers owns four of the top 10 singleseason passer ratings in prime-time games (min. 50 pass att.) in the NFL (Stathead.com):

	Prime-Time
Player, Season	Passer Rating
1. Aaron Rodgers, GB, 2011	136.8
2. Aaron Rodgers, GB, 2020	134.8
3. Philip Rivers, SD, 2008	132.9
4. Tony Romo, DAL, 2014	131.1
5. Drew Brees, NO, 2011	124.7
6. Tom Brady, NE, 2010	123.3
7. Aaron Rodgers, GB, 2021	122.0
8. Ben Roethlisberger, PIT, 20	007 121.9
9. Drew Brees, NO, 2013	121.8
10. Aaron Rodgers, GB, 2014	120.6

Dating back to 1950, Rodgers ranks No. 1 in the NFL (min. 500 pass att.) in passer rating in prime-time games:

	Prime	e-Time
Player	Passer Rating	g (Since 1950)
1. Aaron Rodgers,		6.3
2. Drew Brees, SD/	NO 10	5.5
3. Patrick Mahome	s, KC 10	3.7
4. Russell Wilison,	SEA 10	2.9

- In Week 2 (2021), RB Aaron Jones (three receiving, one rushing) became the first player to record four touchdowns on Monday Night Football since RB Marshall Faulk did it against the Tampa Bay Buccaneers in 2000 (ESPN).
- Jones was No. 2 in the NFL with eight TDs (four rushing, four receiving) in prime-time games in 2021.

ALL-PRO

Green Bay Packers WR Davante Adams, LB De'Vondre Campbell and QB Aaron Rodgers were named firstteam All-Pro by The Associated Press.

- Adams was one of five unanimous first-team All-Pro selections, earning all 50 votes.
- Adams was the first Green Bay receiver to be selected All-Pro in back-to-back seasons since Sterling Sharpe in 1992-93.
- Campbell was selected All-Pro for the first time in his career and was the first Green Bay inside linebacker to earn AP first-team All-Pro honors since Pro Football Hall of Famer Ray Nitschke in 1966.
- Rodgers earned All-Pro honors for the fifth time (first team in 2011, 2014 and 2020, second team in 2012).
- Rodgers' four first-team All-Pro selections are the most for a QB in team history.

PRO BOWL

Adams, DL Kenny Clark and Rodgers were named to the Pro Bowl roster.

- It was the eighth straight year and the 19th time in the last 20 years that Green Bay had multiple Pro Bowl selections.
- It marked Adams' fifth straight selection (2017-21), making him only the second Packers WR to make five-plus consecutive Pro Bowls (James Lofton, six in a row from 1980-85). Adams' five career selections are tied for the second most by a WR in franchise history (Sharpe), trailing Lofton (seven).
- It was the second Pro Bowl for Clark, after being an injury replacement in 2019 and being named an alternate in 2018.
- Clark joined Henry Jordan (1960-61, 1963, 1966) and Dave Hanner (1953-54) as the only Packers defensive tackles to make multiple Pro Bowls.
- For Rodgers, it marked the 10th Pro Bowl selection of his career (2009, 2011-12, 2014-16, 2018-21), passing QB Brett Favre and T Forrest Gregg for the most Pro Bowl selections by a Packer.
- RB Aaron Jones was named first alternate. Other alternates included P Corey Bojorquez, CB Rasul Douglas and LB Rashan Gary.

ALL-NFL AND ALL-NFC

Adams, Campbell and Rodgers were named to the 2021 All-NFL and All-NFC teams by the Pro Football Writers of America.

- The Packers' three selections to the PFWA All-NFL team tied for the most in the league for the 2021 season (Baltimore Ravens, Cleveland Browns, Dallas Cowboys and Los Angeles Rams).
- Adams and Rodgers joined six other players as repeat selections from the 2020 All-NFL team (Joel Bitonio, Aaron Donald, Myles Garrett, Jalen Ramsey, Justin Tucker, T.J. Watt).

BRIAN GUTEKUNST INTERVIEWS

One-on-one interviews with Gutekunst should be arranged through Jason Wahlers (920-569-7210).

MATT LaFLEUR PRESS CONFERENCES

- During the regular season, LaFleur generally will be available in-person to media in the media auditorium on Monday, Wednesday, Thursday, Friday and after games.
- One-on-one interviews with LaFleur should be arranged through Jason Wahlers (920-569-7210).

PLAYER INTERVIEWS

HE DOPE SH

- During the regular season, players on the active roster will be availble in-person to media in the locker room generally on Monday, Wednesday, Thursday, Friday and following games.
- All interviews with players on the practice squad or injured reserve need to be requested and approved through the communications department.
- At the conclusion of all games, players will be made available following the NFL's standard "cooling-off" period.
- Any requests to interview players other than on the aforementioned days should be directed to a member of the Packers' communications department.

ASSISTANT COACH AVAILABILITY

- Coordinators Adam Stenavich (offense), Joe Barry (defense) and Rich Bisaccia (special teams) – will continue to serve as primary spokesmen in their respective areas.
- During the regular season, coordinators will be available in-person to a limited number of media in the media auditorium once a week. Offensive and defensive position coaches generally will be available inperson. Specific availability will be included in our weekly advisory.
- Following games, LaFleur will be the only coach available to the media.
- Position coaches are available for questions on specific players and their position group only. Broader interview topics need to be directed to the respective coordinators.
- No assistant coach should be contacted directly by telephone (at his desk, home or on his cell phone), or by email. All interviews must be arranged through the communications department.
- Sarah Quick (920-569-7213) serves as the primary contact for assistant coaches. In her absence, feel free to contact another member of the communications staff.

PRACTICE ACCESS, PHOTOGRAPHY AND SOCIAL-MEDIA GUIDELINES

- During the regular season, practices will be open to local media who regularly cover the team for designated periods during the beginning of each session. Also as in prior years, photo/video opportunities will be limited to the beginning portions of practice.
- The team reserves the right to limit photography/ video to certain periods for competitive reasons. This restriction applies to both training-camp and regularseason practices.
- During practice periods in which B-roll and still photography are NOT permitted, the media may not utilize camera phones, either. The communications staff will alert the media of the permissible "shooting" periods before and during each practice.
- Video of practice or press conferences by an individual

or media outlet can be posted on social-media sites in compliance with the NFL online-content policy.

- No live-streaming or live broadcast of practice or press conferences or open locker room is permitted by an individual or media outlet at any time on any platform.
- NO entries about specific schemes, personnel groupings or anything that might be related in any way to game planning. If you have ANY questions about this, please ask a member of the Packers' communications staff before posting.
- NO entries regarding "football communications," including specific exchanges between coaches and players that might be overheard. Acknowledgement that the conversation occurred is acceptable, but we ask that the details of the conversation be withheld.
- NO detailed speculation as to the potential nature or severity of an injury. Once again, acknowledging that an injury occurred and providing general details (i.e., "right leg ..." or "left wrist ...") is permitted, but anything beyond that would be purely speculative and possibly inaccurate.
- Media are NOT permitted to photograph or shoot b-roll of injured players rehabbing on the practice field.
- Photographers (video and still) are asked to avoid filming, photographing, printing and/or airing any shots of any injury situation, while the injury occurs, while trainers attend to/treat the injured player, and while the player is leaving the field, either on his own or with aid. This includes minor injuries.

ONLINE-CONTENT POLICY

Accredited Organizations may supplement its traditional media distribution platform (e.g., newspaper, television, radio) with other new media distribution platforms that it controls (e.g., websites, official social media accounts, applications, podcasts), provided that, with respect to such new media distribution platforms: (i) any use of film or video or digital still images is limited to a reasonable amount or number (as applicable), and used only to illustrate or support news and editorial coverage of the Game or Event (as opposed to use in connection with or on commercial products (e.g., apparel, posters, commemorative programs, or other types of souvenir or other merchandise, or sponsored content) purposes; (ii) any use of film or video or digital still images is not used to create Simulated Video of game action; (iii) no video of game action is used (except that, if the Accredited Organization is a television broadcaster, Game or Event highlights may be shown as part of a single, non-archived, online "simulcast" of any regularly scheduled television news programming the Accredited Organization may broadcast, provided it adheres to the limits on such broadcasts set forth below); and (iv) use of non-game audio and video content obtained as a result of credentialed card access (e.g., press conferences, training camp, practice and/or interviews at NFL venues or events): (1) must be limited to 90 seconds maximum per day (180 seconds maximum -- 90 seconds per Member Club -- in two-Member Club markets), (2) may not be posted or streamed "live" or in real time in any form or medium and may not be archived (i.e., made available for on-demand public access for more than 24 hours after posting, etc.), (3) may appear only in an editorial context (i.e., no sponsorship, merchandising or advertising integrated with or around the content, including digital advertising, etc.), and (4) must be accompanied by links back to NFL.com and to the applicable Member Club's web site.

INJURY INFORMATION

All injury information will be issued by Head Coach Matt LaFleur. Please do not address injury questions to another coach or staff member.

CELL PHONES

The team does not tolerate cell-phone distractions at practice. Please set all phones to off or vibrate. Phone conversations are strongly discouraged, but if necessary, should be conducted well away from the field.

POOL REPORTER

As assigned by the Professional Football Writers of America (PFWA), the Green Bay pool reporter for the 2021 season is Rob Demovsky of ESPN.com. Pete Dougherty of the Green Bay Press-Gazette is the alternate.

MISCELLANEOUS

- All items brought to practice (cameras, bags, tripods, equipment, etc.) should be stored against the wall, away from the field, for safety reasons.
- Food is not allowed during practice.
- Any equipment not stored should be held at all times; when avoiding oncoming action, it is important that anything in your possession moves as you move.
- No players or coaches may be actively engaged in conversation or interviewed while practice is in progress.

CREDENTIALS

All credential requests may be requested through Sarah Quick, assistant director of communications, via email: quicks@packers.com. Credentials will not be mailed, unless the requesting outlet provides a Federal Express or UPS number, and if scheduled in advance, should be picked up in person at the Packers' corporate offices, located in the Lambeau Field Atrium. Credentials not obtained prior to gameday will be left at Media Will Call on the south side of the stadium near the Invisalign Gate. Media Will Call opens three hours prior to kickoff.

PHOTO CREDENTIALS

Photo credentials will not be issued to freelance photographers unless on a specific assignment from an accredited organization. Credentials are not provided to "grips" due to space limitations.

GAME-CREDENTIAL DEADLINES

- Following are credential application deadlines for the Packers' regular-season games. All written requests should be directed to Sarah Quick via email at quicks@ packers.com.
- at Minnesota Vikings Friday, Sept. 2 by 4 p.m.
- vs. Chicago Bears Wednesday, Sept. 14 by 5 p.m.
- at Tampa Bay Bucs Monday, Sept. 19 by 10 a.m.
- vs. New England Patriots Wednesday, Sept. 28 by 5 p.m.
- vs. New York Giants (London) apply through NFLcommunications.com.
- vs. New York Jets Wednesday, Oct. 12 by 5 p.m.
- ▶ at Washington Commanders Monday, Oct. 17 by 10 a.m.
- at Buffalo Bills Monday, Oct. 24 by 10 a.m.
- at Detroit Lions Monday, Oct. 31 by 10 a.m.
- vs. Dallas Cowboys Wednesday, Nov. 9 by 5 p.m.
- vs. Tennessee Titans Monday, Nov. 14 by 5 p.m.
- ▶ at Philadelphia Eagles Monday, Nov. 21 by 10 a.m.
- at Chicago Bears Monday, Nov. 28 by 10 a.m.
- ▶ vs. Los Angeles Rams Wednesday, Dec. 14 by 5 p.m.
- ▶ at Miami Dolphins Monday, Dec. 19 by 10 a.m.
- vs. Minnesota Vikings Wednesday, Dec. 28 by 5 p.m.
- vs. Detroit Lions Tuesday, Jan. 3 by 5 p.m.

CURRENT ALPHA ROSTER

2022 Green Bay Packers ALPHABETICAL ROSTER (as of 9/5/2022)										
NO.	NAME	POS	HT			EXP	COLLEGE	HOMETOWN	HOW ACQ	
23	Alexander, Jaire				2/9/1997	5	Louisville	Charlotte, N.C.	D1-18	
31	Amos, Adrian	S			4/29/1993	8	Penn State	Baltimore, Md.	UFA (Chi.)-19	
69	Bakhtiari, David	Т			9/30/1991	10	Colorado	San Mateo, Calif.	D4a-13	
51	Barnes, Krys	LB			4/2/1998	3	UCLA	Bakersfield, Calif.	FA-20	
59 24	Campbell, De'Vondre	LB			7/1/1993 12/28/1998	7	Minnesota	Fort Myers, Fla.	FA-21 D7a-22	
24 97	Carpenter, Tariq Clark, Kenny				10/4/1995	R 7	Georgia Tech UCLA	Ludowici, Ga. Rialto. Calif.	D7a-22 D1-16	
18	Cobb, Randall				8/22/1990	12	Kentucky	Alcoa, Tenn.	T-21 (Hou.)	
56	Coco, Jack				10/9/1998	R	Georgia Tech	Johns Creek, Ga.	FA-22	
2	Crosby, Mason	Κ	6-1	207	9/3/1984	16	Colorado	Georgetown, Texas	D6c-07	
84	Davis, Tyler	TE			4/2/1997	3	Georgia Tech	North Bellmore, N.Y.	FA-21 (PS-Ind.)	
81	Deguara, Josiah	TE			2/14/1997	3	Cincinnati	Folsom, Calif.	D3-20	
28 87	Dillon, AJ				5/2/1998 4/13/2000	3 R	Boston College	Groton, Mass.	D2-20	
07 29	Doubs, Romeo Douglas, Rasul				8/29/1994	н 6	Nevada West Virginia	Los Angeles, Calif. East Orange, N.J.	D4a-22 FA-21 (PS-Ari.)	
55	Enagbare, Kingsley	LB			1/18/2000	R	South Carolina	Atlanta, Ga.	D5-22	
99	Ford, Jonathan	DL			9/29/1998	R	Miami (Fla.)	Fort Lauderdale, Fla.	D7b-22	
20	Ford, Rudy	S			1/11/1994	6	Auburn	New Hope, Ala.	FA-22	
40	Galeai, Tipa				2/26/1997	2	Utah State	Euless, Texas	FA-20	
53	Garvin, Jonathan	LB			7/28/1999	3	Miami (Fla.)	Lake Worth, Fla.	D7b-20	
52	Gary, Rashan	LB			12/3/1997	4	Michigan	Paramus, N.J.	D1a-19	
67 22	Hanson, Jake Jean-Charles, Shemar	C			4/29/1997	2 2	Oregon Appalachian State	Eureka, Calif. Miramar, Fla.	D6b-20 D5b-21	
22 74	Jean-Gharles, Shemar Jenkins, Elgton				12/26/1998	2	Appalachian State Mississippi State	Clarksdale, Miss.	D50-21 D2-19	
33	Jones, Aaron				12/2/1995	6	Texas-El Paso	El Paso, Texas	D5b-17	
13	Lazard, Allen				12/11/1995	4	Iowa State	Urbandale, Iowa	FA-18 (PS-Jax.)	
6	Leavitt, Dallin	S			8/8/1994	4	Utah State	Portland, Ore.	FA-22	
89	Lewis, Marcedes				5/19/1984	17	UCLA	Long Beach, Calif.	FA-18	
10	Love, Jordan				11/2/1998	3	Utah State	Bakersfield, Calif.	D1-20	
94	Lowry, Dean	DL			6/9/1994	7	Northwestern	Rockford, III.	D4b-16	
58 71	McDuffie, Isaiah	LB			7/21/1999 7/16/1998	2 2	Boston College	Buffalo, N.Y.	D6b-21 D2-21	
70	Myers, Josh Newman, Rovce				8/17/1997	2	Ohio State Mississippi	Miamisburg, Ohio Nashville, III.	D2-21 D4-21	
73	Nijman, Yosh	T			1/2/1996	3	Virginia Tech	Maplewood, N.J.	FA-19	
25	Nixon, Keisean				6/22/1997	4	South Carolina	Compton, Calif.	FA-22	
16	O'Donnell, Pat	Р	6-4	220	2/22/1991	9	Miami (Fla.)	Lake Worth, Fla.	UFA (Chi.)-22	
90	Reed, Jarran				12/16/1992	7	Alabama	Goldsboro, N.C.	UFA (KC)-22	
75	Rhyan, Sean				9/15/2000	R	UCLA	San Juan Capistrano, Calif.	D3-22	
12 8	Rodgers, Aaron Rodgers, Amari				12/2/1983 9/23/1999	18 2	California Clemson	Chico, Calif. Knoxville, Tenn.	D1-05 D3-21	
76	Runyan, Jon	G			8/8/1997	3	Michigan	Philadelphia, Pa.	D6a-20	
26	Savage, Darnell	Š			7/30/1997	4	Maryland	Bear, Del.	D1b-19	
93	Slaton, T.J.	DL			10/3/1997	2	Florida	Plantation, Fla.	D5a-21	
91	Smith, Preston	LB	6-5	265	11/17/1992		Mississippi State	Stone Mountain, Ga.	UFA (Was.)-19	
21	Stokes, Eric	CB			3/1/1999	2	Georgia	Covington, Ga.	D1-21	
50	Tom, Zach	0L			3/26/1999	R	Wake Forest	Baton Rouge, La.	D4b-22	
85 83	Tonyan, Robert Toure, Samori	TE			4/30/1994 3/24/1998	5 R	Indiana State Nebraska	McHenry, III. Portland, Oro	FA-17 D7d-22	
63 7	Walker, Quay				5/8/2000	R	Georgia	Portland, Ore. Cordele, Ga.	D1a-22	
, 63	Walker, Rasheed	T			2/13/2000	R	Penn State	Waldorf, Md.	D7c-22	
11	Watkins, Sammy				6/14/1993	9	Clemson	Fort Myers, Fla.	UFA (Bal.)-22	
9	Watson, Christian				5/12/1999	R	North Dakota State	Tampa, Fla.	D2-22	
95	Wyatt, Devonte	DL	6-3	304	3/31/1998	R	Georgia	Decatur, Ga.	D1b-22	
	I.B.									
	I Reserve (4)	יח	6 0	200	10/0/1000	R	Missouri	Equation 110	FA-22	
98 30	Byers, Akial Davis, Shawn	S			10/9/1998 12/24/1997	к 1	Florida	Fayetteville, Ark. Miami, Fla.	FA-22 FA-21	
30	Gaines. Innis	S			8/29/1998	1	TCU	Beaumont, Texas	FA-21	
5	Hyman, Ishmael				8/22/1995	1	James Madison	Manalapan, N.J.	FA-22	
	,,							······ · ····		
	e Squad (16)		_				_			
34	Abernathy, Micah	S			2/10/1997	1	Tennessee	Norcross, Ga.	FA-22	
45 80	Ahmed, Ramiz	K			7/27/1995 11/11/1996	1 D	Nevada	Las Vegas, Nv. Cedar Papide, Jowa	FA-22 FA-22	
80 19	Beyer, Shaun Etling, Danny	TE			7/22/1994	к 1	Iowa Louisiana State	Cedar Rapids, Iowa Terre Haute, Ind.	FA-22 FA-21	
41	Franklin, Benjie	CB			10/22/1994		Tarleton State	Houston, Texas	FA-21	
86	Fulgham, Travis	WR			9/13/1995	3	Old Dominion	Ashburn, Va.	W-22 (Den.)	
39	Goodson, Tyler				11/10/2000		lowa	Suwanee, Ga.	FA-22	
54	Hamilton, La'Darius	LB	6-2	261	1/18/1998	2	North Texas	Corrigan, Texas	FA-21 (PS-TB)	
96	Heflin, Jack	DL			3/8/1998	2	Iowa	Prophetstown, III.	FA-21	
72	Jones, Caleb	T			2/10/1999	R	Indiana Mississi Otata	Indianapolis, Ind.	FA-22	
49 98	Jones, Kobe Slavton, Chris	LB			5/10/1998	1	Mississippi State Svracuse	Starkville, Miss. Crete. III.	FA-22 W-21 (SF)	
98 27	Slayton, Chris Taylor, Patrick				8/6/1996 4/29/1998	1 2	Syracuse Memphis	Humble, Texas	W-21 (SF) FA-20	
<u>-</u> 1	rayior, rattick	טוי	0.7		1/23/1330	4	monipina	παπιρίο, πολάδ	17 20	

CURRENT ALPHA ROSTER										
43	Thomas, Kiondre	СВ	6-0 185	2/7/1998	1	Kansas State	Fort Smith, Ark.	FA-22		
57	Wilborn, Ray	LB	6-3 230	4/1/1997	1	Ball State	Lansing, Mich.	FA-21		
88	Winfree, Juwann	WR	6-1 210	9/4/1996	3	Colorado	Englewood, N.J.	FA-20		
Reserve/PUP (1)										
32	Hill, Kylin	RB	5-10 214	8/18/1998	2	Mississippi State	Columbus, Miss.	D7-21		

CURRENT NUMERIC ROSTER

2022 Green Bay Packers NUMERICAL ROSTER (as of 9/5/2022)										
NO.	NAME	POS	HT	WT	DOB	EXP	COLLEGE	HOMETOWN	HOW ACQ	
2	Mason Crosby	Κ			9/3/1984	16	Colorado	Georgetown, Texas	D6c-07	
6	Dallin Leavitt				8/8/1994	4	Utah State	Portland, Ore.	FA-22	
7	Quay Walker				5/8/2000	R	Georgia	Cordele, Ga.	D1a-22	
8	Amari Rodgers				9/23/1999	2	Clemson	Knoxville, Tenn.	D3-21	
9	Christian Watson				5/12/1999	R	North Dakota State	Tampa, Fla.	D2-22	
10	Jordan Love	QB			11/2/1998	3 9	Utah State	Bakersfield, Calif.	D1-20 UFA (Bal.)-22	
11 12	Sammy Watkins Aaron Rodgers				6/14/1993 12/2/1983	9 18	Clemson California	Fort Myers, Fla. Chico, Calif.	D1-05	
12	Allen Lazard				12/11/1995	4	Iowa State	Urbandale, Iowa	FA-18 (PS-Jax.)	
16	Pat O'Donnell	P			2/22/1991	9	Miami (Fla.)	Lake Worth, Fla.	UFA (Chi.)-22	
18	Randall Cobb	<u> </u>			8/22/1990	12	Kentucky	Alcoa, Tenn.	T-21 (Hou.)	
20	Rudy Ford	S			1/11/1994	6	Auburn	New Hope, Ala.	FA-22	
21	Eric Stokes	СВ	6-0	194	3/1/1999	2	Georgia	Covington, Ga.	D1-21	
22	Shemar Jean-Charles					2	Appalachian State	Miramar, Fla.	D5b-21	
23	Jaire Alexander				2/9/1997	5	Louisville	Charlotte, N.C.	D1-18	
24	Tariq Carpenter	S			12/28/1998		Georgia Tech	Ludowici, Ga.	D7a-22	
25	Keisean Nixon				6/22/1997	4	South Carolina	Compton, Calif.	FA-22	
26 28	Darnell Savage				7/30/1997	4	Maryland	Bear, Del.	D1b-19	
28 29	AJ Dillon Rasul Douglas	СB			5/2/1998 8/29/1994	3 6	Boston College West Virginia	Groton, Mass. East Orange, N.J.	D2-20 FA-21 (PS-Ari.)	
31	Adrian Amos	S			4/29/1993	8	Penn State	Baltimore, Md.	UFA (Chi.)-19	
33	Aaron Jones				12/2/1993	6	Texas-El Paso	El Paso, Texas	D5b-17	
40	Tipa Galeai				2/26/1997	2	Utah State	Euless, Texas	FA-20	
50	Zach Tom				3/26/1999	Ŕ	Wake Forest	Baton Rouge, La.	D4b-22	
51	Krys Barnes				4/2/1998	3	UCLA	Bakersfield, Calif.	FA-20	
52	Rashan Gary	LB	6-5	277	12/3/1997	4	Michigan	Paramus, N.J.	D1a-19	
53	Jonathan Garvin				7/28/1999	3	Miami (Fla.)	Lake Worth, Fla.	D7b-20	
55	Kingsley Enagbare				1/18/2000	R	South Carolina	Atlanta, Ga.	D5-22	
56	Jack Coco				10/9/1998	R	Georgia Tech	Johns Creek, Ga.	FA-22	
58	Isaiah McDuffie				7/21/1999	2	Boston College	Buffalo, N.Y.	D6b-21	
59	De'Vondre Campbell	LB			7/1/1993	7	Minnesota	Fort Myers, Fla.	FA-21	
63 67	Rasheed Walker	T C			2/13/2000	R 2	Penn State	Waldorf, Md.	D7c-22 D6b-20	
67 69	Jake Hanson David Bakhtiari	T			4/29/1997 9/30/1991	10	Oregon Colorado	Eureka, Calif. San Mateo, Calif.	D60-20 D4a-13	
70	Royce Newman				8/17/1997	2	Mississippi	Nashville, III.	D4a-13 D4-21	
71	Josh Myers				7/16/1998	2	Ohio State	Miamisburg, Ohio	D2-21	
73	Yosh Niiman	T			1/2/1996	3	Virginia Tech	Maplewood, N.J.	FA-19	
74	Elgton Jenkins	G/T			12/26/1995		Mississippi State	Clarksdale, Miss.	D2-19	
75	Sean Rhyan	T/G	6-5	321	9/15/2000	R	UCLA	San Juan Capistrano, Calif.	D3-22	
76	Jon Runyan	G			8/8/1997	3	Michigan	Philadelphia, Pa.	D6a-20	
81	Josiah Deguara	ΤE			2/14/1997	3	Cincinnati	Folsom, Calif.	D3-20	
83	Samori Toure				3/24/1998	R	Nebraska	Portland, Ore.	D7d-22	
84	Tyler Davis				4/2/1997	3	Georgia Tech	North Bellmore, N.Y.	FA-21 (PS-Ind.)	
85	Robert Tonyan				4/30/1994 4/13/2000	5 R	Indiana State	McHenry, III.	FA-17 D4a-22	
87 89	Romeo Doubs Marcedes Lewis	TE			5/19/1984	17	Nevada UCLA	Los Angeles, Calif. Long Beach, Calif.	FA-18	
90	Jarran Reed				12/16/1992		Alabama	Goldsboro, N.C.	UFA (KC)-22	
91	Preston Smith				11/17/1992		Mississippi State	Stone Mountain, Ga.	UFA (Was.)-19	
93	T.J. Slaton				10/3/1997	2	Florida	Plantation, Fla.	D5a-21	
94	Dean Lowry	DL			6/9/1994	7	Northwestern	Rockford, III.	D4b-16	
95	Devonte Wyatt	DL			3/31/1998	R	Georgia	Decatur, Ga.	D1b-22	
97	Kenny Clark				10/4/1995	7	UCLA	Rialto, Calif.	D1-16	
99	Jonathan Ford	DL	6-5	338	9/29/1998	R	Miami (Fla.)	Fort Lauderdale, Fla.	D7b-22	
	Reserve (4)		• •							
5	Ishmael Hyman				8/22/1995	1	James Madison	Manalapan, N.J.	FA-22	
30 38	Shawn Davis Innis Gaines	S S			12/24/1997 8/29/1998	1 1	Florida TCU	Miami, Fla. Beaumont, Texas	FA-21 FA-21	
38 98	Akial Byers				10/9/1998	R	Missouri	Fayetteville, Ark.	FA-21	
	-	DL	0-0	300	10/3/1330	n		Tayetteville, Ark.	18-22	
19	e Squad (16) Danny Etling	0P	6-2	220	7/22/1994	1	Louisiana State	Terre Haute, Ind.	FA-21	
27	Patrick Taylor	RB			4/29/1998	2	Memphis	Humble, Texas	FA-21 FA-20	
34	Micah Abernathy	S			2/10/1997	1	Tennessee	Norcross, Ga.	FA-20 FA-22	
39	Tyler Goodson	RB			11/10/2000		lowa	Suwanee, Ga.	FA-22	
41	Benjie Franklin	CB			10/22/1996		Tarleton State	Houston, Texas	FA-22	
43	Kiondre Thomas	CB			2/7/1998	1	Kansas State	Fort Smith, Ark.	FA-22	
45	Ramiz Ahmed				7/27/1995	1	Nevada	Las Vegas, Nv.	FA-22	
49	Kobe Jones				5/10/1998	1	Mississippi State	Starkville, Miss.	FA-22	
54	La'Darius Hamilton	LB			1/18/1998	2	North Texas	Corrigan, Texas	FA-21 (PS-TB)	
57	Ray Wilborn	LB			4/1/1997	1	Ball State	Lansing, Mich.	FA-21	
72	Caleb Jones	T			2/10/1999	R	Indiana	Indianapolis, Ind.	FA-22	
80	Shaun Beyer				11/11/1996		lowa Old Dominion	Cedar Rapids, Iowa	FA-22	
86	Travis Fulgham	WK	v-2	211	9/13/1995	3	Old Dominion	Ashburn, Va.	W-22 (Den.)	

	CURRENT NUMERIC ROSTER									
88 96	Juwann Winfree Jack Heflin	WR 6-1 210 9/4/1996 DL 6-3 304 3/8/1998	3 2	Colorado Iowa	Englewood, N.J. Prophetstown, III.	FA-20 FA-21				
98	Chris Slayton	DL 6-4 307 8/6/1996	1	Syracuse	Crete, III.	W-21 (SF)				
Reserve/PUP (1) . 32 Kylin Hill RB 5-10 214 8/18/1998 2 Mississippi State Columbus, Miss. D7-1										

DEPTH CHART

OFFENSE

Unofficial, Sept. 6, 2022

				OFFENSE						
WR:	13	Allen Lazard	<u>87</u>	Romeo Doubs						
WR:	11	Sammy Watkins	<u>9</u>	Christian Watson						
LT:	69	David Bakhtiari	73	Yosh Nijman						
LG:	76	Jon Runyan	<u>50</u>	Zach Tom						
C:	71	Josh Myers	67	Jake Hanson						
RG:	70	Royce Newman	<u>75</u>	Sean Rhyan						
RT:	74	Elgton Jenkins	<u>63</u>	Rasheed Walker						
TE:	89	Marcedes Lewis	85	Robert Tonyan	81	Josiah Deguara				
					84	Tyler Davis				
WR:	18	Randall Cobb	8	Amari Rodgers	<u>83</u>	Samori Toure				
QB:	12	Aaron Rodgers	10	Jordan Love						
RB:	33	Aaron Jones	28	AJ Dillon						
				DEFENSE						
DE:	94	Dean Lowry	<u>95</u>	Devonte Wyatt						
NT:	97	Kenny Clark	93	T.J. Slaton	<u>99</u>	Jonathan Ford				
DE:	90	Jarran Reed	<u>95</u>	Devonte Wyatt						
OLB:	91	Preston Smith	53	Jonathan Garvin	40	Tipa Galeai				
ILB:	59	De'Vondre Campbell	51	Krys Barnes						
ILB:	<u>7</u>	Quay Walker	58	Isaiah McDuffie						
OLB:	52	Rashan Gary	<u>55</u>	Kingsley Enagbare						
CB:	23	Jaire Alexander	29	Rasul Douglas	22	Shemar Jean-Charles				
CB:	21	Eric Stokes	25	Keisean Nixon						
S:	31	Adrian Amos	6	Dallin Leavitt	<u>24</u>	Tariq Carpenter				
S:	26	Darnell Savage	20	Rudy Ford						
	SPECIAL TEAMS									
к:	2	Mason Crosby								
P:	16	Pat O'Donnell								
H:	16	Pat O'Donnell								
PR:	8	Amari Rodgers	18	Randall Cobb	<u>87</u>	Romeo Doubs				
KR:	8	Amari Rodgers	25	Keisean Nixon						
LS:	<u>56</u>	Jack Coco								

Rookies are underlined

COACH LOCATIONS AT LAMBEAU FIELD

Coaches' Box: Ryan Downard (safeties), Ryan Mahaffey (assistant offensive line), Wendel Davis (defensive quality control), John Donovan (senior analyst), Ramsen Golpashin (offensive quality control), Justin Hood (defensive quality control), Connor Lewis (assistant quarterbacks) and Quinshon Odom (coaching assistant - minority fellowship).

Sideline: Joe Barry (defensive coordinator), Rich Bisaccia (special teams coordinator), Adam Stenavich (offensive coordinator), Chris Gizzi (strength & conditioning coordinator), Jerry Gray (defensive backs/ passing game coordinator), Jerry Montgomery (defensive line/running game coordinator), Jason Vrable (wide receivers/passing game coordinator), Luke Butkus (offensive line), Tom Clements (quarterbacks), John Dunn (tight ends), Kirk Olivadotti (inside linebackers), Jason Rebrovich (outside linebackers), Ben Sirmans (running backs), Byron Storer (assistant special teams) and Micheal Spurlock (special teams quality control).

		CUR	RE	NT	PO	SIT	IONAL F	ROSTER	
NO.	NAME	POS.	HT.	WT.	AGE	EXP.	COLLEGE	HOMETOWN	HOW ACQ.
							BACKS (2)		
10 12	Love, Jordan Rodgers, Aaron	QB QB	6-4 6-2	219 225	23 38	3 18	Utah State California	Bakersfield, Calif. Chico, Calif.	D1-20 D1-05
28	Dillon, AJ	RB	6-0	247	24	NNING E 3	BACKS (2) Boston College	Groton, Mass.	D2-20
33	Jones, Aaron	RB	5-9	208	27	6	Texas-El Paso	El Paso, Texas	D5b-17
8	Rodgers, Amari	WB	5-9	212	22	DE RECE 2	EIVERS (7) Clemson	Knoxville, Tenn,	D3-21
9	Watson, Christian	WR	6-4	208	23	R	North Dakota State	Tampa, Fla.	D2-22
11	Watkins, Sammy	WR	6-1	211	29	9	Clemson	Fort Myers, Fla.	UFA (Bal.)-22
13 18	Lazard, Allen Cobb. Randall	WR WR	6-5 5-10	227 192	26 32	4 12	lowa State Kentucky	Urbandale, Iowa Alcoa, Tenn.	FA-18 (PS-Jax.) T-21 (Hou.)
83	Toure. Samori	WR	6-1	191	24	R	Nebraska	Portland, Ore.	D7d-22
87	Doubs, Romeo	WR	6-2	204	22	R	Nevada	Los Angeles, Calif.	D4a-22
81	Deguara, Josiah	TE	6-2	238	25	<mark>IIGHT EI</mark> 3	NDS (4) Cincinnati	Folsom, Calif.	D3-20
84	Davis, Tyler	TE	6-4	252	25	3	Georgia Tech	North Bellmore, N.Y.	FA-21 (PS-Ind.)
85	Tonyan, Robert	TE	6-5	240	28	5	Indiana State	McHenry, III.	FA-17
89	Lewis, Marcedes	TE	6-6	267	38	17 Ensive	UCLA LINE (10)	Long Beach, Calif.	FA-18
50	Tom, Zach	OL	6-4	304	23	R	Wake Forest	Baton Rouge, La.	D4b-22
63	Walker, Rasheed	T	6-6	324	22	R	Penn State	Waldorf, Md.	D7c-22
67	Hanson, Jake	C T	6-4 6-4	296 310	25 30	2 10	Oregon	Eureka, Calif.	D6b-20
69 70	Bakhtiari, David Newman, Royce	G/T	6-5	310	25	2	Colorado Mississippi	San Mateo, Calif. Nashville, III.	D4a-13 D4-21
71	Myers, Josh	C/G	6-5	310	24	2	Ohio State	Miamisburg, Ohio	D2-21
73	Nijman, Yosh	T	6-7	314	26	3	Virginia Tech	Maplewood, N.J.	FA-19
74 75	Jenkins, Elgton Rhvan, Sean	G/T T/G	6-5 6-5	311 321	26 21	4 R	Mississippi State UCLA	Clarksdale, Miss. San Juan Capistrano, Calif.	D2-19 D3-22
76	Runyan, Jon	G	6-4	307	25	3	Michigan	Philadelphia, Pa.	D6a-20
						INEBACI			
7 40	Walker, Quay Galeai, Tipa	LB LB	6-4 6-5	241 229	22 25	R 2	Georgia Utah State	Cordele, Ga. Euless, Texas	D1a-22 FA-20
40 51	Barnes, Krys	LB	6-2	229	24	3	UCLA	Bakersfield, Calif.	FA-20
52	Gary, Rashan	LB	6-5	277	24	4	Michigan	Paramus, N.J.	D1a-19
53	Garvin, Jonathan	LB LB	6-4 6-4	257 258	23 22	3 R	Miami (Fla.)	Lake Worth, Fla.	D7b-20
55 58	Enagbare, Kingsley McDuffie, Isaiah	LB	6-1	200	22	2	South Carolina Boston College	Atlanta, Ga. Buffalo, N.Y.	D5-22 D6b-21
59	Campbell, De'Vondre	LB	6-3	232	29	7	Minnesota	Fort Myers, Fla.	FA-21
91	Smith, Preston	LB	6-5	265	29	8	Mississippi State	Stone Mountain, Ga.	UFA (Was.)-19
6	Leavitt, Dallin	S	5-10	195	28	4	BACKS (10) Utah State	Portland, Ore.	FA-22
20	Ford, Rudy	S	6-0	210	28	6	Auburn	New Hope, Ala.	FA-22
21	Stokes, Eric	CB	6-0	194	23	2	Georgia	Covington, Ga.	D1-21
22 23	Jean-Charles, Shemar Alexander, Jaire	CB CB	5-10 5-10	184 196	24 25	2 5	Appalachian State Louisville	Miramar, Fla. Charlotte, N.C.	D5b-21 D1-18
23	Carpenter, Tariq	S	6-3	230	23	Ř	Georgia Tech	Ludowici, Ga.	D7a-22
25	Nixon, Keisean	CB	5-10	200	25	4	South Carolina	Compton, Calif.	FA-22
26	Savage, Darnell	S CB	5-11 6-2	198 209	25 28	4 6	Maryland	Bear, Del.	D1b-19
29 31	Douglas, Rasul Amos, Adrian	S	6-0	209	20	8	West Virginia Penn State	East Orange, N.J. Baltimore, Md.	FA-21 (PS-Ari.) UFA (Chi.)-19
00	Dood Jame-	DL	6.0	307	DE 29		E LINE (6)	Coldeboro N.C.	
90 93	Reed, Jarran Slaton, T.J.	DL	6-3 6-4	307	29	7	Alabama Florida	Goldsboro, N.C. Plantation, Fla.	UFA (KC)-22 D5a-21
94	Lowry, Dean	DL	6-6	296	28	7	Northwestern	Rockford, III.	D4b-16
95	Wyatt, Devonte	DL	6-3	304	24	R	Georgia	Decatur, Ga.	D1b-22
97 99	Clark, Kenny Ford, Jonathan	DL DL	6-3 6-5	314 338	26 23	7 R	UCLA Miami (Fla.)	Rialto, Calif. Fort Lauderdale, Fla.	D1-16 D7b-22
	,			0.05			ISTS (3)	, .	
2 16	Crosby, Mason O'Donnell, Pat	K	6-1 6-4	207 220	38 31	16 9	Colorado Miami (Fla.)	Georgetown, Texas Lake Worth, Fla.	D6c-07 UFA (Chi.)-22
56	Coco, Jack	LS	6-2	248	23	Ř	Georgia Tech	Johns Creek, Ga.	FA-22
							•		

CURRENT HOW BUILT

		5.33			
YEAR	DRAFTEES (34)	FREE AGENTS (11)	COLLEGE FREE AGENTS (4)	TRADES/WAIVERS (1)	PRACTICE SQUAD (3)
2005	QB Aaron Rodgers (1)				
2007	K Mason Crosby (6c)				
2013	T David Bakhtiari (4a)				
2016	DL Kenny Clark (1) DL Dean Lowry (4b)				
2017	RB Aaron Jones (5b)	TE Robert Tonyan (FA-17)			
2018	CB Jaire Alexander (1)	TE Marcedes Lewis (FA-18)			WR Allen Lazard (FA-18 PS-Jax.)
2019	LB Rashan Gary (1a) S Darnell Savage (1b) G/T Elgton Jenkins (2)	S Adrian Amos (UFA Chi19) LB Preston Smith (UFA Was19)	T Yosh Nijman (FA-19)		
2020	OB Jordan Love (1) RB AJ Dillon (2) TE Josiah Deguara (3) G Jon Runyan (6a) C Jake Hanson (6b) LB Jonathan Garvin (7b)		LB Krys Barnes (FA-20) LB Tipa Galeai (FA-20)		
2021	CB Eric Stokes (1) C/G Josh Myers (2) WR Amari Rodgers (3) G/T Royce Newman (4) DL T.J. Slaton (5a) CB Shemar Jean-Charles (5b) LB Isaiah McDuffie (6b)	LB De Vondre Campbell (FA-21)		WR Randall Cobb (T-21 Hou.)	TE Tyler Davis (FA-21 PS-Ind.) CB Rasul Douglas (FA-21 PS-Ari.
2022	LB Quay Walker (1a) DL Devonte Wyatt (1b) WR Christian Watson (2) T/G Sean Rhyan (3) WR Romeo Doubs (4a) OL Zach Tom (4b) LB Kingsley Enagbare (5) S Tariq Carpenter (7a) DL Jonathan Ford (7b) T Rasheed Walker (7c) WR Samori Toure (7d)	S Rudy Ford (FA-22) S Dalin Leavitt (FA-22) CB Keisean Nixon (FA-22) P At 0 Doneil (UFA Ch22) DL Jarran Reed (UFA KC -22) WR Sammy Watkins (UFA Bal22)	LS Jack Coco (FA-22)		

ROSTER/TRANSACTIONS

_			
DATE		PLAYER	TRANSACTION
1/25	QB	Kurt Benkert	Signed
1/25	WR	Chris Blair	Signed
1/25	CB	Kabion Ento	Signed
1/25	QB	Danny Etling	Signed
1/25	S	Innis Gaines	Signed
1/25	LB	La'Darius Hamilton	Signed
1/25	С	Michal Menet	Signed
1/25	K	JJ Molson	Signed
1/25	T/G	Cole Van Lanen	Signed
1/25	LB	Ray Wilborn	Signed
1/26	WR	Rico Gafford	Signed
1/26	CB	Kiondre Thomas	Signed
1/27	DL	Jack Heflin	Signed
2/7	TE	Alizé Mack	Signed
2/22	K	Dominik Eberle	Signed
3/14	LB	Za'Darius Smith	Released
3/14	G/T	Billy Turner	Released
3/14	LB	Preston Smith	Re-signed
3/15	QB	Aaron Rodgers	Re-signed
3/17	LB	De'Vondre Campbell	
3/18	Р	Pat O'Donnell	Signed
3/18	WR	Davante Adams	Traded to the Las Vegas Raiders in exchange for a 2022 first round pick and a second round pick
3/21	CB	Rasul Douglas	Re-signed
3/21	TE	Robert Tonyan	Re-signed
3/23	DL	Jarran Reed	Signed
3/26	CB	Keisean Nixon	Signed
4/14	WR	Sammy Watkins	Signed
5/6	RB	BJ Baylor	Signed
5/6	LB	Caliph Brice	Signed
5/6	LB	Ellis Brooks	Signed
5/6	DL	Akial Byers	Signed
5/6	S	Tariq Carpenter	Signed
5/6	WR	Danny Davis	Signed
5/6	LB	Kingsley Enagbare	Signed
5/6	DL	Jonathan Ford	Signed
5/6	RB	Tyler Goodson	Signed
5/6	T	Jahmir Johnson	Signed
5/6	Т	Caleb Jones	Signed
5/6	LB	Chauncey Manac	Signed
5/6	G	George Moore	Signed
5/6	DL	Hauati Pututau	Signed
5/6	T/G	Sean Rhyan	Signed
5/6	С	Cole Schneider	Signed
5/6	S	Tre Sterling	Signed
5/6	CB	Raleigh Texada	Signed
5/6	WR	Samori Toure	Signed
5/6	LB	Quay Walker	Signed
5/6	DL	Devonte Wyatt	Signed
5/9	LB	Kobe Jones	Signed
5/9	T	Rasheed Walker	Signed
5/12	WR	Chris Blair	Released
5/12	TE T	Eli Wolf	Claimed off waivers from the Indianapolis Colts
5/18		Jahmir Johnson	Released
5/18	LS	Jack Coco	Signed
5/20	K	JJ Molson	Released
5/25	DL	Chris Slayton	Claimed off waivers from San Francisco
5/26	WR	Romeo Doubs	Signed
5/26	OL	Zach Tom	Signed
6/14	K	Gabe Brkic	Claimed off waivers from the Minnesota Vikings
6/14	K	Dominik Eberle	Released

017 UMR North definition 721 TE Exit Worf Released 722 TE Exit Worf Released 725 S Dallin Leavitt Signed 726 C Ty Clary Signed 727 LT Exit Worf Released 726 S To Signed 725 726 WT Osirus Mitchell Signed 727 LB Caliph Brice Released 726 S Te Sterling Released 727 LB Caliph Brice Released 727 LB Caliph Brice Released 728 VT Signed Released 729 LB Caliph Abernatry Signed 8/10 RB Dexter Williams Signed 8/10 RB Dexter Williams Signed 8/11 K Ramiz Ahmed Signed 8/14 K Cole Schneider Released 8/15 CB Dornte Vaughn Released 8/16 E Baylor Released 8/16 E Baylor Released 8/16 G George Moore Released	6/17	OP	Kurt Bankart	Polosod
7/21 TE Sal Cannella Signed 7/22 TE Eli Wolf Released 7/25 S Dallin Lavitt Signed 7/26 C Ty Clary Signed 7/27 S Dallin Lavitt Signed 7/28 VR Osirus Mitchell Signed 7/26 VR Osirus Mitchell Released 7/26 CB Raleigh Texada Released 7/27 LG Calibh Brice Released 7/27 LG Calibh Brice Released 7/28 WR Ishmael Hyman Signed 8/10 NB Detter Williams Signed 8/10 NB Detter Williams Signed 8/11 K Ramiz Ahmed Signed 8/14 K Gabe Brick Released 8/15 C Cole Schneider Released 8/16 B Baylor Released 8/16 B Baylor Released 8/16 B Bandy Ramsey Released 8/16 B Bandy Ramsey Released 8/17 S De'Vante Cross Signed 8/16 B	6/17 7/20	QB	Kurt Benkert Christian Watson	Released
722 TE El Wolf Released 725 S Dallin Leavitt Signed 726 C Ty Clary Signed 726 C Ty Clary Signed 727 D Haual Flutual Released 728 DL Haual Flutual Released 726 C To Sterling Released 727 C Borne Vaughn Signed 727 C B Caliph Brice Released 727 W Nishmael Hyman Signed 8/10 S Micah Abernathy Signed 8/10 R Robert Williams Signed 8/10 R Robert Williams Signed 8/11 K Gabe Brice Released 8/14 K Gabe Brice Released 8/15 C Ote Schneider Released 8/16 R B. Baylor Released 8/16 TE Dominique Dafney Released 8/16 G Gorge Moore Released 8/17 S De Vante Cross Signed 8/17 W Danny Davis Released 8/17 W Dann				
725 S Dallin Leavitt Signed 726 VR Osirus Mitchell Signed 727 DL Hauatl Pututau Released 726 S Tes Sterling Released 727 DL Hauatl Pututau Released 726 S Tes Sterling Released 727 LB Caliph Brice Released 728 S Tes Kaliph Brice Released 728 VR Ishmael Hyman Signed 8/10 S Stoven Wirtel Released 8/10 RB Dotter Williams Signed 8/11 K Ramiz Ahmed Signed 8/14 K Ramiz Ahmed Signed 8/15 C Oole Schneider Released 8/16 RB Baylor Released 8/16 RB Baylor Released 8/16 G George Moore Released 8/16 G George Moore Released 8/17 S De Vante Cross Signed 8/17 S De Vante Cross Signed 8/17 S De Vante Cross Signed 8/17 S<				
726 WR Ösrus Mitchell Signed 726 DL Hauati Puttau Released 7276 S TS Estering Released 7276 S TS Estering Released 7276 CB Raleigh Texada Released 7276 CB Rolow Vaughn Signed 727 WR Ishmael Hyman Signed 728 WR Osirus Mitchell Released 729 WR Isimael Hyman Signed 8/10 S Micha Abernathy Signed 8/10 RB Released Signed Signed 8/10 S Signed Signed Signed 8/11 K Ramiz Ahmed Signed Signed 8/16 R Cabe Brkic Released Signed 8/16 K Cabe Schneider Released Signed 8/16 K Ramiz Ahmed Released Signed 8/16 K Ramiz Ahmed Released Signed 8/16 K Ban				
7/26 DL Hauati Pututau Released 7/26 CB Raleigh Texada Released 7/27 CB Botte Yaughn Signed 7/27 LB Calipb Brice Released 7/28 CB Notte Vaughn Signed 7/27 LB Calipb Brice Released 7/28 CB Notte Nathernathy Signed 8/10 S Micah Abernathy Signed 8/10 NB Dexter Williams Signed 8/11 K Ramiz Ahmed Signed 8/14 K Ramiz Ahmed Signed 8/15 C Cole Schneider Released 8/16 B Balyor Released Released 8/16 E Binoris Released Released 8/16 LB Caroly Homes Released 8/17 VR Nante Yanse Released 8/17 S Vante Cross Signed 8/17 VR Damy Davis Released 8/17 WR Tavis Fulpham Claimed off w	7/26	С	Ty Clary	
7/26 S Tre Sterling Released 7/26 CB Raleigh Texada Released 7/26 CB Donte Vaughn Signed 7/27 LB Caliph Brice Released 7/27 WR Ishmael Hyman Signed 8/10 S Micah Abernathy Signed 8/10 S Micah Abernathy Signed 8/10 S Stever Willams Signed 8/10 LS Stever Willams Signed 8/14 K Rahiz Ahmed Signed 8/14 K Gabe Brick Released 8/15 C Donle Vaughn Released 8/16 RB BJ Baylor Released 8/16 R Blased Released 8/16 TE Dominique Dafney Released 8/17 S De Vante Cross Signed 8/17 S De Vante Cross Signed 8/17 WR Maik Taylor Released 8/17 S De Vante Cross Signed	7/26	WR	Osirus Mitchell	Signed
7/26 CB Raleigh Texada Released 7/27 LB Caliph Brice Released 7/27 LB Caliph Brice Released 7/28 LB Caliph Brice Released 7/28 LB Caliph Brice Released 7/28 LB Caliph Brice Released 8/10 KB Dexter Williams Signed 8/10 LS Steven Wirtel Released 8/14 K Ramiz Ahmed Signed 8/14 K Gabe Brice Released 8/15 CB Donte Vaughn Released 8/15 C Cole Schneider Released 8/16 B Baylor Released 8/16 B Baylor Released 8/16 B Baylor Released 8/16 B Randy Ramsey Released 8/17 S DeVante Cross Signed 8/17 S DeVante Cross Signed 8/17 W Tanis Fulgham Claimed off waivers from the Denver Broncos 8/23 Ne Dandy Barsey Released 8/23 Vernon Scott Released 8				
7/26 CB Donte Yaughn Signed 7/27 LB Caliph Brice Released 7/28 VR Ishmael Hyman Signed 8/10 S Micah Abernathy Signed 8/10 RS Sirus Mitchell Released 8/10 RB Dexter Williams Signed 8/10 RS Sitzeven Wirtel Released 8/14 K Gabe Brkic Released 8/14 K Gabe Schneider Released 8/15 C Cole Schneider Released 8/15 C Cole Schneider Released 8/16 B Daylayor Released 8/16 LB Randy Ramsey Released 8/16 LB Randy Ramsey Released 8/17 S De Vante Cross Signed 8/17 S De Vante Cross Signed 8/17 WR Ranik Taylor Released 8/17 S De Vante Cross Signed 8/17 WR Ranik Taylor				
7/27 LB Caliph Brice Released 7/28 WR Ishmael Hyman Signed 7/29 WR Ishmael Hyman Signed 8/10 S Micah Abernathy Signed 8/10 RB Dexter Williams Signed 8/10 RS Dexter Williams Signed 8/10 IS Steven Wirtel Released 8/10 IS Steven Wirtel Released 8/14 K Gabe Brkic Released 8/15 C Cole Schneider Released 8/16 RB BJ Baylor Released 8/16 RB Bl Baylor Released 8/16 R Bullis Brooks Released 8/16 R Bardy Ramsey Released 8/17 WR Malik Taylor Released 8/17 WR Malik Taylor Released 8/17 WR Tarvis Fulgham Claimed off waivers from the Denver Broncos 8/23 RB Kylin Hill Placed on reserve/PUP list 8/23 S Saurd Aberes Waived/injured 8/30 K Ramiz Ahmed Released 8/30 S Davnet				
7/28 WR Ishmael Hyman Signed 8/10 S Micah Abernathy Signed 8/10 RR Dexter Williams Signed 8/10 RR Dexter Williams Signed 8/11 LS Steven Wirtel Released 8/14 K Gabe Brikic Released 8/14 K Gabe Brikic Released 8/15 C Cole Schneider Released 8/15 C Donte Yaughn Released 8/16 RE BJ Baylor Released 8/16 TE Donte Yaughn Released 8/16 Re Gorge Moore Released 8/16 LB Beins Process Signed 8/16 LB Released Signed 8/17 S De Vante Cross Signed 8/17 WR Tarisis Fulgham Claimed off waivers from the Denver Broncos 8/23 BK Vernon Scott Released 8/23 S Vernon Scott Released 8/30 DL Akial B				
8/10 S Micah Abernathy Signed 8/10 WR Osirus Mitchell Released 8/10 RB Dexter Willams Signed 8/10 LS Steven Wirtel Released 8/14 K Ramiz Ahmed Signed 8/14 K Ramiz Ahmed Signed 8/14 K Gabe Brkic Released 8/14 K Gabe Brkic Released 8/15 C Dole Vaughn Released 8/16 RB BJ Baylor Released 8/16 RB Bits Brooks Released 8/16 G George Moore Released 8/16 G George Moore Released 8/17 S De Vante Cross Signed 8/17 S De Vante Cross Signed 8/17 S De Vante Cross Signed 8/17 WR Maik Taylor Released 8/23 R Vernon Scott Released 8/23 R Verno Scott Released 8/23 R Verno Scott Released 8/30 L Araid Share Released 8/30 S </td <td></td> <td></td> <td></td> <td></td>				
8/10 WR Osirus Mitchell Released 8/10 RB Dexter Williams Signed 8/11 K Ramiz Ahmed Signed 8/14 K Gabe Brkic Released 8/14 K Gabe Brkic Released 8/15 C Dole Vaughn Released 8/15 C Done Vaughn Released 8/16 RB Baylor Released 8/16 E Bits Brooks Released 8/16 E Bits Brooks Released 8/16 E George Moore Released 8/16 G George Moore Released 8/17 S De Vante Cross Signed 8/17 S De Vante Cross Signed 8/17 WR Taxis Fulgham Claimed off waivers from the Denver Broncos 8/23 S Vernon Scott Released 8/23 S Vernon Scott Released 8/30 TE Alabers Waived/Injured 8/30 S S				
8/10 RB Dexter Williams Signed 8/10 LS Steven Wirtel Released 8/14 K Ramiz Ahmed Signed 8/14 K Gabe Brkic Released 8/14 K Gabe Schneider Released 8/15 C Cole Schneider Released 8/15 C Cole Schneider Released 8/16 B Dat Baylor Released 8/16 E Ellis Brooks Released 8/16 G Gorge Moore Released 8/16 G Gorge Moore Released 8/17 S De Vante Cross Signed 8/17 S De Vante Cross Signed 8/17 WR Maik Taylor Released 8/17 S De Vante Cross Signed 8/17 WR Ranik Taylor Released 8/17 WR Ranik Taylor Released 8/18 Wrin Hill Placed on reserve/PUP list 8/23 NK Ramiz Ahmed Released 8/23 B Kylin Hill Placed on reserve/PUP list 8/23 S De Vante Cross Released				
8/10 LS Steven Wirtel Released 8/14 K Ramiz Ahmed Signed 8/14 K Ramiz Ahmed Signed 8/15 C Cole Schneider Released 8/15 C Donte Vaughn Released 8/16 RB BJ Baylor Released 8/16 RB BL Baylor Released 8/16 RE Dominique Dafney Released 8/16 G George Moore Released 8/17 XB Andy Ramsey Released 8/17 S De Vante Cross Signed 8/17 XB Malik Taylor Released 8/17 WR Malik Taylor Released 8/17 WR Malik Taylor Released 8/23 NP Domotos Signed 8/23 RV Romotos Signed 8/23 R Mylin Hill Placed on reserve/PUP list 8/23 S Lamed Released Signed 8/30 K Ramiz Ahmed R				
8/14 K Gabe Brkic Released 8/15 C Cole Schneider Released 8/15 C Donle Vaughn Released 8/16 RB BJ Baylor Released 8/16 RB Da Bylor Released 8/16 TE Nonte Vaughn Released 8/16 TE Nonte Becker Claimed off waivers from the Carolina 8/16 TE Dominique Dafney Released 8/16 G George Moore Released 8/17 TC Maik Taylor Released 8/17 S De Vante Cross Signed 8/17 WR Maik Taylor Released 8/17 S De Vante Cross Signed 8/17 WR Maik Taylor Released 8/17 S De Vante Cross Signed 8/17 WR Maik Taylor Released 8/23 N Vernon Scott Released 8/23 N Vernon Scott Released 8/23 S Parino Scott Released 8/30 E Nate Becker Waived/injured 8/30 D Akial Byers Waived/injured <t< td=""><td></td><td></td><td></td><td></td></t<>				
8/15 C Cole Schneider Released 8/15 CB Donte Vaughn Released 8/16 RB Baylor Released 8/16 RB Baylor Released 8/16 RE Blastor Calimed off waivers from the Carolina Panthers 8/16 LB Ellis Brooks Released 8/16 RE Dominique Dafney, Released 8/16 G George Moore Released 8/16 LB Randy Ramsey Released 8/17 S De Vante Cross Signed 8/17 WR Taxis Fulgham Claimed off waivers from the Denver Broncos 8/23 RP Devante Cross Released 8/23 RB Kylin Hill Placed on reserve/PUP list 8/23 S Verrono Scott Released 8/30 K Ramiz Ahmed Released 8/30 K Ramiz Ahmed Released 8/30 S Shawn Davis Waived/injured 8/30 S Shawn Davis Waived/injured 8/30 S Inany Elling Released 8/30 B Inito Gaines Waived/injured 8/30 <t< td=""><td>8/14</td><td>K</td><td>Ramiz Ahmed</td><td>Signed</td></t<>	8/14	K	Ramiz Ahmed	Signed
8/15 CB Donte Vaughn Released 8/16 RB BJ Baylor Released 8/16 FE Nate Becker Claimed off waivers from the Carolina Parithers 8/16 TE Dominique Dafney Released 8/16 TE Dominique Dafney Released 8/16 Ge George Moore Released 8/16 LB Bandy Ramsey Released 8/17 S De Vante Cross Signed 8/17 WR Maik Taylor Released 8/17 WR Tarvis Fulgham Claimed off waivers from the Denver Broncos 8/18 WR Tarvis Fulgham Claimed off waivers from the Denver Broncos 8/23 NR Barniz Ahmed Released 8/23 RV erron Scott Released 8/30 8/23 RV erron Scott Released 8/30 8/30 TE Nate Becker Waived/injured 8/30 S. harniz Ahmed Released 8/30 8/30 S. harniz Fuhgan Released 8/30 8/30 S. harnis Fuhgan </td <td>8/14</td> <td>K</td> <td>Gabe Brkic</td> <td>Released</td>	8/14	K	Gabe Brkic	Released
8/16 RB BJ Baylor Released 8/16 TE Nate Becker Claimed off waivers from the Carolina 8/16 TE Nate Becker Claimed off waivers from the Carolina 8/16 Ellis Brooks Released Released 8/16 G corrge Moore Released Released 8/16 G corrge Moore Released Released 8/17 VR Malik Taylor Released 8/17 VR Malik Taylor Released 8/17 WR Malik Taylor Released 8/23 NP Danny Davis Released 8/23 NP Vernon Scott Released 8/23 K Ramiz Ahmed Released 8/30 K Ramiz Ahmed Released 8/30 S Dawn Viting Released 8/30 S Danny Eting Released <t< td=""><td>8/15</td><td>С</td><td>Cole Schneider</td><td>Released</td></t<>	8/15	С	Cole Schneider	Released
8/16 TE Nate Becker Claimed off waivers from the Carolina Panthers 8/16 LB Ellis Brooks Released 8/16 LB corrge Moore Released 8/17 KD De Vante Cross Signed 8/17 WR Malik Taylor Released 8/18 WR Travis Fulgham Claimed off waivers from the Denver Broncos 8/23 BK Kylin Hill Placed on reserve/PUP list 8/23 S Vernon Scott Released 8/24 LB Ty Summers Released 8/30 TE Nate Becker Waived/Injured 8/30 DL Akial Byers Waived/Injured 8/30 S De Vante Cross Released 8/30 S De Vante Cross Released 8/30 CB Akal Byers				
Panthers Panthers 8/16 LB Ellis Brooks Released 8/16 George Moore Released 8/16 George Moore Released 8/16 George Moore Released 8/17 S DeVante Cross Signed 8/17 S DeVante Cross Signed 8/17 WR Maik Taylor Released 8/18 WR Travis Fulgham Claimed off waivers from the Denver Broncos 8/23 NV ernon Scott Released 8/23 R Vrin Mill Placed on reserve/PUP list 8/23 K. Pamiz Ahmed Released 8/23 K. Ramiz Ahmed Released 8/30 K. Ramiz Ahmed Released 8/30 K. Ramiz Ahmed Released 8/30 D. Akial Byers Waived/Injured 8/30 S. Shavm Davis Waived/Injured 8/30 D. Akial Byers Waived/Injured <				
8/16 TE Dominique Dafney Released 8/16 G George Moore Released 8/17 S DeVante Cross Signed 8/17 VR Malik Taylor Released 8/17 WR Malik Taylor Released 8/18 WR Travis Fulgham Claimed off waivers from the Denver Broncos 8/23 WR Danny Davis Released 8/23 R Kylin Hill Placed on reserve/PUP list 8/23 R Rylin Hill Placed on reserve/PUP list 8/23 L Try Summers Released 8/24 LB Ty Summers Released 8/25 LB Ty Summers Released 8/30 L Arkia Byers Waived/Injured 8/30 S De Vante Cross Released 8/30 S Shawn Davis Waived/Injured 8/30 S Shawn Davis Waived/Injured 8/30 S Shawn Davis Waived/Injured 8/30 CB Raio Eafrod Released 8/30 S Innis Gaines Waived/Injured 8/30 DL Jack Heflin Released 8/30 <td></td> <td></td> <td></td> <td>Panthers</td>				Panthers
8/16 G George Moore Released 8/16 LB Randy Ramsey Released 8/17 S De Vante Cross Signed 8/17 WR Malik Taylor Released 8/17 WR Danny Davis Released 8/18 WR Travis Fulgham Claimed oft waivers from the Denver Broncos 8/23 WR Danny Davis Released 8/23 S Vernon Scott Released 8/23 S Vernon Scott Released 8/23 S Vernon Scott Released 8/30 TE Nate Becker Waived/Injured 8/30 TE Nate Becker Waived/Injured 8/30 De Vante Cross Released 8/30 S Shavm Davis Waived/Injured 8/30 CB Akaib Pers Waived/Injured 8/30 CB Nation Ento Released 8/30 CB Raio Gafrod Released 8/30 CB Laro Gafrod Released 8/30 CB Laro Gafrod Released 8/30 L Laro Barbis Hamilton Released 8/30 L Jack Heflin				
8/16 LB Randy Ramsey Released 8/17 S DeVante Cross Signed 8/17 WR Maik Taylor Released 8/18 WR Travis Fulgham Claimed off waivers from the Denver Broncos 8/23 RB Kylin Hill Placed on reserve/PUP list 8/23 RV Vernon Scott Released 8/23 RB Kylin Hill Placed on reserve/PUP list 8/23 KV Renon Scott Released 8/23 RV Ramiz Ahmed Released 8/24 LB Ty Summers Released 8/30 TE Nate Becker Waived/Injured 8/30 DL Akial Byers Waived/Injured 8/30 S DeVante Cross Released 8/30 S Bawn Davis Waived/Injured 8/30 CB Akinon Ento Released 8/30 CB Ratio Find Released 8/30 CB Ratio Find Released 8/30 CB Akinon Keleased Ration 8/30 CB Ration Released Ration 8/30 CB Akinon Released 8/30 RB <td></td> <td></td> <td></td> <td></td>				
8/17 S De Vante Cross Signed 8/17 WR Malik Taylor Released 8/18 WR Travis Fulgham Claimed off waivers from the Denver Broncos 8/23 WR Danny Davis Released 8/23 WR Danny Davis Released 8/23 RB Kylin Hill Placed on reserve/PUP list 8/23 K Pamiz Ahmed Released 8/23 K Ramiz Ahmed Released 8/23 K Ramiz Ahmed Released 8/30 K Ramiz Ahmed Released 8/30 DL Akial Byers Waived/injured 8/30 S Davis Waived/injured 8/30 S Shawn Davis Waived/injured 8/30 S Shawn Davis Waived/injured 8/30 B Slico Gafford Released 8/30 B Reloased Released 8/30 B Raich Harmin Released 8/30 B La Darius Hamilton Released 8/30 B La Charella Hamel Hyman Waived/injured 8/30 B La Charella Hamel Released 8/30 <td< td=""><td></td><td></td><td></td><td></td></td<>				
8/17 WR Malik Taylor Released 8/18 WR Travis Fulgham Claimed off waivers from the Denver Broncos 8/23 WR Danny Davis Released 8/23 RB Kylin Hill Placed on reserve/PUP list 8/23 RS Kylin Hill Placed on reserve/PUP list 8/23 RS Kylin Hill Placed on reserve/PUP list 8/23 RS Armon Scott Released 8/23 RS Armon Scott Released 8/30 TE Nate Becker Waived/Injured 8/30 TE Sal Cannella Released 8/30 S De Varte Cross Released 8/30 S De Varte Cross Released 8/30 CB Kabion Ento Released 8/30 CB Anbing Futo Released 8/30 CB Nation Gafrord Released 8/30 CB La' Darius Hamilton Released 8/30 LB La' Darius Havior Rele				
8/18 WR Travis Fulgham Claimed off waivers from the Denver Broncos 8/23 WR Danny Davis Released 8/23 RB Kylin Hill Placed on reserve/PUP list 8/23 RB Kylin Hill Placed on reserve/PUP list 8/23 R Wronn Scott Released 8/23 R Ray Released 8/23 R Ray Released 8/23 R Ray Released 8/24 LB Ty Summers Released 8/26 LB Ty Summers Released 8/30 L Akial Byers Waived/Injured 8/30 DE Vakial Byers Waived/Injured 8/30 S Shawn Davis Waived/Injured 8/30 DB Danny Elling Released 8/30 DB Lack Heflin Released 8/30 DB Lack Heflin Released 8/30 DB Lack Heflin Released				
8/23 WR Danny Davis Released 8/23 RB Kylin Hill Placed on reserve/PUP list 8/23 R Vernon Scott Released 8/24 LB Ty Summers Released 8/25 LB Ty Summers Released 8/26 LB Ty Summers Released 8/30 TE Nate Becker Waived/Injured 8/30 DL Akial Byers Waived/Injured 8/30 S Sawed/Any Released 8/30 S Sawed/Any Waived/Injured 8/30 S Shawn Davis Waived/Injured 8/30 S Bawn Davis Waived/Injured 8/30 B Anavn Davis Waived/Injured 8/30 B Anavn Evis Waived/Injured 8/30 B Inis Gaines Waived/Injured 8/30 CB Rico Gafford Released 8/30 B La Darius Hamilton Released 8/30 B La Charlis Hamilton Released 8/30 B Kobe Jones Released 8/30 T Caleb Jones Released </td <td></td> <td></td> <td></td> <td></td>				
8/23 RB Kylin Hill Placed on reserve/PUP list 8/23 S Vernon Scott Released 8/24 LB Ty Summers Released 8/30 K Ramiz Ahmed Released 8/30 K Ramiz Ahmed Released 8/30 L Arkia Byers Waived/njured 8/30 DL Arkia Byers Waived/njured 8/30 DE Vante Cross Released 8/30 DB Danny Elling Released 8/30 DB Nany Elling Released 8/30 DB Inis Gaines Waived/njured 8/30 DB La Darius Hamilton Released 8/30 DL La Darius Hamilton Released 8/30 DL La Darkus Hamilton Released 8/30 DL Kh	0.000			
8/23 S Verrion Scott Released 8/28 LB Ty Summers Released 8/28 LB Ty Summers Released 8/28 LB Ty Summers Released 8/29 LB Ty Summers Released 8/30 TE Nate Becker Waived/Injured 8/30 TE Sal Cannella Released 8/30 TE Sal Cannella Released 8/30 S De Vante Cross Released 8/30 S Bawn Davis Waived/Injured 8/30 CB Kabion Ento Released 8/30 CB Atabion Ento Released 8/30 CB Rico Gafford Released 8/30 CB Rico Gafford Released 8/30 CB La Darlus Hamilton Released 8/30 LB La Darlus Hamilton Released 8/30 UB Jack Heflin Released 8/30 LB La Darlus Hamilton Released 8/30 LB Kobe Jones Released 8/30 LB Kobe Jones Released 8/30 LB Kokek Waived/Injured <				
8/28 LB Ty Summers Released 8/30 K Ramiz Ahmed Released 8/30 TE Nate Becker Waived/Injured 8/30 TE Nate Becker Waived/Injured 8/30 TE Nate Becker Waived/Injured 8/30 TE Sal Cannella Released 8/30 S Der Vante Cross Released 8/30 S Shawn Davis Waived/Injured 8/30 CB Kabion Ento Released 8/30 OB Danny Etling Released 8/30 OB Janny Filing Released 8/30 CB Rico Gafford Released 8/30 CB Aico Gafford Released 8/30 LB La 'Darius Hamilton Released 8/30 LB Acide Herlin Released 8/30 TC Acide Herlin Released 8/30 TC Acide Herlin Released 8/30				
8/30 K Ramiz Ahmed Released 8/30 TE Nate Becker Waived/Injured 8/30 TE Nate Becker Waived/Injured 8/30 TE Sal Cannella Released 8/30 S Shawn Davis Waived/Injured 8/30 S Shawn Davis Released 8/30 S Damy Etling Released 8/30 S Damy Etling Released 8/30 CB Rabion Ento Released 8/30 CB Rato Gafford Released 8/30 RB Tyler Goodson Released 8/30 DL Jack Heflin Released 8/30 DL Jack Heflin Released 8/30 DL Jack Heflin Released 8/30 DL Jack Keflin Released 8/30 DL Jack Keflin Released 8/30 DL Jack Keflin Released 8/30 DL Alack Waived/Injured 8/30 DL Alack Waived/Injured 8/30 DL Alack Waived/Injured 8/30 C Michal Menet Released				
8/30 TE Nate Becker Waived/Injured 8/30 TE Sala Byers Waived/Injured 8/30 TE Sal Cannella Released 8/30 TE Sal Cannella Released 8/30 S De Vante Cross Released 8/30 S Shawn Davis Waived/Injured 8/30 S Shawn Davis Waived/Injured 8/30 CB Kabion Ento Released 8/30 CB Atabion Ento Released 8/30 CB Rico Gafford Released 8/30 CB Rico Gafford Released 8/30 CB Ata Darius Hamilton Released 8/30 B La Darius Hamilton Released 8/30 D Jack Heflin Released 8/30 D Kake Heflin Released 8/30 D Kake Heflin Released 8/30 TE Aizé Mack Waived/Injured 8/30 TE Aizé Mack Waived/Injured 8/30 TE Aizé Mack Waived/Injured 8/30 D Chris Slayton Released 8/30 D Released Re				
8/30 DL Akial Byers Waived/Injured 8/30 TE Sal Cannella Released 8/30 S De Vante Cross Released 8/30 S Shawn Davis Waived/Injured 8/30 S Shawn Davis Waived/Injured 8/30 CB Lakion Ento Released 8/30 OB Danny Elling Released 8/30 OB CB Kabion Ento Released 8/30 OB Danny Elling Released 8/30 OB Reloc Gafford Released 8/30 S Innis Gaines Waived/Injured 8/30 B Lyler Goodson Released 8/30 DL La Darius Hamilton Released 8/30 DL La Ck Heflin Released 8/30 DL Lack Keflin Released 8/30 T Caleb Jones Released 8/30 T Kobe Jones Released 8/30 T Kichal Menet Released 8/30 DL Chris Slayton Released 8/30 DL Chris Slayton Released 8/30 DL Bavetr Willinam Rele				
8/30 TE Sal Carinella Released 8/30 S Der Vante Cross Released 8/30 S Shawn Davis Waived/Injured 8/30 CB Kabion Ento Released 8/30 CB Namy Etling Released 8/30 CB Namy Etling Released 8/30 CB Namy Etling Released 8/30 CB Rico Gafford Released 8/30 CB Nico Gafford Released 8/30 CB Labrius Hamilton Released 8/30 LB Labrius Hamilton Released 8/30 LB Labe Jones Released 8/30 LB Kobe Jones Released 8/30 LB Kalzyton Released 8/30 LB Kalzyton Released 8/30 LB Kiondre Thomas Released 8/30 Rb Kiordre Thomas Released 8/30 Rb Retert Williams 8/30				
8/30 S Shawn Davis Waived/Injured 8/30 CB Kabion Ento Released 8/30 OB Damy Etting Released 8/30 WR Travis Fulpham Released 8/30 CB Rico Gafford Released 8/30 RB Tyler Goodson Released 8/30 BL Darkins Waived/Injured 8/30 RB Tyler Goodson Released 8/30 DL Jack Heflin Released 8/30 DL Sthmael Hyman Waived/Injured 8/30 DL Kobe Jones Released 8/30 DL Chris Slayton Released 8/30 DL Chris Slayton Released 8/30 CB Kiondre Thomas Released<				
8/30 CB Kabion Ento Released 8/30 QB Danny Etling Released 8/30 VR Travis Fulgham Released 8/30 VR Travis Fulgham Released 8/30 CB Rico Gafford Released 8/30 CB Rico Gafford Released 8/30 CB Inico Gafford Released 8/30 RB Tyler Goodson Released 8/30 LB La Darius Hamilton Released 8/30 DL Jack Heflin Released 8/30 LB Kobe Jones Released 8/30 TC Caleb Jones Released 8/30 TE Alizé Mack Walved/Injured 8/30 TL Kohze Jones Released 8/30 TL Kinzek Walved/Injured 8/30 DL Chris Slayton Released 8/30 DL Kinal Menet Released 8/30 B Patrick Taylor Released 8/30 B Patrick Taylor Released 8/30 B Rotert Williams Released 8/30 B Retrok Taylor		S		Released
8/30 OB Danny Elling Released 8/30 VR Travis Fulgham Released 8/30 DR Rico Gafford Released 8/30 DR Inic Gaines Waived/Injured 8/30 R Tyler Goodson Released 8/30 R La Darius Hamilton Released 8/30 DL Jack Heflin Released 8/30 DL Jack Heflin Released 8/30 TK Caleb Jones Released 8/30 L Carité Mack Waived/Injured 8/30 L Chris Slayton Released 8/30 C Michal Menet Released 8/30 DL Chris Slayton Released 8/30 CB Kiondre Thomas Released 8/30 CB Kiondre Thomas Released 8/30 CB Kotert Williams Released 8/30 RD Retert Williams Released 8/30	8/30	S	Shawn Davis	Waived/Injured
8/30 WR Travis Fulgham Released 8/30 CB Rico Gafford Released 8/30 Rainis Gaines Waived/Injured 8/30 RB Tyler Goodson Released 8/30 BL Tular Dartus Hamilton Released 8/30 DL Jack Heflin Released 8/30 LB Kobe Jones Released 8/30 LB Kobe Jones Released 8/30 DL Chris Slavton Released 8/30 DL Chris Slavton Released 8/30 B Ray Wilborn Released 8/30 B Ray Wilborn Released 8/30 Rutert Williams Released 8/30 Wart Winfree Released 8/30 Wart Muman Menrathy Signed to practice squad 9/2 S Rico Gafford Released from practice squad				
8/30 CB Rico Gafford Released 8/30 S Innis Gaines Waived/Injured 8/30 RB Tyler Goodson Released 8/30 LB La Darius Hamilton Released 8/30 LB La Darius Hamilton Released 8/30 LB Act Heflin Released 8/30 LB Act Horin Released 8/30 UB Act Heflin Released 8/30 TC Caleb Jones Released 8/30 TE Alizé Mack Waived/Injured 8/30 TE Alizé Mack Waived/Injured 8/30 DL Chris Slayton Released 8/30 DL Chris Slayton Released 8/30 DL Ray Wilborn Released 8/30 BL Rayter Williams Released 8/30 BK Rayter Killiams Released 8/30 BK Rayter Killiams Released 8/30 </td <td></td> <td></td> <td></td> <td></td>				
8/30 S Innis Gaines Waived/Injured 8/30 R Tyler Goodson Released 8/30 L Labruis Hamilton Released 8/30 8/30 L Labruis Hamilton Released 8/30 8/30 L Lack Hefin Released 8/30 UL Jack Hefin Released 8/30 L Caleb Jones Released 8/30 L Kobe Jones Released 8/30 L Kobe Jones Released 8/30 L Kobe Jones Released 8/30 L Chris Slayton Released 8/30 L Chris Slayton Released 8/30 CB Kiondre Thomas Released 8/30 CB Kiondre Thomas Released 8/30 RB Reviet Williams Released 8/30 RB Reviet Williams Released 8/30 RB Reviet Williams Released 8/30				
8/30 RB Tyler Goodson Released 8/30 L3 La'Darius Hamilton Released 8/30 L3 Jack Heflin Released 8/30 L3 Jack Heflin Released 8/30 L3 Released Released 8/30 L3 Released Released 8/30 L3 Kobe Jones Released 8/30 L3 Kobe Jones Released 8/30 L8 Kobe Jones Released 8/30 L8 Kobe Jones Released 8/30 L8 Kobe Jones Released 8/30 DL Chris Slayton Released 8/30 DL Kindra Menet Released 8/30 B Patrick Taylor Released 8/30 B. Ray Wilborn Released 8/30 B. Ray Wilborn Released 8/30 WR Suerter Williams Released 8/30 B. Ray Wilborn Released 8/30 B. Ray Wilborn Released 8/30 B. Ray Kingree Released Released 8/30 B. Ray Kingree Released Released				
8/30 LB La [*] Darius Hamilton Released 8/30 DL Jack Heflin Released 8/30 DL Jack Heflin Released 8/30 WT Shmael Hyman Waived/njured 8/30 T Caleb Jones Released 8/30 T Caleb Jones Released 8/30 T Calizé Mack Waived/njured 8/30 TE Alizé Mack Waived/njured 8/30 TE Alizé Mack Waived/njured 8/30 DL Chris Slayton Released 8/30 DL Chris Slayton Released 8/30 DE Released 8/30 8/30 DE Mexter Williams Released 8/30 B. Dexter Williams Released 8/30 WR Juwann Winfree Released 8/30 WR Juwann Winfree Released 8/30 Secter Williams Released 8/30 Released Released 8/30 </td <td></td> <td></td> <td></td> <td></td>				
8/30 DL Jack Heflin Released 8/30 WR Ishmael Hyman Waved/Injured 8/30 T Caleb Jones Released 8/30 L Kobe Jones Released 8/30 DL Chris Slayton Released 8/30 DL Chris Slayton Released 8/30 B Ray Wilborn Released 8/30 B. Ray Wilborn Released 8/30 B. Ray Wilhorn Released 8/30 WR Juwann Winfree 9/2 S Micah Abernathy Signed to practice squad 9/2 CB Rico Gafford Released from practice squad				
8/30 WR Ishmael Hyman Waived/Injured 8/30 T Caleb Jones Released 8/30 LB Kobe Jones Released 8/30 LB Kalkark Waived/Injured 8/30 DL Chris Slayton Released 8/30 DL Kondre Thomas Released 8/30 LB Ray Wilborn Released 8/30 BL Dexter Williams Released 8/30 WR Juwann Winfree Released 8/30 S Micah Abernathy Signed to practice squad 9/2 CB Rico Gafford Released from practice squad				
8/30 T Caleb Jones Released 8/30 LB Kobe Jones Released 8/30 TE Alizé Mack Waived/njured 8/30 TE Alizé Mack Waived/njured 8/30 TE Alizé Mack Waived/njured 8/30 DL Chris Slayton Released 8/30 DB Patrick Taylor Released 8/30 DB Patrick Taylor Released 8/30 DB Reker Williams Released 8/30 BL Reker Williams Released 8/30 BL Reker Williams Released 8/30 WR Juwann Winfree Released 8/30 WR Juwann Winfree Released 9/2 S Mica Abernathy Signed to practice squad 9/2 Rico Gafford Released from practice squad				
8/30 LB Kobe Jones Released 8/30 TE Alizé Mack Waived/Injured 8/30 C Michal Menet Released 8/30 DL Chris Slayton Released 8/30 DL Chris Slayton Released 8/30 BR Patrick Taylor Released 8/30 BL Ray Wilborn Released 8/30 BR Redexed Released 8/30 BR Redexed Released 8/30 BR Redexed Released 8/30 RB Deatert Williams Released 9/2				
8/30 TE Alizé Mack Waived/Injured 8/30 DL Chichal Menet Released 8/30 DL Chiris Slayton Released 8/30 DL Chiris Slayton Released 8/30 DL Kiondre Thomas Released 8/30 DL B Patrick Taylor Released 8/30 DL B Ray Wilborn Released 8/30 B Dexter Williams Released 8/30 WR Juwann Winfree Released 8/30 WR Juwann Winfree Released 9/2 S Micah Abernathy Signed to practice squad 9/2 Rico Gafford Released from practice squad				
8/30 C Michal Menet Released 8/30 DL Chris Slayton Released 8/30 RB Patrick Taylor Released 8/30 RB Patrick Taylor Released 8/30 RB Ray Wilborn Released 8/30 RB Reverter Williams Released 8/30 RB Dexter Williams Released 8/30 RB Dexter Williams Released 8/30 RB Dexter Williams Released 8/30 RB Released Released 8/30 RB Released Released 9/2 S Micah Abernathy Signed to practice squad 9/2 CB Rico Gafford Released from practice squad				
8/30 DL Chris Slavton Released 8/30 RB Patrick Taylor Released 8/30 LB Kiondre Thomas Released 8/30 LB Ray Wilborn Released 8/30 LB Ray Wilborn Released 8/30 BB Dexter Williams Released 9/2 S Micah Abernathyn Signed to practice squad 9/2 CB Rico Gafford Released from practice squad				
8/30 RB Patrick Taylor Released 8/30 CB Kiondre Thomas Released 8/30 LB Ray Wilborn Released 8/30 RB Dexter Williams Released 8/30 RB Dexter Williams Released 8/30 WR Juwann Winfree Released 9/2 S Micah Abernathy Signed to practice squad 9/2 CB Rico Gafford Released from practice squad				
8/30 CB Kiondre Thomas Released 8/30 LB Ray Wilborn Released 8/30 RD Dexter Williams Released 8/30 RD Dexter Williams Released 8/30 RD Dexter Williams Released 9/2 S Mica Abernathy Signed to practice squad 9/2 CB Rico Gafford Released from practice squad				
8/30 LB Ray Wilborn Released 8/30 RB Dexter Williams Released 8/30 WR Juwann Winfree Released 9/2 S Micah Abernathy Signed to practice squad 9/2 CB Rico Gafford Released from practice squad				
8/30 RB Dexter Williams Released 8/30 WR Juwann Winfree Released 9/2 S Micah Abernathy Signed to practice squad 9/2 CB Rico Gafford Released from practice squad				
9/2 S Micah Abernathy Signed to practice squad 9/2 CB Rico Gafford Released from practice squad				
9/2 CB Rico Gafford Released from practice squad	8/30	WR	Juwann Winfree	Released
			Micah Abernathy	Signed to practice squad
9/5 K Ramiz Ahmed Signed to practice squad				
	9/5	K	Ramiz Ahmed	Signed to practice squad

TRANSACTIONS BY PLAYER

Abernathy, Micah - S 8/10/22 Signed 8/31/22 Released 9/2/22 Signed to pracitce squad

Ahmed, Ramiz - K 8/14/22 Signed 8/30/22 Released 9/5/22 Signed to practice squad

Alexander, Jaire - CB 5/18/22 Signed contract extension

Beyer, Shaun - TE 9/1/22 Signed to practice squad

Campbell, De'Vondre - LB 3/17/22 Re-signed

Carpenter, Tariq - S 5/6/22 Signed

Coco Jack - LS 5/18/22 Signed

Doubs, Romeo - WR 5/26/22 Signed

Douglas, Rasul - CB 3/21/22 Re-signed

Enagbare, Kingsley - LB 5/6/22 Signed

Etling, Danny - QB 1/25/22 Signed 8/30/22 Released 8/31/22 Signed to practice squad

Franklin, Benjie - CB 9/1/22 Signed to practice squad

Ford, Jonathan - DL 5/6/22 Signed

Ford, Rudy - S 8/31/22 Signed

Fulgham, Travis - WR 8/18/22 Claimed off waivers from Denver Broncos 8/30/22 Released 8/31/22 Signed to practice squad

Goodson, Tyler - RB 5/6/22 Signed 8/30/22 Released 8/31/22 Signed to practice squad Hamilton, La'Darius - LB

1/8/22 Elevated from the practice squad to the active roster for gameday 1/25/22 Signed 8/30/22 Released 8/31/22 Signed to practice squad

Heflin, Jack - DL 1/21/22 Released 1/27/22 Signed 8/30/22 Released 8/31/22 Signed to practice squad

Hill, Kylin - RB 8/23/22 Placed on reserve/PUP

Jones, Caleb - T 5/6/22 Signed 8/30/22 Released 8/31/22 Signed to practice squad

Jones, Kobe - LB 5/9/22 Signed 8/30/22 Released 8/31/22 Signed to practice squad

Lazard, Allen - WR 6/13/22 Re-signed

Leavitt, Dallin - S 7/25/22 Signed

Nijman, Yosh - T 5/18/22 Re-signed

Nixon, Keisean - CB 3/26/22 Signed

O'Donnell, Pat - P 3/18/22 Signed

Reed, Jarran - DL 3/22/22 Signed

Rhyan, Sean - T/G 5/6/22 Signed

Rodgers, Aaron - QB 3/15/22 Signed contract extension

Slaton, T.J. - DL 5/14/21 Signed rookie contract Slayton, Chris - DL

5/25/22 Claimed off waivers from San Francisco 49ers 8/30/22 Released 8/31/22 Signed to practice squad

Smith, Preston - LB 3/14/22 Signed contract extension

Taylor, Patrick - RB 8/30/22 Released 8/31/22 Signed to practice squad

Thomas, Kiondre - CB 1/26/22 Signed 8/30/22 Released 8/31/22 Signed to practice squad

Tom, Zach - OL 5/26/22 Signed

Tonyan, Robert - TE 3/21/22 Re-signed

Toure, Samori - WR 5/6/22 Signed

Walker, Quay - LB 5/6/22 Signed

Walker, Rasheed - T 5/9/22 Signed

Watkins, Sammy - WR 5/14/22 Signed

Watson, Christian - WR 7/20/22 Signed

Winfree, Juwann - WR 8/30/22 Released 9/1/22 Signed to practice squad

Wyatt, Devonte - DL 5/6/22 Signed

TEAM STATS

WON 1 1 0	07.0									_	RUSHING	NO.	YD		AVG	LONG	
NON 1, LO	512 L	21-28		of C-	n Fra	ncisco			5.0	961	T. Goodson	29	107		3.7	24t	
18/12	Ŵ	21-28								,861	D. Etling	9	73		8.1	51t	
8/19	L				Orlea					,754	P. Tavlor	18	71		3.9	11	
8/25	L	10-17		at Ka	ansas	City			70	,316	D. Williams	11	60		5.5	25	
		20	22 TE/	M ST	ATIST	ICS						8	42		5.3	25 12	
								GB	0	PP.	J. Love						
IRST DOW	INS							54		47	A. Rodgers	6	36		6.0	11	
	Rushing	,						20		17	B. Baylor	7	19		2.7	5	
	Passing							26		23	I. Hyman	1	11		11.0	11	
	Penalty							20		23 7	S. Toure	1	-2		-2.0	-2	
			/ 4 + 4							1/35	TEAM	90	417		4.6	51t	
		own-Made						13/39			OPPONENTS	86	351		4.1	27	
		own Efficie					3	3.3%	40	.0%	RECEIVING			VDO			
		Down-Mad						2/4		0/1		TAR	NO.	YDS 82	AVG 10.0		
		Down Effic	iency					0.0%		.0%	R. Doubs	15	8				
'OTAL NET								1,053		876	J. Winfree	15	7	75	10.0		
	Avg. Pe							351.0		92.0	S. Toure	13	9	125	13.0		
	Total Pla							191		166	A. Rodgers	11	7	66	9.0	22	
	Avg. Pe	r Play						5.5		5.3	T. Goodson	9	8	60	7.0	23	
IET YARDS	RUSHING							417		351	J. Deguara	6	3	23	7.0	11	
	Avg. Pe	r Game						139.0	11	17.0	P. Taylor	6	3	17	5.0	7	
	Total Ru							90		86	T. Davis	5	2	23	11.0	16	
	Avg. Pe							4.6		4.1	S. Cannella	3	3	31	10.0	13	
NET YARDS								636		525	B. Baylor	2	2	75	37.0	68	
	Ava. Pe	r Game						212.0		75.0	D. Davis	2	2	45	22.0	33	t
		Yards Los	t					5/21		5/19	I. Hyman	2	2	17	8.0	10	
	Gross Y							657		544	T. Fulgham	2	1	16	16.0		
								96/58		544 5/47	N. Becker	2	1	2	2.0	2	
		s/Complet						90/58		.7%	D. Williams	2	, 0	0	0.0	0	
			1				6		62		A. Mack	1	0	0	0.0	0	
		ercepted						4		1		96	58	657	11.3		
PUNTS/AVE							12	/51.8	14/4		TEAM						
		iting Avera	ge					40.1		41.6	OPPONENTS	73	47	544	11.6	76	t
PUNT RETU								5/6.0		5.6	INTERCEPTIONS	NO.	YD	3	AVG	LONG	
KICKOFF RE								/20.4	10/2		M. Abernathy	1	0	, 	0.0	0	
INTERCEPT	ION RETUR	RN/AVG.						1/0.0	4/2	9.8	TEAM	1	0		0.0	Û	
PENALTIES	/YARDS						2	0/144	20/	171	OPPONENTS	4	119		29.8	57	
FUMBLES/B	BALL LOST							1/1		5/2	UPPUNENTS	4	113	,	29.0	57	
TOUCHDOW	VNS							6		6	FUMBLES	FUN	I LS	Г	FF	REC	
	Rushing	1						2		0	T. Davis	1	1		0	0	
	Passing							4		6	TEAM	1	1		0	0	
	Returns							0		ŏ	OPPONENTS	5	2		0	3	
EXTRA POI								6/6		5/5		-		_			_
TWO POINT								0/0		1/1	PUNTING	NO.	YDS AV			IN	LG
FIELD GOAL								3/4		4/5	P. O'Donnell	12	621 51			3	69
AVG. TIME								31:45		4/5 3:15	TEAM	12	621 51			3	69
		331UN									OPPONENTS	14	672 48	.0 41	.63	5	81
SCORE BY I	PERIODS		Q1	Q	2	Q3	Q4		OT	PTS	PUNT RETURNS		50	100.0		100	
TEAM			10	2	7	0	14		0	51		RET	FC	YDS		LOI	
OPPONENT	S		16		4	7	8		0	55	I. Hyman	3	1	21	7.0	14	
000DUNC	_				DT	K DIT	50		•	DTO	A. Rodgers	2	2	9	4.5	9	
		TD	RU	PA	RT	K-PAT	FG	2PT	S	PTS	TEAM	5	3	30	6.0	14	
R. Ahmed		0	0	0	0	3/3	3/3	0	0	12	OPPONENTS	9	2	140	15.6	35	
R. Doubs		2	0	2	0	0/0	0/0	0	0	12	KICKOFF RETURNS	NO.	YD	,	AVG	LONG	
D. Davis		1	0	1	0	0/0	0/0	0	0	6	A. Rodgers	NU. 3	83)	AVG 27.7	50	
D. Etling		1	1	0	0	0/0	0/0	0	0	6			83 55		18.3	20	
. Goodson		1	1	0	0	0/0	0/0	0	0	6	R. Gafford	3					
A. Rodgers		1	0	1	0	0/0	0/0	0	0	6	T. Goodson	3	46		15.3	19	
G. Brkic		0	0	0	0	3/3	0/1	0	0	3	TEAM	9	184		20.4	50	
ГЕАМ		6	2	4	0	6/6	3/4	0	0	51	OPPONENTS	10	268		26.8	59	
OPPONENT	2	6	0	6	0	5/5	4/5	1	0	55	FIELD GOALS	4.44	20-2	0	30-39	40-49	_
					0	0/0	4/J			33		1-19 0/0				40-49 0/0	
2-Pt Conv: 1	TM 0-0, OP	P 1-1									G. Brkic				0/1		
SACKS: K. E	Enagbare 1.	0, K. Jone	s 1.0, [•]	T. Gale	eai 1.0	, C. Mai	nac 1.0	, R. W	ilborn	1.0,	R. Ahmed	0/0	2/2		0/0	1/1	
		I DOT. T	avic 1	/1 TM	1/1	DDD 5/2	, · · ·				TEAM	0/0	2/2		0/1	1/1	
TM 5.0, OPI	P 5.0 FUM/	LUSI. I. L	avis i	/ I., IIW	/ . , י	UFF 3/2					OPPONENTS	0/0	0/0		1/2	1/1	

G. Brkic: (32WL) (-) (-) R. Ahmed: (-) (25G, 45G) (23G) OPP: (50G, 31G) (59G) (35WL) (44G)

0/0

0/0

1/2 1/1 2/2

PASSING	ATT	CMP	YDS	CMP%	YDS/ATT	TD	TD%	INT	INT%	LONG	SACK	LOST	RATING
J. Love	74	41	437	55.4	5.9	3	4.1	4	5.4	33t	2	2	63.9
D. Etling	22	17	220	77.3	10.0	1	4.5	0	0.0	68	3	19	123.3
TEAM	96	58	657	60.4	6.8	4	4.2	4	4.2	68	5	21	77.5
OPPONENTS	75	47	544	62.7	7.3	6	8.0	1	1.3	76t	5	19	105.6

OPPONENTS

DEFENSIVE STATS

		2022	PRESEAS		I BAY P. Ough V	ACKERS DEFENSIVE VEEK 4)	STATS				
	PLAYER	TKL.	AST.	COMB	TFL	SACKS/SK. YDS.	PR	FR	FF	INT./YDS.	PD
LB	I. McDuffie	8	8	16	1	0.0/0.0	0	0	0	0/0	0
DL	C. Slayton	9	4	13	1	0.0/0.0	1	0	0	0/0	0
S	M. Abernathy	8	3	11	1	0.0/0.0	0	0	0	1/0	1
DL	J. Heflin	8	2	10	2	0.0/0.0	0	0	1	0/0	0
СВ	K. Thomas	7	2	9	0	0.0/0.0	0	0	0	0/0	2
LB	R. Wilborn	7	2	9	0	1.0/0.0	1	0	0	0/0	0
LB	K. Jones	5	3	8	1	1.0/3.0	1	0	0	0/0	0
S	T. Carpenter	6	1	7	0	0.0/0.0	0	0	0	0/0	0
LB	T. Summers	5	2	7	1	0.0/0.0	0	0	0	0/0	0
LB	Q. Walker	4	3	7	0	0.0/0.0	0	0	0	0/0	0
LB	K. Barnes	5	1	6	0	0.0/0.0	0	1	0	0/0	2
CB	R. Gafford	5	1	6	0	0.0/0.0	0	0	0	0/0	1
LB	K. Enagbare	3	3	6	1	1.0/12.0	2	0	0	0/0	0
S	S. Davis	5	0	5	1	0.0/0.0	0	1	0	0/0	0
DL	J. Ford	2	3	5	0	0.0/0.0	0	0	0	0/0	0
LB	L. Hamilton	1	4	5	0	0.0/0.0	1	0	0	0/0	0
СВ	K. Ento	3	1	4	0	0.0/0.0	0	0	0	0/0	1
S	D. Leavitt	3	0	3	0	0.0/0.0	0	0	1	0/0	0
СВ	K. Nixon	2	1	3	0	0.0/0.0	0	0	0	0/0	0
DL	T. Slaton	2	1	3	0	0.0/0.0	0	0	0	0/0	0
LB	T. Galeai	2	0	2	1	1.0/4.0	1	0	0	0/0	0
CB	S. Jean-Charles	2	0	2	0	0.0/0.0	0	0	0	0/0	0
S	D. Cross	1	0	1	0	0.0/0.0	0	0	0	0/0	1
LB	J. Garvin	1	0	1	0	0.0/0.0	0	0	0	0/0	0
LB	C. Manac	1	0	1	0	1.0/0.0	0	0	0	0/0	0
DL	D. Wyatt	1	0	1	0	0.0/0.0	0	0	0	0/0	0
LB	E. Brooks	0	1	1	0	0.0/0.0	0	0	0	0/0	0
DL	A. Byers	0	1	1	0	0.0/0.0	0	0	0	0/0	0
	TOTALS	106	47	153	10	5.0/19.0	7	2	2	1/0	8

DEFENSIVE SCORES

INT (0) FR (0)

Safety (0)

SPECIAL TEAMS BIG PLAYS

FR (0)

PRESEASON DEFENSIVE AND SPECIAL TEAMS STATISTICS ARE BASED ON PRESS BOX STATISTICS.

SPECIAL TEAMS TACKLES

		(AS	OF SEP 6,	, 2022, 6:36 AM C	:DT)		2022 :	PRESEASON
PLAYER	TACKLES	SOLO	ASSISTS	FOR FUMBLES	FUMBLE REC	BLKD FG	BLKD PAT	BLKD PUNT
Kiondre Thomas	5	3	2	0	0	0	0	0
Ray Wilborn	4	2	2	0	0	0	0	0
Tariq Carpenter	2	2	0	0	0	0	0	0
Patrick Taylor	2	1	1	0	0	0	0	0
Micah Abernathy	1	0	1	0	0	0	0	0
Ramiz Ahmed	1	1	0	0	0	0	0	0
Krys Barnes	1	1	0	0	0	0	0	0
Ellis Brooks	1	0	1	0	0	0	0	0
Kabion Ento	1	1	0	0	0	0	0	0
La'Darius Hamilton	1	1	0	0	0	0	0	0
Shemar Jean-Charles	1	1	0	0	0	0	0	0
Isaiah McDuffie	1	1	0	0	0	0	0	0
Ty Summers	1	1	0	0	0	0	0	0
2022 TOTALS	22	15	7	0	0	0	0	0

GAME SUMMARIES



PRESEASON WEEK 1

San Francisco 49ers 28, Green Bay Packers 21 58,861 🚳 Levi's Stadium 🚱 Aug 12, 2022



	Green Bay San Franci:	Packers sco 49ers				10		7 10	0	7 8	_	21 28
San	Fran	cisco 49ers S	tarters			Gre	en	Bay Pac	kers	Starte	ers	
OFFEN	SE		DEF	ENSE		OFFEI	ISE			DEF	ENSE	
WR	15	J. Jennings	DB	33	T. Moore	WR	87	R. Doubs		CB	22	S. Jean-Charles
NR	17	M. Turner				WR	88	J. Winfree		CB	37	R. Gafford
TE	81	T. Kroft				С	67	J. Hanson		S	36	V. Scott
RB	28	T. Sermon				С	71	J. Myers		S	6	D. Leavitt
ΩB	5	T. Lance				TE	81	J. Deguara				
В	40	J. Hokit				TE	84	T. Davis				
						QB	10	J. Love				
						RB	39	T. Goodson				

SCORING DRIVES

TEAM	QTR	TIME	SCORING PLAY	GB	SF
49ers	1	09:07	R.Gould 50 yd. Field Goal (9-27, 4:21)	0	3
Packers	1	05:44	R.Doubs 33 vd. pass from J.Love (G.Brkic kick) (8-80, 3:23)	7	3
49ers	1	04:03	D.Gray 76 yd. pass from T.Lance (R.Gould kick) (3-77, 1:41)	7	10
49ers	2	14:54	R.McCloud 39 yd. pass from N.Sudfeld (R.Gould kick) (1-39, 0:06)	7	17
49ers	2	03:18	R.Gould 31 yd. Field Goal (4-4, 2:01)	7	20
Packers	2	00:42	D.Davis 33 vd. pass from J.Love (G.Brkic kick) (9-75, 2:36)	14	20
Packers	4	12:53	Am.Rodgers 22 yd. pass from D.Ètling (G.Brkic kick) (6-67, 2:44)	21	20
49ers	4	07:58	T.Hudson 5 vd. pass from B.Purdy (B.Purdy-K.Johnson pass) (11-69, 4:55)	21	28

GREEN	BAY P	ACKE	RS			SAN FRAM	ICIS	CO 49	ERS		
PASSING	ATT CP	YDS SK	YD TD LO	HNT	RTG	PASSING	ATT CF	YDS SK	YD TD LG	INT	RTG
Jordan Love	24 13	176	0/0 233	t 3	66.0	Nate Sudfeld	11 8	3 103	2/15 1 39	01	132.0
Danny Etling	86	123	1/3 1 68	3 0	156.2	Trey Lance	5 4	92	1/4 176	: 01	158.3
TOTAL	32 19	299	1/3 3 68	3 3	82.7	Brock Purdy	6 3	36	0/0 1 22	01	108.3
						TOTAL	22 15	i 231	3/19 3761	01	42.2
RUSHING	ATT	YDS	AVG	LG	TD	RUSHING	ATT			LG	TD
Tyler Goodson	12	37	3.1	7	0	Tyrion Davis-Price	10			10	0
Dexter Williams	3	29	9.7	25	0	JaMycal Hasty	5			14	0
Jordan Love	4	24	6.0	12	0	Jordan Mason	6			9	0
BJ Baylor	7	19	2.7	5	0	Trey Sermon	6	5 11		6	0
Danny Etling	4	18	4.5	13	0	Trey Lance	1			7	0
Patrick Taylor	3	10	3.3	6	0	Nate Sudfeld	1			0	0
Amari Rodgers	1	4	4.0	4	0	Brock Purdy	3			-1	0
TOTAL	34	141	4.1	25	0	TOTAL	32	2 116	i 3.6	14	0
RECEIVING	NO	YDS	AVG	LG	TD	RECEIVING	NO	YDS	AVG	LG	TD
Romeo Doubs	3	45	15.0	33t	1	Ray-Ray McCloud	4	63	15.8	39t	1
Samori Toure	3	42	14.0	23	0	Danny Gray	2	99	49.5	76t	1
Juwann Winfree	3	27	9.0	12	0	Tanner Hudson	2	27	13.5	22	1
BJ Baylor	2	75	37.5	68	0	JaMycal Hasty	1	11	11.0	11	0
Danny Davis	2	45	22.5	33t	1	Austin Mack	1	9	9.0	9	0
Tyler Goodson	2	24	12.0	23	0	Malik Turner	1	8	8.0	8	0
Josiah Deguara	2	12	6.0	8	0	Trey Sermon	1	5	5.0	5	0
Amari Rodgers	1	22	22.0	22t	1	Josh Hokit	1	4	4.0	4	0
Ishmael Hyman	1	7	7.0	7	0	Ross Dwelley	1	3	3.0	3	0
TOTAL	19	299	15.7	68	3	KeeSean Johnson	1	2	2.0	2	0
						TOTAL	15	231	15.4	76t	3
TOP DEFENSE			ST SCK			TOP DEFENSE	TOT		AST SCK	YDS	INT
Isaiah McDuffie	6	3	3 0.0	0.0		Oren Burks	8	6	2 0.0	0.0	0
Chris Slayton	6	3	3 0.0	0.0		Ka'dar Hollman	5	5	0 0.0	0.0	
Kobe Jones	5	3	2 1.0	3.0	0	Dontae Johnson	4	4	0 1.0	3.0	0
FIELD GOALS	FGM/		ERCENT		ULTS	FIELD GOALS	FGM		PERCENT		ULTS
Gabe Brkic		0-1	0.0		32WL	Robbie Gould		2-2	100.0	50G,	, 31G
TOTAL		0-1	0.0			TOTAL		2-2	100.0		
	_										

Team Statistics	Packers	49ers
First Downs	19	17
3rd-Down Eff. (Made/Att/Pct)	6/15/40%	7/14/50%
4th-Down Eff. (Made/Att/Pct)	2/3/67%	0/0/0%
Total Net Yards	437	328
Total Plays	67	57
Yards Per Play	6.5	5.8
Rushes/Net Yards	34/141	32/116
Net Passing	296	212
Pass Attempts/Completions	32/19	22/15
Had Intercepted	3	0
Sacked/Yards Lost	1/3	3/19
Punts/Average	2/44.0	4/41.8
Penalties/Yards	8/69	6/44
Fumbles/Lost	0/0	2/1
Possession Time	31:36	28:24

GAME SUMMARIES



PRESEASON WEEK 2

Green Bay Packers 20, New Orleans Saints 10 71,754 ⓒ Lambeau Field ⓒ Aug 19, 2022



New Orleans Saints Green Bay Packers

OFFENSE DEFENSE WR 1 M. Callaway DT 91 K. Stree	New Orleans Saints Starters										
WR 1 M. Callaway DT 91 K. Stree	OFFENSE DEFENSE										
	et										
WR 12 C. Olave DT 99 S. Tuttl	е										
C 51 C. Ruiz DB 39 D. Field	s										
TE 82 A. Trautman DB 35 V. Gray											
QB 16 I. Book											
RB 34 T. Jones Jr.											

Gre	en	Bay Packers	s Starl	er	5
OFFEI	ISE		DEF	ENSE	
WR	87	R. Doubs	CB	22	S. Jean-Charles
WR	88	J. Winfree	CB	25	K. Nixon
WR	8	A. Rodgers	S	36	V. Scott
С	67	J. Hanson	S	30	S. Davis
С	71	J. Myers			
TE	84	T. Davis			
QB	10	J. Love			
RB	27	P. Taylor			

0 7

0 0

7 10

SCORING DRIVES

TEAM	QTR	TIME	SCORING PLAY	NO	GB
Packers	1	02:20	R.Ahmed 25 yd. Field Goal (14-73, 7:04)	0	3
Saints	1	00:00	W.Lutz 59 yd. Field Goal (4-2, 2:20)	3	3
Packers	2	08:04	R.Doubs 4 yd. pass from J.Love (R.Ahmed kick) (11-80, 6:56)	3	10
Packers	2	02:35	R.Ahmed 45 yd. Field Goal (4-5, 0:47)	3	13
Saints	2	00:12	C.Olave 20 yd. pass from I.Book (W.Lutz kick) (4-37, 0:28)	10	13
Packers	4	08:20	D.Etling 51 yd. run (R.Ahmed kick) (3-60, 1:19)	10	20

NEW O	RLEANS	SAI	NTS			GREE	N BAY F	ACKE	IRS		
PASSING	ATT CP	YDS SK	/YD TD L	G INT	RTG	PASSING	ATT CI	YDS SK	/YD TD L	G INT	RTG
lan Book	28 16	113	2/0 1 20		63.5	Jordan Love		2 113	1/2 1 2		77.3
TOTAL	28 16	113	2/0 1 20	Dt 1	63.5	Danny Etling	1 '		0/0 0	0 0	79.2
						TOTAL	25 13	3 113	1/2 1 2	1 0	77.6
RUSHING	ATT	YDS	AVG	LG	TD	RUSHING	ATT		AVG	LG	TD
lan Book	7	49	7.0	27	0	Danny Etling	4		12.0	51t	1
Devine Ozigbo	7	40	5.7	9	0	Tyler Goodson	10		4.2	15	0
Abram Smith	9	25	2.8	9	0	Patrick Taylor	8		3.4	5	0
Tony Jones Jr.	4	19	4.8	7	0	Dexter Williams	5		4.8	9	0
TOTAL	27	133	4.9	27	0	Amari Rodgers	2		7.5	8	0
						Jordan Love	3		4.3	11	0
						Ishmael Hyman	1		11.0	11	0
						Samori Toure	1		-2.0	-2	0
						TOTAL	34	178	5.2	51t	1
RECEIVING	NO	YDS	AVG	LG	TD	RECEIVING	NO	YDS	AVG	LG	TD
Tony Jones Jr.	3	20	6.7	20	0	Juwann Winfree	3	41	13.7	21	0
Abram Smith	3	5	1.7	6	0	Romeo Doubs	3	24	8.0	17	1
Chris Olave	2	28	14.0	20t	1	Amari Rodgers	2	5	2.5	5	0
Kawaan Baker	2	13	6.5	7	0	Sal Cannella	1	13	13.0	13	0
Deonte Harty	2	12	6.0	11	0	Josiah Deguara	1	11	11.0	11	0
Devine Ozigbo	2	7	3.5	6	0	Tyler Goodson	1	10	10.0	10	0
Kevin White	1	18	18.0	18	0	Tyler Davis	1	7	7.0	7	0
Taysom Hill	1	10	10.0	10	0	Nate Becker	1	2	2.0	2	0
TOTAL	16	113	7.1	20t	1	TOTAL	13	113	8.7	21	1
TOP DEFENSE			ST SCK		INT	TOP DEFENSE				YDS	INT
Jon Bostic	6	5	1 0.0	0.0	0	Ray Wilborn	7	6	1 1.0	0.0	0
Taco Charlton	4	4	0 1.0	2.0	0	Isaiah McDuffie	6	4	2 0.0	0.0	0
Eric Wilson	4	4	0 0.0	0.0	0	Shawn Davis	5	5	0 0.0	0.0	0
FIELD GOALS	FGM/		ERCENT	RESL		FIELD GOALS	FGM		ERCENT	RESU	
Wil Lutz		1-1	100.0		59G	Ramiz Ahmed		2-2	100.0	25G,	45G
John Parker Romo		0-1	0.0	3	5WL	TOTAL		2-2	100.0		
TOTAL		1-2	100.0								

Team Statistics	Saints	Packers
First Downs	16	18
3rd-Down Eff. (Made/Att/Pct)	4/11/36%	4/11/36%
4th-Down Eff. (Made/Att/Pct)	0/0/0%	0/0/0%
Total Net Yards	246	289
Total Plays	57	60
Yards Per Play	4.3	4.8
Rushes/Net Yards	27/133	34/178
Net Passing	113	111
Pass Attempts/Completions	28/16	25/13
Had Intercepted	1	0
Sacked/Yards Lost	2/0	1/2
Punts/Average	5/59.4	4/48.8
Penalties/Yards	9/78	6/36
Fumbles/Lost	1/1	1/1
Possession Time	29:22	30:38

GAME SUMMARIES



PRESEASON WEEK 3

..... 3

10 7

0 7

0 0

Kansas City Chiefs 17, Green Bay Packers 10 70,316 💿 Arrowhead Stadium 💿 Aug 25, 2022



Kansas City Chiefs

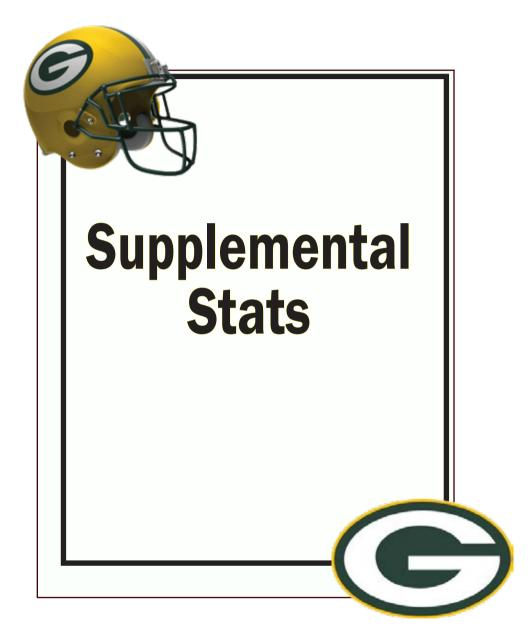
Ka	Cansas City Chiefs Starters						Green Bay Packers Starters							
OFFE	NSE		DEFE	INSE			OFFE	NSE		DEF	ENSE			
WR	24	S. Moore	LB	54	L. Chenal		WR	87	R. Doubs	CB	43	K. Thomas		
WR	84	J. Watson	LB	32	N. Bolton		WR	88	J. Winfree	CB	22	S. Jean-Charles		
WR	17	M. Hardman	LB	50	W. Gay		С	67	J. Hanson	CB	25	K. Nixon		
С	52	C. Humphrey	S	20	J. Reid		С	71	J. Myers	S	30	S. Davis		
TE	87	T. Kelce	S	22	J. Thornhill		TE	81	J. Deguara	S	34	M. Abernathy		
QB	15	P. Mahomes	CB	21	T. McDuffie		TE	84	T. Davis					
RB	25	C. Edwards-Helaire	CB	38	L. Sneed		QB	10	J. Love					
							RB	39	T. Goodson					

SCORING DRIVES

TEAM	QTR	TIME	SCORING PLAY	GB	KC
Chiefs	1	03:51	H.Butker 44 yd. Field Goal (11-36, 4:34)	0	3
Packers	2	12:58	T.Goodson 24 yd. run (R.Ahmed kick) (11-83, 5:53)	7	3
Chiefs	2	08:45	M.Bushman 54 vd. pass from S.Buechele (H.Butker kick) (7-90, 4:13)	7	10
Packers	2	01:48	R.Ahmed 23 yd. Field Goal (13-75, 6:57)	10	10
Chiefs	3	12:25	M.Bushman 2 yd. pass from S.Buechele (H.Butker kick) (5-54, 2:35)	10	17
	GE		RAY PACKERS KANSAS CITY CHIEFS		

GREEN	BAY P	ACKE	IRS			KANSAS	S CITY	CHIE	FS		
PASSING	ATT CP	YDS SK	(/YD TD L	.G INT	RTG	PASSING	ATT CP	YDS SK/	YD TD LG	i INT	RTG
Jordan Love	26 16	148	1/0 0 2	23 1	61.1	Shane Buechele	17 11	166 0)/0 254	t 01	135.9
Danny Etling	13 10	97	2/16 0 2	22 0	97.3	Chad Henne	74	23 0)/0 0 9	9 0	63.4
TOTAL	39 26	245	3/16 0 2	23 1	73.1	Dustin Crum	1 1	11 0	0/0 0 11	01	112.5
						TOTAL	25 16	200 0	0/0 254	t 01	15.4
RUSHING	ATT	YDS	AVG	LG	TD	RUSHING	ATT	YDS	AVG	LG	TD
Patrick Taylor	7	34	4.9	11	0	Isiah Pacheco	10		5.2	13	0
Tyler Goodson	7	28	4.0	24t	1	Ronald Jones II	8	43	5.4	9	0
Amari Rodgers	3	17	5.7	11	0	Michael Burton	1	5	5.0	5	0
Dexter Williams	3	7	2.3	3	0	Shane Buechele	3		1.3	3	0
Danny Etling	1	7	7.0	7	0	Chad Henne	1		2.0	2	0
Jordan Love	1	5	5.0	5	0	Dustin Crum	1	-1	-1.0	-1	0
TOTAL	22	98	4.5	24t	1	Tayon Fleet-Davis	3	-3	-1.0	2	0
						TOTAL	27	102	3.8	13	0
RECEIVING	NO	YDS	AVG	LG	TD	RECEIVING	NO	YDS	AVG	LG	TD
Samori Toure	6	83	13.8	23	0	Matt Bushman	3	73	24.3	54t	2
Tyler Goodson	5	26	5.2	13	0	Jody Fortson	3	26	8.7	14	0
Amari Rodgers	4	39	9.8	15	0	Daurice Fountain	2	36	18.0	29	0
Patrick Taylor	3	17	5.7	7	0	Aaron Parker	1	21	21.0	21	0
Sal Cannella	2	18	9.0	11	0	Tayon Fleet-Davis	1	11	11.0	11	0
Romeo Doubs	2	13	6.5	13	0	Justin Watson	1	9	9.0	9	0
Tyler Davis	1	16	16.0	16	0	Corey Coleman	1	6	6.0	6	0
Travis Fulgham	1	16	16.0	16	0	Cornell Powell	1	6	6.0	6	0
Ishmael Hyman	1	10	10.0	10	0	Mecole Hardman	1	5	5.0	5	0
Juwann Winfree	1	7	7.0	7	0	Ronald Jones II	1	4	4.0	4	0
TOTAL	26	245	9.4	23	0	Jerick McKinnon	1	3	3.0	3	0
						TOTAL	16	200	12.5	54t	2
TOP DEFENSE			AST SCK		INT	TOP DEFENSE			ST SCK		
Micah Abernathy	5	4	1 0.0		0	Joshua Williams	5	4	1 0.0	0.0	
Jack Heflin	5	4	1 0.0		0	Mike Rose	4	3	1 0.0	0.0	
Quay Walker	5	3	2 0.0	0.0	0	Zayne Anderson	4	2	2 0.0	0.0	0
FIELD GOALS	FGM/	FGA P	ERCENT	RESI	ULTS	FIELD GOALS	FGM/		ERCENT	RES	ULTS
Ramiz Ahmed	1 (111/1	1-1	100.0	TIL O	23G	Harrison Butker	i um/	1-1	100.0	ILU.	44G
TOTAL		1-1	100.0		200	TOTAL		1-1	100.0		
TOTAL			100.0			101/1L			100.0		

Team Statistics	Packers	Chiefs
First Downs	17	14
3rd-Down Eff. (Made/Att/Pct)	3/13/23%	3/10/30%
4th-Down Eff. (Made/Att/Pct)	0/1/0%	0/1/0%
Total Net Yards	327	302
Total Plays	64	52
Yards Per Play	5.1	5.8
Rushes/Net Yards	22/98	27/102
Net Passing	229	200
Pass Attempts/Completions	39/26	25/16
Had Intercepted	1	0
Sacked/Yards Lost	3/16	0/0
Punts/Average	6/56.3	5/41.6
Penalties/Yards	6/39	5/49
Fumbles/Lost	0/0	2/0
Possession Time	33:00	27:00



TEAM STATS

						100	
WON 13, LO	ST 4			MAT	TT LAFLEUR	(17 G/	MES)
09/12 09/20 09/26 10/03 10/10 10/17 10/24 10/28 11/07 11/14 11/21 11/14 11/21 11/14 11/21 12/12 12/19 12/12 12/19 12/25 01/02 01/09	L W W W W W W U W W W U U W W U	3-38 35-17 30-28 27-17 25-22 (0T) 24-14 24-10 24-21 7-13 17-0 31-34 36-28 45-30 31-34 36-28 45-30 31-30 24-22 37-10 30-37	Detroit at San Pittsbu at Cinc at Chic Washii at Arizi	Francisco Jrgh cinnati Jago ona sas City nesota ams Jo imore and sota		77 69 78 64 62 78 63 73 78 66 77 78 70 77 77	242 240 853 281 195 332 219 696 476 235 959 948 273 815 901 832 735
		2021 TE	AM STATIS	STICS	GB		PP.
FIRST DOWN TOTAL NET Y NET YARDS I NET YARDS I PUNTS/AVER PUNTS/AVER PUNTS/AVER FUNBLES/BA TOUCHDOWN EXTRA POINT TWD POINT (FILED GOALS	Rushinin Passimi, Penatly Thirid D Penatly Fourth Fourth Avg. Pr Avg. Pr Avg. Pr Total P Avg. Pr Total Avg. Pr Total Avg. Pr Total Avg. Pr Total Avg. Pr Total Avg. Pr Total Avg. Pr Sacked Gross ⁵ Avg. Pr Sacked Gross ⁵ Avg. Pr Sacked Br Avg. Pr Bassinin Return Ration Return Ration Return Ration Ration Return Ratio	y nown-Made/Att Down-Hfficiency Down-Hfficiency or Game lays or Game lays or Game ushes or Rush or Game tr Gamet tr G			375 109 235 311 88/202 43.6% 59.1% 6,215 365.6 1,072 5.8 1,900 111.8 442 4,531 4,525 4,525 67.8% 4,526 67.8% 4,526 67.8% 4,5346.5 53/406.5 53/406.5 53/406.5 18/9.1 8/9.1 18/9 18/9 18/9 18/9 18/9 18/9 18/9 18/	87/ 42 45 5, 32 1, 1, 10 3, 21 39/ 4, 603/ 62 4 21/1 50/2 7/2 88/8 1 53/2 1 53/2 53/2 1 50/2 7/2 88/2 1 50/2 7/2 88/2 1 50/2 50/2 50/2 50/2 50/2 50/2 50/2 50/2	.9% 18 16.5 11.9 2.8
AVG. TIME O					32:45		:15
SCORE BY PE TEAM	RIODS	01	02	Q3 111	04	OT	PTS
OPPONENTS		51 84	172 121	48	113 118	3 0	450 371

OFFORENTS		04	12		40	110		0	3/1
SCORING	TD	RU	PA	RT	K-PAT	FG	2PT	S	PTS
Mason Crosby	0	0	0	0	49/51	25/34	0	0	124
Davante Adams	11	0	11	0	0/0	0/0	0	0	66
Aaron Jones	10	4	6	0	0/0	0/0	0	0	60
Allen Lazard	8	0	8	0	0/0	0/0	0	0	48
AJ Dillon	7	5	2	0	0/0	0/0	0	0	42
Randall Cobb	5	0	5	0	0/0	0/0	0	0	30
Aaron Rodgers	3	3	0	0	0/0	0/0	0	0	18
Marguez Valdes-Scantling	3	0	3	0	0/0	0/0	0	0	18
Josiah Deguara	2	0	2	0	0/0	0/0	0	0	12
Rasul Douglas	2	0	0	2	0/0	0/0	0	0	12
Robert Tonyan	2	0	2	0	0/0	0/0	0	0	12
Patrick Taylor	1	1	0	0	0/0	0/0	0	0	6
Jordan Love	0	0	0	0	0/0	0/0	1	0	2
TEAM	54	13	39	2	49/51	25/34	1	0	450
OPPONENTS	45	13	31	1	38/40	19/22	3	0	371

2-Pt Conv: Jordan Love 1, TM 1-3, OPP 3-5 SACKS: Rashan Gary 5, Preston Smith 90, Dean Lowry 5,0, Kenny Clark 4,0, Krys Barnes 10, TJ, Slaton 1,0, Whitney Mercilus 1,0, Oren Burks 0,5, TM 38,0, OPP 33,0 FUMAOST: Jordan Love 3/1, Aaron Rodgers 20,4, Dillon 2/1, Aaron Jones 27, Juwann Winfree 2/1, Anari Rodgers 20,4, Millon 2/1, Aaron Jones 27, Juwann Winfree 2/1, Anari Rodgers 20,4, Millon 2/1, Aaron Jones 27, Juwann Winfree 2/1, Anari Rodgers 20,4, Mills, OPP 135

RUSHING	NO.	YDS	AV	G	LONG		TD
AJ Dillon Aaron Jones	187 171	803 799	4. 4.	3	36 57		5 4
Aaron Rodgers	33	101	4.	1	18		4
Patrick Taylor	23	89	3.	9	12		1
Allen Lazard	3	32	10.	.7	14		0
Jordan Love	12	27	2.3	3	10		0
Kylin Hill	10 3	24 14	2.4	4	8		0
Equanimeous St. Brown	3	14	4. 11.		13 11		0
Amari Rodgers Randall Cobb	1	1	1.0	n.	1		0
Kurt Benkert	2	-1	-0.		ò		ő
TEAM	446	1,900	4.	3	57		13
OPPONENTS	395	1,855	4.	7	38		13
RECEIVING	TAR				LON	C	TD
Davante Adams	169	NO. 123	YDS 1,553	AVG 12.6	LON 59	u	11
Aaron Jones	65	52	391	7.5 12.8	26		6
Allen Lazard	60	40	513	12.8	42		8
Marquez Valdes-Scantling	55	26	430	16.5	75t		3
Randall Cobb	39	28 34	375	13.4 9.2	54		5
AJ Dillon	37 33	34 25	313 245	9.2 9.8	50 62t		2
Josiah Deguara Robert Tonyan	20	18	245	9.0 11.3	33		3 5 2 2 2 0
Marcedes Lewis	29 28	23	214	9.3	23		6
Equanimeous St. Brown	17	23 9	98	10.9	26		0
Juwann Winfree	13	8	58	7.3	12		Ó
Amari Rodgers	8	4 4 2 2	45	11.3	19		0
Tyler Davis	5 4	4	35	8.8	22		0
Dominique Dafney	4	2	34	17.0	26		0
Malik Taylor	3	2	14	7.0	7		0
Kylin Hill Patrick Taylor	3 2 2	1 2	5 3	5.0 1.5	5 3		0
Patrick Taylor Aaron Rodgers	1	1	-4	1.5 -4.0	-4		0
TEAM	570	402	4 526	11.3	75t		39
OPPONENTS	581	379	4,526 4,021	10.6	79t		31
INTERCEPTIONS	NO.			C	LONG		TD
Rasul Douglas	5	YDS 105	AV 21	.0	LONG 55t		2
Chandon Sullivan	5 3 2 2 2	14	4. 7.	7	13		0
De'Vondre Campbell	2	15	7.	5	13		0
Darnell Savage	2	0	0.		0		0
Adrian Amos	2	0 30	0.0 30	J	0 30		0
Jaire Alexander Kevin King	1	0	0.0		0		0
Eric Stokes	i	Ő	0.		ŏ		ő
Henry Black	i	ŏ	0.	Ď	ŏ		ŏ
TEAM	18	164	9.	1	55t		2
OPPONENTS	7	154	00	0	53		0
		104	22	.0	33		U
FUMBLES			FI		REC		TD
FUMBLES Aaron Jones	FUM	LST 1	FI 0	F	REC 0		TD 0
FUMBLES Aaron Jones Jordan Love	FUM	LST 1 1	FI 0 0	F	REC 0 2		TD 0 0
FUMBLES Aaron Jones Jordan Love Juwann Winfree	FUM	LST 1 1 1	FI 0 0	F	REC 0 2 0		TD 0 0 0
FUMBLES Aaron Jones Jordan Love Juwann Winfree AJ Dillon	FUM 2 3 2 2	LST 1 1 1 1	FI 0 0 0 0 0	F	REC 0 2 0 1		TD 0 0 0 0
FUMBLES Aaron Jones Jordan Love Juwann Winfree AJ Dillon Randall Cobb	FUM 2 3 2 2 1	LST 1 1 1 1	FI 0 0 0 0 0 0	F	REC 0 2 0 1		TD 0 0 0 0
FUMBLES Aaron Jones Jordan Love Juwann Winfree AJ Dillon Randall Cobb Malik Taylor	FUM 2 3 2 2 1 1 1	LST 1 1 1 1 1 1 0	FI 0 0 0 0 0 0 0 0		REC 0 2 0 1 0 0		TD 0 0 0 0
FUMBLES Aaron Jones Jordan Love Juwann Winfree A J Dillon Randall Cobb Malik Taylor Marcedes Lewis	FUM 2 3 2 2 1 1 1 1	LST 1 1 1 1 1 1 0 0	FI 0 0 0 0 0 0 0 0		REC 0 2 0 1 0 0 0		TD 0 0 0 0
FUMBLES Aaron Jones Jordan Love Juwann Winfree AJ Dillon Randall Cobb Malik Taylor Marcedes Lewis Preston Smith	FUM 2 3 2 2 1 1 1 1	LST 1 1 1 1 1 1 0 0 0	FI 0 0 0 0 0 0 0 0		REC 0 2 0 1 0 0 0 1 1		TD 0 0 0 0
FUMBLES Aaron Jones Jordan Love Juwann Winfree AJ Dilion Randall Cobb Malik Taylor Marcedes Lewis Preston Smith Amari Rodgers Yosh Niman	FUM 2 3 2 1 1 1 1 2 0	LST 1 1 1 1 1 0 0 0 0 0 0	FI 0 0 0 0 0 0 0 0		REC 0 2 0 1 0 0 0 1 1 1		D 0 0 0 0 0 0 0 0 0 0
FUMBLES Aaron Jones Jordan Love Juwann Winfree AJ Dillon Randall Cobb Malik Taylor Marcedes Lewis Preston Smith Amari Rodgers Yosh Nijman Aaron Rodgers	FUM 2 3 2 1 1 1 1 2 0 3	LST 1 1 1 1 1 0 0 0 0 0 0 0	FI 0 0 0 0 0 0 0 0 0 0 0 0 0 0 0 0 0 0 0	F 	REC 0 2 0 1 0 0 0 1 1 1 2		D 0 0 0 0 0 0 0 0 0 0 0
FUMBLES Aaron Jones Jordan Love Juwann Winfree A J Dillon Randall Cobb Maik Taylor Marcedes Lewis Preston Smith Amari Rodgers Yosh Nijman Aaron Rodgers Oren Burks	FUM 2 3 2 2 1 1 1 1 2 0 3 0	LST 1 1 1 1 1 0 0 0 0 0 0 0 0 0 0	FI 0 0 0 0 0 0 0 0 0 0 0 0 0 0 0 0 0 0 0		REC 0 2 0 1 0 0 0 1 1 1 2 1		dt 0 0 0 0 0 0 0 0 0 0 0 0
EUMBLES Aaron Jones Jordan Love John Minnfree Handall Cobb Maliki Taylor Marcedes Lewis Preston Smith Amari Rodgers Yosh Nijiman Aaron Rodgers Oren Burks Lucas Patrick	FUM 2 3 2 2 1 1 1 1 2 0 3 0 0	LST 1 1 1 1 1 0 0 0 0 0 0 0 0 0 0 0 0 0	FI 0 0 0 0 0 0 0 0 0 0 0 0 0 0 0 0 0 0 0		REC 0 2 0 1 0 0 0 1 1 1 2 1 1		dt 0 0 0 0 0 0 0 0 0 0 0 0 0
FUMBLES Aaron Jones Jordan Love Juwann Winfree A J Dillon Randall Cobb Maik Taylor Marcedes Lewis Preston Smith Amari Rodgers Yosh Nijman Aaron Rodgers Oren Burks Lucas Patrick TEAM	FUM 2 3 2 2 1 1 1 1 2 0 3 0	LST 1 1 1 1 1 0 0 0 0 0 0 0 0 0 0	FI 0 0 0 0 0 0 0 0 0 0 0 0 0 0 0 0 0 0 0		REC 0 2 0 1 0 0 0 1 1 1 2 1		UT 0 0 0 0 0 0 0 0 0 0 0 0 0
EUMBLES Aaron Jones Aaron Jones Juwann Winfree AJ Dilion Randall Cobb Maliki Taylor Marcedes Lewis Preston Smith Amari Rodgers Yosh Nijiman Aaron Rodgers Oren Burks Lucas Patrick TEAM OPPONENTS	FUM 2 3 2 2 1 1 1 1 1 2 0 3 0 0 0 8 19	LST 1 1 1 1 1 1 1 1 1 1 1 0 0 0 0 0 0 0 0	FI 0 0 0 0 0 0 0 0 0 0 0 0 0 0 0 0 0 0 0		REC 0 2 0 1 0 0 0 1 1 1 1 2 1 1 1 0 8	16	0 0 0 0 0 0 0 0 0 0 0 0 0 0 0 0 0
EUMBLES Aaron Jones Jordan Love Aaballoo Randal Cobb Marcedes Lewis Preston Smith Amari Rodgers Yosh Nijman Aaron Rodgers Oren Burks LIEM Patrick LIEM Patrick LIEM Patrick POPPONENTS PUNTING	FUM 2 3 2 1 1 1 1 1 2 0 3 0 0 3 0 0 18 19 NO.	LST 1 1 1 1 1 1 1 1 1 0 0 0 0 0 0 0 0 0 0 0 0 0	FI 0 0 0 0 0 0 0 0 0 0 0 0 0 0 0 0 0 0 0		REC 0 2 0 1 0 0 0 1 1 1 2 1 1 2 1 1	LG 82	TD 0 0 0 0 0 0 0 0 0 0 0 0
EUMBLES Aaron Jones Jordan Love Juwann Winfree AJ Dillon Randall Cobb Marcedes Lewis Marcedes Lewis Marcedes Lewis Preston Smith Arnari Rodgers Yosh Nijmadrs Aaron Rodgers QPPONENTS PUNTING Corey Bojorquez TEAM	FUM 2 3 2 1 1 1 1 1 2 0 3 0 0 0 8 19 NO. 53 2 53 2	LST 1 1 1 1 1 1 1 0 0 0 0 0 0 0 0 0 0 0 0 0	FI 0 0 0 0 0 0 0 0 0 0 0 0 0 0 0 0 0 0 0	TB 4 4	REC 0 2 0 1 0 0 1 1 1 1 2 1 1 1 2 1 1 1 8 18 18	82	TD 0 0 0 0 0 0 0 0 0 0 0 0 0 0 0 0 0 0 0
EVMBLES Aaron Jones Aaron Jones Juwann Winfree AJ Dilion Randall Cobb Maliki Taylor Marcedes Lewis Preston Smith Amari Rodgers Yosh Nijiman Aaron Rodgers Oren Burks Lucas Patrick TEAM OPPONENTS PUNTING Corey Bojorquez	FUM 2 3 2 1 1 1 1 1 2 0 3 0 0 0 8 19 NO. 53 2 53 2	LST 1 1 1 1 1 1 1 1 1 0 0 0 0 0 0 0 0 0 0 0 0 0	FI 0 0 0 0 0 0 0 0 0 0 0 0 0 0 0 0 0 0 0	TB 4	REC 0 2 0 1 0 0 0 1 1 1 1 2 1 1 1 2 1 1 1 0 8 1 8		TD 0 0 0 0 0 0 0 0 0 0 0 0 0 0 0 0 0 0 0
FUMBLES Aaron Jones Jordan Love Juwann Winfree A Dillon Randall Cobb Maik Taylor Marcedes Lewis Preston Smith Amari Rodgers Yosh Nijman Aaron Rodgers Oren Burks Lucas Patrick TEAM OPPONENTS Corey Bojorquez TEAM OPPONENTS	FUM 2 3 2 1 1 1 1 1 2 0 3 0 0 18 19 NO 53 2 57 2	LST 1 1 1 1 1 1 1 1 1 1 1 1 1	FI 0 0 0 0 0 0 0 0 0 0 0 0 0 0 0 0 0 0 0	TB 4 4 3	REC 0 2 0 1 0 0 0 1 1 1 2 1 1 2 1 1 1 8 IN 18 18 25	82 67	TD 00 00 00 00 00 00 00 00 00 00 00 00 00
FUMBLES Aaron Jones Jordan Lowe Jal Dilion Randall Cobb Maliki Taylor Marcedes Lewis Preston Smith Amari Rodgers Yosh Nijiman Aaron Rodgers Oren Burks Lucas Patrick TEAM OPPONENTS PUNT RECOMPONENTS PUNT RETURNS	FUM 2 3 2 1 1 1 1 1 1 2 0 3 0 0 18 19 NO 53 2 57 2 8ET	LST 1 1 1 1 1 1 1 1 0 0 0 0 0 0 0 0 0 0 0 0 0	FI 0 0 0 0 0 0 0 0 0 0 0 0 0 0 0 0 0 0 0	TB 4 4 3	REC 0 2 0 1 0 0 0 1 1 1 1 2 1 1 1 2 1 1 8 8 IN 18 18 18 25 LON	82 67	TD 0 0 0 0 0 0 0 0 0 0 0 0 0 0 0 0 0 0 0
EUMBLES Aaron Jones Jordan Love Jordan Love Jordan Love Jordan Cob Alandail Cobb Malik Taylor Malik Taylor Marcedes Lewis Preston Smith Amari Rodgers Vosh Nijman Aaron Rodgers Oren Burks Lucas Patrick Ucas Patrick TEAM OPPONENTS PUNTINC Corey Bojorquez TEAM OPPONENTS PUNT RETURINS Amari Rodgers David Moore David Moore	FUM 2 3 2 2 1 1 1 1 1 1 1 1 2 0 0 0 0 0 0 8 19 0 0 0 8 19 0 0 0 8 19 7 2 53 2 2 2 2 2 2 2 2 2 2 2 2 2 2 2 2 2	LST 1 1 1 1 1 1 1 1 0 0 0 0 0 0 0 0 0 0 0 0 0	FI 0 0 0 0 0 0 0 0 0 0 0 0 0 0 0 0 0 0 0	TB 4 4 3 AVG 8.3 11.0	REC 0 2 0 1 0 0 1 1 1 2 1 1 1 1 1 1 1 1 1 1 1 1 2 1 1 1 2 1 1 1 2 1 1 1 2 1 1 1 2 1 1 1 2 1 1 1 2 1 1 1 2 1 1 1 2 1 2 1 2 1 2 1 1 1 1 1 1 1 2 1 2	82 67	TD 0 0 0 0 0 0 0 0 0 0 0 0 0 0 0 0 0 0 0
FUMBLES Aaron Jones Jordan Love Jordan Love Juwann Winfree AJ Dillon Randall Cobb Maircades Lewis Preston Smith Amari Rodgers Vosh Nijman Aaron Rodgers OPPONENTS PUNTING Corey Bojorquez TEAM OPPONENTS PUNTING CORP CORP CORP CORP BOJORquez PUNTING CORP BOJORquez PUNTI	FUM 2 3 2 2 1 1 1 1 1 1 2 0 3 0 0 0 18 19 NO 2 53 2 57 2 57 2 7 2 7 2 0 3 0	LST 1 1 1 1 1 1 1 1 1 1 1 0 0 0 0 0 0 0 0 0 0 0 0 0	FI 0 0 0 0 0 0 0 0 0 0 0 0 0 0 0 0 0 0 0	TB 4 4 3 AVG 8.3 11.0 0.0	REC 0 0 2 0 1 0 0 1 1 1 2 1 1 10 8 18 18 18 25 LON 23 21 0	82 67	TD 0 0 0 0 0 0 0 0 0 0 0 0 0 0 0 0 0 0 0
EUMBLES Aaron Jones Jordan Love Jordan Love Jawam Winfree Aandal Cobb Malik Taylor Marcedes Lewis Marcedes Lewis Preston Smith Amari Rodgers Oren Burks Lucas Patrick TEAM OPPONENTS PUNTINC Corey Bojorquez TEAM OPPONENTS PUNT RECURNS Amari Rodgers David Moore Chandon Sullivan Randall Cobb	FUM 2 3 2 2 1 1 1 1 1 1 1 2 0 3 0 0 0 19 NO 2 53 2 57 2 57 2 57 2 57 2 57 2 57 2 57	LST 1 1 1 1 1 1 1 1 1 1 1 1 1	FI 0 0 0 0 0 0 0 0 0 0 0 0 0 0 0 0 0 0 0	TB 4 3 8.3 11.0 0.0	REC 0 2 0 1 1 0 0 1 1 1 1 10 8 18 18 18 18 125 LON 23 21 0 0 0 0	82 67	TD 0 0 0 0 0 0 0 0 0 0 0 0 0 0 0 0 0 0 0
EUMBLES Aaron Jones Jordan Love Aaron Vinfree A Dillon Randall Cobb Maike Taylor Marcedes Lewis Preston Smith Arnari Rodgers Yosh Nijman Aaron Rodgers Yosh Nijman Aaron Rodgers OPPONENTS PUNTING Corey Bojorquez TEAM OPPONENTS PUNTRETURNS Amari Rodgers David Moore Chandon Sullivan Randall Cobb Maiki Taylor	FUM 2 3 2 1 1 1 2 1 1 2 3 0 0 0 0 0 0 0 0 53 2 57 2 57 20 3 0 1 1	LST 1 1 1 1 1 1 1 1 1 1 1 1 0 0 0 0 0 0 0 0 0 0 0 0 0	FI 0 0 0 0 0 0 0 0 0 0 0 0 0 0 0 0 0 0 0	TB 4 4 3 11.0 0.0 0.0	Image: Non-State State Image: Non-State Image: Non-	82 67	TD 0 0 0 0 0 0 0 0 0 0 0 0 0 0 0 0 0 0 0
EUMBLES Aaron Jones Jordan Love Jordan Love Jawam Winfree Aandail Cobb Malik Taylor Marcedes Lewis Preston Smith Amari Rodgers Oren Burks Lucas Patrick TEAM OPPONENTS PUNTINC Corey Bojorquez TEAM OPPONENTS PUNTINC PUNTINC PUNTINC PUNTINC PUNTINC PUNTINC PUNTINC PUNTINC PUNTINC PUNTINC PUNTINC PUNTINC Chardon Sullivan Randall Cobb Malik Taylor	FUM 2 3 2 2 2 2 1 1 1 1 1 1 2 0 0 0 0 0 0 8 3 2 5 3 2 2 5 7 2 2 3 0 0 1 8 8 19 9 8 7 2 2 1 1 1 1 1 2 2 2 2 2 2 2 2 2 2 2 2	LST 1 1 1 1 1 1 1 1 1 1 0 0 0 0 0 0 0 0 0 0 0 0 0	F 0 0 0 0 0 0 0 0 0 0 0 0 0 0 0 0 0 0 0	TB 4 4 3 11.0 0.0 0.0 0.0 0.0	Image: Non-State Image: Non-State<	82 67 G	TD 0 0 0 0 0 0 0 0 0 0 0 0 0 0 0 0 0 0 0
FUMBLES Aaron Jones Jordan Love Jordan Love Jowann Winfree AJ Dillon Randall Cobb Marcedes Lewis Preston Smith Amari Rodgers OPPONENTS PUNT NG Corey Bojorquez TEAM OPPONENTS PUNT RETURNS PArair Rodgers David Moore Chandon Sullivan Randall Cobb Maik Taylor TEAM OPPONENTS	FUM 2 3 2 2 2 2 1 1 1 2 2 2 1 1 1 1 2 0 1 1 20 3 0 0 1 1 25 21 21 25 21 <th< td=""><td>LST 1 1 1 1 1 1 1 1 1 1 1 1 0 0 0 0 0 0 0 0 0 0 0 0 0</td><td>F 0 0 0 0 0 0 0 0 0 0 0 0 0 0 0 0 0 0 0</td><td>TB 4 4 3 AVG 8.3 11.0 0.0 0.0 0.0 0.0 0.0 12.8</td><td>REC 0 0 2 0 1 1 0 1 1 1 1 18 18 18 25 LON 23 0 0 0 0 23 976</td><td>82 67 G</td><td>TD 0 0 0 0 0 0 0 0 0 0 0 0 0 0 0 0 0 0 0</td></th<>	LST 1 1 1 1 1 1 1 1 1 1 1 1 0 0 0 0 0 0 0 0 0 0 0 0 0	F 0 0 0 0 0 0 0 0 0 0 0 0 0 0 0 0 0 0 0	TB 4 4 3 AVG 8.3 11.0 0.0 0.0 0.0 0.0 0.0 12.8	REC 0 0 2 0 1 1 0 1 1 1 1 18 18 18 25 LON 23 0 0 0 0 23 976	82 67 G	TD 0 0 0 0 0 0 0 0 0 0 0 0 0 0 0 0 0 0 0
EVHILES Aaron Jones Johan Jones Johan Jones Johan Jones Johan Johan Al Dilion Maria Kaylor Marcedes Lewis Preston Smith Amari Rodgers Oren Burks Lucas Patrick TEAM OPPONENTS PUNT RECOMPONENTS PUNT RECOMPONENTS	FUM 2 3 2 2 2 2 1 1 1 1 1 2 2 2 3 0 0 1 1 8 3 0 0 1 1 8 53 2 57 2 57 2 0 1 1 1 2 57 2 57 2 53 2 2 57 2 2 2 2 2 2 2 2 2 2 2 2 2 2 2 2	LST 1 1 1 1 1 1 1 1 1 1 1 1 1	FI 0 0 0 0 0 0 0 0 0 0 0 0 0	TB 4 4 3 11.0 0.0 0.0 0.0 0.0 0.0 0.0 0.0 0.0 0.	Image: Non-State State St	82 67 G	TD 0 0 0 0 0 0 0 0 0 0 0 0 0 0 0 0 0 0 0
EUMBLES Aaron Jones Jordan Love Jordan Love Juwann Winfree Juwann Winfree Au Dillon Randal Cobb Randal Cobb Marsten Smith Press Amar Rodgers Aron Runars Aron Runars Aron Runars Aron Runars Aron Runars Putate Corey Bojorquez TEAM OPPONENTS PUTATER David Moore Chandon Sullivan Redik Teolob Marsten OPPONENTS EAMORE Cobb Ruliva Ru	FUM 2 3 2 2 2 1 1 1 1 1 2 2 0 0 0 1 8 53 2 57 2 0 1 1 2 57 2 0 3 0 0 1 1 2 57 2 0 3 0 0 1 1 1 1 2 0 2 2 2 2 1 1 1 1 1 2 2 2 2	LST 1 1 1 1 1 1 1 1 1 1 1 0 0 0 0 0 0 0 0 0 0 0 0 0	F 0 0 0 0 0 0 0 0 0 0 0 0 0 0 0 0 0 0 0	TB 4 3 AVG 8.3 11.0 0.0 0.0 0.0 0.0 0.0 0.0 0.0 0.0 0.	REC 0 0 2 0 1 1 0 1 1 1 1 1 1 1 2 1 1 1 2 1 1 1 2 10 0 23 21 0 0 0 0 23 971 LONG 41	82 67 G	TD 0 0 0 0 0 0 0 0 0 0 0 0 0 0 0 0 0 0 0
EVIBLES Aaron Jones Johanove Aaron Jones Johanove Suviann Winfree Al Dilion Randall Cobb Malik Taylor Marcedes Lewis Preston Smith Aaron Rodgers Yosh Nijman Aaron Rodgers Ucusa Patrick Ucusa Patrick Ucusa Patrick Ucusa Patrick Corey Bojorquez TEAM OPPONENTS PUNT REUTURS Amari Rodgers David Moore Chandon Sullivan Randall Cobb Malik Taylor TEAM OPPONENTS EXAMPLE Kylin Hill Kylin Hill Mara Rodgers	FUM 2 3 2 2 2 1 1 1 1 1 1 1 2 2 3 0 0 8 3 2 5 3 2 5 7 2 5 7 2 2 1 1 1 1 2 5 3 2 2 1 1 1 1 1 2 5 3 2 2 2 1 1 1 1 1 2 2 2 2 1 1 1 1 1 1 2 2 2 2 2 1 1 1 1 1 1 2 2 2 2 2 1 1 1 1 1 1 2 2 2 2 2 1 1 1 1 1 1 2 2 2 2 2 1 1 1 1 1 1 2 2 2 2 2 1 1 1 1 1 1 2 2 2 2 2 1 1 1 1 1 1 2 2 2 2 2 1 1 1 1 1 1 2 2 2 2 2 1 1 1 1 1 1 2 2 2 2 1 1 1 1 1 2 2 2 2 2 1 1 1 1 1 2 2 2 2 2 1 1 1 1 1 2 2 2 2 1 1 1 1 1 2 2 2 2 2 3 0 0 0 0 0 0 0 0 0 0 0 0 0 0	LST 1 1 1 1 1 1 1 1 1 1 1 1 1	FI 0 0 0 0 0 0 0 0 0 0 0 0 0 0 0 0 0 0 0	TB 4 4 3 AVG 8.3 11.0 0.0 0.0 0.0 0.0 0.0 0.0 0.0 0.0 0.	N N 1 1 1 1 1 1 1 1 10 8 18 18 18 18 10 0 0 0 0 0 0 0 10 23 971 LONG 41 27	82 67 G	TD 0
EUMBLES Aaron Jones Jordan Love Jordan Love Jordan Love Aublion Randal Cobb Randal Cobb Marcedex Smith Prestor Smith Amar Rodgers Aaron Rodgers Aaron Rodgers Corey Bojorquez TEAM OPPONENTS PUNT HOUS Carey Bojorquez TEAM OPPONENTS PUNT HOUS David Moore Chandon Sullivan Randal Cobb Maik Taylor	FUM 2 3 2 2 2 1 1 1 1 1 1 1 2 2 3 0 0 8 3 2 5 3 2 5 7 2 5 7 2 2 1 1 1 1 2 5 3 2 2 1 1 1 1 1 2 5 3 2 2 2 1 1 1 1 1 2 2 2 2 1 1 1 1 1 1 2 2 2 2 2 1 1 1 1 1 1 2 2 2 2 2 1 1 1 1 1 1 2 2 2 2 2 1 1 1 1 1 1 2 2 2 2 2 1 1 1 1 1 1 2 2 2 2 2 1 1 1 1 1 1 2 2 2 2 2 1 1 1 1 1 1 2 2 2 2 2 1 1 1 1 1 1 2 2 2 2 2 1 1 1 1 1 1 2 2 2 2 1 1 1 1 1 2 2 2 2 2 1 1 1 1 1 2 2 2 2 2 1 1 1 1 1 2 2 2 2 1 1 1 1 1 2 2 2 2 2 3 0 0 0 0 0 0 0 0 0 0 0 0 0 0	LST 1 1 1 1 1 1 1 1 1 1 0 0 0 0 0 0 0 0 0 0 0 0 0	FI 0 0 0 0 0 0 0 0 0 0 0 0 0 0 0 0 0 0 0	TB 4 4 3 AVG 0.0 0.0 0.0 0.0 8.0 12.8 9 1	Image: New York New York N 0 0 1 0 0 1 1 1	82 67 G	TD 0 0 0 0 0 0 0 0 0 0 0 0 0 0 0 0 0 0 0
EUBRLES Aaron Jones Jordann Winfree Al Dilion Randall Cobb Maliki Taylor Marcedes Lewis Preston Smith Aaron Rodgers Yosh Nijman Aaron Rodgers Oren Burks Lucas Patrick TEAM OPPONENTS PUNT RECORP OPPONENTS PUNT RECORP OPPONENTS PUNT RECORPS David Moore Chandon Sullivan Randall Cobb Maliki Taylor TEAM OPPONENTS PUNT RECORPS Chandon Sullivan Randall Cobb Maliki Taylor TEAM OPPONENTS KIGKOFF RETURNS KICKOFF RETURNS	FUM 2 3 2 2 2 2 2 1 1 1 1 1 1 2 2 2 2 2 0 0 1 1 1 2 5 3 2 0 3 0 0 1 1 1 2 5 5 7 2 2 2 2 2 1 1 1 1 1 1 1 2 2 2 2 2 2 2	LST 1 1 1 1 1 1 1 1 1 1 1 1 1	FI 0 0 0 0 0 0 0 0 0 0 0 0 0 0 0 0 0 0 0	TB 4 4 3 11.0 0.0 0.0 0.0 0.0 0.0 0.0 0.0 0.0 0.	REC 0 0 2 1 1 0 0 1 1 1 1 10 1 11 1 12 1 13 18 18 18 25 25 LONG 0 0 0 0 0 23 21 10 17	82 67 G	TD 0
EUBLES Aaron Jones Jordan Ove Aaron Rodoch Maiki Taylor Marcedes Lewis Preston Smith Aaron Rodgers Vosh Nijman Aaron Rodgers Oren Burks Lucas Patrick TEAM OPPONENTS PUNT RECURNS OPPONENTS PUNT RECURNS PUNT RECURNS Amari Rodgers David Moore Chandon Sullivan Randall Cobb Maiki Taylor TEAM OPPONENTS EXAMPLE Kylin Hill Amari Rodgers Maiki Taylor TEAM OPPONENTS Kylin Hill Amari Rodgers Maiki Taylor Aaron Sullivan Randall Cobb Maiki Taylor TEAM OPPONENTS Kylin Hill Amari Rodgers Maiki Taylor TEAM OPPONENTS EXAMPLE SULL SULL SULL SULL SULL SULL SULL SU	FUM 2 3 2 2 2 2 2 1 1 1 1 1 1 1 2 2 2 2 0 0 0 0	LST 1 1 1 1 1 1 1 1 1 1 1 0 0 0 0 0 0 0 0 0 0 0 0 0	FI 0 0 0 0 0 0 0 0 0 0 0 0 0 0 0 0 0 0 0	TB 4 4 AVG 8.3 11.0 0.0 0.0 0.0 8.0 12.8 G 9 1.1 4 5 0 0	REC 0 0 2 0 1 10 0 11 2 12 1 10 8 11 2 12 1 13 18 18 18 18 18 10 0 0 0 0 23 971 10 107 32 107 10	82 67 G	TD 0 0 0 0 0 0 0 0 0 0 0 0 0 0 0 0 0 0 0
EUBBLES Aaron Jones Aaron Jones Aaron Jones Aaron Jones Al Dilion Randall Cobb Malik Taylor Marcedes Lewis Preston Smith Aaron Rodgers Oren Burks Lucas Patrick TEAM OPPONENTS PUNTING Corey Bojorquez TEAM OPPONENTS PUNTRETURNS David Moore Carey Bojorquez TEAM OPPONENTS PUNTRETURNS David Moore Chandon Sullivan Randall Cobb Mailk Taylor TEAM OPPONENTS PUNTRETURNS Corey Regers David Moore Chandon Sullivan Randall Cobb Mailk Taylor TEAM	FUM 2 3 2 2 2 2 2 2 2 2 1 1 1 1 1 1 2 0 0 0 0 0	LST 1 1 1 1 1 1 1 1 1 1 0 0 0 0 0 0 0 0 0 0 0 0 0	FI 0 0 0 0 0 0 0 0 0 0 0 0 0 0 0 0 0 0 0	TB 4 3 AVG 8.3 11.0 0.0 0.0 0.0 0.0 0.0 0.0 0.0 0.0 0.	REC 0 0 2 1 1 0 0 1 1 1 1 1 1 18 18 25 10 18 23 23 231 0 0 23 971 100 23 27 32 100 10 210 10 10 41	82 67 G	TD 000000000000000000000000000000000000
EVMBLES Aaron Jones Johan Jove Johan Jove Aaron Jones Johan Jove Johan Jove Johan Jove Johan Jove Johan Joha	FUM 2 3 2 2 2 1 1 1 1 1 1 2 0 0 0 0 0 0 0 0 0 0	LST 1 1 1 1 1 1 1 1 1 1 1 0 0 0 0 0 0 0 0 0 0 0 0 0	FI 0 0 0 0 0 0 0 0 0 0 0 0 0 0 0 0 0 0 0	TB 4 3 AVG 8.3 11.0 0.0 0.0 0.0 0.0 0.0 0.0 0.0 0.0 0.	REC 0 0 2 0 1 10 0 11 2 12 1 10 8 11 2 12 1 13 18 18 18 18 18 10 0 0 0 0 23 971 10 107 32 107 10	82 67 G	TD 0 0 0 0 0 0 0 0 0 0 0 0 0 0 0 0 0 0 0
EUMBLES Aaron Jones Jordan Love Jawann Winfree Jawann Winfree Jawann Winfree Aandail Cobb Malik Taylor Marcedes Lewis Preston Smith Amari Rodgers Oren Burks Lucas Patrick TEAM OPPONENTS PUNTINE Corey Bojorque2 TEAM OPPONENTS PUNTRUS Amari Rodgers David Moore Chandon Sullivan Randail Cobb Malik Taylor TEAM OPPONENTS EXEKOPENTS EX	FUM 2 3 2 2 2 1 1 1 1 1 1 2 2 2 2 1 1 1 2 0 0 0 0	LST 1 1 1 1 1 1 1 1 1 1 1 1 1	FI 0 0 0 0 0 0 0 0 0 0 0 0 0	TB 4 4 3 11.0 0.0 0.0 0.0 0.0 0.0 12.8 G 9 1 4 5 0 0 7.7 7.7 7	Image: Non-State State St	82 67 G	TD 000000000000000000000000000000000000
EUMBLES Aaron Jones Johan Jove Johan Jove Aaron Jones Johan Jove Johan Jove Johan Jove Johan Jove Johan Joha	FUM 2 3 2 2 2 2 1 1 1 1 1 2 0 0 0 0 0 0 0 0 0 0	LST 1 1 1 1 1 1 1 1 1 1 1 1 1	FI 0 0 0 0 0 0 0 0 0 0 0 0 0	TB 4 4 3 11.0 0.0 0.0 0.0 0.0 0.0 12.8 G 9 1 4 5 0 0 7.7 7.7 7	REC 0 0 2 0 1 1 1 1 1 1 1 1 1 18 18 18 23 23 21 0 0 0 0 23 971 27 32 100 27 32 10 17 0 41 68 40-49 4/8	82 67 G	TD 0
EUMBLES Aaron Jones Jordan Love Aaron Vinfree Juwann Winfree Juwann Winfree Aubiation Aubiation Aubiation Aubiation Aubiation Aubiation Aaron Rodgers Vosh Nijman Aaron Rodgers Vosh Nijman Aaron Rodgers Oren Burks Lucas Patrick TEAM OPPONENTS PUNTIAE OPPONENTS PUNTAG OPPONENTS PUNTAG DPONENTS PUNTAG Chardon Sullivan Randall Cobb Malik Taylor Aaron Rodgers Malik Taylor Aaron Jones Equanimeous St. Brown Jonathan Garvin TEAM OPPONENTS Fulamine Chardon Sullivan Amair Rodgers Malik Taylor Aaron Jones Equanimeous St. Brown Jonathan Garvin TEAM OPPONENTS Fulamine Deponents Hello Goals Mason Crosby TEAM	FUM 2 3 2 2 2 2 1 1 1 1 1 2 2 2 2 3 3 0 0 1 1 2 5 7 2 2 3 3 0 0 1 1 2 5 7 2 2 2 3 3 0 0 1 1 1 5 3 2 2 2 2 2 2 2 2 2 2 2 2 2 2 2 2 2 2	LST 1 1 1 1 1 1 1 1 1 1 1 1 1	FI 0 0 0 0 0 0 0 0 0 0 0 0 40.0 40.0 41.9 18 166 33 0 0 0 268 AV 199 2668 AV 199 268 30- 9.1 17.7 25 30- 9/1 9/1 9/1	TB 4 3 11:0 0.0 0.0 0.0 0.0 11:0 0.0 0.0 0.0 11:0 0.0 0.0 0.0 0.0 0.0 7.7 7.7 33	REC 0 0 2 0 1 1 0 1 1 1 1 10 1 1 23 231 0 0 233 97% 241 27 32 117 0 41 241 27 32 117 0 441 4/8	82 67 G	TD 00
EUMBLES Aaron Jones Johan Jove Johan Jove Aaron Jones Johan Jove Johan Jove Johan Jove Johan Jove Johan Joha	FUM 2 3 3 2 2 1 1 1 1 1 2 0 0 8 3 2 2 1 1 1 2 0 0 8 3 2 2 2 1 1 1 1 2 0 0 0 8 3 2 2 2 2 1 1 1 1 2 0 0 0 0 0 0 0 1 8 3 2 2 2 2 2 2 2 2 2 2 2 2 2 2 2 2 2 2	LST 1 1 1 1 1 1 1 1 1 1 1 1 0 0 0 0 0 0 0 0 0 0 0 0 0	F 0 0 0 0 0 0 0 0 0 0 0 0 0	TB 4 3 11:0 0.0 0.0 0.0 0.0 11:0 0.0 0.0 0.0 11:0 0.0 0.0 0.0 0.0 0.0 7.7 7.7 33	REC 0 0 2 0 1 0 0 1 1 10 0 1 1 10 8 11 1 10 8 11 1 12 1 13 8 141 23 232 971 10 0 233 971 10 68 40 41 27 32 107 10 41 68 40-49 4/8 5/7 5/7	82 67 G	TD 0

Mason Crosby: (396) (-) (546, 386, 516) (266, 296) (446, 446, 226, 36WL, 51WL, 40WL, 496) (396) (348, 396) (216) (40WL, 379) (42WR, 276) (546, 32LU) (456, 262, 296, 42LU) (266) (256) (356, 356, 376) (366) 0PP; 144) (436) (526) (57RU, 39WL) (428, 456) (246, 556) (516, 296) (366, 396) (236, 446, 436) (356) (376) (516) (346, 356, 276)

							,,			() (.,,	,	
PASSING	ATT	CMP	YDS	CMP%	YDS/ATT	TD	TD%	INT	INT%	LONG	SACK	LOST	RATING
Aaron Rodgers	531	366	4,115	68.9	7.7	37	7.0	4	0.8	75t	30.0	188	111.9
Jordan Love	62	36	411	58.1	6.6	2	3.2	3	4.8	62t	3.0	23	68.7
TEAM	593	402	4,526	67.8	7.6	39	6.6	7	1.2	75t	33	211	107.4
OPPONENTS	603	379	4,021	62.9	6.7	31	5.1	18	3.0	79t	39	297	86.9

TEAM STATS

WON 0, LOST 1						MATT L	AEL EL	R (1 G	AME)
	NFC D	ivisio	nal Pi	ayoff					
01/22 L 1	0-13		San	Fran	cisco			79,	32
	202	1 TEA	M ST/	ATIST	ICS				
FIDAT DAMAIA							GB	OP	
FIRST DOWNS							14 5	1	2 5
Rushing Passing							2 8		5 7
Passing Penalty							8 1		ó
Third Down-	Made/	Δtt					5/12	4/*	
Third Down						4	1.7%	36.4	
Fourth Down	-Made	Att					0/0	0	/1
Fourth Down	Efficie	ency					0.0%	0.0	
TOTAL NET YARDS							263	2	
Avg. Per Gar	ne						263.0	212	
Total Plays							54		52
Avg. Per Play	y						4.9		.1
NET YARDS RUSHING							67.0	10 106	
Avg. Per Gar Total Rushes							20		.0
Ava. Per Rus							3.4		7
NET YARDS PASSING	211						196	1	
Avg. Per Gar	ne						196.0	106	
Sacked/Yard							5/29	4/2	
Gross Yards						225 131			31
Attempts/Co	mpleti	ons					29/20 19/11		
Pct. of Comp						e	69.0%	57.9	
Had Intercep	ted					_	0		1
PUNTS/AVERAGE						5	/47.0	5/46	
Net Punting PUNT RETURN/AVG.	Averag	je					35.5 2/5.5	44 3/7	
KICKOFF RETURN/AVG.							2/5.5	3/30	
INTERCEPTION RETURN/AVG.	16					3	1/0.0	3/30	
PENALTIES/YARDS							5/25	5/4	
FUMBLES/BALL LOST							2/1		/0
TOUCHDOWNS							1		1
Rushing							1		0
Passing							0		0
Returns							0		1
EXTRA POINTS/ATTEMPTS							1/1		/1
TWO POINT CONVERSION/	ATT.						0/0		/0
FIELD GOALS/ATTEMPTS AVG. TIME OF POSSESSIO	м						1/2 30:36	29:	/2
	N								
SCORE BY PERIODS		Q1	Q		Q3	Q4		OT	PTS
TEAM		7		0	0	3		0	10
OPPONENTS		0		0	3	10		0	13
SCORING	TD	RU	PA	RT	K-PA1		2PT	S	PTS
AJ Dillon	1	1	0	0	0/0	0/0	0	0	6
Mason Crosby	0	0	0	0	1/1	1/2	0	0	4
TEAM	1	1	0	0	1/1	1/2	0	0	10
OPPONENTS	1	0	0	1	1/1	2/2	0	0	13
2-Pt Conv: TM 0-0, OPP 0-0)								

IAIS								
RUSHING	NO.		YDS	A	VG	LONG		TD
Aaron Jones	12		41		3.4	14		0
AJ Dillon	7		25		3.6	6t		1
Equanimeous St. Brown	1		1		1.0	1		0
TEAM	20		67		3.4	14		1
OPPONENTS	29		106	3	8.7	13		0
RECEIVING	TAR	NO		YDS	AVG	LOI		TD
Davante Adams	11	9		90	10.0	25		0
Aaron Jones	10	9 0		129	14.3	75		0
Dominique Dafney	2	1		0	0.0	0		0
Allen Lazard	1	1		0	0.0	0		0
Marcedes Lewis	1	ő		0	0.0	0		0
Randall Cobb	1	0		0	0.0	0		0
Josiah Deguara	27	20		225	11.3	75		0
TEAM OPPONENTS	18	11		131	11.9	24		0
INTERCEPTIONS	NO.		YDS		VG	LONG		TD
Adrian Amos	1		0		0.0	UNG 0		0
TEAM	1		Ō).0	Ŭ		0
FUMBLES	FUN		LST		FF	REC		TD
Marcedes Lewis	1		1		0	0		0
Lucas Patrick	ó		ò		ō	1		ŏ
Aaron Rodgers	1		ō		ō	ó		ŏ
TEAM	2		1		0	1		Ō
PUNTING	NO.	YDS	AVG	NET	TB	IN	LG	В
Corey Bojorquez	5	235	47.0	35.5	0	0	59	1
TEAM	5	235	47.0	35.5		0	59	1
OPPONENTS	5	234	46.8	44.6	0	2	52	0
PUNT RETURNS	RET	FC		YDS	AVG	LON	IG	TD
Amari Rodgers	2	2		11	5.5	6		0
TEAM	2	2		11	5.5	6		0
OPPONENTS	3	0		22	7.3	9		0
KICKOFF RETURNS	NO.		YDS		VG	LONG		TD
Amari Rodgers	3		66		2.0	26		0
TEAM	3		66		2.0	26		0
OPPONENTS	3		91	3	0.3	45		0
FIELD GOALS	1-19	2	0-29		-39	40-49		50+
Mason Crosby	0/0		0/0		1/2	0/0		0/0
TEAM	0/0		0/0		/2	0/0		0/0
OPPONENTS	0/0		1/1	()/0	1/1		0/0

Mason Crosby: (39B, 33G) OPP: (29G, 45G)

2-Pt Conv: TM 0-0, 0PP 0-0 SACKS: Rashan Gary 2.0, Za'Darius Smith 1.0, Kenny Clark 1.0, TM 4.0, 0PP 5.0 FUM/LOST: Marcedes Lewis 1/1, Aaron Rodgers 1/0, TM 2/1, 0PP 0/0

PASSING	ATT	CMP	YDS	CMP%	YDS/ATT	TD	TD%	INT	INT%	LONG	SACK	LOST	RATING
Aaron Rodgers	29	20	225	69.0	7.8	U	0.0	U	0.0	/5	5.0	29	91.9
TEAM	29	20	225	69.0	7.8	0	0.0	0	0.0	75	5	29	91.9
OPPONENTS	19	11	131	57.9	6.9	0	0.0	1	5.3	24	4	25	57.1

DEFENSIVE STATS

2021 REGULAR SEASON GREEN BAY PACKERS DEFENSIVE STATS (THROUGH WEEK 18)											
PLAYER	TKL.	AST.	COMB	TFL	SACKS/SK. YDS.	QBH	FR	FF	INT./YDS.	PD	
D. Campbell	101	44	145	6	2.0/8.0	6	1	2	2/15	5	
A. Amos	75	18	93	0	0.0/0.0	0	0	0	2/0	8	
K. Barnes	56	23	79	4	1.0/8.0	1	1	0	0/0	4	
D. Savage	48	15	63	2	0.0/0.0	0	0	0	2/0	9	
E. Stokes	43	12	55	0	0.0/0.0	0	0	0	1/0	14	
R. Douglas	48	4	52	1	0.0/0.0	0	0	1	5/105	13	
K. Clark	27	21	48	6	4.0/46.0	13	1	0	0/0	0	
R. Gary	27	20	47	8	9.5/71.0	28	1	2	0/0	0	
D. Lowry	24	18	42	5	5.0/42.0	9	1	0	0/0	4	
P. Smith	25	13	38	9	9.0/65.0	17	1	2	0/0	2	
T. Lancaster	15	16	31	3	0.0/0.0	0	0	0	0/0	0	
C. Sullivan	24	6	30	2	0.0/0.0	0	0	0	3/14	4	
K. King	20	7	27	0	0.0/0.0	1	0	0	1/0	3	
O. Burks	16	10	26	1	0.5/2.0	2	0	0	0/0	0	
H. Black	17	7	24	0	0.0/0.0	0	0	0	1/0	2	
T. Slaton	14	9	23	0	1.0/4.5	2	0	0	0/0	0	
K. Keke	10	13	23	1	2.5/23.0	4	0	1	0/0	3	
J. Garvin	15	4	19	1	1.5/7.5	5	0	0	0/0	0	
J. Alexander	9	4	13	0	0.0/0.0	0	0	0	1/30	3	
T. Galeai	6	5	11	1	1.0/3.0	1	0	0	0/0	0	
I. Yiadom	6	1	7	0	0.0/0.0	0	0	0	0/0	0	
W. Mercilus	3	2	5	1	1.0/7.0	2	0	0	0/0	0	
T. Summers	4	0	4	0	0.0/0.0	0	0	0	0/0	0	
L. Hamilton	2	1	3	0	0.0/0.0	2	0	0	0/0	0	
S. Jean-Charles	2	0	2	0	0.0/0.0	0	0	0	0/0	0	
C. Rivers	2	0	2	0	0.0/0.0	0	0	0	0/0	0	
A. Anderson	1	1	2	0	0.0/0.0	0	0	0	0/0	0	
J. Smith	1	0	1	0	0.0/0.0	0	0	0	0/0	0	
Z. Smith	1	0	1	0	0.0/0.0	0	0	0	0/0	0	
J. Heflin	0	1	1	0	0.0/0.0	0	0	0	0/0	0	
TOTALS	642	275	917	51	38.0/287.0	93	6	8	18/164	74	

DEFENSIVE SCORES

INT (2) (2:01) (Shotgun) M.Stafford pass short left intended for C.Kupp INTERCEPTED by R.Douglas at LA 33. R.Douglas for 33 yards. vs. LAR (11/28/21) (5:09) (Shotgun) J.Fields pass short left intended for D.Mooney INTERCEPTED by R.Douglas at GB 45. R.Douglas for 55 yards. vs. CHI (12/12/21)

FR (0) Safety (0)

SPECIAL TEAMS BIG PLAYS
 (6:52) C.Bojorquez punts 48 yards to ARZ 3, Center-H.Bradley, downed by GB T.Summers. Green Bay challenged the kick downed ruling, and the play was REVERSED.
 C.Bojorquez punts 38 yards to ARZ 13, Center-H.Bradley. R.Moore MUFFS catch,
 RECOVERED by GB-T.Summers at ARZ 3. @ ARI (10/28/21)
 (5:02) C.Bojorquez punts 53 yards to LA 15, Center-S.Wirtel, J.Koski to LA 28 for 13
 yards (D.Dafney, S.Jean-Charles). FUMBLES (D.Dafney), RECOVERED by GB-K.Barnes at
 LA 28, K.Barnes to LA 27 for 1 yard (B.Howell), vs. LAR (11/28/21)
 REGULAR SEASON DEFENSIVE AND SPECIAL TEAMS STATISTICS ARE BASED ON PRESS BOX STATISTICS.

DEFENSIVE STATS

2021 POSTSEASON GREEN BAY PACKERS DEFENSIVE STATS (THROUGH WEEK 2)

				(IIIIIOO)						
PLAYER	TKL.	AST.	COMB	TFL	SACKS/SK. YDS.	QBH	FR	FF	INT./YDS.	PD
P. Smith	6	3	9	0	0.0/0.0	0	0	0	0/0	0
D. Campbell	6	1	7	0	0.0/0.0	0	0	0	0/0	1
K. Barnes	4	3	7	1	0.0/0.0	0	0	0	0/0	0
K. Clark	4	2	6	1	1.0/6.0	2	0	0	0/0	0
A. Amos	3	2	5	0	0.0/0.0	1	0	0	1/0	1
R. Gary	4	0	4	3	2.0/10.0	3	0	0	0/0	0
E. Stokes	3	1	4	0	0.0/0.0	0	0	0	0/0	0
R. Douglas	2	2	4	0	0.0/0.0	0	0	0	0/0	1
D. Lowry	1	3	4	0	0.0/0.0	0	0	0	0/0	1
C. Sullivan	3	0	3	1	0.0/0.0	0	0	0	0/0	0
H. Black	1	1	2	0	0.0/0.0	0	0	0	0/0	0
T. Lancaster	1	0	1	0	0.0/0.0	0	0	0	0/0	0
T. Slaton	1	0	1	1	0.0/0.0	0	0	0	0/0	0
Z. Smith	1	0	1	1	1.0/9.0	1	0	0	0/0	0
K. King	0	1	1	0	0.0/0.0	0	0	0	0/0	0
TOTALS	40	19	59	8	4.0/25.0	7	0	0	1/0	4

INT	(0)

FR (0)

Safety (0)

SPECIAL TEAMS BIG PLAYS

DEFENSIVE SCORES

FR (0)

POSTSEASON DEFENSIVE AND SPECIAL TEAMS STATISTICS ARE BASED ON PRESS BOX STATISTICS.

SPECIAL TEAMS STATS

			2021 REGL	ILAR SEASON SPECIAL T	AMS STATS			
PLAYER	TACKLES	SOLO	ASSISTS	FOR FUMBLES	FUMBLE REC	BLKD FG	BLKD PAT	BLKD PUNT
Henry Black	14	11	3	1	0	0	0	0
Oren Burks	10	8	2	0	1	0	0	0
Equanimeous St. Brown	7	5	2	0	0	0	0	0
Shemar Jean-Charles	6	3	3	0	0	0	0	0
Tyler Davis	5	4	1	0	0	0	0	0
Rasul Douglas	5	4	1	0	0	0	0	0
Ty Summers	5	4	1	0	1	0	0	0
Dominique Dafney	3	2	1	1	0	0	0	0
Isaac Yiadom	3	3	0	0	0	0	0	0
Krys Barnes	2	2	0	0	1	0	0	0
Kevin King	2	1	1	0	0	0	0	0
Isaiah McDuffie	2	0	2	0	0	0	0	0
Amari Rodgers	2	2	0	0	1	0	0	0
Malik Taylor	2	1	1	0	0	0	0	0
Corey Bojorquez	1	1	0	0	0	0	0	0
De'Vondre Campbell	1	1	0	0	0	0	0	0
Mason Crosby	1	1	0	0	0	0	0	0
Shawn Davis	1	0	1	0	0	0	0	0
AJ Dillon	1	1	0	0	0	0	0	0
Innis Gaines	1	0	1	0	0	0	0	0
Tipa Galeai	1	1	0	0	0	0	0	0
Kylin Hill	1	1	0	0	0	0	0	0
Allen Lazard	1	1	0	0	0	0	0	0
Vernon Scott	1	1	0	0	0	0	0	0
Chandon Sullivan	1	1	0	0	0	0	0	0
Steven Wirtel	1	1	0	0	0	0	0	0
T.J. Slaton	0	0	0	0	0	1	0	0
2021 TOTALS	80	60	20	2	4	1	0	0
OPPONENTS	58	44	14	1	5	2	0	0

	2021 POSTSEASON SPECIAL TEAMS STATS												
PLAYER	TACKLES	SOLO	ASSISTS	FOR FUMBLES	FUMBLE REC	BLKD FG	BLKD PAT	BLKD PUNT					
Oren Burks	2	1	1	0	0	0	0	0					
Equanimeous St. Brown	1	1	0	0	0	0	0	0					
Josiah Deguara	1	1	0	0	0	0	0	0					
Rasul Douglas	1	1	0	0	0	0	0	0					
Kevin King	1	1	0	0	0	0	0	0					
Isaiah McDuffie	1	1	0	0	0	0	0	0					
2021 TOTALS	7	6	1	0	0	0	0	0					
OPPONENTS	5	5	0	0	0	1	0	1					

OFFENSE - TEAM STATS - GAME-BY-GAME

bashing 2 5 5 9 4 10 2 11 6 10 4 5 7 4 8 11 10 16 10 17 15 25 Bearly 10 9 11 15 5 9 4 2 14 12 14 11 19 10 9 10 13 14 12 MEMD 20WS 30 11 15 5 9 4 2 14 12 14 10 10 1 14 2 1 10 1 1 2 1 10 1 1 2 1 10 1 1 1 4 3 10 3 3 3 3 3 3 10 3 11 11 10 10 10 10 10 10 10 10 10 10 10 10 10 10																			
00 00<		00/40	00/00	00/00							_				10/40	10/05	01/00	01/00	
NO DET SF PIT CIM VMA API KC SEA MIN LA CH BA CLE MIN DET Deal Total Mushing 14 25 5 9 4 10 2 11 10 2 11 10 10 11 15 23 75 Sensing 3 4 3 1 10 2 11 10 11 1 13 15 23 7			09/20		10/03			10/24			11/14		11/28	12/12		12/25	01/02		
HINT DOWNS Image Image <thimage< th=""> Image</thimage<>			DFT		PIT		-	WAS			SEA		LAR	CHI		CLE	MIN		Totals
Oral 14 25 21 21 21 21 21 27 26 19 29 26 37 Obsissing 9 16 13 13 16 10 11 10 11 10 11 10 11 11 11 15 235 Obsissing 9 16 13 11 10 11	FIRST DOWNS	140	DEI	01		0114	UIII	11110	7411	NO	OLA	IVIIIV	L/III	UIII	DITL	ULL	I.VIIII V	DET	Totalo
bashing 2 5 5 9 4 10 2 11 6 10 4 5 7 4 8 11 10 16 10 10 17 15 55 5 55 9 4 2 1 10 9 10 13 14 12 14 12 14 11 19 10 9 10 13 14 12 10 11 15 5 9 4 2 10 11 10 11 10 11 10 1 10 10 1 10<	Total	14	25	21	23	21	22	19	24	19	22	21	21	27	26	19	29	22	375
sasing 9 16 13 13 16 10 11 10 16 14 19 20 10 17 1	Rushing	2	5	5	9	4	10	2	11	6	10	4	5	7	4	8	11	6	109
Hard DotWiss thempts 10 9 11 15 11 8 12 14 12 14 17 7 7 10 9 10 13 14 20 browridd brementage 10.0%55.6%45.5%60.0%36.4% 25.0% 50.0% 42.9% 50.7%50.0%63.6%3.8%.4% 0.0% 55.6% 30.0% 53.8%.57.1%43.6% 88.8% OUTH DOUMS browridd 2 0 0 1 1 4 3 1 0 2 1 0 1 1 2 2 0 0 1 1 2 2 0 0 1 </td <td>Passing</td> <td>9</td> <td>16</td> <td>13</td> <td>13</td> <td>16</td> <td>10</td> <td>16</td> <td>10</td> <td>11</td> <td>10</td> <td>16</td> <td>14</td> <td>19</td> <td>20</td> <td>10</td> <td>17</td> <td>15</td> <td>235</td>	Passing	9	16	13	13	16	10	16	10	11	10	16	14	19	20	10	17	15	235
Itternings 10 9 11 15 9 4 2 14 11 12 14 11 19 10 9 10 9 10 13 15 5 9 4 2 6 6 7 7 4 10 10 1 1 2 7 7 4 5 5 30 7 8 88 OURTH DOWNS 3 0 1 1 1 2 2 1 0 1 1 2 2 0 0 0 1 1 1 2 2 0 0 0 10 0 1 1 1 1 10 1 13 30 0 10<	Penalty	3	4	3	1	1	2	1	3	2	2	1	2	1	2	1	1	1	31
Dame Dame <thdame< th=""> Dame Dame <thd< td=""><td>THIRD DOWNS</td><td></td><td></td><td></td><td></td><td></td><td></td><td></td><td></td><td></td><td></td><td></td><td></td><td></td><td></td><td></td><td></td><td></td><td></td></thd<></thdame<>	THIRD DOWNS																		
Damage Domesto 694-45 5960 0.936 44 25 09 50.074 4 2.94 16 796 50 0.936 47 30.87 30.074 55 694 30.07 53.87 57.1443.97 CDUTH DOWNS Remains Damage Damage <td>Attempts</td> <td>10</td> <td></td> <td>11</td> <td></td> <td></td> <td></td> <td>12</td> <td>14</td> <td></td> <td></td> <td>11</td> <td></td> <td></td> <td></td> <td></td> <td></td> <td></td> <td>202</td>	Attempts	10		11				12	14			11							202
OURTHOWNS O	Converted																		
httenpts 3 0 1 1 1 4 3 1 0 2 1 0 1 1 2 2 0 0 1<	Percentage	10.0%	55.6%	45.5%	60.0%	36.4%	25.0%	50.0%	42.9%	16.7%	50.0%	63.6%	36.8%	40.0%	55.6%	30.0%	53.8%	57.1%	43.6%
Dame Dame <th< td=""><td>FOURTH DOWNS</td><td></td><td></td><td></td><td></td><td></td><td></td><td></td><td></td><td></td><td></td><td></td><td></td><td></td><td></td><td></td><td></td><td></td><td></td></th<>	FOURTH DOWNS																		
Partentage 66.7% 0 0.0%	Attempts																		
OT. OFFENSE tet Yards 229 323 353 367 466 323 304 335 301 393 467 399 449 346 311 481 378 6,107 Mays 4.4 5.3 6.0 5.7 7.6 7.7 5.6 6.8 5.7 6.8 5.7 5.8 7.4 6.5 5.6 6.8 5.7 6.8 5.7 5.8 7.6 6.6 1.7 7.5 7.7 5.7 5.6 8.6 5.7 5.8 7.6 7.6 7.7 6.7 5.7 5.8 7.6 7.7 6.7 5.7 5.7 5.7 5.7 5.7 5.7 5.8 7.6 7.7 7.7 7.7 7.7 7.7 7.7 7.7 7.7 7.7 7.7 3.7 3.7 3.8 5.7 3.8 7.3 3.8 5.7 3.8 7.3 3.8 5.7 3.8 7.8 3.8 3.7 3.8 3.7																			
Let Yards 229 323 353 367 466 325 301 335 307 399 499 499 499 499 499 499 499 499 499 499 499 499 499 50 55 57 57 57 67 67 65 75 57 <		66.7%	0	0.0%	0.0%	0	100.0%	100.0%	50.0%	66.7%	0.0%	0	100.0%	100.0%	0	100.0%	0.0%	50.0%	59.1%
Tays 52 61 59 72 63 72 60 70 54 78 64 59 58 74 66 59 58 74 66 59 58 74 66 59 58 74 66 57 53 33 72 60 70 54 78 64 59 58 74 65 57 53 USHIMC 43 96 100 131 133 154 57 151 122 100 32 24 25 24 25 24 25 43 43 43 23 50 29 20 20 27 43 34 47 48 43 44 43 43 45 37 31 34 42 35 503 507 32 29 23 43 24 43 43 43 43 43 43 43 43 43																			
Yay. 4.4 5.3 6.0 5.1 7.4 5.7 5.7 4.7 5.0 5.6 8.6 5.1 6.9 5.9 5.4 6.5 5.7 5.8 USH 15 31 22 31 15 34 25 32 19 32 24 25 3.8 4.5 5.4 4.5 4.3 Vap./Att 15 32 24 25 3.8 4.5 5.0 3.8 4.5 4.5 4.3 Vap./Att 2.9 1.4 4.0 6.0 1 1 0 0 0 0 2.4 4.5 4.5 4.33 Vap./Att 15 2.2 2.0 2.7 17 2.7 2.2 10 1 0																			
All Shine All Shine <t< td=""><td></td><td></td><td></td><td></td><td></td><td></td><td></td><td></td><td></td><td></td><td></td><td></td><td></td><td></td><td></td><td></td><td></td><td></td><td></td></t<>																			
ier Yards 43 96 100 131 133 154 57 151 122 106 95 92 110 60 174 122 140 bush. Att. 15 31 25 33 22 31 34 25 33 50 29 20 24 25 24 32 24 33 50 29 20 250 38 4.4 4.9 33 50 29 20 250 38 4.5 4.3 4.5 4.3 Vass 166 27 23 20 27 177 27 22 19 23 23 23 24 417 4179 297 31 44 42 490 20 27 430 20 0		4.4	5.5	0.0	J.I	7.4	J.1	5.7	4./	5.0	J.0	0.0	J.I	0.9	J.9	5.4	0.0	5.7	3.0
sush. Att. 15 31 25 33 22 31 15 34 42 53 23 19 32 24 25 24 25 24 25 24 25 24 25 24 25 24 25 24 25 24 25 24 25 24 25 24 25 24 24 412 27 21 27 22 19 23 23 26 27 30 21 25 23 20 27 463 30 20 21 25 33 22 24 42 30 30 10 10 10 27 463 30 30 00 00 00 10 30 21 30 21		13	96	100	191	132	15/	57	151	122	106	95	02	110	96	100	17/	122	1 000
yag. Att. 2.9 3.1 4.0 6.0 5.0 3.8 4.4 4.9 3.3 5.0 2.9 5.0 3.8 4.5 5.4 4.5 4.3 ABSIM iter Yards 3.6 2.7 2.33 3.6 3.9 2.3 3.5 3.7 3.4 3.7 3.3 4.5 3.4 4.4 4.9 3.3 4.5 3.7 3.4 3.7 3.3 4.5 3.7 3.4 4.7 3.3 4.5 3.7 3.4 4.7 3.4 3.7 3.3 4.5 3.7 3.4 4.7 2.2 1.9 2.3 2.3 2.5 2.3 2.4 4.4 4.4 4.4 4.0 0.0 <																			
ASSING let Yards 186 227 253 236 333 169 247 184 179 287 372 307 320 250 202 307 256 4,311 Uterprises 35 27 33 36 321 35 37 34 37 33 44 25 593 Dompletions 20 22 23 20 27 17 27 22 19 23 28 29 23 24 31 24 402 Trices Yards 201 255 261 248 344 195 274 184 190 20 3.0 0.0 0.0 0 <td< td=""><td></td><td></td><td></td><td></td><td></td><td></td><td></td><td></td><td></td><td></td><td></td><td></td><td></td><td></td><td></td><td></td><td></td><td></td><td></td></td<>																			
iet Yards 186 227 253 236 333 169 247 184 170 287 372 307 320 250 202 200 205 593 brompletions 20 22 20 20 7 17 27 22 19 23 23 207 34 37 33 45 37 31 34 42 35 593 onces Yards 201 25 281 244 444 495 274 184 190 202 307 341 268 202 377 4 372 337 30 30 0.0 0.0 10 10 11 15 24 425 24 45 24 48 43 48 48 48 48 45 44 45 44 45 44 45 44 45 44 45 44 45 45 48 48 4	-	2.0						2.0			2.0	2.0			2.0				
Hempts 35 27 33 36 39 23 35 37 34 37 33 45 37 31 34 42 35 533 Jompletions 20 22 23 20 27 17 27 22 19 23 28 29 23 24 31 24 40 27 Joras Yards 201 25 261 248 344 195 274 144 190 292 355 307 341 268 202 307 272 4,521 gacked 20 30 30 10 10 10 10 10 20 21 18 0 0 0 0 0 11 12 20 21 18 0 0 0 0 0 11 17 27 22 19 22 24 25 24 35 35 36 36	Net Yards	186	227	253	236	333	169	247	184	179	287	372	307	320	250	202	307	256	4,315
Completions 20 22 23 20 27 17 27 22 19 23 23 28 29 23 24 31 24 402 Tress Yards 20 0 0 1 0 0 0 1 1 0	Attempts																		
Intercepted 2 0 0 0 1 1 0 <th< td=""><td>Completions</td><td></td><td></td><td></td><td></td><td></td><td></td><td></td><td></td><td></td><td></td><td></td><td></td><td></td><td></td><td></td><td></td><td></td><td></td></th<>	Completions																		
Strards 201 255 261 248 344 195 274 184 190 292 385 307 341 268 202 307 272 4,521 Garded 2.0 3.0 1.0 2.0 1.0 1.0 1.0 2.0 1.0 2.0 1.0 2.0 1.0 2.0 1.0 2.0 1.0 2.0 2.0 1.0 2.0 2.0 2.0 2.0 3.0 3.0 0.0 1.0	Intercepted																		
fards Lost 15 28 8 12 11 26 27 0 11 5 13 0 21 18 0 0 16 211 DUMACES Sushes 15 34 25 32 28 29 23 24 31 24 402 Orapletions 20 22 23 20 27 17 27 22 19 23 28 29 23 24 31 24 402 Orapletions 9 10 10 11 19 9 9 13 11 9 10 11 17 17 27 22 3 42 56 42 60 53 48 33 3 8 33 3 8 33 1 11 17 14 16 13 10 10 10 10 10 10 10 10 10 10 10 </td <td>Gross Yards</td> <td></td> <td>4,526</td>	Gross Yards																		4,526
Diverses 15 31 25 33 22 31 15 34 25 32 19 32 24 25 24 32 27 446 Completions 20 22 23 20 27 17 27 22 19 23 28 29 23 24 31 24 402 Cotals 35 53 48 63 49 48 42 56 44 55 42 60 53 48 63 51 648 Cotal Drives 9 10 10 11 3 9 9 10 19 9 13 11 9 10 11 1 10 69 Cotals 33 50 87 25 10 51 36 60 19 43 92 32 30 76 29 5 0 678 Const 1	Sacked																		33.0
hushes 15 31 25 33 22 31 15 34 25 32 19 32 24 25 24 32 27 44 Completions 20 22 23 20 27 17 27 22 19 23 23 24 23 24 31 24 402 Cotals 35 53 48 48 44 56 44 55 42 60 53 48 48 60 51 88 3 3 8 3 1 9 10 11 11 17 17 Verber 33 50 87 32 3 4 7 4 3 8 3 3 1 0 0 2 18 Verber 1 0 1 0 0 1 0 1 10 0 0 0 1 0	Yards Lost	15	28	8	12	11	26	27	0	11	5	13	0	21	18	0	0	16	211
Dompletions 20 22 23 20 27 17 27 22 19 23 23 28 29 23 24 31 24 402 Otals 35 53 48 53 49 48 42 56 44 55 42 60 53 48 48 63 51 84 Otal Drives 9 10 11 11 9 9 10 13 1 9 10 11 17 77 YenALTIES 7 3 2 3 5 60 19 43 92 32 30 76 29 5 0 678 VIMBLES 7 3 2 3 6 10 1 0 0 1 0 0 1 0 0 1 0 0 0 1 0 0 0 0 0 0 0	ADVANCES																		
Totals 35 53 48 53 49 48 42 56 44 55 42 60 53 48 48 63 51 848 Cotal Drives 9 10 10 10 9 9 13 11 9 10 11 10 0 69 32 32 30 76 29 5 0 678 Umber 1 0 0 1 0 0 2 2 3 3 3 3 3 3 3 3 3 3 3 3 3 3 3 3 3 4 3 2 2	Rushes																		
Total Drives 9 10 10 11 13 9 9 10 10 9 9 13 11 9 10 11 11 174 EMAILES 33 5 5 7 3 2 3 4 7 4 3 8 3 3 8 3 1 0 69 arads 33 50 87 25 10 51 36 60 19 43 8 3 3 8 3 1 0 60 27 10 10 0 0 1 0 0 0 1 0 0 0 0 11 0 0 0 0 1 0 1 3 2	Completions																		
Odd Odd <td></td>																			
humber 5 5 7 3 2 3 4 7 4 3 8 3 3 8 3 1 0 69 ards 33 50 87 25 10 51 36 60 19 43 92 32 30 76 29 5 0 678 UMBLES umber 1 0 1 1 0 0 1 0 0 1 0 0 1 0 0 1 0 0 1 0 0 1 0 0 1 0 0 1 63 52 1 1 0		9	10	10	11	13	э	9	10	10	э	9	١ð		э	10		11	174
Tards 33 50 87 25 10 51 36 60 19 43 92 32 30 76 29 5 0 678 UMBLES humber 1 0 1 1 0 0 2 2 3 1 1 3 1 0 1 10 10 10 10 10 10 10 10 10 10 10 10 10 10		5	5	7	2	2	2	4	7	4	2	0	2	2		2	4	0	60
TUMBLES Jumber 1 0 1 1 0 0 2 2 3 1 1 3 1 0 0 2 1 Lost 1 0 1 1 0 0 1 0 0 1 1 0 0 0 1 0 0 0 1 0 0 0 0 1 0 0 0 0 1 0 0 0 0 1 0 0 0 0 1 0 0 0 1 0 0 0 0 0 1 0 0 0 0 0 0 0 0 0 0 0 0 0 0 1 3 1 1 3 1 1 3 1 1 3 1 1 1 1 1 1 1 1 1 <th1< th=""> 1 1</th1<>																			
Number 1 0 1 1 0 0 1 0 0 2 2 3 1 1 3 1 0 0 0 1 0 0 0 1 0 <td></td> <td>- 55</td> <td>50</td> <td>07</td> <td>25</td> <td>10</td> <td>51</td> <td>30</td> <td>00</td> <td>15</td> <td>40</td> <td>52</td> <td>52</td> <td>30</td> <td>10</td> <td>25</td> <td>J</td> <td>0</td> <td>070</td>		- 55	50	07	25	10	51	30	00	15	40	52	52	30	10	25	J	0	070
nost 1 0 0 1 0 1 0 1 0 1 0 1 0 1 0 0 1 0 0 0 0 0 0 1 6 VMTING fards 176 140 164 138 67 168 139 154 217 140 102 212 171 146 235 63 35 2,467 Vunts 4 3 3 3 3 4 3 2 5 4 3 2 5 4 3 2 5 4 3 2 5 4 3 2 5 4 3 2 5 4 3 2 5 4 3 3 4 3 2 5 4 6 10 2 4 3 3 4 3 2 11 3 4 3 3 4		1	n	1	-	0	0	2	2	3	1	1	3	1	n	0	0	2	18
Construct Construct <t< td=""><td>Lost</td><td></td><td></td><td></td><td></td><td></td><td></td><td></td><td></td><td></td><td></td><td></td><td></td><td></td><td></td><td></td><td></td><td></td><td></td></t<>	Lost																		
Tards 176 140 164 138 67 168 139 154 217 140 102 212 171 146 235 63 35 2,463 Punts 4 3 3 3 3 3 3 4 3 2 5 4 3 5 2 1 533 64.0 43.0 2 5 4 3 5 2 1 533 64.0 43.0 2 5 4 3 5 0 40.0 43.0 41.3 21.5 56.0 46.7 45.3 46.7 42.4 42.8 48.7 47.0 31.5 50.0 46.5 SEOPINE 5 3 3 5 30 27 25 24 24 24 7 71 31 36 45 31 24 37 30 450 111 10 10 10 11 10 10			Ŭ	Ū		v	Ū		Ŭ		, ,	,		,	Ű	v	Ŭ		
Marts 4 3 3 3 2 3 3 3 4 3 2 5 4 3 5 2 1 53 Vert Avg. 40.8 43.3 7.0 41.3 32.5 45.7 46.3 46.7 48.5 46.7 70.0 32.8 10.0 42.0 41.8 21.5 35.0 46.0 aross Avg. 44.0 46.7 54.0 51.3 54.7 70.0 32.8 10.0 42.0 41.8 21.5 35.0 46.0 Sconins 3 35 30 27 25 24 24 7 71.7 31 36 45 31. 24 37 30 450 11 0 0 7 7 7 7 0 0 3 7 7 7 13 21 14 17 6 172 13 10 3 11 14 17 7		176	140	164	138	67	168	139	154	217	140	102	212	171	146	235	63	35	2,467
How 40.8 43.3 47.0 41.3 32.5 45.7 46.3 46.7 48.5 46.7 70.0 39.8 10.0 42.0 41.8 21.5 35.0 40.0 Aross Avg. 44.0 46.7 54.7 46.0 33.5 56.0 46.3 51.3 54.3 46.7 51.0 42.4 42.8 48.7 47.0 31.5 35.0 46.7 SCORING Opints 3 35 30 27 25 24 24 24 7 13 36 45.3 31 24 48.7 47.0 31 36 45.7 30 450 20 3 7 7 7 10 0 7 70 0 0 7 16 17 7 3 10 3 7 11 41.4 40 7 10 0 3 7 16 17 7 3 10 3 7 7 16 17 7 3 10 3 3 2 3 3	Punts																		
Arross Avg. 44.0 46.7 54.7 46.0 33.5 56.0 46.3 51.3 54.3 46.7 51.0 42.4 42.8 48.7 47.0 31.5 35.0 46.5 SEOPING Doints 3 35 30 27 25 24 24 24 7 71 31 36 45.5 31 24 37.3 30 450 Opints 3 35 30 27 25 24 24 24 7 71 31 36 45.5 31 24 37 30 450 22 3 7 7 16 10 7 7 16 17 7 16 17 7 10 0 3 7 3 11 31 31 11 10 31 11 31 11 31 11 11 11 11 11 11 11 11 11 11	Net Avg.											47.0							40.0
SCORING Doints 3 35 30 27 25 24 24 7 17 31 36 45 31 24 37 30 450 20 01 0 7 10 0 0 7 0 0 3 7 0 0 7 51 32 3 7 7 17 16 10 7 10 0 3 7 13 14 17 6 172 33 0 14 0 10 3 7 7 7 0 0 7 16 17 7 3 10 3 111 34 0 7 13 0 3 7 7 7 0 0 7 14 14 0 7 14 14 0 7 14 14 17 0 3 2 3 39 7 3 <td>Gross Avg.</td> <td>44.0</td> <td></td> <td></td> <td>46.0</td> <td>33.5</td> <td></td> <td>46.3</td> <td></td> <td>54.3</td> <td>46.7</td> <td>51.0</td> <td>42.4</td> <td>42.8</td> <td>48.7</td> <td>47.0</td> <td></td> <td>35.0</td> <td>46.5</td>	Gross Avg.	44.0			46.0	33.5		46.3		54.3	46.7	51.0	42.4	42.8	48.7	47.0		35.0	46.5
P1 0 7 10 0 0 7 0 0 7 3 7 51 12 3 7 7 17 16 10 7 10 0 3 7 10 10 3 7 10 10 3 7 10 10 3 7 10 10 3 7 10 10 3 7 10 10 3 7 10 10 3 7 10 10 3 7 10 10 3 7 10 10 3 7 7 7 16 17 7 3 10 3 111 10 0 1 1 0 3 7 7 14 14 0 7 10 0 3 2 3 31 111 113 10 1 1 0 1 0 1 0 1 1 1 1 1 1 1 1 1 1 1	SCORING																		
22 3 7 7 17 16 10 7 10 0 3 7 13 21 14 14 17 6 172 J3 0 14 0 10 3 7 7 7 0 0 7 13 21 14 14 17 6 172 J3 0 14 0 10 3 7 7 7 0 0 7 13 0 3 11 11 11 10 3 11	Points																		
B3 0 14 0 10 3 7 7 7 0 0 7 16 17 7 3 10 3 111 D4 0 7 13 0 3 7 7 7 14 14 10 0 7 14 14 0 7 10 0 7 14 113 D7 0<	Q1																		
$ \begin{array}{c ccccccccccccccccccccccccccccccccccc$	Q2																		
D 0	Q3																		
D Rushing 0 1 1 0 1 0 1 0 1 1 1 0 1	Q4																		
D Passing 0 4 2 2 2 2 3 2 1 0 4 2 4 3 3 2 3 39 D KO Returns 0 <td>OT TD Bushing</td> <td>-</td> <td>-</td> <td></td> <td></td> <td></td> <td></td> <td></td> <td></td> <td></td> <td>-</td> <td></td> <td></td> <td></td> <td>-</td> <td>-</td> <td></td> <td>-</td> <td></td>	OT TD Bushing	-	-								-				-	-		-	
D KO Returns 0 <t< td=""><td></td><td></td><td></td><td></td><td></td><td></td><td></td><td></td><td></td><td></td><td></td><td></td><td></td><td></td><td></td><td></td><td></td><td></td><td></td></t<>																			
Depart Returns 0																			
D Sp. Teams 0 <th< td=""><td></td><td></td><td></td><td></td><td></td><td></td><td></td><td></td><td></td><td></td><td></td><td></td><td></td><td></td><td></td><td></td><td></td><td></td><td></td></th<>																			
D Def. Returns 0 0 0 0 0 0 0 0 1 1 0 0 0 2 G Attempts 1 0 3 2 7 1 2 1 2 2 4 1 1 1 3 1 34 G Made 1 0 3 2 4 1 1 1 0 0 0 0 0 0 0 2 G Made 1 0 3 2 4 1 1 1 0 1 1 3 1 3 1 34 34 G Made 1 0 3 2 4 1 1 0 1 1 3 1 1 3 1 25 5 Safety 0 <td></td>																			
G Attempts 1 0 3 2 7 1 2 1 2 2 2 4 1 1 1 3 1 34 G Made 1 0 3 2 4 1 1 1 0 1 1 3 1 1 3 1 25 Safety 0	TD Def. Returns	0		0		0			0	0	0	0			0	0	0	0	2
G Made 1 0 3 2 4 1 1 0 1 1 3 1 1 3 1 25 Safety 0 <t< td=""><td>FG Attempts</td><td>1</td><td>0</td><td>3</td><td></td><td>7</td><td>1</td><td>2</td><td>1</td><td>2</td><td>2</td><td>2</td><td>4</td><td>1</td><td>1</td><td>1</td><td>3</td><td>1</td><td>34</td></t<>	FG Attempts	1	0	3		7	1	2	1	2	2	2	4	1	1	1	3	1	34
Altempts 0 0 0 0 0 0 0 0 0 0 2 3 2-Pt Made 0 0 0 0 0 0 0 0 0 0 1 1 0 0 2 3 2-Pt Made 0 0 0 0 0 0 0 0 1 1	FG Made																		
2-Pt Made 0 0 0 0 0 0 0 0 0 0 0 0 0 0 0 0 1 1	Safety																		
	2-Pt Attempts								· ·		· ·					•			
UP 25:24 33:25 30:08 34:41 33:59 32:17 27:06 37:35 31:33 39:09 28:59 39:40 35:00 31:10 28:19 38:33 33:39 32:5	2-Pt Made	-	-	-	-	-	-	-		-	-	-	-	-	-	-			
	ТОР	25:24	33:25	30:08	34:41	33:59	32:17	27:06	37:35	31:33	39:09	28:59	39:40	35:00	31:10	28:19	38:33	33:39	32:58

OFFENSE - TEAM STATS - GAME-BY-GAME

	2021 POSTSEASON PACKERS GAME-E	BY-GAME OFFENSE
	01/22	
	SF	Totals
	36	TUIdis
FIRST DOWNS Total	14	14
Rushing	5	5
Passing	8	8
Penalty	1	1
THIRD DOWNS	· · · · · · · · · · · · · · · · · · ·	•
Attempts	12	12
Converted	5	5
Percentage	41.7%	41.7%
FOURTH DOWNS	11.170	41.170
Attempts	0	0
Converted	ů 0	0
Percentage	ů 0	0
-		
TOT. OFFENSE	263	263
Net Yards	203 54	203 54
Plays Avg./Play	54 4.9	54 4.9
	т. 0	7.7
RUSHING	67	67
Net Yards	20	20
Rush. Att.	20 3.4	20 3.4
Avg./Att.	0.4	0.4
PASSING	196	196
Net Yards		
Attempts	29	29
Completions	20	20
Intercepted	0 225	0 225
Gross Yards	225 5.0	5.0
Sacked	5.0 29	29
Yards Lost	29	29
ADVANCES	20	20
Rushes	20 20	20 20
Completions	20 40	40
Totals	40	10
Total Drives	IU	10
PENALTIES	-	-
Number	5	5
Yards	25	25
FUMBLES		
Number	2	2
Lost	1	1
PUNTING	225	
Yards	235	235
Punts	6	6
Net Avg.	30.4 39.2	35.5 39.2
Gross Avg.	39.2	39.2
SCORING	10	10
Points	10	10
Q1	7	7
02	0	0
Q3	0	0
Q4	3 0	3 0
OT TD Bushing	0	1
TD Rushing	0	0
TD Passing TD KO Returns	0	0
TD KO Returns	0	0
TD Punt Returns TD Sp. Teams	0	0
TD Sp. Teams TD Def. Returns	0	0
FG Attempts	2	2
FG Made	1	1
Safety	0	0
2-Pt Attempts	0	0
2-Pt Made	0	0
TOP	30:36	30:36
	00100	55.00

DEFENSE - TEAM STATS - GAME-BY-GAME

			20	21 RF(GULAR	SEAS		CKERS	GAME	-BY-G		DEEEN	SF					
	09/12	09/20	09/26	10/03	10/10	10/17	10/24	10/28	11/07	11/14	11/21	11/28	12/12	12/19	12/25	01/02	01/09	
	@		@		@	@		@	@		@			@			@	
	NO	DET	SF	PIT	CIN	CHI	WAS	ARI	KC	SEA	MIN	LAR	CHI	BAL	CLE	MIN	DET	Totals
FIRST DOWNS	00	40		47	40	~	05	00		45	05	45	40		~~		40	007
Total	22 11	19 7	26 6	17 5	18 6	21 10	25 9	22 7	14 4	15 6	25 6	15 5	16 7	24 10	28 12	11 2	19 7	337 120
Rushing Passing	10	11	15	11	12	10	9 15	12	9	8	17	10	7	12	12	8	12	120
Penalty	1	1	5	1	0	1	1	3	1	1	2	0	2	2	1	1	0	23
THIRD DOWNS			-				-	-				-		-		· ·	-	
Attempts	10	9	11	11	14	11	11	10	14	15	13	13	13	13	12	12	11	203
Converted	5	4	7	4	5	4	4	4	5	7	9	4	5	7	7	2	4	87
Percentage	50.0%	44.4%	63.6%	36.4%	35.7%	36.4%	36.4%	40.0%	35.7%	46.7%	69.2%	30.8%	38.5%	53.8%	58.3%	16.7%	36.4%	42.9%
FOURTH DOWNS								-										
Attempts	2	2	0	2	2	2	4	2	2	1	0	1	1	4	1	4	3	33
Converted	2 100.0%	0	0	0 0.0%	2 100.0%	1		2	1	0	0	0 0.0%	0	2	1 100.0%	1	2	15
Percentage	100.0%	0.076	U	0.0%	100.070	30.0%	23.0%	100.0%	50.0%	0.0%	0	0.0%	0.0%	30.0%	100.070	23.0%	00.770	43.3%
TOT. OFFENSE Net Yards	322	344	298	282	367	277	430	334	237	208	408	353	347	354	408	206	404	5.579
Plays	60	56	65	58	65	57	70	55	63	59	66	61	58	67	66	52	59	1,037
Avg./Play	5.4	6.1	4.6	4.9	5.6	4.9	6.1	6.1	3.8	3.5	6.2	5.8	6.0	5.3	6.2	4.0	6.8	5.4
RUSHING																		
Net Yards	171	108	67	62	103	140	195	74	77	75	90	68	137	143	219	27	99	1,855
Rush. Att.	39	19	21	16	24	26	29	20	25	16	29	20	23	26	25	11	26	395
Avg./Att.	4.4	5.7	3.2	3.9	4.3	5.4	6.7	3.7	3.1	4.7	3.1	3.4	6.0	5.5	8.8	2.5	3.8	4.7
PASSING																		
Net Yards	151 21	236 36	231 40	220 40	264 38	137 27	235 37	260 33	160 37	133 40	318 35	285 39	210 33	211 40	189 36	179 39	305 32	3,724 603
Attempts	15	36 26	40 25	40 26	38 26	16	37 25	33 22	37 20	40 20	35 24	39 21	33 18	40 28	36 21	39 24	32 22	379
Completions Intercepted	0	1	20	1	20	1	20	22	20	20	24	1	2	20	4	0	0	18
Gross Yards	151	246	257	232	281	174	268	274	166	161	341	302	224	215	222	194	313	4.021
Sacked	0.0	1.0	4.0	2.0	3.0	4.0	4.0	2.0	1.0	3.0	2.0	2.0	2.0	1.0	5.0	2.0	1.0	39.0
Yards Lost	0	10	26	12	17	37	33	14	6	28	23	17	14	4	33	15	8	297
ADVANCES																		
Rushes	39	19	21	16	24	26	29	20	25	16	29	20	23	26	25	11	26	395
Completions	15	26	25	26	26	16	25	22	20	20	24	21	18	28	21	24	22	379
Totals Total Drives	54 9	45 9	46 10	42 11	50 12	42 8	54 10	42 8	45 11	36 10	53 9	41 14	41 12	54 9	46 10	35 11	48 11	774 174
PENALTIES	3	3	10		12	0	10	0		10	3	14	12	3	10			1/4
Number	6	9	4	5	2	7	4	7	6	5	3	4	7	8	6	3	2	88
Yards	36	78	86	34	21	54	50	, 59	33	39	25	30	41	56	38	23	15	718
FUMBLES				•.		• ·												
Number	0	2	2	1	0	1	4	2	1	0	2	2	2	0	0	0	0	19
Lost	0	1	1	1	0	0	1	1	0	0	0	2	1	0	0	0	0	8
PUNTING																		
Yards	103	107	213	102	194	161	0	166	341	274	125	205	185	42	37	296	97	2,648
Punts	2	2	4	3	5	4	0	3	6	6	3	5	4	1	1	6	2	57
Net Avg. Gross Avg.	43.0 51.5	52.5 53.5	46.8 53.3	34.0 34.0	33.0 38.8	36.3 40.3	0.0 0.0	51.3 55.3	54.3 56.8	40.8 45.7	41.7 41.7	41.0 41.0	34.3 46.3	42.0 42.0	28.0 37.0	43.8 49.3	37.0 48.5	41.9 46.5
SCORING	51.5	JJ.J	33.3	34.0	30.0	40.0	0.0	55.5	50.0	+J./	41.7	+1.0	+0.5	42.0	37.0	+5.3	+0.5	+0.3
Points	38	17	28	17	22	14	10	21	13	0	34	28	30	30	22	10	37	371
Q1	3	7	0	7	7	7	7	7	7	0	9	0	3	7	6	0	7	84
Q2	14	10	7	3	7	Ö	Ö	Ö	6	0	7	17	24	7	6	3	10	121
Q3	7	0	7	0	0	0	0	7	0	0	7	0	0	3	3	7	7	48
Q4	14	0	14	7	8	7	3	7	0	0	11	11	3	13	7	0	13	118
OT TD Duching	0 0	0 0	0 2	0	0 1	0	0 0	0	0 0	0 0	0 1	0 0	0 0	0	0 1	0	0 1	0 13
TD Rushing TD Passing	5	2	2	1	2	1	1	3 0	1	0	3	3	2	2 2	2	1	3	31
TD Passing TD KO Returns	0	0	0	Ó	0	Ó	Ó	0	0	0	0	0	0	0	0	Ö	0	0
TD Punt Returns	ŏ	Ő	Ő	Ő	ŏ	Ő	Ő	Ő	ŏ	Ő	Ő	Ő	1	ŏ	ŏ	ŏ	Ő	1
TD Sp. Teams	0	0	0	0	0	0	0	0	0	0	0	0	0	0	0	0	0	0
TD Def. Returns	0	0	0	0	0	0	0	0	0	0	0	0	0	0	0	0	0	0
FG Attempts	1	1	0	1	2	0	2	0	2	0	2	2	3	1	1	1	3	22
FG Made	1	1	0	1	0	0	1	0	2	0	2	2	3	1	1	1	3	19
Safety	0	0	0 0	0	0 1	0	0 0	0 0	0	0 0	0	0	0 0	0	0	0	0 0	0 5
2-Pt Attempts 2-Pt Made	0	0	0	0	1	0	0	0	0	0	1	1	0	0	0	0	0	3
TOP					34:06													
L	2				1													

D	EFENSE - TEAM STATS -	GAME-BY-GAME
	2021 POSTSEASON PACKERS GAME-I	
	01/22	
	SF	Totals
FIRST DOWNS		
Total	12	12
Rushing	5	5
Passing	7	7
Penalty	0	0
THIRD DOWNS		
Attempts	11 4	11 4
Converted	4 36.4%	4 36.4%
Percentage	30.4%	30.47/0
FOURTH DOWNS		
Attempts	1	1
Converted	0.0%	0.0%
Percentage	0.0%	0.0%
TOT. OFFENSE	212	212
Net Yards		
Plays	52 4.1	52 4.1
Avg./Play	4.1	4.1
RUSHING	400	400
Net Yards	106 29	106 29
Rush. Att.	29	3.7
Avg./Att.	0.1	3.1
PASSING	106	106
Net Yards	108	19
Attempts Completions	15	11
Intercepted	1	1
Gross Yards	131	131
Sacked	4.0	4.0
Yards Lost	25	25
ADVANCES		
Rushes	29	29
Completions	11	11
Totals	40	40
Total Drives	9	9
PENALTIES		
Number	5	5
Yards	40	40
FUMBLES		
Number	0	0
Lost	0	Ō
PUNTING		
Yards	234	234
Durate	5	5

5 44.6 46.8

13 0 0

3 10

1

29:24

Punts Net Avg. Gross Avg. SCORING Points

Points Q1 Q2 Q3 Q4 OT TD Rushing TD Passing TD KO Returns TD Punt Beturns

TD Punt Returns TD Sp. Teams TD Def. Returns FG Attempts FG Made

Safety 2-Pt Attempts 2-Pt Made TOP

5 44.6 46.8

10

000001022000

29:24

SACKS / QB HITS / PASSES DEFENSED

2021 REGULAR SEASON

	QUARTERBACK SACKS								
DATE	OPPONENT	SACKS	YARDS	PLAYERS					
09/12	at New Orleans	0.0	0	••					
09/20	Detroit	0.0	0						
09/26	at San Francisco	4.0	26	Kenny Clark 1.0-15.0, Preston Smith 1.0-0.0, Oren Burks 0.5-2.0, Jonathan Garvin 0.5-3.5, Rashan Gary 0.5-2.0, T.J. Slaton 0.5-3.5					
10/03	Pittsburgh	2.0	12	Rashan Gary 1.0-6.0, Kingsley Keke 1.0-6.0					
10/10	at Cincinnati	3.0	17	Krys Barnes 1.0-8.0, Preston Smith 1.0-7.0, Dean Lowry 0.5-1.0, T.J. Slaton 0.5-1.0					
10/17	at Chicago	4.0	37	Kenny Clark 2.0-23.0, Jonathan Garvin 1.0-4.0, Dean Lowry 1.0-10.0					
10/24	Washington	4.0	33	Rashan Gary 2.0-11.0, Kingsley Keke 1.5-17.0, Dean Lowry 0.5-5.0					
10/28	at Arizona	2.0	14	De'Vondre Campbell 1.0-4.0, Dean Lowry 1.0-10.0					
11/07	at Kansas City	1.0	6	Rashan Gary 1.0-6.0					
11/14	Seattle	3.0	28	Rashan Gary 1.0-7.0, Whitney Mercilus 1.0-7.0, Preston Smith 1.0-14.0					
11/21	at Minnesota	2.0	23	Preston Smith 2.0-23.0					
11/28	L.A. Rams	2.0	17	Kenny Clark 1.0-8.0, Rashan Gary 1.0-9.0					
12/12	Chicago	2.0	14	Preston Smith 2.0-14.0					
12/19	at Baltimore	1.0	4	De'Vondre Campbell 1.0-4.0					
12/25	Cleveland	5.0	33	Rashan Gary 2.0-20.0, Tipa Galeai 1.0-3.0, Dean Lowry 1.0-8.0, Preston Smith 1.0-2.0					
01/02	Minnesota	2.0	15	Rashan Gary 1.0-10.0, Preston Smith 1.0-5.0					
01/09	at Detroit	1.0	8	Dean Lowry 1.0-8.0					
TOTAL	S	38.0	287	RASHAN GARY 9.5-71.0, PRESTON SMITH 9.0-65.0, DEAN LOWRY 5.0-42.0, KENNY CLARK 4.0-46.0, KINGSLEY KEKE 2.5-23.0, DEVONDRE CAMPBELL 2.0-8.0, JONATHAN GARVIN 1.5-7.5, TIPA GALEAI 1.0-3.0, T.J. SLATON 1.0-4.5, WHITNEY MERCILUS 1.0-7.0, KRYS BARNES 1.0-8.0, OREN BURKS 0.5-2.0					

	QUARTERBACK HITS								
DATE	OPPONENT	QBH	PLAYERS						
09/12	at New Orleans	3	Rashan Gary 2, Preston Smith 1						
09/20	Detroit	6	Rashan Gary 2, Kenny Clark 1, Jonathan Garvin 1, Kevin King 1, Preston Smith 1						
09/26	at San Francisco	11	Preston Smith 3, Jonathan Garvin 2, Rashan Gary 2, Oren Burks 1, Kenny Clark 1, Dean Lowry 1, T.J. Slaton 1						
10/03	Pittsburgh	5	Rashan Gary 3, De'Vondre Campbell 1, Kenny Clark 1						
10/10	at Cincinnati	8	Krys Barnes 1, Oren Burks 1, Jonathan Garvin 1, Rashan Gary 1, La'Darius Hamilton 1, Dean Lowry 1, T.J. Slatc Preston Smith 1						
10/17	at Chicago	4	Kenny Clark 2, Rashan Gary 1, Dean Lowry 1						
10/24	Washington	on 9 Rashan Gary 4, Kingsley Keke 2, Kenny Clark 1, Jonathan Garvin 1, Dean Lowry 1							
10/28	at Arizona	3	De'Vondre Campbell 1, Dean Lowry 1, Whitney Mercilus 1						
11/07	at Kansas City	3	Rashan Gary 3						
11/14	Seattle	5	De'Vondre Campbell 1, Kenny Clark 1, Rashan Gary 1, Whitney Mercilus 1, Preston Smith 1						
11/21	at Minnesota	5	Preston Smith 3, De'Vondre Campbell 2						
11/28	L.A. Rams	5	Kenny Clark 2, Rashan Gary 2, Dean Lowry 1						
12/12	Chicago	9	Kenny Clark 3, Preston Smith 3, Kingsley Keke 2, Dean Lowry 1						
12/19	at Baltimore	2	De'Vondre Campbell 1, Preston Smith 1						
12/25	Cleveland	6	Rashan Gary 3, Tipa Galeai 1, Dean Lowry 1, Preston Smith 1						
01/02	Minnesota	5	Rashan Gary 4, Preston Smith 1						
01/09	at Detroit	4	Kenny Clark 1, La'Darius Hamilton 1, Dean Lowry 1, Preston Smith 1						
TOTAL	TOTALS 9		OTALS 93 RASHAN GARY 28, PRESTON SMITH 17, KENNY CLARK 13, DEAN LOWRY 9, DE'VONDRE CAMPBE Jonathan Garvin 5, Kingsley Keke 4, oren Burks 2, t.j. Slaton 2, La'Darius Hamilton Merchuls 2, Kevin King 1, Krys Barnes 1, tipa Galeai 1						

	PASSES DEFENSED								
DATE	OPPONENT	PD	PLAYERS						
09/12	at New Orleans	1	Eric Stokes 1						
09/20	Detroit	4	Eric Stokes 2, De'Vondre Campbell 1, Kevin King 1						
09/26	at San Francisco	6	Jaire Alexander 3, Darnell Savage 1, Eric Stokes 1, Chandon Sullivan 1						
10/03	Pittsburgh	4	Eric Stokes 2, De'Vondre Campbell 1, Kingsley Keke 1						
10/10	at Cincinnati	5	Dean Lowry 2, Adrian Amos 1, De'Vondre Campbell 1, Eric Stokes 1						
10/17	at Chicago	1	Darnell Savage 1						
10/24	Washington	6	Adrian Amos 2, Rasul Douglas 1, Darnell Savage 1, Eric Stokes 1, Chandon Sullivan 1						
10/28	at Arizona	3	Rasul Douglas 2, Henry Black 1						
11/07	at Kansas City	3	Darnell Savage 2, Kevin King 1						
11/14	Seattle	7	Adrian Amos 3, Rasul Douglas 1, Kevin King 1, Darnell Savage 1, Eric Stokes 1						
11/21	at Minnesota	3	Darnell Savage 2, De'Vondre Campbell 1						
11/28	L.A. Rams	8	Rasul Douglas 4, Eric Stokes 2, Krys Barnes 1, Preston Smith 1						
12/12	Chicago	8	Rasul Douglas 2, Adrian Amos 1, Krys Barnes 1, Henry Black 1, Kingsley Keke 1, Eric Stokes 1, Chandon Sullivan 1						
12/19	at Baltimore	4	Adrian Amos 1, Kingsley Keke 1, Dean Lowry 1, Eric Stokes 1						
12/25	Cleveland	6	Rasul Douglas 2, De'Vondre Campbell 1, Darnell Savage 1, Eric Stokes 1, Chandon Sullivan 1						
01/02	Minnesota	5	Krys Barnes 2, Rasul Douglas 1, Dean Lowry 1, Preston Smith 1						
01/09	at Detroit	0							
TOTAL	S	74	ERIC STOKES 14, FASUL DOUGLAS 13, DARNELL SAVAGE 9, ADRIAN AMOS 8, DE'VONDRE CAMPBELL 5, DEAN Lowry 4, Chandon Sullivan 4, Krys Barnes 4, Kevin King 3, Jaire Alexander 3, Kingsley Keke 3, Preston Smith 2, Henry Black 2						

SACKS / QB HITS / PASSES DEFENSED

2021 POSTSEASON

	QUARTERBACK SACKS								
DATE	OPPONENT	SACKS	YARDS	PLAYERS					
01/22	San Francisco	4.0	25	Rashan Gary 2.0-10.0, Kenny Clark 1.0-6.0, Za'Darius Smith 1.0-9.0					
TOTALS 4.0 2		25	RASHAN GARY 2.0-10.0, KENNY CLARK 1.0-6.0, ZA'DARIUS SMITH 1.0-9.0						

	QUARTERBACK HITS								
DATE	OPPONENT	QBH	PLAYERS						
01/22	San Francisco	7	Rashan Gary 3, Kenny Clark 2, Adrian Amos 1, Za'Darius Smith 1						
TOTAL	TOTALS 7		ASHAN GARY 3, KENNY CLARK 2, ADRIAN AMOS 1, ZA'DARIUS SMITH 1						

	PASSES DEFENSED								
DATE	DATE OPPONENT PD PLAYERS								
01/22	San Francisco	4	Adrian Amos 1, De'Vondre Campbell 1, Rasul Douglas 1, Dean Lowry 1						
TOTAL	S	4	DEAN LOWRY 1, ADRIAN AMOS 1, DE'VONDRE CAMPBELL 1, RASUL DOUGLAS 1						

INTERCEPTIONS REGULAR SEASON

INTERCEPTIONS	2021 : REGULAR SEASON							
PACKERS INTERCEPTIONS								
PLAYERS	TIMES	WHERE/WHEN						
Rasul Douglas	5	1 at Arizona - (10/28); 1 L.A. Rams - (11/28); 1 Chicago - (12/12); 2 Cleveland - (12/25)						
Chandon Sullivan	3	1 Washington - (10/24); 1 Chicago - (12/12); 1 Cleveland - (12/25)						
Adrian Amos	2	1 at Cincinnati - (10/10); 1 Seattle - (11/14)						
Darnell Savage	2	1 at Chicago - (10/17); 1 Cleveland - (12/25)						
De'Vondre Campbell	2	1 Detroit - (9/20); 1 at Cincinnati - (10/10)						
Eric Stokes	1	1 Pittsburgh - (10/3)						
Henry Black	1	1 at Arizona - (10/28)						
Jaire Alexander	1	1 at San Francisco - (9/26)						
Kevin King	1	1 Seattle - (11/14)						
2021 TOTALS	18							
INTERCEPTIONS		(AS OF FEB 16, 2022, 3:16 AM PST)	2021 : POSTSEASON					
PACKERS INTERCEPTIONS	PACKERS INTERCEPTIONS							
PLAYERS	TIMES	WHERE/WHEN						
Adrian Amos	1	1 San Francisco - (1/22)						
2021 TOTALS	1							

FUMBLES REGULAR SEASON

		(AS	OF FEB 16,	2022, 3:16 AM	PST)		2021 : REGULAR SEASON		
				OWN REC					
PLAYER	FUMBLES	LOST	OWN RECOVER	ED YARDS	FUM	BLED GAMES			
Jordan Love	3	1	2	-3	1 - at N	lew Orleans (9/12); 0 - at Kansa	as City (11/7); 0 - at Detroit (1/9);		
Aaron Jones	2	1	0	0	0 - at S	an Francisco (9/26); 1 - vs Pitt	sburgh (10/3);		
Lucas Patrick	0	0	1	0	0 - vs V	Washington (10/24);			
AJ Dillon	2	1	1	0	1 - vs \	Washington (10/24); 0 - vs Chic	ago (12/12);		
Oren Burks	0	0	1	0	0 - at A	krizona (10/28);			
Juwann Winfree	2	1	0	0	0 - at Arizona (10/28); 1 - at Detroit (1/9);				
Amari Rodgers	2	0	1	0	0 - at Arizona (10/28); 0 - at Kansas City (11/7);				
Malik Taylor	1	1	0	0	1 - at K	Cansas City (11/7);			
Aaron Rodgers	3	0	2	-4	0 - vs Seattle (11/14); 0 - at Minnesota (11/21); 0 - vs Chicago (12/12);				
Preston Smith	1	0	1	0	0 - at Minnesota (11/21); 0 - vs L.A. Rams (11/28); 0 - vs Chicago (12/12);				
Yosh Nijman	0	0	1	0	0 - vs L	A. Rams (11/28);			
Marcedes Lewis	1	0	0	0	0 - vs L	A. Rams (11/28);			
Randall Cobb	1	1	0	0	1 - vs L	A. Rams (11/28);			
2021 TOTALS	18	6	10	-7					
		(AS	OF FEB 16,	2022, 3:16 AM	PST)	1	2021 : POSTSEASON		
PLAYER	FUMBL	ES	LOST	OWN RECOVERE	D	OWN REC YARDS	FUMBLED GAMES		
Lucas Patrick	0 0		0	1		0	0 - vs San Francisco (1/22);		
Aaron Rodgers	1		0	0		0	0 - vs San Francisco (1/22);		
Marcedes Lewis 1			1	0		0	1 - vs San Francisco (1/22);		
2021 TOTALS	2	2 1		1		0			

INDIVIDUAL GXG STATS: PASSING

		2021	REGUL	AR SEAS	ON INDI	VIDUAL (GAME-E	BY-GAME	STATS				
PASSING:						JOF	IDAN L	OVE					
DATE OPP.	ATT	CMP	YDS	CMP%	Y/A	Y/C	TD	TD%	INT	INT%	LG	SK/YD	RATE
09/12 at New Orleans	7	5	68	71.4%	9.7	13.6	0	0.0%	0	0.0%	32	1/4	102.1
09/20 Detroit	0	0	0	0.0%	0.0	0.0	0	0.0%	0	0.0%	0	0/0	0.0
09/26 at San Francisco						DID NOT	PLAY (NOI	V-INJURY)					
10/03 Pittsburgh						DID NOT	PLAY (NOI	V-INJURY)					
10/10 at Cincinnati							· · ·	V-INJURY)					
10/17 at Chicago						DID NOT	PLAY (NOI	V-INJURY)					
10/24 Washington		DID NOT PLAY (NON-INJURY) DID NOT PLAY (NON-INJURY)											
10/28 at Arizona						DID NOT	PLAY (NOI	V-INJURY)					
11/07 at Kansas City	34	19	190	55.9%	5.6	10.0	1	2.9%	1	2.9%	35	1/11	69.5
11/14 Seattle						DID NOT	PLAY (NOI	V-INJURY)					
11/21 at Minnesota	0	0	0	0.0%	0.0	0.0	0	0.0%	0	0.0%	0	0/0	0.0
11/28 L.A. Rams						DID NOT	PLAY (NOI	V-INJURY)					
12/12 Chicago						RES	ERVE/COV	ID-19					
12/19 at Baltimore						DID NOT	PLAY (NOI	V-INJURY)					
12/25 Cleveland						DID NOT	PLAY (NOI	V-INJURY)					
01/02 Minnesota	4	2	19	50.0%	4.8	9.5	0	0.0%	0	0.0%	12	0/0	63.5
01/09 at Detroit	17	10	134	58.8%	7.9	13.4	1	5.9%	2	11.8%	62t	1/8	64.0
TOTALS	62	36	411	58.1%	6.6	11.4	2	3.2%	3	4.8%	62t	3/23	68.7
CAREER TOTALS	62	36	411	58.1%	6.6	0.0	2	3.2%	3	4.8%	62t	3/23	68.7

PASS	ING:						AAF	RON RO	DGERS					
DATE	OPP.	ATT	CMP	YDS	CMP%	Y/A	Y/C	TD	TD%	INT	INT%	LG	SK/YD	RATE
09/12	at New Orleans	28	15	133	53.6%	4.8	8.9	0	0.0%	2	7.1%	31	1/11	36.8
09/20	Detroit	27	22	255	81.5%	9.4	11.6	4	14.8%	0	0.0%	50	3/28	145.6
09/26	at San Francisco	33	23	261	69.7%	7.9	11.3	2	6.1%	0	0.0%	47	1/8	113.3
10/03	Pittsburgh	36	20	248	55.6%	6.9	12.4	2	5.6%	0	0.0%	28	3/12	95.6
10/10	at Cincinnati	39	27	344	69.2%	8.8	12.7	2	5.1%	1	2.6%	59	2/11	102.9
10/17	at Chicago	23	17	195	73.9%	8.5	11.5	2	8.7%	0	0.0%	41	3/26	128.0
10/24	Washington	35	27	274	77.1%	7.8	10.1	3	8.6%	0	0.0%	26	3/27	127.6
10/28	at Arizona	37	22	184	59.5%	5.0	8.4	2	5.4%	0	0.0%	33	1/0	90.4
11/07	at Kansas City						R	ESERVE/CO	VID-19					
11/14	Seattle	37	23	292	62.2%	7.9	12.7	0	0.0%	1	2.7%	50	1/5	75.5
11/21	at Minnesota	33	23	385	69.7%	11.7	16.7	4	12.1%	0	0.0%	75t	2/13	148.4
11/28	L.A. Rams	45	28	307	62.2%	6.8	11.0	2	4.4%	0	0.0%	54	1/0	97.2
12/12	Chicago	37	29	341	78.4%	9.2	11.8	4	10.8%	0	0.0%	38t	3/21	141.1
12/19	at Baltimore	31	23	268	74.2%	8.6	11.7	3	9.7%	0	0.0%	31	3/18	132.2
12/25	Cleveland	34	24	202	70.6%	5.9	8.4	3	8.8%	0	0.0%	34	0/0	115.1
01/02	Minnesota	38	29	288	76.3%	7.6	9.9	2	5.3%	0	0.0%	30	0/0	114.8
01/09	at Detroit	18	14	138	77.8%	7.7	9.9	2	11.1%	0	0.0%	29t	3/8	135.6
TOTA	LS	531	366	4,115	68.9%	7.7	11.2	37	7.0%	4	0.8%	75t	30/188	111.9
CARE	ER TOTALS	7,118	4,651	55,360	65.3%	7.8	0.0	449	6.3%	93	1.3%	93t	498/3,338	104.5

		2021 POSTSEASON INDIVIDUAL GAME-BY-GAME STATS													
PASSING:						AARC	N ROD	GERS							
DATE OPP.	ATT	CMP	YDS	CMP%	Y/A	Y/C	TD	TD%	INT	INT%	LG	SK/YD	RATE		
01/22 San Francisco	29	20	225	69.0%	7.8	11.3	0	0.0%	0	0.0%	75	5/29	91.9		
TOTALS	29	20	225	69.0%	7.8	11.3	0	0.0%	0	0.0%	75	5/29	91.9		
CAREER Postseason	774	501	5,894	64.7%	7.6	0.0	45	5.8%	13	1.7%	75	55/367	100.1		

INDIVIDUAL GXG STATS: RUSHING

			2021	REGU	LAR SE	ASON	INDIV	IDUAL	GAME-	BY-GA	ME ST	ATS				
RUSH	ING:			T BENK					DALL C				AJ	DILLO	DN	
DATE	OPP.	NO.	YDS	AVG	LG	TD	NO.	YDS	AVG	LG	TD	NO.	YDS	AVG	LG	TD
09/12	at New Orleans		PR	ACTICE SQL	JAD		1	1	1.0	1	0	4	19	4.8	6	0
09/20	Detroit		PR	ACTICE SQL	JAD		0	0	0.0		0	5	18	3.6	8	0
09/26	at San Francisco		PR	ACTICE SQL	JAD		0	0	0.0		0	6	18	3.0	6	0
10/03	Pittsburgh		PR	ACTICE SQL	JAD		0	0	0.0		0	15	81	5.4	25	0
10/10	at Cincinnati		PR	ACTICE SQL	JAD		0	0	0.0		0	8	30	3.8	17	0
10/17	at Chicago		PR	ACTICE SQL	JAD		0	0	0.0		0	11	59	5.4	36	0
10/24	Washington		PR	ACTICE SQL	JAD		0	0	0.0		0	3	6	2.0	3	0
10/28	at Arizona		PR	ACTICE SQL	JAD		0	0	0.0		0	16	78	4.9	12	0
11/07	at Kansas City		RES	SERVE/COVI	D-19		0	0	0.0		0	8	46	5.8	15	0
11/14	Seattle			SERVE/COVI			0	0	0.0		0	21	66	3.1	11	2
11/21	at Minnesota			ACTICE SQL			0	0	0.0		0	11	53	4.8	11	0
11/28	L.A. Rams		PR	ACTICE SOL	JAD		0	0	0.0		0	20	69	3.5	8	0
12/12	Chicago	2	-1	-0.5		0		INJU	JRED RESE	RVE		15	71	4.7	11	0
12/19	at Baltimore		PR	ACTICE SQL	JAD			INJU	JRED RESE	RVE		7	22	3.1	6	1
12/25	Cleveland		PR	ACTICE SQL	JAD			INJU	JRED RESE	RVE		9	41	4.6	8	0
01/02	Minnesota		PR	ACTICE SQL	JAD			INJU	JRED RESE	RVE		14	63	4.5	9	2
01/09	at Detroit		PR	ACTICE SQL	JAD			INJU	JRED RESE	RVE		14	63	4.5	9	0
TOTA		2	-1	-0.5		0	1	1	1.0	1	0	187	803	4.3	36	5
CARE	ER TOTALS	2	-1	-0.5	0	0	63	364	5.8	67	0	233	1,045	4.5	36	7

RUSH	IING:		K)	/LIN HI	LL			AAR	ON JO	NES			ALL	EN LAZ	ARD	
DATE	OPP.	NO.	YDS	AVG	LG	TD	NO.	YDS	AVG	LG	TD	NO.	YDS	AVG	LG	TD
09/12	at New Orleans	5	14	2.8	8	0	5	9	1.8	3	0	0	0	0.0		0
09/20	Detroit	2	8	4.0	5	0	17	67	3.9	9	1	0	0	0.0		0
09/26	at San Francisco	0	0	0.0		0	19	82	4.3	12	1	0	0	0.0		0
10/03	Pittsburgh	0	0	0.0		0	15	48	3.2	15	0	0	0	0.0		0
10/10	at Cincinnati	0	0	0.0		0	14	103	7.4	57	0	0	0	0.0		0
10/17	at Chicago	0	0	0.0		0	13	76	5.8	28	0	0	0	0.0		0
10/24	Washington	3	2	0.7	3	0	6	19	3.2	9	0	0	0	0.0		0
10/28	at Arizona	0	0	0.0		0	15	59	3.9	16	1		RES	SERVE/COVI	D-19	
11/07	at Kansas City		INJ	URED RESE	RVE		12	53	4.4	9	0	0	0	0.0		0
11/14	Seattle		INJ	URED RESE	RVE		7	25	3.6	6	0	0	0	0.0		0
11/21	at Minnesota		INJ	URED RESE	RVE			ON	INACTIVE	LIST			ON	INACTIVE L	.IST	
11/28	L.A. Rams		INJ	URED RESE	RVE		10	23	2.3	8	0	0	0	0.0		0
12/12	Chicago		INJ	URED RESE	RVE		5	35	7.0	15	1	1	14	14.0	14	0
12/19	at Baltimore		INJ	URED RESE	RVE		13	58	4.5	11	0	1	5	5.0	5	0
12/25	Cleveland		INJ	URED RESE	RVE		12	66	5.5	27	0	1	13	13.0	13	0
01/02	Minnesota		INJ	URED RESE	RVE		8	76	9.5	28	0	0	0	0.0		0
01/09	at Detroit		INJ	URED RESE	RVE			ON	INACTIVE	LIST		0	0	0.0		0
TOTA	LS	10	24	2.4	8	0	171	799	4.7	57	4	3	32	10.7	14	0
CARE	ER TOTALS	10 24 2.4 8 0						4,163	5.1	77t	41	6	70	11.7	21	0

RUSH	HING:		JOF	RDAN L	OVE			AARO	N ROD	GERS			AMA	RI ROD	GERS	
DATE	OPP.	NO.	YDS	AVG	LG	TD	NO.	YDS	AVG	LG	TD	NO.	YDS	AVG	LG	TD
09/12	at New Orleans	0	0	0.0		0	0	0	0.0		0	0	0	0.0		0
09/20	Detroit	3	-3	-1.0	-1	0	4	6	1.5	5	0	0	0	0.0		0
09/26	at San Francisco		DID NOT	PLAY (NON	I-INJURY)		0	0	0.0		0	0	0	0.0		0
10/03	Pittsburgh		DID NOT	PLAY (NON	I-INJURY)		3	2	0.7	4t	1	0	0	0.0		0
10/10	at Cincinnati		DID NOT	PLAY (NON	I-INJURY)		0	0	0.0		0	0	0	0.0		0
10/17	at Chicago		DID NOT	PLAY (NON	I-INJURY)		7	19	2.7	16	1	0	0	0.0		0
10/24	Washington		DID NOT	PLAY (NON	I-INJURY)		2	17	8.5	15	0	0	0	0.0		0
10/28	at Arizona		DID NOT	PLAY (NON	I-INJURY)		2	3	1.5	4	0	1	11	11.0	11	0
11/07	at Kansas City	5	23	4.6	8	0		RESE	RVE/COVI	D-19		0	0	0.0		0
11/14	Seattle		DID NOT	PLAY (NON	I-INJURY)		2	8	4.0	8	0	0	0	0.0		0
11/21	at Minnesota	1	-1	-1.0	-1	0	2	21	10.5	18	0	0	0	0.0		0
11/28	L.A. Rams		DID NOT	PLAY (NON	I-INJURY)		2	0	0.0	1t	1	0	0	0.0		0
12/12	Chicago		RES	SERVE/COVI	D-19		1	0	0.0		0	0	0	0.0		0
12/19	at Baltimore		DID NOT	PLAY (NON	I-INJURY)		4	11	2.8	8	0	0	0	0.0		0
12/25	Cleveland		DID NOT	PLAY (NON	I-INJURY)		1	-1	-1.0	-1	0	0	0	0.0		0
01/02	Minnesota	2	9	4.5	10	0	2	8	4.0	5	0		RES	SERVE/COVIL	D-19	
01/09	at Detroit	1	-1	-1.0	-1	0	1	7	7.0	7	0	0	0	0.0		0
TOTA	LS	12	27	2.3	10	0	33	101	3.1	18	3	1	11	11.0	11	0
CARE	III IIII IIIII IIIIIII IIIIIIIIIIIIIIIIIIIIIIIIIIIIIIIIIIII				10	0	685	3,372	4.9	35	34	1	11	11.0	11	0

INDIVIDUAL GXG STATS: RUSHING

RUSH	IING:	EQU	ANIM	EOUS S	T. BR	OWN		PATR	ICK TA	YLOR	
DATE	OPP.	NO.	YDS	AVG	LG	TD	NO.	YDS	AVG	LG	TD
09/12	at New Orleans		PF	ACTICE SOL	JAD			PR	ACTICE SQL	JAD	
09/20	Detroit	0	0	0.0		0		PR	ACTICE SQL	JAD	
09/26	at San Francisco		PR	ACTICE SOL	JAD			PR	ACTICE SQL	JAD	
10/03	Pittsburgh	0	0	0.0		0		PR	ACTICE SQL	JAD	
10/10	at Cincinnati	0	0	0.0		0		PR	ACTICE SQL	JAD	
10/17	at Chicago	0	0	0.0		0		PR	ACTICE SQL	JAD	
10/24	Washington	1	13	13.0	13	0		PR	ACTICE SQL	JAD	
10/28	at Arizona	0	0	0.0		0		PR	ACTICE SQL	JAD	
11/07	at Kansas City	0	0	0.0		0	0	0	0.0		0
11/14	Seattle		ON	I INACTIVE L	.IST		2	7	3.5	5	0
11/21	at Minnesota	1	11	11.0	11	0	4	11	2.8	5	0
11/28	L.A. Rams	0	0	0.0		0	0	0	0.0		0
12/12	Chicago	0	0	0.0		0	0	0	0.0		0
12/19	at Baltimore		ON	I INACTIVE L	.IST		0	0	0.0		0
12/25	Cleveland	1	-10	-10.0	-10	0	0	0	0.0		0
01/02	Minnesota	0	0	0.0		0	6	18	3.0	11	0
01/09	at Detroit	0	0	0.0		0	11	53	4.8	12	1
TOTA	LS	3	14	4.7	13	0	23	89	3.9	12	1
CARE	ER TOTALS	5	26	5.2	13	0	23	89	3.9	12	1

		20	21 POS	STSEA	SON IN	DIVID	JAL GA	ME-BY	-GAMI	E STAT	S				
RUSHING:		A,	J DILLO	DN			AAF	ION JO	NES		EQU	JANIME	OUS S	T. BRO	JWN
DAT E OPP.	NO.						YDS	AVG	LG	TD	NO.	YDS	AVG	LG	TD
01/22 San Francisco	7	25	3.6	6t	1	12	41	3.4	14	0	1	1	1.0	1	0
TOTALS	7	25	3.6	6t	1	12	41	3.4	14	0	1	1	1.0	1	0
CAREER Postseason	16	69	4.3	9	1	65	285	4.4	60	4	1	1	1.0	1	0

INDIVIDUAL GXG STATS: RECEIVING

		20	21 REG	ULAR S	SEASON		IDUAL (GAME-B	Y-GAN	IE STAT	S				
RECEIVING:		DAVA	NTE AD	DAMS			RAN	DALL C	OBB			DOMIN	IIQUE D	AFNEY	
DATE OPP.	NO.	YDS	AVG	LG	TD	NO.	YDS	AVG	LG	TD	NO.	YDS	AVG	LG	TD
09/12 at New Orleans	5	56	11.2	31	0	1	32	32.0	32	0	0	0	0.0		0
09/20 Detroit	8	121	15.1	50	0	3	26	8.7	14	0	0	0	0.0		0
09/26 at San Francisco	12	132	11.0	25	1	0	0	0.0		0		INU	URED RESE	RVE	
10/03 Pittsburgh	6	64	10.7	21	0	5	69	13.8	25	2		INJ	URED RESE	RVE	
10/10 at Cincinnati	11	206	18.7	59	1	2	30	15.0	15	0		INJ	URED RESE	RVE	
10/17 at Chicago	4	89	22.3	41	0	0	0	0.0		0		INJ	URED RESE	RVE	
10/24 Washington	6	76	12.7	26	1	3	22	7.3	15	0		INJ	URED RESE	RVE	
10/28 at Arizona		RES	ERVE/COVI	D-19		3	15	5.0	7	2	0	0	0.0		0
11/07 at Kansas City	6	42	7.0	14	0	3	50	16.7	35	0	0	0	0.0		0
11/14 Seattle	7	78	11.1	34	0	3	21	7.0	8	0		ON	INACTIVE L	IST	
11/21 at Minnesota	7	115	16.4	37	2	1	15	15.0	15	0	1	8	8.0	8	0
11/28 L.A. Rams	8	104	13.0	43	0	4	95	23.8	54	1	0	0	0.0		0
12/12 Chicago	10	121	12.1	38t	2		INJ	URED RESE	RVE		0	0	0.0		0
12/19 at Baltimore	6	44	7.3	16	1		INJ	URED RESE	RVE			ON	INACTIVE L	IST	
12/25 Cleveland	10	114	11.4	33	2		INJ	URED RESE	RVE		0	0	0.0		0
01/02 Minnesota	11	136	12.4	30	1		INJ	URED RESE	RVE		0	0	0.0		0
01/09 at Detroit	6	55	9.2	16	0		INJ	URED RESE	RVE		1	26	26.0	26	0
TOTALS	123	1,553	12.6	59	11	28	375	13.4	54	5	2	34	17.0	26	0
CAREER TOTALS	669	8,121	12.1	66t	73	591	7,168	12.1	75t	52	4	60	15.0	26	1

RECEIVING:		TY	LER DA	VIS			JOSI	AH DEG	UARA			A	J DILLO	N	
DATE OPP.	NO.	YDS	AVG	LG	TD	NO.	YDS	AVG	LG	TD	NO.	YDS	AVG	LG	TD
09/12 at New Orleans			Colts			0	0	0.0		0	1	7	7.0	7	0
09/20 Detroit			Colts				ON	INACTIVE I	.IST		1	8	8.0	8	0
09/26 at San Francisco			Colts			1	4	4.0	4	0	2	8	4.0	6	0
10/03 Pittsburgh	0	0	0.0		0	0	0	0.0		0	1	16	16.0	16	0
10/10 at Cincinnati	0	0	0.0		0	0	0	0.0		0	4	49	12.3	24	1
10/17 at Chicago	0	0	0.0		0	1	4	4.0	4	0	0	0	0.0		0
10/24 Washington	0	0	0.0		0	0	0	0.0		0	1	2	2.0	2	0
10/28 at Arizona	0	0	0.0		0	2	20	10.0	12	0	0	0	0.0		0
11/07 at Kansas City	0	0	0.0		0	2	16	8.0	11	0	4	44	11.0	21	0
11/14 Seattle	1	4	4.0	4	0	2	9	4.5	5	0	2	62	31.0	50	0
11/21 at Minnesota	0	0	0.0		0	2	37	18.5	25t	1	6	44	7.3	13	0
11/28 L.A. Rams	0	0	0.0		0	2	13	6.5	12	0	5	21	4.2	8	1
12/12 Chicago	0	0	0.0		0	3	44	14.7	25	0	0	0	0.0		0
12/19 at Baltimore	1	22	22.0	22	0	3	16	5.3	9	0	1	13	13.0	13	0
12/25 Cleveland	0	0	0.0		0	2	5	2.5	4	0	3	15	5.0	7	0
01/02 Minnesota	2	9	4.5	9	0	2	11	5.5	7	0	2	20	10.0	11	0
01/09 at Detroit	0	0	0.0		0	3	66	22.0	62t	1	1	4	4.0	4	0
TOTALS	4	35	8.8	22	0	25	245	9.8	62t	2	34	313	9.2	50	2
CAREER TOTALS	4	35	8.8	22	0	26	257	9.9	62t	2	36	334	9.3	50	2

RECE	IVING:		K١	/LIN HI	L			AAR	ION JO	NES			ALLI	EN LAZ	ARD	
DATE	OPP.	NO.	YDS	AVG	LG	TD	NO.	YDS	AVG	LG	TD	NO.	YDS	AVG	LG	TD
09/12	at New Orleans	0	0	0.0		0	2	13	6.5	7	0	2	16	8.0	14	0
09/20	Detroit	0	0	0.0		0	6	48	8.0	13	3	0	0	0.0		0
09/26	at San Francisco	0	0	0.0		0	2	14	7.0	11	0	1	42	42.0	42	0
10/03	Pittsburgh	0	0	0.0		0	3	51	17.0	26	0	2	33	16.5	28	0
10/10	at Cincinnati	1	5	5.0	5	0	4	6	1.5	5	0	2	6	3.0	7	0
10/17	at Chicago	0	0	0.0		0	4	34	8.5	12t	1	3	27	9.0	13	1
10/24	Washington	0	0	0.0		0	5	20	4.0	10	0	5	60	12.0	19	1
10/28	at Arizona	0 0 0.0 0					7	51	7.3	19	0		RESI	ERVE/COVI	D-19	
11/07	at Kansas City	INJURED RESERVE					0	0	0.0		0	1	20	20.0	20t	1
11/14	Seattle		INJU	URED RESE	RVE		4	61	15.3	24	0	1	6	6.0	6	0
11/21	at Minnesota		INJU	URED RESE	RVE			ON	INACTIVE	LIST			ON	INACTIVE L	IST	
11/28	L.A. Rams		INJU	URED RESE	RVE		0	0	0.0		0	2	13	6.5	7	0
12/12	Chicago		INJU	URED RESE	RVE		3	30	10.0	23t	1	6	75	12.5	32	1
12/19	at Baltimore		INJU	URED RESE	RVE		2	12	6.0	9t	1	2	23	11.5	17	0
12/25	Cleveland		INJU	URED RESE	RVE		5	21	4.2	10	0	2	45	22.5	34	1
01/02	Minnesota		INJU	URED RESE	RVE		5	30	6.0	12	0	6	72	12.0	20t	1
01/09	at Detroit		INJU	URED RESE	RVE			ON	INACTIVE	LIST		5	75	15.0	29t	2
TOTA	LS	1	5	5.0	5	0	52	391	7.5	26	6	40	513	12.8	42	8
CARE	AREER TOTALS 1 5 5.0 5						183	1,448	7.9	67t	12	109	1,448	13.3	72	14

INDIVIDUAL GXG STATS: RECEIVING

RECEIVING	<u>):</u>		MARC	EDES L	EWIS			AARO)N ROD	GERS			AMA	RI RODO	GERS	
DATE OPP		NO.	YDS	AVG	LG	TD	NO.	YDS	AVG	LG	TD	NO.	YDS	AVG	LG	TD
09/12 at Ne	w Orleans	1	19	19.0	19	0	0	0	0.0		0	1	19	19.0	19	0
09/20 Detro	bit	0	0	0.0		0	0	0	0.0		0	0	0	0.0		0
09/26 at Sa	n Francisco	0	0	0.0		0	1	-4	-4.0	-4	0	0	0	0.0		0
10/03 Pittst	burgh	1	7	7.0	7	0	0	0	0.0		0	0	0	0.0		0
10/10 at Cir	ncinnati	2	34	17.0	20	0	0	0	0.0		0	0	0	0.0		0
10/17 at Ch	icago	2	17	8.5	9	0	0	0	0.0		0	1	14	14.0	14	0
10/24 Wash	nington	3	31	10.3	17	0	0	0	0.0		0	0	0	0.0		0
10/28 at Ari	izona	0	0	0.0		0	0	0	0.0		0	1	7	7.0	7	0
11/07 at Ka	nsas City	1	-1	-1.0	-1	0		RES	ERVE/COVI	D-19		0	0	0.0		0
11/14 Seatt	le	2	10	5.0	7	0	0	0	0.0		0	0	0	0.0		0
11/21 at Mi	nnesota	0	0	0.0		0	0	0	0.0		0	0	0	0.0		0
11/28 L.A. F	Rams	2	4	2.0	2	0	0	0	0.0		0	0	0	0.0		0
12/12 Chica	ago	4	51	12.8	20	0	0	0	0.0		0	0	0	0.0		0
12/19 at Ba	ltimore	3	40	13.3	23	0	0	0	0.0		0	0	0	0.0		0
12/25 Cleve	eland	2	2	1.0	1	0	0	0	0.0		0	0	0	0.0		0
01/02 Minn	esota	0	0	0.0		0	0	0	0.0		0		RES	ERVE/COVI	D-19	
01/09 at De	troit	0	0	0.0		0	0	0	0.0		0	1	5	5.0	5	0
TOTALS		23	214	9.3	23	0	1	-4	-4.0	-4	0	4	45	11.3	19	0
CAREER TO	AREER TOTALS		5,018	11.8	63t	37	3	-11	-3.7	0	0	4	45	11.3	19	0

RECEIVING:	EC	UANIM	EOUS S	T. BRO	WN		MA	IK TAY	LOR			PATF	ICK TA	YLOR	
DATE OPP.	NO.	YDS	AVG	LG	TD	NO.	YDS	AVG	LG	TD	NO.	YDS	AVG	LG	TD
09/12 at New Orleans		PR	ACTICE SQU	IAD		2	14	7.0	7	0		PR	ACTICE SQL	JAD	
09/20 Detroit	1	0	0.0		0	0	0	0.0		0		PR	ACTICE SQL	JAD	
09/26 at San Francisco		PF	ACTICE SQU	IAD		0	0	0.0		0		PR	ACTICE SQL	JAD	
10/03 Pittsburgh	0	0	0.0		0	0	0	0.0		0		PR	ACTICE SQL	JAD	
10/10 at Cincinnati	0	0	0.0		0	0	0	0.0		0		PR	ACTICE SQL	JAD	
10/17 at Chicago	0	0	0.0		0		RES	ERVE/COVI	D-19			PR	ACTICE SQL	JAD	
10/24 Washington	0	0	0.0		0		RES	ERVE/COVI	D-19			PR	ACTICE SQL	JAD	
10/28 at Arizona	2	12	6.0	7	0	0	0	0.0		0		PR	ACTICE SQL	JAD	
11/07 at Kansas City	0	0	0.0		0	0	0	0.0		0	0	0	0.0		0
11/14 Seattle		ON	I INACTIVE I	.IST		0	0	0.0		0	0	0	0.0		0
11/21 at Minnesota	2	43	21.5	26	0		ON	INACTIVE L	.IST		0	0	0.0		0
11/28 L.A. Rams	1	7	7.0	7	0		ON	INACTIVE L	.IST		0	0	0.0		0
12/12 Chicago	0	0	0.0		0	0	0	0.0		0	0	0	0.0		0
12/19 at Baltimore		ON	I INACTIVE L	.IST		0	0	0.0		0	0	0	0.0		0
12/25 Cleveland	0	0	0.0		0		INJ	URED RESE	RVE		0	0	0.0		0
01/02 Minnesota	1	14	14.0	14	0		INJ	URED RESE	RVE		0	0	0.0		0
01/09 at Detroit	2	22	11.0	18	0		INJ	URED RESE	RVE		2	3	1.5	3	0
TOTALS	9	98	10.9	26	0	2	14	7.0	7	0	2	3	1.5	3	0
CAREER TOTALS	37	543	14.7	54	1	7	80	11.4	26	1	2	3	1.5	3	0

RECE	IVING:		ROB	ERT TOP	IYAN		MAR	QUEZ V	ALDES	SCANT	TLING		JUWA	NN WIN	IFREE	
DATE	OPP.	NO.	YDS	AVG	LG	TD	NO.	YDS	AVG	LG	TD	NO.	YDS	AVG	LG	TD
09/12	at New Orleans	2	8	4.0	5	0	3	17	5.7	10	0		PR	ACTICE SQL	IAD	
09/20	Detroit	3	52	17.3	22t	1	0	0	0.0		0		PR	ACTICE SQL	IAD	
09/26	at San Francisco	1	6	6.0	6	0	3	59	19.7	47	1		PR	ACTICE SQL	IAD	
10/03	Pittsburgh	2	8	4.0	6	0		INJU	JRED RESE	RVE			PR	ACTICE SQL	IAD	
10/10	at Cincinnati	1	8	8.0	8	0		INJU	JRED RESE	RVE			PR	ACTICE SQL	IAD	
10/17	at Chicago	2	10	5.0	6	0		INJU	JRED RESE	RVE		0	0	0.0		0
10/24	Washington	4	63	15.8	25	1		INJU	JRED RESE	RVE			PR	ACTICE SQL	IAD	
10/28	at Arizona	3	49	16.3	33	0		INJU	JRED RESE	RVE		4	30	7.5	12	0
11/07	at Kansas City		INU	URED RESE	RVE		2	19	9.5	16	0		PR	ACTICE SQL	IAD	
11/14	Seattle		INJ	URED RESE	RVE		1	41	41.0	41	0		PR	ACTICE SQL	IAD	
11/21	at Minnesota		INJ	URED RESE	RVE		4	123	30.8	75t	1	0	0	0.0		0
11/28	L.A. Rams		INJ	URED RESE	RVE		4	50	12.5	28	0		PR	ACTICE SQL	IAD	
12/12	Chicago		INJ	URED RESE	RVE		3	20	6.7	8	0		PR	ACTICE SQL	IAD	
12/19	at Baltimore		INU	URED RESE	RVE		5	98	19.6	31	1	0	0	0.0		0
12/25	Cleveland		INU	URED RESE	RVE			RES	ERVE/COVI	D-19		0	0	0.0		0
01/02	Minnesota		INJ	URED RESE	RVE		1	3	3.0	3	0	1	12	12.0	12	0
01/09	at Detroit		INJ	URED RESE	RVE		0	0	0.0		0	3	16	5.3	12	0
TOTA	LS	18	204	11.3	33	2	26	430	16.5	75t	3	8	58	7.3	12	0
CARE	ER TOTALS	84	967	11.5	54t	15	123	2,153	17.5	78t	13	8	58	7.3	12	0

INDIVIDUAL GXG STATS: RECEIVING

			2021 P()STSE/	ASON IN		UAL GA	ME-BY-	GAME	STATS					
RECEIVING:		DAVA	ANTE AD	AMS			AAF	RON JOI	NES			ALL	EN LAZ	ARD	
DATE OPP.	NO.	YDS	AVG	LG	TD	NO.	YDS	AVG	LG	TD	NO.	YDS	AVG	LG	TD
01/22 San Francisco	9	90	10.0	25	0	9	129	14.3	75	0	1	6	6.0	6	0
TOTALS	9	90	10.0	25	0	9	129	14.3	75	0	1	6	6.0	6	0
CAREER Postseason	72	910	12.6	65	8	20	181	9.1	75	1	11	200	18.2	58t	1

RECEIVING:		MARC	CEDES L	EWIS	
DATE OPP.	NO.	YDS	AVG	LG	
01/22 San Francisco	1	0	0.0		0
TOTALS	1	0	0.0		0
CAREER Postseason	16	153	9.6	34	1

INDIVIDUAL GXG STATS: DEFENSIVE

								202	1 R	EGUI	AR	SEAS	SON	INDI	VIDI	JAL [EFE	NSIVE	GAN	IE-BY	GAN	IE S	TATS	5													
						JAIR	ΕA	LEXAN	DER									AD	RIAN	I AMO	S								A	BDUL	LAH A	NDE	RSOI	N		_	
DATE	OPP.	S	A	TK	TFL	TFLY	' S	K SKY	INT	FR	FF	PR	PD	S	A	TK	TFL	TFLY	SK	SKY	INT	FR	FF	PR	PD	S	A	ТΚ	TFL	TFLY	SK S	šΚΥ	INT	FR	FF	PR	PD
09/12	at New Orleans	2	2	4	0	0	0.	.0 0.0	0	0	0	0	0	7	2	9	0	0	0.0	0.0	0	0	0	0	0					PRA	CTICE	saı	IAD				
09/20	Detroit	3	1	4	0	0	0.	0.0 0.0	0	0	0	0	0	9	1	10	0	0	0.0	0.0	0	0	0	0	0						CTICE						
09/26	at San Francisco	4	1	5	0	0	0.	0.0 0.0	1	0	0	0	3	5	0	5	0	0	0.0	0.0	0	0	0	0	0					NO	T ON R	OST	ER			_	_
10/03	Pittsburgh	0	0	0	0	0		0.0 0.0	0	0	0	0	0	3	2	5	0	0	0.0	0.0	0	0	0	0	0						T ON R						
10/10	at Cincinnati					INJU	IRE	D RESE	RVE					6	3	9	0	0	0.0	0.0	1	0	0	0	1					NO	T ON R	OST	ER	_		_	_
10/17	at Chicago							D RESE						3	0	3	0	0	0.0	0.0	0	0	0	0	0						T ON R					_	_
10/24	Washington							D RESE						6	0	6	0	0	0.0	0.0	0	0	0	0	2						T ON R					_	_
10/28	at Arizona							D RESE						3	2	5	0	0	0.0	0.0	0	0	0	0	0						T ON R			_			
11/07	at Kansas City							D RESE						2	2	4	0	0	0.0	0.0	0	0	0	0	0						CTICE						
11/14	Seattle							D RESE						3	1	4	0	0	0.0	0.0	1	0	0	0	3						CTICE						
11/21	at Minnesota							D RESE						2	1	3	0	0	0.0	0.0	0	0	0	0	0						CTICE						
11/28	L.A. Rams							D RESE						4	0	4	0	0	0.0	0.0	0	0	0	0	0						CTICE						
12/12	Chicago					INJU	IRE	D RESE	RVE					3	1	4	0	0	0.0	0.0	0	0	0	0	1					PRA	CTICE	SQL	IAD				
12/19	at Baltimore							D RESE						7	1	8	0	0	0.0	0.0	0	0	0	0	1	0	0	0	0	0	0.0		0	0	0	0	0
12/25	Cleveland					INJU	IRE	D RESE	RVE					5	0	5	0	0	0.0	0.0	0	0	0	0	0					PRA	CTICE	SQL	IAD				
01/02	Minnesota													3	1	4	0	0	0.0	0.0	0	0	0	0	0	1	0	1	0	0	0.0	0.0	0	0	0	0	0
01/09	at Detroit					ON I	NA	CTIVE L	IST					4	1	5	0	0	0.0	0.0	0	0	0	0	0	0	1	1	0	0	0.0	0.0	0	0	0	0	0
TOTALS		9	4	13	0	0	0.	.0 0.0	1	0	0	0	3	75	18	93	0	0	0.0	0.0	2	0	0	0	8	1	1	2	0	0	0.0	D.O	0	0	0	0	0
CAREER	TOTALS	158	28	186	7	37	1.	.5 7.0	5	1	2	2	44	434	91	525	21	56	5.0	25.0	9	4	3	6	44	4	2	6	1	8	1.0	8.0	0	0	0	1	0

						KR	YS B	ARNE	s									HE	NRY	BLAC	K									01	REN BUF	KS				
DATE	OPP.	S	A	TK	TFL	TFLY	SK	SKY	INT	FR	FF	PR	PD	S	A	TK	TFL	TFLY	SK	SKY	INT	FR	FF	PR	PD	S	A	ТК	TFL	TFLY	SK SK	Y IN	IT FF	i FF	PR	PD
09/12	at New Orleans	7	1	8	0	0	0.0	0.0	0	0	0	0	0	0	0	0	0	0	0.0	0.0	0	0	0	0	0	1	0	1	0	0	0.0 0.0	0 0) ()	0	0	0
09/20	Detroit	4	0	4	0	0	0.0	0.0	0	1	0	0	0	0	0	0	0	0	0.0	0.0	0	0	0	0	0	0	0	0	0	0	0.0 0.0	0 0) ()	0	0	0
09/26	at San Francisco	1	2	3	0	0		0.0	0	0	0	0	0	0	1	1	0	0	0.0	0.0	0	0	0	0	0	1	1	2	0	0	0.5 2.0	0 0) ()	0	1	0
10/03	Pittsburgh					ON I	NAC	TIVE L	IST					0	0	0	0	0	0.0	0.0	0	0	0	0	0	3	3	6	1	0	0.0 0.0	0 0) ()	0	0	0
10/10	at Cincinnati	3	3	6	1	8	1.0	8.0	0	0	0	1	0	0	1	1	0	0	0.0	0.0	0	0	0	0	0	1	1	2	0	0	0.0 0.0	0 0) ()	0	1	0
10/17	at Chicago	1	0	1	0	0	0.0	0.0	0	0	0	0	0	4	0	4	0	0	0.0	0.0	0	0	0	0	0	1	0	1	0	0	0.0 0.0	0 0) ()	0	0	0
10/24	Washington	0	0	0	0	0	0.0	0.0	0	0	0	0	0	2	0	2	0	0	0.0	0.0	0	0	0	0	0	1	1	2	0	0	0.0 0.0	0 0) ()	0	0	0
10/28	at Arizona	2	2	4	0	0	0.0	0.0	0	0	0	0	0	2	0	2	0	0	0.0	0.0	1	0	0	0	1	1	0	1	0	0	0.0 0.0	0 0) ()	0	0	0
11/07	at Kansas City	7	2	9	1	1	0.0	0.0	0	0	0	0	0	0	0	0	0	0	0.0	0.0	0	0	0	0	0	1	0	1	0	0	0.0 0.0	0 0) ()	0	0	0
11/14	Seattle	4	1	5	0	0	0.0	0.0	0	0	0	0	0	3	0	3	0	0	0.0	0.0	0	0	0	0	0	0	0	0	0	0	0.0 0.0	0 0) ()	0	0	0
11/21	at Minnesota	2	2	4	0	0	0.0	0.0	0	0	0	0	0	1	0	1	0	0	0.0	0.0	0	0	0	0	0	1	1	2	0	0	0.0 0.0	0 0) ()	0	0	0
11/28	L.A. Rams	7	2	9	0	0	0.0	0.0	0	0	0	0	1	2	2	4	0	0	0.0	0.0	0	0	0	0	0	1	0	1	0	0	0.0 0.0	0 0) ()	0	0	0
12/12	Chicago	3	2	5	0	0	0.0	0.0	0	0	0	0	1	2	1	3	0	0	0.0	0.0	0	0	0	0	1	0	0	0	0	0	0.0 0.0	0 0) ()	0	0	0
12/19	at Baltimore	3	1	4	1	1	0.0	0.0	0	0	0	0	0	0	0	0	0	0	0.0	0.0	0	0	0	0	0	0	0	0	0	0	0.0 0.0	0 0) ()	0	0	0
12/25	Cleveland	4	1	5	0	0	0.0	0.0	0	0	0	0	0	0	0	0	0	0	0.0	0.0	0	0	0	0	0	1	0	1	0	0	0.0 0.0	0 0) ()	0	0	0
01/02	Minnesota	3	2	5	0	0	0.0	0.0	0	0	0	0	2	0	0	0	0	0	0.0	0.0	0	0	0	0	0	0	1	1	0	0	0.0 0.0	0 0) ()	0	0	0
01/09	at Detroit	5	2	7	1	3	0.0	0.0	0	0	0	0	0	1	2	3	0	0	0.0	0.0	0	0	0	0	0	3	2	5	0	0	0.0 0.0	0 0) ()	0	0	0
TOTALS		56	23	79	4	13	1.0	8.0	0	1	0	1	4	17	7	24	0	0	0.0	0.0	1	0	0	0	2	16	10	26	1	0	0.5 2.	ס נ) ()	0	2	0
CAREER	TOTALS	103	54	157	9	28	2.0	13.0	0	1	1	2	4	20	7	27	0	0	0.0	0.0	1	0	1	0	2	39	20	59	2	1	0.5 2.	0 0) ()	1	2	0

					D	E'VON	IDRE CAI	APE	ELL									K	ENNY	CLAR	(RAS	UL D	OUGL	AS				
DATE	OPP.	8	A	TK	TFL	TFLY	SK SK	1	NT F	RF	F	PR	PD	S	A	TK	TFL	TFLY	SK	SKY	INT	FR	FF	PR	PD	S	A	ТК	TFL	TFLY				FR	FF	PR	PD
09/12	at New Orleans	5	1	6	0	0	0.0 0.0		0 (0 (0	0	0	3	2	5	0	0	0.0	0.0	0	0	0	0	0							ROST					
09/20	Detroit	10	3	13	0	0	0.0 0.0		1 (0 (0	0	1	2	3	5	0	0	0.0	0.0	0	0	0	1	0					NOT	ON	ROST	ΈR				
09/26	at San Francisco	5	6	11	0	0	0.0 0.0		0 '	1 (0	0	0	2	1	3	0	0	1.0	15.0	0	0	0	1	0							ROST					
10/03	Pittsburgh	5	4	9	0	0	0.0 0.0		0 (0 (0	1	1	1	3	4	1	2	0.0	0.0	0	1	0	1	0							ROST					
10/10	at Cincinnati	5	4	9	1	0	0.0 0.0		1 (0 (0	0	1	3	3	6	2	1	0.0	0.0	0	0	0	0	0					ON I	NACI	IVE L	IST				
10/17	at Chicago	4	2	6	0	0	0.0 0.0		0 (0 (0	0	0	3	0	3	2	23	2.0	23.0	0	0	0	2	0	5	0	5	0	0	0.0	0.0	0	0	0	0	0
10/24	Washington	11	3	14	0	0	0.0 0.0		0 (0 ;	2	0	0	0	0	0	0	0	0.0	0.0	0	0	0	1	0	4	0	4	0	0	0.0	0.0	0	0	1	0	1
10/28	at Arizona	4	3	7	2	5	1.0 4.0		0 (0 (0	1	0	0	2	2	0	0	0.0	0.0	0	0	0	0	0	9	0	9	0	0	0.0	0.0	1	0	0	0	2
11/07	at Kansas City	4	3	7	0	0	0.0 0.0		0 (0 (0	0	0	1	0	1	0	0	0.0	0.0	0	0	0	0	0	3	1	4	0	0	0.0	0.0	0	0	0	0	0
11/14	Seattle	5	0	5	1	6	0.0 0.0		0 (0 (0	1	0	1	0	1	0	0	0.0	0.0	0	0	0	1	0	4	0	4	1	4	0.0	0.0	0	0	0	0	1
11/21	at Minnesota	6	1	7	0	0	0.0 0.0		0 (0 (0	2	1	2	1	3	0	0	0.0	0.0	0	0	0	0	0	5	0	5	0	0	0.0	0.0	0	0	0	0	0
11/28	L.A. Rams	4	0	4	0	0	0.0 0.0		0 (0 (0	0	0	3	3	6	1	8	1.0	8.0	0	0	0	2	0	3	2	5	0	0	0.0	0.0	1	0	0	0	4
12/12	Chicago	9	7	16	0	0	0.0 0.0		0 (0 (0	0	0	2	1	3	0	0	0.0	0.0	0	0	0	3	0	2	0	2	0	0	0.0	0.0	1	0	0	0	2
12/19	at Baltimore	5	5	10	1	4	1.0 4.0		0 (0 (0	1	0					RES	ERVE	/COVID	1-19					8	0	8	0	0	0.0	0.0	0	0	0	0	0
12/25	Cleveland	12	1	13	0	0	0.0 0.0		0 (0 (0	0	1	3	1	4	0	0	0.0	0.0	0	0	0	0	0	3	0	3	0	0	0.0	0.0	2	0	0	0	2
01/02	Minnesota	7	1	8	1	1	0.0 0.0		0 (0 (0	0	0	1	0	1	0	0	0.0	0.0	0	0	0	0	0	1	1	2	0	0	0.0	0.0	0	0	0	0	1
01/09	at Detroit					ON I	NACTIVE	LIS	T					0	1	1	0	0	0.0	0.0	0	0	0	1	0	1	0	1	0	0	0.0	0.0	0	0	0	0	0
TOTALS		101	44	145	6	16	2.0 8.0	I F	2 '	1 3	2	6	5	27	21	48	6	34	4.0	46.0	0	1	0	13	0	48	4	52	1	4	0.0	0.0	5	0	1	0	13
CAREER	TOTALS	404	203	607	31	124	9.5 69.	5	5	2 1	8	19	24	167	116	283	33	154	22.5	164.0	0	5	4	64	7	192	38	230	11	24	0.0	0.0	10	0	1	1	47

						T	IPA (GALE/	N.									JONA	THAN G	ARV	IN				Τ				R	ASHA	N GAR	Y				
DATE	OPP.	S	A	TK	TFL	TFLY				FR	FF	PR	PD	S	А	TK	TFL	TFLY	SK SI	Y II	NT I	FRF	F	PR PC) \$	A	TK	TFL	TFLY	SK	SKY	INT	FR	FF	PR	PD
09/12	at New Orleans					PRA	CTIC	CE SQ	UAD					0	0	0	0	0	0.0 0	0	0	0)	0 0	0	0	0	0	0	0.0	0.0	0	0	0	2	0
09/20	Detroit					PRA	CTIC	CE SQ	UAD					1	0	1	0	0	0.0 0	0	0	0)	1 0	0	2	2	0	0	0.0	0.0	0	0	0	2	0
09/26	at San Francisco					PRA	CTIC	CE SQ	UAD					1	1	2	0	0	0.5 3	5	0	0)	2 0	0	1	1	0	0	0.5	2.0	0	0	0	2	0
10/03	Pittsburgh					PRA	CTIC	CE SQ	UAD					1	0	1	0	0	0.0 0	0	0	0)	0 0	4	2	6	1	6	1.0	6.0	0	0	0	3	0
10/10	at Cincinnati					PRA	CTIC	CE SQ	UAD					0	0	0	0	0	0.0 0	0	0	0)	1 0	1	4	5	0	0	0.0	0.0	0	0	0	1	0
10/17	at Chicago					PRA	CTIC	CE SQ	UAD					2	0	2	1	4	1.0 4	0	0	0)	0 0	3	1	4	0	0	0.0	0.0	0	0	0	1	0
10/24	Washington					PRA	CTIC	CE SQ	UAD					1	0	1	0	0	0.0 0	0	0	0)	1 0	3	4	7	0	0	2.0	11.0	0	0	1	4	0
10/28	at Arizona					PRA	CTIC	CE SQ	UAD					0	0	0	0	0	0.0 0	0	0	0)	0 0	1	0	1	0	0	0.0	0.0	0	0	0	0	0
11/07	at Kansas City					PRA	CTIC	CE SQ	UAD					1	0	1	0	0	0.0 0	0	0	0)	0 0	1	1	2	1	6	1.0	6.0	0	0	0	3	0
11/14	Seattle					PRA	CTIC	CE SQ	UAD					3	0	3	0	0	0.0 0	0	0	0)	0 0	3	0	3	1	7	1.0	7.0	0	0	0	1	0
11/21	at Minnesota	2	1	3	0	0	0.0	0.0	0	0	0	0	0	0	1	1	0	0	0.0 0	0	0	0)	0 0					ON	INAC	TIVE L	İST				
11/28	L.A. Rams	1	0	1	0	0	0.0	0.0	0	0	0	0	0					RESE	RVE/CC	VID	19				2	1	3	0	0	1.0	9.0	0	0	1	2	0
12/12	Chicago	0	3	3	0	0	0.0	0.0	0	0	0	0	0	0	0	0	0	0	0.0 0	0	0	0)	0 0	1	2	3	0	0	0.0	0.0	0	1	0	0	0
12/19	at Baltimore	0	0	0	0	0	0.0	0.0	0	0	0	0	0	0	0	0	0	0	0.0 0	0	0	0)	0 0	1	1	2	1	2	0.0	0.0	0	0	0	0	0
12/25	Cleveland	2	0	2	1	3	1.0	3.0	0	0	0	1	0	1	0	1	0	0	0.0 0	0	0	0)	0 0	3	0	3	2	20	2.0	20.0	0	0	0	3	0
01/02	Minnesota	0	0	0	0	0	0.0	0.0	0	0	0	0	0	0	0	0	0	0	0.0 0	0	0	0)	0 0	2	0	2	2	11	1.0	10.0	0	0	0	4	0
01/09	at Detroit	1	1	2	0	0	0.0	0.0	0	0	0	0	0	4	2	6	0	0	0.0 0	0	0	0)	0 0	2	1	3	0	0	0.0	0.0	0	0	0	0	0
TOTALS		6	5	11	1	3	1.0	3.0	0	0	0	1	0	15	4	19	1	4	1.5 7	5	0	0)	5 0	27	20	47	8	52	9.5	71.0	0	1	2	28	0
CAREER	TOTALS	6	5	11	1	3	1.0	3.0	0	0	0	1	0	17	7	24	1	4	1.5 7	5	0	0)	5 0	59	44	103	16	95	16.5	i 115.0	0	3	2	46	1

INDIVIDUAL GXG STATS: DEFENSIVE

					L	A'DA	RIUS	HAM	ILTO	N							_	J	ACK I	HEFLI	N	_					_		SH	EMA	R JEAN	I-CH	ARLI	ES			
DATE	OPP.	S	A	TK	TFL	TFLY	SK	SKY	INT	FR	FF	PR	PD	S	A	TK	TF	L TFL	' SK	SKY	INT	FR	FF	PR	PD	S	Α	TK	TFL	TFLY	SK S	KY	INT	FR	FF	PR	PD
09/12	at New Orleans					L	Висс	aneer	s						_			ON	INAC	TIVE I	LIST									ON I	NACTI	VE L	IST				
09/20	Detroit					ON I	NAC	TIVE	LIST									ON	INAC	TIVE I	LIST									ON I	NACTI	VE L	IST				
09/26	at San Francisco					ONI	NAC	TIVE	LIST					0	0	0	0	0	0.0	0.0	0	0	0	0	0	0	0	0	0	0	0.0	0.0	0	0	0	0	0
10/03	Pittsburgh					ON I	NAC	TIVE	LIST					0	0	0	0	0	0.0	0.0	0	0	0	0	0	1	0	1	0	0	0.0	0.0	0	0	0	0	0
10/10	at Cincinnati	0	0	0	0	0	0.0	0.0	0	0	0	1	0					ON	İNAC	TIVE I	IST					0	0	0	0	0	0.0	0.0	0	0	0	0	0
10/17	at Chicago	0	0	0	0	0	0.0	0.0	0	0	0	0	0					ON	INAC	TIVE I	LIST					0	0	0	0	0	0.0	0.0	0	0	0	0	0
10/24	Washington	0	0	0	0	0	0.0	0.0	0	0	0	0	0					ON	INAC	TIVE I	LIST					0	0	0	0	0	0.0	0.0	0	0	0	0	0
10/28	at Arizona						ÎNA	CTIVE											INAC	CTIVE						0	0	0	0	0	0.0	0.0	0	0	0	0	0
11/07	at Kansas City					ON I	NAC	TIVE	LIST					0	1	1	0	0	0.0	0.0	0	0	0	0	0	0	0	0	0	0	0.0	0.0	0	0	0	0	0
11/14	Seattle					NO	т ол	ROS	TER								DID	NOT	PLAY	' (NON	i-INJ	URY)			0	0	0	0	0	0.0	0.0	0	0	0	0	0
11/21	at Minnesota	0	0	0	0	0	0.0	0.0	0	0	0	0	0					ON	INAC	TIVE I	LIST					0	0	0	0	0	0.0	0.0	0	0	0	0	0
11/28	L.A. Rams	2	1	3	0	0	0.0	0.0	0	0	0	0	0					ON	INAC	TIVE I	IST					0	0	0	0	0	0.0	0.0	0	0	0	0	0
12/12	Chicago					PRA	CTI	CE SQ	ÙAD									ON	INAC	TIVE I	LIST					0	0	0	0	0	0.0	0.0	0	0	0	0	0
12/19	at Baltimore					PRA	CTI	CE SQ	UAD									ON	INAC	TIVE I	LIST					0	0	0	0	0	0.0	0.0	0	0	0	0	0
12/25	Cleveland					RESE	RVE	COV.	D-1)				0	0	0	0	0	0.0	0.0	0	0	0	0	0												
01/02	Minnesota					PRA	CTI	CE SQ	UAD									ON	INAC	TIVE I	LIST					1	0	1	0	0	0.0	0.0	0	0	0	0	0
01/09	at Detroit	0	0	0	0	0	0.0	0.0	0	0	0	1	0					ON	INAC	TIVE I	IST					0	0	0	0	0	0.0	0.0	0	0	0	0	0
TOTALS		2	1	3	0	0	0.0	0.0	0	0	0	2	0	0	1	1	0	0	0.0	0.0	0	0	0	0	0	2	0	2	0	0	0.0	D.O	0	0	0	0	0
CAREER	TOTALS	2	1	3	0	0	0.0	0.0	0	0	0	2	0	0	1	1	0	0	0.0	0.0	0	0	0	0	0	2	0	2	0	0	0.0	D.O	0	0	0	0	0

						KIN	GSLI	EY KE	KE									K	EVIN	KING										TYLE	R LANCAS	TER		_		
DATE	OPP.	8	A	TK	TFL	TFLY	SK	SKY	INT	FR	FF	PR	PD	8	A	TK	TFL	TFLY	SK	SKY	INT	FR	FF	PR	PD	S	A	TK	TFL	TFLY	SK SKY	INT	FR	FF	PR	PD
09/12	at New Orleans	0	2	2	0	0	0.0	0.0	0	0	0	0	0	1	0	1	0	0	0.0	0.0	0	0	0	0	0	1	1	2	0	0	0.0 0.0	0	0	0	0	0
09/20	Detroit	0	1	1	0	0	0.0	0.0	0	0	0	0	0	2	2	4	0	0		0.0	0	0	0	1	1	0	1	1	0	0	0.0 0.0	0	0	0	0	0
09/26	at San Francisco	0	2	2	0	0	0.0	0.0	0	0	0	0	0					ON I	NACI	TIVE I	IST					1	1	2	0	0	0.0 0.0	0	0	0	0	0
10/03	Pittsburgh	1	0	1	0	0	1.0	6.0	0	0	1	0	1					ONI	NACI	TIVE I	.IST									RESE	RVE/COV	D-19	1			
10/10	at Cincinnati	0	2	2	0	0	0.0	0.0	0	0	0	0	0	4	1	5	0	0	0.0	0.0	0	0	0	0	0	0	2	2	0	0	0.0 0.0	0	0	0	0	0
10/17	at Chicago	3	1	4	0	0	0.0	0.0	0	0	0	0	0					ON I	NACI	TIVE I	IST					2	0	2	0	0	0.0 0.0	0	0	0	0	0
10/24	Washington	4	2	6	1	13	1.5	17.0	0	0	0	2	0					ONI	NACT	TIVE I	.IST					1	1	2	0	0	0.0 0.0	0	0	0	0	0
10/28	at Arizona	0	1	1	0	0	0.0	0.0	0	0	0	0	0					ON I	NACI	TIVE I	.IST					1	0	1	0	0	0.0 0.0	0	0	0	0	0
11/07	at Kansas City					ON I	NAC	TIVE L	IST					4	3	7	0	0	0.0	0.0	0	0	0	0	1	2	1	3	1	1	0.0 0.0	0	0	0	0	0
11/14	Seattle					ON I	NAC	TIVE L	IST					1	0	1	0	0	0.0	0.0	1	0	0	0	1	1	0	1	0	0	0.0 0.0	0	0	0	0	0
11/21	at Minnesota	2	1	3	0	0	0.0	0.0	0	0	0	0	0	2	0	2	0	0	0.0	0.0	0	0	0	0	0	2	2	4	2	1	0.0 0.0	0	0	0	0	0
11/28	L.A. Rams	0	0	0	0	0	0.0	0.0	0	0	0	0	0					ONI	NACI	TIVE I	IST					0	0	0	0	0	0.0 0.0	0	0	0	0	0
12/12	Chicago	0	1	1	0	0	0.0	0.0	0	0	0	2	1	0	0	0	0	0	0.0	0.0	0	0	0	0	0	0	1	1	0	0	0.0 0.0	0	0	0	0	0
12/19	at Baltimore	0	0	0	0	0	0.0	0.0	0	0	0	0	1	1	1	2	0	0	0.0	0.0	0	0	0	0	0	1	3	4	0	0	0.0 0.0	0	0	0	0	0
12/25	Cleveland					ON I	NAC	TIVE L	IST																	0	2	2	0	0	0.0 0.0	0	0	0	0	0
01/02	Minnesota					RESE	RVE/	COVI	D-19					2	0	2	0	0	0.0	0.0	0	0	0	0	0	1	1	2	0	0	0.0 0.0	0	0	0	0	0
01/09	at Detroit					ON I	NAC	TIVE L	IST					3	0	3	0	0	0.0	0.0	0	0	0	0	0	2	0	2	0	0	0.0 0.0	0	0	0	0	0
TOTALS		10	13	23	1	13	2.5	23.0	0	0	1	4	3	20	7	27	0	0	0.0	0.0	1	0	0	1	3	15	16	31	3	2	0.0 0.0	0	0	0	0	0
CAREER	TOTALS	25	29	54	4	34	6.5	50.0	0	0	2	13	5	155	38	193	5	10	1.0	2.0	7	2	2	2	30	59	51	110	6	15	1.5 9.0	0	1	1	3	1

						D	EAN L	LOWRY								_		WHI	NEY	MERC	LUS									CHA	UN	CEY R	IVEF	RS			
DATE	OPP.	S	A	TK	TFL	TFLY	SK	SKY	INT	FR	FF	PR	PD	S	A	TK	TFL	TFLY		SKY	INT	FR	FF	PR	PD	S	A	ТΚ	TFL	TFL)	YS	K SK	Y II	IT F	R FF	PR	PD
09/12	at New Orleans	3	1	4	0	0	0.0	0.0	0	0	0	0	0							ans						0	0	0	0	0		.0 0.0			0	0	0
09/20	Detroit	0	4	4	0	0	0.0	0.0	0	0	0	0	0							ans										NO	т о	N ROS	STEI	8			
09/26	at San Francisco	1	1	2	0	0	0.0	0.0	0	0	0	1	0							ans						1	0	1	0	0	0	.0 0.0) () (0	0	0
10/03	Pittsburgh	2	0	2	0	0	0.0	0.0	0	0	0	0	0							ans						1	0	1	0	0		.0 0.0			0	0	0
10/10	at Cincinnati	0	2	2	0	0	0.5	1.0	0	0	0	1	2							ans												D RES					
10/17	at Chicago	4	1	5	1	10	1.0	10.0	0	0	0	1	0						Tex	ans												D RES					
10/24	Washington	2	3	5	0	0	0.5	5.0	0	1	0	1	0	0	0	0	0	0	0.0	0.0	0	0	0	0	0							D RES					
10/28	at Arizona	3	0	3	1	10	1.0	10.0	0	0	0	1	0	0	1	1	0	0	0.0	0.0	0	0	0	1	0							D RES					
11/07	at Kansas City	1	0	1	0	0	0.0	0.0	0	0	0	0	0	0	1	1	0	0	0.0	0.0	0	0	0	0	0							D RES		-			
11/14	Seattle	1	0	1	0	0	0.0	0.0	0	0	0	0	0	3	0	3	1	7	1.0	7.0	0	0	0	1	0					INUL	ÜRE	D RES	SERI	/E			
11/21	at Minnesota	2	0	2	0	0	0.0	0.0	0	0	0	0	0					INJ	JRED	RESE	RVE									INUL	URE	D RES	SERI	/E			
11/28	L.A. Rams	0	0	0	0	0	0.0	0.0	0	0	0	1	0							RESE												D RES					
12/12	Chicago	1	2	3	0	0	0.0	0.0	0	0	0	1	0							RESE												D RES					
12/19	at Baltimore	1	0	1	0	0	0.0	0.0	0	0	0	0	1							RESE												D RES					
12/25	Cleveland	1	1	2	1	8	1.0	8.0	0	0	0	1	0			_		INJU	JRED	RESE	RVE									RES	ERI	'E/CO	VID-	19			
01/02	Minnesota	0	1	1	0	0	0.0	0.0	0	0	0	0	1					INJ	JRED	RESE	RVE									RES	ERI	'E/CO	VID-	19			
01/09	at Detroit	2	2	4	2	12	1.0	8.0	0	0	0	1	0					INJ	JRED	RESE	RVE									INUL	URE	D RES	SER	/E			
TOTALS		24	18	42	5	40	5.0	42.0	0	1	0	9	4	3	2	5	1	7	1.0	7.0	0	0	0	2	0	2	0	2	0	0	0	.0 0.0	וו) (0	0	0
CAREER	TOTALS	116	93	209	22	136	15.0	124.0	1	4	1	33	15	232	121	353	73	292	58.0	329.0	2	8	13	117	7	2	0	2	0	0	0	.0 0.0	ון) (0	0	0

						DAR	NELL	SAV	AGE									L	J. SLATO	N					JAYLON SMIT	н		
DATE	OPP.	S	A	TK	TFL	TFLY	SK	SKY	INT	FR	FF	PR	PD	8	A	TK	TFL	TFLY	SK SKY	INT	FF	I FF	PF	PD	S A TK TFL TFLY SK SKY	INT FR	FF	PR P
09/12	at New Orleans	0	1	1	0	0	0.0	0.0	0	0	0	0	0	2	0	2	0	0	0.0 0.0	0	0	0	0	0	Cowboys			
09/20	Detroit	2	0	2	0	0	0.0	0.0	0	0	0	0	0	1	0	1	0	0	0.0 0.0	0	0	0	0	0	Cowboys			
09/26	at San Francisco	6	0	6	1	1	0.0	0.0	0	0	0	0	1	0	1	1	0	0	0.5 3.5	0	0	0	1	0	Cowboys			
10/03	Pittsburgh	1	0	1	0	0	0.0	0.0	0	0	0	0	0	0	1	1	0	0	0.0 0.0	0	0	0	0	0	Cowboys		_	
10/10	at Cincinnati	5	1	6	0	0	0.0	0.0	0	0	0	0	0	0	2	2	0	0	0.5 1.0	0	0	0	1	0	ON INACTIVE L	ST		
10/17	at Chicago	3	0	3	0	0	0.0	0.0	1	0	0	0	1	1	0	1	0	0	0.0 0.0	0	0	0	0	0	0 0 0 0 0 0.0 0.0	0 0	0	0 0
10/24	Washington	5	1	6	0	0	0.0	0.0	0	0	0	0	1	0	0	0	0	0	0.0 0.0	0	0	0	0	0	1 0 1 0 0 0.0 0.0	0 0	0	0 0
10/28	at Arizona	2	1	3	0	0	0.0	0.0	0	0	0	0	0	0	1	1	0	0	0.0 0.0	0	0	0	0	0	ON INACTIVE L	ST		
11/07	at Kansas City	1	2	3	1	0	0.0	0.0	0	0	0	0	2	3	1	4	0	0	0.0 0.0	0	0	0	0	0	NOT ON ROST	R		
11/14	Seattle	1	0	1	0	0	0.0	0.0	0	0	0	0	1	0	0	0	0	0	0.0 0.0	0	0	0	0	0	NOT ON ROST	R		
11/21	at Minnesota	6	1	7	0	0	0.0	0.0	0	0	0	0	2	1	1	2	0	0	0.0 0.0	0	0	0	0	0	NOT ON ROST	R		
11/28	L.A. Rams	0	2	2	0	0	0.0	0.0	0	0	0	0	0	0	0	0	0	0	0.0 0.0	0	0	0	0	0	NOT ON ROST	R		
12/12	Chicago	2	1	3	0	0	0.0	0.0	0	0	0	0	0	1	0	1	0	0	0.0 0.0	0	0	0	0	0	NOT ON ROST	R	_	
12/19	at Baltimore	5	1	6	0	0	0.0	0.0	0	0	0	0	0	2	2	4	0	0	0.0 0.0	0	0	0	0	0	Giants			
12/25	Cleveland	5	3	8	0	0	0.0	0.0	1	0	0	0	1	1	0	1	0	0	0.0 0.0	0	0	0	0	0	Giants			
01/02	Minnesota	0	0	0	0	0	0.0	0.0	0	0	0	0	0	0	0	0	0	0	0.0 0.0	0	0	0	0	0	Giants			
01/09	at Detroit	4	1	5	0	0	0.0	0.0	0	0	0	0	0	2	0	2	0	0	0.0 0.0	0	0	0	0	0	Giants			
TOTALS		48	15	63	2	1	0.0	0.0	2	0	0	0	9	14	9	23	0	0	1.0 4.5	0	0	0	2	0	1 0 1 0 0 0.0 0.0	0 0	0	0 0
CAREER	TOTALS	146	47	193	6	17	1.0	10.0	8	1	2	3	26	14	9	23	0	0	1.0 4.5	0	0	0	2	0	330 206 536 21 86 10.0 60.5	2 5	6	31 2

INDIVIDUAL GXG STATS: DEFENSIVE

						PF	ESTO	N SMIT	н									ZA'E	DARIL	JS SM	ITH									E	RIC S	TOKE	S				
DATE	OPP.	s	A	тк		TFL	sĸ	SKY	INT	FR	FF	PR	PD	s /	• 1	rk .		rfl Y	SK	SKY	INT	FR		PR	PD	s	A	тк		TFL	SK	SKY	INT	FR		PR	PD
09/12	at New Orleans	4	1	5	0	0	0.0	0.0	0	0	0	1	0	1 (1	0	0	0.0	0.0	0	0	0	0	0	0	0	0	0	0	0.0	0.0	0	0	0	0	1
09/20	Detroit	0	0	0	0	0	0.0	0.0	0	0	0	1	0			-		INJL	JRED	RESE	RVE	-		-		1	0	1	0	0	0.0	0.0	0	0	0	0	2
09/26	at San Francisco	3	1	4	1	3	1.0	0.0	0	0	0	3	0					INJL	JRED	RESE	RVE					1	4	5	0	0	0.0	0.0	0	0	0	0	1
10/03	Pittsburgh	0	0	0	0	0	0.0	0.0	0	0	0	0	0					INJL	JRED	RESE	RVE					8	0	8	0	0	0.0	0.0	1	0	0	0	2
10/10	at Cincinnati	1	3	4	1	7	1.0	7.0	0	0	0	1	0					INJL	JRED	RESE	RVE					3	1	4	0	0	0.0	0.0	0	0	0	0	1
10/17	at Chicago	0	0	0	0	0	0.0	0.0	0	0	0	0	0					INJL	JRED	RESE	RVE					2	1	3	0	0	0.0	0.0	0	0	0	0	0
10/24	Washington		_		-	ON	INAC	TIVE LI	ST									INJL	JRED	RESE	RVE					3	0	3	0	0	0.0	0.0	0	0	0	0	1
10/28	at Arizona	0	0	0	0	0	0.0	0.0	0	0	0	0	0					INJL	JRED	RESE	RVE					5	1	6	0	0	0.0	0.0	0	0	0	0	0
11/07	at Kansas City	0	0	0	0	0	0.0	0.0	0	0	0	0	0							RESE									DID	NOT	PLA	(NON	i-INU	URY,			
11/14	Seattle	1	1	2	1	14	1.0	14.0	0	0	0	1	0					INUL	JRED	RESE	RVE					0	1	1	0	0	0.0	0.0	0	0	0	0	1
11/21	at Minnesota	4	2	6	2	11	2.0	23.0	0	0	1	3	0					INJL	JRED	RESE	RVE					3	1	4	0	0	0.0	0.0	0	0	0	0	0
11/28	L.A. Rams	2	0	2	0	0	0.0	0.0	0	1	0	0	1					INJL	JRED	RESE	RVE					3	0	3	0	0	0.0	0.0	0	0	0	0	2
12/12	Chicago	3	1	4	1	8	2.0	14.0	0	0	1	3	0							RESE						2	0	2	0	0	0.0	0.0	0	0	0	0	1
12/19	at Baltimore	2	1	3	0	0	0.0	0.0	0	0	0	1	0							RESE						7	0	7	0	0	0.0	0.0	0	0	0	0	1
12/25	Cleveland	2	1	3	1	2	1.0	2.0	0	0	0	1	0					INJL	JRED	RESE	RVE					0	2	2	0	0	0.0	0.0	0	0	0	0	1
01/02	Minnesota	3	1	4	2	10	1.0	5.0	0	0	0	1	1					INJL	JRED	RESE	RVE					3	1	4	0	0	0.0	0.0	0	0	0	0	0
01/09	at Detroit	0	1	1	0	0	0.0	0.0	0	0	0	1	0					INJL	JRED	RESE	RVE			_		2	0	2	0	0	0.0	0.0	0	0	0	0	0
TOTALS		25	13	38	9	55	9.0	65.0	0	1	2	17	2	1 ()	1	0	0	0.0	0.0	0	0	0	0	0	43	12	55	0	0	0.0	0.0	1	0	0	0	14
CAREER	TOTALS	193	106	299	56	299	49.5	358. 5	5	5	6	116	22	148 7	9 2	27	53 3	302	44.5	310. 5	0	2	8	126	i 7	43	12	55	0	0	0.0	0.0	1	0	0	0	14

					1	CHAN	DON	SULL	IVAN									TY	SUMM	RS									ISA	AC YIADO	M		_		
DATE	OPP.	S	A	TK	TFL	TFLY	SK	SKY	INT	FR	FF	PR	PD	S	Α	TK	TFL	TFLY	SK SK	Y IN	ΤF	R FF	P	R PD	S	A	TK	TFL	TFLY	SK SKY	INT	FR	FF	PR	PD
09/12	at New Orleans	1	0	1	0	0	0.0	0.0	0	0	0	0	0	0	0	0	0	0	0.0 0.	0 0	() ()	0	0	1	0	1	0	0	0.0 0.0	0	0	0	0	0
09/20	Detroit	0	1	1	0	0	0.0	0.0	0	0	0	0	0	0	0	0	0	0	0.0 0.	0 0	() ()	0	0	0	0	0	0	0	0.0 0.0	0	0	0	0	0
09/26	at San Francisco	0	0	0	0	0	0.0	0.0	0	0	0	0	1	3	0	3	0	0	0.0 0.	0 0	(0 (0	0	0	0	0	0	0	0.0 0.0	0	0	0	0	0
10/03	Pittsburgh	2	1	3	0	0	0.0	0.0	0	0	0	0	0	1	0	1	0	0	0.0 0.) 0	(0 (0	0	2	1	3	0	0	0.0 0.0	0	0	0	0	0
10/10	at Cincinnati	2	0	2	0	0	0.0	0.0	0	0	0	0	0	0	0	0	0	0	0.0 0.) 0	() ()	0	0	1	0	1	0	0	0.0 0.0	0	0	0	0	0
10/17	at Chicago	0	0	0	0	0	0.0	0.0	0	0	0	0	0	0	0	0	0	0	0.0 0.) 0	(0 (0	0	0	0	0	0	0	0.0 0.0	0	0	0	0	0
10/24	Washington	4	0	4	0	0	0.0	0.0	1	0	0	0	1	0	0	0	0	0	0.0 0.) ()	() ()	0	0	1	0	1	0	0	0.0 0.0	0	0	0	0	0
10/28	at Arizona	0	1	1	0	0	0.0	0.0	0	0	0	0	0	0	0	0	0	0	0.0 0.) 0	(0 (0	0	0	0	0	0	0	0.0 0.0	0	0	0	0	0
11/07	at Kansas City	4	1	5	1	4	0.0	0.0	0	0	0	0	0	0	0	0	0	0	0.0 0.) ()	() ()	0	0					RESE	RVE/COVI	D-19)			
11/14	Seattle	2	0	2	0	0	0.0	0.0	0	0	0	0	0	0	0	0	0	0	0.0 0.) 0	(0 (0	0	0	0	0	0	0	0.0 0.0	0	0	0	0	0
11/21	at Minnesota	1	0	1	0	0	0.0	0.0	0	0	0	0	0	0	0	0	0	0	0.0 0.	0 0	() ()	0	0	0	0	0	0	0	0.0 0.0	0	0	0	0	0
11/28	L.A. Rams	0	0	0	0	0	0.0	0.0	0	0	0	0	0	0	0	0	0	0	0.0 0.) ()	() ()	0	0	0	0	0	0	0	0.0 0.0	0	0	0	0	0
12/12	Chicago	1	1	2	0	0	0.0	0.0	1	0	0	0	1	0	0	0	0	0	0.0 0.) 0	(0 (0	0	0	0	0	0	0	0.0 0.0	0	0	0	0	0
12/19	at Baltimore	2	0	2	0	0	0.0	0.0	0	0	0	0	0	0	0	0	0	0	0.0 0.) ()	0	0	0	0	0	0	0	0.0 0.0	0	0	0	0	0
12/25	Cleveland	0	1	1	0	0	0.0	0.0	1	0	0	0	1					INJU	RED RE	SERV	Έ				0	0	0	0	0	0.0 0.0	0	0	0	0	0
01/02	Minnesota	4	0	4	1	1	0.0	0.0	0	0	0	0	0					INJU	RED RE	SERV	Έ				1	0	1	0	0	0.0 0.0	0	0	0	0	0
01/09	at Detroit	1	0	1	0	0	0.0	0.0	0	0	0	0	0					INJU	RED RE	SERV	E				0	0	0	0	0	0.0 0.0	0	0	0	0	0
TOTALS		24	6	30	2	5	0.0	0.0	3	0	0	0	4	4	0	4	0	0	0.0 0.) ()	() ()	0	0	6	1	7	0	0	0.0 0.0	0	0	0	0	0
CAREER	TOTALS	88	17	105	2	5	0.0	0.0	5	0	1	1	16	23	8	31	0	0	0.0 0.) (() ()	0	1	76	31	107	1	9	0.5 7.5	1	0	1	1	12

								2	2021	POS	TSE	ASOI	I INI	DIVID	UAL	DEF	ENS	IVE G/	ME-	BY-G	AME	STA	TS													
						AD	RIAN	I AMO	<u>)S</u>									KR	YS B	ARNE	S									HE	NRY	BLAC	CK N			
DATE	OPP.	8	A	TK	TFL '	TFLY	SK	SKY	INT	FR	FF	PR	PD	8	A	TK	TFL	TFLY	SK	SKY	INT	FR	FF	PR	PD	8	A	TK	TFL 1	TFLY	SK	SKY	INT,	FR	FF	PR F
01/22	San Francisco	3	2	5	0	0	0.0	0.0	1	0	0	1	1	4	3	7	1	1	0.0	0.0	0	0	0	0	0	1	1	2	0	0	0.0	0.0	0	0	0	0
TOTALS		3	2	5	0	0	0.0	0.0	1	0	0	1	1	4	3	7	1	1	0.0	0.0	0	0	0	0	0	1	1	2	0	0	0.0	0.0	0	0	0	0
CAREER	POSTSEASON	19	9	28	0	0	0.0	0.0	3	0	0	1	5	12	8	20	1	1	0.0	0.0	0	0	0	0	1	1	1	2	0	0	0.0	0.0	0	0	0	0

					D	E'VON	IDRE	CAN	IPBE	LL								KE	NNY	CLAP	RK									RAS	UL D	OUG	LAS				
DATE	OPP.	S		TK	TFL	TFLY	SK	SKY	INT	FR	FF	PR	PD	S		TK		TFLY											TFL	TFLY	SK	SKY	INT		FF	PR	PD
01/22	San Francisco	6	1	7	0	0	0.0	0.0	0	0	0	0	1	4	2	6	1	6	1.0	6.0	0	0	0	2	0	2	2	4	0	0	0.0	0.0	0	0	0	0	1
TOTALS		6	1	7	0	0	0.0	0.0	0	0	0	0	1	4	2	6	1	6	1.0	6.0	0	0	0	2	0	2	2	4	0	0	0.0	0.0	0	0	0	0	1
CAREER	POSTSEASON	22	4	26	2	14	1.0	7.0	0	0	0	3	1	20	9	29	5	21	4.5	23.5	0	0	0	8	0	12	2	14	0	0	0.0	0.0	0	0	0	0	2

						RA	SHA	N GAF	RY									K	EVIN	KINO	G									TYLE	r l <i>i</i>	NCAS	TER				
DATE	OPP.	8	A	TK	TFL	TFLY	SK	SKY	INT	FR	FF	PR	PD	8	A	TK	TFL	TFLY	SK	SKY	INT	FR	FF	PR	PD	S	A	ΤK	TFL	. TFLY	SK	SKY	INT	FR	FF	PR	PD
01/22	San Francisco	4	0	4	3	10	2.0	10.0	0	0	0	3	0	0	1	1	0	0	0.0	0.0	0	0	0	0	0	1	0	1	0	0	0.0	0.0	0	0	0	0	0
TOTALS		4	0	4	3	10	2.0	10.0	0	0	0	3	0	0	1	1	0	0	0.0	0.0	0	0	0	0	0	1	0	1	0	0	0.0	0.0	0	0	0	0	0
CAREER	POSTSEASON	7	4	11	4	14	3.5	18.5	0	0	0	6	0	15	4	19	1	3	0.0	0.0	0	0	0	0	2	5	3	8	0	0	0.0	0.0	0	0	0	0	0

	DATE OPP. S A TK TELTELY SK SKY INT FR FF PR PD																T.	J. SI	ATO	N									PRE	STO	N SM	ITH					
DATE	OPP.	8	Α	TK	TFL	TFLY	SK	SKY	INT	FR	FF	PR	PD	8	A	TK	TFL	TFLY	SK	SKY	INT	FR	FF	PR	PD	8	A	TK	TFL	TFLY	SK	SKY	INT	FR	FF	PR	PD
01/22	San Francisco	1	3	4	0	0	0.0	0.0	0	0	0	0	1	1	0	1	1	2	0.0	0.0	0	0	0	0	0	6	3	9	0	0	0.0	0.0	0	0	0	0	0
TOTALS		1	3	4	0	0	0.0	0.0	0	0	0	0	1	1	0	1	1	2	0.0	0.0	0	0	0	0	0	6	3	9	0	0	0.0	0.0	0	0	0	0	0
CAREER	POSTSEASON	7	8	15	0	0	0.0	0.0	0	0	0	0	1	1	0	1	1	2	0.0	0.0	0	0	0	0	0	16	6	22	2	11	3.0	11.0	0	0	0	6	2
		-							-			-														-											

	TE OPP.																EF	RIC S	TOKE	S									CHAN	DON	SULL	IVA	N					
DATE	OPP.	S	Α	TK	TF	L TFL	YS	K	SKY	INT	FR	FF	PR	PD	\$	A	TK	TFL	TFLY	SK	SKY	INT	FR	FF	PR	PD	8	Α	TK	TFL	TFLY	SK	SKY	INT	FR	FF	PR	PD
01/22	San Francisco	1	0	1	1	9	1	.0	9.0	0	0	0	1	0	3	1	4	0	0	0.0	0.0	0	0	0	0	0	3	0	3	1	1	0.0	0.0	0	0	0	0	0
TOTALS		1	0	1	1	9	1	.0	9.0	0	0	0	1	0	3	1	4	0	0	0.0	0.0	0	0	0	0	0	3	0	3	1	1	0.0	0.0	0	0	0	0	0
CAREER	POSTSEASON	10	4	14	3	20	4	.0 2	20.0	0	0	0	6	0	3	1	4	0	0	0.0	0.0	0	0	0	0	0	13	3	16	1	1	0.0	0.0	0	0	0	0	0

INDIVIDUAL GXG STATS: FIELD GOALS

			2021	REGULAR SE	ASON INDIVI	DUAL GAME	-BY-GAME ST	ATS			
FIELD	GOALS:					MASON	CROSBY				
DATE	OPP.	0-19	20-29	30-39	40-49	50+	TOTAL	FGM	FGA	PCT	LG
09/12	at New Orleans	0/0	0/0	1/1	0/0	0/0	1/1	1	1	100.0%	39
09/20	Detroit	0/0	0/0	0/0	0/0	0/0	0/0	0	0	0.0%	0
09/26	at San Francisco	0/0	0/0	1/1	0/0	2/2	3/3	3	3	100.0%	54
10/03	Pittsburgh	0/0	2/2	0/0	0/0	0/0	2/2	2	2	100.0%	29
10/10	at Cincinnati	0/0	1/1	0/1	3/4	0/1	4/7	4	7	57.1%	49
10/17	at Chicago	0/0	0/0	1/1	0/0	0/0	1/1	1	1	100.0%	39
10/24	Washington	0/0	0/0	1/2	0/0	0/0	1/2	1	2	50.0%	39
10/28	at Arizona	0/0	1/1	0/0	0/0	0/0	1/1	1	1	100.0%	21
11/07	at Kansas City	0/0	0/0	0/1	0/1	0/0	0/2	0	2	0.0%	0
11/14	Seattle	0/0	1/1	0/0	0/1	0/0	1/2	1	2	50.0%	27
11/21	at Minnesota	0/0	0/0	0/1	0/0	1/1	1/2	1	2	50.0%	54
11/28	L.A. Rams	0/0	2/2	0/0	1/2	0/0	3/4	3	4	75.0%	45
12/12	Chicago	0/0	1/1	0/0	0/0	0/0	1/1	1	1	100.0%	20
12/19	at Baltimore	0/0	1/1	0/0	0/0	0/0	1/1	1	1	100.0%	29
12/25	Cleveland	0/0	0/0	1/1	0/0	0/0	1/1	1	1	100.0%	32
01/02	Minnesota	0/0	0/0	3/3	0/0	0/0	3/3	3	3	100.0%	37
01/09	at Detroit	0/0	0/0	1/1	0/0	0/0	1/1	1	1	100.0%	36
TOTAL	S	0/0	9/9	9/13	4/8	3/4	25/34	25	34	73.5%	54

		202	21 POSTSEAS	ON INDIVIDU	IAL GAME-B	Y-GAME STAT	S			
FIELD GOALS:					MASON	CROSBY				
DATE OPP.	0-19	20-29	30-39	40-49	50+	TOTAL	FGM	FGA	PCT	LG
01/22 San Francisco	0/0	0/0	1/2	0/0	0/0	1/2	1	2	50.0%	33
TOTALS	0/0	0/0	1/2	0/0	0/0	1/2	1	2	50.0%	33

INDIVIDUAL GXG STATS: PUNTING

			2021 REGUL	AR SEASON IND	IVIDUAL GAME	-BY-GAME STATS			
PASSI	NG:				COREY BO	DJORQUEZ			
DATE	OPP.	NO.	YDS	AVG	ТВ	IN 20	LG	NET	BLK
09/12	at New Orleans	4	176	44.0	0	1	59	40.8	0
09/20	Detroit	3	140	46.7	0	2	56	43.3	0
09/26	at San Francisco	3	164	54.7	0	1	63	47.0	0
10/03	Pittsburgh	3	138	46.0	0	1	57	41.3	0
10/10	at Cincinnati	2	67	33.5	0	1	36	32.5	0
10/17	at Chicago	3	168	56.0	1	0	82	45.7	0
10/24	Washington	3	139	46.3	0	1	53	46.3	0
10/28	at Arizona	3	154	51.3	0	2	58	46.7	0
11/07	at Kansas City	4	217	54.3	1	1	63	48.5	0
11/14	Seattle	3	140	46.7	0	1	50	46.7	0
11/21	at Minnesota	2	102	51.0	0	1	62	47.0	0
11/28	L.A. Rams	5	212	42.4	0	3	61	39.8	0
12/12	Chicago	4	171	42.8	0	1	57	10.0	0
12/19	at Baltimore	3	146	48.7	1	0	59	42.0	0
12/25	Cleveland	5	235	47.0	0	1	56	41.8	0
01/02	Minnesota	2	63	31.5	1	0	39	21.5	0
01/09	at Detroit	1	35	35.0	0	1	35	35.0	0
TOTAL	S	53	2,467	46.5	4	18	82	40.0	0

		2021 POS	TSEASON INDIV	IDUAL GAME-B	Y-GAME STATS			
PASSING:				COREY B	OJORQUEZ			
DATE OPP.	NO.	YDS	AVG	ТВ	IN 20	LG	NET	BLK
01/22 San Francisco	5	235	47.0	0	0	59	35.5	1
TOTALS	5	235	47.0	0	0	59	35.5	1

INDIVIDUAL GXG STATS: KICKOFF RETURNS

				20	021 RE	GULAR	SEASO	N INDI	/IDUAL	GAME-	BY-GA	ME ST/	TS						
KICKO	FF RETURNS:		<u>10</u>	NATHAI	GAR\	/IN				KYLIN	HILL					AARON	JONES		
DATE	OPP.	NO.	YDS	AVG	LG	FC	TD	NO.	YDS	AVG	LG	FC	TD	NO.	YDS	AVG	LG	FC	TD
09/12	at New Orleans	0	0	0.0	0	0	0	2	29	14.5	17	0	0	0	0	0.0	0	0	0
09/20	Detroit	0	0	0.0	0	0	0	2	60	30.0	41	0	0	0	0	0.0	0	0	0
09/26	at San Francisco	0	0	0.0	0	0	0	1	21	21.0	21	0	0	0	0	0.0	0	0	0
10/03	Pittsburgh	0	0	0.0	0	0	0	2	37	18.5	21	0	0	1	10	10.0	10	0	0
10/10	at Cincinnati	0	0	0.0	0	0	0	1	16	16.0	16	0	0	0	0	0.0	0	0	0
10/17	at Chicago	0	0	0.0	0	0	0	1	23	23.0	23	0	0	0	0	0.0	0	0	0
10/24	Washington	0	0	0.0	0	0	0	0	0	0.0	0	0	0	0	0	0.0	0	0	0
10/28	at Arizona	0	0	0.0	0	0	0	1	13	13.0	13	0	0	0	0	0.0	0	0	0
11/07	at Kansas City	0	0	0.0	0	0	0			INJURED	RESERV	E		0	0	0.0	0	0	0
11/14	Seattle	0	0	0.0	0	0	0			INJURED	RESERV	E		0	0	0.0	0	0	0
11/21	at Minnesota	0	0	0.0	0	0	0			INJURED	RESERV	E				ON INACT	TIVE LIST		
11/28	L.A. Rams		1	RESERVE/	COVID-1	9				INJURED	RESERV	E		0	0	0.0	0	0	0
12/12	Chicago	0	0	0.0	0	0	0			INJURED	RESERV	E		0	0	0.0	0	0	0
12/19	at Baltimore	1	0	0.0	0	0	0			INJURED	RESERV	E		1	9	9.0	9	0	0
12/25	Cleveland	0	0	0.0	0	0	0			INJURED	RESERV	E		0	0	0.0	0	0	0
01/02	Minnesota	0	0	0.0	0	0	0			INJURED	RESERV	E		0	0	0.0	0	0	0
01/09	at Detroit	0	0	0.0	0	0	0			INJURED	RESERV	E				ON INACT	TIVE LIST		
TOTAL	S	1	0	0.0	0	0	0	10	199	19.9	41	0	0	2	19	9.5	10	0	0

KICKO	FF RETURNS:		A	MARI R	ODGER	S			EQUA	NIMEOU	S ST. B	ROWN				MALIK	AYLOR		
DATE	OPP.	NO.	YDS	AVG	LG	FC	TD	NO.	YDS	AVG	LG	FC	TD	NO.	YDS	AVG	LG	FC	TD
09/12	at New Orleans	0	0	0.0	0	0	0			PRACTIC	E SQUAD			0	0	0.0	0	0	0
09/20	Detroit	0	0	0.0	0	0	0	0	0	0.0	0	0	0	0	0	0.0	0	0	0
09/26	at San Francisco	0	0	0.0	0	0	0			PRACTIC	E SQUAD			0	0	0.0	0	0	0
10/03	Pittsburgh	0	0	0.0	0	0	0	0	0	0.0	0	0	0	0	0	0.0	0	0	0
10/10	at Cincinnati	0	0	0.0	0	0	0	0	0	0.0	0	0	0	0	0	0.0	0	0	0
10/17	at Chicago	0	0	0.0	0	0	0	0	0	0.0	0	0	0			RESERVE/	COVID-1	9	
10/24	Washington	0	0	0.0	0	0	0	0	0	0.0	0	0	0			RESERVE/	COVID-1	9	
10/28	at Arizona	0	0	0.0	0	0	0	0	0	0.0	0	0	0	0	0	0.0	0	0	0
11/07	at Kansas City	1	3	3.0	3	0	0	0	0	0.0	0	0	0	2	45	22.5	26	0	0
11/14	Seattle	0	0	0.0	0	0	0			ON INACT	TIVE LIST	-		1	32	32.0	32	0	0
11/21	at Minnesota	0	0	0.0	0	0	0	0	0	0.0	0	0	0			ON INAC	TIVE LIST		
11/28	L.A. Rams	3	38	12.7	14	0	0	0	0	0.0	0	0	0			ON INAC	TIVE LIST		
12/12	Chicago	1	19	19.0	19	0	0	0	0	0.0	0	0	0	1	0	0.0	0	0	0
12/19	at Baltimore	2	47	23.5	26	0	0			ON INACT	TIVE LIST	-		1	20	20.0	20	0	0
12/25	Cleveland	2	44	22.0	27	0	0	0	0	0.0	0	0	0			INJURED	RESERVE		
01/02	Minnesota			RESERVE/	COVID-1	9		1 17 17.0 17 0 0			0			INJURED	RESERVE				
01/09	at Detroit	2	48	24.0	25	0	0	0 0 0.0 0 0			0			INJURED	RESERVE				
TOTAL	S	11	199	18.1	27	0	0	1	17	17.0	17	0	0	5	97	19.4	32	0	0

			2021 POSTSEASON	INDIVIDUAL GAME-BY	-GAME STATS					
KICKOFF	RETURNS:			AMARI RO	DDGERS					
DATE O	PP.	NO. YDS AVG LG FC TD								
01/22 Sa	an Francisco	3	66	22.0	26	0	0			
TOTALS		3	66	22.0	26	0	0			

INDIVIDUAL GXG STATS: PUNT RETURNS

				20	021 RE	GULAR	SEASO	N INDI	/IDUAI	GAME-	BY-GAI	ME STA	TS						
PUNT	RETURNS:		F	RANDAL	L COBI	B				DAVID I	MOORE				A	MARI R	ODGER	S	
DATE	OPP.	NO.	YDS	AVG	LG	FC	TD	NO.	YDS	AVG	LG	FC	TD	NO.	YDS	AVG	LG	FC	TD
09/12	at New Orleans	0	0	0.0	0	0	0							1	17	17.0	17	0	0
09/20	Detroit	0	0	0.0	0	0	0							1	2	2.0	2	1	0
09/26	at San Francisco	0	0	0.0	0	0	0							1	6	6.0	6	1	0
10/03	Pittsburgh	0	0	0.0	0	0	0			Bron	icos			1	0	0.0	0	0	0
10/10	at Cincinnati	0	0	0.0	0	0	0			Bron	icos			2	9	4.5	8	0	0
10/17	at Chicago	0	0	0.0	0	0	0			Bron	icos			2	16	8.0	16	1	0
10/24	Washington	0	0	0.0	0	0	0		NOT ON ROSTER					0	0	0.0	0	0	0
10/28	at Arizona	0	0	0.0	0	0	0		NOT ON ROSTER				2	12	6.0	7	1	0	
11/07	at Kansas City	0	0	0.0	0	0	0			NOT ON	ROSTER			2	15	7.5	15	1	0
11/14	Seattle	0	0	0.0	0	0	0			NOT ON	ROSTER			4	29	7.3	16	1	0
11/21	at Minnesota	0	0	0.0	0	0	0			Bron	icos			0	0	0.0	0	1	0
11/28	L.A. Rams	1	0	0.0	0	0	0			NOT ON	ROSTER			0	0	0.0	0	0	0
12/12	Chicago			INJURED	RESERVI	E				NOT ON	ROSTER			2	28	14.0	15	1	0
12/19	at Baltimore			INJURED	RESERVI	E				NOT ON	ROSTER			0	0	0.0	0	0	0
12/25	Cleveland			INJURED	RESERVI	E		NOT ON ROSTER					1	9	9.0	9	0	0	
01/02	Minnesota			INJURED	RESERV	E		3 33 11.0 21 1 0					0			RESERVE/	COVID-1	9	
01/09	at Detroit			INJURED	RESERVI	E		PRACTICE SQUAD/				ID-19		1	23	23.0	23	0	0
TOTAL	DTALS 1 0 0.0 0 0						0	3 33 11.0 21 1 0					20	166	8.3	23	8	0	

PUNT	RETURNS:			MALIK	TAYLOF	1		
DATE	OPP.	NO.	YDS	AVG	LG	FC	TD	
09/12	at New Orleans	0	0	0.0	0	0	0	
09/20	Detroit	0	0	0.0	0	0	0	
09/26	at San Francisco	0	0	0.0	0	0	0	
10/03	Pittsburgh	0	0	0.0	0	0	0	
10/10	at Cincinnati	0	0	0.0	0	0	0	
10/17	at Chicago		1	RESERVE	COVID-1	9		
10/24	Washington		1	RESERVE/	COVID-1	9		
10/28	at Arizona	0	0	0.0	0	0	0	
11/07	at Kansas City	1	0	0.0	0	0	0	
11/14	Seattle	0	0	0.0	0	0	0	
11/21	at Minnesota			ON INAC	TIVE LIST	-		
11/28	L.A. Rams			ON INAC	TIVE LIST	r		
12/12	Chicago	0	0	0.0	0	0	0	
12/19	at Baltimore	0	0	0.0	0	0	0	
12/25	Cleveland	INJURED RESERVE						
01/02	Minnesota			INJURED	RESERV	E		
01/09	at Detroit			INJURED	RESERV	F		
TOTAL	S	1	0	0.0	0	0	0	

		2021 POSTSEASON	INDIVIDUAL GAME-BY	-GAME STATS								
PUNT RETURNS:		AMARI RODGERS										
DATE OPP.	NO.	YDS	AVG	LG	FC	TD						
01/22 San Francisco	2	11	5.5	6	2	0						
TOTALS	2	11	5.5	6	2	0						

INDIVIDUAL SINGLE-GAME HIGHS

Touchdowns	4	Aaron Jones	vs. Lions	09/2
Passes Attempted	45	Aaron Rodgers	vs. Bams	11/2
Passes Completed	29	Aaron Rodgers	vs. Vikings	01/0
	20	Aaron Rodgers	vs. Bears	12/1
Completion Percentage	81.4	Aaron Rodgers	vs. Lions	09/2
Passing Yards	385	Aaron Rodgers	at Vikings	11/2
fards Per Attempt	11.7	Aaron Rodgers	at Vikings	11/2
Fouchdown Passes	4	Aaron Rodgers	vs. Bears	12/1
0001000011 03363		Aaron Rodgers	at Vikings	11/2
		Aaron Rodgers	vs. Lions	09/2
Pass Receptions	12	Davante Adams	at 49ers	03/2
Receiving Yards	206	Davante Adams	at Bengals	10/1
Fouchdown Receptions	3	Aaron Jones	vs. Lions	09/2
Rushing Yards	103	Aaron Jones	at Bengals	10/1
Rushing Attempts	21	AJ Dillon	vs. Seahawks	11/1
Rushing Average	9.5	Aaron Jones	vs. Vikings	01/0
Rushing Touchdowns	9.5	AJ Dillon	vs. Vikings	01/0
husining rouchuowins	2	AJ Dillon	vs. Seahawks	11/1
/ards From Scrimmage	206	Davante Adams		10/1
rards From Scrimmage Combined Net Yards	206		at Bengals	
		Davante Adams	at Bengals	10/1
nterceptions Made	2	Rasul Douglas	vs. Browns	12/2
nterceptions Thrown	2	Jordan Love	at Lions	01/0
NT Return Yards		Aaron Rodgers	at Saints	
	55	Rasul Douglas	vs. Bears	12/1
Tackles	16	De'Vondre Campbell	vs. Bears	12/1
Sacks	2.0	Rashan Gary	vs. Browns	12/2
		Preston Smith	vs. Bears	12/1
		Preston Smith	at Vikings	11/2
		Rashan Gary	vs. Washington	10/2
		Kenny Clark	at Bears	10/1
Punts	5	Corey Bojorquez	vs. Browns	12/2
		Corey Bojorquez	vs. Rams	11/2
Punts Inside the 20	3	Corey Bojorquez	vs. Rams	11/2
Punting Average	56.0	Corey Bojorquez	at Bears	10/1
Punt Returns	4	Amari Rodgers	vs. Seahawks	11/1
Punt Return Yards	33	David Moore	vs. Vikings	01/0
Kickoff Returns	3	Amari Rodgers	vs. Rams	11/2
Kickoff Return Yards	60	Kylin Hill	vs. Lions	09/2
Field Goals Attempted	7	Mason Crosby	at Bengals	10/1
Field Goals Made	4	Mason Crosby	at Bengals	10/1

2021 REGULAR SEASON GREEN BAY PACKERS	S LONGEST PL	AYS		
Run From Scrimmage	57	Aaron Jones	at Bengals	10/10
Touchdown Run	7	AJ Dillon	vs. Vikings	01/02
Passing Long	75	Aaron Rodgers	at Vikings	11/21
Touchdown Pass Long	75	Aaron Rodgers	at Vikings	11/21
Pass Reception	75	Marquez Valdes-Scantling	at Vikings	11/21
Touchdown Reception	75	Marquez Valdes-Scantling	at Vikings	11/21
Interception Return	55	Rasul Douglas	vs. Bears	12/12
Longest INT Return for TD	55	Rasul Douglas	vs. Bears	12/12
Longest Opponent's Fumble Return	6	Preston Smith	vs. Rams	11/28
Punt Return	23	Amari Rodgers	at Lions	01/09
Kickoff Return	41	Kylin Hill	vs. Lions	09/20
Punt	82	Corey Bojorquez	at Bears	10/17
Field Goal	54	Mason Crosby	at Vikings	11/21
		Mason Crosby	at 49ers	09/26
Field Goal Attempt	54	Mason Crosby	at Vikings	11/21
		Mason Crosby	at 49ers	09/26

SCORING DRIVES

			DRIVE			SEASON SC	FIRST			
DATE	OPPONENT	ACQUIRED		PLAYS	YARDS	Q TIME	DOWNS	SCORING PLAY	GB	0P
09/12	at New Orleans	Kickoff	GB 25	6	54	Q2 1:07	3	M. Crosby: 39-yard FG	3	17
)9/20	Detroit	Kickoff	GB 25	11	75	Q1 6:51	6	A. Jones: 4-yard pass from A.	7	7
		Kickoff	GB 44	10	56	Q2 5:30	5	Rodgers	14	14
		Kickoff	GB 13	8	87	Q3 4:34	3	A. Jones: 1-yard pass from A.	21	17
		Downs	GB 25	11	75	Q3 5:46	6	Rodgers	28	17
		Fumble	DET 23	5	23	Q3 2:21	3	R. Tonyan: 22-yard pass from A. Rodgers	35	17
								A. Jones: 11-yard pass from A. Rodgers Q4: A. Jones: 1-yard run		
)9/26	at San Francisco	Kickoff	GB 25	8	39	Q1 4:54	2	M. Crosby: 54-yard FG	3	0
		Punt	GB 20	7	80	Q1 4:06	4	D. Adams: 1-yard pass from A.	10	0
		Punt	GB 13	9	87	Q2 3:46	4	Rodgers	17	C
		Punt	GB 14	10	86	Q3 5:57	5	A. Jones: 3-yard run	24	1
		Fumble	SF 38	5	18	Q4 2:19	1	Q4: M. Valdes-Scantling: 12-yard	27	2
		Kickoff	GB 25	6	42	Q4 0:37	2	pass from A. Rodgers	30	2
								M. Crosby: 38-yard FG M. Crosby: 51-yard FG		
0/03	Pittsburgh	Punt	GB 36	13	64	Q1 4:51	5	Q2: A. Rodgers: 4-yard run	7	7
	-	Fumble	PIT 23		23	Q2 1:33	1	R. Cobb: 23-yard pass from A.	14	7
		Kickoff	GB 16	13	76	Q2 5:36	5	Rodgers	17	1
		Kickoff	GB 25	12	64	Q3 5:29	4	M. Crosby: 26-yard FG	20	1
		Punt	PIT 40	4	40	Q3 2:15	3	M. Crosby: 29-yard FG R. Cobb: 1-yard pass from A.	27	1
								Rodgers		
0/10	at Cincinnati	Kickoff	GB 25	7	75	Q1 4:26	4	Q2: A. Dillon: 12-yard pass from A.	6	1
		Punt	GB 38	6	36	Q2 2:20	2	Rodgers	9	1
		Punt	GB 19	9	81	Q2 4:48	4	M. Crosby: 44-yard FG	16	1
		Interception	GB 18	12	56	Q3 7:38	3	D. Adams: 5-yard pass from A.	19	1
		Punt	GB 15	7	81	Q3 3:48	2	Rodgers	22	1
		Missed FG	GB 39	6	29	OT 2:19	1	M. Crosby: 44-yard FG Q4: M. Crosby: 22-yard FG M. Crosby: 49-yard FG	25	2
0/17	at Chicago	Interception	GB 20	12	80	Q1 6:14	5	Q2: A. Lazard: 1-yard pass from A.	7	7
0/11	at officago	Punt	GB 42	7	38	Q2 3:54	2	Rodgers	10	
		Punt	GB 10	10	90	Q3 6:54	6	M. Crosby: 39-yard FG	17	
		Kickoff	GB 25	7	75	Q4 4:14	4	A. Jones: 12-yard pass from A.	24	1
						- 1		Rodgers A. Rodgers: 6-yard run		
0/24	Washington	Kickoff	GB 25	13	75	Q1 7:49	5	D. Adams: 17-yard pass from A.	7	(
	, i i i i i i i i i i i i i i i i i i i	Downs	GB 28	9	72	Q2 2:43	4	Rodgers	14	7
		Fumble	WAS	3	27	Q3 1:37	1	A. Lazard: 10-yard pass from A.	21	5
		Downs	27	9	75	Q3 4:43	4	Rodgers	24	1
			GB 4					R. Tonyan: 20-yard pass from A. Rodgers		
								Q4: M. Crosby: 39-yard FG		
0/28	at Arizona	Kickoff	GB 25	14	75	Q1 8:23	6	Q2: A. Jones: 2-yard run	7	7
		Muffed Punt	ARI 3	4	0	Q2 0:19	0	M. Crosby: 21-yard FG	10	7
		Interception	ARI 14		14	Q3 2:16	2	R. Cobb: 2-yard pass from A.	17	1
		Kickoff	GB 9	12	91	Q3 6:26	5	Rodgers Q4: R. Cobb: 6-yard pass from A.	24	1
1/07	at Kansas City	Punt	GB 47	10	53	Q4 2:57	3	Rodgers A. Lazard: 20-yard pass from J. Love	7	1
1/14	Seattle	Punt	GB 9	14	82	Q1 6:06	5	Q2: M. Crosby: 27-yard FG	3	
		Punt	GB 38	11	62	Q3 5:27	5	Q4: A. Dillon: 3-yard run	10	Č
		Interception	GB 20	10	80	Q4 6:11	4	A. Dillon: 2-yard run	17	(
1/21	at Minnesota	Kickoff	GB 25	5	39	Q1 1:43	1	M. Crosby: 54-yard FG	3	- (
.,_1		Punt	GB 26	9	74	Q2 3:48	4	J. Deguara: 25-yard pass from A.	10	1
		Kickoff	GB 25	7	75	Q3 4:51	5	Rodgers	17	2
		Punt	GB 6	12	94	Q4 7:02	5	D. Adams: 10-yard pass from A.	24	2
		Kickoff	GB 25	1	75	Q4 0:09	1	Rodgers D. Adams: 18-yard pass from A. Rodgers	31	3
								Nodgers M. Valdes-Scantling: 75-yard pass from A. Rodgers		

		Downs Kickoff	37 GB 49 GB 30	8 11	32 70	Q3 3:48 Q4 6:19	2 6	Rodgers A. Dillon: 4-yard run M. Crosby: 37-yard FG	30 37	3 10
		Punt Punt	GB 36 MIN	6 7	64 37	Q2 1:03 Q3 3:51	4 4	Rodgers D. Adams: 11-yard pass from A.	20 27	0
01/02	Minnesota	Kickoff Punt Punt	GB 25 GB 21 GB 34	9 8 6	58 61 66	Q1 3:12 Q2 4:18 Q2 3:21	2 3 3	M. Crosby: 35-yard FG M. Crosby: 36-yard FG A. Lazard: 20-yard pass from A.	3 6 13	0 0 0
			GB 10			-		D. Adams: 1-yard pass from A. Rodgers M. Crosby: 32-yard FG		
		Interception Kickoff	CLE 49	9 11	49 76	Q2 1:39 Q3 5:48	5 4	Q2: D. Adams: 9-yard pass from A. Rodgers	21 24	12 12
2/25	Cleveland	Interception Interception	GB 47 GB 22	5 10	53 78	Q1 3:24 Q1 4:48	2 5	A. Lazard: 11-yard pass from A. Rodgers	7 14	6
			29					Q4: M. Valdes-Scantling: 11-yard pass from A. Rodgers M. Crosby: 29-yard FG		
		Downs	BAL	5	00 18	Q4 2:30	1	Rodgers	20 31	17
		Kickoff Kickoff	GB 20 GB 12	13 11	80 88	Q3 7:20 Q3 5:26	7 6	Rodgers A. Jones: 9-yard pass from A.	21 28	14 10
2/19	at Baltimore	Kickoff Kickoff	GB 16 GB 23	8 11	84 77	Q1 4:43 Q2 6:02	6 5	Q2: A. Dillon: 2-yard run D. Adams: 3-yard pass from A.	7 14	7 1-
								Rodgers M. Crosby: 20-yard FG D. Adams: 3-yard pass from A. Rodgers		
		Punt	GB 29	13	71	Q4 8:38	6	A. Jones: 23-yard pass from A.	45	27
		Fumble Punt	CHI 23 CHI 48	1 7	23 46	Q3 0:08 Q3 3:45	1 3	Rodgers A. Jones: 3-yard run	35 38	2
		Kickoff	GB 25	9	75	Q3 5:36	6	D. Adams: 38-yard pass from A.	28	2
2/12	Chicago	Kickoff Kickoff	GB 25 GB 25	11 4	75 75	Q2 5:07 Q2 0:48	5 3	A. Lazard: 2-yard pass from A. Rodgers	7 21	1 2
			LAR 27					Rodgers M. Crosby: 29-yard FG		
		Fumble	GB 25	6	75 16	Q3 7.42 Q3 2:19	1	A. Dillon: 5-yard pass from A.	30	1
		Kickoff Kickoff	GB 25 GB 11	6 13	89 75	Q2 2:59 Q3 7:42	3 5	R. Cobb: 7-yard pass from A. Rodgers	20 27	1
		Kickoff	29	7	66	Q2 3:02	1	M. Crosby: 28-yard FG	13	7
	L.A. Rams	Fumble Downs	LAR 6 LAR	3 4	6 3	Q1 1:31 Q1 1:53	1 0	A. Rodgers: 1-yard run Q2: M. Crosby: 45-yard FG	7 10	(

			PACK	CERS 20	21 POS	TSEASON SCOR	RING DRIVE	8		
			DRIVE				FIRST			
DATE	OPPONENT	ACQUIRED	START	PLAYS	YARDS	Q TIME	DOWNS	SCORING PLAY	GB	OPP
01/22	San Francisco	Kickoff	GB 31	10	69	Q1 5:35	5	A. Dillon: 6-yard run	7	0
		Punt	GB 28	14	57	Q3 9:01	5	Q4: M. Crosby: 33-yard FG	10	3
	AVG			12.0	63.0	7:18	5.0			
	TOTALS			24	126	14:36	10			

DRIVE CHARTS - OPENING DRIVES

		2021 REGULAR SEASON															
					PAC	(ERS							OPPO	NENT			
			FIRS	ST HALF			SECO	ND HAL	F		FIRS	T HALF		;	SECO	ND HAL	.F
DATE	OPPONENT	PLAYS	YDS	TIME	RESULT	PLAYS	YDS	TIME	RESULT	PLAYS	YDS	TIME	RESULT	PLAYS	YDS	TIME	RESULT
09/12	at New Orleans	7	13	3:51	Punt	10	66	5:30	INT	9	49	4:00	FG	6	10	3:19	Punt
09/20	Detroit	11	75	6:51	TD	8	87	4:34	TD	7	75	4:24	TD	8	50	4:33	Downs
09/26	at San Francisco	8	39	4:54	FG	3	8	1:43	Punt	5	16	2:41	Punt	13	83	7:19	TD
10/03	Pittsburgh	8	38	5:54	Punt	12	64	5:29	FG	8	75	4:56	TD	5	12	2:30	Punt
10/10	at Cincinnati	6	33	3:02	Punt	12	56	7:38	FG	3	9	2:19	Punt	3	32	1:37	INT
10/17	at Chicago	6	31	3:51	Punt	10	90	6:54	TD	8	80	4:24	TD	4	19	2:06	Punt
10/24	Washington	13	75	7:49	TD	3	27	1:37	TD	8	83	4:45	TD	2	4	0:53	FUM
10/28	at Arizona	4	4	2:02	Punt	5	14	2:16	TD	3	21	1:49	Punt	3	-6	1:07	INT
11/07	at Kansas City	3	4	1:09	Punt	3	2	1:19	Punt	15	64	7:55	TD	3	0	1:30	Punt
11/14	Seattle	7	41	4:11	Miss FG	3	0	2:02	Punt	3	9	1:43	Punt	5	11	2:04	Punt
11/21	at Minnesota	5	39	1:43	FG	7	75	4:51	TD	7	42	4:03	FG	14	75	6:34	TD
11/28	L.A. Rams	15	56	8:08	Punt	13	75	7:42	TD	5	15	2:29	Punt	3	0	0:43	Punt
12/12	Chicago	3	1	2:20	Punt	9	75	5:36	TD	7	35	3:32	Punt	2	-1	0:52	FUM
12/19	at Baltimore	3	6	1:33	Punt	13	80	7:20	TD	14	70	7:22	Downs	9	55	4:20	FG
12/25	Cleveland	7	17	3:36	Punt	11	76	5:48	FG	5	75	2:39	TD	14	66	8:05	FG
01/02	Minnesota	9	58	3:12	FG	7	37	3:51	TD	5	19	2:42	Downs	3	2	1:41	Punt
01/09	at Detroit	13	74	7:18	TD	3	1	1:32	FUM	7	10	3:13	Downs	3	0	0:29	Punt

							2021	POSI	SEASU	JN							
					PACI	KERS							OPPO	NENT			
	FIRST HALF SECOND HALF										FIRS	T HALF			SECON	ND HAL	F
DATE	OPPONENT	TIME	RESULT	PLAYS	YDS	TIME	RESULT	PLAYS	YDS	TIME	RESULT	PLAYS	YDS	TIME	RESULT		
01/22	San Francisco	3	6	1:11	Punt	3	-11	2:40	Punt	10	39	6:47	FG				

DRIVE EFFICIENCY - GAME-BY-GAME

						(THROUGI	WEEK 18	B)						
DATE	TEAMS	DRIVES	3/0UT	TD	FGA	FGM	PNT	DWN	TRN	SAF	CLK	POINTS	PTS/DRV	EFF
9/12	Green Bay	9	3	0	1	1	4	1	3	0	0	3	0.33	0.111
	at New Orleans	9	2	5	1	1	2	0	0	0	1	38	4.22	0.667
9/20	Green Bay	10	4	5	0	0	3	0	0	0	2	35	3.50	0.500
	Detroit	9	1	2	1	1	2	2	2	0	0	17	1.89	0.333
9/26	Green Bay	10	2	3	3	3	3	1	0	0	0	30	3.00	0.600
1	at San Francisco	10	3	4	0	0	4	0	2	0	0	28	2.80	0.400
10/3	Green Bay	11	2	3	2	2	3	1	1	0	1	27	2.45	0.455
	Pittsburgh	11	3	2	1	1	3	2	2	0	0	17	1.55	0.273
10/10	Green Bay	13	3	2	7	4	2	0	1	0	1	25	1.92	0.462
	at Cincinnati	12	5	3	2	0	5	0	2	0	0	22	1.83	0.250
10/17	Green Bay	9	2	3	1	1	3	0	0	0	2	24	2.67	0.444
	at Chicago	8	1	2	0	0	4	1	1	0	0	14	1.75	0.250
10/24	Green Bay	9	3	3	2	1	3	0	1	0	0	24	2.67	0.444
	Washington	10	2	1	2	1	0	3	2	0	2	10	1.00	0.200
10/28	Green Bay	10	3	3	1	1	3	2	0	0	1	24	2.40	0.400
	at Arizona	8	2	3	0	0	3	0	2	0	0	21	2.63	0.375
11/7	Green Bay	10	2	1	2	0	4	1	1	0	0	7	0.70	0.100
	at Kansas City	11	5	1	2	2	6	1	0	0	1	13	1.18	0.273
11/14	Green Bay	9	2	2	2	1	3	1	1	0	0	17	1.89	0.333
	Seattle	10	3	0	0	0	6	1	2	0	1	0	0.00	0.000
11/21	Green Bay	9	2	4	2	1	2	0	0	0	1	31	3.44	0.556
	at Minnesota	9	2	4	2	2	3	0	0	0	0	34	3.78	0.667
11/28	Green Bay	13	2	3	4	3	5	0	0	0	1	30	2.31	0.462
	L.A. Rams	14	6	3	2	2	5	1	2	0	1	28	2.00	0.357
12/12	Green Bay	11	3	5	1	1	4	0	0	0	1	38	3.45	0.545
	Chicago	12	5	2	3	3	4	0	3	0	0	23	1.92	0.417
12/19	Green Bay	9	3	4	1	1	3	0	0	0	1	31	3.44	0.556
	at Baltimore	9	3	4	1	1	1	2	0	0	1	30	3.33	0.556
12/25	Green Bay	10	3	3	1	1	5	0	0	0	1	24	2.40	0.400
	Cleveland	10	2	3	1	1	1	0	4	0	1	22	2.20	0.400
1/2	Green Bay	11	2	4	3	3	2	1	0	0	1	37	3.36	0.636
	Minnesota	11	6	1	1	1	6	3	0	0	0	10	0.91	0.182
1/9	Green Bay	11	4	4	1	1	1	1	3	0	1	30	2.73	0.455
	at Detroit	11	3	4	3	3	2	1	0	0	1	37	3.36	0.636
TOTALS	PACKERS	174	45	52	34	25	53	9	11	0	14	437	2.51	0.443
	OPPONENTS	174	54	44	22	19	57	17	24	0	9	364	2.09	0.362

2021 REGULAR SEASON GREEN BAY PACKERS DRIVES ENDED BY...

			20	21 POSTS	EASON G		PACKERS		ENDED BY	·				
DATE	TEAMS	DRIVES	3/0UT	TD	FGA	FGM	PNT	DWN	TRN	SAF	CLK	POINTS	PTS/DRV	EFF
1/22	Green Bay	10	5	1	2	1	6	0	1	0	1	10	1.00	0.200
	San Francisco	9	5	0	2	2	5	1	1	0	0	6	0.67	0.222
TOTALS	PACKERS	10	5	1	2	1	6	0	1	0	1	10	1.00	0.200
	OPPONENTS	9	5	0	2	2	5	1	1	0	0	6	0.67	0.222

YARDS GAINED BY DOWN

									REGU	LAR S	EAS	ON Y	ARDS	GAIN	ED BY	DOW	N								
PACKERS OPPONENT 1ST DOWN 2ND DOWN 3RD DOWN 4TH DOWN 1ST DOWN 2ND DOWN 4TH DOWN																									
	-				_			-																	
Date	Opponent	Att	Yds	Avg						Avg	-			Att				Yds			Yds		-		Avg
09/12	at New Orleans	22	87	4.0	17	98	5.8	10	39	3.9	3	5	1.7	26	122	4.7	22	153	7.0	10	34	3.4	2	13	6.5
09/20	Detroit	29	110	3.8	23	130	5.7	9	83	9.2	0	0	0.0	26	147	5.7	19	134	7.1	9	63	7.0	2	0	0.0
09/26	at San Francisco	28	156	5.6	19	100	5.3	11	97	8.8	1	0	0.0	32	128	4.0	22	88	4.0	11	82	7.5	0	0	0.0
10/03	Pittsburgh	31	134	4.3	25	150	6.0	15	83	5.5	1	0	0.0	25	111	4.4	20	121	6.1	11	49	4.5	2	1	0.5
10/10	at Cincinnati	32	272	8.5	20	112	5.6	11	82	7.5	0	0	0.0	27	104	3.9	22	179	8.1	14	77	5.5	3	7	2.3
10/17	at Chicago	28	157	5.6	20	158	7.9	8	6	0.8	1	2	2.0	26	154	5.9	18	95	5.3	11	27	2.5	2	1	0.5
10/24	Washington	24	148	6.2	16	63	3.9	12	76	6.3	1	17	17.0	33	237	7.2	22	172	7.8	11	5	0.5	4	16	4.0
10/28	at Arizona	31	139	4.5	23	136	5.9	14	53	3.8	4	7	1.8	25	165	6.6	18	63	3.5	10	90	9.0	2	16	8.0
11/07	at Kansas City	25	150	6.0	20	108	5.4	12	21	1.8	3	22	7.3	25	72	2.9	22	121	5.5	14	39	2.8	2	9	4.5
11/14	Seattle	29	154	5.3	26	160	6.2	14	79	5.6	1	0	0.0	24	125	5.2	19	24	1.3	15	43	2.9	1	16	16.0
11/21	at Minnesota	26	244	9.4	17	98	5.8	11	125	11.4	0	0	0.0	30	147	4.9	23	164	7.1	13	97	7.5	0	0	0.0
11/28	L.A. Rams	30	120	4.0	27	123	4.6	19	142	7.5	2	14	7.0	26	152	5.8	21	115	5.5	13	86	6.6	1	0	0.0
12/12	Chicago	32	244	7.6	21	125	6.0	10	68	6.8	1	2	2.0	25	115	4.6	19	119	6.3	13	113	8.7	1	0	0.0
12/19	at Baltimore	30	231	7.7	20	83	4.2	9	32	3.6	0	0	0.0	28	117	4.2	22	128	5.8	13	99	7.6	4	10	2.5
12/25	Cleveland	26	149	5.7	21	122	5.8	10	36	3.6	1	4	4.0	34	181	5.3	19	143	7.5	12	79	6.6	1	5	5.0
01/02	Minnesota	35	233	6.7	25	152	6.1	13	96	7.4	1	0	0.0	20	75	3.8	16	54	3.4	12	74	6.2	4	3	0.8
01/09	at Detroit	29	252	8.7	21	81	3.9	14	42	3.0	2	3	1.5	26	231	8.9	19	117	6.2	11	43	3.9	2	13	6.5
	TOTALS	487	2,980	6.1	361	1,999	5.5	202	1,160	5.7	22	76	3.5	458	2,383	5.2	343	1,990	5.8	203	1,100	5.4	33	110	3.3

							PACKE	ERS 2	021 F			ON YA Seasc	RDS G)N	AINE	DBY	DOWN									
	PACKERS													OPPO	NEN	Т									
		15	ST DO	WN	21	ID DO	WN	3F	D DO	WN	41	TH DO	WN	18	ST DO	WN	21	ND DC	WN	3F	RD DO	WN	41	TH DO	WN
Date	Opponent	Att	Yds	Avg	Att	Yds	Avg	Att	Yds	Avg	Att	Yds	Avg	Att	Yds	Avg	Att	Yds	Avg	Att	Yds	Avg	Att	Yds	Avg
01/22	San Francisco	22	76	3.5	20	102	5.1	12	85	7.1	0	0	0.0	21	70	3.3	19	111	5.8	11	35	3.2	1	-1	-1.0
	TOTALS	22	76	3.5	20	102	5.1	12	85	7.1	0	0	0.0	21	70	3.3	19	111	5.8	11	35	3.2	1	-1	-1.0

THIRD-DOWN EFFICIENCY

		PAUK	ERS ZUZI H			D-DOWN E	FFICIENCY					
Opponent	3rd & 1	3rd & 2	3rd & 3	3rd & 4	3rd & 5	3rd & 6	3rd & 7	3rd & 8	3rd & 9	3rd & 10+	Total	
at New Orleans	0/0	0/0	0/1	0/0	0/1	0/0	1/4	0/0	0/2	0/2	1 / 10	
Detroit	1/1	0/1	0/0	0/0	0/1	1/1	1/1	0/0	0/0	2/4	5/9	
at San Francisco	0/0	0/1	2/2	1/3	0/0	1/1	0/0	0/1	0/0	1/3	5/11	
Pittsburgh	3/3	0/0	1/2	1/3	0/0	1/1	1/1	0/0	1/2	1/3	9/15	
at Cincinnati	0/0	0/0	1/1	1/2	0/0	1/1	0/1	0/0	0/1	1/5	4/11	
at Chicago	2/2	0/0	0/0	0/0	0/0	0/0	0/1	0/0	0/1	0/4	2/8	
Washington	0/0	1/1	1/2	2/2	1/1	0/0	0/1	0/1	0/0	1/4	6/12	
at Arizona	3/3	1/1	0/3	0/0	2/5	0/1	0/0	0/0	0/0	0/1	6/14	
at Kansas City	0/0	0/0	0/1	0/0	0/3	1/3	0/0	0/1	0/1	1/3	2/12	
Seattle	2/3	1/2	1/1	1/1	0/0	0/1	2/3	0/0	0/1	0/2	7/14	
at Minnesota	1/1	1/1	0/0	0/0	1/1	2/2	0/0	1/2	0/2	1/2	7/11	
L.A. Rams	2/2	2/3	2/3	0/1	1/2	0/2	0/1	0/1	0/0	0/4	7 / 19	
Chicago	0/0	1/2	2/2	0/1	0/1	0/0	0/0	0/1	0/0	1/3	4 / 10	
at Baltimore	1/1	0/0	1/1	1/2	0/1	1/1	0/0	0/0	1/1	0/2	5/9	
Cleveland	1/1	0/1	0/0	0/0	1/1	0/4	0/0	0/0	1/2	0/1	3 / 10	
Minnesota	1/2	2/2	3/5	0/1	0/0	0/0	0/0	0/0	0/0	1/3	7 / 13	
at Detroit	3/3	1/3	1/1	1/2	0/0	1/1	0/1	0/0	0/1	1/2	8/14	
TOTALS	20 / 22	10/18	15 / 25	8 / 18	6 / 17	9/19	5/14	1/7	3 / 14	11/48	88 / 202	
	90.9%	55.6%	60.0%	44.4%	35.3%	47.4%	35.7%	14.3%	21.4%	22.9%	43.6%	
	3RD & 1	-3: 45 / 65	= 69.2%	3RD & 4	-6: 23 / 54 :	= 42.6%	3RI) & 7-10+: 2	20 / 83 = 24	.1%		
	at New Orleans Detroit at San Francisco Pritsburgh at Cincinnati at Chicago Washington at Arizona at Kansas City Seattle at Minnesota L.A. Rams Chicago at Baltimore Cleveland Minnesota at Detroit	at New Orleans 0 / 0 Detroit 1 / 1 at San Francisco 0 / 0 Pittsburgh 3 / 3 at Cincinnati 0 / 0 at Diracinati 0 / 0 at Cincinnati 0 / 0 at Cincinnati 0 / 0 at Cincinnati 0 / 0 at Arizona 3 / 3 at Arizona 3 / 3 at Minnesota 1 / 1 LA. Rams 2 / 2 Chicago 0 / 0 at Baltimore 1 / 1 Cleveland 1 / 1 Cleveland 1 / 2 at Detroit 3 / 3 TOTALS 20 / 22 90.9% 90.9%	Opponent 3rd & 1 3rd & 2 at New Orleans 0 / 0 0 / 0 Detroit 1 / 1 0 / 1 at San Francisco 0 / 0 0 / 1 at San Francisco 0 / 0 0 / 1 Pittsburgh 3 / 3 0 / 0 at Chicago 2 / 2 0 / 0 at Chicago 2 / 2 0 / 0 at Arizona 3 / 3 1 / 1 at Kansas City 0 / 0 0 / 0 Seattle 2 / 3 1 / 1 LA Rams 2 / 2 2 / 3 Chicago 0 / 0 1 / 2 at Battimore 1 / 1 0 / 1 La Battimore 1 / 1 0 / 1 La Battimore 1 / 1 0 / 1 Glicago 0 / 0 1 / 2 at Battimore 1 / 1 0 / 1 Minnesota 1 / 2 2 at Detroit 3 / 3 1 / 3 0 OA 1 / 3 1 / 3 0 OA 5 & 5 / 6 5 & 5 / 6	Opponent 3rd & 1 3rd & 2 3rd & 3 at New Orleans 0/0 0/0 0/1 Detroit 1/1 0/1 0/0 at San Francisco 0/0 0/1 2/2 Pittsburgh 3/3 0/0 1/1 2/2 Pittsburgh 3/3 0/0 1/1 2/2 at Cincinnati 0/0 0/0 1/1 1/2 at Cincinnati 0/0 0/0 1/1 1/2 at Arizona 3/3 1/1 0/3 at Arizona at Arizona 2/2 2/3 1/2 1/1 Seattle 2/3 1/2 2/3 2/3 at Minnesota 1/1 1/1 0/0 0/0 LA Rams 2/2 2/3 2/3 2/3 chicago 0/0 1/2 2/2 3/5 at Bitimere 1/1 0/0 1/1 0/0 Winnesota 1/2 2/2 3/5 3/3 1/3 <td>Propenent 3rd & 1 3rd & 2 3rd & 3 3rd & 4 at New Orleans 0 / 0 0 / 0 0 / 0 0 / 0 Detroit 1 / 1 0 / 1 0 / 0 0 / 0 at San Francisco 0 / 0 0 / 1 2 / 2 1 / 3 Pittsburgh 3 / 3 0 / 0 1 / 2 1 / 3 at Chicago 2 / 2 0 / 0 0 / 0 1 / 1 at Chicago 2 / 2 0 / 0 0 / 0 0 / 0 Washington 0 / 0 0 / 0 0 / 1 0 / 0 At/tizona 3 / 3 1 / 1 0 / 3 0 / 0 Seattle 2 / 3 1 / 1 0 / 1 0 / 0 Seattle 2 / 3 1 / 2 1 / 1 1 / 1 At Minnesota 1 / 1 1 / 1 0 / 0 0 / 0 LA Rams 2 / 2 2 / 3 2 / 3 0 / 1 Chicago 0 / 0 1 / 1 0 / 1 1 / 2 Cleveland 1 / 1 0 / 0 1</td> <td><th colspan<="" td=""><td>PROVERS Opponent 3rd & 1 3rd & 2 3rd & 3rd & 3 3rd & 5 3rd & 5<td>Opponent 3rd & 1 3rd & 2 3rd & 3 3rd & 4 3rd & 6 <</td><td>PROKERS Opponent 3rd & 1 3rd & 2 3rd & 3 3rd & 4 3rd & 5 3rd & 6 3rd & 7 3rd & 8 at New Orleans 0 / 0 0 / 0 0 / 1 0 / 0</td><td>PACKERS Opponent 3rd & 1 3rd & 2 3rd & 4 3rd & 4 3rd & 5 3rd & 6 3rd & 7 3rd & 8 3rd & 9 at New Orleans 0 / 0 0 / 0 0 / 1 0 / 0 0 / 1 0 / 0 0 / 1 0 / 0 0 / 2 Detroit 1 / 1 0 / 1 0 / 0 0 / 0 0 / 1 1 / 1 0 / 0 0 / 2 at San Francisco 0 / 0 0 / 1 2 / 2 1 / 3 0 / 0 1 / 1 1 / 1 0 / 0 0 / 0 1 / 1 0 / 0 0 / 1 1 / 0 0 / 0 0 / 0 1 / 1 0 / 0 0 / 0 1 / 1 0 / 0 0 / 0 1 / 1 0 / 0 0 / 0 1 / 1 0 / 0 0 /</td><td>PACKERS Opponent 3rd & 1 3rd & 2 3rd & 3rd & 3 3rd & 5 3rd & 6 3rd & 7 3rd & 8 3rd & 10+ at New Orleans 0/0 0/0 0/1 0/0 0/1 0/0 0/1 0/0 0/1 0/0 0/1 0/0 0/2 1/3 0/0 1/1 1/1 0/0 0/0 1/3 1/3 0/0 0/1 1/2 1/3 3/3 3/3 1/1 0/0 0/1 1/3 3/3 1/1 1/1 1/1 0/0 0/1 1/1 1/4 3/</td></td></th></td>	Propenent 3rd & 1 3rd & 2 3rd & 3 3rd & 4 at New Orleans 0 / 0 0 / 0 0 / 0 0 / 0 Detroit 1 / 1 0 / 1 0 / 0 0 / 0 at San Francisco 0 / 0 0 / 1 2 / 2 1 / 3 Pittsburgh 3 / 3 0 / 0 1 / 2 1 / 3 at Chicago 2 / 2 0 / 0 0 / 0 1 / 1 at Chicago 2 / 2 0 / 0 0 / 0 0 / 0 Washington 0 / 0 0 / 0 0 / 1 0 / 0 At/tizona 3 / 3 1 / 1 0 / 3 0 / 0 Seattle 2 / 3 1 / 1 0 / 1 0 / 0 Seattle 2 / 3 1 / 2 1 / 1 1 / 1 At Minnesota 1 / 1 1 / 1 0 / 0 0 / 0 LA Rams 2 / 2 2 / 3 2 / 3 0 / 1 Chicago 0 / 0 1 / 1 0 / 1 1 / 2 Cleveland 1 / 1 0 / 0 1	<th colspan<="" td=""><td>PROVERS Opponent 3rd & 1 3rd & 2 3rd & 3rd & 3 3rd & 5 3rd & 5<td>Opponent 3rd & 1 3rd & 2 3rd & 3 3rd & 4 3rd & 6 <</td><td>PROKERS Opponent 3rd & 1 3rd & 2 3rd & 3 3rd & 4 3rd & 5 3rd & 6 3rd & 7 3rd & 8 at New Orleans 0 / 0 0 / 0 0 / 1 0 / 0</td><td>PACKERS Opponent 3rd & 1 3rd & 2 3rd & 4 3rd & 4 3rd & 5 3rd & 6 3rd & 7 3rd & 8 3rd & 9 at New Orleans 0 / 0 0 / 0 0 / 1 0 / 0 0 / 1 0 / 0 0 / 1 0 / 0 0 / 2 Detroit 1 / 1 0 / 1 0 / 0 0 / 0 0 / 1 1 / 1 0 / 0 0 / 2 at San Francisco 0 / 0 0 / 1 2 / 2 1 / 3 0 / 0 1 / 1 1 / 1 0 / 0 0 / 0 1 / 1 0 / 0 0 / 1 1 / 0 0 / 0 0 / 0 1 / 1 0 / 0 0 / 0 1 / 1 0 / 0 0 / 0 1 / 1 0 / 0 0 / 0 1 / 1 0 / 0 0 /</td><td>PACKERS Opponent 3rd & 1 3rd & 2 3rd & 3rd & 3 3rd & 5 3rd & 6 3rd & 7 3rd & 8 3rd & 10+ at New Orleans 0/0 0/0 0/1 0/0 0/1 0/0 0/1 0/0 0/1 0/0 0/1 0/0 0/2 1/3 0/0 1/1 1/1 0/0 0/0 1/3 1/3 0/0 0/1 1/2 1/3 3/3 3/3 1/1 0/0 0/1 1/3 3/3 1/1 1/1 1/1 0/0 0/1 1/1 1/4 3/</td></td></th>	<td>PROVERS Opponent 3rd & 1 3rd & 2 3rd & 3rd & 3 3rd & 5 3rd & 5<td>Opponent 3rd & 1 3rd & 2 3rd & 3 3rd & 4 3rd & 6 <</td><td>PROKERS Opponent 3rd & 1 3rd & 2 3rd & 3 3rd & 4 3rd & 5 3rd & 6 3rd & 7 3rd & 8 at New Orleans 0 / 0 0 / 0 0 / 1 0 / 0</td><td>PACKERS Opponent 3rd & 1 3rd & 2 3rd & 4 3rd & 4 3rd & 5 3rd & 6 3rd & 7 3rd & 8 3rd & 9 at New Orleans 0 / 0 0 / 0 0 / 1 0 / 0 0 / 1 0 / 0 0 / 1 0 / 0 0 / 2 Detroit 1 / 1 0 / 1 0 / 0 0 / 0 0 / 1 1 / 1 0 / 0 0 / 2 at San Francisco 0 / 0 0 / 1 2 / 2 1 / 3 0 / 0 1 / 1 1 / 1 0 / 0 0 / 0 1 / 1 0 / 0 0 / 1 1 / 0 0 / 0 0 / 0 1 / 1 0 / 0 0 / 0 1 / 1 0 / 0 0 / 0 1 / 1 0 / 0 0 / 0 1 / 1 0 / 0 0 /</td><td>PACKERS Opponent 3rd & 1 3rd & 2 3rd & 3rd & 3 3rd & 5 3rd & 6 3rd & 7 3rd & 8 3rd & 10+ at New Orleans 0/0 0/0 0/1 0/0 0/1 0/0 0/1 0/0 0/1 0/0 0/1 0/0 0/2 1/3 0/0 1/1 1/1 0/0 0/0 1/3 1/3 0/0 0/1 1/2 1/3 3/3 3/3 1/1 0/0 0/1 1/3 3/3 1/1 1/1 1/1 0/0 0/1 1/1 1/4 3/</td></td>	PROVERS Opponent 3rd & 1 3rd & 2 3rd & 3rd & 3 3rd & 5 3rd & 5 <td>Opponent 3rd & 1 3rd & 2 3rd & 3 3rd & 4 3rd & 6 <</td> <td>PROKERS Opponent 3rd & 1 3rd & 2 3rd & 3 3rd & 4 3rd & 5 3rd & 6 3rd & 7 3rd & 8 at New Orleans 0 / 0 0 / 0 0 / 1 0 / 0</td> <td>PACKERS Opponent 3rd & 1 3rd & 2 3rd & 4 3rd & 4 3rd & 5 3rd & 6 3rd & 7 3rd & 8 3rd & 9 at New Orleans 0 / 0 0 / 0 0 / 1 0 / 0 0 / 1 0 / 0 0 / 1 0 / 0 0 / 2 Detroit 1 / 1 0 / 1 0 / 0 0 / 0 0 / 1 1 / 1 0 / 0 0 / 2 at San Francisco 0 / 0 0 / 1 2 / 2 1 / 3 0 / 0 1 / 1 1 / 1 0 / 0 0 / 0 1 / 1 0 / 0 0 / 1 1 / 0 0 / 0 0 / 0 1 / 1 0 / 0 0 / 0 1 / 1 0 / 0 0 / 0 1 / 1 0 / 0 0 / 0 1 / 1 0 / 0 0 /</td> <td>PACKERS Opponent 3rd & 1 3rd & 2 3rd & 3rd & 3 3rd & 5 3rd & 6 3rd & 7 3rd & 8 3rd & 10+ at New Orleans 0/0 0/0 0/1 0/0 0/1 0/0 0/1 0/0 0/1 0/0 0/1 0/0 0/2 1/3 0/0 1/1 1/1 0/0 0/0 1/3 1/3 0/0 0/1 1/2 1/3 3/3 3/3 1/1 0/0 0/1 1/3 3/3 1/1 1/1 1/1 0/0 0/1 1/1 1/4 3/</td>	Opponent 3rd & 1 3rd & 2 3rd & 3 3rd & 4 3rd & 6 <	PROKERS Opponent 3rd & 1 3rd & 2 3rd & 3 3rd & 4 3rd & 5 3rd & 6 3rd & 7 3rd & 8 at New Orleans 0 / 0 0 / 0 0 / 1 0 / 0	PACKERS Opponent 3rd & 1 3rd & 2 3rd & 4 3rd & 4 3rd & 5 3rd & 6 3rd & 7 3rd & 8 3rd & 9 at New Orleans 0 / 0 0 / 0 0 / 1 0 / 0 0 / 1 0 / 0 0 / 1 0 / 0 0 / 2 Detroit 1 / 1 0 / 1 0 / 0 0 / 0 0 / 1 1 / 1 0 / 0 0 / 2 at San Francisco 0 / 0 0 / 1 2 / 2 1 / 3 0 / 0 1 / 1 1 / 1 0 / 0 0 / 0 1 / 1 0 / 0 0 / 1 1 / 0 0 / 0 0 / 0 1 / 1 0 / 0 0 / 0 1 / 1 0 / 0 0 / 0 1 / 1 0 / 0 0 / 0 1 / 1 0 / 0 0 /	PACKERS Opponent 3rd & 1 3rd & 2 3rd & 3rd & 3 3rd & 5 3rd & 6 3rd & 7 3rd & 8 3rd & 10+ at New Orleans 0/0 0/0 0/1 0/0 0/1 0/0 0/1 0/0 0/1 0/0 0/1 0/0 0/2 1/3 0/0 1/1 1/1 0/0 0/0 1/3 1/3 0/0 0/1 1/2 1/3 3/3 3/3 1/1 0/0 0/1 1/3 3/3 1/1 1/1 1/1 0/0 0/1 1/1 1/4 3/

OPPONENT 2021 REGULAR SEASON THIRD-DOWN EFFICIENCY

					OP	PONENT						
Date	Opponent	3rd & 1	3rd & 2	3rd & 3	3rd & 4	3rd & 5	3rd & 6	3rd & 7	3rd & 8	3rd & 9	3rd & 10+	Total
09/12	at New Orleans	2/2	1/2	0/0	0/0	0/0	0/0	0/1	2/2	0/0	0/3	5/10
09/20	Detroit	3/3	0/0	1/3	0/0	0/0	0/0	0/0	0/1	0/2	0/0	4/9
09/26	at San Francisco	2/4	0/0	0/1	1/1	0/0	0/1	0/0	1/1	1/1	2/2	7/11
10/03	Pittsburgh	1/1	1/1	1/1	1/3	0/2	0/1	0/0	0/1	0/0	0/1	4/11
10/10	at Cincinnati	0/2	2/4	0/1	1/2	0/1	2/2	0/0	0/0	0/0	0/2	5/14
10/17	at Chicago	0/0	2/2	2/2	0/0	0/1	0/1	0/2	0/0	0/1	0/2	4/11
10/24	Washington	2/2	1/2	1/3	0/1	0/1	0/0	0/0	0/1	0/0	0/1	4/11
10/28	at Arizona	2/2	0/0	0/0	0/2	0/1	0/0	0/0	1/1	0/0	1/4	4/10
11/07	at Kansas City	2/4	0/0	1/4	1/2	0/0	0/0	0/0	0/1	0/0	1/3	5/14
11/14	Seattle	1/1	3/3	1/1	0/0	1/2	0/0	0/0	0/1	0/1	1/6	7/15
11/21	at Minnesota	3/4	0/0	2/3	1/1	0/1	1/1	0/0	0/0	1/1	1/2	9/13
11/28	L.A. Rams	2/3	0/2	1/3	0/0	0/0	0/1	0/1	1/1	0/0	0/2	4/13
12/12	Chicago	0/0	0/0	0/1	2/2	2/3	0/1	0/2	0/1	0/0	1/3	5/13
12/19	at Baltimore	0/0	2/2	1/2	1/1	2/2	0/4	1/1	0/0	0/0	0/1	7/13
12/25	Cleveland	0/0	2/2	0/0	0/0	0/1	1/1	2/2	0/0	0/1	2/5	7/12
01/02	Minnesota	0/0	0/0	1/1	1/1	0/2	0/0	0/0	0/1	0/2	0/5	2/12
01/09	at Detroit	1/2	0/0	1/2	0/0	1/2	0/0	1/1	0/1	0/1	0/2	4/11
TOTALS 21/30 14/20 13/28 9/16 6/19 4/13 4/10 5/13 2/10 9/44 87/2												
		70.0%	70.0%	46.4%	56.3%	31.6%	30.8%	40.0%	38.5%	20.0%	20.5%	42.9%
		3RD & 1	-3: 48 / 78	= 61.5%	3RD & 4	-6: 19 / 48	= 39.6%	3RI) & 7-10+: 2	20 / 77 = 26	.0%	

PACKERS 2021 POSTSEASON THIRD-DOWN EFFICIENCY

					10	OTOLAGON						
						PACKERS						
Date	Opponent	3rd & 1	3rd & 2	3rd & 3	3rd & 4	3rd & 5	3rd & 6	3rd & 7	3rd & 8	3rd & 9	3rd & 10+	Total
01/22	San Francisco	2/2	0/0	1/1	1/1	1/1	0/1	0/0	0/3	0/0	0/3	5/12
	TOTALS	2/2	0 / 0	1/1	1/1	1/1	0/1	0 / 0	0/3	0 / 0	0/3	5 / 12
		100.0%	0.0%	100.0%	100.0%	100.0%	0.0%	0.0%	0.0%	0.0%	0.0%	41.7%
		3RD &	1-3:3/3=	100.0%	3RD &	4-6:2/3=	66.7%	3	RD & 7-10+	0/6=0.0	%	

			0	PPONENT 2	021 POSTSE PO	EASON THIR	D-DOWN EF	FICIENCY				
OPPONENT												
Date	Opponent	3rd & 1	3rd & 2	3rd & 3	3rd & 4	3rd & 5	3rd & 6	3rd & 7	3rd & 8	3rd & 9	3rd & 10+	Total
01/22	San Francisco	2/2	0/0	0/0	0/0	0/2	0/0	1/2	0/1	0/0	1/4	4/11
	TOTALS	2/2	0/0	0 / 0	0/0	0/2	0/0	1/2	0/1	0/0	1/4	4/11
		100.0%	0.0%	0.0%	0.0%	0.0%	0.0%	50.0%	0.0%	0.0%	25.0%	36.4%
		3RD &	1-3:2/2=1	00.0%	3RD 8	4-6:0/2=	0.0%	3F	RD & 7-10+:	2/7=28.6	6%	

FOURTH-DOWN EFFICIENCY

				2021 RE	GULAR SE	ASON FOUI	RTH-DOWN	I EFFICIEN	CY				
				PAC						OPPO			
Date	Opponent	4th & 1	4th & 2	4th & 3	4th & 4	4th & 5+	Total	4th & 1	4th & 2	4th & 3	4th & 4	4th & 5+	Total
09/12	at New Orleans	2/3	0/0	0/0	0/0	0/0	2/3	1/1	0/0	0/0	0/0	1/1	2/2
09/20	Detroit	0/0	0/0	0/0	0/0	0/0	0/0	0/1	0/0	0/1	0/0	0/0	0/2
09/26	at San Francisco	0/1	0/0	0/0	0/0	0/0	0/1	0/0	0/0	0/0	0/0	0/0	0/0
10/03	Pittsburgh	0/0	0/0	0/0	0/1	0/0	0/1	0/0	0/0	0/0	0/1	0/1	0/2
10/10	at Cincinnati	0/0	0/0	0/0	0/0	0/0	0/0	0/0	1/1	1/1	0/0	0/0	2/2
10/17	at Chicago	1/1	0/0	0/0	0/0	0/0	1/1	1/1	0/0	0/0	0/0	0/1	1/2
10/24	Washington	0/0	0/0	1/1	0/0	0/0	1/1	0/1	0/1	0/1	0/0	1/1	1/4
10/28	at Arizona	1/2	0/0	1/1	0/0	0/1	2/4	1/1	0/0	0/0	1/1	0/0	2/2
11/07	at Kansas City	1/1	0/0	0/0	0/0	1/2	2/3	1/2	0/0	0/0	0/0	0/0	1/2
11/14	Seattle	0/0	0/1	0/0	0/0	0/0	0/1	0/0	0/0	0/0	0/0	0/1	0/1
11/21	at Minnesota	0/0	0/0	0/0	0/0	0/0	0/0	0/0	0/0	0/0	0/0	0/0	0/0
11/28	L.A. Rams	1/1	1/1	0/0	0/0	0/0	2/2	0/1	0/0	0/0	0/0	0/0	0/1
12/12	Chicago	0/0	1/1	0/0	0/0	0/0	1/1	0/0	0/0	0/0	0/0	0/1	0/1
12/19	at Baltimore	0/0	0/0	0/0	0/0	0/0	0/0	1/1	0/0	0/1	0/0	1/2	2/4
12/25	Cleveland	1/1	0/0	0/0	0/0	0/0	1/1	1/1	0/0	0/0	0/0	0/0	1/1
01/02	Minnesota	0/0	0/0	0/1	0/0	0/0	0/1	1/1	0/0	0/2	0/0	0/1	1/4
01/09	at Detroit	0/0	1/1	0/0	0/1	0/0	1/2	1/1	1/1	0/0	0/0	0/1	2/3
	TOTALS	7 / 10	3/4	2/3	0/2	1/3	13 / 22	8 / 12	2/3	1/6	1/2	3 / 10	15 / 33
		70.0%	75.0%	66.7%	0.0%	33.3%	59.1%	66.7%	66.7%	16.7%	50.0%	30.0%	45.5%

				202	1 POSTSEA	SON FOUR Postse		EFFICIENC	r				
				PACE	(ERS					OPPC	DNENT		
Date	Opponent	4th & 1	4th & 2	4th & 3	4th & 4	4th & 5+	Total	4th & 1	4th & 2	4th & 3	4th & 4	4th & 5+	Total
01/22	San Francisco	0/0	0/0	0/0	0/0	0/0	0/0	0/1	0/0	0/0	0/0	0/0	0/1
	TOTALS	0/0	0 / 0	0/0	0 / 0	0/0	0 / 0	0/1	0 / 0	0 / 0	0 / 0	0 / 0	0/1
		0.0%	0.0%	0.0%	0.0%	0.0%	0.0%	0.0%	0.0%	0.0%	0.0%	0.0%	0.0%

INSIDE THE 20

		INSIDE THE 20	
DATE	OPPONENT	OFFENSE	DEFENSE
09/12	at New Orleans	Interception Fumble	TD - Pass TD - Pass TD - Pass
09/20	Detroit	TD - Pass TD - Pass TD - Pass	TD - Pass TD - Pass TD - Pass TD - Pass
09/26	at San Francisco	TD - Fass TD - Run FG - 54 yards TD - Pass	TD - Run
		Downs TD - Run TD - Pass	TD - Pass TD - Run TD - Pass
10/03	Pittsburgh	TD - Run FG - 26 yards FG - 29 yards TD - Pass	TD - Run
10/10	at Cincinnati	TD - Pass TD - Pass FG - 22 yards Missed FG Missed FG	TD - Pass TD - Run
10/17	at Chicago	TD - Pass FG - 39 yards TD - Pass TD - Run	TD - Run TD - Pass
10/24	Washington	TD - Pass Blocked FG, Downs - 34 yards TD - Pass FG - 39 yards	Downs Downs Interception F6 - 45 yards
10/28	at Arizona	TD - Run FG - 21 yards TD - Pass TD - Pass Downs	TD - Run TD - Run TD - Run Interception
11/07	at Kansas City	Blocked FG	TD - Pass FG - 24 yards
11/14	Seattle	Missed FG FG - 27 yards Interception TD - Run TD - Run	Interception
11/21	at Minnesota	Missed FG TD - Pass TD - Pass	TD - Run TD - Pass TD - Pass FG - 29 yards
11/28	L.A. Rams	TD - Run FG - 28 yards TD - Pass TD - Pass FG - 29 yards	FG - 36 yards TD - Pass
12/12	Chicago	TD - Pass TD - Run FG - 20 yards TD - Pass	FG - 23 yards
12/19	at Baltimore	TD - Run TD - Pass TD - Pass TD - Pass TD - Pass FG - 29 yards	Downs TD - Pass TD - Pass FG - 38 yards TD - Run TD - Run
12/25	Cleveland	TD - Pass TD - Pass TD - Pass FG - 32 yards	TD - Run Interception TD - Pass FG - 37 yards TD - Pass
01/02	Minnesota	FG - 35 yards Downs FG - 36 yards TD - Pass TD - Run FG - 37 yards TD - Run	TD - Pass
01/09	at Detroit	TD - Pass FG - 36 yards TD - Run	TD - Pass FG - 34 yards FG - 36 yards TD - Run FG - 27 yards

	OFFENSE	DEFENSE
Inside the 20	70	50
Scores	58	43
Touchdowns	41	33
Field Goals	17	10
Total Points in 20	336	258
Fumbles	1	0
Interceptions	2	4
Missed Field Goals	6	0
Lost on Downs	3	3
End of Half/Game	0	0
TDs Outside	11	11
Red-Zone Percentage	58.6	66.0

INSIDE THE 20									
DATE	OPPONENT	OFFENSE		DEFENSE					
)1/22	San Francisco	TD - Run End of Half FG - 33 yards		Interception FG - 29 yards Downs					
					OFFENSE	DEFENSI			
				Inside the 20	3	3			
				Scores	2	1			
				Touchdowns	1	(
			1	Field Goals	1	1			
			1	Total Points in 20	10	3			
			1	Fumbles	0	C			
			1	Interceptions	0	1			

Interceptions Missed Field Goals

Lost on Downs

End of Half/Game TDs Outside

Red-Zone Percentage

0

1 0

0

0.0

0

0 1 0

33.3

GOAL-TO-GO SITUATIONS

DATE	OPPONENT	OFFENSE	DEFENSE
09/12	at New Orleans	Fumble	TD - Pass
			TD - Pass
			TD - Pass
09/20	Detroit	TD - Pass	TD - Pass
		TD - Pass TD - Run	TD - Pass
00/00	at Ora Francisco	TD - Run TD - Pass	TD - Bun
09/26	at San Francisco	TD - Pass TD - Bun	TD - Run TD - Pass
		10 - 1101	TD - Run
10/03	Pittsburgh	TD - Run	TD - Run
10,00	rittoburgii	Field Goal - 29 yards	10 101
		TD - Pass	
10/10	at Cincinnati	Field Goal - 22 yards	TD - Pass
10/17	at Chicago	TD - Pass	TD - Run
	-	Field Goal - 39 yards	TD - Pass
		TD - Run	
10/24	Washington	NONE	Fumble
			Field Goal - 45 yards
10/28	at Arizona	Field Goal - 21 yards	TD - Run
		TD - Pass Lost on Downs	Interception
11/07	at Kansas City	NONE	TD - Pass
11/07	at Kalisas Gity	NUNE	Field Goal - 24 yards
11/14	Seattle	Field Goal - 27 yards	NONE
11/14	ocatilo	TD - Run	NONE
		TD - Run	
11/21	at Minnesota	TD - Pass	TD - Run
			TD - Pass
			TD - Pass
			Field Goal - 29 yards
11/28	L.A. Rams	TD - Run TD - Pass	TD - Pass
40/40	Objects	TD - Pass TD - Pass	Field Origin 00 speeds
12/12	Chicago	TD - Pass TD - Run	Field Goal - 23 yards
		Field Goal - 20 yards	
		TD - Pass	
12/19	at Baltimore	TD - Run	Lost on Downs
		TD - Pass	TD - Pass
		TD - Pass	TD - Run
		Field Goal - 29 yards	
12/25	Cleveland	TD - Pass	TD - Run
		TD - Pass	TD - Pass
			TD - Pass
01/02	Minnesota	TD - Run	NONE
01/09	at Detroit	TD - Pass	TD - Pass

	OFFENSE	DEFENSE
Goal-To-Go Situations	35	31
Scores	33	28
Touchdowns	26	24
Field Goals	7	4
Total Points	202	177
Fumbles	1	1
Interceptions	0	1
Missed Field Goals	0	0
Lost on Downs	1	1
End of Half/Game	0	0
Goal-to-Go Percentage	74.3	77.4

E	OPPONENT	OFFENSE	DEFENSE
2	San Francisco	Field Goal - 33 yards	Interception
			OFFENSE DE
			Goal-To-Go Situations 1
			Scores 1
			Touchdowns 0
			Field Goals 1
			Total Points 3
			Fumbles 0
			Interceptions 0
			Missed Field Goals 0
			Lost on Downs 0
			End of Half/Game 0
			Goal-to-Go Percentage 0.0

BIG PLAYS OF 20+ YARDS

ATE	OPPONENT	QTR	PACKERS PLAYER	RUN	PASS	DOWN	RESULT	QTR	OPP. PLAYER	RUN	PASS	DOWN	RESU
/12	at New Orleans	2	Aaron Rodgers -> Davante Adams		31	1-10-GB 48	FG	4	Jameis Winston -> Deonte Harris		55t	2-10-NO 45	TD
		4	Jordan Love -> Randall Cobb		32	2-9-GB 38	FUM						
/20	Detroit	3	Aaron Bodgers -> Davante Adams		50	3-12-GB 24	TD	1	Jared Goff -> Quintez Cephus		46	3-1-DET 34	тг
120	Denon	3	Aaron Rodgers -> Robert Tonyan		221	3-6-DET 22	TD	2	Jared Goff -> T.J. Hockenson		20	2-8-GB 45	FG
		3	Aaron Rodgers -> Davante Adams		22	2-5-DET 33	TD	4	Jared Goff run	26		2-10-DET 19	IN
								4	Jared Goff -> Trinity Benson		24	1-10-DET 21	Dow
3/26	at San	1	Aaron Rodgers -> Allen Lazard		42	3-3-GB 32	FG	4	Jimmy Garoppolo -> George Kittle		39	3-10-SF 25	TC
	Francisco	1	Aaron Rodgers -> Marquez Valdes-Scantling		47	2-8-GB 34	TD						
		4	Aaron Rodgers -> Davante Adams		25	1-10-GB 25	FG						
1/03	Pittsburgh	1	Aaron Bodgers -> Davante Adams		21	2-7-6B 38	Punt	1	Ben Roethlisberger -> Diontae Johnson		45t	3-4-6B 45	Tr
0,00	i ittsburgii	2	Aaron Rodgers -> Randall Cobb		23t	3-10-PIT 23	TD	4	Ben Roethlisberger -> James Washington		30	2-10-GB 39	ТС
		3	Aaron Rodgers -> Randall Cobb		25	3-7-6B 28	FG	· ·	ben noethioberger y daneo washington		00	2 10 00 00	
		3	Aaron Rodgers -> Aaron Jones		26	2-10-PIT 37	FG						
		3	AJ Dillon run	25	20	2-7-PIT 26	тр						
		3	Aaron Rodgers -> Allen Lazard	20	28	1-10-GB 33	FUM						
0/10	at Cincinnati	2	Aaron Bodgers -> Davante Adams		34	3-12-GB 40	TD	2	Joe Burrow -> Ja'Marr Chase		70t	2-5-CIN 30	тг
0/10	at cinciniati	2	Aaron Rodgers -> Davante Adams		24	1-10-CIN 49	FG	2	Joe Burrow -> Ja'Marr Chase		28	2-6-CIN 27	IN
		2	Aaron Rodgers -> AJ Dillon		24	2-7-GB 41	TD	5	Joe Burrow -> Ja'Marr Chase		20	3-2-CIN 38	
		2	Aaron Rodgers -> Davante Adams		24	2-7-GB 41 2-10-CIN 35	TD	5	JOE BUILOW -> 34 Wall Clidse		21	3*2*6IN 30	IWISS
		4	Aaron Rodgers -> Davante Adams		59	1-10-GB 35	FG						
		4	Aaron Jones run	57	35	1-10-GB 25							
		4	Aaron Rodgers -> Davante Adams	51	20	1-10-GB 23							
		5	Aaron Rodgers -> Marcedes Lewis		20	2-10-GB 39	FG						
0/17	at Chicago	2	Aaron Rodgers -> Davante Adams		32	2-10-GB 46	TD	1	Justin Fields -> Allen Robinson II		20	3-3-GB 47	TD
		2	AJ Dillon run	36		1-10-GB 42	FG	1	Khalil Herbert run	25		1-10-CHI 15	INT
		3	Aaron Jones run	28		1-10-GB 21	TD	4	Justin Fields -> Allen Robinson II		20	3-3-CHI 27	TD
		4	Aaron Rodgers -> Davante Adams		41	2-10-GB 38	TD	4	Justin Fields -> Cole Kmet		21	1-10-CHI 47	TD
0/24	Washington	3	Aaron Rodgers -> Robert Tonyan		20t	3-3-WAS 20	TD	1	Taylor Heinicke -> Terry McLaurin		40t	1-10-GB 40	TD
		3	Aaron Rodgers -> Davante Adams		26	1-17-GB 7	FG	2	Taylor Heinicke run	38		1-10-WAS 28	
		4	Aaron Rodgers -> Robert Tonyan		25	3-4-GB 39	FG	3	Taylor Heinicke -> Terry McLaurin		28	2-6-GB 48	Dow
								3	DeAndre Carter run	27		2-4-WAS 47	Dow
)/28	at Arizona	3	Aaron Rodgers -> Robert Tonyan		33	2-6-GB 46	TD	1	Kyler Murray -> DeAndre Hopkins		55	3-8-ARI 39	TD
								3	Kyler Murray -> Zach Ertz		20	1-10-GB 22	TD
								4	Kyler Murray -> A.J. Green		23	3-10-ARI 1	INT
								4	Kyler Murray -> Christian Kirk		29	1-10-ARI 24	IN
								4	Kyler Murray -> Chase Edmonds		22	2-18-GB 40	IN
1/07	at Kansas Citv	2	Jordan Love -> AJ Dillon		21	1-10-6B 2	Punt	2	Patrick Mahomes -> Travis Kelce		25	2-10-KC 38	FG
.,	at namous only	2	Jordan Love -> Bandall Cobb		35	1-10-GB 22	Downs	4	Patrick Mahomes -> Travis Kelce		22	2-11-KC 19	Gan
		4	Jordan Love -> Allen Lazard		201	4-5-KC 20	TD					2 11 10 10	Gun
1/14	Seattle	1	Aaron Rodgers -> Marguez Valdes-Scantling		41	3-7-GB 39	Miss FG		Russell Wilson -> Will Dissly		28	1-10-SEA 26	Pur
1/14	Seattle	2	Aaron Rodgers -> Marquez Valdes-Scantling Aaron Rodgers -> Davante Adams		41 34	3-7-GB 39	MISS FG FG	2	Russell Wilson -> Will Dissly		28	1-10-SEA 26	Pur
		2			34 23	1-10-GB 45	INT						
		3	Aaron Rodgers -> Aaron Jones		23	2-6-GB 47	INT						
		4	Aaron Rodgers -> Aaron Jones Aaron Rodgers -> AJ Dillon		24 50	2-6-GB 24	TD						
											_		
1/21	at Minnesota	1	Aaron Rodgers -> Davante Adams		37	1-10-GB 25	FG	1	Kirk Cousins -> Justin Jefferson		43	3-6-MIN 29	FG
		2	Aaron Rodgers -> Marquez Valdes-Scantling		39	3-12-GB 36	Miss FG	1	Kirk Cousins -> Justin Jefferson		56	2-7-MIN 43	TD
		2	Aaron Rodgers -> Josiah Deguara		25t	3-5-MIN 25	TD	3	Kirk Cousins -> Justin Jefferson		21	2-10-MIN 25	Pur
		4	Aaron Rodgers -> Equanimeous St. Brown		26	1-10-GB 36	TD	4	Kirk Cousins -> Justin Jefferson		23t	3-3-GB 23	TD
		4	Aaron Rodgers -> Marquez Valdes-Scantling		75t	1-10-GB 25	TD	4	Kirk Cousins -> Adam Thielen		26	1-10-GB 45	FG
1/28	L.A. Rams	2	Aaron Rodgers -> Randall Cobb		54	3-3-GB 32	FG	2	Matthew Stafford -> Van Jefferson		79t	3-8-LAR 21	TD
		2	Aaron Rodgers -> Randall Cobb		27	1-10-GB 11	TD	2	Matthew Stafford -> Cooper Kupp		22	1-10-LAR 48	TD
		2	Aaron Rodgers -> Davante Adams		43	3-2-GB 46	TD	4	Matthew Stafford -> Odell Beckham		54t	1-10-LAR 46	TD
		3	Aaron Rodgers -> Marquez Valdes-Scantling		28	2-14-GB 21	TD						
2/12	Chicago	1	Aaron Rodgers -> Allen Lazard		32	3-18-GB 12	Punt	1	David Montgomery run	20		2-9-GB 30	FG
		2	Aaron Rodgers -> Josiah Deguara		25	2-4-50	TD	2	Justin Fields -> Jakeem Grant Sr.		46t	2-4-GB 46	TD
		2	Aaron Rodgers -> Marcedes Lewis		20	2-10-GB 24	Punt	2	Justin Fields -> Damiere Byrd		54t	3-4-CHI 46	TD
		2	Aaron Rodgers -> Davante Adams		38t	1-10-CHI 38	TD	2	Justin Fields run	20		3-4-CHI 48	FG
		3	Aaron Rodgers -> Aaron Jones		23t	1-10-CHI 23	TD	4	Justin Fields -> Damiere Byrd		22	1-10-GB 46	IN
2/19	at Baltimore	2	Aaron Rodgers -> Marquez Valdes-Scantling		31	1-10-BAL 49	TD	1	Tyler Huntley -> Mark Andrews		43	3-5-BAL 28	Dow
2/10	at baitimore	2	Aaron Rodgers -> Tyler Davis		22	2-7-GB 26	тр		Tyler Huntley -> Mark Andrews		22	2-10-GB 45	T
		2	Aaron Rodgers -> Marquez Valdes-Scantling		22	1-10-GB 26	Punt	Ľ.	ryw namely 2 mark Analona		22	2-10-00 40	
		4	Aaron Rodgers -> Marquez Valdes-Scantling Aaron Rodgers -> Marquez Valdes-Scantling		24	3-9-50	TD						
		4	Aaron Rodgers -> Marquez valdes-Scantling Aaron Rodgers -> Marcedes Lewis		25	3-9-50 1-10-BAL 29	FG						
2/25	Olevalue d	4			33	2-6-CLE 49	TD	-	Baker Mavfield -> Nick Chubb		10	2-3-CLE 32	
:/25	Cleveland		Aaron Rodgers -> Davante Adams					1			40		TE
		1	Aaron Rodgers -> Allen Lazard		34	1-10-GB 22	TD		Nick Chubb run	27		2-2-CLE 47	IN
		3	Aaron Jones run	27		1-10-GB 10	FG	2	Baker Mayfield -> Jarvis Landry		24	1-10-GB 42	TC
								4	D'Ernest Johnson run	30		3-10-GB 35	TE
/02	Minnesota	1	Aaron Rodgers -> Davante Adams		30	3-3-MIN 47	FG	3	Sean Mannion -> Garrett Bradbury		21	2-3-GB 35	TE
		1	Aaron Jones run	27		3-2-MIN 45	Downs	4	Sean Mannion -> K.J. Osborn		30	3-3-MIN 32	Dow
		2	Aaron Jones run	28		1-10-GB 48	FG						
		2	Aaron Rodgers -> Allen Lazard		20t	2-5-MIN 20	TD						
/09	at Detroit	1	Aaron Rodgers -> Allen Lazard		28	1-10-GB 26	TD	1	Tom Kennedy -> Kalif Raymond		75t	1-10-DET 25	TI
		2	Aaron Rodgers -> Allen Lazard		29t	2-6-DET 29	TD	2	Jared Goff -> Amon-Ra St. Brown		21	2-4-GB 28	т
		3	Jordan Love -> Dominique Dafney		26	1-10-GB 25	FG	3	Jared Goff -> Brock Wright		36t	1-10-GB 36	т
		4	Jordan Love -> Josiah Deguara		621	1-10-GB 38	тр	4	Jared Goff -> Amon-Ra St. Brown		28	1-10-DET 38	т
							-	· ·	52 - 1,730 (33.3), 11 TDS (8 RUNS,				

DATE	OPPONENT	QTR	PACKERS PLAYER	RUN	PASS	DOWN	RESULT	QTR	OPP. PLAYER	RUN	PASS	DOWN	RESULT
01/22	San Francisco	2	Aaron Rodgers -> Aaron Jones		75	3-3-GB 11	Half	4	Jimmy Garoppolo -> George Kittle		24	3-11-SF 48	Downs
		3	Aaron Rodgers -> Davante Adams		25	1-10-SF 49	FG						
TOTALS	LS 2 - 100 (50.0), 0 TDS (0 RUNS, 0 TDS, 2 PASSES, 0 TDS)							1 - 24 (24.0), 0 TDS (0 RUNS, 0	TDS, 1	PASS, C	TDS)		

BIG PLAYS: RUSH 10+, RECEPTIONS 20+, RETURNS 30+

DATE	OPPONENT	0.000	RUSHES	070	DEGULT	0.411	RECEPTIONS	070	DEGULT	0.011	RETURNS	OTO	DEOW
DATE	OPPONENT	GAIN	PLAYER	QTR	RESULT	GAIN 31	PLAYER	QTR 2	RESULT FG	GAIN	PLAYER	QTR	RESUL
09/12	at New Orleans					31 32	Davante Adams Randall Cobb	2	Fumble				
0/00	Datasit	-				50		3'	TD	41		2	TD
09/20	Detroit					22t	Davante Adams	3'	TD	41	Kylin Hill (KR)	2	
						221	Robert Tonyan	3	TD				
)9/26	at San Francisco	10	A	2	Downs	42	Davante Adams Allen Lazard	3	FG	30	laine Alexander (INT)	2	INT
J9/26	at San Francisco		Aaron Jones		TD	42			TD	30	Jaire Alexander (INT)	2	
		12	Aaron Jones	3 4	FG	47 25	Marquez Valdes-Scantling	1	FG				
			Aaron Jones		· •		Davante Adams			<u> </u>			
10/03	Pittsburgh	15	Aaron Jones	2	FG	21	Davante Adams	1	Punt				
		25	AJ Dillon	3	TD	23t	Randall Cobb	2	TD				
						25	Randall Cobb	3'	FG				
						26	Aaron Jones	3'	FG				
						28	Allen Lazard	3	Fumble				
10/10	at Cincinnati	14	Aaron Jones	1'	Punt	34	Davante Adams	2	TD				
		11	Aaron Jones	1'	Punt	24	Davante Adams	2	FG				
		17	AJ Dillon	3	FG	24	AJ Dillon	2'	TD				
		57	Aaron Jones	4	Miss FG	22	Davante Adams	2'	TD				
						59	Davante Adams	4	FG				
						20	Davante Adams	4	Miss FG				
						20	Marcedes Lewis	5	FG				
10/17	at Chicago	16	Aaron Rodgers	1	Punt	32	Davante Adams	2	TD				
		36	AJ Dillon	2	FG	41	Davante Adams	4	TD				
		28	Aaron Jones	3	TD								
10/24	Washington	15	Aaron Rodgers	1	TD	20t	Robert Tonyan	3	TD				
		13	Equanimeous St. Brown		Blocked FG, Do	26	Davante Adams	3'	FG				
			Equalititio do oc. Droini		wns		Suvanto ridanio						
						25	Robert Tonyan	4	FG				
0/28	at Arizona	12	AJ Dillon	1	TD	33	Robert Tonyan	3	TD				
		11	Amari Rodgers	2	Punt		-						
		10	Aaron Jones	2	Downs								
		16	Aaron Jones	4	Downs								
11/07	at Kansas City	15	AJ Dillon	1	Miss FG	21	AJ Dillon	2	Punt	-			
11/07	at Ransus only	1.0	No Dillon	Ċ	initio i d	35	Randall Cobb	2	Downs				
						20t	Allen Lazard	4	TD				
11/14	Seattle	11	AJ Dillon	1	Punt	41	Marguez Valdes-Scantling	1	Miss FG	32	Malik Taylor (KR)	1	Miss F
11/14	Seattle	1	AJ DIIIOII	1	run	34	Davante Adams	2	FG	32	WIAIIK TAYIUI (KR)	Ľ.	1111551
						23		3'	INT				
						23	Aaron Jones	3'	INT				
						24 50	Aaron Jones	3					
				2			AJ Dillon		FG				
1/21	at Minnesota	11	AJ Dillon	-	Punt	37	Davante Adams	1					
		18	Aaron Rodgers	3'	TD	39	Marquez Valdes-Scantling	2	Miss FG				
		11	Equanimeous St. Brown	3	TD	25t	Josiah Deguara	2	TD				
						26	Equanimeous St. Brown	4	TD				
						75t	Marquez Valdes-Scantling	4	TD				
11/28	L.A. Rams					54	Randall Cobb	2	FG	33t	Rasul Douglas (INT)	3	INT
						27	Randall Cobb	2'	TD				
						43	Davante Adams	2'	TD				
						28	Marquez Valdes-Scantling	3	TD				
12/12	Chicago	15	Aaron Jones	1	Punt	32	Allen Lazard	1	Punt	55t	Rasul Douglas (INT)	2	INT
		11	Aaron Jones	2	TD	25	Josiah Deguara	2	TD				
		11	AJ Dillon	3'	TD	20	Marcedes Lewis	2	Punt				
		11	AJ Dillon	3'	TD	38t	Davante Adams	2	TD				
		14	Allen Lazard	3	FG	23t	Aaron Jones	3	TD				
12/19	at Baltimore	11	Aaron Jones	3	TD	31	Marquez Valdes-Scantling	2	TD				
		1		Ĺ		22	Tyler Davis	2	TD				
						24	Marquez Valdes-Scantling	2	Punt				
						24	Marquez Valdes-Scantling	4	TD				
						23	Marcedes Lewis	4	FG				
12/25	Cleveland	13	Allon Lazard	2	TD	33	Davante Adams	1	TD	-		-	
2/20	Gieveland	27	Allen Lazard	2	FG	33 34	Davante Adams Allen Lazard	1	TD				
1.000	Minner	27	Aaron Jones	_	Downs	34		1	FG	-		-	
01/02	Minnesota		Aaron Jones	1			Davante Adams						
		28	Aaron Jones	2	FG	20t	Allen Lazard	2	TD				
		11	Patrick Taylor	4'	Punt								
		10	Jordan Love	4	Punt								
)1/09	at Detroit	12	Patrick Taylor	3	TD	28	Allen Lazard	1	TD				
)1/09	at Detroit			3	TD	28 29t	Allen Lazard Allen Lazard	1 2	TD TD				
11/09	at Detroit			3	TD								

- result within the same drive

			RUSHES				RECEPTIONS				RETURNS		
DATE	OPPONENT	GAIN	PLAYER	QTR	RESULT	GAIN	PLAYER	QTR	RESULT	GAIN	PLAYER	QTR	RESULT
01/22	San Francisco	14	Aaron Jones	1	Fumble	75	Aaron Jones	2	Half				
						25	Davante Adams	3	FG				

- result within the same drive

BIG-YARDAGE GAMES

2021 REGULAR SEASON BIG-YARDAGE GAMES

DATE	OPPONENT	PLAYER	REC.	YDS.	AVG.	LG	TD
9/20	vs. Detroit	Davante Adams	8	121	15.1	50	0
9/26	at San Francisco	Davante Adams	12	132	11.0	25	1
10/10	at Cincinnati	Davante Adams	11	206	18.7	59	1
11/21	at Minnesota	Davante Adams	7	115	16.4	37	2
11/21	at Minnesota	Marquez Valdes-Scantling	4	123	30.8	75t	1
11/28	vs. L.A. Rams	Davante Adams	8	104	13.0	43	0
12/12	vs. Chicago	Davante Adams	10	121	12.1	38t	2
12/25	vs. Cleveland	Davante Adams	10	114	11.4	33	2
1/2	vs. Minnesota	Davante Adams	11	136	12.4	30	1

		100-YARD RUSHERS									
DATE	OPPONENT	PLAYER	ATT.	YDS.	AVG.	LG	TD				
10/10	at Cincinnati	Aaron Jones	14	103	7.4	57	0				
300-YARD PASSERS											
DATE	OPPONENT	PLAYER	ATT.	YDS.	COMP.	LG	TD				
DATE 10/10	OPPONENT at Cincinnati	PLAYER Aaron Rodgers	ATT. 39	YDS. 344	COMP. 27	LG 59	TD 2				
10/10	at Cincinnati	Aaron Rodgers	39	344	27	59	2				

		2021 OPPONENTS BIG-YARDAGE (GAMES				
		100-YARD PASS RECEIVERS	3				
DATE	OPPONENT	PLAYER	REC.	YDS.	AVG.	LG	TD
10/10	at Cincinnati	Ja'Marr Chase	6	159	26.5	70t	1
10/24	vs. Washington	Terry McLaurin	7	122	17.4	40t	1
11/21	at Minnesota	Justin Jefferson	8	169	21.1	56	2
12/19	at Baltimore	Mark Andrews	10	136	13.6	43	2
1/9	at Detroit	Kalif Raymond	4	101	25.3	75t	1
1/9	at Detroit	Amon-Ra St. Brown	8	109	13.6	28	1

		100-YARD RUSHERS					
DATE	OPPONENT	PLAYER	ATT.	YDS.	AVG.	LG	TD
12/25	vs. Cleveland	Nick Chubb	17	126	7.4	27	1

		300-YARD PASSERS					
DATE	OPPONENT	PLAYER	ATT.	YDS.	COMP.	LG	TD
11/21	at Minnesota	Kirk Cousins	35	341	24	56	3
11/28	vs. L.A. Rams	Matthew Stafford	38	302	21	79t	3

2021 POSTSEASON BIG-YARDAGE GAMES								
100-YARD PASS RECEIVERS								
DATE	OPPONENT	PLAYER	REC.	YDS.	AVG.	LG	TD	
1/22	vs. San Francisco	Aaron Jones	9	129	14.3	75	0	

2021 OPPONENTS BIG-YARDAGE GAMES [none]

COMPLETIONS BY DISTANCE

2021 REGULAR SEASON										
DATE	OPPONENT	QUARTERBACK	LOSS	0-9	10-19	20-29	30-39	40-49	50+	
09/12	at New Orleans	Love		3	1		1			
03/12		Rodgers		11	3		1			
09/20	Detroit	Rodgers		11 (2)	8 (1)	2 (1)			1	
09/26	at San Francisco	Rodgers	1	11 (1)	8 (1)	1		2		
10/03	Pittsburgh	Rodgers	1	8 (1)	6	4 (1)	1			
10/10	at Cincinnati	Rodgers	2	11 (1)	7 (1)	5	1		1	
10/17	at Chicago	Rodgers		8 (1)	7 (1)		1	1		
10/24	Washington	Rodgers		12	12 (2)	3 (1)				
10/28	at Arizona	Rodgers	1	14 (1)	6 (1)		1			
11/07	at Kansas City	Love	1	9	6	2 (1)	1			
11/14	Seattle	Rodgers		15	3	2	1	1	1	
11/21	at Minnesota	Rodgers		8	9 (1)	2 (1)	3 (1)		1 (1)	
11/28	L.A. Rams	Rodgers		21 (2)	3	2		1	1	
12/12	Chicago	Rodgers		15 (2)	9	3 (1)	2 (1)			
12/19	at Baltimore	Rodgers	1	10 (2)	7 (1)	4	1			
12/25	Cleveland	Rodgers	1	15 (2)	6 (1)		2			
01/02	Minnesota	Rodgers		16	11 (1)	1 (1)	1			
01/02		Love		1	1					
01/09	at Detroit	Love		6	2	1			1 (1)	
01/03	at betroit	Rodgers		9 (1)	3	2 (1)				
PLAYER TOTALS		Love	1	19	10	3 (1)	2		1 (1)	
		Rodgers	7	195 (16)	108 (11)	31 (7)	15 (2)	5	5 (1)	
		TEAM TOTALS	8	214 (16)	118 (11)	34 (8)	17 (2)	5	6 (2)	

2021 POSTSEASON										
DATE	OPPONENT	QUARTERBACK	LOSS	0-9	10-19	20-29	30-39	40-49	50+	
01/22	San Francisco	Rodgers		14	4	1			1	
PI	PLAYER TOTALS Rodgers			14	4	1			1	
		TEAM TOTALS		14	4	1			1	

WEEKLY INDIVIDUAL STATISTICAL LEADERS

												EEK LEADERS (GH						
0.475	OPPONENT		_	PASSING YA								RECEIVING Y			TACKLES		SOLO TACKLI		SAC PLAYER	KS
DATE 09/12	at Saints	M. Crosby		PLAYER A. Rodgers	133	A. Jones		PLAYER A. Dillon			_	PLAYER D. Adams			AYER Amos		A. Amos K. Barnes	NU 7		NU
09/20	Lions	A. Jones	24	A. Rodgers			17	A. Jones	67	D. Adams	8	D. Adams	121	I D.	Campbell	13	D. Campbell	10		
09/26	at 49ers	M. Crosby	12	-		A. Jones		A. Jones	82	D. Adams	12	D. Adams	132	2 D.	Campbell	11	D. Savage	6	P. Smith K. Clark	1.0
10/03	Steelers	R. Cobb	12	A. Rodgers		A. Jones A. Dillon	15	A. Dillon	81	D. Adams	6	R. Cobb	69	D.	Campbell	9	E. Stokes	8	R. Gary K. Keke	1.(
10/10	at Bengals	M. Crosby	13	A. Rodgers	344	A. Jones	14	A. Jones	103	D. Adams	11	D. Adams	206	1.2	Amos Campbell	9	A. Amos	6	K. Barne: P. Smith	s 1.(
10/17	at Bears	A. Rodgers A. Jones A. Lazard M. Crosby	6	A. Rodgers	195 /	A. Jones	13	A. Jones	76	D. Adams A. Jones	4	D. Adams	89	D.	Campbell	6	R. Douglas	5	K. Clark	2.0
10/24	Washington	D. Adams R. Tonyan A. Lazard M. Crosby	6	A. Rodgers	274	A. Jones	6	A. Jones	19	D. Adams	6	D. Adams	76	D.	Campbell	14	D. Campbell	11	R. Gary	2.0
10/28	at Cardinals	R. Cobb	12	A. Rodgers	184,	A. Dillon	16	A. Dillon	78	A. Jones	7	A. Jones	51	R.	Douglas	9	R. Douglas	9	D. Campl D. Lowry	
11/07	at Chiefs	A. Lazard	6	J. Love	190,	A. Jones	12	A. Jones	53	D. Adams	6	R. Cobb	50	К.	Barnes	9	K. Barnes	7	R. Gary	1.0
11/14	Seahawks	A. Dillon	12	A. Rodgers	292	A. Dillon	21	A. Dillon	66	D. Adams	7	D. Adams	78		Campbell Barnes	5	D. Campbell	5	R. Gary W. Merci P. Smith	1.0 Ius
11/21	at Vikings	D. Adams	12	A. Rodgers	385,	A. Dillon	11	A. Dillon	53	D. Adams	7	M. Valdes- Scantling	123		Campbell Savage	7	D. Campbell D. Savage	6	P. Smith	2.0
11/28	Rams	M. Crosby	12	A. Rodgers	307,	A. Dillon	20	A. Dillon	69	D. Adams	8	D. Adams	104	ŧκ.	Barnes	9	K. Barnes	7	K. Clark R. Gary	1.0
12/12	Bears	A. Jones D. Adams	12	A. Rodgers	341,	A. Dillon	15	A. Dillon	71	D. Adams	10	D. Adams	121	D.	Campbell	16	D. Campbell	9	P. Smith	2.0
12/19	at Ravens	M. Crosby	7	A. Rodgers	268	A. Jones	13	A. Jones	58	D. Adams	6	M. Valdes- Scantling	98	D.	Campbell	10	R. Douglas	8	D. Campl	bell 1.0
12/25	Browns	D. Adams	12	A. Rodgers	202	A. Jones	12	A. Jones	66	D. Adams	10	D. Adams	114	ŧD.	Campbell	13	D. Campbell	12	R. Gary	2.0
01/02	Vikings	M. Crosby	13	A. Rodgers	288	A. Dillon	14	A. Jones	76	D. Adams	11	D. Adams	136	5 D.	Campbell	8	D. Campbell	7	P. Smith R. Gary	1.0
01/09	at Lions	A. Lazard	12	A. Rodgers	138	A. Dillon	14	A. Dillon	63	D. Adams	6	A. Lazard	75	K.	Barnes	7	K. Barnes	5	D. Lowry	1.0
MOST TIN (INCLUDI		M. CROSBY	8	A. RODGERS	5 16	A. JONES	10	A. JONES	9	D. ADAMS	16	D. ADAMS	11	D.	CAMPBELL	12	D. CAMPBELL	7	R. GARY	7

								OPPON	ENT	S									
												RECEIVING							
	1	SCORING		PASSING YAI		CARRIES		RUSHING YAP	_	RECEPTION	-	YARDS		TACKLES		SOLO TACKL	_	SACKS	_
DATE	OPPONENT	PLAYER		PLAYER				1				1		PLAYER		PLAYER	_	PLAYER	NO.
09/12	at Saints	J. Johnson	12	J. Winston	148	A. Kamara	20	A. Kamara		A. Kamara J. Johnson A. Trautman	3	D. Harris	72	Z. Baun	5	Z. Baun	5	M. Davenport T. Kpassagnon	1.0
09/20	Lions	T. Hockenson Q. Cephus	6	J. Goff	246	D. Swift	8	J. Goff	46	T. Hockenson	8	T. Hockenson	66	A. Anzalone	10	A. Anzalone	8	M. Brockers C. Harris	1.0
09/26	at 49ers	T. Sermon T. Lance K. Juszczyk B. Aiyuk	6	J. Garoppolo	257	T. Sermon	10	T. Sermon	31	G. Kittle	7	G. Kittle	92	A. Al-Shaair	10	A. Al-Shaair F. Warner E. Moseley	5	A. Armstead	1.0
10/03	Steelers	N. Harris D. Johnson	6	B. Roethlisberge r	232	N. Harris	15	N. Harris	62	D. Johnson	9	D. Johnson		M. Fitzpatrick C. Heyward J. Schobert	8	M. Fitzpatrick T. Edmunds	6	T. Watt	2.0
10/10	at Bengals	J. Mixon S. Perine J. Chase	6	J. Burrow	281	S. Perine	11	S. Perine	59	J. Chase	6	J. Chase		J. Bates III V. Bell	9	J. Bates III V. Bell	8	T. Hendrickson	2.0
10/17	at Bears	K. Herbert D. Mooney	6	J. Fields	174	K. Herbert	19	K. Herbert	97	D. Mooney	5	A. Robinson II	53	R. Smith	12	R. Smith E. Jackson	6	K. Mack R. Quinn A. Hicks	1.0
10/24	Washington	T. McLaurin	6	T. Heinicke	268	A. Gibson	14	T. Heinicke	95	T. McLaurin	7	T. McLaurin	122	L. Collins	7	L. Collins	6	J. Allen	2.0
10/28	at Cardinals	J. Conner	12	K. Murray	274	C. Edmonds	7	C. Edmonds	30	A. Green	5	D. Hopkins	66	J. Hicks	12	J. Hicks	7	Z. Allen	1.0
11/07	at Chiefs	H. Butker	7	P. Mahomes	166	D. Williams	19	D. Williams	70	T. Kelce	5	T. Kelce		C. Ward A. Hitchens	7	C. Ward T. Mathieu	5	T. Mathieu	1.0
11/14	Seahawks			R. Wilson	161	A. Collins	10	A. Collins	41	G. Everett	8	G. Everett	63	J. Brooks	12	J. Brooks	8	R. Green	1.0
11/21	at Vikings	J. Jefferson	12	K. Cousins	341	D. Cook	22	D. Cook	86	A. Thielen J. Jefferson	8	J. Jefferson	169	E. Kendricks	11	X. Woods	5	H. Smith A. Watts	1.0
11/28	Rams	M. Gay	8	M. Stafford		D. Henderson Jr.	16	D. Henderson Jr.	55	С. Кирр	7	С. Кирр	96	T. Reeder	13	D. Williams	7	G. Gaines	1.0
12/12	Bears	J. Grant Sr. C. Santos	12	J. Fields	224	D. Montgomery	10	J. Fields	74	D. Montgomery	6	D. Byrd		E. Jackson A. Burns R. Smith	9	E. Jackson	7	R. Quinn	2.0
12/19	at Ravens	T. Huntley M. Andrews	12	T. Huntley	215	T. Huntley	13	T. Huntley	73	M. Andrews M. Brown	10	M. Andrews	136	P. Queen	13	P. Queen	11	J. Bynes J. Madubuike	1.0
12/25	Browns	N. Chubb H. Bryant A. Schwartz	6	B. Mayfield	222	N. Chubb	17	N. Chubb	126	R. Higgins	5	R. Higgins N. Chubb	58	M. Stewart Jr.	10	M. Stewart Jr.	9		
01/02	Vikings	K. Osborn	6	S. Mannion	189	D. Cook	9	S. Mannion	14	J. Jefferson	6	J. Jefferson	58	E. Kendricks A. Barr	9	X. Woods	7		
01/09	at Lions	R. Patterson	13	J. Goff	238	J. Williams	13	J. Williams	43	A. St. Brown	8	A. St. Brown	109	T. Walker	13	T. Walker	9	J. Okwara	2.0

WEEKLY INDIVIDUAL STATISTICAL LEADERS

	2021 POSTSEASON GREEN BAY PACKERS WEEK-BY-WEEK LEADERS (THROUGH WEEK 2)																	
		SCORING		PASSING YAI	RDS	CARRIE	S	RUSHING	YARDS	RECEPTIONS	R	RECEIVING YARDS	TA	KLES	SOLO TACKLES		SACK	S
DATE	OPPONENT	PLAYER N	10.	PLAYER	NO.	PLAYER	NO.	PLAYER	NO.	PLAYER NO	. PL/	AYER NO.	PLAY	ER NO	PLAYER	NO	PLAYER	NO.
01/22	49ers	A. Dillon	6	A. Rodgers	225	A. Jones	12	A. Jones		D. Adams 9	A. J	Jones 129	P. Srr	iith 9	P. Smith	6	R. Gary	2.0
										A. Jones					D. Campbell			
MOST TIP		A. DILLON	1	A. RODGERS	1	A. JONES	1	A. JONES	1		A. J	JONES 1	P. SN	IITH 1	P. SMITH	1	R. GARY	1
(INCLUDI	NG TIES)									A. JONES					D. CAMPBELL			

	OPPONENTS																		
		SCOR	ING	PASSING 1	ARDS	CARRIE	S	RUSHI	NG YARDS	RECEPTI	ONS	RECEIVIN	IG YARDS	TACKLE	S	SOLO TACKLE	S	SACKS	3
DATE	OPPONENT	PLAYER	NO	PLAYER	NO.	PLAYER	NO.	PLAYER	NO.	PLAYER	NO.	PLAYER	NO.	PLAYER	NO.	PLAYER N	D. PL	AYER	NO
01/22	49ers	R. Gould	7	J. Garoppo	olo 131	E. Mitchel	17	E. Mitchell	53	G. Kittle	4	G. Kittle		D. Johnson F. Warner		D. Johnson 5 E. Moseley		Armstea Bosa	d 2.1
														D. Greenlaw	1				

TURNOVER CHART

		2021 REGULAR SEASON - DEFENSIVE TAKEAWAYS				
DATE	OPPONENT	TAKEAWAY	QTR.	SCORE	YD-LINE	RESULT
09/12	at New Orleans	None				
	Detroit	K. Barnes FR (J. Goff fumble) D. Campbell INT (J. Goff)	3 4	28-17 35-17	DET-23 GB-43	TD Punt
	at San Francisco	J. Alexander INT (J. Garoppolo) D. Campbell FR (J. Garoppolo fumble)	2 4	10-0 24-21	GB-38 SF-41	Downs FG
10/03	Pittsburgh	K. Clark FR (K. Keke FF) E. Stokes INT (B. Roethlisberger)	2 4	7-7 27-17	PIT-23 GB-42	TD EOG
10/10	at Cincinnati	A. Amos INT (J. Burrow) D. Campbell INT (J. Burrow)	3 5	16-14 22-22	GB-18 CIN-30	FG Missed FG
10/17	at Chicago	D. Savage INT (J. Fields: touchback)	1	0-7	GB-(-7)	TD
10/24	Washington	D. Lowry FR (R. Gary FF) C. Sullivan INT (T. Heinicke: touchback)	3 4	14-7 24-7	WAS-27 GB-(-7)	TD Fumble
10/28	at Arizona	H. Black INT (K. Murray) R. Douglas INT (K. Murray: touchback)	3 4	10-7 24-21	ARZ-14 GB-(-5)	TD EOG
11/07	at Kansas City	None				
11/14	Seattle	K. King INT (R. Wilson: touchback) A. Amos INT (R. Wilson: touchback)	3 4	3-0 10-0	GB-(-3) GB-(-7)	INT TD
11/21	at Minnesota	None				
11/28	L.A. Rams	P. Smith FR (P. Smith FF) R. Douglas INT (M. Stafford)	1 3	0-0 36-17	LA-12 LA-33	TD TD
	Chicago	R. Douglas INT (J. Fields) R. Gary FR (P. Smith FF) C. Sullivan INT (J. Fields)	2 3 4	14-10 28-27 45-30	GB-45 CHI-23 GB-9	TD TD EOG
12/19	at Baltimore	None				
12/25	Cleveland	D. Savage INT (B. Mayfield) C. Sullivan INT (B. Mayfield) R. Douglas INT (B. Mayfield) R. Douglas INT (B. Mayfield)	1 1 2 4	0-6 7-6 14-12 24-22	GB-47 GB-9 GB-40 GB-40	TD TD TD EOG
01/02	Minnesota	None				
01/09	at Detroit	None				

		2021 REGULAR SEASON - OFFENSIVE GIVEAWAYS				
DATE	OPPONENT	TAKEAWAY	QTR.	SCORE	YD-LINE	RESULT
09/12	at New Orleans	A. Rodgers INT (P. Adebo) A. Rodgers INT (M. Williams) J. Love fumble (T. Kpassagnon FF; K. Elliss FR)	3 3 4	3-17 3-17 3-38	NO-7 NO-35 NO-2	Punt TD EOG
09/20	Detroit	None				
09/26	at San Francisco	None				
10/03	Pittsburgh	A. Jones fumble (C. Wormley FF; T. Watt FR)	3	27-10	PIT-35	Punt
10/10	at Cincinnati	A. Rodgers INT (C. Awuzie)	1	0-0	CIN-16	Punt
10/17	at Chicago	None				
10/24	Washington	A. Dillon fumble (M. Sweat FF; L. Collins FR)	4	24-7	GB-38	FG
10/28	at Arizona	None				
11/07	at Kansas City	J. Love INT (L. Sneed)	4	0-13	KC-5	Punt
11/14	Seattle	A. Rodgers INT (J. Adams: touchback)	3	3-0	SEA-(-5)	Punt
11/21	at Minnesota	None				
11/28	L.A. Rams	None				
12/12	Chicago	None				
12/19	at Baltimore	None				
12/25	Cleveland	None				
01/02	Minnesota	None				
01/09	at Detroit	J. Winfree fumble (A. Parker FF; I. Melifonwu FR) J. Love INT (C. Moore) J. Love INT (T. Walker)	3 4 4	13-17 30-34 30-37	GB-36 GB-36 DET-39	TD FG EOG

AWAYS			
QTR.	SCORE	YD-LINE	RESULT
2	7-7	ARZ-3	FG
3	27-17	LA-28	FG
WAYS			
QTR.	SCORE	YD-LINE	RESULT
2	0-7	GB-10	FG
2	13-7	GB-25	FG
	QTR. 2 3 Aways	OTR. SCORE 2 7-7 3 27-17 AWAYS 0 QTR. SCORE 2 0-7	QTR. SCORE YD-LINE 2 7-7 ARZ-3 3 27-17 LA-28 AWAYS YD-LINE YD-LINE 2 0-7 GB-10

	2021 REGULAR SEA	SON - TURNOVERS
Offense:	11 Giveaways 20 Points (2 TD, 2 FG)	Ratio
Defense:	24 Takeaways 96 Points (13 TD, 2 FG)	 +13 (26 takes, 13 gives)
Special Teams:	2 Giveaways 6 Points (0 TD, 2 FG) 2 Takeaways 6 Points (0 TD, 2 FG)	Points Off Turnovers Ratio +76 (102 scored, 26 allowed)

		TURNOVER CHART				
		2021 POSTSEASON - DEFENSIVE TAKEAWAYS				
DATE	OPPONENT	TAKEAWAY	QTR.	SCORE	YD-LINE	RESULT
01/22	San Francisco	A. Amos INT (J. Garoppolo)	2	7-0	GB-4	End of Half
		2021 POSTSEASON - OFFENSIVE GIVEAWAYS				
DATE	OPPONENT	TAKEAWAY	QTR.	SCORE	YD-LINE	RESULT
01/22	San Francisco	M. Lewis fumble (F. Warner FF; D. Greenlaw FR)	1	7-0	SF-42	Punt

San Francisco	M. Lewis fumble (F. Warner FF; D. Greenlaw FR)

	2021 POSTSEASO	N - TURNOVERS
Offense:	1 Giveaway 0 Points (0 TD, 0 FG)	Ratio
Defense:	1 Takeaway 0 Points (0 TD, 0 FG)	0 (1 take, 1 give)
Special Teams:	0 Giveaways 0 Points (0 TD, 0 FG) 0 Takeaways 0 Points (0 TD, 0 FG)	Points Off Turnovers Ratio 0 (0 scored, 0 allowed)

TAKEAWAY/GIVEAWAY CHART

		GB +/-	GB	POINTS OFF	GB	POINTS OFF	POINTS OFF
DATE	OPPONENT	RATIO	TAKES	TAKES	GIVES	GIVES	TO RATIO
09/12	at New Orleans	-3	0 (0 FUM, 0 INT)	0	3 (1 FUM, 2 INT)	7	-7
09/20	Detroit	+2	2 (1 FUM, 1 INT)	7	0 (0 FUM, 0 INT)	0	+7
09/26	at San Francisco	+2	2 (1 FUM, 1 INT)	3	0 (0 FUM, 0 INT)	0	+3
10/03	Pittsburgh	+1	2 (1 FUM, 1 INT)	7	1 (1 FUM, 0 INT)	0	+7
10/10	at Cincinnati	+1	2 (0 FUM, 2 INT)	3	1 (0 FUM, 1 INT)	0	+3
10/17	at Chicago	+1	1 (0 FUM, 1 INT)	7	0 (0 FUM, 0 INT)	0	+7
10/24	Washington	+1	2 (1 FUM, 1 INT)	7	1 (1 FUM, 0 INT)	3	+4
10/28	at Arizona	+3	3 (1 FUM, 2 INT)	10	0 (0 FUM, 0 INT)	0	+10
11/07	at Kansas City	-2	0 (0 FUM, 0 INT)	0	2 (1 FUM, 1 INT)	3	-3
11/14	Seattle	+1	2 (0 FUM, 2 INT)	7	1 (0 FUM, 1 INT)	0	+7
11/21	at Minnesota	0	0 (0 FUM, 0 INT)	0	0 (0 FUM, 0 INT)	0	0
11/28	L.A. Rams	+2	3 (2 FUM, 1 INT)	16	1 (1 FUM, 0 INT)	3	+13
12/12	Chicago	+3	3 (1 FUM, 2 INT)	14	0 (0 FUM, 0 INT)	0	+14
12/19	at Baltimore	0	0 (0 FUM, 0 INT)	0	0 (0 FUM, 0 INT)	0	0
12/25	Cleveland	+4	4 (0 FUM, 4 INT)	21	0 (0 FUM, 0 INT)	0	+21
01/02	Minnesota	0	0 (0 FUM, 0 INT)	0	0 (0 FUM, 0 INT)	0	0
01/09	at Detroit	-3	0 (0 FUM, 0 INT)	0	3 (1 FUM, 2 INT)	10	-10
	TOTALS	+13	26 (8 FUM, 18 INT)	102	13 (6 FUM, 7 INT)	26	+76

DATE	OPPONENT	GB +/- RATIO	GB TAKES	POINTS OFF Takes	GB GIVES	POINTS OFF Gives	POINTS OFF To ratio
01/22	San Francisco	0	1 (0 FUM, 1 INT)	0	1 (1 FUM, 0 INT)	0	0
	TOTALS	0	1 (0 FUM, 1 INT)	0	1 (1 FUM, 0 INT)	0	0

TEAM HIGHS AND LOWS

		2021 RE	GULAR SEASON GREEN BAY PACKERS OFFENSIVE HIGHS AN	ID LOWS		
HIGH	DATE	OPPONENT	(THROUGH WEEK 18) CATEGORY	OPPONENT	DATE	LOW
45 21	12/12 12/12	vs. Chicago vs. Chicago	Points Points in a Quarter	at New Orleans at New Orleans at San Francisco vs. Pittsburgh at Cincinnati at Chicago at Arizona 6 more at 0.	9/12 9/12 9/26 10/3 10/10 10/17 10/28	3 0
24	12/12	vs. Chicago	Points in a Half	at New Orleans	9/12	0
6	12/12	vs. Chicago	Total Touchdowns	at Kansas City at New Orleans	11/7 9/12	0
78 481	11/28	vs. L.A. Rams vs. Minnesota	Total Plays Total Net Yards	at New Orleans at New Orleans	9/12 9/12	52 229
29	1/2 1/2	vs. Minnesota	Total First Downs	at New Orleans	9/12	14
11	10/28	at Arizona	First Downs Rushing	at New Orleans vs. Washington	9/12 10/24	2
20 4	12/19 9/20	at Baltimore vs. Detroit	First Downs Passing First-Down Penalties	at New Orléans vs. Pittsburgh at Cincinnati vs. Washington at Minnesota vs. Chicago vs. Cleveland 2 more at 1.	9/12 10/3 10/10 10/24 11/21 12/12 12/25	9
63.6% 8.6	11/21 11/21	at Minnesota at Minnesota	Third-Down Efficiency Average Yards Per Play	at New Orleans at New Orleans	9/12 9/12	10.0%
174	1/2	vs. Minnesota	Total Net Yards Rushing	at New Orleans	9/12	43
34	10/28	at Arizona	Rushing Attempts	at New Orleans vs. Washington	9/12 10/24	15
6	10/10	at Cincinnati	Rushing Average Yards	at New Orleans	9/12	2.9
2	11/14	vs. Seattle	Rushing Touchdowns	vs. L.A. Rams at New Orleans at Cincinnati vs. Washington at Kansas City at Minnesota vs. Cleveland	11/28 9/12 10/10 10/24 11/7 11/21 12/25	0
372 45	11/21 11/28	at Minnesota vs. L.A. Rams	Total Net Yards Passing Passing Attempts	at Chicago at Chicago	10/17 10/17	169 23
31	1/2	vs. Minnesota	Passing Completions Passing Touchdowns	at Chicago	10/17	17
4	9/20	vs. Detroit	Passing Touchdowns	at New Orleans vs. Seattle	9/12 11/14	0
10.6 2	11/21 9/12	at Minnesota at New Orleans	Passing Yards Average Passes Thrown for Interception	at Arizona vs. Detroit at San Francisco vs. Pittsburgh at Chicago vs. Washington at Arizona 6 more at 0.	10/28 9/20 9/26 10/3 10/17 10/24 10/28	4.8 0
4	1/9	at Detroit	Times Sacked	vs. Cleveland	12/25	0
4	1/9	at Detroit	QB Sacks	vs. Minnesota vs. Cleveland vs. Minnesota	1/2 12/25 1/2	0
28	9/20	vs. Detroit	Sack Yards Lost	at Arizona vs. L.A. Rams vs. Cleveland vs. Minnesota	10/28 11/28 12/25 1/2	0
5	11/28	vs. L.A. Rams	Total Punts	at Detroit	1/9	1
235 56	12/25 10/17	vs. Cleveland at Chicago	Total Punt Yards Punt Gross Average Yards	at Detroit vs. Minnesota	1/9 1/2	35 31.5
48.5 4	11/7 11/14	at Kansas City vs. Seattle	Punt Net Average Yards Punt Returns	vs. Chicago vs. Washington	12/12 10/24	10
				at Minnesota at Baltimore	11/21 12/19	
33	1/2	vs. Minnesota	Punt Return Yards	vs. Pittsburgh vs. Washington at Minnesota vs. L.A. Rams at Baltimore	10/3 10/24 11/21 11/28 12/19	0
23.0	1/9	at Detroit	Punt Return Yards Average	vs. Pittsburgh vs. Washington at Minnesota vs. L.A. Rams at Baltimore	10/3 10/24 11/21 11/28 12/19	0.0
5	12/19	at Baltimore	Kickoff Returns	vs. Washington at Minnesota	10/24 11/21	0
76	12/19	at Baltimore	Kickoff Return Yards	vs. Washington	10/24	0
8	11/21	at Minnesota	Total Penalties	at Minnesota at Detroit	11/21	0
92 3	11/21 11/7	at Minnesota at Kansas City	Penalty Yards Total Fumbles	at Detroit vs. Detroit	1/9 9/20	0
Ū		a nansas ony		at Cincinati at Chicago at Baltimore vs. Cleveland vs. Minnesota	10/10 10/17 12/19 12/25 1/2	
1	9/12	at New Orleans	Fumbles Lost	vs. Detroit at San Francisco at Cincinnati at Chicago at Arizona vs. Seattle 5 more at 0.	9/20 9/26 10/10 10/17 10/28 11/14	0
39:40 3	11/28 9/12	vs. L.A. Rams at New Orleans	Time of Possession Turnovers	at New Orleans vs. Detroit at San Francisco at Chicago at Arizona at Minnesota vs. Chicago	9/12 9/20 9/26 10/17 10/28 11/21 12/12	25:24
				3 more at 0.		1

TEAM HIGHS AND LOWS

2021 REGULAR SEASON GREEN BAY PACKERS DEFENSIVE HIGHS AND LOWS (THROUGH WEEK 18)						
HIGH	DATE	OPPONENT at New Orleans	CATEGORY	OPPONENT	DATE	LOW
38 24	9/12 12/12	at New Orleans	Points Points in a Quarter	vs. Seattle vs. Detroit	11/14 9/20	0
24	12/12	vs. Chicago	Points in a Quarter	at San Francisco	9/20 9/26	0
				vs. Pittsburgh	10/3	
				at Cincinnati	10/10	
				at Chicago vs. Washington	10/17 10/24	
				6 more at 0.	10/24	
27	12/12	vs. Chicago	Points in a Half	vs. Detroit	9/20	0
				at Kansas City	11/7	
5	9/12	at New Orleans	Total Touchdowns	vs. Seattle vs. Seattle	11/14 11/14	0
5 70	10/24	at New Orleans vs. Washington	Total Plays	vs. Minnesota	1/2	52
70 430	10/24	vs. Washington	Total Net Yards	vs. Minnesota	1/2	206
28	12/25	vs. Cleveland	Total First Downs	vs. Minnesota	1/2	11
12 17	12/25 11/21	vs. Cleveland at Minnesota	First Downs Rushing First Downs Passing	vs. Minnesota vs. Chicago	1/2 12/12	2
5	9/26	at San Francisco	First-Downs Passing First-Down Penalties	at Cincinnati	10/10	Ó
Ŭ	0,20	at our manoisoo		vs. L.A. Rams	11/28	
				at Detroit	1/9 1/2	
69.2%	11/21	at Minnesota	Third-Down Efficiency	vs. Minnesota		16.7%
6.8 219	1/9	at Detroit	Average Yards Per Play	vs. Seattle	11/14	3.5 27
39	12/25 9/12	vs. Cleveland at New Orleans	Total Net Yards Rushing Rushing Attempts	vs. Minnesota vs. Minnesota	1/2 1/2	11
8.8	12/25	vs. Cleveland	Rushing Average Yards	vs. Minnesota	1/2	2.5
3	10/28	at Arizona	Rushing Touchdowns	at New Orleans	1/2 9/12	0
				vs. Detroit	9/20	
				vs. Washington at Kansas City	10/24 11/7	
				vs. Seattle	11/14	
				vs. L.A. Rams	11/28	
				2 more at 0.		
318	11/21	at Minnesota	Total Net Yards Passing	vs. Seattle	11/14	133
40 28	9/26 12/19	at San Francisco at Baltimore	Passing Attempts Passing Completions	at New Orleans at New Orleans	9/12 9/12	21 15
20	9/12	at New Orleans	Passing Completions Passing Touchdowns	at New Orleans	10/28	0
Ŭ			-	vs. Seattle	11/14	
9.2	1/9	at Detroit	Passing Yards Average	vs. Seattle	11/14	3.1
4	12/25	vs. Cleveland	Passes Thrown for Interception	at New Orleans	9/12	0
				at Kansas City at Minnesota	11/7 11/21	
				at Baltimore	12/19	
				vs. Minnesota	1/2	
				at Detroit	1/9	
5	12/25	vs. Cleveland	Times Sacked	at New Orleans	9/12	0
5 37	12/25 10/17	vs. Cleveland at Chicago	QB Sacks Sack Yards Lost	at New Orleans at New Orleans	9/12 9/12	0
6	11/7	at Kansas City	Total Punts	vs. Washington	10/24	0
6 341	11/7	at Kansas City	Total Punt Yards	vs. Washington	10/24	0
56.8	11/7	at Kansas City	Punt Gross Average Yards	vs. Pittsburgh	10/3	34
54.3 3	11/7 10/28	at Kansas City at Arizona	Punt Net Average Yards Punt Returns	vs. Washington vs. Washington	10/24 10/24	0
3	10/20	al Arizona	Pulit Returns		11/24	
				vs. Seattle at Baltimore	11/14 12/19	
				vs. Minnesota	1/2	
				at Detroit	1/9	
131	12/12	vs. Chicago	Punt Return Yards	vs. Washington	10/24	0
				vs. Seattle at Baltimore	11/14 12/19	
				vs. Minnesota	1/2	
				at Detroit	1/9	
43.7	12/12	vs. Chicago	Punt Return Yards Average	vs. Washington	10/24	0.0
				vs. Seattle	11/14 12/19	
				at Baltimore vs. Minnesota	1/2	
				at Detroit	1/9	
5	11/28	vs. L.A. Rams	Kickoff Returns	at New Orleans	9/12	0
128	12/12	vs. Chicago	Kickoff Return Yards	at New Orleans	9/12 10/10	0
9	9/20	vs. Detroit	Total Penalties	at Cincinnati at Detroit	10/10	2
86	9/26	at San Francisco	Penalty Yards	at Detroit	1/9	15
4	10/24	vs. Washington	Total Fumbles	at New Orleans	9/12 10/10	0
		v .		at Cincinnati	10/10	
				vs. Seattle	11/14	
				at Baltimore vs. Cleveland	12/19 12/25	
				vs. Minnesota	1/2	
				1 more at 0.		
2	11/28	vs. L.A. Rams	Fumbles Lost	at New Orleans	9/12	0
				at Cincinnati at Chicago	10/10 10/17	
				at Kansas City	11/7	
				vs. Seattle	11/14	
				at Minnesota	11/21	
	0.110			4 more at 0.		00.05
34:36	9/12	at New Orleans	Time of Possession Turnovers	vs. L.A. Rams	11/28	20:20
4	12/25	vs. Cleveland	Turnovers	at New Orleans at Kansas City	9/12 11/7	0
				at Minnesota	11/21	
				at Baltimore	12/19	
				vs. Minnesota	1/2	
78 201	10/3	vs. Pittsburgh	Attendance	at Detroit at New Orleans	1/9 9/12	35,242
78,281	1 10/3	y vs. Pillsburgh	Allenuance	at new oriearis	9/12	1 30,242

INDIVIDUAL SINGLE-GAME HIGHS

Touchdowns	4	Aaron Jones	vs. Lions	09/20	2	Mark Andrews	at Ravens	12
				50,20	-	Tyler Huntley	at Ravens	12
						Justin Jefferson	at Vikings	11
						James Conner	at Cardinals	10
						Juwan Johnson	at Saints	09
Passes Attempted	45	Aaron Rodgers	vs. Rams	11/28	40	Tyler Huntley	at Ravens	12
doood fillionipiou	10	Marchineugere	vo. mano	11/20	10	Russell Wilson	vs. Seahawks	11
						Ben Roethlisberger	vs. Steelers	10
						Jimmy Garoppolo	at 49ers	09
Passes Completed	29	Aaron Rodgers	vs. Vikings	01/02	28	Tyler Huntley	at Ravens	12
usses completed	2.5	Aaron Rodgers	vs. Bears	12/12	20	Tyler Hundey	at navono	
Completion Percentage	81.4	Aaron Rodgers	vs. Lions	09/20	72.2	Jared Goff	vs. Lions	09
Passing Yards	385	Aaron Rodgers	at Vikings	11/21	341	Kirk Cousins	at Vikings	1
Yards Per Attempt	11.7	Aaron Rodgers	at Vikings	11/21	9.7	Kirk Cousins	at Vikings	1
Touchdown Passes	4	Aaron Rodgers	vs. Bears	12/12	5	Jameis Winston	at Saints	0
Tutinuown rasses	4	Aaron Rodgers	at Vikings	11/21	J	Jameis Willston	at Jaints	
		Aaron Rodgers	vs. Lions	09/20				-
Pass Receptions	12	Davante Adams	at 49ers	09/20	10	Mark Andrews	at Ravens	13
ass neceptions	12	Davante Audins	di 49615	09/20	10			13
	000	D	. D I	10/10	100	Marquise Brown	at Ravens	
Receiving Yards	206	Davante Adams	at Bengals	10/10	169	Justin Jefferson	at Vikings	11
Fouchdown Receptions	3	Aaron Jones	vs. Lions	09/20	2	Mark Andrews	at Ravens	12
						Justin Jefferson	at Vikings	1
						Juwan Johnson	at Saints	0
Rushing Yards	103	Aaron Jones	at Bengals	10/10	126	Nick Chubb	vs. Browns	12
Rushing Attempts	21	AJ Dillon	vs. Seahawks	11/14	22	Dalvin Cook	at Vikings	1
Rushing Average	9.5	Aaron Jones	vs. Vikings	01/02	9.5	Taylor Heinicke	vs. Washington	10
Rushing Touchdowns	2	AJ Dillon	vs. Vikings	01/02	2	Tyler Huntley	at Ravens	1
		AJ Dillon	vs. Seahawks	11/14		James Conner	at Cardinals	1
Yards From Scrimmage	206	Davante Adams	at Bengals	10/10	184	Nick Chubb	vs. Browns	12
Combined Net Yards	206	Davante Adams	at Bengals	10/10	184	Nick Chubb	vs. Browns	13
nterceptions Made	2	Rasul Douglas	vs. Browns	12/25	1	C.J. Moore	at Lions	0.
						Tracy Walker	at Lions	0
						Jamal Adams	vs. Seahawks	1
						L'Jarius Sneed	at Chiefs	1
					-	Chidobe Awuzie	at Bengals	10
						Paulson Adebo	at Saints	0
					-	Marcus Williams	at Saints	0
Interceptions Thrown	2	Jordan Love	at Lions	01/09	4	Baker Mayfield	vs. Browns	
interceptions fillowit	2				4	Daker Wayneiu	VS. DIUWIIS	13
NT Deturn Verde	55	Aaron Rodgers	at Saints	09/12 12/12	50	Manager Milliama	at Calata	0
NT Return Yards		Rasul Douglas	vs. Bears		53	Marcus Williams	at Saints	
lackles .	16	De'Vondre Campbell	vs. Bears	12/12	13	Tracy Walker	at Lions	0
						Patrick Queen	at Ravens	1:
						Troy Reeder	vs. Rams	1
Sacks	2.0	Rashan Gary	vs. Browns	12/25	2.0	Julian Okwara	at Lions	0
		Preston Smith	vs. Bears	12/12		Robert Quinn	vs. Bears	12
		Preston Smith	at Vikings	11/21		Jonathan Allen	vs. Washington	10
		Rashan Gary	vs. Washington	10/24		Trey Hendrickson	at Bengals	10
		Kenny Clark	at Bears	10/17		T.J. Watt	vs. Steelers	-10
Punts	5	Corey Bojorquez	vs. Browns	12/25	6	Jordan Berry	vs. Vikings	0
		Corey Bojorquez	vs. Rams	11/28		Michael Dickson	vs. Seahawks	1
						Tommy Townsend	at Chiefs	1
Punts Inside the 20	3	Corey Bojorquez	vs. Rams	11/28	5	Tommy Townsend	at Chiefs	1
Punting Average	56.0	Corey Bojorquez	at Bears	10/17	56.8	Tommy Townsend	at Chiefs	1
Punt Returns	4	Amari Rodgers	vs. Seahawks	11/14	3	Donovan Peoples-Jones	vs. Browns	1:
	· ·	Annan Hougoro	vo. obunumo	,		Jakeem Grant Sr.	vs. Bears	13
						Rondale Moore	at Cardinals	10
Punt Return Yards	33	David Moore	vs. Vikings	01/02	131	Jakeem Grant Sr.	vs. Bears	1
Cickoff Returns	3	Amari Rodgers	vs. Rams	11/28	5	Khalil Herbert	vs. Bears	12
Kickoff Return Yards	60	Kylin Hill	vs. Lions	09/20	128	Khalil Herbert	vs. Bears	10
								0
Field Goals Attempted	7	Mason Crosby	at Bengals	10/10	3	Riley Patterson	at Lions	
			1.0	10/10	0	Cairo Santos	vs. Bears	1:
ield Goals Made	4	Mason Crosby	at Bengals	10/10	3	Riley Patterson	at Lions	0
					1	Cairo Santos	vs. Bears	1
2021 REGULAR SEASON GREE		(FRS LONGEST PLAYS						
Run From Scrimmage	57	Aaron Jones	at Bengals	10/10	38	Taylor Heinicke	vs. Washington	1
Fouchdown Run	7	AJ Dillon		01/02	14	D'Andre Swift	at Lions	0
			vs. Vikings					
Passing Long	75	Aaron Rodgers	at Vikings	11/21	79	Matthew Stafford	vs. Rams	1
Touchdown Pass Long	75	Aaron Rodgers	at Vikings	11/21	79	Matthew Stafford	vs. Rams	1
Pass Reception	75	Marquez Valdes-Scantling	at Vikings	11/21	79	Van Jefferson	vs. Rams	1
Fouchdown Reception	75	Marquez Valdes-Scantling	at Vikings	11/21	79	Van Jefferson	vs. Rams	1
Interception Return Lonaest INT Return for TD	55 55	Rasul Douglas Rasul Douglas	vs. Bears vs. Bears	12/12 12/12	53	Marcus Williams	at Saints	

τοαςπασινή πεςεριτοπ	75	warquez values-ocanting	at vikiliys	11/21	19	Vali Jelleisuli	VS. Indilis	11/20
Interception Return	55	Rasul Douglas	vs. Bears	12/12	53	Marcus Williams	at Saints	09/12
Longest INT Return for TD	55	Rasul Douglas	vs. Bears	12/12				
Longest Opponent's Fumble R	eturn 6	Preston Smith	vs. Rams	11/28				
Punt Return	23	Amari Rodgers	at Lions	01/09	97	Jakeem Grant Sr.	vs. Bears	12/12
Kickoff Return	41	Kylin Hill	vs. Lions	09/20	68	Trenton Cannon	at 49ers	09/26
Punt	82	Corey Bojorquez	at Bears	10/17	67	Jack Fox	at Lions	01/09
Field Goal	54	Mason Crosby	at Vikings	11/21	55	Harrison Butker	at Chiefs	11/07
		Mason Crosby	at 49ers	09/26				
Field Goal Attempt	54	Mason Crosby	at Vikings	11/21	57	Evan McPherson	at Bengals	10/10
		Mason Crosby	at 49ers	09/26				

INDIVIDUAL SINGLE-GAME HIGHS

2021 POSTSEASON PAC	KERS IN	IDIVIDUAL SINGLE-GAME HI	GHS					
Touchdowns	1	AJ Dillon	vs. 49ers	01/22	0	Jauan Jennings	vs. 49ers	01/22
						Kyle Juszczyk	vs. 49ers	01/22
						George Kittle	vs. 49ers	01/22
						Elijah Mitchell	vs. 49ers	01/22
						Deebo Samuel	vs. 49ers	01/22
Passes Attempted	29	Aaron Rodgers	vs. 49ers	01/22	19	Jimmy Garoppolo	vs. 49ers	01/22
Passes Completed	20	Aaron Rodgers	vs. 49ers	01/22	11	Jimmy Garoppolo	vs. 49ers	01/22
Completion Percentage	68.9	Aaron Rodgers	vs. 49ers	01/22	57.8	Jimmy Garoppolo	vs. 49ers	01/22
Passing Yards	225	Aaron Rodgers	vs. 49ers	01/22	131	Jimmy Garoppolo	vs. 49ers	01/22
Yards Per Attempt	7.8	Aaron Rodgers	vs. 49ers	01/22	6.9	Jimmy Garoppolo	vs. 49ers	01/22
Pass Receptions	9	Davante Adams	vs. 49ers	01/22	4	George Kittle	vs. 49ers	01/22
		Aaron Jones	vs. 49ers	01/22				
Receiving Yards	129	Aaron Jones	vs. 49ers	01/22	63	George Kittle	vs. 49ers	01/22
Rushing Yards	41	Aaron Jones	vs. 49ers	01/22	53	Elijah Mitchell	vs. 49ers	01/22
Rushing Attempts	12	Aaron Jones	vs. 49ers	01/22	17	Elijah Mitchell	vs. 49ers	01/22
Rushing Average	3.6	AJ Dillon	vs. 49ers	01/22	3.9	Deebo Samuel	vs. 49ers	01/22
Rushing Touchdowns	1	AJ Dillon	vs. 49ers	01/22				
Yards From Scrimmage		Aaron Jones	vs. 49ers	01/22	83	Deebo Samuel	vs. 49ers	01/22
Combined Net Yards	170	Aaron Jones	vs. 49ers	01/22	142	Deebo Samuel	vs. 49ers	01/22
Interceptions Made	1	Adrian Amos	vs. 49ers	01/22				
Interceptions Thrown					1	Jimmy Garoppolo	vs. 49ers	01/22
Tackles	9	Preston Smith	vs. 49ers	01/22	6	Dre Greenlaw	vs. 49ers	01/22
						Dontae Johnson	vs. 49ers	01/22
						Fred Warner	vs. 49ers	01/22
Sacks	2.0	Rashan Gary	vs. 49ers	01/22	2.0	Arik Armstead	vs. 49ers	01/22
						Nick Bosa	vs. 49ers	01/22
Punts	5	Corey Bojorquez	vs. 49ers	01/22	5	Mitch Wishnowsky	vs. 49ers	01/22
Punts Inside the 20					2	Mitch Wishnowsky	vs. 49ers	01/22
Punting Average	47.0	Corey Bojorquez	vs. 49ers	01/22	46.8	Mitch Wishnowsky	vs. 49ers	01/22
Punt Returns	2	Amari Rodgers	vs. 49ers	01/22	3	Travis Benjamin	vs. 49ers	01/22
Punt Return Yards	_11	Amari Rodgers	vs. 49ers	01/22	22	Travis Benjamin	vs. 49ers	01/22
Kickoff Returns	3	Amari Rodgers	vs. 49ers	01/22	2	Deebo Samuel	vs. 49ers	01/22
Kickoff Return Yards	66	Amari Rodgers	vs. 49ers	01/22	59	Deebo Samuel	vs. 49ers	01/22
Field Goals Attempted	2	Mason Crosby	vs. 49ers	01/22	2	Robbie Gould	vs. 49ers	01/22
Field Goals Made	1	Mason Crosby	vs. 49ers	01/22	2	Robbie Gould	vs. 49ers	01/22
2021 POSTSEASON GRE	EN BAY	PACKERS LONGEST PLAYS						
Run From Scrimmage	14	Aaron Jones	vs. 49ers	01/22	13	Kyle Juszczyk	vs. 49ers	01/22
Touchdown Run	6	AJ Dillon	vs. 49ers	01/22				
Passing Long	75	Aaron Rodgers	vs. 49ers	01/22	24	Jimmy Garoppolo	vs. 49ers	01/22
Pass Reception	75	Aaron Jones	vs. 49ers	01/22	24	George Kittle	vs. 49ers	01/22
Punt Return	6	Amari Rodgers	vs. 49ers	01/22	9	Travis Benjamin	vs. 49ers	01/22
Kickoff Return	26	Amari Rodgers	vs. 49ers	01/22	45	Deebo Samuel	vs. 49ers	01/22
Punt	59	Corey Bojorquez	vs. 49ers	01/22	52	Mitch Wishnowsky	vs. 49ers	01/22
Field Goal	33	Mason Crosby	vs. 49ers	01/22	45	Robbie Gould	vs. 49ers	01/22
Field Goal Attempt	39	Mason Crosby	vs. 49ers	01/22	45	Robbie Gould	vs. 49ers	01/22

TEAM RECORD WHEN...

PACKERS REGULAR SEASON RECORD WHEN 2021 2021 SEASON FROM 1992 SEASON FROM 1992 CATEGORY CATEGORY W-I -T W-I -T W-I -T W-I -T PACKERS AT HOME 8-0 183-55-2 ON SUNDAY NIGHT 3-0 33-15 PACKERS ON THE ROAD 5-4 123-118 ON THURSDAY NIGHT 1-0 14-10 29-22 PACKERS ON GRASS 12-1 251-102-2 ON MONDAY NIGHT 1-0 1-0 6-1 PACKERS ON ARTIFICIAL TURF 1-3 55-71 ON SATURDAY PACKERS IN DOMES 0-0 44-43 2-0 251-126-2 KICKOFF AT 12:00 CST 3-2 159-86-2 PACKERS OUTDOORS 5-2 65-39 KICKOFF AT 3:00/3:05/3:15/3:35 CST 5-2 198-67-2 PACKERS SCORE FIRST 9-3 232-126-2 OPPONENT SCORES FIRST 8-2 106-106 VS. NFC 4-2 133-65-2 VS. OWN DIVISION OVERALL PACKERS LEAD AFTER 1ST QUARTER 4-0 170-44-1 3-0 77-21-2 VS. OWN DIVISION AT HOME PACKERS TRAIL AFTER 1ST QUARTER 6-3 63-83 VS. OWN DIVISION ON THE ROAD 1-2 56-44 PACKERS LEAD AT HALFTIME 10-0 236-42-2 VS. AFC 4-1 74-47 PACKERS TRAIL AT HALFTIME 2-4 55-112-1 53-56-1 SCORE TIED AT HALFTIME 1-0 15-18 **OPPONENTS HAVE 100-YARD RUSHER** 1-0 13-0 259-29-2 85-41 PACKERS LEAD AFTER 3RD QUARTER WITH A 300-YARD PASSER 3-1 0-4 PACKERS TRAIL AFTER 3RD QUARTER 31-136-1 VERSUS A 100-YARD RECEIVER 3-2 94-66-2 1-0 1-1 11-9-2 48-33-2 GAME GOES TO OVERTIME VERSUS A 300-YARD PASSER 7-1 63-41 WITH A 100-YARD RECEIVER PACKERS HAVE 100-YARD RUSHER 1-0 83-20-1 OPPONENTS HAVE 100-YARD RECEIVER 3-1 39-46 PACKERS HAVE 300 NET PASSING YARDS 4-1 85-41 7-0 145-58 PACKERS HAVE 100-YARD RECEIVER

BY OPPONENT

J. T. HOREITO	PASSING	
* Never Has Happened *	500 YARDS PASSING	503 yards, Philip Rivers vs. San Diego, 10/18/15
45 att., Aaron Rodgers vs. L.A. Rams, 11/28/21	40+ PASS ATTEMPTS	40 att., Tyler Huntley @ Baltimore, 12/19/21
55 att., Aaron Rodgers @ Detroit, 12/29/19	50+ PASS ATTEMPTS	53 att., Mitchell Trubisky vs. Chicago, 12/15/19
429 yards, Aaron Rodgers vs. Oakland, 10/20/19	400 YARDS PASSING	463 yards, Dak Prescott @ Dallas, 10/06/19
341 yards, Aaron Rodgers vs. Chicago, 12/12/21	300 YARDS PASSING	302 yards, Matthew Stafford vs. L.A. Rams, 11/28/21
* Never Has Happened *	SEVEN TOUCHDOWN PASSES	* Never Has Happened *
6 tds, Aaron Rodgers (1, 4, 73, 40, 56, 18) vs. Chicago, 11/09/14	SIX TOUCHDOWN PASSES	6 tds, Tommy Kramer (23, 13, 36, 2, 17, 7) @ Minnesota, 09/28/86
5 tds, Aaron Rodgers vs. Oakland, 10/20/19	FIVE+ TOUCHDOWN PASSES	5 tds, Jameis Winston @ New Orleans, 09/12/21
5 tds, Aaron Rodgers: (21, 2, 37, 3, 74) vs. Oakland, 10/20/19	FIVE TOUCHDOWN PASSES	5 tds, Jameis Winston: (3, 1, 10, 8, 55) @ New Orleans, 09/12/21
4 tds, Aaron Rodgers: (2, 38, 23, 3) vs. Chicago, 12/12/21	FOUR TOUCHDOWN PASSES	4 tds, Kirk Cousins: (14, 3, 75, 22) vs. Minnesota, 09/16/18
3 tds, Aaron Rodgers: (11, 9, 1) vs. Cleveland, 12/25/21	THREE TOUCHDOWN PASSES	3 tds, Matthew Stafford: (79, 6, 54) vs. L.A. Rams, 11/28/21
* Never Has Happened *	SEVEN+ INTERCEPTIONS THROWN	* Never Has Happened *
6, Tom O'Malley vs. Detroit, 09/17/50	SIX INTERCEPTIONS THROWN	6, Don Horn vs. Denver, 09/26/71
5 ints, Brett Favre @ Cincinnati, 10/30/05	FIVE INTERCEPTIONS THROWN	5 ints, Russell Wilson vs. Seattle, 12/11/16
4 ints, Brett Favre vs. Chicago, 12/25/05	FOUR INTERCEPTIONS THROWN	4 ints, Baker Mayfield vs. Cleveland, 12/25/21
3, Tom Flynn vs. Detroit, 10/28/84	THREE INTERCEPTIONS THROWN	3, Vencie Glenn at Minnesota, 12/27/92
2 ints, Jordan Love @ Detroit, 01/09/22	TWO INTERCEPTIONS THROWN	2 ints, Justin Fields vs. Chicago, 12/12/21
	RUSHING	
* Never Has Happened *	300 YARDS RUSHING	* Never Has Happened *
218 yards, Ahman Green vs. Denver, 12/28/03	200+ YARDS RUSHING	210 yards, Adrian Peterson vs. Minnesota, 12/02/12
218 yards, Ahman Green vs. Denver, 12/28/03	200 YARDS RUSHING	210 yards, Adrian Peterson vs. Minnesota, 12/02/12
168 yards, Aaron Jones vs. Detroit, 09/20/20	150-199 YARDS RUSHING	163 yards, Dalvin Cook vs. Minnesota, 11/01/20
103 yards, Aaron Jones @ Cincinnati, 10/10/21	100 YARDS RUSHING	126 yards, Nick Chubb vs. Cleveland, 12/25/21
103 yards, Aaron Jones @ Cincinnati, 10/10/21	100-149 YARDS RUSHING	126 yards, Nick Chubb vs. Cleveland, 12/25/21
106 yards/106 yards, DeShawn Wynn/Ryan Grant vs. Detroit, 12/28/08	TWO 100-YARD RUSHERS	149 yards/101 yards, Tony Dorsett/Robert Newhouse vs. Dallas, 11/12/78
* Never Has Happened *	FIVE TOUCHDOWNS RUSHING	* Never Has Happened *
4 tds, Aaron Jones: (18, 3, 5, 1) @ Dallas, 10/06/19	FOUR TOUCHDOWNS RUSHING	4 tds, DeAngelo Williams: (1, 1, 1, 1) vs. Carolina, 11/30/08
3 tds, Aaron Jones: (5, 1, 13) vs. Carolina, 11/10/19	THREE TOUCHDOWNS RUSHING	3 tds, Dalvin Cook: (21, 1, 1) vs. Minnesota, 11/01/20
2 tds, AJ Dillon: (4, 7) vs. Minnesota, 01/02/22	TWO TOUCHDOWNS RUSHING	2 tds, Tyler Huntley: (3, 8) @ Baltimore, 12/19/21
Brandon Jackson: (6, 4)/Ryan Grant: (3, 56) vs. Seattle, 12/27/09	TWO PLAYERS WITH TWO TD RUSHING	Tony Dorsett (9, 33)/Robert Newhouse (14, 3) vs. Dallas, 11/12/78
1 td, Edgar Bennett (3, 1, 13)/Reggie Cobb (9)/ Brett Favre (36) @ Chicago, 10/31/94	THREE PLAYERS WITH ONE TD RUSHING	1 td, Alfred Anderson (8)/Ted Brown (12)/Darrin Nelson (12) vs. Minnesota, 12/07/86
168 yards, Aaron Jones vs. Detroit, 09/20/20	150 YARDS RUSHING	163 yards, Dalvin Cook vs. Minnesota, 11/01/20
31 att., Ryan Grant vs. Indianapolis, 10/19/08	30+ RUSHING ATTEMPTS	30 att., Dalvin Cook vs. Minnesota, 11/01/20
63 yards/53 yards, AJ Dillon/Patrick Taylor @ Detroit, 01/09/22	50-74 YARDS RUSHING	58 yards, D'Ernest Johnson vs. Cleveland, 12/25/21
76 yards, Aaron Jones vs. Minnesota, 01/02/22	75+ YARDS RUSHING	126 yards, Nick Chubb vs. Cleveland, 12/25/21
31 att., Ryan Grant vs. Indianapolis, 10/19/08	30-39 RUSHING ATTEMPTS	30 att., Dalvin Cook vs. Minnesota, 11/01/20
* Never Has Happened *	40+ RUSHING ATTEMPTS	40 att., Shaun Alexander @ Seattle, 11/27/06
* Never Has Happened *	400 YARDS RUSHING (TEAM)	* Never Has Happened *
303 yards, Green Bay 37, Baltimore Colts 14 @ Green Bay, 10/18/53	300 YARDS RUSHING (TEAM)	313 yards, Dallas 42, Green Bay 14 @ Milwaukee, 11/12/78
234 yards, Green Bay 40, Tennessee 14 vs. Tennessee, 12/27/20	200 YARDS RUSHING (TEAM)	219 yards, Green Bay 24, Cleveland 22 vs. Cleveland, 12/25/21
234 yards, Green Bay 40, Tennessee 14 vs. Tennessee, 12/27/20	200-299 YARDS RUSHING (TEAM)	219 yards, Green Bay 24, Cleveland 22 vs. Cleveland, 12/25/21

BY PACKERS

	THE LAST TIME	
234 yards, Green Bay 40, Tennessee 14 vs. Tennessee, 12/27/20	200+ YARDS RUSHING (TEAM)	219 yards, Green Bay 24, Cleveland 22 vs. Cleveland, 12/25/21
* Never Has Happened *	300+ YARDS RUSHING (TEAM) RECEIVING	* Never Has Happened *
123 yards/115 yards, Marquez Valdes- Scantling/Davante Adams @ Minnesota, 11/21/21	TW0 100-YARD RECEIVERS	109 yards/101 yards, Amon-Ra St. Brown/Kalif Raymond @ Detroit, 01/09/22
* Never Has Happened *	FIVE TOUCHDOWN RECEPTIONS	* Never Has Happened *
4 tds, Sterling Sharpe (1, 36, 30, 5) @ Dallas, 11/24/94	FOUR TOUCHDOWN RECEPTIONS	* Never Has Happened *
3 tds, Aaron Jones: (4, 1, 11) vs. Detroit, 09/20/21	THREE TOUCHDOWN RECEPTIONS	3 tds, Vincent Jackson: (23, 5, 29) @ San Diego, 11/06/11
2 tds, Allen Lazard: (1, 29) @ Detroit, 01/09/22	TWO TOUCHDOWN RECEPTIONS	2 tds, Mark Andrews: (8, 9) @ Baltimore, 12/19/21
Jordy Nelson: (3, 11)/Randall Cobb: (22, 3) @ Chicago, 09/28/14	TWO PLAYERS WITH TWO TD RECEPTIONS	Hassan Jones (36, 17)/Steven Jordan (23, 2) @ Minnesota, 09/28/86
206 yards, Davante Adams @ Cincinnati, 10/10/21	150 YARDS RECEIVING	169 yards, Justin Jefferson @ Minnesota, 11/21/21
11 , Davante Adams vs. Minnesota, 01/02/22	10 OR MORE RECEPTIONS	10 /10 , Marquise Brown/Mark Andrews @ Baltimore, 12/19/21
136 yards, Davante Adams vs. Minnesota, 01/02/22	100-149 YARDS RECEIVING	109 yards/101 yards, Amon-Ra St. Brown/Kalif Raymond @ Detroit, 01/09/22
173 yards, Davante Adams @ San Francisco, 11/05/20	150-199 YARDS RECEIVING	169 yards, Justin Jefferson @ Minnesota, 11/21/21
206 yards, Davante Adams @ Cincinnati, 10/10/21	200-299 YARDS RECEIVING	226 yards, Amari Cooper @ Dallas, 10/06/19
* Never Has Happened *	300+ YARDS RECEIVING	* Never Has Happened *
	COMBINED YARDS	
103 yards/344 yards, Aaron Jones/Aaron Rodgers @ Cincinnati, 10/10/21	100-YARD RUSHER AND 300-YARD PASSER	108 yards/307 yards, Christian McCaffrey/Kyle Allen vs. Carolina, 11/10/19
121 yards/341 yards, Davante Adams/Aaron Rodgers vs. Chicago, 12/12/21	100-YARD RECEIVER AND 300-YARD PASSER	169 yards/341 yards, Justin Jefferson/Kirk Cousins @ Minnesota, 11/21/21
103 yards/206 yards, Aaron Jones/Davante Adams @ Cincinnati, 10/10/21	100-YARD RUSHER AND 100-YARD RECEIVER	108 yards/120 yards, Christian McCaffrey/DJ Moore vs. Carolina, 11/10/19
103 yards/344 yards/206 yards, Aaron Jones/Aaron Rodgers Davante Adams @ Cincinnati, 10/10/21	100-YARD RUSHER, 300-YARD PASSER, 100-YARD RECEIVER	108 yards/307 yards/120 yards, Christian McCaffrey/Kyle Allen DJ Moore vs. Carolina, 11/10/19
132 yards/178/128 yards, James Starks/James Jones/Randall Cobb vs. Washington, 09/15/13	100-YARD RUSHER/TWO 100-YARD RECEIVERS	137 yards/116/102 yards, Rob Kelley/Pierre Garcon/Jamison Crowder @ Washington, 11/20/16
123/115 yards/385 yards, Marquez Valdes- Scantling/Davante Adams/Aaron Rodgers @ Minnesota, 11/21/21	TWO 100-YARD RECEIVERS/300-YARD PASSER	125/118 yards/334 yards, Allen Robinson II/Anthony Miller/Mitchell Trubisky vs. Chicago, 12/15/19
	DEFENSE	
55 yards, Rasul Douglas: (5:09) (Shotgun) 1-J.Fields pass short left intended for 11-D.Mooney INTERCEPTED by 29- R.Douglas at GB 45. 29-R.Douglas for 55 yards, TOUCHDOWN. vs. Chicago, 12/12/21	INTERCEPTED PASS RETURNED FOR A TOUCHDOWN	32 yards, Jamel Dean: (12:50) (Shotgun) 12-A.Rodgers pass short left intended for 17-D Adams INTERCEPTED by 35-J.Dean at GB 32: 35-J.Dean for 32 yards, TOUCHDOWN. @ Tampa Bay, 10/18/20
14 yards, Preston Smith: (3:20) (Shotpun) 10-M.Trubisky sacked at CHI 11 for -7 yards (55-25mith), FUMBLES (55- Z5mith) (55-Z5mith), RECOVERBU 96 69-17-Smith at CHI 14. 91-P.Smith for 14 yards, TOUCHDOWN, VS. Chicago, 11/29/20	FUMBLE RETURNED FOR A TOUCHDOWN	15 yards, Desmond Trufant: (14:17) (Shotgun) 12- ARodgers sacked at GB 21 for -9 yards (44-V Beasley), FUMBLES (44-V Beasley), FAU4V Beasley), FAU50/EB Dy AT-21-0 Trufant at GB 15.21-0. Trufant for 15 yards. TOULPHOWN. The Reglay Official reviewed the backward pass ruling, and the play was Upheld. The ruling on the field stands. @ Atlanta, 09/17/17
Jaire Alexander: (11:43) 8-K.Cousins sacked in End Zone for -4 yards, SAFETY (23-J.Alexander). @ Minnesota, 09/13/20	SAFETY SCORED	Mark Barron: (2:54) 33-A.Jones up the middle tackled in End Zone for -1 yards, SAFETY (26-M.Barron). @ L.A. Rams, 10/28/18
Green Bay 17, Seattle 0 vs. Seattle, 11/14/21	SHUTOUT	Detroit 31, Green Bay 0 vs. Detroit, 12/30/18
5.0 sk, Vonnie Holliday vs. Buffalo, 12/22/02	FIVE+ SACK GAME	5.0 sk, Antwan Odom vs. Cincinnati, 09/20/09
* Never Has Happened *	SIX+ SACK GAME	* Never Has Happened *
5.0 sk, Vonnie Holliday vs. Buffalo, 12/22/02	FIVE-SACK GAME	5.0 sk, Antwan Odom vs. Cincinnati, 09/20/09
4.0 sk, Kabeer Gbaja-Biamila @ Chicago, 01/02/05	FOUR-SACK GAME	4.0 sk, Chris Clemons @ Seattle, 09/24/12
3.0 sk, Za'Darius Smith vs. Atlanta, 10/05/20	THREE-SACK GAME	3.0 sk, Ezekiel Ansah @ Detroit, 12/31/17
2.0 sk, Rashan Gary vs. Cleveland, 12/25/21 * Never Has Happened *	TWO-SACK GAME	2.0 sk, Julian Okwara @ Detroit, 01/09/22 Deltha O'Neal: (0, 21)/Odell Thurman: (0, 10) @
	TWO INTERCEPTIONS BY TEAMMATES	Deltha O'Neal: (0, 21)/Odell Thurman: (0, 10) @ Cincinnati, 10/30/05
2 fr, Morgan Burnett @ Detroit, 11/28/13	TWO OPPONENT FUMBLE RECOVERIES	2 fr, Eric Kendricks @ Minnesota, 12/23/19
82t yards, Casey Hayward vs. Chicago, 11/09/14	70+ YARD INTERCEPTION RETURN	75t yards, William Jackson III vs. Cincinnati, 09/24/17
2 ints, Rasul Douglas vs. Cleveland, 12/25/21	TWO INTERCEPTIONS	2 ints, Harrison Smith vs. Minnesota, 12/23/17
3 ints, Tom Flynn vs. Detroit, 10/28/84	THREE INTERCEPTIONS	3 ints, Vencie Glenn @ Minnesota, 12/27/92

76

	THE LAST TIME	
4 ints, Willie Buchanon @ San Diego, 09/24/78	FOUR INTERCEPTIONS	* Never Has Happened *
24 yards, Detroit 40, Green Bay 10 @ Detroit, 11/28/13	LESS THAN 25 RUSHING YARDS	16 yards, Green Bay 20, Tampa Bay 3 @ Tampa Bay, 12/21/14
43 yards, New Orleans 38, Green Bay 3 @ New Orleans, 09/12/21	LESS THAN 50 RUSHING YARDS	27 yards, Green Bay 37, Minnesota 10 vs. Minnesota, 01/02/22
99 yards, Detroit 37, Green Bay 30 @ Detroit, 01/09/22	LESS THAN 100 RUSHING YARDS	96 yards, Green Bay 31, Baltimore 30 @ Baltimore, 12/19/21
* Never Has Happened *	LESS THAN 50 NET PASSING YARDS	27 yards, Green Bay 9, Minnesota 7 vs. Minnesota 12/21/06
96 yards, Green Bay 24, Carolina 16 vs. Carolina, 12/19/20	LESS THAN 100 NET PASSING YARDS	82 yards, Green Bay 23, Minnesota 10 @ Minnesota 12/23/19
133 yards, Green Bay 17, Seattle 0 vs. Seattle, 11/14/21	LESS THAN 150 NET PASSING YARDS	96 yards, Green Bay 24, Carolina 16 vs. Carolina, 12/19/20
139 yards, Green Bay 23, Minnesota 10 @ Minnesota, 12/23/19	LESS THAN 150 YARDS NET OFFENSE	140 yards, Denver 29, Green Bay 10 @ Denver 11/01/15
139 yards, Green Bay 23, Minnesota 10 @ Minnesota, 12/23/19	LESS THAN 200 YARDS NET OFFENSE	198 yards, San Francisco 37, Green Bay 8 @ Sar Francisco, 11/24/19
206 yards, Green Bay 37, Minnesota 10 vs. Minnesota, 01/02/22	LESS THAN 300 YARDS NET OFFENSE	229 yards, New Orleans 38, Green Bay 3 @ New Orleans, 09/12/21
4 to, Indianapolis 34, Green Bay 31 @ Indianapolis, 11/22/20	FORCED FOUR TURNOVERS	4 to, Green Bay 24, Cleveland 22 vs. Cleveland, 12/25/21
5 to, Baltimore 23, Green Bay 0 vs. Baltimore, 11/19/17	FORCED FIVE+ TURNOVERS	6 to, Green Bay 38, Seattle 10 vs. Seattle, 12/11/16
3 to, Detroit 37, Green Bay 30 @ Detroit, 01/09/22	AT LEAST ONE TURNOVER	4 to, Green Bay 24, Cleveland 22 vs. Cleveland, 12/25/21
4 to, Green Bay 24, Cleveland 22 vs. Cleveland, 12/25/21	FORCED THREE+ TURNOVERS	3 to, Detroit 37, Green Bay 30 @ Detroit, 01/09/22
	SPECIAL TEAMS	
108 yards, Randall Cobb: 6-T.Morstead kicks 73 yards from NO 35 to GB -8. 18-R.Cobb for 108 yards, TOUCHDOWN. VS. New Orleans, 09/08/11	KICKOFF RETURNED FOR A TOUCHDOWN	99 yards, Andre Roberts: 2-M.Crosby kicks 64 yards from GB 35 to NYJ 1. 19-A.Roberts for 99 yards, TOUCHDOWN. @ N.Y. Jets, 12/23/18
55 yards, Micah Hyde: (5:04) 6-S.Martin punts 45 yards to 3B 45, Center-48-D.Muhlbach. 33-M.Hyde for 55 yards, TOUCHDOWN. vs. Detroit, 12/28/14	PUNT RETURNED FOR A TOUCHDOWN	97 yards, Jakeem Grant Sr.: (1:54) 7-C.Bojorquez punts 47 yards to CHI 3, Center-46-S.Wirtel. 17-J.Grant for 97 yards TOUCHDOWN. vs. Chicago, 12/12/21
57 yards, Willie Buchanon (Chester Marcol, Kicker) @ New Orleans, 12/17/72	BLOCKED FIELD GOAL RETURNED FOR A TOUCHDOWN	Lamar King: (8:10) 8-R.Longwell 50 yard field goal is BLOCKEE (92-L King). Center-60-R Davis, Holder-11-M Hasselbeck RECOVERED by SEA-24-S Springs at SEA 39. 24-S Springs for 61 yards. TOUCHODWIN. FENALTY on GB-11-M Hasselbeck Unsportsmanlike Conduct, 15 yards, enforced between dwms vs. Seattie, 11/01/93
Geronimo Allison: (7:33) 6-M Wile punt is BLOCKED by 81- Allison, Center-47-K.McDermott, RECOVERED by GB-37- J Jackson at MIN -1. TOUCHDOWN. vs. Minnesota, D9/16/18	BLOCKED PUNT RETURNED FOR A TOUCHDOWN	Bryan Braman: (5:35) 8-T.Masthay punt is BLOCKED by 50 B.Braman, Center-61-8.Goode, RECOVERED by HST-11-D.Posej at GB 0. TOUCHDOWN. @ Houston, 10/14/12
54 yards, Mason Crosby: (13:22) 2-M.Crosby 54 yard field goal is GOOD, Center-46-S.Wirtel, Holder-7-C.Bojorquez. @ Minnesota, 11/21/21	MADE FIELD GOAL OF 50 YARDS OR LONGER	51 yards, Greg Joseph: (:05) 1-G.Joseph 51 yard field goa is GOOD, Center-42-A.DePaola, Holder-3-J.Berry. VS Minnesota, 01/02/22
37 yards, Mason Crosby: (10:48) 2-M.Crosby 37 yard field poal is BLOCKED (97-A.Okafor), Center-46-S.Wirtel, Holder-7- C.Bojorquez, RECOVERED by KC-91-D.Nnadi at KC 19. @ Kansas City, 11/07/21	BLOCKED FIELD GOAL	42 yards, Chris Blewitt. (11:26) 12-C.Blewitt 42 yard field goal is BLOCKED (93-T.Staton). Center-54-C.Cheeseman Holder-5-T.Way. vs. Washington, 10/24/21
JK Scott: (12:17) 6-J.Scott punt is BLOCKED by 38-B.Howell, Center-43-H.Bradley, RECOVERED by HST-51-D.Cole at GB 32. PENALTY on GB-29-K.Hollman, Illegal Use of Hands, 10 yards, enforced at GB 32. @ Houston, 10/25/20	BLOCKED PUNT	Matt Wile: (7:33) 6-M.Wile punt is BLOCKED by 81-G.Allison Center-47-K.McDermott, RECOVERED by GB-37-J.Jackson at MIN -1. TOUCHDOWN, VS. Minnesota, 09/16/18
Mason Crosby: 2-M.Crosby extra point is No Good, Wide Right, Center-46-S.Wirtel, Holder-7-C.Bojorquez. @ Detroit, 01/09/22	MISSED POINT AFTER TOUCHDOWN ATTEMPT	Chris Naggar: 8-C.Naggar extra point is No Good, Wide Right Center-47-C.Hughlett, Holder-2-D.Colquitt. VS. Cleveland. 12/25/21
Dan Bailey [Tony Brown blocked]: 5-D.Bailey extra point s Blocked (28-T.Brown), Center-58-A.Cutting, Holder-2- 3.Colquitt. vs. Minnesota, 09/15/19	POINT AFTER TOUCHDOWN ATTEMPT BLOCKED	Mason Crosby [Ra'Shede Hageman blocked]: 2- M.Crosby extra point is Blocked (77-R.Hageman), Center-61- B.Goode, Holder-8-T.Masthay. vs. Atlanta, 12/08/14
Jermaine Whitehead: 2-M.Crosby kicks onside 14 yards from 38 35 to GB 49. RECOVERED by GB-35-J.Whitehead. @ Detroit, 12/31/17	SUCCESSFUL ONSIDE KICK	Khalil Herbert: 2-C.Santos kicks onside 19 yards from CHI 38 to GB 46. RECOVERED by CHI-24-K.Herbert. VS. Chicago 12/12/21
5 fg, Mason Crosby: (37, 40, 31, 48, 36) vs. Minnesota, 09/16/18	FIVE FIELD GOALS	5 fg, Matt Prater: (26, 22, 41, 51, 54) vs. Detroit 10/14/19
* Never Has Happened *	SIX FIELD GOALS	* Never Has Happened *
54 yards, Mason Crosby: (13:22) 2-M.Crosby 54 yard field goal is GOOD, Center-46-S.Wirtel, Holder-7-C.Bojorquez. @ Minnesota, 11/21/21	50-59 YARD FIELD GOAL	51 yards, Greg Joseph: (:05) 1-G.Joseph 51 yard field goa is GOOD, Center-42-A.DePaola, Holder-3-J.Berry. VS. Minnesota, 01/02/22
4 fg, Mason Crosby: (44, 44, 22, 49) @ Cincinnati, 10/10/21	FOUR FIELD GOALS	4 fg, Rodrigo Blankenship: (37, 32, 43, 39) @ Indianapolis, 11/22/20

	THE EAST TIME	
* Never Has Happened *	60+ YARD FIELD GOAL	63 yards, David Akers: (:02) 2-D.Akers 63 yard field goal is GOOD, Center-86-B.Jennings, Holder-4-A.Lee. VS. San Francisco, 09/09/12
3 fg, Mason Crosby: (35, 36, 37) vs. Minnesota, 01/02/22	THREE FIELD GOALS	3 fg, Riley Patterson: (34, 36, 27) @ Detroit, 01/09/22
65 yards, Trevor Davis @ Cleveland, 12/10/17	50-69 YARD PUNT RETURN	62t yards, Devin Hester @ Chicago, 09/27/10
75t yards, Micah Hyde vs. Philadelphia, 11/16/14	70-89 YARD PUNT RETURN	73t yards, Jalen Reagor vs. Philadelphia, 12/06/20
61 yds, Corey Bojorquez vs. L.A. Rams, 11/28/21	60-69 YARD PUNT	67 yds, Jack Fox @ Detroit, 01/09/22
93t yards, Micah Hyde @ Minnesota, 10/27/13	90+ YARD PUNT RETURN	97t yards, Jakeem Grant Sr. vs. Chicago, 12/12/21
82 yds, Corey Bojorquez @ Chicago, 10/17/21	70+ YARD PUNT	73 yds, Jon Ryan @ Seattle, 09/24/12
64 yards, Jeff Janis vs. Chicago, 11/26/15	50-69 YARD KICKOFF RETURN	68 yards, Trenton Cannon @ San Francisco, 09/26/21
10 punts, Jon Ryan vs. New England, 11/19/06	PUNTED 10+ TIMES	10 punts, Chris Kluwe vs. Minnesota, 12/21/06
70 yards, Jeff Janis @ Minnesota, 11/22/15	70-89 YARD KICKOFF RETURN	71 yards, Jamal Agnew @ Detroit, 12/13/20
108t yards, Randall Cobb vs. New Orleans, 09/08/11	90+ YARD KICKOFF RETURN	99t yards, Andre Roberts @ N.Y. Jets, 12/23/18
	TEAM/MISCELLANEOUS	
522 yards, Green Bay 522, Minnesota 382 @ Minnesota, 09/13/20	500 TOTAL YARDS OF OFFENSE	563 yards, Dallas 563, Green Bay 335 @ Dallas, 10/06/19
481 yards, Green Bay 481, Minnesota 206 vs. Minnesota, 01/02/22	400 TOTAL YARDS OF OFFENSE	404 yards, Detroit 404, Green Bay 378 @ Detroit, 01/09/22
ST: (3:38) (Shotgun) A Rodgers pass short right to D Adams for 6 yards, TOUCHDOWN ST: (10:45) (No Huddle, Shotgun) A Rodgers pass dee right to J Aleson for 27 yards, TOUCHDOWN.ST: (14:52) (Shotgun) A Rodgers pass short left to Lauy for 23 yards, TOUCHDOWN.ST: (2:40) L Taylor and J.Tretter reported in as eligible. E.Lacy right tackle for 1 yard, TOUCHDOWN.DEF: (6:37) (No Huddle, Shotgun) M Shochez pass short right intended for 8.Celek INTERCEPTED by J.Peppers at 68 T 43. J.Peppers To: 23 yards, TOUCHDOWN. PENALTV on PHI- M Sanchez, Low Block, 15 yards, enforced between downs. DEF: (10:49) (No Huddle, Shotgun) M Sanchez TIMBLES (Mohrel) at G8 39, RECOVERED by G8-CHayward at PHI 49. CHayward for 49 yards, TOUCHDOWN.OFF: (2:18) J.Ones gunts 50 yards to 68 25, center-J.Dorenbos. M Hyde for 75 yards, enforced between downs. Vs. Philadelphia, 11/16/14	OUCHDOWN ON OFFENSE, DEFENSE AND SPECIAL TEAMS	ST: (8:52) (Shotgun) J-Freeman pass short right to D Ward for 6 yards, TOUCHDOWLST: (11:44) (Shotgun) J-Freeman pass short lett to K Winslow for 7 yards, TOUCHOWN.ST: (4:20) (Shotgun) J-Freeman pass short right to S.Stroughter for 7 yards, TOUCHOOWNDEF: (52) (Shotgun) A Rodgers pass deep lett intended for D.Driver INTERCEPTED by T.Jackson at (8 B S. T.Jackson for 53 yards, TOUCHOOWN OFF. (12:09) (Point formation) J.Kapinos punt is BLOCKED by G.Hayes, Center- B.Goode, RECOVERED by TR-Bather at (83 11. Rabref tor 31 yards, TOUCHDOWN. @ Tampa Bay, 11/08/09
Jordan Love: TWO-POINT CONVERSION ATTEMPT. 10-J.Love rushes right end. ATTEMPT SUCCEEDS. @ Detroit, 01/09/22	MADE TWO-POINT CONVERSION	Matthew Stafford: TWO-POINT CONVERSION ATTEMPT. 9- M.Stafford pass to 10-C.Kupp is complete. ATTEMPT SUCCEEDS. vs. L.A. Rams, 11/28/21
Jordan Love: (Pass formation) TWO-POINT CONVERSION ATTEMPT. 10-J.Love pass to 8-Am.Rodgers is incomplete. ATTEMPT FAILS. @ Detroit, 01/09/22	FAILED TWO-POINT CONVERSION	Baker Mayfield: TWO-POINT CONVERSION ATTEMPT. 6- B.Mayfield pass to 11-D.Peoples-Jones is incomplete. ATTEMPT FAILS. vs. Cleveland, 12/25/21
Green Bay 53, Philadelphia 20 VS. Philadelphia, 11/16/14	50 POINTS	New Orleans 51, Green Bay 29 @ New Orleans, 11/24/08
Green Bay 45, Chicago 30 vs. Chicago, 12/12/21	40 POINTS	Washington 42, Green Bay 24 @ Washington, 11/20/16
Green Bay 25, Cincinnati 22 @ Cincinnati, 10/10/21	OVERTIME WIN	Indianapolis 34, Green Bay 31 @ Indianapolis, 11/22/20
Indianapolis 34, Green Bay 31 @ Indianapolis, 11/22/20	OVERTIME LOSS	Green Bay 25, Cincinnati 22 @ Cincinnati, 10/10/21
Minnesota 29, Green Bay 29 vs. Minnesota, 09/16/18	OVERTIME TIE	Minnesota 29, Green Bay 29 vs. Minnesota, 09/16/18
Green Bay 21, Carolina 0 vs. Carolina, 10/19/14	20 FIRST-QUARTER POINTS	Tennessee 21, Green Bay 0 @ Tennessee, 11/13/16
Chicago 24, Green Bay 21 vs. Chicago, 12/12/21	20 SECOND-QUARTER POINTS	Chicago 24, Green Bay 21 VS. Chicago, 12/12/21
Green Bay 20, Minnesota 0 @ Minnesota, 10/23/11	20 THIRD-QUARTER POINTS	Arizona 21, Green Bay 8 @ Arizona, 12/27/15
Green Bay 21, Chicago 3 vs. Chicago, 09/09/18	20 FOURTH-QUARTER POINTS	Minnesota 24, Green Bay 14 @ Minnesota, 09/13/20
Green Bay 17, Seattle 0 vs. Seattle, 11/14/21	SHUTOUT AT HOME	Detroit 31, Green Bay 0 vs. Detroit, 12/30/18
Green Bay 9, N.Y. Jets 0 @ N.Y. Jets, 10/31/10	SHUTOUT ON THE ROAD	* Never Has Happened *
Green Bay 26, Tampa Bay 20 vs. Tampa Bay, 12/03/17	OVERTIME WIN AT HOME	Miami 23, Green Bay 20 vs. Miami, 10/17/10
Green Bay 25, Cincinnati 22 @ Cincinnati, 10/10/21	OVERTIME WIN ON THE ROAD	Indianapolis 34, Green Bay 31 @ Indianapolis, 11/22/20
12 pen, Green Bay 31, Detroit 24 @ Detroit, 12/13/20	10 PENALTIES	11 pen, Green Bay 34, Dallas 24 @ Dallas, 10/06/19
3 td, Green Bay 24, Cleveland 22 (5:19) (Shotgun) A.Rodgers pass short right to A.Lazard for 11 yards, TOUCHDOWN. (10:50) (Shotgun) A.Rodgers pass short middle to D.Adams for 9 yards, TOUCHDOWN (S.Taktaki). (:16) (Shotgun) A.Rodgers pass short left to D.Adams for 1 yard, TOUCHDOWN. Penalty on CLV- D.Ward, Defensive Offside, declined. vs. Cleveland, 1225/21	THREE TOTAL TOUCHDOWNS	3 td, Green Bay 24, Cleveland 22 (12:27) N.Chubb left guard for 1 yard, TOUCHOOWN. (7:08) B.Mayfield pass short right to H.Bryant for 1 yard, TOUCHOOWN. (4:36) (No Huddle, Shotgun) B.Mayfield pass short left to A.Schwartz for 5 yards, TOUCHOOWN. vs. Cleveland, 12/25/21
0 pen, Detroit 37, Green Bay 30 @ Detroit, 01/09/22	NO PENALTIES	0 pen, Tampa Bay 38, Green Bay 10 @ Tampa Bay, 10/18/20
0 to, Green Bay 37, Minnesota 10 vs. Minnesota, 01/02/22	NO TURNOVERS	0 to, Detroit 37, Green Bay 30 @ Detroit, 01/09/22

4 td. Detroit 37, Green Bay 30 (7:46) (Shotgun) A Rodgers pass short right to A Lazard for 1 yard, TOUCHDOWN. (2:41) A Rodgers pass deep left to A Lazard for 29 yards TOUCHDOWN. (14:16) (Shotgun) P. Taylor right tackle for 1 yard, TOUCHDOWN. (5:01) (Shotgun) J. Love pass short left to J. Deguara for 62 yards, TOUCHDOWN. @ Detroit, 01/09/22	FOUR TOTAL TOUCHDOWNS	4 td, Detroit 37, Green Bay 30 (1:41) T.Kennedy pass deep right to K. Araymond for 75 yards, TOUCHDOWN. (7:03) (Shotgun) J.Goff pass short right to A.St. (12:59) (Shotgun) J.Goff pass short right to B.Wright for 36 yards, TOUCHDOWN. (2:00) D.Swift left tackle for 14 yards, TOUCHDOWN. @ Detroit, 01/09/22
41:16 TOP, Green Bay 43, Minnesota 34 @ Minnesota, 09/13/20	OVER 40:00 TIME OF POSSESSION (NON-OT)	40:26 TOP, Detroit 40, Green Bay 10 @ Detroit, 11/28/13
vs. Minnesota, 01/02/22	NO SACKS/NO INTERCEPTIONS ALLOWED	@ New Orleans, 09/12/21
(7, 7, 14, 7 Points), Green Bay 35, Detroit 17 vs. Detroit, 09/20/21	SCORE TOUCHDOWN IN EACH QUARTER	(7, 10, 7, 13 Points), Detroit 37, Green Bay 30 @ Detroit, 01/09/22
31 (first half), Green Bay 34, Detroit 27 vs. Detroit, 09/25/16	30 ONE-HALF POINTS	35 (first half), Tennessee 47, Green Bay 25 @ Tennessee, 11/13/16
Green Bay 37, Minnesota 10 vs. Minnesota, 01/02/22	WON GAME BY 20+ POINTS	New Orleans 38, Green Bay 3 @ New Orleans, 09/12/21

TRANSACTIONS BY DATE

DATE	POS.	PLAYER	TRANSACTION
2/7	TE	Alizé Mack	Signed
1/27	DL	Jack Heflin	Signed
1/26	WR	Rico Gafford	Signed
1/26	CB	Kiondre Thomas	Signed
1/25	QB	Kurt Benkert	Signed
1/25	WR	Chris Blair	Signed
1/25	CB	Kabion Ento	Signed
1/25	QB	Danny Etling	Signed
1/25	S	Innis Gaines	Signed
1/25	LB	La'Darius Hamilton	Signed
1/25	С	Michal Menet	Signed
1/25	Κ	JJ Molson	Signed
1/25	T/G	Cole Van Lanen	Signed
1/25	LB	Ray Wilborn	Signed
1/21	DL	Jack Heflin	Released
1/21	LB	Whitney Mercilus	Activated off injured reserve
1/21	LB	Za'Darius Smith	Activated off injured reserve
1/21	CB	Isaac Yiadom	Released
1/20	WR	Randall Cobb	Activated off injured reserve
1/19	DL	Kingsley Keke	Released
1/17	G	Lucas Patrick	Activated from reserve/COVID-19 list
1/12	G	Ben Braden	Signed to practice squad
1/12	G	Lucas Patrick	Placed on reserve/COVID-19 list
1/11	T	Adrian Ealy	Released from practice squad
1/11	G/T	Billy Turner	Activated from reserve/COVID-19 list
1/10	WR	Chris Blair	Released from practice squad
1/10	G	Ben Braden	Released
1/10	WR	David Moore	Restored to practice squad off the
			practice squad reserve/COVID-19 list
1/8	DL	Abdullah Anderson	Elevated from the practice squad to the active roster for gameday
1/8	LB	La'Darius Hamilton	Elevated from the practice squad to
			the active roster for gameday
1/8	C/G	Josh Myers	Activated off injured reserve
1/7	CB	Jaire Alexander	Activated from reserve/COVID-19 list
1/5	К	JJ Molson	Restored to practice squad off the
4.15		5 M.C.	practice squad reserve/COVID-19 list
1/5	LB	Ray Wilborn	Restored to practice squad off the practice squad reserve/COVID-19 list
1/4	G/T	Jon Dietzen	Released from practice squad
1/4	DL	Kingsley Keke	Activated from reserve/COVID-19 list
1/4	Т	Dennis Kelly	Activated from reserve/COVID-19 list
1/4	WR	Amari Rodgers	Activated from reserve/COVID-19 list
1/4	S	Darnell Savage	Activated from reserve/COVID-19 list
1/4	CB	Jayson Stanley	Restored to practice squad off the practice squad reserve/COVID-19 list
			and released
1/4	G/T	Billy Turner	Placed on reserve/COVID-19 list
1/3	K	Elliott Fry	Released from practice squad
1/3	Т	Dennis Kelly	Placed on reserve/COVID-19 list
1/3	WR	David Moore	Placed on the practice squad reserve/COVID-19 list
1/3	LB	Chauncey Rivers	Activated from reserve/COVID-19 list
4.10	0	Demail Courses	(reverts to injured reserve)
1/3	S	Darnell Savage	Placed on reserve/COVID-19 list
1/2	CB	Jaire Alexander	Placed on reserve/COVID-19 list
1/1	LB	Aaron Adeoye	Released from practice squad
1/1	DL	Abdullah Anderson	Elevated from the practice squad to the active roster for gameday as a
			COVID-19 replacement
1/1	Р	Corey Bojorquez	Activated from reserve/COVID-19 list
1/1	G	Ben Braden	Activated from reserve/COVID-19 list
1/1	LB	Oren Burks	Activated from reserve/COVID-19 list
1/1	TE	Tyler Davis	Activated from reserve/COVID-19 list
1/1	Κ	Elliott Fry	Signed to practice squad
1/1	TE	Marcedes Lewis	Activated from reserve/COVID-19 list
1/1	DL	RJ McIntosh	Activated from the practice squad reserve/COVID-19 list
1/1	WR	David Moore	Elevated from the practice squad to the active roster for gameday
1/1	LB	Ty Summers	Activated from reserve/COVID-19 list (reverts to injured reserve)
12/31	S	Henry Black	Activated from reserve/COVID-19 list
12/31		Tipa Galeai	Activated from reserve/COVID-19 list
12/31		La'Darius Hamilton	Activated from the practice squad
10/04	OD.	Champer laar Oberlee	reserve/COVID-19 list
12/31		Shemar Jean-Charles	Activated from reserve/COVID-19 list
12/31 12/31		Kevin King JJ Molson	Activated from reserve/COVID-19 list Placed on the practice squad
12/31	LB	Ray Wilborn	reserve/COVID-19 list Placed on the practice squad
12/30	WR	David Moore	reserve/COVID-19 list Signed to practice squad
			S a to protocol oquud

12/30	WR	Marquez Valdes-Scantling	Activated from reserve/COVID-19 list
12/29		Aaron Adeoye	Signed to practice squad
12/29		Jaire Alexander	Activated off injured reserve
12/29		Henry Black	Placed on reserve/COVID-19 list
12/29		Corey Bojorquez	Placed on reserve/COVID-19 list
12/29		Tyler Davis	Placed on reserve/COVID-19 list
12/29		Adrian Ealy	Signed to practice squad
12/29		Kingsley Keke	Placed on reserve/COVID-19 list
12/29		Jayson Stanley	Placed on the practice squad
12/20	00	buybon blanby	reserve/COVID-19 list
12/29	CB	Jayson Stanley	Signed to practice squad
12/29	T/G	Cole Van Lanen	Elevated from the practice squad to
			the active roster as a COVID-19
			replacement
12/29	RB	Kerrith Whyte Jr.	Signed to practice squad
12/28	LB	Oren Burks	Placed on reserve/COVID-19 list
12/28	TE	Marcedes Lewis	Placed on reserve/COVID-19 list
12/27	G	Ben Braden	Placed on reserve/COVID-19 list
12/27	LB	Tipa Galeai	Placed on reserve/COVID-19 list
12/27	DL	RJ McIntosh	Placed on the practice squad
			reserve/COVID-19 list
12/27		Amari Rodgers	Placed on reserve/COVID-19 list
12/27	LB	Ty Summers	Placed on reserve/COVID-19 list
12/25	S	Innis Gaines	Elevated from the practice squad to
			the active roster as a COVID-19
10/05	1 P	La Darius Hamilton	replacement Placed on the practice equad
12/25	LD	La'Darius Hamilton	Placed on the practice squad reserve/COVID-19 list
12/25	CB	Kevin King	Placed on reserve/COVID-19 list
12/25		Shemar Jean-Charles	Placed on reserve/COVID-19 list
12/23		Kenny Clark	Activated from reserve/COVID-19 list
12/24		Chauncey Rivers	Placed on reserve/COVID-19 list
12/24		Ty Summers	Placed on injured reserve
12/24		Malik Taylor	Placed on injured reserve
12/24		Cole Van Lanen	Elevated from the practice squad to
12/24	1/0	GUIE VAII LAIIEII	the active roster as a COVID-19
			replacement
12/21	WR	Marquez Valdes-Scantling	Placed on reserve/COVID-19 list
12/20	LB	Peter Kalambayi	Signed to practice squad
12/18	DL	Abdullah Anderson	Elevated from the practice squad to
			the active roster for gameday
12/18	S	Shawn Davis	Signed to active roster from practice
			squad
12/18	T/G	Cole Van Lanen	Elevated from the practice squad to
			the active roster for gameday
12/16		Kenny Clark	Placed on reserve/COVID-19 list
12/16		Jordan Love	Activated from reserve/COVID-19 list
12/15		Michal Menet	Signed to practice squad
12/14		Josh Malone	Signed to practice squad
12/14	WR	Juwann Winfree	Signed to active roster from practice
10/10	0.0		squad
12/13		Danny Etling	Released from practice squad
12/11		De'Vondre Campbell	Activated from reserve/COVID-19 list
12/11		Randall Cobb	Placed on injured reserve
12/7	QB	Kurt Benkert	Elevated from the practice squad to
			the active roster as a COVID-19 replacement
12/7	QB	Danny Etling	Signed to practice squad
12/7	QB	Jordan Love	Placed on reserve/COVID-19 list
12/0	LB	Jonathan Garvin	Activated from reserve/COVID-19 list
11/30		De'Vondre Campbell	Placed on reserve/COVID-19 list
11/30		La'Darius Hamilton	
11/2/	LD	La Danus natitituti	Elevated from the practice squad to the active roster for gameday as a
			COVID-19 replacement
11/25	LB	Nate Orchard	Signed to practice squad
11/25		Kerrith Whyte Jr.	Released from practice squad
11/24		Jon Dietzen	Signed to practice squad
11/24		Jonathan Garvin	Placed on reserve/COVID-19 list
11/23	-	Elgton Jenkins	Placed on injured reserve
11/23		Ben Braden	Signed to active roster from practice
	-		squad
11/22	S	Will Redmond	Released
11/20	LB	La'Darius Hamilton	Elevated from the practice squad to
			the active roster for gameday
11/20	WR	Juwann Winfree	Elevated from the practice squad to
			the active roster for gameday
11/16		Auzoyah Alufohai	Released from practice squad
11/16	LB	Tipa Galeai	Signed to active roster from practice
44.115	1.5	LaiDados Ha 19	squad
11/16		La'Darius Hamilton	Signed to practice squad
11/16		Whitney Mercilus	Placed on injured reserve
11/16		Kerrith Whyte Jr.	Signed to practice squad
11/15	QB	Kurt Benkert	Activated from the practice squad reserve/COVID-19 list
11/15	OP	Blake Bortles	Released from practice squad
11/10	ωD	51010 501 1103	noiouseu nom praelleë squau

TRANSACTIONS BY DATE

11/13	LB	La'Darius Hamilton	Released
11/13		Aaron Rodgers	Activated from reserve/COVID-19 list
11/13	CB	Isaac Yiadom	Activated from reserve/COVID-19 list
11/10	Т	David Bakhtiari	Activated off of reserve/physically
44.00	0.0	Dista Dautia	unable to perform
11/6	QB	Blake Bortles	Elevated from the practice squad to the active roster for gameday as a COVID-19 replacement
11/6	WR	Marquez Valdes-Scantling	Activated off injured reserve
11/5	WR	Davante Adams	Activated from reserve/COVID-19 list
11/4	QB	Blake Bortles	Signed to practice squad
11/4	RB	Patrick Taylor	Signed to active roster from practice squad
11/3	DL RB	Auzoyah Alufohai	Signed to practice squad
11/3 11/3	QB	Ryquell Armstead Aaron Rodgers	Signed to practice squad Placed on reserve/COVID-19 list
11/3	CB	Isaac Yiadom	Placed on reserve/COVID-19 list
11/2	LB	Aaron Adeoye	Released from practice squad
11/2	DL	Abdullah Anderson	Signed to practice squad
11/2	QB	Kurt Benkert	Placed on the practice squad reserve/COVID-19 list
11/2	LS	Hunter Bradley	Released
11/2	LB	Jaylon Smith	Released
11/2	LS	Steven Wirtel	Signed to active roster from practice squad
11/1	RB	Kylin Hill	Placed on injured reserve
11/1	WR	Allen Lazard	Activated from reserve/COVID-19 list
11/1	TE	Robert Tonyan	Placed on injured reserve
10/28		Ben Braden	Elevated from the practice squad to the active roster for gameday
10/28		Dominique Dafney	Activated off injured reserve
10/28 10/28		Malik Taylor Juwann Winfree	Activated from reserve/COVID-19 list Elevated from the practice squad to
10/28	WK	Juwann wintree	the active roster as a COVID-19 replacement
10/26	WR	Allen Lazard	Placed on reserve/COVID-19 list
10/25		Davante Adams	Placed on reserve/COVID-19 list
10/23	G	Ben Braden	Elevated from the practice squad to the active roster for gameday as a
10/23	C/G	Josh Myers	COVID-19 replacement Placed on injured reserve
10/21		Whitney Mercilus	Signed
10/19		Aaron Adeoye	Signed to practice squad
10/19	CB	Quinton Dunbar	Released from practice squad
10/16	WR	Juwann Winfree	Elevated from the practice squad to the active roster for gameday as a COVID-19 replacement
10/15	WR	Malik Taylor	Placed on reserve/COVID-19 list
10/13		Quinton Dunbar	Signed to practice squad
10/13		Equanimeous St. Brown	Signed to active roster from practice squad
10/9	СВ	Jaire Alexander	Placed on injured reserve
10/9	G	Ben Braden	Elevated from the practice squad to the active roster for gameday
10/9	DL	Tyler Lancaster	Activated from reserve/COVID-19 list
10/9	WR	Equanimeous St. Brown	Elevated from the practice squad to the active roster for gameday
10/7	LB	Chauncey Rivers	Placed on injured reserve
10/7	LB	Jaylon Smith	Signed
10/6	СВ	Rasul Douglas	Signed off of Arizona Cardinals
10/2	WR	Equanimeous St. Brown	Practice Sqaud Elevated from the practice squad to the active roster for gameday as a
			COVID-19 replacement
10/2	WR	Marquez Valdes-Scantling	Placed on injured reserve
9/28	TE	Tyler Davis	Signed off of Indianapolis Colts
9/28	DI	Tyler Lancastor	Practice Squad
9/28 9/25	DL TE	Tyler Lancaster Dominique Dafney	Placed on reserve/COVID-19 list Placed on injured reserve
9/21	DL	Abdullah Anderson	Released from practice squad
9/21	G/T	Jacob Capra	Released from practice squad
9/21	S	Shawn Davis	Signed to practice squad
9/21	DL	RJ McIntosh	Signed to practice squad
9/21	TE	Jace Sternberger	Released
9/20	WR	Equanimeous St. Brown	Elevated from the practice squad to the active roster for gameday
9/17	LB	La'Darius Hamilton	Signed off of Tampa Bay Buccaneers Practice Sqaud
9/17	LB	Za'Darius Smith	Placed on injured reserve
9/4	Ρ	Corey Bojorquez	Acquired from Los Angeles Rams in exchange for 2023 sixth-round draft
0/0	DI	Willington Dr.	pick Delegeed from practice equad
9/2 9/2	DL LS	Willington Previlon Steven Wirtel	Released from practice squad
9/2 9/1	DT	Abdullah Anderson	Signed to practice squad Signed to practice squad
5/1	51		orginou to practice squau

		DATE	
9/1	QB	Kurt Benkert	Signed to practice squad
9/1	WR	Chris Blair	Signed to practice squad
9/1	G	Ben Braden	Signed to practice squad
9/1	G/T	Jacob Capra	Signed to practice squad
9/1	CB	Kabion Ento	Signed to practice squad
9/1	S	Innis Gaines	Signed to practice squad
9/1	LB	Tipa Galeai	Signed to practice squad
9/1	TE	Bronson Kaufusi	Signed to practice squad
9/1	K	JJ Molson	Signed to practice squad
9/1	DL	Willington Previlon	Signed to practice squad
9/1	WR	Equanimeous St. Brown	Signed to practice squad
9/1	RB	Patrick Taylor	Signed to practice squad
9/1	T/G	Cole Van Lanen	Signed to practice squad
9/1 9/1	LB WR	Ray Wilborn	Signed to practice squad
8/31	DT	Juwann Winfree Abdullah Anderson	Signed to practice squad Released
8/31	T	David Bakhtiari	Placed on reserve/physically unable
0/31		David Dakinian	to perform
8/31	WR	Reggie Begelton	Released
8/31	QB	Kurt Benkert	Released
8/31	G	Ben Braden	Released
8/31	G/T	Jacob Capra	Released
8/31	G/T	Coy Cronk	Released
8/31	СВ	Stephen Denmark	Released
8/31	СВ	Kabion Ento	Released
8/31	СВ	Rojesterman Farris	Released
8/31	S	Innis Gaines	Released
8/31	LB	Tipa Galeai	Released
8/31	LB	De'Jon Harris	Released
8/31	WR	Damon Hazelton	Released
8/31	TE	Bronson Kaufusi	Released
8/31	DL	Carlo Kemp	Released
8/31	K	JJ Molson	Released
8/31	DL	Willington Previlon	Released
8/31	LB	Delontae Scott	Released
8/31	Р	JK Scott	Released
8/31	WR	Equanimeous St. Brown	Released
8/31	TE	Jace Sternberger	Placed on reserve/suspended
8/31	RB	Patrick Taylor	Released
8/31	S	Christian Uphoff	Released
8/31	T/G	Cole Van Lanen	Released
8/31	LB	Ray Wilborn	Released
8/31	RB	Dexter Williams	Released
8/31	WR	Juwann Winfree	Released
8/27	QB CB	Jake Dolegala	Released
8/27 8/25	DL	Rojesterman Farris Abdullah Anderson	Signed
8/25	WR	Chris Blair	Signed Released
8/25	CB	Stephen Denmark	Signed
8/25	WR	Devin Funchess	Placed on injured reserve
8/24	DL	Josh Avery	Released
8/24	CB	Ka'dar Hollman	Traded to Houston Texans in
			exchange for a 2022 seventh-round
			pick
8/24	LB	Kamal Martin	Released
8/24	S	Will Redmond	Placed on injured reserve
8/23	TE	Daniel Crawford	Released
8/20	WR	Damon Hazelton	Signed
8/20	CB	Dominique Martin	Released
8/18	QB	Jake Dolegala	Signed
8/18	CB	Josh Jackson	Traded to New York Giants in
8/18	CP	Stanford Samuele	exchange for CB Isaac Yiadom
8/18 8/18	CB CB	Stanford Samuels Isaac Yiadom	Released Acquired from New York Giants in
0/10	00	13adu TiduUill	exchange for CB Josh Jackson
8/17	G/T	Zack Johnson	Released
8/17	TE	Isaac Nauta	Placed on injured reserve
8/17	WR	DeAndre Thompkins	Placed on injured reserve
		Jon Dietzen	Released
	G/I		
8/16	G/I P	Ryan Winslow	Released
8/16 8/16		Ryan Winslow Dominique Martin	Released Signed
8/16 8/16 8/12	Р	Ryan Winslow Dominique Martin Randy Ramsey	Signed
8/16 8/16 8/12 8/12	P CB	Dominique Martin Randy Ramsey	Signed Placed on injured reserve
8/16 8/16 8/12 8/12 8/6	P CB LB	Dominique Martin Randy Ramsey	Signed
8/16 8/16 8/12 8/12 8/6 8/5	P CB LB LB	Dominique Martin Randy Ramsey Chauncey Rivers	Signed Placed on injured reserve Claimed off waivers from BAL
8/16 8/12 8/12 8/12 8/6 8/5 8/4	P CB LB LB LS	Dominique Martin Randy Ramsey Chauncey Rivers Joe Fortunato	Signed Placed on injured reserve Claimed off waivers from BAL Released
8/16 8/12 8/12 8/12 8/6 8/5 8/4 8/4	P CB LB LS DL	Dominique Martin Randy Ramsey Chauncey Rivers Joe Fortunato Josh Avery Ray Wilborn	Signed Placed on injured reserve Claimed off waivers from BAL Released Signed
8/16 8/12 8/12 8/6 8/5 8/4 8/4 8/4 8/3	P CB LB LB LS DL LB	Dominique Martin Randy Ramsey Chauncey Rivers Joe Fortunato Josh Avery	Signed Placed on injured reserve Claimed off waivers from BAL Released Signed Activated from reserve/COVID-19 list
8/16 8/12 8/12 8/12 8/6 8/5 8/4 8/4	P CB LB LS DL LB TE	Dominique Martin Randy Ramsey Chauncey Rivers Joe Fortunato Josh Avery Ray Wilborn Daniel Crawford	Signed Placed on injured reserve Claimed off waivers from BAL Released Signed Activated from reserve/COVID-19 list Signed
8/16 8/12 8/12 8/6 8/5 8/4 8/4 8/4 8/3 8/3	P CB LB LS DL LB TE WR	Dominique Martin Randy Ramsey Chauncey Rivers Joe Fortunato Josh Avery Ray Wilborn Daniel Crawford Bailey Gaither	Signed Placed on injured reserve Claimed off waivers from BAL Released Signed Activated from reserve/COVID-19 list Signed Placed on reserve/retired list
8/16 8/12 8/12 8/6 8/5 8/4 8/4 8/3 8/3 7/31	P CB LB LS DL LB TE WR G	Dominique Martin Randy Ramsey Chauncey Rivers Joe Fortunato Josh Avery Ray Wilborn Daniel Crawford Bailey Gaither Simon Stepaniak Dennis Kelly	Signed Placed on injured reserve Claimed off waivers from BAL Released Signed Activated from reserve/COVID-19 list Signed Placed on reserve/retired list Placed on reserve/retired list

TRANSACTIONS BY DATE

7/27	QB	Blake Bortles	Released
7/27	QB	Jake Dolegala	Released
7/24	LB	Ray Wilborn	Placed on reserve/COVID-19 list
7/23	WR	Amari Rodgers	Signed
6/10	QB	Jake Dolegala	Signed
6/10	DL	Anthony Rush	Released
6/9	LB	De'Vondre Campbell	Signed
6/9	RB	Mike Weber	Released
6/2	CB	Eric Stokes	Signed
5/26	WR	DeAndre Thompkins	Signed
5/24	CB	KeiVarae Russell	Released
5/17	QB	Kurt Benkert	Signed
5/14	RB	Kylin Hill	Signed
5/14	CB	Shemar Jean-Charles	Signed
5/14	LB	Isaiah McDuffie	Signed
5/14	C/G	Josh Myers	Signed
5/14	T/G	Royce Newman	Signed
5/14	DL	T.J. Slaton	Signed
5/14	T/G	Cole Van Lanen	Signed
5/13	QB	Blake Bortles	Signed
5/3	G/T	Jacob Capra	Agreed to terms
5/3	G/T	Coy Cronk	Agreed to terms
5/3	G/T	Jon Dietzen	Agreed to terms
5/3	WR	Bailey Gaither	Agreed to terms
5/3	DL	Jack Heflin	Agreed to terms
5/3	DL	Carlo Kemp	Agreed to terms
5/3	S	Christian Uphoff	Agreed to terms
4/2	S	Will Redmond	Re-signed

-			
3/30	DL	Tyler Lancaster	Re-signed
3/30	TE	Marcedes Lewis	Re-signed
3/26	RB	Aaron Jones	Re-signed
3/26	CB	Kevin King	Re-signed
3/24	LS	Joe Fortunato	Signed
3/12	TE	John Lovett	Released
2/19	LB	Christian Kirksey	Released
2/19	Т	Rick Wagner	Released
1/26	WR	Reggie Begelton	Signed
1/26	С	Jake Hanson	Signed
1/26	Κ	JJ Molson	Signed
1/26	CB	KeiVarae Russell	Signed
1/26	DL	Delontae Scott	Signed
1/26	WR	Juwann Winfree	Signed
1/25	LB	Tipa Galeai	Signed
1/25	LB	De'Jon Harris	Signed
1/25	G	Zack Johnson	Signed
1/25	TE	Isaac Nauta	Signed
1/25	DL	Willington Previlon	Signed
1/25	DL	Anthony Rush	Signed
1/25	CB	Stanford Samuels	Signed
1/25	RB	Mike Weber	Signed
1/25	RB	Dexter Williams	Signed
1/25	Ρ	Ryan Winslow	Signed
1/25	DL	Brian Price	Reverted to practice squad
1/25	СВ	KeiVarae Russell	Reverted to practice squad
1/25	СВ	Tramon Williams	Reverted to practice squad

TRANSACTIONS BY PLAYER

Adams, Davante - WR 10/25/21 Placed on reserve/COVID-19 11/6/21 Activated from reserve/ COVID-19 Adeoye, Aaron - LB 10/19/21 Signed to practice squad 11/2/21 Released from practice squad 12/29/21 Signed to practice squad 1/1/22 Released from practice squad Alexander, Jaire - CB 10/9/21 Placed on injured reserve 12/29/21 Activated off injured reserve 1/2/22 Placed on reserve/COVID-19 1/7/22 Activated from reserve/ COVID-19 Alufohai, Auzoyah - DL 11/3/21 Signed to practice squad 11/16/21 Released from practice squad Anderson, Abdullah - DL 8/25/21 Signed 8/31/21 Released 8/31/21 Released 9/1/21 Signed to practice squad 9/21/21 Released from practice squad 11/2/21 Signed to practice squad 12/18/22 Elevated from practice squad 1/1/22 Elevated from practice squad to active roster for gameday as a COVID-19 replacement 1/8/22 Elevated from practice squad to active roster for gameday Armstead, Ryquell - RB 11/3/21 Signed to practice squad Avery, Josh - DL 8/4/21 Signed 8/24/21 Released Bakhtiari, David - T 8/31/21 Placed on reserve/physically 11/10/21 Activated off of reserve/physically cally unable to perform Begelton, Reggie - WR 1/26/21 Signed 8/31/21 Released Benkert, Kurt - QB 5/17/21 Signed 8/31/21 Released 9/1/21 Signed to practice squad 11/2/21 Placed on practice squad reserve/COVID-19 11/15/21 Activated from practice squad reserve/COVID-19 12/7/21 Elevated from practice squad to active roster as a COVID-19 replacement 1/25/22 Signed Black, Henry - S 12/29/21 Placed on reserve/COVID-19 12/31/21 Activated from reserve/ COVID-19 Blair, Chris - WR 8/25/21 Released 9/1/21 Signed to practice squad 1/10/22 Released from practice squad 1/25/22 Signed Bojorquez, Corey - P 9/4/21 Acquired from Los Angeles Rams in exchange for 2023 sixth-round draff pick 12/29/21 Placed on reserve/COVID-19 1/1/22 Activated from reserve/ COVID-19 Bortles, Blake - QB 5/13/21 Signed 7/27/21 Released 11/4/21 Signed to practice squad 11/6/21 Elevated from practice squad to active roster for gameday as a COVID-19 replacement Delaced from practice squad

11/15/21 Released from practice squad

в

Braden, B	en - G Beleased
Braden, B 8/31/21 9/1/21 10/9/21	Signed to practice squad
	to active roster for gameday
10/23/21	Released Signed to practice squad Elevated from practice squad to active roster for gameday Elevated from practice squad to active roster for gameday as a COVID-19 replacement Elevated from prac-
10/28/21	tion caund to
11/23/21	Signed to active roster for gameday Signed to active roster from practice squad Placed on reserve/COVID-19 Activated from reserve/ COVID-19
12/27/21 1/1/22	practice squad Placed on reserve/COVID-19
	Activated from reserve/ COVID-19
1/10/22 1/12/22	Released Signed to practice squad
Bradley, H 11/2/21	lunter - LS Released
Burks, Or	en - LB Placed on reserve/COVID-19
	list
1/1/22	Activated from reserve/ COVID-19
Campbell,	De'Vondre - LB
6/9/21 11/30/21 12/11/21	Signed Placed on reserve/COVID-19 Activated from reserve/
12/11/21	COVID-19
Capra, Jac	cob - G/T Agreed to terms Released Signed to practice squad
5/3/21 8/31/21	Agreed to terms Released
9/1/21 9/21/21	Released Signed to practice squad Released from practice squad
Clark, Ker	
Clark, Ker 12/16/21 12/24/21	nny - DL Placed on reserve/COVID-19 Activated from reserve/
12/21/21	COVID-19
Cobb, Rar 7/28/21	dall - WR
	Acquired via trade from Houston Texans Placed on injured reserve
12/11/21 1/20/22	Placed on injured reserve Activated off injured reserve
Crawford,	Daniel - TE
8/3/21 8/23/21	Daniel - TE Signed Released
5/3/21 8/31/21	y - G/T Agreed to terms Released
Dafnev. D	ominique - TE
9/25/21 10/28/21	ominique - TE Placed on injured reserve Activated off injured reserve
	or - TE
Davis, Tyl 9/28/21	Signed off of Indianapolis Colts' practice sqaud Placed on reserve/COVID-19 Activated from reserve/ COVID-19
12/29/21 1/1/22	Placed on reserve/COVID-19
1/1/22	COVID-19
Davis, Sha	awn - S
9/21/21 12/18/21	awn - S Signed to practice squad Signed to active roster from practice squad
Denmark	Stephen - CB
8/25/21 8/31/21	Stephen - CB Signed Released
5/3/21 8/16/21	Agreed to terms Released
Dietzen, J 5/3/21 8/16/21 11/24/21 1/4/22	Signed to practice squad Released from practice squad
Douglas, I 10/6/21	Rasul - CB Signed off of Arizona Cardinals' practice sqaud
Dolegala, 6/10/21	Jacob - QB Signed

Ealy, Adrian - T 12/29/21 Signed to practice squad 1/11/22 Released from practice squad

Ento, Kabion - CB 8/31/21 Released 9/1/21 Signed to practice squad 1/25/22 Signed

Etling, Danny - QB 12/7/21 Signed to practice squad 12/13/21 Released from practice squad 1/25/22 Signed

Farris, Rojesterman - CB 8/27/21 Signed 8/31/21 Released

Fortunato, Joe - LS 3/24/21 Signed 8/15/21 Released

Funchess, Devin - WR 8/25/21 Placed on injured reserve

Fry, Elliott - K 1/1/22 Signed to practice squad 1/3/22 Released from practice squad

Gafford, Rico - WR 1/16/22 Signed

Gaines, Innis - S

0/31/21	neleaseu
9/1/21	Signed to practice squad
12/25/21	Elevated from practice squad
	to active roster as a COVID-19
	replacement
1/25/22	Signed

Gaither. Bailey - WR

5/3/21	Agreed to terms
8/3/21	Placed on reserve/retired

Galeai, Tipa - LB

Signed
Released
Signed to practice squad
Signed to active roster from
practice squad
Placed on reserve/COVID-19
Activated from reserve/
COVID-19

Garvin, Jonathan - LB

11/24/21	Placed on reserve/COVID-19
12/4/21	Activated from reserve/
	COVID-19

Hamilton, La'Darius - LB

9/20/21	Signed off of Tampa Bay
	Buccaneers' practice squad
11/13/21	Released
11/16/21	Signed to practice squad
11/20/21	Elevated from practice squad
	to active roster for gameday
11/27/21	Elevated from practice squad
	to active roster for gameday
	as a COVID-19 replacement
12/25/21	Placed on practice squad
	reserve/COVID-19
12/31/21	Activated from practice squad
	reserve/COVID-19
1/8/22	Elevated from practice squad
	to active roster for gameday
1/25/22	Signed

Hanson, Jake - C 1/26/21 Signed

Harris, De'Jon - LB 1/25/21 Signed 8/31/21 Released

Hazelton, Damon - WR 8/20/21 Signed 8/31/21 Released

Heflin, Jack - DL 5/3/21 Agreed to terms 1/21/22 Released 1/27/22 Signed

Hill, Kylin - RB 5/14/21 Signed rookie contract 11/1/21 Placed on injured reserve

Hollman, Ka'dar - CB

Traded to Houston Texans in exchange for a 2022 sev-enth-round pick 8/24/21

D 6/10/21 Signed 7/27/21 Released 8/18/21 Signed 8/27/21 Released

Dunbar, Quinton - CB 10/13/21 Signed to practice squad 10/19/21 Released from practice squad

Jackson, Josh - CB 8/18/21 Traded to New York Giants in exchange for CB Isaac Yiadom

Jean-Charles, Shemar - CB 5/14/21 Signed rookie contract 12/25/21 Placed on reserve/COVID-19 12/31/21 Activated from reserve/ COVID-19

Jenkins, Elgton - G 11/23/21 Placed on injured reserve

- Johnson, Zack G/T 1/25/21 Signed 8/17/21 Released
- Jones, Aaron RB 3/26/31 Re-signed
- Kalambayi, Peter LB 12/20/21 Signed to practice squad

Kaufusi, Bronson - TE 8/31/21 Released 9/1/21 Signed to practice squad

Keke, Kingsley - DL 12/29/21 Placed on reserve/COVID-19 1/4/22 Activated from reserve/ COVID-19 1/19/22 Released

- Kelly, Dennis T 7/29/21 Signed 1/3/22 Placed on reserve/COVID-19 1/4/22 Activated from reserve/ COVID-19

Kemp, Carlo - DL 5/3/21 Agreed to terms 8/31/21 Released

King, Kevin - CB

12/25/21 Placed on reserve/COVID-19 12/31/21 Activated from reserve/ COVID-19		Activated from reserve/
---	--	-------------------------

Kirksey, Christian - LB 2/19/21 Released

Lancaster, Tyler - DL

Placed on reserve/COVID-19 Activated from reserve/ COVID-19

Lazard, Allen - WR 10/26/21 Placed on reserve/COVID-19 11/1/21 Activated from reserve/ COVID-19

Lewis, Marcedes - TE 3/30/31 Re-signed 12/28/21 Placed on reserve/COVID-19 1/1/22 Activated from reserve/ COVID-19

Love, Jordan - QB 12/6/21 Placed on reserve/COVID-19 12/16/21 Activated from reserve/ COVID-19

Lovett, John - TE 3/12/21 Released

- Mack, Alizé TE 2/7/22 Signed
- Malone, Josh WR 12/14/21 Signed to practice squad

Martin, Dominique - CB 8/12/21 Signed 8/20/21 Released

Martin, Kamal - LB 8/24/21 Released

McDuffie, Isaiah - LB 5/14/21 Signed rookie contract

- McIntosh, RJ DL 9/21/21 Signed to practice squad 12/27/21 Placed on practice squad reserve/COVID-19 1/1/22 Activated from practice squad reserve/COVID-19

Menet, Michal - C 12/15/21 Signed to practice squad 1/25/22 Signed

- Mercilus, Whitney LB 10/21/21 Signed 11/16/21 Placed on injured reserve 1/21/22 Activated off injured reserve
- Motson, JJ K 1/26/21 Signed 8/31/21 Released 9/1/21 Signed to practice squad 12/31/21 Placed on practice squad reserve/COVID-19 1/5/22 Restored to practice squad off practice squad reserve/ COVID-19 1/26/20 Signad
 - 1/25/22 Signed

- Moore, David WR 12/30/21 Signed to practice squad 1//22 Elevated from practice squad to active roster for gameday 1/3/22 Placed on practice squad reserve/GOVID-19
 - 1/10/22 Restored to practice squad
 - off practice squad reserve/
- Myers, Josh C/G 5/14/21 Signed rookie contract 10/23/21 Placed on injured reserve 1/8/22 Activated off injured reserve
- Newman, Royce T/G 5/14/21 Signed rookie contract

Nauta, Isaac - TE 1/25/21 Signed 8/17/21 Placed on injured reserve

- Orchard, Nate LB 11/25/21 Signed to practice squad
- Patrick, Lucas G 1/12/22 Placed on reserve/COVID-19 1/17/22 Activated from reserve/ COVID-19

Previlon, Willlington - DL

1/25/21	
8/31/21	Released
9/1/21	Signed to practice squad

9/2/21	Released from practice squad

- Ramsey, Randy LB 8/12/21 Placed on injured reserve
- Redmond, Will S 4/2/21 Re-signed 8/24/21 Placed on injured reserve 11/22/21 Released

- Rivers, Chauncey LB 8/6/21 Claimed off waivers from Baltimore Ravens 10/7/21 Placed on injured reserve 12/24/21 Placed on reserve/COVID-19 1/3/22 Activated from reserve/ COVID-19 (reverts to injured reserve) reserve)
- Rodgers, Aaron QB 11/3/21 Placed on reserve/COVID-19 11/13/21 Activated from reserve/ COVID-19

Rodgers, Amari - WR 7/23/21 Signed rookie contract 12/27/21 Placed on reserve/COVID-19 1/4/22 Activated from reserve/ COVID-19

- Russell, KeiVarae CB 1/26/21 Signed 5/24/21 Released

Rush, Anthony - DL 1/25/21 Signed 6/10/21 Released

- Samuels, Stanford CB 1/25/21 Signed 8/18/21 Released
- Savage, Darnell CB 1/3/22 Placed on reserve/COVID-19 1/4/22 Activated from reserve/ COVID-19
- Scott, Delontae LB 1/26/21 Signed 8/31/21 Released
- Scott, JK P 8/31/21 Released
- Slaton, T.J. DL 5/14/21 Signed rookie contract
- Smith, Jaylon LB 10/7/21 Signed 11/2/21 Released

Smith, Za'Darius - LB 9/17/21 Placed on injured

- reserve
- 1/21/22 Activated off injured reserve
- Stanley, Jayson CB 12/29/21 Signed to practice squad 12/29/21 Placed on practice squad reserve/COVID-19 1/4/22 Restored to practice squad
 - off practice squad reserve/ COVID-19 and released
- St. Brown, Equanimeous WR 8/31/21 Released 9/1/21 Signed to practice squad

 - 8/31/21 Heleased
 9/1/21 Signed to practice squad
 9/20/21 Elevated from practice squad to active roster for gameday
 10/2/21 Elevated from practice squad to active roster for gameday as a COVID-19 replacement
 10/9/21 Elevated from practice squad
 - 10/13/21 Signed to active roster for gameday practice squad
- Stepaniak, Simon G 7/31/21 Placed on reserve/retired

Stokes, Eric - CB 6/2/21 Signed rookie contract

reserve)

Summers, Ty - LB 12/24/21 Placed on injured reserve 12/27/21 Placed on reserve/COVID-19 17/22 Activated from reserve/ COVID-19 (reverts to injured

Taylor, Malik - WR 10/15/21 Placed on reserve/COVID-19 10/28/21 Activated from reserve/ COVID-19

12/24/21 Placed on injured reserve

Taylor, Patrick - RB 8/31/21 Released 9/1/21 Signed to practice squad 11/4/21 Signed to active roster from

practice squad

Thompkins, DeAndre - WR 5/26/21 Signed 8/17/21 Placed on injured reserve

Tonyan, Robert - TE 11/1/21 Placed on injured reserve

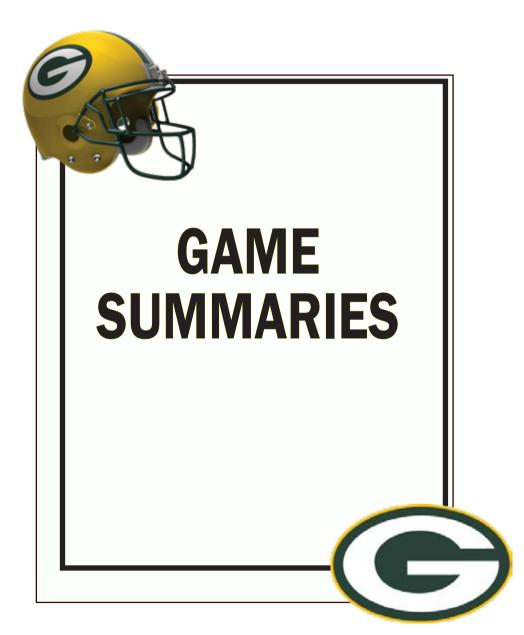
Turner, Billy - G/T 1/4/22 Placed on reserve/COVID-19 1/11/22 Activated from reserve/ COVID-19

Thomas, Kiondre - CB 1/26/22 Signed

Sternberger, Jace - TE 8/31/21 Placed on reserve/suspended 9/21/21 Released

Uphoff, Christian - S 5/3/21 Agreed to terms 8/31/21 Released

8/31/21	Released
	antling, Marquez - WR Placed on injured reserve Activated off injured reserve Placed on reserve/COVID-19 Activated from reserve/ COVID-19
Van Lanei 5/14/21 8/31/21 12/18/21 12/24/21 12/29/21 1/25/22	n, Cole - T/G Signed rookie contract Released Elevated from practice squad to active roster for gameday Elevated from practice squad to active roster as a COVID- 19 replacement Elevated from practice squad to active roster as a COVID- 19 replacement Signed
Wagner, F 2/19/21	Released
Weber, MI 1/25/21 6/9/21	ke - RB Signed Released
8/31/21 9/1/21 12/31/21 1/5/22 1/25/22	tay - LB Placed on reserve/COVID-19 Activated from reserve/ COVID-19 Released Signed to practice squad Placed on practice squad reserve/COVID-19 Restored to practice squad off practice squad reserve/ COVID-19 Signed
Williams, 1/25/21 8/31/21	Dexter - RB Signed Released
Winfree, J 1/26/21 8/31/21 9/1/21 10/16/21 10/28/21 11/20/21 12/14/21	twann - WR Signed Released Signed to practice squad Elevated from practice squad to active roster for gameday as a COVID-19 replacement Elevated from practice squad to active roster for gameday as a COVID-19 replacement Elevated from practice squad to active roster for gameday Signed to active roster from practice squad
Winslow, 1/25/21 8/16/21	Ryan - P Signed Released
Wirtel, Ste 9/2/21 11/2/21	even - LS Signed to practice squad Signed to active roster from practice squad
Whyte, Ke 11/16/21 11/25/21	errith - RB Signed to practice squad Released from practice
12/29/21	squad Signed to practice squad





WEEK 1 New Orleans Saints 38, Green Bay Packers 3

n

3

3

14

0

7

0

14

35,242 💠 TIAA Bank Field 💠 Sep 12, 2021



Green Bay Packers New Orleans Saints

Ne	New Orleans Saints Starters				G	eei	n Bay Packer	rs Star	ters	5	
OFFEN	SE		DEFENSE			OFFEI	ISE		DEFEN	SE	
WR	1	M. Callaway	RDE	92	M. Davenport	WR	13	A. Lazard	DE	96	K. Keke
WR	84	L. Humphrey	DT	70	C. Ringo	LT	74	E. Jenkins	NT	97	K. Clark
LT	72	T. Armstead	DT	97	M. Roach	LG	62	L. Patrick	DE	94	D. Lowry
LG	75	A. Peat	LDE	94	C. Jordan	C	71	J. Myers	OLB	91	P. Smith
С	78	E. McCoy	WILL	5	K. Alexander	RG	70	R. Newman	OLB	52	R. Gary
RG	51	C. Ruiz	MLB	56	D. Davis	RT	77	B. Turner	ILB	51	K. Barnes
RT	71	R. Ramczyk	LCB	23	M. Lattimore	TE	89	M. Lewis	ILB	59	D. Campbell
TE	82	A. Trautman	FS	43	M. Williams	WR	83	M. Valdes-Scantling	CB	23	J. Alexander
TE	45	G. Griffin	SS	27	M. Jenkins	WR	17	D. Adams	CB	20	K. King
QB	2	J. Winston	RCB	29	P. Adebo	QB	12	A. Rodgers	S	31	A. Amos
RB	41	A. Kamara				RB	33	A. Jones	S	26	D. Savage

OFFICIALS: Referee: Carl Cheffers (51), Umpire: Tra Blake (33), Down Judge: Jerry Bergman (91), Line Judge: Jeff Seeman (45), Field Judge: Nathan Jones (42), Side Judge: Eugene Hall (103), Back Judge: Matt Edwards (96), Replay Official: Andrew Lambert, Replay Assistant: Kirt Shay

SCORING DRIVES

TEAM	QTR	TIME	SCORING PLAY	GB	NO
Saints	1	11:00	A.Rosas 44 yd. Field Goal (9-49, 4:00)	0	3
Saints	2	14:18	A.Kamara 3 yd. pass from J.Winston (A.Rosas kick) (15-76, 7:51)	0	10
Saints	2	01:07	J.Johnson 1 yd. pass from J.Winston (A.Rosas kick) (15-80,10:00)	0	17
Packers	2	00:00	M.Crosby 39 yd. Field Goal (6-54, 1:07)	3	17
Saints	3	03:07	C.Hogan 10 yd. pass from J.Winston (A.Rosas kick) (3-12, 1:26)	3	24
Saints	4	14:54	J.Johnson 8 yd. pass from J.Winston (A.Rosas kick) (4-21, 1:41)	3	31
Saints	4	10:46	D.Harris 55 yd. pass from J.Winston (A.Rosas kick) (4-66, 2:14)	3	38

GREE	N BAY	P	AC	KER	S			
PASSING	ATT	CP	YDS	SK/YD	TD	LG	INT	RTG
Aaron Rodgers	28	15	133	1/11	0	31	2	36.8
Jordan Love	7	5	68	1/4	0	32	0	102.1
TOTAL	35	20	201	2/15	0	32	2	49.8
RUSHING	1	١TT	YI	DS	AVG		LG	TD
AJ Dillon		4		19	4.8		6	0
Kylin Hill		5		14	2.8		8	0
Aaron Jones		5		9	1.8		3	0
Randall Cobb		1		1	1.0		1	0
TOTAL		15		43	2.9		8	0
RECEIVING	1	01	YD	S	AVG		LG	TD
Davante Adams		5	5	i6	11.2		31	0
Marquez Valdes-Scantling		3	1	7	5.7		10	0
Allen Lazard		2	1	6	8.0		14	0
Malik Taylor		2	1	4	7.0		7	0
Aaron Jones		2	1	3	6.5		7	0
Robert Tonyan		2		8	4.0		5	0
Randall Cobb		1	3	32	32.0		32	0
Amari Rodgers		1	1	9	19.0		19	0
Marcedes Lewis		1	1	9	19.0		19	0
AJ Dillon		1		7	7.0		7	0
TOTAL		20	20)1	10.1		32	0
TOP DEFENSE	TO	Т	SOLO	AST	SC	K	YDS	INT
Adrian Amos		9	7	2	0	.0	0.0	0
Krys Barnes		8	7	1	0	.0	0.0	0
De'Vondre Campbell		6	5	1	0	.0	0.0	0
FIELD GOALS	1	GM	/FGA	PEF	RCEN	Т	RE	SULTS
Mason Crosby			1-1		100.	D		39G
TOTAL			1-1		100.	0		

JACKSONVILLE, Fla. (AP) — Jameis Winston passed for five touchdowns and New Orleans intercepted reigning NFL MVP Aaron Rodgers twice, and the Saints kicked off the post-Drew Brees era with a 38-3 victory over the Green Bay Packers on Sunday. The game, originally scheduled for the Superdome, was moved while the New Orleans area continues to clean up wreckage left by Hurricane Ida, which struck southeast Louisiana as a Category 4 storm on Aug. 29, 16 years to the day after Hurricane Katrina devastated the same region. Winston, who led the NFL with 30 interceptions in his last season as a starter with Tampa Bay in 2019, was largely cautious and accurate in going an efficient 14 of 20 for 148 yards without an interception. New Orleans also rushed for 171 yards. Winston didn't take a sack, but did take off and run for a few key third-down conversions in the first half. The only risky throw that backfired on him — a deflected pass caught by Packers defensive back Darnell Savage in the end zone was negated by a contested roughing-the-passer penalty called against edge rusher Z'Darius Smith. The penalty set up the second touchdown catch of the game by Juwan Johnson, who came in with four career catches and was converted from receiver to a tight end this offseason. Opening the third quarter down 17-3, the Packers squandered a chance to trim their deficit when Rodgers' wobbly pass under pressure was intercepted by rookie defensive back Paulson Adebo at the New Orleans 7 early in the third quarter. On Green Bay's next drive, Marcus Williams intercepted Rodgers' deep overthrow and returned it to the Packers 12, setting up Winston's 10yard TD to Chris Hogan.

NE	<u>W ORLEA</u>	<u>NS</u>	5 S/	AIN'	<u>тs</u>			
PASSING	ATT	CP	YDS	SK/YD	TD	LG	INT	RTG
Jameis Winston	20	14	148	0/0	5	55t	0	130.8
Taysom Hill	1	1	3	0/0	0	3	0	79.2
TOTAL	21	15	151	0/0	5	55t	0	131.2
RUSHING		ATT	Y	DS	AVG		LG	TD
Alvin Kamara		20		83	4.2		14	0
Tony Jones Jr.		11		50	4.5		9	0
Jameis Winston		6		37	6.2		15	0
Taysom Hill		2		1	0.5		2	0
TOTAL		39	1	71	4.4		15	0
RECEIVING	1	NO	YE	S	AVG		LG	TD
Juwan Johnson		3	2	21	7.0		12	2
Adam Trautman		3	1	18	6.0		8	0
Alvin Kamara		3		8	2.7		3t	1
Deonte Harris		2	7	72	36.0		55t	1
Marquez Callaway		1	1	14	14.0		14	0
Chris Hogan		1	1	10	10.0		10t	1
Ty Montgomery II		1		5	5.0		5	0
Tony Jones Jr.		1		3	3.0		3	0
TOTAL		15	15	51	10.1		55t	5

.

TOP DEFENSE	TOT	SOLO	AST	SCK	YDS	INT
Zack Baun	5	5	0	0.0	0.0	0
Demario Davis	4	2	2	0.0	0.0	0
Albert Huggins	3	2	1	0.0	0.0	0
FIFLD GOALS	FGI	M/EGA	PFR	CENT	RES	27 111

FIELD GUALS	FGIVI/FGA	PERCENT	RESULIS
Aldrick Rosas	1-1	100.0	44G
TOTAL	1-1	100.0	

Team Statistics	Packers	Saints
First Downs	14	22
3rd-Down Eff. (Made/Att/Pct)	1/10/10%	5/10/50%
4th-Down Eff. (Made/Att/Pct)	2/3/67%	2/2/100%
Total Net Yards	229	322
Total Plays	52	60
Yards Per Play	4.4	5.4
Rushes/Net Yards	15/43	39/171
Net Passing	186	151
Pass Attempts/Completions	35/20	21/15
Had Intercepted	2	0
Sacked/Yards Lost	2/15	0/0
Punts/Average	4/44.0	2/51.5
Penalties/Yards	5/33	6/36
Fumbles/Lost	1/1	0/0
Possession Time	25:24	34:36



WEEK 2 Green Bay Packers 35, Detroit Lions 17 77,240 C Lambeau Field Sep 20, 2021



0

14

10

Detroit Lions Starters						G	ree	n Bay Packe	rs Start	ers	5
OFFENS	SE		DEFENS	E		OFFI	NSE		DEFENS	E	
WR	11	K. Raymond	DE	91	M. Brockers	WR	17	D. Adams	DE	94	D. Lowry
WR	87	Q. Cephus	DE	97	N. Williams	LT	74	E. Jenkins	NT	97	K. Clark
LT	58	P. Sewell	ILB	8	J. Collins Sr.	LG	76	J. Runyan	DE	96	K. Keke
LG	73	J. Jackson	ILB	34	A. Anzalone	C	71	J. Myers	OLB	91	P. Smith
С	77	F. Ragnow	CB	26	I. Melifonwu	RG	70	R. Newman	OLB	52	R. Gary
RG	72	H. Vaitai	CB	41	A. Parker	RT	77	B. Turner	ILB	51	K. Barnes
RT	67	M. Nelson	CB	24	A. Oruwariye	TE	89	M. Lewis	ILB	59	D. Campbell
TE	80	D. Fells	S	25	W. Harris	WR	83	M. Valdes-Scantling	CB	23	J. Alexander
TE	88	T. Hockenson	S	21	T. Walker	WR	13	A. Lazard	CB	20	K. King
QB	16	J. Goff	OLB	90	T. Flowers	QB	12	A. Rodgers	S	31	A. Amos
RB	30	J. Williams	OLB	95	R. Okwara	RB	33	A. Jones	S	26	D. Savage

OFFICIALS: Referent: Adrian Hill (29), Umpine: Roy Ellison (81), Line Judge: David Oliver (24), Line Judge: Mark Stewart (75), Side Judge: Mearl Robinson (31), Field Judge: Jim Quirk (5), Back Judge: Keith Ferguson (61), Replay Official: Roddy Ames, Replay Assistant: Joe Wollan

SCORING DRIVES

TEAM	QTR	TIME	SCORING PLAY	DET	GB
Lions	1	10:36	Q.Cephus 5 yd. pass from J.Goff (A.Seibert kick) (7-75, 4:24)	7	0
Packers	1	03:49	A.Jones 4 yd. pass from Aa.Rodgers (M.Crosby kick) (11-75, 6:51)	7	7
Lions	2	07:22	T.Hockenson 8 yd. pass from J.Goff (A.Seibert kick) (9-61, 4:59)	14	7
Packers	2	01:52	A.Jones 1 yd. pass from Aa.Rodgers (M.Crosby kick) (10-56, 5:30)	14	14
Lions	2	00:03	A.Seibert 43 yd. Field Goal (7-35, 1:49)	17	14
Packers	3	10:26	R.Tonyan 22 yd. pass from Aa.Rodgers (M.Crosby kick) (8-87, 4:34)	17	21
Packers	3	00:07	A.Jones 11 yd. pass from Aa.Rodgers (M.Crosby kick) (11-75, 5:46)	17	28
Packers	4	12:42	A.Jones 1 yd. run (M.Crosby kick) (5-23, 2:21)	17	35

	DETROIT	ΞL.	ION	S				
PASSING	ATT	CP	YDS	SK/YD	TD	LG	INT	RTG
Jared Goff	36	26	246	1/10	2	46	1	97.7
TOTAL	36	26	246	1/10	2	46	1	97.7
RUSHING	1	١TT	YD	S I	AVG		LG	TD
Jared Goff		4	4	6	11.5		26	0
D'Andre Swift		8	3	7	4.6		12	0
Jamaal Williams		7	2	5	3.6		8	0
TOTAL		19	10	B	5.7		26	0
RECEIVING	1	01	YDS		AVG		LG	TD
T.J. Hockenson		8	66		8.3		20	1
Quintez Cephus		4	63		5.8		46	1
D'Andre Swift		4	41		0.3		16	0
Amon-Ra St. Brown		3	18		6.0		7	0
Jamaal Williams		3	12	-	4.0		6	0
Kalif Raymond		2	18	3	9.0		10	0
Trinity Benson		1	24		24.0		24	0
Jason Cabinda		1	4		4.0		4	0
TOTAL		26	246	i	9.5		46	2
TOP DEFENSE	TO	Т	SOLO	AST	SC	K	YDS	INT
Alex Anzalone	1	0	8	2	0.	0	0.0	0
Will Harris	1	6	6	0	0.	0	0.0	0
Jamie Collins Sr.		5	4	1	0.	0	0.0	0
FIELD GOALS		GM	/FGA	PER	CENT		RES	ULTS
Austin Seibert			1-1		100.0)		43G
TOTAL			1-1		100.0	1		

GREEN BAY, Wis. (AP) — RB Aaron Jones caught three of Aaron Rodgers' four TD passes and rushed for a fourth score, and the Packers had a welcome return to normal, dominating the second half in a 35-17 win over the division rival Lions on Monday night. Jones became the first Packers running back to catch three touchdown passes in a game since Andy Uram against the Chicago Cardinals in 1942. Jones had 17 carries for 67 yards and six catches for 48 yards. Rodgers was the 22 of 27 for 255 yards and surpassed John Elway for 10th all-time in passing yards with 51.633. Rodgers was to the Packers' last five regular-season losses by throwing four touchdown passes and no interceptions in his next game. Detroit's Jared Goff completed 13 of his first 14 passes but struggled the rest of the way as the Lions (0-2) liew a 17-14 haltime lead. Goff insihed 26 of 36 for 246 yards. He connected on touchdown passes to 0 tunitez Cephus and T.J. Hockenson but also threw an interception and lost a fumble. The Packers faced third-and-12 on their opening series of the way-2y-ard touchdown pass for Robert Tonyan. Detroit's next gene mede when Goff threw an incompletion on fourth-and-1 from the Green Bay 25. Rodgers threw an 11-yard touchdown pass to Jones to extend the Packers' ador 28-17. Green Bay 54.NS GREST for 24-17.

	GREEN	BAY	P	AC	KEF	۲S			
PASSING		ATT	CP	YDS	SK/YD	TD	LG	INT	RTG
Aaron Rodgers		27	22	255	3/28	4	50	0	145.6
TOTAL		27	22	255	3/28	4	50	0	145.6
RUSHING		1	ATT	Y	DS	AVG		LG	TD
Aaron Jones			17		67	3.9		9	1
AJ Dillon			5		18	3.6		8	0
Kylin Hill			2		8	4.0		5	0
Aaron Rodgers			4		6	1.5		5	0
Jordan Love			3		-3	-1.0		-1	0
TOTAL			31		96	3.1		9	1
RECEIVING		I	NO	YE	IS	AVG		LG	TD
Davante Adams			8	12	21	15.1		50	0
Aaron Jones			6	4	18	8.0		13	3
Robert Tonyan			3	5	52	17.3		22t	1
Randall Cobb			3	2	26	8.7		14	0
AJ Dillon			1		8	8.0		8	0
Equanimeous St.	Brown		1		0	0.0		0	0
TOTAL			22	25	55	11.6		50	4

TOP DEFENSE	TOT	SOLO	AST	SCK	YDS	INT
De'Vondre Campbell	13	10	3	0.0	0.0	1
Adrian Amos	10	9	1	0.0	0.0	0
Kenny Clark	5	2	3	0.0	0.0	0
FIELD GOALS	FG	M/FGA	PER	CENT	RES	ULTS
	No Field Go	als				

Team Statistics	Lions	Packers
First Downs	19	25
3rd-Down Eff. (Made/Att/Pct)	4/9/44%	5/9/56%
4th-Down Eff. (Made/Att/Pct)	0/2/0%	0/0/0%
Total Net Yards	344	323
Total Plays	56	61
Yards Per Play	6.1	5.3
Rushes/Net Yards	19/108	31/96
Net Passing	236	227
Pass Attempts/Completions	36/26	27/22
Had Intercepted	1	0
Sacked/Yards Lost	1/10	3/28
Punts/Average	2/53.5	3/46.7
Penalties/Yards	9/78	5/50
Fumbles/Lost	2/1	0/0
Possession Time	26:35	33.25



WEEK 3

10

Green Bay Packers 30, San Francisco 49ers 28 69,853 🏟 Levi's Stadium 🌍 Sep 26, 2021



Green Bay Packers San Francisco 49ers

B. Aivuk

WR 10

LT LG

BG 60

RT 69

TE 85 G. Kittle

RB

FB 44 K. Juszczyk

75

50

D. Samuel T. Williams L. Tomlinson

A. Mack D. Brunskill M. McGlinchey

T. Sermon J. Garoppo

28 7 0 7 14 San Francisco 49ers Starters **Green Bay Packers Starters** LDE A. Armstead WB D. Adams DE 94 D. Lowry IDT 00 J Kinlaw IT. 72 Y Niiman MT 07 K Clark D. Jones N. Bosa K. Keke P. Smith RDT J. Runyan J. Myers 93 76 71 DE 96 RDE 97 С OLB 91 A. Al-Shaai F. Warner R. Gary K. Barnes CAM DC 70 P Neumar MIKE 54 BT 77 B. Turner ILB 51 WILL 36 M. Harris TE 89 M. Lewis ILB 59 D. Campbell J. Alexander LCB 26 J. Norman WR 83 M. Valdes-Sca CB 23 RCF E Mor OR A. Rodge A. Jones Stol CB 2 A. Amos FS RB 31 J. Ward

85 R. Tonvar

7

0

13

26 D. Savage

OFFICIALS: Referee: Bill Vinovich (52), Down Judge: Jerry Bergman (91), Side Judge: David Meslow (118), Back Judge: Perry Paganellii (46), Umpire: Terry Killens Jr. (77), Line Judge: Jeff Seeman (45), Side Judge: David Meslow (118), Back Judge: Perry Paganellii (46), Umpire: Terry Killens Jr. (77), Line Judge: Jeff Seeman (45), Side Judge: David Meslow (118), Back Judge: Perry Paganellii (46), Umpire: Terry Killens Jr. (77), Line Judge: Jeff Seeman (45), Side Judge: David Meslow (118), Back Judge: Perry Paganellii (46), Umpire: Terry Killens Jr. (77), Line Judge: Jeff Seeman (45), Side Judge: David Meslow (118), Back Judge: Perry Paganellii (46), Umpire: Terry Killens Jr. (77), Line Judge: Jeff Seeman (45), Side Judge: David Meslow (118), Back Judge: Perry Paganellii (46), Umpire: Terry Killens Jr. (77), Line Judge: Jeff Seeman (45), Side Judge: David Meslow (118), Back Judge: Perry Paganellii (46), Umpire: Terry Killens Jr. (77), Line Judge: Jeff Seeman (45), Side Judge: David Meslow (118), Back Judge: Perry Paganellii (46), Umpire: Terry Killens Jr. (77), Line Judge: Jeff Seeman (45), Side Judge: David Meslow (118), Back Judge: Perry Paganellii (46), Umpire: Terry Killens Jr. (77), Line Judge: Jeff Seeman (45), Side Judge: David Meslow (118), Back Judge: Perry Paganellii (46), Umpire: Terry Killens Jr. (77), Line Judge: Jeff Seeman (45), Side Judge: David Meslow (118), Back Judge:

SCORING DRIVES

TEAM	QTR	TIME	SCORING PLAY	GB	SF
Packers	1	10:06	M.Crosby 54 yd. Field Goal (8-39, 4:54)	3	0
Packers	1	03:19	D.Adams 1 yd. pass from Aa.Rodgers (M.Crosby kick) (7-80, 4:06)	10	0
Packers	2	01:02	A.Jones 3 yd. run (M.Crosby kick) (9-87, 3:46)	17	0
49ers	2	00:00	T.Lance 1 yd. run (R.Gould kick) (8-32, 1:02)	17	7
49ers	3	07:41	B.Aiyuk 8 yd. pass from J.Garoppolo (R.Gould kick) (13-83, 7:19)	17	14
Packers	4	13:27	M.Valdes-Scantling 12 yd. pass from Aa.Rodgers (M.Crosby kick) (10-86, 5:57)	24	14
49ers	4	07:48	T.Sermon 1 yd. run (R.Gould kick) (9-81, 5:39)	24	21
Packers	4	02:39	M.Crosby 38 yd. Field Goal (5-18, 2:19)	27	21
49ers	4	00:37	K.Juszczyk 12 yd. pass from J.Garoppolo (R.Gould kick) (8-75, 2:02)	27	28
Packers	4	00:00	M.Crosby 51 yd. Field Goal (6-42, 0:37)	30	28

RTG

113.3

	GREEN	BAY	P	AC	KER	S			
PASSING		ATT	CP	YDS	SK/YD	TD	LG	INT	i
Aaron Rodgers		33	23	261	1/8	2	47	0	

SS

J. Tartt

TOTAL	33 23	261	1/8 2	47 0	113.3
RUSHING	ATT	YDS	AVG	LG	TD
Aaron Jones	19	82	4.3	12	1
AJ Dillon	6	18	3.0	6	0
ΤΟΤΑΙ	25	100	4.0	12	1

RECEIVING	NO	YDS	A	VG	LG	TD
Davante Adams	12	132	1	1.0	25	1
Marquez Valdes-Scantling	3	59	1	9.7	47	1
Aaron Jones	2	14		7.0	11	0
AJ Dillon	2	8		4.0	6	0
Allen Lazard	1	42	4	2.0	42	0
Robert Tonyan	1	6		6.0	6	0
Josiah Deguara	1	4		4.0	4	0
Aaron Rodgers	1	-4	-	4.0	-4	0
TOTAL	23	261	1	1.3	47	2
TOP DEFENSE	TOT	SOLO	AST	SCK	YDS	INT
De'Vondre Campbell	11	5	6	0.0	0.0	0
Darnell Savage	6	6	0	0.0	0.0	0
Adrian Amos	5	5	0	0.0	0.0	0
FIELD GOALS	FGM/	FGA F	ERCEN	Т	RES	ULTS
Mason Crosby		3-3	100.	0	54G, 38G	, 51G
TOTAL		3-3	100.	0		

SANTA CLARA, Calif. (AP) - With only seconds to play and no timeouts, Aaron Rodgers had no doubt where he'd look to drive the Green Bay Packers to a game-winning kick. Rodgers completed two deep passes to Davante Adams on a last-minute drive, setting up Mason Crosby's 51-yard field goal on the final play of the game that gave the Packers a 30-28 victory over the San Francisco 49ers on Sunday night. Rodgers did it twice on passes of 25 and 17 yards to Adams after the Packers took over at their 25 with 37 seconds left and no timeouts following Jimmy Garoppolo's 12-yard TD pass to Kyle Juszczyk. Adams came back after taking a hard hit from Jimmie Ward that looked like it could knock him out of the game and finished with 12 catches for 132 yards. All that was left was for Crosby to make the kick and the Packers (2-1) to celebrate a win that came after they blew a 17-point lead. The comeback spoiled the first game for the 49ers (2-1) with fans since beating Green Bay in the 2019 NFC title game. San Francisco had rallied from 17 points down to take the lead before getting crushed by Rodgers. Rodgers threw for 261 yards and two touchdowns to lead the Packers to back-to-back wins after a season-opening 38-3 loss to New Orleans. Rodgers had six TD passes and no interceptions in wins over San Francisco (2-1) and Detroit.

PASSING	ATT	CP	YDS	SK/YD	TD	LG	INT	RTG
Jimmy Garoppolo	40	25	257	4/26	2	39	1	87.2
TOTAL	40	25	257	4/26	2	39	1	87.2
RUSHING	,	TT	YD	9	AVG		LG	TD
Trey Sermon	,	10		1	3.1		16	1
Kyle Juszczyk		5	-	4	2.8		5	0
George Kittle		1		9	2.0		9	0
Brandon Aiyuk		1		8	8.0		8	0
		1		o 4	4.0		4	0
Jimmy Garoppolo								
Trey Lance		1		1	1.0		1t 0	1
Deebo Samuel		2		-	0.0		-	0
TOTAL		21	t	7	3.2		16	2
RECEIVING	1	10	YD	S A	VG		LG	TD
George Kittle		7	9	2 1	3.1		39	0
Deebo Samuel		5	5	2 1	0.4		19	0
Brandon Aiyuk		4	3	7	9.3		16	1
Kyle Juszczyk		4	3	7	9.3		12t	1
Mohamed Sanu		3	3	61	2.0		16	0
Trey Sermon		2	;	3	1.5		3	0
TOTAL	:	25	25	71	0.3		39	2
TOP DEFENSE	TO	Г	SOLO	AST	SC	K	YDS	INT
Azeez Al-Shaair	1	D	5	5	0.	0	0.0	0
Fred Warner	1	9	5	4	0.	0	0.0	0
Emmanuel Moselev		6	5	1	0.	0	0.0	0

SAN FRANCISCO 49ERS

Emmander woodley	0	5		0.0	0.0	0
FIELD GOALS	FGM/F	GA	PERC	ENT	RESU	LTS
	No Field Goals					

		49ers
First Downs	21	26
3rd-Down Eff. (Made/Att/Pct)	5/11/45%	7/11/64%
4th-Down Eff. (Made/Att/Pct)	0/1/0%	0/0/0%
Total Net Yards	353	298
Total Plays	59	65
Yards Per Play	6.0	4.6
Rushes/Net Yards	25/100	21/67
Net Passing	253	231
Pass Attempts/Completions	33/23	40/25
Had Intercepted	0	1
Sacked/Yards Lost	1/8	4/26
Punts/Average	3/54.7	4/53.3
Penalties/Yards	7/87	4/86
Fumbles/Lost	1/0	2/1
Possession Time	30:08	29:52



WEEK 4

7

n

3

17

0

10

7

n

Green Bay Packers 27, Pittsburgh Steelers 17 78,281 ⓒ Lambeau Field ⓒ Oct 3, 2021



Pit	tsl	ourgh Steelers	Star	ter	S	Gi	een	Bay Packe	rs Sta	rte	rs
OFFEN	SE		DEFENSE			OFFEI	ISE		DEFENSI	E	
WR	19	J. Smith-Schuster	DT	97	C. Heyward	WR	17	D. Adams	DE	94	D. Lowry
LT	65	D. Moore Jr.	NT	96	I. Buggs	LT	73	Y. Nijman	NT	97	K. Clark
LG	69	K. Dotson	DL	95	C. Wormley	LG	76	J. Runyan	DE	96	K. Keke
С	53	K. Green	LOLB	90	T. Watt	C	71	J. Myers	OLB	91	P. Smith
RG	51	T. Turner	LILB	55	D. Bush	RG	70	R. Newman	OLB	52	R. Gary
RT	71	J. Haeg	RILB	93	J. Schobert	RT	77	B. Turner	ILB	59	D. Campbell
E	88	P. Freiermuth	ROLB	56	A. Highsmith	TE	89	M. Lewis	CB	23	J. Alexander
RB	22	N. Harris	LCB	23	J. Haden	WR	13	A. Lazard	CB	21	E. Stokes
2B	7	B. Roethlisberger	FS	39	M. Fitzpatrick	QB	12	A. Rodgers	S	31	A. Amos
NR	18	D. Johnson	SS	34	T. Edmunds	RB	33	A. Jones	S	26	D. Savage
ΓE	85	E. Ebron	RCB	20	C. Sutton	TE	85	R. Tonyan	CB	39	C. Sullivan

OFFICIALS: Referee: Scott Novak (1), Umpire: Ramon George (128), Down Judge: Derick Bowers (74), Line Judge: Walt Coleman IV (65), Field Judge: Mike Weatherford (116), Side Judge: David Mesiow (118), Back Judge: Terrence Mike (111), Reptay Official: Matt Sumstime, Reptay Assistant Lawrence Hill Jr.

SCORING DRIVES

TEAM	QTR	TIME	SCORING PLAY	PIT	GB
Steelers	1	10:04	D.Johnson 45 yd. pass from B.Roethlisberger (C.Boswell kick) (8-75, 4:56)	7	0
Packers	2	13:22	Aa.Rodgers 4 yd. run (M.Crosby kick) (13-64, 4:51)	7	7
Packers	2	10:55	R.Cobb 23 yd. pass from Aa.Rodgers (M.Crosby kick) (4-23, 1:33)	7	14
Steelers	2	05:41	C.Boswell 52 yd. Field Goal (10-41, 5:14)	10	14
Packers	2	00:05	M.Crosby 26 yd. Field Goal (13-76, 5:36)	10	17
Packers	3	09:31	M.Crosby 29 yd. Field Goal (12-64, 5:29)	10	20
Packers	3	04:46	R.Cobb 1 yd. pass from Aa.Rodgers (M.Crosby kick) (4-40, 2:15)	10	27
Steelers	4	04:04	N.Harris 1 yd. run (C.Boswell kick) (8-65, 2:53)	17	27

PITTSBURGH STEELERS

PASSING	ATT	CP	YDS	SK/YD	TD	LG	INT	RTG
Ben Roethlisberger	40	26	232	2/12	1	45t	1	78.3
TOTAL	40	26	232	2/12	1	45t	1	78.3
RUSHING	P	TT	Y	S	AVG		LG	TD
Najee Harris		15	1	52	4.1		11	1
Benny Snell Jr.		1		0	0.0		0	0
TOTAL		16		52	3.9		11	1
RECEIVING	1	10	YD	S I	AVG		LG	TD
Diontae Johnson		9	9	2 1	10.2		15t	1
Najee Harris		6	2	9	4.8		9	0
James Washington		4	6	9 1	17.3		30	0
JuJu Smith-Schuster		2	1	1	5.5		9	0
Eric Ebron		2		8	4.0		4	0
Pat Freiermuth		1	1	1 1	11.0		11	0
Zach Gentry		1	1	0 1	0.0		10	0
Ray-Ray McCloud		1		2	2.0		2	0
TOTAL	:	26	23	2	8.9	4	15t	1
TOP DEFENSE	TO.	Г	SOLO	AST	SC	K	YDS	INT
Cameron Heyward	:	В	5	3	0.	0	0.0	0
Joe Schobert	;	В	5	3	0.	0	0.0	0
Minkah Fitzpatrick	;	8	6	2	0.	0	0.0	0
FIELD GOALS	F	GM/	FGA	PER	CENT	ſ	RES	ULTS
Chris Boswell			1-1		100.0			52G
TOTAL			1-1		100.0)		

GREEN BAY, Wis. (AP) — Randall Cobb demonstrated wity Aaron Rodgers wanted the veteran receiver back in Green Bay. Rodgers connected with Cobb for two touchdowns and ran for another score as the Packers won their third straight, 27-17 over the Pittsburgh Steelers on Sunday. Cobb caught a 23-yard touchdown pass in the second quarter to put the Packers (3-1) ahead for good and scored again on a 1-yard reception that made it 27-10 in the third period. That short throw was the 420th TD pass of Rodgers' carere, tying Dan Marino for sixth all-time. Through the first three games, Cobb had four catches for 58 yards. He caught five passes for 69 yards Sunday. Rodgers and Cobb connected on two third-down completions that set up Green Bay's touchdown. Cobb's go-ahead score also came on third down. Rodgers ward tush in his first home start against the Steelers, the only team he hadn't faced at Lambeau Field. After falling behind 7-0, Green Bay sorced 27 of the next 30 points to seize control. It was the first time Rodgers and Ban Roethibsbreer had faced off as starting quarterbacks since Green Bay edged Pittsburgh 12-25 in the Super Bowl on Feb. 6, 2011.

	GREEN	BAY	P	ACK	ER	S			
PASSING		ATT	CP	YDS S	SK/YD	TD	LG	INT	RTG
Aaron Rodgers		36	20	248	3/12	2	28	0	95.6
TOTAL		36	20	248	3/12	2	28	0	95.6
RUSHING		F	TT	YDS	6	AVG		LG	TD
AJ Dillon			15	81	1	5.4		25	0
Aaron Jones			15	48	3	3.2		15	0
Aaron Rodgers			3	2	2	0.7		4t	1
TOTAL			33	131	1	4.0		25	1
RECEIVING		1	0	YDS	1	AVG		LG	TD
Davante Adams			6	64	1	10.7		21	0
Randall Cobb			5	69	1	13.8		25	2
Aaron Jones			3	51	1	17.0		26	0
Allen Lazard			2	33	1	16.5		28	0
Robert Tonyan			2	8		4.0		6	0
AJ Dillon			1	16	1	16.0		16	0
Marcedes Lewis			1	7		7.0		7	0
TOTAL			20	248	1	2.4		28	2
TOP DEFENSE		TO	T S	0 102	AST	32	K	2 NV	INT

TOP DEFENSE	TOT	SOLO	AST	SCK	YDS	INT
De'Vondre Campbell	9	5	4	0.0	0.0	0
Eric Stokes	8	8	0	0.0	0.0	1
Oren Burks	6	3	3	0.0	0.0	0
FIELD GOALS	FGI	M/FGA	PER	CENT	RES	ULTS
Mason Crosby		2-2		100.0	26G	, 29G
TOTAL		2-2	1	00.0		

Team Statistics	Steelers	Packers
First Downs	17	23
3rd-Down Eff. (Made/Att/Pct)	4/11/36%	9/15/60%
4th-Down Eff. (Made/Att/Pct)	0/2/0%	0/1/0%
Total Net Yards	282	367
Total Plays	58	72
Yards Per Play	4.9	5.1
Rushes/Net Yards	16/62	33/131
Net Passing	220	236
Pass Attempts/Completions	40/26	36/20
Had Intercepted	1	0
Sacked/Yards Lost	2/12	3/12
Punts/Average	3/34.0	3/46.0
Penalties/Yards	5/34	3/25
Fumbles/Lost	1/1	1/1
Possession Time	25:19	34:41



WEEK 5

Green Bay Packers 25, Cincinnati Bengals 22 (OT) 64,195 1 Paul Brown Stadium 1 Oct 10, 2021



Green E	Bay Pacl	ers				0		16	3	3	3	3	-	25
Cincinn	ati Ben	jals				7		7	0	8	3	0	-	22
Cir	ncin	nati Bengals	Sta	rtei	'S		Gre	een	Bay Pac	kers	Start	ers		
OFFENS	E		DEFENS	E			OFFENS	E			DEFENSE			
WR	1	J. Chase	LDE	94	S. Hubbard		WR	17	D. Adams		DE	94	D. Lowry	
WR	83	T. Boyd	DT	65	L. Ogunjobi		LT	73	Y. Nijman		NT	97	K. Clark	
WR	85	T. Higgins	DT	68	J. Tupou		LG	76	J. Runyan		OLB	91	P. Smith	
LT	73	J. Williams	NT	98	D. Reader		С	62	L. Patrick		OLB	52	R. Gary	
LG	67	Q. Spain	RDE	91	T. Hendrickson		RG	70	R. Newman		ILB	42	O. Burks	
C	66	T. Hopkins	LB	57	G. Pratt		RT	77	B. Turner		ILB	59	D. Campbell	
RG	79	J. Carman	LB	55	L. Wilson		TE	89	M. Lewis		CB	21	E. Stokes	
RT	71	R. Reiff	CB	22	C. Awuzie		WR	13	A. Lazard		CB	20	K. King	
TE	87	C. Uzomah	CB	26	T. Waynes		QB	12	A. Rodgers		S	31	A. Amos	
QB	9	J. Burrow	S	30	J. Bates III		RB	33	A. Jones		S	26	D. Savage	
HB	28	J. Mixon	S	24	V. Bell		TE	85	R. Tonyan		CB	39	C. Sullivan	

OFFICIALS: Referee: Bill Vinovich (52), Umpire: Tony Michalek (115), Down Judge: Patrick Holt (106), Line Judge: Mark Periman (9), Field Judge: Joe Blubaugh (57), Side Judge: Jimmy Buchanan (86), Back Judge: Jimmy Russ

SCORING DRIVES

TEAM	QTR	TIME	SCORING PLAY	GB	CIN
Bengals	1	01:15	S.Perine 4 yd. pass from J.Burrow (E.McPherson kick) (10-51, 4:58)	0	7
Packers	2	11:49	A.Dillon 12 yd. pass from Aa.Rodgers (kick failed, hlu) (7-75, 4:26)	6	7
Packers	2	07:24	M.Crosby 44 yd. Field Goal (6-36, 2:20)	9	7
Packers	2	01:07	D.Adams 5 yd. pass from Aa.Rodgers (M.Crosby kick) (9-81, 4:48)	16	7
Bengals	2	00:36	J.Chase 70 yd. pass from J.Burrow (E.McPherson kick) (2-75, 0:31)	16	14
Packers	3	05:45	M.Crosby 44 yd. Field Goal (12-56, 7:38)	19	14
Packers	4	11:20	M.Crosby 22 yd. Field Goal (7-81, 3:48)	22	14
Bengals	4	03:27	J.Mixon 8 yd. run (J.Burrow-T.Higgins pass) (13-75, 7:53)	22	22
Packers	OT	01:55	M.Crosby 49 yd. Field Goal (6-29, 2:19)	25	22

CDEEN	DAV	PACKERS	۰.
GREEN	DAI	PAUNERS	

		_				_		
PASSING	ATT	CP	YDS	SK/YD	TD	LG	INT	RTG
Aaron Rodgers	39	27	344	2/11	2	59	1	102.9
TOTAL	39	27	344	2/11	2	59	1	102.9
RUSHING	1	ATT	YE		AVG		LG	TD
Aaron Jones		14		03	7.4		57	0
AJ Dillon		8		30	3.8		17	0
TOTAL		22	1;	33	6.0		57	0
RECEIVING		NO	YD	s	AVG		LG	TD
Davante Adams		11	20	6	18.7		59	1
AJ Dillon		4	4	9	12.3		24	1
Aaron Jones		4		6	1.5		5	0
Marcedes Lewis		2	3	4	17.0		20	0
Randall Cobb		2	3	0	15.0		15	0
Allen Lazard		2		6	3.0		7	0
Robert Tonyan		1		8	8.0		8	0
Kylin Hill		1		5	5.0		5	0
TOTAL		27	34	4	12.7		59	2
TOP DEFENSE	то	Т	SOLO	AST	SC	K	YDS	INT
Adrian Amos		9	6	3	0	.0	0.0	1
De'Vondre Campbell		9	5	4	0	.0	0.0	1
Darnell Savage		6	5	1	0	.0	0.0	0
FIELD GOALS	FGM/	FGA	PERCEN	IT			RE	SULTS
Mason Crosby		4-7	57	.1				36WL, L, 49G
TOTAL		4-7	57	.0				

CINCINNATI (AP) — Green Bay Packers kicker Mason Crosby fell into a nightmarish Sunday as the afternoon grew late and a stiff wind kept the flag billowing right to left in Paul Brown Stadium. The historically reliable kicker missed three straight potential winning field-goal attempts before hitting a 49-yarder in overtime to lift Green Bay (4-1) to a wild 25-22 win over the Bengals. Crosby had a chance to hit a potentially decisive kick with 2:12 left, and again with 3 seconds remaining in regulation. Both went wide left. He oot another chance to win it in overtime, but again he missed left. Cincinnati had tied the score late in the fourth quarter. Joe Mixon bounced right for an A syard touchdown run, and Joe Burrow hit Tee Higgins in the back of the end zone for the 2-point conversion with 3:27 left. Crosby was set up for a 36-yard shot with 2:12 left. After that miss, the Bengals drove to the Packers 47, but Evan McPherson's attempt bounced off the right upright with 26 seconds left. Then it was Crosby's turn to miss again, a 51-yard attempt. Aaron Rodgers threw two touchdown passes to move into fifth place on the all-time list. Davante Adams had 11 catches for a career-high 206 yards. Rodgers hat betarie Adams had 't defines for a carbon up and the second guide in toget threw a 12-yard TD pass to AJ Dillon in the first quarter to tie for fifth place all-time with Philip Rivers. Rodgers' 5-yard scoring toss to Adams in the second quarter put him ahead of Rivers. He finished 27 for 39 for 344 yards and an interception as the Packers won their fourth straight since losing the opener to New Orleans.

	CINCINNAT		EN	GAI	LS			
PASSING	A	IT CI	P YDS	SK/Y	D TD	LG	INT	RTG
Joe Burrow	:	38 2	5 281	3/1	72	70t	2	85.5
TOTAL	:	38 2	5 281	3/1	72	70t	2	85.5
RUSHING		ATT)	DS	AVG		LG	TD
Samaie Perine		11		59	5.4		11	0
Joe Mixon		10		33	3.3		10	1
Joe Burrow		3		11	3.7		9	0
TOTAL		24		103	4.3		11	1
RECEIVING		NO	Y	DS	AVG		LG	TD
Ja'Marr Chase		6	1	59	26.5		70t	1
Tee Higgins		5		32	6.4		10	0
Samaje Perine		4		24	6.0		10	1
Tyler Boyd		4		24	6.0		9	0
C.J. Uzomah		2		16	8.0		9	0
Chris Evans		2		15	7.5		8	0
Drew Sample		2		9	4.5		6	0
Joe Mixon		1		2	2.0		2	0
TOTAL		26	2	81	10.8		70t	2
TOP DEFENSE		тот	SOLO	AS1	r so	ж	YDS	INT
Jessie Bates III		9	8	5 1	0	.0	0.0	0
Vonn Bell		9	8	1 1	0	.0	0.0	0
Chidobe Awuzie		6	5	i 1	0	.0	0.0	1
FIELD GOALS		FGM	/FGA	PER	CENT		RES	ULTS
Evan McPherson			0-2		0.0	5	7RU,	49WL
TOTAL			0-2		0.0			

Team Statistics	Packers	Bengals
First Downs	21	18
3rd-Down Eff. (Made/Att/Pct)	4/11/36%	5/14/36%
4th-Down Eff. (Made/Att/Pct)	0/0/0%	2/2/100%
Total Net Yards	466	367
Total Plays	63	65
Yards Per Play	7.4	5.6
Rushes/Net Yards	22/133	24/103
Net Passing	333	264
Pass Attempts/Completions	39/27	38/26
Had Intercepted	1	2
Sacked/Yards Lost	2/11	3/17
Punts/Average	2/33.5	5/38.8
Penalties/Yards	2/10	2/21
Fumbles/Lost	0/0	0/0
Possession Time	33:59	34:06



WEEK 6 Green Bay Packers 24, Chicago Bears 14 62,332 C Soldier Field C Oct 17, 2021

0

10

n

7 0 7



Green Bay Packers Chicago Bears

Ch	ica	go Bears S	Starters	;		Gr	een	Bay Pack	ers Sta	rte	rs
OFFEN	SE		DEFENS	E		OFFEN	SE		DEFENS	E	
WR	11	D. Mooney	DE	98	B. Nichols	WR	17	D. Adams	DE	94	D. Lowry
WR	12	A. Robinson II	NT	90	A. Blackson	LT	74	E. Jenkins	NT	97	K. Clark
LT	71	J. Peters	DT	96	A. Hicks	LG	76	J. Runyan	DE	96	K. Keke
LG	65	C. Whitehair	OLB	52	K. Mack	C	71	J. Myers	OLB	91	P. Smith
С	67	S. Mustipher	ILB	44	A. Ogletree	RG	70	R. Newman	OLB	52	R. Gary
RG	68	J. Daniels	ILB	58	R. Smith	RT	77	B. Turner	ILB	51	K. Barnes
RT	70	E. Wilkinson	OLB	94	R. Quinn	TE	89	M. Lewis	ILB	59	D. Campbell
TE	85	C. Kmet	CB	22	K. Vildor	WR	13	A. Lazard	CB	21	E. Stokes
TE	18	J. James	S	4	E. Jackson	QB	12	A. Rodgers	CB	24	I. Yiadom
QB	1	J. Fields	S	38	T. Gipson Sr.	RB	33	A. Jones	S	31	A. Amos
RB	24	K. Herbert	CB	33	J. Johnson	TE	85	R. Tonyan	S	26	D. Savage

OFFICIALS: Referes: Bradley Rogers (126), Umpire: Carl Paganelli (124), Down Judge: Kent Payne (79), Line Judge: Thomas Eaton (87), Field Judge: Aaron Santi (50), Field Judge: Dominique Pender (114), Back Judge: Greg Steed (12), Replay Official: Kevin Brown, Replay Official: Bob Hubbell

SCORING DRIVES

TEAM	QTR	TIME	SCORING PLAY	GB	CHI
Bears	1	06:45	K.Herbert 1 yd. run (C.Santos kick) (8-80, 4:24)	0	7
Packers	2	09:59	A.Lazard 1 yd. pass from Aa.Rodgers (M.Crosby kick) (12-80, 6:14)	7	7
Packers	2	04:09	M.Crosby 39 yd. Field Goal (7-38, 3:54)	10	7
Packers	3	06:00	A.Jones 12 yd. pass from Aa.Rodgers (M.Crosby kick) (10-90, 6:54)	17	7
Bears	4	08:44	D.Mooney 5 yd. pass from J.Fields (C.Santos kick) (10-80, 6:16)	17	14
Packers	4	04:30	Aa.Rodgers 6 vd. run (M.Crosby kick) (7-75, 4:14)	24	14

GREEN BAY PACKERS

	GREEN	DAI	_	AC	NEI	12			
PASSING		ATT	CP	YDS	SK/YD	TD	LG	INT	RTG
Aaron Rodgers		23	17	195	3/26	2	41	0	128.0
TOTAL		23	17	195	3/26	2	41	0	128.0
			_						
RUSHING		1	ATT		DS	AVG		LG	TD
Aaron Jones			13		76	5.8		28	0
AJ Dillon			11		59	5.4		36	0
Aaron Rodgers			7		19	2.7		16	1
TOTAL			31	1	54	5.0		36	1
RECEIVING		1	00	YD	S	AVG		LG	TD
Davante Adams			4	8	19	22.3		41	0
Aaron Jones			4	3	4	8.5		12t	1
Allen Lazard			3	2	7	9.0		13	1
Marcedes Lewis			2	1	7	8.5		9	0
Robert Tonyan			2	1	0	5.0		6	0
Amari Rodgers			1	1	4	14.0		14	0
Josiah Deguara			1		4	4.0		4	0
TOTAL			17	19	15	11.5		41	2
TOP DEFENSE		TO	т	SOLO	AST	S	.K	YDS	INT
De'Vondre Campbe	oll		6	4	2		.0	0.0	
Dean Lowry	-		5	4	1		.0	10.0	-
Rasul Douglas			5	5	0		.0	0.0	-
FIELD GOALS			FGM	/FGA	PE	RCEN	т	RF	SULTS
Mason Crosby				1-1		100.			39G

CHICAG0 (AP) —The Packers (5-1) beat the Bears (3-3) for the 20th time in 23 games counting the playoffs and improved to 22-5 with Rodgers as the starter against Chicago. They also prevented their rivals from tying them for the NFC North lead. Rodgers shook off a sluggish start, throwing a 1-yard touchdown to Allen Lazard in the second quarter and a 12-yarder to Aaron Jones in the third, making it 17-7. Rodgers put away the Bears after Justin Fields threw a 5-yard touchdown to Darnell Mooney, cutting the lead to three with 8:44 left. He scrambled in from the 6 to cap a 75-yard drive, bumping the lead back up to 10. Rodgers finished 17 of 23 for 195 yards and a 128paser rating. Davante Adams caught four passes for 83 yards, including a 41-yarder that helped set up Rodgers' TD scramble. Jones ran for 76 yards and caught four passes for 34. helping the Packers remain unbeaten since a season-opening 38-3 loss to New Orleans in Jacksonville. Mason Crosby made his lone field goal and all three extra points coming off a shaky outing. A week earlier against Cincinnati, he missed three field goals and an extra point before booting the winning 49-yarder in overtime. Fields led the Bears on an 80-yard touchdown wire on their first possession, on jot bo cool off after that. The No. 11 overall draft pick was 16 for 27 for 174 yards with a touchdown and an interception.

1-1

100.0

							24	14
c	HICAGO	BI	EAF	۲S				
PASSING	ATT	CP	YDS	SK/YD	TD	LG	INT	RTG
Justin Fields	27	16	174	4/37	1	21	1	75.2
TOTAL	27	16	174	4/37	1	21	1	75.2
811011110				•				-
RUSHING	A		YD	-	AVG		LG	TD
Khalil Herbert		19	9		5.1		25	1
Justin Fields		6	4		7.2		16	0
Cole Kmet		1		0	0.0		0	0
TOTAL	1	26	14	0	5.4		25	1
RECEIVING	N	n	YDS	:	AVG		LG	TD
Darnell Mooney		5	45		9.0		15	1
Allen Bobinson II		4	53		13.3		20	0
Cole Kmet		4	49		12.3		21	0
Khalil Herbert		2	15	5	7.5		8	0
Marquise Goodwin		1	12	2	12.0		12	0
TOTAL	1	6	174	1 .	10.9		21	1
TOP DEFENSE	TOT	S	OLO	AST	SC	K	YDS	INT
Roquan Smith	12		6	6	0.	0	0.0	0
Eddie Jackson	8		6	2	0.	0	0.0	0
Tashaun Gipson Sr.	5		4	1	0.	0	0.0	0
FIELD GOALS		GM/F	FGA	PER	CENT	Г	RES	ULTS
	No Field G	oals						

Team Statistics	Packers	Bears
First Downs	22	21
3rd-Down Eff. (Made/Att/Pct)	2/8/25%	4/11/36%
4th-Down Eff. (Made/Att/Pct)	1/1/100%	1/2/50%
Total Net Yards	323	277
Total Plays	57	57
Yards Per Play	5.7	4.9
Rushes/Net Yards	31/154	26/140
Net Passing	169	137
Pass Attempts/Completions	23/17	27/16
Had Intercepted	0	1
Sacked/Yards Lost	3/26	4/37
Punts/Average	3/56.0	4/40.3
Penalties/Yards	3/51	7/54
Fumbles/Lost	0/0	1/0
Possession Time	32:17	27:43

TOTAL



WEEK 7

Green Bay Packers 24, Washington Football Team 10 78,219 C Lambeau Field C Oct 24, 2021

7

0

0

7

3



Washington Football Team Green Bay Packers

Wa	ash	ington Foo ⁻	tball Te	am	Starters	Gr	een	Bay Pack	cers Sta	irte	rs
OFFEN	SE		DEFENS	E		OFFEN	SE		DEFENS	SE	
WR	2	D. Brown	DE	99	C. Young	WR	17	D. Adams	DE	94	D. Lowry
WR	13	A. Humphries	DT	94	D. Payne	LT	74	E. Jenkins	NT	97	K. Clark
WR	17	T. McLaurin	DT	93	J. Allen	LG	76	J. Runyan	DE	96	K. Keke
LT	72	C. Leno	DE	90	M. Sweat	C	62	L. Patrick	OLB	52	R. Gary
LG	79	E. Flowers Sr.	OLB	55	C. Holcomb	RG	70	R. Newman	ILB	42	O. Burks
С	73	C. Roullier	MLB	52	J. Davis	RT	77	B. Turner	ILB	59	D. Campbel
RG	71	W. Schweitzer	CB	29	K. Fuller	TE	89	M. Lewis	CB	21	E. Stokes
RT	78	C. Lucas	CB	20	B. McCain	WR	13	A. Lazard	CB	29	R. Douglas
TE	83	R. Seals-Jones	DB	25	B. St-Juste	QB	12	A. Rodgers	S	31	A. Amos
QB	4	T. Heinicke	SS	26	L. Collins	RB	33	A. Jones	S	26	D. Savage
RB	24	A. Gibson	FS	31	K. Curl	TE	85	R. Tonyan	CB	39	C. Sullivan

OFFICIALS: Replay Assistant: Robert Lu, Roternee: Ronald Torbert (62), Umpire: Mark Pellis (131), Down Judge: Kevin Codey (16), Line Judge: Mark Steinkerchner (64), Field Judge: Ryan Dickson (25), Field Judge: Gary Cavaletto (60), Back Judge: Tony Josselyn (67), Replay Official: Saleem Choudhry, Replay Assistant: Meddie Kalegi

SCORING DRIVES

TEAM	QTR	TIME	SCORING PLAY	WAS	GB
Packers	1	07:11	D.Adams 17 yd. pass from Aa.Rodgers (M.Crosby kick) (13-75, 7:49)	0	7
Washington	1	02:26	T.McLaurin 40 yd. pass from T.Heinicke (C.Blewitt kick) (8-83, 4:45)	7	7
Packers	2	00:15	A.Lazard 10 yd. pass from Aa.Rodgers (M.Crosby kick) (9-72, 2:43)	7	14
Packers	3	12:30	R.Tonyan 20 yd. pass from Aa.Rodgers (M.Crosby kick) (3-27, 1:37)	7	21
Packers	4	11:22	M.Crosby 39 yd. Field Goal (9-75, 4:43)	7	24
Washington	4	02:25	C Blewitt 45 vd Field Goal (6-11 3:14)	10	24

WASHINGTON FOOTBALL TEAM

		-						
PASSING	ATT	CP	YDS	SK/YD	TD	LG	INT	RTG
Taylor Heinicke	37	25	268	4/33	1	40t	1	86.3
TOTAL	37	25	268	4/33	1	40t	1	86.3
RUSHING	P	TT			AVG		LG	TD
Taylor Heinicke		10		95	9.5		38	0
Antonio Gibson		14		51	3.6		6	0
DeAndre Carter		1		27	27.0		27	0
J.D. McKissic		4		22	5.5		8	0
TOTAL		29	1	95	6.7		38	0
RECEIVING	N	10	YD		AVG		LG	TD
Terry McLaurin		7	12		17.4		40t	1
Ricky Seals-Jones		6		i1	8.5		14	0
J.D. McKissic		4	3	4	8.5		15	0
Adam Humphries		3	3	6	12.0		17	0
Dax Milne		2	1	6	8.0		13	0
Antonio Gibson		2		5	2.5		5	0
DeAndre Carter		1		4	4.0		4	0
TOTAL	:	25	26	i8 1	10.7		40t	1
TOP DEFENSE	T0	г	SOLO	AST	SC	K	YDS	INT
Landon Collins		7	6	1	0	.0	0.0	0
Cole Holcomb	(6	4	2	0	.0	0.0	0
Kamren Curl	1	6	5	1	0	.0	0.0	0
FIELD GOALS	F	GM/	FGA	PEF	CEN	Т	RES	SULTS
Chris Blewitt			1-2		50.	0	428	3, 45G
TOTAL			1-2		50.	0		

GREEM BAY, Wis. (AP) — Packers OB Aaron Rodgers threw touchdown passes to three receivers and the defense stood tall in the red zone to help the Packers beat Washington 24-10 on Sunday for their sixth consecutive victory. Washington (2-5) tost its third straight despite outgaining Green Bay 430-304 and never punting all day. Washington had five scoreless trips inside Green Bay's 30-yard line, including back-to-back series that ended inside the 5. Before Sunday, Packers opponents had scored touchdowns every time they reached the red zone. Rodgers withstood back trouble and went 27 of 35 for 274 yards with bouchdown passes to Davante Adams, Allen Lazard and Robert Tonyan. Washington's Taylor Heinicke was 25 of 36 for 268 yards with one touchdown and one interception. He also rous the team polening drives, the game remained tied a7 until Green Bay vectors the game interting and score and the team scored touchdowns on their opod with 15 seconds left in the first half on Lazard's 10-yard reception. Green Bay extended the lead early in the third quarter when a turnover set up Rodgers' 20-yard touchdown pass to Tonyan. The touchdown came three plays after Rashan Gary sacked Heinicke and forced a turnbie that Dean Lowry teovered at Washington's 12. Washington then wasted numerous chances to get back into the game. Con a fourth-and-goal sneak attempt from hair ayard away. Heinicke fumbled and couldn't cross the goal line after hashan contex with Ricks Seals-Jones on fourth-and-2 from the 3. Heinicke later got the offense to Green Bay's 12 before Chandon Sullivan intercepted a pass on third-and-8 in the ard zen.

								10	24
	GREEN	BAY	Р	AC	KEF	۲S			
PASSING		ATT	CP	YDS	SK/YD	TD	LG	INT	RTG
Aaron Rodgers		35	27	274	3/27	3	26	0	127.6
TOTAL		35	27	274	3/27	3	26	0	127.6
RUSHING		1	ATT	Y	DS	AVG		LG	TD
Aaron Jones			6		19	3.2		9	0
Aaron Rodgers			2		17	8.5		15	0
Equanimeous St.	Brown		1		13	13.0		13	0
AJ Dillon			3		6	2.0		3	0
Kylin Hill			3		2	0.7		3	0
TOTAL			15		57	3.8		15	0
RECEIVING		1	NO	YE)S	AVG		LG	TD
Davante Adams			6		76	12.7		26	1
Allen Lazard			5		50	12.0		19	1
Aaron Jones			5		20	4.0		10	0
Robert Tonyan			4		53	15.8		25	1
Marcedes Lewis			3	:	31	10.3		17	0
Randall Cobb			3	1	22	7.3		15	0
AJ Dillon			1		2	2.0		2	0
TOTAL			27	2	74	10.1		26	3
TOP DEFENSE		TO	Т	SOLO	AST	S	CK	YDS	INT
De'Vondre Camp	bell	1	4	11	3	0	0.0	0.0	0
Rashan Gary			7	3	4	2	.0	11.0	0
Adrian Amos			6	6	0	0	0.0	0.0	0
FIELD GOALS			FGM	/FGA	PEI	RCEN	Т	RE	SULTS
Mason Crosby				1-2		50.	0	34	B, 39G
TOTAL				1-2		50.	0		

Team Statistics	Washington	Packers
First Downs	25	19
3rd-Down Eff. (Made/Att/Pct)	4/11/36%	6/12/50%
4th-Down Eff. (Made/Att/Pct)	1/4/25%	1/1/100%
Total Net Yards	430	304
Total Plays	70	53
Yards Per Play	6.1	5.7
Rushes/Net Yards	29/195	15/57
Net Passing	235	247
Pass Attempts/Completions	37/25	35/27
Had Intercepted	1	0
Sacked/Yards Lost	4/33	3/27
Punts/Average	0/0.0	3/46.3
Penalties/Yards	4/50	4/36
Fumbles/Lost	4/1	2/1
Possession Time	32:54	27:06



WEEK 8 Green Bay Packers 24, Arizona Cardinals 21

63,696 🔖 State Farm Stadium 🔖 Oct 28, 2021

10

n

7

7

7

0



21

Green Bay Packers Arizona Cardinals

Arizona Cardinals Starters **Green Bay Packers Starters** D. Hopkins Z. Alle WB 19 E. St. Brow D D. Lowr WR WR LT 12 C Kirk пт 07 I Dhilline IT. 74 E Jenkins MT 07 K Clark A. Green D. Humph P. Smith R. Gary 18 OLB C. Jones M. Golden J. Runyan L. Patrick OLB 74 OLB 44 С 62 OLB 52 J. Pugh S. Harlow 16 67 11 D Simm DC 70 P Mouro 51 K Barr C 64 IB 58 J. Hicks BT 77 B. Turner ILB 50 D. Campbel RG 79 J. Jones СВ B. Murphy Jr. M. Wilson TE 89 M. Lewis CB E. Stokes RT 68 K. Beachum CB 20 WR 18 R. Cobb CB 29 R. Douglas TE QB Z. Ertz K. Murray 00 R. Alford B. Baker WF A. Rodge A. Amos D. Savage A. Rodgers 12 26 RB C. Edmonds 34 J. Thompson RB 33 A. Jones CB 30 C. Sullivar

OFFCIALS: Referee: Alex Kamp (55), Umpire: Richard Hall (49), Down Judge: Mike Carr (63), Line Judge: Jeff Bergman (32), Field Judge: John Jenkins (117), Side Judge: Dale Shaw (104), Back Judge: Scott Helverson (33), Replay Official: Mike Chase

SCORING DRIVES

TEAM	QTR	TIME	SCORING PLAY	GB	ARI
Cardinals	1	06:17	C.Edmonds 11 yd. run (M.Prater kick) (7-63, 3:43)	0	7
Packers	2	12:54	A.Jones 2 yd. run (M.Crosby kick) (14-75, 8:23)	7	7
Packers	2	06:24	M.Crosby 21 yd. Field Goal (4-0, 0:19)	10	7
Packers	3	11:37	R.Cobb 2 yd. pass from Aa.Rodgers (M.Crosby kick) (5-14, 2:16)	17	7
Cardinals	3	06:22	J.Conner 2 yd. run (M.Prater kick) (12-81, 5:15)	17	14
Packers	4	14:56	R.Cobb 6 yd. pass from Aa.Rodgers (M.Crosby kick) (12-91, 6:26)	24	14
Cardinals	4	10:45	J.Conner 9 yd. run (M.Prater kick) (11-75, 4:11)	24	21

GREE	N BAY	P	ACI	KER	S			
PASSING	ATT	CP	YDS	SK/YD	TD	LG	INT	RTG
Aaron Rodgers	37	22	184	1/0	2	33	0	90.4
TOTAL	37	22	184	1/0	2	33	0	90.4
RUSHING	4	TT	YD	s	AVG		G	TD
AJ Dillon		16	7	8	4.9		12	0
Aaron Jones		15	F	9	3.9		16	1
Amari Rodgers		1	1	1	11.0		11	0
Aaron Rodgers		2		3	1.5		4	0
TOTAL		34	15	1	4.4		16	1
RECEIVING		10	YD	S	AVG	I	.G	TD
Aaron Jones		7	5	1	7.3		19	0
Juwann Winfree		4	3	0	7.5		12	0
Robert Tonyan		3	4	9	16.3	;	33	0
Randall Cobb		3	1	5	5.0		7	2
Josiah Deguara		2	2	0	10.0		12	0
Equanimeous St. Brown		2	1	2	6.0		7	0
Amari Rodgers		1		7	7.0		7	0
TOTAL	;	22	18	4	8.4	;	33	2
TOP DEFENSE	TO	г	SOLO	AST	SC	K 1	/DS	INT
Rasul Douglas	1	9	9	0	0.	0	0.0	1
De'Vondre Campbell		7	4	3	1.	0	4.0	0
Eric Stokes		6	5	1	0.	0	0.0	0
FIELD GOALS	F	GM	/FGA	PEF	CENT	г	RES	ULTS
Mason Crosby			1-1		100.0)		21G
TOTAL			1-1		100.0)		

GLENDALE, Ariz. (AP) — Rasul Douglas was living the life of an NFL journeyman just a few weeks ago, bouncing between camps and practice squads. Now he's a Thursday night hero for the league's hottest team — at one of his former team's expense. Douglas corralled an interception with 12 seconds left in the fourth quarter that helped the Packers knock off the previously unbeaten Arizona Cardinals 24-21 in a thrilter that featured two of the NFL's tog quarterbacks. The Cardinals looked like they were going to rally to win their eighth straight game but Kyler Murray threw the stunning interception on second-and-goal as the home crowd groaned in disbelief. A.J. Green didn't expect the pass to come his way, never turned around and Douglas was there to snatch the ball in the corner of the end one. Randall Cobb's clutch night was much needed since Green Bay was playing without their two top receivers. Davante Adams and Allen Lazard were put on the resorre/COVID-19 list earlier in the week, but the 31-year-old Cobb responded with two touchdowns that were both tough catches in traffic. Cobb's 6-yard touchdown catch on the first play of the fourth quarter put the Packers up 24-14. He only caught three passes on Thursday, but they were important ones. Green Bay grabbed a 10-7 halttime advantage by making a field goal after Cardinals rookie Rondale Moore mishandled a punt deep in Arizona territory. Early in the third quarter, Murray threw a pass that was deflected by Moore into the hands of Green Bay sherny Black at the Arizona 14. Five plays later, Rodgers found Cobb in the corner of the end zone for a touchdown and 17-7 lead. The Cardinals rookie dub tell just short of the win. Murray finished with 274 yards passing and two intercentions.

	ARIZONA	C/	AR	DIN	IAL	.s			
PASSING	-	ATT	CP	YDS	SK/YE	D TD	LG	INT	RTG
Kyler Murray		33	22	274	2/14	1 0	55	2	67.0
TOTAL		33	22	274	2/14	1 0	55	2	67.0
BUSHING		,	TT	YD	ç	AVG		LG	TD
Chase Edmonds			7	3	-	4.3		111	1
James Conner			5	2		4.3		9t	2
Kyler Murray			5 6	2	-	4.4		91	2
Rondale Moore			2	_		0.5		2	-
			_		1			_	0
TOTAL			20	7	4	3.7		11t	3
RECEIVING		1	10	YDS	S	AVG		LG	TD
A.J. Green			5	50)	10.0		23	0
Christian Kirk			4	40	6	11.5		29	0
Zach Ertz			4	43	2	10.5		20	0
Chase Edmonds			3	39	9	13.0		22	0
Rondale Moore			3	24	4	8.0		9	0
DeAndre Hopkins			2	6	6	33.0		55	0
Antoine Wesley			1	1	7	7.0		7	0
TOTAL		1	22	274	1	12.5		55	0
TOP DEFENSE		TO	г	SOLO	AST	SC	к	YDS	INT
Jordan Hicks		1	-	7	5			0.0	0
Jalen Thompson		1		4	6			0.0	Ű
Budda Baker			7	6	1	0.	-	0.0	0
							_		
FIELD GOALS				/FGA	PE	RCENT	ſ	RES	ULTS
	No F	ield (Goal	S					

Team Statistics	Packers	Cardinals
First Downs	24	22
3rd-Down Eff. (Made/Att/Pct)	6/14/43%	4/10/40%
4th-Down Eff. (Made/Att/Pct)	2/4/50%	2/2/100%
Total Net Yards	335	334
Total Plays	72	55
Yards Per Play	4.7	6.1
Rushes/Net Yards	34/151	20/74
Net Passing	184	260
Pass Attempts/Completions	37/22	33/22
Had Intercepted	0	2
Sacked/Yards Lost	1/0	2/14
Punts/Average	3/51.3	3/55.3
Penalties/Yards	7/60	7/59
Fumbles/Lost	2/0	2/1
Possession Time	37:35	22:25



WEEK 9

Kansas City Chiefs 13, Green Bay Packers 7 73,476 🐵 Arrowhead Stadium 🐵 Nov 7, 2021

0

0

n

7



Green Bay Packers Kansas City Chiefs

DFFRME DFFRME DFFRME DFFRME DFFRME DFFRME WR 10 T.Hill R0 65 F.Curk PF D.Adms DE M LOwny WR 10 T.Mil Boron DT 90 J.Red LT 74 D.Adms DF 97 K.Clark L15 76 D.Rown LDT 95 C.Jonos LG 74 E.Jennyan DLB 57 M.Danna C6 22 LPatrick DLB 58 K.Danna C 62 L.Patrick DLB 52 K.Banes LG 65 T.Smith LB 53 A.Hitchms R1 77 B.Turwar LB 59 D.Campbell RG 65 T.Smith LB 53 A.Hitchms RT 77 B.Turwar LB 59 D.Campbell RG 65 T.Smith LB 53 C.Ward WR 13 A.Lazard <t< th=""><th>Ka</th><th>nsa</th><th>s City Chi</th><th>efs Star</th><th>ter</th><th>S</th><th>Gr</th><th>een</th><th>Bay Pack</th><th>cers Sta</th><th>rte</th><th>rs</th></t<>	Ka	nsa	s City Chi	efs Star	ter	S	Gr	een	Bay Pack	cers Sta	rte	rs
WR 17 M. Handman RDT 90 J. Rend LT 74 E. Jenkins NT 97 K. Clark L1 57 O. Brown LD 55 C. Joses LG 74 E. Jenkins NT 97 K. Clark L6 62 J. Thunky LDE 51 M. Danna C 62 L. Patrick OLB 52 R. Gary C 52 C. Humphry LB 54 N. Bolton RG 70 R. Warman LB 51 K. Barnes R6 65 T. Smith LB 53 A. Hitchens RT 77 B. Tamer LB 50 W. Gary R1 67 L. Niang LB 50 W. Gary TE 89 M. Leared CB 20 K. Kng R1 77 L. Kelse LB 50 W. Gary TE 89 M. Leared CB 20 K. Kng R1 77	OFFEN	SE		DEFENSE			OFFEN	SE		DEFENS	E	
LT S7 0. Brown LDT 95 C. Jones LG 76 J. Bruyny 0.8 91 P. Smith G6 62 J. Thunny LDE 51 M. Dinnay C 62 L. Patrick OLB 91 P. Smith G 62 C. Humphrey LDE 54 M. Bolton RG 70 R. Nevman LLB 51 K. Barnes R1 67 C. Mining LB 53 A. Hichensis RT 77 B. Turner LLB 50 D. Campbell R1 67 C. Nining LB 50 W. Gay TE 89 M. Lewis CB 20 K. Kong R1 77 K. Keie LDB 50 W. Gay TE 89 M. Lewis CB 20 K. Kong R1 77 M. Jonesh LS S. Windig WR 13 A. Lazard CB 20 K. Kong R1 77	WR	10	T. Hill	RDE	55	F. Clark	WR	17	D. Adams	DE	94	D. Lowry
LG 62 J. Thunny LDE 51 M. Danna C 62 L. Patrick OLB 52 R. Gary C 52 C. Humphrey LB 54 N. Bohon RG 70 R. Neumain LB 51 K. Barnes RG 65 T. Smith LB 53 A. Hitchens RT 77 B. Tumer LB 59 D. Campbell RT 6.7 L. Niung LB 50 W. Gary TE 69 M. Lewis CB 20 K. Kng E 8.7 T. Kele LB 53 C. Niund WR 13 A. Lazard CB 20 K. Kng WR 19 J. Gordon RD 38 L. Sneed QB 10 J. Low S 31 A. Annos QB 15 P. Mahomes S2 2. J. TommHill RB 3. A.Jones S 20 N. Snapa	WR	17	M. Hardman	RDT	90	J. Reed	LT	74	E. Jenkins	NT	97	K. Clark
S2 C. Humphrey LB S4 N. Bodton PG 70 R. Nerman LB S1 K. Barnes 66 57 S. Smith LB S3 A. Hildhows R1 77 B. Turmer LLB S0 D. Campbell 71 67 L. Niang LB S0 W. Gay TE 89 M. Lewis CB 20 K. Kongl 72 F. Kele LCB S5 C. Wand WR 13 A. Lazard CB 20 K. Kongl VR 19 J. Cordon RCB 38 L. Smed OB 10 J. Love S 31 A. Ames 81 15 P. Mahores S 2 J. Thornethill R8 33 A. Ames S S S S S S P. Mahores S 23 J. Tomer	.T	57	O. Brown	LDT	95	C. Jones	LG	76	J. Runyan	OLB	91	P. Smith
NB 65 T. Smith LB 53 A. Hubbans FT 77 B. Tunner LB 59 D. Campbell TH 67 L. Miang LB 50 W. Gay TE 69 M. Lewis CB 20 K. King TE 67 T. Keice LCB 35 C. Ward WR 13 A. Lazard CB 29 R. Douglas WR 19 J. Gordon RCB 38 L. Smed OB 0. J. Love S 31 A. Annes 15 P. Malements S 2 J. ThornHill RB 33 A. Jenes S 26 D. Swage	G	62	J. Thuney	LDE	51	M. Danna	С	62	L. Patrick	OLB	52	R. Gary
NT 67 L Nang LB 50 W. Gay TE 89 M. Lewis CB 20 K. Kong E 87 T. Kridep LCB 35 C. Wand WR 13 A. Laxard CB 29 R. Douglas VR 19 J. Gordon RCB 38 L. Smed GB 10 J. Love S 31 A. Amos 81 15 P. Mahomes S 2 J. Thornhull RB 33 A. Jones S 26 D. Swage	;	52	C. Humphrey	LB	54	N. Bolton	RG	70	R. Newman	ILB	51	K. Barnes
E 87 T.Kaka LDB 35 C.Ward WR 13 A.Lazard DB 29 R.Douglas VR 19 J.Gordon RDB 38 L.Sneel DB J.Love S 31 A.Amos 18 15 P.Mahomas S 22 J.Thomhill RB 33 A.Jones S 26 D.Swage	G	65	T. Smith	LB	53	A. Hitchens	RT	77	B. Turner	ILB	59	D. Campbell
IR 19 J. Gordon RCB 38 L. Sneed QB 10 J. Love S 31 A. Annos I8 15 P. Mahomes S 22 J. Thornhill RB 33 A. Jones S 26 D. Savage	IT	67	L. Niang	LB	50	W. Gay	TE	89	M. Lewis	CB	20	K. King
IB 15 P. Mahomes S 22 J. Thornhill RB 33 A. Jones S 26 D. Savage	E	87	T. Kelce	LCB	35	C. Ward	WR	13	A. Lazard	CB	29	R. Douglas
	VR	19	J. Gordon	RCB	38	L. Sneed	QB	10	J. Love	S	31	A. Amos
1B 31 D. Williams S 32 T. Mathieu TE 49 D. Dafney CB 39 C. Sullivan	IB	15	P. Mahomes	S	22	J. Thornhill	RB	33	A. Jones	S	26	D. Savage
	B	31	D. Williams	S	32	T. Mathieu	TE	49	D. Dafney	CB	39	C. Sullivan

OFFICIALS: Referee: Shawn Smith (14), Umpire: Bryan Neale (92), Down Judge: Mark Hittner (28), Line Judge: Michael Dolce (123), Field Judge: Dyrol Prioleau (109), Side Judge: Dave Hawkshaw (107), Back Judge: Dino Pagarelli (105), Replay Official: Mike Wimmer, Replay Assistant: Sebrina Brunson

SCORING DRIVES

TEAM	QTR	TIME	SCORING PLAY	GB	KC
Chiefs	1	05:56	T.Kelce 1 yd. pass from P.Mahomes (H.Butker kick) (15-64, 7:55)	0	7
Chiefs	2	01:51	H.Butker 24 yd. Field Goal (4-4, 0:50)	0	10
Chiefs	2	00:01	H.Butker 55 yd. Field Goal (5-25, 0:26)	0	13
Packers	4	04:54	A.Lazard 20 yd. pass from J.Love (M.Crosby kick) (10-53, 2:57)	7	13

GREEN BAY PACKERS

GREEN	I BAY	P	ACI	KEF	S			
PASSING	ATT	CP	YDS	SK/YD	TD	LG	INT	RTG
Jordan Love	34	19	190	1/11	1	35	1	69.5
TOTAL	34	19	190	1/11	1	35	1	69.5
RUSHING	1	١TT	YD)S	AVG		LG	TD
Aaron Jones		12		53	4.4		9	0
AJ Dillon		8	4	16	5.8		15	0
Jordan Love		5	2	23	4.6		8	0
TOTAL		25	12	22	4.9		15	0
RECEIVING	1	10	YD	S	AVG		LG	TD
Davante Adams		6	4	2	7.0		14	0
AJ Dillon		4	4	4	11.0		21	0
Randall Cobb		3	5	0	16.7		35	0
Marquez Valdes-Scantling		2	- 1	9	9.5		16	0
Josiah Deguara		2	1	6	8.0		11	0
Allen Lazard		1	2	0	20.0	2	20t	1
Marcedes Lewis		1	-	1	-1.0		-1	0
TOTAL		19	19	0 .	10.0		35	1
		_						
TOP DEFENSE	TO	-	SOLO	AST	SC		YDS	INT
Krys Barnes		9	7	2	0.	-	0.0	0
De'Vondre Campbell		7	4	3	0.		0.0	0
Kevin King		7	4	3	0.	0	0.0	0
FIELD GOALS	F	GM/	FGA	PER	CENT		RES	ULTS
Mason Crosby			0-2		0.0		40WI	., 37B
TOTAL			0-2		0.0			

KANSAS CITY, Mo. (AP) - Aaron Rodgers tested positive for COVID-19 earlier this week, forcing the three-time All-Pro to miss his first game since the 2017 season. Jordan Love responded by going 19 of 34 for 190 yards with a touchdown and an interception, both coming in the fourth quarter as the Packers tried to rally from a 13-0 deficit against the defending AFC champs. Love's touchdown pass to Allen Lazard with 4:49 left gave them a chance. But Patrick Mahomes hit Tyreek Hill on third-and-10 near midfield with less than two minutes left for a first down that allowed the Chiefs to run out the clock. Patrick Mahomes was just 20 of 37 for 166 yards -- his fewest in a full game in his career — along with a touchdown pass to Travis Kelce. And while the Chiefs (5-4) managed just 237 yards of total offense, that was enough to edge above .500. The Packers (7-2), who are 6-12-1 that was enough to edge above .sout. The Patkers (r2), who all o f2r1 without Rodgers since 2006, sony managed 301 yards of offense. More than any quarterback or offense, though, the difference in the first half was Green Bay's special teams. Mason Crosby yanked a 40-yard field-goal attempt in the first quarter. He had a 37-yarder blocked in the second period. And when the Packers punted later in the half, one of their downfield blockers accidentally touched the ball with his toe and the Chiefs recovered. eventually turning it into a chip-shot field-goal. The Packers nearly did the same thing when Amari Rodgers mulfed another punt early in the second half. Green Bay finally put together a solid drive early in the fourth quarter, when Love completed seven straight passes. But after back-to-back incompletions, Love threw a pass toward Davante Adams — who was back from his own positive COVID-19 test last week — that was picked off by L'Jarius Sneed near the Kansas City goal line. The Packers scored on their next drive, but the Chiefs made sure it happened too late to matter.

			011		<u> </u>			
PASSING	ATT	CP	YDS	SK/YD	TD	LG	INT	RTG
Patrick Mahomes	37	20	166	1/6	1	25	0	74.8
TOTAL	37	20	166	1/6	1	25	0	74.8
RUSHING	A	TT	YD	S	AVG		LG	TD
Darrel Williams		19	7	'0	3.7		11	0
Derrick Gore		3	1	3	4.3		7	0
Patrick Mahomes		2		-2	-1.0		-1	0
Tyreek Hill		1		-4	-4.0		-4	0
TOTAL		25	7	7	3.1		11	0
RECEIVING	N	0	YD	S I	AVG		LG	TD
Travis Kelce		5	6	8 1	3.6		25	1
Tyreek Hill		4	3	7	9.3		13	0
Jerick McKinnon		3	2	6	8.7		14	0
Mecole Hardman		3	2	0	6.7		9	0
Darrel Williams		3		7	2.3		7	0
Derrick Gore		1		6	6.0		6	0
Demarcus Robinson		1		2	2.0		2	0
TOTAL	2	20	16	6	8.3		25	1
TOP DEFENSE	TOT	r ;	SOLO	AST	SC	K	YDS	INT
Anthony Hitchens	7	7	2	5	0.	0	0.0	0
Charvarius Ward	7	7	5	2	0.	0	0.0	0
L'Jarius Sneed	6	6	3	3	0.	0	0.0	1
FIELD GOALS	F	GM/	FGA	PER	CENT		RES	ULTS
Harrison Butker			2-2		100.0		240	i, 55G
TOTAL			2-2		100.0	1		

KANSAS CITY CHIEFS

Team Statistics	Packers	Chiefs
First Downs	19	14
3rd-Down Eff. (Made/Att/Pct)	2/12/17%	5/14/36%
4th-Down Eff. (Made/Att/Pct)	2/3/67%	1/2/50%
Total Net Yards	301	237
Total Plays	60	63
Yards Per Play	5.0	3.8
Rushes/Net Yards	25/122	25/77
Net Passing	179	160
Pass Attempts/Completions	34/19	37/20
Had Intercepted	1	0
Sacked/Yards Lost	1/11	1/6
Punts/Average	4/54.3	6/56.8
Penalties/Yards	4/19	6/33
Fumbles/Lost	3/1	1/0
Possession Time	31:33	28:27



WEEK 10 Green Bay Packers 17, Seattle Seahawks 0

78,235 © Lambeau Field © Nov 14, 2021

n

n

n

3

0

n

n

14



Se	attl	e Seahawl	ks Start	ers	5	Gr	een	Bay Pack	ers Sta	rte	rs
OFFEN	SE		DEFENSE			OFFEN	SE		DEFENS	E	
WR	14	D. Metcalf	EDGE	94	R. Green	WR	17	D. Adams	DE	94	D. Lowry
LT	76	D. Brown	DE	8	C. Dunlap II	LT	74	E. Jenkins	NT	97	K. Clark
LG	68	D. Lewis	NT	97	P. Ford	LG	76	J. Runyan	OLB	91	P. Smith
С	77	E. Pocic	DT	99	A. Woods	С	62	L. Patrick	OLB	52	R. Gary
RG	66	G. Jackson	MLB	54	B. Wagner	RG	70	R. Newman	ILB	51	K. Barnes
RT	72	B. Shell	OLB	56	J. Brooks	RT	77	B. Turner	ILB	59	D. Campbell
TE	81	G. Everett	LCB	22	T. Brown	TE	89	M. Lewis	CB	21	E. Stokes
TE	89	W. Dissly	LCB	28	U. Amadi	WR	13	A. Lazard	CB	20	K. King
WR	16	T. Lockett	RCB	2	D. Reed	WR	18	R. Cobb	S	31	A. Amos
QB	3	R. Wilson	SS	33	J. Adams	QB	12	A. Rodgers	S	26	D. Savage
RB	41	A. Collins	FS	6	Q. Diggs	RB	33	A. Jones	CB	39	C. Sullivan

OFFICIALS: Referee: Brad Allen (122), Umpire: Bruce Stritesky (102), Down Judge: Danny Short (113), Line Judge: Daniel Gallagher (85), Field Judge: Rick Patterson (15), Side Judge: Boris Cheek (41), Back Judge: Greg Yette (38), Replay Official: Mike Chase, Replay Assistant: Larry Hanson

SCORING DRIVES

TEAM	QTR	TIME	SCORING PLAY	SEA	GB
Packers	2	09:31	M.Crosby 27 yd. Field Goal (14-82, 6:06)	0	3
Packers	4	10:37	A.Dillon 3 yd. run (M.Crosby kick) (11-62, 5:27)	0	10
Packers	4	01:56	A.Dillon 2 vd. run (M.Crosby kick) (10-80, 6:11)	0	17

	SEATTLE	S	EA	HA	WK	S			
PASSING		ATT	CP	YDS	SK/YE) TD	LG	INT	RTG
Russell Wilson		40	20	161	3/28	30	28	2	39.7
TOTAL		40	20	161	3/28	B 0	28	2	39.7
RUSHING		A	TT	YE	S	AVG		LG	TD
Alex Collins			10	4	41	4.1		10	0
Russell Wilson			5	3	32	6.4		12	0
Travis Homer			1		2	2.0		2	0
TOTAL			16	7	75	4.7		12	0
RECEIVING		N	10	YD	-	AVG		LG	TD
Gerald Everett			8		3	7.9		12	0
DK Metcalf			3		6	8.7		18	0
Travis Homer			3	2	3	7.7		9	0
Tyler Lockett			2	2	3	11.5		16	0
Will Dissly			2	2	2	11.0		28	0
Alex Collins			1		8	8.0		8	0
Dee Eskridge			1		4	-4.0		-4	0
TOTAL		- 1	20	16	1	8.1		28	0
TOP DEFENSE		TOT	r :	SOLO	AST	SC	K	YDS	INT
Jordyn Brooks		12	2	8	4	0.	0	0.0	0
Jamal Adams		11	1	7	4	0.	0	0.0	1
Bobby Wagner		8	3	4	4	0.	0	0.0	0
FIELD GOALS			GM/		PER	RCENT	1	RES	ULTS
	No	Field (Goals						

GREEN BAY, Wis, (AP) - Aaron Rodgers was back under center and the Packers got back to winning — a welcome return to normal for Green Bay after a tumultuous couple of weeks. AJ Dillon rushed for two fourth-quarter touchdowns and Green Bay beat the Seattle Seahawks 17-0 on Sunday as Rodgers returned after missing a game with COVID-19. Seather was shuft out for the first time in a decade. A week after his positive test caused him to sit out a 13-7 loss at Kansas City, Rodgers went 23 of 37 for 292 yards and therw an interception in the end zone in the third quarter as the Packers won for the eighth time in their last nine games. Rodgers didn't practice all week and was cleared to play Saturday. Seattle's Russell Wilson also struggled in his return after missing three games with an injury to the middle finger on Inis return arter missing innee games with an injury to the minode innger on his throwing hand that required surgery. He went 20 of 40 for 161 yards with two interceptions. The Seahawks (3-6) wasted two scoring chances when Kevin King and Adrian Amos picked off Wilson passes in the end zone. Green Bay recorded its first shutout since a 22-0 victory over the Buffalo Bills on Sept. 30, 2018. The Seahawks hadn't been shut out since falling 24-0 to the Pittsburgh Steelers on Sept. 18, 2011. Green Bay's 3-0 lead heading into the fourth quarter matched the second-lowest score through three quarters of any NFL game since 2008. With 2020 Pro Bowl running back Aaron Jones sidelined by a knee injury in the second half, Dillon carried the Packers' rushing attack down the stretch to put the game out of reach. On a third-andgoal play from the 3, Dillon ran into Bobby Wagner around the line of scrimmage but essentially carried the six-time All-Pro linebacker into the end zone for his first touchdown run of the season. That extended Green Bay's lead to 10-0 with 10:37 left. Dillon also scored on a 2-yard run with two minutes left, setting up that TD with a 50-yard reception. He finished with 21 carries for 66 yards and two catches for 62 yards.

GREEM	BAY	P	ACI	KEF	s			
PASSING	ATT	CP	YDS	SK/YD	TD	LG	INT	RTG
Aaron Rodgers	37	23	292	1/5	0	50	1	75.5
TOTAL	37	23	292	1/5	0	50	1	75.5
RUSHING	,	ATT	YE)S	AVG		LG	TD
AJ Dillon		21		56	3.1		11	2
Aaron Jones		7	:	25	3.6		6	0
Aaron Rodgers		2		8	4.0		8	0
Patrick Taylor		2		7	3.5		5	0
TOTAL		32	11	06	3.3		11	2
RECEIVING		00	YD	S	AVG		LG	TD
Davante Adams		7	7	8	11.1		34	0
Aaron Jones		4	6	1	15.3		24	0
Randall Cobb		3	2	1	7.0		8	0
AJ Dillon		2	6	2	31.0		50	0
Marcedes Lewis		2	1	0	5.0		7	0
Josiah Deguara		2		9	4.5		5	0
Marquez Valdes-Scantling		1	4	1	41.0		41	0
Allen Lazard		1		6	6.0		6	0
Tyler Davis		1		4	4.0		4	0
TOTAL		23	29	2	12.7		50	0
TOP DEFENSE	TO	т	SOLO	AST	SC	K	YDS	INT
De'Vondre Campbell		5	5	0	0.	0	0.0	0
Krys Barnes		5	4	1	0.	0	0.0	0
Adrian Amos		4	3	1	0.	0	0.0	1
FIELD GOALS	F	GM/	FGA	PER	CENT		RES	ULTS
Mason Crosby			1-2		50.0		42WF	R, 27G
TOTAL			1-2		50.0			

Team Statistics	Seahawks	Packers
First Downs	15	22
3rd-Down Eff. (Made/Att/Pct)	7/15/47%	7/14/50%
4th-Down Eff. (Made/Att/Pct)	0/1/0%	0/1/0%
Total Net Yards	208	393
Total Plays	59	70
Yards Per Play	3.5	5.6
Rushes/Net Yards	16/75	32/106
Net Passing	133	287
Pass Attempts/Completions	40/20	37/23
Had Intercepted	2	1
Sacked/Yards Lost	3/28	1/5
Punts/Average	6/45.7	3/46.7
Penalties/Yards	5/39	3/43
Fumbles/Lost	0/0	1/0
Possession Time	20:51	39:09



WEEK 11

Minnesota Vikings 34, Green Bay Packers 31 66,959 ≽ U.S. Bank Stadium ≽ Nov 21, 2021

3

q

7

7

7

7

14

11



Green Bay Packers Minnesota Vikinos

Minnesota Vikings Starters Green Bay Packers Starters J. Jefferson 95 D. Woni WB D. Adams Q./ D. Lowry WR 10 A Thielen NT 30 A Watts IT. 7.4 E Jenkins MT 07 K Clark A. watts D. Tomlinson E. Griffen C. Darrisaw E. Cleveland J. Runyan L. Patrick LT LG 71 DT 94 97 76 62 95 T. Lancaster P. Smith 72 RE С OLB 91 A. Barr E. Kendricks J. Garvin K. Barnes M. Cole CI 0 55 DC 70 R. Newm B. Turner 52 BG 74 0. Udoh MIB 54 BT 71 ILB 51 RT B. O'Neill T. Conklin LCB P. Peterson TE 89 M. Lewis ILB 59 D. Campbell E. Stokes TE 83 RCB 21 B. Breeland WR 18 R. Cobb CB 21 C. Herndor K. Cousins C. Bynun H. Smith WF M. Valdes-S A. Rodgers CB 20 K. King A. Amos 42 83 12 -Seant QB SS 22 RB 33 D. Cook FS 23 X. Woods RB 28 A. Dillor 26 D. Savage

OFFICIALS: Bet i (83), Umpire: Terry Kill Replay Assistant: Mark ns Jr. (77), Down Judge: Ed Camp (134), Line Judge: Greg Bradley (98), Field Judge: Tom Hill (97), Field Judge: Gary Cavaletto (60), Back Judge: Rich Marti (39). Replay Official: Tyler Cerimeli, R al. D

SCORING DRIVES

TEAM	QTR	TIME	SCORING PLAY	GB	MIN
Packers	1	13:17	M.Crosby 54 yd. Field Goal (5-39, 1:43)	3	0
Vikings	1	09:14	G.Joseph 51 yd. Field Goal (7-42, 4:03)	3	3
Vikings	1	01:48	D.Cook 1 yd. run (kick failed, wr) (6-84, 3:20)	3	9
Vikings	2	07:37	A.Thielen 10 yd. pass from K.Cousins (G.Joseph kick) (7-78, 3:38)	3	16
Packers	2	00:30	J.Deguara 25 yd. pass from A.Rodgers (M.Crosby kick) (9-74, 3:48)	10	16
Vikings	3	08:26	J.Jefferson 9 yd. pass from K.Cousins (G.Joseph kick) (14-75, 6:34)	10	23
Packers	3	03:35	D.Adams 10 yd. pass from A.Rodgers (M.Crosby kick) (7-75, 4:51)	17	23
Packers	4	07:49	D.Adams 18 yd. pass from A.Rodgers (M.Crosby kick) (12-94, 7:02)	24	23
Vikings	4	02:17	J.Jefferson 23 yd. pass from K.Cousins (D.Cook run) (12-79, 5:32)	24	31
Packers	4	02:08	M.Valdes-Scantling 75 yd. pass from A.Rodgers (M.Crosby kick) (1-75, 0:09)	31	31
Vikings	4	00:00	G.Joseph 29 yd. Field Goal (8-64, 2:08)	31	34

GREEN BAY PACKERS

PASSING	ATT	CP	YDS	SK/YD	TD	LG	INT	RTG
Aaron Rodgers	33	23	385	2/13	4	75t	0	148.4
TOTAL	33	23	385	2/13	4	75t	0	148.4
RUSHING	1	١TT	Y	DS	AVG		LG	TD
AJ Dillon		11		53	4.8	3	11	0
Aaron Rodgers		2		21	10.5		18	0
Patrick Taylor		4		11	2.8	3	5	0
Equanimeous St. Brown		1		11	11.0)	11	0
Jordan Love		1		-1	-1.0)	-1	0
TOTAL		19		95	5.0)	18	0
RECEIVING	1	10	YE)S	AVG		LG	TD
Davante Adams		7	1	15	16.4		37	2
AJ Dillon		6	4	14	7.3		13	0
Marquez Valdes-Scantling		4	13	23	30.8		75t	1
Equanimeous St. Brown		2	4	43	21.5		26	0
Josiah Deguara		2		37	18.5		25t	1
Randall Cobb		1		15	15.0		15	0
Dominique Dafney		1		8	8.0		8	0
TOTAL		23	3	85	16.7		75t	4
TOP DEFENSE	TO	т	SOLO	AST	S	СК	YDS	INT
Darnell Savage		7	6	1	0	0.0	0.0	0
De'Vondre Campbell		7	6	1	0	0.0	0.0	0
Preston Smith		6	4	2	2	2.0	23.0	0
FIELD GOALS	F	GM/	FGA	PEF	PERCENT			SULTS
Mason Crosby			1-2		50.0			i, 32LU
TOTAL			1-2		50.	0		

MINNEAPOLIS (AP) - Greg Joseph made a 29-yard field goal as time expired to give the Vikings a 34-31 victory over the Packers in a classic back-and-forth with their division rival. Kirk Cousins passed for 341 yards and three touchdowns to help the Vikings stay a step ahead of Aaron Rodgers for most of the afternoon. Rodgers threw four touchdown passes, all on Green Bay's final four full possessions, excluding a kneel-down to end an on order bay's minin during bosessons, excluding a kief duwn to find the first half. All of those drives covered 74 yards or more. Rodgers finished 23 for 33 for a season-high 385 yards for the Packers (8-3). After missing time earlier to COVID-19, Rodgers was unable to practice much during the week because of a toe injury. Justin Jefferson had eight receptions for 169 yards and two scores for the Vikings, including a third-down catch against rookie Eric Stokes that Cousins delivered for a 23-vard touchdown while being decked on a blitz by Darnell Savage. Dalvin Cook ran in the two-point conversion to make up for an earlier missed extra point by Joseph. On the next play from scrimmage, Rodgers threw a rainbow to Marquez Valdes-Scantling streaking past safety Xavier Woods for a 75-yard score to tie the game just before the two-minute warning. When the Vikings regained the ball, Cousins nearly cost himself the comeback by slightly underthrowing Jefferson, whom Savage darted in front of to intercept the ball. However, replay review overturned the call. Cousins then went 3 for 3 for 51 yards on the next three snaps and Cook - who rushed for 86 yards and a touchdown - ran for one more first down. Then the Vikings kneeled down twice to set up the final kick by Joseph.

	<u>501A</u>							
PASSING	ATT C	P	YDS	SK/YD	TD	LG	INT	RTO
Kirk Cousins	35 2	24	341	2/23	3	56	0	128.4
TOTAL	35 2	24	341	2/23	3	56	0	128.4
RUSHING	AT	т	YE	\$	AVG		LG	TI
Dalvin Cook		2		6	3.9		13	
Alexander Mattison	-	2		5	1.7		3	
Justin Jefferson		3 1		3	3.0		3	
C.J. Ham		1		0	0.0		0	
Kirk Cousins		2		-4	-2.0		-2	
	2			·4 10	-2.0		-2	
TOTAL	2	y	į	IU	3.1		13	
RECEIVING	NC)	YD	S	AVG		LG	TI
Justin Jefferson	8	3	16	9	21.1		56	:
Adam Thielen	8	3	8	2	10.3		26	
Tyler Conklin	3	3	3	5	11.7		15	1
Dalvin Cook	3	3	2	9	9.7		19	1
K.J. Osborn	1		1	9	19.0		19	
Dede Westbrook	1			7	7.0		7	
TOTAL	24	1	34	1	14.2		56	;
TOP DEFENSE	TOT		SOLO	AST		CK	YDS	
Eric Kendricks	11		4	7		0.0	0.0	
Anthony Barr	10		4	6		0.0	0.0	
Xavier Woods	5		5	0	C	0.0	0.0	
FIELD GOALS	FG	iM/	FGA	PEI	RCEN	Т	RE	SULT
Greg Joseph			2-2		100.	0	51	G, 290
TOTAL			2-2		100.	0		
Feam Statistics			Pac	kers		v	likir	nas
rst Downs				21				25
rd-Down Eff. (Made/Att/Pct)			7/1	1/64%			9/13/	
th-Down Eff. (Made/Att/Pct)			.,	0/0/0%			0/0	0/0%
otal Net Yards				467		408		
otal Plays		54				66		
ards Per Play				8.6	5			6.2
ushes/Net Yards				19/95	i		2	9/90
et Passing				372				318
ass Attempts/Completions				33/23			3	5/24
ad Intercepted				0				0
acked/Yards Lost				2/13	3			2/23

MINNESOTA VIKINGS

Punts/Average

Fumbles/Lost

Penalties/Yards

Possession Time

3/41.7

3/25 2/0 31:01

2/51.0

8/92

28:59

1/0



WEEK 12 Green Bay Packers 36, Los Angeles Rams 28

77,948 🔄 Lambeau Field 💿 Nov 28, 2021

0

7

17

13



36

Los Angeles Rams Green Bay Packers

Los Angeles Rams Starters **Green Bay Packers Starters** O. Beckhan DE 0.4 A. Robinson WB D. Adam: 94 D. Lowry WR WR TE K. Clark 10 C Kunn MT 91 G Gaines IT. 72 Y Niiman MT 07 V. Jefferson T. Higbee A. Donald V. Miller OLE 12 99 J. Runyan L. Patrick P. Smith R. Gary 89 OLB 40 С 62 OLB 52 L. Floyd T. Reeder K. Barnes D. Campbe A Mibitworth 54 DC 70 P Mouro II B D. Edwards IG 73 ILB 51 BT 77 B. Turner ILB 59 B. Allen ILB 59 E. Jones TE 89 M. Lewis CB E. Stokes RG 63 A. Corbett LCB 82 D. Williams WR 83 M. Valdes-Scantling CB 29 R. Douglas DT 70 R. Havenstei M. Stafford RCB J. Rams J. Fuller OR . Rodg D. Savage QB RB 26 185 RB 27 D. Henderson Jr FS 24 T. Rapp TE 49 D. Dafney CB 39 C. Sulliva

OFFICIALS: Referee: Craig Wrolstad (4), Umpire: Steve Woods (54), Down Judge: Jim Melio (48), Line Judge: Tripp Sutter (37), Field Judge: Greg Gautraux (80), Side Judge: Jeff Lamberth (21), Back Judge: Grantis Bell (27), Replay Official: Kevin Stine, Replay Assistant: Gavin Anderson

SCORING DRIVES

TEAM	QTR	TIME	SCORING PLAY	LAR	GB
Packers	1	02:11	A.Rodgers 1 yd. run (M.Crosby kick) (3-6, 1:31)	0	7
Packers	2	13:29	M.Crosby 45 yd. Field Goal (4-3, 1:53)	0	10
Rams	2	12:42	V.Jefferson 79 yd. pass from M.Stafford (M.Gay kick) (3-81, 0:47)	7	10
Packers	2	09:40	M.Crosby 28 yd. Field Goal (7-66, 3:02)	7	13
Rams	2	07:20	M.Gay 36 yd. Field Goal (4-7, 0:53)	10	13
Packers	2	04:21	R.Cobb 7 yd. pass from A.Rodgers (M.Crosby kick) (6-89, 2:59)	10	20
Rams	2	01:28	D.Henderson 6 yd. pass from M.Stafford (M.Gay kick) (8-75, 2:53)	17	20
Packers	3	07:18	A.Dillon 5 yd. pass from A.Rodgers (M.Crosby kick) (13-75, 7:42)	17	27
Packers	3	02:28	M.Crosby 29 yd. Field Goal (6-16, 2:19)	17	30
Packers	3	02:01	R.Douglas 33 yd. interception return (pass failed)	17	36
Rams	4	14:52	O.Beckham 54 yd. pass from M.Stafford (M.Stafford-C.Kupp pass) (7-80, 2:00)	23	36
Rams	4	00:18	M.Gay 39 yd. Field Goal (11-47, 2:47)	28	36

LOS ANGELES RAMS

PASSING	ATT	CP	YDS	SK/YD	TD	LG	INT	RTG
Matthew Stafford	38	21	302	2/17	3	79t	1	96.6
Cooper Kupp	1	0	0	0/0	0	0	0	39.6
TOTAL	39	21	302	2/17	3	79t	1	94.2
RUSHING	A	TT	YE	IS I	AVG		LG	TD
Darrell Henderson Jr.		16		55	3.4		7	0
Sony Michel		3		14	4.7		7	0
Matthew Stafford		1		-1	-1.0		-1	0
TOTAL		20	(58	3.4		7	0
RECEIVING	N	10	YD	S A	WG		LG	TD
Cooper Kupp		7	9	61	3.7		22	0
Odell Beckham		5		81 16.2		54t		1
Darrell Henderson Jr.		4	1	8	4.5	7		1
Van Jefferson		3	9	3 3	1.0	.0 79t		1
Sony Michel		1	1	1 1	1.0		11	0
Tyler Higbee		1		3	3.0		3	0
TOTAL	:	21	30	2 1	4.4	1	79t	3
TOP DEFENSE	TO.	r :	SOLO	AST	SC	K	YDS	INT
Troy Reeder	1		6	7	0.		0.0	0
Darious Williams			7	0	0.		0.0	0
Greg Gaines		7	5	2	1	0	0.0	0

Greg Games	/ :	5 2 1.0	0.0 0
FIELD GOALS Matt Gay TOTAL	FGM/FGA 2-2 2-2	PERCENT 100.0 100.0	RESULTS 36G, 39G

GREEN BAY, Wis (AP) — Aaron Rodgners ian't letting his toe injury lower his expectations even as it limits his practice time. Rodgers three two touchdown passes and also ran for a score in the Green Bay Packers' 36-28 victory over the Los Angeles Rams on Sunday. Rodgers went 28 of 45 for 307 yards as the Packers bounced back from a loss at Minnesota. The reigning MVP threw touchdown passes of 7 yards to Randall Cobb and 5 yards to AJ Dilon. Green Bay (9-3) has never lost consecutive games within the same season during Matt LaFleur's three-year coaching tenure. The Packers bed into their off were with a 34-game lead over Minnesota (7-6) in the NFC North. Matthew Stafford went 21 of 38 for 302 yards with three touchdown passes. Odell Beckham Jr. had five catches for 61 yards to Lag and touchdown in his second game as a Ram. Rodgers opened the scoring and put the Packers head for good with a 1-yard touchdown to cap a drive that began at the Rams 6-yard line. Green Bay's Rashan Gary, coming back from an elbow injury that sidelined thim last week, sacked Stafford and hit the quartentack selbow to cause a fumble that Preston Smith recovered to give the Packers first-and-goal. Later in the third, Rasul Douglas made it 36-17 y stepping in front of Istiford's pass to NEI receiving leader Coropt

	GREEN	BAY	P/	ACI	KER	S			
PASSING		ATT	CP	YDS	SK/YD	TD	LG	INT	RTG
Aaron Rodgers		45	28	307	1/0	2	54	0	97.2
TOTAL		45	28	307	1/0	2	54	0	97.2

0

16

11

n

RUSHING	ATT	YDS	1	AVG	LG	TD
AJ Dillon	20	69	1	3.5	8	0
Aaron Jones	10	23		2.3	8	0
Aaron Rodgers	2	0		0.0	1t	1
TOTAL	32	92		2.9	8	1
RECEIVING	NO	YDS	1	AVG	LG	TD
Davante Adams	8	104	1	3.0	43	0
AJ Dillon	5	21		4.2	8	1
Randall Cobb	4	95	2	3.8	54	1
Marquez Valdes-Scantling	4	50	1	2.5	28	0
Allen Lazard	2	13		6.5	7	0
Josiah Deguara	2	13		6.5	12	0
Marcedes Lewis	2	4		2.0	2	0
Equanimeous St. Brown	1	7		7.0	7	0
TOTAL	28	307	1	1.0	54	2
TOP DEFENSE	TOT	SOLO	AST	SCK	YDS	INT
Krys Barnes	9	7	2	0.0	0.0	0
Kenny Clark	6	3	3	1.0	8.0	0
Rasul Douglas	5	3	2	0.0	0.0	1
FIFLD GOALS	EGM/EGA	BES	III TS			

FIELD GOALS	FGM/FGA PEI	RCENT	RESULTS
Mason Crosby	3-4	75.0	45G, 28G, 29G, 42LU
TOTAL	3-4	75.0	

Team Statistics	Rams	Packers
First Downs	15	21
3rd-Down Eff. (Made/Att/Pct)	4/13/31%	7/19/37%
4th-Down Eff. (Made/Att/Pct)	0/1/0%	2/2/100%
Total Net Yards	353	399
Total Plays	61	78
Yards Per Play	5.8	5.1
Rushes/Net Yards	20/68	32/92
Net Passing	285	307
Pass Attempts/Completions	39/21	45/28
Had Intercepted	1	0
Sacked/Yards Lost	2/17	1/0
Punts/Average	5/41.0	5/42.4
Penalties/Yards	4/30	3/32
Fumbles/Lost	2/2	3/1
Possession Time	20:20	39:40



WEEK 14 Green Bay Packers 45, Chicago Bears 30 78,273 C Lambeau Field C Dec 12, 2021

3

n

24

21



0

17

3

Chicago Bears Green Bay Packers

Ch	ica	igo Bears S	tarters			G	ree	n Bay Packe	rs Starl	ers	5
OFFEN	SE		DEFENSE			OFFE	NSE		DEFENS	E	
WR	12	A. Robinson II	DE	98	B. Nichols	WR	17	D. Adams	DE	94	D. Lowry
LT	71	J. Peters	DT	90	A. Blackson	LT	73	Y. Nijman	NT	97	K. Clark
LG	65	C. Whitehair	OLB	55	B. Irvin	LG	76	J. Runyan	DE	96	K. Keke
С	67	S. Mustipher	ILB	44	A. Ogletree	C	62	L. Patrick	OLB	91	P. Smith
RG	68	J. Daniels	ILB	58	R. Smith	RG	70	R. Newman	OLB	52	R. Gary
RT	75	L. Borom	OLB	94	R. Quinn	RT	77	B. Turner	ILB	59	D. Campbell
TE	85	C. Kmet	CB	33	J. Johnson	TE	89	M. Lewis	CB	21	E. Stokes
TE	18	J. James	S	38	T. Gipson Sr.	WR	83	M. Valdes-Scantling	CB	29	R. Douglas
TE	80	J. Graham	S	4	E. Jackson	WR	13	A. Lazard	S	31	A. Amos
QB	1	J. Fields	CB	25	A. Burns	QB	12	A. Rodgers	S	26	D. Savage
RB	32	D. Montgomery	Nickel	21	X. Crawford	RB	33	A. Jones	CB	39	C. Sullivan

OFFICIALS: Relense: Ronald Torbert (62), Umpire: Mark Pellis (131), Down Judge: Knith Codey (16), Line Judge: Mark Steinkerchner (84), Field Judge: Ryan Dickson (25), Side Judge: Knith Washington (7), Back Judge: Tony Jossellyn (67), Replay Official: Salem Choudhy, Replay Asistant. Meddie Kalegi

SCORING DRIVES

TEAM	QTR	TIME	SCORING PLAY	CHI	GB
Bears	1	04:21	C.Santos 23 yd. Field Goal (10-39, 4:47)	3	0
Bears	2	11:09	J.Grant 46 yd. pass from J.Fields (C.Santos kick) (6-89, 3:41)	10	0
Packers	2	06:02	A.Lazard 2 yd. pass from A.Rodgers (M.Crosby kick) (11-75, 5:07)	10	7
Packers	2	04:59	R.Douglas 55 yd. interception return (M.Crosby kick)	10	14
Bears	2	03:21	D.Byrd 54 yd. pass from J.Fields (C.Santos kick) (3-60, 1:38)	17	14
Bears	2	01:32	J.Grant 97 yd. punt return (C.Santos kick)	24	14
Packers	2	00:44	D.Adams 38 yd. pass from A.Rodgers (M.Crosby kick) (4-75, 0:48)	24	21
Bears	2	00:00	C.Santos 44 yd. Field Goal (6-32, 0:44)	27	21
Packers	3	09:24	A.Jones 3 yd. run (M.Crosby kick) (9-75, 5:36)	27	28
Packers	3	08:24	A.Jones 23 yd. pass from A.Rodgers (M.Crosby kick) (1-23, 0:08)	27	35
Packers	3	02:52	M.Crosby 20 yd. Field Goal (7-46, 3:45)	27	38
Packers	4	04:33	D.Adams 3 yd. pass from A.Rodgers (M.Crosby kick) (13-71, 8:38)	27	45
Bears	4	01:22	C.Santos 43 yd. Field Goal (10-54, 3:11)	30	45

CHICAGO BEARS

PASSING

Justin Fields	33	18	224	2/14	2	54t	2	70.8
TOTAL	33	18	224	2/14	2	54t	2	70.8
RUSHING		TT	YDS		AVG	LG		TD
Justin Fields	A	9	74		8.2	20		0
David Montgomery		10	42		4.2	20		0
Damien Williams		2	13		6.5			0
Jakeem Grant Sr.		1	5		5.0		5	0
Khalil Herbert		1	3		3.0	3	3	0
TOTAL		23	137	'	6.0	20)	0
RECEIVING	N	10	YDS	ŀ	WG	LC	ì	TD
David Montgomery		6	39		6.5	13	3	0
Cole Kmet		3	17		5.7	6		0
Damiere Byrd		2	76	3	8.0	54	t	1
Allen Robinson II		2	14		7.0	8	3	0
Jimmy Graham		2	9		4.5	6		0
Jakeem Grant Sr.		1	46	4	6.0	46	t	1
Darnell Mooney		1	19	1	9.0	19	9	0
Damien Williams		1	4		4.0	4	1	0
TOTAL	1	18	224	1	2.4	54	t	2
TOP DEFENSE	TO	T S	SOLO	AST	SC	K YI	S	INT
Artie Burns	9	9	6	3	0.	.0 0	.0	0
Eddie Jackson	9	9	7	2	0.	.0 0	0.0	0
Roquan Smith	9	9	4	5	0	.0 0	.0	0
FIELD GOALS	FG	M/FO	GA P	ERCEN	IT	I	RES	ULTS
Cairo Santos			-3	100		23G, 4	44G	i, 43G
TOTAL		3	-3	100	.0			

GREEN BAY, Wis (AP) — After an extraordinary second quarter in which the Green Bay Packers and Chicago Bears exchanged body blows, the NFL's oldest rivally returned to normal, with Aaron Rodgers once again delivering a knockout punch. Rodgers threw for 341 yards and four touchdowns to continue his mastery of the Bears as the Packers won 45-30 on Sunday night. The reigning MVP went 29 of 37, throwing two TD passes to Davante Adams and one each to Allen Lazard and Aaron Jones. Rodgers has 61 career touchdown passes against the Bears, the most all-time against. Chicago and one more than his predecessor, Brett Favre. The Packers trailed 27-21 at haftime but scored the first 24 points of the second half. The Packers are 23-5 against the Bears in games Rodgers had started. Chicago led after a wild second quarter that featured a combined 45 points, the fourth time since 1991 that teams have combined to score at least that many points in a quarter. But the Bears couldn't keep it up. Spurred by a haftime talk from Preston Smith, the Packers shut down Chicago the rest of the way. The Bears' only second-half points care on Cairo Santos' field goal with 1:22 left. Chicago's Justin Fields went 18 of 33 for 224 yards with two touchdown passes, but he Bas threw two interceptions and lost a fumble. Jakeem Grant scored twice for the Bears, including a 97-yard put netrum.

PASSING	ATT	CP	YDS	SK/YD	TD	LG	INT	RTG
Aaron Rodgers	37	29	341	3/21	4	38t	0	141.1
TOTAL	37	29	341	3/21	4	38t	0	141.1
RUSHING	1	ATT	Y	DS	AVG		LG	TD
AJ Dillon		15		71	4.7	7	11	0
Aaron Jones		5		35	7.0)	15	1
Allen Lazard		1		14	14.0)	14	0
Aaron Rodgers		1		0	0.0)	0	0
Kurt Benkert		2		-1	-0.5	5	0	0
TOTAL		24	1	19	5.0)	15	1
RECEIVING		10	YE		AVG		LG	TD
Davante Adams		10	13	21	12.1		38t	2
Allen Lazard		6			12.5		32	1
Marcedes Lewis		4	1	51	12.8		20	0
Josiah Deguara		3		44	14.7		25	0
Aaron Jones		3			10.0		23t	1
Marquez Valdes-Scantling		3	1	20	6.7		8	0
TOTAL		29	34	41	11.8		38t	4
TOP DEFENSE	TO	Т	SOLO	AST	S	СК	YDS	INT
De'Vondre Campbell	1	6	9	7	(D.O	0.0	0
Krys Barnes		5	3	2	(D.O	0.0	0
Adrian Amos		4	3	1	(0.0	0.0	0
FIELD GOALS	1	FGM	/FGA	PEI	RCEN	IT	RE	SULTS
Mason Crosby			1-1		100	.0		20G
TOTAL			1-1		100.	.0		
· · · · · · · · · · · · · · · · · · ·								

GREEN BAY PACKERS

Team Statistics	Bears	Packers
First Downs	16	27
3rd-Down Eff. (Made/Att/Pct)	5/13/38%	4/10/40%
4th-Down Eff. (Made/Att/Pct)	0/1/0%	1/1/100%
Total Net Yards	347	439
Total Plays	58	64
Yards Per Play	6.0	6.9
Rushes/Net Yards	23/137	24/119
Net Passing	210	320
Pass Attempts/Completions	33/18	37/29
Had Intercepted	2	0
Sacked/Yards Lost	2/14	3/21
Punts/Average	4/46.3	4/42.8
Penalties/Yards	7/41	3/30
Fumbles/Lost	2/1	1/0
Possession Time	25:00	35:00



WEEK 15 Green Bay Packers 31, Baltimore Ravens 30 70,815 A M&T Bank Stadium A Dec 19, 2021

n

14

7

3

10

13



30

Green Bay Packers Baltimore Ravens

Ва	ltir	nore Ravens	Start	ers	5	G	iree	n Bay Pack	ers Sta	rte	rs
FFEN	SE		DEFENSE			OFF	ENSE		DEFENS	E	
WR	5	M. Brown	NT	98	B. Williams	WR	17	D. Adams	DE	94	D. Lowry
LT	78	A. Villanueva	DE	92	J. Madubuike	LT	73	Y. Nijman	NT	95	T. Lancast
LG	66	B. Cleveland	RUSH	50	J. Houston	LG	76	J. Runyan	DE	96	K. Keke
C	77	B. Bozeman	MLB	56	J. Bynes	C	62	L. Patrick	OLB	91	P. Smith
LG	70	K. Zeitler	WLB	6	P. Queen	RG	70	R. Newman	OLB	52	R. Gary
RT	74	T. Phillips	SAM	54	T. Bowser	RT	79	D. Kelly	ILB	51	K. Barnes
TE	86	N. Boyle	SS	26	G. Stone	TE	89	M. Lewis	ILB	59	D. Campbe
TE	85	E. Tomlinson	FS	21	B. Stephens	WR	13	A. Lazard	CB	21	E. Stokes
QB	2	T. Huntley	CB	25	T. Young	QB	12	A. Rodgers	CB	29	R. Douglas
RB	28	L. Murray	CB	23	A. Averett	RB	33	A. Jones	S	31	A. Amos
WR	13	D. Duvernay	DB	41	A. Levine Sr.	TE	81	J. Deguara	S	26	D. Savage

OFFICIALS: Referee: Brad Allen (122), Umpire: Bruce Stritesky (102), Down Judge: Danny Short (113), Line Judge: Daniel Gallagher (85), Field Judge: Rick Patterson (15), Side Judge: Boris Cheek (41), Back Judge: Greg Yette (38), Reptay Official: Mark Butterworth, Reptay Assistant. Larry Hanson

SCORING DRIVES

TEAM	QTR	TIME	SCORING PLAY	GB	BAL
Ravens	1	02:33	M.Andrews 8 yd. pass from T.Huntley (J.Tucker kick) (7-45, 3:32)	0	7
Packers	2	12:50	A.Dillon 2 yd. run (M.Crosby kick) (8-84, 4:43)	7	7
Ravens	2	07:11	M.Andrews 9 yd. pass from T.Huntley (J.Tucker kick) (11-73, 5:39)	7	14
Packers	2	01:09	D.Adams 3 yd. pass from A.Rodgers (M.Crosby kick) (11-77, 6:02)	14	14
Packers	3	07:40	A.Jones 9 yd. pass from A.Rodgers (M.Crosby kick) (13-80, 7:20)	21	14
Ravens	3	03:20	J.Tucker 38 yd. Field Goal (9-55, 4:20)	21	17
Packers	4	12:54	M.Valdes-Scantling 11 yd. pass from A.Rodgers (M.Crosby kick) (11-88, 5:26)	28	17
Packers	4	09:26	M.Crosby 29 yd. Field Goal (5-18, 2:30)	31	17
Ravens	4	04:47	T.Huntley 3 yd. run (J.Tucker kick) (12-75, 4:39)	31	24
Ravens	4	00:42	T.Huntley 8 yd. run (pass failed) (7-49, 1:42)	31	30

GREEN BAY PACKERS

						_	_	_
PASSING	ATT	CP	YDS	SK/YD	TD	LG	INT	RTG
Aaron Rodgers	31	23	268	3/18	3	31	0	132.2
TOTAL	31	23	268	3/18	3	31	0	132.2
RUSHING	1	ATT		DS	AVG		LG	TD
Aaron Jones		13		58	4.5		11	0
AJ Dillon		7		22	3.1		6	1
Aaron Rodgers		4		11	2.8		8	0
Allen Lazard		1		5	5.0		5	0
TOTAL		25		96	3.8		11	1
RECEIVING		NO	YE)S	AVG		LG	TD
Davante Adams		6	4	14	7.3		16	1
Marquez Valdes-Scantling		5	9	98	19.6		31	1
Marcedes Lewis		3	4	40	13.3		23	0
Josiah Deguara		3		16	5.3		9	0
Allen Lazard		2	2	23	11.5		17	0
Aaron Jones		2		12	6.0		9t	1
Tyler Davis		1	2	22	22.0		22	0
AJ Dillon		1		13	13.0		13	0
TOTAL		23	20	58	11.7		31	3
TOP DEFENSE	то	т	SOLO	AST	S	к	YDS	INT
De'Vondre Campbell	1	0	5	5	1	.0	4.0	0
Adrian Amos		8	7	1	0	.0	0.0	0
Rasul Douglas		8	8	0	C	.0	0.0	0
FIELD GOALS		FGM	/FGA	PE	RCEN	т	RE	SULTS
Mason Crosby			1-1		100.	0		29G
TOTAL			1-1		100.	0		

BALTIMORE (AP) — Aaron Rodgers tied Brett Favre for a major franchise record, and the Green Bay Packers won the NFC North. Rodgers threw three touchdown passes — tying Favre on Green Bay's career list — and the Packers became the first team this season to clinch a division title when they beat Baltimore 31-30 on Sunday. Green Bay nearly squadered a 14-point lead in the final quarter but held on when the Ravens missed a two-point conversion in the final minut. The Packers have won the NFC North three straight seasons. With Lamar Jackson out with a sprained ankle, Tyler Huntley nearly led Baltimore (8-6) all the way back from a 31-17 deficit. His 8-yard touchdowr run with 42 seconds left pulled the Ravens within one, but Huntley's two-point conversion in two Green Bay stopped on a third-down incompletion, but minimal contact by Kevon Seymour was enough for a pass-interference flag. Rodgers found Aron Bay stopped on a third-down on the next play. The Ravens to Marquez' Valdes-Scantling. That was Rodgers' 442 nd touchdown for XB yards touchdown for 3 buchdowns without an interception over his last four games and dired rapear the slightest bit limited by his toe injury.

PASSING	ATT	CP	YDS	SK/YD	TD	LG	INT	RTG
Tyler Huntley	40	28	215	1/4	2	43	0	99.5
TOTAL	40	28	215	1/4	2	43	0	99.5
RUSHING	1	ATT	YI	DS .	AVG		LG	TD
Tyler Huntley		13		73	5.6		15	2
Latavius Murray		7		48	6.9		16	0
Devonta Freeman		6	1	22	3.7		7	0
TOTAL		26	1	43	5.5		16	2
RECEIVING	1	00	YD	S I	AVG		LG	TD
Mark Andrews		10	13	6	13.6		43	2
Marquise Brown		10	4	3	4.3		7	0
Devin Duvernay		3	1	3	4.3		7	0
James Proche II		1		8	8.0		8	0
Rashod Bateman		1		5	5.0		5	0
Tylan Wallace		1		5	5.0		5	0
Latavius Murray		1		3	3.0		3	0
Devonta Freeman		1		2	2.0		2	0
TOTAL		28	21	5	7.7		43	2
TOP DEFENSE	TO	Т	SOLO	AST	SC	K	YDS	INT
Patrick Queen	1	3	11	2	0	0	0.0	0
Josh Bynes		8	5	3	1.	0	0.0	0
Geno Stone		7	3	4	0	0	0.0	0
FIELD GOALS		FGM/	/FGA	PER	CEN	Г	RES	ULTS
Justin Tucker			1-1		100.0)		38G
TOTAL			1-1		100.0)		

BALTIMORE RAVENS

Team Statistics	Packers	Ravens
First Downs	26	24
3rd-Down Eff. (Made/Att/Pct)	5/9/56%	7/13/54%
4th-Down Eff. (Made/Att/Pct)	0/0/0%	2/4/50%
Total Net Yards	346	354
Total Plays	59	67
Yards Per Play	5.9	5.3
Rushes/Net Yards	25/96	26/143
Net Passing	250	211
Pass Attempts/Completions	31/23	40/28
Had Intercepted	0	0
Sacked/Yards Lost	3/18	1/4
Punts/Average	3/48.7	1/42.0
Penalties/Yards	8/76	8/56
Fumbles/Lost	0/0	0/0
Possession Time	31:10	28:50



WEEK 16 Green Bay Packers 24, Cleveland Browns 22 77,901 🔄 Lambeau Field 💿 Dec 25, 2021



								6	3		7	- 22
Gn	een Ba	ly Packers						14	3		0	- 24
Cle	eve	eland Browns	Sta	rte	ers	Gre	een	Bay Pa	ckers	Sta	rte	rs
OFFEN	SE		DEFENSI			OFFENS	E			DEFENS	E	
WR	82	R. Higgins	DE	94	P. Gustin	WR	17	D. Adams		DE	94	D. Lowry
WR	11	D. Peoples-Jones	DE	95	M. Garrett	LT	73	Y. Nijman		NT	97	K. Clark
WR	80	J. Landry	DT	92	S. Day	LG	76	J. Runyan		OLB	91	P. Smith
LT	75	J. Bitonio	DT	97	M. Jackson	C	62	L. Patrick		OLB	52	R. Gary
LG	68	M. Dunn	WILL	28	J. Owusu-Koramoah	RG	70	R. Newman		ILB	51	K. Barnes
C	53	N. Harris	MIKE	4	A. Walker Jr.	RT	79	D. Kelly		ILB	59	D. Campbell
RG	77	W. Teller	CB	21	D. Ward	TE	89	M. Lewis		CB	21	E. Stokes
RT	62	B. Hance	CB	26	G. Williams	WR	13	A. Lazard		CB	29	R. Douglas
TE	81	A. Hooper	FS	39	R. LeCounte III	WR	19	E. St. Brown		S	31	A. Amos
QB	6	B. Mayfield	S	22	G. Delpit	QB	12	A. Rodgers		S	26	D. Savage
RB	24	N. Chubb	DB	36	M. Stewart Jr.	RB	33	A. Jones		CB	39	C. Sullivan

OFFICIALS: Reteree: Alex Kemp (55), Umpire: Richard Hall (49), Down Judge: Mike Carr (63), Line Judge: Jeff Bergman (32), Field Judge: John Jenkins (117), Side Judge: Dale Shaw (104), Back Judge: Scott Helverson (33), Realay Official: Mike Chase, Realay Assistant: Durwood Manley

SCORING DRIVES

TEAM	QTR	TIME	SCORING PLAY	CLE	GB
Browns	1	12:21	N.Chubb 1 yd. run (kick failed, wr) (5-75, 2:39)	6	0
Packers	1	05:19	A.Lazard 11 yd. pass from A.Rodgers (M.Crosby kick) (5-53, 3:24)	6	7
Packers	2	10:47	D.Adams 9 yd. pass from A.Rodgers (M.Crosby kick) (10-78, 4:48)	6	14
Browns	2	07:03	H.Bryant 1 yd. pass from B.Mayfield (pass failed) (6-70, 3:44)	12	14
Packers	2	00:12	D.Adams 1 yd. pass from A.Rodgers (M.Crosby kick) (9-49, 1:39)	12	21
Packers	3	09:12	M.Crosby 32 yd. Field Goal (11-76, 5:48)	12	24
Browns	3	01:07	C.Naggar 37 yd. Field Goal (14-66, 8:05)	15	24
Browns	4	04:31	A.Schwartz 5 yd. pass from B.Mayfield (C.Naggar kick) (8-76, 2:10)	22	24

Browns	4	04.51	A.SCI	wart	z o ya. p	Jass In	лп в.	maynei	ı (c.wagę
	CL	EVEL	AND	E	RO	WN	S		
PASSING			ATT	CP	YDS	SK/YD	TD	LG IN	T RTG
Baker Mayfield			36	21	222	5/33	2	40	4 55.3
TOTAL			36	21	222	5/33	2	40	4 55.3
RUSHING			F	ATT	YD	S.	AVG	LG	TD
Nick Chubb				17	12	6	7.4	27	1
D'Ernest Johnson				4	5	8	14.5	30	0
Anthony Schwartz				2	2	4	12.0	13	0
Baker Mayfield				2	1	1	5.5	12	0
TOTAL				25	21	9	8.8	30	1
RECEIVING				0	YDS	6	AVG	LG	TD
Rashard Higgins				5	58	3 .	11.6	16	0
Jarvis Landry				4	55	; ·	13.8	24	0
Nick Chubb				3	58	3 .	19.3	40	0
Austin Hooper				3	26	6	8.7	11	0
Andy Janovich				2	6	6	3.0	3	0
D'Ernest Johnson				1	8	3	8.0	8	0
Anthony Schwartz				1	5	i i	5.0	5t	1
Donovan Peoples-	Jones			1	5	5	5.0	5	0
Harrison Bryant				1	1		1.0	1t	1
TOTAL			;	21	222	2 1	10.6	40	2
TOP DEFENSE			T0	т	SOLO	AST	SC	K YD	S INT
M.J. Stewart Jr.			10		9	1	0.		
Anthony Walker J	r.			9	3	6	0.		
Grant Delpit			(6	4	2	0.	0 0.	0 0

Grant Delpit	6	4	2	0.0	0.0	0
FIELD GOALS	FGM/I	GA	PER	ENT	RESU	LTS
Chris Naggar		1-1	1	00.0		37G
TOTAL		1-1	1	00.0		

GREEN BAY, Wis. (AP) — Aaron Rodgers surpassed Brett Favre to become Green Bay's all-time leader in touchdown passes, and the Packers intercepted Baker Mayfield four times in a 24-22 victory over the Cleveland Browns on Saturday. Cleveland nearly came all the way back from a 12-point second-half deficit before Rasul Douglas' second interception of the day sealed the game with 43 seconds left. Rodgers went 24 of 34 for 202 yards sealed the game with 43 seconds left. Rodgers went 24 of 34 for 202 yards with three touchdown passes to increase his career total to 45. Favre three 508 touchdown passes during his Hall of Fame career, 442 of them with Green Bay, But It was Green Bay's defense that clinched this victory by sacking Mayfield five times and forcing him into his first career four-interception performance. All three touchdowns by the Packers (12-3) carea after Mayfield interceptions. Rodgers, who broke Favre's record by throwing an 11-yard TD pass to Allen Lazard in the first quarter, later threw two touchdown passes to Davante Adams, who had 10 catches for 114 yards. Adams has caught at least 10 passes for 100 yards and two touchdowns in eight career games, the most of anyone in NFL history. Adams has caught 67 touchdown passes coming. Rodgers, three Stouchdown passes to former Packers receiver Jordy Nelson.

GREE	N BAY	P	AC	KER	S			
PASSING	ATT	CP	YDS	SK/YD	TD	LG	INT	RTG
Aaron Rodgers	34	24	202	0/0	3	34	0	115.1
TOTAL	34	24	202	0/0	3	34	0	115.1
RUSHING	P	TT	YE	S	AVG		LG	TD
Aaron Jones		12	6	66	5.5		27	0
AJ Dillon		9	4	41	4.6		8	0
Allen Lazard		1	1	13	13.0		13	0
Aaron Rodgers		1		-1	-1.0		-1	0
Equanimeous St. Brown		1	-1	10 .	10.0		-10	0
TOTAL		24	10)9	4.5		27	0
RECEIVING	1	01	YE	IS	AVG		LG	TD
Davante Adams		10	11	14	11.4		33	2
Aaron Jones		5	2	21	4.2		10	0
AJ Dillon		3		15	5.0		7	0
Allen Lazard		2	4	45	22.5		34	1
Josiah Deguara		2		5	2.5		4	0
Marcedes Lewis		2		2	1.0		1	0
TOTAL		24	20)2	8.4		34	3

TOP DEFENSE	TOT	SOLO	AST	SCK	YDS	INT
De'Vondre Campbell	13	12	1	0.0	0.0	0
Darnell Savage	8	5	3	0.0	0.0	1
Adrian Amos	5	5	0	0.0	0.0	0
FIELD GOALS	FG	M/FGA	PER	CENT	RES	ULTS

	i um/i un	LIIOLIII	ILCOLIO
Mason Crosby	1-1	100.0	32G
TOTAL	1-1	100.0	

Team Statistics	Browns	Packers
First Downs	28	19
3rd-Down Eff. (Made/Att/Pct)	7/12/58%	3/10/30%
4th-Down Eff. (Made/Att/Pct)	1/1/100%	1/1/100%
Total Net Yards	408	311
Total Plays	66	58
Yards Per Play	6.2	5.4
Rushes/Net Yards	25/219	24/109
Net Passing	189	202
Pass Attempts/Completions	36/21	34/24
Had Intercepted	4	0
Sacked/Yards Lost	5/33	0/0
Punts/Average	1/37.0	5/47.0
Penalties/Yards	6/38	3/29
Fumbles/Lost	0/0	0/0
Possession Time	31:41	28:19

Т



WEEK 17 Green Bay Packers 37, Minnesota Vikings 10

0

3

3

17

7

10

77,832 C Lambeau Field C Jan 2, 2022



Mi	nne	sota Vikings	Sta	rte	rs	Gr	een	Bay Pack	ers Sta	rte	rs
OFFENS	SE		DEFENSE			OFFEN	SE		DEFENS	E	
WR	18	J. Jefferson	LE	98	D. Wonnum	WR	17	D. Adams	DE	94	D. Lowry
WR	17	K. Osborn	NT	96	A. Watts	LT	73	Y. Nijman	NT	97	K. Clark
LT	71	C. Darrisaw	DT	94	D. Tomlinson	LG	76	J. Runyan	DE	95	T. Lancaster
LG	72	E. Cleveland	RE	90	S. Richardson	C	62	L. Patrick	OLB	91	P. Smith
С	56	G. Bradbury	SLB	55	A. Barr	RG	70	R. Newman	OLB	52	R. Gary
RG	74	O. Udoh	MLB	54	E. Kendricks	RT	79	D. Kelly	ILB	51	K. Barnes
RT	75	B. O'Neill	WLB	48	B. Lynch	TE	89	M. Lewis	ILB	59	D. Campbell
TE	83	T. Conklin	LCB	7	P. Peterson	WR	13	A. Lazard	CB	21	E. Stokes
QB	14	S. Mannion	RCB	29	K. Boyd	QB	12	A. Rodgers	CB	29	R. Douglas
RB	33	D. Cook	SS	22	H. Smith	RB	33	A. Jones	S	31	A. Amos
FB	30	C. Ham	FS	23	X. Woods	TE	81	J. Deguara	S	26	D. Savage

OFFICIALS: Referen: Clay Martin (19), Umpire: Fred Bryan (11), Down Judge: Jerod Phillips (6), Line Judge: Maia Chaka (100), Field Judge: James Coleman (95), Side Judge: Don Willard (58), Back Judge: Gregory Wilson (119), Replay Official: Brian Matoren, Replay Assistant: Randy Campbell

SCORING DRIVES

TEAM	QTR	TIME	SCORING PLAY	MIN	GB
Packers	1	11:48	M.Crosby 35 yd. Field Goal (9-58, 3:12)	0	3
Packers	2	09:11	M.Crosby 36 yd. Field Goal (8-61, 4:18)	0	6
Packers	2	04:11	A.Lazard 20 yd. pass from A.Rodgers (M.Crosby kick) (6-66, 3:21)	0	13
Packers	2	01:05	D.Adams 11 yd. pass from A.Rodgers (M.Crosby kick) (6-64, 1:03)	0	20
Vikings	2	00:00	G.Joseph 51 yd. Field Goal (9-42, 1:05)	3	20
Packers	3	09:28	A.Dillon 4 yd. run (M.Crosby kick) (7-37, 3:51)	3	27
Packers	3	03:22	M.Crosby 37 yd. Field Goal (8-32, 3:48)	3	30
Vikings	3	00:00	K.Osborn 14 yd. pass from S.Mannion (G.Joseph kick) (8-65, 3:22)	10	30
Packers	4	08:41	A.Dillon 7 yd. run (M.Crosby kick) (11-70, 6:19)	10	37

MINNESOTA VIKINGS

PASSING	ATT	CP	YDS	SK/YD	TD	LG	INT	RTG
Sean Mannion	36	22	189	2/15	1	30	0	84.1
Kellen Mond	3	2	5	0/0	0	6	0	70.1
TOTAL	39	24	194	2/15	1	30	0	82.6
RUSHING	A	TT	YE	IS I	AVG		LG	TD
Sean Mannion		2		14	7.0		11	0
Dalvin Cook		9		13	1.4		6	0
TOTAL		11	1	27	2.5		11	0

RECEIVING	NO	YDS	6 /	AVG	LG	TD
Justin Jefferson	6	58	3	9.7	16	0
Tyler Conklin	5	47	'	9.4	15	0
Alexander Mattison	4	13	3	3.3	7	0
K.J. Osborn	3	50) 1	6.7	30	1
Dalvin Cook	3	()	0.0	1	0
Garrett Bradbury	1	21	2	21.0	21	0
Dede Westbrook	1	4	ļ.	4.0	4	0
C.J. Ham	1	1		1.0	1	0
TOTAL	24	194	Ļ	8.1	30	1
TOP DEFENSE	TOT	SOLO	AST	SCK	YDS	INT
Anthony Barr	9	5	4	0.0	0.0	0
Eric Kendricks	9	6	3	0.0	0.0	0
Harrison Smith	8	5	3	0.0	0.0	0
FIELD GOALS	FGN	I/FGA	PER	CENT	RES	ULTS
Greg Joseph		1-1		100.0		51G
TOTAL		1-1		100.0		

GREEN BAY, Wis. (AP) — Aaron Rodgers threw two touchdown passes, AJ Dillon ran for two more scores and the Packers routed the Minnesota Vikings 37-10 on Sunday night to wrap up the NFC's No. 1 playoff seed. Rodgers went 29 of 38 for 288 yards with a 20-yard touchdown pass to Allen Lazard and an 11-yarder to Davante Adams, who caught 11 passes for 136 yards. Adams has 117 receptions to break the Packers' season record he set last year. Over his last six games. Rodgers has thrown 18 touchdown passes against the Vikings. Rodgers has thrown 18 touchdown passes against the Vikings, the most they have allowed to any quarterback. Brett Favre, who preceded Rodgers as the Packers' quarterback, threw 54 career touchdown passes against. LaFleur has a 39-9 regular-season touchdown passes. LaFleur has a 39-9 regular-season mark and 41-11 overall record. Selfert had a 39-10 regular-season record more splered rouch-half touchdown ad gained 63 yards on 15 carries. Automs has 17 careful aread and gained 63 yards on 15 carries. Autom 1989-91 his first three seasons with the San Francisco 49ers. Dillon ran for two second-half touchdown and gained 63 yards on 15 carries. Autom nes gained 75 yards on just eight carries as the Packers outrushed the Vikings 174-27. Green Bay finished the regular season as the only team in the NFL with an unbeaten record (8-0) at home.

	GREEN	BAY	P	AC	KEF	٢S			
PASSING		ATT	CP	YDS	SK/YD	TD	LG	INT	RTG
Aaron Rodgers		38	29	288	0/0		30	0	114.8
Jordan Love		4	2	19	0/0	0	12	0	63.5
TOTAL		42	31	307	0/0	2	30	0	109.9
RUSHING		1	١TT	Y	DS	AVG		LG	TD
Aaron Jones			8		76	9.5		28	0
AJ Dillon			14		63	4.5		9	2
Patrick Taylor			6		18	3.0		11	0
Jordan Love			2		9	4.5		10	0
Aaron Rodgers			2		8	4.0		5	0
TOTAL			32	1	74	5.4		28	2
RECEIVING		1	0	YE	S	AVG		LG	TD
Davante Adams			11	13	36	12.4		30	1
Allen Lazard			6	7	72	12.0		20t	1
Aaron Jones			5	3	30	6.0		12	0
AJ Dillon			2	2	20	10.0		11	0
Josiah Deguara			2		11	5.5		7	0
Tyler Davis			2		9	4.5		9	0
Equanimeous St.	Brown		1		14	14.0		14	0
Juwann Winfree			1		12	12.0		12	0
Marquez Valdes-S	cantling		1		3	3.0		3	0
TOTAL			31	30	17	9.9		30	2
TOP DEFENSE		TO	Т	SOLO	AST	SC	CK	YDS	INT
De'Vondre Campb	ell		8	7	1	0	.0	0.0	0
Krys Barnes			5	3			.0	0.0	
Adrian Amos			4	3	1	0	.0	0.0	0
FIELD GOALS		FG	iM/F	GA	PERCE	NT		RE	SULTS
Mason Crosby				3-3	10	0.0	35	G, 36	G, 37G
TOTAL				3-3	10	0.0			

Team Statistics	Vikings	Packers
First Downs	11	29
3rd-Down Eff. (Made/Att/Pct)	2/12/17%	7/13/54%
4th-Down Eff. (Made/Att/Pct)	1/4/25%	0/1/0%
Total Net Yards	206	481
Total Plays	52	74
Yards Per Play	4.0	6.5
Rushes/Net Yards	11/27	32/174
Net Passing	179	307
Pass Attempts/Completions	39/24	42/31
Had Intercepted	0	0
Sacked/Yards Lost	2/15	0/0
Punts/Average	6/49.3	2/31.5
Penalties/Yards	3/23	1/5
Fumbles/Lost	0/0	0/0
Possession Time	21:27	38:33



WEEK 18 Detroit Lions 37, Green Bay Packers 30 56,735 📌 Ford Field 📌 Jan 9, 2022

7

7

6

10



Green Bay Packers Detroit Lions

Detroit Lions Starters

WR	11	K. Raymond	DE	91	M. Brockers	
WR	14	A. St. Brown	DE	97	N. Williams	
WR	8	J. Reynolds	ILB	55	D. Barnes	
LT	67	M. Nelson	ILB	44	J. Reeves-Maybin	
LG	73	J. Jackson	CB	26	I. Melifonwu	
С	63	E. Brown	CB	41	A. Parker	
RG	72	H. Vaitai	CB	25	W. Harris	
RT	68	T. Decker	S	21	T. Walker	
QB	16	J. Goff	S	31	D. Marlowe	
RB	46	C. Reynolds	OLB	99	J. Okwara	
RB	32	D. Swift	OLB	53	C. Harris	

Gr	een	Bay Packers	Starte	ers	6
OFFEN	SE		DEFENSE		
WR	17	D. Adams	DE	94	D. Lowry
LT	69	D. Bakhtiari	NT	97	K. Clark
LG	76	J. Runyan	OLB	91	P. Smith
С	71	J. Myers	OLB	52	R. Gary
RG	62	L. Patrick	ILB	51	K. Barnes
RT	79	D. Kelly	ILB	42	O. Burks
TE	89	M. Lewis	CB	21	E. Stokes
WR	13	A. Lazard	CB	29	R. Douglas
WR	83	M. Valdes-Scantling	S	31	A. Amos
QB	12	A. Rodgers	S	26	D. Savage
RB	28	A. Dillon	CB	39	C. Sullivan

14

13

3 7

SCORING DRIVES

TEAM	QTR	TIME	SCORING PLAY	GB	DET
Packers	1	07:42	A.Lazard 1 yd. pass from A.Rodgers (M.Crosby kick) (13-74, 7:18)	7	0
Lions	1	01:29	K.Raymond 75 yd. pass from T.Kennedy (R.Patterson kick) (3-93, 1:28)	7	7
Lions	2	07:00	A.St. Brown 2 yd. pass from J.Goff (R.Patterson kick) (10-57, 5:44)	7	14
Packers	2	02:34	A.Lazard 29 yd. pass from A.Rodgers (kick failed, wr) (7-75, 4:26)	13	14
Lions	2	00:02	R.Patterson 34 yd. Field Goal (10-59, 2:32)	13	17
Lions	3	12:50	B.Wright 36 yd. pass from J.Goff (R.Patterson kick) (1-36, 0:09)	13	24
Packers	3	07:38	M.Crosby 36 yd. Field Goal (11-58, 5:12)	16	24
Packers	4	14:12	P.Taylor 1 yd. run (pass failed) (12-57, 6:54)	22	24
Lions	4	06:39	R.Patterson 36 yd. Field Goal (14-57, 7:33)	22	27
Packers	4	04:49	J.Deguara 62 yd. pass from J.Love (J.Love run) (4-75, 1:50)	30	27
Lions	4	01:54	D.Swift 14 yd. run (R.Patterson kick) (6-75, 2:55)	30	34
Lions	4	00:48	R.Patterson 27 yd. Field Goal (4-6, 0:25)	30	37

GREEN BAY PACKERS

	EN DA		-	AC.	NEI	12			
PASSING	A	TT (CP	YDS	SK/YD	TD	LG	INT	RTG
Aaron Rodgers		18	14	138	3/8	2	29t	0	135.6
Jordan Love		17	10	134	1/8	1	62t	2	64.0
TOTAL		35 3	24	272	4/16	i 3	62t	2	96.4
RUSHING		AT	Т	YI	DS	AVG		LG	TD
AJ Dillon		1	4		63	4.5		9	0
Patrick Taylor		1	1		53	4.8		12	1
Aaron Rodgers			1		7	7.0		7	0
Jordan Love			1		-1	-1.0		-1	0
TOTAL		2	7	1	22	4.5		12	1
RECEIVING		NC)	YD	S	AVG		LG	TD
Davante Adams		6	6	5	5	9.2		16	0
Allen Lazard		5	5	7	'5	15.0		29t	2
Josiah Deguara		3	3	6	6	22.0		62t	1
Juwann Winfree		3	3	1	6	5.3		12	0
Equanimeous St. Brown		2		2	2	11.0		18	0
Patrick Taylor		2			3	1.5		3	0
Dominique Dafney		1		2	6	26.0		26	0
Amari Rodgers		1			5	5.0		5	0
AJ Dillon		1			4	4.0		4	0
TOTAL		24	1	27	2	11.3		62t	3
TOP DEFENSE		тот		SOLO	AST	S	CK	YDS	INT
Krys Barnes		7		5	2	0	0.0	0.0	0
Jonathan Garvin		6		4	2	0	0.0	0.0	0

Adrian Amos	5	4	1	0.0	0.0	0
FIELD GOALS	FGM/FG		PERC		RESU	
Mason Crosby	1-	1	1	00.0		36G
TOTAL	1-	1	1	00.0		

DETROIT (AP) - Aaron Rodgers threw two touchdown passes in the first half and sat out the second half with nothing at stake as the Detroit Lions han allo sa dou the section half with nothing at stake as the bettint Lobis beat the top-seeded Packers, 37-30, Sunday, Backup Jordan Love threw two late interceptions, sealing a defeat that didn't affect Green Bay's playoff positioning. Rodgers was 14 of 18 for 138 yards. He threw a 1-yard pass to Allen Lazard and a 29-yard pass to the fourth-year receiver late in the second quarter for another score. The tricky Lions tied it 7-all late in the first quarter when seldom-used Tom Kennedy ended up with the ball on a reverse and threw a 75-yard touchdown pass to Kalif Raymond. Detroit took a 24-13 lead early in the third on a reverse flea-flicker with Jared Goff throwing a 36-yard touchdown pass to Brock Wright. Love threw a go-ahead, 62-yard touchdown pass to Josiah Deguara with 4:49 left in the fourth, but the Packers could not hold on for the win. D'Andre Swift scored on a 14-yard run with 1:54 left to put Detroit back ahead. Green Bay's Davante Adams had six catches for 55 yards, giving him a single-season franchise record of 1,553 yards receiving that Jordy Nelson,1,519 set in 2014.

							30	37
DET	ROIT		101	NS				
PASSING				SK/YD	TD	LG	INT	RTG
Jared Goff	30	21	238	1/8	2	36t	0	115.7
Tom Kennedy	1	1	75	0/0	1	75t	0	158.3
Jack Fox	1	0	0	0/0	0	0	0	39.6
TOTAL	32	22	313	1/8	3	75t	0	131.4
RUSHING	1	TT	Y	DS	AVG		LG	TI
Jamaal Williams		13		43	3.3		9	
D'Andre Swift		7		30	4.3		14t	
Kalif Raymond		1		13	13.0		13	
Amon-Ra St. Brown		1		12	12.0		12	
Craig Reynolds		3		2	0.7		6	
Tim Boyle		1		-1	-1.0		-1	
TOTAL		26		99	3.8		14t	
RECEIVING	1	0	YI	DS	AVG		LG	T
Amon-Ra St. Brown		8	1	09	13.6		28	
Kalif Raymond		4		01	25.3		75t	
D'Andre Swift		4		16	4.0		6	
Brock Wright		2		51	25.5		36t	
Tom Kennedy		2		16	8.0		11	
Josh Reynolds		1		11	11.0		11	
Jamaal Williams TOTAL		1		9 13	9.0		9 75t	
			Ū	10				
TOP DEFENSE	TO		SOLO			СК	YDS	IN
Tracy Walker	1	-	9			0.0	0.0	
Will Harris		9	8			0.0	0.0	
Jalen Reeves-Maybin		7	4	3		0.0	0.0	
FIELD GOALS	FG	iM/F		PERC				SULT
Riley Patterson			3-3		0.0	34	IG, 36	G, 27
TOTAL			3-3	10	0.0			
eam Statistics			Ра	ckers	5		Lio	ns
rst Downs				2				19
rd-Down Eff. (Made/Att/Pct)				/14/57%			4/11/	
th-Down Eff. (Made/Att/Pct)				1/2/50%			2/3/	67%
otal Net Yards otal Plays				37				404 59
ards Per Plav				5.				59 6.8
ushes/Net Yards				27/12			2	6/99
at Deceing				21/12			-	205

Net Passing Pass Attempts/Completions

Had Intercepted

Punts/Average

Penalties/Yards

Possession Time

Fumbles/Lost

Sacked/Yards Lost

305

32/22

0

1/8

2/15

0/0

26:21

2/48.5

256

4/16

0/0

2/1

33:39

1/35.0

35/24



NFC DIVISIONAL PLAYOFF GAME

San Francisco 49ers 13, Green Bay Packers 10 79,132 ⓒ Lambeau Field ⓒ Jan 22, 2022

0

0

n

3 0 10

3



San Francisco 49ers Green Bay Packers

Sa	n F	rancisco 4	49ers St	arte	ers	Gr	een	Bay Pack	cers Sta	arte	rs
OFFEN	SE		DEFENSE			OFFEN	SE		DEFEN	SE	
NR	11	B. Aiyuk	LDE	97	N. Bosa	WR	17	D. Adams	DE	94	D. Lowry
WR	19	D. Samuel	LDT	91	A. Armstead	LT	77	B. Turner	NT	97	K. Clark
LT	71	T. Williams	RDT	93	D. Jones	LG	76	J. Runyan	DE	95	T. Lancaste
LG	75	L. Tomlinson	RDE	56	S. Ebukam	C	71	J. Myers	OLB	91	P. Smith
С	50	A. Mack	MIKE	54	F. Warner	RG	62	L. Patrick	OLB	52	R. Gary
RG	60	D. Brunskill	WILL	57	D. Greenlaw	RT	79	D. Kelly	ILB	59	D. Campbel
RT	66	T. Compton	LCB	4	E. Moseley	TE	89	M. Lewis	ILB	51	K. Barnes
TE	85	G. Kittle	RCB	27	D. Johnson	WR	13	A. Lazard	CB	21	E. Stokes
RB	25	E. Mitchell	FS	1	J. Ward	WR	19	E. St. Brown	CB	29	R. Douglas
QB	10	J. Garoppolo	SS	3	J. Tartt	QB	12	A. Rodgers	S	31	A. Amos
FB	44	K. Juszczyk	NCB	24	K. Williams	RB	33	A. Jones	S	26	D. Savage

OFFICIALS: Referee: Ronald Torbert ([22], Umpire: Bryan Neale ([22], Down Judge: David Oliver (24), Line Judge: Rusty Baynes (59), Field Judge: Ryan Dickson (25), Side Judge: Boris Cheek (41), Back Judge: Scott Helverson (33), Replay Official: Roddy Ames, Replay Assistant: Joe Wollan

SCORING DRIVES

TEAM	QTR	TIME	SCORING PLAY	SF	GB
Packers	1	09:25	A.Dillon 6 yd. run (M.Crosby kick) (10-69, 5:35)	0	7
49ers	3	08:13	R.Gould 29 yd. Field Goal (10-39, 6:47)	3	7
Packers	4	11:27	M.Crosby 33 yd. Field Goal (14-57, 9:01)	3	10
49ers	4	04:41	T.Hufanga 6 yd. return of blocked punt (R.Gould kick)	10	10
49ers	4	00:00	R.Gould 45 yd. Field Goal (9-44, 3:20)	13	10

SAN	FRANCI	SC	:0 4	9EI	RS			
PASSING	ATT	CP	YDS	SK/YD	TD	LG	INT	RTG
Jimmy Garoppolo	19	11	131	4/25	0	24	1	57.1
TOTAL	19	11	131	4/25	0	24	1	57.1
RUSHING	4	TT	YD	s .	AVG		LG	TD
Elijah Mitchell		17	5	3	3.1		8	0
Deebo Samuel		10	3	9	3.9		9	0
Kyle Juszczyk		2	1	4	7.0		13	0
TOTAL		29	10	6	3.7		13	0
RECEIVING		10	YDS		AVG		LG	TD
George Kittle		4	63	3 .	15.8		24	0
Deebo Samuel		3	44	1	14.7		18	0
Elijah Mitchell		3	18	3	6.0		16	0
Jauan Jennings		1	6	6	6.0		6	0
TOTAL		11	131	1	1.9		24	0
TOP DEFENSE	TO.	Г	SOLO	AST	SC	K	YDS	INT
Dontae Johnson		6	5	1	0.	0	0.0	0
Dre Greenlaw		6	3	3	0.	0	0.0	0
Fred Warner		6	4	2	0.	0	0.0	0
FIELD GOALS	F	GM	/FGA	PER	CENT		RES	ULTS
Robbie Gould			2-2		100.0		290	i, 450
TOTAL			2-2		100.0			

GREEN BAY, Wis, (AP) — On a field littered with snow flurries, 49ers K Robbie Gould made a 45-yard field goal Saturday night as time expired and the San Francisco 49ers knocked off the top-seeded Packers, 13-10. Aaron Rodgers went 20 of 29 for 225 yards and dropped to 0-4 in career playoff starts against the 49ers. The Packers (13-5) earned the NFC to spoed for a second straight season and were the league's only unbeaten team at home, but again failed to reach the big game. San Francisco tied the game with 4.41 left thanks to a breakdown by Green Bay's special teams. Jordan Willis' outstretched left hand blocked a punt by Corey Bojorquez, who was kicking from the front of his end zone. Talanoa Hufanga picked up the ball at the 6yard line and ran it in to make it 10-10. After the Packers went three-and-out, the 49ers got the ball back at their 29 with 3:20 left and drove into field goal range. Deebo Samuel delivered a 9-yard run on third-and-7 from the Green Bay 38, and the 49ers ran down the clock to su to guoid. 20 libin's 6-yard touchdown run capped a 69-yard drive on the game's opening possession that put the Packers ahead 7-6.

GREEN	I BAY	P	ACH	KER	S			
PASSING	ATT	CP	YDS	SK/YD	TD	LG	INT	RTG
Aaron Rodgers	29	20	225	5/29	0	75	0	91.9
TOTAL	29	20	225	5/29	0 0	75	0	91.9
RUSHING	1	ATT	YD	S	AVG		LG	TD
Aaron Jones		12	4	11	3.4		14	0
AJ Dillon		7	2	25	3.6		6t	1
Equanimeous St. Brown		1		1	1.0		1	0
TOTAL		20	6	67	3.4		14	1
RECEIVING	1	00	YD	S	AVG		LG	TD
Aaron Jones		9	12	9	14.3		75	0
Davante Adams		9	9	0	10.0		25	0
Allen Lazard		1		6	6.0		6	0
Marcedes Lewis		1		0	0.0		0	0
TOTAL		20	22	5	11.3		75	0
TOP DEFENSE	TO	Т	SOLO	AST	SC	K	YDS	INT
Preston Smith		9	6	3	0.	0	0.0	0
De'Vondre Campbell		7	6	1	0.	0	0.0	0
Krys Barnes		7	4	3	0.	0	0.0	0
FIELD GOALS	1	FGM/	/FGA	PEF	RCENT	Г	RES	ULTS
Mason Crosby			1-2		50.0)	39E	, 33G
TOTAL			1-2		50.0)		
04-1 ¹ -1 ¹				^		n	- 1	

Team Statistics	49ers	Packers
First Downs	12	14
3rd-Down Eff. (Made/Att/Pct)	4/11/36%	5/12/42%
4th-Down Eff. (Made/Att/Pct)	0/1/0%	0/0/0%
Total Net Yards	212	263
Total Plays	52	54
Yards Per Play	4.1	4.9
Rushes/Net Yards	29/106	20/67
Net Passing	106	196
Pass Attempts/Completions	19/11	29/20
Had Intercepted	1	0
Sacked/Yards Lost	4/25	5/29
Punts/Average	5/46.8	6/39.2
Penalties/Yards	5/40	5/25
Fumbles/Lost	0/0	2/1
Possession Time	29:24	30:36

National Football League Game Summary

NFL Copyright © 2022 by The National Football League. All rights reserved. This summary and play-by-play is for the express purpose of assisting media in their coverage of the game; any other use of this material is prohibited without the written permission of the National Football League.

	ırsday, 8/25/2022		Green Bay Packer at Arrowhead Sta			-			Start	Time: 7:05	PM CD1
			Game Da	y Weather —							
	ather: Clear					Temp: 8	39° F (31.7°	° C) Humi	,	8%, Wind: S	
Played Op	en Stadium on Turf: Nat	ural Grass							Out	door Weathe	er: Clear
			01	ficials							
	Referee: Wrolstad, Craig	,		ods, Steven (54))			dge: Mell		. ,	
	e Judge: Sutter, Tripp (3		Field Judge: She	,			Side Ju	dge: Lam	berth,	Jeff (21)	
Baci	k Judge: Bell, Grantis (2	/)	Replay Official: Stir	ie, Kevin (U)							
			L	neups							
		n Bay Packers					ansas City	Chiefs			
	Offense		Defense	:		Offense				Defense	
	87 R.Doubs		60 C.Slayton	WR		S.Moore				F.Clark	
	73 Y.Nijman		93 T.Slaton	WR		Ju.Watson				D.Nnadi	
	76 J.Runyan 71 J.Myers		95 D.Wyatt 54 L.Hamilton			O.Brown J.Thuney				C.Jones G.Karlaftis	
	67 J.Hanson	ILB	7 Q.Walker			C.Humphrey				L.Chenal	
	70 R.Newman		53 J.Garvin	RG		T.Smith				N.Bolton	
	84 T.Davis		25 K.Nixon	RT		A.Wylie				W.Gay	
TE	81 J.Deguara	CB	43 K.Thomas	TE		T.Kelce		CB	21 -	T.McDuffie	
WR	88 J.Winfree	CB	22 S.Jean-Charles	WR	17	M.Hardman		CB	38 I	L.Sneed	
	10 J.Love	S	30 S.Davis	QB	15	P.Mahomes		S	22	J.Thornhill	
	10 512010					C.Edwards-H	Jolairo	c	20 3	1 Doid	
QB	39 T.Goodson	S	46 M.Abernathy	RB	25	C.Euwarus-r	leidile	3	20 .	J.Kelu	
QB RB VR 5 I.Hy	39 T.Goodson Suyman, WR 8 Am.Rodgers	Ibstitutions — , P 16 P.O'Donn	ell, QB 19 D.Etling, S 24	RB 1 J.McKi	nnon	, DB 2 D.Boot	– Substitu le, RB 2 R.J	tions — Jones, QB	4 C.H	enne, P 5	heco. W
QB RB VR 5 I.Hy Carpent 3 8 I.Gai B 49 K.Jo B 57 R.W C.Jones, T	39 T.Goodson Su yman, WR 8 Am.Rodgers ter, RB 27 P.Taylor, RB 3 ines, LB 44 T.Summers, I ones, OL 50 Z.Tom, LB 5 Vilborn, LB 58 I.McDuffie	ubstitutions — , P 16 P.O'Donn 4 D.Williams, S (45 R.Ahmed, ⁻ 1 K.Barnes, LB 1 T 63 R.Walker, Cannella, TE 82	ell, QB 19 D.Etling, S 24 35 D.Cross, CB 37 R.Gaffori TE 47 A.Mack, CB 48 K.Entc 55 K.Enagbare, LS 56 J.Coc	RB 1 J.McKii i, T.Townsend , 12 J.Gordon O, C.Coleman, C.Lammons, Z.Anderson, FB 45 M.Bui M.Danna, LI 70 P.Wanog G.Christian, TE 88 J.Fort	nnon , S 6 , S 1 WR 2 WR 2 LS 4 ton, 3 53 ho, T T 75 son,		- Substitu le, RB 2 R.J 5 S.Buechel QB 13 D.Cr B 23 J.Will RB 31 T.Fl er, DB 42 D s, LB 47 D. 9 J.Kaindof n, DL 72 K. 76 V.Gurm man, DT 9	tions — Jones, QB e, K 7 H.B rum, WR 1 iams, DB 3 eet-Davis, Key, LB 4 Harris, LB 1, C 61 A.I, C 61 A.I, O ginni, G ian, WR 83 0 T.Stallw	4 C.H utker, 4 C.Po 26 D.B 3 J.Co 48 M. Reiter, 73 N./ 2 D.Fo orth, N	enne, P 5 RB 10 I.Pacl owell, WR 19 Jush, CB 29 5 Ja.Watson, chrane, LB 4 .Rose, DE 51 . OL 66 M.Ca Allegretti, T 7 untain, TE 8 VT 92 D.Shel	DB 39 I4 E.Lee liendo, 74 3 N.Gra ton, DE
QB RB VR 5 I.Hy Carpent 3 8 I.Gai B 49 K.Jo B 57 R.W C.Jones, T	39 T.Goodson Su yman, WR 8 Am.Rodgers ter, RB 27 P.Taylor, RB 3 ines, LB 44 T.Summers, I ones, OL 50 Z.Tom, LB 5 Vilborn, LB 58 I.McDuffie I/G 75 S.Rhyan, TE 80 S Fulgham, DL 96 J.Heflin,	ubstitutions — , P 16 P.O'Donn 4 D.Williams, S (45 R.Ahmed, ⁻ 1 K.Barnes, LB 1 T 63 R.Walker, Cannella, TE 82	ell, QB 19 D.Etling, S 24 35 D.Cross, CB 37 R.Gaffori TE 47 A.Mack, CB 48 K.Ent 55 K.Enagbare, LS 56 J.Coc C 65 M.Menet, T 72 N.Becker, WR 83 S.Toure,	RB 1 J.McKi T.Townsend T.J.Gordon C.Caleman, C.Lammons, Z.Anderson, FB 45 M.Bu M.Danna, Li 70 P.Wanog G.Christian, TE 88 J.Fort 93 A.Kamar	nnon , S 6 , S 1 WR 2 WR 2 LS 4 ton, 3 53 ho, T T 75 son,	, DB 2 D.Boot B.Cook, QB 6 3 N.Johnson, I A.Parker, D (RB 29 J.Ealy, 11 J.Wincheste TE 46 J.Frank J.Carter, DE 5 71 R.Johnsoo D.Kinnard, G TE 89 M.Bush 94 M.Herring	- Substitu le, RB 2 R.J 5 S.Buechel QB 13 D.Cr B 23 J.Will RB 31 T.Fl er, DB 42 D s, LB 47 D. 9 J.Kaindof n, DL 72 K. 76 V.Gurm man, DT 9	tions Jones, QB e, K 7 H.B um, WR 1 iams, DB 3 eet-Davis, .Key, LB 4 Harris, LB 1, C 61 A.I Oginni, G Oginni, G 0, an, WR 83 0 T.Stallw Dickerson	4 C.H Jutker, 4 C.Pc 26 D.B 3 J.Cc 43 J.Cc 48 M. Reiter, 73 N./ 2 D.Fo orth, N , DT 9	enne, P 5 RB 10 I.Pacl owell, WR 19 Sush, CB 29 5 Ja.Watson, chrane, LB 4 Rose, DE 51 . OL 66 M.Ca Allegretti, T 7 puntain, TE 8 WIT 92 D.Shel 8 T.Wharton	DB 39 I4 E.Lee liendo, 74 3 N.Gra ton, DE
QB RB VR 5 I.Hy Carpent 3 8 I.Gai B 49 K.Jo B 57 R.W C.Jones, T VR 86 T.F VR 86 T.F	39 T.Goodson Su yman, WR 8 Am.Rodgers ter, RB 27 P.Taylor, RB 3: ines, LB 44 T.Summers, I ones, OL 50 Z.Tom, LB 55 Vilborn, LB 58 I.McDuffie I/G 75 S.Rhyan, TE 80 S Fulgham, DL 96 J.Heflin, bsby, S 6 D.Leavitt, WR 9 s, WR 13 A.Lazard, WR 1 er, S 26 D.Savage, RB 26 ones, LB 40 T.Galeai, LB	Ibstitutions — , P 16 P.O'Donn 4 D.Williams, S . (45 R.Ahmed, ' 1 K.Barnes, LB ' T 63 R.Walker, Cannella, TE 82 DL 99 J.Ford id Not Play — C.Watson, WR 8 R.Cobb, CB 2: 3 A.Dillon, CB 22 52 R.Gary, LB 5 F.Tonyan, TE 8	ell, QB 19 D.Etling, S 24 35 D.Cross, CB 37 R.Gaffon TE 47 A.Mack, CB 48 K.Ento 55 K.Enagbare, LS 56 J.Coc C 65 M.Menet, T 72 N.Becker, WR 83 S.Toure, N.Becker, WR 83 S.Toure, 11 S.Watkins, QB 12 I S.Watkins, QB 12 I E.Stokes, CB 23 R.Douglas, S 31 A.Amos, 9 D.Campbell, T 69 9 M.Lewis, DL 90 J.Reed, L	RB 1 J.McKi T.Townsend T.J.Gordon C.Coleman, C.Lammons, Z.Anderson, FB 45 M.Bu M.Danna, Li 70 P.Wanog G.Christian, TE 88 J.Fort 93 A.Kamar K.Saunders DE/LB 8 C.C R.Fenton, Ti	nnon, , S 6 , S 1 WR 2 , WR, LS 4 ton, 3 53 , ho, T T 75 son, a, DE	, DB 2 D.Boot B.Cook, QB 6 3 N.Johnson, 21 A.Parker, D 7RB 29 J.Ealy, 11 J.Wincheste TE 46 J.Frank J.Carter, DE 5 71 R.Johnso D.Kinnard, G TE 89 M.Bush 94 M.Herring p, WR 9 J.Smi	- Substitu le, RB 2 R.J. 5 S.Buechele QB 13 D.Cr B 23 J.Will RB 31 T.FI r, DB 42 D s, LB 47 D. 9 J.Kaindo n, DL 72 K. 76 V.Gurm man, DT 9 I, DT 96 M. - Did Not	tions lones, QB e, K 7 H.B rum, WR 1 iams, DB 3 eet-Davis, Key, LB 4 Harris, LB n, C 61 A.I Oginni, G an, WR 8 0 T.Stallw Dickerson	4 C.H utker, 4 C.P 26 D.B , CB 35 3 J.Cc 48 M. Reiter, 73 N./ 2 D.Fo orth, N , DT 9	enne, P 5 RB 10 I.Pacl owell, WR 19 Sush, CB 29 5 Ja.Watson, chrane, LB 4 Rose, DE 51 . OL 66 M.Ca Allegretti, T 7 puntain, TE 8 VIT 92 D.Shel 8 T.Wharton	DB 39 4 E.Lee liendo, 74 3 N.Gra ton, DE , DT 99
QB RB VR 5 I.Hy Carpent 3 8 I.Gai B 49 K.Jo B 57 R.W C.Jones, T VR 86 T.F VR 86 T.F	39 T.Goodson Summer, RB 27 P.Taylor, RB 3; ines, LB 44 T.Summers, I ones, OL 50 Z.Tom, LB 55 Viliborn, LB 58 I.McDuffie I/G 75 S.Rhyan, TE 80 S Fulgham, DL 96 J.Heflin, by the systemer of th	Ibstitutions — , P 16 P.O'Donn 4 D.Williams, S . (45 R.Ahmed, ' 1 K.Barnes, LB ' T 63 R.Walker, Cannella, TE 82 DL 99 J.Ford id Not Play — C.Watson, WR 8 R.Cobb, CB 2: 3 A.Dillon, CB 22 52 R.Gary, LB 5 F.Tonyan, TE 8	ell, QB 19 D.Etling, S 24 35 D.Cross, CB 37 R.Gaffon TE 47 A.Mack, CB 48 K.Ento 55 K.Enagbare, LS 56 J.Coc C 65 M.Menet, T 72 N.Becker, WR 83 S.Toure, N.Becker, WR 83 S.Toure, 11 S.Watkins, QB 12 I S.Watkins, QB 12 I E.Stokes, CB 23 R.Douglas, S 31 A.Amos, 9 D.Campbell, T 69 9 M.Lewis, DL 90 J.Reed, L	RB 1 J.McKi T.Townsend T.J.Gordon C.Coleman, C.Lammons, Z.Anderson, FB 45 M.Bu M.Danna, Li 70 P.Wanog G.Christian, TE 88 J.Fort 93 A.Kamar K.Saunders DE/LB 8 C.C R.Fenton, Ti	nnon, , S 6 , S 1 WR 2 , WR, LS 4 ton, 3 53 , ho, T T 75 son, a, DE	, DB 2 D.Boot B.Cook, QB 6 3 N.Johnson, 21 A.Parker, D 7RB 29 J.Ealy, 11 J.Wincheste TE 46 J.Frank J.Carter, DE 5 71 R.Johnso D.Kinnard, G TE 89 M.Bush 94 M.Herring p, WR 9 J.Smi	- Substitu le, RB 2 R.J. 5 S.Buechele QB 13 D.Cr B 23 J.Will RB 31 T.FI r, DB 42 D s, LB 47 D. 9 J.Kaindo n, DL 72 K. 76 V.Gurm man, DT 9 I, DT 96 M. - Did Not	tions — Jones, QB e, K 7 H.B um, WR 1 iams, DB 2 eet-Davis, LB 4Harris, LB 4Harris, LB 0, C 61 A.I, 0ginni, G an, WR 8: 0 T.Stallw Dickerson, Play — r, WR 11 I	4 C.H utker, 4 C.P 26 D.B , CB 35 3 J.Cc 48 M. Reiter, 73 N./ 2 D.Fo orth, N , DT 9	enne, P 5 RB 10 I.Pacl owell, WR 19 Sush, CB 29 5 Ja.Watson, chrane, LB 4 Rose, DE 51 . OL 66 M.Ca Allegretti, T 7 puntain, TE 8 VIT 92 D.Shel 8 T.Wharton	DB 39 4 E.Lee liendo, 74 3 N.Gra ton, DE , DT 99
QB RB VR 5 I.Hy Carpent 3 8 I.Gai B 49 K.Jo B 57 R.W C.Jones, T VR 86 T.F VR 86 T.F	39 T.Goodson Summer, RB 27 P.Taylor, RB 3; ines, LB 44 T.Summers, I ones, OL 50 Z.Tom, LB 55 Viliborn, LB 58 I.McDuffie I/G 75 S.Rhyan, TE 80 S Fulgham, DL 96 J.Heflin, by the systemer of th	Ibstitutions — , P 16 P.O'Donn 4 D.Williams, S (45 R.Ahmed, ⁷ 1 K.Barnes, LB T 63 R.Walker, Cannella, TE 82 DL 99 J.Ford id Not Play — C.Watson, WR 8 R.Cobb, CB 2: 3 A.Diilon, CB 22 5 Z.R.Gary, LB 5 R.Tonyan, TE 8 K.Clark, DL 98.	ell, QB 19 D.Etling, S 24 35 D.Cross, CB 37 R.Gaffori TE 47 A.Mack, CB 48 K.Ento 55 K.Enagbare, LS 56 J.Coc C 65 M.Menet, T 72 N.Becker, WR 83 S.Toure, N.Becker, WR 83 S.Toure, 11 S.Watkins, QB 12 L E.Stokes, CB 23 P.Douglas, S 31 A.Amos, 9 D.Campbell, T 69 9 M.Lewis, DL 90 J.Reed, L A.Byers	RB 1 J.McKi T.Townsend T.Townsend C.Lammons, Z.Anderson, R.Anderson, R.Anderson, R.J.Anderson, R.J.C.Lammons, M.Danna, Li 70 P.Wanog G.C.Inristian, TE 88 J.Fort 93 A.Kamar K.Saunders DE/LB 8 C.D R.Fenton, Ti B	nnon, , S 6 , S 1 WR 2 WR 2 LS 4 ton, 1 T 75 son, 7 T 75 son, 0 E 81	, DB 2 D.Boot B.Cook, QB 6 3 N.Johnson, 21 A.Parker, D 7RB 29 J.Ealy, 11 J.Wincheste TE 46 J.Frank J.Carter, DE 5 71 R.Johnso D.Kinnard, G TE 89 M.Bush 94 M.Herring p, WR 9 J.Smi	- Substitu le, RB 2 R.J. is S.Buechele QB 13 D.Cr B 23 J.Willin RB 31 T.F R, DB 42 D S, LB 47 D. 9 J.Kaindo n, DL 72 K. 76 V.Gurm man, DT 9 J, DT 96 M. - Did Not ith-Schuste	tions — Jones, QB e, K 7 H.B um, WR 1 iams, DB 2 eet-Davis, LB 4Harris, LB 4Harris, LB 0, C 61 A.I, 0ginni, G an, WR 8: 0 T.Stallw Dickerson, Play — r, WR 11 I	4 C.H utker, 4 C.P 26 D.B , CB 35 3 J.Cc 48 M. Reiter, 73 N./ 2 D.Fo orth, N , DT 9	enne, P 5 RB 10 I.Pacl owell, WR 19 Sush, CB 29 5 Ja.Watson, chrane, LB 4 Rose, DE 51 . OL 66 M.Ca Allegretti, T 7 puntain, TE 8 VIT 92 D.Shel 8 T.Wharton	DB 39 14 E.Lee 1iendo, 74 3 N.Gra ton, DE , DT 99
QB RB VR 5 I.Hy Carpent 3 8 I.Gai B 49 K.Jo B 57 R.W C.Jones, T VR 86 T.F VR 86 T.F	39 T.Goodson Summer, RB 27 P.Taylor, RB 3; ines, LB 44 T.Summers, I ones, OL 50 Z.Tom, LB 55 Viliborn, LB 58 I.McDuffie I/G 75 S.Rhyan, TE 80 S Fulgham, DL 96 J.Heflin, by the systemer of th	Ibstitutions — , P 16 P.O'Donn 4 D.Williams, S (45 R.Ahmed, ⁷ 1 K.Barnes, LB T 63 R.Walker, Cannella, TE 82 DL 99 J.Ford id Not Play — C.Watson, WR 8 R.Cobb, CB 2: 3 A.Diilon, CB 22 5 Z.R.Gary, LB 5 R.Tonyan, TE 8 K.Clark, DL 98.	ell, QB 19 D.Etling, S 24 35 D.Cross, CB 37 R.Gaffori TE 47 A.Mack, CB 48 K.Ento 55 K.Enagbare, LS 56 J.Coc C 65 M.Menet, T 72 N.Becker, WR 83 S.Toure, N.Becker, WR 83 S.Toure, 11 S.Watkins, QB 12 L E.Stokes, CB 23 P.Douglas, S 31 A.Amos, 9 D.Campbell, T 69 9 M.Lewis, DL 90 J.Reed, L A.Byers	RB 1 J.McKi T.Townsend T.J.Gordon C.Coleman, C.Lammons, Z.Anderson, FB 45 M.Bu M.Danna, Li 70 P.Wanog G.Christian, TE 88 J.Fort 93 A.Kamar K.Saunders DE/LB 8 C.C R.Fenton, Ti	nnon, , S 6 , S 1 WR 2 WR 2 LS 4 ton, 1 T 75 son, 7 T 75 son, 0 E 81	, DB 2 D.Boot B.Cook, QB 6 3 N.Johnson, 21 A.Parker, D 7RB 29 J.Ealy, 11 J.Wincheste TE 46 J.Frank J.Carter, DE 5 71 R.Johnso D.Kinnard, G TE 89 M.Bush 94 M.Herring p, WR 9 J.Smi	- Substitu le, RB 2 R.J. 5 S.Buechele QB 13 D.Cr B 23 J.Will RB 31 T.FI r, DB 42 D s, LB 47 D. 9 J.Kaindo y J.	tions — Jones, QB e, K 7 H.B um, WR 1 iams, DB 2 eet-Davis, LB 4Harris, LB 4Harris, LB 0, C 61 A.I, 0ginni, G an, WR 8: 0 T.Stallw Dickerson, Play — r, WR 11 I	4 C.H utker, 4 C.P 26 D.B , CB 35 3 J.Cc 48 M. Reiter, 73 N./ 2 D.Fo orth, N , DT 9	enne, P 5 RB 10 I.Pacl owell, WR 19 Sush, CB 29 5 Ja.Watson, chrane, LB 4 Rose, DE 51 . OL 66 M.Ca Allegretti, T 7 puntain, TE 8 VIT 92 D.Shel 8 T.Wharton	DB 39 4 E.Lee liendo, 74 3 N.Gra ton, DE , DT 99
QB RB VR 5 I.Hy .Carpent 3 8 1.Gai B 49 K.J. B 57 R.W .Jones, T VR 86 T.f (2 M.Cro .Alegand .Alegand .Alegand .B 3 A.J D.Bakhtian 1 P.Smitl	39 T.Goodson Summer, RB 27 P.Taylor, RB 3; ines, LB 44 T.Summers, I ones, OL 50 Z.Tom, LB 55 Viliborn, LB 58 I.McDuffie I/G 75 S.Rhyan, TE 80 S Fulgham, DL 96 J.Heflin, by the systemer of th	Ibstitutions — , P 16 P.O'Donn 4 D.Williams, S : (45 R.Ahmed, ⁷ 1 1 K.Barnes, LB 1 , T 63 R.Walker, Cannella, TE 82 DL 99 J.Ford id Not Play — C.Watson, WR 8 R.Cobb, CB 2: 3 A.Dillon, CB 25 52 R.Gary, LB 5 R.Tonyan, TE 8 K.Clark, DL 98 . Not Active —	ell, QB 19 D.Etling, S 24 35 D.Cross, CB 37 R.Gaffori TE 47 A.Mack, CB 48 K.Ento 55 K.Enagbare, LS 56 J.Coc C 65 M.Menet, T 72 N.Becker, WR 83 S.Toure, N.Becker, WR 83 S.Toure, 11 S.Watkins, QB 12 L E.Stokes, CB 23 P.Douglas, S 31 A.Amos, 9 D.Campbell, T 69 9 M.Lewis, DL 90 J.Reed, L A.Byers	RB 1 J.McKi T.Townsend T.Townsend C.Lammons, C.Lammons, Z.Anderson, FB 45 M.Bui M.Danna, Li 70 P.Wanog G.Christian, TE 88 J.Fort 93 A.Kamari K.Saunders DE/LB 8 C.E. R.Fenton, TI B	nnon, , S 6 , S 1 WR 2 WR 2 LS 4 ton, 1 T 75 son, 7 T 75 son, 0 E 81	, DB 2 D.Boot B.Cook, QB 6 3 N.Johnson, 21 A.Parker, D 7RB 29 J.Ealy, 11 J.Wincheste TE 46 J.Frank J.Carter, DE 5 71 R.Johnso D.Kinnard, G TE 89 M.Bush 94 M.Herring p, WR 9 J.Smi	- Substitu le, RB 2 R.J. 5 S.Buechele QB 13 D.Cr B 23 J.Will RB 31 T.FI r, DB 42 D s, LB 47 D. 9 J.Kaindo y J.	tions — lones, QB e, K 7 H.B um, WR 1 iams, DB 3 eet-Davis, LB 4 Harris, LB 4 Harris, LB 4 Oginni, G or 2, Stall Dickerson, Play — r, WR 11 I	4 C.H utker, 4 C.P 26 D.B , CB 35 3 J.Cc 48 M. Reiter, 73 N./ 2 D.Fo orth, N , DT 9	enne, P 5 RB 10 I.Pacl owell, WR 19 Sush, CB 29 5 Ja.Watson, chrane, LB 4 Rose, DE 51 . OL 66 M.Ca Allegretti, T 7 puntain, TE 8 VIT 92 D.Shel 8 T.Wharton	DB 39 4 E.Lee liendo, 74 3 N.Gra ton, DE , DT 99
QB RB VR 5 I.Hy .Carpent 3 8 1.Gai B 49 K.J. B 57 R.W .Jones, T VR 86 T.f (2 M.Cro .Alegand .Alegand .Alegand .B 3 A.J D.Bakhtian 1 P.Smitl	39 T.Goodson Starter Control C	Ibstitutions — , P 16 P.O'Donn 4 D.Williams, S : (45 R.Ahmed, ⁷ 1 1 K.Barnes, LB ! , T 63 R.Walker, Cannella, TE 82 DL 99 J.Ford id Not Play — C.Watson, WR 8 R.Cobb, CB 2: 3 A.Dillon, CB 25 52 R.Gary, LB 5 R.Tonyan, TE 8 K.Clark, DL 98 . Not Active — (23)	ell, QB 19 D.Etling, S 24 35 D.Cross, CB 37 R.Gaffori TE 47 A.Mack, CB 48 K.Ento 55 K.Enagbare, LS 56 J.Coc C 65 M.Menet, T 72 N.Becker, WR 83 S.Toure, N.Becker, WR 83 S.Toure, 11 S.Watkins, QB 12 L E.Stokes, CB 23 P.Douglas, S 31 A.Amos, 9 D.Campbell, T 69 9 M.Lewis, DL 90 J.Reed, L A.Byers	RB 1 J.McKii d, T.Townsend 1 2 J.Gordon C.Caleman, C.Lammons, Z.Anderson, FB 45 M.Bur M.Danna, LI 70 P.Wanog G.Christian, TE 88 J.Fort 93 A.Kamar K.Saunders DE/LB 8 C.C. R.Fenton, TI B made () & misse H.Butker	nnon, , S 6 , S 1 WR 2 WR 2 LS 4 ton, 1 T 75 son, 7 T 75 son, 0 E 81	, DB 2 D.Boot B.Cook, QB 6 3 N.Johnson, 21 A.Parker, D (RB 29 J.Ealy, 1 J.Wincheste TE 46 J.Frank J.Carter, DE 5 Carter, DE 5 71 R.Johnso D.Kinnard, G TE 89 M.Bush 94 M.Herring p, WR 9 J.Smi B.Bell	- Substitu le, RB 2 R.: 5.S.Buechel QB 13 D.Cr B 23 J.Willi RR 31 T.Fl ar, DB 42 D 9 J.Kaindoł n, DL 72 K. 76 V.Gurm man, DL 72 K. - Did Not - Did Not - Not Ac	tions — Jones, QB e, K 7 H.B um, WR 1 iams, DB 3 eet-Davis, LB 4 Harris, LB 1, C 61 A.I Oginni, G 0 Gginni, G 0 Gginni, G 0 Gginni, G 0 T.Stallw Dickerson, Play — r, WR 11 I tive —	4 C.H utker, 4 C.P 26 D.B , CB 35 3 J.Cc 48 M. Reiter, 73 N./ 2 D.Fo orth, N , DT 9	enne, P 5 RB 10 I.Pacl owell, WR 19 Bush, CB 29 S Ja.Watson, ochrane, LB 4 Rose, DE 51 OL 66 M.Ca Allegretti, T 7 Juntain, TE 8 NT 92 D.Shel 8 T.Wharton	DB 39 14 E.Lee iiendo, 74 3 N.Gra ton, DE , DT 99 , CB 27

National Football League Game Summary

NFL Copyright © 2022 by The National Football League. All rights reserved. This summary and play-by-play is for the express purpose of assisting media in their coverage of the game; any other use of this material is prohibited without the written permission of the National Football League.

Chiefs	1	3:51	H.Butker 44 yd. Field Goal (11-36, 4:34)		0	3
Packers	2	12:58	T.Goodson 24 yd. run (R.Ahmed kick) (11-83, 5:53)		7	3
Chiefs	2	8:45	M.Bushman 54 yd. pass from S.Buechele (H.Butker kick) (7-90, 4:13)		7	10
Packers	2	1:48	R.Ahmed 23 yd. Field Goal (13-75, 6:57)	1	10	10
Chiefs	3	12:25	M.Bushman 2 yd. pass from S.Buechele (H.Butker kick) (5-54, 2:35)	1	10	17
Paid Attendan	ce: 70,31	.6			Time:	2:45

Final Individual Statistics

RUSINGÁTTÝDSÁVGLGTOKUSLGTOKUSLGTOPTajor772.84.02.4110121.01.03.51.03330330330330330330330330330330330330330330330330330330333033 <t< th=""><th></th><th>Gree</th><th>en Bay</th><th>v Pac</th><th>kers</th><th></th><th></th><th></th><th></th><th></th><th></th><th></th><th>Kai</th><th>ısas C</th><th>ity Cl</th><th>niefs</th><th></th><th></th><th></th></t<>		Gree	en Bay	v Pac	kers								Kai	ısas C	ity Cl	niefs			
T.GodgomT.G. ARadgemT.G. ARAdgemT.G. ARAdgemT.G. ARADGEMT.G. ARADGEMT.G. AT.G.<	RUSHING					AVG	ì	LG	TD	RUSH	ING				-		AVG	LG	TD
Anale dopens375.710M.B.<	P.Taylor			7	34	4.9	9	11	0	I.Pache	eco				10	52	5.2	13	0
Diviliams DefiningNN<	T.Goodson			7	28	4.0)	24	1	R.Jone	S				8	43	5.4	9	0
Defining 1 7 7 0 P 0 P 0 P 0 P 0 P 0 P 0 P 0 P 0 P 0 P 0 P 0 P 0 P 0 P 0 P 0 P 0 P 0 P 0	Am.Rodgers			3	17	5.7	7	11	0	M.Burt	on				1	5	5.0	5	0
JLIVEJLIVESSSNDDDTT	D.Williams			3	7	2.3	3	3	0	S.Buec	hele				3	4	1.3	3	0
Total ZZ 98 4.5 24 1 Total ZD 10 2 10 2 10 2 10 2 10 2 10 2 10 2 10 10 2 10 </td <td>D.Etling</td> <td></td> <td></td> <td>1</td> <td>7</td> <td>7.0</td> <td>)</td> <td>7</td> <td>0</td> <td>C.Henr</td> <td>ne</td> <td></td> <td></td> <td></td> <td>1</td> <td>2</td> <td>2.0</td> <td>2</td> <td>. 0</td>	D.Etling			1	7	7.0)	7	0	C.Henr	ne				1	2	2.0	2	. 0
TotalUUUUUVVV <td>J.Love</td> <td></td> <td></td> <td>1</td> <td>5</td> <td>5.0</td> <td>)</td> <td>5</td> <td>0</td> <td>D.Crun</td> <td>n</td> <td></td> <td></td> <td></td> <td>1</td> <td>-1</td> <td>-1.0</td> <td>-1</td> <td>0</td>	J.Love			1	5	5.0)	5	0	D.Crun	n				1	-1	-1.0	-1	0
TotalUUUUUVVV <td></td> <td></td> <td></td> <td></td> <td></td> <td></td> <td></td> <td></td> <td></td> <td>T.Fleet</td> <td>-Davis</td> <td>5</td> <td></td> <td></td> <td>3</td> <td>-3</td> <td>-1.0</td> <td>2</td> <td>. 0</td>										T.Fleet	-Davis	5			3	-3	-1.0	2	. 0
Low 26 16 148 1/0 0 23 1 61.10 58uechele 17 11 166 0/0 2 54 0 135.9 D.Etling 13 10 97 2/16 0 23 1 7.11 161 11	Total			22	98	4.5	5	24	1	Total					27	102	3.8	13	0
D.Eling1310972/1602/207071111000000111Total3926262453/1602516100025101011111001111111011 <td>PASSING</td> <td>ATT</td> <td>СМР</td> <td>YDS</td> <td>SK/YD</td> <td>TD</td> <td>LG</td> <td>IN</td> <td>RT</td> <td>PASSI</td> <td>NG</td> <td></td> <td>ATT</td> <td>СМР</td> <td>YDS</td> <td>SK/YD</td> <td>TD</td> <td>LG IN</td> <td>RT</td>	PASSING	ATT	СМР	YDS	SK/YD	TD	LG	IN	RT	PASSI	NG		ATT	СМР	YDS	SK/YD	TD	LG IN	RT
Total 39 26 245 37.6 0 2 3 7 7.1 Total 7.2 2.5 1.6 200 0,0 0 1.1 0 1.1 0 1.1 0 1.1 0 1.1 1.1 1.1 0 0 0 1.1 1.1 1.1 1.1 0 0 0 1.1 1.1 1.1 0 0 0 1.1 1.1 1.1 1.1 0 0 0 1.1 1.1 1.1 1.1 1.1 0 0 0 1.1 <t< td=""><td>J.Love</td><td>26</td><td>16</td><td>148</td><td>1/0</td><td>0</td><td>23</td><td>1</td><td>61.1</td><td>S.Buec</td><td>hele</td><td></td><td>17</td><td>11</td><td>166</td><td>0/0</td><td>2</td><td>54 0</td><td>135.9</td></t<>	J.Love	26	16	148	1/0	0	23	1	61.1	S.Buec	hele		17	11	166	0/0	2	54 0	135.9
Total392626243177	D.Etling	13	10	97	2/16	0	22	0	97.3	C.Henr	ne		7	4	23	0/0	0	90	63.4
PASS RECEIVING TAR REC YOS AVG LG TO AUS ECE LIVIG TAR REC YDS AVG LG TO S.Toure 8 6 83 13.8 23 0 MBushman 3 3 20 8.7 24.3 54 2 A.RAdgers 4 4 9 9.8 15 0 Dromain 3 3 26 8.7 14 0 A.RAdgers 3 3 2 2 18 9.0 11 0 APrice 3 3 2 10 11 10 10 7.0 R.Domain 2 1 16 0 </td <td></td> <td></td> <td></td> <td></td> <td></td> <td></td> <td></td> <td></td> <td></td> <td>D.Crun</td> <td>n</td> <td></td> <td>1</td> <td>1</td> <td>11</td> <td>0/0</td> <td>0</td> <td>11 0</td> <td>112.5</td>										D.Crun	n		1	1	11	0/0	0	11 0	112.5
S.Toure 8 6 83 13.8 23 0 M.Bushman 3 3 73 24.3 54 2 T.Goodson 5 5 26 5.2 13 0 J.Fortson 3 3 26 8.7 1.4 0 An.Rodgers 4 4 39 9.8 15 0 D.Fountain 3 3 26 8.7 1.4 0 S.Cannella 2 2 1.8 9.0 11 0 AParker 1 1 21.2 21.0 0 0 R.Doubs 3 2 1 16 16.0 16 0 C.Oewell 2 1 6 6.0 6 0 J.Winfree 6 1 7 7.0 7 0 R.Jones 1 1 4.0 4 4 0	Total	39	26	245	3/16	0	23	1	73.1	Total			25	16	200	0/0	2	54 0	115.4
T.Goodson5676791. Forson337701. Forson3328810Am.Rodgers443998150D.Fourtain332810010Praylor33281070D.Fourtain111210 </td <td>PASS RECEIVING</td> <td></td> <td>TAR</td> <td>REC</td> <td>YDS</td> <td>AVG</td> <td>6</td> <td>LG</td> <td>TD</td> <td>PASS</td> <td>RECE</td> <td>IVING</td> <td></td> <td>TAR</td> <td>REC</td> <td>YDS</td> <td>AVG</td> <td>LG</td> <td>TD</td>	PASS RECEIVING		TAR	REC	YDS	AVG	6	LG	TD	PASS	RECE	IVING		TAR	REC	YDS	AVG	LG	TD
Am. dodgers4439.8150D. Fourial32318.0290P. Taylor33175.770A. Parker1111110.0100R. Doubs32136.5130.010.01.P. Teleet-Dawis2311110.010.00Colore211110.00 <t< td=""><td>S.Toure</td><td></td><td></td><td></td><td>83</td><td>13.8</td><td>3</td><td>23</td><td>0</td><td>M.Bush</td><td>nman</td><td></td><td></td><td>3</td><td></td><td>73</td><td>24.3</td><td>54</td><td></td></t<>	S.Toure				83	13.8	3	23	0	M.Bush	nman			3		73	24.3	54	
P. Taylor3315.7700A.Parker11122102100S.Canelala22189.0110T.FleetDavis311111101100<	T.Goodson		5	5	26	5.2	2	13	0	J.Forts	on			3	3	26	8.7	14	0
Scanella2210101. Fleet-Davis31111.011.00R.Doubs32136.5130J.Watson22166.00T.Davis211111110000T.Davis211111010.0100C.Coleman4166.060T.Davis1111010.010.000C.Coleman1115505050T.Higham1111010.010.0000001111111111110000J.Minfree111111111111000000001111100000J.Mecker1000000000001111111111111111111111111111111111111<	Am.Rodgers		4	4	39	9.8	3	15	0	D.Four	ntain			3	2	36	18.0	29	0
R.Doubs 3 2 13 6.5 13 0 Ju.Watson 2 1 6 6.0 6 0 T.Davis 2 1 16 16.0 16 0 C.Couenan 4 1 6 6.0 6 0 T.Padyis 2 1 1 16 16.0 0 C.Powell 1 1 6 6.0 6 0 Lityman 6 1 7 7.0 R.Onos 1 1 4 4 4 4 0 Deguara 1 0 0 0.0 0 0 0 0 1 12 12.0 12.5 54 2 Ibecker 1 0 0 0 0 0 0 1 12.0 1	P.Taylor		3	3	17	5.7	7	7	0	A.Park	er			1	1	21	21.0	21	0
T.Davis211616160C.Coleman4166.06.00T.Fulgham21161010000.00.01.11.55.00J.Minfree6177.07.0N.Mardman1.13.33.0	S.Cannella		2	2	18	9.0)	11	0	T.Fleet	-Davis	5		3	1	11	11.0	11	0
T.F.ugham 2 1 <th1< th=""> 1 <th1< th=""> <th1< t<="" td=""><td>R.Doubs</td><td></td><td>3</td><td>2</td><td>13</td><td>6.5</td><td>5</td><td>13</td><td>0</td><td>Ju.Wat</td><td>son</td><td></td><td></td><td>2</td><td>1</td><td>9</td><td>9.0</td><td>9</td><td>0</td></th1<></th1<></th1<>	R.Doubs		3	2	13	6.5	5	13	0	Ju.Wat	son			2	1	9	9.0	9	0
Linyman111110100M.Hardman11155.050JWinfree617708.Jones11144040Jonguara100 <td>T.Davis</td> <td></td> <td>2</td> <td>1</td> <td>16</td> <td>16.0</td> <td>)</td> <td>16</td> <td>0</td> <td>C.Cole</td> <td>man</td> <td></td> <td></td> <td>4</td> <td>1</td> <td>6</td> <td>6.0</td> <td>6</td> <td>0</td>	T.Davis		2	1	16	16.0)	16	0	C.Cole	man			4	1	6	6.0	6	0
J.Minfree6177070R.Jones1144040J.Deguara1000.00	T.Fulgham		2	1	16	16.0)	16	0	C.Powe	ell			2	1	6	6.0	6	0
1. Dequare N. Becker1000.00.00<	I.Hyman		1	1	10	10.0)	10	0	M.Harc	dman			1	1	5	5.0	5	0
NABECKER 1 0	J.Winfree		6	1	7	7.0)	7	0	R.Jone	S			1	1	4	4.0	4	0
NABECKER 1 0	J.Deguara		1	0	0	0.0)	0	0	J.McKii	nnon			2	1	3	3.0	3	0
A.Mack Total 1 0 0 0.0 0 7	-			0	0	0.0)												
Total 39 26 245 9.4 23 0 Total 25 16 20 12.5 54 2 INTERCEPTIONS NO YDS VO YDS VC LG TD 10 10.0 10 10 10.0																			
$ \begin{array}{ c c c c c c c c c c c c c c c c c c c$										Total				25	16	200	12.5	54	2
Total 0 0 0 0 0 Total 1 12 12.0 <th12.0< th=""> 12.0 12.0</th12.0<>	INTERCEPTIONS			NO	YDS	AVG	ì	LG	TD	INTER	RCEPT	IONS			NO	YDS	AVG	LG	TD
PUNTING NO YDS AVG NET TB IN20 LG PUNTING NO YDS AVG NET TB IN20 LG P.O'Donnell 6 338 56.3 36.7 0 0 69 T.Townsend 5 208 41.6 33.6 2 2 50 PUNT RETURNS NO YDS AVG FC LG TD PUNT RETURNS NO YDS AVG FC LG I.Hyman 1 0 0.0 0 <td></td> <td></td> <td></td> <td></td> <td></td> <td></td> <td></td> <td></td> <td></td> <td>B.Cook</td> <td>(</td> <td></td> <td></td> <td></td> <td>1</td> <td>12</td> <td>12.0</td> <td>12</td> <td>0</td>										B.Cook	(1	12	12.0	12	0
P.O'Donnell 6 338 56.3 36.7 0 0 69 T.Townsend 5 208 41.6 33.6 2 2 50 Total 6 338 56.3 36.7 0 0 69 Total 5 208 41.6 33.6 2 2 50 PUNT RETURNS NO YDS AVG FC LG TD PUNT RETURNS NO YDS AVG FC LG TD I.Hyman 1 0 0.0 0	Total			0	0	C)	0	0	Total					1	12	12.0	12	0
Total633856.336.70069Total520841.633.62250PUNT RETURNSNOYDSAVGFCLGTDPUNT RETURNSNOYDSAVGFCLGTDI.Hyman100.00000C.Coleman34715.70170[DOWNED]100.0000S.Moore25125.50350[OUT OF BOUNDS]100.0000012020.00200[TOUCHBACK]200.00000000000000[TGoodson22713.50190C.Coleman14545.00450[TGoodson22713.50190C.Coleman14545.00450[Total11717.00170170117100170[TGoodson22713.50190C.Coleman14545.00450[Total11212.001701710117100170[Total11210.010	PUNTING	NO	YDS	AVG	NET	TB	8 I	N20	LG	PUNT	ING		NO	YDS	AVG	NET	тв	IN20	LG
PUNT RETURNS NO YDS AVG FC LG TD PUNT RETURNS NO YDS AVG FC LG TD I.Hyman 1 0 0.0 0 0 0 C.Coleman 3 47 15.7 0 17 0 [DOWNED] 1 0 0.0 0 0 5.Moore 2 51 25.5 0 35 0 [OUT OF BOUNDS] 1 0 0.0 0	P.O'Donnell	6	338	56.3	36.7	C)	0	69	T.Towi	nsend		5	208	41.6	33.6	2	2	50
I.Hyman 1 0 0.0 0 0 C.Coleman 3 47 15.7 0 17 0 [DOWNED] 1 0 0.0 0 0 0.Moore 2 51 25.5 0 35 0 [OUT OF BOUNDS] 1 0 0.0 0 0 0 J.Ealy 1 20 20.0 0 20 0 [OUT OF BOUNDS] 1 0 0.0 0 0 0 0 0 0 1 20 20.0 0 20 0 [TOUCHBACK] 2 0 0.0 0 </td <td>Total</td> <td>6</td> <td>338</td> <td>56.3</td> <td>36.7</td> <td>C</td> <td>)</td> <td>0</td> <td>69</td> <td>Total</td> <td></td> <td></td> <td>5</td> <td>208</td> <td>41.6</td> <td>33.6</td> <td>2</td> <td>2</td> <td>50</td>	Total	6	338	56.3	36.7	C)	0	69	Total			5	208	41.6	33.6	2	2	50
IDOWNED] 1 0 0.0 0 0 0.0<	PUNT RETURNS		NO	YDS	AVG	FC	2	LG	TD	PUNT	RETU	IRNS		NO	YDS	AVG	FC	LG	
[OUT OF BOUNDS] 1 0 0.0 0 0 0.5.Ealy 1 20 20.0 0 20 0 [TOUCHBACK] 2 0 0.0 0	,		1	0	0.0	C)	0		C.Cole	man				47	15.7	0	17	
$ \begin{array}{c c c c c c c c c c c c c c c c c c c $	[DOWNED]		1	0	0.0	C)	0	0	S.Moor	re			2	51	25.5	0	35	0
Total 1 0 0.0 0 0 Total 6 118 19.7 0 35 0 KICKOFF RETURNS NO YDS AVG FC LG TD KICKOFF RETURNS NO YDS AVG FC LG TD T.Goodson 2 27 13.5 0 19 0 C.Coleman 1 45 45.0 0 45 0 R.Gafford 1 17 17.0 0 17 0 17 0.0 17 0 17 0.0 17 0.0 17 0.0 17 0.0 17 0.0 17 0.0 17 0.0 17 0.0 17 0.0 17 0.0 17 0.0 17 0.0 17 0.0	[OUT OF BOUNDS]		1	0	0.0	C)	0	0	J.Ealy				1	20	20.0	0	20	0
KICKOFF RETURNS NO YDS AVG FC LG TD KICKOFF RETURNS NO YDS AVG FC LG TD T.Goodson 2 27 13.5 0 19 0 C.Coleman 1 45 45.0 0 45 0 R.Gafford 1 17 17.0 0 17 0 I.Pacheco 1 17 17.0 0 17 0 I.Pacheco 1 17 17.0 0 17 0 AM.Rodgers 1 12 12.0 0 12 0 Total 1 0 0.0 0	[TOUCHBACK]		2	0	0.0	C)	0	0										
T.Goodson 2 27 13.5 0 19 0 C.Coleman 1 45 45.0 0 45 0 R.Gafford 1 17 17.0 0 17 0 I.Pacheco 1 17 17.0 0 17 0 Am.Rodgers 1 12 12.0 0 12 0 [TOUCHBACK] 1 0 0.0 0 0 Total 4 56 14.0 0 19 0 Total 2 62 31.0 0 45 0 J.Heflin 0 0 0 0 0 0 1 0	Total		1	0	0.0	C)	0	0	Total				6	118	19.7	0	35	0
R.Gafford 1 17 17.0 0 17 0 1.Pacheco 1 17 17.0 0 17 0 Am.Rodgers 1 12 12.0 0 12 0 [TOUCHBACK] 1 0 0.0 0	KICKOFF RETURNS		NO	YDS	AVG	FC	2	LG	TD	кіско	OFF R	ETURNS		NO	YDS	AVG	FC	LG	TD
Am.Rodgers 1 12 12.0 0 12 0 [TOUCHBACK] 1 0 0.0 0	T.Goodson			27	13.5			19	0	C.Cole	man			1	45	45.0	0	45	
Total 4 56 14.0 0 19 0 Total 2 62 31.0 0 45 0 Green Bay Packers FUMBLES FUM LOST OWN-REC YDS TD FORCED OPP-REC YDS TD OUT-BDS J.Heflin Total 0 0 0 0 1 0 0 0 0 0	R.Gafford		1	17	17.0	C)	17	0	I.Pache	есо			1	17	17.0	0	17	0
Green Bay Packers FUMBLESFUMLOSTOWN-RECYDSTDFORCEDOPP-RECYDSTDOUT-BDSJ.Heflin000010000Total000010000	Am.Rodgers		1	12	12.0	C)	12	0	[TOUC	HBAC	K]		1	0	0.0	0	0	0
FUMBLES FUM LOST OWN-REC YDS TD FORCED OPP-REC YDS TD OUT-BDS J.Heflin 0 0 0 0 1 0 0 0 Total 0 0 0 0 1 0 0 0 0	Total		4	56	14.0	C)	19	0	Total				2	62	31.0	0	45	0
J.Heflin 0 0 0 0 0 1 0 0 0 0 Total 0 0 0 0 0 1 0 </td <td></td> <td>ackers</td> <td></td> <td></td> <td></td> <td></td> <td></td> <td>-</td> <td></td> <td></td> <td>-</td> <td></td> <td></td> <td></td> <td></td> <td>-</td> <td></td> <td></td> <td></td>		ackers						-			-					-			
Total 0 0 0 0 0 1 0 0 0					-	_	-	OV				FORCE	-	-	-		OUT		
					0		0		C	0	U		T	0	0	U		U	

Kansas City Chiefs

		nai 1	naivia	uai	Sta	atistic	S			
FUMBLES	FUM	LOST	OWN-REC	YDS	TD	FORCED	OPP-REC	YDS	TD	OUT-BDS
C.Coleman	1	0	1	0	0	0	0	0	0	0
T.Fleet-Davis	1	0	1	0	0	0	0	0	0	0
Total	2	0	2	0	0	0	0	0	0	0

Final Individual Statistics

Final Team Statistics

	Visitor Packers	Home Chiefs
TOTAL FIRST DOWNS	17	14
By Rushing	5	4
By Passing	10	9
By Penalty	2	1
THIRD DOWN EFFICIENCY	3-13-23.1%	3-10-30.0%
FOURTH DOWN EFFICIENCY	0-1-0.0%	0-1-0.0%
TOTAL NET YARDS	327	302
Total Offensive Plays (inc. times thrown passing)	64	52
Average gain per offensive play	5.1	5.8
NET YARDS RUSHING	98	102
Total Rushing Plays	22	27
Average gain per rushing play	4.5	3.8
Tackles for a loss-number and yards	2-4	1-2
NET YARDS PASSING	229	200
Times thrown - yards lost attempting to pass	3-16	0-0
Gross yards passing	245	200
PASS ATTEMPTS-COMPLETIONS-HAD INTERCEPTED	39-26-1	25-16-0
Avg gain per pass play (inc.# thrown passing)	5.5	8.0
KICKOFFS Number-In End Zone-Touchbacks	3-2-1	4-2-0
PUNTS Number and Average	6-56.3	5-41.6
Had Blocked	0	0
FGs - PATs Had Blocked	0-0	0-0
Net Punting Average	36.7	33.6
TOTAL RETURN YARDAGE (Not Including Kickoffs)	0	130
No. and Yards Punt Returns	1-0	6-118
No. and Yards Kickoff Returns	4-56	2-62
No. and Yards Interception Returns	0-0	1-12
PENALTIES Number and Yards	6-39	6-49
FUMBLES Number and Lost	0-0	2-0
TOUCHDOWNS	1	2
Rushing	1	0
Passing	0	2
EXTRA POINTS Made-Attempts	1-1	2-2
Kicking Made-Attempts	1-1	2-2
FIELD GOALS Made-Attempts	1-1	1-1
RED ZONE EFFICIENCY	0-2-0%	1-1-100%
GOAL TO GO EFFICIENCY	0-1-0%	1-1-100%
SAFETIES	0	0
FINAL SCORE	10	17
TIME OF POSSESSION	33:00	27:00

Ball Possession And Drive Chart

Green Bay Packers

#	Time Recd	Time Lost		How Ball Obtained	Drive Began	# Play	Yds Gain	Yds Pen	Net Yds	1st Down	Last Scrm	How Given Up
1	15:00	12:38	2:22	Kickoff	GB 17	3	9	0	9	0	GB 26	Punt
2	10:14	8:25		Punt	GB 8	3	1	0	1	0	GB 9	Punt
3	3:51	12:58		Kickoff	GB 17	11	68	15	83	5	KC 24	Touchdown
4	8:45	1:48	6:57	Kickoff	GB 20	13	84	-9	75	4	* KC 5	Field Goal
5	0:45	0:07	0:38	Punt	GB 30	5	21	0	21	1	KC 49	Interception
6	12:25	9:26	2:59	Kickoff	GB 5	5	26	0	26	1	GB 31	Punt
7	4:37	2:58		Downs	GB 26	3	7	0	7	0	GB 33	Punt
8	0:13	11:44		Punt	GB 20	5	27	-10	17	1	GB 37	Punt
9	10:05	6:46	3:19	Punt	GB 4	5	22	0	22	1	GB 26	Punt
10	4:29	0:34	3:55	Punt	GB 20	12	62	-1	61	4	* KC 19	Downs

(167) Average GB 17

Kansas City Chiefs

#	Time Recd	Time Lost		How Ball Obtained	Drive Began	# Play	Yds Gain	Yds Pen	Net Yds	1st Down	Last Scrm	How Given Up
1	12:38	10:14	2:24	Punt	GB 47	3	14	-10	4	0	GB 43	Punt
2	8:25	3:51	4:34	Punt	KC 38	11	35	1	36	3	GB 26	Field Goal
3	12:58	8:45	4:13	Kickoff	KC 10	7	90	0	90	3	KC 46	Touchdown
4	1:48	0:45	1:03	Kickoff	KC 25	3	9	0	9	0	KC 34	Punt
5	0:07	0:00	0:07	Interception	KC 15	1	-1	0	-1	0	KC 15	End of Half
6	15:00	12:25	2:35	Kickoff	KC 46	5	54	0	54	3	* GB 2	Touchdown
7	9:26	4:37	4:49	Punt	KC 26	9	48	0	48	3	GB 24	Downs
8	2:58	0:13	2:45	Punt	KC 33	5	25	0	25	1	GB 42	Punt
9	11:44	10:05	1:39	Punt	KC 24	5	23	0	23	1	KC 47	Punt
10	6:46	4:29	2:17	Punt	KC 44	3	6	0	6	0	50	Punt
11	0:34	0:00	0:34	Downs	KC 19	1	-1	0	-1	0	KC 19	End of Game

(333) Average KC 30

* inside opponent's 20

Time of	Possession by Quarter	1st	2nd	3rd	4th	ОТ	Total
Visitor	Green Bay Packers	8:02	9:37	4:51	10:30		33:00
Home	Kansas City Chiefs	6:58	5:23	10:09	4:30		27:00
Kickoff I	Drive NoStart Average	Packers: 4	- GB 15		Chiefs: 3	- KC 27	

Final Defensive Statistics

Green Bay Packers			R	egular	Defens	ive Pl	ays					S	pecial	Team	IS			Misc		
	TKL	AST	СОМВ	SK	/ YDS	TFL	Q	IN	PD	FF	FR	TKL	AST	FF	FR	BL	TKL	AST	FF	FR
J.Heflin	4	1	5	0	0	1	0	0	0	1	0	0	0	0	0	0	0	0	0	0
M.Abernathy	4	1	5	0	0	0	0	0	0	0	0	0	1	0	0	0	0	0	0	0
Q.Walker	3	2	5	0	0	0	0	0	0	0	0	0	0	0	0	0	0	0	0	0
T.Carpenter	3	0	3	0	0	0	0	0	0	0	0	1	0	0	0	0	0	0	0	0
R.Gafford	3	0	3	0	0	0	0	0	0	0	0	0	0	0	0	0	0	0	0	0
J.Ford	2	1	3	0	0	0	0	0	0	0	0	0	0	0	0	0	0	0	0	0
K.Jones	2	1	3	0	0	0	0	0	0	0	0	0	0	0	0	0	0	0	0	0
I.McDuffie	1	2	3	0	0	0	0	0	0	0	0	1	0	0	0	0	0	0	0	0
C.Slayton	2	0	2	0	0	0	1	0	0	0	0	0	0	0	0	0	0	0	0	0
K.Barnes	2	0	2	0	0	0	0	0	1	0	0	0	1	0	0	0	0	0	0	0
K.Thomas	2	0	2	0	0	0	0	0	0	0	0	0	2	0	0	0	0	0	0	0
J.Garvin	1	1	2	0	0	0	0	0	0	0	0	0	0	0	0	0	0	0	0	0
K.Enagbare	1	1	2	0	0	0	0	0	0	0	0	0	0	0	0	0	0	0	0	0
L.Hamilton	0	2	2	0	0	0	0	0	0	0	0	1	0	0	0	0	0	0	0	0
R.Wilborn	1	0	1	0	0	0	0	0	0	0	0	1	1	0	0	0	0	0	0	0
S.Jean-Charles	1	0	1	0	0	0	0	0	0	0	0	0	0	0	0	0	0	0	0	0
T.Summers	0	1	1	0	0	0	0	0	0	0	0	1	0	0	0	0	0	0	0	0
K.Nixon	0	1	1	0	0	0	0	0	0	0	0	0	0	0	0	0	0	0	0	0
D.Cross	0	0	0	0	0	0	0	0	1	0	0	0	0	0	0	0	0	0	0	0
P.O'Donnell	0	0	0	0	0	0	0	0	0	0	0	0	1	0	0	0	0	0	0	0
Am.Rodgers	0	0	0	0	0	0	0	0	0	0	0	0	0	0	0	0	1	0	0	0
Total	32	14	46	0	0	1	1	0	2	1	0	5	6	0	0	0	1	0	0	0

TKL = Tackle AST = Assist COMB = Combined QH=QB Hit IN = Interception PD = Pass Defense FF = Forced Fumble FR = Fumble Recovery

Final Defensive Statistics

Kansas City Chiefs			R	egular	Defens	ive Pla	ays					S	Special '	Team	s			Misc		
	TKL	AST	СОМВ	SK	/ YDS	TFL	QH	IN	PD	FF	FR	TKL	AST	FF	FR	BL	TKL	AST	FF	FR
J.Williams	4	1	5	0	0	0	0	0	1	0	0	1	0	0	0	0	0	0	0	0
M.Rose	3	1	4	0	0	0	0	0	0	0	0	0	0	0	0	0	0	0	0	0
B.Cook	2	2	4	0	0	0	0	1	1	0	0	0	0	0	0	0	0	0	0	0
Z.Anderson	2	2	4	0	0	0	0	0	0	0	0	0	0	0	0	0	0	0	0	0
E.Lee	3	0	3	0	0	0	0	0	0	0	0	0	0	0	0	0	0	0	0	0
C.Lammons	3	0	3	0	0	0	0	0	0	0	0	0	0	0	0	0	0	0	0	0
J.Cochrane	3	0	3	0	0	0	0	0	0	0	0	0	0	0	0	0	0	0	0	0
J.Kaindoh	2	1	3	1	4	1	1	0	0	0	0	0	0	0	0	0	0	0	0	0
D.Harris	2	1	3	0	0	1	0	0	0	0	0	0	0	0	0	0	0	0	0	0
D.Bootle	2	0	2	1	12	1	1	0	0	0	0	0	1	0	0	0	0	0	0	0
T.Wharton	2	0	2	1	0	0	1	0	0	0	0	0	0	0	0	0	0	0	0	0
M.Danna	2	0	2	0	0	1	1	0	0	0	0	0	0	0	0	0	0	0	0	0
D.Key	2	0	2	0	0	0	0	0	1	0	0	0	0	0	0	0	0	0	0	0
D.Bush	2	0	2	0	0	0	0	0	0	0	0	1	0	0	0	0	0	0	0	0
J.Carter	2	0	2	0	0	0	0	0	0	0	0	1	0	0	0	0	0	0	0	0
N.Johnson	2	0	2	0	0	0	0	0	0	0	0	1	0	0	0	0	0	0	0	0
Ja.Watson	1	1	2	0	0	0	0	0	1	0	0	0	0	0	0	0	0	0	0	0
M.Herring	0	2	2	0	0	0	0	0	0	0	0	0	0	0	0	0	0	0	0	0
A.Kamara	1	0	1	0	0	0	1	0	0	0	0	0	0	0	0	0	0	0	0	0
G.Karlaftis	1	0	1	0	0	0	0	0	0	0	0	0	0	0	0	0	0	0	0	0
L.Sneed	1	0	1	0	0	0	0	0	0	0	0	0	0	0	0	0	0	0	0	0
T.McDuffie	1	0	1	0	0	0	0	0	0	0	0	0	0	0	0	0	0	0	0	0
D.Nnadi	1	0	1	0	0	0	0	0	0	0	0	0	0	0	0	0	0	0	0	0
D.Shelton	1	0	1	0	0	0	0	0	0	0	0	0	0	0	0	0	0	0	0	0
J.Ealy	0	0	0	0	0	0	0	0	0	0	0	1	0	0	0	0	0	0	0	0
C.Coleman	0	0	0	0	0	0	0	0	0	0	0	0	0	0	1	0	0	0	0	0
T.Fleet-Davis	0	0	0	0	0	0	0	0	0	0	0	0	0	0	0	0	0	0	0	1
Total	45	11	56	3	16	4	5	1	4	0	0	5	1	0	1	0	0	0	0	1

First Half Summary

		P	ERIOD S	CORES							OF POSSES	SION						
Packers				10 = 1	0			1	Packers		17:39							
Chiefs			3	7 = 10				(Chiefs		12:21							
									Scorin	ng Plays ———								
Team	Qtr	Time	Play D	escript	ion (Ext	ra Po	oint)	(Driv	e Info)	1					<u>\</u>	/isito	or H	Home
Chiefs	1	3:51	H.Butke	er 44 yd	I. Field Go	bal (1	1-36,	4:34)									0	3
Packers	2	12:58	T.Goods	son 24	yd. run (F	R.Ahm	ned ki	ck) (1	1-83, 5	:53)							7	3
Chiefs	2	8:45	M.Bush	man 54	yd. pass	from	S.Bu	echele	e (H.But	ker kick) (7-90, 4:13)							7	10
Packers	2	1:48	R.Ahme	ed 23 yo	d. Field G	oal (1	3-75,	6:57))							1	0	10
											Green Ba	y Packer	rs		Kans	as Cit	y Chi	iefs
TOTAL FIRS	T DOWN	s										1	0					6
First Do	wns Rusl	hing-Pas	sing-by F	Penalty								3 - 6 -	1				1 - 4	- 1
THIRD DOW	N EFFICI	ENCY									3	8-8-37.5	%			2-	5-40.	.0%
TOTAL NET	YARDS											18	33				-	147
Total O	ffensive F	Plays										3	34					24
NET YARDS	RUSHIN	G										5	58					39
NET YARDS												12	25					108
	ards Pas											12	25					108
	hrown-ya	•	ttempting	n to pas	s							1-						0-0
Pass Attemp											2	21 - 13 -				1	3 - 9	
Punts-Numb					-						-	2 - 62					2 - 3	
Penalties-Nu		•										3 - 2						- 45
Fumbles-Nu												0 -) - 0
Red Zone Ef		LUSI										0-1-0					0-0-	
												GB 1						28
Average Driv	le Start											-	-				ĸċ	20
		Gi	reen Bay								Ка	nsas Cit	-					
RUSHING				ATT	YDS	AV	-	LG	TD	RUSHING			ATT	YDS	AV	-	LG	
T.Goodson				6	25	4.		24	1	R.Jones			6	27	4.		9	
Am.Rodgers				3	17	5.		11	0	M.Burton			1	5	5.		5	
P.Taylor				3	16	5.	3	11	0	I.Pacheco			1	3	3.		3	
										S.Buechele			2	2	1.		3	
										C.Henne			1	2	2.		2	
Total				12	58	4.	8	24	1	Total			11	39	3.	5	9	0
PASSING		ATT	СМР	YDS	SK/YD	TD	LG	IN	RT	PASSING	ATT	СМР	YDS	SK/YD	TD	LG	IN	RT
J.Love		21	13	125	1/0	0	23	1	58.6	C.Henne	7	4	23	0/0	0	9	0	63.4
										S.Buechele	6	5	85	0/0	1	54	0	158.3
Total		21	13	125	1/0	0	23	1	58.6	Total	13	9	108	0/0	1	54	0	120.0
PASS RECE	VING		TAR	REC	YDS	AV	G	LG	TD	PASS RECEIVING		TAR	REC	YDS	AV	G	LG	TD
T.Goodson			4	4	22	5.	5	13	0	J.Fortson		2	2	20	10.	0	14	0
S.Toure			2	2	42	21.		23	0	M.Bushman		1	1	54	54.	0	54	
Am.Rodgers			2	2	20	10.		15	0	Ju.Watson		2	1	9	9.		9	
R.Doubs			3	2	13	6.		13	0	D.Fountain		2	1	7	7.		7	
T.Davis			2	1	16	16.		16	0	C.Coleman		2	1	6	6.		6	
J.Winfree			4	1	7	7.		7	0	M.Hardman		1	1	5	5.		5	
P.Taylor			1	1	5	7. 5.		5	0	R.Jones		1	1	4	5. 4.		4	
N.Becker			1	0	5	5. 0.		5	0	J.McKinnon		2	1	4	4. 3.		4	
				0	0	0. 0.		0		J.MCNIIIIOII		2	1	3	3.	U	3	U
J.Deguara			1						0									
-			4															
A.Mack Total			1 21	0 13	0 125	0. 9.		0 23	0 0	Total		13	9	108	12.	~	54	1

Green Bay Packers

Regular Defensive Plays

Special Teams

Misc

First Half Summary

											-									
	TKL	AST	COMB	SK	/ YDS	TFL	Q	IN	PD	FF	FR	TKL	AST	FF	FR	BL	TKL	AST	FF	FR
Q.Walker	3	2	5	0	0	0	0	0	0	0	0	0	0	0	0	0	0	0	0	0
I.McDuffie	1	2	3	0	0	0	0	0	0	0	0	1	0	0	0	0	0	0	0	0
K.Barnes	2	0	2	0	0	0	0	0	1	0	0	0	1	0	0	0	0	0	0	0
M.Abernathy	1	1	2	0	0	0	0	0	0	0	0	0	0	0	0	0	0	0	0	0
Total	7	5	12	0	0	0	0	0	1	0	0	1	1	0	0	0	0	0	0	0

Kansas City Chiefs			R	egular	Defens	ive Pla	ays					S	pecial '	Team	IS			Misc		
	TKL	AST	СОМВ	SK	/ YDS	TFL	QH	IN	PD	FF	FR	TKL	AST	FF	FR	BL	TKL	AST	FF	FR
J.Williams	3	1	4	0	0	0	0	0	1	0	0	1	0	0	0	0	0	0	0	0
D.Harris	2	1	3	0	0	1	0	0	0	0	0	0	0	0	0	0	0	0	0	0
B.Cook	1	2	3	0	0	0	0	1	1	0	0	0	0	0	0	0	0	0	0	0
D.Bush	2	0	2	0	0	0	0	0	0	0	0	1	0	0	0	0	0	0	0	0
Total	8	4	12	0	0	1	0	1	2	0	0	2	0	0	0	0	0	0	0	0

First Ouarter

Play By Play GB wins toss, elects to Receive, and KC elects to defend the East goal. H.Butker kicks 60 yards from KC 35 to GB 5. Am.Rodgers pushed ob at GB 17 for 12 yards (J.Williams). Green Bay Packers at 15:00, (1st play from scrimmage 14:54) 1-10-GB 17 (14:54) T.Goodson left end to GB 19 for 2 yards (G.Karlaftis). 2-8-GB 19 (14:16) (Shotgun) J.Love pass short left to T.Goodson pushed ob at GB 25 for 6 yards (L.Sneed). 3-2-GB 25 (13:33) (Shotgun) J.Love pass short right to T.Goodson pushed ob at GB 26 for 1 yard (T.McDuffie). 4-1-GB 26 (12:55) P.O'Donnell punts 56 yards to KC 18, Center-J.Coco. S.Moore pushed ob at GB 47 for 35 yards (K.Barnes; P.O'Donnell). Kansas City Chiefs at 12:38 1-10-GB 47 (12:38) PENALTY on KC, Delay of Game, 0 yards, enforced at GB 47 - No Play. 1-10-GB 47 (12:38) C.Edwards-Helaire right end to GB 39 for 8 yards (C.Slayton). PENALTY on KC-A.Wylie, Offensive Holding, 10 yards, enforced at GB 47 - No Play. 1-20-KC 43 (12:19) (Shotgun) C.Henne left end to KC 45 for 2 yards (J.Garvin). 2-18-KC 45 (11:44) R.Jones up the middle to GB 46 for 9 yards (I.McDuffie; L.Hamilton). (11:05) (Shotgun) C.Henne pass short left to J.McKinnon to GB 43 for 3 yards (Q.Walker). 3-9-GB 46 4-6-GB 43 (10:24) T.Townsend punts 35 yards to GB 8, Center-J.Winchester, downed by KC-C.Lammons. Green Bay Packers at 10:14 1-10-GB 8 (10:14) (Shotgun) T.Goodson left end to GB 9 for 1 yard (D.Nnadi). 2-9-GB 9 (9:37) J.Love sacked at GB 9 for 0 yards (T.Wharton). 3-9-GB 9 (8:47) (Shotgun) J.Love pass incomplete deep right to J.Deguara [M.Danna]. 4-9-GB 9 (8:40) P.O'Donnell punts 69 yards to KC 22, Center-J.Coco. S.Moore to KC 38 for 16 yards (I.McDuffie). Kansas City Chiefs at 8:25 1-10-KC 38 (8:25) (Shotgun) R.Jones up the middle to KC 46 for 8 yards (J.Garvin; Q.Walker). 2-2-KC 46 (7:51) (Shotgun) C.Henne pass incomplete short left to Ju.Watson. 3-2-KC 46 (7:47) (Shotgun) C.Henne pass short middle to M.Hardman pushed ob at GB 49 for 5 yards (Q.Walker). (7:16) R.Jones up the middle to GB 48 for 1 yard (J.Heflin). 1-10-GB 49 (6:37) (Shotgun) C.Henne pass short left to Ju.Watson to GB 39 for 9 yards (K.Thomas). 2-9-GB 48 1-10-GB 39 (5:59) R.Jones up the middle to GB 36 for 3 yards (Q.Walker). 2-7-GB 36 (5:16) (Shotgun) C.Henne pass incomplete deep left to S.Moore. PENALTY on GB-K. Thomas, Defensive Pass Interference, 11 yards, enforced at GB 36 - No Play.

- 1-10-GB 25 (5:11) (Shotgun) I.Pacheco up the middle pushed ob at GB 7 for 18 yards (M.Abernathy).
- PENALTY on KC-C.Humphrey, Offensive Holding, 10 yards, enforced at GB 22. 1-17-GB 32
- (4:47) (Shotgun) C.Henne pass incomplete short right to D.Fountain.
- 2-17-GB 32 (4:42) (Shotgun) C.Henne pass short right to J.Fortson to GB 26 for 6 yards (K.Nixon; O.Walker).
- 3-11-GB 26 (4:01) (Shotgun) C.Henne pass incomplete short right to J.McKinnon.
- 4-11-GB 26 (3:56) H.Butker 44 yard field goal is GOOD, Center-J.Winchester, Holder-T.Townsend.

	GB 0 KC 3, 11 plays, 36 yards, 1 penalty, 4:34 drive, 11:09 elapsed	
H.Butker kicks 65	yards from KC 35 to GB 0. R.Gafford to GB 17 for 17 yards (D.Bush).	
Green Bay Packer	rs at 3:51, (1st play from scrimmage 3:47)	
1-10-GB 17	(3:47) T.Goodson right end to GB 14 for -3 yards (D.Harris).	
2-13-GB 14	(3:07) (Shotgun) J.Love pass short left to R.Doubs to GB 14 for no gain (M.Herring; D.Harris).	
3-13-GB 14	(2:21) (Shotgun) J.Love pass short left to T.Goodson to GB 16 for 2 yards (D.Harris).	
	PENALTY on KC-J.Williams, Face Mask, 15 yards, enforced at GB 16.	
<u>1-10-GB 31</u>	(1:59) (Shotgun) J.Love pass short right to T.Goodson to GB 44 for 13 yards (D.Bush).	
1-10-GB 44	(1:21) (Shotgun) J.Love pass short right to J.Winfree to KC 49 for 7 yards (J.Carter).	
2-3-KC 49	(:45) J.Love pass short middle to R.Doubs to KC 36 for 13 yards (J.Williams).	
END OF OUADT		

END OF QUARTER		Time	F	irst D	owns		Effici	encies
	Score	Poss	R	Р	Х	Т	3 Down	4 Down
Green Bay Packers	0	8:02	0	2	1	3	0/3	0/0
Kansas City Chiefs	3	6:58	0	2	1	3	1/3	0/0

8/25/2022

P1

P2

X3

Green Bay	Packers vs	Kansas Cit	Chiefs at	Arrowhead Stadium
-----------	------------	------------	-----------	-------------------

C - -

Play By Play	Second Quarter	8/25/2022
Green Bay Packers	continued.	
1-10-KC 36	(15:00) T.Goodson right end to KC 34 for 2 yards (M.Danna).	
2-8-KC 34	(14:25) (Shotgun) Am.Rodgers right end pushed ob at KC 23 for 11 yards (B.Cook; J.Williams).	R4
1-10-KC 23	(13:49) T.Goodson right end to KC 24 for -1 yards (M.Danna).	
2-11-KC 24	(13:09) (Shotgun) J.Love pass incomplete short right to R.Doubs (J.Williams).	
3-11-KC 24	(13:04) (Shotgun) T.Goodson right end for 24 yards, TOUCHDOWN.	R5
	R.Ahmed extra point is GOOD, Center-J.Coco, Holder-P.O'Donnell.	
	GB 7 KC 3, 11 plays, 83 yards, 1 penalty, 5:53 drive, 2:02 elapsed	
R.Ahmed kicks 72	yards from GB 35 to KC -7. I.Pacheco to KC 10 for 17 yards (T.Carpenter). GB-I.Gaines was injured during the play. His return is Questionable.	
Kansas City Chief	's at 12:58, (1st play from scrimmage 12:52)	
1-10-KC 10	(12:52) (Shotgun) R.Jones up the middle to KC 15 for 5 yards (J.Ford).	
2-5-KC 15	(12:14) (Shotgun) S.Buechele pass short right to R.Jones pushed ob at KC 19 for 4 yards (K.Barnes).	
3-1-KC 19	(11:31) M.Burton up the middle to KC 24 for 5 yards (I.McDuffie).	R4
1-10-KC 24	(10:52) (Shotgun) S.Buechele pass short right to D.Fountain to KC 31 for 7 yards (I.McDuffie; M.Abernathy).	
2-3-KC 31	(10:11) (Shotgun) S.Buechele pass short left to J.Fortson to KC 45 for 14 yards (T.Carpenter).	Р5
1-10-KC 45	(9:31) (Shotgun) R.Jones left end to KC 46 for 1 yard (K.Jones).	
2-9-KC 46	(8:53) (Shotgun) S.Buechele pass deep left to M.Bushman for 54 yards, TOUCHDOWN.	P6
	H.Butker extra point is GOOD, Center-J.Winchester, Holder-T.Townsend.	
	GB 7 KC 10, 7 plays, 90 yards, 4:13 drive, 6:15 elapsed	
H.Butker kicks 64	yards from KC 35 to GB 1. T.Goodson to GB 20 for 19 yards (J.Carter).	I
Green Bay Packer	s at 8:45, (1st play from scrimmage 8:40)	
1-10-GB 20	(8:40) J.Love pass deep left to S.Toure to GB 39 for 19 yards (E.Lee).	P6
<u>1-10-GB 39</u>	(7:55) (Shotgun) J.Love pass incomplete short left to N.Becker.	
2-10-GB 39	(7:51) (Shotgun) J.Love pass incomplete deep left to J.Winfree.	
3-10-GB 39	(7:46) (Shotgun) J.Love pass short middle to Am.Rodgers to KC 46 for 15 yards (J.Williams).	P7
1-10-KC 46	(7:08) (Shotgun) Am.Rodgers right end to KC 42 for 4 yards (B.Cook; J.Kaindoh).	
2-6-KC 42	(6:26) (Shotgun) J.Love pass short right to P.Taylor pushed ob at KC 37 for 5 yards (J.Williams).	
3-1-KC 37	(5:49) (Shotgun) P.Taylor up the middle to KC 26 for 11 yards (J.Carter).	R8
1-10-KC 26	(5:12) Am.Rodgers right end to KC 24 for 2 yards (E.Lee).	
2-8-KC 24	(4:31) (Shotgun) J.Love pass short middle to S.Toure to KC 1 for 23 yards (B.Cook).	Р9
<u>1-1-KC 1</u>	(3:40) (Shotgun) PENALTY on GB-J.Hanson, False Start, 5 yards, enforced at KC 1 - No Play.	
1-6-KC 6	(3:26) P.Taylor left end to KC 4 for 2 yards (M.Herring; Ja.Watson).	
2-4-KC 4	(2:42) (Shotgun) P.Taylor up the middle to KC 1 for 3 yards (T.Wharton).	
Two-Minute Warn	Green Bay challenged the short of the goal line ruling, and the play was Upheld. The ruling on the field stands. (Timeout #1.)	
3-1-KC 1	(2:00) (Shotgun) PENALTY on GB, Illegal Formation, 4 yards, enforced at KC 1 - No Play.	
3-5-KC 5	(1:55) (Shotgun) J.Love pass incomplete short left to T.Davis (Ja.Watson).	
	Penalty on GB-Y.Nijman, Illegal Use of Hands, declined.	
4-5-KC 5	(1:51) R.Ahmed 23 yard field goal is GOOD, Center-J.Coco, Holder-P.O'Donnell.	
	Penalty on KC-J Williams, Running Into the Kicker, declined.	
	GB 10 KC 10, 13 plays, 75 yards, 6:57 drive, 13:12 elapsed	
R.Ahmed kicks 65	yards from GB 35 to end zone, Touchback.	1
Kansas City Chief	's at 1:48	
1-10-KC 25	(1:48) (Shotgun) S.Buechele pass short left to C.Coleman to KC 31 for 6 yards (K.Barnes).	
2-4-KC 31	(1:29) (No Huddle, Shotgun) S.Buechele scrambles left end to KC 34 for 3 yards (R.Gafford).	
3-1-KC 34	(:58) (Shotgun) S.Buechele pass incomplete short right to C.Coleman (K.Barnes).	

4-1-KC 34 (:54) T.Townsend punts 36 yards to GB 30, Center-J.Winchester, out of bounds.

Green Bay Packers at 0:45

1-10-GB 30	(:45) (Shotgun) J.Love pass incomplete deep right to J.Winfree.
2-10-GB 30	(:39) (Shotgun) J.Love pass deep right to T.Davis pushed ob at GB 46 for 16 yards (D.Bush).
1-10-GB 46	(:33) (Shotgun) J.Love pass short left to Am.Rodgers to KC 49 for 5 yards (Ja.Watson).

Timeout #2 by GB at 00:27.

2-5-KC 49 (:27) (Shotgun) J.Love pass incomplete deep right to J.Winfree.

3-5-KC 49 (:19) (Shotgun) J.Love pass deep middle intended for A.Mack INTERCEPTED by B.Cook at KC 13. B.Cook to KC 45 for 32 yards (Am.Rodgers). PENALTY on KC-Ja.Watson, Illegal Block Above the Waist, 10 yards, enforced at KC 25.

Kansas City Chiefs at 0:07

1-10-KC 15 (:07) S.Buechele kneels to KC 14 for -1 yards.

END OF QUARTER		Time	F	irst D	owns		Effici	encies
	Score	Poss	R	Р	Х	Т	3 Down	4 Down
Green Bay Packers	10	9:37	3	4	0	7	3/5	0/0
Kansas City Chiefs	10	5:23	1	2	0	3	1/2	0/0

		Green Ba	y Pac	ckers v	s Kai	nsas Ci	ty Chiefs at	Arrowhead Stadium		
Play By Play			,	Thi	ird	Ou	arter			8/25/2022
	, and GB elects to defend the W	est goal.								0/20/2022
R.Ahmed kicks 64 ya	ards from GB 35 to KC 1. C.Col	eman to KC	46 fo	or 45 ya	ards (I	R.Wilbo	orn).			
	at 15:00, (1st play from scrimi			-						
1-10-KC 46	(14:52) R.Jones left end to GI	B 47 for 7 ya	ırds (J	J.Heflin	n).					
2-3-GB 47	(14:17) (Shotgun) R.Jones up	the middle t	o GB	38 foi	r 9 yar	ds (K.T	Thomas).			R7
1-10-GB 38	(13:45) (Shotgun) I.Pacheco u	up the middle	e to G	B 31 f	for 7 y	ards (J.	.Ford; T.Sum	mers).		
2-3-GB 31	(13:06) (Shotgun) S.Buechele	pass short l	eft to	D.Fou	ntain	pushed	ob at GB 2 f	or 29 yards (M.Abernathy).		P8
<u>1-2-GB 2</u>	(12:29) (Shotgun) S.Buechel	e pass short	righ	t to M	.Bush	man fo	or 2 yards, T	OUCHDOWN.		P9
	H.Butker extra point is GOOI	D, Center-J.V	Winch	nester,	Holde	r-T.To	wnsend.			
		GB 10 KC	C 17,	5 play	s, 54	yards,	2:35 drive,	2:35 elapsed		
H.Butker kicks 67 ya	rds from KC 35 to GB -2. T.Go	odson MUFI	FS cat	tch, an	d reco	overs at	GB -3. T.Go	odson to GB 5 for 8 yards (J.E	aly).	
Green Bay Packers	at 12:25, (1st play from scrim	mage 12:23)								
1-10-GB 5	(12:23) (Shotgun) J.Love pase	s short right	to An	n.Rodg	gers to	GB 12	for 7 yards (C.Lammons).		
2-3-GB 12	(11:45) (Shotgun) J.Love pase	s short midd	le to A	Am.Ro	dgers	to GB	24 for 12 yar	ls (B.Cook).		P11
<u>1-10-GB 24</u>	(11:06) (Shotgun) J.Love pass	s short left to	T.G	oodsor	n push	ed ob a	t GB 28 for 4	yards (D.Bootle).		
2-6-GB 28	(10:29) (Shotgun) T.Goodson	left end to C	GB 31	for 3	yards	(J.Will	iams).			
3-3-GB 31	(9:42) (Shotgun) J.Love pass	incomplete of	leep r	right to	J.Wi	nfree.				
4-3-GB 31	(9:37) P.O'Donnell punts 60 y 17 yards (T.Summers).	ards to KC	9, Cei	nter-J.(Coco.	C.Cole	man MUFFS	catch, and recovers at KC 9. 0	C.Coleman pushed ob at KC 26	for
Kansas City Chiefs	at 9:26									
1-10-KC 26	(9:26) (Shotgun) I.Pacheco ri	ght guard to	KC 3	9 for 1	3 yaro	ds (M.A	Abernathy).			R10
<u>1-10-KC 39</u>	(8:50) (Shotgun) S.Buechele	pass short le	ft to N	A.Busł	ıman t	to GB 4	14 for 17 yard	s (M.Abernathy).		P11
<u>1-10-GB 44</u>	(8:05) (Shotgun) S.Buechele	pass incomp	lete d	eep lef	t to C	.Colem	an.			
2-10-GB 44	(8:00) (Shotgun) I.Pacheco up	the middle	to GI	3 39 fo	or 5 ya	rds (J.F	Ford).			
3-5-GB 39	(7:21) (Shotgun) S.Buechele						•	Jean-Charles).		P12
<u>1-10-GB 33</u>	(6:42) (Shotgun) I.Pacheco up				•		• /			
2-8-GB 31	(6:03) (Shotgun) S.Buechele		-				•	Г.Carpenter).		
3-2-GB 25	(5:26) (Shotgun) I.Pacheco ri				•		es).			
4-1-GB 24	(4:40) I.Pacheco up the middl	e to GB 26 f	for -2	yards	(J.Hef	lin).				
Green Bay Packers										
1-10-GB 26	(4:37) J.Love pass incomplete							<u>`</u>		
2-10-GB 26	(4:31) (Shotgun) D.Williams							erson).		
3-8-GB 28	(3:49) (Shotgun) J.Love scrar				•					
4-3-GB 33	(3:12) P.O'Donnell punts 48 y	ards to KC	19, Co	enter-J	.Coco	. C.Col	eman to KC	53 for 14 yards (L.Hamilton).		
Kansas City Chiefs 1-10-KC 33	(2:58) (Shotgun) I.Pacheco ri	aht teakla to	VC /	1 for S	vord	I Ua	milton: I Ho	lin)		
2-2-KC 41	(2:25) (Shotgun) I.Pacheco ri	-						iiii <i>)</i> .		R13
<u>1-10-GB 48</u>	(1:47) I.Pacheco left guard to	-					penter).			K15
2-6-GB 44	(1:08) (Shotgun) S.Buechele				-		et-Davie			
3-6-GB 44	(1:04) (Shotgun) S.Buechele							layton)		
4-4-GB 42	(:21) T.Townsend punts 42 ya	-						(1), (1), (1), (1), (1), (1), (1), (1),		
Green Bay Packers				- enter			, routhouth			
1-10-GB 20	(:13) (Shotgun) D.Etling pass	short right t	o S.T	oure to	GB 2	25 for 5	vards (C.La	nmons).		
END OF QUARTE		Time		irst Do			•	encies		
	Score	Poss	R	Р	Х	Т	3 Down	4 Down		
Green Bay Packers	10	4:51	0	1	0	1	0/2	0/0		
Kansas City Chiefs	17	10:09	3	4	0	7	1/3	0/1		

Green Bay	Packers vs Kansas	s City Chiefs at Arrowhead Stadium	
-----------	-------------------	------------------------------------	--

Play By Play	Fourth Quarter	8/25/2022
Green Bay Packers	continued.	
2-5-GB 25	(15:00) (Shotgun) D.Etling right end pushed ob at GB 32 for 7 yards (Z.Anderson).	R12
<u>1-10-GB 32</u>	(14:28) (Shotgun) D.Etling pass deep left to I.Hyman to KC 38 for 30 yards (D.Bootle).	
	PENALTY on GB-Z.Tom, Illegal Use of Hands, 10 yards, enforced at GB 32 - No Play.	
1-20-GB 22	(13:51) (Shotgun) D.Williams right end pushed ob at GB 25 for 3 yards (D.Key).	
2-17-GB 25	(13:14) (Shotgun) D.Etling sacked at GB 21 for -4 yards (J.Kaindoh).	
3-21-GB 21	(12:37) (Shotgun) D.Etling pass short left to T.Fulgham to GB 37 for 16 yards (N.Johnson).	
4-5-GB 37	(11:58) P.O'Donnell punts 59 yards to KC 4, Center-J.Coco. J.Ealy pushed ob at KC 24 for 20 yards (M.Abernathy; K.Thomas).	
Kansas City Chiefs		
1-10-KC 24	(11:44) (Shotgun) S.Buechele pass incomplete short right to C.Powell (D.Cross).	
2-10-KC 24	(11:41) (Shotgun) S.Buechele pass deep left to A.Parker to KC 45 for 21 yards (R.Gafford).	P14
<u>1-10-KC 45</u>	(11:02) T.Fleet-Davis right end to KC 47 for 2 yards (R.Wilborn).	
2-8-KC 47	(10:27) (Shotgun) S.Buechele pass incomplete short right to T.Fleet-Davis [C.Slayton].	
3-8-KC 47	(10:22) (Shotgun) S.Buechele pass incomplete deep left to C.Coleman.	
4-8-KC 47	(10:17) T.Townsend punts 45 yards to GB 8, Center-J.Winchester. I.Hyman to GB 8 for no gain (N.Johnson, D.Bootle).	
	PENALTY on GB-S.Cannella, Offensive Holding, 4 yards, enforced at GB 8.	
Green Bay Packers		
1-10-GB 4	(10:05) D.Williams right guard to GB 6 for 2 yards (C.Lammons).	
2-8-GB 6	(9:29) (Shotgun) D.Etling pass deep middle to S.Toure to GB 28 for 22 yards (D.Key).	P13
<u>1-10-GB 28</u>	(8:56) (Shotgun) D.Etling pass short left to S.Toure to GB 28 for no gain (J.Cochrane).	
2-10-GB 28	(8:13) D.Etling sacked at GB 16 for -12 yards (D.Bootle).	
3-22-GB 16	(7:33) (Shotgun) D.Etling pass short right to I.Hyman to GB 26 for 10 yards (J.Cochrane).	
4-12-GB 26	(7:01) P.O'Donnell punts 46 yards to KC 28, Center-J.Coco. C.Coleman to KC 44 for 16 yards (K.Thomas; R.Wilborn).	
Kansas City Chiefs		
1-10-KC 44	(6:46) (Shotgun) T.Fleet-Davis left guard to KC 46 for 2 yards (K.Enagbare; K.Jones).	
2-8-KC 46	(6:11) (Shotgun) T.Fleet-Davis left end to KC 35 for -11 yards (J.Heflin). FUMBLES (J.Heflin), and recovers at KC 39.	
3-15-KC 39	(5:28) (Shotgun) D.Crum pass short left to T.Fleet-Davis to 50 for 11 yards (R.Gafford).	
4-4-50	(4:38) T.Townsend punts 50 yards to end zone, Center-J.Winchester, Touchback.	
Green Bay Packers		
1-10-GB 20	(4:29) P.Taylor right end to GB 28 for 8 yards (M.Rose).	
2-2-GB 28	(3:53) PENALTY on GB-M.Menet, False Start, 5 yards, enforced at GB 28 - No Play.	
2-7-GB 23	(3:53) (Shotgun) P.Taylor right end to GB 30 for 7 yards (Z.Anderson).	R14
<u>1-10-GB 30</u>	(3:20) (Shotgun) P.Taylor up the middle to GB 30 for no gain (M.Rose). GB-N.Becker was injured during the play. His return is Questionable	
2-10-GB 30	(2:54) (Shotgun) D.Etling pass short left to S.Cannella to GB 41 for 11 yards (D.Shelton).	P15
<u>1-10-GB 41</u>	(2:16) (Shotgun) D.Etling pass short middle to P.Taylor to GB 46 for 5 yards (M.Rose).	
Two-Minute Warnir	-	
2-5-GB 46	(2:00) (Shotgun) P.Taylor up the middle to GB 49 for 3 yards (J.Kaindoh).	
3-2-GB 49	(1:38) (No Huddle, Shotgun) D.Etling pass incomplete short middle to S.Cannella.	
	PENALTY on KC-A.Kamara, Defensive Pass Interference, 4 yards, enforced at GB 49 - No Play.	X16
<u>1-10-KC 47</u>	(1:36) (Shotgun) D.Etling pass short left to P.Taylor to KC 40 for 7 yards (N.Johnson).	
2-3-KC 40	(1:16) (No Huddle, Shotgun) D.Etling pass short middle to S.Toure to KC 26 for 14 yards (M.Rose; Z.Anderson).	P17
<u>1-10-KC 26</u>	(:54) (No Huddle, Shotgun) D.Etling pass incomplete short left to S.Toure.	
2-10-KC 26	(:51) (Shotgun) D.Etling pass incomplete short left to T.Fulgham.	
3-10-KC 26	(:46) (Shotgun) D.Etling pass short right to S.Cannella to KC 19 for 7 yards (J.Cochrane).	
	Timeout #1 by GB at 00:36.	
4-3-KC 19	(:36) (Shotgun) D.Etling pass incomplete short middle to S.Toure (D.Key). KC-D.Key was injured during the play. His return is Questionable.	
Kansas City Chiefs	at 0:34	

1-10-KC 19 (:34) D.Crum kneels to KC 18 for -1 yards.

		Green H	Bay Pa	ckers	vs Ka	nsas Ci	ity Chiefs at A	Arrowhead Stadiu		
END OF QUARTER		Time	F	irst D	owns		Efficiencies			
	Score	Poss	R	Р	Х	Т	3 Down	4 Down		
Green Bay Packers	10	10:30	2	3	1	6	0/3	0/1		
Kansas City Chiefs	17	4:30	0	1	0	1	0/2	0/0		

Miscellaneous Statistics Report

Green Bay Packers vs Kansas City Chiefs 8/25/2022 at Arrowhead Stadium

Ten Longest Plays for Green Bay Packers

Yards	Qtr	Play Start	Play Description									
24	2	3-11-KC 24	(13:04) (Shotgun) T.Goodson right end for 24 yards, TOUCHDOWN.									
23	2	2-8-KC 24	(4:31) (Shotgun) J.Love pass short middle to S.Toure to KC 1 for 23 yards (B.Cook).									
22	4	2-8-GB 6	(9:29) (Shotgun) D.Etling pass deep middle to S.Toure to GB 28 for 22 yards (D.Key).									
19	2	1-10-GB 20	(8:40) J.Love pass deep left to S.Toure to GB 39 for 19 yards (E.Lee).									
17	1	3-13-GB 14	(2:21) (Shotgun) J.Love pass short left to T.Goodson to GB 16 for 2 yards (D.Harris). PENALTY on KC-J.Williams, Face Mask, 15 yards, enforced at GB 16.									
16	2	2-10-GB 30	(:39) (Shotgun) J.Love pass deep right to T.Davis pushed ob at GB 46 for 16 yards (D.Bush).									
16	4	3-21-GB 21	(12:37) (Shotgun) D.Etling pass short left to T.Fulgham to GB 37 for 16 yards (N.Johnson).									
15	2	3-10-GB 39	(7:46) (Shotgun) J.Love pass short middle to Am.Rodgers to KC 46 for 15 yards (J.Williams).									
14	4	2-3-KC 40	(1:16) (No Huddle, Shotgun) D.Etling pass short middle to S.Toure to KC 26 for 14 yards (M.Rose; Z.Anderson).									
13	1	1-10-GB 31	(1:59) (Shotgun) J.Love pass short right to T.Goodson to GB 44 for 13 yards (D.Bush).									
Ten Lo	Ten Longest Plays for Kansas City Chiefs											

Yards	Qtr	Play Start	Play Description
54	2	2-9-KC 46	(8:53) (Shotgun) S.Buechele pass deep left to M.Bushman for 54 yards, TOUCHDOWN.
29	3	2-3-GB 31	(13:06) (Shotgun) S.Buechele pass short left to D.Fountain pushed ob at GB 2 for 29 yards (M.Abernathy).
21	4	2-10-KC 24	(11:41) (Shotgun) S.Buechele pass deep left to A.Parker to KC 45 for 21 yards (R.Gafford).
17	3	1-10-KC 39	(8:50) (Shotgun) S.Buechele pass short left to M.Bushman to GB 44 for 17 yards (M.Abernathy).
14	2	2-3-KC 31	(10:11) (Shotgun) S.Buechele pass short left to J.Fortson to KC 45 for 14 yards (T.Carpenter).
13	3	1-10-KC 26	(9:26) (Shotgun) I.Pacheco right guard to KC 39 for 13 yards (M.Abernathy).
11	3	2-2-KC 41	(2:25) (Shotgun) I.Pacheco right end to GB 48 for 11 yards (T.Carpenter).
11	4	3-15-KC 39	(5:28) (Shotgun) D.Crum pass short left to T.Fleet-Davis to 50 for 11 yards (R.Gafford).
9	1	2-18-KC 45	(11:44) R.Jones up the middle to GB 46 for 9 yards (I.McDuffie; L.Hamilton).
9	1	2-9-GB 48	(6:37) (Shotgun) C.Henne pass short left to Ju.Watson to GB 39 for 9 yards (K.Thomas).

Touchdown S	Scoring Information			c)ffense l	Defense	Special	Teams	
VISITOR	Green Bay Packers				1	0		0	
HOME	Kansas City Chiefs				2	0		0	
Player Scorin Club Player	g Information	TD	Rush	Rec KO TD	Punt Int 1	D Fum	Misc	FG	ХР
			TD	TD	TD	TD	TD		

	-		TD	TD		TD		TD	TD		F	Rush	Rec	-	
GB	T.Goodson	0	1	0	0	0	0	0	0	0	0	0	0	0	6
GB	R.Ahmed	0	0	0	0	0	0	0	0	1	1	0	0	0	4
KC	M.Bushman	0	0	2	0	0	0	0	0	0	0	0	0	0	12
KC	H.Butker	0	0	0	0	0	0	0	0	1	2	0	0	0	5

2Pt 2Pt Sfty Points

Possession Detail	First H	alf	Second	Half	Game		
	Visitor	Home	Visitor	Home	Visitor	Home	
Largest Lead	4	3	0	7	4	7	
Drives Leading	0	0	0	5	0	5	
Time of Possession Leading	0:00	0:00	0:00	12:04	0:00	12:04	
Largest Deficit	-3	-4	-7	0	-7	-4	
Drives Trailing	2	1	5	0	7	1	
Time of Possession Trailing	12:50	4:13	15:21	0:00	28:11	4:13	
Times Score Tied Up		1		0		1	
Lead Changes		3		1		4	

Playtime Percentage

Percent of playtime per player on offense, defense and special teams (Unofficial) Green Bay Packers

V	C	Chiefe
Kansas	CITY	uniers

Green Bay Packers						Kansas City Chiefs									
		Off	ense	Defe	ense	Special	Teams			Off	ense	Def	ense	Special	Teams
Z Tom	Т	50	75%			1	4%	M Caliendo	G	39	72%			2	9%
R Walker	Т	50	75%					A Reiter	С	39	72%			1	4%
S Toure	WR	43	64%			3	13%	S Buechele	QB	35	65%				
J Hanson	С	43	64%			1	4%	J Franks	TE	28	52%			6	26%
J Love	QB	43	64%					C Coleman	WR	26	48%			7	30%
J Winfree	WR	41	61%			9	39%	J Gordon	WR	26	48%				
R Newman	Т	35	52%			2	9%	D Fountain	WR	25	46%			6	26%
Y Nijman	Т	35	52%			2	9%		RB	25	46%			5	22%
S Rhyan	Т	32	48%			2	9%	D Kinnard	т	23	43%			2	9%
I Hyman	WR	32	48%			2	9%	V Gurman	т	23	43%			2	9%
C Jones	Т	32	48%					C Powell	WR	22	41%			8	35%
A Rodgers	WR	30	45%			4	17%		TE	22	41%			8	35%
P Taylor	RB	27	40%			13	57%		т	20	37%			2	9%
T Goodson	RB	27	40%			7	30%	R Johnson	т	19	35%			2	9%
T Davis	TE	24	36%			7	30%		T	16	30%			2	9%
M Menet	С	24	36%			1	4%		G	16	30%			- 1	4%
D Etling	QB	24	36%					O Brown	т	15	28%			1	4%
T Fulgham	WR	24	36%					T Smith	G	15	28%			1	4%
J Runyan	G	17	25%			1	4%	J Thuney	G	15	28%			1	4%
J Myers	С	17	25%			1	4%		C						
R Doubs	WR	17	25%					C Humphrey	G	15 15	28% 28%			1 1	4% 4%
S Cannella	TE	16	24%			3	13%	A Wylie						1	4%
N Becker	TE	16	24%			1	4%	C Henne	QB	15	28%			-	220/
A Mack	TE	13	19%			6	26%	J Watson	WR	14	26%			5	22%
D Williams	RB	13	19%			1	4%	R Jones	RB	13	24%			_	
J Deguara	TE	12	18%			2	9%	T Fleet-Davis	RB	12	22%			5	22%
M Abernathy	DB			49	91%	15	65%	N Gray	TE	11	20%			6	26%
S Jean-Charles	CB			49	91%	11	48%	A Parker	WR	11	20%			2	9%
K Thomas	CB			40	74%	12	52%	S Moore	WR	10	19%			2	9%
R Gafford	WR			37	69%	12	52%	M Bushman	TE	8	15%			2	9%
C Slayton	DT			35	65%	3	13%	M Hardman	WR	7	13%				
K Jones	LB			33	61%	14	61%	M Burton	FB	4	7%			3	13%
J Heflin	DT			33	61%	2	9%	D Crum	QB	4	7%				
K Enagbare	LB			32	59%	4	17%	J McKinnon	RB	3	6%			2	9%
J Ford	DT			30	56%	2	9%	C Edwards-Helaire	RB	2	4%				
L Hamilton	LB			28	52%	11	48%	J Ealy	RB	1	2%			6	26%
T Carpenter	DB			28	52%	9	39%	D Bootle	CB			49	73%	9	39%
D Wyatt	DT			27	50%	1	4%	J Kaindoh	DE			49	73%	6	26%
T Summers	LB			24	44%	17	74%	M Herring	DE			41	61%		
R Wilborn	LB			21	39%	16	70%	J Williams	DB			39	58%	10	43%
I McDuffie	LB			21	39%	4	17%	B Cook	DB			35	52%	8	35%
D Cross	DB			16	30%	1	4%	D Bush	SS			33	49%	8	35%
J Garvin	LB			15	28%	5	22%	J Watson	DB			33	49%	5	22%
Q Walker	LB			15	28%	3	13%	Z Anderson	CB			32	48%	10	43%
S Davis	SS			15	28%	2	9%	C Lammons	CB			32	48%	8	35%

K Ento	СВ	14	26%	5	22%	D Harris	LB	29	43%	10	43%
K Barnes	LB	11	20%	4	17%	D Key	DB	27	40%	8	35%
K Nixon	СВ	11	20%			E Lee	LB	27	40%	6	26%
T Slaton	DT	10	19%	3	13%	A Kamara	DE	27	40%	4	17%
P O'Donnell	Р			8	35%	T Wharton	DT	27	40%		
J Coco	LS			8	35%	M Dickerson	DT	26	39%	2	9%
I Gaines	SS			6	26%	T Stallworth	DT	25	37%	2	9%
R Ahmed	К			5	22%	N Johnson	DB	24	36%	7	30%
						D Shelton	NT	22	33%		
						L Chenal	LB	21	31%	10	43%
						K Saunders	DT	21	31%	2	9%
						J Cochrane	LB	20	30%	10	43%
						M Rose	LB	18	27%	2	9%
						J Carter	LB	16	24%	9	39%
						M Danna	DE	14	21%		
						L Sneed	СВ	6	9%		
						J Thornhill	FS	6	9%		
						J Reid	SS	6	9%		
						N Bolton	LB	6	9%		
						G Karlaftis	DE	6	9%		
						D Nnadi	DT	5	7%		
						W Gay	LB	5	7%		
						T McDuffie	DB	3	4%	2	9%
						C Jones	DT	3	4%		
						F Clark	DE	3	4%		
						K Oginni	TE	1	1%		
						T Townsend	Р			8	35%
						J Winchester	LS			8	35%
						H Butker	К			7	30%
						T Kelce	TE				
						P Mahomes	QB				