

## WEEKLY MEDIA INFORMATION PACKET

### GREEN BAY PACKERS AT ATLANTA FALCONS

### WEEK 2 SUNDAY, SEPT. 17, 2023 12 P.M. CT MERCEDES-BENZ STADIUM



Packers Communications • Lambeau Field Atrium • 1265 Lombardi Avenue • Green Bay, WI 54304 920/569-7500 • 920/569-7201 fax

Jason Wahlers, Sarah Quick, Tom Fanning, Nathan LoCascio

#### VOL. XXV; NO. 6

GREEN BAY (1-0) AT ATLANTA (1-0) Sunday | Sept. 17 | 12 p.m. CDT Mercedes-Benz Stadium

#### PACKERS AND FALCONS MEET IN WEEK 2

The Green Bay Packers head south to Atlanta to take on the Falcons.

It matches the earliest visit to Atlanta in team history (Week 2 in 2017).



- The Packers have won the last two matchups and scored 30-plus points in both contests.
- The Falcons have won the last three games played in Atlanta (including the postseason).
- The last four matchups have been decided by double digits (including the postseason).
- ▶ Green Bay holds a 17-14 (.548) advantage in the regular-season series, while each team has won two postseason contests.
- This will be the second time the Packers will play in Mercedes-Benz Stadium (2017).
- It is the first time since 2016 (1-1) and just the second time (1924, 0-2) in franchise history that the Packers have opened the season with back-to-back road contests.
- Under LaFleur, the Packers are 5-2 (.714) against NFC South teams.
- The five regular-season wins are tied for the third most wins against the NFC South since 2019 by an out-ofdivision team (Los Angeles Rams and San Francisco 49ers are both 7-3).

#### **KICKOFF WEEKEND**

- Green Bay recorded its 59th win on Kickoff Weekend this past Sunday, the most in the NFL.
- Green Bay has won seven of the last nine Week 1 games and 12 of its past 17 dating back to 2007.
- Under Head Coach Matt LaFleur, Green Bay has won three of five games on Kickoff Weekend. The Packers are tied for No. 10 in the league with a .600 winning percentage in Week 1 since 2019.
- The Packers had 12 rookies play in Week 1, the most in the NFL (New England, 11 / L.A. Rams an Tampa Bay, 10).
- ▶ Prior to losing in 2021-22, the Packers had won six consecutive Kickoff Weekend games (2015-20), the longest streak in team history.
- Dating back to 2000, it was the 12th time Green Bay opened on the season on the road and the seventh time the Packers won.
- ▶ With a winning percentage of .583 (7-5) in Week 1 away games since 2000, Green Bay is tied for No. 4 in the NFL.

#### WITH THE CALL

FOX Sports, now in its 30th season as an NFL network television partner, will broadcast the game.

**REGULAR-SEASON GAME 2** 

- Play-by-play man Kenny Albert joins analyst Jonathan Vilma and sideline reporter Shannon Spake.
- The game is also available through NFL Sunday Ticket by YouTube.
- All Packers games can be heard on the Packers Radio Network, which is made up of 51 stations in Wisconsin, Michigan, Minnesota, Illinois and North and South Dakota. 97.3 The Game - WRNW-Milwaukee begins its second season as the flagship station of the Packers Radio Network. For a map and full listing of radio affiliates, go to packers.com/video/radio-network. Wayne Larrivee (play-by-play) and two-time Packers Pro Bowler Larry McCarren (analyst) call the action. McCarren first joined the team's broadcasts in 1995 and enters his 29th season calling Packers games. After originally being paired together in 1999, McCarren and Larrivee enter their 25th season of broadcasts together. They surpassed Jim Irwin and Max McGee for the most regular-season and postseason games broadcast for the Packers with 313 at the 2018 season opener against Chicago.
- The broadcast is also available on Sirius Satellite Radio (Packers Radio Network feed is on SiriusXM 135 or 384 and on the SiriusXM App).

REGULAR SEASON			
Date	Opponent	Time (CT)	TV
Sun., Sept. 10	at Chicago Bears	W, 38-20	62,456
Sun., Sept. 17	at Atlanta Falcons	12 p.m.	FOX
Sun., Sept. 24	NEW ORLEANS SAINTS	12 p.m.	FOX
Thu., Sept. 28	DETROIT LIONS (Gold Pkg.)	7:15 p.m. Prim	ne Video
Mon., Oct. 9	at Las Vegas Raiders	7:15 p.m.	ESPN
Sun., Oct. 15	BYE		
Sun., Oct. 22	at Denver Broncos	*3:25 p.m.	CBS
Sun., Oct. 29	MINNESOTA VIKINGS	*12 p.m.	FOX
Sun., Nov. 5	LOS ANGELES RAMS	*12 p.m.	FOX
Sun., Nov. 12	at Pittsburgh Steelers	*12 p.m.	CBS
Sun., Nov. 19	LOS ANGELES CHARGERS (Gold Pkg.)	*12 p.m.	FOX
Thu., Nov. 23	at Detroit Lions	11:30 a.m.	FOX
Sun., Dec. 3	KANSAS CITY CHIEFS	*7:20 p.m.	NBC
Mon., Dec. 11	at New York Giants	*7:15 p.m.	ABC
Sun., Dec. 17	TAMPA BAY BUCCANEERS	*12 p.m.	FOX
Sun., Dec. 24	at Carolina Panthers	*12 p.m.	FOX
Sun., Dec. 31	at Minnesota Vikings	*7:20 p.m.	NBC
Sat./Sun., Jan. 6/7	CHICAGO BEARS	TBD	TBD
*—Start time and broadcast may shift due to NFL flexible scheduling			
NFL POSTSEASON DATES			

Jan. 13-14	AFC and NFC Wild Card Playoffs
Jan. 20-21	AFC and NFC Divisional Playoffs
Jan. 28	AFC and NFC Championship Games
Feb. 11	Super Bowl LVII, State Farm Stadium, Glendale, Ariz.

#### HEAD COACH MATT LAFLEUR

#### LAFLEUR LEADS THE PACK

Head Coach Matt LaFleur (la-flew-er) led the Packers to three straight NFC North titles, is the only coach in franchise history to post 10-plus wins in each of his first three seasons with the team and is the only coach in NFL history to win at least 12 games (13) in each of his first three seasons as an NFL head coach (Elias Sports Bureau).

Dating back to 2019, the Packers have the third-best regular-season record in the NFL and the best in the NFC:

	Regular-Season
Team	Record (Since 2019)
1. Kansas City	52-14 (.776)
2. Buffalo	47-18 (.723)
3. Green Bay	48-19 (.716)
4. Baltimore	44-23 (.657)
5. San Francisco	43-24 (.642)

Per Elias, LaFleur has recorded the second-most wins in NFL history by a head coach in his first four seasons in the league:

Head Coach	Wins In First Four Seasons
1. George Seifert	52 (1989-92)
2. Matt LaFleur	47 (2019-22)

- LaFleur has guided the Packers to a 27-6 record at home (.818) in the regular season, the top home mark in the NFL since 2019 (No. 2 is Kansas City. 25-8. .758).
- in the NFL since 2019 (No. 2 is Kansas City, 25-8, .758).
   LaFleur (23-2) tied Guy Chamberlin (23-1-1) for the most wins in NFL history by a head coach in his first 25 regular-season home games (Elias).
- 2019-21 was the first time Green Bay won seven-plus games in three straight seasons at Lambeau Field since doing it in three straight years from 2010-12.
  Green Bay is 15-0 in the month of December under
- Green Bay is 15-0 in the month of December under LaFleur, marking the longest winning streak by a head coach at the start of his career in the month of December (Elias).
- The Packers are 18-2 during the regular season in December/January under LaFleur, a .900 winning percntage that ranks No. 1 in the NFL since 2019 (Kansas City is No. 2 at 19-3, .864).
- From Week 14 of 2019 to Week 17 of 2022, Green Bay won 10 straight at Lambeau Field in December/ January, the longest home winning streak in those months by the Packers since 2008-13 (13 games).
- The Packers are 22-11 in one-score games under LaFleur, a .667 winning percentage that ranks No. 2 in the NFL since 2019 (Kansas City, is No. 1 at 25-12, .676).
- LaFleur (39-10, .796, 2019-21) passed Seifert (38-10, .791, 1989-91) for the most wins by an NFL head coach in his first three seasons in the league (per Elias).
- LaFléur's 39 wins from 2019-21 tied for the second most by a coach over any three-season span in league history behind only Mike Ditka's 40 wins with Chicago from 1985-87 (Elias).
- LaFleur is the only head coach in NFL history to post 13-plus wins in three straight seasons (Elias).
- LaFleur tied Seifert for the third fastest to 40 wins by a head coach in NFL history (51 games) behind only Paul Brown (47) and Chuck Knox (50).
- LaFleur (33) tied for the second-most wins by a head coach in his first 40 regular-season games (Chamberlin, 34; Brown, 33).
- LaFleur reached 30 wins in his first 37 games as a head coach, tied for the third fastest in NFL history (Brown, 37) to reach the 30-win mark (Elias), trailing Seifert (36) and Chamberlin (35).
- LaFleur led Green Bay to a 20-5 record in his first 25 regular-season games, which tied for No. 4 in NFL history for the most wins by a head coach in his first 25 regular-season games (Elias).
- According to Elias, LaFleur was the sixth head coach since 1970 to lead his team to the conference champi-

onship game in both of his first two seasons as a head coach (2019-20), joining Jim Harbaugh (2011-12), Rex Ryan (2009-10), Barry Switzer (1994-95), Seifert (1989-90) and Don McCafferty (1970-71). LaFleur became just the second NFL head coach since

IPE SH

- Lafleur became just the second NFL head coach since the league went to a divisional format in 1967 to win 13-plus games and a division title in both of his first two seasons (2019-20), joining Seifert (1989-90).
- LaFleur (26) posted the second-most wins in NFL history by a coach in his first two seasons (2019-20) behind only Seifert (28 in 1989-90).
- LaFleur guided the Packers to 26 wins in 2019-20 after the Packers won 13 games in 2017-18. That was the biggest two-season win improvement by a head coach in franchise history from the two seasons prior to him taking over, eclipsing the previous mark held by Vince Lombardi (15 victories in 1959-60 after the Packers won four games in 1957-58).
- LaFleur led the biggest one-year win improvement in franchise history in 2019:

Seasons	Win Improvement
1. 2018 (6) to 2019 (13)	+7
2t. 1928 (6) to 1929 (12)	+6
2t. 1958 (1) to 1959 (7)	+6
2t. 1971 (4) to 1972 (10)	+6
2t. 1988 (4) to 1989 (10)	+6

 LaFleur is 19-6 (.760) against the NFC North, giving him the best record in the NFC North/Central (min. 10 games) according to Elias:

<u>Coach</u>	NFC North/Central Record
1. Matt LaFleur	19-6 (.760)
<ol><li>Mike Ditka</li></ol>	58-25 (.699)
<ol><li>Bud Grant</li></ol>	80-36-3 (.688)
4. Mike McCarthy	51-23-2 (.684)
5. Jim Caldwell	16-8 (.667)

- The Packers' .760 winning percentage in division games ranks No. 2 in the NFL since 2019 (Kansas City, 21-3, .875).
- Green Bay is 10-2 (.833) in division games at home, No. 2 in the NFL since 2019 (Dallas, 11-1, .917).
   LaFleur's winning percentage of .917 (11-1) against
- LaFleur's winning percentage of .917 (11-1) against division opponents in 2019-20 tied for the second best by a coach in his first two seasons as head coach, dating back to 1970 (Mike Tomlin, 11-1, .917 in 2007-08 / Mariucci, 15-1, .938 in 1997-98).
- Among head coaches who began their career since 1970, LaFleur was the first one to win his first seven road divisional games (Elias).
- LaFleur is the only coach in NFL history (Elias) to win his first nine games against the Bears (Dennis Green won his first six for Minnesota in 1992-94).
- Under LaFleur, Green Bay is 43-6 when forcing at least one turnover, an .878 winning percentage that ranks No. 1 in the NFL since 2019 (TruMedia):

	<b>Record When Forcing At Least</b>
Team	One Turnover (Since 2019)
1. Green Bay	43-6 (.878)
<ol><li>Kansas City</li></ol>	43-9 (.827)
3. Buffalo	40-12 (.769)
4. San Francisco	38-13 (.745)
5. Baltimore	39-15 (.722)

- The Packers posted at least one takeaway in 10 consecutive games (Weeks 7-13, 15-17), the longest single-season streak by Green Bay since 2015 (10).
- Under LaFleur, Green Bay is 19-0 when finishing with a turnover margin of plus-2 or better.



Two years after he co-founded the Packers with Curly Lambeau, George Calhoun began writing a piece called The Dope Sheet, which served as the official press release from 1921-24.

## THE DOPE SHEET (

#### THE FIRST MONTH

Green Bay has been one of the most successful teams in the league early in the season.

From 2008-22, the Packers finished the month of September with a record at or above .500 in 13 of 14 seasons, including each of the last eight (2015-22):

Season	September Record	Winning Pct.
2023	1-0	1.000
2022	2-1	.667
2021	2-1	.667
2020	3-0	1.000
2019	3-1	.750
2018	2-1-1	.625
2017	3-1	.750
2016	2-1	.667
2015	3-0	1.000
2014	2-2	.500
2013	1-2	.333
2012	2-2	.500
2011	3-0	1.000
2010	2-1	.667
2009	2-1	.667
2008	2-2	.500

Dating back to 2019, Green Bay is tied for No. 1 in the NFL in September winning percentage:

September		
Season Record	d (Since 2019)	Winning Pct.
1t. Green Bay	11-3	.786
1t. L.A. Rams	11-3	.786
<ol><li>Buffalo</li></ol>	10-3	.769
4. Kansas City	10-4	.714
5. San Francisco	9-4	.692

Over the past 10 years (2014-23), the Packers have the best opening-month record in the NFL:

Team	September Record (Since 2014)
1. Green Bay	23-8-1 (.734)
2t. Kansas Cit	y 21-9-0 (.700)
2t. L.A. Rams	21-9-0 (.700)
4t. Baltimore	20-11-0 (.645)
4t. Dallas	20-11-0 (.645)

Green Bay is ranked No. 1 in the NFL in turnover margin in the month of September over the last 10 years (2014-23):

Team	Turnover Margin (Since 2014)
1. Green Bay	plus-18
2. New Engla	nd plus-17
<ol><li>Buffalo</li></ol>	plus-16
4. Baltimore	plus-10
5. Seattle	plus-8

The Packers ranks No. 2 in the NFL in points scored so far this season:

Team	Points Scored in Sept. (2023)
1. Dallas	40
2. Green Bay	38
3. Miami	36
4. L.A. Charge	rs 34
5. Jacksonville	31

#### **NOTES AFTER WEEK 1**

QB Jordan Love made his second career start and threw for 245 yards on 15 of 27 passing (55.6 pct.) with three TDs and zero INTs for a passer rating of 123.2. Love became only the third quarterback to start a season-opener for the Packers since Week 1 of 1993, following Aaron Rodgers and Pro Football Hall of Famer 2 Brett Favre. During the Super Bowl era (1966-present), Green Bay is the only NFL team to start no more than two quarterbacks in season-openers over a stretch of 30 years. Below is a list of quarterbacks in their first Week 1 start for the Packers dating back to 1970:

Aaron Rodgers - 2008 - MIN - 18-22 - 178 - 1 TD - 0 INT - 115.5 Brett Favre - 1993 - LAR - 19-29 - 264 - 2 TDs - 1 INT - 103.2 Anthony Dilweg - 1990 - LAR - 20-32 - 248 - 3 TDs - 0 INT - 117.7 Don Majkowski - 1989 - TB - 17-27 - 220 - 1 TD - 3 INTs - 61.3 Randy Wright - 1986 - HOU - 10-23 - 155 - 0 TD - 1 INT - 48.3 David Whitehurst - 1978 - DET - 3-9 - 31 - 0 TD - 0 INT - 44.2 Lynn Dickey - 1976 - SF - 14-36 - 149 - 0 TD - 0 INT - 51.7 John Hadl - 1975 - DET - 11-31 - 153 - 0 TD - 2 INT - 25.3 Jerry Tagge - 1974 - MIN - 9-20 - 102 - 0 TD - 3 INT - 21.3 Scott Hunter - 1972 - CLE - 7-17 - 150 - 2 TD - 0 INT - 112.4 Zeke Bratkowski - 1971 - NYG - 6-10 - 66 - 1 TD - 0 INT - 112.9

- E Love ranks in the top five in the NFL in passer rating (123.2, No. 1), passing TDs (three, t-No. 1), TD percentage (11.1, No. 1), yards per attempt (9.07, No. 3) and 25-plus yard passes (four, t-No. 2).
- On third/fourth down, Love completed 8 of 10 passes for 153 yards with two TDs, no INTs and a 158.3 passer rating. It was the first time the Packers had a QB with a perfect passer rating on third down/fourth down since QB Aaron Rodgers at Minnesota on Oct. 27, 2013 (12 of 12, 187 yards, two TDs, no INTs).
- Dating back to last season, the Packers have allowed 20 points or less in six consecutive games, their longest streak since 2010 (six straight).
- Dating back to 1960, it was the first time the Packers had a punter (Daniel Whelan) and a kicker (Anders Carlson) make their NFL debuts in the same game (Elias).
- Whelan registered a 68-yard punt, the longest by a player in his NFL debut since Seahawks P Michael Dickson posted a 69-yarder at Denver on Sept. 9, 2018.
- Sunday was the first time the Packers had two rookies (LB Lukas Van Ness and DL Karl Brooks) post a sack in Week 1 (since 1982).
- Green Bay started three rookies in Week 1, tied for the top mark by the Packers since the merger.
- For the third straight season, RB Aaron Jones registered a game with a rushing TD/receiving TD against the Bears. There is only one other player in league history with a game with at least one receiving TD and one rushing TD against the same opponent in three sequential seasons: Philadelphia RB Timmy Brown, vs. Washington (1962 1964).
- Jones tied for No. 1 in the NFL with two scrimmage TDs in Week 1. Jones recorded 127 yards from scrimmage, tied for No. 6 in the NFL through one week.
- WR Romeo Doubs recorded two receiving TDs, tied for No. 1 in the NFL this season.
- WR Jayden Reed posted a 35-yard punt return at Chicago, the longest by a Green Bay rookie in Week 1 over the past 45 seasons.
- Reed registered a 30-yard reception in addition to the 35-yard punt return, becoming just the third NFL player since 2000 (Eagles WR DeSean Jackson, 2008; Seahawks WR Golden Tate, 2010) to record a reception of 30-plus yards and a punt return of 35-plus yards in their NFL debut.
- The Packers had 12 rookies play in Chicago, the most in a season opener by the Packers since 1952 (13), per the Elias Sports Bureau.
- The Green Bay defense is rank in the top 10 in the following categories after Week 1:

Takeaways - two - t-No. 8 Third-down percentage - 23.1 - No. 6 Sacks per pass attempt - 10.81 - No. 10 Sacks - 4.0 - t-No. 6 Negative plays - seven - t-No. 10

- S Darnell Savage posted 10 tackles (five solo), tied for No. 8 among NFL defensive backs in Week 1 (TruMedia).
- DL Devonte Wyatt led the way for the Packers with 1.5 sacks in Week 1, tied for No. 7 in the NFL. Wyatt recorded five NGS Pressures, No. 4 among players listed with a scouting position of DT by TruMedia.
- CB Rasul Douglas recorded the first fumble recovery of his career.

# he dope sh

### THE DOPE ON THIS WEEK'S OPPONENT:



Packers at Atlanta:

All-time, regular season: 17-14 All-time, postseason: 2-2 All-time, at Atlanta: 6-11 (1-1 postseason) Streaks: Green Bay has won the last two matchups, but the Falcons have won the last three games played in Atlanta, including the 2016 NFC Championship Game.

Last meeting, regular season: Oct. 5, 2020, Lambeau Field, Packers won, 30-16

#### COACHES CAPSULES

Matt LaFleur: 48-19-0, .716; (2-3 postseason); 5th NFL season

Arthur Smith: 15-20, .429; (0-0 postseason); 3rd NFL season

Head to Head: LaFleur 0-0 vs. Smith

vs. Opponent: LaFleur 1-0 vs. Falcons; Smith 0-0 vs. Packers

MATT LaFLEUR...In his fifth season as the Packers' 15th head coach.

- Enters his 15th season in the NFL, having previously served as an offensive coordinator for two seasons (Los Angeles Rams, 2017; Tennessee Titans, 2018), a quarterbacks coach for six seasons (Washington Redskins, 2010-13; Atlanta Falcons, 2015-16), and an offensive assistant for two seasons (Houston Texans, 2008-09).
- In his first four seasons leading the Packers, has authored one of the greatest starts to a head-coaching career in NFL history. Per the Elias Sports Bureau, his 47 wins are the second most in league history by a head coach in his first four seasons in the NFL, trailing only George Seifert (52 in 1989-92). Green Bay's 47-19 regular-season record since 2019 ranks No. 3 in the NFL and No. 1 in the NFC.
- Became the first coach in NFL history to post 13-plus wins in three straight seasons and his 39 wins from 2019-21 passed Seifert (38) for the most wins by an NFL head coach in his first three seasons in the league (Elias). His 39 wins are also tied for the second most by a coach over any three-season span in league history, trailing only Andy Reid's 40 wins with the Kansas City Chiefs from 2020-22 and Mike Ditka's 40 wins with the Chicago Bears from 1985-87 (Elias). Guided the Packers to a 27-6 record (.818) in the
- regular season from 2019-22 at Lambeau Field, the top home mark in the NFL since 2019. His .750 win percentage (18-6 record) against NFC North opponents in his first four seasons also ranks as the best in the history of the NFC North/Central (min. 10 games).
- In his first season leading the Packers in 2019, became the first coach in club history to lead the team to the playoffs in his debut season. Also led the largest oneyear win improvement in team history (plus-seven wins).

ARTHUR SMITH ... In his third season as the Falcons' 18th head coach.

- ▶ In his 15th season as an NFL coach, after entering the league with the Washington Redskins (2007-08) and spending 10 seasons (2011-2020) with the Tennessee Titans in various roles, including the final two as offensive coordinator (2019-20).
- Under Smith's guidance, the Falcons led the NFL in fewest penalties, finished third in the league in rushing yards per game and 10th in third-down conversion rate ín 2022.
- Atlanta's rushing attack averaged 74.5 more rushing yards per game in 2022 than it did in 2021, resulting in the largest one-season improvement by any team since at least 2001.
- Orchestrated one of the NFL's top offenses with the Titans leading the league in red-zone touchdown percentage (75.2) and ranking fifth in points per game (27.9) and total offense (379.6) from 2019-20.

#### THE PACKERS-FALCONS SERIES

- Green Bay averaged 34.4 points while winning the first five games of the series, with the first coming in 1966 en route to becoming the first Super Bowl champions.
- In February 1992, Atlanta traded QB Brett Favre to Green Bay after drafting him in the second round (33rd overall) of the 1991 NFL Draft. Favre would go on to go 4-3 against the Falcons while with the Packers, including a 37-20 win in the 1995 NFC Wild Card.
- Green Bay has won the last two matchups between the two clubs (2018, 2020) after the Falcons won three consecutive games from 2016-17, including the 2016 NFC Championship Game.

#### NOTABLE CONNECTIONS

Packers LB De'Vondre Campbell was drafted by Atlanta in the fourth round (No. 115 overall) of the 2016 NFL Draft and played for the Falcons for the first four years of his career (2016-19)...Packers players from Georgia include: LB Quay Walker (Cordele), LB Kingsley Enagbare (Atlanta), LB Brenton Cox Jr. (Stockbridge), LB Preston Smith (Stone Mountain), DL Devonte Wyatt (Decatur), DL Colby Wooden (Lawrenceville)...Walker (2018-21), Wyatt (2018-21) and Cox Jr. (2018) all played at the University of Georgia...Packers RB Emanuel Wilson played at Fort Valley State University (2021-22)...Green Bay head coach Matt LaFleur served as quarterbacks coach for Atlanta in 2015-16...LaFleur, Falcons head coach Arthur Smith and defensive assistant Matt Pees coached together in Tennessee when LaFleur was the offensive coordinator, Smith coached tight ends and Pees was a defensive assistant/quality control coach for the Titans in 2018...Falcons TE Jonnu Smith played for the Titans when LaFleur, Smith and Pees were on staff (2018)...LaFleur and Falcons secondary coach Steve Jackson coached together on Washington's staff from 2010-11, LaFleur serving as QBs coach and Jackson coaching safeties...Falcons football analyst Matt Schaub was the guarterback for the Texans while LaFleur began his coaching career as an offensive assistant with Houston in 2008-09...Falcons assistant head coach/defense Jerry Gray spent the last three seasons (2020-22) with the Packers as defensive backs coach (2020) and DBs/passing game coordinator (2021-22).. Packers inside linebackers coach Kirk Olivadotti coached at the University of Georgia from 2011-13...Packers defensive quality control coach Wendel Davis worked as a graduate assistant for Georgia 2016-18...Falcons senior defensive assistant Dave Huxtable coached linebackers at Wisconsin in 2011...Smith, Falcons special teams assistant Matt Baker and Packers tight ends coach John Dunn played collegiate football together at the University of North Carolina (2001-03)...Smith and Dunn then served as graduate assistants at UNC in 2006...Packers pass rush specialist Jason Rebrovich was the assistant defensive line/defensive line coach for the Jaguars when Falcons DL Calais Campbell played for Jacksonville (2017-19)...Falcons running backs coach Michael Pitre worked with the offensive line at Colorado in Packers T David Bakhtiari's final season of collegiate football (2012)...Packers CB Rasul Douglas (third round, No. 99) and Falcons WR Mack Hollins (fourth round, No. 118) were drafted back-to-back by Philadelphia in the 2017 NFL Draft and played together for the Eagles from 2017-19...Packers collegiate scouting coordinator Danny Mock is from Dulth, Ga., and worked in various roles for the Falcons from 1980-96...Former col-lege teammates include: Packers CB Carrington Valentine and Falcons WR Josh Ali (Kentucky); Packers LB Quay Walker, DL Devonte Wyatt, LB Brenton Cox Jr. and Falcons TE John FitzPatrick (Georgia); Packers CB Jaire Alexander TE Josiah Deguara and Falcons QB Desmond Ridder (Cincinnati); Packers RB AJ Dillon, LB Isaiah McDuffie and Falcons G Chris Lindstrom (Boston College); Packers C/G Josh Myers, Falcons DL Zach Harrison, OL Isaiah Prince, CB Jeff Okudah, LS Liam McCullough (Ohio State).

#### LAST MEETING, REGULAR SEASON

Oct. 5, 2020, Lambeau Field, Packers won, 30-16 Packers QB Aaron Rodgers completed 27 of 33 passes for

- 327 yards and four touchdowns. Packers TE Robert Tonyan caught three of Rodgers' four
- TD passes to become just the third tight end in franchise history to post three TD receptions in a game.
- Falcons RB Todd Gurley rushed for two touchdowns, but was held to just 57 total rushing yards on 16 attempts.

#### **COACHING-STAFF CHANGES**

HE DOPE SHE

Throughout the offseason, Head Coach **Matt LaFleur** saw some departures from the coaching staff and used a combination of promotions and new hires to fill those roles.

- Rich Bisaccia was promoted to assistant head coach/ special teams coordinator. This will be the 12th season that he has held the title of associate head coach or assistant head coach in the NFL. Bisaccia has 40 years of coaching experience, including 21 seasons in the NFL as a special teams coordinator with the Packers (2022), Oakland/Las Vegas Raiders (2018-21), Dallas Cowboys (2013-17), San Diego Chargers (2011-12) and Tampa Bay Buccaneers (2002-10). Last year he helped Keisean Nixon earn first-team All-Pro honors from The Associated Press, Nixon was the first Packer kick returner to earn a spot on the AP All-Pro team since it added the position in 1976. Nixon (1.009) was the third player in team history to lead the NFL in kickoff return vards (Al Carmichael in 1956 and 1957, Dave Hampton in 1971).
- Greg Williams joins Green Bay as the passing game coordinator (defense). He brings 19 years of coaching experience to the Packers, including 14 seasons in the NFL. He spent the past four seasons as the cornerbacks coach for the Arizona Cardinals. In 2022, Williams guided a cornerback group that helped Arizona rank No. 2 in the league in yards allowed per completion (10.10), the top single-season mark by the Cardinals since the 1970 AFL-NFL merger. Prior to his time in Arizona, Williams was the defensive backs coach for the Denver Broncos (2018) and Indianapolis Colts (2016-17). His first NFL coaching experience was working seven seasons with the San Diego Chargers, first as assistant linebackers coach (2009-12) and then as assistant secondary coach (2013-15). The former wide receiver and defensive back at the University of North Carolina (1994-97) spent time in training camp with the Chicago Bears and New York Giants while also playing two seasons (1999-2000) with the Amsterdam Admirals of NFL Europe, one year with the San Francisco Demons of the XFL (2001) and five years in the Arena Football League with the Indiana Firebirds (2001-03) and Chicago Rush (2004-05). Williams began his coaching career at Arizona State as an intern in 2003 and worked as an assistant coach at the College of DuPage for two seasons (2004-05). He then spent two years (2006-07) as Arkansas Tech's defensive backs coach and recruiting coordinator before working as a graduate assistant for the 2008 season at the University of Pittsburgh.
- Ryan Downard is entering his sixth season in Green Bay and first as defensive backs coach after serving as the safeties coach last season, as the assistant defensive backs coach from 2019-21 and defensive quality control coach in 2018. In 2022, the Packers ranked No. 6 in the NFL in passing defense (197.0 ypg) and tied for No. 4 in interceptions (17). He came to Green Bay after working at Bowling Green for two seasons, serving as the safeties coach in 2017 and the director of football operations in 2016. From 2014-15, Downard was a defensive coaching assistant with the Cleveland Browns, assisting with the defensive line in 2014 and the defensive backs in 2015. Prior to his two seasons with the Browns, he served as a graduate assistant at Texas Tech and Toledo. Downard played defensive back at Eastern Michigan, where he earned honorable mention Freshman All-America recognition from Scout.com in 2007 after ranking No. 2 in the country among freshmen with six INTs.
- Jason Rebrovich was promoted to pass rush specialist after originally joining the Packers to coach the outside linebackers in 2022. He was part of a coaching staff that helped Green Bay finish No. 6 in passing defense (197.0 ypg) and No. 8 in opponent third-down

percentage (37.63) last season. Rebrovich has 21 years of coaching experience, including nine seasons in the NFL (Jacksonville Jaguars, 2017-20 / Buffalo Bills, 2013-16). In 2019, Rebrovich oversaw the development of DE Josh Allen, who led all NFL rookies and broke the single-season franchise record for rookies with 10.5 sacks on his way to earning All-Rookie honors from the PFWA. In 2017, the Jaguars ranked No. 2 in the league with 55 sacks, the second most in a season in team history, as three defensive linemen earned Pro Bowl honors (Calais Campbell, Yannick Ngakoue, Malik Jackson). Prior to entering the NFL coaching ranks, Rebrovich spent 12 seasons coaching at the collegiate level at Syracuse (2011-12), SUNY Cortland (2008-10, 2001-03), Ferris State (2005-07) and Concord (2004).

- Tim Lester joins the Packers as a senior analyst. He comes to Green Bay after spending the last six seasons (2017-22) as the head coach at Western Michigan, where he also was a four-year starter at guarterback from 1996-99 and coached guarterbacks in 2005-06. Prior to being the head coach at his alma mater, he coached quarterbacks at Purdue in 2016. From 2013-15. he coached the same position at Syracuse, including doubling as the offensive coordinator during his last two seasons. He went to the Orange after being the head coach at Division III Elmhurst College from 2008-2012, posting a 33-19 record for a .635 winning percentage, the second highest in school history. Lester also served as an assistant at North Central College (2007) and Elmhurst (2002-03). He was the head coach at Division II Saint Joseph's College in 2004, receiving Independent Football Alliance Coach of the Year honors.
- Rob Grosso comes to Green Bay as an offensive quality control assistant after working as a defensive quality control coach for the Arizona Cardinals from 2019-22. Prior to working for the Cardinals, he was the assistant to the head coach under Vance Joseph for the Denver Broncos in 2018. With the Broncos, Grosso also assisted with the team's outside linebackers and special teams. He was elevated to that position after serving as an operations intern with the Broncos during the 2017 season. Grosso worked with the Arizona Rattlers of the Indoor Football League during the 2017 season as a coaching/player personnel intern. He got his start in the NFL with Denver for two years (2015-16) as a training camp operations intern before working as a volunteer assistant scout with the Saskatchewan Rough Riders (2016-17) of the Canadian Football League and as a scout for Sports Info Solutions (2016). The former wide receiver at John Carroll University (2011-13) helped with his alma mater's wide receivers for two seasons as a student coaching/recruiting assistant following his playing days.
- ► Kyle Wilber joins the Packers as a special teams qaulity control coach. He played linebacker, defensive end and was a key special-teams contributor in the NFL for 10 seasons (2012-21), appearing in 135 games with 17 starts in the regular season and playing in four post-season contests. He originally was a fourth-round pick (No. 113 overall) by the Dallas Cowboys in the 2012 NFL Draft out of Wake Forest. After six seasons with the Oakland/Las Vegas Raiders (2018-21). Over his

career, Wilber registered 105 tackles (71 solo), six tackles for a loss, 3.5 sacks, seven QB hits, four passes defensed, a forced fumble and four fumble recoveries on defense. On special teams, he recorded 58 tackles, two forced fumbles and two fumble recoveries.

<text><section-header><section-header>

Two years after he co-founded the Packers with Curly Lambeau, George Calhoun began writing a piece called The Dope Sheet, which served as the official press release from 1921-24.

## THE DOPE SHEET

#### **OFFSEASON MOVES**

Packers General Manager **Brian Gutekunst** and his staff have made numerous moves that have helped Green Bay to a 47-19 record over the last four seasons, three division titles and appearances in two NFC title games. This offseason, Gutekunst and his staff had decisions and moves to make with the roster.

- The Packers and Jets agreed to a trade that sent QB Aaron Rodgers, a first-round selection (No. 15) and a fifth-round choice (No. 170) in 2023 to New York for a first-round selection (No. 13), a second-round pick (No. 42) and a sixth-round selection (No. 207) in 2023 and a conditional second-round choice in 2024.
- Green Bay signed QB Jordan Love to a contract extension. He has appeared in 10 games with one start for the Packers after originally being selected by Green Bay in the first round (No. 26 overall) of the 2020 NFL Draft out of Utah State. Love played in four games last season, completing 14 of 21 passes (66.7 pct) for 195 yards and a TD and a passer rating of 112.2. He entered the Week 12 game at Philadelphia in the fourth quarter last season, connecting on 6 of 9 passes (66.7 pct.) for 113 yards and a 63-yard TD for a 146.8 rating.
- ▶ Late in the 2023 season, Green Bay signed G/T **Elgton** Jenkins to a contract extension. Last year, he earned his second trip to the Pro Bowl (2020) in just his fourth season in the league. According to Stathead.com, Jenkins was the 11th Packers offensive linemen to be named to multiple Pro Bowls. Jenkins was part of a line that helped the Packers rank No. 7 in the NFL in sacks allowed (32), including just 17 in Weeks 7-18, tied for the third fewest in the league over that span.
- CB Keisean Nixon re-signed after his first season with Green Bay that saw him be named first-team All-Pro by The Associated Press. He was the first Packer kick returner to earn a spot on the AP All-Pro team since it added the position in 1976. He was the lirst Packer kick HI-NFL and All-NFC teams by the Pro Football Writers of America as a kick returner, becoming just the second kick returner in franchise history to be selected to the All-NFL teams by the PFWA (KR Roell Preston in 1998). Nixon finished the 2022 season leading the NFL with 1,009 kickoff return yards and a kickoff return average of 28.8 (min. 25 att.). His kickoff return average ranks No. 1 in team history for a single season (min. 30 returns). Nixon was just the third player in team history to lead the NFL in kickoff return yards (Al Carmichael in 1956 and 1957, Dave Hampton in 1971).
- Among the other players Green Bay re-signed this offseason were S Rudy Ford, LB Justin Hollins, S Dallin Leavitt, LB Eric Wilson and TE Tyler Davis. Ford appeared in all 17 games with a career-best six starts in his first season in Green Bay, recording 40 tackles (29 dal) a correct bid three intercentiers (No.2) ac table solo), a career-high three interceptions (No. 3 on the solo, a career-high three interceptions (No. 3 of three team), a forced fumble, a fumble recovery and three passes defensed. He led the team with a career-best 87 yards on INT returns, which tied for No. 7 in the NFL. Hollins, a fifth-year player out of the University of Oregon, played in six games for Green Bay last season after he was claimed off waivers from the Los Angeles Rams on Nov. 24, 2022. In those six contests for the Packers, he posted nine tackles (four solo), 2.5 sacks, four QB hits and three tackles for a loss. Leavitt joined the Packers just before the 2022 training camp and went on to play in all 17 games for Green Bay. He tied for No. 1 on the team with a career-high 13 special teams tackles. Wilson, a seventh-year player out of the University of Cincinnati, was signed by the Packers off the New Orleans Saints' practice squad on Oct. 4, 2022. He went on to play in 13 games for the Packers and tied for the team lead with 13 special teams tackles. Davis, who signed with the Packers off the Indianapolis Colts' practice squad on Sept. 28, 2021, has played in 31 regular-season games with one start and appeared in one postseason contest for Green Bay over the last two seasons.
- The Packers retained restricted free agent T Yosh Nijman, who played in all 50 games from 2020-22 with 21 starts, opening 11 games at right tackle and 10 at left tackle.
- ➡ Green Bay also added S Tarvarius Moore, LS Matt Orzech and S Jonathan Owens. Moore, a sixth-year player, was originally drafted by the San Francisco 49ers in the third round (No. 95 overall) of the 2018 NFL Draft out of Southern Mississippi. He played in 61 regular-season games with 13 starts during the regular season and appeared in six postseason contests. Orzech, a fourth-year player, saw action in 34

regular-season games and four postseason contests for the Rams over the last two seasons (2021-22). Owens is a fifth-year player that played in 31 games with 19 starts for the Houston Texans from 2019-22. Last season, he set career marks across the board with 17 games started, 125 tackles (No. 2 on the team), 84 solo tackles (No. 2 on the team), a sack, a QB hit and four passes defensed.

- The Packers also added a couple players from other professional football leagues this offseason. Green Bay signed QB Alex MCGough, who played for the Birmingham Stallions of the United States Football League, earning league MVP honors and leading his team to the USFL title, and P Daniel Whelan, who played for the D.C. Defenders in 2023, earning All-XFL honors after ranking No. 3 in the league in both punting average (45.6) and punts inside the 20 (11). The Packers were allocated DL Kenneth Odumegwu
- The Packers were allocated DL Kenneth Odumegwu from Nigeria as part of the NFL International Player Pathway program. He is from Anambra State in Nigeria and was converted to football via Educational Basketball. Odumegwu attended Osi Umenyiora's NFL Africa Touchdown Camp in Accra, Ghana, where he was named defensive Most Valuable Player.

#### MEET THE DRAFT PICKS

Training-camp storylines always hover around new players and just how they figure into the depth chart. The Packers added a 13-man draft class.

- LB Lukas Van Ness (No. 13 overall) was selected by the Packers in the first round out of Iowa after earning second-team All-Big Ten honors from the conference's coaches and media as a redshirt sophomore in 2022.
- Green Bay had two picks in the second round, first selecting TE Luke Musgrave (No. 42 overall) out of Oregon State and then WR layden Reed (No. 50 overall) out of Michigan State. According to Stats Pass, Musgrave ranked No. 2 among Pacific-12 tight ends and No. 8 among tight ends in the Power Five in yards per reception (14.3) from 2021-22. Reed earned firstteam All-America honors from the American Football Coaches Association as a junior in 2021 as an allpurpose player after leading the Big Ten in punt return TDs (two) and ranking No. 2 in the conference in allpurpose yards (128.8 ypg).
- TE Tucker Kraft was drafted by the Packers in the third round (No. 78 overall) out of South Dakota State after earning numerous All-America honors (third-team in 2022; first- and second-team in 2021) and first-team All-Missouri Valley Football Conference (MVFC) honors in each of his last two seasons.
- In the fourth round, the Packers selected DL Colby Wooden (No. 116 overall) out of Auburn. He earned third-team All-Southeastern Conference honors from Phil Steele's College Football as a senior in 2022 after recording career highs in sacks (six), tackles for a loss (11.5) and QB hits (10).
- Green Bay had two picks in the fifth round, selecting QB Sean Clifford (No. 149 overall) out of Penn State and WR Dontayvion Wicks (No. 159 overall) from the University of Virginia. Clifford finished as the school's all-time leader in completion percentage (61.4), completions (833), passing yards (10,661), total yards (11,734), passing touchdowns (86), pass attempts (1,356) and wins as a starting quarterback (32). Wicks set the UVA's single-season school record for receiving yards with 1,203 yards on 57 catches (21.1 avg.) in 2021.
- The sixth round contained two picks for the Packers in DL Karl Brooks (No. 179 overall) from Bowling Green and K Anders Carlson (No. 207 overall) from Auburn. Brooks finished with 27.5 career sacks to rank No. 3 all-time in program history and Carlson ranked No. 2 in school history in scoring (410) and field goals made (79) and No. 3 in extra points made (173).
- The seventh round brought four new players to Green Bay. First was CB Carrington Valentine (No. 232 overall) who led the University of Kentucky and ranked No. 9 in the SEC in passes defensed (11) in 2022. The Packers then took RB Lew Nichols (No. 235 overall), who finished his career ranked No. 6 on Central Michigan's all-time rushing list with 3,061 yards. With the No. 242 overall pick, Green Bay selected S Anthony Johnson Jr., who finished his career at Iowa State by starting the final 53 games. The Packers used their final pick of the draft on WR Grant DuBose after he finished his career at Charlotte ranked No. 4 in school history with 1,684 receiving yards in just two seasons and No. 2 all-time in receiving yards per game (70.2).

6

#### A LOOK AT THE SCHEDULE

DOPE SH

The Green Bay Packers' 2023 NFL schedule will feature 17 regular-season games and three preseason games. It is highlighted by five prime-time contests (subject to flexible scheduling) on the original schedule for the 10th straight year (2014-23).

- ▶ With the three-game preseason schedule implemented for the 2021 season, the Packers will alternate between hosting one and two preseason games each year. This year, Green Bay opened at the Cincinnati Bengals before returning home to face the New England Patriots and then the Seattle Seahawks, Both home games had a charitable aspect to them, with the first contest designated as the Play Football Game and the second game as the Packers Give Back Game.
- The Packers opened the regular season at the Chicago Bears, marking the fifth straight year and the ninth time in the last 11 seasons that Green Bay has started the season on the road. Green Bay is the only team in the NFL to open the season on the road each of the last five years (2019-23). It was also the fourth time in the last five years that the Packers have opened the season on the road against a division opponent.
- Week 2 sees Green Bay traveling to take on the Atlanta Falcons, marking the first time since 2016 that the Packers have opened the season with back-to-back road contests.
- Green Bay will have its home opener at Lambeau Field in Week 3 against the New Orleans Saints.
- The Packers stay at home for a short week to host the Detroit Lions on a Thursday for the first time.
- Week 5 has the Packers visiting Las Vegas for the first time to play the Raiders on Monday Night Football. It marks the 31st straight season (1992-2023) that Green Bay will play on MNF.
- The Packers will be on the bye in Week 6, marking the first Week 6 bye for Green Bay since 2006.
- After the bye week, the Packers travel back out west to face the Denver Broncos. It is the first time since 2011 that Green Bay will play road games on each side of the bve week.
- In Week 8, the Packers will host Minnesota in the first of four scheduled noon (CT) games in a row, with three of them at home.
- ▶ In Week 9, Lambeau Field will welcome the Los Angeles Rams, marking the first time the Rams have played in Green Bay in three consecutive seasons.
- After a trip to play the Pittsburgh Steelers in Week 10, the Packers return home to take on the Los Angeles Chargers in Week 11. Including Super Bowl XLV, six of the last eight games between the Packers and Steelers have been decided by seven points or less. Green Bay holds a 10-2 (.833) record against the Chargers, including a 4-1 mark at home
- Week 12 will be another short week for the Packers as they will play at the Lions on Thanksgiving. It is the first time Green Bay has played on the holiday since they hosted the Bears in 2015 and the first time at Detroit since 2013. According to the Elias Sports Bureau, the two Thursday games against Detroit mark just the :

second time that two teams have squared off multiple times on a Thursday in the same season (1926 Chicago Bears/Chicago Cardinals).

- The month of December starts with the first of three prime-time matchups for Green Bay, which would be the most played by the Packers in a single season in the month of December. After the Packers host the Kansas City Chiefs on Sunday night in Week 13, they will travel to take on the New York Giants on MNF in Week 14. It is just the second time (2019) that Green Bay has multiple Thursday games and multiple Monday games.
- ▶ In Week 15, the Packers return to Lambeau to play Tampa Bay in what is the second-latest visit by the Buccaneers (Week 17 in 2000).
- ▶ After two straight seasons of playing on Christmas, Green Bay visits the Carolina Panthers in Week 16 on Christmas Eve. Each of the last four games and six of the last seven games between the two have been decided by eight points or less.
- ▶ For the third straight season and the fourth time in the last five, the Packers will finish the regular season with back-to-back NFC North contests. They will travel a state over to take on the Vikings in a prime-time matchup on New Year's Eve in Week 17 and then return home to face the Bears in the season finale on either Jan. 6 or 7.

#### A CLOSER LOOK AT THE 2023 OPPONENTS:

		Last Overall	Last Lambeau Field
Home Games	'22 Record	Meeting/Result	Meeting/Result
Saints	7-10	9/12/21, L, 38-3	10/22/17, L, 26-17
Lions	9-8	1/8/23, L, 20-16	1/8/23, L, 20-16
Vikings	13-4	1/1/23, W, 41-17	1/1/23, W, 41-17
Rams	5-12	12/19/22, W, 24-12	12/19/22, W, 24-12
Chargers	10-7	11/3/19, L, 26-11	10/18/15, W, 27-20
Chiefs	14-3	11/7/21, L, 13-7	9/28/15, W, 38-28
Buccaneers	8-9	9/25/22, W, 14-12	*1/24/21, L, 31-26
Bears	3-14	12/4/22, W, 28-19	9/18/22, W, 27-10
Totals	69-67	(.507)	
		Last Overall	Last Meeting

Road Games	'22 Record	Meeting/Result	at Site/Result
Bears	3-14	12/4/22, W, 28-19	12/4/22, W, 28-19
Falcons	7-10	10/5/20, W, 30-16	9/17/17, L, 34-23
Raiders	6-11	10/20/19, W, 42-24	12/20/15, W, 30-20
Broncos	5-12	9/22/19, W, 27-16	11/1/15, L, 29-10
Steelers	9-8	10/3/21, W, 27-17	11/26/17, L, 31-28
Lions	9-8	1/8/23, L, 20-16	11/6/22, L, 15-9
Giants	9-7	10/9/22, L, 27-22	12/1/19, W, 31-13
Panthers	7-10	12/19/20, W, 24-16	12/17/17, L, 31-24
Vikings	13-4	1/1/23, W, 41-17	9/11/22, L, 23-7
Totals	68-84	(.447)	
Overall	137-151	(.476)	
+ - NFC Wild Car	d Playoff		
^ – NFC Divisiona	I Playoff		

\* - NFC Championship

## THE DOPE SHEET

#### **CONSECUTIVE-SELLOUT STREAK**

Due to health-and-safety concerns, the Packers made the decision to first not have fans at home games and then to sell a limited number tickets to a few home games in 2020 due to the pandemic, which put a pause to the franchise's sellout streak. The Packers were happy to welcome back full crowds for the 2021 season and after Week 18 against the Detroit Lions in 2022, the sellout streak moved to 365 regular-season games at Lambeau Field (not including replacement games).

- The league's longest-tenured stadium, Lambeau Field is hosting its 66th season of football in 2022. For the victory over Seattle in the Divisional round of the 2019 playoffs, 78,998 Packers fans filled Lambeau Field for the second-highest paid attendance in stadium history (79,704 in the Divisional round of the 2014 playoffs versus Dallas).
- Across American professional sports, only Boston's Fenway Park (1912) and Chicago's Wrigley Field (1914) have longer tenures.

#### **BREAKING DOWN THE ROSTER**

The Packers have a 53-man roster that is composed of 25 offensive players, 25 defensive players and three specialists.

- Of the 53 players on Green Bay's roster, 40 of them (75.5 percent) were draft picks, including 35 selected by the Packers (66.0 percent).
- Green Bay has eight players that were drafted in the first round and all were selected by the Packers.
- Green Bay has 13 players on the roster that began their careers as undrafted free agents, including five who originally signed with Green Bay.
- 41.5 percent of the players (22 of 53) on Green Bay's roster entered the league as a sixth-round or seventhround pick or as an undrafted player.
- Of the 53 players on the roster, 48 of them (90.6 percent) are 28 years old or younger (as of Sept. 17) and 24 players (45.3 percent) are 24 years old or younger.

#### **PRONUNCIATION GUIDE**

#### **PLAYERS**

<u>I ENTERIO</u>	
Jaire Alexander	ji-air
David Bakhtiari	bock-tee-R-ee
Corey Ballentine	BAL-en-tine
Keshawn Banks	KEY-shawn
De'Vondre Campbell	duh-VONN-dray
Anders Carlson	ON-ders
Josiah Deguara	duh-gwa-ruh
Romeo Doubs	DOBBS
Rasul Douglas	rah-sool
Kingsley Enagbare	ee-nag-BAR-ee
Innis Gaines	IN-iss
Broughton Hatcher	BRAW-ton
Elgton Jenkins	EL-ton
Dallin Leavitt	DAL-in LEV-it
Alex McGough	ma-goo
Tarvarius Moore	tuh-VAIR-ee-us
Yosh Nijman	. (rhymes with Josh) NY-man
Keisean Nixon	KEY-shawn
Kenneth Odumegwu	oh-doo-MAY-goo
Matt Orzech	OR-zick

- Of the 53 players on the roster, 42 of them (79.2 percent) played collegiately in the "Power Five" conferences (ACC, Big 10, Big 12, Pac-12 and SEC).
- The conference most represented on the roster is the SEC with 15 players while the Big Ten ranks No. 2 with 11 players.

GREEN BAY'S ROSTER	
<b>BY AGE (as of Sept. 17)</b> 21-24 25-28 29-32 33-plus	24 players 24 players 5 players 0 players
BY EXPERIENCE R-1 2-3 4-5 6-9 10-plus	17 players 14 players 13 players 8 players 1 players
BY DRAFT ROUND 1st 2nd/3rd 4th/5th 6th/7th Undrafted	8 players 11 players 12 players 9 players 13 players
BY COLLEGIATE CONFERENCE SEC Big Ten ACC Big 12 Pac-12 Mountain West NCAA Division I FCS NCAA Division II/III Conference USA MAC American Independents Sun Belt *players credited with last college they player	15 players 11 players 6 players 6 players 3 players 3 players 3 players 1 players 1 players 0 players 0 players 0 players 0 players

#### 

#### **COACHES/FRONT OFFICE**

Rich Bisaccia	.bis-SOTCH-ee-uh
Tom Clements	KLEMM-ints
Wendel Davis	WEN-del
Ryan Downard	DOWN-erd
Ramsen Golpashin	GOAL-passion
Rob Grosso	GROW-so
Matt LaFleur	la-flew-er
Mark Lovat	luh-VOTT
Ryan Mahaffey	muh-HAFF-ee
Kirk Olivadottia	h-luh-vuh-DOT-ee
Jason Rebrovich	reb-row-vitch
Adam Stenavich	STEN-uh-vitch

#### **BRIAN GUTEKUNST INTERVIEWS**

 One-on-one interviews with Gutekunst should be arranged through Jason Wahlers (920-569-7210).

#### MATT LaFLEUR PRESS CONFERENCES

- During the regular season, LaFleur generally will be available in-person to media in the media auditorium on Monday, Wednesday, Thursday, Friday and after games.
- ▶ One-on-one interviews with LaFleur should be arranged through Jason Wahlers (920-569-7210).

#### PLAYER INTERVIEWS

HE DOPE SH

- During the regular season, players on the active roster will be availble in-person to media in the locker room generally on Monday, Wednesday, Thursday, Friday and following games.
- All interviews with players on the practice squad or injured reserve need to be requested and approved through the communications department.
- At the conclusion of all games, players will be made available following the NFL's standard "cooling-off" period.
- Any requests to interview players other than on the aforementioned days should be directed to a member of the Packers' communications department.

#### ASSISTANT COACH AVAILABILITY

- Coordinators Adam Stenavich (offense), Joe Barry (defense) and Rich Bisaccia (special teams) – will continue to serve as primary spokesmen in their respective areas.
- During the regular season, coordinators will be available in-person to a limited number of media in the media auditorium once a week. Offensive and defensive position coaches generally will be available inperson. Specific availability will be included in our weekly advisory.
- Following games, LaFleur will be the only coach available to the media.
- Position coaches are available for questions on specific players and their position group only. Broader interview topics need to be directed to the respective coordinators.
- No assistant coach should be contacted directly by telephone (at his desk, home or on his cell phone), or by email. All interviews must be arranged through the communications department.
- Sarah Quick (920-569-7213) serves as the primary contact for assistant coaches. In her absence, feel free to contact another member of the communications staff.

### PRACTICE ACCESS, PHOTOGRAPHY AND SOCIAL-MEDIA GUIDELINES

- During the regular season, practices will be open to local media who regularly cover the team for designated periods during the beginning of each session. Also as in prior years, photo/video opportunities will be limited to the beginning portions of practice.
- The team reserves the right to limit photography/ video to certain periods for competitive reasons. This restriction applies to both training-camp and regularseason practices.
- During practice periods in which B-roll and still photography are NOT permitted, the media may not utilize camera phones, either. The communications staff will alert the media of the permissible "shooting" periods before and during each practice.
- Video of practice or press conferences by an individual

or media outlet can be posted on social-media sites in compliance with the NFL online-content policy.

- No live-streaming or live broadcast of practice or press conferences or open locker room is permitted by an individual or media outlet at any time on any platform.
- NO entries about specific schemes, personnel groupings or anything that might be related in any way to game planning. If you have ANY questions about this, please ask a member of the Packers' communications staff before posting.
- NO entries regarding "football communications," including specific exchanges between coaches and players that might be overheard. Acknowledgement that the conversation occurred is acceptable, but we ask that the details of the conversation be withheld.
- NO detailed speculation as to the potential nature or severity of an injury. Once again, acknowledging that an injury occurred and providing general details (i.e., "right leg ..." or "left wrist ...") is permitted, but anything beyond that would be purely speculative and possibly inaccurate.
- Media are NOT permitted to photograph or shoot b-roll of injured players rehabbing on the practice field.
- Photographers (video and still) are asked to avoid filming, photographing, printing and/or airing any shots of any injury situation, while the injury occurs, while trainers attend to/treat the injured player, and while the player is leaving the field, either on his own or with aid. This includes minor injuries.
- Tripods are not allowed to be used while filming from the sideline.

#### NFL ONLINE-CONTENT POLICY

Accredited Organizations may supplement its traditional media distribution platform (e.g., newspaper, television, radio) with other new media distribution platforms that it controls (e.g., websites, official social media accounts, applications, podcasts), provided that, with respect to such new media distribution platforms: (i) any use of film or video or digital still images is limited to a reasonable amount or number (as applicable), and used only to illustrate or support news and editorial coverage of the Game or Event (as opposed to use in connection with or on commercial products (e.g., apparel, posters, commemorative programs, or other types of souvenir or other merchandise, or sponsored content) purposes; (ii) any use of film or video or digital still images is not used to create Simulated Video of game action; (iii) no video of game action is used (except that, if the Accredited Organization is a television broadcaster, Game or Event highlights may be shown as part of a single, non-archived, online "simulcast" of any regularly scheduled television news programming the Accredited Organization may broadcast, provided it adheres to the limits on such broadcasts set forth below); and (iv) use of non-game audio and video content obtained as a result of credentialed card access (e.g., press conferences, training camp, practice and/or interviews at NFL venues or events): (1) must be limited to 90 seconds maximum per day (180 seconds maximum -- 90 seconds per Member Club -- in two-Member Club markets), (2) may not be posted or streamed "live" or in real time in any form or medium and may not be archived (i.e., made available for on-demand public access for more than 24 hours after posting, etc.), (3) may appear only in an editorial context (i.e., no sponsorship, merchandising or advertising integrated with or around the content, including digital advertising, etc.), and (4) must be accompanied by links back to NFL.com and to the applicable Member Club's web site.

#### INJURY INFORMATION

All injury information will be issued by Head Coach Matt LaFleur. Please do not address injury questions to another coach or staff member.

#### **CELL PHONES**

The team does not tolerate cell-phone distractions at practice. Please set all phones to off or vibrate. Phone conversations are strongly discouraged, but if necessary, should be conducted well away from the field.

#### **POOL REPORTER**

As assigned by the Professional Football Writers of America (PFWA), the Green Bay pool reporter for this season is Rob Demovsky of ESPN.com.

#### MISCELLANEOUS

- All items brought to practice (cameras, bags, tripods, equipment, etc.) should be stored against the wall, away from the field, for safety reasons.
- Food is not allowed during practice.
- Any equipment not stored should be held at all times; when avoiding oncoming action, it is important that anything in your possession moves as you move.
- No players or coaches may be actively engaged in conversation or interviewed while practice is in progress.

#### CREDENTIALS

All credential requests may be requested through Sarah Quick, assistant director of communications, via email: quicks@packers.com. Credentials will not be mailed, unless the requesting outlet provides a FedEx or UPS number, and if scheduled in advance, should be picked up in person at the Packers' corporate offices, located in the Lambeau Field Atrium. Credentials not obtained prior to gameday will be left at Media Will Call on the south side of the stadium near the Invisalign Gate. Media Will Call opens three hours prior to kickoff.

#### PHOTO CREDENTIALS

Photo credentials will not be issued to freelance photographers unless on a specific assignment from an accredited organization. Credentials are not provided to "grips" due to space limitations.

#### STADIUM ACCESS

Please enter through the loading dock/security entrance with your 2023 non-gameday credential. Those with a simplex card can enter through the media workroom entrance. Please email Sarah Quick (quicks@packers.com) if a day pass is needed.

#### **GAME-CREDENTIAL DEADLINES**

- Following are credential application deadlines for the Packers' regular-season games. All written requests should be directed to Sarah Quick via email at quicks@ packers.com.
- ▶ at Atlanta Falcons Monday, Sept. 11 by 10 a.m.
- ▶ vs. New Orleans Saints Wednesday, Sept. 20 by 5 p.m.
- vs. Detroit Lions Monday, Sept. 25 by 5 p.m.
- ▶ at Las Vegas Raiders Monday, Oct. 2 by 10 a.m.
- ▶ at Denver Broncos Monday, Oct. 16 by 10 a.m.
- ▶ vs. Minnesota Vikings Wednesday, Oct. 25 by 5 p.m.
- vs. Los Angeles Rams Wednesday, Nov. 1 by 5 p.m.
- ▶ at Pittsburgh Steelers Monday, Nov. 6 by 10 a.m.
- ▶ vs. Los Angeles Chargers Wednesday, Nov. 15 by 5 p.m.
- at Detroit Lions Friday, Nov. 17 by noon.
- vs. Kansas City Chiefs Wednesday, Nov. 29 by 5 p.m.
- ▶ at New York Giants Monday, Dec. 4 by 10 a.m.
- vs. Tampa Bay Buccaneers Wednesday, Dec. 13 by 5 p.m.
- ▶ at Carolina Panthers Monday, Dec. 18 by 10 a.m.
- ▶ at Minnesota Vikings Monday, Dec. 25 by 10 a.m.
- ▶ vs. Chicago Bears Wednesday, Dec. 3 by 5 p.m.

### **ROSTER/ALPHABETICAL**

NO.	NAME	POS		WT	DOB	EXP	COLLEGE	HOMETOWN	HOW ACQ
23	Alexander, Jaire		5-10		2/9/1997	6	Louisville	Charlotte, N.C.	D1-18
39	Anderson, Zayne	S	6-2	206	1/3/1997	1	Brigham Young	Stansbury Park, Utah	W-23 (Buf.)
69 94	Bakhtiari, David Brooks, Karl	T DL	6-4 6-3	310 296	9/30/1991 5/8/2000	11 R	Colorado Bowling Green	San Mateo, Calif. Lansing, Mich.	D4a-13 D6a-23
59 59	Campbell, De'Vondre	LB	6-4		7/1/1993	8	Minnesota	Fort Myers, Fla.	FA-21
17	Carlson, Anders	K	6-5		6/16/1998	Ř	Auburn	Colorado Springs, Colo.	D6b-23
97	Clark, Kenny	DL	6-3	314	10/4/1995	8	UCLA	Rialto, Calif.	D1-16
8	Clifford, Sean	QB	6-2		7/14/1998	R	Penn State	Cincinnati, Ohio	D5a-23
57	Cox Jr., Brenton	LB	6-4	250	1/30/2000	R	Florida	Stockbridge, Ga.	FA-23
81	Deguara, Josiah	TE	6-2		2/14/1997	4	Cincinnati	Folsom, Calif.	D3-20
28	Dillon, AJ	RB	6-0	247	5/2/1998	4	Boston College	Groton, Mass.	D2-20
87	Doubs, Romeo	WR	6-2	204	4/13/2000	2	Nevada	Los Angeles, Calif.	D4a-22
29 55	Douglas, Rasul	CB LB	6-2 6-4	209 258	8/29/1994 1/18/2000	7	West Virginia	East Orange, N.J.	FA-21 (PS-Ari.) D5-22
55 20	Enagbare, Kingsley Ford, Rudy	S		200	11/1/1994	2 7	South Carolina Auburn	Atlanta, Ga. New Hope, Ala.	FA-22
52	Gary, Rashan	LB	6-5	277	12/3/1997	5	Michigan	Paramus, N.J.	D1a-19
18	Heath, Malik	WR	6-2	213	3/31/2000	Ř	Mississippi	Jackson, Miss.	FA-23
47	Hollins, Justin	LB	6-5	248	1/15/1996	5	Oregon	Arlington, Texas	W-22 (LAR)
74	Jenkins, Elgton	G/T	6-5	311	12/26/1995	5	Mississippi State	Clarksdale, Miss.	D2-19
36	Johnson Jr., Anthony	S	6-0	205	12/2/1999	R	Iowa State	St. Petersburg, Fla.	D7c-23
33	Jones, Aaron	RB	5-9	208	12/2/1994	7	Texas-El Paso	El Paso, Texas	D5b-17
72	Jones, Caleb	Т	6-9	370	2/10/1999	2	Indiana	Indianapolis, Ind.	FA-22
85	Kraft, Tucker	TE		259	11/3/2000	R	South Dakota State	Timber Lake, S.D.	D3-23
6	Leavitt, Dallin	S		195	8/8/1994	5	Utah State	Portland, Ore.	FA-22
10	Love, Jordan	QB	6-4 6-1		11/2/1998	4	Utah State	Bakersfield, Calif.	D1-20
58 88	McDuffie, Isaiah Musgrave, Luke	LB TE	6-1 6-6	227 253	7/21/1999 9/2/2000	3 R	Boston College Oregon State	Buffalo, N.Y. Bend, Ore.	D6b-21 D2a-23
88 71	Musgrave, Luke Myers, Josh	C/G	6-5	253 310	9/2/2000 7/16/1998	н 3	Ohio State	Miamisburg, Ohio	D2a-23 D2-21
70	Newman, Royce	G/T	6-5	310	8/17/1997	3	Mississippi	Nashville, III.	D2-21 D4-21
73	Nijman, Yosh	T	6-7	314	1/2/1996	4	Virginia Tech	Maplewood, N.J.	FA-19
25	Nixon, Keisean	CB	5-10		6/22/1997	5	South Carolina	Compton, Calif.	FA-22
42	Orzech, Matt	LS		245	4/12/1995	4	Azusa Pacific	Menifee, Calif.	UFA (LAR)-23
34	Owens, Jonathan	S	5-11		7/22/1995	5	Missouri Western	St. Louis, Mo.	FA-23
11	Reed, Jayden	WR	5-11		4/28/2000	R	Michigan State	Naperville, III.	D2b-23
75	Rhyan, Sean	G		321	9/15/2000	2	UCLA	San Juan Capistrano, Calif.	D3-22
76	Runyan, Jon	G	6-4		8/8/1997	4	Michigan	Philadelphia, Pa.	D6a-20
26 89	Savage, Darnell Sims, Ben	S TE	5-11 6-5	198 250	7/30/1997 5/16/2000	5 R	Maryland Bavlor	Bear, Del. San Antonio, Texas	D1b-19 W-23 (Min.)
69 93	Slaton, T.J.	DL	6-3 6-4	250 330	10/3/1997	3	Florida	Plantation, Fla.	D5a-21
91	Smith, Preston	LB	6-5	265	11/17/1992	9	Mississippi State	Stone Mountain, Ga.	UFA (Was.)-19
50	Tom, Zach	OL	6-4	304	3/26/1999	2	Wake Forest	Baton Rouge, La.	D4b-22
83	Toure, Samori	WR	6-1	191	3/24/1998	2	Nebraska	Portland, Ore.	D7d-22
37	Valentine, Carrington	CB	6-0	189	9/9/2001	R	Kentucky	Cincinnati, Ohio	D7a-23
90	Van Ness, Lukas	LB	6-5	272	7/6/2001	R	Iowa	Barrington, III.	D1-23
7	Walker, Quay	LB	6-4	241	5/8/2000	2	Georgia	Cordele, Ga.	D1a-22
63	Walker, Rasheed	T	6-6	324	2/13/2000	2	Penn State	Waldorf, Md.	D7c-22
9	Watson, Christian	WR	6-4	208	5/12/1999	2	North Dakota State	Tampa, Fla.	D2-22
19 13	Whelan, Daniel Wicks, Dontayvion	P WR	6-5 6-1	216 206	2/10/1999 6/16/2001	1 R	UC Davis Virginia	Rancho Mirage, Calif. Plaquemine, La.	FA-23 D5b-23
31	Wilson, Emanuel		5-10		5/8/1999	R	Fort Valley State	Huntersville, N.C.	FA-23
45	Wilson, Eric	IB	6-1		9/26/1994	7	Cincinnati	Redford, Mich.	FA-22 (PS-NO)
96	Wooden, Colby	DI	6-4	273	12/21/2000	Ŕ	Auburn	Lawrenceville, Ga.	D4-23
95	Wyatt, Devonte	DL	6-3		3/31/1998	2	Georgia	Decatur, Ga.	D1b-22
	,								
Inturned	Deserve (2)						•		
84	Reserve (2) Davis, Tyler	TE	6-4	252	4/2/1997	4	Georgia Tech	Bellmore, N.Y.	FA-21 (PS-Ind.)
78	Tenuta, Luke	T			9/1/1999	2	Virginia Tech	Crozet, Va.	W-22 (Ind.)
	ronata, Edito			0	0, 1, 1000	-	virginia room	010201, 141	11 EE (110.)
Dreati	Saund (17)						-		
35	e Squad (17) Ballentine, Corey	CP	5-11	106	4/13/1996	5	Washburn	Tecumseh, Kan,	FA-22
35 51	Banks, Keshawn	LB	6-3	251	4/13/1996	э R	San Diego State	Rio Rancho, N.M.	FA-22 FA-23
86	DuBose, Grant	WR			6/20/2001	R	Charlotte	Montgomery, Ala.	D7d-23
99	Ford, Jonathan	DL	6-5	338	9/29/1998	2	Miami (Fla.)	Fort Lauderdale, Fla.	D70-23
38	Gaines, Innis	S	6-1	202	8/29/1998	2	TCU	Beaumont, Texas	FA-21
79	Jordan, Michael	0L	6-6	315	1/25/1998	5	Ohio State	Canton, Mich.	FA-23
2	McGough, Alex	QB	6-3		11/19/1995	1	Florida International	Tampa, Fla.	FA-23
80	Melton, Bo		5-11		5/18/1999	1	Rutgers	Egg Harbor City, N.J.	FA-22 (PS-Sea.)
53	Mosby, Arron	LB		250	4/13/1999	2	Fresno State	Sanger, Calif.	W-23 (Car.)
56	Odumegwu, Kenneth	LB	6-6	259	11/29/2000	R	NFL International	Lagos, Nigeria	FA-23
44 48	Pearson, Henry	FB	6-2	249 200	11/23/1999	R R	Appalachian State	Paramus, N.J.	FA-23
48 98	Sapp III, Benny Slayton, Chris	DL		200 307	6/27/2000 8/6/1996	к 1	Northern Iowa Syracuse	Eden Prairie, Minn. Crete, III.	FA-23 W-22 (SF)
98 27	Taylor, Patrick	RB	6-4 6-1		8/6/1996 4/29/1998	3	Memphis	Humble, Texas	W-22 (SF) FA-20
77	Telfort, Kadeem	T	6-7	322	4/29/1998	R	UAB	Miami, Fla.	FA-20
43	Thomas, Kiondre	ĊB	6-0	185	2/7/1998	1	Kansas State	Fort Smith, Ark.	FA-22
54	Welch, Kristian	LB	6-3	240	5/24/1998	4	lowa	Iola, Wis.	FA-23
Reserve	e/PUP (1)						-		
21	Stokes, Eric	CB	6-1	194	3/1/1999	3	Georgia	Covington, Ga.	D1-21
				• ·		-			

### **ROSTER/NUMERICAL**

-							N - 1		
NO.	NAME	POS		WT	DOB	EXP	COLLEGE	HOMETOWN	HOW ACQ
6 7	Dallin Leavitt	S	5-10 6-4	) 195 241	8/8/1994 5/8/2000	5 2	Utah State Georgia	Portland, Ore.	FA-22 D1a-22
8	Quay Walker Sean Clifford	QB	6-4 6-2		5/8/2000 7/14/1998	R	Georgia Penn State	Cordele, Ga. Cincinnati, Ohio	D 1a-22 D5a-23
9	Christian Watson	WR	6-4		5/12/1999	2	North Dakota State	Tampa, Fla.	D3a-23 D2-22
10	Jordan Love	QB	6-4	219	11/2/1998	4	Utah State	Bakersfield, Calif.	D1-20
11	Jayden Reed		5-11		4/28/2000	R	Michigan State	Naperville, III.	D2b-23
13	Dontayvion Wicks	WR			6/16/2001	R	Virginia	Plaquemine, La.	D5b-23
17 18	Anders Carlson Malik Heath	K WR	6-5 6-2		6/16/1998 3/31/2000	R R	Auburn Mississippi	Colorado Springs, Colo. Jackson, Miss.	D6b-23 FA-23
19	Daniel Whelan	P	6-5		2/10/1999	1	UC Davis	Rancho Mirage, Calif.	FA-23
20	Rudy Ford	S	6-0	210	11/1/1994	7	Auburn	New Hope, Ala.	FA-22
23	Jaire Alexander	CB	5-10		2/9/1997	6	Louisville	Charlotte, N.C.	D1-18
25	Keisean Nixon	CB		200	6/22/1997	5	South Carolina	Compton, Calif.	FA-22
26 28	Darnell Savage AJ Dillon	S RB		198 247	7/30/1997 5/2/1998	5 4	Maryland Boston College	Bear, Del. Groton, Mass.	D1b-19 D2-20
29	Rasul Douglas	CB	6-2		8/29/1994	7	West Virginia	East Orange, N.J.	FA-21 (PS-Ari.)
31	Emanuel Wilson	RB	5-10	226	5/8/1999	R	Fort Valley State	Huntersville, N.C.	FA-23
33	Aaron Jones	RB		208	12/2/1994	7	Texas-El Paso	El Paso, Texas	D5b-17
34 36	Jonathan Owens	S S	5-11 6-0	210 205	7/22/1995	5 R	Missouri Western	St. Louis, Mo. St. Petersburg, Fla.	FA-23
36 37	Anthony Johnson Jr. Carrington Valentine	CB	6-0 6-0		9/9/2001	R	Iowa State Kentucky	St. Petersburg, Fla. Cincinnati, Ohio	D7c-23 D7a-23
39	Zavne Anderson	S	6-2		1/3/1997	1	Brigham Young	Stansbury Park, Utah	W-23 (Buf.)
42	Matt Orzech	LS	6-3		4/12/1995	4	Azusa Pacific	Menifee, Calif.	UFA (LAR)-23
45	Eric Wilson	LB	6-1		9/26/1994	7	Cincinnati	Redford, Mich.	FA-22 (PS-NO)
47	Justin Hollins	LB	6-5		1/15/1996	5	Oregon	Arlington, Texas	W-22 (LAR)
50 52	Zach Tom Rashan Garv	OL LB	6-4 6-5		3/26/1999 12/3/1997	2 5	Wake Forest Michigan	Baton Rouge, La. Paramus, N.J.	D4b-22 D1a-19
55	Kingsley Enagbare	LB	6-4		1/18/2000	2	South Carolina	Atlanta, Ga.	D1a-19 D5-22
57	Brenton Cox Jr.	LB	6-4		1/30/2000	R	Florida	Stockbridge, Ga.	FA-23
58	Isaiah McDuffie	LB	6-1		7/21/1999	3	Boston College	Buffalo, N.Y.	D6b-21
59	De'Vondre Campbell	LB	6-4		7/1/1993	8	Minnesota	Fort Myers, Fla.	FA-21
63 69	Rasheed Walker David Bakhtiari	T	6-6 6-4		2/13/2000 9/30/1991	2 11	Penn State Colorado	Waldorf, Md. San Mateo, Calif.	D7c-22 D4a-13
70	Royce Newman	G/T	6-5		8/17/1997	3	Mississippi	Nashville, III.	D4a-13 D4-21
71	Josh Myers	C/G	6-5	310	7/16/1998	3	Ohio State	Miamisburg, Ohio	D2-21
72	Caleb Jones	Т	6-9		2/10/1999	2	Indiana	Indianapolis, Ind.	FA-22
73 74	Yosh Nijman	T G/T	6-7 6-5		1/2/1996 12/26/1995	4 5	Virginia Tech	Maplewood, N.J.	FA-19 D2-19
74 75	Elgton Jenkins Sean Rhyan	G	6-5 6-5		9/15/2000	5 2	Mississippi State UCLA	Clarksdale, Miss. San Juan Capistrano, Calif.	D2-19 D3-22
76	Jon Runyan	G	6-4		8/8/1997	4	Michigan	Philadelphia, Pa.	D6a-20
81	Josiah Deguara	TE	6-2		2/14/1997	4	Cincinnati	Folsom, Calif.	D3-20
83	Samori Toure	WR	6-1		3/24/1998	2	Nebraska	Portland, Ore.	D7d-22
85 87	Tucker Kraft Romeo Doubs	TE WR	6-5 6-2		11/3/2000 4/13/2000	R 2	South Dakota State Nevada	Timber Lake, S.D. Los Angeles, Calif.	D3-23 D4a-22
88	Luke Musgrave	TE	6-6		9/2/2000	R	Oregon State	Bend, Ore.	D4a-22 D2a-23
89	Ben Sims	TE	6-5	250	5/16/2000	R	Baylor	San Antonio, Texas	W-23 (Min.)
90	Lukas Van Ness	LB	6-5		7/6/2001	R	Iowa	Barrington, III.	D1-23
91	Preston Smith	LB	6-5		11/17/1992	9	Mississippi State	Stone Mountain, Ga.	UFA (Was.)-19
93 94	T.J. Slaton Karl Brooks	DL DL	6-4 6-3		10/3/1997 5/8/2000	3 R	Florida Bowling Green	Plantation, Fla. Lansing, Mich.	D5a-21 D6a-23
95	Devonte Wyatt	DL	6-3		3/31/1998	2	Georgia	Decatur, Ga.	D0a-23
96	Colby Wooden	DL	6-4	273	12/21/2000	R	Auburn	Lawrenceville, Ga.	D4-23
97	Kenny Clark	DL	6-3	314	10/4/1995	8	UCLA	Rialto, Calif.	D1-16
	Reserve (2)								
78	Luke Tenuta	T		314	9/1/1999	2	Virginia Tech	Crozet, Va.	W-22 (Ind.)
84	Tyler Davis	TE	6-4	252	4/2/1997	4	Georgia Tech	Bellmore, N.Y.	FA-21 (PS-Ind.)
Deserves	0								
Practice 2	Squad (17) Alex McGough	QB	6-3	214	11/19/1995	1	Florida International	Tampa, Fla.	FA-23
27	Patrick Taylor	RB	6-1		4/29/1998	3	Memphis	Humble, Texas	FA-20
35	Corey Ballentine	CB	5-11	196	4/13/1996	5	Washburn	Tecumseh, Kan.	FA-22
38	Innis Gaines	S		202	8/29/1998	2	TCU	Beaumont, Texas	FA-21
43	Kiondre Thomas	CB		185	2/7/1998	1 R	Kansas State	Fort Smith, Ark.	FA-22
44 48	Henry Pearson Benny Sapp III	FB S	6-2 5-11		11/23/1999 6/27/2000	R	Appalachian State Northern Iowa	Paramus, N.J. Eden Prairie, Minn.	FA-23 FA-23
51	Keshawn Banks	LB		251	12/21/1999	R	San Diego State	Rio Rancho, N.M.	FA-23
53	Arron Mosby	LB	6-3	250	4/13/1999	2	Fresno State	Sanger, Calif.	W-23 (Car.)
54	Kristian Welch	LB	6-3		5/24/1998	4	lowa	Iola, Wis.	FA-23
56 77	Kenneth Odumegwu Kadeem Telfort	LB	6-6 6-7		11/29/2000 11/10/1998	R R	NFL International UAB	Lagos, Nigeria Miami, Fla.	FA-23 FA-23
79	Michael Jordan	0L	6-6		1/25/1998	к 5	Ohio State	Canton, Mich.	FA-23 FA-23
80	Bo Melton	WR			5/18/1999	1	Rutgers	Egg Harbor City, N.J.	FA-22 (PS-Sea.)
86	Grant DuBose	WR			6/20/2001	R	Charlotte	Montgomery, Ala.	D7d-23
98	Chris Slayton	DL	6-4		8/6/1996	1	Syracuse Miami (Fla.)	Crete, III.	W-22 (SF)
99	Jonathan Ford	DL	6-5	338	9/29/1998	2	Miami (Fla.)	Fort Lauderdale, Fla.	D7b-22
Docom	/PUP (1)								
21	Eric Stokes	CB	6-1	194	3/1/1999	3	Georgia	Covington, Ga.	D1-21
						-			

			-	0.01			OCITION		
			R	05	E	R/F	USITION	AL	
NO.	NAME	POS.	HT.	WT.	AGE	EXP.	COLLEGE	HOMETOWN	HOW ACQ.
8 10	Sean Clifford Jordan Love								D5a-23 D1-20
10	JUIUAII LUVE	QD	0-4	219				Dakei silelu, Galli.	D1-20
28	AJ Dillon	RB	6-0	247	25	4	Boston College	Groton, Mass.	D2-20
31	Emanuel Wilson	RB	5-10	226	24	R	Fort Valley State	Huntersville, N.C.	FA-23
33	Aaron Jones	RB	5-9	208				El Paso, Texas	D5b-17
9	Christian Watson	WB	6-4	208				Tampa Ela	D2-22
11	Jayden Reed	WR	5-11	187	23	R	Michigan State	Naperville, III.	D2b-23
13	Dontayvion Wicks	WR	6-1	206	22	R	Virginia	Plaquemine, La.	D5b-23
18 83	Malik Heath Samori Toure	OUAR TERBACKS (2)           OB         6-2         218         25         R         Penn State         Cincinnati, Ohio           OB         6-4         219         24         4         Utah State         Bakersfield, Calif.           RB         6-0         247         25         4         Boston College         Groton, Mass.           RB         5-10         226         24         R         Fort Valley State         Huntersville, N.C.           RB         5-10         226         24         R         Fort Valley State         Huntersville, N.C.           WB         6-1         208         24         2         North Dakota State         Tampa, Fla.           WR         6-1         208         24         2         North Dakota State         Tampa, Fla.           WR         6-1         191         25         2         Nebraska         Dortland, Ore.           WR         6-1         191         25         2         Nevada         Los Angeles, Calif.           TIGHT ENDS (4)           TIGHT ENDS (4)           Cult A Wake Forest         Baton Rouge, La.           TIGHT ENDS (4) <th cols<="" td=""><td></td><td>FA-23 D7d-22</td></th>		<td></td> <td>FA-23 D7d-22</td>		FA-23 D7d-22			
83 87	Romeo Doubs								D70-22 D4a-22
					Т	IGHT			
81	Josiah Deguara						Cincinnati		D3-20
85	Tucker Kraft								D3-23
88 89	Luke Musgrave Ben Sims								D2a-23 W-23 (Min.)
	Son Sinte							our runonio, roxuo	11 20 (11111)
50	Zach Tom				24	2			D4b-22
63	Rasheed Walker								D7c-22
69 70	David Bakhtiari Royce Newman								D4a-13 D4-21
71	Josh Myers					-			D2-21
72	Caleb Jones								FA-22
73 74	Yosh Nijman Elgton Jenkins								FA-19 D2-19
74	Sean Rhyan								D2-19 D3-22
76	Jon Runyan	G	6-4	307	26	4	Michigan		D6a-20
7 45	Quay Walker Eric Wilson								D1a-22 FA-22 (PS-NO)
43 47	Justin Hollins								W-22 (LAR)
52	Rashan Gary						Michigan	Paramus, N.J.	D1a-19
55 57	Kingsley Enagbare Brenton Cox Jr.								D5-22
57 58	Brenton Cox Jr. Isaiah McDuffie								FA-23 D6b-21
59	De'Vondre Campbell	LB	6-4	232	30	8			FA-21
90	Lukas Van Ness								D1-23
91	Preston Smith	LB	6-5	265				Stone Mountain, Ga.	UFA (Was.)-19
6	Dallin Leavitt	S	5-10	195				Portland Ore	FA-22
20	Rudy Ford	S	6-0	210	28	7			FA-22
23	Jaire Alexander								D1-18
25 26	Keisean Nixon Darnell Savage								FA-22 D1b-19
20	Rasul Douglas								FA-21 (PS-Ari.)
34	Jonathan Owens								FA-23
36	Anthony Johnson Jr.	S CB	6-0 6-0	205 189	23 22	R R	Iowa State	St. Petersburg, Fla.	D7c-23
37 39	Carrington Valentine Zayne Anderson	S	6-2	206	22	n 1	Kentucky Brigham Young	Cincinnati, Ohio Stansbury Park, Utah	D7a-23 W-23 (Buf.)
		-					IVE LINE (5)		
93	T.J. Slaton	DL	6-4	330	25	3	Florida	Plantation, Fla.	D5a-21
94	Karl Brooks	DL	6-3	296	23	R	Bowling Green	Lansing, Mich.	D6a-23
95 96	Devonte Wyatt Colby Wooden	DL DL	6-3 6-4	304 273	25 22	2 R	Georgia Auburn	Decatur, Ga. Lawrenceville, Ga.	D1b-22 D4-23
97	Kenny Clark	DL	6-3	314	27	8	UCLA	Rialto, Calif.	D4-23 D1-16
						PECI/	ALISTS (3)		
17	Anders Carlson	K	6-5	219	25	R	Auburn	Colorado Springs, Colo.	D6b-23
19 42	Daniel Whelan Matt Orzech	P LS	6-5 6-3	216 245	24 28	1 4	UC Davis Azusa Pacific	Rancho Mirage, Calif. Menifee, Calif.	FA-23 UFA (LAR)-23
74	matt 012001	20		240	-0	-	neusa i abilit	monnoo, oan.	ULANJ-20

### **ROSTER/HOW BUILT**

YEAR	DRAFTEES (35)	FREE AGENTS (11)	COLLEGE FREE AGENTS (2)	TRADES/WAIVERS (3)	PRACTICE SQUAD (2)						
2013 2016	T D. Bakhtiari (4a)										
2010	DL K. Clark (1)										
2017	RB A. Jones (5b) CB J. Alexander (1)										
2010	LB R. Gary (1a)	LB P. Smith (UFA Was19)	T.V. Niiman (EA 10)								
2013	S D. Savage (1b) G/T E. Jenkins (2)	LD F. Silliul (UFA Was19)	TT. Nijiliali (FA=13)								
2020	QB J. Love (1) RB A. Dillon (2) TE J. Deguara (3) G J. Runyan (6a)										
2021	C/G J. Myers (2) G/T R. Newman (4) DL T. Slaton (5a) LB I. McDuffie (6b)	LB D. Campbell (FA-21)			CB R. Douglas (FA-21 PS- Ari.)						
2022	LB Q. Walker (1a) DL D. Wyatt (1b) WR C. Watson (2) G S. Rhyan (3) WR R. Doubs (4a) OL Z. Tom (4b) LB K. Enagbare (5) T R. Walker (7c) WR S. Toure (7d)	S R. Ford (FA-22) S D. Leavitt (FA-22) CB K. Nixon (FA-22)	T C. Jones (FA-22)	LB J. Hollins (W-22 LAR)	LB E. Wilson (FA-22 PS-NO						
2023	LB L. Van Ness (1) TE L. Musgrave (2a) WR J. Reed (2b) TE T. Kraft (3) DL C. Wooden (4) QB S. Ciliford (5a) WR D. Wicks (5b) DL K. Brooks (6a) K A. Carlson (6b) CB C. Valentne (7a) S A. Johnson Jr. (7c)	LB B. Cox Jr. (FA-23) WR M. Heath (FA-23) LS M. Orzech (UFA LAR -23) S J. Ovens (FA-23) P D. Whelan (FA-23) RB E. Wilson (FA-23)		S Z. Anderson (W-23 Buf.) TE B. Sims (W-23 Min.)							

#### **DEPTH CHART**

OFFENSE

Unofficial, Sept. 12, 2023

				OFFEINSE		
WR:	9	Christian Watson	<u>18</u>	Malik Heath		
WR:	87	Romeo Doubs	<u>13</u>	Dontayvion Wicks		
LT:	69	David Bakhtiari	73	Yosh Nijman		
LG:	74	Elgton Jenkins	75	Sean Rhyan		
C:	71	Josh Myers	76	Jon Runyan		
RG:	76	Jon Runyan	70	Royce Newman		
RT:	50	Zach Tom	63	Rasheed Walker	72	Caleb Jones
TE:	<u>88</u>	Luke Musgrave	81	Josiah Deguara	<u>85</u>	Tucker Kraft
					<u>89</u>	Ben Sims
WR:	<u>11</u>	Jayden Reed	83	Samori Toure		
QB:	10	Jordan Love	<u>8</u>	Sean Clifford		
RB:	33	Aaron Jones	28	AJ Dillon	<u>31</u>	Emanuel Wilson
				DEFENSE		
DE:	97	Kenny Clark	<u>96</u>	Colby Wooden		
NT:	93	T.J. Slaton	<u>94</u>	Karl Brooks		
DE:	95	Devonte Wyatt	<u>94</u>	Karl Brooks		
OLB:	91	Preston Smith	<u>90</u>	Lukas Van Ness	47	Justin Hollins
ILB:	59	De'Vondre Campbell	58	Isaiah McDuffie		
ILB:	7	Quay Walker	45	Eric Wilson		
OLB:	52	Rashan Gary	55	Kingsley Enagbare	<u>57</u>	Brenton Cox Jr.
CB:	23	Jaire Alexander	25	Keisean Nixon		
CB:	29	Rasul Douglas	<u>37</u>	Carrington Valentine		
S:	26	Darnell Savage	34	Jonathan Owens	6	Dallin Leavitt
S:	20	Rudy Ford	<u>36</u>	Anthony Johnson Jr.	39	Zayne Anderson
			SP	ECIAL TEAMS		
К:	<u>17</u>	Anders Carlson				
P:	19	Daniel Whelan				
H:	19	Daniel Whelan				
	25					

#### 42 Matt Orzech ## Rookies are underlined ##

25 Keisean Nixon

25 Keisean Nixon

PR:

KR:

LS:

#### **COACH LOCATIONS AT LAMBEAU FIELD**

Coaches' Box: Joe Barry (defensive coordinator), Ryan Downard (defensive backs), Ryan Mahaffey (assistant offensive line), Connor Lewis (assistant quarterbacks), Tim Lester (senior analyst), Wendel Davis (defensive quality control), Ramsen Golpashin (offensive quality control), Rob Grosso (offensive quality control), Justin Hood (defensive quality control) and Quinshon Odom (coaching assistant minority fellowship).

Jayden Reed

11 Jayden Reed

11

Sideline: Rich Bisaccia (assistant head coach/special teams coordinator), Adam Stenavich (offensive coordinator), Chris Gizzi (strength & conditioning coordinator), Greg Williams (passing game coordinator - defense), Jerry Montgomery (defensive line/running game coordinator), Jason Vrable (wide receivers/passing game coordinator), Luke Butkus (offensive line), Tom Clements (quarterbacks), John Dunn (tight ends), Kirk Olivadotti (inside linebackers), Jason Rebrovich (pass rush specialist), Ben Sirmans (running backs), Byron Storer (assistant special teams), Kyle Wilber (special teams quality control), Thadeus Jackson (strength & conditioning assistant), Mark Lovat (strength & conditioning assistant) and Grant Thorne (strength & conditioning assistant).

\*Locations may vary in away stadiums

### **GAME-BY-GAME STARTERS**

	2023 REGULAR SEASON												
						OFFENSE							
DATE	OPPONENT	WR	WR	LT	LG	C	RG	RT	TE	TE	QB	RB	
9/10	at Chicago	M. Heath	J. Reed	D. Bakhtiari	E. Jenkins	J. Myers	J. Runyan	Z. Tom	L. Musgrave	J. Deguara	J. Love	A. Jones	
9/17	at Atlanta												
9/24	New Orleans												
9/28	Detroit												
10/9	at Las Vegas												
10/22	at Denver												
10/29	Minnesota												
11/5	L.A. Rams												
11/12	at Pittsburgh												
11/19	L.A. Chargers								-				
11/23	at Detroit												
12/3	Kansas City												
12/11	at N.Y. Giants												
12/17	Tampa Bay												
12/24	at Carolina												
12/31	at Minnesota												
1/7	Chicago	-											

	2023 REGULAR SEASON											
						DEFENSE						
DATE	OPPONENT	NT	DE	OLB	ILB	ILB	OLB	CB	CB	CB	s	s
9/10	at Chicago	T. Slaton	K. Clark	P. Smith	D. Campbell	Q. Walker	K. Enagbare	J. Alexander	K. Nixon	R. Douglas	D. Savage	R. Ford
9/17	at Atlanta								-			
9/24	New Orleans											
9/28	Detroit								-			
10/9	at Las Vegas											
10/22	at Denver											
10/29	Minnesota											
11/5	L.A. Rams								-			
11/12	at Pittsburgh											
11/19	L.A. Chargers											
11/23	at Detroit				-				-			
12/3	Kansas City											
12/11	at N.Y. Giants											
12/17	Tampa Bay											
12/24	at Carolina											
12/31	at Minnesota											
1/7	Chicago											

Rookies underlined.

### PLAYER PARTICIPATION

	AT CHI			2023	ncul	LAU 2F	NOUN G	ICCN E	BAY PAC	neno Pl	ATCH P	ANTIC	ATION								
PLAYERS	9/10	9/17	9/24	9/28	10/9	10/22	10/29	11/5	11/12	11/19	11/23	12/3	12/11	12/17	12/24	12/31	1/7	GP	GS	DNP	IN
J. Alexander	CB	-	-	-	-	-	-	-	-	-	-	-	-	-	-	-	-	1	1	0	0
A. Allen	PS	•	-	•	-									•		•	-	0	0	0	0
Z. Anderson	N	•	-	-	-		-		-				-		-	-	-	0	0	0	1
D. Bakhtiari	LT	•	-		-		-		-		-		-	•	-	-	-	1	1	0	0
C. Ballentine	PS	-	-	-	-		-		-		-	-	-		-	-	-	0	0	0	0
K. Banks	PS	•	-	•	-	•	-	•	-	•	-	•	-	•	-	•	-	0	0	0	0
K. Brooks	Р	•	-		-	•	-	-	-		-	-	-		-	-	-	1	0	0	0
D. Campbell	ILB	-	-	-	-		-		-		-	-	-	•	-		-	1	1	0	0
A. Carlson	P	•	-	-	-	•	-	•	-	•	-	•	-	•	-	-	-	1	0	0	0
K. Clark	DE	•	-	-	-		-	•	-		-		-	•	-	-	-	1	1	0	0
S. Clifford	Р	-	-	-	-		-	-	-	-	-	-	-		-		-	1	0	0	0
B. Cox Jr.	N	•	-	•	-		-		-				-	•	-	•	-	0	0	0	1
T. Davis	IR	-	-	-	-		-		-		-	-	-	•	-		-	0	0	0	0
J. Deguara	TE	•	-	-	-	•	-	-	-	•	-	-	-	-	-	•	-	1	1	0	0
A. Dillon	Р	-	-	-	-		-	-	-		-	-	-		-		-	1	0	0	0
R. Doubs	Р	•	-	•	-	•	-	•	-	•	-	•	-	•	-	•	-	1	0	0	0
R. Douglas	CB	•	-	-	-	•	-	-	-	•	-	-	-	-	-	•	-	1	1	0	0
G. DuBose	PS	-	-	-	-		-		-		-	-	-	•	-		-	0	0	0	0
K. Enagbare	OLB	•	-		-	-	-	-	-	-	-	-	-	-	-	-	-	1	1	0	0
J. Ford	PS	•	-	•	-	•	-	•	-	•	-	•	-	•	-	•	-	0	0	0	0
R. Ford	S		-		-	-	-	-	-	-	-	-	-		-	-	-	1	1	0	0
I. Gaines	Р	•	-	•	-	•	-	•	-	•	-		-	•	-	•	-	1	0	0	0
R. Gary	P	•	-		-	-	-	-	-	-	-	-	-		-	-	-	1	0	0	0
M. Heath	WR	•	-	•	-	•	-	•	-	•	-	•	-	•	-	•	•	1	1	0	0
J. Hollins	P		-		-		-	-	-		-	-	-		-	-	-	1	0	0	0
E. Jenkins	LG	•	-	•	-		-		-				-		-	•		1	1	0	0
A. Johnson Jr.	N	•	-	-	-	•	-	-	-	•	-	-	-	•	-	-	-	0	0	0	1
A. Jones	RB	•	-	•	-	•	-	•	-	•	-		-	•	-	-	•	1	1	0	0
C. Jones	N		-		-		-		-		-		-		-		-	0	0	0	1
T. Kraft	P	•	-	•	-	•		•		•		•		•		•	-	1	0	0	0
D. Leavitt	Р		-		-												-	1	0	0	0
J. Love	QB	•	-		-											•	-	1	1	0	0
I. McDuffie	P		-		-												-	1	0	0	0
A. McGough	PS	•		•			-		-				-		-	•	-	0	0	0	0
B. Melton	PS		-		-												-	0	0	0	0
A. Mosby	PS						-		-				-		-		-	0	0	0	0
L. Musgrave	TE		-		-		-		-								-	1	1	0	0
J. Myers	C	•	-		-											•	-	1	1	0	0
R. Newman	P																-	1	0	0	0
Y. Nijman	P	•		•												•	-	1	0	0	0
K. Nixon	CB	•	-	-	-		-	-	-		-		-		-	-	-	1	1	0	0
K. Odumegwu	PS	•					-		-				-		-		-	0	0	0	0
M. Orzech	P		-		-						-						-	1	0	0	0
J. Owens	P	•					-		-				-		-	•	-	1	0	0	0
H. Pearson	PS		-		-												-	0	0	0	0
J. Reed	WR																-	1	1	0	0
S. Rhyan	N		-		-		-		-		-		-		-	-	-	0	0	0	1
J. Runyan	RG	•	-		-		-		-			•	-		-	•		1	1	0	0
B. Sapp III	PS		-		-		-		-		-		-		-	-	-	0	0	0	0
D. Savage	S	•	-		-	•	-	•	-				-		-			1	1	0	0
B. Sims	P		-		-		-		-		-		-		-	-	-	1	0	0	0
T. Slaton	NT	•	-	•	-	•	-		-		•	•	-	•	-	•	-	1	1	0	0
C. Slayton	PS		-		-		-		-		-		-		-	-	-	0	0	0	0
P. Smith	OLB	•	-	•	-	•	-	•	-	•	-	•	-	•	-	•	•	1	1	0	0
E. Stokes	R/PUP		-		-		-		-		-		-		-	-	-	0	0	0	0
P. Taylor	P	•	-	•	-	•	-	•	-	•	-	•	-	•	-	•	-	1	0	0	0
K. Telfort	PS		-		-		-		-		-		-		-	-	-	0	0	0	0
L. Tenuta	IR		-		-		-		-				-		-			0	0	0	0
K. Thomas	PS		-		-		-		-		-		-		-		-	0	0	0	0
Z. Tom	RT	•	-		-		-		-				-		-			1	1	0	0
S. Toure	P		-		-		-		-		-		-		-	-	-	1	0	0	0
C. Valentine	P	•	-		-		-	•	-				-		-			1	0	0	0
L. Van Ness	P		-		-		-		-		-		-		-	-		1	0	0	0
Q. Walker	ILB	•	-		-		-		-				-		-			1	1	0	0
R. Walker	P		-		-		-		-		-		-		-	-	-	1	0	0	0
C. Watson	N		-		-		-		-		-		-		-		-	0	0	0	1
K. Welch	PS	•	-		-		-	•	-		-		-		-	-	-	0	0	0	0
D. Whelan	PS	•	-	•			-	•	-		-	•	-		-	-	-	1	0	0	0
D. Wicks	P		-		-		-		-									1	0	0	0
Emanuel Wilson	N	•	-			•	-		-			-	-			•	-	0	0	0	1
Eric Wilson	P		-		-		-		-		-	-	-		-	-	-	1	0	0	0
C. Wooden	P	•	-	-			-					•	-			•		1	0	0	0
U. WUUUUUII			-		-		-		-				-				-	1	0	0	0
D. Wyatt	P																				

LEGEND:

CAPS=Starter, P=Player was a substitution, N=On Inactive List, NOT=Not on Roster, R/PUP=Reserve/PUP, PS=Practice Squad, IR=Injured Reserve

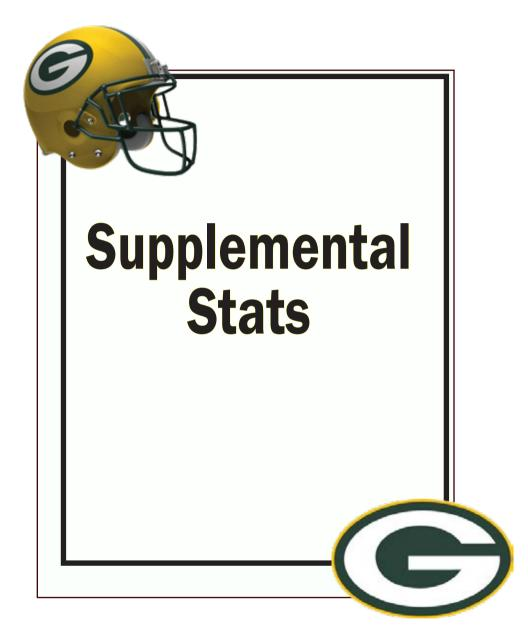
### WEEKLY INACTIVES

9/10/23 at Chicago: Z. Anderson, B. Cox Jr., A. Johnson Jr., C. Jones, S. Rhyan,

C. Watson, Em. Wilson

SEASON TOTALS: Z. Anderson (1), B. Cox Jr. (1), A. Johnson Jr. (1), C. Jones (1), S. Rhyan (1), C. Watson (1),

Em. Wilson (1)



### **TEAM STATS**

GREEN BAY P	ACKERS	REGU	LAR	SEAS	on w	EEK 1	/ THR	OUGH	SUND	AY, SEP	TEMBER 1
WON 1, LOST 0	1										RUSHING
09/10	W	38-20	)	a	t Chica	ago			62,4	456	Aaron Jo
		202	3 TEA	M ST	ATISTI	CS					Patrick Ta
		202	.0 11.1		111011	00		GB	OP	P	AJ Dillon
FIRST DOWNS								15		22	Jordan L
	Rushina							5		8	Sean Clif
	Passing							10		12	Jayden F
	Penalty							0		2	TEAM
1	Third Dowr	n-Made/	Att					9/16	3/*	13	OPPONE
T	Third Dowr	n Efficier	ncy				5	6.3%	23.1	%	RECEIVI
F	Fourth Dov	/n-Made	e/Att					1/2	1	/2	Jayden F
F	ourth Dov	n Efficie	ency				5	60.0%	50.0	%	Romeo D
OTAL NET YAF	ADS							329	3	11	Aaron Jo
/	Avg. Per Ga	ame						329.0	311	.0	Luke Mu
1	Total Plays							60		70	Samori T
	Avg. Per Pl	ay						5.5		.4	AJ Dillon
IET YARDS RU								92	12		Dontayvi
	Avg. Per Ga	ame						92.0	122	.0	Malik He
	Total Rush							32		29	TEAM
	Avg. Per Ri	Jsh						2.9		.2	OPPONE
ET YARDS PA								237		39	INTERCE
	Avg. Per G							237.0	189		Quay Wa
	Sacked/Yar							1/8	4/2		TEAM
	Gross Yard							245	2		
	Attempts/C		ons					27/15	37/2		FUMBLE
	Pct. of Con						5	5.6%	64.9		Jordan L
	Had Interce	pted						0		1	Sean Clif
PUNTS/AVERA							5	/49.8	4/53		TEAM
	Net Punting	) Averag	je					38.6	39		OPPONE
UNT RETURN/								/18.0	2/8		PUNTIN
ICKOFF RETU								/27.5	4/21		Daniel W
NTERCEPTION Enalties/yai		4VG.					1	/37.0 9/90	0/0 7/0		TEAM
UMBLES/BALL								9/90 2/0		/1	OPPONE
OWBLES/BALL								2/0		2	
	Rushina							1		1	PUNT R
	Passing							3		1	Jayden F
	Returns							1		ò	TEAM
XTRA POINTS		8						5/5		/0	OPPONE
WO POINT CO								0/0		/2	KICKOFF
IELD GOALS/A								1/1		/2	Keisean I
VG. TIME OF I	POSSESSI	ON						29:17	30:4	13	TEAM
CORE BY PER	200	_	01	0	2	03	04		OT	PTS	OPPONE
EAM	1003		7		2 3	14	14		0	38	FIELD G
PPONENTS			3		3	8	6		Ö	20	Anders C
					-						TEAM
CORING		TD	RU	PA	RT	K-PAT	FG	2PT	S	PTS	OPPONE
omeo Doubs		2	0	2	0	0/0	0/0	0	0	12	
aron Jones		2	1	1	0	0/0	0/0	0	0	12	Anders C
Anders Carlson		0	0	0	0	5/5	1/1	0	0	8	<b>OPP:</b> (47
Quay Walker		1	0	0	1	0/0	0/0	0	0	6	
		5	1	3	1	5/5	1/1	0	0	38	
PPONENTS		2	1	1	0	0/0	2/2	1	0	20	

RUSHING	NO.		YDS		VG	LONG		TD
Aaron Jones	9		41		4.6	9		1
Patrick Taylor	5		22		4.4	10		ò
Al Dillon	13		19		1.5	7		ō
Jordan Love	3		12	4	4.0	9		ō
Sean Clifford	1		0	(	0.0	0		0
Jayden Reed	1		-2	-	2.0	-2		Ó
TEAM	32		92	1	2.9	10		1
OPPONENTS	29		122	4	1.2	12		1
RECEIVING	TAR	N	).	YDS	AVG	LON	G	TD
Jayden Reed	5	2		48	24.0	30		0
Romeo Doubs	5	4		26	6.5	13		2
Aaron Jones	4	2		86	43.0	51		1
Luke Musgrave	4	3		50	16.7	37		0
Samori Toure	3	2		18	9.0	16		0
AJ Dillon	3	2		17	8.5	12		0
Dontayvion Wicks	2	0		0	0.0	0		0
Malik Heath	1	0		0	0.0	0		0
TEAM	27	1		245	16.3	51		3
OPPONENTS	36	2	4	216	9.0	23		1
INTERCEPTIONS	NO.		YDS		VG	LONG		TD
Quay Walker	1		37		7.0	37t		1
TEAM	1		37	3	7.0	37t		1
FUMBLES	FUN	1	LST		FF	REC		TD
Jordan Love	1		0		0	1		0
Sean Clifford	1		0		0	1		0
TEAM	2		0		0	2		0
OPPONENTS	1		1		0	0		0
PUNTING	NO.	YDS	AVG	NET	TB	IN	LG	В
Daniel Whelan	5	249	49.8	38.6		1	68	0
TEAM	5	249	49.8	38.6		1	68	0
OPPONENTS	4	212	53.0	39.5	0	1	54	0
PUNT RETURNS	RET	F		YDS	AVG	LON	G	TD
Jayden Reed	3	0		54	18.0	35		0
TEAM	3	0		54	18.0	35		0
OPPONENTS	2	1		16	8.0	8		0
KICKOFF RETURNS	NO.		YDS		VG	LONG		TD
Keisean Nixon	2		55		7.5	28		0
TEAM	2		55		7.5	28		0
OPPONENTS	4		84	2	1.0	33		0
FIELD GOALS	1-19		20-29		)-39	40-49		50+
Anders Carlson	0/0		0/0		0/0	0/0		1/1
TEAM	0/0		0/0		)/0	0/0		1/1
OPPONENTS	0/0		1/1		)/0	1/1		0/0
Andres Orderes (COO)								

Anders Carlson: (52G) OPP: (47G, 29G)

SACKS: Devonte Wyatt 1.5, Karl Brooks 1.0, Lukas Van Ness 1.0, Kenny Clark 0.5, TM 4.0, OPP 1.0 FUM/LOST: Sean Clifford 1/0, Jordan Love 1/0, TM 2/0, OPP 1/1

PASSING	ATT	CMP	YDS	CMP%	YDS/ATT	TD	TD%	INT	INT%	LONG	SACK	LOST	RATING
Jordan Love	27	15	245	55.6	9.1	3	11.1	0	0.0	51	1	8	123.2
TEAM	27	15	245	55.6	9.1	3	11.1	0	0.0	51	1	8	123.2
OPPONENTS	37	24	216	64.9	5.8	1	2.7	1	2.7	23	4	27	78.2

### **DEFENSIVE STATS**

#### 2023 REGULAR SEASON GREEN BAY PACKERS DEFENSIVE STATS (THROUGH WEEK 1)

				THRUU	GH WEEK I)					
PLAYER	TKL.	AST.	COMB	TFL	SACKS/SK. YDS.	QBH	FR	FF	INT./YDS.	PD
D. Savage	5	5	10	1	0.0/0.0	0	0	0	0/0	0
R. Douglas	6	2	8	0	0.0/0.0	0	1	0	0/0	1
K. Nixon	6	1	7	1	0.0/0.0	0	0	0	0/0	0
D. Campbell	4	3	7	0	0.0/0.0	0	0	0	0/0	0
P. Smith	4	1	5	0	0.0/0.0	0	0	0	0/0	0
Q. Walker	1	3	4	1	0.0/0.0	0	0	0	1/37	1
R. Ford	0	4	4	0	0.0/0.0	0	0	0	0/0	0
J. Alexander	3	0	3	0	0.0/0.0	0	0	0	0/0	1
I. McDuffie	2	1	3	0	0.0/0.0	0	0	0	0/0	0
D. Wyatt	2	1	3	2	1.5/11.0	2	0	0	0/0	0
J. Owens	2	0	2	0	0.0/0.0	0	0	0	0/0	0
C. Valentine	2	0	2	0	0.0/0.0	0	0	0	0/0	0
L. Van Ness	2	0	2	1	1.0/7.0	1	0	0	0/0	0
K. Clark	0	2	2	0	0.5/0.0	2	0	1	0/0	0
J. Hollins	0	2	2	0	0.0/0.0	0	0	0	0/0	0
E. Wilson	0	2	2	0	0.0/0.0	0	0	0	0/0	0
K. Brooks	1	0	1	1	1.0/9.0	1	0	0	0/0	0
K. Enagbare	1	0	1	0	0.0/0.0	0	0	0	0/0	1
I. Gaines	1	0	1	0	0.0/0.0	0	0	0	0/0	0
D. Leavitt	1	0	1	0	0.0/0.0	0	0	0	0/0	0
C. Wooden	1	0	1	0	0.0/0.0	0	0	0	0/0	0
T. Slaton	0	1	1	0	0.0/0.0	0	0	0	0/0	1
TOTALS	44	28	72	7	4.0/27.0	6	1	1	1/37	5

#### **DEFENSIVE SCORES**

INT (1) (12:53) (Shotgun) J.Fields pass short middle intended for D.Mooney INTERCEPTED by Q.Walker [K.Clark] at CHI 37. Q.Walker for 37 yards. PENALTY on GB-R.Douglas, Unsportsmanlike Conduct, 15 yards, enforced between downs. @ CHI (09/10/23)

**SPECIAL TEAMS BIG PLAYS** 

#### FR (0) Safety (0)

#### ouldly (

FR (0)

REGULAR SEASON DEFENSIVE AND SPECIAL TEAMS STATISTICS ARE BASED ON PRESS BOX STATISTICS.

44

### SPECIAL TEAMS STATS

2023 REGULAR SEASON SPECIAL TEAMS STATS											
PLAYER	TACKLES	SOLO	ASSISTS	FOR FUMBLES	FUMBLE REC	BLKD FG	BLKD PAT	BLKD PUNT			
Josiah Deguara	1	1	0	0	0	0	0	0			
Innis Gaines	1	1	0	0	0	0	0	0			
Isaiah McDuffie	1	1	0	0	0	0	0	0			
Keisean Nixon	1	1	0	0	0	0	0	0			
Jonathan Owens	1	1	0	0	0	0	0	0			
Eric Wilson	1	1	0	0	0	0	0	0			
2023 TOTALS	6	6	0	0	0	0	0	0			
OPPONENTS	6	4	2	0	0	0	0	0			

### **OPPONENT STATS**

	FALCONS / R									
WON 1, LC 09/10	UST 0 W	24-1	0		Caroli				69.59	7
09/10			-						09,59	'
		202	3 TEA	M ST/	ATISTI	CS				
								ATL	OPP.	
FIRST DOV								13 7	<b>20</b> 9	
	Rushing Passing							6	9	
	Penalty							0	9	
	Third Dowr	Mada/	۸++					2/10	5/14	
	Third Down							0.0%	35.7%	
	Fourth Dow						4	0/0	0/2	
	Fourth Dow							0.0%	0.0%	
TOTAL NET			noy					221	281	
	Ava. Per Ga	ame						221.0	281.0	
	Total Plays							48	72	
	Ava. Per Pl	av						4.6	3.9	
NET YARD	S RUSHING	,						130	154	
	Avg. Per Ga	ame						130.0	154.0	
	Total Rushe	es						26	32	
	Avg. Per Ru	ush						5.0	4.8	
NET YARD	S PASSING							91	127	
	Avg. Per Ga							91.0	127.0	
	Sacked/Yar							4/24	2/19	
	Gross Yard							115	146	
	Attempts/C		ons					18/15	38/20	
	Pct. of Corr						8	3.3%	52.6%	
	Had Interce	epted						0	2	
PUNTS/AV							1	/48.1	5/53.2	
	Net Punting	g Averag	e					46.1	52.4	
PUNT RET	URN/AVG. Return/Avg.							2/2.0	3/4.7	
	TION RETURN/	we						0/0 2/1.5	0/0 0/0.0	
PENALTIES		AVG.						6/43	9/66	
	BALL LOST							1/0	9/00	
TOUCHDO								3	1	
10001100	Rushina							2	o	
	Passing							1	1	
	Returns							ó	Ó	
EXTRA PO	INTS/ATTEMPT	S						3/3	1/1	
TWO POIN	T CONVERSION	I/ATT.						0/0	0/0	
FIELD GOA	LS/ATTEMPTS							1/1	1/1	
AVG. TIME	OF POSSESSI	ON						25:19	34:41	
SCORE BY	PERIODS		01	0	2	03	04		OT I	PTS
TEAM			0		7	3	14		0	24
OPPONEN	rs		ŏ		7	3	C		ŏ	10
		TD	RU	PA	BT	K-PAT	FG	2PT	S	PTS
SCORING		2	2	0	0	0/0	0/0	0	0	12
SCORING					õ			õ	õ	
T. Allgeier		0	0	0						- 6
T. Allgeier Y. Koo	n	0	0	0	0	3/3 0/0	1/1 0/0	0 0	0	
T. Allgeier	n									24

MBER 10, 2023								
RUSHING	NO.		YDS		VG	LONG		TD
T. Allgeier	15		75		5.0	22		2
B. Robinson	10		56		5.6	21		0
D. Ridder	1		-1		1.0	-1		0
TEAM	26		130		i.O	22		2
OPPONENTS	32		154	4	1.8	21		0
RECEIVING	TAR	N		YDS	AVG	LO		TD
B. Robinson	6	(		27	4.5	1		1
M. Hollins	4	:		31	10.3	1		0
K. Pitts	3	1		44	22.0	3		0
T. Allgeier	3			19	6.3	13		0
D. London	1			0	0.0	C		0
D. Ridder	1			-6	-6.0	-6		0
TEAM	18		5	115	7.7	3	4	1
OPPONENTS	31	2	0	146	7.3	1	4	1
INTERCEPTIONS	NO.		YDS		VG	LONG		TD
J. Bates III	2		3	1	1.5	3		0
TEAM	2		3	1	.5	3		0
FUMBLES	FUN	1	LST		FF	REC		TD
D. Ridder	1		0		0	1		0
TEAM	1		0		0	1		0
OPPONENTS	2		1		0	1		0
PUNTING	NO.	YDS	AVG	NET	TB	IN	LG	В
B. Pinion	7	337	48.1	46.1	0	3	60	0
TEAM	7	337	48.1	46.1	0	3	60	0
OPPONENTS	5	266	53.2	52.4	0	1	69	0
PUNT RETURNS	RET	F		YDS	AVG	LO		TD
S. Miller	1	(		4	4.0	4		0
D. Alford	1			0	0.0	0		0
TEAM	2		1	4	2.0	4	ł	0
OPPONENTS	3		1	14	4.7	1	3	0
KICKOFF RETURNS	NO.		YDS	A	VG	LONG		TD
FIELD GOALS	1-19	)	20-29	30	-39	40-49		50+
Y. Koo	0/0		0/0	0	)/0	1/1		0/0
TEAM	0/0		0/0	0	)/0	1/1		0/0
OPPONENTS	0/0		0/0	0	)/0	1/1		0/0
Y. Koo: (49G)								

OPP: (43G)

2-PI Conv: TM 0-0, OPP 0-0 SACKS: L. Carter 1.0, T. Andersen 0.5, G. Jarrett 0.5, TM 2.0, OPP 4.0 FUM/LOST: D. Ridder 1/0, TM 1/0, OPP 2/1

PASSING	ATT	CMP	YDS	CMP%	YDS/ATT	TD	TD%	INT	INT%	LONG	SACK	LOST	RATING
D. Ridder	18	15	115	83.3	6.4	1	5.6	0	0.0	34	4	24	111.8
TEAM	18	15	115	83.3	6.4	1	5.6	0	0.0	34	4	24	111.8
OPPONENTS	38	20	146	52.6	3.8	1	2.6	2	5.3	14	2	19	48.8

	0FF	EN	ISE	-	TE/	AM	ST	AT	s.	- G	AM	E-	BY	-G/	AM	E		
			2	023 RI	EGULA	R SEAS	SON PA	CKERS	GAMI	E-BY-G	AME O	FFENS	E					
	09/10	09/17	09/24	09/28		10/22	10/29	11/05		11/19		12/03		12/17	12/24	12/31	01/07	
	@ CHI	@ ATL	NO	DET	@ LV	@ DEN	MIN	LAR	@ PIT	LAC	@ DET	кс	@ NYG	ТВ	@ CAR	@ MIN	CHI	Totals
FIRST DOWNS	UIII	AIL	NO	DLI	LV	DLIN	IVIIIN	LAN	FII	LAG	DLI	KU	NIG	ID	UAN	IVIIIN	0111	TULAIS
Total	15																	15
Rushing	5																	5
Passing	10																	10
Penalty	0																	0
THIRD DOWNS	16																	16
Attempts Converted	9																	9
Percentage	56.3%																	56.3%
FOURTH DOWNS																		
Attempts	2																	2
Converted	1																	1
Percentage	50.0%																	50.0%
TOT. OFFENSE Net Yards	329																	329
Plays	329 60																	329 60
Avg./Play	5.5																	5.5
RUSHING																		
Net Yards	92																	92
Rush. Att.	32																	32
Avg./Att.	2.9																	2.9
PASSING Net Yards	237																	237
Attempts	237																	27
Completions	15																	15
Intercepted	0																	0
Gross Yards	245																	245
Sacked Yards Lost	1.0 8																	1.0 8
	0																	
Rushes	32																	32
Completions	15																	15
Totals	47																	47
Total Drives	11																	11
PENALTIES Number	9																	9
Yards	90																	90
FUMBLES						-												
Number	2																	2
Lost	0																	0
PUNTING																		
Yards	249																	249
Punts Net Avg.	5 38.6																	5 38.6
Gross Avg.	49.8																	49.8
SCORING						-												
Points	38																	38
Q1	7																	7
Q2	3 14																	3 14
Q3 Q4	14																	14 14
OT	0																	0
TD Rushing	1																	1
TD Passing	3																	3
TD KO Returns	0																	0
TD Punt Returns TD Sp. Teams	0 0																	0 0
TD Sp. Teams TD Def. Returns	1																	1
FG Attempts	1																	1
FG Made	1																	1
Safety	0																	0
2-Pt Attempts	0																	0 0
2-Pt Made TOP	0 29:17																	U 29:17
1.01	20.17																	23.17

	DEF	EN	SE	- 1	Έ <b>/</b>	M	ST	AT	<mark>'S</mark> -	G	٩M	E-I	BY	-G/	٩M	E		
			2023	B REGL	JLAR	SEASC	N PA	KERS	GAM	E-BY-(	GAME	DEFE	ISE					
	09/10	09/17	09/24	09/28			10/29	11/05		11/19	11/23	12/03		12/17			01/07	
	@ CHI	@ ATL	NO	DET	@ LV	@ DEN	MIN	LAR	@ PIT	LAC	@ DET	KC	@ NYG	ТВ	@ CAR	@ MIN	СНІ	Totals
FIRST DOWNS	0111	7.112	110	DET	2.0	DEN	IVIIIV	2741		Litto	DLI	110	NTG.	10	0/111		0111	Totalo
Total	22																	22
Rushing	8 12																	8 12
Passing Penalty	2																	2
THIRD DOWNS	_	-		-														_
Attempts	13																	13
Converted	3																	3
Percentage	23.1%																	23.1%
FOURTH DOWN	<u>s</u> 2																	2
Attempts Converted	1																	1
Percentage	50.0%																	50.0%
TOT. OFFENSE		-		-		-				-						-		
Net Yards	311																	311
Plays	70																	70
Avg./Play	4.4	_																4.4
RUSHING	122																	122
Net Yards Rush. Att.	29																	122
Avg./Att.	4.2																	4.2
PASSING				-														
Net Yards	189																	189
Attempts	37																	37
Completions	24																	24
Intercepted Gross Vards	1 216																	1 216
Gross Yards Sacked	4.0																	4.0
Yards Lost	27																	27
ADVANCES																		
Rushes	29																	29
Completions	24																	24
Totals Total Drives	53 12																	53 12
PENALTIES	12	-		-		-				-				-		-		
Number	7																	7
Yards	61																	61
FUMBLES																		
Number	1																	1
Lost	1	_		_														1
PUNTING	212																	212
Yards Punts	4																	4
Net Avg.	39.5																	39.5
Gross Avg.	53.0																	53.0
SCORING																		
Points	20																	20
Q1 Q2	3 3																	3 3
Q2 Q3	8																	8
Q4	6																	6
ОТ	0																	0
TD Rushing	1																	1
TD Passing TD KO Returns	1 0																	1 0
TD Punt Returns	_																	Ö
TD Sp. Teams	0																	0
TD Def. Returns	0																	0
FG Attempts	2																	2
FG Made	2 0																	2 0
Safety 2-Pt Attempts	2																	2
2-Pt Made	1																	1
ТОР	30:43																	30:43

### SACKS / QB HITS / PASSES DEFENSED

#### **2023 REGULAR SEASON**

QUARTERBACK SA	CKS

DATE	OPPONENT	SACKS	YARDS	PLAYERS
09/10	at Chicago	4.0	27	Devonte Wyatt 1.5-11.0, Karl Brooks 1.0-9.0, Lukas Van Ness 1.0-7.0, Kenny Clark 0.5-0.0
09/17	at Atlanta			
09/24	New Orleans			-
09/28	Detroit			
10/09	at Las Vegas			
10/22	at Denver			
10/29	Minnesota			
11/05	L.A. Rams			**
11/12	at Pittsburgh			
11/19	L.A. Chargers			
11/23	at Detroit			**
12/03	Kansas City			
12/11	at N.Y. Giants			
12/17	Tampa Bay			**
12/24	at Carolina			
12/31	at Minnesota			
01/07	Chicago			**
TOTAL	S	4.0	27	DEVONTE WYATT 1.5-11.0, KARL BROOKS 1.0-9.0, LUKAS VAN NESS 1.0-7.0, KENNY CLARK 0.5-0.0

			QUARTERBACK HITS
DATE	OPPONENT	QBH	PLAYERS
09/10	at Chicago	6	Kenny Clark 2, Devonte Wyatt 2, Karl Brooks 1, Lukas Van Ness 1
09/17	at Atlanta		
09/24	New Orleans		
09/28	Detroit		
10/09	at Las Vegas		
10/22	at Denver		
10/29	Minnesota		
11/05	L.A. Rams		
11/12	at Pittsburgh		
11/19	L.A. Chargers		
11/23	at Detroit		
12/03	Kansas City		
12/11	at N.Y. Giants		
12/17	Tampa Bay		
12/24	at Carolina		
12/31	at Minnesota		
01/07	Chicago		
TOTAL	S	6	KENNY CLARK 2, DEVONTE WYATT 2, KARL BROOKS 1, LUKAS VAN NESS 1

			PASSES DEFENSED
DATE	OPPONENT	PD	PLAYERS
09/10	at Chicago	5	Jaire Alexander 1, Rasul Douglas 1, Kingsley Enagbare 1, T.J. Slaton 1, Quay Walker 1
09/17	at Atlanta		
09/24	New Orleans		
09/28	Detroit		
10/09	at Las Vegas		
10/22	at Denver		
10/29	Minnesota		
11/05	L.A. Rams		••
11/12	at Pittsburgh		
11/19	L.A. Chargers		
11/23	at Detroit		••
12/03	Kansas City		
12/11	at N.Y. Giants		
12/17	Tampa Bay		
12/24	at Carolina		••
12/31	at Minnesota		••
01/07	Chicago		
TOTAL	S	5	JAIRE ALEXANDER 1, RASUL DOUGLAS 1, KINGSLEY ENAGBARE 1, T.J. SLATON 1, QUAY WALKER 1

### **INTERCEPTIONS - FUMBLES**

INTERCEPTIONS		(AS OF SEP 12, 2023, 1:37 PM CDT)	2023 : REGULAR SEASON
PACKERS INTERCEPTIONS			
PLAYERS	TIMES	WHERE/WHEN	
Quay Walker	1	1 at Chicago - (9/10)	
2023 TOTALS	1		

	(AS	OF SEP 12, 2	023, 1:37 PM CDT)	202	3 : REGULAR SEASON
PLAYER	FUMBLES	LOST	OWN RECOVERED	OWN REC YARDS	FUMBLED GAMES
Sean Clifford	1	0	1	-1	0 - at Chicago (9/10);
Jordan Love	1	0	1	0	0 - at Chicago (9/10);
2023 TOTALS	2	0	2	-1	

### INDIVIDUAL GXG STATS: PASSING

PASSING:						JOF	DAN L	OVE					
DATE OPP.	ATT	CMP	YDS	CMP%	Y/A	Y/C	TD	TD%	INT	INT%	LG	SK/YD	RATE
09/10 at Chicago	27	15	245	55.6%	9.1	16.3	3	11.1%	0	0.0%	51	1/8	123.2
09/17 at Atlanta													
09/24 New Orleans													
09/28 Detroit													
10/09 at Las Vegas													
10/22 at Denver													
10/29 Minnesota													
11/05 L.A. Rams													
11/12 at Pittsburgh													
11/19 L.A. Chargers													
11/23 at Detroit													
12/03 Kansas City													
12/11 at N.Y. Giants													
12/17 Tampa Bay													
12/24 at Carolina													
12/31 at Minnesota													
01/07 Chicago													
TOTALS	27	15	245	55.6%	9.1	16.3	3	11.1%	0	0.0%	51	1/8	123.2
CAREER TOTALS	110	65	851	<b>59.1%</b>	7.7	0.0	6	5.5%	3	2.7%	63t	4/31	90.4

### **INDIVIDUAL GXG STATS: RUSHING**

		2023	REGU	AR SI	FASON		DUAL	GAME-	BY-GA	MF ST	ATS				
RUSHING:			J DILLO					ON JO				JOF	DAN L	OVE	
DATE OPP.	NO.	YDS	AVG	LG	TD	NO.	YDS	AVG	LG	TD	NO.	YDS	AVG	LG	TD
09/10 at Chicago	13	19	1.5	7	0	9	41	4.6	9	1	3	12	4.0	9	0
09/17 at Atlanta															
09/24 New Orleans															
09/28 Detroit															
10/09 at Las Vegas															
10/22 at Denver															
10/29 Minnesota															
11/05 L.A. Rams															
11/12 at Pittsburgh															
11/19 L.A. Chargers															
11/23 at Detroit															
12/03 Kansas City															
12/11 at N.Y. Giants															
12/17 Tampa Bay															
12/24 at Carolina															
12/31 at Minnesota															
01/07 Chicago															
TOTALS	13	19	1.5	7	0	9	41	4.6	9	1	3	12	4.0	9	0
CAREER TOTALS	432	1,834	4.2	36	14	1,044	5,325	5.1	77t	44	16	38	2.4	10	0

RUSH	IING:		JAY	DEN R	EED	
DATE	OPP.	NO.	YDS	AVG	LG	TD
09/10	at Chicago	1	-2	-2.0	-2	0
09/17	at Atlanta					
09/24	New Orleans					
09/28	Detroit					
10/09	at Las Vegas					
10/22	at Denver					
10/29	Minnesota					
11/05	L.A. Rams					
11/12	at Pittsburgh					
11/19	L.A. Chargers					
11/23	at Detroit					
12/03	Kansas City					
12/11	at N.Y. Giants					
12/17	Tampa Bay					
12/24	at Carolina					
12/31	at Minnesota					
01/07	Chicago					
TOTA	LS	1	-2	-2.0	-2	0
CARE	ER TOTALS	1	-2	-2.0	0	0

### INDIVIDUAL GXG STATS: RECEIVING

		20	23 REG	ULAR	SEASON		IDUAL (	GAME-E	BY-GAN	IE STAT	S				
RECEIVING:		A	J DILLO	DN			ROM	IEO DO	UBS			AAF	RON JOI	NES	
DATE OPP.	NO.	YDS	AVG	LG	TD	NO.	YDS	AVG	LG	TD	NO.	YDS	AVG	LG	TD
09/10 at Chicago	2	17	8.5	12	0	4	26	6.5	13	2	2	86	43.0	51	1
09/17 at Atlanta															-
09/24 New Orleans															
09/28 Detroit															
10/09 at Las Vegas															
10/22 at Denver															
10/29 Minnesota															
11/05 L.A. Rams															
11/12 at Pittsburgh															
11/19 L.A. Chargers															
11/23 at Detroit															
12/03 Kansas City															
12/11 at N.Y. Giants															
12/17 Tampa Bay															
12/24 at Carolina															
12/31 at Minnesota															
01/07 Chicago															
TOTALS	2	17	8.5	12	0	4	26	6.5	13	2	2	86	43.0	51	1
CAREER TOTALS	66	557	8.4	50	2	46	451	9.8	26	5	244	1,929	7.9	67t	18

RECEIVI	ING:		LUKE	MUSGI	RAVE			JA	DEN RE	ED			SAN	IORI TO	URE	
DATE O	PP.	NO.	YDS	AVG	LG	TD	NO.	YDS	AVG	LG	TD	NO.	YDS	AVG	LG	TD
09/10 at	t Chicago	3	50	16.7	37	0	2	48	24.0	30	0	2	18	9.0	16	0
09/17 at	t Atlanta															
09/24 Ne	ew Orleans															
09/28 De	etroit															
10/09 at	t Las Vegas															
10/22 at	t Denver															
10/29 M	linnesota															
11/05 L.	.A. Rams															
11/12 at	t Pittsburgh															
11/19 L.	.A. Chargers															
11/23 at	t Detroit															
12/03 Ka	ansas City															
12/11 at	t N.Y. Giants															
12/17 Ta	ampa Bay															
12/24 at	t Carolina															
12/31 at	t Minnesota															
01/07 Cł	hicago															
TOTALS	1	3	50	16.7	37	0	2	48	24.0	30	0	2	18	9.0	16	0
CAREER	R TOTALS	3	50	16.7	37	0	2	48	24.0	30	0	7	100	14.3	37t	1

### INDIVIDUAL GXG STATS: DEFENSIVE

		I Chicago 3 0 3 0 0 0 0.0.0.0 0 0 I Alfanta 4 Ver Ofeans tetroit 1 Denver 1 A Rams A Rams A Rams A Rams A Chargers										RS	FAS		NDI	VIDI	IAI	DEE	ENS	IVE G	ΔM	F-B	Y-G	AME	ST	2TA											
					ſ	AIR	E A				ULA		LAU				JAL			ROO			1 4	THE	011				DE	'VON	IDRI	E CAI	MPB	FLL			_
DATE	OPP.	S	А	TK							FF	PR	PD	S	A	TK	TFL					FR	FF	PR	PD	S	A	TK							FF	PR	PD
09/10	at Chicago	3	0	3	0	0	0.	0.00	0	0	0	0	1	1	0	1	1	9	1.0	9.0	0	0	0	1	0	4	3	7	0	0	0.0	0.0	0	0	0	0	0
09/17	at Atlanta																																				
09/24	New Orleans																																				_
09/28	Detroit																																				
10/09	at Las Vegas																																				
10/22	at Denver																																				_
10/29	Minnesota																																				
11/05	L.A. Rams																																				
11/12	at Pittsburgh																																				
11/19	L.A. Chargers																																				
11/23	at Detroit																																				
12/03	Kansas City																																				
12/11	at N.Y. Giants																																				
12/17	Tampa Bay																																				
12/24	at Carolina																																				
12/31	at Minnesota																																				
01/07	Chicago																																				
TOTAL	S	3	0	3	0	0	0.	0 0.0	0	0	0	0	1	1	0	1	1	9	1.0	9.0	0	0	0	1	0	4	3	7	0	0	0.0	0.0	0	0	0	0	0
CAREE	R TOTALS	197	65	262	11	48	1.	5 7.0	10	1	2	2	69	1	0	1	1	9	1.0	9.0	0	0	0	1	0	464	246	710	37	131	9.5	69.5	7	2	8	20	27

		_				K		01.4						-				2401		0110	1 4 6					_			1/11	100		ENIA	0.0.4	DF			_
		_			_			CLA				_							UL D					_								ENA			_	_	_
DATE	OPP.	S	A			TFLY		SKY				PR		8	A				SK					PR		S		TK				SKY				PR	PD
09/10	at Chicago	0	2	2	0	0	0.5	0.0	0	0	1	2	0	6	2	8	0	0	0.0	0.0	0	1	0	0	1	1	0	1	0	0	0.0	0.0 0	0	0	0	0	1
09/17	at Atlanta																																				
09/24	New Orleans																																				
09/28	Detroit																																				
10/09	at Las Vegas																																				
10/22	at Denver																																				
10/29	Minnesota																																				
11/05	L.A. Rams																																				
11/12	at Pittsburgh																																				
11/19	L.A. Chargers																																				
11/23	at Detroit																																				
12/03	Kansas City																																				
12/11	at N.Y. Giants																																				
12/17	Tampa Bay																																				
12/24	at Carolina																																				
12/31	at Minnesota																																				
01/07	Chicago																																				
TOTAL	S	0	2	2	0	0	0.5	0.0	0	0	1	2	0	6	2	8	0	0	0.0	0.0	0	1	0	0	1	1	0	1	0	0	0.1	0.0	0	0	0	0	1
CAREE	R TOTALS	233	185	418	43	172	27.0	188.0	) ()	6	6	76	6	261	53	314	15	31	1.0	0.0	14	1	2	2	61	19	13	32	5	17	3.1	0.8	0	0	0	8	4

		_				D	יחוו	( FOF	חי									1110	TIN	HOLL	INS										LIN L	EV	ITT				
DATE	OPP.	s	А	ТК	TEL			< SKY		FR	FF	PR	PD	s	A	TK				SKY		FB	FF	PR	PD	s	A	ТК			SK			FR	FF	PR	PD
09/10	at Chicago		4	4	0			0 0.0			0	0	0	0	2	2	0			0.0		0	0	0	0	1	0	1			0.0 0						0
09/17	at Atlanta				-				-								-				-								-						-		
09/24	New Orleans																																				_
09/28	Detroit																																				_
10/09	at Las Vegas																																				
10/22	at Denver																																				
10/29	Minnesota																																				
11/05	L.A. Rams																																				
11/12	at Pittsburgh																																				
11/19	L.A. Chargers																																				
11/23	at Detroit																																				
12/03	Kansas City																																				
12/11	at N.Y. Giants																																				
12/17	Tampa Bay																																				
12/24	at Carolina																																				
12/31	at Minnesota																																				
01/07	Chicago																																				
TOTAL		0	4	4	0	0		0 0.0		0	0	0	0	0	2	2	0	0		0.0	0	0	0	0	0	1	0	1	0	0	0.0 0		0	0	0	0	0
CAREE	R TOTALS	71	32	103	2	2	0.	5 2.5	4	1	1	2	6	60	43	103	9	55	9.5	89.5	0	1	3	15	3	17	16	33	0	0	0.0 0	0.0	0	1	0	0	4

					1	SAL	AH N	ICDL	JFFI	E								KEI	SEAN	NIX	ON								J	ONA	TH	AN O	WEN	IS			
DATE	OPP.	S	A	TK	TFL	TFL		SKY			FF	PR	PD	S	A	TK	TFL		r sk			FR	FF	PR	PD	S	A	TK	TFL	TFL			( INT		FF	PR	PD
09/10	at Chicago	2	1	3	0	0	0.0	0.0 0	0	0	0	0	0	6	1	7	1	4	0.0	0.0	0	0	0	0	0	2	0	2	0	0	0.	0 0.0	0 (	0	0	0	0
09/17	at Atlanta																																				
09/24	New Orleans																																				
09/28	Detroit																																				
10/09	at Las Vegas																																				
10/22	at Denver																																				
10/29	Minnesota																																				
11/05	L.A. Rams																																				
11/12	at Pittsburgh																																				
11/19	L.A. Chargers																																				
11/23	at Detroit																																				
12/03	Kansas City																																				
12/11	at N.Y. Giants																																				
12/17	Tampa Bay																																				
12/24	at Carolina																																				
12/31	at Minnesota																																				
01/07	Chicago																																				
TOTAL	.S	2	1	3	0	0	0.0	0.0	0	0	0	0	0	6	1	7	1	4	0.0	0.0	0	0	0	0	0	2	0	2	0	0	0.	0 0.0	0 1	0	0	0	0
CAREE	R TOTALS	21	12	33	0	0	0.0	0.0	0	0	0	0	0	35	9	44	2	6	0.0	0.0	1	0	1	2	3	94	49	143	0	0	1.	0 0.0	1	1	0	1	5

### INDIVIDUAL GXG STATS: DEFENSIVE

			_			DAR	NEL	L SA	VAG	E					_	_		Τ.,	J. SI	LATO	N		_							PR	ESTO	N SN	ΙΙΤΗ				
DATE	OPP.	S		TK	TFL	TFL	í Sk	( SKY	IN	T FR	FF	PR	PD			TK	TFL			SKY		FR	FF	PR	PD	S		TK	TFL	TFLY	SK	SKY	IN	FR	FF	PR	PD
09/10	at Chicago	5	5	10	1	7	0.0	0.0 0	0	0	0	0	0	0	1	1	0	0	0.0	0.0	0	0	0	0	1	4	1	5	0	0	0.0	0.0	0	0	0	0	0
09/17	at Atlanta																																				
09/24	New Orleans																																				
09/28	Detroit																																				
10/09	at Las Vegas																																				
10/22	at Denver																																				
10/29	Minnesota																																				
11/05	L.A. Rams																																				
11/12	at Pittsburgh																																				
11/19	L.A. Chargers																																				
11/23	at Detroit																																				
12/03	Kansas City																																				
12/11	at N.Y. Giants																																				
12/17	Tampa Bay																																				
12/24	at Carolina																																				
12/31	at Minnesota																																				
01/07	Chicago																																				
TOTAL	S	5	5	10	1	7	0.0	0 0.0	0	0	0	0	0	0	1	1	0	0	0.0	0.0	0	0	0	0	1	4	1	5	0	0	0.0	0.0	0	0	0	0	0
CAREE	R TOTALS	192	74	266	9	30	1.0	0 10.0	) 9	2	2	3	33	29	26	55	2	0	1.0	4.5	0	0	0	2	3	241	141	382	65	348	58.0	422.	5 5	5	7	136	22

																		-									_											
								DN V					_								AN N												VAL			_		
DATE	OPP.	8			TFL			K SI													SKY												SKY					PD
09/10	at Chicago	2	0	2	0	0	0	.0 0.	0	0	0	0	0	0	2	0	2	1	7	1.0	7.0	0	0	0	1	0	1	3	4	1	0	0.0	0.0	1	0	0	0	1
09/17	at Atlanta																																					
09/24	New Orleans																																					
09/28	Detroit																																					
10/09	at Las Vegas																																					
10/22	at Denver																																					
10/29	Minnesota																																					
11/05	L.A. Rams																																					
11/12	at Pittsburgh																																					
11/19	L.A. Chargers																																					
11/23	at Detroit																																					
12/03	Kansas City																																					
12/11	at N.Y. Giants																																					
12/17	Tampa Bay																																					
12/24	at Carolina																																					
12/31	at Minnesota																																					
01/07	Chicago																																					
TOTAL	S	2	0	2	0	0	0	.0 0.	.0	0	0	0	0	0	2	0	2	1	7	1.0	7.0	0	0	0	1	0	1	3	4	1	0	0.0	0.0	1	0	0	0	1
CAREE	R TOTALS	2	0	2	0	0	0	.0 0.	.0	0	0	0	0	0	2	0	2	1	7	1.0	7.0	0	0	0	1	0	74	49	123	6	8	1.5	13.5	1	1	3	4	8

						FF		VILS	NΝ								_	COL	3Y WO	nn	FN									DFV	ОМТ	EW					
DATE	OPP.	S	A	TK	TFL			SKY		FR	FF	PR	PD	S	A	TK			SK SI			FR	FF	PR	PD	8	A	TK				SKY			FF	PR	PD
09/10	at Chicago	0	2	2	0	0	0.0	0.0	0	0	0	0	0	1	0	1	0	0	0.0 0.	0	0	0	0	0	0	2	1	3	2	12	1.5	11.0	0	0	0	2	0
09/17	at Atlanta																																				
09/24	New Orleans																																				
09/28	Detroit																																				_
10/09	at Las Vegas																																				
10/22	at Denver																																				
10/29	Minnesota																																				
11/05	L.A. Rams																																				_
11/12	at Pittsburgh																																				
11/19	L.A. Chargers																																				
11/23	at Detroit																																				
12/03	Kansas City																																				
12/11	at N.Y. Giants																																				_
12/17	Tampa Bay																																				
12/24	at Carolina																																				
12/31	at Minnesota																																				_
01/07	Chicago																																				
TOTAL	S	0	2	2	0	0	0.0	0.0	0	0	0	0	0	1	0	1	0	0	0.0 0.	0	0	0	0	0	0	2	1	3	2	12	1.5	11.0	0	0	0	2	0
CAREE	R TOTALS	138	122	260	20	87	9.0	53.5	4	2	1	20	9	1	0	1	0	0	0.0 0.	0	0	0	0	0	0	10	8	18	2	12	3.0	17.5	0	0	1	5	1

### INDIVIDUAL GXG STATS: FIELD GOALS

			2023	REGULAR SE	ASON INDIVI		-BY-GAME ST	ATS			
	GOALS:						CARLSON				
DATE	OPP.	0-19	20-29	30-39	40-49	50+	TOTAL	FGM	FGA	PCT	LG
09/10	at Chicago	0/0	0/0	0/0	0/0	1/1	1/1	1	1	100.0%	52
09/17	at Atlanta										
09/24	New Orleans										
09/28	Detroit										
10/09	at Las Vegas										
10/22	at Denver										
10/29	Minnesota										
11/05	L.A. Rams										
11/12	at Pittsburgh										
11/19	L.A. Chargers										
11/23	at Detroit										
12/03	Kansas City										
12/11	at N.Y. Giants										
12/17	Tampa Bay										
12/24	at Carolina										
12/31	at Minnesota										
01/07	Chicago										
TOTAL	S	0/0	0/0	0/0	0/0	1/1	1/1	1	1	100.0%	52

### INDIVIDUAL GXG STATS: PUNTING

			2023 REGUL	AR SEASON IND	IVIDUAL GAME	-BY-GAME STATS	<b>i</b>		
PUNTING:					DANIEL	WHELAN			
DATE OF	PP.	NO.	YDS	AVG	ТВ	IN 20	LG	NET	BLK
09/10 at	Chicago	5	249	49.8	2	1	68	38.6	0
09/17 at	Atlanta								
09/24 Ne	ew Orleans								
09/28 De	etroit								
10/09 at	Las Vegas								
10/22 at	Denver								
10/29 Mi	innesota								
11/05 L./	A. Rams								
11/12 at	Pittsburgh								
11/19 L./	A. Chargers								
11/23 at	Detroit								
12/03 Ka	ansas City								
12/11 at	N.Y. Giants								
12/17 Ta	impa Bay								
12/24 at	Carolina								
12/31 at	Minnesota								
01/07 Ch	nicago								
TOTALS		5	249	49.8	2	1	68	38.6	0

### INDIVIDUAL GXG STATS: KICKOFF RETURNS

_							
wawa		2	023 REGULAR SEASO				
	FF RETURNS:			KEISEAN			
DATE		NO.	YDS	AVG	LG	FC	TD
09/10	at Chicago	2	55	27.5	28	0	0
09/17	at Atlanta						
09/24	New Orleans						
09/28	Detroit						
10/09	at Las Vegas						
10/22	at Denver						
10/29	Minnesota						
11/05	L.A. Rams						
11/12	at Pittsburgh						
11/19	L.A. Chargers						
11/23	at Detroit						
12/03	Kansas City						
12/11	at N.Y. Giants						
12/17	Tampa Bay						
12/24	at Carolina						
12/31	at Minnesota						
01/07	Chicago						
TOTAL	S	2	55	27.5	28	0	0

## INDIVIDUAL GXG STATS: PUNT RETURNS

		2	023 REGULAR SEASO	N INDIVIDUAL GAME-	BY-GAME STATS		
PUNT	RETURNS:			JAYDEN	I REED		
DATE	OPP.	NO.	YDS	AVG	LG	FC	TD
09/10	at Chicago	3	54	18.0	35	0	0
09/17	at Atlanta						
09/24	New Orleans						
09/28	Detroit						
10/09	at Las Vegas						
10/22	at Denver						
10/29	Minnesota						
11/05	L.A. Rams						
11/12	at Pittsburgh						
11/19	L.A. Chargers						
11/23	at Detroit						
12/03	Kansas City						
12/11	at N.Y. Giants						
12/17	Tampa Bay						
12/24	at Carolina						
12/31	at Minnesota						
01/07	Chicago						
TOTAL	.S	3	54	18.0	35	0	0

# INDIVIDUAL SINGLE-GAME HIGHS

Touchdowns	2	Romeo Doubs	at Bears	09/1
		Aaron Jones	at Bears	09/1
Passes Attempted	27	Jordan Love	at Bears	09/1
Passes Completed	15	Jordan Love	at Bears	09/1
Passing Yards	245	Jordan Love	at Bears	09/1
Yards Per Attempt	9.1	Jordan Love	at Bears	09/1
Touchdown Passes	3	Jordan Love	at Bears	09/1
Pass Receptions	4	Romeo Doubs	at Bears	09/1
Receiving Yards	86	Aaron Jones	at Bears	09/1
Touchdown Receptions	2	Romeo Doubs	at Bears	09/1
Rushing Yards	41	Aaron Jones	at Bears	09/1
Rushing Attempts	13	AJ Dillon	at Bears	09/1
Rushing Average	4.6	Aaron Jones	at Bears	09/1
Rushing Touchdowns	1	Aaron Jones	at Bears	09/1
Yards From Scrimmage	127	Aaron Jones	at Bears	09/1
Combined Net Yards	127	Aaron Jones	at Bears	09/1
nterceptions Made	1	Quay Walker	at Bears	09/1
INT Return Yards	37	Quay Walker	at Bears	09/1
Tackles	10	Darnell Savage	at Bears	09/1
Sacks	1.5	Devonte Wyatt	at Bears	09/1
Punts	5	Daniel Whelan	at Bears	09/1
Punts Inside the 20	1	Daniel Whelan	at Bears	09/1
Punting Average	49.8	Daniel Whelan	at Bears	09/1
Punt Returns	3	Jayden Reed	at Bears	09/1
Punt Return Yards	54	Jayden Reed	at Bears	09/1
Kickoff Returns	2	Keisean Nixon	at Bears	09/1
Kickoff Return Yards	55	Keisean Nixon	at Bears	09/1
Field Goals Attempted	1	Anders Carlson	at Bears	09/1
Field Goals Made	1	Anders Carlson	at Bears	09/1

2023 REGULAR SEASON GREEN BAY PA	CKERS LONGEST	PLAYS		
Run From Scrimmage	10	Patrick Taylor	at Bears	09/10
Touchdown Run	1	Aaron Jones	at Bears	09/10
Passing Long	51	Jordan Love	at Bears	09/10
Touchdown Pass Long	35	Jordan Love	at Bears	09/10
Pass Reception	51	Aaron Jones	at Bears	09/10
Touchdown Reception	35	Aaron Jones	at Bears	09/10
Interception Return	37	Quay Walker	at Bears	09/10
Longest INT Return for TD	37	Quay Walker	at Bears	09/10
Punt Return	35	Jayden Reed	at Bears	09/10
Kickoff Return	28	Keisean Nixon	at Bears	09/10
Punt	68	Daniel Whelan	at Bears	09/10
Field Goal	52	Anders Carlson	at Bears	09/10
Field Goal Attempt	52	Anders Carlson	at Bears	09/10

## **SCORING DRIVES**

			PACKER	IS 2023	REGULA	AR SEASON SC	ORING DRIV	/ES		
			DRIVE				FIRST			
DATE	OPPONENT	ACQUIRED	START	PLAYS	YARDS	Q TIME	DOWNS	SCORING PLAY	GB	OPP
09/10	at Chicago	Downs	CHI 40		40	Q1 5:23	4	R. Doubs: 8-yard pass from J. Love	7	0
		Punt	GB 44	6	22	Q2 1:12	1	A. Carlson: 52-yard FG	10	6
		Kickoff	GB 25	8	75	Q3 4:41	3	A. Jones: 1-yard run	17	6
		Punt	CHI 42		42	Q3 1:39	1	A. Jones: 35-yard pass from J. Love	24	6
		Kickoff	GB 39	5	61	Q3 2:29	3	Q4: R. Doubs: 4-yard pass from J. Love	31	14
09/17										
09/24										
09/28										
10/09										
10/22										
10/29	·									
11/05										
11/12										
11/19										
11/23										
12/03										
12/11										
12/17										
12/24										
12/31										
01/07										
	AVG			6.8	48.0	3:04	2.4			
	TOTALS			34	240	15:24	12			

## **DRIVE CHARTS - OPENING DRIVES**

	2023 REGULAR SEASON																
					PAC	KERS							OPPO	NENT			
			FIRS	T HALF			SECO	ID HAL	F		FIRS	T HALF			SECOI	ND HAL	F
DATE	OPPONENT	PLAYS	YDS	TIME	RESULT	PLAYS	YDS	TIME	RESULT	PLAYS	YDS	TIME	RESULT	PLAYS	YDS	TIME	RESULT
09/10	at Chicago	11	40	5:23	TD	8	75	4:41	TD	6	28	3:29	Downs	3	-2	2:14	Punt

## **DRIVE EFFICIENCY - GAME-BY-GAME**

						(THROUG	H WEEK 1	)						
DATE	TEAMS	DRIVES	3/0UT	TD	FGA	FGM	PNT	DWN	TRN	SAF	CLK	POINTS	PTS/DRV	EFF
9/10	Green Bay	11	3	4	1	1	5	1	0	0	0	31	2.82	0.455
	at Chicago	12	4	2	2	2	4	1	2	0	1	20	1.67	0.333
9/17	Green Bay													
	at Atlanta													
9/24	Green Bay													
	New Orleans													
9/28	Green Bay													
	Detroit													
10/9	Green Bay													
	at Las Vegas													
10/22	Green Bay													
	at Denver													
10/29	Green Bay													
	Minnesota													
11/5	Green Bay													
	L.A. Rams													
11/12	Green Bay													
	at Pittsburgh													
11/19	Green Bay													
	L.A. Chargers													
11/23	Green Bay													
	at Detroit													
12/3	Green Bay													
	Kansas City													
12/11	Green Bay													
	at N.Y. Giants													
12/17	Green Bay													
	Tampa Bay													
12/24	Green Bay													
	at Carolina													
12/31	Green Bay													
	at Minnesota													
1/7	Green Bay													
	Chicago													
TOTALS	PACKERS	11	3	4	1	1	5	1	0	0	0	31	2.82	0.455
	OPPONENTS	12	4	2	2	2	4	1	2	0	1	20	1.67	0.333

2023 REGULAR SEASON GREEN BAY PACKERS DRIVES ENDED BY...

# YARDS GAINED BY DOWN

						PA		S 202 Kers		GULAF	R SEA	SON	YARDS	GAIN	IED B'	Y DOW	/N		OPPC	ONEN	т				
		1	ST DO	WN	21	ID DO	WN	3F	ID DO	WN	4	TH DO	WN	-15	ST DO	WN	21	ND DO	WN	3F	RD DO	WN	41	'H DO	WN
Date	Opponent	Att	Yds	Avg	Att	Yds	Avg	Att	Yds	Avg	Att	Yds	Avg	Att	Yds	Avg	Att	Yds	Avg	Att	Yds	Avg	Att	Yds	Avg
09/10	at Chicago	23	102	4.4	19	65	3.4	16	131	8.2	2	40	20.0	31	134	4.3	24	137	5.7	13	40	3.1	2	6	3.0
09/17	at Atlanta																								
09/24	New Orleans																								
09/28	Detroit																								
10/09	at Las Vegas																								
10/22	at Denver																								
10/29	Minnesota																								
11/05	L.A. Rams																								
11/12	at Pittsburgh																								
11/19	L.A. Chargers																								
11/23	at Detroit																								
12/03	Kansas City																								
12/11	at N.Y. Giants																								
12/17	Tampa Bay																								
12/24	at Carolina																								
12/31	at Minnesota																								
01/07	Chicago																								
	TOTALS	23	102	4.4	19	65	3.4	16	131	8.2	2	40	20.0	31	134	4.3	24	137	5.7	13	40	3.1	2	6	3.0

# THIRD-DOWN EFFICIENCY

					PA	CKERS						
Date	Opponent	3rd & 1	3rd & 2	3rd & 3	3rd & 4	3rd & 5	3rd & 6	3rd & 7	3rd & 8	3rd & 9	3rd & 10+	Total
09/10	at Chicago	2/2	1/2	0/0	0/0	1/1	1/2	0/0	2/4	0/0	2/5	9/16
09/17	at Atlanta											
09/24	New Orleans											
09/28	Detroit											
10/09	at Las Vegas											
10/22	at Denver											
10/29	Minnesota											
11/05	L.A. Rams											
11/12	at Pittsburgh											
11/19	L.A. Chargers											
11/23	at Detroit											
12/03	Kansas City											
12/11	at N.Y. Giants											
12/17	Tampa Bay											
12/24	at Carolina											
12/31	at Minnesota											
01/07	Chicago											
	TOTALS	2/2	1/2	0 / 0	0 / 0	1/1	1/2	0 / 0	2/4	0 / 0	2/5	9/16
		100.0%	50.0%	0.0%	0.0%	100.0%	50.0%	0.0%	50.0%	0.0%	40.0%	56.3%
		3RD &	1-3:3/4=	75.0%	3RD &	4-6:2/3=	66.7%	3F	RD & 7-10+:	4/9 = 44.	4%	

#### OPPONENT 2023 REGULAR SEASON THIRD-DOWN EFFICIENCY

OPPONENT												
Date	Opponent	3rd & 1	3rd & 2	3rd & 3	3rd & 4	3rd & 5	3rd & 6	3rd & 7	3rd & 8	3rd & 9	3rd & 10+	Total
09/10	at Chicago	0/1	1/1	0/1	0/0	1/2	0/0	1/2	0/0	0/1	0/5	3/13
09/17	at Atlanta											
09/24	New Orleans											
09/28	Detroit											
10/09	at Las Vegas											
10/22	at Denver											
10/29	Minnesota											
11/05	L.A. Rams											
11/12	at Pittsburgh											
11/19	L.A. Chargers											
11/23	at Detroit											
12/03	Kansas City											
12/11	at N.Y. Giants											
12/17	Tampa Bay											
12/24	at Carolina											
12/31	at Minnesota											
01/07	Chicago											
	TOTALS	0/1	1/1	0/1	0 / 0	1/2	0/0	1/2	0 / 0	0/1	0/5	3 / 13
		0.0%	100.0%	0.0%	0.0%	50.0%	0.0%	50.0%	0.0%	0.0%	0.0%	23.1%
		3RD &	1-3:1/3=	33.3%	3RD &	4-6:1/2=	50.0%	3F	D & 7-10+:	1 / 8 = 12.	5%	

# FOURTH-DOWN EFFICIENCY

				2023 RE	GULAR SE	ASON FOU	RTH-DOWI	<b>VEFFICIEN</b>	CY				
				PAC							DNENT		
Date	Opponent	4th & 1	4th & 2	4th & 3	4th & 4	4th & 5+	Total	4th & 1	4th & 2	4th & 3	4th & 4	4th & 5+	Total
09/10	at Chicago	0/0	0/0	1/1	0/0	0/1	1/2	0/1	0/0	0/0	0/0	1/1	1/2
09/17	at Atlanta												
09/24	New Orleans												
09/28	Detroit												
10/09	at Las Vegas												
10/22	at Denver												
10/29	Minnesota												
11/05	L.A. Rams												
11/12	at Pittsburgh												
11/19	L.A. Chargers												
11/23	at Detroit												
12/03	Kansas City												
12/11	at N.Y. Giants												
12/17	Tampa Bay												
12/24	at Carolina												
12/31	at Minnesota												
01/07	Chicago												
	TOTALS	0/0	0 / 0	1/1	0 / 0	0/1	1/2	0/1	0 / 0	0 / 0	0 / 0	1/1	1/2
		0.0%	0.0%	100.0%	0.0%	0.0%	50.0%	0.0%	0.0%	0.0%	0.0%	100.0%	50.0%

## **INSIDE THE 20**

DATE	OPPONENT	OFFENSE	DEFENSE
09/10	at Chicago	TD - Pass TD - Run TD - Pass	FG - 29 yards TD - Run
09/17	at Atlanta		
09/24	New Orleans		
09/28	Detroit		
10/09	at Las Vegas		
10/22	at Denver		
10/29	Minnesota		
11/05	L.A. Rams		
11/12	at Pittsburgh		
11/19	L.A. Chargers		
11/23	at Detroit		
12/03	Kansas City		
12/11	at N.Y. Giants		
12/17	Tampa Bay		
12/24	at Carolina		
12/31	at Minnesota		
01/07	Chicago		

	OFFENSE	DEFENSE
Inside the 20	3	2
Scores	3	2
Touchdowns	3	1
Field Goals	0	1
Total Points in 20	21	9
Fumbles	0	0
Interceptions	0	0
Missed Field Goals	0	0
Lost on Downs	0	0
End of Half/Game	0	0
TDs Outside	1	1
Red-Zone Percentage	100.0	50.0

# GOAL-TO-GO SITUATIONS

DATE	OPPONENT	OFFENSE	DEFENSE
09/10	at Chicago	TD - Pass	Field Goal - 29 yards
		TD - Run	TD - Run
		TD - Pass	
09/17	at Atlanta		
09/24	New Orleans		
09/28	Detroit		
10/09	at Las Vegas		
10/22	at Denver		
10/29	Minnesota		
11/05	L.A. Rams		
11/12	at Pittsburgh		
11/19	L.A. Chargers		
11/23	at Detroit		
12/03	Kansas City		
12/11	at N.Y. Giants		
12/17	Tampa Bay		
12/24	at Carolina		
12/31	at Minnesota		
01/07	Chicago		

#### OFFENSE DEFENSE

	011121102	DEILINOL
Goal-To-Go Situations	3	2
Scores	3	2
Touchdowns	3	1
Field Goals	0	1
Total Points	21	9
Fumbles	0	0
Interceptions	0	0
Missed Field Goals	0	0
Missed Field Goals (G2G)	0	0
Lost on Downs	0	0
End of Half/Game	0	0
Goal-to-Go Percentage	100.0	50.0

# **BIG PLAYS OF 20+ YARDS**

2023 REG	ULAR SEASON	- BIG	PLAYS OF 20+ YARDS										
DATE	OPPONENT	QTR	PACKERS PLAYER	RUI	I PASS	DOWN	RESULT	QT	R OPP. PLAYER	RU	N PASS	DOWN	RESULT
09/10	at Chicago	2	Jordan Love -> Jayden Reed		30	3-10-GB 44	FG	1	Justin Fields -> Darnell Mooney		23	1-10-CHI 34	FG
		3	Jordan Love -> Aaron Jones		51	2-3-GB 42	TD	3	Justin Fields -> Darnell Mooney		20t	2-9-GB 20	TD
		3	Jordan Love -> Aaron Jones		35t	4-3-CHI 35	TD						
		4	Jordan Love -> Luke Musgrave		37	1-10-CHI 41	TD						
09/17			-										
09/24			-										
09/28													
10/09													
10/22													
10/29													
11/05													
11/12													
11/19								-					
11/23													
12/03													
12/11													
12/17								-					
12/24													
12/31													
01/07													
TOTALS			4 - 153 (38.3), 1 TDS (0 RUNS,	O TDS	, 4 PAS	SES, 1 TD)			2 - 43 (21.5), 1 TDS (0 RUNS,	O TDS	, 2 PASS	ES, 1 TD)	

# BIG PLAYS: RUSH 10+, RECEPTIONS 20+, RETURNS 30+

			RUSHES		_		RECEPTIONS	5			RETURNS		
DATE	OPPONENT	GAIN	PLAYER	QTR	RESULT	GAIN	PLAYER	QTR	RESULT	GAIN	PLAYER	QTR	RESULT
09/10	at Chicago	10	Patrick Taylor	4	Downs	30	Jayden Reed	2	FG	35	Jayden Reed (PR)	3	Punt
						51	Aaron Jones	3	TD	37t	Quay Walker (INT)	4	INT
						35t	Aaron Jones	3	TD				
						37	Luke Musgrave	4	TD	1			
09/17	at Atlanta												
09/24	New Orleans												
09/28	Detroit												
10/09	at Las Vegas												
10/22	at Denver												
10/29	Minnesota												
11/05	L.A. Rams												
11/12	at Pittsburgh												
11/19	L.A. Chargers												
11/23	at Detroit												
12/03	Kansas City												
12/11	at N.Y. Giants												
12/17	Tampa Bay												
12/24	at Carolina												
12/31	at Minnesota												
01/07	Chicago												

- result within the same drive

### **BIG-YARDAGE GAMES**

2023 REGULAR SEASON BIG-YARDAGE GAMES [none]

2023 OPPONENTS BIG-YARDAGE GAMES [none]

# **COMPLETIONS BY DISTANCE**

				2023 RE	GULAR SE	ASON			
DATE	OPPONENT	QUARTERBACK	LOSS	0-9	10-19	20-29	30-39	40-49	50+
09/10	at Chicago	Love		7 (2)	4		3 (1)		1
09/17	at Atlanta								
09/24	New Orleans								
09/28	Detroit								
10/09	at Las Vegas								
10/22	at Denver								
10/29	Minnesota								
11/05	L.A. Rams								
11/12	at Pittsburgh								
11/19	L.A. Chargers								
11/23	at Detroit								
12/03	Kansas City								
12/11	at N.Y. Giants								
12/17	Tampa Bay								
12/24	at Carolina								
12/31	at Minnesota								
01/07	Chicago								
PL	AYER TOTALS	Love		7 (2)	4		3 (1)		1
		TEAM TOTALS		7 (2)	4		3 (1)		1

## WEEKLY INDIVIDUAL STATISTICAL LEADERS

			2023 REGULA	R SEASON GRE	EN BAY PACKERS W	EEK-BY-WEEK	LEADERS (THROUGH WEEK	1)		
		SCORING	PASSING YARDS	CARRIES	RUSHING YARDS	RECEPTIONS	RECEIVING YARDS	TACKLES	SOLO TACKLES	SACKS
DATE	OPPONENT	PLAYER NO.	PLAYER NO.	PLAYER NO.	PLAYER NO.	PLAYER NO.	PLAYER NO.	PLAYER NO.	PLAYER NO.	PLAYER NO.
09/10	at Bears	A. Jones 12 R. Doubs	J. Love 245	A. Dillon 13	A. Jones 41	R. Doubs 4	A. Jones 86		R. Douglas 6 K. Nixon	D. Wyatt 1.5
09/17	at Falcons									
09/24	Saints									
09/28	Lions									
10/09	at Raiders									
10/22	at Broncos									
10/29	Vikings									
11/05	Rams									
11/12	at Steelers									
11/19	Chargers									
11/23	at Lions									
12/03	Chiefs									
12/11	at Giants									
12/17	Buccaneers									
12/24	at Panthers									
12/31	at Vikings									
01/07	Bears									
MOST TIN (INCLUDII		A. JONES 1 R. DOUBS	J. LOVE 1	A. DILLON 1	A. JONES 1	R. DOUBS 1	A. JONES 1		R. DOUGLAS 1 K. NIXON	D. WYATT 1

					S	OPPONENT					
SACKS	ES	SOLO TACKLE	TACKLES	RECEIVING YARDS	RECEPTIONS	RUSHING YARDS	CARRIES	PASSING YARDS	SCORING		
PLAYER NO.	NO. P	PLAYER N	PLAYER NO.	PLAYER NO.	PLAYER NO.	PLAYER NO.	PLAYER NO.	PLAYER NO.	PLAYER NO.	OPPONENT	DATE
1. Ngakoue 1.0	7 Y	T. Edmunds 7	T. Edwards 14	D. Mooney 53	R. Johnson 6	J. Fields 59	K. Herbert 9 J. Fields		R. Johnson 6 D. Mooney C. Santos		09/10
-										at Falcons	09/17
-				-						Saints	09/24
-										Lions	09/28
-				-						at Raiders	10/09
-				-						at Broncos	10/22
-				-						Vikings	10/29
-										Rams	11/05
-				-						at Steelers	11/12
-										Chargers	11/19
-				-						at Lions	11/23
-										Chiefs	12/03
-										at Giants	12/11
-				-						Buccaneers	12/17
										at Panthers	12/24
-				-						at Vikings	12/31
-										Bears	01/07
			   		   	   				Buccaneers at Panthers at Vikings	12/17 12/24 12/31

# TURNOVER CHART

	2023 REGULAR SEASON	- DEFENSIVE TAKEAWAYS			
DATE OPPONENT	TAKEAWAY	QTR.	SCORE	YD-LINE	RESULT
09/10 at Chicago	R. Douglas FR (K. Clark FF)	3	24-6	CHI-28	Punt
	Q. Walker INT (J. Fields)	4	38-14	CHI-37	TD
09/17					
09/24					
09/28					
10/09					
10/22					
10/29					
11/05					
11/12					
11/19					
11/23					
12/03					
12/11					
12/17					
12/24					
12/31					
01/07					

			2023 REGULAR SEASON - OFFENSIVE GIVEAWAYS				
DATE	OPPONENT	TAKEAWAY		QTR.	SCORE	YD-LINE	RESULT
	at Chicago	None					
09/17							
09/24							
09/28							
10/09							
10/22							
10/29							
11/05							
11/12							
11/19							
11/23							
12/03							
12/11							
12/17							
12/24							
12/31							
01/07							

	2023 REGULAR SEAS	SON - TURNOVERS
Offense:	0 Giveaways 0 Points (0 TD, 0 FG)	Ratio
Defense:	2 Takeaways 7 Points (1 TD, 0 FG)	+2 (2 takes, 0 gives)
Special Teams:	0 Giveaways 0 Points (0 TD, 0 FG)	Points Off Turnovers Ratio
	0 Takeaways 0 Points (0 TD, 0 FG)	+7 (7 scored, 0 allowed)

## TAKEAWAY/GIVEAWAY CHART

DATE	OPPONENT	GB +/- RATIO	GB TAKES	POINTS OFF Takes	GB GIVES	POINTS OFF GIVES	POINTS OFF To ratio
09/10	at Chicago	+2	2 (1 FUM, 1 INT)	7	0 (0 FUM, 0 INT)	0	+7
09/17							
09/24							
09/28							
10/09							
10/22							
10/29							
11/05							
11/12							
11/19							
11/23							
12/03							
12/11							
12/17							
12/24							
12/31							
01/07							
	TOTALS	+2	2 (1 FUM, 1 INT)	7	0 (0 FUM, 0 INT)	0	+7

## INDIVIDUAL SINGLE-GAME HIGHS

Touchdowns	2	Romeo Doubs	at Bears	09/10	1	Roschon Johnson	at Bears	09/1
		Aaron Jones	at Bears	09/10		Darnell Mooney	at Bears	09/1
Passes Attempted	27	Jordan Love	at Bears	09/10	37	Justin Fields	at Bears	09/1
Passes Completed	15	Jordan Love	at Bears	09/10	24	Justin Fields	at Bears	09/1
Passing Yards	245	Jordan Love	at Bears	09/10	216	Justin Fields	at Bears	09/1
ards Per Attempt	9.1	Jordan Love	at Bears	09/10	5.8	Justin Fields	at Bears	09/1
ouchdown Passes	3	Jordan Love	at Bears	09/10	1	Justin Fields	at Bears	09/1
ass Receptions	4	Romeo Doubs	at Bears	09/10	6	Roschon Johnson	at Bears	09/1
Receiving Yards	86	Aaron Jones	at Bears	09/10	53	Darnell Mooney	at Bears	09/1
ouchdown Receptions	2	Romeo Doubs	at Bears	09/10	1	Darnell Mooney	at Bears	09/1
Rushing Yards	41	Aaron Jones	at Bears	09/10	59	Justin Fields	at Bears	09/1
Rushing Attempts	13	AJ Dillon	at Bears	09/10	9	Justin Fields	at Bears	09/1
						Khalil Herbert	at Bears	09/1
Rushing Average	4.6	Aaron Jones	at Bears	09/10	6.6	Justin Fields	at Bears	09/1
Rushing Touchdowns	1	Aaron Jones	at Bears	09/10	1	Roschon Johnson	at Bears	09/1
ards From Scrimmage	127	Aaron Jones	at Bears	09/10	64	Khalil Herbert	at Bears	09/1
Combined Net Yards	127	Aaron Jones	at Bears	09/10	98	Tyler Scott	at Bears	09/1
nterceptions Made	1	Quay Walker	at Bears	09/10				
nterceptions Thrown					1	Justin Fields	at Bears	09/1
NT Return Yards	37	Quay Walker	at Bears	09/10				
lackles 🛛	10	Darnell Savage	at Bears	09/10	14	T.J. Edwards	at Bears	09/1
Sacks	1.5	Devonte Wyatt	at Bears	09/10	1.0	Yannick Ngakoue	at Bears	09/1
Punts	5	Daniel Whelan	at Bears	09/10	4	Trenton Gill	at Bears	09/1
Punts Inside the 20	1	Daniel Whelan	at Bears	09/10	1	Trenton Gill	at Bears	09/1
Punting Average	49.8	Daniel Whelan	at Bears	09/10	53.0	Trenton Gill	at Bears	09/1
Punt Returns	3	Jayden Reed	at Bears	09/10	2	Trent Taylor	at Bears	09/1
Punt Return Yards	54	Jayden Reed	at Bears	09/10	16	Trent Taylor	at Bears	09/1
lickoff Returns	2	Keisean Nixon	at Bears	09/10	4	Tyler Scott	at Bears	09/
lickoff Return Yards	55	Keisean Nixon	at Bears	09/10	84	Tyler Scott	at Bears	09/
ield Goals Attempted	1	Anders Carlson	at Bears	09/10	2	Cairo Santos	at Bears	09/
Field Goals Made	1	Anders Carlson	at Bears	09/10	2	Cairo Santos	at Bears	09/1

2023 REGULAR SEASON	GREE	N BAY PACKERS LONGEST PLAY	S					
Run From Scrimmage	10	Patrick Taylor	at Bears	09/10	12	Khalil Herbert	at Bears	09/10
Touchdown Run	1	Aaron Jones	at Bears	09/10	2	Roschon Johnson	at Bears	09/10
Passing Long	51	Jordan Love	at Bears	09/10	23	Justin Fields	at Bears	09/10
Touchdown Pass Long	35	Jordan Love	at Bears	09/10	20	Justin Fields	at Bears	09/10
Pass Reception	51	Aaron Jones	at Bears	09/10	23	Darnell Mooney	at Bears	09/10
Touchdown Reception	35	Aaron Jones	at Bears	09/10	20	Darnell Mooney	at Bears	09/10
Interception Return	37	Quay Walker	at Bears	09/10				
Longest INT Return for T	<b>D</b> 37	Quay Walker	at Bears	09/10				
Punt Return	35	Jayden Reed	at Bears	09/10	8 (2)	Trent Taylor	at Bears	09/10
Kickoff Return	28	Keisean Nixon	at Bears	09/10	33	Tyler Scott	at Bears	09/10
Punt	68	Daniel Whelan	at Bears	09/10	54 (2)	Trenton Gill	at Bears	09/10
Field Goal	52	Anders Carlson	at Bears	09/10	47	Cairo Santos	at Bears	09/10
Field Goal Attempt	52	Anders Carlson	at Bears	09/10	47 (2)	Cairo Santos	at Bears	09/10

# TEAM RECORD WHEN...

2023				
SEASON	FROM 1992		2023 SEASON	FROM 199
W-L-T	W-L-T	CATEGORY	W-L-T	W-L-T
0-0	188-59-2	ON SUNDAY NIGHT	0-0	34-18
1-0	127-123	ON THURSDAY NIGHT	0-0	14-11
1-0	260-107-2	ON MONDAY NIGHT	0-0	30-22
0-0	55-75	ON SATURDAY	0-0	6-1
0-0	44-45			
1-0	260-133-2	KICKOFF AT 12:00 CDT	0-0	161-89-2
		KICKOFF AT 3:00/3:05/3:15/3:35 CDT	1-0	70-40
1-0	201-70-2			
0-0	112-112	VS. NFC	1-0	239-132-2
		VS. OWN DIVISION OVERALL	1-0	137-68-2
1-0	174-48-1	VS. OWN DIVISION AT HOME	0-0	79-22-2
0-0	66-86	VS. OWN DIVISION ON THE ROAD	1-0	58-46
1-0	241-45-2	VS. AFC	0-0	76-50
0-0	58-117-1			
0-0	16-19	OPPONENTS HAVE 100-YARD RUSHER	0-0	55-58-1
1-0	264-31-2	WITH A 300-YARD PASSER	0-0	85-41
0-0	33-143-1	VERSUS A 100-YARD RECEIVER	0-0	96-69-2
0-0	13-9-2	VERSUS A 300-YARD PASSER	0-0	49-34-2
		WITH A 100-YARD RECEIVER	0-0	65-43
0-0	87-21-1			
0-0	85-41			
0-0	147-60			
	W-L-T 0-0 1-0 0-0 0-0 1-0 0-0 1-0 0-0 1-0 0-0 1-0 0-0 1-0 0-0 0	W-L-T         W-L-T         W-L-T           0-0         188-59-2           1-0         127-123           1-0         260-107-2           0-0         55-75           0-0         44-45           1-0         260-133-2	W-L-T         W-L-T         CATEGORY           0-0         188-59-2         ON SUNDAY NIGHT           1-0         127-123         ON THURSDAY NIGHT           1-0         1260-107-2         ON NONDAY NIGHT           0-0         55-75         ON SATURDAY           0-0         44-45         Intervention           1-0         260-137-2         KICKOFF AT 12:00 CDT           1-0         260-133-2         KICKOFF AT 3:00/3:05/3:15/3:35 CDT           1-0         201-70-2         VS. OWN DIVISION OVERALL           0-0         112-112         VS. OWN DIVISION OVERALL           1-0         241-45-2         VS. OWN DIVISION OVERALL           0-0         66-86         VS. OWN DIVISION ON THE ROAD           1-0         241-45-2         VS. AFC           0-0         58-117-1         OPPONENTS HAVE 100-VARD RUSHER           1-0         264-31-2         WITH A 300-YARD PASSER           0-0         33-143-1         VERSUS A 300-YARD PASSER           0-0         13-9-2         VERSUS A 300-YARD PASSER           0-0         87-21-1         0-0           0-0         87-21-1         0-0	W-L-T         W-L-T         W-L-T           0-0         188-59-2         ON SUNDAY NIGHT         0-0           1-0         127-123         ON THURSDAY NIGHT         0-0           1-0         260-107-2         ON NONDAY NIGHT         0-0           0-0         55-75         ON SATURDAY         0-0           0-0         44-45             1-0         260-137-2         KICKOFF AT 12:00 CDT         0-0           0-0         44-45             1-0         201-70-2         KICKOFF AT 3:00/3:05/3:15/3:35 CDT         1-0           1-0         201-70-2         VS. OWN DIVISION OVERALL         1-0           1-0         12-112         VS. OWN DIVISION OVERALL         1-0           1-0         174-48-1         VS. OWN DIVISION OVERALL         1-0           1-0         147-48-1         VS. OWN DIVISION OVERALL         1-0           1-0         241-45-2         VS. AFC         0-0           0-0         66-86         VS. OWN DIVISION ON THE ROAD         1-0           1-0         241-45-2         VS. AFC         0-0           0-0         16-19         OPPONENTS HAVE 100-YARD RUSHER         0-0           <

### THE LAST TIME

#### **BY PACKERS**

#### **BY OPPONENT**

BT PAUKERS		BY UPPUNENT
	PASSING	
* Never Has Happened *	500+ YARDS PASSING	503 yards, Philip Rivers vs. San Diego, 10/18/15
43 att., Aaron Rodgers @ Detroit, 11/06/22	40+ PASS ATTEMPTS	46 att., Dak Prescott vs. Dallas, 11/13/22
55 att., Aaron Rodgers @ Detroit, 12/29/19	50+ PASS ATTEMPTS	53 att., Mitchell Trubisky vs. Chicago, 12/15/19
429 yards, Aaron Rodgers vs. Oakland, 10/20/19	400+ YARDS PASSING	463 yards, Dak Prescott @ Dallas, 10/06/19
341 yards, Aaron Rodgers vs. Chicago, 12/12/21	300+ YARDS PASSING	310 yards, Tua Tagovailoa @ Miami, 12/25/22
* Never Has Happened *	SEVEN TOUCHDOWN PASSES	* Never Has Happened *
6 tds, Aaron Rodgers (1, 4, 73, 40, 56, 18) vs. Chicago, 11/09/14	SIX TOUCHDOWN PASSES	6 tds, Tommy Kramer (23, 13, 36, 2, 17, 7) @ Minnesota, 09/28/86
5 tds, Aaron Rodgers vs. Oakland, 10/20/19	FIVE TOUCHDOWN PASSES	5 tds, Jameis Winston @ New Orleans, 09/12/21
4 tds, Aaron Rodgers: (2, 38, 23, 3) vs. Chicago, 12/12/21	FOUR TOUCHDOWN PASSES	4 tds, Kirk Cousins: (14, 3, 75, 22) vs. Minnesota, 09/16/18
3 tds, Jordan Love: (8, 35, 4) @ Chicago, 09/10/23	THREE TOUCHDOWN PASSES	3 tds, Dak Prescott: (3, 5, 35) vs. Dallas, 11/13/22
* Never Has Happened *	SEVEN INTERCEPTIONS THROWN	* Never Has Happened *
6, Tom O'Malley vs. Detroit, 09/17/50	SIX INTERCEPTIONS THROWN	6, Don Horn vs. Denver, 09/26/71
5 ints, Brett Favre @ Cincinnati, 10/30/05	FIVE INTERCEPTIONS THROWN	5 ints, Russell Wilson vs. Seattle, 12/11/16
4 ints, Brett Favre vs. Chicago, 12/25/05	FOUR INTERCEPTIONS THROWN	4 ints, Baker Mayfield vs. Cleveland, 12/25/21
3 ints, Aaron Rodgers @ Detroit, 11/06/22	THREE INTERCEPTIONS THROWN	3 ints, Kirk Cousins vs. Minnesota, 01/01/23
2 ints, Aaron Rodgers @ Philadelphia, 11/27/22	TWO INTERCEPTIONS THROWN	2 ints, Justin Fields @ Chicago, 12/04/22
	RUSHING	
* Never Has Happened *	300+ YARDS RUSHING	* Never Has Happened *
218 yards, Ahman Green vs. Denver, 12/28/03	200+ YARDS RUSHING	210 yards, Adrian Peterson vs. Minnesota, 12/02/12
168 yards, Aaron Jones vs. Detroit, 09/20/20	150-199 YARDS RUSHING	157 yards, Jalen Hurts @ Philadelphia, 11/27/22
111 yards, Aaron Jones vs. Minnesota, 01/01/23	100+ YARDS RUSHING	157 yards/143 yards, Jalen Hurts/Miles Sanders @ Philadelphia, 11/27/22
111 yards, Aaron Jones vs. Minnesota, 01/01/23	100-149 YARDS RUSHING	143 yards, Miles Sanders @ Philadelphia, 11/27/22
106 yards/106 yards, DeShawn Wynn/Ryan Grant vs. Detroit, 12/28/08	TWO 100-YARD RUSHERS	157 yards/143 yards, Jalen Hurts/Miles Sanders @ Philadelphia, 11/27/22
111 yards, Aaron Jones vs. Minnesota, 01/01/23	75+ YARDS RUSHING	157 yards/143 yards, Jalen Hurts/Miles Sanders @ Philadelphia, 11/27/22
64 yards, AJ Dillon @ Philadelphia, 11/27/22	50-74 YARDS RUSHING	59 yards, Justin Fields @ Chicago, 09/10/23
* Never Has Happened *	FIVE TOUCHDOWNS RUSHING	* Never Has Happened *
4 tds, Aaron Jones: (18, 3, 5, 1) @ Dallas, 10/06/19	FOUR TOUCHDOWNS RUSHING	4 tds, DeAngelo Williams: (1, 1, 1, 1) vs. Carolina, 11/30/08
3 tds, Aaron Jones: (5, 1, 13) vs. Carolina, 11/10/19	THREE TOUCHDOWNS RUSHING	3 tds, Dalvin Cook: (21, 1, 1) vs. Minnesota, 11/01/20
2 tds, AJ Dillon: (8, 1) vs. L.A. Rams, 12/19/22	TWO TOUCHDOWNS RUSHING	2 tds, Jamaal Williams: (1, 1) vs. Detroit, 01/08/23
Brandon Jackson: (6, 4)/Ryan Grant: (3, 56) vs. Seattle, 12/27/09	TWO PLAYERS WITH TWO TDS RUSHING	Tony Dorsett (9, 33)/Robert Newhouse (14, 3) vs. Dallas, 11/12/78
1 td, Edgar Bennett (3, 1, 13)/Reggie Cobb (9)/ Brett Favre (36) @ Chicago, 10/31/94	THREE PLAYERS WITH ONE TD RUSHING	1 td, Alfred Anderson (8)/Ted Brown (12)/Darrin Nelson (12) vs. Minnesota, 12/07/86
31 att., Ryan Grant vs. Indianapolis, 10/19/08	30+ RUSHING ATTEMPTS	30 att., Dalvin Cook vs. Minnesota, 11/01/20
* Never Has Happened *	40+ RUSHING ATTEMPTS	40 att., Shaun Alexander @ Seattle, 11/27/06
* Never Has Happened *	400+ YARDS RUSHING (TEAM)	* Never Has Happened *
303 yards, Green Bay 37, Baltimore Colts 14 @ Green Bay, 10/18/53	300+ YARDS RUSHING (TEAM)	363 yards, Philadelphia 40, Green Bay 33 @ Philadelphia, 11/27/22
207 yards, Green Bay 31, Dallas 28 vs. Dallas, 11/13/22	200+ YARDS RUSHING (TEAM)	363 yards, Philadelphia 40, Green Bay 33 @ Philadelphia, 11/27/22
	RECEIVING	
123 yards/115 yards, Marquez Valdes- Scantling/Davante Adams @ Minnesota, 11/21/21	TWO 100-YARD RECEIVERS	143 yards/103 yards, Jaylen Waddle/Tyreek Hill @ Miami, 12/25/22
104 yards, Christian Watson vs. Detroit, 01/08/23	100+ YARDS RECEIVING	143 yards/103 yards, Jaylen Waddle/Tyreek Hill @ Miami, 12/25/22
206 yards, Davante Adams @ Cincinnati, 10/10/21	200+ YARDS RECEIVING	226 yards, Amari Cooper @ Dallas, 10/06/19
* Never Has Happened *	300+ YARDS RECEIVING	* Never Has Happened *
* Never Has Happened *	FIVE TOUCHDOWN RECEPTIONS	* Never Has Happened *

	THE LAST TIME	
4 tds, Sterling Sharpe (1, 36, 30, 5) @ Dallas, 11/24/94	FOUR TOUCHDOWN RECEPTIONS	* Never Has Happened *
3 tds, Christian Watson: (58, 39, 7) vs. Dallas, 11/13/22	THREE TOUCHDOWN RECEPTIONS	3 tds, Vincent Jackson: (23, 5, 29) @ San Diego, 11/06/11
2 tds, Romeo Doubs: (8, 4) @ Chicago, 09/10/23	TWO TOUCHDOWN RECEPTIONS	2 tds, Austin Hooper: (3, 16) vs. Tennessee, 11/17/22
Randall Cobb: (22, 3)/Jordy Nelson: (3, 11) @ Chicago, $09/28/14$	TWO PLAYERS WITH TWO TD RECEPTIONS	Hassan Jones (36, 17)/Steven Jordan (23, 2) @ Minnesota, 09/28/86
206 yards, Davante Adams @ Cincinnati, 10/10/21	150+ YARDS RECEIVING	150 yards, CeeDee Lamb vs. Dallas, 11/13/22
10 , Robert Tonyan vs. N.Y. Jets, 10/16/22	10 OR MORE RECEPTIONS	11 , CeeDee Lamb vs. Dallas, 11/13/22
	COMBINED YARDS	
103 yards/344 yards, Aaron Jones/Aaron Rodgers @ Cincinnati, 10/10/21	100-YARD RUSHER AND 300-YARD PASSER	108 yards/307 yards, Christian McCaffrey/Kyle Allen vs. Carolina, 11/10/19
121 yards/341 yards, Davante Adams/Aaron Rodgers vs. Chicago, 12/12/21	100-YARD RECEIVER AND 300-YARD PASSER	143/103 yards/310 yards, Jaylen Waddle/Tyreek Hill/Tua Tagovailoa @ Miami, 12/25/22
138 yards/107 yards, Aaron Jones/Christian Watson vs. Dallas, 11/13/22	100-YARD RUSHER AND 100-YARD RECEIVER	115 yards/150 yards, Tony Pollard/CeeDee Lamb vs. Dallas, 11/13/22
103 yards/344 yards/206 yards, Aaron Jones/Aaron Rodgers Davante Adams @ Cincinnati, 10/10/21	100-YARD RUSHER, 300-YARD PASSER, 100-YARD RECEIVER	108 yards/307 yards/120 yards, Christian McCaffrey/Kyle Allen DJ Moore vs. Carolina, 11/10/19
132 yards/178/128 yards, James Starks/James Jones/Randall Cobb vs. Washington, 09/15/13	100-YARD RUSHER/TWO 100-YARD RECEIVERS	137 yards/116/102 yards, Rob Kelley/Pierre Garcon/Jamison Crowder @ Washington, 11/20/16
123/115 yards/385 yards, Marquez Valdes- Scantling/Davante Adams/Aaron Rodgers @ Minnesota, 11/21/21	TW0 100-YARD RECEIVERS/300-YARD PASSER	143/103 yards/310 yards, Jaylen Waddle/Tyreek Hill/Tua Tagovailoa @ Miami, 12/25/22
······································	DEFENSE	
37 yards, Quay Walker: (12:53) (Shotgun) 1-J.Fields pass short middle intended for 11-D.Mooney INTERCEPTED by 7- D.Walker (97-K.Clark) at CHI 37. 7-Q.Walker for 37 yards, TOUCHOUW, FPALLY on GE-29-Rougias, Unsportsmalike Conduct, 15 yards, enforced between downs. @ ChiCago, 09/10/23	INTERCEPTED PASS RETURNED FOR A TOUCHDOWN	40 yards, Jack Jones: (22) (No Huddle, Shotgun) 12- A.Rodgers pass short right intended for 13-A.Lazard INTERCEPTED by 13-Ja.Jones at 68 40. 13-Ja.Jones for 40 yards, TOUCHDOWN, VS. New England, 10/02/22
14 yards, Preston Smith: (3:20) (Skotyun) 10-M.Trubisky sacked at CHI 11 for -7 yards (55-Zsmith), FUMBLES (55- Zsmith) (55-Zsmith), RECOVERED to G8-91-9 Smith at CHI 14, 91-P Smith for 14 yards, TOUCHDOWN, vs. Chicago, 11/29/20	FUMBLE RETURNED FOR A TOUCHDOWN	15 yards, Desmond Trufant: (14:17) (Shotgun) 12- A Rodgers sacked at GB 21 for -9 yards (44 VBasaley) (FUMBLES- (44 VBasaley), (FA4 VBasaley), (FA0VEED by AT-21-0 Trufant 61 5, 21-0 Trufant for 15 yards, T00UFD0WN. The Replay Official reviewed the backward pass ruling, and the play was Upheld. The ruling on the field sands. GP Altanta, 09/17/17
Josiah Deguara: (:15) (Punt formation) 6-J.Gillan left end ran ob in End Zone for -3 yards, SAFETY (81-J.Deguara), Penalty on NYG-27-J.Pinnock, Offensive Holding, declined. VS. N.Y. Giants, 10/09/22	SAFETY SCORED	Mark Barron: (2:54) 33-A Jones up the middle tackled in End Zone for -1 yards, SAFETY (26-M.Barron). @ L.A. Rams, 10/28/18
Green Bay 17, Seattle 0 VS. Seattle, 11/14/21	SHUTOUT	Detroit 31, Green Bay 0 vs. Detroit, 12/30/18
* Never Has Happened *	SIX-SACK GAME	* Never Has Happened *
5.0 sk, Vonnie Holliday vs. Buffalo, 12/22/02	FIVE-SACK GAME	5.0 sk, Antwan Odom vs. Cincinnati, 09/20/09
4.0 sk, Kabeer Gbaja-Biamila @ Chicago, 01/02/05	FOUR-SACK GAME	4.0 sk, Chris Clemons @ Seattle, 09/24/12
3.0 sk, Za'Darius Smith vs. Atlanta, 10/05/20	THREE-SACK GAME	3.0 sk, Ezekiel Ansah @ Detroit, 12/31/17
2.0 sk, Preston Smith vs. L.A. Rams, 12/19/22	TWO-SACK GAME	2.0 sk, Aidan Hutchinson vs. Detroit, 01/08/23
* Never Has Happened *	TWO INTERCEPTIONS BY TEAMMATES	Deltha O'Neal: (0, 21)/Odell Thurman: (0, 10) @ Cincinnati, 10/30/05
2 fr, Morgan Burnett @ Detroit, 11/28/13	TWO OPPONENT FUMBLE RECOVERIES	2 fr, Eric Kendricks @ Minnesota, 12/23/19
75t yards, Darnell Savage vs. Minnesota, 01/01/23	70+ YARD INTERCEPTION RETURN	75t yards, William Jackson III vs. Cincinnati, 09/24/17
2 ints, Rudy Ford vs. Dallas, 11/13/22	TWO INTERCEPTIONS	2 ints, Kerby Joseph @ Detroit, 11/06/22
3 ints, Tom Flynn vs. Detroit, 10/28/84	THREE INTERCEPTIONS	3 ints, Vencie Glenn @ Minnesota, 12/27/92
4 ints, Willie Buchanon @ San Diego, 09/24/78	FOUR INTERCEPTIONS	* Never Has Happened *
24 yards, Detroit 40, Green Bay 10 @ Detroit, 11/28/13	LESS THAN 25 RUSHING YARDS	16 yards, Green Bay 20, Tampa Bay 3 @ Tampa Bay, 12/21/14
38 yards, Washington 23, Green Bay 21 @ Washington, 10/23/22	LESS THAN 50 RUSHING YARDS	34 yards, Green Bay 14, Tampa Bay 12 @ Tampa Bay, 09/25/22
82 yards, Green Bay 26, Miami 20 @ Miami, 12/25/22	LESS THAN 100 RUSHING YARDS	92 yards, Green Bay 38, Chicago 20 @ Chicago, 09/10/23
* Never Has Happened *	LESS THAN 50 NET PASSING YARDS	48 yards, Green Bay 27, Chicago 10 vs. Chicago, 09/18/22
96 yards, Green Bay 24, Carolina 16 vs. Carolina, 12/19/20	LESS THAN 100 NET PASSING YARDS	84 yards, Green Bay 24, L.A. Rams 12 vs. L.A. Rams, 12/19/22
96 yards, Green Bay 24, Carolina 16 vs. Carolina, 12/19/20	LESS THAN 150 NET PASSING YARDS	84 yards, Green Bay 24, L.A. Rams 12 vs. L.A. Rams, 12/19/22

### THE LAST TIME

	THE LAST TIME	
139 yards, Green Bay 23, Minnesota 10 @ Minnesota, 12/23/19	LESS THAN 150 YARDS NET OFFENSE	140 yards, Denver 29, Green Bay 10 @ Denver, 11/01/15
156 yards, Green Bay 24, L.A. Rams 12 vs. L.A. Rams, 12/19/22	LESS THAN 200 YARDS NET OFFENSE	198 yards, San Francisco 37, Green Bay 8 @ Sar Francisco, 11/24/19
156 yards, Green Bay 24, L.A. Rams 12 vs. L.A. Rams, 12/19/22	LESS THAN 300 YARDS NET OFFENSE	291 yards, Detroit 20, Green Bay 16 vs. Detroit 01/08/23
4 to, Green Bay 41, Minnesota 17 vs. Minnesota, D1/01/23	FORCED THREE-PLUS TURNOVERS	3 to, Detroit 15, Green Bay 9 @ Detroit, 11/06/22
4 to, Indianapolis 34, Green Bay 31 @ Indianapolis, 11/22/20	FORCED FOUR-PLUS TURNOVERS	4 to, Green Bay 41, Minnesota 17 vs. Minnesota 01/01/23
5 to, Baltimore 23, Green Bay 0 vs. Baltimore, 11/19/17	FORCED FIVE-PLUS TURNOVERS	6 to, Green Bay 38, Seattle 10 vs. Seattle, 12/11/16
2 to, Detroit 20, Green Bay 16 vs. Detroit, 01/08/23	AT LEAST ONE TURNOVER	2 to, Green Bay 38, Chicago 20 @ Chicago, 09/10/23
	SPECIAL TEAMS	
105 yards, Keisean Nixon: 1-G.Joseph kicks 70 yards from MIN 35 to GB -5. 25-K.Nixon for 105 yards, TOUCHDOWN. VS. Minnesota, 01/01/23	KICKOFF RETURNED FOR A TOUCHDOWN	99 yards, Andre Roberts: 2-M.Crosby kicks 64 yards from GB 35 to NYJ 1. 19-A.Roberts for 99 yards, TOUCHDOWN. @ N.Y. Jets, 12/23/18
55 yards, Micah Hyde: (5:04) 6-S.Martin punts 45 yards to GB 45, Center-48-D.Muhlbach. 33-M.Hyde for 55 yards, TOUCHDOWN. VS. Detroit, 12/28/14	PUNT RETURNED FOR A TOUCHDOWN	97 yards, Jakeem Grant Sr.: (1:54) 7-C.Bojorquez punts 47 yards to CHI 3, Center-46-S.Wirtel. 17-J.Grant for 97 yards, TOUCHDOWN. vs. Chicago, 12/12/21
57 yards, Willie Buchanon (Chester Marcol, Kicker) @ New Orleans, 12/17/72	BLOCKED FIELD GOAL RETURNED FOR A TOUCHDOWN	Quinnen Williams: (15:00) 2-M.Crosby 47 yard field goal is BLOCKED (95-Q.Williams), Center-56-J.Coco, Holder-16- P.O'Donnell. vs. N.Y. Jets, 10/16/22
Geronimo Allison: (7:33) 6-M.Wile punt is BLOCKED by 81- 3.Allison, Center-47-K.McDermott, RECOVENED by GB-37- J.Jackson at MIN -1. TOUCHDOWN. vs. Minnesota, 99/16/18	BLOCKED PUNT RETURNED FOR A TOUCHDOWN	Micheal Clemons: (5:52) 16-P.0'Donnell punt is BLOCKED by 72-M.Clemons, Center-56-J.Coco, RECOVERED by WV-39- W.Parks at GB 20. 39-W.Parks for 20 yards, TOUCHDOWN. VS. N.Y. Jets, 10/16/22
52 yards, Anders Carlson: (:04) 17-A.Carlson 52 yard field goal is GOOD, Center-42-M.Orzech, Holder-19-D.Whelan. @ Chicago, 09/10/23	MADE FIELD GOAL OF 50 YARDS OR LONGER	55 yards, Matt Gay: (:51) 8-M.Gay 55 yard field goal is GOOD, Center-42-M.Orzech, Holder-11-R.Dixon. VS. L.A. Rams, 12/19/22
47 yards, Mason Crosby: (15:00) 2-M.Crosby 47 yard field goal is BLOCKED (95-0.Williams), Center-56-J.Coco, Holder-16- P.O'Donnell, vs. N.Y. Jets, 10/16/22	BLOCKED FIELD GOAL	40 yards, Cairo Santos: (11:44) 2-C.Santos 40 yard field goal is BLOCKED (94-D.Lowry), Center-48-P.Scales, Holder-16- T.Gill. @ Chicago, 12/04/22
Pat O'Donnell: (11:59) 16-P.O'Donnell punt is BLOCKED by I4-J.Metellus, Center-56-J.Coco, recovered by GB-6-D.Leavitt at 3B 4. 6-D.Leavitt to GB 1 for-3 yards (91-P.Jones). VS. Vinnesota, 01/01/23	BLOCKED PUNT	Matt Wile: (7:33) 6-M Wile punt is BLOCKED by 81-G Allison. Center-47-K.McDermott. RECOVERED by GB-37-J.Jackson at MINI -1. TOUCHDOWN. vs. Minnesota, 09/16/18
Green Bay 40, Tennessee 14 vs. Tennessee, 12/27/20	NO PUNTS	Green Bay 24, Washington 10 vs. Washington, 10/24/21
Mason Crosby: 2-M.Crosby extra point is No Good, Wide Night, Center-56-J.Coco, Holder-16-P.O'Donnell. @ Philadelphia, 11/27/22	MISSED POINT AFTER TOUCHDOWN ATTEMPT	Matt Gay: 8-M.Gay extra point is No Good, Wide Right, Center-42-M.Orzech, Holder-11-R.Dixon. VS. L.A. Rams, 12/19/22
Dan Bailey [Tony Brown blocked]: 5-D.Bailey extra point s Blocked (28-T.Brown). Center-58-A.Cutting, Holder-2- 3.Colquitt. VS. Minnesota, 09/15/19	POINT AFTER TOUCHDOWN ATTEMPT BLOCKED	Mason Crosby [Denico Autry blocked]: 2-M.Crosby extra point is Blocked (96-D.Autry), Center-56-J.Coco, Holder-16- P.O'Dannel. DEFENSIVE TWO-POINT ATTEMPT. S-D O.Cot recovered the blocked kick. ATTEMPT FAILS. vs. Tennessee, 11/17/22
Jermaine Whitehead: 2-M.Crosby kicks onside 14 yards from 38 35 to GB 49. RECOVERED by GB-35-J.Whitehead. @ Detroit, 12/31/17	SUCCESSFUL ONSIDE KICK	Khalil Herbert: 2-C.Santos kicks onside 19 yards from CHI 35 to GB 46. RECOVERED by CHI-24-K.Herbert. VS. Chicago, 12/12/21
1 fg, Mason Crosby: (36, 46, 28, 26) @ Miami, 12/25/22	FOUR FIELD GOALS	4 fg, Rodrigo Blankenship: (37, 32, 43, 39) @ Indianapolis, 11/22/20
5 fg, Mason Crosby: (37, 40, 31, 48, 36) vs. Minnesota, )9/16/18	FIVE FIELD GOALS	5 fg, Matt Prater: (26, 22, 41, 51, 54) vs. Detroit, 10/14/19
* Never Has Happened *	SIX FIELD GOALS	* Never Has Happened *
52 yards, Anders Carlson: (:04) 17-A.Carlson 52 yard field oal is 600D, Center-42-M.Orzech, Holder-19-D.Whelan. @ Chicago, 09/10/23	50-59 YARD FIELD GOAL	55 yards, Matt Gay: (:51) 8-M.Gay 55 yard field goal is GOOD, Center-42-M.Orzech, Holder-11-R.Dixon. VS. L.A. Rams, 12/19/22
* Never Has Happened *	60+ YARD FIELD GOAL	63 yards, David Akers: (:02) 2-D.Akers 63 yard field goal is GOOD, Center-86-B.Jennings, Holder-4-A.Lee. vs. San Francisco, 09/09/12
8 fg, Mason Crosby: (22, 49, 48) vs. Detroit, 01/08/23	THREE FIELD GOALS	3 fg, Joey Slye: (22, 31, 19) @ Washington, 10/23/22
65 yards, Trevor Davis @ Cleveland, 12/10/17	50-69 YARD PUNT RETURN	62t yards, Devin Hester @ Chicago, 09/27/10
75t yards, Micah Hyde vs. Philadelphia, 11/16/14	70-89 YARD PUNT RETURN	73t yards, Jalen Reagor vs. Philadelphia, 12/06/20
93t yards, Micah Hyde @ Minnesota, 10/27/13	90+ YARD PUNT RETURN	97t yards, Jakeem Grant Sr. vs. Chicago, 12/12/2
68 yds, Daniel Whelan @ Chicago, 09/10/23	60-69 YARD PUNT	68 yds, Tress Way @ Washington, 10/23/22
72 yds, Pat O'Donnell vs. Chicago, 09/18/22	70+ YARD PUNT	73 yds, Jon Ryan @ Seattle, 09/24/12
10 punts, Jon Ryan vs. New England, 11/19/06	PUNTED 10+ TIMES	10 punts, Chris Kluwe vs. Minnesota, 12/21/06
52 yards, Keisean Nixon vs. L.A. Rams, 12/19/22	50-69 YARD KICKOFF RETURN	68 yards, Trenton Cannon @ San Francisco, 09/26/21

	THE LAST TIME	
70 yards, Jeff Janis @ Minnesota, 11/22/15	70-89 YARD KICKOFF RETURN	71 yards, Jamal Agnew @ Detroit, 12/13/20
105t yards, Keisean Nixon vs. Minnesota, 01/01/23	90+ YARD KICKOFF RETURN	99t yards, Andre Roberts @ N.Y. Jets, 12/23/18
	TEAM/MISCELLANEOUS	
415 yards, Dallas 421, Green Bay 415 vs. Dallas, 11/13/22	400+ TOTAL YARDS OF OFFENSE	409 yards, Chicago 409, Green Bay 357 @ Chicago, 12/04/22
522 yards, Green Bay 522, Minnesota 382 @ Minnesota, 09/13/20	500+ TOTAL YARDS OF OFFENSE	500 yards, Philadelphia 500, Green Bay 342 @ Philadelphia, 11/27/22
ST: (5-33) (Shotgun) K.Cousins pass short middle intended for T.Hockenson INTERCEPTED by D.Savage (R.Douglas) at GB 25. D.Savage for 73 yards, TOUCHODWN DEF: (15:04) A.Diblion left tackle for 2 yards, TOUCHODWN DEF: (3:04) A.Rodgers scamables right end for 2 yards, TOUCHODWN DEF: (2:44) (Shotgun) A.Rodgers pass deep right to R.Tonyan for 21 yards, TOUCHODWN.DF: G.Joseph kicks 70 yards from MIN 85 to GB -5. K.Nixon for 105 yards, TOUCHDOWN. vs. Minnesota, 01/01/23	TOUCHDOWN ON OFFENSE, DEFENSE AND SPECIAL TEAMS	ST: (8:52) (Shotgun) J.Freeman pass short right to D.Ward for 6 yards, TOUCHDOWL ST: (11:44) (Shotgun) J.Freeman pass short left to K.Winslow for 7 yards, TOUCHDOWL ST: (42) (Shotgun) J.Freeman pass short right to S.Stroughter for 7 yards, TOUCHDOWD DEF: (52) (Shotgun) A Rodgers pass deep left intended for D.Driver INTERCEPTED by T.Jackson at (8 B S. T.Jackson for 35 yards, TOUCHDOWN DF: (12:09) (Point formation) J.Kapinos punt is BLOCKED by G.Hayes, Center- B. Goodre, ECCOVERED by T-B. Bacher at G8 31. R. Bacher for 31 yards, TOUCHDOWN. @ Tampa Bay, 11/08/09
Aaron Rodgers: TWO-POINT CONVERSION ATTEMPT. 12- A.Rodgers pass to 89-M.Lewis is complete. ATTEMPT SUCCEEDS. @ Chicago, 12/04/22	MADE TWO-POINT CONVERSION	Khalil Herbert: TWO-POINT CONVERSION ATTEMPT. 24- K.Herbert rushes right guard. ATTEMPT SUCCEEDS. @ Chicago, 09/10/23
Aaron Rodgers: (Pass formation) TWO-POINT CONVERSION ATTEMPT. 12-A.Rodgers pass to 13-A.Lazard is incomplete. ATTEMPT FAILS. @ Detroit, 11/06/22	FAILED TWO-POINT CONVERSION	Justin Fields: TWO-POINT CONVERSION ATTEMPT. 1-J.Fields pass to 2-D.Moore is incomplete. ATTEMPT FAILS. @ Chicago, 09/10/23
Green Bay 53, Philadelphia 20 vs. Philadelphia, 11/16/14	50+ POINTS	New Orleans 51, Green Bay 29 @ New Orleans, 11/24/08
Green Bay 41, Minnesota 17 vs. Minnesota, 01/01/23	40+ POINTS	Philadelphia 40, Green Bay 33 @ Philadelphia, 11/27/22
Green Bay 31, Dallas 28 vs. Dallas, 11/13/22	OVERTIME WIN	Indianapolis 34, Green Bay 31 @ Indianapolis, 11/22/20
Indianapolis 34, Green Bay 31 @ Indianapolis, 11/22/20	OVERTIME LOSS	Green Bay 31, Dallas 28 vs. Dallas, 11/13/22
Minnesota 29, Green Bay 29 vs. Minnesota, 09/16/18	OVERTIME TIE	Minnesota 29, Green Bay 29 vs. Minnesota, 09/16/18
Green Bay 21, Carolina 0 vs. Carolina, 10/19/14	20 FIRST-QUARTER POINTS	Tennessee 21, Green Bay 0 @ Tennessee, 11/13/16
Green Bay 21, Chicago 0 vs. Chicago, 09/18/22	20 SECOND-QUARTER POINTS	Chicago 24, Green Bay 21 VS. Chicago, 12/12/21
Green Bay 20, Minnesota 0 @ Minnesota, 10/23/11	20 THIRD-QUARTER POINTS	Arizona 21, Green Bay 8 @ Arizona, 12/27/15
Green Bay 21, Chicago 3 vs. Chicago, 09/09/18	20 FOURTH-QUARTER POINTS	Minnesota 24, Green Bay 14 @ Minnesota, 09/13/20
Green Bay 17, Seattle 0 vs. Seattle, 11/14/21	SHUTOUT AT HOME	Detroit 31, Green Bay 0 vs. Detroit, 12/30/18
Green Bay 9, N.Y. Jets 0 @ N.Y. Jets, 10/31/10	SHUTOUT ON THE ROAD	* Never Has Happened *
Green Bay 31, Dallas 28 VS. Dallas, 11/13/22	OVERTIME WIN AT HOME	Miami 23, Green Bay 20 vs. Miami, 10/17/10
Green Bay 25, Cincinnati 22 @ Cincinnati, 10/10/21	OVERTIME WIN ON THE ROAD	Indianapolis 34, Green Bay 31 @ Indianapolis, 11/22/20
12 pen, Green Bay 31, Detroit 24 @ Detroit, 12/13/20	10 PENALTIES	11 pen, Green Bay 34, Dallas 24 @ Dallas, 10/06/19
0 pen, Detroit 37, Green Bay 30 @ Detroit, 01/09/22	NO PENALTIES	0 pen, Tampa Bay 38, Green Bay 10 @ Tampa Bay, 10/18/20
0 to, Green Bay 38, Chicago 20 @ Chicago, 09/10/23	NO TURNOVERS	0 to, Detroit 20, Green Bay 16 vs. Detroit, 01/08/23
3 td, Green Bay 24, L.A. Rams 12 (4:33) (Shotgun) A.Dillon up the middle for 8 yards, TOUCHDOWN. (8:09) A.Dillon right tackle for 1 yard, TOUCHDOWN. (2:36) (Shotgun) A.Brdgers pass short left to A.Jones for 7 yards, TOUCHDOWN. vs. L.A. Rams, 12/19/22	THREE TOTAL TOUCHDOWNS	3 td, Buffalo 27, Green Bay 17 (3:40) J.Allen pass short left to D.Knox for 1 yard, TOUCHOWN. (15:00) (Shotgun) J.Allen pass deep right to S.Diggs for 26 yards, TOUCHOWN [J.Reed]. (2:00) (McKenzie left end for 7 yards, TOUCHOWN. @ Buffalo, 1030/22
4 td. Philadelphia 40, Green Bay 33 (6:51) A Dillon left guard for 20 yards, TOUCHDOWN. (3:16) A.Rodgers pass short middle to R.Cobb for 11 yards, TOUCHDOWN. (7:50) (Shotgun) A.Rodgers pass deep middle to A.Jones for 23 yards, TOUCHDOWN. (9:10) J.Love pass short middle to C.Watson for 63 yards, TOUCHDOWN. @ Philadelphia, 11/27/22	FOUR TOTAL TOUCHDOWNS	4 td, Tennessee 27, Green Bay 17 (10:36) (Shotgun) R.Tannehill pass short left to D.Hilliard for 14 yards, TOUCHDOWN. (36) D.Henry left tackle for 4 yards, TOUCHDOWN. (5:21) (Shotgun) D.Henry pass short middle to A.Hooper for 3 yards, TOUCHDOWN. (15:00) (Shotgun) R.Tannehill pass deep middle to A.Hooper for 16 yards, TOUCHDOWN. Tennessee, 11/17/22
41:16 TOP, Green Bay 43, Minnesota 34 @ Minnesota, 09/13/20	OVER 40:00 TIME OF POSSESSION (NON-OT)	40:26 TOP, Detroit 40, Green Bay 10 @ Detroit, 11/28/13
@ Chicago, 12/04/22	NO SACKS/NO INTERCEPTIONS ALLOWED	@ New Orleans, 09/12/21
(7, 7, 14, 7 Points), Green Bay 35, Detroit 17 vs. Detroit, 09/20/21	SCORE TOUCHDOWN IN EACH QUARTER	(7, 7, 6, 7 Points), Tennessee 27, Green Bay 17 vs. Tennessee, 11/17/22
31 (first half), Green Bay 34, Detroit 27 vs. Detroit, 09/25/16	30 ONE-HALF POINTS	35 (first half), Tennessee 47, Green Bay 25 @ Tennessee, 11/13/16
Green Bay 41, Minnesota 17 vs. Minnesota, 01/01/23	WON GAME BY 20+ POINTS	New Orleans 38, Green Bay 3 @ New Orleans, 09/12/21

# TRANSACTIONS BY DATE

		PLAYER	TRANSACTION
9/12	TE	Austin Allen	Released from practice squad
9/12 9/9	OL S	Michael Jordan Innis Gaines	Signed to practice squad Elevated from the practice squad to the
0.10	25	D	active roster for gameday
9/9	RB	Patrick Taylor	Elevated from the practice squad to the active roster for gameday
9/1	С	James Empey	Released from practice squad
9/1	DL	Jonathan Ford	Signed to practice squad
8/31 8/31	S LS	Zayne Anderson Matt Orzech	Claimed off waivers from the Buffalo Bills
0/31 8/31	TF	Ben Sims	Signed Claimed off waivers from the Minnesota
			Vikings
8/31	T	Luke Tenuta	Placed on injured reserve
8/31	LB TE	Kristian Welch Austin Allen	Signed to practice squad
8/30 8/30	CB	Corey Ballentine	Signed to practice squad Signed to practice squad
8/30	LB	Keshawn Banks	Signed to practice squad
8/30	LB	Tariq Carpenter	Released
8/30	WR	Grant DuBose	Signed to practice squad
8/30	C	James Empey	Signed to practice squad
8/30 8/30	DL	Jonathan Ford Innis Gaines	Released Signed to practice squad
8/30	QB	Alex McGough	Signed to practice squad
8/30	WR	Bo Melton	Signed to practice squad
	LB	Arron Mosby	Signed to practice squad
8/30	LB	Kenneth Odumegwu	Signed to practice squad
8/30	FB S	Henry Pearson	Signed to practice squad
8/30 8/30	S DI	Benny Sapp III Chris Slayton	Signed to practice squad Signed to practice squad
6/30 8/30	RB	Patrick Taylor	Signed to practice squad
8/30	T	Kadeem Telfort	Signed to practice squad
8/30	CB	Kiondre Thomas	Signed to practice squad
8/29	TE	Austin Allen	Released
	CB	Corey Ballentine	Released
8/29 8/29	LB WR	Keshawn Banks Jadakis Bonds	Released
8/29		Cody Chrest	Released
8/29	Т	Jean Delance	Released
8/29	WR	Grant DuBose	Released
8/29	C	James Empey	Released
	CB	Tyrell Ford Innis Gaines	Released Released
	RB	Tyler Goodson	Waived/injured
8/29	CB	Elijah Hamilton	Released
8/29	LS	Broughton Hatcher	Waived/injured
8/29	CB	William Hooper	Released
0/29	CB	Shemar Jean-Charles Jason Lewan	Released
		Jason Lewan Nate McCrary	Released Released
	QB	Alex McGough	Released
		Bo Melton	Released
8/29	WR	Dre Miller	Released
8/29	S	Tarvarius Moore	Placed on injured reserve
8/29	LB	Arron Mosby	Released
8/29 8/29	DL RB	Antonio Moultrie Lew Nichols	Released Waived/injured
	LB	Kenneth Odumegwu	
8/29	LS	Matt Orzech	Released
8/29	FB	Henry Pearson	Released
8/29	LB	Jimmy Phillips Jr.	Released
8/29	LB	Marvin Pierre	Released
8/29 8/29	S C	Benny Sapp III Cole Schneider	Released
8/29	DL	Chris Slayton	Released
8/29	CB	Eric Stokes	Placed on reserve/physically unable to
			perform
8/29	RB	Patrick Taylor	Released
8/29 8/29	CB	Kadeem Telfort Kiondre Thomas	Released
o/29 8/29		Duece Watts	Released
8/28	P	Pat O'Donnell	Released
	CB	Elijah Hamilton	Signed
	C/G	Jake Hanson	Waived/injured
		Tyler Davis	Placed on injured reserve
8/22 8/21	TE		
	TE LB RB	Marvin Pierre	Signed Signed

8/3	LB	Arron Mosby	Claimed off waivers from the Carolina Panthers
8/2	LB	La'Darius Hamilton	Released
8/2	C	Cole Schneider	Signed
8/1	G	Chuck Filiaga	Released
8/1	TE	Camren McDonald	Released
8/1	WR	Dre Miller	Signed
7/31	С	James Empey	Claimed off waivers from the Tennessee Titans
7/28	LB	Jonathan Garvin	Released
7/26	WR	Cody Chrest	Signed
7/26	WR	Jeff Cotton	Waived/injured
7/20	WR	Jayden Reed	Signed
7/19 7/19	QB TE	Alex McGough	Signed
7/19	C	Luke Musgrave DJ Scaife	Signed Beleased
6/27	LB	Lukas Van Ness	Signed
5/23	TF	Nick Guggemos	Released
5/23	WR	Jadakis Bonds	Signed
5/22	K	Parker White	Released
5/22	RB	Emanuel Wilson	Signed
5/17	CB	Benjie Franklin	Released
5/17	TE	Tucker Kraft	Signed
5/17	С	DJ Scaife	Claimed off waivers from the Miami
= =		S	Dolphins
5/17	P	Daniel Whelan	Signed
5/15	S	James Wiggins	Released
5/12	S	Jonathan Owens	Signed
5/8	LS	Jack Coco	Released
5/8 5/8	WR LS	Grant DuBose Broughton Hatcher	Signed Signed
5/8 5/8	CB	William Hooper Antonio Moultrie	Signed Signed
5/5	LB	Keshawn Banks	Signed
5/5	DL	Karl Brooks	Signed
5/5	K	Anders Carlson	Signed
5/5	QB	Sean Clifford	Signed
5/5	LB	Brenton Cox Jr.	Signed
5/5	G	Chuck Filiaga	Signed
5/5	WR	Malik Heath	Signed
5/5	S	Anthony Johnson Jr.	Signed
5/5	DL	Jason Lewan	Signed
5/5	TE	Camren McDonald	Signed
5/5	RB	Lew Nichols	Signed
5/5	LB	Kenneth Odumegwu	Allocated as part of the NFL International Player Pathway program
5/5	FB	Henry Pearson	Signed
5/5	LB	Jimmy Phillips Jr.	Signed
5/5 5/5	S T	Benny Sapp III	Signed
5/5 5/5	CB	Kadeem Telfort Carrington Valentine	Signed
5/5	WR	Duece Watts	Signed Signed
5/5 5/5	WR	Dontayvion Wicks	Signed
5/5	DI	Colby Wooden	Signed
	QB	Jordan Love	Signed contract extension
5/3			
5/3 4/26	QB	Aaron Rodgers	Traded to the New York Jets
4/26			Traded to the New York Jets
4/26 4/4 3/27	QB S LB	Aaron Rodgers Dallin Leavitt Eric Wilson	Traded to the New York Jets Re-signed
4/26 4/4 3/27 3/23	S	Dallin Leavitt	Traded to the New York Jets
4/26 4/4 3/27 3/23 3/20	S LB LB CB	Dallin Leavitt Eric Wilson Justin Hollins Corey Ballentine	Traded to the New York Jets Re-signed Re-signed
4/26 4/4 3/27 3/23 3/20 3/20	S LB LB CB S	Dallin Leavitt Eric Wilson Justin Hollins	Traded to the New York Jets Re-signed Re-signed Re-signed
4/26 4/4 3/27 3/23 3/20 3/20 3/17	S LB LB CB S S	Dallin Leavitt Eric Wilson Justin Hollins Corey Ballentine Rudy Ford Tarvarius Moore	Traded to the New York Jets           Re-signed           Re-signed           Re-signed           Re-signed           Signed           Signed
4/26 4/4 3/27 3/23 3/20 3/20 3/20 3/17 3/17	S LB LB CB S S LS	Dallin Leavitt Eric Wilson Justin Hollins Corey Ballentine Rudy Ford Tarvarius Moore Matt Orzech	Traded to the New York Jets           Re-signed           Re-signed           Re-signed           Re-signed           Signed           Signed           Signed
4/26 4/4 3/27 3/23 3/20 3/20 3/17 3/17 3/15	S LB LB CB S S LS TE	Dallin Leavitt Eric Wilson Justin Hollins Corey Ballentine Rudy Ford Tarvarius Moore Matt Orzech Tyler Davis	Traded to the New York Jets           Re-signed           Re-signed           Re-signed           Re-signed           Signed           Signed           Re-signed           Re-signed
4/26 4/4 3/27 3/23 3/20 3/20 3/17 3/17 3/15 3/15	S LB CB S S LS TE CB	Dallin Leavitt Eric Wilson Justin Hollins Corey Ballentine Rudy Ford Tarvarius Moore Matt Orzech Tyler Davis Keisean Nixon	Traded to the New York Jets           Re-signed           Re-signed           Re-signed           Re-signed           Signed           Signed           Re-signed           Re-signed
4/26 4/4 3/27 3/23 3/20 3/20 3/17 3/17 3/15 3/15 1/10	S LB CB S S LS TE CB TE	Dallin Leavitt Eric Wilson Justin Hollins Corey Ballentine Rudy Ford Tarvarius Moore Matt Orzech Tyler Davis Keisean Nixon Austin Allen	Traded to the New York Jets           Re-signed           Re-signed           Re-signed           Signed           Signed           Re-signed           Signed           Re-signed           Signed           Signed           Signed           Signed           Signed           Signed           Signed
4/26 4/4 3/27 3/23 3/20 3/20 3/17 3/17 3/15 3/15 1/10 1/10	S LB CB S S LS TE CB TE CB TE WR	Dallin Leavitt Eric Wilson Justin Hollins Corey Ballentine Rudy Ford Tarvarius Moore Matt Orzech Tyler Davis Keisean Nixon Austin Allen Jeff Cotton	Traded to the New York Jets           Re-signed           Re-signed           Re-signed           Re-signed           Signed           Signed           Re-signed           Signed
4/26 4/4 3/27 3/23 3/20 3/17 3/17 3/15 3/15 1/10 1/10 1/10	S LB LB CB S S LS TE CB TE CB TE WR T	Dallin Leavitt Eric Wilson Justin Hollins Corey Ballentine Rudy Ford Tarvarius Moore Matt Orzech Tyler Davis Keisean Nixon Austin Allen Jeff Cotton Jean Delance	Traded to the New York Jets           Re-signed           Re-signed           Re-signed           Re-signed           Signed           Signed           Re-signed           Re-signed           Signed           Signed           Signed           Signed           Signed           Signed           Signed           Signed           Signed
4/26 4/4 3/27 3/23 3/20 3/17 3/17 3/15 3/15 1/10 1/10 1/10 1/10	S LB CB S S LS TE CB TE WR T UR T QB	Dallin Leavitt Eric Wilson Justin Hollins Corey Ballentine Rudy Ford Tarvarius Moore Matt Orzech Tyler Davis Keisean Nixon Austin Allen Jean Delance Danny Etling	Traded to the New York Jets           Re-signed           Re-signed           Re-signed           Signed           Signed           Re-signed           Signed
4/26 4/4 3/27 3/23 3/20 3/20 3/17 3/17 3/15 3/15 3/15 1/10 1/10 1/10 1/10 1/10	S LB CB S S LS TE CB TE WR T UB CB	Dallin Leavitt Eric Wilson Justin Hollins Corey Ballentine Rudy Ford Tarvarius Moore Matt Orzech Yyler Davis Keisean Nixon Austin Allen Jean Delance Danny Etling Benjie Franklin	Traded to the New York Jets           Re-signed           Re-signed           Re-signed           Re-signed           Signed
4/26 4/4 3/27 3/23 3/20 3/17 3/17 3/15 3/15 3/15 1/10 1/10 1/10 1/10 1/10 1/10	S LB CB S S LS TE CB TE WR T UR T QB CB RB	Dallin Leavitt Eric Wilson Justin Hollins Corey Ballentine Rudy Ford Tarvarius Moore Matt Orzech Matt Orzech Keisean Nixon Austin Allen Jeff Cotton Jean Delance Danny Etling Benjie Franklin Tyler Goodson	Traded to the New York Jets           Re-signed           Re-signed           Re-signed           Signed
4/26 4/4 3/27 3/23 3/20 3/17 3/17 3/15 3/15 3/15 1/10 1/10 1/10 1/10 1/10 1/10	S LB LB CB S S S S S S S S CB TE WR T CB CB RB TE	Dallin Leavitt Eric Wilson Justin Hollins Corey Ballentine Rudy Ford Tarvarius Moore Matt Orzech Tyler Davis Keisean Nixon Austin Allen Jeft Cotton Jean Delance Danny Etting Benjie Franklin Tyler Goodson Nick Guggemos	Traded to the New York Jets           Re-signed           Re-signed           Re-signed           Re-signed           Signed
4/26 4/4 3/27 3/23 3/20 3/17 3/17 3/15 3/15 3/15 1/10 1/10 1/10 1/10 1/10 1/10 1/10 1	S LB LB CB S S LS TE CB TE CB TE QB CB RB TE LB	Dallin Leavİtt Eric Wilson Justin Hollins Corey Ballentine Rudy Ford Tarvarlus Moore Matt Orzech Tyler Davis Keisean Nixon Austin Allen Jean Delance Danny Etling Benjie Franklin Tyler Goodson Nick Guggemos La 'Darius Hamilton	Traded to the New York Jets           Re-signed           Re-signed           Re-signed           Re-signed           Signed
4/26 4/4 3/27 3/23 3/20 3/17 3/17 3/15 3/15 3/15 1/10 1/10 1/10 1/10 1/10 1/10 1/10 1	S LB LB CB S S LS TE CB TE WR T CB CB RB TE LB DL	Dallin Leavitt Eric Wilson Justin Hollins Corey Ballentine Rudy Ford Tarvarius Moore Matt Orzech Tyler Davis Keisean Nixon Austin Allen Jeff Cotton Jean Delance Danny Etling Benjie Franklin Tyler Goodson Nick Guggemos La'Darius Hamilton Chris Slayton	Traded to the New York Jets           Re-signed           Re-signed           Re-signed           Re-signed           Signed           Signed
4/26 4/4 3/27 3/23 3/20 3/17 3/17 3/15 3/15 3/15 1/10 1/10 1/10 1/10 1/10 1/10 1/10 1	S LB LB CB S S LS TE CB TE WR T QB CB RB TE LB DL CB	Dallin Leavitt Eric Wilson Justin Hollins Corey Ballentine Rudy Ford Tarvarius Moore Matt Orzech Tyler Davis Keisean Nixon Austin Allen Jean Delance Danny Etling Benjie Franklin Tyler Goodson Nick Guggemos La'Darius Hamilton Chris Slayton	Traded to the New York Jets           Re-signed           Re-signed           Re-signed           Re-signed           Signed           Signed
4/26 4/4 3/27 3/23 3/20 3/17 3/17 3/17 3/17 3/17 3/17 3/17 3/17	S LB LB CB S S LS TE CB TE WR T QB CB RB TE LB DL CB S	Dallin Leavitt Eric Wilson Justin Hollins Corey Ballentine Rudy Ford Tarvarius Moore Matt Orzech Tyler Davis Keisean Nixon Austin Allen Jean Delance Danny Etling Benjie Franklin Tyler Goodson Nick Guggemos La'Darius Hamiton Chris Slayton Kiondre Thomas	Traded to the New York Jets           Re-signed           Re-signed           Re-signed           Re-signed           Re-signed           Re-signed           Signed
4/26 4/4 3/27 3/23 3/20 3/17 3/17 3/15 3/15 3/15 1/10 1/10 1/10 1/10 1/10 1/10 1/10 1	S LB LB CB S S LS TE CB TE WR T QB CB RB TE LB DL CB	Dallin Leavitt Eric Wilson Justin Hollins Corey Ballentine Rudy Ford Tarvarius Moore Matt Orzech Tyler Davis Keisean Nixon Austin Allen Jean Delance Danny Etling Benjie Franklin Tyler Goodson Nick Guggemos La'Darius Hamilton Chris Slayton	Traded to the New York Jets           Re-signed           Re-signed           Re-signed           Re-signed           Signed           Signed

Allen, Austin - TE 1/10/23 Signed 8/29/23 Released 8/30/23 Signed to practice squad

Anderson, Zayne - S 8/31/23 Claimed off waivers from the Buffalo Bills

Ballentine, Corey - CB 3/20/23 Re-signed 8/29/23 Released 8/30/23 Signed to practice squad

Banks, Keshawn - LB 5/5/23 Signed 8/29/23 Released 8/30/23 Signed to practice squad

Bonds, Jadakis - WR 5/23/23 Signed 8/29/23 Released

Brooks, Karl - DL 5/5/23 Signed

Carlson, Anders - K 5/5/23 Signed

Carpenter, Tariq - LB 8/30/23 Released

Chrest, Cody - WR 7/26/23 Signed 8/29/23 Released

Clifford, Sean - QB 5/5/23 Signed

Coco, Jack - LS 5/8/23 Released

Cotton, Jeff - WR 1/10/23 Signed 7/26/23 Waived/injured

Cox Jr., Brenton - LB 5/5/23 Signed

Davis, Tyler - TE 3/15/23 Re-signed 8/21/23 Placed on injured reserve

Delance, Jean - T 1/10/23 Signed 8/29/23 Released

DuBose, Grant - WR 5/8/23 Signed 8/29/23 Released 8/30/23 Signed to practice squad

Empey, James - C 7/31/23 Signed 8/29/23 Released 8/30/23 Signed to practice squad 9/1/23 Released from practice squad Etling, Danny - QB 1/10/23 Signed 8/6/23 Released

Filiaga, Chuck - G 5/5/23 Signed 8/1/23 Released

Ford, Jonathan - DL 8/30/23 Released 9/1/23 Signed to practice squad

Ford, Rudy - S 3/20/23 Re-signed

Ford, Tyrell - CB 1/10/23 Signed 8/29/23 Released

Franklin, Benjie - CB 1/10/23 Signed 5/17/23 Released

Gaines, Innis - S 8/29/23 Released 8/30/23 Signed to practice squad 9/9/23 Elevated from the practice squad to the active roster for gameday

Garvin, Jonathan - LB 7/28/23 Released

Goodson, Tyler - RB 1/10/23 Signed 8/29/23 Waived/injured

Guggemos, Nick - TE 1/10/23 Signed 5/23/23 Released

Hamilton, Elijah - CB 8/22/23 Signed 8/29/23 Released

Hamilton, La'Darius - LB 1/10/23 Signed 8/2/23 Released

Hanson, Jake - C/G 8/22/23 Waived/injured

Hatcher, Broughton - LS 5/8/23 Signed 8/29/23 Waived/injured

Heath, Malik - WR 5/5/23 Signed

Hollins, Justin - LB 3/23/23 Re-signed

Hooper, William - CB 5/8/23 Signed 8/29/23 Released

Jean-Charles, Shemar - CB 8/29/23 Released

Johnson Jr., Anthony - S 5/5/23 Signed

Kraft, Tucker - TE 5/17/23 Signed Leavitt, Dallin - S 4/4/23 Re-signed

Lewan, Jason - DL 5/5/23 Signed 8/29/23 Released

Love, Jordan - QB 5/3/23 Signed contract extension

McCrary, Nate - RB 8/7/23 Signed 8/29/23 Released

McDonald, Camren - TE 5/5/23 Signed 8/1/23 Released

McGough, Alex - QB 7/19/23 Signed 8/29/23 Released 8/30/23 Signed to practice squad

Melton, Bo - WR 8/29/23 Released 8/30/23 Signed to practice squad

Miller, Dre - WR 8/1/23 Signed 8/29/23 Released

Moore, Tarvarius - S 3/17/23 Signed 8/29/23 Placed on injured reserve

Mosby, Arron - LB 8/3/23 Claimed off waivers from the Carolina Panthers 8/29/23 Released 8/30/23 Signed to practice souad

Moultrie, Antonio - DL 5/8/23 Signed 8/29/23 Released

Musgrave, Luke - TE 7/19/23 Signed

Nichols, Lew - RB 5/5/23 Signed 8/29/23 Waived/injured

Nixon, Keisean - CB 3/15/23 Re-signed

O'Donnell, Pat - P 8/28/23 Released

Odumegwu, Kenneth - LB 5/5/23 Allocated as part of the NFL International Player Pathway program 8/29/23 Released 8/30/23 Signed to practice squad

Orzech, Matt - LS 3/17/23 Signed 8/29/23 Released 8/31/23 Signed

### TRANSACTIONS BY PLAYER

Pearson, Henry - FB 5/5/23 Signed 8/29/23 Released 8/30/23 Signed to practice squad

Phillips Jr., Jimmy - LB 5/5/23 Signed 8/29/23 Released

Pierre, Marvin - LB 8/21/23 Signed 8/29/23 Released

Reed, Jayden - WR 7/20/23 Signed

Rodgers, Aaron - QB 4/26/23 Traded to the New York Jets

Sapp III, Benny - S 5/5/23 Signed 8/29/23 Released 8/20/23 Signed to proc

8/30/23 Signed to practice squad

#### Scaife, DJ - C

5/17/23 Claimed off waivers from the Miami Dolphins 7/19/23 Released

#### Schneider, Cole - C

8/2/23 Signed 8/29/23 Released

Sims, Ben - TE

8/31/23 Claimed off waivers from the Minnesota Vikings

#### Slayton, Chris - DL

1/10/23 Signed 8/29/23 Released

8/30/23 Signed to practice squad

#### Stokes, Eric - CB

8/29/23 Placed on reserve/physically unable to perform

#### Taylor, Patrick - RB

- 8/29/23 Released
- 8/30/23 Signed to practice squad
- 9/9/23 Elevated from the practice squad to the active roster for gameday

#### Telfort, Kadeem - T

- 5/5/23 Signed
- 8/29/23 Released
- 8/30/23 Signed to practice squad
- Tenuta, Luke T
- 8/31/23 Placed on injured reserve
- Thomas, Kiondre CB
- 1/10/23 Signed
- 8/29/23 Released
- 8/30/23 Signed to practice squad
- Valentine, Carrington CB
  - 5/5/23 Signed

Van Ness, Lukas - LB 6/27/23 Signed

Watts, Duece - WR 5/5/23 Signed 8/29/23 Released

Welch, Kristian - LB 8/31/23 Signed to practice squad

Whelan, Daniel - P 5/17/23 Signed

White, Parker - K 1/10/23 Signed 5/22/23 Released

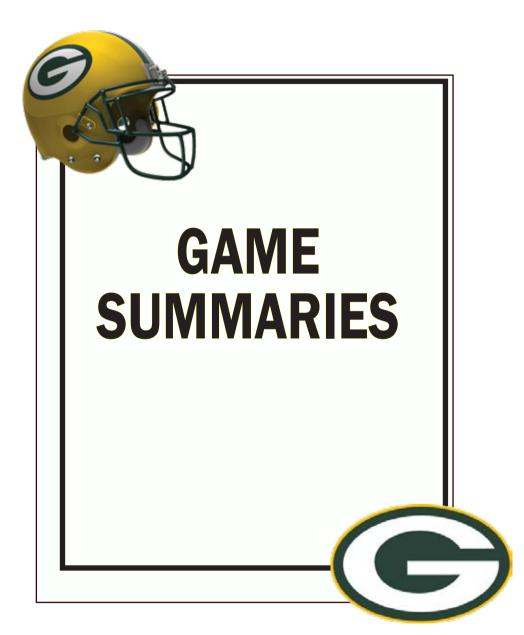
Wicks, Dontayvion - WR 5/5/23 Signed

Wiggins, James - S 1/10/23 Signed 5/15/23 Released

Wilson, Emanuel - RB 5/22/23 Signed

Wilson, Eric - LB 3/23/23 Re-signed

Wooden, Colby - DL 5/5/23 Signed



(	GAME SUMMARY	[LAST MATCH	UP]
	Green Bay Packers 3	VEEK 4 0, Atlanta Falcons 16 ⓒ Oct 5, 2020	30
			7 - 16
Green Bay Packers Atlanta Falcons S	tarters		3 — 30 s Starters
OFFENSE           WR         11         J. Jones           WR         18         C. Ridley           G         77         J. Carpenter           G         63         C. Lindstrom           C         51         A. Mack           T         70         J. Matthews           T         76         K. McGary           D8         2.1         T. Gurley II           FB         40         K. Smith	DEFENSE           DE         6         D. Fowler Jr.           DE         55         S. Means           DT         96         T. Davison           DT         97         G. Jarrett           LB         54         F. Oluokun           LB         3         M. Walker           CB         20         K. Sheffield           S         32         J. Hawkins           S         27         D. Kazee	BYPERSE           WR         86         M. Taylor           LT         69         D. Bakhtiari           LG         74         E. Jenkins           C         63         C. Linsley           RG         62         L. Patrick           RT         77         B. Turner           TE         85         R. Tonyan           WR         83         M. Valdes-Scantling           OB         12         A. Rodgers           RB         33         A. Jones           RB         30         J. Williams	DEFENSE           DE         94         D. Lowry           NT         95         T. Lancaster           DE         96         K. Keke           OLB         91         P. Smith           ILB         51         K. Barnes           ILB         44         T. Summers           OLB         55         Z. Smith           CB         23         J. Alexander           CB         20         K. King           S         31         A. Amos           S         26         D. Savage
TEAM QTR TIME	SCORING PLAY	G DRIVES	ATL GB
Packers         1         10:01           Falcons         2         07:38           Packers         2         02:28           Packers         2         02:28           Packers         3         07:10           Packers         3         07:20           Packers         3         05:18           Falcons         4         12:52           Packers         4         05:55	A.Jones 6 yd. pass from A.Rodgers (M Erry 23 yd. Field Goal (20-94, 10:36) R.Tonyan 19 yd. pass from A.Rodgers R.Tonyan 8 yd. pass from A.Rodgers (I T.Gurley 5 yd. run (Kick failed, wr) (8-6 R.Tonyan 21 yd. pass from A.Rodgers T.Gurley 3 yd. run (E.Fry kick) (13-75, M.Crosby 48 yd. Field Goal (10-45, 6:5	(kick failed, wl) (11-75, 5:10) M.Crosby kick) (7-50, 0:51) 7, 4:22) (M.Crosby kick) (4-51, 2:02) 7:26) 7)	3 7 3 13 3 20 9 27 16 27 16 30
ATLAN PASSING Matt Ryan TOTAL	TA FALCONS           ATT CP YDS SK/YD TD LG INT RTG           39 28 285 4/36 0 21 0 92.4           39 28 285 4/36 0 21 0 92.4		AY PACKERS ATT CP YDS SK/YD TD LG INT RTG 33 27 327 1/12 4 29 0 147.5 33 27 327 1/12 4 29 0 147.5
RUSHING Todd Gurley II Brian Hill Matt Ryan Ito Smith Russell Gage TOTAL	ATT         YDS         AVG         LG         TD           16         57         3.6         13         2           4         10         2.5         6         0           2         10         5.0         6         0           2         3         1.5         3         0           1         -2         -2.0         -2         0           25         78         3.1         13         2	RUSHING Aaron Jones Jamaal Williams Aaron Rodgers AJ Dillon Tim Boyle TOTAL	ATT         YDS         AVG         LG         TD           15         71         4.7         23         0           8         10         1.3         5         0           1         5         5.0         5         0           1         3         3.0         3         0           1         -1         -1.0         -1         0           26         88         3.4         23         0
RECEIVING Olamide Zaccheaus Hayden Hurst Julio Jones Christian Blake Ito Smith Russell Gage Brian Hil Todd Gurley II Keith Smith TUTAL	NO         YDS         AVG         LG         TD           8         86         10.8         16         0           4         51         12.8         19         0           3         47         15.7         21         0           3         24         8.0         19         0           2         22         11.0         13         0           2         13         6.5         9         0           1         6         6.0         6         0           1         4         4.0         4         0           28         285         10.2         21         0	RECEIVING Jamaal Williams Robert Tonyan Aaron Jones Marquez Valdes-Scantling Darrius Shepherd Malik Taylor Tyler Ervin TOTAL	NO         YDS         AVG         LG         TD           8         95         11.9         29         0           6         98         16.3         27         3           5         40         8.0         23         1           4         45         11.3         17         0           2         21         10.5         19         0           1         20         20.0         20         0           1         8         8         8         0           27         327         12.1         29         4
<b>TOP DEFENSE</b> Deion Jones Foyesade Oluokun Kendall Sheffield	TOT         SOLO         AST         SCK         YDS         INT           8         6         2         0.0         0.0         0           8         5         3         0.0         0.0         0           6         6         0         0.0         0.0         0	<b>TOP DEFENSE</b> Za'Darius Smith Ty Summers Raven Greene	TOT         SOLO         AST         SCK         YDS         INT           8         6         2         3.0         25.0         0           7         6         1         0.0         0.0         0           7         4         3         1.0         11.0         0
FIELD GOALS Elliott Fry TOTAL	FGM/FGA PERCENT RESULTS 1-1 100.0 (23) 1-1 100.0	FIELD GOALS Mason Crosby TOTAL	FGM/FGA PERCENT RESULTS 1-1 100.0 (48) 1-1 100.0
	Team Statistics	Falcons Packers	
	First Downs 3rd-Down Eff. (Made/Att/Pct) 4th-Down Eff. (Made/Att/Pct) Total Net Yards Total Pays Yards Per Play Rushes/Net Yards Net Passisnig Pass Attempts/Completions Had Intercepted Sacked/Yards Lost Punts/Average Penalites/Yards FumbleSLost Possession Time	24 2 3/12/25% 6/11/557 2/4/50% 1/2/50% 327 40 328 66 4.8 6. 25/78 206 249 31 39/28 332 0 4/36 1// 3/40.7 2400 3/23 3/33 0/0 0/0	6 6 3 0 7 8 5 7 0 2 5 5 0 0

AME CUMMADY TI ACT MATCHUDI

\_

### **GAME SUMMARIES**



WEEK 1 Green Bay Packers 38, Chicago Bears 20 62,456 🧲 Soldier Field 🧲 Sep 10, 2023



14

8

14

Green Bay Packers 7 3 Chicago Bears . 3 3 **Chicago Bears Starters Green Bay Packers Starters** 

		go boaro		-							
OFFEN	SE		DEFE	NSE		OFFEI	ISE		DEFENS	E	
WR	10	C. Claypool	DE	91	Y. Ngakoue	WR	18	M. Heath	NT	93	T. Slaton
WR	11	D. Mooney	DL	99	G. Dexter Sr.	WR	11	J. Reed	DE	97	K. Clark
WR	2	D. Moore	DL	97	A. Billings	LT	69	D. Bakhtiari	OLB	91	P. Smith
LT	70	B. Jones	DL	93	J. Jones	LG	74	E. Jenkins	ILB	59	D. Campbell
LG	65	C. Whitehair	DL	95	D. Walker	C	71	J. Myers	ILB	7	Q. Walker
C	62	L. Patrick	LB	53	T. Edwards	RG	76	J. Runyan	OLB	55	K. Enagbare
RG	64	N. Davis	LB	49	T. Edmunds	RT	50	Z. Tom	CB	23	J. Alexander
RT	58	D. Wright	CB	33	J. Johnson	TE	88	L. Musgrave	CB	25	K. Nixon
TE	85	C. Kmet	CB	29	T. Stevenson	TE	81	J. Deguara	CB	29	R. Douglas
QB	1	J. Fields	S	4	E. Jackson	QB	10	J. Love	S	26	D. Savage
RB	24	K. Herbert	S	9	J. Brisker	RB	33	A. Jones	S	20	R. Ford

OFFICIALS: Referee: Craig Wrolstad (4), Umpire: Staven Woods (54), Down Judge: Jim Mello (48), Line Judge: Tripp Sutter (37), Field Judge: Jeff Shears (60), Side Judge: Frank Steratore (132), Back Judge: Grantis Bell (27), Replay Official: Kevin Stine, Replay Assistant: Gavin Andreson

#### SCODING DDIVES

							<u>SC(</u>	DRIN	IG DRIVES							
TEAM	QTR	TIME	SCORIN											GE	1	CHI
Packers	1	06:08							:k) (11-40, 5:23)					7		0
Bears	1	02:04		s 47 yd.										7		3
Bears	2	09:00		s 29 yd.										7		6
Packers	2	00:00		on 52 yd.										10		6
Packers	3	10:19						75, 4:41						17		6
Packers	3	06:26	A.Jones	35 yd. p	ass fro	m J.Lo	ove (A.C	arlson ki	ck) (4-42, 1:39)					24		6
Bears	3	00:59	D.Moon	ey 20 yd	. pass t	rom J.	Fields (	K.Herber	t run) (6-65, 2:23)					24		14
Packers	4	13:30	R.Doub	s 4 yd. pa	ass froi	n J.Lo	ve (A.C	arlson kio	ck) (5-61, 2:29)					31		14
Packers	4	12:36	Q.Walke	er 37 yd.	interce	ption n	eturn ( <i>l</i>	A.Carlson	kick)					38		14
Bears	4	02:54	R.Johns	son 2 yd.	run (p	ass fail	ed) (14	-69, 3:24	)					38		20
	GRI	EEN E	BAY F		KER	S				CHICAG	i Oi	BEAF	RS			
PASSING			ATT CI	P YDS	SK/YD	TD L	.G INT	RTG	PASSING		ATT C	P YDS	SK/YD TI	) LG I	NT	RTG
Jordan Love			27 1	5 245	1/8	3 5	51 0	123.2	Justin Fields		37 2	4 216	4/27	1 23	1	78.2
TOTAL			27 1	5 245	1/8	35	51 0	123.2	TOTAL		37 2	4 216	4/27	1 23	1 3	78.2
RUSHING			ATT	УП	10	AVG	LG	TD	RUSHING		AT	T YD:	S AVI	6 L(		TD
Aaron Jones			g		11	4.6	9	1	Justin Fields			9 5				0
Patrick Tavlor			5		22	4.0	10	0	Khalil Herbert			9 D			-	0
AJ Dillon			13		19	4.4	7	0	Roschon Johnson			9 2 5 2				1
Jordan Love			3		2	4.0	9	0	D'Onta Foreman			o 2 5 1				0
Sean Clifford			1		0	4.0	9	0	Cole Kmet				o 3 D 0.0		5	0
Javden Reed			1		-2	-2.0	-2	0	TOTAL		2					1
			32		-2	-2.0 2.9	-2	1	TUTAL		2	9 12	2 4.	2 1	2	
TOTAL			32		12	2.9	10	1								
RECEIVING			NO	YD		AVG	LG	TD	RECEIVING		NO					TD
Romeo Doubs			4	2	6	6.5	13	2	Roschon Johnson		6		5.5	1 8	3	0
Luke Musgrave			3	5	0	16.7	37	0	Cole Kmet		5	44	8.8	15	5	0
Aaron Jones			2	8	6	43.0	51	1	Darnell Mooney		4	53	3 13.3	23	3	1
Jayden Reed			2	4	8	24.0	30	0	Khalil Herbert		3	37	12.3	19	9	0
Samori Toure			2	1	8	9.0	16	0	DJ Moore		2	25	5 12.5	i 14	1	0
AJ Dillon			2	1	7	8.5	12	0	Tyler Scott		2	14	1 7.0	) 9	9	0
TOTAL			15	24	5	16.3	51	3	D'Onta Foreman		2	8	3 4.0	) 8	5	0
									TOTAL		24	216	6 9.0	23	3	1
TOP DEFENSE			тот	SOLO	AST	SCK	YD	S INT	TOP DEFENSE		тот	SOLO	AST S	СК ҮІ	ns	INT
Darnell Savage			10	5	5	0.0			T.J. Edwards		14	6			0.0	0
Rasul Douglas			8	6	2	0.0			Tremaine Edmunds		8	7			0.0	c
Keisean Nixon			7	6	1	0.0			Jaquan Brisker		7	3			).0	0
			501	A/ECA	DCC	CENT	D				FC		DEDCE		RESL	и те
			rui				ĸ				ги				47G.	
								52G							4/U,	296
TUTAL				1-1		100.0			TUTAL			2-2	100	.0		
FIELD GOALS Anders Carlson TOTAL			FGI	M/FGA 1-1 1-1		CENT 100.0 100.0	R	ESULTS 52G	FIELD GOALS Cairo Santos TOTAL		FG	M/FGA 2-2 2-2	PERCEI 100 100	.0		

CHICAGO -- Jordan Love thew for three touchdowns to lead the Green Bay ChicAdo — Jordan Love inew in three touchowns to lead the offeen bay Packers to a 30ar Love inew in three touchowns to lead the offeen bay Sunday, Love completed 15 of 27 passes for 245 yards and posted a 123.2 rating. Aaron Jones set up a TD on the opening drive of the third when he took a screen from Love and turned it into a 51-yard gain to the 7. Jones ran It in from the 1. The Packers' Jayden Reed returned a punt 35 yards to the Chicago 42, leading to another score. Love hit Jones on a slant for a 35-yard TD, making it 24-6. The Bears pulled within 10 with about a minute left in the third when Darnell Mooney caught a 20-yard TD pass from Justin Fields and Khalil Herbert converted the two-point run. But the Packers quickly quieted the crowd with a 61-yard touchdown drive. Love found a wide-open Luke Musgrave for a 37-yard pass to the 4 after fumbling the snap and threw a TD to Doubs on the next play, making it 31-14 with 13:30 remaining. Quay Walker returned an interception 37 yards for a TD, and the Packers won for the 13th time in 14 games at Soldier Field.

Team Statistics	Packers	Bears
First Downs	15	22
3rd-Down Eff. (Made/Att/Pct)	9/16/56%	3/13/23%
4th-Down Eff. (Made/Att/Pct)	1/2/50%	1/2/50%
Total Net Yards	329	311
Total Plays	60	70
Yards Per Play	5.5	4.4
Rushes/Net Yards	32/92	29/122
Net Passing	237	189
Pass Attempts/Completions	27/15	37/24
Had Intercepted	0	1
Sacked/Yards Lost	1/8	4/27
Punts/Average	5/49.8	4/53.0
Penalties/Yards	9/90	7/61
Fumbles/Lost	2/0	1/1
Possession Time	29:17	30:43

### National Football League Game Summary

NFL Copyright © 2023 by The National Football League. All rights reserved. This summary and play-by-play is for the express purpose of assisting media in their coverage of the game; any other use of this material is prohibited without the written permission of the National Football League.

	y, 9/10/2023	5			Green Bay Packe at Soldier F	e <b>rs at Chica</b> ield, Chicago, Il		Bears			Star	t Time: 3:26	PM CDT
					Game Da	y Weather —							
Game Weath Open Stadiu								Temp:	75° F (23.	9° C) Humi	dity:	53%, Wind: \	N 7 mph
					Off	ficials ———							
	feree: Wrols					ods, Steven (54)	)			udge: Melle			
	udge: Sutte				Field Judge: She				Side J	udge: Ster	atore	, Frank (132)	
Back J	udge: Bell,	Grantis	; (27)		Replay Official: Stin								
					Liı	neups							
	Offense	Gr	een Bay Packers		Defense			Offense	Chicago	Bears		Defense	
WD 1	8 M.Heath		NT	02	T.Slaton	WR	2	D.Moore		DE	01	Y.Ngakoue	
	1 J.Reed				K.Clark	WR		D.Moonev		DL		G.Dexter	
	9 D.Bakhtia	ri	OLB		P.Smith	LT		B.Jones		DL		A.Billings	
	4 E.Jenkins				D.Campbell	LG		C.Whitehair		DT		Ju Jones	
	1 J.Myers		ILB		Q Walker	C		L.Patrick		DL		D.Walker	
	6 J.Runyan		OLB		K.Enagbare	RG		N.Davis		LB		T.Edwards	
	0 Z.Tom				J.Alexander	RT		D.Wright		LB		T.Edmunds	
	8 L.Musgrav	e			K.Nixon	TE		C.Kmet		DB		J.Johnson	
	1 J.Deguara				R.Douglas	QB		J Fields		DB		T Stevenson	
	0 J.Love		S		D.Savage	RB		K.Herbert		S		E.Jackson	
-	3 A.Jones				R.Ford	WR		C.Claypool		S		J.Brisker	
			Substitutions —						– Substit	utions —			
I.Gaines, LS	42 M Orzech	Dillon, n, LB 4	S 34 J Owens, CB 5 Er Wilson, LB 47	37 C J.Ho	llins, LB 52 R Gary, LB	18 R.Tonyar R.Johnson, I	n, RB DB 3	20 T.Homer, 1 Ja.Jones, D	RB 21 D F B 32 T Sm	Foreman, D ith, FB 35 k	B 22 ( Blas	E.Hicks, RB 2 singame, DB 3	3 9
I Gaines, LŚ 58 I McDuffi S Toure, TE	42 M Orzech e, T 63 R Wa 85 T Kraft, V	Dillon, 1, LB 4 alker, 0 VR 87	S 34 J.Owens, CB 5 Er.Wilson, LB 47 6/T 70 R.Newman, R.Doubs, TE 89 B.S - 96 C.Wooden	37 C J.Ho T 73	Valentine, S 38 Ilins, LB 52 R Gary, LB	18 R. Tonyar R. Johnson, I J. Blackwell,	n, RB DB 3 LB 4 eney,	20 T. Homer, 1 Ja Jones, DI 3 D. Gates, LB OL 75 L. Borc	RB 21 D F B 32 T Sm 44 N Sew m, TE 84	Foreman, D ith, FB 35 k rell, LS 48 P M.Lewis, DI	B 22 ( Blas ( Scal	E-Hicks, RB 2	3 9 Inborn,
I Gaines, LS 58 I McDuffi S Toure, TE	42 M Orzech e, T 63 R Wa 85 T Kraft, V	Dillon, 1, LB 4 alker, 0 VR 87	S 34 J Owens, CB 5 Er Wilson, LB 47 5/T 70 R Newman, R Doubs, TE 89 B S	37 C J.Ho T 73	Valentine, S 38 Ilins, LB 52 R Gary, LB Y Nijman, WR 83	18 R.Tonyar R.Johnson, I J.Blackwell, OL 67 D.Fee R.Green, DL	n, RB DB 3 LB 4 mey, 96 2	20 T. Homer, 1 Ja. Jones, Dl 3 D. Gates, LB OL 75 L. Borc 2. Pickens	RB 21 D F B 32 T Sm 44 N Sew m, TE 84 – <b>Did No</b>	Foreman, D ith, FB 35 k rell, LS 48 P M.Lewis, DI	B 22 ( Blas ( Scal	E Hicks, RB 2 singame, DB 3 es, LB 57 J Sa	3 9 Inborn,
I Gaines, LS 58 I McDuffi S Toure, TE	42 M Orzech e, T 63 R Wa 85 T Kraft, V	Dillon, 1, LB 4 alker, 0 VR 87	S 34 J.Owens, CB 5 Er.Wilson, LB 47 6/T 70 R.Newman, R.Doubs, TE 89 B.S - 96 C.Wooden Did Not Play —	37 C J.Ho T 73	Valentine, S 38 Ilins, LB 52 R Gary, LB Y Nijman, WR 83	18 R.Tonyar R.Johnson, I J.Blackwell, OL 67 D.Fee R.Green, DL	n, RB DB 3 LB 4 mey, 96 2	20 T. Homer, 1 Ja Jones, DI 3 D. Gates, LB OL 75 L. Borc	RB 21 D F B 32 T Sm 44 N Sew m, TE 84 – <b>Did No</b> arter	Foreman, D ith, FB 35 k rell, LS 48 P M.Lewis, DI <b>t Play</b> —	B 22 ( Blas ( Scal	E Hicks, RB 2 singame, DB 3 es, LB 57 J Sa	3 9 Inborn,
I.Gaines, LS 58 I.McDuffie S.Toure, TE 94 K.Brooks, WR 9 C.Wate	42 M Orzech e, T 63 R Wa 85 T Kraft, V DL 95 D Wy son, RB 31 E	Dillon, h, LB 4 alker, C VR 87 vatt, Di vatt, Di	S 34 J.Owens, CB 5 Er.Wilson, LB 47 7/ 70 R.Newman, R.Doubs, TE 89 B.S - 96 C.Wooden Did Not Play — Not Active — con, S 36 A.Johnsor	37 C J.Ho T 73 Sims,	Valentine, S 38 Ilins, LB 52 R Gary, LB Y Nijman, WR 83	18 R. Tonyar R. Johnson, I J. Blackwell, OL 67 D. Fee R.Green, DL QB 14 N.Pet	n, RB DB 3 LB 4 eney, 96 2 erma	20 T. Homer, 1 1 Ja. Jones, DI 3 D. Gates, LB OL 75 L. Borc 2. Pickens an, OL 69 J. Ca 3QB 17 T. Bag	RB 21 D F B 32 T Sm 44 N Sew m, TE 84 – <b>Did No</b> arter – <b>Not A</b> ent, WR 1	Foreman, D ith, FB 35 k rell, LS 48 P M.Lewis, DI <b>t Play</b> — <b>ctive</b> —	B 22 (.Blas (.Scal	E Hicks, RB 2 singame, DB 3 es, LB 57 J Sa	3 9 inborn, 0L 94
I.Gaines, LS 58 I.McDuffie S.Toure, TE 94 K.Brooks, WR 9 C.Wate	42 M Orzech e, T 63 R Wa 85 T Kraft, V DL 95 D Wy son, RB 31 E	Dillon, h, LB 4 alker, C VR 87 vatt, Di vatt, Di	S 34 J.Owens, CB 5 Er.Wilson, LB 47 7/ 70 R.Newman, R.Doubs, TE 89 B.S - 96 C.Wooden Did Not Play — Not Active — con, S 36 A.Johnsor	37 C J.Ho T 73 Sims,	:Valentine, S 38 llins, LB 52 R.Gary, LB Y.Nijman, WR 83 , LB 90 L.Van Ness, DL 39 Z.Anderson, LB 57	18 R.Tonyar R.Johnson, I J.Blackwell, OL 67 D.Fee R.Green, DL QB 14 N.Pet WR 12 V.Jor 52 K.Kareen	n, RB OB 3 LB 4 eney, 96 2 erma	20 T. Homer, 1 Ja Jones, DI 3 D. Gates, LB OCL 75 L. Borc 2 Pickens an, OL 69 J. Ca 3QB 17 T. Bag 88 S. Carlson	RB 21 D F B 32 T Sm 44 N Sew m, TE 84 – <b>Did No</b> arter – <b>Not A</b> ent, WR 1	Foreman, D ith, FB 35 k rell, LS 48 P M.Lewis, DI <b>t Play</b> — <b>ctive</b> —	B 22 (.Blas (.Scal	E Hicks, RB 2 singame, DB 3 es, LB 57 J Sa D.Robinson, D	3 9 inborn, 0L 94
I.Gaines, LŚ 58 I.McDuffi S.Toure, TE 94 K.Brooks, 94 K.Brooks, WR 9 C.Wats B.Cox, T 72 (	42 M Orzech e, T 63 R Wa 85 T Kraft, V DL 95 D Wy son, RB 31 E	Dillon, h, LB 4 alker, C VR 87 vatt, Di vatt, Di	S 34 J.Owens, CB 5 Er.Wilson, LB 47 7/ 70 R.Newman, R.Doubs, TE 89 B.S - 96 C.Wooden Did Not Play — Not Active — con, S 36 A.Johnsor	37 C J.Ho T 73 Sims,	.Valentine, S 38 Ilins, LB 52 R.Gary, LB Y.Nijman, WR 83 , LB 90 L.Van Ness, DL	18 R.Tonyar R.Johnson, I J.Blackwell, OL 67 D.Fee R.Green, DL QB 14 N.Pet WR 12 V.Jor 52 K.Kareen	n, RB OB 3 LB 4 eney, 96 2 erma	20 T. Homer, 1 Ja Jones, DI 3 D. Gates, LB OCL 75 L. Borc 2 Pickens an, OL 69 J. Ca 3QB 17 T. Bag 88 S. Carlson	RB 21 D F B 32 T Sm 44 N Sew m, TE 84 – <b>Did No</b> arter – <b>Not A</b> ent, WR 1	Foreman, D ith, FB 35 k rell, LS 48 P M.Lewis, DI <b>t Play</b> — <b>ctive</b> —	B 22 (.Blas (.Scal	E Hicks, RB 2 singame, DB 3 es, LB 57 J Sa D.Robinson, D	3 9 inborn, 0L 94
I.Gaines, LŚ 58 I.McDuffi S.Toure, TE 94 K.Brooks, 94 K.Brooks, WR 9 C.Wats B.Cox, T 72 (	42 M Orzech e, T 63 R Wa 85 T Kraft, V DL 95 D Wy son, RB 31 E	Dillon, h, LB 4 alker, C VR 87 vatt, Di vatt, Di	S 34 J.Owens, CB 5F. Wilson, LB 47. 5/T 70 R.Newman, R.Doubs, TE 89 B.S. 96 C.Wooden Did Not Play — Not Active — xon, S 36 A.Johnsor yan	37 C J.Ho T 73 Sims,	:Valentine, S 38 llins, LB 52 R.Gary, LB Y.Nijman, WR 83 , LB 90 L.Van Ness, DL 39 Z.Anderson, LB 57	18 R.Tonyar R.Johnson, I J.Blackwell, OL 67 D.Fee R.Green, DL QB 14 N.Pet WR 12 V.Jor 52 K.Kareen wade ( ) & miss	n, RB OB 3 LB 4 eney, 96 2 erma	20 T. Homer, 1 Ja Jones, DI 3 D. Gates, LB OCL 75 L. Borc 2 Pickens an, OL 69 J. Ca 3QB 17 T. Bag 88 S. Carlson	RB 21 D F B 32 T Sm 44 N Sew m, TE 84 – <b>Did No</b> arter – <b>Not A</b> ent, WR 1	Foreman, D ith, FB 35 k rell, LS 48 P M.Lewis, Dl t Play	B 22 (.Blas (.Scal	E Hicks, RB 2 singame, DB 3 es, LB 57 J Sa D.Robinson, D	3 9 inborn, )L 94 on, DL
I.Gaines, LS 58 I.McDuffi S.Toure, TE 94 K.Brooks, WR 9 C.Wats B.Cox, T 72 ( A.Carlson	42 M.Orzech e, T 63 R.Wa 85 T.Kraft, W DL 95 D.Wy son, RB 31 E C.Jones, G 7	Dillon, a, LB 4 alker, C VR 87 vatt, Dl m.Wils 5 S.Rh	S 34 J.Owens, CB 5F. Wilson, LB 47. 5/T 70 R.Newman, R.Doubs, TE 89 B.S. 96 C.Wooden Did Not Play — Not Active — xon, S 36 A.Johnsor yan	37 C J.Ho T 73 Sims,	:Valentine, S 38 llins, LB 52 R.Gary, LB Y.Nijman, WR 83 , LB 90 L.Van Ness, DL 39 Z.Anderson, LB 57	18 R.Tonyar R.Johnson, I J.Blackwell, OL 67 D.Fee R.Green, DL QB 14 N.Pet WR 12 V.Jor 52 K.Kareen wade () & miss C.Santos	n, RB OB 3 LB 4 eney, 96 2 erma	20 T.Homer, 1 Ja.Jones, DI 3 D.Gates, LB OL 75 L.Borc 7.Pickens an, OL 69 J.Ca 3QB 17 T.Bag 88 S.Carlson	RB 21 D.F B 32 T.Sm 44 N.Sew m, TE 84 – <b>Did No</b> arter – <b>Not A</b> ent, WR 1	Foreman, D ith, FB 35 k rell, LS 48 P M.Lewis, Dl t Play	B 22 (.Blas (.Scal	E.Hicks, RB 2 singame, DB 3 es, LB 57 J.Sz D.Robinson, D D.Robinson, D D.Robinson, D	3 9 inborn, 0L 94
I.Gaines, LS 58 I.McDuffi S.Toure, TE 94 K.Brooks,	42 M,Orzect e, T 63 R,Wa 85 T,Kraft, V DL 95 D,Wy son, RB 31 E C,Jones, G 7 Gree	Dillon, a, LB 4 alker, C VR 87 vatt, Dl m.Wils 5 S.Rh	S 34 J.Owens, CB 5r.Wilson, LB 47 5/T 70 R.Newman, R.Doubs, TE 89 B.S. 96 C.Wooden <b>Did Not Play</b> <b>Not Active</b> on, S 36 A.Johnsor yan (52) Packers	37 C J.Ho T 73 Sims,	:Valentine, S 38 llins, LB 52 R.Gary, LB Y.Nijman, WR 83 , LB 90 L.Van Ness, DL 39 Z.Anderson, LB 57 Field Goals (m	18 R.Tonyar R.Johnson, I J.Blackwell, OL 67 D.Fee R.Green, DL WR 12 V.Jor 52 K.Kareen wR 12 V.Jor 52 K.Kareen ade () & miss C.Santos 1 7 3	n, RB OB 3 LB 4 eney, 96 2 erma	20 T. Homer, 1 Ja. Jones, DI 3 D. Gates, LB OL 75 L. Borc 7. Pickens an, OL 69 J.Ca 3QB 17 T. Bag 88 S.Carlson 2	RB 21 D.F B 32 T.Sm 44 N.Sew m, TE 84 - <b>Did No</b> arter - <b>Not A</b> ent, WR 1 - <b>3</b>	-oreman, D lith, FB 35 k leell, LS 48 P k.Lewis, Dl t Play	B 22 (.Blas (.Scal	E.Hicks, RB 2 singame, DB 3 es, LB 57 J.Sz D.Robinson, D D.Robinson, D D.B 26 Q.Johns OT	3 9 nborn, 0L 94 on, DL Total
I.Gaines, LŚ 58 I.McDuffik 58 I.McDuffik 94 K.Brooks, 94 K.Brooks, WR 9 C.Wate B.Cox, T 72 I A.Carlson VISITOR: HOME:	42 M.Orzech e, T 63 R.Wa 85 T.Kraft, V. DL 95 D.Wy son, RB 31 E C.Jones, G 7 Greet Chica	Dillon, , LB 4: Alker, C VR 87 vatt, DI m.Wils 5 S.Rh Bay F go Bea	S 34 J.Owens, CB 5 Er. Wilson, LB 47 5/7 70 R.Newman, R.Doubs, TE 89 B.S. 96 C.Wooden • Did Not Play — • Not Active — • Not Active — • on, S 36 A.Johnsor yan (52) • Packers ars	37 C J.Ho T 73 Sims,	:Valentine, S 38 Illins, LB 52 R.Gary, LB 7.Nijman, WR 83 , LB 90 L.Van Ness, DL 39 Z.Anderson, LB 57 Field Goals (m	18 R.Tonyar R.Johnson, I J.Blackwell, OL 67 D.Fee R.Green, DL WR 12 V.Jor 52 K.Kareen wR 12 V.Jor 52 K.Kareen <b>uade () &amp; misss</b> C.Santos <b>1</b> 7 3 ing Plays	n, RB OB 3 LB 4 eney, 96 2 erma	20 T. Homer, 1 Ja. Jones, DI 3 D. Gates, LB OL 75 L. Borc 7. Pickens an, OL 69 J. Ca 308 17 T. Bag 88 S. Carlson 2 2 3	RB 21 D.F B 32 T.Sm 44 N.Sew m, TE 84 - Did No arter - Not A ent, WR 1 - 3 14	-oreman, D ith, FB 35 k M.Lewis, DI t Play — ctive — 9 E.St. Brov (47) (29) 4 14	B 22 (.Blas (.Scal	E.Hicks, R8 2 Imgame, DB 3 es, LB 57 J.Sc D.Robinson, D D.Robinson, D DB 26 Q.Johns DB 26 Q.Johns O T 0 0	3 9 inborn, 0L 94 on, DL Total 38 20
I.Gaines, LŚ 58 I.McDuffik 58 I.McDuffik 94 K.Brooks, 94 K.Brooks, WR 9 C.Wate B.Cox, T 72 G A.Carlson VISITOR: HOME: Feam	42 M.Orzech e, T 63 R.Wa 85 T.Kraft, V. DL 95 D.Wy son, RB 31 E C.Jones, G 7 Green Chica	Dillon, ,, LB 4, Aller, C VR 87 vatt, Dl m.Wils 5 S.Rh	S 34 J.Owens, CB 5 Er.Wilson, LB 47 5/T 70 R.Newman, R.Doubs, TE 89 B.S. 96 C.Wooden • <b>Did Not Play</b> — • <b>Not Active</b> — • <b>not Active</b> — • <b>not Active</b> — • <b>tot Active</b> (52) • <b>Constant State</b> • <b>Constant State • <b>Constant State</b> • <b>Constant State</b> • <b>Cons</b></b>	37 C J.Ho T 73 Sims, n, S	:Valentine, S 38 Illins, LB 52 R.Gary, LB 7. Nijman, WR 83 , LB 90 L.Van Ness, DL 39 Z.Anderson, LB 57 Field Goals (m Score ctra Point) (Drive Info	18 R.Tonyar R.Johnson, I J.Blackwell, OL 67 D.Fee R.Green, DL WR 12 V.Jor 52 K.Kareen WR 12 V.Jor 52 K.Kareen C.Santos 1 7 3 ing Plays o)	n, RB DB 3 LB 4 eney, 96 2 eerma nes, 1 eed) -	20 T. Homer, 1 Ja. Jones, DI 3 D. Gates, LB OL 75 L. Borc 7. Pickens an, OL 69 J. Ca 308 17 T. Bag 88 S. Carlson 2 2 3	RB 21 D.F B 32 T.Sm 44 N.Sew m, TE 84 - Did No arter - Not A ent, WR 1 - 3 14	-oreman, D ith, FB 35 k M.Lewis, DI t Play — ctive — 9 E.St. Brov (47) (29) 4 14	B 22 (.Blas (.Scal	E.Hicks, R8 2 Imgame, DB 3 es, LB 57 J.Sc D.Robinson, D DB 26 Q.Johns DB 26 Q.Johns OT 0 0 0	3 9 inborn, 0L 94 on, DL Total 38 20 Home
I.Gaines, LŚ 58 I.McDuffik S.Toure, TE 94 K.Brooks, WR 9 C.Wate B.Cox, T 72 f A.Carlson VISITOR: HOME: Feam Packers	42 M.Orzech e, T 63 R.Wa 85 T.Kraft, V. DL 95 D.Wy son, RB 31 E C.Jones, G 7 Greet Chica Qtr 1	Dillon, ,, LB 4, Alaker, C VR 87 vatt, DI m.Wils 5 S.Rh go Bea Time 6:08	S 34 J.Owens, CB 5F. Wilson, LB 47. 5/T 70 R.Newman, R.Doubs, TE 89 B.S. 96 C.Wooden Did Not Play — Not Active — toon, S 36 A.Johnsor yan (52) Packers ars Play Description R.Doubs 8 yd, pas	37 C J.Ho T 73 Bims, n, S	:Valentine, S 38 IIIIs, LB 52 R.Gary, LB Y.Nijman, WR 83 , LB 90 L.Van Ness, DL 39 Z.Anderson, LB 57 Field Goals (m Scori ctra Point) (Drive Inform J.Love (A.Carlson kic	18 R.Tonyar R.Johnson, I J.Blackwell, OL 67 D.Fee R.Green, DL WR 12 V.Jor 52 K.Kareen WR 12 V.Jor 52 K.Kareen C.Santos 1 7 3 ing Plays o)	n, RB DB 3 LB 4 eney, 96 2 eerma nes, 1 eed) -	20 T. Homer, 1 Ja. Jones, DI 3 D. Gates, LB OL 75 L. Borc 7. Pickens an, OL 69 J. Ca 308 17 T. Bag 88 S. Carlson 2 2 3	RB 21 D.F B 32 T.Sm 44 N.Sew m, TE 84 - Did No arter - Not A ent, WR 1 - 3 14	-oreman, D ith, FB 35 k M.Lewis, DI t Play — ctive — 9 E.St. Brov (47) (29) 4 14	B 22 (.Blas (.Scal	E.Hicks, R8 2 imgame, DB 3 es, LB 57 J.Sc D.Robinson, E D.Robinson, E 08 26 Q.Johns 08 26 Q.Johns 0 0 0 Visitor 7	3 9 Inborn, JL 94 on, DL <b>Total</b> 38 20 <b>Hom</b>
I.Gaines, LŚ 58 I.McDuffi 58 I.McDuffi 94 K.Brooks, 94 K.Brooks, WR 9 C.Watt B.Cox, T 72 I A.Carlson VISITOR: HOME: Feam Packers Bears	42 M.Orzech e, T 63 R.Wa 85 T.Kraft, V. , DL 95 D.Wy son, RB 31 E C.Jones, G 7 Greet Chica Qtr 1 1	Dillon, 1, LB 4: Ilker, C WR 87 vatt, DI m.Wils 5 S.Rh go Bea Time 6:08 2:04	S 34 J.Owens, CB 5Er. Wilson, LB 47. 5/T 70 R.Newman, R.Doubs, TE 89 B.S. 96 C.Wooden Did Not Play — Not Active — ton, S 36 A.Johnsor yan (52) Packers ars Play Description R.Doubs 8 yd, pas C.Santos 47 yd, Fi	37 C J.Ho T 73 55ims, n, S 	:Valentine, S 38 Ilins, LB 52 R.Gary, LB Y.Nijman, WR 83 , LB 90 L.Van Ness, DL 39 Z.Anderson, LB 57 	18 R.Tonyar R.Johnson, I J.Blackwell, OL 67 D.Fee R.Green, DL WR 12 V.Jor 52 K.Kareen WR 12 V.Jor 52 K.Kareen C.Santos 1 7 3 ing Plays o)	n, RB DB 3 LB 4 eney, 96 2 eerma nes, 1 eed) -	20 T. Homer, 1 Ja. Jones, DI 3 D. Gates, LB OL 75 L. Borc 7. Pickens an, OL 69 J. Ca 308 17 T. Bag 88 S. Carlson 2 2 3	RB 21 D.F B 32 T.Sm 44 N.Sew m, TE 84 - Did No arter - Not A ent, WR 1 - 3 14	-oreman, D ith, FB 35 k M.Lewis, DI t Play — ctive — 9 E.St. Brov (47) (29) 4 14	B 22 (.Blas (.Scal	E.Hicks, R8 2 ingame, D8 3 es, LB 57 J.Sc D.Robinson, D D.Robinson, D D.B 26 Q.Johns DB 26 Q.Johns O T O O Visitor 7 7 7	3 9 9 01 94 on, DL <b>Total</b> 38 20 <b>Hom</b>
I.Gaines, LŚ 58 I.McDuffik 58 I.McDuffik 94 K.Brooks, 94 K.Brooks, WR 9 C.Wate B.Acox, T 72 ( A.Carlson VISITOR: HOME: Team Yackers Bears Bears	42 M.Orzect e, T 63 R.Wa 85 T.Kraft, V. DL 95 D.Wy son, RB 31 E C.Jones, G 7 Greet Chica Qtr 1 1 2	Dillon, 1, LB 4: Ilker, C WR 87 vatt, DI m.Wils 5 S.Rh go Bea Time 6:08 2:04 9:00	S 34 J.Owens, CB 5 Er. Wilson, LB 47. 5 F. Wilson, LB 47. 7 70 R.Newman, R.Doubs, TE 89 B.S. 96 C.Wooden Did Not Play — Not Active — on, S 36 A.Johnsor yan (52) Packers ars Play Description R.Doubs 8 yd, pas C.Santos 47 yd. Fi C.Santos 47 yd. Fi	37 C J.Ho T 73 55ims, n, S 	:Valentine, S 38 llins, LB 52 R.Gary, LB Y.Nijman, WR 83 , LB 90 L.Van Ness, DL 39 Z.Anderson, LB 57 Field Goals (m Scori ctra Point) (Drive Inf Goal (7-38, 4:04) Goal (12-52, 6:32)	18 R.Tonyar R.Johnson, I J.Blackwell, OL 67 D.Fee R.Green, DL WR 12 V.Jor 52 K.Kareen WR 12 V.Jor 52 K.Kareen C.Santos 1 7 3 ing Plays o)	n, RB DB 3 LB 4 eney, 96 2 eerma nes, 1 eed) -	20 T. Homer, 1 Ja. Jones, DI 3 D. Gates, LB OL 75 L. Borc 7. Pickens an, OL 69 J. Ca 308 17 T. Bag 88 S. Carlson 2 2 3	RB 21 D.F B 32 T.Sm 44 N.Sew m, TE 84 - Did No arter - Not A ent, WR 1 - 3 14	-oreman, D ith, FB 35 k M.Lewis, DI t Play — ctive — 9 E.St. Brov (47) (29) 4 14	B 22 (.Blas (.Scal	E.Hicks, R8 2 Imgame, DB 3 es, LB 57 J.Sc D.Robinson, D D.Robinson, D D.Robinson, D D.Robinson, D D.Robinson, D D D D Visitor 7 7 7 7	3 9 9 01, 94 00n, DL <b>Total</b> 38 20 <b>Hom</b> (
I.Gaines, LŚ 58 I.McDuffik 58 I.McDuffik 94 K.Brooks, 94 K.Brooks, WR 9 C.Wate B.Cox, T 72 ( A.Carlson VISITOR: HOME: VISITOR: HOME: Feam Packers Bears Packers Packers	42 M.Orzech e, T 63 R.Wa 85 T.Kraft, V. DL 95 D.Wy son, RB 31 E C.Jones, G 7 Green Chica Qtr 1 1 2 2	Dillon, 1, LB 4: WR 87 vatt, DI m. Wile 5 5 S.Rh go Bea 5 5 S.Rh Common 5 5 S.Rh Common 6:08 2:04 9:00 0:00	S 34 J.Owens, CB 5 Er. Wilson, LB 47 5 F. Wilson, LB 47 7 70 R.Newman, R.Doubs, TE 89 B.S. 96 C.Wooden Did Not Play Not Active Not Active Not Active Not Active (52) Packers rs Play Description R.Doubs 8 yd, pas C.Santos 47 yd. Fi A.Carlson 52 yd. Fi	37 C J. Ho T 73 Sims, a, S a, S a (E) sims, a (E) sima, (E) sima, (E) sima, (E) si (E) Si (E) Si (E) Si (E) Si Si (E) Si (E) Si (E) Si (E) S	:Valentine, S 38 llins, LB 52 R.Gary, LB Y.Nijman, WR 83 , LB 90 L.Van Ness, DL 39 Z.Anderson, LB 57 Field Goals (m Scori ctra Point) (Drive Inf m J.Love (A.Carlson kic Goal (7-38, 4:04) Goal (12-52, 6:32) Goal (6-22, 1:12)	18 R.Tonyar R.Johnson, I J.Blackwell, OL 67 D.Fee R.Green, DL WR 12 V.Jor 52 K.Kareen wR 12 V.Jor 52 K.Kareen <b>uade () &amp; misss</b> C.Santos <b>1</b> 7 3 ing Plays o) k) (11-40, 5:23	n, RB DB 3 LB 4 eney, 96 2 eerma nes, 1 eed) -	20 T. Homer, 1 Ja. Jones, DI 3 D. Gates, LB OL 75 L. Borc 7. Pickens an, OL 69 J. Ca 308 17 T. Bag 88 S. Carlson 2 2 3	RB 21 D.F B 32 T.Sm 44 N.Sew m, TE 84 - Did No arter - Not A ent, WR 1 - 3 14	-oreman, D ith, FB 35 k M.Lewis, DI t Play — ctive — 9 E.St. Brov (47) (29) 4 14	B 22 (.Blas (.Scal	E.Hicks, R8 2 Imagame, DB 3 es, LB 57 J.Sc D.Robinson, D D.Robinson, D D.Robinson, D D D D C T O O O Visitor 7 7 7 7 10	3 9 9 01 94 00n, DL <b>Total</b> 38 20 <b>Hom</b>
I.Gaines, LŚ 58 I.McDuffi 58 I.McDuffi 94 K.Brooks, 94 K.	42 M.Orzech e, T 63 R.Wa 85 T.Kraft, V. DL 95 D.Wy son, RB 31 E C.Jones, G 7 Green Chica Qtr 1 1 2 2	Dillon, 1, LB 4: , LB 4: VR 87 vatt, DI m.Wile 5 S.Rh go Bea Time 6:08 2:04 9:00 0:00 10:19	S 34 J.Owens, CB 5F. Vilson, LB 47. 5/T 70 R.Newman, R.Doubs, TE 89 B.S. 96 C.Wooden Did Not Play — Not Active — ton, S 36 A.Johnsor yan (52) Packers ars Play Description R.Doubs 8 yd, pas C.Santos 47 yd, Fi C.Santos 29 yd, Fi A.Carlson 52 yd, Fa	a, S and Control of Co	:Valentine, S 38 Ilins, LB 52 R.Gary, LB Y.Nijman, WR 83 , LB 90 L.Van Ness, DL 39 Z.Anderson, LB 57 Field Goals (m 	18 R.Tonyar R.Johnson, J. J.Blackwell, OL 67 D.Fee R.Green, DL QB 14 N.Pet WR 12 V.Jor 52 K.Kareen wR 12 V.Jor 52 K.Kareen C.Santos 1 7 3 ing Plays o) k) (11-40, 5:23	n, RB DB 3 LB 4 eney, 96 2 eerma nes, 1 eed) -	20 T. Homer, 1 Ja. Jones, DI 3 D. Gates, LB OL 75 L. Borc 7. Pickens an, OL 69 J. Ca 308 17 T. Bag 88 S. Carlson 2 2 3	RB 21 D.F B 32 T.Sm 44 N.Sew m, TE 84 - Did No arter - Not A ent, WR 1 - 3 14	-oreman, D ith, FB 35 k M.Lewis, DI t Play — ctive — 9 E.St. Brov (47) (29) 4 14	B 22 (.Blas (.Scal	E.Hicks, R8 2 Imgame, DB 3 es, LB 57 J.Sc D.Robinson, D D.Robinson, D D.Robinson, D D.Robinson, D D.Robinson, D D D D Visitor 7 7 7 7	3 9 9 01,94 00, DL 00, DL 00, DL 00, 00 00, 00,
I.Gaines, LŚ 58 I.McDuffik 58 I.McDuffik 58 I.McDuffik 94 K.Brooks, 94 K.Brooks, WR 9 C.Watt B.Cox, T 72 I A.Carlson VISITOR: HOME: VISITOR: HOME: VISITOR: HOME: Vackers Packers Packers Packers Packers	42 M.Orzech e, T 63 R.Wa 85 T.Kraft, V. DL 95 D.Wy son, RB 31 E C.Jones, G 7 Greet Chica <b>Qtr</b> 1 1 2 2 3	Dillon, i, LB 4: ,i,	S 34 J.Owens, CB 5E. Wilson, LB 47. S/T 70 R.Newman, R.Doubs, TE 89 B.S. 96 C.Wooden Did Not Play — Not Active — ton, S 36 A.Johnsor yan (52) Packers rs Play Description R.Doubs 8 yd, pas C.Santos 47 yd, Fi C.Santos 29 yd, Fi A.Jones 1 yd, run A.Jones 35 yd, pas	ar (E) ar (E) bill (A.C. bill (A.C. bill (A.C. c) c) c) c) c) c) c) c) c) c) c) c) c)	:Valentine, S 38 Ilins, LB 52 R.Gary, LB Y.Nijman, WR 83 , LB 90 L.Van Ness, DL 39 Z.Anderson, LB 57 Field Goals (m Field Goals (m Scorri ctra Point) (Drive Inf m J.Love (A.Carlson kic Goal (7-38, 4:04) Goal (12-52, 6:32) Goal (6-22, 1:2) Goal (6-22, 1:2) Goal (6-27, 4:41) on J.Love (A.Carlson kic	18 R.Tonyar R.Johnson, J. J.Blackwell, OL 67 D.Fee R.Green, DL WR 12 V.Jor 52 K.Kareen wR 12 V.Jor 52 K.Kareen c.Santos 1 7 3 ing Plays o) k) (11-40, 5:23	n, RB DB 3 LB 4 eney, 96 2 erma nes, : n, TE ed) -	20 T. Homer, 1 Ja. Jones, DI 3 D. Gates, LB OL 75 L. Borc 7. Pickens an, OL 69 J. Ca 308 17 T. Bag 88 S. Carlson 2 2 3	RB 21 D.F B 32 T.Sm 44 N.Sew m, TE 84 - Did No arter - Not A ent, WR 1 - 3 14	-oreman, D ith, FB 35 k M.Lewis, DI t Play — ctive — 9 E.St. Brov (47) (29) 4 14	B 22 (.Blas (.Scal	E.Hicks, R8 2 imgame, D8 3 es, LB 57 J.Sc D.Robinson, E D.Robinson, E 0 0 0 <b>OT</b> 0 0 <b>Visitor</b> 7 7 7 10 0 17	3 9 9 10.00rn, JL 94 0 0 0 7 0 1 3 8 20 1 0 1 1 1 1 1 1 1 1 1 1 1 1 1 1 1 1
I.Gaines, LS 58 I.McDuffu S.Toure, TE 94 K.Brooks, WR 9 C.Wats B.Cox, T 72 ( A.Carlson VISITOR:	42 M.Orzech e, T 63 R.Wa 85 T.Kraft, V. DL 95 D.Wy son, RB 31 E C.Jones, G 7 Green Chica Qtr 1 1 2 2 3 3 3 3	Dillon, , LB 4: , L	S 34 J.Owens, CB 5 Er, Wilson, LB 47. 5/T 70 R.Newman, R.Doubs, TE 89 B.S. 96 C.Wooden Did Not Play — boh State and the second con, S 36 A.Johnsor yan (52) Packers ars Play Description R.Doubs 8 yd, pas C.Santos 47 yd. Fi C.Santos 47 yd. Fi A.Carlson 52 yd. Fi A.Jones 1 yd. run A.Jones 35 yd. pa D.Mooney 20 yd. J	37 C J.Ho T 73 Sims, a (Example 1 Sims, a (Example 1 Sims, a (Example 1 Sims, a (Example 1 Sims, a (Example 1 Sims, a (Example 1) Sims, a (Control	:Valentine, S 38 Ilins, LB 52 R.Gary, LB Y.Nijman, WR 83 , LB 90 L.Van Ness, DL 39 Z.Anderson, LB 57 Field Goals (m 	18 R.Tonyar R.Johnson, I J.Blackwell, OL 67 D.Fee R.Green, DL WR 12 V.Jor 52 K.Kareen wR 12 V.Jor 52 K.Kareen wR 12 V.Jor 52 K.Kareen <b>1</b> 7 3 ing Plays o) k) (11-40, 5:23 ) ck) (4-42, 1:39) t run) (6-65, 2:	n, RB DB 3 LB 4 eney, 96 2 erma nes, : n, TE ed) -	20 T. Homer, 1 Ja. Jones, DI 3 D. Gates, LB OL 75 L. Borc 7. Pickens an, OL 69 J. Ca 308 17 T. Bag 88 S. Carlson 2 2 3	RB 21 D.F B 32 T.Sm 44 N.Sew m, TE 84 - Did No arter - Not A ent, WR 1 - 3 14	-oreman, D ith, FB 35 k M.Lewis, DI t Play — ctive — 9 E.St. Brov (47) (29) 4 14	B 22 (.Blas (.Scal	E.Hicks, R8 2 ingame, D8 3 es, LB 57 J.Sc D.Robinson, C D.Robinson, C D.B 26 Q.Johns DB 26 Q.Johns O O Visitor 7 7 7 7 10 17 7 24	3 9 nborn, 0L 94 on, DL Total 38

### **National Football League Game Summary**

NFL Copyright © 2023 by The National Football League. All rights reserved. This summary and play-by-play is for the express purpose of assisting media in their coverage of the game; any other use of this material is prohibited without the written permission of the National Football League.

Bears 4 2:54 R.Johnson 2 yd. run (pass failed) (14-69, 3:24) Paid Attendance: 62,456 38 20 Time: 3:10

### Green Bay Packers vs Chicago Bears 9/10/2023 at Soldier Field

### **Final Individual Statistics**

					па	1 1	na	ivia	uai	St	atistic	S						
	Gree	en Bay	y Pac	kers								С	hicag	o Bea	rs			
RUSHING			ATT	YDS	AVG	3	LG	TD	RUSH	ING				ATT	YDS	AVG	LG	TD
A.Jones			9	41	4.6	6	9	1	J.Field	s				9	59	6.6	10	0
P Taylor			5	22	4.4	4	10	0	K.Herl	pert				9	27	3.0	12	0
A.Dillon			13	19	1.5	5	7	0	R.Johr	nson				5	20	4.0	11	1
J.Love			3	12	4.0	0	9	0	D.Fore	eman				5	16	3.2	11	0
S Clifford			1	0	0.0	0	0	0	C.Kme	t				1	0	0.0	0	0
J.Reed			1	-2	-2.0		-2	0										
Total			32	92	2.9	9	10	1	Tota					29	122	4.2	12	1
PASSING	ATT	СМР	YDS	SK/YD	TD	LG	IN	RT	PASS	ING		ATT	СМР	YDS	SK/YD	TD	LG IN	RT
J.Love	27	15	245	1/8	3	51	0	123.2	J.Field	s		37	24	216	4/27	1	23 1	78.2
Total	27	15	245	1/8	3	51	0	123.2	Tota			37	24	216	4/27	1	23 1	78.2
PASS RECEIVING		TAR	REC	YDS	AVG	3	LG	TD	PASS	RECE	IVING		TAR	REC	YDS	AVG	LG	TD
R.Doubs		5	4	26	6,5	5	13	2	R.Johr	nson			7	6	35	5.8	8	0
L.Musgrave		4	3	50	16.7	7	37	0	C.Kme	et			7	5	44	8.8	15	0
A.Jones		4	2	86	43.0	0	51	1	D.Moc	ney			7	4	53	13.3	23	1
J.Reed		5	2	48	24.0	0	30	0	K.Herl	pert			5	3	37	12.3	19	0
S.Toure		3	2	18	9,0	0	16	0	D.Moc	re			2	2	25	12.5	14	0
A.Dillon		3	2	17	8.5	5	12	0	T.Scot	t			2	2	14	7.0	9	0
D.Wicks		2	0	0	0.0	0	0	0	D.Fore	eman			3	2	8	4.0	5	0
M.Heath		1	0	0	0.0	0	0	0	C Clay				2	0	0	0.0	0	0
									K Blas	ingam	ie		1	0	0	0.0	0	0
Total		27	15	245	16.3	3	51	3	Total				36	24	216	9.0	23	1
INTERCEPTIONS			NO	YDS	AVG	3	LG	TD	INTE	RCEP	TIONS			NO	YDS	AVG	LG	TD
Q.Walker			1	37	37.0	0	37	1										
Total			1	37	37.0	0	37	1	Tota					0	0	0	0	0
PUNTING	NO	YDS	AVG	NET	TE	з 1	N20	LG	PUNT	ING		NO	YDS	AVG	NET	тв	IN20	LG
D.Whelan	5	249	49.8	38.6	2	2	1	68	T.Gill			4	212	53.0	39.5	0	1	54
Total	5	249	49.8	38.6	2	2	1	68	Tota			4	212	53.0	39.5	0	1	54
PUNT RETURNS		NO	YDS	AVG	FC	0	LG	TD	PUNT	RET	URNS		NO	YDS	AVG	FC	LG	TD
J.Reed		3	54	18.0	(	0	35	0	T.Tay	or			2	16	8.0	1	8	0
[OUT OF BOUNDS]		1	0	0.0	(	0	0	0	[TOUC	HBAC	<b>[K]</b>		2	0	0.0	0	0	0
Total		3	54	18.0	(	0	35	0	Total				2	16	8.0	1	8	0
KICKOFF RETURNS		NO	YDS	AVG	FC	0	LG	TD	кіск	OFF R	RETURNS		NO	YDS	AVG	FC	LG	TD
K,Nixon		2	55	27,5	(	0	28	0	T.Scot	t			4	84	21.0	0	33	0
[TOUCHBACK]		2	0	0,0		0	0	0	[TOUC	CHBAC	Ж]		2	0	0.0	0	0	0
Tota		2	55	27.5	(	0	28	0	Tota				4	84	21.0	0	33	0
Green Bay P	ackers																	
FUMBLES				FUM	LO	ST	ov	VN-REC	YDS	TD	FORCED	OPP	-REC	YDS	TD	OUT	BDS	
J.Love				1		0		1	0	0	0		0	0	0		0	
S.Clifford				1		0		1	-1	0	0		0	0	0		0	
K.Clark				0		0		0		0	1		0	0	0		0	
R.Douglas				0		0		0	0	0	0		1	0	0		0	
Tota				2		0		2	-1	0	1		1	0	0		0	
Chicago Bea	rs											·		wr -				
FUMBLES				FUM	LO	ST	ov	VN-REC	YDS	TD	FORCED	OPP	-REC	YDS	TD	OUT	BDS	
J.Fields				1		1		0	0	0	0		0	0	0		0	
Tota				1		1		0	0	0	0		0	0	0		0	

Green Bay Packers vs Chicago Bears 9/10/2023 at Soldier Field

### **Final Team Statistics**

	Visitor Packers	Home Bears
TOTAL FIRST DOWNS	15	22
By Rushing	5	8
By Passing	- 10	12
By Penalty	0	2
THIRD DOWN EFFICIENCY	9-16-56.3%	3-13-23.1%
FOURTH DOWN EFFICIENCY	1-2-50.0%	1-2-50.0%
TOTAL NET YARDS	329	311
Total Offensive Plays (inc. times thrown passing)	60	70
Average gain per offensive play	5.5	4.4
NET YARDS RUSHING	92	122
Total Rushing Plays	32	29
Average gain per rushing play	2.9	4.2
Tackles for a loss-number and yards	5-13	3-10
NET YARDS PASSING	237	189
Times thrown - yards lost attempting to pass	1-8	4-27
Gross yards passing	245	216
PASS ATTEMPTS-COMPLETIONS-HAD INTERCEPTED	27-15-0	37-24-1
Avg gain per pass play (inc.# thrown passing)	8.5	4.6
KICKOFFS Number-In End Zone-Touchbacks	6-3-2	5-4-2
PUNTS Number and Average	5-49.8	4-53.0
Had Blocked	0	0
FGs - PATs Had Blocked	0-0	0-0
Net Punting Average	38.6	39.5
TOTAL RETURN YARDAGE (Not Including Kickoffs)	91	16
No. and Yards Punt Returns	3-54	2-16
No. and Yards Kickoff Returns	2-55	4-84
No. and Yards Interception Returns	1-37	0-0
PENALTIES Number and Yards	9-90	7-61
FUMBLES Number and Lost	2 <b>-</b> 0	1-1
TOUCHDOWNS	5	2
Rushing	1	1
Passing	3	1
Interceptions	1	0
EXTRA POINTS Made-Attempts	5-5	1-2
Kicking Made-Attempts	5-5	0-0
Passing Made-Attempts	0-0	0-1
Rushing Made-Attempts	0-0	1-1
FIELD GOALS Made-Attempts	1-1	2-2
RED ZONE EFFICIENCY	3-3-100%	1-2-50%
GOAL TO GO EFFICIENCY	3-3-100%	1-2-50%
SAFETIES	0	0
FINAL SCORE	- 38	20
TIME OF POSSESSION	29:17	30:43

#### Green Bay Packers vs Chicago Bears 9/10/2023 at Soldier Field Ball Possession And Drive Chart

#	Time Recd	Time Lost		How Ball Obtained	Drive Began	# Play	Yds Gain	Yds Pen	Net Yds	1st Down	Last Scrm	How Given Up
1	11:31	6:08	5:23	Downs	CHI 40	11	40	0	40	4	* CHI 8	Touchdown
2	2:04	0:32		Kickoff	GB 25	3	4	0	4	0	GB 29	Punt
3	9:00	7:16		Kickoff	GB 24	3	8	0	8	0	GB 32	Punt
4	5:28	2:12	3:16	Punt	GB 31	6	26	-5	21	1	CHI 48	Punt
5	1:12	0:00	1:12	Punt	GB 44	6	22	0	22	1	CHI 34	Field Goal
6	15:00	10:19	4:41	Kickoff	GB 25	8	75	0	75	3	* CHI 1	Touchdown
7	8:05	6:26	1:39	Punt	CHI 42	4	42	0	42	1	CHI 35	Touchdown
8	4:58	3:22		Fumble	CHI 43	3	2	0	2	0	CHI 41	Punt
9	0:59	13:30		Kickoff	GB 39	5	66	-5	61	3	* CHI 4	Touchdown
10	10:12	6:18	3:54	Punt	GB 7	7	24	-10	14	1	GB 21	Punt
11	2:54	1:03	1:51	Kickoff	CHI 44	5	19	0	19	1	CHI 30	Downs

(426) Average GB 39

Chicago Bears

	-											
#	Time Recd	Time Lost		How Ball Obtained	Drive Began	# Play	Yds Gain	Yds Pen	Net Yds	1st Down	Last Scrm	How Given Up
1	15:00	11:31	3:29	Kickoff	CHI 12	6	28	0	28	1	CHI 40	Downs
2	6:08	2:04	4:04	Kickoff	CHI 34	7	48	-10	38	2	GB 28	Field Goal
3	0:32	9:00	6:32	Punt	CHI 37	12	47	5	52	5	* GB 11	Field Goal
4	7:16	5:28	1:48	Punt	CHI 20	3	10	-10	0	0	CHI 20	Punt
5	2:12	1:12	1:00	Punt	CHI 6	5	14	0	14	1	CHI 20	Punt
6	10:19	8:05	2:14	Kickoff	CHI 25	3	-2	0	-2	0	CHI 23	Punt
7	6:26	4:58	1:28	Kickoff	CHI 11	3	7	0	7	0	CHI 18	Fumble
8	3:22	0:59	2:23	Punt	CHI 35	6	55	10	65	4	GB 20	Touchdown
9	13:30	12:36	0:54	Kickoff	CHI 25	3	-1	0	-1	0	CHI 24	Interception
10	12:36	10:12	2:24	Kickoff	CHI 30	5	9	0	9	1	CHI 39	Punt
11	6:18	2:54	3:24	Punt	CHI 31	14	69	0	69	6	* GB 2	Touchdown
12	1:03	0:00	1:03	Downs	CHI 25	5	27	0	27	2	CHI 43	End of Game

(291) Average CHI 24

\* inside opponent's 20

Time of	Possession by Quarter	1st	2nd	3rd	4th	от	Total
Visitor	Green Bay Packers	6:55	6:12	8:55	7:15		29:17
Home	Chicago Bears	8:05	8:48	6:05	7:45		30:43
Kickoff I	Drive NoStart Average	Packers: 4	- GB 28		Bears: 6 -	CHI 23	

#### Green Bay Packers vs Chicago Bears 9/10/2023 at Soldier Field

### **Final Defensive Statistics**

Green Bay Packers			Re	egular	Defens	ive Pl	ays					s	pecial ·	Team	s			Misc		
	TKL	AST	сомв	SK	/ YDS	TFL	Q	IN	PD	FF	FR	TKL	AST	FF	FR	BL	TKL	AST	FF	FR
D.Savage	5	5	10	0	0	1	C	0	0	0	0	0	0	0	0	0	0	0	0	0
R.Douglas	6	2	8	0	0	0	C	0 0	1	0	1	0	0	0	0	0	0	0	0	0
K.Nixon	6	1	7	0	0	1	C	0 0	0	0	0	1	0	0	0	0	0	0	0	0
D.Campbell	4	3	7	0	0	0	C	0	0	0	0	0	0	0	0	0	0	0	0	0
P.Smith	4	1	5	0	0	0	0	) ()	0	0	0	0	0	0	0	0	0	0	0	0
Q.Walker	1	3	4	0	0	1	C	1	1	0	0	0	0	0	0	0	0	0	0	0
R.Ford	0	4	4	0	0	0	C	0	0	0	0	0	0	0	0	0	0	0	0	0
J.Alexander	3	0	3	0	0	0	0	0	1	0	0	0	0	0	0	0	0	0	0	0
D.Wyatt	2	1	3	1.5	11	2	2	. 0	0	0	0	0	0	0	0	0	0	0	0	0
I.McDuffie	2	1	3	0	0	0	C	0	0	0	0	1	0	0	0	0	0	0	0	0
L.Van Ness	2	0	2	1	7	1	1	. 0	0	0	0	0	0	0	0	0	0	0	0	0
J.Owens	2	0	2	0	0	0	C	0	0	0	0	1	0	0	0	0	0	0	0	0
C Valentine	2	0	2	0	0	0	C	) ()	0	0	0	0	0	0	0	0	0	0	0	0
K.Clark	0	2	2	0.5	0	0	2	. 0	0	1	0	0	0	0	0	0	0	0	0	0
Er Wilson	0	2	2	0	0	0	C	0	0	0	0	1	0	0	0	0	0	0	0	0
J.Hollins	0	2	2	0	0	0	C	0 0	0	0	0	0	0	0	0	0	0	0	0	0
K.Brooks	1	0	1	1	9	1	1	. 0	0	0	0	0	0	0	0	0	0	0	0	0
K.Enagbare	1	0	1	0	0	0	C	0	1	0	0	0	0	0	0	0	0	0	0	0
I.Gaines	1	0	1	0	0	0	C	0	0	0	0	1	0	0	0	0	0	0	0	0
C.Wooden	1	0	1	0	0	0	0	0	0	0	0	0	0	0	0	0	0	0	0	0
D.Leavitt	1	0	1	0	0	0	0	) ()	0	0	0	0	0	0	0	0	0	0	0	0
T.Slaton	0	1	1	0	0	0	C	0	1	0	0	0	0	0	0	0	0	0	0	0
J.Deguara	0	0	0	0	0	0	C	0	0	0	0	1	0	0	0	0	0	0	0	0
J.Love	0	0	0	0	0	0	0	0	0	0	0	0	0	0	0	0	0	0	0	1
S.Clifford	0	0	0	0	0	0	C	0 0	0	0	0	0	0	0	0	0	0	0	0	1
Total	44	28	72	4	27	7	6	i 1	5	1	1	6	0	0	0	0	0	0	0	2

TKL = Tackle AST = Assist COMB = Combined QH=QB Hit IN = Interception PD = Pass Defense FF = Forced Fumble FR = Fumble Recovery

Chicago Bears			R	egular	Defens	ive Pla	iys					5	pecial	Team	s			Misc		
	TKL	AST	сомв	SK	/ YDS	TFL (	QН	IN	PD	FF	FR	TKL	AST	FF	FR	BL	TKL	AST	FF	FR
T.Edwards	6	8	14	0	0	0	0	0	0	0	0	0	0	0	0	0	0	0	0	0
T.Edmunds	7	1	8	0	0	2	0	0	0	0	0	0	0	0	0	0	0	0	0	0
J.Brisker	3	4	7	0	0	0	0	0	1	0	0	0	0	0	0	0	0	0	0	0
T.Stevenson	4	1	5	0	0	1	0	0	0	0	0	1	0	0	0	0	0	0	0	0
Y.Ngakoue	3	1	4	1	8	2	1	0	0	0	0	0	0	0	0	0	0	0	0	0
E.Jackson	2	2	4	0	0	0	0	0	1	0	0	0	0	0	0	0	0	0	0	0
J.Sanborn	2	1	3	0	0	0	0	0	0	0	0	0	1	0	0	0	0	0	0	0
J.Johnson	2	1	3	0	0	0	0	0	0	0	0	0	0	0	0	0	0	0	0	0
D.Walker	2	0	2	0	0	1	1	0	0	0	0	0	0	0	0	0	0	0	0	0
A.Billings	0	2	2	0	0	0	1	0	0	0	0	0	0	0	0	0	0	0	0	0
K.Gordon	1	0	1	0	0	0	0	0	1	0	0	0	0	0	0	0	0	0	0	0
R.Green	1	0	1	0	0	0	0	0	0	0	0	0	0	0	0	0	0	0	0	0
D.Robinson	1	0	1	0	0	0	0	0	0	0	0	0	0	0	0	0	0	0	0	0
J.Blackwell	0	1	1	0	0	0	0	0	0	0	0	1	0	0	0	0	0	0	0	0
G Dexter	0	1	1	0	0	0	0	0	0	0	0	0	0	0	0	0	0	0	0	0
R.Tonyan	0	0	0	0	0	0	0	0	0	0	0	1	0	0	0	0	0	0	0	0
D.Gates	0	0	0	0	0	0	0	0	0	0	0	1	0	0	0	0	0	0	0	0
T.Homer	0	0	0	0	0	0	0	0	0	0	0	0	1	0	0	0	0	0	0	0
D.Moore	0	0	0	0	0	0	0	0	0	0	0	0	0	0	0	0	1	0	0	0
Total	34	23	57	1	8	6	3	0	3	0	0	4	2	0	0	0	1	0	0	0

#### Green Bay Packers vs Chicago Bears 9/10/2023 at Soldier Field

### **First Half Summary**

						Fir	st	Ha	alf	Su	Im	ma	ary									
		PE	RIOD SC	ORES									TIME	OF POS	SESSI	ON						
Packers			7 3	3 = 10				F	acker	s				13:07								
Bears			3 3	3 = 6				E	lears					16:53								
									Scori		Plays											
Team	Qtr T	Time	Play De	escript	ion (Ext	tra Poi	int) (	Drive	e Info	))										Visito	r F	lome
Packers	1	6:08	R.Doubs	5 8 yd.	pass fror	n J.Lov	'e (A.	Carlso	on kicł	<) (11	1 <b>-</b> 40, 5	5:23)									7	0
Bears		2:04	C.Santos	s 47 yd	Field G	oal (7-3	38, 4	:04)													7	3
Bears	2	9:00	C.Santos	s 29 yd	Field G	oal (12	-52,	6:32)													7	6
Packers	2	0:00	A Carlso	n 52 y	d. Field G	Goal (6-	22, 1	1:12)												1	0	6
														Gree	n Bav	Packer	s			Chicag	10 Be	ars
TOTAL FIRST	DOWNS																6					9
First Dow	ns Rushing	g-Pass	ing-by P	enalty												2 - 4 -	0				3 - 5	- 1
THIRD DOWN	EFFICIEN	CY													5-	3-62.59	%			1-/	5-16.	7%
TOTAL NET Y	ARDS															10	0				1	147
Total Offe	ensive Play	s														2	8					31
NET YARDS R	USHING															2	7					58
NET YARDS P	ASSING															7	3					89
Gross Ya	rds Passing	a														8	1					96
	own-yards		tempting	to pas	s											1-	.8					1-7
Pass Attempts															1	6 - 7 -				14	- 10	
Punts-Number	-															3 - 50.					2 - 5	
Penalties-Num		-														2 - 1					4 -	
Fumbles-Num																0-						- 0
Red Zone Effic															1.	1-100					0-1-	
Average Drive	-														•	GB 3					СНІ	
	oun																				0.11	
		Gr	een Bay	Раск	ers										Cr	icago	Bears					
RUSHING				ATT	YDS	AVG	ì	LG	TD	R	RUSHI	NG					ATT	YDS	A\	/G	LG	TD
A.Jones				5	24	4.8	3	8	0	J	Fields						5	36	7	7.2	10	0
A.Dillon				4	3	0.8	3	7	0	K	Herb	ert					6	15	2	2.5	12	0
J.Love				1	2	2.0	)	2	0	D	.Forer	nan					4	7	ţ	L.8	11	0
J.Reed				1	-2	-2.0	)	-2	0	С	Kmet						1	0	(	0.0	0	0
Tota				11	27	2.5	5	8	0	Т	ota						16	58	3	3.6	12	0
PASSING		ΑΤΤ	СМР	YDS	SK/YD	TD	LG	IN	RT	Р	ASSI	NG			ATT	СМР	YDS	SK/YI	о то	LG	IN	RT
J.Love		16	7	81	1/8	1	30	0	80.5		Fields				14	10	96	1/			0	90,2
Total		16	, 7	81	1/8	1	30	õ	80.5		otal				14	10	96	1/			Ő	90,2
1000		10	,	01	1,0	-	50	Ũ	0010		0.00				1.	10	50	-/	. 0	25	Ũ	5012
PASS RECEIV	/ING		TAR	REC	YDS	AVG		LG	TD				IVING	6		TAR	REC	YDS	A\	/G	LG	TD
R.Doubs			3	3	22	7.3	3	13	1	K	Herb	ert				3	2	33	16	5.5	19	0
L.Musgrave			3	2	13	6.5	5	9	0	D	.Moor	e				2	2	25	12	2.5	14	0
J.Reed			2	1	30	30.0	)	30	0	D	.Moor	ney				2	2	19	ç	9.5	23	0
S.Toure			2	1	16	16.0	)	16	0	C	Kmet					3	2	9	2	1.5	5	0
A.Jones			2	0	0	0.0	)	0	0	D	.Forer	man				1	1	5	5	5.0	5	0
D.Wicks			2	0	0	0.0	)	0	0	т	Scott					1	1	5	5	5.0	5	0
A.Dillon			1	0	0	0.0	)	0	0	K	Blasir	ngam	e			1	0	0	(	0.0	0	0
M.Heath			1	0	0	0,0	)	0	0	С	Clayp	000				1	0	0	C	0.0	0	0
Total			16	7	81	11.6	5	30	1	т	otal					14	10	96	ç	9.6	23	0
Green Bay Pag	ckore				Rea	ılar De	ofon	sive P	lave					Sne	cial T	eams				Misc		
S. Sen buy Fat		<b>T</b> 14	1 467		-					TN	pn	FE	En	•			FR	BL 1			EF	EP
D.Savage		тк		4	ив : 8	SK /	TDS 0	TFL	<b>Q</b>	<b>IN</b> 0	<b>PD</b> 0	<b>FF</b> 0	<b>FR</b> 0	<b>TKL</b>	AST	<b>FF</b>	<b>н</b> к 0		<b>к</b> L 0	<b>AST</b> 0	FF 0	<b>FR</b> 0
P.Smith				1	5	0	0		0 0	0	0	0	0	0	(		0	0	0	0	0	0
R Douglas				1	4	0	C		0 0	0	1	0	0	0	(		0	0	0	0	0	0
K.Nixon			-	1	4	0	C		1 0	0	0	0	0	1	(		0	0	0	0	0	0
Tota			4 7	7	21	0	0		20	0	1	0	0	1		) 0	0	0	0	0	0	0

# Green Bay Packers vs Chicago Bears 9/10/2023 at Soldier Field

# **First Half Summary**

Chicago Bears			R	egular	Defens	ive Pla	iys					5	pecial	Team	ıs			Misc		
	TKL	AST	СОМВ	SK	/ YDS	TFL	QН	IN	PD	FF	FR	TKL	AST	FF	FR	BL	TKL	AST	FF	FR
Y.Ngakoue	3	1	4	1	8	2	1	0	0	0	0	0	0	0	0	0	0	0	0	0
J.Brisker	2	2	4	0	0	0	0	0	0	0	0	0	0	0	0	0	0	0	0	0
T.Edmunds	3	0	3	0	0	1	0	0	0	0	0	0	0	0	0	0	0	0	0	0
T.Edwards	0	3	3	0	0	0	0	0	0	0	0	0	0	0	0	0	0	0	0	0
Total	8	6	14	1	8	3	1	0	0	0	0	0	0	0	0	0	0	0	0	0

	Green Bay Packers vs Chicago Bears at Soldier Field	
Play By Play	First Quarter	9/10/2023
	ss and elects to defer. CHI elects to Receive, and GB elects to defend the north goal.	5/10/2020
	yards from GB 35 to CHI 1. T.Scott to CHI 23 for 22 yards (K.Nixon).	
PENALTY on CHI-I	D.Gates, Unnecessary Roughness, 11 vards, enforced at CHI 23.	
Chicago Bears at 1	5:00, (1st play from scrimmage 14:54)	
1-10-CHI 12	(14:54) K.Herbert left guard to CHI 12 for no gain (P.Smith).	
2-10-CHI 12	(14:23) (Shotgun) J.Fields pass short middle to K.Herbert pushed ob at CHI 31 for 19 yards (J.Alexander).	P1
1-10-CHI 31	(13:41) (Shotgun) J.Fields pass short left to T.Scott to CHI 36 for 5 yards (R.Douglas, P.Smith).	
2-5-CHI 36	(12:55) (Shotgun) K.Herbert right tackle to CHI 40 for 4 yards (K.Enagbare).	
3-1-CHI 40	(12:15) (Shotgun) Direct snap to C.Kmet. C.Kmet up the middle to CHI 40 for no gain (P.Smith).	
4-1-CHI 40	(11:39) J.Fields up the middle to CHI 40 for no gain (P.Smith). Official measurement	
Timeout at 11:31.		
Green Bay Packers	s at 11:31	
1-10-CHI 40	(11:31) A.Jones left tackle to CHI 41 for -1 yards (D.Walker).	
2-11-CHI 41	(10:56) (Shotgun) J.Reed left end to CHI 43 for -2 yards (T.Stevenson). Lateral from QB	
	Timeout #1 by GB at 10:11.	
3-13-CHI 43	(10:11) (Shotgun) J.Love pass short right to R.Doubs to CHI 30 for 13 yards (K.Gordon). Officials Measurement	P1
1-10-CHI 30	(9:29) (No Huddle, Shotgun) A.Jones right end to CHI 23 for 7 yards (J.Brisker; T.Edwards).	
2-3-CHI 23	(8:51) (Shotgun) A.Jones left guard pushed ob at CHI 20 for 3 yards (J.Sanborn).	R2
1-10-CHI 20	(8:18) (Shotgun) A.Jones right tackle to CHI 12 for 8 yards (Y.Ngakoue).	
2-2-CHI 12	(7:34) J.Love pass incomplete short left to D.Wicks.	
3-2-CHI 12	(7:28) (Shotgun) A.Jones right end to CHI 5 for 7 yards (J.Brisker). CHI-J.Brisker was injured during the play.	R3
Timeout at 07:12.		
<u>1-5-CHI 5</u>	(6:57) (Shotgun) A.Dillon left end to CHI 8 for -3 yards (T.Edmunds).	
2-8-CHI 8	(6:17) J.Love pass incomplete short middle to A.Jones.	
3-8-CHI 8	(6:14) (Shotgun) J.Love pass short middle to R.Doubs for 8 yards, TOUCHDOWN.	P4
	A.Carlson extra point is GOOD, Center-M.Orzech, Holder-D.Whelan.	
Timeout at 06:08.		
	GB 7 CHI 0, 11 plays, 40 yards, 5:23 drive, 8:52 elapsed	
A.Carlson kicks 64	yards from GB 35 to CHI 1. T.Scott pushed ob at CHI 34 for 33 yards (I.McDuffie).	
Chicago Bears at 6	:08, (1st play from scrimmage 6:01)	
1-10-CHI 34	(6:01) (Shotgun) J.Fields pass deep right to D.Mooney to GB 43 for 23 yards (D.Savage).	P2
<u>1-10-GB 43</u>	(5:18) (Shotgun) K.Herbert right end to GB 45 for -2 yards (Q.Walker, J.Hollins).	
2-12-GB 45	(4:38) (Shotgun) J.Fields pass short left to K.Herbert pushed ob at GB 31 for 14 yards (K.Nixon).	P3
<u>1-10-GB 31</u>	(4:01) (No Huddle, Shotgun) PENALTY on CHI-B.Jones, False Start, 5 yards, enforced at GB 31 - No Play.	
1-15-GB 36	(3:41) (Shotgun) PENALTY on CHI-B. Jones, False Start, 5 yards, enforced at GB 36 - No Play.	
1-20-GB 41	(3:20) (Shotgun) J.Fields scrambles left end pushed ob at GB 33 for 8 yards (J.Alexander).	
2-12-GB 33	Penalty on CHI-C Claypool, Unnecessary Roughness, offsetting. Penalty on GB-T.Slaton, Unnecessary Roughness, offsettina. (2:51) (Shotyun) J.Fields pass short left to D.Foreman pushed ob at GB 28 for 5 yards (D.Campbell).	
3-7-GB 28	(2:12) (Shotgun) J.Fields pass incomplete short right to C.Claypool (K.Enagbare).	
4-7-GB 28	(2:08) C.Santos 47 yard field goal is GOOD, Center-P.Scales, Holder-T.Gill.	
Timeout at 02:04.		

# GB 7 CHI 3, 7 plays, 38 yards, 4:04 drive, 12:56 elapsed

C.Santos kicks 65 yards from CHI 35 to end zone, Touchback.

# Green Bay Packers at 2:04

1-10-GB 25	(2:04) (Shotgun) J.Love pass incomplete short middle to M.Heath [A.Billings].
2-10-GB 25	(2:00) (Shotgun) A.Dillon left end to GB 20 for -5 yards (Y.Ngakoue).
3-15-GB 20	(1:19) (No Huddle, Shotgun) J.Love pass short middle to L.Musgrave to GB 29 for 9 yards (T.Edmunds, E.Jackson).
4-6-GB 29	(:42) D.Whelan punts 42 yards to CHI 29, Center-M.Orzech. T.Taylor to CHI 37 for 8 yards (I.Gaines).

# Chicago Bears at 0:32

1-10-CHI 37 (:32) (Shotgun) D.Foreman left end to CHI 30 for -7 yards (D.Savage).

		G	reen B	ay Pa	ckers	vs Chi	cago Bears at	Soldier Field		
END OF QUARTER		Time	me First Downs				Efficiencies			
	Score	Poss	R	Р	х	Т	3 Down	4 Down		
Green Bay Packers	7	6:55	2	2	0	4	3/4	0/0		
Chicago Bears	3	8:05	0	3	0	3	0/2	0/1		

	Green Bay Packers vs Chicago Bears at Soldier Field	
Play By Play	Second Quarter	9/10/2023
Chicago Bears con	τ τ	3/10/2023
2-17-CHI 30	(15:00) (Shotgun) J.Fields scrambles left guard to CHI 38 for 8 yards (D.Savage).	
	PENALTY on GB-J.Alexander, Illegal Contact, 5 yards, enforced at CHI 38.	X4
1-10-CHI 43	(14:33) (Shotgun) D.Foreman left tackle to CHI 46 for 3 yards (J.Hollins; D.Savage).	
2-7-CHI 46	(14:00) (Shotgun) D.Foreman right end to CHI 46 for no gain (K.Nixon, R.Ford).	
3-7-CHI 46	(13:21) (Shotgun) J.Fields scrambles right end to GB 44 for 10 yards (P.Smith).	R5
1-10-GB 44	(12:34) D.Foreman left tackle to GB 33 for 11 yards (R.Douglas; Q.Walker).	R6
1-10-GB 33	(11:55) (Shotgun) J.Fields pass short left to D.Moore to GB 22 for 11 yards (D.Campbell).	P7
1-10-GB 22	(11:18) (Shotgun) J.Fields pass short middle to D.Moore to GB 8 for 14 yards (D.Savage; K.Nixon) [K.Clark].	P8
<u>1-8-GB 8</u>	(10:30) J.Fields pass short right to C.Kmet to GB 4 for 4 yards (J.Alexander).	
2-4-GB 4	(9:45) (Shotgun) J.Fields sacked at GB 11 for -7 yards (L.Van Ness).	
3-11-GB 11	(9:08) (Shotgun) J.Fields pass incomplete short right to C.Kmet (R.Douglas).	
4-11-GB 11	(9:04) C.Santos 29 yard field goal is GOOD, Center-P.Scales, Holder-T.Gill.	
Timeout at 09:00.		
	GB 7 CHI 6, 12 plays, 52 yards, 1 penalty, 6:32 drive, 6:00 elapsed	
C.Santos kicks 69	yards from CHI 35 to GB -4. K.Nixon to GB 24 for 28 yards (T.Stevenson).	
Green Bay Packe	rs at 9:00, (1st play from scrimmage 8:53)	
1-10-GB 24	(8:53) J.Love pass short left to R.Doubs pushed ob at GB 25 for 1 yard (T.Stevenson).	
2-9-GB 25	(8:13) (Shotgun) A.Dillon right guard to GB 32 for 7 yards (T.Edwards; J.Sanborn).	
3-2-GB 32	(7:31) (Shotgun) J.Love pass incomplete short left to J.Reed (K.Gordon).	
4-2-GB 32	(7:26) D.Whelan punts 68 yards to end zone, Center-M.Orzech, Touchback.	
Timeout at 07:16.		
Chicago Bears at	7:16	
1-10-CHI 20	(7:16) K.Herbert right guard to CHI 20 for no gain (R.Douglas).	
2-10-CHI 20	(6:37) (Shotgun) J.Fields scrambles left end ran ob at CHI 26 for 6 yards (D.Campbell).	
	PENALTY on CHI-B. Jones, Offensive Holding, 10 yards, enforced at CHI 20 - No Play.	
2-20-CHI 10	(6:15) (Shotgun) J.Fields pass incomplete short right to K.Blasingame.	
3-20-CHI 10	(6:09) (Shotgun) J.Fields scrambles left guard to CHI 20 for 10 yards (R.Douglas).	
4-10-CHI 20	(5:38) T.Gill punts 53 yards to GB 27, Center-P.Scales. J.Reed to GB 31 for 4 yards (J.Blackwell).	
Timeout at 05:28.		
Green Bay Packe	rs at 5:28	
1-10-GB 31	(5:28) (Shotgun) R.Walker reported in as eligible. J.Love pass incomplete short right to A.Dillon.	
2-10-GB 31	(5:23) (Shotgun) J.Love pass short middle to L.Musgrave to GB 35 for 4 yards (T.Edmunds, T.Edwards).	
3-6-GB 35	(4:42) (Shotgun) J.Love pass short middle to S.Toure to CHI 49 for 16 yards (J.Brisker).	P5
<u>1-10-CHI 49</u>	(4:06) (Shotgun) J.Love pass incomplete deep middle to S.Toure.	
2-10-CHI 49	(3:59) (Shotgun) A.Dillon right guard to CHI 45 for 4 yards (J.Brisker; Y.Ngakoue).	
3-6-CHI 45	(3:20) (Shotgun) J.Love scrambles right end to CHI 43 for 2 yards (D.Walker).	
4-4-CHI 43	(2:28) (Shotgun) PENALTY on GB, Delay of Game, 5 yards, enforced at CHI 43 - No Play.	
4-9-CHI 48	(2:19) D.Whelan punts 42 yards to CHI 6, Center-M.Orzech, fair catch by T.Taylor.	
Timeout at 02:12.		
Chicago Bears at		
1-10-CHI 6	(2:12) (Shotgun) K.Herbert right guard to CHI 7 for 1 yard (C.Wooden, D.Savage).	
Two-Minute Warn	•	
2-9-CHI 7	(2:00) K.Herbert right tackle to CHI 19 for 12 yards (R.Ford; D.Savage).	R9
<u>1-10-CHI 19</u>	(1:38) (No Huddle, Shotgun) J.Fields pass short left to C.Kmet pushed ob at CHI 24 for 5 yards (D.Savage).	
2-5-CHI 24	(1:32) (Shotgun) J.Fields pass short right to D.Mooney to CHI 20 for -4 yards (K.Nixon).	
2.0.0000.00	Timeout #2 by GB at 01:28.	
3-9-CHI 20	(1:28) (Shotgun) J.Fields pass incomplete short right to K.Herbert.	
4-9-CHI 20 Timeout at 01:12.	(1:23) T.Gill punts 51 yards to GB 29, Center-P.Scales. J.Reed to GB 44 for 15 yards (R.Tonyan).	
rimeout at 01:12.		

Timeout at 01:12.

# Green Bay Packers vs Chicago Bears at Soldier Field

# Green Bay Packers at 1:12

3-18-CHI 34	(:04) A.Carlson 52 yard field goal is GOOD, Center-M.Orzech, Holder-D.Whelan.
	Timeout #3 by GB at 00:04.
2-10-CHI 26	(:37) (Shotgun) J.Love sacked at CHI 34 for -8 yards (Y.Ngakoue).
<u>1-10-CHI 26</u>	(:41) (No Huddle, Shotgun) J.Love pass incomplete short right to D.Wicks.
3-10-GB 44	(1:02) (Shotgun) J.Love pass short left to J.Reed to CHI 26 for 30 yards (E.Jackson).
2-10-GB 44	(1:07) (Shotgun) J.Love pass incomplete deep left to L.Musgrave.
1-10-GB 44	(1:12) (Shotgun) J.Love pass incomplete short left to A.Jones.

	GB 10 CHI 6, 6 plays, 22 yards, 1:12 drive, 15:00 elapsed									
END OF QUARTER		Time	F	irst D	owns		Effici	encies		
	Score	Poss	R	Р	х	Т	3 Down	4 Down		
Green Bay Packers	10	6:12	0	2	0	2	2/4	0/0		
Chicago Bears	6	8:48	3	2	1	6	1/4	0/0		

P6

	Green Bay Packers vs Chicago Bears at Soldier Field	
Play By Play	Third Quarter	/10/2023
	ve, and CHI elects to defend the North goal.	
C.Santos kicks 65 y	yards from CHI 35 to end zone, Touchback.	
Green Bay Packer	rs at 15:00	
1-10-GB 25	(15:00) A.Jones left guard to GB 34 for 9 yards (T.Edmunds).	
2-1-GB 34	(14:19) A.Jones left tackle to GB 34 for no gain (T.Edwards; T.Edmunds).	
3-1-GB 34	(13:44) J.Love up the middle to GB 35 for 1 yard (A.Billings; T.Edwards).	R7
1-10-GB 35	(13:03) (Shotgun) A.Jones left end to GB 42 for 7 yards (T.Edwards).	
2-3-GB 42	(12:24) R.Walker reported in as eligible. J.Love pass short right to A.Jones pushed ob at CHI 7 for 51 yards (T.Stevenson).	$\mathbf{P8}$
<u>1-7-CHI 7</u>	(11:43) (Shotgun) A.Dillon right tackle to CHI 2 for 5 yards (T.Edmunds).	
2-2-CHI 2	(11:01) (Shotgun) A.Dillon right guard to CHI 1 for 1 yard (R.Green).	
3-1-CHI 1	(10:23) (Shotgun) A.Jones right guard for 1 yard, TOUCHDOWN.	R9
	A.Carlson extra point is GOOD, Center-M.Orzech, Holder-D.Whelan.	
Timeout at 10:19.		
	GB 17 CHI 6, 8 plays, 75 yards, 4:41 drive, 4:41 elapsed	
A.Carlson kicks 65	yards from GB 35 to end zone, Touchback.	
Chicago Bears at	10:19	
1-10-CHI 25	(10:19) J.Fields sacked at CHI 14 for -11 yards (D.Wyatt).	
2-21-CHI 14	(9:37) (Shotgun) J.Fields pass short left to D.Foreman to CHI 17 for 3 yards (K.Clark; Q.Walker).	
3-18-CHI 17	(8:56) (Shotgun) J.Fields pass short left to R.Johnson to CHI 23 for 6 yards (R.Douglas).	
4-12-CHI 23	(8:20) T.Gill punts 54 yards to GB 23, Center-P.Scales. J.Reed pushed ob at CHI 42 for 35 yards (D.Gates).	
Timeout at 08:05.		
Green Bay Packer	rs at 8:05	
1-10-CHI 42	(8:05) (Shotgun) A.Dillon right tackle to CHI 44 for -2 yards (T.Edmunds, T.Edwards).	
2-12-CHI 44	(7:24) (Shotgun) J.Love pass incomplete short right to R.Doubs.	
3-12-CHI 44	(7:20) (Shotgun) J.Love scrambles left end to CHI 35 for 9 yards (J.Johnson).	
	Timeout #1 by GB at 06:34.	
4-3-CHI 35	(6:34) (Shotgun) J.Love pass short middle to A.Jones for 35 yards, TOUCHDOWN. GB-A.Jones was injured during the play. His return Questionable. A.Carlson extra point is GOOD, Center-M.Orzech, Holder-D.Whelan.	is P10
Timeout at 06:26.		
	GB 24 CHI 6, 4 plays, 42 yards, 1:39 drive, 8:34 elapsed	
A.Carlson kicks 65	yards from GB 35 to CHI 0. T.Scott to CHI 11 for 11 yards (Er.Wilson).	
Chicago Bears at	6:26, (1st play from scrimmage 6:22)	
1-10-CHI 11	(6:22) K.Herbert right tackle to CHI 15 for 4 yards (D.Campbell, R.Douglas).	
2-6-CHI 15	(5:49) (Shotgun) K.Herbert left end to CHI 18 for 3 yards (D.Savage).	
3-3-CHI 18	(5:08) (Shotgun) J.Fields sacked at CHI 18 for 0 yards (sack split by K.Clark and D.Wyatt). FUMBLES (K.Clark) [D.Wyatt], RECOVERED by GB-R.Douglas at CHI 28. R.Douglas to CHI 28 for no gain (D.Moore). <i>PENALTY on GB-D.Campbell, Unnecessary Roughness, 15 yards, enforced at CHI 28.</i>	
Green Bay Packer	rs at 4:58	
1-10-CHI 43	(4:58) J.Love pass short left to S.Toure pushed ob at CHI 41 for 2 yards (T.Edwards).	
2-8-CHI 41	(4:20) A.Dillon right tackle to CHI 41 for no gain (T.Edmunds).	
3-8-CHI 41	(3:38) (Shotgun) J.Love pass incomplete short right to J.Reed (E.Jackson).	
4-8-CHI 41	(3:31) D.Whelan punts 41 yards to end zone, Center-M.Orzech, Touchback.	
	PENALTY on GB-I.Gaines, Face Mask, 15 yards, enforced at CHI 20.	
Chicago Bears at 3	3:22	
1-10-CHI 35	(3:22) (Shotgun) R.Johnson left guard to CHI 45 for 10 yards (K.Nixon).	
	PENALTY on CHI-B.Jones, Offensive Holding, 10 yards, enforced at CHI 39.	
1-16-CHI 29	(2:57) (Shotgun) J.Fields pass short right to R.Johnson to CHI 34 for 5 yards (K.Nixon).	
2-11-CHI 34	(2:36) (No Huddle) J.Fields sacked at CHI 25 for -9 yards (R.Gary).	
	PENALTY on GB-K.Enagbare, Defensive Offside, 5 yards, enforced at CHI 34 - No Play. Penalty on GB-K.Enagbare, Defensive Too Many Men on Field, declined.	<b>B</b> 10

Penalty on GB-K.Enagbare, Defensive Too Many Men on Field, declined. (2:31) (Shotgun) J.Fields pass short right to D.Mooney pushed ob at GB 47 for 14 yards (R.Douglas). 2-6-CHI 39

	Green Bay Packers vs Chicago Bears at Soldier Field	
1-10-GB 47	(2:08) (No Huddle, Shotgun) R.Johnson left guard to GB 36 for 11 yards (D.Savage; R.Ford).	R11
	PENALTY on GB-R.Ford, Unnecessary Roughness, 15 yards, enforced at GB 36.	X12
1-10-GB 21	(1:44) (No Huddle, Shotgun) R.Johnson right guard to GB 20 for 1 yard (Q.Walker; T.Slaton).	
2-9-GB 20	(1:04) (Shotgun) J.Fields pass deep right to D.Mooney for 20 yards, TOUCHDOWN.	P13
	TWO-POINT CONVERSION ATTEMPT. K.Herbert rushes right guard. ATTEMPT SUCCEEDS.	
	GB 24 CHI 14, 6 plays, 65 yards, 2 penalties, 2:23 drive, 14:01 elapsed	

C.Santos kicks 68 yards from CHI 35 to GB -3. K.Nixon to GB 24 for 27 yards (J.Sanborn; T.Homer).

PENALTY on CHI-T.Homer, Face Mask, 15 yards, enforced at GB 24.

# Green Bay Packers at 0:59, (1st play from scrimmage 0:54)

1-10-GB 39	(:54) (Shotgun) A.Dillon left guard to GB 41 for 2 yards (E.Jackson; A.Billings).
------------	---

2-8-GB 41 (:14) J.Love pass short middle to A.Dillon to GB 46 for 5 yards (T.Edwards).

END OF QUARTER		Time	F	irst D	owns		Effici	encies
	Score	Poss	R	Р	х	т	3 Down	4 Down
Green Bay Packers	24	8:55	2	2	0	4	2/4	1/1
Chicago Bears	14	6:05	1	2	1	4	0/2	0/0

	Green Bay Packers vs Chicago Bears at Soldier Field	
Play By Play	Fourth Quarter	9/10/202
Green Bay Packers	continued.	
3-3-GB 46	(15:00) (Shotgun) PENALTY on GB-D.Wicks, False Start, 5 yards, enforced at GB 46 - No Play.	
3-8-GB 41	(15:00) (Shotgun) J.Love pass short left to J.Reed ran ob at CHI 41 for 18 yards (J.Johnson).	P11
1-10-CHI 41	(14:21) J.Love to CHI 44 for -3 yards. FUMBLES, and recovers at CHI 46. J.Love pass deep left to L.Musgrave to CHI 4 for 37 yards	P12
<u>1-4-CHI 4</u>	(T.Stevenson) [D.Walker]. (13:34) J.Love pass short left to R.Doubs for 4 yards, TOUCHDOWN.	P13
<u>1-4-CIII 4</u>	A.Carlson extra point is GOOD, Center-M.Orzech, Holder-D.Whelan.	115
Timeout at 13:30.	Accurson exact point is 6000, conter-inforzen, norder-o, michan	
Timeour ur 19.90.	GB 31 CHI 14, 5 plays, 61 yards, 2:29 drive, 1:30 elapsed	
A.Carlson kicks 65	yards from GB 35 to end zone, Touchback.	
Chicago Bears at 1		
1-10-CHI 25	(13:30) (Shotgun) J.Fields up the middle to CHI 24 for -1 yards (D.Wyatt).	
2-11-CHI 24	(12:59) (No Huddle, Shotgun) J.Fields pass incomplete short left to C.Claypool (J.Alexander).	
3-11-CHI 24	(12:53) (Shotgun) J.Fields pass short middle intended for D.Mooney INTERCEPTED by Q.Walker [K.Clark] at CHI 37. Q.Walker fy yards, TOUCHDOWN.	or 37
Green Bay Packers	PENALTY on GB-R.Douglas, Unsportsmanlike Conduct, 15 yards, enforced between downs.	
Green Day Fackers	A.Carlson extra point is GOOD, Center-M.Orzech, Holder-D.Whelan.	
Timeout at 12:36.	A canson exita point is 6000, center-m.orzen, rioter-o. wrietan.	
Timeout at 12.50.	GB 38 CHI 14, 0 plays, 37 yards, 0:00 drive, 2:24 elapsed	
A Carlson kicks 68	yards from GB 20 to CHI 12. T.Scott to CHI 30 for 18 yards (J.Deguara).	
	2:36, (1st play from scrimmage 12:29)	
1-10-CHI 30	(12:29) (Stotgun) J.Fields scrambles right end pushed ob at CHI 39 for 9 yards (R.Douglas).	
2-1-CHI 39	(12.29) (Shotgun) J.Fields pass short middle to K.Herbert to CHI 43 for 4 yards (I.McDuffie).	P14
	(11:23) (No Huddle, Shotgun) J.Fields pass incomplete short middle to K.Herbert (T.Slaton).	F 14
1-10-CHI 43 2-10-CHI 43	(11:29) (No Fuddie, Shoigun) J.P. Jedis pass incomplete short middle to K. Herbert (1.Staton). (11:19) (Shotgun) K.Herbert right guard to CHI 48 for 5 yards (L.Van Ness).	
2-10-CHI 45 3-5-CHI 48		
4-14-CHI 39	(10:52) (No Huddle, Shotgun) J.Fields sacked at CHI 39 for -9 yards (K.Brooks).	
	(10:21) T.Gill punts 54 yards to GB 7, Center-P.Scales, out of bounds.	
Green Bay Packers		
1-10-GB 7	(10:12) A.Dillon right guard to GB 10 for 3 yards (J.Johnson; T.Edwards).	
2-7-GB 10	(9:28) A.Dillon left guard to GB 12 for 2 yards (J.Blackwell; T.Edwards).	
3-5-GB 12	(8:42) (Shotgun) J.Love pass short middle to A.Dillon to GB 24 for 12 yards (E.Jackson).	P14
<u>1-10-GB 24</u>	(7:56) A.Dillon left end to GB 35 for 11 yards (T.Edwards). CHI-A.Billings was injured during the play.	
	PENALTY on GB-D.Wicks, Offensive Holding, 10 yards, enforced at GB 26.	
1-18-GB 16	(7:27) (Shotgun) P.Taylor left end pushed ob at GB 18 for 2 yards (T.Edwards, G.Dexter).	
2-16-GB 18	(6:44) (Shotgun) J.Love pass incomplete deep left to J.Reed (J.Brisker). GB-J.Reed was injured during the play. His return is Questionable.	
3-16-GB 18	(6:35) (Shotgun) A.Dillon left tackle to GB 21 for 3 yards (D.Robinson, J.Brisker).	
	Timeout #1 by CHI at 06:28.	
4-13-GB 21	(6:28) D.Whelan punts 56 yards to CHI 23, Center-M.Orzech. T.Taylor to CHI 31 for 8 yards (J.Owens).	
Chicago Bears at 6		
1-10-CHI 31	(6:18) (Shotgun) J.Fields pass short right to C.Kmet to CHI 46 for 15 yards (D.Campbell; R.Ford).	P15
1-10-CHI 46	(5:53) (No Huddle, Shotgun) J.Fields pass incomplete short right to D.Foreman.	
2-10-CHI 46	(5:49) (Shotgun) J.Fields scrambles left end ran ob at GB 46 for 8 yards (C.Valentine).	
3-2-GB 46	(5:24) (No Huddle, Shotgun) D.Foreman left guard to GB 37 for 9 yards (D.Campbell).	R16
<u>1-10-GB 37</u>	(4:57) (No Huddle, Shotgun) J.Fields pass short right to C.Kmet to GB 30 for 7 yards (D.Campbell; I.McDuffie).	
2-3-GB 30	(4:28) (No Huddle, Shotgun) J.Fields scrambles right end ran ob at GB 23 for 7 yards (I.McDuffie).	R17
1-10-GB 23	(4:21) (Shotgun) J.Fields pass incomplete short right to D.Mooney.	
2-10-GB 23	(4:18) (Shotgun) J.Fields pass incomplete short right to R.Johnson.	
3-10-GB 23	(4:14) (Shotgun) J.Fields pass short middle to R.Johnson pushed ob at GB 18 for 5 yards (C.Valentine).	
	Timeout #2 by GB at 04:05.	
4-5-GB 18	(4:05) (Shotgun) J.Fields pass short right to R.Johnson to GB 12 for 6 yards (K.Nixon).	P18
1-10-GB 12	(3:42) (No Huddle, Shotgun) J.Fields pass short right to R.Johnson pushed ob at GB 4 for 8 yards (J.Owens).	

Green Bay Packers Chicago Bears	38 20	7:15 7:45	1 4	4 5	0 0	5 9	2/4 2/5	0/1 1/1		
	Score	Poss	R	Р	x	Т	3 Down	4 Down		
END OF QUARTE		Time		irst D				encies	·	
3-5-CHI 43	(:19) (No Huddle, Shotgun) J.	0							·	P22
2-10-CHI 38	(:45) (Shotgun) J.Fields pass :						or 5 vards (I.G	aines. Er.Wilso	λn).	
1-10-CHI 38	(:50) (Shotgun) J.Fields pass i		0			net.				
2 10 011 25	Penalty on GB-I.Gaines, Defe					0 101 1		viio).		. 21
2-10-CHI 25	(1:00) (Shotgun) J.Fields pass								dame ne pay.	P21
1-10-CHI 25	(1:03) (Shotgun) J.Fields pass	incomplet	e shor	t left te	D M	onev	CHI-D Moon	ev was injured	during the play	
Chicago Bears at 1:		jensive 110	iung,	uccun	cu.					
4-0-CHI 50	Penalty on GB-J.Deguara, O									
4-6-CHI 30	(1:10) P.Taylor left end to CH	II 25 for 5	vorde (	T Sanl	orn)					
3-8-CHI 32	(1:16) (Snotgun) P. Laylor rig Timeout #3 by CHI at 01:10.	in tackie to	CIII 3	50 IOF .	2 yards	, U.DII	SNCT; 1.SIEVET	15011).		
2-11-CHI 35 3-8-CHI 32	(2:00) (Snotgun) P. Taylor rig (1:16) (Shotgun) P.Taylor rig							( <b>n</b> on)		
Two-Minute Warning 2-11-CHI 35	g (2:00) (Shotgun) P.Taylor rig	ht took lo to	CHL	1) for	2 words		al an			
1-10-CHI 34	(2:08) S.Clifford FUMBLES	(Aborted) :	at CHI	55, ar	a reco	vers at	CHI 35.			
1-10-CHI 44	(2:53) #8 S. Clifford in at QB						,	arus (1.Edwar	us).	R15
ŀ	at 2:54, (1st play from scrimm		р.т.	1		1. 4. 0	111 24 6 10	anda (TER)	-1-X	DIE
	e 9 yards from CHI 35 to CHI 4		didn't t	ry to a	dvance	e) to C	HI 44 for no g	ain.		
					• •	•		12:06 elapsed		
	TWO-POINT CONVERSION						•		Γ FAILS.	-
	(Pass formation) PENALTY o		-							
	Timeout #3 by GB at 02:54.									
2-2-GB 2	(2:58) R.Johnson left guard	for 2 yard	s, TO	UCHI	DOWN	ι.				R20
<u>1-2-GB 2</u>	(3:04) (Shotgun) J.Fields pass	incomplet	e shor	t left.						
2-2-GB 4	Chicago challenged the runne (3:37) (Shotgun) R.Johnson ri								on the field stands. (Timeout #2.)	R19
							0	t Soldier Field		

# **Miscellaneous Statistics Report**

# Green Bay Packers vs Chicago Bears

9/10/2023 at Soldier Field

Yards	Qtr	Play Start	Play Description
51	3	2-3-GB 42	(12:24) R.Walker reported in as eligible. J.Love pass short right to A.Jones pushed ob at CHI 7 for 51 yards (T Stevenson).
37	4	1-10-CHI 41	(14:21) J.Love to CHI 44 for -3 yards. FUMBLES, and recovers at CHI 46. J.Love pass deep left to L.Musgrave to CHI 4 for 37 yards (T.Stevenson) [D.Walker].
35	3	4-3-CHI 35	(6:34) (Shotgun) J.Love pass short middle to A.Jones for 35 yards, TOUCHDOWN, GB-A.Jones was injured during the play. His return is Questionable.
30	2	3-10-GB 44	(1:02) (Shotgun) J Love pass short left to J Reed to CHI 26 for 30 yards (E Jackson).
18	4	3-8-GB 41	(15:00) (Shotgun) J.Love pass short left to J.Reed ran ob at CHI 41 for 18 yards (J.Johnson).
16	2	3-6-GB 35	(4:42) (Shotgun) J Love pass short middle to S Toure to CHI 49 for 16 yards (J Brisker).
13	1	3-13-CHI 43	(10:11) (Shotgun) J.Love pass short right to R.Doubs to CHI 30 for 13 yards (K.Gordon). Officials Measurement
12	4	3-5-GB 12	(8:42) (Shotgun) J.Love pass short middle to A.Dillon to GB 24 for 12 yards (E.Jackson).
10	4	1-10-CHI 44	(2:53) #8 S. Olifford in at QB (Shotgun) P. Taylor right tackle to CHI 34 for 10 yards (T. Edwards).
9	1	3-15-GB 20	(1:19) (No Huddle, Shotgun) J.Love pass short middle to L.Musgrave to GB 29 for 9 yards (T.Edmunds, E.Jackson).
<u>Ten Lo</u>	ngest	Plays for Chic	ago Bears
Yards	Qtr	Play Start	Play Description
26	3	1-10-GB 47	(2:08) (No Huddle, Shotgun) R.Johnson left guard to GB 36 for 11 yards (D.Savage; R.Ford).
22	1	1 10 CHT 24	(6:01) (Shotaun) 1 Eiglds pass doop right to D Moopov to CP 42 for 22 vards (D Savaga)

23	1	1-10-CHI 34	(6:01) (Shotgun) J Fields pass deep right to D Mooney to GB 43 for 23 yards (D Savage).
20	3	2-9-GB 20	(1:04) (Shotgun) J.Fields pass deep right to D.Mooney for 20 yards, TOUCHDOWN.
19	1	2-10-CHI 12	(14:23) (Shotgun) J.Fields pass short middle to K.Herbert pushed ob at CHI 31 for 19 yards (J.Alexander).
15	4	1-10-CHI 31	(6:18) (Shotgun) J.Fields pass short right to C.Kmet to CHI 46 for 15 yards (D.Campbell; R.Ford).
14	1	2-12-GB 45	(4:38) (Shotgun) J Fields pass short left to K Herbert pushed ob at GB 31 for 14 yards (K Nixon).
14	2	1-10-GB 22	(11:18) (Shotgun) J.Fields pass short middle to D.Moore to GB 8 for 14 yards (D.Savage; K.Nixon) [K.Clark]

14 3 2-6-CHI 39 (2:31) (Shotgun) J Fields pass short right to D Mooney pushed ob at GB 47 for 14 yards (R Douglas).

13 2 2-17-CHI 30 (15:00) (Shotgun) J Fields scrambles left guard to CHI 38 for 8 yards (D Savage).

Ten Longest Plays for Green Bay Packers

(1:00) (Shotgun) J Fields pass short left to C Kmet to CHI 38 for 13 yards (J Owens). 13 4 2-10-CHI 25

Touch	hdown Sco	ring Information				0	ffense	Def	ense	Special	Teams		
VISIT	FOR	Green Bay Packers					4		1		0		
номі	E	Chicago Bears					2		0		0		
Playe	r Scoring I	Information											
Club	Player		TD	Rush	Rec K	O TD	Punt Ir	it TD	Fum	Misc	FG	ХР	2Pt
				TD	TD		TD		TD	TD			Rush
GB	A.Jones		0	1	1	0	0	0	0	0	0	0	0
GB	R.Doubs		0	0	2	0	0	0	0	0	0	0	0

GB	R.Doubs	0	0	2	0	0	0	0	0	0	0	0	0	0	12
GB	A Carlson	0	0	0	0	0	0	0	0	1	5	0	0	0	8
GB	Q.Walker	0	0	0	0	0	1	0	0	0	0	0	0	0	6
CHI	R. Johnson	0	1	0	0	0	0	0	0	0	0	0	0	0	6
CHI	D.Mooney	0	0	1	0	0	0	0	0	0	0	0	0	0	6
CHI	C.Santos	0	0	0	0	0	0	0	0	2	0	0	0	0	6
CHI	K.Herbert	0	0	0	0	0	0	0	0	0	0	1	0	0	2

2Pt Sfty Points Rec 0 0

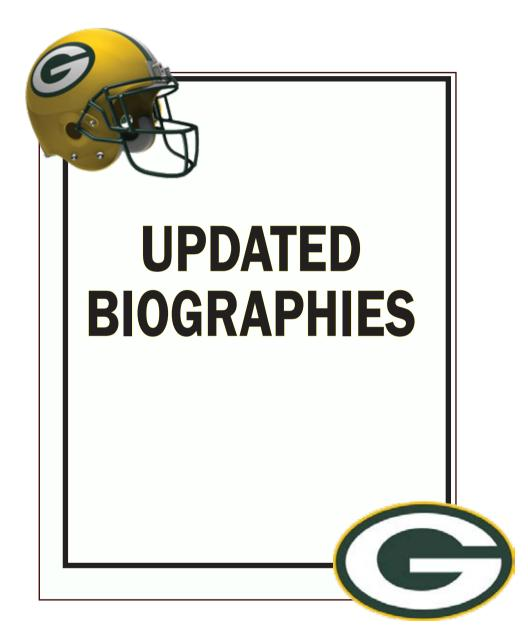
12

Possession Detail	First H	alf	Second I	Half	Game	e
	Visitor	Home	Visitor	Home	Visitor	Home
Largest Lead	7	0	24	0	24	0
Drives Leading	4	0	6	0	10	0
Time of Possession Leading	7:44	0:00	16:10	0:00	23:54	0:00
Largest Deficit	0	-7	0	-24	0	-24
Drives Trailing	0	4	0	7	0	11
Time of Possession Trailing	0:00	13:24	0:00	13:50	0:00	27:14
Times Score Tied Up		0		0		0
Lead Changes		1		0		1

Playtime Percentage Percent of playtime per player on offense, defense and special teams (Unofficial)

Green Bay Packers						, ,	Ċ	hicago	Bears	6		
		Offense	Defense	Special T	eams			Offe	nse	Defense	Special	Teams
J Runyan	G	60 100%		6	21%	B Jones	т	74 1	00%		2	7%
J Myers	С	60 100%		6	21%	C Whitehair	G	74 1	00%		2	7%
E Jenkins	G	55 92%		6	21%	D Wright	т	74 1	00%		2	7%
D Bakhtiari	т	55 92%				L Patrick	G	74 1	00%		2	7%
J Love	QB	55 92%				J Fields	QB	74 1	00%			
Z Tom	т	55 92%				N Davis	G	74 1	00%			
L Musgrave	TE	45 75%		11	39%	C Kmet	TE	72	97%		2	7%
D Wicks	WR	37 62%				D Moore	WR	68	92%			
J Reed	WR	32 53%		5	18%	D Mooney	WR	62	84%			
M Heath	WR	29 48%		4	14%	C Claypool	WR	58	78%			
A Dillon	RB	29 48%		1	4%	R Johnson	RB	29	39%		13	46%
R Doubs	WR	29 48%				K Herbert	RB	27	36%			
A Jones	RB	28 47%				D Foreman	RB	21	28%			
S Toure	WR	21 35%				T Scott	WR	13	18%		11	39%
J Deguara	TE	19 32%		14	50%	K Blasingame	FB	7	9%		16	57%
T Kraft	TE	13 22%		4	14%	M Lewis	TE	5	7%		2	7%
B Sims	TE	9 15%				T Taylor	WR	4	5%		5	18%
P Taylor	RB	7 12%		9	32%	R Tonyan	TE	4	5%		4	14%
R Walker	т	7 12%		6	21%	T Stevenson	CB			60 100%	. 12	43%
Y Nijman	т	5 8%		7	25%	T Edmunds	LB			60 100%	. 1	4%
R Newman	т	5 8%		6	21%	J Johnson	СВ			60 100%	. 1	4%
S Clifford	QB	5 8%				E Jackson	SS			60 100%	5	
R Douglas	CB		74 100%	10	36%	T Edwards	LB			59 98%	5 11	39%
R Ford	SS		69 93%			J Brisker	SS			57 95%		21%
D Savage	SS		60 81%	12	43%	D Walker	DE			47 78%		
K Nixon	CB		57 77%	11	39%	Y Ngakoue	DE			41 68%	. 1	4%
J Alexander	CB		56 76%	3	11%	J Jones	DT			39 65%		18%
D Campbell	LB		55 74%	2	7%	A Billings	DT			33 55%		25%
Q Walker	LB		49 66%	6	21%	K Gordon	СВ			27 45%		11%
K Enagbare	LB		41 55%	8	29%	R Green	DE			25 42%		21%
T Slaton	DT		40 54%	8	29%	D Robinson	DE			23 38%	5 13	46%
K Clark	NT		38 51%			G Dexter	DT			23 38%		7%
C Wooden	DT		36 49%		200/	J Sanborn	LB			19 32%	25	89%
L Van Ness	LB		35 47%	11	39%	Z Pickens	DT			12 20%		
P Smith D Wyatt	LB DT		35 47% 30 41%			J Blackwell	CB			10 17%	o 24	86%
K Brooks	DT		29 39%	2	7%	E Hicks	FS			3 5%	21	75%
J Hollins	LB		25 34%	5	18%	J Jones	СВ			2 3%	20	71%
C Valentine	CB		25 34%	5 11	18% 39%	N Sewell	LB				25	89%
I McDuffie	LB		19 26%	11	59% 68%	D Gates	LB				19	68%
J Owens	FS		19 26%	19 20	00% 71%	T Homer	RB				19	68%
R Gary	LB		14 19%	20	1 1 70	C Santos	к				7	25%
E Wilson	LB		12 10%	19	68%	P Scales	LS				6	21%
D Leavitt	FS		5 7%	22	79%	T Gill	P				6	21%
I Gaines	SS		5 7%	19		T Smith	СВ				3	11%
- 500000	55		5 770	19	0070						-	

A Carlson	к	12	43%	L Borom	Т	2	7%
D Whelan	Р	11	39%	D Feeney	G	2	7%
M Orzech	LS	11	39%				





Ht: 5-10 | Wt: 196 | Born: February 9, 1997 | NFL Games Played/Started: 65/63 | Acquired: D1-18

# AT A GLANCE

- » Earned second-team All-Pro Honors from The Associated Press in 2022 for the second time (2020), joining Charles Woodson (four) and Herb Adderley (seven) as the only Packers cornerbacks to be named to multiple AP All-Pro teams. Named to his second career Pro Bowl in 2022, becoming the 13th defensive back in franchise history to be named to multiple
- 33 Pro Bowls
- » According to Stathead.com, became the sixth Packers defensive back to earn multiple Pro Bowl honors in the first five years of According to statead.com, became the state reckers belefisive back to earn induction in the instance years of his career and the first since S Nick Collins (2008-09).
   Named to the All-NFC team by the Pro Football Writers of America in 2020 and 2022.
   Has led the team in passes defensed four times (14 in 2022, 13 in 2020, career-high 23 in 2019, 15 in 2018).
   Was named to the PFWA's All-Rookie team in 2018, becoming just the second Packers CB to be honored since 1974 (CB

- Casey Hayward, 2012) »
- Earned second-team All-Atlantic Coast Conference recognition as a sophomore in 2016 after posting a team-high five INTs (tied for No. 11 in the country) along with a career-best 39 tackles (31 solo) and 14 passes defensed.

2023 SEASON: At Chicago (Sept. 10): Played 56 snaps on defense, posting three tackles (all solo) and a pass defensed early in the fourth quarter when he hit WR Chase Claypool as he extended on a crossing route on second-and-11. Also played three snaps on special teams.

## **REGULAR-SEASON COMPARISON: DEFENSIVE - ATLANTA FALCONS**

				1	<b>FACKLES</b>								Ν	AISC	
DATE	OPP	W/L	GP/GS	TOT	SOLO	ASST	SACK	YDS.	INT	TFL	PD	QBH	TD	FF	FR
12/9/18	GB vs. ATL	Ŵ	S	12	10	2	0.0	0.0	0	1	1	0	0	0	0
10/5/20	GB vs. ATL	W	S	6	4	2	0.0	0.0	0	0	0	0	0	0	0
TOTALS		2/0	2/2	18	14	4	0.0	0.0	0	1	1	0	0	0	0

# JAIRE ALEXANDER'S NFL REGULAR-SEASON DEFENSIVE STATISTICS

							TAC	KLES	•			IN	TERC	EDT		10						S			MIS	20
YEAR	TEAM	GP	GS	ТК	0	Δ	TFL	VDC	o ov	vne	OPH	NO	YDS	_		PD	FF	FR	TD	vne	ти		FF	FR		_
					3	А		103	on	103	UDH	NU	103	Lu	ID				1D	103	IN					
2018	Packers	13	11	76	61	15	3	27	0.5	3.0	1	1	27	27	0	15	0	0	0	0	2	2 0	0	2	0	0
2019	Packers	16	16	63	41	22	2	4	0.0	0.0	0	2	37	37	0	23	1	1	0	0	0	0 0	0	0	0	0
2020	Packers	15	15	51	40	11	2	6	1.0	4.0	1	1	-4	0	0	13	1	0	0	0	0	0 0	0	0	0	0
2021	Packers	4	4	13	9	4	0	0	0.0	0.0	0	1	30	30	0	3	0	0	0	0	0	0 0	0	0	0	0
2022	Packers	16	16	56	43	13	4	11	0.0	0.0	0	5	59	29	0	14	0	0	0	0	0	0 0	0	0	0	0
2023	Packers	1	1	3	3	0	0	0	0.0	0.0	0	0	0	0	0	1	0	0	0	0	0	0 0	0	0	0	0
NFL T	DTALS	65	63	262	197	65	11	48	1.5	7.0	2	10	149	37	0	69	2	1	0	0	2	2 0	0	2	0	0

# JAIRE ALEXANDER'S NFL POSTSEASON DEFENSIVE STATISTICS

				TACKLES INTERCEPTIONS											ST	1		MI	SC								
YEAR	TEAM	GP	GS	TK	S	A	TFL	YDS	SK	YDS	QBH	NO	YDS	LG	TD	PD	FF	FR	TD	YDS	TK	S	Α	FF	FR	S	A
2019	Packers	2	2	13	10	3	0	0	0.0	0.0	0	0	0	0	0	1	0	0	0	0	0	0	0	0	0	0	0
2020	Packers	2	2	4	3	1	1	3	0.0	0.0	0	2	16	16	0	3	0	0	0	0	0	0	0	0	0	0	0
2021	Packers	1	0	0	0	0	0	0	0.0	0.0	0	0	0	0	0	0	0	0	0	0	0	0	0	0	0	0	0
NFL T	OTALS	5	4	17	13	4	1	3	0.0	0.0	0	2	16	16	0	4	0	0	0	0	0	0	0	0	0	0	0

Total Tackles	12 vs. Atlanta Falcons, Dec 09, 2018	Fumble Recoveries	1 vs. Denver Broncos, Sep 22, 2019
	10 vs. Minnesota Vikings. Sep 16, 2018	Tackles For Loss	2 at Chicago Bears, Dec 04, 2022
Solo Tackles	10 vs. Atlanta Falcons, Dec 09, 2018		1 vs. New York Giants. Oct 09, 2022
	7 vs. Dallas Cowboys, Nov 13, 2022		8 more at 1.
	2 more at 7.	Interceptions	1 at Miami Dolphins, Dec 25, 2022
Sacks	1.0 at Minnesota Vikings, Sep 13, 2020		1 at Chicago Bears, Dec 04, 2022
	0.5 vs. Minnesota Vikings, Sep 16, 2018		8 more at 1.
Passes Defensed	5 at Los Angeles Rams, Oct 28, 2018	Interception Return Yards	37 at Dallas Cowboys, Oct 06, 2019
	4 at Buffalo Bills, Oct 30, 2022		30 at San Francisco 49ers, Sep 26, 2021
	1 more at 4	Safeties	1 at Minnesota Vikings, Sep 13, 2020
Forced Fumbles	1 at Chicago Bears, Jan 03, 2021		· ······
	1 vs. Denver Broncos, Sep 22, 2019		
	· · · · · · · · · · · · · · · · · · ·		



#### AT A GLANCE

- » First-year player out of BYU.
- 33
- Pristyeal player out of BTO. Originally signed as an undrafted free agent in 2021 by the Kansas City Chiefs. Spent time on the Chiefs' practice squad in 2021-22, appearing in seven games and posting a tackle on special teams during the regular season. Anderson also played in three postseason contests for Kansas City and recorded a special teams tackle. » » This past offseason, he signed with the Buffalo Bills back in February.

2023 SEASON: At Chicago (Sept. 10): Inactive (healthy scratch).

# ZAYNE ANDERSON'S NFL REGULAR-SEASON DEFENSIVE STATISTICS

							TACI	(LES	S			IN	TERC	EPT	TION	S							<b>S</b> 1			MI	SC
YEAR	TEAM	GP	GS	ΤK	S	A T	rfl yd	S S	SK	YDS	QBH	NO	YDS	LG	TD	PD	FF	FR	TD	YDS	ТΚ	S	A	FF	FR	S	Α
2021	Chiefs	4	0	0	0	0	0	0 0	0.0	0.0	0	0	0	0	0						1	1	0	0	0	0	0
2022	Chiefs	3	0	0	0	0	0	0 0	0.0	0.0	0	0	0	0	0	0	0	0	0	0	0	0	0	0	0	0	0
NFL T	DTALS	7	0	0	0	0	0	0 0	.0	0.0	0	0	0	0	0	0	0	0	0	0	1	1	0	0	0	0	0

# ZAYNE ANDERSON'S NFL POSTSEASON DEFENSIVE STATISTICS

							_	T	ACKL	.ES			IN	ITERC	EPT	101	S	_					_	<b>S</b> 1			MI	SC
YEAR	TEAM	G	P G	S 1	ГΚ	S	A	TFL	YDS	SK	YDS	QBH	NO	YDS	LG	TD	PD	FF	FR	TD	YDS	TK	S	Α	FF	FR	S	Α
2021	Chiefs		3	0	0	0	0	0	0	0.0	0.0	0	0	0	0	0	0	0	0	0	0	1	1	0	0	0	0	0
NFL TO	DTALS		3	0	0	0	0	0	0	0.0	0.0	0	0	0	0	0	0	0	0	0	0	1	1	0	0	0	0	0

#### SINGLE-GAME HIGHS: DEFENSIVE Special Teams Tackles 1 vs. Pittsburgh Steelers, Dec 26, 2021 SINGLE-GAME HIGHS - POSTSEASON: DEFENSIVE

Special Teams Tackles

1 vs. Pittsburgh Steelers, Jan 16, 2022



Ht: 6-4 | Wt: 310 | Born: September 30, 1991 | NFL Games Played/Started: 131/131 | Acquired: D4a-13

#### AT A GLAI

- » Last name is pronounced bock-tee-R-ee.
   » Earned first-team All-Pro honors from The Associated Press in 2020 as he became the only tackle in the league to earn firstteam or second-team recognition each season from 2016 to 2020. Is one of just two Green Bay offensive tackles in team history (Forrest Gregg, 1962-67) to earn AP All-Pro recognition in five-
- plus consecutive seasons.
- by some seasons.
   Was named to his third career Pro Bowl in 2020 (also 2016 and 2019), his second straight year as an original selection.
   In 2018, became the first Packers offensive tackle to earn first-team AP All-Pro recognition since Gregg in 1967.
   Has started all 131 regular-season games he has appeared in at LT since entering the league in 2013.
   In 2013, became the first rookie to start every game at LT for Green Bay since the league went to a 16-game schedule in 1978.

2023 SEASON: At Chicago (Sept. 10): Started at LT and played 55 of 60 snaps, coming out of the game for the final series with the Packers leading, 38-20. Part of a line that allowed just one sack of QB Jordan Love on the afternoon as he posted a 123.2 passer rating (15 of 27, 245 yards, three TDs, no INTs).

DAVI	D BAKHTI	IARI'S NFI	L REG	ULAR-SEASON STATISTICS
DATE	TEAM	GP	GS	
2013	Packers	16	16	
2014	Packers	16	16	
2015	Packers	14	14	
2016	Packers	16	16	
2017	Packers	12	12	
2018	Packers	16	16	
2019	Packers	16	16	
2020	Packers	12	12	
2021	Packers	1	1	
2022	Packers	11	11	
2023	Packers	1	1	
NFL T	DTALS	131	131	

DAVI	D BAKHT	IARI'S NFL	POST	SEASON STATISTICS
DATE	TEAM	GP	GS	
2013	Packers	1	1	
2014	Packers	2	2	
2015	Packers	1	1	
2016	Packers	3	3	
2019	Packers	2	2	
NFL T	OTALS	9	9	



### AT A GLANCI

- » Finished with 271/2 career sacks to rank No. 3 all-time in program history. Dating back to 2005, ranks No. 6 in the Mid-American Conference in sacks (www.sports-reference.com). >> Started all 52 games he played in over five seasons (2018-22), recording 167 tackles (77 solo), 46 tackles for a loss, an
- interception, six passes defensed, six forced fumbles and a fumble recovery.
- » Served as a team captain for his final two seasons.
- Served as a team captain for his final two seasons.
   Ranked No. 3 in the conference and tied for No. 10 in the country in 2022 with a career-best 10 sacks and posted a career-best 18 tackles for a loss that ranked No. 3 in the MAC and tied for No. 9 in the nation.
   Selected first-team All-American by Pro Football Focus, honorable mention All-American by Pro Football Network and first-team All-MAC (PFF, PFN) in 2022 and earned third-team All-MAC honors and honorable mention All-AMAC (PFF) in 2021.
   Earned second-team all-state honors from the Detroit News and was a first-team all-conference selection while also being named to the Lansing State Journal "Dream Team" at Lansing (Mich.) Sexton High School.

2023 SEASON: At Chicago (Sept. 10): Appeared on 29 snaps on defense and two on special teams in his NFL debut. Recorded a solo tackle and his first career sack when he dropped QB Justin Fields for a loss of 9 yards on third down in the fourth quarter, forcing Chicago to punt.

# KARL BROOKS' NFL REGULAR-SEASON DEFENSIVE STATISTICS

							1	ACKL	.ES			IN	ITERC	EPT		IS							ST			MI	SC
YEAR	TEAM	GP	GS	TK	S	A	TFL	YDS	SK	YDS	QBH	NO	YDS	LG	TD	PD	FF	FR	TD	YDS	ΤK	S	Α	FF	FR	S	Α
2023	Packers	1	C	1	1	0	1	9	1.0	9.0	1	0	0	0	0	0	0	0	0	0	0	0	0	0	0	0	0
NFL T	DTALS	1	0	1	1	0	1	9	1.0	9.0	1	0	0	0	0	0	0	0	0	0	0	0	0	0	0	0	0

# SINGLE-GAME HIGHS: DEFENSIVE

Total Tackles 1 at Chicago Bears, Sep 10, 2023 Solo Tackles 1 at Chicago Bears, Sep 10, 2023 Sacks Tackles For Loss 1.0 at Chicago Bears, Sep 10, 2023 1 at Chicago Bears, Sep 10, 2023



#### AT A GLANC

- » First name is pronounced duh-VONN-dray.
   » Played in 104 regular-season games with 99 starts over his first seven seasons, starting 13-plus games and posting 90-plus tackles in all but his rookie year.
- According to Stathead.com, was the only NFL linebacker and one of four players overall to post 95-plus tackles and multiple interceptions both of the last two seasons (2021-22).
   Named first-team AI-Pro by *The Associated Press* in 2021, becoming the first Green Bay inside linebacker to earn first-team AP AII-Pro honors since Ray Nitschke in 1966.
- »
- Prior to joining Green Bay in 2021, played four seasons for the Atlanta Falcons (2016-19), who originally drafted him in the fourth round, and a season for the Arizona Cardinals (2020). After a season (2012) at Hutchinson (Kan.) Community College, played in 39 games with 27 starts during his three years (2013-15) at the University of Minnesola, earning All-Big Ten honorable mention as a senior. »

2023 SEASON: At Chicago (Sept. 10): Led the linebackers with 55 snaps played on defense and tied for No. 3 on the team with seven tackles (four solo).

DE'V	ONDRE CAI	MPBELL'	S NF	L RI	EGU	LAF	R-SE	ASC	DN I	DEF	INSI	VE	STA	TIS	<b>STI</b>	CS										
							TAC	KLES	;			IN	TERC	EPT	101	S						S	Т		MI	SC
YEAR	TEAM	GP	GS	TK	S	Α	TFL	YDS	SK	YDS	QBH	NO	YDS	LG	TD	PD	FF	FR	TD	YDS	TK	S A	FF	FR	S	Α
2016	Falcons	11	10	48	35	13	5	19	0.0	0.0	0	1	7	7	0	7	1	0	0	0	0	00	0 0	0	0	0
2017	Falcons	16	16	92	61	31	3	17	2.0	15.0	6	0	0	0	0	4	1	0	0	0	0	00	0	0	0	0
2018	Falcons	16	13	94	63	31	4	11	1.5	13.5	3	0	0	0	0	0	0	0	0	0	0	00	0 0	0	0	0
2019	Falcons	16	15	129	75	54	6	38	2.0	18.0	2	2	-5	0	0	5	3	1	0	0	0	00	0 0	0	0	0
2020	Cardinals	16	16	99	69	30	7	23	2.0	15.0	2	0	0	0	0	3	1	0	0	0	0	00	0 0	0	0	0
2021	Packers	16	16	145	101	44	6	16	2.0	8.0	6	2	15	13	0	5	2	1	0	3	1	10	0 0	0	0	0
2022	Packers	13	13	96	56	40	6	7	0.0	0.0	1	2	77	63t	1	3	0	0	0	0	0	00	0 0	0	0	0
2023	Packers	1	1	7	4	3	0	0	0.0	0.0	0	0	0	0	0	0	0	0	0	0	0	00	0	0	0	0
NFL T	DTALS	105	100	710	464	246	37	131	9.5	69.5	20	7	94	63t	1	27	8	2	0	3	1	10	0  0	0	0	0

# **DE'VONDRE CAMPBELL'S NFL POSTSEASON DEFENSIVE STATISTICS**

								ACKL	ES			IN	TERC	EPT	101	IS							ST			MI	SC
YEAR	TEAM	GP	GS	TK	S	A	TFL	YDS	SK	YDS	QBH	NO	YDS	LG	TD	PD	FF	FR	TD	YDS	TK	S	Α	FF	FR	S	Α
2016	Falcons	3	3	11	8	3	0	0	0.0	0.0	1	0	0	0	0	0	0	0	0	0	0	0	0	0	0	0	0
2017	Falcons	2	2	8	8	0	2	14	1.0	7.0	2	0	0	0	0	0	0	0	0	0	0	0	0	0	0	0	0
2021	Packers	1	1	7	6	1	0	0	0.0	0.0	0	0	0	0	0	1	0	0	0	0	0	0	0	0	0	0	0
NFL TO	DTALS	6	6	26	22	4	2	14	1.0	7.0	3	0	0	0	0	1	0	0	0	0	0	0	0	0	0	0	0

# SINGLE-GAME HIGHS: DEFENSIVE

Total Tackles	17 vs. Tennessee Titans, Sep 29, 2019 16 vs. Chicago Bears, Dec 12, 2021	Fumble Recoveries	1 at San Francisco 49ers, Sep 26, 2021 1 at San Francisco 49ers, Dec 15, 2019
Solo Tackles	12 vs. Cleveland Browns, Dec 25, 2021 11 vs. Washington Football Team, Oct 24, 2021 1 more at 11.	Tackles For Loss	3 at Washington Commanders, Oct 23, 2022 2 at Arizona Cardinals, Oct 28, 2021 4 more at 2.
Sacks	1.0 at Baltimore Ravens, Dec 19, 2021 1.0 at Arizona Cardinals, Oct 28, 2021 7 more at 1.0.	Interceptions	1 at Miami Dolphins, Dec 25, 2022 1 at Washington Commanders, Oct 23, 2022 5 more at 1.
Passes Defensed	3 vs. Arizona Cardinals, Nov 27, 2016 2 vs. Washington Football Team, Sep 20, 2020 2 more at 2.	Interception Return Yards	63 at Washington Commanders, Oct 23, 2022 14 at Miami Dolphins, Dec 25, 2022
Forced Fumbles	2 vs. Washington Football Team, Oct 24, 2021		

2 vs. Tennessee Titans, Sep 29, 2019



#### AT A GLA

- First name is pronounced ON-ders
- » Finished his collegiate career at Auburn ranked No. 2 in school history in scoring (410) and field goals made (79) and No. 3 in extra points made (173)
- extra points made (173).
  Appeared in 56 games in his five seasons with the Tigers (2018-22), connecting on 79 of 110 field goals (71.8 pct.) and 173 of 176 extra points (98.3 pct.) with 184 touchbacks on 312 kickoffs (59.0 pct.)
  Earned first-team All-Southeastern Conference honors from The Associated Press in 2020 after connecting on 20 of 22 field goals, a 90.9 percentage that ranks No. 2 in school single-season history (min. 10 FGs made).
  Selected by the Packers with the second of two picks in the sixth round (No. 207 overall) of the 2023 NFL Draft, becoming the first kicker drafted by the Packers since Mason Crosby in 2007 (sixth round).
  Was the nation's highest-rated kicker in 2016 and was named to the Under Armour All-America Game as a senior at The Classical Academy (Colorado Springs, Colo.).
  His older brother, Daniel, who is the all-time leading scorer in SEC history, earned first-team All-Pro recognition at kicker for the Las Vegas Raiders last season.

2023 SEASON: At Chicago (Sept. 10): Made all five extra points and recorded his first career field goal from 52 yards out in his NFL debut. Posted two touchbacks on six kickoffs.

AND	RS CARLSON'	S NFL REGU	LAR-SEA	SON KI	CKING ST	ATISTI	CS				
DATE	TEAM	GP	FGM	FGA	PCT.	LG	ХР	XPA	PCT.	BLK	PTS
2023	Packers	1	1	1	100.0	52	5	5	100.0	0	8
NFL T	DTALS	1	1	1	100.0	52	5	5	100.0	0	8

ANDE	RS CARLSO	ON'S NFL R	REGULA	R-SEASON	FIELD-G	GOAL ACC	URACY	STATISTI	CS		
DATE	TEAM	1-19	PCT.	20-29	PCT.	30-39	PCT.	40-49	PCT.	50+	PCT.
2023	Packers	0-0	0.0	0-0	0.0	0-0	0.0	0-0	0.0	1-1	100.0
NFL T	DTALS	0-0	0.0	0-0	0.0	0-0	0.0	0-0	0.0	1-1	100.0

# SINGLE-GAME HIGHS: KICKER

PATs Made	5 at Chicago Bears, Sep 10, 2023
PAT Attempts	5 at Chicago Bears, Sep 10, 2023
Points	8 at Chicago Bears, Sep 10, 2023

Kickoff Average Extra Point Attempt Percentage Touchbacks

65.2 at Chicago Bears, Sep 10, 2023 100.0 at Chicago Bears, Sep 10, 2023 2 at Chicago Bears, Sep 10, 2023



Ht: 6-3 | Wt: 314 | Born: October 4, 1995 | NFL Games Plaved/Started: 107/93 | Acquired: D1-16

# AT A GLANC

- » Has earned two trips to the Pro Bowl (2019, 2021), joining Henry Jordan (1960-61, 1963, 1966) and Dave Hanner (1953-54) as the only Packers defensive tackles to make multiple Pro Bowls.
- 33 Has led or tied for the lead on the defensive line in tackles (53, 48, 41, 89, 72, 78, 33) in each of his first seven years with the Packers.
- » Among those listed as a DL or DT by Stathead.com, is one of only five players to post 40-plus tackles and multiple sacks in each of the last six seasons (2017-22). Whis 26½ sacks from 2017-22 rank No. 2 on the team over that span (LB Preston Smith, 33½) and his five forced fumbles are
- This 20/2 Sacks from 2017-22 rank No. 2 on the team over that span (LB Preston Smith, 33½) and his five forced fumbles are tied for No. 1 on the Packers (LB Za'Darius Smith).
   >> Has 4½ career postseason sacks, tied for No. 4 in team history (since 1982) and tied for No. 5 in the NFL from 2019-21.
   >> Earned third-team All-America honors from *The Associated Press* and first-team All-Pacific-12 recognition from the coaches and media as a junior at UCLA in 2015.

2023 SEASON: At Chicago (Sept. 10): Played 38 snaps on defense and registered two tackles (both assists), two QB hits and a half-sack when he teamed with DL Devonte Wyatt to bring down QB Justin Fields while forcing a fumble that was recovered by CB Rasul Douglas.

# **REGULAR-SEASON COMPARISON: DEFENSIVE - ATLANTA FALCONS**

				1	ACKLES								N	AISC	
DATE	OPP	W/L	GP/GS	TOT	SOLO	ASST	SACK	YDS.	INT	TFL	PD	QBH	TD	FF	FR
10/30/16	GB @ ATL	Ĺ	Р	1	0	1	0.0	0.0	0	0	0	0	0	0	0
9/17/17	GB @ ATL	L	S	3	2	1	0.0	0.0	0	0	0	0	0	0	0
12/9/18	GB vs. ATL	W	S	0	0	1	0.0	0.0	0	0	0	0	0	0	0
TOTALS		1/2	3/2	4	2	3	0.0	0.0	0	0	0	0	0	0	0

# **POSTSEASON COMPARISON: DEFENSIVE - ATLANTA FALCONS**

				1	<b>FACKLES</b>								N	NISC	
DATE	OPP	W/L	GP/GS	TOT	SOLO	ASST	SACK	YDS.	INT	TFL	PD	QBH	TD	FF	FR
1/22/17	GB @ ATL	Ĺ	Р	3	2	1	0.0	0.0	0	0	0	0	0	0	0
TOTALS		0/1	1/0	3	2	1	0.0	0.0	0	0	0	0	0	0	0

# **KENNY CLARK'S NFL REGULAR-SEASON DEFENSIVE STATISTICS**

							TA	CKLES	;			I	NTERO	EPT	IONS	;				
YEAR	TEAM	GP	GS	TK	S	Α	TFL	YDS	SK	YDS	QBH	NO	YDS	LG	TD	PD	FF	FR	TD	YDS
2016	Packers	16	2	33	14	19	1	1	0.0	0.0	2	0	0	0	0	2	0	2	0	2
2017	Packers	15	15	78	39	39	6	24	4.5	26.5	6	0	0	0	0	1	2	0	0	0
2018	Packers	13	13	73	46	27	11	48	6.0	43.0	9	0	0	0	0	3	1	2	0	0
2019	Packers	16	16	89	52	37	11	34	6.0	36.5	28	0	0	0	0	0	1	0	0	0
2020	Packers	13	13	42	28	14	3	14	2.0	12.0	6	0	0	0	0	0	0	0	0	0
2021	Packers	16	16	48	27	21	6	34	4.0	46.0	13	0	0	0	0	0	0	1	0	0
2022	Packers	17	17	53	27	26	5	17	4.0	24.0	10	0	0	0	0	0	1	1	0	0
2023	Packers	1	1	2	0	2	0	0	0.5	0.0	2	0	0	0	0	0	1	0	0	0
NFL TO	DTALS	93	418	233	185	43	172	27.0	188.0	76	0	0	0	0	6	6	6	0	2	

# KENNY CLARK'S NFL POSTSEASON DEFENSIVE STATISTICS

							T/	CKLES	3				INTERO	EPT	IONS					
YEAR	TEAM	GP	GS	TK	S	Α	TFL	YDS	SK	YDS	QBH	NO	YDS	LG	TD	PD	FF	FR	TD	YDS
2016	Packers	3	0	9	5	4	1	2	0.0	0.0	0	0	0	0	0	0	0	0	0	0
2019	Packers	2	2	7	5	2	1	2	1.0	2.0	3	0	0	0	0	0	0	0	0	0
2020	Packers	2	2	11	6	5	2	11	2.5	15.5	3	0	0	0	0	0	0	0	0	0
2021	Packers	1	1	6	4	2	1	6	1.0	6.0	2	0	0	0	0	0	0	0	0	0
NFL T	DTALS	8	5	33	20	13	5	21	4.5	23.5	8	0	0	0	0	0	0	0	0	0

Total Tackles	10 at Washington Redskins, Sep 23, 2018 10 at Minnesota Vikings, Oct 15, 2017	Forced Fumbles	1 at Chicago Bears, Sep 10, 2023 1 vs. Minnesota Vikings, Jan 01, 2023
Solo Tackles	7 vs. Arizona Cardinals, Dec 02, 2018 7 at Washington Redskins, Sep 23, 2018 1 more at 7.	Fumble Recoveries	4 more at 1. 1 vs. Minnesota Vikings, Jan 01, 2023 1 vs. Pittsburgh Steelers, Oct 03, 2021
Sacks	2.0 at Tampa Bay Buccaneers, Sep 25, 2022 2.0 at Chicago Bears, Oct 17, 2021 3 more at 2.0.	Tackles For Loss	4 more at 1. 4 at Los Angeles Rams, Oct 28, 2018 3 vs. Chicago Bears, Dec 15, 2019
Passes Defensed	1 vs. Arizona Cardinals, Dec 02, 2018 1 at Washington Redskins, Sep 23, 2018 4 more at 1.	Longest Opp Fumble Return	2 vs. New York Giants, Oct 09, 2016



#### AT A GLANCE

- Played in 51 games with 46 starts in five seasons (2018-22) and finished as Penn State's all-time leader in completion percentage (61.4), completions (833), passing yards (10,661), total yards (11,734), passing touchdowns (86), pass attempts 1,356) and wins as a starting quarterback (32)
- Is one of only two four-time captains in school history (LB Jonathan Sutherland)
- » One of two Nittany Lions to reach 11,000 yards of total offense (11,758) and was the only QB in school history to eclipse 10,000 passing yards.

- 10,000 passing yards.
   Finished his career ranked No. 3 in school history in passing efficiency (143.8) and 300-yard games (eight), No. 2 in TDs responsible for (100) and 200-yard passing games (27) and tied for No. 6 in yards per passing attempt (7.9).
   Among Penn State QBs, ranks No. 3 all-time in rushing yardage (1,073) and No. 4 in rushing TDs (15).
   Finished No. 4 in Big Ten history in career TD passes, No. 5 in passing yards and No. 7 in both completions and attempts.
   Was the first player to be a two-year team captain at St. Xavier High School (Cincinnati, Ohio), finishing his career ranked No. 4 in school history with 4,004 career passing yards.

2023 SEASON: At Chicago (Sept. 10): Made his NFL debut, taking over at quarterback for Jordan Love for the final series (five snaps) with under three minutes remaining in the game and the Packers leading, 38-20.

# SEAN CLIFFORD'S NFL REGULAR-SEASON PASSING STATISTICS

DATE TEAM	GP	GS	ATT.	CMP.	PCT.	YDS	AVG.	TD	INT.	LG	SK	LST	RATE
2023 Packers	1	0	0	0	0.0	0	0.0	0	0	0	0	0	0.0
TOTALS	1	0	0	0	0.0	0	0.0	0	0	0	0	0	0.0

SEAN	I CLIFFOR	D'S NFL	REGULA	AR-SEASON RUSHING STATISTICS		
DATE	TEAM	NO.	YDS.	AVG.	LG	TD
2023	Packers	1	0	0.0	0	0
TOTAL	.S	1	0	0.0	0	0

# SEAN CLIFFORD'S NFL REGULAR-SEASON PASSING/RUSHING STATISTICS

								PASS	ING							RU	SHING		
DATE	TEAM	GP	GS	ATT.	CMP.	PCT.	YDS	AVG.	TD	INT.	LG	SK	LST	RATE	NO.	YDS.	AVG.	LG	TD
2023	Packers	1	0	0	0	0.0	0	0.0	0	0	0	0	0	0.0	1	0	0.0	0	0
TOTAL	S	1	0	0	0	0.0	0	0.0	0	0	0	0	0	0.0	1	0	0.0	0	0



- fumble recovery.
- Earned second-team All-SEC honors from *The Associated Press* after posting 41 tackles (21 solo), 9½ tackles for a loss, four sacks and a team-high 18 QB hurries in his first season at Florida (2020).

2023 SEASON: At Chicago (Sept. 10): Inactive (healthy scratch).



Ht: 6-2 | Wt: 238 | Born: February 14, 1997 | NFL Games Played/Started: 36/7 | Acquired: D3-20

### AT A GLANC

- 33 Last name is pronounced duh-gwa-ruh.
- Appeared in 33 games with five starts over the last two seasons and caught 38 passes for 359 yards (9.4 avg.) and two TDs. Posted a career-long 62-yard TD catch in the 2021 season finale at Detroit, the longest TD catch by a Green Bay TE since Tom 33
- >> Crabtree's 72-yard score vs. Arizona on Nov. 4, 2012
- » Played in two games with one start as a rookie in 2020 and had one reception for 12 yards before sustaining a season-ending knee injury in Week 4 vs. Atlanta.
- 33 »
- knee injury in Week 4 vs. Attanta. Became just the second rookie TE to start for the Packers in Week 1 since the 1970 AFL-NFL merger (Richard Rodgers, 2014). Posted 1,117 receiving yards at the University of Cincinnati, joining Brent Celek (1,135 yards) as the only tight ends in school history to post 1,000-plus receiving yards, and 92 career receptions, the most by a TE in school annals. Was selected by the Packers in the third round (No. 94 overall) in 2020, becoming the highest-drafted player from the University of Cincinnati since Chiefs TE Travis Kelce in 2013 (No. 61 overall). »

2023 SEASON: At Chicago (Sept. 10): Started as the Packers opened with two tight ends, appearing on 19 snaps on offense and 14 on special teams. Registered a tackle on special teams.

# JOSIAH DEGUARA'S NFL REGULAR-SEASON RECEIVING STATISTICS

						RECEIVING		
DATE	TEAM	GP	GS	NO.	YDS.	AVG.	LG	TD
2020	Packers	2	1	1	12	12.0	12	0
2021	Packers	16	2	25	245	9.8	62t	2
2022	Packers	17	3	13	114	8.8	25	0
2023	Packers	1	1	0	0	0.0	0	0
NFL TO	DTALS	36	7	39	371	9.5	62t	2

# JOSIAH DEGUARA'S NFL POSTSEASON RECEIVING STATISTICS

						RECEIVING		
DATE	TEAM	GP	GS	NO.	YDS.	AVG.	LG	TD
2021	Packers	1	0	0	0	0.0	0	0
NFL TO	DTALS	1	0	0	0	0.0	0	0

# SINGLE-GAME HIGHS: RECEIVING

Receptions	5 at Detroit Lions, Nov 06, 2022	Longest Receptions	62t at Detroit Lions, Jan 09, 2022
	3 at Detroit Lions, Jan 09, 2022		25 at Detroit Lions, Nov 06, 2022
	2 more at 3.		2 more at 25.
Receiving Yards	66 at Detroit Lions, Jan 09, 2022	Receiving TDs	1 at Detroit Lions, Jan 09, 2022
	44 vs. Chicago Bears, Dec 12, 2021		1 at Minnesota Vikings, Nov 21, 2021
Receiving Average	22.0 at Detroit Lions, Jan 09, 2022		
	14.7 vs. Chicago Bears, Dec 12, 2021		



Ht: 6-0 | Wt: 247 | Born: May 2, 1998 | NFL Games Played/Started: 46/5 | Acquired: D2-20

# AT A GLANCE

- » Was one of only two running backs in the league (Steelers RB Najee Harris) to rush for 750-plus yards and play in all 17 games each of the last two seasons (2021-22). 33
- Led the team with a career-best seven rushing TDs last season despite starting only three games, the most rushing TDs by a Green Bay player with three or fewer starts since RB Vince Workman in 1991 (seven rushing TDs, zero starts). » Posted at least one rushing TD in five consecutive games last season (Weeks 12-13, 15-17), tied for the fourth-longest streak
- in franchise history
- <sup>3</sup> Ranked No. 3 on the team with a career-high 1,116 yards from scrimmage in 2021, teaming with RB Aaron Jones (1,190) to become just the second RB duo in franchise history to both eclipse 1,100 yards from scrimmage in the same season (John Brockington/MacArthur Lane in 1972).
- Posted a career-best 124 yards rushing and a career-high two TDs on 21 carries (5.9 avg.) in 2020 vs. Tennessee in Week 16, becoming the first rookie in franchise history to rush for 120-plus yards and two TDs in a game. Was a three-time All-Atlantic Coast Conference first-team selection and finished his career as Boston College's all-time leader »
- » in rushing yards (4,238), rushing TDs (38) and all-purpose yards (4,618).

2023 SEASON: At Chicago (Sept. 10): Played 29 snaps and rushed for 19 yards on 13 carries (1.5 avg.) while adding two receptions for 17 yards (8.5 avg.).

# **REGULAR-SEASON COMPARISON: RECEIVING/RUSHING - ATLANTA FALCONS**

					RU	SHING					RECI	EIVING			
DATE	OPP	W/L	GP/GS	NO.	YDS.	AVG.	LG	TD	NO.	YDS.	AVG.	LG	TD	TGTS	YAC
10/5/20	GB vs. ATL	Ŵ	Р	1	3	3.0	3	0	0	0	0	0	0	0	0
TOTALS		1/0	1/0	1	3	3.0	3	0	0	0	0	0	0	0	0

# A LOULION'S NEL RECHLAR SEASON RUSHING/RECEIVING STATISTICS

					RUS	SHING				REC	EIVING		
DATE	TEAM	GP	GS	NO.	YDS.	AVG.	LG	TD	NO.	YDS.	AVG.	LG	TD
2020	Packers	11	0	46	242	5.3	30t	2	2	21	10.5	16	0
2021	Packers	17	2	187	803	4.3	36	5	34	313	9.2	50	2
2022	Packers	17	3	186	770	4.1	27	7	28	206	7.4	17	0
2023	Packers	1	0	13	19	1.5	7	0	2	17	8.5	12	0
NFL TO	DTALS	46	5	432	1,834	4.2	36	14	66	557	8.4	50	2

## AJ DILLON'S NFL POSTSEASON RUSHING/RECEIVING STATISTICS

					RUS	SHING				REC	EIVING		
DATE	TEAM	GP	GS	NO.	YDS.	AVG.	LG	TD	NO.	YDS.	AVG.	LG	TD
2020	Packers	2	0	9	44	4.9	9	0	1	13	13.0	13	0
2021	Packers	1	0	7	25	3.6	6t	1	0	0	0.0	0	0
NFL T	OTALS	3	0	16	69	4.3	9	1	1	13	13.0	13	0

#### SINGLE-GAME HIGHS: RUSHING/RECEIVING

Rush Attempts	21 vs. Seattle Seahawks, Nov 14, 2021 21 vs. Tennessee Titans, Dec 27, 2020
Rushing Yards	124 vs. Tennessee Titans, Dec 27, 2020 93 at Chicago Bears, Dec 04, 2022
Rushing Average	8.0 at Philadelphia Eagles, Nov 27, 2022 5.9 vs. Tennessee Titans, Dec 27, 2020
Longest Runs	36 at Chicago Bears, Oct 17, 2021 30t vs. Tennessee Titans, Dec 27, 2020
Rushing TDs	2 vs. Los Angeles Rams, Dec 19, 2022 2 vs. Minnesota Vikings, Jan 02, 2022 2 more at 2.
Receptions	6 at Minnesota Vikings, Nov 21, 2021 5 at Minnesota Vikings, Sep 11, 2022 1 more at 5.

Receiving Yards	62 vs. Seattle Seahawks, Nov 14, 2021
	49 at Cincinnati Bengals, Oct 10, 2021
Receiving Average	12.3 at Cincinnati Bengals, Oct 10, 2021
	11.7 vs. Los Angeles Rams, Dec 19, 2022
Longest Receptions	50 vs. Seattle Seahawks, Nov 14, 2021
	24 at Cincinnati Bengals, Oct 10, 2021
Receiving TDs	1 vs. Los Angeles Rams, Nov 28, 2021
	1 at Cincinnati Bengals, Oct 10, 2021
All-Purpose Yards	129 vs. Tennessee Titans, Dec 27, 2020
	128 vs. Seattle Seahawks, Nov 14, 2021
Most TDs	2 vs. Los Angeles Rams, Dec 19, 2022
	2 vs. Minnesota Vikings, Jan 02, 2022
	2 more at 2.



Ht: 6-2 | Wt: 204 | Born: April 13, 2000 | NFL Games Played/Started: 14/7 | Acquired: D4a-22

## AT A GLANC

- ast name is pronounced DOBBS
- » Played in 13 games with seven starts as a rookie last season and ranked No. 4 on the team with 42 catches for 425 yards (10.1 avg.) and three TDs (No. 4 on the team).
- Posted 26 catches in the first six games last season, the most in franchise history by a rookie in the team's opening six games. » Made his first NFL start at Tampa Bay in Week 3 and had a career-high eight catches, tied for the second most by a Green Bay rookie in a game behind only Max McGee's nine receptions at the L.A. Rams on Dec. 12, 1954.
- » Appeared in 45 games with 41 starts in four seasons at Nevada, finishing his career with 225 receptions for 3,322 yards (14.8 avg.) and 26 TDs.
- avg. and 26 10s.
   Earned first-team All-Mountain West honors as a senior in 2021 after tying for the conference lead with 11 receiving TDs and ranking No. 2 in receiving yards per game (100.8).
   Led the Mountain West in receiving yards (1,002) as a junior in 2020 and was tied for the conference lead with nine TD catches. Among players with 50-plus catches, ranked No. 3 in the nation in yards per catch (17.3).

2023 SEASON: At Chicago (Sept. 10): Played 29 snaps and posted a career-high two receiving TDs, hauling in an 8-yard TD pass from QB Jordan Love on Green Bay's opening drive and a 4-yard score early in the fourth quarter. Finished with a team-high four catches for 26 yards (6.5 avg.).

**ROMEO DOUBS' NFL REGULAR-SEASON RUSHING/RECEIVING STATISTICS** 

					REC	EIVING				RUS	SHING		
DATE	TEAM	GP	GS	NO.	YDS.	AVG.	LG	TD	NO.	YDS.	AVG.	LG	TD
2022	Packers	13	7	42	425	10.1	26	3	1	11	11.0	11	0
2023	Packers	1	0	4	26	6.5	13	2	0	0	0.0	0	0
NFL T	OTALS	14	7	46	451	9.8	26	5	1	11	11.0	11	0

# SINGLE-GAME HIGHS: RECEIVING

Receptions	8 at Tampa Bay Buccaneers, Sep 25, 2022	Longest Receptions	26 at Buffalo Bills, Oct 30, 2022
	5 vs. Los Angeles Rams, Dec 19, 2022		23 vs. Los Angeles Rams, Dec 19, 2022
	1 more at 5.		1 more at 23.
Receiving Yards	73 at Tampa Bay Buccaneers, Sep 25, 2022	Receiving TDs	2 at Chicago Bears, Sep 10, 2023
	62 at Buffalo Bills, Oct 30, 2022		1 at Buffalo Bills, Oct 30, 2022
Receiving Average	15.5 at Buffalo Bills, Oct 30, 2022		2 more at 1.
	12.0 at Miami Dolphins, Dec 25, 2022	All-Purpose Yards	75 at Miami Dolphins, Dec 25, 2022
			73 at Tampa Bay Buccaneers, Sep 25, 2022



Ht: 6-2 | Wt: 209 | Born: August 29, 1994 | NFL Games Played/Started: 90/51 | Acquired: FA-21 (PS-Ari.)

## AT A GLANC

- First name is pronounced rah-sool.

- First name is pronounced rah-sool.
   Registered four-plus interceptions in both of the last two seasons (2021-22), becoming the first Packer to accomplish the feat since CB Tramon Williams in 2010-11. Is tied for No. 3 in the NFL with nine INTs since 2021.
   Finished the 2022 season ranked No. 2 in the secondary (No. 4 on the team) with a career-high 76 tackles (career-best 63 solo) and was No. 2 on the team in both INTS (four) and passes defensed (career-high-tying 13).
   Named a Pro Bowl alternate in his first season with Green Bay (2021) after leading the team in interceptions (career-high fire) and finishing No. 2 in passes defensed (13).
   Started 11 of 14 games played for the Carolina Panthers in 2020, posting 62 tackles (50 solo).
   Started 11 of FNiadelphia for three seasons after being selected by the Eagles in the third round (No. 99 overall) of the 2017 NFL Draft out of West Virginia University, where he earned first-team All-Big 12 honors as a senior when he tied for the NCAA lead with eith UTS. with eight INTs.

2023 SEASON: At Chicago (Sept. 10): Was the only Packer to play all 74 defensive snaps and finished No. 2 on the team with eight Lackes (six solo), including taking down RB khall Herbert for no gain as he tried to bunce a run to the outside in the second quarter. Also posted a pass defensed, knocking the ball away in the end zone on a third-and-11 in the second quarter. Registered his first career fumble recovery after DL Kenny Clark knocked the ball away from QB Justin Fields with just over five minutes to play in the third quarter. Also played 10 snaps on special teams.

# **REGULAR-SEASON COMPARISON: DEFENSIVE - ATLANTA FALCONS**

				1	ACKLES								Ν	AISC	
DATE	OPP	W/L	GP/GS	TOT	SOLO	ASST	SACK	YDS.	INT	TFL	PD	QBH	TD	FF	FR
9/6/18	PHI vs. ATL	Ŵ	Р	0	0	0	0.0	0.0	1	0	1	0	0	0	0
9/15/19	PHI @ ATL	L	Р	2	1	1	0.0	0.0	0	0	1	0	0	0	0
10/11/20	CAR @ ATL	W	S	8	6	2	0.0	0.0	0	0	1	0	0	0	0
TOTALS		2/1	3/1	10	7	3	0.0	0.0	1	0	3	0	0	0	0

# RASUL DOUGLAS' NFL REGULAR-SEASON DEFENSIVE STATISTICS

							TAC	KLES	3			IN	TERC	EPT	101	IS						<b>S</b> 1			MIS	SC
YEAR	TEAM	GP	GS	TK	S	A	TFL	YDS	SK	YDS	QBH	NO	YDS	LG	TD	PD	FF	FR	TD	YDS	TK	S A	FF	FR	S	A
2017	Eagles	14	5	24	22	2	0	0	0.0	0.0	0	2	7	7	0	11	0	0	0	0	1	10	0	0	0	0
2018	Eagles	16	7	57	48	9	6	14	0.0	0.0	0	3	14	17	0	4	0	0	0	0	1	01	0	0	0	0
2019	Eagles	16	6	35	24	11	3	5	0.0	0.0	1	0	0	0	0	10	0	0	0	0	0	00	0	0	0	0
2020	Panthers	14	11	62	50	12	1	1	0.0	0.0	0	0	0	0	0	9	0	0	0	0	0	00	0	0	0	0
2021	Packers	12	9	52	48	4	1	4	0.0	0.0	0	5	105	55t	2	13	1	0	0	0	5	4 1	0	0	0	0
2022	Packers	17	12	76	63	13	4	7	1.0	0.0	1	4	26	22	0	13	1	0	0	0	9	63	0	0	0	0
2023	Packers	1	1	8	6	2	0	0	0.0	0.0	0	0	0	0	0	1	0	1	0	0	0	00	0	0	0	0
NFL TO	OTALS	90	51	314	261	53	15	31	1.0	0.0	2	14	152	55t	2	61	2	1	0	0	16	11 5	0	0	0	0

# RASUL DOUGLAS' NFL POSTSEASON DEFENSIVE STATISTICS

							T	ACKL	ES			IN	TERC	EPT	101	IS							<b>S</b> 1			MI	SC
YEAR	TEAM	GP	GS	TK	S	A	TFL	YDS	SK	YDS	QBH	NO	YDS	LG	TD	PD	FF	FR	TD	YDS	TK	S	Α	FF	FR	S	Α
2017	Eagles	3	0	0	0	0	0	0	0.0	0.0	0	0	0	0	0	0	0	0	0	0	0	0	0	0	0	0	0
2018	Eagles	2	2	10	10	0	0	0	0.0	0.0	0	0	0	0	0	1	0	0	0	0	0	0	0	0	0	0	0
2019	Eagles	1	0	0	0	0	0	0	0.0	0.0	0	0	0	0	0	0	0	0	0	0	0	0	0	0	0	0	0
2021	Packers	1	1	4	2	2	0	0	0.0	0.0	0	0	0	0	0	1	0	0	0	0	1	1	0	0	0	0	0
NFL T	DTALS	7	3	14	12	2	0	0	0.0	0.0	0	0	0	0	0	2	0	0	0	0	1	1	0	0	0	0	0

Total Tackles	14 at Los Angeles Rams, Dec 16, 2018 10 at Washington Commanders, Oct 23, 2022	Fumble Recoveries Tackles For Loss	1 at Chicago Bears, Sep 10, 2023 2 vs. Detroit Lions, Sep 22, 2019
Solo Tackles	11 at Los Angeles Rams, Dec 16, 2018 9 at Arizona Cardinals, Oct 28, 2021		1 at Chicago Bears, Dec 04, 2022 12 more at 1.
	1 more at 9.	Interceptions	2 vs. Cleveland Browns, Dec 25, 2021
Sacks	1.0 at Buffalo Bills, Oct 30, 2022		1 at Miami Dolphins, Dec 25, 2022
Passes Defensed	4 vs. Los Angeles Rams, Nov 28, 2021		11 more at 1.
	3 at Washington Commanders, Oct 23, 2022	Interception Return Yards	55 vs. Chicago Bears, Dec 12, 2021
	3 more at 3.		33 vs. Los Angeles Rams, Nov 28, 2021
Forced Fumbles	1 at Chicago Bears, Dec 04, 2022 1 vs. Washington Football Team, Oct 24, 2021	Special Teams Tackles	2 vs. Los Angeles Rams, Dec 19, 2022 2 vs. Cleveland Browns, Dec 25, 2021



#### AT A GLANC

- » Last name is pronounced ee-nag-BAR-ee.
   » Played in all 17 games with seven starts as a rookie in 2022, registering 31 tackles (18 solo), three sacks, five tackles for a loss, eight QB hits and three passes defensed.
- » Earned first-team All-Southeastern Conference honors and third-team All-America recognition from Pro Football Focus as a
- Cathed instruction All-Solution and condition - Academy (Atlanta, Ga.).

2023 SEASON: At Chicago (Sept. 10): Started and played 41 defensive snaps, recording a solo tackle. Added a pass defensed on third down to hold Chicago to a field goal in the first quarter. Also saw action on eight special teams plays.

	KINGSLEY ENAGBARE'S	NEL PEGULAP-SEASON	DEFENSIVE STATISTICS
--	---------------------	--------------------	----------------------

							TA	CKLE	S			IN	TERC	EPT	ION	IS							ST	í,		MIS	SC
YEAR	TEAM	GP	GS T	K	S	Α	TFL	YDS	SK	YDS	QBH	NO	YDS	LG	TD	PD	FF	FR	TD	YDS	ΤK	S	A	FF	FR	S	Α
2022	Packers	17	73	1	18	13	5	17	3.0	8.0	8	0	0	0	0	3	0	0	0	0	0	0	0	0			
2023	Packers	1	1	1	1	0	0	0	0.0	0.0	0	0	0	0	0	1	0	0	0	0	0	0	0	0	0	0	0
NFL T	OTALS	18	83	2 1	19	13	5	17	3.0	8.0	8	0	0	0	0	4	0	0	0	0	0	0	0	0	0	0	0

Total Tackles	7 at Philadelphia Eagles, Nov 27, 2022
	5 vs. Dallas Cowboys, Nov 13, 2022
Solo Tackles	3 at Philadelphia Eagles, Nov 27, 2022
	3 vs. Dallas Cowboys, Nov 13, 2022
Sacks	1.0 vs. Los Angeles Rams, Dec 19, 2022
	1.0 at Washington Commanders, Oct 23, 2022
	1 more at 1.0.

Passes Defensed	1 at Chicago Bears, Sep 10, 2023 1 at Miami Dolphins, Dec 25, 2022 2 more at 1.
Tackles For Loss	1 vs. Los Angeles Rams, Dec 19, 2022 1 at Washington Commanders, Oct 23, 2022 1 more at 1.



AT A GLANC

Ht: 6-0 | Wt: 210 | Born: November 1, 1994 | NFL Games Played/Started: 74/13 | Acquired: FA-22

#### » Appeared in all 17 games with a career-best six starts in his first season with the Packers, recording 40 tackles (29 solo), a career-high three interceptions (No. 3 on the team), a forced fumble, a fumble recovery, a career-high-tying three passes defensed and four special teams tackles.

- Prior to joining Green Bay, played for the Arizona Cardinals (2017-18), Philadelphia Eagles (2019-20) and Jacksonville Jaguars (2021) and recorded 60 tackles (43 solo), two tackles for a loss, a half-sack, two QB hits, an INT, three passes defensed and >> 31 special teams tackles.
- » Appeared in 14 games with four starts for Jacksonville in 2021, setting career highs in tackles (50) and solo tackles (37), while
- Appeared in 14 games with our starts in Jackson at 201, setting cares ingent actives (c) and case active (c), may be posting his first career (III), a tackle for a loss and half-sack.
   Played in 52 games with 34 starts in his four seasons at Auburn, finishing with 275 tackles, 1½ sacks, 11½ tackles for loss, five INTs, three forced fumbles and a fumble recovery, leading the Tigers in tackles in both 2014 (93) and 2015 (118).
   Earned third-team All-SEC honors from Phil Steele's College Football as a senior and third-team All-SEC recognition from the
- conference's coaches and media as a junior.

2023 SEASON: At Chicago (Sept. 10): Started and played 69 of 74 defensive snaps (second most on team) while recording four tackles (all assisted).

# **REGULAR-SEASON COMPARISON: DEFENSIVE - ATLANTA FALCONS**

				1	ACKLES									AISC	
DATE	OPP	W/L	GP/GS	TOT	SOLO	ASST	SACK	YDS.	INT	TFL	PD	QBH	TD	FF	FR
11/28/21	JAX vs. ATL	Ĺ	Р	4	3	1	0.0	0.0	0	0	0	1	0	0	0
TOTALS		0/1	1/0	4	3	1	0.0	0.0	0	0	0	1	0	0	0

# **RUDY FORD'S NFL REGULAR-SEASON DEFENSIVE STATISTICS**

							TA	CKLE	<mark>\$</mark>			IN'	TERC	EPT		S	_						ST			MIS	SC
YEAR	TEAM	GP	GS	TK	S	A	TFL	YDS	SK	YDS	QBH	NO	YDS	LG	TD	PD	FF	FR	TD	YDS	TK	S	Α	FF	FR	S	Α
2017	Cardinals	10	0	0	0	0	0	0	0.0	0.0	0	0	0	0	0	0	0	0	0	0	5	5	0	0	0	0	0
2018	Cardinals	13	1	3	1	2	0	0	0.0	0.0	0	0	0	0	0	0	0	0	0	0	6	6	0	0	0	0	0
2019	Eagles	10	0	2	1	1	0	0	0.0	0.0	0	0	0	0	0	0	0	0	0	0	4	2	2	0	0	0	0
2020	Eagles	8	1	4	3	1	1	1	0.0	0.0	0	0	0	0	0	0	0	0	0	0	11	10	1	0	0	0	0
2021	Jaguars	15	4	50	37	13	1	1	0.5	2.5	2	1	8	8	0	3	0	0	0	0	3	2	1	0	0	0	0
2022	Packers	17	6	40	29	11	0	0	0.0	0.0	0	3	87	34	0	3	1	1	0	1	4	2	2	0	0	0	0
2023	Packers	1	1	4	0	4	0	0	0.0	0.0	0	0	0	0	0	0	0	0	0	0	0	0	0	0	0	0	0
NFL TO	DTALS	74	13	103	71	32	2	2	0.5	2.5	2	4	95	34	0	6	1	1	0	1	33	27	6	0	0	0	0

Total Tackles	9 at Philadelphia Eagles, Nov 27, 2022 7 vs. New England Patriots, Oct 02, 2022 1 more at 7.
Solo Tackles	6 at Philadelphia Eagles, Nov 27, 2022
	6 vs. New England Patriots, Oct 02, 2022 1 more at 6.
Sacks	0.5 at Los Angeles Rams, Dec 05, 2021
Passes Defensed	3 vs. Buffalo Bills, Nov 07, 2021
	2 vs. Dallas Cowboys, Nov 13, 2022
Forced Fumbles	1 at Philadelphia Eagles, Nov 27, 2022
Fumble Recoveries	1 at Chicago Bears, Dec 04, 2022

Tackles For Loss	1 at Los Angeles Rams, Dec 05, 2021 1 at Dallas Cowboys, Dec 27, 2020
Interceptions	2 vs. Dallas Cowboys, Nov 13, 2022 1 vs. Minnesota Vikings, Jan 01, 2023 1 more at 1.
Interception Return Yards	68 vs. Dallas Cowboys, Nov 13, 2022 19 vs. Minnesota Vikings, Jan 01, 2023
Special Teams Tackles	3 at Washington Football Team, Sep 13, 2020 2 at New York Giants, Nov 15, 2020 4 more at 2.
Longest Opp Fumble Return	1 at Chicago Bears, Dec 04, 2022



Ht: 6-5 | Wt: 277 | Born: December 3, 1997 | NFL Games Played/Started: 57/29 | Acquired: D1a-19

#### AT A GLANC

- From 2020-22, ranked in the top 10 among NFL linebackers in QB hits per game (1.27, No. 5), sacks per game (0.51, No. 8) and Next Gen Stats pressures per game (2.77, t-No. 8) according to TruMedia.
   Started nine contests in 2022 before a knee injury ended his season. From Weeks 1-9, ranked in the top 10 among NFL linebackers in QB hits, sacks (six, t-No. 8) and pressures (27, No. 9) according to TruMedia.
   Among NFL linebackers, ranked No. 3 in QB hits (39), No. 6 in pressures (84) and No. 8 in sacks (14½) in the 2020-21 contests (24) and No. 8 in sacks (14½) in the 2020-21 contests (24) and No. 8 in sacks (14½) in the 2020-21 contests (24) and No. 8 in sacks (14½) in the 2020-21 contests (24) and No. 8 in sacks (14½) in the 2020-21 contests (24) and No. 8 in sacks (14½) in the 2020-21 contests (24) and No. 8 in sacks (14½) in the 2020-21 contests (24) and No. 8 in sacks (14½) in the 2020-21 contests (24) and No. 8 in sacks (14½) in the 2020-21 contests (24) and No. 8 in sacks (14½) in the 2020-21 contests (24) and No. 8 in sacks (14½) in the 2020-21 contests (24) and No. 8 in sacks (14½) in the 2020-21 contests (24) and No. 8 in sacks (14½) in the 2020-21 contests (24) and No. 8 in sacks (14½) in the 2020-21 contests (24) and No. 8 in sacks (14½) in the 2020-21 contests (24) and No. 8 in sacks (14½) in the 2020-21 contests (24) and No. 8 in sacks (14½) in the 2020-21 contests (24) and No. 8 in sacks (14½) in the 2020-21 contests (24) and No. 8 in sacks (14½) in the 2020-21 contests (24) and No. 8 in sacks (24) and No. 8 in sac
- seasons (TruMedia).
- » Led the team in both sacks (9½) and QB hits (28, No. 7 in the NFL) in 2021 and finished No. 5 among NFL LBs with 53 QB
- Led the team in both sacks (9½) and QB hits (28, No. 7 in the NFL) in 2021 and finished No. 5 among NFL LBs with 53 QB pressures according to NFL Next Gen Stats.
   Finished No. 2 on the team with five sacks and tied for No. 2 on the team with 11 QB hits in 2020. Also appeared in both postseason contests, finishing with 1½ sacks (No. 2 on the team) and three QB hits (tied for No. 1 on the team).
   Earned first-team All-Big Ten recognition from The league's coaches as a sophomore and as a junior at the University of Michigan, also earning second-team honors from *The Associated Press* in both of those seasons.

2023 SEASON: At Chicago (Sept. 10): Played 12 defensive snaps in his first game back from a season-ending knee injury. Posted four pressures on eight pass rushes, according to Next Generation Stats (TruMedia). All four pressures came on third downs that were not converted.

RASH	IAN GARY	'S NFL RE	GUL/	AR-	SE	AS	ON	DEF	ENS	IVE S	TAT	'IST	ICS													
							T	ACKL	.ES			IN	TERC	EPT	101	VS						8	Т		MI	SC
YEAR	TEAM	GP	GS	TK	S	Α	TFL	YDS	SK	YDS	QBH	NO	YDS	LG	TD	PD	FF	FR	TD	YDS	TK	S A	FF	FR	S	Α
2019	Packers	16	0	30	14	16	3	16	2.0	13.0	7	0	0	0	0	0	0	1	0	0	0	00	0	0	0	0
2020	Packers	15	4	35	19	16	5	27	5.0	31.0	11	0	0	0	0	1	0	1	0	1	0	00	0	0	0	0
2021	Packers	16	16	47	27	20	8	52	9.5	71.0	28	0	0	0	0	0	2	1	0	0	0	00	0	0	0	0
2022	Packers	9	9	32	21	11	7	41	6.0	45.0	12	0	0	0	0	1	1	1	0	0	0	00	0	0	0	0
2023	Packers	1	0	0	0	0	0	0	0.0	0.0	0	0	0	0	0	0	0	0	0	0	0	00	0	0	0	0
NFL T	DTALS	57	29	144	81	63	23	136	22.5	160.0	58	0	0	0	0	2	3	4	0	1	0	0 0	0	0	0	0

## RASHAN GARY'S NFL POSTSEASON DEFENSIVE STATISTICS

							TACKI	LES			IN	TERC	EPT	101	IS							ST	[		MI	SC
YEAR	TEAM	GP	GS	ΤK	S	A TFI	YDS	SK	YDS	QBH	NO	YDS	LG	TD	PD	FF	FR	TD	YDS	TK	S	Α	FF	FR	S	Α
2019	Packers	2	0	2	0	2 (	0 (	0.0	0.0	0	0	0	0	0	0	0	0	0	0	0	0	0	0	0	0	0
2020	Packers	2	0	5	3	2	4	1.5	8.5	3	0	0	0	0	0	0	0	0	0	0	0	0	0	0	0	0
2021	Packers	1	1	4	4	0 :	3 10	2.0	10.0	3	0	0	0	0	0	0	0	0	0	0	0	0	0	0	0	0
NFL T	DTALS	5	1	11	7	4 4	1 14	3.5	18.5	6	0	0	0	0	0	0	0	0	0	0	0	0	0	0	0	0

Total Tackles	7 vs. New England Patriots, Oct 02, 2022 7 at Minnesota Vikings, Sep 11, 2022 1 more at 7.	Forced Fumbles	1 vs. New England Patriots, Oct 02, 2022 1 vs. Los Angeles Rams, Nov 28, 2021 1 more at 1.
Solo Tackles	4 vs. New York Jets, Oct 16, 2022	Fumble Recoveries	1 vs. New England Patriots, Oct 02, 2022
	4 vs. New England Patriots, Oct 02, 2022		1 vs. Chicago Bears, Dec 12, 2021
	1 more at 4.		2 more at 1.
Sacks	2.0 vs. New England Patriots, Oct 02, 2022	Tackles For Loss	2 vs. New York Jets, Oct 16, 2022
	2.0 vs. Cleveland Browns, Dec 25, 2021		2 vs. Chicago Bears, Sep 18, 2022
	1 more at 2.0.		2 more at 2.
Passes Defensed	1 at Indianapolis Colts, Nov 22, 2020	Longest Opp Fumble Return	1 at Chicago Bears, Jan 03, 2021



# AT A GLANCE

- 33
- Signed by Green Bay as an undrafted free agent on May 5, 2023. Spent one season at Mississippi (2022), two at Mississippi State (2020-21) and two at Copiah-Lincoln Community College » (2018-19)
- Played in 34 games with 21 starts during his three seasons in the Southeastern Conference, posting 131 receptions for 1,720 yards (13.1 avg.) and 13 TDs. Appeared in all 13 games with 12 starts for the Rebels in 2022, earning third-team All-Southeastern Conference honors from Pro Football Focus after posting a team-high 60 receptions for a team-leading 971 yards (16.2 avg.) and five TDs. » »

2023 SEASON: At Chicago (Sept. 10): Started and played 29 snaps as he became the first undrafted rookie to start at WR for the Packers in Week 1 since the 1970 AFL-NFL merger. Also appeared on four plays on special teams.

# MALIK HEATH'S NFL REGULAR-SEASON RUSHING/RECEIVING STATISTICS

					REC	EIVING				RUS	SHING		
DATE	TEAM	GP	GS	NO.	YDS.	AVG.	LG	TD	NO.	YDS.	AVG.	LG	TD
2023	Packers	1	1	0	0	0.0	0	0	0	0	0.0	0	0
NFL T	DTALS	1	1	0	0	0.0	0	0	0	0	0.0	0	0

# MALIK HEATH'S NFL REGULAR-SEASON RETURN STATISTICS

			KICKOFF	RETURNS					PUNT RETU	JRNS		
DATE	TEAM	RET.	YDS.	AVG.	LG	TD	NO.	FC	YDS.	AVG.	LG	TD
2023	Packers	0	0	0.0	0	0	0	0	0	0.0	0	0
NFL T	OTALS	0	0	0.0	0	0	0	0	0	0.0	0	0



Ht: 6-5 | Wt: 248 | Born: January 15, 1996 | NFL Games Played/Started: 56/7 | Acquired: W-22 (LAR)

## AT A GLANC

- » Appeared in 10 games with five starts for the Los Angeles Rams last season before playing in six games for the Packers and
- Set single-season career highs in tackles (33), solo tackles (18), tackles for a loss (four), sacks (3½) and B hits (seven).
   Prior to joining Green Bay, played for the Derver Broncos (2019) and the Rams (2020-22), recording 92 tackles (56 solo), seven sacks, three passes defensed and three forced fumbles.
- Played in six postseason contests (2020-21) with the Rams, including two NFC title games and a Super Bowl (LVI), and posted eight tackles (five solo) and two QB hits.
- Started 37 games at Oregon and was tied for No. 1 in the country with eight forced fumbles from 2017-18.
   As a senior in 2018, was the only player in the country to register at least five sacks, five forced fumbles and an interception on the season

#### 2023 SEASON: At Chicago (Sept. 10): Appeared on 25 plays on defense and five on special teams while recording two tackles (both assisted) on defense.

#### **REGULAR-SEASON COMPARISON: DEFENSIVE - ATLANTA FALCONS**

				1	ACKLES								Ν	AISC	
DATE	OPP	W/L	GP/GS	TOT	SOLO	ASST	SACK	YDS.	INT	TFL	PD	QBH	TD	FF	FR
9/18/22	LA vs. ATL	Ŵ	S	5	4	1	1.0	11.0	0	1	0	1	0	1	0
TOTALS		1/0	1/1	5	4	1	1.0	11.0	0	1	0	1	0	1	0

# JUSTIN HOLLINS' NFL REGULAR-SEASON DEFENSIVE STATISTICS

							TA	CKLE	S			IN	TERC	EPT		S							ST	ī		MIS	SC
YEAR	TEAM	GP	GS	ΤK	S	A	TFL	YDS	SK	YDS	QBH	NO	YDS	LG	TD	PD	FF	FR	TD	YDS	TK	S	A	FF	FR	S	Α
2019	Broncos	15	0	21	12	9	1	7	1.0	7.0	2	0	0	0	0	2	0	0	0	0	0	0	0	0	0	0	0
2020	Rams	16	0	25	16	9	3	15	3.0	37.0	5	0	0	0	0	1	1	0	0	0	3	2	1	0	0	0	0
2021	Rams	8	2	22	14	8	1	15	2.0	19.0	1	0	0	0	0	0	1	0	0	0	0	0	0	0	0	0	0
2022	Rams	10	5	24	14	10	1	4	1.0	11.0	3	0	0	0	0	0	1	1	0	0	2	1	1	0	0	0	0
2022	Packers	6	0	9	4	5	3	14	2.5	15.5	4	0	0	0	0	0	0	0	0	0	0	0	0	0	0	0	0
2022	TOTAL	16	5	33	18	15	4	18	3.5	26.5	7	0	0	0	0	0	1	1	0	0	2	1	1	0	0	0	0
2023	Packers	1	0	2	0	2	0	0	0.0	0.0	0	0	0	0	0	0	0	0	0	0	0	0	0	0	0	0	0
NFL T	DTALS	56	7	103	60	43	9	55	9.5	89.5	15	0	0	0	0	3	3	1	0	0	5	3	2	0	0	0	0

# JUSTIN HOLLINS' NFL POSTSEASON DEFENSIVE STATISTICS

			TACKLES INTERCEPTIONS									ST				MI	SC									
YEAR	TEAM	GP	GS	TK	S	A T	FL YDS	SK	YDS	QBH	NO	YDS	LG	TD	PD	FF	FR	TD	YDS	TK	S	Α	FF	FR	S	Α
2020	Rams	2	0	6	4	2	0 0	0.0	0.0	1	0	0	0	0	0	0	0	0	0	0	0	0	0	0	0	0
2021	Rams	4	0	2	1	1	0 0	0.0	0.0	1	0	0	0	0	0	0	0	0	0	0	0	0	0	0	0	0
NFL TO	OTALS	6	0	8	5	3	0 0	0.0	0.0	2	0	0	0	0	0	0	0	0	0	0	0	0	0	0	0	0

# SINGLE-GAME HIGHS: DEFENSIVE

Total Tackles	8 vs. Chicago Bears, Sep 12, 2021
	6 vs. Jacksonville Jaguars, Sep 29, 2019
Solo Tackles	6 vs. Chicago Bears, Sep 12, 2021
	4 vs. Atlanta Falcons, Sep 18, 2022
	1 more at 4.
Sacks	2.0 vs. Chicago Bears, Sep 12, 2021
	1.0 vs. Minnesota Vikings, Jan 01, 2023 6 more at 1.0.
Passes Defensed	1 at Seattle Seahawks, Dec 27, 2020
	1 vs. Oakland Raiders, Dec 29, 2019 1 more at 1.

Forced Fumbles

Tackles For Loss

Special Teams Tackles

1 vs. Chicago Bears, Sep 12, 2021 1 at Arizona Cardinals, Dec 06, 2020 2 at Philadelphia Eagles, Nov 27, 2022 1 vs. Minnesota Vikings, Jan 01, 2023 ..6 more at 1. 2 vs. New England Patriots, Dec 10, 2020

1 vs. San Francisco 49ers, Nov 29, 2020



Ht: 6-5 | Wt: 311 | Born: December 26, 1995 | NFL Games Played/Started: 56/54 | Acquired: D2-19

## AT A GLANC

- » Appeared in 55 games with 53 starts in his first four seasons and started games at four different positions on the line (36 at LG, eight at LT, six at RT, three at C).

- <sup>b</sup> Started all 15 games he appeared in last season (10 at LG and five at RT), earning Pro Bowl recognition for the second time in the last three seasons (replacement for Eagles G Landon Dickerson).
   <sup>b</sup> Was selected to his first career Pro Bowl in 2020, becoming just the third offensive lineman in team history to be named to the Pro Bowl within his first two seasons in the NFL (Deral Teteak, 1952; Charley Brock, 1940).
   <sup>b</sup> Started games at three different positions in 2020 (12 at LG, three at C, one at RT), becoming the first Green Bay offensive lineman to start a game at guard, center and tackle in the same season since the 1970 AFL-NFL merger.
   <sup>b</sup> Was part of a line that allowed one sack or zero sacks in a league-best 13 games in 2020, tied for the most in a season in team history (2044).
- history (2004). <sup>3</sup> Was named to the PFWA All-Rookie team in 2019, only the second Packers guard to be selected since 1974 (Daryn Colledge, 2006), after appearing in all 16 games with 14 starts at LG. <sup>3</sup> Selected by the Packers in the second round (No. 44 overall) of the 2019 NFL Draft out of Mississippi State, where he opened
- games at four different spots on the line (26 at C, five at LT, two at LG, one at RT).

2023 SEASON: At Chicago (Sept. 10): Started at LG and played 55 of 60 snaps, coming out of the game for the final series with the Packers leading, 38-20. Part of a line that allowed just one sack of QB Jordan Love on the afternoon as he posted a 123.2 passer rating (15 of 27, 245 yards, three TDs, no INTs).

ELGT	ON JENK	NS' NFL	REGUL	AR-SEASON STATISTICS	;	
DATE	TEAM	GP	GS			
2019	Packers	16	14			
2019	Packers	16	14			
2020	Packers		8			
		8	-			
2022	Packers	15	15			
2023	Packers	1	1			
NFL T	OTALS	56	54			

ELGT	ON JENK	INS' NFL P	POSTS	EASON STATISTICS
DATE	TEAM	GP	GS	
2019	Packers	2	2	
2020	Packers	2	2	
NFL T	OTALS	4	4	



- » Played in 62 games, the second most in school history (Jake Hummel, 63, 2017-21), and set Iowa State and Big 12 records with 54 career starts 33
- Finished his collegiate career starting the final 53 games.
- » Spent his first four seasons at cornerback before switching to safety for his final season.
- Earned second-team All-Big 12 honors from the league's coaches in 2022 after earning honorable mention accolades from 2019-2021. Also earned first-team All-Big 12 honors from Phil Steele's College Football and honorable mention All-Big 12 from the Pro Football Network in 2022. >>
- In five seasons, posted 243 tackles (164 solo), 14 tackles for a loss, three sacks, 28 passes defensed, two interceptions and five forced fumbles. »
- » Was a three-year starter and twice earned all-state honors at St. Petersburg (Fla.) High School.

2023 SEASON: At Chicago (Sept. 10): Inactive (knee).



Ht: 5-9 | Wt: 208 | Born: December 2, 1994 | NFL Games Played/Started: 87/75 | Acquired: D5b-17

#### AT A GLANC

- Is one of only three players in NFL history to post 5,000-plus rushing yards and 60-plus scrimmage TDs and average 5.0-plus yards per carry in their first six seasons (2017-22), joining RB Jim Brown (1957-62) and RB Adrian Peterson (2007-12).
   Among RBs with 850-plus career carries, ranks No. 4 in league history with an average of 5.10 yards per carry.
   Is one of only six players in NFL history to post 5,000-plus rushing yards (5,284), 40-plus rushing TDs (43), 200-plus receptions (242) and 15-plus receiving TDs (17) in his first six seasons in the league (Marcus Allen, Roger Craig, Chuck Foreman, Alvin Kamara, Thurman Thomas).
- Is one of only three players in the NFL (Nick Chubb, Josh Jacobs) to post 1,150-plus yards from scrimmage and seven-plus scrimmage TDs each of the last four seasons (2019-22).
   Ranks No. 3 in franchise history in both rushing yards (5,325) and 100-yard rushing games (17) and No. 4 in rushing TDs
- (44)
- Ranked No. 4 in the league with 1,104 rushing yards and nine TDs on 201 carries (5.49 avg.) in 2020, setting a single-season franchise mark for yards per carry (min. 200 att.) as he surpassed FB Jim Taylor's mark of 5.42 yards per carry in 1962 (272-1,474)
- Was tied for the NFL lead in rushing TDs (16) in 2019, the second most in team history behind only Taylor (19 in 1962), and was tied for the leadue lead with 19 total TDs, which tied for the second most in franchise annals behind only RB Ahman Green » (20 in 2003).

2023 SEASON: At Chicago (Sept. 10): Rushed for 41 yards and a TD on nine carries (4.6 avg.) and added a pair of receptions for 86 yards (43.0 avg.) and a TD. It marked the third straight season he posted a rushing TD and a receiving TD in a game against Chicago as he became only the second player in NFL history (Eagles RB Timmy Brown, 1962-64, vs. Washington) to do so against a single opponent in three straight seasons. His 86 receiving yards were his second most in a game, with his 51-yard catch early in the bird quarter down to the Chicago 7 on a screen marking the second-longest reception of his career. On the next series, caught a pass over the middle on fourth down from QB Jordan Love and took it 35 vards for the score. Left the dame (hamstring) after the TD grab and did not return

# REGULAR-SEASON COMPARISON: RECEIVING/RUSHING - ATLANTA FALCONS

		RUSHING								RECEIVING							
DATE	OPP	W/L	GP/GS	NO.	YDS.	AVG.	LG	TD	NO.	YDS.	AVG.	LG	TD	TGTS	YAC		
12/9/18	GB vs. ATL	Ŵ	Р	17	78	4.6	29t	1	3	28	9.3	15	0	3	31		
10/5/20	GB vs. ATL	W	S	15	71	4.7	23	0	5	40	8.0	23	1	5	21		
TOTALS		2/0	2/1	32	149	4.7	29t	1	8	68	8.5	23	1	8	52		

## AARON JONES' NEL REGULAR-SEASON RUSHING/RECEIVING STATISTICS

					RUS	HING				REC	EIVING		
DATE	TEAM	GP	GS	NO.	YDS.	AVG.	LG	TD	NO.	YDS.	AVG.	LG	TD
2017	Packers	12	4	81	448	5.5	46t	4	9	22	2.4	9	0
2018	Packers	12	8	133	728	5.5	67	8	26	206	7.9	24t	1
2019	Packers	16	16	236	1,084	4.6	56t	16	49	474	9.7	67t	3
2020	Packers	14	14	201	1,104	5.5	77t	9	47	355	7.6	30	2
2021	Packers	15	15	171	799	4.7	57	4	52	391	7.5	26	6
2022	Packers	17	17	213	1,121	5.3	36	2	59	395	6.7	30	5
2023	Packers	1	1	9	41	4.6	9	1	2	86	43.0	51	1
NFL T	DTALS	87	75	1,044	5,325	5.1	77t	44	244	1,929	7.9	67t	18

# AARON JONES' NEL POSTSEASON RUSHING/RECEIVING STATISTICS

					RUS	RECEIVING							
DATE	TEAM	GP	GS	NO.	YDS.	AVG.	LG	TD	NO.	YDS.	AVG.	LG	TD
2019	Packers	2	2	33	118	3.6	23	3	6	31	5.2	9t	1
2020	Packers	2	2	20	126	6.3	60	1	5	21	4.2	14	0
2021	Packers	1	1	12	41	3.4	14	0	9	129	14.3	75	0
NFL T	DTALS	5	5	65	285	4.4	60	4	20	181	9.1	75	1

#### SINGLE-GAME HIGHS: RUSHING/RECEIVING

Rush Attempts	25 at Detroit Lions, Dec 29, 2019 24 vs. Dallas Cowboys, Nov 13, 2022	Receiving Average	22.7 at Kansas City Chiefs, Oct 27, 2019 18.7 at Philadelphia Eagles, Nov 27, 2022
Rushing Yards	168 vs. Detroit Lions, Sep 20, 2020 154 at Minnesota Vikings, Dec 23, 2019	Longest Receptions	67t at Kansas City Chiefs, Oct 27, 2019 51 at Chicago Bears, Sep 10, 2023
Longest Runs	77t vs. Philadelphia Eagles, Dec 06, 2020	Receiving TDs	3 vs. Detroit Lions, Sep 20, 2021
Rushing TDs	75t vs. Detroit Lions, Sep 20, 2020 4 at Dallas Cowboys, Oct 06, 2019		2 at Washington Commanders, Oct 23, 2022 1 more at 2.
Receptions	3 vs. Carolina Panthers, Nov 10, 2019 9 at Washington Commanders, Oct 23, 2022	All-Purpose Yards	236 vs. Detroit Lions, Sep 20, 2020 226 at Kansas City Chiefs, Oct 27, 2019
	7 at Arizona Cardinals, Oct 28, 2021 2 more at 7.	Most TDs	4 vs. Detroit Lions, Sep 20, 2021 4 at Dallas Cowboys, Oct 06, 2019
Receiving Yards	159 at Kansas City Chiefs, Oct 27, 2019 86 at Chicago Bears, Sep 10, 2023		······································



- Was inactive (healthy scratch) for six games as a rookie in 2022 (Weeks 2-3, 15-18). Was signed to the Packers' active roster from the practice squad on Sept. 13.
   Entered the league with Green Bay as an undrafted free agent on May 6, 2022.
   Appeared in 41 games for the Hoosiers and started the final 30 contests, making 24 starts at right tackle and six at left tackle.
   Started all 12 games at RT as a senior in 2021.

2023 SEASON: At Chicago (Sept. 10): Inactive (healthy scratch).



- » Earned numerous All-America honors (third-team recognition in 2022; first- and second-team honors in 2021) and was a first-Earn All-Missouri Valley Football Conference (MVFC) selection in acach of his last two seasons. Played in 32 games with 21 starts for South Dakota State, recording 99 receptions for 1,218 yards (12.3 avg.) and nine
- » touchdowns in his four seasons (2019-22)
- Ranked in the top 10 among FCS tight ends in receptions (92, No. 4), receiving yards (1,128, No. 5) and receiving TDs (nine, t-No. 7) in 2021-22 (Stats Pass).
   Part of teams that brought the Jackrabbits to the first two FCS national championship games (2021-22) in school history,
- Lettered for four years in football, basketball and track at Timber Lake (S.D.) High School. Primarily played running back, middle linebacker and punter while seeing limited action at quarterback.

2023 SEASON: At Chicago (Sept. 10): Appeared on 13 plays on offense and four on special teams in his NFL debut.

TUCK	KER KRAFT	'S NFL R	EGUL	AR-SEA	SON RUS	HING/R	ECEIVI	NG ST.	ATISTIC	S			
					RECI	EIVING				RUS	SHING		
DATE	TEAM	GP	GS	NO.	YDS.	AVG.	LG	TD	NO.	YDS.	AVG.	LG	TD
2023	Packers	1	0	0	0	0.0	0	0	0	0	0.0	0	0
NFL TO	DTALS	1	0	0	0	0.0	0	0	0	0	0.0	0	0

## **TUCKER KRAFT'S NFL REGULAR-SEASON RETURN STATISTICS**

			KICKOF	F RETURNS	S				PUNT RET	URNS		
DATE	TEAM	RET.	YDS.	AVG.	LG	TD	NO.	FC	YDS.	AVG.	LG	TD
2023	Packers	0	0	0.0	0	0	0	0	0	0.0	0	0
NFL T	OTALS	0	0	0.0	0	0	0	0	0	0.0	0	0



Ht: 5-10 | Wt: 195 | Born: August 8, 1994 | NFL Games Played/Started: 60/1 | Acquired: FA-22

#### AT A GLANCE

- » Name is pronounced DAL-in LEV-it.
- In five NL seasons (2018-22), has played in 59 games with one start and has registered 32 tackles (16 solo), four passes defensed and a fumble recovery along with 37 tackles and a fumble recovery on special teams. Also has appeared in one postseason contest
- Joined the Packers in 2022 and set career highs in games played (17) and special teams tackles (13, tied for the team lead).
   Posted 25 tackles on special teams in 2021-22, good for No. 5 in the NFL over that span.
   Prior to joining Green Bay, played four seasons for the Oakland/Las Vegas Raiders (2018-21) after originally signing with them

- Prior to forming free hay, player four seasons for the backflottas vegas hadres (2019-21) after originary signing with them as an undrafted rookic free agent in May 2018.
   In 2021, appeared in 16 games for the Raiders with one start, finishing with a career-high 23 tackles (12 solo) on defense, two passes defensed and a fumble recovery. Added a team-high 12 tackles and a fumble recovery on special teams.
   Played two years at Utah State after two years at Brigham Young, finishing with 211 tackles (12 solo), seven INTs, six tackles for a loss, 1½ sacks and eight passes defensed in 45 collegiate games.

2023 SEASON: At Chicago (Sept. 10): Played a team-high 22 snaps on special teams while recording a solo tackle on five defensive snaps.

# DALLIN LEAVITT'S NFL REGULAR-SEASON DEFENSIVE STATISTICS

							TA	CKL	ES	_		IN.	TERC	EPT	ION	S							ST			MI	SC
YEAR	TEAM	GP	GS	TK	S	A	TFL	YDS	SK	YDS	QBH	NO	YDS	LG	TD	PD	FF	FR	TD	YDS	ТΚ	S	Α	FF	FR	S	Α
2018	Raiders	2	0	0	0	0	0	0	0.0	0.0	0	0	0	0	0	0	0	0	0	0	1	0	1	0	0	0	0
2019	Raiders	15	0	2	2	0	0	0	0.0	0.0	0	0	0	0	0	0	0	0	0	0	8	4	4	0	0	0	0
2020	Raiders	9	0	7	2	5	0	0	0.0	0.0	0	0	0	0	0	2	0	0	0	0	3	2	1	0	0	0	0
2021	Raiders	16	1	23	12	11	0	0	0.0	0.0	0	0	0	0	0	2	0	1	0	30	12	5	7	0	1	0	0
2022	Packers	17	0	0	0	0	0	0	0.0	0.0	0	0	0	0	0	0	0	0	0	0	13	7	6	0	0	0	0
2023	Packers	1	0	1	1	0	0	0	0.0	0.0	0	0	0	0	0	0	0	0	0	0	0	0	0	0	0	0	0
NFL TO	DTALS	60	1	33	17	16	0	0	0.0	0.0	0	0	0	0	0	4	0	1	0	30	37	18	19	0	1	0	0

#### DALLIN LEAVITT'S NFL POSTSEASON DEFENSIVE STATISTICS

								Т	ACKL	.ES			IN	ITERC	EPT		S							<b>S</b> 1	1		MI	SC
YEAR	TEAM	G	Р	GS	ΤK	S	A	TFL	YDS	SK	YDS	QBH	NO	YDS	LG	TD	PD	FF	FR	TD	YDS	TK	S	Α	FF	FR	S	Α
2021	Raiders		1	0	2	1	1	0	0	0.0	0.0	0	0								0							
NFL TO	DTALS		1	0	2	1	1	0	0	0.0	0.0	0	0	0	0	0	0	0	0	0	0	0	0	0	0	0	0	0

## SINGLE-GAME HIGHS: DEFENSIVE

Total Tackles	5 vs. Kansas City Chiefs, Nov 14, 2021 5 vs. Philadelphia Eagles, Oct 24, 2021
Solo Tackles	5 vs. Kansas City Chiefs, Nov 14, 2021 3 vs. Philadelphia Eagles, Oct 24, 2021
Passes Defensed	1 at Cleveland Browns, Dec 20, 2021 1 at Pittsburgh Steelers, Sep 19, 2021
Fumble Recoveries	2 more at 1. 1 vs. Cincinnati Bengals, Nov 21, 2021

## **Special Teams Tackles**

Special Teams Fumble Recoveries 1 at New York Giants, Nov 07, 2021 Longest Opp Fumble Return

3 vs. Chicago Bears, Sep 18, 2022 3 at Denver Broncos, Oct 17, 2021 30 vs. Cincinnati Bengals, Nov 21, 2021



Ht: 6-4 | Wt: 219 | Born: November 2, 1998 | NFL Games Played/Started: 11/2 | Acquired: D1-20

#### AT A GLANC

- » Appeared in four games last season and completed 14 of 21 passes (66.7 pct.) for 195 yards and a TD with no INTs for a 112.2 rating
- 33 Played in six games with one start in 2021, completing 36 of 62 passes (58.1 pct.) for 411 yards with two TDs and three INTs (68.7 rating).
- Was inactive (third QB) for all 16 games and both postseason contests as a rookie in 2020.
- Was inactive (third QB) for all 16 games and both postseason contests as a rookie in 2020.
   Became just the fifth Utah State player in school history to be selected in the first round of the NFL draft, joining Bill Munson (L.A. Rams, 1964, No. 7 overall) as the only QBs in school history to be picked in the first round.
   Finished his career at Utah State ranked No. 2 in school history to be picked in the first round.
   Finished his career at Utah State ranked No. 3 in completion percentage (61.2) despite playing just three seasons.
   Earned honorable mention All-Mountain West recognition as a junior in 2019 after setting a single-season school record with 293 completions posting 3,402 passing vards, the second most in a season in school history.
   As a sophomore in 2018, set Utah State single-season records for TD passes (32), passing vards (3,567) and 300-yard nessing narmes (seave).
- passing games (seven).

2023 SEASON: At Chicago (Sept. 10): Threw for 245 yards and three TDs with no INTs on 15-of-27 passing for a 123.2 rating. On third/fourth down, connected on 8 of 10 passes for 153 yards and two TDs with no INTs for a perfect 158.3 rating, the first Packers QB to register a perfect passer rating on third/fourth down since QB Aaron Rodgers at Minnesota on Oct. 27, 2013. Posted four completions of 30-plus yards (51, 37, 35t, 30), tied for the most in the league in Week 1 and the most by a Green Bay QB since Rodgers posted four at San Francisco on Nov. 5, 2020.

## JORDAN LOVE'S NFL REGULAR-SEASON PASSING/RUSHING STATISTICS

								PASS	ING							RUS	SHING		
DATE	TEAM	GP	GS	ATT.	CMP.	PCT.	YDS	AVG.	TD	INT.	LG	SK	LST	RATE	NO.	YDS.	AVG.	LG	TD
2021	Packers	6	1	62	36	58.1	411	6.6	2	3	62t	3	23	68.7	12	27	2.3	10	0
2022	Packers	4	0	21	14	66.7	195	9.3	1	0	63t	0	0	112.2	1	-1	-1.0	0	0
2023	Packers	1	1	27	15	55.6	245	9.1	3	0	51	1	8	123.2	3	12	4.0	9	0
TOTAL	.S	11	2	110	65	59.1	851	7.7	6	3	63t	4	31	90.4	16	38	2.4	10	0

#### SINGLE-GAME HIGHS: QUARTERBACK

Pass Attempts	34 at Kansas City Chiefs, Nov 07, 2021 27 at Chicago Bears, Sep 10, 2023	Completion Percentage	58.8 at Detroit Lions, Jan 09, 2022 55.9 at Kansas City Chiefs, Nov 07, 2021
Pass Completions	19 at Kansas City Chiefs, Nov 07, 2021 15 at Chicago Bears, Sep 10, 2023	Passer Rating	146.8 at Philadelphia Eagles, Nov 27, 2022 123.2 at Chicago Bears, Sep 10, 2023
Yards Passing	245 at Chicago Bears, Sep 10, 2023 190 at Kansas City Chiefs, Nov 07, 2021	Rush Attempts	5 at Kansas City Chiefs, Nov 07, 2021 3 at Chicago Bears, Sep 10, 2023
TD Passes	3 at Chicago Bears, Sep 10, 2023 1 at Philadelphia Eagles, Nov 27, 2022 2 more at 1.	Rushing Yards	1 more at 3. 23 at Kansas City Chiefs, Nov 07, 2021 12 at Chicago Bears, Sep 10, 2023
Long Passes	63t at Philadelphia Eagles, Nov 27, 2022 62t at Detroit Lions, Jan 09, 2022	Longest Runs	10 vs. Minnesota Vikings, Jan 02, 2022 9 at Chicago Bears, Sep 10, 2023



#### AT A GLAI

2023 Packers

NFL TOTALS

- » Saw action in all 17 games in 2022 and made his first career start. Posted 30 tackles (19 solo) on defense and was tied for the team lead with a career-high 13 special teams tackles.
- » Played in 13 games as a rookie and registered two tackles on special teams while also appearing in the postseason contest, where he recorded a special teams tackle
- » Earned second-team All-Atlantic Coast Conference honors in 2020 after ranking No. 5 in the nation and No. 2 in the ACC with a career-best 107 tackles (54 solo).
- » According to Stathead.com, was one of three players in the FBS to post at least 100 tackles (107), three sacks (three) and six tackles for a loss (61/2) in 2020.
- A two-way performer at linebacker and running back who played for his dad, head coach Stevenson McDuffie, at Bennett High School in Buffalo, N.Y. Was a three-time captain and finished with school records for single-season tackles (161), single-game tackles (29), career touchdowns (70) and career rushing yards (5,529). »

2023 SEASON: At Chicago (Sept. 10): Appeared on 19 snaps on both defense and special teams, recording three tackles (two solo) on defense and one tackle on special teams.

ISAIA	H MCDU	FFIE'S NFL R	EG	UL	LAF	R-S	EAS	ON	DEF	ENS	IVE	ST	ATIS	тю	s									
							T/	CKL	S			IN	TERC	EPT		IS					_		ST	ļ
YEAR	TEAM	GP	GS 1	TK	S	A	TFL	YDS	SK	YDS	QBH	NO	YDS	LG	TD	PD	FF	FR	TD	YDS	TK	S	A	
2021	Packers	13	0	0	0	0	0	0	0.0	0.0	0	0	0	0	0	0	0	0	0	0	2	0	2	
2022	Packers	17	1	30	19	11	0	0	0.0	0.0	0	0	0	0	0	0	0	0	0	0	13	8	5	

0 0.0 0.0

0 0.0 0.0

ISAIAH MODULEEU	S NEL BOSTSEASON	<b>DEFENSIVE STATISTICS</b>
IOAIAIT MODULT II		DEI ENGIVE STATISTICS

3 2 1 0

0

1 33 21 12

0

							FACKL	.ES			IN	ITERC	EPT	101	S							<b>S</b> 1	ſ		MI	SC
YEAR	TEAM	GP	GS	TK	S	TFL	YDS	SK	YDS	QBH	NO	YDS	LG	TD	PD	FF	FR	TD	YDS	TK	S	A	FF	FR	S	Α
2021	Packers	1	0	0	0	0 0	0	0.0	0.0	0	0	0	0	0	0	0	0	0	0	1	1	0	0	0	0	0
NFL T	DTALS	1	0	0	0	) (	0	0.0	0.0	0	0	0	0	0	0	0	0	0	0	1	1	0	0	0	0	0

0

0 0 0 0 0 0 0 0 0

0

0

0 0 0 0 0 0

#### SINGLE-GAME HIGHS: DEFENSIVE

Total Tackles	12 vs. Dallas Cowboys, Nov 13, 2022 4 vs. Minnesota Vikings, Jan 01, 2023
Solo Tackles	2 more at 4. 7 vs. Dallas Cowboys, Nov 13, 2022 3 at Buffalo Bills. Oct 30, 2022

1

31

Special Teams Tackles

2 vs. Detroit Lions, Jan 08, 2023 2 vs. Los Angeles Rams, Nov 28, 2021

A FF FR S A 2 0 0 0 0

> 0 1 0 0

0 1 1 0 0 0 0 0

0 16 9 7 0 1 0 0



- » Played in 34 games with 15 starts over four seasons (2019-22) at Oregon State, recording 47 receptions for 633 yards (13.5 avg.) and two touchdowns.
- arrow 2021-22, ranked No. 2 among Pacific-12 tight ends and No. 8 among tight ends in the Power Five in yards per reception (14.3) according to Stats Pass.
- » Posted 80-plus receiving yards in each of the first two games in 2022 before a knee injury ended his season

- Posted 80-plus receiving yards in each of the first two games in 2022 before a knee injury ended his season.
   Set career highs in 2021 in games played (13), games started (nine), receptions (22) and receiving yards (304). Also blocked a punt and returned it 27 yards for a TD.
   Was the highest-drafted tight end out of Oregon State in school history and was the highest-drafted TE by Green Bay since Bubba Franks (first round, No. 14 overall) in 2000.
   Earned first-team all-league recognition at both tight end and defensive end and earned Team MVP honors at Bend (Ore.) High School. Also was a first-team all-league selection in lacrosse as a sophomore and junior and was a champion in giant slalom and super giant slalom alpine ski racing.

2023 SEASON: At Chicago (Sept. 10): Started and played 45 snaps, becoming just the fourth rookie tight end to start for the Packers in Week 1 since the 1970 AFL-NFL merger (Josiah Deguara, 2020; Richard Rodgers, 2014; Jackie Harris, 1990). Posted three catches for 50 yards (16.7 avg.), highlighted by a 37-yard reception down to the Chicago 4 early in the fourth quarter. His 50 receiving yards were the most in team history by a tight end in his first NFL game. Also played 11 snaps on special teams.

## LUKE MUSGRAVE'S NFL REGULAR-SEASON RUSHING/RECEIVING STATISTICS

					REC	EIVING				RUS	SHING		
DATE	TEAM	GP	GS	NO.	YDS.	AVG.	LG	TD	NO.	YDS.	AVG.	LG	TD
2023	Packers	1	1	3	50	16.7	37	0	0	0	0.0	0	0
NFL T	DTALS	1	1	3	50	16.7	37	0	0	0	0.0	0	0

## UKE MUSGRAVE'S NFL REGULAR-SEASON RETURN STATISTICS

			KICKOFF	F RETURNS	8		PUNT RETURNS									
DATE	TEAM	RET.	YDS.	AVG.	LG	TD	NO.	FC	YDS.	AVG.	LG	TD				
2023	Packers	0	0	0.0	0	0	0	0	0	0.0	0	0				
NFL TO	OTALS	0	0	0.0	0	0	0	0	0	0.0	0	0				

## SINGLE-GAME HIGHS: RECEIVING

Receptions	3 at Chicago Bears, Sep 10, 2023	Longest Receptions	37 at Chicago Bears, Sep 10, 2023
Receiving Yards	50 at Chicago Bears, Sep 10, 2023		9 at Chicago Bears, Sep 10, 2023
Receiving Average	16.7 at Chicago Bears, Sep 10, 2023	All-Purpose Yards	50 at Chicago Bears, Sep 10, 2023



Ht: 6-5 | Wt: 310 | Born: July 16, 1998 | NFL Games Played/Started: 24/24 | Acquired: D2-21

## AT A GLANC

- » Started all 17 games at center last season, one of only two offensive linemen (G Jon Runyan) to open every game for the Packers in 2022. Appeared on a team-high 1,047 offensive snaps.
- Was part of a line that helped the Packers rank No. 7 in the NFL in sacks allowed (32) last season, including just 17 in Weeks 33 7-18, tied for the third fewest in the league over that span.
- » Started at C in all six games he appeared in as a rookie in 2021, missing 10 contests due to a knee injury and one due to a finger injury.
- » Joined Corey Linsley (2014) as the only rookies to start at center for the Packers in the season opener since the 1970 AFL-NFL merger.
- merger.
  Played in 31 games in three years (2018-20) at Ohio State and started his final 21 contests at center for the Buckeyes.
  Was a part of teams that only lost one game each season he played, won three Big Ten titles with an overall record of 23-1, appeared in back-to-back College Football Playoffs for the first time in school history (2019-20), finished in the top three in the final poll by The Associated Press all three years and won a Rose Bowl (2018) and a Sugar Bowl (2020).
  In 2020, was a team captain, was named second-team All-American by Sporting News and first-team All-Big Ten by the coaches, and was a Rimington Trophy finalist, an award given to the nation's best center.

2023 SEASON: At Chicago (Sept. 10): Started at C and played all 60 snaps. Part of a line that allowed just one sack of QB Jordan Love on the afternoon as he posted a 123.2 passer rating (15 of 27, 245 yards, three TDs, no INTs).

# JOSH MYERS' NFL REGULAR-SEASON STATISTICS

DATE	TEAM	GP	GS
2021	Packers	6	6
2022	Packers	17	17
2023	Packers	1	1
NFL TO	OTALS	24	24

JOSH	MYERS'	NFL POST	SEASC	DN STATISTICS
DATE	TEAM	GP	GS	
2021	Packers	1	1	
NFL T	DTALS	1	1	



- Appeared in all 34 games with 22 starts in his first two seasons, starting 21 games at right guard and one at right tackle.
   Played in all 17 games with six starts last season, opening five contests at RG (Weeks 2-6) and one at RT (Week 1).
   Appeared in all 17 games with 16 starts at RG in 2021, the most starts by a rookie guard for the Packers since the 1970 AFL-
- NFL merger.
- Started in the season opener at New Orleans in 2021, becoming just the third Green Bay rookie to start at RG in Week 1 since the 1970 AFL-NFL merger (William Whitticker, 2005; Tony Moll, 2006).
   Played in 43 games over four seasons at Mississippi, starting the final 22 games in his last two seasons.
   Started all 10 games at RT in 2020 and helped Mississippi reach the Outback Bowl, its first bowl appearance since the 2015
- season.

2023 SEASON: At Chicago (Sept. 10): Took over at LG for Elgton Jenkins for the final series (five snaps) with the Packers leading, 38-20. Also appeared on six plays on special teams.

ROYC	E NEWMAN	I'S NFL	REGUL	LAR-SEASON STATISTICS
DATE	TEAM	GP	GS	
2021	Packers	17	16	
2022	Packers	17	6	
2023	Packers	1	0	
NFL TO	TALS	35	22	

ROY	CE NEWMA	N'S NFL F	POSTS	EASON STATISTICS
DATE	TEAM	GP	GS	
2021	Packers	1	0	
NFL T	OTALS	1	0	



Ht: 6-7 | Wt: 314 | Born: January 2, 1996 | NFL Games Played/Started: 51/21 | Acquired: FA-19

#### AT A GLANC

- First name rhymes with Josh and last name is pronounced NY-man.
   Played in all 50 games from 2020-22 with 21 starts, opening 11 games at right tackle and 10 at left tackle.
   Appeared in all 17 contests last season with a career-high 13 starts, opening 11 games at RT and two at LT.
   Played in all 17 games with eight starts at LT in 2021 (Weeks 3-5, 12, 14-17), helping the Packers go 8-0 in the games he started as Green Bay averaged 395.3 yards per game and 31.9 points per game in those eight contests.
   Appeared in all 16 regular-season games and both playoff contests in 2020, seeing limited action on offense and special tacker.
- teams.
- »
- Was inactive for three games (Weeks 13-15) as a rookie in 2019 before being placed on injured reserve (elbow) on Dec. 21. Spent the first 11 games of the season on Green Bay's practice squad. Played in 45 games with 32 starts over four seasons at Virginia Tech, lining up as a starter at left tackle for two seasons (2016-17) before moving to right tackle for his senior season in 2018. »

2023 SEASON: At Chicago (Sept. 10): Took over at RT for Zach Tom for the final series (five snaps) with the Packers leading, 38-20. Also appeared on seven plays on special teams.

YOSH	I NIJMAN	'S NFL RE	GULA	R-SEASON STATISTICS	
DATE	TEAM	GP	GS		
2020	Packers	16	0		
2021	Packers	17	8		
2022	Packers	17	13		
2023	Packers	1	0		
NFL T	OTALS	51	21		

YOSH	I NIJMAN'	'S NFL PO	STSEA	ASON STATISTICS
DATE	TEAM	GP	GS	
2020	Packers	2	0	
2021	Packers	1	0	
NFL T	DTALS	3	0	



Ht: 5-10 | Wt: 200 | Born: June 22, 1997 | NFL Games Played/Started: 58/7 | Acquired: FA-22

#### AT A GLANC

- » First name is pronounced KEY-shawn.
- In his first year with the Packers in 2022, earned first-team All-Pro honors at kick returner from The Associated Press, becoming the first Packer to earn a spot on the AP All-Pro team at KR since the position was added in 1976.
- » Ranked No. 2 in the NFL with an average of 28.83 yards per kickoff return, the best single-season mark in franchise history among players with 30-plus kickoff returns.
- among players with 30-plus known returns. Finished the season with a league-leading 1,009 yards on kickoff returns, becoming just the third player in team history to lead the NFL in the category (AI Carmichael in 1956 and 1957, Dave Hampton in 1971). \* Led the league last season in kickoff returns of 50-plus yards (five) and 30-plus yards (11), the most by a Packer in both categories dating back to 2000.
- Spent the first three years of his career (2019-21) with the Oakland/Las Vegas Raiders, appearing in 40 games with two starts. Played two years at the University of South Carolina after transferring from Arizona Western College (Yuma, Ariz.), where he » earned second-team All-America honors.

2023 SEASON: At Chicago (Sept. 10): Started and played 57 defensive snaps while recording a career-high seven tackles (six solo) and a tackle for loss when he brought down WR Darnell Mooney for a loss of 4 yards to force a third-and-long that led to a Chicago punt. On special teams, returned two kickoffs for 55 yards (27.5-yard average) and made one tackle.

## **REGULAR-SEASON COMPARISON: DEFENSIVE - ATLANTA FALCONS**

				1	ACKLES								Ν	AISC	
DATE 0	)PP	W/L	GP/GS	TOT	SOLO	ASST	SACK	YDS.	INT	TFL	PD	QBH	TD	FF	FR
11/29/20 L	.V @ ATL	Ĺ	Р	1	1	0	0.0	0.0	0	0	0	0	0	0	0
TOTALS		0/1	1/0	1	1	0	0.0	0.0	0	0	0	0	0	0	0

## KEISEAN NIVON'S NEL BEGULAR SEASON DEFENSIVE STATISTICS

				_				_	_				_		_									_	_	_	<u> </u>	
							T	ACKL	ES			IN	ITERC	EPT	TION	S							ST		MISC			
YEAR	TEAM	GP	GS	TK	S	A	TFL	YDS	SK	YDS	QBH	NO	YDS	LG	TD	PD	FF	FR	TD	YDS	TK	S	Α	FF	FR	S	A	
2019	Raiders	14	0	3	3	0	0	0	0.0	0.0	0	0	0	0	0	1	0	0	0	0	9	9	0	0	0	0	0	
2020	Raiders	15	1	9	6	3	0	0	0.0	0.0	1	0	0	0	0	0	0	0	0	0	5	3	2	0	0	0	0	
2021	Raiders	11	1	8	6	2	0	0	0.0	0.0	1	0	0	0	0	0	0	0	0	0	4	1	3	0	0	0	0	
2022	Packers	17	4	17	14	3	1	2	0.0	0.0	0	1	1	1	0	2	1	0	0	0	6	4	2	0	0	0	0	
2023	Packers	1	1	7	6	1	1	4	0.0	0.0	0	0	0	0	0	0	0	0	0	0	1	1	0	0	0	0	0	
NFL TO	DTALS	58	7	44	35	9	2	6	0.0	0.0	2	1	1	1	0	3	1	0	0	0	25	18	7	0	0	0	0	

## KEISEAN NIXON'S NFL POSTSEASON DEFENSIVE STATISTICS

							Т	ACKL	.ES			IN	TERC	EPT	101	S							<b>S</b> 1	[		MI	SC
YEAR	TEAM	GF	GS	ΤK	S	A	TFL	YDS	SK	YDS	QBH	NO	YDS	LG	TD	PD	FF	FR	TD	YDS	TK	S	Α	FF	FR	S	Α
2021	Raiders	1	0	0	0	0	0	0	0.0	0.0	0	0	0	0	0	0	0	0	0	0	2	0	2	0	0	0	0
NFL T	DTALS	1	0	0	0	0	0	0	0.0	0.0	0	0	0	0	0	0	0	0	0	0	2	0	2	0	0	0	0

#### KEISEAN NIXON'S NFL REGULAR-SEASON RETURN STATISTICS

			KICKOF	F RETURN	<b>S</b>		PUNT RETURNS									
DATE	TEAM	RET.	YDS.	AVG.	LG	TD	NO.	FC	YDS.	AVG.	LG	TD				
2019	Raiders	3	63	21.0	26	0	0	0	0	0.0	0	0				
2020	Raiders	3	21	7.0	18	0	0	0	0	0.0	0	0				
2021	Raiders	0	0	0.0	0	0	0	0	0	0.0	0	0				
2022	Packers	35	1,009	28.8	105t	1	11	0	140	12.7	24	0				
2023	Packers	2	55	27.5	28	0	0	0	0	0.0	0	0				
NFL TO	OTALS	43	1,148	26.7	105t	1	11	0	140	12.7	24	0				

#### SINGLE-GAME HIGHS: DEFENSIVE

Total Tackles	7 at Chicago Bears, Sep 10, 2023
	6 at Tampa Bay Buccaneers, Sep 25, 2022
Solo Tackles	6 at Chicago Bears, Sep 10, 2023
	5 at Tampa Bay Buccaneers, Sep 25, 2022
Passes Defensed	1 at Chicago Bears, Dec 04, 2022
	1 at Detroit Lions, Nov 06, 2022
	1 more at 1.

Forced Fumbles Tackles For Loss Interceptions

1 at Tampa Bay Buccaneers, Sep 25, 2022 1 at Chicago Bears, Sep 10, 2023 1 at Philadelphia Eagles, Nov 27, 2022 1 at Chicago Bears, Dec 04, 2022

# SINGLE-GAME HIGHS: SPECIAL TEAMS

Kickoff Returns	5 at Philadelphia Eagles, Nov 27, 2022 5 vs. Tennessee Titans, Nov 17, 2022 1 more at 5.
Kickoff Return Yards	172 at Philadelphia Eagles, Nov 27, 2022
	113 at Miami Dolphins, Dec 25, 2022
Longest Kickoff Return	105t vs. Minnesota Vikings, Jan 01, 2023
	93 at Miami Dolphins, Dec 25, 2022
Punt Return Yards	38 vs. Detroit Lions, Jan 08, 2023
	37 vs. Tennessee Titans, Nov 17, 2022
Longest Punt Return	24 vs. Tennessee Titans, Nov 17, 2022 19 vs. Los Angeles Rams, Dec 19, 2022

Punt Returns	4 vs. D
	2 vs. Lo
	2 mo
Punt Return Average	9.5 vs.
Kickoff Return Average	34.4 at
	25.5 at
Special Teams Tackles	3 at Los

4 vs. Detroit Lions, Jan 08, 2023 2 vs. Los Angeles Rams, Dec 19, 2022 ... 2 more at 2. 9.5 vs. Detroit Lions, Jan 08, 2023 34.4 at Philadelphia Eagles, Nov 27, 2022 25.5 at Chicago Bears, Dec 04, 2022 3 at Los Angeles Chargers, Dec 22, 2019 2 at Washington Commanders, Oct 23, 2022 ...3 more at 2.



- 33
- Last name is pronounced OR-zick. Appeared in 50 regular-season games during his first three seasons in the league, handling snapping duties for all 34 contests for the Los Angeles Rams in 2021-22 and all 16 games for the Jacksonville Jaguars in 2019. Helped Rams K Matt Gay connect on 60 of 64 field goals in 2021-22, a 93.8 percentage that ranked No. 2 in the NFL over that >>
- >> span.
- span.
   Handled snapping duties for the Rams for all four of their postseason contests in 2021 as the team captured a world title with a win over the Cincinnati Bengals in Super Bowl LVI.
   As a rookie with Jacksonville in 2019, helped K Josh Lambo set a single-season team record for field goals made (33) and P Logan Cooke lead the NFL with a franchise-record net punting average of 44.5 yards.
   Played in 46 games with eight starts during his five seasons at Azusa Pacific (2013-15, 2017-18), seeing time at tight end and logo scance.
- long snapper.

2023 SEASON: At Chicago (Sept. 10): Appeared on 11 special teams snaps in his Packers debut, handling snapping duties for all punts and placements.

MATT	ORZECH	'S NFL REGUL	AR-SEASON STATISTICS
DATE	TEAM	GP	
2019	Jaguars	16	
2021	Rams	17	
2022	Rams	17	
2023	Packers	1	
NFL TO	DTALS	51	

MATT	ORZEC	H'S NFL POSTSE	ASON STATISTICS
DATE	TEAM	GP	
2021	Rams	4	
NFL TO	DTALS	4	



- Was signed by the Packers as a free agent on May 12, 2023.
   Appeared in 31 games with 19 starts for the Houston Texans in 2019-22, recording 141 tackles (92 solo), a sack, an nterception, five passes defensed and a fumble recovery.
- » Started all 17 games for the Texans in 2022 and registered career highs with 125 tackles (84 solo), a sack, four passes defensed and a QB hit.
- Among defensive backs, ranked No. 2 in the NFL in tackles last season behind only Texans S Jalen Pitre (147).
   Played in seven contests with two starts for Houston in 2021, posting his first career INT when he picked off Chargers QB Justin Herbert in Week 16. »
- Entered the league with the Arizona Cardinals as an undrafted free agent in April 2018 and spent his entire rookie season with the Cardinals on injured reserve. »
- Appeared in 43 games with 33 starts at Missouri Western (2014-17), finishing his career with 259 tackles (155 solo), 2½ sacks, seven INTs, 23 passes defensed, four forced fumbles and two fumble recoveries.

2023 SEASON: At Chicago (Sept. 10): Appeared on 14 snaps on defense and 20 on special teams, recording two tackles (both solo) on defense and one on special teams in his Packers debut.

# JONATHAN OWENS' NFL REGULAR-SEASON DEFENSIVE STATISTICS

							TA	CKLE	\$			IN	TERC	EPT		IS							ST			MI	SC
YEAR	TEAM	GP	GS	TK	S	A	TFL	YDS	SK	YDS	QBH	NO	YDS	LG	TD	PD	FF	FR	TD	YDS	ΤK	S	A	FF	FR	S	Α
2019	Texans	1	0	0	0	0	0	0	0.0	0.0	0	0	0	0	0	0	0	0	0	0	0	0	0	0	0	0	0
2020	Texans	6	0	0	0	0	0	0	0.0	0.0	0	0	0	0	0	0	0	0	0	0	0	0	0	0	0	0	0
2021	Texans	7	2	16	8	8	0	0	0.0	0.0	0	1	7	7	0	1	0	1	0	6	2	2	0	0	0	0	0
2022	Texans	17	17	125	84	41	0	0	1.0	0.0	1	0	0	0	0	4	0	0	0	0	0	0	0	0	0	0	0
2023	Packers	1	0	2	2	0	0	0	0.0	0.0	0	0	0	0	0	0	0	0	0	0	1	1	0	0	0	0	0
NFL T	OTALS	32	19	143	94	49	0	0	1.0	0.0	1	1	7	7	0	5	0	1	0	6	3	3	0	0	0	0	0

## SINGLE-GAME HIGHS: DEFENSIVE

Total Tackles	15 vs. Indianapolis Colts, Sep 11, 2022 12 at New York Giants, Nov 13, 2022
Solo Tackles	11 vs. Indianapolis Colts, Sep 11, 2022 10 at New York Giants, Nov 13, 2022
Sacks	1.0 at Tennessee Titans. Dec 24, 2022
Passes Defensed	2 at Dallas Cowboys, Dec 11, 2022
	1 vs. Los Angeles Chargers, Oct 02, 2022
Fumble Recoveries	1 vs. Los Angeles Chargers, Dec 26, 2021

Interceptions Interception Return Yards Special Teams Tackles

1 vs. Los Angeles Chargers, Dec 26, 2021

7 vs. Los Angeles Chargers, Dec 26, 2021 1 vs. Seattle Seahawks, Dec 12, 2021

1 vs. New York Jets, Nov 28, 2021 Longest Opp Fumble Return 6 vs. Los Angeles Chargers, Dec 26, 2021



- » Played three seasons at Michigan State (2020-22), finishing his career ranked No. 6 in school history in receptions (147) and Earned second-team All-Big Ten honors from the coaches as a receiver and third-team recognition as a kick/punt returner from
- 33 the media in 2022
- » Earned first-team All-America honors from the American Football Coaches Association as a junior in 2021 as an all-purpose
- Player after leading the Big Ten in put return Tos (two) and ranking No. 2 in sthe conference in all-purpose yards (128 k yg).
   Posted 10 TD catches, two TDs on punt returns and a rushing TD in 2021, the only FBS player with 10-plus receiving TDs, multiple TDs on punt returns and a rushing TD in the same season since 2000.
   Took home Freshman All-America honors in 2018 at Western Michigan after registering 56 receptions for 797 yards (14.2
- avg.) and eight TDs.
- Played in 44 games with 43 starts during his collegiate career, catching 203 passes for 2,866 yards (14.1 avg.) and 26 TDs while adding 581 yards and three TDs on punt returns (14.9 avg.) and 841 kickoff return yards (20.0 avg.). Selected by the Packers in the second round (No. 50 overall) of the 2023 NFL Draft, becoming the highest-drafted wide 33
- » receiver from Michigan State since Devin Thomas (second round, No. 34 overall) was selected by Washington in 2008.

2023 SEASON: At Chicago (Sept. 10): Started in his NFL debut, appearing on 32 offensive snaps and posting two receptions for 48 yards (24.0 avg.) along with three punt returns for 54 yards (18.0 avg.). Registered a 30-yard catch and a 35-punt return, becoming just the third NFL player since 2000 (Eagles WR DeSean Jackson, 2008; Seahawks WR Golden Tate, 2010) to record a catch of 30-plus yards and a punt return of 35-plus yards in their NFL debut. His 35-yard punt return was the longest by a Green Bay rookie in Week 1 over the past 45 seasons.

# JAYDEN REED'S NFL REGULAR-SEASON RUSHING/RECEIVING STATISTICS

					REC	EIVING				RUS	SHING		
DATE	TEAM	GP	GS	NO.	YDS.	AVG.	LG	TD	NO.	YDS.	AVG.	LG	TD
2023	Packers	1	1	2	48	24.0	30	0	1	-2	-2.0	-2	0
NFL T	DTALS	1	1	2	48	24.0	30	0	1	-2	-2.0	0	0

#### JAYDEN REED'S NFL REGULAR-SEASON RETURN STATISTICS

			KICKOFF	RETURNS					PUNT RETU	JRNS		
DATE	TEAM	RET.	YDS.	AVG.	LG	TD	NO.	FC	YDS.	AVG.	LG	TD
2023	Packers	0	0	0.0	0	0	3	0	54	18.0	35	0
NFL T	OTALS	0	0	0.0	0	0	3	0	54	18.0	35	0

## SINGLE-GAME HIGHS: RUSHING/RECEIVING

Rec Rec Lon AII-

ceptions	2 at Chicago Bears, Sep 10, 2023	Punt Return Yards	54 at Chicago Bears, Sep 10, 2023
ceiving Yards	48 at Chicago Bears, Sep 10, 2023	Longest Punt Return	35 at Chicago Bears, Sep 10, 2023
ngest Receptions	30 at Chicago Bears, Sep 10, 2023		15 at Chicago Bears, Sep 10, 2023
	18 at Chicago Bears, Sep 10, 2023	Punt Returns	3 at Chicago Bears, Sep 10, 2023
I-Purpose Yards	100 at Chicago Bears, Sep 10, 2023		



- » Appeared in one contest for the Packers as a rookie in 2022, playing one snap on special teams at Detroit (Nov. 6) in his NFL debut. Dressed, but did not play in five contests (Week 1, Weeks 7-8, 11-12) and was inactive (healthy scratch) for five games (Weeks 2-6)
- (Weeks 2-6).
   Selected by the Packers in the third round (No. 92 overall) of the 2022 NFL Draft, becoming the first UCLA offensive lineman to be drafted by Green Bay since C Mike Flanagan (third round) in 1996.
   Started all 31 games he appeared in at left tackle during his three years at UCLA.
   Started all 12 games at LT and earned first-team All-Pac-12 honors as a junior in 2021 from the league's coaches and *Phil Steele's College Football* and second-team recognition from *The Associated Press* and Pro Football Focus. Part of a line that paved the way for the Bruins to average over 200 yards per game on the ground for the second straight season (215.1).

2023 SEASON: At Chicago (Sept. 10): Inactive (healthy scratch).

SEAN	RHYAN'	S NFL REG	ULAR-	-SEASON STATISTICS
DATE	TEAM	GP	GS	
2022	Packers	1	0	
NFL TO	DTALS	1	0	



AT A GLAI

Ht: 6-4 | Wt: 307 | Born: August 8, 1997 | NFL Games Played/Started: 51/34 | Acguired: D6a-20

#### » Started 33 games over the past two seasons (22 at left guard, 11 at right guard), the most among Green Bay offensive linemen over that span.

- In his 34 career starts, has been penalized just one time (holding penalty vs. Minnesota in Week 17 last season). Had the fewest penalties among NFL offensive linemen that made 30-plus starts in 2021-22. 33
- » Started all 17 games last season, opening 11 at RG and six at LG, and was part of a line that helped the Packers rank No. 7 in the NFL in sacks allowed (32). Appeared in all 17 games with 16 starts at LG in 2021, one of only two Green Bay offensive linemen (G/T Royce Newman) to
- Appeared in all 1/ games with 10 starts at LG in 2021, one of only the discussion and the start 16-plus games that season.
   Played in all 16 contests in 2020, the only Green Bay rookie to appear in every game, seeing time at both guard spots.
   Earned first-team All-Big Ten honors from the conference's coaches as both a junior and a senior, also taking home first-team recognition from the media as a senior in 2019.
- » Appeared in 32 career games with 25 starts for the Wolverines, opening 24 contests at left tackle and one at right tackle.

2023 SEASON: At Chicago (Sept. 10): Started at RG and played all 60 snaps. Part of a line that allowed just one sack of QB Jordan Love on the afternoon as he posted a 123.2 passer rating (15 of 27, 245 yards, three TDs, no INTs).

# JON RUNYAN'S NFL REGULAR-SEASON STATISTICS

DATE	TEAM	GP	GS
2020	Packers	16	0
2021	Packers	17	16
2022	Packers	17	17
2023	Packers	1	1
NFL TO	DTALS	51	34

JON	RUNYAN'S	S NFL POS	TSEA	SON STATISTICS
DATE	TEAM	GP	GS	
2020	Packers	2	0	
2021	Packers	1	1	
NFL T	OTALS	3	1	



Ht: 5-11 | Wt: 198 | Born: July 30, 1997 | NFL Games Played/Started: 63/60 | Acquired: D1b-19

## AT A GLANCE

- » Was one of eight NFL safeties who posted 55-plus tackles, five-plus passes defensed and an interception each season from Was one of six NFL safeties with five-plus INTs (nine), 30-plus passes defensed (33), multiple fumble recoveries (two) and
   Was one of six NFL safeties with five-plus INTs (nine), 30-plus passes defensed (33), multiple fumble recoveries (two) and
- multiple forced fumbles (two) from 2019-22 (Stathead.com). » Was tied with CBs Jaire Alexander and Rasul Douglas for the most INTs (nine) on the team from 2019-22.
- According to stathead.com, played on 3,861 defensive snaps from 2019-22, the second most on the Packers over that span (S
- Adrian Amos, 4,330). Registered multiple INTs in each of his first three seasons in the NFL (2019-21), the only Green Bay safety to do so since 1970.
- Earned All-Big Ten honors from media and coaches in each of his final two seasons at Maryland, being named honorable mention in 2017 and second team in 2018.

2023 SEASON: At Chicago (Sept. 10): Started and played 66 snaps on defense while leading the team with 10 tackles (five solo) and a tackle for a loss (tied career high). Brought down RB D'Onta Foreman for a loss of 7 yards to record a TFL. Played 12 snaps on special teams.

## **REGULAR-SEASON COMPARISON: DEFENSIVE - ATLANTA FALCONS**

				1	FACKLES								N	VISC	
DATE	OPP	W/L	GP/GS	TOT	SOLO	ASST	SACK	YDS.	INT	TFL	PD	QBH	TD	FF	FR
10/5/20	GB vs. ATL	Ŵ	S	6	5	1	0.0	0.0	0	1	1	0	0	0	0
TOTALS		1/0	1/1	6	5	1	0.0	0.0	0	1	1	0	0	0	0

## DARNELL SAVAGE'S NFL REGULAR-SEASON DEFENSIVE STATISTICS

							TA	CKLE	S			IN	TERO	EPT	101	IS						S	Т		MI	SC
YEAR	TEAM	GP	GS	TK	S	A	TFL	YDS	SK	YDS	QBH	NO	YDS	LG	TD	PD	FF	FR	TD	YDS	TK	S A	FF	FR	S	Α
2019	Packers	14	14	61	41	20	1	2	0.0	0.0	1	2	37	28	0	7	2	0	0	0	0	0 0	0	0	0	0
2020	Packers	15	15	75	56	19	3	14	1.0	10.0	2	4	13	9	0	12	0	1	0	0	0	0 0	0	0	0	0
2021	Packers	17	17	63	48	15	2	1	0.0	0.0	0	2	0	0	0	9	0	0	0	0	0	0 0	0	0	0	0
2022	Packers	16	13	57	42	15	2	6	0.0	0.0	0	1	75	75t	1	5	0	1	0	2	1	1 0	0	0	0	0
2023	Packers	1	1	10	5	5	1	7	0.0	0.0	0	0	0	0	0	0	0	0	0	0	0	0 0	0	0	0	0
NFL TO	DTALS	63	60	266	192	74	9	30	1.0	10.0	3	9	125	75t	1	33	2	2	0	2	1	1 0	0	0	0	0

# DARNELL SAVAGE'S NFL POSTSEASON DEFENSIVE STATISTICS

							-	101/1	-0				TERC			10							0.7				
			ACKL	E9				TERU	EPI	IUN	19						_	ST			MIS	96					
YEAR	TEAM	GP	GS	TK	S	A	TFL	YDS	SK	YDS	QBH	NO	YDS	LG	TD	PD	FF	FR	TD	YDS	TK	S	Α	FF	FR	S	Α
2019	Packers	2	2	12	9	3	1	4	0.0	0.0	0	0	0	0	0	0	0	0	0	0	0	0	0	0	0	0	0
2020	Packers	2	2	4	3	1	0	0	0.0	0.0	1	0	0	0	0	0	0	0	0	0	0	0	0	0	0	0	0
2021	Packers	1	1	0	0	0	0	0	0.0	0.0	0	0	0	0	0	0	0	0	0	0	0	0	0	0	0	0	0
NFL TO	OTALS	5	5	16	12	4	1	4	0.0	0.0	1	0	0	0	0	0	0	0	0	0	0	0	0	0	0	0	0

## SINGLE-GAME HIGHS: DEFENSIVE

Total Tackles	11 vs. Detroit Lions, Jan 08, 2023 10 at Chicago Bears, Sep 10, 2023 1 more at 10.
Solo Tackles	8 at Chicago Bears, Jan 03, 2021
	8 at Detroit Lions, Dec 13, 2020
Sacks	1.0 at Detroit Lions, Dec 13, 2020
Passes Defensed	3 vs. Tennessee Titans, Dec 27, 2020
	2 vs. Detroit Lions, Jan 08, 2023
	5 more at 2.
Forced Fumbles	1 vs. Washington Redskins, Dec 08, 2019 1 vs. Minnesota Vikings, Sep 15, 2019

**Fumble Recoveries** Tackles For Loss

Interceptions

1 at Indianapolis Colts, Nov 22, 2020 1 at Chicago Bears, Sep 10, 2023 1 vs. Detroit Lions, Jan 08, 2023 ....7 more at 1

2 vs. Chicago Bears, Nov 29, 2020 1 vs. Cleveland Browns, Dec 25, 2021 ...5 more at 1.

Interception Return Yards

28 at New York Giants, Dec 01, 2019 9 vs. Tennessee Titans, Dec 27, 2020 ...1 more at 9.



- Was claimed by Green Bay off waivers from the Minnesota Vikings on Aug. 31, 2023. Was originally signed by the Vikings as an undrafted free agent on May 12, 2023.
- » Ended his collegiate career ranked in the top five among the school's tight ends in career touchdowns (No. 1, 12), receptions (No. 2, 78) and receiving yards (No. 4, 785).
- » After appearing in 11 games over his first two seasons, played in 26 games with 24 starts over his final two years at Baylor.

2023 SEASON: At Chicago (Sept. 10): Appeared on nine plays on offense in his NFL debut.

## BEN SIMS' NFL REGULAR-SEASON RUSHING/RECEIVING STATISTICS

					REC	EIVING				RUS	SHING		
DATE	TEAM	GP	GS	NO.	YDS.	AVG.	LG	TD	NO.	YDS.	AVG.	LG	TD
2023	Packers	1	0	0	0	0.0	0	0	0	0	0.0	0	0
NFL T	DTALS	1	0	0	0	0.0	0	0	0	0	0.0	0	0

# BEN SIMS' NFL REGULAR-SEASON RETURN STATISTICS

			KICKOFF	RETURNS					PUNT RETU	IRNS		
DATE	TEAM	RET.	YDS.	AVG.	LG	TD	NO.	FC	YDS.	AVG.	LG	TD
2023	Packers	0	0	0.0	0	0	0	0	0	0.0	0	0
NFL T	DTALS	0	0	0.0	0	0	0	0	0	0.0	0	0



- » Joined S Adrian Amos as the only two Packers defenders to play all 35 games (including postseason) over the last two seasons.
- » In his first two seasons, has recorded 54 tackles (29 solo), two tackles for a loss, a sack, two QB hits, two passes defensed and a blocked FG. Also appeared in the 2021 Divisional Playoff and registered a tackle for a loss. Played in 45 games with 14 starts in four seasons at Florida (2017-20), recording 98 tackles (34 solo), 3½ sacks, 10 tackles
- »
- For a loss, in the OB hurries, a pass defensed and a fumble recovery. (In the standard of the

2023 SEASON: At Chicago (Sept. 10): Started and played 40 defensive snaps while appearing on eight special teams plays. Recorded an assisted tackle and a pass defensed.

## T.J. SLATON'S NFL REGULAR-SEASON DEFENSIVE STATISTICS

							T/	CKL	S			IN	TERC	EPT	101	IS							ST	1		MI	SC
YEAR	TEAM	GP	GS	TK	S	A	TFL	YDS	SK	YDS	QBH	NO	YDS	LG	TD	PD	FF	FR	TD	YDS	TK	S	Α	FF	FR	S	A
2021	Packers	17	0	23	14	9	0	0	1.0	4.5	2	0	0	0	0	0	0	0	0	0	0	0	0	0	0	0	0
2022	Packers	17	2	31	15	16	2	0	0.0	0.0	0	0	0	0	0	2	0	0	0	0	0	0	0	0	0	0	0
2023	Packers	1	1	1	0	1	0	0	0.0	0.0	0	0	0	0	0	1	0	0	0	0	0	0	0	0	0	0	0
NFL T	OTALS	35	3 :	55	29	26	2	0	1.0	4.5	2	0	0	0	0	3	0	0	0	0	0	0	0	0	0	0	0

# T.J. SLATON'S NFL POSTSEASON DEFENSIVE STATISTICS

							Т	ACKL	.ES			IN	ITERC	EPT	101	IS							<b>S</b> 1			MI	SC
YEAR	TEAM	GP	GS	ΤK	S	A	TFL	YDS	SK	YDS	QBH	NO	YDS	LG	TD	PD	FF	FR	TD	YDS	TK	S	Α	FF	FR	S	Α
2021	Packers	1	0	1	1	0	1	2	0.0	0.0	0	0	0	0	0	0	0	0	0	0	0	0	0	0	0	0	0
NFL T	DTALS	1	0	1	1	0	1	2	0.0	0.0	0	0	0	0	0	0	0	0	0	0	0	0	0	0	0	0	0

# SINGLE-GAME HIGHS: DEFENSIVE

Total Tackles	4 vs. Minnesota Vikings, Jan 01, 2023 4 vs. New York Giants, Oct 09, 2022 2 more at 4.
Solo Tackles	3 at Kansas City Chiefs, Nov 07, 2021 2 vs. Detroit Lions, Jan 08, 2023 7 more at 2.
Sacks	0.5 at Cincinnati Bengals, Oct 10, 2021 0.5 at San Francisco 49ers, Sep 26, 2021

Passes Defensed Tackles For Loss

2 vs. Minnesota Vikings, Jan 01, 2023 1 at Chicago Bears, Sep 10, 2023 1 at Miami Dolphins, Dec 25, 2022



Ht: 6-5 | Wt: 265 | Born: November 17, 1992 | NFL Games Played/Started: 130/113 | Acquired: UFA [Was.]-19

## AT A GLANC

- Was one of only two NFL players (T.J. Watt) with 50-plus sacks (58), five-plus interceptions (five) and five-plus forced fumbles (eight) from 2015-22.
- Was one of four players in the league (Cameron Jordan, Aaron Donald, Carlos Dunlap) with 30-plus tackles and four-plus sacks in each of the last eight seasons (2015-22).
- In 2022, posted his fifth season with eight-plus sacks, tied for No. 7 in the NFL since 2015.
- Was named a Pro Bowl alternate in 2019 in his first season with the Packers after ranking No. 8 in the NFL with a career-best 12 sacks and finishing No. 2 on the team with 29 QB hits and 43 QB pressures.
   Played in 64 games with 50 starts for the Washington Redskins (2015-18), including starts in all 48 games over his final three
- seasons with the team
- As a senior at Mississippi State in 2014, earned first-team All-Southeastern Conference honors from the league's coaches and became the first player in conference history to be named SEC Defensive Lineman of the Week for three consecutive weeks. »

2023 SEASON: At Chicago (Sept. 10): Posted five tackles (four solo) on 35 defensive snaps and registered one pressure (Next Generation Stats). Recorded three tackles for no gain, including stopping TE Cole Kmet and OB Justin Fields on back-to-back plays to force a turnover on downs at the Chicago 40-yard line early in the first quarter.

## **REGULAR-SEASON COMPARISON: DEFENSIVE - ATLANTA FALCONS**

				1	ACKLES								Ν	AISC	
DATE	OPP	W/L	GP/GS	TOT	SOLO	ASST	SACK	YDS.	INT	TFL	PD	QBH	TD	FF	FR
10/11/15	WAS @ ATL	Ĺ	Р	2	2	0	0.0	0.0	0	0	0	0	0	0	0
11/4/18	WAS vs. ATL	L	S	1	1	0	0.0	0.0	0	0	0	0	0	0	0
10/5/20	GB vs. ATL	W	S	2	2	0	0.0	0.0	0	0	0	0	0	0	0
TOTALS		1/2	3/2	5	5	0	0.0	0.0	0	0	0	0	0	0	0

## PRESTON SMITH'S NFL REGULAR-SEASON DEFENSIVE STATISTICS

							TA	CKLE	S			IN	TERC	EPT	101	S						S	Г		MI	SC
YEAR	TEAM	GP	GS	TK	S	Α	TFL	YDS	SK	YDS	QBH	NO	YDS	LG	TD	PD	FF	FR	TD	YDS	TK	SA	FF	FR	S	A
2015	Redskins	16	2	30	20	10	6	39	8.0	77.0	10	0	0	0	0	4	2	1	0	0	5	41	1	0	0	0
2016	Redskins	16	16	38	22	16	8	37	4.5	31.5	12	1	22	22	0	3	0	0	0	0	0	00	0	0	0	0
2017	Redskins	16	16	42	31	11	10	48	8.0	40.5	21	2	26	18	0	3	1	1	0	12	0	00	0	0	0	0
2018	Redskins	16	16	53	30	23	5	26	4.0	32.5	16	1	3	3	0	3	0	1	1	1	0	00	0	0	0	0
2019	Packers	16	16	75	42	33	11	69	12.0	88.0	29	1	5	5	0	3	1	0	0	0	0	00	0	0	0	0
2020	Packers	16	13	42	29	13	7	25	4.0	24.0	11	0	0	0	0	3	0	1	1	14	0	00	0	0	0	0
2021	Packers	16	16	38	25	13	9	55	9.0	65.0	17	0	0	0	0	2	2	1	0	6	0	00	0	0	0	0
2022	Packers	17	17	59	38	21	9	49	8.5	64.0	20	0	0	0	0	1	1	0	0	0	0	00	0	0	0	0
2023	Packers	1	1	5	4	1	0	0	0.0	0.0	0	0	0	0	0	0	0	0	0	0	0	00	0	0	0	0
NFL TO	DTALS	130	113	382	241	141	65	348	58.0	422.5	136	5	56	22	0	22	7	5	2	33	5	41	1	0	0	0

#### PRESTON SMITH'S NFL POSTSEASON DEFENSIVE STATISTICS

				_	_	_	Т	ACKL	FS			IN	TERC	FPT		IS	_	_	_		_	_	ST			MI	SC
YEAR	TEAM	GP	GS	TK	S	A	TFL	YDS	SK	YDS	QBH	NO	YDS	LG		PD	FF	FR	TD	YDS	TK	S	A	FF	FR	S	A
2015	Redskins	1	0	3	2	1	1	5	1.0	5.0	1	0	0	0	0	0	0	0	0	0	0	0	0	0	0	0	0
2019	Packers	2	2	7	4	3	1	6	2.0	6.0	3	0	0	0	0	0	0	0	0	0	0	0	0	0	0	0	0
2020	Packers	2	2	6	4	2	0	0	0.0	0.0	2	0	0	0	0	2	0	0	0	0	0	0	0	0	0	0	0
2021	Packers	1	1	9	6	3	0	0	0.0	0.0	0	0	0	0	0	0	0	0	0	0	0	0	0	0	0	0	0
NFL T	DTALS	6	5	25	16	9	2	11	3.0	11.0	6	0	0	0	0	2	0	0	0	0	0	0	0	0	0	0	0

## SINGLE-GAME HIGHS: DEFENSIVE

Total Tackles	9 vs. Carolina Panthers, Nov 10, 2019 9 at Los Angeles Chargers, Nov 03, 2019	Fumble Recoveries
Solo Tackles	7 vs. Carolina Panthers, Nov 10, 2019 6 at Los Angeles Chargers, Nov 03, 2019 1 more at 6.	Tackles For Loss
Sacks	3.0 vs. Denver Broncos, Sep 22, 2019 3.0 at Philadelphia Eagles, Dec 26, 2015	Interceptions
Passes Defensed	1 vs. Minnesota Vikings, Jan 02, 2022 1 vs. Los Angeles Rams, Nov 28, 2021	
Ferred Fumbles	19 more at 1.	Interception Return
Forced Fumbles	1 at Miami Dolphins, Dec 25, 2022 1 vs. Chicago Bears, Dec 12, 2021 5 more at 1.	

eries	1 vs. Los Angeles Rams, Nov 28, 2021 1 vs. Chicago Bears, Nov 29, 2020 3 more at 1.
ISS	2 vs. Los Angeles Rams, Dec 19, 2022 2 vs. Chicago Bears, Sep 18, 2022 12 more at 2.
	1 vs. Minnesota Vikings, Sep 15, 2019 1 vs. Houston Texans, Nov 18, 2018 3 more at 1.
eturn Yards	22 vs. Minnesota Vikings, Nov 13, 2016 18 vs. Arizona Cardinals, Dec 17, 2017



Ht: 6-4 | Wt: 304 | Born: March 26, 1999 | NFL Games Played/Started: 10/6 | Acquired: D4b-22

#### AT A GLANC

- Played in nine games with five starts as a rookie last season, opening four contests at left tackle and one at left guard.
   Was part of a line that gave up a total of seven sacks in the five games he started in 2022.
   Made his first NFL start at Washington in Week 7, opening at LT in place of an injured David Bakhtiari, becoming the first Green Bay rookie to start a game at LT since Bakhtiari in 2013.
   Appeared in 48 games with 37 starts (23 at left tackle, 14 at center) over the course of four seasons at Wake Forest (2018-21), including all 36 games over the last three seasons.
   Played on 3,107 snaps over the course of his collegiate career and gave up just two sacks.
   In 2021, earned second-team All-America honors from Phil Stele's College Football. The Athletic and the Football Writers Association of America and earned first-team All-Atlantic Coast Conference recognition from the coaches and media.

2023 SEASON: At Chicago (Sept. 10): Started at RT and played 55 of 60 snaps, coming out of the game for the final series with the Packers leading, 38-20. Part of a line that allowed just one sack of QB Jordan Love on the afternoon as he posted a 123.2 passer rating (15 of 27, 245 yards, three TDs, no INTs).

ZACH	I TOM'S N	FL REGUL	AR-SE	EASON STATISTICS
DATE	TEAM	GP	0.0	
DATE	IEAW	GP	GS	
2022	Packers	9	5	
2023	Packers	1	1	
NFL TO	DTALS	10	6	



Ht: 6-1 | Wt: 191 | Born: March 24, 1998 | NFL Games Played/Started: 12/2 | Acquired: D7d-22

#### AT A GLANC

- » Name is pronounced suh-MORE-ee too-ray.
- » Appeared in 11 games with two starts as a rookie in 2022 and posted five catches for 82 yards (16.4 avg.) and a TD.
  » Posted his first NFL touchdown in Week 8 at Buffalo, hauling in a 37-yard TD pass from QB Aaron Rodgers in the fourth quarter.
- As a senior at Nebraska in 2021, led the Big Ten in yards per reception (19.5 avg), the second-best single-season mark (min. 40 rec.) in school history, and matched the single-season school record with five 100-yard receiving games. As a junior at Montana in 2019, ranked No. 2 in the FCS with a school-record 1,495 receiving yards and 13 TDs on a school-
- record 87 receptions (17.2 avg.)
- Set a single-game school record with 303 receiving yards vs. Southeast Louisiana in 2019, also topping the mark set by Marshall WR Randy Moss (288 yards vs. Delaware in 1996) for the most receiving yards in an FCS playoff game. »

2023 SEASON: At Chicago (Sept. 10): Played 21 snaps and caught two passes for 18 yards (9.0 avg.), including a 16-yard grab over the middle in the second quarter on third-and-6 to pick up a first down.

#### SAMORI TOURE'S NFL REGULAR-SEASON RECEIVING STATISTICS

					REC	EIVING		
DATE	TEAM	GP	GS	NO.	YDS.	AVG.	LG	TD
2022	Packers	11	2	5	82	16.4	37t	1
2023	Packers	1	0	2	18	9.0	16	0
NFL T	DTALS	12	2	7	100	14.3	37t	1

#### SINGLE-GAME HIGHS: RECEIVING

2 at Chicago Bears, Sep 10, 2023
2 at Detroit Lions, Nov 06, 2022
37 at Buffalo Bills, Oct 30, 2022
34 at Detroit Lions, Nov 06, 2022
37t at Buffalo Bills, Oct 30, 2022
32 at Detroit Lions, Nov 06, 2022

p 10, 2023 06, 2022 30 2022 v 06. 2022 30 2022

**Receiving TDs** All-Purpose Yards Most TDs

1 at Buffalo Bills, Oct 30, 2022 37 at Buffalo Bills, Oct 30, 2022 34 at Detroit Lions, Nov 06, 2022 1 at Buffalo Bills, Oct 30, 2022



- » Played in 35 career games with 25 straight starts to finish his career at Kentucky (2020-22).
- » Posted 119 career tackles (87 solo), three tackles for a loss, two sacks, 16 passes defensed, an interception, a forced fumble and a fumble recovery.
- In 2022, led the Wildcats and ranked No. 9 in the Southeastern Conference in passes defensed with 11.
- » Ranked No. 4 on the team in 2021 with a career-best 61 tackles and was tied for No. 9 among SEC defensive backs with 46 solo tackles.
- b Lettered four years in football at Archbishop Moeller High School in Cincinnati, Ohio, and earned first-team All-Southwest Ohio honors as a senior from area coaches. Also lettered three years in basketball and helped Moeller win a state championship in 2019.

2023 SEASON: At Chicago (Sept. 10): Saw action on 20 defensive snaps and 11 special teams snaps while recording two tackles (both solo) on defense in his NFL debut.

CARR	RINGTON	VALENTIN	E'S N	IFI	LF	EGL	ILAR	SEA	100	I DEI	FEN	ISIV	E S	TA	ris <sup>.</sup>	ГІС	S									
							TACKI					TERC										<b>S</b> 1			MI	SC
YEAR	TEAM	GP	GS	TK	S	A TF	YDS	SK	YDS	QBH	NO								YDS	ΤK	S	A	FF	FR	S	Α
2023	Packers	1	0	2	2	0	0 (	0.0	0.0	0	0	0	0	0	0	0	0	0	0	0	0	0	0	0	0	0
NFL TO	DTALS	1	0	2	2	0	) (	0.0	0.0	0	0	0	0	0	0	0	0	0	0	0	0	0	0	0	0	0



#### >> Earned second-team All-Big Ten honors from the conference's coaches and media as a redshirt sophomore in 2022, playing both end and tackle and recording 38 tackles (17 solo), a team-high 11 tackles for a loss and 6½ sacks (tied for team lead). Was part of an lowa defense that ranked No. 2 in the country in 2022 in points allowed (13.3 ppg), No. 6 in passing defense

- (169.5 ypg) and No. 12 in rushing defense (101.3 ypg). Earned Freshman All-America recognition from the Football Writers Association of America and the Maxwell Football Club in 2021 after finishing with 33 tackles (17 solo), 8½ tackles for a loss and seven sacks. Selected by the Packers in the first round (No. 13 overall) of the 2023 NFL Draft, a pick obtained from the N.Y. Jets as part of >>
- 33
- the QB Aaron Rodgers trade. \*\* Became the first defensive player from the University of lowa to be selected by the Packers in the first round. Was the highest-drafted defensive player out of lowa since DB Tom Knight was selected by the Arizona Cardinals with the No. 9 overall pick in 1997
- » Earned first-team all-state honors from the Champaign News Gazette as a senior in 2019 at Barrington (III.) High School after posting 67 tackles, eight tackles for a loss, 17 QB pressures, five sacks, a forced fumble and a blocked punt.

2023 SEASON: At Chicago (Sept. 10): Played 35 snaps on defense and 11 on special teams, posting two tackles (both solo) and a sack in his NFL debut. Recorded his first career sack when he brought down QB Justin Fields for a loss of 7 yards to force a third-and-long and help hold Chicago to a field goal.

## LUKAS VAN NESS' NFL REGULAR-SEASON DEFENSIVE STATISTICS

							T	ACKL	.ES			IN	ITERC	EPT	101	S							<b>S</b> 1			MI	SC
YEAR	TEAM	GP	GS	TK	S	A	TFL	YDS	SK	YDS	QBH	NO	YDS	LG	TD	PD	FF	FR	TD	YDS	TK	S	Α	FF	FR	S	Α
2023	Packers	1	0	2	2	0	1	7	1.0	7.0	1	0	0	0	0	0	0	0	0	0	0	0	0	0	0	0	0
NFL T	DTALS	1	0	2	2	0	1	7	1.0	7.0	1	0	0	0	0	0	0	0	0	0	0	0	0	0	0	0	0

## SINGLE-GAME HIGHS: DEFENSIVE

Total Tackles 2 at Chicago Bears, Sep 10, 2023 Solo Tackles

2 at Chicago Bears, Sep 10, 2023



- Led the Packers and ranked No. 2 among NFL rookies with 119 total tackles in 2022, the fifth most by a Green Bay rookie since 1975 (Johnnie Gray, 123 in 1975 / Nick Barnett, 134 in 2003 / A.J. Hawk, 155 in 2006 / Rich Wingo, 166 in 1979).
   Led the team, ranked No. 2 among rookies and was tied for No. 6 in the NFL in 2022 with three forced fumbles. It was the most by a Green Bay rookie (par the Elias Sports Bureau) since RB Basil Mitchell in 1992.
   Errned All-Rookie team honors from the Pro Football Writers of America, the first Green Bay inside LB to be selected to the termer study of the since that the selected to the termer study of the selected to the termer selected to termer selected to termer selected to termer selected to the terme

- Earlied All-house team includes from the Providean where of America, the met of comercial and the team since taken to be the observe team ince taken is a conserve taken to be a conserve taken team since taken taken to be a conserve taken ta 33
- Informational Championismp since 1960. Earned Class 3A first-team all-state honors from the *Atlanta Journal-Constitution* as a senior at Crisp County High School (Cordele, Ga.) in 2017 after posting 76 tackles, 10 tackles for a loss and five passes defensed.

2023 SEASON: At Chicago (Sept. 10): Played 49 snaps on defense and six on special teams before leaving the game with a concussion in the fourth quarter. Finished with four tackles (three solo), a tackle for a loss, a pass defensed and his first career interception when he picked off QB Justin Fields over the middle and broke tackles on the 37-yard return to post his first career touchdown and put the Packers up, 38-14, in the fourth quarter.

## **QUAY WALKER'S NFL REGULAR-SEASON DEFENSIVE STATISTICS**

							TA	CKI F	S			IN	TER	FPT		S							ST			MI	SC.
YEAR	TEAM	GP	GS	TK	S	A		YDS	<u> </u>	YDS	OBH		YDS	_	_	PD	FF	FR	TD	YDS	ТК	_	<u> </u>	F	FR	S	A
2022	Packers	17	16	119	73	46	5	8	1.5	13.5	4	0	0	0	0	7	3	1	0	63	2	2	0	0	0	0	0
2023	Packers	1	1	4	1	3	1	0	0.0	0.0	0	1	37	37t	1	1	0	0	0	0	0	0	0	0	0	0	0
NFL T	OTALS	18	17	123	74	49	6	8	1.5	13.5	4	1	37	37t	1	8	3	1	0	63	2	2	0	0	0	0	0

#### SINGLE-GAME HIGHS: DEFENSIVE

Total Tackles	13 at Washington Commanders, Oct 23, 2022 11 at Philadelphia Eagles, Nov 27, 2022 1 more at 11.
Solo Tackles	7 vs. Detroit Lions, Jan 08, 2023 7 vs. Tennessee Titans, Nov 17, 2022 1 more at 7.
Sacks	1.0 vs. Los Angeles Rams, Dec 19, 2022 0.5 vs. Tennessee Titans, Nov 17, 2022
Passes Defensed	2 vs. Los Angeles Rams, Dec 19, 2022 1 at Chicago Bears, Sep 10, 2023 5 more at 1.
Forced Fumbles	1 vs. Los Angeles Rams, Dec 19, 2022 1 at Buffalo Bills, Oct 30, 2022 1 more at 1.

**Fumble Recoveries** Tackles For Loss

Interceptions Intercention Return Yards Snecial Teams Tackles

1 at Philadelphia Eagles, Nov 27, 2022 1 at Chicago Bears, Sep 10, 2023 1 vs. Los Angeles Rams, Dec 19, 2022 ..4 more at 1. 1 at Chicago Bears, Sep 10, 2023 37 at Chicago Bears, Sep 10, 2023 1 vs. Tennessee Titans, Nov 17, 2022 1 vs. New England Patriots, Oct 02, 2022



- Appeared in one game for the Packers as a rookie in 2022, playing four snaps on special teams at Miami (Dec. 25) in his NFL debut. Was active for six other games (Weeks 1-2, 7-8, 13, 15), but did not see any action.
   Selected by the Packers with the third of four picks in the seventh round (No. 249 overall) of the 2022 NFL Draft, becoming the first offensive lineman drafted by Green Bay out of Penn State since G Marco Rivera in 1996.
   Played in 36 games over four seasons at Penn State, starting the final 32 contests at left tackle.
   Was voted a team captain and started all 10 games he played in at LT as a senior in 2021, earning third-team All-Big Ten reporting from the overhead in any context of the sentence of the sentenc
- recognition from the media and honorable mention from the coaches.

2023 SEASON: At Chicago (Sept. 10): Appeared on seven offensive snaps, coming into the game as an extra lineman on two plays and then taking over at LT for David Bakhtiari for the final series (five snaps) with the Packers leading, 38-20. Also appeared on six plays on special teams.

RASH	IEED WAL	KER'S NFI	L REG	ULAR-SEASON STATISTICS
DATE	TEAM	GP	GS	
2022	Packers	1	0	
2023	Packers	1	0	
NFL T	DTALS	2	0	



Ht: 6-4 | Wt: 208 | Born: May 12, 1999 | NFL Games Played/Started: 14/11 | Acquired: D2-22

#### » Led the team with seven TD catches last season, the third most in team history by a rookie behind only Billy Howton (13 in 1952) and Max McGee (nine in 1954).

- Became only the third player in franchise history to post seven-plus receiving TDs and multiple rushing TDs in a season, joining Johnny "Blood" McNally (1931) and Don Hutson (1941). Joined Steelers WR Chase Claypool (2020) as the only rookie WRs in NFL history to accomplish that feat.

- WRs in NFL history to accomplish that feat.
  Posted eight TDs from scrimmage in Weeks 10-13 last season, tied for the most over a four-game span by a rookie WR in league history (Vikings WR Randy Moss, 1998).
  Finished his career at North Dakota State ranked No. 2 in school history (min. 50 rec.) in yards per reception (20.4 avg.) and yards per kickoff return (26.4 avg.). No. 8 in receiving yards (2,140) and No. 10 in receptions (105).
  Earned second-team All-America chonors at wide receiver from The Associated Press as a senior in 2021 after leading the Bison with a career-high 43 catches for a career-best 801 yards (18.6 avg.) and seven TDs.
  Earned first-team AP All-America recognition at kickoff return TDs (100, 94 yards) in 2020 after averaging 33.8 yards on 10 kickoff return TDs (100, 94 yards) in 2020 as he tied the NDSU single-season and career records. and career records.

2023 SEASON: At Chicago (Sept. 10): Inactive (hamstring).

## CHRISTIAN WATSON'S NFL REGULAR-SEASON RUSHING/RECEIVING STATISTICS

					REC	EIVING				RUS	SHING		
DATE	TEAM	GP	GS	NO.	YDS.	AVG.	LG	TD	NO.	YDS.	AVG.	LG	TD
2022	Packers	14	11	41	611	14.9	63t	7	7	80	11.4	46t	2
NFL TO	DTALS	14	11	41	611	14.9	63t	7	7	80	11.4	46t	2

## CHRISTIAN WATSON'S NFL REGULAR-SEASON RETURN STATISTICS

			KICKOFF	RETURNS					PUNT RETU	IRNS		
DATE	TEAM	RET.	YDS.	AVG.	LG	TD	NO.	FC	YDS.	AVG.	LG	TD
2022	Packers	2	35	17.5	18	0	0	0	0	0.0	0	0
NFL T	OTALS	2	35	17.5	18	0	0	0	0	0.0	0	0

## SINGLE-GAME HIGHS: RUSHING/RECEIVING

Rush Attempts	2 vs. Detroit Lions, Jan 08, 2023
	1 at Chicago Bears, Dec 04, 2022
	4 more at 1.
Rushing Yards	46 at Chicago Bears, Dec 04, 2022
	15 vs. New England Patriots, Oct 02, 2022
Longest Runs	46t at Chicago Bears, Dec 04, 2022
	15t vs. New England Patriots, Oct 02, 2022
Receptions	6 at Miami Dolphins, Dec 25, 2022
	5 vs. Detroit Lions, Jan 08, 2023
Receiving Yards	110 at Philadelphia Eagles, Nov 27, 2022
	107 vs. Dallas Cowboys, Nov 13, 2022

Receiving Average	27.5 at Philadelphia Eagles, Nov 27, 2022
	26.8 vs. Dallas Cowboys, Nov 13, 2022
Longest Receptions	63t at Philadelphia Eagles, Nov 27, 2022
	58t vs. Dallas Cowboys, Nov 13, 2022
Receiving TDs	3 vs. Dallas Cowboys, Nov 13, 2022
	2 vs. Tennessee Titans, Nov 17, 2022
All-Purpose Yards	116 vs. Detroit Lions, Jan 08, 2023
	110 at Philadelphia Eagles, Nov 27, 2022



- 33 First-year player out of the University of California, Davis.
- » Entered the NFL as an undrafted free agent with the New Orleans Saints in May 2022 before being released by the Saints in late July.
- Played for the D.C. Defenders in 2023, earning All-XFL honors after ranking No. 3 in the league in both punting average (45.6) » and punts inside the 20 (11). Finished his career at UC Davis (2017-21) ranked No. 1 in school history in punting average (44.0) and punts inside the 20
- » (86).

2023 SEASON: At Chicago (Sept. 10): Made his NFL debut and became the first Irish-born player to play in the NFL since 1985 (K Neil O'Donoghue). Punted five times for 249 yards (49.8-yard gross average, 38.6-yard net average), placing one inside the 20. His longest punt went for 68 yards, which was the longest by a player in his NFL debut since Seahawks P Michael Dickson posted a 69-yarder at Denver on Sept. 9, 2018.

DANI	EL WHELA	N'S NFL	L REGUI	LAR-SEA	SON PU	NTING S	TATIS	TICS					
DATE	TEAM	GP	NO.	YDS.	AVG.	OPP. Ret.	YDS.	NET YDS.	AVG.	тв	IN20	LG	BK
2023	Packers	1	5	249	49.8	2	16	193	38.6	2	1	68	0
NFL T	DTALS	1	5	249	49.8	2	16	193	38.6	2	1	68	0

## SINGLE-GAME HIGHS: PUNTER

Punts	5 at Chicago Bears, Sep 10, 2023
Gross Punting Yards	249 at Chicago Bears, Sep 10, 2023
Gross Punting Avg	49.8 at Chicago Bears, Sep 10, 2023
Net Punting Yards	193 at Chicago Bears, Sep 10, 2023

Net Punting Avg Longest Punts Inside the 20

38.6 at Chicago Bears, Sep 10, 2023 68 at Chicago Bears, Sep 10, 2023 1 at Chicago Bears, Sep 10, 2023



- Set the University of Virginia single-season school record for receiving yards with 1,203 yards on 57 catches (21.1 avg.) in 2021, surpassing WR Herman Moore's mark of 1,190 yards in 1990.
   His average of 21.1 yards per reception in 2021 led the Atlantic Coast Conference and ranked No. 5 in the country.
   Registered six 100-yard receiving games in 2021, tying WR Germane Crowell (1997) for the most in a season in school
- history.

- history. Appeared in 30 games with 19 starts in three seasons (2019, 2021-22) with the Cavaliers, finishing his career with 90 receptions for 1,694 yards (18.8 avg.) and 12 TDs. Posted 34 career receptions of 20-plus yards, the most by a Cavalier since 2000. Selected by the Packers with the second of two choices in the fifth round (No. 159 overall), the first WR drafted by Green Bay out of the University of Virginia in franchise history. Earned second-team all-district honors as a senior at Plaquemine (La.) High School, where he played WR and QB.

2023 SEASON: At Chicago (Sept. 10): Appeared on 37 snaps on offense in his NFL debut.

# DONTAYVION WICKS' NFL REGULAR-SEASON RUSHING/RECEIVING STATISTICS

					REC	EIVING				RUS	SHING		
DATE	TEAM	GP	GS	NO.	YDS.	AVG.	LG	TD	NO.	YDS.	AVG.	LG	TD
2023	Packers	1	0	0	0	0.0	0	0	0	0	0.0	0	0
NFL T	OTALS	1	0	0	0	0.0	0	0	0	0	0.0	0	0

## **DONTAYVION WICKS' NFL REGULAR-SEASON RETURN STATISTICS**

			KICKOFF	RETURNS					PUNT RETU	JRNS		
DATE	TEAM	RET.	YDS.	AVG.	LG	TD	NO.	FC	YDS.	AVG.	LG	TD
2023	Packers	0	0	0.0	0	0	0	0	0	0.0	0	0
NFL T	OTALS	0	0	0.0	0	0	0	0	0	0.0	0	0



2023 SEASON: At Chicago (Sept. 10): Inactive (healthy scratch).



Ht: 6-1 | Wt: 230 | Born: September 26, 1994 | NFL Games Played/Started: 92/27 | Acquired: FA-22 (PS-N0)

#### AT A GLANCE

- Was signed by Green Bay off the New Orleans Saints' practice squad on Oct. 4, 2022, and went on to tie for the team lead with a career-high 13 tackles on special teams in 13 games played.
   In his first six seasons in the NFL, appeared in 91 regular-season games with 27 starts for the Minnesota Vikings (2017-20), Philadelphia Eagles (2021), Houston Texans (2021) and Packers (2022), recording 258 tackles (138 solo), nine sacks, four interceptions, nine passes defensed, two forced fumbles and three fumble recoveries.
   Posted 39 special teams tackles from 2017-22, good for No. 11 in the NFL among linebackers over that span. According to TruMedia, was one of only four players in the NFL to post 250-plus tackles on defense and 35-plus tackles on special teams from 2017-22.

- According to Trumedia, was one of only four pages in the mile to post zero pice takes on takes on takes of the page of the states of the page of the states of the page of the three forced fumbles and seven fumble recoveries during his career.

2023 SEASON: At Chicago (Sept. 10): Played 10 snaps on defense and 19 on special teams. Recorded two tackles on defense (both assisted) and one tackle on special teams that pinned Chicago at its 11-yard line on a kickoff.

## **REGULAR-SEASON COMPARISON: DEFENSIVE - ATLANTA FALCONS**

				1	ACKLES								Ν	AISC	
DATE	OPP	W/L	GP/GS	TOT	SOLO	ASST	SACK	YDS.	INT	TFL	PD	QBH	TD	FF	FR
9/8/19	MIN vs. ATL	Ŵ	Р	1	0	1	0.0	0.0	0	0	0	0	0	0	0
10/18/20	MIN vs. ATL	L	S	4	0	4	0.0	0.0	0	0	0	0	0	0	1
9/12/21	PHI @ ATL	W	S	8	2	6	0.0	0.0	0	0	0	0	0	0	0
TOTALS		2/1	3/2	13	2	11	0.0	0.0	0	0	0	0	0	0	1

#### ERIC WILSON'S NFL REGULAR-SEASON DEFENSIVE STATISTICS

							TAC	KLES				IN	FERC	FPT		IS							ST			MIS	<b>.</b> .
YEAR	TEAM	GP	GS	TK	S	_		YDS	SK	YDS	QBH		YDS	_		PD	FF	FR 1	DY	DS	TK	S		FF	_	_	A
2017	Vikings	16	0	0	0	0	0	0	0.0	0.0	0	0	0	0	0	0	0	0	0	0	8	5	3	1	0	0	0
2018	Vikings	16	4	32	23	9	4	18	2.0	13.0	5	0	0	0	0	0	0	0	0	0	10	8	2	0	0	0	0
2019	Vikings	16	6	57	32	25	6	28	3.0	24.0	5	0	0	0	0	0	0	0	0	0	5	4	1	0	1	0	0
2020	Vikings	16	15	121	62	59	8	36	3.0	14.5	9	3	23	16	0	8	1	2	0	7	1	0	1	0	0	0	0
2021	Eagles	7	2	43	18	25	1	3	0.0	0.0	1	1	7	7	0	1	0	0	0	0	0	0	0	0	0	0	0
2021	Texans	7	0	1	1	0	0	0	0.0	0.0	0	0	0	0	0	0	0	0	0	0	2	1	1	0	0	0	0
2021	TOTAL	14	2	44	19	25	1	3	0.0	0.0	1	1	7	7	0	1	0	0	0	0	2	1	1	0	0	0	0
2022	Packers	13	0	4	2	2	1	2	1.0	2.0	0	0	0	0	0	0	0	0	0	0	13	7	6	0	0	0	0
2023	Packers	1	0	2	0	2	0	0	0.0	0.0	0	0	0	0	0	0	0	0	0	0	1	1	0	0	0	0	0
NFL T	DTALS	92	27	260	138	122	20	87	9.0	53.5	20	4	30	16	0	9	1	2	0	7	40	26	14	1	1	0	0

ERIC	WILSON	'S NFL PO	STSE	AS	ON	DEF	ENS	IVE	STA	TIST	'ICS	5														
						1	FACKL	.ES			IN	ITERC	EPT	ION	S						_	<b>S</b> 1			MI	SC
YEAR	TEAM	GP	GS	ΤK	S F	TFL	YDS	SK	YDS	QBH	NO	YDS	LG	TD	PD	FF	FR	TD	YDS	TK	S	Α	FF	FR	S	Α
2017	Vikings	2	0	0	0 0	0 0	0	0.0	0.0	0	0	0	0	0	0	0	0	0	0	1	0	1	0	0	0	0
2019	Vikings	2	2	13	9 4	0	0	0.0	0.0	1	0	0	0	0	0	0	0	0	0	0	0	0	0	0	0	0
NFL TO	DTALS	4	2	13	9 4	0	0	0.0	0.0	1	0	0	0	0	0	0	0	0	0	1	0	1	0	0	0	0

# SINGLE-GAME HIGHS: DEFENSIVE

Total Tackles	13 vs. Detroit Lions, Nov 08, 2020 12 vs. Chicago Bears, Dec 29, 2019	Interceptions	1 vs. Kansas City Chiefs, Oct 03, 2021 1 vs. Detroit Lions, Nov 08, 2020
Solo Tackles	8 vs. Detroit Lions, Nov 08, 2020 7 vs. Chicago Bears, Dec 29, 2019 1 more at 7.	Interception Return Yards	2 more at 1. 16 vs. Detroit Lions, Nov 08, 2020 7 vs. Kansas City Chiefs, Oct 03, 2021
Sacks	2.0 vs. Oakland Raiders, Sep 22, 2019		1 more at 7.
	1.0 at Buffalo Bills, Oct 30, 2022 5 more at 1.0.	Special Teams Tackles	3 at Detroit Lions, Nov 06, 2022 2 at Chicago Bears, Dec 04, 2022
Passes Defensed	2 at New Orleans Saints, Dec 25, 2020		5 more at 2.
	1 vs. Kansas City Chiefs, Oct 03, 2021 6 more at 1.	Special Teams Forced Fumbles Special Teams Fumble Recoveries	1 vs. Cincinnati Bengals, Dec 17, 2017 1 vs. Denver Broncos, Nov 17, 2019
Forced Fumbles	1 vs. Green Bay Packers, Sep 13, 2020	Longest Opp Fumble Return	4 at Green Bay Packers, Nov 01, 2020
Fumble Recoveries	1 at Green Bay Packers, Nov 01, 2020 1 vs. Atlanta Falcons, Oct 18, 2020		3 vs. Atlanta Falcons, Oct 18, 2020
Tackles For Loss	3 at Detroit Lions, Dec 23, 2018		
	2 at Detroit Lions, Jan 03, 2021		
	3 more at 2.		



- Appeared in 40 games with 36 starts in four seasons with the Tigers, finishing his career with 152 tackles (91 solo), 30 tackles for a loss, 15 sacks, 23 OB hurries, six passes defensed, three forced fumbles and three fumble recoveries.
  Earned third-team All-Southeastern Conference honors from Phil Steele's College Football as a senior in 2022 after recording career highs in sacks (six), tackles for a loss, 11/9) and QB hits (10).
  Started all 13 games as a junior in 2021 and earned All-SEC honorable mention from Pro Football Focus after posting a career-high 91 biologue with fine code and 916 bollogue and 916 b
- high 61 tackles (34 solo) along with five sacks and 8½ tackles for a loss. Was named to the SEC All-Freshman team in 2020, finishing the season with 42 tackles (19 solo) and a team-high 9½ tackles
- for a loss (No. 3 in the conference).
- » Selected by the Packers in the fourth round (No. 116 overall) of the 2023 NFL Draft, the fifth defensive lineman to be drafted by Green Bay out of Auburn in team history. Earned first-team all-state honors at Archer High School (Lawrenceville, Ga.), where he helped the Tigers advance to the Class
- 7A state semifinals.

2023 SEASON: At Chicago (Sept. 10): Played 36 snaps on defense and recorded an assisted tackle in his NFL debut.

## COLBY WOODEN'S NFL REGULAR-SEASON DEFENSIVE STATISTICS

							TA	CKL	ES			IN	ITERC	EPT	101	S							<b>S</b> 1	<b>,</b>		MI	SC
YEAR	TEAM	GP	GS	ΤK	S	A	TFL ۱	YDS	SK	YDS	QBH	NO	YDS	LG	TD	PD	FF	FR	TD	YDS	ΤK	S	Α	FF	FR	S	Α
2023	Packers	1	0	1	1	0	0	0	0.0	0.0	0	0	0	0	0	0	0	0	0	0	0	0	0	0	0	0	0
NFL T	DTALS	1	0	1	1	0	0	0	0.0	0.0	0	0	0	0	0	0	0	0	0	0	0	0	0	0	0	0	0

#### SINGLE-GAME HIGHS: DEFENSIVE

Total Tackles 1 at Chicago Bears, Sep 10, 2023 Solo Tackles

1 at Chicago Bears, Sep 10, 2023



- » Appeared in 16 games as a rookie and recorded 15 tackles (eight solo), 1½ sacks, three QB hits, a pass defensed and a forced fumble 33
- Was one of two rookie defensive linemen (Dallas DE Sam Williams) to record at least one sack, one forced fumble and three
- Washington to the order of the provided for the second at reast one stack, one force running and the order of the second team of the provided for the second team of the second team and the second team AP All-SEC honors in 2021.
- » Was part of a Georgia defense that ranked No. 1 in the country in 2021 in points allowed (10.2 ppg) and helped the Bulldogs
- win their first national championship since 1980. \*\* Attended Towers High School (Decatur, Ga.) and earned Class 3A all-state honors as a senior in 2016 from the Atlanta Journal-Constitution and the Georgia Sportswriters Association.

2023 SEASON: At Chicago (Sept. 10): Played 30 defensive snaps while recording three tackles (two solo), 1.5 sacks (career high) and two tackles for a loss (career high). Sacked QB Justin Fields for an 1-yard loss on first down that led to a three-and-out by Chicago. Split another sack with DL Kenny Clark, who forced a fumble by Fields on the play that was recovered by CB Rasul Douglas. Collected his second TFL when he brought down Fields for a 1-yard loss on a first-down rush in the fourth quarter.

## **DEVONTE WYATT'S NFL REGULAR-SEASON DEFENSIVE STATISTICS**

																_											
	TACKLES INTERCEPTIONS									<b>S</b> 1		MISC															
YEAR	TEAM	GP	GS	TK	S	A	TFL	YDS	SK	YDS	QBH	NO	YDS	LG	TD	PD	FF	FR	TD	YDS	TK	S	Α	FF	FR	S	Α
2022	Packers	16	0	15	8	7	0	0	1.5	6.5	3	0	0	0	0	1	1	0	0	0	0	0	0	0	0	0	0
2023	Packers	1	0	3	2	1	2	12	1.5	11.0	2	0	0	0	0	0	0	0	0	0	0	0	0	0	0	0	0
NFL T	OTALS	17	0	18	10	8	2	12	3.0	17.5	5	0	0	0	0	1	1	0	0	0	0	0	0	0	0	0	0

## SINGLE-GAME HIGHS: DEFENSIVE

Total Tackles	2 vs. Los Angeles Rams, Dec 19, 2022 2 at Detroit Lions, Nov 06, 2022	Sacks	1.5 at Chicago Bears, Sep 10, 2023 1.0 vs. Detroit Lions, Jan 08, 2023					
	1 more at 2.	Tackles For Loss	2 at Chicago Bears, Sep 10, 2023					
Solo Tackles	2 at Washington Commanders, Oct 23, 2022							
	1 vs. Detroit Lions, Jan 08, 2023							

s, Jan 08, 202 5 more at 1