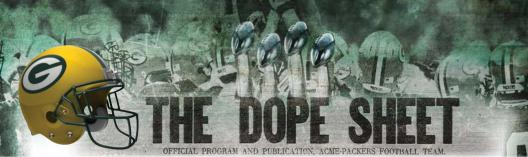


## WEEKLY MEDIA INFORMATION PACKET

### GREEN BAY PACKERS AT MIAMI DOLPHINS

WEEK 16 SUNDAY, DEC. 25, 2022 12 P.M. CT HARD ROCK STADIUM



Packers Communications • Lambeau Field Atrium • 1265 Lombardi Avenue • Green Bay, WI 54304 920/569-7500 • 920/569-7201 fax

Jason Wahlers, Sarah Quick, Tom Fanning, Nate LoCascio

:

#### VOL. XXIV; NO. 20

Sunday.

#### PACKERS TRAVEL TO PLAY THE DOLPHINS

The Green Bay Packers (6-8) will head south to take on the Miami Dolphins (8-6) this



- It is the second straight year and the fourth time in franchise history that the Packers will play on Christmas. It will be the first time Green Bay will play on the road on the holiday.
- The Packers have won four of the last five matchups with the Dolphins, including the last time they played (31-12 in 2018 in Green Bay).
- Seven of the last 11 matchups between the Packers and Dolphins have been decided by single digits.
- Green Bay has scored 20-plus points against Miami in each of the last seven games.
- The Packers last played at Miami in 2014, a 27-24 victory.
- This will be only the second December game for Green Bay at Miami (Dec. 19, 1971).
- Green Bay is 9-5 in the state of Florida in the months of December/January (1-1 at Jacksonville / 0-1 at Miami / 8-3 at Tampa Bay).
- Miami leads the regular-season series, 10-5, and won the first eight games between the two franchises, but Green Bay has won five of the last seven contests.
- The Dolphins won the first six games in Miami against the Packers while Green Bay has won the last two (2006, 2014). Five of the eight games the Packers have played at the Dolphins have been decided by single digits, including three by three points.
- QB Aaron Rodgers has started three games against the Dolphins, leading the Packers to two victories, including his only game at Miami (2014). After posting an 84.5 passer rating with a TD and INT in his first game against Miami in 2010, Rodgers has gone on to record ratings of 99.7 and 112.1 in the next two games (2014, 2018), combining for five passing TDs and zero INTs.
- RB Aaron Jones posted 145 yards and two TDs on 15 rushes (9.7 avg.) in his only game against Miami in 2018.
- LB Preston Smith has faced the Dolphins once (2015), posting a sack, a QB hit, two forced fumbles and a fumble recovery.
- The Packers have won 14 consecutive games in December, tying the second-longest such streak in NFL history. The only team with a longer streak of December wins was the Chargers, who won 18 straight in the calendar's final month in 2006-2009 (Elias Sports Bureau).
- Green Bay has 788 victories, the most in the regularseason in the history of the NFL.
- Green Bay returns home for the final two regular season games against the Minnesota Vikings and Detroit Lions.
- Green Bay will end the regular season with back-toback NFC North games for the fifth time in the last seven seasons.
- It is the first time ever that Green Bay will play two regular-season home games in January.

#### **REGULAR SEASON - WEEK 16**

#### WITH THE CALL

FOX will broadcast the game to a national audience. Playby-play man **Joe Davis** joins analyst **Daryl Johnston** in the booth with **Pam Oliver** reporting from the sidelines.

- Westwood One Sports will broadcast the game on radio to a national audience, with JP Shadrick (playby-play) and Derek Rackley (analyst) calling the action and Jon Stashower hosting the pregame and halftime shows.
- All Packers games can be heard on the Packers Radio Network, which is made up of 49 stations in Wisconsin, Michigan, Minnesota, Illinois and South Dakota. This year, the Packers transitioned to a new flagship station in Milwaukee, iHeartRadio Milwaukee's 97.3 The Game WRNW. For a full listing of radio affiliates, go to packers.com/video/radio-network. Wayne Larrivee (play-by-play) and two-time Packers Pro Bowler Larry McCarren (analyst) call the action. McCarren first joined the team's broadcasts in 1995 and enters his 28th season calling Packers games. After originally being paired together in 1999, McCarren and Larrivee enter their 24th season of broadcasts together. They surpassed Jim Irwin and Max McGee for the most regular-season and postseason games broadcast for the Packers with 313 at the 2018 season opener against Chicago.
- The Packers' radio broadcast is also available on a mobile device through the Packers app or packers.com for anyone that lives in the state of Wisconsin. If you live outside the state, you can stream the game broadcast from a desktop computer through packers.com. It is also available via subscription on Sirius Satellite Radio or NFL Plus (nfl.com/plus).
- You can also find the Packers radio broadcast on SiriusXM channels 82 or 226, and on the SXM App under the "NFL Play-by-Play" tab.

REGULAR SEASON				
Date	Opponent	Time (CT)	TV/Att.	
Sun., Sept. 11	at Minnesota Vikings	L, 23-7	66,959	
Sun., Sept. 18	CHICAGO BEARS	W, 27-10	78,350	
Sun., Sept. 25	at Tampa Bay Buccaneers	W, 14-12	69,197	
Sun., Oct. 2	NEW ENGLAND PATRIOTS (Gold Pkg.)	W, 27-24 (OT)	78,317	
Sun., Oct. 9	vs. NEW YORK GIANTS (Tottenham)	L, 22-27	61,024	
Sun., Oct. 16	NEW YORK JETS	L, 10-27	78,343	
Sun., Oct. 23	at Washington Commanders	L, 21-23	60,427	
Sun., Oct. 30	at Buffalo Bills	L, 17-27	70,863	
Sun., Nov. 6	at Detroit Lions	L, 9-15	63,379	
Sun., Nov. 13	DALLAS COWBOYS	W, 31-28 (OT)	78,433	
Thu., Nov. 17	TENNESSEE TITANS (Gold Pkg.)	L, 17-27	77,506	
Sun., Nov. 27	at Philadelphia Eagles	L, 33-40	68,879	
Sun., Dec. 4	at Chicago Bears	W, 28-19	61,233	
Sun., Dec. 11	BYE			
Mon., Dec. 19	LOS ANGELES RAMS	W, 24-12	77,269	
Sun., Dec. 25	at Miami Dolphins	12 p.m.	FOX	
Sun., Jan. 1	MINNESOTA VIKINGS	*3:25 p.m.	CBS	
Sat./Sun., Jan. 7/8	DETROIT LIONS	TBD	TBD	
*—Start time and broadcast may shift due to NFL flexible scheduling				

#### NFL POSTSEASON DATES

Jan. 14-16	AFC and NFC Wild Card Playoffs
Jan. 21-22	AFC and NFC Divisional Playoffs
Jan. 29	AFC and NFC Championship Games
Feb. 12	Super Bowl LVII, State Farm Stadium, Glendale, Ariz.



### HEAD COACH MATT LAFLEUR

#### LAFLEUR LEADS THE PACK

Head Coach **Matt LaFleur** (la-flew-er) has led the Packers to three straight NFC North titles, is the only coach in franchise history to post 10-plus wins in each of his first three seasons with the team and is the only coach in NFL history to win at least 12 games (13) in each of his first three seasons as an NFL head coach (Elias Sports Bureau).

Dating back to 2019, the Packers are tied for the second-best regular-season record in the NFL:

	Regular-Season
Team	Record (Since 2019)
<ol> <li>Kansas City</li> </ol>	49-14 (.774)
2t. Green Bay	45-18 (.714)
2t. Buffalo	45-18 (.714)
4. Baltimore	42-21 (.667)
5. Three teams	39-24 (.619)

- Green Bay is 14-0 in the month of December under LaFleur, marking the longest winning streak by a head coach at the start of his career in the month of December (Elias Sports Bureau).
- Under LaFleur (since 2019), the Packers rank near the top of the league in December in the following categories:
  - Plus-16 turnover differential (No. 2 in NFL)
  - Eight giveaways (No. 1 in NFL)
  - 24 takeaways (tied for No. 5 in NFL)
  - 28.2 points per game (No. 4 in NFL)
  - 18.1 points allowed per game (No. 3 in NFL)
  - Plus-141 scoring differential (No. 3 in NFL)
- The Packers are 21-10 in one-score games under LaFleur, a .677 winning percentage that ranks No. 2 in the NFL since 2019 (Kansas City, is No. 1 at 24-11, .686).
- LaFleur has guided the Packers to a 26-5 record at home (.839) in the regular season, the top home mark in the NFL since 2019 (No. 2 is Kansas City, 23-8, .742).
- LaFleur (23-2) tied Guy Chamberlin (23-1-1) for the most wins in NFL history by a head coach in his first 25 regular-season home games (Elias).
- 2019-21 was the first time Green Bay won seven-plus games in three straight seasons at Lambeau Field since doing it in three straight years from 2010-12.
- LaFleur (39-10, .796, 2019-21) passed George Seifert (38-10, .791, 1989-91) for the most wins by an NFL head coach in his first three seasons in the league (per the Elias Sports Bureau).
- LaFleur's 39 wins from 2019-21 tied for the second most by a coach over any three-season span in league history behind only Mike Ditka's 40 wins with Chicago from 1985-87 (Elias).
- LaFleur is the only head coach in NFL history to post 13-plus wins in three straight seasons (Elias).
- LaFleur tied Seifert for the third fastest to 40 wins by a head coach in NFL history (51 games) behind only Paul Brown (47) and Chuck Knox (50).
- LaFleur (33) tied for the second-most wins by a head coach in his first 40 regular-season games (Chamberlin, 34; Brown, 33).
- LaFleur reached 30 wins in his first 37 games as a head coach, tied for the third fastest in NFL history (Brown, 37) to reach the 30-win mark (Elias), trailing Seifert (36) and Chamberlin (35).
- LaFleur led Green Bay to a 20-5 record in his first 25 regular-season games, which tied for No. 4 in NFL history for the most wins by a head coach in his first 25 regular-season games (Elias).
- According to Elias, LaFleur was the sixth head coach since 1970 to lead his team to the conference championship game in both of his first two seasons as a head coach (2019-20), joining Jim Harbaugh (2011-12), Rex Ryan (2009-10), Barry Switzer (1994-95), Seifert (1989-90) and Don McCafferty (1970-71).

- LaFleur became just the second NFL head coach since the league went to a divisional format in 1967 to win 13-plus games and a division title in both of his first two seasons (2019-20), joining Seifert (1989-90).
- LaFleur (26) posted the second-most wins in NFL history by a coach in his first two seasons (2019-20) behind only Seifert (28 in 1989-90).
- LaFleur guided the Packers to 26 wins in 2019-20 after the Packers won 13 games in 2017-18. That was the biggest two-season win improvement by a head coach in franchise history from the two seasons prior to him taking over, eclipsing the previous mark held by Vince Lombardi (15 victories in 1959-60 after the Packers won four games in 1957-58).
- LaFleur led the biggest one-year win improvement in franchise history in 2019:

Seasons	Win Improvement
1. 2018 (6) to 2019 (13)	+7
2t. 1928 (6) to 1929 (12)	+6
2t. 1958 (1) to 1959 (7)	+6
2t. 1971 (4) to 1972 (10)	+6
2t. 1988 (4) to 1989 (10)	+6

 LaFleur is 17-5 (.773) against the NFC North, giving him the best record in the NFC North/Central (min. 10 games) according to Elias:

Coach	NFC North/Central Record
1. Matt LaFleur	17-5 (.773)
2. Mike Ditka	58-25 (.699)
<ol><li>Bud Grant</li></ol>	80-36-3 (.688)
4. Mike McCarthy	51-23-2 (.684)
5. Jim Caldwell	16-8 (.667)

- The Packers' .773 winning percentage in division games ranks No. 2 in the NFL since 2019 (Kansas City, 19-3, .864).
- LaFleur's winning percentage of .917 (11-1) against division opponents in 2019-20 tied for the second best by a coach in his first two seasons as head coach, dating back to 1970 (Mike Tomlin, 11-1, .917 in 2007-08 / Mariucci, 15-1, .938 in 1997-98).
- Among head coaches who began their career since 1970, LaFleur was the first one to win their first seven road divisional games (Elias).
- LaFleur is the only coach in NFL history (Elias) to win his first eight games against the Bears (Dennis Green won his first six for Minnesota in 1992-94).
- Under LaFleur, Green Bay is 40-6 when forcing at least one turnover, an .870 winning percentage that ranks No. 1 in the NFL since 2019 (TruMedia):

	<b>Record When Forcing At Least</b>
Team	One Turnover (Since 2019)
1. Green Bay	40-6 (.870)
2. Kansas City	40-8 (.833)
3. Buffalo	38-12 (.760)
4. Baltimore	37-14 (.725)
5t. San Francisco/	Tennessee 34-13 (.739)

- The Packers have posted at least one takeaway in eight consecutive games (Weeks 7-13, 15), the longest single-season streak by Green Bay since 2015 (10).
- In Week 13, Green Bay posted a season-high plus-3 turnover differential and improved to 9-0 under LaFleur when finishing with a turnover margin of plus-3 or better.
- Under LaFleur, the Packers are 24-2 (.923, tied for No. 3 in the NFL) when posting twoplus takeaways in a game and have a plus-47 turnover margin (65/18) in those contests.



Two years after he co-founded the Packers with Curly Lambeau, George Calhoun began writing a piece called The Dope Sheet, which served as the official press release from 1921-24.

DOPE SH

- NOTES AFTER WEEK 15
  K Mason Crosby played in his 255th consecutive game, tying QB Brett Favre's franchise record for both consecutive games played and games played.
  The Packers had three scoring drives of 11-plus plays in Week 15, their second straight game with three scoring drives of 11-plus plays (three 13-play scoring drives at Chicago). It was the first time Green Bay has had three scoring drives of 11-plus plays in back-to-back games since 2008 (Weeks 6-7).
  WR Christian Watson (Weeks 10-13) joined Randy Moss (1998) as the only NFL rookie WRs with eight scrimmage TDs over a four-game span, per the Elias Sports Bureau.
- Sports Bureau.
- Watson is the sixth rookie in the Super Bowl era with at least eight scrimmage touchdowns in a four-game span (Weeks 10-13), joining Moss and RBs Eric Dickerson (1983), Edgerrin James (1999), Mike Anderson and Clinton Portis (2002).
- Watson is the **third rookie** in the Super Bowl era with at least seven TD receptions in a four-game span (Weeks 10-13), joining Moss (eight in 1998) and Odell Beckham Jr. (seven TD receptions in 2014). Watson is the **first Packers rookie** to record a TD
- Watson joined Johnny (Blood) McNally (1931) and Don Hutson (1941) as the only Packers with seven-plus
- receiving TDs and multiple rushing TDs in a season
- According to Stathead.com, Watson is the second NFL rookie since the merger to post seven-plus receiving TDs and multiple rushing TDs (Chase Claypool, 2020). Watson is the only NFL player to have seven-plus receiving TDs (seven) and multiple rushing TDs (two)
- In Week 13, Watson posted three receptions for 48 yards (16.0 avg.) and a TD and also ran for a 46-yard TD. He joined Joey Galloway (Nov. 12, 1995) as the **only rookie WRs** to record 45-plus rushing yards and a rushing TD and 45-plus receiving yards and a receiving TD and 45-plus receiving yards and a receiving the set of the se
- TD in a game (Elias Sports Bureau). Watson posted two TD catches (14, 8 yards) in Week 11, becoming the **first Green Bay rookie** to register multiple TD catches in back-to-back games since WR Max McGee in 1954 (Oct. 30-Nov. 7
- Watson tied the single-game rookie record against Dallas in Week 10 with the three TD receptions, joining WR James Lofton, Howton (Nov. 27, 1952) and McGee (Oct. 30, 1954)
- Watson posted a team-high 107 yards on four recep-tions (26.8 avg.) to go with the three TDs in Week 10, becoming the first Green Bay rookie to post 100-plus
- receiving yards and three receiving TDs in a game since Lofton on Sept. 10, 1978. Watson has posted a 58-yard TD reception and a 63-yard TD reception, both the longest TD catches by a Green Bay rookie since WR James Jones' 79-yarder at Denver on Oct. 29, 2007.
- Watson is the first Packers rookie with multiple 50-yard TD receptions in a season since Howton posted six in 1952.
- Watson (58, 39) became the first Packer with two receiving TDs of 35-plus yards in a game (Week 10) since WR Jordy Nelson (73, 40) vs. Chicago on Oct. 9, 2014.
- Watson has the third-most TD receptions by a Packer rookie in team history:

Packers Rookie	Receiving TDs	
1. Billy Howton, 1952	13	
2. Max McGee, 1954	9	
3. Christian Watson, 202	27	
4t. James Lofton, 1978	6	
4t. Don Hutson, 1935	6	

Watson and WR Romeo Doubs are both ranked in the top five among NFL rookies in TD receptions this season:

Rookie Ro	eceiving TDs
1. Christian Watson, GB	7
2. Jahan Dotson, WAS	6
3t. Drake London, ATL	4
3t. Garrett Wilson, NYJ	4
5t. Romeo Doubs, GB	3
5t. Chris Olave, NO	3
5t. Jelani Woods, IND	3

- The only other time the Packers have had two rookies ► with three-plus TD catches was in 1951 (Carlton Elliott and Ray Pelfrey each had five).
- Green Bay has had 11 TD receptions by rookies this season, the third most for a single season in team history (12 in 1954 and 13 in 1952) and the most in the league this season (Washington, seven).
- Green Bay ranks No. 3 in the league in games with 175-plus rushing yards (five) this season (Baltimore, six / Chicago, seven).
- Dating back to the 1970 merger, the Packers' five games with 175-plus rushing yards are tied for the second most (2013, 1972, 1971) in a single season (eight in 2003).
- The Packers rank No. 8 in the league in yards per carry (478) this season
- RB Aaron Jones joined Los Angeles Chargers RB Austin Ekeler as the only NFL running backs with 50-plus receptions and five-plus receiving TDs in both 2021 and 2022. Jones is the only RB in team history to do it in back-to-back seasons.
- Jones brought his career rushing total to 5,100 yards, No. 3 on the Packers' all-time rushing list:

Packers	Rushing Yards
1. Ahman Green	8,322
2. Jim Taylor	8,207
3. Aaron Jones	5,100
4. John Brockington	5,024

Jones has three games with with 130-plus rushing yards this season, tied for No. 2 in the NFL:

Gai Player	Games With 130-Plus Player Rushing Yards		
1. Josh Jacobs, LV	5		
2t. Aaron Jones, GB	3		
2t. Saquon Barkley, NYC	G 3		
2t. Miles Sanders, PHI	3		
5t. Five players	2		

- ▶ Dating back to 1950, the three games of 130-plus rushing yards by Jones are tied for the third most by a Packer in a single regular season, trailing Jim Taylor (four in 1962) and Ahman Green (seven in 2003), according to Stathead.com.
- Jones (5.16) ranks No. 4 among running backs in yards per carry this season (min. 100 att.) and No. 9 with 937 rushing yards.
- Jones is the seventh player in NFL history with 40-plus rushing TDs (43) and 15-plus receiving TDs (17) in his first six NFL seasons.
- In Week 15, Jones (90 rushing yards, 36 receiving yards, one TD) and RB AJ Dillon (36 rushing yards, 35 receiving yards, career high tying two TDs) became the first Green Bay RB tandem to each post 35-plus rushing yards/35-plus receiving yards and a TD in the same game since Elijah Pitts and Taylor did so vs. Minnesota on Nov. 6, 1966.
- For the second straight season and the fifth time in franchise history, a RB tandem (Jones and Dillon) have each registered 650-plus rushing yards and five scrimmage TDs in the same season:

	650-Plus Rush Yards/Five		
RB Tandem	Scrim. TDs	Each In A Season	
Aaron Jones/AJ Dil	lon	2022	
Aaron Jones/AJ Dil	lon	2021	
John Brockington/Donny Anderson		1971	
Jim Taylor/Tom Mo	oore	1963	
Paul Hornung/Jim	Taylor	1960	

Jones and Dillon are joined by Dallas RB tandem Ezekiel Eilliot and Tony Pollard as the only RB tandems with 650-plus rushing yards and five scrimmage TDs each this season.

#### **MORE NOTES AFTER WEEK 15**

- In Week 15, Green Bay recorded its sixth straight win on Monday Night Football, the longest streak in team history. The Packers improved to 5-0 on MNF under Head Coach Matt LaFleur and have allowed an average of 15.4 points per game in those five contests.
- The Packers won their ninth straight game on MNF with QB Aaron Rodgers as the starter, tied for the third-longest winning streak in MNF history behind only QB Ken Stabler (11 in 1975-80) and QB Steve Young (10 in 1995-99).
- Rodgers is tied for No. 8 in the NFL in TD passes (23) this season.
- Rodgers ranks No. 8 in the NFL with 44 completions of 20-plus yards this season (Stats Pass).
- Rodgers ranks No. 7 in the NFL in TD passes of 20-plus yards (Stats Pass):

	Passing TDs of
<u>Player</u>	20-Plus Yards
1t. Derek Carr, LV	13
1t. Jalen Hurts, PHI	13
3. Geno Smith, SEA	12
4. Joe Burrow, CIN	10
5t. Josh Allen, BUF	9
5t. Tua Tagovailoa, MIA	9
7. Aaron Rodgers, GB	8

- Rodgers is tied for No. 5 in the NFL in games with multiple TD passes this season (nine).
- Dating back to 2020, Rodgers has thrown multiple TD passes in 37 of the 46 regular-season games he has played, No. 1 in the NFL over that span (Josh Allen and Patrick Mahomes are tied for No. 2 with 35).
- Rodgers has thrown multiple TD passes in nine of his last 11 home starts. He has thrown 13 TD passes with just two INTs in seven home games this season.
- CB Keisean Nixon ranks No. 2 in the NFL in kickoff return yards (712) this season and kickoff return average (25.4, min. 20 att.).
- According to Stathead, Nixon's streak of four consecutive games with 100-plus yards on kickoff returns (Weeks 10-13) tied for the longest by a Packer (WR Steve Odom, four straight, 1975) since 1941.
- Nixon has five consecutive games with 90-plus kickoff return yards on five or fewer returns, tied for the fourth longest streak in the NFL since 1941:

	90-Plus Kickoff Return Yards
Player	On Five Or Fewer Returns
1. Glyn Milburn, D	ET, 1996 8
2t. Josh Cribbs, CL	6 6
2t. Tamarick Vanov	er, KC, 1996-97 6
4t. Keisean Nixon	GB, 2022 5
4t. Three others	5

- Nixon is the first NFL player to have four straight games (Weeks 10-13) with 100-plus yards on kickoff returns on five or fewer returns each game since Chargers RB Darren Sproles did it in four consecutive games in 2010.
- Nixon has posted at least one kickoff return of 30-plus yards in each of the last four games (Weeks 11-13, 15). He is the first Packer to have a 30-plus-yard kickoff return in four straight games since CB Sam Shields in 2010.
- Nixon leads the league with three kickoff returns of 50-plus yards on the season, tied for the most by a Packer in a season since 2000 with CB Allen Rossum (2000), RB Najeh Davenport (2003) and Randall Cobb (2011).
- Nixon' leads the NFL with the eight kickoff returns of 30-plus yards this season (three players tied for No. 2 with five). All eight of Nixon's kickoff returns of 30-plus yards have come since Week 6.

Dating back to 2000, Nixon is tied for the second-most kickoff returns of 30-plus yards in a season by a Packer:

	Kickoff Returns of
Packer	30-Plus Yards
1. Randall Cobb, 2011	9 (34 returns)
2t. Keisean Nixon, 2022	8 (28 returns)
2t. Randall Cobb, 2012	8 (38 returns)
4t. Will Blackmon, 2008	7 (55 returns)
4t. Allen Rossum, 2000	7 (50 returns)

- Nixon ranks No. 3 in the NFL with 16 kickoff returns of 20-plus yards this season (Stats Pass).
- Nixon has four games this season with 100-plus yards on kickoff returns. Dating back to 1950, that is tied for the fifth most by a Packer in one season. Dave Hamption set the mark in 1971 with six.
- In Week 12, Nixon registered five kickoff returns for 172 yards (34.4 avg.), including returns of 38, 52 and 53 yards. Nixon was the first Packer to register two kickoff returns of 50-plus yards in a game over the last 40 seasons.
- Nixon became the first NFL player with two kickoff returns of 50-plus yards in a game since Jets WR Andre Roberts on Dec. 23, 2018, vs. the Packers.
- The Packers (nine) are tied with Indianapolis for the most kickoff returns of 30-plus yards this season. It is the most by Green Bay in a season since 2015 (nine).
- P Pat O'Donnell is tied for No. 9 in the NFL in punts landed inside the 20-yard line this season (23).
- O'Donnell is tied for No. 2 in the league in fewest touchbacks this season (one).
- In Week 15, the Packers posted season highs for sacks (five), total yards allowed (156) and time of possession (37:19).
- The Rams' 156 total yards of offense in Week 15 were the fewest posted in a game under Head Coach Sean McVay (since 2017).
- The Packers have not allowed 30-plus points in 13 games this season, tied for No. 1 in the NFL.
- The Green Bay defense is tied for No. 6 in the NFL in goal-to-go efficiency this season (65.4 pct.).
- The Packers rank No. 2 in the NFL in net passing yards allowed per game this season:

Team Ne	t Passing Yards Allowed Per Game
1. Philadelph	ia 172.4
2. Green Bay	185.1
3. Dallas	191.6
4. N.Y. Jets	193.9

- The Packers are one of five teams to have held an opponent to less than 100 net yards passing in multiple games this season (Bears, Chiefs, Patriots and Texans) but are the only team to do it three times.
- Green Bay has allowed 122 passing first downs this season, No. 1 in the NFL.
- Dating back to 2021, the Packers have allowed fewer than 300 net passing yards in 27 of 30 games, tied for No. 3 in the NFL over that span (Indianapolis and Tampa Bay lead with 28).
- Despite missing almost two games due to injury, Pro Bowl CB Jaire Alexander is tied for No. 5 in the league in interceptions (four) and tied for No. 8 in the NFL in passes defensed (12) this season.
- LB Preston Smith registered a team-high two sacks in Week 15, giving him 10 sacks in his last nine primetime games. It marked his sixth two-sack game as a Packer, the most on the team since 2019.
- LB Quay Walker posted the first full sack of his career in Week 15, and also forced a fumble on the sack, his team-leading third forced fumble of the season. His three forced fumbles on the season are the most by a Green Bay rookie (per the Elias Sports Bureau) since RB Basil Mitchell in 1999 (three).

# THE DOPE SHEET

#### THE DOPE ON THIS WEEK'S OPPONENT: Packers at Dolphins:



rs at Doipnins: Regular season, all-time: 5-10 All-time, postseason: 0-0 All-time, at Miami: 2-6 Streaks: Green Bay has won five of the last seven matchups and two straight in Miami. Last meeting, regular season: Nov. 11, 2018, Lambeau Field, Packers won, 31-12

#### COACHES CAPSULES

Matt LaFleur: 47-21-0, .691; (2-3 postseason); 4th NFL season

Mike McDaniel: 8-6-0, .571; (0-0 postseason); 1st NFL season

Head to Head: LaFleur 0-0 vs. McDaniel

vs. Opponent: LaFleur 0-0 vs. Dolphins; McDaniel 0-0 vs. Packers

MATT LaFLEUR...In his fourth season as the Packers' 15th head coach.

- In his 14th season in the NFL, having previously served as an offensive coordinator for two seasons (L.A. Rams, 2017; Tennessee, 2018), a quarterbacks coach for six seasons (Washington, 2010-13; Atlanta, 2015-16), and an offensive assistant for two seasons (Houston, 2008-09).
- With a 13-4 record in 2021, led the Packers to a third straight NFC North crown while also earning the No. 1 seed in the NFC for the second consecutive season.
- Became the first coach in NFL history to post 13-plus wins in three straight seasons and his 39 wins from 2019-21 passed George Seifert (38) for the most wins by a head coach in his first three seasons in the league (Elias Sports Bureau). His 39 wins are also tied for the second most by a coach over any three-season span in NFL history, trailing only Mike Ditka's 40 wins with the Chicago Bears 1985-87.
- Guided the Packers to a 22-2 record (.917) in the regular season at Lambeau Field in 2019-21, the top mark in the NFL over that span and the best home winning percentage by a Packers head coach in his first three seasons. His 22 wins at home were also the most in NFL history by a coach in his first three seasons.
- In 2019, became the first coach in club history to lead the team to the playoffs in his debut season. Also led the largest one-year win improvement in team history (plus-seven).

MIKE McDANIEL...In his first season as the Dolphins' 14th head coach.

- Most recently spent five seasons with the San Francisco 49ers, serving as the team's run game specialist in 2017, run game coordinator in 2018 and offensive coordinator in 2021.
- In his first season as offensive coordinator, helped the 49ers finish No. 7 in the NFL in total offense (375.7 ypg) and rushing offense (127.4 ypg) as San Francisco advanced to the NFC title game.
- Prior to San Francisco, McDaniel's time in the NFL included two seasons as an offensive assistant (2015-16) with the Atlanta Falcons, one season as wide recievers coach (2014) with the Cleveland Browns, four seasons as an offensive assistant (2011-12) and wide receivers coach (2013) with Washington, three seasons as an offensive assistant (2006-08) with the Houston Texans (2006-08) and one season (2005) as a coaching intern with the Denver Broncos.

#### THE PACKERS-DOLPHINS SERIES

- Green Bay and Miami have played 15 times, with the first meeting taking place in the Orange Bowl, on Dec. 19, 1971.
- The Dolphins won the first eight games against the Packers, but Green Bay has won five of the last seven.
- Eight of the 15 games have been played in Miami, with the Dolphins winning the first six matchups and the Packers taking the last two.
- Seven of the last 11 games between the two have been decided by single digits.

#### NOTABLE CONNECTIONS

Packers head coach Matt LaFleur and Dolphins head coach Mike McDaniel coached together with the Houston Texans (2008), the Washington Redskins (2011-13) and the Atlanta Falcons (2015-16)...LaFleur also coached with Dolphins tight ends coach Jon Embree and offensive line coach Matt Applebaum in Washington (2010), with Dolphins assistant quarterbacks coach Chandler Henley in Tennessee (2018) and with Dolphins outside linebackers coach Ty McKenzie with the L.A. Rams (2017) and Tennessee (2018)...Dolphins special teams assistant Ricardo Allen and offensive assis-tant Mike Person played for the Falcons when LaFleur was on the staff there and Dolphins offensive assistant Aldrick Robinson played for Washington and Atlanta when LaFleur coached with those teams...Other coaches on Green Bay's staff to coach with McDaniel are offensive coordinator Adam Stenavich in San Francisco (2017-18) and safeties coach Ryan Downard in Cleveland (2014)...Packers assistant offensive line coach Ryan Mahaffey was with the Dolphins as a fullback/tight end during the 2012 preseason...Packers director of player engagement Grey Ruegamer was drafted by the Dolphins in the third round of the 1999 NFL Draft and spent one season with Miami...Packers college scout Brandian Ross appeared in one game for the Dolphins in 2014...Packers players with connections to Florida include: LB De'Vondre Campbell (Fort Myers), DL Jonathan Ford (Fort Lauderdale, University of Miami), LB Jonathan Garvin (Lake Worth, University of Miami), CB Shemar Jean-Charles (Miramar), P Pat O'Donnell (Lake Worth, University of Miami), DL T.J. Slaton (Plantation, University of Florida) and WR Christian Watson (Tampa)...Dolphins senior personnel we children reggie McKenzie spent 18 years (1994-2011) in the Packers' personnel department...Dolphins FB Alec Ingold was the Gatorade Player of the Year for the state of Wisconsin as a senior at Bay Port High School (Green Bay, Wis.) and played at the University of Wisconsin (2015-18)... Dolphins OL Michael Deiter (2015-18) and Dolphins LB Andrew Van Ginkel (2017-18) also played at the University of Wisconsin...Dolphins quarterbacks/passing game coordinator Darrell Bevell played quarterback at the University of Wisconsin (1992-95) and was on Green Bay's coaching staff for six seasons (2000-05)...Dolphins associate head coach/running backs coach Eric Studesville was born in Madison, Wis., and played defensive back at the University of Wisconsin-Whitewater from 1985-88...Dolphins senior defensive analyst Ryan Slowik worked as a personnel intern with the Packers in 2003, played safety at the University of Wisconsin Oshkosh from 2002-03 and coached at the school in 2004...Slowik's father, Bob, coached on Green Bay's staff for five seasons (2000-04)...Embree was a teammate of Packers defensive back/passing game coordinator Jerry Gray's with the L.A. Rams in 1987-88...Embree was the position coach for Packers TE Marcedes Lewis at UCLA from 2004-05...Stenavich coached on San Francisco's staff when Dolphins RBs Raheem Mostert and Jeff Wilson Jr. played for the 49ers...Former NFL teammates include: Packers WR Randall Cobb and Dolphins OL Connor Williams and WR Cedrick Wilson (Dallas); Dolphins WR Tyreek Hill and Packers DL Jarran Reed (Kansas City); Packers LB De'Vondre Campbell and Dolphins LB Duke Riley (Atlanta); Riley and Packers CB Rasul Douglas (Philadelphia); Packers S Adrian Amos, P Pat O'Donnell and Dolphins DT John Jenkins (Chicago)...Former college teammates include: Packers RB AJ Dillon and Dolphins TE Hunter Long (Boston College); Packers LB Quay Walker, DL Devonte Wyatt and Dolphins LB Channing Tindall (Georgia); Packers DL Jonathan Ford and Dolphins LB Jaelan Phillips (Miami); Packers G/T Royce Newman and Dolphins T Greg Little (Ole Miss); Packers LB Justin Hollins, Dolphins S Jevon Holland and S Verone McKinley III (Oregon); Packers S Adrian Amos and Dolphins TE Mike Gesicki (Penn State).

#### LAST MEETING, REGULAR SEASON

- Nov. 11, 2018, Lambeau Field, Packers won, 31-12
- The Packer's posted a season-high 195 rushing yards on 25 carries (7.8 avg.), with RB Aaron Jones leading the way with a season-best 145 yards and two TDs on just 15 carries (9.7 avg.).
- QB Aaron Rodgers threw for 199 yards and two TDs on 19-of-28 passing (112.1 rating), his fifth straight zero-INT game.
- The Packers posted six sacks, their second-highest mark of the season, and two takeaways.
- Green Bay's 19-point win was its largest margin of victory in the series.

#### A LOOK AT THE SCHEDULE

DOPE SH

The Green Bay Packers' 2022 NFL schedule will feature 17 regular-season games and three preseason games. It is highlighted by five prime-time contests (subject to flexible scheduling) on the original schedule for the ninth straight year (2014-22), seven games against 2021 playoff teams and five contests versus division winners from last year.

- With the three-game preseason schedule implemented last season, the Packers will alternate between hosting one and two preseason games each year. This year, the Packers hosted only one preseason game and it was designated as the Packers Give Back Game, with a benefiting charity to be highlighted through the game and surrounding activities.
- The Packers opened the season at the Minnesota Vikings, marking the fourth straight year and the eighth time in the last 10 seasons that Green Bay has started the season on the road. It was also just the second time ever that Green Bay played at Minnesota in Week 1 (2020).
- Week 2 bought a division opponent at home for the fifth consecutive season when the Packers and Chicago Bears faced off. The game was played on Sunday night, marking the second straight year the home opener was in prime time and the 17th consecutive regular season that the Packers and Bears squared off in a prime-time game.
- It was the third time in the last four seasons that Green Bay has opened up with two division opponents (2019-20).
- The Packers went back on the road in Week 3 as they traveled to face the Tampa Bay Buccaneers, marking the third straight year that Green Bay opened the season with two of the first three games on the road.
- Week 4 brought the Packers back to Lambeau Field for a matchup with the New England Patriots. Green Bay won the game, giving them their second straight victory over the Patriots at Lambeau Field (2014).
- For the first time in franchise history, Green Bay traveled to London, where it faced off against the New York Giants in Week 5.
- The Packers returned to the states to host the New York Jets in Week 6. It marked the first time since 2010 that Green Bay played both New York teams in the same season.
- The Packers finish October and start November with three straight road games, marking just the third time this century (2012 and 2016) that Green Bay plays three straight contests on the road. The Packers traveled to play the Washington Commanders in Week 7, then the Buffalo Bills in Week 8 and the Detroit Lions in Week 9. The Week 8 matchup was the first prime-time game between the Packers and Bills.
- Green Bay returned to Lambeau for back-to-back home games in Weeks 10-11, first hosting the Dallas Cowboys and then playing on Thursday night against the Tennessee Titans. It was the first time Green Bay played an AFC opponent in a Thursday night contest.
- Weeks 12 and 13 ended a run of a five road trips in seven games.

- The Packers first went east to play the Philadelphia Eagles in the first Sunday night matchup between the two teams and then traveled to Chicago to take on the Bears.
- For the first time since 2014, Green Bay entered its bye (Week 14) after a road game. It was the latest bye ever for Green Bay, and it was just the fifth time since 1990 that the Packers have had a bye in Week 10 or later (Week 13 in 2021, Week 11 in 2019, Week 10 in 2012 and 2010).
- Green Bay will end the regular season with three of its last four at home for the first time since 2011.
- In Week 15, the Packers hosted the Los Angeles Rams on Monday Night Football, marking the latest MNF contest ever at Lambeau Field.
- For the second straight year and for the fourth time in franchise history, the Packers will play on Christmas. It will be the first time Green Bay will play on the road on the holiday, as it travels to Florida to face the Miami Dolphins.
- The Packers will finish the regular season the same way they started it, against two division opponents. Green Bay will end the regular season with back-toback NFC North games for the fifth time in the last seven seasons. It is the first time ever that Green Bay will play two regular-season home games in January.
- In Week 17, the Minnesota Vikings come to town and the regular season will end on either Saturday or Sunday with a visit from the Detroit Lions in Week 18.

#### A closer look at the 2022 opponents:

		Last Overall	Last Lambeau Field
Home Games	'21 Record	Meeting/Result	Meeting/Result
Bears	6-11	12/12/21, W, 45-30	12/12/21, W, 45-30
Patriots	10-7	11/4/18, L, 31-17	11/30/14, W, 26-21
New York Jets	4-13	12/23/18, W, 44-380T	9/14/14, W, 31-24
Cowboys	12-5	10/6/19, W, 34-24	10/16/16, L, 30-16
Titans	12-5	12/27/20, W, 40-14	12/27/20, W, 40-14
Los Angeles Rams	12-5	11/28/21, W, 36-28	11/28/21, W, 36-28
Vikings	8-9	1/2/22, W, 37-10	1/2/22, W, 37-10
Lions	3-13-1	1/9/22, L, 37-30	9/20/21, W, 35-17
Totals	67-68-1	(.496)	

		Last Overall	Last Meeting		
Road Games	'21 Record	Meeting/Result	at Site/Result		
Vikings	8-9	1/2/22, W, 37-10	11/21/21, L, 34-31		
Buccaneers	13-4	1/24/21, L, 31-26	10/18/20, L, 38-10		
New York Giants	4-13	12/1/19, W, 31-13	12/1/19, W, 31-13		
Commanders	7-10	10/24/21, W, 24-10	9/23/18, L, 31-17		
Bills	11-6	9/30/18, W, 22-0	12/14/14, L, 21-13		
Lions	3-13-1	1/9/22, L, 37-30	1/9/22, L, 37-30		
Eagles	9-8	12/6/20, W, 30-16	11/28/16, W, 27-13		
Bears	6-11	12/12/21, W, 45-30	10/17/21, W 24-14		
Dolphins	9-8	11/11/18, W, 31-12	10/12/14, W, 27-14		
Totals	70-82-1	(.461)			
Overall	137-150-2	(.478)			
+ - NFC Wild Card	Playoff				
^ – NFC Divisional	Playoff				
* - NFC Champion	ship				

# THE DOPE SHEET

#### CONSECUTIVE-SELLOUT STREAK

Due to health-and-safety concerns, the Packers made the decision to first not have fans at home games and then to sell a limited number tickets to a few home games in 2020 due to the pandemic, which put a pause to the franchise's sellout streak. The Packers were happy to welcome back full crowds for the 2021 season and after Week 15 against the Los Angeles Rams in 2022, the sellout streak moved to 363 regular-season games at Lambeau Field (not including replacement games).

- The league's longest-tenured stadium, Lambeau Field is hosting its 66th season of football in 2022. For the victory over Seattle in the Divisional round of the 2019 playoffs, 78,998 Packers fans filled Lambeau Field for the second-highest paid attendance in stadium history (79,704 in the Divisional round of the 2014 playoffs versus Dallas).
- Across American professional sports, only Boston's Fenway Park (1912) and Chicago's Wrigley Field (1914) have longer tenures.

### PACKERS IN WEEKLY 2022 TEAM RANKINGS

NFL Defense

NEL Offense

After		INFI	. Offen	NFL Defense				
Week	Opp.	Total	Rush	Pass	Total	Rush	Pass	
1	@MIN	19	15	16	25	21	24	
2	CHI	11	6	20	10	27	4	
3	@TB	12	9	19	6	18	7	
4	NE	6	7	16	5	22	3	
5	NYG	9	11	20	5	21	2	
6	NYJ	15	13	17	5	27	1	
7	@WAS	20	18	17t	8	27	1	
8	@BUF	17	15	22	8	29	2	
9	@DET	14	14	15	6	26	2	
10	DAL	13	12	16	9	26	3	
11	TEN	15	14	19	14	24	5	
12	@PHI	16	14	14	16	31	4	
13	@CHI	16	12	16	18	30	6	
14	BYE	15	12	16	18	30	5	
15	LAR	15	12	16	15	29	2	
GB in 3		10	18	8	9	11	10	
GB in 3		5	8	9	9	13t	7	
GB in 3		18	15	17	18	23	14	
GB in 3		12	22	9	18	22	12	
GB in 3		26	17	25	22	17	23	
GB in 3		8	20	7	22	8	31	
GB in 3		23	12	25t	15	21	6	
GB in 3		6	11	8	15	23	10	
GB in 3		3	7	6	25	25	24	
GB in 3		13	20	9	11	17	11	
GB in 3		3	27	3	32	14	32	
GB in 1		9	24	5	5	18	5	
GB in 3		6	14	7	2	1	5	
GB in 3		8	17	8	20	26	12	
GB in 2		2	21	2	11	14	12	
GB in 2		9	23	8	12 7	13	17	
GB in 3 GB in 3		18	30 10	7 3	25	23 14	1 25	
GB in 2		3 4	3		25 17		23	
GB in 2		4 12	3 12	16 10	17	10 21	23	
GB in 2		6	21	3	12	16	3 15	
GB in 2		15	23	3 8	12	8	15	
GB in 3		9	23	° 7	19	22	18	
GB in 3		5	21	3	4	4	10	
GB in : GB in :		4	25 12	3	4	4 20	8	
GB in 3		4 5	12	5	1	4	。 1	
GB in :		5	26	3	14	7	21	
GB in		9	19	9	6	3	15	
GB in :		9 19	22	9 18	2	8	7	
GB in :		15	22	9	23	16	23	
JD III .	1332	15	21	9	25	10	25	

#### PLAYERS OF THE WEEK/MONTH

- WR **Christian Watson** was named NFL Offensive rookie of the Month for the month of November.
- Watson registered 14 receptions for 289 yards (20.6 avg.) and six TDs in the month of November, the most touchdown receptions among all players this month.
- Watson is the third Green Bay rookie to win Offensive Rookie of the Month honors, joining running backs Samkon Gado (November 2005) and Eddie Lacy (October 2013).
- Watson becomes the second former North Dakota State player to win a Rookie of the Month award, joining QB Carson Wentz (September 2016).
- Watson was named Pepsi NFL Rookie of the Week for Week 10 after recording four receptions for 107 yards (26.8 avg.) and three touchdowns.
- Watson was the fourth Packers wide receiver to win the honor, joining Greg Jennings (Week 3, 2006), James Jones (Week 8, 2007) and Romeo Doubs (Week 3, 2022).
- P Pat O'Donnell was named NFC Special Teams Player of the Week for games played in Week 3. O'Donnell punted seven times with a 48.4-yard average (44.7 net) and placed a career-high five punts inside the 20-yard line in the Packers' win over Tampa Bay.
- This was O'Donnell's first career Special Teams Player of the Week award and he joined Craig Hentrich (Week 11, 1994) and Tim Masthay (Week 8, 2010; Week 13, 2011; Week 2, 2012) as the third Packers punter to earn the honor.
- Doubs was named Pepsi NFL Rookie of the Week for Week 3. Doubs posted eight receptions on eight targets for 73 yards (9.1 avg.) and his first career TD.
- Doubs was the first player out of the University of Nevada to be named rookie of the week.
- RB Aaron Jones was voted the FedEx Ground NFL Player of the Week for Week 2 via fan vote.
- It was the fifth time Jones won the award, tying Ahman Green for the most Ground awards by a Packer.
- Since 2017, when Jones entered the league, he is tied for fourth-most Ground wins with Alvin Kamara and Joe Mixon. Only Derrick Henry (15), Dalvin Cook (six) and Jonathan Taylor (six) have more in that timeframe.

### PRONUNCIATION GUIDE

Ramiz Ahmed	ruh-MEEZ ah-med
Jaire Alexander	
Adrian Amos	
David Bakhtiari	bock-tee-R-ee
Corey Ballentine	bal-en-tine
De'Vondre Campbell	duh-VONN-dray
Josiah Deguara	duh-gwa-raĥ
Romeo Doubs	DOBBS
Rasul Douglas	rah-sool
Kingsley Enagbare	ee-nag-BAR-ee
Travis Fulgham	full-gum
Tipa Galeai	tee-puh nah-lee-eye
La'Darius Hamilton	luh-DAIR-ee-us
Shemar Jean-Charles	john charles
Elgton Jenkins	EL-ton
Dallin Leavitt	
Allen Lazard	
Yosh Nijman	
Keisean Nixon	
Jarran Reed	
Kiondre Thomas	
Robert Tonyan	TUN-yin
Samori Toure	
Juwann Winfree	juh-wann
COACHES/FRONT OFFICE	
Rich Bisaccia	
Tom Clements	KLEMM-ints

Tom Clements KLEMM-ints
Wendel Davis WEN-del
Ryan Downard DOWN-erd
Brian Gutekunst
Matt LaFleur la-flew-er
Mark Lovatluh-VOTT
Ryan Mahaffeymuh-HAFF-ee
Kirk Olivadottiah-luh-vuh-DOT-ee
Jason Rebrovich reb-row-vitch
Adam StenavichSTEN-uh-vitch

#### **BRIAN GUTEKUNST INTERVIEWS**

 One-on-one interviews with Gutekunst should be arranged through Jason Wahlers (920-569-7210).

#### MATT LaFLEUR PRESS CONFERENCES

- During the regular season, LaFleur generally will be available in-person to media in the media auditorium on Monday, Wednesday, Thursday, Friday and after games.
- ▶ One-on-one interviews with LaFleur should be arranged through Jason Wahlers (920-569-7210).

#### PLAYER INTERVIEWS

E DOPE SH

- During the regular season, players on the active roster will be availble in-person to media in the locker room generally on Monday, Wednesday, Thursday, Friday and following games.
- All interviews with players on the practice squad or injured reserve need to be requested and approved through the communications department.
- At the conclusion of all games, players will be made available following the NFL's standard "cooling-off" period.
- Any requests to interview players other than on the aforementioned days should be directed to a member of the Packers' communications department.

#### ASSISTANT COACH AVAILABILITY

- Coordinators Adam Stenavich (offense), Joe Barry (defense) and Rich Bisaccia (special teams) – will continue to serve as primary spokesmen in their respective areas.
- During the regular season, coordinators will be available in-person to a limited number of media in the media auditorium once a week. Offensive and defensive position coaches generally will be available inperson. Specific availability will be included in our weekly advisory.
- Following games, LaFleur will be the only coach available to the media.
- Position coaches are available for questions on specific players and their position group only. Broader interview topics need to be directed to the respective coordinators.
- No assistant coach should be contacted directly by telephone (at his desk, home or on his cell phone), or by email. All interviews must be arranged through the communications department.
- Sarah Quick (920-569-7213) serves as the primary contact for assistant coaches. In her absence, feel free to contact another member of the communications staff.

#### PRACTICE ACCESS, PHOTOGRAPHY AND SOCIAL-MEDIA GUIDELINES

- During the regular season, practices will be open to local media who regularly cover the team for designated periods during the beginning of each session. Also as in prior years, photo/video opportunities will be limited to the beginning portions of practice.
- The team reserves the right to limit photography/ video to certain periods for competitive reasons. This restriction applies to both training-camp and regularseason practices.
- During practice periods in which B-roll and still photography are NOT permitted, the media may not utilize camera phones, either. The communications staff will alert the media of the permissible "shooting" periods before and during each practice.
- Video of practice or press conferences by an individual

or media outlet can be posted on social-media sites in compliance with the NFL online-content policy.

- No live-streaming or live broadcast of practice or press conferences or open locker room is permitted by an individual or media outlet at any time on any platform.
- NO entries about specific schemes, personnel groupings or anything that might be related in any way to game planning. If you have ANY questions about this, please ask a member of the Packers' communications staff before posting.
- NO entries regarding "football communications," including specific exchanges between coaches and players that might be overheard. Acknowledgement that the conversation occurred is acceptable, but we ask that the details of the conversation be withheld.
- NO detailed speculation as to the potential nature or severity of an injury. Once again, acknowledging that an injury occurred and providing general details (i.e., "right leg ..." or "left wrist ...") is permitted, but anything beyond that would be purely speculative and possibly inaccurate.
- Media are NOT permitted to photograph or shoot b-roll of injured players rehabbing on the practice field.
- Photographers (video and still) are asked to avoid filming, photographing, printing and/or airing any shots of any injury situation, while the injury occurs, while trainers attend to/treat the injured player, and while the player is leaving the field, either on his own or with aid. This includes minor injuries.

#### ONLINE-CONTENT POLICY

Accredited Organizations may supplement its traditional media distribution platform (e.g., newspaper, television, radio) with other new media distribution platforms that it controls (e.g., websites, official social media accounts, applications, podcasts), provided that, with respect to such new media distribution platforms: (i) any use of film or video or digital still images is limited to a reasonable amount or number (as applicable), and used only to illustrate or support news and editorial coverage of the Game or Event (as opposed to use in connection with or on commercial products (e.g., apparel, posters, commemorative programs, or other types of souvenir or other merchandise, or sponsored content) purposes; (ii) any use of film or video or digital still images is not used to create Simulated Video of game action; (iii) no video of game action is used (except that, if the Accredited Organization is a television broadcaster. Game or Event highlights may be shown as part of a single, non-archived, online "simulcast" of any regularly scheduled television news programming the Accredited Organization may broadcast, provided it adheres to the limits on such broadcasts set forth below); and (iv) use of non-game audio and video content obtained as a result of credentialed card access (e.g., press conferences, training camp, practice and/or interviews at NFL venues or events): (1) must be limited to 90 seconds maximum per day (180 seconds maximum -- 90 seconds per Member Club -- in two-Member Club markets), (2) may not be posted or streamed "live" or in real time in any form or medium and may not be archived (i.e., made available for on-demand public access for more than 24 hours after posting, etc.), (3) may appear only in an editorial context (i.e., no sponsorship, merchandising or advertising integrated with or around the content, including digital advertising, etc.), and (4) must be accompanied by links back to NFL.com and to the applicable Member Club's web site.

#### INJURY INFORMATION

All injury information will be issued by Head Coach Matt LaFleur. Please do not address injury questions to another coach or staff member.

#### **CELL PHONES**

The team does not tolerate cell-phone distractions at practice. Please set all phones to off or vibrate. Phone conversations are strongly discouraged, but if necessary, should be conducted well away from the field.

#### **POOL REPORTER**

As assigned by the Professional Football Writers of America (PFWA), the Green Bay pool reporter for the 2022 season is Rob Demovsky of ESPN.com. Pete Dougherty of the Green Bay Press-Gazette is the alternate.

#### MISCELLANEOUS

- All items brought to practice (cameras, bags, tripods, equipment, etc.) should be stored against the wall, away from the field, for safety reasons.
- Food is not allowed during practice.
- Any equipment not stored should be held at all times; when avoiding oncoming action, it is important that anything in your possession moves as you move.
- No players or coaches may be actively engaged in conversation or interviewed while practice is in progress.

#### CREDENTIALS

All credential requests may be requested through Sarah Quick, assistant director of communications, via email: quick@packers.com. Credentials will not be mailed, unless the requesting outlet provides a Federal Express or UPS number, and if scheduled in advance, should be picked up in person at the Packers' corporate offices, located in the Lambeau Field Atrium. Credentials not obtained prior to gameday will be left at Media Will Call on the south side of the stadium near the Invisalign Gate. Media Will Call opens three hours prior to kickoff.

#### PHOTO CREDENTIALS

Photo credentials will not be issued to freelance photographers unless on a specific assignment from an accredited organization. Credentials are not provided to "grips" due to space limitations.

#### **GAME-CREDENTIAL DEADLINES**

- Following are credential application deadlines for the Packers' regular-season games. All written requests should be directed to Sarah Quick via email at quicks@ packers.com.
- at Miami Dolphins Monday, Dec. 19 by 10 a.m.
- vs. Minnesota Vikings Wednesday, Dec. 28 by 5 p.m.
- vs. Detroit Lions Tuesday, Jan. 3 by 5 p.m.

#### JONES NOMINATED FOR TWO AWARDS

RB Aaron Jones was named as one of eight finalists for the 2022 Art Rooney Sportsmanship Award. The award is presented each year to an NFL player who best demonstrates the qualities of on-field sportsmanship, including fair play, respect for the game and opponents, and integrity in competition.

- This marks Jones' first year as a finalist but second year as the Packers' nominee.
- A panel of former players from the NFL Legends Community (Warrick Dunn, Larry Fitzgerald, Curtis Martin and Leonard Wheeler) selected the eight finalists from the 32 NFL club nominees.
- For the second consecutive year, Jones was the team's nominee for the NFL's Walter Payton Man of the Year Award. Considered one of the league's most prestigious honors, the award recognizes an NFL player for outstanding community service activities off the field, as well as excellence on the field.
- All 32 team winners will be highlighted as nominees and recognized for their important work during the weekend leading up to Super Bowl LVII. The 2022 Walter Payton NFL Man of the Year will be announced during NFL Honors, a prime-time awards special to air the Thursday before Super Bowl LVII, on NBC. All 32 nominees will receive up to a \$40,000 donation in their name to their charity of choice. The winner of the Walter Payton NFL Man of the Year award will receive a \$250,000 donation to the charity of his choice.
- Jones has been a constant presence in the community dating back to his time in high school and college, and especially since coming to Green Bay in 2017. Having grown up with two parents in the U.S. Army and with other loved ones who have served, causes affiliated with the military are particularly important to Jones. During his time in Green Bay, he's been a big part of the Packers' Salute to Service efforts, from sending videos to veterans to speaking to youth at military academies and taking part in events like the team's Huddle for Heroes aimed at honoring veterans. He's visited servicemembers in the hospital and visited military bases.
- Jones also has been involved with numerous programs and charities that benefit kids including events at the Boys & Girls Club, both in Green Bay and in Milwaukee, and he hosts football camps during the offseason in El Paso and Wisconsin. Jones also visits children in the hospital or those who are facing health issues, whether in person or over video chat, and has highlighted them and their courage through the My Cause My Cleats campaign.
- He has taken his community involvement to the next level in recent years by building upon the work of his foundation, the A&A All the Way Foundation, with his twin brother, Alvin. The A&A All the Way Foundation is dedicated to making an impact in the lives of children through charitable giving and action and executes events that inspire, educate and promote unity and diversity across multiple communities.

#### ALEXANDER NAMED TO PRO BOWL

- Packers CB Jaire Alexander has been named to the Pro Bowl Games.
- Alexander earned his second Pro Bowl honor (2020) in his fifth NFL season, becoming the 13th defensive back in franchise history to be named to multiple Pro Bowls.
- According to Stathead.com, he is the sixth Packer defensive back to earn multiple Pro Bowl honors in the first five years of his career and the first since S Nick Collins (2008-09).

### **ROSTER/ALPHABETICAL**

NO.	NAME	POS	HT	WT	DOB	EXP	COLLEGE	HOMETOWN	HOW ACQ
NU. 23	Alexander, Jaire	CB	5-10		2/9/1997	5	Louisville	Charlotte, N.C.	D1-18
31	Amos, Adrian	S	6-0	214	4/29/1993	8	Penn State	Baltimore, Md.	UFA (Chi.)-19
59	Bakhtiari, David	Т	6-4	310	9/30/1991	10	Colorado	San Mateo, Calif.	D4a-13
35	Ballentine, Corey	CB	5-11		4/13/1996	4	Washburn	Topeka, Kan.	FA-22
51	Barnes, Krys	LB	6-2	229	4/2/1998	3	UCLA	Bakersfield, Calif.	FA-20
59	Campbell, De'Vondre	LB	6-3	232	7/1/1993	7	Minnesota	Fort Myers, Fla.	FA-21
24	Carpenter, Tariq	S	6-3		12/28/1998	R	Georgia Tech	Ludowici, Ga.	D7a-22
97	Clark, Kenny	DL	6-3	314	10/4/1995	7	UCLA	Rialto, Calif.	D1-16
18 56	Cobb, Randall	WR LS	5-10 6-2	192 248	8/22/1990 10/9/1998	12 R	Kentucky	Alcoa, Tenn. Johns Creek. Ga.	T-21 (Hou.) FA-22
2	Coco, Jack Crosby, Mason	K	6-2 6-1	240	9/3/1998	н 16	Georgia Tech Colorado	Georgetown, Texas	D6c-07
2 84	Davis, Tyler	TE	6-4	252	4/2/1997	3	Georgia Tech	Bellmore, N.Y.	FA-21 (PS-Ind.)
81	Deguara, Josiah	TE	6-2	238	2/14/1997	3	Cincinnati	Folsom, Calif.	D3-20
28	Dillon, AJ	RB	6-0	247	5/2/1998	3	Boston College	Groton, Mass.	D2-20
87	Doubs, Romeo	WR	6-2	204	4/13/2000	Ř	Nevada	Los Angeles, Calif.	D4a-22
29	Douglas, Rasul	CB	6-2	209	8/29/1994	6	West Virginia	East Orange, N.J.	FA-21 (PS-Ari.)
55	Enagbare, Kingsley	LB	6-4	258	1/18/2000	R	South Carolina	Atlanta, Ga.	D5-22
99	Ford, Jonathan	DL	6-5	338	9/29/1998	R	Miami (Fla.)	Fort Lauderdale, Fla.	D7b-22
20	Ford, Rudy	S	6-0	210	11/1/1994	6	Auburn	New Hope, Ala.	FA-22
38	Gaines, Innis	S	6-1	202	8/29/1998	1	TCU	Beaumont, Texas	FA-21
53	Garvin, Jonathan	LB	6-4	257	7/28/1999	3	Miami (Fla.)	Lake Worth, Fla.	D7b-20
47	Hollins, Justin	LB	6-5	248	1/15/1996	4	Oregon	Arlington, Texas	W-22 (LAR)
22	Jean-Charles, Shemar	CB	5-10		6/20/1998	2	Appalachian State	Miramar, Fla.	D5b-21
74	Jenkins, Elgton	G/T	6-5	311	12/26/1995	4	Mississippi State	Clarksdale, Miss.	D2-19
33	Jones, Aaron	RB	5-9	208	12/2/1994	6	Texas-El Paso	El Paso, Texas	D5b-17
72	Jones, Caleb	T	6-9	370	2/10/1999	R	Indiana	Indianapolis, Ind.	FA-22
13	Lazard, Allen	WR	6-5	227	12/11/1995	4	Iowa State	Urbandale, Iowa	FA-18 (PS-Jax.)
6	Leavitt, Dallin	S	5-10 6-6	195 267	8/8/1994 5/19/1984	4 17	Utah State UCLA	Portland, Ore.	FA-22 FA-18
89 10	Lewis, Marcedes	TE QB	6-0 6-4	267	5/19/1984	3	UCLA Utah State	Long Beach, Calif. Bakersfield, Calif.	D1-20
94	Love, Jordan	DL	6-6	219	6/9/1996	3 7	Northwestern	Rockford, III.	D1-20 D4b-16
94 58	Lowry, Dean McDuffie, Isaiah	IB	6-0 6-1	290	7/21/1994	2	Boston College	Buffalo, N.Y.	D40-16 D6b-21
71	Myers, Josh	C/G	6-5	310	7/16/1998	2	Ohio State	Miamisburg, Ohio	D00-21 D2-21
70	Newman, Royce	G/T	6-5	310	8/17/1997	2	Mississippi	Nashville, III.	D2-21 D4-21
73	Nijman, Yosh	T	6-7	314	1/2/1996	3	Virginia Tech	Maplewood, N.J.	FA-19
25	Nixon, Keisean	ĊB	5-10		6/22/1997	4	South Carolina	Compton, Calif.	FA-22
16	O'Donnell, Pat	P	6-4	220	2/22/1991	9	Miami (Fla.)	Lake Worth, Fla.	UFA (Chi.)-22
90	Reed, Jarran	DI	6-3	307	12/16/1992	7	Alabama	Goldsboro, N.C.	UFA (KC)-22
12	Rodgers, Aaron	QB	6-2	225	12/2/1983	18	California	Chico, Calif.	D1-05
76	Runyan, Jon	G	6-4	307	8/8/1997	3	Michigan	Philadelphia, Pa.	D6a-20
26	Savage, Darnell	S	5-11	198	7/30/1997	4	Maryland	Bear, Del.	D1b-19
93	Slaton, T.J.	DL	6-4	330	10/3/1997	2	Florida	Plantation, Fla.	D5a-21
91	Smith, Preston	LB	6-5	265	11/17/1992	8	Mississippi State	Stone Mountain, Ga.	UFA (Was.)-19
27	Taylor, Patrick	RB	6-2	217	4/29/1998	2	Memphis	Humble, Texas	FA-20
78	Tenuta, Luke	T	6-8	314	9/1/1999	R	Virginia Tech	Crozet, Va.	W-22 (Ind.)
50	Tom, Zach	OL	6-4	304	3/26/1999	R	Wake Forest	Baton Rouge, La.	D4b-22
85	Tonyan, Robert	TE	6-5	240	4/30/1994	5	Indiana State	McHenry, III.	FA-17
83 7	Toure, Samori	WR	6-1	191	3/24/1998	R	Nebraska	Portland, Ore.	D7d-22
7 63	Walker, Quay Walker, Rasheed	LB	6-4 6-6	241 324	5/8/2000 2/13/2000	R R	Georgia Penn State	Cordele, Ga. Waldorf, Md.	D1a-22 D7c-22
9 9	Watson, Christian	WR		208	5/12/1999	R	North Dakota State	Tampa, Fla.	D2-22
9 45	Wilson, Fric	LB	6-1	200	9/26/1999	6	Cincinnati	Redford, Mich.	FA-22 (PS-NO)
45 95	Wyatt, Devonte	DL	6-3	304	3/31/1998	R	Georgia	Decatur, Ga.	D1b-22
50	wyatt, Devolte	DL	0-3	304	3/31/1990	n	Georgia	Decatur, da.	D10=22
	D (4)						•		
	Reserve (4)	I B	6-5	229	0/00/4 007	2	Likely Okerka	Fulses Trues	FA 00
40 52	Galeai, Tipa Gary, Rashan	LB	6-5 6-5	229	2/26/1997 12/3/1997	2	Utah State Michigan	Euless, Texas Paramus, N.J.	FA-20 D1a-19
52 67	Gary, Rasnan Hanson, Jake	C/G	6-5 6-4	277	4/29/1997	4		Paramus, N.J. Eureka. Calif.	D1a-19 D6b-20
67 21	Hanson, Jake Stokes, Eric	C/G CB	6-4 6-0	296 194	4/29/1997 3/1/1999	2	Oregon Georgia	Eureka, Gairt. Covington, Ga.	D60-20 D1-21
- 1	010/00, 110	00	0-0	1.04	0/1/1000	2	σουιμα	oovington, da.	01-21
Draatia	e Squad (15)								
34	Abernathy, Micah	S	6-0	195	2/10/1997	1	Tennessee	Norcross, Ga.	FA-22
54 17	Abernatily, Mican Ahmed, Ramiz	K		182	7/27/1997	1	Nevada	Las Vegas, Nev.	FA-22 FA-22
B2	Cotton, Jeff	WR	6-2	206	4/17/1995	1	Idaho	Las vegas, nev. Tucson, Ariz.	FA-22 FA-22
52 79	Delance, Jean	T	6-4	303	1/14/1998	R	Florida	Mesquite, Texas	FA-22
19	Etling, Danny	QB	6-3	220	7/22/1994	1	Louisiana State	Terre Haute, Ind.	FA-22
86	Fulgham, Travis	WR	6-2	211	9/13/1995	3	Old Dominion	Ashburn, Va.	W-22 (Den.)
39	Goodson, Tyler	RB	5-9	197	11/10/2000	R	lowa	Suwanee, Ga.	FA-22
46	Guggemos, Nick	TE	6-5	247	12/17/1995	R	St. Thomas	St. Louis Park, Minn.	FA-22
54	Hamilton, La'Darius	LB	6-2	261	1/18/1998	2	North Texas	Corrigan, Texas	FA-21 (PS-TB)
65	Menet, Michal	C	6-4	301	8/8/1997	1	Penn State	Reading, Pa.	FA-22
98	Slayton, Chris	DL	6-4	307	8/6/1996	1	Syracuse	Crete, III.	W-21 (SF)
48	Thomas, DQ	LB	6-2	216	12/4/1998	Ř	Middle Tennessee	Oxford, Miss.	FA-22
43	Thomas, Kiondre	CB	6-0	185	2/7/1998	1	Kansas State	Fort Smith, Ark.	FA-22
57	Ward, Tim	LB	6-6	255	8/11/1997	3	Old Dominion	High Point, N.C.	FA-22
88	Winfree, Juwann	WR	6-1	210	9/4/1996	3	Colorado	Englewood, N.J.	FA-20
	e/League Susp. (1)								
75	Rhyan, Sean	T/G	6-5	321	9/15/2000	R	UCLA	San Juan Capistrano, Calif.	D3-22

### **ROSTER/NUMERICAL**

10	NAME	-	1.00	11-2	DCD	EVE	0011505	HONETOWN	
<mark>NO.</mark> 2	NAME Mason Crosby	POS K	HT 6-1	WT 207	DOB 9/3/1984	<b>EXP</b> 16	COLLEGE Colorado	HOMETOWN Georgetown, Texas	HOW ACQ D6c-07
6	Dallin Leavitt	S	5-10	195	8/8/1994	4	Utah State	Portland, Ore.	FA-22
7	Quay Walker	LB	6-4		5/8/2000	R	Georgia	Cordele, Ga.	D1a-22
9 10	Christian Watson Jordan Love	WR 0B	6-4 6-4	208 219	5/12/1999 11/2/1998	R 3	North Dakota State Utah State	Tampa, Fla. Bakersfield, Calif.	D2-22 D1-20
10	Aaron Rodgers	QB	6-4 6-2	219	12/2/1998	3 18	California	Chico, Calif.	D1-20 D1-05
13	Allen Lazard	WR	6-5	227	12/11/1995	4	Iowa State	Urbandale, Iowa	FA-18 (PS-Jax.)
16	Pat O'Donnell	P	6-4		2/22/1991	9	Miami (Fla.)	Lake Worth, Fla.	UFA (Chi.)-22
18 20	Randall Cobb Rudy Ford	WR S	5-10	210	8/22/1990 11/1/1994	12 6	Kentucky Auburn	Alcoa, Tenn. New Hope, Ala.	T-21 (Hou.) FA-22
22	Shemar Jean-Charles	CB		184	6/20/1998	2	Appalachian State	Miramar, Fla.	D5b-21
23	Jaire Alexander	CB	5-10	196	2/9/1997	5	Louisville	Charlotte, N.C.	D1-18
24	Tariq Carpenter	S	6-3 5-10	230	12/28/1998	R	Georgia Tech	Ludowici, Ga.	D7a-22
25 26	Keisean Nixon Darnell Savage	S	5-10		6/22/1997 7/30/1997	4 4	South Carolina Maryland	Compton, Calif. Bear, Del.	FA-22 D1b-19
27	Patrick Taylor	RB		217	4/29/1998	2	Memphis	Humble, Texas	FA-20
28	AJ Dillon	RB	6-0		5/2/1998	3	Boston College	Groton, Mass.	D2-20
29 31	Rasul Douglas Adrian Amos	CB S	6-2 6-0	209 214	8/29/1994 4/29/1993	6 8	West Virginia Penn State	East Orange, N.J. Baltimore, Md.	FA-21 (PS-Ari.) UFA (Chi.)-19
33	Aaron Jones	RB	6-0 5-9		4/29/1993	6 6	Texas-El Paso	El Paso, Texas	D5b-17
35	Corey Ballentine	CB	5-11	196	4/13/1996	4	Washburn	Topeka, Kan.	FA-22
38	Innis Gaines	S	6-1	202	8/29/1998	1	TCU	Beaumont, Texas	FA-21
45 47	Eric Wilson Justin Hollins	LB LB	6-1 6-5	230 248	9/26/1994 1/15/1996	6 4	Cincinnati Oregon	Redford, Mich. Arlington, Texas	FA-22 (PS-NO) W-22 (LAR)
50	Zach Tom	OL	6-4	304	3/26/1999	Ř	Wake Forest	Baton Rouge, La.	D4b-22
51	Krys Barnes	LB	6-2	229	4/2/1998	3	UCLA	Bakersfield, Calif.	FA-20
53	Jonathan Garvin	LB	6-4	257	7/28/1999	3	Miami (Fla.)	Lake Worth, Fla.	D7b-20
55 56	Kingsley Enagbare Jack Coco	LB	6-4 6-2	258 248	1/18/2000 10/9/1998	R R	South Carolina Georgia Tech	Atlanta, Ga. Johns Creek, Ga.	D5-22 FA-22
58	Isaiah McDuffie	LS	6-1	240	7/21/1998	2	Boston College	Buffalo, N.Y.	D6b-21
59	De'Vondre Campbell	LB	6-3	232	7/1/1993	7	Minnesota	Fort Myers, Fla.	FA-21
63	Rasheed Walker	Ţ	6-6		2/13/2000	R	Penn State	Waldorf, Md.	D7c-22
69 70	David Bakhtiari Royce Newman	T G/T	6-4 6-5	310 310	9/30/1991 8/17/1997	10 2	Colorado Mississippi	San Mateo, Calif. Nashville, III.	D4a-13 D4-21
71	Josh Myers	C/G	6-5	310	7/16/1998	2	Ohio State	Miamisburg, Ohio	D2-21
72	Caleb Jones	Т	6-9		2/10/1999	R	Indiana	Indianapolis, Ind.	FA-22
73 74	Yosh Nijman	T	6-7	314	1/2/1996	3	Virginia Tech	Maplewood, N.J.	FA-19
74 76	Elgton Jenkins Jon Runyan	G/T G	6-5 6-4	311 307	12/26/1995 8/8/1997	4 3	Mississippi State Michigan	Clarksdale, Miss. Philadelphia, Pa.	D2-19 D6a-20
78	Luke Tenuta	Ť	6-8	314	9/1/1999	Ř	Virginia Tech	Crozet, Va.	W-22 (Ind.)
81	Josiah Deguara	TE	6-2		2/14/1997	3	Cincinnati	Folsom, Calif.	D3-20
83 84	Samori Toure Tyler Davis	WR TE	6-1 6-4	191 252	3/24/1998 4/2/1997	R 3	Nebraska Georgia Tech	Portland, Ore.	D7d-22 FA-21 (PS-Ind.)
04 85	Robert Tonyan	TE	6-4 6-5		4/2/1997 4/30/1994	3 5	Indiana State	Bellmore, N.Y. McHenry, III.	FA-21 (PS-IIIU.) FA-17
87	Romeo Doubs	WR	6-2	204	4/13/2000	R	Nevada	Los Angeles, Calif.	D4a-22
89	Marcedes Lewis	TE	6-6	267	5/19/1984	17	UCLA	Long Beach, Calif.	FA-18
90 91	Jarran Reed Preston Smith	DL LB	6-3 6-5	307 265	12/16/1992 11/17/1992	7 8	Alabama Mississippi State	Goldsboro, N.C. Stone Mountain, Ga.	UFA (KC)-22 UFA (Was.)-19
93	T.J. Slaton	DL	6-4	330	10/3/1997	2	Florida	Plantation, Fla.	D5a-21
94	Dean Lowry	DL	6-6	296	6/9/1994	7	Northwestern	Rockford, III.	D4b-16
95	Devonte Wyatt	DL	6-3		3/31/1998	R	Georgia	Decatur, Ga.	D1b-22
97 99	Kenny Clark Jonathan Ford	DL DI	6-3 6-5	314 338	10/4/1995 9/29/1998	7 R	UCLA Miami (Fla.)	Rialto, Calif. Fort Lauderdale, Fla.	D1-16 D7b-22
55	bonathan rord	DL	00	000	5/25/1550		witarii (i ia.)	Torr Eaddordaid, Ha.	010 22
Injured	Reserve (4)								
21	Eric Stokes	CB			3/1/1999	2	Georgia	Covington, Ga.	D1-21
40 52	Tipa Galeai Rashan Garv	LB LB	6-5 6-5		2/26/1997 12/3/1997	2 4	Utah State	Euless, Texas	FA-20 D1a-19
52 67	Jake Hanson	C/G	6-5 6-4		4/29/1997	4	Michigan Oregon	Paramus, N.J. Eureka, Calif.	D1a-19 D6b-20
0.	outo Hanoon	0/0	• •	200	1/20/1001	-	orogon	Larona, oum.	500 20
Practice	e Squad (15)								
17	Ramiz Ahmed	K		182	7/27/1995	1	Nevada	Las Vegas, Nev.	FA-22
19 34	Danny Etling Micah Abernathy	QB S	6-3 6-0		7/22/1994 2/10/1997	1	Louisiana State Tennessee	Terre Haute, Ind. Norcross. Ga.	FA-21 FA-22
39	Tyler Goodson	RB	5-9		11/10/2000	Ŕ	lowa	Suwanee, Ga.	FA-22 FA-22
43	Kiondre Thomas	CB	6-0	185	2/7/1998	1	Kansas State	Fort Smith, Ark.	FA-22
46	Nick Guggemos	TE	6-5	247	12/17/1995	R	St. Thomas	St. Louis Park, Minn.	FA-22
48 54	DQ Thomas La'Darius Hamilton	LB LB	6-2 6-2		12/4/1998 1/18/1998	R 2	Middle Tennessee North Texas	Oxford, Miss. Corrigan, Texas	FA-22 FA-21 (PS-TB)
57	Tim Ward	LB	6-6	255	8/11/1997	3	Old Dominion	High Point, N.C.	FA-21 (F3-1B) FA-22
65	Michal Menet	С	6-4	301	8/8/1997	1	Penn State	Reading, Pa.	FA-22
79 82	Jean Delance Jeff Cotton	T WR	6-4	303	1/14/1998	R	Florida Idaho	Mesquite, Texas	FA-22
82 86	Jeff Cotton Travis Fulgham	WR	6-2 6-2	206 211	4/17/1997 9/13/1995	1 3	Idaho Old Dominion	Tucson, Ariz. Ashburn, Va.	FA-22 W-22 (Den.)
88	Juwann Winfree	WR	6-1	210	9/4/1996	3	Colorado	Englewood, N.J.	FA-20
98	Chris Slayton	DL	6-4	307	8/6/1996	1	Syracuse	Crete, III.	W-21 (SF)
Reserve	/League Susp. (1) Sean Rhvan	T/O	G F	204	9/15/2000	в	UCLA	San Juan Capistrano, Calif.	D3-22
10	Seall Fillyall	1/6	0-0	321	3/13/2000	n	UULA	oan Juan Gapistrano, Galif.	D3-22

			PO	ST	FR	PO	SITIONA		
NO.	NAME	POS.					COLLEGE		HOW ACQ.
		100.			AUL	LAI .	oollu		non nog.
							CKS (2)		
10 12	Jordan Love Aaron Rodgers	QB QB	6-4 6-2	219 225	24 39	3 18	Utah State California	Bakersfield, Calif. Chico, Calif.	D1-20 D1-05
12	Aaron hougers	QD	02					GIIICO, Galii.	D1-03
27	Patrick Taylor	RB	6-2	217	24	2	Memphis	Humble, Texas	FA-20
28	AJ Dillon	RB	6-0	247	24	3	Boston College	Groton, Mass.	D2-20
33	Aaron Jones	RB	5-9	208	28	6	Texas-El Paso	El Paso, Texas	D5b-17
		MD					VERS (5)		
9 13	Christian Watson Allen Lazard	WR WR	6-4 6-5	208 227	23 27	R 4	North Dakota State Iowa State	Tampa, Fla. Urbandale, Iowa	D2-22 FA-18 (PS-Jax.)
18	Randall Cobb	WR	5-10	192	32	12	Kentucky	Alcoa, Tenn.	T-21 (Hou.)
83	Samori Toure	WR	6-1	191	24	R	Nebraska	Portland, Ore.	D7d-22
87	Romeo Doubs	WR	6-2	204	22	R	Nevada	Los Angeles, Calif.	D4a-22
					TIG		DS (4)		
81 84	Josiah Deguara	TE TE	6-2 6-4	238 252	25 25	3 3	Cincinnati	Folsom, Calif.	D3-20
84 85	Tyler Davis Robert Tonyan	TE	6-5	232	23	5	Georgia Tech Indiana State	Bellmore, N.Y. McHenry, III.	FA-21 (PS-Ind.) FA-17
89	Marcedes Lewis	TE	6-6	267	38	17	UCLA	Long Beach, Calif.	FA-18
				0	<b>FFEN</b>	SIVE L	.INE (10)	-	
50	Zach Tom	OL	6-4	304	23	R	Wake Forest	Baton Rouge, La.	D4b-22
63	Rasheed Walker	T	6-6	324	22	R	Penn State	Waldorf, Md.	D7c-22
69 70	David Bakhtiari Royce Newman	T G/T	6-4 6-5	310 310	31 25	10 2	Colorado Mississippi	San Mateo, Calif. Nashville, III.	D4a-13 D4-21
71	Josh Myers	C/G	6-5	310	24	2	Ohio State	Miamisburg, Ohio	D4-21 D2-21
72	Caleb Jones	Т	6-9	370	23	R	Indiana	Indianapolis, Ind.	FA-22
73	Yosh Nijman	T	6-7	314	26	3	Virginia Tech	Maplewood, N.J.	FA-19
74 76	Elgton Jenkins	G/T G	6-5 6-4	311 307	26 25	4 3	Mississippi State	Clarksdale, Miss.	D2-19
76 78	Jon Runyan Luke Tenuta	G T	6-4 6-8	307 314	25 23	з R	Michigan Virginia Tech	Philadelphia, Pa. Crozet. Va.	D6a-20 W-22 (Ind.)
10	Lako Fondia		00	011			RS (9)	010201, Vu.	W EE (mu.)
7	Quay Walker	LB	6-4	241	22	R	Georgia	Cordele, Ga.	D1a-22
45	Eric Wilson	LB	6-1	230	28	6	Cincinnati	Redford, Mich.	FA-22 (PS-NO)
	Justin Hollins	LB	6-5	248 229	26	4	Oregon	Arlington, Texas	W-22 (LAR)
47						~			
51	Krys Barnes	LB	6-2 6-4		24 23	3	UCLA Miami (Ela.)	Bakersfield, Calif.	FA-20
51 53	Jonathan Garvin		6-2 6-4 6-4	229 257 258	24 23 22	3 3 R	Miami (Fla.)	Lake Worth, Fla.	D7b-20
51		LB LB LB LB	6-4 6-4 6-1	257 258 227	23 22 23	3 R 2			
51 53 55 58 59	Jonathan Garvin Kingsley Enagbare Isaiah McDuffie De'Vondre Campbell	LB LB LB LB LB	6-4 6-4 6-1 6-3	257 258 227 232	23 22 23 29	3 R 2 7	Miami (Fla.) South Carolina Boston College Minnesota	Lake Worth, Fla. Atlanta, Ga. Buffalo, N.Y. Fort Myers, Fla.	D7b-20 D5-22 D6b-21 FA-21
51 53 55 58	Jonathan Garvin Kingsley Enagbare Isaiah McDuffie	LB LB LB LB	6-4 6-4 6-1	257 258 227 232 265	23 22 23 29 30	3 R 2 7 8	Miami (Fla.) South Carolina Boston College Minnesota Mississippi State	Lake Worth, Fla. Atlanta, Ga. Buffalo, N.Y.	D7b-20 D5-22 D6b-21
51 53 55 58 59 91	Jonathan Garvin Kingsley Enagbare Isaiah McDuffie De'Vondre Campbell Preston Smith	LB LB LB LB LB LB	6-4 6-1 6-3 6-5	257 258 227 232 265	23 22 23 29 30 EFENS	3 R 2 7 8 IVE B/	Miami (Fla.) South Carolina Boston College Minnesota Mississippi State ACKS (11)	Lake Worth, Fla. Atlanta, Ga. Buffalo, N.Y. Fort Myers, Fla. Stone Mountain, Ga.	D7b-20 D5-22 D6b-21 FA-21 UFA (Was.)-19
51 53 55 58 59 91 6	Jonathan Garvin Kingsley Enagbare Isaiah McDuffie De'Vondre Campbell Preston Smith Dallin Leavitt	LB LB LB LB LB S	6-4 6-4 6-1 6-3 6-5 5-10	257 258 227 232 265 DI 195	23 22 23 29 30 EFENS 28	3 R 2 7 8 <b>IVE B</b> / 4	Miami (Fla.) South Carolina Boston College Minnesota Mississippi State ACKS (11) Utah State	Lake Worth, Fla. Atlanta, Ga. Buffalo, N.Y. Fort Myers, Fla. Stone Mountain, Ga.	D7b-20 D5-22 D6b-21 FA-21 UFA (Was.)-19 FA-22
51 53 55 58 59 91	Jonathan Garvin Kingsley Enagbare Isaiah McDuffie De'Vondre Campbell Preston Smith	LB LB LB LB LB S S CB	6-4 6-1 6-3 6-5 5-10 6-0 5-10	257 258 227 232 265	23 22 23 29 30 <b>EFENS</b> 28 28 28 28 24	3 R 2 7 8 <b>IVE B</b> 4 6 2	Miami (Fla.) South Carolina Boston College Minnesota Mississippi State ACKS (11)	Lake Worth, Fla. Atlanta, Ga. Buffalo, N.Y. Fort Myers, Fla. Stone Mountain, Ga.	D7b-20 D5-22 D6b-21 FA-21 UFA (Was.)-19
51 53 55 58 59 91 6 20 22 23	Jonathan Garvin Kingsley Enagbare Isaiah McDuffie De Vondre Campbell Preston Smith Dallin Leavitt Rudy Ford Shemar Jean-Charles Jaire Alexander	LB LB LB LB LB S S CB CB	6-4 6-1 6-3 6-5 5-10 5-10 5-10 5-10	257 258 227 232 265 195 210 184 196	23 22 23 29 30 <b>EFENS</b> 28 28 28 24 25	3 R 2 7 8 <b>IVE B/</b> 4 6 2 5	Miami (Fla.) South Carolina Boston College Minnesota Mississippi State ACKS (11) Utah State Auburn Appalachian State Louisville	Lake Worth, Fla. Atlanta, Ga. Buffalo, N.Y. Fort Myers, Fla. Stone Mountain, Ga. Portland, Ore. New Hope, Ala. Miramar, Fla. Charlotte, N.C.	D7b-20 D5-22 D6b-21 UFA (Was.)-19 FA-22 FA-22 D5b-21 D1-18
51 53 55 58 59 91 6 20 22 23 24	Jonathan Garvin Kingsley Enagbare Isaiah McDuffie De'Vondre Campbell Preston Smith Dallin Leavitt Rudy Ford Shemar Jean-Charles Jaire Alexander Tariq Carpenter	LB LB LB LB LB S S CB CB S	6-4 6-4 6-1 6-3 6-5 5-10 5-10 5-10 5-10 6-3	257 258 227 232 265 <b>DI</b> 195 210 184 196 230	23 22 23 29 30 <b>EFENS</b> 28 28 28 24 25 23	3 R 2 7 8 <b>IVE B</b> / 4 6 2 5 R	Miami (Fla.) South Carolina Boston College Minnesota Mississippi State ACKS (11) Utah State Auburn Appalachian State Louisville Georgia Tech	Lake Worth, Fla. Atlanta, Ga. Buffalo, N.Y. Fort Myers, Fla. Stone Mountain, Ga. Portland, Ore. New Hope, Ala. Miramar, Fla. Charlotte, N.C. Ludowici, Ga.	D7b-20 D5-22 D6b-21 FA-21 UFA (Was.)-19 FA-22 FA-22 FA-22 D5b-21 D1-18 D7a-22
51 53 55 58 59 91 6 20 22 23 24 25	Jonathan Garvin Kingsley Enagbare Isaiah McDuffie De Vondre Campbell Preston Smith Dallin Leavitt Rudy Ford Shemar Jean-Charles Jaire Alexander Tariq Carpenter Keisean Nixon	LB LB LB LB S S CB CB S CB	6-4 6-1 6-3 6-5 5-10 5-10 5-10 5-10 6-3 5-10	257 258 227 232 265 195 210 184 196 230 200	23 22 23 29 30 <b>EFENS</b> 28 28 24 25 23 25	3 R 2 7 8 <b>IVE B</b> 4 6 2 5 R 4	Miami (Fla.) South Carolina Boston College Minnesota Mississippi State <b>ACKS (11)</b> Utah State Auburn Appalachian State Louisville Georgia Tech South Carolina	Lake Worth, Fla. Atlanta, Ga. Buffalo, N.Y. Fort Myers, Fla. Stone Mountain, Ga. Portland, Ore. New Hope, Ala. Miramar, Fla. Charlotte, N.C. Ludowici, Ga. Compton, Calif.	D7b-20 D5-22 D6b-21 FA-21 UFA (Was.)-19 FA-22 FA-22 FA-22 D5b-21 D1-18 D7-22 FA-22 FA-22
51 53 55 58 59 91 6 20 22 23 24	Jonathan Garvin Kingsley Enagbare Isaiah McDuffie De'Vondre Campbell Preston Smith Dallin Leavitt Rudy Ford Shemar Jean-Charles Jaire Alexander Tariq Carpenter	LB LB LB LB LB S S CB CB S	6-4 6-4 6-1 6-3 6-5 5-10 5-10 5-10 5-10 6-3	257 258 227 232 265 <b>DI</b> 195 210 184 196 230	23 22 23 29 30 <b>EFENS</b> 28 28 28 24 25 23	3 R 2 7 8 <b>IVE B/</b> 4 6 2 5 R	Miami (Fla.) South Carolina Boston College Minnesota Mississippi State ACKS (11) Utah State Auburn Appalachian State Louisville Georgia Tech	Lake Worth, Fla. Atlanta, Ga. Buffalo, N.Y. Fort Myers, Fla. Stone Mountain, Ga. Portland, Ore. New Hope, Ala. Miramar, Fla. Charlotte, N.C. Ludowici, Ga.	D7b-20 D5-22 D6b-21 FA-21 UFA (Was.)-19 FA-22 FA-22 FA-22 D5b-21 D1-18 D7a-22
51 53 55 58 59 91 6 20 22 23 24 25 26 29 31	Jonathan Garvin Kingsley Enagbare Isaiah McDuffie De Vondre Campbell Preston Smith Dallin Leavitt Rudy Ford Shemar Jean-Charles Jaire Alexander Tariq Carpenter Keisean Nixon Darnell Savage Rasul Douglas Adrian Amos	LB LB LB LB CB CB CB CB CB CB CB CB CB CB CB CB CB	6-4 6-1 6-3 6-5 5-10 6-0 5-10 5-10 6-3 5-10 5-11 6-2 6-0	257 258 227 232 265 195 210 184 196 230 200 198 209 214	23 22 23 29 30 <b>EFENS</b> 28 28 24 25 23 25 25 25 28 29	3 R 2 7 8 <b>IVE B</b> 4 6 2 5 R 4 4 4 6 8	Miami (Fla.) South Carolina Boston College Minnesota Mississippi State <b>ACKS (11)</b> Utah State Auburn Appalachian State Louisville Georgia Tech South Carolina Maryland West Virginia Penn State	Lake Worth, Fla. Atlanta, Ga. Buffalo, N.Y. Fort Myers, Fla. Stone Mountain, Ga. Portland, Ore. New Hope, Ala. Miramar, Fla. Charlotte, N.C. Ludowici, Ga. Compton, Calif. Bear, Del. East Orange, N.J. Baltimore, Md.	D7b-20 D5-22 D6b-21 FA-21 UFA (Was.)-19 FA-22 FA-22 FA-22 FA-22 D5b-21 D1-18 D7a-22 FA-22 FA-22 D1b-19 FA-21 (PS-Ari.) UFA (Chi.)-19
51 53 55 58 59 91 6 20 22 23 24 25 26 29 31 35	Jonathan Garvin Kingsley Enagbare Isaiah McDuffie De Vondre Campbell Preston Smith Dallin Leavitt Rudy Ford Shemar Jean-Charles Jaire Alexander Tariq Carpenter Keisean Nixon Darnell Savage Rasul Douglas Adrian Amos Corey Ballentine	LB LB LB LB LB CB CB CB CB CB CB CB CB CB	6-4 6-1 6-3 6-5 5-10 6-0 5-10 5-10 5-10 6-3 5-10 5-11 6-2 6-0 5-11	257 258 227 232 265 195 210 184 196 230 200 198 209 214 196	23 22 23 29 30 <b>EFENS</b> 28 24 25 23 25 25 25 28 29 26	3 R 2 7 8 <b>IVE B</b> 4 6 2 5 R 4 4 4 6 8 4	Miami (Fla.) South Carolina Boston College Minnesota Mississippi State ACKS (11) Utah State Auburn Appalachian State Louisville Georgia Tech South Carolina Maryland West Virginia Penn State Washburn	Lake Worth, Fla. Atlanta, Ga. Buffalo, N.Y. Fort Myers, Fla. Stone Mountain, Ga. Portland, Ore. New Hope, Ala. Miramar, Fla. Charlotte, N.C. Ludowici, Ga. Compton, Calif. Bear, Del. East Orange, N.J. Baltimore, Md. Topeka, Kan.	D7b-20 D5-22 D6b-21 FA-21 UFA (Was.)-19 FA-22 FA-22 D5b-21 D1-18 D7-22 FA-22 FA-22 D1b-19 FA-21 (PS-Ari.) UFA (Chi.)-19
51 53 55 58 59 91 6 20 22 23 24 25 26 29 31	Jonathan Garvin Kingsley Enagbare Isaiah McDuffie De Vondre Campbell Preston Smith Dallin Leavitt Rudy Ford Shemar Jean-Charles Jaire Alexander Tariq Carpenter Keisean Nixon Darnell Savage Rasul Douglas Adrian Amos	LB LB LB LB CB CB CB CB CB CB CB CB CB CB CB CB CB	6-4 6-1 6-3 6-5 5-10 6-0 5-10 5-10 6-3 5-10 5-11 6-2 6-0	257 258 227 232 265 195 210 184 196 230 200 198 209 214 196 202	23 22 23 29 30 <b>EFENS</b> 28 24 25 23 25 25 25 28 29 26 24	3 R 2 7 8 <b>IVE B</b> 4 6 2 5 R 4 4 6 8 4 4 1	Miami (Fla.) South Carolina Boston College Minnesota Mississippi State ACKS (11) Utah State Auburn Appalachian State Louisville Georgia Tech South Carolina Maryland West Virginia Penn State Washburn TCU	Lake Worth, Fla. Atlanta, Ga. Buffalo, N.Y. Fort Myers, Fla. Stone Mountain, Ga. Portland, Ore. New Hope, Ala. Miramar, Fla. Charlotte, N.C. Ludowici, Ga. Compton, Calif. Bear, Del. East Orange, N.J. Baltimore, Md.	D7b-20 D5-22 D6b-21 FA-21 UFA (Was.)-19 FA-22 FA-22 FA-22 FA-22 D5b-21 D1-18 D7a-22 FA-22 FA-22 D1b-19 FA-21 (PS-Ari.) UFA (Chi.)-19
51 53 55 58 59 91 6 20 22 23 24 25 26 29 31 35 38	Jonathan Garvin Kingsley Enagbare Isaiah McDuffie De'Vondre Campbell Preston Smith Dallin Leavitt Rudy Ford Shemar Jean-Charles Jaire Alexander Tariq Carpenter Keisean Nixon Darnell Savage Rasul Douglas Adrian Amos Corey Ballentine Innis Gaines	LB LB LB LB LB CB CB CB CB CB CB CB CB CB	6-4 6-4 6-1 6-3 6-5 5-10 5-10 5-10 5-10 5-10 5-10 5-11 6-2 6-0 5-11 6-2 6-0 5-11 6-1	257 258 227 232 265 195 210 184 196 230 200 198 209 214 196 202	23 22 23 29 30 <b>EFENS</b> 28 28 24 25 23 25 25 25 28 29 26 24 <b>DEFEN</b>	3 R 2 7 8 4 6 2 5 R 4 4 4 6 8 4 1 8 <b>SIVE</b>	Miami (Fla.) South Carolina Boston College Minnesota Mississippi State <b>ACKS (11)</b> Utah State Auburn Appalachian State Louisville Georgia Tech South Carolina Maryland West Virginia Penn State Washburn TCU LINE (6)	Lake Worth, Fla. Atlanta, Ga. Buffalo, N.Y. Fort Myers, Fla. Stone Mountain, Ga. Portland, Ore. New Hope, Ala. Miramar, Fla. Charlotte, N.C. Ludowici, Ga. Compton, Calif. Bear, Del. East Orange, N.J. Baltimore, Md. Topeka, Kan. Beaumont, Texas	D7b-20 D5-22 D6b-21 FA-21 UFA (Was.)-19 FA-22 FA-22 FA-22 D5b-21 D1-18 D7a-22 FA-22 D1b-19 FA-21 (PS-Ari.) UFA (Chi.)-19 FA-22 FA-21
51 53 55 58 59 91 6 20 22 23 24 25 26 29 31 35	Jonathan Garvin Kingsley Enagbare Isaiah McDuffie De Vondre Campbell Preston Smith Dallin Leavitt Rudy Ford Shemar Jean-Charles Jaire Alexander Tariq Carpenter Keisean Nixon Darnell Savage Rasul Douglas Adrian Amos Corey Ballentine	LB LB LB LB CB CB CB CB CB CB CB CB CB CB CB CB CB	6-4 6-1 6-3 6-5 5-10 6-0 5-10 5-10 5-10 6-3 5-10 5-11 6-2 6-0 5-11	257 258 227 232 265 195 210 184 196 230 200 198 209 214 196 202	23 22 23 29 30 <b>EFENS</b> 28 28 24 25 23 25 25 25 28 29 26 24 <b>DEFEN</b>	3 R 2 7 8 <b>IVE B</b> 4 6 2 5 R 4 4 6 8 4 4 1	Miami (Fla.) South Carolina Boston College Minnesota Mississippi State ACKS (11) Utah State Auburn Appalachian State Louisville Georgia Tech South Carolina Maryland West Virginia Penn State Washburn TCU	Lake Worth, Fla. Atlanta, Ga. Buffalo, N.Y. Fort Myers, Fla. Stone Mountain, Ga. Portland, Ore. New Hope, Ala. Miramar, Fla. Charlotte, N.C. Ludowici, Ga. Compton, Calif. Bear, Del. East Orange, N.J. Baltimore, Md. Topeka, Kan.	D7b-20 D5-22 D6b-21 FA-21 UFA (Was.)-19 FA-22 FA-22 D5b-21 D1-18 D7-22 FA-22 FA-22 D1b-19 FA-21 (PS-Ari.) UFA (Chi.)-19
51 53 55 58 59 91 6 20 22 23 24 25 26 29 31 35 38 90 93 94	Jonathan Garvin Kingsley Enagbare Isaiah McDuffie De'Vondre Campbell Preston Smith Dallin Leavitt Rudy Ford Shemar Jean-Charles Jaire Alexander Tariq Carpenter Keisean Nixon Darnell Savage Rasul Douglas Adrian Amos Corey Ballentine Innis Gaines Jarran Reed T.J. Slaton Dean Lowry	LB LB LB LB CB CB CB CB CB CB CB CB CB CB CB CB CB	6-4 6-4 6-1 6-3 5-10 6-0 5-10 5-10 5-10 5-10 5-10 5-10 5-11 6-2 6-0 5-11 6-1 6-1 6-3 6-4 6-6	257 258 227 232 265 <b>D</b> 195 210 195 210 196 230 200 198 209 214 196 202 202 202 330 202	23 22 23 29 30 28 28 28 28 24 25 25 25 25 25 25 28 29 26 24 24 <b>DEFEN</b>	3 R 2 7 8 <b>IVE B</b> 4 6 2 5 5 R 4 4 6 8 4 4 6 8 4 1 1 5 <b>SIVE</b> 7 7 7 7	Miami (Fla.) South Carolina Boston College Minnesota Mississippi State <b>ACKS (11)</b> Utah State Auburn Appalachian State Louisville Georgia Tech South Carolina Maryland West Virginia Penn State Washburn TCU LINE (6) Alabama Florida Northwestern	Lake Worth, Fla. Atlanta, Ga. Buffalo, N.Y. Fort Myers, Fla. Stone Mountain, Ga. Portland, Ore. New Hope, Ala. Miramar, Fla. Charlotte, N.C. Ludowici, Ga. Compton, Calif. Bear, Del. East Orange, N.J. Batimore, Md. Topeka, Kan. Beaumont, Texas	D7b-20 D5-22 D6b-21 FA-21 UFA (Was.)-19 FA-22 FA-22 D5b-21 D1-18 D7a-22 FA-22 D1b-19 FA-21 (PS-dri.) UFA (Chi.)-19 FA-21 UFA (Chi.)-19 FA-21 UFA (KC)-22 D5a-21 D4b-16
51 53 55 58 59 91 6 20 22 23 24 25 26 29 31 35 38 90 93 94 95	Jonathan Garvin Kingsley Enagbare Isaiah McDuffie De Vondre Campbell Preston Smith Dallin Leavitt Rudy Ford Shemar Jean-Charles Jaire Alexander Tariq Carpenter Keisean Nixon Darmell Savage Rasul Douglas Adrian Amos Corey Ballentine Innis Gaines	LB LB LB LB LB CB CB CB CB CB CB CB CB CB CB CB CB CB	6-4 6-4 6-1 6-3 6-5 5-10 5-10 5-10 5-10 5-10 5-10 5-10 5-	257 258 227 232 265 195 210 195 210 195 210 196 230 200 198 209 214 196 202 209 214 307 307 330 296 304	23 22 23 29 30 <b>EFENS</b> 28 24 25 25 25 25 25 28 29 26 24 <b>DEFEN</b> 30 25 28 24	3 R 2 7 8 <b>IVE B</b> 4 6 2 5 5 R 4 4 6 8 4 4 6 8 4 1 1 <b>SIVE</b> 7 R	Miami (Fla.) South Carolina Boston College Minnesota Mississippi State <b>ACKS (11)</b> Utah State Auburn Appalachian State Louisville Georgia Tech South Carolina Maryland West Virginia Penn State Washburn TCU <b>LINE (6)</b> Alabama Florida Northwestern Georgia	Lake Worth, Fla. Atlanta, Ga. Buffalo, N.Y. Fort Myers, Fla. Stone Mountain, Ga. Portland, Ore. New Hope, Ala. Miramar, Fla. Charlotte, N.C. Ludowici, Ga. Compton, Calif. Bear, Del. East Orange, N.J. Baltimore, Md. Topeka, Kan. Beaumont, Texas Goldsboro, N.C. Plantation, Fla. Rockford, III. Decatur, Ga.	D7b-20 D5-22 D6b-21 FA-21 UFA (Was.)-19 FA-22 FA-22 FA-22 D5b-21 D1-18 D7a-22 FA-22 FA-22 D1b-19 FA-21 (PS-Ari.) UFA (Chi.)-19 FA-21 FA-21 UFA (Chi.)-19 FA-21 UFA (Chi.)-19 FA-21 UFA (Chi.)-19 FA-21 D5a-21 UFA (Chi.)-22 D5a-21 D4b-16 D1b-22
51 53 55 58 59 91 6 20 22 23 24 25 26 29 31 35 38 90 93 94 95 97	Jonathan Garvin Kingsley Enagbare Isaiah McDuffie De Vondre Campbell Preston Smith Dallin Leavitt Rudy Ford Shemar Jean-Charles Jaire Alexander Tariq Carpenter Keisean Nixon Darnell Savage Rasul Douglas Adrian Amos Corey Ballentine Innis Gaines	LB LB LB LB LB S S CB S CB S CB S CB S C	6-4 6-4 6-1 6-5 5-10 5-10 5-10 5-10 5-10 5-10 5-10 5-	257 258 227 232 265 DD 195 210 184 196 230 200 198 209 214 196 209 209 214 196 202 209 214 307 330 296 307 330 296 304 314	23 22 23 30 29 30 28 28 28 28 24 25 25 25 25 25 25 26 24 24 26 24 25 28 82 24 25 28 24 27	3 R 2 7 8 <b>IVE B</b> 4 6 2 5 R 4 4 6 8 4 4 6 8 4 1 1 <b>SIVE</b> 7 2 7 R 7 7	Miami (Fla.) South Carolina Boston College Minnesota Mississippi State <b>ACKS (11)</b> Utah State Auburn Appalachian State Louisville Georgia Tech South Carolina Maryland West Virginia Penn State Washburn TCU <b>LINE (6)</b> Alabama Florida Northwestern Georgia UCLA	Lake Worth, Fla. Atlanta, Ga. Buffalo, N.Y. Fort Myers, Fla. Stone Mountain, Ga. Portland, Ore. New Hope, Ala. Miramar, Fla. Charlotte, N.C. Ludowici, Ga. Compton, Calif. Bear, Del. East Orange, N.J. Baltimore, Md. Topeka, Kan. Beaumont, Texas Goldsboro, N.C. Plantation, Fla. Rockford, III. Decatur, Ga. Rialto, Calif.	D7b-20 D5-22 D6b-21 FA-21 UFA (Was.)-19 FA-22 FA-22 FA-22 D5b-21 D1-18 D7a-22 FA-21 D1-19 FA-21 (PS-Ari.) UFA (KC)-22 FA-21 UFA (KC)-22 D5a-21 D4D-16 D1b-22 D1-16
51 53 55 58 59 91 6 20 22 23 24 25 26 29 31 35 38 90 93 94 95	Jonathan Garvin Kingsley Enagbare Isaiah McDuffie De Vondre Campbell Preston Smith Dallin Leavitt Rudy Ford Shemar Jean-Charles Jaire Alexander Tariq Carpenter Keisean Nixon Darmell Savage Rasul Douglas Adrian Amos Corey Ballentine Innis Gaines	LB LB LB LB LB CB CB CB CB CB CB CB CB CB CB CB CB CB	6-4 6-4 6-1 6-3 6-5 5-10 5-10 5-10 5-10 5-10 5-10 5-10 5-	257 258 227 232 265 195 210 195 210 195 210 196 230 200 198 209 214 196 202 209 214 307 307 330 296 304	23 22 23 30 29 30 28 28 28 28 24 25 25 25 25 25 25 25 26 24 24 25 26 24 25 28 8 29 26 24 27 24	3 R 27 8 <b>IVE B</b> 4 6 2 5 R 4 4 6 8 4 4 6 8 4 1 1 8 7 2 7 7 7 7 7 7 8	Miami (Fla.) South Carolina Boston College Minnesota Mississippi State <b>ACKS (11)</b> Utah State Auburn Appalachian State Louisville Georgia Tech South Carolina Maryland West Virginia Penn State Washburn TCU <b>LINE (6)</b> Alabama Florida Northwestern Georgia UCLA Miami (Fla.)	Lake Worth, Fla. Atlanta, Ga. Buffalo, N.Y. Fort Myers, Fla. Stone Mountain, Ga. Portland, Ore. New Hope, Ala. Miramar, Fla. Charlotte, N.C. Ludowici, Ga. Compton, Calif. Bear, Del. East Orange, N.J. Baltimore, Md. Topeka, Kan. Beaumont, Texas Goldsboro, N.C. Plantation, Fla. Rockford, III. Decatur, Ga.	D7b-20 D5-22 D6b-21 FA-21 UFA (Was.)-19 FA-22 FA-22 FA-22 D5b-21 D1-18 D7a-22 FA-22 FA-22 D1b-19 FA-21 (PS-Ari.) UFA (Chi.)-19 FA-21 FA-21 UFA (Chi.)-19 FA-21 UFA (Chi.)-19 FA-21 UFA (Chi.)-19 FA-21 D5a-21 UFA (Chi.)-22 D5a-21 D4b-16 D1b-22
51 53 55 58 59 91 6 20 22 23 24 25 26 29 31 35 38 90 93 94 95 97	Jonathan Garvin Kingsley Enagbare Isaiah McDuffie De'Vondre Campbell Preston Smith Dallin Leavitt Rudy Ford Shemar Jean-Charles Jaire Alexander Tariq Carpenter Keisean Nixon Darnell Savage Rasul Douglas Adrian Amos Corey Ballentine Innis Gaines Jarran Reed T.J. Slaton Dean Lowry Devonte Wyatt Kenny Clark Jonathan Ford	LB LB LB LB LB S S CB S CB S CB S CB S C	6-4 6-4 6-1 6-5 5-10 5-10 5-10 5-10 5-10 5-10 5-10 5-	257 258 227 232 265 DD 195 210 184 196 230 200 198 209 214 196 209 209 214 196 202 209 214 307 330 296 307 330 296 304 314	23 22 23 30 29 30 28 28 28 28 24 25 25 25 25 25 25 25 26 24 24 25 26 24 25 28 8 29 26 24 27 24	3 R 27 8 <b>IVE B</b> 4 6 2 5 R 4 4 6 8 4 4 6 8 4 1 1 8 7 2 7 7 7 7 7 7 8	Miami (Fla.) South Carolina Boston College Minnesota Mississippi State <b>ACKS (11)</b> Utah State Auburn Appalachian State Louisville Georgia Tech South Carolina Maryland West Virginia Penn State Washburn TCU <b>LINE (6)</b> Alabama Florida Northwestern Georgia UCLA	Lake Worth, Fla. Atlanta, Ga. Buffalo, N.Y. Fort Myers, Fla. Stone Mountain, Ga. Portland, Ore. New Hope, Ala. Miramar, Fla. Charlotte, N.C. Ludowici, Ga. Compton, Calif. Bear, Del. East Orange, N.J. Baltimore, Md. Topeka, Kan. Beaumont, Texas Goldsboro, N.C. Plantation, Fla. Rockford, III. Decatur, Ga. Rialto, Calif.	D7b-20 D5-22 D6b-21 FA-21 UFA (Was.)-19 FA-22 FA-22 FA-22 D5b-21 D1-18 D7a-22 FA-21 D1-19 FA-21 (PS-Ari.) UFA (KC)-22 FA-21 UFA (KC)-22 D5a-21 D4D-16 D1b-22 D1-16
51 53 55 59 91 6 20 22 23 24 25 26 29 31 35 38 90 93 94 95 97 99	Jonathan Garvin Kingsley Enagbare Isaiah McDuffie De Vondre Campbell Preston Smith Dallin Leavitt Rudy Ford Shemar Jean-Charles Jaire Alexander Tariq Carpenter Keisean Nixon Darnell Savage Rasul Douglas Adrian Amos Corey Ballentine Innis Gaines	LB LB LB LB S S CB S CB S CB S CB S CB S	6-4 6-4 6-3 6-5 5-10 6-3 5-10 6-3 5-10 6-3 5-10 6-3 5-10 6-2 6-0 5-11 6-1 6-2 6-0 5-11 6-2 6-3 6-4 6-3 6-4 6-3 8-5	257 258 227 232 265 210 195 210 184 196 230 230 230 230 230 230 230 230 230 230	23 22 23 30 28 28 28 28 24 25 23 25 25 28 29 26 24 29 26 24 29 26 24 27 27 24	3 R 27 8 <b>IVE B</b> 4 6 2 5 R 4 4 6 8 4 4 6 8 4 4 6 8 4 1 1 8 7 2 7 7 8 7 7 8 7 8 7 8 7 8 8 7 8 8 8 8	Miami (Fla.) South Carolina Boston College Minnesota Mississippi State <b>ACKS (11)</b> Utah State Auburn Appalachian State Louisville Georgia Tech South Carolina Maryland West Virginia Penn State Wastburn TCU <b>LINE (6)</b> Alabama Florida Florida Northwestern Georgia UCLA Miami (Fla.)	Lake Worth, Fla. Atlanta, Ga. Buffalo, N.Y. Fort Myers, Fla. Stone Mountain, Ga. Portland, Ore. New Hope, Ala. Miramar, Fla. Charlotte, N.C. Ludowici, Ga. Compton, Calif. Bear, Del. East Orange, N.J. Batimore, Md. Topeka, Kan. Beaumont, Texas Goldsboro, N.C. Plantation, Fla. Rockford, Ill. Decatur, Ga. Riatto, Calif. Fort Lauderdale, Fla.	D7b-20 D5-22 D6b-21 FA-21 UFA (Was.)-19 FA-22 FA-22 D5b-21 D1-18 D7a-22 FA-22 D1b-19 FA-21 (PS-Ari.) UFA (Chi.)-19 FA-21 (PS-Ari.) UFA (Chi.)-19 FA-21 UFA (KC)-22 D5-21 UFA (KC)-22 D5-21 D4b-16 D1b-22 D1-16 D7b-22

#### **OSTER/HOW BUILT** R **FREE AGENTS (11)** COLLEGE FREE AGENTS (5) TRADES/WAIVERS (3) **PRACTICE SQUAD (5) DRAFTEES (29)** YEAR 2005 QB A. Rodgers (1) 2007 K M. Crosby (6c) 2013 T D. Bakhtiari (4a) 2016 DL K. Clark (1) DL D. Lowry (4b) 2017 RB A. Jones (5b) TE R. Tonyan (FA-17) 2018 CB J. Alexander (1) TE M. Lewis (FA-18) WR A. Lazard (FA-18 PS-Jax.) 2019 S A. Amos (UFA Chi. -19) T Y. Nijman (FA-19) S D. Savage (1b) G/T E. Jenkins (2) I B P. Smith (UFA Was, -19) 2020 QB J. Love (1) LB K. Barnes (FA-20) RB A. Dillon (2) RB P. Taylor (FA-20) TE J. Deguara (3) G J. Runyan (6a) LB J. Garvin (7b) 2021 C/G J. Myers (2) LB D. Campbell (FA-21) WR R. Cobb (T-21 Hou.) TE T. Davis (FA-21 PS-Ind.) G/T R. Newman (4) S I. Gaines (FA-21) CB R. Douglas (FA-21 PS-DL T. Slaton (5a) Ari.) CB S. Jean-Charles (5b) LB I. McDuffie (6b) 2022 LB Q. Walker (1a) CB C. Ballentine (FA-22) S R. Ford (FA-22) LS J. Coco (FA-22) LB J. Hollins (W-22 LAR) DL D. Wyatt (1b) S D. Leavitt (FA-22) T C. Jones (FA-22) T L. Tenuta (W-22 Ind.) LB E. Wilson (FA-22 PS-NO) WR C. Watson (2) CB K. Nixon (FA-22) WR R. Doubs (4a) P P. O'Donnell (UFA Chi. -22) OL Z. Tom (4b) DL J. Reed (UFA KC -22) LB K. Enagbare (5) S T. Carpenter (7a) DL J. Ford (7b) T R. Walker (7c) WR S. Toure (7d)

### **DEPTH CHART**

Unofficial, Dec. 20, 2022

#### OFFENSE

				OTTENSE		
WR:	13	Allen Lazard	<u>87</u>	Romeo Doubs		
WR:	<u>9</u>	Christian Watson	<u>83</u>	Samori Toure		
LT:	69	David Bakhtiari	<u>50</u>	Zach Tom	<u>72</u>	Caleb Jones
LG:	74	Elgton Jenkins	70	Royce Newman		
C:	71	Josh Myers	<u>50</u>	Zach Tom		
RG:	76	Jon Runyan	70	Royce Newman		
RT:	73	Yosh Nijman	<u>63</u>	Rasheed Walker	<u>78</u>	Luke Tenuta
TE:	89	Marcedes Lewis	85	Robert Tonyan	81	Josiah Deguara
					84	Tyler Davis
WR:	18	Randall Cobb	<u>83</u>	Samori Toure		
QB:	12	Aaron Rodgers	10	Jordan Love		
RB:	33	Aaron Jones	28	AJ Dillon	27	Patrick Taylor
				DEFENSE		
DE:	94	Dean Lowry	<u>95</u>	Devonte Wyatt		
NT:	97	Kenny Clark	93	T.J. Slaton	<u>99</u>	Jonathan Ford
DE:	90	Jarran Reed	<u>95</u>	Devonte Wyatt		
OLB:	91	Preston Smith	53	Jonathan Garvin		
ILB:	59	De'Vondre Campbell	58	Isaiah McDuffie	45	Eric Wilson
ILB:	<u>7</u>	Quay Walker	51	Krys Barnes		
OLB:	<u>55</u>	Kingsley Enagbare	47	Justin Hollins		
CB:	23	Jaire Alexander	25	Keisean Nixon	35	Corey Ballentine
CB:	29	Rasul Douglas	22	Shemar Jean-Charles		
S:	31	Adrian Amos	6	Dallin Leavitt	<u>24</u>	Tariq Carpenter
S:	20	Rudy Ford	26	Darnell Savage	38	Innis Gaines
			SP	ECIAL TEAMS		
К:	2	Mason Crosby				
P:	16	Pat O'Donnell				
H:	16	Pat O'Donnell				

 H:
 16
 Pat O'Donnell

 PR:
 18
 Randall Cobb
 25
 Keisean Nixon

 KR:
 25
 Keisean Nixon
 35
 Corey Ballentine

 LS:
 56
 Jack Coco
 35
 Corey Ballentine

## Rookies are underlined ##

#### **COACH LOCATIONS AT LAMBEAU FIELD**

Coaches' Box: Ryan Downard (safeties), Ryan Mahaffey (assistant offensive line), Wendel Davis (defensive quality control), John Donovan (senior analyst), Ramsen Golpashin (offensive quality control), Justin Hood (defensive quality control), Connor Lewis (assistant quarterbacks) and Quinshon Odom (coaching assistant - minority fellowship).

Sideline: Joe Barry (defensive coordinator), Rich Bisaccia (special teams coordinator), Adam Stenavich (offensive coordinator), Chris Gizzi (strength & conditioning coordinator), Jerry Gray (defensive backs/ passing game coordinator), Jerry Montgomery (defensive line/running game coordinator), Jason Vrable (wide receivers/passing game coordinator), Luke Butkus (offensive line), Tom Clements (quarterbacks), John Dunn (tight ends), Kirk Olivadotti (inside linebackers), Jason Rebrovich (outside linebackers), Ben Sirmans (running backs), Byron Storer (assistant special teams) and Micheal Spurlock (special teams quality control).

### **GAME-BY-GAME STARTERS**

						2022 REGU	ILAR SEA	SON						
						OFF	ENSE							
DATE	OPPONENT	WR	TE	WR	LT	LG	C	RG	RT	TE	WR	QB	TE	RB
9/11	at Minnesota	S. Watkins	R. Tonyan		Y. Nijman	J. Runyan	J. Myers	J. Hanson	R. Newman	M. Lewis	C. Watson	A. Rodgers		A. Jones
9/18	Chicago	S. Watkins/			Y. Nijman	J. Runyan	J. Myers	R. Newman	E. Jenkins	M. Lewis	A. Lazard	A. Rodgers		A. Jones
		R. Cobb												
9/25	at Tampa Bay	R. Doubs			D. Bakhtiari	J. Runyan	J. Myers	R. Newman	E. Jenkins	M. Lewis/	A. Lazard	A. Rodgers		A. Jones
										R. Tonyan				
10/2	New England	A. Lazard			D. Bakhtiari	J. Runyan	J. Myers	R. Newman	E. Jenkins	M. Lewis	R. Doubs	A. Rodgers		A. Dillon/
														A. Jones
10/9	N.Y. Giants	A. Lazard/			D. Bakhtiari	J. Runyan	J. Myers	R. Newman	E. Jenkins	M. Lewis/		A. Rodgers		A. Jones
		R. Doubs								T. Davis				
10/16	N.Y. Jets	R. Doubs/			D. Bakhtiari	J. Runyan	J. Myers	R. Newman	E. Jenkins	M. Lewis		A. Rodgers		A. Dillon/
		A. Lazard												A. Jones
10/23	at Washington	<u>S. Toure</u> /			Z. Tom	E. Jenkins	J. Myers	J. Runyan	Y. Nijman	M. Lewis	A. Lazard	A. Rodgers		A. Jones
		R. Doubs												
10/30	at Buffalo	S. Watkins/			D. Bakhtiari	Z. Tom	J. Myers	J. Runyan	Y. Nijman	M. Lewis	R. Doubs	A. Rodgers		A. Jones
		C. Watson												
11/6	at Detroit		M. Lewis	C. Watson	D. Bakhtiari	E. Jenkins	J. Myers	J. Runyan	Y. Nijman	A. Lazard/		A. Rodgers		A. Jones
										R. Doubs				
11/13	Dallas		R. Tonyan/		D. Bakhtiari	E. Jenkins	J. Myers	J. Runyan	Y. Nijman	A. Lazard/		A. Rodgers		A. Jones
			M. Lewis							C. Watson				
11/17	Tennessee				D. Bakhtiari			J. Runyan	Y. Nijman	M. Lewis	A. Lazard	A. Rodgers	J. Deguara	A. Jones
11/27	at Philadelphia	C. Watson	M. Lewis		D. Bakhtiari	E. Jenkins	J. Myers	J. Runyan	Y. Nijman		A. Lazard/	A. Rodgers		A. Jones
											S. Toure			
12/4	at Chicago	C. Watson			Z. Tom	E. Jenkins	J. Myers	J. Runyan	Y. Nijman	M. Lewis	A. Lazard	A. Rodgers		A. Dillon/
														A. Jones
12/19	L.A. Rams	R. Cobb		C. Watson				J. Runyan	Y. Nijman	M. Lewis	A. Lazard	A. Rodgers		A. Jones
12/25	at Miami													
1/1	Minnesota							-	-					
1/8	Detroit							-						

### **GAME-BY-GAME STARTERS**

						2022 REGULAR SE	ASON							
						DEFENSE								
DATE	OPPONENT	DE	NT	DE	OLB	ILB	OLB	ILB	СВ	s				
9/11	at Minnesota	D. Lowry	K. Clark	J. Reed	P. Smith	D. Campbell/ <u>Q. Walker</u>	R. Gary		J. Alexander/ E. Stokes	A. Amos/ D. Savage				
9/18	Chicago	D. Lowry	K. Clark		P. Smith	D. Campbell/ <u>Q. Walker</u>	R. Gary		J. Alexander/ E. Stokes/ R. Douglas	A. Amos/ D. Savage				
9/25	at Tampa Bay	D. Lowry	K. Clark	J. Reed	P. Smith	D. Campbell	R. Gary		J. Alexander/ E. Stokes/ R. Douglas	A. Amos/ D. Savage				
10/2	New England	D. Lowry	K. Clark		P. Smith	D. Campbell/ <u>Q. Walker</u>	R. Gary		R. Douglas/ E. Stokes/ K. Nixon	A. Amos/ D. Savage				
10/9 N.Y. Giants D. Lowry K. Clark J. Reed P. Smith D. Campbell/Q. <u>Walker</u> R. Gary - J. Alexander/ E. Stokes A. Amos/ D. Savage														
10/16	N.Y. Jets	D. Lowry	K. Clark	J. Reed	P. Smith	D. Campbell/ <u>Q. Walker</u>	R. Gary		J. Alexander/ E. Stokes	A. Amos/ D. Savage				
10/23	at Washington	D. Lowry	K. Clark	J. Reed	P. Smith	D. Campbell/ <u>Q. Walker</u>	R. Gary		J. Alexander/ E. Stokes	A. Amos/ D. Savage				
10/30	at Buffalo		K. Clark	D. Lowry	R. Gary	D. Campbell/ <u>Q. Walker</u>	P. Smith		E. Stokes/ R. Douglas/ J. Alexander	A. Amos/ D. Savage				
11/6	at Detroit	D. Lowry	K. Clark	J. Reed	P. Smith	I. McDuffie/ <u>Q. Walker</u>	R. Gary		J. Alexander/ E. Stokes	A. Amos/ D. Savage				
11/13	Dallas	D. Lowry	K. Clark	J. Reed	P. Smith	Q. Walker	K. Enagbare		R. Douglas/ J. Alexander	R. Ford/ A. Amos/ D. Savage				
11/17	Tennessee	D. Lowry	K. Clark	J. Reed	P. Smith	Q. Walker	K. Enagbare		R. Douglas/ J. Alexander	R. Ford/ A. Amos/ D. Savage				
11/27	at Philadelphia		K. Clark	J. Reed	P. Smith	K. Barnes	K. Enagbare	<u>Q. Walker</u>	R. Douglas/ J. Alexander/ K. Nixon	R. Ford/ A. Amos				
12/4	at Chicago		K. Clark	J. Reed	<u>K. Enagbare</u>	Q. Walker/ D. Campbell	P. Smith		R. Douglas/ J. Alexander/ K. Nixon	R. Ford/ A. Amos				
12/19	L.A. Rams	J. Reed	K. Clark		<u>K. Enagbare</u>	Q. Walker/ D. Campbell	P. Smith		R. Douglas/ J. Alexander/ K. Nixon	R. Ford/ A. Amos				
12/25	at Miami					-								
1/1	Minnesota					-								
1/8	Detroit													
Rookies	underlined.													

### PLAYER PARTICIPATION

				2022 B	EGUL AF	SEASO	N GREEN		CKERS				ON								_
	@ MIN	CHI	@ TB	NE	NYG	NYJ	@ WAS	@ BUF	@ DET	DAL	TEN	@ PHI	@ CHI	LAR	@ MIA	MIN	DET				
PLAYERS	9/11	9/18	9/25	10/2	10/9	10/16	10/23	10/30	11/6	11/13	11/17	11/27	12/4	12/19	12/25	1/1	1/8	GP	GS	DNP	IN
M. Abernathy	P	PS	PS	PS	PS	PS	PS	PS	PS	PS	PS	PS	P	PS	-	-	-	2	0	0	0
J. Abram	NOT	NOT	NOT	NOT	NOT	NOT	NOT	NOT	NOT	Р	Р	N	NOT	NOT				2	0	0	1
R. Ahmed	PS	PS	PS	PS	PS	PS	PS	PS	PS	P	PS	PS	PS	PS	-		-	1	0	0	0
J. Alexander	CB	CB	CB	N	CB	CB	CB	CB	CB	CB	CB	CB	CB	CB				13	13	0	1
A. Amos	S	S	S	S	S	S	S	S	S	S	S	S	S	S	-	-	-	14	14	0	0
D. Bakhtiari	N	N	LT	LT	LT	LT	N	LT	LT	LT	LT	LT	N	N			-	9	9	0	5
C. Ballentine	NOT	NOT	NOT	PS	PS	PS	PS	PS	PS	P	P	P	P	P	-	-	-	5	0	0	0
K. Barnes	P	IR	IR	IR	IR	IR	IR	IR	P	N	P	ILB	N	N				4	1	0	3
S. Beyer	NOT	NOT	NOT	NOT	NOT	NOT	PS	NOT	NOT	NOT	NOT	NOT	NOT	NOT	-		-	0	0	0	0
M. Brown	NOT	PS	NOT	NOT	NOT	NOT	NOT	NOT	NOT	NOT	NOT	NOT	NOT	NOT				0	0	0	0
D. Campbell	LB	ILB	LB	ILB	ILB	ILB	ILB	ILB	N	N	N	N	ILB	ILB	-		-	10	10	0	4
T. Carpenter	N	N	X	P	P	P	P	P	P	P	P	P	P	P				11	0	1	2
K. Clark	DL	NT	NT	NT	NT	NT	NT	NT	NT	NT	NT	NT	NT	NT	-		-	14	14	0	0
R. Cobb	P	WR	P	P	P	P	IR	IR	IR	IR	P	P	P	PR		-		10	2	0	0
J. Coco	P	P	P	P	P	P	P	P	P	P	P	P	P	P		-	-	14	0	0	0
J. Cotton	NOT	NOT	NOT	NOT	NOT	NOT	NOT	NOT	NOT	NOT	NOT	NOT	PS	NOT		•	-	0	0	0	0
	P	P	P	P	P	P	P	P	P	P	P	P	P	P				-	-	<u> </u>	0
M. Crosby	P	P	P	P		P	P	P	P	P	P	P	P	P		•	-	14	0	0	0
T. Davis					TE		· ·											-	· ·	0	
J. Deguara	P	P	P	P	P	P	P	P	P	P	TE	P	P	P	-	-	-	14	1	0	0
A. Dillon	P	P	P	RB	P	RB	P	P	P	P	P	P	RB	P	-	•	-	14	3	0	0
R. Doubs	P	P	WR	WR	WR	WR	WR	WR	WR	N	N	N	N	P	-	•	-	10	7	0	4
R. Douglas	P	CB	CB	CB	P	P	P	CB	P	CB	CB	CB	CB	CB	-	•	-	14	9	0	0
K. Enagbare	P	P	P	P	P	P	P	P	P	OLB	OLB	OLB	OLB	OLB	-	-	-	14	5	0	0
D. Etling	PS	PS	PS	PS	PS	PS	PS	PS	PS	PS	PS	PS	PS	PS	-	•	-	0	0	0	0
J. Ford	N	N	N	N	N	N	N	N	N	N	N	N	N	N	-	-	-	0	0	0	14
R. Ford	Р	Р	Р	Р	Р	Р	Р	P	Р	S	S	S	S	S	-	•	-	14	5	0	0
T. Fulgham	NOT	NOT	NOT	NOT	NOT	NOT	NOT	NOT	PS	NOT	NOT	NOT	NOT	NOT	-	-	-	0	0	0	0
I. Gaines	NOT	NOT	NOT	NOT	NOT	NOT	PS	Р	PS	PS	PS	P	Р	Р	-	-	-	4	0	0	0
T. Galeai	P	Р	Р	P	Р	IR	IR	IR	IR	IR	IR	IR	IR	IR	-	-	-	5	0	0	0
J. Garvin	P	Р	Р	Р	Р	Р	N	N	Р	Р	Р	Р	Р	Р	-	-	-	12	0	0	2
R. Gary	OLB	OLB	OLB	OLB	OLB	OLB	OLB	OLB	OLB	IR	IR	IR	IR	IR	-	-	-	9	9	0	0
T. Goodson	PS	PS	PS	PS	PS	PS	PS	PS	PS	PS	PS	PS	PS	PS	-	-	-	0	0	0	0
N. Guggemos	NOT	NOT	NOT	NOT	NOT	NOT	NOT	NOT	NOT	NOT	NOT	NOT	PS	PS	-	-	-	0	0	0	0
L. Hamilton	PS	PS	PS	PS	PS	PS	Р	PS	PS	Р	Р	PS	PS	PS	-	-	-	3	0	0	0
J. Hanson	RG	Р	Р	Р	Р	Р	IR	IR	IR	IR	IR	IR	IR	IR	-	-	-	6	1	0	0
J. Heflin	PS	PS	PS	PS	PS	PS	PS	PS	PS	PS	PS	PS	PS	NOT	-	-	-	0	0	0	0
K. Hill	R/PUP	R/PUP	R/PUP	R/PUP	R/PUP	R/PUP	R/PUP	R/PUP	Р	Р	NOT	NOT	NOT	NOT	-	-	-	2	0	0	0
J. Hollins	NOT	NOT	NOT	NOT	NOT	NOT	NOT	NOT	NOT	NOT	NOT	Р	Р	Р	-	-	-	3	0	0	0
S. Jean-Charles	N	Р	Р	Р	Р	Р	Р	N	N	N	N	N	N	N	-	-	-	6	0	0	8
E. Jenkins	N	G	RT	RT	RT	RT	RT	N	LG	LG	LG	LG	LG	LG		•	-	12	12	0	2
A. Jones	RB	RB	RB	RB	RB	RB	RB	RB	RB	RB	RB	RB	RB	RB	-	-	-	14	14	0	0
C. Jones	PS	N	N	NFI	NFI	NFI	NFI	NFI	NFI	NFI	NFI	NFI	NFI	N	-	•	-	0	0	0	3
K. Jones	PS	PS	PS	PS	PS	PS	PS	Р	NOT	NOT	NOT	NOT	NOT	NOT	-	-	-	1	0	0	0
A. Lazard	N	WR	WR	WR	WR	WR	WR	N	WR	WR	WR	WR	WR	WR			-	12	12	0	2
D. Leavitt	Р	Р	Р	Р	Р	Р	Р	Р	Р	Р	Р	Р	Р	Р	-	-	-	14	0	0	0
M. Lewis	TE	TE	TE	TE	TE	TE	TE	TE	TE	TE	TE	TE	TE	TE	-	-	-	14	14	0	0
J. Love	P	X	X	X	X	P	X	X	X	X	X	P	X	X	-		-	3	0	11	0
D. Lowry	DE	DE	DL	DE	DE	DE	DL	DE	DE	DE	DE	Р	P	P				14	11	0	0
I. McDuffie	P	P	P	P	P	P	P	P	ILB	P	Р	P	P	P			-	14	1	0	0
M. Menet	NOT	NOT	NOT	NOT	NOT	NOT	NOT	NOT	NOT	NOT	NOT	NOT	NOT	PS				0	0	0	0
G. Moore	NOT	NOT	NOT	NOT	NOT	NOT	NOT	NOT	NOT	PS	NOT	NOT	NOT	NOT			-	0	0	0	0
J. Myers	C	C	C	C	C	C	C	C	C	C	C	C	C	C				14	14	0	0
	RT	RT	RG	RG	RG	RG	P	P	P	P	P	P	P	P		-	-	14	6	0	0
R. Newman Y. Nijman	_														-	-	-	-			-
,	P	LT	P	P	P	P	LT P	RT	RT	RT P	RT P	RT	RT	RT	-	•		14	10	0	0
K. Nixon			P	CB	P			P	P	· ·		CB	CB	PR	-		-	14	4	0	0
P. O'Donnell	P	P	P	P	P	P	P	P	P	P	P	P	P	P	-	•	-	14	0	0	0
J. Reed	DL	P	DE	P	DE	DE	DE	P	DE	DE	DE	DE	DE	DE	-	•	-	14	11	0	0
S. Rhyan	X	N	N	N	N	N	X	X	P	X	X	Active	R/SUS	R/SUS	•	•	-	1	0	5	5
Aaron Rodgers	QB	QB	QB	QB	QB	QB	QB	QB	QB	QB	QB	QB	QB	QB	-	•	-	14	14	0	0
Amari Rodgers	P	P	P	P	P	P	P	P	P	P	NOT	NOT	NOT	NOT	•	•	-	10	0	0	0
J. Runyan	LG	LG	LG	LG	LG	LG	LG	RG	RG	RG	RG	RG	RG	RG	-	•	-	14	14	0	0
	S	S	S	S	S	S	S	S	S	S	S	P	N	Р	•	•	-	13	-	0	1
D. Savage	P	Р	Р	Р	Р	Р	Р	Р	Р	Р	Р	Р	Р	Р	-	•	-	14	0	0	0
T. Slaton	_		0.00	PS	PS	PS	PS	PS	PS	PS	PS	PS	PS	PS	-	•	-	0	0	0	0
T. Slaton C. Slayton	PS	PS	PS		_			01.0	OLB	OLB	OLB	OLB	OLB							0	0
T. Slaton C. Slayton P. Smith	LB	LB	OLB	OLB	OLB	OLB	OLB	OLB						OLB	-	-	-	14			-
T. Slaton C. Slayton P. Smith E. Stokes	LB CB	LB CB	OLB CB	OLB CB	CB	CB	CB	CB	CB	IR	IR	IR	IR	IR	-	-	-	9	9	0	0
T. Slaton C. Slayton P. Smith E. Stokes P. Taylor	LB CB PS	LB CB P	OLB CB P	OLB CB P	CB P	CB P	CB P	CB P	CB PS	IR PS	IR P	IR P	IR P	IR P			-	9 11	9 0	0	0
T. Slaton C. Slayton P. Smith E. Stokes	LB CB	LB CB	OLB CB	OLB CB	CB	CB	CB	CB	CB	IR	IR	IR	IR	IR	-	-	-	9	9	0	0
T. Slaton C. Slayton P. Smith E. Stokes P. Taylor L. Tenuta	LB CB PS	LB CB P	OLB CB P	OLB CB P	CB P	CB P	CB P	CB P	CB PS	IR PS	IR P	IR P	IR P	IR P	•	-	-	9 11	9 0	0	0
T. Slaton C. Slayton P. Smith E. Stokes P. Taylor L. Tenuta	LB CB PS NOT	LB CB P NOT	OLB CB P NOT	OLB CB P NOT	CB P NOT	CB P NOT	CB P N	CB P N	CB PS N	IR PS N	IR P N	IR P X	IR P X	IR P X	- - -	• •	- -	9 11 0	9 0 0	0 0 3	0 0 5
T. Slaton C. Slayton P. Smith E. Stokes P. Taylor L. Tenuta D. Thomas K. Thomas	LB CB PS NOT NOT	LB CB P NOT NOT	OLB CB P NOT PS	OLB CB P NOT PS	CB P NOT PS	CB P NOT PS	CB P N PS	CB P N PS	CB PS N PS	IR PS N PS	IR P N PS	IR P X PS	IR P X PS	IR P X PS	- - -	- - -	- - -	9 11 0 0	9 0 0	0 0 3 0	0 0 5 0
T. Slaton C. Slayton P. Smith E. Stokes P. Taylor L. Tenuta D. Thomas	LB CB PS NOT NOT PS	LB CB P NOT NOT PS	OLB CB P NOT PS PS	OLB CB P NOT PS X	CB P NOT PS PS	CB P NOT PS PS	CB P N PS PS	CB P N PS PS	CB PS N PS PS	IR PS N PS PS	IR P N PS PS	IR P X PS PS	IR P X PS PS	IR P X PS PS	- - - -	- - - -	- - - -	9 11 0 0 0	9 0 0 0 0	0 0 3 0 1	0 0 5 0

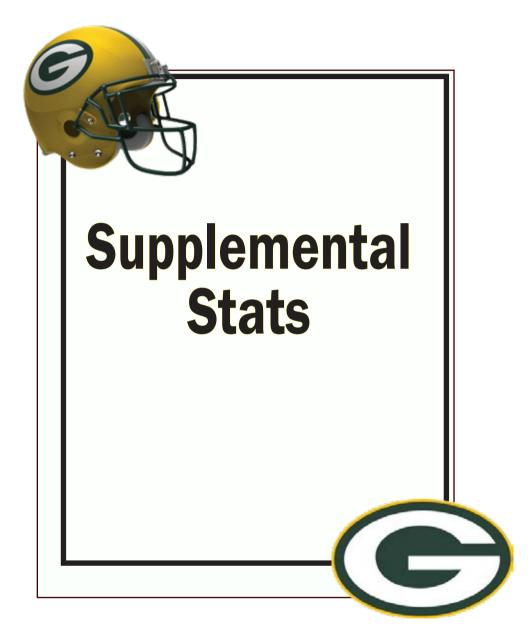
### PLAYER PARTICIPATION

Q. Walker	ILB	ILB	P	ILB	-	-	-	14	13	0	0										
R. Walker	X	Х	N	N	N	N	Х	Х	N	N	N	N	Х	Х	-	-	-	0	0	6	8
T. Ward	NOT	PS	PS	PS	PS	-	-	-	0	0	0	0									
S. Watkins	WR	WR	IR	IR	IR	IR	Р	WR	Р	P	Р	Р	Р	NOT	-	-	•	9	3	0	0
C. Watson	WR	Р	N	Р	Ρ	N	N	WR	-	-		11	8	0	3						
D. Westbrook	NOT	PS	PS	PS	NOT	-	-	•	0	0	0	0									
R. Wilborn	PS	PS	PS	PS	PS	PS	NOT	-	-		0	0	0	0							
E. Wilson	NOT	NOT	NOT	NOT	Р	Р	Р	Р	Р	P	Р	Р	Р	Р	-	-	-	10	0	0	0
J. Winfree	Р	PS	Р	PS	PS	Р	PS	-	-		3	0	0	0							
D. Wyatt	Р	Р	Р	Р	N	Р	Р	Р	Р	Р	Р	Р	Р	Р	-	-	-	13	0	0	1

LEGEND:

CAPS=Starter, P=Player was a substitution, N=On Inactive List, X=Did Not Play (Non-injury), IR=Injured Reserve, R/PUP=Reserve/PUP, NOT=Not on Roster, PS=Practice Squad, NFI=Non-Football Illness (NFI), R/SUS=Reserve/League Susp.

			WEEKLY INACTIVES
9/11/22	at	Minnesota:	D.Bakhtiari, T.Carpenter, J.Ford, S.Jean-Charles, E.Jenkins,
			A.Lazard, S.Toure
9/18/22	VS.	Chicago:	D.Bakhtiari, T.Carpenter, J.Ford, C.Jones, S.Rhyan, S.Toure
9/25/22	at	Tampa Bay:	J.Ford, C.Jones, S.Rhyan, S.Toure, R.Walker, C.Watson
10/2/22	VS.	New England:	J.Alexander, J.Ford, S.Rhyan, S.Toure, R.Walker
10/9/22	vs.	N.Y. Giants:	J.Ford, S.Rhyan, S.Toure, R.Walker, D.Wyatt
10/16/22	vs.	N.Y. Jets:	J.Ford, S.Rhyan, S.Toure, R.Walker, C.Watson
10/23/22	at	Washington:	D.Bakhtiari, J.Ford, J.Garvin, L.Tenuta, C.Watson
10/30/22	at	Buffalo:	J.Ford, J.Garvin, S.Jean-Charles, E. Jenkins, A.Lazard, L.Tenuta
11/6/22	at	Detroit:	D.Campbell, J.Ford, S.Jean-Charles, L.Tenuta, R.Walker
11/13/22	VS.	Dallas:	K.Barnes, D.Campbell, R.Doubs, J. Ford, S.Jean-Charles, L.Tenuta, R.
			Walker
11/17/22	VS.	Tennessee	D.Campbell, R.Doubs, J.Ford, S.Jean-Charles, L.Tenuta, R.Walker
11/27/22	at	Philadelphia	J.Abram, D.Campbell, R.Doubs, J.Ford, S.Jean-Charles, R.Walker
12/4/22	at	Chicago	D.Bakhtiari, K.Barnes, R.Doubs, J.Ford, S.Jean-Charles, D.Savage
12/19/22	VS	L.A. Rams	D.Bakhtiari, K.Barnes, J.Ford, S.Jean-Charles, C.Jones
SEASON T	OTALS:	J.Ford (14), S.J	ean-Charles (8), R.Walker (8), S.Toure (6), D.Bakhtiari (5), S.Rhyan (5),
		L.Tenuta (5), D	.Campbell (4), R.Doubs (4), C.Jones (3), C.Watson (3), K.Barnes (2),
		T.Carpenter (2)	), J.Garvin (2), E.Jenkins (2), A.Lazard (2), J.Abram (1), J.Alexander (1),
		D.Savage (1), D	D.Wyatt (1)



### **TEAM STATS**

	_				
WON 6, LOST					
09/11	L	7-23	at Minnesota		66,959
09/18	W	27-10	Chicago		78,350
09/25	W	14-12	at Tampa Bay		69,197
10/02	W	27-24 (OT)	New England		78,317
10/09	L	22-27	N.Y. Giants		61,024
10/16	L	10-27	N.Y. Jets		78,343
10/23	L	21-23	at Washington		60,427
10/30	L	17-27	at Buffalo		70,863
11/06	L	9-15	at Detroit		63,379
11/13	W	31-28 (OT)	Dallas		78,433
11/17	L	17-27	Tennessee		77,506
11/27	L	33-40	at Philadelphia		69,879
12/04	W	28-19	at Chicago		61,233
12/19	W	24-12	L.A. Rams		77.269
		0000 754			1.11
		ZUZZ TEA	M STATISTICS	GB	OPP.
FIRST DOWNS	:			280	267
	Rushin			97	113
	Passing			156	128
	Penalty			27	26
		own-Made/Att		66/162	62/163
		own Efficiency		40.7%	38.0%
		Down-Made/Att		40.7%	7/14
				8/23 34.8%	50.0%
		Down Efficiency			
TOTAL NET YA				4,838	4,676
	Avg. Pe			345.6	334.0
	Total Pl			868	829
	Avg. Pe			5.6	5.6
NET YARDS R				1,768	2,084
	Avg. Pe			126.3	148.9
	Total R			370	416
	Avg. Pe	r Rush		4.8	5.0
NET YARDS P				3,070	2,592
	Avg. Pe			219.3	185.1
		Yards Lost		27/209	29/165
	Gross \			3,279	2,757
		ts/Completions		471/306	384/253
		Completion		65.0%	65.9%
		ercepted		10	11
PUNTS/AVERA				48/44.8	53/46.2
		nting Average		39.6	40.7
PUNT RETURN				28/9.0	19/10.0
KICKOFF RETU				37/23.5	45/23.5
INTERCEPTION		RN/AVG.		11/17.2	10/7.1
PENALTIES/YA				77/642	81/744
FUMBLES/BAL				23/9	12/5
TOUCHDOWN				34	36
	Rushin			9	15
	Passing	1		24	19
	Returns			1	2
EXTRA POINTS				29/31	30/34
TWO POINT CO				2/3	1/2
FIELD GOALS/				16/19	22/25
AVG. TIME OF	POSSE	SSION		31:06	28:54

GREEN BAY PACKERS / REGULAR SEASON WEEK 15 / THROUGH MONDAY, DE

SCORE BY PERIODS		Q1	0	2	Q3	Q4		OT	PTS
TEAM		50	g	19	61	71		6	287
OPPONENTS		63	10	16	82	63		0	314
SCORING	TD	RU	PA	RT	K-PAT	FG	2PT	S	PTS
Mason Crosby	0	0	0	0	29/31	16/19	0	0	77
Christian Watson	9	2	7	0	0/0	0/0	0	0	54
Aaron Jones	7	2	5	0	0/0	0/0	1	0	44
AJ Dillon	5	5	0	0	0/0	0/0	0	0	30
Allen Lazard	5	0	5	0	0/0	0/0	0	0	30
Romeo Doubs	3	0	3	0	0/0	0/0	0	0	18
Marcedes Lewis	1	0	1	0	0/0	0/0	1	0	8
De'Vondre Campbell	1	0	0	1	0/0	0/0	0	0	6
Randall Cobb	1	0	1	0	0/0	0/0	0	0	6
Robert Tonyan	1	0	1	0	0/0	0/0	0	0	6
Samori Toure	1	0	1	0	0/0	0/0	0	0	6
Josiah Deguara	0	0	0	0	0/0	0/0	0	1	2
TEAM	34	9	24	1	29/31	16/19	2	1	287
OPPONENTS	37	15	19	3	30/34	22/25	1	0	314

2-PL Conv: Marcedes Lewis 1, Aaron Jones 1, TM '23, OPP 1-2 SACKS: Preston Smith 7-5, Rashan Gary 6-0, Kenny Clark 30, Kingsley Enagbare 30, Quay Walker 15, Jarran Red 15, Justin Hollins 15, Kyrs Barres 10, Adrian Amos 10, Rasul Douglas 10, Eric Wilson 10, Devonte Wyatt 0,5, Dean Lowry 0,5, TM 290, OPP 270 FUMLOST: Anore Rodgers 7/4, Marcif Rodgers 262, Aaron Jones 4/2, Romeo Doubs 2/1, AJ Dillion 1/0, Rasul Douglas 1/0, Randall Cobb 1/0, Samori Touer 16/1, Oash Myers 10, TM 296, OPP 1/25

MBER 19, 2022							
RUSHING	NO.	YE		AVG	LONG		Т
Aaron Jones	181	93	7	5.2	36		
AJ Dillon	154	66		4.3	27		
Christian Watson	5	6	8	13.6	46t		
Aaron Rodgers	23	6		2.8	18		
Patrick Taylor	5	2		4.2	6		
Romeo Doubs	1	1		11.0	11		
Kylin Hill	i	7		7.0	7		
	370	1,7		4.8	46t		
TEAM	416	2,0		5.0	401 55t		
OPPONENTS							1
RECEIVING Allen Lazard	<b>TAR</b> 77	NO. 46	YDS 627	AVG 13.6	LOI 47	NG	1
	63	52	364	7.0	30		
Aaron Jones	63 58	52 46	364	7.0	23		
Robert Tonyan							
Romeo Doubs	55	36	369	10.3	26		
Christian Watson	47	29	447	15.4	63		
Randall Cobb	44	29	381	13.1	40		
AJ Dillon	36	26	194	7.5	17		
Sammy Watkins	22	13	206	15.8	55		
Josiah Deguara	13	11	106	9.6	25	5	
Samori Toure	10	5	82	16.4	37	7t	
Amari Rodgers	8	4	50	12.5	22	,	
Tyler Davis	7	4	26	6.5	23		
Marcedes Lewis	5	4	34	8.5	19		
	4	1	34 17	17.0	17		
Juwann Winfree							
David Bakhtiari	1	0	0	0.0	0		
TEAM	450	306	3,279		63		1
OPPONENTS	367	253	2,757	10.9	64	1	1
INTERCEPTIONS	NO.	Y		AVG	LONG		1
Jaire Alexander	4	3		9.0	29		
Rasul Douglas	3	2		7.0	22		
Rudy Ford	2	6	В	34.0	34		
De'Vondre Campbell	1	6	3	63.0	63t		
Keisean Nixon	1	1		1.0	1		
TEAM	11	18	9	17.2	63t		
OPPONENTS	11	10		9.6	40t		
FUMBLES	FUM	1.5	T	FF	REC		1
Aaron Rodgers	7	4		0	0		
Aaron Jones	4	2	2	0	2		
Amari Rodgers	5	2	2	0	1		
Romeo Doubs	2	1		0	1		
Samori Toure	1	(		0	0		
Rasul Douglas	1	Ċ	j	1	ō		
Adrian Amos	Ó	(		Ó	1		
Jon Runyan	ŏ	Č	, i	ŏ	i		
	1	Č		Ö	ò		
Josh Myers							
Zach Tom	0	(		0	1		
Randall Cobb	1	(		0	1		
AJ Dillon	1	(		0	1		
Isaiah McDuffie	0	(		0	1		
Elgton Jenkins	0	(		0	1		
TEAM	23	Ģ		1	11		
OPPONENTS	12	Ę	i	0	2		
PUNTING	NO.	YDS A	VG NE	T TB	IN	LG	
Pat O'Donnell	48	2,149 4	4.8 39.	61	23	72	
TEAM			1.8 39.		23	72	
OPPONENTS	53	2,450 4	5.2 40.	72	18	68	
PUNT RETURNS	RET	FC	YDS	AVG	LO	NG	1
Amari Rodgers	20	15	139	7.0	20		
Keisean Nixon	6	0	92	15.3	24		
Randall Cobb	2	1	20	10.0	15		
	28	16	251	9.0	24		
TEAM			190	10.0	29	)	
	28	16					1
OPPONENTS	19			AVG	LONG		
KICKOFF RETURNS	19 NO.	16 <u>YE</u> 71	S	AVG 25.4	LONG 53		
OPPONENTS KICKOFF RETURNS Keisean Nixon	19 <u>NO.</u> 28	<b>Y</b>	<b>S</b> 2	25.4	53		
OPPONENTS KICKOFF RETURNS Keisean Nixon Amari Rodgers	19 NO. 28 6	<b>YE</b> 71	2 2	25.4 20.3	53 34		
OPPONENTS KICKOFF RETURNS Keisean Nixon Amari Rodgers Christian Watson	19 <u>NO.</u> 28 6 2	71 71 12 3	1 <mark>8</mark> 2 2 2 5	25.4 20.3 17.5	53 34 18		
OPPONENTS KICKOFF RETURNS Keisean Nixon Amari Rodgers Christian Watson Corey Ballentine	19 NO. 28 6 2 1	71 71 12 3 0	2 2 5	25.4 20.3 17.5 0.0	53 34 18 0		
OPPONENTS KICKOFF RETURNS Keisean Nixon Amari Rodgers Christian Watson Corey Ballentine TEAM	19 <u>NO.</u> 28 6 2 1 37	YE 71 12 3 0	1 <mark>5</mark> 2 5 5 19	25.4 20.3 17.5 0.0 23.5	53 34 18 0 53		
OPPONENTS KICKOFF RETURNS Keisean Nixon Amari Rodgers Christian Watson Corey Ballentine TEAM OPPONENTS	19 <u>NO.</u> 28 6 2 1 37 45	YE 71 12 3 0 80 1,0	2 2 5 5 9 58	25.4 20.3 17.5 0.0 23.5 23.5	53 34 18 0 53 42		
OPPONENTS KICKOFF RETURNS Keisean Nixon Amari Rodgers Christian Watson Corey Ballentine TEAM OPPONENTS FIELD GOALS	19 <u>NO.</u> 28 6 2 1 37 45 1-19	YE 71 12 3 0 86 1,0 20-	15 2 2 5 5 5 5 5 5 5 8 5 8 29 3	25.4 20.3 17.5 0.0 23.5 23.5 80-39	53 34 18 0 53 42 40-49		
TEAM OPPONENTS Keisean Nixon Amari Rodgers Christian Watson Corey Ballentine TEAM OPPONENTS FIELD GOALS Mason Crosby TEAM	19 <u>NO.</u> 28 6 2 1 37 45	YE 71 12 3 0 80 1,0	2 2 5 9 58 29 58 29 3 6	25.4 20.3 17.5 0.0 23.5 23.5	53 34 18 0 53 42		50 0. 0.

Mason Crosby: (-) (406, 286) (-) (386, 316) (466, 486) (478, 296) (-) (386, 55WL) (256) (545H, 286) (396) (296, 336) (246, 326) (346) OPP: (286, 566, 296) (446) (456, 456) (376) (486, 376) (326, 53WL, 236) (226, 47RU, 316, 196) (426, 386) (316, 546) (406, 286, 409) (336, 556)

PASSING	ATT	CMP	YDS	CMP%	YDS/ATT	TD	TD%	INT	INT%	LONG	SACK	LOST	RATING
Aaron Rodgers	453	294	3,093	64.9	6.8	23	5.1	10	2.2	58t	27	209	92.3
Jordan Love	18	12	186	66.7	10.3	1	5.6	0	0.0	63t	0	0	119.2
TEAM	471	306	3,279	65.0	7.0	24	5.1	10	2.1	63t	27	209	93.4
OPPONENTS	384	253	2,757	65.9	7.2	19	4.9	11	2.9	64	29	165	91.5

#### FENSIVE STATS D

### 2022 REGULAR SEASON GREEN BAY PACKERS DEFENSIVE STATS

			(	THRUUU	iH WEEK 15)					
PLAYER	TKL.	AST.	COMB	TFL	SACKS/SK. YDS.	QBH	FR	FF	INT./YDS.	PD
Q. Walker	62	41	103	5	1.5/13.5	4	1	3	0/0	5
D. Campbell	46	32	78	6	0.0/0.0	1	0	0	1/63	2
A. Amos	50	22	72	6	1.0/2.0	2	1	0	0/0	3
R. Douglas	53	12	65	4	1.0/0.0	1	0	1	3/21	9
P. Smith	31	19	50	9	7.5/54.0	17	0	0	0/0	1
J. Alexander	37	12	49	4	0.0/0.0	0	0	0	4/35	12
K. Clark	25	22	47	5	3.0/15.0	8	0	0	0/0	0
D. Savage	33	10	43	1	0.0/0.0	0	1	0	0/0	2
D. Lowry	23	20	43	1	0.5/3.0	5	0	0	0/0	1
J. Reed	24	18	42	4	1.5/14.5	9	1	0	0/0	0
R. Ford	26	7	33	0	0.0/0.0	0	1	1	2/68	2
R. Gary	21	11	32	7	6.0/45.0	12	1	1	0/0	1
K. Enagbare	18	10	28	5	3.0/8.0	5	0	0	0/0	2
K. Barnes	14	12	26	0	1.0/0.0	1	0	0	0/0	0
E. Stokes	20	5	25	0	0.0/0.0	0	0	0	0/0	0
I. McDuffie	16	9	25	0	0.0/0.0	0	0	0	0/0	0
T. Slaton	9	12	21	0	0.0/0.0	0	0	0	0/0	0
K. Nixon	14	3	17	1	0.0/0.0	0	0	1	1/1	2
D. Wyatt	6	6	12	0	0.5/1.5	1	0	0	0/0	1
J. Garvin	0	7	7	0	0.0/0.0	2	0	0	0/0	2
J. Hollins	3	2	5	2	1.5/6.5	2	0	0	0/0	0
E. Wilson	2	1	3	1	1.0/2.0	0	0	0	0/0	0
J. Deguara	1	0	1	1	0.0/0.0	0	0	0	0/0	0
L. Hamilton	0	1	1	0	0.0/0.0	0	0	0	0/0	0
TOTALS	534	294	828	62	29.0/165.0	70	6	7	11/188	45

#### **DEFENSIVE SCORES**

INT (1) (13:42) (Shotgun) T.Heinicke pass short right intended for J.McKissic INTERCEPTED by D.Campbell [R.Gary] at GB 37. D.Campbell for 63 yards. @ WAS (10/23/22)

FR (0)

Safety (1) (:15) (Punt formation) J.Gillan left end ran ob in End Zone for -3 yards, SAFETY

(J.Deguara). Penalty on NYG-J.Pinnock, Offensive Holding, declined. vs. NYG (10/09/22) SPECIAL TEAMS BIG PLAYS

FR (0)

REGULAR SEASON DEFENSIVE AND SPECIAL TEAMS STATISTICS ARE BASED ON PRESS BOX STATISTICS.

### SPECIAL TEAMS STATS

	2022 REGULAR SEASON SPECIAL TEAMS STATS 'Layer tackles solo assists for fumbles fumble rec blkd Fg blkd pat blkd punt														
PLAYER	TACKLES	SOLO	ASSISTS	FOR FUMBLES	FUMBLE REC	BLKD FG	BLKD PAT	BLKD PUNT							
Dallin Leavitt	10	7	3	0	0	0	0	0							
Isaiah McDuffie	9	5	4	0	1	0	0	0							
Eric Wilson	9	5	4	0	0	0	0	0							
Rasul Douglas	8	6	2	0	0	0	0	0							
Tyler Davis	6	4	2	0	0	0	0	0							
Keisean Nixon	6	4	2	0	0	0	0	0							
Adrian Amos	5	2	3	0	0	0	0	0							
Tariq Carpenter	4	2	2	0	0	0	0	0							
Rudy Ford	4	2	2	0	0	0	0	0							
Tipa Galeai	4	2	2	0	0	0	0	0							
Corey Ballentine	3	3	0	1	0	0	0	0							
Shemar Jean-Charles	3	2	1	0	0	0	0	0							
Johnathan Abram	2	1	1	0	0	0	0	0							
Patrick Taylor	2	1	1	0	0	0	0	0							
Quay Walker	2	2	0	0	0	0	0	0							
Micah Abernathy	1	0	1	0	0	0	0	0							
Ramiz Ahmed	1	0	1	0	0	0	0	0							
Jack Coco	1	0	1	0	0	0	0	0							
Innis Gaines	1	1	0	0	0	0	0	0							
Darnell Savage	1	1	0	0	0	0	0	0							
Eric Stokes	1	1	0	0	0	0	0	0							
Dean Lowry	0	0	0	0	0	1	0	0							
Amari Rodgers	0	0	0	0	1	0	0	0							
2022 TOTALS	83	51	32	1	2	1	0	0							
OPPONENTS	76	54	22	2	2	1	1	1							

### **OPPONENT STATS**

	NS / REGL	JLAR SEA	ASON V	VEEK	15 / T	HROUG	ih sa	TURE	AY, D	ECEN	IBER 17, 2022						
WON 8. LOST 6											RUSHING	NO		YDS	AV	G	LONG
09/11	W 20	-7	New	Englar	h			65.	786		R. Mostert	15	3	746	4.		67
09/18		-38		Itimore				70.			J. Wilson Jr.	44		238	5.4	4	28
)9/25		-19	Buffa					66.			C. Edmonds	42		120	2.5	9	28
19/29		-27		ncinnat	4			67.			T. Tagovailoa	23		70	3.	Ď	18
10/09		-40		Y. Jets	3			82.			S. Ahmed	11		57	5.	2	11t
10/16		-24		i sota				66.			T. Hill	6		30	5.		10
10/23		-24		burgh				66,			M. Gaskin	10		26	2.	6	10
0/23		-10	at De					61.			T. Bridgewater	2		21	10		11
											J. Waddle	2		17	8		9
11/06		-32		icago				62,			S. Thompson	10		14	1.4		9
11/13		-17	Cleve					66,			C. Wilson Jr.	1		8	8.		8
11/27		-15	Hous					66,				6		8	0.0		2
12/04		-33		n Fran				71,			A. Ingold	2					
12/11		-23		A. Char	gers			70,			D. Smythe	2		1 0	0.		1t
2/17	L 29	-32	at Bu	iffalo				70,	794		C. Fejedelem				0.		0
		2022 TE	AM STA	TISTI	S						TEAM	31 35		,356	4.		67 79t
							MIA		PP.		OPPONENTS	30	5 I	,558	4.	4	791
IRST DOWNS							289	1	294		RECEIVING	TAR	NO		YDS	AVG	LON
Ru	Ishing						75		91		T. Hill	152	109		1,529	14.0	64
	ssing						188		71		J. Waddle	101	62		1,117	18.0	67t
	nalty						26		32		T. Sherfield	43	26		362	13.9	75t
	ird Down-N	/ade/Att				61	/162	83/			M. Gesicki	40	25		274	11.0	30
	ird Down E						7.7%	43.			R. Mostert	29	19		146	7.7	20
	urth Down-						9/18		/25		A. Ingold	20	15		105	7.0	17
	urth Down						0.0%	48.			C. Wilson Jr.	18	12		136	11.3	21
TOTAL NET YARD		LINCIENCY					.186		006		C. Edmonds	17	10		96	9.6	15
	g. Per Gam						70.4		7.6		R. Cracraft	13	8		97	12.1	22
	tal Plays	le				3	831		7.0 911		D. Smythe	13	10		73	7.3	19
									5.5		J. Wilson Jr.	13	6		58	9.7	14
	g. Per Play						6.2				M. Gaskin	6	4		28	7.0	16
NET YARDS RUS							,356		i58			3	2		17	8.5	13
	g. Per Gam	ie					96.9		1.3		B. Sanders	3	2		0		0
	tal Rushes						313		356		T. Conner					0.0	
	g. Per Rus	h					4.3		4.4		TEAM	471	308		1,038	13.1	75t
NET YARDS PASS							,830		48		OPPONENTS	501	354	1 3	8,691	10.4	79
	g. Per Gam						73.6		6.3		INTERCEPTIONS	NO		YDS	AV	G	LONG
	cked/Yards	Lost					/208	35/2			J. Holland	2		64	32	0	33
	oss Yards						,038	3,6			A. Van Ginkel	1		23	23		23
At	tempts/Con	npletions				488	/308	520/3	354		V. McKinley III	i		17	17		17
Pc	t. of Compl	letion				63	3.1%	68.	1%		J. Bethel	1		11	11		11
Ha	d Intercept	ed					10		7		X. Howard	1		0	0.		0
PUNTS/AVERAGE						52/	46.4	55/4	4.1			1		0	0.0		0
Ne	t Punting A	verage					40.4	4	1.6		N. Igbinoghene	7		115			33
PUNT RETURN/A						16	5/6.1	25/1	0.8		TEAM				16.		
KICKOFF RETURN							18.3	20/2			OPPONENTS	10		83	8.	3	46
INTERCEPTION R		G.					16.4	10/			FUMBLES	FU	M	LST	FI		REC
PENALTIES/YARD						89	/701	67/	66		S. Thompson	2		2	0		0
UMBLES/BALL I							12/5		7/6		B. Sanders	1		1	ō		õ
TOUCHDOWNS							41		40		T. Tagovailoa	4		i	0		2
	Ishina						10		14		J. Waddle	1		1	ő		ō
	ssina						27		24			1		ò	0		1
									24		T. Hill	0		0	1		1
	turns						4				J. Phillips	0		0	0		
EXTRA POINTS/A						3	6/39		/35		D. Smythe						1
TWO POINT CON							0/2		3/5		R. Hunt	1		0	0		0
FIELD GOALS/AT							1/25		/21		J. Holland	1		0	1		0
AVG. TIME OF PO	JSSESSION	I				2	8:41	31	:19		C. Williams	0		0	0		1
SCORE BY PERIO	DS	Q1	Q	2	Q3	Q4		OT	PTS		J. Wilson Jr.	1		0	0		0
TEAM		67	13	1	77	70		0	345		TEAM	12		5 6	2		6
OPPONENTS		67	13	4	43	100		0	344		OPPONENTS	1/		6	U		3
CORING	_	TD RU	PA	RT	K-PAT	FG	2PT	S	PTS		PUNTING	NO.	YDS	AVG	NET	TB	IN
. Sanders		0 0	0			21/25	0	0	99		T. Morstead	52		46.4	40.4	2	21
. Hill		8 0	7	1	0/0	0/0	ō	ō	48		TEAM	52		46.4	40.4	2	21
. Waddle		7 0	7	Ó	0/0	0/0	ō	ō	42		OPPONENTS	55	2,426	44.1	41.6	0	23
V. Gesicki		4 0	4	ō	0/0	0/0	ō	ō	24		PUNT RETURNS	DET	50	_	VDC	AVC	1.01
R. Mostert		4 3	1	ŏ	0/0	0/0	ŏ	ŏ	24			RET 10	FC 15		<b>YDS</b> 84	<b>AVG</b> 8.4	LON 15
		3 2		õ			ŏ	õ	<u>-</u> +		C. Wilson Jr.	10	10				

J. Waddle		U		U	0/0	0/0	U	U	42
M. Gesicki	4	0	4	0	0/0	0/0	0	0	24
R. Mostert	4	3	1	0	0/0	0/0	0	0	24
C. Edmonds	3	2	1	0	0/0	0/0	0	0	18
J. Wilson Jr.	3	2	1	0	0/0	0/0	0	0	18
R. Cracraft	2	0	2	0	0/0	0/0	0	0	12
A. Ingold	2	1	1	0	0/0	0/0	0	0	12
T. Sherfield	2	0	2	0	0/0	0/0	0	0	12
D. Smythe	2	1	1	0	0/0	0/0	0	0	12
S. Ahmed	1	1	0	0	0/0	0/0	0	0	6
X. Howard	1	0	0	1	0/0	0/0	0	0	6
M. Ingram	1	0	0	1	0/0	0/0	0	0	6
A. Van Ginkel	1	0	0	1	0/0	0/0	0	0	6
TEAM	41	10	27	4	36/39	21/25	0	0	345
OPPONENTS	40	14	24	2	34/35	20/21	3	0	344

2-Pt Conv: TM 0-2, OPP 3-5

2-Pt Conv: TM U-2, OPP 3-5 SACKS: J. Phillips 7, 0M. Ingram 6, 0, J. Baker 4, 0, Z. Sieler 2, 5, B. Chubb 2, 5, C. Wilkins 2, 5, E. Roberts 2, 5, B. Jones 2, 0, J. Holland 1, 5, E. Rowe 1, 0, R. Davis 1, 0, D. Riley 1, 0, E. Ogbah 1, 0, A van Ginkel 0, 5, TM 350, OPP 30, OF UM/LOST: T. Tagovalioa 4/1, S. Thompson 22, J. Waddle 1/1, B. Sanders 1/1, R. Hunt 1/0, J. Wilson Jr. 10, J. Hill 10, J. Holland 1/0, TM 125, OPP 17/6

J. Sanders: (43G, 49G) (-) (-) (23G, 48G, 522, 20G) (46G, 54WR) (44G, 52WR) (24G, 24C, 47G) (45G) (29WL) (39G, 33G) (45G, 23G, 35G) (43G) (55G) (39G, 21G, 7G) (51G) (30G, 38B) (19G, 57G) (34G) (34G) (43G) (42G, 26G) (32G) (37G) (25G) (47G, 43G, 36G, 48G) (33G, 51G, 26G) (25G)

4

Ó

2 2

16 25

25 13 271 10.8 26

NO

16 2

19 348

20 551

1.10 <mark>20-2</mark>9 5/6 30-39 4/4

0/0 5/6

1/1 4/4

7

YDS 309 27

12

18 4.5

0 0.0 ō

98 6.1

AV

19.3 13.5 28 18

12.0 12

18.3 28

27.6

4/4

8/9

PASSING	ATT	CMP	YDS	CMP%	YDS/ATT	TD	TD%	INT	INT%	LONG	SACK	LOST	RATING
T. Tagovailoa	375	243	3,238	64.8	8.6	24	6.4	5	1.3	75t	19	147	107.8
T. Bridgewater	60	37	522	61.7	8.7	3	5.0	3	5.0	64	6	33	85.6
S. Thompson	53	28	278	52.8	5.2	0	0.0	2	3.8	30	4	22	52.2
C. Wilson Jr.	0	0	0			0		0			1	6	
TEAM	488	308	4,038	63.1	8.3	27	5.5	10	2.0	75t	30	208	99.1
OPPONENTS	520	354	3,691	68.1	7.1	24	4.6	7	1.3	79	35	243	98.2

.I. Holland

J. Waddle

OPPONENTS

R. Mostert

D. Smythe

A. Ingold

**OPPONENTS** 

FIELD GOALS

J. Sanders

**OPPONENTS** 

TEAM

TEAM

**KICKOFF RETURNS** 

T. Hill

TEAM

14

TD

7

2 4

1

0 2

1 0 0

0

27

24

TD

0 0

Ō

ò

0 0

TD

0

0

0

1

50+

1/4

1/4

2/2

8

0

15

LONG

103

40-49

11/11

11/11

5/5

-2.0

### **OFFENSE - TEAM STATS - GAME-BY-GAME**

Description         Description <th colspan="6" des<="" th=""></th>						
min         min         chii         mid         NYG         NYG         NYG         WAS         BUF         DET         DAL         TEN         PHI         CHI         LAR         MIA         MIN         DET         Total           FIRST DOWNS Total         21         26         14         24         22         15         16         21         19         20         15         19         21         27         280           Passing         13         10         11         12         15         9         10         8         11         12         11         15         15         156         9         4         5         8         9         9         97         Passing         3         0         2         2         3         4         1         2         3         0         2         2         3         4         1         2         3         0         2         3         0         2         3         4         1         2         1         6         4         4         0         6         8         6         7         1         6         4         4         0         0         1						
MIN         CHI         TB         NE         NYG         NYG         WAS         BUF         DEL         TEN         PHI         CHI         LAR         MIA         MIN DET         Total           FIRST DOWNS         21         26         14         24         22         15         16         21         19         20         15         19         21         27         280           Rushing         8         13         3         10         5         3         2         12         6         9         4         5         8         97           Passing         13         10         11         12         15         9         10         8         11         8         11         12         1         15         13         14         7         13         9         166           Converted         3         5         6         6         4         4         0         6         8         6         7         1         6         44         90         15         11         1         2         1         1         2         2         23         30         16         62.76         50.76						
Total         21         26         14         24         22         15         16         21         19         20         15         19         21         27         280           Rushing         8         13         3         10         5         3         2         12         6         9         4         5         8         9         97           Passing         13         10         11         12         15         13         14         7         13         9           Attempts         9         9         15         14         10         16         6         12         15         13         14         7         13         9           Converted         3         5         6         6         4         4         0         6         8         6         7         1         6         4         4         0         6         8         6         7         1         6         4         4         4         1         2         1         2         2         3         3         0         2         3         46         7         0         1         4         <						
Rushing         8         13         3         10         5         3         2         12         6         9         4         5         8         9         97           Passing         13         10         11         12         15         9         10         8         11         8         11         12         13         10         2         2         3         4         1         2         3         0         2         2         3         7           THRD DOWNS         Attempts         9         9         15         14         10         16         6         12         15         13         14         7         13         9         9           Percentage         3.3         5.6         6         6         4         0         6         8         6         7         1         6         40.7         13         9         9         15         14         10         1         10         1         12         2         2         2         33         46.2%         50.0%         10.0.0%         10.0         10         10         1         12         2         2         2						
Passing Pensing         13         10         11         12         15         9         10         8         11         8         11         12         11         15         156           Penaty         0         3         0         2         2         3         4         1         2         3         0         2         2         3         27           THRD DOWNS Attempts         9         9         15         14         10         16         6         12         15         13         14         7         13         9         162           Converted         3         5         6         6         4         4         0         6         8         6         7         1         6         4         40.79           Porcentage         33.3%         55.6%         0.0%         0.0%         25.0%         0.0%         0.0%         20.0%         10.0%         10.0%         10.2%         2         2         2         2         2         2         2         2         2         2         2         33         41.3         41.3         42.9%         40.7%         20.7%         10.0%         10.0%						
Penalty         0         3         0         2         2         3         4         1         2         3         0         2         2         3         27           THIB DOWNS Attempts         9         9         15         14         10         16         6         12         15         13         14         7         13         9         162           Converted         3         5         6         6         4         4         0         6         8         6         7         1         6         4         4         66           Percentage         33.3%         55.6%         40.0%         42.9%         40.0%         25.0%         0.0%         50.0%         50.0%         10.0%         1         1         0         1         1         2         2         2         2         2         33         44.3%         42.9%         40.0%         25.0%         0.0%         0.0%         10.0%         10.0%         1         1         0         1         1         2         2         33         44.8%           Oursets         0.0%         0.0%         25.0%         0.0%         0.0%         25.0%						
THRD DOWNS Attempts         9         9         15         14         10         16         6         12         15         13         14         7         13         9         162           Converted         3         5         6         6         4         0         6         8         6         7         1         6         4         96           Percentage         33.3% 55.6% 40.0% 42.9% 40.0% 25.0% 0.0% 50.0% 53.3% 46.2% 50.0% 14.3% 46.2% 44.4%         40.7         7           FOURTH DOWNS         Attempts         2         0         0         1         1         2         1         2         2         23         23           Converted         0         0         0         1         0         1         1         2         4         1         2         4         4.4.%         40.7           Converted         0         0         100.0% 0.0% 25.0% 0.0% 0.0%         0.0% 100.0% 100.0%         34.89         415         271         342         357         345         4.83           Plays         61         66         61         71         63         69         61         59         49         63         68         88						
Attempts       9       9       15       14       10       16       6       12       15       13       14       7       13       9       162         Converted       3       5       6       6       4       4       0       6       8       6       7       1       6       4       40.79         Porcentage       33.3%       55.6%       40.0%       25.0%       0.0%       50.0%       53.3%       46.2%       50.0%       14.3%       46.2%       44.4%       40.79         FOURTH DOWNS       Attempts       2       0       1       1       4       1       2       4       1       2       1       2       2       2       23       38       414       10       1       0       1       10       0       11       12       33       34       313       24       313       31       27       323       38       315       271       342       357       345						
Converted         3         5         6         6         4         4         0         6         8         6         7         1         6         4           Percentage         33.3% 55.6%         40.0%         42.9%         40.0%         25.0%         0.0%         50.0%         53.3%         46.2%         50.0%         14.3%         46.2%         44.4%         40.7%           FOURTH DOWNS         Attempts         2         0         0         1         1         0         1         1         0         1         1         2         2         2         2         33         46.2%         44.4%         40.7%           FOURTH DOWNS         Attempts         0         0         1         1         0         1         1         0         1         1         2         2         2         2         33         44.4%         45         44.3         30         27.8%         30.8%         415         27.1         342         35.7         34.5         4.83           Plays         61         66         61         71         61         69         47         63         69         61         57         5.7         5.						
Percentage         33.3% 55.6%         40.0%         42.9%         40.0%         25.0%         0.0%         50.0%         53.3%         46.2%         50.0%         14.3%         46.2%         44.4%         40.7%           FOURTH DOWNS Attempts         2         0         0         1         1         4         1         2         4         1         0         1         2         2         23           Converted         0         0         1         0         1         0         1         1         2         2         23           Converted         0         0         1         0         1         0         1         1         2         2         2         23         38           Ore Officities         0.0%         0.0%         25.0%         0.0%         0.0%         25.0%         100.0%         0.0%         34.8%           Out Officities         41         315         443         301         278         232         398         415         271         342         357         345           Plays         61         66         61         71         61         69         47         63         69						
FOURTH DOWNS Attempts         2         0         0         1         1         4         1         2         4         1         2         1         2         3         8         Percentage         0.0%         0         0         1         1         0         1         1         2         2         3         8         9         10         0         1         1         2         2         3         8         415         271         342         357         345         4,83         9         10         10         0         1         1         0         1         1         2         2         1         342         357         345         4,83         9         10         10         0         0         10         0         10         0         10         0         10         10         0         10         10         10         10         10         10         10         10						
Attempts         2         0         0         1         1         4         1         2         4         1         2         1         1         2         3         8         3         1         1         0         1         1         0         1         1         0         1         1         2         2         2         3         8         9         1         1         2         2         2         2         3         3         3         3         3         3         3         3         3         3         3         3         3         4         3         3         3         4         3         3         4         3         3         4         3         3         3         3         3         3         3         3         3         3<						
Converted Percentage         0         0         1         0         1         1         0         1         1         0         1         1         0         1         1         0         1         1         0         1         1         0         1         1         0         1         1         0         1         1         0         1         1         0         1         1         0         1         1         0         1         1         0         1         1         0         1         1         0         1         1         0         1         1         0         1         1         0         1         0         0         1         0						
Percentage         0.0%         0         0         100.0%         0.0%         25.0%         0.0%         25.0%         100.0%         0.0%         50.0%         100.0%         50.0%         100.0%         50.0%         100.0%         34.8%           TOT.OFFENSE Net Yards         338         44         315         443         301         278         232         398         389         415         271         342         357         345         44.83           Plays         61         66         61         71         61         69         47         63         69         61         59         49         63         68         868           Avg./Play         5.5         6.3         5.2         6.2         4.9         4.0         4.9         6.3         5.6         6.8         4.6         7.0         5.7         5.1         5.6         6.8         868         868           Avg./Play         5.5         6.3         5.2         6.2         4.0         4.9         6.3         5.6         6.8         4.6         7.0         5.7         5.1         5.6         6.8         868         868         868         868         868         868<						
Net Yards         338         414         315         443         301         278         232         398         389         415         271         342         357         345         483           Plays         61         66         61         71         61         69         47         63         69         61         59         49         63         68         68           Aug,Play         5.5         6.3         5.2         6.2         4.9         4.0         4.9         6.3         5.6         6.8         4.6         7.0         5.7         5.1         5.6           RUSHING Net Yards         111         203         67         199         94         60         38         208         106         207         50         105         1.75         138           PASING         Net Yards         227         211         248         244         207         218         194         190         283         208         125         36         182         207           Attempts         39         25         35         39         45         35         043         20         39         25         31         30						
Plays       61       66       61       71       61       69       47       63       69       61       59       49       63       68       868         Arg,Play       5.5       6.3       5.2       6.2       4.9       4.0       4.9       6.3       5.6       6.8       4.6       7.0       5.7       5.1       5.6         RUSHING       Net Yards       11       203       67       199       94       60       38       208       106       207       56       106       175       138       17,76         Rush, Att.       18       38       25       35       20       20       12       31       25       39       19       21       32       35       370         Arg,JAtt.       6.2       5.3       2.7       5.7       4.7       7.0       3.2       6.7       4.2       5.3       2.9       5.0       5.5       3.9       4.8         PASSING       O       O       13       30       23       235       31       30       207       31,07/         Attempts       39       25       35       39       45       35       30       43						
Arg.Play       5.5       6.3       5.2       6.2       4.9       4.0       4.9       6.3       5.6       6.8       4.6       7.0       5.7       5.1       5.6         RUSHING Net Yards       111       203       67       199       94       60       38       208       106       207       56       106       175       138       1,766         Rush.Att.       18       82       25       32       27       5.7       4.7       3.0       3.2       6.7       4.2       5.3       2.9       5.0       5.5       3.9       4.8         PASSING Net Yards       227       211       248       244       207       218       194       190       283       208       215       236       182       207       3.07////.4         Attempts       39       25       35       39       45       35       30       433       20       39       25       31       30       411         Completions       26       19       27       21       25       28       23       19       23       14       24       17       18       22       306       37       30       43 <t< td=""></t<>						
Particip         Particip						
Net Yards         111         203         67         199         94         60         38         208         106         207         56         106         175         138         1,76           Rush. Att.         18         38         25         35         20         20         12         31         25         39         19         21         32         35         370           Arg./Ht.         6.2         5.3         2.7         5.7         4.7         30         32         6.7         4.2         5.3         2.9         5.0         5.5         3.9         4.8           PASSING						
Rush. Att.       18       38       25       35       20       20       12       31       25       39       19       21       32       35       370         Arg.Att.       6.2       5.3       2.7       5.7       4.7       3.0       3.2       6.7       4.2       5.3       2.9       5.0       5.5       3.9       4.8         PASSING <th< td=""></th<>						
Arg./Att.       6.2       5.3       2.7       5.7       4.7       3.0       3.2       6.7       4.2       5.3       2.9       5.0       5.5       3.9       4.8         PASSING Net Yards       227       211       248       244       207       218       194       190       283       208       215       236       182       207       4.8         Attempts       39       25       35       35       39       4.8       207       218       194       190       283       208       215       236       182       207       3,07/         Attempts       39       25       35       39       45       35       30       43       20       39       25       31       30       471         Completions       26       19       27       21       25       28       23       19       23       14       24       17       18       22       306         Gross Yards       260       234       255       251       222       254       194       20       210       1.0       2.0       1.0       3.0       0.2       3.0       0.0       3.0       0.0       3.0 </td						
PASSING         PASSING <t< td=""></t<>						
Net Yards         227         211         248         244         207         218         194         190         283         208         215         236         182         207         3,071           Attempts         39         25         35         35         39         45         35         30         43         20         39         25         31         30         471           Completions         26         19         27         21         25         28         23         14         24         17         18         22         306           Intercepted         1         0         1         1         0         0         1         3         0         0         2         0         1         10           Gross Yards         260         234         255         251         222         254         194         203         291         224         227         253         182         229         327         327         327         32         77         15         36         0         13         8         16         12         17         0         22         209         20         22         209						
Attempts       39       25       35       35       39       45       35       30       43       20       39       25       31       30       471         Completions       26       19       27       21       25       28       23       19       23       14       24       17       18       22       306         Gross Yards       260       234       255       251       222       254       194       203       0       0       2       0       1       10       Gross Yards       260       234       255       251       222       254       194       203       291       224       227       253       182       229       3,277         Sacked       4.0       3.0       1.0       1.0       2.0       4.0       0.0       2.0       1.0       3.0       0.0       3.0       3.0       270       224       227       253       182       229       3,277       3       36       0       1.3       8       16       12       17       0       22       209       209       24       27       253       182       229       306       30       370       3						
Completions         26         19         27         21         25         28         23         19         23         14         24         17         18         22         306           Intercepted         1         0         1         1         0         0         1         3         0         0         2         0         1         10           Gross Yards         260         234         255         251         222         254         194         203         291         224         227         253         182         229         3.77           Sacked         4.0         0.0         2.0         1.0         2.0         1.0         2.0         1.0         3.0         0.0         3.0         27.0           Yards Lost         33         23         7         7         15         36         0         13         8         16         12         17         0         22         209           ADVANCES         Rushes         Completions         26         19         27         21         25         28         23         19         23         14         24         17         18         22         <						
Intercepted       1       0       1       1       0       0       0       1       3       0       0       2       0       1       10         Gross Yards       260       234       255       251       222       254       194       203       291       224       227       253       182       229       32,77         Sacked       4.0       30       1.0       2.0       4.0       0.0       2.0       1.0       2.0       1.0       3.0       0.0       3.0       27.0         Yards Lost       33       23       7       7       15       36       0       13       8       16       12       17       0       22       209         ADVANCES       Rushes       18       38       25       35       20       12       31       25       39       19       21       32       35       370         Completions       26       19       27       21       25       28       23       19       23       14       24       17       18       22       306         Totals       44       57       52       56       48       35       <						
Bobson Index     Aug     Bobson Index     Aug     Bobson Index     Aug     Bobson Index     Aug     Bobson Index     Bobson Inde						
Yards Lost         33         23         7         7         15         36         0         13         8         16         12         17         0         22         209           ADVANCES Rushes         18         38         25         35         20         20         12         31         25         39         19         21         32         35         370           Completions         26         19         27         21         25         28         23         19         21         32         35         306           Totals         44         57         52         56         45         48         35         50         48         53         43         38         50         57         676           Total Drives         11         9         12         14         9         13         10         9         9         12         10         11         10         9         14           PENALTIES         Mumber         2         3         8         4         7         7         9         8         8         6         5         4         2         4         77						
ADVANCES Rushes         18         38         25         35         20         20         12         31         25         39         19         21         32         35         370           Completions         26         19         27         21         25         28         23         19         23         14         24         17         18         22         306           Totals         44         57         52         56         45         48         35         50         48         53         43         38         57         676           Total Drives         11         9         12         14         9         13         10         9         9         12         10         11         10         9           PENALTIES         Number         2         3         8         4         7         7         9         8         8         6         5         4         2         4         77						
Rushes         18         38         25         35         20         20         12         31         25         39         19         21         32         35         370           Completions         26         19         27         21         25         28         23         19         23         14         24         17         18         22         306           Totals         44         57         52         56         45         48         35         50         48         53         43         38         50         57         676           Total Drives         11         9         12         14         9         13         10         9         9         12         10         11         10         9         148           PENALTIES         Number         2         3         8         4         7         7         9         8         8         6         5         4         2         4         77						
Completions         26         19         27         21         25         28         23         19         23         14         24         17         18         22         306           Totals         44         57         52         56         45         48         35         50         48         53         43         38         50         57         676           Total Drives         11         9         12         14         9         13         10         9         9         12         10         11         10         9         148           PENALTIES         Mumber         2         3         8         4         7         7         9         8         8         6         5         4         2         4						
Totals         44         57         52         56         45         48         35         50         48         53         43         38         50         57         676           Total Drives         11         9         12         14         9         13         10         9         9         12         10         11         10         9         14           PENALTIES         Mumber         2         3         8         4         7         7         9         8         8         6         5         4         2         4         77						
Total Drives         11         9         12         14         9         13         10         9         9         12         10         11         10         9         148           PENALTIES Number         2         3         8         4         7         7         9         8         8         6         5         4         2         4         77						
PENALTIES Number 2 3 8 4 7 7 9 8 8 6 5 4 2 4 77						
Number 2 3 8 4 7 7 9 8 8 6 5 4 2 4 77						
FUMBLES						
Number 1 3 2 2 2 2 3 0 2 3 1 0 0 2 23						
Lost 1 1 1 1 0 1 1 0 0 2 0 0 1 9						
PUNTING						
Yards 179 122 339 210 124 244 208 89 31 160 189 83 134 37 2,14						
Punts 4 2 7 5 3 6 5 2 1 4 4 2 3 1 49						
Net Avg.         43.0         51.0         44.7         32.2         41.3         30.0         40.0         36.0         31.0         37.3         44.3         41.5         38.7         29.0 <b>39.6</b> Gross Avg.         44.8         61.0         48.4         42.0         41.3         40.7         41.6         44.5         31.0         47.3         41.5         44.7         37.0 <b>43.9</b>						
<u>SCORING</u> Points 7 27 14 27 22 10 21 17 9 31 17 33 28 24 <b>287</b>						
$\begin{array}{cccccccccccccccccccccccccccccccccccc$						
02 0 21 7 7 10 3 7 7 0 14 0 6 10 7 99						
03 7 0 0 10 0 7 0 3 6 0 11 3 0 14 <b>61</b>						
Q4 0 3 0 7 2 0 7 7 3 14 0 10 18 0 <b>71</b>						
OT 0 0 0 3 0 0 0 0 3 0 0 0 0 6						
TD Rushing 1 1 0 1 0 0 0 0 1 0 1 2 2 9						
TD Passing 0 2 2 2 2 1 2 2 1 3 2 3 1 1 24 TD KO Returns 0 0 0 0 0 0 0 0 0 0 0 0 0 0 0 0 0 0 0						
TD Punt Returns         0						
TD Def. Returns 0 0 0 0 0 0 0 1 0 0 0 0 0 0 0 0 0 0 0						
FG Attempts         0         2         0         2         0         2         1         1         19						
FG Made 0 2 0 2 2 1 0 1 1 1 1 2 2 1 16						
Safety 0 0 0 0 1 0 0 0 0 0 0 0 0 0 0 0 1						
2-Pt Attempts 0 0 0 0 0 0 0 0 1 0 1 0 1 0 3						
2-Pt Made 0 0 0 0 0 0 0 0 0 0 0 1 0 1 0 2						
TOP       28:37       37:15       33:25       36:49       27:49       31:12       22:53       33:48       34:42       35:55       27:32       24:26       32:28       37:19       31:42						

### **DEFENSE - TEAM STATS - GAME-BY-GAME**

									64							
	00/11/1	00/10	2022 F										10/01	10/10	10/0504/	101/00
	09/11 @	09/18	09/25 @	10/02	10/09	10/16	10/23 @	10/30 @	11/06	11/13	11/17	11/27 @	12/04	12/19	12/2501/0 @	0101/08
	MIN	СНІ	TB	NE	NYG	NYJ	WAS	BUF	@ DET	DAL	TEN	PHI	@ CHI		<u> </u>	N DET Totals
FIRST DOWNS	IVIIIN	UNI	ID	INE	NTG	NTJ	WAS	DUF	DET	DAL	TEN	FIL	UNI	LAN		V DET TULAIS
Total	19	11	19	17	24	14	22	20	19	24	21	29	15	13		267
Rushing	7	9	1	10	8	9	8	9	5	10	5	21	7	4		113
Passing	12	2	15	6	12	4	11	8	10	13	15	6	8	6		128
Penalty	0	0	3	1	4	1	3	3	4	1	1	2	0	3		26
THIRD DOWNS																
Attempts	13	7	11	11	11	11	16	7	11	15	13	15	11	11		163
Converted	4	1	2	3	6	1	7	2	6	5	7	8	6	4		62
Percentage	30.8%	14.3%	18.2%	27.3%	54.5%	9.1%	43.8%	28.6%	54.5%	33.3%	53.8%	53.3%	54.5%	36.4%		38.0%
FOURTH DOWNS																
Attempts	1	1	1	0	1	0	0	0	2	3	2	3	0	0		14
Converted	1	0	1	0	0	0	0	0	0	2	1	2	0	0		7
Percentage	100.0%	0.0%	100.0%	0	0.0%	0	0	0	0.0%	66.7%	50.0%	66.7%	0	0		50.0%
TOT. OFFENSE	0.05		0.05	074		070	004		054	404	400	500	400	450		4 070
Net Yards	395	228	285	271	338	278	364	369	254	421 79	408	500	409	156		4,676
Plays	61 6.5	41 5.6	59 4.8	58 4.7	59 5.7	53 5.2	72 5.1	54 6.8	57 4.5	79 5.3	64 6.4	79 6.3	50 8.2	43 3.6		829 5.6
Avg./Play	0.0	5.0	4.0	4.1	5.7	J.2	5.1	0.0	4.0	J.J	0.4	0.0	0.2	0.0		0.0
RUSHING Not Varda	126	180	34	167	125	179	166	153	117	159	88	363	155	72		2.084
Net Yards Rush. Att.	28	27	34 14	33	31	33	38	27	31	31	00 32	303 49	25	17		2,064
Avg./Att.	4.5	6.7	2.4	5.1	4.0	5.4	4.4	5.7	3.8	5.1	2.8	7.4	6.2	4.2		5.0
PASSING																0.0
Net Yards	269	48	251	104	213	99	198	216	137	262	320	137	254	84		2.592
Attempts	32	11	42	21	27	18	33	25	26	46	29	28	25	21		384
Completions	23	7	31	15	21	10	20	13	14	27	24	16	20	12		253
Intercepted	0	1	0	0	0	0	1	2	1	2	1	0	2	1		11
Gross Yards	277	70	271	136	217	110	201	218	137	265	337	153	254	111		2,757
Sacked	1.0	3.0	3.0	4.0	1.0	2.0	1.0	2.0	0.0	2.0	3.0	2.0	0.0	5.0		29.0
Yards Lost	8	22	20	32	4	11	3	2	0	3	17	16	0	27		165
ADVANCES									~ .							
Rushes	28	27	14	33	31	33	38	27	31	31	32 24	49 16	25	17		416
Completions Totals	23 51	7 34	31 45	15 48	21 52	10 43	20 58	13 40	14 45	27 58	24 56	65	20 45	12 29		253 669
Total Drives	10	9	12	11	8	12	11	10	40 9	13	10	11	10	29		144
PENALTIES	10		12		-	12		10		10	10		10			
Number	3	7	6	7	6	7	7	4	7	9	2	3	5	8		81
Yards	20	50	40	75	63	79	54	35	62	83	19	25	63	76		744
FUMBLES							•••									
Number	0	1	3	1	1	0	0	1	0	1	0	2	1	1		12
Lost	0	0	2	1	0	0	0	0	0	0	0	1	1	0		5
PUNTING																
Yards	232	198	297	314	100	268	192	73	136	246	152	52	39	151		2,450
Punts	5	4	6	7	2	6	4	2	3	5	3	1	1	4		53
Net Avg.	44.0	44.5	46.0	37.6	44.5	41.0	44.0	35.0	42.0	42.8	36.7	52.0	24.0	28.8		40.7
Gross Avg.	46.4	49.5	49.5	44.9	50.0	44.7	48.0	36.5	45.3	49.2	50.7	52.0	39.0	37.8		46.2
SCORING																
Points	23	10	12	24	27	27	23	27	15	28	27	40	19	12		314
Q1	7	7	3	3	3 7	0	3 7	7 17	0 8	0 14	7	13	10	0		63
Q2 Q3	10 3	3	0 3	7 7	3	3 14	10	3	8	14	7 6	14 7	6 3	6 6		106 82
Q4	3	0	6	7	3 14	14	3	0	7	0	7	6	0	0		63
0T	0	0	0	ó	0	0	0	0	0	Ő	Ó	0	0	0		0
TD Rushing	Ő	1	Ő	1	3	2	Ő	1	Ő	1	1	3	2	Ő		15
TD Passing	2	0	1	1	Ō	0	2	2	2	3	3	2	0	1		19
TD KO Returns	0	0	0	0	0	0	0	0	0	0	0	0	0	0		0
TD Punt Returns	0	0	0	0	0	0	0	0	0	0	0	0	0	0		0
TD Sp. Teams	0	0	0	0	0	1	0	0	0	0	0	0	0	0		1
TD Def. Returns	0	0	0	1	0	0	0	0	0	0	0	0	0	0		1
FG Attempts	3	1	2	1	2	3	4	2	0	0	0	2	3	2		25
FG Made	3 0	1	2 0	1	2 0	2 0	3 0	2 0	0	0	0	2 0	2 0	2 0		22 0
Safety	0	0	1	0	0	0	0	0	1	0	0	0	0	0		2
2-Pt Attempts 2-Pt Made	0	0	0	0	0	0	0	0	1	0	0	0	0	0		1
TOP	•		26:35							•				-		29:28
	0	10	20.00	20.11	2011	0	501	-0.12		55.00	52.20	30.04	21.02			20.20

### SACKS / QB HITS / PASSES DEFENSED

### **2022 REGULAR SEASON**

				QUARTERBACK SACKS
DATE	OPPONENT	SACKS	YARDS	PLAYERS
09/11	at Minnesota	1.0	8	Rashan Gary 1.0-8.0
09/18	Chicago	3.0	22	Preston Smith 2.0-15.0, Rashan Gary 1.0-7.0
09/25	at Tampa Bay	3.0	20	Kenny Clark 2.0-14.0, Rashan Gary 1.0-6.0
10/02	New England	4.0	32	Rashan Gary 2.0-17.0, Jarran Reed 1.0-9.0, Dean Lowry 0.5-3.0, Preston Smith 0.5-3.0
10/09	N.Y. Giants	1.0	4	Preston Smith 1.0-4.0
10/16	N.Y. Jets	2.0	11	Kingsley Enagbare 1.0-4.0, Rashan Gary 1.0-7.0
10/23	at Washington	1.0	3	Kingsley Enagbare 1.0-3.0
10/30	at Buffalo	2.0	2	Rasul Douglas 1.0-0.0, Eric Wilson 1.0-2.0
11/06	at Detroit	0.0	0	
11/13	Dallas	2.0	3	Adrian Amos 1.0-2.0, Kenny Clark 1.0-1.0
11/17	Tennessee	3.0	17	Preston Smith 1.5-12.5, Krys Barnes 1.0-0.0, Quay Walker 0.5-4.5
11/27	at Philadelphia	2.0	16	Justin Hollins 1.0-5.0, Jarran Reed 0.5-5.5, Preston Smith 0.5-5.5
12/04	at Chicago	0.0	0	
12/19	L.A. Rams	5.0	27	Preston Smith 2.0-14.0, Kingsley Enagbare 1.0-1.0, Quay Walker 1.0-9.0, Justin Hollins 0.5-1.5, Devonte Wyatt 0.5-1.5
12/25	at Miami			
01/01	Minnesota			
01/08	Detroit			**
TOTAL	S	29.0	165	PRESTON SMITH 7.5-54.0, RASHAN GARY 6.0-45.0, KINGSLEY ENAGBARE 3.0-8.0, KENNY CLARK 3.0-15.0, JUSTIN HOLLINS 1.5-6.5, UNAY WALKER 1.5-13.5, JARRAN REED 1.5-14.5, KRYS BARNES 1.0-0.0, RASUL DOUGLAS 1.0-0.0, ADRIAN AMOS 1.0-2.0, ERIC WILSON 1.0-2.0, DEVONTE WYATT 0.5-1.5, DEAN LOWRY 0.5-3.0

			QUARTERBACK HITS
DATE	OPPONENT	QBH	PLAYERS
09/11	at Minnesota	8	Kenny Clark 2, Rashan Gary 2, Dean Lowry 2, Preston Smith 2
09/18	Chicago	5	Preston Smith 3, Kenny Clark 1, Rashan Gary 1
09/25	at Tampa Bay	4	Kenny Clark 2, Adrian Amos 1, Rashan Gary 1
10/02	New England	6	Rashan Gary 2, Jonathan Garvin 1, Dean Lowry 1, Jarran Reed 1, Preston Smith 1
10/09	N.Y. Giants	4	Preston Smith 3, Adrian Amos 1
10/16	N.Y. Jets	2	Kingsley Enagbare 1, Rashan Gary 1
10/23	at Washington	9	Rashan Gary 4, Kingsley Enagbare 2, Quay Walker 2, De'Vondre Campbell 1
10/30	at Buffalo	3	Jarran Reed 2, Rasul Douglas 1
11/06	at Detroit	3	Jonathan Garvin 1, Rashan Gary 1, Jarran Reed 1
11/13	Dallas	6	Jarran Reed 3, Kenny Clark 1, Kingsley Enagbare 1, Preston Smith 1
11/17	Tennessee	5	Preston Smith 2, Krys Barnes 1, Dean Lowry 1, Quay Walker 1
11/27	at Philadelphia	3	Justin Hollins 1, Jarran Reed 1, Preston Smith 1
12/04	at Chicago	3	Kenny Clark 1, Dean Lowry 1, Jarran Reed 1
12/19	L.A. Rams	9	Preston Smith 4, Kenny Clark 1, Kingsley Enagbare 1, Justin Hollins 1, Quay Walker 1, Devonte Wyatt 1
12/25	at Miami		
01/01	Minnesota		
01/08	Detroit		
TOTAL	S	70	PRESTON SMITH 17, RASHAN GARY 12, JARRAN REED 9, KENNY CLARK 8, DEAN LOWRY 5, KINGSLEY Enagbare 5, Quay Walker 4, Adrian Amos 2, Jonathan Garvin 2, Justin Hollins 2, Krys Barnes 1, Devvonde Campbell 1, Rasul Douglas 1, Devonte Wyatt 1

			PASSES DEFENSED
DATE	OPPONENT	PD	PLAYERS
09/11	at Minnesota	1	Adrian Amos 1
09/18	Chicago	2	Jaire Alexander 1, Quay Walker 1
09/25	at Tampa Bay	3	Rasul Douglas 2, De'Vondre Campbell 1
10/02	New England	0	
10/09	N.Y. Giants	1	Jonathan Garvin 1
10/16	N.Y. Jets	5	Jaire Alexander 3, Dean Lowry 1, Darnell Savage 1
10/23	at Washington	6	Rasul Douglas 3, Adrian Amos 1, De'Vondre Campbell 1, Quay Walker 1
10/30	at Buffalo	6	Jaire Alexander 4, Rasul Douglas 1, Rashan Gary 1
11/06	at Detroit	4	Jaire Alexander 1, Keisean Nixon 1, Preston Smith 1, Devonte Wyatt 1
11/13	Dallas	6	Rudy Ford 2, Jaire Alexander 1, Jonathan Garvin 1, Darnell Savage 1, Quay Walker 1
11/17	Tennessee	1	Rasul Douglas 1
11/27	at Philadelphia	3	Jaire Alexander 1, Rasul Douglas 1, Kingsley Enagbare 1
12/04	at Chicago	2	Jaire Alexander 1, Keisean Nixon 1
12/19	L.A. Rams	5	Quay Walker 2, Adrian Amos 1, Rasul Douglas 1, Kingsley Enagbare 1
12/25	at Miami		
01/01	Minnesota		
01/08	Detroit		
TOTAL	S	45	JAIRE ALEXANDER 12, RASUL DOUGLAS 9, QUAY WALKER 5, ADRIAN AMOS 3, DARNELL SAVAGE 2, Jonathan Garvin 2, Devondre Campbell 2, Keisean Nixon 2, Kingsley Enagbare 2, Rudy ford 2, Dean Lowry 1, Preston Smith 1, Rashan Gary 1, Devonte Wyatt 1

### **INTERCEPTIONS - FUMBLES**

INTERCEPTIONS		(AS	OF DEC 20, 2	022, 3:15 A	M PST) 2022 : REGULAR SEASON								
PACKERS INTERCEPTIONS													
PLAYERS	TIMES	WHERE/WHEN											
Jaire Alexander	4	1 Chicago - (9/	nicago - (9/18); 1 at Buffalo - (10/30); 1 at Detroit - (11/6); 1 at Chicago - (12/4)										
Rasul Douglas	3	1 at Buffalo - (1	0/30); 1 Tennessee - (	11/17); 1 L.A. Rai	ms - (12/19)								
Rudy Ford	2	2 Dallas - (11/1	3)										
De'Vondre Campbell	1	1 at Washingto	n - (10/23)										
Keisean Nixon	1	1 at Chicago - (	12/4)										
2022 TOTALS	11												
		(AS	OF DEC 20, 2	022, 3:15 A	M PST) 2022 : REGULAR SEASON								
PLAYER	FUMB	LES LOST	OWN RECOVERED	OWN REC YARDS	FUMBLED GAMES								
AJ Dillon	1	0	1	0	0 - vs Chicago (9/18); 0 - at Detroit (11/6);								
Josh Myers	1	0	0	-13	0 - vs Chicago (9/18);								
Aaron Rodgers	7	4	0	6	1 - at Minnesota (9/11); 1 - vs Chicago (9/18); 0 - vs N.Y. Giants (10/9); 1 - vs N.Y. Jets (10/16); 0 - at Washington (10/23); 1 - vs Dallas (11/13);								
Amari Rodgers	5	2	1	0	0 - vs Chicago (9/18); 0 - vs N.Y. Giants (10/9); 1 - at Washington (10/23); 1 - vs Dallas (11/13);								
Rasul Douglas	1	0	0	0	0 - at Chicago (12/4); 0 - vs L.A. Rams (12/19);								
Aaron Jones	4	2	2	0	1 - at Tampa Bay (9/25); 0 - vs N.Y. Jets (10/16); 0 - vs Dallas (11/13); 0 - vs Tennessee (11/17); 1 - vs L.A. Rams (12/19);								
Samori Toure	1	0	0	11	0 - at Washington (10/23); 0 - at Detroit (11/6);								
Romeo Doubs	2	1	1	0	0 - at Tampa Bay (9/25); 1 - vs New England (10/2);								
Elgton Jenkins	0	0	1	0	0 - vs New England (10/2);								
Randall Cobb	1	0	1	0	0 - vs New England (10/2); 0 - vs Tennessee (11/17);								
Jon Runyan	0	0	1	0	0 - vs N.Y. Giants (10/9);								
Isaiah McDuffie	0	0	1	0	0 - vs N.Y. Giants (10/9);								
Zach Tom	0	0	1	-2	0 - at Washington (10/23);								
Adrian Amos	0	0	1	-1	0 - vs L.A. Rams (12/19);								
2022 TOTALS	23	9	11	1									

### INDIVIDUAL GXG STATS: PASSING

			2022	REGUL	AR SEAS	<u>on indi</u>	VIDUAL (	AME-I	BY-GAME S	STATS				
PASS	ING:						JOF	DAN L	OVE					
DATE	OPP.	ATT	CMP	YDS	CMP%	Y/A	Y/C	TD	TD%	INT	INT%	LG	SK/YD	RATE
09/11	at Minnesota	5	4	65	80.0%	13.0	16.3	0	0.0%	0	0.0%	25	0/0	118.8
09/18	Chicago						DID NOT	PLAY (NO	N-INJURY)					
09/25	at Tampa Bay						DID NOT	PLAY (NO	N-INJURY)					
10/02	New England						DID NOT	PLAY (NO	N-INJURY)					
10/09	N.Y. Giants						DID NOT	PLAY (NO	N-INJURY)					
10/16	N.Y. Jets	4	2	8	50.0%	2.0	4.0	0	0.0%	0	0.0%	8	0/0	56.2
10/23	at Washington	DID NOT PLAY (NON-INJURY)												
10/30	at Buffalo						DID NOT	PLAY (NO	N-INJURY)					
11/06	at Detroit						DID NOT	PLAY (NO	N-INJURY)					
11/13	Dallas						DID NOT	PLAY (NO	N-INJURY)					
11/17	Tennessee						DID NOT	PLAY (NO	N-INJURY)					
11/27	at Philadelphia	9	6	113	66.7%	12.6	18.8	1	11.1%	0	0.0%	63t	0/0	146.8
12/04	at Chicago						DID NOT	PLAY (NO	N-INJURY)					
12/19	L.A. Rams						DID NOT	PLAY (NO	N-INJURY)					
12/25	at Miami													
01/01	Minnesota													
01/08	Detroit													
TOTA	LS	18	12	186	66.7%	10.3	15.5	1	5.6%	0	0.0%	63t	0/0	119.2
CARE	ER TOTALS	80	48	597	60.0%	7.5	0.0	3	3.8%	3	3.8%	63t	3/23	80.1

PASSING:						AAF	RON RO	DGERS					
DATE OPP.	ATT	CMP	YDS	CMP%	Y/A	Y/C	TD	TD%	INT	INT%	LG	SK/YD	RATE
09/11 at Minnesota	34	22	195	64.7%	5.7	8.9	0	0.0%	1	2.9%	23	4/33	67.6
09/18 Chicago	25	19	234	76.0%	9.4	12.3	2	8.0%	0	0.0%	55	3/23	131.1
09/25 at Tampa Bay	35	27	255	77.1%	7.3	9.4	2	5.7%	1	2.9%	40	1/7	103.9
10/02 New England	35	21	251	60.0%	7.2	12.0	2	5.7%	1	2.9%	32	1/7	89.1
10/09 N.Y. Giants	39	25	222	64.1%	5.7	8.9	2	5.1%	0	0.0%	35	2/15	96.3
10/16 N.Y. Jets	41	26	246	63.4%	6.0	9.5	1	2.4%	0	0.0%	35	4/36	88.1
10/23 at Washington	35	23	194	65.7%	5.5	8.4	2	5.7%	0	0.0%	28	0/0	99.0
10/30 at Buffalo	30	19	203	63.3%	6.8	10.7	2	6.7%	1	3.3%	37t	2/13	91.4
11/06 at Detroit	43	23	291	53.5%	6.8	12.7	1	2.3%	3	7.0%	47	1/8	53.5
11/13 Dallas	20	14	224	70.0%	11.2	16.0	3	15.0%	0	0.0%	58t	2/16	146.7
11/17 Tennessee	39	24	227	61.5%	5.8	9.5	2	5.1%	0	0.0%	28	1/12	94.7
11/27 at Philadelphia	16	11	140	68.8%	8.8	12.7	2	12.5%	2	12.5%	30	3/17	95.8
12/04 at Chicago	31	18	182	58.1%	5.9	10.1	1	3.2%	0	0.0%	21	0/0	85.7
12/19 L.A. Rams	30	22	229	73.3%	7.6	10.4	1	3.3%	1	3.3%	25	3/22	92.2
12/25 at Miami													
01/01 Minnesota													
01/08 Detroit													
TOTALS	453	294	3,093	64.9%	6.8	10.5	23	5.1%	10	2.2%	58t	27/209	92.3
CAREER TOTALS	7,571	4,945	58,453	65.3%	7.7	0.0	472	6.2%	103	1.4%	93t	525/3,547	103.8

### **INDIVIDUAL GXG STATS: RUSHING**

			2022	REGU	LAR SE	ASON	INDIVI	DUAL	GAME-	BY-GA	ME ST	ATS					
RUSHI	ING:			DILLO					IEO DO		KYLIN HILL						
DATE	OPP.	NO.	YDS	AVG	LG	TD	NO.	YDS	AVG	LG	TD	NO.	YDS	AVG	LG	TD	
09/11 ;	at Minnesota	10	45	4.5	14	1	1	11	11.0	11	0		R	ESERVE/PU	P		
09/18	Chicago	18	61	3.4	11	0	0	0 0 0.0 0 RESERVE/PUP						P			
09/25	at Tampa Bay	12	32	2.7	7	0	0	0	0.0		0		R	ESERVE/PU	P		
10/02	New England	17	73	4.3	13	0	0	0	0.0		0		R	ESERVE/PU	P		
10/09	N.Y. Giants	6	34	5.7	11	0	0	0	0.0		0						
10/16	N.Y. Jets	10	41	4.1	19	0	0	0	0.0		0		P				
10/23 at Washington 4 15 3.8 7 0							0	0	0.0		0		P				
10/30	at Buffalo	10	54	5.4	27	0	0	0	0.0		0		RESERVE/PUP				
11/06 a	at Detroit	11	34	3.1	9	0	0	0	0.0		0	1	7	7.0	7	0	
11/13	Dallas	13	65	5.0	17	0		ON	INACTIVE L	.IST		0	0	0.0		0	
11/17	Tennessee	6	13	2.2	5	0		ON	INACTIVE L	.IST			NC	T ON ROST	ER		
11/27 ;	at Philadelphia	8	64	8.0	20t	1		ON	INACTIVE L	.IST			NC	T ON ROST	ER		
12/04	at Chicago	18	93	5.2	21t	1		ON	INACTIVE L	.IST			NC	DT ON ROST	ER		
12/19	L.A. Rams	11	36	3.3	8t	2	0	0	0.0		0		NC	DT ON ROST	ER		
12/25																	
01/01																	
01/08 Detroit																	
TOTAL	-	154	660	4.3	27	5	1	11	11.0	11	0	1	7	7.0	7	0	
CAREE	R TOTALS	387	1,705	4.4	36	12	1	11	11.0	11	0	11	31	2.8	8	0	

RUSH	HING:		AAR	ON JO	NES			AARO	N ROD	GERS		PATRICK TAYLOR					
DATE	OPP.	NO.	YDS	AVG	LG	TD	NO.	YDS	AVG	LG	TD	NO.	YDS	AVG	LG	TD	
09/11	at Minnesota	5	49	9.8	29	0	1	-1	-1.0	-1	0		PR	ACTICE SQL	JAD		
09/18	Chicago	15	132	8.8	36	1	5	10	2.0	7	0		PR	ACTICE SQL	JAD		
09/25	at Tampa Bay	12	36	3.0	10	0	1	-1	-1.0	-1	0	0	0	0.0		0	
10/02	New England	16	110	6.9	20	0	1	1	1.0	1	0	0	0	0.0		0	
10/09	N.Y. Giants	13	63	4.8	11	0	0	0	0.0		0	0	0	0.0		0	
10/16	N.Y. Jets	9	19	2.1	7	0	1	0	0.0		0	0	0	0.0		0	
10/23	at Washington	8	23	2.9	8	0	0	0	0.0		0	0	0	0.0		0	
10/30	at Buffalo	20	143	7.2	32	0	1	11	11.0	11	0	0	0				
11/06	at Detroit	9	25	2.8	9	0	4	40	10.0	18	0		PR	ACTICE SQL	JAD		
11/13	Dallas	24	138	5.8	30	1	2	4	2.0	7	0		PR	ACTICE SQL	JAD		
11/17	Tennessee	12	40	3.3	14	0	0	0	0.0		0	0	0	0.0		0	
11/27	at Philadelphia	12	43	3.6	10	0	1	-1	-1.0	-1	0		PR	ACTICE SQL	JAD		
12/04	at Chicago	9	26	2.9	11	0	3	4	1.3	6	0		PR	ACTICE SQL	JAD		
12/19	L.A. Rams	17	90	5.3	14	0	3	-3	-1.0	-1	0	4	15	3.8	6	0	
12/25	at Miami																
01/01	Minnesota																
01/08																	
TOTA	OTALS 181 937 5.2 36 2						23	64	2.8	18	0	4	15	3.8	6	0	
CARE	ER TOTALS	1,003	5,100	5.1	77t	43	708	3,436	4.9	35	34	28	110	3.9	12	1	

RUSH	ING:		CHRIS	TIAN W	ATSON	1
DATE	OPP.	NO.	YDS	AVG	LG	TD
09/11	at Minnesota	1	7	7.0	7	0
09/18	Chicago	0	0	0.0		0
09/25	at Tampa Bay		ON	INACTIVE L	IST	
10/02	New England	1	15	15.0	15t	1
10/09	N.Y. Giants	1	-3	-3.0	-3	0
10/16	N.Y. Jets		ON	INACTIVE L	IST	
10/23	at Washington		ON	INACTIVE L	IST	
10/30	at Buffalo	0	0	0.0		0
11/06	at Detroit	0	0	0.0		0
11/13	Dallas	0	0	0.0		0
11/17	Tennessee	1	3	3.0	3	0
11/27	at Philadelphia	0	0	0.0		0
12/04	at Chicago	1	46	46.0	46t	1
12/19	L.A. Rams	0	0	0.0		0
12/25	13     Dallas       17     Tennessee       27     at Philadelphia       04     at Chicago       19     L.A. Rams       25     at Miami					
01/01	Minnesota					
01/08	Detroit					
TOTA	LS	5	68	13.6	46t	2
CARE	2/11     at Minnesota       2/18     Chicago       3/12     chicago       3/25     at Tampa Bay       3/02     New England       3/09     N.Y. Giants       3/16     N.Y. Jets       3/23     at Washington       3/30     at Buffalo       1/06     at Detroit       1/13     Dallas       1/17     Tennessee       1/27     at Chicago       2/19     L.A. Rams       2/25     at Miami       1/01     Minnesota		68	13.6	46t	2

### INDIVIDUAL GXG STATS: RECEIVING

			20	22 DEC		EASON				V CAN	IE STAT	0				_
RECEI	VINC			DALL C		DEAGUN			LER DA		IE OTAT	3	1001	AH DEGI		
		NO				TD	110				TD	110				TD
DATE		NO.	YDS	AVG	LG	TD	NO.	YDS	AVG	LG	TD	NO.	YDS	AVG	LG	TD
09/11	at Minnesota	2	14	7.0	8	0	1	3	3.0	3	0	2	28	14.0	15	0
09/18	Chicago	3	37	12.3	20	0	0	0	0.0		0	0	0	0.0		0
09/25	at Tampa Bay	2	57	28.5	40	0	2	26	13.0	23	0	0	0	0.0		0
10/02	New England	3	42	14.0	24	0	0	0	0.0		0	0	0	0.0		0
10/09	N.Y. Giants	7	99	14.1	35	0	1	-3	-3.0	-3	0	2	19	9.5	12	0
10/16	N.Y. Jets	1	8	8.0	8	0	0	0	0.0		0	1	9	9.0	9	0
10/23	at Washington		INJ	URED RESE	RVE		0	0	0.0		0	0	0	0.0		0
10/30	at Buffalo		INJ	URED RESE	RVE		0	0	0.0		0	1	9	9.0	9	0
11/06	at Detroit		INJ	URED RESE	RVE		0	0	0.0		0	5	41	8.2	25	0
11/13	Dallas		INJ	URED RESE	RVE		0	0	0.0		0	0	0	0.0		0
11/17	Tennessee	6	73	12.2	28	0	0	0	0.0		0	0	0	0.0		0
11/27	at Philadelphia	2	19	9.5	11t	1	0	0	0.0		0	0	0	0.0		0
12/04	at Chicago	0	0	0.0		0	0	0	0.0		0	0	0	0.0		0
12/19	L.A. Rams	3	32	10.7	14	0	0	0	0.0		0	0	0	0.0		0
12/25	at Miami															
01/01	Minnesota															
01/08	Detroit															
TOTAL	S	29	381	13.1	40	1	4	26	6.5	23	0	11	106	9.6	25	0
CARE	ER TOTALS	620	7,549	12.2	75t	53	8	61	7.6	23	0	37	363	9.8	62t	2

RECEIVING:		A	J DILLO	N			RO	NEO DO	UBS			AAR	ON JO	NES	
DATE OPP.	NO.	YDS	AVG	LG	TD	NO.	YDS	AVG	LG	TD	NO.	YDS	AVG	LG	TD
09/11 at Minnesota	5	46	9.2	12	0	4	37	9.3	23	0	3	27	9.0	22	0
09/18 Chicago	1	6	6.0	6	0	2	27	13.5	20	0	3	38	12.7	15	1
09/25 at Tampa Bay	2	6	3.0	7	0	8	73	9.1	21	1	3	11	3.7	8	0
10/02 New England	1	11	11.0	11	0	5	47	9.4	16	1	3	5	1.7	4	0
10/09 N.Y. Giants	0	0	0.0		0	3	29	9.7	22	0	2	17	8.5	9	0
10/16 N.Y. Jets	4	11	2.8	7	0	4	21	5.3	8	0	3	25	8.3	14	0
10/23 at Washington	0	0	0.0		0	0	0	0.0		0	9	53	5.9	21t	2
10/30 at Buffalo	1	9	9.0	9	0	4	62	15.5	26	1	4	14	3.5	7	0
11/06 at Detroit	2	10	5.0	7	0	1	18	18.0	18	0	2	20	10.0	15	0
11/13 Dallas	0	0	0.0		0		ON	INACTIVE	LIST		2	18	9.0	11	0
11/17 Tennessee	1	10	10.0	10	0		ON	INACTIVE	LIST		6	20	3.3	11	0
11/27 at Philadelphia	3	24	8.0	11	0		ON	INACTIVE	LIST		3	56	18.7	30	1
12/04 at Chicago	3	26	8.7	11	0		ON	INACTIVE	LIST		5	24	4.8	9	0
12/19 L.A. Rams	3	35	11.7	17	0	5	55	11.0	23	0	4	36	9.0	25	1
12/25 at Miami															
01/01 Minnesota															
01/08 Detroit															
TOTALS	26	194	7.5	17	0	36	369	10.3	26	3	52	364	7.0	30	5
CAREER TOTALS	62	528	8.5	50	2	36	369	10.3	26	3	235	1,812	7.7	67t	17

RECEIVING:		ALL	EN LAZ	ARD			MARC	EDES L	EWIS			AMA	RI ROD(	GERS	
DATE OPP.	NO.	YDS	AVG	LG	TD	NO.	YDS	AVG	LG	TD	NO.	YDS	AVG	LG	TD
09/11 at Minnesota		ON	INACTIVE L	.IST		0	0	0.0		0	0	0	0.0		0
09/18 Chicago	2	13	6.5	8	1	0	0	0.0		0	0	0	0.0		0
09/25 at Tampa Bay	4	45	11.3	26	1	0	0	0.0		0	0	0	0.0		0
10/02 New England	6	116	19.3	32	0	0	0	0.0		0	0	0	0.0		0
10/09 N.Y. Giants	4	35	8.8	17	1	1	2	2.0	2t	1	0	0	0.0		0
10/16 N.Y. Jets	4	76	19.0	35	1	0	0	0.0		0	1	14	14.0	14	0
10/23 at Washington	6	55	9.2	17	0	0	0	0.0		0	2	14	7.0	11	0
10/30 at Buffalo		ON	INACTIVE L	.IST		0	0	0.0		0	1	22	22.0	22	0
11/06 at Detroit	4	87	21.8	47	1	1	19	19.0	19	0	0	0	0.0		0
11/13 Dallas	3	45	15.0	36	0	1	-1	-1.0	-1	0	0	0	0.0		0
11/17 Tennessee	5	57	11.4	23	0	0	0	0.0		0			Texans		
11/27 at Philadelphia	2	24	12.0	17	0	0	0	0.0		0			Texans		
12/04 at Chicago	5	67	13.4	21	0	0	0	0.0		0			Texans		
12/19 L.A. Rams	1	7	7.0	7	0	1	14	14.0	14	0			Texans		
12/25 at Miami															
01/01 Minnesota															
01/08 Detroit															
TOTALS	46	627	13.6	47	5	4	34	8.5	19	1	4	50	12.5	22	0
CAREER TOTALS	155	2,075	13.4	72	19	430	5,052	11.7	63t	38	14	178	12.7	28t	1

## INDIVIDUAL GXG STATS: RECEIVING

RECEIVING:		ROBE	RT TO	NYAN			SAN	10RI TO	URE			SAMI	IY WAT	KINS	
DATE OPP.	NO.	YDS	AVG	LG	TD	NO.	YDS	AVG	LG	TD	NO.	YDS	AVG	LG	TD
09/11 at Minnesota	3	36	12.0	23	0		ON	INACTIVE L	.IST		3	18	6.0	9	0
09/18 Chicago	2	11	5.5	9	0		ON	INACTIVE L	.IST		3	93	31.0	55	0
09/25 at Tampa Bay	6	37	6.2	9	0		ON	INACTIVE I	.IST			INJL	IRED RESE	RVE	
10/02 New England	2	22	11.0	20t	1		ON	INACTIVE I	.IST			INJL	IRED RESE	RVE	
10/09 N.Y. Giants	4	23	5.8	14	0		ON	INACTIVE I	.IST			INJL	IRED RESE	RVE	
10/16 N.Y. Jets	10	90	9.0	16	0		ON	INACTIVE I	.IST			INJL	IRED RESE	RVE	
10/23 at Washington	3	32	10.7	21	0	1	4	4.0	4	0	2	36	18.0	28	0
10/30 at Buffalo	5	35	7.0	15	0	1	37	37.0	37t	1	1	3	3.0	3	0
11/06 at Detroit	3	29	9.7	17	0	2	34	17.0	32	0	1	9	9.0	9	0
11/13 Dallas	1	8	8.0	8	0	0	0	0.0		0	3	47	15.7	23	0
11/17 Tennessee	2	19	9.5	10	0	0	0	0.0		0	0	0	0.0		0
11/27 at Philadelphia	3	20	6.7	17	0	0	0	0.0		0	0	0	0.0		0
12/04 at Chicago	1	10	10.0	10	0	1	7	7.0	7	0	0	0	0.0		0
12/19 L.A. Rams	1	4	4.0	4	0	0	0	0.0		0		NO	T ON ROST	ER	
12/25 at Miami															
01/01 Minnesota															
01/08 Detroit															
TOTALS	46	376	8.2	23	1	5	82	16.4	37t	1	13	206	15.8	55	0
CAREER TOTALS	130	1,343	10.3	54t	16	5	82	16.4	37t	1	361	5,265	14.6	84	34

RECEI	VING:		CHRIS	TIAN W	ATSON	
DATE	OPP.	NO.	YDS	AVG	LG	TD
09/11	at Minnesota	2	34	17.0	25	0
09/18	Chicago	3	9	3.0	9	0
09/25	at Tampa Bay		ON	INACTIVE L	IST	
10/02	New England	1	8	8.0	8	0
10/09	N.Y. Giants	1	1	1.0	1	0
10/16	N.Y. Jets		ON	INACTIVE L	IST	
10/23	at Washington		ON	INACTIVE L	IST	
10/30	at Buffalo	1	12	12.0	12	0
11/06	at Detroit	2	24	12.0	18	0
11/13	Dallas	4	107	26.8	58t	3
11/17	Tennessee	4	48	12.0	18	2
11/27	//18         Chicago           //25         at Tampa Bay           //26         at Tampa Bay           //20         New England           //20         N.Y. Giants           //16         N.Y. Jets           //23         at Washington           //23         at Buffalo           //26         at Detroit           //17         Tennessee           //27         at Philadelphia           //24         at Chicago           //14         LA.Rams           //25         at Miami		110	27.5	63t	1
12/04	at Chicago	3	48	16.0	19	1
12/19	L.A. Rams	4	46	11.5	15	0
12/25	at Miami					
01/01	Minnesota					
01/08	Detroit					
TOTAL	S	29	447	15.4	63t	7
CARE	ER TOTALS	29	447	15.4	63t	7

### INDIVIDUAL GXG STATS: DEFENSIVE

								202	22 R	EGU	AR	SEA	SON	INDI	VIDL	IAL D	DEFE	NSIVE	GAN	IE-BY	-GAI	AE S	TAT	S													
						JAIRI	E ALI	EXANI	DER									AD	RIAN	I AMO	)S									KR	YS P	ARNE	S		_		_
DATE	OPP.	S	A	TK	TFL	TFLY	SK	SKY	INT	FR	FF	PR	PD	S	A	TK	TFL	TFLY	SK	SKY	INT	FR	FF	PR	PD	8	Α	TK	TFL	TFLY	SK	SKY	INT	FR	FF	PR	PD
09/11	at Minnesota	4	1	5	0	0	0.0	0.0	0	0	0	0	0	2	1	3	0	0	0.0	0.0	0	0	0	0	1	0	0	0	0	0	0.0		0	0	0	0	0
09/18	Chicago	2	1	3	1	3	0.0	0.0	1	0	0	0	1	3	2	5	0	0	0.0	0.0	0	0	0	0	0							RESE					
09/25	at Tampa Bay	0	0	0	0	0		0.0	0	0	0	0	0	1	2	3	1	3	0.0	0.0	0	0	0	1	0							RESE					
10/02	New England					ON I	NAC	TIVE L	IST					2	0	2	1	2	0.0	0.0	0	0	0	0	0					INJU	RED	RESE	RVE				
10/09	N.Y. Giants	4	1	5	1	4	0.0	0.0	0	0	0	0	0	3	0	3	0	0	0.0	0.0	0	0	0	1	0							RESE					
10/16	N.Y. Jets	3	0	3	0	0	0.0	0.0	0	0	0	0	3	4	2	6	1	0	0.0	0.0	0	0	0	0	0					INJU	RED	RESE	RVE				
10/23	at Washington	2	1	3	0	0	0.0	0.0	0	0	0	0	0	4	5	9	0	0	0.0	0.0	0	0	0	0	1							RESE					
10/30	at Buffalo	0	1	1	0	0	0.0	0.0	1	0	0	0	4	4	1	5	0	0	0.0	0.0	0	0	0	0	0					INJU	RED	RESE	RVE				
11/06	at Detroit	2	0	2	0	0	0.0	0.0	1	0	0	0	1	3	0	3	0	0	0.0	0.0	0	0	0	0	0	4	4	8	0	0	0.0	0.0	0	0	0	0	0
11/13	Dallas	7	2	9	0	0	0.0	0.0	0	0	0	0	1	8	1	9	1	2	1.0	2.0	0	0	0	0	0					ON I	NAC	TIVE L	.IST				_
11/17	Tennessee	2	2	4	0	0	0.0	0.0	0	0	0	0	0	5	4	9	0	0	0.0	0.0	0	0	0	0	0	5	7	12	0	0	1.0	0.0	0	0	0	1	0
11/27	at Philadelphia	4	2	6	0	0	0.0	0.0	0	0	0	0	1	5	4	9	0	0	0.0	0.0	0	0	0	0	0	5	1	6	0	0	0.0	0.0	0	0	0	0	0
12/04	at Chicago	6	1	7	2	4	0.0	0.0	1	0	0	0	1	4	0	4	1	2	0.0	0.0	0	0	0	0	0					ON I	NAC	TIVE L	.IST				
12/19	L.A. Rams	1	0	1	0	0	0.0	0.0	0	0	0	0	0	2	0	2	1	4	0.0	0.0	0	1	0	0	1					ON I	NAC	TIVE L	.IST				_
12/25	at Miami																																				
01/01	Minnesota																																				
01/08	Detroit																																				_
TOTALS		37	12	49	4	11	0.0	0.0	4	0	0	0	12	50	22	72	6	13	1.0	2.0	0	1	0	2	3	14	12	26	0	0	1.0	0.0	0	0	0	1	0
CAREER	TOTALS	188	64	252	11	48	1.5	7.0	9	1	2	2	66	498	142	640	29	69	6.0	27.0	9	5	3	8	45	117	66	183	9	28	3.0	13.0	0	1	1	3	4

			_		D	E'VON	IDRE	CAM	PBEL	L	_	_	_		_		_	K	INNY	CLAR	(	_	_	_			_	_	_	JOS		EGU/	ARA	_			٦
DATE	OPP.	S	A	TK	TFL	TFLY	SK	SKY	INT	FR	FF	PR	PD	S	A	TK	TFL	TFLY	SK	SKY	INT	FR	FF	PR	PD	S	A	ΤK	TFL	TFLY	SK	SKY	INT	FR	FF	PR I	PD
09/11	at Minnesota	5	6	11	1	0	0.0	0.0	0	0	0	0	0	3	1	4	1	0	0.0	0.0	0	0	0	2	0	0	0	0	0	0	0.0	0.0	0	0	0	0	0
09/18	Chicago	2	2	4	0	0	0.0	0.0	0	0	0	0	0	0	1	1	0	0	0.0	0.0	0	0	0	1	0	0	0	0	0	0	0.0	0.0	0	0	0	0	0
09/25	at Tampa Bay	8	6	14	1	1	0.0	0.0	0	0	0	0	1	3	1	4	2	14	2.0	14.0	0	0	0	2	0	0	0	0	0	0	0.0	0.0	0	0	0	0	0
10/02	New England	6	1	7	0	0	0.0	0.0	0	0	0	0	0	2	4	6	0	0	0.0	0.0	0	0	0	0	0	0	0	0	0	0	0.0	0.0	0	0	0	0	0
10/09	N.Y. Giants	5	0	5	1	1	0.0	0.0	0	0	0	0	0	2	1	3	0	0	0.0	0.0	0	0	0	0	0	1	0	1	1	3	0.0	0.0	0	0	0	0	0
10/16	N.Y. Jets	3	5	8	0	0	0.0	0.0	0	0	0	0	0	0	3	3	0	0	0.0	0.0	0	0	0	0	0	0	0	0	0	0	0.0	0.0	0	0	0	0	0
10/23	at Washington	7	5	12	3	5	0.0	0.0	1	0	0	1	1	1	1	2	0	0	0.0	0.0	0	0	0	0	0	0	0	0	0	0	0.0	0.0	0	0	0	0	0
10/30	at Buffalo	2	1	3	0	0	0.0	0.0	0	0	0	0	0	1	3	4	0	0	0.0	0.0	0	0	0	0	0	0	0	0	0	0	0.0	0.0	0	0	0	0	0
11/06	at Detroit					ON I	NACI	TIVE L	IST					4	3	7	0	0	0.0	0.0	0	0	0	0	0	0	0	0	0	0	0.0	0.0	0	0	0	0	0
11/13	Dallas					ON I	NACI	TIVE L	IST					2	2	4	1	1	1.0	1.0	0	0	0	1	0	0	0	0	0	0	0.0	0.0	0	0	0	0	0
11/17	Tennessee					ONI	NACI	TIVE L	IST					2	1	3	0	0	0.0	0.0	0	0	0	0	0	0	0	0	0	0	0.0	0.0	0	0	0	0	0
11/27	at Philadelphia					ON I	NACI	TIVE L	IST					1	0	1	0	0	0.0	0.0	0	0	0	0	0	0	0	0	0	0	0.0	0.0	0	0	0	0	0
12/04	at Chicago	6	4	10	0	0	0.0	0.0	0	0	0	0	0	2	1	3	0	0	0.0	0.0	0	0	0	1	0	0	0	0	0	0	0.0	0.0	0	0	0	0	0
12/19	L.A. Rams	2	2	4	0	0	0.0	0.0	0	0	0	0	0	2	0	2	1	2	0.0	0.0	0	0	0	1	0	0	0	0	0	0	0.0	0.0	0	0	0	0	0
12/25	at Miami																																				
01/01	Minnesota																																				
01/08	Detroit																																				
TOTALS		46	32	78	6	7	0.0	0.0	1	0	0	1	2	25	22	47	5	17	3.0	15.0	0	0	0	8	0	1	0	1	1	3	0.0	0.0	0	0	0	0	0
CAREER	TOTALS	450	235	685	37	131	9.5	69.5	6	2	8	20	26	231	179	410	43	172	25.5	179.0	0	5	4	72	6	1	0	1	1	3	0.0	0.0	0	0	0	0	0

						RAS	UL I	DOUGI	AS								K	INGS	LEY	ENAG	BAR	E								R	UDY	FOR	)				
DATE	OPP.	S	A	TK	TFL	TFLY	SK	SKY	INT	FR	FF	PR	PD	S	А	TK	TFL	TFLY	SK	SKY	INT	FR	FF	PR	PD	S	A	ТК	TFL	TFLY	SK	SKY	INT	FR	FF	PR I	PD
09/11	at Minnesota	4	0	4	0	0	0.0	0.0	0	0	0	0	0	2	0	2	0	0	0.0	0.0	0	0	0	0	0	0	0	0	0	0	0.0	0.0	0	0	0	0	0
09/18	Chicago	2	0	2	1	4	0.0	0.0	0	0	0	0	0	0	0	0	0	0	0.0	0.0	0	0	0	0	0	0	0	0	0	0	0.0	0.0	0	0	0	0	0
09/25	at Tampa Bay	8	0	8	0	0	0.0	0.0	0	0	0	0	2	0	0	0	0	0	0.0	0.0	0	0	0	0	0	0	0	0	0	0	0.0	0.0	0	0	0	0	0
10/02	New England	2	1	3	1	1	0.0	0.0	0	0	0	0	0	0	0	0	0	0	0.0	0.0	0	0	0	0	0	6	1	7	0	0	0.0	0.0	0	0	0	0	0
10/09	N.Y. Giants	1	0	1	0	0	0.0	0.0	0	0	0	0	0	1	0	1	0	0	0.0	0.0	0	0	0	0	0	0	0	0	0	0	0.0	0.0	0	0	0	0	0
10/16	N.Y. Jets	2	0	2	0	0	0.0	0.0	0	0	0	0	0	2	0	2	1	4	1.0	4.0	0	0	0	1	0	2	0	2	0	0	0.0	0.0	0	0	0	0	0
10/23	at Washington	5	5	10	0	0	0.0	0.0	0	0	0	0	3	1	2	3	1	3	1.0	3.0	0	0	0	2	0	2	2	4	0	0	0.0	0.0	0	0	0	0	0
10/30	at Buffalo	5	0	5	0	0	1.0	0.0	1	0	0	1	1	2	0	2	2	9	0.0	0.0	0	0	0	0	0	0	0	0	0	0	0.0	0.0	0	0	0	0	0
11/06	at Detroit	4	1	5	0	0	0.0	0.0	0	0	0	0	0	1	0	1	0	0	0.0	0.0	0	0	0	0	0	0	1	1	0	0	0.0	0.0	0	0	0	0	0
11/13	Dallas	2	0	2	0	0	0.0	0.0	0	0	0	0	0	3	2	5	0	0	0.0	0.0	0	0	0	1	0	4	0	4	0	0	0.0	0.0	2	0	0	0	2
11/17	Tennessee	3	1	4	1	1	0.0	0.0	1	0	0	0	1	0	1	1	0	0	0.0	0.0	0	0	0	0	0	3	0	3	0	0	0.0	0.0	0	0	0	0	0
11/27	at Philadelphia	6	2	8	0	0	0.0	0.0	0	0	0	0	1	3	4	7	0	0	0.0	0.0	0	0	0	0	1	6	3	9	0	0	0.0	0.0	0	0	1	0	0
12/04	at Chicago	3	2	5	1	1	0.0	0.0	0	0	1	0	0	1	1	2	0	0	0.0	0.0	0	0	0	0	0	2	0	2	0	0	0.0	0.0	0	1	0	0	0
12/19	L.A. Rams	6	0	6	0	0	0.0	0.0	1	0	0	0	1	2	0	2	1	1	1.0	1.0	0	0	0	1	1	1	0	1	0	0	0.0	0.0	0	0	0	0	0
12/25	at Miami																																				
01/01	Minnesota																																				
01/08	Detroit																																				
TOTALS		53	12	65	4	7	1.0	0.0	3	0	1	1	9	18	10	28	5	17	3.0	8.0	0	0	0	5	2	26	7	33	0	0	0.0	0.0	2	1	1	0	2
CAREER	TOTALS	245	50	295	15	31	1.0	0.0	13	0	2	2	56	18	10	28	5	17	3.0	8.0	0	0	0	5	2	69	24	93	2	2	0.5	2.5	3	1	1	2	5

						JON	ATH	AN GAR	RVIN									R	ASHAI	GAR	Y								l	A'D/	ARII	JS I	HAM	ILTO	N			
						TFL	Γ											TFL												TFL								
DATE	OPP.	S	<u>A</u>	TK	TFL	<u> </u>	SK	SKY	INT	FR	FF	PR	PD	S	<u>A</u>	ТК	TFL	. Y	SK	SKY	INT	FR	FF	PR	PD	S	<u>A</u>	TK	TFL						FR	FF	PR	PD
09/11	at Minnesota	0	0	0	0	0	0.0	0.0	0	0	0	0	0	3	4	7	1	8	1.0	8.0	0	0	0	2	0					PR	ACI	TICE	sai	JAD				
09/18	Chicago	0	0	0	0	0	0.0	0.0	0	0	0	0	0	2	0	2	2	12	1.0	7.0	0	0	0	1	0					PR	ACT	TICE	sal	JAD				
09/25	at Tampa Bay	0	0	0	0	0	0.0	0.0	0	0	0	0	0	2	1	3	1	6	1.0	6.0	0	0	0	1	0					PR	ACT	TICE	sai	JAD				
10/02	New England	0	0	0	0	0	0.0	0.0	0	0	0	1	0	4	3	7	1	8	2.0	17.0	0	1	1	2	0					PR	ACT	TICE	sai	JAD				
10/09	N.Y. Giants	0	0	0	0	0	0.0	0.0	0	0	0	0	1	3	0	3	0	0	0.0	0.0	0	0	0	0	0					PR	ACT	TICE	sai	JAD				
10/16	N.Y. Jets	0	2	2	0	0	0.0	0.0	0	0	0	0	0	4	0	4	2	7	1.0	7.0	0	0	0	1	0					PR	ACT	TICE	sai	JAD				
10/23	at Washington					ON	İNA	CTIVE L	IST					0	2	2	0	0	0.0	0.0	0	0	0	4	0					PR	ACT	TICE	sal	JAD			_	_
10/30	at Buffalo					ON	INA	CTIVE L	IST					1	0	1	0	0	0.0	0.0	0	0	0	0	1					PR	ACT	TICE	sai	JAD				
11/06	at Detroit	0	1	1	0	0	0.0	0.0	0	0	0	1	0	2	1	3	0	0	0.0	0.0	0	0	0	1	0					PR	ACT	TICE	sai	JAD			_	_
11/13	Dallas	0	1	1	0	0	0.0	0.0	0	0	0	0	1				-	INJ	URED	RESER	RVE			-						PR	ACT	TICE	sal	JAD			_	_
11/17	Tennessee	0	2	2	0	0	0.0	0.0	0	0	0	0	0					INJ	URED	RESER	RVE					0	1	1	0	0	0	.0	0.0	0	0	0	0	0
11/27	at Philadelphia	0	0	0	0	0	0.0	0.0	0	0	0	0	0					INJ	URED	RESER	RVE									PR	ACT	TICE	sai	JAD			_	_
12/04	at Chicago	0	1	1	0	0	0.0	0.0	0	0	0	0	0					INJ	URED	RESE	RVE									PR	ACT	TICE	sai	JAD				
12/19	L.A. Rams	0	0	0	0	0	0.0	0.0	0	0	0	0	0					INJ	URED	RESER	RVE									PR	ACT	TICE	sai	JAD			_	
12/25	at Miami						-		-			-																									_	_
01/01	Minnesota																																				_	
01/08	Detroit																																					
TOTALS		0	7	7	0	0	0.0	0.0	0	0	0	2	2	21	11	32	7	41	6.0	45.0	0	1	1	12	1	0	1	1	0	0	0	.0	0.0	0	0	0	0	0
CAREER	TOTALS	17	14	31	1	4	1.5	7.5	0	0	0	7	2	81	63	144	23	136	22.5	160. 0	0	4	3	58	2	2	2	4	0	0	0	.0	0.0	0	0	0	2	0

## INDIVIDUAL GXG STATS: DEFENSIVE

						JU	STI	N HOLL	INS										DE	AN L	OWRY										ISAL	AH I	ICDUI	FIE				
DATE	OPP.	S	A	T	TF	TFL	Y٤	SK SKY	INT	FR	FF	P	RP	DS	A	A TK	TF	L TF	LY	SK	SKY	INT	FR	FF	PR	PD	S	A	TK	TFL	TFLY	SK	SKY	INT	FR	FF	PR	PD
09/11	at Minnesota		Rams 2												1	3	0	1 (	)	0.0	0.0	0	0	0	2	0	1	0	1	0	0	0.0	0.0	0	0	0	0	0
09/18	Chicago							Rams						4	1	5	0	1 (		0.0	0.0	0	0	0	0	0	0	0	0	0	0	0.0	0.0	0	0	0	0	0
09/25	at Tampa Bay							Rams						1	2	2 3	0	0	1	0.0	0.0	0	0	0	0	0	0	0	0	0	0	0.0	0.0	0	0	0	0	0
10/02	New England							Rams						2	3	3 5	0			0.5	3.0	0	0	0	1	0	0	0	0	0	0	0.0	0.0	0	0	0	0	0
10/09	N.Y. Giants							Rams						2	1	3	0			0.0	0.0	0	0	0	0	0	0	0	0	0	0	0.0	0.0	0	0	0	0	0
10/16	N.Y. Jets							Rams						2	C	) 2	0	0	1	0.0	0.0	0	0	0	0	1	0	0	0	0	0	0.0	0.0	0	0	0	0	0
10/23	at Washington							Rams						1	3	34	0		1	0.0	0.0	0	0	0	0	0	0	0	0	0	0	0.0	0.0	0	0	0	0	0
10/30	at Buffalo							Rams						1	1	2	0			0.0	0.0	0	0	0	0	0	3	1	4	0	0	0.0	0.0	0	0	0	0	0
11/06	at Detroit							Rams						2	1	3	1	2	!	0.0	0.0	0	0	0	0	0	2	2	4	0	0	0.0	0.0	0	0	0	0	0
11/13	Dallas							Rams						1	3	34	0	1 (		0.0	0.0	0	0	0	0	0	7	5	12	0	0	0.0	0.0	0	0	0	0	0
11/17	Tennessee							Rams						2	2	2 4	0	0	)	0.0	0.0	0	0	0	1	0	1	0	1	0	0	0.0	0.0	0	0	0	0	0
11/27	at Philadelphia	2	0	2	2	5	1	.0 5.0	0	0	0	1	(	) 1	1	2	0	1 (	)	0.0	0.0	0	0	0	0	0	2	1	3	0	0	0.0	0.0	0	0	0	0	0
12/04	at Chicago	0	1	1	0	0	C	0.0	0	0	0	0	1 (	) 2	1	3	0	1 (		0.0	0.0	0	0	0	1	0	0	0	0	0	0	0.0	0.0	0	0	0	0	0
12/19	L.A. Rams	1	1	2	0	0	C	.5 1.5	0	0	0	1	(	) ()	C	0 (	0	0	)	0.0	0.0	0	0	0	0	0	0	0	0	0	0	0.0	0.0	0	0	0	0	0
12/25	at Miami																																					
01/01	Minnesota																																					
01/08	Detroit																																					
TOTALS		3	2	5	2	5	1	.5 6.5	0	0	0	2	. (	) 23	2	0 43	1	2	!	0.5	3.0	0	0	0	5	1	16	9	25	0	0	0.0	0.0	0	0	0	0	0
CAREER	TOTALS	59	38	97	8	46	8	.5 80.5	0	1	3	1:	3 3	3 163	3 12	25 288	2	7 13	8	15.5	127.0	1	4	1	38	16	16	9	25	0	0	0.0	0.0	0	0	0	0	0

						KEI	SEAN NIX	DN									JA	ARRAI	N REE	)									DAR	NELL	SAV	AGE				
DATE	OPP.	S	A	TK	TFL	TFLY	SK SKY	INT	FR	FF	PR	PD	S	Α	TK	TFL	TFLY	SK	SKY	INT	FR	FF	PR	PD	S	A	TK	TFL	TFLY	SK	SKY	INT	FR	FF	PR	PD
09/11	at Minnesota	1	0	1	0	0	0.0 0.0	0	0	0	0	0	3	1	4	1	0	0.0	0.0	0	0	0	0	0	2	0	2	0	0	0.0	0.0	0	0	0	0	0
09/18	Chicago	0	0	0	0	0	0.0 0.0	0	0	0	0	0	2	1	3	0	0	0.0	0.0	0	0	0	0	0	6	0	6	0	0	0.0	0.0	0	0	0	0	0
09/25	at Tampa Bay	5	1	6	0	0	0.0 0.0	0	0	1	0	0	1	0	1	0	0	0.0	0.0	0	1	0	0	0	1	0	1	0	0	0.0	0.0	0	1	0	0	0
10/02	New England	0	0	0	0	0	0.0 0.0	0	0	0	0	0	4	4	8	1	9	1.0	9.0	0	0	0	1	0	2	2	4	1	2	0.0	0.0	0	0	0	0	0
10/09	N.Y. Giants	0	0	0	0	0	0.0 0.0	0	0	0	0	0	2	1	3	1	0	0.0	0.0	0	0	0	0	0	3	0	3	0	0	0.0	0.0	0	0	0	0	0
10/16	N.Y. Jets	0	0	0	0	0	0.0 0.0	0	0	0	0	0	3	1	4	0	0	0.0	0.0	0	0	0	0	0	3	0	3	0	0	0.0	0.0	0	0	0	0	1
10/23	at Washington	0	0	0	0	0	0.0 0.0	0	0	0	0	0	2	1	3	1	1	0.0	0.0	0	0	0	0	0	0	4	4	0	0	0.0	0.0	0	0	0	0	0
10/30	at Buffalo	0	0	0	0	0	0.0 0.0	0	0	0	0	0	2	1	3	0	0	0.0	0.0	0	0	0	2	0	4	0	4	0	0	0.0	0.0	0	0	0	0	0
11/06	at Detroit	1	1	2	0	0	0.0 0.0	0	0	0	0	1	0	2	2	0	0	0.0	0.0	0	0	0	1	0	3	1	4	0	0	0.0	0.0	0	0	0	0	0
11/13	Dallas	0	0	0	0	0	0.0 0.0	0	0	0	0	0	1	1	2	0	0	0.0	0.0	0	0	0	3	0	6	2	8	0	0	0.0	0.0	0	0	0	0	1
11/17	Tennessee	1	0	1	0	0	0.0 0.0	0	0	0	0	0	3	2	5	0	0	0.0	0.0	0	0	0	0	0	2	1	3	0	0	0.0	0.0	0	0	0	0	0
11/27	at Philadelphia	3	0	3	1	2	0.0 0.0	0	0	0	0	0	0	2	2	0	0	0.5	5.5	0	0	0	1	0	0	0	0	0	0	0.0	0.0	0	0	0	0	0
12/04	at Chicago	0	1	1	0	0	0.0 0.0	1	0	0	0	1	0	1	1	0	0	0.0	0.0	0	0	0	1	0					ONI	NAC	TIVE L	IST				
12/19	L.A. Rams	3	0	3	0	0	0.0 0.0	0	0	0	0	0	1	0	1	0	0	0.0	0.0	0	0	0	0	0	1	0	1	0	0	0.0	0.0	0	0	0	0	0
12/25	at Miami																																			
01/01	Minnesota																																			
01/08	Detroit																																			
TOTALS		14	3	17	1	2	0.0 0.0	1	0	1	0	2	24	18	42	4	10	1.5	14.5	0	1	0	9	0	33	10	43	1	2	0.0	0.0	0	1	0	0	2
CAREER	TOTALS	29	8	37	1	2	0.0 0.0	1	0	1	2	3	147	132	279	28	135	26.0	169.5	0	4	5	79	7	178	64	242	7	19	1.0	10.0	8	2	2	3	30

		T.J. SLATON							PRESTON SMITH												ERIC STOKES																
						TFL												TFL												TFL							
DATE	OPP.	S	A	TK	TFL	Y	SK	SKY	INT	FR	FF	PR	PD	8	A	TK	TFL	Y	SK	SKY	INT	FR	FF	PR	PD	8	A	TK	TFL	Y	SK	SKY	INT	FR	FF	PR	PD
09/11	at Minnesota	0	1	1	0	0	0.0	0.0	0	0	0	0	0	2	1	3	0	0	0.0	0.0	0	0	0	2	0	3	1	4	0	0	0.0	0.0	0	0	0	0	0
09/18	Chicago	0	0	0	0	0	0.0	0.0	0	0	0	0	0	4	3	7	2	15	2.0	15.0	0	0	0	3	0	1	1	2	0	0	0.0	0.0	0	0	0	0	0
09/25	at Tampa Bay	0	0	0	0	0	0.0	0.0	0	0	0	0	0	0	0	0	0	0	0.0	0.0	0	0	0	0	0	1	0	1	0	0	0.0	0.0	0	0	0	0	0
10/02	New England	1	0	1	0	0	0.0	0.0	0	0	0	0	0	1	2	3	0	0	0.5	3.0	0	0	0	1	0	5	0	5	0	0	0.0	0.0	0	0	0	0	0
10/09	N.Y. Giants	2	2	4	0	0	0.0	0.0	0	0	0	0	0	3	1	4	1	4	1.0	4.0	0	0	0	3	0	5	1	6	0	0	0.0	0.0	0	0	0	0	0
10/16	N.Y. Jets	0	1	1	0	0	0.0	0.0	0	0	0	0	0	2	0	2	0	0	0.0	0.0	0	0	0	0	0	3	0	3	0	0	0.0	0.0	0	0	0	0	0
10/23	at Washington	0	3	3	0	0	0.0	0.0	0	0	0	0	0	2	2	4	1	3	0.0	0.0	0	0	0	0	0	2	1	3	0	0	0.0	0.0	0	0	0	0	0
10/30	at Buffalo	0	2	2	0	0	0.0	0.0	0	0	0	0	0	4	1	5	1	4	0.0	0.0	0	0	0	0	0	0	0	0	0	0	0.0	0.0	0	0	0	0	0
11/06	at Detroit	1	0	1	0	0	0.0	0.0	0	0	0	0	0	0	1	1	0	0	0.0	0.0	0	0	0	0	1	0	1	1	0	0	0.0	0.0	0	0	0	0	0
11/13	Dallas	0	0	0	0	0	0.0	0.0	0	0	0	0	0	2	0	2	0	0	0.0	0.0	0	0	0	1	0		INJURED RESERVE										
11/17	Tennessee	2	0	2	0	0	0.0	0.0	0	0	0	0	0	2	3	5	1	8	1.5	12.5	0	0	0	2	0					INJU	JRED	RESI	RVE				
11/27	at Philadelphia	1	2	3	0	0	0.0	0.0	0	0	0	0	0	3	3	6	1	1	0.5	5.5	0	0	0	1	0					INJU	JRED	RESI	RVE				
12/04	at Chicago	1	0	1	0	0	0.0	0.0	0	0	0	0	0	4	1	5	0	0	0.0	0.0	0	0	0	0	0					INJU	JRED	RESI	RVE				
12/19	L.A. Rams	1	1	2	0	0	0.0	0.0	0	0	0	0	0	2	1	3	2	14	2.0	14.0	0	0	0	4	0					INJU	JRED	RESI	RVE		_		
12/25	at Miami								-			-					-				-																
01/01	Minnesota																																				
01/08	Detroit																														_				_	_	_
TOTALS		9	12	21	0	0	0.0	0.0	0	0	0	0	0	31	19	50	9	49	7.5	54.0	0	0	0	17	1	20	5	25	0	0	0.0	0.0	0	0	0	0	0
CAREER	TOTALS	23	21	44	0	0	1.0	4.5	0	0	0	2	0	230	138	368	65	348	57.0	412. 5	5	5	6	133	22	63	17	80	0	0	0.0	0.0	1	0	0	0	14

						QU	AY N	NALKE	R									EF	RIC W	ILSO	N									DEV	ONT	E WY	ATT	-			
DATE	OPP.	S	A	TK	TFL	TFLY	SK	SKY	INT	FR	FF	PR	PD	8	Α	ТК	TFL	TFLY	SK	SKY	INT	FR	FF	PR	PD	8	Α	TK	TFL	TFLY	SK	SKY	INT	FR	FF	PR I	PD
09/11	at Minnesota	7	1	8	0	0	0.0	0.0	0	0	0	0	0						Sa	ints						0	1	1	0	0	0.0	0.0	0	0	0	0	0
09/18	Chicago	3	2	5	0	0	0.0	0.0	0	0	0	0	1													0	0	0	0	0	0.0	0.0	0	0	0	0	0
09/25	at Tampa Bay	3	2	5	0	0	0.0	0.0	0	0	1	0	0													0	0	0	0	0	0.0	0.0	0	0	0	0	0
10/02	New England	4	2	6	1	2	0.0	0.0	0	0	0	0	0													1	0	1	0	0	0.0	0.0	0	0	0	0	0
10/09	N.Y. Giants	5	3	8	0	0	0.0	0.0	0	0	0	0	0	0	0	0	0	0	0.0	0.0	0	0	0	0	0					ON I	NAC	TIVE I	LIST				
10/16	N.Y. Jets	3	3	6	0	0	0.0	0.0	0	0	0	0	0	0	0	0	0	0	0.0	0.0	0	0	0	0	0	0	0	0	0	0	0.0	0.0	0	0	0	0	0
10/23	at Washington	6	7	13	0	0	0.0	0.0	0	0	0	2	1	0	0	0	0	0	0.0	0.0	0	0	0	0	0	2	0	2	0	0	0.0	0.0	0	0	0	0	0
10/30	at Buffalo	4	1	5	0	0	0.0	0.0	0	0	1	0	0	2	1	3	1	2	1.0	2.0	0	0	0	0	0	0	0	0	0	0	0.0	0.0	0	0	0	0	0
11/06	at Detroit	4	1	5	1	2	0.0	0.0	0	0	0	0	0	0	0	0	0	0	0.0	0.0	0	0	0	0	0	0	2	2	0	0	0.0	0.0	0	0	0	0	1
11/13	Dallas	4	4	8	1	2	0.0	0.0	0	0	0	0	1	0	0	0	0	0	0.0	0.0	0	0	0	0	0	1	0	1	0	0	0.0	0.0	0	0	0	0	0
11/17	Tennessee	7	4	11	1	0	0.5	4.5	0	0	0	1	0	0	0	0	0	0	0.0	0.0	0	0	0	0	0	0	1	1	0	0	0.0	0.0	0	0	0	0	0
11/27	at Philadelphia	4	7	11	0	0	0.0	0.0	0	1	0	0	0	0	0	0	0	0	0.0	0.0	0	0	0	0	0	1	0	1	0	0	0.0	0.0	0	0	0	0	0
12/04	at Chicago	3	4	7	0	0	0.0	0.0	0	0	0	0	0	0	0	0	0	0	0.0	0.0	0	0	0	0	0	0	1	1	0	0	0.0	0.0	0	0	0	0	0
12/19	L.A. Rams	5	0	5	1	2	1.0	9.0	0	0	1	1	2	0	0	0	0	0	0.0	0.0	0	0	0	0	0	1	1	2	0	0	0.5	1.5	0	0	0	1	0
12/25	at Miami																																				
01/01	Minnesota																																				
01/08	Detroit																																				
TOTALS		62	41	103	5	8	1.5	13.5	0	1	3	4	5	2	1	3	1	2	1.0	2.0	0	0	0	0	0	6	6	12	0	0	0.5	1.5	0	0	0	1	1
CAREER	TOTALS	62	41	103	5	8	1.5	13.5	0	1	3	4	5	138	119	257	20	87	9.0	53.5	4	2	1	20	9	6	6	12	0	0	0.5	1.5	0	0	0	1	1

### **INDIVIDUAL GXG STATS: PUNTING**

			2022 REGUL	AR SEASON IND	IVIDUAL GAME	BY-GAME STATS			
PUNTI	<u>1G:</u>				PAT O'D	ONNELL			
DATE	OPP.	NO.	YDS	AVG	ТВ	IN 20	LG	NET	BLK
09/11	at Minnesota	4	179	44.8	0	3	53	43.0	0
09/18	Chicago	2	122	61.0	1	1	72	51.0	0
09/25	at Tampa Bay	7	339	48.4	0	5	63	44.7	0
10/02	New England	5	210	42.0	0	2	48	32.2	0
10/09	N.Y. Giants	3	124	41.3	0	1	50	41.3	0
10/16	N.Y. Jets	5	244	48.8	0	2	62	35.0	1
10/23	at Washington	5	208	41.6	0	2	55	40.0	0
10/30	at Buffalo	2	89	44.5	0	0	46	36.0	0
11/06	at Detroit	1	31	31.0	0	1	31	31.0	0
11/13	Dallas	4	160	40.0	0	3	42	37.3	0
11/17	Tennessee	4	189	47.3	0	1	55	44.3	0
11/27	at Philadelphia	2	83	41.5	0	1	42	41.5	0
12/04	at Chicago	3	134	44.7	0	0	52	38.7	0
12/19	L.A. Rams	1	37	37.0	0	1	37	29.0	0
12/25	at Miami								
01/01	Minnesota								
01/08	Detroit								
TOTAL	S	48	2,149	44.8	1	23	72	39.6	1

#### INDIVIDUAL GXG STATS: KICKOFF RETURNS

				20	)22 RE(	GULAR	SEASO	N INDI	VIDUAL	GAME-	BY-GA	ME STA	TS						
KICKO	FF RETURNS:		CC	REY BA	LLENTI	NE			ł	EISEAN	I NIXOI	N			A	MARI R	ODGER	S	
DATE	OPP.	NO.	YDS	AVG	LG	FC	TD	NO.	YDS	AVG	LG	FC	TD	NO.	YDS	AVG	LG	FC	TD
09/11	at Minnesota			NOT ON	ROSTER			0	0	0.0	0	0	0	1	14	14.0	14	0	0
09/18	Chicago			NOT ON	ROSTER			0	0	0.0	0	0	0	1	24	24.0	24	0	0
09/25	at Tampa Bay			NOT ON	ROSTER			0	0	0.0	0	0	0	0	0	0.0	0	0	0
10/02	New England			PRACTIC	E SQUAD			0	0	0.0	0	0	0	3	66	22.0	34	0	0
10/09	N.Y. Giants			PRACTIC	E SQUAD			0	0	0.0	0	0	0	1	18	18.0	18	0	0
10/16							1	32	32.0	32	0	0	0	0	0.0	0	0	0	
10/23	at Washington			PRACTIC	E SQUAD			0	0	0.0	0	0	0	0	0	0.0	0	0	0
10/30	at Buffalo			PRACTIC	E SQUAD			4	67	16.8	20	0	0	0	0	0.0	0	0	0
11/06	at Detroit			PRACTIC	E SQUAD			1	33	33.0	33	0	0	0	0	0.0	0	0	0
11/13	Dallas	0	0	0.0	0	0	0	5	103	20.6	26	0	0	0	0	0.0	0	0	0
11/17	Tennessee	0	0	0.0	0	0	0	5	108	21.6	32	0	0			Tex	ans		
11/27	at Philadelphia	0	0	0.0	0	0	0	5	172	34.4	53	0	0			Tex	ans		
12/04	at Chicago	0	0	0.0	0	0	0	4	102	25.5	35	0	0			Tex	ans		
12/19	L.A. Rams	1	0	0.0	0	0	0	3	95	31.7	52	0	0			Tex	ans		
12/25	at Miami																		
01/01	Minnesota																		
01/08	Detroit																		
TOTAL	S	1	0	0.0	0	0	0	28	712	25.4	53	0	0	6	122	20.3	34	0	0

кіско	FF RETURNS:		CH	RISTIAN	WATS	SON	
DATE	OPP.	NO.	YDS	AVG	LG	FC	TD
09/11	at Minnesota	0	0	0.0	0	0	0
09/18	Chicago	0	0	0.0	0	0	0
09/25	at Tampa Bay			ON INACT	IVE LIST	r	
10/02	New England	0	0	0.0	0	0	0
10/09	N.Y. Giants	2	35	17.5	18	0	0
10/16	N.Y. Jets			ON INACT	TIVE LIST	r	
10/23	at Washington			ON INACT	IVE LIS	r	
10/30	at Buffalo	0	0	0.0	0	0	0
11/06	at Detroit	0	0	0.0	0	0	0
11/13	Dallas	0	0	0.0	0	0	0
11/17	Tennessee	0	0	0.0	0	0	0
11/27	at Philadelphia	0	0	0.0	0	0	0
12/04	at Chicago	0	0	0.0	0	0	0
12/19	L.A. Rams	0	0	0.0	0	0	0
12/25	at Miami						
01/01	Minnesota						
01/08	Detroit						
TOTAL	S	2	35	17.5	18	0	0

# INDIVIDUAL GXG STATS: PUNT RETURNS

				2	022 RE	GULAR	SEASO	N INDI	VIDUAL	GAME-	BY-GA	ME STA	TS						
PUNT	RETURNS:		1	RANDAL	L COB	B			1	KEISEAN	I NIXOI	N			A	MARI R	ODGER	IS	
DATE	OPP.	NO.	YDS	AVG	LG	FC	TD	NO.	YDS	AVG	LG	FC	TD	NO.	YDS	AVG	LG	FC	TD
09/11	at Minnesota	0	0	0.0	0	0	0	0	0	0.0	0	0	0	1	12	12.0	12	4	0
09/18	Chicago	0	0	0.0	0	0	0	0	0	0.0	0	0	0	3	20	6.7	20	1	0
09/25	at Tampa Bay	0	0	0.0	0	0	0	0	0	0.0	0	0	0	2	21	10.5	14	3	0
10/02	New England	0	0	0.0	0	0	0	0	0	0.0	0	0	0	2	11	5.5	7	2	0
10/09	N.Y. Giants	0	0	0.0	0	0	0	0	0	0.0	0	0	0	1	11	11.0	11	1	0
10/16	N.Y. Jets	0	0	0.0	0	0	0	0	0	0.0	0	0	0	5	22	4.4	8	0	0
10/23	at Washington			INJURED	RESERV	E		0	0	0.0	0	0	0	2	16	8.0	16	1	0
10/30	at Buffalo			INJURED	RESERV	E		0	0	0.0	0	0	0	1	3	3.0	3	1	0
11/06	at Detroit			INJURED	RESERV	E		0	0	0.0	0	0	0	1	10	10.0	10	1	0
11/13	Dallas			INJURED	RESERV	E		2	19	9.5	13	0	0	2	13	6.5	11	1	0
11/17	Tennessee	1	5	5.0	5	0	0	2	37	18.5	24	0	0			Tex	ans		
11/27	at Philadelphia	0	0	0.0	0	0	0	0	0	0.0	0	0	0			Tex	ans		
12/04	at Chicago	1	15	15.0	15	0	0	0	0	0.0	0	0	0			Tex	ans		
12/19						0	2	36	18.0	19	0	0			Tex	ans			
12/25	at Miami																		
01/01	Minnesota																		
01/08	Detroit																		
TOTAL	S	2	20	10.0	15	1	0	6	92	15.3	24	0	0	20	139	7.0	20	15	0

### **SCORING DRIVES**

				15 2022	REGULA	R SEASON SC		152		
	0000000		DRIVE			0	FIRST		0-	
	OPPONENT	ACQUIRED		PLAYS		Q TIME	DOWNS	SCORING PLAY	GB	OPE
)9/11	at Minnesota	Kickoff	GB 25	7	75	Q3 4:30	4	A. Dillon: 2-yard run	7	20
9/18	Chicago	Kickoff	GB 25	13	53	Q1 6:27	4	M. Crosby: 40-yard FG	3	0
		Kickoff Punt	GB 25 GB 46	9 9	75 54	Q1 4:43 Q2 5:35	5 4	Q2: A. Jones: 15-yard run A. Jones: 8-yard pass from A.	10 17	7
		Punt	GB 33	7	67	Q2 2:38	4	Rodgers	24	7
		Downs	GB 1	10	89	Q4 5:39	3	A. Lazard: 5-yard pass from A. Rodgers	27	10
								M. Crosby: 28-yard FG		
09/25	at Tampa Bay	Kickoff	GB 25	10	75	01 6:04	4	R. Doubs: 5-yard pass from A.	7	3
		Punt	GB 29	12	71	Q1 6:49	5	Rodgers Q2: A. Lazard: 6-yard pass from A.	14	3
								Rodgers		
10/02	New England	Punt Kickoff	50 vard	6 10	50 81	Q1 3:03 Q3 5:40	4 4	Q2: C. Watson: 15-yard run R. Tonyan: 20-yard pass from A.	7 14	3 10
		Kickoff	line	8	59	Q3 4:47	3	Rodgers	17	17
		Kickoff	GB 19	9	75	Q4 5:00	4	M. Crosby: 38-yard FG	24	24
		Punt	GB 21 GB 25	12	77	OT 6:47	4	R. Doubs: 13-yard pass from A. Rodgers	27	24
			GB 10					M. Crosby: 31-yard FG		
10/09	N.Y. Giants	Kickoff Punt	GB 24 GB 40	9 5	49 60	Q1 3:55 Q1 2:15	2 3	M. Crosby: 46-yard FG A. Lazard: 4-yard pass from A.	3 10	0
		Kickoff	GB 25	13	75	Q1 7:44	6	Rodgers	17	3
		Kickoff	GB 25	8	45	Q2 1:15	3	Q2: M. Lewis: 2-yard pass from A.	20	10
								Rodgers M. Crosby: 48-yard FG		
10/16	N.Y. Jets	Missed FG	GB 43	6	46	Q2 0:31	3	M. Crosby: 29-yard FG	3	3
		Kickoff	GB 25	6	75	Q3 3:08	4	A. Lazard: 25-yard pass from A. Rodgers	10	17
10/23	at Washington	Punt	WAS	7	42	Q1 4:22	4	A. Jones: 4-yard pass from A.	7	0
		Kickoff	42	8	75	Q4 3:14	5	Rodgers	21	23
			GB 25					A. Jones: 21-yard pass from A. Rodgers		
10/30	at Buffalo	Kickoff	GB 20	12	80	Q2 8:38	6	R. Doubs: 19-yard pass from A.	7	14
		Kickoff	GB 8	8	72	Q3 4:40	3	Rodgers	10	24
		Interception	GB 5	8	95	Q4 3:33	4	M. Crosby: 38-yard FG S. Toure: 37-yard pass from A.	17	27
								Rodgers		
11/06	at Detroit	Punt Kickoff	GB 46	7	54	03 3:22	3	A. Lazard: 20-yard pass from A.	6	8
		NICKUII	GB 25	14	68	Q4 8:15	5	Rodgers M. Crosby: 25-yard FG	9	15
11/13	Dallas	Interception	GB 33	3	67	02 2:03	1	C. Watson: 58-yard pass from A.	7	7
		Interception Kickoff	DAL 24	3 9	24 76	Q2 0:38 Q3 4:24	2 3	Rodgers A. Jones: 12-yard run	14 21	7 28
		Punt	GB 24	10	89	Q4 6:28	5	Q4: C. Watson: 39-yard pass from A.	28	28
		Downs	GB 11	6	55	OT 3:09	2	Rodgers	31	28
			GB 35					C. Watson: 7-yard pass from A. Rodgers		
								M. Crosby: 28-yard FG		
11/17	Tennessee	Punt Kickoff	GB 22 GB 28	11 13	78 51	Q1 7:01 Q3 6:35	5 4	C. Watson: 14-yard pass from A. Rodgers	6 9	7 14
		Kickoff	GB 20	7	69	Q3 3:13	3	M. Crosby: 39-yard FG	17	20
								C. Watson: 8-yard pass from A.		
11/27	at Philadelphia	Kickoff	GB 41	4	59	Q1 2:22	3	Rodgers A. Dillon: 20-yard run	7	13
	arrinadoipina	Downs	PHI 37	5	37	Q1 1:51	2	R. Cobb: 11-yard pass from A.	14	13
		Fumble Kickoff	PHI 13 GB 25	3 10	13 64	Q2 0:57 Q3 5:16	1 5	Rodgers	20 23	20 34
		Kickoff	GB 25 GB 25	4	64 75	Q4 2:11	2	A. Jones: 23-yard pass from A. Rodgers	23 30	34
		Kickoff	GB 47	7	38	Q4 1:08	2	M. Crosby: 29-yard FG	33	40
								C. Watson: 63-yard pass from J. Love		
								M. Crosby: 33-yard FG		
12/04	at Chicago	Kickoff	GB 30	13	64	Q1 7:38	4 5	Q2: M. Crosby: 24-yard FG	3	10
		Kickoff Kickoff	GB 25 GB 18	13 4	75 82	Q2 5:52 Q3 2:09	5 4	C. Watson: 14-yard pass from A. Rodgers	10 17	16 19
		Missed FG	GB 30	13	56	Q4 6:51	4	Q4: A. Dillon: 21-yard run	20	19
		Interception	GB 32	3	68	Q4 1:01	2	M. Crosby: 32-yard FG C. Watson: 46-yard run	28	19
12/19	L.A. Rams	Punt	GB 32	12	52	Q1 6:14	4	M. Crosby: 34-yard FG	3	0
		Kickoff	GB 26	11	74	Q2 6:15	5	A. Dillon: 8-yard run	10	3
		Kickoff Punt	GB 32 LAR	11 6	68 35	Q3 6:56 Q3 3:02	7 3	A. Dillon: 1-yard run A. Jones: 7-yard pass from A.	17 24	6 6
			35					Rodgers		
12/25	at Miami									
01/01	Minnesota									
01/08	Detroit									

## **SCORING DRIVES**

TOTALS

414 3,106 215:48 181

## **DRIVE CHARTS - OPENING DRIVES**

						202	22 RI	EGULA	R SEAS	ON							
					PAC	(ERS							<b>OPPO</b>	NENT			
			FIRS	T HALF			SECO	ND HAL	F		FIRS	ST HALF			SECO	ND HAL	F
DATE	OPPONENT	PLAYS	YDS	TIME	RESULT	PLAYS	YDS	TIME	RESULT	PLAYS	YDS	TIME	RESULT	PLAYS	YDS	TIME	RESULT
09/11	at Minnesota	5	13	1:49	Punt	5	15	2:54	FUM	10	78	5:43	TD	4	-5	2:20	FG
09/18	Chicago	13	53	6:27	FG	6	55	3:47	FUM	7	71	3:56	TD	3	7	2:00	Punt
09/25	at Tampa Bay	10	75	6:04	TD	4	7	2:14	Punt	10	48	5:55	FG	5	29	1:28	FUM
10/02	New England	2	25	0:53	FUM	10	81	5:40	TD	10	56	5:15	FG	7	75	4:28	TD
10/09	N.Y. Giants	9	49	3:55	FG	7	46	4:42	Punt	3	6	1:37	Punt	11	56	7:03	FG
10/16	N.Y. Jets	3	1	0:57	Punt	6	11	3:34	Punt	3	9	1:35	Punt	3	1	1:05	Punt
10/23	at Washington	5	17	2:54	Punt	5	22	2:53	Punt	3	0	1:06	Punt	5	74	3:11	TD
10/30	at Buffalo	9	34	5:15	Downs	8	72	4:40	FG	3	6	0:58	Punt	8	51	4:21	FG
11/06	at Detroit	13	88	6:32	INT	6	23	3:08	Punt	9	55	4:09	Downs	3	22	1:46	INT
11/13	Dallas	10	48	4:47	Miss FG	6	23	4:21	Punt	3	1	0:45	Punt	3	7	2:10	Punt
11/17	Tennessee	3	4	1:29	Punt	13	51	6:35	FG	8	83	4:29	TD	6	91	3:08	TD
11/27	at Philadelphia	3	6	0:56	INT	3	-2	2:18	Punt	10	75	3:41	TD	11	86	5:23	TD
12/04	at Chicago	6	14	3:44	Punt	3	9	1:44	Punt	11	53	5:37	FG	3	1	2:25	Punt
12/19	L.A. Rams	12	52	6:14	FG	11	68	6:56	TD	7	20	4:21	Punt	3	0	2:31	Punt

## **DRIVE EFFICIENCY - GAME-BY-GAME**

						(THROUGI	WEEK 1	5)						
DATE	TEAMS	DRIVES	3/0UT	TD	FGA	FGM	PNT	DWN	TRN	SAF	CLK	POINTS	PTS/DRV	EFF
9/11	Green Bay	11	3	1	0	0	4	2	2	0	2	7	0.64	0.091
	at Minnesota	10	2	2	3	3	5	0	0	0	0	23	2.30	0.500
9/18	Green Bay	9	1	3	2	2	2	0	1	0	1	27	3.00	0.556
	Chicago	9	6	1	1	1	4	1	1	0	1	10	1.11	0.222
9/25	Green Bay	12	7	2	0	0	7	0	2	0	1	14	1.17	0.167
	at Tampa Bay	12	5	1	2	2	6	0	2	0	1	12	1.00	0.250
10/2	Green Bay	14	5	3	2	2	5	0	2	0	2	27	1.93	0.357
	New England	11	4	2	1	1	7	0	1	0	0	17	1.55	0.273
10/9	Green Bay	9	3	2	2	2	3	1	0	1	1	20	2.22	0.444
	N.Y. Giants	8	2	3	2	2	2	0	0	0	0	27	3.38	0.750
10/16	Green Bay	13	5	1	2	1	6	3	1	0	0	10	0.77	0.154
	N.Y. Jets	12	6	2	3	2	6	0	0	0	1	20	1.67	0.333
10/23	Green Bay	10	3	2	0	0	5	1	0	0	2	14	1.40	0.200
	at Washington	11	3	2	4	3	4	0	1	0	0	23	2.09	0.455
10/30	Green Bay	9	2	2	2	1	2	2	1	0	0	17	1.89	0.333
	at Buffalo	10	2	3	2	2	2	0	2	0	1	27	2.70	0.500
11/6	Green Bay	9	2	1	1	1	1	2	3	0	1	9	1.00	0.222
	at Detroit	9	3	2	0	0	3	2	1	0	1	15	1.67	0.222
11/13	Green Bay	12	3	4	2	1	4	0	1	0	0	31	2.58	0.417
	Dallas	13	5	4	0	0	5	1	2	0	1	28	2.15	0.308
11/17	Green Bay	10	5	2	1	1	4	2	0	0	1	17	1.70	0.300
	Tennessee	10	3	4	0	0	3	1	1	0	1	27	2.70	0.400
11/27	Green Bay	11	3	4	2	2	2	0	2	0	1	33	3.00	0.545
	at Philadelphia	11	2	5	2	2	1	1	1	0	1	40	3.64	0.636
12/4	Green Bay	10	3	3	2	2	3	1	0	0	1	28	2.80	0.500
	at Chicago	10	2	2	3	2	1	0	3	0	1	19	1.90	0.400
12/19	Green Bay	9	1	3	1	1	1	0	2	0	2	24	2.67	0.444
	L.A. Rams	8	3	1	2	2	4	0	1	0	0	12	1.50	0.375
12/25	Green Bay													
	at Miami													
1/1	Green Bay													
	Minnesota													
1/8	Green Bay													
	Detroit													
TOTALS	PACKERS	148	46	33	19	16	49	14	17	1	15	278	1.88	0.331
	OPPONENTS	144	48	34	25	22	53	6	16	0	9	300	2.08	0.396

2022 REGULAR SEASON GREEN BAY PACKERS DRIVES ENDED BY...

### YARDS GAINED BY DOWN

							ERS 2		REGL	JLAR S	SEAS	SON 1	ARDS	GAIN	ED BY	DOW	N	0	PPON	FNT					
		1	ST DOV	VN	21	10 DO1			D DO	WN	41	TH D(	DWN	15	ST DOV	NN	21				D DO	WN	4T	H DO	DWN
Date	Opponent	Att	Yds	Avg	Att	Yds	Avg	Att	Yds	Avg	Att	Yds	Avg	Att	Yds	Avg	Att	Yds	Avg	Att	Yds	Avg	Att	Yds	Avg
09/11	at Minnesota	30	146	4.9	20	173	8.7	9	19	2.1	2	0	0.0	27	232	8.6	20	100	5.0	13	58	4.5	1	5	5.0
09/18	Chicago	32	163	5.1	25	212	8.5	9	39	4.3	0	0	0.0	19	97	5.1	14	98	7.0	7	61	8.7	1	0	0.0
09/25	at Tampa Bay	26	132	5.1	20	122	6.1	15	64	4.3	0	0	0.0	28	161	5.8	19	106	5.6	11	14	1.3	1	4	4.0
10/02	New England	34	201	5.9	22	136	6.2	14	89	6.4	1	17	17.0	26	116	4.5	21	131	6.2	11	24	2.2	0	0	0.0
10/09	N.Y. Giants	29	141	4.9	21	102	4.9	10	58	5.8	1	0	0.0	27	110	4.1	20	173	8.7	11	58	5.3	0	0	0.0
10/16	N.Y. Jets	27	151	5.6	22	86	3.9	16	56	3.5	4	3	0.8	24	178	7.4	18	86	4.8	11	14	1.3	0	0	0.0
10/23	at Washingto	24	145	6.0	16	71	4.4	6	16	2.7	1	0	0.0	30	145	4.8	26	137	5.3	16	82	5.1	0	0	0.0
10/30	at Buffalo	27	149	5.5	22	171	7.8	12	79	6.6	2	-1	-0.5	25	150	6.0	22	185	8.4	7	34	4.9	0	0	0.0
11/06	at Detroit	27	87	3.2	23	111	4.8	15	159	10.6	4	32	8.0	25	130	5.2	19	64	3.4	11	61	5.5	2	0	0.0
11/13	Dallas	26	90	3.5	21	189	9.0	13	97	7.5	1	39	39.0	33	163	4.9	28	210	7.5	15	61	4.1	3	2	0.7
11/17	Tennessee	23	72	3.1	20	106	5.3	14	93	6.6	2	0	0.0	27	162	6.0	22	147	6.7	13	100	7.7	2	-1	-0.5
11/27	at Philadelphi a	26	185	7.1	15	149	9.9	7	-3	-0.4	1	21	21.0	33	155	4.7	28	170	6.1	15	169	11.3	3	6	2.0
12/04	at Chicago	26	139	5.3	22	147	6.7	13	57	4.4	2	14	7.0	23	179	7.8	16	139	8.7	11	91	8.3	0	0	0.0
12/19	L.A. Rams	33	154	4.7	24	157	6.5	9	27	3.0	2	7	3.5	18	64	3.6	14	42	3.0	11	50	4.5	0	0	0.0
12/25	at Miami																								
01/01	Minnesota																								
01/08	Detroit																								
	TOTALS	390	1,955	5.0	293	1,932	6.6	162	850	5.2	23	132	5.7	365	2,042	5.6	287	1,788	6.2	163	877	5.4	13	16	1.2

## THIRD-DOWN EFFICIENCY

			PACI	KERS 2022			RD-DOWN E	FFICIENCY				
						ACKERS						
Date	Opponent	3rd & 1	3rd & 2	3rd & 3	3rd & 4	3rd & 5	3rd & 6	3rd & 7	3rd & 8	3rd & 9	3rd & 10+	Total
09/11	at Minnesota	1/2	0/0	0/0	1/1	1/1	0/0	0/4	0/1	0/0	0/0	3/9
09/18	Chicago	0/0	1/1	0/0	1/1	0/0	0/0	1/1	1/1	0/0	1/5	5/9
09/25	at Tampa Bay	1/1	0/2	1/2	1/2	0/3	1/1	1/2	1/1	0/0	0/1	6/15
10/02	New England	1/1	1/2	2/3	0/1	0/0	1/1	0/1	0/2	0/2	1/1	6/14
10/09	N.Y. Giants	0/1	1/1	0/0	2/2	0/1	0/0	0/0	1/2	0/0	0/3	4/10
10/16	N.Y. Jets	1/3	1/2	0/1	1/2	0/1	0/0	1/1	0/2	0/2	0/2	4 / 16
10/23	at Washington	0/0	0/1	0/0	0/1	0/0	0/0	0/0	0/0	0/0	0/4	0/6
10/30	at Buffalo	2/2	2/2	0/0	1/1	1/1	0/0	0/2	0/0	0/0	0/4	6/12
11/06	at Detroit	2/3	0/0	0/1	1/1	1/2	0/0	1/1	0/1	0/0	3/6	8/15
11/13	Dallas	2/3	3/4	1/2	0/2	0/1	0/0	0/1	0/0	0/0	0/0	6/13
11/17	Tennessee	2/2	1/1	1/2	0/0	0/0	0/2	0/1	0/0	1/1	2/5	7/14
11/27	at Philadelphia	0/0	0/0	0/0	0/3	1/2	0/0	0/1	0/1	0/0	0/0	1/7
12/04	at Chicago	2/3	0/0	1/2	1/1	0/2	0/0	1/2	1/1	0/0	0/2	6/13
12/19	L.A. Rams	1/1	1/2	1/2	0/0	1/2	0/0	0/0	0/0	0/1	0/1	4/9
12/25	at Miami											
01/01	Minnesota											
01/08	Detroit											
	TOTALS	15 / 22	11/18	7 / 15	9/18	5/16	2/4	5/17	4/12	1/6	7/34	66 / 162
		68.2%	61.1%	46.7%	50.0%	31.3%	50.0%	29.4%	33.3%	16.7%	20.6%	40.7%
		3RD & 1	-3: 33 / 55 :	= 60.0%	3RD & 4	-6: 16 / 38	= 42.1%	3RI	D & 7-10+: 1	7 / 69 = 24	.6%	

#### OPPONENT 2022 REGULAR SEASON THIRD-DOWN EFFICIENCY

OFFORENT 2022 REGULAR SEASON TRIND-DOWN EFFICIENCT													
						PONENT							
Date	Opponent	3rd & 1	3rd & 2	3rd & 3	3rd & 4	3rd & 5	3rd & 6	3rd & 7	3rd & 8	3rd & 9	3rd & 10+	Total	
09/11	at Minnesota	2/2	0/2	0/0	0/0	1/1	0/1	1/2	0/1	0/1	0/3	4 / 13	
09/18	Chicago	0/0	0/1	0/0	0/0	1/1	0/1	0/0	0/0	0/0	0/4	1/7	
09/25	at Tampa Bay	2/3	0/0	0/0	0/0	0/1	0/0	0/1	0/0	0/1	0/5	2/11	
10/02	New England	1/1	0/0	2/3	0/0	0/1	0/0	0/0	0/2	0/0	0/4	3/11	
10/09	N.Y. Giants	0/0	0/0	2/2	2/3	0/0	0/0	0/1	0/1	1/1	1/3	6/11	
10/16	N.Y. Jets	1/3	0/1	0/0	0/0	0/0	0/3	0/0	0/0	0/1	0/3	1/11	
10/23	at Washington	2/2	1/2	0/3	0/0	0/2	0/1	0/2	2/2	1/1	1/1	7 / 16	
10/30	at Buffalo	1/1	0/0	0/1	0/1	0/0	0/0	0/1	0/0	0/1	1/2	2/7	
11/06	at Detroit	2/3	0/0	1/2	1/1	0/0	1/1	0/0	0/1	1/1	0/2	6/11	
11/13	Dallas	3/3	0/0	0/1	0/1	0/0	1/4	0/1	0/0	1/3	0/2	5/15	
11/17	Tennessee	2/3	1/1	1/1	0/0	0/1	0/0	2/3	0/0	1/1	0/3	7/13	
11/27	at Philadelphia	0/1	1/1	1/1	2/2	0/0	2/2	0/2	0/2	0/1	2/3	8/15	
12/04	at Chicago	2/3	0/0	0/0	0/0	2/4	0/0	1/1	0/0	0/1	1/2	6/11	
12/19	L.A. Rams	0/0	0/0	0/0	1/1	0/0	0/0	0/1	1/1	0/1	2/7	4/11	
12/25	at Miami												
01/01	Minnesota												
01/08	Detroit												
	TOTALS	18 / 25	3/8	7/14	6/9	4/11	4 / 13	4 / 15	3 / 10	5/14	8 / 44	62 / 163	
		72.0%	37.5%	50.0%	66.7%	36.4%	30.8%	26.7%	30.0%	35.7%	18.2%	38.0%	
		3RD & 1	-3: 28 / 47 :	= 59.6%	3RD & 4	-6: 14 / 33 :	= 42.4%	3RI	) & 7-10+: 2	20 / 83 = 24	.1%		

## FOURTH-DOWN EFFICIENCY

				2022 R	EGULAR SI	RTH-DOW	N EFFICIEN	CY					
				PAC							NENT		
Date	Opponent	4th & 1	4th & 2	4th & 3	4th & 4	4th & 5+	Total	4th & 1	4th & 2	4th & 3	4th & 4	4th & 5+	Total
09/11	at Minnesota	0/2	0/0	0/0	0/0	0/0	0/2	1/1	0/0	0/0	0/0	0/0	1/1
09/18	Chicago	0/0	0/0	0/0	0/0	0/0	0/0	0/1	0/0	0/0	0/0	0/0	0/1
09/25	at Tampa Bay	0/0	0/0	0/0	0/0	0/0	0/0	1/1	0/0	0/0	0/0	0/0	1/1
10/02	New England	1/1	0/0	0/0	0/0	0/0	1/1	0/0	0/0	0/0	0/0	0/0	0/0
10/09	N.Y. Giants	0/1	0/0	0/0	0/0	0/0	0/1	0/0	0/0	0/0	0/0	0/1	0/1
10/16	N.Y. Jets	1/1	0/1	0/1	0/0	0/1	1/4	0/0	0/0	0/0	0/0	0/0	0/0
10/23	at Washington	0/1	0/0	0/0	0/0	0/0	0/1	0/0	0/0	0/0	0/0	0/0	0/0
10/30	at Buffalo	0/1	0/0	0/1	0/0	0/0	0/2	0/0	0/0	0/0	0/0	0/0	0/0
11/06	at Detroit	0/1	1/1	0/1	0/0	0/1	1/4	0/1	0/0	0/1	0/0	0/0	0/2
11/13	Dallas	0/0	0/0	0/0	0/0	1/1	1/1	2/2	0/0	0/1	0/0	0/0	2/3
11/17	Tennessee	0/1	0/0	0/1	0/0	0/0	0/2	1/2	0/0	0/0	0/0	0/0	1/2
11/27	at Philadelphia	0/0	0/0	0/0	0/0	1/1	1/1	1/2	1/1	0/0	0/0	0/0	2/3
12/04	at Chicago	0/0	0/0	0/0	1/1	0/1	1/2	0/0	0/0	0/0	0/0	0/0	0/0
12/19	L.A. Rams	0/0	1/1	1/1	0/0	0/0	2/2	0/0	0/0	0/0	0/0	0/0	0/0
12/25	at Miami												
01/01	Minnesota												
01/08	Detroit												
	TOTALS	2/9	2/3	1/5	1/1	2/5	8 / 23	6 / 10	1/1	0/2	0 / 0	0/1	7 / 14
		22.2%	66.7%	20.0%	100.0%	40.0%	34.8%	60.0%	100.0%	0.0%	0.0%	0.0%	50.0%

		<b>INSIDE THE 20</b>	
DATE	OPPONENT	OFFENSE	DEFENSE
09/11	at Minnesota	Downs TD - Run Downs	TD - Pass FG - 28 yards FG - 29 yards
09/18	Chicago	FG - 40 yards TD - Run TD - Pass TD - Pass FG - 28 yards	TD - Run Downs
09/25	at Tampa Bay	TD - Pass TD - Pass Fumble	TD - Pass
10/02	New England	TD - Run TD - Pass TD - Pass FG - 31 yards	FG - 37 yards TD - Run
10/09	N.Y. Giants	TD - Pass TD - Pass Downs	TD - Run FG - 37 yards TD - Run TD - Run
10/16	N.Y. Jets	FG - 29 yards	FG - 32 yards FG - 23 yards
10/23	at Washington	TD - Pass	FG - 22 yards TD - Pass FG - 31 yards FG - 19 yards
10/30	at Buffalo	TD - Pass FG - 38 yards	TD - Pass TD - Run FG - 38 yards Interception
11/06	at Detroit	Interception Interception FG - 25 yards Downs	Downs TD - Pass TD - Pass
11/13	Dallas	TD - Run TD - Pass FG - 28 yards	TD - Pass Interception TD - Pass TD - Run
11/17	Tennessee	TD - Pass FG - 39 yards TD - Pass	TD - Pass Downs TD - Run TD - Pass TD - Pass End of Game
11/27	at Philadelphia	TD - Pass TD - Pass FG - 29 yards FG - 33 yards	TD - Run TD - Run TD - Run TD - Pass F6 - 31 yards
12/04	at Chicago	FG - 24 yards TD - Pass FG - 32 yards	TD - Run FG - 28 yards
12/19	L.A. Rams	FG - 34 yards TD - Run TD - Run TD - Pass End of Game	FG - 33 yards TD - Pass
12/25	at Miami		
01/01	Minnesota		
01/08	Detroit		

	OFFENSE	DEFENSE
Inside the 20	44	44
Scores	36	38
Touchdowns	23	25
Field Goals	13	13
Total Points in 20	199	210
Fumbles	1	0
Interceptions	2	2
Missed Field Goals	0	0
Lost on Downs	4	3
End of Half/Game	1	1
TDs Outside	10	9
Red-Zone Percentage	52.3	56.8

#### **GOAL-TO-GO SITUATIONS**

DATE	OPPONENT	OFFENSE	DEFENSE
09/11	at Minnesota	Lost on Downs	Field Goal - 29 yards
09/18	Chicago	NONE	Lost on Downs
09/25	at Tampa Bay	TD - Pass	TD - Pass
		Fumble	
10/02	New England	NONE	TD - Run
10/09	N.Y. Giants	TD - Pass	TD - Run
			TD - Run
10/10		Nour	TD - Run
10/16	N.Y. Jets	NONE	Field Goal - 23 yards
10/23	at Washington	TD - Pass	Field Goal - 22 yards
10/00		Nour	Field Goal - 19 yards
10/30	at Buffalo	NONE	TD - Pass Interception
11/06	at Detroit	Interception	TD - Pass
11/00	at Detroit	Interception	TD - Pass
11/13	Dallas	TD - Pass	TD - Pass
,	Buildo	Field Goal - 28 yards	Interception
			TD - Pass
11/17	Tennessee	TD - Pass	TD - Run
			TD - Pass
			End of Game
11/27	at Philadelphia	NONE	TD - Run
			TD - Run
			TD - Pass
12/04	at Chicago	NONE	TD - Run Field Goal - 28 yards
10/10			
12/19	L.A. Rams	Field Goal - 34 yards TD - Run	TD - Pass
		TD - Pass	
		End of Game	
12/25	at Miami		
01/01	Minnesota		
01/08	Detroit		

	OFFENSE	DEFENSE
Goal-To-Go Situations	14	26
Scores	9	22
Touchdowns	7	17
Field Goals	2	5
Total Points	56	131
Fumbles	1	0
Interceptions	2	2
Missed Field Goals	0	0
Missed Field Goals (G2G)	0	0
Lost on Downs	1	1
End of Half/Game	1	1
Goal-to-Go Percentage	50.0	65.4

## **BIG PLAYS OF 20+ YARDS**

DATE	OPPONENT	OTR	PACKERS PLAYER	RUN	PASS	DOWN	RESULT	OTR	OPP. PLAYER	RUN	PASS	DOWN	RESUL
9/11	at Minnesota	2	Aaron Rodgers -> Robert Tonyan	non	23	1-10-GB 20	Downs	1	Kirk Cousins -> Justin Jefferson	non	20	3-5-MIN 39	TD
2/11	at miniesota	2	Aaron Rodgers -> Aaron Jones		22	2-7-GB 46	Downs	1	Kirk Cousins -> Justin Jefferson		20	2-5-GB 36	тр
		3	Aaron Jones run	29	22	2-6-GB 29	TD	2	Kirk Cousins -> Justin Jefferson		64	1-10-MIN 23	FG
		4	Aaron Rodgers -> Romeo Doubs	20	23	2-19-GB 22	Punt	2	Kirk Cousins -> Justin Jefferson		361	1-10-GB 36	TD
		4	Jordan Love -> Christian Watson		25	2-10-GB 48	Game	4	Kirk Cousins -> Adam Thielen		22	1-10-MIN 16	FG
		4	JUI DATI LOVE -> GITISTIATI WAISOTT		25	2°10°0D 40	Gallie	4	Kirk Cousins -> Justin Jefferson		22	3-7-MIN 41	FG
9/18	Chicago	1	Aaron Rodgers -> Sammy Watkins		24	1-10-CHI 38	TD	1	Justin Fields -> Equanimeous St. Brown		30	2-10-CHI 45	TD
		2	Aaron Rodgers -> Romeo Doubs		20	2-28-CHI 42	TD	4	David Montgomery run	28		2-20-CHI 25	Dowr
		2	Aaron Rodgers -> Randall Cobb		20	2-7-CHI 34	TD	4	Khalil Herbert run	27		1-10-GB 47	Down
		3	Aaron Jones run	36		1-10-GB 26	FUM						
		4	Aaron Rodgers -> Sammy Watkins		55	2-11-GB 12	FG						
9/25	at Tampa Bay	1	Aaron Rodgers -> Romeo Doubs		21	2-2-GB 46	TD	1	Tom Brady -> Breshad Perriman		24	1-10-TB 25	FG
		2	Aaron Rodgers -> Tyler Davis		23	3-1-TB 29	TD	4	Tom Brady -> Jaelon Darden		25	1-10-TB 25	Pun
		2	Aaron Rodgers -> Randall Cobb		40	1-10-GB 38	FUM						
		4	Aaron Rodgers -> Allen Lazard		26	2-4-GB 32	Punt						
0/02	New England	1	Aaron Rodgers -> Allen Lazard		24	1-10-GB 25	FUM	1	Brian Hoyer -> Nelson Agholor		27	2-4-GB 46	FG
		1	Aaron Jones run	20		2-5-GB 25	Punt	3	Bailey Zappe -> DeVante Parker		25t	1-15-GB 25	TD
		3	Aaron Rodgers -> Allen Lazard		32	3-10-GB 19	TD	4	Bailey Zappe -> Nelson Agholor		21	2-8-GB 30	TD
		3	Aaron Rodgers -> Robert Tonyan		20t	2-19-NE 20	TD						
		4	Aaron Rodgers -> Randall Cobb		24	3-6-GB 29	TD						
		5	Aaron Rodgers -> Allen Lazard		22	2-7-GB 13	FG						
0/09	N.Y. Giants	1	Aaron Rodgers -> Randall Cobb		35	3-8-GB 26	FG	1	Daniel Jones -> Darius Slayton		26	1-10-NYG 24	FG
		1	Aaron Rodgers -> Romeo Doubs		22	2-6-6B 44	TD	2	Sanuon Barkley run	40		2-7-NYG 22	TD
		2	Aaron Rodgers -> Randall Cobb		20	1-10-NYG 49	FG	4	Daniel Jones -> Saguon Barkley	40	41	2-10-NYG 40	TD
0/16	N.Y. Jets	1	Aaron Rodgers -> Allen Lazard		35	3-7-GB 30	Miss FG	3	Zach Wilson -> Corey Davis		41	1-10-NYJ 39	TD
		3	Aaron Rodgers -> Allen Lazard		25t	1-10-NYJ 25	TD	3	Braxton Berrios run	20t		1-10-GB 20	TD
								4	Breece Hall run	34t		1-10-GB 34	TD
								4	Michael Carter run	25		1-10-GB 38	FG
0/23	at Washington	4	Aaron Rodgers -> Aaron Jones		21t	1-10-WAS 21	TD	2	Antonio Gibson run	20		2-10-WAS 30	TD
		4	Aaron Rodgers -> Sammy Watkins		28	1-10-GB 18	Game	2	Brian Robinson Jr. run	24		1-10-GB 35	тр
			Autor Hougers > Guilling Matalia		20	1 10 00 10	Gamo	3	Taylor Heinicke -> Terry McLaurin	24	371	1-10-GB 37	TD
								4	Taylor Heinicke -> Curtis Samuel		26	3-8-WAS 39	FG
									· · · · · · · · · · · · · · · · · · ·		20		
0/30	at Buffalo	3	Aaron Jones run	32		1-5-GB 13	FG	1	Devin Singletary run	30		1-10-GB 47	TD
		3	AJ Dillon run	27		2-10-BUF 44	FG	1	Josh Allen run	20		3-14-GB 21	TD
		4	Aaron Rodgers -> Romeo Doubs		26	1-10-GB 26	TD	2	Josh Allen -> Stefon Diggs		26t	2-1-GB 26	TD
		4	Aaron Rodgers -> Samori Toure		37t	2-10-BUF 37	TD	2	Josh Allen -> Stefon Diggs		53	1-10-BUF 20	FG
		4	Aaron Rodgers -> Amari Rodgers		22	3-5-GB 41	Miss FG	3	Josh Allen -> Gabe Davis		29	2-10-BUF 35	FG
								4	Josh Allen -> James Cook		41	2-14-GB 48	INT
1/06	at Detroit	1	Aaron Rodgers -> Allen Lazard		47	3-10-DET 48	INT	1	Jared Goff -> D'Andre Swift		20	1-10-GB 36	Dowr
1/06	at Detroit				-11								
		2	Aaron Rodgers -> Josiah Deguara		25	2-3-GB 19	Downs	3	Jared Goff -> Amon-Ra St. Brown		25	3-6-GB 41	TD
		3	Aaron Rodgers -> Allen Lazard		20t	2-3-DET 20	TD						
		4	Aaron Rodgers -> Samori Toure		32	4-2-DET 49	Downs						
1/13	Dallas	2	Aaron Rodgers -> Christian Watson		58t	3-1-GB 42	TD	1	Dak Prescott -> CeeDee Lamb		21	1-10-DAL 39	TD
		3	Aaron Rodgers -> Sammy Watkins		23	2-22-GB 29	Punt	2	Dak Prescott -> Michael Gallup		23	3-1-GB 28	TD
		4	Aaron Rodgers -> Christian Watson		391	4-7-DAL 39	TD	3	Dak Prescott -> CeeDee Lamb		30	2-8-GB 43	TD
		4	Aaron Jones run	30		2-6-DAL 48	TD	3	Dak Prescott -> CeeDee Lamb		351	1-10-GB 35	TD
		5	Aaron Rodgers -> Allen Lazard	50	36	3-1-GB 44	FG	5	Dak Hescoll -> Geebee Lamb		331	1-10-00 35	10
		_											
1/17	Tennessee	1	Aaron Rodgers -> Randall Cobb		24	2-9-GB 36	TD	1	Ryan Tannehill -> Treylon Burks		43	3-7-TEN 20	TD
		3	Aaron Rodgers -> Randall Cobb		28	2-7-GB 34	TD	3	Ryan Tannehill -> Chig Okonkwo		31	2-7-TEN 12	TD
		3	Aaron Rodgers -> Allen Lazard		23	3-3-TEN 31	TD	3	Ryan Tannehill -> Derrick Henry		42	2-4-TEN 49	TD
								3	Ryan Tannehill -> Robert Woods		32	2-7-TEN 40	TD
								4	Ryan Tannehill -> Treylon Burks		51	1-10-TEN 44	Gam
1/27	at Philadelphia	1	Aaron Rodgers -> Aaron Jones		30	2-11-50	TD	1	Jalen Hurts run	24		3-10-PHI 25	TD
., 21	ar i manahilig	1	Al Dillon run	201	30	1-10-PHI 20	TD	i.	Jalen Hurts run	24		3-6-6B 34	TD
		1	AJ Dillon run Aaron Rodgers -> Christian Watson	201	21	1-10-PHI 20 4-5-PHI 32	TD	1	Jalen Hurts run Jalen Hurts -> A.J. Brown	28	23	3-6-GB 34 2-11-PHI 24	TD
								· ·			23		
		2	Aaron Rodgers -> Aaron Jones		23t	2-20-PHI 23	TD	1	Jalen Hurts run	42		3-2-GB 45	TD
		4	Jordan Love -> Christian Watson		63t	1-10-GB 37	TD	2	Jalen Hurts -> Quez Watkins		30t	2-10-GB 30	TD
								3	Miles Sanders run	21		2-10-PHI 14	TD
								3	Miles Sanders run	28		2-2-PHI 43	TD
2/04	at Chicago	1	Aaron Rodgers -> Allen Lazard		20	2-10-GB 30	FG	1	Justin Fields -> Equanimeous St. Brown		24	1-10-CHI 37	FG
		2	Aaron Rodgers -> Allen Lazard		21	1-10-GB 40	Downs	1	Justin Fields run	55t		2-10-CHI 45	тр
		4	AJ Dillon run	21t		1-10-CHI 21	TD	2	Justin Fields -> Equanimeous St. Brown	001	56	1-10-CHI 37	TD
		4	AJ Dillon run Christian Watson run	21t 46t		2-7-CHI 46	TD					3-10-CHI 43	FG
		4	Girristian Watson run	461		2-7-GHI 46	1D	3	Justin Fields -> Cole Kmet		24		
								3	Darrynton Evans run	21		3-7-GB 30	FG
								4	Justin Fields -> N'Keal Harry		49	1-10-CHI 23	Miss
2/19	L.A. Rams	2	Aaron Rodgers -> Aaron Jones		25	2-4-GB 19	Half		NONE				
		4	Aaron Rodgers -> Romeo Doubs		23	1-10-GB 28	Game						
2/25	at Miami												
	Minnesota		-						-				
/01 /08	Detroit												

## BIG PLAYS: RUSH 10+, RECEPTIONS 20+, RETURNS 30+

DATE	ODDONENT	CAIN	RUSHE	S	DECIUT	GAIN	RECEPTION		DECULT	CAIN	RETURNS	0.72	DECULT
		GAIN 10		UIK	RESULT		PLAYER	QTR		GAIN	PLAYER	UIK	RESULT
09/11 a	at Minnesota	10 14	Aaron Jones AJ Dillon	1	Punt Fumble	23 22	Robert Tonyan Aaron Jones	2' 2'	Downs Downs				
		29	Aaron Jones	3'	TD	23	Romeo Doubs	4	Punt				
		11	Aaron Jones AJ Dillon	3'	TD	25	Christian Watson	4	Game				
		11	Romeo Doubs	3	тр	25	GIIIIStidii Watsuli	1	Game				
09/18	Chicago	15t	Aaron Jones	2	TD	24	Sammy Watkins	1	TD			-	
03/10	Gilleagu	14	Aaron Jones	2	TD	20	Romeo Doubs	2	TD				
		36	Aaron Jones	3'	Fumble	20	Randall Cobb	2	TD				
		11	AJ Dillon	3'	Fumble	55	Sammy Watkins	4	FG				
		18	Aaron Jones	4	FG		ounnity watkins	·					
09/25 a	at Tampa Bay	10	Aaron Jones	1	TD	21	Romeo Doubs	1	TD			-	
						23	Tyler Davis	2	тр				
						40	Randall Cobb	2	Fumble				
						26	Allen Lazard	4	Punt				
10/02	New England	20	Aaron Jones	1	Punt	24	Allen Lazard	1	Fumble	34	Amari Rodgers (KR)	2	Half
10/02	Con England	10	Aaron Jones	1'	TD	32	Allen Lazard	3'	TD		ranan nougoro (ran)		
		10	Aaron Jones	2'	TD	20t	Robert Tonyan	3'	TD				
		15t	Christian Watson	2'	TD	24	Randall Cobb	4	TD				
		12	Aaron Jones	3'	TD	22	Allen Lazard	5	FG				
		17	Aaron Jones	3'	TD								
		13	AJ Dillon	4	TD								
10/09	N.Y. Giants	11	Aaron Jones	2	FG	35	Randall Cobb	1	FG				
		11	AJ Dillon	3	Punt	22	Romeo Doubs	1	TD				
						20	Randall Cobb	2	FG				
10/16	N.Y. Jets	19	AJ Dillon	3	Blocked Punt	35	Allen Lazard	1	Miss FG	32	Keisean Nixon (KR)	3	Blocked Pu
													t
						25t	Allen Lazard	3	TD				
10/23 a	at Washington					21t	Aaron Jones	4	TD	63t	De'Vondre Campbell (INT)	2	INT
						28	Sammy Watkins	4	Game				
10/30 a	at Buffalo	13	Aaron Jones	2	TD	26	Romeo Doubs	4'	TD				
		11	Aaron Jones	2	Punt	37t	Samori Toure	4'	TD				
		32	Aaron Jones	3'	FG	22	Amari Rodgers	4	Miss FG				
		11	Aaron Jones	3'	FG								
		27	AJ Dillon	3'	FG								
		11	Aaron Rodgers	4	TD								
11/06 a	at Detroit	16	Aaron Rodgers	1	INT	47	Allen Lazard	1	INT	33	Keisean Nixon (KR)	3	Punt
		18	Aaron Rodgers	4	FG	25	Josiah Deguara	2	Downs				
						20t	Allen Lazard	3	TD				
						32	Samori Toure	4	Downs				
11/13	Dallas	17	Aaron Jones	1	Punt	58t	Christian Watson	2	TD	34	Rudy Ford (INT)	2	INT
		12t	Aaron Jones	2	TD	23	Sammy Watkins	3	Punt	34	Rudy Ford (INT)	2	INT
		17	AJ Dillon	4'	TD	39t	Christian Watson	4	TD				
		30	Aaron Jones	4	TD	36	Allen Lazard	5	FG	00		-	TD
11/17	Tennessee	14	Aaron Jones	3	FG	24	Randall Cobb	1	TD	32	Keisean Nixon (KR)	3	TD
						28	Randall Cobb	3'	TD				
11/07	A Division of the	10	Anna Ing	41	TD	23	Allen Lazard	3	TD		Kaisasa Niwaa (KD)	-	TD
11/27 a	at Philadelphia	10	Aaron Jones	1'	тр Тр	30	Aaron Jones	1	TD	38	Keisean Nixon (KR)	1	
		20t 12	AJ Dillon	1' 2	ID	21 23t	Christian Watson	1	TD TD	63 52	Quay Walker (FR)	3	Fumble Punt
		12	AJ Dillon	3	FG	231 63t	Aaron Jones	4	TD	52	Keisean Nixon (KR)	4	FG
10/04	at Chican-		AJ Dillon	2'	TD	20	Christian Watson	4	FG	35	Keisean Nixon (KR)	4	FG
12/04 a	at Chicago	16 11	AJ Dillon	2'	тр Тр	20	Allen Lazard	2	Downs	30	Keisean Nixon (KR)		ru i
		21t	Aaron Jones	4	ТО	21	Allen Lazard	<sup>2</sup>	Downs				
		21t 46t	AJ Dillon	4	тр								
12/19	L.A. Rams	10	Christian Watson	4	FG	25	Aaron Jan	2	Half	52	Kaiaaan Niyan (KD)	3	Punt
12/19	L.A. Hams		Aaron Jones	4	Fumble	25	Aaron Jones	4		52	Keisean Nixon (KR)	3	Funt
		13 14	Aaron Jones	4	Game	23	Romeo Doubs	4	Game				
10/05			Aaron Jones			-		-				-	
	at Miami												
	Minnesota												
01/08	Detroit												

' - result within the same drive

## **BIG-YARDAGE GAMES**

	2022 REGULAR SEASON BIG-YARDAGE GAMES												
100-YARD PASS RECEIVERS													
DATE	OPPONENT	PLAYER	REC.	YDS.	AVG.	LG	TD						
10/2	vs. New England	Allen Lazard	6	116	19.3	32	0						
11/13	vs. Dallas	Christian Watson	4	107	26.8	58t	3						
11/27	at Philadelphia	Christian Watson	4	110	27.5	63t	1						
		100-YARD RUSHERS											
DATE	OPPONENT	PLAYER	ATT.	YDS.	AVG.	LG	TD						
9/18	vs Chicago	Aaron Jones	15	132	8.8	36	1						

9/18	vs. Chicago	Aaron Jones	15	132	8.8	36	1
10/2	vs. New England	Aaron Jones	16	110	6.9	20	0
10/30	at Buffalo	Aaron Jones	20	143	7.2	32	0
11/13	vs. Dallas	Aaron Jones	24	138	5.8	30	1

		2022 OPPONENTS BIG-YARDAGE	GAMES				
		100-YARD PASS RECEIVER	S				
DATE	OPPONENT	PLAYER	REC.	YDS.	AVG.	LG	TD
9/11	at Minnesota	Justin Jefferson	9	184	20.4	64	2
10/30	at Buffalo	Stefon Diggs	6	108	18.0	53	1
11/13	vs. Dallas	CeeDee Lamb	11	150	13.6	35t	2
11/17	vs. Tennessee	Treylon Burks	7	111	15.9	51	0

		100-YARD RUSHERS					
DATE	OPPONENT	PLAYER	ATT.	YDS.	AVG.	LG	TD
9/18	vs. Chicago	David Montgomery	15	122	8.1	28	0
10/16	vs. N.Y. Jets	Breece Hall	20	116	5.8	34t	1
11/13	vs. Dallas	Tony Pollard	22	115	5.2	14	1
11/27	at Philadelphia	Jalen Hurts	17	157	9.2	42	0
11/27	at Philadelphia	Miles Sanders	21	143	6.8	28	2

		300-YARD PASSERS					
DATE	OPPONENT	PLAYER	ATT.	YDS.	COMP.	LG	TD
11/17	vs. Tennessee	Ryan Tannehill	27	333	22	51	2

### **COMPLETIONS BY DISTANCE**

				2022 RE	GULAR SE	ASON			
DATE	OPPONENT	QUARTERBACK	LOSS	0-9	10-19	20-29	30-39	40-49	50+
09/11	at Minnesota	Love			3	1			
09/11	at minnesota	Rodgers		17	2	3			
09/18	Chicago	Rodgers	1	11 (2)	3	3			1
09/25	at Tampa Bay	Rodgers	2	19 (2)	2	3		1	
10/02	New England	Rodgers		10	6 (1)	4 (1)	1		
10/09	N.Y. Giants	Rodgers	3	15 (2)	4	2	1		
10/16	N.Y. Jets	Rodgers		18	6		1	1 (1)	
10/10	N.T. Jets	Love		2					
10/23	at Washington	Rodgers	3	12 (1)	6	2 (1)			
10/30	at Buffalo	Rodgers		12	4 (1)	2	1 (1)		
11/06	at Detroit	Rodgers		13	6	2 (1)	1	1	
11/13	Dallas	Rodgers	1	7 (1)	2	1	2 (1)		1 (1)
11/17	Tennessee	Rodgers	1	13 (1)	7 (1)	3			
11/27	at Philadelphia	Love		3	2				1 (1)
11/21	at i illadelpilla	Rodgers	1	3	3 (1)	3 (1)	1		
12/04	at Chicago	Rodgers		9	7 (1)	2			
12/19	L.A. Rams	Rodgers		9 (1)	11	2			
12/25	at Miami								
01/01	Minnesota								
01/08	Detroit								
ы	AYER TOTALS	Love		5	5	1			1 (1)
PI	ATEN TUTALS	Rodgers	12	168 (10)	69 (5)	32 (4)	8 (2)	3 (1)	2 (1)
		TEAM TOTALS	12	173 (10)	74 (5)	33 (4)	8 (2)	3 (1)	3 (2)

## WEEKLY INDIVIDUAL STATISTICAL LEADERS

		SCORING		PASSING YA								RECEIVING		UGH WEEK 15) TACKLES		SOLO TACKLE	2	SACK	0
DATE	OPPONENT			PLAYER	_			PLAYER	NO			PLAYER		PLAYER	NO	PLAYER	-	PLAYER	NO
09/11	at Vikings	A Dillon				A Dillon		1		A Dillon		A Dillon		D. Campbell		Q. Walker		R. Garv	1.0
09/18	Bears	A. Jones	_		234	A. Dillon	18	A. Jones	132	C. Watson R. Cobb A. Jones S. Watkins		S. Watkins		P. Smith	7	D. Savage		P. Smith	2.0
09/25	at Buccaneers	A. Lazard R. Doubs	6	A. Rodgers		A. Dillon A. Jones	12	A. Jones	36	R. Doubs	8	R. Doubs	73	D. Campbell	14	D. Campbell R. Douglas	8	K. Clark	2.0
10/02	Patriots	M. Crosby	9	A. Rodgers	251	A. Dillon	17	A. Jones	110	A. Lazard	6	A. Lazard	116	J. Reed	8	D. Campbell R. Ford	6	R. Gary	2.0
10/09	Giants	M. Crosby	8	A. Rodgers	222	A. Jones	13	A. Jones	63	R. Cobb	7	R. Cobb	99	Q. Walker	8	Q. Walker E. Stokes D. Campbell	5	P. Smith	1.0
10/16	Jets	A. Lazard	6	A. Rodgers	246	A. Dillon	10	A. Dillon	41	R. Tonyan	10	R. Tonyan	90	D. Campbell	8	A. Amos R. Gary	4	R. Gary K. Enagba	1.0 re
10/23	at Commanders	A. Jones	12	A. Rodgers	194	A. Jones	8	A. Jones	23	A. Jones	9	A. Lazard	55	Q. Walker	13	D. Campbell	7	K. Enagba	re 1.0
10/30	at Bills	R. Doubs S. Toure	6	A. Rodgers	203	A. Jones	20	A. Jones	143	R. Tonyan	5	R. Doubs	62	R. Douglas A. Amos P. Smith Q. Walker	5	R. Douglas	5	R. Dougla E. Wilson	s 1.0
11/06	at Lions	A. Lazard	6	A. Rodgers	291	A. Dillon	11	A. Rodgers	40	J. Deguara	5	A. Lazard	87	K. Barnes	8	K. Barnes K. Clark R. Douglas Q. Walker	4	-	
11/13	Cowboys	C. Watson	18	A. Rodgers	224	A. Jones	24	A. Jones	138	C. Watson	4	C. Watson	107	I. McDuffie	12	A. Amos	8	A. Amos K. Clark	1.0
11/17	Titans	C. Watson	12	A. Rodgers	227	A. Jones	12	A. Jones	40	A. Jones R. Cobb	6	R. Cobb	73	K. Barnes	12	Q. Walker	7	P. Smith	1.5
11/27	at Eagles	M. Crosby	9	A. Rodgers	140	A. Jones	12	A. Dillon	64	C. Watson	4	C. Watson	110	Q. Walker	11	R. Ford R. Douglas	6	J. Hollins	1.0
12/04	at Bears	C. Watson	12	A. Rodgers	182	A. Dillon	18	A. Dillon	93	A. Jones A. Lazard	5	A. Lazard	67	D. Campbell	10	D. Campbell J. Alexander	6	-	
12/19	Rams	A. Dillon	12	A. Rodgers	229	A. Jones	17	A. Jones	90	R. Doubs	5	R. Doubs	55	R. Douglas	6	R. Douglas	6	P. Smith	2.0
12/25	at Dolphins																		
01/01	Vikings						_				_								
01/08	Lions																		
MOST TII (INCLUDI		A. LAZARD M. CROSBY C. WATSON	3	A. RODGERS	5 14	A. JONES	8	A. JONES	10	A. JONES	4	A. LAZARD	4	D. CAMPBELL Q. WALKER	4	D. CAMPBELL R. DOUGLAS	5	P. SMITH	4

								OPPON	ENT	rs									
		SCORING	3	PASSING YA	ARDS			RUSHING YARI		RECEPTIONS		RECEIVING YAR		TACKLES		SOLO TACK			_
DATE	OPPONENT	PLAYER	NO.	PLAYER	NO.	PLAYER	NO.	PLAYER I	NO.	PLAYER I	NO.	PLAYER I	NO.	PLAYER	NO.	PLAYER	NO.	PLAYER	NO.
09/11	at Vikings	J. Jefferson	12	K. Cousins						J. Jefferson				J. Hicks		J. Hicks		J. Hicks D. Hunter Z. Smith D. Wonnum	1.0
09/18	Bears	J. Fields	6	J. Fields	70	D. Montgomery	15	D. Montgomery		D. Montgomery E. St. Brown	2	E. St. Brown	39	N. Morrow R. Smith	11	N. Morrow J. Brisker	7	T. Gipson	2.0
09/25		R. Gage Jr. R. Succop	6	T. Brady	271	L. Fournette	12	L. Fournette	35	R. Gage Jr.	12	R. Gage Jr.	87	M. Edwards	13	M. Edwards	9	L. Hall	1.0
10/02	Patriots	D. Harris D. Parker J. Jones N. Folk	6	B. Zappe	99	D. Harris	18	D. Harris	86	R. Stevenson	4	N. Agholor	46	J. Bentley		A. Phillips D. McCourty	6	M. Judon	1.0
10/09	Giants	G. Gano	9	D. Jones	217	S. Barkley	13	S. Barkley	70	D. Slayton	6	D. Slayton	79	A. Jackson	7	A. Jackson J. Love	5	D. Lawrence II O. Ximines	1.0
10/16	Jets	G. Zuerlein	9	Z. Wilson	110	B. Hall	20	B. Hall	116	C. Davis C. Uzomah B. Hall	2	C. Davis	52	Q. Williams	14	Q. Williams	8	Q. Williams	2.0
10/23	at Commanders	J. Siye	11	T. Heinicke	201	B. Robinson Jr.	20	B. Robinson Jr.	73	T. McLaurin C. Samuel	5	T. McLaurin	73	C. Holcomb		C. Holcomb K. Curl	5		
10/30	at Bills	T. Bass	9	J. Allen	218	D. Singletary	14	D. Singletary	67	S. Diggs	6	S. Diggs	108	T. Edmunds	16	T. Edmunds	13	G. Rousseau T. Settle	1.0
11/06		S. Zylstra J. Mitchell	6	J. Goff	137	J. Williams	24	J. Williams	81	A. St. Brown	4	A. St. Brown	55	D. Barnes		K. Joseph D. Elliott J. Okudah	5	D. Barnes	1.0
11/13	Cowboys	C. Lamb	12	D. Prescott	265	T. Pollard	22	T. Pollard	115	C. Lamb	11	C. Lamb	150	D. Wilson	9	M. Parsons	6	D. Lawrence S. Williams	1.0
11/17	Titans	A. Hooper	12	R. Tannehill	333	D. Henry	28	D. Henry	87	T. Burks	7	T. Burks	111	D. Long Jr.		D. Long Jr. K. Byard J. Kalu	6	J. Simmons	1.0
11/27	at Eagles	M. Sanders	12	J. Hurts	153	M. Sanders	21	J. Hurts		D. Smith A. Brown	4	D. Smith	50	T. Edwards	7	D. Slay	4	J. Sweat F. Cox	1.0
12/04	at Bears	C. Santos	7	J. Fields	254	D. Montgomery	14	J. Fields	71	C. Kmet	6	E. St. Brown	85	J. Sanborn	10	J. Sanborn	8		
12/19	Rams	T. Higbee M. Gay	6	B. Mayfield	111	C. Akers	12	C. Akers	65	T. Higbee	4	C. Akers	35	N. Scott	8	N. Scott	7	L. Floyd	2.0
12/25	at Dolphins																		
01/01	Vikings		_										_						
01/08	Lions											-							

# TURNOVER CHART

		2022 REGULAR SEASON - DEFENSIVE TAKEAWAYS				
DATE	OPPONENT	TAKEAWAY	QTR.	SCORE	YD-LINE	RESULT
09/11	at Minnesota	None				
09/18	Chicago	J. Alexander INT (J. Fields)	4	27-10	CHI-39	EOG
09/25	at Tampa Bay	D. Savage FR (Q. Walker FF) J. Reed FR (K. Nixon FF)	2 3	14-3 14-3	GB-25 GB-49	Punt Punt
10/02	New England	R. Gary FR (R. Gary FF)	2	7-3	GB-31	INT
10/09	N.Y. Giants	None				
	N.Y. Jets	None				
10/23	at Washington	D. Campbell INT (T. Heinicke)	2	14-3	GB-37	TD
10/30	at Buffalo	J. Alexander INT (J. Allen) J. Alexander INT (J. Allen)	4 4	10-27 10-27	GB-47 GB-3	INT TD
11/06	at Detroit	J. Alexander INT (J. Goff)	3	0-8	GB-48	INT
11/13	Dallas	R. Ford INT (D. Prescott) R. Ford INT (D. Prescott)	2 2	0-7 7-7	GB-(-1) GB-42	TD TD
11/17	Tennessee	R. Douglas INT (R. Tannehill)	4	17-27	GB-12	Punt
11/27	at Philadelphia	Q. Walker FR (R. Ford FF)	2	14-20	GB-24	TD
12/04	at Chicago	R. Ford FR (R. Douglas FF) J. Alexander INT (J. Fields) K. Nixon INT (J. Fields)	2 4 4	3-10 20-19 28-19	GB-39 GB-28 GB-5	Downs TD EOG
12/19	L.A. Rams	R. Douglas INT (B. Mayfield)	4	24-12	LA-33	Fumble
12/25	at Miami					
01/01	Minnesota					
01/08	Detroit					

		2022 REGULAR SEASON - OFFENSIVE GIVEAWAYS				
DATE	OPPONENT	TAKEAWAY	QTR.	SCORE	YD-LINE	RESULT
09/11	at Minnesota	A. Rodgers INT (H. Smith) A. Rodgers fumble (J. Hicks FF; D. Tomlinson FR)	2 3	0-17 0-17	MIN-30 GB-33	Punt FG
09/18	Chicago	A. Rodgers fumble (M. Pennel Jr. FR)	3	24-7	CHI-31	FG
09/25	at Tampa Bay	A. Jones fumble (V. Vea FF; L. Ryan FR: touchback) A. Rodgers INT (L. Ryan)	2 3	14-3 14-3	TB-0 GB-47	Fumble FG
10/02	New England	R. Doubs fumble (J. Jones FF; J. Jones FR) A. Rodgers INT (J. Jones)	1 2	0-3 7-10	GB-49 GB-40	Punt TD
10/09	N.Y. Giants	None				
10/16	N.Y. Jets	A. Rodgers fumble (L. Joyner FR)	2	0-0	GB-34	FG
10/23	at Washington	None				
10/30	at Buffalo	A. Rodgers INT (M. Milano)	4	10-27	GB-44	INT
11/06	at Detroit	A. Rodgers INT (K. Joseph: touchback) A. Rodgers INT (A. Hutchinson: touchback) A. Rodgers INT (K. Joseph)	1 2 3	0-0 0-0 0-8	DET-(-5) End Zone DET-3	Punt Punt Punt
11/13	Dallas	A. Rodgers fumble (D. Lawrence FF; J. Kearse FR)	2	0-7	GB-10	INT
11/17	Tennessee	None				
11/27	at Philadelphia	A. Rodgers INT (J. Scott) A. Rodgers INT (R. Blankenship)	1 2	0-7 14-20	GB-29 PHI-18	TD Fumble
12/04	at Chicago	None				
12/19	L.A. Rams	A. Rodgers INT (T. Rapp) A. Jones fumble (J. Ramsey FF; J. Ramsey FR)	1 4	3-0 24-12	LA-14 LA-18	FG Punt
12/25	at Miami					
01/01	Minnesota					
01/08	Detroit					

2022 REGULAR SEASON - SPECIAL TEAMS/MISC GIVEAWAYS							
DATE OPPONENT	TAKEAWAY	QTR.	SCORE	YD-LINE	RESULT		
10/23 at Washington	A. Rodgers; P. Butler FR	1	7-0	GB-17	FG		
11/13 Dallas	A. Rodgers fumble (C. Goodwin FF; S. McKeon FR)	3	14-14	GB-45	TD		

	2022 REGULAR SEASON - TURNOVERS						
Offense:	17 Giveaways 28 Points (2 TD, 5 FG)	Ratio					
Defense:	16 Takeaways 42 Points (6 TD, 0 FG)	-3 (16 takes, 19 gives)					
Special Teams:	2 Giveaways 10 Points (1 TD, 1 FG)	Points Off Turnovers Ratio					
	0 Takeaways 0 Points (0 TD, 0 FG)	+4 (42 scored, 38 allowed)					

#### TAKEAWAY/GIVEAWAY CHART

		GB +/-	GB	POINTS OFF	GB	POINTS OFF	POINTS OFF
DATE	OPPONENT	RATIO	TAKES	TAKES	GIVES	GIVES	TO RATIO
09/11	at Minnesota	-2	0 (0 FUM, 0 INT)	0	2 (1 FUM, 1 INT)	3	-3
09/18	Chicago	0	1 (0 FUM, 1 INT)	0	1 (1 FUM, 0 INT)	3	-3
09/25	at Tampa Bay	0	2 (2 FUM, 0 INT)	0	2 (1 FUM, 1 INT)	3	-3
10/02	New England	-1	1 (1 FUM, 0 INT)	0	2 (1 FUM, 1 INT)	7	-7
10/09	N.Y. Giants	0	0 (0 FUM, 0 INT)	0	0 (0 FUM, 0 INT)	0	0
10/16	N.Y. Jets	-1	0 (0 FUM, 0 INT)	0	1 (1 FUM, 0 INT)	3	-3
10/23	at Washington	0	1 (0 FUM, 1 INT)	7	1 (1 FUM, 0 INT)	3	+4
10/30	at Buffalo	+1	2 (0 FUM, 2 INT)	7	1 (0 FUM, 1 INT)	0	+7
11/06	at Detroit	-2	1 (0 FUM, 1 INT)	0	3 (0 FUM, 3 INT)	0	0
11/13	Dallas	0	2 (0 FUM, 2 INT)	14	2 (2 FUM, 0 INT)	7	+7
11/17	Tennessee	+1	1 (0 FUM, 1 INT)	0	0 (0 FUM, 0 INT)	0	0
11/27	at Philadelphia	-1	1 (1 FUM, 0 INT)	6	2 (0 FUM, 2 INT)	6	0
12/04	at Chicago	+3	3 (1 FUM, 2 INT)	8	0 (0 FUM, 0 INT)	0	+8
12/19	L.A. Rams	-1	1 (0 FUM, 1 INT)	0	2 (1 FUM, 1 INT)	3	-3
12/25	at Miami						
01/01	Minnesota						
01/08	Detroit						
	TOTALS	-3	16 (5 FUM, 11 INT)	42	19 (9 FUM, 10 INT)	38	+4

## INDIVIDUAL SINGLE-GAME HIGHS

2022 REGULAR SEASON PACKEI Touchdowns	3	Christian Watson	vs. Cowboys	11/13	2	Miles Sanders	at Eagles	11/
	0	omodan Matoon	10.00110030	11/10	-	Austin Hooper	vs. Titans	11/
						CeeDee Lamb	vs. Cowboys	11/
						Justin Jefferson	at Vikings	09/
asses Attempted	43	Aaron Rodgers	at Lions	11/06	46	Dak Prescott	vs. Cowboys	11
Passes Completed	27	Aaron Rodgers	at Buccaneers	09/25	31	Tom Brady	at Buccaneers	09
completion Percentage	77.1	Aaron Rodgers	at Buccaneers	09/25	81.4	Ryan Tannehill	vs. Titans	11
Passing Yards	291	Aaron Rodgers	at Lions	11/06	333	Ryan Tannehill	vs. Titans	11
ards Per Attempt	13.0	Jordan Love	at Vikings	09/11	12.3	Ryan Tannehill	vs. Titans	11
ouchdown Passes	3	Aaron Rodgers	vs. Cowboys	11/13	3	Dak Prescott	vs. Cowbovs	11
Pass Receptions	10	Robert Tonyan	vs. Jets	10/16	12	Russell Gage Jr.	at Buccaneers	09
leceiving Yards ouchdown Receptions	116 3	Allen Lazard Christian Watson	vs. Patriots	10/02	184	Justin Jefferson	at Vikings	09
ouchdown Receptions	3	Christian watson	vs. Cowboys	11/13	2	Austin Hooper	vs. Titans	
						CeeDee Lamb	vs. Cowboys	11
La Place Manufa	1.10	A I		10/00	457	Justin Jefferson	at Vikings	09
lushing Yards	143	Aaron Jones	at Bills	10/30	157	Jalen Hurts	at Eagles	11
ushing Attempts	24	Aaron Jones	vs. Cowboys	11/13	28	Derrick Henry	vs. Titans	11
ushing Average	8.8	Aaron Jones	vs. Bears	09/18	9.2	Jalen Hurts	at Eagles	11
ushing Touchdowns	2	AJ Dillon	vs. Rams	12/19	2	Miles Sanders	at Eagles	11
ards From Scrimmage	170	Aaron Jones	vs. Bears	09/18	184	Justin Jefferson	at Vikings	09
ombined Net Yards	172	Keisean Nixon	at Eagles	11/27	184	Justin Jefferson	at Vikings	09
nterceptions Made	2	Rudy Ford	vs. Cowboys	11/13	2	Kerby Joseph	at Lions	11
nterceptions Thrown	3	Aaron Rodgers	at Lions	11/06	2	Justin Fields	at Bears	12
						Dak Prescott	vs. Cowboys	11
						Josh Allen	at Bills	10
NT Return Yards	68	Rudy Ford	vs. Cowboys	11/13	40	Jack Jones	vs. Patriots	10
ackles	14	De'Vondre Campbell	at Buccaneers	09/25	16	Tremaine Edmunds	at Bills	10
acks	2.0	Preston Smith	vs. Rams	12/19	2.0	Leonard Floyd	vs. Rams	12
		Rashan Gary	vs. Patriots	10/02		Quinnen Williams	vs. Jets	10
		Kenny Clark	at Buccaneers	09/25	-	Trevis Gipson	vs. Bears	09
		Preston Smith	vs. Bears	09/18				
Punts	7	Pat O'Donnell	at Buccaneers	09/25	7	Jake Bailey	vs. Patriots	10
unts Inside the 20	5	Pat O'Donnell	at Buccaneers	09/25	3	Bryan Anger	vs. Cowboys	11
	•	T dt o Bonnon	at Baobanooro	00/20	-	Tress Way	at Commanders	10
						Ryan Wright	at Vikings	09
unting Average	61.0	Pat O'Donnell	vs. Bears	09/18	52.0	Arryn Siposs	at Eagles	11
unt Returns	5	Amari Rodgers	vs. Jets	10/16	3	Braxton Berrios	vs. Jets	10
	J	Anarrhougers	V3. J013	10/10	5	Jaelon Darden	at Buccaneers	09
unt Return Yards	37	Keisean Nixon	vs. Titans	11/17	49	Marcus Jones	vs. Patriots	10
ickoff Returns	5	Keisean Nixon	at Eagles	11/27	5	Brandon Powell	vs. Rams	12
	0 U	Keisean Nixon	vs. Titans	11/17	5	Bialluoli Foweli	VS. NdIIIS	12
	170	Keisean Nixon	vs. Cowboys	11/13		M.L 1 1	. D	
ickoff Return Yards	172	Keisean Nixon	at Eagles	11/27	114	Velus Jones Jr.	at Bears	12
ield Goals Attempted	2	Mason Crosby	at Bears	12/04	4	Joey Slye	at Commanders	10
		Mason Crosby	at Eagles	11/27				
		Mason Crosby	vs. Cowboys	11/13				
		Mason Crosby	at Bills	10/30				
		Mason Crosby	vs. Jets	10/16				
		Mason Crosby	vs. Giants	10/09				
		Mason Crosby	vs. Patriots	10/02				
		Mason Crosby	vs. Bears	09/18				
ield Goals Made	2	Mason Crosby	at Bears	12/04	3	Joey Slye	at Commanders	10
		Mason Crosby	at Eagles	11/27		Greg Joseph	at Vikings	09
		Mason Crosby	vs. Giants	10/09				
		Mason Crosby	vs. Patriots	10/02				_
		Mason Crosby	vs. Bears	09/18				
				20,10				
022 REGULAR SEASON GREEN	BAY PAC	CERS LONGEST PLAYS			_			
un From Scrimmage	46	Christian Watson	at Bears	12/04	55	Justin Fields	at Bears	12
ouchdown Run	40	Christian Watson	at Bears	12/04	55	Justin Fields	at Bears	12
assing Long	63	Jordan Love	at Eagles	11/27	64	Kirk Cousins	at Vikings	09
ouchdown Pass Long	63	Jordan Love	at Eagles	11/27	37	Taylor Heinicke	at Commanders	10
ass Reception	63	Christian Watson	at Eagles	11/27	64	Justin Jefferson	at Vikings	09
ouchdown Reception	63	Christian Watson	at Eagles	11/27	37	Terry McLaurin	at Commanders	10
nterception Return	63	De'Vondre Campbell	at Commanders	10/23	40	Jack Jones	vs. Patriots	10
	63	De'Vondre Campbell	at Commanders	10/23	40	Jack Jones	vs. Patriots	10
ongest INT Return for TD ongest Own Fumble Return ongest Opponent's Fumble	11 63	Samori Toure Quay Walker	at Commanders at Eagles	10/23 11/27	12	Jalen Ramsey	vs. Rams	12

Longest Own Fumble Return	11	Samori Toure	at Commanders	10/23				
Longest Opponent's Fumble	63	Quay Walker	at Eagles	11/27	12	Jalen Ramsey	vs. Rams	12/19
Return								
Punt Return	24	Keisean Nixon	vs. Titans	11/17	29	Marcus Jones	vs. Patriots	10/02
Kickoff Return	53	Keisean Nixon	at Eagles	11/27	42	Velus Jones Jr.	at Bears	12/04
Punt	72	Pat O'Donnell	vs. Bears	09/18	68	Tress Way	at Commanders	10/23
Field Goal	48	Mason Crosby	vs. Giants	10/09	56	Greg Joseph	at Vikings	09/11
Field Goal Attempt	55	Mason Crosby	at Bills	10/30	56	Greg Joseph	at Vikings	09/11

# TEAM RECORD WHEN...

		ERS REGULAR S	EASON RECORD WHEN		
	2022			2022	
ATTOODY	SEASON	FROM 1992	04TEOODY	SEASON	FROM 1993
CATEGORY	W-L-T	W-L-T	CATEGORY	W-L-T	W-L-T
PACKERS AT HOME	4-2	187-57-2	ON SUNDAY NIGHT	1-2	34-17
PACKERS ON THE ROAD	2-5	125-123	ON THURSDAY NIGHT	0-1	14-11
PACKERS ON GRASS	6-4	257-106-2	ON MONDAY NIGHT	1-0	30-22
PACKERS ON ARTIFICIAL TURF	0-4	55-75	ON SATURDAY	0-0	6-1
PACKERS IN DOMES	0-0	44-43			
PACKERS OUTDOORS	0-0	251-126-2	KICKOFF AT 12:00 CST	1-3	160-89-2
			KICKOFF AT 3:00/3:05/3:15/3:35 CST	3-1	68-40
PACKERS SCORE FIRST	2-2	200-69-2			
OPPONENT SCORES FIRST	4-6	110-112	VS. NFC	5-5	237-131-2
			VS. OWN DIVISION OVERALL	2-2	135-67-2
PACKERS LEAD AFTER 1ST QUARTER	2-3	172-47-1	VS. OWN DIVISION AT HOME	1-0	78-21-2
PACKERS TRAIL AFTER 1ST QUARTER	3-3	66-86	VS. OWN DIVISION ON THE ROAD	1-2	57-46
PACKERS LEAD AT HALFTIME	3-2	239-44-2	VS. AFC	1-3	75-50
PACKERS TRAIL AT HALFTIME	2-5	57-117-1			
SCORE TIED AT HALFTIME	1-1	16-19	OPPONENTS HAVE 100-YARD RUSHER	2-2	55-58-1
PACKERS LEAD AFTER 3RD QUARTER	3-1	262-30-2	WITH A 300-YARD PASSER	0-0	85-41
PACKERS TRAIL AFTER 3RD QUARTER	2-7	33-143-1	VERSUS A 100-YARD RECEIVER	1-3	95-69-2
GAME GOES TO OVERTIME	2-0	13-9-2	VERSUS A 300-YARD PASSER	0-1	48-34-2
			WITH A 100-YARD RECEIVER	2-1	65-42
PACKERS HAVE 100-YARD RUSHER	3-1	86-21-1	OPPONENTS HAVE 100-YARD RECEIVER	1-3	40-49
PACKERS HAVE 300 NET PASSING YARDS	0-0	85-41			
PACKERS HAVE 100-YARD RECEIVER	2-1	147-59			

#### **BY PACKERS**

#### **BY OPPONENT**

BT PACKERS	5400000	BY UPPUNENT
* Never Has Happened *	500 YARDS PASSING	500 yarda Dhilis Diyara ya Can Diago 10/18/15
	40+ PASS ATTEMPTS	503 yards, Philip Rivers vs. San Diego, 10/18/15
43 att., Aaron Rodgers @ Detroit, 11/06/22 55 att., Aaron Rodgers @ Detroit, 12/29/19	50+ PASS ATTEMPTS	46 att., Dak Prescott vs. Dallas, 11/13/22
•	400 YARDS PASSING	53 att., Mitchell Trubisky vs. Chicago, 12/15/19 463 yards, Dak Prescott @ Dallas, 10/06/19
429 yards, Aaron Rodgers vs. Oakland, 10/20/19		
341 yards, Aaron Rodgers vs. Chicago, 12/12/21	300 YARDS PASSING	333 yards, Ryan Tannehill vs. Tennessee, 11/17/22
* Never Has Happened *	SEVEN TOUCHDOWN PASSES	* Never Has Happened *
6 tds, Aaron Rodgers (1, 4, 73, 40, 56, 18) vs. Chicago, 11/09/14	SIX TOUCHDOWN PASSES	6 tds, Tommy Kramer (23, 13, 36, 2, 17, 7) @ Minnesota, 09/28/86
5 tds, Aaron Rodgers vs. Oakland, 10/20/19	FIVE+ TOUCHDOWN PASSES	5 tds, Jameis Winston @ New Orleans, 09/12/21
5 tds, Aaron Rodgers: (21, 2, 37, 3, 74) vs. Oakland, 10/20/19	FIVE TOUCHDOWN PASSES	5 tds, Jameis Winston: (3, 1, 10, 8, 55) @ New Orleans, 09/12/21
4 tds, Aaron Rodgers: (2, 38, 23, 3) vs. Chicago, 12/12/21	FOUR TOUCHDOWN PASSES	4 tds, Kirk Cousins: (14, 3, 75, 22) vs. Minnesota, 09/16/18
3 tds, Aaron Rodgers: (58, 39, 7) vs. Dallas, 11/13/22	THREE TOUCHDOWN PASSES	3 tds, Dak Prescott: (3, 5, 35) vs. Dallas, 11/13/22
* Never Has Happened *	SEVEN+ INTERCEPTIONS THROWN	* Never Has Happened *
6, Tom O'Malley vs. Detroit, 09/17/50	SIX INTERCEPTIONS THROWN	6, Don Horn vs. Denver, 09/26/71
5 ints, Brett Favre @ Cincinnati, 10/30/05	FIVE INTERCEPTIONS THROWN	5 ints, Russell Wilson vs. Seattle, 12/11/16
4 ints, Brett Favre vs. Chicago, 12/25/05	FOUR INTERCEPTIONS THROWN	4 ints, Baker Mayfield vs. Cleveland, 12/25/21
3 ints, Aaron Rodgers @ Detroit, 11/06/22	THREE INTERCEPTIONS THROWN	3 ints, Daniel Jones @ N.Y. Giants, 12/01/19
2 ints, Aaron Rodgers @ Philadelphia, 11/27/22	TWO INTERCEPTIONS THROWN	2 ints, Justin Fields @ Chicago, 12/04/22
	RUSHING	
* Never Has Happened *	300 YARDS RUSHING	* Never Has Happened *
218 yards, Ahman Green vs. Denver, 12/28/03	200+ YARDS RUSHING	210 yards, Adrian Peterson vs. Minnesota, 12/02/12
218 yards, Ahman Green vs. Denver, 12/28/03	200 YARDS RUSHING	210 yards, Adrian Peterson vs. Minnesota, 12/02/12
168 yards, Aaron Jones vs. Detroit, 09/20/20	150-199 YARDS RUSHING	157 yards, Jalen Hurts @ Philadelphia, 11/27/22
138 yards, Aaron Jones vs. Dallas, 11/13/22	100 YARDS RUSHING	157 yards/143 yards, Jalen Hurts/Miles Sanders @ Philadelphia, 11/27/22
138 yards, Aaron Jones vs. Dallas, 11/13/22	100-149 YARDS RUSHING	143 yards, Miles Sanders @ Philadelphia, 11/27/22
106 yards/106 yards, DeShawn Wynn/Ryan Grant vs. Detroit, 12/28/08	TWO 100-YARD RUSHERS	149 yards/101 yards, Tony Dorsett/Robert Newhouse vs. Dallas, 11/12/78
* Never Has Happened *	FIVE TOUCHDOWNS RUSHING	* Never Has Happened *
4 tds, Aaron Jones: (18, 3, 5, 1) @ Dallas, 10/06/19	FOUR TOUCHDOWNS RUSHING	4 tds, DeAngelo Williams: (1, 1, 1, 1) vs. Carolina, 11/30/08
3 tds, Aaron Jones: (5, 1, 13) vs. Carolina, 11/10/19	THREE TOUCHDOWNS RUSHING	3 tds, Dalvin Cook: (21, 1, 1) vs. Minnesota, 11/01/20
2 tds, AJ Dillon: (8, 1) vs. L.A. Rams, 12/19/22	TWO TOUCHDOWNS RUSHING	2 tds, Miles Sanders: (15, 2) @ Philadelphia, 11/27/22
Brandon Jackson: (6, 4)/Ryan Grant: (3, 56) vs. Seattle, 12/27/09	TWO PLAYERS WITH TWO TD RUSHING	Tony Dorsett (9, 33)/Robert Newhouse (14, 3) vs. Dailas, 11/12/78
1 td, Edgar Bennett (3, 1, 13)/Reggie Cobb (9)/ Brett Favre (36) @ Chicago, 10/31/94	THREE PLAYERS WITH ONE TD RUSHING	1 td, Alfred Anderson (8)/Ted Brown (12)/Darrin Nelson (12) vs. Minnesota, 12/07/86
168 yards, Aaron Jones vs. Detroit, 09/20/20	150 YARDS RUSHING	157 yards, Jalen Hurts @ Philadelphia, 11/27/22
31 att., Ryan Grant vs. Indianapolis, 10/19/08	30+ RUSHING ATTEMPTS	30 att., Dalvin Cook vs. Minnesota, 11/01/20
64 yards, AJ Dillon @ Philadelphia, 11/27/22	50-74 YARDS RUSHING	65 yards, Cam Akers vs. L.A. Rams, 12/19/22
90 yards, Aaron Jones vs. L.A. Rams, 12/19/22	75+ YARDS RUSHING	157 yards/143 yards, Jalen Hurts/Miles Sanders @ Philadelphia, 11/27/22
31 att., Ryan Grant vs. Indianapolis, 10/19/08	30-39 RUSHING ATTEMPTS	30 att., Dalvin Cook vs. Minnesota, 11/01/20
* Never Has Happened *	40+ RUSHING ATTEMPTS	40 att., Shaun Alexander @ Seattle, 11/27/06
* Never Has Happened *	400 YARDS RUSHING (TEAM)	* Never Has Happened *
303 yards, Green Bay 37, Baltimore Colts 14 @ Green Bay, 10/18/53	300 YARDS RUSHING (TEAM)	313 yards, Dallas 42, Green Bay 14 @ Milwaukee, 11/12/78
207 yards, Green Bay 31, Dallas 28 vs. Dallas, 11/13/22	200 YARDS RUSHING (TEAM)	219 yards, Green Bay 24, Cleveland 22 vs. Cleveland, 12/25/21
207 yards, Green Bay 31, Dallas 28 vs. Dallas, 11/13/22	200-299 YARDS RUSHING (TEAM)	219 yards, Green Bay 24, Cleveland 22 vs. Cleveland, 12/25/21
207 yards, Green Bay 31, Dallas 28 vs. Dallas, 11/13/22	200+ YARDS RUSHING (TEAM)	363 yards, Philadelphia 40, Green Bay 33 @ Philadelphia, 11/27/22

* Never Has Happened *	300+ YARDS RUSHING (TEAM)	363 yards, Philadelphia 40, Green Bay 33 @ Philadelphia, 11/27/22
	RECEIVING	
123 yards/115 yards, Marquez Valdes- Scantling/Davante Adams @ Minnesota, 11/21/21	TWO 100-YARD RECEIVERS	109 yards/101 yards, Amon-Ra St. Brown/Kali Raymond @ Detroit, 01/09/22
* Never Has Happened *	FIVE TOUCHDOWN RECEPTIONS	* Never Has Happened
tds, Sterling Sharpe (1, 36, 30, 5) @ Dallas, 11/24/94	FOUR TOUCHDOWN RECEPTIONS	* Never Has Happened *
3 tds, Christian Watson: (58, 39, 7) vs. Dallas, 11/13/22	THREE TOUCHDOWN RECEPTIONS	3 tds, Vincent Jackson: (23, 5, 29) @ San Diego 11/06/11
2 tds, Christian Watson: (14, 8) vs. Tennessee, 11/17/22	TWO TOUCHDOWN RECEPTIONS	2 tds, Austin Hooper: (3, 16) vs. Tennessee, 11/17/22
lordy Nelson: (3, 11)/Randall Cobb: (22, 3) @ Chicago, 09/28/14	TWO PLAYERS WITH TWO TD RECEPTIONS	Hassan Jones (36, 17)/Steven Jordan (23, 2) Minnesota, 09/28/80
206 yards, Davante Adams @ Cincinnati, 10/10/21	150 YARDS RECEIVING	150 yards, CeeDee Lamb vs. Dallas, 11/13/2
10 , Robert Tonyan vs. N.Y. Jets, 10/16/22	10 OR MORE RECEPTIONS	11 , CeeDee Lamb vs. Dallas, 11/13/2
10 yards, Christian Watson @ Philadelphia, 11/27/22	100-149 YARDS RECEIVING	111 yards, Treylon Burks vs. Tennessee, 11/17/22
173 yards, Davante Adams @ San Francisco, 11/05/20	150-199 YARDS RECEIVING	150 yards, CeeDee Lamb vs. Dallas, 11/13/22
206 yards, Davante Adams @ Cincinnati, 10/10/21	200-299 YARDS RECEIVING	226 yards, Amari Cooper @ Dallas, 10/06/1
* Never Has Happened *	300+ YARDS RECEIVING	* Never Has Happened
	COMBINED YARDS	
103 yards/344 yards, Aaron Jones/Aaron Rodgers @ Cincinnati, 10/10/21	100-YARD RUSHER AND 300-YARD PASSER	108 yards/307 yards, Christian McCaffrey/Kyle Aller vs. Carolina, 11/10/19
121 yards/341 yards, Davante Adams/Aaron Rodgers vs. Chicago, 12/12/21	100-YARD RECEIVER AND 300-YARD PASSER	111 yards/333 yards, Treylon Burks/Ryan Tannehii vs. Tennessee, 11/17/2
38 yards/107 yards, Aaron Jones/Christian Watson vs. Dallas, 11/13/22	100-YARD RUSHER AND 100-YARD RECEIVER	115 yards/150 yards, Tony Pollard/CeeDee Lamb vs Dallas, 11/13/2
103 yards/344 yards/206 yards, Aaron Jones/Aaron Rodgers Javante Adams @ Cincinnati, 10/10/21	100-YARD RUSHER, 300-YARD PASSER, 100-YARD RECEIVER	108 yards/307 yards/120 yards, Christia McCaffrey/Kyle Alle DJ Moore vs. Carolina, 11/10/1
132 yards/178/128 yards, James Starks/James Jones/Randall Cobb vs. Washington, 09/15/13	100-YARD RUSHER/TWO 100-YARD RECEIVERS	137 yards/116/102 yards, Rob Kelley/Pierr Garcon/Jamison Crowder @ Washington, 11/20/1
123/115 yards/385 yards, Marquez Valdes- Scantling/Davante Adams/Aaron Rodgers @ Minnesota, 11/21/21	TWO 100-YARD RECEIVERS/300-YARD PASSER	125/118 yards/334 yards, Allen Robinson II/Anthon Miller/Mitchell Trubisky vs. Chicago, 12/15/1
	DEFENSE	
33 yards, De'Vondre Campbell: (13:42) (Shotgun) 4- I. Heinicke pass short right intended for 23-J.McKissic NTERCEPTED by 59-D.Campbell [52-R.Gary] at GB 37. 59- O.Campbell for 63 yards, TOUCHDOWN. @ Washington, 10/23/22	INTERCEPTED PASS RETURNED FOR A TOUCHDOWN	40 yards, Jack Jones: (-22) (No Huddle, Shotgun) 12 A.Rodgers pass short right intended for 13-A.Lazar INTERCEPTED by 13-Ja.Jones at GB 40. 13-Ja.Jones for 4 yards, TOUCHDOWN. vs. New England, 10/02/23
14 yards, Preston Smith: (3:20) (Shotgun) 10-M.Trubisky acked at CHI 11 for -7 yards (55-25mith), FUMBLES (55- Szmith) (55-Zsmith), RECOVERD VG 68-91-75-mith at CHI 14. 31-9 Smith for 14 yards, TOUCHDOWN. vs. Chicago, 11/29/20	FUMBLE RETURNED FOR A TOUCHDOWN	15 yards, Desmond Trufant: (14:17) (Shotgun) 12 Ahodgers sacked at 68 21 for -9 yards (44 V-Beasley). FUMBLES (44 V-Beasley). Fald-V-Beasley. FACOVERD by Art21-D.Trufan at 68 15. 21-D. Trufant for 15 yards, TOUCHDOWN. The Repaid Official reviewed the backward pass ruling, and the play wa Upheld. The ruling on the field stands. @ Atlanta, 09/17/17
Josiah Deguara: (:15) (Punt formation) 6-J.Gillan left end ran ob in End Zone for -3 yards, SAFETY (81-J.Deguara). Penalty on VYG-27-J.Pinnock, Offensive Holding, declined. VS. N.Y. Giants, 10/09/22	SAFETY SCORED	Mark Barron: (2:54) 33-A.Jones up the middle tackled in En Zone for -1 yards, SAFETY (26-M.Barron). @ L.A. Rams 10/28/11
Green Bay 17, Seattle 0 VS. Seattle, 11/14/21	SHUTOUT	Detroit 31, Green Bay 0 vs. Detroit, 12/30/1
5.0 sk, Vonnie Holliday vs. Buffalo, 12/22/02	FIVE+ SACK GAME	5.0 sk, Antwan Odom vs. Cincinnati, 09/20/0
Never Has Happened *	SIX+ SACK GAME	* Never Has Happened
5.0 sk, Vonnie Holliday vs. Buffalo, 12/22/02	FIVE-SACK GAME	5.0 sk, Antwan Odom vs. Cincinnati, 09/20/0
I.O sk, Kabeer Gbaja-Biamila @ Chicago, 01/02/05	FOUR-SACK GAME	4.0 sk, Chris Clemons @ Seattle, 09/24/1
8.0 sk, Za'Darius Smith vs. Atlanta, 10/05/20	THREE-SACK GAME	3.0 sk, Ezekiel Ansah @ Detroit, 12/31/1
2.0 sk, Preston Smith vs. L.A. Rams, 12/19/22	TWO-SACK GAME	2.0 sk, Leonard Floyd vs. L.A. Rams, 12/19/2
Never Has Happened *	TWO INTERCEPTIONS BY TEAMMATES	Deltha O'Neal: (0, 21)/Odell Thurman: (0, 10) @ Cincinnati, 10/30/0
2 fr, Morgan Burnett @ Detroit, 11/28/13	TWO OPPONENT FUMBLE RECOVERIES	2 fr, Eric Kendricks @ Minnesota, 12/23/1
32t yards, Casey Hayward vs. Chicago, 11/09/14	70+ YARD INTERCEPTION RETURN	75t yards, William Jackson III vs. Cincinnati 09/24/1
2 ints, Rudy Ford vs. Dallas, 11/13/22	TWO INTERCEPTIONS	2 ints, Kerby Joseph @ Detroit, 11/06/2
3 ints, Tom Flynn vs. Detroit, 10/28/84	THREE INTERCEPTIONS	3 ints, Vencie Glenn @ Minnesota, 12/27/92

	THE LAST TIME	
1 ints, Willie Buchanon @ San Diego, 09/24/78	FOUR INTERCEPTIONS	* Never Has Happened *
24 yards, Detroit 40, Green Bay 10 @ Detroit, 11/28/13	LESS THAN 25 RUSHING YARDS	16 yards, Green Bay 20, Tampa Bay 3 @ Tampa Bay 12/21/14
38 yards, Washington 23, Green Bay 21 @ Nashington, 10/23/22	LESS THAN 50 RUSHING YARDS	34 yards, Green Bay 14, Tampa Bay 12 @ Tampa Bay, 09/25/22
72 yards, Green Bay 24, L.A. Rams 12 vs. L.A. Rams, 12/19/22	LESS THAN 100 RUSHING YARDS	56 yards, Tennessee 27, Green Bay 17 vs. Tennessee, 11/17/22
* Never Has Happened *	LESS THAN 50 NET PASSING YARDS	48 yards, Green Bay 27, Chicago 10 vs. Chicago, 09/18/22
96 yards, Green Bay 24, Carolina 16 vs. Carolina, 12/19/20	LESS THAN 100 NET PASSING YARDS	84 yards, Green Bay 24, L.A. Rams 12 vs. L.A. Rams, 12/19/22
34 yards, Green Bay 24, L.A. Rams 12 vs. L.A. Rams, 12/19/22	LESS THAN 150 NET PASSING YARDS	96 yards, Green Bay 24, Carolina 16 vs. Carolina, 12/19/20
139 yards, Green Bay 23, Minnesota 10 @ Minnesota, 12/23/19	LESS THAN 150 YARDS NET OFFENSE	140 yards, Denver 29, Green Bay 10 @ Denver, 11/01/15
156 yards, Green Bay 24, L.A. Rams 12 vs. L.A. Rams, 12/19/22	LESS THAN 200 YARDS NET OFFENSE	198 yards, San Francisco 37, Green Bay 8 @ San Francisco, 11/24/19
156 yards, Green Bay 24, L.A. Rams 12 vs. L.A. Rams, 12/19/22	LESS THAN 300 YARDS NET OFFENSE	271 yards, Tennessee 27, Green Bay 17 vs. Tennessee, 11/17/22
3 to, Green Bay 28, Chicago 19 @ Chicago, 12/04/22	FORCED THREE+ TURNOVERS	3 to, Detroit 15, Green Bay 9 @ Detroit, 11/06/22
4 to, Indianapolis 34, Green Bay 31 @ Indianapolis, 11/22/20	FORCED FOUR TURNOVERS	4 to, Green Bay 24, Cleveland 22 vs. Cleveland, 12/25/21
5 to, Baltimore 23, Green Bay 0 vs. Baltimore, 11/19/17	FORCED FIVE+ TURNOVERS	6 to, Green Bay 38, Seattle 10 vs. Seattle, 12/11/16
2 to, Green Bay 24, L.A. Rams 12 vs. L.A. Rams, 12/19/22	AT LEAST ONE TURNOVER	1 to, Green Bay 24, L.A. Rams 12 vs. L.A. Rams, 12/19/22
12/13/22	SPECIAL TEAMS	12/19/22
108 yards, Randall Cobb: 6-T.Morstead kicks 73 yards from 10 35 to GB -8. 18-R.Cobb for 108 yards, TOUCHDOWN. VS. Vew Orleans, 09/08/11	KICKOFF RETURNED FOR A TOUCHDOWN	99 yards, Andre Roberts: 2-M.Crosby kicks 64 yards from GB 35 to NYJ 1. 19-A.Roberts for 99 yards, TOUCHDOWN. @ N.Y. Jets, 12/23/18
55 yards, Micah Hyde: (5:04) 6-S.Martin punts 45 yards to 38 45, Center-48-D.Muhlbach. 33-M.Hyde for 55 yards, rOUCHDOWN. vs. Detroit, 12/28/14	PUNT RETURNED FOR A TOUCHDOWN	97 yards, Jakeem Grant Sr.: (1:54) 7-C.Bojorquez punts 47 yards to CHI 3, Center-46-S.Wirtel. 17-J.Grant for 97 yards, TOUCHDOWN. vs. Chicago, 12/12/21
57 yards, Willie Buchanon (Chester Marcol, Kicker) @ New Orleans, 12/17/72	BLOCKED FIELD GOAL RETURNED FOR A TOUCHDOWN	Quinnen Williams: (15:00) 2-M.Crosby 47 yard field goal is BLOCKED (95-0.Williams), Center-56-J.Coco, Holder-16- P.O'Donnell. vs. N.Y. Jets, 10/16/22
Geronimo Allison: (7:33) 6-M.Wile punt is BLOCKED by 81- 3 Allison, Center-47-K.McDermott, RECOVERED by GB-37- LJackson at MIN 1. TOUCHDOWN. vs. Minnesota, 19/16/18	BLOCKED PUNT RETURNED FOR A TOUCHDOWN	Micheal Clemons: (5:52) 16-P.0 Donnell punt is BLOCKED by 72-M.Clemons, Center-56-J.Coco, RECOVERED by IVV.39- W.Parks at GB 20. 39-W.Parks for 20 yards, TOUCHDOWN, VS. N.Y. Jets, 10/16/22
54 yards, Mason Crosby: (13:22) 2-M.Crosby 54 yard field opal is GOOD, Center-46-S.Wirtel, Holder-7-C.Bojorquez. @ Winnesota, 11/21/21	MADE FIELD GOAL OF 50 YARDS OR LONGER	55 yards, Matt Gay: (:51) 8-M.Gay 55 yard field goal is GOOD, Center-42-M.Orzech, Holder-11-R.Dixon. VS. L.A. Rams, 12/19/22
17 yards, Mason Crosby: (15:00) 2-M.Crosby 47 yard field loal is BLOCKED (95-0.Williams), Center-56-J.Coco, Holder-16- 2.0 Donnell. vs. N.Y. Jets, 10/16/22	BLOCKED FIELD GOAL	40 yards, Cairo Santos: (11:44) 2-C.Santos 40 yard field goal is BLOCKED (94-D.Lowry), Center-48-P.Scales, Holder-16- T.Gill. @ Chicago, 12/04/22
Pat O'Donnell: (5:52) 16-P.O'Donnell punt is BLOCKED by 72- M.Clemons, Center-56-J.Coco, RECOVERED by NYJ-39-W.Parks tt 68 20.39-W Parks for 20 yards, TOUCHDOWN. vs. N.Y. Jets, 10/16/22	BLOCKED PUNT	Matt Wile: (7:33) 6-M. Wile punt is BLOCKED by 81-G. Allison, Center-47-K.McDermott, RECOVERED by GB-37-J.Jackson at MIN -1. TOUCHDOWN. VS. Minnesota, 09/16/18
Mason Crosby: 2-M.Crosby extra point is No Good, Wide Night, Center-56-J.Coco, Holder-16-P.O'Donnell. @ Philadelphia, 11/27/22	MISSED POINT AFTER TOUCHDOWN ATTEMPT	Matt Gay: 8-M.Gay extra point is No Good, Wide Right, Center-42-M.Orzech, Holder-11-R.Dixon. VS. L.A. Rams, 12/19/22
Dan Bailey [Tony Brown blocked]: 5-D.Bailey extra point s Blocked (28-T.Brown), Center-58-A.Cutting, Holder-2- .Colquitt. vs. Minnesota, 09/15/19	POINT AFTER TOUCHDOWN ATTEMPT BLOCKED	Mason Crosby [Denico Autry blocked]: 2-M.Crosby extra point is Blocked (96-D.Autry), Center-56-J.Coco, Holder-16- P.O'Donnell. DEFENSIVE TWO-POINT ATTEMPT. 5-30. Cole recovered the blocked kick. ATTEMPT FAILS. VS. Tennessee, 11/17/22
Jermaine Whitehead: 2-M.Crosby kicks onside 14 yards from 38 35 to 68 49. RECOVERED by GB-35-J.Whitehead. @ Detroit, 12/31/17	SUCCESSFUL ONSIDE KICK	Khalil Herbert: 2-C.Santos kicks onside 19 yards from CHI 35 to GB 46. RECOVERED by CHI-24-K.Herbert. VS. Chicago, 12/12/21
5 fg, Mason Crosby: (37, 40, 31, 48, 36) vs. Minnesota, J9/16/18	FIVE FIELD GOALS	5 fg, Matt Prater: (26, 22, 41, 51, 54) vs. Detroit, 10/14/19
* Never Has Happened *	SIX FIELD GOALS	* Never Has Happened *
54 yards, Mason Crosby: (13:22) 2-M.Crosby 54 yard field poal is 600D, Center-46-S.Wirtel, Holder-7-C.Bojorquez. @ Vinnesota, 11/21/21	50-59 YARD FIELD GOAL	55 yards, Matt Gay: (.51) 8-M.Gay 55 yard field goal is GOOD, Center-42-M.Orzech, Holder-11-R.Dixon, VS. L.A. Rams, 12/19/22
1 fg, Mason Crosby: (44, 44, 22, 49) @ Cincinnati, 10/10/21	FOUR FIELD GOALS	4 fg, Rodrigo Blankenship: (37, 32, 43, 39) @ Indianapolis, 11/22/20
* Never Has Happened *	60+ YARD FIELD GOAL	63 yards, David Akers: (:02) 2-D.Akers 63 yard field goal is GOOD, Center-86-B.Jennings, Holder-4-A.Lee. VS. San Francisco, 09/09/12

	THE LAST TIME	
3 fg, Mason Crosby: (35, 36, 37) vs. Minnesota, 01/02/22	THREE FIELD GOALS	3 fg, Joey Slye: (22, 31, 19) @ Washington, 10/23/22
65 yards, Trevor Davis @ Cleveland, 12/10/17	50-69 YARD PUNT RETURN	62t yards, Devin Hester @ Chicago, 09/27/10
75t yards, Micah Hyde vs. Philadelphia, 11/16/14	70-89 YARD PUNT RETURN	73t yards, Jalen Reagor vs. Philadelphia, 12/06/20
62 yds, Pat O'Donnell vs. N.Y. Jets, 10/16/22	60-69 YARD PUNT	68 yds, Tress Way @ Washington, 10/23/22
93t yards, Micah Hyde @ Minnesota, 10/27/13	90+ YARD PUNT RETURN	97t yards, Jakeem Grant Sr. vs. Chicago, 12/12/21
72 yds, Pat O'Donnell vs. Chicago, 09/18/22	70+ YARD PUNT	73 yds, Jon Ryan @ Seattle, 09/24/12
52 yards, Keisean Nixon vs. L.A. Rams, 12/19/22	50-69 YARD KICKOFF RETURN	68 yards, Trenton Cannon @ San Francisco, 09/26/21
0 punts, Jon Ryan vs. New England, 11/19/06	PUNTED 10+ TIMES	10 punts, Chris Kluwe vs. Minnesota, 12/21/06
'0 yards, Jeff Janis @ Minnesota, 11/22/15	70-89 YARD KICKOFF RETURN	71 yards, Jamal Agnew @ Detroit, 12/13/20
108t yards, Randall Cobb vs. New Orleans, 09/08/11	90+ YARD KICKOFF RETURN	99t yards, Andre Roberts @ N.Y. Jets, 12/23/18
	TEAM/MISCELLANEOUS	
i22 yards, Green Bay 522, Minnesota 382 @ Minnesota, 09/13/20	500 TOTAL YARDS OF OFFENSE	500 yards, Philadelphia 500, Green Bay 342 @ Philadelphia, 11/27/22
415 yards, Dallas 421, Green Bay 415 vs. Dallas, 11/13/22	400 TOTAL YARDS OF OFFENSE	409 yards, Chicago 409, Green Bay 357 @ Chicago, 12/04/22
ST: (6:07) (No Huddle, Shotgun) M. Sanchez pass short right natende for B. Celek INTERCEPTE Dy J. Peopers at G8 48. Integency 50: 52: 50: 50: 50: 50: 50: 50: 50: 50: 50: 50	TOUCHDOWN ON OFFENSE, DEFENSE AND SPECIAL TEAMS	ST: (8:52) (Shotgun) J-Freeman pass short right to D Ward for 6 yards, TOUCHDOWLST: (11:44) (Shotgun) J-Freeman pass short lett to KWinslow for 7 yards, TOUCHOWNLST: (4:20) (Shotgun) J-Freeman pass short right to S.Stroughter for 7 yards, TOUCHOOWNDEF: (52) (Shotgun) A.Rodgers pass deep left intended for D.Driver INTERCEPTED by T.Jackson at (8 B.S. T.Jackson for 35 yards, TOUCHOWN OFF. (12:09) (Point formation) J.Kapinos punt is BLOCKED by G.Rayes, Center- B.Goode, RECOVERED by T-B.Raber at GB 31. Raber for 31 yards, TOUCHOWN. @ Tampa Bay, 11/08/09
Aaron Rodgers: TWO-POINT CONVERSION ATTEMPT. 12- A.Rodgers pass to 89-M.Lewis is complete. ATTEMPT SUCCEEDS. @ Chicago, 12/04/22	MADE TWO-POINT CONVERSION	Jamaal Williams: (Run formation) TWO-POINT CONVERSION ATTEMPT. 30-Ja. Williams rushes left end. ATTEMPT SUCCEEDS. @ Detroit, 11/06/22
Aaron Rodgers: (Pass formation) TWO-POINT CONVERSION ATTEMPT. 12-A.Rodgers pass to 13-A.Lazard is incomplete. ATTEMPT FAILS. @ Detroit, 11/06/22	FAILED TWO-POINT CONVERSION	Tom Brady: TWO-POINT CONVERSION ATTEMPT. 12-T.Brady pass to 17-R.Gage is incomplete. ATTEMPT FAILS. @ Tampa Bay, 09/25/22
Green Bay 53, Philadelphia 20 vs. Philadelphia, 11/16/14	50 POINTS	New Orleans 51, Green Bay 29 @ New Orleans, 11/24/08
ireen Bay 45, Chicago 30 vs. Chicago, 12/12/21	40 POINTS	Philadelphia 40, Green Bay 33 @ Philadelphia, 11/27/22
ireen Bay 31, Dallas 28 vs. Dallas, 11/13/22	OVERTIME WIN	Indianapolis 34, Green Bay 31 @ Indianapolis, 11/22/20
ndianapolis 34, Green Bay 31 @ Indianapolis, 11/22/20	OVERTIME LOSS	Green Bay 31, Dallas 28 vs. Dallas, 11/13/22
linnesota 29, Green Bay 29 vs. Minnesota, 09/16/18	OVERTIME TIE	Minnesota 29, Green Bay 29 vs. Minnesota, 09/16/18
reen Bay 21, Carolina 0 vs. Carolina, 10/19/14	20 FIRST-QUARTER POINTS	Tennessee 21, Green Bay 0 @ Tennessee, 11/13/16
reen Bay 21, Chicago 0 vs. Chicago, 09/18/22	20 SECOND-QUARTER POINTS	Chicago 24, Green Bay 21 vs. Chicago, 12/12/21
ireen Bay 20, Minnesota 0 @ Minnesota, 10/23/11	20 THIRD-QUARTER POINTS	Arizona 21, Green Bay 8 @ Arizona, 12/27/15
ireen Bay 21, Chicago 3 vs. Chicago, 09/09/18	20 FOURTH-QUARTER POINTS	Minnesota 24, Green Bay 14 @ Minnesota, 09/13/20
reen Bay 17, Seattle 0 vs. Seattle, 11/14/21	SHUTOUT AT HOME	Detroit 31, Green Bay 0 vs. Detroit, 12/30/18
ireen Bay 9, N.Y. Jets 0 @ N.Y. Jets, 10/31/10	SHUTOUT ON THE ROAD	* Never Has Happened *
ireen Bay 31, Dallas 28 vs. Dallas, 11/13/22	OVERTIME WIN AT HOME	Miami 23, Green Bay 20 vs. Miami, 10/17/10
ireen Bay 25, Cincinnati 22 @ Cincinnati, 10/10/21	OVERTIME WIN ON THE ROAD	Indianapolis 34, Green Bay 31 @ Indianapolis, 11/22/20
2 pen, Green Bay 31, Detroit 24 @ Detroit, 12/13/20	10 PENALTIES	11 pen, Green Bay 34, Dallas 24 @ Dallas, 10/06/19
t d, Green Bay 24, L.A. Rams 12 4:33) (Shotgun) A.Dillon up the middle for 8 yards, 0UCHDOWN. 8:09) A.Dillon right tackle for 1 yard, TOUCHDOWN. 2:36) (Shotgun) A.Rodgers pass short left to Jones for 7 yards, TOUCHDOWN. vs. L.A. Rams, 2/19/22		3 td, Buffalo 27, Green Bay 17 (3:40) JAllen pass short left to D.Knox for 1 yard TOUCHDOWN (15:00) (Shotgun) JAllen pass deep right to S.Diggs for 26 yards, TOUCHDOWN (J.Bedgi (2:00) I.McKenzie left end for 7 yards, TOUCHDOWN. @ Buffalo, TO/S0/22
D pen, Detroit 37, Green Bay 30 @ Detroit, 01/09/22	NO PENALTIES	0 pen, Tampa Bay 38, Green Bay 10 @ Tampa Bay, 10/18/20
) to, Green Bay 28, Chicago 19 @ Chicago, 12/04/22	NO TURNOVERS	0 to, N.Y. Jets 27, Green Bay 10 vs. N.Y. Jets, 10/16/22

4 td. Philadelphia 40, Green Bay 33, (GU5H) A Dilowie left guard for 20 yards, (G16H) A Rodgers pass short middle to R.Cobb for 11 yards, TOUCHDOWN, (7:50) (Shotgun J, Gayers pass deep middle to A Jones for 23 yards, TOUCHDOWN, (9:10) J Love pass short middle to C.Watson for 63 yards, TOUCHDOWN, @ Philadelphia, 11/27/22	FOUR TOTAL TOUCHDOWNS	4 dt, Tennesse 27, Green Bay 17 (10:36) (Shotgun) R.Tannehill pass short left to D.Hilliard for 14 yards, TOUCHOUWI. (36) D.Henry left tackle for 4 yards, TOUCHOUWI. (521) (Shotgun) D.Henry pass short middle to A.Hooper for 3 yards, TOUCHOUWI. (5:500) (Shotgun) R.Tannehill pass deep middle to A.Hooper for 16 yards, TOUCHOUWI.
41:16 TOP, Green Bay 43, Minnesota 34 @ Minnesota, 09/13/20	OVER 40:00 TIME OF POSSESSION (NON-OT)	40:26 TOP, Detroit 40, Green Bay 10 @ Detroit, 11/28/13
@ Chicago, 12/04/22	NO SACKS/NO INTERCEPTIONS ALLOWED	@ New Orleans, 09/12/21
(7, 7, 14, 7 Points), Green Bay 35, Detroit 17 vs. Detroit, 09/20/21	SCORE TOUCHDOWN IN EACH QUARTER	(7, 7, 6, 7 Points), Tennessee 27, Green Bay 17 vs. Tennessee, 11/17/22
31 (first half), Green Bay 34, Detroit 27 vs. Detroit, 09/25/16	30 ONE-HALF POINTS	35 (first half), Tennessee 47, Green Bay 25 @ Tennessee, 11/13/16
Green Bay 37, Minnesota 10 vs. Minnesota, 01/02/22	WON GAME BY 20+ POINTS	New Orleans 38, Green Bay 3 @ New Orleans, 09/12/21

#### TRANSACTIONS BY DATE

DATE			
		PLAYER	TRANSACTION
12/19		Patrick Taylor	Signed to active roster from practice squad
12/19		Sammy Watkins	Released
12/14	Т	Caleb Jones	Activated off reserve/non-football illness
12/13		Jean Delance	Signed to practice squad
12/13		Jack Heflin	Released from practice squad
12/13		Michal Menet	Signed to practice squad
12/13		Dede Westbrook	Released from practice squad
12/3	S	Micah Abernathy	Elevated from the practice squad to the active roster for gameday
12/3	RB	Patrick Taylor	Elevated from the practice squad to the
		r action raylor	active roster for gameday
11/29	S	Johnathan Abram	Released
11/29	S	Innis Gaines	Signed to active roster from practice squad
11/29		Nick Guggemos	Signed to practice squad
11/26	S	Innis Gaines	Elevated from the practice squad to the
44/00	00	Detailed: Territory	active roster for gameday
11/26	КВ	Patrick Taylor	Elevated from the practice squad to the active roster for gameday
11/25	TF	Josh Babicz	Released from practice squad
11/25		Sean Rhyan	Placed on reserve/suspended
11/25		Patrick Taylor	Signed to practice squad
11/24		Justin Hollins	Claimed off waivers from the Los Angeles
			Rams
11/23		Patrick Taylor	Released
11/17	WR	Randall Cobb	Activated off injured reserve
11/17	LB	La'Darius Hamilton	Elevated from the practice squad to the
11/45	DP	Kulin Hill	active roster for gameday
11/15		Kylin Hill Amari Bodgara	Released
11/15		Amari Rodgers	Released Signed to active rocter from practice equad
11/15		Patrick Taylor Tim Ward	Signed to active roster from practice squad
11/15		Dede Westbrook	Signed to practice squad
11/15 11/12		Ramiz Ahmed	Signed to practice squad Elevated from the practice squad to the
11/12	IX.	nathiz Antilicu	active roster for gameday
11/12	CB	Corey Ballentine	Signed to active roster from practice squad
11/12		La'Darius Hamilton	Elevated from the practice squad to the
· ·			active roster for gameday
11/12	CB	Eric Stokes	Placed on injured reserve
11/10	S	Johnathan Abram	Claimed off waivers from the Las Vegas
			Raiders
11/9	WR	Jeff Cotton	Signed to practice squad
11/9	LB	Rashan Gary	Placed on injured reserve
11/8	WR LB	Kawaan Baker	Released from practice squad
11/5		Krys Barnes	Activated off injured reserve
11/3 11/2	RB RB	Patrick Taylor Kylin Hill	Signed to practice squad Activated off reserve/physically unable to
11/2	nD	кушт пш	perform
11/1	LB	Kobe Jones	Released from practice squad
11/1	RB	Patrick Taylor	Released
10/29		Innis Gaines	Elevated from the practice squad to the
			active roster for gameday
10/29	LB	Kobe Jones	Elevated from the practice squad to the
40/05	тг	Inch Debine	active roster for gameday
10/25		Josh Babicz	Signed to practice squad
10/25		Shaun Beyer	Released from practice squad
10/22		Randall Cobb	Placed on injured reserve Elevated from the practice squad to the
10/22	LD	La'Darius Hamilton	
			active roster for gameday
10/22	C/G	Jake Hanson	active roster for gameday
		Jake Hanson Sammy Watkins	active roster for gameday Placed on injured reserve
10/22	WR	Sammy Watkins	active roster for gameday Placed on injured reserve Activated off injured reserve
10/22 10/19	WR WR		active roster for gameday Placed on injured reserve Activated off injured reserve Signed to practice squad
10/22 10/19 10/18	WR WR CB	Sammy Watkins Kawaan Baker	active roster for gameday Placed on injured reserve Activated off injured reserve
10/22 10/19 10/18 10/18	WR WR CB S	Sammy Watkins Kawaan Baker Benjie Franklin	active roster for gameday Placed on injured reserve Activated off injured reserve Signed to practice squad Released from practice squad Signed to practice squad Claimed off waivers from the Indianapolis
10/22 10/19 10/18 10/18 10/18 10/18	WR WR CB S T	Sammy Watkins Kawaan Baker Benjie Franklin Innis Gaines Luke Tenuta	active roster for gameday Placed on injured reserve Activated off injured reserve Signet to practice squad Released from practice squad Signet to practice squad Claimed off waivers from the Indianapolis Colts
10/22 10/19 10/18 10/18 10/18 10/18	WR WR CB S T LB	Sammy Watkins Kawaan Baker Benjie Franklin Innis Gaines Luke Tenuta Ray Wilborn	active roster for gameday Placed on injured reserve Activated of injured reserve Signed to practice squad Released from practice squad Claimed off waivers from the Indianapolis Colts Released from practice squad
10/22 10/19 10/18 10/18 10/18 10/18 10/18	WR WR CB S T LB	Sammy Watkins Kawaan Baker Benjie Franklin Innis Gaines Luke Tenuta Ray Wilborn Tipa Galeai	active roster for gameday Placed on injured reserve Activated off injured reserve Signed to practice squad Released from practice squad Signed to practice squad Calaimed off waivers from the Indianapolis Colts Released from practice squad Placed on injured reserve
10/22 10/19 10/18 10/18 10/18 10/18 10/18	WR WR CB S T LB	Sammy Watkins Kawaan Baker Benjie Franklin Innis Gaines Luke Tenuta Ray Wilborn	active roster for gameday Placed on injured reserve Activated off injured reserve Signed to practice squad Released from practice squad Signed to practice squad Claimed off waivers from the Indianapolis Colts Released from practice squad Placed on injured reserve Elevated from the practice squad to the
10/22 10/19 10/18 10/18 10/18 10/18 10/18 10/15 10/15	WR CB S T LB LB WR	Sammy Watkins Kawaan Baker Benjie Franklin Innis Gaines Luke Tenuta Ray Wilborn Tipa Galeai Juwann Winfree	active roster for gameday Placed on injured reserve Activated off injured reserve Signed to practice squad Released from practice squad Claimed off waivers from the Indianapolis Colts Released from practice squad Placed on injured reserve Elevated from the practice squad to the active roster for gameday
10/22 10/19 10/18 10/18 10/18 10/18 10/18 10/15 10/15	WR WR CB S T LB	Sammy Watkins Kawaan Baker Benjie Franklin Innis Gaines Luke Tenuta Ray Wilborn Tipa Galeai	active roster for gameday Placed on injured reserve Activated off injured reserve Signed to practice squad Released from practice squad Claimed off waivers from the Indianapolis Colts Released from practice squad Placed on injured reserve Elevated from the practice squad to the active roster for gameday Signed off the New Orleans Saints' practice
10/22 10/22 10/19 10/18 10/18 10/18 10/18 10/15 10/15 10/4 10/4	WR CB S T LB LB WR	Sammy Watkins Kawaan Baker Benjie Franklin Innis Gaines Luke Tenuta Ray Wilborn Tipa Galeai Juwann Winfree Eric Wilson	active roster for gameday Placed on injured reserve Activated off injured reserve Signed to practice squad Released from practice squad Caliamed off waivers from the Indianapolis Colts Released from practice squad Placed on injured reserve Elevated from the practice squad to the active roster for gameday Signed off the New Orleans Saints' practice squad
10/22 10/19 10/18 10/18 10/18 10/18 10/18 10/15 10/15 10/15 10/4 10/1	WR CB S T LB LB WR LB	Sammy Watkins Kawaan Baker Benjie Franklin Innis Gaines Luke Tenuta Ray Wilborn Tipa Galeai Juwann Winfree	active roster for gameday Placed on injured reserve Activated off injured reserve Signed to practice squad Released from practice squad Caliamed off waivers from the Indianapolis Colts Released from practice squad Placed on injured reserve Elevated from the practice squad to the active roster for gameday Signed off the New Orleans Saints' practice squad Placed on reserve/non-football illness Elevated from the practice squad to the
10/22 10/19 10/18 10/18 10/18 10/15 10/15 10/15 10/4 10/1 10/1	WR CB S T LB LB WR LB T CB	Sammy Watkins Kawaan Baker Benjie Franklin Innis Gaines Luke Tenuta Ray Wilborn Tipa Galeai Juwann Winfree Eric Wilson Caleb Jones Kiondre Thomas	active roster for gameday Placed on injured reserve Signed to practice squad Released from practice squad Signed to practice squad Caimed off waivers from the Indianapolis Colts Released from practice squad Placed on injured reserve Elevated from the practice squad to the active roster for gameday Signed off the New Orleans Saints' practice squad Placed on reserve/non-football illness
10/22 10/19 10/18 10/18 10/18 10/18 10/15 10/15 10/15 10/4 10/1 10/1 10/1 9/28	WR CB S T LB LB WR LB LB T	Sammy Watkins Kawaan Baker Benjie Franklin Innis Gaines Luke Tenuta Ray Wilborn Tipa Galeai Juwann Winfree Eric Wilson Caleb Jones Kiondre Thomas Corey Ballentine	active roster for gameday Placed on injured reserve Activated off injured reserve Signed to practice squad Released from practice squad Caliamed off waivers from the Indianapolis Colts Released from practice squad Placed on injured reserve Elevated from the practice squad to the active roster for gameday Signed off the New Orleans Saints' practice squad Placed on reserve/non-football illness Elevated from the practice squad to the
10/22 10/19 10/18 10/18 10/18 10/18 10/15 10/15 10/15 10/4 10/1 10/1 10/1 9/28 9/24	WR CB S T LB LB WR LB LB CB CB	Sammy Watkins Kawaan Baker Benjie Franklin Innis Gaines Luke Tenuta Ray Wilborn Tipa Galeai Juwann Winfree Eric Wilson Caleb Jones Kiondre Thomas Corey Ballentine Patrick Taylor	active roster for gameday Placed on injured reserve Signed to practice squad Released from practice squad Signed to practice squad Claimed off waivers from the Indianapolis Colts Released from practice squad Placed on injured reserve Elevated from the practice squad to the active roster for gameday Signed off the New Orleans Saints' practice squad Placed on reserve/non-football illness Elevated from the practice squad to the active roster for gameday
10/22 10/19 10/18 10/18 10/18 10/18 10/18 10/15 10/15 10/15 10/1 10/1 10/1 10/1 1	WR WR CB S T LB LB WR LB LB T CB CB RB WR	Sammy Watkins Kawaan Baker Benjie Franklin Innis Gaines Luke Tenuta Ray Wilborn Tipa Galeai Juwann Winfree Eric Wilson Caleb Jones Kiondre Thomas Corey Ballentine Patrick Taylor Sammy Watkins	active roster for gameday Placed on injured reserve Activated off injured reserve Signed to practice squad Released from practice squad Claimed off waivers from the Indianapolis Colts Released from practice squad Placed on injured reserve Elevated from the practice squad to the active roster for gameday Signed off the New Orleans Saints' practice squad Placed on injured reserve Elevated from the practice squad to the active roster for gameday Signed to practice squad to the active roster for gameday Signed to practice squad Signed to active roster from practice squad Signed to active roster from practice squad Placed on injured reserve
10/22 10/19 10/18 10/18 10/18 10/18 10/15 10/15 10/15 10/4 10/1 10/1 9/28 9/24 9/24	WR CB S T LB LB WR LB LB CB CB	Sammy Watkins Kawaan Baker Benjie Franklin Innis Gaines Luke Tenuta Ray Wilborn Tipa Galeai Juwann Winfree Eric Wilson Caleb Jones Kiondre Thomas Corey Ballentine Patrick Taylor	active roster for gameday Placed on injured reserve Activated off injured reserve Signed to practice squad Released from practice squad Caliamed off waivers from the Indianapolis Colts Released from practice squad Placed on injured reserve Elevated from the practice squad to the active roster for gameday Signed on reserve/non-football illness Elevated from the practice squad to the active roster for gameday Signed to practice squad to the active roster for gameday Signed to practice squad Placed on injured reserve Elevated from the practice squad to the active roster for gameday Signed to active roster from practice squad Placed on injured reserve Elevated from the practice squad Signed to active roster from practice squad Placed on injured reserve Elevated from the practice squad to the
10/22 10/19 10/18 10/18 10/18 10/15 10/15 10/15 10/4 10/1 10/1 10/1 9/28 9/24 9/24	WR WR CB S T LB LB WR LB CB CB RB WR WR	Sammy Watkins Kawaan Baker Benjie Franklin Innis Gaines Luke Tenuta Ray Wilborn Tipa Galeai Juwann Winfree Eric Wilson Caleb Jones Kiondre Thomas Corey Ballentine Patrick Taylor Sammy Watkins Juwann Winfree	active roster for gameday Placed on injured reserve Activated off injured reserve Signed to practice squad Released from practice squad Caliamed off waivers from the Indianapolis Colts Released from practice squad Placed on injured reserve Elevated from the practice squad to the active roster for gameday Signed off the New Orleans Saints' practice squad Placed on injured reserve Elevated from the practice squad to the active roster for gameday Signed to arctice squad Placed on rosterve/non-football illness Elevated from the practice squad to the active roster from practice squad Signed to active roster from practice squad Placed on injured reserve Elevated from the practice squad to the active roster from practice squad Placed on injured reserve
10/22 10/19 10/18 10/18 10/18 10/15 10/15 10/15 10/1 10/1 10/1 10/1 9/28 9/24 9/24 9/24 9/22	WR WR CB S T LB LB WR LB CB CB RB WR WR S	Sammy Watkins Kawaan Baker Benjie Franklin Innis Gaines Luke Tenuta Ray Wilborn Tipa Galeai Juwann Winfree Eric Wilson Caleb Jones Kiondre Thomas Corey Ballentine Patrick Taylor Sammy Watkins Juwann Winfree Mike Brown	active roster for gameday Placed on injured reserve Activated off injured reserve Signed to practice squad Released from practice squad Claimed off waivers from the Indianapolis Colts Released from practice squad Diaced on injured reserve Elevated from the practice squad to the active roster for gameday Signed off the New Orleans Saints' practice squad Placed on injured reserve Signed off the New Orleans Saints' practice squad Placed on reserve/non-football illness Elevated from the practice squad to the active roster for gameday Signed to neserve/non-football illness Elevated from the practice squad to the active roster for gameday Signed to active roster from practice squad Placed on reserve/non-football squad Signed to active roster from practice squad Placed on injured reserve
10/22 10/19 10/18 10/18 10/18 10/18 10/15 10/15 10/15 10/15 10/4 10/1 10/1 10/1 10/1 10/28 9/24 9/24 9/24 9/22 9/22	WR WR CB S T LB LB WR LB KB CB RB WR WR S WR	Sammy Watkins Kawaan Baker Benjie Franklin Innis Gaines Luke Tenuta Ray Wilborn Tipa Galeai Juwann Winfree Eric Wilson Caleb Jones Kiondre Thomas Corey Ballentine Patrick Taylor Sammy Watkins Juwann Winfree Mike Brown Travis Fuldham	active roster for gameday Placed on injured reserve Signed to practice squad Released from practice squad Caimed off waivers from the Indianapolis Colts Released from practice squad Placed on injured reserve Elevated from the practice squad to the active roster for gameday Signed on reserve/non-football illness Elevated from the practice squad to the active roster from practice squad Placed on right for gameday Signed to article squad Placed on reserve/non-football illness Elevated from the practice squad Placet on injured reserve Elevated from the practice squad Signed to active roster from practice squad Placet on injured reserve Elevated from the practice squad Placed on injured reserve Elevated from the practice squad Signed to active roster for gameday Released from practice squad
10/22 10/19 10/18 10/18 10/18 10/18 10/15 10/15 10/15 10/1 10/1 10/1 10/1 9/28 9/24 9/24 9/24 9/24 9/22 9/22 9/20	WR WR CB S T LB LB WR LB CB CB RB WR WR S WR WR	Sammy Watkins Kawaan Baker Benjie Franklin Innis Gaines Luke Tenuta Ray Wilborn Tipa Galeai Juwann Winfree Eric Wilson Caleb Jones Kiondre Thomas Corey Ballentine Patrick Taylor Sammy Watkins Juwann Winfree Mike Brown Travis Fulgham	active roster for gameday Placed on injured reserve Activated off injured reserve Signed to practice squad Released from practice squad Claimed off waivers from the Indianapolis Colts Released from practice squad Placed on injured reserve Elevated from the practice squad to the active roster for gameday Signed off the New Orleans Saints' practice squad Placed on reserve/non-football illness Elevated from the practice squad to the active roster for gameday Signed to practice squad Signed to active roster from practice squad Signed to practice squad to the active roster from practice squad Signed to practice squad Signed to practice squad
10/22 10/19 10/18 10/18 10/18 10/18 10/18 10/18 10/15 10/15 10/1 10/1 10/1 10/1 10/1 10	WR WR CB S T LB LB LB LB LB CB CB RB WR WR S S WR LB	Sammy Watkins Kawaan Baker Benjie Franklin Innis Gaines Luke Tenuta Ray Wilborn Tipa Galeai Juwann Winfree Eric Wilson Cateb Jones Kiondre Thomas Corey Ballentine Patrick Taylor Sammy Watkins Juwann Winfree Mike Brown Travis Fulgham Travis Fulgham	active roster for gameday Placed on injured reserve Activated off injured reserve Signed to practice squad Released from practice squad Caimed off waivers from the Indianapolis Colts Released from practice squad Placed on injured reserve Elevated from the practice squad to the active roster for gameday Placed on reserve/non-football illness Elevated from the practice squad to the active roster for gameday Signed to practice squad Placed on reserve/non-football illness Elevated from the practice squad to the active roster for gameday Signed to active roster from practice squad Placed on injured reserve Elevated from the practice squad to the active roster for gameday Signed to active roster from practice squad Signed to active roster for gameday Released from practice squad Signed to practice squad Signed to practice squad
10/22 10/19 10/18 10/18 10/18 10/18 10/18 10/18 10/15 10/15 10/1 10/1 10/1 10/1 10/1 10	WR WR CB S T LB LB WR LB CB CB RB WR WR S WR WR	Sammy Watkins Kawaan Baker Benjie Franklin Innis Gaines Luke Tenuta Ray Wilborn Tipa Galeai Juwann Winfree Eric Wilson Caleb Jones Kiondre Thomas Corey Ballentine Patrick Taylor Sammy Watkins Juwann Winfree Mike Brown Travis Fulgham	active roster for gameday Placed on injured reserve Signed to practice squad Released from practice squad Signed to practice squad Caliamed off waivers from the Indianapolis Colts Released from practice squad Placed on injured reserve Elevated from the practice squad to the active roster for gameday Signed off the New Orleans Saints' practice squad Placed on injured reserve Elevated from the practice squad to the active roster for gameday Signed to active roster from practice squad Placed on injured reserve Elevated from the practice squad to the active roster from practice squad Placed on injured reserve Elevated from the practice squad Placed on injured reserve Elevated from practice squad Released from practice squad Signed to active squad Signed to practice squad
10/22 10/19 10/18 10/18 10/18 10/18 10/18 10/18 10/15 10/15 10/15 10/1 10/1 10/1 10/1 1	WR WR CB S T LB LB WR LB CB CB RB WR WR S S WR WR LB RB	Sammy Watkins Kawaan Baker Benjie Franklin Innis Gaines Luke Tenuta Ray Wilborn Tipa Galeai Juwann Winfree Eric Wilson Caleb Jones Kiondre Thomas Corey Ballentine Patrick Taylor Sammy Watkins Juwann Winfree Juwann Winfree Mike Brown Travis Fulgham Travis Fulgham Travis Fulgham Patrick Taylor	active roster for gameday Placed on injured reserve Activated off injured reserve Signed to practice squad Released from practice squad Caimed off waivers from the Indianapolis Colts Released from practice squad Placed on injured reserve Elevated from the practice squad to the active roster for gameday Placed on reserve/non-football illness Elevated from the practice squad to the active roster for gameday Signed to practice squad Signed to practice squad Placed on injured reserve Elevated from the practice squad to the active roster for gameday Signed to practice squad Placed on injured reserve Elevated from the practice squad to the active roster for gameday Signed to practice squad Placed to practice squad Signed to practice squad Elevated from the practice squad to the active roster for gameday
10/22 10/19 10/18 10/18 10/18 10/18 10/18 10/15 10/15 10/15 10/15 10/4 10/1 10/1 10/1 9/28 9/24 9/24 9/24 9/22 9/20 9/20 9/20 9/20 9/17 9/14	WR WR CB S T LB LB WR LB T CB CB CB CB RB WR WR S WR WR LB RB S S	Sammy Watkins Kawaan Baker Benjie Franklin Innis Gaines Luke Tenuta Ray Wilborn Tipa Galeai Juwann Winfree Eric Wilson Caleb Jones Kiondre Thomas Corey Ballentine Patrick Taylor Sammy Watkins Juwann Winfree Mike Brown Travis Fulgham Travis Fulgham O Thomas Patrick Taylor	active roster for gameday Placed on injured reserve Signed to practice squad Released from practice squad Caimed off waivers from the Indianapolis Colts Released from practice squad Placed on injured reserve Elevated from the practice squad to the active roster for gameday Signed on reserve/non-football illness Elevated from the practice squad to the active roster for gameday Signed to article squad Placed on injured reserve Elevated from the practice squad to the active roster for gameday Signed to active roster from practice squad Placed on injured reserve Elevated from the practice squad to the active roster for gameday Signed to active roster from practice squad Placed on injured reserve Elevated from the practice squad Signed to practice squad Signed to practice squad Signed to practice squad Signed to practice squad Elevated from the practice squad Signed to practice squad
10/22 10/19 10/18 10/18 10/18 10/18 10/18 10/15 10/15 10/15 10/15 10/15 10/15 10/15 10/15 10/15 10/15 10/15 10/15 10/15 10/15 10/15 10/15 10/19 10/18 10/15 10/2 10/2 10/2 10/2 10/2 10/2 10/2 10/2	WR WR CB S T LB LB WR LB CB CB CB CB CB CB CB CB CB CB CB CB CB	Sammy Watkins Kawaan Baker Benjie Franklin Innis Gaines Luke Tenuta Ray Wilborn Tipa Galeai Juwann Winfree Eric Wilson Caleb Jones Kiondre Thomas Corey Ballentine Patrick Taylor Sammy Watkins Juwann Winfree Mike Brown Travis Fulgham Travis Fulgham Do Thomas Patrick Taylor Mike Brown Mike Brown	active roster for gameday Placed on injured reserve Activated off injured reserve Signed to practice squad Released from practice squad Caliamed off waivers from the Indianapolis Colts Released from practice squad Placed on injured reserve Elevated from the practice squad to the active roster for gameday Signed off the New Orleans Saints' practice Squad Placed on injured reserve Active roster for gameday Signed to practice squad to the active roster for gameday Signed to practice squad to the active roster for gameday Signed to active roster from practice squad Signed to active roster from practice squad Signed to active roster from practice squad Signed to practice squad to the active roster for gameday Released from practice squad Signed to practice squad Sig
10/22 10/19 10/18 10/18 10/18 10/18 10/18 10/15 10/15 10/15 10/15 10/4 10/1 10/1 10/1 9/28 9/24 9/24 9/24 9/22 9/20 9/20 9/20 9/20 9/17 9/14	WR WR CB S T LB LB WR LB T CB CB CB CB RB WR WR S WR WR LB RB S S	Sammy Watkins Kawaan Baker Benjie Franklin Innis Gaines Luke Tenuta Ray Wilborn Tipa Galeai Juwann Winfree Eric Wilson Caleb Jones Kiondre Thomas Corey Ballentine Patrick Taylor Sammy Watkins Juwann Winfree Mike Brown Travis Fulgham Travis Fulgham O Thomas Patrick Taylor	active roster for gameday Placed on injured reserve Signed to practice squad Released from practice squad Caimed off waivers from the Indianapolis Colts Released from practice squad Placed on injured reserve Elevated from the practice squad to the active roster for gameday Signed on reserve/non-football illness Elevated from the practice squad to the active roster for gameday Signed to article squad Placed on injured reserve Elevated from the practice squad to the active roster for gameday Signed to active roster from practice squad Placed on injured reserve Elevated from the practice squad to the active roster for gameday Signed to active roster from practice squad Placed on injured reserve Elevated from the practice squad Signed to practice squad Signed to practice squad Signed to practice squad Signed to practice squad Elevated from the practice squad Signed to practice squad

9/11	WR	Juwann Winfree	Elevated from the practice squad to the
0/5	К	Ramiz Ahmed	active roster for gameday
9/5 9/2	S	Micah Abernathy	Signed to practice squad Signed to practice squad
9/2	CB	Rico Gafford	Released from practice squad
9/1	TE	Shaun Beyer	Signed to practice squad
9/1	CB	Benjie Franklin	Signed to practice squad
9/1	WR	Juwann Winfree	Signed to practice squad
8/31	S	Micah Abernathy	Released
8/31 8/31	QB S	Danny Etling	Signed to practice squad
8/31	WR	Rudy Ford Travis Fulgham	Signed to practice squad
8/31	CB	Rico Gafford	Signed to practice squad
8/31	RB	Tyler Goodson	Signed to practice squad
8/31	LB	La'Darius Hamilton	Signed to practice squad
8/31	DL	Jack Heflin	Signed to practice squad
8/31	T	Caleb Jones	Signed to practice squad
8/31 8/31	LB DL	Kobe Jones Chris Slayton	Signed to practice squad Signed to practice squad
8/31	RB	Patrick Taylor	Signed to practice squad
8/31	CB	Kiondre Thomas	Signed to practice squad
8/31	LB	Ray Wilborn	Signed to practice squad
8/30	К	Ramiz Ahmed	Released
8/30	TE	Nate Becker	Waived/Injured
8/30	DL	Akial Byers	Waived/Injured
8/30 8/30	TE S	Sal Cannella De'Vante Cross	Released Released
8/30	S	Shawn Davis	Waived/Injured
8/30	CB	Kabion Ento	Released
8/30	QB	Danny Etling	Released
8/30	WR	Travis Fulgham	Released
8/30	CB	Rico Gafford	Released
8/30 8/30	S RB	Innis Gaines Tyler Goodson	Waived/Injured Released
8/30	LB	La'Darius Hamilton	Released
8/30	DL	Jack Heflin	Released
8/30	WR	Ishmael Hyman	Waived/Injured
8/30	T	Caleb Jones	Released
8/30	LB	Kobe Jones	Released
8/30	TE	Alizé Mack	Waived/Injured
8/30	DL	Michal Menet Chris Slayton	Released
8/30 8/30	RB	Patrick Taylor	Released
8/30	CB	Kiondre Thomas	Released
8/30	LB	Ray Wilborn	Released
8/30	RB	Dexter Williams	Released
8/30	WR	Juwann Winfree	Released
8/28	LB	Ty Summers	Released
8/24 8/23	T/G WR	Cole Van Lanen	Traded to the Jacksonville Jaguars Released
8/23	RB	Danny Davis Kylin Hill	Placed on reserve/PUP list
8/23	S	Vernon Scott	Released
8/21	С	Ty Clary	Released
8/21	LB	Chauncey Manac	Released
8/18	WR	Travis Fulgham	Claimed off waivers from the Denver
8/17	S	De'Vante Cross	Broncos Signed
8/17	WR	Malik Taylor	Released
8/16	RB	BJ Baylor	Released
8/16	TE	Nate Becker	Claimed off waivers from the Carolina
0/40	LP.	Ellie Dreelin	Panthers
8/16	LB TE	Ellis Brooks	Released
8/16 8/16	G	Dominique Dafney George Moore	Released
8/16	LB	Randy Ramsey	Released
8/15	C	Cole Schneider	Released
8/15	CB	Donte Vaughn	Released
8/14	K	Ramiz Ahmed	Signed
8/14	K	Gabe Brkic	Released
8/10 8/10	S WR	Micah Abernathy Osirus Mitchell	Signed
8/10	RB	Dexter Williams	Released Signed
8/10	LS	Steven Wirtel	Released
7/28	WR	Ishmael Hyman	Signed
7/27	LB	Caliph Brice	Released
7/26	С	Ty Clary	Signed
7/26	WR	Osirus Mitchell	Signed
7/26 7/26	DL S	Hauati Pututau	Released
7/26	CB	Tre Sterling Raleigh Texada	Released
7/26	CB	Donte Vaughn	Signed
7/25	S	Dallin Leavitt	Signed
7/22	TE	Eli Wolf	Released
7/21	TE	Sal Cannella	Signed
7/20	WR	Christian Watson	Signed Released
6/17 6/14	QB K	Kurt Benkert Gabe Brkic	Claimed off waivers from the Minnesota
0/14		Gabo Dinib	Vikings

## TRANSACTIONS BY DATE

6/14	K	Dominik Eberle	Released
6/13	WR	Allen Lazard	Re-signed
5/26	WR	Romeo Doubs	Signed
5/26	0L	Zach Tom	Signed
5/25	DL	Chris Slayton	Claimed off waivers from the San Francisco 49ers
5/20	Κ	JJ Molson	Released
5/18	CB	Jaire Alexander	Signed contract extension
5/18	LS	Jack Coco	Signed
5/18	Т	Yosh Nijman	Re-signed
5/18	Т	Jahmir Johnson	Released
5/12	WR	Chris Blair	Released
5/12	TE	Eli Wolf	Claimed off waivers from the Indianapolis Colts
5/9	LB	Kobe Jones	Signed
5/9	Т	Rasheed Walker	Signed
5/6	RB	BJ Baylor	Signed
5/6	LB	Caliph Brice	Signed
5/6	LB	Ellis Brooks	Signed
5/6	DL	Akial Byers	Signed
5/6	S	Tariq Carpenter	Signed
5/6	WR	Danny Davis	Signed
5/6	LB	Kingsley Enagbare	Signed
5/6	DL	Jonathan Ford	Signed
5/6	RB	Tyler Goodson	Signed
5/6	Т	Jahmir Johnson	Signed
5/6	Т	Caleb Jones	Signed
5/6	LB	Chauncey Manac	Signed
5/6	G	George Moore	Signed
5/6	DL	Hauati Pututau	Signed
5/6	T/G	Sean Rhyan	Signed
5/6	С	Cole Schneider	Signed
5/6	S	Tre Sterling	Signed

5/6     CB     Raleigh Texada     Signed       5/6     LB     Cuay Walker     Signed       5/6     LB     Cuay Walker     Signed       5/6     LD     Devonte Wyatt     Signed       5/6     LD     Devonte Wyatt     Signed       3/76     LB     Rasun Douglas     Re-signed       3/27     CB     Rasun Douglas     Re-signed       3/21     CB     Raron Rodgers     Signed       3/18     WR     Davante Adams     Tradet to the Las Vegas Raiders in exchange for a 2022 first-round pick and a second-round pick       3/18     B     P at O'Donnell     Signed       3/17     LB     De Vonfre Campbell Re-signed     3/14       3/14     LB     Preston Smith     Signed contract extension       3/14     LB     Preston Smith     Signed       1/27     DL     Jack Heflin     Signed       1/27     DL     Jack Heflin     Signed				
5/6         LB         Quay Walker         Signed           5/6         D.         Devonte Wyatt         Signed           5/6         D.         Devonte Wyatt         Signed           3/26         CB         Keisean Nixon         Signed           3/27         DL         Baran Reed         Signed           3/21         CB         Rasul Douglas         Re-signed           3/21         CB         Robert Tonyan         Re-signed           3/21         FE         Robert Tonyan         Resigned           3/14         WR         Davate Adams         Signed           3/15         DB         Aaron Rodgers         Signed contract extension           3/14         LB         Preston Smith         Signed contract extension           3/14         LB         Preston Smith         Signed           2/22         K         Dominik Eberle         Signed           1/27         DL         Jack Heflin         Signed           1/27 <td>5/6</td> <td>CB</td> <td>Raleigh Texada</td> <td>Signed</td>	5/6	CB	Raleigh Texada	Signed
5/6     DL     Devonte Wyatt     Signed       4/14     WR     Sammy Watkins     Signed       2/2     KD     Jaran Reed     Signed       3/23     DL     Jaran Reed     Signed       3/24     DL     Aaran Reed     Signed       3/27     CE     Robert Tonyan     Re-signed       3/28     DL     Jaran Reed     Signed       3/21     TE     Robert Tonyan     Re-signed       3/21     TE     Robert Tonyan     Re-signed       3/21     TE     Robert Tonyan     Re-signed       3/18     WR     Davante Adams     Traded to the Las Vegas Raiders in exchange for a 2022 first-round pick and a second-round pick       3/17     LB     De Vondre Campbell Re-signed     Signed contract extension       3/17     LB     De Vondre Campbell Re-signed     Signed       3/14     LB     ZaDarius Smith     Released       3/14     LB     ZaDarius Smith     Released       2/22     K     Dominik Eberle     Signed       1/26     UR     Ricc Gafford     Signed       1/27     DL Jack Helfin     Signed       1/28     LB     Kuh Benkert     Signed       1/27     DL Jack Helfin     Signed	5/6	WR	Samori Toure	Signed
4/14     WR     Sammy Watkins     Signed       3/26     C6     Keisean Nixon     Signed       3/27     DL     Jarran Reed     Signed       3/21     CE     Arran Reed     Signed       3/21     CE     Arran Reed     Signed       3/21     CE     Arran Reed     Signed       3/21     TE     Robert Tonyan     Re-signed       3/18     WR     Davante Adams     Traded to the Las Vegas Raiders in exchange for a 20/2 tirst-round pick and a second-round pick       3/18     P     Pat O Donnell     Signed       3/17     L8     De Vondre Campbell Re-signed       3/16     DF Aron Rodgers     Signed contract extension       3/14     L8     Za Darius Smith       7/17     L8     Mark Signed       7/27     L     Jack Heflin       1/28     K     Signed       1/27     DL     Jack Heflin       1/28     K     Signed       1/29     WR     Kinde Rhomas       1/20     K     Mark       1/21     Salone Ento	5/6	LB	Quay Walker	Signed
3/26     CB     Keissan Nixon     Signed       3/21     CB     Rasul Douglas     Re-signed       3/21     CB     Robert Tonyan     Re-signed       3/18     WR     Davate Adams     Traded to the Las Vegas Raiders in exchange for a 2022 liftst-round pick and a second-round pick       3/17     LB     De Vondre Campbell Re-signed     3/17       3/17     LB     Pet O'Donneli     Signed contract extension       3/14     LB     Za Darius Smith     Released       3/14     LB     Za Darius Smith     Released       2/22     K     Domink Eberle     Signed       2/22     K     Domink Eberle     Signed       1/27     DL     Jack Heflin     Signed       1/26     VR     Rive Gafford     Signed       1/27     DR     Kuhre Baiar     Signed       1/28     Darius Hamithons     Signed       1/29     WR     Nrue Baiar     Signed <td>5/6</td> <td>DL</td> <td>Devonte Wyatt</td> <td>Signed</td>	5/6	DL	Devonte Wyatt	Signed
3/23     DL     Jarran Reed     Signed       3/21     CB     Rasul Douglas     Re-signed       3/21     TE     Robert Tonyan     Re-signed       3/21     TE     Robert Tonyan     Traded to the Las Vegas Raiders in exchange for a 2022 first-round pick and a second-round pick       3/18     WR     Davante Adams     Traded to the Las Vegas Raiders in exchange for a 2022 first-round pick and a second-round pick       3/17     LB     De Vondre Campbell Re-signed       3/18     V     Pat O'Donnell       3/14     LB     Preston Smith       3/14     LB     Za'Darius Smith       3/14     LB     Za'Darius Smith       2/27     TL     Jack Heflin       3/14     LG     Turner       3/14     LB     Za'Darius Signed       1/26     DE     Kiondre Thomas       3/17     DL     Jack Heflin       3/18     Signed       1/26     Danny Eting       1/27     DL Jack Heflin       1/28     LB       29     Kundt Bento       30     Signed	4/14	WR	Sammy Watkins	Signed
3/21       CE       Rasul Douglas       Re-signed         3/21       TE       Robert Tonyan       Re-signed         3/18       WR       Davamet Adams       Traded to the Las Vegas Raiders in exchange for a 2022 Inst-round pick and a second-round pick         3/18       P       Pat O'Donnell       Signed         3/17       LB       De Vondre Campbell Re-signed         3/16       DB       Aaron Rodgers       Signed contract extension         3/14       LB       Preston Smith       Signed contract extension         3/14       LB       Za Darius Smith       Released         2/27       K       Dominik Eberle       Signed         1/27       DL       Jack Heflin       Signed         1/26       VR       Rico Gafford       Signed         1/26       DR       Kundre Thomas       Signed         1/26       DR anny Etling       Signed       1/25         1/27       DL anny Etling       Signed       1/25         1/28       N Bany Etling	3/26	CB	Keisean Nixon	Signed
3/21         TE         Robert Tonyan         Resigned           3/18         WR         Davante Adams         Traded to the Las Vegas Raiders in exchange for a 2022 first-round pick and a second-round pick           3/18         P         Pat O'Donnell         Signed           3/17         LB         De Vondre Campbell Re-signed           3/17         LB         De Vondre Campbell Re-signed           3/14         LB         Preston Smith         Signed contract extension           3/14         LB         Za Darius Smith         Released           2/22         K         Dominik Eberle         Signed           2/27         TE         Aitzé Mack         Signed           2/27         TE         Aitzé Mack         Signed           1/27         DL         Aack Heflin         Signed           1/28         WR         Rico Gafford         Signed           1/26         Kurt Benkert         Signed         1/25           1/26         Kurt Denkert         Signed         1/25           1/25         Babion Ento         Signed         1/25           1/25         Babion Ento         Signed         1/25           1/25         Babion Entomas         Signed         1	3/23	DL	Jarran Reed	Signed
3/18         WR         Davante Adams         Trade to the Las Vegas Raiders in exchange for 2022 first-round pick and a second-round pick           3/17         LB         Pat O'Donnell         Signed           3/17         LB         De Vondre Campbell Re-signed           3/17         LB         De Vondre Campbell Re-signed           3/17         LB         De Vondre Campbell Re-signed           3/14         LB         reston Smith           3/17         CB         mark Hellin           3/18         Signed         1/26           1/26         CB         Kiondre Thomas           Signed <t< td=""><td>3/21</td><td>CB</td><td>Rasul Douglas</td><td>Re-signed</td></t<>	3/21	CB	Rasul Douglas	Re-signed
available         exchange for a 2022 first-round pick and a second-round pick           3/18         P         Pat O'Donnell         Signed           3/17         LB         De Vondre Campbell Re-signed         3/14           3/16         DR         Aaron Rodgers         Signed contract extension           3/14         LB         Preston Smith         Signed contract extension           3/14         LB         Zabarius Smith         Released           3/14         LB         Zabarius Smith         Released           2/22         K         Dominik Eberle         Signed           2/7         TE         Aizé Mack         Signed           2/72         L         Aack Hetlin         Signed           1/26         WR         Rico Gafford         Signed           1/25         DB         Kurt Benkert         Signed           1/25         DB         Signed         1/25           1/25         DB Tavins Bamith         Signed           1/25         DB Tavins Bamith         Signed           1/25         DB Tavins Bamithout         Signed           1/25         DB Tavins Bamithon         Signed           1/25         C Michal Menet         Signed	3/21	TE	Robert Tonyan	Re-signed
3/17     LB     De Vondre Campbell Re-signed       3/15     DB     Aaron Rodgers     Signed contract extension       3/14     LB     Preston Smith     Signed contract extension       3/14     LB     ZaDarius Smith     Released       3/14     LB     ZaDarius Smith     Released       2/27     KL     Dominik Eberle     Signed       2/7     TE     Alzé Mack     Signed       1/26     UR     Rico Gafford     Signed       1/27     DL     Jack Heflin     Signed       1/28     UR     Rico Gafford     Signed       1/26     UR     Rico Gafford     Signed       1/25     DB     Landre Heilin     Signed       1/25     UR     Rico Safford     Signed       1/25     UR     Rico Safford     Signed       1/25     UR     Darny Etling     Signed       1/25     LB     La Darius Hamithon	3/18	WR	Davante Adams	exchange for a 2022 first-round pick and a
3/15     QB     Aaron Rodgers     Signed contract extension       3/14     LB     Zreston Smith     Signed contract extension       3/14     LB     Zabrius Smith     Released       3/14     LB     Zabrius Smith     Released       3/14     G/T     Billy Turner     Released       2/27     K     Dominik Eberle     Signed       2/7     TE     Alizé Mack     Signed       1/27     DL     Jack Heflin     Signed       1/26     WR     Rico Gafford     Signed       1/26     DR     Kundre Thomas     Signed       1/25     DR     Signed     Signed       1/25     DR     Signed     Signed       1/25     DR     Signed     Signed       1/25     S     Innis Gaines     Signed       1/25     S     Innis Gaines     Signed       1/25     L     Darkins Hamitton Signed     Signed       1/25     C     Michal Menet     Signed       1/25     C     Michal Menet     Signed       1/25     C     Michal Menet     Signed       1/25     K     J Molson     Signed	3/18	Ρ	Pat O'Donnell	Signed
3/14     LB     Preston Smith     Signed contract extension       3/14     LB     Za'Darius Smith     Released       3/14     G/T     Billy Turner     Released       2/22     K     Dominik Eberle     Signed       2/7     TE     Alizé Mack     Signed       1/27     DL     Jack Hetlin     Signed       1/27     DL     Jack Hetlin     Signed       1/28     DR     Kurt Benkert     Signed       1/25     DB     Kurt Benkert     Signed       1/25     DB     Signed     Signed       1/25     DB     Babion Ento     Signed       1/25     DB     Darius Bamith     Signed       1/25     DB     Darius Jamithon     Signed       1/25     C     Michaines     Signed       1/25     C     Michaines     Signed       1/25     C     Michaines     Signed       1/25     L     Jarius Jamithon     Signed       1/25     C     Michai Menet     Signed       1/25     K     J Molson     Signed       1/25     K     Junolson     Signed	3/17	LB	De'Vondre Campbell	Re-signed
3/14         LB         Za Darius Smith         Released           3/14         G/T         Billy Turner         Released           3/14         G/T         Billy Turner         Released           3/14         G/T         Billy Turner         Released           2/2         K         Dominik Eberle         Signed           2/7         TE         Alizé Mack         Signed           1/27         DL         Jack Heflin         Signed           1/26         UR         Rico Gafford         Signed           1/26         DB         Kiondre Thomas         Signed           1/25         DB         Kundre Thomas         Signed           1/25         DB         Kanony Etling         Signed           1/25         DB         Nany Etling         Signed           1/25         S         Innis Gaines         Signed           1/25         LB         Labrius Hamithon         Signed           1/25         C         Michal Menet         Signed           1/25         K         JJ Moison         Signed           1/25         K         Junison         Signed           1/25         K         J Moison	3/15	QB		Signed contract extension
3/14         G/T         Billy Turner         Released           2/22         K         Dominik Eberle         Signed           2/27         TE         Alizé Mack         Signed           1/27         DL         Jack Heflin         Signed           1/26         DK         Nonder Thomas         Signed           1/26         DK         Nonder Thomas         Signed           1/25         DB         Kurt Benkert         Signed           1/25         DB         Danny Etling         Signed           1/25         DB         Danny Sting         Signed           1/25         DB         Danny Sting         Signed           1/25         DB         Danny Sting         Signed           1/25         C         Michal Menet         Signed           1/25         C         Michal Menet         Signed           1/25         K         JMolson         Signed           1/25         K         JMolson         Signed           1/25         Golden         Signed         Signed	3/14	LB	Preston Smith	Signed contract extension
2/22         K         Dominik Eberle         Signed           2/7         TE         Aizé Mack         Signed           2/7         DL         Jack Heflin         Signed           1/26         DK         Nondre Thomas         Signed           1/26         GB         Kiondre Thomas         Signed           1/26         DK         Kurt Benkert         Signed           1/25         DK         Signed         Signed           1/25         DK         Signed         Signed           1/25         DK         Signed         Signed           1/25         DS         Signed         Signed           1/25         Signed         Signed         Signed           1/25         Signed         Signed         Signed           1/25         C         Michal Menet         Signed           1/25         C         Michal Menet         Signed           1/25         C         Jiohoson         Signed           1/25         FG         Cole Van Lanen         Signed	3/14	LB	Za'Darius Smith	Released
2/7         TE         Alizé Mack         Signed           1/27         DL         Jack Heffin         Signed           1/28         UR         Rice Gafford         Signed           1/28         UR         Rice Gafford         Signed           1/26         UR         Rice Gafford         Signed           1/25         DB         Kundre Thomas         Signed           1/25         DB         Janny Ething         Signed           1/25         DB         Danny Ething         Signed           1/25         S         Innis Gaines         Signed           1/25         S         Innis Gaines         Signed           1/25         S         Innis Gaines         Signed           1/25         C         Michal Menet         Signed           1/25         K         JJ Molson         Signed           1/25         K         J Molson         Signed           1/25         K         J Molson         Signed           1/25         K         J Molson         Signed	3/14	G/T	Billy Turner	Released
1/27         DL         Jack Heflin         Signed           1/26         WR         Rico Galford         Signed           1/26         DR         Kurt Benkert         Signed           1/25         DB         Kurt Benkert         Signed           1/25         DR         Signed         1/25           1/25         DB         Signed         1/25           1/25         DB         Danny Etling         Signed           1/25         DB         Danny Etling         Signed           1/25         S         Innis Gaines         Signed           1/25         C         Michal Menet         Signed           1/25         C         Michal Menet         Signed           1/25         K         JJ Molson         Signed           1/25         K         Junolson         Signed           1/25         K         JUnolson         Signed           1/25         K         Junolson         Signed           1/25         K         Junolson         Signed	2/22		Dominik Eberle	Signed
1/26         WR         Rico Gafford         Signed           1/26         CB         Kiondre Thomas         Signed           1/25         DB         Kundre Thomas         Signed           1/25         VB         Chris Blair         Signed           1/25         VB         Chris Blair         Signed           1/25         CB         Kabion Ento         Signed           1/25         S         Innis Gaines         Signed           1/25         S         Lorarius Hamilton         Signed           1/25         S         Lorarius Jamilton         Signed           1/25         C         Michal Menet         Signed           1/25         K         JU Moison         Signed	2/7	TE	Alizé Mack	Signed
1/26         CB         Kiondre Thomas         Signed           1/25         0B         Kurt Benkert         Signed           1/25         VR         Krins Blair         Signed           1/25         CB         Kabion Ento         Signed           1/25         DB         Danny Etling         Signed           1/25         S         Inits Gaines         Signed           1/25         La Darius Hamilton         Signed           1/25         C         Michal Menet         Signed           1/25         C         Michal Menet         Signed           1/25         K         J Molson         Signed           1/25         K         J Molson         Signed           1/25         K         J Molson         Signed           1/25         Cole Van Lanen         Signed	1/27	DL	Jack Heflin	
1/25         ÜB         Kurt Benkert         Signed           1/25         ÜB         Kurt Benkert         Signed           1/25         DB         Signed         Signed           1/25         DB         Danny Etling         Signed           1/25         DB         Danny Etling         Signed           1/25         S         Innis Gaines         Signed           1/25         LB         La Darius Hamilton         Signed           1/25         C         Michal Menet         Signed           1/25         K         JJ Molson         Signed           1/25         K         JJ Molson         Signed           1/25         K         JJ Molson         Signed		WR	Rico Gafford	
1/25         WR         Chris Blair         Signed           1/25         CB         Kabion Ento         Signed           1/25         DB         Damy Ething         Signed           1/25         S         Innis Gaines         Signed           1/25         S         Innis Gaines         Signed           1/25         LB         Labraixs Hamilton         Signed           1/25         C         Michal Menet         Signed           1/25         K         JJ Molson         Signed           1/25         K         JJ Molson         Signed		CB	Kiondre Thomas	Signed
1/25         CB         Kabion Ento         Signed           1/26         DB         Danny Eting         Signed           1/25         Ninis Gaines         Signed           1/25         LB         La'Darius Hamilton         Signed           1/25         C         Michail Menet         Signed           1/25         C         Michail Menet         Signed           1/25         K         JJ Molson         Signed           1/25         K         JJ Molson         Signed           1/25         K         JJ Molson         Signed	1/25	QB		Signed
1/25         OB         Danny Etling         Signed           1/25         S         Innis Gaines         Signed           1/25         LB         L2 Darius Hamilton         Signed           1/25         LB         Darius Hamilton         Signed           1/25         C         Michal Menet         Signed           1/25         K         JJ Molson         Signed           1/25         K         JJ Molson         Signed           1/25         K         JJ Molson         Signed	1/25	WR	Chris Blair	Signed
1/25         S         Innis Gaines         Signed           1/25         LB         La/Darius Hamilton         Signed           1/25         C         Michal Menet         Signed           1/25         K         JMolson         Signed           1/25         K         JMolson         Signed           1/25         T/G         Cole Van Lanen         Signed	1/25	CB	Kabion Ento	Signed
1/25         LB         La'Darius Hamilton         Signed           1/25         C         Michal Menet         Signed           1/25         K         JJ Molson         Signed           1/25         K         JJ Molson         Signed           1/25         K         JJ Molson         Signed			Danny Etling	Signed
1/25         C         Michal Menet         Signed           1/25         K         JJ Molson         Signed           1/25         T/G         Cole Van Lanen         Signed	1/25	S	Innis Gaines	Signed
1/25 K JJ Molson Signed 1/25 T/G Cole Van Lanen Signed				Signed
1/25 T/G Cole Van Lanen Signed	1/25	С	Michal Menet	Signed
	1/25	K	JJ Molson	Signed
1/25 LB Ray Wilborn Signed	1/25	T/G	Cole Van Lanen	Signed
	1/25	LB	Ray Wilborn	Signed

#### **TRANSACTIONS BY PLAYER**

Abernathy, Micah - S 8/10/22 Signed 8/31/22 Released 9/2/22 Signed to practice squad 9/11/22 Elevated from the practice squad to the active roster for gameday 12/3/22 Elevated from the practice squad to the active roster for gameday Abram, Johnathan - S 11/10/22 Claimed off waivers from the Las Vegas Raiders 11/29/22 Released Adams, Davante - WR 3/18/22 Traded to the Las Vegas Raiders in exchange for a 2022 first-round pick and a second-round pick Ahmed, Ramiz - K 8/14/22 Signed 8/30/22 Released 9/5/22 Signed to practice squad 11/12/22 Elevated from the practice squad to the active roster for gameday Alexander, Jaire - CB 5/18/22 Signed contract extension Babicz, Josh - TE 10/25/22 Signed to practice squad 11/25/22 Released from practice squad Baker, Kawaan - WR 10/19/22 Signed to practice squad 11/8/22 Released from practice squad Ballentine, Corey - CB 9/28/22 Signed to practice squad 11/12/22 Signed to active roster from practice

Barnes, Krys - LB 9/13/22 Placed on injured reserve 11/5/22 Activated off injured reserve

squad

Baylor, BJ - RB 5/6/22 Signed 8/16/22 Released

Becker, Nate - TE 8/16/22 Claimed off waivers from the Carolina Panthers 8/30/22 Waived/Injured

Benkert, Kurt - QB 1/25/22 Signed 6/17/22 Released

Beyer, Shaun - TE 9/1/22 Signed to practice squad 10/25/22 Released from practice squad

Blair, Chris - WR 1/25/22 Signed 5/12/22 Released Brice, Caliph - LB 5/6/22 Signed 7/27/22 Released

Brkic, Gabe - K 6/14/22 Claimed off waivers from the Minnesota Vikings 8/14/22 Released

Brooks, Ellis - LB 5/6/22 Signed 8/16/22 Released

Brown, Mike - S 9/14/22 Signed to practice squad 9/22/22 Released from practice squad

Byers, Akial - DL 5/6/22 Signed 8/30/22 Waived/Injured

Campbell, De'Vondre - LB 3/17/22 Re-signed

Cannella, Sal - TE 7/21/22 Signed 8/30/22 Released

Carpenter, Tariq - S 5/6/22 Signed

Clary, Ty - C 7/26/22 Signed 8/21/22 Released

Cobb, Randall - WR 10/22/22 Placed on injured reserve 11/17/22 Activated off injured reserve

Coco, Jack - LS 5/18/22 Signed

Cotton, Jeff - WR 11/9/22 Signed to practice squad

Cross, De'Vante - S 8/17/22 Signed 8/30/22 Released

Dafney, Dominique - TE 8/16/22 Released

Davis, Danny - WR 5/6/22 Signed 8/23/22 Released

Davis, Shawn - S 8/30/22 Waived/Injured

Delance, Jean - T 12/13/22 Signed to practice squad

Doubs, Romeo - WR 5/26/22 Signed

Douglas, Rasul - CB 3/21/22 Re-signed

Eberle, Dominik - K 2/22/22 Signed 6/14/22 Released

Enagbare, Kingsley - LB 5/6/22 Signed Ento, Kabion - CB 1/25/22 Signed 8/30/22 Released

Etling, Danny - QB 1/25/22 Signed 8/30/22 Released 8/31/22 Signed to practice squad

Ford, Jonathan - DL 5/6/22 Signed

Ford, Rudy - S

8/31/22 Signed

Franklin, Benjie - CB 9/1/22 Signed to practice squad 10/18/22 Released from practice squad

Fulgham, Travis - WR

8/18/22 Claimed off waivers from the Denver Broncos 8/30/22 Released 8/31/22 Signed to practice squad 9/20/22 Released from practice squad 9/22/22 Signed to practice squad

Gafford, Rico - WR 1/26/22 Signed 8/30/22 Released 8/31/22 Signed to practice squad 9/2/22 Released from practice

9/2/22 Released from practice squad

Gaines, Innis - S

1/25/22 Signed 8/30/22 Waived/Injured 10/18/22 Signed to practice squad 10/29/22 Elevated from the practice squad to the active roster for gameday 11/26/22 Elevated from the practice squad to the active roster for gameday 11/29/22 Signed to active roster from practice squad

Galeai, Tipa - LB 10/15/22 Placed on injured reserve

Gary, Rashan - LB 11/9/22 Placed on injured reserve

Goodson, Tyler - RB 5/6/22 Signed 8/30/22 Released 8/31/22 Signed to practice squad

Guggemos, Nick - TE

11/29/22 Signed to practice squad

Hamilton, La'Darius - LB

- 1/25/22 Signed
- 8/30/22 Released
  8/31/22 Signed to practice squad
  10/22/22 Elevated from the practice squad to the active roster for gameday
  11/12/22 Elevated from the practice squad to the active roster for gameday
- 11/17/22 Elevated from the practice squad to the active roster for gameday

Hanson, Jake - C/G 10/22/22 Placed on injured reserve Heflin, Jack - DL 1/27/22 Signed 8/30/22 Released 8/31/22 Signed to practice squad 12/13/22 Released from practice squad Hill, Kylin - RB 8/23/22 Placed on reserve/PUP 11/2/22 Activated off reserve/ PLIP 11/15/22 Released Hyman, Ishmael - WR 7/28/22 Signed 8/30/22 Waived/Injured Johnson, Jahmir - T 5/6/22 Signed 5/18/22 Released Jones, Caleb - T 5/6/22 Signed 8/30/22 Released 8/31/22 Signed to practice squad 9/13/22 Signed to active roster from practice squad 10/1/22 Placed on reserve/ non-football illness 12/14/22 Activated off reserve/ non-football illness Jones, Kobe - LB 5/9/22 Signed 8/30/22 Released 8/31/22 Signed to practice squad 10/29/22 Elevated from the practice squad to the active roster for gameday 11/1/22 Released from practice squad Lazard, Allen - WR 6/13/22 Re-signed Leavitt. Dallin - S 7/25/22 Signed Mack. Alizé - TE

2/7/22 Signed 8/30/22 Waived/Injured

Manac, Chauncey - LB 5/6/22 Signed 8/21/22 Released

- Menet, Michal C 1/25/22 Signed 8/30/22 Released 12/13/22 Signed to practice squad
- Mitchell, Osirus WR 7/26/22 Signed 8/10/22 Released

Molson, JJ - K 1/25/22 Signed 5/20/22 Released Moore, George - G 5/6/22 Signed 8/16/22 Released

Nijman, Yosh - T 5/18/22 Re-signed

Nixon, Keisean - CB 3/26/22 Signed

O'Donnell, Pat - P 3/18/22 Signed

Pututau, Hauati - DL 5/6/22 Signed 7/26/22 Released

Ramsey, Randy - LB 8/16/22 Released

Reed, Jarran - DL 3/23/22 Signed

Rhyan, Sean - T/G 5/6/22 Signed 11/25/22 Placed on Placed on reserve/suspended

Rodgers, Aaron - QB 3/15/22 Signed contract extension

Rodgers, Amari - WR 11/15/22 Released

Schneider, Cole - C 5/6/22 Signed 8/15/22 Released

Scott, Vernon - S 8/23/22 Released

Slayton, Chris - DL 5/25/22 Claimed off waivers from the San Francisco 49ers 8/30/22 Released 8/31/22 Signed to practice

squad

Smith, Preston - LB 3/14/22 Signed contract extension

Smith, Za'Darius - LB 3/14/22 Released

Sterling, Tre - S 5/6/22 Signed 7/26/22 Released

Stokes, Eric - CB 11/12/22 Placed on injured reserve

Summers, Ty - LB 8/28/22 Released

Taylor, Malik - WR 8/17/22 Released Taylor, Patrick - RB 8/30/22 Released 8/31/22 Signed to practice squad 9/17/22 Elevated from the practice squad to the active roster for gameday 9/24/22 Signed to active roster from practice squad 11/1/22 Released 11/3/22 Signed to practice squad 11/15/22 Signed to active roster from practice squad 11/23/22 Released 11/25/22 Signed to practice squad 11/26/22 Elevated from the practice squad to the active roster for gameday 12/3/22 Elevated from the practice squad to the active roster for gameday 12/19/22 Signed to active roster from practice squad

Tenuta, Luke - T 10/18/22 Claimed off waivers from the Indianapolis Colts

**Texada, Raleigh - CB** 5/6/22 Signed 7/26/22 Released

Thomas, DQ - LB 1/26/22 Signed 9/20/22 Signed to practice squad

Thomas, Kiondre - CB

- 1/26/22 Signed 8/30/22 Released
- 5/30/22 Released
- 8/31/22 Signed to practice squad
- 10/1/22 Elevated from the practice squad to the active roster for gameday

Tom, Zach - OL 5/26/22 Signed

Tonyan, Robert - TE 3/21/22 Re-signed

Toure, Samori - WR 5/6/22 Signed

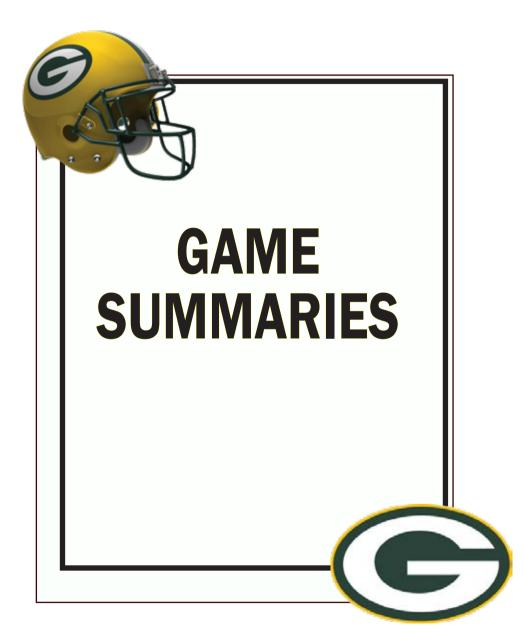
Turner, Billy - G/T 3/14/22 Released

Van Lanen, Cole - T/G 1/25/22 Signed 8/24/22 Traded to the Jacksonville Jaguars

Vaughn, Donte - CB 7/26/22 Signed 8/15/22 Released

Walker, Quay - LB 5/6/22 Signed

Walker, Rasheed - T 5/9/22 Signed Ward. Tim - LB 11/15/22 Signed to practice squad Watkins, Sammy - WR 4/14/22 Signed 9/24/22 Placed on injured reserve 10/22/22 Activated off injured reserve 12/19/22 Released Watson, Christian - WR 7/20/22 Signed Westbrook, Dede - WR 11/15/22 Signed to practice squad 12/13/22 Released from practice squad Wilborn, Ray - LB 1/25/22 Signed 8/30/22 Released 8/31/22 Signed to practice squad 10/18/22 Released from practice squad Williams, Dexter - RB 8/10/22 Signed 8/30/22 Released Wilson, Eric - LB 10/4/22 Signed off the New Orleans Saints' practice squad Winfree, Juwann - WR 8/30/22 Released 9/1/22 Signed to practice squad 9/11/22 Elevated from the practice squad to the active roster for gameday 9/24/22 Elevated from the practice squad to the active roster for gameday 10/15/22 Elevated from the practice squad to the active roster for gameday Wirtel, Steven - LS 8/10/22 Released Wolf. Eli - TE 5/12/22 Claimed off waivers from the Indianapolis Colts 7/22/22 Released Wyatt, Devonte - DL 5/6/22 Signed



### GAME SUMMARY [LAST MATCHUP]

	GAME SUMMARY	LAST MATCH	IUPJ
12	Green Bay Packers	<b>VEEK 10</b> 31, Miami Dolphins 12 Field ⓒ Nov 11, 2018	31
	ers		0 — 12 3 — 31
Miami Dolphir	ns Starters	<b>Green Bay Packer</b>	s Starters
OFFENSE           WR         80         D. Amendola           WR         10         D. Parker           WR         10         K. Stills           C         64         J. Brendel           C         64         J. Brendel           C         66         T. Swanson           TE         63         N. O'Leary           T         74         Z. Sterup           T         79         S. Young           QB         8         D. Sweiler           RB         21         F. Gore	DEFENSE DE 94 R. Quinn DE 91 C. Wake DT 56 D. Godchaux DT 33 A. Spence LB 47 K. Alonso LB 55 J. Baker LB 55 Z. R. McMillan CB 25 X. Howard CB 28 B. McCain S 29 M. Fitzpatrick S 22 T. McDonald	OFFENSE           WR         17         D. Adams           WR         83         M. Valdes-Scantling           G         65         L. Taylor           C         63         C. Linsley           TE         80         J. Graham           TE         84         L. Kendricks           T         69         D. Bakhtiari           T         75         B. Bulaga           QB         12         A. Rodgers           RB         33         A. Jones	DEFENSE       LB     50     B. Martinez       LB     52     C. Matthews       LB     44     A. Morrison       LB     53     N. Perry       CB     23     J. Alexander       CB     26     B. Breeland       CB     3     J. Jackson       S     29     K. Brice
		G DRIVES	
TEAM     OTR       Packers     1       Dolphins     1       Packers     2       Dolphins     2       Dolphins     3       Packers     3       Packers     3       Packers     3       Packers     3       Packers     3       Packers     4	TIME         SCORING PLAY           06:07         D.Adams 7 yd. pass from A.Rodgers           01:18         J.Sanders 37 yd. Field Goal (7-31, 3)           14:53         A.Jones 2 yd. run (M.Crosby kick) (0)           02:9         J.Sanders 25 yd. rin (M.Crosby kick) (0)           02:9         J.Sanders 47 yd. Field Goal (10-78, 0)           03:3         A.Jones 10 yd. run (M.Crosby kick) (0)           03:3         A.Jones 10 yd. run (M.Crosby kick) (0)           04:35         D.Adams 25 yd. pass from A.Rodge           08:53         M.Crosby 38 yd. Field Goal (11-60, 5)	20) +71, 1:25) +22) 42) (5-60, 2:10) 5:60, 2:10) 5:00 kick) (3-12, 1:27) 5:58)	MIA         GB           0         7           3         7           4         6           9         14           12         14           12         21           12         23           12         31
PASSING Brock Osweiler TOTAL	IAMI DOLPHINS ATT CP YDS SK/YD TD LG INT RTG 37 23 213 6/50 0 39 1 66.6 37 23 213 6/50 0 39 1 66.6	PASSING Aaron Rodgers TOTAL	ATT CP YDS SK/YD TD LG INT         RTC           28 19 199         2/17         2 30         0 112.1           28 19 199         2/17         2 30         0 112.1
RUSHING Frank Gore Kenyan Drake Leonte Carroo Brock Osweiler TOTAL	ATT         YDS         AVG         LG         TD           13         90         6.9         39         0           8         27         3.4         6         0           1         14         14.0         14         0           23         131         5.7         39         0	RUSHING Aaron Jones Raven Greene Aaron Rodgers Jamaal Williams TOTAL	ATT         YDS         AVG         LG         TI           15         145         9.7         67         2           1         26         26.0         26         6           6         21         3.5         9         9           3         1.0         2         2         10           25         195         7.8         67         2
RECEIVING Danny Amendola DeVante Parker Kenny Stills Frank Gore Kenyan Drake Leonte Carroo A.J. Derby Kalen Ballage Mike Gesicki Nick O'Leary TOTAL	$\begin{array}{c ccccc} NO & YDS & AVG & LG & TD \\ 7 & 72 & 10.3 & 39 & 0 \\ 5 & 43 & 8.6 & 14 & 0 \\ 2 & 26 & 13.0 & 18 & 0 \\ 2 & 12 & 6.0 & 8 & 0 \\ 1 & 20 & 20.0 & 20 & 0 \\ 1 & 13 & 13.0 & 13 & 0 \\ 1 & 6 & 6.0 & 6 & 0 \\ 1 & 5 & 5.0 & 5 & 0 \\ 1 & 5 & 5.0 & 5 & 0 \\ 23 & 213 & 9.3 & 39 & 0 \\ \end{array}$	RECEIVING Marquez Valdes-Scantling Davante Adams Aaron Jones Lance Kendricks Equanimeous St. Brown Marcedes Lewis Jimmy Graham TOTAL	NO         YDS         AVG         LG         TI           6         44         7.3         11         (           4         57         14.3         251         2           3         27         9.0         19         (           2         24         12.0         18         (           1         30         30.0         30         (         1           1         30         30.0         30         (         1         1           1         14         14.0         14         (         1         1         1         1         1
<b>TOP DEFENSE</b> Raekwon McMillan T.J. McDonald Bobby McCain	TOT         SOLO         AST         SCK         YDS         INT           8         5         3         0.0         0.0         0           7         7         0         0.0         0.0         0           6         5         1         0.0         0.0         0	T <b>OP DEFENSE</b> Blake Martinez Dean Lowry Kenny Clark	TOT         SOLO         AST         SCK         YDS         INI           8         0         0.0         0.0         0
FIELD GOALS Jason Sanders TOTAL	FGM/FGA PERCENT RESULTS 4-4 100.0 (37, 25, 47, 40) 4-4 100.0	FIELD GOALS Mason Crosby TOTAL	FGM/FGA PERCENT RESULT3 1-1 100.0 (38 1-1 100.0
	Team Statistics First Downs 3rd-Down Eff. (Made/Att/Pct) 4tt-Down Eff. (Made/Att/Pct) Total Net Yards Total Plays Yards Per Play Rushes/Net Yards Net Passing Pass Attempts/Completions Had Intercepted Sacked/Yards Lost Punts/Average Penalties/Yards Fumbles/Lost Possession Time	4/14/29% 4/1040 3/4/75% 1/2/50 294 33 66 5 4.5 6 23/131 25/15 163 18 37/23 24/1	21 % % 55 55 55 55 55 55 50 70 0 0 0 77 55 55 77 77



OFF TE LT LG C RG RT WR WR WR WR B B

#### WEEK 1

Minnesota Vikings 23, Green Bay Packers 7 66.959 ≽ U.S. Bank Stadium ≽ Sep 11, 2022



Green Bay Packers		0	0	7	0	_
Minnesota Vikings			10	3	3	-
Minnesota Viking	gs Starters	Green	Bay	Packers	Start	ers
CCNOC .	DECEMOR	OFFENDE			DECEMOR	

FENS	E		DEFENSE			OFFEN	SE		DEFENS	E	
	86	J. Mundt	OLB	99	D. Hunter	WR	11	S. Watkins	DE	94	D. Lowry
	71	C. Darrisaw	DE	93	J. Bullard	TE	85	R. Tonyan	NT	97	K. Clark
ì	72	E. Cleveland	NT	97	H. Phillips	LT	73	Y. Nijman	DE	90	J. Reed
	56	G. Bradbury	DE	94	D. Tomlinson	LG	76	J. Runyan	OLB	91	P. Smith
3	67	E. Ingram	OLB	55	Z. Smith	C	71	J. Myers	ILB	59	D. Campbell
r	75	B. O'Neill	WLB	58	J. Hicks	RG	67	J. Hanson	ILB	7	Q. Walker
R	17	K. Osborn	MLB	54	E. Kendricks	RT	70	R. Newman	OLB	52	R. Gary
R	18	J. Jefferson	CB	3	C. Dantzler Sr.	TE	89	M. Lewis	CB	23	J. Alexander
R	19	A. Thielen	CB	7	P. Peterson	WR	9	C. Watson	CB	21	E. Stokes
3	8	K. Cousins	S	22	H. Smith	QB	12	A. Rodgers	S	31	A. Amos
2	4	D. Cook	c	24	C Punum	DD	22	A loner	s	26	D Smaaa

#### SCORING DRIVES

QTR	GB MIN							
1	0 7							
2	seph 28 yd. Field Goal (8-89, 4:04) 0 10 ferson 36 yd. pass from K.Cousins (G.Joseph kick) (7-74, 2:23) 0 17							
2	0 17							
3	0 20							
3	7 20							
4	7 23							
GRE	NNESOTA VIKINGS							
	ATT CP YDS SK/YD TD LG INT RTG							
s	32 23 277 1/8 2 64 0 118.9							
	32 23 277 1/8 2 64 0 118.9							
	ATT YDS AVG LG TD							
	20 90 4.5 16 0							
	8 36 4.5 10 0							
	28 126 4.5 16 0							
son								
s								
	NO YDS AVG LG TD							
	9 184 20.4 64 2							
	3 36 12.0 22 0							
1	3 18 6.0 10 0							
	3 17 5.7 12 0							
ns	3 14 4.7 7 0							
son	1 6 6.0 6 0							
a	1 2 2.0 2 0							
	23 277 12.0 64 2							
ee								
	TOT SOLO AST SCK YDS INT							
mpbell	14 9 5 1.0 11.0 0							
	7 5 2 0.0 0.0 1							
	7 4 3 0.0 0.0 0							
	FGM/FGA PERCENT RESULTS							
	3-3 100.0 28G, 56G, 29G							
	3-3 100.0							
mpbell	14 9 5 1.1 7 5 2 0.1 7 4 3 0.1 FGM/FGA PERCENT 3-3 100.0							

MINNEAPOLIS (AP) — Having boldly stated before the season his goal to be the best receiver in the league, Minnesota's Justin Jefferson can already stake a claim to this subjective yet coveted status. Jefferson posted 184 stake a claim to this subjective yet coveted status. Jefferson posted 184 receiving yards and two touchdowns in a record-setting first half, giving new Vikings coach Kevin O'Connell a 23-7 win in his first game Sunday. After accumulating the most receiving yards (3,016) in a player's first two years in the NFL, Jefferson set an all-time Vikings receiving record with 158 yards in the first half. Kirk Cousins completed 23 of 32 passes for 277 yards without a turnover. O'Connell, who served as offensive coordinator of the Super Bowl champion Los Angeles Rams last season, had Jefferson moving all over the formation to help keep him away from star Packers cornerback Jaire Alexander. Jaron Rodgers went 22 for 34 for 195 yards, and Matt LaFleur blamed himself for Aaron Jones only getting five carries and three catches. Rodners, even adh his NEI-record strake ansing t division nonnents of 38. Rodgers even had his NFL-record streak against division opponents of 38 touchdown passes without an interception stopped near the end of the second quarter when his see-what-happens heave was picked off by Harrison Smith. The last one was snagged by Detroit's Amani Oruwariye on Dec. 29, 2019.

Team Statistics	Packers	Vikings
First Downs	21	19
3rd-Down Eff. (Made/Att/Pct)	3/9/33%	4/13/31%
4th-Down Eff. (Made/Att/Pct)	0/2/0%	1/1/100%
Total Net Yards	338	395
Total Plays	61	61
Yards Per Play	5.5	6.5
Rushes/Net Yards	18/111	28/126
Net Passing	227	269
Pass Attempts/Completions	39/26	32/23
Had Intercepted	1	0
Sacked/Yards Lost	4/33	1/8
Punts/Average	4/44.8	5/46.4
Penalties/Yards	2/10	3/20
Fumbles/Lost	1/1	0/0
Possession Time	28:37	31:23



WEEK 2 Green Bay Packers 27, Chicago Bears 10 78,350 (C) Lambeau Field (C) Sep 18, 2022

7

. 3

0

21

Groop Boy Bookors Start

3

ō

3



Chicago Bears Green Bay Packers Chicago Bears Starters

	onicago bears otarters				Green bay rackers starters						
OFFEN	SE		DEFEN	E		OFFEN	SE		DEFENS	E	
WR	11	D. Mooney	DE	94	R. Quinn	WR	11	S. Watkins	DE	94	D. Lowry
WR	19	E. St. Brown	DT	93	J. Jones	WR	18	R. Cobb	NT	97	K. Clark
WR	18	D. Pettis	DT	90	A. Blackson	LT	73	Y. Nijman	OLB	91	P. Smith
LT	70	B. Jones	LDE	55	A. Muhammad	LG	76	J. Runyan	ILB	59	D. Campbell
LG	65	C. Whitehair	LB	53	N. Morrow	C	71	J. Myers	ILB	7	Q. Walker
С	67	S. Mustipher	LB	58	R. Smith	RG	70	R. Newman	OLB	52	R. Gary
RG	76	T. Jenkins	CB	22	K. Vildor	RT	74	E. Jenkins	CB	23	J. Alexander
RT	75	L. Borom	CB	33	J. Johnson	TE	89	M. Lewis	CB	21	E. Stokes
TE	85	C. Kmet	CB	6	K. Gordon	WR	13	A. Lazard	CB	29	R. Douglas
QB	1	J. Fields	S	9	J. Brisker	QB	12	A. Rodgers	S	31	A. Amos
RB	32	D. Montgomery	S	4	E. Jackson	RB	33	A. Jones	S	26	D. Savage

#### SCORING DRIVES

QTR	TIME	SCORING PLAY	CHI	GB
1	08:33	M.Crosby 40 yd. Field Goal (13-53, 6:27)	0	3
1	04:37	J.Fields 3 yd. run (C.Santos kick) (7-71, 3:56)	7	3
2	14:54	A.Jones 15 vd. run (M.Crosby kick) (9-75. 4:43)	7	10
2	04:36	A.Jones 8 vd. pass from A.Rodgers (M.Crosby kick) (9-54, 5:35)	7	17
2	00:32	A Lazard 5 vd, pass from A Rodgers (M Crosby kick) (7-67, 2:38)	7	24
3	05:11	C.Santos 44 vd. Field Goal (7-43, 4:02)	10	24
4	02:28	M.Crosby 28 vd. Field Goal (10-89, 5:39)	10	27
	1 1 2 2 2 3	1 08:33 1 04:37 2 14:54 2 04:36 2 00:32 3 05:11	1         08:33         M.Crosby 40 yd. Field Goal (13-53, 6:27)           1         04:37         J.Fields S yd. run (C.Santos kick) (7-71, 5:56)           2         14:54         A.Jones 15 yd. run (M.Crosby kick) (9-57, 4:43)           2         04:36         A.Jones 8 yd. pass from A.Rodgers (M.Crosby kick) (9-54, 5:35)           2         00:32         A.Lazard 5 yd. pass from A.Rodgers (M.Crosby kick) (9-54, 5:35)           2         00:32         A.Lazard 5 yd. pass from A.Rodgers (M.Crosby kick) (7-67, 2:38)           3         05:11         C.Santos 44 yd. Field Goal (7-43, 4:02)	08:33         M.Crosby 40 yd. Field Goal (13-53, 6:27)         0           1         04:37         J.Fields 3 yd. run (C.Santos kick) (7-71, 3:56)         7           2         14:54         A.Jones 15 yd. run (M.Crosby kick) (9-75, 4:43)         7           2         04:36         A.Jones 8 yd. pass from A.Rodgers (M.Crosby kick) (9-54, 5:35)         7           2         04:36         A.Jones 8 yd. pass from A.Rodgers (M.Crosby kick) (7-67, 2:38)         7           3         05:11         C.Santos 44 yd. Field Goal (7-43, 4:02)         10

CHI	CAGO E	BEAF	RS			GREEN BAY PACKERS							
PASSING	ATT CI	P YDS	SK/YD	TD	LG IN	T RTG	PASSING	ATT	CP YDS	SK/YD	TD	LG INT	RTG
Justin Fields	11	7 70	3/22	0	30	1 43.8	Aaron Rodgers	25	19 234	3/23	2	55 0	131.1
TOTAL	11	7 70	3/22	0	30	1 43.8	TOTAL	25	19 234	3/23	2	55 0	131.1
RUSHING	ATT	YD	s /	WG	LG	TD	RUSHING	ļ		DS	AVG	LG	TD
David Montgomery	15			8.1	28	0	Aaron Jones		15 1	32	8.8	36	1
Khalil Herbert	4	3		9.5	27	0	AJ Dillon		18	61	3.4	11	0
Justin Fields	8	2		2.5	7	1	Aaron Rodgers		5	10	2.0	7	0
TOTAL	27	18	0	6.7	28	1	TOTAL		38 2	03	5.3	36	1
RECEIVING	NO	YDS	s A	VG	LG	TD	RECEIVING		10 YI	)S	AVG	LG	TD
Equanimeous St. Brown	2	39	9 1	9.5	30	0	Sammy Watkins		3	93	31.0	55	0
David Montgomery	2	14	ļ.	7.0	7	0	Aaron Jones			38	12.7	15	1
Ryan Griffin	1	18	8 1	8.0	18	0	Randall Cobb		3	37	12.3	20	0
Khalil Herbert	1	3	3	3.0	3	0	Christian Watson		3	9	3.0	9	0
Darnell Mooney	1	-4	÷ -	4.0	-4	0	Romeo Doubs			27	13.5	20	0
TOTAL	7	70	) 1	0.0	30	0	Allen Lazard			13	6.5	8	1
							Robert Tonyan		2	11	5.5	9	0
							AJ Dillon		1	6	6.0	6	0
							TOTAL		19 2	34	12.3	55	2
TOP DEFENSE	тот	SOLO	AST	SCK	( YDS	S INT	TOP DEFENSE	TO	SOLO	AST	SC	K YD	S INT
Nicholas Morrow	11	7	4	0.0	) 0.0	) ()	Preston Smith		7 4	3	2.	0 15.	0 (
Roquan Smith	11	5	6	0.0	) 0.0	) ()	Darnell Savage		6 6	0	0.	0 0.	0 (
Jaquan Brisker	10	7	3	0.0	0.0	) 0	Dean Lowry		5 4	1	0.	0 0.	0 0
FIELD GOALS	FGN	//FGA	PER	CENT	R	ESULTS	FIELD GOALS	F	GM/FGA	PE	RCENT	r Ri	ESULTS
Cairo Santos		1-1	1	00.0		44G	Mason Crosby		2-2		100.0	) 4	DG, 28G
TOTAL		1-1	1	00.0			TOTAL		2-2		100.0	)	

GREEN BAY, Wis. (AP) — Aaron Jones made sure the Green Bay Packers' promise to get him the ball more often paid off. Jones rushed for 132 yards and a touchdown and caught a scoring pass from Aaron Rodgers, who continued his domination of the Chicago Bears by leading Green Bay to a 27-10 victory on Sunday night. Jones came through, gaining 8.8 yards per rush and leading the Packers' 203-yard ground attack. He had 15 carries as well as three catches for 38 yards. Green Bay beat the Bears for a seventh straight time, matching its second-longest win streak in the 205-game history of the NFL's oldest rivaly. The Packers built a 24-7 haltime lead by dominating the second quarter, then made a goal-line stand in the fourth quarter to thwart a Bears comeback attempt. The Packers outscored the Bears, 21-0, in the second quarter. Jones scored twice, both times catching pitches from Rodgers in the backfield and reaching the end zone. Jones' second score was Rodgers' 450th career touchdown pass. The only other players to reach that mark are Tom Brady. Drew Brees, Peyton Manning and Brett Favre.

Team Statistics	Bears	Packers
First Downs	11	26
3rd-Down Eff. (Made/Att/Pct)	1/7/14%	5/9/56%
4th-Down Eff. (Made/Att/Pct)	0/1/0%	0/0/0%
Total Net Yards	228	414
Total Plays	41	66
Yards Per Play	5.6	6.3
Rushes/Net Yards	27/180	38/203
Net Passing	48	211
Pass Attempts/Completions	11/7	25/19
Had Intercepted	1	0
Sacked/Yards Lost	3/22	3/23
Punts/Average	4/49.5	2/61.0
Penalties/Yards	7/50	3/25
Fumbles/Lost	1/0	3/1
Possession Time	22:45	37:15



WEEK 3 Green Bay Packers 14, Tampa Bay Buccaneers 12

69,197 💜 Raymond James Stadium 💐 Sep 25, 2022

. 7



0

0

7

Green Bay Packers

		a Bay B			3.	nai	LCI	3		_			n Bay Pa	UNCI			<u> </u>				_
OFFEN				ENSE							OFFEI					ENSE					
WR	17	R. Gage Jr.	OLE			S. Barrett					WR	87	R. Doubs		DE	9		Lowry			
TE	41	K. Kieft	DL			W. Gholsto						69	D. Bakhtiari		NT	9		Clark			
LT	73	B. Walton	DL			R. Nuñez-I V. Vea	Roches				LG	76 71	J. Runyan		DE	9		Reed			
LG C	67	L. Goedeke											J. Myers		ILB			Smith			
	70 69	R. Hainsey S. Mason	OLE			J. Tryon-S D. White	поуіпк	а			RG	70 74	R. Newman E. Jenkins		ILB OI F	5		Campbe Garv	211		
RG RT	69 78	5. Mason T Wirfs				D. White I David					TE		E. Jenkins M. Lewis		CB	5 5		Gary Alexand			
NR	78 16	B Perriman	ILB CB			L. David					TF	89 85	M. Lewis R. Tonvan		CB	2		Alexand Stokes	er		
WR WR	10	B. Perriman S. Miller	CB			J. Dean C. Davis II					WB	80 13	A. Lazard		CB	2		Stokes Dougla:			
WR QB	10	5. Miller T. Brady	UB S			C. Davis II A. Winfield					QB	13	A. Lazaro A. Rodgers		S	2		Dougia: Amos	5		
RB	7	L. Fournette	s			A. Willied M. Edward					RB	33	A. Jones		s	2		Anios Savade			
10	'	E. I OUTHOUG	5		52	IN. LOWAIG	12				no	55	A. 301165		3	2	, D.	Javayo			
								S	CO	RIN	G DR	IVE	S								
EAM		QTR	TIME	SCO	RING	PLAY														GB	TE
Bucca	neers	1	09:05	R.SI	JCCOD	45 yd. F	ield G	ioal (1	0-48	, 5:55)										0	3
acke	rs	1	03:01	R D	nuhs 5	ivd nas	s froi	ηΑŔ	odae	rs (M C	rosby kick)	(10-75	6.04)							7	3
Packe		2	08:44								rosby kick)									14	3
		3									IUSDY KICK)	(12-71,	0.49)							14	
	neers	-	06:22			45 yd. F															0
Bucca	neers	4	00:14	R.G	age 1 y	/d. pass	from	T.Bra	idy (p	ass fail	ed) (13-89,	2:50)								14	12
		GREE	N BAY	D	۵C	KFR	S						ТАМРА	RAY	BU	CC.		FR	S		
PASS	ING	UNLE	AT					LG	NT	BTG	PAS					P YDS				INT	RT
	n Roda	are	35		255	1/7		40		103.9		Brady		,		1 271	3/2		25	0	
		513					-													-	
TOTA	L		35	5 27	255	1/7	2	40	11	103.9	TOT	AL.			42 3	1 271	3/2	01	25	U	98.
RUSH	IING			ATT	Y	DS	AVG		LG	TD	RUS	HING			AT	τı	DS	AVG		LG	
	Jones			12		36	3.0		10	0		ard Fou	rnette		1		35	2.9		6	
				10		20	0.0		7	0		and Dor				4	0	0.0		0	

	NO FICIO CIO	u15					TOTAL		2-2		00.0	430	, 430
FIELD GOALS	FGI No Field Go	M/FGA	PERCENT			ULTS	FIELD GOALS Ryan Succop	FGI	W/FGA 2-2	PERC	ENT 00.0		ULTS . 45G
Keisean Nixon	6	5	1	0.0	0.0	0	Antoine Winfield Jr.	6	6	0	0.0	0.0	0
Rasul Douglas	8	8	0	0.0	0.0	0	Lavonte David	7	3	4	0.0	0.0	0
De'Vondre Campbell	14	8	6	0.0	0.0	0	Mike Edwards	13	9	4	0.0	0.0	0
TOP DEFENSE	тот	SOLO	AST	SCK	YDS	INT	TOP DEFENSE	тот	SOLO	AST	SCK	YDS	INT
							TOTAL	31	271	8	3.7	25	1
TOTAL	27	25	5	9.4	40	2	Scotty Miller	1	4	4	4.0	4	0
AJ Dillon	2		6 3.0		7	0	Kyle Rudolph	1	12	12	2.0	12	0
Tyler Davis	2	2	26 13.0		23	0	Jaelon Darden	1	25	25	5.0	25	0
Randall Cobb	2	5	57 28.5		40	0	Cole Beasley	3		4	4.0	5	0
Aaron Jones	3	1	1	3.7	8	0	Breshad Perriman	3	44	14	4.7	24	0
Allen Lazard	4	4	5 1	1.3	26	1	Leonard Fournette	5	35	7	7.0	17	0
Robert Tonyan	6	3	7	6.2	9	0	Cameron Brate	5	52	10	D.4	19	0
Romeo Doubs	8	7	3	9.1	21	1	Russell Gage Jr.	12	87	7	7.3	15	1
RECEIVING	NO	YD	s /	AVG	LG	TD	RECEIVING	NO	YDS	A	VG	LG	TD
TOTAL	25	i 6	7	2.7	10	0	TOTAL	14	34	1	2.4	6	0
Aaron Rodgers	1			-1.0	-1	0	Tom Brady	1	-1		1.0	-1	0
AJ Dillon	12	2 3	2	2.7	7	0	Breshad Perriman	1	0		0.0	0	0
Aaron Jones	12	2 3	6	3.0	10	0	Leonard Fournette	12	35		2.9	6	0
nooninu	A11	10	0 1	490	Lu	10	nuannua	A11	103		vu	Lu	10

TAMPA, Fla. (AP) — Aaron Rodgers and the Green Bay Packers did just enough to beat Tom Brady and the short-handed Tampa Bay Buccaneers. The NFL MVP threw for 255 yards and two touchdowns, and the Packers withstood a late rally led by Brady to hold off the Bucs for a 14-12 victory in the first meeting between the teams since Tampa Bay won the NFC title game two seasons aboo. Rodgers tossed TD passes of 5 yards to Romeo Doubs and 6 yards to Allen Lazard on his team's first two possessions, while the Bucs' offense sputtered much of the day without star receivers Mike Evans, Chris Godwin and Julio Jones. Tampa Bay's bid to force overtime with a two-point conversion was thwarted, first by a delay-of-game penalty and then an incomplete pass that was tipped by Packers linebacker De Vondre Campbell, who also had 14 tackles.

Team Statistics	Packers Bi	ICCANEERS
3rd-Down Eff. (Made/Att/Pct)	6/15/40%	2/11/18%
4th-Down Eff. (Made/Att/Pct)	0/0/0%	1/1/100%
Total Net Yards	315	285
Total Plays	61	59
Yards Per Play	5.2	4.8
Rushes/Net Yards	25/67	14/34
Net Passing	248	251
Pass Attempts/Completions	35/27	42/31
Had Intercepted	1	0
Sacked/Yards Lost	1/7	3/20
Punts/Average	7/48.4	6/49.5
Penalties/Yards	8/65	6/40
Fumbles/Lost	2/1	3/2
Possession Time	33:25	26:35



WEEK 4 Green Bay Packers 27, New England Patriots 24 (OT) 78,317 🕞 Lambeau Field 🕞 Oct 2, 2022



	l Patriots ackers									3 D	7 7		7 10	7 7		0 3	-	_	24 27	
	England	Patri			ters	;						Bay	Pack				5			
OFFENSE           WR         83           LT         77           LG         69           C         60           RG         71           RT         76           TE         81           WR         15           WR         1           QB         5           RB         37	T. Brown C. Strange		DEFE DL DL LB LB CB CB S S DB	91 92 90 9 8 30 31 13 23 22 21	D. Wisu D. God C. Barr M. Jud J. Bent M. Wil: J. Jone J. Jone K. Dug D. McC A. Phill	chaux nore on ley son Sr. s s ger courty				OFFEN: WR LT LG C RG RT TE WR QB RB RB	8E 13 69 76 71 70 74 89 87 12 28 33	A. Lazaro D. Bakhti J. Runya J. Myers R. Newm E. Jenkin M. Lewis R. Doubs A. Rodge A. Dillon A. Jones	iari in nan 15 5 5 ars		DEFENS DE NT OLB ILB OLB CB CB CB CB S S	94 97 91 59 7 52 29 21 25 31 26	K. C P. S D. C Q. V R. G R. D E. S K. N A. A	mith ampbell Valker ary louglas tokes ixon		
							SCO	DRIN	IG	DRI	VES	;								
TEAM Patriots Packers Patriots Packers Patriots Packers Patriots Packers Packers Packers	0TR 1 2 3 3 3 4 4 0T	TIME 09:45 13:00 00:13 09:20 04:52 00:05 11:14 06:14 00:00	C.Watso Ja.Jones R.Tonya D.Parket M.Crosb D.Harris R.Doubs	G PLAY 7 yd. Fiel n 15 yd. s 40 yd. ii n 20 yd. i r 25 yd. p y 38 yd. 5 yd. rur s 13 yd. p y 31 yd.	run (M ntercep pass fro ass fro Field G n (N.Fo pass fro	Crosby tion re om A.F m B.Za oal (8- k kick) m A.R	y kick) (6 turn (N.F todgers ( appe (N.F 59, 4:47) (7-66, 3 odgers (1	olk kick M.Crost olk kick 51) M.Crosb	y kick (7-75	5, 4:28)	. ,								NE 3 10 10 17 17 24 24 24 24	GB 0 7 14 14 17 17 24 27
	NEW B	ENGLA	<b>ND</b>	PAT	RIC	TS						G	REEN	BAY	PA	CK	ER	S		
PASSING Bailey Zapp Brian Hoye TOTAL			ATT CF 15 10 6 5 21 15	99 37	SK/YD 3/24 1/8 4/32	12 0	LG INT 25t 0 27 0 27 0	RTG 107.4 92.4 104.5		PASS Aaron TOTA	Rodgers	S		ATT 35 35	21	YDS 3 251 251	SK/YD 1/7 1/7		LG INT 32 1 32 1	RTG 89.1 89.1
RUSHING Damien Han Rhamondre Kendrick Bo TOTAL	Stevenson		ATT 18 14 1 33	YD 8 6 1 16	6 6 5	AVG 4.8 4.7 15.0 5.1	LG 14 17 15 17	TD 1 0 1		AJ Dil Christ	Jones Ion ian Wats Rodgers				ATT 16 17 1 1 35	YDS 110 73 15 1 199		AVG 6.9 4.3 15.0 1.0 5.7	LG 20 13 15t 1 20	TD 0 1 0
RECEIVING Rhamondre Nelson Agh DeVante Pa Kendrick Bo Hunter Hen Lil'Jordan H Damien Har TOTAL	e Stevenson Ivolor Irker Durne Iry Humphrey		NO 4 3 2 2 2 1 1 15	YDS 23 46 24 23 13 9 -2 136	3 1 3 3 9	AVG 5.8 15.3 12.0 11.5 6.5 9.0 -2.0 9.1	LG 8 27 25t 16 7 9 -2 27	TD 0 1 0 0 0 0 1		Rome Randa Aaron Rober AJ Dil	Lazard o Doubs all Cobb Jones t Tonyan Ion ian Wats	1			NO 5 3 2 1 2	YDS 116 47 42 5 22 11 8 251		AVG 9.4 14.0 1.7 11.0 11.0 8.0 12.0	LG 32 16 24 4 20t 11 8 32	TD 0 1 0 1 0 0 2
TOP DEFEN Ja'Whaun B Adrian Phill Jahlani Tav	Bentley lips		TOT 10 8 8	<b>SOLO</b> 3 6 5	AST 7 2 3	<b>SCN</b> 0.0 0.0 0.0	0.0	0 0		Jarrar	DEFENSE In Reed Indre Car Ford				T S 8 7 7	6 6 6	<b>AST</b> 4 1 1	SCK 1.0 0.0 0.0	9.0 0.0	INT 0 0 0
FIELD GOA Nick Folk TOTAL	LS		FGI	//FGA 1-1 1-1	PEF	RCENT 100.0 100.0	RE	SULTS 37G			GOALS n Crosby L	,				FGA 2-2 2-2		ICENT 100.0 100.0		<b>SULTS</b> G, 31G

GREEN BAY, Wis. (AP) - Aaron Rodgers rebounded from a tough start and GREEN BAY, Wis. (AP) — Aaron Rodgers rebounded from a tough start and helped the Green Bay Packers spoil Baily 2 Zape's unspected NFL dobut with the New England Patriots. Rodgers threw two second-half touchdown passes and led an overtime drive that resulted in Mason Crosby's 31-yard field goal as time expired, illting the Packers to a 27-24 victory on Sunday. The dramatic finish came after Rodgers went 4 of 11 for 44 yards for an 11.2 passer rating in a first-half performance that included New England's Jack Jones scoring on a 40-yard interception return, lifting the Packers forced a three-and-out and the Patriots to a 10-7 halftime lead. After the Packers forced a three-and-out and the Patriots yeaven minutes before Crosby made his winning kick. Aaron Jones rushed for 110 yards to lead Green Bay's 199-yard attack on the ground. Allen Lazard had six catches for 116 yards.

Team Statistics	Patriots	Packers 24
3rd-Down Eff. (Made/Att/Pct)	3/11/27%	6/14/43%
4th-Down Eff. (Made/Att/Pct)	0/0/0%	1/1/100%
Total Net Yards	271	443
Total Plays	58	71
Yards Per Play	4.7	6.2
Rushes/Net Yards	33/167	35/199
Net Passing	104	244
Pass Attempts/Completions	21/15	35/21
Had Intercepted	0	1
Sacked/Yards Lost	4/32	1/7
Punts/Average	7/44.9	5/42.0
Penalties/Yards	7/75	4/40
Fumbles/Lost	1/1	2/1
Possession Time	33:11	36:49



T P

WEEK 5 New York Giants 27, Green Bay Packers 22 61,024 💽 Tottenham Hotspur Stadium 💽 Oct 9, 2022



3

0

14

2

New York Giants 3 7 Green Bay Packers 10 10 **New York Giants Starters Green Bay Packers Starters** 

OFFENS											
	E .		DEFENSE			OFFEN	SE		DEFENS	E	
WR	13	D. Sills V	DL	71	J. Ellis	WR	13	A. Lazard	DE	94	D. Lowry
WR	84	M. Johnson	DL	97	D. Lawrence II	WR	87	R. Doubs	NT	97	K. Clark
TE	82	D. Bellinger	DL	93	N. Williams	LT	69	D. Bakhtiari	DE	90	J. Reed
LT	78	A. Thomas	DE	55	J. Ward	LG	76	J. Runyan	OLB	91	P. Smith
LG	68	B. Bredeson	RUSH	5	K. Thibodeaux	C	71	J. Myers	ILB	59	D. Campbel
С	76	J. Feliciano	MLB	48	T. Crowder	RG	70	R. Newman	ILB	7	Q. Walker
RG	64	M. Glowinski	WILL	54	J. Smith	RT	74	E. Jenkins	OLB	52	R. Gary
RT	73	E. Neal	LCB	22	A. Jackson	TE	89	M. Lewis	CB	23	J. Alexande
QB	8	D. Jones	RCB	37	F. Moreau	TE	84	T. Davis	CB	21	E. Stokes
FB	85	C. Myarick	SS	20	J. Love	QB	12	A. Rodgers	S	31	A. Amos
RB	26	S. Barkley	FS	29	X. McKinney	RB	33	A. Jones	S	26	D. Savage
					SCORIN		VE	5			

SCORING DRIVES
----------------

TEAM	QTR	TIME	SCORING PLAY	NYG	GB
Packers	1	11:05	M.Crosby 46 yd. Field Goal (9-49, 3:55)	0	3
Packers	1	03:19	A.Lazard 4 yd. pass from A.Rodgers (M.Crosby kick) (5-60, 2:15)	0	10
Giants	1	00:09	G.Gano 48 yd. Field Goal (8-45, 3:10)	3	10
Packers	2	07:25	M.Lewis 2 yd. pass from A.Rodgers (M.Crosby kick) (13-75, 7:44)	3	17
Giants	2	01:15	D.Bellinger 2 yd. run (G.Gano kick) (11-86, 6:10)	10	17
Packers	2	00:00	M.Crosby 48 yd. Field Goal (8-45, 1:15)	10	20
Giants	3	07:57	G.Gano 37 yd. Field Goal (11-56, 7:03)	13	20
Giants	4	10:08	G.Brightwell 2 yd. run (G.Gano kick) (15-91, 8:07)	20	20
Giants	4	06:08	S.Barkley 2 yd. run (G.Gano kick) (6-60, 3:34)	27	20
Packers	4	00:11	J.Gillan OB in end zone, forced by J.Deguara, for a Safety	27	22

	NEW YORK	GIAN	TS				GREEM	N BAY	P/	ACK	ERS		
PASSING	ATT CI	P YDS SI	K/YD T	D LG	INT	RTG	PASSING	ATT	CP	YDS S	K/YD TD	LG IN	r rtg
Daniel Jones	27 2	1 217	1/4	0 41		100.2	Aaron Rodgers	39	25	222	2/15 2	35	96.3
TOTAL	27 2	1 217	1/4	0 41	0	100.2	TOTAL	39	25	222	2/15 2	35	96.3
RUSHING	ATT	YDS	A	/G	LG	TD	RUSHING	A	TT	YDS	AVG	LG	TD
Saquon Barkley	13			i.4	40	1	Aaron Jones		13	63		11	0
Daniel Jones	10	37		1.7	14	0	AJ Dillon		6	34		11	0
Matt Breida	4			1.5	10	0	Christian Watson		1	-3		-3	0
Gary Brightwell	2	5	2	.5	3	1	TOTAL		20	94	4.7	11	0
Daniel Bellinger	1			2.0	2t	1							
Jamie Gillan	1			1.0	-3	0							
TOTAL	31	125	4	.0	40	3							
RECEIVING	NO	YDS	A۱	/G	LG	TD	RECEIVING	M	10	YDS	AVG	LG	TD
Darius Slayton	6	79	13	.2	26	0	Randall Cobb		7	99	14.1	35	0
Saguon Barkley	3	36	12	.0	41	0	Allen Lazard		4	35	8.8	17	1
Marcus Johnson	3	35	11	.7	16	0	Robert Tonyan		4	23	5.8	14	0
Daniel Bellinger	2	22	11	.0	11	0	Romeo Doubs		3	29	9.7	22	0
Richie James	2	16	8	.0	15	0	Josiah Deguara		2	19	9.5	12	0
Matt Breida	2	13	6	.5	13	0	Aaron Jones		2	17	8.5	9	0
David Sills V	2	12	6	.0	7	0	Marcedes Lewis		1	2	2.0	2t	1
Chris Myarick	1	4	4	.0	4	0	Christian Watson		1	1	1.0	1	0
TOTAL	21	217	10	.3	41	0	Tyler Davis		1	-3	-3.0	-3	0
							TOTAL	:	25	222	8.9	35	2
TOP DEFENSE	тот	SOLO	AST	SCK	YDS	INT	TOP DEFENSE	TO	r s	OLO	AST SC	K YD	INT
Adoree' Jackson	7	5	2	0.0	0.0	0	Quay Walker	1	3	5	3 0	.0 0.	0 0
Julian Love	6	5	1	0.0	0.0	0	Eric Stokes	(	5	5	1 0	.0 0.	) 0
Jaylon Smith	6	2	4	0.0	0.0	0	De'Vondre Campbell	5	5	5	0 0	.0 0.	0 0
FIELD GOALS	FGI	//FGA	PERC	ENT	RE	SULTS	FIELD GOALS	F	GM/	FGA	PERCEN	r R	SULTS
Graham Gano		2-2	10	0.00	48	G. 37G	Mason Crosby			2-2	100.0	0 4	G, 48G
TOTAL		2-2		0.0			TOTAL			2-2	100.0		

LONDON — Daniel Jones and Saquon Barkley spoiled the Green Bay Packers' international debut. Aaron Rodgers and the Packers set the stage by jumping out to an early lead over the New York Giants. Barkley took a direct snap and ran for a 2-yard touchdown in the fourth quarter to cap New York's comeback. Rodgers then drove the Packers to the Giants' 6-yard line, but his pass on fourth-and-1 was swatted down at the line of scrimmage by safety Xavier McKinney with just over a minute left. The Giants (4-1) scored 17 unanswered points in the second half as Jones, playing on a sprained ankle, led three scoring drives to erase a 20-10 halftime deficit. Rodgers threw for 222 yards and two touchdowns, but couldn't get any points on the board in the second half. Rodgers connected with Allen Lazard and Marcedes Lewis for first-half scoring strikes. Randall Cobb led Green Bay with seven receptions for 99 yards

Team Statistics First Downs 3rd-Down Eff. (Made/Att/Pct) 10tal Net Yards Total Pley Yards Par Play Rushes/Net Yards Net Passing Pass Attempts/Completions Had Intercepted Sacked/Yards Lost Punts/Average Penatites/Yards	Giants 24 6/1/55% 0/1/0% 59 5.7 31/125 213 27/21 0 1/4 2/50.0 6/63	Packers 22 4/10/40% 0/1/0% 301 61 4.9 20/94 207 39/25 0 0 2/15 3/41.3 3/41.3
Fumbles/Lost Possession Time	1/0 32:11	2/0 27:49



WEEK 6 New York Jets 27, Green Bay Packers 10 78,343 🕞 Lambeau Field 🕥 Oct 16, 2022



		k Jets											3	14		10	-	2			
G	reen Ba	y Packers											3	7		0	-	1	0		
		York J	lets \$										<b>Bay Pa</b>	ckers	St	arte	ers				
OFFEI				DEFENS							OFFENS				DEFE						
WR	8	E. Moore		EDGE	91	J. Frank		ers			WR	87	R. Doubs A. Lazard		DE NT	94	D. Li				
LT LG	71 78	D. Brown I. Tomlinson		DL	98 95	S. Rank Q. Willi					LT	13 69	A. Lazard D. Bakhtiari		DE	97 90	K. CI J. Re				
LG C	78 60	C. McGovern		EDGE	95 58	C. Laws					LI	69 76	J. Bakntian J. Runvan		OLB	90	J. HE P. SI				
RG	65	N. Herbig		LB	56	Q. Willi					C	71	J. Myers		ILB	59		ampbe			
RT	75	A. Vera-Tucker	r	LB	57	C. Mos					RG	70	R. Newman		ILB	7		falker	,		
TE	83	T. Conklin		LB	9	K. Alexa					BT	74	E. Jenkins		OLB	52	R. G				
TE	87	C. Uzomah		CB	4	D. Reed	1				TE	89	M. Lewis		CB	23	J. AI	exande	er		
WR	84	C. Davis		CB	1	S. Gard	Iner				QB	12	A. Rodgers		CB	21	E. St	okes			
QB	2	Z. Wilson		S	29	L. Joyn	er				RB	28	A. Dillon		S	31	A. Ai	mos			
RB	20	B. Hall		S	3	J. Whit	ehead				RB	33	A. Jones		S	26	D. S	avage			
								~	~~	DING		VEC									
EAN	4	QTR	TIME	SCORING				50	50	RING	<u>G DRI</u>	VES	)								0.0
lets		2	05:46	G.Zuerlei		Eiold (	Cool (6		0.50	`									N) S		GB 0
Pack	ers	2	00:00	M.Crosby															3		3
Jets		3	08:11							I-74, 2:10)									1	-	3
Jets		3	05:43	W.Parks	20 yd. i	return o	f bloc	ked pi	unt (	G.Zuerlein	kick)								1		3
Pack	ers	3	02:35	A.Lazard	25 yd.	pass fro	om A.F	Rodge	ers (I	M.Crosby H	kick) (6-75,	3:08)							1	7	10
Jets		4	14:52	Br.Hall 34	4 vd. ru	n (G.7u	erlein	kick)	(5-6	6.2:43)									2	4	10
Jets		4	02:34	G.Zuerlei															2	7	10
			NFW	YORK		тѕ							GREE		7 P	AC	(FR	s			
DAC	SING			ATT C			חד ר	1.6	INT	RTG	PASSI	NC	UNEL	AT			SK/YD		LG	INT	RTG
		-								73.8			-							0	
	Wilso	n		18 1								Rodgers	5		1 26		4/36	1	35		
TOT	AL			18 1	0 110	2/1	1 0	41	0	73.8	Jordan				4 2		0/0	0	8	0	
											TOTAL			4	5 28	254	4/36	1	35	0	84.9
RUS	HING			ATT	Y	DS	AVG	1	LG	TD	RUSHI	NG			ATT	YD	s	AVG	I	.G	т
Bree	ce Hall			20	1	16	5.8		34t	1	AJ Dill	on			10	4	1	4.1		19	
	ael Ca	rtor		6		41	6.8		25	O	Aaron				.0		9	2.1		7	
										1					1		0			ó	
	ton Be			1		20	20.0	2	20t			Rodgers	5					0.0			
	Wilso			5		1	0.2		4	0	TOTAL				20	6	i0	3.0		19	1
Tyler	Conkl	in		1		1	1.0		1	0											
TOTA	AL.			33	1	79	5.4	3	34t	2											
RECE	EIVING			NO	YE	ıs	AVG		LG	TD	RECEN	VING			NO	YD	s i	AVG		G	т
				.10													- '				

TOTAL	00		-	0.1	0.11	-			
RECEIVING	NO	YDS		AVG	LG	TD	RECEIVING	NO	YDS
Corey Davis	2	52		26.0	41	0	Robert Tonyan	10	90
C.J. Uzomah	2	17		8.5	14	0	Allen Lazard	4	76
Breece Hall	2	5		2.5	3	0	Romeo Doubs	4	2
Tyler Conklin	1	16		16.0	16	0	AJ Dillon	4	11
Garrett Wilson	1	8		8.0	8	0	Aaron Jones	3	25
Braxton Berrios	1	6		6.0	6	0	Amari Rodgers	1	14
Michael Carter	1	6		6.0	6	0	Josiah Deguara	1	9
TOTAL	10	110		11.0	41	0	Randall Cobb	1	;
							TOTAL	28	25
TOP DEFENSE	тот	SOLO	AST	SCK	YDS	INT	TOP DEFENSE	тот	SOLO
Quincy Williams	14	8	6	0.0	0.0	0	De'Vondre Campbell	8	3
C.J. Mosley	11	7	4	0.0	0.0	0	Adrian Amos	6	4
Jordan Whitehead	7	5	2	0.0	0.0	0	Quay Walker	6	3
FIELD GOALS	FGM/FG/	A PERCEN	IT		RES	ULTS	FIELD GOALS	FGI	W/FGA
Greg Zuerlein	2-3	3 66	.7	320	G, 53WL	, 23G	Mason Crosby		1-2
TOTAL	2-3	66	.0				TOTAL		1-2

GREEN BAY, Wis. - Breece Hall, Quinnen Williams and the young New York GHELN BAY, WIS. — Breece rail, cultiment williams and the young new row. Jets are making a convincing statement to the rest of the NFL. Hall ran for 116 yards, including a 34-yard touchdown, and Williams had two of New York's four sacks against Aaron Rodgers as the Jets won their third straight, 27-10, over the Green Bay Packers on Sunday. Green Bay (3-3) lost consecutive regular-season games within the same season for the first time for constructive Labour's graving in 2010. In URB practor Barrie grave the sector south were season games within the same season for the first time for constructive Labour's graving in 2010. In URB practor Barrie grave the sector south were season games within the same season for the first time for constructive to the NB practor Barrie grave the sector south s Since coach Matt LaFleur's arrival in 2019. Jets WR Braxton Berrios gave the Jets the lead by scoring on a 20-yard end-around. After New York stopped Green Bay on its next possession, DE Michael Clemons blocked a punt and S Will Parks got the ball and read 20 yards into the end zone. The Packers got back in the game as Rodgers threw a 25-yard touchdown pass to WR Allen Lazard later in the third. Hall scored on his 34-yard burst to open the fourth quarter to make it 24-10. Rodgers finished 26 of 41 tor 246 yards with a touchdown.

Team Statistics First Downs 3rd-Down Eff. (Made/Att/Pct) 4th-Down Eff. (Made/Att/Pct) Total Net Yards Total Plays Yards Par Play Rushee/Net Yards Net Passing Pass Attempts/Completions Had Intercepted Sacked/Yards Lost Punts/Average Penatiles/Yards	Jets 14 1/11/9% 0/0/0% 278 5.3 5.2 33/179 99 18/10 0/2/11 6/44.7 7/79 0/0	Packers 15 4/16/25% 1/4/25% 278 69 4.0 20/60 218 45/28 0 4/36 6/40.7 7/42 2/1
Fumbles/Lost Possession Time	0/0 28:48	2/1 31:12

90 9.0 16 0 35

76 19.0

21 5.3 8 0

11 2.8

25 8.3 14

14 14.0 14 0

9 9.0 9 0

8 8.0 8 0

AST SCK YDS

PERCENT

50.0

50.0

254 9.1 35 1 INT

3 5 0.0 0.0 0

4 2 0.0 0.0 0

3 3 0.0 0.0 0

1

0 0 7

RESULTS

47B, 29G



WEEK 7 Washington Commanders 23, Green Bay Packers 21 60,427 W FedExField W Oct 23, 2022

7

3

7 7 0

10

7

3



Green Bay Packers Washington Commanders Vashington Commondars Stortars

W	asn	ington	Commar	nder	s Starters	G	reen	вау Рас	kers Sta	arte	rs
OFFEI	ISE		DEI	ENSE		OFFE	NSE		DEFENS	E	
WR	15	D. Milne	DE	90	M. Sweat	WR	83	S. Toure	DE	94	D. Lowry
WR	17	T. McLaurin	DT	94	D. Payne	WR	87	R. Doubs	NT	97	K. Clark
TE	88	A. Rogers	DT	93	J. Allen	LT	50	Z. Tom	DE	90	J. Reed
LT	72	C. Leno Jr.	DE	96	J. Smith-Williams	LG	74	E. Jenkins	OLB	91	P. Smith
LG	68	A. Norwell	OLE	3 52	J. Davis	C	71	J. Myers	ILB	59	D. Campbel
С	69	T. Larsen	ML	B 55	C. Holcomb	RG	76	J. Runyan	ILB	7	Q. Walker
RG	77	S. Charles	CB	29	K. Fuller	RT	73	Y. Nijman	OLB	52	R. Gary
RT	78	C. Lucas	CB	25	B. St-Juste	TE	89	M. Lewis	CB	23	J. Alexander
TE	85	C. Turner	SS	31	K. Curl	WR	13	A. Lazard	CB	21	E. Stokes
QB	4	T. Heinicke	FS	20	B. McCain	QB	12	A. Rodgers	S	31	A. Amos
BB	8	B Bohinson Jr	CB	37	B Wildpoose	BB	33	A Jones	S	26	D Savage

### SCORING DRIVES

TEAM	QTR	TIME	SCORING PLAY	GB	WAS
Packers	1	06:38	A.Jones 4 yd. pass from A.Rodgers (M.Crosby kick) (7-42, 4:22)	7	0
Commanders	1	02:04	J.Slye 22 yd. Field Goal (6-14, 2:51)	7	3
Packers	2	13:29	D.Campbell 63 vd. interception return (M.Crosby kick)	14	3
Commanders	2	07:21	A.Gibson 9 yd. pass from T.Heinicke (J.Slye kick) (12-83, 6:08)	14	10
Commanders	3	11:49	T.McLaurin 37 vd. pass from T.Heinicke (J.Slye kick) (5-74, 3:11)	14	17
Commanders	3	00:08	J.Slye 31 yd. Field Goal (16-72, 8:48)	14	20
Commanders	4	06:40	J.Slye 19 yd. Field Goal (9-61, 4:42)	14	23
Packers	4	03:26	A.Jones 21 vd. pass from A.Rodgers (M.Crosby kick) (8-75, 3:14)	21	23

GREE	N BAY F	PAC	(ER	S			WASHIN	GTON CO	MM/	ANDE	RS	
PASSING	ATT C	P YDS	SK/YD	TD L	G INT	RTG	PASSING	ATT CP	YDS S	K/YD TD	LG INT	RTG
Aaron Rodgers	35 2	3 194	0/0	2 2	8 0	99.0	Taylor Heinicke	33 20	201	1/3 2	37t 1	85.5
TOTAL	35 2	3 194	0/0	2 2	8 0	99.0	TOTAL	33 20	201	1/3 2	37t 1	85.5
RUSHING	AT	r yd	s /	VG	LG	TD	RUSHING	ATT	YDS	AVG	LG	TD
Aaron Jones	8	3 2	3	2.9	8	0	Brian Robinson Jr.	20	73	3.7	24	0
AJ Dillon	4	1 1	5	3.8	7	0	Antonio Gibson	10	59	5.9	20	0
TOTAL	12	2 3	8	3.2	8	0	Curtis Samuel	5	26	5.2	16	0
							Taylor Heinicke	2	4	2.0	5	0
							J.D. McKissic	1	4	4.0	4	0
							TOTAL	38	166	i 4.4	24	0
RECEIVING	NO	YDS	6 A	VG	LG	TD	RECEIVING	NO	YDS	AVG	LG	TD
Aaron Jones	9	53	3	5.9	21t	2	Terry McLaurin	5	73	14.6	37t	1
Allen Lazard	6	55	5	9.2	17	0	Curtis Samuel	5	53	10.6	26	0
Robert Tonyan	3	32	2 1	0.7	21	0	Armani Rogers	3	28	9.3	17	0
Sammy Watkins	2	36	5 1	8.0	28	0	Antonio Gibson	3	18	6.0	9t	1
Amari Rodgers	2	14	1 '	7.0	11	0	Brian Robinson Jr.	2	13	6.5	7	0
Samori Toure	1	4	1 .	4.0	4	0	Cam Sims	1	12	12.0	12	0
TOTAL	23	194	1 8	B.4	28	2	Dax Milne	1	4	4.0	4	0
							TOTAL	20	201	10.1	37t	2
TOP DEFENSE	тот	SOLO	AST	SCK	YDS	INT	TOP DEFENSE	тот	SOLO	AST SC	K YDS	INT
Quay Walker	13	6	7	0.0	0.0	0	Cole Holcomb	9	5	4 0	.0 0.0	0
De'Vondre Campbell	12	7	5	0.0	0.0	1	Kamren Curl	7	5	2 0	.0 0.0	0
Rasul Douglas	10	5	5	0.0	0.0	0	Jamin Davis	5	3	2 0	.0 0.0	0
FIELD GOALS	FG	M/FGA	PER	CENT	RE	SULTS	FIELD GOALS	FGM/FGA	PERCEN	т	RE	SULTS
	No Field Go						Joey Slye	3-4			47RU, 31	G. 19G
							TOTAL	3-4			,,	.,

LANDOVER, Md. — Aaron Rodgers finished the game face down on the turf after sailing a lateral out of bounds on a frantic, failed final play. Rodgers and the offense sputtered, penalties piled up at the most inopportune moments and the Packers lost their third game in a row, 23-21, to the Washington Commanders on Sunday for their longest skid since 2018. Nursing a sore thumb, Rodgers was 23 of 35 for 194 yards and the Packers went 0 of 6 on third down. Green Bay (3-4) had just 232 total yards of offense to Washington's 364. The negatives outweighed the few positives: a 63-yard pick-6 of Taylor Heinicke by DeVondre Campbell and two touchdown passes from Rodgers to Aaron Jones — the second of which completed a 75-yard drive aided by Washington penalties that pulled the Packers within two with 326 left in the fourth quarter and gave them one final chance to end the skid before falling short.

Team Statistics	Packers Com	nmanders
First Downs	16	22
3rd-Down Eff. (Made/Att/Pct)	0/6/0%	7/16/44%
4th-Down Eff. (Made/Att/Pct)	0/1/0%	0/0/0%
Total Net Yards	232	364
Total Plays	47	72
Yards Per Play	4.9	5.1
Rushes/Net Yards	12/38	38/166
Net Passing	194	198
Pass Attempts/Completions	35/23	33/20
Had Intercepted	0	1
Sacked/Yards Lost	0/0	1/3
Punts/Average	5/41.6	4/48.0
Penalties/Yards	9/69	7/54
Fumbles/Lost	3/1	0/0
Possession Time	22:53	37:07



### WEEK 8 Buffalo Bills 27, Green Bay Packers 17

70,863 🐢 Highmark Stadium 🐢 Oct 30, 2022



ters

Green Bay Pac	(ers	0	7	3	7
Buffalo Bills		7	17	3	0
Buffalo	Bills Starters	Green	Bay	Packers	Star
OFFENSE	DEFENSE	OFFENSE			DEFENSE

WR	6	I. McKenzie	EDGE	50	G. Rousseau	WR	11	S. Watkins	NT	97	K. Clark
WR	13	G. Davis	DT	91	E. Oliver	WR	9	C. Watson	DE	94	D. Lowry
WR	14	S. Diggs	DT	92	D. Jones	LT	69	D. Bakhtiari	OLB	52	R. Gary
LT	73	D. Dawkins	EDGE	40	V. Miller	LG	50	Z. Tom	ILB	59	D. Campbell
LG	76	R. Saffold	SLB	58	M. Milano	C	71	J. Myers	ILB	7	Q. Walker
С	60	M. Morse	MLB	49	T. Edmunds	RG	76	J. Runyan	OLB	91	P. Smith
RG	71	R. Bates	NCB	7	T. Johnson	RT	73	Y. Nijman	CB	21	E. Stokes
RT	77	D. Quessenberry	CB	24	K. Elam	TE	89	M. Lewis	CB	29	R. Douglas
TE	88	D. Knox	CB	30	D. Jackson	WR	87	R. Doubs	CB	23	J. Alexander
QB	17	J. Allen	S	21	J. Poyer	QB	12	A. Rodgers	S	31	A. Amos
RB	26	D. Singletary	S	3	D. Hamlin	RB	33	A. Jones	S	26	D. Savage

OFFICIALS: Referee: Ronald Torbert (62), Umpire: Mark Pallis (131), Down Judge: Max Causey (64), Line Judge: Tim Podraza (47), Field Judge: Ryan Dickson (25), Side Judge: Keith Washington (7), Back Judge: Tomy Josselyn (67), Replay Official: Denise Crodup, Replay Assistant: Gerald Trye

#### SCORING DRIVES

TEAM	QTR	TIME	SCORING PLAY	GB	BUF
Bills	1	03:34	D.Knox 1 yd. pass from J.Allen (T.Bass kick) (8-61, 5:13)	0	7
Bills	2	14:53	S.Diggs 26 yd. pass from J.Allen (T.Bass kick) (4-51, 1:48)	0	14
Packers	2	06:15	R.Doubs 19 yd. pass from A.Rodgers (M.Crosby kick) (12-80, 8:38)	7	14
Bills	2	01:54	I.McKenzie 7 yd. run (T.Bass kick) (8-80, 4:21)	7	21
Bills	2	00:00	T.Bass 42 yd. Field Goal (4-56, 0:53)	7	24
Packers	3	10:20	M.Crosby 38 yd. Field Goal (8-72, 4:40)	10	24
Bills	3	05:59	T.Bass 38 yd. Field Goal (8-51, 4:21)	10	27
Packers	4	06:32	S.Toure 37 vd. pass from A.Rodgers (M.Crosby kick) (8-95, 3:33)	17	27

#### CDEEN DAY DACKEDS

GREE	EN BAY I	PACP	KER:	5			BUFFALO BILLS							
PASSING	ATT C	P YDS	SK/YD	TD LO	G INT	RTG	PASSING	ATT C	P YDS 3	SK/YD TD	LG	INT RT		
Aaron Rodgers	30 1	9 203	2/13	2 37	't 1	91.4	Josh Allen	25 1	3 218	2/2 2	53	2 75.		
TOTAL	30 1	19 203	2/13	2 37	't 1	91.4	TOTAL	25 1	3 218	2/2 2	53	2 75.		
RUSHING	AT			VG	LG	TD	RUSHING	AT	T YDS	S AVG				
Aaron Jones	2			7.2	32	0	Devin Singletary	14				0		
AJ Dillon	10	0 5	54	5.4	27	0	Josh Allen	6			2	0		
Aaron Rodgers		1 1		1.0	11	0	James Cook	1	5 35	5 7.0		7		
TOTAL	3	1 20	8 6	ō.7	32	0	Isaiah McKenzie			2 1.0		7t		
							TOTAL	2	15	3 5.7	3	0		
RECEIVING	NO				LG	TD	RECEIVING	NO						
Robert Tonyan	5	35	57	.0	15	0	Stefon Diggs	6			5	3		
Romeo Doubs	4				26	1	Gabe Davis	2				9		
Aaron Jones	4			1.5	7	0	Dawson Knox	2				9		
Samori Toure	1	37		.0	37t	1	James Cook	1				1		
Amari Rodgers	1	22			22	0	Devin Singletary	1				6		
Christian Watson	1	12		2.0	12	0	Isaiah McKenzie	1				8		
Josiah Deguara	1	9		0.0	9	0	TOTAL	13	218	16.8	5	3		
AJ Dillon	1	9		0.0	9	0								
Sammy Watkins	1	3		1.0	3	0								
TOTAL	19	203	3 10	.7	37t	2								
TOP DEFENSE	тот	SOLO	AST	SCK	YDS	INT	TOP DEFENSE	тот	SOLO			DS IN		
Rasul Douglas	5	5	0	1.0	0.0	1	Tremaine Edmunds	16	13			0.0		
Adrian Amos	5	4	1	0.0	0.0	0	Damar Hamlin	10	4			0.0		
Preston Smith	5	4	1	0.0	0.0	0	Taron Johnson	7	6	1 (	0.0	0.0		
FIELD GOALS	FGI	M/FGA	PERCE		RE	SULTS	FIELD GOALS	FG	M/FGA	PERCEN		RESULT		
Mason Crosby		1-2		0.0	38G,	55WL	Tyler Bass		2-2	100		42G, 38		
TOTAL		1-2	5	0.0			TOTAL		2-2	100.	.0			

ORCHARD PARK, N.Y. — Bills WR Stefon Diggs had a game-high six catches for 108 yards in a 27-17 win over the Packers, who are off to their worst start eight games into a season under Aaron Rodgers. Bills QB Josh Allen finished 13 of 25 for 218 yards and two touchdowns with two interceptions. Rodgers finished 19 of 30 for 203 yards with two touchdowns and an interception. Rookie WR Romeo Doubs had a 19-yard TD catch in the second quarter, and fellow rookie WR Samoni Toure caught a 37-yard TD pass — the second catch of his career — with 6:32 remaining.

Toom Statistics	Deskers	Dilla
Team Statistics	Packers	Bills
First Downs	21	20
3rd-Down Eff. (Made/Att/Pct)	6/12/50%	2/7/29%
4th-Down Eff. (Made/Att/Pct)	0/2/0%	0/0/0%
Total Net Yards	398	369
Total Plays	63	54
Yards Per Play	6.3	6.8
Rushes/Net Yards	31/208	27/153
Net Passing	190	216
Pass Attempts/Completions	30/19	25/13
Had Intercepted	1	2
Sacked/Yards Lost	2/13	2/2
Punts/Average	2/44.5	2/36.5
Penalties/Yards	8/58	4/35
Fumbles/Lost	0/0	1/0
Possession Time	33:48	26:12

BUEEALO BULS



#### WEEK 9 Detroit Lions 15, Green Bay Packers 9 63,379 📌 Ford Field 📌 Nov 6, 2022



DETROIT LIONS

	een Bay troit Lio	Packers			0 0	0 8	6 0	3 7		_		
De	etro	it Lions St	arters			Gr	een	Bay	Packers	Star	ter	'S
OFFEN	ISE		DEFEI	ISE		OFFEN	SE			DEFENSE		
WR	14	A. St. Brown	DL	97	A. Hutchinson	TE	89	M. Lewis		DE	94	D. I
WR	11	K. Raymond	DL	96	I. Buggs	WR	9	C. Watson		NT	97	K. (

WR	14	A. St. Brown	DL	97	A. Hutchinson	TE	89	M. Lewis	DE	94	D. Lowry	
WR	11	K. Raymond	DL	96	I. Buggs	WF	9	C. Watson	NT	97	K. Clark	
LT	68	T. Decker	DL	54	A. McNeill	LT	69	D. Bakhtiari	DE	90	J. Reed	
LG	73	J. Jackson	DL	93	J. Paschal	LG	74	E. Jenkins	OLB	91	P. Smith	
С	77	F. Ragnow	LB	44	M. Rodriguez	C	71	J. Myers	ILB	58	I. McDuffie	
RG	63	E. Brown	LB	34	A. Anzalone	RG	76	J. Runyan	ILB	7	Q. Walker	
RT	58	P. Sewell	CB	25	W. Harris	RT	73	Y. Nijman	OLB	52	R. Gary	
TE	89	B. Wright	CB	1	J. Okudah	TE	13	A. Lazard	CB	23	J. Alexander	
QB	16	J. Goff	CB	23	M. Hughes	TE	87	R. Doubs	CB	21	E. Stokes	
RB	30	J. Williams	S	31	K. Joseph	QB	12	A. Rodgers	S	31	A. Amos	
Т	70	D. Skipper	S	5	D. Elliott	RB	33	A. Jones	S	26	D. Savage	

### SCORING DRIVES

TEAM	QTR	TIME	SCORING PLAY	GB	DET
Lions	2	00:15	S.Zylstra 1 yd. pass from J.Goff (Ja.Williams run) (8-61, 2:20)	0	6
Packers	3	04:53	A.Lazard 20 yd. pass from A.Rodgers (pass failed) (7-54, 3:22)	6	8
Lions	4	14:51	J.Mitchell 3 yd. pass from J.Goff (M.Badgley kick) (13-70, 5:02)	6	15
Packers	4	06:36	M.Crosby 25 yd. Field Goal (14-68, 8:15)	9	15
1 donoro	•	00.00	W.0103by 20 yd. 110d ddai (14 00, 0.10)		

GREEN	DAII	PAGE	<b>LEK</b>	,				EIKUII		UNS	>		
PASSING	ATT (	P YDS	SK/YD	rd L(	à INT	RTG	PASSING	ATT	CP	YDS S	K/YD TD	LG IN	RTG
Aaron Rodgers	43 2	23 291	1/8	1 47	73	53.5	Jared Goff	26	14	137	0/0 2	25 1	78.5
TOTAL	43 2	23 291	1/8	1 4	73	53.5	TOTAL	26	14	137	0/0 2	25 1	78.5
RUSHING	AT				LG	TD	RUSHING		TT	YDS	AVG	LG	TD
Aaron Rodgers		4 4	10 10	.0	18	0	Jamaal Williams		24	81	3.4	14	0
AJ Dillon	1			.1	9	0	Justin Jackson		4	27	6.8	11	0
Aaron Jones				.8	9	0	D'Andre Swift		2	10	5.0	7	0
Kylin Hill				.0	7	0	Jared Goff		1	-1	-1.0	-1	0
TOTAL	2	5 10	16 4	.2	18	0	TOTAL		31	117	3.8	14	0
RECEIVING	NC	YD	S AV	G	LG	TD	RECEIVING	N	0	YDS	AVG	LG	TD
Josiah Deguara	5	i 4	1 8	.2	25	0	Amon-Ra St. Brown		4	55	13.8	25	0
Allen Lazard	4				47	1	D'Andre Swift		3	40	13.3	20	0
Robert Tonyan	3	1 2	99	.7	17	0	Kalif Raymond		3	17	5.7	9	0
Samori Toure	2	: 3	4 17	.0	32	0	James Mitchell		2	8	4.0	5	1
Christian Watson	2	2 2	4 12	.0	18	0	Tom Kennedy		1	16	16.0	16	0
Aaron Jones	2				15	0	Shane Zylstra		1	1	1.0	1t	1
AJ Dillon	2			.0	7	0	TOTAL	1	4	137	9.8	25	2
Marcedes Lewis	1	1	9 19	.0	19	0							
Romeo Doubs	1	1	8 18	.0	18	0							
Sammy Watkins	1			.0	9	0							
TOTAL	23	29	1 12	.7	47	1							
TOP DEFENSE	тот	SOLO	AST	SCK	YDS	INT	TOP DEFENSE	TOT	r s	0L0	AST SO	K YDS	INT
Krys Barnes	8	4	4	0.0	0.0	0	Derrick Barnes	12	2	4	8 1	.0 8.0	0
Kenny Clark	7	4	3	0.0	0.0	0	Kerby Joseph	10	)	5	5 0	.0 0.0	2
Rasul Douglas	5	4	1	0.0	0.0	0	DeShon Elliott	7	7	5	2 0	.0 0.0	0
FIELD GOALS Mason Crosby TOTAL	FG	M/FGA 1-1 1-1		ENT 10.0 0.0	RES	SULTS 25G	FIELD GOALS	F No Field G	GM/F Goals	GA	PERCEN	T RE	SULTS

DETROIT (AP) - Packers QB Aaron Rodgers matched a career high with De holin (Ar) — rakets ub Aaloin hodgets inactice a cateer ingin win three interceptions and threw an incomplete pass on fourth down from the Detroit 17 in the final minute, letting the Lions hold on for a 15-9 win over the Green Bay Packers on Stunday. Detroit fired to seal the victory late in the fourth when Dan Campbell went for it on fourth-and-3 from the Green Bay 43. Lions OB Jared Goff's pass was incomplete. After converting a fourth-and-2 with a lob to WR Samori Toure, who fumbled out of bounds at the Detroit 17, Rodgers threw four straight incomplete passes to end the game. He was 23 of 42 for 291 yards with a TD and three interceptions. WR Allen Lazard caught his fifth touchdown in seven games.

GREEN BAY PACKERS

Team Statistics	Packers	Lions
First Downs	19	19
3rd-Down Eff. (Made/Att/Pct)	8/15/53%	6/11/55%
4th-Down Eff. (Made/Att/Pct)	1/4/25%	0/2/0%
Total Net Yards	389	254
Total Plays	69	57
Yards Per Play	5.6	4.5
Rushes/Net Yards	25/106	31/117
Net Passing	283	137
Pass Attempts/Completions	43/23	26/14
Had Intercepted	3	1
Sacked/Yards Lost	1/8	0/0
Punts/Average	1/31.0	3/45.3
Penalties/Yards	8/81	7/62
Fumbles/Lost	2/0	0/0
Possession Time	34:42	25:18



WEEK 10

Green Bay Packers 31, Dallas Cowboys 28 (OT) 78,433 🔄 Lambeau Field 💽 Nov 13, 2022



> DF 0.4 Dlowry

	Cowboy Bay Pac	-				0		14 14		-	0 4	0 3
Da	llas	Cowboys	Starte	rs			Gr	een	Bay Pa	ackers	Sta	rters
OFFEN	SE		DEFENS	E			OFFEN	SE			DEFENS	E
WR	88	C. Lamb	DE	90	D. Lawrence		TE	85	R. Tonyan		DE	94
LT	73	T. Smith	DT	98	Q. Bohanna		TE	89	M. Lewis		NT	97
LG	66	C. McGovern	DT	97	O. Odighizuwa		LT	69	D. Bakhtiari		DE	90
С	63	T. Biadasz	DE	92	D. Armstrong		LG	74	E. Jenkins		OLB	91
RG	70	Z. Martin	LB	55	L. Vander Esch		С	71	J. Myers		ILB	7
RT	78	T. Steele	LB	11	M. Parsons		RG	76	J. Runyan		OLB	55
TE	86	D. Schultz	CB	3	A. Brown		RT	73	Y. Nijman		CB	29
WR	85	N. Brown	NCB	26	D. Bland		TE	13	A. Lazard		CB	23
WR	13	M. Gallup	CB	7	T. Diggs		TE	9	C. Watson		S	20
QB	4	D. Prescott	S	27	J. Kearse		QB	12	A. Rodgers		S	31
RB	20	T. Pollard	s	6	D. Wilson		RB	33	A. Jones		S	26

T.	73	T. Smith	DT	98	Q. Bohanna	TE	89	M. Lewis	NT	97	K. Clark
.G	66	C. McGovern	DT	97	O. Odighizuwa	LT	69	D. Bakhtiari	DE	90	J. Reed
	63	T. Biadasz	DE	92	D. Armstrong	LG	74	E. Jenkins	OLB	91	P. Smith
1G	70	Z. Martin	LB	55	L. Vander Esch	C	71	J. Myers	ILB	7	Q. Walker
RT .	78	T. Steele	LB	11	M. Parsons	RG	76	J. Runyan	OLB	55	K. Enagbare
E	86	D. Schultz	CB	3	A. Brown	RT	73	Y. Nijman	CB	29	R. Douglas
VR	85	N. Brown	NCB	26	D. Bland	TE	13	A. Lazard	CB	23	J. Alexander
VR	13	M. Gallup	CB	7	T. Diggs	TE	9	C. Watson	S	20	R. Ford
1B	4	D. Prescott	S	27	J. Kearse	QB	12	A. Rodgers	S	31	A. Amos
ŧΒ	20	T. Pollard	S	6	D. Wilson	RB	33	A. Jones	S	26	D. Savage

#### **SCORING DRIVES**

TEAM	QTR	TIME	SCORING PLAY	DAL	GB
Cowboys	2	09:52	C.Lamb 3 yd. pass from D.Prescott (B.Maher kick) (17-83, 8:21)	7	0
Packers	2	04:54	C.Watson 58 yd. pass from A.Rodgers (M.Crosby kick) (3-67, 2:03)	7	7
Packers	2	01:42	A.Jones 12 yd. run (M.Crosby kick) (3-24, 0:38)	7	14
Cowboys	2	00:08	D.Schultz 5 yd. pass from D.Prescott (B.Maher kick) (8-66, 1:34)	14	14
Cowboys	3	07:14	T.Pollard 13 yd. run (B.Maher kick) (4-45, 1:15)	21	14
Cowboys	3	02:47	C.Lamb 35 yd. pass from D.Prescott (B.Maher kick) (7-86, 2:47)	28	14
Packers	4	13:23	C.Watson 39 yd. pass from A.Rodgers (M.Crosby kick) (9-76, 4:24)	28	21
Packers	4	02:29	C.Watson 7 yd. pass from A.Rodgers (M.Crosby kick) (10-89, 6:28)	28	28
Packers	OT	03:06	M.Crosby 28 yd. Field Goal (6-55, 3:09)	28	31

DALL	AS COV	VBO	YS				GRE	EN BAY	PA	СК	ER	S		
PASSING	ATT CP	YDS :	SK/YD	TD	.G INT	RTG	PASSING	ATT	CP	YDS S	SK/YD	TD	LG INT	RTG
Dak Prescott	46 27	265	2/3	3 3	5t 2	78.6	Aaron Rodgers	20	14	224	2/16	3	58t 0	146.7
TOTAL	46 27	265	2/3	3 3	5t 2	78.6	TOTAL	20	14	224	2/16	3	58t 0	146.7
RUSHING	ATT	YDS	s i	AVG	LG	TD	RUSHING		ATT	YD	s	AVG	LG	TD
Tony Pollard	22	115	5	5.2	14	1	Aaron Jones		24	13	8	5.8	30	1
Malik Davis	5	38	В	7.6	17	0	AJ Dillon		13	6	5	5.0	17	0
Dak Prescott	4	6	6	1.5	2	0	Aaron Rodgers		2		4	2.0	7	0
TOTAL	31	159	9	5.1	17	1	TOTAL		39	20	7	5.3	30	1
RECEIVING	NO	YDS		AVG	LG	TD	RECEIVING		0	YDS		AVG	LG	TD
CeeDee Lamb	11	150	1	3.6	35t	2	Christian Watson		4	107	1 1	26.8	58t	3
Dalton Schultz	6	54		9.0	16	1	Sammy Watkins		3	47		15.7	23	0
Michael Gallup	4	35		8.8	23	0	Allen Lazard		3	45	5	15.0	36	0
Tony Pollard	3	13		4.3	9	0	Aaron Jones		2	18	3	9.0	11	0
KaVontae Turpin	1	9		9.0	9	0	Robert Tonyan		1	8	3	8.0	8	0
Noah Brown	1	3		3.0	3	0	Marcedes Lewis		1	-1		-1.0	-1	0
Sean McKeon	1	1		1.0	1	0	TOTAL		14	224	L 1	16.0	58t	3
TOTAL	27	265		9.8	35t	3								
TOP DEFENSE	тот	SOLO	AST	SCK	YDS	INT	TOP DEFENSE	то	тя	0L0	AST	SC	K YDS	S INT
Donovan Wilson	9	5	4	0.0	0.0	0	Isaiah McDuffie	1	2	7	5	0.	0 0.0	) ()
Leighton Vander Esch	8	5	3	0.0	0.0	0	Adrian Amos		9	8	1	1.	0 2.0	) ()
Micah Parsons	7	6	1	0.0	0.0	0	Jaire Alexander		9	7	2	0.	0 0.0	) 0
FIELD GOALS	FGN No Field Goal	I <b>/FGA</b> s	PER	CENT	RE	SULTS	FIELD GOALS Mason Crosby TOTAL	1		GA 1-2 1-2	PER	CENT 50.0 50.0	54	ESULTS SH, 28G

GREEN BAY, Wis.— Aaron Rodgers threw three touchdown passes to rookie WR Christian Watson and led a 55-yard drive in overtime to set up K Mason Crosby's game-winning 28-yard field goal as the Packers stopped a tive-game losing streak with a 31-28 win over former coach Mike McCarthy and the Dallas Cowboys on Sunday. Trailing 28-14 in the fourth quarter, Rodgers det two long drives that ended with scoring passes to Watson. Watson caught four passes for 107 yards, including touchdowns of 58, 39 and 7 yards. The Packers had third-and-1 from their own 44 after stopping Dallas' opening drive in overtime when Rodgers threw across the middle to WR Allen Lazard, who caught the ball just beyond midfield and raced to the 20 for a 36-yard gain, helping set things up for Crosby's game-winning kick. RB Aaron Jones also added 138 rushing yards and a touchdown as the Packers totaled 207 yards on the ground.

Team Statistics	Cowboys 24 5/15/33%	Packers 20 6/13/46%
3rd-Down Eff. (Made/Att/Pct) 4th-Down Eff. (Made/Att/Pct)	2/3/67%	1/1/100%
Total Net Yards	421	415
Total Plays	79	61
Yards Per Play	5.3	6.8
Rushes/Net Yards	31/159	39/207
Net Passing	262	208
Pass Attempts/Completions	46/27	20/14
Had Intercepted	2	0
Sacked/Yards Lost	2/3	2/16
Punts/Average	5/49.2	4/40.0
Penalties/Yards	9/83	6/40
Fumbles/Lost	1/0	3/2
Possession Time	30:59	35:55



WEEK 11 Tennessee Titans 27, Green Bay Packers 17 77,506 © Lambeau Field © Nov 17, 2022

7

. 6



6 11 7

ó

7

ó

Те	enn	essee Titans	Starte	ers		Gr	Green Bay Packers Starters							
OFFEN	ISE		DEFEN	SE		OFFEN	SE		DEFEN	DEFENSE				
WR	2	R. Woods	DL	95	D. Walker	WR	9	C. Watson	DE	94	D. Lowry			
TE	85	C. Okonkwo	DT	98	J. Simmons	LT	69	D. Bakhtiari	NT	97	K. Clark			
LT	71	D. Daley	NT	93	T. Tart	LG	74	E. Jenkins	DE	90	J. Reed			
LG	75	D. Radunz	OLB	96	D. Autry	C	71	J. Myers	OLB	91	P. Smith			
С	55	A. Brewer	ILB	51	D. Long Jr.	RG	76	J. Runyan	ILB	7	Q. Walker			
RG	64	N. Davis	ILB	56	M. Rice	RT	73	Y. Nijman	OLB	55	K. Enagbar			
RT	78	N. Petit-Frere	OLB	52	J. Schobert	TE	89	M. Lewis	CB	29	R. Douglas			
FB	15	N. Westbrook-Ikhine	CB	21	R. McCreary	WR	13	A. Lazard	CB	23	J. Alexande			
FB	16	T. Burks	CB	26	K. Fulton	QB	12	A. Rodgers	S	20	R. Ford			
QB	17	R. Tannehill	S	31	K. Byard	TE	81	J. Deguara	S	31	A. Amos			
RB	22	D. Henry	s	47	A. Adams	BB	33	A. Jones	S	26	D. Savage			

### SCORING DRIVES

TEAM	QTR	TIME	SCORING PLAY	TEN	GB
Titans	1	10:31	D.Hilliard 14 yd. pass from R.Tannehill (J.Lambo kick) (8-83, 4:29)	7	0
Packers	1	00:00	C.Watson 14 yd. pass from A.Rodgers (kick blocked) (11-78, 7:01)	7	6
Titans	2	00:32	D.Henry 4 yd. run (J.Lambo kick) (9-41, 2:49)	14	6
Packers	3	08:25	M.Crosby 39 yd. Field Goal (13-51, 6:35)	14	9
Titans	3	05:17	A.Hooper 3 yd. pass from D.Henry (kick failed, hru) (6-91, 3:08)	20	9
Packers	3	02:04	C.Watson 8 yd. pass from A.Rodgers (A.Rodgers-A.Jones pass) (7-69, 3:13)	20	17
Titans	4	14:55	A.Hooper 16 yd. pass from R.Tannehill (J.Lambo kick) (5-63, 2:09)	27	17

TENI	NESSEE	TITA	NS			GREEN BAY PACKERS							
PASSING	ATT CP	YDS S	K/YD TD	LG INT	RTG	PASSING	ATT CF	YDS S	K/YD TD	LG INT	RTG		
Ryan Tannehill	27 22	333	3/17 2	51 1	127.3	Aaron Rodgers	39 24		1/12 2	28 0	94.7		
Derrick Henry	2 2	4	0/0 1	3t 0	118.8	TOTAL	39 24	227	1/12 2	28 0	94.7		
TOTAL	29 24	337	3/17 3	51 1	135.2								
RUSHING	ATT	YDS	AVG	LG	TD	RUSHING	ATT	YDS	AVG	LG	TD		
Derrick Henry	28	87	3.1	9	1	Aaron Jones	12	40	3.3	14	0		
Dontrell Hilliard	1	4	4.0	4	0	AJ Dillon	6	13	2.2	5	0		
Ryan Tannehill	3	-3	-1.0	-1	0	Christian Watson	1	3	3.0	3	0		
TOTAL	32	88	2.8	9	1	TOTAL	19	56	2.9	14	0		
RECEIVING	NO	YDS	AVG	LG	TD	RECEIVING	NO	YDS	AVG	LG	TD		
Treylon Burks	7	111	15.9	51	0	Randall Cobb	6	73	12.2	28	0		
Robert Woods	6	69	11.5	32	0	Aaron Jones	6	20	3.3	11	0		
Austin Hooper	4	36	9.0	16t	2	Allen Lazard	5	57	11.4	23	0		
Derrick Henry	2	45	22.5	42	0	Christian Watson	4	48	12.0	18	2		
Nick Westbrook-Ikhine	2	28	14.0	19	0	Robert Tonyan	2	19	9.5	10	0		
Chig Okonkwo	1	31	31.0	31	0	AJ Dillon	1	10	10.0	10	0		
Dontrell Hilliard	1	14	14.0	14t	1	TOTAL	24	227	9.5	28	2		
Geoff Swaim	1	3	3.0	3	0								
TOTAL	24	337	14.0	51	3								
TOP DEFENSE	TOT	SOLO	AST S	СК УД	S INT	TOP DEFENSE	тот	SOLO	AST SC	K YDS	INT		
David Long Jr.	9	6	3 (	).0 0.	0 0	Krys Barnes	12	5	7 1.	0 0.0	0		
Kevin Byard	6	6	0 (	).0 0.		Quay Walker	11	7	4 0.		0		
Joshua Kalu	6	6	0 0	0.0 0.	0 0	Adrian Amos	9	5	4 0.	0 0.0	0		
FIELD GOALS	FGM No Field Goa	I/FGA Is	PERCEN	IT R	ESULTS	FIELD GOALS Mason Crosby	FGN	I/FGA 1-1	PERCENT 100.0	)	SULTS 39G		
			TOTAL		1-1	100.0	)						

GREEN BAY, Wis.— Ryan Tannehill and the Tennessee Titans showed they don't have to rely exclusively on their bruising ground attack. Tannehill threw for 333 yards and two touchdowns as the Titans beat the Packers, Z7-17, on Thursday night. Aaron Rodgers went 24 of 39 for 227 yards with two touchdown passes to rookic Christian Watson. a 14-yarder to close the first quarter and an 8-yarder in the third quarter. The Packers limited Henry to 87 yards and a touchdown on 28 carries, a 3.1-yard average, and Watson's second touchdown of the night helped Green Bay narrow Tennessee's advantage to 20-17 late in the third quarter. But in the end, the Packers could not compilet the comeback.

Team Statistics First Downs 3rd-Down Eff. (Made/Att/Pct) 4th-Down Eff. (Made/Att/Pct) Total Net Yards Total Plays Yards Per Play Rushes/Net Yards Net Passing Pass Attempts/Completions Had Intercepted Sacked/Yards Lost Punts/Average Penatiles/Yards	Titans 21 7/13/54% 1/2/50% 64 64 64 32/88 320 29/24 1 3/17 3/50.7 2/19 0/0	Packers 15 7/14/50% 2/11 59 4.6 19/56 215 39/24 0 1/12 4/47.3 5/40 1/0



**WEEK 12** Philadelphia Eagles 40, Green Bay Packers 33 69,879 📣 Lincoln Financial Field 📣 Nov 27, 2022



Gr	een Bay	Packers									. 14	6	3		10	_	33		
		hia Eagles										14	7		6	-	40		
Ph		delphia	a Eagl	es S	tarte	ers					ireer	n Bay	Packe		itart	ers	i		_
WR TE LG C RG RT WR WR QB RB	11 89 68 69 62 56 65 6 6 16 1 35	A. Brown J. Stoll J. Mailata L. Dickerson J. Kelce I. Seumalo L. Johnson D. Smith Q. Watkins J. Hurts B. Scott		DELECTORE DT DT SAM MIKE CB CB CB CB S S	97 J 72 L 91 F 7 H 57 T 33 J 24 J 2 D 22 N	Sweat Hargrave Joseph Cox Reddick Edwards Scott Bradberr Slay . Epps . Gardner-	у	ı		WR TE LG RG RT WR QB RB	9 89 69 74 71 76 73 13 83 12 33	C. Watson M. Lewis D. Bakhti; E. Jenkin: J. Myers J. Runyar Y. Nijman A. Lazard S. Toure A. Rodge A. Jones	ari S	NT DE OI IL CE CE S S S	F 97 E 94 LB 97 B 57 LB 54 B 7 3 24 3 25	) J I F I K 5 K 0 F 8 J 6 K	C. Clark I. Reed 2. Smith C. Barnes C. Enagbare D. Walker R. Douglas I. Alexander C. Nixon R. Ford K. Amos		
_								<u>5CO</u>	RIN	<u>G D</u>	RIVE	S							
TEAM Eagles Eagles Packe Packe Eagles Packe Eagles Packe Eagles Packe Eagles Packe Eagles Packe	s s rrs rrs s s s s rrs s s s s s s	<b>QTR</b> 1 1 2 2 2 3 3 4 4 4 4 4	TIME 11:19 09:02 06:40 03:09 14:54 07:41 00:13 07:19 02:03 11:11 09:00 02:16 01:08	M.Sande A.Jones Q.Watkir A.Brown M.Crosb J.Elliott 3	ell 4 yd. i ers 15 yd 20 yd. ru 11 yd. pa ers 2 yd. 23 yd. pa s 30 yd. 6 yd. pa y 29 yd. 31 yd. Fie n 63 yd. 54 yd. Fie	run (ki n (M.Cr ss from run (J.E iss from pass from Field Goal pass fro ild Goal	ck faile rosby k A.Rod Illiott ki n A.Roc om J.H J.Hurt bal (10- (14-61 om J.Lo (10-43	d, wr) ( ick) (4- gers (N ck) (7-7 dgers (k urts (J. s (J.Elli 64, 5:11 1, 5:52) ove (M.C 3, 6:44)	3-29, 1:: 59, 2:22 1.Crosby 75, 3:15) iick failed Elliott kick 6) Crosby k	21)	13, 0:57) 2:03) :23)							GB 0 7 14 14 20 20 23 23 30 30 30 33	PHI 7 13 13 20 20 27 34 34 37 37 40 40
		GPE	EN B						,			DHI		DH		AGI	FS		
	n Rodg an Love	ers		ATT CF 16 11 9 6 25 17	P YDS 3 1 140 5 113			t 0	RTG 95.8 146.8 107.2	Jal	SSING en Hurts TAL			ATT 28	CP YDS 16 153 16 153	SK/Y 2/1	<b>7D TD</b> 16 2	LG INT 30t 0 30t 0	96.3
	llon 1 Jones 1 Rodg			ATT 8 12 1 21	6	4 3 1 ·	8.0 3.6 1.0 5.0	LG 20t 10 -1 20t	TD 1 0 1	Jal Mil Kei Bo	SHING en Hurts es Sande neth Gain ston Scot TAL	nwell		:	17 21 8 3	DS 157 143 39 24 863	AVG 9.2 6.8 4.9 8.0 7.4	LG 42 28 10 19 42	TD 0 2 1 0 3
Christ Aaron AJ Dil Rober Allen	rt Tony Lazard all Cob	an		NO 4 3 3 2 2 17	YDS 110 56 24 20 24 19 253	1	NG 7.5 8.7 8.0 6.7 2.0 9.5 4.9	LG 63t 30 11 17 17 17 11t 63t	TD 1 0 0 1 3	De' A.J Qu Mil Kei Gra	CEIVING Vonta Sm . Brown ez Watkin es Sande nneth Gain nt Calcat TAL	is rs nwell			4 4 3 3 1 1	DS 50 46 35 17 7 -2 53	AVG 12.5 11.5 11.7 5.7 7.0 -2.0 9.6	LG 17 23 30t 7 7 -2 30t	TD 0 1 1 0 0 0 2
Quay Rudy	DEFEN: Walker Ford n Amos	-		<b>TOT</b> 11 9 9	<b>SOLO</b> 4 6 5	<b>AST</b> 7 3 4	<b>SCK</b> 0.0 0.0 0.0	<b>YDS</b> 0.0 0.0 0.0	INT 0 0 0	T.J Re	P DEFENS . Edwards ed Blanke rius Slay	5		<b>TOT</b> 7 6 4	3		T SCI 4 0.0 3 0.0 0 0.0	0.0 0.0	INT 0 1 0
	D GOAL n Cros L			FGN	N/FGA 2-2 2-2		CENT 100.0 100.0		<b>SULTS</b> G, 33G	Jal	LD GOAL e Elliott TAL	.S		F	GM/FGA 2-2 2-2	Р	ERCENT 100.0 100.0		<b>SULTS</b> G, 54G

PHILADELPHIA — Jalen Hurts ran for 157 yards to set an Eagles record for a quarterback and Packers OB Aaron Rodgers suffered an injury to his ribs that sidelined him for the fourth quarter in Philadelphia's 40-33 victory over Green Bay on Sunday night. After the Eagles jumped out to a 13-0 lead, RB AJ Dilion scored on a 20-yard run and then Rodgers hit WPR Randall Cobb for a 14-word exercised to the statement before the second score of t an 11-yard score late in the first quarter. Rodgers' replacement, Jordan Love, kept the Packers in the game by connecting with WR Christian Watson for a 63-yard catch-and-run touchdown that cut Philly's lead to 37-30 with nine minutes remaining. The Packers ran out of time against Philadelphia after a first down late in the fourth quarter put the game away.

Team Statistics	Packers	Eagles
3rd-Down Eff. (Made/Att/Pct)	1/7/14%	8/15/53%
4th-Down Eff. (Made/Att/Pct)	1/1/100%	2/3/67%
Total Net Yards	342	500
Total Plays	49	79
Yards Per Play	7.0	6.3
Rushes/Net Yards	21/106	49/363
Net Passing	236	137
Pass Attempts/Completions	25/17	28/16
Had Intercepted	2	0
Sacked/Yards Lost	3/17	2/16
Punts/Average	2/41.5	1/52.0
Penalties/Yards	4/35	3/25
Fumbles/Lost	0/0	2/1
Possession Time	24:26	35:34



WEEK 13 Green Bay Packers 28, Chicago Bears 19 61,233 C Soldier Field C Dec 4, 2022



Green Bay Packers 0 10 0 18 3 Chicago Bears . 10 n 6 **Chicago Bears Starters Green Bay Packers Starters** DEFEN DEF WB 18 D. Pettis 99 T. Gipson C. Watson K. Clark

WR	19	E. St. Brown	DT	93	J. Jones	LT	50	Z. Tom	DE	90	J. Reed
WR	10	C. Claypool	DT	96	A. Watts	LG	74	E. Jenkins	OLB	55	K. Enagbare
LT	70	B. Jones	LDE	91	D. Robinson	C	71	J. Myers	ILB	7	Q. Walker
LG	65	C. Whitehair	LB	57	J. Sanborn	RG	76	J. Runyan	ILB	59	D. Campbell
С	67	S. Mustipher	LB	53	N. Morrow	RT	73	Y. Nijman	OLB	91	P. Smith
RG	76	T. Jenkins	CB	39	J. Blackwell	TE	89	M. Lewis	CB	29	R. Douglas
RT	71	R. Reiff	CB	33	J. Johnson	WR	13	A. Lazard	CB	23	J. Alexander
TE	85	C. Kmet	CB	31	J. Jones	QB	12	A. Rodgers	CB	25	K. Nixon
QB	1	J. Fields	S	37	E. Hicks	RB	28	A. Dillon	S	20	R. Ford
RB	32	D. Montgomery				RB	33	A. Jones	S	31	A. Amos

OFFICIALS: Referent: Scott Novak (1). Umpire: Ramon George (128), Down Judge: Darick Bowers (74), Line Judge: Walt Coleman IV (65), Field Judge: Trawick Boger (2), Side Judge: David Meslow (118), Back Judge: Terrace Miles (111), Replay Official: Matt Samstine, Replay Assistant: Tim England

							sco	RIN	IG DRIVES							
TEAM	QTR	TIME	SCORIN	G PLAY											GB	CHI
Bears	1	09:23	C.Santo	s 40 yd. Fi	eld Goa	d (11	-53, 5:37	)							0	3
Bears	1	03:00	J.Fields	55 yd. run	(C.Sar	itos I	kick) (5-7	0, 2:39							0	10
Packers	2	10:22	M.Crost	y 24 yd. F	ield Go	al (1:	3-64, 7:3	8)							3	10
Bears	2	06:09		omery 7 y											3	16
Packers	2	00:17							sby kick) (13-75, 5:52)						10	16
Bears	3	01:50		s 28 yd. Fi											10	19
Packers	4	14:41		21 yd. rur					))						17	19
Packers	4	04:49		y 32 yd. F											20	19
Packers	4	01:51	C.Watso	n 46 yd. r	un (A.F	odge	ers-M.Lev	vis pass	i) (3-68, 1:01)						28	19
	GR	EEN E	BAY F	ACK	ER	S			CHI	CAGO	В	EAR	S			
PASSING			ATT C	P YDS S	SK/YD	TD	LG INT	RTG	PASSING	ATT	CP	YDS S	K/YD	TD	LG INT	r rtg
Aaron Rodgers			31 1	8 182	0/0	1	21 0	85.7	Justin Fields	25	20	254	0/0	0	56 2	2 75.7
TOTAL			31 1	8 182	0/0	1	21 0	85.7	TOTAL	25	20	254	0/0	0	56 2	2 75.7
BUSHING			ATT	YDS		VG	LG	TD	RUSHING	۵	тт	YDS		AVG	LG	TD
AJ Dillon			18			5.2	211	1	Justin Fields	~	6	71		11.8	55t	1
Christian Wats	n		1			6.0	46t	1	David Montgomery		14	61		4.4	9	1
Aaron Jones			g			2.9	11	O	Darrynton Evans		3	21		7.0	21	0
Patrick Taylor			1			6.0	6	ŏ	Velus Jones Jr.		1	1		1.0	1	ő
Aaron Rodgers			3			1.3	6	0	Equanimeous St. Brown		i	1		1.0	1	0
TOTAL			32			5.5	46t	2	TOTAL		25	155		6.2	55t	2
RECEIVING			NO	YDS		VG	LG	TD	RECEIVING		10	YDS		AVG	LG	TD
Allen I azard			5	67		3.4	21	0	Cole Kmet	I.	6	72		12.0	24	0
Aaron Jones			5	24		4.8	9	0	Chase Clavpool		5	28		5.6	15	0
Christian Wats	n		3	48		4.0 6.0	19	1	David Montgomery		4	20		1.5	7	0
AJ Dillon			3	26		8.7	11	O	Equanimeous St. Brown		3	85		28.3	56	Ő
Robert Tonyan			1	10		0.0	10	Ő	N'Keal Harry		1	49		49.0	49	Ő
Samori Toure			1	7		7.0	7	ŏ	Dante Pettis		i	14		14.0	14	ő
TOTAL			18	182		D.1	21	1	TOTAL	2	20	254		12.7	56	0
TOP DEFENSE			тот	SOLO	AST	SCI	K YDS	INT	TOP DEFENSE	тот	r ,	SOLO	AST	SC	K YDS	S INT
De'Vondre Can	nholl		10	6	4	0.0		0	Jack Sanborn	10		8010	2	0.		
Jaire Alexander			7	6	1	0.0		1	Javion Jones	8	-	6	2	0.		
Quay Walker			7	3	4	0.0		Ó	Nicholas Morrow	6		5	1	0.		
FIELD GOALS Mason Crosby TOTAL		FGI	FGM/FGA PERCENT 2-2 100.0 2-2 100.0		0 24G, 32G		FIELD GOALS Cairo Santos TOTAL	FG	FGM/FGA F 2-3 2-3		PERCENT 66.7 66.0			SULTS 3G, 40B		

CHICAGO — Aaron Rodgers figured the Green Bay Packers were in a good spot and would find a way to pull out the win. Given his history against the Chicago Bears, it wasn't exactly a big leap of faith. Rodgers led three fourthquarter scoring drives, WR Christian Watson took an end-around 46 yards for a touchdown in the closing minutes after CB Jaira Alexander intercepted Bears OB Justin Fields, and Green Bay rallied to beat Chicago, 28-19, on Sunday. The Packers trailed by 13 in the second quarter and were down 19-10 through three before outscoring Chicago 18-0 in the fourth on the way to their eighth straight win over their rival. Packers RB AJ Dillon ran for a 21yard touchdown in the opening minute of the fourth. M Kason Crosby kicked a 32-yard field goal to give Green Bay a 20-19 lead with just under five minutes leif after Chicago's CA Cairo Santos had a 40-yard attempt blocked. After Green Bay opted to go for 2. Rodgers completed a pass to TE Mercedes Lewis, making it 28-19 with 1-51 remaining. Fields was intercepted at the Green Bay 50 CB Keisean Nixon on the nexuing drive to finish the game.

Team Statistics First Downs Srd-Down Eft. (Made/Att/Pct) thi-Down Eft. (Made/Att/Pct) Total Net Yards Total Plays Yards Per Play Rushes/Net Yards Net Pass it Net Passing Pass Attempts/Completions Had Interceded	Packers 21 6/13/46% 1/2/50% 357 63 5.7 32/175 182 31/18 0	Bears 15 6/11/55% 0/0/0% 409 50 8.2 25/155 254 25/20 2
Pass Attempts/Completions	31/18	25/20
Sacked/vards Lost Punts/Average Penallies/Vards Fumbles/Lost Possession Time	0/0 3/44.7 2/20 0/0 32:28	0/0 1/39.0 5/63 1/1 27:32



WEEK 15 Green Bay Packers 24, Los Angeles Rams 12

77,269 🔄 Lambeau Field 🔄 Dec 19, 2022



								) 8	6 7	6 14		0	- 12 - 24		
		ngeles						een	Bay Pa		Sta	arte			
DFFENSE				DEFENS	E		OFFENS	E			DEFENS	SE			
NR	12	V. Jefferson		DT	91	G. Gaines	WR	18	R. Cobb		DE	90	J. Reed		
VR	19	B. Powell		DT	97	M. Hoecht	WR	9	C. Watson		NT	97	K. Clark		
т	68	T. Nsekhe		DT	92	J. Williams	LT	50	Z. Tom		OLB	55	K. Enagbare		
G	64	M. Skura		DT	95	B. Brown III	LG	74	E. Jenkins		ILB	7	Q. Walker		
	8	B. Allen		OLB	54	L. Floyd	С	71	J. Myers		ILB	59	D. Campbell		
G	65	C. Shelton		ILB	45	B. Wagner	RG	76	J. Runyan		OLB	91	P. Smith		
T	79	R. Havenstein		CB	2	T. Hill	RT	73	Y. Nijman		CB	29	R. Douglas		
E	89	T. Higbee		RCB	5	J. Ramsey	TE	89	M. Lewis		CB	23	J. Alexander		
VR	18	B. Skowronek		DB	14	C. Durant	WR	13	A. Lazard		CB	25	K. Nixon		
IB	17	B. Mayfield		SS	24	T. Rapp	QB	12	A. Rodgers		S	20	R. Ford		
RB	3	C. Akers		FS	33	N. Scott	RB	33	A. Jones		S	31	A. Amos		
						SCORIN	G DRI	VE	5						
EAM		QTR	TIME	SCORING	PLAY									LAR	G
ackers	;	1	04:25	M.Crosby 3	34 vd.	ield Goal (12-52, 6:14)								0	3
ams		2	10:41			d Goal (9-53, 4:47)								3	3
laakara		2	04:26			(M Crosby kick) (11 74 6:1	-							2	1

Packers	2	04:26	A.Dillon 8 yd. run (M.Crosby kick) (11-74, 6:15)	3	10
Rams	2	00:46	M.Gay 55 yd. Field Goal (10-28, 3:40)	6	10
Packers	3	08:04	A.Dillon 1 yd. run (M.Crosby kick) (11-68, 6:56)	6	17
Packers	3	02:31	A.Jones 7 yd. pass from A.Rodgers (M.Crosby kick) (6-35, 3:02)	6	24
Rams	3	00:22	T.Higbee 8 vd. pass from B.Mayfield (kick failed, wr) (6-70, 2:09)	12	24

L. L	OS ANGELE	S RA	MS			GREEN	BAY F	АСК	ERS		
PASSING	ATT CP	YDS S	K/YD TD	LG INT	RTG	PASSING	ATT C	P YDS S	SK/YD TD	LG IN	T RTG
Baker Mayfield	21 12		5/27 1	18 1		Aaron Rodgers	30 2		3/22 1		1 92.2
TOTAL	21 12	111	5/27 1	18 1	67.8	TOTAL	30 2	2 229	3/22 1	25	1 92.2
RUSHING	ATT	YDS	AVG	LG	TD	RUSHING	ATT			LG	TD
Cam Akers	12	65		19	0	Aaron Jones	17				0
Kyren Williams	2	7		5	0	AJ Dillon	11			8t	2
Brandon Powell	1	3	3.0	3	0	Patrick Taylor	4	15	3.8	6	0
Baker Mayfield	1	1		1	0	Aaron Rodgers	3				0
TuTu Atwell	1	-4		-4	0	TOTAL	35	138	3.9	14	2
TOTAL	17	72	4.2	19	0						
RECEIVING	NO	YDS	AVG	LG	TD	RECEIVING	NO	YDS	AVG	LG	TD
Tyler Higbee	4	27	6.8	8t	1	Romeo Doubs	5	55	11.0	23	0
Cam Akers	3	35	11.7	18	0	Christian Watson	4	46		15	0
Van Jefferson	2	32	16.0	17	0	Aaron Jones	4	36	9.0	25	1
TuTu Atwell	1	10	10.0	10	0	AJ Dillon	3	35	11.7	17	0
Brandon Powell	1	4	4.0	4	0	Randall Cobb	3	32	10.7	14	0
Ben Skowronek	1	3	3.0	3	0	Marcedes Lewis	1	14	14.0	14	0
TOTAL	12	111	9.3	18	1	Allen Lazard	1	7	7.0	7	0
						Robert Tonyan	1	4	4.0	4	0
						TOTAL	22	229	10.4	25	1
TOP DEFENSE	тот	SOLO	AST SC	K YDS	INT	TOP DEFENSE	тот	SOLO	AST SO	ж үр	S INT
Nick Scott	8	7	1 0.	0.0	0	Rasul Douglas	6	6	0 0	.0 0.	0 1
Taylor Rapp	7	6	1 0.	0.0	1	Quay Walker	5	5	0 1	.0 9	0 0
Bobby Wagner	7	4	3 0.	.0 0.0	0	De'Vondre Campbell	4	2	2 0	.0 0.	0 0
FIELD GOALS	FGM	/FGA	PERCENT	r RES	SULTS	FIELD GOALS	FGI	W/FGA	PERCEN	ТЯ	ESULTS
Matt Gay		2-2	100.0	330	G, 55G	Mason Crosby		1-1	100.	0	34G
TOTAL		2-2	100.0	)		TOTAL		1-1	100.	0	

GREEN BAY, Wis. — Aaron Rodgers and the Green Bay Packers aren't giving up hope they can still reach the playoffs, even as they remain multiple games below. 500. RB AJ Dilion ran for two scores, Rodgers threw a touchdown pass to RB Aaron Jones and the Packers keyt their playoft hopes afloat with a 24-12 victory over the Los Angeles Rams on Monday night amid freezing conditions. Rodgers went 22 of 30 for 229 yards with a touchdown and interception to win his ninth straight *Monday Night Football* start. OB Baker Mayfield had rallied the Rams to a 17-16 victory over the Las Vegas Raiders on Dec. 8, less than 48 hours after the had claimed him off waivers from Carolina, but wasn't as effective Monday, going 12 of 21 for 111 yards with a touchdown and an intercention that was caudh thy CB Rasul Doundas in the fourth guarter.

Team Statistics	Rams	Packers
First Downs	13	27
3rd-Down Eff. (Made/Att/Pct)	4/11/36%	4/9/44%
4th-Down Eff. (Made/Att/Pct)	0/0/0%	2/2/100%
Total Net Yards	156	345
Total Plays	43	68
Yards Per Play	3.6	5.1
Rushes/Net Yards	17/72	35/138
Net Passing	84	207
Pass Attempts/Completions	21/12	30/22
Had Intercepted	1	1
Sacked/Yards Lost	5/27	3/22
Punts/Average	4/37.8	1/37.0
Penalties/Yards	8/76	4/80
Fumbles/Lost	1/0	2/1
Possession Time	22:41	37:19

## National Football League Game Summary

NFL Copyright © 2022 by The National Football League. All rights reserved. This summary and play-by-play is for the express purpose of assisting media in their coverage of the game; any other use of this material is prohibited without the written permission of the National Football League.

Date: Mor	nday	, 12/19/20	22		L	os Angeles Rams at Lambeau Fi	at Green B eld, Green Bay,		Packers			Star	t Time: 7:15 I	PM CST
						Game Da	y Weather —							
Game Wei Played Op		r: Cloudy Stadium on	Turf: :	SISGrass					Temp:	15° F (-9.4° C) Hu Outdoor			77%, Wind: Sl Cloudy, Wind:	
						Of	ficials ———							
I	Refe	ree: Hoch	uli, Shi	awn (83)		Umpire: Kille	ns Jr., Terry (77	7)		Down Judge: H	Holt,	Patr	ick (106)	
		dge: Bradl		- · ·		Field Judge: Flen		(90	)	Side Judge: H	Hill, (	Chad	l (125)	
Bac	k Jud	lge: Marti	nez, Ri	ich (39)		Replay Official: Ceri	meli, Tyler (0)							
						Li	neups							
			Lo	s Angeles Rams						reen Bay Packe	rs			
		Offense				Defense	1		Offense				Defense	
		V.Jefferso	n			G.Gaines	WR		R.Cobb				J.Reed	
		B.Powell				M.Hoecht	WR		C.Watson				K.Clark	
LT		T.Nsekhe		DT		J.Williams	LT		Z.Tom				K.Enagbare	
		M.Skura				B.Brown	LG		E.Jenkins		ILB		Q.Walker	
		B.Allen				L.Floyd	C		J.Myers				D.Campbell	
		C.Shelton R.Havenst				B.Wagner	RG		J.Runyan				P.Smith	
		T.Higbee	em	CB RCB		T.Hill J.Ramsey	RT TE		Y.Nijman M.Lewis				R.Douglas J.Alexander	
		B.Skowror	nak			D.Durant	WR		A.Lazard				K.Nixon	
QB		B.Mayfield				T.Rapp	QB		A.Rodgers		S		R.Ford	
RB		C.Akers				N.Scott	RB		A.Jones				A.Amos	
RD	5	C.AKEIS		15	55	1.3000		55	AJUNES		5	51	A.Amos	
				Substitutions —						- Substitutions				
LS 42 M.O C.Rozeboo	orzec	h, LB 43 J. OT 61 A.Ar	Gerva curi, G	se, OLB 44 D.Hardy 63 O.Aboushi, WR	, LB 81	Q.Lake, RB 41 M.Brown, 53 E.Jones, LB 56 A.Trammell, WR 82 96 K.Thomas, DE 98	LB 45 E.Wils I.McDuffie, 0	ion, G/T	LB 47 J.Hollins 70 R.Newman	28 A.Dillon, CB 3 s, LB 53 J.Garvin, , TE 81 J.Deguara 87 R.Doubs, DL 9	LS 5 a, WF	6 J.0 8 83	Coco, LB 58 S.Toure, TE 8	84
				Did Not Play —						– Did Not Play				
QB 16 B.P	erki	ns, DB 38 9		OT 57 Z.Thomas			QB 10 J.Lov	е, Т	63 R.Walker,	•				
<b>L</b>			,,	Not Active —			<b>Q</b>	-, .		- Not Active				
					DT	69 L.Murchison, OT 71	CB 22 S.Jea J.Ford	n-Ch	arles, LB 51 K	.Barnes, T 69 D.B		iari,	T 72 C.Jones,	DL 99
						Field Goals (m	ade () & miss	ed)						
M.Gay				(33) (55)	)		M.Crosby			(34)				
							1		2		4		от	Total
VISITOR:			-	Rams			0		6		0		0	12
HOME:		Greer	n Bay F	Packers			3		7	14	0		0	24
_							ing Plays ——							
Team		-			-	ctra Point) (Drive Inf	0)						Visitor	Home
Packers		1		M.Crosby 34 yd. F		. , ,							0	3
Rams				M.Gay 33 yd. Field		. , ,	-,						3	3
Packers		2			-	Crosby kick) (11-74, 6:1	5)						3	10
Rams		2		M.Gay 55 yd. Field			-						6	10
Packers		3			-	Crosby kick) (11-68, 6:5		2					6	17
Packers		3				m A.Rodgers (M.Crosby		-					6	24
Rams	d	3	0:22	ι.πigbee δ yd. pa	ss fr	om B.Mayfield (kick faile	eu, wr) (6-70, 2	.09)					12	24
aid Attend	Janc	e: //,269											Lin	ne: 2:57

# **Final Individual Statistics**

	Los	Ange	les Ra	ams							Gre	en Ba	v Pac	kers			
RUSHING			ATT	YDS	AVG	LG	TD	RUSH	ING				ATT	YDS	AVG	LG	TD
C.Akers			12	65	5.4	19	0	A.Jone	es				17	90	5.3	14	0
K.Williams			2	7	3.5	5		A.Dillo					11	36	3.3	8	2
B.Powell			1	3	3.0	3	0	P.Tay	lor				4	15	3.8	6	0
B.Mayfield			1	1	1.0	1	0	A.Rod	gers				3	-3	-1.0	-1	0
T.Atwell			1	-4	-4.0	-4	0										
Total			17	72	4.2	19	0	Total					35	138	3.9	14	2
PASSING	ATT	СМР	YDS	SK/YD	TD L	G IN	RT	PASS	ING		ATT	СМР	YDS	SK/YD	TD L	G IN	RT
B.Mayfield	21	12	111	5/27	1 1	.8 1	67.8	A.Rod	gers		30	22	229	3/22	1 2	25 1	92.2
Total	21	12	111	5/27	1 1	.8 1	67.8	Total			30	22	229	3/22	1 2	25 1	92.2
PASS RECEIVING		TAR	REC	YDS	AVG	LG				IVING		TAR	REC	YDS	AVG	LG	TD
T.Higbee		5	4	27	6.8	8		R.Dou				5	5	55	11.0	23	0
C.Akers		3	3	35	11.7	18		C.Wat				6	4	46	11.5	15	0
V.Jefferson		2	2	32	16.0	17	0	A.Jone	es			5	4	36	9.0	25	1
T.Atwell		4	1	10	10.0	10		A.Dillo				3	3	35	11.7	17	0
B.Powell		2	1	4	4.0	4		R.Cob	b			4	3	32	10.7	14	0
B.Skowronek		3	1	3	3.0	3		M.Lew				1	1	14	14.0	14	0
M.Brown		1	0	0	0.0	0	0	A.Laza				2	1	7	7.0	7	0
Total		20	12	111	9.3	18	1	R.Ton Total	yan			2 28	1 22	4 229	4.0 10.4	4 25	0 1
INTERCEPTIONS		20	NO	YDS	AVG	LG	тр		DCED	TIONS		20	NO	YDS	AVG	LG	TD
T.Rapp			1	18	18.0	18		R.Dou		TIONS			1	0	0.0	0	0
Total			1	18	18.0	18		Total	gius				1	0	0.0	0	0
PUNTING	NO	YDS	AVG	NET	тв	IN20	LG	PUNT	TNG		NO	YDS	AVG	NET	тв	IN20	LG
R.Dixon	4	151	37.8	28.8	0	1		P.O'D	-		1	37	37.0	29.0	0	1	37
Total	4	151	37.8	28.8	0	1		Total	onnen		1	37	37.0	29.0	0	1	37
PUNT RETURNS		NO	YDS	AVG	FC	LG		PUNT	DETI	IDNC		NO	YDS	AVG	FC	LG	TD
					0	8				JKNJ			36	18.0	0	19	0
B.Powell		1	8	8.0	U	8	0	K.Nixo R.Cob				2 0	36 0	18.0	1	19	0
										UNDS]		1	0	0.0	0	0	0
Total		1	8	8.0	0	8	0	Total	OF BC	JONDS		2	36	18.0	1	19	0
KICKOFF RETURNS		NO	YDS	AVG	FC	LG	TD	кіск	OFF R	ETURNS		NO	YDS	AVG	FC	LG	TD
B.Powell		5	99	19.8	0	29	0	K.Nixo	on			3	95	31.7	0	52	0
Total		5	99	19.8	0	29	0	C.Ball Total	entine			1 4	0 95	0.0 23.8	0 0	0 52	0 0
	_	5	99	19.0	U	29	U	TOLAI				4	95	23.0	U	52	0
Los Angeles FUMBLES	Rams			FUM	LOST	0	WN-REC	YDS	TD	FORCED	OPF	-REC	YDS	TD	OUT-I	BDS	
					. (	, · ·	0	0	0	0		0	0	0		0	
B.Mayfield R.Havenstein				1			1		0	0		0	0	0		0	
J.Ramsey				0			0		0	1		1	12	0		0	
Total				1			1		0	1		1	12	0		0	
Green Bay P	- ekove					,	1	. 0	0	1		1	12	0		0	
FUMBLES	ackers			FUM	LOST	0	WN-REC	YDS	TD	FORCED	OPF	-REC	YDS	TD	OUT-I	BDS	
R.Douglas				1	. (	)	0	0	0	0		0	0	0		0	
A.Jones				1	. 1	L	0	0	0	0		0	0	0		0	
A.Amos				C	) (	)	1	-1	0	0		0	0	0		0	
Q.Walker				C	) (	)	0	0	0	1		0	0	0		0	
Total				2	2 1	L	1	-1	0	1		0	0	0		0	

# **Final Team Statistics**

Final Team St	ausucs	
	Visitor Rams	Home Packers
TOTAL FIRST DOWNS	13	27
By Rushing	4	- 9
By Passing	6	15
By Penalty	3	3
THIRD DOWN EFFICIENCY	4-11-36.4%	4-9-44.4%
FOURTH DOWN EFFICIENCY	0-0-0.0%	2-2-100.0%
TOTAL NET YARDS	156	345
Total Offensive Plays (inc. times thrown passing)	43	68
Average gain per offensive play	3.6	5.1
NET YARDS RUSHING	72	138
Total Rushing Plays	17	35
	4.2	3.9
Average gain per rushing play	4.2 3-8	
Tackles for a loss-number and yards	3-8 84	3-6 207
NET YARDS PASSING		
Times thrown - yards lost attempting to pass	5-27	3-22 229
Gross yards passing	111	
PASS ATTEMPTS-COMPLETIONS-HAD INTERCEPTED	21-12-1	30-22-1
Avg gain per pass play (inc.# thrown passing)	3.2	6.3
KICKOFFS Number-In End Zone-Touchbacks	4-0-0	5-0-0
PUNTS Number and Average	4-37.8	1-37.0
Had Blocked	0	0
FGs - PATs Had Blocked	0-0	0-0
Net Punting Average	28.8	29.0
TOTAL RETURN YARDAGE (Not Including Kickoffs)	26	36
No. and Yards Punt Returns	1-8	2-36
No. and Yards Kickoff Returns	5-99	4-95
No. and Yards Interception Returns	1-18	1-0
PENALTIES Number and Yards	8-76	4-80
FUMBLES Number and Lost	1-0	2-1
TOUCHDOWNS	1	3
Rushing	0	2
Passing	1	1
EXTRA POINTS Made-Attempts	0-1	3-3
Kicking Made-Attempts	0-1	3-3
FIELD GOALS Made-Attempts	2-2	1-1
RED ZONE EFFICIENCY	1-2-50%	3-5-60%
GOAL TO GO EFFICIENCY	1-1-100%	2-4-50%
SAFETIES	0	0
FINAL SCORE	12	24
TIME OF POSSESSION	22:41	37:19

### **Ball Possession And Drive Chart**

¥	Time Recd	Time Lost		How Ball Obtained	Drive Began	# Play	Yds Gain	Yds Pen	Net Yds	1st Down	Last Scrm	How Given Up
1	15:00	10:39	4:21	Kickoff	LA 20	7	25	-5	20	2	LA 40	Punt
2	4:25	2:36	1:49	Kickoff	LA 26	3	4	-5	-1	0	LA 25	Punt
3	0:28	10:41	4:47	Interception	LA 32	9	38	15	53	4	* GB 15	Field Goal
4	4:26	0:46	3:40	Kickoff	LA 35	10	28	0	28	2	GB 37	Field Goal
5	8:04	5:33	2:31	Kickoff	LA 26	3	10	-10	0	0	LA 26	Punt
6	2:31	0:22	2:09	Kickoff	LA 30	6	55	15	70	4	* GB 8	Touchdown
7	13:13	11:53	1:20	Punt	LA 13	3	-3	0	-3	0	LA 10	Interception
8	10:55	8:51	2:04	Fumble	LA 15	4	-1	40	39	1	GB 46	Punt

**Green Bay Packers** 

# Time Time Time How Ball Drive Yds Yds How Given # Net 1st Last Recd Lost Poss Obtained Began Play Gain Pen Yds Down Scrm Up 1 10:39 4:25 6:14 Punt GB 32 12 52 0 52 4 \* LA 16 Field Goal 2 2:36 0:28 2:08 Punt 0 Interception GB 44 4 12 12 1 LA 44 3 10:41 4:26 6:15 Kickoff GB 26 11 74 0 74 5 \* LA 8 Touchdown 4 0:46 0:00 0:46 Kickoff GB 13 4 27 0 27 1 GB 44 End of Half 5 15:00 8:04 6:56 Kickoff GB 32 11 58 10 68 7 \* LA 1 Touchdown 6 5:33 2:31 3:02 Punt LA 35 6 35 0 35 3 \* LA 7 Touchdown 7 0:22 13:13 2:09 Kickoff LA 47 4 16 5 LA 42 Punt -11 1 8 11:53 10:55 0:58 Interception LA 34 2 0 16 0 LA 31 Fumble 16 9 8:51 0:00 8:51 Punt GB 14 15 82 0 82 5 \* LA 3 End of Game

(345) Average GB 38

\* inside opponent's 20 Time of Possession by Quarter 2nd 4th от 1st 3rd Total Visitor Los Angeles Rams 6:38 7:59 4:40 3:24 22:41 Home Green Bay Packers 8:22 7:01 10:20 11:36 37:19 Kickoff Drive No.-Start Average Rams: 5 - LA 27 Packers: 4 - GB 31

# **Final Defensive Statistics**

Los Angeles Rams			R	egular	Defens	ive Pl	ays					s	pecial	Team	IS			Misc		
	TKL	AST	сомв	SK	/ YDS	TFL	Q	IN	PD	FF	FR	TKL	AST	FF	FR	BL	TKL	AST	FF	FR
N.Scott	7	1	8	0	0	0	0	0	0	0	0	0	1	0	0	0	0	0	0	0
T.Rapp	6	1	7	0	0	0	0	1	1	0	0	0	0	0	0	0	0	0	0	0
B.Wagner	4	3	7	0	0	1	0	0	0	0	0	0	0	0	0	0	0	0	0	0
T.Hill	6	0	6	0	0	0	0	0	0	0	0	0	0	0	0	0	0	0	0	0
G.Gaines	5	1	6	1	4	2	1	0	0	0	0	0	0	0	0	0	0	0	0	0
J.Ramsey	3	3	6	0	0	0	0	0	0	1	1	0	0	0	0	0	0	0	0	0
L.Floyd	3	2	5	2	18	2	3	0	0	0	0	0	0	0	0	0	0	0	0	0
J.Williams	3	2	5	0	0	0	1	0	0	0	0	0	0	0	0	0	0	0	0	0
E.Jones	3	2	5	0	0	1	0	0	0	0	0	0	0	0	0	0	0	0	0	0
M.Hoecht	3	2	5	0	0	0	0	0	0	0	0	0	0	0	0	0	0	0	0	0
D.Durant	2	2	4	0	0	0	0	0	1	0	0	0	0	0	0	0	0	0	0	0
R.Yeast	2	0	2	0	0	0	0	0	0	0	0	0	0	0	0	0	0	0	0	0
E.Brown	0	1	1	0	0	0	0	0	0	0	0	0	0	0	0	0	0	0	0	0
B.Brown	0	1	1	0	0	0	0	0	0	0	0	0	0	0	0	0	0	0	0	0
M.Orzech	0	0	0	0	0	0	0	0	0	0	0	1	0	0	0	0	0	0	0	0
R.Rochell	0	0	0	0	0	0	0	0	0	0	0	1	0	0	0	0	0	0	0	0
R.Dixon	0	0	0	0	0	0	0	0	0	0	0	1	0	0	0	0	0	0	0	0
M.Brown	0	0	0	0	0	0	0	0	0	0	0	0	1	0	0	0	0	0	0	0
M.Gay	0	0	0	0	0	0	0	0	0	0	0	0	1	0	0	0	0	0	0	0
T.Higbee	0	0	0	0	0	0	0	0	0	0	0	0	0	0	0	0	1	0	0	0
R.Havenstein	0	0	0	0	0	0	0	0	0	0	0	0	0	0	0	0	0	0	0	1
Total	47	21	68	3	22	6	5	1	2	1	1	3	3	0	0	0	1	0	0	1

TKL = Tackle AST = Assist COMB = Combined QH=QB Hit IN = Interception PD = Pass Defense FF = Forced Fumble FR = Fumble Recovery

Green Bay Packers			R	egular	Defens	ive Pla	ays					s	pecial <sup>-</sup>	Team	s			Misc		
	TKL	AST	СОМВ	SK	/ YDS	TFL	QН	IN	PD	FF	FR	TKL	AST	FF	FR	BL	TKL	AST	FF	FR
R.Douglas	6	0	6	0	0	0	0	1	1	0	0	1	1	0	0	0	0	0	0	0
Q.Walker	5	0	5	1	9	1	1	0	2	1	0	0	0	0	0	0	0	0	0	0
D.Campbell	2	2	4	0	0	0	0	0	0	0	0	0	0	0	0	0	0	0	0	0
K.Nixon	3	0	3	0	0	0	0	0	0	0	0	0	0	0	0	0	0	0	0	0
P.Smith	2	1	3	2	14	2	4	0	0	0	0	0	0	0	0	0	0	0	0	0
K.Enagbare	2	0	2	1	1	1	1	0	1	0	0	0	0	0	0	0	0	0	0	0
K.Clark	2	0	2	0	0	1	1	0	0	0	0	0	0	0	0	0	0	0	0	0
A.Amos	2	0	2	0	0	1	0	0	1	0	1	0	0	0	0	0	0	0	0	0
J.Hollins	1	1	2	0.5	1.5	0	1	0	0	0	0	0	0	0	0	0	0	0	0	0
D.Wyatt	1	1	2	0.5	1.5	0	1	0	0	0	0	0	0	0	0	0	0	0	0	0
T.Slaton	1	1	2	0	0	0	0	0	0	0	0	0	0	0	0	0	0	0	0	0
D.Savage	1	0	1	0	0	0	0	0	0	0	0	1	0	0	0	0	0	0	0	0
J.Alexander	1	0	1	0	0	0	0	0	0	0	0	0	0	0	0	0	0	0	0	0
R.Ford	1	0	1	0	0	0	0	0	0	0	0	0	0	0	0	0	0	0	0	0
J.Reed	1	0	1	0	0	0	0	0	0	0	0	0	0	0	0	0	0	0	0	0
T.Davis	0	0	0	0	0	0	0	0	0	0	0	2	0	0	0	0	0	0	0	0
I.Gaines	0	0	0	0	0	0	0	0	0	0	0	1	0	0	0	0	0	0	0	0
E.Wilson	0	0	0	0	0	0	0	0	0	0	0	0	1	0	0	0	0	0	0	0
A.Dillon	0	0	0	0	0	0	0	0	0	0	0	0	0	0	0	0	1	0	0	0
R.Tonyan	0	0	0	0	0	0	0	0	0	0	0	0	0	0	0	0	1	0	0	0
Total	31	6	37	5	27	6	9	1	5	1	1	5	2	0	0	0	2	0	0	0

# Eirct Half Summary

			F	irst Half Sumn	nary		
		Р	ERIOD SCORES		TIME OF POSSESSION		
Rams			0 6 = 6	Rams	14:37		
Packers			3 7 = 10	Packers	15:23		
				Scoring Plays —			
Team	Qtr	Time	Play Description (Extra l	Point) (Drive Info)		Visitor	Home
Packers	1	4:25	M.Crosby 34 yd. Field Goal	(12-52, 6:14)		0	3
Rams	2	10:41	M.Gay 33 yd. Field Goal (9-	53, 4:47)		3	3
Packers	2	4:26	A.Dillon 8 yd. run (M.Crosb	y kick) (11-74, 6:15)		3	10
Rams	2	0:46	M.Gay 55 yd. Field Goal (10	-28, 3:40)		6	10
					Los Angeles Rams	Green Bay Pa	ackers
TOTAL FIR	ST DOWN	S			8		11
First D	Downs Rus	hing-Pas	sing-by Penalty		3 - 4 - 1	4	- 7 - 0
THIRD DO	<b>WN EFFICI</b>	ENCY			3-7-42.9%	3-5-0	60.0%
TOTAL NE	T YARDS				95		165
Total	Offensive F	Plays			27		30
NET YARD	S RUSHIN	G			39		72
NET YARD	S PASSIN	G			56		93
Gross	Yards Pas	ssing			74		108
Times	thrown-ya	rds lost a	ttempting to pass		3-18		2-15
Pass Atten	npts-Comp	oletions-	Had Intercepted		14 - 8 - 0	15 -	10 - 1
Punts-Num	ber and A	verage			2 - 39.0	(	0 - 0.0
Penalties-N	Number an	d Yards			2 - 10		2 - 25
Fumbles-N	umber an	d Lost			1 - 0		0 - 0
Pod Zono P	fficioncy				0.1.0%	1.1	2 50%

Red Zone Efficiency 0-1-0% 1-2-50% Average Drive Start LA 28 GB 29 Los Angeles Rams **Green Bay Packers** RUSHING ATT YDS AVG LG TD RUSHING ATT YDS AVG LG C.Akers 5.5 A.Dillon 5.3 K.Williams 3.5 5.8 A.Jones B.Powell 3.0 T.Atwell -4 -4.0 -4 Total 3.9 Total 5.5 PASSING ATT СМР YDS SK/YD TD LG IN RT PASSING ATT СМР YDS SK/YD TD LG IN 71.7 B.Mayfield 2/15 3/18 A.Rodgers Total 3/18 71.7 Total 2/15 PASS RECEIVING TAR REC YDS AVG LG TD PASS RECEIVING TAR REC YDS AVG LG T.Hiabee 6.3 R.Cobb 10.7 V.Jefferson 16.0 R.Doubs 11.0 T.Atwell 10.0 A.Dillon 9.0 C Akers 10.0 A.Jones 25.0 **B.Skowronek** 3.0 A.Lazard 7.0 M.Brown R.Tonyan 4.0 0.0 C.Watson 0.0 Total 9.3 Total 10.8 Los Angeles Rams **Regular Defensive Plays** Special Teams Misc TKL AST сомв sк / YDS TFL IN PD FF FR TKL AST FF FR BL TKL AST FF T.Rapp G.Gaines N.Scott J.Williams Total 

TD

RT

59.9

59.9

TD

FR

# **First Half Summary**

Green Bay Packers		Regular Defensive Plays								- Special Teams						Misc				
	TKL	AST	COMB	SK	/ YDS	TFL	QH	IN	PD	FF	FR	TKL	AST	FF	FR	BL	TKL	AST	FF	FR
K.Nixon	3	0	3	0	0	0	0	0	0	0	0	0	0	0	0	0	0	0	0	0
D.Campbell	2	1	3	0	0	0	0	0	0	0	0	0	0	0	0	0	0	0	0	0
A.Amos	2	0	2	0	0	1	0	0	0	0	0	0	0	0	0	0	0	0	0	0
K.Clark	2	0	2	0	0	1	1	0	0	0	0	0	0	0	0	0	0	0	0	0
Total	9	1	10	0	0	2	1	0	0	0	0	0	0	0	0	0	0	0	0	0

	Los Angeles Rams vs Green Bay Packers at Lambeau Field	
Play By Play	First Quarter	12/19/2022
	oss and elects to defer. LA elects to Receive, and GB elects to defend the north goal.	
M.Crosby kicks 55	yards from GB 35 to LA 10. B.Powell to LA 20 for 10 yards (I.Gaines).	
Los Angeles Rams	at 15:00, (1st play from scrimmage 14:56)	
1-10-LA 20	(14:56) C.Akers left tackle pushed ob at LA 35 for 15 yards (J.Alexander).	R1
1-10-LA 35	(14:14) C.Akers right guard to LA 33 for -2 yards (K.Clark). LA-B.Allen was injured during the play. His return is Questionable.	
2-12-LA 33	(13:40) (Shotgun) PENALTY on LA-T.Nsekhe, False Start, 5 yards, enforced at LA 33 - No Play.	
2-17-LA 28	(13:18) K.Williams right tackle to LA 30 for 2 yards (K.Clark).	
3-15-LA 30	(12:56) (No Huddle, Shotgun) B.Mayfield pass deep right to V.Jefferson to LA 47 for 17 yards (D.Savage).	P2
1-10-LA 47	(12:16) C.Akers right tackle to LA 48 for 1 yard (R.Douglas, P.Smith).	
2-9-LA 48	(11:42) B.Mayfield pass incomplete short middle to B.Skowronek.	
3-9-LA 48	(11:37) (Shotgun) B.Mayfield sacked at LA 40 for -8 yards (P.Smith).	
4-17-LA 40	(10:52) R.Dixon punts 47 yards to GB 13, Center-M.Orzech. K.Nixon to GB 32 for 19 yards (M.Orzech, M.Brown).	
Green Bay Packer	s at 10:39	
1-10-GB 32	(10:39) (Shotgun) A.Rodgers pass incomplete short right to A.Jones.	
2-10-GB 32	(10:31) (Shotgun) A.Jones right guard to GB 37 for 5 yards (R.Yeast, J.Ramsey).	
3-5-GB 37	(9:56) (Shotgun) A.Rodgers pass short left to R.Doubs to GB 48 for 11 yards (D.Durant).	P1
1-10-GB 48	(9:18) (Shotgun) A.Jones left end to LA 43 for 9 yards (T.Rapp).	
2-1-LA 43	(8:44) A.Dillon left end to LA 36 for 7 yards (E.Jones).	R2
1-10-LA 36	(8:03) (Shotgun) A.Rodgers pass short left to A.Lazard to LA 29 for 7 yards (T.Hill).	
2-3-LA 29	(7:23) (Shotgun) A.Rodgers pass short left to R.Doubs to LA 18 for 11 yards (T.Hill).	P3
1-10-LA 18	(6:43) A.Jones up the middle to LA 8 for 10 yards (T.Rapp).	R4
<u>1-8-LA 8</u>	(5:56) A.Jones right end to LA 5 for 3 yards (L.Floyd; G.Gaines).	
2-5-LA 5	(5:16) A.Rodgers pass incomplete short right to C.Watson [L.Floyd].	
3-5-LA 5	(5:11) (Shotgun) A.Rodgers sacked at LA 16 for -11 yards (L.Floyd).	
4-16-LA 16	(4:29) M.Crosby 34 yard field goal is GOOD, Center-J.Coco, Holder-P.O'Donnell.	
	LA 0 GB 3, 12 plays, 52 yards, 6:14 drive, 10:35 elapsed	
2	yards from GB 35 to LA 10. B.Powell to LA 26 for 16 yards (D.Savage).	
-	at 4:25, (1st play from scrimmage 4:20)	
1-10-LA 26	(4:20) B.Mayfield sacked at LA 25 for -1 yards (K.Enagbare).	
2-11-LA 25	(3:40) (Shotgun) B.Mayfield pass short left to T.Higbee pushed ob at LA 30 for 5 yards (A.Amos).	
3-6-LA 30	(3:03) (Shotgun) PENALTY on LA-C.Shelton, False Start, 5 yards, enforced at LA 30 - No Play.	
3-11-LA 25	(2:47) (Shotgun) B.Mayfield pass incomplete short left to T.Higbee (K.Enagbare).	
4-11-LA 25	(2:43) R.Dixon punts 31 yards to GB 44, Center-M.Orzech, out of bounds.	
Green Bay Packer		
1-10-GB 44	(2:36) A.Dillon left end to 50 for 6 yards (J.Williams; E.Jones).	
2-4-50	(1:59) A Dillon right guard to LA 48 for 2 yards (G.Gaines).	

2-4-50 (1:59) A.Dillon right guard to LA 48 for 2 yards (G.Gaines).

3-2-LA 48 (1:19) (Shotgun) A.Rodgers pass short left to R.Tonyan to LA 44 for 4 yards (D.Durant).

1-10-LA 44 (:39) A.Rodgers pass deep left intended for A.Lazard INTERCEPTED by T.Rapp at LA 14. T.Rapp to LA 32 for 18 yards (A.Dillon).

Los Angeles Rams at 0:28

1-10-LA 32 (:28) K.Williams up the middle to LA 37 for 5 yards (J.Hollins).

END OF QUARTER		Time	F	irst D	owns		Efficiencies			
	Score	Poss	R	Р	х	Т	3 Down	4 Down		
Los Angeles Rams	0	6:38	1	1	0	2	1/3	0/0		
Green Bay Packers	3	8:22	2	3	0	5	2/3	0/0		

P5

	Los Angeles Rams vs Green Bay Packers at Lambeau Field	
Play By Play	Second Quarter	12/19/2022
os Angeles Rams	continued.	
2-5-LA 37	(15:00) C.Akers left end to LA 44 for 7 yards (D.Campbell).	R3
<u>1-10-LA 44</u>	(14:14) B.Mayfield pass short right to C.Akers to GB 46 for 10 yards (K.Nixon).	P4
	Timcout #1 by LA at 13:27.	
1-10-GB 46	(13:27) B.Mayfield pass short left to T.Higbee ran ob at GB 39 for 7 yards.	
2-3-GB 39	(12:43) C.Akers left end pushed ob at GB 33 for 6 yards (R.Ford).	R5
	PENALTY on GB-R.Ford, Unnecessary Roughness, 15 yards, enforced at GB 33.	X6
1-10-GB 18	(12:16) T.Atwell left end to GB 22 for -4 yards (A.Amos).	
2-14-GB 22	(11:32) B.Mayfield pass short right to T.Higbee to GB 15 for 7 yards (K.Nixon).	
3-7-GB 15	(10:50) (Shotgun) B.Mayfield pass incomplete short right to M.Brown (Q.Walker) [P.Smith].	
4-7-GB 15	(10:45) M.Gay 33 yard field goal is GOOD, Center-M.Orzech, Holder-R.Dixon.	
	LA 3 GB 3, 9 plays, 53 yards, 1 penalty, 4:47 drive, 4:19 elapsed	
1.Gay kicks 63 ya	rds from LA 35 to GB 2. K.Nixon to GB 26 for 24 yards (R.Rochell).	
Freen Bay Packer	s at 10:41, (1st play from scrimmage 10:36)	
1-10-GB 26	(10:36) A.Jones right tackle to GB 28 for 2 yards (J.Williams).	
2-8-GB 28	(9:57) (Shotgun) A.Dillon left guard to GB 33 for 5 yards (G.Gaines).	
3-3-GB 33	(9:15) (Shotgun) A.Rodgers pass short middle to R.Cobb to GB 45 for 12 yards (N.Scott).	P6
	Penalty on LA-L.Floyd, Illegal Use of Hands, declined.	
1-10-GB 45	(8:52) A.Rodgers pass short left to A.Dillon to LA 38 for 17 yards (M.Hoecht).	P7
1-10-LA 38	(8:11) (Shotgun) A.Rodgers pass short middle to R.Cobb to LA 24 for 14 yards (N.Scott).	P8
1-10-LA 24	(7:27) (Shotgun) A.Rodgers pass incomplete short left.	
2-10-LA 24	(7:22) (Shotgun) A.Rodgers pass short left to A.Dillon to LA 23 for 1 yard (T.Rapp).	
3-9-LA 23	(6:38) (Shotgun) A.Rodgers pass short middle to R.Cobb to LA 17 for 6 yards (J.Ramsey, N.Scott).	
	Timcout #1 by GB at 05:51.	
4-3-LA 17	(5:51) (Shotgun) A.Dillon left tackle to LA 13 for 4 yards (J.Williams).	R9
1-10-LA 13	(5:12) (Shotgun) A.Dillon left guard to LA 8 for 5 yards (B.Wagner).	
2-5-LA 8	(4:33) (Shotgun) A.Dillon up the middle for 8 yards, TOUCHDOWN.	R10
	M.Crosby extra point is GOOD, Center-J.Coco, Holder-P.O'Donnell.	
	LA 3 GB 10, 11 plays, 74 yards, 6:15 drive, 10:34 elapsed	
1.Crosby kicks 59	yards from GB 35 to LA 6. B.Powell ran ob at LA 35 for 29 yards (R.Douglas; E.Wilson).	
os Angeles Rams	at 4:26, (1st play from scrimmage 4:21)	
1-10-LA 35	(4:21) B.Mayfield pass short middle to B.Skowronek to LA 38 for 3 yards (K.Nixon, T.Slaton).	
2-7-LA 38	(3:40) B.Powell left tackle to LA 41 for 3 yards (T.Slaton, D.Campbell).	
3-4-LA 41	(2:57) (Shotgun) B.Mayfield pass short right to T.Atwell to GB 49 for 10 yards (D.Campbell).	P7
1-10-GB 49	(2:19) C.Akers left tackle to GB 43 for 6 yards (K.Enagbare).	
wo-Minute Warni	ng	
2-4-GB 43	(2:00) B.Mayfield sacked at LA 48 for -9 yards (Q.Walker). FUMBLES (Q.Walker) [Q.Walker], recovered by LA-R.Havenstein at LA 48.	
	Timcout #2 by GB at 01:48.	
3-13-LA 48	(1:48) (Shotgun) B.Mayfield pass short middle to V.Jefferson to GB 37 for 15 yards (R.Douglas).	P8
1-10-GB 37	(1:06) (Shotgun) B.Mayfield pass incomplete deep middle to T.Atwell.	
2-10-GB 37	(1:02) (Shotgun) B.Mayfield pass incomplete short left to T.Atwell [P.Smith].	
	Timeout #2 by LA at 00:57.	
3-10-GB 37	(:57) (Shotgun) B.Mayfield pass incomplete short right [K.Clark].	
4-10-GB 37	(:51) M.Gay 55 yard field goal is GOOD, Center-M.Orzech, Holder-R.Dixon.	
	LA 6 GB 10, 10 plays, 28 yards, 3:40 drive, 14:14 elapsed	
l.Gay kicks 61 ya	rds from LA 35 to GB 4. K.Nixon ran ob at LA 47 for 49 yards.	
ENALTY on GB-J	Garvin, Offensive Holding, 10 yards, enforced at GB 23.	

PENALTY on GB-J.Garvin, Offensive Holding, 10 yards, enforced at GB 23.

### Green Bay Packers at 0:46, (1st play from scrimmage 0:37)

1-10-GB 13	(:37) (Shotgun) A.Jones up the middle to GB 19 for 6 yards (R.Yeast).
2-4-GB 19	(:15) (No Huddle, Shotgun) A.Rodgers pass short middle to A.Jones pushed ob at GB 44 for 25 yards (T.Rapp).

Timeout #3 by LA at 00:07.

1-10-GB 44 (:07) (Shotgun) A.Rodgers pass incomplete short middle to R.Tonyan.

2-10-GB 44 (:03) (Shotgun) A.Rodgers sacked at GB 40 for -4 yards (G.Gaines).

END OF QUARTER		Time	F	irst D	owns		Efficiencies			
	Score	Poss	R	Р	х	Т	3 Down	4 Down		
Los Angeles Rams	6	7:59	2	3	1	6	2/4	0/0		
Green Bay Packers	10	7:01	2	4	0	6	1/2	1/1		

phys physic         Third Quarter         pipping           Gil deck to Receive, and LA deciss to defined neal.         3000000000000000000000000000000000000		Los Angeles Rams vs Green Bay Packers at Lambeau Field	
OB       derive to Pareive, and LA derive to defined the Sond paul.       Control Society Society (Control Society So	Play By Play	Third Quarter	12/10/2022
MCopy lacks 40 yank from LAS 15 Grift 3C C Ballemine MUFFS catch, and recovers at GB 32 C Ballemine ran oh at GB 32 for on gain.         Grees Barks       140 (63 32)       (1457) (Slongan) A.Badgers stacked at GB 32 for -1 yanks (G.Gaines, B.Wagner).       X12         140 (63 32)       (1457) (Slongan) A.Badgers stacked at GB 32 for -1 yanks (G.Gaines, B.Wagner).       X12         140 (63 32)       (1457) (Slongan) A.Badgers stacked at GB 34 for no gains (D.Darent, B.Wagner).       P14         140 (63 36)       (1127) (Slongan) A.Badgers pass short middle to GB 36 for no gains (D.Thill).       P14         141 (143) (Slongan) A.Badgers pass short middle to C.Washes to GB 46 for 10 yanks (D.Hill).       P15         141 (143) (Slongan) A.Badgers pass short middle to C.Washes to LA 18 for 15 yank (N.Scott).       P16         141 (143) (Slongan) A.Badgers pass short middle to C.Washes to LA 18 for 15 yank (N.Scott).       P16         141 (143) (Slongan) A.Badgers pass short middle to A.Janes pass do to LA 18 for 3 yank (N.Scott).       P16         141 (143) (Slongan) A.Badgers pass short middle to L.Aastes to LA 18 for 15 yank (N.Scott).       P16         141 (143) (Slongan) A.Badgers pass short middle to A.Janes pass do to 14 10 for 15 yank (N.Scott).       P16         141 (143) (Slongan) A.Badgers pass short middle to A.Janes pass do to 14 10 for 15 yank (N.Scott).       P16         141 (143) (Slongan) A.Badgers pass short middle to A.Janes pass do to 14 for 19 yank (N.Scott).       P16         141 (1		e e	12/19/2022
Green By Packers         II (45 pr) (Subgar) A. Jones, Ind an Gin J fin -1 yands, Claines, B. Wagner).         III (45 pr) (Subgar) A. Jones, Ind an Gin J fin -1 yands, collected at GB J for -0 yands, collected at GB J. Fin -N Plays, PRAME PLAN BERGERS, Collected at GB J. Str. No. Plays, PRAME PLAN BERGERS, Collected at GB J. Str. No. Plays, PRAME PLAN BERGERS, Collected at GB J. Str. No. Plays, PRAME PLAN BERGERS, Collected at GB J. Str. No. Plays, PRAME PLAN BERGERS, Collected at GB J. Str. No. Plays, PRAME PLAN BERGERS, Collected at GB J. Str. No. Plays, PRAME PLAN BERGERS, Collected at GB J. Str. No. Plays, PRAME PLAN BERGERS, Collected at GB J. Str. No. Plays, PRAME PLAN BERGERS, Collected at GB J. Str. No. Plays, PRAME PLAN BERGERS, Collected at GB J. Str. No. Plays, PRAME PLAN BERGERS, Collected at GB J. Str. No. Plays, PRAME PLAN BERGERS, Collected at GB J. Str. No. Plays, PRAME PLAN BERGERS, Collected at GB J. Str. No. Plays, PRAME PLAN BERGERS, PRAME PLAN BERGERS, TANK, PRAME PLAN BERGERS, PRAME PLAN BERGERS, PLAN		-	
1-10-08 12         (14.57) (Solegan) A closes life and to GB 31 for 3 yands (a Gaines, B Wagara).         X12           2-11-08 13         (14.23) (Solegan) A Rodgers sucked at GB 35 for 4 yands (ack supper).         X12           2-10-08 16         (15.27) (Solegan) A Rodgers pass short middle to R. Donols to GB 46 for 10 yands (T-BB)).         P13           2-10-08 16         (12.24) (Solegan) A Rodgers pass short middle to R. Donols to GB 46 for 10 yands (T-BB)).         P13           1-10-02 14         (12.44) (Solegan) A Rodgers pass short middle to C. Wators to IA 44 for 11 yands (M Wagner, Jammey).         P16           1-10-02 14         (12.43) (Solegan) A Rodgers pass short middle to C. Wators to IA 13 for no gain (B. Wagner).         P16           1-10-02 14         (12.30) (Solegan) A Rodgers pass short middle to A Lows pain (B. Wagner).         P16           1-10-02 14         (14.30) (Solegan) A Rodgers pass short middle to A Lows pain (B. Wagner).         Y17           2-10-13         (9.23) (Solegan) A Rodgers pass short middle to A Lows pain (B. Wagner).         Y17           2-10-14         (9.23) (Solegan) A Rodgers pass short middle to A Lows pain (B. Wagner).         Y17           2-10-14         (9.23) (Solegan) A Rodgers pass short middle to A Lows pain (B. Wagner).         Y17           2-10-14         (9.23) (Solegan) A Rodgers pass short middle to A Lows pain (B. Wagner).         Y17           2-10-14         (9.24) (Solegan) A Rodgers			
2-11-GB 31         (14.23) (Shagua) A.Rodgers sacked at GB 25 for 4-yards (sack split by J.Williams and M.Hoech).         N12           PEMLIT on L.4.D.Daman, Defensive Holding, Synch, enforced at GB 1- No Play.         N12           2-10-GB 36         (13.27) (Shagua) A.Rodgers pass short middle to CB 36 for on gain (O.Damart, B.Wagers).         P13           1-10-GE 16         (12.44) (Shagua) A.Rodgers pass short middle to R.Donbs to GB 46 for 10 yards (T.Hill).         P13           1-10-GE 16         (12.42) (Shagua) A.Rodgers pass short middle to R.Monen to L.A 44 for 11 yards (Mager, J.Samay).         P14           1-10-LA 13         (11.94) (Shagua) A.Rodgers pass short middle to A.La 56 for 1 yards (Mager, J.Samay).         P16           1-10-LA 13         (02.03) (A.Rodgers pass short middle to A.La 57 for 17 yards (M.Roschi).         P16           1-10-LA 13         (03.03) (Shagua) A.Rodgers pass short middle to A.La 50 for 17 yards (M.Roschi).         N17           1-10-LA 13         (03.04) (Shagua) A.Rodgers pass short middle to A.La 57 syncls (A.Boschi).         N17           1-10-LA 26         (C4.7) (Shagua) A.Rodgers pass short middle to A.La 50 for 3 yards (M.Roschi).         N17           1-10-LA 26         (C4.7) (Shagua) A.Bodgers pass short middle to A.La 50 for 3 yards (M.Roschi).         N17           1-10-LA 26         (C4.7) (Shagua) A.Bodgers pass short middle to A.La 50 for 3 yards (M.Roschi).         N17           1-10-LA 26         (C4.7)			
Image: Intermediate Intermedia Intermediate Intermediate Intermediate Intermediate Int			
Paradia on LAE. James, Defauitive Holding, definition         Paradia on LAE. James, Defauitive Holding, defauition           2-10-063 36         (127) (Slostgun) A. Rodgerp pass short middle to C. B46 for 10 yauks (T.Hill),         P13           2-10-063 46         (1244) (Slostgun) A. Rodgerp pass short fift to C. Alkens to L.A4 for 10 yauks (T.Hill),         P14           2-10-063 46         (1244) (Slostgun) A. Rodgerp pass short fift to A. Janes to L.P3 for 15 yauks (M. Slostgun).         P15           2-11-LAA 55         (1144) (Slostgun) A. Rodgers pass short fift to A. Janes to L.P3 for 15 yauks (M. Slostgun).         P16           1-10-LA 13         (0.25) (Slostgun) A. Rodgers pass short fift to A. Janes to L.P3 for 15 yauks (N. Scott).         34-LA 9           3-64.A 9         (6.85) (Slostgun) A. Rodgers pass incomplets short middle to X. Takons to L.P3 for 15 yauks (N. Scott).         31-64.A           3-64.A 9         (6.85) (Slostgun) A. Rodgers pass incomplets short middle to R. Cobb (D.Dunut).         PEMLT on L-A. Ramoy, IRegal Connect. 5 yards (OR Ramey, Ellowon).           2-14.A 1         (6.69) A. Dillon on the middle to L.A 13 for 7 yanks (D. Ramey, Ellowon).         R18           M. Crouby takes 60 yards form fifth to C. Alces 10 A 20 for 24 yanks (OR Walker).         72           2-14.A 1         (6.69) A. Dillon on the middle to L.A 3 for 7 yanks (Q. Walker).         72           2-14.A 19         (6.13) V. Indule, Stotgun B. Mayfield pass short right to C. Alces 10 A 26 for 7 yanks (R. Donglas,			X12
2-10-GB 35         (13-27) (Shongun) A.Rodgers pass short right C. Watson to D. A4 for 10 yank (T.Hill).         P13           1-10-GD 146         (12-20) (Shongun) A.Rodgers pass short right C. Watson to D. A4 for 10 yank (T.Hill).         P14           1-11-LA 45         (11-13) (Shongun) A.Rodgers pass short right C. Watson to LA 14 for 10 yank (M.Heecht).         P15           1-10-LA 28         (11-13) (Shongun) A.Rodgers pass short right C. Watson to LA 13 for no gain (B.Wager.)         P16           1-10-LA 13         (0-20) A.Rodgers pass short right C. Watson to LA 13 for no gain (B.Wager.)         P17           2-10-LA 13         (0-20) A.Rodgers pass short right C. Watson to LA 13 for no gain (B.Wager.)         P17           2-10-LA 13         (0-20) A.Rodgers pass short right C. Watson to LA 13 for no gain (B.Wager.)         P17           2-10-LA 13         (0-20) A.Rodgers pass short right C. Rode 17 yards (D.Romger.)         P17           2-10-LA 14         (847) (Shongun) A.Dolger puts with role 13 to LA 13 for no gain (B.Wager.)         P17           2-11-LA 1         (849) A.Dolline right rackle to 14 yards (D.Romger.)         P17           1-10-LA 2         (7-5) T.CARSON right rackle to LA 26 for 24 yards (Q.Walker.)         P17           1-10-LA 2         (7-5) T.CARSON right rackle to LA 26 for 24 yards (Q.Walker.)         P17           2-12-LA 21         (2-14) A.M.Sorra, Offerarity reflarade 14 L/ 24 - No Plays.		Penalty on LA-E. Jones, Defensive Holding, declined.	
1000146         (1244) (Shogan) A.Rogars pass short right to C.Watson to LA 44 for 19 yards (T.Hill).         P14           1104.4.44         (120) (Shogan) A.Rogars pass short right to C.Watson to LA 44 for 19 yards (M.Hloccht).         P15           1104.4.25         (1149) (Shogan) A.Rogars pass short middle to C.Watson to LA 13 for 15 yards (M.Scott).         P16           1104.4.23         (0120) A.Rogars pass short middle to A.Cast for 15 yards (M.Scott).         P16           1104.4.23         (020) A.Rogars pass short middle to A.Cast for 15 yards (M.Scott).         X17           3-64.A9         (855) (Shogan) A.Rodgers pass short middle to A.Cast for A yards (K.Scott).         X17           1144.4         (847) (Shogan) A.Rodgers pass short middle to A.Cast for A yards (K.Scott).         X17           1144.4         (847) (Shogan) A.Rodgers pass incomplete short middle to A.Cast for A yards (K.Scott).         X17           1144.4         (847) (Shogan) A.Rodgers pass short for A yards (R.Dongles).         R18           1144.4         (847) (Shogan) A.Rodgers pass short for A yards (R.Dongles).         R18           1144.4         (715) R.Asker fight to A.S for A yards (R.Dongles).         R18           1104.4         (75) C.Asker sight tadde to LA 35 for Yards (R.Dongles).         R18           1104.4         (652) C.Asker sight tadde to LA 26 for Yards (R.Dongles).         R19           1104.4         (652) C			<b>D10</b>
1001.44         (1202) (Shorgun) A.Dillon left end to LA 45 for 1 yards (B.Wagner, J.Ramsey).         P15           2.114.A45         (1140) (Shorgun) A.Rodgers pass short indik to A.Dillon pushed ob at LA 28 for 17 yards (M.Hoschi).         P16           1.104.A13         (023) (Shorgun) A.Rodgers pass short indik to A.Dillon pushed ob at LA 28 for 17 yards (M.Hoschi).         P16           2.104.A13         (023) (Shorgun) A.Rodgers pass incomplete short middle to K.Zobb (D.Dum).         P26           3.64.A9         (855) (Shorgun) A.Rodgers pass incomplete short middle to K.Zobb (D.Dum).         P26           2.104.A13         (893) A.Dillon right tackle for 1 yard, 70UCHDON.         R17           1.41.A4         (893) A.Dillon right tackle for 1 yard, 70UCHDON.         R18           Crosoby kicks 63 www.from GB 35 to LA 2. B. Powell to LA 36 for 2 yards (R.Donglas).         P26           LA GG B17, J. Daps, GG 2 yards (Q.Walker).         P21           2.124.A2         (7.13) B.Powell up the middle to LA 33 for 9 yards (Q.Walker).         P21           2.124.A2         (7.13) B.Powell up the middle to LA 33 for 9 yards (Q.Walker).         P21           2.124.A2         (7.13) B.Powell up the middle to LA 36 for 7 yards (R.Donglas).         P21           2.124.A2         (7.13) B.Powell up the middle to LA 36 for 9 yards (Q.Walker).         P21           2.124.A25         (5.44) R.Dison punkt 14 yards of 93.3, Center M.Orzek, K.Nison			
2-1-14.45         (11-43) (Shargun ) A. Rodgers pass short left to A. Dilkon pushed ob at LA 28 for 17 yards (M. Hocchi).         P15           1-104.4.28         (11-44) (Shargun ) A. Rodgers pass short left to A. Jones pushed ob at LA 9 for 4 yards (N. Scott).         P16           2-10-1A 13         (935) (Shorgun ) A. Rodgers pass short left to A. Jones pushed ob at LA 9 for 4 yards (N. Scott).         X17           3-61.A 9         (855) (Shorgun ) A. Rodgers pass incomplete short middle to A. Cobo (D. Durant).         K17           1-24.LA 1         (847) (Shorgun ) A. Dillon up the middle to LA 1 for 3 yards (I. Bamsey, E. Brown).         X17           1-24.LA 1         (847) (Shorgun ) A. Dillon up the middle to LA 1 for 3 yards (I. Bamsey, E. Brown).         K18           McCrosby ctruck for 1 yard, TOUCHDOWN.         RL         RL           McCrosby ctruck for 0 B 3 to LA 2. Browell to LA 2 for 2 yards (Q. Walker).         LL         LL           2-10-LA 26         (757) C. Aren right rackle to LA 24 for 2 yards (Q. Walker).         LL         LL           2-10-LA 26         (757) C. Aren right rackle to LA 24 for 2 yards (Q. Walker).         LL			P14
1:001.4.28         (11:04) (Shogan) A Rodgers pass short middle to C. Watson to LA 13 for 15 yards (N. Scott).         P16           1:001.4.13         (0:20) A Rodgers pass short middle to A. Jones to LA 13 for 7 agin (B. Wagner).         X17           2:014.13         (0:35) (Shogan) A Rodgers pass short middle to R. Cobb (D. Duran).         WINT on LA-J. Remose, Ullegal Connect, 5 yards, enforced at LA 9- No Play.         X17           1:44.14         (6:47) (Shogan) A Rodgers pass short middle to LA 16 of 3 yards (D. Duran).         WINT on LA-J. Remose, Ullegal Connect, 5 yards, enforced at LA 9- No Play.         X17           1:44.14         (6:49) A. Dillon right tackle for 1 yard, TOUCIDOWN.         R18         MCcroshy kicks 63 yards from GB 35 to LA 2. B. Powell to LA 26 for 24 yards (R. Douglas).         K18           MCcroshy kicks 63 yards from GB 35 to LA 2. B. Powell to LA 26 for 24 yards (R. Douglas).         K18         K19           1:01 LA 26         (757) C. Akres right tackle to LA 26 for 24 yards (R. Douglas).         K19         K19           1:01 LA 26         (53) J. Jones put tackle to LA 26 for 24 yards (R. Douglas).         K19         K19           2:02 LA 14         (6:52) C. Akres right tackle to LA 26 for 2 yards (Q. Walker).         FEMLTY on L-4.9 Kard, enforced at 5.0         FEMLTY on L-4.9 Kard, enforced at 5.0         FEMLTY on L-4.9 Kard, enforced at 5.0         FEMLTY on L-4.9 Kard, Face Mask, 15 yards, enforced at 5.0         FEMLTY on L-4.9 Kard, enforced at L24 for 2 yards (R. Walgers).			DIS
Interfact         (1020) A Rodgers pass short middle to A Jones to LA 13 for no gain (B.Wagner).         Interfactor (B.Wagner)           2-104.A 13         (9.53) (Shotgun) A Rodgers pass short middle to A Jones pauled ob at LA 9 for 4 yards (N.Scott).         Interfactor (B.Wagner)         X17           3-64.A 9         (8.53) (Shotgun) A Rodgers pass short middle to A.J for 3 yards (A.Bamsey, E.Brown).         X17           1-44.A (8.47) (Shotgun) A Dillon up the middle to LA 1 for 3 yards (A.Bamsey, E.Brown).         Rest         Konsby extra point is GOOD, Center J Oceo, Holder-P.O'Donnell.         K16           Charles Visite's Const past to EA 2.B Prove U Jard, TOUCIDOONN.         RE         K16         K16           MCrosby kicks Const past takks to LA 2.4 for 2 yards (R.Douglas).         K16         K16         K17.1 B Jards, 68 yards, 2 penalties, 6:56 drive, 6:56 clapsed         K16           L104.A 26         (7:57) C.Akers right takks to LA 24 for 2 yards (Q.Walker).         K17.1 B Jards, 98 yards, 2 penalties, 6:50 for 17, yards (R.Douglas, D.Campbell).         K17.1 B Jards, 98 yards, 2 penalties, 6:50 for 17 yards (R.Douglas, D.Campbell).         K17.1 B Jards, 98 yards, 2 penalties, 6:50 for 17 yards (R.Douglas, D.Campbell).         K18.1 Jards, 148 yards, 19 yards, 98 yards, 2 penalties, 6:50 for 17 yards (R.Douglas, D.Campbell).         K18.1 Jards, 148 yards, 19 yard			
2-104.A13       (9:35) (Shotgam) A.Rodgers pass short left to A.Jones pushed ob at LA 9 for 4 yards (N.Scott).         3-64.A 9       (8:37) (Shotgam) A.Rodgers pass incomplete short middle to R.Cobb (D.Durant).         PEMLIT on LA-J.Ramsey, Illegal Contact, J yards, (J.Ramsey, E.Rovm).       X17         1.441.A4       (8:47) (Shotgam) A.Dillon up the middle to LA 1 for 3 yards (J.Ramsey, E.Rovm).       R18         M.Crobyl extra point is GODD, Center-J.Coco, Holder-P.O'Donnell.       K.Grobyl extra point is GODD, Center-J.Coco, Holder-P.O'Donnell.         Los Angeles Rams at 8-04. (1st play from scrimmage 7:57)       1.104.L 32       (7:57) C.Akers right tackle to L 24 for 2-yards (Q.Walker).         2-124.L 24       (7:13) B.Rowell up the middle to LA 16 for 2-yards (Q.Walker).       PEMLIT on L-4-M Stara, Offensive Holding, 10 yards, enforced at L 24 · No Play.         2-224.L A 14       (6:32) C.Akers right tackle to L 24 for 7-yards (Q.Walker).       PEMLIT on L-4-M Stara, Offensive Holding, 10 yards, enforced at 50         Toreen Bay Packers #5-35       PEMLIT on L-4-R Stara, Offensive Holding, 10 yards, enforced at 50       PEMLIT on L-4-R Yeast, Face Mark, 15 yards, enforced at 50         Toreen Bay Packers #5-35       1.104.L 35       (5:33) Alones right tackle to L 26 for 9 yards (N.Scott).       P20         1.104.L 35       (5:33) Alones right tackle to L 26 for 9 yards (N.Scott).       P20         1.104.L 35       (5:33) Alones right tackle to L 32 for 9 yards (N.Scott).       P20      <			P16
3-64.A 9       (8:55) (Shoigan) A. Rodgers pass incomplete short middle to R. Cobb (D.Duran).       PEMALTY on L.A.J.Ramsy, IRegal Contact, Syards, enforced at L4 9 - No Phys.       X17         1-41.A 4       (8:47) (Shoigan) A. Dillon up the middle to LA 1 for 3 yards (D.Ramsey, EBrown).       X17         1-41.A 1       (8:49) A.Dillon right neckle for 1 yard, TOICIDOWN.       R18         MCrosby kicks 63 yards from (618 5 to LA 2: Brown) to LA 26 for 2 yards (Q. Walker).       X16         Chock Angeles Rams at 8:04. (1st play from scrimmage 7:57)       1.10.LA 26       (7:13) B.Powell up the middle to LA 24 for 2 yards (Q. Walker).         2:12.LA 24       (7:13) B.Powell up the middle to CA 33 for 9 yards (Q. Walker).       PEMALTY on LA-M.Skara. Offensive Holding, 10 yards, enforced at LA 24 - No Phys.         2:22.LA 14       (6:52) C.Aken sch gunat to LA 19 for 5 yards (Q. Walker).       PEMALTY on LA-M.Skara. Offensive Holding, 10 yards, enforced at LA 24 - No Phys.         2:22.LA 14       (6:52) (No Hoddle, Shotgun) B.Mayfield pass short right to C.Akers to LA 26 for 7 yards (R.Donglas, D.Campbell).       1.10LA 35         1:10LA 35       (5:33) A.Lones right tackke to LA 26 for 9 yards (N.Scott).       PEMALTY on LA-R Yeast, Face Mask, 15 yards, enforced at 50.         Green Bay Packers at 5:33       I       I       1.20LA 35       I         2:14LA 26       (4:48) A.Jones left end pushed ob at LA 24 for 2 yards (B.Wagner).       P19         1:10LA 35       I:30 A.Rodger			
<i>EXALTY on L4-JRamsey, Illegal Contact, 5 yards, enforced at L4 9 - No Play.</i> X17 <u>1-4LA 4</u> (847) (Shotgun) A.Dillon up the middle to LA 1 for 3 yards (D.Ramsey, E.Brown).               R18 <u>2-1-LA 1</u> (899) A.Dillon up the middle to LA 1 for 3 yards (D.ORM).               R18                 M.Crosby extra point is GOOD, Center-J.Coco, Holder-P.OTDomell.               LA 6 GB 17, 11 plays, 69 yards, 20 penalties, 6:56 drive, 6:56 drays               LA 6 GB 17, 11 plays, 69 yards, 20 penalties, 6:56 drive, 6:56 drays                 M.Crosby ticks 63 yards from GB 35 to LA 2.B Powell to LA 26 for 2 yards (Q.Walker).               LA 10 (13) B.Powell up the middle to LA 33 for 9 yards (Q.Walker).                 2-22-LA 14             (6:52) C.Akers left guard to LA 19 for 5 yards (Q.Walker).               PEMLITY on L4-M Sizea (Dianse to ID 33) yards, enforced at LA 24 - No Play.                 2-22-LA 14             (6:52) C.Akers left guard to LA 19 for 5 yards (Q.Walker).               PEMLITY on L4-M Sizea (Dianse 16 add) plays short right to C.Akers to LA 26 for 7 yards (R.Douglas, D.Campbell).                 L1-0LA 26             (4:34) A.Jones left end pasked to at LA 24 for 2 yards (B.Wagner).               R19                 1.10-LA 35             (5:33) A.Jones sight tackle to LA 26 for 9 ya			
144.4.4     (8:47) (Shotgun) A.Dillou up the middle to LA 1 for 3 yards (J.Ramsey, E.Brown).     R18       2:1-LA 1     (8:99) A.Dillon right tackle for 1 yard, T.UUCIDDOW.     R18       M.Crooby extra point is GOOD, Center-J.Coco, Holder-P.OTDonnell.     R18       M.Crooby kicks 63 yards from GB 35 to LA 2. B.Powell to LA 26 for 24 yards (R.Douglas).     R19       Lot A GB 17. 11 plays, 68 yards 2 genatites, 655 drive, 6:56 elapsed     MCrooby kicks 63 yards from GB 35 to LA 2. Browell to LA 24 for 24 yards (R.Douglas).       Lot Angels Rams at 88-44. (14) fabr from scrimmage 7:57)     1       1.10-LA 26     (7:51) C.Akers right tackle to LA 24 for 52 yards (Q.Walker).       2:22-LA 14     (6:52) C.Akers left guart to LA 19 for 5 yards (J.Redil, 24 - No Play.       2:22-LA 14     (6:52) C.Akers left guart to LA 19 for 5 yards (J.Redil, 24 - No Play.       4:10-LA 26     (5:43) R.Dixon punts 41 yards to GB 33, Center-M.Orzech, K.Nixon pushed ob at 50 for 17 yards (R.Douglas, D.Campbell).       4:10-LA 26     (5:43) A.Dines right tackle to LA 24 for 2 yards (M.Wagner).       2:1-LA 26     (4:44) A.Jones right tackle to LA 24 for 2 yards (M.Wagner).       2:1-LA 26     (4:44) A.Jones right tackle to LA 24 for 2 yards (M.Wagner).       2:1-LA 26     (4:44) A.Jones right tackle to LA 24 for 2 yards (M.Wagner).       2:1-LA 26     (4:44) A.Jones right tackle to M.Lavis to LA 7 for 14 yards (N.Scott).       1:10-LA 31     (3:30) A.Redgers pass short right tackle to LA 21 for 3 yards (J.Williams).	3-6-LA 9		¥17
2-1-LA1     (9:09) A.Dillon right tackle for 1 yard, TOUCHDOWN.     R18       M.Crosby extra point is GOOD, Center-J.Ceco, Holder-P.O'Donnell.     LA6 GB 17, 11 play, 68 yards, 2 penaltise, 6:56 drive, 6:56 drive, 6:56 drive       M.Crosby kicks 63 yards from GB 35 to LA 2.B Powell to LA 26 for 2 yards (R.Douglas).     Los Angeles Rames at 844, (1st play from soriumage 7:57)       1-10-LA 26     (7:57) C.Aters right tackle to LA 24 for 2 yards (Q.Walker).     PENALTY on LA-M.Shara. Offensive Holding, 10 yards, enforced at LA 24 - No Play.       2-22-LA 14     (6:52) C.Aters left guard to LA 19 for 5 yards (L.Reed).     3.17-LA 19       3-17-LA 19     (6:24) (No Huddle, Shotgun) B.Mayfield pass short right to C.Aters to LA 26 for 7 yards (R.Douglas, D.Campbell).     4-10-LA 26       4-10-LA 25     (5:43) B.Dixon punts 41 yards to GB 33, Center-M.Orzech, K.Nixon pushed ob at 50 for 17 yards (R.Dixon).     PENALTY on LA-R.Yeast, Face Mask, 15 yards, enforced at 50.       Green Bay Packers at 5-33     I-10-LA 26     (4:48) A.Jones ught emiddle to LA 21 for 2 yards (B.Wagner).     R19       2-1-LA 26     (4:48) A.Jones ught emiddle to LA 21 for 3 yards (J.Williams, B.Brown).     27     2:40.0 A.Rodgers pass short left to A.Jones for 7 yards, TOUCHDOWN.     P20       2-7-LA 7     (2:30) O.Rodgers pass short left to A.Jones for 7 yards, 302 drive, 12:29 elapsed     MCrosby kicks 55 yards, 100 C. Center-J.Ceco, Holder-P.ODonnell.       MCrosby kicks 55 yards from GB 35 to LA 10. B.Powell to LA 30 for 20 yards (L.Douglas).     P21       1-10-LA 30     (2:25) O.KA			A1/
MCrosby extra point is GOOD, Center-J.Coco, Holder-P.O'Donnell.           LA 6 GB 17.11 plays, 68 yards, 2 penalties, 6:56 drive, 6:56 elapsed           M.Crosby kicks 63 yards from GB 35 to LA 2. B.Powell to LA 26 for 24 yards (R.Douglas).           Los Angeles Bans 84 864, (14 tip yfrom scrimange 7:57)           1:10-LA 26         (7:57) C.Akers right tackle to LA 24 for -2 yards (Q.Walker).           2:12-LA 24         (7:13) B.Powell up the middle to LA 33 for 9 yards (Q.Walker).           2:12-LA 4         (6:52) C.Akers left guard to LA 19 for 5 yards (Q.Walker).           2:12-LA 4         (6:52) C.Akers left guard to LA 19 for 5 yards (Q.Walker).           2:12-LA 4         (6:52) C.Akers left guard to LA 19 for 5 yards (Q.Kalker).           3:17-LA 19         (6:24) (No Huddle, Shotgun) B.Mayfield pass short right to C.Akers to LA 26 for 7 yards (R.Douglas, D.Campbell).           4:10-LA 26         (5:33) A.Jones right tackle to LA 26 for 9 yards (N.Keot).         RI9           1:10-LA 35         (5:33) A.Jones right tackle to LA 24 for 9 yards (N.Scot).         R19           2:1-LA 26         (4:44) A.Jones left end pushed ob at 0 at LA 24 for 14 yards (N.Scot).         P20           2:7-LA 21         (3:30) A.Rodgers pass short left (D. AlJones 7 yards, TOUCHDOWN.         P21           2:7-LA 21         (2:36) (Abadgun) A.Rodgers pass short left (D. AlJones 7 yards, G.Douglas).         P21           1:10-LA 30         2:2:30 (Abadgun) A.Rodgers pass short left (D. AlJones 7 yards,			<b>D</b> 10
IA 6 GB 17, 11 plays, 68 yards, 2 penalties, 6:56 drive, 6:57 drive, 6:56 drive	2-1-LA 1		K18
M.Crosby kicks 63 yards from GB 35 to LA 2. B.Powell to LA 26 for 24 yards (R.Douglas). Los Angeles Rams at 83-4, (1st play from scrimmage 7:57) 1-10-LA 26 (7:57) C.Akers right tackle to LA 24 for -2 yards (Q.Walker). 2-12-LA 24 (7:13) B.Powell up the middle to LA 35 for 9 yards (Q.Walker). 2-22-LA 14 (6:52) C.Akers left guard to LA 19 for 5 yards (J.Reed). 3-17-LA 19 (6:24) (No Huddle, Shotgan) B.Mayfield pass short right to C.Akers to LA 26 for 7 yards (R.Douglas, D.Campbell). 4-10-LA 26 (5:43) R.Dixon puts 41 yards to GB 33, Center-M.Orzech. K.Nixon pushed ob at 50 for 17 yards (R.Dixon). PENALTY on LA-R Yeast, Face Mask, 15 yards, enforced at 50. Green Bay Packers at 5:33 1-10-LA 35 (5:33) A.Jones right tackle to LA 26 for 9 yards (N.Scott). 2-1-LA 26 (4:48) A.Jones left end pushed ob at LA 24 for 2 yards (B.Wagner). 2-7-LA 21 (3:30) A.Redgers pass short middle to M.Levis to LA 7 for 14 yards (N.Scott). 2-7-LA 71 (2:30) A.Redgers pass short left 10.Villiams]. 2-7-LA 72 (2:40) A.Redgers pass incomplete short left [J.Williams]. 2-7-LA 72 (2:40) A.Redgers pass short left to A.Jones for 7 yards, TOUCHDOWN. 2-7-LA 72 (2:30) (A.Bedgers pass short left to LA 26 for 20 yards, (R.Douglas). Los Angeles Rams at 2:31 (1st play from scrimmage 12:5) 1-10-LA 30 (2:25) B.Mayfield pass short left 10. CAkers ran ob at LA 48 for 18 yards (R.Douglas). PD PENALTY on GB-3.I.A.Examere 2:55 (1:31) (1:41 play from scrimmage 12:50 plays, 35 yards, 3:02 drive, 12:29 elapsed M.Crosby kicks 55 yards from GB 35 to LA 10. B.Powell B.Lok 10:6 D for 20 yards (R.Douglas). PD PENALTY on GB-3.I.A.Examere 2:55 plays, 15 yards, enforced at L4 48. X10 1-10-GB 37 (1:45 play from scrimmage 12:5) 1-10-LA 30 (2:25) B.Mayfield pass short left to C.Akers ran ob at LA 48 for 18 yards (R.Douglas). PD PENALTY on GB-3.I.A.Examere 2:55 plays (R.Douglas). PD PENALTY on GB-3.I.A.Examere 2:55 plays (R.Douglas). PD PENALTY on GB-3.I.A.Examere 2:55 plays (R.Douglas). NTime of H by LA at 00:26. X10			
Los Angeles Rams at 8:04, (1st play from scrimmage 7:57)1-10-LA 26(7:57) C. Akers right tackle to LA 24 for -2 yards (Q.Walker).2-12-LA 24(7:13) B. Powell up the middle to LA 33 for 9 yards (Q.Walker).2-22-LA 14(6:52) C. Akers 1eft guard to LA 19 for 5 yards (0.Walker).2-22-LA 14(6:52) C. Akers 1eft guard to LA 19 for 5 yards (0.Reed).3-17-LA 19(6:24) (No Huddle, Shotgan) B.Mayfield pass short right to C. Akers to LA 26 for 7 yards (R.Douglas, D.Campbell).4-10-LA 26(5:43) R.Dixon punts 41 yards to GB 33, Center-M.Orzech. K.Nixon pushed ob at 50 for 17 yards (R.Dixon).PENALTY on L4-R Yeast, Face Mask, 15 yards, enforced at 50.Green Bay Packers at 5:331-10-LA 25(5:33) A.Jones right tackle to LA 26 for 9 yards (N.Scott).2-1-LA 26(4:48) A.Jones left end pushed ob at LA 24 for 2 yards (B.Wagner).2-1-LA 26(4:48) A.Jones sight middle to M.Levis to LA 7 for 14 yards (N.Scott).2-7-LA 21(3:30) A.Rodgers pass short niddle to M.Levis to LA 7 for 14 yards (N.Scott).2-7-LA 21(3:30) A.Rodgers pass short left U.Williams].2-7-LA 7(2:36) (Shotgun) A.Rodgers pass short left U.Villiams].2-7-LA 7(2:36) (Shotgun) A.Rodgers pass short left U.Villiams].LA 6 GB 24, 6 plays, 35 yards, 3:02 drive, 12:29 elapsedMcrosby kicks 55 yards from GB 35 to LA 10. B.Powell to LA 30 for 20 yards (T.Davis).Los Angeles Rams at 2:31, (1st play from scrimmage 2:25)1-10-LA 30(2:25) B.Mayfield pass short niddle to M key is drive, at 14:48.2-2-GB 29(1:31) C.Akers right tackle to GB 10 for 19 yards (R.Dougla	M Creeky kielse 62		
<ul> <li>1-10-LA 26 (7:57) C.Akers right tackle to LA 24 for -2 yards (Q.Walker).</li> <li>2-12-LA 24 (7:13) B.Powell up the middle to LA 33 for 9 yards (Q.Walker).</li> <li><i>PENALTY on L-A.M.Skara, Offensive Holding, 10 yards, enforced at LA 24 - No Play.</i></li> <li>2-22-LA 14 (5:2) C.Akers left guard to LA 19 for 5 yards (J.Reed).</li> <li>3-17-LA 19 (6:24) (No Huddle, Shotgun) B.Mayfield pass short right to C.Akers to LA 26 for 7 yards (R.Douglas, D.Campbell).</li> <li>4-10-LA 26 (5:43) R.Dixon punts 41 yards to GB 33, Center-M.Orzech. K.Nixon pushed ob at 50 for 17 yards (R.Douglas, D.Campbell).</li> <li>4-10-LA 25 (5:33) AJones right tackle to LA 26 for 9 yards (N.Scott).</li> <li>2-1-LA 26 (4:48) A.Jones it for dup shed ob at LA 24 for 2 yards (B.Wagner).</li> <li>2-1-LA 26 (4:48) A.Jones it eft end pushed ob at LA 24 for 2 yards (B.Wagner).</li> <li>2-1-LA 21 (3:30) A.Rodgers pass incomplete short inf(J.Williams).</li> <li>2-7-LA 7 (2:36) (Shotgun) A.Rodgers pass short left to A.Jones for 7 yards, TOUCHDOWN.</li> <li>2-7-LA 7 (2:36) (Shotgun) A.Rodgers pass short left to A.Jones for 7 yards, T.Duryis).</li> <li>Lo Angeles Rams at 2:31, (1st play from scrimange 2:25)</li> <li>1-10-LA 39 (2:25) B.Mayfield pass short left to C.Akers ran ob at LA 48 for 18 yards (R.Douglas).</li> <li>P1 PENALTY on GB-3.4 lexander, Low Block, 15 yards (Q.Walker).</li> <li>2-2-GB 29 (1:31) C.Akers right tackle to GB 10 for 19 yards (R.Douglas).</li> <li>1-10-LA 31 (2:30) (No Huddle, Shotgun) C.Akers up the middle to T.Atvell (Q.Walker).</li> <li>2-2-GB 29 (1:31) C.Akers right tackle to GB 10 for 19 yards (R.Douglas).</li> <li>1-10-GB 37 (2:04) C.Akers left guard to GB 29 for 8 yards (Q.Walker).</li> <li>2-2-GB 29 (1:31) C.Akers right tackle to GB 10 for 19 yards (R.Douglas).</li> <li>1-10-GB 30 (Shotgun) B.Mayfield pass short middle to T.Higbee for 8 yards (Q.Walker).</li> <li>2-2-GB 29 (1:33) C.Akers right tackle to GB 10 for 19 yards (R.Do</li></ul>	-		
2-12-LA 24       (7:13) B.Powell up the middle to LA 33 for 9 yards (Q.Walker).       PENALTY on LA-M.Skura, Offensive Holding, 10 yards, enforced at LA 24 - No Play.         2-22-LA 14       (6:52) C.Akers left guard to LA 19 for 5 yards (R.Reed).       3-17-LA 19       (6:24) (No Huddle, Shotgun) B.Mayfield pass short right to C.Akers to LA 26 for 7 yards (R.Douglas, D.Campbell).         4-10-LA 25       (5:43) R.Discon puts HJ yards to BB 33. Center-M.Orzech. K.Nixon pushed ob at 50 for 17 yards (R.Dixon).       PENALTY on LA-R.Yeax, Face Mask, 15 yards, enforced at 50.         Green Bay Packers at 5:33         1-10-LA 35       (5:33) A.Jones tight tackle to LA 26 for 9 yards (R.Scott).       R19         2-1-LA 26       (4:48) A.Jones left end pushed ob at LA 24 for 2 yards (B.Wagner).       R19         1-10-LA 35       (5:30) A.Rodgers pass short middle to M.Lewis to LA 7 for 14 yards (N.Scott).       P20         2-7-LA 21       (3:30) A.Rodgers pass short left [J.Williams].       P20         2-7-LA 7       (2:30) (Shotgun) A.Rodgers pass short left (I A.Jones for 7 yards, TOUCHDOWN.       P21         M.Crosby kicks 55 yards from GB 35 to LA 10. B.Powell to LA 30 for 20 yards (T.Davis).       P20         LA 6 (B24, 6 plays, 35 yards, 302 drive, 12:29 elapsed         M.Crosby kicks 55 yards from GB 35 to LA 10. B.Powell to LA 30 for 20 yards (T.Davis).       P3         LA 6 (B24, 6 plays, 35 yards, 302 drive, 12:29 elapsed         M.Crosby kic	-		
PENALTY on L4-M.Skura, Offensive Holding, 10 yards, enforced at L4 24 - No Play.         2-22-LA 14       (6:52) C.Akers left guard to LA 19 for 5 yards (J.Reed).         3-17-LA 19       (6:24) (No Huddle, Shotgun) B.Mayfield pass short right to C.Akers to LA 26 for 7 yards (R.Douglas, D.Campbell).         4-10-LA 26       (5:43) R.Dixon punts 41 yards to GB 33, Center-M.Orzech. K.Nixon pushed ob at 50 for 17 yards (R.Dixon). PENALTY on L4-R.Yeast, Face Mask, 15 yards, enforced at 50.       Green Bay Packers at 5:33         I-10-LA 35       (5:33) A.Jones right tackle to LA 26 for 9 yards (N.Scott).         2-1-LA 26       (4:48) A.Jones left end pushed ob at LA 24 for 2 yards (B.Wagner).       R19 <u>1-10-LA 24</u> (4:10) A.Jones up the middle to LA 21 for 3 yards (J.Williams, B.Brown).       P20         2-7-LA 71       (2:30) ARodgers pass short left to A.Jones for 7 yards, TOUCHDOWN.       P21         M.Crosby kicks 55 yards from GB 35 to LA 10. B.Powell to LA 30 for 20 yards (T.Davis).       P21         LA 6 GB 24, 6 plays, 35 yards, 3:02 drive, 12:29 elapsed       M.Crosby kicks 55 yards from GB 35 to LA 10. B.Powell to LA 30 for 20 yards (R.Douglas).       P9         PENALTY on GB-J.ALexander, Low Block, 15 yards, enforced at L4 48.       X10       1.10-LA 30         1-10-LA 30       (2:25) B.Mayfield pass short left to C.Akers ran ob at LA 48 for 18 yards (R.Douglas).       P9         PENALTY on GB-J.ALexander, Low Block, 15 yards, enforced at L4 48.			
<ul> <li>2-22-LA 14 (6.52) C.Akers left guard to LA 19 for 5 yards (J.Reed).</li> <li>3-17-LA 19 (6.24) (No Huddle, Shotgun) B.Mayfield pass short right to C.Akers to LA 26 for 7 yards (R.Douglas, D.Campbell).</li> <li>4-10-LA 26 (5.43) R.Dixon punts 41 yards to GB 33, Center-M.Orzech. K.Nixon pushed ob at 50 for 17 yards (R.Douglas, D.Campbell).</li> <li>4-10-LA 26 (5.43) R.Dixon punts 41 yards to GB 33, Center-M.Orzech. K.Nixon pushed ob at 50 for 17 yards (R.Dixon). <i>PENALTY on LA-R.Y tests, Face Mask, 15 yards, enforced at 50.</i> </li> <li>Green Bay Packers at 5:33         <ul> <li>1-10-LA 35 (5.33) A.Jones right tackle to LA 26 for 9 yards (N.Scott).</li> <li>2-1-LA 26 (4.48) A.Jones left end pushed ob at LA 24 for 2 yards (B.Wagner).</li> <li>R19</li> <li>1-10-LA 24 (4:10) A.Jones up the middle to LA 21 for 3 yards (J.Williams; B.Brown).</li> <li>2-7-LA 21 (3:30) A.Rodgers pass short left [J.Williams; B.Brown).</li> <li>2-7-LA 7 (2:36) (Shotgun) A.Rodgers pass short left to A.Jones for 7 yards, TOUCHDOWN.</li> <li>2-7-LA 7 (2:36) (Shotgun) A.Rodgers pass short left to A.Jones for 7 yards, TOUCHDOWN.</li> <li>2-7-LA 7 (2:36) (Shotgun) A.Rodgers pass short left to A.Jones for 7 yards, TOUCHDOWN.</li> <li>2-7-LA 7 (2:36) (Shotgun) A.Rodgers pass short left to A.Jones for 7 yards, TOUCHDOWN.</li> <li>M.Crosby kicks 55 yards from GB 35 to LA 10. B.Powell to LA 30 for 20 yards (T.Davis).</li> </ul> </li> <li>Los Angeles Rams at 2-31, (1st play from scrimmage 2:25)         <ul> <li>1-10-LA 30 (2:25) B.Mayfield pass short left to C.Akers ran ob at LA 48 for 18 yards (R.Douglas).</li> <li>PENALTY on GB-J.Alexander, Low Block, 15 yards, enforced at LA 48.</li> <li>1-10-GB 37 (2:04) C.Akers right tackle to GB 10 for 19 yards (R.Douglas).</li> <li>1-10-GB 10 (1:08) (No Huddle, Shotgun) C.Akers up the m</li></ul></li></ul>	2-12-124		
<ul> <li>3-17-LA 19 (6:24) (No Huddle, Shotgun) B.Mayfield pass short right to C.Akers to LA 26 for 7 yards (R.Douglas, D.Campbell).</li> <li>4-10-LA 26 (5:43) R.Dixon punts 41 yards to GB 33, Center-M.Orzech. K.Nixon pushed ob at 50 for 17 yards (R.Dixon). <i>FENALTY on LA-R. Yeast, Face Mask, 15 yards, enforced at 50.</i> </li> <li>Green Bay Packers at 5:33         <ul> <li>1-10-LA 35 (5:33) A.Jones right tackle to LA 26 for 9 yards (N.Scott).</li> <li>2-1-LA 26 (4:48) A.Jones left end pushed ob at LA 24 for 2 yards (B.Wagner).</li> <li>(4:10) A.Jones up the middle to LA 21 for 3 yards (J.Williams; B.Brown).</li> <li>2-7-LA 21 (3:30) A.Rodgers pass short middle to M.Lewis to LA 7 for 14 yards (N.Scott).</li> <li>2-7-LA 7 (2:30) A.Rodgers pass short left (J.Williams).</li> <li>2-7-LA 7 (2:36) (Shotgun) A.Rodgers pass short left to A.Jones for 7 yards, TOUCHDOWN.</li> <li>M.Crosby extra point is GOOD, Center-J.Coco, Holder-P.ODonnell.</li> </ul> </li> <li>Los Angeles Rams at 2:31, (1st play from serimmage 2:25)         <ul> <li>1-10-LA 30 (2:25) B.Mayfield pass short left to C.Akers ran ob at LA 48 for 18 yards (R.Douglas).</li> <li><i>PENALTY on GB-J.Alexander, Low Block, 15 yards, enforced at LA 48.</i></li> <li>X10</li> <li>1-10-GB 37 (2:04) C.Akers right tackle to GB 10 for 19 yards (Q.Walker).</li> <li>2-2-GB 29 (1:31) C.Akers right tackle to GB 10 for 19 yards (Q.Walker).</li> <li>2-2-GB 24 (1:08) UNo Huddle, Shotgun) C.Akers up the middle to GB 8 for 2 yards (Q.Walker).</li> <li>2-8-GB 8 (30) (Shotgun) B.Mayfield pass short middle to T.Higbee for 8 yards, TOUCHDOWN.</li> <li>P12-B.GED 0 (1:08) (No Huddle, Shotgun) C.Akers up the middle to GB 8 for 2 yards (Q.Walker).</li> <li>2-8-GB 8 (20) (Shotgun) B.Mayfield pass short pidte for B for 2 yards (Q.Walker).</li> <li>2-8-</li></ul></li></ul>	2-22-LA 14		
<ul> <li>4-10-LA 26 (5-43) R.Dixon punts 41 yards to GB 33, Center-M.Orzech. K.Nixon pushed ob at 50 for 17 yards (R.Dixon). PENALTY on LA-R.Yeast, Face Mask, 15 yards, enforced at 50.</li> <li>Green Bay Packers at 5:33</li> <li>1-10-LA 35 (5:33) A.Jones right tackle to LA 26 for 9 yards (N.Scott).</li> <li>2-1-LA 26 (4:48) A.Jones left end pushed ob at LA 24 for 2 yards (R.Wagner).</li> <li>R19</li> <li>1-10-LA 24 (4:10) A.Jones up the middle to LA 21 for 3 yards (J.Williams, B.Brown).</li> <li>2-7-LA 21 (3:30) A.Rodgers pass short middle to M.Lewis to LA 7 for 14 yards (N.Scott).</li> <li>2-7-LA 7 (2:40) A.Rodgers pass short left [J.Williams].</li> <li>2-7-LA 7 (2:36) (Shotgun) A.Rodgers pass short left to A.Jones for 7 yards, TOUCHDOWN.</li> <li>M.Crosby extra point is GOOD, Center-J.Coco, Holder-P.O'Donnell.</li> <li>LA 6 GB 24, 6 plays, 35 yards, 3:02 drive, 12:29 elapsed</li> <li>M.Crosby kicks 55 yards from GB 35 to LA 10. B.Powell to LA 30 for 20 yards (T.Davis).</li> <li>Los Angeles Rams at 2:31, (1st play from scrimmage 2:25)</li> <li>1-10-LA 30 (2:25) B.Mayfield pass short left to C.Akers ran ob at LA 48 for 18 yards (R.Douglas).</li> <li>PENALTY on GB-J.Alexander, Low Block, 15 yards, enforced at LA 48.</li> <li>X10</li> <li>1-10-GB 37 (2:04) C.Akers right tackle to GB 10 for 19 yards (Q.Walker).</li> <li>2-2-GB 29 (1:31) C.Akers right tackle to GB 10 for 19 yards (Q.Walker).</li> <li>2-8-GB 8 (30) (Shotgun) B.Mayfield pass short middle to T.Atwell (Q.Walker, A.Amos). Timeout #1 by LA at 00:26.</li> <li>3-8-GB 8 (26) (Shotgun) B.Mayfield pass short middle to T.Higbee for 8 yards, TOUCHDOWN.</li> <li>P12</li> <li>M.Gay extra point is No Good, Wide Right, Center-M.Orzech, Holder-R.Dixon.</li> </ul>			
FENALTY on LA-R. Yeast, Face Mask, 15 yards, enforced at 50.         Green Bay Packers at 5:33         1-10-LA 35       (5:33) A. Jones right tackle to LA 26 for 9 yards (N.Scott).         2-1-LA 26       (4:48) A. Jones left end pushed ob at LA 24 for 2 yards (B.Wagner).       R19         1-10-LA 24       (4:10) A. Jones up the middle to LA 21 for 3 yards (J.Williams; B.Brown).       P20         2-7-LA 21       (3:30) A.Rodgers pass short middle to M.Lewis to LA 7 for 14 yards (N.Scott).       P20         1-7.LA 7       (2:40) A.Rodgers pass short left 1J.Williams].       P20         2-7.LA 7       (2:36) (Shotgun) A.Rodgers pass short left to A.Jones for 7 yards, TOUCHDOWN.       P21         M.Crosby extra point is GOOD, Center-J.Coco, Holder-P.O'Donnell.       P21         M.Crosby extra point is GOOD, Center-J.Coco, Holder-P. O'Donnell.         M.Crosby kicks 55 yards from GB 35 to LA 10. B.Powell to LA 30 for 20 yards (T.Davis).         Los Angeles Rams at 2:31, (1st play from scrimmage 2:25)         1-10-LA 30       (2:25) B.Mayfield pass short left to C.Akers ran ob at LA 48 for 18 yards (R.Douglas).       P9 <i>FENALTY on GB-J.Alexander, Low Block, 15 yards, enforced at LA 48.</i> X10         1-10-LA 30       (2:25) B.Mayfield pass incomplete short middle to GB 8 for 2 yards (Q.Walker).       P2-2-2-GB 29       (1:31) C.Akers right tackle to GB 10 for 19 yards (R.Dou			
Green Bay Packers # 5:33         1-10-LA 35       (5:33) A.Jones right tackle to LA 26 for 9 yards (N.Scott).         2-1-LA 26       (4:48) A.Jones left end pushed ob at LA 24 for 2 yards (B.Wagner).       R19         1-10-LA 24       (4:10) A.Jones up the middle to LA 21 for 3 yards (J.Williams; B.Brown).       P20         2-7-LA 21       (3:30) A.Rodgers pass short middle to M.Lewis to LA 7 for 14 yards (N.Scott).       P20         1-7-LA 7       (2:40) A.Rodgers pass short left to A.Jones for 7 yards, TOUCHDOWN.       P21         2-7-LA 7       (2:40) A.Rodgers pass short left to A.Jones for 7 yards, TOUCHDOWN.       P21         M.Crosby extra point is GOOD, Center-J.Ccoc, Holder-P.O'Donnell.       P21         IA 6 GB 24. 6 plays, 35 yards, 3:02 drive, 12:29 elapsed         M.Crosby kicks 55 yards from GB 35 to LA 10. B.Powell to LA 30 for 20 yards (T.Davis).       P3 <i>La GB 24. Colspan="2"&gt;Colspan="2"&gt;Colspan="2"&gt;Colspan="2"&gt;Colspan="2"&gt;Colspan="2"&gt;Colspan="2"&gt;Colspan="2"&gt;Colspan="2"&gt;Colspan="2"&gt;Colspan="2"&gt;Colspan="2"&gt;Colspan="2"&gt;Colspan="2"&gt;Colspan="2"&gt;Colspan="2"&gt;Colspan="2"&gt;Colspan="2"&gt;Colspan= 200         Interval       Colspan="2"&gt;Colspan="2"&gt;Colspan="2"&gt;Colspan="2"&gt;Colspan="2"&gt;Colspan= 200         Colspan= 200       Colspan= 200         Interval       Colspan="2"&gt;Colspan="2"&gt;Colspan="2"&gt;Colspan="2"&gt;Colspan="2"&gt;Colspan= 200         Interval </i>			
1-10-LA 35(5:33) A.Jones right tackle to LA 26 for 9 yards (N.Scott).R192-1-LA 26(4:48) A.Jones left end pushed ob at LA 24 for 2 yards (B.Wagner).R191-10-LA 24(4:10) A.Jones up the middle to LA 21 for 3 yards (J.Williams; B.Brown).P202-7-LA 21(3:30) A.Rodgers pass short middle to M.Lewis to LA 7 for 14 yards (N.Scott).P201-72-LA 7(2:40) A.Rodgers pass short left [J.Williams].P212-7-LA 7(2:36) (Shotgun) A.Rodgers pass short left 10 A.Jones for 7 yards, TOUCHDOWN.P21M.Crosby extra point is GOOD, Center-J.Coco, Holder-P.O'Donnell.P21Interstep in the GB 24. 6 plays, 35 yards, 3:02 drive, 12:29 elapsedM.Crosby kicks 55 yards from GB 35 to LA 10. B.Powell to LA 30 for 20 yards (T.Davis).Los Angeles Rams at 2:31. (1st play from serimmage 2:25)1-10-LA 30(2:25) B.Mayfield pass short left to C.Akers ran ob at LA 48 for 18 yards (R.Douglas).P9 <i>PENALTY on GB J.Alexander, Low Block, 15 yards, enforced at LA 48.</i> X101-10-GB 37(2:40) C.Akers left guard to GB 29 for 8 yards (Q.Walker).P12-2-GB 29(1:31) C.Akers right tackle to of B1 0 for 19 yards (R.Douglas).R111-10-GB 10(1:68) (No Huddle, Shotgun) C.Akers up the middle to GB 8 for 2 yards (Q.Walker).2-8-GB 8(-30) (Shotgun) B.Mayfield pass short middle to T.Atwell (Q.Walker, A.Amos). Timeout #1 by LA at 00:26.P12M.Gay extra point is No Good, Wide Right, Center-M.Orzech, Holder-R.Dixon.P12	Green Bay Packer		
2-1-LA 26       (4:48) A Jones left end pushed ob at LA 24 for 2 yards (B.Wagner).       R19         1-10-LA 24       (4:10) A Jones up the middle to LA 21 for 3 yards (J.Williams; B.Brown).       P20         2-7-LA 21       (3:30) A.Rodgers pass short middle to M.Lewis to LA 7 for 14 yards (N.Scott).       P20         1-7.LA 7       (2:40) A.Rodgers pass incomplete short left [J.Williams].       P21         M.Crosby extra point is GOOD, Center-J.Coco, Holder-P.O'Donnell.       P21         M.Crosby extra point is GOOD, Center-J.Coco, Holder-P.O'Donnell.         LA 6 GB 24, 6 plays, 35 yards, 3:02 drive, 12:29 elapsed         M.Crosby kicks 55 yards from GB 35 to LA 10. B.Powell to LA 30 for 20 yards (T.Davis).       P3         DA Angeles Rams at 2:31, (1st play from scriumage 2:25)         1-10-LA 30       (2:25) B.Mayfield pass short left to C.Akers ra no bat LA 48 for 18 yards (R.Douglas).       P9         PENALTY on GB-J.Alexander, Low Block, 15 yards, enforced at LA 48.       X10         1-10-GB 37       (2:04) C.Akers left guard to GB 29 for 8 yards (Q.Walker).       P13         2-2-GB 29       (1:31) C.Akers right tackle to GB 10 for 19 yards (R.Douglas).       R11         1-10-GB 10       (1:06) (No Huddle, Shotgun) C.Akers up the middle to T.Atwell (Q.Walker, A.Amos).       Timeout #1 by LA at 00:26.         2-8-GB 8       (20) (Shotgun) B.Mayfield pass short middle to T.Higbee for 8 yards, T	-		
1-10-LA 24       (4:10) A Jones up the middle to LA 21 for 3 yards (J.Williams, B.Brown).       P20         2-7-LA 21       (3:30) A.Rodgers pass short middle to M.Lewis to LA 7 for 14 yards (N.Scott).       P20         1-7-LA 7       (2:40) A.Rodgers pass short left [J.Williams].       P21         2-7-LA 7       (2:36) (Shotgun) A.Rodgers pass short left to A.Jones for 7 yards, TOUCHDOWN.       P21         M.Crosby extra point is GOOD, Center-J.Coco, Holder-P.O'Donnell.       P21         LA 6 GB 24, 6 plays, 35 yards, 3:02 drive, 12:29 elapsed         M.Crosby kicks 55 yards from GB 35 to LA 10. B.Powell to LA 30 for 20 yards (T.Davis).       P3         Los Angeles Rams at 2:31, (1st play from scriumage 2:25)         1-10-LA 30       (2:25) B.Mayfield pass short left to C.Akers ran ob at LA 48 for 18 yards (R.Douglas).       P9 <i>EENALTY on GB-J.Alexander, Low Block, 15 yards, enforced at LA 48.</i> X10         1-10-GB 37       (2:04) C.Akers left guard to GB 29 for 8 yards (Q.Walker).       P13         2-2-GB 29       (1:31) C.Akers right tackle to GB 10 for 19 yards (R.Douglas).       R11         1-10-GB 10       (1:08) (No Huddle, Shotgun) C.Akers up the middle to T.Atwell (Q.Walker, A.Amos).       Timeout #1 by LA at 00:26.         3-8-GB 8       (20) (Shotgun) B.Mayfield pass short middle to T.Higbee for 8 yards, TOUCHDOWN.       P12         M.Gay extra point is No Goood, Wide Right, Cen			R19
2-7-LA 21       (3:30) A.Rodgers pass short middle to M.Lewis to LA 7 for 14 yards (N.Scott).       P20         1-7-LA 7       (2:40) A.Rodgers pass incomplete short left [J.Williams].       P21         2-7-LA 7       (2:36) (Shotgun) A.Rodgers pass short left to A.Jones for 7 yards, TOUCHDOWN.       P21         M.Crosby extra point is GOOD, Center-J.Ceco, Holder-P.O'Donnell.       P21         M.Crosby extra point is GOOD, Center-J.Ceco, Holder-P.O'Donnell.         LA 6 GB 24, 6 plays, 35 yards, 3:02 drive, 12:29 elapsed         M.Crosby kicks 55 yards from GB 35 to LA 10. B.Powell to LA 30 for 20 yards (T.Davis).       P3         Los Angeles Rams at 2:31, (1st play from scrimmage 2:25)         1-10-LA 30       (2:25) B.Mayfield pass short left to C.Akers ran ob at LA 48 for 18 yards (R.Douglas).       P9 <i>PENALTY on GB-J.Alexander, Low Block, 15 yards, enforced at LA 48.</i> X10         1-10-GB 37       (2:04) C.Akers left guard to GB 29 for 8 yards (Q.Walker).       P1         -2-2-GB 29       (1:31) C.Akers right tackle to GB 10 for 19 yards (R.Douglas).       R11         1-10-GB 10       (1:08) (No Huddle, Shotgun) C.Akers up the middle to GB 8 for 2 yards (Q.Walker).       P2         -2-8-GB 8       (-30) (Shotgun) B.Mayfield pass short middle to T.Atwell (Q.Walker, A.Amos).       Timeout #1 by LA at 00:26.         3-8-GB 8       (-26) (Shotgun) B.Mayfield pass short middle to T.Higbee for 8 yard			
2-7-LA 7       (2:36) (Shotgun) A.Rodgers pass short left to A.Jones for 7 yards, TOUCHDOWN. M.Crosby extra point is GOOD, Center-J.Coco, Holder-P.O'Donnell.       P21         M.Crosby extra point is GOOD, Center-J.Coco, Holder-P.O'Donnell.       LA 6 GB 24, 6 plays, 35 yards, 3:02 drive, 12:29 elapsed         M.Crosby kicks 55 yards from GB 35 to LA 10. B.Powell to LA 30 for 20 yards (T.Davis).       Los Angeles Rams at 2:31, (1st play from scrimmage 2:25)         1-10-LA 30       (2:25) B.Mayfield pass short left to C.Akers ran ob at LA 48 for 18 yards (R.Douglas).       P9 <i>DENALTY on GB-J.Alexander, Low Block, 15 yards, enforced at LA 48.</i> X10         1-10-GB 37       (2:04) C.Akers left guard to GB 29 for 8 yards (Q.Walker).       R11         2-2-GB 29       (1:31) C.Akers right tackle to GB 10 for 19 yards (R.Douglas).       R11         1-10-GB10       (1:08) (No Huddle, Shotgun) C.Akers up the middle to GB 8 for 2 yards (Q.Walker).       2-8-GB 8         2-8-GB 8       (:30) (Shotgun) B.Mayfield pass incomplete short middle to T.Atwell (Q.Walker, A.Amos).       Timeout #1 by LA at 00:26.         3-8-GB 8       (:26) (Shotgun) B.Mayfield pass short middle to T.Higbee for 8 yards, TOUCHDOWN.       P12         M.Gay extra point is No Good, Wide Right, Center-M.Orzech, Holder-R.Dixon.       P12			P20
2-7-LA 7       (2:36) (Shotgun) A.Rodgers pass short left to A.Jones for 7 yards, TOUCHDOWN. M.Crosby extra point is GOOD, Center-J.Coco, Holder-P.O'Donnell.       P21         M.Crosby extra point is GOOD, Center-J.Coco, Holder-P.O'Donnell.       LA 6 GB 24, 6 plays, 35 yards, 3:02 drive, 12:29 elapsed         M.Crosby kicks 55 yards from GB 35 to LA 10. B.Powell to LA 30 for 20 yards (T.Davis).       Los Angeles Rams at 2:31, (1st play from scrimmage 2:25)         1-10-LA 30       (2:25) B.Mayfield pass short left to C.Akers ran ob at LA 48 for 18 yards (R.Douglas).       P9 <i>DENALTY on GB-J.Alexander, Low Block, 15 yards, enforced at LA 48.</i> X10         1-10-GB 37       (2:04) C.Akers left guard to GB 29 for 8 yards (Q.Walker).       R11         2-2-GB 29       (1:31) C.Akers right tackle to GB 10 for 19 yards (R.Douglas).       R11         1-10-GB10       (1:08) (No Huddle, Shotgun) C.Akers up the middle to GB 8 for 2 yards (Q.Walker).       2-8-GB 8         2-8-GB 8       (:30) (Shotgun) B.Mayfield pass incomplete short middle to T.Atwell (Q.Walker, A.Amos).       Timeout #1 by LA at 00:26.         3-8-GB 8       (:26) (Shotgun) B.Mayfield pass short middle to T.Higbee for 8 yards, TOUCHDOWN.       P12         M.Gay extra point is No Good, Wide Right, Center-M.Orzech, Holder-R.Dixon.       P12	1-7-LA 7	(2:40) A.Rodgers pass incomplete short left [J.Williams].	
LA 6 GB 24, 6 plays, 35 yards, 3:02 drive, 12:29 elapsed         M.Crosby kicks 55 yards from GB 35 to LA 10. B.Powell to LA 30 for 20 yards (T.Davis).         Los Angeles Rams at 2:31, (1st play from scrimmage 2:25)         1-10-LA 30       (2:25) B.Mayfield pass short left to C.Akers ran ob at LA 48 for 18 yards (R.Douglas).       P9 <i>PENALTY on GB-J.Alexander, Low Block, 15 yards, enforced at LA 48.</i> X10         1-10-GB 37       (2:04) C.Akers left guard to GB 29 for 8 yards (Q.Walker).       X10         2-2-GB 29       (1:31) C.Akers right tackle to GB 10 for 19 yards (R.Douglas).       R11         1-10-GB 10       (1:08) (No Huddle, Shotgun) C.Akers up the middle to GB 8 for 2 yards (Q.Walker).       2-8-GB 8         2-8-GB 8       (2:30) (Shotgun) B.Mayfield pass incomplete short middle to T.Atwell (Q.Walker, A.Amos).       Timeout #1 by LA at 00:26.         3-8-GB 8       (2:26) (Shotgun) B.Mayfield pass short middle to T.Higbee for 8 yards, TOUCHDOWN.       P12         M.Gay extra point is No Good, Wide Right, Center-M.Orzech, Holder-R.Dixon.       P12			P21
M.Crosby kicks 55 yards from GB 35 to LA 10. B.Powell to LA 30 for 20 yards (T.Davis).         Los Angeles Rams at 2:31, (1st play from scrimmage 2:25)         1-10-LA 30       (2:25) B.Mayfield pass short left to C.Akers ran ob at LA 48 for 18 yards (R.Douglas).       P9         PENALTY on GB-J.Alexander, Low Block, 15 yards, enforced at LA 48.       X10         1-10-GB 37       (2:04) C.Akers left guard to GB 29 for 8 yards (Q.Walker).       X10         2-2-GB 29       (1:31) C.Akers right tackle to GB 10 for 19 yards (R.Douglas).       R11         1-10-GB 10       (1:08) (No Huddle, Shotgun) C.Akers up the middle to GB 8 for 2 yards (Q.Walker).       R11         2-8-GB 8       (:30) (Shotgun) B.Mayfield pass incomplete short middle to T.Atwell (Q.Walker, A.Amos).       Timeout #1 by LA at 00:26.         3-8-GB 8       (:26) (Shotgun) B.Mayfield pass short middle to T.Higbee for 8 yards, TOUCHDOWN.       P12         M.Gay extra point is No Good, Wide Right, Center-M.Orzech, Holder-R.Dixon.       P12		M.Crosby extra point is GOOD, Center-J.Coco, Holder-P.O'Donnell.	
Los Angeles Rams # 2:31, (1st play from scrimmage 2:25)         1-10-LA 30       (2:25) B.Mayfield pass short left to C.Akers ran ob at LA 48 for 18 yards (R.Douglas).       P9         PENALTY on GB-J.Alexander, Low Block, 15 yards, enforced at LA 48.       X10         1-10-GB 37       (2:04) C.Akers left guard to GB 29 for 8 yards (Q.Walker).       X10         2-2-GB 29       (1:31) C.Akers right tackle to GB 10 for 19 yards (R.Douglas).       R11         1-10-GB 10       (1:08) (No Huddle, Shotgun) C.Akers up the middle to GB 8 for 2 yards (Q.Walker).       X10         2-8-GB 8       (:30) (Shotgun) B.Mayfield pass incomplete short middle to T.Atwell (Q.Walker, A.Amos).       Timeout #1 by LA at 00:26.         3-8-GB 8       (:26) (Shotgun) B.Mayfield pass short middle to T.Higbee for 8 yards, TOUCHDOWN.       P12         M.Gay extra point is No Good, Wide Right, Center-M.Orzech, Holder-R.Dixon.       P12		LA 6 GB 24, 6 plays, 35 yards, 3:02 drive, 12:29 elapsed	
1-10-LA 30       (2:25) B.Mayfield pass short left to C.Akers ran ob at LA 48 for 18 yards (R.Douglas).       P9         PENALTY on GB-J.Alexander, Low Block, 15 yards, enforced at LA 48.       X10         1-10-GB 37       (2:04) C.Akers left guard to GB 29 for 8 yards (Q.Walker).       X10         2-2-GB 29       (1:31) C.Akers right tackle to GB 10 for 19 yards (R.Douglas).       R11         1-10-GB 10       (1:08) (No Huddle, Shotgun) C.Akers up the middle to GB 8 for 2 yards (Q.Walker).       X10         2-8-GB 8       (:30) (Shotgun) B.Mayfield pass incomplete short middle to T.Atwell (Q.Walker, A.Amos).       Timeout #1 by LA at 00:26.         3-8-GB 8       (:26) (Shotgun) B.Mayfield pass short middle to T.Higbee for 8 yards, TOUCHDOWN.       P12         M.Gay extra point is No Good, Wide Right, Center-M.Orzech, Holder-R.Dixon.       P12	M.Crosby kicks 55	yards from GB 35 to LA 10. B.Powell to LA 30 for 20 yards (T.Davis).	
PENALTY on GB-J.Alexander, Low Block, 15 yards, enforced at L4 48.       X10         1-10-GB 37       (2:04) C.Akers left guard to GB 29 for 8 yards (Q.Walker).       X10         2-2-GB 29       (1:31) C.Akers right tackle to GB 10 for 19 yards (R.Douglas).       R11         1-10-GB 10       (1:08) (No Huddle, Shotgun) C.Akers up the middle to GB 8 for 2 yards (Q.Walker).       X10         2-8-GB 8       (:30) (Shotgun) B.Mayfield pass incomplete short middle to T.Atwell (Q.Walker, A.Amos).       Timeout #1 by LA at 00:26.         3-8-GB 8       (:26) (Shotgun) B.Mayfield pass short middle to T.Higbee for 8 yards, TOUCHDOWN.       P12         M.Gay extra point is No Good, Wide Right, Center-M.Orzech, Holder-R.Dixon.       P12	Los Angeles Ram	s at 2:31, (1st play from scrimmage 2:25)	
1-10-GB 37       (2:04) C.Akers left guard to GB 29 for 8 yards (Q.Walker).       R11         2-2-GB 29       (1:31) C.Akers right tackle to GB 10 for 19 yards (R.Douglas).       R11         1-10-GB 10       (1:08) (No Huddle, Shotgun) C.Akers up the middle to GB 8 for 2 yards (Q.Walker).       R12         2-8-GB 8       (:30) (Shotgun) B.Mayfield pass incomplete short middle to T.Atwell (Q.Walker, A.Amos).       Timeout #1 by LA at 00:26.         3-8-GB 8       (:26) (Shotgun) B.Mayfield pass short middle to T.Higbee for 8 yards, TOUCHDOWN.       P12         M.Gay extra point is No Good, Wide Right, Center-M.Orzech, Holder-R.Dixon.       P12	1-10-LA 30	(2:25) B.Mayfield pass short left to C.Akers ran ob at LA 48 for 18 yards (R.Douglas).	Р9
2-2-GB 29       (1:31) C.Akers right tackle to GB 10 for 19 yards (R.Douglas).       R11         1-10-GB 10       (1:08) (No Huddle, Shotgun) C.Akers up the middle to GB 8 for 2 yards (Q.Walker).       R11         2-8-GB 8       (:30) (Shotgun) B.Mayfield pass incomplete short middle to T.Atwell (Q.Walker, A.Amos).       Timeout #1 by LA at 00:26.         3-8-GB 8       (:26) (Shotgun) B.Mayfield pass short middle to T.Higbee for 8 yards, TOUCHDOWN.       P12         M.Gay extra point is No Good, Wide Right, Center-M.Orzech, Holder-R.Dixon.       P12		PENALTY on GB-J.Alexander, Low Block, 15 yards, enforced at LA 48.	X10
1-10-GB 10       (1:08) (No Huddle, Shotgun) C.Akers up the middle to GB 8 for 2 yards (Q.Walker).         2-8-GB 8       (:30) (Shotgun) B.Mayfield pass incomplete short middle to T.Atwell (Q.Walker, A.Amos).         Timeout #1 by LA at 00:26.       Timeout #1 by LA at 00:26.         3-8-GB 8       (:26) (Shotgun) B.Mayfield pass short middle to T.Higbee for 8 yards, TOUCHDOWN.       P12         M.Gay extra point is No Good, Wide Right, Center-M.Orzech, Holder-R.Dixon.       P12	1-10-GB 37	(2:04) C.Akers left guard to GB 29 for 8 yards (Q.Walker).	
2-8-GB 8       (:30) (Shotgun) B.Mayfield pass incomplete short middle to T.Atwell (Q.Walker, A.Amos). Timeout #1 by LA at 00:26.       P12         3-8-GB 8       (:26) (Shotgun) B.Mayfield pass short middle to T.Higbee for 8 yards, TOUCHDOWN.       P12         M.Gay extra point is No Good, Wide Right, Center-M.Orzech, Holder-R.Dixon.       P12	2-2-GB 29	(1:31) C.Akers right tackle to GB 10 for 19 yards (R.Douglas).	R11
Timeout #1 by LA at 00:26.         3-8-GB 8       (:26) (Shotgun) B.Mayfield pass short middle to T.Higbee for 8 yards, TOUCHDOWN.       P12         M.Gay extra point is No Good, Wide Right, Center-M.Orzech, Holder-R.Dixon.       P12	1-10-GB 10	(1:08) (No Huddle, Shotgun) C.Akers up the middle to GB 8 for 2 yards (Q.Walker).	
3-8-GB 8 (:26) (Shotgun) B.Mayfield pass short middle to T.Higbee for 8 yards, TOUCHDOWN. P12 M.Gay extra point is No Good, Wide Right, Center-M.Orzech, Holder-R.Dixon.	2-8-GB 8	(:30) (Shotgun) B.Mayfield pass incomplete short middle to T.Atwell (Q.Walker, A.Amos).	
M.Gay extra point is No Good, Wide Right, Center-M.Orzech, Holder-R.Dixon.		Timeout #1 by LA at 00:26.	
	3-8-GB 8	(:26) (Shotgun) B.Mayfield pass short middle to T.Higbee for 8 yards, TOUCHDOWN.	P12
LA 12 GB 24, 6 plays, 70 yards, 1 penalty, 2:09 drive, 14:38 elapsed		M.Gay extra point is No Good, Wide Right, Center-M.Orzech, Holder-R.Dixon.	
		LA 12 GB 24, 6 plays, 70 yards, 1 penalty, 2:09 drive, 14:38 elapsed	

M.Gay kicks 64 yards from LA 35 to GB 1. K.Nixon pushed ob at LA 47 for 52 yards (M.Gay; N.Scott).

### Green Bay Packers at 0:22, (1st play from scrimmage 0:13)

1-10-LA 47 (:13) A.Dillon right guard to GB 49 for -4 yards (E.Jones, M.Hoecht).

END OF QUARTER		Time	F	irst D	owns		Efficiencies			
	Score	Poss	R	Р	х	Т	3 Down	4 Down		
Los Angeles Rams	12	4:40	1	2	1	4	1/2	0/0		
Green Bay Packers	24	10:20	2	6	2	10	0/0	0/0		

Los Angeles Rams vs Green Bay Packers at Lambeau Field **Fourth Ouarter** Play By Play 12/19/2022 Green Bay Packers continued. 2-14-GB 49 (15:00) (Shotgun) A.Rodgers pass incomplete deep left to C.Watson (N.Scott) [L.Floyd]. PENALTY on LA-T.Hill, Defensive Pass Interference, 16 yards, enforced at GB 49 - No Play. X22 1-10-LA 35 (14:53) (Shotgun) A.Jones left end to LA 35 for no gain (J.Ramsey). 2-10-I A 35 (14:09) (Shotgun) A.Rodgers pass incomplete short middle to R.Cobb (D.Durant). 3-10-LA 35 (14:06) (Shotgun) A.Rodgers sacked at LA 42 for -7 yards (L.Floyd). 4-17-I A 42 (13:21) P.O'Donnell punts 37 yards to LA 5, Center-J.Coco. B.Powell ran ob at LA 13 for 8 yards (T.Davis). Los Angeles Rams at 13:13 1-10-LA 13 (13:13) C.Akers left end to LA 13 for no gain (D.Wyatt). 2-10-LA 13 (12:36) B.Mayfield sacked at LA 10 for -3 yards (sack split by J.Hollins and D.Wyatt). (12:09) (No Huddle, Shotgun) B.Mayfield pass deep right intended for B.Skowronek INTERCEPTED by R.Douglas at LA 33. R.Douglas to LA 3-13-LA 10 22 for 11 yards. FUMBLES, recovered by GB-A.Amos at LA 33. A.Amos to LA 34 for -1 yards (T.Higbee). Green Bay Packers at 11:53 1-10-LA 34 (11:53) (Shotgun) A.Jones left end to LA 31 for 3 yards (M.Hoecht). 2-7-LA 31 (11:09) A.Jones right tackle to LA 18 for 13 yards (J.Ramsey; T.Rapp). FUMBLES (J.Ramsey), RECOVERED by LA-J.Ramsey at LA 18. J.Ramsev to LA 30 for 12 vards (R.Tonvan). Penalty on GB-Y.Niiman, Face Mask, declined, PENALTY on LA-G Gaines Unnecessary Roughness 15 yards enforced at LA 30 Los Angeles Rams at 10:55 1-10-LA 15 (10:55) B.Mayfield pass short right to B.Powell pushed ob at LA 19 for 4 yards (R.Douglas). Timeout #2 by LA at 10:13. 2-6-LA 19 (10:13) B.Mayfield pass incomplete deep right to T.Atwell. PENALTY on GB-A.Amos, Defensive Pass Interference, 40 yards, enforced at LA 19 - No Play. X13 1-10-GB 41 (10:06) B.Mayfield sacked at GB 47 for -6 yards (P.Smith). 2-16-GB 47 (9:21) B.Mayfield pass incomplete short left to B.Powell. 3-16-GB 47 (9:17) (Shotgun) B.Mayfield scrambles left end ran ob at GB 46 for 1 yard (Q.Walker). Penalty on LA-R. Havenstein, Offensive Holding, declined. 4-15-GB 46 (8:58) R.Dixon punts 32 yards to GB 14, Center-M.Orzech, fair catch by R.Cobb. Green Bay Packers at 8:51 1-10-GB 14 (8:51) A.Jones left end to GB 23 for 9 yards (E.Jones). 2-1-GB 23 (8:07) P.Taylor up the middle to GB 28 for 5 yards (E.Jones; M.Hoecht). R23 Timeout #1 by GB at 07:24 (7:24) A.Rodgers pass short middle to R.Doubs to LA 49 for 23 yards (T.Rapp). P24 1-10-GB 28 1-10-LA 49 (6:38) (Shotgun) P.Taylor up the middle to LA 43 for 6 yards (J.Williams, D.Durant). (5:54) (Shotgun) P.Taylor right tackle to LA 40 for 3 yards (L.Floyd). 2-4-LA 43 3-1-LA 40 (5:10) A.Rodgers pass short left to C.Watson pushed ob at LA 27 for 13 yards (N.Scott). P25 1-10-LA 27 (4:27) P.Taylor right tackle to LA 26 for 1 yard (B.Wagner; L.Floyd). 2-9-LA 26 (3:41) A.Jones right end to LA 12 for 14 yards (T.Rapp). R26 1-10-LA 12 (2:52) (Shotgun) A.Rodgers pass short left to R.Doubs to LA 12 for no gain (T.Hill). Timeout #2 by GB at 02:06 2-10-LA 12 (2:06) A.Rodgers pass short left to C.Watson to LA 4 for 8 yards (T.Hill). Two-Minute Warning 3-2-LA 4 (2:00) (Shotgun) A.Rodgers pass incomplete short right to C.Watson. 4-2-LA 4 (1:57) (Shotgun) A.Jones left guard to LA 1 for 3 yards (G.Gaines). R27 Timeout #3 by LA at 01:39. 1-1-LA 1 (1:39) A.Rodgers kneels to LA 2 for -1 vards. 2-2-LA 2 (:59) A.Rodgers kneels to LA 3 for -1 yards. 3-3-LA 3 (:34) A.Rodgers kneels to LA 4 for -1 yards. END OF QUARTER Time First Downs Efficiencies Poss т 3 Down Score R Р x 4 Down Los Angeles Rams 12 0/20/0 3:24 0 0 1 1

1/4

1/1

Green Bay Packers

24 11:36 3 2

### **Miscellaneous Statistics Report**

### Los Angeles Rams vs Green Bay Packers

12/19/2022 at Lambeau Field

			12/19/2022 at Lailibeau Field
Ten Lo	ngest	Plays for Los A	ngeles Rams
Yards	Qtr	Play Start	Play Description
33	3	1-10-LA 30	(2:25) B.Mayfield pass short left to C.Akers ran ob at LA 48 for 18 yards (R.Douglas). PENALTY on GB-J.Alexander, Low Block, 15 yards, enforced at LA 48.
21	2	2-3-GB 39	(12:43) C.Akers left end pushed ob at GB 33 for 6 yards (R.Ford). PENALTY on GB-R.Ford, Unnecessary Roughness, 15 yards, enforced at GB 33.
19	3	2-2-GB 29	(1:31) C.Akers right tackle to GB 10 for 19 yards (R.Douglas).
17	1	3-15-LA 30	(12:56) (No Huddle, Shotgun) B.Mayfield pass deep right to V.Jefferson to LA 47 for 17 yards (D.Savage).
15	1	1-10-LA 20	(14:56) C.Akers left tackle pushed ob at LA 35 for 15 yards (J.Alexander).
15	2	3-13-LA 48	(1:48) (Shotgun) B.Mayfield pass short middle to V.Jefferson to GB 37 for 15 yards (R.Douglas).
10	2	1-10-LA 44	(14:14) B.Mayfield pass short right to C.Akers to GB 46 for 10 yards (K.Nixon).
10	2	3-4-LA 41	(2:57) (Shotgun) B.Mayfield pass short right to T.Atwell to GB 49 for 10 yards (D.Campbell).
8	3	1-10-GB 37	(2:04) C.Akers left guard to GB 29 for 8 yards (Q.Walker).
8	3	3-8-GB 8	(:26) (Shotgun) B.Mayfield pass short middle to T.Higbee for 8 yards, TOUCHDOWN.
<u>Ten Lo</u>	ngest	Plays for Gree	n Bay Packers
Yards	Qtr	Play Start	Play Description
25	2	2-4-GB 19	(:15) (No Huddle, Shotgun) A.Rodgers pass short middle to A.Jones pushed ob at GB 44 for 25 yards (T.Rapp).
23	4	1-10-GB 28	(7:24) A.Rodgers pass short middle to R.Doubs to LA 49 for 23 yards (T.Rapp).
17	2	1-10-GB 45	(8:52) A.Rodgers pass short left to A.Dillon to LA 38 for 17 yards (M.Hoecht).
17	3	2-11-LA 45	(11:43) (Shotgun) A.Rodgers pass short left to A.Dillon pushed ob at LA 28 for 17 yards (M.Hoecht).
15	3	1-10-LA 28	(11:04) (Shotgun) A.Rodgers pass short middle to C.Watson to LA 13 for 15 yards (N.Scott).
	-		

2 1-10-LA 38 (8:11) (Shotgun) A.Rodgers pass short middle to R.Cobb to LA 24 for 14 yards (N.Scott).

3 2-7-LA 21 (3:30) A.Rodgers pass short middle to M.Lewis to LA 7 for 14 yards (N.Scott). 

4 2-9-LA 26 (3:41) A.Jones right end to LA 12 for 14 yards (T.Rapp).

GB

A.Jones

4 3-1-LA 40 (5:10) A.Rodgers pass short left to C.Watson pushed ob at LA 27 for 13 yards (N.Scott). 

2 3-3-GB 33 (9:15) (Shotgun) A.Rodgers pass short middle to R.Cobb to GB 45 for 12 yards (N.Scott).

Touchdown S	coring Information				0	ffense	Def	ense	Special	Teams		
VISITOR	Los Angeles Rams					1		0		0		
HOME	Green Bay Packers					3		0		0		
Player Scorin	g Information											
Club Player		TD	Rush TD	Rec KO TD	) TD	Punt Ir TD	t TD	Fum TD	Misc TD	FG	XP	2Pt Rush
LA T.Higbe	e	0	0	1	0	0	0	0	0	0	0	0
LA M.Gay		0	0	0	0	0	0	0	0	2	0	0
GB A.Dillon		0	2	0	0	0	0	0	0	0	0	0

GB M.Crosby	0	0	0	0	0	0	0	0	1	3	0	0	0	6
Possession Detail	First H	alf			Secon	d Ha	lf				Game	•		
	Visitor	Home	е		Visitor		Home			Vis	itor	Home	•	
Largest Lead	0		7		0		18				0	18	3	
Drives Leading	0	:	2		0		5				0	7	,	
Time of Possession Leading	0:00	2:5	4		0:00		21:56				0:00	24:50	)	
Largest Deficit	-7		0		-18		0				-18	(	)	
Drives Trailing	3		0		4		0				7	(	)	
Time of Possession Trailing	10:16	0:0	0		8:04		0:00			1	8:20	0:00	)	
Times Score Tied Up			1				0					1		
Lead Changes		:	2				0					2	2	

2Pt Sfty Points

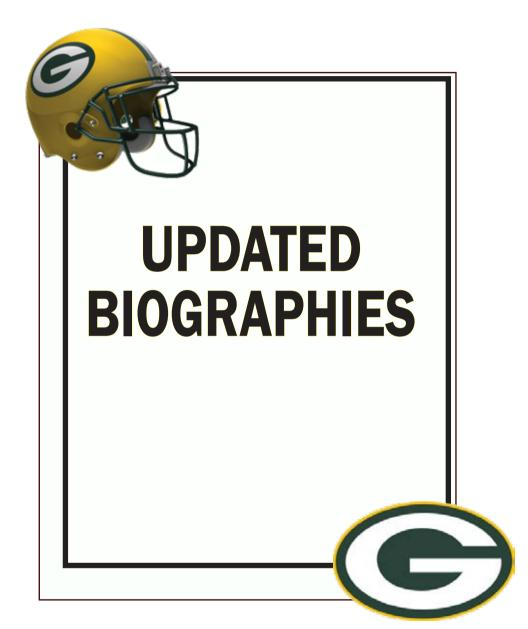
Rec

Playtime Percentage Percent of playtime per player on offense, defense and special teams (Unofficial)

	Los	s Angeles R	ams			Green Bay Packers					
		Offense	Defense	Special 1	Teams			Offense	Defense	Special	Teams
M Skura	с	45 100%		3	14%	J Runyan	G	71 100%		4	19%
R Havenstein	т	45 100%		3	14%	J Myers	С	71 100%		4	19%
T Nsekhe	т	45 100%		3		Y Nijman	т	71 100%		4	19%
B Mayfield	QB	45 100%				Z Tom	т	71 100%			
C Shelton	G	45 100%				A Rodgers	QB	71 100%			
V Jefferson	WR	44 98%				E Jenkins	G	71 100%			
O Aboushi	G	43 96%		3	14%	A Lazard	WR	67 94%			
T Higbee	TE	40 89%				C Watson	WR	62 87%			
T Atwell	WR	38 84%				A Jones	RB	40 56%			
C Akers	RB	34 76%				R Tonyan	TE	37 52%			
B Skowronek	WR	30 67%				M Lewis	TE	29 41%		4	19%
A Trammell	WR	14 31%		5	24%	R Cobb	WR	29 41%		1	5%
B Powell	WR	8 18%		10	48%	A Dillon	RB	26 37%		1	5%
M Brown	RB	7 16%		13	62%	R Doubs	WR	23 32%		-	5.0
B Hopkins	TE	5 11%				J Deguara	TE	20 28%		9	43%
K Williams	RB	4 9%		4	19%	T Davis	TE	11 15%		18	86%
B Allen	С	2 4%				P Taylor	RB	9 13%		5	24%
L McCutcheon	WR	1 2%		9	43%	S Toure	WR	2 3%		5	2170
J Ramsey	CB		71 100%	5	24%	K Nixon	СВ	2 570	45 100%	12	57%
B Wagner	LB		71 100%	5	24%	R Douglas	CB		45 100%	9	43%
N Scott	SS		71 100%	2	10%	A Amos	FS		45 100%	3	14%
T Hill	CB		71 100%			D Campbell	LB		45 100%	3	14%
G Gaines	NT		69 97%			J Alexander	CB		45 100%	3	14%
T Rapp	FS		67 94%	2	10%					3	14%
J Williams	DT		66 93%	8	38%	R Ford	SS		45 100%	1	5%
L Floyd	LB		66 93%			Q Walker P Smith	LB LB		43 96% 33 73%	1 3	5% 14%
M Hoecht	DT		55 77%	12	57%						
C Durant	CB		46 65%			K Clark	NT		32 71%	3	14%
B Brown	NT		45 63%	8	38%	K Enagbare	LB		31 69%	6	29%
E Jones	LB		34 48%	4	19%	J Reed	DT		28 62%	3	14%
K Thomas	LB		16 23%	5	24%	J Hollins	LB		26 58%	7	220/
E Brown	DE		11 15%			D Lowry	DE		11 24%		33%
R Yeast	FS		10 14%	13	62%	T Slaton	DT		10 22%	7	33%
D Hardy	LB		5 7%	18	86%	D Wyatt	DT		9 20%		
T Carter	DE		4 6%			I McDuffie	LB		1 2%	14	67%
Q Lake	DB		2 3%	14	67%	D Savage	SS		1 2%	9	43%
D Kendrick	CB		1 1%	4	19%	D Leavitt	FS			17	81%
J Gervase	LB			18	86%	C Ballentine	CB			14	67%
R Rochell	CB			18	86%	E Wilson	LB			14	67%
C Rozeboom	LB			13	62%	I Gaines	SS			14	67%
R Dixon	Р			7	33%	M Crosby	К			9	43%
M Gay	К			7	33%	T Carpenter	SS			9	43%
M Orzech	LS			7		J Garvin	LB			7	33%
R Rivers	RB			5	24%	P O'Donnell	P			5	24%
A Arcuri	т			3	14%	J Coco	LS			5	24%

R Newman T

4 19%





AT A GLANCE

Ht 5-10 | Wt 176 | Born: Pebruary 7, 1777 | WPL Games Played/Started: 61/37 | Acquired: D1-16

#### » Named to second career Pro Bowl in 2022, becoming the 13th defensive back in franchise history to be named to multiple Pro Bowls.

- According to Stathead.com, he is the sixth Packer defensive back to earn multiple Pro Bowl honors in the first five years of his career and the first since S Nick Collins (2008-09).
  In 2021, was voted a captain by his teammates for the first time in his career, but a shoulder injury in Week 4 limited him to
- In 2021, was voted a captain by his teammates for the first time in his career, but a shoulder injury in Week 4 limited him to four regular-season games and one postseason contest.
- After leading the team in passes defensed for the third straight season (13 in 2020, 23 in 2019, 15 in 2018), was named to his first career Pro Bowl, earned second-team All-Pro honors from The Associated Press and was selected to the All-NFC team by the Pro Football Writers of America in 2020.
- Named a Pro Bowi alternate after starting all 16 games and posting a career-high 23 passes defensed in 2019. Also started both postseason contests and ranked No. 2 on the team with 13 tackles (10 solo).
- Was named to the PFWA's All-Rookie team in 2018, becoming just the second Packers CB to be honored since 1974 (CB Casey Hayward, 2012).
- » Appeared in 13 games with 11 starts as a rookie and ranked No. 2 on the team with 76 tackles (61 solo) while adding a half-sack, three tackles for a loss, an interception and a QB pressure.
- » Earned second-team All-Atlantic Coast Conference recognition as a sophomore in 2016 after posting a team-high five INTs (tied for No. 11 in the country) along with a career-best 39 tackles (31 solo) and 14 passes defensed.

**2022 SEASON:** Has started 13 games, missing most of Week 3 and all of Week 4 with a groin injury...Named to second career Pro Bowl (2020)...Has recorded 49 tackles (37 solo), four tackles for a loss and 12 passes defensed (No. 1 on the team, tied for No. 8 in the NF1)...Leads the team with a career-high four interceptions (t-No. 5 in the league)...At Minnesota (Sept. 11): Registered five tackles (four solo)...Ws Chicago (Sept. 18): Posted three tackles (two solo), a tackle for a loss, a pass defensed and with just over two minutes left in the game, cut in front of WR Equanimeous St. Brown to pick off a OB Justin Fields pass at the Chicago 39-yard line...At Tampa Bay (Sept. 15): Played six snaps before a groin injury ended his day...Vs. New England (Oct. 2): Inactive (groin)...Vs. N.Y. Giants (Oct. 9): One of five players to play all 61 defensive snaps, recording five tackles (four solo) and a tackle for a loss when took down RB Saquon Barkley for a loss of 4 yards on a gain of a yard...Vs. N.Y. Jets (Oct. 16): One of five Packers to play all 55 defensive snaps, recording three tackles (all solo) and a game-high three passes defensed to ite for the third most in a single game in his career. Two of the three passes defensed town, forcing a 53-yard field goal that was missed and a punt...At Washington (Oct. 23): One of five players to play all 74 defensive snaps, posting four tackles (two solo)....At Buffalo (Oct. 30): Played in 58 of 59 defensive snaps, recording the tackle (askis), a team-best four passes defensed (tied for second most in a single game in his career) and intercepted OB Josh Allen at the GB 3-yard line with just over 10 minutes left in the fourt fuarter... **10** definitions modifield early in the third quarter and returned it 29 yards to the Detroit 29-yard line. It marked the first time he registered INTs in back-to-back games...**Vs. Dallas (Nov.** 13): Played on all 83 defensive snaps and field for No. 2 on the team with nine tackles (seven solo) and registered a pass defensed. The nine total ta

#### **REGULAR-SEASON COMPARISON: DEFENSIVE - MIAMI DOLPHINS**

				1	ACKLES								N	AISC	
DATE	OPP	W/L	GP/GS	TOT	SOLO	ASST	SACK	YDS.	INT	TFL	PD	QBH	TD	FF	FR
11/11/18	GB vs. MIA	Ŵ	S	5	5	0	0.0	0.0	0	0	1	0	0	0	0
TOTALS		1/0	1/1	5	5	0	0.0	0.0	0	0	1	0	0	0	0

JAIRE ALEXANDER'S NFL REGULAR-SEASON DEFENSIVE STATISTICS

							_		_					_								_	_			
							<u></u>	KLE	<u>s</u>			IN	TERC	EPI	101	<u>IS</u>							<u>ST</u>	1	MI	SC
YEAR	TEAM	GP	GS	TK	S	Α	TFL	YDS	SK	YDS	QBH	NO	YDS	LG	TD	PD	FF	FR	TD	YDS	ΤK	S	\ FF	FFR	S	Α
2018	Packers	13	11	76	61	15	3	27	0.5	3.0	1	1	27	27	0	15	0	0	0	0	2	2	) (	) 2	0	0
2019	Packers	16	16	63	41	22	2	4	0.0	0.0	0	2	37	37	0	23	1	1	0	0	0	0	) (	) (	0	0
2020	Packers	15	15	51	40	11	2	6	1.0	4.0	1	1	-4	0	0	13	1	0	0	0	0	0	) (	) (	0	0
2021	Packers	4	4	13	9	4	0	0	0.0	0.0	0	1	30	30	0	3	0	0	0	0	0	0	) ונ	) o	0	0
2022	Packers	13	13	49	37	12	4	11	0.0	0.0	0	4	36	29	0	12	0	0	0	0	0	0	) (	) (	0	0
NFL TO	DTALS	61	59	252	188	64	11	48	1.5	7.0	2	9	126	37	0	66	2	1	0	0	2	2	0 0	) 2	0	0

NFL POSTSEASON DEFENSIVE STATISTICS

							T.	ACKL	ES			IN	TERC	EPT	ION	IS							ST			MI	SC
YEAR	TEAM	GP	GS	TK	S	A	TFL	YDS	SK	YDS	QBH	NO	YDS	LG	TD	PD	FF	FR	TD	YDS	TK	S	Α	FF	FR	S	Α
2019	Packers	2	2	13	10	3	0	0	0.0	0.0	0	0	0	0	0	1	0	0	0	0	0	0	0	0	0	0	0
2020	Packers	2	2	4	3	1	1	3	0.0	0.0	0	2	16	16	0	3	0	0	0	0	0	0	0	0	0	0	0
2021	Packers	1	0	0	0	0	0	0	0.0	0.0	0	0	0	0	0	0	0	0	0	0	0	0	0	0	0	0	0
NFL T	OTALS	5	4	17	13	4	1	3	0.0	0.0	0	2	16	16	0	4	0	0	0	0	0	0	0	0	0	0	0

### SINGLE-GAME HIGHS: DEFENSIVE

Total Tackles	12 vs. Atlanta Falcons, Dec 09, 2018 10 vs. Minnesota Vikings, Sep 16, 2018	Fumble Recoveries Tackles For Loss	1 vs. Denver Broncos, Sep 22, 2019 2 at Chicago Bears, Dec 04, 2022
Solo Tackles	10 vs. Atlanta Falcons, Dec 09, 2018 7 vs. Dallas Cowboys, Nov 13, 2022 2 more at 7.	Interceptions	1 vs. New York Giants, Oct 09, 2022 8 more at 1. 1 at Chicago Bears, Dec 04, 2022
Sacks	1.0 at Minnesota Vikings, Sep 13, 2020 0.5 vs. Minnesota Vikings, Sep 16, 2018	moroprono	1 at Detroit Lions, Nov 06, 2022 7 more at 1.
Passes Defensed	5 at Los Angeles Rams, Oct 28, 2018 4 at Buffalo Bills, Oct 30, 2022	Interception Return Yards	37 at Dallas Cowboys, Oct 06, 2019 30 at San Francisco 49ers, Sep 26, 2021
Forced Fumbles	1 more at 4. 1 at Chicago Bears, Jan 03, 2021 1 vs. Denver Broncos, Sep 22, 2019	Safeties	1 at Minnesota Vikings, Sep 13, 2020

### 2022 GXG REGULAR SEASON (PACKERS)

DATE	OPPONENT	P/S	TK	S	А	SK	YDS	INT	PD	FF	FR
09/11	at Vikings	S	5	4	1	0.0	0.0	0	0	0	0
09/18	Bears	S	3	2	1	0.0	0.0	1	1	0	0
09/25	at Buccaneers	S	0	0	0	0.0	0.0	0	0	0	0
10/02	Patriots				٥N	I IN	ACTIN	/E L	IST		
10/09	Giants	S	5	4	1	0.0	0.0	0	0	0	0
10/16	Jets	S	3	3	0	0.0	0.0	0	3	0	0
10/23	at Commanders	S	3	2	1	0.0	0.0	0	0	0	0
10/30	at Bills	S	1	0	1	0.0	0.0	1	4	0	0
11/06	at Lions	S	2	2	0	0.0	0.0	1	1	0	0
11/13	Cowboys	S	9	7	2	0.0	0.0	0	1	0	0
11/17	Titans	S	4	2	2	0.0	0.0	0	0	0	0
11/27	at Eagles	S	6	4	2	0.0	0.0	0	1	0	0
12/04	at Bears	S	7	6	1	0.0	0.0	1	1	0	0
12/19	Rams	S	1	1	0	0.0	0.0	0	0	0	0
2022 T	OTALS	13-13	49	37	12	0.0	0.0	4	12	0	0





Ht: 6-0 | Wt: 214 | Born: April 29, 1993 | NFL Games Played/Started: 123/119 | Acquired: UFA (Chi.)-19

#### **AT A GLANCE**

- One of three safeties in the NFL (Bills S Jordan Poyer and Broncos S Justin Simmons) with multiple interceptions and 70-plus tackles each season from 2018-21.
- Was tied for No. 1 in the NFL with three INTs in the postseason from 2018-21 (Buccaneers CB Sean Murphy-Bunting).
- In each of his first three years with the Packers (2019-21), registered 80-plus tackles (81, 83, 93), 60-plus solo tackles (65, 65, 75), eight-plus passes defensed (eight, nine, eight) and multiple interceptions (two, two, two) while starting all 49 contests.
- contests.
   Played in 60 games with 56 starts for the Chicago Bears over four seasons (2015-18), recording 305 tackles (244 solo), 17 passes defensed, three interceptions, three forced fumbles, three fumble recoveries, 13 tackles for a loss, two sacks and six tackles on special teams. The Bears finished in the top 10 in the NFL in points allowed in each of his final two seasons (No. 1 in 2018 and No. 9 in 2017).
- In 49 career games (38 starts) at Penn State, notched 149 tackles, seven interceptions, 19 pass breakups, three sacks and nine tackles for a loss and earned All-Big Ten honorable mention three times.

#### **REGULAR-SEASON COMPARISON: DEFENSIVE - MIAMI DOLPHINS**

			1	ACKLES								N	<b>AISC</b>	
DATE OPP	W/L	GP/GS	TOT	SOLO	ASST	SACK	YDS.	INT	TFL	PD	QBH	TD	FF	FR
10/14/18 CHI	@MIA Ĺ	S	9	7	2	0.0	0.0	0	0	1	0	0	0	0
TOTALS	0/1	1/1	9	7	2	0.0	0.0	0	0	1	0	0	0	0

### ADRIAN AMOS' NFL REGULAR-SEASON DEFENSIVE STATISTICS

							TAC					IN	TED	'E D T	101	10						S	-		MI	
			0.0				-	KLES	_	2400	0.011		TERU	EPI		9				VDO		_			MI	_
YEAR	TEAM	GP	GS	TK	S	A	TFL	YDS	SK	YDS	QBH	NU	YDS	LG	TD	PD	FF	FK	ID	YDS	ТК	S A	( FF	FK	S	A
2015	Bears	16	16	108	78	30	2	8	1.0	7.0	1	0	0	0	0	2	0	0	0	0	0	00	0 0	0	0	0
2016	Bears	15	14	60	50	10	3	8	0.0	0.0	0	0	0	0	0	4	1	1	0	21	3	30	0 0	0	0	0
2017	Bears	13	10	66	59	7	6	11	0.0	0.0	0	1	90	90t	1	3	2	1	0	4	2	20	0  0	0	0	0
2018	Bears	16	16	71	57	14	2	4	1.0	2.0	1	2	27	26	0	8	0	1	0	15	1	10	0 0	0	0	0
2019	Packers	16	16	87	64	23	6	8	1.0	4.0	1	2	12	9	0	8	0	0	0	0	3	30	0  0	0	0	0
2020	Packers	16	16	83	65	18	4	17	2.0	12.0	3	2	47	24	0	9	0	1	0	0	0	00	0  0	0	0	0
2021	Packers	17	17	93	75	18	0	0	0.0	0.0	0	2	0	0	0	8	0	0	0	0	0	00	0   0	0	0	0
2022	Packers	14	14	72	50	22	6	13	1.0	2.0	2	0	0	0	0	3	0	1	0	0	5	23	0  0	0	0	0
NFL TO	DTALS	123	119	640	498	142	29	69	6.0	27.0	8	9	176	90t	1	45	3	5	0	40	14	11 3	0	0	0	0

### ADRIAN AMOS' NFL POSTSEASON DEFENSIVE STATISTICS

							I	ACKL	ES			IN	TERC	EPT	101	S							\$1			MI	SC
YEAR	TEAM	GP	GS	TK	S	A	TFL	YDS	SK	YDS	QBH	NO	YDS	LG	TD	PD	FF	FR	TD	YDS	TK	S	A	FF	FR	S	Α
2018	Bears	1	1	6	5	1	0	0	0.0	0.0	0	1	0	0	0	2	0	0	0	0	0	0	0	0	0	0	0
2019	Packers	2	2	6	3	3	0	0	0.0	0.0	0	0	0	0	0	1	0	0	0	0	0	0	0	0	0	0	0
2020	Packers	2	2	8	6	2	0	0	0.0	0.0	0	1	0	0	0	1	0	0	0	0	0	0	0	0	0	0	0
2021	Packers	1	1	5	3	2	0	0	0.0	0.0	1	1	0	0	0	1	0	0	0	0	0	0	0	0	0	0	0
NFL T	DTALS	6	6	25	17	8	0	0	0.0	0.0	1	3	0	0	0	5	0	0	0	0	0	0	0	0	0	0	0

### SINGLE-GAME HIGHS: DEFENSIVE

Total Tackles	11 at Minnesota Vikings, Dec 31, 2017	Fumble Recoveries	1 vs. Los Angeles Rams, Dec 19, 2022
	11 vs. Detroit Lions, Oct 02, 2016 1 more at 11.		1 at Houston Texans, Oct 25, 2020 3 more at 1.
Solo Tackles	9 vs. Detroit Lions, Sep 20, 2021	Tackles For Loss	2 vs. Minnesota Vikings, Sep 15, 2019
	9 vs. Washington Redskins, Dec 13, 2015		2 at Minnesota Vikings, Dec 31, 2017
Sacks	1.0 vs. Dallas Cowboys, Nov 13, 2022		1 more at 2.
	1.0 vs. Carolina Panthers, Dec 19, 2020	Interceptions	1 vs. Seattle Seahawks, Nov 14, 2021
	4 more at 1.0.		1 at Cincinnati Bengals, Oct 10, 2021
Passes Defensed	3 vs. Seattle Seahawks, Nov 14, 2021		7 more at 1.
	3 vs. Carolina Panthers, Dec 19, 2020	Interception Return Yards	90 at Baltimore Ravens, Oct 15, 2017
Forced Fumbles	1 at Philadelphia Eagles, Nov 26, 2017		26 vs. Minnesota Vikings, Nov 18, 2018
	1 at New Orleans Saints, Oct 29, 2017	Special Teams Tackles	2 at Detroit Lions, Nov 06, 2022
	1 more at 1.		2 at Chicago Bears, Sep 05, 2019

### 2022 GXG REGULAR SEASON (PACKERS)

DATE	OPPONENT	P/S	TK	S	A SK	YDS	INT	PD	FF	FR
09/11	at Vikings	S	3	2	1 0.0	0.0	0	1	0	0
09/18	Bears	S	5	3	2 0.0	0.0	0	0	0	0
09/25	at Buccaneers	S	3	1	2 0.0	0.0	0	0	0	0
10/02	Patriots	S	2	2	0 0.0	0.0	0	0	0	0
10/09	Giants	S	3	3	0.00	0.0	0	0	0	0
10/16	Jets	S	6	4	2 0.0	0.0	0	0	0	0
10/23	at Commanders	S	9	4	5 0.0	0.0		1	0	0
10/30	at Bills	S	5	4	1 0.0	0.0	0	0	0	0
11/06	at Lions	S	3	3	0 0.0	0.0	0	0	0	0
11/13	Cowboys	S	9	8	1 1.0	2.0		0	0	0
11/17	Titans	S	9	5	4 0.0	0.0	0	0	0	0
11/27	at Eagles	S	9	5	4 0.0	0.0	0	0	0	0
12/04	at Bears	S	4	4	0 0.0	0.0	0	0	0	0
12/19	Rams	S	2	2	0 0.0	0.0	0	1	0	1
2022 T	OTALS	14-14	72	50	22 1.0	2.0	0	3	0	1



Ht: 6-4 Wt: 310 Born: September 30, 1991 NFL Games Played/Started: 128/128 Acquired: D4a-13

#### AT A GLANCI

- Last name is pronounced bock-tee-R-ee
- » Earned first-team All-Pro honors from The Associated Press in 2020 as he became the only tackle in the league to earn firstteam or second-team recognition each season from 2016 to 2020.
- 33 Is one of just two Green Bay offensive tackles in team history (Forrest Gregg, 1962-67) to earn AP All-Pro recognition in fiveplus consecutive seasons
- 33 Was named to his third career Pro Bowl in 2020 (also 2016 and 2019), his second straight year as an original selection. When he earned first-team AP All-Pro honors in 2018, became the first Packers offensive tackle to earn first-team recognition 33
- since Gregg in 1967
- Has started all 127 regular-season games he has appeared in at LT since entering the league in 2013. In 2013, became the first rookie to start every game at LT for Green Bay since the league went to a 16-game schedule in 1978. »

2022 SEASON: Has started all nine games he has appeared in and has been inactive for four contests... Part of a line that has helped the Packers to No. 8 rankings in the NFL in yards per carry (4.78) and sacks allowed (27)...At Minnesota (Sept. 11): Inactive (knee)...K. Chicago (Sept. 18): Inactive (knee)...K. Chicago (Sept. 18): Inactive (knee)...K. Show of the season debut, starting at LT and playing 35 snaps as he rotated series with T Yosh Nijman. Part of a line that allowed only one sack of DB Aaron Rodgers...Vs. New England (Oct. 2): Started at LT and played 35 of 53 snaps as the line helped the offense rack up a season-high 443 yards and allowed only one sack of Rodgers for the second straight game...Vs. N.Y. Giants (Oct. 9): Started at Daylay 35 of 53 snaps as the totated series (bt. 16): Started at LT and played all but the final series (69 of 73 snaps)...At Washington (Oct. 23): Started at LT and played all but the final series (69 of 73 snaps)...At Washington (Oct. 23): Started at LT and played all but the final series (69 of 73 snaps)...At Washington (Oct. 23): Inactive (knee)..., 41 and played all but the final series (69 of 73 snaps)...At Washington (Oct. 23): Inactive (knee)..., 41 and played all but the final series (69 of 73 snaps)...At Washington (Oct. 23): Inactive (knee)..., 41 and played all but the final series (69 of 73 snaps)...At Washington (Oct. 23): Inactive (knee)..., 41 and played all but the final series (69 of 73 snaps)...At Washington (Oct. 23): Inactive (knee)..., 41 and played all but the final series (69 of 73 snaps)..., At Part of all that the final series (69 of 73 snaps)..., At Washington (Oct. 23): Inactive (knee)..., 41 suffalo (Oct. 30): Started at LT and played 42 of 74 snaps, missing the entire third quarter and all but the final series (69 of 73 snaps)..., At Part of a line that show 42 of 74 snaps, missing the entire third quarter and played 31 but the final series (69 of 73 snaps)..., At Part of a line that and played all but the final series (69 of 73 snaps)..., At 2022 SEASON: Has started all nine games he has appeared in and has been inactive for four contests... Part of a line that has helped the game...Vs. L.A. Rams (Dec. 19): Inactive (abdomen).

DAVI	D BAKH	TIARI'S N	IFL RE
DATE	TEAM	GP	GS
2013	Packers	16	16
2014	Packers	16	16
2015	Packers	14	14
2016	Packers	16	16
2017	Packers	12	12
2018	Packers	16	16
2019	Packers	16	16
2020	Packers	12	12
2021	Packers	1	1
2022	Packers	9	9
NFL TO	DTALS	128	128

DAVI	D BAKHT	'IARI'S N	FL PO	STSEASON STATISTICS
DATE	TEAM	GP	GS	
2013	Packers	1	1	
2014	Packers	2	2	
2015	Packers	1	1	
2016	Packers	3	3	
2019	Packers	2	2	
NFL TO	DTALS	9	9	

2022 G	XG REGULAR	SEAS	SON (PACKERS)		
DATE	OPPONENT	P/S		W/L	SCORE
09/11	at Vikings		ON INACTIVE LIST	L	7-23
09/18	Bears		ON INACTIVE LIST	W	27-10
09/25	at Buccaneers	S S		W	14-12
10/02	Patriots			W	27-24+
10/09	Giants	S		L	22-27
10/16	Jets	S		L	10-27
10/23	at Commanders		ON INACTIVE LIST	L	21-23
10/30	at Bills	S		L	17-27
11/06	at Lions	Ś		L	9-15
11/13	Cowboys	S S S		W	31-28+
11/17	Titans	S		L	17-27
11/27	at Eagles	S		L	33-40
12/04	at Bears		ON INACTIVE LIST	W	28-19
12/19	Rams		ON INACTIVE LIST	W	24-12
2022 TO	TALS	9-9		6-8	
+ - Overtim	ne .				

+ - Overtime





Ht: 5-11 | Wt: 196 | Born: April 13, 1996 | NFL Games Played/Started: 37/4 | Acquired: FA-22

#### AT A GLANCE

- Was originally selected by the New York Giants in the sixth round (No. 180 overall) of the 2019 NFL Draft.
- » Has played for the Giants (2019-20), New York Jets (2020) and Detroit Lions (2021), appearing in 32 games with four starts before joining the Packers.
- From 2019-21, recorded 35 tackles (28 solo), two passes defensed, a QB hit and 11 special teams tackles. Also returned 35 kickoffs for 855 yards (24.4 avg.) with a long of 66 yards.
   In 2022, spent the offseason with the Atlanta Falcons before being released after training camp and spent part of the regular
- season on the Arizona Cardinals' practice squad.

2022 SEASON: Has appeared in five games after being signed to the active roster from the practice squad on Nov. 12... Has posted three tackles and a forced fumble on special teams... Vs. Dallas (Nov. 13): Appeared on four defensive snaps and on 14 special teams snaps in his Green Bay debut. Registered tackle on special teams and forced a fumble on a second-quarter kickoff return, one that Dallas recovered at its 34...Vs. **Tennessee** (Nov. 17): Appeared on 11 special teams snaps...At Philadelphia (Nov. 27): Appeared on one defensive snap and on 17 special teams snaps, recording a tackle and downing a 41-yard P Pat O'Donnell punt at the Philadelphia 14 early in the third quarter...At Chicago (Dec. 4): Appeared on 12 special teams snaps and posted a tackle...Vs. L.A. Rams (Dec. 19): Appeared on 14 special teams snaps.

#### **REGULAR-SEASON COMPARISON: DEFENSIVE - MIAMI DOLPHINS**

				1	<b>FACKLES</b>								Ν	<b>AISC</b>	
DATE	OPP	W/L	GP/GS	TOT	SOLO	ASST	SACK	YDS.	INT	TFL	PD	QBH	TD	FF	FR
12/15/19	NYG vs. MIA	Ŵ	Р	3	3	0	0.0	0.0	0	0	1	0	0	0	0
TOTALS		1/0	1/0	3	3	0	0.0	0.0	0	0	1	0	0	0	0

#### **COREY BALLENTINE'S NFL REGULAR-SEASON DEFENSIVE STATISTICS**

							T/	ACKL	ES			IN	TERC	EPT	TION	S							ST			MI	SC
YEAR	TEAM	GP	GS	TK	S	A.	TFL	YDS	SK	YDS	QBH	NO	YDS	LG	TD	PD	FF	FR	TD	YDS	ТΚ	S	Α	FF	FR	S	Α
2019	Giants	13	2	25	20	5	0	0	0.0	0.0	1	0	0	0	0	2	0	0	0	0	1	1	0	0	0	0	0
2020	Giants	9	2	10	8	2	0	0	0.0	0.0	0	0	0	0	0	0	0	0	0	0	6	5	1	0	0	0	0
2020	Jets	6	0	0	0	0	0	0	0.0	0.0	0	0	0	0	0	0	0	0	0	0	4	4	0	0	0	0	0
2020	TOTAL	15	2	10	8	2	0	0	0.0	0.0	0	0	0	0	0	0	0	0	0	0	10	9	1	0	0	0	0
2021	Lions	4	0	0	0	0	0	0	0.0	0.0	0	0	0	0	0	0	0	0	0	0	0	0	0	0	0	0	0
2022	Packers	5	0	0	0	0	0	0	0.0	0.0	0	0	0	0	0	0	0	0	0	0	3	3	0	1	0	0	0
NFL TO	DTALS	37	4	35	28	7	0	0	0.0	0.0	1	0	0	0	0	2	0	0	0	0	14	13	1	1	0	0	0

### COREY BALLENTINE'S NFL REGULAR-SEASON RETURN STATISTICS

			KICKOFF	RETURNS					PUNT RETU	IRNS		
DATE	TEAM	RET.	YDS.	AVG.	LG	TD	NO.	FC	YDS.	AVG.	LG	TD
2019	Giants	10	256	25.6	52	0	0	0	0	0.0	0	0
2020	Giants	9	191	21.2	28	0	0	0	0	0.0	0	0
2020	Jets	12	314	26.2	66	0	0	0	0	0.0	0	0
2020	TOTAL	21	505	24.0	66	0	0	0	0	0.0	0	0
2021	Lions	4	94	23.5	26	0	0	0	0	0.0	0	0
2022	Packers	1	0	0.0	0	0	0	0	0	0.0	0	0
NFL T	DTALS	36	855	23.8	66	0	0	0	0	0.0	0	0

#### SINGLE-GAME HIGHS: DEFENSIVE

#### SINGLE-GAME HIGHS: RUSHING

Kickoff Returns	4 at Chicago Bears, Oct 03, 2021 3 at Seattle Seahawks, Dec 13, 2020
Kickoff Return Yards	1 more at 3. 100 at Seattle Seahawks, Dec 13, 2020
Longest Kickoff Return	94 at Chicago Bears, Oct 03, 2021 66 at Seattle Seahawks, Dec 13, 2020 52 vs. Minnesota Vikings, Oct 06, 2019

Passes Defensed	1 vs.
	1 vs.
Special Teams Tackles	3 vs.
	3 vs.

Miami Dolphins, Dec 15, 2019 Dallas Cowboys, Nov 04, 2019 Cleveland Browns, Dec 27, 2020 Washington Football Team, Oct 18, 2020

23.5 at Chicago Bears, Oct 03, 2021 Kickoff Return Average Special Teams Tackles 3 vs. Cleveland Browns, Dec 27, 2020 3 vs. Washington Football Team, Oct 18, 2020

C 2022 GREEN BAY PACKERS

2022	GXG REGUL/	<b>AR SEA</b>	SON (PACKERS)
DATE	OPPONENT	P/S	TK S A SK YDS INT PD FF FR
09/11	at Vikings		NOT ON ROSTER
09/18	Bears		NOT ON ROSTER
09/25	at Buccaneers		NOT ON ROSTER
10/02	Patriots		PRACTICE SQUAD
10/09	Giants		PRACTICE SQUAD
10/16	Jets		PRACTICE SQUAD
10/23	at Commanders		PRACTICE SQUAD
10/30	at Bills		PRACTICE SQUAD
11/06	at Lions		PRACTICE SQUAD
11/13	Cowboys	Р	0 0 0 0 0 0 0 0 0 0 0 0 0 0 0 0 0 0 0 0
11/17	Titans	Р	0 0 0 0 0 0 0 0 0 0 0 0 0 0 0 0 0 0 0 0
11/27		Р	0 0 0 0 0 0 0 0 0 0 0 0 0 0 0 0 0 0 0 0
12/04	at Bears	Р	0000.0000000000
12/19	Rams	Р	0000.0000000000
2022 T	OTALS	5-0	0000.00.00000000



AT A GLANCE

- AT A GLANGE
- Played in 29 contests with 23 starts in his first two seasons, recording 157 tackles (103 solo), nine tackles for a loss, two sacks, two OB hits, four passes defensed, a forced fumble and a fumble recovery.
  Has started all three playoft games over the last two seasons and finished No. 1 on the team in the 2020 postseason with 13
- <sup>39</sup> Has started all three playoff games over the last two seasons and finished No. 1 on the team in the 2020 postseason with 13 tackles (eight solo).
  Became just the third underfined player pipes 2000 to report 75 plus tackles as a rackin (Reyl Warriley and Japla Party 2012).
- Became just the third undrafted player since 2000 to record 75-plus tackles as a rookie (Paul Worrilow and Joplo Bartu, 2013).
   Played in 43 games with 31 starts in his four seasons at UCLA, recording 212 tackles (139 solo), 21 tackles for a loss, five sacks, a forced fumble, two interceptions and 15 passes defensed.
- Attended Liberty High School in Bakersfield, Calif., where he was a teammate of Packers QB Jordan Love. Was named to the Dream Team by PrepStar and was selected to the Western 100 by the Tacoma News-Tribune as a senior.

2022 SEASON: Has appeared in four games with one start and has been inactive for two contests...Has registered 26 tackles (14 solo), a sack and a QB hit...Was placed on injured reserve (ankle) on Sept. 13 and was activated on Nov. 5...At Minnesota (Sept. 11): Played nine snaps on defense and 15 on special teams before an ankle injury ended his day in the fourth quarter...At Detroit (Nov. 6): Appeared on 25 defensive snaps and led the team with eight tackles (four solo) before sustaining a concussion late in the fourth quarter...Vs. Dallas (Nov. 13): Inactive (concussion)...Vs. Tennessee (Nov. 17): Appeared on 24 defensive snaps and led the team with 12 tackles (five solo), a sack and a QB hit. Posted his first sack of the season as he brought down QB Ryan Tannehill for no gain on a third down midway through the fourth quarter...Vs. LA. Rams (Dec. 19): Inactive.

KRY	S BARNE	S' NFL RI	EGU	LAF	R-SE	A	SON	I DE	FE	NSI	/E S	TA	TIST	ГІС	S											
							TA	CKLE	<u>s</u>			IN	TERC	EPT	101	IS						5	T		MI	SC
YEAR	TEAM	GP	GS	TK	S	A	TFL	YDS	SK	YDS	QBH	NO	YDS	LG	TD	PD	FF	FR	TD	YDS	ΤK	S /	\ FF	FR	S	Α
2020	Packers	13	10	78	47	31	5	15	1.0	5.0	1	0	0	0	0	0	1	0	0	0	2	20	0 0	0	0	0
2021	Packers	16	13	79	56	23	4	13	1.0	8.0	1	0	0	0	0	4	0	1	0	1	2	2	0 0	1	0	0
2022	Packers	4	1	26	14	12	0	0	1.0	0.0	1	0	0	0	0	0	0	0	0	0	0	0 0	0  0	0	0	0
NFL TO	DTALS	33	24	183	117	66	9	28	3.0	13.0	3	0	0	0	0	4	1	1	0	1	4	4 (	) 0	1	0	0

### KRYS BARNES' NFL POSTSEASON DEFENSIVE STATISTICS

						_	T	ACKI	FS			IN	TFRC	FPT	101	S						_	ST			MI	sc
YEAR	TEAM	GP	GS	ТК	S	A		YDS		YDS	QBH						FF	FR	TD	YDS	TK	S	A	FF	FR	S	A
2020	Packers	2	2	13	8	5	0	0	0.0	0.0	0	0	0	0	0	1	0	0	0	0	0	0	0	0	0	0	0
2021	Packers	1	1	7	4	3	1	1	0.0	0.0	0	0	0	0	0	0	0	0	0	0	0	0	0	0	0	0	0
NFL TO	DTALS	3	3	20	12	8	1	1	0.0	0.0	0	0	0	0	0	1	0	0	0	0	0	0	0	0	0	0	0

### SINGLE-GAME HIGHS: DEFENSIVE

Total Tackles	14 at Chicago Bears, Jan 03, 2021 12 vs. Tennessee Titans, Nov 17, 2022
Solo Tackles	8 at Chicago Bears, Jan 03, 2021
	7 vs. Los Angeles Rams, Nov 28, 2021
	3 more at 7.
Sacks	1.0 vs. Tennessee Titans, Nov 17, 2022
	1.0 at Cincinnati Bengals, Oct 10, 2021
	1 more at 1.0.
Passes Defensed	2 vs. Minnesota Vikings, Jan 02, 2022
	1 vs. Chicago Bears, Dec 12, 2021
	1 more at 1.

#### 2022 GXG REGULAR SEASON (PACKERS)

DATE	OPPONENT	P/S	TK S A	A SK YDS	NT F	PD F	FF	R
09/11	at Vikings	Р	000	0.0 0.0	0	0	0	0
09/18	Bears		INJURED RESERVE					
09/25	at Buccaneers		INJURED RESERVE					
10/02	Patriots		IN	JURED RE	SER	VE		
10/09	Giants		INJURED RESERVE					
10/16	Jets		INJURED RESERVE					
10/23	at Commanders		INJURED RESERVE					
10/30	at Bills		INJURED RESERVE					
11/06	at Lions	Р	844	10.0 0.0	0	0	0	0
11/13	Cowboys		ON INACTIVE LIST					
11/17	Titans	Р	12 5 7	7 1.0 0.0	0	0	0	0
11/27	at Eagles	S	65	0.0 0.0	0	0	0	0
12/04	at Bears		ON INACTIVE LIST					
12/19	Rams		ON INACTIVE LIST					
2022 TOTALS		4-1	26 14 12	21.0 0.0	0	0	0	0

Forced Fumbles Fumble Recoveries Tackles For Loss	1 1 2 1
Special Teams Tackles	1 1

1 vs. Carolina Panthers, Dec 19, 2020 1 vs. Detroit Lions, Sep 20, 2021 2 at Minnesota Vikings, Sep 13, 2020 1 at Detroit Lions, Jan 09, 2022 ...6 more at 1. 1 at Minnesota Vikings, Nov 21, 2021 1 vs. Washington Football Team, Oct 24, 2021 2 more at 1



Ht: 6-3 | Wt: 232 | Born: July 1, 1993 | NFL Games Played/Started: 101/96 | Acquired: FA-21

## AT A GLANCE

- First name is pronounced duh-VONN-dray.
- 33 Named first-team All-Pro by The Associated Press in 2021, becoming the first Green Bay inside linebacker to earn AP firstteam All-Pro honors since Ray Nitschke in 1966.
- Has played in 93 career regular-season games with 88 starts over six-plus seasons, appearing in 16 games and posting 90-33 plus tackles in all but his rookie year
- » Ranked No. 7 in the NFL among all defenders in tackles (career-high 145) last season and was the only player in the league with 120-plus tackles and multiple INTs (two), sacks (two) and forced fumbles (two).
- Prior to joining Green Bay in 2021, played four seasons for the Atlanta Falcons (2016-19), who originally drafted him in the fourth round, and a season for the Arizona Cardinals (2020). After a season (2012) at Hutchinson (Kan.) Community College, played in 39 games with 27 starts during his three years (2013-15) at the University of Minnesola, earning All-Big Ten honorable mention as a senior.

2022 SEASON: Has started 10 games, missing Weeks 9-12 due to a knee injury...Is No. 2 on the team with 78 tackles (46 solo), two 2U22 SEASUN: Has started 10 games, missing Weeks 9-12 due to a knee injury...ts No. 2 on the team with 78 tackles (46 solo), two passes defensed, a OB hit and six tackles for a loss (No. 3 on the team). Returned in INT 63 yards for his first career TD in Week 7...At Minnesota (Sept. 11): Led the team with 11 tackles (five solo) and a tackle for a loss...Vs. Chicago (Sept. 18): Finished with four tackles (two solo)...At Tampa Bay (Sept. 25): One of four Packers to play all 65 defensive snaps, led the team with 14 tackles (leight solo), a tackle for a loss and a pass defensed. It marked his 15th 10-plus-tackle game, including his eighth since the start of last season. With Tampa Bay at the GB 20-yard line early in the first quarter, took down RB Leonard Fournette in the flat for a loss of a yard on sociond-and-4. The Bucs settled for a field goal after a sack by DL Kenny Clark on the next play...Ws. New England (Oct. 2): Tied for No. 2 on the team with seven tackles while tying for the team lead with six solo tackles...Ws. NY. Giants (Oct. 9): Posted tive tackles (all solo to the fort the team lead) and a tackle for a loss. Tacked RB Sanuon Barkley to the first and tackled him for a loss. 2) The term is 2 of the team with seven tackies will e ying for the team read with its solutidaties... vis. n.t. trains (UCL. 9): POSted five tackles (all solo to tie for the team lead) and a tackle for a loss. Tracked RB Saquon Barkley to the flat and tackled him for a loss of a yard late in the third quarter... Vs. n.Y. Jets (Oct. 16): Led the team with light tackles (four solo). Teamed with S Adrian Amos and then LB Rashan Gary to bring down RB Breece Hall for a loss of 3 yards on back-to-back plays late in the fourth quarter...At the solution of the team with the solution of the team with the solution of the team with the solution of the solution of the team with the solution of the team with the solution of the team with the solution of the solution of the team with the solution of the team with the solution of Washington (Oct. 23): Finished No. 2 on the team with 13 tackles (seven solo) while recording a career-best three tackles for a loss, a QB hit and a pass defensed. Returned an interception 63 yards for a TD early in the second quarter, the longest INT return of his career and his first career TD. It marked the longest INT return for a TD by a Packers LB since Nick Barnett went 95 yards on Oct. 9, 2005... At Buffalo (Oct. 30): Recorded three tackles (two solo) on 23 defensive plays before a knee injury ended his night late in the Event and the second tackles (two solo).

#### **REGULAR-SEASON COMPARISON: DEFENSIVE - MIAMI DOLPHINS**

				1	<b>FACKLES</b>								- I	AISC	
DATE	OPP	W/L	GP/GS	TOT	SOLO	ASST	SACK	YDS.	INT	TFL	PD	QBH	TD	FF	FR
10/15/17	ATL vs. MIA	Ĺ	S	4	2	2	0.0	0.0	0	0	2	1	0	0	0
11/8/20	ARZ vs. MIA	L	S	6	6	0	1.0	11.0	0	1	0	1	0	0	0
TOTALS		0/2	2/2	10	8	2	1.0	11.0	0	1	2	2	0	0	0

#### DE'VONDRE CAMPBELL'S NFL REGULAR-SEASON DEFENSIVE STATISTICS

							TAC	KLES				IN	TERO	EDT	101	10	_	_	_		_	S			MI	22
YEAR	TEAM	GP	GS	TK	S	A	TFL	YDS	SK	YDS	QBH	NO	YDS	LG	_	PD	FF	FR	TD	YDS	TK	_		FR	-	
2016	Falcons	11	10	48	35	13	5	19	0.0	0.0	0	1	7	7	0	7	1	0	0	0	0	00	0	0	0	0
2017	Falcons	16	16	92	61	31	3	17	2.0	15.0	6	0	0	0	0	4	1	0	0	0	0	00	0	0	0	0
2018	Falcons	16	13	94	63	31	4	11	1.5	13.5	3	0	0	0	0	0	0	0	0	0	0	00	0	0	0	0
2019	Falcons	16	15	129	75	54	6	38	2.0	18.0	2	2	-5	0	0	5	3	1	0	0	0	00	0	0	0	0
2020	Cardinals	16	16	99	69	30	7	23	2.0	15.0	2	0	0	0	0	3	1	0	0	0	0	00	0	0	0	0
2021	Packers	16	16	145	101	44	6	16	2.0	8.0	6	2	15	13	0	5	2	1	0	3	1	10	0	0	0	0
2022	Packers	10	10	78	46	32	6	7	0.0	0.0	1	1	63	63t	1	2	0	0	0	0	0	00	0	0	0	0
NFL TO	DTALS	101	96	685	450	235	37	131	9.5	69.5	20	6	80	63t	1	26	8	2	0	3	1	10	0	0	0	0

# **DE'VONDRE CAMPBELL'S NFL POSTSEASON DEFENSIVE STATISTICS**

							T	ACKL	ES			IN	TERC	EPT	101	IS							ST	1		MI	SC
YEAR	TEAM	GP	GS	ΤK	S	A	TFL	YDS	SK	YDS	QBH	NO	YDS	LG	TD	PD	FF	FR	TD	YDS	ΤK	S	Α	FF	FR	S	Α
2016	Falcons	3	3	11	8	3	0	0	0.0	0.0	1	0	0	0	0	0	0	0	0	0	0	0	0	0	0	0	0
2017	Falcons	2	2	8	8	0	2	14	1.0	7.0	2	0	0	0	0	0	0	0	0	0	0	0	0	0	0	0	0
2021	Packers	1	1	7	6	1	0	0	0.0	0.0	0	0	0	0	0	1	0	0	0	0	0	0	0	0	0	0	0
NFL T	DTALS	6	6	26	22	4	2	14	1.0	7.0	3	0	0	0	0	1	0	0	0	0	0	0	0	0	0	0	0

## SINGLE-GAME HIGHS: DEFENSIVE

Total Tackles	17 vs. Tennessee Titans, Sep 29, 2019
	16 vs. Chicago Bears, Dec 12, 2021
Solo Tackles	12 vs. Cleveland Browns, Dec 25, 2021
	11 vs. Washington Football Team, Oct 24, 2021
	1 more at 11.
Sacks	1.0 at Baltimore Ravens, Dec 19, 2021
	1.0 at Arizona Cardinals, Oct 28, 2021
	7 more at 1.0.
Passes Defensed	3 vs. Arizona Cardinals, Nov 27, 2016
	2 vs. Washington Football Team, Sep 20, 2020
	2 more at 2.
Forced Fumbles	2 vs. Washington Football Team, Oct 24, 2021
	2 vs. Tennessee Titans, Sep 29, 2019

Fumble Recoveries	1 at San Francisco 49ers, Sep 26, 2021
	1 at San Francisco 49ers, Dec 15, 2019
Tackles For Loss	3 at Washington Commanders, Oct 23, 2022
	2 at Arizona Cardinals, Oct 28, 2021
	4 more at 2.
Interceptions	1 at Washington Commanders, Oct 23, 2022
	1 at Cincinnati Bengals, Oct 10, 2021
	4 more at 1.
Interception Return Yards	63 at Washington Commanders, Oct 23, 2022
	13 at Cincinnati Bengals, Oct 10, 2021

DATE	OPPONENT	P/S	TK	S	A SK	YDS	IŃT	PD	FF	FR
09/11	at Vikings	S	11	5	6 0.0	0.0	0	0	0	0
09/18	Bears	S	4	2	2 0.0	0.0	0	0	0	0
09/25	at Buccaneers	S	14	8	6 0.0	0.0	0	1	0	0
10/02	Patriots	S	7	6	1 0.0	0.0	0	0	0	0
10/09	Giants	S	5	5	0 0.0	0.0	0	0	0	0
10/16	Jets	S	8	3	5 0.0		0	0	0	0
10/23	at Commanders	S	12	7	5 0.0	0.0		1	0	0
10/30	at Bills	S	3	2	1 0.0			0	0	0
11/06	at Lions				ON IN					
11/13	Cowboys				ON IN	ACTI	/E L	IST		
11/17	Titans				ON IN	ACTI	/E L	IST		
11/27	at Eagles				ON IN					
12/04	at Bears	S	10	6	4 0.0	0.0	0	0	0	0
12/19	Rams	S	4	2	2 0.0	0.0		0	0	0
2022 T	OTALS	10-10	78	46	32 0.0	0.0	1	2	0	0



#### AT A GLANCE

- » First name is pronounced tuh-REEK.
- 33 Appeared in 52 games in five collegiate seasons, including 50 straight contests to close his career, and made 41 starts.
- » Totaled 223 tackles (153 solo), 6½ tackles for a loss, four interceptions, 22 passes defensed and three forced fumbles.
  » Recorded a career-best 65 tackles (40 solo) in 2021, ranking No. 5 on the team and No. 2 among defensive backs.
- » Was the first defensive player drafted out of Georgia Tech since DT Adam Gotsis was selected by the Denver Broncos in the second round (No. 63 overall) in 2016. 33
- Was a four-year letterwinner and three-year captain at Long County High School (Ludowici, Ga.), earning first-team all-state honors as a senior from RecruitGeorgia.com.

2022 SEASON: Has appeared in 11 games and has posted four tackles on special teams...Was inactive (healthy scratch) for two contests and dressed but did not play in another...Has recorded four special teams tackles...At Minnesota (Sept. 11): Inactive (healthy scratch)...At Tampa Bay (Sept. 25): Was active, but did not play...Vs. New England (Oct. 2): Appeared on six special teams snaps in his NFL debut...Vs. N.Y. Jets (Oct. 16): Appeared on six special teams snaps...At Washington (Oct. 23): Appeared on three special teams snaps...At Detroit (Nov. 6): Appeared on to special teams snaps..., At Duffalo (Oct. 23): Appeared on the special teams snaps..., At Duffalo (Oct. 23): Appeared on 10 special teams snaps..., At Duffalo (Oct. 23): Appeared on the special teams snaps..., At Duffalo (Oct. 23): Appeared on the special teams snaps..., At Duffalo (Oct. 23): Appeared on the special teams snaps..., At Duffalo (Oct. 23): Appeared on 10 special teams snaps..., At Duffalo (Oct. 24): Appeared on 12 special teams snaps..., At Duffalo (Oct. 25): Was active, but for the special teams snaps..., At Duffalo (Oct. 26): Appeared on the special teams snaps..., At Duffalo (Oct. 26): Appeared on the special teams snaps..., At Duffalo (Oct. 26): Appeared on 10 special teams snaps..., At Duffalo (Oct. 26): Appeared on 12 special teams snaps..., At Duffalo (Oct. 26): Appeared on 12 special teams snaps and recorded his first career tackle..., Vs. Tennessee (Nov. 17): Appeared on seven special teams snaps and recorded no teams snaps and recorded teams snaps and recorded teams snaps and seven special teams snaps and recorded his first career tackle..., Vs. L.A. Rams (Dec. 19): Appeared on no new special teams snaps Appeared on nine special teams snaps.

#### TARIQ CARPENTER'S NFL REGULAR-SEASON DEFENSIVE STATISTICS

						1	FACKL	.ES			IN	ITERC	EPT		IS						_	<b>S</b> 1			MI	SC
YEAR	TEAM	GP	GS	ТΚ	S A	TFL	YDS	SK	YDS	QBH	NO	YDS	LG	TD	PD	FF	FR	TD	YDS	TK	S	Α	FF	FR	S	A
2022	Packers	11	0	0	0 0	0 0	0	0.0	0.0	0	0	0	0	0	0	0	0	0	0	4	2	2	0	0	0	0
NFL T	DTALS	11	0	0	0 0	0	0	0.0	0.0	0	0	0	0	0	0	0	0	0	0	4	2	2	0	0	0	0

## SINGLE-GAME HIGHS: DEFENSIVE

Special Teams Tackles

1 at Chicago Bears, Dec 04, 2022 1 at Philadelphia Eagles, Nov 27, 2022 ...2 more at 1.

DATE	OPPONENT	P/S	TK S A SK	YDS	NT I	PD	FF I	FR
09/11	at Vikings		ON IN	ACTI	VE L	IST		
09/18	Bears		ON IN	ACTI	VE L	IST		
09/25	at Buccaneers		DID NO			101	V-	
				NJUF	₹Y) `			
10/02	Patriots	Р	0000.0	0.0	0	0	0	0
10/09	Giants	Р	0 0 0 0.0	0.0	0	0	0	0
10/16	Jets	Р	0000.0	0.0	0	0	0	0
10/23	at Commanders	Р	0000.0	0.0	0	0	0	0
10/30	at Bills	Р	0000.0	0.0	0	0	0	0
11/06	at Lions	Р	0000.0	0.0	0	0	0	0
11/13	Cowboys	Р	0000.0	0.0	0	0	0	0
11/17	Titans	Р	0000.0	0.0	0	0	0	0
11/27	at Eagles	Р	0000.0	0.0	0	0	0	0
12/04	at Bears	Р	0000.0	0.0	0	0	0	0
12/19	Rams	Р	0000.0	0.0	0	0	0	0
2022 T	OTALS	11-0	0000.0	0.0	0	0	0	0



#### AT A GLANCE

- Has earned two trips to the Pro Bowl (2019, 2021), joining Henry Jordan (1960-61, 1963, 1966) and Dave Hanner (1953-54) as the only Packers defensive tackles to make multiple Pro Bowls.
- With 22% sacks from 2016-21, ranked No. 1 among Green Bay defensive linemen and No. 3 on the team over that span, while his four forced fumbles ranked No. 2 on the team. 33
- 33
- 33
- Has led or tied for the lead on the defensive line in tackles (48, 41, 89, 72, 78, 33) all six years he has been with the Packers. Has 4½ career postseason sacks, tied for No. 4 in team history (since 1982) and tied for No. 5 in the NFL from 2019-21. Earned third-team All-America honors from The Associated Press and first-team All-Pacific-12 recognition from the coaches » and media as a junior at UCLA in 2015.

2022 SEASON: Has started all 14 contests and is tied for No. 3 on the team with three sacks while also recording 47 tackles (25 solo), eight QB hits (No. 4 on the team) and four tackles for a loss. At Minnesota (Sept. 11): Posted four tackles (three solo), a tackle for a loss and two QB hits. Teamed with LB Rashan Gary to take down RB Dalvin Cook for a loss of a yard late in the third quarter. Helped force incompletions on both of his QB hits...Vs. Chicago (Sept. 18): Finished with an assisted tackle and a QB hit...At Tampa Bay (Sept. 25): Tallied four tackles (three solo) and led the team in sacks (two), tackles for a loss (two) and QB hits (two). It was the fifth two-sack game of his career. On the first drive of the game, sacked QB Tom Brady for a loss of 6 yards on third down to force a field goal...Vs. New England (Oct. 2): Played on 50 of 58 possible defensive snaps, recording six tackles (two solo). Teamed with DL Jarran Reed to stop RB Rhamondre Stevenson a yard short on third-and-3 with just under a minute to play in the fourth quarter...Vs. N.Y. Giants (Oct. 9): Led the line in snaps played on defense (51) and registered three tackles (two solo)...Vs. N.Y. Jets (Oct. 16): Led the defensive line with 46 snaps played and recorded three tackles (all assists)...At Washington (Oct. 23): Led the line with 60 snaps played on defense, recording two tackles (one solo)...At Buffalo (Oct. 30): Led the defensive line with 16 snaps played four tackles (nor solo)...Ws. Dallas (Nov. 13): Led the line with 64 snaps played on defense and posted four tackles (two solo), a QB hit, a tackle for a loss and sacked QB Dak Prescott for a loss of a yard on first down early in the third quarter...Ws. Tennessee (Nov. 17): Led the defensive line with 54 snaps played and posted four tackles (two solo)...At Days on the stake set for na loss and sacked QB Dak Prescott for a loss of a yard on first down early in the third quarter...Ws. Tennessee (Nov. 17): Led the defensive line with 54 snaps played and there tackles (two solo)...At Chicago (Dec. 4): Led the defensive line with 54 snaps played and three tackles (solo)...At Chicago (Dec. 4): Led the defensive line w eight QB hits (No. 4 on the team) and four tackles for a loss...At Minnesota (Sept. 11): Posted four tackles (three solo), a tackle for a Dec. 4): Led the defensive line with 39 snaps played and three tackles (two solo). All three of his tackles were for no gain... Vs. L.A. Rams (Dec. 19): Posted two tackles (both solo), a QB hit and a tackle for a loss when he took down RB Cam Akers for a loss of 2 vards on a first down run early in the first quarter.

#### **REGULAR-SEASON COMPARISON: DEFENSIVE - MIAMI DOLPHINS**

				Т	ACKLES								Ν	AISC	
DATE 0	PP V	N/L	GP/GS	TOT	SOLO	ASST	SACK	YDS.	INT	TFL	PD	QBH	TD	FF	FR
11/11/18 G	B vs. MIA	Ŵ	S	6	5	1	1.0	9.0	0	1	0	0	0	0	0
TOTALS	1	1/0	1/1	6	5	1	1.0	9.0	0	1	0	0	0	0	0

#### KENNY CLARK'S NFL REGULAR-SEASON DEFENSIVE STATISTICS

							TA	CKLES	;				NTERO	EPT	IONS	5				
YEAR	TEAM	GP	GS	TK	S	Α	TFL	YDS	SK	YDS	QBH	NO	YDS	LG	TD	PD	FF	FR	TD	YDS
2016	Packers	16	2	33	14	19	1	1	0.0	0.0	2	0	0	0	0	2	0	2	0	2
2017	Packers	15	15	78	39	39	6	24	4.5	26.5	6	0	0	0	0	1	2	0	0	0
2018	Packers	13	13	73	46	27	11	48	6.0	43.0	9	0	0	0	0	3	1	2	0	0
2019	Packers	16	16	89	52	37	11	34	6.0	36.5	28	0	0	0	0	0	1	0	0	0
2020	Packers	13	13	42	28	14	3	14	2.0	12.0	6	0	0	0	0	0	0	0	0	0
2021	Packers	16	16	48	27	21	6	34	4.0	46.0	13	0	0	0	0	0	0	1	0	0
2022	Packers	14	14	47	25	22	5	17	3.0	15.0	8	0	0	0	0	0	0	0	0	0
NFL T	OTALS	103	89	410	231	179	43	172	25.5	179.0	72	0	0	0	0	6	4	5	0	2

## KENNY CLARK'S NFL POSTSEASON DEFENSIVE STATISTICS

							T/	CKLES	3				NTER	CEPTI	ONS					
YEAR	TEAM	GP	GS	TK	S	Α	TFL	YDS	SK	YDS	QBH	NO	YDS	LG	TD	PD	FF	FR	TD	YDS
2016	Packers	3	0	9	5	4	1	2	0.0	0.0	0	0	0	0	0	0	0	0	0	0
2019	Packers	2	2	7	5	2	1	2	1.0	2.0	3	0	0	0	0	0	0	0	0	0
2020	Packers	2	2	11	6	5	2	11	2.5	15.5	3	0	0	0	0	0	0	0	0	0
2021	Packers	1	1	6	4	2	1	6	1.0	6.0	2	0	0	0	0	0	0	0	0	0
NFL TO	DTALS	8	5	33	20	13	5	21	4.5	23.5	8	0	0	0	0	0	0	0	0	0

# SINGLE-GAME HIGHS: DEFENSIVE

Total Tackles	10 at Washington Redskins, Sep 23, 2018
Solo Tackles	10 at Minnesota Vikings, Oct 15, 2017 7 vs. Arizona Cardinals, Dec 02, 2018
	7 at Washington Redskins, Sep 23, 2018 1 more at 7.
Sacks	2.0 at Tampa Bay Buccaneers, Sep 25, 2022
	2.0 at Chicago Bears, Oct 17, 2021
	3 more at 2.0.
Passes Defensed	1 vs. Arizona Cardinals, Dec 02, 2018
	1 at Washington Redskins, Sep 23, 2018
	4 more at 1.

# Forced Fumbles 1 vs. Minnesota Vikings, Sep 15, 2019 1 vs. Buffalo Bills, Sep 30, 2018 Fumble Recoveries 1 vs. Pittsburgh Steelers, Oct 03, 2021 Tackles For Loss 4 at Los Angeles Rams, Oct 28, 2018 3 vs. Chicago Bears, Dec 15, 2019 Longest Opponent's Fumble Return 2 vs. New York Giants, Oct 09, 2016

DATE	OPPONENT	P/S	TK	S	A SK	YDS	INT	PD	FF	FR
09/11	at Vikings	S	4	3	1 0.0	0.0	0	0	0	0
09/18	Bears	S	1	0	1 0.0	0.0	0	0	0	0
09/25	at Buccaneers	S	4	3	1 2.0	14.0	0	0	0	0
10/02	Patriots	S	6	2	4 0.0	0.0	0	0	0	0
10/09	Giants	S	3	2	1 0.0	0.0	0	0	0	0
10/16	Jets	S	3	0	3 0.0	0.0	0	0	0	0
10/23	at Commanders	S	2	1	1 0.0	0.0	0	0	0	0
10/30	at Bills	S	4	1	3 0.0	0.0	0	0	0	0
11/06	at Lions	S	7	4	3 0.0	0.0	0	0	0	0
11/13	Cowboys	S	4	2	2 1.0	1.0	0	0	0	0
11/17	Titans	S	3	2	1 0.0	0.0	0	0	0	0
11/27	at Eagles	S	1	1	0.00	0.0	0	0	0	0
12/04	at Bears	S	3	2	1 0.0	0.0	0	0	0	0
12/19	12/19 Rams		2	2	0.00	0.0	0	0	0	0
2022 T	OTALS	14-14	47	25	22 3.0	15.0	0	0	0	0



Ht: 5-10 | Wt: 192 | Born: August 22, 1990 | NFL Games Played/Started: 152/86 | Acquired: T-21 (Hou.)

#### AT A GLANCE

- Ranks No. 6 in franchise history in receptions (527), No. 11 in receiving yards (6,280) and No. 10 in TD catches (47). Was one of only three players in the NFL (WR T.Y. Hilton, TE Jimmy Graham) to post multiple TD receptions in each of the last 33 10 seasons (2012-21)
- Is one of only five players in NFL history with 600-plus catches, 7,000-plus receiving yards, 50-plus receiving TDs and a TD on a kickoff return and a punt return (Antonio Brown, Tim Brown, Derrick Mason, Steve Smith).
   Posted career highs in catches (91), receiving yards (1,287) and receiving TDs (12) with the Packers in 2014 on the way to earning his first career Pro Bowl selection (injury replacement for WR Dez Bryant).
   Set a franchise single-season record with a league-high 2,342 combined net yards in 2012, topping the previous team mark of 2,250 yards by RB Ahman Green in 2003.

- With 954 receiving yards and 964 kickoff return yards in 2012, is the only player in NFL history to post 900-plus yards in each category in the same season
- Ranked No. 2 in the NEL in kickoff return average (27.7) in 2011, setting a franchise rookie record with 941 kickoff return yards on the season, and was named to the All-Rookie team by Pro Football Weekly/PFWA. Set the SEC single-season record for all-purpose yards with 2,396 in 2010, breaking the previous mark of 2,310 yards by Arkansas RB Darren McFadden in 2007, on his way to earning first-team All-America honors from The Associated Press, 33 ESPN.com and SportsIllustrated.com.

(Nov. 17): Returned to action, appearing on 34 snaps and positing a team-high 73 receiving yards on six catches (12.2 avg.)...kt Philadelphia (Nov. 27): Played 22 snaps and caught two passes for 19 yards (9.5 avg.), including an 11-yard TD grab over the middle late in the first quarter...At Chicago (Dec. 4): Appeared on 33 plays on offense and returned one punt for 15 yards...Vs. L.A. Rams (Dec. 19): Started and played 29 snaps, posting three receptions for 32 yards (10.7 avg.).

#### REGULAR-SEASON COMPARISON: RECEIVING - MIAMI DOL PHINS

DATE	OPP	W/L	GP/GS	REC	YDS.	AVG.	TD	LG	TGTS	YAC
10/12/14	GB @ MIA	Ŵ	S	5	58	11.6	1	28	7	13
9/22/19	DAL vs. MIA	W	Р	2	23	11.5	0	20	4	14
TOTALS		2/0	2/1	7	81	11.6	1	28	11	27

#### RANDALL COBB'S NFL REGULAR-SEASON RUSHING/RECEIVING STATISTICS

				RUSHING									
DATE	TEAM	GP	GS	NO.	YDS.	AVG.	LG	TD	NO.	YDS.	AVG.	LG	TD
2011	Packers	15	0	25	375	15.0	61	1	2	5	2.5	4	0
2012	Packers	15	8	80	954	11.9	39t	8	10	132	13.2	28	0
2013	Packers	6	4	31	433	14.0	48t	4	4	78	19.5	67	0
2014	Packers	16	16	91	1,287	14.1	70t	12	11	37	3.4	12	0
2015	Packers	16	15	79	829	10.5	53t	6	13	50	3.8	12	0
2016	Packers	13	10	60	610	10.2	47	4	10	33	3.3	14	0
2017	Packers	15	14	66	653	9.9	46	4	9	17	1.9	10	0
2018	Packers	9	6	38	383	10.1	75t	2	0	0	0.0	0	0
2019	Cowboys	15	6	55	828	15.1	59	3	3	11	3.7	7	0
2020	Texans	10	2	38	441	11.6	34	3	0	0	0.0	0	0
2021	Packers	12	3	28	375	13.4	54	5	1	1	1.0	1	0
2022	Packers	10	2	29	381	13.1	40	1	0	0	0.0	0	0
NFL TO	IFL TOTALS 152			620	7,549	12.2	75t	53	63	364	5.8	67	0

# RANDALL COBB'S NFL POSTSEASON RUSHING/RECEIVING STATISTICS

					REC		RUSHING						
DATE	TEAM	GP	GS	NO.	YDS.	AVG.	LG	TD	NO.	YDS.	AVG.	LG	TD
2011	Packers	1	0	3	38	12.7	21	0	0	0	0.0	0	0
2012	Packers	2	2	6	31	5.2	8	0	4	29	7.3	19	0
2013	Packers	1	1	2	51	25.5	26	0	1	1	1.0	1	0
2014	Packers	2	2	15	178	11.9	31	1	2	5	2.5	3	0
2015	Packers	2	2	3	38	12.7	15	1	5	24	4.8	9	0
2016	Packers	3	3	18	260	14.4	42t	3	0	0	0.0	0	0
2021	Packers	1	0	0	0	0.0	0	0	0	0	0.0	0	0
NFL T	OTALS	12	10	47	596	12.7	42t	5	12	59	4.9	19	0

# RANDALL COBB'S NFL REGULAR-SEASON RETURN STATISTICS

			KICKOFI	F RETURNS		PUNT RETURNS						
DATE	TEAM	RET.	YDS.	AVG.	LG	TD	NO.	FC	YDS.	AVG.	LG	TD
2011	Packers	34	941	27.7	108t	1	26	18	295	11.3	80t	1
2012	Packers	38	964	25.4	46	0	31	21	292	9.4	75t	1
2013	Packers	1	10	10.0	10	0	3	5	23	7.7	16	0
2014	Packers	1	0	0.0	0	0	14	9	112	8.0	24	0
2015	Packers	0	0	0.0	0	0	4	4	10	2.5	10	0
2016	Packers	0	0	0.0	0	0	4	4	54	13.5	23	0
2017	Packers	0	0	0.0	0	0	0	0	0	0.0	0	0
2018	Packers	0	0	0.0	0	0	7	6	46	6.6	17	0
2019	Cowboys	2	11	5.5	11	0	4	9	34	8.5	14	0
2020	Texans	0	0	0.0	0	0	0	0	0	0.0	0	0
2021	Packers	0	0	0.0	0	0	1	0	0	0.0	0	0
2022	Packers	0	0	0.0	0	0	2	1	20	10.0	15	0
NFL TO	DTALS	76	1,926	25.3	108t	1	96	77	886	9.2	80t	2

# RANDALL COBB'S NFL POSTSEASON RETURN STATISTICS

				PUNT RETURNS								
DATE	TEAM	RET.	YDS.	AVG.	LG	TD	NO.	FC	YDS.	AVG.	LG	TD
2011	Packers	2	51	25.5	27	0	1	0	16	16.0	16	0
2012	Packers	4	71	17.8	27	0	5	0	17	3.4	6	0
2013	Packers	4	87	21.8	23	0	0	0	0	0.0	0	0
2014	Packers	2	28	14.0	23	0	0	0	0	0.0	0	0
2015	Packers	0	0	0.0	0	0	0	0	0	0.0	0	0
2016	Packers	0	0	0.0	0	0	0	2	0	0.0	0	0
2021	Packers	0	0	0.0	0	0	0	0	0	0.0	0	0
NFL TO	DTALS	237	19.8	27	0	6	2	33	5.5	16	0	

# SINGLE-GAME HIGHS: RUSHING/RECEIVING/RETURNS

Rush Attempts	5 vs. Chicago Bears, Oct 20, 2016 4 at Chicago Bears, Nov 12, 2017 1 more at 4.	Receiving TDs	3 vs. Kansas City Chiefs, Sep 28, 2015 2 at Arizona Cardinals, Oct 28, 2021 7 more at 2.
Rushing Yards	72 vs. Detroit Lions, Oct 06, 2013 29 vs. Arizona Cardinals. Nov 04, 2012	All-Purpose Yards	230 vs. San Francisco 49ers, Sep 09, 2012 227 at New York Giants, Nov 25, 2012
Longest Runs	67 vs. Detroit Lions, Oct 06, 2013 28 vs. Chicago Bears, Sep 13, 2012	Punt Return Yards	80 vs. San Francisco 49ers, Sep 09, 2012 80 vs. Minnesota Vikings, Nov 14, 2011
Receptions	11 vs. Chicago Bears, Oct 20, 2016 11 at Tampa Bay Buccaneers, Dec 21, 2014	Longest Punt Return	80t vs. Minnesota Vikings, Nov 14, 2011 75t vs. San Francisco 49ers, Sep 09, 2012
Receiving Yards	142 vs. Chicago Bears, Sep 09, 2018 131 at Tampa Bay Buccaneers, Dec 21, 2014	Punt Returns	5 at Chicago Bears, Sep 25, 2011 4 at Washington Redskins, Sep 23, 2018
Longest Receptions	75t vs. Chicago Bears, Sep 09, 2018		2 more at 4.
	70t at New Orleans Saints, Oct 26, 2014	Punt Return TDs	1 vs. San Francisco 49ers, Sep 09, 2012 1 vs. Minnesota Vikings, Nov 14, 2011

# **100-YARD RECEIVING GAMES (15): REGULAR-SEASON**

100-TA	KD RECEIVING (	SAIVIES (15): KEU	JULAK-JEAJUP			
DATE	TEAM	NO.	YDS.	AVG.	LG	TD
10/14/12	at Texans	7	102	14.6	24	0
12/09/12	LIONS	7	102	14.6	38	0
12/16/12	at Bears	6	115	19.2	31	0
09/08/13	at 49ers	7	108	15.4	38	1
09/15/13	COMMANDERS	9	128	14.2	35t	1
09/28/14	at Bears	7	113	16.1	46	2
10/19/14	PANTHERS	6	121	20.2	47	1
10/26/14	at Saints	5	126	25.2	70t	1
11/16/14	EAGLES	10	129	12.9	22	0
12/21/14	at Buccaneers	11	131	11.9	30	0
09/20/15	SEAHAWKS	8	116	14.5	25	0
10/09/16	GIANTS	9	108	12.0	21	0
09/09/18	BEARS	9	142	15.8	75t	1
11/10/19	VIKINGS	6	106	17.7	24	1
11/17/19	at Lions	4	115	28.8	49	1
100-YA	RD RECEIVING O	GAMES (2): POST	TSEASON			
DATE	TEAM	NO.	YDS.	AVG.	LG	TD
01/11/15	COWBOYS	8	116	14.5	31	0
01/08/17	GIANTS	5	116	23.2	42t	3

		(11011		REC	EIVING				RUS	SHING		
DATE	OPPONENT	P/S	NO.	YDS.	AVG.	LG	TD	NO.	YDS.	AVG.	LG	TD
09/11	at Vikings	Р	2	14	7.0	8	0	0	0	0.0	0	0
09/18	Bears	S	3	37	12.3	20	0	0	0	0.0	0	0
09/25	at Buccaneers	Р	2	57	28.5	40	0	0	0	0.0	0	0
10/02	Patriots	Р	3	42	14.0	24	0	0	0	0.0	0	0
10/09	Giants	Р	7	99	14.1	35	0	0	0	0.0	0	0
10/16	Jets	Р	1	8	8.0	8	0	0	0	0.0	0	0
10/23	at Commanders					INJU	JRED R	ESERVE				
10/30	at Bills					INJU	JRED R	ESERVE				
11/06	at Lions					INJU	JRED R	ESERVE				
11/13	Cowboys					INJU	JRED R	ESERVE				
11/17	Titans	Р	6	73	12.2	28	0	0	0	0.0	0	0
11/27	at Eagles	Р	2	19	9.5	11t	1	0	0	0.0	0	0
12/04	at Bears	Р	0	0	0.0	0	0	0	0	0.0	0	0
12/19	Rams	S	3	32	10.7	14	0	0	0	0.0	0	0
2022 TOTALS		10-2	29	381	13.1	40	1	0	0	0.0	0	0



Ht: 6-2 | Wt: 248 | Born: October 9, 1998 | NFL Games Played/Started: 14/0 | Acquired: FA-22

on five special teams snaps.

# JACK COCO'S NFL REGULAR-SEASON STATISTICS

DATE	TEAM		GP
2022	Packers		14
NFL TO	OTALS	.S	14

#### 2022 GXG REGULAR SEASON (PACKERS)

	DAIE	OPPONENT			W/L	SCORE
(	09/11	at Vikings	Ρ		L	7-23
(	09/18	Bears	Ρ		W	27-10
	09/25	at Buccaneers	Ρ		W	14-12
1	10/02	Patriots	Р		W	27-24+
	10/09	Giants	Р		L	22-27
	10/16	Jets	Р		L	10-27
	10/23	at Commanders	Ρ		L	21-23
	10/30	at Bills	Ρ		L	17-27
	11/06	at Lions	Р		L	9-15
1	11/13	Cowboys	Р		Ŵ	31-28+
	11/17	Titans	Ρ		L	17-27
	11/27	at Eagles	Р		L	33-40
	12/04	at Bears	Р		W	28-19
	12/19	Rams	Р		W	24-12
2	2022 TOTA	LS	14		6-8	

+ - Overtime



Ht: 6-1 | Wt: 207 | Born: September 3, 1984 | NFL Games Played/Started: 255/0 | Acquired: D6c-07

#### AT A GLANCI

- With 1,882 career points, ranks No. 1 on the all-time franchise scoring list, having surpassed K Ryan Longwell (1,054) in 2015. Ranks No. 12 in NFL history in scoring. Is the all-time franchise leader in field goals (386), 50-yard field goals (42) and extra points (725). »
- 33
- 33 33

- »
- Is the all-time franchise leader in field goals (386), 50-yard field goals (42) and extra points (725). Has not missed a game in his career, plaving in 255 straight contests in the regular season, the longest streak in NFL history by a placekicker. Ranks tied for No. 1 in team history for games played and consecutive games played (QB Brett Favre, 255). Has kicked the eight longest field goals in franchise history (58-yarder in 2011, two 57-yarders in 2013 and one in 2020, 56-yarders in 2010, 2011 and 2015, 55-yarder in 2014). Among kickers with 100-plus career attempts, ranks No. 2 in franchise history with a field-goal percentage of 81.26 (386/475). Set a club record with 27 consecutive field goals made (2020-21), topping his own mark of 23 straight in 2010-11. Set a single-season franchise record (min. one attempt per game) for FG percentage when he connected on all 16 attempts in 2020 (100.0 pct.), eclipsing his mark (2019) and K Jan Stenerud's mark (1981) of 91.67 pct. (22 of 24). Registered a team-record 10 straight 100-point seasons (2007-16), one of only four players in NFL history to post 100-plus points in 10-plus consecutive seasons (Jason Elam, 16, 1993-2008; Adam Vinatieri, 13, 1996-2008; Justin Tucker, 10, 2012-21). » 2012-21)
- Is the only player in franchise history to record five FGs in a game three times in his career (Week 5 vs. Detroit in 2013, Week 1 at Minnesota in 2015, Week 2 vs. Minnesota in 2018). Holds the NFL postseason record for most consecutive FGs made with 23 straight from 2010-16. 33
- 33
- » Has scored 163 points during his career in the postseason, No. 1 in team history and No. 4 in NFL playoff annals.

2022 SEASON: Has played in all 14 games, converting on 16 of 19 field goal attempts (84.2 pct.) and 29 of 31 extra points (93.5 pct.)..At Minnesota (Sept. 11): Connected on his lone extra point of the afternoon and posted one touchback on two kickoffs...Vs. Chicago (Sept. 18): Made both of his FG attempts, connecting from 40 and 28 yards out. His third extra point of the night was the 700th of his career as he became just the fifth kicker in league history to connect on 700-plus extra points...At Tampa Bay (Sept. Control of the start of the

## REGULAR.SEASON COMPARISON: KICKING - MIAMI DOLPHINS

DATE	OPP	W/L	GP/GS	FGM	FGA	PCT	LONG	XPM	XPA	PTS	1-19	20-29	30-39	40-49	50+	KO	TB
10/17/1	0 GB vs. MIA	Ĺ	Р	2	2	100%	46	2	2	8	0-0	0-0	0-0	1-1	0-0	6	0
10/12/1	4 GB @ MIA	W	Р	2	2	100%	43	3	3	9	0-0	0-0	0-0	1-1	0-0	6	3
11/11/1	8 GB vs. MIA	W	Р	1	1	100%	38	4	4	7	0-0	0-0	1-1	0-0	0-0	6	1
TOTAL	S	2/1	3/0	5	5	100%	46	9	9	24	0-0	0-0	1-1	2-2	0-0	18	4

MAS	ON CROS	BY'S NI	FL REGUL	AR-SEA	SON KICI	KING S	STATIST	ICS			
DATE	TEAM	GP	FGM	FGA	PCT.	LG	ХР	XPA	PCT.	BLK	PTS
2007	Packers	16	31	39	79.5	53	48	48	100.0	1	141
2008	Packers	16	27	34	79.4	53	46	46	100.0	2	127
2009	Packers	16	27	36	75.0	52	48	49	98.0	0	129
2010	Packers	16	22	28	78.6	56	46	46	100.0	2	112
2011	Packers	16	24	28	85.7	58	68	69	98.6	0	140
2012	Packers	16	21	33	63.6	54	50	50	100.0	0	113
2013	Packers	16	33	37	89.2	57	42	42	100.0	0	141
2014	Packers	16	27	33	81.8	55	53	55	96.4	3	134
2015	Packers	16	24	28	85.7	56	36	36	100.0	1	108
2016	Packers	16	26	30	86.7	53	44	47	93.6	1	122
2017	Packers	16	15	19	78.9	50	33	35	94.3	1	78
2018	Packers	16	30	37	81.1	53	34	36	94.4	0	124
2019	Packers	16	22	24	91.7	54	40	41	97.6	0	106
2020	Packers	16	16	16	100.0	57	59	63	93.7	0	107
2021	Packers	17	25	34	73.5	54	49	51	96.1	2	124
2022	Packers	14	16	19	84.2	48	29	31	93.5	1	77
NFL T	DTALS	255	386	475	81.3	58	725	745	97.3	14	1,883

MAS	ON CROS	BY'S N	EL POSTSI	EASON P	<b>KICKING</b>	STATI	STICS				
DATE	TEAM	GP	FGM	FGA	PCT.	LG	ХР	XPA	PCT.	BLK	PTS
2007	Packers	2	2	2	100.0	37	8	8	100.0	0	14
2009	Packers	1	1	2	50.0	20	6	6	100.0	0	9
2010	Packers	4	3	4	75.0	43	16	16	100.0	0	25
2011	Packers	1	2	2	100.0	47	2	2	100.0	0	8
2012	Packers	2	2	2	100.0	31	7	7	100.0	0	13
2013	Packers	1	2	2	100.0	34	2	2	100.0	0	8
2014	Packers	2	7	7	100.0	48	3	3	100.0	0	24
2015	Packers	2	4	4	100.0	43	5	5	100.0	0	17
2016	Packers	3	3	4	75.0	56	10	10	100.0	0	19
2019	Packers	2	0	0	0.0	0	6	6	100.0	0	6
2020	Packers	2	4	4	100.0	39	4	4	100.0	0	16
2021	Packers	1	1	2	50.0	33	1	1	100.0	1	4
NFL TO	DTALS	23	31	35	88.6	56	70	70	100.0	1	163

MAS	ON CROS	BY'S NFL	REGUL	AR-SEASO	ON FIEL	D-GOAL A	ACCURA		ISTICS		
DATE	TEAM	1-19	PCT.	20-29	PCT.	30-39	PCT.	40-49	PCT.	50+	PCT.
2007	Packers	1-1	100.0	8-8	100.0	10-11	90.9	9-14	64.3	3-5	60.0
2008	Packers	1-1	100.0	8-8	100.0	10-13	76.9	5-6	83.3	3-6	50.0
2009	Packers	1-1	100.0	13-13	100.0	7-9	77.8	4-7	57.1	2-6	33.3
2010	Packers	1-1	100.0	7-8	87.5	4-5	80.0	8-10	80.0	2-4	50.0
2011	Packers	1-1	100.0	4-5	80.0	14-14	100.0	3-5	60.0	2-3	66.7
2012	Packers	0-0	0.0	5-5	100.0	5-7	71.4	9-12	75.0	2-9	22.2
2013	Packers	1-1	100.0	13-13	100.0	8-8	100.0	6-8	75.0	5-7	71.4
2014	Packers	0-0	0.0	7-7	100.0	11-12	91.7	5-7	71.4	4-7	57.1
2015	Packers	1-1	100.0	7-7	100.0	4-4	100.0	8-11	72.7	4-5	80.0
2016	Packers	1-1	100.0	6-6	100.0	13-15	86.7	5-6	83.3	1-2	50.0
2017	Packers	0-0	0.0	8-8	100.0	2-4	50.0	4-4	100.0	1-3	33.3
2018	Packers	0-0	0.0	4-4	100.0	10-11	90.9	11-15	73.3	5-7	71.4
2019	Packers	1-1	100.0	2-2	100.0	11-11	100.0	7-8	87.5	1-2	50.0
2020	Packers	1-1	100.0	1-1	100.0	5-5	100.0	5-5	100.0	4-4	100.0
2021	Packers	0-0	0.0	9-9	100.0	9-13	69.2	4-8	50.0	3-4	75.0
2022	Packers	0-0	0.0	6-6	100.0	7-7	100.0	3-4	75.0	0-2	0.0
NFL T	OTALS	10-10	100.0	108-110	98.2	130-149	87.2	96-130	73.8	42-76	55.3

MAS	ON CROS	BY'S NFL	POSTSE	ASON FI	ELD-GO/	AL ACCU	IRACY S	TATISTI	CS		
DATE	TEAM	1-19	PCT.	20-29	PCT.	30-39	PCT.	40-49	PCT.	50+	PCT.
2007	Packers	0-0	0.0	0-0	0.0	2-2	100.0	0-0	0.0	0-0	0.0
2009	Packers	0-0	0.0	1-1	100.0	0-0	0.0	0-0	0.0	0-1	0.0
2010	Packers	0-0	0.0	1-1	100.0	1-1	100.0	1-1	100.0	0-1	0.0
2011	Packers	0-0	0.0	0-0	0.0	1-1	100.0	1-1	100.0	0-0	0.0
2012	Packers	0-0	0.0	1-1	100.0	1-1	100.0	0-0	0.0	0-0	0.0
2013	Packers	0-0	0.0	1-1	100.0	1-1	100.0	0-0	0.0	0-0	0.0
2014	Packers	2-2	100.0	0-0	0.0	1-1	100.0	4-4	100.0	0-0	0.0
2015	Packers	0-0	0.0	2-2	100.0	1-1	100.0	1-1	100.0	0-0	0.0
2016	Packers	0-0	0.0	0-0	0.0	1-1	100.0	0-1	0.0	2-2	100.0
2019	Packers	0-0	0.0	0-0	0.0	0-0	0.0	0-0	0.0	0-0	0.0
2020	Packers	0-0	0.0	3-3	100.0	1-1	100.0	0-0	0.0	0-0	0.0
2021	Packers	0-0	0.0	0-0	0.0	1-2	50.0	0-0	0.0	0-0	0.0
NFL TO	DTALS	2-2	100.0	9-9	100.0	11-12	91.7	7-8	87.5	2-4	50.0

# SINGLE-GAME HIGHS: KICKER

Field Goals Made	5 vs. Minnesota Vikings, Sep 16, 2018 5 at Minnesota Vikings, Nov 22, 2015 1 more at 5.	PAT Attempts	7 vs. Chicago Bears, Nov 09, 2014 7 vs. Tennessee Titans, Dec 23, 2012 1 more at 7.
Field Goal Attempts	7 at Cincinnati Bengals, Oct 10, 2021 6 vs. Minnesota Vikings, Sep 16, 2018	Points	17 vs. Minnesota Vikings, Sep 16, 2018 16 at Minnesota Vikings, Nov 22, 2015
Longest Field Goals Made	58 at Minnesota Vikings, Oct 23, 2011 57 at Detroit Lions, Dec 13, 2020 2 more at 57.	Special Teams Tackles	2 more at 16. 2 at Dallas Cowboys, Nov 29, 2007 1 at San Francisco 49ers, Sep 26, 2021
PATs Made	7 vs. Chicago Bears, Nov 09, 2014 7 vs. Tennessee Titans, Dec 23, 2012 1 more at 7.		25 more at 1.

FIELD GOALS EXTRA POINTS											
DATE	OPPONENT		FGM	FGA	PCT	LG	ХР	XPA	PCT	BLK	PTS
09/11	at Vikings	Р	0	0	0.0	0	1	1	100.0	0	1
09/18	Bears	Р	2	2	100.0	40	3	3	100.0	0	9
09/25	at Buccaneers	Р	0	0	0.0	0	2	2	100.0	0	2
10/02	Patriots	Р	2	2	100.0	38	3	3	100.0	0	9
10/09	Giants	Р	2	2	100.0	48	2	2	100.0	0	8
10/16	Jets	Р	1	2	50.0	29	1	1	100.0	0	4
10/23	at	Р	0	0	0.0	0	3	3	100.0	0	3
	Commanders										
10/30	at Bills	Р	1	2	50.0	38	2	2	100.0	0	5
11/06	at Lions	Р	1	1	100.0	25	0	0	0.0	0	3
11/13	Cowboys	Р	1	2	50.0	28	4	4	100.0	0	7
11/17	Titans	Р	1	1	100.0	39	0	1	0.0	1	3
11/27	at Eagles	Р	2	2	100.0	33	3	4	75.0	0	9
12/04	at Bears	Р	2	2	100.0	32	2	2	100.0	0	8
12/19	Rams	Р	1	1	100.0	34	3	3	100.0	0	6
2022 T	OTALS	14	16	19	84.2	48	29	31	93.5	1	77



Ht: 6-4 | Wt: 252 | Born: April 2, 1997 | NFL Games Played/Started: 36/1 | Acquired: FA-21 (PS-Ind.)

#### AT A GLANCE

- » Appeared in 14 games for the Packers last season, recording four catches for 35 yards (8.8 avg.) along with five tackles on special teams.
- 33 Was signed by Green Bay on Sept. 28 off the Indianapolis Colts' practice squad.
- Played in eight games as a rookie for the Jacksonville Jaguars in 2020, seeing time primarily on special teams.
   Appeared in 48 games with 26 starts during his collegiate career (Connecticut, 2016-18; Georgia Tech, 2019), posting 64 catches for 648 yards (10.1 avg.) and eight TDs. 33
- Posted six TD receptions as a junior at Connecticut in 2018, tied for the second most in a season in school history by a tight ond
- Was a three-year starter at quarterback at Mepham High School (Bellmore, N.Y.), throwing for 1,092 yards and 13 TDs as a senior while rushing for 1,553 yards and 22 TDs.

2022 SEASON: Has played in all 14 games with one start, seeing time on offense and special teams... Has registered four receptions on 11 plays on offense and 18 on special teams, tying for the team lead with two tackles.

## TYLER DAVIS' NFL REGULAR-SEASON RECEIVING STATISTICS

					DEC	FIVINO		
					neu	EIVING		
DATE	TEAM	GP	GS	NO.	YDS.	AVG.	LG	TD
2020	Jaguars	8	0	0	0	0.0	0	0
2021	Packers	14	0	4	35	8.8	22	0
2022	Packers	14	1	4	26	6.5	23	0
NFL TO	DTALS	36	1	8	61	7.6	23	0

#### TYLER DAVIS' NFL POSTSEASON RECEIVING STATISTICS

		RECEIVING										
DATE	TEAM	GP	GS	NO.	YDS.	AVG.	LG	TD				
2021	Packers	1	0	0	0	0.0	0	0				
NFL T	DTALS	1	0	0	0	0.0	0	0				

## SINGLE-GAME HIGHS: RECEIVING

Receptions	2 at Tampa Bay Buccaneers, Sep 25, 2022
Receiving Yards	2 vs. Minnesota Vikings, Jan 02, 2022 26 at Tampa Bay Buccaneers, Sep 25, 2022 22 at Baltimore Ravens, Dec 19, 2021

Longest Receptions Special Teams Tackles 23 at Tampa Bay Buccaneers, Sep 25, 2022 22 at Baltimore Ravens, Dec 19, 2021 2 vs. Los Angeles Rams, Dec 19, 2022 2 vs. New England Patriots, Oct 02, 2022

				REC	EIVING			RUSHING				
DATE	OPPONENT	P/S	NO.	YDS.	AVG.	LG	TD	NO.	YDS.	AVG.	LG	TD
09/11	at Vikings	Р	1	3	3.0	3	0	0	0	0.0	0	0
09/18	Bears	Р	0	0	0.0	0	0	0	0	0.0	0	0
09/25	at Buccaneers	Р	2	26	13.0	23	0	0	0	0.0	0	0
10/02	Patriots	Р	0	0	0.0	0	0	0	0	0.0	0	0
10/09	Giants	S	1	-3	-3.0	-3	0	0	0	0.0	0	0
10/16	Jets	Р	0	0	0.0	0	0	0	0	0.0	0	0
10/23	at Commanders	Р	0	0	0.0	0	0	0	0	0.0	0	0
10/30	at Bills	Р	0	0	0.0	0	0	0	0	0.0	0	0
11/06	at Lions	Р	0	0	0.0	0	0	0	0	0.0	0	0
11/13	Cowboys	Р	0	0	0.0	0	0	0	0	0.0	0	0
11/17	Titans	Р	0	0	0.0	0	0	0	0	0.0	0	0
11/27	at Eagles	Р	0	0	0.0	0	0	0	0	0.0	0	0
12/04	at Bears	Р	0	0	0.0	0	0	0	0	0.0	0	0
12/19	Rams	Р	0	0	0.0	0	0	0	0	0.0	0	0

2022 TOTALS	14-1	4	26	6.5	23	0	0	0	0.0	0	0





Ht: 6-2 | Wt: 238 | Born: February 14, 1997 | NFL Games Played/Started: 32/4 | Acquired: D3-20

#### AT A GLANCE

- 33 Last name is pronounced duh-gwa-rah.
- 33
- Appeared in 16 games with two starts last season and had 25 receptions for 245 yards (9.8 avg.) and two TDs. Posted a career-long 62-yard TD catch last season in Week 18 at Detroit, the longest TD catch by a Green Bay TE since Tom 33 Crabtree's 72-yard score vs. Arizona on Nov. 4, 2012
- Played in two games with one start as a rookle in 2020 and had one reception for 12 yards before sustaining a season-ending knee injury in Week 4 vs. Atlanta. 33
- Started the season opener in 2020, becoming just the second rookie TE to start for the Packers in Week 1 since the 1970 AFL-33
- Started the Season openet in 2020, becoming just the second roome te to start for the actes in week 1 since the tort of the INFL merger (Richard Rodgers, 2014).
   Posted 1,117 receiving yards at the University of Cincinnati, joining Brent Celek (1,135 yards) as the only tight ends in school history to post 1,000-plus receiving yards, and 92 career receptions, the most by a TE in school annals.
   Was selected by the Packers in the third round (No. 94 overall), becoming the highest-drafted player from the University of
- Cincinnati since Chiefs TE Travis Kelce in 2013 (No. 61 overall).

2022 SEASON: Has played in all 14 games with one start and has 11 catches for 106 yards (9.6 avg.)...At Minnesota (Sept. 11): Appeared on 15 plays on offense and 11 on special teams, posting two receptions for 28 yards (14.0 avg.), with both catches picking up first downs...Vs. Chicago (Sept. 18): Played on 15 snaps on offense and 12 on special teams...At Tampa Bay (Sept. 25): Appeared on nine plays on offense and 15 on special teams...Vs. New England (Oct. 2): Played 11 snaps on offense and 15 on special teams...Vs. N.Y. Giants (Oct. 9): Appeared on nine snaps on offense and 12 on special teams and posted two receptions for 19 yards (9.5 avg.)...Vs. N.Y. Jets (Oct. 16): Appeared on nine snaps on offense, posting a 9-yard reception, and 18 plays on special teams...At Washington (Oct. 23): Played seven snaps on offense and 15 on special teams...At Buffailo (Oct. 30): Appeared on 30 plays on offense and nine on special teams and posted a 9-yard reception...At Detroit (Nov. 6): Played 28 snaps on offense and led the team with a career-high five catches for 41 yards (8.2 avg.), including a season-long 25-yard grab midway through the second quarter...Vs. Dallas (Nov. 73): Appeared on 13 plays on offense and 20 on special teams...Vs. Tennessee (Nov. 17): Made his first start of the season as the Packers opened with two tight ends, appearing on 16 plays on offense and 12 on special teams....At Chicago (Dec. 4): Played 10 snaps on offense and 12 on special teams...Vs. L.A. Rams (Dec. 19): Appeared on 20 plays on offense and nine on special teams...

#### JOSIAH DEGUARA'S NFL REGULAR-SEASON RECEIVING STATISTICS

					DEC	EIVING		_
					neu			1
DATE	TEAM	GP	GS	NO.	YDS.	AVG.	LG	TD
2020	Packers	2	1	1	12	12.0	12	0
2021	Packers	16	2	25	245	9.8	62t	2
2022	Packers	14	1	11	106	9.6	25	0
NFL TO	DTALS	32	4	37	363	9.8	62t	2

#### JOSIAH DEGUARA'S NFL POSTSEASON RECEIVING STATISTICS

			RECEIVING										
DATE	TEAM	GP	GS	NO.	YDS.	AVG.	LG	TD					
2021	Packers	1	0	0	0	0.0	0	0					
NFL T	DTALS	1	0	0	0	0.0	0	0					

Longest Receptions

Receiving TDs

62t at Detroit Lions Jan 09 2022 25 at Detroit Lions, Nov 06, 2022 2 more at 25

1 at Detroit Lions, Jan 09, 2022 1 at Minnesota Vikings, Nov 21, 2021

#### SINGLE-GAME HIGHS: RECEIVING

Receptions	5 at Detroit Lions, Nov 06, 2022 3 at Detroit Lions, Jan 09, 2022 2 more at 3.
Receiving Yards	66 at Detroit Lions, Jan 09, 2022 44 vs. Chicago Bears, Dec 12, 2021
Receiving Average	44 vs. Chicago Bears, Dec 12, 2021 22.0 at Detroit Lions, Jan 09, 2022 14.7 vs. Chicago Bears, Dec 12, 2021

			RECEIVING					RUSHING					
DATE	OPPONENT	P/S	NO.	YDS.	AVG.	LG	TD	NO.	YDS.	AVG.	LG	TD	
09/11	at Vikings	Р	2	28	14.0	15	0	0	0	0.0	0	0	
09/18	Bears	Р	0	0	0.0	0	0	0	0	0.0	0	0	
09/25	at Buccaneers	Р	0	0	0.0	0	0	0	0	0.0	0	0	
10/02	Patriots	Р	0	0	0.0	0	0	0	0	0.0	0	0	
10/09	Giants	Р	2	19	9.5	12	0	0	0	0.0	0	0	
10/16	Jets	Р	1	9	9.0	9	0	0	0	0.0	0	0	
10/23	at Commanders	Р	0	0	0.0	0	0	0	0	0.0	0	0	
10/30	at Bills	Р	1	9	9.0	9	0	0	0	0.0	0	0	
11/06	at Lions	Р	5	41	8.2	25	0	0	0	0.0	0	0	
11/13	Cowboys	Р	0	0	0.0	0	0	0	0	0.0	0	0	
11/17	Titans	S	0	0	0.0	0	0	0	0	0.0	0	0	

11/27 a	at Eagles	P	0	0	0.0	0	0	0	0	0.0	0	0
12/04	at Bears	Р	0	0	0.0	0	0	0	0	0.0	0	0
12/19	Rams	Р	0	0	0.0	0	0	0	0	0.0	0	0
2022 TOTALS		14-1	11	106	9.6	25	0	0	0	0.0	0	0



Ht: 6-0 | Wt: 247 | Born: May 2, 1998 | NFL Games Played/Started: 42/5 | Acquired: D2-20

#### AT A GLANCE

- Led the team with 803 rushing yards and a team-high five TDs on 187 carries (4.3 avg.) and added 34 receptions for 313 yards (9.2 avg.) and two TDs last season.
- Ranked No. 3 on the team with 1,116 yards from scrimmage in 2021, teaming with RB Aaron Jones (1,190) to become just the second RB duo in franchise history to both eclipse 1,100 yards from scrimmage in the same season (John 33 Brockington/MacArthur Lane in 1972)
- 33 Posted a career-best 124 yards rushing and a career-high two TDs on 21 carries (5.9 avg.) in 2020 vs. Tennessee in Week 16, becoming the first rookie in franchise history to rush for 120-plus yards and two TDs in a game.

- Decoming the first rooke in ranchise history to rush for 122-plus yards and two IDS in a game. Was a three-time All-Atlantic Coast Conference first-team selection and finished his career as Boston College's all-time leader in rushing yards (4,238), rushing touchdowns (38) and all-purpose yards (4,618). Was one of only two FBS players (Wisconsin RB Jonathan Taylor) to finish in the top 15 in the country in rushing yards per game each season from 2017-19. Earned third-team All-America recognition from The Associated Press as a junior in 2019 after rushing for a career-high 1,685 yards and tying his career best with 14 rushing TDs. 33

2022 SEASON: Has appeared in all 14 games with three starts, posting 154 carries for 660 yards (4.3 avg.) and a team-high five TDs and 26 receptions for 194 yards (7.5 avg.)...At Minnesota (Sept. 11): Rushed for 45 yards and a TD (2-yarder in third quarter) on 10 carries (4.5 avg.) and led the team with five receptions for 46 yards (9.2 avg.). It marked just his second career game with 45-plus rushing yards and 45-plus receiving yards (Week 10 vs. Seattle in 2021)...Vs. Chicago (Sept. 18): Rushed for 61 yards on 18 attempts (3.4 avg.) and added a 6-yard reception...At Tampa Bay (Sept. 25): Posted 32 rushing yards and 12 carries (2.7 avg.) and added a 6-yard reception...At Tampa Bay (Sept. 25): Posted 32 rushing yards on 12 carries (2.7 avg.) and added a 6-yard reception...At Tampa Bay (Sept. 25): Posted 32 rushing yards on 12 carries (2.7 avg.) and added a two catches for 6 yards (3.0 avg.)...Vs. New England (Oct. 2): Made his first start of the season with the Packers opening the game with two RBs and posted a season-high 73 yards on 17 carries (4.3 avg.). Added an 11-yard reception to give him 84 yards from scrimmage, his seventh straight home game with 50-plus yards from scrimmage...Vs. N.Y. Giants (Oct. 9): Posted 34 rushing yards on six carries (5.7 avg.)...Vs. N.Y. Jets (Oct. 16): Started as the Packers opened with two RBs and paced the team with 41 rushing yards on 10 carries (5.1 avg.) and added a 9-yard reception...At Detroit (Nov. 6): Posted 34 rushing yards on 11 carries (3.1 avg.) and added a 9-yard reception...At Detroit (Nov. 6): Posted 34 rushing yards on 10 carries (5.4 avg.) and added a 9-yard reception...At Detroit (Nov. 6): Posted 34 rushing yards on 11 carries (3.1 avg.) and added a 9-yard reception...At Detroit (Nov. 6): Posted 34 rushing yards on 11 carries (3.1 avg.) and added a 9-yard reception...At Detroit (Nov. 6): Posted 34 rushing yards on 13 carries (5.0 avg.). the inith time in his last 10 games that he posted 50-plus yards from scrimmage...Vs. Nove 10 yards (5.0 avg.). The not 11 yards, 1 yard), finishing with 36 yards on 11 carries (3.3 avg.) while adding three receptions for 35 yards (11.7 avg.), highlighted by a pair of 17-yard grabs.

AJ D	ILLON'S N	NFL REG	ULAR	-SEASC	N RUSH	ING/RE	CEIVIN	IG ST	ATISTIC	CS			
					RUS	SHING				REC	EIVING		
DATE	TEAM	GP	GS	NO.	YDS.	AVG.	LG	TD	NO.	YDS.	AVG.	LG	TD
2020	Packers	11	0	46	242	5.3	30t	2	2	21	10.5	16	0
2021	Packers	17	2	187	803	4.3	36	5	34	313	9.2	50	2
2022	Packers	14	3	154	660	4.3	27	5	26	194	7.5	17	0
NFL TO	DTALS	42	5	387	1,705	4.4	36	12	62	528	8.5	50	2

#### AJ DILLON'S NFL POSTSEASON RUSHING/RECEIVING STATISTICS

				REC	EIVING								
DATE	TEAM	GP	GS	NO.	YDS.	AVG.	LG	TD	NO.	YDS.	AVG.	LG	TD
2020	Packers	2	0	9	44	4.9	9	0	1	13	13.0	13	0
2021	Packers	1	0	7	25	3.6	6t	1	0	0	0.0	0	0
NFL T	OTALS	3	0	16	69	4.3	9	1	1	13	13.0	13	0

#### SINGLE-GAME HIGHS: RUSHING/RECEIVING

Rush Attempts	21 vs. Seattle Seahawks, Nov 14, 2021	Receiving Yards	62 vs. Seattle Seahawks, Nov 14, 2021
Rushing Yards	21 vs. Tennessee Titans, Dec 27, 2020 124 vs. Tennessee Titans, Dec 27, 2020	Receiving Average	49 at Cincinnati Bengals, Oct 10, 2021 12.3 at Cincinnati Bengals, Oct 10, 2021
indoning rando	93 at Chicago Bears, Dec 04, 2022	nooning monago	11.7 vs. Los Angeles Rams, Dec 19, 2022
Rushing Average	8.0 at Philadelphia Eagles, Nov 27, 2022	Longest Receptions	50 vs. Seattle Seahawks, Nov 14, 2021
	5.9 vs. Tennessee Titans, Dec 27, 2020		24 at Cincinnati Bengals, Oct 10, 2021
Longest Runs	36 at Chicago Bears, Oct 17, 2021	Receiving TDs	1 vs. Los Angeles Rams, Nov 28, 2021
	30t vs. Tennessee Titans, Dec 27, 2020		1 at Cincinnati Bengals, Oct 10, 2021
Rushing TDs	2 vs. Los Angeles Rams, Dec 19, 2022	All-Purpose Yards	129 vs. Tennessee Titans, Dec 27, 2020
	2 vs. Minnesota Vikings, Jan 02, 2022		128 vs. Seattle Seahawks, Nov 14, 2021
	2 more at 2.	Most TDs	2 vs. Los Angeles Rams, Dec 19, 2022
Receptions	6 at Minnesota Vikings, Nov 21, 2021		2 vs. Minnesota Vikings, Jan 02, 2022
	5 at Minnesota Vikings, Sep 11, 2022		2 more at 2.
	1 more at 5.		

100-YAI	100-YARD RUSHING GAMES (1): REGULAR-SEASON										
DATE	TEAM	ATT.	YDS.	AVG.	LG	TD					
12/27/20	TITANS	21	124	5.9	30t	2					

2022 676 1	REGULAR SEASC	N (PACK	ERS)	RU	SHING				REC	EIVING		
DATE	OPPONENT	P/S	NO.	YDS.	AVG.	LG	TD	NO.	YDS.	AVG.	LG	TD
09/11	at Vikings	Р	10	45	4.5	14	1	5	46	9.2	12	0
09/18	Bears	Р	18	61	3.4	11	0	1	6	6.0	6	0
09/25	at Buccaneers	Р	12	32	2.7	7	0	2	6	3.0	7	0
10/02	Patriots	S	17	73	4.3	13	0	1	11	11.0	11	0
10/09	Giants	Р	6	34	5.7	11	0	0	0	0.0	0	0
10/16	Jets	S	10	41	4.1	19	0	4	11	2.8	7	0
10/23	at Commanders	Р	4	15	3.8	7	0	0	0	0.0	0	0
10/30	at Bills	Р	10	54	5.4	27	0	1	9	9.0	9	0
11/06	at Lions	Р	11	34	3.1	9	0	2	10	5.0	7	0
11/13	Cowboys	Р	13	65	5.0	17	0	0	0	0.0	0	0
11/17	Titans	Р	6	13	2.2	5	0	1	10	10.0	10	0
11/27	at Eagles	Р	8	64	8.0	20t	1	3	24	8.0	11	0
12/04	at Bears	S	18	93	5.2	21t	1	3	26	8.7	11	0
12/19	Rams	Р	11	36	3.3	8t	2	3	35	11.7	17	0
2022 TOTALS		14-3	154	660	4.3	27	5	26	194	7.5	17	0



Ht: 6-2 | Wt: 204 | Born: April 13, 2000 | NFL Games Played/Started: 10/7 | Acquired: D4a-22

#### AT A GLANCE

- >> Played in 45 games with 41 starts in four seasons with the Wolf Pack, finishing his career with 225 receptions for 3,322 yards 14.8 avg.) and 26 TDs.
- Finished his career ranked No. 4 in school history in receiving yards and tied for No. 5 in TD catches.
   Earned first-team All-Mountain West honors as a senior in 2021 after tying for the conference lead with 11 receiving TDs and
- ranking No. 2 in receiving yards per game (100.8). Posted 19 receptions at Fresno State in 2021, tying the single-game school record set by WR Nate Burleson vs. Texas-El Paso 33
- in 2003 »
- Led the Mountain West in receiving yards (1,002) as a junior in 2020 and was tied for the conference lead with nine TD catches. Among players with 50-plus catches, ranked No. 3 in the nation in yards per catch (17.3). Returned 37 punts for 463 yards (12.5 avg.) during his career, highlighted by an 80-yard return for a TD on his first collegiate
- touch
- Was a two-time all-city selection at Thomas Jefferson High School (Los Angeles, Calif.), helping his team to a league title in three consecutive seasons.

of the grabs

#### ROMEO DOUBS' NFL REGULAR-SEASON RUSHING/RECEIVING STATISTICS

RECEIVING										RUS	SHING		
DATE	TEAM	GP	GS	NO.	YDS.	AVG.	LG	TD	NO.	YDS.	AVG.	LG	TD
2022	Packers	10	7	36	369	10.3	26	3	1	11	11.0	11	0
NFL TO	DTALS	10	7	36	369	10.3	26	3	1	11	11.0	11	0

## SINGLE-GAME HIGHS: RUSHING/RECEIVING

Longest Runs	11 at Minnesota Vikings, Sep 11, 2022	Longest Receptions	26 at Buffalo Bills, Oct 30, 2022
Receptions	8 at Tampa Bay Buccaneers, Sep 25, 2022		23 vs. Los Angeles Rams, Dec 19, 2022
	5 vs. Los Angeles Rams, Dec 19, 2022		1 more at 23.
	1 more at 5.	Receiving TDs	1 at Buffalo Bills, Oct 30, 2022
Receiving Yards	73 at Tampa Bay Buccaneers, Sep 25, 2022 62 at Buffalo Bills, Oct 30, 2022		1 vs. New England Patriots, Oct 02, 2022 1 more at 1.
Receiving Average	15.5 at Buffalo Bills, Oct 30, 2022 11.0 vs. Los Angeles Rams, Dec 19, 2022	All-Purpose Yards	73 at Tampa Bay Buccaneers, Sep 25, 2022 62 at Buffalo Bills, Oct 30, 2022

			RECEIVING						RUSHING					
DATE	OPPONENT	P/S	NO.	YDS.	AVG.	LG	TD	NO.	YDS.	AVG.	LG	TD		
09/11	at Vikings	Р	4	37	9.3	23	0	1	11	11.0	11	0		
09/18	Bears	Р	2	27	13.5	20	0	0	0	0.0	0	0		
09/25	at Buccaneers	S	8	73	9.1	21	1	0	0	0.0	0	0		
10/02	Patriots	S	5	47	9.4	16	1	0	0	0.0	0	0		
10/09	Giants	S	3	29	9.7	22	0	0	0	0.0	0	0		
10/16	Jets	S	4	21	5.3	8	0	0	0	0.0	0	0		
10/23	at Commanders	S	0	0	0.0	0	0	0	0	0.0	0	0		
10/30	at Bills	S	4	62	15.5	26	1	0	0	0.0	0	0		
11/06	at Lions	S	1	18	18.0	18	0	0	0	0.0	0	0		
11/13	Cowboys					ON	INACTI	VE LIST						
11/17	Titans					ON	INACTI	VE LIST						
11/27	at Eagles					ON	INACTI	VE LIST						
12/04	at Bears					ON	INACTI	VE LIST						

12/19	Rams	Р	5	55	11.0	23	0	0	0	0.0	0	0
2022 TOTALS		10-7	36	369	10.3	26	3	1	11	11.0	11	0



Ht: 6-2 | Wt: 209 | Born: August 29, 1994 | NFL Games Played/Started: 86/47 | Acquired: FA-21 [PS-Ari.]

#### AT A GLANCE

- First name is pronounced rah-sool
- » Named a Pro Bowl alternate in his first season with Green Bay (2021) after leading the team in interceptions (five) and finishing No. 2 in passes defensed (13), which were both carer highs. His two INTs returned for touchdowns tied for the NFL lead in 2021, tied for fourth most in a season in team history and were
- the first two of his career.
- 33 Last season he became only the second Packer in team history to post an INT return for a TD in back-to-back games (CB Herb Adderley, Sept. 19-26, 1965).
- Startied a career-high 1 of 14 games played for the Carolina Panthers in 2020, posting a career-best 62 tackles (50 solo). Played for Philadelphia for three seasons after originally being drafted by the Eagles in the third round (No. 99 overall) of the 2017 NFL Draft out of West Virginia University, where he was named first-team All-Big 12 as senior when he tied for the » NCAA lead with eight INTs.

2022 SEASON: Has played in all 14 games with nine starts and is No. 2 in the secondary with 65 tackles (53 solo), a sack, four tackles for a loss, a QB hit, nine passes defensed (No. 2 on the team), a forced fumble and three interceptions (No. 2 on the team). ...At Minnesota (Sept. 11): Appeared on 41 snaps on defense, finishing with four tackles (all solo). Made a third-down stop for no gain on WR Justin Jefferson to force a field-goal attempt. Also played 12 snaps on special teams...Vs. Chicago (Sept. 18): Played 26 snaps on defense and recorded two tackles (both solo), including a tackle for a loss when he brought down WR Darnell Mooney for a 4-yard loss on a pass early in the second quarter. Also appeared on six plays on special teams and posted a tackle....**41 Tampa Bay (Sept. 25)**: Started and played no 63 defensive snaps, leading the secondary with eight tackles (all solo) and a team-high two passes defensed....**Vs. New England (Oct. 2)**: Started and played all 58 defensive snaps, recording three tackles (two solo), a tackle for a loss on a WR DeVante Parker reception early in the first quarter and a special teams snaps and logged a tackle...**Vs. N.Y. Jets (Oct. 16)**: Appeared on 36 defensive snaps and recorded two tackles (two solo), a tackle for a loss on a 96 defensive snaps and recorded a solot tackle. **Also** appeared on seven special teams snaps and logged a tackle...**...Ku K.Y. Sunts (Oct. 19)**: Played 29 defensive snaps and recorded a solot tackle. **Also** appeared on seven special teams snaps and logged a tackle...**..Ku K.Y. Sunts (Oct. 16)**: Appeared on 36 defensive snaps and recorded two tackles (two solo), a tackle for a loss on a 96 defensive snaps and recorded two tackles (two solo). A tackle for a loss on a full contended as a solot tackle. Also appeared on seven special teams snaps and logged a tackle...**...Wu K.Y. Sunts (Oct. 19**): Played 29 defensive snaps and recorded a solot backle. Also appeared on solot played 10 tackles (for solo). At so appeared on mine special teams snaps...**At Was** the secondary with a season-high 10 tackles (five solo) and a season-best three passes defensed. Also appeared on nine plays on special teams... At Buffalo (Oct. 30): Started and played 47 defensive snaps, recording a team-high five tackles (all solo), a sack, a OB The social dark in the School main to tackets (Thre Solv) and a School best three passos backflows backflows and by any off special learns. All Buffalo (Oct. 30): Started and played 47 defensive snaps, recording a team-high five tackkes (all solo), as ack, a OB hit, an interception and a pass defensed. Recorded his first career sack when he brought down OB Josh Allen for no gain late in the first quarter. Also posted his first INT of the season when he picked off a pass intended for WR Gabriel Davis early in the fourth quarter, becoming the first Green Bay defensive back since CB Jaire Alexander in 2020 (Week 1 at Minnesota) to record a sack and interception in the same game...Al Detroit (Nov. 6): Appeared on 59 defensive snaps, nosting two tackles (four solo). Also played nine snaps on special teams...Vs. Dallas (Nov. 13): Started and played all 83 snaps, posting two tackles (both solo). Also appeared on 10 special teams plays...Vs. Tennessee (Nov. 17): Started and played all 66 snaps, posting two tackles (bit nes olo), a tackle for a loss and an interception. Brought down WR Treylon Burks for a 1-yard loss early in the second quarter. Recorded his second INT of the season when he picked off QB Ryan Tannehil's pass intended for Burks early in the fourth quarter. Recorded his second INT of the season shene has picked soft QB Ryan Tannehil's pass intended for Burks early in the fourth quarter. Recorded his second INT of the season shene has picked off QB Ryan Tannehil's pass intended for Burks early in the fourth quarter. Recorded his career when he stripped WR Chase Claypool after he made a catch over the middle in the second quarter, a fumble that S Rudy Ford recovered at the Green Bay 39. Brought down (Daypool for a 1-yard loss on a reception midway through the third quarter. Also appeared on 11 special teams snaps and recorded a tackle...Vs. L.A. Rams (Dec. 19): Started and played all 45 defensive snaps, recording six tackles (all solo) and an interception off QB Baker Mayfield midway through the fourth quar special teams snaps, posting two tackles.

RASI	JL DOUGI	LAS' NFL	REG	BUL	.AR	-SI	AS	ON	DE	FEN	ISIV	E S	TAT	<b>ris</b>	ТІС	S											
							TAC	KLE	5			IN	TERC	EPT	ION	S							ST			MI	SC
YEAR	TEAM	GP	GS	TK	S	A	TFL	YDS	SK	YDS	QBH	NO	YDS	LG	TD	PD	FF	FR	TD	YDS	TK	S	A	FF	FR	S	Α
2017	Eagles	14	5	24	22	2	0	0	0.0	0.0	0	2	7	7	0	11	0	0	0	0	1	1	0	0	0	0	0
2018	Eagles	16	7	57	48	9	6	14	0.0	0.0	0	3	14	17	0	4	0	0	0	0	1	0	1	0	0	0	0
2019	Eagles	16	6	35	24	11	3	5	0.0	0.0	1	0	0	0	0	10	0	0	0	0	0	0	0	0	0	0	0
2020	Panthers	14	11	62	50	12	1	1	0.0	0.0	0	0	0	0	0	9	0	0	0	0	0	0	0	0	0	0	0
2021	Packers	12	9	52	48	4	1	4	0.0	0.0	0	5	105	55t	2	13	1	0	0	0	5	4	1	0	0	0	0
2022	Packers	14	9	65	53	12	4	7	1.0	0.0	1	3	21	22	0	9	1	0	0	0	8	6	2	0	0	0	0
NFL TO	DTALS	86	47	295	245	50	15	31	1.0	0.0	2	13	147	55t	2	56	2	0	0	0	15	11	4	0	0	0	0

RAS	UL DOUG	GLAS' NFI	L POS	ST:	SE/	AS	SON	DE	FEN	ISIV	'E S'	<b>FA</b> 1	IST		5												
							T	ACKL	ES			IN	TERC	EPT	ION	S							ST	ī		MIS	SC
YEAR	TEAM	GP	GS	TK	S	A	TFL	YDS	SK	YDS	QBH	NO	YDS	LG	TD	PD	FF	FR	TD	YDS	ΤK	S	A	FF	FR	S	Α
2017	Eagles	3	0	0	0	0	0	0	0.0	0.0	0	0	0	0	0	0	0	0	0	0	0	0	0	0	0	0	0
2018	Eagles	2	2	10	10	0	0	0	0.0	0.0	0	0	0	0	0	1	0	0	0	0	0	0	0	0	0	0	0
2019	Eagles	1	0	0	0	0	0	0	0.0	0.0	0	0	0	0	0	0	0	0	0	0	0	0	0	0	0	0	0
2021	Packers	1	1	4	2	2	0	0	0.0	0.0	0	0	0	0	0	1	0	0	0	0	1	1	0	0	0	0	0
NFL T	OTALS	7	3	14	12	2	0	0	0.0	0.0	0	0	0	0	0	2	0	0	0	0	1	1	0	0	0	0	0

## SINGLE-GAME HIGHS: DEFENSIVE

Total Tackles	14 at Los Angeles Rams, Dec 16, 2018
	10 at Washington Commanders, Oct 23, 2022
Solo Tackles	11 at Los Angeles Rams, Dec 16, 2018
	9 at Arizona Cardinals, Oct 28, 2021
	1 more at 9.
Sacks	1.0 at Buffalo Bills, Oct 30, 2022
Passes Defensed	4 vs. Los Angeles Rams, Nov 28, 2021
	3 at Washington Commanders, Oct 23, 2022
	3 more at 3.
Forced Fumbles	1 at Chicago Bears, Dec 04, 2022
	1 vs. Washington Football Team, Oct 24, 2021

## Tackles For Loss 2 vs. Detroit Lions, Sep 22, 2019 1 at Chicago Bears, Dec 04, 2022 ...12 more at 1. Interceptions 2 vs. Cleveland Browns, Dec 25, 2021 1 vs. Los Angeles Rams, Dec 19, 2022 ...10 more at 1. Interception Return Yards 55 vs. Chicago Bears, Dec 12, 2021 33 vs. Los Angeles Rams, Nov 28, 2021 Vs. Los Angeles Rams, Nov 28, 2021 2 vs. Cleveland Browns, Dec 25, 2021 Special Teams Tackles 2 vs. Cleveland Browns, Dec 25, 2021

DATE	OPPONENT	P/S	TK	S	A SK	YDS	INT	PD	FF	FR
09/11	at Vikings	Р	4	4	0.00	0.0	0	0	0	0
09/18	Bears	S	2	2	0.0.0	0.0	0	0	0	0
09/25	at Buccaneers	S	8	8	0.00	0.0	0	2	0	0
10/02	Patriots	S	3	2	1 0.0	0.0	0	0	0	0
10/09	Giants	Р	1	1	0.00	0.0	0	0	0	0
10/16	Jets	Р	2	2	0.00	0.0	0	0	0	0
10/23	at Commanders	Р	10	5	5 0.0	0.0	0	3	0	0
10/30	at Bills	S	5	5	0 1.0	0.0	1	1	0	0
11/06	at Lions	Р	5	4	1 0.0	0.0	0	0	0	0
11/13	Cowboys	S	2	2	0.00	0.0	0	0	0	0
11/17	Titans	S	4	3	1 0.0	0.0	1	1	0	0
11/27	at Eagles	S	8	6	2 0.0	0.0	0	1	0	0
12/04	at Bears	S	5	3	2 0.0	0.0	0	0	1	0
12/19	Rams	S	6	6	0.00	0.0	1	1	0	0
2022 T	OTALS	14-9	65	53	121.0	0.0	3	9	1	0



#### AT A GLANCE

- ast name is pronounced ee-nag-BAR-ee.
- » Played in 44 games with 21 starts in four seasons with the Gamecocks, finishing his career with 121 tackles (73 solo), 24 tackles for a loss, 15 sacks, 19 QB hurries, four passes defensed, four forced fumbles and a fumble recover
- Earned first-team All-Southeastern Conference honors and third-team All-America recognition from Pro Football Focus as a
- Calmou inscretam Air-Sourceasteric concerner content and underteam Air-Airence are decognition from Pro Pootball Focus as a senior in 2021 after leading the team in tackles for a loss (seven), sacks (4½) and OB hurries (11).
   Posted a career-high six sacks in eight games as a junior in 2020 on his way to earning first-team All-SEC honors from the coaches and second-team recognition from The Associated Press.
   Selected by the Packers in the fifth round (No. 179 overall) of the 2022 NFL Draft, just the second defensive player out of the University of South Carolina to be picked by Green Bay (LB Ed Holler, 14th round in 1963).
   Was negat the Class AD Asfancia Player of the Yaer and earned first-team all-state honors as a senior at Honorial Charter
- Was named the Class AA Defensive Player of the Year and earned first-team all-state honors as a senior at Hapeville Charter Academy (Atlanta, Ga.).

2022 SEASON: Has played in all 14 games with five starts and has registered 28 tackles (18 solo), three sacks, five tackles for a loss, 2022 SEASON: Has played in all 14 games with five starts and has registered 28 tackles (18 solo), three sacks, five tackles for a loss, five QB hits and two passes defensed...Is tied for No. 5 among rookies in sacks...His three sacks are the most by a Green Bay rookie since Datone Jones (3.5) in 2013...At Minnesota (Sept. 11): Appeared on 10 plays on defense in his NFL debut, where he registered two tackles (both solo). Also played one snap on special teams...Vs. Chicago (Sept. 13): Appeared on 10 ur defensive snaps...At Tampa Bay (Sept. 25): Appeared on 23 defensive snaps and one on special teams...Vs. New England (Oct. 2): Appeared on 11 plays on defense and five on special teams...Vs. N.Y. Giants (Oct. 9): Appeared on 18 defensive snaps, arecording a solo tackle, and played two special teams snaps...Vs. N.Y. Jets (Oct. 16): Appeared on 11 defensive snaps and recorded two solo tackle, and played two special teams snaps...Vs. N.Y. Jets (Oct. 16): Appeared on 11 defensive snaps, arecording a solo tackle, and played two special teams snaps...Vs. N.Y. Jets (Oct. 16): Appeared on 11 defensive snaps, and recorded two solo tackle, and played two special teams snaps....Vs. Deta (Oct. 16): Appeared on 11 defensive snaps, and recorded two solo tackle, and played snaps, ...At Washington (Oct. 23): Played 31 snaps on defense and registered three tackles (one solo), a sack and two OB hits. Sacked QB Taylor Heinicke for a 3-yard loss early in the second quarter teackles (one solo), a sack and two OB hits. Sacked QB Taylor Heinicke to do so since DL Dean Lowry (Weeks 13-14) in 2016...At Buffalo (Oct. 30): Appeared on 21 defensive snaps and recorded two solo tackles, both for a loss. Brought down WR Isaiah McKenzie for a 5-yard loss on a first-quarter run and brought down BB Levin Sindletary for a 4-yard loss ear une early in the fourth quarter. Also played loss on a first-quarter run and brought down BB Levin Sindletary for a 4-yard loss ear une early in the fourth quarter. Also played loss on a first-quarter down RB Devin Singletary for a 4-yard loss on a run early in the fourth quarter. Also played five special teams snaps... At Detroit (Nov. 6): Appeared on 26 defensive snaps and recorded a solo tackle. Also appeared on three plays on special teams...Vs. Dallas (Nov. 13): Made his first NEL start, playing 62 snaps on defense and recorder a solid tacket. Also appeared on four special teams snaps... Vs. Tennessee (Nov. 17): Started and played 36 defensive snaps, recording an assisted tackle. Also appeared on four plays on special teams... At Philadelphia (Nov. 27): Started and played 53 snaps, recording a career-high section tackles (three solo) and a pass defensed. Stopped 0B Jalen Hurts for no gain on a run on third-and-1 that led to a turnover on downs...**At Chicago (Dec. 4)**: Started and played 29 snaps on defense, posting two tackles (one solo). Also appeared on eight plays on special teams...**Vs. L.A. Rams (Dec. 19)**: Started and played 31 of 45 defensive snaps, posting two tackles (both solo), a sack, a QB hit and a pass defensed. Sacked QB Baker Mayfield in the first quarter before he could escape the pocket, resulting in a 1vard loss.

#### KINGSLEY ENAGBARE'S NFL REGULAR-SEASON DEFENSIVE STATISTICS

						T/	<b>CKLI</b>	S			IN	TERC	EPT	TION	S						<b>S</b> 1	Г		MI	SC
YEAR	TEAM	GP	GS T	K	S A	TFL	YDS	SK	YDS	QBH	NO	YDS	LG	TD	PD	FF	FR 1	DYDS	T	s	Α	FF	FR	S	A
2022	Packers	14	5 2	8 1	8 10	5	17	3.0	8.0	5	0	0	0	0	2	0	0	0 (	) (	0	0	0	0	0	0
NFL TO	TALS	14	5 2	8 1	8 10	5	17	3.0	8.0	5	0	0	0	0	2	0	0	0 (	) (	0 0	0	0	0	0	0

#### SINGLE-GAME HIGHS: DEFENSIVE

Total Tackles	7 at Philadelphia Eagles, Nov 27, 2022
	5 vs. Dallas Cowboys, Nov 13, 2022
Solo Tackles	3 at Philadelphia Eagles, Nov 27, 2022
	3 vs. Dallas Cowboys, Nov 13, 2022
Sacks	1.0 at Washington Commanders, Oct 23, 2022
	1.0 vs. New York Jets, Oct 16, 2022

## **2022 GXG REGULAR SEASON (PACKERS)**

OPPONENT	P/S	TK	S	A SK	YDS	INT	PD	FF	FR	
at Vikings	Р	2	2	0.00	0.0	0	0	0	0	
Bears	Р	0	0	0.00	0.0	0	0	0	0	
at Buccaneers	Р	0	0	0.00	0.0	0	0	0	0	
Patriots	Р	0	0	0.00	0.0	0	0	0	0	
Giants	Р	1	1	0.00	0.0		0	0	0	
Jets	Р	2	2	0 1.0	4.0	0	0	0	0	
at Commanders	Р	3	1	2 1.0	3.0	0	0	0	0	
at Bills	Р	2	2	0.00	0.0	0	0	0	0	
at Lions	Р	1	1	0.00	0.0	0	0	0	0	
Cowboys		5	3	2 0.0	0.0		0	0	0	
Titans		1	0	1 0.0	0.0		0	0	0	
at Eagles	S	7	3	4 0.0	0.0	0	1	0	0	
at Bears	S	2	1	1 0.0	0.0	0	0	0	0	
Rams	S	2	2	01.0	1.0	0	1	0	0	
DTALS	14-5	28	18	103.0	8.0	0	2	0	0	
	at Vikings Bears at Buccaneers Patriots Giants Jets at Commanders at Bills at Lions Cowboys Titans at Eagles at Bears Rams	at Vikings P Bears P at Buccaneers P Patriots P Giants P Jets P at Commanders P at Bills P at Lions P Cowboys S Titans S at Eagles S at Baers S Rams S	at Vikings         P         2           Bears         P         0           Bears         P         0           at Buccaneers         P         0           Patriots         P         0           Giants         P         1           Jets         P         2           at Commanders         P         3           at Bills         P         2           at Lions         P         1           Cowboys         S         5           Titans         S         1           at Eagles         S         2           Rams         S         2	$\begin{array}{ccccc} at Vikings & P & 2 & 2 \\ Bears & P & 0 & 0 \\ at Buccaneers & P & 0 & 0 \\ Giants & P & 0 & 0 \\ Giants & P & 2 & 2 \\ at Commanders & P & 3 & 1 \\ at Bills & P & 2 & 2 \\ at Lions & P & 1 & 1 \\ Cowboys & S & 5 & 3 \\ ritans & S & 1 & 0 \\ at Eagles & S & 7 & 3 \\ at Bears & S & 2 & 2 \\ \end{array}$	$\begin{array}{ccccc} at \ Vikings & P & 2 \ 2 \ 0 \ 0.0 \\ Bears & P & 0 & 0 \ 0 \ 0.0 \\ at \ Buccaneers & P & 0 & 0 \ 0 \ 0 \ 0 \ 0.0 \\ Giants & P & 1 & 1 & 0 \ 0 \\ Giants & P & 2 & 2 & 0 \ 1.0 \\ at \ Commanders & P & 3 & 1 & 2 \ 1.0 \\ at \ Bills & P & 2 & 2 & 0 \ 0.0 \\ at \ Bills & P & 1 & 1 & 0 \ 0.0 \\ cowboys & S & 5 & 3 & 2 \ 0.0 \\ cowboys & S & 5 & 3 & 2 \ 0.1 \\ ntans & S & 1 & 0 & 1 \ 0.0 \\ at \ Eagles & S & 7 & 3 & 4 \ 0.0 \\ at \ Bars & S & 2 & 2 & 0 \ 1.1 \\ combox{ the same set } S & 2 & 2 & 0 \ 0.0 \\ at \ Bars & S & 2 & 2 & 0 \ 0.0 \\ combox{ the same set } S & 2 & 0 \ 0.0 \\ combox{ the same set } S & 2 & 0 \ 0.0 \\ combox{ the same set } S & 2 & 0 \ 0.0 \\ combox{ the same set } S & 2 & 0 \ 0.0 \\ combox{ the same set } S & 2 & 0 \ 0.0 \\ combox{ the same set } S & 2 & 0 \ 0.0 \\ combox{ the same set } S & 2 & 0 \ 0.0 \\ combox{ the same set } S & 2 & 0 \ 0.0 \\ combox{ t$	$\begin{array}{cccccc} at Vikings & P & 2 & 2 & 0 & 0 & 0 & 0 \\ Bears & P & 0 & 0 & 0 & 0 & 0 & 0 & 0 \\ Bars & P & 0 & 0 & 0 & 0 & 0 & 0 & 0 \\ at Buccaneers & P & 0 & 0 & 0 & 0 & 0 & 0 & 0 \\ Giants & P & 2 & 2 & 0 & 1 & 0 & 0 & 0 \\ Jets & P & 2 & 2 & 0 & 1 & 0 & 4 & 0 \\ at Commanders & P & 3 & 1 & 2 & 1 & 0 & 3 & 0 \\ at Bills & P & 2 & 2 & 0 & 0 & 0 & 0 \\ at Bills & P & 1 & 1 & 0 & 0 & 0 & 0 \\ cowboys & S & 5 & 3 & 2 & 0 & 0 & 0 \\ Titans & S & 1 & 0 & 1 & 0 & 0 & 0 \\ at Eagles & S & 7 & 3 & 4 & 0 & 0 & 0 \\ at Bars & S & 2 & 2 & 1 & 1 & 0 & 0 & 0 \\ at Bars & S & 2 & 2 & 0 & 1 & 0 & 1 \\ \end{array}$	$\begin{array}{cccccccccccccccccccccccccccccccccccc$	$\begin{array}{cccccccccccccccccccccccccccccccccccc$	$\begin{array}{cccccccccccccccccccccccccccccccccccc$	$\begin{array}{cccccccccccccccccccccccccccccccccccc$

Passes Defensed Tackles For Loss

1 vs. Los Angeles Rams, Dec 19, 2022 1 at Philadelphia Eagles, Nov 27, 2022 2 at Buffalo Bills, Oct 30, 2022 1 at Washington Commanders, Oct 23, 2022 ...1 more at 1.



Ht: 6-5 | Wt: 338 | Born: September 29, 1998 | Acquired: D7b-22

#### **AT A GLANCE**

- » Appeared in 50 games with 30 starts in five seasons with the Hurricanes, recording 60 tackles (21 solo), eight tackles for a loss, three sacks, a pass defensed and a forced fumble.
- Started all 13 contests as a junior in 2019, finishing with career highs in tackles for a loss (3½) and sacks (three) as he helped Miami rank No. 17 in the nation in rushing defense (114.6 ypg) and No. 10 in yards allowed per carry (3.17 avg.).
   Selected by the Packers with the second of four picks in the seventh round (No. 234 overall) of the 2022 NFL Draft, a pick
- Selected by the Packers with the second of four picks in the seventh round (No. 234 overall) of the 2022 INFL Draft, a pick acquired from Denver along with a fifth-round selection (No. 179 overall) in exchange for Green Bay's fifth-round pick (No. 171 overall).
- » Became just the second defensive player from the University of Miami (Fla.) to be drafted by the Packers, joining LB Jonathan Garvin (seventh round in 2020).
- » Earned first-team all-county recognition from the Sun-Sentinel as a senior at Dillard High School (Fort Lauderdale, Fla.).

2022 SEASON: Has been inactive (healthy scratch) for all 14 games.

#### 2022 GXG REGULAR SEASON (PACKERS) TK S A SK YDS INT PD FF FR DATE OPPONENT 09/11 at Vikings P/S ON INACTIVE LIST 09/18 Bears ON INACTIVE LIST 09/25 at Buccaneers ON INACTIVE LIST ON INACTIVE LIST 10/02 Patriots ON INACTIVE LIST 10/09 Giants 10/16 Jets ON INACTIVE LIST 10/23 at Commanders ON INACTIVE LIST 10/30 at Bills ON INACTIVE LIST 11/06 at Lions ON INACTIVE LIST 11/13 Cowboys ON INACTIVE LIST 11/17 Titans ON INACTIVE LIST 11/27 at Eagles ON INACTIVE LIST 12/04 at Bears ON INACTIVE LIST 12/19 Rams ON INACTIVE LIST 0000.0 0.0 0 0 0 0 **2022 TOTALS**



9

Ht: 6-0 | Wt: 210 | Born: November 1, 1994 | NFL Games Played/Started: 70/11 | Acquired: FA-22

#### AT A GLANCE

Was originally drafted by the Arizona Cardinals in the sixth round (No. 208 overall) in 2017.

- After two seasons with the Cardinals (2017-18), played for the Philadelphia Eagles for two seasons (2019-20) and spent last season with the Jacksonville Jaguars (2021).
- Played in 56 games with six starts for the Cardinals, Eagles and Jaguars, registering 59 tackles (42 solo), two tackles for a loss, three passes defensed, two QB hits, a half-sack and an interception. Also posted 29 tackles on special teams, including a career-high 11 for the Eagles in 2020.

2022 SEASON: Has appeared in all 14 games with five starts and has recorded 33 tackles (26 solo), two interceptions (No. 3 on the team), a forced fumble, a fumble recovery and two passes defensed. Has added four tackles on special teams. At Minnesota (Sept. 11): Played seven special teams angs in his Green Bay debut. .Vs. Chicago (Sept. 18): Appeared on eight plays on special teams and logged a tackle. .Vs. New England (Oct. 2): Saw significant action on defense in place of an injured Adrian Armos (concussion), appearing on 44 of 58 defensive snaps and leading the secondary with a career-high seven tackles (six solo)...Vs. N.Y. Giants (Oct. 9): Played 10 special teams snaps and recorded a tackle...Vs. N.Y. Jets (Oct. 16): Appeared on four plays on defense and recorded to vackles (both solo). Also played 14 snaps on special teams...At Washington (Oct. 23): Appeared on nine defensive snaps and recorded an assisted tackle. Also played 14 snaps on special teams...At yets (Nov. 13): Made his first start for Green Bay, playing 63 snaps on defense and five on special teams...At Washington (Oct. 23): Appeared on nine defensive snaps and recorded an assisted tackle. Also played six snaps on special teams...At washington (Oct. 23): Appeared on nine defensive snaps and recorded an assisted tackle. Also played six snaps on special teams...At Washington (Oct. 23): Appeared on nine defensive snaps and recorded an assisted tackle. Also played six snaps on special teams...At Washington (Oct. 23): Appeared on four defensive snaps and recorded an assisted tackle. Also played six snaps on special teams...At Washington (Oct. 31): Made his first start for Green Bay, 11-yard line, returning it 34 yards to Green Bay 34 sits second INT came on the Cowboys' next possession in the second quarter as he picked Prescott of again and returned it 34 yards to the Dallas 24. Became the first Packer with INTs on back-to-back possessions since S Ha 40 Clinton-Dix recorded INTs on back-to-back drives in the tild quarter at Chicago on Dec. 18, 201

RUD	Y FORD'S	NFL REG	UL/	AR	-SI	A	SON	DE	FEI	NSI	/E S	TA	TIS	ГІС	S												
							TA	CKLE	S			IN	TERC	EPT	TION	S							ST			MIS	SC
YEAR	TEAM	GP	GS	TK	S	A	TFL	YDS	SK	YDS	QBH	NO	YDS	LG	TD	PD	FF	FR	TD	YDS	ТΚ	S	Α	FF	FR	S	Α
2017	Cardinals	10	0	0	0	0	0	0	0.0	0.0	0	0	0	0	0	0	0	0	0	0	5	5	0	0	0	0	0
2018	Cardinals	13	1	4	2	2	0	0	0.0	0.0	0	0	0	0	0	0	0	0	0	0	8	7	1	0	0	0	0
2019	Eagles	10	0	2	1	1	0	0	0.0	0.0	0	0	0	0	0	0	0	0	0	0	4	2	2	0	0	0	0
2020	Eagles	8	1	4	3	1	1	1	0.0	0.0	0	0	0	0	0	0	0	0	0	0	11	10	1	0	0	0	0
2021	Jaguars	15	4	50	37	13	1	1	0.5	2.5	2	1	8	8	0	3	0	0	0	0	3	2	1	0	0	0	0
2022	Packers	14	5	33	26	7	0	0	0.0	0.0	0	2	68	34	0	2	1	1	0	1	4	2	2	0	0	0	0
NFL TO	DTALS	70	11	93	69	24	2	2	0.5	2.5	2	3	76	34	0	5	1	1	0	1	35	28	7	0	0	0	0

#### SINGLE-GAME HIGHS: DEFENSIVE

Total Tackles	9 at Philadelphia Eagles, Nov 27, 2022 7 vs. New England Patriots, Oct 02, 2022
Solo Tackles	1 more at 7.
SOID TACKIES	6 at Philadelphia Eagles, Nov 27, 2022
	6 vs. New England Patriots, Oct 02, 2022
	1 more at 6.
Sacks	0.5 at Los Angeles Rams, Dec 05, 2021
Passes Defensed	3 vs. Buffalo Bills, Nov 07, 2021
	2 vs. Dallas Cowboys, Nov 13, 2022
Forced Fumbles	1 at Philadelphia Eagles, Nov 27, 2022
Fumble Recoveries	1 at Chicago Bears, Dec 04, 2022

Tackles For Loss	1 at Los Angeles Rams, Dec 05, 2021
	1 at Dallas Cowboys, Dec 27, 2020
Interceptions	2 vs. Dallas Cowboys, Nov 13, 2022
	1 vs. Buffalo Bills, Nov 07, 2021
Interception Return Yards	68 vs. Dallas Cowboys, Nov 13, 2022
	8 vs. Buffalo Bills, Nov 07, 2021
Special Teams Tackles	3 at Washington Football Team, Sep 13, 2020
	2 at New York Giants, Nov 15, 2020
	4 more at 2.

Longest Opponent's Fumble Return 1 at Chicago Bears, Dec 04, 2022

2022	GXG REGUL	AR SEA	so	N (I	PAC	CKE	RS)			
DATE	OPPONENT	P/S	TK	SÁ	SK	YDS	INT	PD	FFI	FR
09/11	at Vikings	Р	0	00	0.0	0.0	0	0	0	0
09/18	Bears	Р	0	00	0.0	0.0	0	0	0	0
09/25	at Buccaneers	Р	0	00	0.0	0.0	0	0	0	0
10/02	Patriots	Р	7	61	0.0	0.0	0	0	0	0
10/09	Giants	Р	0	00	0.0	0.0	0	0	0	0
10/16	Jets	Р	2	20	0.0	0.0	0	0	0	0
10/23	at Commanders	Р	4	22	0.0	0.0	0	0	0	0
10/30	at Bills	Р	0	00	0.0	0.0	0	0	0	0
11/06	at Lions	Р	1	01	0.0	0.0	0	0	0	0
11/13	Cowboys	S	4	40	0.0	0.0	2	2	0	0
11/17	Titans	S	3	30	0.0	0.0	0	0	0	0
11/27	at Eagles	S	9	63	0.0	0.0	0	0	1	0
12/04	at Bears	S	2	20	0.0	0.0	0	0	0	1
12/19	Rams	S	1	10	0.0	0.0	0	0	0	0
2022 T	OTALS	14-5	33	26 7	0.0	0.0	2	2	1	1



Ht: 6-1 | Wt: 202 | Born: August 29, 1998 | NFL Games Played/Started: 5/0 | Acquired: FA-21

2022 SEASON: Has appeared in four games on the season, seeing time on special teams...Was signed to the practice squad on Oct. 18 and then was a gameday elevation in Week 8 and Week 12...Was signed to the active roster from the practice squad on Nov. 29...At Buffalo (Oct. 30): Appeared on nine snaps on special teams in his season debut...At Philadelphia (Nov. 27): Played 18 snaps on special teams...**N** thicago (Dec. 4): Appeared on 15 plays on special teams...**Vs. L.A. Rams (Dec. 19)**: Appeared on 14 special teams snaps and posted a tackle on the opening kickoff.

INNI	S GAINE	S' NFL REG	GUL	AF	2-5	E	ASC	DN I	DEF	ENS	IVE	ST	ATI	STI	CS	;											
							T	ACKL	ES			IN	ITERC	EPT	101	S							<b>S</b> 1	ſ		MI	SC
YEAR	TEAM	GP	GS	TK	S	A	TFL	YDS	SK	YDS	QBH	NO	YDS	LG	TD	PD	FF	FR	TD	YDS	ΤK	S	Α	FF	FR	S	Α
2021	Packers	1	0	0	0	0	0	0	0.0	0.0	0	0	0	0	0	0	0	0	0	0	1	0	1	0	0	0	0
2022	Packers	4	0	0	0	0	0	0	0.0	0.0	0	0	0	0	0	0	0	0	0	0	1	1	0	0	0	0	0
NFL TO	DTALS	5	0	0	0	0	0	0	0.0	0.0	0	0	0	0	0	0	0	0	0	0	2	1	1	0	0	0	0

DATE	OPPONENT	P/S	TK S A SK YDS INT PD FF FR
09/11	at Vikings		NOT ON ROSTER
09/18	Bears		NOT ON ROSTER
09/25	at Buccaneers		NOT ON ROSTER
10/02	Patriots		NOT ON ROSTER
10/09	Giants		NOT ON ROSTER
10/16	Jets		NOT ON ROSTER
10/23	at Commanders		PRACTICE SQUAD
10/30	at Bills		PRACTICE SQUAD
11/06	at Lions		PRACTICE SQUAD
11/13	Cowboys		PRACTICE SQUAD
11/17	Titans		PRACTICE SQUAD
11/27	at Eagles	Р	0 0 0 0 0 0 0 0 0 0 0 0
12/04	at Bears	Р	0 0 0 0 0 0 0 0 0 0 0 0
12/19	Rams	Р	0000.0000000000
2022 T	OTALS	3-0	0000.00.00000000



Ht: 6-5 | Wt: 229 | Born: February 26, 1997 | NFL Games Played/Started: 13/0 | Acquired: FA-20

#### AT A GLANCE

- 33 Signed to the 53-man roster on Nov. 16, 2021

- Appeared in seven games in 2021, logging 11 tackles (six solo) and a sack.
   Spent his entire rookie season in 2020 on the Packers' practice squad, appearing in one contest.
   Was a gameday elevation to the active roster in Week 1, making his NFL debut at Minnesota (Sept. 13) and appeared on nine
- snaps on defense.
- » Originally signed by Green Bay as an undrafted free agent on April 30, 2020.

2022 SEASON: Played in five games on special teams before being placed on injured reserve (hamstring) on Oct. 15...At Minnesota (Sept. 11): Appeared on 16 plays on special teams and registered a tackle...Vs. Chicago (Sept. 12): Appeared on 16 plays on special teams and registered a tackle...Vs. Chicago (Sept. 13): Played 15 special teams snaps and registered a tackle...Vs. New England (Oct. 2): Appeared on 21 special teams snaps...Vs. N.Y. Giants (Oct. 9): Appeared on 13 special teams snaps and recorded a tackle.

# TIPA GALEAI'S NFL REGULAR-SEASON DEFENSIVE STATISTICS

						1	ACKL	.ES			IN	TERC	EPT		S							ST			MI	SC
YEAR	TEAM	GP	GS	TK	SA	TFL	YDS	SK	YDS	QBH	NO	YDS	LG	TD	PD	FF	FR	TD	YDS	ТΚ	S	Α	FF	FR	S	Α
2020	Packers	1	0	0	0 0	0 0	0	0.0	0.0	0	0	0	0	0	0	0	0	0	0	0	0	0	0	0	0	0
2021	Packers	7	0	11	6 5	i 1	3	1.0	3.0	1	0	0	0	0	0	0	0	0	0	1	1	0	0	0	0	0
2022	Packers	5	0	0	0 0	0 0	0	0.0	0.0	0	0	0	0	0	0	0	0	0	0	4	2	2	0	0	0	0
NFL T	OTALS	13	0	11	6 5	i 1	3	1.0	3.0	1	0	0	0	0	0	0	0	0	0	5	3	2	0	0	0	0

## TIPA GALEAI'S NFL POSTSEASON DEFENSIVE STATISTICS

							TA	CKL	ES			IN	ITERC	EP	101	IS							<b>S</b> 1	[		MI	SC
YEAR	TEAM	GP	GS	ΤK	S	A '	TFL \	YDS	SK	YDS	QBH	NO	YDS	LG	TD	PD	FF	FR	TD	YDS	TK	S	Α	FF	FR	S	Α
2021	Packers	1	0	0	0	0	0	0	0.0	0.0	0	0	0	0	0	0	0	0	0	0	0	0	0	0	0	0	0
NFL TO	DTALS	1	0	0	0	0	0	0	0.0	0.0	0	0	0	0	0	0	0	0	0	0	0	0	0	0	0	0	0

## SINGLE-GAME HIGHS: DEFENSIVE

Total Tackles	3 vs. Chicago Bears, Dec 12, 2021
	3 at Minnesota Vikings, Nov 21, 2021
Solo Tackles	2 vs. Cleveland Browns, Dec 25, 2021
	2 at Minnesota Vikings, Nov 21, 2021
Sacks	1.0 vs. Cleveland Browns, Dec 25, 2021

#### 2022 GXG REGULAR SEASON (PACKERS)

DATE	OPPONENT	P/S	TK S A SK YDS INT PD FF FR
09/11	at Vikings	Р	0000.0 0.0 0 0 0 0
09/18	Bears	Р	0000.00.0000000
09/25	at Buccaneers	Р	0000.00.0000000
10/02	Patriots	Р	0000.00000000000
10/09	Giants	Р	0000.0 0.0 0 0 0 0
10/16	Jets		INJURED RESERVE
10/23	at Commanders		INJURED RESERVE
10/30	at Bills		INJURED RESERVE
11/06	at Lions		INJURED RESERVE
11/13	Cowboys		INJURED RESERVE
11/17	Titans		INJURED RESERVE
11/27	at Eagles		INJURED RESERVE
12/04	at Bears		INJURED RESERVE
12/19	Rams		INJURED RESERVE
2022 T	OTALS	5-0	0000.00.0000000

Tackles For Loss Special Teams Tackles

1 vs. Cleveland Browns, Dec 25, 2021 1 vs. Minnesota Vikings, Jan 02, 2022



Ht: 6-4 | Wt: 257 | Born: July 28, 1999 | NFL Games Played/Started: 36/1 | Acquired: D7b-20

#### AT A GLANCE

- 33 Played in 16 games with one start in 2021, posting 19 tackles (15 solo), 1½ sacks, a tackle for a loss and five QB hits. Played in eight contests for the Packers as a rookie in 2020, recording five tackles (two solo).
- 33
- 33 Selected by the Packers with the second of two selections in the seventh round (No. 242 overall) of the 2020
- » NFL Draft, a pick obtained from Baltimore in 2018 in exchange for RB Ty Montgomery.
  » Appeared in 38 games with 24 starts at defensive end during his three seasons at the University of Miami (Fla.), recording 106 tackles (46 solo), 29 tackles for a loss, 12½ sacks, four fumble recoveries, four forced fumbles and five passes defensed.

2022 SEASON: Has appeared in 12 games and has been inactive for two contests... Has posted seven tackles (all assisted), two QB (Dec. 19): Appeared on seven plays on special teams.

## JONATHAN GARVIN'S NFL REGULAR-SEASON DEFENSIVE STATISTICS

							T/	CKLE	S			IN	TERC	EPI	[0]	IS							ST	Ī		MI	SC
YEAR	TEAM	GP	GS 1	K	S	Α	TFL	YDS	SK	YDS	QBH	NO	YDS	LG	TD	PD	FF	FR	TD	YDS	TK	S	Α	FF	FR	S	Α
2020	Packers	8	0	5	2	3	0	0	0.0	0.0	0	0	0	0	0	0	0	0	0	0	0	0	0	0	0	0	0
2021	Packers	16	11	9 .	15	4	1	4	1.5	7.5	5	0	0	0	0	0	0	0	0	0	0	0	0	0	0	0	0
2022	Packers	12	0	7	0	7	0	0	0.0	0.0	2	0	0	0	0	2	0	0	0	0	0	0	0	0	0	0	0
NFL TO	DTALS	36	13	11	17	14	1	4	1.5	7.5	7	0	0	0	0	2	0	0	0	0	0	0	0	0	0	0	0

## SINGLE-GAME HIGHS: DEFENSIVE

Total Tackles	6 at Detroit Lions, Jan 09, 2022
	3 vs. Seattle Seahawks, Nov 14, 2021
	1 more at 3.
Solo Tackles	4 at Detroit Lions, Jan 09, 2022
	3 vs. Seattle Seahawks, Nov 14, 2021
Sacks	1.0 at Chicago Bears, Oct 17, 2021
	0.5 at San Francisco 49ers, Sep 26, 2021

## 2022 GXG REGULAR SEASON (PACKERS)

DATE	OPPONENT	P/S	TKSAS	SK YDS	INT	PD	FF	FR
09/11	at Vikings	Р	0000	.0 0.0	0	0	0	0
09/18	Bears	Р	0000	.0 0.0	0	0	0	0
09/25	at Buccaneers	Р	0000	.0 0.0	0	0	0	0
10/02	Patriots	Р	0000	.0 0.0	0	0	0	0
10/09	Giants	Р	0000	.0 0.0	0	1	0	0
10/16	Jets	Р	2020	.0 0.0	0	0	0	0
10/23	at Commanders		ON	INACT	IVE I	LIST	Г	
10/30	at Bills		ON	INACT	IVE I	LIST	Г	
11/06	at Lions	Р	1010	.0 0.0	0	0	0	0
11/13	Cowboys	Р	1010	.0 0.0	0	1	0	0
11/17	Titans	Р	2020	.0 0.0	0	0	0	0
11/27	at Eagles	Р	0000	.0 0.0	0	0	0	0
12/04	at Bears	Р	1010	.0 0.0	0	0	0	0
12/19	Rams	Р	0000	.0 0.0	0	0	0	0
2022 T	OTALS	12-0	7070	.0 0.0	0	2	0	0

Passes Defensed Tackles For Loss

1 vs. Dallas Cowboys, Nov 13, 2022 1 vs. New York Giants, Oct 09, 2022 1 at Chicago Bears, Oct 17, 2021



Ht: 6-5 | Wt: 277 | Born: December 3, 1997 | NFL Games Played/Started: 56/29 | Acquired: D1a-19

#### AT A GLANCE

- Among NFL linebackers, ranked No. 3 in QB hits (39), No. 6 in pressures (84) and No. 8 in sacks (141/2) over the last two seasons (2020-21), according to TruMedia.
- 33 In 2021, teamed with Preston Smith to become just the second linebacker duo in team history (since 1982) to both register nine-plus sacks in the same season (Preston Smith and Za'Darius Smith in 2019).
- Led the team with 28 QB hits (No. 7 in the NFL) in 2021 and finished No. 5 among NFL LBs with 53 QB pressures according to 33 NFL Next Gen Stats.
- » Finished No. 2 on the team with five sacks and tied for No. 2 on the team with 11 QB hits in 2020. Also appeared in both postseason contests, finishing with 1½ sacks (No. 2 on the team) and three QB hits (tied for No. 1 on the team).
- Michigan, also earning second-team honors from The Associated Press in both of those seasons.

2022 SEASON: Started nine contests before a knee injury ended his season (placed on injured reserve on Nov. 9)...Posted six sacks (No. 2 on the team) while also registering 32 tackles (21 solo), 12 QB hits (No. 2 on the team) and seven tackles for a loss...Registered 12 sacks in his last 11 home games and posted at least one in five straight contests at Lambeau Field...His streak of Ioss...Registered 12 sacks in his last 11 home games and posted at least one in five straight contests at Lambeau Field...His streak of five straight games at Lambeau with a sack is tied for the longest streak in the history of the stadium (LB Za'Darius Smith, 2020)...At Minnesota (Sept. 11): Finished No. 3 on the team with seven tackles (three solo), while also recording a tackle for a loss, two QB hits and a sack, bringing QB Kirk Cousins down for a loss of 8 yards on third-and-7 in the first quarter. Dating back to 2021, he has six sacks and eight tackles for a loss, a QB hit and helped collapse the pocket and sack QB Justin Fields for a loss of 7 yards on second-and-3 early in the third quarter to help force a three-and-out. In the second quarter, darted through the line to take RB David Montgomery down for a loss of 5 yards to force a three-and-out. In the second quarter...At Tampa Bay (Sept. 15): Finished with three tackles (two solo), a QB hit, a tackle for a loss and sacked QB Tom Brady for a loss of 6 yards on a third-and-12 with under seven minutes remaining in the second quarter...At Tampa Bay (Sept. 25): Finished with three tackles (two solo), a QB hit, a tackle for a loss and sacked QB Tom Brady for a loss of 6 yards on a third-and-12 with under seven minutes remaining in the second quarter...Vs. New England (Oct. 2): Finished with three tackles four a loss, including a sack late in the second quarter to register at least one sack in each of the first four games of the season since DE Cullen Lenkins in 2011. His streak of for under the second for A loss, and sacked for a loss, and sacked for a loss of 6 yards on a third-and-12 with under seven minutes remaining in the second quarter...Vs. New England (oct. 2): Finished with three tackles (four solo), a tackle for a loss, two QB hits and two sacks, including a sack late first of the gater to register at least one sack in each of the first four games of the season since DE Cullen Lenkins in 2011. His streak of four string thange the approxemation season since DE Cullen Jenkins in 2010. His streak of four straight games with a sack tied for No. 3 in team history behind only five-game streaks by LB Tim Harris (1989) and DE Kabeer Gbaja-Biamila (2000-01)...Vs. N.Y. Giants (Oct. 9): Posted three tackles (all game streaks by LB IIm Harns (1989) and DE Kabeer Gbaja-Biamila (2000-01)...Vs. N.Y. Giants (Oct. 9): Posted three tackles (all solo) on 43 defensive snaps...Vs. NY. Jets (Oct. 16): Finished with four tackles (all solo to tie for team lead), two tackles for a loss, a OB hit and a sack when he took down OB Zach Wilson for a loss of 7 yards on third-and-6, forcing a punt. Three of his four tackles went for no gain or a loss and the fourth was a gain of a yard...At Washington (Oct. 23): Posted two tackles (both assists) and a team-best three OB hits on 45 defensive snaps before a concussion ended his day. Two his OB hits led to incompletions and the other one came when he hit OB Taylor Heinicke as he released the ball that was intercepted and returned for a TD by LB De/Vondre Campbell...At Buffalo (Oct. 30): Registered a tackle (solo) and a pass defensed when he deflected a pass coming out of OB Josh Allen's hand early in the third quarter...At Detroit (Nov. 6): Recorded three tackles (two solo) and a OB hit on 28 defensive plays before a knee injury ended his day in the third quarter.

RASI	HAN GAF	RY'S NFL R	REGI	ULA	٩R-	SI	EAS	ON	DEF	ENS	VE	ST/	ATIS	TI	cs											
					_	_	Т	ACKL	FS			IN	TERC	FPT	[0]	IS	_	_	_		_	s	т		MI	sc
YEAR	TEAM	GP	GS	TK	S	A	TFL	YDS	SK	YDS	QBH	NO	YDS	LG	TD	PD	FF	FR	TD	YDS	TK	_	-	FR		
2019	Packers	16	0	30	14	16	3	16	2.0	13.0	7	0	0	0	0	0	0	1	0	0	0	00	0 0	0	0	0
2020	Packers	15	4	35	19	16	5	27	5.0	31.0	11	0	0	0	0	1	0	1	0	1	0	00	0 0	0	0	0
2021	Packers	16	16	47	27	20	8	52	9.5	71.0	28	0	0	0	0	0	2	1	0	0	0	00	0 0	0	0	0
2022	Packers	9	9	32	21	11	7	41	6.0	45.0	12	0	0	0	0	1	1	1	0	0	0	00	0 0	0	0	0
NFL TO	OTALS	56	29	144	81	63	23	136	22.5	160.0	58	0	0	0	0	2	3	4	0	1	0	0 0	0	0	0	0

#### RASHAN GARY'S NFL POSTSEASON DEFENSIVE STATISTICS

_							_																	_			
					_			ACKL	-ES			11	TERC	EP	IUN	8						_	ST			MI	SC
YEAR	TEAM	GP	GS	ΤK	S	Α	TFL	YDS	SK	YDS	QBH	NO	YDS	LG	TD	PD	FF	FR	TD	YDS	ΤK	S	Α	FF	FR	S	Α
2019	Packers	2	0	2	0	2	0	0	0.0	0.0	0	0	0	0	0	0	0	0	0	0	0	0	0	0	0	0	0
2020	Packers	2	0	5	3	2	1	4	1.5	8.5	3	0	0	0	0	0	0	0	0	0	0	0	0	0	0	0	0
2021	Packers	1	1	4	4	0	3	10	2.0	10.0	3	0	0	0	0	0	0	0	0	0	0	0	0	0	0	0	0
NFL TO	DTALS	5	1	11	7	4	4	14	3.5	18.5	6	0	0	0	0	0	0	0	0	0	0	0	0	0	0	0	0

## SINGLE-GAME HIGHS: DEFENSIVE

Total Tackles	7 vs. New England Patriots, Oct 02, 2022 7 at Minnesota Vikings, Sep 11, 2022 1 more at 7.
Solo Tackles	4 vs. New York Jets, Oct 16, 2022
	4 vs. New England Patriots, Oct 02, 2022 1 more at 4.
Sacks	2.0 vs. New England Patriots, Oct 02, 2022
	2.0 vs. Cleveland Browns, Dec 25, 2021 1 more at 2.0.
Passes Defensed	1 at Indianapolis Colts, Nov 22, 2020

Forced	Fumbles
--------	---------

Fumble Recoveries

Tackles For Loss

- 1 vs. New England Patriots, Oct 02, 2022
  - 1 vs. Los Angeles Rams, Nov 28, 2021 ..1 more at 1. 1 vs. New England Patriots, Oct 02, 2022
  - 1 vs. Chicago Bears, Dec 12, 2021 .2 more at 1
  - 2 vs. New York Jets, Oct 16, 2022
  - 2 vs. Chicago Bears, Sep 18, 2022 .2 more at 2

Longest Opponent's Fumble Return 1 at Chicago Bears, Jan 03, 2021

2022	GXG REGULA	R SEAS	ON	(						
DATE	OPPONENT	P/S	TK	S	A SK	YDS	INT	PD	FFI	FR
09/11	at Vikings	S	7	3	4 1.0	8.0	0	0	0	0
09/18	Bears	S	2	2	0 1.0	7.0	0	0	0	0
09/25	at Buccaneers	S	3	2	1 1.0	6.0	0	0	0	0
10/02	Patriots	S	7	4	3 2.0	17.0	0	0	1	1
10/09	Giants	S	3	3	0.0.0	0.0	0	0	0	0
10/16	Jets	S	4	4	0 1.0	7.0	0	0	0	0
10/23	at Commanders	S	2	0	2 0.0	0.0	0	0	0	0
10/30	at Bills	S	1	1	0.0.0	0.0	0	1	0	0
11/06	at Lions	S	3	2	1 0.0	0.0	0	0	0	0
11/13	Cowboys				INJURI	ED RI	ESER	VE		
11/17	Titans				INJURI	ED RI	ESER	VE		
11/27	at Eagles				INJURI	ED RI	ESER	VE		
12/04	at Bears			1	INJURI	ED RI	ESER	VE		
12/19	Rams				INJURI	ED RI	ESER	VE		
2022 T	OTALS	9-9	32	21	11 6.0	45.0	0	1	1	1



#### AT A GLANCE

- » Appeared in five games as a reserve, was inactive for three games and dressed but did not play in nine contests for the Packers in 2021
- 33 Spent the first five weeks of the 2020 regular season on the Packers' practice squad before being placed on injured reserve-
- Practice squad on Oct. 13. Was selected by the Packers with the second of three picks in the sixth round (No. 208 overall) of the 2020 NFL Draft. Started 49 games at center over four years at Oregon, earning second-team All-Pacific-12 honors from *The Associated Press* 33 »
- his final two seasons and honorable mention from the conference's coaches all four seasons.

2022 SEASON: Has appeared in six games with one start, seeing time on offense and special teams...Was placed on injured reserve (biceps) on Oct. 22. ..At Minnesota (Sept. 11): Made his first NFL start, opening at RG and playing all 61 snaps. Helped the Packers rack up 111 rushing yards on just 18 carries (6.2 avg.)...Vs. Chicago (Sept. 18): Appeared on five plays on special teams...At Tampa Bay (Sept. 25): Took over at center for an injured Josh Myers (cramps) for the final three snaps of the game. Also appeared on two plays on special teams...Vs. New England (Oct. 2): Played five snaps on special teams...Vs. N.Y. Giants (Oct. 9): Appeared on four plays on special teams...Vs. N.Y. Jest (Oct. 16): Took over at RG for the final series (five plays) of the first half, but sustained a biceps injury that would sideline him for the remainder of the game.

## JAKE HANSON'S NFL REGULAR-SEASON STATISTICS

DATE	TEAM	GP	GS
2021	Packers	5	0
2022	Packers	6	1
NFL TO	DTALS	11	1



Ht: 6-5 | Wt: 248 | Born: January 15, 1996 | NFL Games Played/Started: 52/7 | Acquired: W-22 (LAR)

#### AT A GLANCE

- » Was selected by the Denver Broncos in the fifth round (No. 156 overall) of the 2019 NFL Draft.
- Played one season with the Broncos (2019) before being claimed off waivers by the Rams on Sept. 7, 2020.
  For his career, has played in 49 regular-season games with seven starts, including five this season, and registered 92 tackles (56 solo), seven sacks, six tackles for a loss, 11 OB hits, three passes defensed, three forced fumbles and a tumble recovery
- while also posting five tackles on special teams.
- » Has played in six postseason contests (2020-21), recording eight tackles (five solo) and two QB hits.

2022 SEASON: Has appeared in three games since being claimed off waivers from the Los Angeles Rams on Nov. 24... Has recorded five tackles (three solo), 1.5 sacks, two tackles for a loss and two QB hits...At Philadelphia (Nov. 27): Appeared on 21 defensive snaps and posted two tackles (both solo), a sack, two tackles for a loss and a QB hit. Brought down RB Miles Sanders for a 2-yard loss on a first-quarter run and sacked QB Jalen Hurts for a 5-yard loss in the second quarter...At Chicago (Dec. 4): Appeared on 24 defensive snaps and recorded an assisted tackle. Also played two snaps on special teams...Vs. L.A. Rams (Dec. 19): Appeared on 26 defensive snaps, posting two tackles (one solo), a half-sack and a QB hit. Assisted with DL Devonte Wyatt to bring down QB Baker Mayfield for a 3-yard loss on a second-down play in the fourth quarter.

#### **REGULAR-SEASON COMPARISON: DEFENSIVE - MIAMI DOLPHINS**

				1	ACKLES								Ν	AISC	
DATE	OPP	W/L	GP/GS	TOT	SOLO	ASST	SACK	YDS.	INT	TFL	PD	QBH	TD	FF	FR
11/1/20	LA @ MIA	Ĺ	Р	3	1	2	0.0	0.0	0	0	0	0	0	0	0
TOTALS		0/1	1/0	3	1	2	0.0	0.0	0	0	0	0	0	0	0

#### JUSTIN HOLLINS' NFL REGULAR-SEASON DEFENSIVE STATISTICS

						T/	ACKLI	ES			IN	TERC	EPT	101	IS							ST			MIS	SC
YEAR	TEAM	GP	GS T	K	S A	TFL	YDS	SK	YDS	QBH	NO	YDS	LG	TD	PD	FF	FR	TD	YDS	TK	S	Α	FF	FR	S	Α
2019	Broncos	15	0 2	1 1	2 9	1	7	1.0	7.0	2	0	0	0	0	2	0	0	0	0	0	0	0	0	0	0	0
2020	Rams	16	0 2	5 1	6 9	3	15	3.0	37.0	5	0	0	0	0	1	1	0	0	0	3	2	1	0	0	0	0
2021	Rams	8	2 2	2 1	4 8	1	15	2.0	19.0	1	0	0	0	0	0	1	0	0	0	0	0	0	0	0	0	0
2022	Rams	10	5 2	4 1	4 10	1	4	1.0	11.0	3	0	0	0	0	0	1	1	0	0	2	1	1	0	0	0	0
2022	Packers	3	0	5	3 2	2	5	1.5	6.5	2	0	0	0	0	0	0	0	0	0	0	0	0	0	0	0	0
2022	TOTAL	13	5 2	91	7 12	3	9	2.5	17.5	5	0	0	0	0	0	1	1	0	0	2	1	1	0	0	0	0
NFL TO	DTALS	52	79	75	9 38	8	46	8.5	80.5	13	0	0	0	0	3	3	1	0	0	5	3	2	0	0	0	0

## JUSTIN HOLLINS' NFL POSTSEASON DEFENSIVE STATISTICS

						1	ACKL	.ES			IN	TERC	EPT	10N	S							ST			MI	SC
YEAR	TEAM	GP	GS	TK	S A	TFL	YDS	SK	YDS	QBH	NO	YDS	LG	TD	PD	FF	FR	TD	YDS	TK	S	A	FF	FR	S	Α
2020	Rams	2	0	6	4 2	0	0	0.0	0.0	1	0	0	0	0	0	0	0	0	0	0	0	0	0	0	0	0
2021	Rams	4	0	2	1 1	0	0	0.0	0.0	1	0	0	0	0	0	0	0	0	0	0	0	0	0	0	0	0
NFL T	DTALS	6	0	8	5 3	0	0	0.0	0.0	2	0	0	0	0	0	0	0	0	0	0	0	0	0	0	0	0

#### SINGLE-GAME HIGHS: DEFENSIVE

Total Tackles	8 vs. Chicago Bears, Sep 12, 2021 6 vs. Jacksonville Jaguars, Sep 29, 2019	Forced Fumbles	1 vs. Chicago Bears, Sep 12, 2021 1 at Arizona Cardinals, Dec 06, 2020
Solo Tackles	6 vs. Chicago Bears, Sep 12, 2021 4 vs. Atlanta Falcons. Sep 18, 2022	Tackles For Loss	1 vs. Atlanta Falcons, Sep 18, 2022 1 vs. Chicago Bears, Sep 12, 2021
	1 more at 4.		4 more at 1.
Sacks	2.0 vs. Chicago Bears, Sep 12, 2021 1.0 at Philadelphia Eagles, Nov 27, 2022 5 more at 1.0.	Special Teams Tack	des 2 vs. New England Patriots, Dec 10, 2020 1 vs. San Francisco 49ers, Nov 29, 2020
Passes Defensed	1 at Seattle Seahawks, Dec 27, 2020 1 vs. Oakland Raiders, Dec 29, 2019 1 more at 1.		
SINGLE-GA	ME HIGHS - POSTSEASON: DEFENSIV	E	
	4 at Green Bay Packers, Jan 16, 2021 2 at Seattle Seahawks, Jan 09, 2021		at Green Bay Packers, Jan 16, 2021 at Seattle Seahawks, Jan 09, 2021

2022	GXG REGULAR	R SEAS	ON	I (I						
DATE	OPPONENT	P/S	TK	S	A SK	YDS	INT	PD	FF	FR
09/08	Bills	Р	2	2	0.00	0.0	0	0	0	1
09/18	Falcons	S	5	4	1 1.0	11.0	0	0	1	0
09/25	at Cardinals	S	4	2	2 0.0	0.0	0	0	0	0
10/03	at 49ers	S	3	1	2 0.0	0.0	0	0	0	0
10/09	Cowboys	Р	2	1	1 0.0	0.0	0	0	0	0
10/16	Panthers	S	3	2	1 0.0	0.0	0	0	0	0
10/30	49ers	Р	1	1	0.0 0	0.0	0	0	0	0
11/06	at Buccaneers	S	1	0	1 0.0	0.0	0	0	0	0
11/13	Cardinals	Р	2	0	2 0.0	0.0	0	0	0	0
11/20	at Saints	Р	1	1	0.0 0	0.0		0	0	0
			W	ent	from l			<b>ac</b>	ker	S.
11/27	at Eagles	Р	2	2	0 1.0	5.0	0	0	0	0
12/04	at Bears	Р	1	0	1 0.0	0.0	0	0	0	0
12/19	Rams	Р	2	1	1 0.5	1.5	0	0	0	0
2022 T	OTALS	13-5	29	17	12 2.5	17.5	0	0	1	1



#### AT A GLANCI

- ast name is pronounced john charles.
- » Played in 14 games as a rookie in 2021 as a reserve and posted two tackles (both solo) on defense and six tackles on special teams, the fourth most on the team.
- In four years as an active player (2017-20), helped Appalachian State go 42-10 with four bowl wins and three Sun Belt 33 Conference championships.
- 33 Named a first-team All-American by the Walter Camp Football Foundation, second-team All-American by Sporting News and Pro Football Focus College and third-team All-American by Phil Steele's College Football after leading the nation with 17
- passes defensed in 2020. Also earned first-team All-Sun Belt honors, was named PFF's Sun Belt Player of the Year and was a semifinalist for the Bednarik Award (nation's top defender) and the Thorpe Award (nation's top defensive back) as a senior.

2022 SEASON: Has appeared in six games and has been inactive for eight contests...Has posted three tackles on special teams...At 

SHEMAR JEAN-CHARLES	' NFL REGULAR-SEASON DEFENSIVE STATISTICS
SHEMAR JEAN-CHARLES	NFL REGULAR-SEASON DEPENSIVE STATISTICS

							TACKL	.ES			IN	ITERC	EPT	TION	S							<b>S</b> 1	[		MI	SC
YEAR	TEAM	GP	GS	TK	S	A TFI	YDS	SK	YDS	QBH	NO	YDS	LG	TD	PD	FF	FR	TD	YDS	TK	S	A	FF	FR	S	Α
2021	Packers	14	0	2	2	0 0	0	0.0	0.0	0	0	0	0	0	0	0	0	0	0	6	3	3	0	0	0	0
2022	Packers	6	0	0	0	ן ו	0	0.0	0.0	0	0	0	0	0	0	0	0	0	0	3	2	1	0	0	0	0
NFL T	DTALS	20	0	2	2	0 (	0	0.0	0.0	0	0	0	0	0	0	0	0	0	0	9	5	4	0	0	0	0

#### SHEMAR JEAN-CHARLES' NFL POSTSEASON DEFENSIVE STATISTICS

							FACKL					ITERC										<b>S</b> 1	[		MI	SC
YEAR	TEAM	GP	GS	ТΚ	S	\ TFL	YDS																			
2021	Packers	1	0	0	0 (	) (	0	0.0	0.0	0																
NFL TO	DTALS	1	0	0	0 (	) (	0	0.0	0.0	0	0	0	0	0	0	0	0	0	0	0	0	0	0	0	0	0

#### SINGLE-GAME HIGHS: DEFENSIVE

Total Tackles	1 vs. Minnesota Vikings, Jan 02, 2022
	1 vs. Pittsburgh Steelers, Oct 03, 2021
Solo Tackles	1 vs. Minnesota Vikings, Jan 02, 2022
	1 vs. Pittsburgh Steelers, Oct 03, 2021

# 2022 GXG REGULAR SEASON (PACKERS)

DATE	OPPONENT	P/S	TK S A SK YDS INT PD FF FR
09/11	at Vikings		ON INACTIVE LIST
09/18	Bears	Р	0000.00.00000000
09/25	at Buccaneers	Р	0000.00.0000000
10/02	Patriots	Р	0000.0 0.0 0 0 0 0
10/09	Giants	Р	0000.0 0.0 0 0 0 0
10/16	Jets	Р	0000.00.0000000
10/23	at Commanders	Р	0000.00.0000000
10/30	at Bills		ON INACTIVE LIST
11/06	at Lions		ON INACTIVE LIST
11/13	Cowboys		ON INACTIVE LIST
11/17	Titans		ON INACTIVE LIST
11/27	at Eagles		ON INACTIVE LIST
12/04	at Bears		ON INACTIVE LIST
12/19	Rams		ON INACTIVE LIST
2022 T	OTALS	6-0	0000.00.00000000

Special Teams Tackles 1 at Washington Commanders, Oct 23, 2022 1 vs. New England Patriots, Oct 02, 2022 ...6 more at 1.



Ht: 6-5 | Wt: 311 | Born: December 26, 1995 | NFL Games Played/Started: 52/50 | Acquired: D2-19

#### AT A GLANCE

- » Has appeared in 52 games with 50 starts in his career and has started games at four different positions on the line (33 at LG. eight at LT, six at RT, three at C)
- 33 Started at LT in all eight games he appeared in last season (Weeks 1-2, 6-11) before sustaining a season-ending knee injury at Minnesota in Week 11
- Was selected to his first career Pro Bowl in 2020, becoming just the third offensive lineman in team history to be named to the Pro Bowl within his first two seasons in the NFL (Derel Teteak, 1952; Charley Brock, 1940). Started games at three different positions in 2020 (12 at LG, three at C, one at RT), becoming the first Green Bay offensive
- lineman to start a game at guard, center and tackle in the same season since the 1970 AFL-NFL merger. Was part of a line that allowed one sack or zero sacks in a league-best 13 games in 2020, tied for the most in a season in team
- history (2004)
- Was named to the PFWA All-Rookie team in 2019, only the second Packers guard to be selected since 1974 (Daryn Colledge,
- 2006), after appearing in all 16 games with 14 starts at L6. Selected by the Packers in the second round (No. 44 overall) of the 2019 NFL Draft out of Mississippi State, where he opened games at four different spots on the line (26 at C, five at LT, two at LG, one at RT).

2022 SEASON: Has started all 12 games he has appeared in, making seven starts at LG and five at RT... Has been inactive for two contests (Week 1, Week 8)...Part of a line that has helped the Packers to No. 8 rankings in the NFL in yards per carry (4.78) and sacks allowed (27)...At Minnesota (Sept. 11): Inactive (knee/pec)...Vs. Chicago (Sept. 18): Made his second career start at RT and appeared on all 68 snaps in his first action since Week 11 last season. Helped the Packers rack up 203 yards on 38 carries (5.3 avg.), their first 200-yard rushing game since Dec. 27, 2020, vs. Tennessee (37-234)...At Tampa Bay (Sept. 25): Started at RT and played all 73 snaps as the line helped the oftense rack up a season-high 443 yards and allowed only one sack of RD Agaron Rodgers...Vs. New England (Oct. 2): Started at RT and played all 73 snaps as the line helped the oftense rack up a season-high 443 yards and allowed only one sack of Rodgers for the second straight game...Vs. N. Giants (Oct. 9): Started at RT and played all 63 snaps, part of a line that protected Rodgers as he threw for 222 yards and two TDs with no INTs...Vs. N.Y. Jets (Oct. 16): Started at RT and played all 74 snaps. At Tampa Bay (Sept. 25): Started at LG and played all 64 snaps, helping Green Bay post 30-plus points (31). 400-plus total yards (415) and 200-plus rushing yards (207) for the first time since Dec. 27, 2020, vs. Tennessee (Nv. 17): Started at LG and played all 64 snaps as the line allowed all 64 and played all 64 snaps, part of a line that did not allow a sack on the afternoon... At Buffalo (Oct. 30): Inactive (foot)....At Philade(play) (Nv. 6): Started at LG and played all 74 snaps... MS. Dallas (Nov. 73): Started at LG and played all 64 snaps, part of a line that did not allow a sack on the afternoon.... At Buffalo (Oct. 30): Inactive (foot).....At Philade(play) (Nv. 75): Started at LG and played all 64 snaps, part of a line that did not allow a sack on the attrand and algoed all 64 snaps, part of a line that did not allow asack on the attr (27) and time of possession (37:19).

DATE TEAM GP GS		
	DATE	
2019 Packers 16 14	2019	
2020 Packers 16 16	2020	
2021 Packers 8 8	2021	
2022 Packers 12 12	2022	
NFL TOTALS 52 50	NFL TOTALS 52 50	

ELG1	TON JENI	KINS' NFL	. POS	TSEASON STATISTICS
DATE	TEAM	GP	GS	
2019	Packers	2	2	
2020	Packers	2	2	
NFL T	OTALS	4	4	

2022 GXG REGULAR SEASON (PACKERS)										
DATE	OPPONENT	P/S		W/L	SCORE					
09/11	at Vikings		ON INACTIVE LIST	L	7-23					
09/18	Bears	S		W	27-10					
09/25	at Buccaneers	S		W	14-12					
10/02	Patriots	S		W	27-24+					
10/09	Giants	s s s s		L	22-27					
10/16	Jets	S		L	10-27					
10/23	at Commanders	Ś		L	21-23					
10/30	at Bills		ON INACTIVE LIST	L	17-27					
11/06	at Lions	S S		L	9-15					
11/13	Cowboys	S		W	31-28+					
11/17	Titans	S		L	17-27					
11/27	at Eagles	S		L	33-40					
12/04	at Bears	S S S		W	28-19					
12/19	Rams			W	24-12					
2022 TOTALS 12-12		12-12		6-8						
+ - Overtime										



Ht: 5-9 | Wt: 208 | Born: December 2, 1994 | NFL Games Played/Started: 83/71 | Acquired: D5b-17

#### AT A GLANCI

- Became just the third player in NFL history to post 4,000-plus rushing yards (4,163) and 40-plus rushing TDs (41) with an average of 5.00-plus yards per carry (5.06) in their first five seasons (2017-21), joining RB Jim Brown (1957-61) and FB Jim Tavlor (1958-62)
- Among RBs with 850-plus career carries, ranks No. 4 in league history with an average of 5.08 yards per carry. Is one of only seven players in NFL history to post 40-plus rushing TDs (43) and 15-plus receiving TDs (17) in his first six seasons in the league (Marcus Allen, Roger Craig, Chuck Foreman, Abner Hayes, Alvin Kamara, Thurman Thomas). Was one of only two players in the NFL (Titans, RB Derrick Henry) to post 1,000-plus yards from scrimmage and 10-plus »
- Scrimmage 10 for the View players in the View (mains the bench knewny) to best 1,000-plus yards from scrimmage and 10-plus scrimmage to the last three seasons (2019-21). Joins Taylor (1960-64) and WR Sterling Sharpe (1992-94) as the only players in team history with 1,000-plus yards from scrimmage and 10-plus scrimmage three-plus straight seasons. Ranks No. 4 in franchise history in rushing yards (5,010) and rushing TDs (43). His 41 career rushing TDs from 2017-21 were the second most in team history by a player in his first five seasons in the NFL
- (Tavlor, 52)
- Ranked No. 4 in the league in rushing yards with a career-high 1,104 yards and nine TDs on 201 carries (5.49 avg.) in 2020, setting a single-season franchise mark for yards per carry (min. 200 att.) as he surpassed Taylor's mark of 5.42 yards per » carry in 1962 (272-1.474
- Was tied for the NFL lead in rushing TDs (16) in 2019, the second most in team history behind only Taylor (19 in 1962), and was tied for the league lead with 19 total TDs, which tied for the second most in franchise annals behind only RB Ahman Green 33 (20 in 2003).

(20 in 2003).
2022 SEASON: Has started all 14 games and leads the team with 937 rushing yards and two TDs on 181 carries (5.2 avg.)...Ranks No. 10 in the NFL in rushing yards among all players and No. 4 in yards per carry among RBs (min. 100 att.)...ls tied for No. 2 in the NFL with three games of 130-plus rushing yards this season...Has 26 runs of 10-plus yards, tied for No. 10 in the NFL...Ranks No. 1 on the team with 52 receptions for 364 yards (7.0 avg.) and five TDs (tied for No. 2 on the team)....Ranks No. 6 in the league among RBs in receptions...Is one of only two RBs in the league (Austin Ekeler) with 50-plus receptions and five-plus receiving TDs....At Minnesola (Sept. 11): Led the team with 49 rushing yards on just five carries (9.8 avg.), including a 29-yard run early in the third quarter. Brought his career rushing total to 4,212 yards as he moved past Tony Canadeo (4,197) for No. 4 on the team's all-time rushing just. Added three receptions for 78 yards (9.0 avg.)... & Chicago (Sept. 18): Posted a team-high 132 rushing yards and a TO on just 15 carries (8.8 avg.) as he became the first Packer in team history (since 1950) to register three career games with 130-plus rushing yards on 15 or fewer carries. Added three receptions for 38 yards (12.7 avg.), including an 8-yard TD grab in the second guarter. It marked just his second career game with 112 rushing yards on 16 carries (6.9 avg.), his 11th career 100-yard rushing game on 20 or fewer attempts, the most in team history (since 1950) as he moved past Taylor (10). Matched his season high (Week 2) with seven rushing first downs... W. N.Y. Giants (Oct. 9): Led the team with a career-high nine receptions for 53 yards (5.9 avg.) and two TDs (4.3 avg.)... Matwishington (Oct. 23): Led the team with a career-high nine receptions for 53 yards (5.9 avg.) and two TDs (4.3 avg.).... Matwishington (Oct. 23): Led the team with a career-high nine receptions for 54 yards (5.9 avg.). and two TDs (4.5 avg.)...... Matwishington (Oct. 23): Led the team wit

REGULAR-SEASON COMPARISON: RECEIVING/RUSHING - MIAMI DOLPHINS

			RUSHING						RECEIVING						
DATE	OPP	W/L	GP/GS	NO.	YDS.	AVG.	LG	TD	NO.	YDS.	AVG.	LG	TD	TGTS	YAC
11/11/18	GB vs. MIA	Ŵ	S	15	145	9.7	67	2	3	27	9.0	19	0	5	33
TOTALS		1/0	1/1	15	145	9.7	67	2	3	27	9.0	19	0	5	33

AAR	AARON JONES' NFL REGULAR-SEASON RUSHING/RECEIVING STATISTICS														
					RUS	HING			RECEIVING						
DATE	TEAM	GP	GS	NO.	YDS.	AVG.	LG	TD	NO.	YDS.	AVG.	LG	TD		
2017	Packers	12	4	81	448	5.5	46t	4	9	22	2.4	9	0		
2018	Packers	12	8	133	728	5.5	67	8	26	206	7.9	24t	1		
2019	Packers	16	16	236	1,084	4.6	56t	16	49	474	9.7	67t	3		
2020	Packers	14	14	201	1,104	5.5	77t	9	47	355	7.6	30	2		
2021	Packers	15	15	171	799	4.7	57	4	52	391	7.5	26	6		
2022	Packers	14	14	181	937	5.2	36	2	52	364	7.0	30	5		
NFL T	NFL TOTALS 83 71				5,100	5.1	77t	43	235	1,812	7.7	67t	17		

AARON JONES' NFL POSTSEASON RUSHING/RECEIVING STATISTICS
--

				RECEIVING									
DATE	TEAM	GP	GS	NO.	YDS.	AVG.	LG	TD	NO.	YDS.	AVG.	LG	TD
2019	Packers	2	2	33	118	3.6	23	3	6	31	5.2	9t	1
2020	Packers	2	2	20	126	6.3	60	1	5	21	4.2	14	0
2021	Packers	1	1	12	41	3.4	14	0	9	129	14.3	75	0
NFL TO	DTALS	5	5	65	285	4.4	60	4	20	181	9.1	75	1

## SINGLE-GAME HIGHS: RUSHING/RECEIVING

Rush Attempts	25 at Detroit Lions, Dec 29, 2019	<b>Receiving Average</b>	22.7 at Kansas City Chiefs, Oct 27, 2019
	24 vs. Dallas Cowboys, Nov 13, 2022		18.7 at Philadelphia Eagles, Nov 27, 2022
Rushing Yards	168 vs. Detroit Lions, Sep 20, 2020	Longest Receptions	67t at Kansas City Chiefs, Oct 27, 2019
	154 at Minnesota Vikings, Dec 23, 2019		50 at Kansas City Chiefs, Oct 27, 2019
Longest Runs	77t vs. Philadelphia Eagles, Dec 06, 2020	Receiving TDs	3 vs. Detroit Lions, Sep 20, 2021
	75t vs. Detroit Lions, Sep 20, 2020		2 at Washington Commanders, Oct 23, 2022
Rushing TDs	4 at Dallas Cowboys, Oct 06, 2019		1 more at 2.
	3 vs. Carolina Panthers, Nov 10, 2019	All-Purpose Yards	236 vs. Detroit Lions, Sep 20, 2020
Receptions	9 at Washington Commanders, Oct 23, 2022		226 at Kansas City Chiefs, Oct 27, 2019
	7 at Arizona Cardinals, Oct 28, 2021	Most TDs	4 vs. Detroit Lions, Sep 20, 2021
	2 more at 7.		4 at Dallas Cowboys, Oct 06, 2019
Receiving Yards	159 at Kansas City Chiefs, Oct 27, 2019		
	75 at Dallas Cowboys, Oct 06, 2019		

100-YARD RECEIVING GAMES (1): REGULAR-SEASON

DATE	TEAM	NO.	YDS.	AVG.	LG	TD
10/27/19	at Chiefs	7	159	22.7	67t	2
100-YA	RD RUSHING GAM	IES (16): REGULAF	-SEASON			
DATE	TEAM	ATT.	YDS.	AVG.	LG	TD
10/08/17	at Cowboys	19	125	6.6	22	1
10/22/17	SAINTS	17	131	7.7	46t	1
11/11/18	DOLPHINS	15	145	9.7	67	2
09/15/19	VIKINGS	23	116	5.0	15	1
10/06/19	at Cowboys	19	107	5.6	18t	4
12/08/19	COMMANDERS	16	134	8.4	42	1
12/23/19	at Vikings	23	154	6.7	56t	2
12/29/19	at Lions	25	100	4.0	14	0
09/20/20	LIONS	18	168	9.3	75t	2
12/06/20	EAGLES	15	130	8.7	77t	1
12/19/20	PANTHERS	20	145	7.3	46	1
10/10/21	at Bengals	14	103	7.4	57	0
09/18/22	BEARS	15	132	8.8	36	1
10/02/22	PATRIOTS	16	110	6.9	20	0
10/30/22	at Bills	20	143	7.2	32	0
11/13/22	COWBOYS	24	138	5.8	30	1
100-YA	RD RECEIVING GA	MES (1): POSTSE	ASON			
DATE	TEAM	NO.	YDS.	AVG.	LG	TD
01/22/22	49ERS	9	129	14.3	75	0

			RUSHING					RECEIVING				
DATE	OPPONENT	P/S	NO.	YDS.	AVG.	LG	TD	NO.	YDS.	AVG.	LG	TD
09/11	at Vikings	S	5	49	9.8	29	0	3	27	9.0	22	0
09/18	Bears	S	15	132	8.8	36	1	3	38	12.7	15	1
09/25	at Buccaneers	S	12	36	3.0	10	0	3	11	3.7	8	0
10/02	Patriots	S	16	110	6.9	20	0	3	5	1.7	4	0
10/09	Giants	S	13	63	4.8	11	0	2	17	8.5	9	0
10/16	Jets	S	9	19	2.1	7	0	3	25	8.3	14	0
10/23	at Commanders	S	8	23	2.9	8	0	9	53	5.9	21t	2
10/30	at Bills	S	20	143	7.2	32	0	4	14	3.5	7	0
11/06	at Lions	S	9	25	2.8	9	0	2	20	10.0	15	0
11/13	Cowboys	S	24	138	5.8	30	1	2	18	9.0	11	0
11/17	Titans	S	12	40	3.3	14	0	6	20	3.3	11	0
11/27	at Eagles	S	12	43	3.6	10	0	3	56	18.7	30	1
12/04	at Bears	S	9	26	2.9	11	0	5	24	4.8	9	0
12/19	Rams	S	17	90	5.3	14	0	4	36	9.0	25	1
2022 TOTALS		14-14	181	937	5.2	36	2	52	364	7.0	30	5



- Signed by Green Bay as an undrafted free agent on May 6, 2022.
   Appeared in 41 games for the Hoosiers and started the final 30 contests, making 24 starts at right tackle and six at left tackle.
   Started all 12 games at RT as a senior in 2021.
   As a junior in 2020, was part of a line that helped the Hoosiers rank No. 1 in the Big Ten in sacks allowed per game (1.25).

2022 SEASON: Has been inactive (healthy scratch) for three games...Was placed on reserve/non-football illness on Oct. 1 and was activated on Dec. 14...Was signed to the active roster from the practice squad on Sept. 13...Vs. Chicago (Sept. 18): Inactive (healthy scratch)...Vs. L.A. Rams (Dec. 19): Inactive (healthy scratch).



Ht: 6-5 | Wt: 227 | Born: December 11, 1995 | NFL Games Played/Started: 54/37 | Acquired: FA-18 (PS-Jax.)

#### AT A GLANCE

- Was one of only five players in the NFL (WRs A.J. Brown, Mike Evans, Terry McClaurin and DK Metcalf) to post 30-plus catches, 450-plus receiving yards and three-plus receiving TDs and average 12.5-plus yards per catch each of the last three seasons (2019-21).
- Played in 15 games with a career-high 13 starts in 2021 and posted career bests in receptions (40), receiving yards (513) and receiving TDs (eight)
- 33
- Posted all eight of his receiving TDs in Weeks 6-18 last season, tied for No. 5 in the NFL over that span. Registered 34 receptions for 554 yards on third down over the past three seasons, an average of 16.3 yards per catch that ranks No. 6 in the NFL among players with 30-plus third-down catches. Ranked No. 2 on the team in receiving yards in 2019 with 477 yards and three TDs on 35 receptions (13.6 avg.), with all of his 33

- Hanked No. 2 on the team in receiving varies in 2019 with 477 yards and three rDs on 35 receptions (10.0 avg.), which an of his catches coming in the final 11 contests. Entered the NFL as an undrafted free agent with the Jacksonville Jaguars in May 2018, spending the first 15 weeks of that season on Jacksonville's practice squad before being signed to Green Bay's active roster on Dec. 18, 2018. Appeared in 48 games with 45 starts at lowa State and finished his career as the school's all-time leader in receptions (241), receiving yards (3,360) and 100-yard receiving games (12). »

2022 SEASON: Has started all 12 games he has appeared in and ranks No. 2 on the team with a career-high 46 catches for a team-2022 SEASON: has started an 12 games he has appeared in and ranks No. 2 on the team, with a career-nigh 4c catches for a team-high and career-best 627 yards (13.6 avg.) and five TDs (tied for No. 2 on the team)...Has picked up first downs on 36 of his 46 receptions, a 78.3 percentage that ranks No. 3 in the NFL...Has been inactive for two games (Week 1, Week 8)... At Minnesota (Sept. 11): Inactive (ankle)...Vs. Chicago (Sept. 18): Started and played 55 snaps, posting two receptions for 13 yards (6.5 avg.), including a 5-yard TD grab with 32 seconds remaining in the second quarter to give Green Bay a 24-7 lead. It marked his fourth straight regular-season game with a TD catch, the longest streak of his career...At Tampa Bay (Sept. 25): Started and played 56 of 62 snaps, posting four receptions for 45 yards (11.3 avg.) and a TD as he extended his streak of consecutive regular-season games with a TD catch to five. Capped off Green Bay's second drive with a 6-yard TD catch on a slant from QB Aaron Rodgers midway through the posing four receptions for 9% second drive with a 6-yard TD catch on a slant from QB Aaron Rodgers midway through the second quarter...Vs. New England (Oct. 2): Started and played 70 of 73 snaps, leading the team with 116 yards on six grabs (19.3 avg.), the second-best yardage output of his career (146 at New Orleans in 2020). Picked up first downs on five of his six catches, including a 32-yard catch to the New England 49 on the third play of the second haft on third-and-10...Vs. N.Y. Giants (Oct. 9): Started and played 59 of 63 snaps, posting four receptions for 35 yards (8.8 avg.), including a 4-yard TD grab late in the first quarter...Vs. N.Y. Giants (Oct. 9): Started and played 59 of 63 snaps, posting four receptions for 35 yards (8.8 avg.), including a 4-yard TD grab late in the first quarter...Vs. N.Y. Giants (Oct. 9): Started and played 71 of 73 snaps, registering four catches for 76 yards (19.0 avg), including a 2-yard TD grab late in the third quarter. It gave him nine TD catches in his last 10 regular-season games...At Washington (Oct. 23): Started and played (Oct. 30): Inactive (shoulder)...At Detroit (Nov. 6): Started and played 65 of 74 snaps, pacing the team with 87 receiving yards on four catches (21.8 avg.), with a TD. Caught a 20-yard TD pass in the third quarter and hauled in a season-long 47-yard TD grabs in the first quarter down to the Detroit 1...Vs. Dallas (Nov. 13): Started and played 63 of 64 snaps, finishing with three receptions for 75 yards (11.4 avg.)...At Philadelphia (Nov. 27): Started and played 16 so fa4 snaps, finishing with three posting fiver ecceptions for 57 yards (11.4 avg.)...At Philadelphia (Nov. 27): Started and played at 9 snaps, finishing with twe receptions for 4 team-high 67 yards (13.4 avg.), with all five of the catches picking up first downs...Vs. L.A. Rams (Dec. 19): Started and played 67 of 71 snaps, posting at 4-yard field goal three plays later....Vs. Theorem See (Nov...V.S. L.A. Rams (Dec. 19): Started and played 67 of 71 snaps, posting five at team-high 67 and played 67 of 71 snaps, posting a 7-yard reception.

## ALLEN LAZARD'S NFL REGULAR-SEASON RUSHING/RECEIVING STATISTICS

					RECI	EIVING			RUSHING						
DATE	TEAM	GP	GS	NO.	YDS.	AVG.	LG	TD	NO.	YDS.	AVG.	LG	TD		
2018	Packers	1	0	1	7	7.0	7	0	0	0	0.0	0	0		
2019	Packers	16	3	35	477	13.6	43	3	1	21	21.0	21	0		
2020	Packers	10	9	33	451	13.7	72	3	2	17	8.5	19	0		
2021	Packers	15	13	40	513	12.8	42	8	3	32	10.7	14	0		
2022	Packers	12	12	46	627	13.6	47	5	0	0	0.0	0	0		
NFL T	NFL TOTALS 54 37				2,075	13.4	72	19	6	70	11.7	21	0		

#### ALLEN LAZARD'S NFL POSTSEASON RECEIVING STATISTICS

						RECEIVING				
DATE	TEAM	GP	GS	NO.	YDS.	AVG.	LG	TD		
2019	Packers	2	2	3	36	12.0	19	0		
2020	Packers	2	1	7	158	22.6	58t	1		
2021	Packers	1	1	1	6	6.0	6	0		
NFL TO	DTALS	5	4	11	200	18.2	58t	1		

## SINGLE-GAME HIGHS: RUSHING/RECEIVING

Rush Attempts	1 vs. Cleveland Browns, Dec 25, 2021 1 at Baltimore Ravens, Dec 19, 2021	Receiving Average	34.3 at New York Giants, Dec 01, 2019 24.3 at New Orleans Saints, Sep 27, 2020
	4 more at 1.	Longest Receptions	72 at New Orleans Saints, Sep 27, 2020
Rushing Yards	21 at San Francisco 49ers, Nov 24, 2019 19 at Minnesota Vikings, Sep 13, 2020	Receiving TDs	48 at New Orleans Saints, Sep 27, 2020 2 at Detroit Lions, Jan 09, 2022
Longest Runs	21 at San Francisco 49ers, Nov 24, 2019	necenning ros	1 at Detroit Lions, Nov 06, 2022
Receptions	19 at Minnesota Vikings, Sep 13, 2020 6 at Washington Commanders, Oct 23, 2022	All-Purpose Yards	16 more at 1. 144 at New Orleans Saints, Sep 27, 2020
	6 vs. New England Patriots, Oct 02, 2022		116 vs. New England Patriots, Oct 02, 2022
	3 more at 6.	Most TDs	2 at Detroit Lions, Jan 09, 2022
Receiving Yards	146 at New Orleans Saints, Sep 27, 2020 116 vs. New England Patriots, Oct 02, 2022		1 at Detroit Lions, Nov 06, 2022 16 more at 1.

## **100-YARD RECEIVING GAMES (3): REGULAR-SEASON**

DATE	TEAM	NO.	YDS.	AVG.	LG	TD
12/01/19	at Giants	3	103	34.3	43	1
09/27/20	at Saints	6	146	24.3	72	1
10/02/22	PATRIOTS	6	116	19.3	32	0

			RECEIVING					RUSHING					
DATE	OPPONENT	P/S	NO.	YDS.	AVG.	LG	TD	NO.	YDS.	AVG.	LG	TD	
09/11	at Vikings					ON	INACTI	/E LIST					
09/18	Bears	S	2	13	6.5	8	1	0	0	0.0	0	0	
09/25	at Buccaneers	S	4	45	11.3	26	1	0	0	0.0	0	0	
10/02	Patriots	S	6	116	19.3	32	0	0	0	0.0	0	0	
10/09	Giants	S	4	35	8.8	17	1	0	0	0.0	0	0	
10/16	Jets	S	4	76	19.0	35	1	0	0	0.0	0	0	
10/23	at Commanders	S	6	55	9.2	17	0	0	0	0.0	0	0	
10/30	at Bills		ON INACTIVE LIST										
11/06	at Lions	S	4	87	21.8	47	1	0	0	0.0	0	0	
11/13	Cowboys	S	3	45	15.0	36	0	0	0	0.0	0	0	
11/17	Titans	S	5	57	11.4	23	0	0	0	0.0	0	0	
11/27	at Eagles	S	2	24	12.0	17	0	0	0	0.0	0	0	
12/04	at Bears	S	5	67	13.4	21	0	0	0	0.0	0	0	
12/19	Rams	S	1	7	7.0	7	0	0	0	0.0	0	0	
2022 TOTALS		12-12	46	627	13.6	47	5	0	0	0.0	0	0	





Ht: 5-10 | Wt: 195 | Born: August 8, 1994 | NFL Games Played/Started: 56/1 | Acquired: FA-22

#### AT A GLANCE

Was originally signed by the Oakland Raiders as an undrafted free agent in 2018.

» After spending most of his rookie season on the Raiders' practice squad, was promoted to the active roster for the final two games in 2018

33 From 2018-21, played in 42 games with one start for Oakland/Las Vegas, registering 32 tackles (16 solo), four passes defensed and a fumble recovery on defense while totaling 24 tackles and a fumble recovery on special teams. Also appeared in a postseason contest for the Raiders, recording two tackles (one solo) on defense.

Appeared in 16 games with one start in 2021 and led the Raider's with a career-high 12 tackles on special teams.

2022 SEASON: Has played in all 14 games and ranks No. 1 on the team with 10 special teams tackles...At Minnesota (Sept. 11): Appeared on 16 plays on special teams in his Green Bay debut...Vs. Chicago (Sept. 18): Appeared on 15 special teams snaps and posted a team-high three tackles...At Tampa Bay (Sept. 25): Appeared on 20 special teams snaps and registered a special teams snaps...Vs. N.Y. Jets (Oct. 16): Appeared on 20 snaps on special teams snaps...Vs. N.Y. Giants (Oct. 3): Played 17 special teams snaps...Vs. N.Y. Jets (Oct. 16): Appeared on 20 snaps on special teams and registered a tackle...At Washington (Oct. 23): Played 19 special teams snaps...At Burfalo (Oct. 3): Appeared on 20 special teams snaps and registered two 6): Appeared on nine special teams snaps...Vs. Dallas (Nov. 13): Appeared on 20 special teams snaps and registered two tackles...Vs. Tennessee (Nov. 17): Appeared on 16 special teams snaps and recorded a tackle...At Philadelphia (Nov. 27): Appeared on 25 special teams snap and posted a tackle...At Chicago (Dec. 4): Appeared on 20 special teams snaps and registered two tackles...Vs. LA. Rams (Dec. 19): Played 17 snaps on special teams (Dec. 19): Played 10 special teams snaps and registered two tackles...Vs. LA. Rams (Dec. 19): Played 17 snaps on special teams.

#### **REGULAR-SEASON COMPARISON: DEFENSIVE - MIAMI DOLPHINS**

				1	ACKLES									MISC	
DATE (	OPP	W/L	GP/GS	TOT	SOLO	ASST	SACK	YDS.	INT	TFL	PD	QBH	TD	FF	FR
12/26/20 L	_V vs. MIA	Ĺ	Р	3	1	2	0.0	0.0	0	0	1	0	0	0	0
TOTALS		0/1	1/0	3	1	2	0.0	0.0	0	0	1	0	0	0	0

### **DALLIN LEAVITT'S NFL REGULAR-SEASON DEFENSIVE STATISTICS**

	TACKLES INTERCEPTIONS											ST MISC				SC											
YEAR	TEAM	GP	GS 1	ΓK	S	A	TFL	YDS	SK	YDS	QBH	NO	YDS	LG	TD	PD	FF	FR	TD	YDS	TK	S	A	FF	FR	S	A
2018	Raiders	2	0	0	0	0	0	0	0.0	0.0	0	0	0	0	0	0	0	0	0	0	1	0	1	0	0	0	0
2019	Raiders	15	0	2	2	0	0	0	0.0	0.0	0	0	0	0	0	0	0	0	0	0	8	4	4	0	0	0	0
2020	Raiders	9	0	7	2	5	0	0	0.0	0.0	0	0	0	0	0	2	0	0	0	0	3	2	1	0	0	0	0
2021	Raiders	16	1 2	23	12	11	0	0	0.0	0.0	0	0	0	0	0	2	0	1	0	30	12	5	7	0	1	0	0
2022	Packers	14	0	0	0	0	0	0	0.0	0.0	0	0	0	0	0	0	0	0	0	0	10	7	3	0	0	0	0
NFL TO	DTALS	56	13	32	16	16	0	0	0.0	0.0	0	0	0	0	0	4	0	1	0	30	34	18	16	0	1	0	0

#### DALLIN LEAVITT'S NFL POSTSEASON DEFENSIVE STATISTICS

			TACKLES INTERCEPTIONS										ST				MI	SC									
YEAR 1	TEAM	GP	GS	ΤK	S	A	TFL	YDS	SK	YDS	QBH	NO	YDS	LG	TD	PD	FF	FR	TD	YDS	TK	S	Α	FF	FR	S	Α
2021 I	Raiders	1	0	2	1	1	0	0	0.0	0.0	0	0	0	0	0	0	0	0	0	0	0	0	0	0	0	0	0
NFL TOT	TALS	1	0	2	1	1	0	0	0.0	0.0	0	0	0	0	0	0	0	0	0	0	0	0	0	0	0	0	0

#### SINGLE-GAME HIGHS: DEFENSIVE

Total Tackles	5 vs. Kansas City Chiefs, Nov 14, 2021	Special Teams Tackles	3 vs. Chicago Bears, Sep 18, 2022
	5 vs. Philadelphia Eagles, Oct 24, 2021		3 at Denver Broncos, Oct 17, 2021
Solo Tackles	5 vs. Kansas City Chiefs, Nov 14, 2021	Special Teams Fumble Recoveries	1 at New York Giants, Nov 07, 2021
	3 vs. Philadelphia Eagles, Oct 24, 2021	Longest Opponent's Fumble Return	30 vs. Cincinnati Bengals, Nov 21, 2021
Passes Defensed	1 at Cleveland Browns, Dec 20, 2021		
	1 at Pittsburgh Steelers, Sep 19, 2021		
	2 more at 1.		

Fumble Recoveries 1 vs. Cincinnati Bengals, Nov 21, 2021

#### SINGLE-GAME HIGHS - POSTSEASON: DEFENSIVE

Total Tackles 2 at Cincinnati Bengals, Jan 15, 2022 Solo Tackles

1 at Cincinnati Bennals, Jan 15, 2022

DATE	OPPONENT	P/S	TK	S	A	SK	YDS	INT	<b>PD</b>	FF	FR
09/11	at Vikings	Р	0	0	0	0.0	0.0	0	0	0	0
09/18	Bears	Р	0	0	0	0.0	0.0	0	0	0	0
09/25	at Buccaneers	Р				0.0	0.0	0	0	0	0
10/02	Patriots	Р	0	0	0	0.0	0.0	0	0	0	0
10/09	Giants	Р	0	0	0	0.0	0.0	0	0	0	0
10/16	Jets	Р	0	0	0	0.0	0.0	0	0	0	0
10/23	at Commanders	Р				0.0	0.0	0	0	0	0
10/30	at Bills	Р				0.0	0.0	0	0	0	0
11/06	at Lions	Р				0.0	0.0	0	0	0	0
11/13	Cowboys	Р	0	0	0	0.0	0.0	0	0	0	0
11/17	Titans	Р	0	0	0	0.0	0.0	0	0	0	0
11/27	at Eagles	Р				0.0	0.0	0	0	0	0
12/04	at Bears	Р				0.0	0.0	0	0	0	0
12/19	Rams	Р	0	0	0	0.0	0.0	0	0	0	0
2022 T	OTALS	14-0	0	0	0	0.0	0.0	0	0	0	0



Ht: 6-6 | Wt: 267 | Born: May 19, 1984 | NFL Games Played/Started: 248/218 | Acquired: FA-18

#### AT A GLANCE

- Is one of only three tight ends in NFL history (Tony Gonzalez, Jason Witten) to start 200-plus regular-season games (218) and post 400-plus receptions (430)
- Has played 17 seasons in the NFL, tied with Gonzalez and Witten for the most in NFL history among tight ends. 33
- Has played in 248 career regular-season games, No. 3 among tight ends in league history.
   Has appeared in 12-plus regular-season games in 13 of his 16 seasons in the league. Is one of only four TEs in NFL history to do so in 13-plus seasons (Gonzalez, Witten, Howard Cross).
- Finished his career with the Jacksonville Jaguars (2006-17) ranked No. 3 in team history in receiving yards (4,502), receptions
- Finished his career with the Jacksonville Jaguars (2006-17) ranked No. 3 in team history in receiving yards (4,502), receptions (375) and games played (170) and No. 2 in receiving TDS (33).
   Was named to the Pro Bowl in 2010, the first tight end in Jaguars history to be honored, after posting career highs in receptions (58), receiving yards (700) and receiving TDS (10).
   Ranked No. 1 among NFL tight ends with an average of 16.2 yards per catch in 2009, the top mark by an NFL tight end (min. 32 rec.) since Jaguars TE Ernest Wilford registered a 16.6-yard average in 2005.
   Helped block for the top four single-season rushing-yardage totals in franchise history (2006-07, 2010, 2017).
   In 2017, helped the Jaguars lead the league in rushing (141, 4 yog) for the first time in franchise history.
   Won the Mackey Award in 2005, given to the nation's top tight end, after catching 59 passes for 741 yards (12.6 avg.) and 10 TD on a cenizer 410.4 Leth on Wilf tight end is not provide the NeII Durft.

- TDs as a senior at UCLA. Is the only tight end in school history to be selected in the first round of the NFL Draft.

2022 SEASON: Has started all 14 games and has four receptions for 34 yards (8.5 avg.) and a TD...At Minnesota (Sept. 11): Started and played 23 snaps on offense, helping clear the way for the Packers to rush for 111 yards on just 18 carries (6.2 avg.)...Vs. Chicago (Sept. 18): Started and played 31 snaps, Helped the Packers rack up 203 yards on 38 carries (5.3 avg.), their first 200-yard rushing game since Dec. 27, 2020, vs. Tennessee (37-234)...At Tampa Bay (Sept. 25): Started and played 22 snaps on offense...Vs. New England (Oct. 2): Started and played 31 snaps, helping the offense register 199 rushing yards on 35 carries (5.7 avg.)...Vs. N.Y. Giants (Oct. 9): Started and played 32 snaps, so the offense register 199 rushing yards on 35 carries (5.7 avg.)...Vs. N.Y. Giants (Oct. 9): Started and played 32 snaps, posting a 2-yard TD reception midway through the second quarter, his first receiving TD since Nov. 29, 2020, vs. Chicago...Vs. N.Y. Jets (Oct. 16): Started and played 22 snaps, helping the season-high 208 yards rushing on 31 carries (6.7 avg.)...At Detroit (Nov. 6): Started and played 32 snaps, posting a 19-yard reception...Vs. Dallas (Nov. 13): Started and played 37 snaps, posting one reception for a loss of a yard. Helped clear the way for Green Bay's 207 rushing yards on 39 carries (5.3 avg.)...Vs. Tennessee (Nov. 17): Started and played 16 snaps...At Philadelphia (Nov. 27): Started and played 19 snaps...Al Chicago (Dec. 4): Appeared on 28 plays on offense, helping to clear the way for the Packers' 175 rushing yards on 39 carries (5.5 avg.)... At Chicago (Dec. 4): Appeared on 28 plays on offense on the gave Green Bay a two-score lead (28-19) with less than two minutes remaining, the second two-point conversion of his career (vs. Indianapolis on Dec. 3, 2017)...Vs. L.A. Rams (Dec. 19): Started and played 29 snaps, posting a 14-yard reception.

#### REGULAR-SEASON COMPARISON: RECEIVING - MIAMI DOL PHINS

DATE	OPP	W/L	GP/GS	REC	YDS.	AVG.	TD	LG	TGTS	YAC
12/13/09	JAX vs. MIA	Ĺ	S	2	30	15.0	0	16	5	0
12/16/12	JAX @ MIA	L	S	3	8	2.7	0	9	4	7
9/20/15	JAX vs. MIA	W	S	0	0	0	0	0	4	0
11/11/18	GB vs. MIA	W	Р	1	30	30.0	0	30	1	27
TOTALS		2/2	4/3	6	68	11.3	0	30	14	34

MAR	CEDES LE	WIS' NF	L RE	GULAR-SEASON R	ECEIVING STA	TISTICS		
					REC	EIVING		
DATE	TEAM	GP	GS	NO.	YDS.	AVG.	LG	TD
2006	Jaguars	15	3	13	126	9.7	31	1
2007	Jaguars	16	16	37	391	10.6	25	2
2008	Jaguars	16	16	41	489	11.9	30t	2
2009	Jaguars	15	15	32	518	16.2	47	2
2010	Jaguars	16	16	58	700	12.1	42t	10
2011	Jaguars	15	15	39	460	11.8	62	0
2012	Jaguars	16	15	52	540	10.4	26	4
2013	Jaguars	11	11	25	359	14.4	41	4
2014	Jaguars	8	8	18	206	11.4	63t	2
2015	Jaguars	16	16	16	226	14.1	45	0
2016	Jaguars	10	10	20	169	8.5	37	1
2017	Jaguars	16	16	24	318	13.3	37	5
2018	Packers	16	4	3	39	13.0	30	0
2019	Packers	16	11	15	156	10.4	25	1
2020	Packers	15	15	10	107	10.7	36	3
2021	Packers	17	17	23	214	9.3	23	0
2022	Packers	14	14	4	34	8.5	19	1
NFL TO	DTALS	248	218	430	5,052	11.7	63t	38

<b>MARCEDES LEWIS'</b>	NFL POSTSEASON REC	<b>CEIVING STATISTICS</b>
------------------------	--------------------	---------------------------

					REC	EIVING		
DATE	TEAM	GP	GS	NO.	YDS.	AVG.	LG	TD
2007	Jaguars	2	2	6	90	15.0	34	0
2017	Jaguars	3	3	4	21	5.3	16	1
2019	Packers	2	2	2	14	7.0	11	0
2020	Packers	2	2	3	28	9.3	14	0
2021	Packers	1	1	1	0	0.0	0	0
NFL TO	DTALS	10	10	16	153	9.6	34	1

## SINGLE-GAME HIGHS: RECEIVING

Receptions	7 at Tennessee Titans, Dec 30, 2012	Longest Receptions	63t at Washington Redskins, Sep 14, 2014
	7 at Cleveland Browns, Nov 20, 2011		62 vs. Tampa Bay Buccaneers, Dec 11, 2011
Receiving Yards	103 at Tennessee Titans, Dec 30, 2012	Receiving TDs	3 vs. Baltimore Ravens, Sep 24, 2017
	77 vs. Tampa Bay Buccaneers, Dec 11, 2011		2 at Houston Texans, Nov 18, 2012
Receiving Average	23.3 at Indianapolis Colts, Dec 29, 2013		3 more at 2.
	23.3 vs. Buffalo Bills, Nov 22, 2009		

## **100-YARD RECEIVING GAMES (1): REGULAR-SEASON**

DATE	TEAM	NO.	YDS.	AVG.	LG	TD
12/30/12	at Titans	7	103	14.7	25	0

	RECEIVING								RUS	SHING		
DATE	OPPONENT	P/S	NO.	YDS.	AVG.	LG	TD	NO.	YDS.	AVG.	LG	TD
09/11	at Vikings	S	0	0	0.0	0	0	0	0	0.0	0	0
09/18	Bears	S	0	0	0.0	0	0	0	0	0.0	0	0
09/25	at Buccaneers	S	0	0	0.0	0	0	0	0	0.0	0	0
10/02	Patriots	S	0	0	0.0	0	0	0	0	0.0	0	0
10/09	Giants	S	1	2	2.0	2t	1	0	0	0.0	0	0
10/16	Jets	S	0	0	0.0	0	0	0	0	0.0	0	0
10/23	at Commanders	S	0	0	0.0	0	0	0	0	0.0	0	0
10/30	at Bills	S	0	0	0.0	0	0	0	0	0.0	0	0
11/06	at Lions	S	1	19	19.0	19	0	0	0	0.0	0	0
11/13	Cowboys	S	1	-1	-1.0	-1	0	0	0	0.0	0	0
11/17	Titans	S	0	0	0.0	0	0	0	0	0.0	0	0
11/27	at Eagles	S	0	0	0.0	0	0	0	0	0.0	0	0
12/04	at Bears	S	0	0	0.0	0	0	0	0	0.0	0	0
12/19	Rams	S	1	14	14.0	14	0	0	0	0.0	0	0
2022 TOTALS		14-14	4	34	8.5	19	1	0	0	0.0	0	0



- » Played in six games with one start last season, completing 36 of 62 passes (58.1 pct.) for 411 yards with two TDs and three INTs (68.7 rating)
- Was inactive (third QB) for all 16 games and both postseason contests as a rookie in 2020 33
- » Became just the fifth Utah State player in school history to be selected in the first round of the NFL draft, joining Bill Munson
- <sup>27</sup> Becarrie just the intri otan state player in school instory to be selected in the inst round of the MFL trait, joining bin Munson (LA, Rams, 1964, No. 7 overall) as the only QBs is school history to be picked in the first round.
   <sup>28</sup> Finished his career at Utah State ranked No. 2 in school history in passing yards (8,600), completions (689) and attempts (1,125), tied for No. 2 in TD passes (60), and No. 3 in completion percentage (61.2) despite playing just three seasons.
   <sup>29</sup> Earned honorable mention All-Mountain West recognition as a junior in 2019 after setting a single-season school record with 293 completions and posting 3,402 passing yards, the second most in a season in school history.
   <sup>29</sup> As a sophomore in 2018, set Utah State single-season records for TD passes (32), passing yards (3,567) and 300-yard
- passing games (seven).

2022 SEASON: Has appeared in three games and has completed 12 of 18 passes (66.7 pct.) for 186 yards and a TD with no INTs for a 119.2 rating...Has dressed but did not see any action in the other 11 contests...At Minnesota (Sept. 11): Took over at QB for the final series with the Packers trailing, 23-7, and connected on 4 of 5 passes (80.0 pct.) for 55 yards (118.8 rating)...Vs. Chicago (Sept. 18): Served as the No. 2 QB, but did not see any action...At Tampa Bay (Sept. 25): Was the No. 2 QB, but did not see any action...Vs. New England (Oct. 2): Served as the No. 2 QB, but did not see any action ...Vs. NY. Giants (Oct. 9): Served as the No. 2 QB, but did not play...Vs. NY. Jets (Oct. 16): Took over at QB for the final series with the Packers trailing, 27-10. Completed 2 of 4 passes for 8 yards (56.2 rating)...At Washington (Oct. 23): Served as the No. 2 QB, but did not see any action...Vs. NY. Giants (Oct. 9): Was the No. 2 QB, but did not see any action...At Detroit (Nov. 6): Served as the No. 2 QB, but did not see any action...At Buffalo (Oct. 30): Was the No. 2 QB, but did not see any action...Vs. Tennessee (Nov. 17): Dressed, but did not see any action...At Philadelphia (Nov. 27): Took over for an injured Aaron Rodgers (ribs) in the fourth quarter, connecting on 6 of 9 passes (66.7 pct.) for 113 yards and a TD for a 146.8 rating. On his fourth snap, found WR Christian Watson on a short pass over the middle that went for a 63-yard TD...At Chicago (Dec. 4): Served as the No. 2 QB, but did not see any action...Vs. LA. Rams (Dec. 19): Dressed, but did not play.

#### JORDAN LOVE'S NFL REGULAR-SEASON PASSING/RUSHING STATISTICS

								PASS	ING							RUS	SHING		
DATE	TEAM	GP	GS	ATT.	CMP.	PCT.	YDS	AVG.	TD	INT.	LG	SK	LST	RATE	NO.	YDS.	AVG.	LG	TD
2021	Packers	6	1	62	36	58.1	411	6.6	2	3	62t	3	23	68.7	12	27	2.3	10	0
2022	Packers	3	0	18	12	66.7	186	10.3	1	0	63t	0	0	119.2	0	0	0.0	0	0
TOTAL	.S	9	1	80	48	60.0	597	7.5	3	3	63t	3	23	80.1	12	27	2.3	10	0

#### SINGLE-GAME HIGHS: QUARTERBACK

Pass Attempts	34 at Kansas City Chiefs, Nov 07, 2021 17 at Detroit Lions, Jan 09, 2022	Completion Percentage	58.8 at Detroit Lions, Jan 09, 2022 55.9 at Kansas City Chiefs, Nov 07, 2021
Pass Completions	19 at Kansas City Chiefs, Nov 07, 2021 10 at Detroit Lions, Jan 09, 2022	Passer Rating	146.8 at Philadelphia Eagles, Nov 27, 2022 118.8 at Minnesota Vikings, Sep 11, 2022
Yards Passing	190 at Kansas City Chiefs, Nov 07, 2021 134 at Detroit Lions, Jan 09, 2022	Rush Attempts	5 at Kansas City Chiefs, Nov 07, 2021 3 vs. Detroit Lions, Sep 20, 2021
TD Passes	1 at Philadelphia Eagles, Nov 27, 2022 1 at Detroit Lions, Jan 09, 2022	Rushing Yards	23 at Kansas City Chiefs, Nov 07, 2021 9 vs. Minnesota Vikings, Jan 02, 2022
Long Passes	1 more at 1. 63t at Philadelphia Eagles, Nov 27, 2022 62t at Detroit Lions, Jan 09, 2022	Longest Runs	10 vs. Minnesota Vikings, Jan 02, 2022 8 at Kansas City Chiefs, Nov 07, 2021

							P/	SSING							RUSHI	NG	
DATE	OPPONENT	P/S	ATT	CMP	YDS	PCT	Y/A	Y/C	TD	INT	LG	SK/YD	RATE	ATT	YDS	LG	TD
09/11	at Vikings	Р	5	4	65	80.0	13.0	16.3	0	0	25	0/0	118.8	0	0	0	0
09/18	Bears						D	ID NOT	PLA	Y (NO	N-IN.	JURY)					
09/25	at Buccaneers						D	ID NOT	PLA	Y (NO	N-IN.	JURY)					
10/02	Patriots						D	ID NOT	PLA	Y (NO	N-IN.	JURY)					
10/09	Giants						D	ID NOT	PLA	Y (NO	N-IN.	JURY)					
10/16	Jets	Р	4	2	8	50.0	2.0	4.0	0	0	8	0/0	56.2	0	0	0	0
10/23	at Commanders						D	ID NOT	PLA	Y (NO	N-IN.	JURY)					
10/30	at Bills						D	ID NOT	PLA	Y (NO	N-IN.	JURY)					
11/06	at Lions						D	ID NOT	PLA	Y (NO	N-IN.	JURY)					
11/13	Cowboys						D	ID NOT	PLA	Y (NO	N-IN.	JURY)					
11/17	Titans						D	ID NOT	PLA	Y (NO	N-IN.	JURY)					
11/27	at Eagles	Р	9	6	113	66.7	12.6	18.8	1	0	63t	0/0	146.8	0	0	0	0
12/04	at Bears						D	ID NOT	PLA	Y (NO	N-IN.	JURY)					
12/19	Rams						D	ID NOT	PLA	Y (NO	N-IN.	JURY)					
2022 T	OTALS	3-0	18	12	186	66.7	10.3	15.5	1	0	63t	0/0	119.2	0	0	0	0



Ht: 6-6 | Wt: 296 | Born: June 9, 1994 | NFL Games Played/Started: 110/79 | Acquired: D4b-16

#### AT A GLANCE

- Has only missed one game (Week 12 of 2016) in his first six seasons. Ranks No. 2 on the Packers in regular-season games played (96) and No. 6 in starts (68) from 2016-21. Joins K Mason Crosby as the only Packers to play in all 81 regular-season games since 2017
- 33 His 96 games played were tied for No. 2 in the NFL among defensive linemen from 2016-21, trailing only Ndamukong Suh (97).
- 33
- Was No. 2 among Packers defensive linemen in sacks (15) from 2016-21. Set or tied career highs in sacks (five), QB hits (nine) and passes defensed (four) in 2021. 33
- » Has appeared in eight postseason contests with five starts.
- recording 18 tackles (seven solo)

2022 SEASON: Has played in all 14 games with 11 starts and is No. 2 on the defensive line with 43 tackles (23 solo)... Has added a half-sack, a tackle for a loss, a pass defensed, five QB hits and a blocked field goal... At Minnesota (Sept. 11): Started and played 38 snaps, finishing with three tackles (two solo) and two QB hits...Vs. Chicago (Sept. 18): Started and played 25 snaps, recording five tackles (nor solo)... At Tampa Bay (Sept. 15): Started and played 33 defensive snaps, recording three tackles (nor solo)... At Fampa Bay (Sept. 15): Started and played 33 defensive snaps, recording three tackles (nor solo)... At the snaps as (Sept. 15): Started and played 33 defensive snaps, recording three tackles (nor solo)... Tackled RB Leonard Fournette for no gain late in the first quarter on a drive that resulted in a Tampa Bay punt...Vs. New England (Oct. 2): Started and played 40 defensive snaps, registering three tackles (two solo). Also appeared on nine special teams snaps... Vs. N.Y. Jets (Oct. 16): Started and played 32 defensive snaps, recording two tackles (nor solo). Also appeared on nine special teams...Al Buftalo (Oct. 23): Started and played 32 defensive snaps, logging four tackles (nor solo). Also appeared on nine special teams...Al Buftalo (Oct. 23): Started and played 32 defensive snaps, logging four tackles (nor solo). Also appeared on nine special teams...Al Buftalo (Oct. 30): Started and played 32 defensive snaps, logging four tackles (nor solo). Also appeared on nine special teams...Al Buftalo (Oct. 30): Started and played 32 defensive snaps, recording two tackles (nor solo). Also appeared on nine special teams...Al Buftalo (Oct. 30): Started and played 32 defensive snaps, recording three tackles (two solo). Also appeared on nine special teams...Al Buftalo (Oct. 30): Started and played 32 defensive snaps, recording three tackles (two solo). Also appeared on nine special teams...Al Buftalo (Oct. 30): Started and played 32 defensive snaps, recording three tackles (two solo). Brought down nine Dallas (Nov. 11): Started and played 39 defensive snaps and recorded four tackles (one solo). Also appeared on 10 plays on special teams...Vs. Tennessee (Nov. 17): Started and played 50 defensive snaps, recording four tackles (two solo) and a QB hit. Also appeared on 33 papeared on 33 plays on special teams...At Chicago (Dec. 4): Appeared on 39 defensive snaps, posting two tackles (one solo). Also appeared on 13 plays on special teams...At Chicago (Dec. 4): Appeared on 26 snaps on defense, posting three tackles (two solo) and a QB hit. Also registered the first blocked field goal of his career when he blocked a 40-yard FG attempt by K Cairo Santos with 11:40 remaining in the game and the Packers trailing, 19-17...Vs L.A. Rams (Dec. 19): Appeared on 11 plays on defense and seven on special teams.

#### **REGULAR-SEASON COMPARISON: DEFENSIVE - MIAMI DOLPHINS**

				1	ACKLES								Ν	AISC	
DATE	OPP	W/L	GP/GS	TOT	SOLO	ASST	SACK	YDS.	INT	TFL	PD	QBH	TD	FF	FR
11/11/18	GB vs. MIA	Ŵ	Р	6	6	0	1.0	7.0	0	1	0	1	0	0	0
TOTALS		1/0	1/0	6	6	0	1.0	7.0	0	1	0	1	0	0	0

## DEAN LOWRY'S NEL REGULAR-SEASON DEFENSIVE STATISTICS

_																										
							<u> </u>	CKLE	S			IN	<u>terc</u>	EPI	101	<u>IS</u>	_					S	<u>T</u>		MI	SC
YEAR	TEAM	GP	GS	TK	S	Α	TFL	YDS	SK	YDS	QBH	NO	YDS	LG	TD	PD	FF	FR	TD	YDS	TK	SA	FF	FR	S	Α
2016	Packers	15	0	14	8	6	3	20	2.0	19.0	2	0	0	0	0	1	0	0	0	0	0	0 0	0	0	0	0
2017	Packers	16	11	34	22	12	5	28	2.0	21.0	5	0	0	0	0	2	0	1	1	62	0	0 0	0	0	0	0
2018	Packers	16	8	57	39	18	6	27	3.0	23.0	4	0	0	0	0	4	1	1	0	0	0	0 0	0	0	0	0
2019	Packers	16	16	62	33	29	5	2	0.0	0.0	9	1	7	7	0	2	0	1	0	0	0	0 0	0	0	0	0
2020	Packers	16	16	36	14	22	2	19	3.0	19.0	4	0	0	0	0	2	0	0	0	0	0	0 0	0	0	0	0
2021	Packers	17	17	42	24	18	5	40	5.0	42.0	9	0	0	0	0	4	0	1	0	0	0	0 0	0	0	0	0
2022	Packers	14	11	43	23	20	1	2	0.5	3.0	5	0	0	0	0	1	0	0	0	0	0	0 0	0	0	0	0
NFL TO	DTALS	110	79	288	163	125	27	138	15.5	127.0	38	1	7	7	0	16	1	4	1	62	0	0 0	0	0	0	0

#### DEAN LOWRY'S NFL POSTSEASON DEFENSIVE STATISTICS

							T.	ACKL	ES			IN	TERC	EPT	101	IS							ST			MI	SC
YEAR	TEAM	GP	GS	ΤK	S	A	TFL	YDS	SK	YDS	QBH	NO	YDS	LG	TD	PD	FF	FR	TD	YDS	TK	S	Α	FF	FR	S	Α
2016	Packers	3	0	2	1	1	0	0	0.0	0.0	0	0	0	0	0	0	0	0	0	0	0	0	0	0	0	0	0
2019	Packers	2	2	5	2	3	0	0	0.0	0.0	0	0	0	0	0	0	0	0	0	0	0	0	0	0	0	0	0
2020	Packers	2	2	7	3	4	0	0	0.0	0.0	0	0	0	0	0	0	0	0	0	0	0	0	0	0	0	0	0
2021	Packers	1	1	4	1	3	0	0	0.0	0.0	0	0	0	0	0	1	0	0	0	0	0	0	0	0	0	0	0
NFL T	DTALS	8	5	18	7	11	0	0	0.0	0.0	0	0	0	0	0	1	0	0	0	0	0	0	0	0	0	0	0

## SINGLE-GAME HIGHS: DEFENSIVE

Total Tackles	9 vs. Denver Broncos, Sep 22, 2019
	7 at Minnesota Vikings, Dec 23, 2019
Solo Tackles	6 vs. Miami Dolphins, Nov 11, 2018
	5 vs. Denver Broncos, Sep 22, 2019
Sacks	1.0 at Detroit Lions, Jan 09, 2022
	1.0 vs. Cleveland Browns, Dec 25, 2021
	11 more at 1.0.
Passes Defensed	2 at Cincinnati Bengals, Oct 10, 2021
	2 vs. Detroit Lions, Dec 30, 2018
Forced Fumbles	1 at Chicago Bears, Dec 16, 2018

# Fumble Recoveries 1 vs. Washington Football Team, Oct 24, 2021 1 vs. Minnesota Vikings, Sep 15, 2019 Tackles For Loss 3 vs. Denver Broncos, Sep 22, 2019 2 at Detroit Lions, Jan 09, 2022 Interceptions 1 vs. Chicago Bears, Dec 15, 2019 Interception Return Yards 7 vs. Chicago Bears, Dec 15, 2019

DATE	UPPUNENT	P/3	IN	3	A SV	102		PD	ГГ	гn
09/11	at Vikings	S	3	2	1 0.0	0.0	0	0	0	0
09/18	Bears	S	5	4	1 0.0	0.0	0	0	0	0
09/25	at Buccaneers	S	3	1	2 0.0	0.0	0	0	0	0
10/02	Patriots	S	5	2	3 0.5	3.0	0	0	0	0
10/09	Giants	S	3	2	1 0.0	0.0	0	0	0	0
10/16	Jets	S	2	2	0.0 0	0.0	0	1	0	0
10/23	at Commanders	S	4	1	3 0.0	0.0	0	0	0	0
10/30	at Bills	S	2	1	1 0.0	0.0	0	0	0	0
11/06	at Lions	S	3	2	1 0.0	0.0	0	0	0	0
11/13	Cowboys	S	4	1	3 0.0	0.0	0	0	0	0
11/17	Titans	S	4	2	2 0.0	0.0	0	0	0	0
11/27	at Eagles	Р	2	1	1 0.0	0.0	0	0	0	0
12/04	at Bears	Р	3	2	1 0.0	0.0		0	0	0
12/19	Rams	Р	0	0	0.0 0	0.0	0	0	0	0
2022 T	OTALS	14-11	43	23	200.5	3.0	0	1	0	0



- Played in 13 games as a rookie and registered two tackles on special teams while also appearing in the postseason contest, where he recorded a special teams tackle.
- Earned second-team All-Atlantic Coast Conference honors in 2020 after ranking No. 5 in the nation and No. 2 in the ACC with a career-best 107 tackles (54 solo).
- » According to Stathead.com, was one of three players in the FBS to post at least 100 tackles (107), three sacks (three) and six tackles for a loss (6½) in 2020.
- A two-way performer at linebacker and running back who played for his dad, head coach Stevenson McDuffie, at Bennett High School in Buffalo, N.Y. Was a three-time captain and finished with school records for single-season tackles (161), single-game tackles (29), career touchdowns (70) and career rushing yards (5,529).

2022 SEASON: Has played in all 14 games with one start, recording 25 tackles (16 solo) on defense...Is tied for No. 2 on the team with nine tackles on special teams and has added a fumble recovery...At Minnesota (Sept. 11): Appeared on six snaps on defense, posting a solo tackle, and 16 snaps on special teams...Vs. Chicago (Sept. 18): Played 15 special teams snaps and registered a tackle....X1 Tampa Bay (Sept. 25): Appeared on 20 special teams snaps and logged a tackle...Vs. New England (Oct. 2): Played 21 special teams snaps and recorded one tackle...Ws. N.Y. Giants (Oct. 9): Appeared on 19 special teams snaps. Recovered a fumble by WR Amari Rodgers on a first-quarter punt return to maintain possession for Green Bay...Ys. N.Y. Jets (Oct. 16): Played 20 special teams snaps and recorded a tackle...At Washington (Oct. 23): Appeared on 19 special teams snaps and recorded a tackle...At Buffalo (Oct. 30): Saw significant action on defense in place of LB Quay Walker, who was ejected (unsportsmanlike conduct) late in the second quarter. Appeared on 16 59 snaps on defense and recorded forur tackles (three solo). Also played 15 snaps on special teams and made a tackle...At Duroit (Nov. 6): Made his first NFL start, opening in place of an injured De Vondre Campbell (knee) and appearing on 15 snaps. Nested forus solo) and dede a tackle on special teams snaps and posted a tackle....Vs. Tennessee (Nov. 17): Appeared on eight snaps on defense and recorded forus appeared on four special teams snaps and posted a tackle....At Philadelphia (Nov. 27): Appeared on 19 defensive snaps, posting three tackles (three solo) and precial teams snaps and posted a tackle...At Deplayed 0 eight snaps on defense and recorded on 19 special teams snaps and posted a tackle....Vs. Tennessee (Nov. 17): Appeared on eight snaps on defense and recorded snaps, posting three tackles (two solo) and special teams snaps and posted a tackle.... 4t Philadelphia (Nov. 27): Appeared on 19 defensive snaps, posting three tackles (two solo). Also played 16 snaps

## **ISAIAH MCDUFFIE'S NFL REGULAR-SEASON DEFENSIVE STATISTICS**

							T/	ACKL	ES			IN	TERC	EPT	ION	IS							ST	Г		MI	SC
YEAR	TEAM	GP	GS T	ĸ	S	A	TFL	YDS	SK	YDS	QBH	NO	YDS	LG	TD	PD	FF	FR	TD	YDS	ΤK	S	Α	FF	FR	S	Α
2021	Packers	13	0	0	0	0	0	0	0.0	0.0	0	0	0	0	0	0	0	0	0	0	2	0	2	0	0	0	0
2022	Packers	14	1 2	25	16	9	0	0	0.0	0.0	0	0	0	0	0	0	0	0	0	0	9	5	4	0	1	0	0
NFL T	OTALS	27	1 2	25	16	9	0	0	0.0	0.0	0	0	0	0	0	0	0	0	0	0	11	5	6	0	1	0	0

#### ISAIAH MCDUFFIE'S NFL POSTSEASON DEFENSIVE STATISTICS

						1	ACKL	.ES			IN	ITERC	EPT		S						_	<b>S</b> 1	[		MI	SC
YEAR	TEAM	GP	GS	ТΚ	SA	TFL	YDS	SK	YDS	QBH	NO	YDS														
2021	Packers	1	0	0	0 0	0	0	0.0	0.0	0	0								0							
NFL TO	DTALS	1	0	0	0 0	0	0	0.0	0.0	0	0	0	0	0	0	0	0	0	0	1	1	0	0	0	0	0

#### SINGLE-GAME HIGHS: DEFENSIVE

 Total Tackles
 12 vs. Dallas Cowboys, Nov 13, 2022

 4 at Detroit Lions, Nov 06, 2022
 ...1 more at 4.

 Solo Tackles
 7 vs. Dallas Cowboys, Nov 13, 2022

 3 at Buffalo Bills, Oct 30, 2022

#### 2022 GXG REGULAR SEASON (PACKERS)

DATE	OPPONENT	P/S	TK	SÁ	SK	YDS	INT	PD	FF	FR
09/11	at Vikings	Р	1	10	0.0	0.0	0	0	0	0
09/18	Bears	Р	0	00	0.0	0.0	0	0	0	0
09/25	at Buccaneers	Р	0	00	0.0	0.0	0	0	0	0
10/02	Patriots	Р	0	00	0.0	0.0	0	0	0	0
10/09	Giants	Р	0	00	0.0	0.0	0	0	0	0
10/16	Jets	Р	0	00	0.0	0.0	0	0	0	0
10/23	at Commanders	Р	0	00	0.0	0.0	0	0	0	0
10/30	at Bills	Р	4		0.0	0.0	0	0	0	0
11/06	at Lions	S	4	22	0.0	0.0	0	0	0	0
11/13	Cowboys	Р	12	75	0.0	0.0	0	0	0	0
11/17	Titans	Р	1	10	0.0	0.0	0	0	0	0
11/27	at Eagles	Р	3	21	0.0	0.0	0	0	0	0
12/04	at Bears	Р	0	00	0.0	0.0	0	0	0	0
12/19	Rams	Р	0	00	0.0	0.0	0	0	0	0
2022 T	OTALS	14-1	25	16 9	0.0	0.0	0	0	0	0

## Special Teams Tackles

2 vs. Los Angeles Rams, Nov 28, 2021 1 vs. Tennessee Titans, Nov 17, 2022 ...7 more at 1.



Ht: 6-5 | Wt: 310 | Born: July 16, 1998 | NFL Games Played/Started: 20/20 | Acquired: D2-21

#### AT A GLANCE

- Started at center in all six games he appeared in as a rookie last season, missing 10 contests due to a knee injury and one due to a finger injury
- 33 Joined Corey Linsley (2014) as the only rookies to start at center for the Packers in the season opener since the 1970 AFL-NFL meraer
- Played in 31 games in three years (2018-20) at Ohio State and started his final 21 contests at center for the Buckeyes
- Was a part of teams that only lost one game each season he played, won three Big Ten titles with an overall record of 23-1, appeared in back-to-back College Football Playoffs for the first time in school history (2019-20), finished in the top three in the final poll by The Associated Press all three years and won a Rose Bowl (2018) and Sugar Bowl (2020). In 2020, was a team captain, was named second-team All-American by Sporting News and first-team All-Big Ten by the 33
- coaches, and was a ream captain, was named second team intrinstruction by optifying were and instruction first by the coaches, and was a Rimington Trophy finalist, an award given to the nation's best center. Part of a 2019 line that blocked for RB J.K. Dobbins, who set a single-season school record for rushing yards (2,049), and QB Justin Fields, who was a Heisman Trophy finalist after finishing No. 3 in the nation with 51 total TDs.

2022 SEASON: Has started all 14 games at C...Part of a line that has helped the Packers to No. 8 rankings in the NFL in yards per carry (4.78) and in sacks allowed (27)...At Minnesota (Sept. 11): Started at C and played all 61 snaps, helping the Packers rack up 111 rushing yards on just 18 carries (6.2 avg)...Vs. Chicago (Sept. 18): Started at C and played all 63 snaps as part of a line that cleared the way for Green Bay to rack up 203 yards on 38 carries (5.3 avg). Its first 200-yard rushing game since Dec. 27, 2020, vs. Tennessee (37-234)...At Tampa Bay (Sept. 25): Started at C and played 59 of 62 snaps, leaving the game during the final series (cramps). Was part of a line that allowed only one sack of OB Aaron Rodgers...Vs. New England (Oct. 2): Started at C and played all 73 snaps as the line helped the offense rack up a season-high 443 yards and allowed only one sack of Rodgers for the second straight game...Vs. N.Y. Giants (Oct. 9): Started at C and played all 63 snaps, part of a line that protected Rodgers as he threw for 222 yards and two TDs with no INTs...Vs. N.Y. Jets (Oct. 16): Started at C and played all 73 snaps. at M Washington (Oct. 23): Started at C and played all 54 snaps, part of a line that did not allow a sack on the afternon....At Buffaio (Oct. 30): Started at C and played all 66 snaps as the Packers racked up a season-high 243 yards rushing non 31 carries (67 avg). A **Detroit (Nov 6**): Started at C and played all 67 snaps. Rodgers as not not TDs with no INTs...Vs. NY. Jets (Oct. 16): Started at C and played all 67 snaps....At Washington (Oct. 23): Started at C and played all 54 snaps, part of a line that did not allow a sack on the afternon.....At Buffaio (Oct. 30): Started at C and played all 66 snaps as the Packers racked up a season-high 243 yards rushing non 31 carries (67 avg).... At Detroit (Nov. **6**): Started at C and played all 54 snaps....**XB** N.Y. **Detroit (Nov 6**): Started at C and played all 54 snaps...**XB** N.Y. **Detroit (Nov 6**): Started at C and played all Stated at C and played all 94 singly, part of a me that the normal we a sack on the attention... At purint (ot. 30). Stated at C and played all 66 singly as the Packers racked up a season-high 208 yards rushing on 31 carries (6.7 arg.)... At Detroit (Nov. 6): Stated at C and played all 64 singly, helping Green Bay post 30-plus points (31), 400-plus total yards (415) and 200-plus rushing yards (207) for the first time since Dec. 27, 2020, vs. Tennessee. Ns. Tennessee (Nov. 71): Stated at C and played all 64 singly... At Philadelphia (Nov. 27): Stated at C and played all 64 singly... At Philadelphia (Nov. 27): Stated at C and played all 64 singly... At Philadelphia (Nov. 27): Stated at C and played all 64 singly... At Philadelphia (Nov. 27): Stated at C and played all 61 singly as the line allowed just one sack on the evening... At Philadelphia (Nov. 27): Stated at C and played all 61 singly as the line allowed just one sack on the evening... At Philadelphia (Nov. 27): Stated at C and played all 61 singly as the line allowed just one sack on the evening... At Philadelphia (Nov. 27): Stated at C and played all 61 singly as the line allowed just one sack on the evening... At Philadelphia (Nov. 27): Stated at C and played all 61 singly as the line allowed just one sack on the evening... At Philadelphia (Nov. 27): Stated at C and played all 61 singly as the line allowed just one sack on the evening... At Philadelphia (Nov. 27): Stated at C and played all 61 singly as the line allowed just one sack on the evening... At Philadelphia (Nov. 27): Stated at C and played all 61 singly as the line allowed just one sack on the evening... At Philadelphia (Nov. 27): Stated at C and played all 61 singly as the played allowed played at C and played all 49 snaps...At Chicago (Dec. 4): Started at C and played all 66 snaps, part of a line that did not allow a sack of Rodgers and cleared the way for the team's 175 rushing yards and two TDs on 32 carries (5.5 avg.)...Vs. L.A. Rams (Dec. 19): Started at C and played all 71 snaps as the offense posted season highs in first downs (27) and time of possession (37:19)

JOSH	I MYERS'	NFL REG	GULAR	-SEASON STATISTICS
DATE	TEAM	GP	GS	
2021	Packers	6	6	
2022	Packers	14	14	
NFL TO	DTALS	20	20	

#### JOSH MYERS' NFL POSTSEASON STATISTICS

DATE	TEAM	GP	GS
2021	Packers	1	1
NFL TO	OTALS	1	1

#### 2022 GXG REGULAR SEASON (PACKERS)

DATE	OPPONENT	P/S	W/L	SCORE
09/11	at Vikings	S	L	7-23
09/18	Bears	S S	W	27-10
09/25	at Buccaneers	S	W	14-12
10/02	Patriots	S	W	27-24+
10/09	Giants	S	L	22-27
10/16	Jets	S	L	10-27
10/23	at Commanders	S	L	21-23
10/30	at Bills	S	L	17-27
11/06	at Lions	Ś	L	9-15
11/13	Cowboys	S	W	31-28+
11/17	Titans	S	L	17-27
11/27	at Eagles	S	L	33-40
12/04	at Bears	S	W	28-19
12/19	Rams	Ś	W	24-12
2022 TOT/	ALS	14-14	6-8	



Ht: 6-5 | Wt: 310 | Born: August 17, 1997 | NFL Games Played/Started: 31/22 | Acquired: D4-21

#### 33 Appeared in all 17 games with 16 starts at right guard last season, the most starts by a rookie guard for the Packers since the 1970 AFL-NFL merger.

- Started in the season opener at New Orleans last season, becoming just the third Green Bay rookie to start at right guard in Week 1 since the 1970 AFL-NFL merger (William Whitticker, 2005; Tony Moll, 2006). Played in 43 games over four seasons at Mississippi, starting the final 22 games in his last two seasons. 33
- » Started all 10 games at RT in 2020 and helped Mississippi reach the Outback Bowl, its first bowl appearance since the 2015 season
- In 2019, started all 12 games at LG and allowed just one sack on 416 pass blocks.

2022 SEASON: Has played in all 14 games with six starts, opening five contests at RG and one at RT...At Minnesota (Sept. 11): Made his first career start at RT, appearing on all 61 snaps and helping the Packers rack up 111 rushing yards on just 18 carries (6.2 avg.)... Vs. Chicago (Sept. 18): Started at RG and played all 68 snaps as part of a line that cleared the way for Green Bay to register avg.)...Vs. Chicago (Sept. 18): Started at RG and played all 68 snaps as part of a line that cleared the way for Green Bay to register 203 yards on 38 carries (5.3 avg.), its first 200-yard rushing game since Dec. 27, 2020, vs. Tennessee (37-234)...At Tampa Bay (Sept. 25): Started at RG and played all 62 snaps, part of a line that allowed only one sack of OB Aaron Rodgers...Vs. New England (Dct. 2): Started at RG and played all 73 snaps as the line helped the offense rack up a season-high 443 yards and allowed only one sack of Rodgers for the second straight game...Vs. N.Y. Giants (Dct. 9): Started at RG and played all 63 snaps, part of a line that protected Rodgers as he threw for 222 yards and two TDs with no INTs...Vs. N.Y. Jest (Dct. 16): Started at RG and played all 30. Played on four snaps on special teams...At Detroit (Nov. 6): Appeared on three plays on special teams....Y. Bullas (Nov. 73): Played six snaps on special teams....Xs. Thenesee (Nov. 17): Appeared on nove plays on special teams....Y. Bullia (Nov. 73): Played six snaps on special teams....Xt. Chicago (Dec. 4): Appeared on four plays on special teams....Vs. LA Philadelphia (Nov. 27): Played six snaps on special teams....Xt. Chicago (Dec. 4): Appeared on four plays on special teams....Vs. LA. Rams (Dec. 19): Played six snaps on special teams....Xt. Chicago (Dec. 4): Appeared on four plays on special teams....Vs. LA. Rams (Dec. 19): Played four snaps on special teams.

#### **ROYCE NEWMAN'S NFL REGULAR-SEASON STATISTICS**

DATE	TEAM	GP	GS
2021	Packers	17	16
2022	Packers	14	6
NFL T	OTALS	31	22

### **ROYCE NEWMAN'S NFL POSTSEASON STATISTICS**

DATE	TEAM	GP 0	GS
2021	Packers	1	0
NFL TO	OTALS	1	0

#### 2022 GXG REGULAR SEASON (PACKERS)

DATE	OPPONENT	P/S	W/L	SCORE
09/11	at Vikings	S	L	7-23
09/18	Bears	S	W	27-10
09/25	at Buccaneers	Š S	w	14-12
10/02	Patriots	Ś	W	27-24+
10/09	Giants	S	L	22-27
10/16	Jets	S S P	L	10-27
10/23	at Commanders	Р	L	21-23
10/30	at Bills	Р	L	17-27
11/06	at Lions	Р	L	9-15
11/13	Cowboys	Р	W	31-28+
11/17	Titans	Р	L	17-27
11/27	at Eagles	Р	L	33-40
12/04	at Bears	Р	w	28-19
12/19	Rams	Р	W	24-12
2022 TOT/	ALS	14-6	6-8	



Ht: 6-7 | Wt: 314 | Born: January 2, 1996 | NFL Games Played/Started: 47/18 | Acquired: FA-19

### AT A GLANCE

- 33 First name rhymes with Josh and last name is pronounced NY-man
- 33 Played in all 17 games with eight starts at left tackle last season (Weeks 3-5, 12, 14-17).
- » Helped the Packers go 8-0 in the eight games he started last season as Green Bay averaged 395.3 yards per game and 31.9 points per game in those eight contests
- 33 Appeared in all 16 regular-season games and both playoff contests in 2020, seeing limited action on offense and special teams.
- 33 Was inactive for three games (Weeks 13-15) in 2019 before being placed on injured reserve (elbow) on Dec. 21. Spent the first 11 games of the season on Green Bay's practice squad. Plaved in 45 games with 32 starts over four seasons at Virginia Tech, lining up as a starter at left tackle for two seasons
- (2016-17) before moving to right tackle for his senior season in 2018.

2022 SEASON: Has played in all 14 games with 10 starts (eight at RT, two at LT)...Part of a line that has helped the Packers to No. 8 2022 SEASON: Has played in all 14 games with 10 starts (eight at RT, two at LT)...Part of a line that has helped the Packers to No. 8 rankings in the NFL in yards per carry (4.78) and sacks allowed (27)... At Minnesota (Sept. 11): Started at LT and played all 61 snaps, helping the Packers rack up 111 rushing yards on just 18 carries (6.2 av.)...Vs. Chicago (Sept. 18): Started at LT and played all 66 snaps as part of a line that cleared the way for Green Bay to register 203 yards on 38 carries (5.3 av.)...jts first 200-yard rushing game since Dec. 27, 2020, vs. Tennessee (37-234)....At Tampa Bay (Sept. 25): Played 27 snaps on offense sea part of a rotation at LT with David Bakhtiari. Was part of a line that allowed only one sack of OB Aaron Rodgers...Vs. New England (Oct. 2): Played three snaps on offense, taking over at LT for David Bakhtiari for the fourth series of the game. Also played five snaps on special teams...Vs. NY. Giants (Oct. 9): Appeared on 38 of 30 ffensive snaps as he rotated series with Bakhtiari LT. Was part of a line that allowed on 38 of 30 ffensive snaps as he rotated series with Bakhtiari at LT. Was part of a line that did not allow a sack on the afternoon...At Buffalo (Oct. 30): Started at RT and played all 74 snaps...Vs. NY. Jets (Oct. 16): Took over for Bakhtiari at LT for the final series (four snaps) with the Packers trailing, 27-10...At Washington (Oct. 30): Started at RT and played all 74 snaps...Vs. DN. Jets (Oct. 16): Started at RT and played all 74 snaps...Vs. DN. Jets (Oct. 16): Started at RT and played all 74 snaps...Vs. DN. Jets (Oct. 16): Started at RT and played all 74 snaps...Vs. DN. Jets (Oct. 16): Started at RT and played all 74 snaps...Vs. DN. Jets (Oct. 16): Started at RT and played all 64 snaps, helping Green Bay post 30-plus points (31), 400-plus total yards (415) and 200-plus rushing yards (207) for the first time since Dec. 27, 2020, vs. Tennessee (Nov. 17): Started at RT and played all 64 snaps, helping Green Bay post 30-plus points (31), 400-plus total yards (4 at RT and played all 49 snaps... At Chicago (Dec. 4): Started at RT and played all 66 snaps, part of a line that did not allow a sack of Rodgers and cleared the way for the team's 175 rushing yards and two TDs on 32 carries (5.5 avg.)...Vs. L.A. Rams (Dec. 19): Started at RT and played all 71 snaps as the offense posted season highs in first downs (27) and time of possession (37:19)

YOS	H NIJMAN	'S NFL F	REGUL	AR-SEASON STATISTICS
DATE	TEAM	GP	GS	
2020	Packers	16	0	
2021	Packers	17	8	
2022	Packers	14	10	
NFL TO	DTALS	47	18	

#### YOSH NIJMAN'S NFL POSTSEASON STATISTICS DATE TEAM GP 0000 D . . . ~ Δ

2020 Pack
2021 Pack
NFL TOTALS

#### 2022 GXG REGULAR SEASON (PACKERS)

DATE	OPPONENT	P/S	W/L	SCORE
09/11	at Vikings	S	L	7-23
09/18	Bears	S	W	27-10
09/25	at Buccaneers	Р	W	14-12
10/02	Patriots	Р	W	27-24+
10/09	Giants	Р	L	22-27
10/16	Jets	Р	L	10-27
10/23	at Commanders	S	L	21-23
10/30	at Bills	S	L	17-27
11/06	at Lions	S	L	9-15
11/13	Cowboys	S	W	31-28+
11/17	Titans	S	L	17-27
11/27	at Eagles	S	L	33-40
12/04	at Bears	S	W	28-19
12/19	Rams	S	W	24-12
2022 TOT/	LS	14-10	6-8	



Ht: 5-10 | Wt: 200 | Born: June 22, 1997 | NFL Games Played/Started: 54/6 | Acquired: FA-22

#### **AT A GLANCE**

- » First name is pronounced KEY-shawn.
- The former undrafted free agent spent the first three years of his career (2019-21) with the Oakland/Las Vegas Raiders, appearing in 40 games with two starts.
- » Has registered 20 tackles (15 solo), two QB hits and a pass defensed on defense while posting 18 tackles on special teams.
- » Led the Raiders and finished No. 5 in the league among rookies with a career-best nine special teams tackles in 2019.
  » Played two years at the University of South Carolina after transferring from Arizona Western College (Yuma, Ariz.), where he
- earned second-team All-America honors.

KEISEAN NIXON'S NFL REGULAR	-SEASON D	EFENSIVE STATISTICS	
	TACKLES	INTERCEPTIONS	

YEAR	TEAM	GP	GS	TK	S	A	TFL	YDS	SK	YDS	QBH	NO	YDS	LG	TD	PD	FF	FR	TD	YDS	ТΚ	S	Α	FF	FR	S	Α
2019	Raiders	14	0	3	3	0	0	0	0.0	0.0	0	0	0	0	0	1	0	0	0	0	9	9	0	0	0	0	0
2020	Raiders	15	1	9	6	3	0	0	0.0	0.0	1	0	0	0	0	0	0	0	0	0	5	3	2	0	0	0	0
2021	Raiders	11	1	8	6	2	0	0	0.0	0.0	1	0	0	0	0	0	0	0	0	0	4	1	3	0	0	0	0
2022	Packers	14	4	17	14	3	1	2	0.0	0.0	0	1	1	1	0	2	1	0	0	0	6	4	2	0	0	0	0
NFL TO	DTALS	54	6	37	29	8	1	2	0.0	0.0	2	1	1	1	0	3	1	0	0	0	24	17	7	0	0	0	0

KEIS	KEISEAN NIXON'S NFL POSTSEASON DEFENSIVE STATISTICS																									
							TACKL	.ES			IN	ITERC	EPT	101	S							ST			MI	SC
YEAR	TEAM	GP	GS	ТΚ	S	A TFI	YDS	SK	YDS	QBH	NO	YDS	LG	TD	PD	FF	FR	TD	YDS	ΤК	S	Α	FF	FR	S	Α
2021	Raiders	1	0	0	0	0 0	0	0.0	0.0	0	0	0	0	0	0	0	0	0	0	2	0	2	0	0	0	0
NFL TO	DTALS	1	0	0	0	0 0	0	0.0	0.0	0	0	0	0	0	0	0	0	0	0	2	0	2	0	0	0	0

## SINGLE-GAME HIGHS: DEFENSIVE

Total Tackles	6 at Tampa Bay Buccaneers, Sep 25, 2022 4 at Cleveland Browns, Dec 20, 2021
Solo Tackles	5 at Tampa Bay Buccaneers, Sep 25, 2022 3 vs. Los Angeles Rams, Dec 19, 2022
	4 more at 3.
Passes Defensed	1 at Chicago Bears, Dec 04, 2022
	1 at Detroit Lions, Nov 06, 2022
	1 more at 1.

## 2022 GXG REGULAR SEASON (PACKERS)

DATE	OPPONENT	P/S	TK	S A	SK	YDS	INT	PD	FF	FR
09/11	at Vikings	Р	1	10	0.0	0.0	0	0	0	0
09/18	Bears	Р	0	00	0.0	0.0	0	0	0	0
09/25	at Buccaneers	Р	6	51	0.0	0.0	0	0	1	0
10/02	Patriots	S	0	00	0.0	0.0	0	0	0	0
10/09	Giants	Р	0	00	0.0	0.0	0	0	0	0
10/16	Jets	Р	0	00	0.0	0.0	0	0	0	0
10/23	at Commanders	Р	0	00	0.0	0.0	0	0	0	0
10/30	at Bills	Р	0	00	0.0	0.0	0	0	0	0
11/06	at Lions	Р	2	11	0.0	0.0	0	1	0	0
11/13	Cowboys	Р	0	00	0.0	0.0	0	0	0	0
11/17	Titans	Р	1	10	0.0	0.0	0	0	0	0
11/27	at Eagles	S	3	30	0.0	0.0	0	0	0	0
12/04	at Bears	S	1	01	0.0	0.0	1	1	0	0
12/19	Rams	S	3	30	0.0	0.0	0	0	0	0
2022 T	OTALS	14-4	17	14 3	0.0	0.0	1	2	1	0

 Forced Fumbles
 1 at Tampa Bay Buccaneers, Sep 25, 2022

 Interceptions
 1 at Chicago Bears, Dec 04, 2022

 Special Teams Tackles
 3 at Los Angeles Chargers, Dec 22, 2019

 2 at Washington Commanders, Oct 23, 2022

...3 more at 2.



Ht: 6-4 | Wt: 220 | Born: February 22, 1991 | NFL Games Played/Started: 142/0 | Acquired: UFA (Chi.)-22

#### AT A GLANCE

- Signed with the Packers as an unrestricted free agent on March 18, 2022, after spending his first eight NFL seasons (2014-21) with the Chicago Bears.
- 33 Finished his career in Chicago ranked No. 1 in franchise history in punting average (45.1) and net punting average (since 1976) with an average of 39.3 yards. Placed 200 punts inside the 20-yard line during his time with the Bears, good for No. 2 in team history
- » Was tied for No. 3 in the NFL among punters in games played from 2014-21 with 128, trailing only Johnny Hekker and Kevin Huber (129 each)
- Was selected by the Bears in the sixth round (No. 191 overall) of the 2014 NFL Draft, the first punter to be drafted by Chicago since Todd Sauerbrun in 1995.
- Earned second-team All-America honors from USA Today as a graduate senior at the University of Miami (Fla.) in 2012 after ranking No. 2 in the country with a school-record average of 47.1 vards per punt.

2022 SEASON: Has played in all 14 games and has punted 48 times for 2,149 yards (44.8-yard gross average, 39.6-yard net average) with 23 punts downed inside the 20 (tied for No. 9 in the NFL)...At Minnesota (Sept. 11): Punted four times, finishing with a 44.8-yard average (43.0-yard net average) while placing three of four inside the 20 with a long of 53 yards...Vs. Chicago (Sept. 18): Punted two times and posted a 61.0-yard average (51.0-yard net average), with his 72-yard punt in the second quarter trying for the second longest of his career...At Tampa Bay (Sept. 25): Punted seven times and finished with a 48.4-yard average (44.7-yard net average) while placing five of seven inside the 20 with a long of 63 yards...Vs. New England (Oct. 2): Punted five times, finishing with a 42.0-yard gross average (32.2-yard net average) while placing two punts inside the 20...Vs. N.Y. Giants (Oct. 9): Punted three times, finishing with a 41.3-yard gross average (41.3-yard net average) while placing too punt inside the 20...Vs. N.Y. Jets (Oct. 16): Punted five times, finishing with a 48.8-yard gross average (35.0-yard net average) while placing the placing the placing the 20. Posted punts of 60 and 62 yards in the first quarter, the first time in his career that he registered two punts of 60-plus yards in a single puarter. At Washington (Oct. 23): Punted five times, finishing with a 41.8-yard gross average (41.3-yard net average) while placing two punts of 60-plus yards in the first quarter, the first time in his career that he registered two punts of e0-plus yards in a single punts of 60 and 62 yards in the first quarter, the first time in his career that he registered two punts of 60-plus yards in a single quarter...At Washington (Oct. 23): Punted five times, finishing with a 41.6-yard gross average (40.0-yard net average) while placing two punts inside the 20, including a 55-yarder that went out bounds at the Washington 3 early in the first quarter...At Buffalo (Oct. 30): Punted two times and finished with a 44.5-yard gross average (36.0-yard net average)...At Detroit (Nov. 6): Downed his lone punt of the day, a 31-yarder in the third quarter, at the Detroit 13...Vs. Dallas (Nov. 13): Punted four times, finishing with a 40.0-yard gross average (37.3-yard net average) while downing three punts inside the 20...Vs. Tennessee (Nov. 17): Punted four times, finishing with a 47.3-yard gross average (44.3-yard net average) while downing a punt inside the 20 midway through the fourth quarter...At Philadelphia (Nov. 27): Punted twice, finishing with a 41.5-yard gross average and net average and downed a punt inside the 20 early in the third quarter...At Chicago (Dec. 4): Punted times, finishing with a 44.7-yard gross average (38.7-yard net average)...Vs. L.A. Rams (Dec. 19): Punted just once on the evening (37-yarder with a 29-yard net).

PAT	O'DONNE	ELL'S N	FL REG	ULAR-SI	EASON	PUNTI	NG STA	TISTICS					
						OPP.		NET					
DATE	TEAM	GP	NO.	YDS.	AVG.	RET.	YDS.	YDS.	AVG.	TB	IN20	LG	BK
2014	Bears	16	71	3,107	43.8	31	335	2,712	37.7	3	20	61	1
2015	Bears	15	70	3,097	44.2	25	197	2,820	39.7	4	28	72	1
2016	Bears	16	68	2,994	44.0	18	282	2,612	38.4	5	24	67	0
2017	Bears	16	87	4,087	47.0	40	512	3,455	39.7	6	27	69	0
2018	Bears	16	62	2,791	45.0	19	150	2,501	39.7	7	28	65	1
2019	Bears	16	80	3,586	44.8	35	247	3,299	40.7	2	26	75	1
2020	Bears	16	64	2,924	45.7	25	294	2,530	39.5	5	28	64	0
2021	Bears	17	62	2,865	46.2	34	375	2,390	38.5	5	19	72	0
2022	Packers	14	48	2,149	44.8	19	190	1,939	39.6	1	23	72	1
NFL T	OTALS	142	612	27,600	45.1	246	2,582	24,258	39.3	38	223	75	5

AT O'DONNELL'S NFL POSTSEASON PUNTING STATISTICS

DATE	TEAM	GP	NO.	YDS.	AVG.	OPP. Ret.	YDS.	NET YDS.	AVG.	тв	IN20	LG	вк
2018	Bears	1	6	243	40.5	1	-1	244	40.7	0	4	49	0
2020	Bears	1	7	281	40.1	3	22	259	37.0	0	2	49	0
NFL TO	DTALS	2	13	524	40.3	4	21	503	38.7	0	6	49	0

## SINGLE-GAME HIGHS: PUNTER

ONITOLE OANIE			
Punts	10 at Seattle Seahawks, Sep 27, 2015	Net Punting Avg	56.0 vs. Green Bay Packers, Sep 13, 2015
	9 vs. Detroit Lions, Nov 10, 2019		51.5 at Minnesota Vikings, Dec 29, 2019
	2 more at 9.	Longest Punts	75 at Denver Broncos, Sep 15, 2019
Gross Punting Yards	477 at Seattle Seahawks, Sep 27, 2015		72 vs. Chicago Bears, Sep 18, 2022
	420 at Baltimore Ravens, Oct 15, 2017		3 more at 72.
Gross Punting Avg	61.0 vs. Chicago Bears, Sep 18, 2022	Inside the 20	5 at Tampa Bay Buccaneers, Sep 25, 2022
	57.4 at Denver Broncos, Sep 15, 2019		4 vs. Dallas Cowboys, Dec 05, 2019
Net Punting Yards	384 at Seattle Seahawks, Sep 27, 2015		4 more at 4.
	360 vs. Detroit Lions, Nov 10, 2019	Special Teams Tackles	1 at Tampa Bay Buccaneers, Oct 24, 2021
			1 at Washington Redskins, Sep 23, 2019
			5 more at 1.

## 2022 GXG REGULAR SEASON (PACKERS)

						OPP.		NET					
DATE	OPPONENT		NO.	YDS.	AVG.	RET.	YDS.	YDS.	AVG	TB	IN20	LG	BK
09/11	at Vikings	Р	4	179	44.8	1	7	172	43.0	0	3	53	0
09/18	Bears	Р	2	122	61.0	0	0	102	51.0	1	1	72	0
09/25	at Buccaneers	Р	7	339	48.4	3	26	313	44.7	0	5	63	0
10/02	Patriots	Р	5	210	42.0	2	49	161	32.2	0	2	48	0
10/09	Giants	Ρ	3	124	41.3	1	0	124	41.3	0	1	50	0
10/16	Jets	Р	5	244	48.8	3	34	210	35.0	0	2	62	1
10/23	at	Р	5	208	41.6	2	8	200	40.0	0	2	55	0
	Commanders												
10/30	at Bills	Р	2	89	44.5	1	17	72	36.0	0	0	46	0
11/06	at Lions	Р	1	31	31.0	0	0	31	31.0	0	1	31	0
11/13	Cowboys	Р	4	160	40.0	2	11	149	37.3	0	3	42	0
11/17	Titans	Р	4	189	47.3	2	12	177	44.3	0	1	55	0
11/27	at Eagles	Р	2	83	41.5	0	0	83	41.5	0	1	42	0
12/04	at Bears	Р	3	134	44.7	1	18	116	38.7	0	0	52	0
12/19	Rams	Р	1	37	37.0	1	8	29	29.0	0	1	37	0
2022 T	OTALS	14	48	2,149	44.8	19	190	1,939	39.6	1	23	72	1

65



- First name is pronounced JAIR-in.
- Joins the Packers after spending last season with the Kansas City Chiefs (2021) and the first five years of his career with the Seattle Seahawks (2016-20). Was one of four NFL players listed as a DT on Stathead.com to record more than one sack in each season from 2016-21 33
- (Fletcher Cox, Javon Hargrave, Sheldon Rankins). Since entering the league in 2016, ranks No. 6 in QB hits (70) and No. 7 in sacks (24½) among players listed as a defensive
- 33 tackle on Stathead.com.
- Finished No.2 on the Seahawks with a career-high 10½ sacks in 2018, the third-most sacks by a defensive tackle in a single-season in team history (Hall of Famers Cortez Kennedy, John Randle). Also set a career high with 50 tackles (34 solo). During his four college seasons, was part of teams at East Mississippi Community College and the University of Alabama that combined for a 46-5 record, including an NJCAA championship and an FBS national championship.

2022 SEASON: Has played in all 14 games with 11 starts and ranks No. 3 on the defensive line with 42 tackles (24 solo)... Has added 2022 SEASON: Has played in all 14 games with 11 starts and ranks No. 3 on the defensive line with 42 tackles (24 solo)...Has added 1.5 sacks, four tackles for a loss, eight OB hits (No. 3 on the team) and a fumble recovery...At Minnesota (Sept. 11): Started and played 42 snaps, finishing with four tackles (three solo), including a tackle for a loss. Brought down RB Alexander Mattison for a 1-yard loss on a fourth-quarter run...Vs. Chicago (Sept. 18): Played 31 snaps and totaled three tackles (two solo). Helped prevent OB Justin Fields from scoring on fourth-and-goal from the 1-yard line midway through the fourth quarter...At Tampa Bay (Sept. 25): Started and played 40 defensive snaps, posting a tackle (solo) and a fumble recovery in the third quarter when he recovered a WR Russell Gage fumble at midfield that was forced by CB Keisean Nixon...Vs. New England (Oct. 2): Appeared on 41 defensive snaps, leading the team with a career-high eight tackles (four solo), a sack and a QB hit. Brought down RB Bailey Zape for a 9-yard sack in the fourth quarter on second down as the defense forced a three-and-out with the game tied at 24...Vs. N.Y. Giants (Oct. 9): Started and played 47 defensive snaps, registering three tackles (two solo) and a tackle for a loss. Brought down RB Matt Breida for a 1-yard loss on a run late in the third quarter. Also appeared on five special teams snaps...Vs. NY. Jest (Oct. 16): Started and played 37 defensive snaps, recording four tackles (three solo). Also appeared on six special teams snaps...Nt wers nore in teams snaps... At Washington (Oct. 23): Started and played 48 defensive snaps, recording four tackles (three solo). Also appeared on six special teams snaps... At Washington (Oct. 23): Started and played 48 defensive snaps, recording four tackles (three solo). Also appeared on six special teams snaps... At Washington (Oct. 23): Started and played 48 defensive snaps, recording four tackles (three solo). Also appeared on six special teams snaps... At Washington and played 48 defensive snaps, registering three tackles (two solo) and a tackle for a loss. Also played seven special teams snaps. Brought down RB Brian Robinson for a 1-yard lost on a run late in the third quarter that would help force a FG attempt... At Buffalo (Oct. 30): Appeared on 40 defensive snaps, recording three tackles (two solo) and two QB hits. Also played five special teams (Oct. 30): Appeared on 40 defensive snaps, recording three tackles (two solo) and two QB hits. Also played five special teams snaps...At Detroit (Nov. 6): Started and played 45 defensive snaps and registered two tackles (both assisted) and a QB hit. Also appeared on three plays on special teams...Vs. Dallas (Nov. 31): Started and played 57 defensive snaps, recording two tackles (so solo) and three QB hits, his most in a game since at Buffalo on Nov. 8, 2020 (three). Forced an incomplete pass from QB Dak Prescott intended for RB Tony Pollard on fourth-and-3 with 6:15 left in overtime, which eventually led to a 28-yard game-winning FG from K Mason Crosby...Vs. Tennessee (Nov. 17): Started and played 53 defensive snaps, recording five tackles (htree solo)... K Philadelphia (Nov. 27): Started and played 46 defensive snaps, posting two tackles (both assisted), a half-sack and a QB hit. Along with LB Preston Smith, brought down QB Jalen Hurts for an 11-yard loss late in the second quarter... At Chicago (Dec. 4): Started and played 36 snaps on defense, assisting on a tackle. Also appeared on five plays on special teams... Su L.A. Rams (Dec. 19): Started and played 28 of 45 defensive snaps, posting a solo tackle. Also appeared on three special teams snaps.

#### REGULAR-SEASON COMPARISON: DEFENSIVE - MIAMI DOLPHINS

				1	ACKLES								Ι	AISC	
DATE	OPP	W/L	GP/GS	TOT	SOLO	ASST	SACK	YDS.	INT	TFL	PD	QBH	TD	FF	FR
9/11/16	SEA vs. MIA	Ŵ	S	2	0	2	0.0	0.0	0	0	2	0	0	0	0
10/4/20	SEA @ MIA	W	S	3	2	1	0.0	0.0	0	0	0	0	0	0	0
TOTALS		2/0	2/2	5	2	3	0.0	0.0	0	0	2	0	0	0	0

JAR	RAN REED	'S NFL R	EGI	JLA	R-S	SEA	SOI	N DI	EFEI	NSIV	E S1	<b>FA</b> 1	rist	'IC	S											
							TA	CKLE	S			IN	TERC	EPT	101	<b>VS</b>						S	Т		MI	SC
YEAR	TEAM	GP	GS	TK	S	Α	TFL	YDS	SK	YDS	QBH	NO	YDS	LG	TD	PD	FF	FR	TD	YDS	ΤK	S A	FF	FR	S	Α
2016	Seahawks	15	6	34	13	21	1	1	1.5	3.5	4	0	0	0	0	3	0	0	0	0	0	00	0	0	0	0
2017	Seahawks	15	15	45	23	22	4	8	1.5	7.5	8	0	0	0	0	1	1	0	0	0	0	00	0	0	0	0
2018	Seahawks	16	16	50	34	16	12	77	10.5	74.0	24	0	0	0	0	0	0	2	0	2	0	00	0	0	0	0
2019	Seahawks	10	10	27	10	17	0	0	2.0	19.0	8	0	0	0	0	1	1	0	0	0	0	00	0	0	0	0
2020	Seahawks	16	16	38	20	18	5	24	6.5	35.0	14	0	0	0	0	1	1	0	0	0	0	00	0	0	0	0
2021	Chiefs	17	17	43	23	20	2	15	2.5	16.0	12	0	0	0	0	1	2	1	0	10	0	00	0	0	0	0
2022	Packers	14	11	42	24	18	4	10	1.5	14.5	9	0	0	0	0	0	0	1	0	0	0	00	0	0	0	0
NFL T	OTALS	103	91	279	147	132	28	135	26.0	169.5	79	0	0	0	0	7	5	4	0	12	0	0 0	0	0	0	0

## JARRAN REED'S NFL POSTSEASON DEFENSIVE STATISTICS

				_			TA		s			IN	TERC	FPT		IS							ST			MIS	SC.
YEAR	TEAM	GP	GS	TK	S	A	TFL	YDS	SK	YDS	QBH		YDS	LG		_	FF	FR	TD	YDS	TK	_	_	FF		S	
2016	Seahawks	2	2	3	3	0	0	0	0.0	0.0	0	0	0	0	0	0	0	0	0	0	0	0	0	0	0	0	0
2018	Seahawks	1	1	4	2	2	0	0	0.0	0.0	1	0	0	0	0	0	0	0	0	0	0	0	0	0	0	0	0
2019	Seahawks	2	2	3	2	1	0	0	0.0	0.0	1	0	0	0	0	0	0	0	0	0	0	0	0	0	0	0	0
2020	Seahawks	1	1	5	4	1	3	18	2.0	15.0	3	0	0	0	0	0	0	0	0	0	0	0	0	0	0	0	0
2021	Chiefs	3	3	13	5	8	1	5	1.0	5.0	1	0	0	0	0	0	0	0	0	0	0	0	0	0	0	0	0
NFL T	DTALS	9	9	28	16	12	4	23	3.0	20.0	6	0	0	0	0	0	0	0	0	0	0	0	0	0	0	0	0

Forced Fumbles

**Fumble Recoveries** 

Tackles For Loss

## SINGLE-GAME HIGHS: DEFENSIVE

Total Tackles	8 vs. New England Patriots, Oct 02, 2022 7 at New York Giants, Oct 22, 2017
Solo Tackles	7 at New York Giants, Oct 22, 2017 5 vs. Tampa Bay Buccaneers, Nov 03, 2019 2 more at 5.
Sacks	2.0 vs. Los Angeles Rams, Dec 27, 2020 2.0 at Buffalo Bills, Nov 08, 2020 3 more at 2.0.
Passes Defensed	2 vs. Miami Dolphins, Sep 11, 2016 1 at Denver Broncos, Jan 08, 2022 4 more at 1.

## 2022 GXG REGULAR SEASON (PACKERS)

DATE	OPPONENT	P/S	TK	S	A SK	YDS	INT	PD	FF	FR	
09/11	at Vikings	S	4	3	1 0.0	0.0	0	0	0	0	
09/18	Bears	Р	3	2	1 0.0	0.0	0	0	0	0	
09/25	at Buccaneers	S	1	1	0.00	0.0	0	0	0	1	
10/02	Patriots	Р	8	4	4 1.0	9.0	0	0	0	0	
10/09	Giants	S	3	2	1 0.0	0.0	0	0	0	0	
10/16	Jets	S	4	3	1 0.0	0.0	0	0	0	0	
10/23	at Commanders	S	3	2	1 0.0	0.0	0	0	0	0	
10/30	at Bills	Р	3	2	1 0.0	0.0	0	0	0	0	
11/06	at Lions	S	2	0	2 0.0	0.0	0	0	0	0	
11/13	Cowboys	S	2	1	1 0.0	0.0	0	0	0	0	
11/17	Titans	S	5	3	2 0.0	0.0	0	0	0	0	
11/27	at Eagles	S	2	0	2 0.5	5.5	0	0	0	0	
12/04	at Bears	S	1	0	1 0.0	0.0	0	0	0	0	
12/19	Rams	S	1	1	0.0.0	0.0	0	0	0	0	
2022 T	OTALS	14-11	42	24	18 1.5	14.5	0	0	0	1	

1 vs. Las Vegas Raiders, Dec 12, 2021 1 vs. Denver Broncos, Dec 05, 2021

...3 more at 1. 1 vs. Pittsburgh Steelers, Dec 26, 2021 1 vs. Kansas City Chiefs, Dec 23, 2018 ...1 more at 1.

2 vs. Los Angeles Rams, Dec 27, 2020 2 vs. Arizona Cardinals, Dec 30, 2018 ...4 more at 2.



Ht: 6-5 | Wt: 321 | Born: September 15, 2000 | NFL Games Played/Started: 1/0 | Acquired: D3-22

#### AT A GLANCE

- Started all 31 games he played in during his three years at UCLA.
- Barned dirst-team All-Pac-12 honors as a junior in 2021 from the league's coaches and Phil Steele's College Football and second-team recognition from The Associated Press and Pro Football Focus.
   Blocked for an offense that rushed for at least 200 yards in 12 of his last 19 contests and scored a rushing TD in each of his
- last 21 games.
- Helped UCLA average 200-plus rushing yards per game in both 2020 and 2021, the first time the Bruins had done so in back-to-back years since 1985-87.
- » Earned Freshman All-America recognition from The Athletic, the Football Writers Association of America, Pro Football Focus and USA Today in 2019.
- Lettered four times in football and three times in track and field (shot put and discus) at San Juan Hills High School (San Juan Capistrano, Calif.), also qualifying to play for the high school feeder team for the Olympic USA Eagles rugby team. »

2022 SEASON: Has played in one contest...Has dressed, but did not play in five contests and has been inactive for the other five games...Was placed on reserve/suspended for the violating the NFL policy on performance-enhancing substances...At Minnesota (Sept. 11): Dressed, but did not see any action...Vs. Chicago (Sept. 18): Inactive (healthy scratch)...It Tampa Bay (Sept. 25): Inactive (healthy scratch)...Vs. New England (Oct. 2): Inactive (healthy scratch)...Vs. N.Y. Giants (Oct. 9): Inactive (healthy scratch)...Vs. N.Y. Jets (Oct. 16): Inactive (healthy scratch)...At Washington (Oct. 23): Dressed, but did not see any action...At Buffalo (Oct. 30): Dressed, but did not play...At Detroit (Nov. 6): Made his NFL debut, appearing on one play on special teams...Vs. Dallas (Nov. 13): Was active, but did not play...Vs. Tennessee (Nov. 17): Was active, but did not see any action...

SEAN	N RHYAN'	'S NFL RE	GUL	AR-SEASON STATISTICS
DATE	TEAM	GP	GS	
2022	Packers	1	0	
NFL T	DTALS	1	0	



Ht: 6-2 | Wt: 225 | Born: December 2, 1983 | NFL Games Played/Started: 227/220 | Acquired: D1-05

#### AT A GLANCI

- Ranks No. 1 in NFL history in TD/INT ratio (4.58, 472/103) and interception percentage (1.36) and No. 3 (min. 1,500 attempts) has been named the NFL's Most Valuable Player by The Associated Press four times in his career (2011, 2014, 2020-21), the
- 33 second most in league history (QB Peyton Manning, five)
- Has posted the top two single-season marks for paser rating in league history (122.5 in 2011, 121.5 in 2020). Was named to the 2010s All-Decade Team by the Pro Football Hall of Fame, one of two QBs (Tom Brady) selected to the team » by the HOF's 48-member selection committee.

- by the HOF's 48-member selection committee. Has been selected to the Pro Bowl a franchise-record 10 times in his career (2009, 2011-12, 2014-16, 2018-21) and has earned first-team All-Pro honors from The Associated Press four times (2011, 2014, 2020-21). Ranks No. 5 in NEL history with a franchise-record 472 TD passes. Has posted five of the eight seasons in league history with 500-plus passing attempts and five or fewer INTs (2014, 2018-21). Among QBs with 30-plus passing TDs in a season, holds four of the top five single-season marks in NFL history for TD/INT ratio, including a league-record 9.60 mark (48/5) in 2020. Among QBs with 500-plus attempts in a season, holds the top six single-season marks for TD/INT ratio.
- Has the only three seasons in NFL history with 40-plus TD passes and seven or fewer INTs (45/6 in 2011, 40/7 in 2016 and 48/5 in 2020). His three seasons with 40-plus TD passes rank tied with Brady for No. 1 in league annals. Has led the league in INT percentage an NFL-record six times in his career (2009, 2014, 2018-21), with his streak of four straight seasons (2018-21) the longest streak in league history. 33
- 33
- 33 Among QBs with 500-plus attempts, holds the top three single-season marks for INT percentage in NFL history (0.34 in 2018, 0.70 in 2019, 0.75 in 2021) and five of the top six marks
- Holds nine of the top 10 single-season marks in team history for passer rating (2009-14, 2016, 2020-21), six of the top eight for passing TDs (2011-12, 2014, 2016, 2020-21), eight of the top nine for completion percentage (2010-14, 2016, 2020-21) and seven of the top 10 for passing yards (2009, 2011-12, 2014, 2016, 2020, 2011-12, 2014, 2016, 2020). 33

and seven of the top 10 for passing yards (2009, 2011-12, 2014, 2016, 2018, 2020). **2022 SEASON:** Has started all 14 games and has completed 294 of 453 passes (64.9 pct.) for 3,093 yards and 23 TDs with 10 INTs for a 92.3 passer rating...Ranks field for No. 8 in the NFL in TD passes and has thrown multiple TD passes in nine games this season, tied for No. 5 in the NFL. ...Ranks No. 9 in the league in completions of 20-plus yards (44) and No. 7 in TD passes of 20-plus yards (eight)...At Minnesota (Sept. 11): Completed 22 of 34 passes (64.7 pct.) for 195 yards with one INT (67.6 rating). Saw his NFL-record streak of consecutive attempts without an INT in division games come to an end at 394 late in the first half...Vs. Chicago (Sept. 18): Connected on 19 of 25 passes (76.0 pct.) for 234 yards and two TDs with no INTs for a 131.1 rating, his fifth straight game with a 125-plus rating and multiple TD passes against Chicago as he became the first player in league history to accomplish that feat against a single opponent. Registered his seventh consecutive zero-INT game against the Bears, the longest streak vs. Chicago by a OB in league history. Posted the 450th TD pass of his career when he connected with RB Aaron Jones for an 8-yard TD pass in the second quarter, just the fifth OB in league history with 450-plus TD passes... At **Tampa Bay (Sept. 25)**: Connected on 27 of 35 passes (77.1 pct.) for 255 yards and two TDs with one INT (03.9 rating). Led the Packers on TD drives on their first two possessions, capping off a 10-play. 75-yard drive with a 5-yard TD pass to WR Romee Doubs and finishing off a 12-play, 71-yard drive with a 6-yard TD throw to WR Allen Lazard. Completed 15 of 18 passes (83.3 pct.) for 171 yards and two TDs tor a 143.3 passer rating in the first half... **Vs. New England (0ct. 2)**. Threw for 251 yards and two TDs with one INT on 21-of-35 passing (60.0 pct.) for an 89.1 passer rating. His 3-yard TD pass to Dubs with first formaling in the fourth quarter was the 500th to his career (including pla

#### **REGULAR-SEASON COMPARISON: PASSING - MIAMI DOLPHINS**

DATE	OPP	W/L	GP/GS	C	ATT	YDS.	AVG.	TD	LG	INT	SK	SKYD	RTG
10/17/10	GB vs. MIA	Ĺ	S	18	33	313	9.5	1	86	1	5	30	84.5
10/12/14	GB @ MIA	W	S	24	42	264	6.3	3	28	0	3	16	99.7
11/11/18	GB vs. MIA	W	S	19	28	199	7.1	2	30	0	2	17	112.1
TOTALS		2/1	3/3	61	103	776	7.5	6	86	1	10	63	

## AARON RODGERS' NFL REGULAR-SEASON PASSING/RUSHING STATISTICS

								PASS	ING							RUS	SHING		
DATE	TEAM	GP	GS	ATT.	CMP.	PCT.	YDS	AVG.	TD	INT.	LG	SK	LST	RATE	NO.	YDS.	AVG.	LG	TD
2005	Packers	3	0	16	9	56.3	65	4.1	0	1	16	3	28	39.8	2	7	3.5	8	0
2006	Packers	2	0	15	6	40.0	46	3.1	0	0	16	3	18	48.2	2	11	5.5	6	0
2007	Packers	2	0	28	20	71.4	218	7.8	1	0	43	3	24	106.0	7	29	4.1	13	0
2008	Packers	16	16	536	341	63.6	4,038	7.5	28	13	71t	34	231	93.8	56	207	3.7	21	4
2009	Packers	16	16	541	350	64.7	4,434	8.2	30	7	83t	50	306	103.2	58	316	5.4	35	5
2010	Packers	15	15	475	312	65.7	3,922	8.3	28	11	86t	31	193	101.2	64	356	5.6	27	4
2011	Packers	15	15	502	343	68.3	4,643	9.2	45	6	93t	36	219	122.5	60	257	4.3	25	3
2012	Packers	16	16	552	371	67.2	4,295	7.8	39	8	73	51	293	108.0	54	259	4.8	27t	2
2013	Packers	9	9	290	193	66.6	2,536	8.7	17	6	83t	21	117	104.9	30	120	4.0	18	0
2014	Packers	16	16	520	341	65.6	4,381	8.4	38	5	80t	28	174	112.2	43	269	6.3	19	2
2015	Packers	16	16	572	347	60.7	3,821	6.7	31	8	65t	46	314	92.7	58	344	5.9	18	1
2016	Packers	16	16	610	401	65.7	4,428	7.3	40	7	66t	35	246	104.2	67	369	5.5	23	4
2017	Packers	7	7	238	154	64.7	1,675	7.0	16	6	72	22	168	97.2	24	126	5.3	18	0
2018	Packers	16	16	597	372	62.3	4,442	7.4	25	2	75t	49	353	97.6	43	269	6.3	23	2
2019	Packers	16	16	569	353	62.0	4,002	7.0	26	4	74t	36	284	95.4	46	183	4.0	17	1
2020	Packers	16	16	526	372	70.7	4,299	8.2	48	5	78t	20	182	121.5	38	149	3.9	14	3
2021	Packers	16	16	531	366	68.9	4,115	7.7	37	4	75t	30	188	111.9	33	101	3.1	18	3
2022	Packers	14	14	453	294	64.9	3,093	6.8	23	10	58t	27	209	92.3	23	64	2.8	18	0
TOTAL	.S	227	220	7,571	4,945	65.3	58,453	7.7	472	103	93t	525	3,547	103.8	708	3,436	4.9	35	34

## AARON RODGERS' NFL POSTSEASON PASSING/RUSHING STATISTICS

								PASS	NG							RUS	SHING		
DATE	TEAM	GP	GS	ATT.	CMP.	PCT.	YDS	AVG.	TD	INT.	LG	SK	LST	RATE	NO.	YDS.	AVG.	LG	TD
2007	Packers	1	0	0	0	0.0	0	0.0	0	0	0	0	0	0.0	0	0	0.0	0	0
2009	Packers	1	1	42	28	66.7	423	10.1	4	1	44	5	19	121.4	3	13	4.3	13	1
2010	Packers	4	4	132	90	68.2	1,094	8.3	9	2	38	8	53	109.8	14	54	3.9	25	2
2011	Packers	1	1	46	26	56.5	264	5.7	2	1	21	4	23	78.5	7	66	9.4	16	0
2012	Packers	2	2	72	49	68.1	531	7.4	3	1	44	4	33	97.6	5	40	8.0	17	0
2013	Packers	1	1	26	17	65.4	177	6.8	1	0	26	4	20	97.8	2	11	5.5	9	0
2014	Packers	2	2	69	43	62.3	494	7.2	4	2	46t	3	26	91.1	4	8	2.0	12	0
2015	Packers	2	2	80	45	56.3	471	5.9	4	1	60	2	15	84.9	3	20	6.7	19	0
2016	Packers	3	3	128	80	62.5	1,004	7.8	9	2	42t	10	79	103.8	8	62	7.8	28	0
2019	Packers	2	2	66	47	71.2	569	8.6	4	2	65	5	38	104.9	6	14	2.3	14	0
2020	Packers	2	2	84	56	66.7	642	7.6	5	1	58t	5	32	104.4	4	-3	-0.8	1t	1
2021	Packers	1	1	29	20	69.0	225	7.8	0	0	75	5	29	91.9	0	0	0.0	0	0
TOTAL	.S	22	21	774	501	64.7	5,894	7.6	45	13	75	55	367	100.1	56	285	5.1	28	4

## SINGLE-GAME HIGHS: QUARTERBACK

Pass Attempts	61 vs. Detroit Lions, Nov 15, 2015	Passer Rating	158.3 vs. Oakland Raiders, Oct 20, 2019
	56 vs. Chicago Bears, Oct 20, 2016		155.4 at Cleveland Browns, Oct 25, 2009
Pass Completions	39 vs. Chicago Bears, Oct 20, 2016	Rush Attempts	12 at Atlanta Falcons, Nov 28, 2010
	37 at New York Jets, Dec 23, 2018		10 at Detroit Lions, Jan 01, 2017
Yards Passing	480 vs. Washington Redskins, Sep 15, 2013	Rushing Yards	60 at Atlanta Falcons, Oct 30, 2016
	442 at New York Jets, Dec 23, 2018		57 at Indianapolis Colts, Oct 07, 2012
	1 more at 442.	Longest Runs	35 vs. Minnesota Vikings, Nov 01, 2009
TD Passes	6 vs. Chicago Bears, Nov 09, 2014		27t vs. Detroit Lions, Dec 09, 2012
	6 at Houston Texans, Oct 14, 2012		1 more at 27.
Long Passes	93t vs. St. Louis Rams, Oct 16, 2011	Rushing TDs	2 at New York Jets, Dec 23, 2018
	86t vs. Miami Dolphins, Oct 17, 2010		2 vs. Denver Broncos, Oct 02, 2011
Completion Percentage	86.4 vs. Carolina Panthers, Oct 19, 2014		
	84.0 vs. Tennessee Titans, Dec 27, 2020		

#### SINGLE-GAME HIGHS - POSTSEASON: QUARTERBACK

Pass Attempts	48 vs. Tampa Bay Buccaneers, Jan 24, 2021 46 vs. New York Giants, Jan 15, 2012	Passer Rating	136.8 at Atlanta Falcons, Jan 15, 2011 125.4 vs. Dallas Cowboys, Jan 11, 2015
Pass Completions	33 vs. Tampa Bay Buccaneers, Jan 24, 2021 31 at San Francisco 49ers, Jan 19, 2020	Rush Attempts	7 vs. New York Giants, Jan 15, 2012 7 at Chicago Bears, Jan 23, 2011
	1 more at 31.	Rushing Yards	66 vs. New York Giants, Jan 15, 2012
Yards Passing	423 at Arizona Cardinals, Jan 10, 2010		46 at Atlanta Falcons, Jan 22, 2017
	366 at Atlanta Falcons, Jan 15, 2011	Rushing Average	9.4 vs. New York Giants, Jan 15, 2012
TD Passes	4 vs. New York Giants, Jan 08, 2017		5.6 at Chicago Bears, Jan 23, 2011
	4 at Arizona Cardinals, Jan 10, 2010	Longest Runs	28 at Atlanta Falcons, Jan 22, 2017
Long Passes	75 vs. San Francisco 49ers, Jan 22, 2022		25 at Chicago Bears, Jan 23, 2011
	65 at San Francisco 49ers, Jan 19, 2020	Rushing TDs	1 vs. Los Angeles Rams, Jan 16, 2021
Completion Percentage	86.1 at Atlanta Falcons, Jan 15, 2011		1 at Chicago Bears, Jan 23, 2011
	79.5 at San Francisco 49ers, Jan 19, 2020		2 more at 1.

09/14/08       at Lions       24       328       13.7       62       3         10/05/08       FALCONS       25       313       12.5       44t       3         11/02/08       at Titans       22       314       14.3       52       1         12/28/08       LIONS       21       308       14.7       71t       3         10/05/09       at Vikings       26       384       14.8       62t       2         10/05/09       at Vikings       26       384       14.8       62t       2         11/22/09       at Lions       29       558       12.3       47t       28         11/22/09       at Lions       28       348       12.4       68       33         12/20/09       at Steelers       26       383       14.7       83t       3         09/27/10       at Bears       34       316       9.3       28       1         10/17/10       DOLPHINS       18       313       17.4       86t       1         11/28/10       at Falcons       26       344       13.2       35       1         12/26/10       GIANTS       27       312       11.6	300-YAI	RD PASSING GAM	IES (69): REGULAR	-SEASON YDS.	AVG.	LG	TD
100508FALCONS2531312.544t33110208uThans2231414.3521100509at Vikings2638414.862t22101809LONS2938612.347.122112209JENS2834812.46833122099at lons2834812.46833122009at lons2834812.46833122009at lons2834812.46833122009at lons263831.780t1112101at Vikings223013.747481122010at latons2634413.2351122010GIANTS2540416.280t431220010GIANTS273121636321002111BRONCOS2940814.161442009111ANNTS1831617.693133102311at Panthers193083030114421040111at Giants2836913.23344090912at Wings2433514.07143122014at Giants2836513.07344124111at Giants2836513.07344129141at Giants2133<			NO.				
11/02/08     al Tians     22     314     14.3     52     1       12/20/08     LONS     21     308     14.7     711     3       10/18/09     LONS     29     358     12.3     471     22       10/18/09     LONS     29     358     12.3     471     22       11/22/09     at Steelers     26     383     14.7     831     33       12/20/09     at Steelers     26     383     14.7     831     33       09/27/10     at Steelers     26     384     13.2     466     11       11/21/0     at Vikings     22     301     13.7     47     46       11/21/10     at Vikings     22     301     13.7     47     46       11/21/10     at Vikings     22     301     13.7     47     46       10/21/1     B/NOS     29     406     14.1     61     44       09/81/1     at Alenters     19     308     15.2     70t     22       10/61/1     at Alenters     19     308     15.2     70t     22       10/61/1     At Monos     28     366     13.2     33     40       09/81/2     At Monos							
122808     LIONS     21     308     14.7     711     3       100509     LIONS     26     384     14.8     621     2       11/2209     49ERS     32     344     10.8     641     2       11/2209     at Lons     28     343     10.8     641     2       11/2209     at Beers     26     333     14.7     631     3       09/27/0     at Beers     34     316     9.3     28     11       11/2100     at Seelers     26     344     13.2     35     11       11/22/01     at Kings     28     344     13.2     35     11       11/22/01     at Kings     25     344     13.2     35     14       11/22/01     at Kings     25     346     16.2     844     2       11/22/01     at Ratons     29     308     16.2     844     2       10/02/11     at Ratons     28     366     15.2     701     22       10/02/11     at Aleons     28     369     13.2     33     44       04/04/14     at Sa     30     303     14.1     481     66       10/21/1     at Ratons     27     <							
100509     at Vikings     26     384     14.8     621     2       1017800     LONS     29     356     12.3     471     2       11/2200     at Lons     28     348     12.4     68     33       12/2009     at Lons     28     348     12.4     68     33       12/2009     at Steelers     26     383     14.7     681     31       10/17/10     DOLPHINS     18     313     17.4     861     17       11/22/10     at Cons     26     344     15.2     801     44       090811     at Nams     25     404     16.2     801     44       0908111     Athlers     19     308     14.1     61     44       0908111     athlers     29     408     14.1     61     44       0908111     athlers     28     396     15.2     701     23       102211     BRONCOS     29     408     14.1     61     46       1029111     at Athers     28     396     15.2     701     23       102011     at Athers     28     396     15.2     701     24       102011     at Athers     28							
10/18/09       LONS       29       358       12.3       471       2         11/22/00       44       10.8       641       2         11/22/00       at Stelers       32       344       10.8       641       2         11/22/00       at Stelers       26       383       14.7       831       33         10/17/10       0LPHINS       18       313       17.4       661       1         11/22/10       at Vikings       22       301       13.7       47       44         11/22/10       at Vikings       22       301       13.7       47       44         11/22/10       at Vikings       22       301       13.7       47       44         11/22/10       at Almos       26       344       13.2       35       14         11/22/11       at Pathers       19       308       16.2       841       22         10/02/11       at Pathers       19       308       14.1       61       24       33       34         10/02/11       at Alons       28       366       13.2       33       44       33       34       33       34         10/24/11							
11/22/09     49ERS     32     344     10.8     641     2       11/22/09     at Lons     28     348     12.4     68     3       09/27/10     at Bears     34     318     9.3     28     1       10/17/10     00.PHINS     18     313     17.4     861     1       11/22/10     at Fatons     26     344     13.2     35     1       11/22/10     at Fatons     26     344     13.2     35     1       11/22/10     at Fatons     25     404     16.2     801     4       009/01     AINTS     27     312     11.6     36     33       09/111     at Pathers     19     308     16.2     841     2       1002/11     at Fatons     26     396     15.2     701     2       1002/11     at Fatons     24     335     14.0     791     33       1024/11     at Gants     28     369     13.2     33     44       09/30/12     ASINTS     31     319     10.3     20     44       10/41/12     at Fatons     21     333     15.9     38     33       12/23/12     at Rons     30							
11/26/09       at Lons       28       348       12.4       68       33         12/2000       at Stelers       26       383       14.7       831       3         09/27/10       at Bears       34       316       9.3       28       1         01/17/10       0L/HINS       18       313       17.4       861       1         11/2/10       at Facons       26       344       13.2       35       1         11/2/10       at Facons       26       344       13.2       35       1         09/10/11       at Facons       27       312       11.6       36       33         09/11       at Facons       26       396       15.2       701       22         10/2/11       Bt/MCOS       29       406       14.1       61       44         10/2/11       Bt/MCOS       29       406       15.2       701       22         10/2/11       Bt/MCOS       29       406       15.2       701       23         10/2/11       at BmS       28       365       15.0       73       4         10/2/11       at Gaints       28       365       13.0       13<							
122009     at Steelers     26     383     14.7     831     3       0927/10     at Bears     34     316     9.3     28     1       1017/10     DOLPHINS     18     313     17.4     86t     1       11/2/10     at Vikings     22     301     13.7     47     44       11/2/10     at Vikings     22     301     13.7     47     44       11/2/10     at Vikings     25     404     16.2     80t     4       11/2/11     at NiTS     27     312     11.6     36     33       09/18/11     at Panthers     19     308     16.2     84t     22       10/02/11     at Falcons     26     396     15.2     70t     23       10/16/11     RAMS     18     316     17.6     93t     33       10/2/11     at Kings     24     335     14.0     79t     33       11/2/11     at Giants     28     396     13.2     33     44       09/30/12     49ENS     30     303     10.1     49     22       09/30/12     at Giants     27     342     12.7     34     33       12/2/12     at Rams <td< td=""><td></td><td></td><td></td><td></td><td></td><td></td><td></td></td<>							
99/27/10     at Bears     34     316     9.3     28     1       101/71/0     DDLPHINS     18     313     17.4     86t     1       11/21/0     at Vikings     22     301     13.7     47     44       11/21/0     at Vikings     22     301     13.7     47     44       09/07/1     GIANTS     25     404     16.2     80r     4       09/07/11     SAINTS     27     312     11.6     36     33       10/21/11     BRONCOS     29     408     14.1     61     44       10/09/11     at Panthers     19     306     15.2     70t     2       10/21/1     at Roncos     28     366     15.2     70t     3       11/24/11     at Lions     22     307     14.0     651     2       12/04/11     at Giants     28     366     13.2     33     44       09/01/2     SAINTS     31     319     10.3     20     44       10/41/12     at Rams     30     342     11.4     48t     6       10/21/12     at Rams     31     319     10.3     20     44    10/21/12     at Rams     17 <t< td=""><td></td><td></td><td></td><td></td><td></td><td></td><td></td></t<>							
10/17/10     DOLPHINS     18     313     17.4     861     1       11/21/10     at Vikings     22     301     13.7     47     4       11/22/10     at Facons     26     344     13.2     35     14       09/08/11     SAINTS     27     312     11.6     36     39       09/18/11     at Facons     27     312     11.6     36     39       09/18/11     at Facons     26     396     15.2     701     22       10/02/11     BNOCOS     29     408     14.1     61     44       10/02/11     RAMS     18     316     17.6     931     33       10/23/11     at Vikings     24     335     14.0     791     33       10/24/11     at Giants     28     369     13.2     33     4       09/09/12     49ERS     30     303     10.1     49     20       09/09/12     at Ams     30     342     11.4     52     33       10/21/12     at Rams     30     342     11.4     52     33       10/21/12     at Rams     30     342     11.4     52     34       10/21/12     at Rams     30 </td <td></td> <td></td> <td></td> <td></td> <td></td> <td></td> <td></td>							
11/21/10       at Vikings       22       301       13.7       47       4         11/22/10       at Falcons       26       344       13.2       35       1         12/26/10       GIANTS       25       404       16.2       80t       44         0/00/11       SIANTS       27       312       11.6       36       33         09/18/11       at Panthers       19       308       16.2       84t       22         10/02/11       at Falcons       26       396       15.2       70t       23         10/23/11       at Vikings       24       335       14.0       79t       33         10/24/11       at Giants       28       369       13.2       33       44         09/09/12       49ERS       30       303       10.1       49       22         09/09/12       at Mams       30       342       11.4       45       33         10/24/12       at Rams       30       342       11.4       45       33         11/22/12       at Giants       28       365       13.0       73       44         09/08/13       at Genes       21       333       15.9<							
11/28/10       at Falcons       26       344       13.2       35       1         12/28/10       GIANTS       25       404       16.2       80t       4         90/08/11       SAINTS       27       312       11.6       36       33         91/01/1       at Panthers       19       306       16.2       84t       2         10/02/11       BRONCOS       29       408       14.1       61       44         10/02/11       at Panthers       18       316       17.6       93t       33         11/24/11       at Usings       24       335       14.0       79t       33         11/24/11       at Usings       22       307       14.0       65t       22         12/04/11       at Giants       28       369       13.2       33       4         09/01/2       SAINTS       31       319       10.3       20       44         10/14/12       at Paras       24       338       14.1       48t       66         10/21/12       at Rams       30       303       10.1       49       20       33       159       38       33       130       14							
1228/10       GIANTS       25       404       16.2       80t       4         0008/11       SAINTS       27       312       11.6       36       3         09/18/11       at Panthers       19       308       16.2       84t       22         00/16/11       at Panthers       29       408       14.1       161       4         10/02/11       BKONCOS       29       408       15.2       70t       22         10/16/11       at Vikings       24       335       14.0       79t       33         10/23/11       at Vikings       22       307       14.0       66t       22         12/24/11       at Giants       28       369       13.2       33       44         09/03/12       SHENS       30       303       10.1       49       22         09/03/12       at Rams       30       342       11.4       52       33         12/24/12       at Rams       30       342       11.4       52       33         12/23/12       TTANS       27       342       12.7       34       33         12/24/12       at Rams       17       315       15.5							
9908/11     SAINTS     27     312     11.6     36     3       907/8/11     at Panthers     19     308     16.2     84t     2       1002/11     BRONCOS     29     408     14.1     61     4       1002/11     BRONCOS     29     408     14.1     61     2       10/16/11     BRONCOS     26     396     15.2     70t     2       10/16/11     RAMS     18     316     17.6     93t     33       10/23/11     at Vikings     24     335     14.0     79t     33       11/24/11     at Giants     28     369     13.2     33     44       09/31/2     SAINTS     31     319     10.3     20     44       10/14/12     at Fexans     24     338     14.1     48t     66       10/21/12     at Rams     30     342     11.4     52     33       12/24/2     at Rams     27     342     12.7     34     33       12/30/12     at Vikings     28     365     13.0     73     44       9096/13     at Bears     21     333     15.9     38     33       9/15/13     COMMANDERS     34 <td>11/28/10</td> <td>at Falcons</td> <td>26</td> <td>344</td> <td>13.2</td> <td>35</td> <td>1</td>	11/28/10	at Falcons	26	344	13.2	35	1
09/18/11     at Panthers     19     308     16.2     841     2       10/02/11     BRONCOS     29     408     14.1     61     4       10/02/11     at Ralcons     26     396     15.2     701     22       10/17/11     RLMS     18     316     17.6     931     33       10/23/11     at Vikings     24     335     14.0     791     33       11/24/11     at Lions     22     307     14.0     651     22       12/04/11     at Giants     28     369     13.2     33     44       09/01/2     SAINTS     31     319     10.3     20     44       10/14/12     at Rams     30     342     11.4     481     66       10/21/12     at Rams     30     342     11.4     52     33       12/23/12     at Kings     28     365     13.0     73     44       09/04/13     at Genrs     21     333     15.9     38     33       09/15/13     COMMANDERS     34     480     14.1     57     44       10/13/13     at Bears     25     318     12.7     481     29       09/13/14     at Bears	12/26/10	GIANTS	25	404	16.2	80t	4
1002/11       BRONCOS       29       408       14.1       61       4         1006/11       at Falcons       26       396       15.2       701       2         1016/11       RANS       18       316       17.6       931       3         10/23/11       at Vikings       24       335       14.0       791       3         10/24/11       at Giants       28       369       13.2       33       4         90/09/12       49FRS       30       303       10.1       49       22         90/30/12       SAINTS       31       319       10.3       20       44         10/21/12       at Rams       30       342       11.4       52       33         12/23/12       TTANS       27       342       12.7       34       33         12/23/12       at Rams       21       333       15.9       38       30         12/23/12       at Avens       17       315       18.5       641       11         12/23/13       at Bears       25       318       12.7       481       22         12/24/14       JERS       28       418       14.9       701 <td>09/08/11</td> <td>SAINTS</td> <td>27</td> <td>312</td> <td>11.6</td> <td>36</td> <td>3</td>	09/08/11	SAINTS	27	312	11.6	36	3
1009/11       at Falcons       26       396       15.2       701       2         101/4/11       RAMS       18       316       17.6       931       3         1023/11       at Vikings       24       335       14.0       791       3         11/24/11       at Giants       28       369       13.2       33       4         09/09/12       49ERS       30       303       10.1       49       22         09/09/12       44       10.13       20       44         10/14/12       at Rams       30       342       11.4       52       3         10/21/12       at Rams       30       342       12.7       34       33         12/23/12       tittANS       27       342       12.7       34       33         12/30/12       at Warss       21       333       15.9       38       33         12/23/13       at Bears       25       318       12.7       48       22         12/24/3       at Bears       22       302       13.3       36       34         12/24/3       at Bears       22       302       13.5       44       33 <tr< td=""><td>09/18/11</td><td>at Panthers</td><td>19</td><td>308</td><td>16.2</td><td>84t</td><td>2</td></tr<>	09/18/11	at Panthers	19	308	16.2	84t	2
10/16/11       RAMS       18       316       17.6       931       3         10/23/11       at Ukings       24       335       14.0       79t       3         11/24/11       at Lions       22       307       14.0       65t       2         12/04/11       at Giants       28       369       13.2       33       44         09/04/2       9FRS       30       303       10.1       49       2         09/04/2       4FRS       31       319       10.3       20       44         10/14/12       at Fexans       24       338       14.1       48t       66         10/21/2       at Rams       30       342       11.4       52       33         12/23/12       at Wings       28       365       13.0       73       44         09/04/3       at 49ers       21       333       15.9       38       33         09/15/3       COMMANDERS       34       480       14.1       57       44         10/24/3       at Bears       25       316       13.8       80t       33         09/14/4       JETS       28       418       14.9       70t	10/02/11	BRONCOS	29	408	14.1	61	4
10/23/11       at Vikings       24       335       14.0       79t       3         11/24/11       at Lions       22       307       14.0       66t       2         12/04/11       at Gants       28       369       13.2       33       4         09/03/12       49ERS       30       303       10.1       49       2         09/30/12       At Texans       24       338       14.1       48t       66         10/21/12       at Rams       30       342       11.4       52       33         12/23/12       ITTANS       27       342       12.7       34       33         12/23/12       at Wikings       28       365       13.0       73       44         09/08/13       at 49ers       21       333       15.9       38       33         12/30/13       at Ravens       17       315       18.5       64t       11         12/29/13       at Bears       25       318       12.7       48t       22         09/14/14       JETS       28       418       14.9       70t       11         10/26/4       at Saints       28       131       15.5	10/09/11	at Falcons	26	396	15.2	70t	2
11/24/11       at Lions       22       307       14.0       651       2         12/04/11       at Giants       28       369       13.2       33       4         09/03/12       24FRS       30       303       10.1       49       2         09/30/12       SAINTS       31       319       10.3       20       4         10/14/12       at Texans       24       338       14.1       48t       66         10/21/12       at Rams       30       342       11.4       52       33         12/23/12       TITANS       27       342       12.7       34       33         12/23/12       at Wings       28       365       13.0       73       4         0908/13       at Agers       21       333       15.9       38       3         09/15/13       COMMANDERS       34       480       1.1       57       4       2         09/14/14       JETS       25       318       12.7       48t       2       2         09/14/14       JETS       25       346       13.8       80t       3       3         09/26/14       at Bears       22       <	10/16/11	RAMS	18	316	17.6	93t	3
12/04/11       at Giants       28       369       13.2       33       4         09/09/12       49ERS       30       303       10.1       49       22         09/30/12       SAINTS       31       319       10.3       20       44         10/14/12       at Texans       24       338       14.1       48t       66         10/21/12       at Texans       30       342       11.4       52       33         12/23/12       TITANS       27       342       12.7       34       33         12/20/12       at Vikings       28       365       13.0       73       44         09/08/13       at 49ers       21       333       15.9       38       33         09/15/13       COMMANDERS       34       480       14.1       57       44         10/13/13       at Ravens       17       315       18.5       64t       11         12/29/14       at Bears       22       302       13.7       46       44         10/26/14       at Saints       28       418       14.9       70t       11         11/09/14       BEARS       18       315       17.5	10/23/11	at Vikings	24	335	14.0	79t	3
09/09/12       49ERS       30       303       10.1       49       2         09/30/12       SAINTS       31       319       10.3       20       44         10/14/12       at Texans       24       338       14.1       48t       66         10/21/12       at Rams       30       342       11.4       52       33         12/23/12       TTANS       27       342       12.7       34       33         12/23/12       at Nams       21       333       15.9       38       33         09/06/13       at 49ers       21       333       15.9       38       33         09/15/13       COMMANDERS       34       480       14.1       57       44         10/13/13       at Ravens       17       315       18.5       64t       1         12/29/14       JETS       25       316       12.7       48t       2         09/14/14       JETS       25       316       13.7       46       44         10/26/14       at Bars       22       302       13.7       46       33         11/09/14       BEARS       18       315       17.5       73t	11/24/11	at Lions	22	307	14.0	65t	2
09/30/12       SAINTS       31       319       10.3       20       4         10/14/12       at Texans       24       338       14.1       48t       6         10/21/12       at Rams       30       342       11.4       52       33         12/23/12       TTANS       27       342       12.7       34       33         12/30/12       at Vikings       28       365       13.0       73       44         09/08/13       at 9ers       21       333       15.9       38       33         09/13/13       COMMANDERS       34       480       14.1       57       4         10/13/13       at Revens       17       315       18.5       64t       1         11/229/13       at Bears       25       318       12.7       48t       22         09/14/14       JETS       25       346       13.8       80t       33         09/28/14       at Bears       22       302       13.7       46       4         10/29/14       at Saints       28       418       14.9       70t       1         11/09/14       BEARS       18       315       17.5       <	12/04/11	at Giants	28	369	13.2	33	4
10/14/12       at Texans       24       338       14.1       48t       6         10/21/12       at Rams       30       342       11.4       52       33         12/23/12       TITANS       27       342       12.7       34       33         12/30/12       at Vikings       28       365       13.0       73       44         09/08/13       at 49ers       21       333       15.9       38       33         09/15/13       COMMANDERS       34       480       14.1       57       44         10/13/13       at Ravens       17       315       18.5       64t       14         12/29/13       at Bears       25       346       13.8       80t       33         09/14/14       JETS       25       346       13.8       80t       33         09/28/14       at Bears       28       418       14.9       70t       11         11/09/14       BEARS       18       315       17.5       73t       66         11/16/14       EAGLES       22       341       15.5       64       33         11/09/14       BEARS       18       313       13.9	09/09/12	49ERS	30	303	10.1	49	2
10/21/12       at Rams       30       342       11.4       52       3         12/23/12       TITANS       27       342       12.7       34       3         12/30/12       at Vikings       28       365       13.0       73       44         09/08/13       at 49ers       21       333       15.9       38       30         09/15/13       COMMANDERS       34       480       14.1       57       44         10/13/13       at Ravens       17       315       18.5       64t       11         12/29/13       at Bears       25       318       12.7       48t       22         09/14/14       JETS       25       346       13.8       80t       30         09/28/14       at Bears       22       302       13.7       46       44         10/26/14       at Bears       28       418       14.9       70t       11         11/09/14       BEARS       18       315       17.5       73t       66         11/16/14       EAGLES       22       341       15.5       64       33         12/20/14       FALCONS       24       327       13.6	09/30/12	SAINTS	31	319	10.3	20	4
12/23/12       TITANS       27       342       12.7       34       3         12/30/12       at Vikings       28       365       13.0       73       4         09/08/13       at 49ers       21       333       15.9       38       33         09/15/13       COMMANDERS       34       480       14.1       57       4         10/13/13       at Ravens       17       315       18.5       64t       1         12/29/13       at Bears       25       318       12.7       48t       2         09/14/14       JETS       25       346       13.8       80t       3         09/28/14       at Bears       22       302       13.7       46       4         10/26/14       at Saints       28       418       14.9       70t       1         11/09/14       BEARS       18       315       17.5       73t       6         11/10/14       EAGLES       22       341       15.5       64       33         11/20/14       PATRIOTS       24       368       15.3       45t       2         12/21/14       at Buccaneers       31       318       10.3	10/14/12	at Texans	24	338	14.1	48t	6
12/30/12       at Vikings       28       365       13.0       73       4         09/08/13       at 49ers       21       333       15.9       38       33         09/15/13       COMMANDERS       34       480       14.1       57       4         10/13/13       at Ravens       17       315       18.5       64t       1         12/29/13       at Bears       25       318       12.7       48t       2         09/14/14       JETS       25       346       13.8       80t       33         09/28/14       at Bears       22       302       13.7       46       4         10/26/14       at Saints       28       418       14.9       70t       1         11/09/14       BEARS       18       315       17.5       73t       66         11/10/14       PATRIOTS       24       368       15.3       45t       22         12/21/14       at Buccaneers       31       318       10.3       30       11         09/28/15       CHIEFS       24       333       3.9       52       55         11/08/16       at Panthers       25       369       14.8 </td <td>10/21/12</td> <td>at Rams</td> <td>30</td> <td>342</td> <td>11.4</td> <td>52</td> <td>3</td>	10/21/12	at Rams	30	342	11.4	52	3
09/08/13       at 49er       21       333       15.9       38       3         09/15/13       COMMANDERS       34       480       14.1       57       4         10/13/13       at Ravens       17       315       18.5       64t       1         12/29/13       at Bears       25       318       12.7       48t       2         09/14/14       JETS       25       346       13.8       80t       33         09/28/14       at Bears       22       302       13.7       46       4         10/26/14       at Saints       28       418       14.9       70t       1         11/09/14       BEARS       18       315       17.5       73t       6         11/16/14       EAGLES       22       341       15.5       64       33         11/20/14       FALCONS       24       368       15.3       45t       2         12/20/14       FALCONS       24       327       13.6       60t       33         12/21/14       tBucaneers       31       318       10.3       30       1         10/20/16       BEARS       39       326       8.4       25	12/23/12	TITANS	27	342	12.7	34	3
09/15/13COMMANDERS3448014.157410/13/13at Ravens1731518.564t112/29/13at Bears2531812.748t209/14/14JETS2534613.880t309/28/14at Bears2230213.746410/26/14at Saints2841814.970t111/09/14BEARS1831517.573t6611/16/14EAGLES2234115.5643311/20/14PATRIOTS2436815.345t212/08/14FALCONS2432713.660t312/21/14at Buccaneers3131810.3301109/28/15CHIEFS2433313.9525511/08/15at Panthers2536914.853t411/21/16at Commanders2635113.5473311/28/16at Commanders2635113.5473311/28/16at Commanders2635113.544401/01/17at Lions2730011.139409/10/17SEAHAWKS2831111.132t109/17/17at Lions3334310.433t209/24/17BENGALS2831311.27233 <td< td=""><td>12/30/12</td><td>at Vikings</td><td>28</td><td>365</td><td>13.0</td><td>73</td><td>4</td></td<>	12/30/12	at Vikings	28	365	13.0	73	4
10/13/13at Ravens1731518.564t112/29/13at Bears2531812.748t209/14/14JETS2534613.880t309/28/14at Bears2230213.746410/26/14at Saints2841814.970t111/09/14BEARS1831517.573t611/16/14EAGLES2234115.564311/30/14PATRIOTS2436815.345t212/08/14FALCONS2432713.660t312/21/14at Buccaneers3131810.330109/28/15CHIEFS2433313.9525511/08/15at Panthers2536914.853t4411/15/15LIONS353339.5322211/20/16BEARS393268.4253311/13/16at Titans3137112.0462211/20/16at Commanders2635113.5473311/28/16at Eagles3031310.4502212/24/16VIKINGS2831111.1394409/10/17SEAHAWKS2831111.1394409/10/17SEAHAWKS2831310.433t2209/24/17 <t< td=""><td>09/08/13</td><td>at 49ers</td><td>21</td><td>333</td><td>15.9</td><td>38</td><td>3</td></t<>	09/08/13	at 49ers	21	333	15.9	38	3
12/29/13at Bears2531812.748t209/14/14JETS2534613.8801309/28/14at Bears2230213.746410/26/14at Saints2841814.970t111/09/14BEARS1831517.573t6611/16/14EAGLES2234115.5643311/30/14PATRIOTS2436815.345t2212/08/14FALCONS2432713.660t3312/21/14at Buccaneers3131810.330109/28/15CHIEFS2433313.9525511/08/15at Panthers2536914.853t4411/15/15LIONS353339.5322210/20/16BEARS393268.4253311/13/16at Titans3137112.0462211/20/16at Commanders2635113.5473311/28/16at Eagles3031310.4502212/24/16VIKINGS2831111.1394409/10/17SEAHAWKS2831111.1394409/10/17BENGALS2831310.433t2209/24/17BENGALS2831311.2723310/07/18<	09/15/13	COMMANDERS	34	480	14.1	57	4
09/14/14JETS2534613.8801309/28/14at Bears2230213.746410/26/14at Saints2841814.9701111/09/14BEARS1831517.573t6611/16/14EAGLES2234115.5643311/30/14PATRIOTS2436815.345t2212/08/14FALCONS2432713.660t3312/21/14at Buccaneers3131810.330109/28/15CHIEFS2433313.9525511/08/15at Panthers2536914.853t4411/15/15LIONS353339.5322211/20/16BEARS393268.4253311/21/16at Commanders2635113.5473311/28/16at Eagles3031310.4502212/24/16VIKINGS2831111.132t1109/10/17SEAHAWKS2831111.132t1109/10/17BENGALS2831311.2723310/07/18at Lions3244213.85434	10/13/13	at Ravens	17	315	18.5	64t	1
09/14/14JETS2534613.8801309/28/14at Bears2230213.7464410/26/14at Saints2841814.9701111/09/14BEARS1831517.573t6611/16/14EAGLES2234115.5643311/30/14PATRIOTS2436815.345t2212/08/14FALCONS2432713.660t3312/21/14at Buccaneers3131810.330109/28/15CHIEFS2433313.9525511/08/15at Panthers2536914.853t4411/15/15LIONS353339.5322211/20/16BEARS393268.4253311/21/16at Commanders2635113.5473311/28/16at Eagles3031310.4502212/24/16VIKINGS2831111.1394409/10/17SEAHAWKS2831111.132t1109/17/17at Falcons3334310.433t2209/24/17BENGALS2831311.2723310/07/18at Lions3244213.85434	12/29/13	at Bears	25	318	12.7	48t	2
09/28/14at Bears2230213.746410/26/14at Saints2841814.970t111/09/14BEARS1831517.573t611/16/14EAGLES2234115.564311/30/14PATRIOTS2436815.345t2212/08/14FALCONS2432713.660t312/21/14at Buccaneers3131810.330109/28/15CHIEFS2433313.9525511/08/15at Panthers2536914.853t4411/15/15LIONS353339.5322210/20/16BEARS393268.4253311/13/16at Titans3137112.0462211/20/16at Commanders2635113.5473311/28/16at Eagles3031310.4502212/24/16VIKINGS2831111.1394409/10/17SEAHAWKS2831111.132t109/17/17BENGALS2831310.433t2209/24/17BENGALS2831311.2723310/07/18at Lions3244213.85434	09/14/14	JETS	25	346	13.8	80t	3
10/26/14at Saints2841814.970t111/09/14BEARS1831517.573t611/16/14EAGLES2234115.564311/30/14PATRIOTS2436815.345t2212/08/14FALCONS2432713.660t312/21/14at Buccaneers3131810.330109/28/15CHIEFS2433313.9525511/08/15at Panthers2536914.853t411/15/15LIONS353339.5322210/20/16BEARS393268.4253311/13/16at Titans3137112.0462211/20/16at Commanders2635113.5473311/28/16at Eagles3031310.4502212/24/16VIKINGS2831111.132t1109/17/17at Lions2334310.433t209/24/17BENGALS2831311.2723310/07/18at Lions3244213.85434							
11/09/14BEARS1831517.573t611/16/14EAGLES2234115.564311/30/14PATRIOTS2436815.345t212/08/14FALCONS2432713.660t312/21/14at Buccaneers3131810.330109/28/15CHIEFS2433313.9525511/08/15at Panthers2536914.853t411/15/15LIONS353339.5322210/20/16BEARS393268.4253311/13/16at Titans3137112.0462211/20/16at Commanders2635113.5473311/28/16at Eagles3031310.4502212/24/16VIKINGS2831111.1394409/10/17SEAHAWKS2831111.132t1109/17/17at Falcons3334310.433t2209/24/17BENGALS2831311.2723310/07/18at Lions3244213.85434							
11/16/14EAGLES2234115.564311/30/14PATRIOTS2436815.3451212/08/14FALCONS2432713.6601312/21/14at Buccaneers3131810.330109/28/15CHIEFS2433313.9525511/08/15at Panthers2536914.853t4411/15/15LIONS353339.5322210/20/16BEARS393268.4253311/13/16at Titans3137112.0462211/20/16at Commanders2635113.5473311/28/16at Eagles3031310.4502212/24/16VIKINGS2834111.1394409/10/17SEAHAWKS2831111.132t109/17/17at Falcons3334310.433t2209/24/17BENGALS2831311.2723310/07/18at Lions3244213.85434							
11/30/14PATRIOTS2436815.3451212/08/14FALCONS2432713.660t312/21/14at Buccaneers3131810.330109/28/15CHIEFS2433313.952511/08/15at Panthers2536914.853t411/15/15LIONS353339.5322210/20/16BEARS393268.4253311/13/16at Titans3137112.0462211/20/16at Commanders2635113.5473311/28/16at Eagles3031310.4502212/24/16VIKINGS2834712.4484401/01/17at Lions2730011.1394409/10/17SEAHAWKS2831111.132t1109/17/17BENGALS2831310.433t209/24/17BENGALS2831311.2723310/07/18at Lions3244213.85434							
12/08/14FALCONS2432713.660t312/21/14at Buccaneers3131810.330109/28/15CHIEFS2433313.952511/08/15at Panthers2536914.853t411/15/15LIONS353339.5322210/20/16BEARS393268.4253311/13/16at Titans3137112.0462211/20/16at Commanders2635113.5473311/28/16at Eagles3031310.4502212/24/16VIKINGS2834712.4484401/01/17at Lions2730011.1394409/10/17SEAHAWKS2831111.132t1109/17/17at Falcons3334310.433t2209/24/17BENGALS2831311.2723310/07/18at Lions3244213.85434							
12/21/14at Buccaneers3131810.330109/28/15CHIEFS2433313.952511/08/15at Panthers2536914.853t411/15/15LIONS353339.532210/20/16BEARS393268.425311/13/16at Titans3137112.046211/20/16at Commanders2635113.547311/28/16at Eagles3031310.450212/24/16VIKINGS2834712.4484401/01/17at Lions2730011.1394409/10/17SEAHAWKS2831111.132t109/17/17BENGALS2831310.433t209/24/17BENGALS2831311.2723310/07/18at Lions3244213.85434							
09/28/15         CHIEFS         24         333         13.9         52         5           11/08/15         at Panthers         25         369         14.8         53t         4           11/15/15         LIONS         35         333         9.5         32         2           10/20/16         BEARS         39         326         8.4         25         3           11/13/16         at Titans         31         371         12.0         46         2           11/20/16         at Commanders         26         351         13.5         47         3           11/28/16         at Eagles         30         313         10.4         50         2           12/24/16         VIKINGS         28         347         12.4         48         4           01/01/17         at Lions         27         300         11.1         39         4           09/10/17         SEAHAWKS         28         311         11.1         32t         1           09/17/17         at Falcons         33         343         10.4         33t         2           09/24/17         BENGALS         28         313         11.2         72							
11/08/15at Panthers2536914.853t411/15/15LIONS353339.532210/20/16BEARS393268.425311/13/16at Titans3137112.046211/20/16at Commanders2635113.547311/28/16at Eagles3031310.4502212/24/16VIKINGS2834712.448401/01/17at Lions2730011.139409/10/17SEAHAWKS2831111.132t109/17/17at Falcons3334310.433t209/24/17BENGALS2831311.272310/07/18at Lions3244213.8543							
11/15/15LIONS353339.532210/20/16BEARS393268.425311/13/16at Titans3137112.046211/20/16at Commanders2635113.547311/28/16at Eagles3031310.450212/24/16VIKINGS2834712.448401/01/17at Lions2730011.139409/10/17SEAHAWKS2831111.132t109/17/17at Falcons3334310.433t209/24/17BENGALS2831311.272310/07/18at Lions3244213.8543							
10/20/16         BEARS         39         326         8.4         25         3           11/13/16         at Titans         31         371         12.0         46         2           11/20/16         at Commanders         26         351         13.5         47         3           11/28/16         at Eagles         30         313         10.4         50         2           12/24/16         VIKINGS         28         347         12.4         48         4           01/01/17         at Lions         27         300         11.1         39         4           09/10/17         SEAHAWKS         28         311         11.1         32t         1           09/17/17         at Falcons         33         343         10.4         33t         2           09/24/17         BENGALS         28         313         11.2         72         3           10/07/18         at Lions         32         442         13.8         54         3							
11/13/16at Titans3137112.046211/20/16at Commanders2635113.547311/28/16at Eagles3031310.450212/24/16VIKINGS2834712.448401/01/17at Lions2730011.139409/10/17SEAHAWKS2831111.132t109/17/17at Falcons3334310.433t209/24/17BENGALS2831311.272310/07/18at Lions3244213.8543							
11/20/16at Commanders2635113.547311/28/16at Eagles3031310.450212/24/16VIKINGS2834712.448401/01/17at Lions2730011.139409/10/17SEAHAWKS2831111.132t109/17/17at Falcons3334310.433t209/24/17BENGALS2831311.272310/07/18at Lions3244213.8543							
11/28/16at Eagles3031310.450212/24/16VIKINGS2834712.448401/01/17at Lions2730011.139409/10/17SEAHAWKS2831111.132t109/17/17at Falcons3334310.433t209/24/17BENGALS2831311.272310/07/18at Lions3244213.8543							
12/24/16         VIKINGS         28         347         12.4         48         4           01/01/17         at Lions         27         300         11.1         39         4           09/10/17         SEAHAWKS         28         311         11.1         32t         1           09/17/17         at Falcons         33         343         10.4         33t         2           09/24/17         BENGALS         28         313         11.2         72         3           10/07/18         at Lions         32         442         13.8         54         3							
01/01/17         at Lions         27         300         11.1         39         4           09/10/17         SEAHAWKS         28         311         11.1         32t         1           09/17/17         at Falcons         33         343         10.4         33t         2           09/24/17         BENGALS         28         313         11.2         72         3           10/07/18         at Lions         32         442         13.8         54         3							
09/10/17         SEAHAWKS         28         311         11.1         32t         1           09/17/17         at Falcons         33         343         10.4         33t         2           09/24/17         BENGALS         28         313         11.2         72         3           10/07/18         at Lions         32         442         13.8         54         3							
09/17/17         at Falcons         33         343         10.4         33t         2           09/24/17         BENGALS         28         313         11.2         72         3           10/07/18         at Lions         32         442         13.8         54         3							
09/24/17         BENGALS         28         313         11.2         72         3           10/07/18         at Lions         32         442         13.8         54         3							
10/07/18 at Lions 32 442 13.8 54 3							
10/10/18 49EKS 25 425 17.0 60 2							
	10/15/18	49580	25	425	17.0	Uơ	2

11/15/18	at Seahawks	21	332	15.8	57	2
12/23/18	at Jets	37	442	11.9	49t	2
09/26/19	EAGLES	34	422	12.4	58	2
10/20/19	RAIDERS	25	429	17.2	74t	5
10/27/19	at Chiefs	23	305	13.3	67t	3
12/29/19	at Lions	27	323	12.0	33	2
09/13/20	at Vikings	32	364	11.4	45t	4
10/05/20	FALCONS	27	327	12.1	29	4
11/05/20	at 49ers	25	305	12.2	52t	4
11/15/20	JAGUARS	24	325	13.5	78t	2
11/22/20	at Colts	27	311	11.5	47	3
10/10/21	at Bengals	27	344	12.7	59	2
11/21/21	at Vikings	23	385	16.7	75t	4
11/28/21	RAMS	28	307	11.0	54	2
12/12/21	BEARS	29	341	11.8	38t	4
300-YAF	RD PASSING GAMES (8): P	OSTSEASON				
DATE	TEAM	NO.	YDS.	AVG.	LG	TD
01/10/10	at Cardinals	28	423	15.1	44	4
01/15/11	at Falcons	31	366	11.8	34	3
02/06/11	STEELERS	24	304	12.7	38	3
01/11/15	COWBOYS	24	316	13.2	46t	3
01/08/17	GIANTS	25	362	14.5	42t	4
01/15/17	at Cowboys	28	355	12.7	35	2
01/19/20	at 49ers	31	326	10.5	65	2
01/24/21	BUCCANEERS	33	346	10.5	50t	3

							PA	SSING						ł	RUSHI	NG	
DATE	OPPONENT	P/S	ATT	CMP	YDS	PCT	Y/A	Y/C	TD	INT	LG	SK/YD	RATE	ATT	YDS	LG	TD
09/11	at Vikings	S	34	22	195	64.7	5.7	8.9	0	1	23	4/33	67.6	1	-1	-1	0
09/18	Bears	S	25	19	234	76.0	9.4	12.3	2	0	55	3/23	131.1	5	10	7	0
09/25	at Buccaneers	S	35	27	255	77.1	7.3	9.4	2	1	40	1/7	103.9	1	-1	-1	0
10/02	Patriots	S	35	21	251	60.0	7.2	12.0	2	1	32	1/7	89.1	1	1	1	0
10/09	Giants	S	39	25	222	64.1	5.7	8.9	2	0	35	2/15	96.3	0	0	0	0
10/16	Jets	S	41	26	246	63.4	6.0	9.5	1	0	35	4/36	88.1	1	0	0	0
10/23	at Commanders	S	35	23	194	65.7	5.5	8.4	2	0	28	0/0	99.0	0	0	0	0
10/30	at Bills	S	30	19	203	63.3	6.8	10.7	2	1	37t	2/13	91.4	1	11	11	0
11/06	at Lions	S	43	23	291	53.5	6.8	12.7	1	3	47	1/8	53.5	4	40	18	0
11/13	Cowboys	S	20	14	224	70.0	11.2	16.0	3	0	58t	2/16	146.7	2	4	7	0
11/17	Titans	S	39	24	227	61.5	5.8	9.5	2	0	28	1/12	94.7	0	0	0	0
11/27	at Eagles	S	16	11	140	68.8	8.8	12.7	2	2	30	3/17	95.8	1	-1	-1	0
12/04	at Bears	S	31	18	182	58.1	5.9	10.1	1	0	21	0/0	85.7	3	4	6	0
12/19	Rams	S	30	22	229	73.3	7.6	10.4	1	1	25	3/22	92.2	3	-3	-1	0
2022 T	OTALS	14-14	453	294	3,093	64.9	6.8	10.5	23	10	58t	27/209	92.3	23	64	18	0



## Appeared in all 17 games with 16 starts at left guard (Weeks 2-12, 14-18) last season, one of only two Green Bay offensive linemen (G/T Royce Newman) to start 16-plus games in 2021. Did not commit a penalty last season, one of only four offensive linemen in the NFL to play 800-plus snaps and not be

- penalized in 2021. Plaved in all 16 contests in 2020, the only Green Bay rookie to appear in every game, seeing time at both guard spots.
- Earned first-team All-Big Ten honors from the conference's coaches as both a junior and a senior, also taking home first-team recognition from the media as a senior in 2019.
- Was a two-time recipient (2018-19) of the Hugh R. Radar Award as the University of Michigan's top offensive lineman and was named to the watch list for the Outland Trophy in 2019.
- » Appeared in 32 career games with 25 starts for the Wolverines, opening 24 contests at left tackle and one at right tackle.

2022 SEASON: Has started all 14 games, opening eight at RG and six at LG...Part of a line that has helped the Packers to No. 8 rankings in the NFL in yards per carry (4.78) and sacks allowed (27)...At Minnesota (Sept. 11): Started at LG and played 31 snaps, but sustained a concussion early in the third quarter and was sidelined for the remainder of the game...Vs. Chicago (Sept. 13): Started at LG and played all 68 snaps as part of a line that cleared the way for Green Bay to rack up 203 yards on 38 carries (5.3 avg.), its first 200-yard rushing game since Dec. 27, 2020, vs. Tennessee (37-234)...At Tampa Bay (Sept. 15): Started at LG and played all 62 snaps, part of a line that allowed only one sack of OB Aaron Rodgers...Vs. New England (Oct. 2): Started at LG and played all 73 snaps as the helped the offense rack up a season-high 443 yards sand allowed only one sack of Rodgers for the second straight game...Vs. N. V. Giants (Oct. 9): Started at LG and played all 63 snaps, part of a line that protected Rodgers as the threw for 222 yards and two TDs with no INTs...Vs. N.Y. Jets (Oct. 16): Started at LG and played all 73 snaps...At Washington (Oct. 23): Made his first career start at RG, appearing on all 54 snaps as part of a line that on allow as ack on the afternoo...At Buffalo (Oct. 30): Started at RG and played all 66 snaps as the Packers racked up a season-high 208 yards rushing on 31 carries (6.7 avg.)...At Detroit (Nov. 6): Started at RG and played all 67 snaps, missing some time in time in the first half due to a keee injury...Vs. Dallas (Nov. 13): Started at RG and played all 66 snaps, part of a line that did not allow a sack on the afternoo....At RG and played all 61 snaps as she three weat (Nov. 71): Started at RG and played all 64 snaps, helping Green Bay post 30-plus points (31), 400-plus total yards (415) and 200-plus rushing yards (207) for the first time since Dec. 27, 2020, vs. Tennessee (Nov. 71): Started at RG and played all 64 snaps, helping Green Bay post 30-plus points (31), 400-plus total ya

JON	RUNYAN	'S NFL RI	EGUL	AR-SEASON STATISTICS
DATE	TEAM	GP	GS	
2020	Packers	16	0	
2021	Packers	17	16	
2022	Packers	14	14	
NFL TO	DTALS	47	30	

## JON RUNYAN'S NFL POSTSEASON STATISTICS

DATE	TEAM	GP	GS
2020	Packers	2	0
2021	Packers	1	1
NFL T	OTALS	3	1

#### 2022 GXG REGULAR SEASON (PACKERS)

DATE	OPPONENT	P/S	W/L	SCORE
09/11	at Vikings	S	L	7-23
09/18	Bears	S	W	27-10
09/25	at Buccaneers	S	W	14-12
10/02	Patriots	S	W	27-24+
10/09	Giants	S	L	22-27
10/16	Jets	S	L	10-27
10/23	at Commanders	S	L	21-23
10/30	at Bills	S	L	17-27
11/06	at Lions	S	L	9-15
11/13	Cowboys	S	W	31-28+
11/17	Titans	S	L	17-27
11/27	at Eagles	S	L	33-40
12/04	at Bears	S	W	28-19
12/19	Rams	S	W	24-12
2022 TOT	ALS	14-14	6-8	



- Is one of six NFL safeties, including teammate Adrian Amos, who have posted 55-plus tackles, five-plus passes defensed and two-plus interceptions each season from 2019-21 (Stathead.com). Posted a team-high eight interceptions from 2019-21, No. 10 among NFL safeties over that span (Stathead.com).
- 33
- » Has registered multiple INTs in each of his first three seasons in the NFL (2019-21), the only Green Bay safety to do so since
- 33 Among NFL safeties, is tied for No. 1 (Justin Simmons) in passes defensed (21) and tied for No. 5 in interceptions (six) over the past two seasons (2020-21), according to Stathead.com.
- Earned All-Big Ten honors from media and coaches in each of his final two seasons at Maryland, being named honorable mention in 2017 and second team in 2018.

Started and played 65 of 66 defensive snaps, recording three tackles (two solo). Also appeared on eight special teams plays...At Philadelphia (Nov. 27): Appeared on one special teams play and on one defensive snap before a foot injury sustained on the third play from scrimmage ended his night...At Chicago (Dec. 4): Inactive (foot) ...Vs. L.A. Rams (Dec. 19): Appeared on one play on defense recorded a solo tackle. Also appeared on nine special teams snaps and made a tackle.

#### **DARNELL SAVAGE'S NFL REGULAR-SEASON DEFENSIVE STATISTICS**

							TAC	KLE	<u>s</u>			IN	TERC	EPT	101	IS							ST			MI	SC
YEAR	TEAM	GP	GS	TK	S	A	TFL	YDS	SK	YDS	QBH	NO	YDS	LG	TD	PD	FF	FR	TD	YDS	ΤK	S	AF	F	FR	S	Α
2019	Packers	14	14	61	41	20	1	2	0.0	0.0	1	2	37	28	0	7	2	0	0	0	0	0	0	0	0	0	0
2020	Packers	15	15	75	56	19	3	14	1.0	10.0	2	4	13	9	0	12	0	1	0	0	0	0	0	0	0	0	0
2021	Packers	17	17	63	48	15	2	1	0.0	0.0	0	2	0	0	0	9	0	0	0	0	0	0	0	0	0	0	0
2022	Packers	13	11	43	33	10	1	2	0.0	0.0	0	0	0	0	0	2	0	1	0	2	1	1	0	0	0	0	0
NFL TO	DTALS	59	57	242	178	64	7	19	1.0	10.0	3	8	50	28	0	30	2	2	0	2	1	1	0	0	0	0	0

#### DARNELL SAVAGE'S NFL POSTSEASON DEFENSIVE STATISTICS

						_	T	ACKL	ES			IN	TERC	EPT		S							ST			MI	SC
YEAR	TEAM	GP	GS	TK	S	A	TFL	YDS	SK	YDS	QBH	NO	YDS	LG	TD	PD	FF	FR	TD	YDS	TK	S	Α	FF	FR	S	A
2019	Packers	2	2	12	9	3	1	4	0.0	0.0	0	0	0	0	0	0	0	0	0	0	0	0	0	0	0	0	0
2020	Packers	2	2	4	3	1	0	0	0.0	0.0	1	0	0	0	0	0	0	0	0	0	0	0	0	0	0	0	0
2021	Packers	1	1	0	0	0	0	0	0.0	0.0	0	0	0	0	0	0	0	0	0	0	0	0	0	0	0	0	0
NFL T	OTALS	5	5	16	12	4	1	4	0.0	0.0	1	0	0	0	0	0	0	0	0	0	0	0	0	0	0	0	0

## SINGLE-GAME HIGHS: DEFENSIVE

Total Tackles	10 at Chicago Bears, Jan 03, 2021 8 vs. Dallas Cowboys, Nov 13, 2022
	2 more at 8.
Solo Tackles	8 at Chicago Bears, Jan 03, 2021
	8 at Detroit Lions, Dec 13, 2020
Sacks	1.0 at Detroit Lions, Dec 13, 2020
Passes Defensed	3 vs. Tennessee Titans, Dec 27, 2020
	2 at Minnesota Vikings, Nov 21, 2021
	4 more at 2.
Forced Fumbles	1 vs. Washington Redskins, Dec 08, 2019
	1 vs. Minnesota Vikings, Sep 15, 2019

Fumble	Rec	overie
Tackles	For	Loss

Intercentions

- Interception Return Yards
- 2 vs. Chicago Bears, Nov 29, 2020 1 vs. Cleveland Browns, Dec 25, 2021 ..5 more at 1. 28 at New York Giants, Dec 01, 2019 9 vs. Tennessee Titans, Dec 27, 2020 1 more at 9

1 at Indianapolis Colts, Nov 22, 2020 1 at Kansas City Chiefs, Nov 07, 2021

1 at San Francisco 49ers, Sep 26, 2021

...4 more at 1.

2022	GXG REGULA	R SEAS	106	I (I						
DATE	OPPONENT	P/S	TK	S	A SK	YDS	INT I	PD	FF	FR
09/11	at Vikings	S	2	2	0.0 0	0.0	0	0	0	0
09/18	Bears	S	6	6	0.0 0	0.0	0	0	0	0
09/25	at Buccaneers	S	1	1	0.0 0	0.0	0	0	0	1
10/02	Patriots	S	4	2	2 0.0	0.0	0	0	0	0
10/09	Giants	S	3	3	0.0 0	0.0	0	0	0	0
10/16	Jets	S	3	3	0.0 0	0.0	0	1	0	0
10/23	at Commanders	S	4	0	4 0.0	0.0	0	0	0	0
10/30	at Bills	S	4	4	0.0 0	0.0	0	0	0	0
11/06	at Lions	S	4	3	1 0.0	0.0	0	0	0	0
11/13	Cowboys	S	8	6	2 0.0	0.0	0	1	0	0
11/17	Titans	S	3	2	1 0.0	0.0	0	0	0	0
11/27	at Eagles	Р	0	0	0.0 0	0.0		0	0	0
12/04	at Bears				ON INA	<b>CTI</b>	/E LI	ST		
12/19	Rams	Р	1	1	0.0 0	0.0	0	0	0	0
2022 T	DTALS	13-11	43	33	100.0	0.0	0	2	0	1



- » Played in all 17 games as a rookie, posting 23 tackles (14 solo), a sack, two QB hits and a blocked FG. Also appeared in the Divisional Playoff and registered a tackle for a loss.
- 33 Played in 45 games with 14 starts in four seasons at Florida (2017-20), recording 98 tackles (34 solo), 31/2 sacks, 10 tackles for a loss, nine QB hurries, a pass defensed and a fumble recovery. Selected by the Packers as the first of two picks in the fifth round (No. 173 overall) of the 2021 NFL Draft, the first defensive 33
- 33
- Uneman drafted out of the University of Florida in frachise history. Was selected to the 2017 U.S. Army All-American Bowl as an offensive lineman following his senior season at American Heritage School (Plantation, Fla.), where he was coached by former NFL cornerback Patrick Surtain Sr.

2022 SEASON: Has played in all 14 games and has posted 21 tackles (nine solo)...At Minnesota (Sept. 11): Appeared on 18 snaps on defense, recording an assisted tackle, and six plays on special teams... Vs. Chicago (Sept. 18): Appeared on 14 plays on defense and seven on special teams....At Tampa Bay (Sept. 25): Appeared on 13 defensive snaps and four on special teams....Vs. New England (Oct. 2): Posted a solo tackle in 14 snaps of work on defense and also played nine special teams snaps....Vs. N.Y. Giants 19): Appeared on 10 defensive snaps, finishing with two tackles (one solo). Also appeared on seven plays on special teams.

#### T.J. SLATON'S NFL REGULAR-SEASON DEFENSIVE STATISTICS

						T/	CKLE	S			IN	TERC	EPT	TION	S							ST	Ī		MIS	SC
YEAR	TEAM	GP	GS T	( S	Α	TFL	YDS	SK	YDS	QBH	NO	YDS	LG	TD	PD	FF	FR	ו סז	YDS	TK	S	A	FF	FR	S	Α
2021	Packers	17	0 2	3 14	9	0	0	1.0	4.5	2	0	0	0	0	0	0	0	0	0					0		
2022	Packers	14	0 2	1 9	12	0	0	0.0	0.0	0	0	0	0	0	0	0	0	0	0	0	0	0	0	0	0	0
NFL T	OTALS	31	04	1 23	21	0	0	1.0	4.5	2	0	0	0	0	0	0	0	0	0	0	0	0	0	0	0	0

#### T.J. SLATON'S NFL POSTSEASON DEFENSIVE STATISTICS

							TACKI	ES			IN	TERC	EPT	ION	S							<b>S</b> 1			MI	SC
YEAR	TEAM	GP	GS	ΤK	S	A TI	L YDS	SK	YDS	QBH	NO	YDS	LG	TD	PD	FF	FR	TD	YDS	ΤK	S	A	FF	FR	S	Α
2021	Packers	1	0	1	1	0	1 2	0.0	0.0	0	0	0	0	0	0	0	0	0	0	0	0	0	0	0	0	0
NFL T	DTALS	1	0	1	1	0	1 2	0.0	0.0	0	0	0	0	0	0	0	0	0	0	0	0	0	0	0	0	0

#### SINGLE-GAME HIGHS: DEFENSIVE

Total Tackles	4 vs. New York Giants, Oct 09, 2022 4 at Baltimore Ravens, Dec 19, 2021 1 more at 4.
Solo Tackles	3 at Kansas City Chiefs, Nov 07, 2021 2 vs. Tennessee Titans, Nov 17, 2022 4 more at 2.

#### 0.5 at Cincinnati Bengals, Oct 10, 2021 Sacks 0.5 at San Francisco 49ers, Sep 26, 2021

DATE	OPPONENT	P/S	TK S	A SK	YDS	INT I	PD	FF	FR
09/11	at Vikings	Р	10	1 0.0	0.0	0	0	0	0
09/18	Bears	Р	00	0 0.0	0.0	0	0	0	0
09/25	at Buccaneers	Р	00	0 0.0	0.0	0	0	0	0
10/02	Patriots	Р	11	0 0.0	0.0	0	0	0	0
10/09	Giants	Р	4 2	2 0.0	0.0	0	0	0	0
10/16	Jets	Р	10	1 0.0	0.0	0	0	0	0
10/23	at Commanders	Р	30	3 0.0	0.0	0	0	0	0
10/30	at Bills	Р	20	2 0.0	0.0	0	0	0	0
11/06	at Lions	Р	11	0 0.0	0.0	0	0	0	0
11/13	Cowboys	Р	00	0 0.0	0.0	0	0	0	0
11/17	Titans	Р	22	0 0.0	0.0	0	0	0	0
11/27	at Eagles	Р	31	2 0.0	0.0	0	0	0	0
12/04	at Bears	Р	11	0 0.0	0.0	0	0	0	0
12/19	Rams	Р	21	1 0.0	0.0	0	0	0	0
2022 T	OTALS	14-0	21 9	12 0.0	0.0	0	0	0	0



Ht: 6-5 | Wt: 265 | Born: November 17, 1992 | NFL Games Played/Started: 126/109 | Acquired: UFA [Was.]-19

#### AT A GLANCE

- Is one of two NFL players (T.J. Watt) with 50-plus sacks (57.0), five-plus INTs (five) and four-plus forced fumbles (seven) since 2015
- 33 Joined with Rashan Garv in 2021 to become just the second linebacker duo in team history (since 1982) to both register nineplus sacks in the same seaso
- 33 In 2019, teamed with LB Za Darius Smith (13½) as the only duo in NFL history with 12-plus sacks each in their first season as teammates
- Was named a Pro Bowl alternate in 2019 in his first season with the Packers after ranking No. 8 in the NFL with a career-best 12 sacks and finishing No. 2 on the team with 29 OB hits and 43 OB pressures. Played in 64 games with 50 starts for the Washington Redskins (2015-18), including starts in all 48 games over his final three 33
- seasons with the team
- Played collegiately at Mississippi State from 2011-14. As a senior, earned first-team All-SEC honors from the league's coaches and became the first player in conference history to be named SEC Defensive Lineman of the Week for three consecutive weeks

2022 SEASON: Has started all 14 contests, registering 47 tackles (29 solo), a team best 7.5 sacks, nine tackles for a loss (No. 1 on the team) and a team-leading 17 OB hits...At Minnesota (Sept. 11): Led the OLBs with 53 defensive snaps and registered three tackles (two solo) as well as two OB hits. Took down RB Dalvin Cook for no gain midway through the first quarter and teamed with DL Jarran Reed to stop RB Alexander Mattison for a loss of a yard in the fourth quarter...Vs. Chicago (Sept. 18): Led the defense with seven tackles (four solo), two sacks, two tackles for a loss of a yard in the fourth quarter...Vs. Chicago (Sept. 18): Led the defense and his fifth as a Packer...At Tampa Bay (Sept. 25): Played 51 snaps on defense and two on special teams...Vs. New England (Oct. 4): Posted three tackles (one solo) and a OB hit and teamed with DL Dean Lowry to sack OB Braile for a loss for a yard....Vs. N.Y. Giants (Oct. 9): Played 43 snaps on defense and not to for a blas in the furth guarter...Vs. NY Jests on deschage and not path with two tackles for a loss of a yards in the second quarter for a loss of a yard a data on the quarter for a blas shinoton (Oct. 73): Finished with four tackles (three solo), a team-high three OB hits, a tackle for a loss and sacked QB baniel Jones for a loss of a yards in the second quarter...At we have and noted how tackles for both solo.) At Washinoton (Oct. 73): Finished with four tackles (three backles for a loss and horted how tackles for a loss and sacked QB taniel dones for a loss of a yards in the second quarter...At and not detense and noted how tackles for four solo.) At Washinoton (Oct. 73): Finished with four tackles (three solo), a team-high three QB hits, a tackle tor a loss and backed QB taniel Jones for a loss of 4 yards in the second quarter...Ws. N.Y. Jets (Oct. 16): Played 43 snaps on defense and posted two tackles (both solo)...At Washington (Oct. 23): Finished with four tackles (two solo), a QB hit and a tackle for a loss when he dropped WR Curtis Samuel for a loss of 3 yards on a end-around in the third quarter...**At Buffalo (Oct. 30):** Tied for the team lead with five tackles (four solo) and a tackle for a loss when he beat a pulling block by C Mitch Morse and dropped RB Devin Singletary for a loss of 4 yards early in the fourth quarter...**At Detroit (Nov.** 6): Registered a tackle (assist) and a pass defensed on 50 defensive snaps. Batted a QB Jared Goff pass in the air late in the first quarter that was nearly picked off by him and LB Rashan Gary...**Vs. Dallas (Nov.** 13): Posted two tackles (both solo) and a QB hit...**Vs. Tennessee (Nov.** 17): Posted five tackles (two solo), two QB hits, a tackle for a loss and 1.5 sacks. Combined with LB Quay Walker to drop QB Ryan Tannehill for a loss of 9 yards on second-and-8 in the first quarter, forcing a third-and-17 the Titans did not convert. Sacked Tannehill again in the fourth quarter on third-and-5 to force a punt. Market his 20th game recording at least one sack since joining the Packers in 2019, the most on the team over that span. It was the 12th game of his career and the second duits easond and-3...**At Chicago (Dec.** 4): Tied for No. 4 on the team with five tackles for solo), and calkel for a loss, a 0B hit and split a sack with DL Jarran Reed late in the second quarter when they brought QB Jalen Hurts down for a loss of 11 yards on second-and-3...**At Chicago (Dec.** 4): Tied for No. 4 on the team with five tackles for a loss and two sacks. It marked his sixth two-sack game as a Packer, the most on the team with more tackles for no gain...**Vs. L.A. Rams (Dec. 19)**: Posted three tackles (two solo), four QB hits, two tackles for a loss and two sacks. It marked his sixth two-sack game as a Packer, the most on the team solo sacks in his last nine prime-time games. Has 21.5 sacks in prime-time games since 2015. third quarter...At Buffalo (Oct. 30): Tied for the team lead with five tackles (four solo) and a tackle for a loss when he beat a pulling since 2015, tied for the fourth most in the league since 2015.

#### **REGULAR-SEASON COMPARISON: DEFENSIVE - MIAMI DOLPHINS**

				1	ACKLES								Ν	AISC	
DATE	OPP	W/L	GP/GS	TOT	SOLO	ASST	SACK	YDS.	INT	TFL	PD	QBH	TD	FF	FR
9/13/15	WAS vs. MIA	Ĺ	Р	1	1	0	1.0	38.0	0	0	0	1	0	1	1
TOTALS		0/1	1/0	1	1	0	1.0	38.0	0	0	0	1	0	1	1

#### PRESTON SMITH'S NFL REGULAR-SEASON DEFENSIVE STATISTICS

							TA	CKLE				IN	TEDO	сот	101	10						S			MI	20
VEAD	TEAN	0.0	00	TH	0		_	_	_	VDO	0.011		1 - hU	EPI		0			70	VDO	<b>T</b> 14	_	<u> </u>	50	_	56
YEAR	TEAM	GP	GS	TK	S	A	TFL	YDS	SK	YDS	QBH	NU	AD2	LG	עו	PD	FF	FK	TD	YDS	TK	SA	FF	FK	S	A
2015	Redskins	16	2	30	20	10	6	39	8.0	77.0	10	0	0	0	0	4	2	1	0	0	5	41	1	0	0	0
2016	Redskins	16	16	38	22	16	8	37	4.5	31.5	12	1	22	22	0	3	0	0	0	0	0	00	0	0	0	0
2017	Redskins	16	16	42	31	11	10	48	8.0	40.5	21	2	26	18	0	3	1	1	0	12	0	00	0	0	0	0
2018	Redskins	16	16	53	30	23	5	26	4.0	32.5	16	1	3	3	0	3	0	1	1	1	0	00	0	0	0	0
2019	Packers	16	16	75	42	33	11	69	12.0	88.0	29	1	5	5	0	3	1	0	0	0	0	00	0	0	0	0
2020	Packers	16	13	42	29	13	7	25	4.0	24.0	11	0	0	0	0	3	0	1	1	14	0	00	0	0	0	0
2021	Packers	16	16	38	25	13	9	55	9.0	65.0	17	0	0	0	0	2	2	1	0	6	0	00	0	0	0	0
2022	Packers	14	14	50	31	19	9	49	7.5	54.0	17	0	0	0	0	1	0	0	0	0	0	00	0	0	0	0
NFL TO	DTALS	126	109	368	230	138	65	348	57.0	412.5	133	5	56	22	0	22	6	5	2	33	5	4 1	1	0	0	0

## PRESTON SMITH'S NFL POSTSEASON DEFENSIVE STATISTICS

							T	ACKL	ES			IN	TERC	EPT	ΠΟΝ	IS							ST	Ĩ.		MI	SC
YEAR	TEAM	GP	GS	TK	S	A	TFL	YDS	SK	YDS	QBH	NO	YDS	LG	TD	PD	FF	FR	TD	YDS	ΤK	S	A	FF	FR	S	Α
2015	Redskins	1	0	3	2	1	1	5	1.0	5.0	1	0	0	0	0	0	0	0	0	0	0	0	0	0	0	0	0
2019	Packers	2	2	7	4	3	1	6	2.0	6.0	3	0	0	0	0	0	0	0	0	0	0	0	0	0	0	0	0
2020	Packers	2	2	6	4	2	0	0	0.0	0.0	2	0	0	0	0	2	0	0	0	0	0	0	0	0	0	0	0
2021	Packers	1	1	9	6	3	0	0	0.0	0.0	0	0	0	0	0	0	0	0	0	0	0	0	0	0	0	0	0
NFL T	DTALS	6	5	25	16	9	2	11	3.0	11.0	6	0	0	0	0	2	0	0	0	0	0	0	0	0	0	0	0

## SINGLE-GAME HIGHS: DEFENSIVE

Total Tackles	9 vs. Carolina Panthers, Nov 10, 2019 9 at Los Angeles Chargers, Nov 03, 2019	Fumble Recoveries	1 vs. Los Angeles Rams, Nov 28, 2021 1 vs. Chicago Bears, Nov 29, 2020
Solo Tackles	7 vs. Carolina Panthers, Nov 10, 2019 6 at Los Angeles Chargers, Nov 03, 2019 1 more at 6.	Tackles For Loss	3 more at 1. 2 vs. Los Angeles Rams, Dec 19, 2022 2 vs. Chicago Bears, Sep 18, 2022
Sacks	3.0 vs. Denver Broncos, Sep 22, 2019 3.0 at Philadelphia Eagles, Dec 26, 2015	Interceptions	12 more at 2. 1 vs. Minnesota Vikings, Sep 15, 2019
Passes Defensed	1 vs. Minnesota Vikings, Jan 02, 2022 1 vs. Los Angeles Rams, Nov 28, 2021	·	1 vs. Houston Texans, Nov 18, 2018 3 more at 1.
Forced Fumbles	19 more at 1. 1 vs. Chicago Bears, Dec 12, 2021 1 at Minnesota Vikings, Nov 21, 2021 4 more at 1.	Interception Return Yards	22 vs. Minnesota Vikings, Nov 13, 2016 18 vs. Arizona Cardinals, Dec 17, 2017

DATE	OPPONENT	P/S	TK	S	A SK	YDS	INT	PD	FF	FR
09/11	at Vikings	S	3	2	1 0.0	0.0	0	0	0	0
09/18	Bears	S	7	4	3 2.0	15.0	0	0	0	0
09/25	at Buccaneers	S	0	0	0.0.0	0.0	0	0	0	0
10/02	Patriots	S	3	1	2 0.5	3.0	0	0	0	0
10/09	Giants	S	4	3	1 1.0	4.0	0	0	0	0
10/16	Jets	S	2	2	0.00	0.0	0	0	0	0
10/23	at Commanders	S	4	2	2 0.0	0.0	0	0	0	0
10/30	at Bills	S	5	4	1 0.0	0.0	0	0	0	0
11/06	at Lions	S	1	0	1 0.0	0.0	0	1	0	0
11/13	Cowboys	S	2	2	0.0.0	0.0	0	0	0	0
11/17	Titans	S	5	2	3 1.5	12.5	0	0	0	0
11/27	at Eagles	S	6	3	3 0.5	5.5	0	0	0	0
12/04	at Bears	S	5	4	1 0.0	0.0	0	0	0	0
12/19	Rams	S	3	2	1 2.0	14.0	0	0	0	0
2022 T	OTALS	14-14	50	31	197.5	54.O	0	1	0	0



- » Played in 16 games with 14 starts as a rookie and recorded a team-high 14 passes defensed, tied for No. 11 overall and tied for No. 1 among NFL rookies last season.
- » For all NFL defensive backs targeted over 45 times, ranked No. 4 in the league in lowest completion percentage (49.5) when targeted (Stathead.com).
- Started at CB in all nine regular-season games as a junior in 2020, earning first-team All-Southeastern Conference honors from The Associated Press after finishing tied for No. 2 in the conference and tied for No. 8 in the nation with four interceptions.
   Was tied for No. 2 in the country in 2020 with two INT returns for TDs, posting a 30-yard TD at Arkansas and a 37-yard TD vs.
- Florida
- Earned Class 4A honorable mention from the Atlanta Journal-Constitution as a senior at Eastside High School (Covington, Ga.) in 2016 after posting 20 tackles, two INTs and five passes defensed.

2022 SEASON: Started the first nine games before ankle/knee injuries ended his season...Was placed on injured reserve on Nov. 2022 SEASON: Started the first nine games before ankle/knee injuries ended his season...Was placed on injured reserve on Nov. 12...Posted 25 tackles (20 solo) while also contributing on special teams, registering a tackle...At Minnesota (Sept. 11): Recorded four tackles (three solo) on defense and also appeared on 12 special teams plays, registering a tackle...Vs. Chicago (Sept. 18): Finished with two tackles (one solo) on defense and logged 12 snaps on special teams...At Tampa Bay (Sept. 25): One of four players to play all 65 defensive snaps, posting a tackle (solo)...Vs. New England (Oct. 2): Finished with five tackles (all solo). Made two tackles within 3 yards of the line of scrimmage and two tackles on third down that were short of the yard to gain, forcing a punt both times...Vs. N.Y. diants (Oct. 9): Played all 61 snaps and finished No. 2 on the team with six tackles (twe solo, tied for the team lead)...Vs. N.Y. Jets (Oct. 16): Was one of five Packers to play all 55 defensive snaps and posted three tackles (all solo)...At Washington (Oct. 23): Played 36 of 74 defensive snaps, nosting three tackles (two solo)...At Buffaio (Oct. 30): Played 58 of 59 defensive snaps and eight plays on special teams...At Detroit (Nov. 6): Posted a tackle (assist) on 10 defensive snaps before ande/knee ibit dw. ankle/knee injuries ended his day.

#### ERIC STOKES' NFL REGULAR-SEASON DEFENSIVE STATISTICS

	TACKLES INTERCEPTIONS													ST				MI	SC								
YEAR	TEAM	GP	GS	TK	S	A	TFL	YDS	SK	YDS	QBH	NO	YDS	LG	TD	PD	FF	FR	TD	YDS	TK	S	Α	FF	FR	S	Α
2021	Packers	16	14	55	43	12	0	0	0.0	0.0	0	1	0	0	0	14	0	0	0	0	0	0	0	0	0	0	0
2022	Packers	9	9	25	20	5	0	0	0.0	0.0	0	0	0	0	0	0	0	0	0	0	1	1	0	0	0	0	0
NFL T	OTALS	25	23	80	63	17	0	0	0.0	0.0	0	1	0	0	0	14	0	0	0	0	1	1	0	0	0	0	0

#### ERIC STOKES' NFL POSTSEASON DEFENSIVE STATISTICS

	TACKLES INTERCEPTIONS											ST M				MI	SC											
YEAR	TEAM	G	iP	GS	ΤK	S	A	TFL	YDS	SK	YDS	QBH	NO	YDS	LG	TD	PD	FF	FR	TD	YDS	ΤK	S	Α	FF	FR	S	Α
2021	Packers		1	1	4	3	1	0	0	0.0	0.0	0	0	0	0	0	0	0	0	0	0	0	0	0	0	0	0	0
NFL TO	DTALS		1	1	4	3	1	0	0	0.0	0.0	0	0	0	0	0	0	0	0	0	0	0	0	0	0	0	0	0

#### SINGLE-GAME HIGHS: DEFENSIVE

Total Tackles	8 vs. Pittsburgh Steelers, Oct 03, 2021	Passes Defensed	2 vs. Los Angeles Rams, Nov 28, 2021
	7 at Baltimore Ravens, Dec 19, 2021		2 vs. Pittsburgh Steelers, Oct 03, 2021
Solo Tackles	8 vs. Pittsburgh Steelers, Oct 03, 2021		1 more at 2.
	7 at Baltimore Ravens, Dec 19, 2021	Interceptions	1 vs. Pittsburgh Steelers, Oct 03, 2021

DATE	OPPONENT	P/S	TK	S À SK	YDS	INT	PD	FFI	FR			
09/11	at Vikings	S	4	310.0	0.0	0	0	0	0			
09/18	Bears	S	2	110.0	0.0	0	0	0	0			
09/25	at Buccaneers	S	1	100.0	0.0	0	0	0	0			
10/02	Patriots	S	5	500.0	0.0	0	0	0	0			
10/09	Giants	S	6	510.0	0.0	0	0	0	0			
10/16	Jets	S	3	300.0	0.0	0	0	0	0			
10/23	at Commanders	S	3	210.0	0.0	0	0	0	0			
10/30	at Bills	S	0	0 0 0.0	0.0	0	0	0	0			
11/06	at Lions	S	1	010.0	0.0	0	0	0	0			
11/13	Cowboys		INJURED RESERVE									
11/17	Titans		INJURED RESERVE									
11/27	at Eagles		INJURED RESERVE									
12/04	at Bears		INJURED RESERVE									
12/19	Rams		INJUR	ED R	ESEI	RVE						
2022 TOTALS 9-9				20 5 0.0	0.0	0	0	0	0			



Ht: 6-2 | Wt: 217 | Born: April 29, 1998 | NFL Games Played/Started: 20/0 | Acquired: FA-20

### AT A GLANCE

- » Appeared in nine games for the Packers last season and posted 23 carries for 89 yards (3.9 avg.) and a TD.
- » Spent the entire 2020 season on the reserve/non-football injury list. Originally signed with the Packers as an undrafted free agent on April 30, 2020.
- Played in 45 games with four starts at Memphis and finished his career with 2,884 rushing yards and 36 TDs on 536 carries (5.4 avg.).
- Finished his career ranked No. 3 in school history in rushing yards, tied for No. 2 in rushing TDs, No. 4 in carries, tied for No. 5 in yards per carry and No. 5 in all-purpose yards (3,322).

2022 SEASON: Has appeared in 11 games, seeing time primarily on special teams and posting a tackle...Has five carry for 21 yards (4.2 avg.)...Was elevated from the practice squad to the active roster in Week 2 vs. Chicago and then was signed to the active roster on Sept. 24...Was released on Nov. 1, signed to the practice squad on Nov. 3 and then was signed to the active roster again on Nov. 15...Was released on Nov. 23, re-signed to the practice squad on Nov. 25 and then was signed to the active roster on Nov. 15...Was released on Nov. 23, re-signed to the practice squad on Nov. 25 and then was signed to the active roster on Dec. 19...Vs. Chicago (Sept. 25): Played 10 snaps on special teams....Vs. NY. Giants (Oct. 16): Appeared on 11 plays on special teams....Vs. NY, Giants (Oct. 16): Appeared on 11 plays on special teams....Vs. NY, Giants (Oct. 16): Appeared on none snap on offense and 12 on special teams....At Washington (Oct. 23): Played 11 snaps on special teams....Vs. NY, Jets (Oct. 16): Appeared on none snap on offense and 12 on special teams....At Chicago (Oct. 23): Played 10 snaps on special teams....Vs. NY, Jets (Oct. 30): Played seven snaps on special teams and recorded a tackle...Vs. Tornessee (Nov. 17): Appeared on nine plays on special teams....At Philadelphia (Nov. 27): Appeared on 10 snaps on special teams....At Chicago (Oce. 4): Played size and in one special teams, carrying the ball once for 6 yards...Vs. L.A. Rams (Dec. 19): Appeared on nine plays on offense and five on special teams, picking up 15 yards on four carries (3.8 avg.).

PATE	PATRICK TAYLOR'S NFL REGULAR-SEASON RUSHING/RECEIVING STATISTICS														
			RECEIVING												
DATE	TEAM	GP	GS	NO.	YDS.	AVG.	LG	TD	NO.	YDS.	AVG.	LG	TD		
2021	Packers	9	0	23	89	3.9	12	1	2	3	1.5	3	0		
2022	Packers	11	0	5	21	4.2	6	0	0	0	0.0	0	0		
NFL TO	DTALS	20	0	28	110	3.9	12	1	2	3	1.5	3	0		

#### PATRICK TAYLOR'S NFL POSTSEASON RUSHING/RECEIVING STATISTICS

				REC	EIVING								
DATE	TEAM	GP	GS	NO.	YDS.	AVG.	LG	TD	NO.	YDS.	AVG.	LG	TD
2021	Packers	1	0	0	0	0.0	0	0	0	0	0.0	0	0
NFL TO	DTALS	1	0	0	0	0.0	0	0	0	0	0.0	0	0

### SINGLE-GAME HIGHS: RUSHING/RECEIVING

Rush Attempts	11 at Detroit Lions, Jan 09, 2022	Receiving Yards	3 at Detroit Lions, Jan 09, 2022
	6 vs. Minnesota Vikings, Jan 02, 2022	Longest Receptions	3 at Detroit Lions, Jan 09, 2022
Rushing Yards	53 at Detroit Lions, Jan 09, 2022	All-Purpose Yards	56 at Detroit Lions, Jan 09, 2022
	18 vs. Minnesota Vikings, Jan 02, 2022		18 vs. Minnesota Vikings, Jan 02, 2022
Rushing Average	4.8 at Detroit Lions, Jan 09, 2022	Most TDs	1 at Detroit Lions, Jan 09, 2022
Longest Runs	12 at Detroit Lions, Jan 09, 2022	Miscellaneous Tackles	1 at Detroit Lions, Jan 09, 2022
	11 vs. Minnesota Vikings, Jan 02, 2022		
Rushing TDs	1 at Detroit Lions, Jan 09, 2022		
Receptions	2 at Detroit Lions, Jan 09, 2022		

			- /	RUS	SHING			RECEIVING						
DATE	OPPONENT	P/S	NO.	YDS.	AVG.	LG	TD	NO.	YDS.	AVG.	LG	TD		
09/11	at Vikings					PR/	ACTICE	SQUAD						
09/18	Bears		PRACTICE SQUAD											
09/25	at Buccaneers	Р	0	0	0.0	0	0	0	0	0.0	0	0		
10/02	Patriots	Р	0	0	0.0	0	0	0	0	0.0	0	0		
10/09	Giants	Р	0	0	0.0	0	0	0	0	0.0	0	0		
10/16	Jets	Р	0	0	0.0	0	0	0	0	0.0	0	0		
10/23	at Commanders	Р	0	0	0.0	0	0	0	0	0.0	0	0		
10/30	at Bills	Р	0	0	0.0	0	0	0	0	0.0	0	0		
11/06	at Lions					PR/	ACTICE	SQUAD						
11/13	Cowboys					PR/	ACTICE	SQUAD						
11/17	Titans	Р	0	0	0.0	0	0	0	0	0.0	0	0		
11/27	at Eagles					PR/	ACTICE	SQUAD						
12/04	at Bears					PRACTICE SQUAD								
12/19	Rams	Р	4	15	3.8	6	0	0	0	0.0	0	0		
2022 TOTALS		8-0	4	15	3.8	6	0	0	0	0.0	0	0		



- Was selected in the sixth round (No. 209 overall) by the Buffalo Bills in the 2022 NFL Draft.
   Spent the 2022 preseason with the Bills before being waived after the preseason and then spent the first five weeks of the season with the Indianapolis Colts (gameday inactive for all five games).
   Appeared in 34 games with 26 starts at Virginia Tech, earning All-Atlantic Coast Conference honorable mention in 2021 and
- third-team honors in 2020.

2022 SEASON: Has been active for three games, but has not seen any action...Was inactive for the other five games since joining the team...Was claimed by Green Bay off waivers from the Indianapolis Colts on Oct. 18...At Washington (Oct. 23): Inactive (healthy scratch)...At Buffalo (Oct. 30): Inactive (healthy scratch)...At Detroit (Nov. 6): Inactive (healthy scratch)...Vs. Dallas (Nov. 13): Inactive (healthy scratch)...Vs. Tennessee (Nov. 17): Inactive (healthy scratch)...At Philadelphia (Nov. 27): Dressed, but did not play...Vs. L.A. Rams (Dec. 19): Was active, but did not play...Vs. Tennessee (Nov. 13): Inactive (healthy scratch)...Vs. Tennessee (Nov. 14): Inactive (healthy scratch)...



#### AT A GLANCE

- » Appeared in 48 games with 37 starts (23 at left tackle, 14 at center) over the course of four seasons at Wake Forest (2018-21), including all 36 games over the last three seasons.
- » Played on 3,107 snaps over the course of his career and gave up just two sacks.
- In 2021, earned second-team All-America honors from Phil Steele's College Football, The Athletic and the Football Writers Association of America and earned first-team All-Atlantic Coast Conference honors from the coaches and media. Storted et 12 agrees to 2010 and weap agreed honorschlor medica All ACC
- Started all 13 games in 2019 and was named honorable mention All-ACC.
  Earned first-team All-state honors from the Louisiana Sports Writers Association and first-team All-District 5-5A recognition as a senior as he helped Catholic High School (Baton Rouge, La) to an undefeated regular season.

2022 SEASON: Has appeared in six games with four starts (three at LT, one at LG)...Dressed, but did not play in the other eight contests...At Minnesota (Sept. 11): Took over at LG early in the third quarter for an injured Jon Runyan (concussion) and played the final 30 snaps of the game in his NFL debut...Vs. Chicago (Sept. 18): Dressed, but did not see any action....At Tampa Bay (Sept. 25): Was active, but did not see any action....Vs. New England (Oct. 2): Dressed, but did not play....St. N.Y. Giants (Oct. 9): Was active, but did not see any action....Vs. New England (Oct. 2): Dressed, but did not play....St. N.Y. Giants (Oct. 9): Was active, but did not see any active...Ny. Giants (Oct. 9): Was active, but did not play....Vs. N.Y. Giants (Oct. 9): Was active, but did not play....Vs. N.Y. Giants (Oct. 9): Was active, but did not play....Vs. N.Y. Giants (Oct. 9): Was active, but did not play....Vs. N.Y. Giants (Oct. 9): Was active, but did not play....Vs. N.Y. Giants (Oct. 9): Was active, but did not play....Vs. N.Y. Giants (Oct. 9): Was active, but did not play....Vs. N.Y. Giants (Oct. 9): Was active, but did not play....Vs. N.Y. Giants (Oct. 9): Was active, but did not play....Vs. N.Y. Giants (Oct. 9): Vas active, but did not play....Vs. N.Y. Giants (Oct. 9): Vas active, but did not play....Vs. N.Y. Giants (Oct. 9): Vas active for the first first first first first new first half and ther ALT for an injured Eglon Jenkins (1001). Played all 66 snaps. Staking over at RG for an injured Jon Runyan (knee) for 13 snaps in the first half and ther at LT for an injured Bakhtiari (knee) for the entire second half outside of the final drive (32 snaps)....Vs. Dallas (Nov. 71): Was active, but did not play....Attonicago (Dec. 4): Started at LT in place of Bakhtiari (illness) and played all 66 snaps. Was part of a line that did not play....At Chicago (Dec. 4): Started at LT in place of Bakhtiari (illness) and played all 66 snaps. Was part of a line that did not play....At Chicago (Dec. 4): Started at LT in place of Bakhtia

# ZACH TOM'S NFL REGULAR-SEASON STATISTICS

DATE	OPPONENT	P/S		W/L	SCORE
09/11	at Vikings	Р		L	7-23
09/18	Bears		DID NOT PLAY (NON-INJURY)	W	27-10
09/25	at Buccaneers		DID NOT PLAY (NON-INJURY)	W	14-12
10/02	Patriots		DID NOT PLAY (NON-INJURY)	W	27-24+
10/09	Giants		DID NOT PLAY (NON-INJURY)	L	22-27
10/16	Jets		DID NOT PLAY (NON-INJURY)	L	10-27
10/23	at Commanders	S		L	21-23
10/30	at Bills	S P		L	17-27
11/06	at Lions	Р		L	9-15
11/13	Cowboys		DID NOT PLAY (NON-INJURY)	W	31-28+
11/17	Titans		DID NOT PLAY (NON-INJURY)	L	17-27
11/27	at Eagles		DID NOT PLAY (NON-INJURY)	L	33-40
12/04	at Bears	S S		W	28-19
12/19	Rams			W	24-12
2022 TOT		6-4		6-8	
+ - Overtim	e				



Ht: 6-5 | Wt: 240 | Born: April 30, 1994 | NFL Games Played/Started: 65/18 | Acquired: FA-17

#### AT A GLANCE

- Last name is pronounced TUN-yin.
- » Tied the single-season franchise record (Paul Coffman, 1984) for the most TD receptions by a tight end with 11 in 2020, which was also tied with Chiefs TE Travis Kelce for the league lead among TEs.
- Became the first Green Bay TE to lead the NFL in TD receptions since Bubba Franks in 2002 (tied for No. 1 with seven) 33 <sup>w</sup> Becardie the first Green Bay TE to fead the WFL in TD receptions Since Bubba Franks in 2002 (fied not No. 1 with seven).
   <sup>w</sup> Posted career highs for receptions (52) and receiving yards (586) in 2020, joining Coffman (54-814-11 in 1983) as the only TEs in team history to register 45-plus catches, 500-plus receiving yards and nine-plus receiving TDs in a season.
   <sup>w</sup> Registered a TD catch in five straight games in 2020 (Weeks 11-15), the longest streak by a TE in franchise history.
   <sup>w</sup> Joined the Packers in December 2017 and spent the final four weeks that season on Green Bay's practice squad. Originally entered the NFL with the Detroit Lions in May 2017 as an undrafted free agent.
   <sup>w</sup> Played WR for his final three seasons at Indiana State, where he finished as the school's leader in career TD receptions (20), single-season TD receptions (10, 2016) and most consecutive games with a reception (21, 2015-16).

2022 SEASON: Has appeared in all 14 games with three starts and ranks tied for No. 2 on the team with 46 receptions for 376 yards (8.2 avg.) and a TD...At Minnesota (Sept. 11): Started and played 22 snaps in his first game action since Week 8 last season and posted three receptions for 36 yards (12.0 avg.)...Vs. Chicago (Sept. 18): Appeared on 27 snaps and caught two passes for 11 yards (5.5 avg.)...At Tampa Bay (Sept. 25): Started and played 36 snaps, ranking No. 2 on the team with a season-high six receptions for 37 yards (6.2 avg.)...Vs. New England (Oct. 2): Played 32 snaps and caught two passes for 22 yards (11.0 avg.), highlighted by a 20-yard TD reception over the middle early in the third quarter...Vs. N.Y. Giants (Oct. 9): Played 28 snaps and posted four receptions for 23 yards (5.8 avg.)...Vs. N.Y. Jets (Oct. 16): Led the team with 10 receptions for 90 yards (9.0 avg.) as he set the single-game team record for the most receptions by a TE, eclipsing the previous high of nine (four players)...At Washington (Oct. 23): Appeared on 30 snaps and caught three passes for 33 yards (11.0 avg.)... Nov. 6): Appeared on 34 plays and caught three passes for 29 yards (9.7 avg.)..... X. Datlas (Nov. 13): Started as the Packers opened with two tight ends, appearing on 41 snaps and posting an 8-yard reception...Vs. Tennesse (Nov. 71): Appeared on 36 snaps and caught three passes for 20 yards (6.7 avg.).... At Chicago (Dec. 4): Appeared on 34 snaps and posting an 8-yard reception...Vs. L.A. Rams (Dec. 19): Appeared on 37 plays and recorded a 4-yard reception.

## ROBERT TONYAN'S NFL REGULAR-SEASON RECEIVING STATISTICS

						RECEIVING		
DATE	TEAM	GP	GS	NO.	YDS.	AVG.	LG	TD
2018	Packers	16	1	4	77	19.3	54t	1
2019	Packers	11	1	10	100	10.0	28	1
2020	Packers	16	8	52	586	11.3	45	11
2021	Packers	8	5	18	204	11.3	33	2
2022	Packers	14	3	46	376	8.2	23	1
NFL T	DTALS	65	18	130	1,343	10.3	54t	16

# ROBERT TONYAN'S NFL POSTSEASON RECEIVING STATISTICS

						RECEIVING		
DATE	TEAM	GP	GS	NO.	YDS.	AVG.	LG	TD
2019	Packers	2	0	0	0	0.0	0	0
2020	Packers	2	0	8	82	10.3	33	1
NFL T	OTALS	4	0	8	82	10.3	33	1

Receiving TDs

Longest Receptions 54t at Seattle Seahawks, Nov 15, 2018

11 more at 1

45 vs. Minnesota Vikings, Nov 01, 2020

3 vs. Atlanta Falcons, Oct 05, 2020 1 vs. Washington Football Team, Oct 24, 2021

# SINGLE-GAME HIGHS: RECEIVING

Receptions	10 vs. New York Jets, Oct 16, 2022 6 at Tampa Bay Buccaneers, Sep 25, 2022
	1 more at 6.
Receiving Yards	98 vs. Atlanta Falcons, Oct 05, 2020
	90 vs. New York Jets, Oct 16, 2022
Receiving Average	17.3 vs. Detroit Lions, Sep 20, 2021
	16.3 at Arizona Cardinals, Oct 28, 2021
	1 more at 16.3.

		,	, i	REC	EIVING				RUS	SHING		
DATE	OPPONENT	P/S	NO.	YDS.	AVG.	LG	TD	NO.	YDS.	AVG.	LG	TD
09/11	at Vikings	S	3	36	12.0	23	0	0	0	0.0	0	0
09/18	Bears	Р	2	11	5.5	9	0	0	0	0.0	0	0
09/25	at Buccaneers	S	6	37	6.2	9	0	0	0	0.0	0	0
10/02	Patriots	Р	2	22	11.0	20t	1	0	0	0.0	0	0
10/09	Giants	Р	4	23	5.8	14	0	0	0	0.0	0	0
10/16	Jets	Р	10	90	9.0	16	0	0	0	0.0	0	0
10/23	at Commanders	Р	3	32	10.7	21	0	0	0	0.0	0	0
10/30	at Bills	Р	5	35	7.0	15	0	0	0	0.0	0	0

2022 TOTAL	.\$	14-3	46	376	8.2	23	1	0	0	0.0	0	0
12/19	Rams	Р	1	4	4.0	4	0	0	0	0.0	0	0
12/04	at Bears	Р	1	10	10.0	10	0	0	0	0.0	0	0
11/27	at Eagles	Р	3	20	6.7	17	0	0	0	0.0	0	0
11/17	Titans	Р	2	19	9.5	10	0	0	0	0.0	0	0
11/13	Cowboys	S	1	8	8.0	8	0	0	0	0.0	0	0
11/06	at Lions	P	3	29	9.7	17	0	0	0	0.0	0	0



Ht: 6-1 | Wt: 191 | Born: March 24, 1998 | NFL Games Played/Started: 8/2 | Acquired: D7d-22

#### AT A GLANCE

- Name is pronounced suh-MORE-ee too-ray
- » As a senior at Nebraska in 2021, led the Big Ten in yards per reception (19.5 avg), the second-best single-season mark (min. 40 rec.) in school history.
- Ranked No. 6 in the Big Ten in 2021 with 898 receiving yards and matched the single-season school record with five 100-yard 33 receiving games
- As a junior at Montana in 2019, ranked No. 2 in the FCS with a school-record 1,495 receiving yards and 13 TDs on a school-record 87 receptions (17.2 avg.).
- »

Set a single-game school record with 303 receiving yards vs. Southeast Louisiana in 2019, also topping the mark set by Marshall WR Randy Moss (288 yards vs. Delaware in 1996) for the most receiving yards in an FCS playoff game. Selected by the Packers with the fourth of four picks in the seventh round (No. 258 overall) of the 2022 NFL Draft, becoming the first wide receiver from the University of Nebraska to be selected by Green Bay since Frank Lockett in 1979 (10th round). »

2022 SEASON: Has appeared in eight games with two starts and has posted five catches for 82 yards (16.4 avg.) and a TD...Has been inactive for the other six games...At Minnesota (Sept. 11): Inactive (healthy scratch)...Vs. Chicago (Sept. 18): Inactive (healthy scratch)...Vs. New England (Oct. 2): Inactive (healthy scratch)...Vs. New England (Oct. 2): Inactive (healthy scratch)....X Y. Section (healthy scratch)....X Y. Y. Jets (Oct. 16): Inactive (healthy scratch)....At Washington (Oct. 23): Made his first career start as the Packers opened with three WRs. Appeared on 19 snaps and posted his first career reception when he hauled in a 4-yard pass from OB Aaron Rodgers in the fourth quarter...At Buffalo (Oct. 30): Played 14 snaps on offense and posted his first NFL touchdown, hauling in a 37-yard pass in the end zone from OB Aaron Rodgers with 6.32 remaining in the game...At Detroit (Nov. 6): Appeared on 28 snaps and recorded two receptions for 34 yards (17.0 avg.), including a 32-yard grab to the Detroit 17 on fourth-and-2 on the Packers' final drive...Vs. Dallas (Nov. 13): Played 12 snaps on offense...Vs. Tennessee (Nov. 17): Appeared on four plays on offense...At Philadelphia (Nov. 27): Started and played two snaps...At Chicago (Dec. 4): Played 12 snaps on offense and posted a 7-yard reception...Vs. L.A. Rams (Dec. 19): Appeared on two plays on offense.

## SAMORI TOURE'S NFL REGULAR-SEASON RUSHING/RECEIVING STATISTICS

					REC	EIVING				RUS	SHING		
DATE	TEAM	GP	GS	NO.	YDS.	AVG.	LG	TD	NO.	YDS.	AVG.	LG	TD
2022	Packers	8	2	5	82	16.4	37t	1	0	0	0.0	0	0
NFL T	OTALS	8	2	5	82	16.4	37t	1	0	0	0.0	0	0

# SAMORI TOURE'S NFL REGULAR-SEASON RETURN STATISTICS

			PUNT RETURNS									
DATE	TEAM	RET.	YDS.	AVG.	LG	TD	NO.	FC	YDS.	AVG.	LG	TD
2022	Packers	0	0	0.0	0	0	0	0	0	0.0	0	0
NFL T	DTALS	0	0	0.0	0	0	0	0	0	0.0	0	0

				REC	EIVING				RUS	HING		
DATE	OPPONENT	P/S	NO.	YDS.	AVG.	LG	TD	NO.	YDS.	AVG.	LG	TD
09/11	at Vikings					ON I	NACTIV	E LIST				
09/18	Bears					ON I	NACTIV	E LIST				
09/25	at Buccaneers					ON I	NACTIV	E LIST				
10/02	Patriots					ON I	NACTIV	E LIST				
10/09	Giants					ON I	NACTIV	E LIST				
10/16	Jets					ON I	NACTIV	E LIST				
10/23	at Commanders	S	1	4	4.0	4	0	0	0	0.0	0	0
10/30	at Bills	Р	1	37	37.0	37t	1	0	0	0.0	0	0
11/06	at Lions	Р	2	34	17.0	32	0	0	0	0.0	0	0
11/13	Cowboys	Р	0	0	0.0	0	0	0	0	0.0	0	0
11/17	Titans	Р	0	0	0.0	0	0	0	0	0.0	0	0
11/27	at Eagles	S	0	0	0.0	0	0	0	0	0.0	0	0
12/04	at Bears	Р	1	7	7.0	7	0	0	0	0.0	0	0
12/19	Rams	Р	0	0	0.0	0	0	0	0	0.0	0	0
2022 TOTALS		8-2	5	82	16.4	37t	1	0	0	0.0	0	0



#### AT A GLANCE

- » Started at LB in all 15 games as a senior in 2021, tying for No. 3 on the team with a career-high 67 tackles (39 solo) while adding 5½ tackles for a loss, 1½ sacks and 25 QB pressures. Was part of a Georgia defense that ranked No. 1 in the country in 2021 in points allowed (10.2 ppg), the top mark posted since
- 33 Alabama (8.2 ppg) in 2011, and helped the Bulldogs win their first national championship since 1980 33
- Posted a team-high eight tackles (seven solo) and a career-high six QB pressures vs. Alabama in the College Football Playoff title game. 33

- Selected by the Packers with the first of two picks in the first round (No. 22 overall) of the 2022 NFL Draft, the first University of Georgia linebacker to be drafted in the first round since Roquan Smith in 2018 (Chicago, No. 8 overall). Became the first inside LB to be selected by the Packers in the first round since LB AJ. Hawk in 2006 (No. 5 overall). Earned Class 3A first-team all-state honors from the Atlanta Journal-Constitution as a senior at Crisp County High School (Cordele, Ga.) in 2017 after posting 76 tackles, 10 tackles for a loss and five passes defensed.

before being disqaulified after an unsportsmanlike conduct penalty with under four minutes to play in the second quarter...At Detroit (Nov. 6): Played all 62 defensive snaps and posted five tackles, including four solo to tie for the team lead, and a tackle for a loss when he beat a block and took down RB Jamaal Williams for a loss of 2 yards on third-and-1 late in the fourth quarter. It forced a fourth-and-3 that Detroit did not convert...Vs. Dallas (Nov. 13): Recorded eight tackles (four solo), a dakle for a loss and a pass defensed...Vs. Tennessee (Nov. 17): Finished Nov. 2 on the team with 11 tackles (seven solo), a dakle for a loss and a combined with LB Preston Smith to sack OB Ryan Tannehill for a loss of 9 yards on second-and-8 in the first quarter, forcing a third-and-17 the Titans did not convert... It a be Vondre Campbell out due to injury. Posted a team-best 11 tackles (four solo), a dat (four solo) and recorded his first career fumble recovery. Scooped up a fumble that S Rudy Ford forced on WR A.J. Brown and returned it 63 yards in the second quarter... It due LB Clay Matthews (2017) as the longest fumble returne by the Packers since 200....At Chicago (Dec. 4): Played all 52 defensive snaps and tied for No. 2 on the team with 1 seven tackles only went for a gain of a yard... Vs. L.A. Rams (Dec. 20): Posted five tackles (all solo), a sack, a tackle for a loss, a QB hit, a forced fumble and two passes defensed. Took down OB Baker Mayfield just after the two-minute warning for a 9-yard sack in the second quarter, also causing a fumble that the Rams recovered. Only one of his five tackles went beyond two yards of the line of scrimmage. before being disqaulified after an unsportsmanlike conduct penalty with under four minutes to play in the second quarter... At Detroit

### QUAY WALKER'S NFL REGULAR-SEASON DEFENSIVE STATISTICS

							TA	CKLE	S			IN	TERC	EPI	101	S						_	ST		M	ISC
YEAR	TEAM	GP	GS	TK	S	A	TFL	YDS	SK	YDS																
2022	Packers	14	13	103	62	41	5	8	1.5	13.5	4	0	0	0	0	5	3	1	0	63	2	2	0	0	0 (	0 0
NFL T	DTALS	14	13	103	62	41	5	8	1.5	13.5	4	0	0	0	0	5	3	1	0	63	2	2	0	0	0	) O

#### SINGLE-GAME HIGHS: DEFENSIVE

Total Tackles	13 at Washington Commanders, Oct 23, 2022 11 at Philadelphia Eagles, Nov 27, 2022	Forced Fumbles	1 at Buffalo Bills, Oct 30, 2022 1 at Tampa Bay Buccaneers, Sep 25, 2022
	1 more at 11.	Fumble Recoveries	1 at Philadelphia Eagles, Nov 27, 2022
Solo Tackles	7 vs. Tennessee Titans, Nov 17, 2022	Tackles For Loss	1 vs. Los Angeles Rams, Dec 19, 2022
	7 at Minnesota Vikings, Sep 11, 2022		1 vs. Tennessee Titans, Nov 17, 2022
Sacks	1.0 vs. Los Angeles Rams, Dec 19, 2022		3 more at 1.
	0.5 vs. Tennessee Titans, Nov 17, 2022	Special Teams Tackles	1 vs. Tennessee Titans, Nov 17, 2022
Passes Defensed	2 vs. Los Angeles Rams, Dec 19, 2022		1 vs. New England Patriots, Oct 02, 2022
	1 vs. Dallas Cowboys, Nov 13, 2022		•
	2 more at 1.		

2022	GXG REGULA	R SEASC	DN (	PA	CKE	RS)				
DATE	OPPONENT	P/S	TK	S	A SK	YDS	INT	PD	FF	FR
09/11	at Vikings	S	8	7	1 0.0	0.0	0	0	0	0
09/18	Bears	S	5	3	2 0.0	0.0	0	1	0	0
09/25	at Buccaneers	Р	5	3	2 0.0	0.0	0	0	1	0
10/02	Patriots	S	6	4	2 0.0	0.0	0	0	0	0
10/09	Giants	S	8	5	3 0.0	0.0	0	0	0	0
10/16	Jets	S	6	3	3 0.0	0.0	0	0	0	0
10/23	at Commanders	S	13	6	7 0.0	0.0	0	1	0	0
10/30	at Bills	S	5	4	1 0.0	0.0	0	0	1	0
11/06	at Lions	S	5	4	1 0.0	0.0	0	0	0	0
11/13	Cowboys	S	8	4	4 0.0	0.0	0	1	0	0
11/17	Titans	S	11	7	4 0.5	4.5	0	0	0	0
11/27	at Eagles	S	11	4	7 0.0	0.0	0	0	0	1
12/04	at Bears	S	7	3	4 0.0	0.0	0	0	0	0
12/19	Rams	S	5	5	0 1.0	9.0	0	2	1	0
2022 T	OTALS	14-13	103	62	41 1.5	13.5	0	5	3	1



Ht: 6-6 | Wt: 324 | Born: February 13, 2000 | Acquired: D7c-22

#### AT A GLANCE

- 33 Played in 36 games over four seasons at Penn State, starting the final 32 contests at left tackle.
- » Earned third-team All-Big Ten honors from the media and honorable mention from the coaches in both of his final two seasons (2020-21)
- »
- »
- Helped Penn State rank No. 3 in the Big Ten in scoring in 2020 (29.8 ppg) and No. 2 in 2019 (35.8 ppg). Selected by the Packers with the third of four picks in the seventh round (No. 249 overall), becoming the first offensive lineman drafted by Green Bay out of Penn State since G Marco Rivera (sixth round, No. 208 overall) in 1996. Earned first-team All-USA Maryland Football Team honors from USA Today as a senior at North Point High School (Waldorf, Md.) and was selected to the U.S. Army All-American Bowl. 33

2022 SEASON: Has been active for six games, but has not seen any action...Has been inactive for the other eight contests...At Minnesota (Sept. 11): Dressed, but did not see any action...Vs. Chicago (Sept. 18): Was active, but did not play...At Tampa Bay (Sept. 25): Inactive (healthy scratch)...Vs. New England (Oct. 22): Inactive (healthy scratch)...Vs. N.Y. Giants (Oct. 9): Inactive (healthy scratch)...Vs. N.Y. Jets (Oct. 16): Inactive (healthy scratch)...At Washington (Oct. 23): Dressed, but did not see any action...At Buffalo (Oct. 30): Dressed, but did not play...At Detroit (Nov. 6): Inactive (healthy scratch)...Vs. D. Dallas (Nov. 13): Inactive (healthy scratch)...Vs. Temessee (Nov. 17): Inactive (healthy scratch)...At Philadelphia (Nov. 27): Inactive (healthy scratch)...At Chicago (Dec. 4): Was active, but did not play...Vs. L.A. Rams (Dec. 19): Dressed, but did not see any action.

DATE	OPPONENT	P/S		W/L	SCORE
09/11	at Vikings		DID NOT PLAY (NON-INJURY)	L	7-23
09/18	Bears		DID NOT PLAY (NON-INJURY)	W	27-10
09/25	at Buccaneers		ON INACTIVE LIST	W	14-12
10/02	Patriots		ON INACTIVE LIST	W	27-24+
10/09	Giants		ON INACTIVE LIST	L	22-27
10/16	Jets		ON INACTIVE LIST	L	10-27
10/23	at Commanders		DID NOT PLAY (NON-INJURY)	L	21-23
10/30	at Bills		DID NOT PLAY (NON-INJURY)	L	17-27
11/06	at Lions		ON INACTIVE LIST	L	9-15
11/13	Cowboys		ON INACTIVE LIST	W	31-28+
11/17	Titans		ON INACTIVE LIST	L	17-27
11/27	at Eagles		ON INACTIVE LIST	L	33-40
12/04	at Bears		DID NOT PLAY (NON-INJURY)	W	28-19
12/19	Rams		DID NOT PLAY (NON-INJURY)	W	24-12
2022 TO	TALS	0-0		6-8	
+ - Overtim	ie.				



Ht: 6-4 | Wt: 208 | Born: May 12, 1999 | NFL Games Played/Started: 11/8 | Acquired: D2-22

#### AT A GLANCE

- Finished his career at North Dakota State ranked No. 2 in school history (min. 50 rec.) in yards per reception (20.4 avg.) and yards per kickoff return (26.4 avg.), No. 8 in receiving yards (2,140) and No. 10 in receptions (105). Earned second-team All-America honors at wide receiver from The Associated Press as a senior in 2021 after leading the team
- 33
- with a career-high 43 cathes for a career-best 801 yards (18.6 avg.) and seven TDs. Earned first-team AP All-America recognition at kickoff returner as a junior in 2020 after averaging 33.8 yards on 10 kickoff returns. Was the only FCS player to register two kickoff return TDs (100, 94 yards) in 2020 as he tied the NDSU single-season and career records.
- Played for NDSU teams that won the FCS national championship in 2018, 2019 and 2021, with the Bison posting a 52-4 record during his four seasons
- Selected by the Packers in the second round (No. 34 overall) of the 2022 NFL Draft, becoming the highest-drafted WR out of North Dakota State (Stacy Robinson, No. 46 overall in 1985). His father, Tim, was drafted by the Packers in the sixth round of the 1993 NFL Draft and went on to play DB for the Kansas City Chiefs (1993-95), N.Y. Giants (1995) and Philadelphila Eagles (1997).

Cherks (1993-95), N.Y. Grants (1995) and Phinadelphia Edgles (1997).
2022 SEASON: Has played in 11 games with eight starts and has posted 29 receptions for 447 yards (15.4 avg.) and seven TDs (No. 1 on the team)...Leads all NFL rookies in TD catches and ranks tied for No. 7 in the league among all players...Ranks No. 6 among rookies in ecvining yards...Ranks No. 3 in team history in TD receptions among rookies beind only Billy Howton (13 in 1952) and Max McGee (nine in 1954)...Is the first Green Bay rookie to post multiple TD receptions of 50-plus yards since Howton (six) in 1952...Also has five carries for 68 yards (13.6 avg.) and two TDs...Is one of only three players in franchise history to post seven-plus receiving TDs and multiple rushing TDs in a season, joining Don Hutson (1941) and Johnny "Blood" McNally (1931)...Is just the second NFL rookie WR to caccomplish that feat (Chase Claypool, 2020)...Has been inactive (hamstring) for the other three contests...At Minnesola (Sept. 11): Started and played 40 snaps, the first rookie WR to start for the Packers in Week 1 since James Jones in 2007. Posted two receptions for 34 yards (17.0 avg.) and a 7-yard run...Vs. Chicago (Sept. 18): Appeared on 22 plays on offense and caught three passes for 9 yards (3.0 avg.)...At Tamp Bay (Sept. 25): Inactive (hamstring)...N. New England (Oct. 2): Posted his first NFL touchdown, scoring on a 15-yard run early in the second quarter. Appeared on 18 snaps and added an 8-yard reception...Vs. N.Y. Jets (Oct. 16): Inactive (hamstring)....At Washington (Oct. 23): Inactive (hamstring)....K. New England (Oct. 30): Started and played six snaps, but sustined a concussion on his 12-yard reception and one carry for -3 yards before departing the game in the third quarter (hamstring)....At Washington (Oct. 23): Inactive (hamstring)....At Buffalo (Oct. 30): Started and played six snaps, but sustined a concussion on his 12-yard reception and one carry for 24 yards (12.0 avg.), but departed the game atter his 18-yard catch early in matched McGee's mark for the most by a Green Bay rookie over a two-game span and were tied for the most by an NFL rookie over a two-game span since 2000 with Falcons WR Calvin Ridley (2018) and Giants WR Odell Beckham Jr. (2014)... At Philadelphia (Nov. 2017. Started and played 45 of 49 snaps, leading the team with a career-high 110 receiving yards and a TD on four receiving yards and a TD while adding a 46-yard rushing TD with 1:51 remaining that clinched the win. Became only the second rookie WR in NFL history to post 45plus rushing yards, a rushing TD, 45-plus receiving yards and a receiving TD in a game (Joey Galloway on Nov. 12, 1995). His two TDs on the day gave him eight from scrimmage over his last four games, tied for the most over a four-game span by a rookie WR in NFL history (Moss, 1998). Became the first rookie in team history with seven TD catches over a four-game span and the first Notice in team history with seven TD catches over a four-game span and the first Notice to do so since Beckham in 2014. Brought his streak of consecutive games with a TD catch to four, the second-longest streak by a rookie in team history behind Howton (five in 1952)...Vs. LA. Rams (Dec. 19): Started and played 62 of 71 snaps, hauling in four passes for 46 yards (11.5 avg.) and picking up a first down on three of the grabs.

CHR	ISTIAN W	ATSON'S	5 NFL	REGUL	AR-SEA	SON RU	ISHING	S/REC	EIVING	STATIS	TICS		
					REC	EIVING				RU	SHING		
DATE	TEAM	GP	GS	NO.	YDS.	AVG.	LG	TD	NO.	YDS.	AVG.	LG	TD
2022	Packers	11	8	29	447	15.4	63t	7	5	68	13.6	46t	2
NFL TO	OTALS	11	8	29	447	15.4	63t	7	5	68	13.6	46t	2

CHR	STIAN W	ATSON'S N	FL REG	JLAR-SE	ASON	RETU	RN STAT	ristic	S			
			KICKOFF	RETURNS					PUNT RETU	JRNS		
DATE	TEAM	RET.	YDS.	AVG.	LG	TD	NO.	FC	YDS.	AVG.	LG	TD
2022	Packers	2	35	17.5	18	0	0	0	0	0.0	0	0
NFL TO	DTALS	2	35	17.5	18	0	0	0	0	0.0	0	0

100-YAI	RD RECEIVING	GAMES (2): REC	<b>GULAR-SEASON</b>			
DATE	TEAM	NO.	YDS.	AVG.	LG	TD
11/13/22	COWBOYS	4	107	26.8	58t	3
11/27/22	at Eagles	4	110	27.5	63t	1

				REC	EIVING				RU	SHING		
DATE	OPPONENT	P/S	NO.	YDS.	AVG.	LG	TD	NO.	YDS.	AVG.	LG	TD
09/11	at Vikings	S	2	34	17.0	25	0	1	7	7.0	7	0
09/18	Bears	Р	3	9	3.0	9	0	0	0	0.0	0	0
09/25	at Buccaneers					ON	INACTIV	VE LIST				
10/02	Patriots	Р	1	8	8.0	8	0	1	15	15.0	15t	1
10/09	Giants	Р	1	1	1.0	1	0	1	-3	-3.0	-3	0
10/16	Jets					ON	INACTIV	VE LIST				
10/23	at Commanders					ON	INACTI	VE LIST				
10/30	at Bills	S	1	12	12.0	12	0	0	0	0.0	0	0
11/06	at Lions	S	2	24	12.0	18	0	0	0	0.0	0	0
11/13	Cowboys	S	4	107	26.8	58t	3	0	0	0.0	0	0
11/17	Titans	S	4	48	12.0	18	2	1	3	3.0	3	0
11/27	at Eagles	S	4	110	27.5	63t	1	0	0	0.0	0	0
12/04	at Bears	S	3	48	16.0	19	1	1	46	46.0	46t	1
12/19	Rams	S	4	46	11.5	15	0	0	0	0.0	0	0
2022 TOTALS		11-8	29	447	15.4	63t	7	5	68	13.6	46t	2



Ht: 6-1 | Wt: 230 | Born: September 26, 1994 | NFL Games Played/Started: 88/27 | Acquired: FA-22 (PS-NO)

## AT A GLANCE

- » Was originally signed as an undrafted free agent by the Minnesota Vikings in 2017.
- » Spent the past offseason with the New Orleans Saints before being waived after training camp and was on the Saints' practice squad for the first four weeks of the season.
- In five seasons with the Vikings (2017-20), Philadelphia Eagles (2021) and Houston Texans (2021), appeared in 78 regularseason games with 27 starts and recorded 254 tackles (136 solo), eight sacks, four interceptions, nine passes defensed, a forced fumble and two fumble recoveries.
- » On special teams, posted 26 tackles, a forced fumble, a fumble recovery, a blocked punt and a blocked extra point.
- » Has appeared in four postseason games with two starts, recording 13 tackles (nine solo), a QB hit and a special teams tackle.

## **REGULAR-SEASON COMPARISON: DEFENSIVE - MIAMI DOLPHINS**

				1	ACKLES								N	AISC	
DATE	OPP	W/L	GP/GS	TOT	SOLO	ASST	SACK	YDS.	INT	TFL	PD	QBH	TD	FF	FR
12/16/18	MIN vs. MIA	Ŵ	Р	2	2	0	0.0	0.0	0	0	0	0	0	0	0
TOTALS		1/0	1/0	2	2	0	0.0	0.0	0	0	0	0	0	0	0

# ERIC WILSON'S NFL REGULAR-SEASON DEFENSIVE STATISTICS

							TAC	KLES	3			<u>IN</u>	TERC	EPT	101	IS_							<u>ST</u>			MIS	SC
YEAR	TEAM	GP	GS	TK	S	Α	TFL	YDS	SK	YDS	QBH	NO	YDS	LG	TD	PD	FF	FR	TD	YDS	ΤK	S	Α	FF	FR	S	A
2017	Vikings	16	0	0	0	0	0	0	0.0	0.0	0	0	0	0	0	0	0	0	0	0	8	5	3	1	0	0	0
2018	Vikings	16	4	32	23	9	4	18	2.0	13.0	5	0	0	0	0	0	0	0	0	0	10	8	2	0	0	0	0
2019	Vikings	16	6	57	32	25	6	28	3.0	24.0	5	0	0	0	0	0	0	0	0	0	5	4	1	0	1	0	0
2020	Vikings	16	15	121	62	59	8	36	3.0	14.5	9	3	23	16	0	8	1	2	0	7	1	0	1	0	0	0	0
2021	Eagles	7	2	43	18	25	1	3	0.0	0.0	1	1	7	7	0	1	0	0	0	0	0	0	0	0	0	0	0
2021	Texans	7	0	1	1	0	0	0	0.0	0.0	0	0	0	0	0	0	0	0	0	0	2	1	1	0	0	0	0
2021	TOTAL	14	2	44	19	25	- 1	3	0.0	0.0	1	1	7	7	0	1	0	0	0	0	2	1	1	0	0	0	0
2022	Packers	10	0	3	2	1	1	2	1.0	2.0	0	0	0	0	0	0	0	0	0	0	9	5	4	0	0	0	0
NFL TO	DTALS	88	27	257	138	119	20	87	9.0	53.5	20	4	30	16	0	9	1	2	0	7	35	23	12	1	1	0	0

ERIC	WILSO	N'S NFL	POST	SE	AS	0	N D	EFE	NS	IVE	STA	TI	STIC	S													
							T	ACKL	ES			IN	ITERC	EPT	101	S							ST			MIS	SC
YEAR	TEAM	GP	GS	ΤK	S	A	TFL	YDS	SK	YDS	QBH	NO	YDS	LG	TD	PD	FF	FR	TD	YDS	ΤK	S	Α	FF	FR	S	Α
2017	Vikings	2	0	0	0	0	0	0	0.0	0.0	0	0	0	0	0	0	0	0	0	0	1	0	1	0	0	0	0
2019	Vikings	2	2	13	9	4	0	0	0.0	0.0	1	0	0	0	0	0	0	0	0	0	0	0	0	0	0	0	0
NFL T	DTALS	4	2	13	9	4	0	0	0.0	0.0	1	0	0	0	0	0	0	0	0	0	1	0	1	0	0	0	0

# SINGLE-GAME HIGHS: DEFENSIVE

Total Tackles	13 vs. Detroit Lions, Nov 08, 2020 12 vs. Chicago Bears, Dec 29, 2019	Interceptions	1 vs. Kansas City Chiefs, Oct 03, 2021 1 vs. Detroit Lions, Nov 08, 2020
Solo Tackles	8 vs. Detroit Lions, Nov 08, 2020 7 vs. Chicago Bears, Dec 29, 2019 1 more at 7.	Interception Return Yards	2 more at 1. 16 vs. Detroit Lions, Nov 08, 2020 7 vs. Kansas City Chiefs, Oct 03, 2021
Sacks	2.0 vs. Oakland Raiders, Sep 22, 2019		1 more at 7.
000110	1.0 at Buffalo Bills, Oct 30, 2022 5 more at 1.0.	Special Teams Tackles	3 at Detroit Lions, Nov 06, 2022 2 at Chicago Bears, Dec 04, 2022
Passes Defensed	2 at New Orleans Saints, Dec 25, 2020		5 more at 2.
	1 vs. Kansas City Chiefs, Oct 03, 2021 6 more at 1.	Special Teams Forced Fumbles Special Teams Fumble Recoveries	1 vs. Cincinnati Bengals, Dec 17, 2017 1 vs. Denver Broncos, Nov 17, 2019
Forced Fumbles	1 vs. Green Bay Packers, Sep 13, 2020	Longest Opponent's Fumble Return	4 at Green Bay Packers, Nov 01, 2020
Fumble Recoveries	1 at Green Bay Packers, Nov 01, 2020 1 vs. Atlanta Falcons, Oct 18, 2020		3 vs. Atlanta Falcons, Oct 18, 2020
Tackles For Loss	3 at Detroit Lions, Dec 23, 2018		
	2 at Detroit Lions, Jan 03, 2021		
	3 more at 2.		



Ht: 6-3 | Wt: 304 | Born: March 31, 1998 | NFL Games Played/Started: 13/0 | Acquired: D1b-22

#### AT A GLANCE

- » Played in 49 games with 25 starts in four years at Georgia, recording 113 tackles (49 solo), five sacks, 70 QB pressures, 12
- Earned second-team AP All-SEC honors in 2021. 33
- Was part of a Georgia defense that ranked No. 1 in the country in 2021 in points allowed (10.2 ppg), the top mark posted since Alabama (8.2 ppg) in 2011, and helped the Bulldogs win their first national championship since 1980.
   Selected by the Packers as the second of two picks in the first round (No. 28 overall), teaming with LB Quay Walker (No. 22 overally to mark the first time the Packers drafted two players in the first nound from the same school.
   Attended Towers High School (Decatur, Ga.) and earned Class 3A all-state honors as a senior in 2016 from the Atlanta Lowned Coorditations and the Caercities Coorditations Packets for the Atlanta
- Journal-Constitution and the Georgia Sportswriters Association.

2022 SEASON: Has appeared in 13 games and has been inactive for one contest... Has recorded 12 tackles (six solo), a half-sack, a OB hit and a pass defensed...At Minnesota (Sept. 11): Appeared on 12 snaps, recording an assisted tackle in his NFL debut...Vs. Chicago (Sept. 18): Played four snaps on defense and four on special teams...At Tampa Bay (Sept. 25): Appeared on seven defensive snaps and six on special teams...Vs. New England (Oct. 2): Played five snaps on defense and recorded a solo tackle...Vs. N.Y. Giants (Oct. 9): Inactive (quadricep)...Vs. N.Y. Jets (Oct. 16): Appeared on seven snaps on defense and three on special teams...At Washington (Oct. 23): Played 12 defensive snaps and recorded two tackles (both solo). Also appeared on one play on special teams...At Buffalo (Oct. 30): Appeared on 10 defensive snaps...At Detroit (Nov. 6): Appeared on 10 defensive snaps and recorded a solo tackle...Vs. and recorded a solo tackle...Vs. Tennessee (Nov. 17): Appeared on 15 snaps on defense and posted an assisted tackle...At Philadelphia (Nov. 27): Appeared on 20 snaps on defense and solo tackle...At Chicago (Dec. 4): Appeared on nine defensive snaps, assisting on a tackle...Vs. LA. Rams (Dec. 19): Appeared on nine defensive snaps, assisted tackle... At Philadelphia (Nov. 27): Appeared on 20 snaps on defense and posted a solo tackle... At Chicago (Dec. 4): Appeared on 20 snaps on defense and posted an assisted tackle... At Philadelphia (Nov. 27): Appeared Rams (Dec. 19): Appeared on nine defensive snaps, sastistic (solor solo), a half-sack and a OB hit. Tackled RB Cam Akers for no gain on a first-down run early in the fourth quarter. Brought down QB Baker Mayfield with the help of LB Justin Hollins the next play for a 3-yard sack. 2022 SEASON: Has appeared in 13 games and has been inactive for one contest... Has recorded 12 tackles (six solo), a half-sack, a

## **DEVONTE WYATT'S NFL REGULAR-SEASON DEFENSIVE STATISTICS**

						1	ACKL	.ES			IN	ITERC	EPT	101	S							ST			MI	SC
YEAR	TEAM	GP	GS	ΤK	S A	TFL	YDS	SK	YDS	QBH	NO	YDS	LG	TD	PD	FF	FR	TD	YDS	ΤK	S	Α	FF	FR	S	Α
2022	Packers	13	0	12	66	6 0	0	0.5	1.5	1	0	0	0	0	1	0	0	0	0	0	0	0	0	0	0	0
NFL TO	TALS	13	0	12	66	i 0	0	0.5	1.5	1	0	0	0	0	1	0	0	0	0	0	0	0	0	0	0	0

#### SINGLE-GAME HIGHS: DEFENSIVE

Total Tackles 2 vs. Los Angeles Rams, Dec 19, 2022 2 at Detroit Lions, Nov 06, 2022

Sacks 0.5 vs. Los Angeles Rams. Dec 19, 2022

...1 more at 2 Solo Tackles 2 at Washington Commanders, Oct 23, 2022 1 at Philadelphia Eagles, Nov 27, 2022 ...2 more at 1

DATE	OPPONENT	P/S	T	(S	A	SK	YDS	INT	PD	FF	FR
09/11	at Vikings	Р				0.0	0.0	0	0	0	0
09/18	Bears	Р	0	0 (	0	0.0	0.0	0	0	0	0
09/25	at Buccaneers	Р	0	0 (	0	0.0	0.0	0	0	0	0
10/02	Patriots	Р	1	1	0	0.0	0.0	0	0	0	0
10/09	Giants				0	NIM	IACT	IVE	LIS	Г	
10/16	Jets	Р				0.0	0.0	0	0	0	0
10/23	at Commanders	Р	2	22	0	0.0	0.0	0	0	0	0
10/30	at Bills	Р				0.0	0.0	0	0	0	0
11/06	at Lions	Р	2	2 0	2	0.0	0.0	0	1	0	0
11/13	Cowboys	Р	1	1	0	0.0	0.0	0	0	0	0
11/17	Titans	Р	1	0	1	0.0	0.0	0	0	0	0
11/27	at Eagles	Р	1	1	0	0.0	0.0	0	0	0	0
12/04	at Bears	Р	1	0	1	0.0	0.0	0	0	0	0
12/19	Rams	Р	2	21	1	0.5	1.5	0	0	0	0
2022 T	OTALS	13-0	12	2 6	6	0.5	1.5	0	1	0	0