


WEEKLY MEDIA INFORMATION PACKET

GREEN BAY PACKERS VS. MINNESOTA VIKINGS

WEEK 17 SUNDAY, JAN. 1, 2023 3:25 P.M. CT LAMBEAU FIELD



Packers Communications • Lambeau Field Atrium • 1265 Lombardi Avenue • Green Bay, WI 54304 920/569-7500 • 920/569-7201 fax

Jason Wahlers, Sarah Quick, Tom Fanning, Nate LoCascio

VOL. XXIV; NO. 21

PACKERS HOST VIKINGS AT LAMBEAU

The Green Bay Packers (7-8) return home for a division clash against the Minnesota Vikings (12-3) this Sunday.



- It will be just the third January matchup for the Packers and Vikings during the regular season (2015, 2021 seasons).
- Three of the last four matchups between the two in Green Bay have been decided by six points or less, including a tie in 2018.
- The Packers have won four of the last five meetings.
- Green Bay has scored 22-plus points in 13 of the last 16 home games vs. Minnesota, including 37 last season.
- Green Bay will end the regular season with back-toback NFC North games for the fifth time in the last seven seasons.
- It is the first time ever that Green Bay will play two regular-season home games in January.
- Of the past 40 regular-season meetings between the teams, 25 of those games have been decided by seven points or less.
- Through 123 meetings, which includes two postseason contests (1-1), the Packers hold a 64-57-3 edge over the Vikings in the all-time series.
- Since 2000, the Packers are 26-17-2 (.600) in regularseason contests versus the Vikings.
- The Packers have won 15 consecutive games in December, the second-longest such streak in NFL history. The only team with a longer streak of December wins was the Chargers, who won 18 straight in the calendar's final month in 2006-2009 (Elias Sports Bureau).
- Green Bay has 789 regular-season victories, the most in the history of the NFL.

RODGERS AND THE VIKINGS

- Including the postseason, Green Bay is 16-11-1 against Minnesota with Rodgers as the starting quarterback.
- Rodgers is second to Brett Favre (17-15-1) for the most wins a starting quarterback has led the Packers to over the Vikings (including postseason).
- Including the playoffs, Rodgers has 57 TDs and eight INTs with a passer rating of 108.6 versus the Vikings. His passer rating is the highest of any opposing starting QB (min. 200 att.) vs. Minnesota (Russell Wilson, 105.0 / Jared Goff, 101.6), according to Stats Pass.
- Rodgers has thrown 56 TD passes during the regular season against the Vikings, the most in NFL history against Minnesota (Favre, 54).
- Rodgers has recorded a 100-plus passer rating in 18 of his 28 starts against the Vikings (including the postseason) and a rating of 94-plus in 20 contests.
- In the last 20 games versus Minnesota (including playoffs), Rodgers has thrown 35 touchdowns and five interceptions.
- Rodgers has six games with four-plus touchdown passes and zero interceptions against the Vikings. No other quarterback has more than two vs. Minnesota. It is also the second most by an NFL QB against a single opponent behind only Rodgers' seven vs. Chicago.
- Rodgers owns the most games (11 vs. CHI and nine vs. MIN) with a 125-plus passer rating vs. a single team.

REGULAR SEASON - WEEK 17

WITH THE CALL

CBS will broadcast the game with play-by-play man Jim Nantz and analyst Tony Romo in the booth with Tracy Wolfson reporting from the sidelines.

- All Packers games can be heard on the Packers Radio Network, which is made up of 49 stations in Wisconsin. Michigan, Minnesota, Illinois and South Dakota. This year, the Packers transitioned to a new flagship station in Milwaukee, iHeartRadio Milwaukee's 97.3 The Game WRNW. For a full listing of radio affiliates, go to packers.com/video/radio-network. Wayne Larrivee (play-by-play) and two-time Packers Pro Bowler Larry McCarren (analyst) call the action. McCarren first joined the team's broadcasts in 1995 and enters his 28th season calling Packers games. After originally being paired together in 1999, McCarren and Larrivee enter their 24th season of broadcasts together. They surpassed Jim Irwin and Max McGee for the most regular-season and postseason games broadcast for the Packers with 313 at the 2018 season opener against Chicago.
- The Packers' radio broadcast is also available on a mobile device through the Packers app or packers.com for anyone that lives in the state of Wisconsin. If you live outside the state, you can stream the game broadcast from a desktop computer through packers.com. It is also available via subscription on Sirius Satellite Radio or NFL Plus (nfl.com/plus).
- You can also find the Packers radio broadcast on SiriusXM channels 85 or 225, and on the SXM App under the "NFL Play-by-Play" tab.
- Sports USA radio will also broadcast the game, with Josh Appel (play-by-play) and Mark Carrier (analyst) on the call.

REGULAR SEASON					
Date	Opponent	Time (CT)	TV/Att.		
Sun., Sept. 11	at Minnesota Vikings	L, 23-7	66,959		
Sun., Sept. 18	CHICAGO BEARS	W, 27-10	78,350		
Sun., Sept. 25	at Tampa Bay Buccaneers	W, 14-12	69,197		
Sun., Oct. 2	NEW ENGLAND PATRIOTS (Gold Pkg.)	W, 27-24 (OT)	78,317		
Sun., Oct. 9	vs. NEW YORK GIANTS (Tottenham)	L, 22-27	61,024		
Sun., Oct. 16	NEW YORK JETS	L, 10-27	78,343		
Sun., Oct. 23	at Washington Commanders	L, 21-23	60,427		
Sun., Oct. 30	at Buffalo Bills	L, 17-27	70,863		
Sun., Nov. 6	at Detroit Lions	L, 9-15	63,379		
Sun., Nov. 13	DALLAS COWBOYS	W, 31-28 (OT)	78,433		
Thu., Nov. 17	TENNESSEE TITANS (Gold Pkg.)	L, 17-27	77,506		
Sun., Nov. 27	at Philadelphia Eagles	L, 33-40	68,879		
Sun., Dec. 4	at Chicago Bears	W, 28-19	61,233		
Sun., Dec. 11	BYE				
Mon., Dec. 19	LOS ANGELES RAMS	W, 24-12	77,269		
Sun., Dec. 25	at Miami Dolphins	W, 26-20	66,328		
Sun., Jan. 1	MINNESOTA VIKINGS	3:25 p.m.	CBS		
Sat./Sun., Jan. 7/8	DETROIT LIONS	TBD	TBD		
*—Start time and broadcast may shift due to NFL flexible scheduling					

NFL POSTSEASON DATES

Jan. 14-16	AFC and NFC Wild Card Playoffs
Jan. 21-22	AFC and NFC Divisional Playoffs
Jan. 29	AFC and NFC Championship Games
Feb. 12	Super Bowl LVII, State Farm Stadium, Glendale, Ariz.

THE DOPE SHEET

HEAD COACH MATT LAFLEUR

LAFLEUR LEADS THE PACK

Head Coach **Matt LaFleur** (la-flew-er) has led the Packers to three straight NFC North titles, is the only coach in franchise history to post 10-plus wins in each of his first three seasons with the team and is the only coach in NFL history to win at least 12 games (13) in each of his first three seasons as an NFL head coach (Elias Sports Bureau).

Dating back to 2019, the Packers are tied for the second-best regular-season record in the NFL:

	Regular-Season
Team Red	cord (Since 2019)
1. Kansas City	50-14 (.781)
2t. Green Bay	46-18 (.719)
2t. Buffalo	46-18 (.719)
4. Baltimore	43-21 (.672)
5t. New Orleans/San Francisco	40-24 (.625)

- Green Bay is 15-0 in the month of December under LaFleur, marking the longest winning streak by a head coach at the start of his career in the month of December (Elias Sports Bureau).
- The Packers are 17-1 (.944) during the regular season in December/January under LaFleur, a .944 winning percntage that ranks No. 1 in the NFL since 2019 (Kansas City is No. 2 at 17-3, .850).
- Green Bay is 9-0 at Lambeau Field under LaFleur in December/January, making them the only undefeated team at home in December/January since 2019. In those nine contests, Green Bay is plus-12 in turnover differential (No. 3 in the NFL), plus-117 in scoring differential (No. 4 in the NFL), scored 29.4 points per game (No. 2 in NFL) and allowed 16.4 points per game (No. 5 in NFL).
- The Packers' are 22-10 in one-score games under LaFleur, a .688 winning percentage that ranks No. 1 in the NFL since 2019 (Kansas City, is No. 2 at 24-11, .686).
- LaFleur has guided the Packers to a 26-5 record at home (.839) in the regular season, the top home mark in the NFL since 2019 (No. 2 is Kansas City, 24-8, .750).
- LaFleur (23-2) tied Guy Chamberlin (23-1-1) for the most wins in NFL history by a head coach in his first 25 regular-season home games (Elias).
- 2019-21 was the first time Green Bay won seven-plus games in three straight seasons at Lambeau Field since doing it in three straight years from 2010-12.
- LaFleur (39-10, .796, 2019-21) passed George Seifert (38-10, .791, 1989-91) for the most wins by an NFL head coach in his first three seasons in the league (per the Elias Sports Bureau).
- LaFleur's 39 wins from 2019-21 tied for the second most by a coach over any three-season span in league history behind only Mike Ditka's 40 wins with Chicago from 1985-87 (Elias).
- LaFleur is the only head coach in NFL history to post 13-plus wins in three straight seasons (Elias).
- LaFleur tied Seifert for the third fastest to 40 wins by a head coach in NFL history (51 games) behind only Paul Brown (47) and Chuck Knox (50).
- LaFleur (33) tied for the second-most wins by a head coach in his first 40 regular-season games (Chamberlin, 34; Brown, 33).
- LaFleur reached 30 wins in his first 37 games as a head coach, tied for the third fastest in NFL history (Brown, 37) to reach the 30-win mark (Elias), trailing Seifert (36) and Chamberlin (35).
- LaFleur led Green Bay to a 20-5 record in his first 25 regular-season games, which tied for No. 4 in NFL history for the most wins by a head coach in his first 25 regular-season games (Elias).
- According to Elias, LaFleur was the sixth head coach since 1970 to lead his team to the conference championship game in both of his first two seasons as a head

coach (2019-20), joining Jim Harbaugh (2011-12), Rex Ryan (2009-10), Barry Switzer (1994-95), Seifert (1989-90) and Don McCafferty (1970-71).

- LaFleur became just the second NFL head coach since the league went to a divisional format in 1967 to win 13-plus games and a division title in both of his first two seasons (2019-20), joining Seifert (1989-90).
- ▶ LaFleur (26) posted the second-most wins in NFL history by a coach in his first two seasons (2019-20) behind only Seifert (28 in 1989-90).
- LaFleur guided the Packers to 26 wins in 2019-20 after the Packers won 13 games in 2017-18. That was the biggest two-season win improvement by a head coach in franchise history from the two seasons prior to him taking over, eclipsing the previous mark held by Vince Lombardi (15 victories in 1959-60 after the Packers won four games in 1957-58).
- LaFleur led the biggest one-year win improvement in franchise history in 2019:

Seasons	Win Improvement
1. 2018 (6) to 2019 (13)	+7
2t. 1928 (6) to 1929 (12)	+6
2t. 1958 (1) to 1959 (7)	+6
2t. 1971 (4) to 1972 (10)	+6
2t. 1988 (4) to 1989 (10)	+6

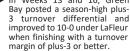
 LaFleur is 17-5 (.773) against the NFC North, giving him the best record in the NFC North/Central (min. 10 games) according to Elias:

<u>Coach</u>	NFC North/Central Record
1. Matt LaFleur	17-5 (.773)
Mike Ditka	58-25 (.699)
Bud Grant	80-36-3 (.688)
4. Mike McCarthy	51-23-2 (.684)
5. Jim Caldwell	16-8 (.667)

- The Packers' .773 winning percentage in division games ranks No. 2 in the NFL since 2019 (Kansas City, 19-3, .864).
- LaFleur's winning percentage of .917 (11-1) against division opponents in 2019-20 tied for the second best by a coach in his first two seasons as head coach, dating back to 1970 (Mike Tomlin, 11-1, .917 in 2007-08 / Mariucci, 15-1, .938 in 1997-98).
- Among head coaches who began their career since 1970, LaFleur was the first one to win their first seven road divisional games (Elias).
- LaFleur is the only coach in NFL history (Elias) to win his first eight games against the Bears (Dennis Green won his first six for Minnesota in 1992-94).
- Under LaFleur, Green Bay is 41-6 when forcing at least one turnover, an .872 winning percentage that ranks No. 1 in the NFL since 2019 (TruMedia):

Record When Forcing At L	
Team	One Turnover (Since 2019)
1. Green Bay	41-6 (.872)
Kansas City	41-8 (.837)
Buffalo	39-12 (.765)
Baltimore	38-14 (.731)
5t. San Francisco	35-13 (.729)

- The Packers have posted at least one takeaway in nine consecutive games (Weeks 7-13, 15-16), the longest single-
- 7-13, 15-16), the longest single-season streak by Green Bay since 2015 (10).
 In Weeks 13 and 16, Green Bay posted a season-high plus-





Two years after he co-founded the Packers with Curly Lambeau, George Calhoun began writing a piece called The Dope Sheet, which served as the official press release from 1921-24.

NOTES AFTER WEEK 16

DOPF SH

- K Mason Crosby played in his 256th consecutive game, topping QB Brett Favre's franchise record for both consecutive games played and games played. Per Elias, it is the first time the Packers have had three
- double-digit comebacks in a six-game span in the same season (10 points at Miami and at Chicago / 14 points vs. Dallas). It is also the first time Green Bay has come back from double-digit deficits in back-to-back road
- Green Bay ranks in the top three in the NFL among rookie WRs in receptions (79, No. 2), receiving TDs (11, No. 1), receiving yards (983, No. 3) and yards after the catch (426, No. 1) through Week 16.
 The 11 TD receptions by rookies this season are the thicknew for the season are the thicknew for the season are the season ar
- third most for a single season in team history (12 in 1954 and 13 in 1952).
- WRs Romeo Doubs and Christian Watson are the Fourth rookie WR duo in NFL history to each have 35-plus receptions and three-plus TD receptions (Bill Groman, Charley Hennigan, 1960 / Fred Barnett, Calvin Williams, 1990 / Darrin Chiaverini, Kevin Johnson, 1999)
- Watson is the **only NFL player** to have seven-plus receiving TDs (seven) and multiple rushing TDs (two) this season.
- Watson has the third-most TD receptions by a Packer rookie in team history:

Packers Rookie	Receiving TDs
1. Billy Howton, 1952	13
2. Max McGee, 1954	9
3. Christian Watson, 20	22 7
4t. James Lofton, 1978	6
4t. Don Hutson, 1935	6

Watson and WR Romeo Doubs are both ranked in the top five among NFL rookies in TD receptions this season:

Rookie Rookie	eceiving TDs
1t. Christian Watson, GB	7
1t. Jahan Dotson, WAS	7
3t. Drake London, ATL	4
3t. Garrett Wilson, NYJ	4
5t. Romeo Doubs, GB, three oth	ers 3

- The only other time the Packers have had two rookies
- with three-plus TD catches was in 1951 (Carlton Elliott and Ray Pefrey each had five). Doubs (No. 6, 39) and Watson (No. 8, 35) both rank in the top 10 among NFL rookies in receptions this season.
- ▶ Watson (No. 6, 496) and Doubs (No. 9, 405) also both rank in the top 10 among NFL rookies in recieving yards this year.
- According to Elias, Watson is the second rookie in NFL history to post seven-plus receiving TDs and multiple
- watson (Weeks 10-13) joined Randy Moss (1998) as the only NFL rookie WRs with eight scrimmage TDs
- over a four-game span, per the Elias Sports Bureau. Watson became the sixth rookie in the Super Bowl era with at least eight scrimmage touchdowns in a four-game span (Weeks 10-13), joining Moss and RBs Eric Dickerson (1983), Edgerin James (1999), Mike Anderson and Clinton Portis (2002).
- Watson became the third rookie in the Super Bowl era (Weeks 10-13), joining Moss (eight in 1998) and Odell Beckham Jr. (seven TD receptions in 2014).
- Watson became the first Packers rookie to record a TD reception in four straight games (Weeks 10-13) since WR Billy Howton (five) in 1952. Watson joined Johnny (Blood) McNally (1931) and Don Hutson (1941) as the only Packers with seven-plus
- In Week 13, Watson posted three receptions for a season.
 In Week 13, Watson posted three receptions for 48 yards (16.0 avg.) and a TD and also ran for a 46-yard TD. He joined Joey Galloway (Nov. 12, 1995) as the only rookie WRs to record 45-plus rushing yards and a urbing TD and 4E plus receiving a yards and a subrushing TD and 45-plus receiving yards and a receiving TD in a game (Elias Sports Bureau). Watson posted two TD catches (14, 8 yards) in Week
- 11, becoming the first Green Bay rookie to register

multiple TD catches in back-to-back games since WR Max McGee in 1954 (Oct. 30-Nov. 7)

- Watson tied the single-game rookie record against Dallas in Week 10 with the three TD receptions, joining WR James Lofton, Howton (Nov. 27, 1952) and McGee (Oct. 30, 1954)
- Watson posted a team-high 107 yards on four recep-tions (26.8 avg.) to go with the three TDs in Week 10, becoming the first Green Bay rookie to post 100-plus receiving yards and three receiving TDs in a game since Lofton on Sept. 10, 1978.
- Watson has posted a 58-yard TD reception and a 63-yard TD reception, both the longest TD catches by a Green Bay rookie since WR James Jones' 79-yarder at Denver on Oct. 29, 2007. Watson is the first Packers rookie with multiple
- 50-vard TD receptions in a season since Howton (six in 1952).
- Watson (58, 39) became the first Packer with two receiving TDs of 35-plus yards in a game (Week 10) since WR Jordy Nelson (73, 40) vs. Chicago on Oct. 9, 2014.
- RB Aaron Jones joined Chargers RB Austin Ekeler as the only NFL running backs with 50-plus receptions and five-plus receiving TDs in both 2021 and 2022. Jones is the only RB in team history to do it in back-toback seasons.
- Jones brought his career rushing total to 5,125 yards, No. 3 on the Packers' all-time rushing list:

	-
Packers	Rushing Yards
1. Ahman Green	8,322
2. Jim Taylor	8,207
3. Aaron Jones	5,125
4. John Brockington	5,024

Jones has three games with 130-plus rushing yards this season. tied for No. 2 in the NFL:

Gar <u>Player</u>	nes With 130-Plus <u>Rushing Yards</u>
1. Josh Jacobs, LV	5
2t. Aaron Jones, GB	3
2t. Saquon Barkley, NYG	G 3
2t. Miles Sanders, PHI	3
5t. Six players	2

- Dating back to 1950, the three games of 130-plus rushing yards by Jones are tied for the third most by a Packer in a single regular season, trailing Jim Taylor (four in 1962) and Ahman Green (seven in 2003),
- according to Stathead.com.
 Jones (5.14) ranks No. 3 among running backs in yards per carry this season (min. 100 att.) and No. 9 with 962 rushing yards. Jones is the **seventh player in NFL history** with 40-plus
- rushing TDs (43) and 15-plus receiving TDs (17) in his first six NFL seasons.
- In Week 15, Jones (90 rushing yards, 36 receiving yards, one TD) and RB AJ Dillon (36 rushing yards, 35 receiving yards, career-high-tying two TDs) became the first Green Bay RB tandem to each post 35-plus rushing yards/35-plus receiving yards and a TD in the same game since Elijah Pitts and Taylor did so vs. Minnesota on Nov. 6, 1966. For the second straight season and the fifth time in
- franchise history, a RB tandem (Jones and Dillon) has both registered 650-plus rushing yards and five scrimmage TDs in the same season:

	650-Plus	Rush Yards/Five
RB Tandem	Scrim. TDs	Each In A Season
Aaron Jones/AJ Di	illon	2022
Aaron Jones/AJ Di	llon	2021
John Brockington/Do	onny Anderson	1971
Jim Taylor/Tom M	loore	1963
Paul Hornung/Jim	Taylor	1960

- Dillon has posted five rushing TDs from Week 12 to 16, tied for No. 2 in the league over that span (Rams RB
- Cam Akers, six). Dillon has a rushing TD in four consecutive games (Weeks 12-13, 15-16), the first Packer to do so since Jones in 2019.

MORE NOTES AFTER WEEK 16

- From Weeks 7-16, Green Bay has given up 14 sacks, tied for the fourth fewest in the NFL over that span (Tampa Bay is No. 1 with 10).
- The Packer's have punted only once in both of the last two games (Weeks 15-16), Green Bay's first time doing so since Weeks 6-7 in 2016.
- Week 16 was the first time since Dec. 8, 2013 (vs. Atlanta) that the Packers gave up 20-plus points in the first half and then shut out their opponent in the second half in a win. In that game, Green Bay trailed 21-10 at the half and then won, 22-21.
- Green Bay has not given up a fourth-quarter point in each of its last three games, the Packers' longest streak since 2019 (Weeks 1-3).
- In Weeks 8-16, the Packers have 15 takeaways, tied for No. 2 in the NFL over that span (Dallas, No. 1 with 18).
- The Packers defense has 14 interceptions this season, tied for No. 5 in the league.
- Green Bay's 12 INTs in Weeks 8-16 are the most in the NFL over that span (Denver is No. 2 with 10).
- Green Bay recorded an INT on each of the Dolphins' final three drives in Week 16, a feat not done by the Packers since Sept. 24, 2000, at Arizona.
- Green Bay's 10 fourth-quarter INTs this season are the most in the league and are tied for the second most by the Packers in a season dating back to 2000 (2008 is No. 1 with 11). It is also the most fourth-quarter INTs by an NFL team since the 2018 Chicago Bears (11).
- CBs Jaire Alexander and Rasul Douglas are both tied for the most fourth-quarter INTs in the NFL this season:

I	Fourth-Quarter		
<u>Player</u>	Interceptions		
1t. Jaire Alexander, GB	4		
1t. Rasul Douglas, GB	4		
1t. DaRon Bland, DAL	4		
4t. Three Players	3		

- Alexander and Douglas are the only CB combo in the league this season to each have four-plus INTs. It is the first time since 2011 (four players) that the Packers have had multiple players with four-plus INTs.
- Dating back to 2021, Douglass leads the league in fourth-quarter INTs:

	urth-Quarter
Player Inter	ceptions (2022)
1. Rasul Douglas, GB	6
2t. C.J. Gardner-Johnson,	PHI 5
2t. Jordan Poyer, BUF	5
2t. Justin Simmons, DEN	5

- Douglas is one of only three players in the league with four-plus INTs in both of the last two seasons (Jordan Poyer, Justin Simmons). He is the first Packer to accomplish the feat since CB Tramon Williams in 2010-11.
- DL Jarran Reed finished No. 2 on the team with six tackles (four solo), a tackle for a loss, a sack, two QB hits, a forced fumble and a fumble recovery in Week 16. The last Green Bay defensive lineman with a sack, a forced fumble and a fumble recovery in the same game was DE Aaron Kampman (vs. New Orleans on Sept. 17, 2006).
- In the last two games, the Packers have limited their opponents to an average of 17.4 yards (at Miami) and 19.8 yards (vs. L.A. Rams) on kickoff returns. It is the first time the Packers have held their opponents to under 20 yards per kickoff return (min. four returns per game) since Weeks 14-15 in 2009.
- CB Keisean Nixon ranks No. 1 in the NFL in both kickoff return yards (825) and kickoff return average (27.5, min. 20 att.) this season.

Nixon currently ranks No. 4 in team history in singleseason kickoff return average (min. 30 returns):

	Kickoff Return Average
Packer	(Min. 30 Returns)
1. Dave Hampton, 1971	28.6 (46 returns)
2. Al Carmichael, 1956	28.1 (33 returns)
3. Randall Cobb, 2011	27.7 (34 returns)
4. Keisean Nixon, 2022	27.5 (30 returns)

- Nixon posted 693 yards on kickoff returns over the last six games (Weeks 10-13, 15-16), the most by a Packer over a six-game span since Roell Preston registered 694 yards from Oct. 5-Nov. 15, 1998.
- The 693 yards on kickoff returns in Weeks 10-16 are the by an NFL player in a season in Week 10 or later since Jets WR Andre Roberts in 2018 (775 yards).
- Nixon has six consecutive games with 90-plus kickoff return yards on five or fewer returns (Weeks 10-13, 15-16), tied for the second-longest streak in the NFL since 1941:

	90-Plus Kickoff Return Yards
Player	On Five Or Fewer Returns
1. Glyn Milburn, D	ET, 1996 8
2t. Keisean Nixon	, GB, 2022 6
2t. Josh Cribbs, CL	E, 2007 6
2t. Tamarick Vanov	ver, KC, 1996-97 6
5t. Three others	5

- Nixon leads the league with four kickoff returns of 50-plus yards on the season, the most by a Packer in a season dating back to 2000.
- Nixon ranks No. 4 in the NFL with 18 kickoff returns of 20-plus yards this season (Stats Pass).
- Nixon has five games this season with 100-plus yards on kickoff returns. Dating back to 1950, that is tied for the second most by a Packer in one season. Dave Hamption set the mark in 1971 with six.
- According to Stathead, Nixon's streak of four consecutive games with 100-plus yards on kickoff returns (Weeks 10-13) tied for the longest by a Packer (WR Steve Odom, four straight, 1975) since 1941.
- QB Aaron Rodgers is tied for No. 8 in the NFL in TD passes (24) this season and ranks No. 10 in completions (318).
- Rodgers ranks No. 7 in the NFL in TD passes of 20-plus yards (Stats Pass):

	Passing TDs of
<u>Player</u>	20-Plus Yards
1t. Derek Carr, LV	13
1t. Jalen Hurts, PHI	13
3. Geno Smith, SEA	12
4. Joe Burrow, CIN	11
5. Tua Tagovailoa, MIA	10
6. Josh Allen, BUF	9
7. Aaron Rodgers, GB	8

- Rodgers is tied for No. 7 in the NFL with 48 completions of 20-plus yards this season.
- Rodgers is tied for No. 6 in the NFL in games with multiple TD passes this season (nine).
- Dating back to 2020, Rodgers has thrown multiple TD passes in 37 of the 47 regular-season games he has played, No. 1 in the NFL over that span (Josh Allen and Patrick Mahomes are tied for No. 2 with 36).
- Rodgers has thrown multiple TD passes in nine of his last 11 home starts. He has thrown 13 TD passes with just two INTs in seven home games this season.

THE DOPE SHEET

THE DOPE ON THIS WEEK'S OPPONENT: Packers vs Vikings:



Regular season, all-time: 63-56-3 All-time, postseason: 1-1 All-time, at home (regular season): 33-25-3 (24-19-3 at Lambeau Field) Streaks: The Packers have won two of the last three at Lambeau Field. Last meeting, regular season: Sept. 11, 2022, U.S. Bank Stadium, Vikings won, 23-7

COACHES CAPSULES

Matt LaFleur: 48-21-0, .696; (2-3 postseason); 4th NFL season

Kevin O'Connell: 12-3-0, .800; (0-0 postseason); 1st NFL season

Head to Head: LaFleur 0-1 vs. O'Connell

vs. Opponent: LaFleur 4-3 vs. Vikings; O'Connell 1-0 vs. Packers

MATT LaFLEUR...In his fourth season as the Packers' 15th head coach.

- In his 14th season in the NFL, having previously served as an offensive coordinator for two seasons (L.A. Rams, 2017; Tennessee, 2018), a quarterbacks coach for six seasons (Washington, 2010-13; Atlanta, 2015-16), and an offensive assistant for two seasons (Houston, 2008-09).
- With a 13-4 record in 2021, led the Packers to a third straight NFC North crown while also earning the No. 1 seed in the NFC for the second consecutive season.
- Became the first coach in NFL history to post 13-plus wins in three straight seasons and his 39 wins from 2019-21 passed George Seifert (38) for the most wins by a head coach in his first three seasons in the league (Elias Sports Bureau). His 39 wins are also tied for the second most by a coach over any three-season span in NFL history, trailing only Mike Ditka's 40 wins with the Chicago Bears 1985-87.
- Guided the Packers to a 22-2 record (.917) in the regular season at Lambeau Field in 2019-21, the top mark in the NFL over that span and the best home winning percentage by a Packers head coach in his first three seasons. His 22 wins at home were also the most in NFL history by a coach in his first three seasons.
- In 2019, became the first coach in club history to lead the team to the playoffs in his debut season. Also led the largest one-year win improvement in team history (plus-seven).

KEVIN O'CONNELL...In his first season as the Vikings' 10th head coach.

- Joined the Vikings after serving as the offensive coordinator for the Los Angeles Rams the past two seasons.
- Led the Rams to a No. 9 ranking in total offense (372.1 ypg.) last season while also helping his unit rank No. 2 in plays of 50-plus yards (10) and No. 4 in yards per play (5.98).
- Heiped QB Matthew Stafford set the single-season team record for passing yards (4,886) and WR Cooper Kupp earn NFL Offensive Player of the Year honors in 2021 from *The Associated Press* after leading the NFL in receptions (145), receiving yards (1,947) and receiving TDs (16).
- Prior to joining the Rams, served as Washington's QBs coach in 2017-18 and the offensive coordinator in 2019.

THE PACKERS-VIKINGS SERIES

- The Packers began the series with six straight wins before Minnesota rattled off 22 victories in 32 contests from 1964-79.
- Green Bay started a run of its own in 1979 that generated 16 wins over 21 games and lasted until 1990.
- Since 2000, the Packers are 26-17-2 (.600) in regularseason contests versus the Vikings.
- The Packers are 33-25-3 at home all-time versus the Vikings.

NOTABLE CONNECTIONS

Packers LB De'Vondre Campbell played at the University of Minnesota from 2013-15...Packers LB Eric Wilson played for the Vikings for four seasons (2017-20)...Packers general manager Brian Gutekunst attended high school at Robbinsdale Armstrong in Plymouth, Minn., and Totino-Grace in Fridley, Minn...Gutekunst's father, John, served as the head coach at the University of Minnesota from 1985-91...Packers executive V.P./director of football operations Russ Ball served as senior football administrator for the Vikings from 1999-2000...Vikings LB Za'Darius Smith played for Green Bay for three seasons (2019-21) and was a two-time Pro Bowl selection...Vikings CB Chandon Sullivan played for the Packers from 2019-21... Packers defensive backs/passing game coordinator Jerry Gray coached the defensive backs in Minnesota from 2014-19...Vikings assistant head coach Mike Pettine was Green Bay's defensive coordinator from 2018-20...Vikings defensive coordinator Ed Donatell held the same position with Green Bay from 2000-03...Vikings tight ends/passing game coordinator Brian Angelichio served as the Packers tight ends coach from 2016-18...Vikings outside linebackers coach/pass rush specialist Mike Smith coached outside linebackers for Green Bay from 2019-21...Vikings assistant linebackers coach Sam Siefkes was born in Oconomowoc. Wis., and coached at the University of Wisconsin-La Crosse (2012-14), the University of Wisconsin (2015) and the University of Wisconsin-Platteville (2016-17)...Vikings defensive backs coach Daronte Jones coached the same position at the University of Wisconsin in 2015...Packers head coach Matt LaFleur was Vikings QB Kirk Cousins' position coach in Washington for two seasons (2012-13)...LaFleur and Vikings wide receivers coach Keenan McCardell coached on the staff in Washington together in 2010-11...Cousins and Packers LB Preston Smith played together in Washington from 2015-17...Packers defensive coordinator Joe Barry and special teams coordinator Rich Bisaccia were both on the coaching staff in San Diego in 2012 when Vikings head coach Kevin O'Connell was with the Chargers as a quarterback during the 2012 pre-season...Packers inside linebackers coach Kirk Olivadotti coached with O'Connell on the staff in Washington in 2017-18 and with Vikings offensive coordinator Wes Phillips in Washington from 2014-18...Packers player personnel executive Lee Gissendaner spent time on the Vikings' practice squad in 1996...Former NFL teammates include: Packers S Rudy Ford and Vikings CB Patrick Peterson (Arizona, 2017-18); Packers CB Rasul Douglas and Vikings LB Eric Kendricks (Philadelphia, 2017-18); Ford and Vikings WR Jalen Reagor (Philadelphia, 2019-20); Campbell and Peterson (Arizona, 2020); Packers WR Randall Cobb and Vikings DL Ross Blacklock (Houston, 2020)...Former college teammates include: Packers DL Jarran Reed and Vikings DL Dalvin Tomlinson (Alabama); Packers WR Allen Lazard and Vikings RB Kene Nwangwu (Iowa State); Packers DL Johnathan Ford, LB Jonathan Garvin and Vikings WR K.J. Osborn (Miami); Packers G Jon Runyan and Vikings S Josh Metellus (Michigan); Packers LB Justin Hollins, Vikings LB Troy Dye and TE Johnny Mundt (Oregon); Packers LB Kingsley Enagbare, Vikings TE Nick Muse and OLB D.J. Wonnum (South Carolina); Packers S Innis Gaines, Blacklock, Reagor and Vikings G/C Austin Schlottmann (TCU); Packers DL Kenny Clark and Kendricks (UCLA); Packers T Yosh Nijman, T Luke Tenuta and Vikings T Christian Darrisaw (Virginia Tech); Packers OL Zach Tom and Vikings OLB Luiji Vilain (Wake Forest).

LAST MEETING, REGULAR SEASON

Sept. 11, 2022, U.S. Bank Stadium, Vikings won, 23-7

- The Packers rushed for 111 yards on just 18 carries (6.2 avg.) with RB Aaron Jones leading the way with 49 yards on just five carries (9.8 avg.).
- ▶ RB AJ Dillon posted 45 yards and a TD on 10 carries (4.5 avg.) and led the team with five receptions for 46 yards (9.2 avg.), marking his second career game with 45-plus rushing yards and 45-plus receiving yards (Week 10 vs. Seattle in 2021).
- Packers QB Aaron Rodgers completed 22 of 34 passes for 195 yards and an INT.
- WR Justin Jefferson led the Vikings with nine receptions for 184 yards (20.4 avg.) and two TDs.

A LOOK AT THE SCHEDULE

DOPE SH

The Green Bay Packers' 2022 NFL schedule will feature 17 regular-season games and three preseason games. It is highlighted by five prime-time contests (subject to flexible scheduling) on the original schedule for the ninth straight year (2014-22), seven games against 2021 playoff teams and five contests versus division winners from last year.

- With the three-game preseason schedule implemented last season, the Packers will alternate between hosting one and two preseason games each year. This year, the Packers hosted only one preseason game and it was designated as the Packers Give Back Game, with a benefiting charity to be highlighted through the game and surrounding activities.
- The Packers opened the season at the Minnesota Vikings, marking the fourth straight year and the eighth time in the last 10 seasons that Green Bay has started the season on the road. It was also just the second time ever that Green Bay played at Minnesota in Week 1 (2020).
- Week 2 bought a division opponent at home for the fifth consecutive season when the Packers and Chicago Bears faced off. The game was played on Sunday night, marking the second straight year the home opener was in prime time and the 17th consecutive regular season that the Packers and Bears squared off in a prime-time game.
- It was the third time in the last four seasons that Green Bay has opened up with two division opponents (2019-20).
- The Packers went back on the road in Week 3 as they traveled to face the Tampa Bay Buccaneers, marking the third straight year that Green Bay opened the season with two of the first three games on the road.
- Week 4 brought the Packers back to Lambeau Field for a matchup with the New England Patriots. Green Bay won the game, giving them their second straight victory over the Patriots at Lambeau Field (2014).
- For the first time in franchise history, Green Bay traveled to London, where it faced off against the New York Giants in Week 5.
- The Packers returned to the states to host the New York Jets in Week 6. It marked the first time since 2010 that Green Bay played both New York teams in the same season.
- The Packers finish October and start November with three straight road games, marking just the third time this century (2012 and 2016) that Green Bay plays three straight contests on the road. The Packers traveled to play the Washington Commanders in Week 7, then the Buffalo Bills in Week 8 and the Detroit Lions in Week 9. The Week 8 matchup was the first prime-time game between the Packers and Bills.
- Green Bay returned to Lambeau for back-to-back home games in Weeks 10-11, first hosting the Dallas Cowboys and then playing on Thursday night against the Tennessee Titans. It was the first time Green Bay played an AFC opponent in a Thursday night contest.
- Weeks 12 and 13 ended a run of a five road trips in seven games.

- The Packers first went east to play the Philadelphia Eagles in the first Sunday night matchup between the two teams and then traveled to Chicago to take on the Bears.
- For the first time since 2014, Green Bay entered its bye (Week 14) after a road game. It was the latest bye ever for Green Bay, and it was just the fifth time since 1990 that the Packers have had a bye in Week 10 or later (Week 13 in 2021, Week 11 in 2019, Week 10 in 2012 and 2010).
- Green Bay will end the regular season with three of its last four at home for the first time since 2011.
- In Week 15, the Packers hosted the Los Angeles Rams on Monday Night Football, marking the latest MNF contest ever at Lambeau Field.
- For the second straight year and for the fourth time in franchise history, the Packers played on Christmas. It was the first time Green Bay played on the road on the holiday, as it traveled to Florida to face the Miami Dolphins.
- The Packers will finish the regular season the same way they started it, against two division opponents. Green Bay will end the regular season with back-toback NFC North games for the fifth time in the last seven seasons. It is the first time ever that Green Bay will play two regular-season home games in January.
- In Week 17, the Minnesota Vikings come to town and the regular season will end on either Saturday or Sunday with a visit from the Detroit Lions in Week 18.

A closer look at the 2022 opponents:

		Last Overall	Last Lambeau Field
Home Games	'21 Record	Meeting/Result	Meeting/Result
Bears	6-11	12/12/21, W, 45-30	12/12/21, W, 45-30
Patriots	10-7	11/4/18, L, 31-17	11/30/14, W, 26-21
New York Jets	4-13	12/23/18, W, 44-380T	9/14/14, W, 31-24
Cowboys	12-5	10/6/19, W, 34-24	10/16/16, L, 30-16
Titans	12-5	12/27/20, W, 40-14	12/27/20, W, 40-14
Los Angeles Rams	12-5	11/28/21, W, 36-28	11/28/21, W, 36-28
Vikings	8-9	1/2/22, W, 37-10	1/2/22, W, 37-10
Lions	3-13-1	1/9/22, L, 37-30	9/20/21, W, 35-17
Totals	67-68-1	(.496)	

		Last Overall	Last Meeting
Road Games	'21 Record	Meeting/Result	at Site/Result
Vikings	8-9	1/2/22, W, 37-10	11/21/21, L, 34-31
Buccaneers	13-4	1/24/21, L, 31-26	10/18/20, L, 38-10
New York Giants	4-13	12/1/19, W, 31-13	12/1/19, W, 31-13
Commanders	7-10	10/24/21, W, 24-10	9/23/18, L, 31-17
Bills	11-6	9/30/18, W, 22-0	12/14/14, L, 21-13
Lions	3-13-1	1/9/22, L, 37-30	1/9/22, L, 37-30
Eagles	9-8	12/6/20, W, 30-16	11/28/16, W, 27-13
Bears	6-11	12/12/21, W, 45-30	10/17/21, W 24-14
Dolphins	9-8	11/11/18, W, 31-12	10/12/14, W, 27-14
Totals	70-82-1	(.461)	
Overall	137-150-2	(.478)	
+ - NFC Wild Card	Playoff		
^ – NFC Divisional	Playoff		
* - NFC Champion	ship		

THE DOPE SHEET

CONSECUTIVE-SELLOUT STREAK

Due to health-and-safety concerns, the Packers made the decision to first not have fans at home games and then to sell a limited number tickets to a few home games in 2020 due to the pandemic, which put a pause to the franchise's sellout streak. The Packers were happy to welcome back full crowds for the 2021 season and after Week 15 against the Los Angeles Rams in 2022, the sellout streak moved to 363 regular-season games at Lambeau Field (not including replacement games).

- The league's longest-tenured stadium, Lambeau Field is hosting its 66th season of football in 2022. For the victory over Seattle in the Divisional round of the 2019 playoffs, 78,998 Packers fans filled Lambeau Field for the second-highest paid attendance in stadium history (79,704 in the Divisional round of the 2014 playoffs versus Dallas).
- Across American professional sports, only Boston's Fenway Park (1912) and Chicago's Wrigley Field (1914) have longer tenures.

PACKERS IN WEEKLY 2022 TEAM RANKINGS

NFL Defense

NEL Offense

After		INFI	Offen	se	NFL Detense			
Week	Opp.	Total	Rush	Pass	Total	Rush	Pass	
1	@MIN	19	15	16	25	21	24	
2	CHI	11	6	20	10	27	4	
3	@TB	12	9	19	6	18	7	
4	NE	6	7	16	5	22	3	
5	NYG	9	11	20	5	21	2	
6	NYJ	15	13	17	5	27	1	
7	@WAS	20	18	17t	8	27	1	
8	@BUF	17	15	22	8	29	2	
9	@DET	14	14	15	6	26	2	
10	DAL	13	12	16	9	26	3	
11	TEN	15	14	19	14	24	5	
12	@PHI	16	14	14	16	31	4	
13	@CHI	16	12	16	18	30	6	
14	BYE	15	12	16	18	30	5	
15	LAR	15	12	16	15	29	2	
16	@MIA	16	14	17	17	27	3	
GB in 3	2021	10	18	8	9	11	10	
GB in 3	2020	5	8	9	9	13t	7	
GB in 3	2019	18	15	17	18	23	14	
GB in 3		12	22	9	18	22	12	
GB in 3	2017	26	17	25	22	17	23	
GB in 3	2016	8	20	7	22	8	31	
GB in 3		23	12	25t	15	21	6	
GB in 3		6	11	8	15	23	10	
GB in 3		3	7	6	25	25	24	
GB in 3		13	20	9	11	17	11	
GB in 3		3	27	3	32	14	32	
GB in 3		9	24	5	5	18	5	
GB in 3		6	14	7	2	1	5	
GB in 3		8	17	8	20	26	12	
GB in 3		2	21	2	11	14	12	
GB in 3		9	23	8	12	13	17	
GB in 3		18	30	7	7	23	1	
GB in 3		3	10	3	25	14	25	
GB in 3		4	3	16	17	10	23	
GB in 3		12	12	10	12	21	3	
GB in 3		6	21	3	12	16	15	
GB in 3		15	23	8	15	8	19	
GB in		9	21	7	19	22	18	
GB in		5	25	3	4	4	10	
GB in		4	12	3	7	20	8	
GB in		5	11	5	1	4	1	
GB in		7	26	3	14	7	21	
GB in		9	19	9	6	3	15	
GB in :		19	22	18	2	8	7	
GB in :	1992	15	21	9	23	16	23	

PLAYERS OF THE WEEK/MONTH

- WR **Christian Watson** was named NFL Offensive rookie of the Month for the month of November.
- Watson registered 14 receptions for 289 yards (20.6 avg.) and six TDs in the month of November, the most touchdown receptions among all players this month.
- Watson is the third Green Bay rookie to win Offensive Rookie of the Month honors, joining running backs Samkon Gado (November 2005) and Eddie Lacy (October 2013).
- Watson becomes the second former North Dakota State player to win a Rookie of the Month award, joining QB Carson Wentz (September 2016).
- Watson was named Pepsi NFL Rookie of the Week for Week 10 after recording four receptions for 107 yards (26.8 avg.) and three touchdowns.
- Watson was the fourth Packers wide receiver to win the honor, joining Greg Jennings (Week 3, 2006), James Jones (Week 8, 2007) and Romeo Doubs (Week 3, 2022).
- P Pat O'Donnell was named NFC Special Teams Player of the Week for games played in Week 3. O'Donnell punted seven times with a 48.4-yard average (44.7 net) and placed a career-high five punts inside the 20-yard line in the Packers' win over Tampa Bay.
- This was O'Donnell's first career Special Teams Player of the Week award and he joined Craig Hentrich (Week 11, 1994) and Tim Masthay (Week 8, 2010; Week 13, 2011; Week 2, 2012) as the third Packers punter to earn the honor.
- Doubs was named Pepsi NFL Rookie of the Week for Week 3. Doubs posted eight receptions on eight targets for 73 yards (9.1 avg.) and his first career TD.
- Doubs was the first player out of the University of Nevada to be named rookie of the week.
- RB Aaron Jones was voted the FedEx Ground NFL Player of the Week for Week 2 via fan vote.
- It was the fifth time Jones won the award, tying Ahman Green for the most Ground awards by a Packer.
- Since 2017, when Jones entered the league, he is tied for fourth-most Ground wins with Alvin Kamara and Joe Mixon. Only Derrick Henry (15), Dalvin Cook (six) and Jonathan Taylor (six) have more in that timeframe.

PRONUNCIATION GUIDE

Ramiz Ahmed ruh-MEEZ ah-me	d
Jaire Alexanderji-a	ir
Adrian AmosAY-mis	ss
David Bakhtiari bock-tee-R-e	e
Corey Ballentine bal-en-tin	e
De'Vondre Campbellduh-VONN-dra	iy
Josiah Deguara	ĥ
Romeo DoubsDOBE	S
Rasul Douglas rah-so	ы
Kingsley Enagbareee-nag-BAR-e	e
Travis Fulgham	n
Tipa Galeai tee-puh nah-lee-ey	e
La'Darius Hamiltonluh-DAIR-ee-u	
Shemar Jean-Charles	
Elgton Jenkins EL-to	n
Dallin Leavitt DAL-in LEV-	
Allen Lazardluh-ZAR	
Yosh Nijman rhymes with Josh NY-ma	
Keisean Nixon KEY-shaw	
Jarran ReedJAIR-i	
Kiondre Thomas kee-ON-dra	
Robert Tonyan	
Samori Toure suh-MORE-ee too-ra	
Juwann Winfree juh-wan	n
COACHES/FRONT OFFICE	
Rich Bisaccia bis-SOTCH-ee-u	
Tom Clements KLEMM-in	ts

Tom Clements KLEMM-ints
Wendel Davis WEN-del
Ryan Downard DOWN-erd
Brian Gutekunst
Matt LaFleur la-flew-er
Mark Lovatluh-VOTT
Ryan Mahaffey muh-HAFF-ee
Kirk Olivadottiah-luh-vuh-DOT-ee
Jason Rebrovich reb-row-vitch
Adam StenavichSTEN-uh-vitch

BRIAN GUTEKUNST INTERVIEWS

 One-on-one interviews with Gutekunst should be arranged through Jason Wahlers (920-569-7210).

MATT LaFLEUR PRESS CONFERENCES

- During the regular season, LaFleur generally will be available in-person to media in the media auditorium on Monday, Wednesday, Thursday, Friday and after games.
- ▶ One-on-one interviews with LaFleur should be arranged through Jason Wahlers (920-569-7210).

PLAYER INTERVIEWS

E DOPE SH

- During the regular season, players on the active roster will be availble in-person to media in the locker room generally on Monday, Wednesday, Thursday, Friday and following games.
- All interviews with players on the practice squad or injured reserve need to be requested and approved through the communications department.
- At the conclusion of all games, players will be made available following the NFL's standard "cooling-off" period.
- Any requests to interview players other than on the aforementioned days should be directed to a member of the Packers' communications department.

ASSISTANT COACH AVAILABILITY

- Coordinators Adam Stenavich (offense), Joe Barry (defense) and Rich Bisaccia (special teams) – will continue to serve as primary spokesmen in their respective areas.
- During the regular season, coordinators will be available in-person to a limited number of media in the media auditorium once a week. Offensive and defensive position coaches generally will be available inperson. Specific availability will be included in our weekly advisory.
- Following games, LaFleur will be the only coach available to the media.
- Position coaches are available for questions on specific players and their position group only. Broader interview topics need to be directed to the respective coordinators.
- No assistant coach should be contacted directly by telephone (at his desk, home or on his cell phone), or by email. All interviews must be arranged through the communications department.
- Sarah Quick (920-569-7213) serves as the primary contact for assistant coaches. In her absence, feel free to contact another member of the communications staff.

PRACTICE ACCESS, PHOTOGRAPHY AND SOCIAL-MEDIA GUIDELINES

- During the regular season, practices will be open to local media who regularly cover the team for designated periods during the beginning of each session. Also as in prior years, photo/video opportunities will be limited to the beginning portions of practice.
- The team reserves the right to limit photography/ video to certain periods for competitive reasons. This restriction applies to both training-camp and regularseason practices.
- During practice periods in which B-roll and still photography are NOT permitted, the media may not utilize camera phones, either. The communications staff will alert the media of the permissible "shooting" periods before and during each practice.
- Video of practice or press conferences by an individual

or media outlet can be posted on social-media sites in compliance with the NFL online-content policy.

- No live-streaming or live broadcast of practice or press conferences or open locker room is permitted by an individual or media outlet at any time on any platform.
- NO entries about specific schemes, personnel groupings or anything that might be related in any way to game planning. If you have ANY questions about this, please ask a member of the Packers' communications staff before posting.
- NO entries regarding "football communications," including specific exchanges between coaches and players that might be overheard. Acknowledgement that the conversation occurred is acceptable, but we ask that the details of the conversation be withheld.
- NO detailed speculation as to the potential nature or severity of an injury. Once again, acknowledging that an injury occurred and providing general details (i.e., "right leg ..." or "left wrist ...") is permitted, but anything beyond that would be purely speculative and possibly inaccurate.
- Media are NOT permitted to photograph or shoot b-roll of injured players rehabbing on the practice field.
- Photographers (video and still) are asked to avoid filming, photographing, printing and/or airing any shots of any injury situation, while the injury occurs, while trainers attend to/treat the injured player, and while the player is leaving the field, either on his own or with aid. This includes minor injuries.

ONLINE-CONTENT POLICY

Accredited Organizations may supplement its traditional media distribution platform (e.g., newspaper, television, radio) with other new media distribution platforms that it controls (e.g., websites, official social media accounts, applications, podcasts), provided that, with respect to such new media distribution platforms: (i) any use of film or video or digital still images is limited to a reasonable amount or number (as applicable), and used only to illustrate or support news and editorial coverage of the Game or Event (as opposed to use in connection with or on commercial products (e.g., apparel, posters, commemorative programs, or other types of souvenir or other merchandise, or sponsored content) purposes; (ii) any use of film or video or digital still images is not used to create Simulated Video of game action; (iii) no video of game action is used (except that, if the Accredited Organization is a television broadcaster. Game or Event highlights may be shown as part of a single, non-archived, online "simulcast" of any regularly scheduled television news programming the Accredited Organization may broadcast, provided it adheres to the limits on such broadcasts set forth below); and (iv) use of non-game audio and video content obtained as a result of credentialed card access (e.g., press conferences, training camp, practice and/or interviews at NFL venues or events): (1) must be limited to 90 seconds maximum per day (180 seconds maximum -- 90 seconds per Member Club -- in two-Member Club markets), (2) may not be posted or streamed "live" or in real time in any form or medium and may not be archived (i.e., made available for on-demand public access for more than 24 hours after posting, etc.), (3) may appear only in an editorial context (i.e., no sponsorship, merchandising or advertising integrated with or around the content, including digital advertising, etc.), and (4) must be accompanied by links back to NFL.com and to the applicable Member Club's web site.

THE DOPE SHEET

INJURY INFORMATION

All injury information will be issued by Head Coach Matt LaFleur. Please do not address injury questions to another coach or staff member.

CELL PHONES

The team does not tolerate cell-phone distractions at practice. Please set all phones to off or vibrate. Phone conversations are strongly discouraged, but if necessary, should be conducted well away from the field.

POOL REPORTER

As assigned by the Professional Football Writers of America (PFWA), the Green Bay pool reporter for the 2022 season is Rob Demovsky of ESPN.com. Pete Dougherty of the Green Bay Press-Gazette is the alternate.

MISCELLANEOUS

- All items brought to practice (cameras, bags, tripods, equipment, etc.) should be stored against the wall, away from the field, for safety reasons.
- Food is not allowed during practice.
- Any equipment not stored should be held at all times; when avoiding oncoming action, it is important that anything in your possession moves as you move.
- No players or coaches may be actively engaged in conversation or interviewed while practice is in progress.

CREDENTIALS

All credential requests may be requested through Sarah Quick, assistant director of communications, via email: quick@packers.com. Credentials will not be mailed, unless the requesting outlet provides a Federal Express or UPS number, and if scheduled in advance, should be picked up in person at the Packers' corporate offices, located in the Lambeau Field Atrium. Credentials not obtained prior to gameday will be left at Media Will Call on the south side of the stadium near the Invisalign Gate. Media Will Call opens three hours prior to kickoff.

PHOTO CREDENTIALS

Photo credentials will not be issued to freelance photographers unless on a specific assignment from an accredited organization. Credentials are not provided to "grips" due to space limitations.

GAME-CREDENTIAL DEADLINES

- Following are credential application deadlines for the Packers' regular-season games. All written requests should be directed to Sarah Quick via email at quicks@ packers.com.
- ▶ vs. Minnesota Vikings Wednesday, Dec. 28 by 5 p.m.
- vs. Detroit Lions Tuesday, Jan. 3 by 5 p.m.

JONES NOMINATED FOR TWO AWARDS

RB Aaron Jones was named as one of eight finalists for the 2022 Art Rooney Sportsmanship Award. The award is presented each year to an NFL player who best demonstrates the qualities of on-field sportsmanship, including fair play, respect for the game and opponents, and integrity in competition.

- This marks Jones' first year as a finalist but second year as the Packers' nominee.
- A panel of former players from the NFL Legends Community (Warrick Dunn, Larry Fitzgerald, Curtis Martin and Leonard Wheeler) selected the eight finalists from the 32 NFL club nominees.
- For the second consecutive year, Jones was the team's nominee for the NFL's Walter Payton Man of the Year Award. Considered one of the league's most prestigious honors, the award recognizes an NFL player for outstanding community service activities off the field, as well as excellence on the field.
- All 32 team winners will be highlighted as nominees and recognized for their important work during the weekend leading up to Super Bowl LVII. The 2022 Walter Payton NFL Man of the Year will be announced during NFL Honors, a prime-time awards special to air the Thursday before Super Bowl LVII, on NBC. All 32 nominees will receive up to a \$40,000 donation in their name to their charity of choice. The winner of the Walter Payton NFL Man of the Year award will receive a \$250,000 donation to the charity of his choice.
- Jones has been a constant presence in the community dating back to his time in high school and college, and especially since coming to Green Bay in 2017. Having grown up with two parents in the U.S. Army and with other loved ones who have served, causes affiliated with the military are particularly important to Jones. During his time in Green Bay, he's been a big part of the Packers' Salute to Service efforts, from sending videos to veterans to speaking to youth at military academies and taking part in events like the team's Huddle for Heroes aimed at honoring veterans. He's visited servicemembers in the hospital and visited military bases.
- Jones also has been involved with numerous programs and charities that benefit kids including events at the Boys & Girls Club, both in Green Bay and in Milwaukee, and he hosts football camps during the offseason in El Paso and Wisconsin. Jones also visits children in the hospital or those who are facing health issues, whether in person or over video chat, and has highlighted them and their courage through the My Cause My Cleats campaign.
- He has taken his community involvement to the next level in recent years by building upon the work of his foundation, the A&A All the Way Foundation, with his twin brother, Alvin. The A&A All the Way Foundation is dedicated to making an impact in the lives of children through charitable giving and action and executes events that inspire, educate and promote unity and diversity across multiple communities.

ALEXANDER NAMED TO PRO BOWL

- Packers CB Jaire Alexander has been named to the Pro Bowl Games.
- Alexander earned his second Pro Bowl honor (2020) in his fifth NFL season, becoming the 13th defensive back in franchise history to be named to multiple Pro Bowls.
- According to Stathead.com, he is the sixth Packer defensive back to earn multiple Pro Bowl honors in the first five years of his career and the first since S Nick Collins (2008-09).

ROSTER/ALPHABETICAL

NO.	NAME	POS	HT	WT	DOB	EXP	COLLEGE	HOMETOWN	HOW ACO
23	Alexander, Jaire	CB	5-10		2/9/1997	5	Louisville	Charlotte, N.C.	D1-18
31	Amos, Adrian	S	6-0		4/29/1993	8	Penn State	Baltimore, Md.	UFA (Chi.)-19
69	Bakhtiari, David	Т	6-4	310	9/30/1991	10	Colorado	San Mateo, Calif.	D4a-13
35	Ballentine, Corey	CB	5-11		4/13/1996	4	Washburn	Topeka, Kan.	FA-22
51	Barnes, Krys	LB	6-2	229	4/2/1998	3	UCLA	Bakersfield, Calif.	FA-20
59	Campbell, De'Vondre	LB	6-3	232	7/1/1993	7	Minnesota	Fort Myers, Fla.	FA-21
24	Carpenter, Tariq	S	6-3		12/28/1998	R	Georgia Tech	Ludowici, Ga.	D7a-22
97	Clark, Kenny	DL	6-3		10/4/1995	7	UCLA	Rialto, Calif.	D1-16
18	Cobb, Randall	WR			8/22/1990	12	Kentucky	Alcoa, Tenn.	T-21 (Hou.)
56	Coco, Jack	LS	6-2		10/9/1998	R	Georgia Tech	Johns Creek, Ga.	FA-22
2	Crosby, Mason	K	6-1	207	9/3/1984	16	Colorado	Georgetown, Texas	D6c-07
84	Davis, Tyler	TE	6-4	252	4/2/1997	3	Georgia Tech	Bellmore, N.Y.	FA-21 (PS-Ind.)
81	Deguara, Josiah	TE	6-2	238	2/14/1997	3	Cincinnati	Folsom, Calif.	D3-20
28	Dillon, AJ	RB	6-0		5/2/1998	3	Boston College	Groton, Mass.	D2-20
87	Doubs, Romeo	WR	6-2	204	4/13/2000	R	Nevada	Los Angeles, Calif.	D4a-22
29	Douglas, Rasul	CB	6-2		8/29/1994	6	West Virginia	East Orange, N.J.	FA-21 (PS-Ari.)
55	Enagbare, Kingsley	LB	6-4	258	1/18/2000	R	South Carolina	Atlanta, Ga.	D5-22
99	Ford, Jonathan	DL	6-5	338	9/29/1998	R	Miami (Fla.)	Fort Lauderdale, Fla.	D7b-22
20	Ford, Rudy	S	6-0		11/1/1994	6	Auburn	New Hope, Ala.	FA-22
38	Gaines, Innis	S I B	6-1 6-4	202 257	8/29/1998	1	TCU Misuri (Fis.)	Beaumont, Texas	FA-21
53	Garvin, Jonathan				7/28/1999	3	Miami (Fla.)	Lake Worth, Fla.	D7b-20
47 22	Hollins, Justin	LB	6-5	248 184	1/15/1996	4	Oregon	Arlington, Texas	W-22 (LAR)
74	Jean-Charles, Shemar	CB	5-10 6-5		6/20/1998	2	Appalachian State	Miramar, Fla.	D5b-21
74 33	Jenkins, Elgton	G/T RB	6-5 5-9		12/26/1995 12/2/1994	4 6	Mississippi State Texas-El Paso	Clarksdale, Miss.	D2-19
33 72	Jones, Aaron Jones, Caleb	ны Т	5-9 6-9	208	2/10/1994	ь R	Indiana	El Paso, Texas Indianapolis, Ind.	D5b-17 FA-22
13	Lazard, Allen	WR		370 227	12/11/1999	н 4	lowa State	Urbandale, Iowa	FA-22 FA-18 (PS-Jax.)
6	Leavitt. Dallin	S	5-10		8/8/1994	4	Utah State	Portland, Ore.	FA-10 (F3-Jax.) FA-22
89	Leavis, Marcedes	TE	6-6		5/19/1994 5/19/1984	4 17	UCLA	Long Beach, Calif.	FA-22 FA-18
10	Love, Jordan	QB	6-4	219	11/2/1998	3	Utah State	Bakersfield, Calif.	D1-20
94	Lowry, Dean	DL	6-6		6/9/1994	7	Northwestern	Rockford, III.	D4b-16
58	McDuffie, Isaiah	IB	6-1	227	7/21/1999	2	Boston College	Buffalo, N.Y.	D6b-21
71	Myers, Josh	C/G	6-5	310	7/16/1998	2	Ohio State	Miamisburg, Ohio	D2-21
70	Newman, Royce	G/T	6-5		8/17/1997	2	Mississippi	Nashville, III.	D4-21
73	Nijman, Yosh	T	6-7	314	1/2/1996	3	Virginia Tech	Maplewood, N.J.	FA-19
25	Nixon, Keisean	CB	5-10		6/22/1997	4	South Carolina	Compton, Calif.	FA-22
16	O'Donnell, Pat	Р	6-4		2/22/1991	9	Miami (Fla.)	Lake Worth, Fla.	UFA (Chi.)-22
90	Reed, Jarran	DL	6-3	307	12/16/1992	7	Alabama	Goldsboro, N.C.	UFA (KC)-22
12	Rodgers, Aaron	QB	6-2		12/2/1983	18	California	Chico, Calif.	D1-05
76	Runyan, Jon	G	6-4	307	8/8/1997	3	Michigan	Philadelphia, Pa.	D6a-20
26	Savage, Darnell	S	5-11	198	7/30/1997	4	Maryland	Bear, Del.	D1b-19
93	Slaton, T.J.	DL	6-4		10/3/1997	2	Florida	Plantation, Fla.	D5a-21
91	Smith, Preston	LB	6-5	265	11/17/1992	8	Mississippi State	Stone Mountain, Ga.	UFA (Was.)-19
27	Taylor, Patrick	RB	6-2	217	4/29/1998	2	Memphis	Humble, Texas	FA-20
78	Tenuta, Luke	T	6-8	314	9/1/1999	R	Virginia Tech	Crozet, Va.	W-22 (Ind.)
50	Tom, Zach	OL	6-4	304	3/26/1999	R	Wake Forest	Baton Rouge, La.	D4b-22
85	Tonyan, Robert	TE	6-5	240	4/30/1994	5	Indiana State	McHenry, III.	FA-17
83	Toure, Samori	WR	6-1	191	3/24/1998	R	Nebraska	Portland, Ore.	D7d-22
7	Walker, Quay	LB	6-4	241	5/8/2000	R	Georgia	Cordele, Ga.	D1a-22
63	Walker, Rasheed	T	6-6	324	2/13/2000	R	Penn State	Waldorf, Md.	D7c-22
9 45	Watson, Christian	WR LB	6-4 6-1	208 230	5/12/1999 9/26/1994	R 6	North Dakota State Cincinnati	Tampa, Fla.	D2-22 FA-22 (PS-NO)
	Wilson, Eric							Redford, Mich.	
95	Wyatt, Devonte	DL	6-3	304	3/31/1998	R	Georgia	Decatur, Ga.	D1b-22
Injured	Reserve (4)								
40	Galeai, Tipa	LB		229	2/26/1997	2	Utah State	Euless, Texas	FA-20
52	Gary, Rashan	LB	6-5	277	12/3/1997	4	Michigan	Paramus, N.J.	D1a-19
67	Hanson, Jake	C/G			4/29/1997	2	Oregon	Eureka, Calif.	D6b-20
21	Stokes, Eric	CB	6-0	194	3/1/1999	2	Georgia	Covington, Ga.	D1-21
Practice	e Squad (15)						-		
34	Abernathy, Micah	S	6-0	195	2/10/1997	1	Tennessee	Norcross, Ga.	FA-22
17	Ahmed, Ramiz	ĸ		182	7/27/1995	i	Nevada	Las Vegas, Nev.	FA-22
82	Cotton, Jeff	WR			4/17/1997	i	Idaho	Tucson, Ariz.	FA-22
79	Delance, Jean	т	6-4	303	1/14/1998	Ř	Florida	Mesquite, Texas	FA-22
19	Etling, Danny	QB	6-3		7/22/1994	1	Louisiana State	Terre Haute, Ind.	FA-21
86	Fulgham, Travis	WR		211	9/13/1995	3	Old Dominion	Ashburn, Va.	W-22 (Den.)
39	Goodson, Tyler	RB	5-9		11/10/2000	R	Iowa	Suwanee, Ga.	FA-22
46	Guggemos, Nick	TE	6-5	247	12/17/1995	R	St. Thomas	St. Louis Park, Minn.	FA-22
54	Hamilton, La'Darius	LB	6-2	261	1/18/1998	2	North Texas	Corrigan, Texas	FA-21 (PS-TB)
65	Menet, Michal	С	6-4		8/8/1997	1	Penn State	Reading, Pa.	FA-22
98	Slayton, Chris	DL	6-4	307	8/6/1996	1	Syracuse	Crete, III.	W-21 (SF)
48	Thomas, DQ	LB	6-2		12/4/1998	R	Middle Tennessee	Oxford, Miss.	FA-22
43	Thomas, Kiondre	CB	6-0	185	2/7/1998	1	Kansas State	Fort Smith, Ark.	FA-22
57	Ward, Tim	LB	6-6	255	8/11/1997	3	Old Dominion	High Point, N.C.	FA-22
88	Winfree, Juwann	WR	6-1	210	9/4/1996	3	Colorado	Englewood, N.J.	FA-20
Reserve	e/League Susp. (1)								
75	Rhyan, Sean	T/G	6-5	321	9/15/2000	R	UCLA	San Juan Capistrano, Calif.	D3-22
	-								

ROSTER/NUMERICAL

				WT		EVE	0011505		
<mark>NO.</mark> 2	NAME Mason Crosby	POS K	HT 6-1	207	DOB 9/3/1984	EXP 16	COLLEGE Colorado	HOMETOWN Georgetown, Texas	HOW ACQ D6c-07
6	Dallin Leavitt	S	5-10	195	8/8/1994	4	Utah State	Portland, Ore.	FA-22
7	Quay Walker	LB	6-4	241	5/8/2000	R	Georgia	Cordele, Ga.	D1a-22
9	Christian Watson	WR	6-4	208	5/12/1999	R	North Dakota State	Tampa, Fla.	D2-22
10 12	Jordan Love Aaron Rodgers	QB QB	6-4 6-2	219 225	11/2/1998 12/2/1983	3 18	Utah State California	Bakersfield, Calif. Chico, Calif.	D1-20 D1-05
13	Allen Lazard	WR	6-5	227	12/11/1995	4	Iowa State	Urbandale, Iowa	FA-18 (PS-Jax.)
16	Pat O'Donnell	P	6-4	220	2/22/1991	9	Miami (Fla.)	Lake Worth, Fla.	UFA (Chi.)-22
18	Randall Cobb		5-10		8/22/1990	12	Kentucky	Alcoa, Tenn.	T-21 (Hou.)
20	Rudy Ford	S		210	11/1/1994	6	Auburn	New Hope, Ala.	FA-22
22	Shemar Jean-Charles	CB		184	6/20/1998	2	Appalachian State	Miramar, Fla.	D5b-21
23 24	Jaire Alexander Tarig Carpenter	CB S	5-10	196 230	2/9/1997 12/28/1998	5 R	Louisville Georgia Tech	Charlotte, N.C. Ludowici, Ga.	D1-18 D7a-22
25	Keisean Nixon		5-10		6/22/1997	4	South Carolina	Compton, Calif.	FA-22
26	Darnell Savage	S	5-11		7/30/1997	4	Maryland	Bear, Del.	D1b-19
27	Patrick Taylor	RB	6-2		4/29/1998	2	Memphis	Humble, Texas	FA-20
28	AJ Dillon	RB	6-0	247	5/2/1998	3	Boston College	Groton, Mass.	D2-20
29 31	Rasul Douglas Adrian Amos	CB S	6-2 6-0	209 214	8/29/1994 4/29/1993	6 8	West Virginia Penn State	East Orange, N.J. Baltimore, Md.	FA-21 (PS-Ari.) UFA (Chi.)-19
33	Aaron Jones	RB	6-0 5-9	214	4/29/1993	6	Texas-El Paso	El Paso, Texas	D5b-17
35	Corey Ballentine	CB	5-11	196	4/13/1996	4	Washburn	Topeka, Kan.	FA-22
38	Innis Gaines	S	6-1	202	8/29/1998	1	TCU	Beaumont, Texas	FA-21
45	Eric Wilson	LB	6-1	230	9/26/1994	6	Cincinnati	Redford, Mich.	FA-22 (PS-NO)
47	Justin Hollins	LB	6-5	248	1/15/1996	4	Oregon	Arlington, Texas	W-22 (LAR)
50 51	Zach Tom Krys Barnes	OL LB	6-4 6-2	304 229	3/26/1999 4/2/1998	R 3	Wake Forest UCLA	Baton Rouge, La. Bakersfield, Calif.	D4b-22 FA-20
53	Jonathan Garvin	L D	6-4	229	7/28/1990	3	Miami (Fla.)	Lake Worth, Fla.	D7b-20
55	Kingsley Enagbare	LB	6-4	258	1/18/2000	Ř	South Carolina	Atlanta, Ga.	D15-20
56	Jack Coco	LS	6-2	248	10/9/1998	R	Georgia Tech	Johns Creek, Ga.	FA-22
58	Isaiah McDuffie	LB	6-1	227	7/21/1999	2	Boston College	Buffalo, N.Y.	D6b-21
59	De'Vondre Campbell	LB T	6-3 6-6	232 324	7/1/1993	7 B	Minnesota	Fort Myers, Fla.	FA-21 D7c-22
63 69	Rasheed Walker David Bakhtiari	Ť	6-4	324 310	2/13/2000 9/30/1991	н 10	Penn State Colorado	Waldorf, Md. San Mateo, Calif.	D/c-22 D4a-13
70	Royce Newman	G/T	6-5	310	8/17/1997	2	Mississippi	Nashville, III.	D4a-13 D4-21
71	Josh Myers	C/G	6-5	310	7/16/1998	2	Ohio State	Miamisburg, Ohio	D2-21
72	Caleb Jones	Т	6-9	370	2/10/1999	R	Indiana	Indianapolis, Ind.	FA-22
73	Yosh Nijman	T	6-7	314	1/2/1996	3	Virginia Tech	Maplewood, N.J.	FA-19
74 76	Elgton Jenkins Jon Runvan	G/T G	6-5 6-4	311 307	12/26/1995 8/8/1997	4 3	Mississippi State Michigan	Clarksdale, Miss. Philadelphia, Pa.	D2-19 D6a-20
78	Luke Tenuta	T	6-8	314	9/1/1999	R	Virginia Tech	Crozet, Va.	W-22 (Ind.)
81	Josiah Deguara	ŤĒ	6-2	238	2/14/1997	3	Cincinnati	Folsom, Calif.	D3-20
83	Samori Toure	WR	6-1	191	3/24/1998	R	Nebraska	Portland, Ore.	D7d-22
84	Tyler Davis	TE	6-4	252	4/2/1997	3	Georgia Tech	Bellmore, N.Y.	FA-21 (PS-Ind.)
85 87	Robert Tonyan Romeo Doubs	TE WR	6-5 6-2	240 204	4/30/1994 4/13/2000	5 R	Indiana State Nevada	McHenry, III.	FA-17 D4a-22
89	Marcedes Lewis	TE	6-6	204	4/13/2000 5/19/1984	n 17	UCLA	Los Angeles, Calif. Long Beach, Calif.	FA-18
90	Jarran Reed	DL	6-3	307	12/16/1992	7	Alabama	Goldsboro, N.C.	UFA (KC)-22
91	Preston Smith	LB	6-5	265	11/17/1992	8	Mississippi State	Stone Mountain, Ga.	UFA (Was.)-19
93	T.J. Slaton	DL	6-4	330	10/3/1997	2	Florida	Plantation, Fla.	D5a-21
94	Dean Lowry	DL	6-6	296	6/9/1994	7	Northwestern	Rockford, III.	D4b-16
95 97	Devonte Wyatt Kenny Clark	DL DI	6-3 6-3	304 314	3/31/1998 10/4/1995	R 7	Georgia LICI A	Decatur, Ga. Bialto, Calif.	D1b-22 D1-16
99	Jonathan Ford	DL	6-5	338	9/29/1998	Ŕ	Miami (Fla.)	Fort Lauderdale, Fla.	D7b-22
Injured	Reserve (4)						-		
21	Eric Stokes	CB	6-0	194	3/1/1999	2	Georgia	Covington, Ga.	D1-21
40	Tipa Galeai	LB	6-5	229	2/26/1997	2	Utah State	Euless, Texas	FA-20
52	Rashan Gary	LB		277	12/3/1997	4	Michigan	Paramus, N.J.	D1a-19
67	Jake Hanson	C/G	6-4	296	4/29/1997	2	Oregon	Eureka, Calif.	D6b-20
	0.145						-		
	Squad (15) Ramiz Ahmed	к	5-11	182	7/27/1995	1	Nevada	Las Vegas, Nev.	FA-22
17 19	Danny Etling	QB	6-3	220	7/22/1995	1	Louisiana State	Terre Haute, Ind.	FA-22 FA-21
34	Micah Abernathy	S	6-0	195	2/10/1997	i	Tennessee	Norcross, Ga.	FA-22
39	Tyler Goodson	RB	5-9	197	11/10/2000	R	Iowa	Suwanee, Ga.	FA-22
43	Kiondre Thomas	CB		185	2/7/1998	1	Kansas State	Fort Smith, Ark.	FA-22
46 48	Nick Guggemos DQ Thomas	TE LB	6-5 6-2	247 216	12/17/1995 12/4/1998	R R	St. Thomas Middle Tennessee	St. Louis Park, Minn. Oxford, Miss.	FA-22 FA-22
40 54	La'Darius Hamilton	LD	6-2	261	1/18/1998	2	North Texas	Corrigan, Texas	FA-22 FA-21 (PS-TB)
57	Tim Ward	LB	6-6	255	8/11/1997	3	Old Dominion	High Point, N.C.	FA-21 (F3-16) FA-22
65	Michal Menet	С	6-4	301	8/8/1997	1	Penn State	Reading, Pa.	FA-22
79	Jean Delance	Т	6-4	303	1/14/1998	R	Florida	Mesquite, Texas	FA-22
82	Jeff Cotton	WR	6-2	206	4/17/1997	1	Idaho Old Deministra	Tucson, Ariz.	FA-22
86 88	Travis Fulgham Juwann Winfree	WR	6-2 6-1	211 210	9/13/1995 9/4/1996	3 3	Old Dominion Colorado	Ashburn, Va. Englewood, N.J.	W-22 (Den.) FA-20
00 98	Chris Slayton	DL	6-4	307	9/4/1996 8/6/1996	3	Syracuse	Crete, III.	W-21 (SF)
							.,	,	1 (01)
Reserve	/League Susp. (1)								
75	Sean Rhyan	T/G	6-5	321	9/15/2000	R	UCLA	San Juan Capistrano, Calif.	D3-22

			RO	ST	ER/	'PO	SITIONA	L	
NO.	NAME	POS.	HT.	WT.	AGE		COLLEGE	HOMETOWN	HOW ACQ.
						FEDD/	ACKS (2)		
10	Jordan Love	QB	6-4	219	24	3	Utah State	Bakersfield, Calif.	D1-20
12	Aaron Rodgers	QB	6-2	225	39	18	California	Chico, Calif.	D1-05
				1	RUNNI	NG B/	ACKS (3)		
27	Patrick Taylor	RB	6-2	217	24	2	Memphis	Humble, Texas	FA-20
28	AJ Dillon	RB	6-0	247 208	24	3	Boston College	Groton, Mass.	D2-20
33	Aaron Jones	RB	5-9		28	6	Texas-El Paso	El Paso, Texas	D5b-17
9	Christian Watson	WR	6-4	208	23	R	VERS (5) North Dakota State	Tampa, Fla.	D2-22
13	Allen Lazard	WR	6-5	227	27	4	Iowa State	Urbandale, Iowa	FA-18 (PS-Jax.)
18	Randall Cobb	WR	5-10	192	32	12	Kentucky	Alcoa, Tenn.	T-21 (Hou.)
83	Samori Toure	WR	6-1	191	24	R	Nebraska	Portland, Ore.	D7d-22
87	Romeo Doubs	WR	6-2	204	22	R	Nevada	Los Angeles, Calif.	D4a-22
81	Josiah Deguara	TE	6-2	238	Z5	11 EN 3	DS (4) Cincinnati	Folsom, Calif.	D3-20
84	Tyler Davis	TE	6-4	250	25	3	Georgia Tech	Bellmore, N.Y.	FA-21 (PS-Ind.)
85	Robert Tonyan	TE	6-5	240	28	5	Indiana State	McHenry, III.	FA-17
89	Marcedes Lewis	TE	6-6	267	38	17	UCLA	Long Beach, Calif.	FA-18
							_INE (10)		
50	Zach Tom	0L	6-4	304	23	R	Wake Forest	Baton Rouge, La.	D4b-22
63 69	Rasheed Walker David Bakhtiari	T T	6-6 6-4	324 310	22 31	R 10	Penn State Colorado	Waldorf, Md. San Mateo, Calif.	D7c-22 D4a-13
70	Royce Newman	G/T	6-5	310	25	2	Mississippi	Nashville, III.	D442-13 D4-21
71	Josh Myers	C/G	6-5	310	24	2	Ohio State	Miamisburg, Ohio	D2-21
72	Caleb Jones	Т	6-9	370	23	R	Indiana	Indianapolis, Ind.	FA-22
73 74	Yosh Nijman	T G/T	6-7 6-5	314 311	26 27	3 4	Virginia Tech	Maplewood, N.J.	FA-19
74 76	Elgton Jenkins Jon Runyan	G	6-4	307	25	4	Mississippi State Michigan	Clarksdale, Miss. Philadelphia, Pa.	D2-19 D6a-20
78	Luke Tenuta	T	6-8	314	23	R	Virginia Tech	Crozet, Va.	W-22 (Ind.)
					1.111				
					LINE	BAGKE	ERS (9)		
7	Quay Walker	LB	6-4	241	22	R	Georgia	Cordele, Ga.	D1a-22
45	Eric Wilson	LB	6-1	230	22 28	R 6	Georgia Cincinnati	Redford, Mich.	FA-22 (PS-NO)
45 47	Eric Wilson Justin Hollins	LB LB	6-1 6-5	230 248	22 28 26	R 6 4	Georgia Cincinnati Oregon	Redford, Mich. Arlington, Texas	FA-22 (PS-NO) W-22 (LAR)
45 47 51	Eric Wilson Justin Hollins Krys Barnes	LB	6-1	230	22 28	R 6	Georgia Cincinnati Oregon UCLA	Redford, Mich. Arlington, Texas Bakersfield, Calif.	FA-22 (PS-NO) W-22 (LAR) FA-20
45 47 51 53 55	Eric Wilson Justin Hollins	LB LB LB LB	6-1 6-5 6-2 6-4 6-4	230 248 229 257 258	22 28 26 24 23 22	R 6 4 3 3 R	Georgia Cincinnati Oregon	Redford, Mich. Arlington, Texas	FA-22 (PS-NO) W-22 (LAR)
45 47 51 53 55 58	Eric Wilson Justin Hollins Krys Barnes Jonathan Garvin Kingsley Enagbare Isaiah McDuffie	LB LB LB LB LB	6-1 6-5 6-2 6-4 6-4 6-1	230 248 229 257 258 227	22 28 26 24 23 22 23	R 6 4 3 8 R 2	Georgia Cincinnati Oregon UCLA Miami (Fla.) South Carolina Boston College	Redford, Mich. Arlington, Texas Bakersfield, Calif. Lake Worth, Fla. Atlanta, Ga. Buffalo, N.Y.	FA-22 (PS-NO) W-22 (LAR) FA-20 D7b-20 D5-22 D6b-21
45 47 51 53 55 58 59	Eric Wilson Justin Hollins Krys Barnes Jonathan Garvin Kingsley Enagbare Isaiah McDuffie De'Vondre Campbell	LB LB LB LB LB LB	6-1 6-5 6-2 6-4 6-4 6-1 6-3	230 248 229 257 258 227 232	22 28 26 24 23 22 23 29	R 6 4 3 8 8 2 7	Georgia Cincinnati Oregon UCLA Miami (Fla.) South Carolina Boston College Minnesota	Redford, Mich. Arlington, Texas Bakersfield, Calif. Lake Worth, Fla. Atlanta, Ga. Buffalo, N.Y. Fort Myers, Fla.	FA-22 (PS-NO) W-22 (LAR) FA-20 D7b-20 D5-22 D6b-21 FA-21
45 47 51 53 55 58	Eric Wilson Justin Hollins Krys Barnes Jonathan Garvin Kingsley Enagbare Isaiah McDuffie	LB LB LB LB LB	6-1 6-5 6-2 6-4 6-4 6-1	230 248 229 257 258 227 232 265	22 28 26 24 23 22 23 29 30	R 6 3 8 7 8	Georgia Cincinnati Oregon UCLA Miami (Fla.) South Carolina Boston College Minnesota Mississippi State	Redford, Mich. Arlington, Texas Bakersfield, Calif. Lake Worth, Fla. Atlanta, Ga. Buffalo, N.Y.	FA-22 (PS-NO) W-22 (LAR) FA-20 D7b-20 D5-22 D6b-21
45 47 51 53 55 58 59 91	Eric Wilson Justin Hollins Krys Barnes Jonathan Garvin Kingsley Enagbare Isaiah McDuffle De'Vondre Campbell Preston Smith	LB LB LB LB LB LB LB	6-1 6-5 6-2 6-4 6-4 6-1 6-3 6-5	230 248 229 257 258 227 232 265	22 28 26 24 23 22 23 29 30 EFENS	R 6 4 3 8 7 8 IVE B	Georgia Cincinnati Oregon UCLA Miami (Fla.) South Carolina Boston College Minnesota Mississippi State ACKS (11)	Redford, Mich. Arlington, Texas Bakersfield, Calif. Lake Worth, Fla. Atlanta, Ga. Buffalo, N.Y. Fort Myers, Fla. Stone Mountain, Ga.	FA-22 (PS-N0) W-22 (LAR) FA-20 D7b-20 D5-22 D6b-21 FA-21 UFA (Was.)-19
45 47 51 53 55 58 59	Eric Wilson Justin Hollins Krys Barnes Jonathan Garvin Kingsley Enagbare Isaiah McDuffie De'Vondre Campbell	LB LB LB LB LB LB	6-1 6-5 6-2 6-4 6-4 6-1 6-3	230 248 229 257 258 227 232 265	22 28 26 24 23 22 23 29 30	R 6 3 8 7 8	Georgia Cincinnati Oregon UCLA Miami (Fla.) South Carolina Boston College Minnesota Mississippi State	Redford, Mich. Arlington, Texas Bakersfield, Calif. Lake Worth, Fla. Atlanta, Ga. Buffalo, N.Y. Fort Myers, Fla.	FA-22 (PS-NO) W-22 (LAR) FA-20 D7b-20 D5-22 D6b-21 FA-21
45 47 51 53 55 58 59 91 6 20 22	Eric Wilson Justin Hollins Krys Barnes Jonathan Garvin Kingsley Enagbare Isaiah McDuffie De Vondre Campbell Preston Smith Dallin Leavitt Rudy Ford Shemar Jean-Charles	LB LB LB LB LB LB LB S S CB	6-1 6-5 6-2 6-4 6-4 6-1 6-3 6-5 5-10 6-0 5-10	230 248 229 257 258 227 232 265 195 210 184	22 28 26 24 23 22 23 29 30 EFENS 28 28 28 24	R 6 4 3 R 2 7 8 IVE B 4 6 2	Georgia Cincinnati Oregon UCLA Miami (Fla.) South Carolina Boston College Minnesota Mississippi State ACKS (11) Utah State Auburn Appalachian State	Redford, Mich. Arlington, Texas Bakersfield, Calif. Lake Worth, Fla. Atlanta, Ga. Buffalo, N.Y. Fort Myers, Fla. Stone Mountain, Ga. Portland, Ore. New Hope, Ala. Miramar, Fla.	FA-22 (PS-N0) W-22 (LAR) FA-20 D7b-20 D5-22 D6b-21 UFA (Was.)-19 FA-22 FA-22 FA-22 D5b-21
45 47 51 53 55 58 59 91 6 20 22 23	Eric Wilson Justin Hollins Krys Barnes Jonathan Garvin Kingsley Enagbare Isaiah McDuffie De'Vondre Campbell Preston Smith Dallin Leavitt Rudy Ford Shemar Jean-Charles Jaire Alexander	LB LB LB LB LB LB LB S S CB CB	6-1 6-5 6-2 6-4 6-4 6-1 6-3 6-5 5-10 6-0 5-10 5-10	230 248 229 257 258 227 232 265 195 210 184 196	22 28 26 24 23 22 23 29 30 EFENS 28 28 28 24 25	R 6 4 3 8 7 7 8 IVE B 4 6 2 5	Georgia Cincinnati Oregon UCLA Miami (Fla.) South Carolina Boston College Minnesota Mississippi State ACKS (11) Utah State Auburn Appalachian State Louisville	Redford, Mich. Arlington, Texas Bakersfield, Calif. Lake Worth, Fla. Atlanta, Ga. Buffalo, N.Y. Fort Myers, Fla. Stone Mountain, Ga. Portland, Ore. New Hope, Ala. Miramar, Fla. Charlotte, N.C.	FA-22 (PS-N0) W-22 (LAR) FA-20 D7b-20 D5-22 D6b-21 FA-21 UFA (Was.)-19 FA-22 FA-22 FA-22 C5b-21 D1-18
45 47 51 53 55 58 59 91 6 20 22 23 24	Eric Wilson Justin Hollins Krys Barnes Jonathan Garvin Kingsley Enagbare Isaiah McDuffie De Vondre Campbell Preston Smith Dallin Leavitt Rudy Ford Shemar Jean-Charles Jaire Alexander Tariq Carpenter	LB LB LB LB LB LB LB S S CB CB S S	6-1 6-5 6-2 6-4 6-4 6-1 6-3 6-5 5-10 6-0 5-10 5-10 6-3	230 248 229 257 258 227 232 265 195 210 184 196 230	22 28 26 24 23 22 23 29 30 EFENS 28 28 28 28 24 25 23	R 4 3 8 7 8 IVE B 6 2 5 R	Georgia Cincinnati Oregon UCLA Miami (Fla.) South Carolina Boston College Minnesota Mississippi State ACKS (11) Utah State Auburn Appalachian State Louisville Georgia Tech	Redford, Mich. Arlington, Texas Bakersfield, Calif. Lake Worth, Fla. Atlanta, Ga. Buffalo, N.Y. Fort Myers, Fla. Stone Mountain, Ga. Portland, Ore. New Hope, Ala. Miramar, Fla. Charlotte, N.C. Ludowici, Ga.	FA-22 (PS-N0) W-22 (LAR) FA-20 D7b-20 D5-22 D6b-21 FA-21 UFA (Was.)-19 FA-22 FA-22 FA-22 D5b-21 D1-18 D7a-22
45 47 51 53 55 58 59 91 6 20 22 23 24 25	Eric Wilson Justin Hollins Krys Barnes Jonathan Garvin Kingsley Enagbare Isaiah McDuffie De Vondre Campbell Preston Smith Dallin Leavitt Rudy Ford Shemar Jean-Charles Jaire Alexander Tariq Carpenter Keisean Nixon	LB LB LB LB LB LB LB S S CB CB	6-1 6-5 6-2 6-4 6-4 6-1 6-3 6-5 5-10 6-0 5-10 5-10	230 248 229 257 258 227 232 265 195 210 184 196	22 28 26 24 23 22 23 29 30 EFENS 28 28 28 24 25	R 6 4 3 8 7 7 8 IVE B 4 6 2 5	Georgia Cincinnati Oregon UCLA Miami (Fla.) South Carolina Boston College Minnesota Mississippi State ACKS (11) Utah State Auburn Appalachian State Louisville Georgia Tech South Carolina	Redford, Mich. Arlington, Texas Bakersfield, Calif. Lake Worth, Fla. Atlanta, Ga. Buffalo, N.Y. Fort Myers, Fla. Stone Mountain, Ga. Portland, Ore. New Hope, Ala. Miramar, Fla. Charlotte, N.C. Ludowici, Ga. Compton, Calif.	FA-22 (PS-N0) W-22 (LAR) FA-20 D7b-20 D5-22 D6b-21 FA-21 UFA (Was.)-19 FA-22 FA-22 FA-22 D5b-21 D1-18 D7-22 FA-22 FA-22
45 47 51 53 55 58 59 91 6 20 22 23 24	Eric Wilson Justin Hollins Krys Barnes Jonathan Garvin Kingsley Enagbare Isaiah McDuffie De Vondre Campbell Preston Smith Dallin Leavitt Rudy Ford Shemar Jean-Charles Jaire Alexander Tariq Carpenter	LB LB LB LB LB LB LB CB CB CB CB CB CB CB CB CB CB	6-1 6-5 6-2 6-4 6-4 6-1 6-3 6-5 5-10 6-0 5-10 6-3 5-10 5-11 6-2	230 248 229 257 258 227 232 265 195 210 184 196 230 200 198 209	22 28 26 24 23 29 30 EFENS 28 28 28 28 24 25 23 25 25 25 28	R 4 3 R 2 7 8 IVE B 4 6 2 5 R 4 4 4 6	Georgia Cincinnati Oregon UCLA Miami (Fla.) South Carolina Boston College Minnesota Mississippi State ACKS (11) Utah State Auburn Appalachian State Louisville Georgia Tech	Redford, Mich. Arlington, Texas Bakersfield, Calif. Lake Worth, Fla. Atlanta, Ga. Buffalo, N.Y. Fort Myers, Fla. Stone Mountain, Ga. Portland, Ore. New Hope, Ala. Miramar, Fla. Charlotte, N.C. Ludowici, Ga.	FA-22 (PS-N0) W-22 (LAR) FA-20 D7b-20 D5-22 D6b-21 FA-21 UFA (Was.)-19 FA-22 FA-22 FA-22 D5b-21 D1-18 D7a-22
45 47 51 53 55 58 59 91 6 20 22 23 24 25 26 29 31	Eric Wilson Justin Hollins Krys Barnes Jonathan Garvin Kingsley Enagbare Isaiah McDuffie De Vondre Campbell Preston Smith Dallin Leavitt Rudy Ford Shemar Jean-Charles Jaire Alexander Tariq Carpenter Keisean Nixon Darmell Savage Rasul Douglas Adrian Amos	LB LB LB LB LB LB LB CB CB CB CB CB CB S CB S	6-1 6-5 6-2 6-4 6-4 6-4 6-3 6-5 5-10 6-0 5-10 6-0 5-10 6-3 5-10 5-11 6-2 6-0	230 248 229 257 258 227 232 265 195 210 184 196 230 200 198 209 214	22 28 26 24 23 29 30 EFENS 28 28 28 24 25 25 25 25 25 28 29	R 6 4 3 8 7 8 IVE B 6 2 5 R 4 4 6 8	Georgia Cincinnati Oregon UCLA Miami (Fla.) South Carolina Boston College Minnesota Mississippi State ACKS (11) Utah State Auburn Appalachian State Louisville Georgia Tech South Carolina Maryland West Virgnia	Redford, Mich. Arlington, Texas Bakersfield, Calif. Lake Worth, Fla. Atlanta, Ga. Buffalo, N.Y. Fort Myers, Fla. Stone Mountain, Ga. Portland, Ore. New Hope, Ala. Miramar, Fla. Charlotte, N.C. Ludowici, Ga. Compton, Calif. Bear, Del. East Orange, M.J. Battimore, Md.	FA-22 (PS-N0) W-22 (LAR) FA-20 D7b-20 D5-22 D6b-21 FA-21 UFA (Was.)-19 FA-22 FA-22 D5b-21 D1-18 D7a-22 FA-22 FA-22 D1b-19 FA-21 (PS-Ari.) UFA (Chi.)-19
45 47 51 53 55 58 59 91 6 20 22 23 24 25 26 29 31 35	Eric Wilson Justin Hollins Krys Barnes Jonathan Garvin Kingsley Enagbare Isaiah McDuffie De Vondre Campbell Preston Smith Dallin Leavitt Rudy Ford Shemar Jean-Charles Jaire Alexander Tariq Carpenter Keisaan Nixon Darnell Savage Rasul Douglas Adrian Amos Corey Ballentine	LB LB LB LB LB LB LB CB CB CB CB CB CB CB CB CB	6-1 6-5 6-2 6-4 6-4 6-1 6-3 6-5 5-10 6-0 5-10 5-10 6-3 5-10 6-3 5-10 6-3 5-11 6-2 6-0 5-11	230 248 229 257 258 227 232 265 195 210 184 196 2300 200 198 209 214 196	22 28 26 24 23 29 30 EFENS 28 28 24 25 23 25 25 28 29 26	R 6 4 3 8 7 8 8 4 6 2 5 8 4 4 6 8 4 4 4 6 8 4	Georgia Cincinnati Oregon UCLA Miami (Fla.) South Carolina Boston College Minnesota Mississippi State ACKS (11) Utah State Auburn Appalachian State Louisville Georgia Tech South Carolina Maryland West Virginia Penn State Washburn	Redford, Mich. Arlington, Texas Bakersfield, Calif. Lake Worth, Fla. Atlanta, Ga. Buffalo, N.Y. Fort Myers, Fla. Stone Mountain, Ga. Portland, Ore. New Hope, Ala. Miramar, Fla. Charlotte, N.C. Ludowici, Ga. Compton, Calif. Bear, Del. East Orange, N.J. Baltimore, Md. Topeka, Kan.	FA-22 (PS-N0) W-22 (LAR) FA-20 D7b-20 D5-22 D6b-21 UFA (Was.)-19 FA-21 D1-18 D7a-22 FA-22 FA-22 FA-22 FA-22 D1b-19 FA-21 (PS-Ari). UFA (Chi.)-19
45 47 51 53 55 58 59 91 6 20 22 23 24 25 26 29 31	Eric Wilson Justin Hollins Krys Barnes Jonathan Garvin Kingsley Enagbare Isaiah McDuffie De Vondre Campbell Preston Smith Dallin Leavitt Rudy Ford Shemar Jean-Charles Jaire Alexander Tariq Carpenter Keisean Nixon Darmell Savage Rasul Douglas Adrian Amos	LB LB LB LB LB LB LB CB CB CB CB CB CB S CB S	6-1 6-5 6-2 6-4 6-4 6-4 6-3 6-5 5-10 6-0 5-10 6-0 5-10 6-3 5-10 5-11 6-2 6-0	230 248 229 257 258 227 232 265 0 195 210 184 196 230 230 230 230 230 230 230 230 230 230	22 28 26 24 23 22 23 29 30 EFENS 28 28 24 25 23 25 25 25 28 29 26 24	R 6 4 3 8 7 8 7 8 4 6 2 5 8 4 6 8 4 4 1	Georgia Cincinnati Oregon UCLA Miami (Fla.) South Carolina Boston College Minnesota Mississippi State ACKS (11) Utah State Auburn Appalachian State Louisville Georgia Tech South Carolina Maryland West Virginia Penn State Washburn TCU	Redford, Mich. Arlington, Texas Bakersfield, Calif. Lake Worth, Fla. Atlanta, Ga. Buffalo, N.Y. Fort Myers, Fla. Stone Mountain, Ga. Portland, Ore. New Hope, Ala. Miramar, Fla. Charlotte, N.C. Ludowici, Ga. Compton, Calif. Bear, Del. East Orange, M.J. Battimore, Md.	FA-22 (PS-N0) W-22 (LAR) FA-20 D7b-20 D5-22 D6b-21 FA-21 UFA (Was.)-19 FA-22 FA-22 D5b-21 D1-18 D7a-22 FA-22 FA-22 D1b-19 FA-21 (PS-Ari.) UFA (Chi.)-19
45 47 51 53 55 58 59 91 6 20 22 23 24 25 26 29 31 35	Eric Wilson Justin Hollins Krys Barnes Jonathan Garvin Kingsley Enagbare Isaiah McDuffie De'Vondre Campbell Preston Smith Dallin Leavitt Rudy Ford Shemar Jean-Charles Jaire Alexander Tariq Carpenter Keisean Nixon Darnell Savage Rasul Douglas Adrian Amos Corey Ballentine Innis Gaines	LB LB LB LB LB LB LB CB CB CB CB CB CB CB CB CB	6-1 6-5 6-2 6-4 6-4 6-1 6-3 6-5 5-10 6-0 5-10 5-10 6-3 5-10 6-3 5-10 6-3 5-11 6-2 6-0 5-11	230 248 229 257 258 227 232 265 0 195 210 184 196 230 230 230 230 230 230 230 230 230 230	22 28 26 24 23 22 23 29 30 EFENS 28 28 24 25 23 25 25 25 28 29 26 24	R 6 4 3 8 7 8 7 8 4 6 2 5 8 4 6 8 4 4 1	Georgia Cincinnati Oregon UCLA Miami (Fla.) South Carolina Boston College Minnesota Mississippi State ACKS (11) Utah State Auburn Appalachian State Louisville Georgia Tech South Carolina Maryland West Virginia Penn State Washburn	Redford, Mich. Arlington, Texas Bakersfield, Calif. Lake Worth, Fla. Atlanta, Ga. Buffalo, N.Y. Fort Myers, Fla. Stone Mountain, Ga. Portland, Ore. New Hope, Ala. Miramar, Fla. Charlotte, N.C. Ludowici, Ga. Compton, Calif. Bear, Del. East Orange, N.J. Baltimore, Md. Topeka, Kan. Beaumont, Texas	FA-22 (PS-N0) W-22 (LAR) FA-20 D7b-20 D5-22 D6b-21 FA-21 UFA (Was.)-19 FA-22 FA-22 D5b-21 D1-18 D7a-22 FA-22 D5b-21 D1-18 D7a-22 FA-22 FA-22 FA-22 FA-22 FA-22 FA-22 FA-22 FA-22 FA-22
45 47 51 53 55 58 59 91 6 20 22 23 24 25 26 29 31 35 38	Eric Wilson Justin Hollins Krys Barnes Jonathan Garvin Kingsley Enagbare Isaiah McDuffie De Vondre Campbell Preston Smith Dallin Leavitt Rudy Ford Shemar Jean-Charles Jaire Alexander Tariq Carpenter Keisaan Nixon Darnell Savage Rasul Douglas Adrian Amos Corey Ballentine	LB LB LB LB LB LB LB CB CB CB CB CB CB CB CB CB CB CB CB CB	6-1 6-5 6-2 6-4 6-4 6-3 6-5 5-10 5-10 6-3 5-10 6-3 5-10 5-10 6-3 5-10 5-11 6-2 6-0 5-11 6-1 6-2 6-4 6-4 6-2 6-4 6-4 6-4 6-4 6-5 5-10 8-5 6-2 6-4 6-4 6-4 6-1 8-5 5-10 8-5 5-10 8-5 5-10 8-5 5-10 8-5 5-10 8-5 5-10 8-5 5-10 8-5 5-10 8-5 5-10 8-5 5-10 8-10 8-10 8-10 8-10 8-10 8-10 8-10 8	230 248 229 257 258 227 232 265 210 195 210 184 196 230 230 230 230 230 241 196 230 230 230 230 230 230 230 233 233 233	22 28 26 24 23 29 30 29 20 28 28 28 28 28 25 25 25 28 29 26 24 20 25	R 6 4 3 7 8 7 8 1 7 8 1 7 8 4 6 8 4 4 6 8 4 4 6 8 4 1 1 8 1 7 2	Georgia Cincinnati Oregon UCLA Miami (Fla.) South Carolina Boston College Minnesota Mississippi State ACKS (11) Utah State Auburn Appalachian State Louisville Georgia Tech South Carolina Maryland West Virginia Penn State Washburn TCU LINE (6)	Redford, Mich. Arlington, Texas Bakersfield, Calif. Lake Worth, Fla. Atlanta, Ga. Buffalo, N.Y. Fort Myers, Fla. Stone Mountain, Ga. Portland, Ore. New Hope, Ala. Miramar, Fla. Charlotte, N.C. Ludowici, Ga. Compton, Calif. Bear, Del. East Orange, N.J. Baltimore, Md. Topeka, Kan.	FA-22 (PS-N0) W-22 (LAR) FA-20 D7b-20 D5-22 D6b-21 UFA (Was.)-19 FA-21 D1-18 D7a-22 FA-22 FA-22 FA-22 FA-22 D1b-19 FA-21 (PS-Ari). UFA (Chi.)-19
45 47 51 53 55 58 59 91 6 20 22 23 24 25 26 29 31 35 38 39 90 93 94	Eric Wilson Justin Hollins Krys Barnes Jonathan Garvin Kingsley Enagbare Isaiah McDuffie De'Vondre Campbell Preston Smith Dallin Leavitt Rudy Ford Shemar Jean-Charles Jaire Alexander Tariq Carpenter Keisean Nixon Darnell Savage Rasul Douglas Adrian Amos Corey Ballentine Innis Gaines	LB LB LB LB LB LB LB LB CB CB CB CB CB CB CB CB CB CB CB CB CB	6-1 6-5 6-2 6-4 6-1 6-3 6-3 6-5 5-10 5-10 5-10 5-10 5-10 5-10 5-10 5-	230 248 229 257 258 227 232 265 210 195 210 184 196 230 230 230 230 230 230 230 230 230 230	22 28 26 24 23 29 30 29 30 28 28 28 28 24 25 25 25 25 28 29 26 24 DEFEN 30 25 28 28	R 6 4 3 3 R 2 7 8 8 4 6 2 5 R 4 6 8 4 4 6 8 4 1 5 8 8 4 5 7 7 2 7 7	Georgia Cincinnati Oregon UCLA Miami (Fla.) South Carolina Boston College Minnesota Mississippi State ACKS (11) Utah State Auburn Appalachian State Louisville Georgia Tech South Carolina Maryland West Virginia Penn State Washburn TCU LINE (6) Alabama Florida Northwestern	Redford, Mich. Arlington, Texas Bakersfield, Calif. Lake Worth, Fla. Atlanta, Ga. Buffalo, N.Y. Fort Myers, Fla. Stone Mountain, Ga. Portland, Ore. New Hope, Ala. Miramar, Fla. Charlotte, N.C. Ludowici, Ga. Compton, Calif. Bear, Del. East Orange, N.J. Batimore, Md. Topeka, Kan. Beaumont, Texas Goldsboro, N.C. Plantation, Fla. Rockford, III.	FA-22 (PS-N0) W-22 (LAR) FA-20 D7b-20 D5-22 D6b-21 FA-21 UFA (Was.)-19 FA-22 FA-22 D5b-21 D1-18 D7a-22 FA-22 D5b-21 D1-18 D7a-22 FA-22 D1b-19 FA-21 (PS-Ari.) UFA (Chi.)-19 FA-21 UFA (Chi.)-19 FA-21 FA
45 47 51 53 55 59 91 6 20 22 23 24 25 26 29 31 35 38 90 93 93 94 95	Eric Wilson Justin Hollins Krys Barnes Jonathan Garvin Kingsley Enagbare Isaiah McDuffie De Vondre Campbell Preston Smith Dallin Leavitt Rudy Ford Shemar Jean-Charles Jaire Alexander Tariq Carpenter Keisean Nixon Darmell Savage Rasul Douglas Adrian Amos Corey Ballentine Innis Gaines	LB LB LB LB LB LB LB CB CB CB CB CB CB CB CB CB CB CB CB CB	6-1 6-5 6-2 6-4 6-1 6-3 6-4 6-1 6-3 6-5 5-10 5-10 5-10 5-10 5-10 5-10 5-10 5-	230 248 229 257 232 265 210 195 210 195 210 194 230 200 214 196 209 214 196 209 202 202 307 330 304	22 28 26 24 23 29 30 28 28 28 24 25 25 28 25 25 28 29 26 24 DEFEN 30 25 28 24 24	R 4 3 3 R 2 7 8 8 4 6 2 5 5 R 4 4 6 2 5 8 4 4 4 1 1 5 7 2 7 7 8	Georgía Cincinnati Oregon UCLA Miami (Fla.) South Carolina Boston College Minnesota Mississippi State ACKS (11) Utah State Auburn Appalachian State Louisville Georgía Tech South Carolina Maryland West Virginia Penn State Washburn TCU LINE (6) Alabama Florida Northwestern Georgía	Redford, Mich. Arlington, Texas Bakersfield, Calif. Lake Worth, Fla. Atlanta, Ga. Buffalo, N.Y. Fort Myers, Fla. Stone Mountain, Ga. Portland, Ore. New Hope, Ala. Miramar, Fla. Charlotte, N.C. Ludowici, Ga. Compton, Calif. Bear, Del. East Orange, N.J. Baltimore, Md. Topeka, Kan. Beaumont, Texas Goldsboro, N.C. Plantation, Fla. Rockford, III. Decatur, Ga.	FA-22 (PS-N0) W-22 (LAR) FA-20 D7b-20 D5-22 D6b-21 FA-21 UFA (Was.)-19 FA-21 UFA (Was.)-19 FA-22 FA-22 FA-22 FA-22 FA-22 FA-22 FA-22 FA-22 FA-22 FA-22 FA-21 UFA (Chi.)-19 FA-21 (PS-Ari.) UFA (Chi.)-19 FA-22 FA-21 UFA (KC)-22 D5a-21 UFA (KC)-22 D5a-21 D4b-16 D1b-22
45 47 51 55 55 58 59 91 6 20 22 23 24 25 26 29 31 35 38 90 93 94 95 97	Eric Wilson Justin Hollins Krys Barnes Jonathan Garvin Kingsley Enagbare Isaiah McDuffie De Vondre Campbell Preston Smith Dallin Leavitt Rudy Ford Shemar Jean-Charles Jaire Alexander Tariq Carpenter Keisean Nixon Darmell Savage Rasul Douglas Adrian Amos Corey Ballentine Innis Gaines	LB LB LB LB LB LB LB LB CB CB CB CB CB CB CB CB CB CB CB CB CB	6-1 6-5 6-2 6-4 6-1 6-3 6-3 6-5 5-10 5-10 5-10 5-10 5-10 5-10 5-10 5-	230 248 229 257 258 227 232 265 210 195 210 184 196 230 230 230 230 230 230 230 230 230 230	22 28 26 24 23 29 30 29 30 28 28 28 28 24 25 25 25 25 28 29 26 24 DEFEN 30 25 28 28	R 6 4 3 3 R 2 7 8 8 4 6 2 5 R 4 6 8 4 4 6 8 4 1 5 8 8 4 5 7 7 2 7 7	Georgia Cincinnati Oregon UCLA Miami (Fla.) South Carolina Boston College Minnesota Mississippi State ACKS (11) Utah State Auburn Appalachian State Louisville Georgia Tech South Carolina Maryland West Virginia Penn State Washburn TCU LINE (6) Alabama Florida Northwestern Georgia	Redford, Mich. Arlington, Texas Bakersfield, Calif. Lake Worth, Fla. Atlanta, Ga. Buffalo, N.Y. Fort Myers, Fla. Stone Mountain, Ga. Portland, Ore. New Hope, Ala. Miramar, Fla. Charlotte, N.C. Ludowici, Ga. Compton, Calif. Bear, Del. East Orange, N.J. Baltimore, Md. Topeka, Kan. Beaumont, Texas Goldsboro, N.C. Plantation, Fla. Rockford, III. Decatur, Ga. Rialto, Calif.	FA-22 (PS-N0) W-22 (LAR) FA-20 D7b-20 D5-22 D6b-21 FA-21 UFA (Was.)-19 FA-22 FA-22 FA-22 D5b-21 D1-18 FA-22 FA-21 (PS-Ari.) UFA (KC)-22 FA-22 FA-21 UFA (KC)-22 D5a-21 D4b-16 D1b-22 D1b-22 D1b-22 D1b-22 D4b-16
45 47 51 53 55 59 91 6 20 22 23 24 25 26 29 31 35 38 90 93 93 94 95	Eric Wilson Justin Hollins Krys Barnes Jonathan Garvin Kingsley Enagbare Isaiah McDuffie De Vondre Campbell Preston Smith Dallin Leavitt Rudy Ford Shemar Jean-Charles Jaire Alexander Tariq Carpenter Keisean Nixon Darmell Savage Rasul Douglas Adrian Amos Corey Ballentine Innis Gaines	LB LB LB LB LB LB LB CB CB CB CB CB CB CB CB CB CB CB CB CB	6-1 6-5 6-2 6-4 6-4 6-1 6-3 5-10 6-0 5-10 6-3 5-10 6-3 5-10 6-3 5-11 6-1 6-2 6-0 5-11 6-1 6-3 6-4 6-6 6-3 6-3 6-3 6-3 6-3	230 248 229 257 232 265 210 195 210 184 196 230 200 214 196 200 202 202 202 307 330 202 307 330 304 304	22 28 26 24 23 29 30 28 28 24 25 25 25 25 25 25 28 29 26 24 24 25 25 28 29 26 24 27 25 28 27 24	R 4 3 3 7 8 7 8 4 6 2 5 8 4 6 8 4 4 6 8 4 4 6 8 4 1 7 7 7 7 7 7 7 7 7 7 7	Georgia Cincinnati Oregon UCLA Miami (Fla.) South Carolina Boston College Minnesota Mississippi State ACKS (11) Utah State Auburn Appalachian State Louisville Georgia Tech South Carolina Maryland West Virginia Penn State Washburn TCU LINE (6) Alabama Florida Northwestern Georgia UCLA Miami (Fla.)	Redford, Mich. Arlington, Texas Bakersfield, Calif. Lake Worth, Fla. Atlanta, Ga. Buffalo, N.Y. Fort Myers, Fla. Stone Mountain, Ga. Portland, Ore. New Hope, Ala. Miramar, Fla. Charlotte, N.C. Ludowici, Ga. Compton, Calif. Bear, Del. East Orange, N.J. Baltimore, Md. Topeka, Kan. Beaumont, Texas Goldsboro, N.C. Plantation, Fla. Rockford, III. Decatur, Ga.	FA-22 (PS-N0) W-22 (LAR) FA-20 D7b-20 D5-22 D6b-21 FA-21 UFA (Was.)-19 FA-21 UFA (Was.)-19 FA-22 FA-22 FA-22 FA-22 FA-22 FA-22 FA-22 FA-22 FA-22 FA-22 FA-21 UFA (Chi.)-19 FA-21 (PS-Ari.) UFA (Chi.)-19 FA-22 FA-21 UFA (KC)-22 D5a-21 UFA (KC)-22 D5a-21 D4b-16 D1b-22
45 47 51 55 55 58 59 91 6 20 22 23 24 25 26 29 31 35 38 90 93 94 95 97	Eric Wilson Justin Hollins Krys Barnes Jonathan Garvin Kingsley Enagbare Isaiah McDuffie De Vondre Campbell Preston Smith Dallin Leavitt Rudy Ford Shemar Jean-Charles Jaire Alexander Tariq Carpenter Keisean Nixon Darmell Savage Rasul Douglas Adrian Amos Corey Ballentine Innis Gaines	LB LB LB LB LB LB LB CB CB CB CB CB CB CB CB CB CB CB CB CB	6-1 6-5 6-2 6-4 6-4 6-1 6-3 5-10 6-0 5-10 6-3 5-10 6-3 5-10 6-3 5-11 6-1 6-2 6-0 5-11 6-1 6-3 6-4 6-6 6-3 6-3 6-3 6-3 6-3	230 248 229 257 232 265 210 195 210 184 196 230 200 214 196 200 202 202 202 307 330 202 307 330 304 304	22 28 26 24 23 29 30 28 28 24 25 25 25 25 25 25 28 29 26 24 24 25 25 28 29 26 24 27 25 28 27 24	R 4 3 3 7 8 7 8 4 6 2 5 8 4 6 8 4 4 6 8 4 4 6 8 4 1 7 7 7 7 7 7 7 7 7 7 7	Georgia Cincinnati Oregon UCLA Miami (Fla.) South Carolina Boston College Minnesota Mississippi State ACKS (11) Utah State Auburn Appalachian State Louisville Georgia Tech South Carolina Maryland West Virginia Penn State Washburn TCU LINE (6) Alabama Florida Northwestern Georgia	Redford, Mich. Arlington, Texas Bakersfield, Calif. Lake Worth, Fla. Atlanta, Ga. Buffalo, N.Y. Fort Myers, Fla. Stone Mountain, Ga. Portland, Ore. New Hope, Ala. Miramar, Fla. Charlotte, N.C. Ludowici, Ga. Compton, Calif. Bear, Del. East Orange, N.J. Baltimore, Md. Topeka, Kan. Beaumont, Texas Goldsboro, N.C. Plantation, Fla. Rockford, III. Decatur, Ga. Rialto, Calif.	FA-22 (PS-N0) W-22 (LAR) FA-20 D7b-20 D5-22 D6b-21 FA-21 UFA (Was.)-19 FA-22 FA-22 FA-22 D5b-21 D1-18 FA-22 FA-21 (PS-Ari.) UFA (KC)-22 FA-22 FA-21 UFA (KC)-22 D5a-21 D4b-16 D1b-22 D1b-22 D1b-22 D1b-22 D4b-16
45 47 51 53 55 55 58 59 91 6 20 22 23 24 25 26 29 31 35 38 90 93 94 95 97 99	Eric Wilson Justin Hollins Krys Barnes Jonathan Garvin Kingsley Enagbare Isaiah McDuffie De'Vondre Campbell Preston Smith Dallin Leavitt Rudy Ford Shemar Jean-Charles Jaire Alexander Tariq Carpenter Keisean Nixon Darnell Savage Rasul Douglas Adrian Amos Corey Ballentine Innis Gaines Jarran Reed T.J. Slaton Dean Lowry Devonte Wyatt Kenny Clark Jonathan Ford	LB LB LB LB LB LB LB CB S CB S CB S CB S	6-1 6-5 6-2 6-4 6-4 6-4 6-4 6-3 6-5 5-10 6-3 5-10 5-10 5-10 5-10 5-10 5-10 6-3 5-11 6-2 6-0 5-11 6-3 6-3 6-3 6-3 6-3 6-5	230 248 229 257 258 227 265 210 195 210 184 195 230 200 214 196 209 209 214 196 202 202 307 330 296 304 313	22 28 24 24 23 22 23 29 30 30 25 25 28 28 29 26 24 24 27 22 28 28 24 27 24 57 24	R 4 3 3 7 8 7 8 4 6 2 5 8 4 4 6 2 5 8 4 4 6 8 4 4 6 8 4 4 5 7 7 7 8 7 7 8 7 7 8 7 7 8 7 7 8 7 7 8 7 8 8 7 7 8 8 7 8 7 8 8 7 7 8 8 7 7 8 8 7 8 7 8 8 7 8 8 8 7 8 8 8 8 7 7 8 8 8 8 7 7 8 8 8 8 7 7 8 8 8 8 8 7 7 8 8 8 8 7 7 8 8 8 8 8 7 7 8	Georgia Cincinnati Oregon UCLA Miami (Fla.) South Carolina Boston College Minnesota Mississippi State ACKS (11) Utah State Auburn Appalachian State Louisville Georgia Tech South Carolina Maryland West Virginia Penn State Washburn TCU LINE (6) Alabama Florida Northwestern Georgia UCLA Miami (Fla.)	Redford, Mich. Arlington, Texas Bakersfield, Calif. Lake Worth, Fla. Atlanta, Ga. Buffalo, N.Y. Fort Myers, Fla. Stone Mountain, Ga. Portland, Ore. New Hope, Ala. Miramar, Fla. Charlotte, N.C. Ludowid, Ga. Compton, Calif. Bear, Del. East Orange, N.J. Batimore, Md. Topeka, Kan. Beaumont, Texas Goldsboro, N.C. Plantation, Fla. Rockford, Ill. Decatur, Ga. Rialto, Calif. Fort Lauderdale, Fla.	FA-22 (PS-N0) W-22 (LAR) FA-20 D7b-20 D5-22 D6b-21 FA-21 UFA (Was.)-19 FA-22 FA-22 D5b-21 D1-18 D7a-22 FA-22 D1b-19 FA-21 (PS-Ari.) UFA (Chi.)-19 FA-21 (PS-Ari.) UFA (Chi.)-19 FA-21 UFA (KC)-22 D5a-21 D4b-16 D1b-22 D1-16 D7b-22

OSTER/HOW BUILT **FREE AGENTS (11)** COLLEGE FREE AGENTS (5) TRADES/WAIVERS (3) **PRACTICE SQUAD (5) DRAFTEES (29)** YEAR 2005 QB A. Rodgers (1) 2007 K M. Crosby (6c) 2013 T D. Bakhtiari (4a) 2016 DL K. Clark (1) DL D. Lowry (4b) 2017 RB A. Jones (5b) TE R. Tonyan (FA-17) 2018 CB J. Alexander (1) TE M. Lewis (FA-18) WR A. Lazard (FA-18 PS-Jax.) 2019 S A. Amos (UFA Chi. -19) T Y. Nijman (FA-19) S D. Savage (1b) G/T E. Jenkins (2) LBP, Smith (UFA Was, -19) 2020 QB J. Love (1) LB K. Barnes (FA-20) RB A. Dillon (2) RB P. Taylor (FA-20) TE J. Deguara (3) G J. Runyan (6a) LB J. Garvin (7b) 2021 C/G J. Myers (2) LB D. Campbell (FA-21) WR R. Cobb (T-21 Hou.) TE T. Davis (FA-21 PS-Ind.) G/T R. Newman (4) S I. Gaines (FA-21) CB R. Douglas (FA-21 PS-DL T. Slaton (5a) Ari.) CB S. Jean-Charles (5b) LB I. McDuffie (6b) 2022 LB Q. Walker (1a) CB C. Ballentine (FA-22) S R. Ford (FA-22) LS J. Coco (FA-22) LB J. Hollins (W-22 LAR) DL D. Wyatt (1b) S D. Leavitt (FA-22) T C. Jones (FA-22) T L. Tenuta (W-22 Ind.) LB E. Wilson (FA-22 PS-NO) WR C. Watson (2) CB K. Nixon (FA-22) WR R. Doubs (4a) P P. O'Donnell (UFA Chi. -22) OL Z. Tom (4b) DL J. Reed (UFA KC -22) LB K. Enagbare (5) S T. Carpenter (7a) DL J. Ford (7b) T R. Walker (7c) WR S. Toure (7d)

DEPTH CHART

Unofficial, Dec. 27, 2022

OFFENSE

				OTTENSE		
WR:	13	Allen Lazard	<u>87</u>	Romeo Doubs		
WR:	<u>9</u>	Christian Watson	<u>83</u>	Samori Toure		
LT:	69	David Bakhtiari	<u>50</u>	Zach Tom	<u>72</u>	Caleb Jones
LG:	74	Elgton Jenkins	70	Royce Newman		
C:	71	Josh Myers	<u>50</u>	Zach Tom		
RG:	76	Jon Runyan	70	Royce Newman		
RT:	73	Yosh Nijman	<u>63</u>	Rasheed Walker	<u>78</u>	Luke Tenuta
TE:	89	Marcedes Lewis	85	Robert Tonyan	81	Josiah Deguara
					84	Tyler Davis
WR:	18	Randall Cobb	<u>83</u>	Samori Toure		
QB:	12	Aaron Rodgers	10	Jordan Love		
RB:	33	Aaron Jones	28	AJ Dillon	27	Patrick Taylor
				DEFENSE		
DE:	94	Dean Lowry	<u>95</u>	Devonte Wyatt		
NT:	97	Kenny Clark	93	T.J. Slaton	<u>99</u>	Jonathan Ford
DE:	90	Jarran Reed	<u>95</u>	Devonte Wyatt		
OLB:	91	Preston Smith	53	Jonathan Garvin		
ILB:	59	De'Vondre Campbell	58	Isaiah McDuffie	45	Eric Wilson
ILB:	<u>7</u>	Quay Walker	51	Krys Barnes		
OLB:	<u>55</u>	Kingsley Enagbare	47	Justin Hollins		
CB:	23	Jaire Alexander	25	Keisean Nixon	35	Corey Ballentine
CB:	29	Rasul Douglas	22	Shemar Jean-Charles		
S:	31	Adrian Amos	6	Dallin Leavitt	<u>24</u>	Tariq Carpenter
S:	20	Rudy Ford	26	Darnell Savage	38	Innis Gaines
			SP	ECIAL TEAMS		
К:	2	Mason Crosby				
P:	16	Pat O'Donnell				
	4.0	D I O/D				

H:	16	Pat O'Donnell		
PR:	18	Randall Cobb	25	Keisean Nixon
KR:	25	Keisean Nixon	35	Corey Ballentine
15:	56	lack Coco		

Rookies are underlined

COACH LOCATIONS AT LAMBEAU FIELD

- Coaches' Box: Ryan Downard (safeties), Ryan Mahaffey (assistant offensive line), Wendel Davis (defensive quality control), John Donovan (senior analyst), Ramsen Golpashin (offensive quality control), Justin Hood (defensive quality control), Connor Lewis (assistant quarterbacks) and Quinshon Odom (coaching assistant minority fellowship).
- Sideline: Joe Barry (defensive coordinator), Rich Bisaccia (special teams coordinator), Adam Stenavich (offensive coordinator), Chris Gizzi (strength & conditioning coordinator), Jerry Gray (defensive backs/ passing game coordinator), Jerry Montgomery (defensive line/running game coordinator), Jason Vrable (wide receivers/passing game coordinator), Luke Butkus (offensive line), Tom Clements (quarterbacks), John Dunn (tight ends), Kirk Olivadotti (inside linebackers), Jason Rebrovich (outside linebackers), Ben Sirmans (running backs), Byron Storer (assistant special teams) and Micheal Spurlock (special teams quality control).

GAME-BY-GAME STARTERS

						2022 REGL	ILAR SEA	SON						
	OFFENSE													
DATE	OPPONENT	WR	TE	WR	LT	LG	C	RG	RT	TE	WR	QB	TE	RB
9/11	at Minnesota	S. Watkins	R. Tonyan		Y. Nijman	J. Runyan	J. Myers	J. Hanson	R. Newman	M. Lewis	<u>C. Watson</u>	A. Rodgers		A. Jones
9/18	Chicago	S. Watkins/			Y. Nijman	J. Runyan	J. Myers	R. Newman	E. Jenkins	M. Lewis	A. Lazard	A. Rodgers		A. Jones
		R. Cobb												
9/25	at Tampa Bay	R. Doubs			D. Bakhtiari	J. Runyan	J. Myers	R. Newman	E. Jenkins	M. Lewis/	A. Lazard	A. Rodgers		A. Jones
										R. Tonyan				
10/2	New England	A. Lazard			D. Bakhtiari	J. Runyan	J. Myers	R. Newman	E. Jenkins	M. Lewis	R. Doubs	A. Rodgers		A. Dillon/
														A. Jones
10/9	N.Y. Giants	A. Lazard/			D. Bakhtiari	J. Runyan	J. Myers	R. Newman	E. Jenkins	M. Lewis/		A. Rodgers		A. Jones
		R. Doubs								T. Davis				
10/16	N.Y. Jets	R. Doubs/			D. Bakhtiari	J. Runyan	J. Myers	R. Newman	E. Jenkins	M. Lewis		A. Rodgers		A. Dillon/ A. Jones
10/23	at Washington	A. Lazard			7 7	C. Janking	1. 14	J. Runyan	Y. Nijman	M. Lewis	A. Lazard	A. Rodgers		A. Jones
10/23	at wasnington	R. Doubs	-		<u>Z. Tom</u>	E. JEIKINS	J. Myers	J. Hullyan	Y. Nijman	W. LEWIS	A. Lazaru	A. Hougers		A. JUIIES
10/30	at Buffalo	S. Watkins/			D. Bakhtiari	Z. Tom	J. Myers	J. Runyan	Y. Nijman	M. Lewis	R. Doubs	A. Rodgers		A. Jones
		C. Watson						-				-		
11/6	at Detroit		M. Lewis	C. Watson	D. Bakhtiari	E. Jenkins	J. Myers	J. Runyan	Y. Nijman	A. Lazard/		A. Rodgers		A. Jones
										R. Doubs				
11/13	Dallas		R. Tonyan/		D. Bakhtiari	E. Jenkins	J. Myers	J. Runyan	Y. Nijman	A. Lazard/		A. Rodgers		A. Jones
			M. Lewis							<u>C. Watson</u>				
11/17	Tennessee			C. Watson	D. Bakhtiari	E. Jenkins	J. Myers	J. Runyan	Y. Nijman	M. Lewis	A. Lazard	A. Rodgers	J. Deguara	A. Jones
11/27	at Philadelphia	C. Watson	M. Lewis		D. Bakhtiari	E. Jenkins	J. Myers	J. Runyan	Y. Nijman	-	A. Lazard/	A. Rodgers		A. Jones
											<u>S. Toure</u>			
12/4	at Chicago	C. Watson			<u>Z. Tom</u>	E. Jenkins	J. Myers	J. Runyan	Y. Nijman	M. Lewis	A. Lazard	A. Rodgers		A. Dillon/
														A. Jones
12/19	L.A. Rams	R. Cobb		C. Watson	Z. Tom	E. Jenkins	J. Myers	J. Runyan	Y. Nijman	M. Lewis	A. Lazard	A. Rodgers		A. Jones
12/25	at Miami	R. Cobb	M. Lewis		<u>Z. Tom</u>	E. Jenkins	J. Myers	J. Runyan	Y. Nijman	-	A. Lazard/	A. Rodgers		A. Jones
											C. Watson			
1/1	Minnesota							-	-	-				
1/8	Detroit									-				

GAME-BY-GAME STARTERS

	2022 REGULAR SEASON													
						DEFI	ENSE							
DATE	OPPONENT	DE	NT	DE	OLB	ILB	OLB	ILB	CB	S				
9/11	at Minnesota	D. Lowry	K. Clark	J. Reed	P. Smith	D. Campbell/ <u>Q. Walker</u>	R. Gary		J. Alexander/ E. Stokes	A. Amos/ D. Savage				
9/18	Chicago	D. Lowry	K. Clark		P. Smith	D. Campbell/ <u>Q. Walker</u>	R. Gary		J. Alexander/ E. Stokes/ R. Douglas	A. Amos/ D. Savage				
9/25	at Tampa Bay	D. Lowry	K. Clark	J. Reed	P. Smith	D. Campbell	R. Gary		J. Alexander/ E. Stokes/ R. Douglas	A. Amos/ D. Savage				
10/2	New England	D. Lowry	K. Clark		P. Smith	D. Campbell/ <u>Q. Walker</u>	R. Gary		R. Douglas/ E. Stokes/ K. Nixon	A. Amos/ D. Savage				
10/9	N.Y. Giants	D. Lowry	K. Clark	J. Reed	P. Smith	D. Campbell/ <u>Q. Walker</u>	R. Gary		J. Alexander/ E. Stokes	A. Amos/ D. Savage				
10/16	N.Y. Jets	D. Lowry	K. Clark	J. Reed	P. Smith	D. Campbell/ <u>Q. Walker</u>	R. Gary		J. Alexander/ E. Stokes	A. Amos/ D. Savage				
10/23	at Washington	D. Lowry	K. Clark	J. Reed	P. Smith	D. Campbell/ <u>Q. Walker</u>	R. Gary		J. Alexander/ E. Stokes	A. Amos/ D. Savage				
10/30	at Buffalo		K. Clark	D. Lowry	R. Gary	D. Campbell/ <u>Q. Walker</u>	P. Smith		E. Stokes/ R. Douglas/ J. Alexander	A. Amos/ D. Savage				
11/6	at Detroit	D. Lowry	K. Clark	J. Reed	P. Smith	I. McDuffie/ <u>Q. Walker</u>	R. Gary		J. Alexander/ E. Stokes	A. Amos/ D. Savage				
11/13	Dallas	D. Lowry	K. Clark	J. Reed	P. Smith	Q. Walker	K. Enagbare		R. Douglas/ J. Alexander	R. Ford/ A. Amos/ D. Savage				
11/17	Tennessee	D. Lowry	K. Clark	J. Reed	P. Smith	Q. Walker	K. Enagbare		R. Douglas/ J. Alexander	R. Ford/ A. Amos/ D. Savage				
11/27	at Philadelphia		K. Clark	J. Reed	P. Smith	K. Barnes	K. Enagbare	<u>Q. Walker</u>	R. Douglas/ J. Alexander/ K. Nixon	R. Ford/ A. Amos				
12/4	at Chicago		K. Clark	J. Reed	K. Enagbare	Q. Walker/ D. Campbell	P. Smith		R. Douglas/ J. Alexander/ K. Nixon	R. Ford/ A. Amos				
12/19	L.A. Rams	J. Reed	K. Clark		K. Enagbare	Q. Walker/ D. Campbell	P. Smith		R. Douglas/ J. Alexander/ K. Nixon	R. Ford/ A. Amos				
12/25	at Miami	D. Lowry	K. Clark	J. Reed	P. Smith	D. Campbell/ <u>Q. Walker</u>	K. Enagbare		J. Alexander/ R. Douglas	A. Amos/ R. Ford				
1/1	Minnesota									-				
1/8	Detroit	-								-				
Rookies <u>i</u>	underlined.													

PLAYER PARTICIPATION

				2022 R	EGULAF	R SEASO	N GREEN	BAY PA	CKERS	PLAYEF		ICIPATIO	ON								
	@ MIN	CHI	@ TB	NE	NYG	NYJ	@ WAS	@ BUF	@ DET	DAL	TEN	@ PHI	@ CHI	LAR	@ MIA	MIN	DET				
PLAYERS	9/11	9/18	9/25	10/2	10/9	10/16	10/23	10/30	11/6	11/13	11/17	11/27	12/4	12/19	12/25	1/1	1/8	GP	GS	DNP	11
M. Abernathy	P	PS	PS	PS	PS	PS	PS	PS	PS	PS	PS	PS	Р	PS	PS	-	-	2	0	0	(
J. Abram	NOT	NOT	NOT	NOT	NOT	NOT	NOT	NOT	NOT	P	Р	N	NOT	NOT	NOT	-	-	2	0	0	1
R. Ahmed	PS	PS	PS	PS	PS	PS	PS	PS	PS	Р	PS	PS	PS	PS	PS	-	-	1	0	0	0
J. Alexander	CB	CB	CB	N	CB	CB	CB	CB	CB	CB	CB	CB	CB	CB	CB	-	-	14	14	0	1
A. Amos	S	S	S	S	S	S	S	S	S	S	S	S	S	S	S	-	-	15	15	0	0
D. Bakhtiari	N	N	LT	LT	LT	LT	N	LT	LT	LT	LT	LT	N	N	N	-	-	9	9	0	6
C. Ballentine	NOT	NOT	NOT	PS	PS	PS	PS	PS	PS	Р	Р	Р	Р	Р	Р	-	-	6	0	0	0
K. Barnes	Р	IR	IR	IR	IR	IR	IR	IR	Р	N	Р	ILB	N	N	Р	-	-	5	1	0	3
S. Beyer	NOT	NOT	NOT	NOT	NOT	NOT	PS	NOT	NOT	NOT	NOT	NOT	NOT	NOT	NOT	-	-	0	0	0	0
M. Brown	NOT	PS	NOT	NOT	NOT	NOT	NOT	NOT	NOT	NOT	NOT	NOT	NOT	NOT	NOT	-	-	0	0	0	0
D. Campbell	LB	ILB	LB	ILB	ILB	ILB	ILB	ILB	N	N	N	N	ILB	ILB	ILB	-	-	11	11	0	4
T. Carpenter	N	N	Х	Р	Р	Р	Р	Р	Р	Р	Р	Р	Р	Р	Р	-	-	12	0	1	2
K. Clark	DL	NT	NT	NT	NT	NT	NT	NT	NT	NT	NT	NT	NT	NT	NT	-	-	15	15	0	0
R. Cobb	P	WR	Р	Р	Р	Р	IR	IR	IR	IR	Р	Р	Р	PR	WR	-	-	11	3	0	0
J. Coco	P	Р	Р	Р	Р	Р	Р	Р	Р	Р	Р	Р	Р	Р	Р	-	-	15	0	0	0
J. Cotton	NOT	NOT	NOT	NOT	NOT	NOT	NOT	NOT	NOT	NOT	NOT	NOT	PS	NOT	NOT	-	-	0	0	0	0
M. Crosby	P	Р	Р	Р	Р	Р	Р	Р	Р	Р	Р	Р	Р	Р	Р	-	-	15	0	0	0
T. Davis	P	Р	Р	Р	TE	Р	Р	Р	Р	Р	Р	Р	Р	Р	Р	-	-	15	1	0	0
J. Deguara	Р	Р	Р	Р	Р	Р	Р	Р	Р	Р	TE	Р	Р	Р	Р	•	-	15	1	0	0
A. Dillon	Р	Р	Р	RB	Р	RB	Р	Р	Р	Р	Р	Р	RB	Р	Р	•	-	15	3	0	0
R. Doubs	Р	Р	WR	WR	WR	WR	WR	WR	WR	N	N	N	N	Р	Р	•	-	11	7	0	4
R. Douglas	Р	CB	CB	CB	Р	Р	Р	CB	Р	CB	CB	CB	CB	CB	CB	•	-	15	10	0	0
K. Enagbare	Р	Р	Р	Р	Р	Р	Р	Р	Р	OLB	OLB	OLB	OLB	OLB	OLB	-	-	15	6	0	0
D. Etling	PS	PS	PS	PS	PS	PS	PS	PS	PS	PS	PS	PS	PS	PS	PS	•	-	0	0	0	0
J. Ford	N	N	N	N	N	N	N	N	N	N	Ν	N	N	N	N	-	-	0	0	0	15
R. Ford	Р	Р	Р	Р	Р	Р	Р	Р	Р	S	S	S	S	S	S	-	-	15	6	0	0
T. Fulgham	NOT	NOT	NOT	NOT	NOT	NOT	NOT	NOT	PS	NOT	NOT	NOT	NOT	NOT	NOT	-	-	0	0	0	0
I. Gaines	NOT	NOT	NOT	NOT	NOT	NOT	PS	Р	PS	PS	PS	Р	Р	Р	Р	-	-	5	0	0	0
T. Galeai	P	Р	Р	Р	Р	IR	IR	IR	IR	IR	IR	IR	IR	IR	IR	-	-	5	0	0	0
J. Garvin	P	Р	Р	Р	Р	Р	N	N	Р	P	Р	Р	Р	Р	N	-	-	12	0	0	3
R. Gary	OLB	OLB	OLB	OLB	OLB	OLB	OLB	OLB	OLB	IR	IR	IR	IR	IR	IR	-	-	9	9	0	0
T. Goodson	PS	PS	PS	PS	PS	PS	PS	PS	PS	PS	PS	PS	PS	PS	PS	-	-	0	0	0	0
N. Guggemos	NOT	NOT	NOT	NOT	NOT	NOT	NOT	NOT	NOT	NOT	NOT	NOT	PS	PS	PS	-	-	0	0	0	0
L. Hamilton	PS	PS	PS	PS	PS	PS	Р	PS	PS	Р	Р	PS	PS	PS	PS	-	-	3	0	0	0
J. Hanson	RG	Р	Р	Р	Р	Р	IR	IR	IR	IR	IR	IR	IR	IR	IR	-	-	6	1	0	0
J. Heflin	PS	PS	PS	PS	PS	PS	PS	PS	PS	PS	PS	PS	PS	NOT	NOT	-	-	0	0	0	0
K. Hill	R/PUP	R/PUP	R/PUP	R/PUP	R/PUP	R/PUP	R/PUP	R/PUP	Р	Р	NOT	NOT	NOT	NOT	NOT	-	-	2	0	0	0
J. Hollins	NOT	NOT	NOT	NOT	NOT	NOT	NOT	NOT	NOT	NOT	NOT	Р	Р	Р	Р	-	-	4	0	0	0
S. Jean-Charles	N	Р	Р	Р	Р	Р	Р	N	N	N	N	N	N	N	N	-	-	6	0	0	9
E. Jenkins	N	G	RT	RT	RT	RT	RT	N	LG	LG	LG	LG	LG	LG	LG	-	-	13	13	0	2
A. Jones	RB	RB	RB	RB	RB	RB	RB	RB	RB	RB	RB	RB	RB	RB	RB	-	-	15	15	0	0
C. Jones	PS	N	N	NFI	NFI	NFI	NFI	NFI	NFI	NFI	NFI	NFI	NFI	N	N	-	-	0	0	0	4
K. Jones	PS	PS	PS	PS	PS	PS	PS	Р	NOT	NOT	NOT	NOT	NOT	NOT	NOT	-	-	1	0	0	0
A. Lazard	N	WR	WR	WR	WR	WR	WR	N	WR	WR	WR	WR	WR	WR	WR	-	-	13	13	0	2
D. Leavitt	Р	Р	Р	Р	Р	Р	Р	Р	Р	Р	Р	Р	Р	Р	Р	-	-	15	0	0	0
M. Lewis	TE	TE	TE	TE	TE	TE	TE	TE	TE	TE	TE	TE	TE	TE	TE	-	-	15	15	0	0
J. Love	Р	Х	Х	Х	Х	Р	Х	Х	Х	Х	Х	Р	Х	Х	Х	-	-	3	0	12	0
D. Lowry	DE	DE	DL	DE	DE	DE	DL	DE	DE	DE	DE	Р	Р	Р	DE	-	-	15	12	0	0
I. McDuffie	Р	Р	Р	Р	Р	Р	Р	Р	ILB	Р	Р	Р	Р	Р	Р	-	-	15	1	0	0
M. Menet	NOT	NOT	NOT	NOT	NOT	NOT	NOT	NOT	NOT	NOT	NOT	NOT	NOT	PS	PS			0	0	0	0
G. Moore	NOT	NOT	NOT	NOT	NOT	NOT	NOT	NOT	NOT	PS	NOT	NOT	NOT	NOT	NOT		-	0	0	0	0
J. Myers	C	C	C	C	C	C	C	C	C	C	C	C	C	C	C	•	-	15	15	0	0
R. Newman	RT	RT	RG	RG	RG	RG	P	P	P	P	P	P	P	P	P		-	15	6	0	0
Y. Nijman	LT	LT	P	P	P	P	LT	RT	RT	RT	RT	RT	RT	RT	RT	•	•	15	11	0	0
K. Nixon	P	P	P	CB	P	P	P	P	Р	P	P	CB	CB	PR	Р		-	15	4	0	0
P. O'Donnell	P	P	P	P	Р	P	P	P	P.	Р	P	P	P	P	P			15	0	0	0
J. Reed	DL	P	DE	P	DE	DE	DE	P	DE	DE	DE	DE	DE	DE	DE		-	15	12	0	0
S. Rhyan	X	N	N	N.	N	N	X	X	P	X	X	Active	R/SUS	R/SUS	R/SUS			1	0	5	5
Aaron Rodgers	QB	QB	QB	QB	QB	QB	QB	QB	QB	QB	QB	QB	QB	QB	QB		-	15	15	0	0
Amari Rodgers	P	P	P	P	P	P	P	P	P	P	NOT	NOT	NOT	NOT	NOT			10	0	0	0
J. Runyan	LG	LG	LG	LG	LG	LG	LG	RG	RG	RG	RG	RG	RG	RG	RG		-	15	15	0	0
D. Savage	S	S	S	S	S	S	S	S	S	S	S	P	N	P	P			14		0	1
T. Slaton	P	P	P	P	P	P	P	P	P	P	P	P	P	P	P	-	-	15	0	0	0
C. Slayton	PS	PS	PS	PS	PS	PS	PS	PS	PS	PS	PS	PS	PS	PS	PS			0	0	0	0
P. Smith	LB	LB	OLB	OLB	OLB	OLB	OLB	OLB	OLB	OLB	OLB	OLB	OLB	OLB	OLB		-	15	15	0	0
E. Stokes	CB	CB	CB	CB	CB	CB	CB	CB	CB	IR	IR	IR	IR	IR	IR			9	9	0	0
P. Taylor	PS	P	P	P	P	P	P	P	PS	PS	P	P	P	P	P		-	12	0	0	0
L. Tenuta	NOT	NOT	NOT	NOT	NOT	NOT	N	N.	N	N	N	X	X	X	P			1	0	3	5
D. Thomas	NOT	NOT	PS	PS	PS	PS	PS	PS	PS	PS	PS	PS	PS	PS	PS			0	0	0	0
	PS	PS	PS	X	PS	PS	PS	PS	PS	PS	PS	PS	PS	PS	PS			0	0	1	0
K Thomas			1 10	1 ^	1 10	1 10	1 10	1 10	1 10	1 10		1 10	10	1.0	1 10	1	1.1	1.0	10	1 1 1	10
		Y	y	y y	y y	y y	16	16	Р	X	X	¥	17	IT	IT			7	5	8	0
K. Thomas Z. Tom R. Tonyan	P	X	X TE	X	X	X	LG P	LG P	P	X TE	X P	X	LT P	LT P	LT P	•	-	7	5 3	8 0	0

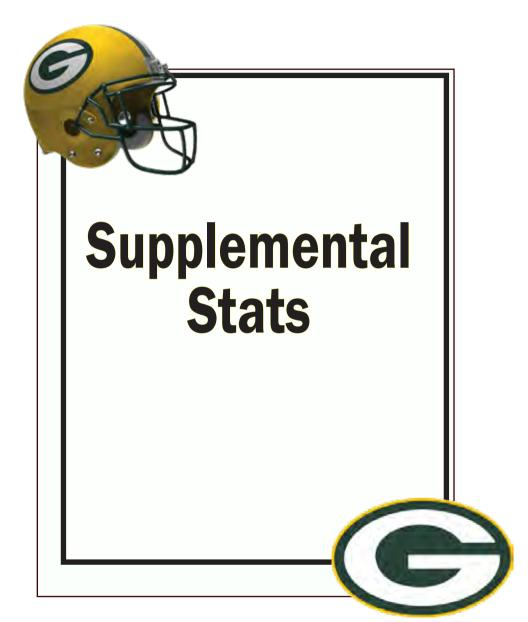
PLAYER PARTICIPATION

								10.00				1 m h									
Q. Walker	ILB	ILB	P	ILB	ILB	ILB	ILB	ILB	ILB	ILB	ILB	ILB	ILB	ILB	ILB	-	-	15	14	0	0
R. Walker	X	Х	N	N	N	N	Х	X	N	N	N	N	Х	Х	Р	-	-	1	0	6	8
T. Ward	NOT	NOT	NOT	PS	PS	PS	PS	PS	-	-	0	0	0	0							
S. Watkins	WR	WR	IR	IR	IR	IR	P	WR	Р	P	Р	Р	Р	NOT	NOT	-	-	9	3	0	0
C. Watson	WR	Р	N	Р	Р	N	N	WR	WR	WR	WR	WR	WR	WR	WR	-	-	12	9	0	3
D. Westbrook	NOT	NOT	NOT	PS	PS	PS	NOT	NOT	-	-	0	0	0	0							
R. Wilborn	PS	PS	PS	PS	PS	PS	NOT	NOT	NOT	NOT	NOT	NOT	NOT	NOT	NOT	-	-	0	0	0	0
E. Wilson	NOT	NOT	NOT	NOT	Р	Р	Р	Р	Р	P	Р	Р	Р	Р	Р	-	-	11	0	0	0
J. Winfree	Р	PS	Р	PS	PS	Р	PS	PS	PS	PS	PS	PS	PS	PS	PS	-	-	3	0	0	0
D. Wyatt	Р	Р	Р	Р	N	Р	Р	Р	Р	Р	Р	Р	Р	Р	Р	-	-	14	0	0	1

LEGEND:

CAPS=Starter, P=Player was a substitution, N=On Inactive List, X=Did Not Play (Non-injury), IR=Injured Reserve, R/PUP=Reserve/PUP, NOT=Not on Roster, PS=Practice Squad, NFI=Non-Football Illness (NFI), R/SUS=Reserve/League Susp.

			WEEKLY INACTIVES
9/11/22	at	Minnesota:	D.Bakhtiari, T.Carpenter, J.Ford, S.Jean-Charles, E.Jenkins,
			A.Lazard, S.Toure
9/18/22	VS.	Chicago:	D.Bakhtiari, T.Carpenter, J.Ford, C.Jones, S.Rhyan, S.Toure
9/25/22	at	Tampa Bay:	J.Ford, C.Jones, S.Rhyan, S.Toure, R.Walker, C.Watson
10/2/22	vs.	New England:	J.Alexander, J.Ford, S.Rhyan, S.Toure, R.Walker
10/9/22	VS.	N.Y. Giants:	J.Ford, S.Rhyan, S.Toure, R.Walker, D.Wyatt
10/16/22	VS.	N.Y. Jets:	J.Ford, S.Rhyan, S.Toure, R.Walker, C.Watson
10/23/22	at	Washington:	D.Bakhtiari, J.Ford, J.Garvin, L.Tenuta, C.Watson
10/30/22	at	Buffalo:	J.Ford, J.Garvin, S.Jean-Charles, E. Jenkins, A.Lazard, L.Tenuta
11/6/22	at	Detroit:	D.Campbell, J.Ford, S.Jean-Charles, L.Tenuta, R.Walker
11/13/22	VS.	Dallas:	K.Barnes, D.Campbell, R.Doubs, J. Ford, S.Jean-Charles, L.Tenuta, R.
			Walker
11/17/22	vs.	Tennessee	D.Campbell, R.Doubs, J.Ford, S.Jean-Charles, L.Tenuta, R.Walker
11/27/22	at	Philadelphia	J.Abram, D.Campbell, R.Doubs, J.Ford, S.Jean-Charles, R.Walker
12/4/22	at	Chicago	D.Bakhtiari, K.Barnes, R.Doubs, J.Ford, S.Jean-Charles, D.Savage
12/19/22	VS	L.A. Rams	D.Bakhtiari, K.Barnes, J.Ford, S.Jean-Charles, C.Jones
12/25/22	at	Miami	D.Bakhtiari, J.Ford, J.Garvin, C.Jones, S.Jean-Charles
SEASON TO	OTALS:	J.Ford (15), S.J	ean-Charles (9), R.Walker (8), D.Bakhtiari (6), S.Toure (6), S.Rhyan (5),
		L.Tenuta (5), D	.Campbell (4), R.Doubs (4), C.Jones (4), J.Garvin (3), C.Watson (3),
		K.Barnes (2), T	Carpenter (2), E.Jenkins (2), A.Lazard (2), J.Abram (1), J.Alexander (1),
		D.Savage (1), D	D.Wyatt (1)



STATS TEAM

GREEN BAY PACKE	RS / REGULAR	SEASON	NEEK 16	/ THROUGI	H SUNDAY	, DECE
WON 7, LOST 8						
09/11 L	7-23	at Mir	inesota		66,959	-
09/18 W	27-10	Chica			78,350	
09/25 W	14-12		npa Bay		69,197	
10/02 W	27-24 (OT)		ngland		78,317	
10/09 L 10/16 L	22-27	N.Y. 6			61,024	
10/16 L	10-27 21-23	N.Y.J	ets shinaton		78,343 60,427	
10/23 L	17-27	at Wa			70.863	
11/06 L	9-15	at Det			63.379	
11/13 W	31-28 (OT)	Dallas			78,433	
11/17 L	17-27	Tenne			77.506	
11/27 L	33-40	at Phi	ladelphia		69,879	
12/04 W	28-19	at Chi	cago		61,233	
12/19 W	24-12	L.A. F	ams		77,269	
12/25 W	26-20	at Mia	mi		66,328	
	2022 TE	AM STATIS	TICS			
				GB	OPP.	
FIRST DOWNS				297	282	
Rushir				101	118	
Passin				167	138	
Penalt				29	26	
	Down-Made/Att			68/176 38.6%	64/170 37.6%	
	Down Efficiency Down-Made/Att			38.6%	37.6%	
	Down Efficiency			39.3%	53.3%	
TOTAL NET YARDS	DOWIT ETHCIENCY			5,139	5,052	
	er Game			342.6	336.8	
Total F				933	874	
	er Play			5.5	5.8	
NET YARDS RUSHING				1,847	2.166	
	er Game			123.1	144.4	
Total F	lushes			395	434	
Avg. P	er Rush			4.7	5.0	
NET YARDS PASSING				3,292	2,886	
	er Game			219.5	192.4	
	d/Yards Lost			29/225	31/181	
Gross				3,517	3,067	
	ots/Completions			509/330	409/269	
	Completion			64.8%	65.8%	
	tercepted			11	14	
PUNTS/AVERAGE	inting Average			49/44.8 39.7	54/46.2 40.8	
PUNT RETURN/AVG.	nung Average			29/8.7	40.8 19/10.0	
KICKOFF RETURN/AVG.	IC .			42/24.3	52/22.7	
INTERCEPTION RETU				42/24.5	11/6.5	
PENALTIES/YARDS	nn/Avu.			82/682	89/806	
FUMBLES/BALL LOST	г			24/9	15/6	
TOUCHDOWNS				36	38	
Rushir	ıg			10	16	
Passin	g			25	20	
Return				1	2	
EXTRA POINTS/ATTE				31/33	32/36	
TWO POINT CONVER				2/3	1/2	
FIELD GOALS/ATTEM				20/23	24/28	
AVG. TIME OF POSSE	:5510N			31:09	28:51	
SCORE BY PERIODS	Q1	Q2	Q3	Q4	OT PT:	
TEAM	60	102	68	77	6 31	3

OPPONENTS		60 73	11		68 82	63		0	313 334
SCORING	TD	RU	PA	RT	K-PAT	FG	2PT	S	PTS
Mason Crosby	0	0	0	0	31/33	20/23	0	0	91
Christian Watson	9	2	7	0	0/0	0/0	0	0	54
Aaron Jones	7	2	5	0	0/0	0/0	1	0	44
AJ Dillon	6	6	0	0	0/0	0/0	0	0	36
Allen Lazard	5	0	5	0	0/0	0/0	0	0	30
Romeo Doubs	3	0	3	0	0/0	0/0	0	0	18
Marcedes Lewis	2	0	2	0	0/0	0/0	1	0	14
De'Vondre Campbell	1	0	0	1	0/0	0/0	0	0	6
Randall Cobb	1	0	1	0	0/0	0/0	0	0	6
Robert Tonyan	1	0	1	0	0/0	0/0	0	0	6
Samori Toure	1	0	1	0	0/0	0/0	0	0	6
Josiah Deguara	0	0	0	0	0/0	0/0	0	1	2
TEAM	36	10	25	1	31/33	20/23	2	1	313
OPPONENTS	39	16	20	3	32/36	24/28	1	0	334

EMBER 25, 2022							
RUSHING	NO	. YDS	AVO	}	LONG		TD
Aaron Jones	187		5.1		36		2
AJ Dillon Aaron Rodgers	165 30		4.2 2.7		27 18		6 0
Christian Watson	5	68	13.6	3	46t		2
Patrick Taylor	5	21	4.2		6		0
Romeo Doubs	1	11	11.0 7.0		11 7		0
Kylin Hill Dallin Leavitt	1	7	7.0		0		0
TEAM	395	5 1,847	4.7		46t		10
OPPONENTS	434	2,166	5.0		55t		16
RECEIVING	TAR	NO.	YDS	AVG	LON	G	TD
Allen Lazard	88	51	688	13.5	47		5
Aaron Jones	65 61	54 39	373 405	6.9 10.4	30 26		5
Romeo Doubs Robert Tonyan	60	39 47	389	8.3	20		3
Christian Watson	55	35	496	14.2	63	t	7
Randall Cobb	46	30	386	12.9	40		1
AJ Dillon	39 22	28 13	206 206	7.4 15.8	17 55		0
Sammy Watkins Josiah Deguara	14	12	110	9.2	25		0
Samori Toure	10	5	82	16.4	37	t	1
Amari Rodgers	8	4	50	12.5	22		0
Marcedes Lewis	7	6	66	11.0	31		2
Tyler Davis Juwann Winfree	7 4	4	26 17	6.5 17.0	23 17		0
Patrick Taylor	1	1	17	17.0	17		0
David Bakhtiari	1	0	0	0.0	0		ō
TEAM	488	330	3,517	10.7	63		25
OPPONENTS	391	269	3,067	11.4	84	t	20
INTERCEPTIONS Jaire Alexander	NO 5	. YDS	AVC 11.8		29		TD 0
Rasul Douglas	4	26	6.5		29		0
De'Vondre Campbell	2	77	38.5	5	63t		1
Rudy Ford	2	68	34.0		34		0
Keisean Nixon	1	1 231	1.0	_	1 63t		0
TEAM OPPONENTS	14	106	8.8		40t		1
FUMBLES	FUI		FF		REC		TD
Aaron Rodgers	8	M LST 4	0		0		0
Aaron Jones	4	2	0		2		0
Amari Rodgers	5	2 1	0 0		1 1		0
Romeo Doubs Randall Cobb	1	0	0		1		0
Samori Toure	1	0	ō		0		ŏ
Rasul Douglas	1						
		0	1		0		0
Josh Myers	1	0	1 0		0		0
Josh Myers AJ Dillon	1	0 0	1 0 0		0 2		0 0
Josh Myers AJ Dillon Isaiah McDuffie	1	0	1 0		0		0
Josh Myers AJ Dillon Isaiah McDuffie Elgton Jenkins Adrian Amos	1 1 0 0 0	0 0 0 0	1 0 0 0 0		0 2 1 1		0 0 0 0
Josh Myers AJ Dillon Isaiah McDuffie Elgton Jenkins Adrian Amos Jon Runyan	1 1 0 0 0 0	0 0 0 0 0	1 0 0 0 0 0		0 2 1 1 1		0 0 0 0 0
Josh Myers AJ Dillon Isalah McDuffie Elgton Jenkins Adrian Amos Jon Runyan Zach Tom	1 0 0 0 0 0	0 0 0 0 0 0	1 0 0 0 0		0 2 1 1 1 1		0 0 0 0 0 0
Josh Myers AJ Dillon Isaiah McDuffie Elgton Jenkins Adrian Amos Jon Runyan Zach Tom TEAM	1 1 0 0 0 0	0 0 0 0 0 0 0 0 9	1 0 0 0 0 0 0		0 2 1 1 1		0 0 0 0 0
Josh Myers AJ Dillon Isaian McDuffie Elgton Jenkins Adrian Amos Jon Runyan Zach Tom TEAM OPPONENTS	1 0 0 0 0 24 15	0 0 0 0 0 0 0 0 9 6	1 0 0 0 0 0 0 0 1 0	TR	0 2 1 1 1 1 1 1 2 3	16	0 0 0 0 0 0 0 0
Josh Myerš AJ Dillon Isalah McDuffie Elgton Jenkins Adrian Amos Jon Runyan Zach Tom TEAM OPPONENTS PUNTING PUNTING PAT O'Donnell	1 0 0 0 24 15 NO. 49	0 0 0 0 0 0 0 0 0 0 0 0 0 0 0 0 0 0 0	1 0 0 0 0 0 0 1 0 NET 39.7	TB 1	0 2 1 1 1 1 1 1 2 3 IN 23	LG 72	0 0 0 0 0 0 0 0
Josh Myeris A Dillion Isaiah McDuffie Elgton Jenkins Adrian Amos Jon Runyan Zach Tom TEAM OPPONENTS PUNTING Pat O'Donnell TEAM	1 0 0 0 24 15 NO. 49 49	0 0 0 0 0 0 0 0 0 0 0 0 0 0 0 0 0 0 0	1 0 0 0 0 0 0 0 1 0 NET 39.7 4 39.7	1	0 2 1 1 1 1 1 1 2 3 IN 23 23	72	0 0 0 0 0 0 0 0 0 0 0 0 0 0 0 0 0 0
Josh Myeris AJ Dilion Isalah McDuffie Elgton Jenkins Adrian Amos Jon Runyan Zach Tom TEAM OPPONENTS Pat 0'Donnell TEAM OPPONENTS	1 0 0 0 24 15 NO. 49 49 54	0 0 0 0 0 0 0 0 0 0 0 0 0 0 0 0 0 0 0	1 0 0 0 0 0 0 0 1 0 NET 39.7 39.7 2 40.8	1 1 2	0 2 1 1 1 1 1 1 2 3 23 23 19	72 68	0 0 0 0 0 0 0 0 0 0 0 0 0 0 0 0 0 0 0
Josh Myeris A Dilion Isaiah McDuffie Elpton Jenkins Adrian Amos Jon Runyan Zach Tom TEAM OPPONENTS PUNT ING PLAT OPDONENTS PUNT RETURNS	1 0 0 0 24 15 NO. 49 49 54	0 0 0 0 0 0 0 0 0 0 0 0 0 0 0 0 0 0 0	1 0 0 0 0 0 0 0 1 0 NET 39.7 39.7 2 40.8	1 1 2	0 2 1 1 1 1 1 1 2 3 23 23 19 LON	72 68	0 0 0 0 0 0 0 0 0 0 0 0 0 0 0 0 0 0 0
Josh Myeris A Dillion Isalah McDuffie Elgton Jenkins Adrian Amos Jon Runyan Zach Tom TEAM OPPONENTS PUNTING PUNTING PUNTING PUNTING PUNTINS PUNT RETURNS Amari Rodgers	1 0 0 0 24 15 NO. 49 49 54 RET 20	0 0 0 0 0 0 0 0 0 0 0 0 0 0 0 0 0 0 0	1 0 0 0 0 0 0 0 0 0 0 0 0 0 0 0 0 0 0 0	1 2 AVG 7.0	0 2 1 1 1 1 1 1 1 23 23 19 LON 20	72 68	0 0 0 0 0 0 0 0 0 0 0 0 0 0 0 0 0 0 0
Josh Myeris A Dilion Isaiah McDuffie Elgton Jenkins Adrian Amos Jon Runyan Zach Tom TEAM OPPONENTS PUNTING PEAT O'Donnell TEAM OPPONENTS PUNT RETURNS Amari Rodgers Keisean Nixon	1 0 0 0 24 15 NO. 49 49 54	0 0 0 0 0 0 0 0 0 0 0 0 0 0 0 0 0 0 0	1 0 0 0 0 0 0 0 1 0 NET 39.7 39.7 2 40.8	1 2 AVG 7.0 15.3	0 2 1 1 1 1 1 1 2 3 23 23 19 LON	72 68	0 0 0 0 0 0 0 0 0 0 0 0 0 0 0 0 0 0 0
Josh Myeris A Dilion Isaiah McDuffie Elgton Jenkins Adrian Amos Jon Runyan Zach Torm TEAM OPPONENTS PUNTING PEAT O'Donnell TEAM OPPONENTS PUNT RETURNS Amari Rodgers Keisean Nixon Randall Cobb	1 1 0 0 0 0 24 15 NO. 49 49 54 RET 20 6 3 29	0 0 0 0 0 0 0 0 0 0 0 0 0 0 0 0 0 0 0	1 0 0 0 0 0 0 0 0 0 0 0 0 0 0 0 0 0 0 0	1 2 AVG 7.0 15.3 7.3 8.7	0 2 1 1 1 1 1 1 2 3 23 23 19 LON 20 24 15 24	72 68	0 0 0 0 0 0 0 0 0 0 0 0 0 0 0 0 0 0 0
Josh Myeris A Dillion Isalah McDuffie Elgton Jenkins Adrian Amos Jon Runyan Zach Tom TEAM OPPONENTS PUNTING PUNTING PUNT RETURNS Amari Rodgers Keisean Nixon Randall Cobb	1 0 0 0 24 15 NO. 49 49 54 8 8 8 8 8 8 8 8 1 20 6 3	0 0 0 0 0 0 0 0 0 0 0 0 0 0 0 0 0 0 0	1 0 0 0 0 0 0 0 0 0 0 0 0 0 0 0 0 0 0 0	1 2 AVG 7.0 15.3 7.3	0 2 1 1 1 1 1 2 3 23 23 19 LON 20 24 15	72 68	0 0 0 0 0 0 0 0 0 0 0 0 0 0 0 0 0 0 0
Josh Myeris A Dillion Isalah McDuffie Elgton Jenkins Adrian Amos Jon Runyan Zach Tom TEAM OPPONENTS PUNT NG PUNT NG PU	1 1 0 0 0 0 0 0 0 0 0 0 0 0 0 0 0 0 0 0	0 0 0 0 0 0 0 0 0 0 0 0 0 0 0 0 0 0 0	1 0 0 0 0 0 0 0 0 0 0 0 0 0 0 0 0 0 0 0	1 2 7.0 15.3 7.3 8.7 10.0	0 2 1 1 1 1 1 2 3 2 3 2 3 19 20 20 20 20 20 24 24 5 24 29 LONG	72 68	0 0 0 0 0 0 0 0 0 0 0 0 0 0 0 0 0 0 0
Josh Myeris A Dilion Isaiah McDuffie Elpton Jenkins Adrian Amos Jon Runyan Zach Tom TEAM OPPONENTS PURT RETURNS PURT RETURNS Amari Rodgers Keisean Nixon Randall Cobb TEAM OPPONENTS WICKOFF RETURNS Keisean Nixon	1 1 0 0 0 0 0 0 0 0 0 0 0 0 0 0 0 0 0 0	0 0 0 0 0 0 0 0 0 0 0 0 0 0 0 0 0 0 0	1 0 0 0 0 0 0 0 0 0 0 0 0 0 0 0 0 0 0 0	1 2 7.0 15.3 7.3 8.7 10.0	0 2 1 1 1 1 1 1 1 1 1 1 1 1 1	72 68	0 0 0 0 0 0 0 0 0 0 0 0 0 0 0 0 0 0 0
Josh Myeris A J Dilion Isalah McDuffie Eigton Jenkins Adrian Amos Jon Runyan Zach Tom OPPONENTS PUNTING PAT O'Donnell TEAM OPPONENTS PUNT RETURNS Amari Rodgers Keisean Nixon Randall Cobb TEAM OPPONENTS Keisean Nixon Randall Cobb	1 1 0 0 0 0 0 0 24 49 54 89 54 80 6 3 29 19 NO 6 3 3 0 0 6 3 3 0 0 6	0 0 0 0 0 0 0 0 0 0 0 0 0 0 0 0 0 0 0	1 0 0 0 0 0 0 0 0 0 0 0 0 0 0 0 0 0 0 0	1 2 7.0 15.3 7.3 8.7 10.0	0 2 1 1 1 1 1 1 1 2 3 2 3 2 3 1 9 1 1 1 1 1 1 1 1 1 1 1 1 1	72 68	0 0 0 0 0 0 0 0 0 0 0 0 0 0 0 0 0 0 0
Josh Myeris A Dillon Isalah McDuffie Elgton Jenkins Adrian Arnos Jon Runyan Zach Tom TEAM OPPONENTS PURT RETURNS PURT RETURNS Amari Rodgers Keisean Nixon Randal Cobb TEAM OPPONENTS WCKOFF RETURNS Keisean Nixon	1 1 0 0 0 0 0 0 0 0 0 0 0 0 0	0 0 0 0 0 9 5 7 0 2,195 44.8 2,195 4,	1 0 0 0 0 0 0 0 0 0 0 0 0 0 0 0 0 0 0 0	1 2 7.0 15.3 7.3 8.7 10.0	0 2 1 1 1 1 1 1 1 2 3 19 20 24 15 24 29 34 21 18	72 68	0 0 0 0 0 0 0 0 0 0 0 0 0 0 0 0 0 0 0
Josh Myeris A J Dillon Isaiah McDuffie Elgton Jenkins Adrian Amos Jon Runyan Zach Tom TEAM OPPONENTS PUNT NE PUNT NE PUNT RETURNS PUNT RETURNS Amari Rodgers Keissan Nixon Randall Cobb TEAM OPPONENTS VICKOFF RETURNS Keissan Nixon Amari Rodgers Keissan Nixon Amari Rodgers Romeo Doubs Christian Watson Josiah Deguara	1 1 0 0 0 0 0 0 0 0 0 0 0 0 0	0 0 0 0 0 0 9 5 5 4 9 5 4 9 5 4 9 5 4 9 5 4 9 6 7 5 0 1 1 5 0 1 1 7 7 7 8 2,195 44.8 2,496 45.2 195 44.8 2,495 10 10 0 0 0 0 0 0 0 0 0 0 0 0 0 0 0 0	1 0 0 0 0 0 0 0 0 0 0 0 0 0 0 0 0 0 0 0	1 2 7.0 15.3 7.3 8.7 10.0	0 2 1 1 1 1 1 1 1 2 3 1 1 1 1 2 3 1 9 1 1 1 1 1 1 1 1 1 1 1 1 1	72 68	0 0 0 0 0 0 0 0 0 0 0 0 0 0 0 0 0 0 0
Josh Myeris AJ Dilion Isalah McDuffie Elgton Jenkins Adrian Amos Jon Runyan Zach Tom TEAM OPPONENTS PUNT RETURNS Amari Rodgers Keisean Nixon Randall Cobb TEAM OPPONENTS PUNT RETURNS Amari Rodgers Keisean Nixon TEAM OPPONENTS VICKOFF RETURNS Keisean Nixon Amari Rodgers Romeo Doubs Christian Watson Josiah Deguara Corey Ballentine	1 1 0 0 0 0 0 0 0 0 0 0 0 0 0 0 0 0 0 0	0 0 0 0 0 0 0 0 0 0 0 0 0 0 0 0 0 0 0	1 0 0 0 0 0 0 0 0 0 0 0 0 0 0 0 0 0 0 0	1 2 7.0 15.3 7.3 8.7 10.0	0 2 1 1 1 1 1 1 1 1 1 2 3 2 3 1 9 LON 20 24 15 24 29 93 34 21 18 0 0	72 68	0 0 0 0 0 0 0 0 0 0 0 0 0 0 0 0 0 0 0
Josh Myeris A Joliion Isaiah McDuffie Elgton Jenkins Adrian Amos Jon Runyan Zach Torm TEAM OPPONENTS PUNT NETURNS PUNT RETURNS PUNT RETURNS Amari Rodgers Kaisean Nixon Randall Cobb TEAM OPPONENTS KICKOFF RETURNS Keisean Nixon Randall Cobb TEAM OPPONENTS KICKOFF RETURNS Keisean Nixon Amari Rodgers Romeo Doubs Christian Watson Josiah Deguara Corey Ballentine TEAM	1 1 0 0 0 0 0 0 0 0 0 0 0 0 0	0 0 0 0 0 0 0 0 0 0 0 0 0 0 0 0 0 0 0	1 1 0 0 0 0 0 0 0 0 0 0 0 0 0 0 0 0 0 0	1 2 7.0 15.3 7.3 8.7 10.0	0 2 1 1 1 1 1 2 3 1 1 1 1 1 1 2 3 1 1 1 1 1 1 1 2 3 1 9 2 3 1 9 1 1 1 1 1 1 1 1 1 1 1 1 1	72 68	0 0 0 0 0 0 0 0 0 0 0 0 0 0 0 0 0 0 0
Josh Myeris A Joliton Isalah McDuffie Elgton Jenkins Adrian Arnos Jon Runyan Zach Tom TEAM OPPONENTS PURT IRCOMENTS PURT RETURNS PURT RETURNS PURT RETURNS Markinson Randall Cobb TEAM OPPONENTS KIESEAN INSON Amari Rodgers Keisean Nixon Amari Rodgers Keisean Nixon Amari Rodgers Rome Doubs Christian Watson Josiah Deguara Corey Ballentine TEAM OPPONENTS	1 1 0 0 0 0 0 0 0 0 0 0 0 0 0	0 0 0 0 0 0 0 0 0 0 0 0 0 0 0 0 0 0 0	1 1 0 0 0 0 0 0 0 0 0 0 0 0 0 0 0 0 0 0	1 2 7.0 15.3 7.3 8.7 10.0	0 2 1 1 1 1 1 2 3 19 LON 203 23 19 LON 203 23 19 LON 203 24 15 24 15 24 293 34 15 24 293 24 293 24 25 24 25 24 25 26 26 26 26 26 27 27 27 27 27 27 27 27 27 27	72 68	0 0 0 0 0 0 0 0 0 0 0 0 0 0 0 0 0 0 0
Josh Myeris A J Dilion Isalah McDuffie Elgton Jenkins Adrian Amos Jon Runyan Zach Tom TEAM OPPONENTS PUNT RETURNS Amari Rodgers Keisean Nixon Randall Cobb TEAM OPPONENTS KICKOFF RETURNS Keisean Nixon Randall Cobb TEAM OPPONENTS Kickopf RETURNS Keisean Nixon Amari Rodgers Keisean Nixon Amari Rodgers Keisean Nixon Amari Rodgers Christian Watson Josiah Deguara Corey Ballentine TEAM OPPONENTS FIELD GOALS	1 1 0 0 0 0 0 0 0 0 0 0 0 0 0	0 0 0 0 0 0 0 0 0 0 0 0 0 0 0 0 0 0 0	1 1 0 0 0 0 0 0 0 0 0 0 0 0 0 0 0 0 0 0	1 2 7.0 15.3 7.3 8.7 10.0	0 2 1 1 1 1 1 2 3 1 1 1 1 1 2 3 2 3 1 9 20 24 15 24 15 24 25 24 15 24 20 29 20 20 20 24 15 24 25 25 24 25 25 24 25 25 24 25 25 24 25 25 24 25 25 24 25 25 24 25 25 24 25 25 24 25 25 24 25 25 24 25 25 24 25 25 24 25 25 24 25 25 25 25 25 25 25 25 25 25	72 68	0 0 0 0 0 0 0 0 0 0 0 0 0 0 0 0 0 0 0
Josh Myeris AJ Dillon Isalah McDuffie Elgton Jenkins Adrian Amos Jon Runyan Zach Tom TEAM OPPONENTS PUNT RECURS OPPONENTS PUNT RETURNS Amari Rodgers Keisean Nixon Randall Cobb TEAM OPPONENTS VICKOFF RETURNS Keisean Nixon Amari Rodgers Romeo Doubs Christian Watson Josiah Deguara Corey Ballentine TEAM OPPONENTS FIELD GOALS Mason Crosby	1 1 1 0 0 0 0 0 0 0 0 0 0 0 0 0	0 0 0 0 0 0 0 0 0 0 0 0 0 0 0 0 0 0 0	1 1 0 0 0 0 0 0 0 0 0 0 0 0 0 0 0 0 0 0	1 2 AVG 7.0 15.3 7.3 8.7 10.0 3 5 5 5 5 5 5 5 5 5 5 5 5 5	0 2 1 1 1 1 1 1 1 2 3 1 9 20 24 25 24 15 24 29 10 20 24 25 24 19 20 24 19 20 24 23 23 23 23 23 23 23 23 23 24 20 20 24 25 25 24 25 24 25 24 25 25 24 25 25 24 25 25 24 25 25 24 25 25 24 25 25 24 25 25 24 25 25 25 25 25 25 25 25 25 25	72 68	0 0 0 0 0 0 0 0 0 0 0 0 0 0 0 0 0 0 0
Josh Myeris A J Dillon Isaiah McDuffie Elgton Jenkins Adrian Arnos Jon Runyan Zach Tom TEAM OPPONENTS PUNT NECHTON PLAT CONDENTS PUNT RETURNS Amari Rodgers Keissan Nixon Randall Cobb TEAM OPPONENTS KIESNON Keissan Nixon Amari Rodgers Keissan Nixon Amari Rodgers Keissan Nixon Amari Rodgers Romeo Doubs Christian Watson Josiah Deguara Corey Ballentine TEAM OPPONENTS HELD GOALS HELD COALS	1 1 1 0 0 0 0 0 0 0 0 0 0 0 0 0	0 0 0 0 0 0 0 0 0 0 0 0 0 0 0 0 0 0 0	1 1 0 0 0 0 0 0 0 0 0 0 0 0 0 0 0 0 0 0	1 2 AVG 7.0 15.3 7.3 8.7 10.0 3 5 5 5 5 5 5 5 5 5 5 5 5 5	0 2 1 1 1 1 1 2 2 2 3 1 1 2 2 3 1 1 1 1 1 1 1 2 2 3 1 9 1 1 1 1 1 1 1 1 2 3 2 3 1 9 1 1 1 1 1 1 1 1 1 1 1 1 2 3 2 3 1 9 1 1 1 1 1 1 1 1 1 1 1 1 1	72 68	0 0 0 0 0 0 0 0 0 0 0 0 0 0 0 0 0 0 0

Mason Crosby: (-) (40G, 28G) (-) (38G, 31G) (46G, 48G) (47B, 29G) (-) (38G, 55WL) (25G) (54SH, 28G) (29G, 33G) (24G, 32G) (34G) (36G, 46G, 28G, 26G) (29G) (29G, 33G) (24G, 32G) (34G) (36G, 46G, 28G, 00P) (28G, 56G, 29G) (44G) (45G, 45G) (37G) (48G, 37G) (32G, 53WL, 23G) (22G, 47RU, 31G, 19G) (42G, 38G) (31G, 54G) (40G, 28G, 40B) (33G, 55G) (46G, 34G, 48WR)

PASSING	ATT	CMP	YDS	CMP%	YDS/ATT	TD	TD%	INT	INT%	LONG	SACK	LOST	RATING
Aaron Rodgers	491	318	3,331	64.8	6.8	24	4.9	11	2.2	58t	29	225	91.3
Jordan Love	18	12	186	66.7	10.3	1	5.6	0	0.0	63t	0	0	119.2
TEAM	509	330	3,517	64.8	6.9	25	4.9	11	2.2	63t	29	225	92.3
OPPONENTS	409	269	3,067	65.8	7.5	20	4.9	14	3.4	84t	31	181	90.2

DEFENSIVE STATS

	203	22 REGUL			I BAY PACKERS DEFE H WEEK 16)	NSIVE ST	TATS			
PLAYER	TKL.	AST.	COMB	TFL	SACKS/SK. YDS.	QBH	FR	FF	INT./YDS.	PD
Q. Walker	62	42	104	5	1.5/13.5	4	1	3	0/0	6
A. Amos	59	24	83	6	1.0/2.0	2	1	0	0/0	3
D. Campbell	47	34	81	6	0.0/0.0	1	0	0	2/77	3
R. Douglas	56	12	68	4	1.0/0.0	1	0	1	4/26	11
P. Smith	36	19	55	9	8.5/64.0	19	0	1	0/0	1
J. Alexander	41	12	53	4	0.0/0.0	0	0	0	5/58	13
J. Reed	28	20	48	5	2.5/20.5	11	2	1	0/0	0
K. Clark	25	23	48	5	3.0/15.0	8	0	0	0/0	0
D. Savage	34	10	44	1	0.0/0.0	0	1	0	0/0	2
D. Lowry	23	20	43	1	0.5/3.0	5	0	0	0/0	1
R. Ford	26	8	34	0	0.0/0.0	0	1	1	2/68	2
R. Gary	21	11	32	7	6.0/45.0	12	1	1	0/0	1
K. Enagbare	18	11	29	5	3.0/8.0	6	0	0	0/0	3
K. Barnes	14	12	26	0	1.0/0.0	1	0	0	0/0	0
E. Stokes	20	5	25	0	0.0/0.0	0	0	0	0/0	0
I. McDuffie	16	9	25	0	0.0/0.0	0	0	0	0/0	0
T. Slaton	11	13	24	1	0.0/0.0	0	0	0	0/0	0
K. Nixon	14	3	17	1	0.0/0.0	0	0	1	1/1	2
D. Wyatt	6	7	13	0	0.5/1.5	2	0	0	0/0	1
J. Hollins	3	5	8	2	1.5/6.5	2	0	0	0/0	0
J. Garvin	0	7	7	0	0.0/0.0	2	0	0	0/0	2
E. Wilson	2	1	3	1	1.0/2.0	0	0	0	0/0	0
J. Deguara	1	0	1	1	0.0/0.0	0	0	0	0/0	0
I. Gaines	1	0	1	0	0.0/0.0	0	0	0	0/0	0
L. Hamilton	0	1	1	0	0.0/0.0	0	0	0	0/0	0
TOTALS	564	309	873	64	31.0/181.0	76	7	9	14/230	51

DEFENSIVE SCORES

INT (1) (13:42) (Shotgun) T.Heinicke pass short right intended for J.McKissic INTERCEPTED by D.Campbell [R.Gary] at GB 37. D.Campbell for 63 yards. @ WAS (10/23/22)

FR (0)

Safety (1) (:15) (Punt formation) J.Gillan left end ran ob in End Zone for -3 yards, SAFETY

(J.Deguara). Penalty on NYG-J.Pinnock, Offensive Holding, declined. vs. NYG (10/09/22) SPECIAL TEAMS BIG PLAYS

FR (0)

REGULAR SEASON DEFENSIVE AND SPECIAL TEAMS STATISTICS ARE BASED ON PRESS BOX STATISTICS.

SPECIAL TEAMS STATS

			2022 REGL	LAR SEASON SPECIAL T	EAMS STATS			
PLAYER	TACKLES	SOLO	ASSISTS	FOR FUMBLES	FUMBLE REC	BLKD FG	BLKD PAT	BLKD PUNT
Dallin Leavitt	12	7	5	0	0	0	0	0
Isaiah McDuffie	10	5	5	0	1	0	0	0
Eric Wilson	10	6	4	0	0	0	0	0
Rasul Douglas	8	6	2	0	0	0	0	0
Tyler Davis	7	5	2	0	0	0	0	0
Tariq Carpenter	6	4	2	0	0	0	0	0
Keisean Nixon	6	4	2	0	0	0	0	0
Adrian Amos	5	2	3	0	0	0	0	0
Rudy Ford	4	2	2	0	0	0	0	0
Tipa Galeai	4	2	2	0	0	0	0	0
Corey Ballentine	3	3	0	1	0	0	0	0
Innis Gaines	3	2	1	0	0	0	0	0
Shemar Jean-Charles	3	2	1	0	0	0	0	0
Johnathan Abram	2	1	1	0	0	0	0	0
Patrick Taylor	2	1	1	0	0	0	0	0
Quay Walker	2	2	0	0	0	0	0	0
Micah Abernathy	1	0	1	0	0	0	0	0
Ramiz Ahmed	1	0	1	0	0	0	0	0
Jack Coco	1	0	1	0	0	0	0	0
Darnell Savage	1	1	0	0	0	0	0	0
Eric Stokes	1	1	0	0	0	0	0	0
Dean Lowry	0	0	0	0	0	1	0	0
Amari Rodgers	0	0	0	0	1	0	0	0
2022 TOTALS	92	56	36	1	2	1	0	0
OPPONENTS	82	58	24	2	2	1	1	1

OPPONENT STATS

MINNESOTA	VIKING	S / REGULA	R SEASON WEEK	16 / THROUGI	H SATURDAY,
WON 12, LOS	T 3				
09/11	W	23-7	Green Bay		66,959
09/19	L	7-24	at Philadelph	ia	69,879
09/25	W	28-24	Detroit		66,638
10/02	W	28-25	at New Orlea	ns	60,639
10/09	W	29-22	Chicago		66,929
10/16	W	24-16	at Miami		66,100
10/30	W	34-26	Arizona	-	66,742
11/06 11/13	W	20-17 33-30 (OT)	at Washingto at Buffalo	on	58,651 70,844
11/13	L	3-40	Dallas		66,992
11/20	Ŵ	33-40	New England		66.918
12/04	Ŵ	27-22	N.Y. Jets		66.973
12/11	Ë	23-34	at Detroit		66,374
12/17	W	39-36 (OT)	Indianapolis		66,801
12/24	W	27-24	N.Y. Giants		66,919
		2022 1	EAM STATISTICS		
				MIN	OPP.
FIRST DOWN	-			336	326
	Rushin			77	100
	Passing			216	205
	Penalty			43 82/203	21
		own-Made/Att own Efficiency		40.4%	73/194
		Down-Made/At		40.4%	37.6% 11/25
		Down Efficienc		47.1%	44.0%
TOTAL NET Y		DOWIT LITICIENC	y	5.317	6.034
TOTAL MET IN		er Game		354.5	402.3
	Total Pl			995	1.007
	Avg. Pe			5.3	6.0
NET YARDS R	USHING	· ·		1,418	1,812
	Avg. Pe	er Game		94.5	120.8
	Total R			346	408
	Avg. Pe	er Rush		4.1	4.4
NET YARDS P				3,899	4,222
		er Game		259.9	281.5
		/Yards Lost		45/316	36/219
	Gross \			4,215	4,441
		ts/Completions Completion	6	604/398 65.9%	563/378 67.1%
		ercepted		00.9%	13
PUNTS/AVER		ercepteu		70/47.5	53/46.6
FUNTS/AVEN		nting Average		42.8	41.6
PUNT RETUR		ing monage		24/6.8	35/7.7
KICKOFF RET		G.		31/25.1	29/24.2
INTERCEPTIO	N RETUR	RN/AVG.		13/12.2	11/14.5
PENALTIES/Y	ARDS			74/613	106/876
FUMBLES/BA				13/6	20/10
TOUCHDOWN				45	38
	Rushin			16	15
	Passing			27	21
EXTRA POINT	Returns			2 36/41	2 33/33
TWO POINT C					33/33
FIELD GOALS				3/4 22/27	2/5 36/42
AVG. TIME OF				22/27	30:42
SCORE BY PE		0310M	1 02 03	04	OT PTS

SCORE BY PERIODS		Q1	0	2	Q3	Q4		OT	PTS
TEAM		69	10	10	54	149		6	378
OPPONENTS		81	11	3	102	77		0	373
SCORING	TD	RU	PA	RT	K-PAT	FG	2PT	S	PTS
G. Joseph	0	0	0	0	36/41	22/27	0	0	102
D. Cook	10	8	2	0	0/0	0/0	0	0	60
J. Jefferson	9	1	8	0	0/0	0/0	1	0	56
A. Thielen	5	0	5	0	0/0	0/0	1	0	32
A. Mattison	4	3	1	0	0/0	0/0	0	0	24
K. Osborn	4	0	4	0	0/0	0/0	0	0	24
T. Hockenson	3	0	3	0	0/0	0/0	1	0	20
K. Cousins	2	2	0	0	0/0	0/0	0	0	12
C. Ham	2	2	0	0	0/0	0/0	0	0	12
I. Smith Jr.	2	0	2	0	0/0	0/0	0	0	12
E. Kendricks	1	0	0	1	0/0	0/0	0	0	6
J. Mundt	1	0	1	0	0/0	0/0	0	0	6
K. Nwangwu	1	0	0	1	0/0	0/0	0	0	6
J. Reagor	1	0	1	0	0/0	0/0	0	0	6
TEAM	45	16	27	2	36/41	22/27	3	0	378
OPPONENTS	38	15	21	2	33/33	36/42	2	0	373

2-Pt Conv: A. Thielen 1, J. Jefferson 1, T. Hockenson 1, TM 3-4, OPP 2-5 SACKS: D. Hunter 10.5, Z. Smith 100, D. Wonnum 4.0, P. Jones II 3.0, J. Hicks 3.0, H. Phillips 15, D. Tomilinson 15, E. Kendricks 10, R. Blacklock I, Ok, K. Tonga 0.5, TM 36.0, OPP 45.0 FUMI/0ST: K. Cousins 52, D. Cook 33, J. Reagor 3/0, T. Hockenson 11, J. Smith J. 71, DM 136, OPP 2010

PASSING	ATT	CMP	YDS	CMP%	YDS/ATT	TD	TD%	INT	INT%	LONG	SACK	LOST	RATING
K. Cousins	592	389	4,117	65.7	7.0	27	4.6	11	1.9	64t	44	311	93.3
N. Mullens	8	6	51	75.0	6.4	0	0.0	0	0.0	15	0	0	91.1
J. Jefferson	2	2	34	100.0	17.0	0	0.0	0	0.0	23	0	0	118.8
R. Wright	2	1	13	50.0	6.5	0	0.0	0	0.0	13	0	0	70.8
D. Cook	0	0	0			0		0			1	5	
TEAM	604	398	4,215	65.9	7.0	27	4.5	11	1.8	64t	45	316	93.4
OPPONENTS	563	378	4,441	67.1	7.9	21	3.7	13	2.3	68t	36	219	93.7

NO		YDS					
	ļ.						
4		24	6	.0	10		
3		20	6	.7	17		
4		7	1	.8	3t		
3							
		1.	4				
			278	7.7	64	4t	
33	2	2	168	7.6	17	7	
21	19	9	140	7.4	13	7	
535	37	8	4,441	11.7	6	Bt	
NO		YDS			LONG		
4		64	16	6.0	39		
2		17	8	.5	12		
1		19	19	0.0	19		
1		0	0	0	0		
12		162			55		
EU	NI.	IST	F	F	REC		
1		0	(D	0		
13		6			7		
20		10	i	D	4		
NO.	YDS	AVG	NET	TB	IN	LG	
70	3,327	47.5	42.8	1	32	73	
70			42.8	1	32	73	
53	2,471	46.6	41.6	3	24	66	
RET	E	2	VDS	AVC	1.0	NG	
24			163	6.8			
24	13	3	163	6.8	2	5	
35			270	7.7			
NO		YDS	۵۱	/G	LONG		
30		779		5.0	97t		
		0		.0	0		
1			25	1			
1		779	25		97t		
1 31 29		779 703	24	.2	49		
1 31 29 1-1		779 703 20-29	24 30-	.2 -39	49 40-49		
1 31 29		779 703	24	.2 - <mark>39</mark> /5	49		
	2444 566 288 3 3 3 4 4 4 4 3 4 4 4 3 4 4 3 4 4 4 00 777 77 3 3 3 3 4 174 100 777 773 32 2 33 3 11 161 8 5 3 3 1 1 574 4 2 2 2 11 161 8 5 3 3 1 1 17 161 8 5 74 9 70 70 70 70 70 70 70 70 70 70 70 70 70	244 56 28 4 3 3 4 4 4 3 3 4 4 4 4 4 4 4 4 4 4 4 4 4	244 1,109 56 191 28 60 4 24 3 20 4 6 3 20 3 6 1346 1.418 408 1.812 TAR MO. 77 52 33 22 21 19 16 13 11 6 8 6 5 58 4 64 2 17 1 1 6 13 73 52 33 22 21 1 5 58 4 64 2 17 1 0 13 158 12 162 1 0 0 0 0 0 0 0	244 1,109 4 56 191 3 28 60 2 4 24 6 3 20 6 4 7 1 3 6 1 4 1 0 346 1,418 4 408 1,812 4 77 48 474 77 48 474 73 52 444 73 52 444 73 52 444 73 52 444 52 36 278 33 22 168 21 19 140 6 77 44 4 444 73 52 28 3 2 28 3 3 26 1 5 58 11 0 0	244 1,109 4.5 56 191 3.4 28 60 2.1 4 2.4 6.0 3 20 6.7 4 2.4 6.0 3 20 6.7 4 7 1.8 3 6 1.3 4 1.418 4.1 408 1.812 4.4 TA 123 1.756 14.3 100 6.7 6.92 10.3 77 4.8 474 9.9 73 5.2 4.44 8.5 52 3.6 2.73 7.7 33 2.2 168 7.6 21 19 140 7.4 16 13 7.8 6.0 11 6 8.7 14.5 5 5.8 11.6 5.5 5 5.8 11.6 2 1.7	244 1,109 4.5 811 56 191 3.4 15 28 60 2.1 171 4 24 6.0 10 3 20 6.7 17 4 6 2.0 5 4 1 0.3 4 4 6 2.0 5 4 1 0.3 4 408 1.418 4.1 811 408 1.812 4.4 85 73 52 444 8.5 52 36 278 7.7 6 13 78 6.0 73 52 444 8.5 2 52 28 6.0 11 1 11 1 5 5.0 5 54 4.61 33 2 16 17.7 55 58 11.6 35 55 5	244 1,109 4.5 811 56 191 3.4 15 28 60 2.1 177 4 20 6.7 17 4 20 6.7 17 4 7 1.8 31 3 20 6.7 17 4 7 1.8 31 3 6 2.0 5 4 1 0.3 4 408 1,418 4.1 811 408 1,418 4.1 811 400 62 10.3 63 70 62 10.3 64 100 67 62 10.3 64 100 67 62 10.3 63 73 52 444 8.5 21 10 602 7.6 17 17 11 6 87 12 12 11

G. Joseph: (28G, 56G, 29G) (-) (56WR, 56WR) (28G, 36G, 24G, 46G, 47G) (53WR, 51B) (346) (56B) (25G, 28G) (27G, 33G) (25G) (30G, 38G) (51G, 41G) (41G) (40G, 140G, 61G) **DPP**: (38G, 41B) (48RU, 40G, 54WB) (60G, 61LU) (50G, 43G, 51G) (44G, 44G, 52WR) (44G, 34G) (44G) (34G, 45G, 25G) (27G, 53G, 60G, 50G) (34G, 46G, 23G, 25G) (44G, 50G) (36G, 30G, 26G) (47WL, 41G, 49G) (26G, 28G, 49G, 27G, 52G) (44G, 44G, 55G)

OFFENSE - TEAM STATS - GAME-BY-GAME

				2022 01			ON D	OVED	CAM		ME OF	EENGE					
	09/11	09/18	09/25	2022 RE 10/02	10/09	10/16	10/23	10/30	11/06	11/13	11/17	11/27	12/04	12/19	12/25	01/01	01/08
	@	09/10	@	10/02	10/09	10/10	@	@	@	11/13	11/17	@	(Q)	12/19	12/23 @	01/01	01/00
	MIN	CHI	TB	NE	NYG	NYJ	WAS	BUF	DET	DAL	TEN	PHI	CHI	LAR	MIA	MIN	DET Totals
FIRST DOWNS		•											••••				
Total	21	26	14	24	22	15	16	21	19	20	15	19	21	27	17		297
Rushing	8	13	3	10	5	3	2	12	6	9	4	5	8	9	4		101
Passing	13	10	11	12	15	9	10	8	11	8	11	12	11	15	11		167
Penalty	0	3	0	2	2	3	4	1	2	3	0	2	2	3	2		29
THIRD DOWNS																	
Attempts	9	9	15	14	10	16	6	12	15	13	14	7	13	9	14		176
Converted	3	5	6	6	4	4	0	6	8	6	7	1	6	4	2		68
Percentage	33.3%	55.6%	40.0%	42.9%	40.0%	25.0%	0.0%	50.0%	53.3%	46.2%	50.0%	14.3%	46.2%	44.4%	14.3%		38.6%
FOURTH DOWNS																	
Attempts	2	0	0	1	1	4	1	2	4	1	2	1	2	2	5		28
Converted	0	0	0	1	0	1	0	0	1	1	0	1	1	2	3		11
Percentage	0.0%	0	0	100.0%	0.0%	25.0%	0.0%	0.0%	25.0%	100.0%	0.0%	100.0%	50.0%	100.0%	60.0%		39.3%
TOT. OFFENSE																	
Net Yards	338	414	315	443	301	278	232	398	389	415	271	342	357	345	301		5,139
Plays	61	66	61	71	61	69	47	63	69	61	59	49	63	68	65		933
Avg./Play	5.5	6.3	5.2	6.2	4.9	4.0	4.9	6.3	5.6	6.8	4.6	7.0	5.7	5.1	4.6		5.5
RUSHING																	
Net Yards	111	203	67	199	94	60	38	208	106	207	56	106	175	138	79		1,847
Rush. Att.	18	38	25	35	20	20	12	31	25	39	19	21	32	35	25		395
Avg./Att.	6.2	5.3	2.7	5.7	4.7	3.0	3.2	6.7	4.2	5.3	2.9	5.0	5.5	3.9	3.2		4.7
PASSING																	
Net Yards	227	211	248	244	207	218	194	190	283	208	215	236	182	207	222		3,292
Attempts	39	25	35	35	39	45	35	30	43	20	39	25	31	30	38		509
Completions	26	19	27	21	25	28	23	19	23	14	24	17	18	22	24		330
Intercepted	1 260	0 234	1 255	1 251	0 222	0 254	0 194	1 203	3 291	0 224	0 227	2 253	0 182	1 229	1 238		11 3.517
Gross Yards	260 4.0	234	255	1.0	222	254 4.0	0.0	203	1.0	224	1.0	253 3.0	0.0	3.0	238		3,517
Sacked Yards Lost	4.0	3.0 23	7	7	2.0	4.0	0.0	2.0	1.0	2.0	12	3.0	0.0	22	2.0		29.0
	33	20	1	1	15	50	0	10	0	10	12	17	0	22	10		223
ADVANCES	18	38	25	35	20	20	12	31	25	39	19	21	32	35	25		395
Rushes Completions	26	38 19	25 27	35 21	20 25	20	23	19	25 23	39 14	24	17	32 18	22	25 24		395
Totals	20 44	57	52	56	25 45	20 48	23 35	50	23 48	53	43	38	50	57	24 49		725
Total Drives	11	9	12	14	9	13	10	9	9	12	10	11	10	9	11		159
PENALTIES					Ŭ			, v	Ū								
Number	2	3	8	4	7	7	9	8	8	6	5	4	2	4	5		82
Yards	10	25	65	40	37	42	69	58	81	40	40	35	20	80	40		682
FUMBLES																-	
Number	1	3	2	2	2	2	3	0	2	3	1	0	0	2	1		24
Lost	1	1	1	1	0	1	1	0	0	2	0	0	0	1	0		9
PUNTING				•		· ·				-		-					
Yards	179	122	339	210	124	244	208	89	31	160	189	83	134	37	46		2.195
Punts	4	2	7	5	3	6	200	2	1	4	4	2	3	1	40		2,195
Net Avg.	43.0	51.0	44.7	32.2	41.3	30.0	40.0	36.0	31.0	37.3	44.3	41.5	38.7	29.0	46.0		39.7
Gross Avg.	44.8	61.0	48.4	42.0	41.3	40.7	41.6	44.5	31.0	40.0	47.3	41.5	44.7	37.0	46.0		43.9
SCORING																	
Points	7	27	14	27	22	10	21	17	9	31	17	33	28	24	26		313
Q1	0	3	7	0	10	0	7	0	Ő	0	6	14	0	3	10		60
02	0	21	7	7	10	3	7	7	0	14	0	6	10	7	3		102
Q3	7	0	0	10	0	7	0	3	6	0	11	3	0	14	7		68
Q4	0	3	0	7	2	0	7	7	3	14	0	10	18	0	6		77
от	0	0	0	3	0	0	0	0	0	3	0	0	0	0	0		6
TD Rushing	1	1	0	1	0	0	0	0	0	1	0	1	2	2	1		10
TD Passing	0	2	2	2	2	1	2	2	1	3	2	3	1	1	1		25
TD KO Returns	0	0	0	0	0	0	0	0	0	0	0	0	0	0	0		0
TD Punt Returns	0	0	0	0	0	0	0	0	0	0	0	0	0	0	0		0
TD Sp. Teams	0	0	0	0	0	0	0	0	0	0	0	0	0	0	0		0
TD Def. Returns	0	0	0	0	0	0	1	0	0	0	0	0	0	0	0		1
FG Attempts	0	2	0	2	2	2	0	2	1	2	1	2	2	1	4		23
FG Made	0	2	0	2	2	1	0	1	1	1	1	2	2	1	4		20
Safety	0	0	0	0	1	0	0	0	0	0	0	0	0	0	0		1
2-Pt Attempts	0	0	0	0	0	0	0	0	1	0	1	0	1	0	0		3
2-Pt Made TOP	-	0 37:15	-	-	-		-	-	-	0 35:55		-	32:28	-	-		2 31:44
IVF	20.37	51.10	33.23	30.49	21.49	31.12	22.03	JJ.40	34.42	55.55	21.32	24.20	32.20	51.19	32.00		31.44

DEFENSE - TEAM STATS - GAME-BY-GAME

Converted 4 1 2 3 6 1 7 2 6 5 7 8 6 4 2 66 PCURTHQ 30.89 1 43.89 28.98 23.39 54.59 33.95 54.59 54.59 54.59 54.59 54.59 54.59 54.59 54.59 54.59 54.59 54.59 54.59 54.59 54.59 54.59 54.59 54.59 55.59 55.59 55.39% 55.59 55.59 55.59 55.59 55.59 55.59 55.59 55.59 55.59 55.59 55.59 55.59 55.79 52.72 85.33% 54.71 85.33% 55.72 85.33% 55.72 85.33% 55.72 85.33% 55.72 85.33% 55.72 85.33% 55.72 85.33% 55.72 85.33% 55.72 85.33% 55.72 85.33% 55.72 85.33% 55.72 85.33% 55.72 85.33% 55.72 85.33% 55.72 75											-							
effect effect<					_		_						_					
NIME CHI TO NIC NYG NYA SUF DET DAL TEN OWNA NIA MIA MIA <td></td> <td></td> <td>09/18</td> <td></td> <td>10/02</td> <td>10/09</td> <td>10/16</td> <td></td> <td></td> <td></td> <td>11/13</td> <td>11/17</td> <td></td> <td></td> <td>12/19</td> <td></td> <td>01/01</td> <td>01/08</td>			09/18		10/02	10/09	10/16				11/13	11/17			12/19		01/01	01/08
EHST DOWNS Image		~	СШ		NE	NVC	NVI	0	~			TEN				<u> </u>	MIN	DET Totalo
Total 19 11 19 17 24 14 22 20 19 24 21 21 7 4 5 118 Parsing 12 2 15 6 12 4 11 8 10 13 15 6 8 6 10 5 11 7 13 13 7 6 13 7 10 7 10 7 10 7 10 7 10 7 10 7 10 7 10 7 10 7 10 7 10 10 10 </td <td></td> <td>IVIIIN</td> <td>0111</td> <td>TD</td> <td>INL</td> <td>NIG</td> <td>NIJ</td> <td>WAG</td> <td>DUI</td> <td>DLI</td> <td>DAL</td> <td>ILIN</td> <td></td> <td>0111</td> <td>LAN</td> <td>IVIIA</td> <td>IVIIIN</td> <td>DETTOLAIS</td>		IVIIIN	0111	TD	INL	NIG	NIJ	WAG	DUI	DLI	DAL	ILIN		0111	LAN	IVIIA	IVIIIN	DETTOLAIS
Durbing 7 9 1 10 8 9 5 10 5 2 7 4 5 11 138 Peraliy 0 0 3 1 4 1 3 3 4 1 1 2 0 3 1 11 11 12 2 0 3 1 10 <		19	11	19	17	24	14	22	20	19	24	21	29	15	13	15		282
peasing 12 2 15 6 12 4 1 3 10 13 15 6 8 6 10 33 0 26 HHED DOWNS A 1 13 7 11 11 11 11 7 7 6 5 7 8 6 4 2 6 6 4 7 7 6 5 7 8 6 4 2 6 6 7 7 7 6 5 7 8 6 4 7 <th< td=""><td></td><td></td><td></td><td></td><td></td><td></td><td></td><td></td><td></td><td></td><td></td><td></td><td></td><td></td><td></td><td></td><td></td><td></td></th<>																		
Penalty 0 0 3 1 4 1 3 3 4 1 1 2 0 3 0 26 Attemptons 13 7 11 11 11 11 15 13 15 11 11 11 11 64 2 Outworted 30.8% 14.3% 18.2% 27.3%54.5% 1% 43.8%28.6%54.5%33.3%53.8%53.3%54.5%36.4%.28.6% 37.6% 64 2 2 0 0 1 64 2 2 0 0 1 1 1 1 0 <th0< th=""> <th1< th=""> <th1< th=""></th1<></th1<></th0<>																		
THIED DOWNS 13 7 11 15 16 15 15 15 16 15 15 15 16 16 17 15 15 15 16 15 17 16 15		0	0	3	1	4	1	3	3	4	1	1	2	0	3	0		26
Attempte 13 7 11 11 11 11 15 13 15 11 <t< td=""><td></td><td></td><td></td><td></td><td></td><td></td><td></td><td></td><td></td><td></td><td></td><td></td><td></td><td></td><td></td><td></td><td></td><td></td></t<>																		
Parcentage 30.8% 14.3% 18.2% 27.3% 54.5% 1%.43.8% 28.6% 37.6% 53.3% 53.3% 54.5% 53.3% 54.5% 53.3% 54.5% 53.3% 54.5% 53.3% 54.5% 53.3% 54.5% 53.3% 54.5% 53.3% 54.5% 53.3% 54.5% 53.3% 54.5% 53.3% 54.5% 53.3% 54.5% 53.3% 54.5% 50.052 20.0 1 1 10.0% 0.0% 0 0.0% 0.0% 66.7% 70 64.7% 70 64.7% 70 64.63 82.3 86.8 83.3 155 72 82.5 75 75 75 75 73 85.1 71 75 88.8 83.3 155 72 82.5 74 83.3 73.3 83.2 74 73.8 83.3 155 72 82.5 74.8 73.3 75.7 72 82.5 74.7 73.8 75.7 74.7 73.8 75.7	Attempts	13	7	11	11	11	11	16	7	11	15	13	15	11	11	7		170
FUBTH DOWNS Attempts 1 1 0 1 0 0 0 0 2 3 2 3 0 0 1 1 0 1 0	Converted																	
Attempts 1 1 1 1 1 1 0 1 0<	Percentage	30.8%	14.3%	18.2%	27.3%	54.5%	9.1%	43.8%	28.6%	54.5%	33.3%	53.8%	53.3%	54.5%	36.4%	28.6%		37.6%
Converting 1 0 1 0	FOURTH DOWNS																	
Percentage 100.0% 0.0% 0 0 0 0.0% 66.7% 0 0 10.0% 53.3% TOT. OFFNSE (WY Ardis) 395 228 285 271 338 278 364 369 254 421 408 500 409 156 376 44 58 67 79 64 79 50 43 45 44 58 67 75 55 57 79 64 79 50 43 45 74 84 75 75 55 51 64 63 155 72 82 22,166 84 44 57 85 51 71 84 43 </td <td>Attempts</td> <td></td>	Attempts																	
TOT. OFFENSE Wet Yards 395 228 285 271 338 278 364 369 254 421 408 500 409 156 376 5.052 Plays 61 41 55 56 48 47. 5.7 5.2 5.1 6.8 6.4 6.3 8.2 36 8.4 6.5 8.4 9.4 8.6 8.5 7.1 8.4 1.4 7.7 8.5 7.7 8.5 7.7 8.7 1.7 1.7 8.7 7.7																		
Net Yards 395 228 227 338 278 364 369 254 421 428 500 409 50 43 45 Plays 6.5 5.6 4.8 4.7 5.7 5.2 5.1 6.8 4.5 5.3 6.4 6.3 8.2 3.6 8.4 5.8 Rush. Att. 2.8 2.7 1.4 33 31 33 38 2.7 31 31 32 49 25 7.7 1.8 4.34 Avg./Att. 4.5 7.8 1.4 5.4 5.4 5.7 8.5 3.8 2.6 4.6 2.9 2.8 2.5 1.2 5.4 4.2 4.6 4.0 5.0 2.0 0.7 2.4 1.4 2.1 1.0 2.0 1.0 2.0 0.2 3.0 2.0 2.0 2.0 2.0 2.0 2.0 2.0 2.0 2.0 2.0 2.0 2.0 2.0	-	100.0%	0.0%	100.0%	U	0.0%	U	U	U	0.0%	66.7%	50.0%	66.7%	U	U	100.0%		53.3%
Pays 61 41 59 58 59 52 57 79 64 79 50 33 45 57 Mog./Play 6.5 5.6 4.8 4.7 5.7 5.2 5.1 6.8 4.5 5.3 6.4 6.3 8.2 3.6 8.4 5.8 NUSH MC 128 14 33 33 33 32 49 22 1.7 18 434 Avg./Att. 4.5 6.7 2.4 5.1 4.0 5.4 4.4 5.7 7.8 5.1 2.8 7.4 6.2 4.2 4.6 5.0 PASINC 22 1.4 2.1 10 2.0 1.3 1.4 2.7 2.4 16 20 1.2 1.6 2.6 30 3.0 2.0 1.0 2.0 1.0 2.0 2.5 3.1 1.0 3.0 3.0 3.0 3.0 3.0 3.0 3.0 3		005		0.05	074		070			054	404	400	500	400	450	070		
Avg. Play 6.5 5.6 4.8 4.7 5.7 5.2 5.1 6.8 4.5 5.3 6.4 6.3 8.2 3.6 8.4 5.8 RUSHING Wer Yards 126 180 34 167 125 179 166 153 117 159 88 363 155 72 82 2.166 434 Aug, Aut. 45 6.7 2.4 5.1 4.4 5.7 3.8 51 2.8 74 6.2 4.2 4.6 4.5 4.6 4.5 4.6 4.5 4.6																		
Tarting Tart Tart <thtart< th=""> Tart Tart <</thtart<>																		
Ner Yards 126 180 34 167 125 179 166 153 177 150 88 263 157 18 434 Aug, Att. 4.5 6.7 2.4 5.1 4.0 5.4 4.4 5.7 3.8 5.1 2.8 7.4 6.2 4.2 4.6 5.0 PASSING 259 46 251 10 2.1 4.2 2.1 2.1 12 2.1 18 3.3 2.5 2.6 4.6 2.9 2.8 2.1 1.0 2.0 1.0 2.0 1.0 2.0 1.0 2.0 1.0 2.0 1.0 2.0 1.0 2.0 0.0 2.0 0.0 2.0 0.0 2.0 0.0 2.0 0.0 2.0 0.0 2.0 0.0 2.0 0.0 2.0 0.0 2.0 0.0 2.0 0.0 2.0 0.0 2.0 0.0 2.0 0.0 0.0 0.		0.0	5.0	4.0	4.1	5.7	:J.Z	5.1	0.0	4.5	0.0	0.4	0.3	0.2	3.0	0.4		J. 0
Rush, Att. 28 27 14 33 33 38 27 31 31 32 49 45.5 77 18 434 Avg_Att. 4.5 6.7 2.4 5.1 4.0 5.4 4.4 5.7 3.8 5.1 2.8 7.4 6.2 4.2 4.6 5.0 PMEY Yards 269 48 251 10.4 217 18 33 252 26 62 29 28 25 11 31 33 25 41 10 20 13 14 27 24 16 21 1 31 33 25 411 31 31 33		126	180	34	167	125	170	166	152	117	150	22	363	155	70	80		2 166
Avg./Att 4.5 6.7 2.4 5.1 4.0 5.4 4.4 5.7 3.8 5.1 2.8 7.4 6.2 4.2 4.6 5.0 PASSING NetYards 266 4.8 251 104 213 99 198 216 137 262 320 137 254 84 294 2,886 Completions 23 7 31 152 21 100 12 1 2 1 0 2 1 3 2 1 3 2 1 3 2 1 3 2 1 3 2 1 3 <t< td=""><td></td><td></td><td></td><td></td><td></td><td></td><td></td><td></td><td></td><td></td><td></td><td></td><td></td><td></td><td></td><td></td><td></td><td></td></t<>																		
PASING Net Yards 269 48 251 104 213 99 198 216 137 262 320 137 254 84 294 2886 Met Yards 32 17 31 15 21 18 33 25 26 46 29 28 25 21 25 409 Completions 23 7 31 15 21 10 20 13 14 27 24 16 20 12 16 26 337 153 24 11 30 20 30 2.0 0.0 2.0 31.0 30.0 30.0 30.0 30.0 30.0 30.0 30.0 30.0 30.0 30.0 30																		
Ner Vards 269 48 251 104 213 99 188 216 137 262 320 125 28 84 294 2,866 Attempts 23 7 31 12 1 0 0 0 1 2 1 2 1 0 0 1 3 14 37 24 16 20 12 16 20 13 14 27 24 16 20 13 34 37 153 254 14 33 31.0 3.0 30 30 20 10 20 13 14 27 24 16 20 13 14 37 31 33 38 27 31 31 32 49 25 17 18 434 434 434 434 434 434 434 434 434 434 434 434 434 434 434 43			0		0		0.7		•	0.0		2.0		0.2				0.0
Attempts 32 11 42 21 27 18 33 25 26 46 29 28 25 21 25 409 Completions 23 7 31 15 21 10 20 13 14 27 24 16 20 12 16 269 Gross Vards 277 70 271 136 217 110 201 12 10 2 13 14 27 24 16 20 12 13 14 Gross Vards 277 70 271 136 11 3 2 0 3 17 16 0 27 16 31.0 Yards Lost 8 22 20 32 4 11 3 28 27 14 33 31 33 38 27 31 <td></td> <td>269</td> <td>48</td> <td>251</td> <td>104</td> <td>213</td> <td>99</td> <td>198</td> <td>216</td> <td>137</td> <td>262</td> <td>320</td> <td>137</td> <td>254</td> <td>84</td> <td>294</td> <td></td> <td>2,886</td>		269	48	251	104	213	99	198	216	137	262	320	137	254	84	294		2,886
Completions Intercepted 23 7 31 15 21 10 20 13 14 27 24 16 20 12 16 269 Gross Yards 277 70 271 136 217 110 20 12 1 2 1 3 14 33 34 3 34 33 36 40 10 20 12 18 253 153 254 11 31 34 20 31 17 16 0 20 10 31 33 38 27 31 31 32 49 25 17 18 24 16 20 12 16 269 34 703 Totals 51 34 45 48 52 43 58 40 45 58 56 65 45 29 34 703 Totals 51 34 45 7 6 <td>Attempts</td> <td></td>	Attempts																	
Intercepted Gross Vards 0 1 0 0 0 1 2 1 2 1 2 1 3 14 Gross Vards 277 70 271 136 217 100 201 218 137 265 337 153 254 111 310 316 Sacked 1.0 3.0 3.0 4.0 1.0 2.0 1.0 0.0 0.0 2.0 3.0 2.0 3.0 2.0 3.0 2.0 3.0 2.0 3.0 2.0 3.0 2.0 3.0 1.0 2.0 1.0 1.0 2.0 3.0 1 1.0 1.0 1.0 1.0 1.0 1.0 1.0 1.0 1.0 1.0 1 1.0 1.0																		
Gross Yards 277 70 271 136 217 110 201 218 137 265 337 153 254 111 310 3.067 Sacked 1.0 3.0 3.0 4.0 1.0 2.0 1.0 2.0 0.0 2.0 0.0 2.0 0.0 5.0 2.0 0.1 160 0.0 2.0 0.0 2.0 0.0 2.0 0.0 5.0 2.0 0.0 171 18 316 32 49 25 17 18 434 ADVANCES 7 31 31 32 49 25 17 18 434 Completions 23 7 31 31 32 49 25 17 18 434 Completions 23 7 31 31 32 49 25 17 18 11 102 11 105 11 11 10 11 10 11 105 11 11 11 10 11 10 11 <th< td=""><td>Intercepted</td><td></td><td>1</td><td>0</td><td></td><td>0</td><td>0</td><td></td><td>2</td><td></td><td>2</td><td>1</td><td>0</td><td>2</td><td>1</td><td>3</td><td></td><td>14</td></th<>	Intercepted		1	0		0	0		2		2	1	0	2	1	3		14
B 22 20 32 4 11 3 2 0 3 17 16 0 27 16 181 ADVANCES Rushes 28 27 14 33 31 33 38 27 31 12 10 20 13 14 21 24 16 20 12 16 260 Completions 23 7 31 15 21 10 20 13 14 27 24 16 20 12 16 269 7 7 4 7 9 2 3 5 8 8 7 7 4 7 9 2 1 10 8 11 155 7 7 4 7 9 2 1 1 15 7 7 4 7 9 2 1 1 16 7 7 4 7 9 2 1	Gross Yards																	
ADVANCES Rushes 28 27 14 33 31 33 38 27 31 31 32 49 25 17 18 434 Completions 23 7 31 15 21 10 20 11 10 20 12 16 269 Totals 51 34 45 48 52 43 58 40 45 58 56 65 45 29 34 703 Total Drives 10 9 12 11 8 12 11 10 9 13 10 11 10 8 11 703 Yards 20 50 40 75 63 79 54 35 62 83 19 25 63 76 62 806 FUMLIES Number 0 1 3 1 0 0 1 0 1 0 1	Sacked																	
Rushes 28 27 14 33 31 33 38 27 31 31 32 49 25 17 18 438 Completions 23 7 31 15 21 10 20 13 14 27 24 16 20 12 16 269 Total 703 34 45 84 52 43 58 40 45 55 56 65 55 66 52 93 4703 Total Drives 10 9 12 11 8 12 11 10 9 13 10 11 10 6 7 6 7 7 4 7 9 2 3 5 8 8 9 Vumber 0 0 2 1 0 0 1 0 1 1 0 1 3 15 5 6 6	Yards Lost	8	22	20	32	4	11	3	2	0	3	17	16	0	27	16		181
Completions 23 7 31 15 21 10 20 13 14 27 24 16 20 12 16 269 703 Totals 51 34 45 48 52 43 58 40 45 58 56 56 45 29 34 703 Totals 10 9 12 11 8 12 11 10 9 13 10 11 10 8 11 155 PENALTIES 3 7 66 7 63 79 54 35 62 83 19 25 63 76 62 806 PUMBLES 0 0 2 1 0 0 0 1 0 1 1 0 1 1 1 0 1 1 1 1 1 1 1 1 1 1 1 1	ADVANCES								•-									
Totals 51 34 45 48 52 43 58 40 45 58 56 65 45 29 34 703 Total Drives 10 9 12 11 8 12 11 10 9 13 10 11 10 8 11 155 PENALTIES Number 20 50 40 75 63 79 54 35 62 83 19 25 63 76 62 806 FUMBLES Number 0 1 3 1 1 0 0 1 0 1 1 0 1 1 0 1 1 0 1 0 0 1 0 1 1 0 1 1 0 1 1 0 1 1 1 1 1 1 1 1 1 1 1 1 1 <t< td=""><td>Rushes</td><td></td><td></td><td></td><td></td><td></td><td></td><td></td><td></td><td></td><td></td><td></td><td></td><td></td><td></td><td></td><td></td><td></td></t<>	Rushes																	
Total Drives 10 9 12 11 8 12 11 10 9 13 10 11 10 8 11 155 PENALTIES Number 3 7 6 7 6 7 7 4 7 9 2 3 5 8 8 9 Yards 20 1 3 1 1 0 0 1 0 2 1 1 3 15 663 79 54 5 62 80 80 FUMBLES 0 0 1 0 1 0																		
PENALTIES 3 7 6 7 6 7 7 4 7 9 2 3 5 8 8 89 Yards 20 50 40 75 63 79 54 35 62 83 19 25 63 76 62 806 PumBLES 0 0 2 1 1 3 1 1 0 0 1 0 2 1 1 3 15 Lost 0 0 2 1 0 0 0 0 0 0 0 1 1 0 1 1 0 1 1 0 1 1 0 1 1 0 1 1 0 1 1 0 1 1 0 1 1 0 1 1 0 1 1 0 1 1 0 1 1																		
Number 3 7 6 7 6 7 7 4 7 9 2 3 5 8 8 89 Yards 20 50 40 75 63 79 54 35 62 83 19 25 63 76 62 806 FUMBLES 0 0 1 0 1 0 1 0 1 0 2 1 1 3 1 1 0 0 1 0 2 1 1 0 1 0 0 1 1 0 1 1 0 1 1 0 1 1 0 1 1 0 1 1 0 1 0 0 1 0 2 1 1 1 1 1 1 1 1 1 1 1 1 1 1 1 1 1		10	J	12	11	0	12	11	10	9	13	10	11	10	0	11		100
Yards 20 50 40 75 63 79 54 35 62 83 19 25 63 76 62 806 FUMBLES Number 0 1 3 1 1 0 0 1 0		2	7	6	7	6	7	7	Λ	7	0	2	2	5	8	2		80
Pumbles 0 1 3 1 1 0 0 1 0 1 0 2 1 1 0 1 0 1 0 2 1 1 0 1 1 0 1 0 1 1 0 1 1 0 1 1 0 1 1 0 1 1 0 1 1 </td <td></td>																		
Number 0 1 3 1 1 0 0 1 0 2 1 1 3 1 1 0 0 1 0 2 1 1 3 1 5 0 0 0 0 0 0 0 0 1 1 0 1 3 1 3 1 5 4 6 7 2 6 4 2 3 5 3 1 1 4 1 5 4 6 7 2 6 4 2 3 5 3 1 1 4 1 5 4 6 7 2 6 4 2 3 5 5 1 1 4 1 5 5 5 1 1 4 1 5 5 1 1 1 4 1 1 1 1 1 1 1 <td></td> <td>20</td> <td>50</td> <td>-10</td> <td>13</td> <td>00</td> <td>13</td> <td>54</td> <td>00</td> <td>02</td> <td>00</td> <td>13</td> <td>20</td> <td>00</td> <td>10</td> <td>02</td> <td></td> <td>000</td>		20	50	-10	13	00	13	54	00	02	00	13	20	00	10	02		000
Lost 0 0 2 1 0 0 0 0 0 0 1 1 0 1 6 PUNTING Yards 232 198 297 314 100 268 192 73 136 246 152 52 3 1 1 4 1 54 Vards 232 198 297 314 100 268 192 73 136 246 152 52.0 24.0 44.0 1 54 Net Avg. 44.0 44.0 35.0 42.0 35.0 42.0 35.0 42.0 28.3 67.7 52.0 24.0 28.8 44.0 40.8 Gross Avg. 46.4 49.5 44.9 50.0 44.7 28.0 65.7 52.0 20.0 37.8 46.0 46.2 SCORING Points 23 10 12 24 27 27 23 27 15		0	1	3	1	1	0	0	1	0	1	0	2	1	1	3		15
Purting Yards 232 198 297 314 100 268 192 73 136 246 152 52 39 151 46 2,496 Punts 5 4 6 7 2 6 4 2 3 5 3 1 4 1 54 Net Avg. 44.0 44.5 46.0 37.6 44.5 41.0 43.0 35.0 42.0 25.0 24.0 28.8 46.0 37.8 46.0 46.2 Scorinos 90ints 23 10 12 24 27 27 23 27 15 28 27 40 19 12 20 334 Ot 7 7 3 3 0 3 7 10 10 10 10 10 13 10 0 10 13 10 10 10 13 10 0 10 13 10																		
Yards 232 198 297 314 100 268 192 73 136 246 152 52 39 151 46 2,466 Punts 5 4 6 7 2 6 4 2 3 5 3 1 1 4 1 54 Net Avg. 44.0 44.5 46.0 37.6 44.5 41.0 44.0 350. 42.0 28.0 75.0 39.0 37.8 46.0 46.2 Sconnes - <td></td> <td>U</td> <td>0</td> <td>-</td> <td></td> <td>0</td> <td></td> <td>0</td> <td></td> <td>0</td> <td></td> <td>0</td> <td></td> <td></td> <td>0</td> <td></td> <td></td> <td>v</td>		U	0	-		0		0		0		0			0			v
Punts 5 4 6 7 2 6 4 2 3 5 3 1 1 4 1 54 Net Avg., Gross Avg., 46.4 40.5 37.6 44.5 41.0 44.0 35.0 42.0 42.8 36.7 52.0 24.0 28.8 44.0 40.0 46.2 42.8 36.7 52.0 24.0 28.8 44.0 46.2 Scores Avg., Gross Avg., 46.4 49.5 49.7 42.7 27 23 27 15 28 27 10 10 1 20 334 Q1 7 7 3 3 14 10 3 0 7 14 6 6 10 116 Q2 10 0 0 7 3 14 10 3 0 14 6 6 10 116 Q2 3 3 3 7 3 14 10 <td< td=""><td></td><td>232</td><td>198</td><td>297</td><td>314</td><td>100</td><td>268</td><td>192</td><td>73</td><td>136</td><td>246</td><td>152</td><td>52</td><td>39</td><td>151</td><td>46</td><td></td><td>2 496</td></td<>		232	198	297	314	100	268	192	73	136	246	152	52	39	151	46		2 496
Net Avg. Gross Avg. 44.0 44.5 46.0 37.6 44.5 41.0 44.0 35.0 42.0 42.8 36.7 52.0 24.0 28.8 44.0 46.0 46.4 49.5 44.9 50.0 44.7 48.0 36.5 45.3 49.2 50.7 52.0 28.0 38.8 44.0 46.0 46.2 Scoring Points 23 10 12 24 27 23 27 15 28 27 40 19 12 20 334 Q1 7 7 3 3 0 3 7 10 0 0 10 <th1< td=""><td>Punts</td><td></td><td></td><td></td><td></td><td></td><td></td><td></td><td></td><td></td><td></td><td></td><td></td><td></td><td></td><td></td><td></td><td></td></th1<>	Punts																	
Arross Avg. 46.4 49.5 49.5 49.9 50.0 44.7 48.0 36.5 45.3 49.2 50.7 52.0 39.0 37.8 46.0 46.2 SCORING Points 23 10 12 24 27 27 23 7 0 0 7 13 10 0 10 73 AC1 7 7 3 3 0 3<7 7 0 0 7 13 10 0 10 12 20 73 AC2 10 0 0 7 7 3 7 17 8 14 7 14 6 6 10 116 AG3 3 3 7 17 8 14 7 14 6 6 10 16 20 16 20 16 20 20 10 20 20 1 20 20 1 20 20<	Net Avg.																	
SCORING 23 10 12 24 27 27 23 27 15 28 27 40 19 12 20 334 334 33 3 33 30 3 70 00 71 10 01 73 334 30 37 70 07 13 70 00 71 10 00 10 73 02 10 0 0 7 7 3 7 17 8 14 7 14 6 6 10 116 03 3 3 7 3 14 10 3 0 14 6 6 10 16 6 <td>Gross Avg.</td> <td>46.4</td> <td>49.5</td> <td></td> <td></td> <td>50.0</td> <td>44.7</td> <td>48.0</td> <td></td> <td></td> <td></td> <td></td> <td></td> <td>39.0</td> <td></td> <td>46.0</td> <td></td> <td>46.2</td>	Gross Avg.	46.4	49.5			50.0	44.7	48.0						39.0		46.0		46.2
Points 23 10 12 24 27 23 27 15 28 27 40 19 12 20 334 01 7 7 3 3 0 3 7 0 0 7 13 10 0 10 73 022 10 0 7 7 3 7 17 8 14 7 14 6 6 10 116 033 3 3 7 3 74 10 3 0 14 7 14 6 6 10 136 044 3 3 3 7 3 14 10 3 0 14 7 14 6 6 10 83 044 3 3 2 0 1 10 3 2 0 1 1 2 1 2 1 2 1 </td <td></td>																		
01 7 7 3 3 3 0 3 7 0 0 7 13 10 0 10 73 7 3 7 0 0 7 13 10 0 10 73 7	Points																	
33 3 3 7 3 14 10 3 0 14 6 7 3 6 0 82 Q4 3 0 6 7 14 10 3 0 14 6 7 3 6 0 633 OT 0	Q1																	
Q4 3 0 6 7 14 10 3 0 7 0 7 6 0	Q2																	
OT 0	Q3																	
D Rushing 0 1 0 1 3 2 0 1 0 1 1 3 2 0 1 1 3 2 0 1 1 3 2 0 1 1 1 3 2 0 1 1 1 3 2 0 1 1 1 3 2 0 1 1 2 0 1 1 2 0 1 1 2 0 1 1 2 0 1 1 0	Q4																	
Depassing 2 0 1 1 0 0 2 2 2 3 3 2 0 1 1 20 D KO Returns 0 1 1 1 1 1 1 0 0 0 0 0 0 1 1 1 1 1 1 1 1 1 1 1 1 <td></td>																		
Di Ko Returns 0 <																		
Depart Returns 0 1 1 1 1 1 1 2 3 4 2 0 0 2 2 2 2 2 2 2 2 2 2 2 2 2 2 2																		
To Sp. Teams 0 0 0 0 1 0 0 0 0 0 0 0 1 0 1 1 1 2 2 3 2 0 0 0 0 0 1 1 1 1 1 1 2 1 2 2 3 2 1 2 2 3 2 1 2 2 3 2 1 2 2 3 <t< td=""><td></td><td></td><td></td><td></td><td></td><td></td><td></td><td></td><td></td><td></td><td></td><td></td><td></td><td></td><td></td><td></td><td></td><td></td></t<>																		
TD Def. Returns 0 0 0 1 0 1 1 1 2 3 4 2 0 0 0 2 3 2 3 6 6 6 6 6 3 1 2 1 2 3 4 2 0 0 0 2 3 2 3 2 3 2 3 2 3 2 3 2 3 3 3 1 2 1 2																		
GAttempts 3 1 2 1 2 3 4 2 0 0 2 3 2 3 28 F6 Made 3 1 2 1 2 2 3 2 0 0 0 2 2 3 2 3 28 F6 Made 3 1 2 1 2 2 3 2 0 0 0 2 <th2< th=""> <th2<< td=""><td>TD Def. Returns</td><td></td><td>-</td><td></td><td>-</td><td></td><td></td><td></td><td></td><td></td><td></td><td></td><td></td><td></td><td></td><td></td><td></td><td></td></th2<<></th2<>	TD Def. Returns		-		-													
FG Made 3 1 2 1 2 2 3 2 0 0 2 2 2 2 24 Safety 0	FG Attempts			2		2		4										
2-Pt Made 0 0 1 0 0 0 0 0 1 0 0 0 0 0 2 2-Pt Made 0 0 0 0 0 0 0 0 1 0 0 0 0 0 0 1	FG Made	3	1	2	1	2	2		2	0	0	0	2	2	2	2		24
2-Pt Made 0 0 0 0 0 0 0 0 1 0 0 0 0 0 1 1	Safety																	
	2-Pt Attempts		-		•		-				-	•	-	•	-			
TOP 31:23 22:45 26:35 33:11 32:11 28:48 37:07 26:12 25:18 30:59 32:28 35:34 27:32 22:41 28:00 29:22	2-Pt Made													•				
	TOP	31:23	22:45	26:35	33:11	32:11	28:48	37:07	26:12	25:18	30:59	32:28	35:34	27:32	22:41	28:00		29:22

SACKS / QB HITS / PASSES DEFENSED

2022 REGULAR SEASON

				QUARTERBACK SACKS
DATE	OPPONENT	SACKS	YARDS	PLAYERS
09/11	at Minnesota	1.0	8	Rashan Gary 1.0-8.0
09/18	Chicago	3.0	22	Preston Smith 2.0-15.0, Rashan Gary 1.0-7.0
09/25	at Tampa Bay	3.0	20	Kenny Clark 2.0-14.0, Rashan Gary 1.0-6.0
10/02	New England	4.0	32	Rashan Gary 2.0-17.0, Jarran Reed 1.0-9.0, Dean Lowry 0.5-3.0, Preston Smith 0.5-3.0
10/09	N.Y. Giants	1.0	4	Preston Smith 1.0-4.0
10/16	N.Y. Jets	2.0	11	Kingsley Enagbare 1.0-4.0, Rashan Gary 1.0-7.0
10/23	at Washington	1.0	3	Kingsley Enagbare 1.0-3.0
10/30	at Buffalo	2.0	2	Rasul Douglas 1.0-0.0, Eric Wilson 1.0-2.0
11/06	at Detroit	0.0	0	
11/13	Dallas	2.0	3	Adrian Amos 1.0-2.0, Kenny Clark 1.0-1.0
11/17	Tennessee	3.0	17	Preston Smith 1.5-12.5, Krys Barnes 1.0-0.0, Quay Walker 0.5-4.5
11/27	at Philadelphia	2.0	16	Justin Hollins 1.0-5.0, Jarran Reed 0.5-5.5, Preston Smith 0.5-5.5
12/04	at Chicago	0.0	0	-
12/19	L.A. Rams	5.0	27	Preston Smith 2.0-14.0, Kingsley Enagbare 1.0-1.0, Quay Walker 1.0-9.0, Justin Hollins 0.5-1.5, Devonte Wyatt 0.5-1.5
12/25	at Miami	2.0	16	Jarran Reed 1.0-6.0, Preston Smith 1.0-10.0
01/01	Minnesota			-
01/08	Detroit			-
TOTAL	S	31.0	181	PRESTON SMITH 8.5-64.0, RASHAN GARY 6.0-45.0, KINGSLEY ENAGBARE 3.0-8.0, KENNY CLARK 3.0-15.0, JARRAN REED 2.5-20.5, JUSTIN HOLLINS 1.5-6.5, QUAY WALKER 1.5-13.5, KRYS BARNES 1.0-0.0, RASUL DOUGLAS 1.0-0.0, ADRIAN AMOS 1.0-2.0, ERIC WILSON 1.0-2.0, DEVONTE WYATT 0.5-1.5, DEAN LOWRY 0.5-3.0

			QUARTERBACK HITS
DATE	OPPONENT	QBH	PLAYERS
09/11	at Minnesota	8	Kenny Clark 2, Rashan Gary 2, Dean Lowry 2, Preston Smith 2
09/18	Chicago	5	Preston Smith 3, Kenny Clark 1, Rashan Gary 1
09/25	at Tampa Bay	4	Kenny Clark 2, Adrian Amos 1, Rashan Gary 1
10/02	New England	6	Rashan Gary 2, Jonathan Garvin 1, Dean Lowry 1, Jarran Reed 1, Preston Smith 1
10/09	N.Y. Giants	4	Preston Smith 3, Adrian Amos 1
10/16	N.Y. Jets	2	Kingsley Enagbare 1, Rashan Gary 1
10/23	at Washington	9	Rashan Gary 4, Kingsley Enagbare 2, Quay Walker 2, De'Vondre Campbell 1
10/30	at Buffalo	3	Jarran Reed 2, Rasul Douglas 1
11/06	at Detroit	3	Jonathan Garvin 1, Rashan Gary 1, Jarran Reed 1
11/13	Dallas	6	Jarran Reed 3, Kenny Clark 1, Kingsley Enagbare 1, Preston Smith 1
11/17	Tennessee	5	Preston Smith 2, Krys Barnes 1, Dean Lowry 1, Quay Walker 1
11/27	at Philadelphia	3	Justin Hollins 1, Jarran Reed 1, Preston Smith 1
12/04	at Chicago	3	Kenny Clark 1, Dean Lowry 1, Jarran Reed 1
12/19	L.A. Rams	9	Preston Smith 4, Kenny Clark 1, Kingsley Enagbare 1, Justin Hollins 1, Quay Walker 1, Devonte Wyatt 1
12/25	at Miami	6	Jarran Reed 2, Preston Smith 2, Kingsley Enagbare 1, Devonte Wyatt 1
01/01	Minnesota		
01/08	Detroit		
TOTAL	S	76	PRESTON SMITH 19, RASHAN GARY 12, JARRAN REED 11, KENNY CLARK 8, KINGSLEY ENAGBARE 6, DEAN Lowry 5, Quay Walker 4, Adrian Amos 2, Jonathan Garvin 2, Devonte Wyatt 2, Justin Hollins 2, Krys Barnes 1, De'vondre Campbell 1, Rasul Douglas 1

			PASSES DEFENSED
DATE	OPPONENT	PD	PLAYERS
09/11	at Minnesota	1	Adrian Amos 1
09/18	Chicago	2	Jaire Alexander 1, Quay Walker 1
09/25	at Tampa Bay	3	Rasul Douglas 2, De'Vondre Campbell 1
10/02	New England	0	
10/09	N.Y. Giants	1	Jonathan Garvin 1
10/16	N.Y. Jets	5	Jaire Alexander 3, Dean Lowry 1, Darnell Savage 1
10/23	at Washington	6	Rasul Douglas 3, Adrian Amos 1, De'Vondre Campbell 1, Quay Walker 1
10/30	at Buffalo	6	Jaire Alexander 4, Rasul Douglas 1, Rashan Gary 1
11/06	at Detroit	4	Jaire Alexander 1, Keisean Nixon 1, Preston Smith 1, Devonte Wyatt 1
11/13	Dallas	6	Rudy Ford 2, Jaire Alexander 1, Jonathan Garvin 1, Darnell Savage 1, Quay Walker 1
11/17	Tennessee	1	Rasul Douglas 1
11/27	at Philadelphia	3	Jaire Alexander 1, Rasul Douglas 1, Kingsley Enagbare 1
12/04	at Chicago	2	Jaire Alexander 1, Keisean Nixon 1
12/19	L.A. Rams	5	Quay Walker 2, Adrian Amos 1, Rasul Douglas 1, Kingsley Enagbare 1
12/25	at Miami	6	Rasul Douglas 2, Jaire Alexander 1, De'Vondre Campbell 1, Kingsley Enagbare 1, Quay Walker 1
01/01	Minnesota		
01/08	Detroit		
TOTAL	S	51	JAIRE ALEXANDER 13, RASUL DOUGLAS 11, OUAY WALKER 6, ADRIAN AMOS 3, DE'VONDRE CAMPBELL 3, Kingsley enagbare 3, Darnell Savage 2, Jonathan Garvin 2, Keisean Nixon 2, Rudy Ford 2, Dean Lowry 1, Preston Smith 1, Rashan Garv 1, Devonte Wyatt 1

INTERCEPTIONS - FUMBLES

re Alexander auf Douglas auf Douglas dy Ford sean Nixon 22 TOTALS LAYER LAYER DDIlion on Rodgers	TIMES WH	(AS	OF DEC 27, 20)22. 3:14 A	M PST) 2022 : REGULAR SEASON
AYERS	TIMES WH				
re Alexander auf Douglas auf Douglas dy Ford sean Nixon 22 TOTALS LAYER LAYER DDIlion on Rodgers	TIMES WH				
Aul Douglas Vondre Campbell Vondre Campbell V prod sean Nixon 22 TOTALS UNDRE VONDRE V		ERE/WHEN			
Vondre Campbell y Ford sean Nixon z TOTALS LAYER LAYER DDilion on Rodgers	5 1 Ch	icago - (9/1	8); 1 at Buffalo - (10/3	0); 1 at Detroit -	(11/6); 1 at Chicago - (12/4); 1 at Miami - (12/25)
dy Ford Sean Nixon 22 TOTALS LAYER DDIlion on Rodgers	4 1 at	Buffalo - (10	//30); 1 Tennessee - (1	11/17); 1 L.A. Ra	ms - (12/19); 1 at Miami - (12/25)
sean Nixon 12 TOTALS LAYER Dillon On Rodgers	2 1 at	Washington	- (10/23); 1 at Miami	- (12/25)	
Iz TOTALS	2 2 Da	illas - (11/13)		
LAYER DDilon on Rodgers	1 1 at	Chicago - (1	2/4)		
Dillon on Rodgers	14				
Dillon on Rodgers		(AS	OF DEC 27, 20)22, 3:14 A	M PST) 2022 : REGULAR SEASON
on Rodgers	FUMBLES	LOST	OWN RECOVERED	OWN REC YARDS	FUMBLED GAMES
	1	0	2	0	0 - vs Chicago (9/18); 0 - at Detroit (11/6); 0 - at Miami (12/25);
	8	4	0	6	1 - at Minnesota (9/11); 1 - vs Chicago (9/18); 0 - vs N.Y. Giants (10/9); 1 - vs N.Y. Jets (10/16); 0 - at Washington (10/23); 1 - vs Dallas (11/13); 0 - at Miami (12/25);
h Myers	1	0	0	-13	0 - vs Chicago (9/18);
ari Rodgers	5	2	1	0	0 - vs Chicago (9/18); 0 - vs N.Y. Giants (10/9); 1 - at Washington (10/23); 1 - vs Dallas (11/13);
sul Douglas	1	0	0	0	0 - at Chicago (12/4); 0 - vs L.A. Rams (12/19);
on Jones	4	2	2	0	1 - at Tampa Bay (9/25); 0 - vs N.Y. Jets (10/16); 0 - vs Dallas (11/13); 0 - vs Tennessee (11/17); 1 - vs L.A. Rams (12/19);
nori Toure	1	0	0	11	0 - at Washington (10/23); 0 - at Detroit (11/6);
meo Doubs	2	1	1	0	0 - at Tampa Bay (9/25); 1 - vs New England (10/2);
ton Jenkins	0	0	1	0	0 - vs New England (10/2);
idall Cobb	1	0	1	0	0 - vs New England (10/2); 0 - vs Tennessee (11/17);
i Runyan	0	0	1	0	0 - vs N.Y. Giants (10/9);
iah McDuffie	0	0	1	0	0 - vs N.Y. Giants (10/9);
h Tom	0	0	1	-2	0 - at Washington (10/23);
ian Amos	0	0	1	-1	0 - vs L.A. Rams (12/19);
22 TOTALS	24	9	12	1	

INDIVIDUAL GXG STATS: PASSING

			2022	REGUL	AR SEAS	ON INDI	VIDUAL (GAME-E	BY-GAME	STATS				
PASS	ING:						JOF	IDAN L	OVE					
DATE	OPP.	ATT	CMP	YDS	CMP%	Y/A	Y/C	TD	TD%	INT	INT%	LG	SK/YD	RATE
09/11	at Minnesota	5	4	65	80.0%	13.0	16.3	0	0.0%	0	0.0%	25	0/0	118.8
09/18	Chicago						DID NOT	PLAY (NOI	N-INJURY)					
09/25	at Tampa Bay						DID NOT	PLAY (NOI	N-INJURY)					
10/02	New England						DID NOT	PLAY (NOI	N-INJURY)					
10/09	N.Y. Giants		DID NOT PLAY (NON-INJURY)											
10/16	N.Y. Jets	4	2	8	50.0%	2.0	4.0	0	0.0%	0	0.0%	8	0/0	56.2
10/23	at Washington		DID NOT PLAY (NON-INJURY)											
10/30	at Buffalo		DID NOT PLAY (NON-INJURY)											
11/06	at Detroit						DID NOT	PLAY (NOI	N-INJURY)					
11/13	Dallas						DID NOT	PLAY (NOI	N-INJURY)					
11/17	Tennessee						DID NOT	PLAY (NOI	N-INJURY)					
11/27	at Philadelphia	9	6	113	66.7%	12.6	18.8	1	11.1%	0	0.0%	63t	0/0	146.8
12/04	at Chicago						DID NOT	PLAY (NOI	N-INJURY)					
12/19	L.A. Rams						DID NOT	PLAY (NOI	N-INJURY)					
12/25	at Miami						DID NOT	PLAY (NOI	N-INJURY)					
01/01	Minnesota													
01/08	Detroit													
TOTA	LS	18	12	186	66.7%	10.3	15.5	1	5.6%	0	0.0%	63t	0/0	119.2
CARE	ER TOTALS	80	48	597	60.0%	7.5	0.0	3	3.8%	3	3.8%	63t	3/23	80.1

PASSING:						AAF	ION RO	DGERS					
DATE OPP.	ATT	CMP	YDS	CMP%	Y/A	Y/C	TD	TD%	INT	INT%	LG	SK/YD	RATE
09/11 at Minnesota	34	22	195	64.7%	5.7	8.9	0	0.0%	1	2.9%	23	4/33	67.6
09/18 Chicago	25	19	234	76.0%	9.4	12.3	2	8.0%	0	0.0%	55	3/23	131.1
09/25 at Tampa Bay	35	27	255	77.1%	7.3	9.4	2	5.7%	1	2.9%	40	1/7	103.9
10/02 New England	35	21	251	60.0%	7.2	12.0	2	5.7%	1	2.9%	32	1/7	89.1
10/09 N.Y. Giants	39	25	222	64.1%	5.7	8.9	2	5.1%	0	0.0%	35	2/15	96.3
10/16 N.Y. Jets	41	26	246	63.4%	6.0	9.5	1	2.4%	0	0.0%	35	4/36	88.1
10/23 at Washington	35	23	194	65.7%	5.5	8.4	2	5.7%	0	0.0%	28	0/0	99.0
10/30 at Buffalo	30	19	203	63.3%	6.8	10.7	2	6.7%	1	3.3%	37t	2/13	91.4
11/06 at Detroit	43	23	291	53.5%	6.8	12.7	1	2.3%	3	7.0%	47	1/8	53.5
11/13 Dallas	20	14	224	70.0%	11.2	16.0	3	15.0%	0	0.0%	58t	2/16	146.7
11/17 Tennessee	39	24	227	61.5%	5.8	9.5	2	5.1%	0	0.0%	28	1/12	94.7
11/27 at Philadelphia	16	11	140	68.8%	8.8	12.7	2	12.5%	2	12.5%	30	3/17	95.8
12/04 at Chicago	31	18	182	58.1%	5.9	10.1	1	3.2%	0	0.0%	21	0/0	85.7
12/19 L.A. Rams	30	22	229	73.3%	7.6	10.4	1	3.3%	1	3.3%	25	3/22	92.2
12/25 at Miami	38	24	238	63.2%	6.3	9.9	1	2.6%	1	2.6%	42	2/16	78.6
01/01 Minnesota													
01/08 Detroit													
TOTALS	491	318	3,331	64.8%	6.8	10.5	24	4.9%	11	2.2%	58t	29/225	91.3
CAREER TOTALS	7,609	4,969	58,691	65.3%	7.7	0.0	473	6.2%	104	1.4%	93t	527/3,563	103.7

INDIVIDUAL GXG STATS: RUSHING

		2022	REGU	LAR SE	ASON	INDIV	DUAL	GAME-	BY-GA	ME ST	ATS				
RUSHING:		AJ	DILLO	DN			RON	/IEO DO	UBS			K	LIN HI	LL	-
DATE OPP.	NO.	YDS	AVG	LG	TD	NO.	YDS	AVG	LG	TD	NO.	YDS	AVG	LG	TD
09/11 at Minnesota	10	45	4.5	14	1	1	11	11.0	11	0		F	RESERVE/PU	P	-
09/18 Chicago	18	61	3.4	11	0	0	0	0.0		0		F	RESERVE/PU	P	
09/25 at Tampa Bay	12	32	2.7	7	0	0	0	0.0		0		F	RESERVE/PU	P	
10/02 New England	17	73	4.3	13	0		0		F	RESERVE/PU	P				
10/09 N.Y. Giants	6	34	5.7	11	0	0		0		F	RESERVE/PU	P			
10/16 N.Y. Jets	10	41	4.1	19	0	0	0	0.0		0		F	RESERVE/PU	P	
10/23 at Washington	4	15	3.8	7	0	0	0	0.0		0		F	RESERVE/PU	P	
10/30 at Buffalo	10	54	5.4	27	0	0	0	0.0		0		F	RESERVE/PU	P	
11/06 at Detroit	11	34	3.1	9	0	0	0	0.0		0	1	7	7.0	7	0
11/13 Dallas	13	65	5.0	17	0		ON	INACTIVE L	.IST		0	0	0.0		0
11/17 Tennessee	6	13	2.2	5	0		ON	INACTIVE L	.IST			NC	OT ON ROST	ER	
11/27 at Philadelphia	8	64	8.0	20t	1		ON	INACTIVE L	.IST			NC	OT ON ROST	ER	
12/04 at Chicago	18	93	5.2	21t	1		ON	INACTIVE L	.IST			NC	DT ON ROST	ER	
12/19 L.A. Rams	11	36	3.3	8t	2	0	0	0.0		0		NC	DT ON ROST	ER	
12/25 at Miami	11	36	3.3	11	1	0	0	0.0		0		NC	DT ON ROST	ER	
01/01 Minnesota															
01/08 Detroit															
TOTALS	165	696	4.2	27	6	1	11	11.0	11	0	1	7	7.0	7	0
CAREER TOTALS	398	1,741	4.4	36	13	1	11	11.0	11	0	11	31	2.8	8	0

RUSHI	NG:		AAR	ON JO	NES			AARO	N ROD	GERS			PATR	ICK TA	YLOR	
DATE (OPP.	NO.	YDS	AVG	LG	TD	NO.	YDS	AVG	LG	TD	NO.	YDS	AVG	LG	TD
09/11 a	at Minnesota	5	49	9.8	29	0	1	-1	-1.0	-1	0		PR/	ACTICE SQL	JAD	
09/18 0	Chicago	15	132	8.8	36	1	5	10	2.0	7	0		PR	ACTICE SQL	IAD	
09/25 a	at Tampa Bay	12	36	3.0	10	0	1	-1	-1.0	-1	0	0	0	0.0		0
10/02 N	New England	16	110	6.9	20	0	1	1	1.0	1	0	0	0	0.0		0
10/09 N	N.Y. Giants	13	63	4.8	11	0	0	0	0.0		0	0	0	0.0		0
10/16 M	N.Y. Jets	9	19	2.1	7	0	1	0	0.0		0	0	0	0.0		0
10/23 a	at Washington	8	23	2.9	8	0	0	0	0.0		0	0	0	0.0		0
10/30 a	at Buffalo	20	143	7.2	32	0	1	11	11.0	11	0	0	0	0.0		0
11/06 a	at Detroit	9	25	2.8	9	0	4	40	10.0	18	0		PR	ACTICE SQL	IAD	
11/13 E	Dallas	24	138	5.8	30	1	2	4	2.0	7	0		PR	ACTICE SQL	IAD	
11/17 T	Tennessee	12	40	3.3	14	0	0	0	0.0		0	0	0	0.0		0
11/27 a	at Philadelphia	12	43	3.6	10	0	1	-1	-1.0	-1	0		PR	ACTICE SQL	IAD	
12/04 a	at Chicago	9	26	2.9	11	0	3	4	1.3	6	0		PR	ACTICE SQL	IAD	
12/19 L	L.A. Rams	17	90	5.3	14	0	3	-3	-1.0	-1	0	4	15	3.8	6	0
12/25 a	at Miami	6	25	4.2	18	0	7	18	2.6	12	0	0	0	0.0		0
01/01 M	Minnesota															
01/08 E	Detroit															
TOTAL	S	187	962	5.1	36	2	30	82	2.7	18	0	4	15	3.8	6	0
CAREE	R TOTALS	1,009	5,125	5.1	77t	43	715	3,454	4.8	35	34	28	110	3.9	12	1

RUSH	ING:		CHRIS	TIAN W	ATSON	1
DATE	OPP.	NO.	YDS	AVG	LG	TD
09/11	at Minnesota	1	7	7.0	7	0
09/18	Chicago	0	0	0.0		0
09/25	at Tampa Bay		ON	INACTIVE L	IST	
10/02	New England	1	15	15.0	15t	1
10/09	N.Y. Giants	1	-3	-3.0	-3	0
10/16	N.Y. Jets		ON	INACTIVE L	IST	
10/23	at Washington		ON	INACTIVE L	IST	
10/30	at Buffalo	0	0	0.0		0
11/06	at Detroit	0	0	0.0		0
11/13	Dallas	0	0	0.0		0
11/17	Tennessee	1	3	3.0	3	0
11/27	at Philadelphia	0	0	0.0		0
12/04	at Chicago	1	46	46.0	46t	1
12/19	L.A. Rams	0	0	0.0		0
12/25	at Miami	0	0	0.0		0
01/01	Minnesota					
01/08	Detroit					
TOTA	LS	5	68	13.6	46t	2
CARE	ER TOTALS	5	68	13.6	46t	2

INDIVIDUAL GXG STATS: RECEIVING

			20	22 BFG	UI AR S	FASON		IDUAL (GAME-B	Y-GAN	IE STAT	S				
RECEIV	/ING:			DALL C					LER DA				JOSI/	AH DEG	UARA	
DATE (OPP.	NO.	YDS	AVG	LG	TD	NO.	YDS	AVG	LG	TD	NO.	YDS	AVG	LG	TD
09/11 a	at Minnesota	2	14	7.0	8	0	1	3	3.0	3	0	2	28	14.0	15	0
09/18 C	Chicago	3	37	12.3	20	0	0	0	0.0		0	0	0	0.0		0
09/25 a	at Tampa Bay	2	57	28.5	40	0	2	26	13.0	23	0	0	0	0.0		0
10/02 N	New England	3	42	14.0	24	0	0	0	0.0		0	0	0	0.0		0
10/09 N	N.Y. Giants	7	99	14.1	35	0	1	-3	-3.0	-3	0	2	19	9.5	12	0
10/16 N	N.Y. Jets	1	8	8.0	8	0	0	0	0.0		0	1	9	9.0	9	0
10/23 a	at Washington		INJU	URED RESE	RVE		0	0	0.0		0	0	0	0.0		0
10/30 a	at Buffalo		INJU	URED RESE	RVE		0	0	0.0		0	1	9	9.0	9	0
11/06 a	at Detroit		INJU	URED RESE	RVE		0	0	0.0		0	5	41	8.2	25	0
11/13 E	Dallas		INJU	URED RESE	RVE		0	0	0.0		0	0	0	0.0		0
11/17 T	Tennessee	6	73	12.2	28	0	0	0	0.0		0	0	0	0.0		0
11/27 a	at Philadelphia	2	19	9.5	11t	1	0	0	0.0		0	0	0	0.0		0
12/04 a	at Chicago	0	0	0.0		0	0	0	0.0		0	0	0	0.0		0
12/19 L	.A. Rams	3	32	10.7	14	0	0	0	0.0		0	0	0	0.0		0
12/25 a	at Miami	1	5	5.0	5	0	0	0	0.0		0	1	4	4.0	4	0
01/01 N	Vinnesota															
01/08 E	Detroit															
TOTALS	S	30	386	12.9	40	1	4	26	6.5	23	0	12	110	9.2	25	0
CAREE	R TOTALS	621	7,554	12.2	75t	53	8	61	7.6	23	0	38	367	9.7	62t	2

RECE	IVING:		A	J DILLO	N			ROI	NEO DO	UBS			AAR	ON JOI	NES	
DATE	OPP.	NO.	YDS	AVG	LG	TD	NO.	YDS	AVG	LG	TD	NO.	YDS	AVG	LG	TD
09/11	at Minnesota	5	46	9.2	12	0	4	37	9.3	23	0	3	27	9.0	22	0
09/18	Chicago	1	6	6.0	6	0	2	27	13.5	20	0	3	38	12.7	15	1
09/25	at Tampa Bay	2	6	3.0	7	0	8	73	9.1	21	1	3	11	3.7	8	0
10/02	New England	1	11	11.0	11	0	5	47	9.4	16	1	3	5	1.7	4	0
10/09	N.Y. Giants	0	0	0.0		0	3	29	9.7	22	0	2	17	8.5	9	0
10/16	N.Y. Jets	4	11	2.8	7	0	4	21	5.3	8	0	3	25	8.3	14	0
10/23	at Washington	0	0	0.0		0	0	0	0.0		0	9	53	5.9	21t	2
10/30	at Buffalo	1	9	9.0	9	0	4	62	15.5	26	1	4	14	3.5	7	0
11/06	at Detroit	2	10	5.0	7	0	1	18	18.0	18	0	2	20	10.0	15	0
11/13	Dallas	0	0	0.0		0		ON	INACTIVE	LIST		2	18	9.0	11	0
11/17	Tennessee	1	10	10.0	10	0		ON	INACTIVE	LIST		6	20	3.3	11	0
11/27	at Philadelphia	3	24	8.0	11	0		ON	INACTIVE	LIST		3	56	18.7	30	1
12/04	at Chicago	3	26	8.7	11	0		ON	INACTIVE	LIST		5	24	4.8	9	0
12/19	L.A. Rams	3	35	11.7	17	0	5	55	11.0	23	0	4	36	9.0	25	1
12/25	at Miami	2	12	6.0	7	0	3	36	12.0	22	0	2	9	4.5	7	0
01/01	Minnesota															
01/08	Detroit															
TOTA	LS	28	206	7.4	17	0	39	405	10.4	26	3	54	373	6.9	30	5
CARE	ER TOTALS	64	540	8.4	50	2	39	405	10.4	26	3	237	1,821	7.7	67t	17

RECEIVING:		ALL	EN LAZ	ARD			MARC	EDES L	EWIS			AMA	RI ROD(GERS	
DATE OPP.	NO.	YDS	AVG	LG	TD	NO.	YDS	AVG	LG	TD	NO.	YDS	AVG	LG	TD
09/11 at Minnesota		ON	INACTIVE L	.IST		0	0	0.0		0	0	0	0.0		0
09/18 Chicago	2	13	6.5	8	1	0	0	0.0		0	0	0	0.0		0
09/25 at Tampa Bay	4	45	11.3	26	1	0	0	0.0		0	0	0	0.0		0
10/02 New England	6	116	19.3	32	0	0	0	0.0		0	0	0	0.0		0
10/09 N.Y. Giants	4	35	8.8	17	1	1	2	2.0	2t	1	0	0	0.0		0
10/16 N.Y. Jets	4	76	19.0	35	1	0	0	0.0		0	1	14	14.0	14	0
10/23 at Washington	6	55	9.2	17	0	0	0	0.0		0	2	14	7.0	11	0
10/30 at Buffalo		ON	INACTIVE L	.IST		0	0	0.0		0	1	22	22.0	22	0
11/06 at Detroit	4	87	21.8	47	1	1	19	19.0	19	0	0	0	0.0		0
11/13 Dallas	3	45	15.0	36	0	1	-1	-1.0	-1	0	0	0	0.0		0
11/17 Tennessee	5	57	11.4	23	0	0	0	0.0		0			Texans		
11/27 at Philadelphia	2	24	12.0	17	0	0	0	0.0		0			Texans		
12/04 at Chicago	5	67	13.4	21	0	0	0	0.0		0			Texans		
12/19 L.A. Rams	1	7	7.0	7	0	1	14	14.0	14	0			Texans		
12/25 at Miami	5	61	12.2	42	0	2	32	16.0	31	1			Texans		
01/01 Minnesota															
01/08 Detroit															
TOTALS	51	688	13.5	47	5	6	66	11.0	31	2	4	50	12.5	22	0
CAREER TOTALS	160	2,136	13.4	72	19	432	5,084	11.8	63t	39	15	215	14.3	37	1

INDIVIDUAL GXG STATS: RECEIVING

RECE	IVING:		PATE	RICK TAY	YLOR			ROBE	RT TO	IYAN			SAN	10RI TO	URE	
DATE	OPP.	NO.	YDS	AVG	LG	TD	NO.	YDS	AVG	LG	TD	NO.	YDS	AVG	LG	TD
09/11	at Minnesota		PR	ACTICE SQL	IAD		3	36	12.0	23	0		ON	INACTIVE L	.IST	
09/18	Chicago		PR	ACTICE SQL	IAD		2	11	5.5	9	0		ON	INACTIVE L	.IST	
09/25	at Tampa Bay	0	0	0.0		0	6	37	6.2	9	0		ON	INACTIVE L	.IST	
10/02	New England	0	0	0.0		0	2	22	11.0	20t	1		ON	INACTIVE L	.IST	
10/09	N.Y. Giants	0	0	0.0		0	4	23	5.8	14	0		ON	INACTIVE L	.IST	
10/16	N.Y. Jets	0	0	0.0		0	10	90	9.0	16	0		ON	INACTIVE L	.IST	
10/23	at Washington	0	0	0.0		0	3	32	10.7	21	0	1	4	4.0	4	0
10/30	at Buffalo	0	0	0.0		0	5	35	7.0	15	0	1	37	37.0	37t	1
11/06	at Detroit		PR	ACTICE SQL	IAD		3	29	9.7	17	0	2	34	17.0	32	0
11/13	Dallas		PR	ACTICE SQL	IAD		1	8	8.0	8	0	0	0	0.0		0
11/17	Tennessee	0	0	0.0		0	2	19	9.5	10	0	0	0	0.0		0
11/27	at Philadelphia		PR	ACTICE SQL	IAD		3	20	6.7	17	0	0	0	0.0		0
12/04	at Chicago		PR	ACTICE SQL	IAD		1	10	10.0	10	0	1	7	7.0	7	0
12/19	L.A. Rams	0	0	0.0		0	1	4	4.0	4	0	0	0	0.0		0
12/25	at Miami	1	17	17.0	17	0	1	13	13.0	13	0	0	0	0.0		0
01/01	Minnesota															
01/08	Detroit															
TOTA		1	17	17.0	17	0	47	389	8.3	23	1	5	82	16.4	37t	1
CARE	ER TOTALS	3	20	6.7	17	0	131	1,356	10.4	54t	16	5	82	16.4	37t	1

RECE	IVING:		SAM	AY WAT	KINS			CHRIS	TIAN W	ATSON	
DATE	OPP.	NO.	YDS	AVG	LG	TD	NO.	YDS	AVG	LG	TD
09/11	at Minnesota	3	18	6.0	9	0	2	34	17.0	25	0
09/18	Chicago	3	93	31.0	55	0	3	9	3.0	9	0
09/25	at Tampa Bay		INJL	JRED RESE	RVE			ON	INACTIVE L	.IST	
10/02	New England		INJL	JRED RESE	RVE		1	8	8.0	8	0
10/09	N.Y. Giants		INJL	JRED RESE	RVE		1	1	1.0	1	0
10/16	N.Y. Jets		INJL	JRED RESE	RVE			ON	INACTIVE L	.IST	
10/23	at Washington	2	36	18.0	28	0		ON	INACTIVE L	.IST	
10/30	at Buffalo	1	3	3.0	3	0	1	12	12.0	12	0
11/06	at Detroit	1	9	9.0	9	0	2	24	12.0	18	0
11/13	Dallas	3	47	15.7	23	0	4	107	26.8	58t	3
11/17	Tennessee	0	0	0.0		0	4	48	12.0	18	2
11/27	at Philadelphia	0	0	0.0		0	4	110	27.5	63t	1
12/04	at Chicago	0	0	0.0		0	3	48	16.0	19	1
12/19	L.A. Rams			Ravens			4	46	11.5	15	0
12/25	at Miami			Ravens			6	49	8.2	20	0
01/01	Minnesota										
01/08	Detroit										
TOTA	LS	13	206	15.8	55	0	35	496	14.2	63t	7
CARE	ER TOTALS	362	5,305	14.7	84	34	35	496	14.2	63t	7

INDIVIDUAL GXG STATS: DEFENSIVE

								203	22 R	EGUI	AR	SEA	SON	INDI	VIDL	JAL D	DEFE	NSIVE	GAN	IE-BY	-GAI	ME S	TAT	S													
						JAIR	e al	EXAN	DER									AD	RIAN	I AMO	S									KR	IYS E	BARNE	S				
DATE	OPP.	S	A	TK	TFL	TFLY	SK	SKY	INT	FR	FF	PR	PD	8	Α	TK	TFL	TFLY	SK	SKY	INT	FR	FF	PR	PD	S	Α	TK	TFL	TFLY	SK	SKY	INT	FR	FF	PR	PD
09/11	at Minnesota	4	1	5	0	0	0.0	0.0	0	0	0	0	0	2	1	3	0	0	0.0	0.0	0	0	0	0	1	0	0	0	0	0	0.0		0	0	0	0	0
09/18	Chicago	2	1	3	1	3	0.0	0.0	1	0	0	0	1	3	2	5	0	0	0.0	0.0	0	0	0	0	0							RESE					
09/25	at Tampa Bay	0	0	0	0	0		0.0	0	0	0	0	0	1	2	3	1	3	0.0	0.0	0	0	0	1	0							RESE					
10/02	New England					ON I	NAC	TIVE L	IST					2	0	2	1	2	0.0	0.0	0	0	0	0	0					INJU	RED	RESE	RVE				
10/09	N.Y. Giants												0	3	0	3	0	0	0.0	0.0	0	0	0	1	0							RESE					
10/16	N.Y. Jets	3 0 3 0 0 0.0 0.0 0 0 0 0											3	4	2	6	1	0	0.0	0.0	0	0	0	0	0					INJU	RED	RESE	RVE				
10/23	at Washington	2 1 3 0 0 0.0 0.0 0 0 0											0	4	5	9	0	0	0.0	0.0	0	0	0	0	1					INJU	RED	RESE	RVE				
10/30	at Buffalo	2 1 3 0 0 0.0 0.0 0 0 0 0 0 1 1 0 0 0.0 0.0 1 0 0												4	1	5	0	0	0.0	0.0	0	0	0	0	0					INJU	IRED	RESE	RVE				
11/06	at Detroit	2	0	2	0	0	0.0	0.0	1	0	0	0	1	3	0	3	0	0	0.0	0.0	0	0	0	0	0	4	4	8	0	0	0.0	0.0	0	0	0	0	0
11/13	Dallas	7	2	9	0	0	0.0	0.0	0	0	0	0	1	8	1	9	1	2	1.0	2.0	0	0	0	0	0					ON I	NAC	TIVE L	IST				
11/17	Tennessee	2	2	4	0	0	0.0	0.0	0	0	0	0	0	5	4	9	0	0	0.0	0.0	0	0	0	0	0	5	7	12	0	0	1.0	0.0	0	0	0	1	0
11/27	at Philadelphia	4	2	6	0	0	0.0	0.0	0	0	0	0	1	5	4	9	0	0	0.0	0.0	0	0	0	0	0	5	1	6	0	0	0.0	0.0	0	0	0	0	0
12/04	at Chicago	6	1	7	2	4	0.0	0.0	1	0	0	0	1	4	0	4	1	2	0.0	0.0	0	0	0	0	0					ON I	NAC	TIVE L	IST				
12/19	L.A. Rams	1	0	1	0	0	0.0	0.0	0	0	0	0	0	2	0	2	1	4	0.0	0.0	0	1	0	0	1					ON I	NAC	TIVE L	IST				
12/25	at Miami	4	0	4	0	0	0.0	0.0	1	0	0	0	1	9	2	11	0	0	0.0	0.0	0	0	0	0	0	0	0	0	0	0	0.0	0.0	0	0	0	0	0
01/01	Minnesota		_		-		-					-			_		-		_					_	_		_		_		_		_		_	_	
01/08	Detroit																																				
TOTALS		41	12	53	4	11	0.0	0.0	5	0	0	0	13	59	24	83	6	13	1.0	2.0	0	1	0	2	3	14	12	26	0	0	1.0	0.0	0	0	0	1	0
CAREER	TOTALS	192	64	256	11	48	1.5	7.0	10	1	2	2	67	507	144	651	29	69	6.0	27.0	9	5	3	8	45	117	66	183	9	28	3.0	13.0	0	1	1	3	4

					D	E'VON	IDRE	CAM	PBEL	L								K	ENNY	CLAR	(_						JOS	AH	DEGU	ARA	_	_	_	
DATE	OPP.	S	A	TK	TFL	TFLY	SK	SKY	INT	FR	FF	PR	PD	8	А	TK	TFL	TFLY	SK	SKY	INT	FR	FF	PR	PD	S	A	ТΚ	TFL	TFLY	SK	SKY	INT	FR	FF	PR	PD
09/11	at Minnesota	5	6	11	1	0	0.0	0.0	0	0	0	0	0	3	1	4	1	0	0.0	0.0	0	0	0	2	0	0	0	0	0	0	0.0	0.0	0	0	0	0	0
09/18	Chicago	2	2	4	0	0	0.0	0.0	0	0	0	0	0	0	1	1	0	0	0.0	0.0	0	0	0	1	0	0	0	0	0	0	0.0	0.0	0	0	0	0	0
09/25	at Tampa Bay	8	6	14	1	1	0.0	0.0	0	0	0	0	1	3	1	4	2	14	2.0	14.0	0	0	0	2	0	0	0	0	0	0	0.0	0.0	0	0	0	0	0
10/02	New England	6	1	7	0	0	0.0	0.0	0	0	0	0	0	2	4	6	0	0	0.0	0.0	0	0	0	0	0	0	0	0	0	0	0.0	0.0	0	0	0	0	0
10/09	N.Y. Giants	5	0	5	1	1	0.0	0.0	0	0	0	0	0	2	1	3	0	0	0.0	0.0	0	0	0	0	0	1	0	1	1	3	0.0	0.0	0	0	0	0	0
10/16	N.Y. Jets	3	5	8	0	0	0.0	0.0	0	0	0	0	0	0	3	3	0	0	0.0	0.0	0	0	0	0	0	0	0	0	0	0	0.0	0.0	0	0	0	0	0
10/23	at Washington	7	5	12	3	5	0.0	0.0	1	0	0	1	1	1	1	2	0	0	0.0	0.0	0	0	0	0	0	0	0	0	0	0	0.0	0.0	0	0	0	0	0
10/30	at Buffalo	2	1	3	0	0	0.0	0.0	0	0	0	0	0	1	3	4	0	0	0.0	0.0	0	0	0	0	0	0	0	0	0	0	0.0	0.0	0	0	0	0	0
11/06	at Detroit					ONI	NAC	TIVE L	IST					4	3	7	0	0	0.0	0.0	0	0	0	0	0	0	0	0	0	0	0.0	0.0	0	0	0	0	0
11/13	Dallas					ON I	NAC	TIVE L	IST					2	2	4	1	1	1.0	1.0	0	0	0	1	0	0	0	0	0	0	0.0	0.0	0	0	0	0	0
11/17	Tennessee					ONI	NAC	TIVE L	IST					2	1	3	0	0	0.0	0.0	0	0	0	0	0	0	0	0	0	0	0.0	0.0	0	0	0	0	0
11/27	at Philadelphia					ON I	NAC	TIVE L	IST					1	0	1	0	0	0.0	0.0	0	0	0	0	0	0	0	0	0	0	0.0	0.0	0	0	0	0	0
12/04	at Chicago	6	4	10	0	0	0.0	0.0	0	0	0	0	0	2	1	3	0	0	0.0	0.0	0	0	0	1	0	0	0	0	0	0	0.0	0.0	0	0	0	0	0
12/19	L.A. Rams	2	2	4	0	0	0.0	0.0	0	0	0	0	0	2	0	2	1	2	0.0	0.0	0	0	0	1	0	0	0	0	0	0	0.0	0.0	0	0	0	0	0
12/25	at Miami	1	1 2 3 0 0 0.0 0.0 1 0 0 0 1											0	1	1	0	0	0.0	0.0	0	0	0	0	0	0	0	0	0	0	0.0	0.0	0	0	0	0	0
01/01	Minnesota														_		-				_	_	_	-	_		_		_		-		_		_		
01/08	Detroit																														_		_	_	_		
TOTALS		47	34 81 6 7 0.0 0.0 2 0 0 1 3												23	48	5	17	3.0	15.0	0	0	0	8	0	1	0	1	1	3	0.0	0.0	0	0	0	0	0
CAREER	TOTALS	451												231	180	411	43	172	25.5	179.0	0	5	4	72	6	1	0	1	1	3	0.0	0.0	0	0	0	0	0

				A TK TFL TFLY SK SKY INT FR FF PR PD													K	INGS	LEY	ENAC	BAR	E								R	UDY	FOR	1				
DATE	OPP.	S	Α	TK	TFL	TFLY	SK	SKY	INT	FR	FF	PR	PD	S	A	TK	TFL	TFLY	SK	SKY	INT	FR	FF	PR	PD	S	A	ТК	TFL	TFLY	SK	SKY	INT	FR	FF	PR	PD
09/11	at Minnesota	4	0	4	0	0	0.0	0.0	0	0	0	0	0	2	0	2	0	0	0.0	0.0	0	0	0	0	0	0	0	0	0	0	0.0	0.0	0	0	0	0	0
09/18	Chicago	2	0	2	1	4	0.0	0.0	0	0	0	0	0	0	0	0	0	0	0.0	0.0	0	0	0	0	0	0	0	0	0	0	0.0	0.0	0	0	0	0	0
09/25	at Tampa Bay	8	0	8	0	0	0.0	0.0	0	0	0	0	2	0	0	0	0	0	0.0	0.0	0	0	0	0	0	0	0	0	0	0	0.0	0.0	0	0	0	0	0
10/02	New England	2	1	3	1	1	0.0	0.0	0	0	0	0	0	0	0	0	0	0	0.0	0.0	0	0	0	0	0	6	1	7	0	0	0.0	0.0	0	0	0	0	0
10/09	N.Y. Giants	1	0	1	0	0	0.0	0.0	0	0	0	0	0	1	0	1	0	0	0.0	0.0	0	0	0	0	0	0	0	0	0	0	0.0	0.0	0	0	0	0	0
10/16	N.Y. Jets	2	0	2	0	0	0.0	0.0	0	0	0	0	0	2	0	2	1	4	1.0	4.0	0	0	0	1	0	2	0	2	0	0	0.0	0.0	0	0	0	0	0
10/23	at Washington	5	5	10	0	0	0.0	0.0	0	0	0	0	3	1	2	3	1	3	1.0	3.0	0	0	0	2	0	2	2	4	0	0	0.0	0.0	0	0	0	0	0
10/30	at Buffalo	5	0	5	0	0	1.0	0.0	1	0	0	1	1	2	0	2	2	9	0.0	0.0	0	0	0	0	0	0	0	0	0	0	0.0	0.0	0	0	0	0	0
11/06	at Detroit	4	1	5	0	0	0.0	0.0	0	0	0	0	0	1	0	1	0	0	0.0	0.0	0	0	0	0	0	0	1	1	0	0	0.0	0.0	0	0	0	0	0
11/13	Dallas	2	0	2	0	0	0.0	0.0	0	0	0	0	0	3	2	5	0	0	0.0	0.0	0	0	0	1	0	4	0	4	0	0	0.0	0.0	2	0	0	0	2
11/17	Tennessee	3	1	4	1	1	0.0	0.0	1	0	0	0	1	0	1	1	0	0	0.0	0.0	0	0	0	0	0	3	0	3	0	0	0.0	0.0	0	0	0	0	0
11/27	at Philadelphia	6	2	8	0	0	0.0	0.0	0	0	0	0	1	3	4	7	0	0	0.0	0.0	0	0	0	0	1	6	3	9	0	0	0.0	0.0	0	0	1	0	0
12/04	at Chicago	3	2	5	1	1	0.0	0.0	0	0	1	0	0	1	1	2	0	0	0.0	0.0	0	0	0	0	0	2	0	2	0	0	0.0	0.0	0	1	0	0	0
12/19	L.A. Rams	6	0	6	0	0	0.0	0.0	1	0	0	0	1	2	0	2	1	1	1.0	1.0	0	0	0	1	1	1	0	1	0	0	0.0	0.0	0	0	0	0	0
12/25	at Miami	3	0	3	0	0	0.0	0.0	1	0	0	0	2	0	1	1	0	0	0.0	0.0	0	0	0	1	1	0	1	1	0	0	0.0	0.0	0	0	0	0	0
01/01	Minnesota																																				
01/08	Detroit																																				
TOTALS		56	12	68	4	7	1.0	0.0	4	0	1	1	11	18	11	29	5	17	3.0	8.0	0	0	0	6	3	26	8	34	0	0	0.0	0.0	2	1	1	0	2
CAREER	TOTALS	248	50	298	15	31	1.0	0.0	14	0	2	2	58	18	11	29	5	17	3.0	8.0	0	0	0	6	3	69	25	94	2	2	0.5	2.5	3	1	1	2	5

						IN	INIS	GAIN	S									JONA	THAN	GAR	VIN									F	RASH	AN G	GARY					
DATE	OPP.	S	A	TK	TFI					FR	FF	PR	PD	S	A	TK	TFL	. TFLY	SK S	KY	INT	FR	FF	PR	PD	S	A	TK	TFL	TFL	í Sk	S	KY	INT	FR	FF	PR	PD
09/11	at Minnesota					NO	ΤO	N ROS	TER					0	0	0	0	0	0.0 0	.0	0	0	0	0	0	3	4	7	1	8	1.0) 8	3.0	0	0	0	2	0
09/18	Chicago							N ROS						0	0	0	0	0	0.0 0	.0	0	0	0	0	0	2	0	2	2	12	1.0) 7	7.0	0	0	0	1	0
09/25	at Tampa Bay					NO	ΤO	N ROS	TER					0	0	0	0	0	0.0 0	.0	0	0	0	0	0	2	1	3	1	6	1.0) 6	5.0	0	0	0	1	0
10/02	New England					NO	ΤO	N ROS	TER					0	0	0	0	0	0.0 0	.0	0	0	0	1	0	4	3	7	1	8	2.0) 1	7.0	0	1	1	2	0
10/09	N.Y. Giants							N ROS						0	0	0	0	0	0.0 0	.0	0	0	0	0	1	3	0	3	0	0	0.0) (0.0	0	0	0	0	0
10/16	N.Y. Jets					NO	ΤO	N ROS	TER					0	2	2	0	0	0.0 0	.0	0	0	0	0	0	4	0	4	2	7	1.0) 7	7.0	0	0	0	1	0
10/23	at Washington							ICE SQ											NACTIN							0	2	2	0	0	0.0) (0.0	0	0	0	4	0
10/30	at Buffalo					PR/	ACT	ICE SQ	UAD									ON I	NACTIN	ΈL	IST					1	0	1	0	0	0.0) (0.0	0	0	0	0	1
11/06	at Detroit					PR/	ACT.	ICE SQ	UAD					0	1	1	0	0	0.0 0	.0	0	0	0	1	0	2	1	3	0	0	0.0) (0.0	0	0	0	1	0
11/13	Dallas							ICE SQ						0	1	1	0	0	0.0 0	.0	0	0	0	0	1								ESER					
11/17	Tennessee					PR/	ACT	ICE SQ	UAD					0	2	2	0	0	0.0 0	.0	0	0	0	0	0					IN.	IURE	D RE	ESER	VE				
11/27	at Philadelphia	0	0	0	0	0	0	.0 0.0	0	0	0	0	0	0	0	0	0	0	0.0 0	.0	0	0	0	0	0								ESER					
12/04	at Chicago	0	0	0	0	0	0	0.0	0	0	0	0	0	0	1	1	0	0	0.0 0	.0	0	0	0	0	0					IN.	IURE	D RE	ESER	VE				
12/19	L.A. Rams	0	0	0	0	0	0	0.0	0	0	0	0	0	0	0	0	0	0	0.0 0	.0	0	0	0	0	0					IN.	IURE	D RE	ESER	VE				
12/25	at Miami	1	0	1	0	0	0	.0 0.0	0	0	0	0	0					ON I	NACTIN	ΈĹ	IST									IN.	IURE	D RE	ESER	VE				
01/01	Minnesota																																					
01/08	Detroit																																					
TOTALS		1	0	1	0	0	0	0.0	0	0	0	0	0	0	7	7	0	0	0.0 0	.0	0	0	0	2	2	21	11	32	7	41	6.0	3 4	5.0	0	1	1	12	1
CAREER	TOTALS	1	0	1	0	0	0	0.0	0	0	0	0	0	17	14	31	1	4	1.5 7	.5	0	0	0	7	2	81	63	144	23	136	22.	516	50.0	0	4	3	58	2

INDIVIDUAL GXG STATS: DEFENSIVE

					L	A'D	ARI	JS F	IAM	ILTO	DN									JU	STI	IN HOLLI	NS									[DEAN	LOW	RY					
DATE	OPP.	S	A	ΤK	TFL							FI	= P	RP	D	S	A	TK	TFI	. TFL		SK SKY	INT	FR	FF	PR	PD	S	A	TK	TFL	TFL	r sk	SK	1	NTI	FR	FF	PR	PD
09/11	at Minnesota					PF	ACI	TICE	sa	JAD												Rams						2	1	3	0	0	0.0	0.0) T	0	0	0	2	0
09/18	Chicago									JAD												Rams						4	1	5	0	0	0.0	0.0)	0	0	0	0	0
09/25	at Tampa Bay					PF	ACI	ICE	sa	JAD												Rams						1	2	3	0	0	0.0	0.0	iΤ	0	0	0	0	0
10/02	New England									JAD												Rams						2	3	5	0	0	0.5	3.0) T	0	0	0	1	0
10/09	N.Y. Giants									JAD												Rams						2	1	3	0	0	0.0	0.0)	0	0	0	0	0
10/16	N.Y. Jets					PF	ACI	ICE	sa	JAD												Rams						2	0	2	0	0	0.0	0.0	ιT	0	0	0	0	1
10/23	at Washington									JAD												Rams						1	3	4	0	0	0.0	0.0	Γ	0	0	0	0	0
10/30	at Buffalo									JAD												Rams						1	1	2	0	0	0.0	0.0)	0	0	0	0	0
11/06	at Detroit					PF	ACI	ICE	sa	JAD												Rams						2	1	3	1	2	0.0	0.0	ιT	0	0	0	0	0
11/13	Dallas					PF	ACI	TICE	sa	JAD												Rams						1	3	4	0	0	0.0	0.0	Γ	0	0	0	0	0
11/17	Tennessee	0	1	1	0	0				0	0	0	() ()							Rams						2	2	4	0	0	0.0	0.0	1	0	0	0	1	0
11/27	at Philadelphia									JAD						2	0	2	2	5	1	1.0 5.0	0	0	0	1	0	1	1	2	0	0	0.0	0.0	1	0	0	0	0	0
12/04	at Chicago									JAD						0	1	1	0	0	0	0.0 0.0	0	0	0	0	0	2	1	3	0	0	0.0	0.0		0	0	0	1	0
12/19	L.A. Rams									JAD						1	1	2	0	0	0	0.5 1.5	0	0	0	1	0	0	0	0	0	0	0.0	0.0	1	0	0	0	0	0
12/25	at Miami					PF	ACI	ICE	sa	JAD						0	3	3	0	0	0	0.0 0.0	0	0	0	0	0	0	0	0	0	0	0.0	0.0	ιT	0	0	0	0	0
01/01	Minnesota																																							
01/08	Detroit																																							
TOTALS		0	1	1	0	0	0	1.0	0.0	0	0	0	() ()	3	5	8	2	5	1	1.5 6.5	0	0	0	2	0	23	20	43	1	2	0.5	3.0	ιT	0	0	0	5	1
CAREER	TOTALS	2	2	4	0	0	0	1.0	0.0	0	0	0	2	2 () 5	59	41	100	8	46	8	8.5 80.5	0	1	3	13	3	163	125	288	27	138	15.5	i 127	.0	1	4	1	38	16

			_			ISAL	AH MCDUI	FFIE	_	_	_	_		_		_	KEI	SEAN NIX	ON	_	_			_		_		J	ARRA	N REEL)	_	_		
DATE	OPP.	S	A	TK	TFL	TFLY	SK SKY	INT	FR	FF	PR	PD	8	A	TK	TFL	TFLY	SK SKY	INT	FR	FF	PR	PD	S	A	ТΚ	TFL	TFLY	SK	SKY	INT	FR	FF	PR	PD
09/11	at Minnesota	1	0	1	0	0	0.0 0.0	0	0	0	0	0	1	0	1	0	0	0.0 0.0	0	0	0	0	0	3	1	4	1	0	0.0	0.0	0	0	0	0	0
09/18	Chicago	0	0	0	0	0	0.0 0.0	0	0	0	0	0	0	0	0	0	0	0.0 0.0	0	0	0	0	0	2	1	3	0	0	0.0	0.0	0	0	0	0	0
09/25	at Tampa Bay	0	0	0	0	0	0.0 0.0	0	0	0	0	0	5	1	6	0	0	0.0 0.0	0	0	1	0	0	1	0	1	0	0	0.0	0.0	0	1	0	0	0
10/02	New England	0	0	0	0	0	0.0 0.0	0	0	0	0	0	0	0	0	0	0	0.0 0.0	0	0	0	0	0	4	4	8	1	9	1.0	9.0	0	0	0	1	0
10/09	N.Y. Giants	0	0	0	0	0	0.0 0.0	0	0	0	0	0	0	0	0	0	0	0.0 0.0	0	0	0	0	0	2	1	3	1	0	0.0	0.0	0	0	0	0	0
10/16	N.Y. Jets	0	0	0	0	0	0.0 0.0	0	0	0	0	0	0	0	0	0	0	0.0 0.0	0	0	0	0	0	3	1	4	0	0	0.0	0.0	0	0	0	0	0
10/23	at Washington	0	0	0	0	0	0.0 0.0	0	0	0	0	0	0	0	0	0	0	0.0 0.0	0	0	0	0	0	2	1	3	1	1	0.0	0.0	0	0	0	0	0
10/30	at Buffalo	3	1	4	0	0	0.0 0.0	0	0	0	0	0	0	0	0	0	0	0.0 0.0	0	0	0	0	0	2	1	3	0	0	0.0	0.0	0	0	0	2	0
11/06	at Detroit	2	2	4	0	0	0.0 0.0	0	0	0	0	0	1	1	2	0	0	0.0 0.0	0	0	0	0	1	0	2	2	0	0	0.0	0.0	0	0	0	1	0
11/13	Dallas	7	5	12	0	0	0.0 0.0	0	0	0	0	0	0	0	0	0	0	0.0 0.0	0	0	0	0	0	1	1	2	0	0	0.0	0.0	0	0	0	3	0
11/17	Tennessee	1	0	1	0	0	0.0 0.0	0	0	0	0	0	1	0	1	0	0	0.0 0.0	0	0	0	0	0	3	2	5	0	0	0.0	0.0	0	0	0	0	0
11/27	at Philadelphia	2	1	3	0	0	0.0 0.0	0	0	0	0	0	3	0	3	1	2	0.0 0.0	0	0	0	0	0	0	2	2	0	0	0.5	5.5	0	0	0	1	0
12/04	at Chicago	0	0	0	0	0	0.0 0.0	0	0	0	0	0	0	1	1	0	0	0.0 0.0	1	0	0	0	1	0	1	1	0	0	0.0	0.0	0	0	0	1	0
12/19	L.A. Rams	0	0	0	0	0	0.0 0.0	0	0	0	0	0	3	0	3	0	0	0.0 0.0	0	0	0	0	0	1	0	1	0	0	0.0	0.0	0	0	0	0	0
12/25	at Miami	0	0	0	0	0	0.0 0.0	0	0	0	0	0	0	0	0	0	0	0.0 0.0	0	0	0	0	0	4	2	6	1	6	1.0	6.0	0	1	1	2	0
01/01	Minnesota																																		
01/08	Detroit											_			_					_							_								
TOTALS		16	9	25	0	0	0.0 0.0	0	0	0	0	0	14	3	17	1	2	0.0 0.0	1	0	1	0	2	28	20	48	5	16	2.5	20.5	0	2	1	11	0
CAREER	TOTALS	16	9	25	0	0	0.0 0.0	0	0	0	0	0	29	8	37	1	2	0.0 0.0	1	0	1	2	3	151	134	285	29	141	27.0	175.5	0	5	6	81	7

						DAR	NELL SA	VAC	ΈE									L	J. SLA	TOP	4									PR	ESTO	N SMI	CH I		_	_	
DATE	OPP.	S	A	TK	TFL	TFLY	SK SK	ΥI	NTI	FR	FF	PR	PD	S	A	TK	TFL	TFLY	SK S	ίKΥ	INT	FR	FF	PR	PD	S	A	TK	TFL	TFLY	SK	SKY	INT	FR	FF	PR	PD
09/11	at Minnesota	2	0	2	0	0	0.0 0.0)	0	0	0	0	0	0	1	1	0	0	0.0 0	0.0	0	0	0	0	0	2	1	3	0	0	0.0	0.0	0	0	0	2	0
09/18	Chicago	6	0	6	0	0	0.0 0.0)	0	0	0	0	0	0	0	0	0	0	0.0 0	0.0	0	0	0	0	0	4	3	7	2	15	2.0	15.0	0	0	0	3	0
09/25	at Tampa Bay	1	0	1	0	0	0.0 0.0)	0	1	0	0	0	0	0	0	0	0	0.0 0	0.0	0	0	0	0	0	0	0	0	0	0	0.0	0.0	0	0	0	0	0
10/02	New England	2	2	4	1	2	0.0 0.0)	0	0	0	0	0	1	0	1	0	0	0.0 0	0.0	0	0	0	0	0	1	2	3	0	0	0.5	3.0	0	0	0	1	0
10/09	N.Y. Giants	3	0	3	0	0	0.0 0.0)	0	0	0	0	0	2	2	4	0	0	0.0 0	0.0	0	0	0	0	0	3	1	4	1	4	1.0	4.0	0	0	0	3	0
10/16	N.Y. Jets	3	0	3	0	0	0.0 0.0)	0	0	0	0	1	0	1	1	0	0	0.0 0	0.0	0	0	0	0	0	2	0	2	0	0	0.0	0.0	0	0	0	0	0
10/23	at Washington	0	4	4	0	0	0.0 0.0)	0	0	0	0	0	0	3	3	0	0	0.0 0	0.0	0	0	0	0	0	2	2	4	1	3	0.0	0.0	0	0	0	0	0
10/30	at Buffalo	4	0	4	0	0	0.0 0.0)	0	0	0	0	0	0	2	2	0	0	0.0 0	0.0	0	0	0	0	0	4	1	5	1	4	0.0	0.0	0	0	0	0	0
11/06	at Detroit	3	1	4	0	0	0.0 0.0)	0	0	0	0	0	1	0	1	0	0	0.0 0	0.0	0	0	0	0	0	0	1	1	0	0	0.0	0.0	0	0	0	0	1
11/13	Dallas	6	2	8	0	0	0.0 0.0)	0	0	0	0	1	0	0	0	0	0	0.0 0	0.0	0	0	0	0	0	2	0	2	0	0	0.0	0.0	0	0	0	1	0
11/17	Tennessee	2	1	3	0	0	0.0 0.0)	0	0	0	0	0	2	0	2	0	0	0.0 0	0.0	0	0	0	0	0	2	3	5	1	8	1.5	12.5	0	0	0	2	0
11/27	at Philadelphia	0	0	0	0	0	0.0 0.0			0	0	0	0	1	2	3	0	0	0.0 0	0.0	0	0	0	0	0	3	3	6	1	1	0.5	5.5	0	0	0	1	0
12/04	at Chicago					ON I	NACTIVE	LIS	ST					1	0	1	0	0	0.0 0	0.0	0	0	0	0	0	4	1	5	0	0	0.0	0.0	0	0	0	0	0
12/19	L.A. Rams	1	0	1	0	0	0.0 0.0)	0	0	0	0	0	1	1	2	0	0	0.0 0	0.0	0	0	0	0	0	2	1	3	2	14	2.0	14.0	0	0	0	4	0
12/25	at Miami	1	0	1	0	0	0.0 0.0)	0	0	0	0	0	2	1	3	1	0	0.0 0	0.0	0	0	0	0	0	5	0	5	0	0	1.0	10.0	0	0	1	2	0
01/01	Minnesota																																				
01/08	Detroit																																				
TOTALS		34	10	44	1	2	0.0 0.0	ו	0	1	0	0	2	11	13	24	1	0	0.0 0	0.0	0	0	0	0	0	36	19	55	9	49	8.5	64.0	0	0	1	19	1
CAREER	TOTALS	179	64	243	7	19	1.0 10.	0	8	2	2	3	30	25	22	47	1	0	1.0 4	1.5	0	0	0	2	0	235	138	373	65	348	58.0	422.5	5	5	7	135	22

						EF	RIC S	STOKE	S									QU	AY W/	ALKE	R									EF	RIC V	VILSO	N				
DATE	OPP.	S	A	TK	TFL	. TFLY	SK	SKY	INT	FR	FF	PR	PD	S	Α	TK	TFL	TFLY	SK S	SKY	INT	FR	FF	PR	PD	8	A	TK	TFL	TFLY	SK	SKY	INT	FR,	FF.	PR.	PD
09/11	at Minnesota	3	1	4	0	0	0.0	0.0	0	0	0	0	0	7	1	8	0	0	0.0	0.0	0	0	0	0	0						Sa	ints					
09/18	Chicago	1	1	2	0	0	0.0	0.0	0	0	0	0	0	3	2	5	0	0	0.0	0.0	0	0	0	0	1												
09/25	at Tampa Bay	1	0	1	0	0	0.0	0.0	0	0	0	0	0	3	2	5	0	0	0.0	0.0	0	0	1	0	0												
10/02	New England	5	0	5	0	0	0.0	0.0	0	0	0	0	0	4	2	6	1	2	0.0	0.0	0	0	0	0	0												
10/09	N.Y. Giants	5	1	6	0	0	0.0	0.0	0	0	0	0	0	5	3	8	0	0	0.0	0.0	0	0	0	0	0	0	0	0	0	0	0.0	0.0	0	0	0	0	0
10/16	N.Y. Jets	3	0	3	0	0	0.0	0.0	0	0	0	0	0	3	3	6	0	0	0.0	0.0	0	0	0	0	0	0	0	0	0	0	0.0	0.0	0	0	0	0	0
10/23	at Washington	2	1	3	0	0	0.0	0.0	0	0	0	0	0	6	7	13	0	0	0.0	0.0	0	0	0	2	1	0	0	0	0	0	0.0	0.0	0	0	0	0	0
10/30	at Buffalo	0	0	0	0	0	0.0	0.0	0	0	0	0	0	4	1	5	0	0	0.0	0.0	0	0	1	0	0	2	1	3	1	2	1.0	2.0	0	0	0	0	0
11/06	at Detroit	0	1	1	0	0		0.0	0	0	0	0	0	4	1	5	1	2	0.0	0.0	0	0	0	0	0	0	0	0	0	0	0.0	0.0	0	0	0	0	0
11/13	Dallas					INJU	IRED	RESE	RVE					4	4	8	1	2	0.0	0.0	0	0	0	0	1	0	0	0	0	0	0.0	0.0	0	0	0	0	0
11/17	Tennessee							RESE						7	4	11	1	0	0.5	4.5	0	0	0	1	0	0	0	0	0	0	0.0	0.0	0	0	0	0	0
11/27	at Philadelphia					INJU	IRED	RESE	RVE					4	7	11	0	0	0.0	0.0	0	1	0	0	0	0	0	0	0	0	0.0	0.0	0	0	0	0	0
12/04	at Chicago							RESE						3	4	7	0	0	0.0	0.0	0	0	0	0	0	0	0	0	0	0	0.0	0.0	0	0	0	0	0
12/19	L.A. Rams					INJU	IRED	RESE	RVE					5	0	5	1	2	1.0	9.0	0	0	1	1	2	0	0	0	0	0	0.0	0.0	0	0	0	0	0
12/25	at Miami					INJU	IRED	RESE	RVE					0	1	1	0	0	0.0	0.0	0	0	0	0	1	0	0	0	0	0	0.0	0.0	0	0	0	0	0
01/01	Minnesota																																				
01/08	Detroit																																				
TOTALS		20	5	25	0	0	0.0	0.0	0	0	0	0	0	62	42	104	5	8	1.5 1	3.5	0	1	3	4	6	2	1	3	1	2	1.0	2.0	0	0	0	0	0
CAREER	R TOTALS	63	17	80	0	0	0.0	0.0	1	0	0	0	14	62	42	104	5	8	1.5 1	3.5	0	1	3	4	6	138	119	257	20	87	9.0	53.5	4	2	1	20	9

INDIVIDUAL GXG STATS: DEFENSIVE

						DEV	ONTE W	(ATT				
DATE	OPP.	8	A	TK	TFL	TFLY	SK SK	(INT	FR	FF	PR	PD
09/11	at Minnesota	0	1	1	0	0	0.0 0.0	0	0	0	0	0
09/18	Chicago	0	0	0	0	0	0.0 0.0	0	0	0	0	0
09/25	at Tampa Bay	0	0	0	0	0	0.0 0.0	0	0	0	0	0
10/02	New England	1	0	1	0	0	0.0 0.0	0	0	0	0	0
10/09	N.Y. Giants					ON I	NACTIVE	LIST				
10/16	N.Y. Jets	0	0	0	0	0	0.0 0.0	0	0	0	0	0
10/23	at Washington	2	0	2	0	0	0.0 0.0	0	0	0	0	0
10/30	at Buffalo	0	0	0	0	0	0.0 0.0	0	0	0	0	0
11/06	at Detroit	0	2	2	0	0	0.0 0.0	0	0	0	0	1
11/13	Dallas	1	0	1	0	0	0.0 0.0	0	0	0	0	0
11/17	Tennessee	0	1	1	0	0	0.0 0.0	0	0	0	0	0
11/27	at Philadelphia	1	0	1	0	0	0.0 0.0	0	0	0	0	0
12/04	at Chicago	0	1	1	0	0	0.0 0.0	0	0	0	0	0
12/19	L.A. Rams	1	1	2	0	0	0.5 1.5	0	0	0	1	0
12/25	at Miami	0	1	1	0	0	0.0 0.0	0	0	0	1	0
01/01	Minnesota											
01/08	Detroit											
TOTALS		6	7	13	0	0	0.5 1.5	0	0	0	2	1
CAREER	TOTALS	6	7	13	0	0	0.5 1.5	0	0	0	2	1

INDIVIDUAL GXG STATS: PUNTING

			2022 REGUL	AR SEASON IND	IVIDUAL GAME	-BY-GAME STATS			
PUNTI	NG:					ONNELL			
DATE	OPP.	NO.	YDS	AVG	TB	IN 20	LG	NET	BLK
09/11	at Minnesota	4	179	44.8	0	3	53	43.0	0
09/18	Chicago	2	122	61.0	1	1	72	51.0	0
09/25	at Tampa Bay	7	339	48.4	0	5	63	44.7	0
10/02	New England	5	210	42.0	0	2	48	32.2	0
10/09	N.Y. Giants	3	124	41.3	0	1	50	41.3	0
10/16	N.Y. Jets	5	244	48.8	0	2	62	35.0	1
10/23	at Washington	5	208	41.6	0	2	55	40.0	0
10/30	at Buffalo	2	89	44.5	0	0	46	36.0	0
11/06	at Detroit	1	31	31.0	0	1	31	31.0	0
11/13	Dallas	4	160	40.0	0	3	42	37.3	0
11/17	Tennessee	4	189	47.3	0	1	55	44.3	0
11/27	at Philadelphia	2	83	41.5	0	1	42	41.5	0
12/04	at Chicago	3	134	44.7	0	0	52	38.7	0
12/19	L.A. Rams	1	37	37.0	0	1	37	29.0	0
12/25	at Miami	1	46	46.0	0	0	46	46.0	0
01/01	Minnesota								
01/08	Detroit								
TOTAL	S	49	2,195	44.8	1	23	72	39.7	1

INDIVIDUAL GXG STATS: KICKOFF RETURNS

				20	022 RE(ULAR	SEASO	N INDI	/IDUAL	GAME-	BY-GAI	ME STA	TS						
KICKO	FF RETURNS:		CC	REY BA	LLENTI	NE			JC	SIAH D	EGUAR	RA				ROMEO	DOUBS		
DATE	OPP.	NO.	YDS	AVG	LG	FC	TD	NO.	YDS	AVG	LG	FC	TD	NO.	YDS	AVG	LG	FC	TD
09/11	at Minnesota			NOT ON	ROSTER			0	0	0.0	0	0	0	0	0	0.0	0	0	0
09/18	Chicago			NOT ON	ROSTER			0	0	0.0	0	0	0	0	0	0.0	0	0	0
09/25	at Tampa Bay			NOT ON	ROSTER			0	0	0.0	0	0	0	0	0	0.0	0	0	0
10/02	New England			PRACTIC	E SQUAD			0	0	0.0	0	0	0	0	0	0.0	0	0	0
10/09	N.Y. Giants			PRACTIC	E SQUAD			0	0	0.0	0	0	0	0	0	0.0	0	0	0
10/16	N.Y. Jets	PRACTICE SQUAD						0	0	0.0	0	0	0	0	0	0.0	0	0	0
10/23	at Washington	PRACTICE SQUAD						0	0	0.0	0	0	0	0	0	0.0	0	0	0
10/30	at Buffalo			PRACTIC	E SQUAD			0	0	0.0	0	0	0	0	0	0.0	0	0	0
11/06	at Detroit			PRACTIC	E SQUAD			0	0	0.0	0	0	0	0	0	0.0	0	0	0
11/13	Dallas	0	0	0.0	0	0	0	0	0	0.0	0	0	0			ON INACT	TIVE LIST		
11/17	Tennessee	0	0	0.0	0	0	0	0	0	0.0	0	0	0			ON INACT	TIVE LIST		
11/27	at Philadelphia	0	0	0.0	0	0	0	0	0	0.0	0	0	0			ON INACT	TIVE LIST		
12/04	at Chicago	0	0	0.0	0	0	0	0	0	0.0	0	0	0			ON INACT	TIVE LIST		
12/19	L.A. Rams	1	0	0.0	0	0	0	0	0	0.0	0	0	0	0	0	0.0	0	0	0
12/25	at Miami	0						1	0	0.0	0	0	0	2	39	19.5	21	0	0
01/01	Minnesota																		
01/08	Detroit																		
TOTAL	S	1	0	0.0	0	0	0	1	0	0.0	0	0	0	2	39	19.5	21	0	0

KICKO	FF RETURNS:		1	KEISEAN		N			A	MARI R	ODGER	IS			CH	IRISTIAN	WATS	ON	
DATE	OPP.	NO.	YDS	AVG	LG	FC	TD	NO.	YDS	AVG	LG	FC	TD	NO.	YDS	AVG	LG	FC	TD
09/11	at Minnesota	0	0	0.0	0	0	0	1	14	14.0	14	0	0	0	0	0.0	0	0	0
09/18	Chicago	0	0	0.0	0	0	0	1	24	24.0	24	0	0	0	0	0.0	0	0	0
09/25	at Tampa Bay	0	0	0.0	0	0	0	0	0	0.0	0	0	0			ON INAC	TIVE LIST		
10/02	New England	0	0	0.0	0	0	0	3	66	22.0	34	0	0	0	0	0.0	0	0	0
10/09	N.Y. Giants	0	0	0.0	0	0	0	1	18	18.0	18	0	0	2	35	17.5	18	0	0
10/16	N.Y. Jets	1	32	32.0	32	0	0	0	0	0.0	0	0	0			ON INAC	TIVE LIST		
10/23	at Washington	0	0	0.0	0	0	0	0	0	0.0	0	0	0			ON INAC	TIVE LIST		
10/30	at Buffalo	4	67	16.8	20	0	0	0	0	0.0	0	0	0	0	0	0.0	0	0	0
11/06	at Detroit	1	33	33.0	33	0	0	0	0	0.0	0	0	0	0	0	0.0	0	0	0
11/13	Dallas	5	103	20.6	26	0	0	0	0	0.0	0	0	0	0	0	0.0	0	0	0
11/17	Tennessee	5	108	21.6	32	0	0			Texa	ans			0	0	0.0	0	0	0
11/27	at Philadelphia	5	172	34.4	53	0	0			Texa	ans			0	0	0.0	0	0	0
12/04	at Chicago	4	102	25.5	35	0	0			Texa	ans			0	0	0.0	0	0	0
12/19	L.A. Rams	3	95	31.7	52	0	0			Texa	ans			0	0	0.0	0	0	0
12/25	at Miami	2	113	56.5	93	0	0			Texa	ans			0	0	0.0	0	0	0
01/01	Minnesota																		
01/08	D1/08 Detroit																		
TOTAL	S	30	825	27.5	93	0	0	6	122	20.3	34	0	0	2	35	17.5	18	0	0

INDIVIDUAL GXG STATS: PUNT RETURNS

				20)22 RE	GULAR	SEASO	N INDI	/IDUAL	GAME-	BY-GAI	ME STA	TS						
PUNT RETURNS:			I	RANDAL	L COB	B			1	EISEAN	I NIXON	N			A	MARI R	ODGER	S	
DATE OPP.		NO.	YDS	AVG	LG	FC	TD	NO.	YDS	AVG	LG	FC	TD	NO.	YDS	AVG	LG	FC	TD
09/11 at Minnesota		0	0	0.0	0	0	0	0	0	0.0	0	0	0	1	12	12.0	12	4	0
09/18 Chicago		0	0	0.0	0	0	0	0	0	0.0	0	0	0	3	20	6.7	20	1	0
09/25 at Tampa Bay		0	0	0.0	0	0	0	0	0	0.0	0	0	0	2	21	10.5	14	3	0
10/02 New England		0	0	0.0	0	0	0	0	0	0.0	0	0	0	2	11	5.5	7	2	0
10/09 N.Y. Giants		0	0	0.0	0	0	0	0	0	0.0	0	0	0	1	11	11.0	11	1	0
10/16 N.Y. Jets		0	0	0.0	0	0	0	0	0	0.0	0	0	0	5	22	4.4	8	0	0
10/23 at Washington	n	INJURED RESERVE						0	0	0.0	0	0	0	2	16	8.0	16	1	0
10/30 at Buffalo				INJURED	RESERV	Έ		0	0	0.0	0	0	0	1	3	3.0	3	1	0
11/06 at Detroit				INJURED	RESERV	Έ		0	0	0.0	0	0	0	1	10	10.0	10	1	0
11/13 Dallas				INJURED	RESERV	Έ		2	19	9.5	13	0	0	2	13	6.5	11	1	0
11/17 Tennessee		1	5	5.0	5	0	0	2	37	18.5	24	0	0			Tex	ans		
11/27 at Philadelphi	a	0	0	0.0	0	0	0	0	0	0.0	0	0	0			Tex	ans		
12/04 at Chicago		1	15	15.0	15	0	0	0	0	0.0	0	0	0			Tex	ans		
12/19 L.A. Rams		0	0	0.0	0	1	0	2	36	18.0	19	0	0			Tex	ans		
12/25 at Miami		1							0	0.0	0	0	0			Tex	ans		
01/01 Minnesota																			
01/08 Detroit																			
TOTALS		3	22	7.3	15	1	0	6	92	15.3	24	0	0	20	139	7.0	20	15	0

SCORING DRIVES

				10 2022	HEUULAI	R SEASON SC				
ATE	ODDONENT	ACQUIRED	DRIVE	DIAVE	VADDO	OLTIME	FIRST DOWNS	SCORING PLAY	GB	OP
ATE 9/11	OPPONENT at Minnesota	Kickoff	GB 25	PLAYS 7	75	Q TIME Q3 4:30	4 4	A. Dillon: 2-yard run	uв 7	20
								-		
9/18	Chicago	Kickoff Kickoff	GB 25 GB 25	13 9	53 75	Q1 6:27 Q1 4:43	4 5	M. Crosby: 40-yard FG Q2: A. Jones: 15-yard run	3 10	0
		Punt	GB 25 GB 46	9	54	Q2 5:35	4	A. Jones: 8-yard pass from A.	17	7
		Punt	GB 33	7	67	Q2 2:38	4	Rodgers	24	7
		Downs	GB 1	10	89	Q4 5:39	3	A. Lazard: 5-yard pass from A.	27	1
								Rodgers M. Crosby: 28-yard FG		
9/25	at Tampa Bay	Kickoff	GB 25	10	75	Q1 6:04	4	R. Doubs: 5-yard pass from A.	7	3
		Punt	GB 29	12	71	Q1 6:49	5	Rodgers	14	3
								Q2: A. Lazard: 6-yard pass from A. Rodgers		
0/02	New England	Punt	50	6	50	Q1 3:03	4	Q2: C. Watson: 15-yard run	7	3
		Kickoff	yard	10	81	Q3 5:40	4	R. Tonyan: 20-yard pass from A.	14	1
		Kickoff Kickoff	line GB 19	8 9	59 75	Q3 4:47 Q4 5:00	3 4	Rodgers M. Crosby: 38-yard FG	17 24	1
		Punt	GB 21	12	77	0T 6:47	4	R. Doubs: 13-yard pass from A.	24	2
			GB 25			• · [•· · ·		Rodgers		
			GB 10					M. Crosby: 31-yard FG		
)/09	N.Y. Giants	Kickoff Punt	GB 24 GB 40	9 5	49 60	Q1 3:55 Q1 2:15	2 3	M. Crosby: 46-yard FG A. Lazard: 4-yard pass from A.	3 10	
		Kickoff	GB 25	13	75	Q1 7:44	6	Rodgers	17	
		Kickoff	GB 25	8	45	Q2 1:15	3	Q2: M. Lewis: 2-yard pass from A.	20	1
								Rodgers		
/16	N.Y. Jets	Missed FG	GB 43	6	46	Q2 0:31	3	M. Crosby: 48-yard FG M. Crosby: 29-yard FG	3	
10	14.1.0013	Kickoff	GB 25	6	75	Q3 3:08	4	A. Lazard: 25-yard pass from A.	10	1
								Rodgers		
/23	at Washington	Punt	WAS	7	42	Q1 4:22	4	A. Jones: 4-yard pass from A.	7	
		Kickoff	42 GB 25	8	75	Q4 3:14	5	Rodgers	21	2
			GD 25					A. Jones: 21-yard pass from A. Rodgers		
/30	at Buffalo	Kickoff	GB 20	12	80	Q2 8:38	6	R. Doubs: 19-yard pass from A.	7	
		Kickoff	GB 8	8	72	Q3 4:40	3	Rodgers	10	2
		Interception	GB 5	8	95	Q4 3:33	4	M. Crosby: 38-yard FG	17	2
								S. Toure: 37-yard pass from A. Rodgers		
/06	at Detroit	Punt	GB 46	7	54	Q3 3:22	3	A. Lazard: 20-yard pass from A.	6	
		Kickoff	GB 25	14	68	Q4 8:15	5	Rodgers	9	
						0.010.00		M. Crosby: 25-yard FG	_	
/13	Dallas	Interception Interception	GB 33 DAL	3 3	67 24	Q2 2:03 Q2 0:38	1 2	C. Watson: 58-yard pass from A. Rodgers	7 14	
		Kickoff	24	9	76	Q3 4:24	3	A. Jones: 12-yard run	21	2
		Punt	GB 24	10	89	Q4 6:28	5	Q4: C. Watson: 39-yard pass from A.	28	1
		Downs	GB 11 GB 35	6	55	OT 3:09	2	Rodgers C. Watson: 7-yard pass from A.	31	1
			GD 33					Rodgers		
								M. Crosby: 28-yard FG		
/17	Tennessee	Punt	GB 22	11	78	Q1 7:01	5	C. Watson: 14-yard pass from A.	6	
		Kickoff	GB 28		51	Q3 6:35	4	Rodgers	9 17	
		Kickoff	GB 31	7	69	Q3 3:13	3	M. Crosby: 39-yard FG C. Watson: 8-yard pass from A.	17	
								Rodgers		
/27	at Philadelphia	Kickoff	GB 41	4	59	Q1 2:22	3	A. Dillon: 20-yard run	7	
		Downs	PHI 37		37	Q1 1:51	2	R. Cobb: 11-yard pass from A.	14	
		Fumble Kickoff	PHI 13 GB 25		13 64	Q2 0:57 Q3 5:16	1 5	Rodgers A. Jones: 23-yard pass from A.	20 23	
		Kickoff	GB 25	4	75	Q4 2:11	2	Rodgers	30	-
		Kickoff	GB 47	7	38	Q4 1:08	2	M. Crosby: 29-yard FG	33	4
								C. Watson: 63-yard pass from J. Love		
								M. Crosby: 33-yard FG		
2/04	at Chicago	Kickoff	GB 30		64	Q1 7:38	4	Q2: M. Crosby: 24-yard FG	3	
		Kickoff	GB 25		75	Q2 5:52	5	C. Watson: 14-yard pass from A.	10	
		Kickoff Missed FG	GB 18 GB 30		82 56	Q3 2:09 Q4 6:51	4	Rodgers Q4: A. Dillon: 21-yard run	17 20	
		Interception	GB 32		68	Q4 1:01	2	M. Crosby: 32-yard FG	28	
								C. Watson: 46-yard run		
/19	L.A. Rams	Punt	GB 32		52	Q1 6:14	4	M. Crosby: 34-yard FG	3	
		Kickoff Kickoff	GB 26 GB 32		74 68	Q2 6:15 Q3 6:56	5 7	A. Dillon: 8-yard run A. Dillon: 1-yard run	10 17	
		Punt	LAR	6	35	Q3 3:02	3	A. Jones: 7-yard pass from A.	24	
			35					Rodgers		
2/25	at Miami	Kickoff	MIA 9	4	-9	Q1 1:44	0	M. Crosby: 36-yard FG	3	
		Kickoff Fumble	GB 46 MIA	10 8	54 21	Q1 4:58 Q2 1:53	4	M. Lewis: 1-yard pass from A. Rodgers	10 13	1
		Kickoff	49	11	78	Q3 7:07	5	M. Crosby: 46-yard FG	20	1
		Interception	GB 22	6	4	Q4 2:14	1	A. Dillon: 1-yard run	23	2
				0	56	Q4 4:00	2	M. Crosby: 28-yard FG	26	- 1
		Interception	MIA 14	9	50	04 4.00	3		20	4
		Interception	MIA 14 GB 36		50	0414.00	3	M. Crosby: 26-yard FG	20	

		SCO	RING DR	IVES	
01/08	Detroit	 			
	AVG	8.4	60.2 4:19	3.5	
	TOTALS	462	3,310 237:44	195	

DRIVE CHARTS - OPENING DRIVES

						20	22 RI	EGULA	R SEAS	ON							
					PAC	(ERS							OPPO	NENT			
			FIRS	T HALF			SECO	ND HAL	F		FIRS	T HALF			SECO	ND HAL	.F
DATE	OPPONENT	PLAYS	YDS	TIME	RESULT	PLAYS	YDS	TIME	RESULT	PLAYS	YDS	TIME	RESULT	PLAYS	YDS	TIME	RESULT
09/11	at Minnesota	5	13	1:49	Punt	5	15	2:54	FUM	10	78	5:43	TD	4	-5	2:20	FG
09/18	Chicago	13	53	6:27	FG	6	55	3:47	FUM	7	71	3:56	TD	3	7	2:00	Punt
09/25	at Tampa Bay	TD	4	7	2:14	Punt	10	48	5:55	FG	5	29	1:28	FUM			
10/02	New England	2	25	0:53	FUM	10	81	5:40	TD	10	56	5:15	FG	7	75	4:28	TD
10/09	N.Y. Giants	9	49	3:55	FG	7	46	4:42	Punt	3	6	1:37	Punt	11	56	7:03	FG
10/16	N.Y. Jets	3	1	0:57	Punt	6	11	3:34	Punt	3	9	1:35	Punt	3	1	1:05	Punt
10/23	at Washington	5	17	2:54	Punt	5	22	2:53	Punt	3	0	1:06	Punt	5	74	3:11	TD
10/30	at Buffalo	9	34	5:15	Downs	8	72	4:40	FG	3	6	0:58	Punt	8	51	4:21	FG
11/06	at Detroit	13	88	6:32	INT	6	23	3:08	Punt	9	55	4:09	Downs	3	22	1:46	INT
11/13	Dallas	10	48	4:47	Miss FG	6	23	4:21	Punt	3	1	0:45	Punt	3	7	2:10	Punt
11/17	Tennessee	3	4	1:29	Punt	13	51	6:35	FG	8	83	4:29	TD	6	91	3:08	TD
11/27	at Philadelphia	3	6	0:56	INT	3	-2	2:18	Punt	10	75	3:41	TD	11	86	5:23	TD
12/04	at Chicago	6	14	3:44	Punt	3	9	1:44	Punt	11	53	5:37	FG	3	1	2:25	Punt
12/19	L.A. Rams	12	52	6:14	FG	11	68	6:56	TD	7	20	4:21	Punt	3	0	2:31	Punt
12/25	at Miami	4	-9	1:44	FG	11	78	7:07	TD	8	52	3:50	FG	10	45	5:28	Miss FG

DRIVE EFFICIENCY - GAME-BY-GAME

						(THROUGI	WEEK 1	6)						
DATE	TEAMS	DRIVES	3/0UT	TD	FGA	FGM	PNT	DWN	TRN	SAF	CLK	POINTS	PTS/DRV	EFF
9/11	Green Bay	11	3	1	0	0	4	2	2	0	2	7	0.64	0.091
	at Minnesota	10	2	2	3	3	5	0	0	0	0	23	2.30	0.500
9/18	Green Bay	9	1	3	2	2	2	0	1	0	1	27	3.00	0.556
	Chicago	9	6	1	1	1	4	1	1	0	1	10	1.11	0.222
9/25	Green Bay	12	7	2	0	0	7	0	2	0	1	14	1.17	0.167
	at Tampa Bay	12	5	1	2	2	6	0	2	0	1	12	1.00	0.250
10/2	Green Bay	14	5	3	2	2	5	0	2	0	2	27	1.93	0.357
	New England	11	4	2	1	1	7	0	1	0	0	17	1.55	0.273
10/9	Green Bay	9	3	2	2	2	3	1	0	1	1	20	2.22	0.444
	N.Y. Giants	8	2	3	2	2	2	0	0	0	0	27	3.38	0.750
10/16	Green Bay	13	5	1	2	1	6	3	1	0	0	10	0.77	0.154
	N.Y. Jets	12	6	2	3	2	6	0	0	0	1	20	1.67	0.333
10/23	Green Bay	10	3	2	0	0	5	1	0	0	2	14	1.40	0.200
	at Washington	11	3	2	4	3	4	0	1	0	0	23	2.09	0.455
10/30	Green Bay	9	2	2	2	1	2	2	1	0	0	17	1.89	0.333
	at Buffalo	10	2	3	2	2	2	0	2	0	1	27	2.70	0.500
11/6	Green Bav	9	2	1	1	1	1	2	3	0	1	9	1.00	0.222
	at Detroit	9	3	2	0	0	3	2	1	0	1	15	1.67	0.222
11/13	Green Bay	12	3	4	2	1	4	0	1	0	0	31	2.58	0.417
	Dallas	13	5	4	0	0	5	1	2	0	1	28	2.15	0.308
11/17	Green Bay	10	5	2	1	1	4	2	0	0	1	17	1.70	0.300
	Tennessee	10	3	4	0	0	3	1	1	0	1	27	2.70	0.400
11/27	Green Bay	11	3	4	2	2	2	0	2	0	1	33	3.00	0.545
	at Philadelphia	11	2	5	2	2	1	1	1	0	1	40	3.64	0.636
12/4	Green Bay	10	3	3	2	2	3	1	0	0	1	28	2.80	0.500
	at Chicago	10	2	2	3	2	1	0	3	0	1	19	1.90	0.400
12/19	Green Bay	9	1	3	1	1	1	0	2	0	2	24	2.67	0.444
	L.A. Rams	8	3	1	2	2	4	0	1	0	0	12	1.50	0.375
12/25	Green Bay	11	3	2	4	4	1	2	1	0	1	26	2.36	0.545
	at Miami	11	3	2	3	2	1	0	4	0	0	20	1.82	0.364
1/1	Green Bay													
	Minnesota													
1/8	Green Bay													
· •	Detroit													
TOTALS	PACKERS	159	49	35	23	20	50	16	18	1	16	304	1.91	0.346
	OPPONENTS	155	51	36	28	24	54	6	20	0	9	320	2.06	0.394

2022 REGULAR SEASON GREEN BAY PACKERS DRIVES ENDED BY...

YARDS GAINED BY DOWN

	PACKERS 2022 REGULAR SEASO PACKERS 1ST DOWN 2ND DOWN 3RD DOWN 4TH										SON	YARDS	GAIN	IED BY	DOWI	N	01	PON	ENT						
		15	ST DOV	NN	21		NN	3R	D DO	WN	41	TH DO	OWN	1	ST DO	WN	21				D DO	WN	4T	H DO	DWN
Date	Opponent	Att	Yds	Avg	Att	Yds	Avg	Att	Yds	Avg	Att	Yds	Avg	Att	Yds	Avg	Att	Yds	Avg	Att	Yds	Avg	Att	Yds	Avg
09/11	at Minnesota	30	146	4.9	20	173	8.7	9	19	2.1	2	0	0.0	27	232	8.6	20	100	5.0	13	58	4.5	1	5	5.0
09/18	Chicago	32	163	5.1	25	212	8.5	9	39	4.3	0	0	0.0	19	97	5.1	14	98	7.0	7	61	8.7	1	0	0.0
09/25	at Tampa Bay	26	132	5.1	20	122	6.1	15	64	4.3	0	0	0.0	28	161	5.8	19	106	5.6	11	14	1.3	1	4	4.0
10/02	New England	34	201	5.9	22	136	6.2	14	89	6.4	1	17	17.0	26	116	4.5	21	131	6.2	11	24	2.2	0	0	0.0
10/09	N.Y. Giants	29	141	4.9	21	102	4.9	10	58	5.8	1	0	0.0	27	110	4.1	20	173	8.7	11	58	5.3	0	0	0.0
10/16	N.Y. Jets	27	151	5.6	22	86	3.9	16	56	3.5	4	3	0.8	24	178	7.4	18	86	4.8	11	14	1.3	0	0	0.0
10/23	at Washingto	24	145	6.0	16	71	4.4	6	16	2.7	1	0	0.0	30	145	4.8	26	137	5.3	16	82	5.1	0	0	0.0
10/30	at Buffalo	27	149	5.5	22	171	7.8	12	79	6.6	2	-1	-0.5	25	150	6.0	22	185	8.4	7	34	4.9	0	0	0.0
11/06	at Detroit	27	87	3.2	23	111	4.8	15	159	10.6	4	32	8.0	25	130	5.2	19	64	3.4	11	61	5.5	2	0	0.0
11/13	Dallas	26	90	3.5	21	189	9.0	13	97	7.5	1	39	39.0	33	163	4.9	28	210	7.5	15	61	4.1	3	2	0.7
11/17	Tennessee	23	72	3.1	20	106	5.3	14	93	6.6	2	0	0.0	27	162	6.0	22	147	6.7	13	100	7.7	2	-1	-0.5
11/27	at Philadelphi a	26	185	7.1	15	149	9.9	7	-3	-0.4	1	21	21.0	33	155	4.7	28	170	6.1	15	169	11.3	3	6	2.0
12/04	at Chicago	26	139	5.3	22	147	6.7	13	57	4.4	2	14	7.0	23	179	7.8	16	139	8.7	11	91	8.3	0	0	0.0
12/19	L.A. Rams	33	154	4.7	24	157	6.5	9	27	3.0	2	7	3.5	18	64	3.6	14	42	3.0	11	50	4.5	0	0	0.0
12/25	at Miami	26	162	6.2	20	73	3.7	14	53	3.8	4	13	3.3	23	270	11.7	14	63	4.5	7	34	4.9	1	9	9.0
01/01	Minnesota																		-						
01/08	Detroit																								
	TOTALS	416	2,117	5.1	313	2,005	6.4	176	903	5.1	27	145	5.4	388	2,312	6.0	301	1,851	6.1	170	911	5.4	14	25	1.8

THIRD-DOWN EFFICIENCY

			PAC	KERS 2022		EASON THI	KD-DOWN E	FFICIENCY				
						ACKERS						
Date	Opponent	3rd & 1	3rd & 2	3rd & 3	3rd & 4	3rd & 5	3rd & 6	3rd & 7	3rd & 8	3rd & 9	3rd & 10+	Total
09/11	at Minnesota	1/2	0/0	0/0	1/1	1/1	0/0	0/4	0/1	0/0	0/0	3/9
09/18	Chicago	0/0	1/1	0/0	1/1	0/0	0/0	1/1	1/1	0/0	1/5	5/9
09/25	at Tampa Bay	1/1	0/2	1/2	1/2	0/3	1/1	1/2	1/1	0/0	0/1	6/15
10/02	New England	1/1	1/2	2/3	0/1	0/0	1/1	0/1	0/2	0/2	1/1	6/14
10/09	N.Y. Giants	0/1	1/1	0/0	2/2	0/1	0/0	0/0	1/2	0/0	0/3	4/10
10/16	N.Y. Jets	1/3	1/2	0/1	1/2	0/1	0/0	1/1	0/2	0/2	0/2	4 / 16
10/23	at Washington	0/0	0/1	0/0	0/1	0/0	0/0	0/0	0/0	0/0	0/4	0/6
10/30	at Buffalo	2/2	2/2	0/0	1/1	1/1	0/0	0/2	0/0	0/0	0/4	6/12
11/06	at Detroit	2/3	0/0	0/1	1/1	1/2	0/0	1/1	0/1	0/0	3/6	8/15
11/13	Dallas	2/3	3/4	1/2	0/2	0/1	0/0	0/1	0/0	0/0	0/0	6/13
11/17	Tennessee	2/2	1/1	1/2	0/0	0/0	0/2	0/1	0/0	1/1	2/5	7/14
11/27	at Philadelphia	0/0	0/0	0/0	0/3	1/2	0/0	0/1	0/1	0/0	0/0	1/7
12/04	at Chicago	2/3	0/0	1/2	1/1	0/2	0/0	1/2	1/1	0/0	0/2	6/13
12/19	L.A. Rams	1/1	1/2	1/2	0/0	1/2	0/0	0/0	0/0	0/1	0/1	4/9
12/25	at Miami	0/1	0/1	0/1	0/0	0/2	0/0	0/0	1/2	1/1	0/6	2/14
01/01	Minnesota											
01/08	Detroit											
	TOTALS	15 / 23	11 / 19	7/16	9/18	5/18	2/4	5/17	5/14	2/7	7 / 40	68 / 176
		65.2%	57.9%	43.8%	50.0%	27.8%	50.0%	29.4%	35.7%	28.6%	17.5%	38.6%
		3RD & 1	-3: 33 / 58 :	= 56.9%	3RD & 4	-6: 16 / 40	= 40.0%	3RI	D & 7-10+: 1	9 / 78 = 24	4%	

OPPONENT 2022 REGULAR SEASON THIRD-DOWN EFFICIENCY

					OF	PONENT						
Date	Opponent	3rd & 1	3rd & 2	3rd & 3	3rd & 4	3rd & 5	3rd & 6	3rd & 7	3rd & 8	3rd & 9	3rd & 10+	Total
09/11	at Minnesota	2/2	0/2	0/0	0/0	1/1	0/1	1/2	0/1	0/1	0/3	4 / 13
09/18	Chicago	0/0	0/1	0/0	0/0	1/1	0/1	0/0	0/0	0/0	0/4	1/7
09/25	at Tampa Bay	2/3	0/0	0/0	0/0	0/1	0/0	0/1	0/0	0/1	0/5	2/11
10/02	New England	1/1	0/0	2/3	0/0	0/1	0/0	0/0	0/2	0/0	0/4	3/11
10/09	N.Y. Giants	0/0	0/0	2/2	2/3	0/0	0/0	0/1	0/1	1/1	1/3	6/11
10/16	N.Y. Jets	1/3	0/1	0/0	0/0	0/0	0/3	0/0	0/0	0/1	0/3	1/11
10/23	at Washington	2/2	1/2	0/3	0/0	0/2	0/1	0/2	2/2	1/1	1/1	7/16
10/30	at Buffalo	1/1	0/0	0/1	0/1	0/0	0/0	0/1	0/0	0/1	1/2	2/7
11/06	at Detroit	2/3	0/0	1/2	1/1	0/0	1/1	0/0	0/1	1/1	0/2	6/11
11/13	Dallas	3/3	0/0	0/1	0/1	0/0	1/4	0/1	0/0	1/3	0/2	5/15
11/17	Tennessee	2/3	1/1	1/1	0/0	0/1	0/0	2/3	0/0	1/1	0/3	7/13
11/27	at Philadelphia	0/1	1/1	1/1	2/2	0/0	2/2	0/2	0/2	0/1	2/3	8 / 15
12/04	at Chicago	2/3	0/0	0/0	0/0	2/4	0/0	1/1	0/0	0/1	1/2	6/11
12/19	L.A. Rams	0/0	0/0	0/0	1/1	0/0	0/0	0/1	1/1	0/1	2/7	4/11
12/25	at Miami	0/0	0/0	0/1	0/0	0/0	0/0	1/1	0/2	0/0	1/3	2/7
01/01	Minnesota											
01/08	Detroit											
	TOTALS	18 / 25	3/8	7 / 15	6/9	4/11	4 / 13	5/16	3 / 12	5/14	9 / 47	64 / 170
		72.0%	37.5%	46.7%	66.7%	36.4%	30.8%	31.3%	25.0%	35.7%	19.1%	37.6%
		3RD & 1	-3: 28 / 48 :	= 58.3%	3RD & 4	-6: 14 / 33 :	= 42.4%	3RI) & 7-10+: 2	22 / 89 = 24	.7%	

FOURTH-DOWN EFFICIENCY

				2022 R	EGULAR S	EASON FOU	IRTH-DOW	N EFFICIEN	CY				
				PAC						OPPO			
Date	Opponent	4th & 1	4th & 2	4th & 3	4th & 4	4th & 5+	Total	4th & 1	4th & 2	4th & 3	4th & 4	4th & 5+	Total
09/11	at Minnesota	0/2	0/0	0/0	0/0	0/0	0/2	1/1	0/0	0/0	0/0	0/0	1/1
09/18	Chicago	0/0	0/0	0/0	0/0	0/0	0/0	0/1	0/0	0/0	0/0	0/0	0/1
09/25	at Tampa Bay	0/0	0/0	0/0	0/0	0/0	0/0	1/1	0/0	0/0	0/0	0/0	1/1
10/02	New England	1/1	0/0	0/0	0/0	0/0	1/1	0/0	0/0	0/0	0/0	0/0	0/0
10/09	N.Y. Giants	0/1	0/0	0/0	0/0	0/0	0/1	0/0	0/0	0/0	0/0	0/1	0/1
10/16	N.Y. Jets	1/1	0/1	0/1	0/0	0/1	1/4	0/0	0/0	0/0	0/0	0/0	0/0
10/23	at Washington	0/1	0/0	0/0	0/0	0/0	0/1	0/0	0/0	0/0	0/0	0/0	0/0
10/30	at Buffalo	0/1	0/0	0/1	0/0	0/0	0/2	0/0	0/0	0/0	0/0	0/0	0/0
11/06	at Detroit	0/1	1/1	0/1	0/0	0/1	1/4	0/1	0/0	0/1	0/0	0/0	0/2
11/13	Dallas	0/0	0/0	0/0	0/0	1/1	1/1	2/2	0/0	0/1	0/0	0/0	2/3
11/17	Tennessee	0/1	0/0	0/1	0/0	0/0	0/2	1/2	0/0	0/0	0/0	0/0	1/2
11/27	at Philadelphia	0/0	0/0	0/0	0/0	1/1	1/1	1/2	1/1	0/0	0/0	0/0	2/3
12/04	at Chicago	0/0	0/0	0/0	1/1	0/1	1/2	0/0	0/0	0/0	0/0	0/0	0/0
12/19	L.A. Rams	0/0	1/1	1/1	0/0	0/0	2/2	0/0	0/0	0/0	0/0	0/0	0/0
12/25	at Miami	3/4	0/1	0/0	0/0	0/0	3/5	1/1	0/0	0/0	0/0	0/0	1/1
01/01	Minnesota												
01/08	Detroit												
	TOTALS	5/13	2/4	1/5	1/1	2/5	11/28	7/11	1/1	0 / 2	0 / 0	0/1	8 / 15
		38.5%	50.0%	20.0%	100.0%	40.0%	39.3%	63.6%	100.0%	0.0%	0.0%	0.0%	53.3%

		INSIDE THE 20	
DATE	OPPONENT	OFFENSE	DEFENSE
09/11	at Minnesota	Downs TD - Run Downs	TD - Pass FG - 28 yards FG - 29 yards
09/18	Chicago	FG - 40 yards TD - Run TD - Pass TD - Pass FG - 28 yards	TD - Run Downs
09/25	at Tampa Bay	TD - Pass TD - Pass Fumble	TD - Pass
10/02	New England	TD - Run TD - Pass TD - Pass FG - 31 yards	FG - 37 yards TD - Run
10/09	N.Y. Giants	TD - Pass TD - Pass Downs	TD - Run FG - 37 yards TD - Run TD - Run
10/16	N.Y. Jets	FG - 29 yards	FG - 32 yards FG - 23 yards
10/23	at Washington	TD - Pass	FG - 22 yards TD - Pass FG - 31 yards FG - 19 yards
10/30	at Buffalo	TD - Pass FG - 38 yards	TD - Pass TD - Run FG - 38 yards Interception
11/06	at Detroit	Interception Interception FG - 25 yards Downs	Downs TD - Pass TD - Pass
11/13	Dallas	TD - Run TD - Pass FG - 28 yards	TD - Pass Interception TD - Pass TD - Run
11/17	Tennessee	TD - Pass FG - 39 yards TD - Pass	TD - Pass Downs TD - Run TD - Pass TD - Pass End of Game
11/27	at Philadelphia	TD - Pass TD - Pass FG - 29 yards FG - 33 yards	TD - Run TD - Run TD - Run TD - Pass F6 - 31 yards
12/04	at Chicago	FG - 24 yards TD - Pass FG - 32 yards	TD - Run FG - 28 yards
12/19	L.A. Rams	FG - 34 yards TD - Run TD - Run TD - Pass End of Game	FG - 33 yards TD - Pass
12/25	at Miami	FG - 36 yards TD - Pass TD - Run FG - 28 yards FG - 26 yards	TD - Run FG - 34 yards
01/01	Minnesota		
01/08	Detroit		

	OFFENSE	DEFENSE
Inside the 20	49	46
Scores	41	40
Touchdowns	25	26
Field Goals	16	14
Total Points in 20	222	220
Fumbles	1	0
Interceptions	2	2
Missed Field Goals	0	0
Lost on Downs	4	3
End of Half/Game	1	1
TDs Outside	10	10
Red-Zone Percentage	51.0	56.5

GOAL-TO-GO SITUATIONS

DATE	OPPONENT	OFFENSE	DEFENSE
09/11	at Minnesota	Lost on Downs	Field Goal - 29 yards
09/18	Chicago	NONE	Lost on Downs
09/25	at Tampa Bay	TD - Pass Fumble	TD - Pass
10/02	New England	NONE	TD - Run
10/09	N.Y. Giants	TD - Pass	TD - Run TD - Run TD - Run
10/16	N.Y. Jets	NONE	Field Goal - 23 yards
10/23	at Washington	TD - Pass	Field Goal - 22 yards Field Goal - 19 yards
10/30	at Buffalo	NONE	TD - Pass Interception
11/06	at Detroit	Interception Interception	TD - Pass TD - Pass
11/13	Dallas	TD - Pass Field Goal - 28 yards	TD - Pass Interception TD - Pass
11/17	Tennessee	TD - Pass	TD - Run TD - Pass End of Game
11/27	at Philadelphia	NONE	TD - Run TD - Run TD - Pass
12/04	at Chicago	NONE	TD - Run Field Goal - 28 yards
12/19	L.A. Rams	Field Goal - 34 yards TD - Run TD - Pass End of Game	TD - Pass
12/25	at Miami	Field Goal - 36 yards TD - Pass TD - Run Field Goal - 28 yards	TD - Run Field Goal - 34 yards
01/01	Minnesota		
01/08	Detroit		

OFFENSE DEFENSE

18	28
13	24
9	18
4	6
76	141
1	0
2	2
0	0
0	0
1	1
1	1
50.0	64.3
	13 13 9 4 76 1 1 2 0 0 0 1 1

BIG PLAYS OF 20+ YARDS

DATE			LAYS OF 20+ YARDS		DASC	DOWN	DESIN T	070		D1***	DASC	DOWN	DERIT
DATE	OPPONENT		PACKERS PLAYER	RUN	PASS 23	DOWN		QTR	OPP. PLAYER	RUN	PASS	DOWN	RESUL
9/11	at Minnesota	2	Aaron Rodgers -> Robert Tonyan			1-10-GB 20	Downs	1	Kirk Cousins -> Justin Jefferson		20	3-5-MIN 39	TD
		2	Aaron Rodgers -> Aaron Jones	29	22	2-7-GB 46	Downs	1	Kirk Cousins -> Justin Jefferson		22	2-5-GB 36	TD
		3	Aaron Jones run	29		2-6-GB 29	TD	2	Kirk Cousins -> Justin Jefferson		64	1-10-MIN 23	FG
		4	Aaron Rodgers -> Romeo Doubs		23 25	2-19-GB 22	Punt	2	Kirk Cousins -> Justin Jefferson		36t 22	1-10-GB 36	TD
		4	Jordan Love -> Christian Watson		25	2-10-GB 48	Game	4	Kirk Cousins -> Adam Thielen Kirk Cousins -> Justin Jefferson		22	1-10-MIN 16 3-7-MIN 41	FG FG
													-
9/18	Chicago	1	Aaron Rodgers -> Sammy Watkins		24	1-10-CHI 38	TD	1	Justin Fields -> Equanimeous St. Brown		30	2-10-CHI 45	TD
		2	Aaron Rodgers -> Romeo Doubs		20	2-28-CHI 42	TD	4	David Montgomery run	28		2-20-CHI 25	Dow
		2	Aaron Rodgers -> Randall Cobb		20	2-7-CHI 34	TD	4	Khalil Herbert run	27		1-10-GB 47	Dow
		3	Aaron Jones run	36		1-10-GB 26	FUM						
		4	Aaron Rodgers -> Sammy Watkins		55	2-11-GB 12	FG						
9/25	at Tampa Bay	1	Aaron Rodgers -> Romeo Doubs		21	2-2-GB 46	TD	1	Tom Brady -> Breshad Perriman		24	1-10-TB 25	FG
		2	Aaron Rodgers -> Tyler Davis		23	3-1-TB 29	TD	4	Tom Brady -> Jaelon Darden		25	1-10-TB 25	Pun
		2	Aaron Rodgers -> Randall Cobb		40	1-10-GB 38	FUM						
		4	Aaron Rodgers -> Allen Lazard		26	2-4-GB 32	Punt						
0/02	New England	1	Aaron Rodgers -> Allen Lazard		24	1-10-GB 25	FUM	1	Brian Hoyer -> Nelson Agholor		27	2-4-GB 46	FG
		1	Aaron Jones run	20		2-5-GB 25	Punt	3	Bailey Zappe -> DeVante Parker		25t	1-15-GB 25	TD
		3	Aaron Rodgers -> Allen Lazard		32	3-10-GB 19	TD	4	Bailey Zappe -> Nelson Agholor		21	2-8-6B 30	TD
		3	Aaron Rodgers -> Robert Tonyan		201	2-19-NE 20	TD		bandy Lappo S Housen righteen		2.	2 0 00 00	
		4	Aaron Rodgers -> Randall Cobb		24	3-6-GB 29	TD						
		5			24	2-7-GB 13	FG						
		_	Aaron Rodgers -> Allen Lazard										
0/09	N.Y. Giants	1	Aaron Rodgers -> Randall Cobb		35	3-8-GB 26	FG	1	Daniel Jones -> Darius Slayton		26	1-10-NYG 24	FG
		1	Aaron Rodgers -> Romeo Doubs		22	2-6-GB 44	TD	2	Saquon Barkley run	40		2-7-NYG 22	TD
		2	Aaron Rodgers -> Randall Cobb		20	1-10-NYG 49	FG	4	Daniel Jones -> Saquon Barkley		41	2-10-NYG 40	TD
0/16	N.Y. Jets	1	Aaron Rodgers -> Allen Lazard		35	3-7-GB 30	Miss FG	3	Zach Wilson -> Corey Davis		41	1-10-NYJ 39	TD
		3	Aaron Rodgers -> Allen Lazard		25t	1-10-NYJ 25	TD	3	Braxton Berrios run	20t		1-10-GB 20	TD
								4	Breece Hall run	34t		1-10-GB 34	TD
								4	Michael Carter run	25		1-10-GB 38	FG
0/23	at Washington	4	Aaron Rodgers -> Aaron Jones		21t	1-10-WAS 21	TD	2	Antonio Gibson run	20		2-10-WAS 30	TD
0/20	at washington	4	Aaron Rodgers -> Sammy Watkins		28	1-10-GB 18	Game	2	Brian Robinson Jr. run	24		1-10-GB 35	TD
			Adron Rougers -> Saminy Watkins		20	1-10-05 10	Gallie	2		24	371	1-10-GB 33	TD
								-	Taylor Heinicke -> Terry McLaurin		26		FG
								4	Taylor Heinicke -> Curtis Samuel		26	3-8-WAS 39	
0/30	at Buffalo	3	Aaron Jones run	32		1-5-GB 13	FG	1	Devin Singletary run	30		1-10-GB 47	TD
		3	AJ Dillon run	27		2-10-BUF 44	FG	1	Josh Allen run	20		3-14-GB 21	TD
		4	Aaron Rodgers -> Romeo Doubs		26	1-10-GB 26	TD	2	Josh Allen -> Stefon Diggs		26t	2-1-GB 26	TD
		4	Aaron Rodgers -> Samori Toure		37t	2-10-BUF 37	TD	2	Josh Allen -> Stefon Diggs		53	1-10-BUF 20	FG
		4	Aaron Rodgers -> Amari Rodgers		22	3-5-GB 41	Miss FG	3	Josh Allen -> Gabe Davis		29	2-10-BUF 35	FG
								4	Josh Allen -> James Cook		41	2-14-GB 48	INT
1/06	at Detroit	1	Aaron Rodgers -> Allen Lazard		47	3-10-DET 48	INT	1	Jared Goff -> D'Andre Swift		20	1-10-GB 36	Dowr
1,00	at Denon	2	Aaron Rodgers -> Josiah Deguara		25	2-3-GB 19	Downs	3	Jared Goff -> Amon-Ra St. Brown		25	3-6-GB 41	TD
		3	Aaron Rodgers -> Allen Lazard		20t	2-3-DET 20	TD	5	Saled doil -> Amon-na Sc Brown		23	3-0-00 41	10
		4	Aaron Rodgers -> Samori Toure		32	4-2-DET 49	Downs						
		-	-										
1/13	Dallas	2	Aaron Rodgers -> Christian Watson		58t	3-1-GB 42	TD	1	Dak Prescott -> CeeDee Lamb		21	1-10-DAL 39	TD
		3	Aaron Rodgers -> Sammy Watkins		23	2-22-GB 29	Punt	2	Dak Prescott -> Michael Gallup		23	3-1-GB 28	TD
		4	Aaron Rodgers -> Christian Watson		39t	4-7-DAL 39	TD	3	Dak Prescott -> CeeDee Lamb		30	2-8-GB 43	TD
		4	Aaron Jones run	30		2-6-DAL 48	TD	3	Dak Prescott -> CeeDee Lamb		35t	1-10-GB 35	TD
		5	Aaron Rodgers -> Allen Lazard		36	3-1-GB 44	FG						
1/17	Tennessee	1	Aaron Rodgers -> Randall Cobb		24	2-9-GB 36	TD	1	Ryan Tannehill -> Treylon Burks		43	3-7-TEN 20	TD
		3	Aaron Rodgers -> Randall Cobb		28	2-7-GB 34	TD	3	Ryan Tannehill -> Chig Okonkwo		31	2-7-TEN 12	TD
		3	Aaron Rodgers -> Allen Lazard		23	3-3-TEN 31	TD	3	Rvan Tannehill -> Derrick Henry		42	2-4-TEN 49	TD
		-						3	Ryan Tannehill -> Robert Woods		32	2-7-TEN 40	TD
								4	Ryan Tannehill -> Treylon Burks		51	1-10-TEN 44	Gam
4 10 7			Anna Dadama Anna Inna		00	0.44 55	TO						
1/27	at Philadelphia	1	Aaron Rodgers -> Aaron Jones		30	2-11-50	TD	1	Jalen Hurts run	24		3-10-PHI 25	TD
		1	AJ Dillon run	20t		1-10-PHI 20	TD	1	Jalen Hurts run	28		3-6-GB 34	TD
		1	Aaron Rodgers -> Christian Watson		21	4-5-PHI 32	TD	1	Jalen Hurts -> A.J. Brown		23	2-11-PHI 24	TD
		2	Aaron Rodgers -> Aaron Jones		23t	2-20-PHI 23	TD	1	Jalen Hurts run	42		3-2-GB 45	TD
		4	Jordan Love -> Christian Watson		63t	1-10-GB 37	TD	2	Jalen Hurts -> Quez Watkins		30t	2-10-GB 30	TD
								3	Miles Sanders run	21		2-10-PHI 14	TD
								3	Miles Sanders run	28		2-2-PHI 43	TD
2/04	at Chicago	1	Aaron Rodgers -> Allen Lazard		20	2-10-GB 30	FG	1	Justin Fields -> Equanimeous St. Brown		24	1-10-CHI 37	FG
		2	Aaron Rodgers -> Allen Lazard		21	1-10-GB 40	Downs	1	Justin Fields run	55t		2-10-CHI 45	TD
		4	AJ Dillon run	21t		1-10-CHI 21	TD	2	Justin Fields -> Equanimeous St. Brown		56	1-10-CHI 37	TD
		4	Christian Watson run	461		2-7-CHI 46	TD	3	Justin Fields -> Cole Kmet		24	3-10-CHI 43	FG
		1		401		2 / 311 40		3	Darrynton Evans run	21	2.4	3-7-GB 30	FG
								4	Justin Fields -> N'Keal Harry	21	49	3-7-GB 30 1-10-CHI 23	Miss
								4	-		49	1-10-GHI 23	wilss
2/19	L.A. Rams	2	Aaron Rodgers -> Aaron Jones		25	2-4-GB 19	Half		NONE				
		4	Aaron Rodgers -> Romeo Doubs		23	1-10-GB 28	Game						
2/25	at Miami	1	Aaron Rodgers -> Christian Watson		20	2-4-MIA 37	TD	1	Tua Tagovailoa -> Jaylen Waddle		84t	1-10-MIA 16	TE
		1	Aaron Rodgers -> Allen Lazard		42	1-10-GB 12	Downs	2	Tua Tagovailoa -> Mike Gesicki		24	1-20-MIA 28	то
		3	Aaron Rodgers -> Marcedes Lewis		31	1-10-MIA 38	TD	2	Tua Tagovailoa -> Tyreek Hill		52	1-15-MIA 47	то
		4	Aaron Rodgers -> Romeo Doubs		22	2-9-GB 37	FG	3	Tua Tagovailoa -> Javlen Waddle		24	2-9-MIA 44	Miss
4 104									goranoa > oayioli Wadulo				
1/01	Minnesota								-				
/08	Detroit		-										

BIG PLAYS: RUSH 10+, RECEPTIONS 20+, RETURNS 30+

	00000000		RUSHE	S	DEALU E		RECEPTIONS	Long.	DEAL		RETURNS	0.75	DEGULE
DATE	OPPONENT	GAIN	PLAYER	QTR	RESULT	GAIN	PLAYER	QTR		GAIN	PLAYER	QTR	RESULT
09/11	at Minnesota	10 14	Aaron Jones	1	Punt Fumble	23	Robert Tonyan	2'	Downs Downs				
		14 29	AJ Dillon	3	TD	22	Aaron Jones	2'					
		29 11	Aaron Jones	3	TD	23 25	Romeo Doubs	4	Punt Game				
			AJ Dillon			25	Christian Watson	4	Game				
		11	Romeo Doubs	3	TD TD		-					_	
09/18	Chicago	15t	Aaron Jones	2		24	Sammy Watkins	1	TD				
		14	Aaron Jones	2	TD	20	Romeo Doubs	2	TD TD				
		36	Aaron Jones		Fumble	20	Randall Cobb	2					
		11	AJ Dillon	3'	Fumble	55	Sammy Watkins	4	FG				
		18	Aaron Jones	4	FG							_	
09/25	at Tampa Bay	10	Aaron Jones	1	TD	21	Romeo Doubs	1	TD				
						23	Tyler Davis	2	TD				
						40	Randall Cobb	2	Fumble				
						26	Allen Lazard	4	Punt			_	
10/02	New England	20	Aaron Jones	1	Punt	24	Allen Lazard	1	Fumble	34	Amari Rodgers (KR)	2	Half
		10	Aaron Jones	1'	TD	32	Allen Lazard	3'	TD				
		10	Aaron Jones	2'	TD	20t	Robert Tonyan	3'	TD				
		15t	Christian Watson	2'	TD	24	Randall Cobb	4	TD				
		12	Aaron Jones	3'	TD	22	Allen Lazard	5	FG				
		17	Aaron Jones	3'	TD								
		13	AJ Dillon	4	TD								
10/09	N.Y. Giants	11	Aaron Jones	2	FG	35	Randall Cobb	1	FG				
		11	AJ Dillon	3	Punt	22	Romeo Doubs	1	TD				
						20	Randall Cobb	2	FG				
10/16	N.Y. Jets	19	AJ Dillon	3	Blocked Punt	35	Allen Lazard	1	Miss FG	32	Keisean Nixon (KR)	3	Blocked Pu
													t
						25t	Allen Lazard	3	TD				
10/23	at Washington					21t	Aaron Jones	4	TD	63t	De'Vondre Campbell (INT)	2	INT
						28	Sammy Watkins	4	Game				
10/30	at Buffalo	13	Aaron Jones	2	TD	26	Romeo Doubs	4'	TD				
		11	Aaron Jones	2	Punt	37t	Samori Toure	4'	TD				
		32	Aaron Jones	3'	FG	22	Amari Rodgers	4	Miss FG				
		11	Aaron Jones	3'	FG								
		27	AJ Dillon	3'	FG								
		11	Aaron Rodgers	4	TD								
11/06	at Detroit	16	Aaron Rodgers	1	INT	47	Allen Lazard	1	INT	33	Keisean Nixon (KR)	3	Punt
		18	Aaron Rodgers	4	FG	25	Josiah Deguara	2	Downs				
			-			20t	Allen Lazard	3	TD				
						32	Samori Toure	4	Downs				
11/13	Dallas	17	Aaron Jones	1	Punt	58t	Christian Watson	2	TD	34	Rudy Ford (INT)	2	INT
		12t	Aaron Jones	2	TD	23	Sammy Watkins	3	Punt	34	Rudy Ford (INT)	2	INT
		17	AJ Dillon	4'	TD	39t	Christian Watson	4	TD		,		
		30	Aaron Jones	4	тр	36	Allen Lazard	5	FG				
11/17	Tennessee	14	Aaron Jones	3	FG	24	Randall Cobb	1	TD	32	Keisean Nixon (KR)	3	TD
	1011103300		haron dones	ľ		28	Randall Cobb	3'	TD	02	Reisean Nixon (RT)	ľ	
						23	Allen Lazard	3	TD				
11/27	at Philadelphia	10	Aaron Jones	1'	TD	30	Aaron Jones	1	TD	38	Keisean Nixon (KR)	1	TD
11/21	at Fillaueipilla	20t	AJ Dillon	L.	тр	21	Christian Watson		TD	63	Quay Walker (FR)	2	Fumble
		12		2	INT	23t		2	TD	52		3	Punt
		10	AJ Dillon AJ Dillon	3	FG	63t	Aaron Jones Christian Watson	4	TD	53	Keisean Nixon (KR) Keisean Nixon (KR)	4	FG
10/04	at Objects			2'	TD	_		1	FG		()	_	FG
12/04	at Chicago	16	AJ Dillon	2'	тр Тр	20	Allen Lazard	2		35	Keisean Nixon (KR)	1	ru ru
		11	Aaron Jones			21	Allen Lazard	2	Downs				
		21t	AJ Dillon	4	TD								
		46t	Christian Watson	4	TD	05		0	11-14	50		-	Durat
12/19	L.A. Rams	10	Aaron Jones	1	FG	25	Aaron Jones	2	Half	52	Keisean Nixon (KR)	3	Punt
		13	Aaron Jones	4	Fumble	23	Romeo Doubs	4	Game				
		14	Aaron Jones	4	Game							_	
12/25	at Miami	12	Aaron Rodgers	1	TD	20	Christian Watson	1	TD	93	Keisean Nixon (KR)	1	FG
		11	AJ Dillon	3	TD	42	Allen Lazard	1	Downs				
		18	Aaron Jones	4	FG	31	Marcedes Lewis	3	TD				
						22	Romeo Doubs	4	FG				
01/01	Minnesota												

' - result within the same drive

BIG-YARDAGE GAMES

		2022 REGULAR SEASON BIG-YARD	AGE GAMES							
100-YARD PASS RECEIVERS										
DATE	OPPONENT	PLAYER	REC.	YDS.	AVG.	LG	TD			
10/2	vs. New England	Allen Lazard	6	116	19.3	32	0			
11/13	vs. Dallas	Christian Watson	4	107	26.8	58t	3			
11/27	at Philadelphia	Christian Watson	4	110	27.5	63t	1			
		100-YARD RUSHERS								
DATE	OPPONENT	PLAYER	ATT.	YDS.	AVG.	LG	TD			
0/40	Objects	Assess Lawse	15	100	0.0	20	4			

DATE	UFFUNENT	FLATEN	AIT.	105.	AVG.	Lu	שו
9/18	vs. Chicago	Aaron Jones	15	132	8.8	36	1
10/2	vs. New England	Aaron Jones	16	110	6.9	20	0
10/30	at Buffalo	Aaron Jones	20	143	7.2	32	0
11/13	vs. Dallas	Aaron Jones	24	138	5.8	30	1

		2022 OPPONENTS BIG-YARDAGE	GAMES				
		100-YARD PASS RECEIVER	IS				
DATE	OPPONENT	PLAYER	REC.	YDS.	AVG.	LG	TD
9/11	at Minnesota	Justin Jefferson	9	184	20.4	64	2
10/30	at Buffalo	Stefon Diggs	6	108	18.0	53	1
11/13	vs. Dallas	CeeDee Lamb	11	150	13.6	35t	2
11/17	vs. Tennessee	Treylon Burks	7	111	15.9	51	0
12/25	at Miami	Tyreek Hill	4	103	25.8	52	0
12/25	at Miami	Jaylen Waddle	5	143	28.6	84t	1

DATE OP	PONENT						
	PUNENT	PLAYER	ATT.	YDS.	AVG.	LG	TD
9/18 vs.	Chicago	David Montgomery	15	122	8.1	28	0
10/16 vs.	N.Y. Jets	Breece Hall	20	116	5.8	34t	1
11/13 vs.	Dallas	Tony Pollard	22	115	5.2	14	1
11/27 at	Philadelphia	Jalen Hurts	17	157	9.2	42	0
11/27 at	Philadelphia	Miles Sanders	21	143	6.8	28	2

		300-YARD PASSERS					
DATE	OPPONENT	PLAYER	ATT.	YDS.	COMP.	LG	TD
11/17	vs. Tennessee	Ryan Tannehill	27	333	22	51	2
12/25	at Miami	Tua Tagovailoa	25	310	16	84t	1

COMPLETIONS BY DISTANCE

				2022 RE	GULAR SE	ASON			
DATE	OPPONENT	QUARTERBACK	LOSS	0-9	10-19	20-29	30-39	40-49	50+
09/11	at Minnesota	Love			3	1			
09/11	at minnesota	Rodgers		17	2	3			
09/18	Chicago	Rodgers	1	11 (2)	3	3			1
09/25	at Tampa Bay	Rodgers	2	19 (2)	2	3		1	
10/02	New England	Rodgers		10	6 (1)	4 (1)	1		
10/09	N.Y. Giants	Rodgers	3	15 (2)	4	2	1		
10/16	N.Y. Jets	Rodgers		18	6		1	1 (1)	
10/10	N.T. Jets	Love		2					
10/23	at Washington	Rodgers	3	12 (1)	6	2 (1)			
10/30	at Buffalo	Rodgers		12	4 (1)	2	1 (1)		
11/06	at Detroit	Rodgers		13	6	2 (1)	1	1	
11/13	Dallas	Rodgers	1	7 (1)	2	1	2 (1)		1 (1)
11/17	Tennessee	Rodgers	1	13 (1)	7 (1)	3			
11/27	at Philadelphia	Love		3	2				1 (1)
11/2/	at i illaucipilla	Rodgers	1	3	3 (1)	3 (1)	1		
12/04	at Chicago	Rodgers		9	7 (1)	2			
12/19	L.A. Rams	Rodgers		9 (1)	11	2			
12/25	at Miami	Rodgers	2	12 (1)	6	2	1	1	
01/01	Minnesota								
01/08	Detroit								
DI	AYER TOTALS	Love		5	5	1			1 (1)
PI	ATEN TUTALS	Rodgers	14	180 (11)	75 (5)	34 (4)	9 (2)	4 (1)	2 (1)
		TEAM TOTALS	14	185 (11)	80 (5)	35 (4)	9 (2)	4 (1)	3 (2)

WEEKLY INDIVIDUAL STATISTICAL LEADERS

												LEADERS (THE						
		SCORING		PASSING YA	_							RECEIVING YA			SOLO TACK			ACKS
DATE	OPPONENT			PLAYER		PLAYER		PLAYER	NO.). PLAYER		PLAYE	
09/11	at Vikings	A. Dillon		A. Rodgers		A. Dillon		A. Jones		A. Dillon					1 Q. Walker		R. Gar	·
09/18	Bears	A. Jones	12	A. Rodgers	234	A. Dillon	18	A. Jones	132	C. Watson R. Cobb A. Jones S. Watkins	3	S. Watkins	93	P. Smith	D. Savage	6	P. Smi	th 2.
09/25	at Buccaneers	A. Lazard R. Doubs	6	A. Rodgers		A. Dillon A. Jones	12	A. Jones	36	R. Doubs	8	R. Doubs	73	D. Campbell 1	4 D. Campbell R. Douglas	8	K. Clar	k 2.
10/02	Patriots	M. Crosby	9	A. Rodgers	251	A. Dillon	17	A. Jones	110	A. Lazard	6	A. Lazard	116	J. Reed	D. Campbell R. Ford	6	R. Gar	y 2.
10/09	Giants	M. Crosby	8	A. Rodgers	222	A. Jones	13	A. Jones	63	R. Cobb	7	R. Cobb	99	Q. Walker	Q. Walker E. Stokes D. Campbell	5	P. Smi	th 1.
10/16	Jets	A. Lazard	6	A. Rodgers	246	A. Dillon	10	A. Dillon	41	R. Tonyan	10	R. Tonyan	90	D. Campbell	A. Amos R. Gary	4	R. Gar K. Ena	
10/23	at Commanders	A. Jones	12	A. Rodgers	194	A. Jones	8	A. Jones	23	A. Jones	9	A. Lazard	55	Q. Walker 1	3 D. Campbell	7	K. Ena	gbare 1.
10/30	at Bills	R. Doubs S. Toure	6	A. Rodgers	203	A. Jones	20	A. Jones	143	R. Tonyan	5	R. Doubs	62	R. Douglas A. Amos P. Smith Q. Walker	R. Douglas	5	R. Dou E. Wils	iglas 1. ion
11/06	at Lions	A. Lazard	6	A. Rodgers	291	A. Dillon	11	A. Rodgers	40	J. Deguara	5	A. Lazard	87	K. Barnes	K. Barnes K. Clark R. Douglas Q. Walker	4		
11/13	Cowboys	C. Watson	18	A. Rodgers	224	A. Jones	24	A. Jones	138	C. Watson	4	C. Watson	107	I. McDuffie 1	2 A. Amos	8	A. Am K. Clar	
11/17	Titans	C. Watson	12	A. Rodgers	227	A. Jones	12	A. Jones	40	A. Jones R. Cobb	6	R. Cobb	73	K. Barnes 1	2 Q. Walker	7	P. Smi	th 1.
11/27	at Eagles	M. Crosby	9	A. Rodgers	140	A. Jones	12	A. Dillon	64	C. Watson	4	C. Watson	110	Q. Walker 1	1 R. Ford R. Douglas	6	J. Holl	ins 1.
12/04	at Bears	C. Watson	12	A. Rodgers	182	A. Dillon	18	A. Dillon	93	A. Jones A. Lazard	5	A. Lazard	67	D. Campbell 1	D. Campbell J. Alexander	6		
12/19	Rams	A. Dillon	12	A. Rodgers	229	A. Jones	17	A. Jones	90	R. Doubs	5	R. Doubs	55	R. Douglas	R. Douglas	6	P. Smi	th 2.
12/25	at Dolphins	M. Crosby	14	A. Rodgers	238	A. Dillon	11	A. Dillon	36	C. Watson	6	A. Lazard	61	A. Amos 1	1 A. Amos	9	J. Ree P. Smi	
01/01	Vikings				_													
01/08	Lions																	
MOST TIN (INCLUDI		M. CROSBY	4	A. RODGER		A. DILLON A. JONES	8	A. JONES	10	C. WATSON A. JONES	4	A. LAZARD	5	D. CAMPBELL 4 Q. WALKER	D. CAMPBELL R. DOUGLAS	5	P. SM	ITH 5

								OPPON											
		SCORING	3	PASSING YAF	RDS	CARRIES		RUSHING YAI	RDS	RECEPTION	S	RECEIVING YA	ARDS	TACKLES	;	SOLO TACKI	LES	SACKS	
DATE	OPPONENT	PLAYER	NO.	PLAYER	NO.	PLAYER	NO.	PLAYER	NO.	PLAYER	NO.	PLAYER	NO.	PLAYER	NO.	PLAYER	NO.	PLAYER	NO.
09/11	at Vikings	J. Jefferson	12	K. Cousins	277	D. Cook	20	D. Cook	90	J. Jefferson	9	J. Jefferson	184	J. Hicks	14	J. Hicks	9	J. Hicks D. Hunter Z. Smith D. Wonnum	1.0
09/18	Bears	J. Fields		J. Fields	70	D. Montgomery	15	D. Montgomery	122	D. Montgomery E. St. Brown	2	E. St. Brown	39	N. Morrow R. Smith	11	N. Morrow J. Brisker	7	T. Gipson	2.0
09/25	at Buccaneers	R. Gage Jr. R. Succop	6	T. Brady	271	L. Fournette	12	L. Fournette	35	R. Gage Jr.	12	R. Gage Jr.	87	M. Edwards	13	M. Edwards	9	L. Hall	1.0
10/02	Patriots	D. Harris D. Parker J. Jones N. Folk	6	B. Zappe	99	D. Harris	18	D. Harris	86	R. Stevenson	4	N. Agholor	46	J. Bentley	10	A. Phillips D. McCourty	6	M. Judon	1.0
10/09	Giants	G. Gano	9	D. Jones	217	S. Barkley	13	S. Barkley	70	D. Slayton	6	D. Slayton	79	A. Jackson	7	A. Jackson J. Love	5	D. Lawrence II O. Ximines	1.0
10/16	Jets	G. Zuerlein	9	Z. Wilson	110	B. Hall	20	B. Hall	116	C. Davis C. Uzomah B. Hall	2	C. Davis	52	Q. Williams	14	Q. Williams	8	Q. Williams	2.0
10/23	at Commanders	J. Slye	11	T. Heinicke	201	B. Robinson Jr.	20	B. Robinson Jr.	73	T. McLaurin C. Samuel	5	T. McLaurin	73	C. Holcomb	9	C. Holcomb K. Curl	5		
10/30	at Bills	T. Bass	9	J. Allen	218	D. Singletary	14	D. Singletary	67	S. Diggs	6	S. Diggs	108	T. Edmunds	16	T. Edmunds	13	G. Rousseau T. Settle	1.0
11/06	at Lions	S. Zylstra J. Mitchell	6	J. Goff	137	J. Williams	24	J. Williams	81	A. St. Brown	4	A. St. Brown	55	D. Barnes	12	K. Joseph D. Elliott J. Okudah	5	D. Barnes	1.0
11/13	Cowboys	C. Lamb	12	D. Prescott	265	T. Pollard	22	T. Pollard	115	C. Lamb	11	C. Lamb	150	D. Wilson	9	M. Parsons	6	D. Lawrence S. Williams	1.0
11/17	Titans	A. Hooper	12	R. Tannehill	333	D. Henry	28	D. Henry	87	T. Burks	7	T. Burks	111	D. Long Jr.	9	D. Long Jr. K. Byard J. Kalu	6	J. Simmons	1.0
11/27	at Eagles	M. Sanders	12	J. Hurts	153	M. Sanders	21	J. Hurts	157	D. Smith A. Brown	4	D. Smith	50	T. Edwards	7	D. Slay	4	J. Sweat F. Cox	1.0
12/04	at Bears	C. Santos	7	J. Fields	254	D. Montgomery	14	J. Fields	71	C. Kmet	6	E. St. Brown	85	J. Sanborn	10	J. Sanborn	8		
12/19	Rams	T. Higbee M. Gay	6	B. Mayfield	111	C. Akers	12	C. Akers	65	T. Higbee	4	C. Akers	35	N. Scott	8	N. Scott	7	L. Floyd	2.0
12/25	at Dolphins	J. Sanders	8	T. Tagovailoa	310	J. Wilson Jr.	9	R. Mostert	45	J. Waddle	5	J. Waddle	143	J. Holland E. Roberts	7	J. Holland	7	E. Roberts E. Rowe	1.0
01/01	Vikings				-				-		_		-						
01/08	Lions																		

TURNOVER CHART

		2022 REGULAR SEASON - DEFENSIVE TAKEAWAYS				
	OPPONENT	TAKEAWAY	QTR.	SCORE	YD-LINE	RESULT
09/11	at Minnesota	None				
09/18	Chicago	J. Alexander INT (J. Fields)	4	27-10	CHI-39	EOG
09/25	at Tampa Bay	D. Savage FR (Q. Walker FF) J. Reed FR (K. Nixon FF)	2 3	14-3 14-3	GB-25 GB-49	Punt Punt
10/02	New England	R. Gary FR (R. Gary FF)	2	7-3	GB-31	INT
10/09	N.Y. Giants	None				
10/16	N.Y. Jets	None				
10/23	at Washington	D. Campbell INT (T. Heinicke)	2	14-3	GB-37	TD
10/30	at Buffalo	J. Alexander INT (J. Allen) J. Alexander INT (J. Allen)	4 4	10-27 10-27	GB-47 GB-3	INT TD
11/06	at Detroit	J. Alexander INT (J. Goff)	3	0-8	GB-48	INT
11/13	Dallas	R. Ford INT (D. Prescott) R. Ford INT (D. Prescott)	2 2	0-7 7-7	GB-(-1) GB-42	TD TD
11/17	Tennessee	R. Douglas INT (R. Tannehill)	4	17-27	GB-12	Punt
11/27	at Philadelphia	Q. Walker FR (R. Ford FF)	2	14-20	GB-24	TD
12/04	at Chicago	R. Ford FR (R. Douglas FF) J. Alexander INT (J. Fields) K. Nixon INT (J. Fields)	2 4 4	3-10 20-19 28-19	GB-39 GB-28 GB-5	Downs TD EOG
12/19	L.A. Rams	R. Douglas INT (B. Mayfield)	4	24-12	LA-33	Fumble
12/25	at Miami	J. Reed FR (J. Reed FF) J. Alexander INT (T. Tagovailoa) D. Campbell INT (T. Tagovailoa) R. Douglas INT (T. Tagovailoa)	2 4 4 4	10-20 20-20 23-20 26-20	MIA-49 MIA-37 GB-22 MIA-44	FG FG FG EOG
01/01	Minnesota					
01/08	Detroit					

		2022 REGULAR SEASON - OFFENSIVE GIVEAWAYS				
DATE	OPPONENT	TAKEAWAY	QTR.	SCORE	YD-LINE	RESULT
09/11	at Minnesota	A. Rodgers INT (H. Smith) A. Rodgers fumble (J. Hicks FF; D. Tomlinson FR)	2 3	0-17 0-17	MIN-30 GB-33	Punt FG
09/18	Chicago	A. Rodgers fumble (M. Pennel Jr. FR)	3	24-7	CHI-31	FG
09/25	at Tampa Bay	A. Jones fumble (V. Vea FF; L. Ryan FR: touchback) A. Rodgers INT (L. Ryan)	2 3	14-3 14-3	TB-0 GB-47	Fumble FG
10/02	New England	R. Doubs fumble (J. Jones FF; J. Jones FR) A. Rodgers INT (J. Jones)	1 2	0-3 7-10	GB-49 GB-40	Punt TD
10/09	N.Y. Giants	None				
10/16	N.Y. Jets	A. Rodgers fumble (L. Joyner FR)	2	0-0	GB-34	FG
10/23	at Washington	None				
10/30	at Buffalo	A. Rodgers INT (M. Milano)	4	10-27	GB-44	INT
11/06	at Detroit	A. Rodgers INT (K. Joseph: touchback) A. Rodgers INT (A. Hutchinson: touchback) A. Rodgers INT (K. Joseph)	1 2 3	0-0 0-0 0-8	DET-(-5) End Zone DET-3	Punt Punt Punt
11/13	Dallas	A. Rodgers fumble (D. Lawrence FF; J. Kearse FR)	2	0-7	GB-10	INT
11/17	Tennessee	None				
11/27	at Philadelphia	A. Rodgers INT (J. Scott) A. Rodgers INT (R. Blankenship)	1 2	0-7 14-20	GB-29 PHI-18	TD Fumble
12/04	at Chicago	None				
12/19	L.A. Rams	A. Rodgers INT (T. Rapp) A. Jones fumble (J. Ramsey FF; J. Ramsey FR)	1 4	3-0 24-12	LA-14 LA-18	FG Punt
12/25	at Miami	A. Rodgers INT (K. Kohou: touchback)	4	20-20	MIA-(-1)	INT
01/01	Minnesota					
01/08	Detroit					

	2022 REGULAR SEASON - SPECIAL TEAMS/MISC GIVEAWAYS						
DATE OPPONENT	TAKEAWAY	QTR.	SCORE	YD-LINE	RESULT		
10/23 at Washington	A. Rodgers; P. Butler FR	1	7-0	GB-17	FG		
11/13 Dallas	A. Rodgers fumble (C. Goodwin FF; S. McKeon FR)	3	14-14	GB-45	TD		

	2022 REGULAR SEAS	SON - TURNOVERS
Offense:	18 Giveaways 28 Points (2 TD, 5 FG)	Ratio
Defense:	20 Takeaways 51 Points (6 TD, 3 FG)	0 (20 takes, 20 gives)
Special Teams:	2 Giveaways 10 Points (1 TD, 1 FG)	Points Off Turnovers Ratio
	0 Takeaways 0 Points (0 TD, 0 FG)	+13 (51 scored, 38 allowed)

TAKEAWAY/GIVEAWAY CHART

					ALC: NOT THE OWNER OF		
		GB +/-	GB	POINTS OFF	GB	POINTS OFF	POINTS OFF
DATE	OPPONENT	RATIO	TAKES	TAKES	GIVES	GIVES	TO RATIO
09/11	at Minnesota	-2	0 (0 FUM, 0 INT)	0	2 (1 FUM, 1 INT)	3	-3
09/18	Chicago	0	1 (0 FUM, 1 INT)	0	1 (1 FUM, 0 INT)	3	-3
09/25	at Tampa Bay	0	2 (2 FUM, 0 INT)	0	2 (1 FUM, 1 INT)	3	-3
10/02	New England	-1	1 (1 FUM, 0 INT)	0	2 (1 FUM, 1 INT)	7	-7
10/09	N.Y. Giants	0	0 (0 FUM, 0 INT)	0	0 (0 FUM, 0 INT)	0	0
10/16	N.Y. Jets	-1	0 (0 FUM, 0 INT)	0	1 (1 FUM, 0 INT)	3	-3
10/23	at Washington	0	1 (0 FUM, 1 INT)	7	1 (1 FUM, 0 INT)	3	+4
10/30	at Buffalo	+1	2 (0 FUM, 2 INT)	7	1 (0 FUM, 1 INT)	0	+7
11/06	at Detroit	-2	1 (0 FUM, 1 INT)	0	3 (0 FUM, 3 INT)	0	0
11/13	Dallas	0	2 (0 FUM, 2 INT)	14	2 (2 FUM, 0 INT)	7	+7
11/17	Tennessee	+1	1 (0 FUM, 1 INT)	0	0 (0 FUM, 0 INT)	0	0
11/27	at Philadelphia	-1	1 (1 FUM, 0 INT)	6	2 (0 FUM, 2 INT)	6	0
12/04	at Chicago	+3	3 (1 FUM, 2 INT)	8	0 (0 FUM, 0 INT)	0	+8
12/19	L.A. Rams	-1	1 (0 FUM, 1 INT)	0	2 (1 FUM, 1 INT)	3	-3
12/25	at Miami	+3	4 (1 FUM, 3 INT)	9	1 (0 FUM, 1 INT)	0	+9
01/01	Minnesota						
01/08	Detroit						
	TOTALS	0	20 (6 FUM, 14 INT)	51	20 (9 FUM, 11 INT)	38	+13

INDIVIDUAL SINGLE-GAME HIGHS

2022 REGULAR SEASON PAC	3	Christian Watson	vs. Cowboys	11/13	2	Miles Sanders	at Eagles	11/2
Touchuowns	3	Cillistian Watson	v3. 00wb0y3	11/13	2	Austin Hooper	vs. Titans	11/
						CeeDee Lamb	vs. Cowbovs	11/
						Justin Jefferson	at Vikings	09/
Passes Attempted	43	Aaron Rodgers	at Lions	11/06	40	Dak Prescott		11/
	43		at Lions at Buccaneers	09/25	46	Tom Brady	vs. Cowboys at Buccaneers	09/
Passes Completed		Aaron Rodgers						
Completion Percentage	77.1	Aaron Rodgers	at Buccaneers	09/25	81.4	Ryan Tannehill	vs. Titans	11/
Passing Yards	291	Aaron Rodgers	at Lions	11/06	333	Ryan Tannehill	vs. Titans	11/
Yards Per Attempt	13.0	Jordan Love	at Vikings	09/11	12.4	Tua Tagovailoa	at Dolphins	12/2
Touchdown Passes	3	Aaron Rodgers	vs. Cowboys	11/13	3	Dak Prescott	vs. Cowboys	11/
Pass Receptions	10	Robert Tonyan	vs. Jets	10/16	12	Russell Gage Jr.	at Buccaneers	09/2
Receiving Yards	116	Allen Lazard	vs. Patriots	10/02	184	Justin Jefferson	at Vikings	09/1
Touchdown Receptions	3	Christian Watson	vs. Cowboys	11/13	2	Austin Hooper	vs. Titans	11/1
						CeeDee Lamb	vs. Cowboys	11/1
						Justin Jefferson	at Vikings	09/1
Rushing Yards	143	Aaron Jones	at Bills	10/30	157	Jalen Hurts	at Eagles	11/2
Rushing Attempts	24	Aaron Jones	vs. Cowboys	11/13	28	Derrick Henry	vs. Titans	11/1
Rushing Average	8.8	Aaron Jones	vs. Bears	09/18	9.2	Jalen Hurts	at Eagles	11/2
Rushing Touchdowns	2	AJ Dillon	vs. Rams	12/19	2	Miles Sanders	at Eagles	11/2
Yards From Scrimmage	170	Aaron Jones	vs. Bears	09/18	184	Justin Jefferson	at Vikings	09/1
Combined Net Yards	172	Keisean Nixon	at Eagles	11/27	184	Justin Jefferson	at Vikings	09/1
Interceptions Made	2	Rudy Ford	vs. Cowbovs	11/13	2	Kerby Joseph	at Lions	11/0
Interceptions Thrown	3	Aaron Rodgers	at Lions	11/06	3	Tua Tagovailoa	at Dolphins	12/2
INT Return Yards	68	Rudy Ford	vs. Cowbovs	11/13	40	Jack Jones	vs. Patriots	10/0
Tackles	14	De'Vondre Campbell	at Buccaneers	09/25	16	Tremaine Edmunds	at Bills	10/3
Sacks	2.0	Preston Smith	vs. Rams	12/19	2.0	Leonard Floyd	vs. Rams	12/1
Oduks	2.0	Rashan Garv	vs. Patriots	10/02	2.0	Quinnen Williams	vs. Jets	10/1
		Kenny Clark	at Buccaneers	09/25		Trevis Gipson	vs. Jets vs. Bears	09/1
		Preston Smith	vs. Bears	09/25		TTEVIS dipson	VS. DEdIS	09/1
Prove Lie					-		Del fele	10/0
Punts	7	Pat O'Donnell	at Buccaneers	09/25	7	Jake Bailey	vs. Patriots	10/0
Punts Inside the 20	5	Pat O'Donnell	at Buccaneers	09/25	3	Bryan Anger	vs. Cowboys	11/1
						Tress Way	at Commanders	10/2
						Ryan Wright	at Vikings	09/1
Punting Average	61.0	Pat O'Donnell	vs. Bears	09/18	52.0	Arryn Siposs	at Eagles	11/2
Punt Returns	5	Amari Rodgers	vs. Jets	10/16	3	Braxton Berrios	vs. Jets	10/1
						Jaelon Darden	at Buccaneers	09/2
Punt Return Yards	37	Keisean Nixon	vs. Titans	11/17	49	Marcus Jones	vs. Patriots	10/0
Kickoff Returns	5	Keisean Nixon	at Eagles	11/27	6	Raheem Mostert	at Dolphins	12/2
		Keisean Nixon	vs. Titans	11/17				
		Keisean Nixon	vs. Cowboys	11/13				
Kickoff Return Yards	172	Keisean Nixon	at Eagles	11/27	114	Raheem Mostert	at Dolphins	12/2
						Velus Jones Jr.	at Bears	12/0
Field Goals Attempted	4	Mason Crosby	at Dolphins	12/25	4	Joey Slye	at Commanders	10/2
Field Goals Made	4	Mason Crosby	at Dolphins	12/25	3	Joey Slye	at Commanders	10/2
		mason orosby	at poipinis	12/20	1	Greg Joseph	at Vikings	09/
						areg ausehii	at viningo	03/
2022 REGULAR SEASON GRE	EN BAY PAC	KERS LONGEST PLAYS						
Run From Scrimmage	46	Christian Watson	at Bears	12/04	55	Justin Fields	at Bears	12/
Touchdown Run	46	Christian Watson	at Bears	12/04	55	Justin Fields	at Bears	12/
	00			11100			D D D D D D D D D D D D D D D D D D D	101

nun riom ocriminaye	40	UTITISTIALI WALSON	al Deals	12/04	33	Justin Licius	ai Deals	12/04
Touchdown Run	46	Christian Watson	at Bears	12/04	55	Justin Fields	at Bears	12/04
Passing Long	63	Jordan Love	at Eagles	11/27	84	Tua Tagovailoa	at Dolphins	12/25
Touchdown Pass Long	63	Jordan Love	at Eagles	11/27	84	Tua Tagovailoa	at Dolphins	12/25
Pass Reception	63	Christian Watson	at Eagles	11/27	84	Jaylen Waddle	at Dolphins	12/25
Touchdown Reception	63	Christian Watson	at Eagles	11/27	84	Jaylen Waddle	at Dolphins	12/25
Interception Return	63	De'Vondre Campbell	at Commanders	10/23	40	Jack Jones	vs. Patriots	10/02
Longest INT Return for TD	63	De'Vondre Campbell	at Commanders	10/23	40	Jack Jones	vs. Patriots	10/02
Longest Own Fumble Return	11	Samori Toure	at Commanders	10/23				
Longest Opponent's Fumble Return	63	Quay Walker	at Eagles	11/27	12	Jalen Ramsey	vs. Rams	12/19
Punt Return	24	Keisean Nixon	vs. Titans	11/17	29	Marcus Jones	vs. Patriots	10/02
Kickoff Return	93	Keisean Nixon	at Dolphins	12/25	42	Velus Jones Jr.	at Bears	12/04
Punt	72	Pat O'Donnell	vs. Bears	09/18	68	Tress Way	at Commanders	10/23
Field Goal	48	Mason Crosby	vs. Giants	10/09	56	Greg Joseph	at Vikings	09/11
Field Goal Attempt	55	Mason Crosby	at Bills	10/30	56	Greg Joseph	at Vikings	09/11

TEAM RECORD WHEN...

	2022			2022	
	SEASON	FROM 1992		SEASON	FROM 199
CATEGORY	W-L-T	W-L-T	CATEGORY	W-L-T	W-L-T
PACKERS AT HOME	4-2	187-57-2	ON SUNDAY NIGHT	1-2	34-17
PACKERS ON THE ROAD	3-5	126-123	ON THURSDAY NIGHT	0-1	14-11
PACKERS ON GRASS	7-4	258-106-2	ON MONDAY NIGHT	1-0	30-22
PACKERS ON ARTIFICIAL TURF	0-4	55-75	ON SATURDAY	0-0	6-1
PACKERS IN DOMES	0-0	44-43			
PACKERS OUTDOORS	0-0	251-126-2	KICKOFF AT 12:00 CST	2-3	161-89-2
			KICKOFF AT 3:00/3:05/3:15/3:35 CST	3-1	68-40
PACKERS SCORE FIRST	2-2	200-69-2			
OPPONENT SCORES FIRST	5-6	111-112	VS. NFC	5-5	237-131-2
			VS. OWN DIVISION OVERALL	2-2	135-67-2
PACKERS LEAD AFTER 1ST QUARTER	2-3	172-47-1	VS. OWN DIVISION AT HOME	1-0	78-21-2
PACKERS TRAIL AFTER 1ST QUARTER	3-3	66-86	VS. OWN DIVISION ON THE ROAD	1-2	57-46
PACKERS LEAD AT HALFTIME	3-2	239-44-2	VS. AFC	2-3	76-50
PACKERS TRAIL AT HALFTIME	3-5	58-117-1			
SCORE TIED AT HALFTIME	1-1	16-19	OPPONENTS HAVE 100-YARD RUSHER	2-2	55-58-1
PACKERS LEAD AFTER 3RD QUARTER	3-1	262-30-2	WITH A 300-YARD PASSER	0-0	85-41
PACKERS TRAIL AFTER 3RD QUARTER	2-7	33-143-1	VERSUS A 100-YARD RECEIVER	2-3	96-69-2
GAME GOES TO OVERTIME	2-0	13-9-2	VERSUS A 300-YARD PASSER	1-1	49-34-2
			WITH A 100-YARD RECEIVER	2-1	65-42
PACKERS HAVE 100-YARD RUSHER	3-1	86-21-1	OPPONENTS HAVE 100-YARD RECEIVER	1-3	40-49
PACKERS HAVE 300 NET PASSING YARDS	0-0	85-41			
PACKERS HAVE 100-YARD RECEIVER	2-1	147-59			

BY PACKERS

BY OPPONENT

BT PACKERS	5400000	BY UPPUNENT
* Never Has Happened *	500 YARDS PASSING	500 yarda Dhilis Diyara ya Can Diago 10/18/15
	40+ PASS ATTEMPTS	503 yards, Philip Rivers vs. San Diego, 10/18/15
43 att., Aaron Rodgers @ Detroit, 11/06/22 55 att., Aaron Rodgers @ Detroit, 12/29/19	50+ PASS ATTEMPTS	46 att., Dak Prescott vs. Dallas, 11/13/22
•	400 YARDS PASSING	53 att., Mitchell Trubisky vs. Chicago, 12/15/19
429 yards, Aaron Rodgers vs. Oakland, 10/20/19		463 yards, Dak Prescott @ Dallas, 10/06/19
341 yards, Aaron Rodgers vs. Chicago, 12/12/21	300 YARDS PASSING	310 yards, Tua Tagovailoa @ Miami, 12/25/22
* Never Has Happened *	SEVEN TOUCHDOWN PASSES	* Never Has Happened *
6 tds, Aaron Rodgers (1, 4, 73, 40, 56, 18) vs. Chicago, 11/09/14	SIX TOUCHDOWN PASSES	6 tds, Tommy Kramer (23, 13, 36, 2, 17, 7) @ Minnesota, 09/28/86
5 tds, Aaron Rodgers vs. Oakland, 10/20/19	FIVE+ TOUCHDOWN PASSES	5 tds, Jameis Winston @ New Orleans, 09/12/21
5 tds, Aaron Rodgers: (21, 2, 37, 3, 74) vs. Oakland, 10/20/19	FIVE TOUCHDOWN PASSES	5 tds, Jameis Winston: (3, 1, 10, 8, 55) @ New Orleans, 09/12/21
4 tds, Aaron Rodgers: (2, 38, 23, 3) vs. Chicago, 12/12/21	FOUR TOUCHDOWN PASSES	4 tds, Kirk Cousins: (14, 3, 75, 22) vs. Minnesota, 09/16/18
3 tds, Aaron Rodgers: (58, 39, 7) vs. Dallas, 11/13/22	THREE TOUCHDOWN PASSES	3 tds, Dak Prescott: (3, 5, 35) vs. Dallas, 11/13/22
* Never Has Happened *	SEVEN+ INTERCEPTIONS THROWN	* Never Has Happened *
6, Tom O'Malley vs. Detroit, 09/17/50	SIX INTERCEPTIONS THROWN	6, Don Horn vs. Denver, 09/26/71
5 ints, Brett Favre @ Cincinnati, 10/30/05	FIVE INTERCEPTIONS THROWN	5 ints, Russell Wilson vs. Seattle, 12/11/16
4 ints, Brett Favre vs. Chicago, 12/25/05	FOUR INTERCEPTIONS THROWN	4 ints, Baker Mayfield vs. Cleveland, 12/25/21
3 ints, Aaron Rodgers @ Detroit, 11/06/22	THREE INTERCEPTIONS THROWN	3 ints, Tua Tagovailoa @ Miami, 12/25/22
2 ints, Aaron Rodgers @ Philadelphia, 11/27/22	TWO INTERCEPTIONS THROWN	2 ints, Justin Fields @ Chicago, 12/04/22
	RUSHING	
* Never Has Happened *	300 YARDS RUSHING	* Never Has Happened *
218 yards, Ahman Green vs. Denver, 12/28/03	200+ YARDS RUSHING	210 yards, Adrian Peterson vs. Minnesota, 12/02/12
218 yards, Ahman Green vs. Denver, 12/28/03	200 YARDS RUSHING	210 yards, Adrian Peterson vs. Minnesota, 12/02/12
168 yards, Aaron Jones vs. Detroit, 09/20/20	150-199 YARDS RUSHING	157 yards, Jalen Hurts @ Philadelphia, 11/27/22
138 yards, Aaron Jones vs. Dallas, 11/13/22	100 YARDS RUSHING	157 yards/143 yards, Jalen Hurts/Miles Sanders @ Philadelphia, 11/27/22
138 yards, Aaron Jones vs. Dallas, 11/13/22	100-149 YARDS RUSHING	143 yards, Miles Sanders @ Philadelphia, 11/27/22
106 yards/106 yards, DeShawn Wynn/Ryan Grant vs. Detroit, 12/28/08	TWO 100-YARD RUSHERS	149 yards/101 yards, Tony Dorsett/Robert Newhouse vs. Dallas, 11/12/78
* Never Has Happened *	FIVE TOUCHDOWNS RUSHING	* Never Has Happened *
4 tds, Aaron Jones: (18, 3, 5, 1) @ Dallas, 10/06/19	FOUR TOUCHDOWNS RUSHING	4 tds, DeAngelo Williams: (1, 1, 1, 1) vs. Carolina, 11/30/08
3 tds, Aaron Jones: (5, 1, 13) vs. Carolina, 11/10/19	THREE TOUCHDOWNS RUSHING	3 tds, Dalvin Cook: (21, 1, 1) vs. Minnesota, 11/01/20
2 tds, AJ Dillon: (8, 1) vs. L.A. Rams, 12/19/22	TWO TOUCHDOWNS RUSHING	2 tds, Miles Sanders: (15, 2) @ Philadelphia, 11/27/22
Ryan Grant: (3, 56)/Brandon Jackson: (6, 4) vs. Seattle, 12/27/09	TWO PLAYERS WITH TWO TD RUSHING	Tony Dorsett (9, 33)/Robert Newhouse (14, 3) vs. Dailas, 11/12/78
1 td, Edgar Bennett (3, 1, 13)/Reggie Cobb (9)/ Brett Favre (36) @ Chicago, 10/31/94	THREE PLAYERS WITH ONE TD RUSHING	1 td, Alfred Anderson (8)/Ted Brown (12)/Darrin Nelson (12) vs. Minnesota, 12/07/86
168 yards, Aaron Jones vs. Detroit, 09/20/20	150 YARDS RUSHING	157 yards, Jalen Hurts @ Philadelphia, 11/27/22
31 att., Ryan Grant vs. Indianapolis, 10/19/08	30+ RUSHING ATTEMPTS	30 att., Dalvin Cook vs. Minnesota, 11/01/20
64 yards, AJ Dillon @ Philadelphia, 11/27/22	50-74 YARDS RUSHING	65 yards, Cam Akers vs. L.A. Rams, 12/19/22
90 yards, Aaron Jones vs. L.A. Rams, 12/19/22	75+ YARDS RUSHING	157 yards/143 yards, Jalen Hurts/Miles Sanders @ Philadelphia, 11/27/22
31 att., Ryan Grant vs. Indianapolis, 10/19/08	30-39 RUSHING ATTEMPTS	30 att., Dalvin Cook vs. Minnesota, 11/01/20
* Never Has Happened *	40+ RUSHING ATTEMPTS	40 att., Shaun Alexander @ Seattle, 11/27/06
* Never Has Happened *	400 YARDS RUSHING (TEAM)	* Never Has Happened *
303 yards, Green Bay 37, Baltimore Colts 14 @ Green Bay, 10/18/53	300 YARDS RUSHING (TEAM)	313 yards, Dallas 42, Green Bay 14 @ Milwaukee, 11/12/78
207 yards, Green Bay 31, Dallas 28 vs. Dallas, 11/13/22	200 YARDS RUSHING (TEAM)	219 yards, Green Bay 24, Cleveland 22 vs. Cleveland, 12/25/21
207 yards, Green Bay 31, Dallas 28 vs. Dallas, 11/13/22	200-299 YARDS RUSHING (TEAM)	219 yards, Green Bay 24, Cleveland 22 vs. Cleveland, 12/25/21
207 yards, Green Bay 31, Dallas 28 vs. Dallas, 11/13/22	200+ YARDS RUSHING (TEAM)	363 yards, Philadelphia 40, Green Bay 33 @ Philadelphia, 11/27/22

	THE LAST TIME	
* Never Has Happened *	300+ YARDS RUSHING (TEAM)	363 yards, Philadelphia 40, Green Bay 33 @ Philadelphia, 11/27/22
	RECEIVING	
123 yards/115 yards, Marquez Valdes- Scantling/Davante Adams @ Minnesota, 11/21/21	TWO 100-YARD RECEIVERS	143 yards/103 yards, Jaylen Waddle/Tyreek Hill @ Miami, 12/25/2
* Never Has Happened *	FIVE TOUCHDOWN RECEPTIONS	* Never Has Happened
tds, Sterling Sharpe (1, 36, 30, 5) @ Dallas, 11/24/94	FOUR TOUCHDOWN RECEPTIONS	* Never Has Happened
3 tds, Christian Watson: (58, 39, 7) vs. Dallas, 11/13/22	THREE TOUCHDOWN RECEPTIONS	3 tds, Vincent Jackson: (23, 5, 29) @ San Diego 11/06/1
2 tds, Christian Watson: (14, 8) vs. Tennessee, 11/17/22	TWO TOUCHDOWN RECEPTIONS	2 tds, Austin Hooper: (3, 16) vs. Tennessee, 11/17/2
Randall Cobb: (22, 3)/Jordy Nelson: (3, 11) @ Chicago,)9/28/14	TWO PLAYERS WITH TWO TD RECEPTIONS	Hassan Jones (36, 17)/Steven Jordan (23, 2) @ Minnesota, 09/28/8
206 yards, Davante Adams @ Cincinnati, 10/10/21	150 YARDS RECEIVING	150 yards, CeeDee Lamb vs. Dallas, 11/13/2
10 , Robert Tonyan vs. N.Y. Jets, 10/16/22	10 OR MORE RECEPTIONS	11 , CeeDee Lamb vs. Dallas, 11/13/2
10 yards, Christian Watson @ Philadelphia, 1/27/22	100-149 YARDS RECEIVING	143 yards/103 yards, Jaylen Waddle/Tyreek Hill @ Miami, 12/25/2
173 yards, Davante Adams @ San Francisco, 11/05/20	150-199 YARDS RECEIVING	150 yards, CeeDee Lamb vs. Dallas, 11/13/2
206 yards, Davante Adams @ Cincinnati, 10/10/21	200-299 YARDS RECEIVING	226 yards, Amari Cooper @ Dallas, 10/06/1
* Never Has Happened *	300+ YARDS RECEIVING	* Never Has Happened
	COMBINED YARDS	
103 yards/344 yards, Aaron Jones/Aaron Rodgers @ Cincinnati, 10/10/21	100-YARD RUSHER AND 300-YARD PASSER	108 yards/307 yards, Christian McCaffrey/Kyle Aller vs. Carolina, 11/10/19
121 yards/341 yards, Davante Adams/Aaron Rodgers vs. Chicago, 12/12/21	100-YARD RECEIVER AND 300-YARD PASSER	143/103 yards/310 yards, Jaylen Waddle/Tyree Hill/Tua Tagovailoa @ Miami, 12/25/2
138 yards/107 yards, Aaron Jones/Christian Watson /s. Dallas, 11/13/22	100-YARD RUSHER AND 100-YARD RECEIVER	115 yards/150 yards, Tony Pollard/CeeDee Lamb vs Dallas, 11/13/2
103 yards/344 yards/206 yards, Aaron Jones/Aaron Rodgers Javante Adams @ Cincinnati, 10/10/21	100-YARD RUSHER, 300-YARD PASSER, 100-YARD RECEIVER	108 yards/307 yards/120 yards, Christia McCaffrey/Kyle Alle DJ Moore vs. Carolina, 11/10/1
132 yards/178/128 yards, James Starks/James Jones/Randall Cobb vs. Washington, 09/15/13	100-YARD RUSHER/TWO 100-YARD RECEIVERS	137 yards/116/102 yards, Rob Kelley/Pierr Garcon/Jamison Crowder @ Washington, 11/20/1
123/115 yards/385 yards, Marquez Valdes- Scantling/Davante Adams/Aaron Rodgers @ Minnesota, 11/21/21	TW0 100-YARD RECEIVERS/300-YARD PASSER	143/103 yards/310 yards, Jaylen Waddle/Tyree Hill/Tua Tagovailoa @ Miami, 12/25/2
······································	DEFENSE	
33 yards, De'Vondre Campbell: (13:42) (Shotgun) 4- Heinicke pass short right intended for 23-J.McKissic NTERCEPTED by 59-D. Campbell (52-R. Gary) at GB 37. 59- Campbell for 63 yards, TOUCHDOWN. @ Washington, 10/23/22	INTERCEPTED PASS RETURNED FOR A TOUCHDOWN	40 yards, Jack Jones: (22) (No Huddle, Shotgun) 12 A Rodgers pass short right intended for 13-A.Lazar INTERCEPTED by 13-Ja.Jones at GB 40. 13-Ja.Jones for 4 yards, TOUCHDOWN. vs. New England, 10/02/2
14 yards, Preston Smith: (3.20) (Shotgun) 10-M Trubisky acked at CHI 11 for -7 yards (55-2.5mith), FUMBLES (55- Smith) (55-2.5mith), RECOVERDB VG 68-91-7.5mith at CHI 14. 31-P.Smith for 14 yards, TOUCHDOWN, vs. Chicago, 11/29/20	FUMBLE RETURNED FOR A TOUCHDOWN	15 yards, Desmond Trufant: (14:17) (Shetgun) 12 A Rodgers sacked at GB 21 for -9 yards (44 V-Beasley), FUMBLE (44 V-Beasley), FU44 V-Beasley), FOOVDERD by A1-21-D Trufant at GB 15. 21-D Trufant for 15 yards, TOUCHODWN. The Rega Official reviewed the backward pass ruling, and the play wa Uphed. The ruling on the field stands. @ Atlanta, 09/17/1
Josiah Deguara: (:15) (Punt formation) 6-J.Gillan left end ran ob in End Zone for -3 yards, SAFETY (81-J.Deguara). Penalty on VYG-27-J.Pinnock, Offensive Holding, declined. vS. N.Y. Siants, 10/09/22	SAFETY SCORED	Mark Barron: (2:54) 33-A.Jones up the middle tackled in Err Zone for -1 yards, SAFETY (26-M.Barron). @ L.A. Rams 10/28/1
Green Bay 17, Seattle 0 VS. Seattle, 11/14/21	SHUTOUT	Detroit 31, Green Bay 0 vs. Detroit, 12/30/1
5.0 sk, Vonnie Holliday vs. Buffalo, 12/22/02	FIVE+ SACK GAME	5.0 sk, Antwan Odom vs. Cincinnati, 09/20/0
Never Has Happened *	SIX+ SACK GAME	* Never Has Happened
5.0 sk, Vonnie Holliday vs. Buffalo, 12/22/02	FIVE-SACK GAME	5.0 sk, Antwan Odom vs. Cincinnati, 09/20/0
I.O sk, Kabeer Gbaja-Biamila @ Chicago, 01/02/05	FOUR-SACK GAME	4.0 sk, Chris Clemons @ Seattle, 09/24/1
8.0 sk, Za'Darius Smith vs. Atlanta, 10/05/20	THREE-SACK GAME	3.0 sk, Ezekiel Ansah @ Detroit, 12/31/1
2.0 sk, Preston Smith vs. L.A. Rams, 12/19/22	TWO-SACK GAME	2.0 sk, Leonard Floyd vs. L.A. Rams, 12/19/2
* Never Has Happened *	TWO INTERCEPTIONS BY TEAMMATES	Deltha O'Neal: (0, 21)/Odell Thurman: (0, 10) @ Cincinnati, 10/30/0
2 fr, Morgan Burnett @ Detroit, 11/28/13	TWO OPPONENT FUMBLE RECOVERIES	2 fr, Eric Kendricks @ Minnesota, 12/23/1
82t yards, Casey Hayward vs. Chicago, 11/09/14	70+ YARD INTERCEPTION RETURN	75t yards, William Jackson III vs. Cincinnat 09/24/1
2 ints, Rudy Ford vs. Dallas, 11/13/22	TWO INTERCEPTIONS	2 ints, Kerby Joseph @ Detroit, 11/06/2
3 ints, Tom Flynn vs. Detroit, 10/28/84	THREE INTERCEPTIONS	3 ints, Vencie Glenn @ Minnesota, 12/27/9

	THE LAST TIME	
l ints, Willie Buchanon @ San Diego, 09/24/78	FOUR INTERCEPTIONS	* Never Has Happened *
24 yards, Detroit 40, Green Bay 10 @ Detroit, 1/28/13	LESS THAN 25 RUSHING YARDS	16 yards, Green Bay 20, Tampa Bay 3 @ Tampa Bay 12/21/14
8 yards, Washington 23, Green Bay 21 @ Vashington, 10/23/22	LESS THAN 50 RUSHING YARDS	34 yards, Green Bay 14, Tampa Bay 12 @ Tampa Bay, 09/25/22
32 yards, Green Bay 26, Miami 20 @ Miami, 2/25/22	LESS THAN 100 RUSHING YARDS	79 yards, Green Bay 26, Miami 20 @ Miami, 12/25/22
Never Has Happened *	LESS THAN 50 NET PASSING YARDS	48 yards, Green Bay 27, Chicago 10 vs. Chicago, 09/18/22
96 yards, Green Bay 24, Carolina 16 vs. Carolina, 2/19/20	LESS THAN 100 NET PASSING YARDS	84 yards, Green Bay 24, L.A. Rams 12 vs. L.A. Rams, 12/19/22
84 yards, Green Bay 24, L.A. Rams 12 vs. L.A. Rams, 12/19/22	LESS THAN 150 NET PASSING YARDS	96 yards, Green Bay 24, Carolina 16 vs. Carolina, 12/19/20
39 yards, Green Bay 23, Minnesota 10 @ Minnesota, 12/23/19	LESS THAN 150 YARDS NET OFFENSE	140 yards, Denver 29, Green Bay 10 @ Denver, 11/01/15
56 yards, Green Bay 24, L.A. Rams 12 vs. L.A. Rams, 12/19/22	LESS THAN 200 YARDS NET OFFENSE	198 yards, San Francisco 37, Green Bay 8 @ San Francisco, 11/24/19
56 yards, Green Bay 24, L.A. Rams 12 vs. L.A. Rams, 12/19/22	LESS THAN 300 YARDS NET OFFENSE	271 yards, Tennessee 27, Green Bay 17 vs. Tennessee, 11/17/22
l to, Green Bay 26, Miami 20 @ Miami, 12/25/22	FORCED THREE+ TURNOVERS	3 to, Detroit 15, Green Bay 9 @ Detroit, 11/06/22
to, Indianapolis 34, Green Bay 31 @ Indianapolis, 1/22/20	FORCED FOUR TURNOVERS	4 to, Green Bay 26, Miami 20 @ Miami, 12/25/22
5 to, Baltimore 23, Green Bay 0 vs. Baltimore, 1/19/17	FORCED FIVE+ TURNOVERS	6 to, Green Bay 38, Seattle 10 vs. Seattle, 12/11/16
to, Green Bay 26, Miami 20 @ Miami, 12/25/22	AT LEAST ONE TURNOVER SPECIAL TEAMS	4 to, Green Bay 26, Miami 20 @ Miami, 12/25/22
08 yards, Randall Cobb: 6-T.Morstead kicks 73 yards from 10 35 to 6B -8. 18-R.Cobb for 108 yards, TOUCHDOWN. VS. Jew Orleans, 09/08/11	KICKOFF RETURNED FOR A TOUCHDOWN	99 yards, Andre Roberts: 2-M.Crosby kicks 64 yards from GB 35 to NYJ 1. 19-A.Roberts for 99 yards, TOUCHDOWN. @ N.Y. Jets, 12/23/18
55 yards, Micah Hyde: (5:04) 6-S.Martin punts 45 yards to 18 45, Center-48-D.Muhlbach. 33-M.Hyde for 55 yards, OUCHDOWN. vs. Detroit, 12/28/14	PUNT RETURNED FOR A TOUCHDOWN	97 yards, Jakeem Grant Sr.: (1:54) 7-C.Bojorquez punts 47 yards to CHI 3, Center-46-S.Wirtel. 17-J.Grant for 97 yards, TOUCHDOWN. vs. Chicago, 12/12/21
77 yards, Willie Buchanon (Chester Marcol, Kicker) @ lew Orleans, 12/17/72	BLOCKED FIELD GOAL RETURNED FOR A TOUCHDOWN	Quinnen Williams: (15:00) 2-M.Crosby 47 yard field goal is BLOCKED (95-Q.Williams), Center-56-J.Coco, Holder-16- P.O'Donnell. Vs. N.Y. Jets, 10/16/22
Geronimo Allison: (7:33) 6-M.Wile punt is BLOCKED by 81- . Allison, Center-47-K.McDermott, RECOVERED by GB-37- .Jackson at MIN -1. TOUCHDOWN. vs. Minnesota, 19/16/18	BLOCKED PUNT RETURNED FOR A TOUCHDOWN	Micheal Clemons: (5:52) 16-P.0'Donnell punt is BLOCKED by 72-M.Clemons, Center-56-J.Coco, RECOVERED by NYJ-39- W.Parks at GB 20. 39-W.Parks for 20 yards, TOUCHDOWN, VS. N.Y. Jets, 10/16/22
i4 yards, Mason Crosby: (13:22) 2-M.Crosby 54 yard field ioal is GOOD, Center-46-S.Wirtel, Holder-7-C.Bojorquez. @ Minnesota, 11/21/21	MADE FIELD GOAL OF 50 YARDS OR LONGER	55 yards, Matt Gay: (:51) 8-M.Gay 55 yard field goal is GOOD, Center-42-M.Orzech, Holder-11-R.Dixon. VS. L.A. Rams, 12/19/22
17 yards, Mason Crosby: (15:00) 2-M.Crosby 47 yard field oal is BLOCKED (95-0.Williams), Center-56-J.Coco, Holder-16- 2.0'Donnell. vs. N.Y. Jets, 10/16/22	BLOCKED FIELD GOAL	40 yards, Cairo Santos: (11:44) 2-C.Santos 40 yard field goal is BLOCKED (94-D.Lowry), Center-48-P.Scales, Holder-16- T.Gill. @ Chicago, 12/04/22
Pat O'Donnell: (5:52) 16-P.O'Donnell punt is BLOCKED by 72- A.Clemons, Center-56-J.Coco, RECOVERED by NVJ-39-W.Parks t GB 20. 39-W.Parks for 20 yards, TOUCHDOWN. VS. N.Y. lets, 10/16/22	BLOCKED PUNT	Matt Wile: (7:33) 6-M Wile punt is BLOCKED by 81-G Allison, Center-47-K McDermott, RECOVERED by GB-37-J Jackson at MIN -1. TOUCHDOWN, VS. Minnesota, 09/16/18
Mason Crosby: 2-M.Crosby extra point is No Good, Wide Night, Center-56-J.Coco, Holder-16-P.O'Donnell. @ Philadelphia, 11/27/22	MISSED POINT AFTER TOUCHDOWN ATTEMPT	Matt Gay: 8-M.Gay extra point is No Good, Wide Right, Center-42-M.Orzech, Holder-11-R.Dixon. VS. L.A. Rams, 12/19/22
Dan Bailey [Tony Brown blocked]: 5-D.Bailey extra point s Blocked (28-T.Brown), Center-58-A.Cutting, Holder-2- .Colquitt. vs. Minnesota, 09/15/19	POINT AFTER TOUCHDOWN ATTEMPT BLOCKED	Mason Crosby [Denico Autry blocked]: 2-M.Crosby extra point is Blocked (96-D.Autry), Center-S6-J.Coco, Holder-16- P.O'Donnell. DEFENSIVE TWO-POINT ATTEMPT. 5-D.Cole recovered the blocked kick. ATTEMPT FAILS. VS. Tennessee, 11/17/22
lermaine Whitehead: 2-M.Crosby kicks onside 14 yards from 18 35 to GB 49. RECOVERED by GB-35-J.Whitehead. @ Detroit, 12/31/17	SUCCESSFUL ONSIDE KICK	Khalil Herbert: 2-C.Santos kicks onside 19 yards from CHI 35 to GB 46. RECOVERED by CHI-24-K.Herbert. VS. Chicago, 12/12/21
i fg, Mason Crosby: (37, 40, 31, 48, 36) vs. Minnesota, 19/16/18	FIVE FIELD GOALS	5 fg, Matt Prater: (26, 22, 41, 51, 54) vs. Detroit, 10/14/19
Never Has Happened *	SIX FIELD GOALS	* Never Has Happened *
i4 yards, Mason Crosby: (13:22) 2-M.Crosby 54 yard field oal is 600D, Center-46-S.Wirtel, Holder-7-C.Bojorquez. @ Jinnesota, 11/21/21	50-59 YARD FIELD GOAL	55 yards, Matt Gay: (:51) 8-M.Gay 55 yards, Matt Gay: (:51) 8-M.Gay 55 yard lield goal is GOOD, Center-42-M.Orzech, Holder-11-R.Dixon. VS. L.A. Rams, 12/19/22
fg, Mason Crosby: (36, 46, 28, 26) @ Miami, 2/25/22	FOUR FIELD GOALS	4 fg, Rodrigo Blankenship: (37, 32, 43, 39) @ Indianapolis, 11/22/20
Never Has Happened *	60+ YARD FIELD GOAL	63 yards, David Akers: (:02) 2-D.Akers 63 yard field goal is GOOD, Center-86-B.Jennings, Holder-4-A.Lee, VS. San Francisco, 09/09/12

	THE LAST TIME	
3 fg, Mason Crosby: (35, 36, 37) vs. Minnesota, 01/02/22	THREE FIELD GOALS	3 fg, Joey Slye: (22, 31, 19) @ Washington, 10/23/22
65 yards, Trevor Davis @ Cleveland, 12/10/17	50-69 YARD PUNT RETURN	62t yards, Devin Hester @ Chicago, 09/27/10
75t yards, Micah Hyde vs. Philadelphia, 11/16/14	70-89 YARD PUNT RETURN	73t yards, Jalen Reagor vs. Philadelphia, 12/06/20
2 yds, Pat O'Donnell vs. N.Y. Jets, 10/16/22	60-69 YARD PUNT	68 yds, Tress Way @ Washington, 10/23/22
3t yards, Micah Hyde @ Minnesota, 10/27/13	90+ YARD PUNT RETURN	97t yards, Jakeem Grant Sr. vs. Chicago, 12/12/21
2 yds, Pat O'Donnell vs. Chicago, 09/18/22	70+ YARD PUNT	73 yds, Jon Ryan @ Seattle, 09/24/12
2 yards, Keisean Nixon vs. L.A. Rams, 12/19/22	50-69 YARD KICKOFF RETURN	68 yards, Trenton Cannon @ San Francisco 09/26/21
) punts, Jon Ryan vs. New England, 11/19/06	PUNTED 10+ TIMES	10 punts, Chris Kluwe vs. Minnesota, 12/21/06
) yards, Jeff Janis @ Minnesota, 11/22/15	70-89 YARD KICKOFF RETURN	71 yards, Jamal Agnew @ Detroit, 12/13/20
3 yards, Keisean Nixon @ Miami, 12/25/22	90+ YARD KICKOFF RETURN	99t yards, Andre Roberts @ N.Y. Jets, 12/23/18
	TEAM/MISCELLANEOUS	
22 yards, Green Bay 522, Minnesota 382 @ innesota, 09/13/20	500 TOTAL YARDS OF OFFENSE	500 yards, Philadelphia 500, Green Bay 342 @ Philadelphia, 11/27/22
5 yards, Dallas 421, Green Bay 415 vs. Dallas, /13/22	400 TOTAL YARDS OF OFFENSE	409 yards, Chicago 409, Green Bay 357 @ Chicago 12/04/22
(607) (No Huddle, Shotgun) M.Sanchez pass short right ended for B.Celek INTERCEPTED by J.Peppers at G8 48. (Seppers for 52 yards, TOUCHDOWN, PONLATY on PHI- Sanchez, Low Block, 15 yards, enforced between downs. ST: 439, RECOVERED by G8-CHayward at PHI 49. Chayward to yards, TOUCHDOWN, DEV, G140, Shotgun) A.Rodgers pass ort right to D.Adams for 6 yards, TOUCHDOWN, DEF: (10-45) Huddle, Shotgun), A.Rodgers pass dee right to J.Nedgers pass ort tight to D.Adams for 6 yards, TOUCHDOWN, DEF: (204) Aydor and J.Tetter reported in as eligible. E.Lacy right tacke 1 yard, TOUCHDOWN, OFF: (214), Olones punt 59 yards to 25, Center-J.Dorenbox, M.Hyde for 75 yards, TOUCHDOWN, 25, Center-J.Dorenbox, M.Hyde for 75 yards, TOUCHDOWN, 25, Center-J.Dorenbox, M.Hyde for 75 yards, enforced tween downs, VS. Philadelphia, 11/16/14	TOUCHDOWN ON OFFENSE, DEFENSE AND SPECIAL TEAMS	ST: (8:52) (Shotgun) J.Freeman pass short right to D.Ward for f yards. TOUCHDOWN.ST: (11:44) (Shotgun) J.Freeman pass short if the K.Winslow tor J yards. TOUCHDOWN.ST: (4:20) (Shotgun J.Freeman pass short right to S.Stroughter for 7 yards TOUCHDOWN.EEF: (6:2) (Shotgun). A Rodgers pass deep lef intended for D.Driver INTERCEPTED by T.Jackson at B8 35 T.Jackson for S3 yards, TOUCHDOWN.OFF. (12:09) (Pun formation) J.Kapinos punt is BLOCKED by G.Hayes, Center B.Goode, RECOVERD by TR-Barbar to 18 31. Raharber for 31 yards, TOUCHDOWN. @ Tampa Bay, 11/08/05
ron Rodgers: TWO-POINT CONVERSION ATTEMPT. 12- lodgers pass to 89-M.Lewis is complete. ATTEMPT CCEEDS. @ Chicago, 12/04/22	MADE TWO-POINT CONVERSION	Jamaal Williams: (Run formation) TWO-POINT CONVERSIO ATTEMPT. 30-Ja. Williams rushes left end. ATTEMPT SUCCEEDS @ Detroit, 11/06/2
aron Rodgers: (Pass formation) TWO-POINT CONVERSION TEMPT. 12-A.Rodgers pass to 13-A.Lazard is incomplete. TEMPT FAILS. @ Detroit, 11/06/22	FAILED TWO-POINT CONVERSION	Tom Brady: TWO-POINT CONVERSION ATTEMPT. 12-T.Brad pass to 17-R.Gage is incomplete. ATTEMPT FAILS. @ Tampa Bay, 09/25/22
een Bay 53, Philadelphia 20 vs. Philadelphia, 11/16/14	50 POINTS	New Orleans 51, Green Bay 29 @ New Orleans, 11/24/0
een Bay 45, Chicago 30 VS. Chicago, 12/12/21	40 POINTS	Philadelphia 40, Green Bay 33 @ Philadelphia, 11/27/2
een Bay 31, Dallas 28 vs. Dallas, 11/13/22	OVERTIME WIN	Indianapolis 34, Green Bay 31 @ Indianapolis, 11/22/2
lianapolis 34, Green Bay 31 @ Indianapolis, 11/22/20	OVERTIME LOSS	Green Bay 31, Dallas 28 vs. Dallas, 11/13/2
nnesota 29, Green Bay 29 vs. Minnesota, 09/16/18	OVERTIME TIE	Minnesota 29, Green Bay 29 vs. Minnesota, 09/16/1
en Bay 21, Carolina 0 vs. Carolina, 10/19/14	20 FIRST-QUARTER POINTS	Tennessee 21, Green Bay 0 @ Tennessee, 11/13/1
een Bay 21, Chicago 0 vs. Chicago, 09/18/22	20 SECOND-QUARTER POINTS	Chicago 24, Green Bay 21 vs. Chicago, 12/12/2
een Bay 20, Minnesota 0 @ Minnesota, 10/23/11	20 THIRD-QUARTER POINTS	Arizona 21, Green Bay 8 @ Arizona, 12/27/1
een Bay 21, Chicago 3 vs. Chicago, 09/09/18	20 FOURTH-QUARTER POINTS	Minnesota 24, Green Bay 14 @ Minnesota, 09/13/2
een Bay 17, Seattle 0 vs. Seattle, 11/14/21	SHUTOUT AT HOME	Detroit 31, Green Bay 0 vs. Detroit, 12/30/1
een Bay 9, N.Y. Jets 0 @ N.Y. Jets, 10/31/10	SHUTOUT ON THE ROAD	* Never Has Happened
een Bay 31, Dallas 28 VS. Dallas, 11/13/22	OVERTIME WIN AT HOME	Miami 23, Green Bay 20 vs. Miami, 10/17/1
een Bay 25, Cincinnati 22 @ Cincinnati, 10/10/21	OVERTIME WIN ON THE ROAD	Indianapolis 34, Green Bay 31 @ Indianapolis, 11/22/2
2 pen, Green Bay 31, Detroit 24 @ Detroit, 12/13/20	10 PENALTIES	11 pen, Green Bay 34, Dallas 24 @ Dallas, 10/06/1
td, Green Bay 24, L.A. Rams 12 :33) (Shofgun) A Dillon up the middle for 8 yards, JUCHDOWN, :09) A Dillon right tackle for 1 yard, TOUCHDOWN. :36) (Shofgun) A Abdgers pass shoft left to Junes for 7 yards, TOUCHDOWN, vs. L.A. Rams,	THREE TOTAL TOUCHDOWNS	3 td, Buffalo 27, Green Bay 1 (3:40) J.Allen pass short left to D.Knox for 1 yar TOUCHDOWN (15:00) (Shotgun) J.Allen pass deep right to S.Digg for 26 yards, TOUCHDOWN J.J.Reed (2:00) I.McKenzie left end for 7 yards
2/19/22 pen, Detroit 37, Green Bay 30 @ Detroit, 01/09/22		0 pen, Tampa Bay 38, Green Bay 10 @ Tampa Bay
	NO PENALTIES	10/18/20
to, Green Bay 28, Chicago 19 @ Chicago, 12/04/22	NO TURNOVERS	0 to, N.Y. Jets 27, Green Bay 10 vs. N.Y. Jets 10/16/22

4 ud, Philadelphia 40, Green Bay 33 (651) A Dillon left guard for 20 yards, (316) A Rodgers pass short middle to R.Cobb for 11 yards, TOUCHDOWN. (7:50) (Shotgun) A.Rodgers pass deep middle to A.Jones for 25 yards, TOUCHDOWN. (9:10) J.Love pass short middle to C.Watson for 63 yards, TOUCHDOWN. (@ Hindelphia, 11/27/22	FOUR TOTAL TOUCHDOWNS	4 td. Tennessee 27, Green Bay 17 (10:36) (Shotgun) R. Tannehill pass short left to D.Hilliard for 14 yards, TOUCHDOWN. (:36) D.Henry left tackle for 4 yards, TOUCHDOWN. (:52) (Shotgun) D.Henry pass short middle to A.Hooper for 3 yards, TOUCHDOWN. (15:00) (Shotgun) R.Tannehill pass deep middle to A.Hooper for 16 yards, TOUCHDOWN.
41:16 TOP, Green Bay 43, Minnesota 34 @ Minnesota, 09/13/20	OVER 40:00 TIME OF POSSESSION (NON-OT)	40:26 TOP, Detroit 40, Green Bay 10 @ Detroit, 11/28/13
@ Chicago, 12/04/22	NO SACKS/NO INTERCEPTIONS ALLOWED	@ New Orleans, 09/12/21
(7, 7, 14, 7 Points), Green Bay 35, Detroit 17 vs. Detroit, 09/20/21	SCORE TOUCHDOWN IN EACH QUARTER	(7, 7, 6, 7 Points), Tennessee 27, Green Bay 17 vs. Tennessee, 11/17/22
31 (first half), Green Bay 34, Detroit 27 vs. Detroit, 09/25/16	30 ONE-HALF POINTS	35 (first half), Tennessee 47, Green Bay 25 @ Tennessee, 11/13/16
Green Bay 37, Minnesota 10 vs. Minnesota, 01/02/22	WON GAME BY 20+ POINTS	New Orleans 38, Green Bay 3 @ New Orleans, 09/12/21

TRANSACTIONS BY DATE

DATE	POS.	PLAYER	TRANSACTION
12/23		Elgton Jenkins	Signed contract extension
12/19 12/19		Patrick Taylor	Signed to active roster from practice squad Released
12/19		Sammy Watkins Caleb Jones	Activated off reserve/non-football illness
12/13		Jean Delance	Signed to practice squad
12/13		Jack Heflin	Released from practice squad
12/13		Michal Menet	Signed to practice squad
12/13		Dede Westbrook	Released from practice squad
12/3	S	Micah Abernathy	Elevated from the practice squad to the active roster for gameday
12/3	RB	Patrick Taylor	Elevated from the practice squad to the active roster for gameday
11/29	S	Johnathan Abram	Released
11/29		Innis Gaines	Signed to active roster from practice squad
11/29 11/26		Nick Guggemos Innis Gaines	Signed to practice squad Elevated from the practice squad to the
11/26		Patrick Taylor	active roster for gameday Elevated from the practice squad to the
11/25 11/25	TE	Josh Babicz	active roster for gameday Released from practice squad
		Sean Rhyan	Placed on reserve/suspended
11/25		Patrick Taylor	Signed to practice squad
11/24		Justin Hollins	Claimed off waivers from the Los Angeles Rams
11/23		Patrick Taylor	Released
11/17 11/17	WR	Randall Cobb	Activated off injured reserve
		La'Darius Hamilton	Elevated from the practice squad to the active roster for gameday
11/15 11/15		Kylin Hill Amari Bodgers	Released
11/15	RB	Amari Rodgers Patrick Taylor	Signed to active roster from practice squad
11/15		Tim Ward	Signed to practice squad
11/15		Dede Westbrook	Signed to practice squad
11/12		Ramiz Ahmed	Elevated from the practice squad to the active roster for gameday
11/12	CB	Corey Ballentine	Signed to active roster from practice squad
11/12	LB	La'Darius Hamilton	Elevated from the practice squad to the active roster for gameday
11/12	CB	Eric Stokes	Placed on injured reserve
11/10	S	Johnathan Abram	Claimed off waivers from the Las Vegas Raiders
11/9	WR	Jeff Cotton	Signed to practice squad
11/9	LB	Rashan Gary	Placed on injured reserve
11/8	WR	Kawaan Baker	Released from practice squad
11/5	LB	Krys Barnes	Activated off injured reserve
11/3 11/2	RB RB	Patrick Taylor Kylin Hill	Signed to practice squad Activated off reserve/physically unable to
11/1	LB	Kobe Jones	perform Released from practice squad
11/1	RB	Patrick Taylor	Released
10/29	S	Innis Gaines	Elevated from the practice squad to the active roster for gameday
10/29	LB	Kobe Jones	Elevated from the practice squad to the active roster for gameday
10/25		Josh Babicz	Signed to practice squad
10/25		Shaun Beyer	Released from practice squad
10/22 10/22		Randall Cobb La'Darius Hamilton	Placed on injured reserve Elevated from the practice squad to the
			active roster for gameday
10/22		Jake Hanson	Placed on injured reserve
10/22 10/19		Sammy Watkins Kawaan Baker	Activated off injured reserve
10/19		Benjie Franklin	Signed to practice squad Released from practice squad
10/18		Innis Gaines	Signed to practice squad
10/18	Т	Luke Tenuta	Claimed off waivers from the Indianapolis Colts
10/18	LB	Ray Wilborn	Released from practice squad
10/15	LB	Tipa Galeai	Placed on injured reserve
10/15		Juwann Winfree	Elevated from the practice squad to the active roster for gameday
10/4	LB	Eric Wilson	Signed off the New Orleans Saints' practice squad
10/1	T	Caleb Jones	Placed on reserve/non-football illness
10/1	CB	Kiondre Thomas	Elevated from the practice squad to the active roster for gameday
9/28	CB	Corey Ballentine	Signed to practice squad
9/24	RB	Patrick Taylor	Signed to active roster from practice squad
9/24 9/24	WR WR	Sammy Watkins Juwann Winfree	Placed on injured reserve Elevated from the practice squad to the
9/22	S	Mike Brown	active roster for gameday Beleased from practice squad
9/22 9/22	WR	Travis Fulgham	Released from practice squad Signed to practice squad
9/22 9/20	WR	Travis Fulgham	Released from practice squad
9/20	LB	DQ Thomas	Signed to practice squad
	RB	Patrick Taylor	Elevated from the practice squad to the active roster for gameday
9/17	S	Mike Brown	
9/17 9/14	S LB	Mike Brown Krys Barnes	Signed to practice squad Placed on injured reserve
9/17 9/14 9/13 9/13	LB T	Krys Barnes Caleb Jones	Signed to practice squad Placed on injured reserve Signed to active roster from practice squad
9/17 9/14 9/13	LB	Krys Barnes	Signed to practice squad Placed on injured reserve

9/11	WR	Juwann Winfree	Elevated from the practice squad to the
9/5	К	Ramiz Ahmed	active roster for gameday Signed to practice squad
9/2	S	Micah Abernathy	Signed to practice squad
9/2	CB	Rico Gafford	Released from practice squad
9/1	TE	Shaun Beyer	Signed to practice squad
9/1	CB	Benjie Franklin	Signed to practice squad
9/1	WR	Juwann Winfree	Signed to practice squad
8/31	S	Micah Abernathy	Released
8/31 8/31	QB	Danny Etling Rudy Ford	Signed to practice squad Signed
8/31	WR	Travis Fulgham	Signed to practice squad
8/31	CB	Rico Gafford	Signed to practice squad
8/31	RB	Tyler Goodson	Signed to practice squad
8/31	LB	La'Darius Hamilton	Signed to practice squad
8/31	DL	Jack Heflin	Signed to practice squad
8/31	T	Caleb Jones	Signed to practice squad
8/31 8/31	LB DL	Kobe Jones Chris Slayton	Signed to practice squad Signed to practice squad
8/31	RB	Patrick Taylor	Signed to practice squad
8/31	CB	Kiondre Thomas	Signed to practice squad
8/31	LB	Ray Wilborn	Signed to practice squad
8/30	K	Ramiz Ahmed	Released
8/30	TE	Nate Becker	Waived/Injured
8/30	DL	Akial Byers	Waived/Injured
8/30 8/30	TE S	Sal Cannella De'Vante Cross	Released
8/30	S	Shawn Davis	Waived/Injured
8/30	CB	Kabion Ento	Released
8/30	QB	Danny Etling	Released
8/30	WR	Travis Fulgham	Released
8/30	CB	Rico Gafford	Released
8/30	S	Innis Gaines	Waived/Injured
8/30 8/30	RB I B	Tyler Goodson La'Darius Hamilton	Released Released
8/30	DL	Jack Heflin	Released
8/30	WR	Ishmael Hyman	Waived/Injured
8/30	Т	Caleb Jones	Released
8/30	LB	Kobe Jones	Released
8/30	TE	Alizé Mack	Waived/Injured
8/30	C	Michal Menet	Released
8/30 8/30	RB	Chris Slayton Patrick Taylor	Released
8/30	CB	Kiondre Thomas	Released
8/30	LB	Ray Wilborn	Released
8/30	RB	Dexter Williams	Released
8/30	WR	Juwann Winfree	Released
8/28	LB	Ty Summers	Released
8/24 8/23	T/G WR	Cole Van Lanen	Traded to the Jacksonville Jaguars
8/23	RB	Danny Davis Kylin Hill	Released Placed on reserve/PUP list
8/23	S	Vernon Scott	Released
8/21	C	Ty Clary	Released
8/21	LB	Chauncey Manac	Released
8/18	WR	Travis Fulgham	Claimed off waivers from the Denver
0/17	c	Dell/onto Croco	Broncos
8/17 8/17	SWR	De'Vante Cross Malik Taylor	Signed Released
8/16	RB	BJ Baylor	Released
8/16	TE	Nate Becker	Claimed off waivers from the Carolina
			Panthers
8/16	LB	Ellis Brooks	Released
8/16	TE G	Dominique Dafney	Released
8/16 8/16	LB	George Moore Randy Ramsey	Released
8/15	C	Cole Schneider	Released
8/15	CB	Donte Vaughn	Released
8/14	Κ	Ramiz Ahmed	Signed
8/14	K	Gabe Brkic	Released
8/10	S	Micah Abernathy	Signed
8/10	WR	Osirus Mitchell	Released
8/10 8/10	RB LS	Dexter Williams Steven Wirtel	Signed Released
7/28	WR		Signed
7/27	LB	Caliph Brice	Released
7/26	С	Ty Clary	Signed
7/26	WR	Osirus Mitchell	Signed
7/26	DL	Hauati Pututau	Released
7/26	S	Tre Sterling	Released
7/26 7/26	CB	Raleigh Texada Donte Vaughn	Released
7/25	CB S	Dallin Leavitt	Signed Signed
7/22	TE	Eli Wolf	Released
7/21	TE	Sal Cannella	Signed
7/20	WR	Christian Watson	Signed
6/17	QB	Kurt Benkert	Released
6/14	К	Gabe Brkic	Claimed off waivers from the Minnesota
			Vikings

TRANSACTIONS BY DATE

6/14	Κ	Dominik Eberle	Released
6/13	WR	Allen Lazard	Re-signed
5/26	WR	Romeo Doubs	Signed
5/26	0L	Zach Tom	Signed
5/25	DL	Chris Slayton	Claimed off waivers from the San Francisco 49ers
5/20	Κ	JJ Molson	Released
5/18	CB	Jaire Alexander	Signed contract extension
5/18	LS	Jack Coco	Signed
5/18	Т	Yosh Nijman	Re-signed
5/18	Т	Jahmir Johnson	Released
5/12	WR	Chris Blair	Released
5/12	TE	Eli Wolf	Claimed off waivers from the Indianapolis Colts
5/9	LB	Kobe Jones	Signed
5/9	Т	Rasheed Walker	Signed
5/6	RB	BJ Baylor	Signed
5/6	LB	Caliph Brice	Signed
5/6	LB	Ellis Brooks	Signed
5/6	DL	Akial Byers	Signed
5/6	S	Tariq Carpenter	Signed
5/6	WR	Danny Davis	Signed
5/6	LB	Kingsley Enagbare	Signed
5/6	DL	Jonathan Ford	Signed
5/6	RB	Tyler Goodson	Signed
5/6	Т	Jahmir Johnson	Signed
5/6	Т	Caleb Jones	Signed
5/6	LB	Chauncey Manac	Signed
5/6	G	George Moore	Signed
5/6	DL	Hauati Pututau	Signed
5/6	T/G	Sean Rhyan	Signed
5/6	С	Cole Schneider	Signed
5/6	S	Tre Sterling	Signed

5/6	CB	Raleigh Texada	Signed
5/6	WR	Samori Toure	Signed
5/6	IB	Quay Walker	Signed
5/6	DL	Devonte Wyatt	Signed
4/14	WR	Sammy Watkins	Signed
3/26	CB	Keisean Nixon	Signed
3/23	DI	Jarran Reed	Signed
3/21	CB	Rasul Douglas	Re-signed
3/21	TE	Robert Tonyan	Re-signed
3/18	WR	Davante Adams	Traded to the Las Vegas Raiders in exchange for a 2022 first-round pick and a second-round pick
3/18	Р	Pat O'Donnell	Signed
3/17	LB	De'Vondre Campbell	Re-signed
3/15	QB	Aaron Rodgers	Signed contract extension
3/14	LB	Preston Smith	Signed contract extension
3/14	LB	Za'Darius Smith	Released
3/14	G/T	Billy Turner	Released
2/22	Κ	Dominik Eberle	Signed
2/7	TE	Alizé Mack	Signed
1/27	DL	Jack Heflin	Signed
1/26	WR	Rico Gafford	Signed
1/26	CB	Kiondre Thomas	Signed
1/25	QB	Kurt Benkert	Signed
1/25	WR	Chris Blair	Signed
1/25	CB	Kabion Ento	Signed
1/25	QB	Danny Etling	Signed
1/25	S	Innis Gaines	Signed
1/25	LB	La'Darius Hamilton	Signed
1/25	С	Michal Menet	Signed
1/25	Κ	JJ Molson	Signed
1/25	T/G	Cole Van Lanen	Signed
1/25	LB	Ray Wilborn	Signed

TRANSACTIONS BY PLAYER

Abernathy, Micah - S 8/10/22 Signed 8/31/22 Released 9/2/22 Signed to practice squad 9/11/22 Elevated from the practice squad to the active roster for gameday 12/3/22 Elevated from the practice squad to the active roster for gameday Abram, Johnathan - S 11/10/22 Claimed off waivers from the Las Vegas Raiders 11/29/22 Released Adams, Davante - WR 3/18/22 Traded to the Las Vegas Raiders in exchange for a 2022 first-round pick and a second-round pick Ahmed, Ramiz - K 8/14/22 Signed 8/30/22 Released 9/5/22 Signed to practice squad 11/12/22 Elevated from the practice squad to the active roster for gameday Alexander, Jaire - CB 5/18/22 Signed contract extension Babicz, Josh - TE 10/25/22 Signed to practice squad 11/25/22 Released from practice squad Baker, Kawaan - WR 10/19/22 Signed to practice squad 11/8/22 Released from practice squad Ballentine, Corey - CB 9/28/22 Signed to practice squad 11/12/22 Signed to active roster from practice

Barnes, Krys - LB 9/13/22 Placed on injured reserve 11/5/22 Activated off injured reserve

squad

Baylor, BJ - RB 5/6/22 Signed 8/16/22 Released

Becker, Nate - TE 8/16/22 Claimed off waivers from the Carolina Panthers 8/30/22 Waived/Injured

Benkert, Kurt - QB 1/25/22 Signed 6/17/22 Released

Beyer, Shaun - TE 9/1/22 Signed to practice squad 10/25/22 Released from practice squad

Blair, Chris - WR 1/25/22 Signed 5/12/22 Released Brice, Caliph - LB 5/6/22 Signed 7/27/22 Released

Brkic, Gabe - K 6/14/22 Claimed off waivers from the Minnesota Vikings 8/14/22 Released

Brooks, Ellis - LB 5/6/22 Signed 8/16/22 Released

Brown, Mike - S 9/14/22 Signed to practice squad 9/22/22 Released from practice squad

Byers, Akial - DL 5/6/22 Signed 8/30/22 Waived/Injured

Campbell, De'Vondre - LB 3/17/22 Re-signed

Cannella, Sal - TE 7/21/22 Signed 8/30/22 Released

Carpenter, Tariq - S 5/6/22 Signed

Clary, Ty - C 7/26/22 Signed 8/21/22 Released

Cobb, Randall - WR 10/22/22 Placed on injured reserve 11/17/22 Activated off injured reserve

Coco, Jack - LS 5/18/22 Signed

Cotton, Jeff - WR 11/9/22 Signed to practice squad

Cross, De'Vante - S 8/17/22 Signed 8/30/22 Released

Dafney, Dominique - TE 8/16/22 Released

Davis, Danny - WR 5/6/22 Signed 8/23/22 Released

Davis, Shawn - S 8/30/22 Waived/Injured

Delance, Jean - T 12/13/22 Signed to practice squad

Doubs, Romeo - WR 5/26/22 Signed

Douglas, Rasul - CB 3/21/22 Re-signed

Eberle, Dominik - K 2/22/22 Signed 6/14/22 Released

Enagbare, Kingsley - LB 5/6/22 Signed Ento, Kabion - CB 1/25/22 Signed 8/30/22 Released

Etling, Danny - QB 1/25/22 Signed 8/30/22 Released 8/31/22 Signed to practice squad

Ford, Jonathan - DL 5/6/22 Signed

Ford, Rudy - S

8/31/22 Signed

Franklin, Benjie - CB 9/1/22 Signed to practice squad 10/18/22 Released from practice squad

Fulgham, Travis - WR

8/18/22 Claimed off waivers from the Denver Broncos 8/30/22 Released 8/31/22 Signed to practice squad 9/20/22 Released from practice squad 9/22/22 Signed to practice squad

Gafford, Rico - WR 1/26/22 Signed 8/30/22 Released 8/31/22 Signed to practice squad 9/2/22 Released from practice

9/2/22 Released from practice squad

Gaines, Innis - S

1/25/22 Signed 8/30/22 Waived/Injured 10/18/22 Signed to practice squad 10/29/22 Elevated from the practice squad to the active roster for gameday 11/26/22 Elevated from the practice squad to the active roster for gameday 11/29/22 Signed to active roster from practice squad

Galeai, Tipa - LB 10/15/22 Placed on injured reserve

Gary, Rashan - LB 11/9/22 Placed on injured reserve

Goodson, Tyler - RB 5/6/22 Signed 8/30/22 Released 8/31/22 Signed to practice squad

Guggemos, Nick - TE

11/29/22 Signed to practice squad

Hamilton, La'Darius - LB

- 1/25/22 Signed
- 8/30/22 Released
 8/31/22 Signed to practice squad
 10/22/22 Elevated from the practice squad to the active roster for gameday
 11/12/22 Elevated from the practice squad to the active roster for gameday
- 11/17/22 Elevated from the practice squad to the active roster for gameday

Hanson, Jake - C/G 10/22/22 Placed on injured reserve Heflin, Jack - DL 1/27/22 Signed 8/30/22 Released 8/31/22 Signed to practice squad 12/13/22 Released from practice squad Hill, Kylin - RB 8/23/22 Placed on reserve/PUP 11/2/22 Activated off reserve/ PUP 11/15/22 Released

Hyman, Ishmael - WR 7/28/22 Signed 8/30/22 Waived/Iniured

Jenkins, Elgton - G/T 12/23/22 Signed contract extension

Johnson, Jahmir - T 5/6/22 Signed 5/18/22 Released

Jones, Caleb - T

5/6/22	
	Released
8/31/22	Signed to practice
	squad
9/13/22	Signed to active roster
	from practice squad
10/1/22	Placed on reserve/
	non-football illness
12/14/22	Activated off reserve/
	non-football illness

Jones, Kobe - LB

5/9/22	
8/30/22	Released
8/31/22	Signed to practice
	squad
10/29/22	Elevated from the prac-
	tice squad to the active
	roster for gameday
11/1/22	Released from practice
	squad

Lazard, Allen - WR 6/13/22 Re-signed

Leavitt, Dallin - S 7/25/22 Signed

Mack, Alizé - TE 2/7/22 Signed 8/30/22 Waived/Injured

Manac, Chauncey - LB 5/6/22 Signed 8/21/22 Released

Menet, Michal - C 1/25/22 Signed 8/30/22 Released 12/13/22 Signed to practice squad

Mitchell, Osirus - WR 7/26/22 Signed 8/10/22 Released Molson, JJ - K 1/25/22 Signed 5/20/22 Released

Moore, George - G 5/6/22 Signed 8/16/22 Released

Nijman, Yosh - T 5/18/22 Re-signed

Nixon, Keisean - CB 3/26/22 Signed

O'Donnell, Pat - P 3/18/22 Signed

Pututau, Hauati - DL 5/6/22 Signed 7/26/22 Released

Ramsey, Randy - LB 8/16/22 Released

Reed, Jarran - DL 3/23/22 Signed

Rhyan, Sean - T/G 5/6/22 Signed 11/25/22 Placed on Placed on reserve/suspended

Rodgers, Aaron - QB 3/15/22 Signed contract extension

Rodgers, Amari - WR 11/15/22 Released

Schneider, Cole - C 5/6/22 Signed 8/15/22 Released

Scott, Vernon - S 8/23/22 Released

Slayton, Chris - DL 5/25/22 Claimed off waivers from the San Francisco 49ers 8/30/22 Released 8/31/22 Signed to practice squad

Smith, Preston - LB 3/14/22 Signed contract extension

Smith, Za'Darius - LB 3/14/22 Released

Sterling, Tre - S 5/6/22 Signed 7/26/22 Released

Stokes, Eric - CB 11/12/22 Placed on injured reserve

Summers, Ty - LB 8/28/22 Released

Taylor, Malik - WR 8/17/22 Released Taylor, Patrick - RB 8/30/22 Released 8/31/22 Signed to practice squad 9/17/22 Elevated from the practice squad to the active roster for gameday 9/24/22 Signed to active roster from practice squad 11/1/22 Released 11/3/22 Signed to practice squad 11/15/22 Signed to active roster from practice squad 11/23/22 Released 11/25/22 Signed to practice squad 11/26/22 Elevated from the practice squad to the active roster for gameday 12/3/22 Elevated from the practice squad to the active roster for gameday 12/19/22 Signed to active roster from practice squad

Tenuta, Luke - T

10/18/22 Claimed off waivers from the Indianapolis Colts

Texada, Raleigh - CB 5/6/22 Signed 7/26/22 Released

Thomas, DQ - LB 1/26/22 Signed 9/20/22 Signed to practice squad

Thomas, Kiondre - CB 1/26/22 Signed 8/30/22 Released 8/31/22 Signed to practice squad 10/1/22 Elevated from the practice squad to the active roster for gameday

Tom, Zach - OL 5/26/22 Signed

Tonyan, Robert - TE 3/21/22 Re-signed

Toure, Samori - WR 5/6/22 Signed

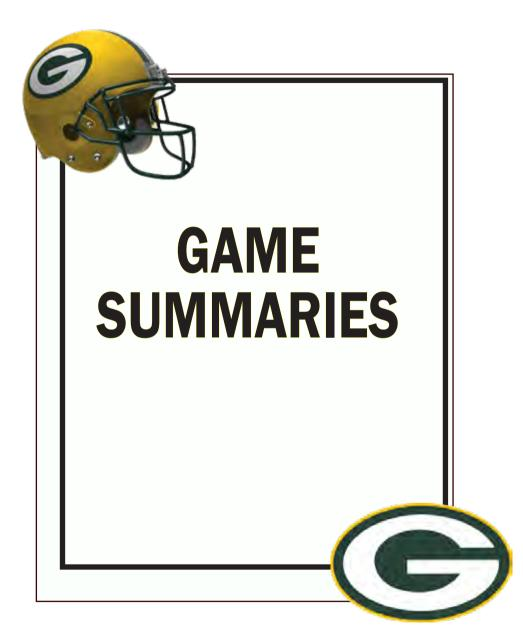
Turner, Billy - G/T 3/14/22 Released

Van Lanen, Cole - T/G 1/25/22 Signed 8/24/22 Traded to the Jacksonville Jaguars

Vaughn, Donte - CB 7/26/22 Signed 8/15/22 Released

Walker, Quay - LB 5/6/22 Signed

Walker, Rasheed - T 5/9/22 Signed Ward. Tim - LB 11/15/22 Signed to practice squad Watkins, Sammy - WR 4/14/22 Signed 9/24/22 Placed on injured reserve 10/22/22 Activated off injured reserve 12/19/22 Released Watson, Christian - WR 7/20/22 Signed Westbrook, Dede - WR 11/15/22 Signed to practice squad 12/13/22 Released from practice squad Wilborn, Ray - LB 1/25/22 Signed 8/30/22 Released 8/31/22 Signed to practice squad 10/18/22 Released from practice squad Williams, Dexter - RB 8/10/22 Signed 8/30/22 Released Wilson, Eric - LB 10/4/22 Signed off the New Orleans Saints' practice squad Winfree, Juwann - WR 8/30/22 Released 9/1/22 Signed to practice squad 9/11/22 Elevated from the practice squad to the active roster for gameday 9/24/22 Elevated from the practice squad to the active roster for gameday 10/15/22 Elevated from the practice squad to the active roster for gameday Wirtel, Steven - LS 8/10/22 Released Wolf. Eli - TE 5/12/22 Claimed off waivers from the Indianapolis Colts 7/22/22 Released Wyatt, Devonte - DL 5/6/22 Signed





WEEK 1

Minnesota Vikings 23, Green Bay Packers 7 66.959 ≽ U.S. Bank Stadium ≽ Sep 11, 2022



3 —	
0 —	
	° ₃ Starters

Mi	inne	esota Viki	ngs Sta	rs		Green Bay Packers Starters							
OFFEN	ISE		DEFENSI	E			OFFENS	E		DEI	ENSE		
TE	86	J. Mundt	OLB	99	D. Hunter	1	WR	11	S. Watkins	DE	9	4 D. Low	rry
LT	71	C. Darrisaw	DE	93	J. Bullard		TE	85	R. Tonyan	NT	9	7 K. Clar	.k
LG	72	E. Cleveland	NT	97	H. Phillips	1	LT	73	Y. Nijman	DE	9	J. Reer	đ
С	56	G. Bradbury	DE	94	D. Tomlinson	1	LG	76	J. Runyan	OLI	1 9	 P. Smi 	ith
RG	67	E. Ingram	OLB	55	Z. Smith		С	71	J. Myers	ILB	5	9 D. Can	npbell
RT	75	B. O'Neill	WLB	58	J. Hicks	1	RG	67	J. Hanson	ILB	7	Q. Wal	lker
WR	17	K. Osborn	MLB	54	E. Kendricks	1	RT	70	R. Newman	OLI	5	2 R. Gan	v
WR	18	J. Jefferson	CB	3	C. Dantzler Sr.		TE	89	M. Lewis	CB	2	3 J. Alex	ander
WR	19	A. Thielen	CB	7	P. Peterson	1	WR	9	C. Watson	CB	2	1 E. Stol	Kes
QB	8	K. Cousins	S	22	H. Smith		QB	12	A. Rodgers	S	3	1 A. Amo	os
RB	4	D. Cook	S	24	C. Bynum	1	RB	33	A. Jones	S	2	5 D. Sav	age

SCORING DRIVES

				_				9			<u>G DRIVES</u>						
TEAM	QTR	TIME		SCORING PLAY									GB	MIN			
Vikings	1	09:17		J.Jefferson 5 yd. pass from K.Cousins (G.Joseph kick) (10-78, 5:43)											0	7	
Vikings	2	03:54		G.Joseph 28 yd. Field Goal (8-89, 4:04) J.Jefferson 36 yd. pass from K.Cousins (G.Joseph kick) (7-74, 2:23)												0	10
Vikings	2	00:35									eph kick) (7-74, 2:23)					0	17
Vikings	3	09:46				Field G										0	20
Packers	3	05:16		A.Dillon 2 yd. run (M.Crosby kick) (7-75, 4:30)												7	20
Vikings	4	06:48	G.Jo	Joseph 29 yd. Field Goal (12-74, 5:04)												7	23
	GRE	EEN I	BAY PACKERS MINNESOTA VIKINGS														
PASSING			ATT	CP	YDS	SK/YD	TD	LG	INT	RTG	PASSING	ATT CF	YDS S	K/YD TD	LG	INT	RTG
Aaron Rodgers			34	22	195	4/33	0	23	1	67.6	Kirk Cousins	32 23	277	1/8 2	64	0	118.9
Jordan Love			5	4	65	0/0	0	25	0	118.8	TOTAL	32 23	277	1/8 2	64	0	118.9
TOTAL			39	26	260	4/33	0	25	1	74.7							
						_									_		
RUSHING				ATT	YD		AVG		LG	TD	RUSHING	ATT				LG	TD
Aaron Jones				5		19	9.8		29	0	Dalvin Cook	20				16	0
AJ Dillon				10		15	4.5		14	1	Alexander Mattison	8				10	0
Romeo Doubs				1			11.0		11	0	TOTAL	28	126	i 4.	5	16	0
Christian Watson	1			1		7 -1	7.0		7 -1	0							
Aaron Rodgers				18	11	-	6.2		-1 29	1							
TOTAL				18			0.2		29	1							
RECEIVING			1	Ю	YD	-	AVG		LG	TD	RECEIVING	NO	YDS	AVG	-	LG	TD
AJ Dillon				5	4	6	9.2		12	0	Justin Jefferson	9	184	20.4	1	64	2
Romeo Doubs				4	3		9.3		23	0	Adam Thielen	3	36			22	0
Robert Tonyan				3	3		12.0		23	0	Dalvin Cook	3	18			10	0
Aaron Jones				3	2		9.0		22	0	Johnny Mundt	3	17	5.7		12	0
Sammy Watkins				3	1		6.0		9	0	K.J. Osborn	3	14			7	0
Christian Watson	I			2	3		17.0		25	0	C.J. Ham	1	6	6.0		6	0
Josiah Deguara				2	2		14.0		15	0	Ben Ellefson	1	2			2	0
Randall Cobb				2	1		7.0		8	0	TOTAL	23	277	12.0)	64	2
Juwann Winfree				1	1		17.0		17	0							
Tyler Davis				1		3	3.0		3	0							
TOTAL				26	26	0	10.0		25	0							
TOP DEFENSE			TO	т	SOLO	AST	SC		YDS	INT	TOP DEFENSE	тот	SOLO		CK	YDS	
De'Vondre Camp	bell		1	1	5	6	0.	.0	0.0	0	Jordan Hicks	14	9	5	1.0	11.0	0
Quay Walker				8	7	1	0.	.0	0.0		Harrison Smith	7	5		0.0	0.0	
Rashan Gary				7	3	4	1.	.0	8.0	0	Camryn Bynum	7	4	3	0.0	0.0	0
FIELD GOALS		M	lo Field	F GM / Goals		PEF	CEN	r	RE	SULTS	FIELD GOALS Greg Joseph TOTAL	FGM/	FGA P 3-3 3-3	ERCENT 100.0 100.0	28		SULTS 6G, 29G

MINNEAPOLIS (AP) — Having boldly stated before the season his goal to be the best receiver in the league, Minnesota's Justin Jefferson can already stake a claim to this subjective yet coveted status. Jefferson posted 184 stake a claim to this subjective yet coveted status. Jefferson posted 184 receiving yards and two touchdowns in a record-setting first half, giving new Vikings coach Kevin O'Connell a 23-7 win in his first game Sunday. After accumulating the most receiving yards (3,016) in a player's first two years in the NFL, Jefferson set an all-time Vikings receiving record with 158 yards in the first half. Kirk Cousins completed 23 of 32 passes for 277 yards without a turnover. O'Connell, who served as offensive coordinator of the Super Bowl champion Los Angeles Rams last season, had Jefferson moving all over the formation to help keep him away from star Packers cornerback Jaire Alexander. Jaron Rodgers went 22 for 34 for 195 yards, and Matt LaFleur blamed himself for Aaron Jones only getting five carries and three catches. Rodners, even adh his NEI-record strake ansing t division nonnents of 38. Rodgers even had his NFL-record streak against division opponents of 38 touchdown passes without an interception stopped near the end of the second quarter when his see-what-happens heave was picked off by Harrison Smith. The last one was snagged by Detroit's Amani Oruwariye on Dec. 29, 2019.

Team Statistics	Packers	Vikings
First Downs	21	19
3rd-Down Eff. (Made/Att/Pct)	3/9/33%	4/13/31%
4th-Down Eff. (Made/Att/Pct)	0/2/0%	1/1/100%
Total Net Yards	338	395
Total Plays	61	61
Yards Per Play	5.5	6.5
Rushes/Net Yards	18/111	28/126
Net Passing	227	269
Pass Attempts/Completions	39/26	32/23
Had Intercepted	1	0
Sacked/Yards Lost	4/33	1/8
Punts/Average	4/44.8	5/46.4
Penalties/Yards	2/10	3/20
Fumbles/Lost	1/1	0/0
Possession Time	28:37	31:23



WEEK 2 Green Bay Packers 27, Chicago Bears 10 78,350 (C) Lambeau Field (C) Sep 18, 2022

7

. 3

0

21

3 0 0



Ch	Chicago Bears Starters							Green Bay Packers Starters						
OFFEN	SE		DEFENS	E		OFFEN	SE		DEFENS	E				
WR	11	D. Mooney	DE	94	R. Quinn	WR	11	S. Watkins	DE	94	D. Lowry			
WR	19	E. St. Brown	DT	93	J. Jones	WR	18	R. Cobb	NT	97	K. Clark			
WR	18	D. Pettis	DT	90	A. Blackson	LT	73	Y. Nijman	OLB	91	P. Smith			
LT	70	B. Jones	LDE	55	A. Muhammad	LG	76	J. Runyan	ILB	59	D. Campbell			
LG	65	C. Whitehair	LB	53	N. Morrow	C	71	J. Myers	ILB	7	Q. Walker			
С	67	S. Mustipher	LB	58	R. Smith	RG	70	R. Newman	OLB	52	R. Gary			
RG	76	T. Jenkins	CB	22	K. Vildor	RT	74	E. Jenkins	CB	23	J. Alexander			
RT	75	L. Borom	CB	33	J. Johnson	TE	89	M. Lewis	CB	21	E. Stokes			
TE	85	C. Kmet	CB	6	K. Gordon	WR	13	A. Lazard	CB	29	R. Douglas			
QB	1	J. Fields	S	9	J. Brisker	QB	12	A. Rodgers	S	31	A. Amos			
RB	32	D. Montgomery	S	4	E. Jackson	RB	33	A. Jones	S	26	D. Savage			

SCORING DRIVES

TEAM	QTR	TIME	SCORING PLAY	CHI	GB
Packers	1	08:33	M.Crosby 40 yd. Field Goal (13-53, 6:27)	0	3
Bears	1	04:37	J.Fields 3 yd. run (C.Santos kick) (7-71, 3:56)	7	3
Packers	2	14:54	A.Jones 15 vd. run (M.Crosby kick) (9-75, 4:43)	7	10
Packers	2	04:36	A.Jones 8 yd. pass from A.Rodgers (M.Crosby kick) (9-54, 5:35)	7	17
Packers	2	00:32	A.Lazard 5 yd. pass from A.Rodgers (M.Crosby kick) (7-67, 2:38)	7	24
Bears	3	05:11	C.Santos 44 yd. Field Goal (7-43, 4:02)	10	24
Packers	4	02:28	M.Crosby 28 yd. Field Goal (10-89, 5:39)	10	27

CHIC	AGO B	EAR	S				GREEN BAY PACKERS						
PASSING	ATT CP	YDS S	SK/YD 1	DLC	i INT	RTG	PASSING	ATT	CP Y	DS SK	YD TD	LG IN	RTG
Justin Fields	11 7	70	3/22	0 30	1	43.8	Aaron Rodgers	25	19 2	34 3	3/23 2	55 () 131.1
TOTAL	11 7	70	3/22	0 30	1	43.8	TOTAL	25	19 2	34	3/23 2	55 () 131.1
RUSHING	ATT	YDS	AV	G	LG	TD	RUSHING	4	TT	YDS	AVG	LG	
David Montgomery	15	122			28	0	Aaron Jones		15	132	8.8	36	
Khalil Herbert	4	38		.5	27	0	AJ Dillon		18	61	3.4	11	0
Justin Fields	8	20		.5	7	1	Aaron Rodgers		5	10	2.0	7	
TOTAL	27	180	6	7	28	1	TOTAL		38	203	5.3	36	1
RECEIVING	NO	YDS	AV	G	LG	TD	RECEIVING		0	YDS	AVG	LG	TD
Equanimeous St. Brown	2	39	19	5	30	0	Sammy Watkins		3	93	31.0	55	0
David Montgomery	2	14	7	0	7	0	Aaron Jones		3	38	12.7	15	1
Ryan Griffin	1	18	18	0	18	0	Randall Cobb		3	37	12.3	20	0
Khalil Herbert	1	3	3	0	3	0	Christian Watson		3	9	3.0	9	0
Darnell Mooney	1	-4	-4	0	-4	0	Romeo Doubs		2	27	13.5	20	0
TOTAL	7	70	10.	0	30	0	Allen Lazard		2	13	6.5	8	1
							Robert Tonyan		2	11	5.5	9	0
							AJ Dillon		1	6	6.0	6	
							TOTAL		9	234	12.3	55	2
TOP DEFENSE	тот	SOLO	AST	SCK	YDS	INT	TOP DEFENSE	TO	S	ILO .	AST SC	к ур	S INT
Nicholas Morrow	11	7	4	0.0	0.0	0	Preston Smith			4	3 2	.0 15	0 0
Roquan Smith	11	5	6	0.0	0.0	0	Darnell Savage			6	0 0	.0 0	0 0
Jaquan Brisker	10	7	3	0.0	0.0	0	Dean Lowry			4	1 0	.0 0	0 0
FIELD GOALS	FGM	/FGA	PERCE		RES	SULTS	FIELD GOALS	F	GM/F	GA	PERCEN		ESULTS
Cairo Santos		1-1	10	0.0		44G	Mason Crosby		2	-2	100.	0 4	0G, 28G
TOTAL		1-1	10	0.0			TOTAL		2	-2	100.	0	

GREEN BAY, Wis. (AP) — Aaron Jones made sure the Green Bay Packers' promise to get him the ball more often paid off. Jones rushed for 132 yards and a touchdown and caught a scoring pass from Aaron Rodgers, who continued his domination of the Chicago Bears by leading Green Bay to a 27-10 victory on Sunday night. Jones came through, gaining 8.8 yards per rush and leading the Packers' 203-yard ground attack. He had 15 carries as well as three catches for 38 yards. Green Bay beat the Bears for a seventh straight time, matching its second-longest win streak in the 205-game history of the NL's oldest rivary. The Packers built a 24-7 haltime lead by dominating the second quarter, then made a goal-line stand in the fourth quarter to thwart a Bears comeback attempt. The Packers outscored the Bears, 21-0, in the second quarter. Jones scored twice, both times catching pitches from Rodgers in the backfield and reaching the end zone. Jones' second score was Rodgers' 450th career touchdown pass. The only other players to reach that mark are Tom Brady. Drew Brees, Peyton Manning and Brett Fave.

Team Statistics	Bears	Packers
First Downs	11	26
3rd-Down Eff. (Made/Att/Pct)	1/7/14%	5/9/56%
4th-Down Eff. (Made/Att/Pct)	0/1/0%	0/0/0%
Total Net Yards	228	414
Total Plays	41	66
Yards Per Play	5.6	6.3
Rushes/Net Yards	27/180	38/203
Net Passing	48	211
Pass Attempts/Completions	11/7	25/19
Had Intercepted	1	0
Sacked/Yards Lost	3/22	3/23
Punts/Average	4/49.5	2/61.0
Penalties/Yards	7/50	3/25
Fumbles/Lost	1/0	3/1
Possession Time	22:45	37:15



WEEK 3 Green Bay Packers 14, Tampa Bay Buccaneers 12 69,197 🔊 Raymond James Stadium 🔊 Sep 25, 2022

7

7

0

0

52 10.4 19 17 Ó

4 4.0 4 0

3 4 0

12 0

0.0 ٥

0.0 0

RESULTS

45G, 45G

0.0

PERCENT

100.0

100.0

5

5 35 7.0

3 44 14.7 24 0

3 12 4.0 5 0

1 25 25.0 25 0

1 12 12.0

1

31 271 8.7 25 1

тот SOLO AST SCK YDS INT

13 9 4 0.0 0.0 0.0 ٥

7

6 6 0

FGM/FGA

2-2

2-2



Green Bay Packers

Robert Tonyan

Allen Lazard

Aaron Jones

Randall Cobb

TOP DEFENSE

Keisean Nixon

De'Vondre Campbell Rasul Douglas

Tyler Davis

AJ Dillon

TOTAL

Та	ampa Ba	y Buccaneers									3	0	3		6	-	12	2		
Та	amp	a Bay B	uccan	ee	rs S	tarte	ers					Bay Pa	ckers	Sta	arte	rs				
OFFEN				FENSE						OFFEN				DEFEN						
WR	17	R. Gage Jr.	OLE			Barrett				WR	87	R. Doubs		DE	94	D. Lo				
E	41	K. Kieft	DL			Gholston				LT	69	D. Bakhtiari		NT	97	K. Cla				
.T .G	73 67	B. Walton	DL			Nuñez-Roc Vea	hes			LG C	76 71	J. Runyan		DE OLB	90 91	J. Ree				
	70	L. Goedeke	NT OLE			vea Tryon-Shoy				BG	70	J. Myers R. Newman		ILB		P. Sm D. Ca				
IG	69	R. Hainsey S. Mason	ILB			White	пка			RT	70	R. Newman E. Jenkins		OLB	59 52	D. Ca R. Ga				
IT	78	T. Wirfs	ILB			David				TE	89	M. Lewis		CB	23	J. Ale				
VR	16	B. Perriman	CB			Dean				TE	85	R. Tonyan		CB	23	E. Sto				
VR	10	S. Miller	CB			Davis III				WB	13	A. Lazard		CB	29	R. Do				
B	12	T. Brady	S			Winfield Jr.				QB	12	A. Rodgers		S	31	A. An				
RB	7	L. Fournette	s			. Edwards				RB	33	A. Jones		s	26	D. Sa				
							\$	SCO	ORIN	IG DRI	VE	S								
EAM	1	QTR	TIME	SCO	ORING P	LAY												G	ìB	1
ucca	aneers	1	09:05	R.S	uccop 4	5 yd. Field	i Goa	d (10-4	18, 5:55)										0	
acke	ers	1	03:01	R.D	oubs 5 v	d, pass f	rom /	A Rode	iers (M.C	crosby kick) (10-75	6:04)							7	
acke		2	08:44							crosby kick)								1	4	
	aneers	3	06:22			5 yd. Field				nosby kicky	12 / 1,	0.43)							4	
																				1
ucca	aneers	4	00:14	R.G	iage 1 yd	l. pass fro	om I.	Brady	(pass tai	led) (13-89, 3	2:50)							1	4	
		GREE	N BAY	<u> </u>	ACK	KERS	;					TAMPA	BAY E	<u>suc</u>	CA	NEE	R	S		
PASS	SING		AT	T CP	YDS S	SK/YD TI	DLC	G INT	RTG	PASS	ING		AT	T CP	YDS	SK/YD	TD	LG I	NT	R
laro	n Rodg	ers	35	5 27	255	1/7	2 40) 1	103.9	Tom	Brady		4	2 31	271	3/20	1	25	0	91
OTA	AL		35	5 27	255	1/7	2 41) 1	103.9	TOTA	L		4	2 31	271	3/20	1	25	0	9
1121	HING			ATT	YD	s av	G	LG	TD	BUSH	ING			ATT	YD	\$ 4	VG	L	c	
	n Jones			12	3			10	0		rd Fou	rnatta		12	3		2.9		6	
	illon	b		12	3			7	0		ad Perr			12	-	-	2.9		0	
									-			iman				-				
	n Rodg	ers		1	-			-1	0	Tom I				1			1.0	-		
ОТА	۱L			25	6	7 2.	7	10	0	TOTA	L			14	3	4	2.4		6	
ECF	IVING			NO	YDS	AV	G	LG	TD	RECE	VING			NO	YDS	3 A	VG	L		
	eo Dou	he		8	73			21	1		II Gage	l Ir		12	8		7.3	1		
ionit	00 000	03		0	10	, 5.		21		nusst	in uaye	. 01.		14	0.		1.0		·	

1

0

Cameron Brate

Leonard Fournette

Breshad Perriman

Cole Beasley

Jaelon Darden

Kyle Rudolph

Scotty Miller

TOP DEFENSE

Mike Edwards Lavonte David

Antoine Winfield Jr.

TOTAL

FIELD GOALS	FGM/FGA No Field Goals	PERCENT	RESULTS	FIELD GOALS Ryan Succop TOTAL
enough to beat Tom B The NFL MVP threw fo withstood a late rally le the first meeting betwee two seasons ago. Rodj and 6 yards to Allen Le Bucs' offense sputterec Chris Godwin and Julio point conversion was tf	aron Rodgers and the Gr rady and the short-handed r 255 yards and two touch d by Brady to hold off the B mothe teams since Tampa B gers tossed TD passes of f usard on his team's first tw much of the day withouts Jones. Tampa Bay's bid to twarted, first by a delay-of- as tipped by Packers linebat.	Tampa Bay adowns, and ucs for a 14- ay won the NF 5 yards to Ro 0 possession tar receivers orce overtime game penalty	Buccaneers. the Packers 12 victory in C title game meo Doubs is, while the Mike Evans, e with a two- and then an	Team Stati First Downs 3rd-Down Eff. (M 4th-Down Eff. (M Total Net Yards Total Plays Yards Per Play Rushes/Net Yards Net Passing Pass Attempts//CC Had Intercepted Sacked/Yards Los

6 4 37 6.2 9 0

3

2 57 28.5 40 0

2 26 13.0 23 0

27 255 9.4 40 2

тот SOLO AST SCK YDS INT

14 8 6 0.0 0.0 0.0 0

8

6

45 11.3 26

11 3.7 8 0

6 3.0 7 0

8

5

0

1

0.0 0.0 0

Team Statistics	Packers Bu	ccaneers
First Downs	14	19
3rd-Down Eff. (Made/Att/Pct)	6/15/40%	2/11/18%
4th-Down Eff. (Made/Att/Pct)	0/0/0%	1/1/100%
Total Net Yards	315	285
Total Plays	61	59
Yards Per Play	5.2	4.8
Rushes/Net Yards	25/67	14/34
Net Passing	248	251
Pass Attempts/Completions	35/27	42/31
Had Intercepted	1	0
Sacked/Yards Lost	1/7	3/20
Punts/Average	7/48.4	6/49.5
Penalties/Yards	8/65	6/40
Fumbles/Lost	2/1	3/2
Possession Time	33:25	26:35



WEEK 4 Green Bay Packers 27, New England Patriots 24 (OT) 78,317 🐑 Lambeau Field 💽 Oct 2, 2022

.

-



										0 7	10		7	3	-	-	27	
		Ingland	l Patr	iots	Star	ters	;			Green B	ay Pac	kers	Sta	rter	5			
OFFENS WR	83	L. Humphrey		DEFE	NSE 91	D. Wis				OFFENSE	. Lazard		DEFE		D. L			
WK LT	83	T. Brown		DL	91 92	D. Wisi D. God					. Lazaro . Bakhtiari		NT	94	U. U. U. K. CI			
LG	69	C. Strange		DL	90	C. Barr					Runyan		OLB	91	P. S			
С	60	D. Andrews		LB	9	M. Jud				C 71 J.	Myers		ILB	59		ampbell		
RG RT	71	M. Onwenu		LB LB	8 30	J. Bent					. Newman Jenkins		ILB OLB	7 52		/alker		
кі ТЕ	76 81	I. Wynn J. Smith		CB	30	M. Wils J. Jone					. Jenkins I. Lewis		CB	52 29	R.G	ary ouglas		
WR	15	N. Agholor		CB	13	J. Jone					. Doubs		CB	23	E. St			
WR	1	D. Parker		S	23	K. Dug					Rodgers		CB	25	K. N			
QB	5	B. Hoyer		S	32	D. McC					Dillon		S	31	A. A			
RB	37	D. Harris		DB	21	A. Phill	ips			RB 33 A	. Jones		S	26	D. S	avage		
								sco	RINO	DRIVES								
FEAM Patriot	r.	QTR 1	TIME 09:45	SCORIN	G PLAY 7 vd. Fiel	d Goal	(10.56	5-15)									NE 3	GB 0
Packer		2	13:00						-50, 3:03)								3	7
acker		2	00:13		s 40 yd. i												10	7
Packer		3	09:20							(-1) (40 04 5:40)							10	14
	-	3	09.20							ick) (10-81, 5:40)							17	14
Patriot		3	04.52						olk kick) (7	-75, 4:28)							17	17
Packer					y 38 yd.													
Patriot		4	11:14		5 yd. ru												24	17
Packer		4	06:14							ck) (9-75, 5:00)							24	24
Packer	S	OT	00:00	M.Crost	oy 31 yd.	Field G	oal (12-)	77, 6:47)								24	27
		NEW	ENGL								GREE						0.1112	
PASSI				ATT CF		SK/YD		G INT	RTG	PASSING			ATT CI		SK/YD			RT
	Zappe			15 10		3/24	1 25		107.4	Aaron Rodgers			35 2		1/7		32 1	89.
Brian I				6 5		1/8	0 2		92.4	TOTAL			35 2	1 251	1/7	2	32 1	89.
TOTAL	_			21 15	5 136	4/32	1 2	70	104.5									
RUSH																		
				ATT			AVG	LG	TD	RUSHING			ATT			AVG	LG	
Damie	n Harris			18	8	6	4.8	14	1	Aaron Jones			16	110)	6.9	20	
Damie	n Harris	s Stevenson			8									110)			
Damie Rhame	n Harris	tevenson		18	8	6	4.8	14	1	Aaron Jones			16	110	3	6.9	20	
Damie Rhamo Kendri	n Harris ondre S ick Bour	tevenson		18 14	8 6 1	6 6 5	4.8 4.7	14 17	1 0	Aaron Jones AJ Dillon			16 17	110 73 15) 3 5	6.9 4.3	20 13	
Damie Rhamo Kendri	n Harris ondre S ick Bour	tevenson		18 14 1	8 6 1	6 6 5	4.8 4.7 15.0	14 17 15	1 0 0	Aaron Jones AJ Dillon Christian Watson			16 17 1	110 73 15) 3 5 ·	6.9 4.3 15.0	20 13 15t	
Damie Rhamo Kendri TOTAL	n Harris ondre S ick Bour	tevenson		18 14 1	8 6 1	6 6 5 7	4.8 4.7 15.0	14 17 15	1 0 1 TD	Aaron Jones AJ Dillon Christian Watson Aaron Rodgers			16 17 1	110 73 15) 3 5 1	6.9 4.3 15.0 1.0	20 13 15t 1	
Damie Rhamo Kendri TOTAL	n Harris ondre S ick Bour - VING	tevenson		18 14 1 33	8 6 1 16	6 5 7	4.8 4.7 15.0 5.1	14 17 15 17 LG 8	1 0 1 TD 0	Aaron Jones AJ Dillon Christian Watson Aaron Rodgers TOTAL			16 17 1 35	110 73 18 19) 3 1 9	6.9 4.3 15.0 1.0 5.7	20 13 15t 1 20	т
Damie Rhamo Kendri TOTAL RECEI Rhamo	n Harris ondre S ick Bour - VING	itevenson rne itevenson		18 14 33 NO 4 3	8 6 1 16 YD: 2: 4	66 55 77 8 3 6	4.8 4.7 15.0 5.1	14 17 15 17 LG	1 0 1 TD	Aaron Jones AJ Dillon Christian Watson Aaron Rodgers TOTAL RECEIVING			16 17 1 35 NO 6 5	110 73 18 199 YDS		6.9 4.3 15.0 1.0 5.7	20 13 15t 1 20 LG	т
Damie Rhamo Kendri TOTAL RECEI Rhamo Nelsor	n Harris ondre S ick Bour - VING ondre S	itevenson rne itevenson or		18 14 1 33 NO 4	8 6 1 16 YD: 2	66 55 77 8 3 6	4.8 4.7 15.0 5.1 AVG 5.8	14 17 15 17 LG 8	1 0 1 TD 0	Aaron Jones AJ Dillon Christian Watson Aaron Rodgers TOTAL RECEIVING Allen Lazard			16 17 1 35 NO 6	110 73 15 199 YDS 116) 5 1	6.9 4.3 15.0 1.0 5.7 AVG 19.3	20 13 15t 1 20 LG 32	т
Damie Rhamo Kendri TOTAL RECEI Rhamo Nelsor DeVan	n Harris ondre S ick Bour - VING ondre S a Agholi	stevenson rne stevenson or er		18 14 33 NO 4 3	8 6 1 16 YD: 2: 4	66 55 77 8 3 6 4	4.8 4.7 15.0 5.1 AVG 5.8 15.3	14 17 15 17 LG 8 27	1 0 1 TD 0 0	Aaron Jones AJ Dillon Christian Watson Aaron Rodgers TOTAL RECEIVING Allen Lazard Romeo Doubs			16 17 1 35 NO 6 5	110 73 15 199 YDS 116 47) 3 5 1 9 1 1 1 1	6.9 4.3 15.0 1.0 5.7 AVG 19.3 9.4	20 13 15t 1 20 LG 32 16	т
Damie Rhamo Kendri TOTAL RECEI Rhamo Nelsor DeVan Kendri	n Harris ondre S ick Bour VING ondre S n Agholi ite Parki ick Bour	itevenson rne Stevenson or er rne		18 14 13 33 NO 4 3 2	8 6 1 16 YD: 2: 40 24	66 55 77 8 3 6 4	4.8 4.7 15.0 5.1 AVG 5.8 15.3 12.0	14 17 15 17 LG 8 27 25t	1 0 1 TD 0 1	Aaron Jones AJ Dillon Christian Watson Aaron Rodgers TOTAL RECEIVING Allen Lazard Romeo Doubs Randall Cobb Aaron Jones			16 17 1 35 NO 6 5 3	110 73 15 199 YDS 116 47 42) 3 3 1 3	6.9 4.3 15.0 1.0 5.7 4VG 9.4 14.0	20 13 15t 1 20 LG 32 16 24	т
Damie Rhamo Kendri TOTAL RECEI' Rhamo Nelsor DeVan Kendri Hunter	n Harris ondre S ick Bour VING ondre S a Agholi ick Bour r Henry	itevenson rne Stevenson or er rne		18 14 13 33 NO 4 3 2 2	8 6 1 16 20 21 24 4 24 24 21 24 1	66 55 77 8 3 6 4	4.8 4.7 15.0 5.1 AVG 5.8 15.3 12.0 11.5	14 17 15 17 LG 8 27 25t 16	1 0 1 TD 0 0 1 0	Aaron Jones AJ Dillon Christian Watson Aaron Rodgers TOTAL RECEIVING Allen Lazard Romeo Doubs Randall Cobb			16 17 1 35 NO 6 5 3 3 3	11(73 199 199 116 47 42 5		6.9 4.3 15.0 1.0 5.7 4VG 9.4 14.0 1.7	20 13 15t 1 20 LG 32 16 24 4	т
Damie Rhamo Kendri TOTAL RECEI Rhamo Nelsor DeVan Kendri Hunter Lil'Jor	n Harris ondre S ick Bour VING ondre S a Agholi ick Bour r Henry	itevenson rne itevenson or er rne mphrey		18 14 1 33 33 NO 4 3 2 2 2 2	8 6 1 16 20 21 24 4 24 24 21 24 1	66 55 77 33 36 4 33 39	4.8 4.7 15.0 5.1 AVG 5.8 15.3 12.0 11.5 6.5	14 17 15 17 LG 8 27 25t 16 7	1 0 1 TD 0 1 0 1 0	Aaron Jones AJ Dillon Christian Watson Aaron Rodgers TOTAL RECEIVING Allen Lazard Romeo Doubs Randall Cobb Aaron Jones Robert Tonyan			16 17 1 35 NO 6 5 3 3 3 2	11(73 199 199 116 47 42 5 22		6.9 4.3 15.0 1.0 5.7 4VG 19.3 9.4 14.0 1.7 11.0	20 13 15t 1 20 LG 32 16 24 4 20t	
Damie Rhamo Kendri TOTAL RECEI Rhamo Nelsor DeVan Kendri Huntei Lil'Jor Damie	n Harris ondre S ick Bour VING ondre S n Aghole te Parke ick Bour r Henry dan Hur n Harris	itevenson rne itevenson or er rne mphrey		18 14 1 33 33 NO 4 3 2 2 2 2 2 1	8 6 1 16 20 24 4 24 24 24 24 24 24 24 24 24 24 24 2	66 55 77 3 3 6 3 3 3 9 2	4.8 4.7 15.0 5.1 AVG 5.8 15.3 12.0 11.5 6.5 9.0	14 17 15 17 LG 8 27 25t 16 7 9	1 0 1 TD 0 0 1 0 0 0	Aaron Jones AJ Dillon Christian Watson Aaron Rodgers TOTAL RECEIVING Allen Lazard Romeo Doubs Randal Cobb Aaron Jones Robert Tonyan AJ Dillon			16 17 1 35 NO 6 5 3 3 3 2 1	11(73 199 199 116 47 42 5 22 11) 3 5 7 1 3	6.9 4.3 15.0 1.0 5.7 4VG 19.3 9.4 14.0 1.7 11.0 11.0	20 13 15t 1 20 LG 32 16 24 4 20t 11	т
Damie Rhamo Kendri TOTAL RECEI' Rhamo Nelsor DeVan Kendri Hunter Lil'Jor Damie TOTAL	n Harris ondre S ick Bour VING ondre S n Aghole te Parke ick Bour r Henry dan Hur n Harris	itevenson rne Stevenson or er rne mphrey s		18 14 1 33 33 NO 4 3 2 2 2 2 2 1 1	8 6 1 16 22 44 24 24 22 11 11 11 11 11 11 11 11 11 11 11 11	66 55 77 3 3 6 3 3 3 9 2	4.8 4.7 15.0 5.1 AVG 5.8 15.3 12.0 11.5 6.5 9.0 -2.0	14 17 15 17 LG 8 27 25t 16 7 9 -2	1 0 1 TD 0 0 1 0 0 0 1 0 0 1 1	Aaron Jones AJ Dillon Christian Watson Aaron Rodgers TOTAL RECEIVING Allen Lazard Romeo Doubs Randall Cobb Aaron Jones Robert Tonyan AJ Dillon Christian Watson			16 17 1 35 NO 6 5 3 3 2 1 1	11(73 19 199 116 47 42 5 22 11 8) 3 5 7 1 3	6.9 4.3 15.0 1.0 5.7 4VG 19.3 9.4 14.0 1.7 11.0 11.0 8.0	20 13 15t 1 20 LG 32 16 24 4 20t 11 8	т
Damie Rhamo Kendri TOTAL RECEI' Rhamo Nelsor DeVan Kendri Hunten Lil'Jor Damie TOTAL	n Harris ondre S ick Bour - VING ondre S on Agholi te Parki ick Bour r Henry dan Hur n Harris -	itevenson rne Stevenson or er rne mphrey s E		18 14 1 33 33 0 4 3 2 2 2 2 2 1 1 1 5	8 6 1 16 22 24 24 24 24 24 12 13	66 65 77 8 3 6 4 3 3 9 2 5	4.8 4.7 15.0 5.1 AVG 5.8 15.3 12.0 11.5 6.5 9.0 -2.0 9.1	14 17 15 17 LG 8 27 25t 16 7 9 -2 27 27	1 0 1 0 0 1 0 0 1 0 0 0 1	Aron Jones AJ Dilon Christian Watson Aaron Rodgers TOTAL RECEIVING Allen Lazard Romeo Doubs Randall Cobb Aaron Jones Robert Tonyan AJ Dilon Christian Watson TOTAL			16 17 1 35 8 0 5 3 3 2 1 1 21	110 73 19 YDS 116 47 42 5 222 11 11 8 251		6.9 4.3 15.0 1.0 5.7 4VG 19.3 9.4 14.0 1.7 11.0 11.0 8.0 2.0	20 13 15t 1 20 LG 32 16 24 4 20t 11 8 32	1
Damie Rhamo Kendri TOTAL Rhamo Nelsor DeVan Kendri Hunter Lil'Jor Damie TOTAL TOP D Ja'Wh	n Harris ondre S ick Bour - VING ondre S n Agholi te Parki ick Bour r Henry dan Hur n Harris - EFENSI aun Ber	itevenson rne or er er mphrey s E E ntley		18 14 1 33 33 0 4 3 2 2 2 2 2 2 1 1 5 5	8 6 1 16 22 44 23 13 - 5 13 50L0	66 65 77 8 3 6 4 3 3 6 4 3 3 9 9 2 5 6 8 8 7 7 7 7 7 7 7 7 7 7 7 7 7 7 7 7 7	4.8 4.7 15.0 5.1 AVG 5.8 15.3 12.0 11.5 6.5 9.0 -2.0 9.1 SCK	14 17 15 17 LG 8 27 25t 16 7 9 -2 27 27 YDS	1 0 1 TD 0 0 1 0 0 0 1 0 0 1 1	Aron Jones AJ Dilion Christian Watson Aaron Rodgers TOTAL RECEIVING Allen Lazard Romeo Doubs Randall Cobb Aaron Jones Robert Tonyan AJ Dilion Christian Watson TOTAL TOP DEFENSE Jarran Reed	ell		16 17 1 35 NO 6 5 3 3 2 1 1 21 TOT	110 73 19 99 116 47 42 5 22 11 8 251 SOLO	2) 35 5 1 1 1 1 1 1 1 1 1 1 1 1 1 1 1 1 1	6.9 4.3 15.0 1.0 5.7 AVG 19.3 9.4 14.0 1.7 11.0 8.0 2.0 SCK	20 13 15t 1 20 LG 32 16 24 4 20t 11 8 32 YDS	1
Damie Rhamo Kendri TOTAL RECEI Rhamo Nelsor DeVan Kendri Hunter Lil'Jor Damie TOTAL Ja'Wh Adrian	n Harris ondre S ick Bour - VING ondre S n Agholi te Parki ick Bour r Henry dan Hur n Harris - EFENSI	itevenson rne or er er mphrey s E E ntley		18 14 1 33 33 4 3 2 2 2 2 2 2 1 1 1 5 TOT 10	8 6 1 16 20 24 4 4 24 24 24 24 24 24 24 24 24 13 13 13 13 13 13 13 13 13 13 13 13 13	66 55 77 8 3 6 4 3 3 9 2 5 6 8 8 7 7	4.8 4.7 15.0 5.1 AVG 5.8 15.3 12.0 11.5 6.5 9.0 -2.0 9.1 SCK 0.0	14 17 15 17 LG 8 27 25t 16 7 9 -2 27 27 YDS 0.0	1 0 1 TD 0 0 1 0 0 0 1 1 0 0 1 1 1 1 0 0 0	Aron Jones AJ Dillon Christian Watson Aron Rodgers TUTAL RECEIVING Allen Lazard Romeo Doubs Randal Cobb Aron Jones Robert Tonyan AJ Dillon Christian Watson TUTAL	ell		16 17 1 35 NO 6 5 3 3 2 1 1 21 21 TOT 8	110 73 18 199 YDS 116 47 42 5 222 11 8 251 SOLO 4	AST 4	6.9 4.3 15.0 1.0 5.7 4VG 19.3 9.4 14.0 1.7 11.0 11.0 8.0 12.0 SCK 1.0	20 13 15t 1 20 LG 32 16 24 4 20t 11 8 32 YDS 9.0	1
Damie Rhamo Kendri TOTAL Rhamo Nelsor DeVan Kendri Hunter Lil'Jor Damie TOTAL Ja'Wh Adrian Jahlan	n Harris ondre S ick Bour ondre S ondre S ondr	itevenson rrre or er rrre mphrey s E ntley s		18 14 1 33 30 8 2 2 2 2 2 2 1 1 1 5 707 10 8 8 8	8 6 1 16 20 20 20 20 20 20 20 20 20 20 20 20 20	66 55 77 8 3 3 5 5 4 4 3 3 9 2 2 5 6 8 8 7 7 2 3	4.8 4.7 15.0 5.1 AVG 5.8 15.3 12.0 11.5 6.5 9.0 -2.0 9.1 SCK 0.0 0.0	14 17 15 17 LG 8 27 25t 16 7 9 -2 27 YDS 0.0 0.0 0.0	1 0 1 TD 0 0 1 0 0 0 1 INT 0 0	Aron Jones AJ Dilon Christian Watson Aron Rodgers TOTAL RECEIVING Allen Lazard Romeo Doubs Randali Cobb Aron Jones Robert Tonyan AJ Dilon Christian Watson TOTAL TOP DEFENSE Jarran Reed De'Vondre Campb	ell		166 177 1 355 NO 6 5 5 3 3 2 1 1 1 21 7 7 7	110 73 199 YDS 116 47 42 5 222 111 8 251 SOLO 4 6	AST 4 1	6.9 4.3 15.0 1.0 5.7 AVG 9.3 9.4 44.0 1.7 11.0 8.0 2.0 SCK 1.0 0.0	20 13 15t 1 20 LG 32 16 24 4 20t 11 8 32 9.0 0.0 0.0	T
Damie Rhamo Kendri TOTAL Rhamo Nelsor DeVan Kendri Huntei Lil'Jor Damie TOTAL TOP D Ja'Wh Adrian Jahlan	n Harris ondre S ck Boun - - VING ondre S n Agholo te Park dan Hun dan Hun r Henry dan Hun r Henry r Henry dan Hun r Henry dan Hun r Henry dan Hun r Henry r Honry r Honry r Henry r Honry r Henry r H	itevenson rrre or er rrre mphrey s E ntley s		18 14 1 33 30 8 2 2 2 2 2 2 1 1 1 5 707 10 8 8 8	8 6 1 16 23 44 22 13 13 5 5 5	66 55 77 8 3 3 5 5 4 4 3 3 9 2 2 5 6 8 8 7 7 2 3	4.8 4.7 15.0 5.1 4VG 5.8 15.3 12.0 11.5 6.5 9.0 9.1 9.1 SCK 0.0 0.0 0.0	14 17 15 17 LG 8 27 25t 16 7 9 -2 27 YDS 0.0 0.0 0.0	1 0 1 TD 0 0 1 0 0 0 0 1 1 NT 0 0 0 0	Aron Jones AJ Dillon Christian Watson Aron Rodgers TOTAL RECEIVING Allen Lazard Romeo Doubs Randall Cobb Randall Cobb Randall Cobb Randall Cobb Randall Cobb Christian Watson TOTAL TOP DEFENSE Jarran Reed Der Vondre Campb Rudy Ford	ell		166 177 1 355 NO 6 5 5 3 3 2 1 1 1 21 7 7 7	110 73 199 199 116 47 42 5 22 5 22 11 8 251 8 251 8 251 8 0L0 4 6 6	AST 4 1 1 1 1 1	6.9 4.3 15.0 1.0 5.7 WG 9.3 9.4 4.0 1.7 1.0 1.0 2.0 SCK 1.0 0.0 0.0	20 13 15t 20 LG 32 16 24 4 20t 11 8 32 YDS 9.0 0.0 0.0 RES	T T IN SULT G, 31/

GREEN BAY, Wis. (AP) - Aaron Rodgers rebounded from a tough start and GREEN BAY, Wis. (AP) — Aaron Rodgers rebounded from a tough start and helped the Green Bay Packers spoil Baily 2 Zape's unspected NFL dobut with the New England Patriots. Rodgers threw two second-half touchdown passes and led an overtime drive that resulted in Mason Crosby's 31-yard field goal as time expired, illting the Packers to a 27-24 victory on Sunday. The dramatic finish came after Rodgers went 4 of 11 for 44 yards for an 11.2 passer rating in a first-half performance that included New England's Jack Jones scoring on a 40-yard interception return, lifting the Packers forced a three-and-out and the Patriots to a 10-7 halftime lead. After the Packers forced a three-and-out and the Patriots yeaven minutes before Crosby made his winning kick. Aaron Jones rushed for 110 yards to lead Green Bay's 199-yard attack on the ground. Allen Lazard had six catches for 116 yards.

Toom Statistics	Detriete	Deelvere
Team Statistics	Patriots	Packers
First Downs	17	24
3rd-Down Eff. (Made/Att/Pct)	3/11/27%	6/14/43%
4th-Down Eff. (Made/Att/Pct)	0/0/0%	1/1/100%
Total Net Yards	271	443
Total Plays	58	71
Yards Per Play	4.7	6.2
Rushes/Net Yards	33/167	35/199
Net Passing	104	244
Pass Attempts/Completions	21/15	35/21
Had Intercepted	0	1
Sacked/Yards Lost	4/32	1/7
Punts/Average	7/44.9	5/42.0
Penalties/Yards	7/75	4/40
Fumbles/Lost	1/1	2/1
Possession Time	33:11	36:49



T P

WEEK 5 New York Giants 27, Green Bay Packers 22 61,024 💿 Tottenham Hotspur Stadium 💿 Oct 9, 2022

7

10

3 0

14 2



New York Giants 3 Green Bay Packers 10 _ _ . _ .

Ne	New York Giants Starters						een	Bay Pack	cers Sta	irte	rs			
OFFEN	SE		DEFENSE			OFFENSE					DEFENSE			
WR	13	D. Sills V	DL	71	J. Ellis	WR	13	A. Lazard	DE	94	D. Lowry			
NR	84	M. Johnson	DL	97	D. Lawrence II	WR	87	R. Doubs	NT	97	K. Clark			
TE	82	D. Bellinger	DL	93	N. Williams	LT	69	D. Bakhtiari	DE	90	J. Reed			
LT	78	A. Thomas	DE	55	J. Ward	LG	76	J. Runyan	OLB	91	P. Smith			
LG	68	B. Bredeson	RUSH	5	K. Thibodeaux	C	71	J. Myers	ILB	59	D. Campbell			
С	76	J. Feliciano	MLB	48	T. Crowder	RG	70	R. Newman	ILB	7	Q. Walker			
RG	64	M. Glowinski	WILL	54	J. Smith	RT	74	E. Jenkins	OLB	52	R. Gary			
RT	73	E. Neal	LCB	22	A. Jackson	TE	89	M. Lewis	CB	23	J. Alexander			
QB	8	D. Jones	RCB	37	F. Moreau	TE	84	T. Davis	CB	21	E. Stokes			
FB	85	C. Myarick	SS	20	J. Love	QB	12	A. Rodgers	S	31	A. Amos			
RB	26	S. Barkley	FS	29	X. McKinney	RB	33	A. Jones	S	26	D. Savage			

SCORING DRIVES

TEAM	QTR	TIME	SCORING PLAY	NYG	GB
Packers	1	11:05	M.Crosby 46 yd. Field Goal (9-49, 3:55)	0	3
Packers	1	03:19	A.Lazard 4 yd. pass from A.Rodgers (M.Crosby kick) (5-60, 2:15)	0	10
Giants	1	00:09	G.Gano 48 yd. Field Goal (8-45, 3:10)	3	10
Packers	2	07:25	M.Lewis 2 yd. pass from A.Rodgers (M.Crosby kick) (13-75, 7:44)	3	17
Giants	2	01:15	D.Bellinger 2 yd. run (G.Gano kick) (11-86, 6:10)	10	17
Packers	2	00:00	M.Crosby 48 yd. Field Goal (8-45, 1:15)	10	20
Giants	3	07:57	G.Gano 37 yd. Field Goal (11-56, 7:03)	13	20
Giants	4	10:08	G.Brightwell 2 yd. run (G.Gano kick) (15-91, 8:07)	20	20
Giants	4	06:08	S.Barkley 2 yd. run (G.Gano kick) (6-60, 3:34)	27	20
Packers	4	00:11	J.Gillan OB in end zone, forced by J.Deguara, for a Safety	27	22

	NEW YORK	GIAN	rs			GREEN BAY PACKERS					
PASSING	ATT CI	P YDS SK	YD TD LO	G INT	RTG	PASSING	ATT	CP YDS :	SK/YD TD	LG INT	RTG
Daniel Jones	27 2	1 217	1/4 0 4	10	100.2	Aaron Rodgers	39	25 222	2/15 2	35 0	96.3
TOTAL	27 2	1 217	1/4 0 4	1 0	100.2	TOTAL	39	25 222	2/15 2	35 0	96.3
RUSHING	ATT	YDS	AVG	LG	TD	RUSHING	A	TT YDS	S AVG	LG	TD
Saquon Barkley	13		5.4	40	1	Aaron Jones		13 63		11	0
Daniel Jones	10		3.7	14	0	AJ Dillon		6 34		11	0
Matt Breida	4	14	3.5	10	0	Christian Watson		1 -3	3 -3.0	-3	0
Gary Brightwell	2	5	2.5	3	1	TOTAL		20 94	4 4.7	11	0
Daniel Bellinger	1		2.0	2t	1						
Jamie Gillan	1	-3	-3.0	-3	0						
TOTAL	31	125	4.0	40	3						
RECEIVING	NO	YDS	AVG	LG	TD	RECEIVING	N	O YDS	AVG	LG	TD
Darius Slayton	6	79	13.2	26	0	Randall Cobb		7 99	14.1	35	0
Saguon Barkley	3	36	12.0	41	0	Allen Lazard		4 35	8.8	17	1
Marcus Johnson	3	35	11.7	16	0	Robert Tonyan		4 23	5.8	14	0
Daniel Bellinger	2	22	11.0	11	0	Romeo Doubs		3 29	9.7	22	0
Richie James	2	16	8.0	15	0	Josiah Deguara		2 19	9.5	12	0
Matt Breida	2	13	6.5	13	0	Aaron Jones		2 17	8.5	9	0
David Sills V	2	12	6.0	7	0	Marcedes Lewis		1 2	2.0	2t	1
Chris Myarick	1	4	4.0	4	0	Christian Watson		1 1	1.0	1	0
TOTAL	21	217	10.3	41	0	Tyler Davis		1 -3	-3.0	-3	0
						TOTAL	2	5 222	8.9	35	2
TOP DEFENSE	тот	SOLO A	ST SCK	YDS	INT	TOP DEFENSE	тот	SOLO	AST SC	K YDS	INT
Adoree' Jackson	7	5	2 0.0	0.0) ()	Quay Walker	8	5	3 0.	0 0.0	0
Julian Love	6	5	1 0.0	0.0) ()	Eric Stokes	6	5	1 0.	0 0.0	0
Jaylon Smith	6	2	4 0.0	0.0) 0	De'Vondre Campbell	5	5	0 0.	0 0.0	0
FIELD GOALS	FGI	//FGA	PERCENT	RE	SULTS	FIELD GOALS	F	GM/FGA	PERCENT	r re	SULTS
Graham Gano		2-2	100.0	48	3G, 37G	Mason Crosby		2-2	100.0) 46	G, 48G
TOTAL		2-2	100.0			TOTAL		2-2	100.0)	

LONDON — Daniel Jones and Saquon Barkley spoiled the Green Bay Packers' international debut. Aaron Rodgers and the Packers set the stage by jumping out to an early lead over the New York Giants. Barkley took a direct snap and ran for a 2-yard touchdown in the fourth quarter to cap New York's comeback. Rodgers then drove the Packers to the Giants' 6-yard line, but his development of the direct set of the set of comeack: Hodgers then drove the Packers to the Gaths 6-yard line, but his pass on fourth-and-1 was swatted down at the line of scrimmage by safety Xavier McKinney with just over a minute left. The Giants (4-1) scored 17 unanswered points in the second half as Jones, playing on a sprained ankle, led three scoring drives to erase a 20-10 halftime deficit. Rodgers threw for 222 yards and two touchdowns, but couldn't get any points on the board in the second half. Rodgers connected with Allen Lazard and Marcedes Lewis for first-half scoring strikes. Randall Cobb led Green Bay with seven receptions for 99 yards

Team Statistics	Giants	Packers
First Downs	24	22
3rd-Down Eff. (Made/Att/Pct)	6/11/55%	4/10/40%
4th-Down Eff. (Made/Att/Pct)	0/1/0%	0/1/0%
Total Net Yards	338	301
Total Plays	59	61
Yards Per Play	5.7	4.9
Rushes/Net Yards	31/125	20/94
Net Passing	213	207
Pass Attempts/Completions	27/21	39/25
Had Intercepted	0	0
Sacked/Yards Lost	1/4	2/15
Punts/Average	2/50.0	3/41.3
Penalties/Yards	6/63	7/37
Fumbles/Lost	1/0	2/0
Possession Time	32:11	27:49



WEEK 6 New York Jets 27, Green Bay Packers 10 78,343 🕞 Lambeau Field 🕥 Oct 16, 2022



14 7

10

n

3

3

New York Jets 0 Green Bay Packers 0 **New York Jets Starters Green Bay Packers Starters**

							ereen bay rachere etartere					
OFFENSE	E		DEFENSE		OFFE	OFFENSE				DEFENSE		
VR	8	E. Moore	EDGE	91	J. Franklin-Myers	WR	87	R. Doubs	DE	94	D. Lowry	
.Τ	71	D. Brown	DL	98	S. Rankins	WR	13	A. Lazard	NT	97	K. Clark	
LG	78	L. Tomlinson	DL	95	Q. Williams	LT	69	D. Bakhtiari	DE	90	J. Reed	
С	60	C. McGovern	EDGE	58	C. Lawson	LG	76	J. Runyan	OLB	91	P. Smith	
RG	65	N. Herbig	LB	56	Q. Williams	C	71	J. Myers	ILB	59	D. Campbe	
RT	75	A. Vera-Tucker	LB	57	C. Mosley	RG	70	R. Newman	ILB	7	Q. Walker	
TE	83	T. Conklin	LB	9	K. Alexander	RT	74	E. Jenkins	OLB	52	R. Gary	
TE	87	C. Uzomah	CB	4	D. Reed	TE	89	M. Lewis	CB	23	J. Alexande	
WR	84	C. Davis	CB	1	S. Gardner	QB	12	A. Rodgers	CB	21	E. Stokes	
QB	2	Z. Wilson	S	29	L. Joyner	RB	28	A. Dillon	S	31	A. Amos	
RB	20	B. Hall	S	3	J. Whitehead	RB	33	A. Jones	S	26	D. Savage	

SCORING DRIVES

TEAM	QTR	TIME	SCORIN	G PLAY									N	IYJ	GB
Jets	2	05:46	G.Zuerle	in 32 yd.	Field G	oal (6-	-20, 2:58)						3	0
Packers	2	00:00	M.Crosb	y 29 yd. F	ield Go	bal (6-	46, 0:31)							3	3
Jets	3	08:11	B.Berrios	s 20 yd. r	un (G.Z	uerlei	n kick) (4	-74. 2:10)					10	3
Jets	3	05:43		20 yd. re										17	3
Packers	3	02:35	A.Lazard	25 yd. pa	ass from	m A.R	odgers (I	A.Crosby	kick) (6-75, 3:08)					17	10
Jets	4	14:52	Br.Hall 3	4 yd. run	(G.Zue	rlein k	(ick) (5-6	6, 2:43)					1	24	10
Jets	4	02:34	G.Zuerle	in 23 yd.	Field G	oal (13	3-58, 6:3	B)					:	27	10
		NEW	YORK	(JE	rs				GREE	N BAY		(ERS			
PASSING			ATT C	P YDS	SK/YD	TD	LG INT	RTG	PASSING	ATT (P YDS	SK/YD T) LG	INT	RTG
Zach Wilson			18 1	0 110	2/11	0	41 0	73.8	Aaron Rodgers	41 3	26 246	4/36	1 35	0	88.1
TOTAL			18 1	0 110	2/11	0	41 0	73.8	Jordan Love	4	2 8	0/0) 8	0	56.2
									TOTAL	45	28 254	4/36	35	0	84.9
RUSHING			ATT	YD	S I	AVG	LG	TD	RUSHING	AT	т үс	S AV	6	LG	TD
Breece Hall			20	11	6	5.8	34t	1	AJ Dillon	1	0 4	1 4.		19	0
Michael Carter			6	i 4	1	6.8	25	0	Aaron Jones		9 1	9 2.		7	0
Braxton Berrio	s		1	2	0 3	20.0	20t	1	Aaron Rodgers		1	0 0.)	0	0
Zach Wilson			5	; ·	1	0.2	4	0	TOTAL	2	06	iO 3.)	19	0
Tyler Conklin			1		1	1.0	1	0							
TOTAL			33	17	9	5.4	34t	2							
RECEIVING			NO	YDS		AVG	LG	TD	RECEIVING	NC	YD	S AVO	i	LG	TD
Corey Davis			2	52	2 1	26.0	41	0	Robert Tonyan	10) 9	0 9.0)	16	0
C.J. Uzomah			2	17	7	8.5	14	0	Allen Lazard	4	1 7	6 19.0)	35	1
Breece Hall			2	5	i i	2.5	3	0	Romeo Doubs	4	1 2	1 5.3	1	8	0
Tyler Conklin			1	16	s .	16.0	16	0	AJ Dillon	4	1	1 2.0	3	7	0
Garrett Wilson			1	8	3	8.0	8	0	Aaron Jones	3	3 2	5 8.0	1	14	0
Braxton Berrio	s		1	6	6	6.0	6	0	Amari Rodgers	1	1	4 14.0)	14	0
Michael Carter			1	6	6	6.0	6	0	Josiah Deguara	1		9 9.0)	9	0
TOTAL			10	110) 1	11.0	41	0	Randall Cobb	1		8 8.0)	8	0
									TOTAL	28	25	4 9.1		35	1
TOP DEFENSE			тот	SOLO	AST	SCI	(YDS	INT	TOP DEFENSE	тот	SOLO	AST S	СК	YDS	INT
Quincy William	IS		14	8	6	0.0	0.0	0	De'Vondre Campbell	8	3	5	0.0	0.0	0
C.J. Mosley			11	7	4	0.0	0.0	0	Adrian Amos	6	4		0.0	0.0	0
Jordan Whiteh	ead		7	5	2	0.0	0.0	0	Quay Walker	6	3	3	0.0	0.0	0
FIELD GOALS			FGM/FG	A PERCEN	т		RE	SULTS	FIELD GOALS	FG	M/FGA	PERCE	Т	RES	SULTS
Grea Zuerlein			2-	3 66	.7	3	2G, 53W	L, 23G	Mason Crosby		1-2	50	.0	47E	B, 29G

GREEN BAY, Wis. - Breece Hall, Quinnen Williams and the young New York Jets are making a convincing statement to the rest of the NFL. Hall ran for 116 yards, including a 34-yard touchdown, and Williams had two of New York's four sacks against Aaron Rodgers as the Jets won their third straight, 27-10, over the Green Bay Packers on Sunday. Green Bay (3-3) lost consecutive regular-season games within the same season for the first time Since coach Matt LaFleur's arrival in 2019. Jets WR Braxton Berrios gave the Jets the lead by scoring on a 20-yard end-around. After New York stopped Green Bay on its next possession, DE Michael Clemons blocked a punt and S Will Parks got the ball and reade 20 yards into the end zone. The Packers got back in the game as Rodgers threw a 25-yard touchdown pass to WR Allen Lazard later in the third. Hall scored on his 34-yard burst to open the fourth quarter to make it 24-10. Rodgers finished 26 of 41 tor 246 yards with a touchdown.

Team Statistics First Downs 3rd-Down Eff. (Made/Att/Pct) 4th-Down Eff. (Made/Att/Pct) Total Net Yards Total Plays Yards Per Play Rushes/Net Yards Net Passing Pass Attempts/Completions Had Intercepted Sacked/Yards Lost Punts/Average Penatiles/Yards EmployActs	Jets 14 1/11/9% 0/0/0% 278 5.2 33/179 99 18/10 0 2/11 6/44.7 7/79 0/0	Packers 15 4/16/25% 1/4/25% 278 69 4.0 20/60 218 45/28 0 4/36 6/40.7 7/42 2/1
Fumbles/Lost Possession Time	0/0 28:48	2/1 31:12



ī F (F

WEEK 7 Washington Commanders 23, Green Bay Packers 21 60,427 W FedExField W Oct 23, 2022

7

. 3



0

10

7

3

7 7

Green Bay Packers Washington Commanders .

OFFEI	ISE		DEFEN	SE		OFFENSE			DEFENS	DEFENSE		
WR	15	D. Milne	DE	90	M. Sweat	WR	83	S. Toure	DE	94	D. Lowr	
WR	17	T. McLaurin	DT	94	D. Payne	WR	87	R. Doubs	NT	97	K. Clark	
TE	88	A. Rogers	DT	93	J. Allen	LT	50	Z. Tom	DE	90	J. Reed	
LT	72	C. Leno Jr.	DE	96	J. Smith-Williams	LG	74	E. Jenkins	OLB	91	P. Smith	
LG	68	A. Norwell	OLB	52	J. Davis	С	71	J. Myers	ILB	59	D. Campb	
С	69	T. Larsen	MLB	55	C. Holcomb	RG	76	J. Runyan	ILB	7	Q. Walker	
RG	77	S. Charles	CB	29	K. Fuller	RT	73	Y. Nijman	OLB	52	R. Gary	
RT	78	C. Lucas	CB	25	B. St-Juste	TE	89	M. Lewis	CB	23	J. Alexani	
TE	85	C. Turner	SS	31	K. Curl	WR	13	A. Lazard	CB	21	E. Stokes	
QB	4	T. Heinicke	FS	20	B. McCain	QB	12	A. Rodgers	S	31	A. Amos	
RB	8	B. Robinson Jr.	CB	37	R. Wildgoose	RB	33	A. Jones	S	26	D. Savage	

SCORING DRIVES

TEAM	QTR	TIME	SCORING PLAY	GB	WAS
Packers	1	06:38	A.Jones 4 yd. pass from A.Rodgers (M.Crosby kick) (7-42, 4:22)	7	0
Commanders	1	02:04	J.Slye 22 yd. Field Goal (6-14, 2:51)	7	3
Packers	2	13:29	D.Campbell 63 vd. interception return (M.Crosby kick)	14	3
Commanders	2	07:21	A.Gibson 9 yd. pass from T.Heinicke (J.Slye kick) (12-83, 6:08)	14	10
Commanders	3	11:49	T.McLaurin 37 vd. pass from T.Heinicke (J.Slye kick) (5-74, 3:11)	14	17
Commanders	3	00:08	J.Slye 31 yd. Field Goal (16-72, 8:48)	14	20
Commanders	4	06:40	J.Slye 19 yd. Field Goal (9-61, 4:42)	14	23
Packers	4	03:26	A.Jones 21 yd. pass from A.Rodgers (M.Crosby kick) (8-75, 3:14)	21	23

GREEN BAY PACKERS WASHINGTON COMMANDERS										
PASSING	ATT CP	YDS SK/YD	TD LG INT	RTG	PASSING	ATT CP Y	DS SK/YD T	D LG INT	RTG	
Aaron Rodgers	35 23	194 0/0	2 28 0	99.0	Taylor Heinicke	33 20 3	201 1/3	2 37t 1	85.5	
TOTAL	35 23	194 0/0	2 28 0	99.0	TOTAL	33 20 2	201 1/3	2 37t 1	85.5	
RUSHING	ATT	YDS A	VG LG	TD	RUSHING	ATT	YDS AV	G LG	TD	
Aaron Jones	8	23	2.9 8	0	Brian Robinson Jr.	20	73 3	7 24	0	
AJ Dillon	4	15	3.8 7	0	Antonio Gibson	10	59 5	9 20	0	
TOTAL	12	38	3.2 8	0	Curtis Samuel	5	26 5	2 16	0	
					Taylor Heinicke	2	4 2	0 5	0	
					J.D. McKissic	1	4 4	0 4	0	
					TOTAL	38	166 4	4 24	0	
RECEIVING	NO	YDS A	VG LG	TD	RECEIVING	NO	YDS AV	G LG	TD	
Aaron Jones	9	53	5.9 21t	2	Terry McLaurin	5	73 14.	6 37t	1	
Allen Lazard	6	55 9	9.2 17	0	Curtis Samuel	5	53 10.	6 26	0	
Robert Tonyan	3	32 10	0.7 21	0	Armani Rogers	3	28 9.	3 17	0	
Sammy Watkins	2	36 1	8.0 28	0	Antonio Gibson	3	18 6.	0 9t	1	
Amari Rodgers	2	14	7.0 11	0	Brian Robinson Jr.	2	13 6.	57	0	
Samori Toure	1	4 4	4.0 4	0	Cam Sims	1	12 12.	0 12	0	
TOTAL	23	194 8	3.4 28	2	Dax Milne	1	4 4.	0 4	0	
					TOTAL	20	201 10.	1 37t	2	
TOP DEFENSE	тот	SOLO AST	SCK YDS	INT	TOP DEFENSE	TOT SO	DLO AST	SCK YDS	INT	
Quay Walker	13	6 7	0.0 0.0	0	Cole Holcomb	9	5 4	0.0 0.0	0	
De'Vondre Campbell	12	7 5	0.0 0.0	1	Kamren Curl	7	5 2	0.0 0.0	0	
Rasul Douglas	10	5 5	0.0 0.0	0	Jamin Davis	5	3 2	0.0 0.0	0	
FIELD GOALS	FGM/	FGA PER	ENT RE	SULTS	FIELD GOALS	FGM/FGA PE	RCENT	RES	SULTS	
	No Field Goals	s			Joey Slye	3-4 75.0 22G, 47RU, 31G, 19			G. 19G	
					TOTAL	3-4	75.0			

LANDOVER, Md. — Aaron Rodgers finished the game face down on the turf after sailing a lateral out of bounds on a frantic, failed final play. Rodgers and the offense sputtered, penalties piled up at the most inopportune moments the oftense sputtered, penalties piled up at the most inopportune moments and the Packers lost their third game in a row, 23-21, to the Washington Commanders on Sunday for their longest skid since 2018. Nursing a sore thumb, Rodgers was 23 of 35 for 194 yards and the Packers went 0 of 6 on third down. Green Bay (3-4) had just 232 total yards of offense to Washington's 364. The negatives outweighed the few positives: a 63-yard pick-6 of Taylor theincike by DeVondre Campbell and two touchdown passes from Rodgers to Aaron Jones — the second of which completed a 75-yard drive aided by Washington penalties that pulled the Packers within two with 3:26 left in the fourth quarter and gave them one final chance to end the skid before falling short.

Team Statistics	Packers Com	nmanders
First Downs	16	22
3rd-Down Eff. (Made/Att/Pct)	0/6/0%	7/16/44%
4th-Down Eff. (Made/Att/Pct)	0/1/0%	0/0/0%
Total Net Yards	232	364
Total Plays	47	72
Yards Per Play	4.9	5.1
Rushes/Net Yards	12/38	38/166
Net Passing	194	198
Pass Attempts/Completions	35/23	33/20
Had Intercepted	0	1
Sacked/Yards Lost	0/0	1/3
Punts/Average	5/41.6	4/48.0
Penalties/Yards	9/69	7/54
Fumbles/Lost	3/1	0/0
Possession Time	22:53	37:07



WEEK 8 Buffalo Bills 27, Green Bay Packers 17 70,863 📌 Highmark Stadium 📌 Oct 30, 2022



Green Bay Packers 0 7 3 3 7 17 Buffalo Bills 'n . 7 **Buffalo Bills Starters Green Bay Packers Starters**

OFFEN	OFFENSE		DEFENSE				OFFENSE			DEFENSE		
WR	6	I. McKenzie	EDGE	50	G. Rousseau	WR	11	S. Watkins	NT	97	K. Clark	
WR	13	G. Davis	DT	91	E. Oliver	WR	9	C. Watson	DE	94	D. Lowry	
WR	14	S. Diggs	DT	92	D. Jones	LT	69	D. Bakhtiari	OLB	52	R. Gary	
LT	73	D. Dawkins	EDGE	40	V. Miller	LG	50	Z. Tom	ILB	59	D. Campbell	
LG	76	R. Saffold	SLB	58	M. Milano	C	71	J. Myers	ILB	7	Q. Walker	
С	60	M. Morse	MLB	49	T. Edmunds	RG	76	J. Runyan	OLB	91	P. Smith	
RG	71	R. Bates	NCB	7	T. Johnson	RT	73	Y. Nijman	CB	21	E. Stokes	
RT	77	D. Quessenberry	CB	24	K. Elam	TE	89	M. Lewis	CB	29	R. Douglas	
TE	88	D. Knox	CB	30	D. Jackson	WR	87	R. Doubs	CB	23	J. Alexander	
QB	17	J. Allen	S	21	J. Poyer	QB	12	A. Rodgers	S	31	A. Amos	
RB	26	D. Singletary	S	3	D. Hamlin	RB	33	A. Jones	S	26	D. Savage	

OFFICIALS: Referee: Ronald Torbert (62), Umpire: Mark Pollis (131), Down Judge: Max Causey (84), Line Judge: Tim Podraza (47), Field Judge: Ryan Dickson (25), Side Judge: Keith Washington (7), Back Judge: Tony Jossalyn (67), Realay Official: Denise Coulton, Realay Assistant: Gerald Five

SCORING DRIVES

TEAM	QTR	TIME	SCORING PLAY	GB	BUF
Bills	1	03:34	D.Knox 1 yd. pass from J.Allen (T.Bass kick) (8-61, 5:13)	0	7
Bills	2	14:53	S.Diggs 26 yd. pass from J.Allen (T.Bass kick) (4-51, 1:48)	0	14
Packers	2	06:15	R.Doubs 19 yd. pass from A.Rodgers (M.Crosby kick) (12-80, 8:38)	7	14
Bills	2	01:54	I.McKenzie 7 yd. run (T.Bass kick) (8-80, 4:21)	7	21
Bills	2	00:00	T.Bass 42 yd. Field Goal (4-56, 0:53)	7	24
Packers	3	10:20	M.Crosby 38 yd. Field Goal (8-72, 4:40)	10	24
Bills	3	05:59	T.Bass 38 yd. Field Goal (8-51, 4:21)	10	27
Packers	4	06:32	S.Toure 37 yd. pass from A.Rodgers (M.Crosby kick) (8-95, 3:33)	17	27

GRE	EN BAY	PACI	KER	S			BUFFALO BILLS							
PASSING	ATT	CP YDS	SK/YD	TD	LG INT	RTG	PASSING	ATT C	P YDS 3	SK/YD TD	LG	INT	RTG	
Aaron Rodgers	30	19 203	2/13	2	37t 1	91.4	Josh Allen	25 1	3 218	2/2 2	53	2	75.1	
TOTAL	30	19 203	2/13	2	37t 1	91.4	TOTAL	25 1	3 218	2/2 2	53	2	75.1	
RUSHING	TA	TT YD	IS I	AVG	LG	TD	RUSHING	AT	YDS	S AVG		LG	TD	
Aaron Jones		20 14		7.2	32	0	Devin Singletary	1-				30	0	
AJ Dillon	1	10 5	54	5.4	27	0	Josh Allen		6 49	8.2		20	0	
Aaron Rodgers		1 1	11 1	11.0	11	0	James Cook	1	5 3	5 7.0	1	17	0	
TOTAL	3	31 20	18	6.7	32	0	Isaiah McKenzie	:	2 1	2 1.0	1	7t	1	
							TOTAL	2	153	3 5.7		30	1	
RECEIVING	N	0 YD:	S A	WG	LG	TD	RECEIVING	NO	YDS	AVG		LG	TD	
Robert Tonyan		5 3	5	7.0	15	0	Stefon Diggs	6	108	18.0		53	1	
Romeo Doubs		4 6	21	5.5	26	1	Gabe Davis	2	35	17.5		29	0	
Aaron Jones		4 1	4	3.5	7	0	Dawson Knox	2	10	5.0		9	1	
Samori Toure		1 3	73	7.0	37t	1	James Cook	1	41	41.0		41	0	
Amari Rodgers		1 2	22	2.0	22	0	Devin Singletary	1	16	16.0		16	0	
Christian Watson		1 1	21	2.0	12	0	Isaiah McKenzie	1	8	8.0		8	0	
Josiah Deguara		1 !	9	9.0	9	0	TOTAL	13	218	16.8		53	2	
AJ Dillon				9.0	9	0								
Sammy Watkins				3.0	3	0								
TOTAL	1	9 20	31	0.7	37t	2								
TOP DEFENSE	тот	SOLO	AST	SC	(YDS	INT	TOP DEFENSE	тот	SOLO	AST S	СК	YDS	INT	
Rasul Douglas	5	5	0	1.0	0.0	1	Tremaine Edmunds	16	13	3 (0.0	0.0	0	
Adrian Amos	5	4	1	0.0	0.0	0	Damar Hamlin	10	4	6 (0.0	0.0	0	
Preston Smith	5	4	1	0.0	0.0	0	Taron Johnson	7	6	1 (0.0	0.0	0	
FIELD GOALS	FG	GM/FGA	PERC	ENT	RE	SULTS	FIELD GOALS	FG	M/FGA	PERCEN	IT	RE	SULTS	
Mason Crosby		1-2		50.0	38G,	55WL	Tyler Bass		2-2	100	.0	420	G, 38G	
TOTAL		1-2	;	50.0			TOTAL		2-2	100.	.0			

ORCHARD PARK, N.Y. - Bills WR Stefon Diggs had a game-high six ORCHARD PARK, N.Y. — Bills WR Stefon Diggs had a game-high six catches for 108 yards in a 27-17 win over the Packers, who are off to their worst start eight games into a season under Aaron Rodgers. Bills OB Josh Allen finished 13 of 25 for 218 yards and two touchdowns with two interceptions. Rodgers finished 19 of 30 for 203 yards with two touchdowns and an interception. Rokie WR Romeo Doubs had a 19-yard TD catch in the second quarter, and fellow rokie WR Romeo Toure caught a 37-yard TD pass — the second catch of his career — with 6:32 remaining.

Team Statistics	Packers	Bills
First Downs	21	20
3rd-Down Eff. (Made/Att/Pct)	6/12/50%	2/7/29%
4th-Down Eff. (Made/Att/Pct)	0/2/0%	0/0/0%
Total Net Yards	398	369
Total Plays	63	54
Yards Per Play	6.3	6.8
Rushes/Net Yards	31/208	27/153
Net Passing	190	216
Pass Attempts/Completions	30/19	25/13
Had Intercepted	1	2
Sacked/Yards Lost	2/13	2/2
Punts/Average	2/44.5	2/36.5
Penalties/Yards	8/58	4/35
Fumbles/Lost	0/0	1/0
Possession Time	33:48	26:12



WEEK 9 Detroit Lions 15, Green Bay Packers 9 63,379 📌 Ford Field 📌 Nov 6, 2022



DETROIT LIONS

	een Bay troit Lio						0 0		0 8	6 0	3	1 7	_
De	tro	it Lions St	arters			C	ire	en	Bay	Packers	Sta	rtei	rs
FFEN	SE		DEFEN	ISE		OF	FENSE				DEFENSE		
VR	14	A. St. Brown	DL	97	A. Hutchinson	TE	8	39	M. Lewis		DE	94	D.
VR	11	K. Raymond	DL	96	I. Buggs	WF	3 9	9	C. Watson		NT	97	K. (
т	68	T. Decker	DL	54	A. McNeill	LT	6	69	D. Bakhtiari		DE	90	J. I
C	72	I leekson	DI	02	I Desekal	10		14	E lanking		01.0	01	D 1

De	tro	it Lions St	arters			G	reer	Bay Pack	ers Sta	rte	rs
OFFEN	SE		DEFE	ISE		OFFE	NSE		DEFENS	E	
WR	14	A. St. Brown	DL	97	A. Hutchinson	TE	89	M. Lewis	DE	94	D. Lowry
WR	11	K. Raymond	DL	96	I. Buggs	WR	9	C. Watson	NT	97	K. Clark
LT	68	T. Decker	DL	54	A. McNeill	LT	69	D. Bakhtiari	DE	90	J. Reed
LG	73	J. Jackson	DL	93	J. Paschal	LG	74	E. Jenkins	OLB	91	P. Smith
С	77	F. Ragnow	LB	44	M. Rodriguez	C	71	J. Myers	ILB	58	I. McDuffie
RG	63	E. Brown	LB	34	A. Anzalone	RG	76	J. Runyan	ILB	7	Q. Walker
RT	58	P. Sewell	CB	25	W. Harris	RT	73	Y. Nijman	OLB	52	R. Gary
TE	89	B. Wright	CB	1	J. Okudah	TE	13	A. Lazard	CB	23	J. Alexander
QB	16	J. Goff	CB	23	M. Hughes	TE	87	R. Doubs	CB	21	E. Stokes
RB	30	J. Williams	S	31	K. Joseph	QB	12	A. Rodgers	S	31	A. Amos
т	70	D. Skipper	S	5	D. Elliott	RB	33	A. Jones	S	26	D. Savage

SCORING DRIVES

TEAM	QTR	TIME	SCORING PLAY	GB	DET
Lions	2	00:15	S.Zylstra 1 yd. pass from J.Goff (Ja.Williams run) (8-61, 2:20)	0	6
Packers	3	04:53	A.Lazard 20 yd. pass from A.Rodgers (pass failed) (7-54, 3:22)	6	8
Lions	4	14:51	J.Mitchell 3 yd. pass from J.Goff (M.Badgley kick) (13-70, 5:02)	6	15
Packers	4	06:36	M.Crosby 25 yd. Field Goal (14-68, 8:15)	9	15
1 donoro	•	00.00	W.0103by 20 yd. 110d ddai (14 00, 0.10)		

GREEF	BATH	ACT	VEKS					PEIKUII	LIUN	3		
PASSING	ATT C	P YDS	SK/YD 1	D LG	INT	RTG	PASSING	ATT C	P YDS S	SK/YD TD	LG INT	RTG
Aaron Rodgers	43 2	3 291	1/8	1 47	3	53.5	Jared Goff	26	4 137	0/0 2	25 1	78.5
TOTAL	43 2	3 291	1/8	1 47	3	53.5	TOTAL	26 1	4 137	0/0 2	25 1	78.5
RUSHING	AT				LG	TD	RUSHING	AT			LG	TD
Aaron Rodgers	4				18	0	Jamaal Williams	2			14	0
AJ Dillon	11				9	0	Justin Jackson		4 27		11	0
Aaron Jones	9			.8	9	0	D'Andre Swift		2 10		7	0
Kylin Hill	1			.0	7	0	Jared Goff				-1	0
TOTAL	25	5 10	6 4	.2	18	0	TOTAL	3	117	3.8	14	0
RECEIVING	NO				LG	TD	RECEIVING	NC			LG	TD
Josiah Deguara	5				25	0	Amon-Ra St. Brown	4			25	0
Allen Lazard	4	87			47	1	D'Andre Swift	3			20	0
Robert Tonyan	3		9 9	7	17	0	Kalif Raymond	3			9	0
Samori Toure	2		4 17	0	32	0	James Mitchell	2	8	4.0	5	1
Christian Watson	2	24	4 12	0	18	0	Tom Kennedy	1	16	16.0	16	0
Aaron Jones	2				15	0	Shane Zylstra	1	1		1t	1
AJ Dillon	2	10			7	0	TOTAL	14	137	9.8	25	2
Marcedes Lewis	1	19	9 19	0	19	0						
Romeo Doubs	1	18	3 18	0	18	0						
Sammy Watkins	1	ç	9 9	0	9	0						
TOTAL	23	291	1 12	7	47	1						
TOP DEFENSE	тот	SOLO	AST	SCK	YDS	INT	TOP DEFENSE	TOT	SOLO	AST SC	K YDS	INT
Krys Barnes	8	4	4	0.0	0.0	0	Derrick Barnes	12	4	8 1	.0 8.0	0
Kenny Clark	7	4	3	0.0	0.0	0	Kerby Joseph	10	5	5 0	.0 0.0	2
Rasul Douglas	5	4	1	0.0	0.0	0	DeShon Elliott	7	5	2 0	.0 0.0	0
FIELD GOALS Mason Crosby TOTAL	FG	M/FGA 1-1 1-1	PERCE 10 10	0.0	RES	SULTS 25G	FIELD GOALS	FG No Field Go	M/FGA als	PERCEN	r re	SULTS

DETROIT (AP) - Packers QB Aaron Rodgers matched a career high with De holin (Ar) — rakets ub Aaloin hodgels inactice a cafeer night with three interceptions and threw an incomplete pass on fourth down from the Detroit 17 in the final minute, letting the Lions hold on for a 15-9 win over the Green Bay Packers on Stunday. Detroit fired to seal the victory late in the fourth when Dan Campbell went for it on fourth-and-3 from the Green Bay 43. Lions OB Jared Goff's pass was incomplete. After converting a fourth-and-2 with a lob to WR Samori Toure, who fumbled out of bounds at the Detroit 17, Rodgers threw four straight incomplete passes to end the game. He was 23 of 42 for 291 yards with a TD and three interceptions. WR Allen Lazard caught his fifth touchdown in seven games.

GREEN BAY BACKERS

Team Statistics	Packers	Lions
First Downs	19	19
3rd-Down Eff. (Made/Att/Pct)	8/15/53%	6/11/55%
4th-Down Eff. (Made/Att/Pct)	1/4/25%	0/2/0%
Total Net Yards	389	254
Total Plays	69	57
Yards Per Play	5.6	4.5
Rushes/Net Yards	25/106	31/117
Net Passing	283	137
Pass Attempts/Completions	43/23	26/14
Had Intercepted	3	1
Sacked/Yards Lost	1/8	0/0
Punts/Average	1/31.0	3/45.3
Penalties/Yards	8/81	7/62
Fumbles/Lost	2/0	0/0
Possession Time	34:42	25:18



WEEK 10

0

Ö

14

14

14 0 0 14

Green Bay Packers 31, Dallas Cowboys 28 (OT) 78,433 © Lambeau Field © Nov 13, 2022



Dallas Cowboys
Green Bay Packers
Dallas Cowboys Starters

Da	Dallas Cowboys Starters							Green Bay Packers Starters					
OFFEN	SE		DEFENS	E			OFFEN	SE		DEFENS			
WR	88	C. Lamb	DE	90	D. Lawrence		TE	85	R. Tonyan	DE	94	D. Lowry	
LT	73	T. Smith	DT	98	Q. Bohanna		TE	89	M. Lewis	NT	97	K. Clark	
LG	66	C. McGovern	DT	97	O. Odighizuwa		LT	69	D. Bakhtiari	DE	90	J. Reed	
С	63	T. Biadasz	DE	92	D. Armstrong		LG	74	E. Jenkins	OLB	91	P. Smith	
RG	70	Z. Martin	LB	55	L. Vander Esch		C	71	J. Myers	ILB	7	Q. Walker	
RT	78	T. Steele	LB	11	M. Parsons		RG	76	J. Runyan	OLB	55	K. Enagbare	
TE	86	D. Schultz	CB	3	A. Brown		RT	73	Y. Nijman	CB	29	R. Douglas	
WR	85	N. Brown	NCB	26	D. Bland		TE	13	A. Lazard	CB	23	J. Alexander	
WR	13	M. Gallup	CB	7	T. Diggs		TE	9	C. Watson	S	20	R. Ford	
QB	4	D. Prescott	S	27	J. Kearse		QB	12	A. Rodgers	S	31	A. Amos	
RB	20	T. Pollard	S	6	D. Wilson		RB	33	A. Jones	S	26	D. Savage	

SCORING DRIVES

TEAM	QTR	TIME	SCORING PLAY	DAL	GB
Cowboys	2	09:52	C.Lamb 3 yd. pass from D.Prescott (B.Maher kick) (17-83, 8:21)	7	0
Packers	2	04:54	C.Watson 58 yd. pass from A.Rodgers (M.Crosby kick) (3-67, 2:03)	7	7
Packers	2	01:42	A.Jones 12 yd. run (M.Crosby kick) (3-24, 0:38)	7	14
Cowboys	2	00:08	D.Schultz 5 yd. pass from D.Prescott (B.Maher kick) (8-66, 1:34)	14	14
Cowboys	3	07:14	T.Pollard 13 yd. run (B.Maher kick) (4-45, 1:15)	21	14
Cowboys	3	02:47	C.Lamb 35 yd. pass from D.Prescott (B.Maher kick) (7-86, 2:47)	28	14
Packers	4	13:23	C.Watson 39 yd. pass from A.Rodgers (M.Crosby kick) (9-76, 4:24)	28	21
Packers	4	02:29	C.Watson 7 yd. pass from A.Rodgers (M.Crosby kick) (10-89, 6:28)	28	28
Packers	OT	03:06	M.Crosby 28 yd. Field Goal (6-55, 3:09)	28	31

DAL	LAS CO	WBO	YS				GREEN BAY PACKERS								
PASSING	ATT C	P YDS :		D LO	G INT	RTG	PASSING	ATT	CP	YDS	SK/YD	TD	LG	INT	RTG
Dak Prescott	46 2	7 265	2/3	3 35	t 2	78.6	Aaron Rodgers	20	14	224	2/16	3	58t	0	146.7
TOTAL	46 2	7 265	2/3	3 35	t 2	78.6	TOTAL	20	14	224	2/16	3	58t	0	146.7
RUSHING	ATT	YDS	5 A1	G	LG	TD	RUSHING		ATT	YD	s	AVG		LG	TD
Tony Pollard	22	115		.2	14	1	Aaron Jones		24	13	8	5.8		30	1
Malik Davis	5	38	37	.6	17	0	AJ Dillon		13	6	5	5.0		17	0
Dak Prescott	4	. 6	6 1	.5	2	0	Aaron Rodgers		2		4	2.0		7	0
TOTAL	31	159	9 5	.1	17	1	TOTAL		39	20	7	5.3		30	1
RECEIVING	NO	YDS	AV	G	LG	TD	RECEIVING		NO	YDS		AVG		LG	TD
CeeDee Lamb	11	150	13.	6	35t	2	Christian Watson		4	10	1 1	26.8		58t	3
Dalton Schultz	6	54	9.	0	16	1	Sammy Watkins		3	4	, .	15.7		23	0
Michael Gallup	4	35	8.	8	23	0	Allen Lazard		3	4	5	15.0		36	0
Tony Pollard	3	13	4.	3	9	0	Aaron Jones		2	18	3	9.0		11	0
KaVontae Turpin	1	9	9.	0	9	0	Robert Tonyan		1	1	3	8.0		8	0
Noah Brown	1	3	3.	0	3	0	Marcedes Lewis		1	-		-1.0		-1	0
Sean McKeon	1	1	1.	0	1	0	TOTAL		14	224	L 1	16.0		58t	3
TOTAL	27	265	9.	8	35t	3									
TOP DEFENSE	TOT	SOLO	AST	SCK	YDS	INT	TOP DEFENSE	тс	Т	SOLO	AST	SC	ĸ	YDS	INT
Donovan Wilson	9	5	4	0.0	0.0	0	Isaiah McDuffie	1	2	7	5	0	.0	0.0	0
Leighton Vander Esch	8	5	3	0.0	0.0	0	Adrian Amos		9	8	1	1	.0	2.0	0
Micah Parsons	7	6	1	0.0	0.0	0	Jaire Alexander		9	7	2	0	.0	0.0	0
FIELD GOALS	FGI No Field Goa	M/FGA Ils	PERCI	NT	RE	SULTS	FIELD GOALS Mason Crosby TOTAL		FGM	/FGA 1-2 1-2	PER	CENT 50.0 50.0			SULTS H, 28G

GREEN BAY, Wis.— Aaron Rodgers threw three touchdown passes to rookie WR Christian Watson and led a 55-yard drive in overtime to set up K Mason Crosby's game-winning 28-yard field gola at the Packers stopped a fivegame losing streak with a 31-28 win over former coach Mike McCarthy and the Dalas Cowboys on Sunday. Trailing 28-14 in the fourth quarter, Rodgers led two long drives that ended with scoring passes to Watson. Watson caught four passes for 107 yards, including touchdowns of 58, 39 and 7 yards. The Packers had third-and-1 from their own 44 after stopping Dallas' opening drive in overtime when Rodgers threw across the middle to WR Allen Lazard, who caught the ball just beyond midfield and raced to the 20 for a 36-yard gain, helping set things up for Crosby's game-winning kick. RB Aaron Jones also added 136 rushing yards and a touchdown as the Packers totaled 207 yards on the ground.

Team Statistics	Cowboys	Packers
First Downs	24	20
3rd-Down Eff. (Made/Att/Pct)	5/15/33%	6/13/46%
4th-Down Eff. (Made/Att/Pct)	2/3/67%	1/1/100%
Total Net Yards	421	415
Total Plays	79	61
Yards Per Play	5.3	6.8
Rushes/Net Yards	31/159	39/207
Net Passing	262	208
Pass Attempts/Completions	46/27	20/14
Had Intercepted	2	0
Sacked/Yards Lost	2/3	2/16
Punts/Average	5/49.2	4/40.0
Penalties/Yards	9/83	6/40
Fumbles/Lost	1/0	3/2
Possession Time	30:59	35:55



WEEK 11 Tennessee Titans 27, Green Bay Packers 17 77,506 © Lambeau Field © Nov 17, 2022

7

. 6



6 11 7

ó

7

ó

Tennessee Titans Green Bay Packers

Те	enn	essee Titans	Starte	ers		Gr	Green Bay Packers Starters					
OFFEN	ISE		DEFEN	SE		OFFEN	SE		DEFEN	SE .		
WR	2	R. Woods	DL	95	D. Walker	WR	9	C. Watson	DE	94	D. Lowry	
TE	85	C. Okonkwo	DT	98	J. Simmons	LT	69	D. Bakhtiari	NT	97	K. Clark	
LT	71	D. Daley	NT	93	T. Tart	LG	74	E. Jenkins	DE	90	J. Reed	
LG	75	D. Radunz	OLB	96	D. Autry	C	71	J. Myers	OLB	91	P. Smith	
С	55	A. Brewer	ILB	51	D. Long Jr.	RG	76	J. Runyan	ILB	7	Q. Walker	
RG	64	N. Davis	ILB	56	M. Rice	RT	73	Y. Nijman	OLB	55	K. Enagbar	
RT	78	N. Petit-Frere	OLB	52	J. Schobert	TE	89	M. Lewis	CB	29	R. Douglas	
FB	15	N. Westbrook-Ikhine	CB	21	R. McCreary	WR	13	A. Lazard	CB	23	J. Alexande	
FB	16	T. Burks	CB	26	K. Fulton	QB	12	A. Rodgers	S	20	R. Ford	
QB	17	R. Tannehill	S	31	K. Byard	TE	81	J. Deguara	S	31	A. Amos	
RB	22	D. Henry	S	47	A. Adams	RB	33	A. Jones	S	26	D. Savage	

SCORING DRIVES

TEAM	QTR	TIME	SCORING PLAY	TEN	GB
Titans	1	10:31	D.Hilliard 14 yd. pass from R.Tannehill (J.Lambo kick) (8-83, 4:29)	7	0
Packers	1	00:00	C.Watson 14 yd. pass from A.Rodgers (kick blocked) (11-78, 7:01)	7	6
Titans	2	00:32	D.Henry 4 yd. run (J.Lambo kick) (9-41, 2:49)	14	6
Packers	3	08:25	M.Crosby 39 yd. Field Goal (13-51, 6:35)	14	9
Titans	3	05:17	A.Hooper 3 yd. pass from D.Henry (kick failed, hru) (6-91, 3:08)	20	9
Packers	3	02:04	C.Watson 8 yd. pass from A.Rodgers (A.Rodgers-A.Jones pass) (7-69, 3:13)	20	17
Titans	4	14:55	A.Hooper 16 yd. pass from R.Tannehill (J.Lambo kick) (5-63, 2:09)	27	17

TENI	NESSEE	TITA	NS			GRE	EN BAY P	АСК	ERS		
PASSING	ATT CP	YDS S	K/YD TD	LG INT	RTG	PASSING	ATT CF	YDS S	K/YD TD	LG INT	RTG
Ryan Tannehill	27 22	333	3/17 2	51 1	127.3	Aaron Rodgers	39 24		1/12 2	28 0	94.7
Derrick Henry	2 2	4	0/0 1	3t 0	118.8	TOTAL	39 24	227	1/12 2	28 0	94.7
TOTAL	29 24	337	3/17 3	51 1	135.2						
RUSHING	ATT	YDS	AVG	LG	TD	RUSHING	ATT	YDS	AVG	LG	TD
Derrick Henry	28	87	3.1	9	1	Aaron Jones	12	40	3.3	14	0
Dontrell Hilliard	1	4	4.0	4	0	AJ Dillon	6	13	2.2	5	0
Ryan Tannehill	3	-3	-1.0	-1	0	Christian Watson	1	3	3.0	3	0
TOTAL	32	88	2.8	9	1	TOTAL	19	56	2.9	14	0
RECEIVING	NO	YDS	AVG	LG	TD	RECEIVING	NO	YDS	AVG	LG	TD
Treylon Burks	7	111	15.9	51	0	Randall Cobb	6	73	12.2	28	0
Robert Woods	6	69	11.5	32	0	Aaron Jones	6	20	3.3	11	0
Austin Hooper	4	36	9.0	16t	2	Allen Lazard	5	57	11.4	23	0
Derrick Henry	2	45	22.5	42	0	Christian Watson	4	48	12.0	18	2
Nick Westbrook-Ikhine	2	28	14.0	19	0	Robert Tonyan	2	19	9.5	10	0
Chig Okonkwo	1	31	31.0	31	0	AJ Dillon	1	10	10.0	10	0
Dontrell Hilliard	1	14	14.0	14t	1	TOTAL	24	227	9.5	28	2
Geoff Swaim	1	3	3.0	3	0						
TOTAL	24	337	14.0	51	3						
TOP DEFENSE	TOT	SOLO	AST S	СК УД	S INT	TOP DEFENSE	тот	SOLO	AST SC	K YDS	INT
David Long Jr.	9	6	3 ().0 0.	0 0	Krys Barnes	12	5	7 1.	0 0.0	0
Kevin Byard	6	6	0 ().0 0.		Quay Walker	11	7	4 0.		0
Joshua Kalu	6	6	0 0	0.0 0.	0 0	Adrian Amos	9	5	4 0.	0 0.0	0
FIELD GOALS	FGM No Field Goa	I/FGA Is	PERCEN	IT R	ESULTS	FIELD GOALS Mason Crosby	FGN	I/FGA 1-1	PERCENT 100.0)	SULTS 39G
						TOTAL		1-1	100.0)	

GREEN BAY, Wis.— Ryan Tannehill and the Tennessee Titans showed they don't have to rely exclusively on their bruising ground attack. Tannehill threw for 333 yards and two touchdowns as the Titans beat the Packers, Z7-17, on Thursday night. Aaron Rodgers went 24 of 39 for 227 yards with two touchdown passes to rookic Christian Watson. a 14-yarder to close the first quarter and an 8-yarder in the third quarter. The Packers limited Henry to 87 yards and a touchdown on 28 carries, a 3.1-yard average, and Watson's second touchdown of the night helped Green Bay narrow Tennessee's advantage to 20-17 late in the third quarter. But in the end, the Packers could not compilet the comeback.

Team Statistics	Titans	Packers
3rd-Down Eff. (Made/Att/Pct)	7/13/54%	7/14/50%
4th-Down Eff. (Made/Att/Pct)	1/2/50%	0/2/0%
Total Net Yards	408	271
Total Plays	64	59
Yards Per Play	6.4	4.6
Rushes/Net Yards	32/88	19/56
Net Passing	320	215
Pass Attempts/Completions	29/24	39/24
Had Intercepted	1	0
Sacked/Yards Lost	3/17	1/12
Punts/Average	3/50.7	4/47.3
Penalties/Yards	2/19	5/40
Fumbles/Lost	0/0	1/0
Possession Time	32:28	27:32



Green Bay Packers

WEEK 12 Philadelphia Eagles 40, Green Bay Packers 33 69,879 🕔 Lincoln Financial Field 📣 Nov 27, 2022

14

6

3

10



			ы з 14 7	10 — 3 6 — 4	
	Eagles Starters		Bay Packers S		
OFFERSE VR 11 A.Brown TE 89 J.Stoll LG 69 L.Dickerson C 62 J.Kalab RG 56 I.Seumalo RF 55 L.Johnson WR 6 D.Smith WR 6 D.Smith WR 6 U.Strinsn WR 10 U.Strinsn WR 10 J.Hurts RB 35 B.Scott	DEFERSE Jeargave DT 94 J. Sweat DT 97 J. Hargave DT 97 P. Losoph DT 91 F. Cox SAM 7 H. Reddick MINE 57 T. Hondrick CB 43 Shotherly CB 4 Shotherly CB 2 D. Say S 23 C. Gardner-Johnson	OFFENSE WR 9 TE 89 LT 69 LG 74 C 71 RG 70 RT 73 WR 13 WR 13 RB 23	OP OP C. Watson N M. Lewis DP D. Bakhtaini DI D. Bakhtaini DI J. Myers DI J. Myers DI J. Anyran IL J. Anyran CI S. Toure CI S. Toure CI S. A. Andogers S A. Jones S	E 90 J. Reed LB 91 P. Smith LB 51 K. Barnes LB 55 K. Enaptan B 29 R. Douglas B 23 J. Alexande B 25 K. Nixon 20 R. Ford	
	S	SCORING DRIVES	•		
TEAM OTR Eagles 1 Eagles 1 Packers 1 Packers 1 Eagles 2 Packers 2 Eagles 2 Eagles 3 Packers 3 Packers 4 Packers 4 Packers 4 Packers 4 Packers 4	14:54 M.Sanders 2 yd. run (J.Elliott kicl	d, wr) (3-29, 1:21) ick) (4-59, 2:22) gers (M.Crosby kick) (5-37, 1:51) ck) (7-75, 3:15) gers (kick failed, wr) (3-13, 0:57) urts (J.Elliott kick) (9-71, 2:03) s (J.Elliott kick) (11-86, 5:23) 64, 5:16) ye (M.Crosby kick) (4-75, 2:11) , 6:44)			GB PHI 0 7 0 13 7 13 14 13 14 20 20 20 21 24 23 34 23 37 30 37 30 40 33 40
GRE	EN BAY PACKERS		PHILADELPH		
PASSING Aaron Rodgers Jordan Love TOTAL	ATT CP YDS SK/YD TD LG 16 11 140 3/17 2 30 9 6 113 0/0 1 63t 25 17 253 3/17 3 63t	t 0 146.8 TOTAL	28		LG INT RTG 30t 0 96.3 30t 0 96.3
RUSHING AJ Dillon Aaron Jones Aaron Rodgers TOTAL	ATT YDS AVG 8 64 8.0 12 43 3.6 1 -1 -1.0 21 106 5.0	LG TD RUSHING 20t 1 Jalen Hurts 10 0 Miles Sanders -1 0 Kenneth Gainv 20t 1 Boston Scott TOTAL	: vell	YDS AVG 17 157 9.2 21 143 6.8 8 39 4.9 3 24 8.0 49 363 7.4	LG TD 42 0 28 2 10 1 19 0 42 3
RECEIVING Christian Watson Aaron Jones AJ Dillon Robert Tonyan Allen Lazard Randall Cobb TOTAL	NO YDS AVG 4 110 27.5 3 56 18.7 3 24 8.0 3 20 6.7 2 24 12.0 2 19 9.5 17 253 14.9	LG TD RECEIVING 63t 1 DeVonta Smitl 30 1 A.J. Brown 11 0 Uez Watkins 17 0 Miles Sanders 17 0 Kenneith Gainv 11t 1 Grant Calcater 63t 3 TOTAL	well ra	VDS AVG 4 50 12.5 4 46 11.5 3 35 11.7 3 17 5.7 1 7 7.0 1 -2 -2.0 16 153 9.6	LG TD 17 0 23 1 30t 1 7 0 7 0 -2 0 30t 2
TOP DEFENSE Quay Walker Rudy Ford Adrian Amos	TOT SOLO AST SCK 11 4 7 0.0 9 6 3 0.0 9 5 4 0.0	YDS INT TOP DEFENSE 0.0 0 T.J. Edwards 0.0 0 Reed Blankens 0.0 0 Darius Slay	7	7 3 4 0. 6 3 3 0.	0 0.0 0 0 0.0 1
FIELD GOALS Mason Crosby TOTAL	FGM/FGA PERCENT 2-2 100.0 2-2 100.0	RESULTS FIELD GOALS 29G, 33G Jake Elliott TOTAL	F	GM/FGA PERCENT 2-2 100.0 2-2 100.0	31G, 54G

PHILADELPHIA — Jalen Hurts ran for 157 yards to set an Eagles record for a quarterback and Packers OB Aaron Rodgers suffered an injury to his ribs that sidelined him for the fourth quarter in Philadelphia's 40-33 victory over Green Bay on Sunday night. After the Eagles jumped out to a 13-0 lead, RB AJ Dillon scored on a 20-yard run and then Rodgers hit WPR Randall Cobb for a 14-word exercised to the statement before the statement before the statement before a statement before the statement before an 11-yard score late in the first quarter. Rodgers' replacement, Jordan Love, kept the Packers in the game by connecting with WR Christian Watson for a 63-yard catch-and-run touchdown that cut Philly's lead to 37-30 with nine minutes remaining. The Packers ran out of time against Philadelphia after a first down late in the fourth quarter put the game away.

Team Statistics	Packers	Eagles
3rd-Down Eff. (Made/Att/Pct)	1/7/14%	8/15/53%
4th-Down Eff. (Made/Att/Pct)	1/1/100%	2/3/67%
Total Net Yards Total Plays	342 49	500
Yards Per Play	7.0	6.3
Rushes/Net Yards	21/106	49/363
Net Passing	236	137
Pass Attempts/Completions	25/17	28/16
Had Intercepted	2	0
Sacked/Yards Lost	3/17	2/16
Punts/Average	2/41.5	1/52.0
Penalties/Yards	4/35	3/25
Fumbles/Lost	0/0	2/1
Possession Time	24:26	35:34



WEEK 13 Green Bay Packers 28, Chicago Bears 19 61,233 C Soldier Field C Dec 4, 2022



Green Bay Packers 0 10 0 18 3 Chicago Bears . 10 n 6 **Chicago Bears Starters Green Bay Packers Starters** 18 D. Pettis DE NT WB 99 T. Gipson C. Watson K. Clark

WR	19	E. St. Brown	DI	93	J. Jones	LI	50	Z. Tom	DE	90	J. Reed
WR	10	C. Claypool	DT	96	A. Watts	LG	74	E. Jenkins	OLB	55	K. Enagbare
LT	70	B. Jones	LDE	91	D. Robinson	С	71	J. Myers	ILB	7	Q. Walker
LG	65	C. Whitehair	LB	57	J. Sanborn	RG	76	J. Runyan	ILB	59	D. Campbell
C	67	S. Mustipher	LB	53	N. Morrow	RT	73	Y. Nijman	OLB	91	P. Smith
RG	76	T. Jenkins	CB	39	J. Blackwell	TE	89	M. Lewis	CB	29	R. Douglas
RT	71	R. Reiff	CB	33	J. Johnson	WR	13	A. Lazard	CB	23	J. Alexander
TE	85	C. Kmet	CB	31	J. Jones	QB	12	A. Rodgers	CB	25	K. Nixon
QB	1	J. Fields	S	37	E. Hicks	RB	28	A. Dillon	S	20	R. Ford
RB	32	D. Montgomery				RB	33	A. Jones	S	31	A. Amos

OFFICIALS: Referent: Scott Novak (1). Umpire: Ramon George (128), Down Judge: Derick Bowers (74), Line Judge: Walt Coleman IV (65), Field Judge: Travick Boger (2), Side Judge: David Meslow (118), Back Judge: Terrace Miles (111), Replay Official: Matt Samstine, Replay Assistant: Tim England

							sco	RIN	IG DRIVES							
TEAM	QTR	TIME	SCORIN	G PLAY											GB	CHI
Bears	1	09:23	C.Santos	40 yd. Fi	eld Goa	(11	-53, 5:37)							0	3
Bears	1	03:00	J.Fields	55 yd. run	(C.San	tos k	kick) (5-7	0, 2:39)						0	10
Packers	2	10:22	M.Crosb	y 24 yd. F	ield Goa	ıl (13	3-64, 7:3	8)							3	10
Bears	2	06:09	D.Montg	omery 7 y	d. run (kick	failed, w	r) (2-63	8, 0:57)						3	16
Packers	2	00:17							sby kick) (13-75, 5:52)						10	16
Bears	3	01:50		; 28 yd. Fi											10	19
Packers	4	14:41		21 yd. rur					3)						17	19
Packers	4	04:49		y 32 yd. F											20	19
Packers	4	01:51	C.Watso	n 46 yd. r	un (A.R	odge	ers-M.Lev	vis pas	s) (3-68, 1:01)						28	19
	GR	EEN E	BAY P	ACK	ER	5			CHI	CAGO	В	EAR	S			
PASSING			ATT CI	YDS S	SK/YD	TD	LG INT	RTG	PASSING	ATT	CP	YDS S	K/YD	TD	LG IN	IT RTG
Aaron Rodgers	S		31 1	3 182	0/0		21 0		Justin Fields	25	20	254	0/0	0	56	2 75.7
TOTAL			31 1	3 182	0/0	1	21 0	85.7	TOTAL	25	20	254	0/0	0	56	2 75.7
RUSHING			ATT	YDS	Δ1	/G	LG	TD	RUSHING		TT	YDS		AVG	LG	TD
AJ Dillon			18			.2	21t	1	Justin Fields		6	71		11.8	551	
Christian Wats	on		1	46		5.0	46t	1	David Montgomery		14	61		4.4	9	
Aaron Jones			9	26		.9	11	0	Darrynton Evans		3	21		7.0	21	
Patrick Taylor			1	6		.0	6	ō	Velus Jones Jr.		1	1		1.0	1	
Aaron Rodgers	3		3	4	1	.3	6	0	Equanimeous St. Brown		1	1		1.0	1	0
TOTAL			32	175	5	.5	46t	2	TOTAL		25	155		6.2	551	2
RECEIVING			NO	YDS	A1	/G	LG	TD	RECEIVING	,	10	YDS		AVG	LG	TD
Allen Lazard				67		.4	21	0	Cole Kmet		6	72		12.0	24	
Aaron Jones			5	24		.8	9	ŏ	Chase Clavpool		5	28		5.6	15	-
Christian Wats	on		3	48		5.0	19	1	David Montgomery		4	6		1.5	7	
AJ Dillon			3	26	8	1.7	11	0	Equanimeous St. Brown		3	85	2	28.3	56	0
Robert Tonyan			1	10	10	0.0	10	0	N'Keal Harry		1	49	4	49.0	49	0
Samori Toure			1	7	-	0	7	ō	Dante Pettis		1	14	1	14.0	14	
TOTAL			18	182	10	.1	21	1	TOTAL		20	254		12.7	56	0
TOP DEFENSE			тот	SOLO	AST	SCK	(YDS	INT	TOP DEFENSE	TO	T :	SOLO	AST	SC	к үр	S INT
De'Vondre Car			10	6	4	0.0		0	Jack Sanborn	1	-	8	2	0.		
Jaire Alexande			7	6	1	0.0		1	Javion Jones		B	6	2	0.		
Quay Walker			7	3	4	0.0		, 0	Nicholas Morrow		6	5	1	0.		
FIELD GOALS Mason Crosby TOTAL			FGI	1/FGA 2-2 2-2		ENT 00.0	240	SULTS G, 32G	FIELD GOALS Cairo Santos TOTAL	FG		GA P 2-3 2-3	ERCEI 66 66	6.7		ESULTS 8G, 40B

CHICAGO — Aaron Rodgers figured the Green Bay Packers were in a good spot and would find a way to pull out the win. Given his history against the Chicago Bears, it wasn't exactly a big leap of faith. Rodgers led three fourthquarter scoring drives, WR Christian Watson took an end-around 46 yards for a touchdown in the closing minutes after CB Jaira Alexander intercepted Bears OB Justin Fields, and Green Bay rallied to beat Chicago, 28-19, on Sunday. The Packers trailed by 13 in the second quarter and were down 19-10 through three before outscoring Chicago 18-0 in the fourth on the way to their eighth straight win over their rival. Packers RB AJ Dillon ran for a 21yard touchdown in the opening minute of the fourth. M Kason Crosby kicked a 32-yard field goal to give Green Bay a 20-19 lead with just under five minutes leif after Chicago's CA Cairo Santos had a 40-yard attempt blocked. After Green Bay opted to go for 2. Rodgers completed a pass to TE Mercedes Lewis, making it 28-19 with 1-51 remaining. Fields was intercepted at the Green Bay 50 CB Keisean Nixon on the next ming drive to finish the game.

Team Statistics First Downs	Packers 21	Bears 15
3rd-Down Eff. (Made/Att/Pct)	6/13/46%	6/11/55%
4th-Down Eff. (Made/Att/Pct)	1/2/50%	0/0/0%
Total Net Yards	357	409
Total Plays	63	50
Yards Per Play	5.7	8.2
Rushes/Net Yards	32/175	25/155
Net Passing	182	254
Pass Attempts/Completions	31/18	25/20
Had Intercepted	0	2
Sacked/Yards Lost	0/0	0/0
Punts/Average	3/44.7	1/39.0
Penalties/Yards	2/20	5/63
Fumbles/Lost	0/0	1/1
Possession Time	32:28	27:32



WEEK 15 Green Bay Packers 24, Los Angeles Rams 12

77,269 🐑 Lambeau Field 🕥 Dec 19, 2022

0

. 3



6 14 0

n

6 7

Los Angeles Rams Green Bay Packers

OFFENS	E			DEFENS	E		OFFEN	SE		DEFENS	E			
WR	12	V. Jefferson		DT	91	G. Gaines	WR	18	R. Cobb	DE	90	J. Reed		7
WR	19	B. Powell		DT	97	M. Hoecht	WR	9	C. Watson	NT	97	K. Clark		
LT	68	T. Nsekhe		DT	92	J. Williams	LT	50	Z. Tom	OLB	55	K. Enagbare		
LG	64	M. Skura		DT	95	B. Brown III	LG	74	E. Jenkins	ILB	7	Q. Walker		
2	8	B. Allen		OLB	54	L. Floyd	С	71	J. Myers	ILB	59	D. Campbell		
RG	65	C. Shelton		ILB	45	B. Wagner	RG	76	J. Runyan	OLB	91	P. Smith		
RT	79	R. Havenstein		CB	2	T. Hill	RT	73	Y. Nijman	CB	29	R. Douglas		
TE	89	T. Higbee		RCB	5	J. Ramsey	TE	89	M. Lewis	CB	23	J. Alexander		
NR	18	B. Skowronek		DB	14	C. Durant	WR	13	A. Lazard	CB	25	K. Nixon		
QB	17	B. Mayfield		SS	24	T. Rapp	QB	12	A. Rodgers	S	20	R. Ford		
RB	3	C. Akers		FS	33	N. Scott	RB	33	A. Jones	S	31	A. Amos		
						SCOR		VE	5					
TEAM		QTR	TIME	SCORING	PLAY				-				LAR	-

TEAM	QTR	TIME	SCORING PLAY	LAR	GB
Packers	1	04:25	M.Crosby 34 yd. Field Goal (12-52, 6:14)	0	3
Rams	2	10:41	M.Gay 33 yd. Field Goal (9-53, 4:47)	3	3
Packers	2	04:26	A.Dillon 8 yd. run (M.Crosby kick) (11-74, 6:15)	3	10
Rams	2	00:46	M.Gay 55 yd. Field Goal (10-28, 3:40)	6	10
Packers	3	08:04	A.Dillon 1 yd. run (M.Crosby kick) (11-68, 6:56)	6	17
Packers	3	02:31	A.Jones 7 yd. pass from A.Rodgers (M.Crosby kick) (6-35, 3:02)	6	24
Rams	3	00:22	T.Higbee 8 yd. pass from B.Mayfield (kick failed, wr) (6-70, 2:09)	12	24

LOS	ANGELE	S R/	AMS				GREE	EN BAY	PACI	(ERS	;		
PASSING	ATT CP	YDS :	SK/YD T	D LG	INT		PASSING	ATT	CP YDS	SK/YD 1			R
Baker Mayfield	21 12			1 18	1		Aaron Rodgers		22 229	3/22	1 25		
TOTAL	21 12	2 111	5/27	1 18	1	67.8	TOTAL	30	22 229	3/22	1 25	i 1	92
RUSHING	ATT	YDS			LG	TD	RUSHING	A				LG	
Cam Akers	12	65			19	0	Aaron Jones	1			.3	14	
Kyren Williams	2	7	73.	5	5	0	AJ Dillon	1	11 3	6 3	.3	8t	
Brandon Powell	1	3	3 3.	0	3	0	Patrick Taylor		4 .	5 3	.8	6	
Baker Mayfield	1	1	1 1.	0	1	0	Aaron Rodgers		3	-3 -1	.0	-1	
TuTu Atwell	1	-4	4 -4.	0	-4	0	TOTAL	3	15 13	8 3	.9	14	
TOTAL	17	72	2 4.	2	19	0							
RECEIVING	NO	YDS			LG	TD	RECEIVING	N	0 YD	S AV	G	LG	
Tyler Higbee	4	27	6.	В	8t	1	Romeo Doubs		55	5 11	.0	23	
Cam Akers	3	35			18	0	Christian Watson		4 4			15	
Van Jefferson	2	32	16.	0	17	0	Aaron Jones		4 3		.0	25	
TuTu Atwell	1	10	10.	0	10	0	AJ Dillon		3 3		.7	17	
Brandon Powell	1	4	4.	D	4	0	Randall Cobb		3 3	2 10	.7	14	
Ben Skowronek	1	3			3	0	Marcedes Lewis		1 1	4 14	.0	14	
TOTAL	12	111	9.	3	18	1	Allen Lazard		1	77	.0	7	
							Robert Tonyan		1	4 4	.0	4	
							TOTAL	2	2 22	9 10	.4	25	
TOP DEFENSE	тот	SOLO	AST S	SCK	YDS	INT	TOP DEFENSE	TOT	SOLO	AST	SCK	YDS	
Nick Scott	8	7	1	0.0	0.0	0	Rasul Douglas	6	6	0	0.0	0.0	
Taylor Rapp	7	6		0.0	0.0	1	Quay Walker	5	5	0	1.0	9.0	
Bobby Wagner	7	4	3	0.0	0.0	0	De'Vondre Campbell	4	2	2	0.0	0.0	
FIELD GOALS	FGM	I/FGA	PERCE	NT	RE	SULTS	FIELD GOALS	F	GM/FGA	PERCI	INT	RE	sui
Matt Gay		2-2	100	0.0	330	G, 55G	Mason Crosby		1-1	10	0.0		;
TOTAL		2-2	100	0.0			TOTAL		1-1	10	0.0		

GREEN BAY, Wis. — Aaron Rodgers and the Green Bay Packers aren't giving up hope they can still reach the playoffs, even as they remain multiple games below. 500. R BA JDillon ran for two scores, Rodgers threw a touchdown pass to RB Aaron Jones and the Packers kept their playoff hopes afloat with a 24-12 victory over the Los Angeles Rams on Monday night amid freezing conditions. Rodgers went 22 of 30 for 229 yards with a touchdown and interception to win his ninth straight *Monday Night Football* start. QB Baker Mayfield had rallied the Rams to a 17-16 victory over the Las Vegas Raiders on Dec. 8, less than 46 hours after they had claimed him off waivers from Carolina, but wan't as effective Monday, out of 12 of 21 for 111 yards with a touchdown and an interception that was caught by CB Rasul Douglas in the fourth quarter.

Team Statistics First Downs 3rd-Down Eff. (Made/Att/Pct) 4th-Down Eff. (Made/Att/Pct) Total Net Yards Yards Per Play Nate Save Net Passing Pass Attempts/Completions Had Intercepted Sacked/Yards Lost Punts/Average	Rams 13 4/11/86% 0/0/0% 156 43 3.6 17/72 84 21/12 1/12 1/12 4/37.8	Packers 27 4/9/44% 2/2/100% 68 5.1 35/138 207 30/22 1 3/22 1/37.0

	GAME SU	MMARIES	
25	WEE Green Bay Packers 20 56,328 Hard Rock St	5, Miami Dolphins 20	20
Green Bay Packers			
Miami Dolphins	Starters	Green Bay Pack	
OFFENSE WR 10 T. Hill	DEFENSE DE 94 C. Wilkins	OFFENSE WR 18 R. Cobb	DEFENSE DE 94 D. Lowry
WR 17 J. Waddle LT 72 T. Armisslead LG 65 R. Jones C 58 C. Williams RG 68 H. Hunt RT 71 B. Shell DS. Smythe OB 1 G8 31 R. Mostert	NT SB F. Davis DT SS Z. Steler LB SJ J. Phillips LB SS E. Roberts LB SS J. Baker LB SS J. Baker LB SS Nonatd LB SS N. Monard CB ZS K. Rohu S S J. Moland	TE 89 M. Lewis LT 50 Z. Tom LG 7.4 E. Jenkins C 7.1 J. Myrss RG 7.6 J. Runyan RT 7.3 Y. Higman WR 1.8 A. Lazard WR 9 C. Watson 0B 1.2 A. Rodgers RB 33 A. Jones	NT 97 K. Clark DE 90 J. Red UB 91 P. Smith ILB 50 D. Campbell ILB 7 Q. Walker OLB 55 J. Meander CB 25 J. Meander CB 25 J. Reader S 31 A. Annol S 20 R. Fougias
	SCORING	DRIVES	
TEAM OTR TIMI Dolphins 1 11:11 Packers 1 09:2 Dolphins 1 09:0 Packers 1 09:0 Dolphins 1 09:0 Dolphins 2 01:1 Dolphins 2 01:0 Dolphins 2 04:1 Packers 2 00:0 Packers 2 00:0 Packers 4 01:0 Packers 4 0:0	J. Sanders 46 yd. Fied Goal (8-52, 3:50) M. Crosty 36 yd. Field Goal (4-9, 1:44) J. Waddle 64 yd. pass from 1. Tagovalioa (J.San M. Linewis 1 yd. pass from 1. Tagovalioa (J.San J. J. Wiaod 194 yd. pass from 1. Tagovalioa (J.San J. J. Wiaod 194 yd. pass from 1. Tagovalioa (J.San J. J. Wiaot 194 yd. Field Goal (7-4, 4:59) J. Microst 194 yd. Field Goal (7-4, 4:59) M. Crosty 494 yd. Field Goal (7-4, 4:59) M. Crosty 494 yd. Field Goal (7-4, 4:59) M. Crosty 494 yd. Field Goal (7-4, 4:59) M. Crosty 264 yd. Field Goal (7-4, 4:51)	kick) (10-54, 4:58)	GB MIA 0 3 3 3 10 10 10 10 17 10 20 20 23 20 22 24 20 26
PASSING	ATT CP YDS SK/YD TD LG INT RTG	PASSING	ATT CP YDS SK/YD TD LG INT RTG
Aaron Rodgers TOTAL	38 24 238 2/16 1 42 1 78.6 38 24 238 2/16 1 42 1 78.6	Tua Tagovailoa TOTAL	25 16 310 2/16 1 84t 3 80.8 25 16 310 2/16 1 84t 3 80.8
RUSHING AJ Dillon Aaron Jones Aaron Rodgers Dallin Leavitt TOTAL	ATT YDS AVG LG TD 11 36 3.3 11 1 6 25 4.2 18 0 7 18 2.6 12 0 1 0 0.0 0 0 25 79 3.2 18 1	RUSHING Raheem Mostert Jeff Wilson Jr. Tua Tagovailoa TOTAL	ATT YDS AVG LG TD 8 45 5.6 17 0 9 37 4.1 12 1 1 0 0.0 0 0 18 82 4.6 17 1
RECEIVING Christian Watson Allen Lazard Romeo Doubs Marcedes Lewis AJ Dillon Alaron Jones Patrick Taylor Robert Tonyan Randall Cobb Josiah Deguara TOTAL	NO YDS AVG LG TO 6 49 8.2 20 0 3 61 12.2 42 0 2 36 12.2 22 0 2 32 16.0 8.1 1 2 12 4.6 7 0 1 17 17.0 1 0 1 13 13.0 13 0 1 5 5.0 5 0 1 4 4.0 4 0 24 28 9.9 42 1	RECEIVING Jaylen Waddle Tyretk Hill Trent Shurlidd Raheam Mostart Mike Gesicki Durham Smythe Jarl Wilson Jr. TOTAL	NO YDS AVG LG IT 5 143 26.8 84.1 1 4 103 25.8 52.0 0 2 24.12 12.5 5 0 2 24 22.0 12.0 0 1 8 80.6 80.0 0 1 8 3.0 3 0 16 310 18.4 841 1
TOP DEFENSE Adrian Amos Jarran Reed Preston Smith	TOT SOL0 AST SCK YDS INT 11 9 2 0.0 0.0 0 6 4 2 1.0 6.0 0 5 5 0 1.0 10.0 0	TOP DEFENSE Jevon Holland Elandon Roberts Eric Rowe	TOT SOLO AST SCK YDS INT 7 7 0 0.0 0.0 0 7 4 3 1.0 13.0 0 6 6 0 1.0 3.0 0
FIELD GOALS Mason Crosby TOTAL	FGM/FGA PERCENT RESULTS 4-4 100.0 36G, 46G, 28G, 26G 4-4 100.0	FIELD GOALS Jason Sanders TOTAL	FGM/FGA PERCENT RESULTS 2-3 66.7 46G, 34G, 48WR 2-3 66.0
secondary needed to start playin jefensive backs coach Jerry Gra jray's motivational effort worke l'ua Tagovailoa three times in the and defeat Miami, 26-20, to keeg eason-high four takeaways in th recovery. Alexander caught one he fourth. Aaron Rodgers threw intercepted once, helping the Pa	s comerback Jaire Alexander knew the go better against the Miami Dolphins after ya surprisingly relied at them at hathline. I as the Packers intercepted Dolphins Dolphins better against the second to the second term against the second term and the second term against the second term and the second term against term interceptions, one fumble of Green Bay's three interceptions eavily in for 238 yards and a touchdown and was ckers (r-8) to their third straight twin. RB AJ and such against the second term and the second term and term and the second term and the second term and term and term and the second term and the second term and term and term and term and the second term and term and term and term and term and term term and term and term and term and term and term and term term and term and term and term and term and term and term term and term and term and term and term and term and term term and term and term and term and term and term and term and term term and term and term and term and term and term and term and term term and term and term and term and term and term and term and term term and term and te	Team Statistics First Downs 3rd-Down Eft. (MadeAtt/Pct) 4m-Down Eft. (MadeAtt/Pct) Todal Net yats Todal Pops Varis Per for Varis Per for Varis Per for Pass AttemptsCompletions Had Intercepted Sacked/Varis Lost Ponts/Average Penatilee/Varis Familiee I.ost Possession Time	Packers Dolphins 21/41/4 27/29% 3/5,60% 11/1/07% 65 44 25/70 11862 222 214 3824 25/70 216 216 1446.0 1/46.0 3.040 8.62 1.032 3.620

National Football League Game Summary

NFL Copyright © 2022 by The National Football League. All rights reserved. This summary and play-by-play is for the express purpose of assisting media in their coverage of the game; any other use of this material is prohibited without the written permission of the National Football League.

	nday,	12/25/2022			Green Bay Packe at Hard Rock Stad			•			Sta	art Time: 1:02	PM EST
					Game Da	wweather —							
								Temp: 46°	° F (7.8° C) Hu	midit	y: 63	3%, Wind: NW	/ 12 mpł
Played Op	oen St	tadium on Tu	rf: Natural Grass									Wind	I Chill: 40
					Of	ficials							
	Refer	ree: Clark, La	and (130)		Umpire: Hev	dt, Duane (42)			Down Judge:	Step	han.	. Tom (68)	
Lir		lge: Bolinger	. ,		Field Judge: Ban				-			Dominique (1	14)
		lge: Meyer, (Replay Official: Can								,
					Li	neups							
			Green Bay Packers					M	liami Dolphin	s			
		Offense			Defense			Offense				Defense	
WR	18	R.Cobb	DE	94	D.Lowry	WR	17	J.Waddle		DE	94	C.Wilkins	
		M.Lewis			K.Clark	WR	10	T.Hill		NT		R.Davis	
LT	50	Z.Tom	DE	90	J.Reed	LT	72	T.Armstead		DE	92	Z.Sieler	
LG	74	E.Jenkins	OLB	91	P.Smith	LG	65	R.Jones		LB	15	J.Phillips	
С	71	J.Myers	ILB	59	D.Campbell	С	58	C.Williams		LB	52	E.Roberts	
RG	76	J.Runyan	ILB	7	Q.Walker	RG	68	R.Hunt		LB	55	J.Baker	
RT	73	Y.Nijman	OLB	55	K.Enagbare	RT	71	B.Shell		LB	2	B.Chubb	
WR	13	A.Lazard	CB	23	J.Alexander	TE	81	D.Smythe		CB	25	X.Howard	
WR	9	C.Watson	CB	29	R.Douglas	QB	1	T.Tagovailoa		CB	28	K.Kohou	
QB	12	A.Rodgers	S	31	A.Amos	FB	30	A.Ingold		S	21	E.Rowe	
RB	33	A.Jones	S	20	R.Ford	RB	31	R.Mostert		S	8	J.Holland	
K.Nixon, 38 I.Gain	S 26 D es, LB	D.Savage, RB 3 45 E.Wilson	, LB 47 J.Hollins, LB 51	Dilloı L K.B	n, CB 35 C.Ballentine, S arnes, LS 56 J.Coco, LB	T.Sherfield, S.Ahmed, D	CB 2 B 27	LB 6 M.Ingram, 0 J.Bethel, DB 3 K.Crossen, S 3	22 E.Campbell, 2 V.McKinley, L	, WR RB 2 B 41	3 J. C.Ti	Wilson, RB 26 ndall, S 42	
K.Nixon, 38 38 I.Gain 58 I.McD J.Deguara	S 26 D es, LB uffie, a, WR	D.Savage, RB 3 45 E.Wilson T 63 R.Walke	, P 16 P.O'Donnell, S 2 27 P.Taylor, RB 28 A. , LB 47 J.Hollins, LB 51 er, G/T 70 R.Newman, TE 84 T.Davis, TE 85 I	Dilloi L K.B T 78	n, CB 35 C.Ballentine, S arnes, LS 56 J.Coco, LB	T.Sherfield, S.Ahmed, Dl C.Fejedelem S.Eguavoen,	CB 2 B 27 , LB , OL	LB 6 M.Ingram, 0 J.Bethel, DB 3 K.Crossen, S 3 43 A.Van Ginke 63 M.Deiter, T 88 M.Gesicki,	K 7 J.Sanders, 22 E.Campbell, 2 V.McKinley, L 1, LS 44 B.Ferg 75 G.Little, DT	, WR RB 2 B 41 Juson 77 J. er	3 J. C.Ti , LB	Wilson, RB 26 ndall, S 42 45 D.Riley, LE	3 49
K.Nixon, 38 I.Gain 58 I.McD J.Deguara DL 93 T.S	S 26 E es, LB uffie, a, WR Slaton,	D.Savage, RB 3 45 E.Wilson T 63 R.Walke 3 83 S.Toure,	, P 16 P.O'Donnell, S 2 27 P.Taylor, RB 28 A. , LB 47 J.Hollins, LB 51 er, G/T 70 R.Newman, TE 84 T.Davis, TE 85 I /att	Dilloi L K.B T 78	n, CB 35 C.Ballentine, S arnes, LS 56 J.Coco, LB L.Tenuta, TE 81	T.Sherfield, S.Ahmed, Dl C.Fejedelem S.Eguavoen, 86 B.Sander	CB 2 B 27 , LB , OL s, TE	LB 6 M.Ingram, 0 J.Bethel, DB 3 K.Crossen, S 3 43 A.Van Ginke 63 M.Deiter, T 88 M.Gesicki,	K 7 J.Sanders, 22 E.Campbell, 2 V.McKinley, L I, LS 44 B.Ferg 75 G.Little, DT DT 96 J.Zimme Did Not Play	, WR RB 2 B 41 Juson 77 J. er	3 J. C.Ti , LB	Wilson, RB 26 ndall, S 42 45 D.Riley, LE	3 49
K.Nixon, 38 I.Gain 58 I.McD J.Deguara	S 26 E es, LB uffie, a, WR Slaton,	D.Savage, RB 3 45 E.Wilson T 63 R.Walke 3 83 S.Toure,	, P 16 P.O'Donnell, S 2 27 P.Taylor, RB 28 A.I , LB 47 J.Hollins, LB 51 ar, G/T 70 R.Newman, TE 84 T.Davis, TE 85 I ratt Did Not Play	Dilloi L K.B T 78	n, CB 35 C.Ballentine, S arnes, LS 56 J.Coco, LB L.Tenuta, TE 81	T.Sherfield, S.Ahmed, Dl C.Fejedelem S.Eguavoen, 86 B.Sander	CB 2 B 27 , LB , OL s, TE	LB 6 M.Ingram, 0 J.Bethel, DB 3 K.Crossen, S 3 43 A.Van Ginke 63 M.Deiter, T 88 M.Gesicki,	K 7 J.Sanders, 22 E.Campbell, 2 V.McKinley, L 1, LS 44 B.Ferg 75 G.Little, DT DT 96 J.Zimme Did Not Play	, WR RB 2 B 41 Juson 77 J. er	3 J. C.Ti , LB	Wilson, RB 26 ndall, S 42 45 D.Riley, LE	3 49
K.Nixon, 38 I.Gain 58 I.Gain J.Deguara DL 93 T.S QB 10 J.L CB 22 S.J	S 26 E es, LB uffie, a, WR Slaton, ove	D.Savage, RE 3 45 E.Wilson T 63 R.Walke 83 S.Toure, , DL 95 D.Wy	, P 16 P.O'Donnell, S 2 27 P.Taylor, RB 28 A. , LB 47 J.Hollins, LB 51 er, G/T 70 R.Newman, TE 84 T.Davis, TE 85 I /att	Dillo L K.B T 78 R.To	 , CB 35 C.Ballentine, S ames, LS 56 J.Coco, LE L.Tenuta, TE 81 nyan, WR 87 R.Doubs, , WR 27 C.Jones, DL 99 	T.Sherfield, S.Ahmed, Dl C.Fejedelem S.Eguavoen, 86 B.Sander QB 5 T.Bridg RB 3 M.Gask T 79 E.Fishe	CB 2 B 27 , LB OL s, TE gewa	LB 6 M.Ingram, 0 J.Bethel, DB 3 K.Crossen, S 3 43 A.Van Ginke 63 M.Deiter, T 5 88 M.Gesicki, 	K 7 J.Sanders, 22 E.Campbell, 2 V.McKinley, L 4 J.S 44 B.Ferg 75 G.Little, DT DT 96 J.Zimme Did Not Play am Not Active ene, WR 18 E.	, WR RB 2 B 41 Juson 77 J. er Ezuka	3 J. C.Ti , LB Jenk	Wilson, RB 26 ndall, S 42 45 D.Riley, LE kins, TE 84 H.I	3 49 ₋ong, WI
K.Nixon, ; 38 I.Gain 58 I.McD J.Deguari DL 93 T.S QB 10 J.L CB 22 S.J J.Ford	S 26 E es, LB uffie, a, WR Slaton, ove	D.Savage, RE 3 45 E.Wilson T 63 R.Walke 83 S.Toure, , DL 95 D.Wy	, P 16 P.O'Donnell, S 2 27 P. Taylor, RB 28 A. J. B4 73 J.Holins, LB 53 ar, G/T 70 R.Newman, TE 84 T.Davis, TE 85 I aatt Did Not Play — Not Active — 8 J.Garvin, T 69 D.Bakk	Dillor L K.B T 78 R.Tor	n, CB 35 C.Ballentine, S arnes, LS 56 J.Coco, LE L.Tenuta, TE 81 nyan, WR 87 R.Doubs, , T 72 C.Jones, DL 99 Field Goals (n	T.Sherfield, S.Ahmed, DI C.Fejedelem S.Eguavoen, 86 B.Sander QB 5 T.Bridg RB 3 M.Gask T 79 E.Fishe nade () & miss	CB 2 B 27 , LB OL s, TE gewa	LB 6 M.Ingram, 0 J.Bethel, DB 3 K.Crossen, S 3 43 A.Van Ginke 63 M.Deiter, T 5 88 M.Gesicki, 	K 7 J.Sanders, 22 E.Campbell, 2 V.McKinley, L 4 L, S 44 B.Ferg 75 G.Little, DT DT 96 J.Zimme Did Not Play Im Not Active Inter, WR 18 E. WR 85 R.Cracra	, WR RB 2 B 41 Juson 77 J. er Ezuka	3 J. ¹ C.Ti , LB Jenk	Wilson, RB 26 ndall, S 42 45 D.Riley, LE ins, TE 84 H.L a, QB 19 S.Th	3 49 _ong, W
K.Nixon, J 38 I.Gain 58 I.McD J.Deguari DL 93 T.S QB 10 J.L CB 22 S.J J.Ford	S 26 E es, LB uffie, a, WR Slaton, ove	D.Savage, RE 3 45 E.Wilson T 63 R.Walke 83 S.Toure, , DL 95 D.Wy	, P 16 P.O'Donnell, S 2 27 P.Taylor, R8 28 A. , LB 47 J.Hollins, LB 51 x, GT 70 R.Newman, TE 84 T.Davis, TE 85 I ratt Did Not Play — Did Not Active —	Dillor L K.B T 78 R.Tor	n, CB 35 C.Ballentine, S arnes, LS 56 J.Coco, LE L.Tenuta, TE 81 nyan, WR 87 R.Doubs, , T 72 C.Jones, DL 99 Field Goals (n	T.Sherfield, S.Ahmed, DI C.Fejedelem S.Eguavoen, 86 B.Sander QB 5 T.Bridg RB 3 M.Gash T 79 E.Fishe nade () & miss J.Sanders	CB 2 B 27 , LB OL s, TE gewa	LB 6 M.Ingram, 0 J.Bethel, DB K.Crossen, S 3: 43 A.Van Ginke 63 M.Deiter, T 88 M.Gesicki, ter, T 70 K.Lan CB 9 N.Igbinogh 80 T.Conner, 1	K 7 J.Sanders, 22 E.Campbell, 2 V.McKinley, L 2 V.McKinley, L 2 V.McKinley, L 3 V.McKinley, L	, WR RB 2 B 41 uuson 77 J. er Ezuka aft 34) 4	3 J. ¹ C.Ti , LB Jenk	Wilson, RB 26 ndall, S 42 45 D.Riley, LE dins, TE 84 H.L a, QB 19 S.Th	3 49 Long, WF
K.Nixon, J 38 I.Gain 58 I.McD J.Deguar. DL 93 T.S QB 10 J.L CB 22 S.J J.Ford M.Crosby	S 26 E es, LB uffie, ⁻ a, WR Slaton, .ove .ove	D.Savage, RE 3 45 E.Wilson T 63 R.Walk 83 S.Toure, , DL 95 D.Wy Charles, LB 5:	, P 16 P.O'Donnell, S 2 27 P. Taylor, RE 28 A. (B 47 J.Hollins, LB 53 er, G/T 70 R.Newman, TE 84 T.Davis, TE 85 I att Did Not Play — Not Active — 8 J.Garvin, T 69 D.Bakl (36) (46	Dillor L K.B T 78 R.Tor	n, CB 35 C.Ballentine, S arnes, LS 56 J.Coco, LE L.Tenuta, TE 81 nyan, WR 87 R.Doubs, , T 72 C.Jones, DL 99 Field Goals (n	T.Sherfield, S.Ahmed, DJ C.Fejedelem S.Eguavoen, 86 B.Sander QB 5 T.Bridg RB 3 M.Gash T 79 E.Fishe nade () & miss J.Sanders 1	CB 2 B 27 , LB OL s, TE gewa	LB 6 M.Ingram, 0 J.Bethel, DB N. K.Crossen, S 3: 43 A.Van Ginke 63 M.Deiter, T T 88 M.Gesicki, 16 M.Gesicki, 17 N K.Lan 18 9 N.Igbinogh 80 T.Conner, 1 2	K 7 J.Sanders, 22 E.Campbell, V.McKinley, L V.McKinley, L V.McKinley, L DT 96 J.Zimme Did Not Play Im Not Active Not Active MR 85 R.Cracra (46) (3	, WR RB 2 B 41 Juson 77 J. er Ezuka aft 34) 4 4	3 J. ¹ C.Ti , LB Jenk	Wilson, RB 26 ndall, S 42 45 D.Riley, LE 45 D.Riley, LE a, QB 19 S.Th 3 COT	3 49 Long, Wi ompson,
K.Nixon, J 38 I.Gain 58 I.McD J.Deguar. DL 93 T.S QB 10 J.L CB 22 S.J J.Ford M.Crosby VISITOR:	S 26 E es, LB uffie, ⁻ a, WR Slaton, .ove .ove	D.Savage, RE 8 45 E.Wilson T 63 R.Walkk 83 S.Toure, , DL 95 D.Wy Charles, LB 52 Charles, LB 52	, P 16 P.O'Donnell, S 2 27 P. Taylor, RE 28 A. , LB 47 J.Hollins, LB 53 , r G/T 70 R.Newman, TE 84 T.Davis, TE 85 I att — Did Not Play — Not Active — 3 J.Garvin, T 69 D.Baki (36) (46 ay Packers	Dillor L K.B T 78 R.Tor	n, CB 35 C.Ballentine, S arnes, LS 56 J.Coco, LE L.Tenuta, TE 81 nyan, WR 87 R.Doubs, , T 72 C.Jones, DL 99 Field Goals (n	T.Sherfield, S.Ahmed, DJ C.Fejedelem S.Eguaveen, 86 B.Sander QB 5 T.Bridg RB 3 M.Gash T 79 E.Fishe nade () & miss J.Sanders 1	CB 2 B 27 , LB OL s, TE gewa	LB 6 M.Ingram, 0 J.Bethel, DB K.Crossen, S 3: K.Crossen, S 3: 43 A.Van Ginke 63 M.Deiter, T T 88 M.Gesicki, ter, T 70 K.Lam B 9 N.Igbinogh 80 T.Conner, N 2 3	K 7 J.Sanders, 22 E.Campbell, 2 V.McKinley, L 4, LS 44 B.Ferg 75 G.Little, DT DI 96 J.Zimme Did Not Play Im Not Active ene, WR 18 E. WR 85 R.Cracri (46) (3 7	, WR RB 2 B 41 Juson 77 J. er Ezuka aft 34) 4 4 6	3 J. ¹ C.Ti , LB Jenk	Wilson, RB 26 ndall, S 42 45 D.Riley, LE ins, TE 84 H.L a, QB 19 S.Th R OT 0	3 49 Long, Wi ompson, Total 26
K.Nixon, J 38 I.Gain 58 I.McD J.Deguari DL 93 T.S QB 10 J.L CB 22 S.J J.Ford	S 26 E es, LB uffie, ⁻ a, WR Slaton, .ove .ove	D.Savage, RE 3 45 E.Wilson T 63 R.Walk 83 S.Toure, , DL 95 D.Wy Charles, LB 5:	, P 16 P.O'Donnell, S 2 27 P. Taylor, RE 28 A. , LB 47 J.Hollins, LB 53 , r G/T 70 R.Newman, TE 84 T.Davis, TE 85 I att — Did Not Play — Not Active — 3 J.Garvin, T 69 D.Baki (36) (46 ay Packers	Dillor L K.B T 78 R.Tor	n, CB 35 C.Ballentine, S arnes, LS 56 J.Coco, LE L.Tenuta, TE 81 nyan, WR 87 R.Doubs, , T 72 C.Jones, DL 99 Field Goals (n) (26)	T.Sherfield, S.Ahmed, DI C.Fejedelem S.Eguaveen, 86 B.Sander QB 5 T.Bridg RB 3 M.Gash T 79 E.Fishe nade () & miss J.Sanders 1 10 10	CB 2 B 27 , LB OL s, TE gewa	LB 6 M.Ingram, 0 J.Bethel, DB N. K.Crossen, S 3: 43 A.Van Ginke 63 M.Deiter, T T 88 M.Gesicki, 16 M.Gesicki, 17 N K.Lan 18 9 N.Igbinogh 80 T.Conner, 1 2	K 7 J.Sanders, 22 E.Campbell, V.McKinley, L V.McKinley, L V.McKinley, L DT 96 J.Zimme Did Not Play Im Not Active Not Active MR 85 R.Cracra (46) (3	, WR RB 2 B 41 Juson 77 J. er Ezuka aft 34) 4 4	3 J. ¹ C.Ti , LB Jenk	Wilson, RB 26 ndall, S 42 45 D.Riley, LE 45 D.Riley, LE a, QB 19 S.Th 3 COT	3 49 Long, Wi ompson,
K.Nixon, : 38 I.Gain 58 I.McD J.Deguari DL 93 T.S QB 10 J.L CB 22 S.J J.Ford M.Crosby VISITOR: HOME:	S 26 E es, LB uffie, ' a, WR a) laton, ove ean-C	D.Savage, RR 345 E.Wilson T 63 R.Walk 83 S.Toure, , DL 95 D.Wy Charles, LB 5: Green B Miami D	, P 16 P.O'Donnell, S 2 27 P. Taylor, RE 28 A. , LB 47 J.Hollins, LB 5J re, G/T 70 R.Newman, TE 84 T.Davis, TE 85 I att Did Not Play — Not Active — 3 J.Garvin, T 69 D.Bakl (36) (46 ay Packers olphins	Dillor L K.B T 78 R.Tor htiari	n, CB 35 C.Ballentine, S arnes, LS 56 J.Coco, LE L.Tenuta, TE 81 nyan, WR 87 R.Doubs, , T 72 C.Jones, DL 99 Field Goals (n c) (26)	T.Sherfield, S.Ahmed, DI C.Fejedelem S.Eguavoen, 86 B.Sander QB 5 T.Bridg RB 3 M.Gash T 79 E.Fishe nade () & miss J.Sanders 10 10 ing Plays	CB 2 B 27 , LB OL s, TE gewa	LB 6 M.Ingram, 0 J.Bethel, DB K.Crossen, S 3: K.Crossen, S 3: 43 A.Van Ginke 63 M.Deiter, T T 88 M.Gesicki, ter, T 70 K.Lam B 9 N.Igbinogh 80 T.Conner, N 2 3	K 7 J.Sanders, 22 E.Campbell, 2 V.McKinley, L 4, LS 44 B.Ferg 75 G.Little, DT DI 96 J.Zimme Did Not Play Im Not Active ene, WR 18 E. WR 85 R.Cracri (46) (3 7	, WR RB 2 B 41 Juson 77 J. er Ezuka aft 34) 4 4 6	3 J. ¹ C.Ti , LB Jenk	Wilson, RB 26 ndail, S 42 45 D.Riley, L45 bins, TE 84 H.I a, QB 19 S.Th a, QB 19 S.Th Q OT 0 0	3 49 .ong, W ompson Total 26 20
K.Nixon, J. 38 I.Gain 58 I.McD J.Deguara DL 93 T.S QB 10 J.L CB 22 S.J J.Ford M.Crosby VISITOR: HOME:	S 26 E es, LB uffie, ' a, WR a) laton, ove ean-C	D.Savage, RR 345 E.Wilson T 63 R.Walk 83 S.Toure, , DL 95 D.Wy Charles, LB 52 Green B Miami D Qtr Tiu	P 16 P.O'Donnell, S 2 27 P. Taylor, RE 28 A. , LB 47 J.Hollins, LB 5J raylor, RC 17 R.Newman, TE 84 T.Davis, TE 85 I att Did Not Play — Not Active — B J.Garvin, T 69 D.Baki (36) (46 ay Packers olphins Play Description	Dillor L K.B T 78 R.Tor htiari) (28	n, CB 35 C.Ballentine, S arnes, LS 56 J.Coco, LE L.Tenuta, TE 81 nyan, WR 87 R.Doubs, , T 72 C.Jones, DL 99 Field Goals (n 2) (26) Scor ctra Point) (Drive Inf	T.Sherfield, S.Ahmed, DI C.Fejedelem S.Eguavoen, 86 B.Sander QB 5 T.Bridg RB 3 M.Gash T 79 E.Fishe nade () & miss J.Sanders 10 10 ing Plays	CB 2 B 27 , LB OL s, TE gewa	LB 6 M.Ingram, 0 J.Bethel, DB K.Crossen, S 3: K.Crossen, S 3: 43 A.Van Ginke 63 M.Deiter, T T 88 M.Gesicki, ter, T 70 K.Lam B 9 N.Igbinogh 80 T.Conner, N 2 3	K 7 J.Sanders, 22 E.Campbell, 2 V.McKinley, L 4, LS 44 B.Ferg 75 G.Little, DT DI 96 J.Zimme Did Not Play Im Not Active ene, WR 18 E. WR 85 R.Cracri (46) (3 7	, WR RB 2 B 41 Juson 77 J. er Ezuka aft 34) 4 4 6	3 J. ¹ C.Ti , LB Jenk	Wilson, RB 26 ndail, S 42 45 D.Riley, L a, QB 19 S.Th a, QB 19 S.Th Q OT 0 0 Visitor	3 49 ong, W ompson Total 26 20 Home
K.Nixon, J 38 I.Gain 58 I.McD J.Deguara DL 93 T.S QB 10 J.L CB 22 S.J J.Ford M.Crosby VISITOR: HOME: CB 22 S.J	S 26 E es, LB uffie, ' a, WR a) laton, ove ean-C	D.Savage, RR Savage, RS Savage, R	P 16 P.O'Donnell, S 2 27 P. Taylor, RB 28 A. UB 47 J.Hollins, LB 53 ar, G/T 70 R.Newman, TE 84 T.Davis, TE 85 I att Did Not Play — Not Active — 8 J.Garvin, T 69 D.Bakl (36) (46 ay Packers olphins me Play Description 10 J.Sanders 46 yd. 1	Dillor L K.B T 78 R.Tor htiari	n, CB 35 C.Ballentine, S ames, LS 56 J.Coco, LE L.Tenuta, TE 81 nyan, WR 87 R.Doubs, , T 72 C.Jones, DL 99 Field Goals (n)) (26) Scor ctra Point) (Drive Inf Goal (8-52, 3:50)	T.Sherfield, S.Ahmed, DI C.Fejedelem S.Eguavoen, 86 B.Sander QB 5 T.Bridg RB 3 M.Gash T 79 E.Fishe nade () & miss J.Sanders 10 10 ing Plays	CB 2 B 27 , LB OL s, TE gewa	LB 6 M.Ingram, 0 J.Bethel, DB K.Crossen, S 3: K.Crossen, S 3: 43 A.Van Ginke 63 M.Deiter, T T 88 M.Gesicki, ter, T 70 K.Lam B 9 N.Igbinogh 80 T.Conner, N 2 3	K 7 J.Sanders, 22 E.Campbell, 2 V.McKinley, L 4, LS 44 B.Ferg 75 G.Little, DT DI 96 J.Zimme Did Not Play Im Not Active ene, WR 18 E. WR 85 R.Cracri (46) (3 7	, WR RB 2 B 41 Juson 77 J. er Ezuka aft 34) 4 4 6	3 J. ¹ C.Ti , LB Jenk	Wilson, RB 26 ndail, 542 45 D.Riley, LE ins, TE 84 H.I a, QB 19 S.Th a, QB 19 S.Th Q OT 0 0 Visitor 0	3 49 Long, W ompson Tota 26 20 Home
K. Nixon, ; 38 I.Gain 58 I.McD J.Deguar J.Deguar J.Deguar J.GB 10 J.L CB 22 S.J J.Ford M.Crosby VISITOR: HOME: CB 22 S.J J.Ford M.Crosby	S 26 E es, LB uffie, ' a, WR a) laton, ove ean-C	D.Savage, RB 45 E.Wilson T 63 R.Walk 83 S.Toure, , DL 95 D.Wy Charles, LB 5 Charles, LB 5 Green B Miami D Qtr Tin 1 11 1 9	P 16 P.O'Donnell, S 2 27 P. Taylor, RE 28 A. UB 47 J.Hollins, LB 53 er, G/T 70 R.Newman, TE 84 T.Davis, TE 85 I att Did Not Play — Not Active — 3 J.Garvin, T 69 D.Bakk (36) (46 ay Packers olphins me Play Description 10 J.Sanders 46 yd. I 26 M.Crosby 36 yd. F	Dillor L K.B T 78 R.Tor htiari) (28) (28 Field	n, CB 35 C.Ballentine, S ames, LS 56 J.Coco, LE L.Tenuta, TE 81 nyan, WR 87 R.Doubs, 	T.Sherfield, S.Ahmed, DI C.Fejedelem S.Eguavoen, 86 B.Sander QB 5 T.Bridg RB 3 M.Gash T 79 E.Fishe nade () & miss J.Sanders 1 0 10 ing Plays —— 'o)	CB 2 B 27 , LB OL s, TE gewa kin, (cr, TE ed)	LB 6 M.Ingram, 0 J.Bethel, DB K.Crossen, S 3: 43 A.Van Ginke 63 M.Deiter, T T 88 M.Gesicki, ter, T 70 K.Lam CB 9 N.Igbinogh 80 T.Conner, 1 2 3 10	K 7 J.Sanders, 22 E.Campbell, 2 V.McKinley, L 4, LS 44 B.Ferg 75 G.Little, DT DI 96 J.Zimme Did Not Play Im Not Active ene, WR 18 E. WR 85 R.Cracri (46) (3 7	, WR RB 2 B 41 Juson 77 J. er Ezuka aft 34) 4 4 6	3 J. ¹ C.Ti , LB Jenk	Wilson, RB 26 ndall, 542 45 D.Riley, LE ins, TE 84 H.I a, QB 19 S.Th a, QB 19 S.Th 0 0 Visitor 0 0 3	3 49 .ong, W ompson Tota 26 20 Hom
K.Nixon, ; 38 I.Gain 58 I.McD J.Deguara J.Deguara J.Deguara J.CB 22 S.J J.Ford M.Crosby VISITOR: HOME: Team bolphins ackers Dolphins	S 26 E es, LB uffie, ' a, WR a) laton, ove ean-C	D.Savage, RR 345 E.Wilson T 63 R.Walke 83 S.Toure, , DL 95 D.Wy Charles, LB 52 Green B Miami D Qtr Tii 1 11 1 9 1 9	P 16 P.O'Donnell, S 2 27 P. Taylor, RE 28 A. B. Har J. Hollins, LB 53 er, G/T 70 R.Newman, TE 84 T. Davis, TE 85 I att Did Not Play — Not Active — 8 J.Garvin, T 69 D.Bakl (36) (46 ay Packers olphins me Play Description 10 J.Sanders 46 yd. 1 26 M.Crosby 36 yd. F. 08 J.Waddle 84 yd. p	Dillor L K.B R.Tor htiari) (28) (28 Field Field Field aass f	n, CB 35 C.Ballentine, S armes, LS 56 J.Coco, LE L.Tenuta, TE 81 nyan, WR 87 R.Doubs, , T 72 C.Jones, DL 99 Field Goals (n ;) (26) Scor ctra Point) (Drive Inf Goal (8-52, 3:50) Goal (4-9, 1:44) irom T.Tagovailoa (J.Sa	T.Sherfield, S.Ahmed, DI C.Fejedelem S.Eguaveen, 86 B.Sander QB 5 T.Bridg RB 3 M.Gash T 79 E.Fishe nade () & miss J.Sanders 10 10 ing Plays	CB 2 B 27 , LB OL s, TE gewa din, C ed) .	LB 6 M.Ingram, 0 J.Bethel, DB K.Crossen, S 3: 43 A.Van Ginke 63 M.Deiter, T T 88 M.Gesicki, ter, T 70 K.Lam CB 9 N.Igbinogh 80 T.Conner, 1 2 3 10	K 7 J.Sanders, 22 E.Campbell, 2 V.McKinley, L 4, LS 44 B.Ferg 75 G.Little, DT DI 96 J.Zimme Did Not Play Im Not Active ene, WR 18 E. WR 85 R.Cracri (46) (3 7	, WR RB 2 B 41 Juson 77 J. er Ezuka aft 34) 4 4 6	3 J. ¹ C.Ti , LB Jenk	Wilson, RB 26 ndail, S 42 45 D.Riley, L ins, TE 84 H.I a, QB 19 S.Th a, QB 19 S.Th Q O O Visitor 0 0 3 3 3	3 49 .ong, W ompson Tota 2(2(Home 1
K. Nixon, ; 38 I. Gain 58 I. McDu J. Deguara DL 93 T.S QB 10 J.L QB 10 J.L CB 22 S.J J.Ford M.Crosby VISITOR: HOME: Team Polphins 'ackers 'ackers	S 26 E es, LB uffie, ' a, WR a) laton, ove ean-C	D.Savage, RR 345 E.Wilson T 63 R.Walk 83 S.Toure, , DL 95 D.Wy Charles, LB 5: Charles, LB 5: Green B Miami D Qtr Tin 1 11 1 9 1 9 1 4	P 16 P.O'Donnell, S 2 27 P. Taylor, R8 28 A. B. Har J. Hollins, LB 53 er, G/T 70 R.Newman, TE 84 T.Davis, TE 85 I att Did Not Play — Not Active — B J.Garvin, T 69 D.Bakl (36) (46 ay Packers olphins Play Description 10 J.Sanders 46 yd. 26 M.Crosby 36 yd. 3 J.Waddle 84 yd. p. 10 M.Lewis 1 yd. pas	Dillor L K.B R.Tor htiari) (28 Field Field Field Field Sass fro	n, CB 35 C.Ballentine, S armes, LS 56 J.Coco, LE L.Tenuta, TE 81 nyan, WR 87 R.Doubs, , T 72 C.Jones, DL 99 Field Goals (n b) (26) Scor ctra Point) (Drive Inf Goal (8-52, 3:50) Goal (4-9, 1:44) rom T.Tagovailoa (J.Sa m A.Rodgers (M.Crosby	T.Sherfield, S.Ahmed, DI C.Fejedelem S.Eguavoen, 86 B.Sander QB 5 T.Bridg RB 3 M.Gash T 79 E.Fishe nade () & miss J.Sanders 10 10 ing Plays v kick) (1-8k v kick) (1-8k	CB 2 B 27 , LB OL s, TE gewa din, C ed) .	LB 6 M.Ingram, 0 J.Bethel, DB K.Crossen, S 3; 43 A.Van Ginke 63 M.Deiter, T T 88 M.Gesicki, ter, T 70 K.Lam CB 9 N.Igbinogh 80 T.Conner, 1 2 3 10	K 7 J.Sanders, 22 E.Campbell, 2 V.McKinley, L 4, LS 44 B.Ferg 75 G.Little, DT DI 96 J.Zimme Did Not Play Im Not Active ene, WR 18 E. WR 85 R.Cracri (46) (3 7	, WR RB 2 B 41 Juson 77 J. er Ezuka aft 34) 4 4 6	3 J. ¹ C.Ti , LB Jenk	Wilson, RB 26 ndail, S 42 45 D.Riley, L a, QB 19 S.Th a, QB 19 S.Th R OT 0 0 Visitor 0 3 3 10	3 49 .ong, W oompson Tota 20 Hom 1 1
K. Nixon, 38 I.Gain 38 I.Gain DL 93 T.S. QB 10 J.L QB 10 J.L CB 22 S.J. J.Ford M.Crosby VISITOR: HOME: eam Volphins ackers bolphins	S 26 E es, LB uffie, ' a, WR a) laton, ove ean-C	D.Savage, RR Suffer S 45 E. Wilson T 63 R.Walkk. 83 S.Toure, , DL 95 D.Wy Charles, LB 52 Green B Miami D Qtr Tii 1 11 1 9 1 9 1 4 2 10	P 16 P.O'Donnell, S 2 27 P. Taylor, R8 28 A. B. 47 J.Hollins, LB 53 ar, G/T 70 R.Newman, TE 84 T.Davis, TE 85 I att Did Not Play — Not Active — 8 J.Garvin, T 69 D.Bakl (36) (46 ay Packers olphins Play Description 10 J.Sanders 46 yd. 1 20 M.Crosby 36 yd. F. 20 M.Waddle 84 yd. p 10 M.Lewis 1 yd. pas 52 J.Wilson 1 yd. run	Dillor L K.B R.Ton htiari) (28 Field Field Field S fro i (J.S	n, CB 35 C.Ballentine, S ames, LS 56 J.Coco, LE L.Tenuta, TE 81 nyan, WR 87 R.Doubs, , T 72 C.Jones, DL 99 Field Goals (n () (26) Scor ctra Point) (Drive Inf Goal (8-52, 3:50) Goal (49, 1:44) irom T.Tagovailoa (J.Sa m A.Rodgers (M.Crosb) anders kick) (3-62, 2:3	T.Sherfield, S.Ahmed, DI C.Fejedelem S.Eguavoen, 86 B.Sander QB 5 T.Bridg RB 3 M.Gash T 79 E.Fishe nade () & miss J.Sanders 10 10 ing Plays v kick) (1-8k v kick) (1-8k	CB 2 B 27 , LB OL s, TE gewa din, C ed) .	LB 6 M.Ingram, 0 J.Bethel, DB K.Crossen, S 3; 43 A.Van Ginke 63 M.Deiter, T T 88 M.Gesicki, ter, T 70 K.Lam CB 9 N.Igbinogh 80 T.Conner, 1 2 3 10	K 7 J.Sanders, 22 E.Campbell, 2 V.McKinley, L 4, LS 44 B.Ferg 75 G.Little, DT DI 96 J.Zimme Did Not Play Im Not Active ene, WR 18 E. WR 85 R.Cracri (46) (3 7	, WR RB 2 B 41 Juson 77 J. er Ezuka aft 34) 4 4 6	3 J. ¹ C.Ti , LB Jenk	Wilson, RB 26 ndall, 542 45 D.Riley, LE ins, TE 84 H.I a, QB 19 S.Th a, QB 19 S.Th a, QB 19 S.Th Visitor 0 Visitor 0 3 3 100 10	3 49 .ong, W oompson Tota 2(2(Hom 1 1 1
K. Nixon, 38 I.Gain 38 I.Gain 38 I.Gain 28 I.Gain 28 I.Gain 20 I.Gain 28 I.Gain 20 I.Gain 28 I.G	S 26 E es, LB uffie, ' a, WR a) laton, ove ean-C	D.Savage, RB 45 E.Wilson T 63 R.Walke 83 S.Toure, , DL 95 D.Wy Charles, LB 5 Charles, LB 5 Green B Miami D Qtr Tiu 1 11 1 9 1 9 1 4 2 10 2 4 4	P 16 P.O'Donnell, S 2 27 P. Taylor, RB 28 A. B. Har J. Hollins, LB 53 ar, G/T 70 R.Newman, TE 84 T.Davis, TE 85 I att Did Not Play — Not Active — B J.Garvin, T 69 D.Bakk (36) (46 ay Packers olphins Play Description J.Sanders 46 yd. I 30. Maddle 84 yd. p. S J. Jukewis 1 yd. pas S 2 J.Wilson 1 yd. run S J.Sanders 34 yd. I	Dillor L K.B R.Ton htiari) (28 Field Field Field S fro i (J.S Field	n, CB 35 C.Ballentine, S armes, LS 56 J.Coco, LE L.Tenuta, TE 81 nyan, WR 87 R.Doubs, 	T.Sherfield, S.Ahmed, DI C.Fejedelem S.Eguavoen, 86 B.Sander QB 5 T.Bridg RB 3 M.Gash T 79 E.Fishe nade () & miss J.Sanders 10 10 ing Plays v kick) (1-8k v kick) (1-8k	CB 2 B 27 , LB OL s, TE gewa din, C ed) .	LB 6 M.Ingram, 0 J.Bethel, DB K.Crossen, S 3; 43 A.Van Ginke 63 M.Deiter, T T 88 M.Gesicki, ter, T 70 K.Lam CB 9 N.Igbinogh 80 T.Conner, 1 2 3 10	K 7 J.Sanders, 22 E.Campbell, 2 V.McKinley, L 4, LS 44 B.Ferg 75 G.Little, DT DI 96 J.Zimme Did Not Play Im Not Active ene, WR 18 E. WR 85 R.Cracri (46) (3 7	, WR RB 2 B 41 Juson 77 J. er Ezuka aft 34) 4 4 6	3 J. ¹ C.Ti , LB Jenk	Wilson, RB 26 ndall, 542 45 D.Riley, LE ins, TE 84 H.I a, QB 19 S.Th a, QB 19 S.Th 0 0 Visitor 0 0 3 3 3 10 10 10 10	3 49 .ong, W ompson Tota 2(2(Hom 1 1 1 2 2
K. Nixon, 38 I.Gain 38 I.Gain 38 I.Gain 28 I.McD 1.Deguars 58 I.McD 1.Deguars 20 I.Deguars 20 I.	S 26 E es, LB uffie, ' a, WR a) laton, ove ean-C	D.Savage, RB 44 5E.Wilson T 63 R.Walkk 83 S.Toure, , DL 95 D.Wy Charles, LB 52 Green B Miami D Qtr Tii 1 11 1 9 1 9 1 4 2 10 2 4 4 2 0	P 16 P.O'Donnell, S 2 27 P. Taylor, RB 28 A. (B 47 J.Holins, LB 5] er, G/T 70 R.Newman, TE 84 T.Davis, TE 85 I att Did Not Play — Not Active — 3 J.Garvin, T 69 D.Bakl (36) (46 ay Packers olphins me Play Description (10 J.Sanders 46 yd. I (36 J.Waddle 84 yd. p 10 M.Lewis I yd. pas (32 J.Wilson 1 yd. run 18 J.Sanders 34 yd. I (32 J.Milson 1 yd. run 18 J.Sanders 34 yd. I	Dillor L K.B T 78 R.Tor htiari) (28 Field 5 Field 5 Field 5 Field 5 Field 5 Field 5 Field 5 Field 5 Field 5 Field	n, CB 35 C.Ballentine, S armes, LS 56 J.Coco, LE L.Tenuta, TE 81 nyan, WR 87 R.Doubs, 	T.Sherfield, S.Ahmed, DI C.Fejedelem S.Eguavoen, 86 B.Sander QB 5 T.Bridg RB 3 M.Gash T 79 E.Fishe nade () & miss J.Sanders 10 10 ing Plays	CB 2 B 27 , LB OL s, TE gewa din, C ed) .	LB 6 M.Ingram, 0 J.Bethel, DB K.Crossen, S 3; 43 A.Van Ginke 63 M.Deiter, T T 88 M.Gesicki, ter, T 70 K.Lam CB 9 N.Igbinogh 80 T.Conner, 1 2 3 10	K 7 J.Sanders, 22 E.Campbell, 2 V.McKinley, L 4, LS 44 B.Ferg 75 G.Little, DT DI 96 J.Zimme Did Not Play Im Not Active ene, WR 18 E. WR 85 R.Cracri (46) (3 7	, WR RB 2 B 41 Juson 77 J. er Ezuka aft 34) 4 4 6	3 J. ¹ C.Ti , LB Jenk	Wilson, RB 26 ndail, S 42 45 D.Riley, L ins, TE 84 H.I a, QB 19 S.Th a, QB 19 S.Th 0 0 Visitor 0 0 Visitor 0 3 3 10 10 10 10 10	3 49 .ong, W oompson Total 26 20 Home 1 1 1 1 2 2 2 2 2
K. Nixon, 38 I.Gain 38 I.Gain 38 I.Gain 28 I.Gain 28 I.Gain 20 I.Gain 28 I.Gain 20 I.Gain 28 I.G	S 26 E es, LB uffie, ' a, WR a) laton, ove ean-C	D.Savage, RR 345 E.Wilson T 63 R.Walk 83 S.Toure, , DL 95 D.Wy Charles, LB 5: Charles, Charles,	P 16 P.O'Donnell, S 2 27 P. Taylor, RB 28 A. (B 47 J.Holins, LB 5] er, G/T 70 R.Newman, TE 84 T.Davis, TE 85 I att Did Not Play — Not Active — 3 J.Garvin, T 69 D.Bakl (36) (46 ay Packers olphins me Play Description (10 J.Sanders 46 yd. I (36 J.Waddle 84 yd. p 10 M.Lewis I yd. pas (32 J.Wilson 1 yd. run 18 J.Sanders 34 yd. I (32 J.Milson 1 yd. run 18 J.Sanders 34 yd. I	Dillor L K.B T 78 R.Tor htiari) (28) (28 Field Field Dass fro to (J.S Field (M.C	n, CB 35 C.Ballentine, S ames, LS 56 J.Coco, LE L.Tenuta, TE 81 nyan, WR 87 R.Doubs, , T 72 C.Jones, DL 99 Field Goals (n b) (26) Scor ctra Point) (Drive Inf Goal (8-52, 3:50) Goal (4-9, 1:44) from T.Tagovailoa (J.Sa m A.Rodgers (M.Crosby anders kick) (3-62, 2:3 Goal (7-4, 4:59) Goal (8-21, 1:53) Crosby kick) (11-78, 7:0	T.Sherfield, S.Ahmed, DI C.Fejedelem S.Eguavoen, 86 B.Sander QB 5 T.Bridg RB 3 M.Gash T 79 E.Fishe nade () & miss J.Sanders 10 10 ing Plays	CB 2 B 27 , LB OL s, TE gewa din, C ed) .	LB 6 M.Ingram, 0 J.Bethel, DB K.Crossen, S 3; 43 A.Van Ginke 63 M.Deiter, T T 88 M.Gesicki, ter, T 70 K.Lam CB 9 N.Igbinogh 80 T.Conner, 1 2 3 10	K 7 J.Sanders, 22 E.Campbell, 2 V.McKinley, L 4, LS 44 B.Ferg 75 G.Little, DT DI 96 J.Zimme Did Not Play Im Not Active ene, WR 18 E. WR 85 R.Cracri (46) (3 7	, WR RB 2 B 41 Juson 77 J. er Ezuka aft 34) 4 4 6	3 J. ¹ C.Ti , LB Jenk	Wilson, RB 26 ndall, 542 45 D.Riley, LE ins, TE 84 H.I a, QB 19 S.Th a, QB 19 S.Th 0 0 Visitor 0 0 3 3 3 10 10 10 10	3 49 .ong, W oompsor Tota 2: 2: Hom 1 1 1 2 2 2 2 2

National Football League Game Summary

NFL Copyright © 2022 by The National Football League. All rights reserved. This summary and play-by-play is for the express purpose of assisting media in their coverage of the game; any other use of this material is prohibited without the written permission of the National Football League.

Packers 4 2:02 M.Crosby 26 yd. Field Goal (9-56, 4:00) Paid Attendance: 66,328 26 20 Time: 2:59

Final Individual Statistics

				ГІ	nai	TUC	סועוג	uai	5 t	atistic	S						
	Gree	en Bay	/ Pac	kers							M	iami I	Dolph	ins			
RUSHING			ATT	YDS	AVG	LG	i TD	RUSH	ING				ATT	YDS	AVG	LG	TD
A.Dillon			11	36	3.3	1	1	R.Mos	tert				8	45	5.6	17	0
A.Jones			6	25	4.2	18	3 0	J.Wils	on				9	37	4.1	12	1
A.Rodgers			7	18	2.6	12	2 0	T.Tag	ovailo	а			1	0	0.0	0	0
D.Leavitt			1	0	0.0	(0 (
Total			25	79	3.2	1	31	Total					18	82	4.6	17	1
PASSING	ATT	СМР	YDS	SK/YD	TD I	G IN	RT	PASS	ING		ATT	СМР	YDS	SK/YD	TD L	G IN	RT
A.Rodgers	38	24	238	2/16	1	42 1	78.6	T.Tag	ovailo	а	25	16	310	2/16	18	4 3	80.8
Total	38	24	238	2/16	1 ·	42 1	78.6	Total			25	16	310	2/16	1 8	4 3	80.8
PASS RECEIVING		TAR	REC	YDS	AVG	LC	6 TD	PASS	REC	EIVING		TAR	REC	YDS	AVG	LG	TD
C.Watson		8	6	49	8.2	2	0 C	J.Wad	ldle			6	5	143	28.6	84	1
A.Lazard		11	5	61	12.2	4	2 0	T.Hill				6	4	103	25.8	52	0
R.Doubs		6	3	36	12.0	2	2 0	T.She	rfield			2	2	25	12.5	15	0
M.Lewis		2	2	32	16.0	3	1 1	R.Mos	tert			3	2	4	2.0	2	0
A.Dillon		3	2	12	6.0		70	M.Ges	sicki			2	1	24	24.0	24	0
A.Jones		2	2	9	4.5		70	D.Sm	/the			1	1	8	8.0	8	0
P.Taylor		1	1	17	17.0	1	7 0	J.Wils	on			2	1	3	3.0	3	0
R.Tonyan		2	1	13	13.0	1	3 0	A.Ing	bld			2	0	0	0.0	0	0
R.Cobb		2	1	5	5.0	!	5 0	5									
J.Deguara		1	1	4	4.0		1 0										
Total		38	24	238	9.9	4	2 1	Total				24	16	310	19.4	84	1
INTERCEPTIONS			NO	YDS	AVG	LC	6 TD	INTE	RCEP	TIONS			NO	YDS	AVG	LG	TD
J.Alexander			1	23	23.0	2	3 0	K.Koh	ou				1	0	0.0	0	0
D.Campbell			1	14	14.0	14	ł 0										
R.Douglas			1	5	5.0	ţ	5 0										
Total			3	42	14.0	23	3 0	Total					1	0	0.0	0	0
PUNTING	NO	YDS	AVG	NET	тв	IN20) LG	PUNT	ING		NO	YDS	AVG	NET	ТВ	IN20	LG
P.O'Donnell	1	46	46.0	46.0	0	() 46	T.Mor	stead		1	46	46.0	44.0	0	1	46
Total	1	46	46.0	46.0	0	() 46	Total			1	46	46.0	44.0	0	1	46
PUNT RETURNS		NO	YDS	AVG	FC	LC	G TD	PUNT	RET	URNS		NO	YDS	AVG	FC	LG	TD
R.Cobb		1	2	2.0	0	2	2 0	C.Wils	son			0	0	0.0	1	0	0
Total		1	2	2.0	0	2	2 0	Total				0	0	0.0	1	0	0
KICKOFF RETURNS		NO	YDS	AVG	FC	LG		кіск	OFF F	RETURNS		NO	YDS	AVG	FC	LG	TD
K.Nixon		2	113	56.5	0	93		R.Mos	tert			6	114	19.0	0	27	0
R.Doubs		2	39	19.5	0	21		A.Ing	bld			1	8	8.0	0	8	0
J.Deguara		1	0	0.0	0	(
Total		5	152	30.4	0	93	3 0	Total				7	122	17.4	0	27	0
Green Bay P FUMBLES	ackers			FUM	LOS	т о	WN-REC	VDS	TD	FORCED		-REC	YDS	TD	OUT-E	IDS	
A.Rodgers				101-1		0	0		0	0	011	0	0	0	001-1	0	
A.Dillon				0		0	1		0	0		0	0	0		0	
J.Reed				0		0	0		0	1		1	0	0		0	
P.Smith				0		0	0		0	1		0	0	0		0	
Total				1		0	1		0	2		1	0	0		0	
Miami Dolph	nins																
FUMBLES				FUM			WN-REC		TD	FORCED	OPP	-REC	YDS	TD	OUT-E		
T.Tagovailoa				2		0	1		0	0		0	0	0		0	
R.Mostert				1		1	C		0	0		0	0	0		0	
R.Hunt				0		0	1		0	0		0	0	0		0	
Total				3		1	2	-7	0	0		0	0	0		0	

Final Team Statistics

Final Team Sta	Visitor	Home
	Packers	Dolphins
TOTAL FIRST DOWNS	17	15
By Rushing	4	5
By Passing	11	10
By Penalty	2	0
THIRD DOWN EFFICIENCY	2-14-14.3%	2-7-28.6%
FOURTH DOWN EFFICIENCY	3-5-60.0%	1-1-100.0%
TOTAL NET YARDS	301	376
Total Offensive Plays (inc. times thrown passing)	65	45
Average gain per offensive play	4.6	8.4
NET YARDS RUSHING	79	82
Total Rushing Plays	25	18
Average gain per rushing play	3.2	4.6
Tackles for a loss-number and yards	2-6	1-1
NET YARDS PASSING	222	294
Times thrown - yards lost attempting to pass	2-16	2-16
Gross yards passing	238	310
PASS ATTEMPTS-COMPLETIONS-HAD INTERCEPTED	38-24-1	25-16-3
Avg gain per pass play (inc.# thrown passing)	5.6	10.9
KICKOFFS Number-In End Zone-Touchbacks	7-2-0	5-2-0
PUNTS Number and Average	1-46.0	1-46.0
Had Blocked	0	0
FGs - PATs Had Blocked	0-0	0-0
Net Punting Average	46.0	44.0
TOTAL RETURN YARDAGE (Not Including Kickoffs)	44	0
No. and Yards Punt Returns	1-2	0-0
No. and Yards Kickoff Returns	5-152	7-122
No. and Yards Interception Returns	3-42	1-0
PENALTIES Number and Yards	5-40	8-62
FUMBLES Number and Lost	1-0	3-1
TOUCHDOWNS	2	2
Rushing	1	1
Passing	1	1
EXTRA POINTS Made-Attempts	2-2	2-2
Kicking Made-Attempts	2-2	2-2
FIELD GOALS Made-Attempts	4-4	2-3
RED ZONE EFFICIENCY	2-5-40%	1-2-50%
GOAL TO GO EFFICIENCY	2-4-50%	1-2-50%
SAFETIES	0	0
FINAL SCORE	26	20
TIME OF POSSESSION	32:00	28:00

Ball Possession And Drive Chart

#	Time Recd	Time Lost		How Ball Obtained	Drive Began	# Play	Yds Gain	Yds Pen	Net Yds	1st Down	Last Scrm	How Given Up
1	11:10	9:26	1:44	Kickoff	MIA 9	4	-9	0	-9	0	* MIA 18	Field Goal
2	9:08	4:10	4:58	Kickoff	GB 46	10	54	0	54	4	* MIA 1	Touchdown
3	0:30	13:25	2:05	Punt	GB 12	5	51	0	51	1	MIA 37	Downs
4	10:52	9:17	1:35	Kickoff	GB 12	4	8	0	8	0	GB 20	Downs
5	4:18	2:40	1:38	Kickoff	GB 13	3	5	0	5	0	GB 18	Punt
6	1:55	0:02	1:53	Fumble	MIA 49	8	21	0	21	1	MIA 28	Field Goal
7	15:00	7:53	7:07	Kickoff	GB 22	11	78	0	78	5	* MIA 1	Touchdown
8	2:25	14:08	3:17	Missed FG	GB 38	6	33	-10	23	2	MIA 39	Interception
9	13:59	11:45	2:14	Interception	MIA 14	6	2	2	4	1	* MIA 10	Field Goal
10	6:02	2:02	4:00	Interception	GB 36	9	61	-5	56	3	* MIA 8	Field Goal
11	1:29	0:00	1:29	Interception	MIA 39	3	-3	0	-3	0	MIA 41	End of Game

(468) Average GB 43

Miami Dolphins

#	Time Recd	Time Lost		How Ball Obtained	Drive Began	# Play	Yds Gain	Yds Pen	Net Yds	1st Down	Last Scrm	How Given Up
1	15:00	11:10	3:50	Kickoff	MIA 20	8	52	0	52	3	GB 28	Field Goal
2	9:26	9:08	0:18	Kickoff	MIA 16	1	84	0	84	1	MIA 16	Touchdown
3	4:10	0:30	3:40	Kickoff	MIA 25	5	29	-10	19	2	MIA 44	Punt
4	13:25	10:52	2:33	Downs	MIA 38	3	77	-15	62	3	* GB 1	Touchdown
5	9:17	4:18	4:59	Downs	GB 20	7	14	-10	4	1	* GB 16	Field Goal
6	2:40	1:55	0:45	Punt	MIA 41	2	8	0	8	0	MIA 49	Fumble
7	0:02	0:00	0:02	Kickoff		0	0	0	0	0		End of Half
8	7:53	2:25	5:28	Kickoff	MIA 25	10	45	0	45	2	GB 30	Missed FG
9	14:08	13:59	0:09	Interception	MIA 20	1	0	0	0	0	MIA 20	Interception
10	11:45	6:02	5:43	Kickoff	MIA 18	9	57	-5	52	3	GB 30	Interception
11	2:02	1:29	0:33	Kickoff	MIA 28	2	3	0	3	0	MIA 31	Interception

(311) Average MIA 31

* inside opponent's 20

Time of	Possession by Quarter	1st	2nd	3rd	4th C	т	Total
Visitor	Green Bay Packers	7:12	6:41	9:32	8:35		32:00
Home	Miami Dolphins	7:48	8:19	5:28	6:25		28:00
Kickoff I	Drive NoStart Average	Packers: 5	- GB 37	Do	olphins: 6 - MIA	22	

Final Defensive Statistics

Green Bay Packers			R	egular	Defens	ive Pl	ays					s	pecial	Team	IS			Misc		
	TKL	AST	сомв	SK	/ YDS	TFL	Q	IN	PD	FF	FR	TKL	AST	FF	FR	BL	TKL	AST	FF	FR
A.Amos	9	2	11	0	0	0	0	0	0	0	0	0	0	0	0	0	0	0	0	0
J.Reed	4	2	6	1	6	1	2	0	0	1	1	0	0	0	0	0	0	0	0	0
P.Smith	5	0	5	1	10	0	2	0	0	1	0	0	0	0	0	0	0	0	0	0
J.Alexander	4	0	4	0	0	0	0	1	1	0	0	0	0	0	0	0	0	0	0	0
R.Douglas	3	0	3	0	0	0	0	1	2	0	0	0	0	0	0	0	0	0	0	0
T.Slaton	2	1	3	0	0	1	0	0	0	0	0	0	0	0	0	0	0	0	0	0
D.Campbell	1	2	3	0	0	0	0	1	1	0	0	0	0	0	0	0	0	0	0	0
J.Hollins	0	3	3	0	0	0	0	0	0	0	0	0	0	0	0	0	0	0	0	0
I.Gaines	1	0	1	0	0	0	0	0	0	0	0	1	1	0	0	0	0	0	0	0
D.Savage	1	0	1	0	0	0	0	0	0	0	0	0	0	0	0	0	0	0	0	0
K.Enagbare	0	1	1	0	0	0	1	0	1	0	0	0	0	0	0	0	0	0	0	0
D.Wyatt	0	1	1	0	0	0	1	0	0	0	0	0	0	0	0	0	0	0	0	0
Q.Walker	0	1	1	0	0	0	0	0	1	0	0	0	0	0	0	0	0	0	0	0
R.Ford	0	1	1	0	0	0	0	0	0	0	0	0	0	0	0	0	0	0	0	0
K.Clark	0	1	1	0	0	0	0	0	0	0	0	0	0	0	0	0	0	0	0	0
T.Carpenter	0	0	0	0	0	0	0	0	0	0	0	2	0	0	0	0	0	0	0	0
E.Wilson	0	0	0	0	0	0	0	0	0	0	0	1	0	0	0	0	0	0	0	0
T.Davis	0	0	0	0	0	0	0	0	0	0	0	1	0	0	0	0	0	0	0	0
D.Leavitt	0	0	0	0	0	0	0	0	0	0	0	0	2	0	0	0	0	0	0	0
I.McDuffie	0	0	0	0	0	0	0	0	0	0	0	0	1	0	0	0	0	0	0	0
A.Dillon	0	0	0	0	0	0	0	0	0	0	0	0	0	0	0	0	0	0	0	1
Total	30	15	45	2	16	2	6	3	6	2	1	5	4	0	0	0	0	0	0	1

TKL = Tackle AST = Assist COMB = Combined QH=QB Hit IN = Interception PD = Pass Defense FF = Forced Fumble FR = Fumble Recovery

Miami Dolphins			R	egular	Defens	ive Pla	ys					5	Special	Team	ıs			Misc		
	TKL	AST	СОМВ	SK	/ YDS	TFL Q	λ	IN	PD	FF	FR	TKL	AST	FF	FR	BL	TKL	AST	FF	FR
J.Holland	7	0	7	0	0	1	0	0	0	0	0	1	0	0	0	0	0	0	0	0
E.Roberts	4	3	7	1	13	1	1	0	0	0	0	0	0	0	0	0	0	0	0	0
E.Rowe	6	0	6	1	3	1	1	0	1	0	0	0	0	0	0	0	0	0	0	0
J.Phillips	5	1	6	0	0	0	0	0	0	0	0	0	0	0	0	0	0	0	0	0
K.Kohou	5	0	5	0	0	0	0	1	2	0	0	0	0	0	0	0	0	0	0	0
C.Wilkins	3	2	5	0	0	0	0	0	2	0	0	0	0	0	0	0	0	0	0	0
X.Howard	3	1	4	0	0	1	0	0	1	0	0	0	0	0	0	0	0	0	0	0
J.Baker	3	0	3	0	0	0	0	0	0	0	0	0	0	0	0	0	0	0	0	0
R.Davis	2	1	3	0	0	0	0	0	0	0	0	0	0	0	0	0	0	0	0	0
Z.Sieler	2	1	3	0	0	1	0	0	0	0	0	0	0	0	0	0	0	0	0	0
A.Van Ginkel	2	0	2	0	0	1	0	0	0	0	0	0	0	0	0	0	0	0	0	0
V.McKinley	1	0	1	0	0	0	0	0	0	0	0	0	0	0	0	0	0	0	0	0
B.Chubb	0	1	1	0	0	0	1	0	0	0	0	0	0	0	0	0	0	0	0	0
K.Crossen	0	0	0	0	0	0	0	0	1	0	0	0	1	0	0	0	0	0	0	0
J.Bethel	0	0	0	0	0	0	0	0	0	0	0	2	0	0	0	0	0	0	0	0
C.Fejedelem	0	0	0	0	0	0	0	0	0	0	0	1	1	0	0	0	0	0	0	0
B.Shell	0	0	0	0	0	0	0	0	0	0	0	0	0	0	0	0	1	0	0	0
R.Mostert	0	0	0	0	0	0	0	0	0	0	0	0	0	0	0	0	1	0	0	0
A.Ingold	0	0	0	0	0	0	0	0	0	0	0	0	0	0	0	0	1	0	0	0
T.Tagovailoa	0	0	0	0	0	0	0	0	0	0	0	0	0	0	0	0	0	0	0	1
R.Hunt	0	0	0	0	0	0	0	0	0	0	0	0	0	0	0	0	0	0	0	1
Total	43	10	53	2	16	6	3	1	7	0	0	4	2	0	0	0	3	0	0	2

First Half Summary

		F	ERIOD SCORES		TIME OF POSSESSION		
Packers			10 3 = 13	Packers	13:53		
Dolphins			10 10 = 20	Dolphins	16:07		
				Scoring Plays			
Team	Qtr	Time	Play Description (Extra P	oint) (Drive Info)		Visitor	Home
Dolphins	1	11:10	J.Sanders 46 yd. Field Goal	(8-52, 3:50)		0	3
Packers	1	9:26	M.Crosby 36 yd. Field Goal ((49, 1:44)		3	3
Dolphins	1	9:08	J.Waddle 84 yd. pass from 1	T.Tagovailoa (J.Sanders kick) (1	84, 0:18)	3	10
Packers	1	4:10	M.Lewis 1 yd. pass from A.F	odgers (M.Crosby kick) (10-54,	4:58)	10	10
Dolphins	2	10:52	J.Wilson 1 yd. run (J.Sander	s kick) (3-62, 2:33)		10	17
Dolphins	2	4:18	J.Sanders 34 yd. Field Goal	(7-4, 4:59)		10	20
Packers	2	0:02	M.Crosby 46 yd. Field Goal (8-21, 1:53)		13	20

Green Bay Packers	Miami Dolphins	
Average Drive Start	GB 38	MIA 37
Red Zone Efficiency	1-2-50%	1-2-50%
Fumbles-Number and Lost	0 - 0	3 - 1
Penalties-Number and Yards	2 - 15	5 - 45
Punts-Number and Average	1 - 46.0	1 - 46.0
Pass Attempts-Completions-Had Intercepted	22 - 12 - 0	12 - 9 - 0
Times thrown-yards lost attempting to pass	2-16	2-16
Gross Yards Passing	114	229
NET YARDS PASSING	98	213
NET YARDS RUSHING	32	58
Total Offensive Plays	32	24
TOTAL NET YARDS	130	271
THIRD DOWN EFFICIENCY	1-8-12.5%	1-4-25.0%
First Downs Rushing-Passing-by Penalty	1 - 5 - 0	4 - 6 - 0
TOTAL FIRST DOWNS	6	10
	Green Bay Packers	Miami Dolphins

	Gr	een Ba	y Pack	ers						м	iami Do	olphins	5				
RUSHING			ATT	YDS	AV	G	LG	TD	RUSHING			ATT	YDS	AV	G	LG	TD
A.Rodgers			2	19	9.	5	12	0	R.Mostert			4	33	8	.3	17	0
A.Dillon			3	7	2.	3	6	0	J.Wilson			5	25	5	.0	12	1
A.Jones			2	6	3.	0	4	0	T.Tagovailoa			1	0	0	.0	0	0
D.Leavitt			1	0	0.	0	0	0									
Total			8	32	4.	0	12	0	Total			10	58	5	.8	17	1
PASSING	ATT	СМР	YDS	SK/YD	TD	LG	IN	RT	PASSING	ATT	СМР	YDS	SK/YD	TD	LG	IN	RT
A.Rodgers	22	12	114	2/16	1	42	0	84.3	T.Tagovailoa	12	9	229	2/16	1	84	0	144.4
Total	22	12	114	2/16	1	42	0	84.3	Total	12	9	229	2/16	1	84	0	144.4
PASS RECEIVING		TAR	REC	YDS	AV	G	LG	TD	PASS RECEIVING		TAR	REC	YDS	AV	G	LG	TD
C.Watson		8	6	49	8.	2	20	0	T.Hill		4	3	84	28	.0	52	0
A.Lazard		6	2	53	26.	5	42	0	J.Waddle		2	2	96	48	.0	84	1
A.Dillon		2	1	7	7.	0	7	0	M.Gesicki		1	1	24	24	.0	24	0
R.Doubs		3	1	2	2.	0	2	0	T.Sherfield		1	1	15	15	.0	15	0
A.Jones		1	1	2	2.	0	2	0	D.Smythe		1	1	8	8	.0	8	0
M.Lewis		1	1	1	1.	0	1	1	R.Mostert		1	1	2	2	.0	2	0
R.Cobb		1	0	0	0.	0	0	0	A.Ingold		1	0	0	0	.0	0	0
									J.Wilson		1	0	0	0.	.0	0	0
Total		22	12	114	9.	5	42	1	Total		12	9	229	25	.4	84	1
Green Bay Packers				Regu	lar D	efens	sive I	Plays		Special	Teams			ľ	Misc		

First Half Summary

	TKL	AST	СОМВ	SK	/ YDS	TFL	Q	IN	PD	FF	FR	TKL	AST	FF	FR	BL	TKL	AST	FF	FR
A.Amos	6	1	7	0	0	0	0	0	0	0	0	0	0	0	0	0	0	0	0	0
J.Reed	3	1	4	1	6	1	2	0	0	1	1	0	0	0	0	0	0	0	0	0
P.Smith	3	0	3	1	10	0	1	0	0	1	0	0	0	0	0	0	0	0	0	0
J.Alexander	2	0	2	0	0	0	0	0	0	0	0	0	0	0	0	0	0	0	0	0
Total	14	2	16	2	16	1	3	0	0	2	1	0	0	0	0	0	0	0	0	0

Miami Dolphins			R	egular	Defens	ive Pla	ays					5	Special	Tean	15			Misc		
	TKL	AST	COMB	SK	/ YDS	TFL	QH	IN	PD	FF	FR	TKL	AST	FF	FR	BL	TKL	AST	FF	FR
E.Roberts	3	2	5	1	13	1	1	0	0	0	0	0	0	0	0	0	0	0	0	0
J.Holland	3	0	3	0	0	1	0	0	0	0	0	1	0	0	0	0	0	0	0	0
E.Rowe	3	0	3	1	3	1	1	0	1	0	0	0	0	0	0	0	0	0	0	0
R.Davis	2	0	2	0	0	0	0	0	0	0	0	0	0	0	0	0	0	0	0	0
Total	11	2	13	2	16	3	2	0	1	0	0	1	0	0	0	0	0	0	0	0

	Green Bay Packers vs Miami Dolphins at Hard Rock Stadium		
Play By Play	First Quarter	12/25/	/2022
	ss and elects to defer. MIA elects to Receive, and GB elects to defend the west goal.	, ,	
M.Crosby kicks 62	yards from GB 35 to MIA 3. R.Mostert to MIA 32 for 29 yards (T.Carpenter).		
PENALTY on MIA-	C.Fejedelem, Offensive Holding, 10 yards, enforced at MIA 30.		
	15:00, (1st play from scrimmage 14:53)		
1-10-MIA 20	(14:53) (Shotgun) T.Tagovailoa pass incomplete short left to A.Ingold (K.Enagbare).		
2-10-MIA 20	(14:49) R.Mostert right guard to MIA 34 for 14 yards (A.Amos).		R1
1-10-MIA 34	(14:11) (Shotgun) T.Tagovailoa pass short left to T.Hill to MIA 48 for 14 yards (D.Campbell) [J.Reed].		P2
1-10-MIA 48	(13:29) R.Mostert up the middle to GB 35 for 17 yards (A.Amos).		R3
1-10-GB 35	(12:47) R.Mostert left guard to GB 33 for 2 yards (J.Reed, J.Hollins).		
	Timeout #1 by MIA at 12:01.		
2-8-GB 33	(12:01) (Shotgun) J.Wilson right guard to GB 28 for 5 yards (T.Slaton).		
3-3-GB 28	(11:20) (Shotgun) T.Tagovailoa pass incomplete deep right to T.Hill.		
4-3-GB 28	(11:15) J.Sanders 46 yard field goal is GOOD, Center-B.Ferguson, Holder-T.Morstead.		
	GB 0 MIA 3, 8 plays, 52 yards, 3:50 drive, 3:50 elapsed		
J.Sanders kicks 67 y	vards from MIA 35 to GB -2. K.Nixon to MIA 9 for 93 yards (J.Bethel).	1	
	s at 11:10, (1st play from scrimmage 10:56)		
1-9-MIA 9	(10:56) A.Jones right end pushed ob at MIA 5 for 4 yards (E.Roberts; X.Howard).		
2-5-MIA 5	(10:18) A.Rodgers sacked at MIA 18 for -13 yards (E.Roberts).		
3-18-MIA 18	(9:34) (Shotgun) A.Rodgers pass incomplete short middle to R.Doubs.		
4-18-MIA 18	(9:30) M.Crosby 36 yard field goal is GOOD, Center-J.Coco, Holder-P.O'Donnell.		
	GB 3 MIA 3, 4 plays, -9 yards, 1:44 drive, 5:34 elapsed		
M.Crosby kicks 65	yards from GB 35 to MIA 0. R.Mostert to MIA 16 for 16 yards (T.Carpenter).]	
Miami Dolphins at	9:26, (1st play from scrimmage 9:21)		
1-10-MIA 16	(9:21) T.Tagovailoa pass short right to J.Waddle for 84 yards, TOUCHDOWN.		P4
	J.Sanders extra point is GOOD, Center-B.Ferguson, Holder-T.Morstead.		
	GB 3 MIA 10, 1 plays, 84 yards, 0:18 drive, 5:52 elapsed		
J.Sanders kicks 19 y	vards from MIA 35 to GB 46. J.Deguara to GB 46 for no gain.		
Green Bay Packers	s at 9:08, (1st play from scrimmage 9:06)		
1-10-GB 46	(9:06) A.Rodgers pass short left to A.Lazard to MIA 43 for 11 yards (K.Kohou).		P1
1-10-MIA 43	(8:30) (Shotgun) A.Dillon right guard to MIA 37 for 6 yards (E.Roberts).		
2-4-MIA 37	(7:54) (Shotgun) A.Rodgers pass short left to C.Watson to MIA 17 for 20 yards (E.Rowe).		P2
1-10-MIA 17	(7:08) (Shotgun) A.Rodgers pass short left to A.Jones pushed ob at MIA 15 for 2 yards (E.Roberts).		
2-8-MIA 15	(6:29) (Shotgun) A.Rodgers pass incomplete short right to C.Watson (K.Crossen).		
3-8-MIA 15	(6:24) (Shotgun) A.Rodgers scrambles left guard to MIA 3 for 12 yards (V.McKinley).		R3
1-3-MIA 3	(5:38) (Shotgun) A.Rodgers pass short middle to C.Watson pushed ob at MIA 5 for -2 yards (J.Holland, E.Roberts).		
2-5-MIA 5	(5:05) A.Rodgers pass incomplete short middle to A.Lazard (E.Rowe).		
3-5-MIA 5	(4:58) (Shotgun) A.Rodgers pass short right to C.Watson to MIA 1 for 4 yards (J.Holland).		
	Timeout #1 by GB at 04:14.		
4-1-MIA 1	(4:14) A.Rodgers pass short left to M.Lewis for 1 yard, TOUCHDOWN.		P4
	M.Crosby extra point is GOOD, Center-J.Coco, Holder-P.O'Donnell.		
	GB 10 MIA 10, 10 plays, 54 yards, 4:58 drive, 10:50 elapsed		
M.Crosby kicks 49	yards from GB 35 to MIA 16. R.Mostert to MIA 25 for 9 yards (I.Gaines).		
Miami Dolphins at	4:10, (1st play from scrimmage 4:05)		
1-10-MIA 25	(4:05) (Shotgun) J.Wilson left tackle to MIA 37 for 12 yards (A.Amos).		R5
1-10-MIA 37	(3:21) (Shotgun) T.Tagovailoa pass short middle to T.Hill to GB 45 for 18 yards (J.Alexander).		P6
1-10-GB 45	(2:39) J.Wilson up the middle to GB 39 for 6 yards (P.Smith).		
2-4-GB 39	(2:00) (Shotgun) T.Tagovailoa scrambles up the middle to GB 36 for 3 yards (D.Lowry).		
	PENALTY on MIA-C. Williams, Offensive Holding, 10 yards, enforced at GB 39 - No Play.		
2-14-GB 49	(1:26) (Shotgun) T.Tagovailoa FUMBLES (Aborted) at MIA 43, and recovers at MIA 43. T.Tagovailoa to MIA 44 for 1 yard.		
3-21-MIA 44	(:42) (Shotgun) T.Tagovailoa pass incomplete short right to J.Wilson.		

3-21-MIA 44 (:42) (Shotgun) T.Tagovailoa pass incomplete short right to J.Wilson.

4-21-MIA 44 (:39) T.Morstead punts 46 yards to GB 10, Center-B.Ferguson. R.Cobb to GB 12 for 2 yards (J.Bethel).

Green Bay Packers at 0:30

1-10-GB 12	(:30) (Shotgun) A.Rodgers pa	ass deep lef	t to A.	Lazaro	to M	IA 46 f	or 42 yards (K	Kohou).
END OF QUARTER	Ĺ	Time	F	irst D	owns		Effici	encies
	Score	Poss	R	Р	х	Т	3 Down	4 Down
Green Bay Packers	10	7:12	1	4	0	5	1/3	1/1
Miami Dolphins	10	7:48	3	3	0	6	0/2	0/0

	Green Bay Packers vs Miami Dolphins at Hard Rock Stadium	
Play By Play	Second Quarter 12/2	5/2022
Green Bay Packers		
1-10-MIA 46	(15:00) (Shotgun) A.Jones left guard to MIA 44 for 2 yards (R.Davis).	
2-8-MIA 44	(14:18) (Shotgun) A.Rodgers pass incomplete short middle to A.Lazard.	
3-8-MIA 44	(14:14) (Shotgun) A.Rodgers scrambles left end to MIA 37 for 7 yards (J.Phillips).	
4-1-MIA 37	(13:30) (Shotgun) A.Rodgers pass incomplete deep left to C.Watson.	
Miami Dolphins at	13:25	
1-10-MIA 38	(13:25) R.Mostert left guard to GB 49 for 13 yards (J.Alexander).	
	PENALTY on MIA-T.Armstead, Offensive Holding, 10 yards, enforced at MIA 38 - No Play.	
1-20-MIA 28	(12:57) (Shotgun) T.Tagovailoa pass deep right to M.Gesicki to GB 48 for 24 yards (A.Amos).	P7
1-10-GB 48	(12:12) (Shotgun) J.Wilson right guard to GB 44 for 4 yards (J.Reed, J.Hollins).	
	PENALTY on MIA, Illegal Shift, 5 yards, enforced at GB 48 - No Play.	
1-15-MIA 47	(11:44) T.Tagovailoa pass deep middle to T.Hill to GB 1 for 52 yards (R.Ford; A.Amos).	P8
<u>1-1-GB 1</u>	(10:55) (Shotgun) J.Wilson right guard for 1 yard, TOUCHDOWN.	R9
	J.Sanders extra point is GOOD, Center-B.Ferguson, Holder-T.Morstead.	
	GB 10 MIA 17, 3 plays, 62 yards, 2:33 drive, 4:08 elapsed	٦
J.Sanders kicks 63	vards from MIA 35 to GB 2. K.Nixon pushed ob at GB 25 for 23 yards (J.Holland).	_
PENALTY on GB-K	Enagbare, Offensive Holding, 10 yards, enforced at GB 22.	
	s at 10:52, (1st play from scrimmage 10:46)	
1-10-GB 12	(10:46) (Shotgun) A.Rodgers pass short right to A.Dillon to GB 19 for 7 yards (X.Howard, J.Phillips).	
2-3-GB 19	(10:08) A.Dillon left guard to GB 20 for 1 yard (C.Wilkins).	
3-2-GB 20	(9:25) (Shotgun) A.Rodgers pass incomplete short left to R.Doubs.	
4-2-GB 20	(9:21) (Punt formation) D.Leavitt up the middle to GB 20 for no gain (R.Davis).	
Miami Dolphins at	9:17	
1-10-GB 20	(9:17) (Shotgun) R.Mostert left end to GB 17 for 3 yards (Q.Walker, J.Hollins).	
	PENALTY on MIA-R.Hunt, Offensive Holding, 10 yards, enforced at GB 20 - No Play.	
1-20-GB 30	(8:47) (Shotgun) T.Tagovailoa pass short left to J.Waddle to GB 18 for 12 yards (A.Amos).	
2-8-GB 18	(8:04) (Shotgun) T.Tagovailoa sacked at GB 24 for -6 yards (J.Reed).	
	Timeout #2 by MIA at 07:21.	
3-14-GB 24	(7:21) (Shotgun) T.Tagovailoa pass short middle to T.Sherfield to GB 9 for 15 yards (A.Amos).	P10
1-9-GB 9	(6:36) (Shotgun) J.Wilson left guard to GB 8 for 1 yard (J.Reed; J.Hollins).	
2-8-GB 8	(5:52) (Shotgun) T.Tagovailoa sacked at GB 20 for -12 yards (P.Smith). FUMBLES (P.Smith) [P.Smith], recovered by MIA-R.Hunt at GB 18.	
3-18-GB 18	(5:05) (Shotgun) T.Tagovailoa pass short left to R.Mostert to GB 16 for 2 yards (J.Alexander, K.Enagbare).	
4-16-GB 16	(4:23) J.Sanders 34 yard field goal is GOOD, Center-B.Ferguson, Holder-T.Morstead.	
	GB 10 MIA 20, 7 plays, 4 yards, 4:59 drive, 10:42 elapsed	٦
J.Sanders kicks 70	vards from MIA 35 to GB -5. R.Doubs to GB 13 for 18 yards (C.Fejedelem).	1
Green Bay Packer	s at 4:18, (1st play from scrimmage 4:13)	
1-10-GB 13	(4:13) A.Rodgers sacked at GB 10 for -3 yards (E.Rowe).	
2-13-GB 10	(3:30) (Shotgun) A.Rodgers pass incomplete deep right to A.Lazard (X.Howard).	
3-13-GB 10	(3:24) (Shotgun) A.Rodgers pass short middle to C.Watson to GB 18 for 8 yards (J.Baker).	
4-5-GB 18	(2:48) P.O'Donnell punts 46 yards to MIA 36, Center-J.Coco, fair catch by C.Wilson.	
	PENALTY on GB-E. Wilson, Illegal Formation, 5 yards, enforced at MIA 36.	
Miami Dolphins at		
1-10-MIA 41	(2:40) (Shotgun) T.Tagovailoa pass short right to D.Smythe to MIA 49 for 8 yards (P.Smith, D.Wyatt) [K.Enagbare].	
Two-Minute Warni		
2-2-MIA 49	(2:00) R.Mostert right guard to 50 for 1 yard (J.Reed, D.Campbell). FUMBLES (J.Reed), RECOVERED by GB-J.Reed at MIA 49. J.Reed to MIA	
Green Bay Packer	49 for no gain (B.Shell).	
1-10-MIA 49	(1:55) (Shotgun) A.Rodgers pass incomplete short left to A.Dillon.	

1-10-MIA 49	(1:55) (Shotgun) A.Rodgers pass incomplete short left to A.Dillon.
2-10-MIA 49	(1:53) (Shotgun) A.Rodgers pass short right to C.Watson pushed ob at MIA 40 for 9 yards (J.Holland).
3-1-MIA 40	(1:47) A.Dillon up the middle to MIA 40 for no gain (Z.Sieler).

4-1-MIA 40 (1:03) A.Rodgers pass short right to C.Watson to MIA 30 for 10 yards (E.Rowe).

GB 13 MIA 20, 8 plays, 21 yards, 1:53 drive, 14:58 elapsed A.Crosby kicks 36 yards from GB 35 to MIA 29, A.Ingold to MIA 37 for 8 yards (E.Wilson).							
4-8-MIA 28	(:07) M.Crosby 46 yard field goal is GOOD, Center-J.Coco, Holder-P.O'Donnell.						
	Timeout #3 by GB at 00:07.						
3-10-MIA 30	(:48) (Shotgun) A.Rodgers pass short right to R.Doubs to MIA 28 for 2 yards (C.Wilkins).						
	Timeout #3 by MIA at 00:48.						
2-10-MIA 30	(:52) (Shotgun) A.Rodgers pass incomplete short right to A.Lazard (C.Wilkins).						
1-10-MIA 30	(:55) (Shotgun) A.Rodgers pass incomplete short middle to R.Cobb (K.Kohou).						
	Timeout #2 by GB at 00:55.						

END OF QUARTER		Time	F	irst D	owne		Effici	encies
END OF QUARTER	Score	Poss	R			т	3 Down	4 Down
Green Bay Packers	13	6:41	0	1	0	1	0/5	1/3
Miami Dolphins	20	8:19	1	3	0	4	1/2	0/0

	Green Bay Packers vs Miami Dolphins at Hard Rock Stadium	
Play By Play	Third Quarter	12/25/2022
	e, and MIA elects to defend the East goal.	
J.Sanders kicks 64 ya	ards from MIA 35 to GB 1. R.Doubs to GB 22 for 21 yards (K.Crossen; C.Fejedelem).	
Green Bay Packers	at 15:00, (1st play from scrimmage 14:54)	
1-10-GB 22	(14:54) A.Jones left end to GB 25 for 3 yards (C.Wilkins, Z.Sieler).	
2-7-GB 25	(14:15) (Shotgun) A.Rodgers pass short right to A.Lazard pushed ob at GB 29 for 4 yards (K.Kohou).	
3-3-GB 29	(13:36) (Shotgun) A.Dillon right tackle to GB 31 for 2 yards (C.Wilkins; B.Chubb).	
4-1-GB 31	(13:07) (No Huddle) A.Rodgers up the middle to GB 33 for 2 yards (C.Wilkins; E.Roberts).	R7
1-10-GB 33	(12:24) A.Dillon left end to GB 44 for 11 yards (J.Holland).	R8
1-10-GB 44	(11:38) A.Rodgers pass short right to J.Deguara to GB 48 for 4 yards (J.Phillips).	
2-6-GB 48	(10:54) (Shotgun) A.Dillon left end to GB 45 for -3 yards (Z.Sieler).	
3-9-GB 45	(10:11) (Shotgun) A.Rodgers pass short left to P.Taylor ran ob at MIA 38 for 17 yards (E.Rowe).	P9
1-10-MIA 38	(9:28) (Shotgun) A.Rodgers pass deep left to M.Lewis to MIA 7 for 31 yards (E.Rowe).	P10
<u>1-7-MIA 7</u>	(8:40) (Shotgun) A.Dillon left guard to MIA 1 for 6 yards (J.Phillips).	
2-1-MIA 1	(7:58) A.Dillon left tackle for 1 yard, TOUCHDOWN.	R11
	M.Crosby extra point is GOOD, Center-J.Coco, Holder-P.O'Donnell.	
	GB 20 MIA 20, 11 plays, 78 yards, 7:07 drive, 7:07 elapsed	
M.Crosby kicks 60 y	ards from GB 35 to MIA 5. R.Mostert to MIA 25 for 20 yards (D.Leavitt; I.McDuffie).	
Miami Dolphins at	7:53, (1st play from scrimmage 7:48)	
1-10-MIA 25	(7:48) (Shotgun) R.Mostert left guard to MIA 28 for 3 yards (P.Smith, T.Slaton).	
2-7-MIA 28	(7:08) R.Mostert left tackle to MIA 27 for -1 yards (T.Slaton, J.Reed).	
3-8-MIA 27	(6:29) (Shotgun) T.Tagovailoa pass short left to J.Waddle pushed ob at MIA 34 for 7 yards (J.Alexander) [P.Smith].	
4-1-MIA 34	(5:34) R.Mostert up the middle to MIA 43 for 9 yards (D.Savage, A.Amos).	R11
1-10-MIA 43	(4:56) (Shotgun) R.Mostert left guard to MIA 44 for 1 yard (J.Hollins; Q.Walker).	
2-9-MIA 44	(4:12) (Shotgun) T.Tagovailoa pass short right to J.Waddle to GB 32 for 24 yards (R.Douglas).	P12
1-10-GB 32	(3:24) T.Tagovailoa pass incomplete short right to A.Ingold (Q.Walker) [D.Wyatt].	
2-10-GB 32	(3:18) (Shotgun) T.Tagovailoa pass short left to R.Mostert to GB 30 for 2 yards (J.Alexander).	
3-8-GB 30	(2:36) (Shotgun) T.Tagovailoa pass incomplete short left.	
4-8-GB 30	(2:30) J.Sanders 48 yard field goal is No Good, Wide Right, Center-B.Ferguson, Holder-T.Morstead.	
Green Bay Packers	at 2:25	
1-10-GB 38	(2:25) A.Rodgers pass short middle to R.Doubs to 50 for 12 yards (X.Howard).	P12
<u>1-10-50</u>	(1:45) (Shotgun) A.Rodgers pass short left to A.Lazard to MIA 41 for 9 yards (K.Kohou).	
2-1-MIA 41	(1:03) (Shotgun) A.Rodgers pass short right to A.Jones pushed ob at MIA 34 for 7 yards (J.Baker).	P13
1-10-MIA 34	(:23) A.Jones right tackle to MIA 30 for 4 yards (R.Davis).	
	PENALTY on GB-R.Newman, Offensive Holding, 10 yards, enforced at MIA 34 - No Play.	
END OF QUARTE	R Time First Downs Efficiencies Score ^{Poss} R P X T 3 Down 4 Down	

END OF QUARTER		Time	г	irst D	owns		Effici	encies	
	Score	Poss	R	Р	х	Т	3 Down	4 Down	
Green Bay Packers	20	9:32	3	4	0	7	1/2	1/1	
Miami Dolphins	20	5:28	1	1	0	2	0/2	1/1	

	Green Bay Packers vs Miami Dolphins at Hard Rock Stadium	
Play By Play	Fourth Quarter	12/25/2022
Green Bay Packers c	ontinued.	
1-20-MIA 44	(15:00) (Shotgun) A.Rodgers pass incomplete deep left to R.Doubs.	
2-20-MIA 44	(14:54) (Shotgun) A.Rodgers pass short middle to A.Dillon to MIA 39 for 5 yards (J.Baker).	
3-15-MIA 39	(14:16) (Shotgun) A.Rodgers pass deep left intended for A.Lazard INTERCEPTED by K.Kohou [B.Chubb] at MIA -1. Touchback.	
Miami Dolphins at	14:08	
1-10-MIA 20 Green Bay Packers	(14:08) (Shotgun) T.Tagovailoa pass deep left intended for T.Hill INTERCEPTED by J.Alexander at MIA 37. J.Alexander pushed ob at MIA for 23 yards (R.Mostert). at 13:59	. 14
1-10-MIA 14	(13:59) (Shotgun) A.Rodgers pass incomplete short middle to R.Tonyan (C.Wilkins).	
2-10-MIA 14	(13:55) (Shotgun) PENALTY on GB-R.Newman, False Start, 5 yards, enforced at MIA 14 - No Play.	
2-15-MIA 19	(13:55) (Shotgun) A.Rodgers pass short right to R.Cobb to MIA 14 for 5 yards (J.Holland).	
2 10 10111 10	PENALTY on MIA-J.Phillips, Roughing the Passer, 7 yards, enforced at MIA 14.	X14
1-7-MIA 7	(13:20) (Shotgun) A.Rodgers to MIA 11 for -4 yards. FUMBLES, recovered by GB-A.Dillon at MIA 7. A.Dillon to MIA 5 for 2 yards (E.Ro	
2-5-MIA 5	(12:39) A.Rodgers pass short left to A.Lazard to MIA 10 for -5 yards (A.Van Ginkel).	oera).
3-10-MIA 10	(11:56) (Shotgun) A.Rodgers pass incomplete short left to A.Lazard.	
4-10-MIA 10	(11:49) M.Crosby 28 yard field goal is GOOD, Center-J.Coco, Holder-P.O'Donnell.	
4-10-MIA 10	GB 23 MIA 20, 6 plays, 4 yards, 1 penalty, 2:14 drive, 3:15 elapsed	
M Crosby kicks 65 y	ards from GB 35 to MIA 0. R.Mostert to MIA 18 for 18 yards (I.Gaines; D.Leavitt).	
	11:45, (1st play from scrimmage 11:40)	
1-10-MIA 18	(11:40) J.Wilson left guard to MIA 25 for 7 yards (A.Amos).	
2-3-MIA 25	(11:05) (No Huddle) T.Tagovailoa pass deep right to J.Waddle to MIA 41 for 16 yards (A.Amos).	P13
1-10-MIA 41	(10:21) J.Wilson left guard to MIA 44 for 3 yards (J.Reed, D.Campbell).	115
2-7-MIA 44	(9:40) (Shotgun) J.Wilson left guard to MIA 44 for no gain (P.Smith, K.Clark).	
3-7-MIA 44	(8:56) (Shotgun) T.Tagovailoa pass short middle to T.Sherfield to GB 46 for 10 yards (R.Douglas).	P14
1-10-GB 46	(8:10) (Shotgun) T.Tagovalioa pass incomplete short middle to J.Waddle (R.Douglas).	114
2-10-GB 46	(8:06) (Shotgun) T.Tagovailoa pass deep middle to T.Hill to GB 27 for 19 yards (A.Amos).	P15
1-10-GB 27	(7:24) J.Wilson left guard to GB 25 for 2 yards (I.Gaines).	115
2-8-GB 25	(6:41) (Shotgun) T.Tagovailoa pass short right to J.Waddle pushed ob at GB 10 for 15 yards (D.Savage).	
2-8-GB 25	(0.41) (Shorgun) 1.1 agovanoa pass short right to J. waddle pushed of at GB 10 101 15 yatus (J. Savage). PENALTY on MIA-J Waddle, Illegal Formation, 5 yards, enforced at GB 25 - No Play.	
2-13-GB 30	(6:09) (Shotgun) T.Tagovailoa pass short right intended for R.Mostert INTERCEPTED by D.Campbell at GB 22. D.Campbell to GB 36 for 1 yards (A.Ingold).	4
Green Bay Packers		
1-10-GB 36	(6:02) A.Jones left end pushed ob at GB 37 for 1 yard (K.Kohou).	
2-9-GB 37	(5:23) (Shotgun) A.Rodgers pass deep right to R.Doubs pushed ob at MIA 41 for 22 yards (J.Holland).	P15
1-10-MIA 41	(4:42) (Shotgun) A.Rodgers left end to MIA 41 for no gain (A.Van Ginkel).	
2-10-MIA 41	(4:03) A.Rodgers pass short middle to R.Tonyan to MIA 28 for 13 yards (E.Rowe).	P16
	Timeout #1 by GB at 03:18.	
1-10-MIA 28	(3:18) (Shotgun) A.Rodgers scrambles left end to MIA 20 for 8 yards (J.Holland).	
	PENALTY on GB-J.Myers, Offensive Holding, 10 yards, enforced at MIA 28 - No Play.	
1-20-MIA 38	(3:10) A.Jones right end to MIA 20 for 18 yards (J.Holland). MIA-E.Rowe was injured during the play.	
	Timeout #1 by MIA at 03:03.	
2-2-MIA 20	(3:03) (Shotgun) PENALTY on MIA-J.Jenkins, Encroachment, 5 yards, enforced at MIA 20 - No Play.	X17
1-10-MIA 15	(3:03) A.Jones left end to MIA 18 for -3 yards (X.Howard).	
	Timeout #2 by MIA at 02:57.	
2-13-MIA 18	(2:57) (Shotgun) A.Dillon up the middle to MIA 10 for 8 yards (J.Phillips). Timeout #3 by MIA at 02:52.	
3-5-MIA 10	(2:52) (Shotgun) A.Dillon up the middle to MIA 8 for 2 yards (J.Phillips, R.Davis). Timeout #2 by GB at 02:06.	
4-3-MIA 8	(2:06) M.Crosby 26 yard field goal is GOOD, Center-J.Coco, Holder-P.O'Donnell.	

M.Crosby kicks 61 yards from GB 35 to MIA 4. R.Mostert to MIA 28 for 24 yards (T.Davis).

Two-Minute Warning

Miami Dolphins at 2:02, (1st play from scrimmage 1:56)

1-10-MIA 28 (1:56) (Shotgun) T.Tagovailoa pass short right to J.Wilson to MIA 31 for 3 yards (R.Douglas).

2-7-MIA 31 (1:34) (No Huddle, Shotgun) T.Tagovailoa pass short right intended for M.Gesicki INTERCEPTED by R.Douglas at MIA 44. R.Douglas to MIA 39 for 5 yards. Green Bay Packers at 1:29

1-10-MIA 39 (1:29) A.Rodgers kneels to MIA 40 for -1 yards.

2-11-MIA 40 (:53) A.Rodgers kneels to MIA 41 for -1 yards.

3-12-MIA 41 (:29) A.Rodgers kneels to MIA 42 for -1 yards.

END OF QUARTER		Time	F	irst D	owns		Efficiencies					
	Score	Poss	R	Р	Х	Т	3 Down	4 Down				
Green Bay Packers	26	8:35	0	2	2	4	0/4	0/0				
Miami Dolphins	20	6:25	0	3	0	3	1/1	0/0				

Miscellaneous Statistics Report

Green Bay Packers vs Miami Dolphins 12/25/2022 at Hard Rock Stadium

Ten Longest Plays for Green Bay Packers

Yards	Qtr	Play Start	Play Description
42	1	1-10-GB 12	(:30) (Shotgun) A.Rodgers pass deep left to A.Lazard to MIA 46 for 42 yards (K.Kohou).
31	3	1-10-MIA 38	(9:28) (Shotgun) A.Rodgers pass deep left to M.Lewis to MIA 7 for 31 yards (E.Rowe).
22	4	2-9-GB 37	(5:23) (Shotgun) A.Rodgers pass deep right to R.Doubs pushed ob at MIA 41 for 22 yards (J.Holland).
20	1	2-4-MIA 37	(7:54) (Shotgun) A.Rodgers pass short left to C.Watson to MIA 17 for 20 yards (E.Rowe).
18	4	1-20-MIA 38	(3:10) A.Jones right end to MIA 20 for 18 yards (J.Holland). MIA-E.Rowe was injured during the play.
17	3	3-9-GB 45	(10:11) (Shotgun) A.Rodgers pass short left to P.Taylor ran ob at MIA 38 for 17 yards (E.Rowe).
13	4	2-10-MIA 41	(4:03) A.Rodgers pass short middle to R.Tonyan to MIA 28 for 13 yards (E.Rowe).
12	1	3-8-MIA 15	(6:24) (Shotgun) A.Rodgers scrambles left guard to MIA 3 for 12 yards (V.McKinley).
12	3	1-10-GB 38	(2:25) A.Rodgers pass short middle to R.Doubs to 50 for 12 yards (X.Howard).
12	4	2-15-MIA 19	(13:55) (Shotgun) A.Rodgers pass short right to R.Cobb to MIA 14 for 5 yards (J.Holland). PENALTY on MIA-J.Phillips, Roughing the Passer, 7 yards, enforced at MIA 14.

Ten Longest Plays for Miami Dolphins

Yards	Qtr	Play Start	Play Description
84	1	1-10-MIA 16	(9:21) T.Tagovailoa pass short right to J.Waddle for 84 yards, TOUCHDOWN.
52	2	1-15-MIA 47	(11:44) T.Tagovailoa pass deep middle to T.Hill to GB 1 for 52 yards (R.Ford; A.Amos).
24	2	1-20-MIA 28	(12:57) (Shotgun) T.Tagovailoa pass deep right to M.Gesicki to GB 48 for 24 yards (A.Amos).
24	3	2-9-MIA 44	(4:12) (Shotgun) T.Tagovailoa pass short right to J.Waddle to GB 32 for 24 yards (R.Douglas).
19	4	2-10-GB 46	(8:06) (Shotgun) T.Tagovailoa pass deep middle to T.Hill to GB 27 for 19 yards (A.Amos).
18	1	1-10-MIA 37	(3:21) (Shotgun) T.Tagovailoa pass short middle to T.Hill to GB 45 for 18 yards (J.Alexander).
17	1	1-10-MIA 48	(13:29) R.Mostert up the middle to GB 35 for 17 yards (A.Amos).
16	4	2-3-MIA 25	(11:05) (No Huddle) T.Tagovailoa pass deep right to J.Waddle to MIA 41 for 16 yards (A.Amos).
15	2	3-14-GB 24	(7:21) (Shotgun) T.Tagovailoa pass short middle to T.Sherfield to GB 9 for 15 yards (A.Amos).
14	1	2-10-MIA 20	(14:49) R.Mostert right guard to MIA 34 for 14 yards (A.Amos).

Touchdown S	Scoring Information	Offense	Defense	Special Teams
VISITOR	Green Bay Packers	2	0	0
HOME	Miami Dolphins	2	0	0
Player Scorin	g Information			

Playe	r Scoring Information															
Club	Player	TD	Rush TD	Rec K TD	O TD	Punt In TD	t TD	Fum TD	Misc TD	FG	XP	2Pt Rush	2Pt Rec	Sfty	Points	
GB	M.Crosby	0	0	0	0	0	0	0	0	4	2	0	0	0	14	
GB	A.Dillon	0	1	0	0	0	0	0	0	0	0	0	0	0	6	
GB	M.Lewis	0	0	1	0	0	0	0	0	0	0	0	0	0	6	
MIA	J.Sanders	0	0	0	0	0	0	0	0	2	2	0	0	0	8	
MIA	J.Wilson	0	1	0	0	0	0	0	0	0	0	0	0	0	6	
MIA	J.Waddle	0	0	1	0	0	0	0	0	0	0	0	0	0	6	

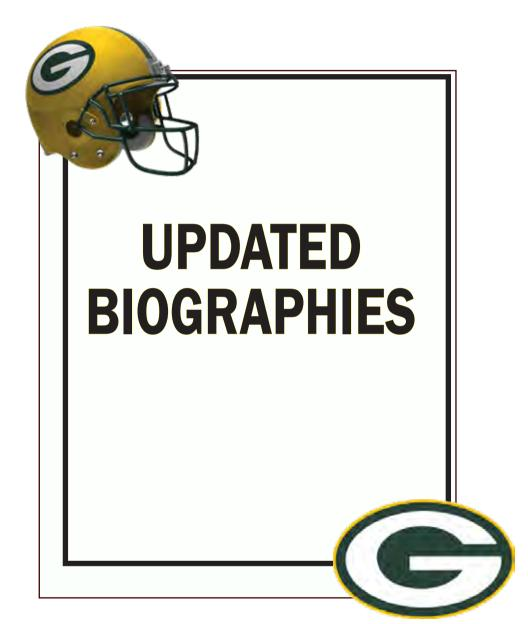
Possession Detail	First H	alf	Second	Half	Game				
	Visitor	Home	Visitor	Home	Visitor	Home			
Largest Lead	0	10	6	0	6	10			
Drives Leading	0	3	2	0	2	3			
Time of Possession Leading	0:00	5:46	5:29	0:00	5:29	5:46			
Largest Deficit	-10	0	0	-6	-10	-6			
Drives Trailing	5	0	1	2	6	2			
Time of Possession Trailing	11:48	0:00	7:07	6:16	18:55	6:16			
Times Score Tied Up		2		1		3			
Lead Changes		3		1		4			

Playtime Percentage

Percent of playtime per player on offense, defense and special teams (Unofficial)
Green Bay Packers Miami Dolphins

	en Bay Pack		Miami Dolphins								
		Offense	Defense	Special 1	Teams			Offense	Defense	Special	Teams
J Runyan	G	66 100%		6	23%	B Shell	т	50 100%		5	19%
J Myers	С	66 100%		6	23%	R Hunt	G	50 100%		5	19%
A Rodgers	QB	66 100%				R Jones	G	50 100%		5	19%
E Jenkins	G	66 100%				C Williams	G	50 100%			
Z Tom	Т	66 100%				T Armstead	т	50 100%			
A Lazard	WR	59 89%				T Tagovailoa	QB	50 100%			
R Newman	Т	48 73%		6	23%	T Hill	WR	40 80%			
R Doubs	WR	40 61%		2	8%	J Waddle	WR	37 74%			
R Tonyan	TE	38 58%				D Smythe	TE	32 64%		13	50%
A Dillon	RB	38 58%				J Wilson	RB	30 60%			
R Cobb	WR	32 48%		1	4%	A Ingold	FB	27 54%		7	27%
M Lewis	TE	29 44%		6	23%	R Mostert	RB	26 52%		7	27%
A Jones	RB	25 38%				T Sherfield	WR	22 44%		12	46%
C Watson	WR	25 38%				C Wilson	WR	13 26%		2	8%
J Deguara	TE	19 29%		8	31%	M Gesicki	TE	12 24%			
Y Nijman	Т	18 27%		2	8%	B Sanders	WR	7 14%			
T Davis	TE	14 21%		21	81%	H Long	TE	4 8%		2	8%
S Toure	WR	6 9%				J Holland	FS		66 100%	5	19%
P Taylor	RB	5 8%		7	27%	J Baker	LB		64 97%		
R Douglas	CB		50 100%	12	46%	K Kohou	CB		64 97%		
A Amos	FS		50 100%	8	31%	X Howard	CB		64 97%		
D Campbell	LB		50 100%	5	19%	C Wilkins	DT		63 95%	12	46%
J Alexander	CB		50 100%	5	19%	Z Sieler	DT		59 89%	12	46%
Q Walker	LB		48 96%	2	8%	J Phillips	LB		55 83%	7	27%
K Clark	NT		40 80%	5	19%	E Rowe	SS		53 80%		
P Smith	LB		38 76%	5	19%	E Roberts	LB		51 77%	7	27%
K Enagbare	LB		36 72%	10	38%	R Davis	NT		41 62%	7	27%
J Reed	DT		34 68% 32 64%	5 8	19%	A Van Ginkel	LB		33 50%	15	58%
D Savage	SS DT		32 64% 24 48%	8 2	31% 8%	B Chubb	LB		28 42%	5	19%
D Wyatt J Hollins	LB		24 48%	2	8% 4%	J Jenkins	NT		22 33%	7	27%
T Slaton	DT		24 48%	11	4% 42%	K Crossen	CB		18 27%	13	50%
R Ford	SS		19 38%	3	42%	V McKinley	SS		14 21%		
I Gaines	SS		13 26%	15	58%	M Ingram	LB		13 20%		
D Lowry	DE		7 14%	4	15%	D Riley	LB		7 11%	15	58%
K Nixon	CB		7 14%		15%	E Campbell	CB		5 8%	14	54%
K Barnes	LB		5 10%	5	19%	J Zimmer	DT		4 6%		
T Carpenter	SS		3 6%		38%	S Eguavoen	LB		2 3%	14	54%
D Leavitt	FS			20	77%	J Bethel	FS			21	81%
E Wilson	LB			15	58%	C Fejedelem	SS			21	81%
I McDuffie	LB			15	58%	C Tindall	LB			13	50%
C Ballentine	CB			13	50%	J Sanders	к			10	38%
M Crosby	к			13	50%		RB			8	31%
P O'Donnell	Ρ			8	31%	B Ferguson	LS			6	23%
J Coco	LS			8	31%	T Morstead	Р			6	23%

R Walker	т	4	15% G Little	Т	5	19%
L Tenuta	т	4	15% M Deiter	с	5	19%





Ht: 5-10 | Wt: 196 | Born: February 9, 1997 | NFL Games Played/Started: 62/60 | Acquired: D1-18

AT A GLANCE

- » Named to second career Pro Bowl in 2022, becoming the 13th defensive back in franchise history to be named to multiple Pro Bowls.
- » According to Stathead.com, he is the sixth Packer defensive back to earn multiple Pro Bowl honors in the first five years of his career and the first since S Nick Collins (2008-09).
 » In 2021, was voted a captain by his teammates for the first time in his career, but a shoulder injury in Week 4 limited him to
- In 2021, was voted a captain by his teammates for the first time in his career, but a shoulder injury in Week 4 limited him to four regular-season games and one postseason contest.
- After leading the team in passes defensed for the third straight season (13 in 2020, 23 in 2019, 15 in 2018), was named to his first career Pro Bowl, earned second-team All-Pro honors from The Associated Press and was selected to the All-NFC team by the Pro Football Writers of America in 2020.
- » Named a Pro Bowl alternate after starting all 16 games and posting a career-high 23 passes defensed in 2019. Also started both postseason contests and ranked No. 2 on the team with 13 tackles (10 solo).
- Was named to the PFWA's All-Rookie team in 2018, becoming just the second Packers CB to be honored since 1974 (CB Casey Hayward, 2012).
- Appeared in 13 games with 11 starts as a rookie and ranked No. 2 on the team with 76 tackles (61 solo) while adding a half-sack, three tackles for a loss, an interception and a QB pressure.
- » Earned second-team All-Atlantic Coast Conference recognition as a sophomore in 2016 after posting a team-high five INTs (tied for No. 11 in the country) along with a career-best 39 tackles (31 solo) and 14 passes defensed.

2022 SEASON: Has started 14 games, missing most of Week 3 and all of Week 4 with a groin injury...Named to second career Pro Bowl (2020)...Has recorded 53 tackles (41 solo), four tackles for a loss and 13 passes defensed (No. 1 on the team, tied for No. 9 in the NFL)...Leads the team with a career-high five interceptions (t-No. 3 in the leaque)...At Minnesota (Sept. 11): Registered five tackles (four solo)...Ws. Chicago (Sept. 18): Posted three tackles (two solo), a tackle for a loss, a pass defensed and with just over two minutes left in the game, cut in front of WR Equanimeous St. Brown to pick off a QB Justin Fields pass at the Chicago 39-yard line...At Tampa Bay (Sept. 25): Played six snaps before a groin injury ended his day...Vs. New England (Oct. 21): Inactive (groin)...Vs. N.Y. Giants (Oct. 9): One of five players to play all 61 defensive snaps, recording five tackles (four solo) and a tackle for a loss when took down RB Saquon Barkley for a loss of 4 yards on a screen pass on third-and-13 in the first quarter. Later in the first quarter, chased Barkley down to knock him out of bounds on a gain of a yard...Vs. NY. Jets (Oct. 16): One of five Packers to play all 55 defensive snaps, recording three tackles (all solo) and a game-high three passes defensed to tie for the third most in a single game in his career. Two of the three passes defensed came on third down, forcing a 53-yard field goal that was missed and a punt...At Washington (Oct. 23): One of three players to play all 74 defensive snaps, posting four tackles ((two solo))....At Buffaio (Oct. 30): Played in 58 of 59 defensive snaps, recording tackle (assist), a team-best four passes defensed (tied for second most in a single game in his career] and intercepted QB Josh Allen at the GB 3-yard line with just over 10 minutes left in the fourth quarter...At Defroit (Nov. 6): Played on 61 of 62 defensive snaps, recording two tackles (both solo), a pass defensed and picked off GB Jared Goff just across midfield early in the third quarter and returned i

REGULAR-SEASON COMPARISON: DEFENSIVE - MINNESOTA VIKINGS

				1	ACKLES								Ν	AISC	
DATE	OPP	W/L/T	GP/GS	TOT	SOLO	ASST	SACK	YDS.	INT	TFL	PD	QBH	TD	FF	FR
9/16/18	GB vs. MIN	T	Р	10	7	3	0.5	3.0	0	1	0	1	0	0	0
11/25/18	GB @ MIN	L	S	8	6	2	0.0	0.0	0	1	1	0	0	0	0
9/15/19	GB vs. MIN	W	S	5	3	2	0.0	0.0	0	0	4	0	0	0	0
12/23/19	GB @ MIN	W	S	2	2	0	0.0	0.0	0	0	1	0	0	0	0
9/13/20	GB @ MIN	W	S	5	4	1	1.0	4.0	1	1	1	1	0	0	0
11/1/20	GB vs. MIN	L	S	5	5	0	0.0	0.0	0	0	0	0	0	0	0
9/11/22	GB @ MIN	L	S	5	4	1	0.0	0.0	0	0	0	0	0	0	0
TOTALS		3/3/1	7/6	40	31	9	1.5	7.0	1	3	7	2	0	0	0

JAIRE ALEXANDER'S NFL REGULAR-SEASON DEFENSIVE STATISTICS																										
							TAC	KLE	S			IN	TERC	EPT	101	IS						S	Т		MIS	SC
YEAR	TEAM	GP	GS	ΤK	S	A	TFL	YDS	SK	YDS	QBH	NO	YDS	LG	TD	PD	FF	FR	TD	YDS	TK	S A	FF	FR	S	Α
2018	Packers	13	11	76	61	15	3	27	0.5	3.0	1	1	27	27	0	15	0	0	0	0	2	2 0	0	2	0	0
2019	Packers	16	16	63	41	22	2	4	0.0	0.0	0	2	37	37	0	23	1	1	0	0	0	0 0	0	0	0	0
2020	Packers	15	15	51	40	11	2	6	1.0	4.0	1	1	-4	0	0	13	1	0	0	0	0	0 0	0	0	0	0
2021	Packers	4	4	13	9	4	0	0	0.0	0.0	0	1	30	30	0	3	0	0	0	0	0	0 0	0	0	0	0
2022	Packers	14	14	53	41	12	4	11	0.0	0.0	0	5	59	29	0	13	0	0	0	0	0	0 0	0	0	0	0
NFL TO	DTALS	62	60	256	192	64	11	48	1.5	7.0	2	10	149	37	0	67	2	1	0	0	2	2 0	0	2	0	0

JAIRE ALEXANDER'S NFL POSTSEASON DEFENSIVE STATISTICS

							T	ACKL	ES			IN	TERC	EPT	101	S							ST			MI	SC
YEAR	TEAM	GP	GS	TK	S	A	TFL	YDS	SK	YDS	QBH	NO	YDS	LG	TD	PD	FF	FR	TD	YDS	TK	S	Α	FF	FR	S	A
2019	Packers	2	2	13	10	3	0	0	0.0	0.0	0	0	0	0	0	1	0	0	0	0	0	0	0	0	0	0	0
2020	Packers	2	2	4	3	1	1	3	0.0	0.0	0	2	16	16	0	3	0	0	0	0	0	0	0	0	0	0	0
2021	Packers	1	0	0	0	0	0	0	0.0	0.0	0	0	0	0	0	0	0	0	0	0	0	0	0	0	0	0	0
NFL T	OTALS	5	4	17	13	4	1	3	0.0	0.0	0	2	16	16	0	4	0	0	0	0	0	0	0	0	0	0	0

SINGLE-GAME HIGHS: DEFENSIVE

Total Tackles	12 vs. Atlanta Falcons, Dec 09, 2018	Fumble Becoveries	1 vs. Denver Broncos, Sep 22, 2019
	10 vs. Minnesota Vikings, Sep 16, 2018	Tackles For Loss	2 at Chicago Bears, Dec 04, 2022
Solo Tackles	10 vs. Atlanta Falcons, Dec 09, 2018 7 vs. Dallas Cowboys, Nov 13, 2022		1 vs. New York Giants, Oct 09, 2022 8 more at 1.
	2 more at 7.	Interceptions	1 at Miami Dolphins, Dec 25, 2022
Sacks	1.0 at Minnesota Vikings, Sep 13, 2020		1 at Chicago Bears, Dec 04, 2022
	0.5 vs. Minnesota Vikings, Sep 16, 2018		8 more at 1.
Passes Defensed	5 at Los Angeles Rams, Oct 28, 2018	Interception Return Yards	37 at Dallas Cowboys, Oct 06, 2019
	4 at Buffalo Bills, Oct 30, 2022		30 at San Francisco 49ers, Sep 26, 2021
	1 more at 4.	Safeties	1 at Minnesota Vikings, Sep 13, 2020
Forced Fumbles	1 at Chicago Bears, Jan 03, 2021		
	1 vs. Denver Broncos, Sep 22, 2019		

2022 GXG REGULAR SEASON (PACKERS)

DATE	OPPONENT	P/S	TK	S	A SK	YDS	IŃT	PD	FF	FR
09/11	at Vikings	S	5	4	1 0.0	0.0	0	0	0	0
09/18	Bears	S	3	2	1 0.0	0.0	1	1	0	0
09/25	at Buccaneers	S	0	0	0.0.0	0.0		0	0	0
10/02	Patriots				ON INA	ACTIN	/E L	IST		
10/09	Giants	S	5	4	1 0.0	0.0	0	0	0	0
10/16	Jets	S	3	3	0.0.0	0.0	0	3	0	0
10/23	at Commanders	S	3	2	1 0.0	0.0		0	0	0
10/30	at Bills	S	1	0	1 0.0	0.0	1	4	0	0
11/06	at Lions	S	2	2	0.0 0	0.0		1	0	0
11/13	Cowboys	S	9	7	2 0.0	0.0	0	1	0	0
11/17	Titans	S	4	2	2 0.0	0.0	0	0	0	0
11/27	at Eagles	S	6	4	2 0.0	0.0	0	1	0	0
12/04	at Bears	S	7	6	1 0.0	0.0	1	1	0	0
12/19	Rams	S	1	1	0.0.0	0.0	0	0	0	0
12/25	at Dolphins	S	4	4	0.0.0	0.0	1	1	0	0
2022 T	OTALS	14-14	53	41	120.0	0.0	5	13	0	0



C

Ht: 6-0 | Wt: 214 | Born: April 29, 1993 | NFL Games Played/Started: 124/120 | Acquired: UFA (Chi.)-19

AT A GLANCE

- One of three safeties in the NFL (Bills S Jordan Poyer and Broncos S Justin Simmons) with multiple interceptions and 70-plus tackles each season from 2018-21.
- Was tied for No. 1 in the NFL with three INTs in the postseason from 2018-21 (Buccaneers CB Sean Murphy-Bunting).
- In each of his first three years with the Packers (2019-21), registered 80-plus tackles (81, 83, 93), 60-plus solo tackles (65, 65, 75), eight-plus passes defensed (eight, nine, eight) and multiple interceptions (two, two, two) while starting all 49 contests.
- contests.
 Played in 60 games with 56 starts for the Chicago Bears over four seasons (2015-18), recording 305 tackles (244 solo), 17 passes defensed, three interceptions, three forced fumbles, three fumble recoveries, 13 tackles for a loss, two sacks and six tackles on special teams. The Bears finished in the top 10 in the NFL in points allowed in each of his final two seasons (No. 1 in 2018 and No. 9 in 2017).
- In 49 career games (38 starts) at Penn State, notched 149 tackles, seven interceptions, 19 pass breakups, three sacks and nine tackles for a loss and earned All-Big Ten honorable mention three times.

2022 SEASON: Has started all 15 games, registering 83 tackles (59 solo), six tackles for a loss, two OB hits, a sack and three passes defensed...Ranks No. 2 on the team in tackles and solo tackles, and is tied for No. 3 on the team in tackles for a loss...Has added five tackles on special teams...At Minnesota (Sept. 11): Finished with three tackles (two solo) and a pass defensed when he covered WR Justin Jefferson on a third-and-2 at the Minnesota F-yard line...Ws. Chicago (Sept. 18): Tied for No. 3 on the team with rev tackles (three solo)...At Tampa Bay (Sept. 25): Posted three tackles (one solo), a OB hit and tackle for a loss when he came up to tackle RB Leonard Fourmette for a loss of 3 yards in the flat late in the third quarter...Vs. New England (Oct. 2): Played 14 plays on defense, recording two tackles (both solo) and a tackle for a loss, before suffering a concussion...Vs. N.Y. Giants (Oct. 9): One of five players to play all 61 defensive snaps, necording three tackles (all solo) and a DB hit...Vs. NV.Y. Jets (Oct. 16): One of five Packers to play all 55 defensive snaps, posting six tackles (team-best four solo) and a tackle for a loss. Also registered a tackle on zepistered a tackle on zake to the team with nine tackles (four solo) and a pass defensed. Teamed with S Rudy Ford to stop RB Brian Robinson Jr. for no gain on third-and-3 in the final minutes of the game, forcing a punt...At Buffalo (Oct. 30): One of two players to play all 52 defensive snaps. Early in the third quarter...We allos (Nov. 13): Played all 83 defensive snaps. Early in the third quarter...S. New England (Nov. 13): Played all 83 defensive snaps. and tied for no S and the down on S and y ass defensed. Teamed with five tackles on six snaps. Early in the third quarter...We ashington (Oct. 2): Played all 63 defensive snaps and tied for no gain on third-and-3 in the final minutes of the game, forcing a punt...At Buffalo (Oct. 30): One of two players to play all 53 defensive snaps and tied for no S and y ack with Played all 83 defens

					ACKLES									1136	
DATE	OPP	W/L	GP/GS	TOT	SOLO	ASST	SACK	YDS.	INT	TFL	PD	QBH	TD	FF	FR
9/15/19	GB vs. MIN	Ŵ	S	4	4	0	0.0	0.0	0	2	0	0	0	0	0
12/23/19		W	S	1	1	0	0.0	0.0	0	0	0	0	0	0	0
9/13/20	GB @ MIN	W	S	3	2	1	0.0	0.0	0	0	0	0	0	0	0
11/1/20	GB vs. MIN	L	S	7	6	1	0.0	0.0	0	1	0	0	0	0	0
11/21/21	GB @ MIN	L	S	3	2	1	0.0	0.0	0	0	0	0	0	0	0
1/2/22	GB vs. MIN	W	S	4	3	1	0.0	0.0	0	0	0	0	0	0	0
9/11/22	GB @ MIN	L	S	3	2	1	0.0	0.0	0	0	1	0	0	0	0
TOTALS		4/3	7/7	25	20	5	0.0	0.0	0	3	1	0	0	0	0

REGULAR-SEASON COMPARISON: DEFENSIVE - MINNESOTA VIKINGS

ADR	AN AMO	S' NFL RE	GUI	LAR	-SE	AS	ON	DE	FEN	ISIV	E S'	FA	rist		5											
							TAC	KLES	3			IN	TERC	EPT	101	IS						S	Ţ		MIS	SC
YEAR	TEAM	GP	GS	TK	S	Α	TFL	YDS	SK	YDS	QBH	NO	YDS	LG	TD	PD	FF	FR	TD	YDS	TK	S /	\ FF	FR	S	Α
2015	Bears	16	16	108	78	30	2	8	1.0	7.0	1	0	0	0	0	2	0	0	0	0	0	00	0 0	0	0	0
2016	Bears	15	14	60	50	10	3	8	0.0	0.0	0	0	0	0	0	4	1	1	0	21	3	30) o	0	0	0
2017	Bears	13	10	66	59	7	6	11	0.0	0.0	0	1	90	90t	1	3	2	1	0	4	2	20) o	0	0	0
2018	Bears	16	16	71	57	14	2	4	1.0	2.0	1	2	27	26	0	8	0	1	0	15	1	1) o	0	0	0
2019	Packers	16	16	87	64	23	6	8	1.0	4.0	1	2	12	9	0	8	0	0	0	0	3	3 () o	0	0	0
2020	Packers	16	16	83	65	18	4	17	2.0	12.0	3	2	47	24	0	9	0	1	0	0	0	0	o c	0	0	0
2021	Packers	17	17	93	75	18	0	0	0.0	0.0	0	2	0	0	0	8	0	0	0	0	0	0) o	0	0	0
2022	Packers	15	15	83	59	24	6	13	1.0	2.0	2	0	0	0	0	3	0	1	0	0	5	23	3 0	0	0	0
NFL T	DTALS	124	120	651	507	144	29	69	6.0	27.0	8	9	176	90t	1	45	3	5	0	40	14	11 3	3 0	0	0	0

ADRIAN AMOS' NFL POSTSEASON DEFENSIVE STATISTICS

							I	ACKL	ES			IN	TERC	EPT	101	S							\$1			MI	SC
YEAR	TEAM	GP	GS	TK	S	A	TFL	YDS	SK	YDS	QBH	NO	YDS	LG	TD	PD	FF	FR	TD	YDS	TK	S	A	FF	FR	S	Α
2018	Bears	1	1	6	5	1	0	0	0.0	0.0	0	1	0	0	0	2	0	0	0	0	0	0	0	0	0	0	0
2019	Packers	2	2	6	3	3	0	0	0.0	0.0	0	0	0	0	0	1	0	0	0	0	0	0	0	0	0	0	0
2020	Packers	2	2	8	6	2	0	0	0.0	0.0	0	1	0	0	0	1	0	0	0	0	0	0	0	0	0	0	0
2021	Packers	1	1	5	3	2	0	0	0.0	0.0	1	1	0	0	0	1	0	0	0	0	0	0	0	0	0	0	0
NFL T	DTALS	6	6	25	17	8	0	0	0.0	0.0	1	3	0	0	0	5	0	0	0	0	0	0	0	0	0	0	0

SINGLE-GAME HIGHS: DEFENSIVE

Total Tackles	11 at Miami Dolphins, Dec 25, 2022
	11 at Minnesota Vikings, Dec 31, 2017
	2 more at 11.
Solo Tackles	9 at Miami Dolphins, Dec 25, 2022
	9 vs. Detroit Lions, Sep 20, 2021
	1 more at 9.
Sacks	1.0 vs. Dallas Cowboys, Nov 13, 2022
	1.0 vs. Carolina Panthers, Dec 19, 2020
	4 more at 1.0.
Passes Defensed	3 vs. Seattle Seahawks, Nov 14, 2021
	3 vs. Carolina Panthers, Dec 19, 2020
Forced Fumbles	1 at Philadelphia Eagles, Nov 26, 2017
	1 at New Orleans Saints, Oct 29, 2017
	1 more at 1.

2022	GXG REGUL	AR SEASC	DN	(PACKERS	5)
DATE	ODDONIENT	D/0 T	1/ 0		UNT DD D

DATE	OPPONENT	P/S	TK	S	A SK	YDS	IŃT	PD	FF	FR
09/11	at Vikings	S	3	2	1 0.0	0.0	0	1	0	0
09/18	Bears	S	5	3	2 0.0	0.0	0	0	0	0
09/25	at Buccaneers	S	3	1	2 0.0	0.0	0	0	0	0
10/02	Patriots	S	2	2	0.00	0.0	0	0	0	0
10/09	Giants	S	3	3	0.00	0.0	0	0	0	0
10/16	Jets	S	6	4	2 0.0	0.0		0	0	0
10/23	at Commanders	S	9	4	5 0.0	0.0	0	1	0	0
10/30	at Bills	S	5	4	1 0.0	0.0	0	0	0	0
11/06	at Lions	S	3	3	0.0 0	0.0	0	0	0	0
11/13	Cowboys	S	9	8	1 1.0	2.0	0	0	0	0
11/17	Titans	S	9	5	4 0.0	0.0	0	0	0	0
11/27	at Eagles	S	9	5	4 0.0	0.0	0	0	0	0
12/04	at Bears	S	4	4	0.00	0.0	0	0	0	0
12/19	Rams	S	2	2	0.00	0.0	0	1	0	1
12/25	at Dolphins	S	11	9	2 0.0	0.0	0	0	0	0
2022 T	OTALS	15-15	83	59	241.0	2.0	0	3	0	1

Fumble Recoveries	1 vs. Los Angeles Rams, Dec 19, 2022
	1 at Houston Texans, Oct 25, 2020
	3 more at 1.
Tackles For Loss	2 vs. Minnesota Vikings, Sep 15, 2019
	2 at Minnesota Vikings, Dec 31, 2017
	1 more at 2.
Interceptions	1 vs. Seattle Seahawks, Nov 14, 2021
	1 at Cincinnati Bengals, Oct 10, 2021
	7 more at 1.
Interception Return Yards	90 at Baltimore Ravens, Oct 15, 2017
	26 vs. Minnesota Vikings, Nov 18, 2018
Special Teams Tackles	2 at Detroit Lions, Nov 06, 2022
	2 at Chicago Bears, Sep 05, 2019



Ht: 6-4 Wt: 310 Born: September 30, 1991 NFL Games Played/Started: 128/128 Acquired: D4a-13

AT A GLANCE

- Last name is pronounced bock-tee-R-ee
- » Earned first-team All-Pro honors from The Associated Press in 2020 as he became the only tackle in the league to earn firstteam or second-team recognition each season from 2016 to 2020.
- Is one of just two Green Bay offensive tackles in team history (Forrest Gregg, 1962-67) to earn AP All-Pro recognition in five-33 plus consecutive seasons
- 33 Was named to his third career Pro Bowl in 2020 (also 2016 and 2019), his second straight year as an original selection. When he earned first-team AP All-Pro honors in 2018, became the first Packers offensive tackle to earn first-team recognition 33
- since Gregg in 1967
- Has started all 127 regular-season games he has appeared in at LT since entering the league in 2013. In 2013, became the first rookie to start every game at LT for Green Bay since the league went to a 16-game schedule in 1978. »

2022 SEASON: Has started all nine games he has appeared in and has been inactive for six contests... Part of a line that has helped snaps...At Chicago (Dec. 4): Was inactive after undergoing an appendectomy two days before the game...Vs. L.A. Rams (Dec. 19): Inactive (abdomen)...At Miami (Dec. 25): Inactive (abdomen).

DAVID BAKHTIARI'S	NFL REGULAR-SEA	ASON STATISTICS

DATE	TEAM	GP	GS
2013	Packers	16	16
2014	Packers	16	16
2015	Packers	14	14
2016	Packers	16	16
2017	Packers	12	12
2018	Packers	16	16
2019	Packers	16	16
2020	Packers	12	12
2021	Packers	1	1
2022	Packers	9	9
NFL TO	DTALS	128	128

DAV	D BAKHT	IARI'S N	FL PO	STSEASON STATISTICS
DATE	TEAM	GP	GS	
2013	Packers	1	1	
2014	Packers	2	2	
2015	Packers	1	1	
2016	Packers	3	3	
2019	Packers	2	2	
NFL TO	DTALS	9	9	

2022 GXG REGULAR SEASON (PACKERS)												
DATE	OPPONENT	P/S		W/L	SCORE							
09/11	at Vikings		ON INACTIVE LIST	L	7-23							
09/18	Bears		ON INACTIVE LIST	W	27-10							
09/25	at Buccaneers	S S		W	14-12							
10/02	Patriots	S		W	27-24+							
10/09	Giants	S S		L	22-27							
10/16	Jets	S		L	10-27							
10/23	at Commanders		ON INACTIVE LIST	L	21-23							
10/30	at Bills	S		L	17-27							
11/06	at Lions	s s s s s		L	9-15							
11/13	Cowboys	S		W	31-28+							
11/17	Titans	S		L	17-27							
11/27	at Eagles	S		L	33-40							
12/04	at Bears		ON INACTIVE LIST	W	28-19							
12/19	Rams		ON INACTIVE LIST	W	24-12							
12/25	at Dolphins		ON INACTIVE LIST	W	26-20							
2022 TO	TALS	9-9		7-8								
+ - Overtir	ne											



Ht: 5-11 | Wt: 196 | Born: April 13, 1996 | NFL Games Played/Started: 38/4 | Acquired: FA-22

- Was originally selected by the New York Giants in the sixth round (No. 180 overall) of the 2019 NFL Draft.
- » Has played for the Giants (2019-20), New York Jets (2020) and Detroit Lions (2021), appearing in 32 games with four starts before joining the Packers.
- From 2019-21, recorded 35 tackles (28 solo), two passes defensed, a QB hit and 11 special teams tackles. Also returned 35 kickoffs for 855 yards (24.4 avg.) with a long of 66 yards.
 In 2022, spent the offseason with the Atlanta Falcons before being released after training camp and spent part of the regular
- season on the Arizona Cardinals' practice squad.

2022 SEASON: Has appeared in six games after being signed to the active roster from the practice squad on Nov. 12...Has posted three tackles and a forced fumble on special teams...Vs. Dallas (Nov. 13): Appeared on four defensive snaps and on 14 special teams snaps in his Green Bay debut. Registered tackle on special teams and forced a fumble on a second-quarter kickoff return, one that Dallas recovered at its 34...Vs. Tennessee (Nov. 17): Appeared on 11 special teams snaps...At Philadelphia 14 early in the third quarter...At Chicago (Dec. 4): Appeared on 12 special teams snaps and posted a tackle...Vs. L.A. Rams (Dec. 19): Appeared on 14 special teams snaps...At Miami (Dece. 25): Appeared on 13 special teams snaps.

COREY BALLENTINE'S NFL REGULAR-SEASON DEFENSIVE STATISTICS

	TACKLES INTERCEPTIONS															ST TK SAFFF				MIS							
YEAR	TEAM	GP	GS	TK	S	A	TFL	YDS	SK	YDS	QBH	NO	YDS	LG	TD	PD	FF	FR	TD	YDS	ΤK	S	Α	FF	FR	S	Α
2019	Giants	13	2	25	20	5	0	0	0.0	0.0	1	0	0	0	0	2	0	0	0	0	1	1	0	0	0	0	0
2020	Giants	9	2	10	8	2	0	0	0.0	0.0	0	0	0	0	0	0	0	0	0	0	6	5	1	0	0	0	0
2020	Jets	6	0	0	0	0	0	0	0.0	0.0	0	0	0	0	0	0	0	0	0	0	4	4	0	0	0	0	0
2020	TOTAL	15	2	10	8	2	0	0	0.0	0.0	0	0	0	0	0	0	0	0	0	0	10	9	1	0	0	0	0
2021	Lions	4	0	0	0	0	0	0	0.0	0.0	0	0	0	0	0	0	0	0	0	0	0	0	0	0	0	0	0
2022	Packers	6	0	0	0	0	0	0	0.0	0.0	0	0	0	0	0	0	0	0	0	0	3	3	0	1	0	0	0
NFL TO	DTALS	38	4	35	28	7	0	0	0.0	0.0	1	0	0	0	0	2	0	0	0	0	14	13	1	1	0	0	0

COREY BALLENTINE'S NFL REGULAR-SEASON RETURN STATISTICS

			KICKOFF	RETURNS			PUNT RETURNS												
DATE	TEAM	RET.	YDS.	AVG.	LG	TD	NO.	FC	YDS.	AVG.	LG	TD							
2019	Giants	10	256	25.6	52	0	0	0	0	0.0	0	0							
2020	Giants	9	191	21.2	28	0	0	0	0	0.0	0	0							
2020	Jets	12	314	26.2	66	0	0	0	0	0.0	0	0							
2020	TOTAL	21	505	24.0	66	0	0	0	0	0.0	0	0							
2021	Lions	4	94	23.5	26	0	0	0	0	0.0	0	0							
2022	Packers	1	0	0.0	0	0	0	0	0	0.0	0	0							
NFL T	DTALS	36	855	23.8	66	0	0	0	0	0.0	0	0							

SINGLE-GAME HIGHS: DEFENSIVE

Total Tackles	9 vs. Pittsburgh Steelers, Sep 14, 2020 9 at Chicago Bears, Nov 24, 2019
Solo Tackles	8 at Chicago Bears, Nov 24, 2019 7 vs. Pittsburgh Steelers, Sep 14, 2020

SINGLE-GAME HIGHS: RUSHING

Kickoff Returns	4 at Chicago Bears, Oct 03, 2021
	3 at Seattle Seahawks, Dec 13, 2020
	1 more at 3.
Kickoff Return Yards	100 at Seattle Seahawks, Dec 13, 2020
	94 at Chicago Bears, Oct 03, 2021
Longest Kickoff Return	66 at Seattle Seahawks, Dec 13, 2020
	52 vs. Minnesota Vikings, Oct 06, 2019

Passes	Defensed	

1 vs. Miami Dolphins, Dec 15, 2019 1 vs. Dallas Cowboys, Nov 04, 2019 Special Teams Tackles 3 vs. Cleveland Browns, Dec 27, 2020 3 vs. Washington Football Team, Oct 18, 2020

Kickoff Return Average Special Teams Tackles

23.5 at Chicago Bears, Oct 03, 2021 3 vs. Cleveland Browns, Dec 27, 2020 3 vs. Washington Football Team, Oct 18, 2020

2022	GXG REGULA	R SEA	SON (PA	CKE	RS)		
DATE	OPPONENT	P/S	TK S A SK	YDS	NT I	ĎD	FF I	FR
09/11	at Vikings		NOT	ON R	OST	ER		
09/18	Bears		NOT	ON R	OST	ER		
09/25	at Buccaneers		NOT	ON R	OST	ER		
10/02			PRAC					
10/09	Giants		PRAC					
10/16	Jets		PRAC	TICE	SQU	AD		
10/23	at Commanders		PRAC					
10/30	at Bills		PRAC	TICE	SQU	AD		
11/06	at Lions		PRAC		SQU	AD		
11/13	Cowboys	Р	0 0 0 0.0	0.0	0	0	0	0
11/17	Titans	Р	0 0 0 0.0	0.0	0	0	0	0
11/27	at Eagles	Р	0 0 0 0.0	0.0	0	0	0	0
12/04	at Bears	Р	0 0 0 0.0	0.0	0	0	0	0
12/19	Rams	Р	0000.0	0.0	0	0	0	0
12/25	at Dolphins	Р	0 0 0 0.0	0.0	0	0	0	0
2022 T	OTALS	6-0	0000.0	0.0	0	0	0	0



- » Played in 29 contests with 23 starts in his first two seasons, recording 157 tackles (103 solo), nine tackles for a loss, two sacks, two QB hits, four passes defensed, a forced fumble and a fumble recovery. Has started all three playoff games over the last two seasons and finished No. 1 on the team in the 2020 postseason with 13
- 33 tackles (eight solo).
- Became just the third undrafted player since 2000 to record 75-plus tackles as a rookie (Paul Worrilow and Joplo Bartu, 2013).
 Played in 43 games with 31 starts in his four seasons at UCLA, recording 212 tackles (139 solo), 21 tackles for a loss, five sacks, a forced fumble, two interceptions and 15 passes defensed.
- » Attended Liberty High School in Bakersfield, Calif., where he was a teammate of Packers QB Jordan Love. Was named to the Dream Team by PrepStar and was selected to the Western 100 by the Tacoma News-Tribune as a senior.

2U22 SEASUN: Has appeared in tive games with one start and has been inactive for two contests...Has registered 26 tackles (14 solo), a sack and a QB hit...Was placed on injured reserve (ankle) on Sept. 13 and was activated on Nov. 5...At Minnesota (Sept. 11): Played nine snaps on defense and 15 on special teams before an ankle injury ended his day in the fourth quarter...At Detroit (Nov. 6): Appeared on 25 defensive snaps and led the team with eight tackles (four solo) before sustaining a concussion late in the fourth quarter....Vs. Dallas (Nov. 13): Inactive (concussion)...Vs. Tennessee (Nov. 17): Appeared on 44 defensive snaps and led the team with eight tackles (four solo) before sustaining a concussion late in the fourth quarter....Vs. Dallas (Nov. 3): Inactive (concussion)...Vs. Tennessee (Nov. 17): Appeared on 44 defensive snaps and led the team with 12 tackles (five solo), a sack and a QB hit. Posted his first sack of the season as he brought down QB Ryan Tannehill for no gain on a third down midway through the fourth quarter....Vs. LA. Rams (Dec. 19): Inactive (...At Miami (Dec. 25): Appeared on five snaps. 2022 SEASON: Has appeared in five games with one start and has been inactive for two contests... Has registered 26 tackles (14 on defense and five on special teams.

REGULAR-SEASON COMPARISON: DEFENSIVE - MINNESOTA VIKINGS

					ACKLES			-					MISC				
DATE	OPP	W/L	GP/GS	TOT	SOLO	ASST	SACK	YDS.	INT	TFL	PD	QBH	TD	FF	FR		
9/13/20	GB @ MIN	Ŵ	S	6	4	2	0.0	0.0	0	2	0	0	0	0	0		
11/1/20	GB vs. MIN	L	S	4	1	3	0.0	0.0	0	0	0	0	0	0	0		
11/21/21	GB @ MIN	L	S	4	2	2	0.0	0.0	0	0	0	0	0	0	0		
1/2/22	GB vs. MIN	W	S	5	3	2	0.0	0.0	0	0	2	0	0	0	0		
TOTALS		2/2	4/4	19	10	9	0.0	0.0	0	2	2	0	0	0	0		

KRYS BARNES' NFL REGULAR-SEASON DEFENSIVE STATISTICS

		TACKLES										IN	TERC	EPT	101	IS					\$T						SC
YEAR	TEAM	GP	GS	TK	S	A	TFL	YDS	SK	YDS	QBH	NO	YDS	LG	TD	PD	FF	FR	TD	YDS	TK	S	A	FF	FR	S	A
2020	Packers	13	10	78	47	31	5	15	1.0	5.0	1	0	0	0	0	0	1	0	0	0	2	2	0	0	0	0	0
2021	Packers	16	13	79	56	23	4	13	1.0	8.0	1	0	0	0	0	4	0	1	0	1	2	2	0	0	1	0	0
2022	Packers	5	1	26	14	12	0	0	1.0	0.0	1	0	0	0	0	0	0	0	0	0	0	0	0	0	0	0	0
NFL T	OTALS	34	24	183	117	66	9	28	3.0	13.0	3	0	0	0	0	4	1	1	0	1	4	4	0	0	1	0	0

KRYS BARNES' NFL POSTSEASON DEFENSIVE STATISTICS

	TACKLES INTERCEPTIONS																	ST	Ī		MIS						
YEAR	TEAM	GP	GS	TK	S	A	TFL	YDS	SK	YDS	QBH	NO	YDS	LG	TD	PD	FF	FR	י סז	YDS	TK	S	A	FF	FR	S	Α
2020	Packers	2	2	13	8	5	0	0	0.0	0.0	0	0	0	0	0	1	0	0	0	0	0	0	0	0	0	0	0
2021	Packers	1	1	7	4	3	1	1	0.0	0.0	0	0	0	0	0	0	0	0	0	0	0	0	0	0	0	0	0
NFL T	DTALS	3	3	20	12	8	1	1	0.0	0.0	0	0	0	0	0	1	0	0	0	0	0	0	0	0	0	0	0

SINGLE-GAME HIGHS: DEFENSIVE

Total Tackles	14 at Chicago Bears, Jan 03, 2021 12 vs. Tennessee Titans, Nov 17, 2022
Solo Tackles	8 at Chicago Bears, Jan 03, 2021 7 vs. Los Angeles Rams, Nov 28, 2021 3 more at 7.
Sacks	1.0 vs. Tennessee Titans, Nov 17, 2022 1.0 at Cincinnati Bengals, Oct 10, 2021 1 more at 1.0.
Passes Defensed	2 vs. Minnesota Vikings, Jan 02, 2022 1 vs. Chicago Bears, Dec 12, 2021 1 more at 1.

Forced	Fumbles
Fumble	Recoveries
Tackles	For Loss

1 vs. Carolina Panthers, Dec 19, 2020 1 vs. Detroit Lions, Sep 20, 2021 2 at Minnesota Vikings, Sep 13, 2020 1 at Detroit Lions, Jan 09, 2022 .6 more at 1. Special Teams Tackles 1 at Minnesota Vikings, Nov 21, 2021

1 vs. Washington Football Team, Oct 24, 2021 ...2 more at 1.

2022	GXG REGULAR	SEAS	60N	I (I	PA	CK	(ER	S)			
DATE	OPPONENT	P/S	TK	S	A	SK	YDS	INT	PD	FF	FR
09/11	at Vikings	Р	0	0			0.0		0		0
09/18	Bears				INJ	URE	ED RI	ESEF	RVE		
09/25							ED RI				
10/02	Patriots						ED RI				
10/09	Giants						ED RI				
10/16	Jets						ED RI				
10/23	at Commanders				INJ	URE	ED RI	ESEF	RVE		
10/30	at Bills						ED R				
11/06		Р	8				0.0		0	0	0
11/13							ACTIN		- · .		
11/17	Titans	Р					0.0		0		0
11/27	at Eagles	S	6			0.0	0.0		0	0	0
12/04	at Bears						ACTIN				
12/19	Rams						ACTIN				
	at Dolphins	Р	0				0.0		0	0	0
2022 T	OTALS	5-1	26	14	12	1.0	0.0	0	0	0	0



- First name is pronounced duh-VONN-dray.
- » Named first-team All-Pro by The Associated Press in 2021, becoming the first Green Bay inside linebacker to earn AP firstteam All-Pro honors since Ray Nitschke in 1966.
- Has played in 93 career regular-season games with 88 starts over six-plus seasons, appearing in 16 games and posting 90plus tackles in all but his rookie year
- 33 Ranked No. 7 in the NFL among all defenders in tackles (career-high 145) last season and was the only player in the league with 120-plus tackles and multiple INTs (two), sacks (two) and forced fumbles (two).
- Prior to joining Green Bay in 2021, played four seasons for the Atlanta Falcons (2016-19), who originally drafted him in the fourth round, and a season for the Arizona Cardinals (2020). After a season (2012) at Hutchinson (Kan.) Community College, played in 39 games with 27 starts during his three years (2013-15) at the University of Minnesola, earning All-Big Ten honorable mention as a senior.

with S Adrian Amos and then LB Rashan Gary to bring down RB Breece Hall for a loss of 3 yards on back-to-back plays late in the fourth guarter...At Washington (Oct. 23): Finished No. 2 on the team with 13 tackles (seven solo) while recording a career-best three tackles for a loss, a QB hit and a pass defensed. Returned an interception 63 yards for a TD early in the second quarter, the longest tackies for a loss, a UB hit and a pass defensed. Returned an interception 63 yards for a TD early in the second quarter, the longest INT return of his career and his first career TD. It marked the longest INT return for a TD by a Packers LB since Nick Barnett went 95 yards on Oct. 9, 2005... At Buffalo (Oct. 30): Recorded three tackles (two solo) on 23 defensive plays before a knee injury ended his night late in the first half... At Detroit (Nov. 6): Inactive (knee)... At Chicago (Dec. 4): Returned to action for the first time since Week 8 and played all 52 defensive snaps, leading the team with 11 tackles (seven solo)... Vs. LA. Rams (Dec. 19): Played all 45 snaps and finished with four tackles (two solo)... At Miami (Dec. 25): One of four players to play all 50 defensive snaps, recording three tackles (one solo), a pass defensed and picked off OB Tua Tagovailoa at the GB 22-yard line with just over six minutes to play in the fourth quarter, returning it 14 yards to the GB 36-yard line. The Packers would kick a field goal on the ensuing drive to take a 26-20 lead with instruct won minutes to play. 26-20 lead with just over two minutes to play.

REGULAR-SEASON COMPARISON: DEFENSIVE - MINNESOTA VIKINGS

				1	ACKLES								N	AISC	
DATE	OPP	W/L	GP/GS	TOT	SOLO	ASST	SACK	YDS.	INT	TFL	PD	QBH	TD	FF	FR
12/3/17	ATL vs. MIN	Ĺ	S	6	1	5	0.0	0.0	0	0	0	0	0	0	0
9/8/19	ATL @ MIN	L	S	8	6	2	0.0	0.0	0	0	0	0	0	0	0
11/21/21	GB @ MIN	L	S	7	6	1	0.0	0.0	0	0	1	2	0	0	0
1/2/22	GB vs. MIN	W	S	8	7	1	0.0	0.0	0	1	0	0	0	0	0
9/11/22	GB @ MIN	L	S	11	5	6	0.0	0.0	0	1	0	0	0	0	0
TOTALS		1/4	5/5	40	25	15	0.0	0.0	0	2	1	2	0	0	0

DE'VONDRE CAMPBELL'S NFL REGULAR-SEASON DEFENSIVE STATISTICS

							TAC	KLES				IN	TERC	EPT	101	IS_							T		MI	SC
YEAR	TEAM	GP	GS	TK	S	Α	TFL	YDS	SK	YDS	QBH	NO	YDS	LG	TD	PD	FF	FR	TD	YDS	TK	SA	FF	FR	S	Α
2016	Falcons	11	10	48	35	13	5	19	0.0	0.0	0	1	7	7	0	7	1	0	0	0	0	00	0 0	0	0	0
2017	Falcons	16	16	92	61	31	3	17	2.0	15.0	6	0	0	0	0	4	1	0	0	0	0	00	0 0	0	0	0
2018	Falcons	16	13	94	63	31	4	11	1.5	13.5	3	0	0	0	0	0	0	0	0	0	0	00	0 0	0	0	0
2019	Falcons	16	15	129	75	54	6	38	2.0	18.0	2	2	-5	0	0	5	3	1	0	0	0	00	0 0	0	0	0
2020	Cardinals	16	16	99	69	30	7	23	2.0	15.0	2	0	0	0	0	3	1	0	0	0	0	00	0 0	0	0	0
2021	Packers	16	16	145	101	44	6	16	2.0	8.0	6	2	15	13	0	5	2	1	0	3	1	10	0 0	0	0	0
2022	Packers	11	11	81	47	34	6	7	0.0	0.0	1	2	77	63t	1	3	0	0	0	0	0	00	0 0	0	0	0
NFL TO	DTALS	102	97	688	451	237	37	131	9.5	69.5	20	7	94	63t	1	27	8	2	0	3	1	10	0	0	0	0

DE'V	ONDRE	CAMPBE	LL'S I	NF	L P	0	STS	EA	501	I DE	FEN	ISI\	/E S	TA	TIS	STI	CS	i									
							T	ACKL	ES			IN	TERC	EPT	ION	S						_	S 1	[MI	SC
YEAR	TEAM	GP	GS	TK	S	A	TFL	YDS	SK	YDS	QBH	NO	YDS	LG	TD	PD	FF	FR	TD	YDS	TK	S	Α	FF	FR	S	Α
2016	Falcons	3	3	11	8	3	0	0	0.0	0.0	1	0	0	0	0	0	0	0	0	0	0	0	0	0	0	0	0
2017	Falcons	2	2	8	8	0	2	14	1.0	7.0	2	0	0	0	0	0	0	0	0	0	0	0	0	0	0	0	0
2021	Packers	1	1	7	6	1	0	0	0.0	0.0	0	0	0	0	0	1	0	0	0	0	0	0	0	0	0	0	0
NFL T	OTALS	6	6	26	22	4	2	14	1.0	7.0	3	0	0	0	0	1	0	0	0	0	0	0	0	0	0	0	0

SINGLE-GAME HIGHS: DEFENSIVE

Total Tackles	17 vs. Tennessee Titans, Sep 29, 2019
	16 vs. Chicago Bears, Dec 12, 2021
Solo Tackles	12 vs. Cleveland Browns, Dec 25, 2021
	11 vs. Washington Football Team, Oct 24, 2021
	1 more at 11.
Sacks	1.0 at Baltimore Ravens, Dec 19, 2021
	1.0 at Arizona Cardinals, Oct 28, 2021
	7 more at 1.0.
Passes Defensed	3 vs. Arizona Cardinals, Nov 27, 2016
	2 vs. Washington Football Team, Sep 20, 2020
	2 more at 2.
Forced Fumbles	2 vs. Washington Football Team, Oct 24, 2021
	2 vs. Tennessee Titans, Sep 29, 2019

DATE	OPPONENT	P/S	TK	S	A SK	YDS	INT I	PD	FF	FR
09/11	at Vikings	S	11	5	6 0.0	0.0	0	0	0	0
09/18	Bears	S	4	2	2 0.0	0.0	0	0	0	0
09/25	at Buccaneers	S	14	8	6 0.0	0.0	0	1	0	0
10/02	Patriots	S	7	6	1 0.0	0.0	0	0	0	0
10/09	Giants	S	5	5	0 0.0	0.0	0	0	0	0
10/16	Jets	S	8	3	5 0.0	0.0	0	0	0	0
10/23	at Commanders	S	12	7	5 0.0	0.0	1	1	0	0
10/30	at Bills	S	3	2	1 0.0	0.0		0	0	0
11/06	at Lions				ON IN/	ACTIN	/E LI	ST		
11/13	Cowboys				ON IN/	ACTIN	/E LI	ST		
11/17	Titans				ON IN/	ACTIN	/E LI	ST		
11/27	at Eagles				ON IN/	ACTIN	/E LI	ST		
12/04	at Bears	S	10	6	4 0.0	0.0	0	0	0	0
12/19	Rams	S	4	2	2 0.0	0.0	0	0	0	0
12/25	at Dolphins	S	3	1	2 0.0	0.0	1	1	0	0
2022 T	OTALS	11-11	81	47	340.0	0.0	2	3	0	0

1 at San Francisco 49ers, Sep 26, 2021
1 at San Francisco 49ers, Dec 15, 2019
3 at Washington Commanders, Oct 23, 2022
2 at Arizona Cardinals, Oct 28, 2021
4 more at 2.
1 at Miami Dolphins, Dec 25, 2022
1 at Washington Commanders, Oct 23, 2022
5 more at 1.
63 at Washington Commanders, Oct 23, 2022
13 at Cincinnati Bengals, Oct 10, 2021



Ht: 6-3 | Wt: 230 | Born: December 28, 1998 | NFL Games Played/Started: 12/0 | Acquired: D7a-22

AT A GLANCE

- 33 First name is pronounced tuh-REEK.
- 33 Appeared in 52 games in five collegiate seasons, including 50 straight contests to close his career, and made 41 starts.
- » Totaled 223 tackles (153 solo), 6½ tackles for a loss, four interceptions, 22 passes defensed and three forced fumbles.
 » Recorded a career-best 65 tackles (40 solo) in 2021, ranking No. 5 on the team and No. 2 among defensive backs.
- » Was the first defensive player drafted out of Georgia Tech since DT Adam Gotsis was selected by the Denver Broncos in the second round (No. 63 overall) in 2016. 33
- Was a four-year letterwinner and three-year captain at Long County High School (Ludowici, Ga.), earning first-team all-state honors as a senior from RecruitGeorgia.com.

2022 SEASON: Has appeared in 12 games and has posted six tackles on special teams (tied for No. 6 on the team)...Was inactive 2022 SEASON: Has appeared in 12 games and has posted six tackles on special teams (tied for No. 6 on the team)...Was inactive (healthy scratch) for two contests and dressed but did not play in another...Has recorded four special teams tackles...At Nimnesota (Sept. 11): Inactive (healthy scratch) for two contests and dressed but did not play in another...Has recorded four special teams tackles...At Nimnesota (Sept. 13): Inactive (healthy scratch)...At Tampa Bay (Sept. 25): Was active, but did not play...Vs. New England (Oct. 2): Appeared on six special teams snaps in his NFL debut...Vs. N.Y. Giants (Oct. 9): Appeared on 15): Appeared on six special teams snaps...At Washington (Oct. 23): Appeared on 10 special teams snaps...At Washington (Oct. 23): Appeared on 10 special teams snaps...At Detroit (Nov. 6): Appeared on 10 special teams snaps...At Detroit (Nov. 6): Appeared on 10 special teams snaps...At Detroit (Nov. 6): Appeared on 14 special teams snaps...At Detroit (Nov. 6): Appeared on 19 special teams snaps...At Detroit (Nov. 6): Appeared on 14 special teams snaps...At Detroit (Nov. 7): Appeared on six special teams snaps and recorded his first career tackle...Vs. Tennessee (Nov. 17): Appeared on seven special teams snaps and registered a tackle....At Philadelphia (Nov. 27): Appeared on tackle....At Chicago (Dec. 4): Appeared on 10 special teams snaps and peocial teams and stackle...& L.A. Rams (Dec. 19): Paypeared on the special teams snaps and peocial teams and te

TARIQ CARPENTER'S NFL REGULAR-SEASON DEFENSIVE STATISTICS

					1	FACKL	.ES			IN	ITERC	EPT	101	S							S 1	ſ		MI	SC
YEAR TEAM	GP	GS	TK	SA	TFL	YDS	SK	YDS	QBH	NO	YDS	LG	TD	PD	FF	FR	TD	YDS	ΤK	S	A	FF	FR	S	Α
2022 Packers	12	0	0	0 0	0 0	0	0.0	0.0	0	0	0	0	0	0	0	0	0	0	6	4	2	0	0	0	0
NFL TOTALS	12	0	0	0 0	0 0	0	0.0	0.0	0	0	0	0	0	0	0	0	0	0	6	4	2	0	0	0	0

SINGLE-GAME HIGHS: DEFENSIVE

Special Teams Tackles

2 at Miami Dolphins, Dec 25, 2022 1 at Chicago Bears, Dec 04, 2022 ...3 more at 1.

DATE	OPPONENT	P/S	TK S A SK	YDS	NT I	PD	FF I	FR
09/11	at Vikings		ON IN	ACTI	/E L	IST		
09/18	Bears		ON IN	ACTI	/E L	IST		
09/25	at Buccaneers		DID NO	T PLA	۱) Y	101	V-	
				NJUR	Y) `			
10/02	Patriots	Р	0.0 0.0	0.0	0	0	0	0
10/09	Giants	Р	0 0 0 0.0	0.0	0	0	0	0
10/16	Jets	Р	0.0 0.0	0.0	0	0	0	0
10/23	at Commanders	Р	0.0 0.0	0.0	0	0	0	0
10/30	at Bills	Р	0000.0	0.0	0	0	0	0
11/06	at Lions	Р	0.0 0.0	0.0	0	0	0	0
11/13	Cowboys	Р	0000.0	0.0	0	0	0	0
11/17	Titans	Р	0000.0	0.0	0	0	0	0
11/27	at Eagles	Р	0000.0	0.0	0	0	0	0
12/04	at Bears	Р	0000.0	0.0	0	0	0	0
12/19	Rams	Р	0.0 0.0	0.0	0	0	0	0
12/25	at Dolphins	Р	0000.0	0.0	0	0	0	0
2022 T	OTALS	12-0	0000.0	0.0	0	0	0	0



- Has earned two trips to the Pro Bowl (2019, 2021), joining Henry Jordan (1960-61, 1963, 1966) and Dave Hanner (1953-54) as the only Packers defensive tackles to make multiple Pro Bowls
- With 22½ sacks from 2016-21, ranked No. 1 among Green Bay defensive linemen and No. 3 on the team over that span, while his four forced fumbles ranked No. 2 on the team. 33
- 33
- Has led or tied for the lead on the defensive line in tackles (48, 41, 89, 72, 78, 33) all six years he has been with the Packers. Has 4½ career postseason sacks, tied for No. 4 in team history (since 1982) and tied for No. 5 in the NFL from 2019-21. Earned third-team All-America honors from The Associated Press and first-team All-Pacific-12 recognition from the coaches » and media as a junior at UCLA in 2015.

2022 SEASON: Has started all 15 contests and is tied for No. 3 on the team with three sacks while also recording 48 tackles (25 solo), eight QB hits (No. 4 on the team) and four tackles for a loss. At Minnesota (Sept. 11): Posted four tackles (three solo), a tackle for a loss and two QB hits. Teamed with LB Rashan Gary to take down RB Dalvin Cook for a loss of a yard late in the third quarter. Helped force incompletions on both of his QB hits...Vs. Chicago (Sept. 18): Finished with an assisted tackle and a QB hit...At Tampa Bay (Sept. 25): Tallied four tackles (three solo) and led the team in sacks (two), tackles for a loss (two) and QB hits (two). It was the fifth two-sack game of his career. On the first drive of the game, sacked QB Tom Brady for a loss of 6 yards on third down to force a field goal...Vs. New England (Oct. 2): Played on 50 of 58 possible defensive snaps, recording six tackles (two solo). Teamed with DL Jarran Reed to stop RB Rhamondre Stevenson a yard short on third-and-3 with just under a minute to play in the fourth quarter...Vs. N.Y. Giants (Oct. 9): Led the line in snaps played on defense (51) and registered three tackles (two solo)...Vs. N.Y. Jets (Oct. 16): Led the defensive line with 46 snaps played and recorded three tackles (all assists)...At Washington (Oct. 23): Led the line with 60 snaps played on defense, recording two tackles (one solo)...At Buffalo (Oct. 30): Led the defensive line with 16 snaps played four tackles (nor solo)...Ws. Dallas (Nov. 13): Led the line with 64 snaps played on defense and posted four tackles (two solo), a QB hit, a tackle for a loss and sacked QB Dak Prescott for a loss of a yard on first down early in the third quarter...Ws. Tennessee (Nov. 17): Led the defensive line with 54 snaps played and posted four tackles (two solo)...At Days on the stake set for na loss and sacked QB Dak Prescott for a loss of a yard on first down early in the third quarter...Ws. Tennessee (Nov. 17): Led the defensive line with 54 snaps played and there tackles (two solo)...At Chicago (Dec. 4): Led the defensive line with 54 snaps played and three tackles (solo)...At Chicago (Dec. 4): Led the defensive line w eight QB hits (No. 4 on the team) and four tackles for a loss...At Minnesota (Sept. 11): Posted four tackles (three solo), a tackle for a Dec. 4): Led the defensive line with 39 snaps played and three tackles (two solo). All three of his tackles were for no gain... Vs. L.A. Rams (Dec. 19): Posted two tackles (both solo), a OB hit and a tackle for a loss when he took down RB Cam Akers for a loss of 2 yards on a first down run early in the first quarter...At Miami (Dec. 25): Led the defensive line with 40 snaps played and recorded a tackle (assist). With just under 10 minutes to play in the game, teamed with LB Preston Smith to stop RB Jeff Wilson Jr. for no gain on second-and-7.

REGULAR-SEASON COMPARISON: DEFENSIVE - MINNESOTA VIKINGS

				T	ACKLES								- I	AISC	
DATE	OPP	W/L/T	GP/GS	TOT	SOLO	ASST	SACK	YDS.	INT	TFL	PD	QBH	TD	FF	FR
9/18/16	GB @ MIN	Ľ	Р	3	0	3	0.0	0.0	0	0	1	0	0	0	0
12/24/16	GB vs. MIN	W	Р	0	0	0	0.0	0.0	0	0	0	2	0	0	1
10/15/17	GB @ MIN	L	S	10	5	5	0.0	0.0	0	1	0	0	0	1	0
12/23/17	GB vs. MIN	L	S	6	3	3	2.0	11.0	0	2	0	2	0	0	0
9/16/18	GB vs. MIN	Т	S	6	4	2	1.0	7.0	0	1	1	1	0	0	0
11/25/18	GB @ MIN	L	S	6	3	3	1.0	9.0	0	1	0	1	0	0	0
9/15/19	GB vs. MIN	W	S	7	4	3	1.0	7.0	0	1	0	5	0	1	0
12/23/19	GB @ MIN	W	S	7	3	4	1.0	6.0	0	1	0	4	0	0	0
9/13/20	GB @ MIN	W	S	2	1	1	0.0	0.0	0	0	0	0	0	0	0
11/1/20	GB vs. MIN	L	S	4	4	0	0.0	0.0	0	0	0	0	0	0	0
11/21/21	GB @ MIN	L	S	3	2	1	0.0	0.0	0	0	0	0	0	0	0
1/2/22	GB vs. MIN	W	S	1	1	0	0.0	0.0	0	0	0	0	0	0	0
9/11/22	GB @ MIN	L	S	4	3	1	0.0	0.0	0	1	0	2	0	0	0
TOTALS		5/7/1	13/11	59	33	26	6.0	40.0	0	8	2	17	0	2	1

KEN	NY CLAF	RK'S NFL F	REGI	ULA	R-SE	ASC)N D	EFEI	ISIV	E STA	TIST	ICS								
							TA	CKLES	;			I	NTERO	EPT	ONS					
YEAR	TEAM	GP	GS	TK	S	Α	TFL	YDS	SK	YDS	QBH	NO	YDS	LG	TD	PD	FF	FR	TD	YDS
2016	Packers	16	2	33	14	19	1	1	0.0	0.0	2	0	0	0	0	2	0	2	0	2
2017	Packers	15	15	78	39	39	6	24	4.5	26.5	6	0	0	0	0	1	2	0	0	0
2018	Packers	13	13	73	46	27	11	48	6.0	43.0	9	0	0	0	0	3	1	2	0	0
2019	Packers	16	16	89	52	37	11	34	6.0	36.5	28	0	0	0	0	0	1	0	0	0
2020	Packers	13	13	42	28	14	3	14	2.0	12.0	6	0	0	0	0	0	0	0	0	0
2021	Packers	16	16	48	27	21	6	34	4.0	46.0	13	0	0	0	0	0	0	1	0	0
2022	Packers	15	15	48	25	23	5	17	3.0	15.0	8	0	0	0	0	0	0	0	0	0
NFL T	DTALS	104	90	411	231	180	43	172	25.5	179.0	72	0	0	0	0	6	4	5	0	2

KENNY CLARK'S NFL POSTSEASON DEFENSIVE STATISTICS

							- T/	ACKLES	3				INTER	EPT	ONS					
YEAR	TEAM	GP	GS	TK	S	Α	TFL	YDS	SK	YDS	QBH	NO	YDS	LG	TD	PD	FF	FR	TD	YDS
2016	Packers	3	0	9	5	4	1	2	0.0	0.0	0	0	0	0	0	0	0	0	0	0
2019	Packers	2	2	7	5	2	1	2	1.0	2.0	3	0	0	0	0	0	0	0	0	0
2020	Packers	2	2	11	6	5	2	11	2.5	15.5	3	0	0	0	0	0	0	0	0	0
2021	Packers	1	1	6	4	2	1	6	1.0	6.0	2	0	0	0	0	0	0	0	0	0
NFL TO	DTALS	8	5	33	20	13	5	21	4.5	23.5	8	0	0	0	0	0	0	0	0	0

SINGLE-GAME HIGHS: DEFENSIVE

Total Tackles	10 at Washington Redskins, Sep 23, 2018	Forced Fumble
	10 at Minnesota Vikings, Oct 15, 2017	
Solo Tackles	7 vs. Arizona Cardinals, Dec 02, 2018	
	7 at Washington Redskins, Sep 23, 2018	Fumble Recov
	1 more at 7.	
Sacks	2.0 at Tampa Bay Buccaneers, Sep 25, 2022	
	2.0 at Chicago Bears, Oct 17, 2021	Tackles For Lo
	3 more at 2.0.	
Passes Defen	sed 1 vs. Arizona Cardinals, Dec 02, 2018	Longest Oppor
	1 at Washington Redskins, Sep 23, 2018	

2022 GXG REGULAR SEASON (PACKERS)

DATE	OPPONENT	P/S	TK	Ś	A SK	YDS	INT	PD	FFI	FR	
09/11	at Vikings	S	4	3	1 0.0	0.0	0	0	0	0	
09/18	Bears	S	1	0	1 0.0	0.0	0	0	0	0	
09/25	at Buccaneers	S	4	3	1 2.0	14.0	0	0	0	0	
10/02	Patriots	S	6	2	4 0.0	0.0	0	0	0	0	
10/09	Giants	S	3	2	1 0.0	0.0	0	0	0	0	
10/16	Jets	S	3	0	3 0.0	0.0	0	0	0	0	
10/23	at Commanders	S	2	1	1 0.0	0.0	0	0	0	0	
10/30	at Bills	S	4	1	3 0.0	0.0	0	0	0	0	
11/06	at Lions	S	7	4	3 0.0	0.0	0	0	0	0	
11/13	Cowboys	S	4	2	2 1.0	1.0	0	0	0	0	
11/17	Titans	S	3	2	1 0.0	0.0	0	0	0	0	
11/27	at Eagles	S	1	1	0.0 0	0.0	0	0	0	0	
12/04	at Bears	S	3	2	1 0.0	0.0	0	0	0	0	
12/19	Rams	S	2	2	0.00	0.0	0	0	0	0	
12/25	at Dolphins	S	1	0	1 0.0	0.0	0	0	0	0	
2022 TOTALS		15-15	48	25	23 3.0	15.0	0	0	0	0	

les	1 vs. Minnesota Vikings, Sep 15, 2019 1 vs. Buffalo Bills, Sep 30, 2018
	2 more at 1.
veries	1 vs. Pittsburgh Steelers, Oct 03, 2021
	1 vs. Buffalo Bills, Sep 30, 2018
	3 more at 1.

....3 more at 1. Loss 4 at Los Angeles Rams, Oct 28, 2018 3 vs. Chicago Bears, Dec 15, 2019 onent's Fumble Return 2 vs. New York Giants, Oct 09, 2016



Ht: 5-10 | Wt: 192 | Born: August 22, 1990 | NFL Games Played/Started: 153/87 | Acquired: T-21 [Hou.]

AT A GLANCE

- Ranks No. 6 in franchise history in receptions (528), No. 11 in receiving yards (6,285) and No. 10 in TD catches (47). Was one of only three players in the NFL (WR T.Y. Hilton, TE Jimmy Graham) to post multiple TD receptions in each of the last 33 10 seasons (2012-21)
- Is one of only five players in NFL history with 600-plus catches, 7,000-plus receiving yards, 50-plus receiving TDs and a TD on a kickoff return and a punt return (Antonio Brown, Tim Brown, Derrick Mason, Steve Smith). 33
- a kickon return and a put return (known brown, mn brown, periok wason, sever sinkin). * Posted career highs in catches (91), neceiving yards (1,287) and receiving TDs (12) with the Packers in 2014 on the way to earning his first career Pro Bowl selection (injury replacement for WR Dez Bryant). * Set a franchise single-season record with a league-high 2,342 combined net yards in 2012, topping the previous team mark of 2,250 yards by RB Ahman Green in 2003.
- With 954 receiving yards and 964 kickoff return yards in 2012, is the only player in NFL history to post 900-plus yards in each category in the same season
- Ranked No. 2 in the NEL in kickoff return average (27.7) in 2011, setting a franchise rookie record with 941 kickoff return yards on the season, and was named to the All-Rookie team by Pro Football Weekly/PFWA. Set the SEC single-season record for all-purpose yards with 2,396 in 2010, breaking the previous mark of 2,310 yards by Arkansas RB Darren McFadden in 2007, on his way to earning first-team All-America honors from The Associated Press, » ESPN.com and SportsIllustrated.com.

2022 SEASON: Has played in 11 games with three starts and has 30 receptions for 386 yards (12.9 avg.) and a TD with 18 of the receptions picking up first downs...Has returned two punts for 20 yards (10.0 avg.)...Was placed on injured reserve (ankle) on Oct. 22 and was activated on Nov. 17...**At Minnesotia (Sept. 11)**: Appeared on 37 snaps and caught two passes for 14 yards (7.0 avg.). His second reception gave him 500 catches as a Packer...**Vs. Chicago (Sept. 18)**: Started and played 20 snaps, hauling in three passes for 37 yards (12.3 avg.), end reception in the passes for 37 yards (7.0 avg.). His second reception gave him 500 catches as a Packer...**Vs. Chicago (Sept. 18)**: Started and played 20 snaps, hauling in three passes for 37 yards (12.3 avg.), including a 9-yard grab to the Chicago 15 on a third-and-8 in the second quarter that helped lead to a foren Bay TD two plays later...**At Tampa Bay (Sept. 25)**: Played 25 snaps despite missing the week of practice (illness), finishing with two receptions for 57 yards (28.5 avg.), highlighted by a 40-yard reception in the second quarter down to the Tampa Bay 22...**Vs. New England (Oct. 2)**: Played 25 snaps and posted three receptions for 42 yards (14.0 avg.), including a 24-yard act dn-6 in the fourth quarter to the New England on Green Bay's game-tying drive that was the 600th catch of his career. Had another key third-down grab in over the middle on third-and-1 to the New England 45 on the Packers? played 32 snaps, hauling in a 5-yard reception.

REGUL	AR-SEASO	N CO	MPARI	SON: RECEI\	/ING - MIN	NESOTA V	IKINGS			
DATE	OPP	W/L/T	GP/GS	REC	YDS.	AVG.	TD	LG	TGTS	YAC
10/23/11	GB @ MIN	W	Р	1	7	7.0	0	7	2	3
11/14/11	GB vs. MIN	W	Р	3	36	12.0	0	19	3	3
12/2/12	GB vs. MIN	W	S	6	62	10.3	0	33	6	36
10/2/14	GB vs. MIN	W	S	3	34	11.3	1	20	4	9
11/23/14	GB @ MIN	W	S	4	58	14.5	0	29	5	19
11/22/15	GB @ MIN	W	S	2	24	12.0	1	14	9	1
1/3/16	GB vs. MIN	L	Р	6	37	6.2	0	17	8	24
9/18/16	GB @ MIN	L	S	5	42	8.4	0	14	7	36
10/15/17	GB @ MIN	L	S	3	28	9.3	0	14	3	12
12/23/17	GB vs. MIN	L	S	4	22	5.5	0	10	7	13
9/16/18	GB vs. MIN	Т	S	4	30	7.5	0	14	6	26
11/10/19	DAL vs. MIN	L	Р	6	106	17.7	1	24	8	13
10/4/20	HST vs. MIN	L	Р	2	36	18.0	0	23	5	28
11/21/21	GB @ MIN	L	S	1	15	15.0	0	15	2	0
9/11/22	GB @ MIN	L	Р	2	14	7.0	0	8	3	4
TOTALS		6/8/1	15/9	52	551	10.6	3	33	78	227
POSTS	EASON CO	MPAR	RISON:	RECEIVING	- MINNESC		GS			
DATE	OPP	W/L	GP/GS	REC	YDS.	AVG.	TD	LG	TGTS	YAC
1/5/13	GB vs. MIN	Ŵ	S	1	7	7.0	0	7	2	11
TOTALS		1/0	1/1	1	7	7.0	0	7	2	11

RANDALL COBB'S NFL REGULAR-SEASON RUSHING/RECEIVING STATISTICS

					REC	EIVING				RUS	SHING		
DATE	TEAM	GP	GS	NO.	YDS.	AVG.	LG	TD	NO.	YDS.	AVG.	LG	TD
2011	Packers	15	0	25	375	15.0	61	1	2	5	2.5	4	0
2012	Packers	15	8	80	954	11.9	39t	8	10	132	13.2	28	0
2013	Packers	6	4	31	433	14.0	48t	4	4	78	19.5	67	0
2014	Packers	16	16	91	1,287	14.1	70t	12	11	37	3.4	12	0
2015	Packers	16	15	79	829	10.5	53t	6	13	50	3.8	12	0
2016	Packers	13	10	60	610	10.2	47	4	10	33	3.3	14	0
2017	Packers	15	14	66	653	9.9	46	4	9	17	1.9	10	0
2018	Packers	9	6	38	383	10.1	75t	2	0	0	0.0	0	0
2019	Cowboys	15	6	55	828	15.1	59	3	3	11	3.7	7	0
2020	Texans	10	2	38	441	11.6	34	3	0	0	0.0	0	0
2021	Packers	12	3	28	375	13.4	54	5	1	1	1.0	1	0
2022	Packers	11	3	30	386	12.9	40	1	0	0	0.0	0	0
NFL T	DTALS	153	87	621	7,554	12.2	75t	53	63	364	5.8	67	0

RANDALL COBB'S NFL POSTSEASON RUSHING/RECEIVING STATISTICS

	RECEIVING								RUSHING				
DATE	TEAM	GP	GS	NO.	YDS.	AVG.	LG	TD	NO.	YDS.	AVG.	LG	TD
2011	Packers	1	0	3	38	12.7	21	0	0	0	0.0	0	0
2012	Packers	2	2	6	31	5.2	8	0	4	29	7.3	19	0
2013	Packers	1	1	2	51	25.5	26	0	1	1	1.0	1	0
2014	Packers	2	2	15	178	11.9	31	1	2	5	2.5	3	0
2015	Packers	2	2	3	38	12.7	15	1	5	24	4.8	9	0
2016	Packers	3	3	18	260	14.4	42t	3	0	0	0.0	0	0
2021	Packers	1	0	0	0	0.0	0	0	0	0	0.0	0	0
NFL TO	DTALS	12	10	47	596	12.7	42t	5	12	59	4.9	19	0

RANDALL COBB'S NFL REGULAR-SEASON RETURN STATISTICS

				PUNT RETURNS								
DATE	TEAM	RET.	YDS.	AVG.	LG	TD	NO.	FC	YDS.	AVG.	LG	TD
2011	Packers	34	941	27.7	108t	1	26	18	295	11.3	80t	1
2012	Packers	38	964	25.4	46	0	31	21	292	9.4	75t	1
2013	Packers	1	10	10.0	10	0	3	5	23	7.7	16	0
2014	Packers	1	0	0.0	0	0	14	9	112	8.0	24	0
2015	Packers	0	0	0.0	0	0	4	4	10	2.5	10	0
2016	Packers	0	0	0.0	0	0	4	4	54	13.5	23	0
2017	Packers	0	0	0.0	0	0	0	0	0	0.0	0	0
2018	Packers	0	0	0.0	0	0	7	6	46	6.6	17	0
2019	Cowboys	2	11	5.5	11	0	4	9	34	8.5	14	0
2020	Texans	0	0	0.0	0	0	0	0	0	0.0	0	0
2021	Packers	0	0	0.0	0	0	1	0	0	0.0	0	0
2022	Packers	0	0	0.0	0	0	3	1	22	7.3	15	0
NFL T	DTALS	76	1,926	25.3	108t	1	97	77	888	9.2	80t	2

RANDALL COBB'S NFL POSTSEASON RETURN STATISTICS

	KICKOFF RETURNS								PUNT RETURNS					
DATE	TEAM	RET.	YDS.	AVG.	LG	TD	NO.	FC	YDS.	AVG.	LG	TD		
2011	Packers	2	51	25.5	27	0	1	0	16	16.0	16	0		
2012	Packers	4	71	17.8	27	0	5	0	17	3.4	6	0		
2013	Packers	4	87	21.8	23	0	0	0	0	0.0	0	0		
2014	Packers	2	28	14.0	23	0	0	0	0	0.0	0	0		
2015	Packers	0	0	0.0	0	0	0	0	0	0.0	0	0		
2016	Packers	0	0	0.0	0	0	0	2	0	0.0	0	0		
2021	Packers	0	0	0.0	0	0	0	0	0	0.0	0	0		
NFL T	OTALS	12	237	19.8	27	0	6	2	33	5.5	16	0		

SINGLE-GAME HIGHS: RUSHING/RECEIVING/RETURNS

Rush Attempts	5 vs. Chicago Bears, Oct 20, 2016	Receiving TDs	3 vs. Kansas City Chiefs, Sep 28, 2015
	4 at Chicago Bears, Nov 12, 2017		2 at Arizona Cardinals, Oct 28, 2021
	1 more at 4.		7 more at 2.
Rushing Yards	72 vs. Detroit Lions, Oct 06, 2013	All-Purpose Yards	230 vs. San Francisco 49ers, Sep 09, 2012
	29 vs. Arizona Cardinals, Nov 04, 2012		227 at New York Giants, Nov 25, 2012
Longest Runs	67 vs. Detroit Lions, Oct 06, 2013	Punt Return Yards	80 vs. San Francisco 49ers, Sep 09, 2012
	28 vs. Chicago Bears, Sep 13, 2012		80 vs. Minnesota Vikings, Nov 14, 2011
Receptions	11 vs. Chicago Bears, Oct 20, 2016	Longest Punt Return	80t vs. Minnesota Vikings, Nov 14, 2011
	11 at Tampa Bay Buccaneers, Dec 21, 2014		75t vs. San Francisco 49ers, Sep 09, 2012
Receiving Yards	142 vs. Chicago Bears, Sep 09, 2018	Punt Returns	5 at Chicago Bears, Sep 25, 2011
	131 at Tampa Bay Buccaneers, Dec 21, 2014		4 at Washington Redskins, Sep 23, 2018
Longest Receptions	75t vs. Chicago Bears, Sep 09, 2018		2 more at 4.
	70t at New Orleans Saints, Oct 26, 2014	Punt Return TDs	1 vs. San Francisco 49ers, Sep 09, 2012
			1 vs. Minnesota Vikings, Nov 14, 2011

100-YARD RECEIVING GAMES (15): REGULAR-SEASON

DATE	TEAM	NO.	YDS.	AVG.	LG	TD						
10/14/12	at Texans	7	102	14.6	24	0						
12/09/12	LIONS	7	102	14.6	38	0						
12/16/12	at Bears	6	115	19.2	31	0						
09/08/13	at 49ers	7	108	15.4	38	1						
09/15/13	COMMANDERS	9	128	14.2	35t	1						
09/28/14	at Bears	7	113	16.1	46	2						
10/19/14	PANTHERS	6	121	20.2	47	1						
10/26/14	at Saints	5	126	25.2	70t	1						
11/16/14	EAGLES	10	129	12.9	22	0						
12/21/14	at Buccaneers	11	131	11.9	30	0						
09/20/15	SEAHAWKS	8	116	14.5	25	0						
10/09/16	GIANTS	9	108	12.0	21	0						
09/09/18	BEARS	9	142	15.8	75t	1						
11/10/19	VIKINGS	6	106	17.7	24	1						
11/17/19	at Lions	4	115	28.8	49	1						
100-YAI	100-YARD RECEIVING GAMES (2): POSTSEASON											
DATE	TEAM	NO.	YDS.	AVG.	LG	TD						
01/11/15	COWBOYS	8	116	14.5	31	0						
01/08/17	GIANTS	5	116	23.2	42t	3						

			- /	REC	EIVING				RUS	SHING		
DATE	OPPONENT	P/S	NO.	YDS.	AVG.	LG	TD	NO.	YDS.	AVG.	LG	TD
09/11	at Vikings	Р	2	14	7.0	8	0	0	0	0.0	0	0
09/18	Bears	S	3	37	12.3	20	0	0	0	0.0	0	0
09/25	at Buccaneers	Р	2	57	28.5	40	0	0	0	0.0	0	0
10/02	Patriots	Р	3	42	14.0	24	0	0	0	0.0	0	0
10/09	Giants	Р	7	99	14.1	35	0	0	0	0.0	0	0
10/16	Jets	Р	1	8	8.0	8	0	0	0	0.0	0	0
10/23	at Commanders					INJU	JRED R	ESERVE				
10/30	at Bills					INJU	JRED R	ESERVE				
11/06	at Lions					INJU	JRED R	ESERVE				
11/13	Cowboys					INJU	JRED R	ESERVE				
11/17	Titans	Р	6	73	12.2	28	0	0	0	0.0	0	0
11/27	at Eagles	Р	2	19	9.5	11t	1	0	0	0.0	0	0
12/04	at Bears	Р	0	0	0.0	0	0	0	0	0.0	0	0
12/19	Rams	S	3	32	10.7	14	0	0	0	0.0	0	0
12/25	at Dolphins	S	1	5	5.0	5	0	0	0	0.0	0	0
2022 TOTALS		11-3	30	386	12.9	40	1	0	0	0.0	0	0



Ht: 6-2 | Wt: 248 | Born: October 9, 1998 | NFL Games Played/Started: 15/0 | Acquired: FA-22

2022 SEASON: Has played in all 15 games, handling snapping duties on all punts and placements...Has recorded a tackle on special teams...At Minnesota (Sept. 11): Appeared on five special teams snaps in his NFL debut...Vs. Chicago (Sept. 18): Appeared on seven special teams snaps...Vs. New England (Oct. 2): Played 10 special teams snaps...Vs. New England (Oct. 2): Played 10 special teams snaps...Vs. New England (Oct. 2): Played 10 special teams snaps and registered a tackle...At Washington (Oct. 23): Appeared on eight special teams snaps...Vs. New England (Nov. 13): Appeared on six special teams snaps...Vs. Details (Nov. 13): Appeared on seven special teams snaps...Vs. Details (Nov. 13): Appeared on six special teams snaps...Vs. Details (Nov. 13): Appeared on 10 special teams snaps...Vs. Tennessee (Nov. 71): Appeared on six special teams snaps...Vs. Details (Nov. 27): Appeared on seven special teams snaps...Vs. Details (Nov. 27): Appeared on 10 special teams snaps...At Chicago (Dec. 4): Appeared on seven special teams snaps...Vs. L.A. Rams (Dec. 19): Appeared on five special teams snaps...At Miami (Dec. 25): Appeared on six special teams snaps...Vs. L.A. Rams (Dec. 19): Appeared on five special teams snaps...At Miami (Dec. 25): Appeared on sight special teams snaps...Vs. L.A. Rams (Dec. 19): Appeared on five special teams snaps...

JACK COCO'S NFL REGULAR-SEASON STATISTICS

DATE	TEAM	GP
2022	Packers	15
NFL TO	TALS	15

2022 GXG REGULAR SEASON (PACKERS)

DATE	OPPONENT		W/L	SCORE
09/11	at Vikings	Р	L	7-23
09/18	Bears	Р	W	27-10
09/25	at Buccaneers	Р	W	14-12
10/02	Patriots	Р	Ŵ	27-24+
10/09	Giants	Р	L	22-27
10/16	Jets	Р	L	10-27
10/23	at Commanders	Р	L	21-23
10/30	at Bills	Р	L	17-27
11/06	at Lions	Р	L	9-15
11/13	Cowboys	Р	W	31-28+
11/17	Titans	Р	L	17-27
11/27	at Eagles	Р	L	33-40
12/04	at Bears	Р	W	28-19
12/19	Rams	Р	W	24-12
12/25	at Dolphins	Р	W	26-20
2022 TOT	ALS	15	7-8	
+ - Overtime				

+ - Overtime



Ht: 6-1 | Wt: 207 | Born: September 3, 1984 | NFL Games Played/Started: 256/0 | Acquired: D6c-07

AT A GLANCI

- With 1,897 career points, ranks No. 1 on the all-time franchise scoring list, having surpassed K Ryan Longwell (1,054) in 2015. Ranks No. 12 in NFL history in scoring. Is the all-time franchise leader in field goals (390), 50-yard field goals (42) and extra points (727). »
- 33
- Is the all-time franchise leader in field goals (390), 50-yard field goals (42) and extra points (727). Has not missed a game in his career, playing in 256 straight contests in the regular season, the longest streak in NFL history by a placekicker and lied for the fourth longest by any player. Ranks No. 1 in team history for games played and consecutive games played, having moved past QB Brett Favre (255) at Miami in Week 16. Has kicked the eight longest field goals in franchise history (58-yarder in 2011, two 57-yarders in 2013 and one in 2020, 56-yarders in 2010, 2011 and 2015, 55-yarder in 2014). Among kickers with 100-plus career attempts, ranks No. 2 in franchise history (58-yarder in 2011, two 57-yarders in 2013 and one in 2020, 56-yarders in cord with 27 consecutive field goals made (2020-21), topping his own mark of 23 straight in 2010-11. Set a single-season franchise record (min. one attempt per game) for FG percentage when he connected on all 16 attempts in 2020 (100.0 pct.), eclipsing his mark (2019) and K Jan Stenerud's mark (1981) of 91.67 pct. (22 of 24). Registered a team-record 10 straight 100-point seasons (2007-16), one of only four players in NFL history to post 100-plus points in 10-plus consecutive seasons (Jason Elam, 16, 1993-2008; Adam Vinatieri, 13, 1996-2008; Justin Tucker, 10, 2012-21) 33

- 33
- 2012-21)
- 33 Is the only player in franchise history to record five FGs in a game three times in his career (Week 5 vs. Detroit in 2013, Week 11 at Minnesota in 2015, Week 2 vs. Minnesota in 2018).
- 33 Holds the NFL postseason record for most consecutive FGs made with 23 straight from 2010-16
- Has scored 163 points during his career in the postseason, No. 1 in team history and No. 4 in NFL playoff annals.

2022 SEASON: Has played in all 15 games, converting on 20 of 23 field goal attempts (87.0 pct.) and 31 of 33 extra points (93.9 pct)...At Minnesota (Sept. 11): Connected on his lone extra point of the afternoon and posted one touchback on two kickoffs...Vs. Chicago (Sept. 18): Made both of his FG attempts, connecting from 40 and 28 yards out. His third extra point of the night was the 700th of his career as he became just the fifth kicker in league history to connect on 700-plus extra points...At Tampa Bay (Sept. 25): Connected on both of his extra point attempts, and olgged touchbacks on both of his kickoffs...Vs. New England (Oct. 2): Made both of his field goal attempts, connecting from 38 and 31 yards out. His second field goal on the night was the set field goal attempts, with his lone FG coming from 29 yards out. Converted on his lone extra point attempts...Ks. NY. His (Oct. 16): Made 10 f 22. FG attempts, with his lone FG coming from 29 yards out. Converted on his lone extra point and also logged one touchback...At Washington (Oct. 23): Converted on all three extra point attempts and logged a touchback...At Buffalo (Oct. 30): Converted on 16 for made all four of his extra points and also logged a touchback...At Buffalo (Oct. 30): Converted on his lone field goal attempt from 25 yards out midway through the fourth quarter...Vs. Dallas (Nov. 13): Converted on his lone field goal attempt from 25 yards out midway through the fourth quarter...Vs. Dallas (Nov. 13): Converted on the field goal attempt and a 39-ward game winner with 3:06 remaining in overtime, his second game-winning kick in OT this secon...Ws. Tennessee (Nov. 17): Converted on his lone FG attempt of the night when he made a 39-ward late in the third quarter...At Philadelphila (Nov. 7): Made both of his FG attempts, connecting from 29 and 31 yards out. Also converted on 3 of 4 extra points and also logged a touchback with his second field goal of the day giving Green Bay a 20-19 lead 20-19 with 4.49 left in the game. Also made both of his FG att 2022 SEASON: Has played in all 15 games, converting on 20 of 23 field goal attempts (87.0 pct.) and 31 of 33 extra points (93.9

REGULAR-SEASON COMPARISON: KICKING - MINNESOTA VIKINGS

DATE	OPP	W/L	GP/GS	FGM	FGA	PCT	LONG	XPM	XPA	PTS	1-19	20-29	30-39	40-49	50+	KO	TB
9/30/07	GB @ MIN	Ŵ	Р	3	3	100%	44	2	2	11	0-0	1-1	0-0	0-0	0-0	6	2
11/11/07	GB vs. MIN	W	Р	2	2	100%	39	4	4	10	0-0	0-0	1-1	0-0	0-0	6	1
9/8/08	GB vs. MIN	W	Р	1	2	50%	42	3	3	6	0-0	0-0	0-1	0-0	0-0	5	2
11/9/08	GB @ MIN	L	Р	2	3	66.7%	47	3	3	9	0-0	0-0	0-0	1-1	0-0	5	2
10/5/09	GB @ MIN	L	Р	1	1	100%	31	2	2	5	0-0	0-0	1-1	0-0	0-0	5	1
11/1/09	GB vs. MIN	L	Р	2	3	66.7%	37	2	2	8	0-0	1-1	0-0	0-0	0-0	6	0
11/21/10	GB @ MIN	W	Р	1	1	100%	42	4	4	7	0-0	0-0	0-0	1-1	0-0	6	Ó
10/23/11	GB @ MIN	W	Р	4	4	100%	58	3	3	15	0-0	1-1	0-0	0-0	0-0	7	4
11/14/11	GB vs. MIN	W	Р	1	1	100%	25	6	6	9	0-0	1-1	0-0	0-0	0-0	8	4
12/2/12	GB vs. MIN	W	Р	3	4	75%	47	2	2	11	0-0	0-0	1-1	0-0	0-0	6	3
12/30/12	GB @ MIN	L	Р	2	2	100%	51	4	4	10	0-0	0-0	0-0	1-1	0-0	6	0
10/27/13	GB @ MIN	W	Р	3	3	100%	45	5	5	14	0-0	0-0	1-1	0-0	0-0	8	3
11/24/13	GB vs. MIN	Т	Р	2	2	100%	27	2	2	8	0-0	1-1	0-0	0-0	0-0	6	0
11/23/14	GB @ MIN	W	Р	1	1	100%	48	3	3	6	0-0	0-0	0-0	1-1	0-0	5	0
11/22/15	GB @ MIN	W	Р	5	5	100%	52	1	1	16	0-0	0-0	0-0	1-1	0-0	8	2
1/3/16	GB vs. MIN	L	Р	2	2	100%	43	1	1	7	0-0	1-1	0-0	0-0	0-0	4	2
12/24/16	GB vs. MIN	W	Р	1	1	100%	48	5	5	8	0-0	0-0	0-0	1-1	0-0	7	5
10/15/17	GB @ MIN	L	Р	1	1	100%	26	1	1	4	0-0	1-1	0-0	0-0	0-0	3	2
9/16/18	GB vs. MIN	Т	Р	5	6	83.3%	48	2	2	17	0-0	0-0	1-1	0-0	0-0	8	6
11/25/18		L	Р	1	1	100%	38	2	2	5	0-0	0-0	1-1	0-0	0-0	4	3
12/23/19		W	Р	3	3	100%	42	0	1	9	0-0	0-0	1-1	0-0	0-0	5	5
9/13/20	GB @ MIN	W	Р	2	2	100%	43	5	5	11	0-0	0-0	1-1	0-0	0-0	8	6
11/21/21	GB @ MIN	L	Р	1	2	50%	54	4	4	7	0-0	0-0	0-0	0-0	1-1	6	5
1/2/22	GB vs. MIN	W	Р	3	3	100%	37	4	4	13	0-0	0-0	1-1	0-0	0-0	8	5
10/24/10		W	Р	0	0	0%	0	4	4	4	0-0	0-0	0-0	0-0	0-0	5	0
10/2/14	GB vs. MIN	W	Р	0	0	0%	0	6	6	6	0-0	0-0	0-0	0-0	0-0	7	2
9/18/16	GB @ MIN	L	Р	0	0	0%	0	2	2	2	0-0	0-0	0-0	0-0	0-0	3	1
9/15/19	GB vs. MIN	W	Р	0	0	0%	0	3	3	3	0-0	0-0	0-0	0-0	0-0	4	4
11/1/20	GB vs. MIN	L	Р	0	0	0%	0	2	2	2	0-0	0-0	0-0	0-0	0-0	0	0
9/11/22	GB @ MIN	L	Р	0	0	0%	0	1	1	1	0-0	0-0	0-0	0-0	0-0	2	1
12/23/17	GB vs. MIN	L	Р	0	0	0%	0	0	0	0	0-0	0-0	0-0	0-0	0-0	1	0
TOTALS		17/14	31/0	52	58	89.7%	58	88	89	244	0-0	7-7	9-10	6-6	1-1	168	71

POSTSEASON COMPARISON: KICKING - MINNESOTA VIKINGS																	
DATE	OPP		GP/GS														
1/5/13	GB vs. MIN	W	Р	1	1	100%	20	3	3	6	0-0	1-1	0-0	0-0	0-0	5	2
TOTALS		1/0	1/0	1	1	100%	20	3	3	6	0-0	1-1	0-0	0-0	0-0	5	2

MAS	ON CROS	BY'S NF	L REGUL	AR-SEAS	ON KICK	ING S	TATISTI	CS			
DATE	TEAM	GP	FGM	FGA	PCT.	LG	ХР	XPA	PCT.	BLK	PTS
2007	Packers	16	31	39	79.5	53	48	48	100.0	1	141
2008	Packers	16	27	34	79.4	53	46	46	100.0	2	127
2009	Packers	16	27	36	75.0	52	48	49	98.0	0	129
2010	Packers	16	22	28	78.6	56	46	46	100.0	2	112
2011	Packers	16	24	28	85.7	58	68	69	98.6	0	140
2012	Packers	16	21	33	63.6	54	50	50	100.0	0	113
2013	Packers	16	33	37	89.2	57	42	42	100.0	0	141
2014	Packers	16	27	33	81.8	55	53	55	96.4	3	134
2015	Packers	16	24	28	85.7	56	36	36	100.0	1	108
2016	Packers	16	26	30	86.7	53	44	47	93.6	1	122
2017	Packers	16	15	19	78.9	50	33	35	94.3	1	78
2018	Packers	16	30	37	81.1	53	34	36	94.4	0	124
2019	Packers	16	22	24	91.7	54	40	41	97.6	0	106
2020	Packers	16	16	16	100.0	57	59	63	93.7	0	107
2021	Packers	17	25	34	73.5	54	49	51	96.1	2	124
2022	Packers	15	20	23	87.0	48	31	33	93.9	1	91
NFL T	OTALS	256	390	479	81.4	58	727	747	97.3	14	1,897

MAS	ON CROS	BY'S NF	L POSTSE	ASON K	ICKING S	TATIS	STICS				
DATE	TEAM	GP	FGM	FGA	PCT.	LG	ХР	XPA	PCT.	BLK	PTS
2007	Packers	2	2	2	100.0	37	8	8	100.0	0	14
2009	Packers	1	1	2	50.0	20	6	6	100.0	0	9
2010	Packers	4	3	4	75.0	43	16	16	100.0	0	25
2011	Packers	1	2	2	100.0	47	2	2	100.0	0	8
2012	Packers	2	2	2	100.0	31	7	7	100.0	0	13
2013	Packers	1	2	2	100.0	34	2	2	100.0	0	8
2014	Packers	2	7	7	100.0	48	3	3	100.0	0	24
2015	Packers	2	4	4	100.0	43	5	5	100.0	0	17
2016	Packers	3	3	4	75.0	56	10	10	100.0	0	19
2019	Packers	2	0	0	0.0	0	6	6	100.0	0	6
2020	Packers	2	4	4	100.0	39	4	4	100.0	0	16
2021	Packers	1	1	2	50.0	33	1	1	100.0	1	4
NFL T	DTALS	23	31	35	88.6	56	70	70	100.0	1	163

MAS	ON CROS	BY'S NFL	REGUL	AR-SEASC	N FIEL	D-GOAL	ACCURA		ISTICS		
DATE	TEAM	1-19	PCT.	20-29	PCT.	30-39	PCT.	40-49	PCT.	50+	PCT.
2007	Packers	1-1	100.0	8-8	100.0	10-11	90.9	9-14	64.3	3-5	60.0
2008	Packers	1-1	100.0	8-8	100.0	10-13	76.9	5-6	83.3	3-6	50.0
2009	Packers	1-1	100.0	13-13	100.0	7-9	77.8	4-7	57.1	2-6	33.3
2010	Packers	1-1	100.0	7-8	87.5	4-5	80.0	8-10	80.0	2-4	50.0
2011	Packers	1-1	100.0	4-5	80.0	14-14	100.0	3-5	60.0	2-3	66.7
2012	Packers	0-0	0.0	5-5	100.0	5-7	71.4	9-12	75.0	2-9	22.2
2013	Packers	1-1	100.0	13-13	100.0	8-8	100.0	6-8	75.0	5-7	71.4
2014	Packers	0-0	0.0	7-7	100.0	11-12	91.7	5-7	71.4	4-7	57.1
2015	Packers	1-1	100.0	7-7	100.0	4-4	100.0	8-11	72.7	4-5	80.0
2016	Packers	1-1	100.0	6-6	100.0	13-15	86.7	5-6	83.3	1-2	50.0
2017	Packers	0-0	0.0	8-8	100.0	2-4	50.0	4-4	100.0	1-3	33.3
2018	Packers	0-0	0.0	4-4	100.0	10-11	90.9	11-15	73.3	5-7	71.4
2019	Packers	1-1	100.0	2-2	100.0	11-11	100.0	7-8	87.5	1-2	50.0
2020	Packers	1-1	100.0	1-1	100.0	5-5	100.0	5-5	100.0	4-4	100.0
2021	Packers	0-0	0.0	9-9	100.0	9-13	69.2	4-8	50.0	3-4	75.0
2022	Packers	0-0	0.0	8-8	100.0	8-8	100.0	4-5	80.0	0-2	0.0
NFL T	DTALS	10-10	100.0	110-112	98.2	131-150	87.3	97-131	74.0	42-76	55.3

MAS	ON CROS	BY'S NFL	POSTSE	ASON FI	ELD-GO	AL ACCU	RACY S	TATISTIC	; S		
DATE	TEAM	1-19	PCT.	20-29	PCT.	30-39	PCT.	40-49	PCT.	50+	PCT.
2007	Packers	0-0	0.0	0-0	0.0	2-2	100.0	0-0	0.0	0-0	0.0
2009	Packers	0-0	0.0	1-1	100.0	0-0	0.0	0-0	0.0	0-1	0.0
2010	Packers	0-0	0.0	1-1	100.0	1-1	100.0	1-1	100.0	0-1	0.0
2011	Packers	0-0	0.0	0-0	0.0	1-1	100.0	1-1	100.0	0-0	0.0
2012	Packers	0-0	0.0	1-1	100.0	1-1	100.0	0-0	0.0	0-0	0.0
2013	Packers	0-0	0.0	1-1	100.0	1-1	100.0	0-0	0.0	0-0	0.0
2014	Packers	2-2	100.0	0-0	0.0	1-1	100.0	4-4	100.0	0-0	0.0
2015	Packers	0-0	0.0	2-2	100.0	1-1	100.0	1-1	100.0	0-0	0.0
2016	Packers	0-0	0.0	0-0	0.0	1-1	100.0	0-1	0.0	2-2	100.0
2019	Packers	0-0	0.0	0-0	0.0	0-0	0.0	0-0	0.0	0-0	0.0
2020	Packers	0-0	0.0	3-3	100.0	1-1	100.0	0-0	0.0	0-0	0.0
2021	Packers	0-0	0.0	0-0	0.0	1-2	50.0	0-0	0.0	0-0	0.0
NFL T	OTALS	2-2	100.0	9-9	100.0	11-12	91.7	7-8	87.5	2-4	50.0

SINGLE-GAME HIGHS: KICKER

Field Goals Made	5 vs. Minnesota Vikings, Sep 16, 2018 5 at Minnesota Vikings, Nov 22, 2015 1 more at 5.	PAT Attempts	7 vs. Chicago Bears, Nov 09, 2014 7 vs. Tennessee Titans, Dec 23, 2012 1 more at 7.
Field Goal Attempts	7 at Cincinnati Bengals, Oct 10, 2021 6 vs. Minnesota Vikings, Sep 16, 2018	Points	17 vs. Minnesota Vikings, Sep 16, 2018 16 at Minnesota Vikings, Nov 22, 2015
Longest Field Goals Made	58 at Minnesota Vikings, Oct 23, 2011		2 more at 16.
	57 at Detroit Lions, Dec 13, 2020 2 more at 57.	Special Teams Tackles	2 at Dallas Cowboys, Nov 29, 2007 1 at San Francisco 49ers, Sep 26, 2021
PATs Made	7 vs. Chicago Bears, Nov 09, 2014 7 vs. Tennessee Titans, Dec 23, 2012 1 more at 7.		25 more at 1.

	FIELD GOALS							EXT	RA POINTS		
DATE	OPPONENT		FGM	FGA	PCT	LG	ХР	XPA	PCT	BLK	PTS
09/11	at Vikings	Р	0	0	0.0	0	1	1	100.0	0	1
09/18	Bears	Р	2	2	100.0	40	3	3	100.0	0	9
09/25	at Buccaneers	Р	0	0	0.0	0	2	2	100.0	0	2
10/02	Patriots	Р	2	2	100.0	38	3	3	100.0	0	9
10/09	Giants	Р	2	2	100.0	48	2	2	100.0	0	8
10/16	Jets	Р	1	2	50.0	29	1	1	100.0	0	4
10/23	at Commanders	Ρ	0	0	0.0	0	3	3	100.0	0	3
10/30	at Bills	Р	1	2	50.0	38	2	2	100.0	0	5
11/06	at Lions	Р	1	1	100.0	25	0	0	0.0	0	3
11/13	Cowboys	Р	1	2	50.0	28	4	4	100.0	0	7
11/17	Titans	Р	1	1	100.0	39	0	1	0.0	1	3
11/27	at Eagles	Р	2	2	100.0	33	3	4	75.0	0	9
12/04	at Bears	Р	2	2	100.0	32	2	2	100.0	0	8
12/19	Rams	Р	1	1	100.0	34	3	3	100.0	0	6
12/25	at Dolphins	Р	4	4	100.0	46	2	2	100.0	0	14
2022 T	OTALS	15	20	23	87.0	48	31	33	93.9	1	91



Ht: 6-4 | Wt: 252 | Born: April 2, 1997 | NFL Games Played/Started: 37/1 | Acquired: FA-21 (PS-Ind.)

AT A GLANCE

- » Appeared in 14 games for the Packers last season, recording four catches for 35 yards (8.8 avg.) along with five tackles on special teams.
- 33 Was signed by Green Bay on Sept. 28 off the Indianapolis Colts' practice squad.
- Played in eight games as a rookie for the Jacksonville Jaguars in 2020, seeing time primarily on special teams.
 Appeared in 48 games with 26 starts during his collegiate career (Connecticut, 2016-18; Georgia Tech, 2019), posting 64 catches for 648 yards (10.1 avg.) and eight TDs. 33
- Posted six TD receptions as a junior at Connecticut in 2018, tied for the second most in a season in school history by a tight ond
- Was a three-year starter at quarterback at Mepham High School (Bellmore, N.Y.), throwing for 1,092 yards and 13 TDs as a senior while rushing for 1,553 yards and 22 TDs.

offense and 21 on special teams, posting a tackle.

REGULAR-SEASON COMPARISON: RECEIVING - MINNESOTA VIKINGS

DATE	OPP	W/L	GP/GS	REC	YDS.	AVG.	TD	LG	TGTS	YAC
1/2/22	GB vs. MIN	Ŵ	Р	2	9	4.5	0	9	2	7
9/11/22	GB @ MIN	L	Р	1	3	3.0	0	3	1	2
TOTALS		1/1	2/0	3	12	4.0	0	9	3	9

TYLE	ER DAVIS'	NFL RE	GULAR	-SEASON RECEIV	ING STATIST	ICS		
					REC	EIVING		
DATE	TEAM	GP	GS	NO.	YDS.	AVG.	LG	TD
2020	Jaguars	8	0	0	0	0.0	0	0
2021	Packers	14	0	4	35	8.8	22	0
2022	Packers	15	1	4	26	6.5	23	0
NFL T	OTALS	37	1	8	61	7.6	23	0

TYLER DAVIS' NFL POSTSEASON RECEIVING STATISTICS

						RECEIVING		
DATE	TEAM	GP	GS	NO.	YDS.	AVG.	LG	TD
2021	Packers	1	0	0	0	0.0	0	0
NFL TO	DTALS	1	0	0	0	0.0	0	0

SINGLE-GAME HIGHS: RECEIVING

Receptions	2 a
	2 ۷
Receiving Yards	26

at Tampa Bay Buccaneers, Sep 25, 2022 vs. Minnesota Vikings, Jan 02, 2022 at Tampa Bay Buccaneers, Sep 25, 2022 22 at Baltimore Ravens, Dec 19, 2021

Longest Receptions **Special Teams Tackles** 23 at Tampa Bay Buccaneers, Sep 25, 2022 22 at Baltimore Ravens, Dec 19, 2021 2 vs. Los Angeles Rams, Dec 19, 2022 2 vs. New England Patriots. Oct 02, 2022

				REC	EIVING				RUS	SHING		
DATE	OPPONENT	P/S	NO.	YDS.	AVG.	LG	TD	NO.	YDS.	AVG.	LG	TD
09/11	at Vikings	Р	1	3	3.0	3	0	0	0	0.0	0	0
09/18	Bears	Р	0	0	0.0	0	0	0	0	0.0	0	0
09/25	at Buccaneers	Р	2	26	13.0	23	0	0	0	0.0	0	0
10/02	Patriots	Р	0	0	0.0	0	0	0	0	0.0	0	0
10/09	Giants	S	1	-3	-3.0	-3	0	0	0	0.0	0	0
10/16	Jets	Р	0	0	0.0	0	0	0	0	0.0	0	0
10/23	at Commanders	Р	0	0	0.0	0	0	0	0	0.0	0	0

10/30	at Bills	P	0	0	0.0	0	٥١	0	0	0.0	0	٥
11/06	at Lions	P	0	0	0.0	Ő	0	0	0	0.0	Ö	0
11/13	Cowboys	P	Ő	0	0.0	Ő	0	0	ŏ	0.0	Ő	Ő
11/17	Titans	P	Ő	Ő	0.0	Õ	ő	Õ	Ő	0.0	Õ	Ő
11/27	at Eagles	P	0	0	0.0	0	0	0	0	0.0	0	0
12/04	at Bears	Р	0	0	0.0	0	0	0	0	0.0	0	0
12/19	Rams	Р	0	0	0.0	0	0	0	0	0.0	0	0
12/25	at Dolphins	Р	0	0	0.0	0	0	0	0	0.0	0	0
2022 TOTALS		15-1	4	26	6.5	23	0	0	0	0.0	0	0





Ht: 6-2 | Wt: 238 | Born: February 14, 1997 | NFL Games Played/Started: 33/4 | Acquired: D3-20

AT A GLANCE

- 33 Last name is pronounced duh-gwa-rah.
- 33
- Appeared in 16 games with two starts last season and had 25 receptions for 245 yards (9.8 avg.) and two TDs. Posted a career-long 62-yard TD catch last season in Week 18 at Detroit, the longest TD catch by a Green Bay TE since Tom 33 Crabtree's 72-yard score vs. Arizona on Nov. 4, 2012
- » Played in two games with one start as a rookie in 2020 and had one reception for 12 yards before sustaining a season-ending knee injury in Week 4 vs. Atlanta.
- Started the season opener in 2020, becoming just the second rookie TE to start for the Packers in Week 1 since the 1970 AFL-33
- Statted the Season openet in 2020, becoming just the second roome to to the terror action in the rackets in week terror action to the terror action of the terror action in terror action in the terror action in ter
- Cincinnati since Chiefs TE Travis Kelce in 2013 (No. 61 overall).

2022 SEASON: Has played in all 15 games with one start and has 12 catches for 110 yards (9.2 avg.)...At Minnesota (Sept. 11): Appeared on 15 plays on offense and 11 on special teams, posting two receptions for 28 yards (14.0 avg.), with both catches picking up first downs...Vs. Chicago (Sept. 18): Played on 15 snaps on offense and 12 on special teams...At Tampa Bay (Sept. 25): Appeared on nine plays on offense and 15 on special teams...Vs. New England (Oct. 2): Played 11 snaps on offense and 15 on special teams...Vs. N.Y. Giants (Oct. 9): Appeared on nine snaps on offense and 12 on special teams and posted two receptions for 19 yards (9.5 avg.)...Vs. N.Y. Jets (Oct. 16): Appeared on nine snaps on offense, posting a 9-yard reception, and 18 plays on special teams...At Washington (Oct. 23): Played seven snaps on offense and 15 on special teams...At Buffailo (Oct. 30): Appeared on 30 plays on offense and nine on special teams and posted a 9-yard reception...At Detroit (Nov. 6): Played 28 snaps on offense and led the team with a career-high five catches for 41 yards (8.2 avg.), including a season-long 25-yard grab midway through the second quarter...Vs. Dallas (Nov. 73): Appeared on 13 plays on offense and 20 on special teams...Vs. Tennessee (Nov. 17): Made his first start of the season as the Packers opened with two tight ends, appearing on 16 plays on offense and 12 on special teams...Vs. L.A. Rams (Dec. 19): Appeared on 20 plays on offense and 12 on special teams....Kt Miami (Dec. 25): Played 19 snaps on offense and eight on special teams....Kt Chicago (Dec. 4): Played 10 snaps on offense and 12 on special teams....Kt At Miami (Dec. 25): Played 19 snaps on offense and eight on special teams and posted a 4-yard reception.

REGULAR-SEASON COMPARISON: RECEIVING - MINNESOTA VIKINGS

DATE	OPP	W/L	GP/GS	REC	YDS.	AVG.	TD	LG	TGTS	YAC
9/13/20	GB @ MIN	W	S	1	12	12.0	0	12	2	11
11/21/21	GB @ MIN	L	Р	2	37	18.5	1	25t	2	8
1/2/22	GB vs. MIN	W	S	2	11	5.5	0	7	3	10
9/11/22	GB @ MIN	L	Р	2	28	14.0	0	15	2	10
TOTALS		2/2	4/2	7	88	12.6	1	15	9	39

JOSIAH DEGUARA'S NFL REGULAR-SEASON RECEIVING STATISTICS

						RECEIVING		
DATE	TEAM	GP	GS	NO.	YDS.	AVG.	LG	TD
2020	Packers	2	1	1	12	12.0	12	0
2021	Packers	16	2	25	245	9.8	62t	2
2022	Packers	15	1	12	110	9.2	25	0
NFL TO	DTALS	33	4	38	367	9.7	62t	2

JOSIAH DEGUARA'S NFL POSTSEASON RECEIVING STATISTICS

						RECEIVING		
DATE	TEAM	GP	GS	NO.	YDS.	AVG.	LG	TD
2021	Packers	1	0	0	0	0.0	0	0
NFL T	DTALS	1	0	0	0	0.0	0	0

SINGLE-GAME HIGHS: RECEIVING

Receptions	5 at Detroit Lions, Nov 06, 2022 3 at Detroit Lions, Jan 09, 2022 2 more at 3.	Longest Receptions	62t at Detroit Lions, Jan 09, 2022 25 at Detroit Lions, Nov 06, 2022 2 more at 25.
Receiving Yards	66 at Detroit Lions, Jan 09, 2022 44 vs. Chicago Bears, Dec 12, 2021	Receiving TDs	1 at Detroit Lions, Jan 09, 2022 1 at Minnesota Vikings, Nov 21, 2021
Receiving Average	22.0 at Detroit Lions, Jan 09, 2022 14.7 vs. Chicago Bears, Dec 12, 2021		·

				REC	EIVING				RU	SHING		
DATE	OPPONENT	P/S	NO.	YDS.	AVG.	LG	TD	NO.	YDS.	AVG.	LG	TD
09/11	at Vikings	Р	2	28	14.0	15	0	0	0	0.0	0	0
09/18	Bears	Р	0	0	0.0	0	0	0	0	0.0	0	0
09/25	at Buccaneers	Р	0	0	0.0	0	0	0	0	0.0	0	0

2022 TOTALS		15-1	12	110	9.2	25	0	0	0	0.0	0	0
12/25	at Dolphins	Р	1	4	4.0	4	0	0	0	0.0	0	0
12/19	Rams	Р	0	0	0.0	0	0	0	0	0.0	0	0
12/04	at Bears	Р	0	0	0.0	0	0	0	0	0.0	0	0
11/27	at Eagles	Р	0	0	0.0	0	0	0	0	0.0	0	0
11/17	Titans	S	0	0	0.0	0	0	0	0	0.0	0	0
11/13	Cowboys	Р	0	0	0.0	0	0	0	0	0.0	0	0
11/06	at Lions	Р	5	41	8.2	25	0	0	0	0.0	0	0
10/30	at Bills	Р	1	9	9.0	9	0	0	0	0.0	0	0
10/23	at Commanders	Р	0	0	0.0	0	0	0	0	0.0	0	0
10/16	Jets	Р	1	9	9.0	9	0	0	0	0.0	0	0
10/09	Giants	Р	2	19	9.5	12	0	0	0	0.0	0	0
10/02	Patriots	P	0	0	0.0	0	0	0	0	0.0	0	0



Ht: 6-0 | Wt: 247 | Born: May 2, 1998 | NFL Games Played/Started: 43/5 | Acquired: D2-20

AT A GLANCE

- Led the team with 803 rushing yards and a team-high five TDs on 187 carries (4.3 avg.) and added 34 receptions for 313 yards (9.2 avg.) and two TDs last season.
- Ranked No. 3 on the team with 1,116 yards from scrimmage in 2021, teaming with RB Aaron Jones (1,190) to become just the second RB duo in franchise history to both eclipse 1,100 yards from scrimmage in the same season (John 33 Brockington/MacArthur Lane in 1972)
- 33 Posted a career-best 124 yards rushing and a career-high two TDs on 21 carries (5.9 avg.) in 2020 vs. Tennessee in Week 16, becoming the first rookie in franchise history to rush for 120-plus yards and two TDs in a game.

- Decoming use instrockie in trancinse nistory to rush for 120-plus yards and two IDs in a game. Was a three-time All-Atlantic Coast Conference first-team selection and finished his career as Boston College's all-time leader in rushing yards (4,238), rushing touchdowns (38) and all-purpose yards (4,618). Was one of only two FBS players (Wisconsin RB Jonathan Taylor) to finish in the top 15 in the country in rushing yards per game each season from 2017-19. Earned third-team All-America recognition from The Associated Press as a junior in 2019 after rushing for a career-high 1,685 yards and tying his career best with 14 rushing TDs. »

2022 SEASON: Has appeared in all 15 games with three starts, posting 165 carries for 696 yards (4.2 avg.) and a team-leading and career-high six TDs and 28 receptions for 206 yards (7.4 avg.)...At Minnesota (Sept. 11): Rushed for 45 yards and a TD (2-yarder in third quarter) on 10 carries (4.5 avg.) and led the team with five receptions for 46 yards (9.2 avg.). It marked just his second career game with 45-plus rushing yards and 45-plus receiving yards (Week 10 vs. Seattle in 2021)....Vs. Chicago (Sept. 18): Rushed for 61 yards on 4 avg.) and added a 6-yard reception... At Tampa Bay (Sept. 25): Posted 32 rushing yards on 12 carries (2.7 avg.) and added a 6-yard reception... At Tampa Bay (Sept. 25): Posted 32 rushing yards on 24 avg.) and added a 6-yard reception... At Tampa Bay (Sept. 25): Posted 32 rushing yards on 24 carries (2.7 avg.) and added a for 9 ard reception... At Tampa Bay (Sept. 25): Posted 32 rushing yards on 10 carries (3.1 avg.)... Vs. N.Y. Jets (Oct. 16): Started as the Packers opened with two RBs and pacet the team with 50-plus yards from scrimmage...Vs. N.Y. Giants (Oct. 9): Posted 34 rushing yards on 10 carries (5.7 avg.)...Vs. N.Y. Jets (Oct. 16): Started as the Packers opened with two RBs and pacet the team with 41 rushing yards on 10 carries (5.4 avg.)... and added a 9-yard reception.....At Detroit (Nov. 6): Posted 34 rushing yards on 10 carries (5.4 avg.). and added a 9-yard reception......At Detroit (Nov. 6): Posted 34 rushing yards on 13 carries (5.0 avg.)... the ninth time in his last 10 games that he posted 50-plus yards from scrimmage....Vs. Tornessee (Nov. 17): Carried the ball six times for 13 yards (2.2 avg.), individed a 10-yard reception....At Philadelphia (Nov. 27): Posted a team-high 64 yards on eight carries (8.0 avg.), highlighted by a 20-yard TD run in the first quarter, and added three receptions for 24 yards (8.0 avg.)... At Chicago (Oce. 4): Teah is season high with 14 carries and the bears with a season-best 93 rushing yards (5.0 avg.), highlighted by a 20-yard TD run

REGULAR-SEASON COMPARISON: RECEIVING/RUSHING - MINNESOTA VIKINGS

					RU	SHING					RECI	EIVING			
DATE	OPP	W/L	GP/GS	NO.	YDS.	AVG.	LG	TD	NO.	YDS.	AVG.	LG	TD	TGTS	YAC
9/13/20	GB @ MIN	Ŵ	Р	2	14	7.0	8	0	0	0	0	0	0	0	0
11/1/20	GB vs. MIN	L	Р	5	21	4.2	8	0	1	16	16.0	16	0	1	15
11/21/21	GB @ MIN	L	S	11	53	4.8	11	0	6	44	7.3	13	0	6	57
1/2/22	GB vs. MIN	W	Р	14	63	4.5	9	2	2	20	10.0	11	0	3	12
9/11/22	GB @ MIN	L	Р	10	45	4.5	14	1	5	46	9.2	12	0	6	45
TOTALS		2/3	5/1	42	196	4.7	14	3	14	126	9.0	16	0	16	129

AJ DILLON'S NFL REGULAR-SEASON RUSHING/RECEIVING STATISTICS

					RUS	SHING				REC	EIVING		
DATE	TEAM	GP	GS	NO.	YDS.	AVG.	LG	TD	NO.	YDS.	AVG.	LG	TD
2020	Packers	11	0	46	242	5.3	30t	2	2	21	10.5	16	0
2021	Packers	17	2	187	803	4.3	36	5	34	313	9.2	50	2
2022	Packers	15	3	165	696	4.2	27	6	28	206	7.4	17	0
NFL TO	DTALS	43	5	398	1,741	4.4	36	13	64	540	8.4	50	2

AJ DILLON'S NFL POSTSEASON RUSHING/RECEIVING STATISTICS

					RU	SHING				REC	EIVING		
DATE	TEAM	GP	GS	NO.	YDS.	AVG.	LG	TD	NO.	YDS.	AVG.	LG	TD
2020	Packers	2	0	9	44	4.9	9	0	1	13	13.0	13	0
2021	Packers	1	0	7	25	3.6	6t	1	0	0	0.0	0	0
NFL T	OTALS	3	0	16	69	4.3	9	1	1	13	13.0	13	0

SINGLE-GAME HIGHS: RUSHING/RECEIVING

Rush Attempts	21 vs. Seattle Seahawks, Nov 14, 2021 21 vs. Tennessee Titans, Dec 27, 2020	Receiving Yards	62 vs. Seattle Seahawks, Nov 14, 2021 49 at Cincinnati Bengals, Oct 10, 2021
Rushing Yards	124 vs. Tennessee Titans, Dec 27, 2020 93 at Chicago Bears, Dec 04, 2022	Receiving Average	12.3 at Cincinnati Bengals, Oct 10, 2021 11.7 vs. Los Angeles Rams, Dec 19, 2022
Rushing Average	8.0 at Philadelphia Eagles, Nov 27, 2022 5.9 vs. Tennessee Titans, Dec 27, 2020	Longest Receptions	50 vs. Seattle Seahawks, Nov 14, 2021 24 at Cincinnati Bengals, Oct 10, 2021
Longest Runs	36 at Chicago Bears, Oct 17, 2021 30t vs. Tennessee Titans, Dec 27, 2020	Receiving TDs	1 vs. Los Angeles Rams, Nov 28, 2021 1 at Cincinnati Bengals, Oct 10, 2021
Rushing TDs	2 vs. Los Angeles Rams, Dec 19, 2022 2 vs. Minnesota Vikings, Jan 02, 2022	All-Purpose Yards	129 vs. Tennessee Titans, Dec 27, 2020 128 vs. Seattle Seahawks, Nov 14, 2021
Receptions	2 more at 2. 6 at Minnesota Vikings, Nov 21, 2021 5 at Minnesota Vikings, Sep 11, 2022 1 more at 5.	Most TDs	2 vs. Los Angeles Rams, Dec 19, 2022 2 vs. Minnesota Vikings, Jan 02, 2022 2 more at 2.

100-YARD RUSHING GAMES (1): REGULAR-SEASON

DATE	TEAM	ATT.	YDS.	AVG.	LG	TD
12/27/20	TITANS	21	124	5.9	30t	2

				RU	SHING			REC	EIVING			
DATE	OPPONENT	P/S	NO.	YDS.	AVG.	LG	TD	NO.	YDS.	AVG.	LG	TD
09/11	at Vikings	Р	10	45	4.5	14	1	5	46	9.2	12	0
09/18	Bears	Р	18	61	3.4	11	0	1	6	6.0	6	0
09/25	at Buccaneers	Р	12	32	2.7	7	0	2	6	3.0	7	0
10/02	Patriots	S	17	73	4.3	13	0	1	11	11.0	11	0
10/09	Giants	Р	6	34	5.7	11	0	0	0	0.0	0	0
10/16	Jets	S	10	41	4.1	19	0	4	11	2.8	7	0
10/23	at Commanders	Р	4	15	3.8	7	0	0	0	0.0	0	0
10/30	at Bills	Р	10	54	5.4	27	0	1	9	9.0	9	0
11/06	at Lions	Р	11	34	3.1	9	0	2	10	5.0	7	0
11/13	Cowboys	Р	13	65	5.0	17	0	0	0	0.0	0	0
11/17	Titans	Р	6	13	2.2	5	0	1	10	10.0	10	0
11/27	at Eagles	Р	8	64	8.0	20t	1	3	24	8.0	11	0
12/04	at Bears	S	18	93	5.2	21t	1	3	26	8.7	11	0
12/19	Rams	Р	11	36	3.3	8t	2	3	35	11.7	17	0
12/25	at Dolphins	Р	11	36	3.3	11	1	2	12	6.0	7	0
2022 TOTALS		15-3	165	696	4.2	27	6	28	206	7.4	17	0



Ht: 6-2 | Wt: 204 | Born: April 13, 2000 | NFL Games Played/Started: 11/7 | Acquired: D4a-22

AT A GLANCE

- » Played in 45 games with 41 starts in four seasons with the Wolf Pack, finishing his career with 225 receptions for 3,322 yards 14.8 avg.) and 26 TDs.
- Finished his career ranked No. 4 in school history in receiving yards and tied for No. 5 in TD catches. Earned first-team All-Mountain West honors as a senior in 2021 after tying for the conference lead with 11 receiving TDs and 33
- >> ranking No. 2 in receiving yards per game (100.8). Posted 19 receptions at Fresno State in 2021, tying the single-game school record set by WR Nate Burleson vs. Texas-El Paso 33
- n 2003
- Led the Mountain West in receiving yards (1,002) as a junior in 2020 and was tied for the conference lead with nine TD catches. Among players with 50-plus catches, ranked No. 3 in the nation in yards per catch (17.3). Returned 37 punts for 463 yards (12.5 avg.) during his career, highlighted by an 80-yard return for a TD on his first collegiate
- touch
- Was a two-time all-city selection at Thomas Jefferson High School (Los Angeles, Calif.), helping his team to a league title in three consecutive seasons.

2022 SEASON: Has played in 11 games with seven starts and ranks No. 4 on the team with 39 catches for 405 yards (10.4 avg.) and three TDs (No. 4 on the team)...Among rookies, ranks tied for No. 5 in the NFL in TD catches and tied for No. 6 in receptions...At Minnesota (Sept. 11): Appeared on 35 plays on offense in his NFL debut, finishing with four catches for 37 yards (9.3 avg.)...Ns. Chicago (Sept. 18): Played 25 snaps on offense and posted two receptions for 27 yards (13.5 avg.), including a 20-yard grab in the second quarter...At Tampa Bay (Sept. 25): Made this first NFL teatr, appearing on 55 of 62 snaps and posting a career-high eight catches for 73 yards (9.1 avg.) and a TD, tied for the second-most catches by a Green Bay rookie in a game behind only Max McGee's nine receptions at the L.A. Rams on Dec. 12, 1954. Scored his first NFL touchdown when he hauled in a 5-yard pass from OB Aaron Rodgers late in the first quarter. Posted a 21-yard reception earlier in the first quarter, giving him a catch of 20-plus yards in each of his first three games, the first Green Bay rookie to do so since RB LeShon Johnson in 1994...Vs. New England (Oct. 2): Started and played 70 of 73 snaps, posting five receptions to 000... W. Y. Giants (Oct. 9): Started and played 54 of 65 snaps, hauling in the fourth quarter. If gave him a TD reception in back-to-back games, the first Green Bay rookie WR to accomplish that feat since Gree Jennings in 2006... W. Y. Giants (Oct. 9): Started and played 54 of 65 snaps, hauling in the ease of a 20-yard on catches (1.5.5 avg.)... Noting four receptions for 21 yard reception on Green Bays on first effensive (ankle)... Vs. Teamessee (Nov. 17): inactive (ankle)... Ms. Braington (Oct. 23): Started and played 70 to 73 snaps, posting four receptions for 21 yards (5.5 avg.)... Noting 100 state date date 20... Noting 100 state date date and so a state and played 70 to 73 snaps, posting four receptions for 21 yards (5.5 avg.)... Noting 100 state (ankle).... Vs. LeA. Rams (Dec. 39): Started and playe

REGUL	.AR-SEASO	N CO	MPARIS	SON: RECEIV	ING - MIN	NESOTA V	IKINGS			
DATE	OPP	W/L	GP/GS	REC	YDS.	AVG.	TD	LG	TGTS	YAC
9/11/22	GB @ MIN	Ĺ	Р	4	37	9.3	0	23	5	6
TOTALS		0/1	1/0	4	37	9.3	0	23	5	6

ROM	ROMEO DOUBS' NFL REGULAR-SEASON RUSHING/RECEIVING STATISTICS														
					RUS	SHING									
DATE	TEAM	GP	GS	NO.	YDS.	AVG.	LG	TD	NO.	YDS.	AVG.	LG	TD		
2022	Packers	11	7	39	405	10.4	26	3	1	11	11.0	11	0		
NFL T	OTALS	11	39	405	10.4	26	3	1	11	11.0	11	0			

SINGLE-GAME HIGHS: RUSHING/RECEIVING

Longest Runs Receptions	11 at Minnesota Vikings, Sep 11, 2022 8 at Tampa Bay Buccaneers, Sep 25, 2022 5 vs. Los Angeles Rams, Dec 19, 2022	Longest Receptions	26 at Buffalo Bills, Oct 30, 2022 23 vs. Los Angeles Rams, Dec 19, 2022 1 more at 23.
Receiving Yards	1 more at 5. 73 at Tampa Bay Buccaneers, Sep 25, 2022	Receiving TDs	1 at Buffalo Bills, Oct 30, 2022 1 vs. New England Patriots, Oct 02, 2022
Receiving Average	62 at Buffalo Bills, Oct 30, 2022 15.5 at Buffalo Bills, Oct 30, 2022 12.0 at Miami Dolphins, Dec 25, 2022	All-Purpose Yards	1 more at 1. 75 at Miami Dolphins, Dec 25, 2022 73 at Tampa Bay Buccaneers, Sep 25, 2022

				REC	EIVING				RU	SHING		
DATE	OPPONENT	P/S	NO.	YDS.	AVG.	LG	TD	NO.	YDS.	AVG.	LG	TD
09/11	at Vikings	Р	4	37	9.3	23	0	1	11	11.0	11	0
09/18	Bears	Р	2	27	13.5	20	0	0	0	0.0	0	0
09/25	at Buccaneers	S	8	73	9.1	21	1	0	0	0.0	0	0
10/02	Patriots	S	5	47	9.4	16	1	0	0	0.0	0	0
10/09	Giants	S	3	29	9.7	22	0	0	0	0.0	0	0
10/16	Jets	S	4	21	5.3	8	0	0	0	0.0	0	0
10/23	at Commanders	S	0	0	0.0	0	0	0	0	0.0	0	0
10/30	at Bills	S	4	62	15.5	26	1	0	0	0.0	0	0

11/06	at Lions	S	1	18	18.0	18	0	0	0	0.0	0	0
11/13	Cowboys					ON I	NACTIV	E LIST				
11/17	Titans					ON I	NACTIV	e list				
11/27	at Eagles					ON I	NACTIV	e list				
12/04	at Bears					ON I	NACTIV	E LIST				
12/19	Rams	Р	5	55	11.0	23	0	0	0	0.0	0	0
12/25	at Dolphins	Р	3	36	12.0	22	0	0	0	0.0	0	0
2022 TOTALS		11-7	39	405	10.4	26	3	1	11	11.0	11	0



Ht: 6-2 | Wt: 209 | Born: August 29, 1994 | NFL Games Played/Started: 87/48 | Acquired: FA-21 [PS-Ari,]

AT A GLANCI

- First name is pronounced rah-sool
- » Named a Pro Bowl alternate in his first season with Green Bay (2021) after leading the team in interceptions (five) and finishing No. 2 in passes defensed (13), which were both carer highs. His two INTs returned for touchdowns tied for the NFL lead in 2021, tied for fourth most in a season in team history and were
- the first two of his career.
- Last season he became only the second Packer in team history to post an INT return for a TD in back-to-back games (CB Herb Adderley, Sept. 19-26, 1965).
- Startied a career-high 1 of 14 games played for the Carolina Panthers in 2020, posting a career-best 62 tackles (50 solo). Played for Philadelphia for three seasons after originally being drafted by the Eagles in the third round (No. 99 overall) of the 2017 NFL Draft out of West Virginia University, where he was named first-team All-Big 12 as senior when he tied for the » NCAA lead with eight INTs.

2022 SEASON: Has played in all 15 games with 10 starts and is No. 2 in the secondary with 68 tackles (56 solo), a sack, four tackles high 10 tackles (five solo) and a season-best three passes defensed. Also appeared on nine plays on special teams...At Buffalo (Oct. 30) Started and played 47 defensive anaps, recording a team-high five tackes (all solo), a sack, a QB hit, an interception and a pass defensed. Recorded his first career sack when he brought down QB Josh Allen for no gain late in the first quarter. Also posted his first INT of the season when he picked off a pass intended for WR Gabriel Davis early in the fourth quarter, becoming the first Green Bay defensive back since CB Jaire Alexander in 2020 (Week 1 at Minnesota) to record, a sack and interception in the same game...Af Detroit (Nov. 6): Appeared on 59 defensive snaps and recorded five tackles (four solo). Also played nine snaps on special teams...Vs. Dallas (Nov. 13): Started and played all 83 snaps, posting two tackles (both solo). Also appeared on 10 special teams teams...Vs. Dalías (Nov. 13): Started and played all 83 snaps, posting two tackle's (both solo). Also appeared on 10 'special teams plays...Vs. Tennessee (Nov. 17): Started and played all 66 snaps, posting four tackles (three solo), a tackle for a loss and an interception. Brought down WR Treylon Burks for a 1-yard loss early in the second quarter. Recorded his second INI to the season when he picked off GB Ryan Tannehill's pass intended for Burks early in the fourth quarter, returning it to the Green Bay 34. Also played eight snaps on special teams and recorded a tackle on the opening kickoff...At Philadelphia (Nov. 27): Started and played all 80 defensive snaps, recording eight tackles (six solo) and a pass defensed...At Chicago (Dec. 4): Started and played all 82 others and a for tackle started and played all 80 defensive snaps, recording eight tackles (six solo) and a pass defensed...At Chicago (Dec. 4): Started and played all 82 others and a force the second fumble. Force the second fumble of his career when he stripped WR Chase Claypool after he made a catch over the middle in the second quarter, a fumble that S Rudy Ford recovered at the Green Bay 39. Brought down Claypool for a 1-yard loss on a reception midway through the third quarter. Also appeared on 11 special teams snaps and recorded a tackle...Vs. L.A. Rams (Dec. 19): Started and played all 50 defensive snaps, recording six tackles (all solo) and an interception off OB Baker Mayfield midway through the fourth quarter. Also appeared on 11 special teams snaps, posting two tackles...At Miami (Dec. 25): Started and played all 50 defensive snaps, posting three tackles (all solo), an interception and two passes defensed. Sealed the game as he picked off QB Tua Tagovailoa at the Miami 44 with 1:29 left in the game. Also appeared on 12 special teams plays. appeared on 12 special teams plays.

REGULAR-SEASON COMPARISON: DEFENSIVE - MINNESOTA VIKINGS

				T	ACKLES								Ν	AISC	
DATE	OPP	W/L	GP/GS	TOT	SOLO	ASST	SACK	YDS.	INT	TFL	PD	QBH	TD	FF	FR
10/13/19	PHI @ MIN	Ĺ	S	6	5	1	0.0	0.0	0	1	0	0	0	0	0
11/29/20		L	S	7	6	1	0.0	0.0	0	0	0	0	0	0	0
11/21/21	GB @ MIN	L	Р	5	5	0	0.0	0.0	0	0	0	0	0	0	0
1/2/22	GB vs. MIN	W	S	2	1	1	0.0	0.0	0	0	1	0	0	0	0
9/11/22	GB @ MIN	L	Р	4	4	0	0.0	0.0	0	0	0	0	0	0	0
TOTALS		1/4	5/3	24	21	3	0.0	0.0	0	1	1	0	0	0	0

RASUL DOUGLAS' NFL REGULAR-SEASON DEFENSIVE STATISTICS NTERCEPT YEAR TEAM GP GS TK S А TFL YDS SK YDS QBH NO YDS LG TD PD FF FR TD YDS TK SAFF FR S Eagles 0 0.0 0.0 0 11 0 0 0 14 0.0 o o Eagles 0.0 24 11 5 0.0 0.0 0 10 Eagles 1 0.0 0.0 Panthers 4 1 Packers 4 0.0 0.0 105 55t 7 1.0 Packers 0.0 NFL TOTALS 48 298 248 50 31 1.0 0.0 2 14 152 55t 2 58 0 15

RASUL DOUGLAS' NFL POSTSEASON DEFENSIVE STATISTICS

TACKLES											IN	TERC	EPT	ION	IS							ST			MI	SC	
YEAR	TEAM	GP	GS	ТΚ	S	Α	TFL	YDS	SK	YDS	QBH	NO	YDS	LG	TD	PD	FF	FR	TD	YDS	ΤK	S	Α	FF	FR	S	Α
2017	Eagles	3	0	0	0	0	0	0	0.0	0.0	0	0	0	0	0	0	0	0	0	0	0	0	0	0	0	0	0
2018	Eagles	2	2	10	10	0	0	0	0.0	0.0	0	0	0	0	0	1	0	0	0	0	0	0	0	0	0	0	0
2019	Eagles	1	0	0	0	0	0	0	0.0	0.0	0	0	0	0	0	0	0	0	0	0	0	0	0	0	0	0	0
2021	Packers	1	1	4	2	2	0	0	0.0	0.0	0	0	0	0	0	1	0	0	0	0	1	1	0	0	0	0	0
NFL TO	DTALS	7	3	14	12	2	0	0	0.0	0.0	0	0	0	0	0	2	0	0	0	0	1	1	0	0	0	0	0

SINGLE-GAME HIGHS: DEFENSIVE

Total Tackles Solo Tackles	14 at Los Angeles Rams, Dec 16, 2018 10 at Washington Commanders, Oct 23, 2022 11 at Los Angeles Rams, Dec 16, 2018	Tackles For Loss	2 vs. Detroit Lions, Sep 22, 2019 1 at Chicago Bears, Dec 04, 2022 12 more at 1.
SUD TACKIES	9 at Arizona Cardinals, Oct 28, 2021 1 more at 9.	Interceptions	2 vs. Cleveland Browns, Dec 25, 2021 1 at Miami Dolphins, Dec 25, 2022
Sacks	1.0 at Buffalo Bills, Oct 30, 2022		11 more at 1.
Passes Defensed	4 vs. Los Angeles Rams, Nov 28, 2021 3 at Washington Commanders, Oct 23, 2022	Interception Return Yards	55 vs. Chicago Bears, Dec 12, 2021 33 vs. Los Angeles Rams, Nov 28, 2021
Forced Fumbles	3 more at 3. 1 at Chicago Bears, Dec 04, 2022 1 vs. Washington Football Team, Oct 24, 2021	Special Teams Tackles	2 vs. Los Angeles Rams, Dec 19, 2022 2 vs. Cleveland Browns, Dec 25, 2021

DATE	OPPONENT	P/S	TK	S	A SK	YDS	INT	PD	FF	FR
09/11	at Vikings	Р	4	4	0.00	0.0	0	0	0	0
09/18	Bears	S	2	2	0.00	0.0	0	0	0	0
09/25	at Buccaneers	S	8	8	0.00	0.0		2	0	0
10/02	Patriots	S	3	2	1 0.0	0.0		0	0	0
10/09	Giants	Р	1	1	0.0 0	0.0	0	0	0	0
10/16	Jets	Р	2	2	0.00	0.0		0	0	0
10/23	at Commanders	Р	10	5	5 0.0	0.0		3	0	0
10/30	at Bills	S	5	5	0 1.0	0.0		1	0	0
11/06	at Lions	Р	5	4	1 0.0	0.0		0	0	0
11/13	Cowboys	S	2	2	0.0 0	0.0		0	0	0
11/17	Titans	S	4	3	1 0.0	0.0		1	0	0
11/27	at Eagles	S	8	6	2 0.0	0.0		1	0	0
12/04	at Bears	S	5	3	2 0.0	0.0	0	0	1	0
12/19	Rams	S	6	6	0.00	0.0	1	1	0	0
12/25	12/25 at Dolphins		3	3	0.00	0.0	1	2	0	0
2022 T	OTALS	15-10	68	56	121.0	0.0	4	11	1	0



- ast name is pronounced ee-nag-BAR-ee.
- » Played in 44 games with 21 starts in four seasons with the Gamecocks, finishing his career with 121 tackles (73 solo), 24 tackles for a loss, 15 sacks, 19 QB hurries, four passes defensed, four forced fumbles and a fumble recover
- Earned first-team All-Southeastern Conference honors and third-team All-America recognition from Pro Football Focus as a
- Carned INST-team AIR-Sourceastern Conference nonors and third-team AIR-America are recognition from Pro Football Focus as a senior in 2021 after leading the team in tackles for a loss (seven), sacks (4½) and QB hurries (11).
 Posted a career-high six sacks in eight games as a junior in 2020 on his way to earning first-team AIR-SEC honors from the coaches and second-team recognition from The Associated Press.
 Selected by the Packers in the fifth round (No. 179 overall) of the 2022 NFL Draft, just the second defensive player out of the University of South Carolina to be picked by Green Bay (LB Ed Holler, 14th round in 1963).
 Was named the Class AA Defensive Player of the Year and earned first-team all-state honors as a senior at Hapeville Charter Apedemic (Mater, Ca).
- Academy (Atlanta, Ga.).

2022 SEASON: Has played in all 15 games with six starts and has registered 29 tackles (18 solo), three sacks, five tackles for a loss, 2022 SEASUN: Has played in all 15 games with six starts and has registered 29 tackles (18 solo), three sacks, five tackles for a loss, five QB hits and three passes defensed...Is tied for No. 6 among rookies in sacks...His three sacks are the most by a Green Bay rookie since Datone Jones (3.5) in 2013...At Minnesota (Sept. 11): Appeared on 10 plays on defense in his NFL debut, where he registered two tackles (both solo). Also played one snap on special teams...Vs. Chicago (Sept. 18): Appeared on four defensive snaps...At Tampa Bay (Sept. 25): Appeared on 23 defensive snaps and one on special teams...Vs. New England (Oct. 2): Appeared on 11 plays on defense and five on special teams...Vs. N.Y. Giants (Oct. 9): Appeared on 18 defensive snaps, recording a solo tackle, and played two special teams snaps...Vs. N.Y. Jets (Oct. 16): Appeared on 11 defensive snaps and one value on 18 defensive snaps recording a solo sneed at sack. Brought down QB Zach Wilson for a 4-yard loss early in the second quarter for the first of his career. Also played six special teams snaps...Vs. Washington (Oct. 23): Played 31 snaps on defense and renistered three tackles (on solo) a sack and two special teams snaps...Vs. Washington (Oct. 23): Played 31 snaps on defense and renistered three tackles (on solo) as ack and two special teams snaps...Vs. Washington (Oct. 23): Played 31 snaps on defense and renistered three tackles (on solo) as ack and two special teams snaps...Vs. Played Six Solo (Solo (Sol defensive snaps and recorded two solo tackles, both for a loss. Brought down WR Isaiah McKenzie for a 5-yard loss on a first-quarter run and brought down RB Devin Singletary for a 4-yard loss on a run early in the fourth quarter. Also played five special teams snaps... **At Detroit (Nov. 6)**: Appeared on 26 defensive snaps and recorded a solo tackle. Also appeared on three plays on special teams... **Vs. Dallas (Nov. 13)**: Made his first NFL start, playing 62 snaps on defense and recording a career-high five tackles (three solo) and a QB hit. Also appeared on four special teams snaps... **Vs. Tennessee (Nov. 17)**: Started and played 36 defensive snaps, recording an assisted tackle. Also appeared on four plays on special teams...**At Philadelphia (Nov. 27)**: Started and played 53 snaps, recording a career-high seven tackles (three solo) and a pass defensed. Stopped QB Jalen Hurts for no gain on a run on third-and-1 that led to a turnover on downs...**At Chicago (Dec. 4)**: Started and played 29 snaps on defense, posting two tackles (one solo). Also appeared on eight plays on special teams...**Vs. L.A. Rams (Dec. 19)**: Started and played 31 of 45 defensive snaps, posting two tackles (both solo), a sack, a QB hit and a pass defensed. Sacked QB Baker Mayfield ni the first quarter before he could escape the pocket, resulting in a 1-yard loss...**At Miami (Dec. 25)**: Started and played 23 defensive snaps, nosting two hit and a pass defensed. Also appeared on 10 special teams plays.

REGULAR-SEASON COMPARISON: DEFENSIVE - MINNESOTA VIKINGS

				1	FACKLES									AISC .	
DATE	OPP	W/L	GP/GS	TOT	SOLO	ASST	SACK	YDS.	INT	TFL	PD	QBH	TD	FF	FR
9/11/22	GB @ MIN	Ĺ	Р	2	2	0	0.0	0.0	0	0	0	0	0	0	0
TOTALS		0/1	1/0	2	2	0	0.0	0.0	0	0	0	0	0	0	0

	KIN	GSLEY ENAGBARE'S NFL	L REGULAR-SEASON DEFENSIVE STATISTICS
--	-----	----------------------	---------------------------------------

						T/	CKLE	S			IN	TERC	EPT		S							ST			MI	SC
YEAR	TEAM	GP	GS T	K S	S A	TFL	YDS	SK	YDS	QBH	NO	YDS	LG	TD	PD	FF	FR	rd yi	DS	ΤK	S	A	FF	FR	S	Α
2022	Packers	15	62	9 18	3 11	5	17	3.0	8.0	6	0	0	0	0	3	0	0	0	0	0	0	0	0	0	0	0
NFL TO	OTALS	15	6 2	9 18	3 11	5	17	3.0	8.0	6	0	0	0	0	3	0	0	0	0	0	0	0	0	0	0	0

SINGLE-GAME HIGHS. DEFENSIVE

Total Tackles	7 at Philadelphia Eagles, Nov 27, 2022
	5 vs. Dallas Cowboys, Nov 13, 2022
Solo Tackles	3 at Philadelphia Eagles, Nov 27, 2022
	3 vs. Dallas Cowboys, Nov 13, 2022
Sacks	1.0 at Washington Commanders, Oct 23, 2022
	1.0 vs. New York Jets, Oct 16, 2022

Passes Defensed	1 vs. Los Angeles Rams, Dec 19, 2022
	1 at Philadelphia Eagles, Nov 27, 2022
Tackles For Loss	2 at Buffalo Bills, Oct 30, 2022
	1 at Washington Commanders, Oct 23, 2022
	1 more at 1.

2022	GXG REGULA	R SEAS	106	I (I						
DATE	OPPONENT	P/S	TK	S	A SK	YDS	INT	PD	FF	FR
09/11	at Vikings	Р	2	2	0.0.0	0.0	0	0	0	0
09/18	Bears	Р	0	0	0.00	0.0	0	0	0	0
09/25	at Buccaneers	Р	0	0	0 0.0	0.0	0	0	0	0
10/02	Patriots	Р	0	0	0.00	0.0	0	0	0	0
10/09	Giants	Р	1	1	0.0 0	0.0	0	0	0	0
10/16	Jets	Р	2	2	0 1.0	4.0	0	0	0	0
10/23	at Commanders	Р	3	1	2 1.0	3.0		0	0	0
10/30	at Bills	Р	2	2	0.00	0.0	0	0	0	0
11/06	at Lions	Р	1	1	0.00	0.0	0	0	0	0
11/13	Cowboys	S	5	3	2 0.0	0.0	0	0	0	0
11/17	Titans	S	1	0	1 0.0	0.0	0	0	0	0
11/27	at Eagles	S	7	3	4 0.0	0.0	0	1	0	0
12/04	at Bears	S	2	1	1 0.0	0.0	0	0	0	0
12/19	Rams	S	2	2	0 1.0	1.0	0	1	0	0
12/25	at Dolphins	S	1	0	1 0.0	0.0	0	1	0	0
2022 T	OTALS	15-6	29	18	113.0	8.0	0	3	0	0



Ht: 6-5 | Wt: 338 | Born: September 29, 1998 | Acquired: D7b-22

AT A GLANCE

- » Appeared in 50 games with 30 starts in five seasons with the Hurricanes, recording 60 tackles (21 solo), eight tackles for a
- ²⁷ Appeared in 50 games with 30 starts in live seasons with the nurricanes, recording 60 tackles (c1 soils), eight tackles for a loss, three sacks, a pass defensed and a forced fumble.
 ²⁸ Started all 13 contests as a junior in 2019, finishing with career highs in tackles for a loss (3½) and sacks (three) as he helped Miami rank No. 17 in the nation in rushing defense (114.6 ypg) and No. 10 in yards allowed per carry (3.17 avg.).
 ²⁹ Selected by the Packers with the second of four picks in the seventh round (No. 234 overall) of the 2022 NFL Draft, a pick acquired from Denver along with a fifth-round selection (No. 179 overall) in exchange for Green Bay's fifth-round pick (No. 171 overall) overall).
- Became just the second defensive player from the University of Miami (Fla.) to be drafted by the Packers, joining LB Jonathan Garvin (seventh round in 2020).
 Earned first-team all-county recognition from the Sun-Sentinel as a senior at Dillard High School (Fort Lauderdale, Fla.).

2022 SEASON: Has been inactive (healthy scratch) for all 15 games.

DATE	OPPONENT	P/S	TK S A SK YDS INT PD FF FR
09/11	at Vikings		ON INACTIVE LIST
09/18	Bears		ON INACTIVE LIST
09/25	at Buccaneers		ON INACTIVE LIST
10/02	Patriots		ON INACTIVE LIST
10/09	Giants		ON INACTIVE LIST
10/16	Jets		ON INACTIVE LIST
10/23	at Commanders		ON INACTIVE LIST
10/30	at Bills		ON INACTIVE LIST
11/06	at Lions		ON INACTIVE LIST
11/13	Cowboys		ON INACTIVE LIST
11/17	Titans		ON INACTIVE LIST
11/27	at Eagles		ON INACTIVE LIST
12/04	at Bears		ON INACTIVE LIST
12/19	Rams		ON INACTIVE LIST
12/25	at Dolphins		ON INACTIVE LIST
2022 T	OTALS		0000.00.0000000



5

Ht: 6-0 | Wt: 210 | Born: November 1, 1994 | NFL Games Played/Started: 71/12 | Acquired: FA-22

AT A GLANCE

Was originally drafted by the Arizona Cardinals in the sixth round (No. 208 overall) in 2017.

- After two seasons with the Cardinals (2017-18), played for the Philadelphia Eagles for two seasons (2019-20) and spent last season with the Jacksonville Jaguars (2021).
- Played in 56 games with six starts for the Cardinals, Eagles and Jaguars, registering 59 tackles (42 solo), two tackles for a loss, three passes defensed, two QB hits, a half-sack and an interception. Also posted 29 tackles on special teams, including a career-high 11 for the Eagles in 2020.

2022 SEASON: Has appeared in all 15 games with six starts and has recorded 34 tackles (26 solo), two interceptions (tied for No. 3 on the team), a forced fumble, a fumble recovery and two passes defensed...Has added four tackles on special teams...At Minnesota (Sept. 11): Played seven special teams snaps in his Green Bay debut...Vs. Chicago (Sept. 18): Appeared on eight plays on special teams...At Tampa Bay (Sept. 25): Appeared on 17 snaps on special teams and logged a tackle...Vs. New England (Oct. 2): Saw significant action on defense in place of an injured Adrian Amos (concussion), appearing on 44 of 58 defensive snaps and leading the secondary with a career-high seven tackles (six solo)...Vs. N. Y. Giants (Oct. 9): Played 10 special teams snaps and recorded a tackle...Vs. N.Y. Jets (Oct. 16): Appeared on four plays on defense and recorded to trackles (both solo). Also played 14 snaps on special teams plays and registered a tackle...At Buffalo (Oct. 30): Appeared on six snaps on defense and five on special teams...At Detroit (Nov. 6): Appeared on four defensive snaps and recorded an assisted tackle. Also played 14 snaps on special teams plays and registered a tackle...At Buffalo (Oct. 30): Appeared on six snaps on defense and five on special teams....B. Dallas (Nov. 13): Made his first start for Green Bay, playing 63 snaps on defense and recorded INTs on back-to-back office (SI), appeared on flaw the second quarter after Dallas drove the ball down to Green Bays 1-yard line, returning it 34 yards to Green Bay 33. His second INT came on the Cowboys' next possession in the second quarter as he picked Prescott off again and returned it 34 yards to the Dallas 24. Became the first Packer with INTs on back-to-back possessions since 5 Ha Ha Clinton-Dix recorded INTs on back-to-back drives in the third quarter at Chicago on Dec. 18, 2016. Became the first Packer with two INT returns of 30-plus yards in a game since 5 Charlie Peprah (76, 40) at San Diego on Nov. 6, 2011...Vs. Tennessee (Nov. .17): Started and played 3

RUD	Y FORD'S	NFL REG	UL/	AR	-SI	A	SON	I DE	FEI	NSI	/E S	TA	TIS	ГІС	S												
							TA	CKLE	S			IN	TERC	EPT	101	IS							ST			MIS	SC
YEAR	TEAM	GP	GS	TK	S	A	TFL	YDS	SK	YDS	QBH	NO	YDS	LG	TD	PD	FF	FR	TD	YDS	ТΚ	S	Α	FF	FR	S	Α
2017	Cardinals	10	0	0	0	0	0	0	0.0	0.0	0	0	0	0	0	0	0	0	0	0	5	5	0	0	0	0	0
2018	Cardinals	13	1	4	2	2	0	0	0.0	0.0	0	0	0	0	0	0	0	0	0	0	8	7	1	0	0	0	0
2019	Eagles	10	0	2	1	1	0	0	0.0	0.0	0	0	0	0	0	0	0	0	0	0	4	2	2	0	0	0	0
2020	Eagles	8	1	4	3	1	1	1	0.0	0.0	0	0	0	0	0	0	0	0	0	0	11	10	1	0	0	0	0
2021	Jaguars	15	4	50	37	13	1	1	0.5	2.5	2	1	8	8	0	3	0	0	0	0	3	2	1	0	0	0	0
2022	Packers	15	6	34	26	8	0	0	0.0	0.0	0	2	68	34	0	2	1	1	0	1	4	2	2	0	0	0	0
NFL TO	DTALS	71	12	94	69	25	2	2	0.5	2.5	2	3	76	34	0	5	1	1	0	1	35	28	7	0	0	0	0

SINGLE-GAME HIGHS: DEFENSIVE

Total Tackles	9 at Philadelphia Eagles, Nov 27, 2022 7 vs. New England Patriots, Oct 02, 2022 1 more at 7.
Solo Tackles	6 at Philadelphia Eagles, Nov 27, 2022 6 vs. New England Patriots, Oct 02, 2022 1 more at 6.
Sacks	0.5 at Los Angeles Rams, Dec 05, 2021
Passes Defensed	3 vs. Buffalo Bills, Nov 07, 2021 2 vs. Dallas Cowboys, Nov 13, 2022
Forced Fumbles	1 at Philadelphia Eagles, Nov 27, 2022
Fumble Recoveries	1 at Chicago Bears, Dec 04, 2022

 Tackles For Loss
 1 at Los Angeles Rams, Dec 05, 2021 1 at Dallas Cowhoys, Noc 27, 2020

 Interceptions
 2 vs. Dallas Cowhoys, Nov 13, 2022 1 vs. Buffalo Bills, Nov 07, 2021

 Interception Return Yards
 68 vs. Dallas Cowhoys, Nov 13, 2022 8 vs. Buffalo Bills, Nov 07, 2021

 Special Teams Tackles
 3 at Washington Football Team, Sep 13, 2020 2 at New York Giants, Nov 15, 2020

...4 more at 2. Longest Opponent's Fumble Return 1 at Chicago Bears, Dec 04, 2022

2022	GXG REGULA	AR SEA								
DATE	OPPONENT	P/S	TK	SÁ	SK	YDS	INT	PD	FF	FR
09/11	at Vikings	Р	0	00	0.0	0.0	0	0	0	0
09/18	Bears	Р	0	00	0.0	0.0	0	0	0	0
09/25	at Buccaneers	Р	0	00	0.0	0.0		0	0	0
10/02	Patriots	Р	7	61	0.0	0.0		0	0	0
10/09	Giants	Р	0	00	0.0	0.0		0	0	0
10/16	Jets	Р	2	20	0.0	0.0	0	0	0	0
10/23	at Commanders	Р	4		0.0	0.0	0	0	0	0
10/30	at Bills	Р	0	00	0.0	0.0	0	0	0	0
11/06	at Lions	Р	1	01	0.0	0.0		0	0	0
11/13	Cowboys	S	4	40	0.0	0.0		2	0	0
11/17	Titans	S	3		0.0	0.0	0	0	0	0
11/27	at Eagles	S	9	63	0.0	0.0	0	0	1	0
12/04	at Bears	S	2	20	0.0	0.0	0	0	0	1
12/19	Rams	S	1	10	0.0	0.0	0	0	0	0
12/25	at Dolphins	S	1	01	0.0	0.0	0	0	0	0
2022 T	OTALS	15-6	34	26 8	0.0	0.0	2	2	1	1



2022 SEASON: Has appeared in five games on the season, contributing on defense and special teams... Has recorded three tackles on special teams...Was signed to the practice squad on Oct. 18 and then was a gameday elevation in Weeks 8 and 12...Was signed to the active roster from the practice squad on Nov. 29... At Buffalo (Oct. 30): Appeared on nine snaps on special teams in his season debut...At Philadelphia (Nov. 27): Played 18 snaps on special teams...At Chicago (Dec. 4): Appeared on 15 plays on special teams...Vs. L.A. Rams (Dec. 19): Appeared on 14 special teams snaps and posted a tackle on the opening kickoff...At Miami (Dec. 25): Appeared on 15 special teams snaps and posted a tackle. Also saw the first defensive action of his NFL career, playing 13 snaps.

INNI	S GAINE	S' NFL RE	GUL	.AF	2-5	SE	AS	ON I	DEF	ENS	IVE	ST	ATI	STI	CS	;											
							T	ACKL	.ES			IN	ITERC	EPT	TION	IS							S 1	ſ		MI	SC
YEAR	TEAM	GP	GS	ТΚ	S	A	TFL	YDS	SK	YDS	QBH	NO	YDS	LG	TD	PD	FF	FR	TD	YDS	ΤK	S	Α	FF	FR	S	Α
2021	Packers	1	0	0	0	0	0	0	0.0	0.0	0	0	0	0	0	0	0	0	0	0	1	0	1	0	0	0	0
2022	Packers	5	0	1	1	0	0	0	0.0	0.0	0	0	0	0	0	0	0	0	0	0	3	2	1	0	0	0	0
NFL TO	DTALS	6	0	1	1	0	0	0	0.0	0.0	0	0	0	0	0	0	0	0	0	0	4	2	2	0	0	0	0



Ht: 6-5 | Wt: 229 | Born: February 26, 1997 | NFL Games Played/Started: 13/0 | Acquired: FA-20

AT A GLANCE

- 33 Signed to the 53-man roster on Nov. 16, 2021

- ³³ Appared in seven games in 2021, logging 11 tackles (six solo) and a sack.
 ³⁴ Spent his entire rookie season in 2020 on the Packers' practice squad, appearing in one contest.
 ³⁵ Was a gameday elevation to the active roster in Week 1, making his NFL debut at Minnesota (Sept. 13) and appeared on nine
- snaps on defense.
- » Originally signed by Green Bay as an undrafted free agent on April 30, 2020.

2022 SEASON: Played in five games on special teams before being placed on injured reserve (hamstring) on Oct. 15...At Minnesota (Sept. 11): Appeared on 16 plays on special teams and registered a tackle...Vs. Chicago (Sept. 12): Appeared on 16 plays on special teams and registered a tackle...Vs. Chicago (Sept. 13): Played 15 special teams snaps and registered a tackle...Vs. New England (Oct. 2): Appeared on 21 special teams snaps...Vs. N.Y. Giants (Oct. 9): Appeared on 13 special teams snaps and recorded a tackle.

REGULAR-SEASON COMPARISON: DEFENSIVE - MINNESOTA VIKINGS

				1	FACKLES								N	AISC	
DATE	OPP	W/L	GP/GS	TOT	SOLO	ASST	SACK	YDS.	INT	TFL	PD	QBH	TD	FF	FR
11/21/21	GB @ MIN	Ĺ	Р	3	2	1	0.0	0.0	0	0	0	0	0	0	0
TOTALS		0/1	1/0	3	2	1	0.0	0.0	0	0	0	0	0	0	0

TIPA	GALEA	'S NFL R	EGUL	.AF	۲-S	EAS	ON I	DEF	ENS	SIVE	ST	ATI	STI	CS												
						1	ACKL	.ES			IN	ITERC	EPT	ION	S							S 1	1		MI	SC
YEAR	TEAM	GP	GS	ΤK	S	TFL	YDS	SK	YDS	QBH	NO	YDS	LG	TD	PD	FF	FR	TD	YDS	ТΚ	S	Α	FF	FR	S	Α
2020	Packers	1	0	0	0	0 0	0	0.0	0.0	0	0	0	0	0	0	0	0	0	0	0	0	0	0	0	0	0
2021	Packers	7	0	11	6	5 1	3	1.0	3.0	1	0	0	0	0	0	0	0	0	0	1	1	0	0	0	0	0
2022	Packers	5	0	0	0	0 0	0	0.0	0.0	0	0	0	0	0	0	0	0	0	0	4	2	2	0	0	0	0
NFL T	OTALS	13	0	11	6	j 1	3	1.0	3.0	1	0	0	0	0	0	0	0	0	0	5	3	2	0	0	0	0

TIPA GALEAI'S NFL POSTSEASON DEFENSIVE STATISTICS

							T	ACKL	.ES			IN	ITERC	EPT	101	S							ST			MI	SC
YEAR	TEAM	GF	GS	TK	S	A	TFL	YDS	SK	YDS	QBH	NO	YDS	LG	TD	PD	FF	FR	TD	YDS	TK	S	A	FF	FR	S	Α
2021	Packers	1	C	0	0	0	0	0	0.0	0.0	0	0								0							
NFL TO	DTALS	1	0	0	0	0	0	0	0.0	0.0	0	0	0	0	0	0	0	0	0	0	0	0	0	0	0	0	0

SINGLE-GAME HIGHS: DEFENSIVE

2022 GXG REGULAR SEASON (PACKERS)

DATE	OPPONENT	P/S	TK S A SK YDS INT PD FF FR
09/11	at Vikings	Р	0000.00000000000
09/18	Bears	Р	0000.0 0.0 0 0 0 0
09/25	at Buccaneers	Р	0000.0 0.0 0 0 0 0
10/02	Patriots	Р	0000.0 0.0 0 0 0 0
10/09	Giants	Р	0000.0 0.0 0 0 0 0
10/16	Jets		INJURED RESERVE
10/23	at Commanders		INJURED RESERVE
10/30	at Bills		INJURED RESERVE
11/06	at Lions		INJURED RESERVE
11/13	Cowboys		INJURED RESERVE
11/17	Titans		INJURED RESERVE
11/27	at Eagles		INJURED RESERVE
12/04	at Bears		INJURED RESERVE
12/19	Rams		INJURED RESERVE
12/25	at Dolphins		INJURED RESERVE
2022 T	OTALS	5-0	0000.00.0000000

Tackles For Loss **Special Teams Tackles** 1 vs. Cleveland Browns, Dec 25, 2021 1 vs. Minnesota Vikings, Jan 02, 2022



Ht: 6-4 | Wt: 257 | Born: July 28, 1999 | NFL Games Played/Started: 36/1 | Acquired: D7b-20

AT A GLANCE

- 33 Played in 16 games with one start in 2021, posting 19 tackles (15 solo), 1½ sacks, a tackle for a loss and five QB hits. Played in eight contests for the Packers as a rookie in 2020, recording five tackles (two solo).
- 33
- 33 Selected by the Packers with the second of two selections in the seventh round (No. 242 overall) of the 2020
- 33
- NFL Draft, a pick obtained from Baltimore in 2018 in exchange for RB Ty Montgomery. Appeared in 38 games with 24 starts at defensive end during his three seasons at the University of Miami (Fla.), recording 106 » tackles (46 solo), 29 tackles for a loss, 12½ sacks, four fumble recoveries, four forced fumbles and five passes defensed.

2022 SEASON: Has appeared in 12 games and has been three for two contests... Has posted seven tackles (all assisted), two QB hits

REGULAR-SEASON COMPARISON: DEFENSIVE - MINNESOTA VIKINGS

				1	FACKLES								N	AISC	
DATE	OPP	W/L	GP/GS	TOT	SOLO	ASST	SACK	YDS.	INT	TFL	PD	QBH	TD	FF	FR
11/21/21	GB @ MIN	Ĺ	S	1	0	1	0.0	0.0	0	0	0	0	0	0	0
TOTALS		0/1	1/1	1	0	1	0.0	0.0	0	0	0	0	0	0	0

JON	ATHAN C	GARVIN'S	NFL	RI	G	UL	AR-	SEA	SO	N D	EFE	NSI	VE :	ST.		IST	IC	S									
							TA	CKLE	S			IN	TERC	EPT	TION	S							ST			MIS	SC
YEAR	TEAM	GP	GS	TΚ	S	A	TFL	YDS	SK	YDS	QBH	NO	YDS	LG	TD	PD	FF	FR	TD	YDS	TK	S	A	FF	FR	S	Α
2020	Packers	8	0	5	2	3	0	0	0.0	0.0	0	0	0	0	0	0	0	0	0	0	0	0	0	0	0	0	0
2021	Packers	16	1	19	15	4	1	4	1.5	7.5	5	0	0	0	0	0	0	0	0	0	0	0	0	0	0	0	0
2022	Packers	12	0	7	0	7	0	0	0.0	0.0	2	0	0	0	0	2	0	0	0	0	0	0	0	0	0	0	0
NFL T	DTALS	36	1	31	17	14	1	4	1.5	7.5	7	0	0	0	0	2	0	0	0	0	0	0	0	0	0	0	0

SINGLE-GAME HIGHS: DEFENSIVE

Total Tackles	6 at Detroit Lions, Jan 09, 2022	Passes Defensed	1 vs. Dallas Cowboys, Nov 13, 2022
	3 vs. Seattle Seahawks, Nov 14, 2021		1 vs. New York Giants, Oct 09, 2022
	1 more at 3.	Tackles For Loss	1 at Chicago Bears, Oct 17, 2021
Solo Tackles	4 at Detroit Lions, Jan 09, 2022		-
	3 vs. Seattle Seahawks, Nov 14, 2021		
Sacks	1.0 at Chicago Bears, Oct 17, 2021		

0.5 at San Francisco 49ers, Sep 26, 2021 2022 GYG REGULAR SEASON (RACKERS)

TOTT	OVO UFOOF				(
DATE	OPPONENT	P/S	ΤK	S I	SK	YDS	INT	PD	FF	FR
09/11	at Vikings	Р	0	0 (0.0 0	0.0	0	0	0	0
09/18	Bears	Р	0	0 0	0.0 0	0.0	0	0	0	0
09/25	at Buccaneers	Р	0	0 0	0.0 0	0.0	0	0	0	0
10/02	Patriots	Р	0	0 (0.0	0.0	0	0	0	0
10/09	Giants	Р	0	0 (0.0	0.0	0	1	0	0
10/16	Jets	Р	2	02	2 0.0	0.0	0	0	0	0
10/23	at Commanders			1	on in	IACT	IVE L	.IST	Г	
10/30	at Bills			1	on in	IACT	IVE L	.IST	Г	
11/06	at Lions	Р	1	0 .	1 0.0	0.0	0	0	0	0
11/13	Cowboys	Р			1 0.0	0.0	0	1	0	0
11/17	Titans	Р	2	0 2	2 0.0	0.0	0	0	0	0
11/27	at Eagles	Р	0	0 (0.0 0	0.0	0	0	0	0
12/04	at Bears	Р			1 0.0	0.0	0	0	0	0
12/19	Rams	Р	0		0.0 0	0.0	0	0	0	0
12/25	at Dolphins				on in	IACT	IVE L	IST	Γ	
2022 T	OTALS	12-0	7	07	7 0.0	0.0	0	2	0	0



Ht: 6-5 | Wt: 277 | Born: December 3, 1997 | NFL Games Played/Started: 56/29 | Acquired: D1a-19

AT A GLANCE

- Among NFL linebackers, ranked No. 3 in QB hits (39), No. 6 in pressures (84) and No. 8 in sacks (141/2) over the last two seasons (2020-21), according to TruMedia.
- 33 In 2021, teamed with Preston Smith to become just the second linebacker duo in team history (since 1982) to both register nine-plus sacks in the same season (Preston Smith and Za'Darius Smith in 2019).
- Led the team with 28 QB hits (No. 7 in the NFL) in 2021 and finished No. 5 among NFL LBs with 53 QB pressures according to 33 NFL Next Gen Stats.
- Finished No. 2 on the team with five sacks and tied for No. 2 on the team with 11 QB hits in 2020. Also appeared in both postseason contests, finishing with 1½ sacks (No. 2 on the team) and three QB hits (tied for No. 1 on the team). Earned first-team All-Big Ten recognition from the league's coaches as a sophomore and as a junior at the University of
- Michigan, also earning second-team honors from The Associated Press in both of those seasons.

2022 SEASON: Started nine contests before a knee injury ended his season (placed on injured reserve on Nov. 9)...Posted six sacks (No. 2 on the team) while also registering 32 tackles (21 solo), 12 QB hits (No. 2 on the team) and seven tackles for a loss (No. 2 on (wo. 2 on the team) while also registering 32 tackles (21 solo), 12 UB hits (No. 2 on the team) and seven tackles for a loss (No. 2 on the team). Registered 12 sacks in his last 11 home games and posted at least one in five straight contests at Lambeau with a sack is tied for the longest streak in the history of the stadium (LB Za/Darius Smith, 2020). At Minnesota (Sept. 11): Finished No. 3 on the team with seven tackles (three solo), while also recording tackle for a loss, two QB hits and a sack, bringing QB Kirk Cousins down for a loss of 8 yards on third-and-7 in the first quarter. Dating back to 2021, he has six sacks and eight tackles for a loss in his last five games, including the posteat season. Chicago (Sept. 18): Posted two tackles (hor solo), two tackles for a loss in his last five games, including the posteat and sack D Justin Fields for a loss of 7 yards on second-and-3 early in the third quarter to help force a three-and-out. In the second quarter, darted through the line to take RB David Montgomery down for a loss of 5 yards to force a third-and-15 the Bears did not convert. . . At Tampa Bay (Sept. 25): Finished with three tackles (two solo), a QB hit, a tackle for a loss and sacked QB Tom Brady for a loss of 6 yards on a third-and-12 with under seven minutes remaining in the second quarter. New England (Qct. 2): Finished with seven tackles (four solo), a QB hit, a tackle for a loss and sacked QB Tom Brady for a loss of 6 yards on a third-and-12 with under seven since DE Cullen Jenkins in 2010. His streak of four straight games with a sack tied for No. 3 in team history behind only five-game streaks by LB Tim Harris (1989) and DE Kabeer Gbaja-Blamila (2000-01)...Vs. N. . Giants (Oct. 9): Posted three tackles (all solo) on 43 defensive snaps before a concussion ended his day. Two his Od his and two endores on the daw and ead of the first packer to raiss on third-and-6, forcing apunt. Three of his on 45 defensive snaps before a concussion ended his day. Two his OB histor dtow ch the team)...Registered 12 sacks in his last 11 home games and posted at least one in five straight contests at Lambeau Field...His before a knee injury ended his day in the third quarter.

RASI	HAN GAF	RY'S NFL F	REGI	ULA	١R	S	AS	ON	DEF	ENSI	VE :	ST/	ATIS	TI	CS											
							т	ACKL	ES			IN	TERC	EPT	[0]	IS						S	т		MIS	SC
YEAR	TEAM	GP	GS	TK	S	A	TFL	YDS	SK	YDS	QBH	NO	YDS	LG	TD	PD	FF	FR	TD	YDS	TK	SA	FF	FR	S	A
2019	Packers	16	0	30	14	16	3	16	2.0	13.0	7	0	0	0	0	0	0	1	0	0	0	00	0	0	0	0
2020	Packers	15	4	35	19	16	5	27	5.0	31.0	11	0	0	0	0	1	0	1	0	1	0	00	0	0	0	0
2021	Packers	16	16	47	27	20	8	52	9.5	71.0	28	0	0	0	0	0	2	1	0	0	0	00	0	0	0	0
2022	Packers	9	9	32	21	11	7	41	6.0	45.0	12	0	0	0	0	1	1	1	0	0	0	00	0	0	0	0
NFL TO	OTALS	56	29	144	81	63	23	136	22.5	160.0	58	0	0	0	0	2	3	4	0	1	0	0 0	0	0	0	0

RASHAN GARY'S NFL POSTSEASON DEFENSIVE STATISTICS

_							_																	_			
					_	_	1	ACKL	ES				TERC	EPT	101	<u>s</u>							ST		í .	MI	SC
YEAR	TEAM	GP	GS	ΤK	S	A	TFL	YDS	SK	YDS	QBH	NO	YDS	LG	TD	PD	FF	FR	TD	YDS	ΤK	S	Α	FF	FR	S	Α
2019	Packers	2	0	2	0	2	0	0	0.0	0.0	0	0	0	0	0	0	0	0	0	0	0	0	0	0	0	0	0
2020	Packers	2	0	5	3	2	1	4	1.5	8.5	3	0	0	0	0	0	0	0	0	0	0	0	0	0	0	0	0
2021	Packers	1	1	4	4	0	3	10	2.0	10.0	3	0	0	0	0	0	0	0	0	0	0	0	0	0	0	0	0
NFL TO	DTALS	5	1	11	7	4	4	14	3.5	18.5	6	0	0	0	0	0	0	0	0	0	0	0	0	0	0	0	0

SINGLE-GAME HIGHS: DEFENSIVE

Total Tackles	7 vs. New England Patriots, Oct 02, 2022 7 at Minnesota Vikings, Sep 11, 2022 1 more at 7.
Solo Tackles	4 vs. New York Jets, Oct 16, 2022
	4 vs. New England Patriots, Oct 02, 2022 1 more at 4.
Sacks	2.0 vs. New England Patriots, Oct 02, 2022
	2.0 vs. Cleveland Browns, Dec 25, 2021 1 more at 2.0.
Passes Defensed	1 at Indianapolis Colts, Nov 22, 2020

Forced	Fum	ble

Tackles For Loss

- 25 Fumble Recoveries
- 1 vs. New England Patriots, Oct 02, 2022 1 vs. Los Angeles Rams, Nov 28, 2021 ..1 more at 1.
- 1 vs. New England Patriots, Oct 02, 2022 1 vs. Chicago Bears, Dec 12, 2021 .2 more at 1
- 2 vs. New York Jets, Oct 16, 2022
- 2 vs. Chicago Bears, Sep 18, 2022 ..2 more at 2

Longest Opponent's Fumble Return 1 at Chicago Bears, Jan 03, 2021

2022	GXG REGULA	R SEAS	ON	I (I						
DATE	OPPONENT	P/S	TK	S	A SK	YDS	INT	PD	FF	FR
09/11	at Vikings	S	7	3	4 1.0	8.0		0	0	0
09/18	Bears	S	2	2	0 1.0	7.0	0	0	0	0
09/25	at Buccaneers	S	3	2	1 1.0	6.0	0	0	0	0
10/02	Patriots	S	7	4	3 2.0	17.0		0	1	1
10/09	Giants	S	3	3	0.0.0	0.0		0	0	0
10/16	Jets	S	4	4	0 1.0	7.0	0	0	0	0
10/23	at Commanders	S	2	0	2 0.0	0.0	0	0	0	0
10/30	at Bills	S	1	1	0.0.0	0.0	0	1	0	0
11/06	at Lions	S	3	2	1 0.0	0.0	0	0	0	0
11/13	Cowboys				INJUR	ED RI	ESER	VE		
11/17	Titans				INJUR	ED RI	ESER	VE		
11/27	at Eagles				INJUR	ED RI	ESER	VE		
12/04	at Bears				INJUR	ED RI	ESER	VE		
12/19	Rams				INJUR	ED RI	ESER	VE		
12/25	at Dolphins				INJUR	ED RI	ESER	VE		
2022 T	OTALS	9-9	32	21	11 6.0	45.0	0	1	1	1



AT A GLANCI

- » Appeared in five games as a reserve, was inactive for three games and dressed but did not play in nine contests for the Packers in 2021
- 33 Spent the first five weeks of the 2020 regular season on the Packers' practice squad before being placed on injured reserve-
- Practice squad on Oct. 13. Was selected by the Packers with the second of three picks in the sixth round (No. 208 overall) of the 2020 NFL Draft. Started 49 games at center over four years at Oregon, earning second-team All-Pacific-12 honors from *The Associated Press* 33 »
- his final two seasons and honorable mention from the conference's coaches all four seasons.

2022 SEASON: Has appeared in six games with one start, seeing time on offense and special teams...Was placed on injured reserve (biceps) on Oct. 22. ..At Minnesota (Sept. 11): Made his first NFL start, opening at RG and playing all 61 snaps. Helped the Packers rack up 111 rushing yards on just 18 carries (6.2 avg.)...Vs. Chicago (Sept. 18): Appeared on five plays on special teams...At Tampa Bay (Sept. 25): Took over at center for an injured Josh Myers (cramps) for the final three snaps of the game. Also appeared on two plays on special teams...Vs. New England (Oct. 2): Played five snaps on special teams...Vs. N.Y. Giants (Oct. 9): Appeared on four plays on special teams...Vs. N.Y. Jest (Oct. 16): Took over at RG for the final series (five plays) of the first half, but sustained a biceps injury that would sideline him for the remainder of the game.

JAKE HANSON'S NFL REGULAR-SEASON STATISTICS

DATE	TEAM	GP	GS
2021	Packers	5	0
2022	Packers	6	1
NFL T	DTALS	11	1



Ht: 6-5 | Wt: 248 | Born: January 15, 1996 | NFL Games Played/Started: 53/7 | Acquired: W-22 (LAR)

AT A GLANCE

- 33 Was selected by the Denver Broncos in the fifth round (No. 156 overall) of the 2019 NFL Draft
- » Played one season with the Broncos (2019) before being claimed off waivers by the Rams on Sept. 7, 2020.
 » For his career, has played in 49 regular-season games with seven starts, including five this season, and registered 92 tackles (56 solo), seven sacks, six tackles for a loss, 11 QB hits, three passes defensed, three forced fumbles and a fumble recovery
- while also posting five tackles on special teams.
- Has played in six postseason contests (2020-21), recording eight tackles (five solo) and two QB hits.

2022 SEASON: Has appeared in four games since being claimed off waivers from the Los Angeles Rams on Nov. 24... Has recorded 2022 SEASUN: has appeared in four games since being claimed on waivers from the Los Angeles Hains on Nov. 24... has recorded eight tackles (three solo). 1.5 sacks, two tackles for a loss and two QB hits... Alt Philadelphia (Nov. 27). Appeared on 21 defensive snaps and posted two tackles (both solo), a sack, two tackles for a loss and a QB hit. Brought down RB Miles Sanders for a 2-yard loss on a first-quarter run and sacked QB Jalen Hurts for a 5-yard loss in the second quarter... At Chicago (Dec. 4): Appeared on 14 defensive snaps and recorded an assisted tackle. Also played two snaps on special teams... Vs. L.A. Rams (Dec. 19): Appeared on 12 defensive snaps, posting two tackles (one solo), a half-sack and a QB hit. Assisted with DL Devonte Wyatt to bring down QB Baker Madridel for a 2. word loce on a second down played in the fourth quarter... At Minari (Dec. 32). Appeared on 24 defensive snaps. Mayfield for a 3-yard loss on a second-down play in the fourth quarter...At Miami (Dec. 25): Appeared on 24 defensive snaps, recording three tackles (all assisted). Also played a snap on special teams.

REGULAR-SEASON COMPARISON: DEFENSIVE - MINNESOTA VIKINGS

				1	ACKLES								Ν	AISC	
DATE 0)PP	W/L	GP/GS	TOT	SOLO	ASST	SACK	YDS.	INT	TFL	PD	QBH	TD	FF	FR
11/17/19 D	DEN @ MIN	Ĺ	Р	0	0	0	0.0	0.0	0	0	0	1	0	0	0
12/26/21 L	A @ MIN	W	Р	4	1	3	0.0	0.0	0	0	0	0	0	0	0
TOTALS		1/1	2/0	4	1	3	0.0	0.0	0	0	0	1	0	0	0

JUSTIN HOLLINS' NFL REGULAR-SEASON DEFENSIVE STATISTICS

					_	_	ТΔ	CKLE	\$			IN	TERC	FPT		21	_	_	_		_		ST	_		MIS	
YEAR	TEAM	GP	GS	TK	S	Α	TFL	YDS	-	YDS	QBH	NO	YDS	_	_	PD	FF	FR	TD	YDS	TK	_		F	_	_	
2019	Broncos	15	0	21	12	9	1	7	1.0	7.0	2	0	0	0	0	2	0	0	0	0	0	0	0	0	0	0	0
2020	Rams	16	0	25	16	9	3	15	3.0	37.0	5	0	0	0	0	1	1	0	0	0	3	2	1	0	0	0	0
2021	Rams	8	2	22	14	8	1	15	2.0	19.0	1	0	0	0	0	0	1	0	0	0	0	0	0	0	0	0	0
2022	Rams	10	5	24	14	10	1	4	1.0	11.0	3	0	0	0	0	0	1	1	0	0	2	1	1	0	0	0	0
2022	Packers	4	0	8	3	5	2	5	1.5	6.5	2	0	0	0	0	0	0	0	0	0	0	0	0	0	0	0	0
2022	TOTAL	14	5	32	17	15	3	9	2.5	17.5	5	0	0	0	0	0	1	1	0	0	2	1	1	0	0	0	0
NFL TO	DTALS	53	7	100	59	41	8	46	8.5	80.5	13	0	0	0	0	3	3	1	0	0	5	3	2	0	0	0	0

JUSTIN HOLLINS' NFL POSTSEASON DEFENSIVE STATISTICS

						1	ACKL	.ES			IN	TERC	EPT	101	IS							S 1	Г		MI	SC
YEAR	TEAM	GP	GS	ΤK	SA	TFL	YDS	SK	YDS	QBH	NO	YDS	LG	TD	PD	FF	FR	TD	YDS	TK	S	A	FF	FR	S	Α
2020	Rams	2	0	6	4 2	2 0	0	0.0	0.0	1	0	0	0	0	0	0	0	0	0	0	0	0	0	0	0	0
2021	Rams	4	0	2	1 1	0	0	0.0	0.0	1	0	0	0	0	0	0	0	0	0	0	0	0	0	0	0	0
NFL T	DTALS	6	0	8	5 3	0	0	0.0	0.0	2	0	0	0	0	0	0	0	0	0	0	0	0	0	0	0	0

SINGLE-GAME HIGHS: DEFENSIVE

Total Tackles	8 vs. Chicago Bears, Sep 12, 2021	Forced Fumbles	1 vs. Chicago Bears, Sep 12, 2021
	6 vs. Jacksonville Jaguars, Sep 29, 2019		1 at Arizona Cardinals, Dec 06, 2020
Solo Tackles	6 vs. Chicago Bears, Sep 12, 2021	Tackles For Loss	1 vs. Atlanta Falcons, Sep 18, 2022
	4 vs. Atlanta Falcons, Sep 18, 2022		1 vs. Chicago Bears, Sep 12, 2021
	1 more at 4.		4 more at 1.
Sacks	2.0 vs. Chicago Bears, Sep 12, 2021	Special Teams Tackles	2 vs. New England Patriots, Dec 10, 2020
	1.0 at Philadelphia Eagles, Nov 27, 2022		1 vs. San Francisco 49ers, Nov 29, 2020
	5 more at 1.0.		
Passes Defensed	1 at Seattle Seahawks, Dec 27, 2020		
	1 vs. Oakland Raiders, Dec 29, 2019		
	1 more at 1.		
SINGLE-GAN	ME HIGHS - POSTSEASON: DEFENSIV	/E	

Total Tackles 4 at Green Bay Packers, Jan 16, 2021 2 at Seattle Seahawks, Jan 09, 2021

Solo Tackles 2 at Green Bay Packers, Jan 16, 2021 2 at Seattle Seahawks, Jan 09, 2021

2022	GXG REGULA	R SEAS	ON	I (I	RAMS	j/PA	CK	ER	S)	
DATE	OPPONENT	P/S	TK	S	A SK	YDS	INT	PD	FF	FR
09/08	Bills	Р	2	2	0.0.0	0.0	0	0	0	1
09/18	Falcons	S	5	4	1 1.0	11.0	0	0	1	0
09/25	at Cardinals	S	4	2	2 0.0	0.0	0	0	0	0
10/03	at 49ers	S	3	1	2 0.0	0.0	0	0	0	0
10/09	Cowboys	Р	2	1	1 0.0	0.0	0	0	0	0
10/16	Panthers	S	3	2	1 0.0	0.0	0	0	0	0
10/30	49ers	Р	1	1	0.0 0	0.0	0	0	0	0
11/06	at Buccaneers	S	1	0	1 0.0	0.0	0	0	0	0
11/13	Cardinals	Р	2	0	2 0.0	0.0	0	0	0	0
11/20	at Saints	Р	1	1	0.0 0	0.0	0	0	0	0
			W	ent	from I	Rams	to P	acl	cers	S.
11/27	at Eagles	Р	2	2	0 1.0	5.0	0	0	0	0
12/04	at Bears	Р	1	0	1 0.0	0.0	0	0	0	0
12/19	Rams	Р	2	1	1 0.5	1.5	0	0	0	0
12/25	at Dolphins	Р	3	0	3 0.0	0.0	0	0	0	0
2022 T	OTALS	14-5	32	17	15 2.5	17.5	0	0	1	1



AT A GLANCE

- » Last name is pronounced john charles.
- Played in 14 games as a rookie in 2021 as a reserve and posted two tackles (both solo) on defense and six tackles on special teams, the fourth most on the team.
- In four years as an active player (2017-20), helped Appalachian State go 42-10 with four bowl wins and three Sun Belt Conference championships.
- Named a first-team All-American by the Walter Camp Football Foundation, second-team All-American by Sporting News and Pro Football Focus College and third-team All-American by Phil Steele's College Football after leading the nation with 17 passes defensed in 2020.
- Passo derived in Pace in the provided and the provided

2022 SEASON: Has appeared in six games and has been inactive for eight contests...Has posted three tackles on special teams...At Minnesota (Sept. 11): Inactive (healthy scratch)...Vs. Chicago (Sept. 18): Appeared on 13 special teams snaps. in his season debut...At Tampa Bay (Sept. 25): Appeared on two defensive snaps and on 17 special teams snaps...N. New England (Oct. 2): Played on 16 special teams snaps and registered a tackle and appeared on one play on defense...Vs. N.Y. Giants (Oct. 9): Played 11 special teams snaps and recorded a tackle...Vs. N.Y. Jets (Oct. 16): Appeared on ney play on defense...Vs. N.Y. Giants (Oct. 9): Played 11 special teams snaps and recorded a tackle...Vs. N.Y. Jets (Oct. 16): Appeared on eight special teams snaps...At Washington (Oct. 23): Inactive (ankle)...Ns. Dallas (Nov. 13): Inactive (ankle)...Ns. Tennessee (Nov. 17): Inactive (ankle)...At Philadelphia (Nov. 27): Inactive (ankle)...At Chicago (Dec. 4): Inactive (ankle)...Vs. L.A. Rams (Dec. 19): Inactive (healthy scratch)...At Miami (Dec. 25): Inactive (healthy scratch).

REGULAR-SEASON COMPARISON: DEFENSIVE - MINNESOTA VIKINGS

				1	ACKLES								N	AISC	
DATE	OPP	W/L	GP/GS	TOT	SOLO	ASST	SACK	YDS.	INT	TFL	PD	QBH	TD	FF	FR
1/2/22	GB vs. MIN	Ŵ	Р	1	1	0	0.0	0.0	0	0	0	0	0	0	0
TOTALS		1/0	1/0	1	1	0	0.0	0.0	0	0	0	0	0	0	0

SHE	MAR JEA	N-CHARL	ES' I	NF	L R	EGU	JLAF	l-SI	AS	ON I	DEF	ENS	IV	E S	TA	TIS	STI	CS								
						T	ACKL	ES			IN	ITERC										ST			MI	SC
YEAR	TEAM	GP	GS	TK	S A	TFL	YDS	SK	YDS	QBH	NO	YDS	LG	TD	PD	FF	FR	TD	YDS	ΤK	S	A	FF	FR	S	Α
2021	Packers	14	0	2	2 0	0	0	0.0	0.0	0	0	0	0	0	0	0	0	0	0	6	3	3	0	0	0	0
2022	Packers	6	0	0	0 0	0	0	0.0	0.0	0	0	0	0	0	0	0	0	0	0	3	2	1	0	0	0	0
NFL TO	DTALS	20	0	2	2 0	0	0	0.0	0.0	0	0	0	0	0	0	0	0	0	0	9	5	4	0	0	0	0

SHEMAR JEAN-CHARLES' NFL POSTSEASON DEFENSIVE STATISTICS

							-	ACKI	F 0				TED			0							01			841	
													TERC										9			IVII	36
YEAR	TEAM	G	P GS	TK	S	A	TFL	YDS	SK	YDS	QBH	NO	YDS	LG	TD	PD	FF	FR	TD	YDS	ТΚ	S	A	FF	FR	S	Α
2021	Packers		1 (0	0	0	0	0	0.0	0.0	0	0	0	0	0	0	0	0	0	0	0	0	0	0	0	0	0
NFL T	DTALS		1 (0	0	0	0	0	0.0	0.0	0	0	0	0	0	0	0	0	0	0	0	0	0	0	0	0	0

SINGLE-GAME HIGHS: DEFENSIVE

Total Tackles	1 vs. Minnesota Vikings, Jan 02, 2022
	1 vs. Pittsburgh Steelers, Oct 03, 2021

Solo Tackles 1 vs. Minnesota Vikings, Jan 02, 2022 1 vs. Pittsburgh Steelers, Oct 03, 2021 Special Teams Tackles 1 at Washington Commanders, Oct 23, 2022 1 vs. New England Patriots, Oct 02, 2022 6 more at 1

2022	GXG REGULA	R SEA	SON (PACKERS)
DATE	OPPONENT	P/S	TK S A SK YDS INT PD FF FR
09/11	at Vikings		ON INACTIVE LIST
09/18	Bears	Р	0000.00.0000000
09/25	at Buccaneers	Р	0000.00000000000
10/02	Patriots	Р	0000.00000000000
10/09	Giants	Р	0000.00.0000000
10/16	Jets	Р	0000.00.0000000
10/23	at Commanders	Р	0000.00.00000000
10/30	at Bills		ON INACTIVE LIST
11/06	at Lions		ON INACTIVE LIST
11/13	Cowboys		ON INACTIVE LIST
11/17	Titans		ON INACTIVE LIST
11/27	at Eagles		ON INACTIVE LIST
12/04	at Bears		ON INACTIVE LIST
12/19	Rams		ON INACTIVE LIST
	at Dolphins		ON INACTIVE LIST
2022 T	OTALS	6-0	0000.00.00000000



Ht: 6-5 | Wt: 311 | Born: December 26, 1995 | NFL Games Played/Started: 53/51 | Acquired: D2-19

AT A GLANCE

- » Has appeared in 52 games with 50 starts in his career and has started games at four different positions on the line (33 at LG. eight at LT, six at RT, three at C)
- 33 Started at LT in all eight games he appeared in last season (Weeks 1-2, 6-11) before sustaining a season-ending knee injury at Minnesota in Week 11
- Was selected to his first career Pro Bowl in 2020, becoming just the third offensive lineman in team history to be named to the Pro Bowl within his first two seasons in the NFL (Derel Teteak, 1952; Charley Brock, 1940). Started games at three different positions in 2020 (12 at LG, three at C, one at RT), becoming the first Green Bay offensive
- lineman to start a game at guard, center and tackle in the same season since the 1970 AFL-NFL merger. Was part of a line that allowed one sack or zero sacks in a league-best 13 games in 2020, tied for the most in a season in team
- history (2004)
- Was named to the PFWA All-Rookie team in 2019, only the second Packers guard to be selected since 1974 (Daryn Colledge,
- 2006), after appearing in all 16 games with 14 starts at LG. Selected by the Packers in the second round (No. 44 overal) of the 2019 NFL Draft out of Mississippi State, where he opened games at four different spots on the line (26 at C, five at LT, two at LG, one at RT).

2022 SEASON: Has started all 13 games he has appeared in, making eight starts at LG and five at RT... Has been inactive for two Tennessee (Nov. 17): Started at LG and played all 61 snaps as the line allowed just one sack on the evening... At Philadelphia (Nov. 27): Started at LG and played all 61 snaps as the line allowed just one sack on the evening... At Philadelphia (Nov. 27): Started at LG and played all 49 snaps... At Chicago (Dec. 4): Started at LG and played all 66 snaps, part of a line that did not allow a sack of Rodgers and cleared the way for the team's 175 rushing yards and two TDs on 32 carries (5.5 avg.)... Vs. L.A. Rams (Dec. 19): Started at LG and played all 71 snaps as the offense posted season highs in first downs (27) and time of possession (37:19) ...At Miami (Dec. 25): Started at LG and played all 66 snaps, helping to protect Rodgers as he threw for 238 yards and a TD on 24-of-38 passing.

ELC	TON JEN	KINS' NFI		ULAR-SEASON STATISTICS	
DAT	TEAM	GP	GS		
2019	Packers	16	14		
2020	Packers	16	16		
2021	Packers	8	8		
2022	Packers	13	13		
NFL	TOTALS	53	51		

ELG	ON JENH	(INS' NFL	. POS	TSEASON STATISTICS
DATE	TEAM	GP	GS	
2019	Packers	2	2	
2020	Packers	2	2	
NFL T	DTALS	4	4	

2022 GXG REGULAR SEASON (PACKERS)

DATE	OPPONENT	P/S		W/L	SCORE
09/11	at Vikings		ON INACTIVE LIST	L	7-23
09/18	Bears	S		W	27-10
09/25	at Buccaneers	Ś		W	14-12
10/02	Patriots	Ś		W	27-24+
10/09	Giants	S		L	22-27
10/16	Jets	S S S		L	10-27
10/23	at Commanders	S		L	21-23
10/30	at Bills		ON INACTIVE LIST	L	17-27
11/06	at Lions	S		L	9-15
11/13	Cowboys	S		Ŵ	31-28+
11/17	Titans	ទទទទទ		L	17-27
11/27	at Eagles	S		L	33-40
12/04	at Bears	S		W	28-19
12/19	Rams	S		W	24-12
12/25	at Dolphins	Ś		W	26-20
2022 TOT	ALS	13-13		7-8	

+ - Overtime



Ht: 5-9 | Wt: 208 | Born: December 2, 1994 | NFL Games Played/Started: 84/72 | Acquired: D5b-17

AT A GLANCE

- Became just the third player in NFL history to post 4,000-plus rushing yards (4,163) and 40-plus rushing TDs (41) with an average of 5.00-plus yards per carry (5.06) in their first five seasons (2017-21), joining RB Jim Brown (1957-61) and FB Jim Tavlor (1958-62)
- Among RBs with 850-plus career carries, ranks No. 4 in league history with an average of 5.08 yards per carry. Is one of only seven players in NFL history to post 40-plus rushing TDs (43) and 15-plus receiving TDs (17) in his first six seasons in the league (Marcus Allen, Roger Craig, Chuck Foreman, Abner Hayes, Alvin Kamara, Thurman Thomas). Was one of only two players in the NFL (Titans, RB Derrick Henry) to post 1,000-plus yards from scrimmage and 10-plus »
- Scrimmage 10 for the View players in the View (mains the bench knewny) to best 1,000-plus yards from scrimmage and 10-plus scrimmage to the last three seasons (2019-21). Joins Taylor (1960-64) and WR Sterling Sharpe (1992-94) as the only players in team history with 1,000-plus yards from scrimmage and 10-plus scrimmage three-plus straight seasons. Ranks No. 4 in franchise history in rushing yards (5,010) and rushing TDs (43). His 41 career rushing TDs from 2017-21 were the second most in team history by a player in his first five seasons in the NFL
- (Tavlor, 52)
- Ranked No. 4 in the league in rushing yards with a career-high 1,104 yards and nine TDs on 201 carries (5.49 avg.) in 2020, setting a single-season franchise mark for yards per carry (min. 200 att.) as he surpassed Taylor's mark of 5.42 yards per carry in 1962 (272-1,474). »
- Was tied for the NFL lead in rushing TDs (16) in 2019, the second most in team history behind only Taylor (19 in 1962), and was tied for the league lead with 19 total TDs, which tied for the second most in franchise annals behind only RB Ahman Green 33 (20 in 2003).

2022 SEASON: Has started all 15 games and leads the team with 962 rushing yards and two TDs on 187 carries (5.1 avg.)...Among Rbs, ranks No. 10 in the NFL in rushing yards and No. 3 in yards per carry...Is tied for No. 2 in the NFL with three games of 130-plus rushing yards this season...Has 27 runs of 10-plus yards, good for No. 10 in the NFL...Ranks No. 1 on the team with 54 receptions for 373 yards (6.9 avg.) and five TDs (tied for No. 2 on the team)...Ranks No. 8 in the league among Rbs in receptions...Is one of only two Rbs in the league (Austin Ekeler) with 50-plus receptions and five-plus receiving TDs...**At Minnesota (Sept. 11)**: Led the team with 49 rushing yards as the moved past Tony Canadeo (4.197) for No. 4 on the team "salt-time rushing list. Added three receptions for 27 yards (9.0 avg.)...**VS. Chicago (Sept. 18)**: Posted a team-high 132 rushing yards and a TD on just 15 carries (8.8 avg.) to repister three career games with 130-plus rushing ist. Parks (8.6 avg.)...**vs. Chicago (Sept. 18)**: Posted a team-high 132 rushing yards and a TD on just 15 carriers (8.8 avg.) as the hecare the first Parker in team bisford. (Fince 1957) to repister three career games with 130-bis rushing ist. Parks (8.8 avg.) as the secare the rushing list. Parks (8.8 avg.) as the secare the first Parker in team bisford. receptions for 27 yards (9.0 avg.)... Vs. Chicago (Sept. 18): Posted a team-high 132 rushing yards and a TD on just 15 carries (8.8 avg.) as he became the first Packer in team history (since 1950) to register three carere games with 130-plus rushing yards on 15 or fewer carries. Added three receptions for 38 yards (12.7 avg.), including an 8-yard TD grab in the second quarter. It marked just his second career game with 125-plus rushing yards, a rushing TD and a receiving TD (vs. Detroit, Sept. 20, 2020)...At Tampa Bay (Sept. 25): Rushed for 36 yards (12.7 avg.), including an 8-yard TD grab in the second quarter. It marked just his second career game with 125-plus rushing yards, a rushing TD and a receiving TD (vs. Detroit, Sept. 20, 2020)...At Tampa Bay (Sept. 25): Rushed for 36 yards on 16 carries (6.9 avg.), his 11th career 100-yard rushing game on 20 or fewer attempts, the most in team history (since 1950) as he moved past Taylor (10). Matched his season high (Week 2) with seven rushing first downs...Vs. NY. Giants (Oct. 16): Rushed for 19 yards on nine carries (2.1 avg.) and caught three passes for 25 yards (8.3 avg.)...At Washington (Oct. 23): Led the team with a career-high nine receptions for 53 yards (5.9 avg.) and two TDs (4, 21 yards), becoming the first RB in team history to post multiple receiving TD and nine-plus catches in a game. His nine receptions were the most by a Green Bay RB in a game since Ahman Green registered nine vs. Tampa Bay on Dec. 24, 2000...At Buffalo (Oct. 30): Finished with a season-high 143 rushing yards on 20 carries (7.2 avg.), including four runs of 10-plus yards (2.1, 3.1, 1.1, 1.1). His yardge output was his fifth-best total in a regular-season game. Added four receptions for 14 yards (3.5 avg.)...At betroit (Nov. 6): Started and rushed for 25 yards on nine carries (2.8 avg.) in the word fault four runs of 10-plus yards (2.1, 3.1, 1.1, 1.1). His yardge output was his fifth-best total in a regular-season game. Added four receptions for 14 yards (3.5 avg.)...At betroit (Nov.

REGULAR-SEASON COMPARISON: RECEIVING/RUSHING - MINNESOTA VIKINGS

	RUSHING								RECEIVING						
DATE	OPP	W/L	GP/GS	NO.	YDS.	AVG.	LG	TD	NO.	YDS.	AVG.	LG	TD	TGTS	YAC
10/15/17	GB @ MIN	Ĺ	Р	13	41	3.2	9	0	1	1	1.0	1	0	4	3
12/23/17	GB vs. MIN	L	Р	3	13	4.3	6	0	0	0	0	0	0	0	0
11/25/18	GB @ MIN	L	S	17	72	4.2	11	1	3	21	7.0	10	0	5	29
9/15/19	GB vs. MIN	W	S	23	116	5.0	15	1	4	34	8.5	15	0	6	31
12/23/19	GB @ MIN	W	S	23	154	6.7	56t	2	2	6	3.0	3	0	3	7
9/13/20	GB @ MIN	W	S	16	66	4.1	15	1	4	10	2.5	6	0	6	20
1/2/22	GB vs. MIN	W	S	8	76	9.5	28	0	5	30	6.0	12	0	6	37
9/11/22	GB @ MIN	L	S	5	49	9.8	29	0	3	27	9.0	22	0	5	36
TOTALS		4/4	8/6	108	587	5.4	56t	5	22	129	5.9	22	0	35	163

AARON JONES' NFL REGULAR-SEASON RUSHING/RECEIVING STATISTICS

RUSHING RECEIVING													
DATE	TEAM	GP	GS	NO.	YDS.	AVG.	LG	TD	NO.	YDS.	AVG.	LG	TD
2017	Packers	12	4	81	448	5.5	46t	4	9	22	2.4	9	0
2018	Packers	12	8	133	728	5.5	67	8	26	206	7.9	24t	1
2019	Packers	16	16	236	1,084	4.6	56t	16	49	474	9.7	67t	3
2020	Packers	14	14	201	1,104	5.5	77t	9	47	355	7.6	30	2
2021	Packers	15	15	171	799	4.7	57	4	52	391	7.5	26	6
2022	Packers	15	15	187	962	5.1	36	2	54	373	6.9	30	5
NFL T	OTALS	84	72	1,009	5,125	5.1	77t	43	237	1,821	7.7	67t	17

AAR	AARON JONES' NFL POSTSEASON RUSHING/RECEIVING STATISTICS												
	RUSHING RECEIVING												
DATE	TEAM	GP	GS	NO.	YDS.	AVG.	LG	TD	NO.	YDS.	AVG.	LG	TD
2019	Packers	2	2	33	118	3.6	23	3	6	31	5.2	9t	1
2020	Packers	2	2	20	126	6.3	60	1	5	21	4.2	14	0
2021	Packers	1	1	12	41	3.4	14	0	9	129	14.3	75	0
NFL T	NFL TOTALS 5 5 65 285 4.4 60 4 20 181 9.1 75 1												

SINGLE-GAME HIGHS: RUSHING/RECEIVING

Rush Attempts	25 at Detroit Lions, Dec 29, 2019	Receiving Average	22.7 at Kansas City Chiefs, Oct 27, 2019
	24 vs. Dallas Cowboys, Nov 13, 2022		18.7 at Philadelphia Eagles, Nov 27, 2022
Rushing Yards	168 vs. Detroit Lions, Sep 20, 2020	Longest Receptions	67t at Kansas City Chiefs, Oct 27, 2019
	154 at Minnesota Vikings, Dec 23, 2019		50 at Kansas City Chiefs, Oct 27, 2019
Longest Runs	77t vs. Philadelphia Eagles, Dec 06, 2020	Receiving TDs	3 vs. Detroit Lions, Sep 20, 2021
	75t vs. Detroit Lions, Sep 20, 2020		2 at Washington Commanders, Oct 23, 2022
Rushing TDs	4 at Dallas Cowboys, Oct 06, 2019		1 more at 2.
	3 vs. Carolina Panthers, Nov 10, 2019	All-Purpose Yards	236 vs. Detroit Lions, Sep 20, 2020
Receptions	9 at Washington Commanders, Oct 23, 2022		226 at Kansas City Chiefs, Oct 27, 2019
	7 at Arizona Cardinals, Oct 28, 2021	Most TDs	4 vs. Detroit Lions, Sep 20, 2021
	2 more at 7.		4 at Dallas Cowboys, Oct 06, 2019
Receiving Yards	159 at Kansas City Chiefs, Oct 27, 2019		
	75 at Dallas Cowboys, Oct 06, 2019		

100-YARD RECEIVING GAMES (1): REGULAR-SEASON

DATE	TEAM	NO.	YDS.	AVG.	LG	TD
10/27/19	at Chiefs	7	159	22.7	67t	2
100-YA	RD RUSHING G	AMES (16): REG	ULAR-SEASON			
DATE	TEAM	ATT.	YDS.	AVG.	LG	TD
10/08/17	at Cowboys	19	125	6.6	22	1
10/22/17	SAINTS	17	131	7.7	46t	1
11/11/18	DOLPHINS	15	145	9.7	67	2
09/15/19	VIKINGS	23	116	5.0	15	1
10/06/19	at Cowboys	19	107	5.6	18t	4
12/08/19	COMMANDERS	16	134	8.4	42	1
12/23/19	at Vikings	23	154	6.7	56t	2
12/29/19	at Lions	25	100	4.0	14	0
09/20/20	LIONS	18	168	9.3	75t	2
12/06/20	EAGLES	15	130	8.7	77t	1
12/19/20	PANTHERS	20	145	7.3	46	1
10/10/21	at Bengals	14	103	7.4	57	0
09/18/22	BEARS	15	132	8.8	36	1
10/02/22	PATRIOTS	16	110	6.9	20	0
10/30/22	at Bills	20	143	7.2	32	0
11/13/22	COWBOYS	24	138	5.8	30	1
100-YAI	RD RECEIVING	GAMES (1): POS	STSEASON			
DATE	TEAM	NO.	YDS.	AVG.	LG	TD
01/22/22	49ERS	9	129	14.3	75	0

2022 GXG REGULAR SEASON (PACKERS)

				RU	SHING				REC	EIVING		
DATE	OPPONENT	P/S	NO.	YDS.	AVG.	LG	TD	NO.	YDS.	AVG.	LG	TD
09/11	at Vikings	S	5	49	9.8	29	0	3	27	9.0	22	0
09/18	Bears	S	15	132	8.8	36	1	3	38	12.7	15	1
09/25	at Buccaneers	S	12	36	3.0	10	0	3	11	3.7	8	0
10/02	Patriots	S	16	110	6.9	20	0	3	5	1.7	4	0
10/09	Giants	S	13	63	4.8	11	0	2	17	8.5	9	0
10/16	Jets	S	9	19	2.1	7	0	3	25	8.3	14	0
10/23	at Commanders	S	8	23	2.9	8	0	9	53	5.9	21t	2
10/30	at Bills	S	20	143	7.2	32	0	4	14	3.5	7	0
11/06	at Lions	S	9	25	2.8	9	0	2	20	10.0	15	0
11/13	Cowboys	S	24	138	5.8	30	1	2	18	9.0	11	0
11/17	Titans	S	12	40	3.3	14	0	6	20	3.3	11	0

11/27	at Eagles	S	12	43	3.6	10	0	3	56	18.7	30	1
12/04	at Bears	S	9	26	2.9	11	0	5	24	4.8	9	0
12/19	Rams	S	17	90	5.3	14	0	4	36	9.0	25	1
12/25	at Dolphins	S	6	25	4.2	18	0	2	9	4.5	7	0
2022 TOTALS		15-15	187	962	5.1	36	2	54	373	6.9	30	5



AT A GLANCE

- Signed by Green Bay as an undrafted free agent on May 6, 2022.
 Appeared in 41 games for the Hoosiers and started the final 30 contests, making 24 starts at right tackle and six at left tackle.
 Started all 12 games at RT as a senior in 2021.
 As a junior in 2020, was part of a line that helped the Hoosiers rank No. 1 in the Big Ten in sacks allowed per game (1.25).

2022 SEASON: Has been inactive (healthy scratch) for four games...Was placed on reserve/non-football illness on Oct. 1 and was activated on Dec. 14...Was signed to the active roster from the practice squad on Sept. 13...Vs. Chicago (Sept. 18): Inactive (healthy scratch)... Vs. L.A. Rams (Dec. 19): Inactive (healthy scratch)...At Tampa Bay (Sept. 25): Inactive (healthy scratch)...Vs. L.A. Rams (Dec. 19): Inactive (healthy scratch)...At Miami (Dec. 25): Inactive (healthy scratch)...



Ht: 6-5 | Wt: 227 | Born: December 11, 1995 | NFL Games Played/Started; 55/38 | Acquired: FA-18 (PS-Jax.)

AT A GLANCE

- Was one of only five players in the NFL (WRs A.J. Brown, Mike Evans, Terry McClaurin and DK Metcalf) to post 30-plus catches, 450-plus receiving yards and three-plus receiving TDs and average 12.5-plus yards per catch each of the last three seasons (2019-21).
- Played in 15 games with a career-high 13 starts in 2021 and posted career bests in receptions (40), receiving yards (513) and receiving TDs (eight)
- 33
- Posted all eight of his receiving TDs in Weeks 6-18 last season, tied for No. 5 in the NFL over that span. Registered 34 receptions for 554 yards on third down over the past three seasons, an average of 16.3 yards per catch that ranks No. 6 in the NFL among players with 30-plus third-down catches. Ranked No. 2 on the team in receiving yards in 2019 with 477 yards and three TDs on 35 receptions (13.6 avg.), with all of his 33

- Hanked No. 2 on the team in receiving yards in 2019 with 477 yards and three rus on 30 receivers (13.0 avg.), with an of his catches coming in the final 11 contests. Entered the NFL as an undrafted free agent with the Jacksonville Jaguars in May 2018, spending the first 15 weeks of that season on Jacksonville's practice squad before being signed to Green Bay's active roster on Dec. 18, 2018. Appeared in 48 games with 45 starts at Iowa State and finished his career as the school's all-time leader in receptions (241), receiving yards (3,360) and 100-yard receiving games (12). »

2022 SEASON: Has started all 13 games he has appeared in and ranks No. 2 on the team with a career-high 51 catches for a team-2022 SEASUM: has started an 13 games he has appeared in and ranks No. 2 on the team, with a Careter-Inigh 51 catches for a team-high and career-best 688 yards (13.6 avg.) and five TDs (tied for No. 2 on the team). Has picked up first downs on 38 of his 51 receptions, a 74.5 percentage that ranks No. 4 in the NFL. Has been inactive for two games (Week 1, Week 8)... At Minnesota (Sept. 11): Inactive (ankle)...Vs. Chicago (Sept. 18): Started and played 55 snaps, posting two receptions for 13 yards (6.5 avg.), including a 5-yard TD grab with 32 seconds remaining in the second quarter to give Green Bay a 24-7 lead. It marked his fourth straight regular-season game with a TD catch, the longest streak of his career...At Tampa Bay (Sept. 25): Started and played 56 of 62 snaps, posting four receptions for 45 yards (11.3 avg.) and a TD as he extended his streak of consecutive regular-season games with a TD catch to five. Capped off Green Bay's second drive with a 6-yard TD catch on a slant from QB Aaron Rodgers midway through the posting four receptions for 45 yards (11.3 avg.) and a 10 as the extended this streak to consecutive regular-season games with a 10 as the extended this streak to consecutive regular-season games with a 10 as the extended this streak to consecutive regular-season games with a 10 as the extended this streak to consecutive regular-season games with a 16 yards on a slant from QB Aaron Rodgers midway through the second-best yardage output of his career (146 at New Orteans in 2020). Picked up first downs on five of his six catches, including a 32-yard catch to the New England 49 on the third play of the second half on third-and-10... Vs. N.Y. Giants (Oct. 9): Started and played 59 of 63 snaps, posting four receptions for 35 yards (8.8 avg.), including a 4-yard TD grab late in the first quarter. ... Vs. N.Y. Jei (0ct. 16): Started and played 71 of 73 snaps, registering four catches for 76 yards (19.0 avg), including a 25-yard TD grab late, in the third quarter. It gave him nine TD catches in his last 10 regular-season games... At Washington (0ct. 23): Started and played 32 snaps, but was sidelined with a shoulder injury in the fourth quarter. Posted six receptions for 55 yards (0.2 avg.)... At Buffalo (0ct. 30): Inactive (shoulder)... At Detroit (Nov. 6): Started and played 63 of 64 snaps, finishing with there receptions for 45 yards (15.0 avg.). In overtime on third-and-1, posted a 36-yard reception down to the Dallas 20 that helped set up Mason Crosby's game-winning 28-yard field goal (Dec. 4): Started and played 63 of 64 snaps, finishing with two receptions for 24 yards (12.0 avg.)... At Chicago (Dec. 4): Started and played 61 of 65 snaps, finishing with two receptions for 24 yards (12.0 avg.)... At Philadelphia (Nov. 27): Started and played 63 of 64 snaps, finishing with two receptions for 24 yards (12.0 avg.)... At Philadelphia (Nov. 27): Started and played 63 of 64 snaps, finishing with two receptions for 24 yards (12.0 avg.)... At Philadelphia (Nov. 27): Started and played 50 of 66 snaps, thirds and played 67

REGUL	AR-SEASO	N CO	MPARI	SON: RECEIV	'ING - MIN	NESOTA V	IKINGS			
DATE	OPP	W/L	GP/GS	REC	YDS.	AVG.	TD	LG	TGTS	YAC
12/23/19	GB @ MIN	Ŵ	S	5	45	9.0	0	15	9	24
9/13/20	GB @ MIN	W	S	4	63	15.8	1	38	4	22
1/2/22	GB vs. MIN	W	S	6	72	12.0	1	20t	6	15
TOTALS		3/0	3/3	15	180	12.0	2	38	19	61

ALLE	ALLEN LAZARD'S NFL REGULAR-SEASON RUSHING/RECEIVING STATISTICS												
	RECEIVING RUSHING												
DATE	TEAM	GP	GS	NO.	YDS.	AVG.	LG	TD	NO.	YDS.	AVG.	LG	TD
2018	Packers	1	0	1	7	7.0	7	0	0	0	0.0	0	0
2019	Packers	16	3	35	477	13.6	43	3	1	21	21.0	21	0
2020	Packers	10	9	33	451	13.7	72	3	2	17	8.5	19	0
2021	Packers	15	13	40	513	12.8	42	8	3	32	10.7	14	0
2022	Packers	13	13	51	688	13.5	47	5	0	0	0.0	0	0
NFL TO	NFL TOTALS 55 38 160 2,136 13.4 72 19 6 70 11.7 21 0												

ALLEN LAZARD'S NFL POSTSEASON RECEIVING STATISTICS

			RECEIVING									
DATE	TEAM	GP	GS	NO.	YDS.	AVG.	LG	TD				
2019	Packers	2	2	3	36	12.0	19	0				
2020	Packers	2	1	7	158	22.6	58t	1				
2021	Packers	1	1	1	6	6.0	6	0				
NFL T	DTALS	5	4	11	200	18.2	58t	1				

SINGLE-GAME HIGHS: RUSHING/RECEIVING

Rush Attempts	1 vs. Cleveland Browns, Dec 25, 2021 1 at Baltimore Ravens, Dec 19, 2021	Receiving Average	34.3 at New York Giants, Dec 01, 2019 24.3 at New Orleans Saints, Sep 27, 2020
	4 more at 1.	Longest Receptions	72 at New Orleans Saints, Sep 27, 2020
Rushing Yards	21 at San Francisco 49ers, Nov 24, 2019		48 at New Orleans Saints, Sep 27, 2020
	19 at Minnesota Vikings, Sep 13, 2020	Receiving TDs	2 at Detroit Lions, Jan 09, 2022
Longest Runs	21 at San Francisco 49ers, Nov 24, 2019		1 at Detroit Lions, Nov 06, 2022
	19 at Minnesota Vikings, Sep 13, 2020		16 more at 1.
Receptions	6 at Washington Commanders, Oct 23, 2022	All-Purpose Yards	144 at New Orleans Saints, Sep 27, 2020
	6 vs. New England Patriots, Oct 02, 2022		116 vs. New England Patriots, Oct 02, 2022
	3 more at 6.	Most TDs	2 at Detroit Lions, Jan 09, 2022
Receiving Yards	146 at New Orleans Saints, Sep 27, 2020		1 at Detroit Lions, Nov 06, 2022
	116 vs. New England Patriots, Oct 02, 2022		16 more at 1.

100-YARD RECEIVING GAMES (3): REGULAR-SEASON

DATE	TEAM	NO.	YDS.	AVG.	LG	TD
12/01/19	at Giants	3	103	34.3	43	1
09/27/20	at Saints	6	146	24.3	72	1
10/02/22	PATRIOTS	6	116	19.3	32	0

2022 GXG REGULAR SEASON (PACKERS)

				REC	EIVING				RU	SHING		
DATE	OPPONENT	P/S	NO.	YDS.	AVG.	LG	TD	NO.	YDS.	AVG.	LG	TD
09/11	at Vikings					ON	INACTI	VE LIST				
09/18	Bears	S	2	13	6.5	8	1	0	0	0.0	0	0
09/25	at Buccaneers	S	4	45	11.3	26	1	0	0	0.0	0	0
10/02	Patriots	S	6	116	19.3	32	0	0	0	0.0	0	0
10/09	Giants	S	4	35	8.8	17	1	0	0	0.0	0	0
10/16	Jets	S	4	76	19.0	35	1	0	0	0.0	0	0
10/23	at Commanders	S	6	55	9.2	17	0	0	0	0.0	0	0
10/30	at Bills					ON	INACTI	VE LIST				
11/06	at Lions	S	4	87	21.8	47	1	0	0	0.0	0	0
11/13	Cowboys	S	3	45	15.0	36	0	0	0	0.0	0	0
11/17	Titans	S	5	57	11.4	23	0	0	0	0.0	0	0
11/27	at Eagles	S	2	24	12.0	17	0	0	0	0.0	0	0
12/04	at Bears	S	5	67	13.4	21	0	0	0	0.0	0	0
12/19	Rams	S	1	7	7.0	7	0	0	0	0.0	0	0
12/25	at Dolphins	S	5	61	12.2	42	0	0	0	0.0	0	0
2022 TOTALS		13-13	51	688	13.5	47	5	0	0	0.0	0	0



Ht: 5-10 | Wt: 195 | Born: August 8, 1994 | NFL Games Played/Started: 57/1 | Acquired: FA-22

AT A GLANCE

Was originally signed by the Oakland Raiders as an undrafted free agent in 2018.

33 After spending most of his rookie season on the Raiders' practice squad, was promoted to the active roster for the final two games in 2018

33 From 2018-21, played in 42 games with one start for Oakland/Las Vegas, registering 32 tackles (16 solo), four passes defensed and a fumble recovery on defense while totaling 24 tackles and a fumble recovery on special teams. Also appeared in a postseason contest for the Raiders, recording two tackles (one solo) on defense.

Appeared in 16 games with one start in 2021 and led the Raider's with a career-high 12 tackles on special teams.

2022 SEASON: Has played in all 15 games and ranks No. 1 on the team with 12 special teams tackles...At Minnesota (Sept. 11): Appeared on 16 plays on special teams in his Green Bay debut...Vs. Chicago (Sept. 18): Appeared on 15 special teams snaps and Appeared on 16 plays on special teams in his Green Bay debut. .Vs. Chicago (Sept. 18): Appeared on 15 special teams snaps and posted a team-high three tackles. ...4t Tampa Bay (Sept. 25): Appeared on 20 special teams snaps and registered a special teams snaps. N.Y. Jets (Oct. 16): Appeared on 20 snaps on special teams snaps...Vs. N.Y. Giants (Oct. 9): Played 17 special teams snaps...Vs. N.Y. Jets (Oct. 16): Appeared on 20 snaps on special teams snap secial teams snaps...At Washington (Oct. 23): Played 19 special teams snaps...At Buffalo (Oct. 30): Appeared on 31 plays on special teams snaps...At Detroit (Nov. 6): Appeared on nine special teams snaps...Vs. Dallas (Nov. 13): Appeared on 20 special teams snaps and registered two tackles...Vs. Tennessee (Nov. 17): Appeared on 16 special teams snaps and recorded a tackle...At Philadelphia (Nov. 27): Appeared on 25 special teams snaps and posted a tackle...At Chicago (Dec. 4): Appeared on 20 special teams snaps and registered two tackles...Vs. Lansms (Dec. 19): Played 17 snaps on special teams...At Miami (Dec. 25): Appeared on 20 special teams snaps and tied for the team lead with two tackles.

DALL	IN LEAV	ITT'S NFL	. RE	GL	JL/	٩R	-SE	ASO	N	DEFI	ENS	VE	ST	AT	IST		S										
							TA	CKLE	S			IN.	TERC	EPT	ION	S							ST			MIS	SC
YEAR	TEAM	GP	GS	TK	S	Α	TFL	YDS	SK	YDS	QBH	NO	YDS	LG	TD	PD	FF	FR	TD	YDS	ТΚ	S	Α	FF	FR	S	Α
2018	Raiders	2	0	0	0	0	0	0	0.0	0.0	0	0	0	0	0	0	0	0	0	0	1	0	1	0	0	0	0
2019	Raiders	15	0	2	2	0	0	0	0.0	0.0	0	0	0	0	0	0	0	0	0	0	8	4	4	0	0	0	0
2020	Raiders	9	0	7	2	5	0	0	0.0	0.0	0	0	0	0	0	2	0	0	0	0	3	2	1	0	0	0	0
2021	Raiders	16	1	23	12	11	0	0	0.0	0.0	0	0	0	0	0	2	0	1	0	30	12	5	7	0	1	0	0
2022	Packers	15	0	0	0	0	0	0	0.0	0.0	0	0	0	0	0	0	0	0	0	0	12	7	5	0	0	0	0
NFL TO	DTALS	57	1	32	16	16	0	0	0.0	0.0	0	0	0	0	0	4	0	1	0	30	36	18	18	0	1	0	0

DALLIN LEAVITT'S NFL POSTSEASON DEFENSIVE STATISTICS

						1	ACKL	.ES			IN	ITERC	EPT	101	S							S1			MI	SC
YEAR	TEAM	GP	GS	ΤK	SI	\ TFL	YDS	SK	YDS	QBH	NO	YDS	LG	TD	PD	FF	FR	TD	YDS	ΤK	S	A	FF	FR	S	Α
2021	Raiders	1	0	2	1	1 0	0	0.0	0.0	0	0	0	0	0	0	0	0	0	0	0	0	0	0	0	0	0
NFL TO	DTALS	1	0	2	1	1 0	0	0.0	0.0	0	0	0	0	0	0	0	0	0	0	0	0	0	0	0	0	0

SINGLE-GAME HIGHS: DEFENSIVE

Total Tackles	5 vs. Kansas City Chiefs, Nov 14, 2021 5 vs. Philadelphia Eagles, Oct 24, 2021
Solo Tackles	5 vs. Kansas City Chiefs, Nov 14, 2021 3 vs. Philadelphia Eagles, Oct 24, 2021
Passes Defensed	1 at Cleveland Browns, Dec 20, 2021 1 at Pittsburgh Steelers, Sep 19, 2021 2 more at 1.
Fumble Recoveries	1 vs. Cincinnati Bengals, Nov 21, 2021

Special Teams Tackles

Special Teams Fumble Recoveries 1 at New York Giants, Nov 07, 2021

3 vs. Chicago Bears, Sep 18, 2022 3 at Denver Broncos, Oct 17, 2021 Longest Opponent's Fumble Return 30 vs. Cincinnati Bengals, Nov 21, 2021

SINGLE-GAME HIGHS - POSTSEASON: DEFENSIVE

Total Tackles 2 at Cincinnati Bengals, Jan 15, 2022

Solo Tackles

1 at Cincinnati Bengals, Jan 15, 2022

2022 GXG REGULAR SEASON (PACKERS)

DATE	OPPONENT	P/S	TK S A	SK	YDS	INT	ΡD	FF	FR
09/11	at Vikings	Р	000	0.0	0.0	0	0	0	0
09/18	Bears	Р	000		0.0	0	0	0	0
09/25	at Buccaneers	Р	000		0.0	0	0	0	0
10/02	Patriots	Р	000	0.0	0.0	0	0	0	0
10/09	Giants	Р	000	0.0	0.0	0	0	0	0
10/16	Jets	Р	000	0.0	0.0	0	0	0	0
10/23	at Commanders	Р	000		0.0	0	0	0	0
10/30	at Bills	Р	000	0.0	0.0	0	0	0	0
11/06	at Lions	Р	000	0.0	0.0	0	0	0	0
11/13	Cowboys	Р	000	0.0	0.0	0	0	0	0
11/17	Titans	Р	000	0.0	0.0	0	0	0	0
11/27	at Eagles	Р	000	0.0	0.0	0	0	0	0
12/04	at Bears	Р	000	0.0	0.0	0	0	0	0
12/19	Rams	Р	000	0.0	0.0	0	0	0	0
12/25	at Dolphins	Р	000	0.0	0.0	0	0	0	0
2022 T	OTALS	15-0	000	0.0	0.0	0	0	0	0



Ht: 6-6 | Wt: 267 | Born: May 19, 1984 | NFL Games Played/Started: 249/219 | Acquired: FA-18

AT A GLANCE

- Is one of only three tight ends in NFL history (Tony Gonzalez, Jason Witten) to start 200-plus regular-season games (218) and post 400-plus receptions (430)
- Has played 17 seasons in the NFL, tied with Gonzalez and Witten for the most in NFL history among tight ends 33 33
- Has played in 249 career regular-season games, No. 3 among tight ends in league history. Has appeared in 15-plus regular-season games, No. 3 among tight ends in league history. Has appeared in 15-plus regular-season games in 13 of his 16 seasons in the league. Is one of only four TEs in NFL history to do so in 13-plus seasons (Gonzalez, Witten, Howard Cross). »
- do so in 13-plus seasons (Gonzalez, Witten, Howard Cross). Finished his career with the Jacksonville Jaguars (2006-17) ranked No. 3 in team history in receiving yards (4,502), receptions (375) and games played (170) and No. 2 in receiving TDs (33). Was named to the Pro Bowl in 2010, the first tight end in Jaguars history to be honored, after posting career highs in receptions (58), receiving yards (700) and receiving TDs (10). Ranked No. 1 among NFL tight ends with an average of 16.2 yards per catch in 2009, the top mark by an NFL tight end (min. 32 rec.) since Jaguars TE Ernest Wilford registered a 16.6-yard average in 2005. Helped block for the top four single-season rushing-yardage totals in franchise history (2006-07, 2010, 2017). In 2017, helped the Jaguars lead the league in rushing (141 4) yop) for the first time in franchise history. Won the Mackey Award in 2005, given to the nation's top tight end, after catching 59 passes for 741 yards (12.6 avg.) and 10 The one or event of the bard.
- 33
- 33 33
- TDs as a senior at UCLA. Is the only tight end in school history to be selected in the first round of the NFL Draft.

2022 SEASON: Has started all 15 games and has six receptions for 66 yards (11.0 avg.) and two TDs...At Minnesota (Sept. 11): Started and played 23 snaps on offense, helping clear the way for the Packers to rush for 111 yards on just 18 carries (6.2 avg.)...Vs. Chicago (Sept. 18): Started and played 31 snaps, Helped the Packers rack up 203 yards on 38 carries (5.3 avg.), their first 200-yard rushing game since Dec. 27, 2020, vs. Tennessee (37-234)...At Tampa Bay (Sept. 25): Started and played 22 snaps on offense...Vs. New England (Oct. 2): Started and played 31 snaps, helping the offense register 199 rushing yards on 35 carries (5.7 avg.)...Vs. N.Y. Giants (Oct. 9): Started and played 32 snaps, posting a 2-yard TD reception midway through the second quarter, his first receiving TD since Nov. 29, 2020, vs. Chicago...Vs. N.Y. Jets (Oct. 16): Started and played 22 snaps, nepting the Packers rack up a season-high 208 yards rushing on 31 carries (6.7 avg.)....Ns. Started and played 22 snaps, nepting the Packers rack up a season-high 208 yards rushing on 31 carries (6.7 avg.)....Ns. Tennessee (Nov. 17): Started and played 32 snaps, posting a 19-yard reception....Ns. Dallas (Nov. 13): Started and played 37 snaps, posting one reception for a loss of a yard. Helped clear the way for the Packers '157 rushing yards on 39 carries (5.3 avg.)....Ns. Tennessee (Nov. 17): Started and played 16 snaps....At Philadelphia (Nov. 27): Started and played 01 snaps.....At Chicago (Dec. 4): Appeared on 28 plays on opint conversion that gave Green Bay a two-score lead (28-19) with less than two minutes remaining, the second wo-point conversion of his career (vs. Indianapolis on Dec. 3, 2017)....Vs. L.A. Rams (Dec. 19): Started and playe 29 snaps, posting a 1-yard reception....At Minami (Dec. 25): Started and played 29 snaps, finishing with two receptions for 32 yards (16.0 avg.). and a TD. With 4:10 remaining in the first quarter, caught a 1-yard TD pass from Rodgers on fourth down to tie the game at 10. On the Packers' opening drive o plays later to tie the game at 20.

REGULAR-SEASON COMPARISON: RECEIVING - MINNESOTA VIKINGS

DATE	OPP	W/L/T	GP/GS	REC	YDS.	AVG.	TD	LG	TGTS	YAC
11/23/08	JAX vs. MIN	Ľ	S	4	41	10.3	0	21	0	0
9/9/12	JAX @ MIN	L	S	5	52	10.4	1	18	5	36
9/16/18	GB vs. MIN	Т	Р	0	0	0	0	0	1	0
11/25/18	GB @ MIN	L	S	1	4	4.0	0	4	1	0
9/15/19	GB vs. MIN	W	S	0	0	0	0	0	1	0
12/23/19	GB @ MIN	W	S	1	2	2.0	0	2	1	1
TOTALS		2/3/1	6/5	11	99	9.0	1	21	9	37

WARCEDES LEWIS' NFL REGULAR-SEASON RECEIVING STATISTICS

						RECEIVING		
DATE	TEAM	GP	GS	NO.	YDS.	AVG.	LG	TD
2006	Jaguars	15	3	13	126	9.7	31	1
2007	Jaguars	16	16	37	391	10.6	25	2
2008	Jaguars	16	16	41	489	11.9	30t	2
2009	Jaguars	15	15	32	518	16.2	47	2
2010	Jaguars	16	16	58	700	12.1	42t	10
2011	Jaguars	15	15	39	460	11.8	62	0
2012	Jaguars	16	15	52	540	10.4	26	4
2013	Jaguars	11	11	25	359	14.4	41	4
2014	Jaguars	8	8	18	206	11.4	63t	2
2015	Jaguars	16	16	16	226	14.1	45	0
2016	Jaguars	10	10	20	169	8.5	37	1
2017	Jaguars	16	16	24	318	13.3	37	5
2018	Packers	16	4	3	39	13.0	30	0
2019	Packers	16	11	15	156	10.4	25	1
2020	Packers	15	15	10	107	10.7	36	3
2021	Packers	17	17	23	214	9.3	23	0
2022	Packers	15	15	6	66	11.0	31	2
NFL T	DTALS	249	219	432	5,084	11.8	63t	39

					REC	EIVING		
DATE	TEAM	GP	GS	NO.	YDS.	AVG.	LG	TD
2007	Jaguars	2	2	6	90	15.0	34	0
2017	Jaguars	3	3	4	21	5.3	16	1
2019	Packers	2	2	2	14	7.0	11	0
2020	Packers	2	2	3	28	9.3	14	0
2021	Packers	1	1	1	0	0.0	0	0
NFL TO	DTALS	10	10	16	153	9.6	34	1

SINGLE-GAME HIGHS: RECEIVING

Receptions	7 at Tennessee Titans, Dec 30, 2012	Longest Receptions	63t at Washington Redskins, Sep 14, 2014
	7 at Cleveland Browns, Nov 20, 2011		62 vs. Tampa Bay Buccaneers, Dec 11, 2011
Receiving Yards	103 at Tennessee Titans, Dec 30, 2012	Receiving TDs	3 vs. Baltimore Ravens, Sep 24, 2017
	77 vs. Tampa Bay Buccaneers, Dec 11, 2011		2 at Houston Texans, Nov 18, 2012
Receiving Average	23.3 at Indianapolis Colts, Dec 29, 2013		3 more at 2.
	23.3 vs. Buffalo Bills, Nov 22, 2009		

100-YARD RECEIVING GAMES (1): REGULAR-SEASON

DATE	TEAM	NO.	YDS.	AVG.	LG	TD
12/30/12	at Titans	7	103	14.7	25	0

2022 GXG REGULAR SEASON (PACKERS)

	LOOLAN OLAOC			REC	EIVING				RUS	SHING		
DATE	OPPONENT	P/S	NO.	YDS.	AVG.	LG	TD	NO.	YDS.	AVG.	LG	TD
09/11	at Vikings	S	0	0	0.0	0	0	0	0	0.0	0	0
09/18	Bears	S	0	0	0.0	0	0	0	0	0.0	0	0
09/25	at Buccaneers	S	0	0	0.0	0	0	0	0	0.0	0	0
10/02	Patriots	S	0	0	0.0	0	0	0	0	0.0	0	0
10/09	Giants	S	1	2	2.0	2t	1	0	0	0.0	0	0
10/16	Jets	S	0	0	0.0	0	0	0	0	0.0	0	0
10/23	at Commanders	S	0	0	0.0	0	0	0	0	0.0	0	0
10/30	at Bills	S	0	0	0.0	0	0	0	0	0.0	0	0
11/06	at Lions	S	1	19	19.0	19	0	0	0	0.0	0	0
11/13	Cowboys	S	1	-1	-1.0	-1	0	0	0	0.0	0	0
11/17	Titans	S	0	0	0.0	0	0	0	0	0.0	0	0
11/27	at Eagles	S	0	0	0.0	0	0	0	0	0.0	0	0
12/04	at Bears	S	0	0	0.0	0	0	0	0	0.0	0	0
12/19	Rams	S	1	14	14.0	14	0	0	0	0.0	0	0
12/25	at Dolphins	S	2	32	16.0	31	1	0	0	0.0	0	0
2022 TOTALS		15-15	6	66	11.0	31	2	0	0	0.0	0	0



AT A GLANCE

- » Played in six games with one start last season, completing 36 of 62 passes (58.1 pct.) for 411 yards with two TDs and three INTs (68.7 rating)
- 33 Was inactive (third QB) for all 16 games and both postseason contests as a rookie in 2020
- » Became just the fifth Utah State player in school history to be selected in the first round of the NFL draft, joining Bill Munson 33
- Became just the firth Utah State player in school history to be selected in the first round of the N-L draft, joining Bill Munson (LA. Rams, 1964, No. 7 overall) as the only QBs in school history to be picked in the first round. Finished his career at Utah State ranked No. 2 in school history in passing yards (8,600), completions (689) and attempts (1,125), tied for No. 2 in TD passes (60), and No. 3 in completion percentage (61.2) despite playing just three seasons. Earned honorable mention All-Mountain West recognition as a junior in 2019 after setting a single-season school record with 293 completions and posting 3,402 passing yards, the second most in a season in school history. As a sophomore in 2018, set Utah State single-season records for TD passes (32), passing yards (3,567) and 300-yard
- passing games (seven).

play... At Miami (Dec. 25): Was the No. 2 QB, but did not see any action.

JORDAN LOVE'S NFL REGULAR-SEASON PASSING/RUSHING STATISTICS

								PASS	ING							RUS	SHING		
DATE	TEAM	GP	GS	ATT.	CMP.	PCT.	YDS	AVG.	TD	INT.	LG	SK	LST	RATE	NO.	YDS.	AVG.	LG	TD
2021	Packers	6	1	62	36	58.1	411	6.6	2	3	62t	3	23	68.7	12	27	2.3	10	0
2022	Packers	3	0	18	12	66.7	186	10.3	1	0	63t	0	0	119.2	0	0	0.0	0	0
TOTAL	S	9	1	80	48	60.0	597	7.5	3	3	63t	3	23	80.1	12	27	2.3	10	0

SINGLE-GAME HIGHS: QUARTERBACK

Pass Attempts	34 at Kansas City Chiefs, Nov 07, 2021	Completion Percentage	58.8 at Detroit Lions, Jan 09, 2022
1 das Attempts	17 at Detroit Lions, Jan 09, 2022	completion i ercentage	55.9 at Kansas City Chiefs, Nov 07, 2021
Pass Completions	19 at Kansas City Chiefs, Nov 07, 2021	Passer Rating	146.8 at Philadelphia Eagles, Nov 27, 2022
	10 at Detroit Lions, Jan 09, 2022	-	118.8 at Minnesota Vikings, Sep 11, 2022
Yards Passing	190 at Kansas City Chiefs, Nov 07, 2021	Rush Attempts	5 at Kansas City Chiefs, Nov 07, 2021
	134 at Detroit Lions, Jan 09, 2022		3 vs. Detroit Lions, Sep 20, 2021
TD Passes	1 at Philadelphia Eagles, Nov 27, 2022	Rushing Yards	23 at Kansas City Chiefs, Nov 07, 2021
	1 at Detroit Lions, Jan 09, 2022		9 vs. Minnesota Vikings, Jan 02, 2022
	1 more at 1.	Longest Runs	10 vs. Minnesota Vikings, Jan 02, 2022
Long Passes	63t at Philadelphia Eagles, Nov 27, 2022		8 at Kansas City Chiefs, Nov 07, 2021
	62t at Detroit Lions, Jan 09, 2022		

2022 GXG REGULAR SEASON (PACKERS)

	CAC RECOLA					, 	P/	SSING							RUSHII	NG	
DATE	OPPONENT	P/S	ATT	CMP	YDS	PCT	Y/A	Y/C	TD	INT	LG	SK/YD	RATE	ATT	YDS	LG	TD
09/11	at Vikings	Р	5	4	65	80.0	13.0	16.3	0	0	25	0/0	118.8	0	0	0	0
09/18	Bears						D	ID NOT	PLA	Y (NO	N-IN.	JURY)					
09/25	at Buccaneers						D	ID NOT	PLA	Y (NO	N-IN.	JURY)					
10/02	Patriots						D	ID NOT	PLA	Y (NO	N-IN.	JURY)					
10/09	Giants						D	ID NOT	PLA	Y (NO	N-IN.	JURY)					
10/16	Jets	Р	4	2	8	50.0	2.0	4.0	0	0	8	0/0	56.2	0	0	0	0
10/23	at Commanders						D	ID NOT	PLA	Y (NO	N-IN.	JURY)					
10/30	at Bills			4 2 8 50.0 2.0 4.0 0 0 8 0/0 56.2 0 0 0 0 DID NOT PLAY (NON-INJURY) DID NOT PLAY (NON-INJURY)													
11/06	at Lions						D	ID NOT	PLA	Y (NO	N-IN.	JURY)					
11/13	Cowboys						D	ID NOT	PLA	Y (NO	N-IN.	JURY)					
11/17	Titans						D	ID NOT	PLA	Y (NO	N-IN.	JURY)					
11/27	at Eagles	Р	9	6	113	66.7	12.6	18.8	1	0	63t	0/0	146.8	0	0	0	0
12/04	at Bears						D	ID NOT	PLA	Y (NO	N-IN.	JURY)					
12/19	Rams						D	ID NOT	PLA	Y (NO	N-IN.	JURY)					
12/25	at Dolphins						D	ID NOT	PLA	Y (NO	N-IN.	JURY)					
2022 T	OTALS	3-0	18	12	186	66.7	10.3	15.5	1	0	63t	0/0	119.2	0	0	0	0



Ht: 6-6 | Wt: 296 | Born: June 9, 1994 | NFL Games Played/Started: 111/80 | Acquired: D4b-16

AT A GLANCE

- Has only missed one game (Week 12 of 2016) in his first six seasons. Ranks No. 2 on the Packers in regular-season games played (96) and No. 6 in starts (68) from 2016-21. Joins K Mason Crosby as the only Packers to play in all 81 regular-season games since 2017
- 33 His 96 games played were tied for No. 2 in the NFL among defensive linemen from 2016-21, trailing only Ndamukong Suh (97)
- 33
- Was No. 2 among Packers defensive linemen in sacks (15) from 2016-21. Set or tied career highs in sacks (five), QB hits (nine) and passes defensed (four) in 2021. 33
- » Has appeared in eight postseason contests with five starts.
- recording 18 tackles (seven solo)

2022 SEASON: Has played in all 15 games with 12 starts and is No. 2 on the defensive line with 43 tackles (23 solo)... Has added a half-sack, a tackle for a loss, a pass defensed, five QB hits and a blocked field goal... At Minnesota (Sept. 11): Started and played 38 snaps, finishing with three tackles (two solo) and two QB hits...Vs. Chicago (Sept. 18): Started and played 25 snaps, recording five tackles (nor solo)... At Tampa Bay (Sept. 15): Started and played 33 defensive snaps, recording three tackles (nor solo)... At Tampa Bay (Sept. 15): Started and played 33 defensive snaps, recording three tackles (nor solo)... At the snaps bay (Sept. 15): Started and played 33 defensive snaps, recording three tackles (nor solo)... Takled RB Leonard Fournette for no gain late in the first quarter on a drive that resulted in a Tampa Bay punt...Vs. New England (Oct. 2): Started and played 40 defensive snaps, registering three tackles (two solo). Also appeared on nine special teams snaps... Vs. N.Y. Jets (Oct... 16): Started and played 32 defensive snaps, recording two tackles (nor solo). Also appeared on nine special teams...Al Buftalo (Oct. 23): Started and played 32 defensive snaps, logging four tackles (nor solo). Also appeared on nine special teams...Al Buftalo (Oct. 23): Started and played 32 defensive snaps, logging four tackles (nor solo). Also appeared on nine special teams...Al Buftalo (Oct. 23): Started and played 32 defensive snaps, logging four tackles (nor solo). Also appeared on nine special teams...Al Buftalo (Oct. 30): Started and played 32 defensive snaps, recording two tackles (nor solo). Also appeared on nine special teams...Al Buftalo (Oct. 30): Started and played 32 defensive snaps, recording two tackles (nor solo). Also appeared on nine special teams...Al Buftalo (Oct. 30): Started and played 32 defensive snaps, recording three tackles (two solo). Also appeared on nine special teams...Al Buftalo (Oct. 30): Started and played 32 defensive snaps, recording three tackles (two solo). Brought down nine Dallas (Nov. 11): Started and played 39 defensive snaps and recorded four tackles (one solo). Also appeared on 10 plays on special teams... Vs. Tennessee (Nov. 17): Started and played 50 defensive snaps. recording four tackles (vo solo) and a QB hit. Also appeared on 33 papeared on 33 plays on special teams. At Philadelphia (Nov. 27): Appeared on 39 defensive snaps, posting two tackles (one solo). Also appeared on 13 plays on special teams...At Chicago (Dec. 4): Appeared on 26 snaps on defense, posting three tackles (two solo) and a QB hit. Also registered the first blocked field goal of his career when he blocked a 40-yard FG attempt by K Cairo Santos with 11:40 remaining in the game and the Packers trailing, 19-17...Vs. L.A. Rams (Dec. 19): Appeared on 12 plays on defense and the Packers trailing. seven on special teams... At Miami (Dec. 25): Started and played seven snaps on defense and four on special teams before a calf injury ended his day

REGULAR-SEASON COMPARISON: DEFENSIVE - MINNESOTA VIKINGS

				T	ACKLES								Ν	AISC	
DATE	OPP	W/L/T	GP/GS	TOT	SOLO	ASST	SACK	YDS.	INT	TFL	PD	QBH	TD	FF	FR
10/15/17	GB @ MIN	Ľ	S	2	1	1	0.0	0.0	0	0	0	0	0	0	0
12/23/17	GB vs. MIN	L	Р	2	2	0	0.0	0.0	0	0	1	1	0	0	0
9/16/18	GB vs. MIN	Т	Р	2	2	0	0.0	0.0	0	0	0	0	0	0	0
11/25/18	GB @ MIN	L	S	4	3	1	1.0	8.0	0	2	0	1	0	0	0
9/15/19	GB vs. MIN	W	S	3	1	2	0.0	0.0	0	1	0	1	0	0	1
12/23/19	GB @ MIN	W	S	7	2	5	0.0	0.0	0	0	1	0	0	0	0
11/1/20	GB vs. MIN	L	S	3	3	0	1.0	9.0	0	1	0	1	0	0	0
11/21/21	GB @ MIN	L	S	2	2	0	0.0	0.0	0	0	0	0	0	0	0
1/2/22	GB vs. MIN	W	S	1	0	1	0.0	0.0	0	0	1	0	0	0	0
9/11/22	GB @ MIN	L	S	3	2	1	0.0	0.0	0	0	0	2	0	0	0
TOTALS		3/6/1	10/8	29	18	11	2.0	17.0	0	4	3	6	0	0	1

DEA	N LOWRY	r's NFL REG	ULA	R-S	EAS	ON	DE	FEN	SIVE	ST	AT	ISTI	CS	;											
						TA	CKLE	S			IN'	TERC	EPT	101	VS						S	Т		MI	SC
YEAR	TEAM	GP (IS TR	S	A	TFL	YDS	SK	YDS	QBH	NO	YDS	LG	TD	PD	FF	FR	TD	YDS	TK	S A	FF	FR	S	Α
2016	Packers	15	0 14	8	6	3	20	2.0	19.0	2	0	0	0	0	1	0	0	0	0	0	00	0	0	0	0
2017	Packers	16	1 34	22	12	5	28	2.0	21.0	5	0	0	0	0	2	0	1	1	62	0	0 0	0	0	0	0
2018	Packers	16	8 57	39	18	6	27	3.0	23.0	4	0	0	0	0	4	1	1	0	0	0	0 0	0	0	0	0
2019	Packers	16	6 62	33	29	5	2	0.0	0.0	9	1	7	7	0	2	0	1	0	0	0	0 0	0	0	0	0
2020	Packers	16	6 36	14	22	2	19	3.0	19.0	4	0	0	0	0	2	0	0	0	0	0	0 0	0	0	0	0
2021	Packers	17	7 42	24	18	5	40	5.0	42.0	9	0	0	0	0	4	0	1	0	0	0	0 0	0	0	0	0
2022	Packers	15	2 43	23	20	1	2	0.5	3.0	5	0	0	0	0	1	0	0	0	0	0	0 0	0	0	0	0
NFL TO	DTALS	111 8	80 288	163	125	27	138	15.5	127.0	38	1	7	7	0	16	1	4	1	62	0	0 0	0	0	0	0

DEAN LOWRY'S NFL POSTSEASON DEFENSIVE STATISTICS

							T/	ACKL	ES			IN	TERC	EPT	101	S							<u>S1</u>	ſ		MI	SC
YEAR	TEAM	GP	GS	TK	S	A	TFL	YDS	SK	YDS	QBH	NO	YDS	LG	TD	PD	FF	FR	TD	YDS	TK	S	Α	FF	FR	S	Α
2016	Packers	3	0	2	1	1	0	0	0.0	0.0	0	0	0	0	0	0	0	0	0	0	0	0	0	0	0	0	0
2019	Packers	2	2	5	2	3	0	0	0.0	0.0	0	0	0	0	0	0	0	0	0	0	0	0	0	0	0	0	0
2020	Packers	2	2	7	3	4	0	0	0.0	0.0	0	0	0	0	0	0	0	0	0	0	0	0	0	0	0	0	0
2021	Packers	1	1	4	1	3	0	0	0.0	0.0	0	0	0	0	0	1	0	0	0	0	0	0	0	0	0	0	0
NFL TO	DTALS	8	5	18	7	11	0	0	0.0	0.0	0	0	0	0	0	1	0	0	0	0	0	0	0	0	0	0	0

SINGLE-GAME HIGHS: DEFENSIVE

Total Tackles	9 vs. Denver Broncos, Sep 22, 2019
	7 at Minnesota Vikings, Dec 23, 2019
Solo Tackles	6 vs. Miami Dolphins, Nov 11, 2018
	5 vs. Denver Broncos, Sep 22, 2019
Sacks	1.0 at Detroit Lions, Jan 09, 2022
	1.0 vs. Cleveland Browns, Dec 25, 2021
	11 more at 1.0.
Passes Defensed	2 at Cincinnati Bengals, Oct 10, 2021
	2 vs. Detroit Lions, Dec 30, 2018
Forced Fumbles	1 at Chicago Bears, Dec 16, 2018
	2 vs. Detroit Lions, Dec 30, 2018

2022 GXG REGULAR SEASON (PACKERS)

DATE	OPPONENT	P/S	TK	S	A SK	YDS	INT	PD	FF	FR
09/11	at Vikings	S	3	2	1 0.0	0.0	0	0	0	0
09/18	Bears	S	5	4	1 0.0	0.0	0	0	0	0
09/25	at Buccaneers	S	3	1	2 0.0	0.0	0	0	0	0
10/02	Patriots	S	5	2	3 0.5	3.0	0	0	0	0
10/09	Giants	S	3	2	1 0.0	0.0	0	0	0	0
10/16	Jets	S	2	2	0.0.0	0.0	0	1	0	0
10/23	at Commanders	S	4	1	3 0.0	0.0	0	0	0	0
10/30	at Bills	S	2	1	1 0.0	0.0	0	0	0	0
11/06	at Lions	S	3	2	1 0.0	0.0	0	0	0	0
11/13	Cowboys	S	4	1	3 0.0	0.0	0	0	0	0
11/17	Titans	S	4	2	2 0.0	0.0	0	0	0	0
11/27	at Eagles	Р	2	1	1 0.0	0.0	0	0	0	0
12/04	at Bears	Р	3	2	1 0.0	0.0	0	0	0	0
12/19	Rams	Р	0	0	0.0.0	0.0	0	0	0	0
12/25	at Dolphins	S	0	0	0 0.0	0.0	0	0	0	0
2022 T	OTALS	15-12	43	23	200.5	3.0	0	1	0	0

 Fumble Recoveries
 1 vs. Washington Football Team, Oct 24, 2021

 1 vs. Minnesota Vikings, Sep 15, 2019

 ...2 more at 1.

 Tackles For Loss
 3 vs. Denver Broncos, Sep 22, 2019

 2 at Detroit Lions, Jan 09, 2022

 ...2 more at 2.

 Interceptions
 1 vs. Chicago Bears, Dec 15, 2019

© 2022 GREEN BAY PACKERS



AT A GLANCE

- Played in 13 games as a rookie and registered two tackles on special teams while also appearing in the postseason contest, where he recorded a special teams tackle.
- Earned second-team All-Atlantic Coast Conference honors in 2020 after ranking No. 5 in the nation and No. 2 in the ACC with a career-best 107 tackles (54 solo).
- » According to Stathead.com, was one of three players in the FBS to post at least 100 tackles (107), three sacks (three) and six tackles for a loss (6½) in 2020.
- A two-way performer at linebacker and running back who played for his dad, head coach Stevenson McDuffie, at Bennett High School in Buffalo, N.Y. Was a three-time captain and finished with school records for single-season tackles (161), single-game tackles (29), career touchdowns (70) and career rushing yards (5,529).

REGULAR-SEASON COMPARISON: DEFENSIVE - MINNESOTA VIKINGS

				1	ACKLES								Ν	AISC	
DATE	OPP	W/L	GP/GS	TOT	SOLO	ASST	SACK	YDS.	INT	TFL	PD	QBH	TD	FF	FR
9/11/22	GB @ MIN	Ĺ	Р	1	1	0	0.0	0.0	0	0	0	0	0	0	0
TOTALS		0/1	1/0	1	1	0	0.0	0.0	0	0	0	0	0	0	0

ISAIAH MCDUFFIE'S NFL REGULAR-SEASON DEFENSIVE STATISTICS

							T	ACKL	ES			IN	TERC	EPT		IS							S 1	Г		MI	SC
YEAR	TEAM	GP	GS	TK	S	Α	TFL	YDS	SK	YDS	QBH	NO	YDS	LG	TD	PD	FF	FR	TD	YDS	ΤK	S	Α	FF	FR	S	Α
2021	Packers	13	0	0	0	0	0	0	0.0	0.0	0	0	0	0	0	0	0	0	0	0	2	0	2	0	0	0	0
2022	Packers	15	1	25	16	9	0	0	0.0	0.0	0	0	0	0	0	0	0	0	0	0	10	5	5	0	1	0	0
NFL T	DTALS	28	1	25	16	9	0	0	0.0	0.0	0	0	0	0	0	0	0	0	0	0	12	5	7	0	1	0	0

ISAI/	AH MCD	UFFIE'S	NFL P	0	ST	S	EAS	ON	DE	FEN	SIVE	51		ST	IC	5											
							T	ACKL	.ES			IN	ITERC	EPT		IS							ST			MI	SC
YEAR	TEAM	GP	GS	TK	S	A	TFL	YDS	SK	YDS	QBH	NO	YDS	LG	TD	PD	FF	FR	TD	YDS	TK	S	Α	FF	FR	S	Α
2021	Packers	1	0	0	0	0	0	0	0.0	0.0	0	0	0	0	0	0	0	0	0	0	1	1	0	0	0	0	0
NFL T	DTALS	1	0	0	0	0	0	0	0.0	0.0	0	0	0	0	0	0	0	0	0	0	1	1	0	0	0	0	0

SINGLE-GAME HIGHS: DEFENSIVE

Total Tackles	12 vs. Dallas Cowboys, Nov 13, 2022
	4 at Detroit Lions, Nov 06, 2022
	1 more at 4.
Solo Tackles	7 vs. Dallas Cowboys, Nov 13, 2022
	3 at Buffalo Bills, Oct 30, 2022

Special Teams Tackles

2 vs. Los Angeles Rams, Nov 28, 2021 1 vs. Tennessee Titans, Nov 17, 2022 ...7 more at 1.

2022	GXG REGULA	AR SEA								
DATE	OPPONENT	P/S	TK	SÁ	SK	YDS	INT	PD	FF	FR
09/11	at Vikings	Р	1	10	0.0	0.0	0	0	0	0
09/18	Bears	Р	0	00	0.0	0.0	0	0	0	0
09/25	at Buccaneers	Р	0	00	0.0	0.0		0	0	0
10/02	Patriots	Р	0		0.0	0.0		0	0	0
10/09	Giants	Р	0	00	0.0	0.0		0	0	0
10/16	Jets	Р	0	00	0.0	0.0		0	0	0
10/23	at Commanders	Р	0	00	0.0	0.0	0	0	0	0
10/30	at Bills	Р	4	31	0.0	0.0	0	0	0	0
11/06	at Lions	S	4		0.0	0.0	0	0	0	0
11/13	Cowboys	Р	12	75	0.0	0.0	0	0	0	0
11/17	Titans	Р	1	10	0.0	0.0	0	0	0	0
11/27	at Eagles	Р	3	21	0.0	0.0	0	0	0	0
12/04	at Bears	Р	0	00	0.0	0.0	0	0	0	0
12/19	Rams	Р	0	00	0.0	0.0	0	0	0	0
12/25	at Dolphins	Р	0	00	0.0	0.0	0	0	0	0
2022 T	OTALS	15-1	25	16 9	0.0	0.0	0	0	0	0



Ht: 6-5 | Wt: 310 | Born: July 16, 1998 | NFL Games Played/Started: 21/21 | Acquired: D2-21

AT A GLANCE

- Started at center in all six games he appeared in as a rookie last season, missing 10 contests due to a knee injury and one due to a finger injury
- 33 Joined Corey Linsley (2014) as the only rookies to start at center for the Packers in the season opener since the 1970 AFL-NFL meraer
- Played in 31 games in three years (2018-20) at Ohio State and started his final 21 contests at center for the Buckeyes
- Was a part of teams that only lost one game each season he played, won three Big Ten titles with an overall record of 23-1, appeared in back-to-back College Football Playoffs for the first time in school history (2019-20), finished in the top three in the final poll by The Associated Press all three years and won a Rose Bowl (2018) and Sugar Bowl (2020). In 2020, was a team captain, was named second-team All-American by Sporting News and first-team All-Big Ten by the coaches, and was a Rimington Trophy finalist, an award given to the nation's best center. Part of a 2019 line that blocked for RB J.K. Dobbins, who set a single-season school record for rushing yards (2,049), and QB Justin Fields, who was a Heisman Trophy finalist after finishing No. 3 in the nation with 51 total TDs. 33

2022 SEASON: Has started all 15 games at C...Part of a line that has helped the Packers rank tied for No. 7 in the NFL in sacks allowed (29)...At Minmesota (Sept. 11): Started at C and played all 63 snaps, helping the Packers rack up 111 rushing yards on just 18 carries (6.2 avg)...Vs. Chicago (Sept. 18): Started at C and played all 63 snaps as part of a line that cleared the way for Green Bay to rack up 203 yards on 38 carries (5.3 avg), its first 200-yard rushing game since Dec. 27, 2020, vs. Tennessee (37-234)...At Tampa Bay (Sept. 25): Started at C and played 59 of 62 snaps, leaving the game during the final series (cramps). Was part of a line that allowed only one sack of GB Aaron Rodgers...Vs. New England (Oct. 2): Started at C and played all 73 snaps as the line helped the offense rack up a season-high 424 yards and allowed only one sack of Rodgers for the second straight game...Vs. N. Y. Giants (Oct. 6): Started at C and played all 63 snaps, part of a line that protected Rodgers as he threw for 222 yards and two TDs with no INTs...Vs. NY. Jets (Oct. 16): Started at C and played all 74 snaps...At Washington (Oct. 23): Started at C and played all 64 snaps, part of a line that did not allow a sack on the afternoom...At Buffalo (Oct. 30): Started at C and played all 64 snaps, racked up a season-high 208 yards rushing on 31 carries (6.7 avg.)...At Detroit (Nov. 6): Started at C and played all 64 snaps...NY. Datas (Nov. 13): Started at C and played all 64 snaps, helping Green Bay post 30-plus points (31), 400-plus total yards (415) and 200-plus rushing yards (207) for the first time since Dec. 27, 2020, vs. Tennessee (Nov. 77): Started at C and played all 69 snaps, helping Green Bay post 30-plus points (31), 400-plus total yards (415) and 200-plus rushing yards (207) for the first time since Dec. 27, 2020, vs. Tennessee (Nov. 77): Started at C and played all 69 snaps, helping Green Bay post 30-plus points (31), 400-plus total yards (415) and 200-plus rushing yards and two Tbo on 32 carries (5.5 avg.)... Vs. L

JOSH	I MYERS'	NFL RE	GULAR	-SEASON STATISTICS
DATE	TEAM	GP	GS	
2021	Packers	6	6	
2022	Packers	15	15	
NFL T	DTALS	21	21	

JOSH MYERS' NFL POSTSEASON STATISTICS

DATE	TEAM	GP	GS
2021	Packers	1	1
NFL TO	OTALS	1	1

2022 GXG REGULAR SEASON (PACKERS)

DATE	OPPONENT	P/S	W/L	SCORE
09/11	at Vikings	S	L	7-23
09/18	Bears	S	W	27-10
09/25	at Buccaneers	S S S	W	14-12
10/02	Patriots	S	W	27-24+
10/09	Giants	S S	L	22-27
10/16	Jets	S	L	10-27
10/23	at Commanders	S	L	21-23
10/30	at Bills	Š S	L	17-27
11/06	at Lions	S	L	9-15
11/13	Cowboys	S S S S S S S S	W	31-28+
11/17	Titans	S	L	17-27
11/27	at Eagles	S	L	33-40
12/04	at Bears	S	W	28-19
12/19	Rams	S	W	24-12
12/25	at Dolphins		W	26-20
2022 TOT	ALS	15-15	7-8	

+ - Overtime



AT A GLANCI

- 33 Appeared in all 17 games with 16 starts at right guard last season, the most starts by a rookie guard for the Packers since the 1970 AFL-NFL merger.
- 33 Started in the season opener at New Orleans last season, becoming just the third Green Bay rookie to start at right guard in Week 1 since the 1970 AFL-NFL merger (William Whitticker, 2005; Tory Moll, 2006). Played in 43 games over four seasons at Mississippi, starting the final 22 games in his last two seasons.
- » Started all 10 games at RT in 2020 and helped Mississippi reach the Outback Bowl, its first bowl appearance since the 2015 season
- In 2019, started all 12 games at LG and allowed just one sack on 416 pass blocks.

2022 SEASON: Has played in all 15 games with six starts, opening five contests at RG and one at RT...At Minnesota (Sept. 11): Made his first career start at RT, appearing on all 61 snaps and helping the Packers rack up 111 rushing yards on just 18 carries (6.2 avg.)... Vs. Chicago (Sept. 18): Started at RG and played all 68 snaps as part of a line that cleared the way for Green Bay to register avg.)...Vs. Chicago (Sept. 16): Started at RG and played all 68 snaps as part of a line that cleared the way for Green Bay to register 203 yards on 38 carries (5.3 avg.), its first 200-yard rushing game since Dec. 27, 2020, vs. Tennessee (37-234)...At Tampa Bay (Sept. 25): Started at RG and played all 62 snaps, part of a line that allowed only one sack of OB Aaron Rodgers...Vs. New England (Dct. 2): Started at RG and played all 73 snaps as the line helped the offense rack up a season-high 443 yards and allowed only one sack of Rodgers for the second straight game...Vs. N.Y. Giants (Oct. 9): Started at RG and played all 63 snaps, part of a line that protected Rodgers as he threw for 222 yards and two TDs with no INTs...Vs. N.Y. Jets (Oct. 16): Started at RG and played all 30.: Played on four snaps on special teams...At Detroit (Nov. 6): Appeared on three plays on special teams...At Diation (Oct. 3): Played on four snaps on special teams...At Detroit (Nov. 6): Appeared on three plays on special teams...At Diation (Nov. 13): Played six snaps on special teams...At Chicago (Dec. 4): Appeared on two plays on special teams...At Philadelphia (Nov. 27): Played six snaps on special teams...At At Miami (Dec. 25): Came in at RT for an injured Yosh Nijman (shoulder) in the second quarter and played the final 48 snaps, helping to protect Rodgers as he threw for 238 yards and a TD on 24-of-38 passing.

ROY	CE NEWM	AN'S NFI	L REG	ULAR-SEASON STATISTICS
DATE	TEAM	GP	GS	
2021	Packers	17	16	
2022	Packers	15	6	
NFL T	DTALS	32	22	

ROYCE NEWMAN'S NFL POSTSEASON STATISTICS

2022 GXG REGULAR SEASON (PACKERS)

DATE O	PPONENT	P/S	W/L	SCORE
	t Vikings	P/S S S	L	7-23
09/18 Be	ears	S	W	27-10
09/25 at	Buccaneers	S	W	14-12
10/02 Pa	atriots	S	W	27-24+
10/09 Gi	iants	S S P	L	22-27
	ets	S	L	10-27
	t Commanders		L	21-23
	Bills	Р	L	17-27
	t Lions	Р	L	9-15
11/13 Co	owboys	Р	W	31-28+
11/17 Ti	itans	Ρ	L	17-27
11/27 at	t Eagles	Ρ	L	33-40
12/04 at	Bears	Ρ	W	28-19
12/19 Ra	ams	Ρ	W	24-12
	t Dolphins	Р	W	26-20
2022 TOTALS		15-6	7-8	

+ - Overtime



Ht: 6-7 | Wt: 314 | Born: January 2, 1996 | NFL Games Played/Started: 48/19 | Acquired: FA-19

AT A GLANCE

- 33 First name rhymes with Josh and last name is pronounced NY-man
- 33 Played in all 17 games with eight starts at left tackle last season (Weeks 3-5, 12, 14-17).
- » Helped the Packers go 8-0 in the eight games he started last season as Green Bay averaged 395.3 yards per game and 31.9 points per game in those eight contests
- 33 Appeared in all 16 regular-season games and both playoff contests in 2020, seeing limited action on offense and special teams.
- 33 Was inactive for three games (Weeks 13-15) in 2019 before being placed on injured reserve (elbow) on Dec. 21. Spent the first 11 games of the season on Green Bay's practice squad. Plaved in 45 games with 32 starts over four seasons at Virginia Tech, lining up as a starter at left tackle for two seasons
- (2016-17) before moving to right tackle for his senior season in 2018.

2022 SEASON: Has played in all 15 games with 11 starts (nine at RT, two at LT)...Part of a line that has helped the Packers rank tied for No. 7 in the NFL in sacks allowed (29)...At Minnesota (Sept. 11): Started at LT and played all 61 snaps, helping the Packers rack up 111 rushing yards on just 18 carries (6.2 arg.)...Vs. Chicago (Sept. 18): Started at LT and played all 68 snaps as part of a line that cleared the way for Green Bay to register 203 yards on 38 carries (5.3 avg.), its first 200-yard rushing game since Dec. 27, 2020, vs. Tennessee (37-234)...At Tampa Bay (Sept. 25): Played 27 snaps on offense as part of a rotation at LT with David Bakhtiari. Was part of a line that allowed only one sack of QB Aaron Rodgers...Vs. New England (Oct. 2): Played three snaps on offense, taking over at LT for David Bakhtiari for the fourth series of the game. Also played five snaps on special teams...Vs. N.Y. Giants (Oct. 9): Appeared on 38 of 63 offensive snaps as he rotated series with Bakhtiari at LT. Was part of a line that allowed only one sack of QB Aaron Rodgers...Vs. New England (Oct. 2): Played three snaps on offense, taking over at LT for David Bakhtiari for the fourth series of the game. Also played five snaps on special teams...Vs. N.Y. Giants (Oct. 9): Appeared on 38 of 63 offensive snaps as he rotated series with Bakhtiari at LT. Was part of a line that protected Rodgers as he threw for 222 yards and two TDs with no INTs...Vs. N.Y. Jets (Oct. 16): Took over for Bakhtiari at LT for the final series (four snaps) with the Packers trailing, 27-10...At Washington (Oct. 30): Started at RT and played all 66 snaps as the Packers racked up a season-high 208 yards rushing on 31 carries (6.7 avg.)...At Detroit (Nov. 6): Started at RT and played all 74 snaps...Vs. Dallas (Nov. 37): Started at RT and played all 64 snaps, helping Green Bay post 30-Jolus points (31). 400-plus total yards (415) and 200-plus rushing yards (4207) for the first time since Dec. 27, 2020, vs. Tennessee...Vs. Tennessee (Nov. 17): Started at RT a 2022 SEASON: Has played in all 15 games with 11 starts (nine at RT, two at LT)...Part of a line that has helped the Packers rank tied Chicago (Dec. 4): Started at RT and played all 66 snaps, part of a line that did not allow a sack of Rodgers and cleared the way for the team's 175 rushing yards and two TDs on 32 carries (5.5 avg.)... Vs. L.A. Rams (Dec. 19): Started at RT and played all 74 snaps as the offense posted season highs in first downs (27) and time of possession (37:19)... At Miami (Dec. 25): Started at RT and played all 74 snaps as the offense posted season highs in first downs (27) and time of possession (37:19)... At Miami (Dec. 25): Started at RT and played all 74 snaps as the offense posted season highs in first downs (27) and time of possession (37:19)... At Miami (Dec. 25): Started at RT and played at RT and played in the first 18 offensive snaps, but sustained a shoulder injury in the second quarter that would sideline him for the remainder of the dame

YOSH	1 NIJMAN	'S NFL F	REGUL	AR-SEASON STATISTICS
DATE	TEAM	GP	GS	
2020	Packers	16	0	
2021	Packers	17	8	
2022	Packers	15	11	
NFL TO	DTALS	48	19	

OSH NIJMAN'S NFL POSTSEASON STATISTICS

DATE	TEAM	GP	GS
2020	Packers	2	0
2021	Packers	1	0
NFL T	OTALS	3	0

2022 0	XG REGULAR	SEAS	SON (PACKERS)		
DATE	OPPONENT	P/S		W/L	SCORE
09/11	at Vikings	S S		L	7-23
09/18	Bears	S		W	27-10
09/25	at Buccaneers	Р		W	14-12
10/02	Patriots	Р		W	27-24+
10/09	Giants	Р		L	22-27
10/16	Jets	Р		L	10-27
10/23	at Commanders	S		L	21-23
10/30	at Bills	S		L	17-27
11/06	at Lions	S		L	9-15
11/13	Cowboys	S		W	31-28+
11/17	Titans	\$\$\$\$\$\$\$		L	17-27
11/27	at Eagles	S		L	33-40
12/04	at Bears	S		W	28-19
12/19	Rams	S		W	24-12
12/25	at Dolphins			W	26-20
2022 TO	TALS	15-11		7-8	
+ - Overtin	ne				



Ht: 5-10 | Wt: 200 | Born: June 22, 1997 | NFL Games Played/Started: 55/6 | Acquired: FA-22

AT A GLANCE

- » First name is pronounced KEY-shawn.
- The former undrafted free agent spent the first three years of his career (2019-21) with the Oakland/Las Vegas Raiders, appearing in 40 games with two starts.
- Has registered 20 tackles (15 solo), two QB hits and a pass defensed on defense while posting 18 tackles on special teams.
 I ad the Beiders and finished No. 5 in the league among realize with a second best pine special teams tackles in 2010.
- » Led the Raiders and finished No. 5 in the league among rookies with a career-best nine special teams tackles in 2019.
 » Played two years at the University of South Carolina after transferring from Arizona Western College (Yuma, Ariz.), where he earned second-team All-America honors.

2022 SEASON: Has appeared in all 15 games with four starts and has registered 17 tackles (14 solo), a tackle for a loss, an interception, a pass defensed and a forced fumble on defense...Is tied for No. 6 on the team with six tackles on special teams...Leads the league with nine kickoff returns of 30 kickoff returns and leads the league with 252 yards on kickoff returns of 30-plus yards, tied with WR Randall Cobb (2011) for the most by a Packer in a season since 2000....Leads the league with four kickoff returns of 50-plus yards on the season, the most by a Packer in a season since 2000....Also has returned six punts for 92 yards (15.3 avg.)...At Minnesota (Sept. 11): Appeared on one snap on defense, where he recorded a solo tackle, and 13 special teams snaps in his Green Bay debut...Vs. Chicago (Sept. 18): Appeared on 15 special teams snaps....At Tampa Bay (Sept. 25): Saw significant action on defense in place of an injured Jaire Alexander (groin), appearing on 57 of 65 defensive snaps and recording a career-high six tackles (five solo). Forced a timble by WR Russell Gage early in the third quarter that would lead to a Tampa Bay punt...Vs. New England (Oct. 2): Started and played 31 snaps on defense and 21 snaps on special teams snaps and registered a tackle. Logged a 32-yard kickoff return midway through the third quarter...At Washington (Oct. 32): Appeared on 19 special teams snaps and led the team with two tackles. Also played two defensive snaps...At Buffalo (Oct. 30): Appeared on 19 special teams snaps and posted a 33-yard kickoff return...Vs. Dallas (Nov. 13): Appeared on 20 pials and solve (16.8 avg.) and two kickoffs for 103 yards (20.6 avg.). Also played two snaps on defense...Vs. Tennessee (Nov. 17): Appeared on edefensive play and logged a sol tackle. Also appeared on 16 special teams snaps and posted a 33-yard kickoff return...Vs. Dallas (Nov. 31): Appeared no 20 pials on special teams snaps and posted a 33-yard kickoff return...Vs. Dallas (Nov. 31): Appeared two snaps plays on special teams (16.8

REGULAR-SEASON COMPARISON: DEFENSIVE - MINNESOTA VIKINGS

				1	ACKLES								N	AISC	
DATE	OPP	W/L	GP/GS	TOT	SOLO	ASST	SACK	YDS.	INT	TFL	PD	QBH	TD	FF	FR
9/11/22	GB @ MIN	Ĺ	Р	1	1	0	0.0	0.0	0	0	0	0	0	0	0
TOTALS		0/1	1/0	1	1	0	0.0	0.0	0	0	0	0	0	0	0

KEIS	EAN NIX	(ON'S NFL	RE	GU	LA	R	-SE	ASC	N	DEFI	ENS	IVE	ST/		IST		5										
							T	ACKL	ES			IN	ITERC	EPT	TION	S							ST			MI	SC
YEAR	TEAM	GP	GS	TK	S	A	TFL	YDS	SK	YDS	QBH	NO	YDS	LG	TD	PD	FF	FR	TD	YDS	ТΚ	S	A	FF	FR	S	Α
2019	Raiders	14	0	3	3	0	0	0	0.0	0.0	0	0	0	0	0	1	0	0	0	0	9	9	0	0	0	0	0
2020	Raiders	15	1	9	6	3	0	0	0.0	0.0	1	0	0	0	0	0	0	0	0	0	5	3	2	0	0	0	0
2021	Raiders	11	1	8	6	2	0	0	0.0	0.0	1	0	0	0	0	0	0	0	0	0	4	1	3	0	0	0	0
2022	Packers	15	4	17	14	3	1	2	0.0	0.0	0	1	1	1	0	2	1	0	0	0	6	4	2	0	0	0	0
NFL TO	DTALS	55	6	37	29	8	1	2	0.0	0.0	2	1	1	1	0	3	1	0	0	0	24	17	7	0	0	0	0

KEISEAN NIXON'S NFL POSTSEASON DEFENSIVE STATISTICS

							_	Т	ACKL	.ES			IN	ITERC	EPT		S							S 1	Г		MI	SC
YEAR	TEAM	G	Р (GS	TK	S	A	TFL	YDS	SK	YDS	QBH	NO	YDS	LG	TD	PD	FF	FR	TD	YDS	ΤK	S	A	FF	FR	S	Α
2021	Raiders		1	0	0	0	0	0	0	0.0	0.0	0	0	0	0	0	0	0	0	0	0	2	0	2	0	0	0	0
NFL TO	DTALS		1	0	0	0	0	0	0	0.0	0.0	0	0	0	0	0	0	0	0	0	0	2	0	2	0	0	0	0

KEISEAN NIXON'S NFL REGULAR-SEASON RETURN STATISTICS

			KICKOF	F RETURNS	S				PUNT RET	URNS		
DATE	TEAM	RET.	YDS.	AVG.	LG	TD	NO.	FC	YDS.	AVG.	LG	TD
2019	Raiders	3	63	21.0	26	0	0	0	0	0.0	0	0
2020	Raiders	3	21	7.0	18	0	0	0	0	0.0	0	0
2021	Raiders	0	0	0.0	0	0	0	0	0	0.0	0	0
2022	Packers	30	825	27.5	93	0	6	0	92	15.3	24	0
NFL T	DTALS	36	909	25.3	93	0	6	0	92	15.3	24	0

KEIS	EAN NIXO	DN'S NFL P	OSTSEA	SON RE	TURN	STATI	STICS					
			KICKOFF	RETURNS					PUNT RETU	JRNS		
DATE	TEAM	RET.	YDS.	AVG.	LG	TD	NO.	FC	YDS.	AVG.	LG	TD
2021	Raiders	0	0	0.0	0	0	0	0	0	0.0	0	0
NEL TO	DTALS	0	0	0.0	0	0	0	0	0	0.0	0	0

 Forced Fumbles
 1 at Tampa Bay Buccaneers, Sep 25, 2022

 Interceptions
 1 at Chicago Bears, Dec 04, 2022

 Special Teams Tackles
 3 at Los Angeles Chargers, Dec 22, 2019

 2 at Washington Commanders, Oct 23, 2022
 ...3 more at 2.

SINGLE-GAME HIGHS: DEFENSIVE

Total Tackles	6 at Tampa Bay Buccaneers, Sep 25, 2022
	4 at Cleveland Browns, Dec 20, 2021
Solo Tackles	5 at Tampa Bay Buccaneers, Sep 25, 2022
	3 vs. Los Angeles Rams, Dec 19, 2022
	4 more at 3.
Passes Defensed	1 at Chicago Bears, Dec 04, 2022
	1 at Detroit Lions, Nov 06, 2022
	1 more at 1.

2022 GXG REGULAR SEASON (PACKERS)

DATE	OPPONENT	P/S	TK	SÀ	SK	YDS	INT	PD	FF	FR
09/11	at Vikings	Р	1	100	0.0	0.0	0	0	0	0
09/18	Bears	Р	0	00(0.0	0.0	0	0	0	0
09/25	at Buccaneers	Р	6	510	0.0	0.0	0	0	1	0
10/02	Patriots	S	0	000	0.0	0.0	0	0	0	0
10/09	Giants	Р	0	00(0.0	0.0	0	0	0	0
10/16	Jets	Р	0	000	0.0	0.0	0	0	0	0
10/23	at Commanders	Р	0	000	0.0	0.0	0	0	0	0
10/30	at Bills	Р	0	00(0.0	0.0	0	0	0	0
11/06	at Lions	Р	2	11(0.0	0.0	0	1	0	0
11/13	Cowboys	Р	0	000	0.0	0.0	0	0	0	0
11/17	Titans	Р	1	100	0.0	0.0	0	0	0	0
11/27	at Eagles	S	3	30(0.0	0.0		0	0	0
12/04	at Bears	S	1	010	0.0	0.0	1	1	0	0
12/19	Rams	S	3	300	0.0	0.0	0	0	0	0
12/25	at Dolphins	Р	0	000	0.0	0.0	0	0	0	0
2022 T	OTALS	15-4	17	14 3 0).0	0.0	1	2	1	0

2022 GXG REGULAR SEASON (PACKERS)

	CAO RECOLA				RETUR	NS			P	UNT RE1	TURNS				
DATE	OPPONENT	P/S	RET	YDS	AVG	LG	TD	NO	FC	YDS	AVG	LG	TD	W/L	SCORE
09/11	at Vikings	Р	0	0	0.0	0	0	0	0	0	0.0	0	0	L	7-23
09/18	Bears	Р	0	0	0.0	0	0	0	0	0	0.0	0	0	W	27-10
09/25	at Buccaneers	Р	0	0	0.0	0	0	0	0	0	0.0	0	0	W	14-12
10/02	Patriots	S	0	0	0.0	0	0	0	0	0	0.0	0	0	W	27-24+
10/09	Giants	Р	0	0	0.0	0	0	0	0	0	0.0	0	0	L	22-27
10/16	Jets	Р	1	32	32.0	32	0	0	0	0	0.0	0	0	L	10-27
10/23	at Commanders	Р	0	0	0.0	0	0	0	0	0	0.0	0	0	L	21-23
10/30	at Bills	Р	4	67	16.8	20	0	0	0	0	0.0	0	0	L	17-27
11/06	at Lions	Р	1	33	33.0	33	0	0	0	0	0.0	0	0	L	9-15
11/13	Cowboys	Р	5	103	20.6	26	0	2	0	19	9.5	13	0	W	31-28+
11/17	Titans	Р	5	108	21.6	32	0	2	0	37	18.5	24	0	L	17-27
11/27	at Eagles	S	5	172	34.4	53	0	0	0	0	0.0	0	0	L	33-40
12/04	at Bears	S	4	102	25.5	35	0	0	0	0	0.0	0	0	W	28-19
12/19	Rams	S	3	95	31.7	52	0	2	0	36	18.0	19	0	W	24-12
12/25	at Dolphins	Р	2	113	56.5	93	0	0	0	0	0.0	0	0	W	26-20
2022 T	OTALS	15-4	30	825	27.5	93	0	6	0	92	15.3	24	0	7-8	

+ - Overtime



Ht: 6-4 | Wt: 220 | Born: February 22, 1991 | NFL Games Played/Started: 143/0 | Acquired: UFA (Chi.)-22

AT A GLANCE

- Signed with the Packers as an unrestricted free agent on March 18, 2022, after spending his first eight NFL seasons (2014-21) with the Chicago Bears.
- 33 Finished his career in Chicago ranked No. 1 in franchise history in punting average (45.1) and net punting average (since 1976) with an average of 39.3 yards. Placed 200 punts inside the 20-yard line during his time with the Bears, good for No. 2 in team history
- » Was tied for No. 3 in the NFL among punters in games played from 2014-21 with 128, trailing only Johnny Hekker and Kevin Huber (129 each)
- Was selected by the Bears in the sixth round (No. 191 overall) of the 2014 NFL Draft, the first punter to be drafted by Chicago since Todd Sauerbrun in 1995.
- Earned second-team All-America honors from USA Today as a graduate senior at the University of Miami (Fla.) in 2012 after ranking No. 2 in the country with a school-record average of 47.1 vards per punt.

2022 SEASON: Has played in all 14 games and has punted 49 times for 2,195 yards (44.8-yard gross average, 39.7-yard net average) with 23 punts downed inside the 20 (tied for No. 12 in the NFL)...At Minnesota (Sept. 11): Punted four times, finishing with a 44.8-yard average (43.0-yard net average) while placing three of four inside the 20 with a long of 53 yards...Vs. Chicago (Sept. 18): Punted two times and posted a 61.0-yard average (51.0-yard net average), with his 72-yard punt in the second quarter trying for the second longest of his career...At Tampa Bay (Sept. 25): Punted seven times and finished with a 44.4-yard average (44.7-yard net average) while placing five of seven inside the 20 with a long of 63 yards...Vs. New England (Oct. 2): Punted five times, finishing with a 42.0-yard gross average (32.2-yard net average) while placing two punts inside the 20...Vs. N.Y. Giants (Oct. 9): Punted three times, finishing with a 41.3-yard gross average (41.3-yard net average) while placing too punt inside the 20...Vs. N.Y. Jets (Oct. 16): Punted five times, finishing with a 48.8-yard gross average (35.0-yard net average) while placing the placing the placing the 20. Posted punts of 60 and 62 yards in the first quarter, the first time in his career that he registered two punts of 60-plus yards in a single puarter. At Washington (Oct. 23): Punted five times, finishing with a 41.6-yard gross average (41.0-yard gross average (40.0-yard querage) while placing two punts of 60-plus yards in a single punts of 60 and 62 yards in the first quarter, the first time in his career that he registered two punts of 60-plus yards in a single quarter...At Washington (Oct. 23): Punted five times, finishing with a 41.6-yard gross average (40.0-yard net average) while placing two punts inside the 20, including a 55-yarder that went out bounds at the Washington 3 early in the first quarter...At Buffalo (Oct. 30): Punted two times and finished with a 44.5-yard gross average (36.0-yard net average)...At Detroit (Nov. 6): Downed his lone punt of the day, a 31-yarder in the third quarter, at the Detroit 13...Vs. Dallas (Nov. 13): Punted four times, finishing with a 40.0-yard gross average (37.3-yard net average) while downing three punts inside the 20...Vs. Tennessee (Nov. 17): Punted four times, finishing with a 47.3-yard gross average (44.3-yard net average) while downing a punt inside the 20 midway through the fourth quarter...At Philadelphia (Nov. 27): Punted twice, finishing with a 41.5-yard gross average and net average and downed a punt inside the 20 early in the third quarter...At Chicago (Dec. 4): Punted times times, finishing with a 43.7-yard gross average (38.7-yard net average)...Vs. L.A. Rams (Dec. 19): Punted just once on the evening (37-yarder with a 29-yard net)...At Miami (Dec. 25): Punted only once on the evening (Af-yarder no return). Punted only once on the evening (46-yarder, no return).

PAT	O'DONNE	ELL'S N	FL REG	ULAR-SI	EASON	PUNTIN	NG STA	TISTICS					
						OPP.		NET					
DATE	TEAM	GP	NO.	YDS.	AVG.	RET.	YDS.	YDS.	AVG.	TB	IN20	LG	BK
2014	Bears	16	71	3,107	43.8	31	335	2,712	37.7	3	20	61	1
2015	Bears	15	70	3,097	44.2	25	197	2,820	39.7	4	28	72	1
2016	Bears	16	68	2,994	44.0	18	282	2,612	38.4	5	24	67	0
2017	Bears	16	87	4,087	47.0	40	512	3,455	39.7	6	27	69	0
2018	Bears	16	62	2,791	45.0	19	150	2,501	39.7	7	28	65	1
2019	Bears	16	80	3,586	44.8	35	247	3,299	40.7	2	26	75	1
2020	Bears	16	64	2,924	45.7	25	294	2,530	39.5	5	28	64	0
2021	Bears	17	62	2,865	46.2	34	375	2,390	38.5	5	19	72	0
2022	Packers	15	49	2,195	44.8	19	190	1,985	39.7	1	23	72	1
NFL T	OTALS	143	613	27,646	45.1	246	2,582	24,304	39.3	38	223	75	5

AT O'DONNELL'S NFL POSTSEASON PUNTING STATISTICS

						OPP.		NET					
DATE	TEAM	GP	NO.	YDS.	AVG.	RET.	YDS.	YDS.	AVG.	TB	IN20	LG	BK
2018	Bears	1	6	243	40.5	1	-1	244	40.7	0	4	49	0
2020	Bears	1	7	281	40.1	3	22	259	37.0	0	2	49	0
NFL T	OTALS	2	13	524	40.3	4	21	503	38.7	0	6	49	0

SINGLE-GAME HIGHS: PUNTER

ONITOLE OANIE			
Punts	10 at Seattle Seahawks, Sep 27, 2015	Net Punting Avg	56.0 vs. Green Bay Packers, Sep 13, 2015
	9 vs. Detroit Lions, Nov 10, 2019		51.5 at Minnesota Vikings, Dec 29, 2019
	2 more at 9.	Longest Punts	75 at Denver Broncos, Sep 15, 2019
Gross Punting Yards	477 at Seattle Seahawks, Sep 27, 2015		72 vs. Chicago Bears, Sep 18, 2022
	420 at Baltimore Ravens, Oct 15, 2017		3 more at 72.
Gross Punting Avg	61.0 vs. Chicago Bears, Sep 18, 2022	Inside the 20	5 at Tampa Bay Buccaneers, Sep 25, 2022
	57.4 at Denver Broncos, Sep 15, 2019		4 vs. Dallas Cowboys, Dec 05, 2019
Net Punting Yards	384 at Seattle Seahawks, Sep 27, 2015		4 more at 4.
	360 vs. Detroit Lions, Nov 10, 2019	Special Teams Tackles	1 at Tampa Bay Buccaneers, Oct 24, 2021
			1 at Washington Redskins, Sep 23, 2019
			5 more at 1.

2022 GXG REGULAR SEASON (PACKERS)

						OPP.		NET					
DATE	OPPONENT		NO.	YDS.	AVG.	RET.	YDS.	YDS.	AVG	TB	IN20	LG	BK
09/11	at Vikings	Р	4	179	44.8	1	7	172	43.0	0	3	53	0
09/18	Bears	Р	2	122	61.0	0	0	102	51.0	1	1	72	0
09/25	at Buccaneers	Р	7	339	48.4	3	26	313	44.7	0	5	63	0
10/02	Patriots	Ρ	5	210	42.0	2	49	161	32.2	0	2	48	0
10/09	Giants	Р	3	124	41.3	1	0	124	41.3	0	1	50	0
10/16	Jets	Ρ	5	244	48.8	3	34	210	35.0	0	2	62	1
10/23	at	Р	5	208	41.6	2	8	200	40.0	0	2	55	0
	Commanders												
10/30	at Bills	Р	2	89	44.5	1	17	72	36.0	0	0	46	0
11/06	at Lions	Р	1	31	31.0	0	0	31	31.0	0	1	31	0
11/13	Cowboys	Р	4	160	40.0	2	11	149	37.3	0	3	42	0
11/17	Titans	Р	4	189	47.3	2	12	177	44.3	0	1	55	0
11/27	at Eagles	Р	2	83	41.5	0	0	83	41.5	0	1	42	0
12/04	at Bears	Р	3	134	44.7	1	18	116	38.7	0	0	52	0
12/19	Rams	Р	1	37	37.0	1	8	29	29.0	0	1	37	0
12/25	at Dolphins	Р	1	46	46.0	0	0	46	46.0	0	0	46	0
2022 T	OTALS	15	49	2,195	44.8	19	190	1,985	39.7	1	23	72	1



Ht: 6-3 | Wt: 307 | Born: December 16, 1992 | NFL Games Played/Started: 104/92 | Acquired: UFA (KC)-22

AT A GLANCI

- First name is pronounced JAIR-in.
- Joins the Packers after spending last season with the Kansas City Chiefs (2021) and the first five years of his career with the Seattle Seahawks (2016-20). Was one of four NFL players listed as a DT on Stathead.com to record more than one sack in each season from 2016-21 33
- (Fletcher Cox, Javon Hargrave, Sheldon Rankins). Since entering the league in 2016, ranks No. 6 in QB hits (70) and No. 7 in sacks (24½) among players listed as a defensive
- 33 tackle on Stathead.com.
- Finished No.2 on the Seahawks with a career-high 10½ sacks in 2018, the third-most sacks by a defensive tackle in a single-season in team history (Hall of Famers Cortez Kennedy, John Randle). Also set a career high with 50 tackles (34 solo). During his four college seasons, was part of teams at East Mississippi Community College and the University of Alabama that combined for a 46-5 record, including an NJCAA championship and an FBS national championship.

2022 SEASON: Has played in all 15 games with 12 starts and ranks No. 2 on the defensive line with 48 tackles (28 solo)... Has added 2.5 sacks, five tackles for a loss, 11 QB hits (No. 3 on the team), a forced fumble and two fumble recoveries... At Minnesota (Sept. 2.5 sacks, five tackles for a loss, 11 QB hits (No. 3 on the team), a forced fumble and two fumble recoveries...At Minnesota (Sept. 11): Started and played 42 snaps, finishing with four tackles (three solo), including a tackle for a loss. Brought down RB Alexander Mattisson for a 1-yard loss on a fourth-guarter run...Vs. Chicago (Sept. 18): Played 31 snaps and totaled three tackles (two solo). Helped prevent QB Justin Fields from scoring on fourth-and-goal from the 1-yard line midway through the fourth guarter..At Tampa Bay (Sept. 25): Started and played 40 defensive snaps, posting a tackle (solo) and a fumble recovery in the third guarter when he recovered a WR Russell Gage fumble at midfield that was forced by CB Keisean Nixon..Vs. New England (Oct. 2): Appeared on 41 defensive snaps, leading the team with a career-high eight tackles (four solo), a sack and a QB hit. Brought down QB Bailey Zappe for a 9-yard sack in the fourth guarter on second down as the defense forced a three-and-out with the game tied at 24...Vs. N.Y. Giants (Oct. 9): Started and played 47 defensive snaps, elasting the tam with red quarter. Also appeared on five special teams snaps... Vs. NY. Jets (Oct. 16): Started down RB Matting function for the tackles (three solo), a los arged for a snaps... At Washington (Cot. 16): Started down RB Matting function for tackles (three solo). Also angeared on six special teams snaps. ... Vs. MY. Jets (Oct. 16): Started down RB Matting function for tackles (three solo). Also angeared on six special teams snaps. ... At Washington (Cot. 16): Started down RB Matting function for tackles (three solo). Also angeared on six special teams snaps. ... At Washington (Cot. 2): Started down RB Mattington (Cot. 2): Started down RB Matting (Rot. 2): Applington and played 37 defensive snaps, recording four tackles (three solo). Also appeared on six special teams snaps...At Washington (Oct. 23) Started and played 48 defensive snaps, registering three tackles (two solo) and a tackle for a loss. Also played seven special teams snaps. Brought down RB Brian Robinson for a 1-yard lost on a run late in the third quarter that would help force a FG attempt. ...**At Buffalo** (Oct. 30): Appeared on 40 defensive snaps, recording three tackles (two solo) and two OB hits. Also played five special teams snaps. ..**At Detroit** (**Nov**. 6): Started and played 45 defensive snaps and registered two tackles (both assisted) and a OB hit. Also appeared on three plays on special teams...**Vs. Dallas (Nov**. 13): Started and played 57 defensive snaps, recording two tackles (one solo) and three <u>OB</u> hits, his most in a game since at Buffalo on Nov. 8, 2020 (three). Forced an incomplete pass from <u>OB</u> Dak Prescott interided for RB Tony Pollard on fourfin-and-3 with 6:15 left in overtime, which eventually led to a 28-yard game-winning FG from K Mason Crosby...Vs. Tennessee (Nov. 17): Started and played 53 defensive snaps, recording five tackles (three solo)...At Philadelphia (Nov. 27): Started and played 46 defensive snaps, posting two tackles (both assisted), a half-sack and a QB hit. Along with LB Preston Smith, brought down QB Jalen Hurts for an 11-yard loss late in the second guarter...At Chicago (Dec. 4): Started and played 53 defensive snaps, resconding the started and played 28 of 45 defensive snaps, posting two tackles (both assisted), a half-sack and a QB hit. Along tand played 28 of 45 defensive snaps, posting a solo tackle. Also appeared on five plays on special teams...At Miami (Dec. 25): Started and played 28 of 45 defensive snaps, totaling six tackles (four solo), a sack, two QB hits, a forced fumble and a fumble recovery. Beame the first Green Bay defensive lineman to register a sack, a forced fumble and a fumble recovery in the same game since DE Aaron Kampman on Sept. 17, 2006 (vs. New Orleans). Sacked QB Tua Tagovalica on a second-down pass midway through the second guarter for a 6-yard loss. Punched the ball out from RB Raheem Mostert on a run late in the first half, recovering the ball at the Miami 49 to help set up a Mason Crosby FG that cut Miami's lead to 20-13 at the half. Also appeared on five special teams snaps. Dak Prescott intended for RB Tony Pollard on fourth-and-3 with 6:15 left in overtime, which eventually led to a 28-yard game-winning snaps

REGULAR-SEASON COMPARISON: DEFENSIVE - MINNESOTA VIKINGS

				1	ACKLES								Ν	AISC	
DATE	OPP	W/L	GP/GS	TOT	SOLO	ASST	SACK	YDS.	INT	TFL	PD	QBH	TD	FF	FR
12/10/18	SEA vs. MIN	Ŵ	S	2	2	0	0.0	0.0	0	0	0	0	0	0	0
12/2/19	SEA vs. MIN	W	S	0	0	0	0.0	0.0	0	0	0	2	0	0	0
10/11/20	SEA vs. MIN	W	S	4	3	1	0.0	0.0	0	1	0	0	0	0	0
9/11/22	GB @ MIN	L	S	4	3	1	0.0	0.0	0	1	0	0	0	0	0
TOTALS		3/1	4/4	10	8	2	0.0	0.0	0	2	0	2	0	0	0

JAR	RAN REED	'S NFL F	REGL	JLA	R-S	SEA	SO	N DI	EFEI	NSIV	E S1	FA 1	rist	'IC	S											
							TA	CKLE	S			IN.	TERC	EPT	101	IS						8	Т		MI	SC
YEAR	TEAM	GP	GS	TK	S	Α	TFL	YDS	SK	YDS	QBH	NO	YDS	LG	TD	PD	FF	FR	TD	YDS	TK	S A	FF	FR	S	Α
2016	Seahawks	15	6	34	13	21	1	1	1.5	3.5	4	0	0	0	0	3	0	0	0	0	0	00	0	0	0	0
2017	Seahawks	15	15	45	23	22	4	8	1.5	7.5	8	0	0	0	0	1	1	0	0	0	0	00	0	0	0	0
2018	Seahawks	16	16	50	34	16	12	77	10.5	74.0	24	0	0	0	0	0	0	2	0	2	0	00	0	0	0	0
2019	Seahawks	10	10	27	10	17	0	0	2.0	19.0	8	0	0	0	0	1	1	0	0	0	0	00	0	0	0	0
2020	Seahawks	16	16	38	20	18	5	24	6.5	35.0	14	0	0	0	0	1	1	0	0	0	0	00	0	0	0	0
2021	Chiefs	17	17	43	23	20	2	15	2.5	16.0	12	0	0	0	0	1	2	1	0	10	0	00	0	0	0	0
2022	Packers	15	12	48	28	20	5	16	2.5	20.5	11	0	0	0	0	0	1	2	0	0	0	00	0	0	0	0
NFL TO	DTALS	104	92	285	151	134	29	141	27.0	175.5	81	0	0	0	0	7	6	5	0	12	0	0 0	0	0	0	0

JARRAN REED'S NFL POSTSEASON DEFENSIVE STATISTICS

				_			TA		s			IN	TERC	FPT		IS							ST			MIS	SC.
YEAR	TEAM	GP	GS	TK	S	A	TFL	YDS	SK	YDS	QBH		YDS	LG		_	FF	FR	TD	YDS	TK	_	_	FF		S	
2016	Seahawks	2	2	3	3	0	0	0	0.0	0.0	0	0	0	0	0	0	0	0	0	0	0	0	0	0	0	0	0
2018	Seahawks	1	1	4	2	2	0	0	0.0	0.0	1	0	0	0	0	0	0	0	0	0	0	0	0	0	0	0	0
2019	Seahawks	2	2	3	2	1	0	0	0.0	0.0	1	0	0	0	0	0	0	0	0	0	0	0	0	0	0	0	0
2020	Seahawks	1	1	5	4	1	3	18	2.0	15.0	3	0	0	0	0	0	0	0	0	0	0	0	0	0	0	0	0
2021	Chiefs	3	3	13	5	8	1	5	1.0	5.0	1	0	0	0	0	0	0	0	0	0	0	0	0	0	0	0	0
NFL T	DTALS	9	9	28	16	12	4	23	3.0	20.0	6	0	0	0	0	0	0	0	0	0	0	0	0	0	0	0	0

Forced Fumbles

Fumble Recoveries

SINGLE-GAME HIGHS: DEFENSIVE

Total Tackles	8 vs. New England Patriots, Oct 02, 2022 7 at New York Giants, Oct 22, 2017
Solo Tackles	7 at New York Giants, Oct 22, 2017 5 vs. Tampa Bay Buccaneers, Nov 03, 2019 2 more at 5.
Sacks	2.0 vs. Los Angeles Rams, Dec 27, 2020 2.0 at Buffalo Bills, Nov 08, 2020 3 more at 2.0.
Passes Defensed	2 vs. Miami Dolphins, Sep 11, 2016 1 at Denver Broncos, Jan 08, 2022 4 more at 1.

2022 GXG REGULAR SEASON (PACKERS)

DATE	OPPONENT	P/S	TK	S	A SK	YDS	INT	PD	FFI	FR
09/11	at Vikings	S	4	3	1 0.0	0.0	0	0	0	0
09/18	Bears	Р	3	2	1 0.0	0.0	0	0	0	0
09/25	at Buccaneers	S	1	1	0.00	0.0	0	0	0	1
10/02	Patriots	Р	8	4	4 1.0	9.0	0	0	0	0
10/09	Giants	S	3	2	1 0.0	0.0	0	0	0	0
10/16	Jets	S	4	3	1 0.0	0.0	0	0	0	0
10/23	at Commanders	S	3	2	1 0.0	0.0	0	0	0	0
10/30	at Bills	Р	3	2	1 0.0	0.0	0	0	0	0
11/06	at Lions	S	2	0	2 0.0	0.0	0	0	0	0
11/13	Cowboys	S	2	1	1 0.0	0.0	0	0	0	0
11/17	Titans	S	5	3	2 0.0	0.0	0	0	0	0
11/27	at Eagles	S	2	0	2 0.5	5.5	0	0	0	0
12/04	at Bears	S	1	0	1 0.0	0.0	0	0	0	0
12/19	Rams	S	1	1	0.0 0	0.0	0	0	0	0
12/25	at Dolphins	S	6	4	2 1.0	6.0	0	0	1	1
2022 T	OTALS	15-12	48	28	20 2.5	20.5	0	0	1	2

1 at Miami Dolphins, Dec 25, 2022 1 vs. Las Vegas Raiders, Dec 12, 2021

...4 more at 1. 1 at Miami Dolphins, Dec 25, 2022

1 at Tampa Bay Buccaneers, Sep 25, 2022 ...3 more at 1.

Tackles For Loss

2 vs. Los Angeles Rams, Dec 27, 2020 2 vs. Arizona Cardinals, Dec 30, 2018 ...4 more at 2.



Ht: 6-5 | Wt: 321 | Born: September 15, 2000 | NFL Games Played/Started: 1/0 | Acquired: D3-22

AT A GLANCE

- Started all 31 games he played in during his three years at UCLA.
- Barned dirst-team All-Pac-12 honors as a junior in 2021 from the league's coaches and Phil Steele's College Football and second-team recognition from The Associated Press and Pro Football Focus.
 Blocked for an offense that rushed for at least 200 yards in 12 of his last 19 contests and scored a rushing TD in each of his
- last 21 games.
- Helped UCLA average 200-plus rushing yards per game in both 2020 and 2021, the first time the Bruins had done so in back-to-back years since 1985-87.
- » Earned Freshman All-America recognition from The Athletic, the Football Writers Association of America, Pro Football Focus and USA Today in 2019.
- Lettered four times in football and three times in track and field (shot put and discus) at San Juan Hills High School (San Juan Capistrano, Calif.), also qualifying to play for the high school feeder team for the Olympic USA Eagles rugby team. »

2022 SEASON: Has played in one contest...Has dressed, but did not play in five contests and has been inactive for the other five games...Was placed on reserve/suspended for the violating the NFL policy on performance-enhancing substances...At Minnesota (Sept. 11): Dressed, but did not see any action...Vs. Chicago (Sept. 18): Inactive (healthy scratch)...It Tampa Bay (Sept. 25): Inactive (healthy scratch)...Vs. New England (Oct. 2): Inactive (healthy scratch)...Vs. N.Y. Giants (Oct. 9): Inactive (healthy scratch)...Vs. N.Y. Jets (Oct. 16): Inactive (healthy scratch)...At Washington (Oct. 23): Dressed, but did not see any action...At Buffalo (Oct. 30): Dressed, but did not play...At Detroit (Nov. 6): Made his NFL debut, appearing on one play on special teams...Vs. Dallas (Nov. 13): Was active, but did not play...Vs. Tennessee (Nov. 17): Was active, but did not see any action...

SEAN	N RHYAN'	'S NFL RE	GUL	AR-SEASON STATISTICS
DATE	TEAM	GP	GS	
2022	Packers	1	0	
NFL T	DTALS	1	0	



Ht: 6-2 | Wt: 225 | Born: December 2, 1983 | NFL Games Played/Started: 228/221 | Acquired: D1-05

AT A GLANCI

- Ranks No. 1 in NFL history in TD/INT ratio (4.58, 472/103) and interception percentage (1.36) and No. 3 (min. 1,500 attempts) has been named the NFL's Most Valuable Player by The Associated Press four times in his career (2011, 2014, 2020-21), the
- 33 second most in league history (QB Peyton Manning, five)
- Has posted the top two single-season marks for paser rating in league history (122.5 in 2011, 121.5 in 2020). Was named to the 2010s All-Decade Team by the Pro Football Hall of Fame, one of two QBs (Tom Brady) selected to the team » by the HOF's 48-member selection committee.

- by the HOF's 48-member selection committee. Has been selected to the Pro Bowl a franchise-record 10 times in his career (2009, 2011-12, 2014-16, 2018-21) and has earned first-team All-Pro honors from The Associated Press four times (2011, 2014, 2020-21). Ranks No. 5 in NEL history with a franchise-record 472 TD passes. Has posted five of the eight seasons in league history with 500-plus passing attempts and five or fewer INTs (2014, 2018-21). Among QBs with 30-plus passing TDs in a season, holds four of the top five single-season marks in NFL history for TD/INT ratio, including a league-record 9.60 mark (48/5) in 2020. Among QBs with 500-plus attempts in a season, holds the top six single-season marks for TD/INT ratio.
- Has the only three seasons in NFL history with 40-plus TD passes and seven or fewer INTs (45/6 in 2011, 40/7 in 2016 and 48/5 in 2020). His three seasons with 40-plus TD passes rank tied with Brady for No. 1 in league annals. Has led the league in INT percentage an NFL-record six times in his career (2009, 2014, 2018-21), with his streak of four straight seasons (2018-21) the longest streak in league history. 33
- 33
- Among QBs with 500-plus attempts, holds the top three single-season marks for INT percentage in NFL history (0.34 in 2018, 0.70 in 2019, 0.75 in 2021) and five of the top six marks
- Holds nine of the top 10 single-season marks in team history for passer rating (2009-14, 2016, 2020-21), six of the top eight for passing TDs (2011-12, 2014, 2016, 2020-21), eight of the top nine for completion percentage (2010-14, 2016, 2020-21) and seven of the top 10 for passing yards (2009, 2011-12, 2014, 2016, 2020, 2011-12, 2014, 2016, 2020). 33

2022 SEASON: Has started all 15 games and has completed 318 of 491 passes (64.8 pct.) for 3,331 yards and 24 TDs with 11 INTs for a 91.3 passer rating...Ranks tied for No. 8 in the NFL in TD passes and has thrown multiple TD passes in nine games this season, tied for No. 72?? in the NFL...Ranks tied for No. 7 in TD passes of 20-plus yards (eight)...At Minnesota (Sept. 11): Completed 22.0; 34 passes (64.7 pct.) for 195 yards with one INT (67.6 rating). Saw plus yards (eight)...At Minnesota (Sept. 11): Completed 22 of 34 passes (A7 pct.) for 195 yards with on UT 56 rating). Saw his NFL-record streak of consecutive attempts without an INT in division games come to an end at 394 late in the first half...Vs. **Chicago (Sept. 18):** Connected on 19 of 25 passes (76.0 pct.) for 234 yards and two TDs with no INT 56 rating). Saw accomplish that feat against a single opponent. Registered his seventh consecutive zero-INT game against the Bears, the longest streak vs. Chicago by a OB in league history. Posted the 450th TD pass of his career when he connected with RB Aaron Jones for an 8-yard TD pass in the second quarter, just the fifth OB in league history with 430-plus TD passes...**At Tampa Bay (Sept. 25)**: Connected on 27 of 35 passes (77.1 pct.) for 255 yards and two TDs with one INT (103.9 rating). Led the Packers on TD drives on their first two possessions, capping off a 10-play, 75-yard drive with a 5-yard TD pass to WR Romeo Doubs and finishing off a 12-play, 71-yard drive with a 6-yard TD throw to WR Allen Lazard. Completed 15 of 18 passes (33.3 pct.) for 11 yards and two TDs for a 143.3 passer rating in the first half...**Vs. New England (Oct. 2**): Threw for 251 yards and two TDs with one INT on 21-of-35 passing (60.0 pct.) for an 89.1 passer rating. His 13-yard TD pass to Doubs with 6:14 remaining in the fourth quarter was the 500th of his career (including playoffs) as he became the fifth OB in league history to reach that mark...**Vs. N. 4** Giants (Oct. 9): Completed 25 of 39 passes (64.1 pct.) for 222 yards and two TDs with no INTs (96.3 rating), his fourth consecutive game with multiple TD passes. It marked his 100th career game with multiple TD passes (65.7 pct.) for 149 yards and a TD with no INTs for a 9.9.0 rating...**At Buffalo (Oct. 30**): Threw for 203 yards and two TDs with one INT on 19-of-30 passing (63.3 pct.) for a 91.4 rating...**At Detroit (Ivov. 6**): Connected on 25 of 41 passes (65.7 pct.) for 140 yards and a TD with no INTs (98 passes (65.1 pct.) his NFL-record streak of consecutive attempts without an INT in division games come to an end at 394 late in the first half...Vs.

REGUL	AR-SEASO	N COI	MPARI	SON: PA	SSING		ESOTA	VIKIN	GS				
DATE	OPP	W/L/T	GP/GS	С	ATT	YDS.	AVG.	TD	LG	INT	SK	SKYD	RTG
11/11/07	GB vs. MIN	Ŵ	Р	2	2	17	8.5	0	15	0	0	0	102.1
9/8/08	GB vs. MIN	W	S	18	22	178	8.1	1	56	0	0	0	115.5
11/9/08	GB @ MIN	L	S	15	26	142	5.5	0	19	0	4	32	72.9
10/5/09	GB @ MIN	L	S	26	37	384	10.4	2	62	1	8	42	110.6
11/1/09	GB vs. MIN	L	S	26	41	287	7.0	3	42	0	6	29	108.5
10/24/10	GB vs. MIN	W	S	21	34	295	8.7	2	45	2	0	0	84.8
11/21/10		W	S S	22	31	301	9.7	4	47	0	3	23	141.3
10/23/11	GB @ MIN	W	S	24	30	335	11.2	3	79	0	4	28	146.5
11/14/11	GB vs. MIN	W	S	23	30	250	8.3	4	25	0	3	22	140.3
12/2/12	GB vs. MIN	W	S	27	35	286	8.2	1	33	1	2	3	98.0
12/30/12		L	S	28	40	365	9.1	4	73	0	5	32	131.8
10/27/13		W	S	24	29	285	9.8	2	76	0	2	3	130.6
10/2/14	GB vs. MIN	W	S	12	17	156	9.2	3	66	0	2	14	138.7
11/23/14		W	S	19	29	209	7.2	2	34	0	1	2	109.7
11/22/15		W	S	16	34	212	6.2	2	37	0	2	16	86.9
1/3/16	GB vs. MIN	L	S	28	44	291	6.6	1	37	1	5	17	80.8
9/18/16	GB @ MIN	L	S	20	36	213	5.9	1	39	1	5	33	70.7
12/24/16		W	S	28	38	347	9.1	4	48	0	4	39	136.6
10/15/17	GB @ MIN	L	S	2	4	18	4.5	0	10	0	0	0	62.5
9/16/18	GB vs. MIN	Ţ	S S	30	42	281	6.7	1	34	0	4	28	97.4
11/25/18		L	S	17	28	198	7.1	1	36	0	4	26	94.0
9/15/19	GB vs. MIN	W	S	22	34	209	6.1	2	39	0	2	18	101.2
12/23/19		W	S	26	40	216	5.4	0	18	1	3	17	68.3
9/13/20	GB @ MIN	Ŵ	S	32	44	364	8.3	4	45	0	0	0	127.5
11/1/20	GB vs. MIN	L	S	27	41	291	7.1	3	45	0	1	0	110.9
11/21/21	GB @ MIN	Ļ	S	23	33	385	11.7	4	75	0	2	13	148.4
1/2/22	GB vs. MIN	w	S	29	38	288	7.6	2	30	0	0	0	114.8
9/11/22	GB @ MIN	L	S	22	34	195	5.7	0	23	1	4	33	67.6
TOTALS		16/11/	28/27	609	893	6,998	7.8	56	79	8	76	470	

POSTSEASON COMPARISON: PASSING - MINNESOTA VIKINGS

DATE	OPP	W/L	GP/GS		ATT	YDS.	AVG.	TD	LG	INT	SK	SKYD	RTG
1/5/13	GB vs. MIN			23	33	274	8.3	1	32	0	3	24	104.9
TOTALS		1/0	1/1	23	33	274	8.3	1	32	0	3	24	

AAR	ON RODG	ERS' NFL	. RE	GULA	R-SE	ASO	N PAS	SING)/RU	ISH	ING	ST	ATIS	TICS					
								PASS	ING							RUS	SHING		
DATE	TEAM	GP	GS	ATT.	CMP.	PCT.	YDS	AVG.	TD	INT.	LG	SK	LST	RATE	NO.	YDS.	AVG.	LG	TD
2005	Packers	3	0	16	9	56.3	65	4.1	0	1	16	3	28	39.8	2	7	3.5	8	0
2006	Packers	2	0	15	6	40.0	46	3.1	0	0	16	3	18	48.2	2	11	5.5	6	0
2007	Packers	2	0	28	20	71.4	218	7.8	1	0	43	3	24	106.0	7	29	4.1	13	0
2008	Packers	16	16	536	341	63.6	4,038	7.5	28	13	71t	34	231	93.8	56	207	3.7	21	4
2009	Packers	16	16	541	350	64.7	4,434	8.2	30	7	83t	50	306	103.2	58	316	5.4	35	5
2010	Packers	15	15	475	312	65.7	3,922	8.3	28	11	86t	31	193	101.2	64	356	5.6	27	4
2011	Packers	15	15	502	343	68.3	4,643	9.2	45	6	93t	36	219	122.5	60	257	4.3	25	3
2012	Packers	16	16	552	371	67.2	4,295	7.8	39	8	73	51	293	108.0	54	259	4.8	27t	2
2013	Packers	9	9	290	193	66.6	2,536	8.7	17	6	83t	21	117	104.9	30	120	4.0	18	0
2014	Packers	16	16	520	341	65.6	4,381	8.4	38	5	80t	28	174	112.2	43	269	6.3	19	2
2015	Packers	16	16	572	347	60.7	3,821	6.7	31	8	65t	46	314	92.7	58	344	5.9	18	1
2016	Packers	16	16	610	401	65.7	4,428	7.3	40	7	66t	35	246	104.2	67	369	5.5	23	4
2017	Packers	7	7	238	154	64.7	1,675	7.0	16	6	72	22	168	97.2	24	126	5.3	18	0
2018	Packers	16	16	597	372	62.3	4,442	7.4	25	2	75t	49	353	97.6	43	269	6.3	23	2
2019	Packers	16	16	569	353	62.0	4,002	7.0	26	4	74t	36	284	95.4	46	183	4.0	17	1
2020	Packers	16	16	526	372	70.7	4,299	8.2	48	5	78t	20	182	121.5	38	149	3.9	14	3
2021	Packers	16	16	531	366	68.9	4,115	7.7	37	4	75t	30	188	111.9	33	101	3.1	18	3
2022	Packers	15	15	491	318	64.8	3,331	6.8	24	11	58t	29	225	91.3	30	82	2.7	18	0
TOTAL	S	228	221	7,609	4,969	65.3	58,691	7.7	473	104	93t	527	3,563	103.7	715	3,454	4.8	35	34

AARON RODGERS' NFL POSTSEASON PASSING/RUSHING STATISTICS

								PASS	NG							RUS	SHING		
DATE	TEAM	GP	GS	ATT.	CMP.	PCT.	YDS	AVG.	TD	INT.	LG	SK	LST	RATE	NO.	YDS.	AVG.	LG	TD
2007	Packers	1	0	0	0	0.0	0	0.0	0	0	0	0	0	0.0	0	0	0.0	0	0
2009	Packers	1	1	42	28	66.7	423	10.1	4	1	44	5	19	121.4	3	13	4.3	13	1
2010	Packers	4	4	132	90	68.2	1,094	8.3	9	2	38	8	53	109.8	14	54	3.9	25	2
2011	Packers	1	1	46	26	56.5	264	5.7	2	1	21	4	23	78.5	7	66	9.4	16	0
2012	Packers	2	2	72	49	68.1	531	7.4	3	1	44	4	33	97.6	5	40	8.0	17	0
2013	Packers	1	1	26	17	65.4	177	6.8	1	0	26	4	20	97.8	2	11	5.5	9	0
2014	Packers	2	2	69	43	62.3	494	7.2	4	2	46t	3	26	91.1	4	8	2.0	12	0
2015	Packers	2	2	80	45	56.3	471	5.9	4	1	60	2	15	84.9	3	20	6.7	19	0
2016	Packers	3	3	128	80	62.5	1,004	7.8	9	2	42t	10	79	103.8	8	62	7.8	28	0
2019	Packers	2	2	66	47	71.2	569	8.6	4	2	65	5	38	104.9	6	14	2.3	14	0
2020	Packers	2	2	84	56	66.7	642	7.6	5	1	58t	5	32	104.4	4	-3	-0.8	1t	1
2021	Packers	1	1	29	20	69.0	225	7.8	0	0	75	5	29	91.9	0	0	0.0	0	0
TOTAL	S	22	21	774	501	64.7	5,894	7.6	45	13	75	55	367	100.1	56	285	5.1	28	4

SINGLE-GAME HIGHS: QUARTERBACK

Pass Attempts	61 vs. Detroit Lions, Nov 15, 2015	Passer Rating	158.3 vs. Oakland Raiders, Oct 20, 2019
	56 vs. Chicago Bears, Oct 20, 2016		155.4 at Cleveland Browns, Oct 25, 2009
Pass Completions	39 vs. Chicago Bears, Oct 20, 2016	Rush Attempts	12 at Atlanta Falcons, Nov 28, 2010
	37 at New York Jets, Dec 23, 2018		10 at Detroit Lions, Jan 01, 2017
Yards Passing	480 vs. Washington Redskins, Sep 15, 2013	Rushing Yards	60 at Atlanta Falcons, Oct 30, 2016
	442 at New York Jets, Dec 23, 2018		57 at Indianapolis Colts, Oct 07, 2012
	1 more at 442.	Longest Runs	35 vs. Minnesota Vikings, Nov 01, 2009
TD Passes	6 vs. Chicago Bears, Nov 09, 2014		27t vs. Detroit Lions, Dec 09, 2012
	6 at Houston Texans, Oct 14, 2012		1 more at 27.
Long Passes	93t vs. St. Louis Rams, Oct 16, 2011	Rushing TDs	2 at New York Jets, Dec 23, 2018
	86t vs. Miami Dolphins, Oct 17, 2010		2 vs. Denver Broncos, Oct 02, 2011
Completion Percentage	86.4 vs. Carolina Panthers, Oct 19, 2014		
	84.0 vs. Tennessee Titans, Dec 27, 2020		

SINGLE-GAME HIGHS - POSTSEASON: QUARTERBACK

Pass Attempts	48 vs. Tampa Bay Buccaneers, Jan 24, 2021	Passer Rating	136.8 at Atlanta Falcons, Jan 15, 2011
	46 vs. New York Giants, Jan 15, 2012		125.4 vs. Dallas Cowboys, Jan 11, 2015
Pass Completions	33 vs. Tampa Bay Buccaneers, Jan 24, 2021	Rush Attempts	7 vs. New York Giants, Jan 15, 2012
	31 at San Francisco 49ers, Jan 19, 2020		7 at Chicago Bears, Jan 23, 2011
	1 more at 31.	Rushing Yards	66 vs. New York Giants, Jan 15, 2012
Yards Passing	423 at Arizona Cardinals, Jan 10, 2010		46 at Atlanta Falcons, Jan 22, 2017
	366 at Atlanta Falcons, Jan 15, 2011	Rushing Average	9.4 vs. New York Giants, Jan 15, 2012
TD Passes	4 vs. New York Giants, Jan 08, 2017		5.6 at Chicago Bears, Jan 23, 2011
	4 at Arizona Cardinals, Jan 10, 2010	Longest Runs	28 at Atlanta Falcons, Jan 22, 2017
Long Passes	75 vs. San Francisco 49ers, Jan 22, 2022		25 at Chicago Bears, Jan 23, 2011
	65 at San Francisco 49ers, Jan 19, 2020	Rushing TDs	1 vs. Los Angeles Rams, Jan 16, 2021
Completion Percentage	86.1 at Atlanta Falcons, Jan 15, 2011	•	1 at Chicago Bears, Jan 23, 2011
	79.5 at San Francisco 49ers, Jan 19, 2020		2 more at 1.

300-YAI Date	RD PASSING GAM	ES (69): REGULAR	-SEASON YDS.	AVG.	LG	TD
		NO.				
09/14/08	at Lions	24	328	13.7	62	3
10/05/08	FALCONS	25	313	12.5	44t	3
11/02/08	at Titans	22	314	14.3	52	1
12/28/08	LIONS	21	308	14.7	71t	3
10/05/09	at Vikings	26	384	14.8	62t	2
10/18/09	LIONS	29	358	12.3	47t	2
11/22/09	49ERS	32	344	10.8	64t	2
11/26/09	at Lions	28	348	12.4	68	3
12/20/09	at Steelers	26	383	14.7	83t	3
09/27/10	at Bears	34	316	9.3	28	1
10/17/10	DOLPHINS	18	313	17.4	86t	1
11/21/10	at Vikings	22	301	13.7	47	4
11/28/10	at Falcons	26	344	13.2	35	1
12/26/10	GIANTS	25	404	16.2	80t	4
09/08/11	SAINTS	27	312	11.6	36	3
09/18/11	at Panthers	19	308	16.2	84t	2
10/02/11	BRONCOS	29	408	14.1	61	4
10/09/11	at Falcons	26	396	15.2	70t	2
10/16/11	RAMS	18	316	17.6	93t	3
10/23/11	at Vikings	24	335	14.0	79t	3
11/24/11	at Lions	22	307	14.0	65t	2
12/04/11	at Giants	28	369	13.2	33	4
09/09/12	49ERS	30	303	10.1	49	2
09/30/12	SAINTS	31	319	10.3	20	4
10/14/12	at Texans	24	338	14.1	48t	6
10/21/12	at Rams	30	342	11.4	52	3
12/23/12	TITANS	27	342	12.7	34	3
12/30/12	at Vikings	28	365	13.0	73	4
09/08/13	at 49ers	21	333	15.9	38	3
09/15/13	COMMANDERS	34	480	14.1	57	4
10/13/13	at Ravens	17	315	18.5	64t	1
12/29/13	at Bears	25	318	12.7	48t	2
09/14/14	JETS	25	346	13.8	80t	3
09/28/14	at Bears	22	302	13.7	46	4
10/26/14	at Saints	28	418	14.9	70t	1
11/09/14	BEARS	18	315	17.5	73t	6
11/16/14	EAGLES	22	341	15.5	64	3
11/30/14	PATRIOTS	24	368	15.3	45t	2
12/08/14	FALCONS	24	327	13.6	60t	3
12/21/14	at Buccaneers	31	318	10.3	30	1
09/28/15	CHIEFS	24	333	13.9	52	5
11/08/15	at Panthers	25	369	14.8	53t	4
11/15/15	LIONS	35	333	9.5	32	2
10/20/16	BEARS	39	326	8.4	25	3
11/13/16	at Titans	31	371	12.0	46	2
11/20/16	at Commanders	26	351	13.5	47	3
11/28/16	at Eagles	30	313	10.4	50	2
12/24/16	VIKINGS	28	347	12.4	48	4
01/01/17	at Lions	27	300	11.1	39	4
09/10/17	SEAHAWKS	28	311	11.1	32t	1
09/17/17	at Falcons	33	343	10.4	33t	2
09/24/17	BENGALS	28	313	11.2	72	3
10/07/18	at Lions	32	442	13.8	54	3
10/15/18	49ERS	25	425	17.0	60	2
10/10/10		20	120	17.0	50	2

11/15/18	at Seahawks	21	332	15.8	57	2
12/23/18	at Jets	37	442	11.9	49t	2
09/26/19	EAGLES	34	422	12.4	58	2
10/20/19	RAIDERS	25	429	17.2	74t	5
10/27/19	at Chiefs	23	305	13.3	67t	3
12/29/19	at Lions	27	323	12.0	33	2
09/13/20	at Vikings	32	364	11.4	45t	4
10/05/20	FALCONS	27	327	12.1	29	4
11/05/20	at 49ers	25	305	12.2	52t	4
11/15/20	JAGUARS	24	325	13.5	78t	2
11/22/20	at Colts	27	311	11.5	47	3
10/10/21	at Bengals	27	344	12.7	59	2
11/21/21	at Vikings	23	385	16.7	75t	4
11/28/21	RAMS	28	307	11.0	54	2
12/12/21	BEARS	29	341	11.8	38t	4
300-YAF	RD PASSING GAMES (8): P	OSTSEASON				
DATE	TEAM	NO.	YDS.	AVG.	LG	TD
01/10/10	at Cardinals	28	423	15.1	44	4
01/15/11	at Falcons	31	366	11.8	34	3
02/06/11	STEELERS	24	304	12.7	38	3
01/11/15	COWBOYS	24	316	13.2	46t	3
01/08/17	GIANTS	25	362	14.5	42t	4
01/15/17	at Cowboys	28	355	12.7	35	2
01/19/20	at 49ers	31	326	10.5	65	2
01/24/21	BUCCANEERS	33	346	10.5	50t	3

							PA	SSING							RUSHI	NG	
DATE	OPPONENT	P/S	ATT	CMP	YDS	PCT	Y/A	Y/C	TD	INT	LG	SK/YD	RATE	ATT	YDS	LG	TD
09/11	at Vikings	S	34	22	195	64.7	5.7	8.9	0	1	23	4/33	67.6	1	-1	-1	0
09/18	Bears	S	25	19	234	76.0	9.4	12.3	2	0	55	3/23	131.1	5	10	7	0
09/25	at Buccaneers	S	35	27	255	77.1	7.3	9.4	2	1	40	1/7	103.9	1	-1	-1	0
10/02	Patriots	S	35	21	251	60.0	7.2	12.0	2	1	32	1/7	89.1	1	1	1	0
10/09	Giants	S	39	25	222	64.1	5.7	8.9	2	0	35	2/15	96.3	0	0	0	0
10/16	Jets	S	41	26	246	63.4	6.0	9.5	1	0	35	4/36	88.1	1	0	0	0
10/23	at Commanders	S	35	23	194	65.7	5.5	8.4	2	0	28	0/0	99.0	0	0	0	0
10/30	at Bills	S	30	19	203	63.3	6.8	10.7	2	1	37t	2/13	91.4	1	11	11	0
11/06	at Lions	S	43	23	291	53.5	6.8	12.7	1	3	47	1/8	53.5	4	40	18	0
11/13	Cowboys	S	20	14	224	70.0	11.2	16.0	3	0	58t	2/16	146.7	2	4	7	0
11/17	Titans	S	39	24	227	61.5	5.8	9.5	2	0	28	1/12	94.7	0	0	0	0
11/27	at Eagles	S	16	11	140	68.8	8.8	12.7	2	2	30	3/17	95.8	1	-1	-1	0
12/04	at Bears	S	31	18	182	58.1	5.9	10.1	1	0	21	0/0	85.7	3	4	6	0
12/19	Rams	S	30	22	229	73.3	7.6	10.4	1	1	25	3/22	92.2	3	-3	-1	0
12/25	at Dolphins	S	38	24	238	63.2	6.3	9.9	1	1	42	2/16	78.6	7	18	12	0
2022 T	OTALS	15-15	491	318	3,331	64.8	6.8	10.5	24	11	58t	29/225	91.3	30	82	18	0



Ht: 6-4 | Wt: 307 | Born: August 8, 1997 | NFL Games Played/Started: 48/31 | Acquired: D6a-20

AT A GLANCE

- Appeared in all 17 games with 16 starts at left guard (Weeks 2-12, 14-18) last season, one of only two Green Bay offensive linemen (G/T Royce Newman) to start 16-plus games in 2021
- 33 Did not commit a penalty last season, one of only four offensive linemen in the NFL to play 800-plus snaps and not be penalized in 2021. Plaved in all 16 contests in 2020, the only Green Bay rookie to appear in every game, seeing time at both guard spots
- » Earned first-team All-Big Ten honors from the conference's coaches as both a junior and a senior, also taking home first-team recognition from the media as a senior in 2019.
- Was a two-time recipient (2018-19) of the Hugh R. Radar Award as the University of Michigan's top offensive lineman and was named to the watch list for the Outland Trophy in 2019.
- Appeared in 32 career games with 25 starts for the Wolverines, opening 24 contests at left tackle and one at right tackle.

2022 SEASON: Has started all 15 games, opening nine at RG and six at LG...Part of a line that has helped the Packers rank tied for 2022 SEASON: Has started all 15 games, opening nine at RG and six at LG...Part of a line that has helped the Packers rank tied for No. 7 in the NFL in sacks allowed (29)...At Minnesota (Sept. 11): Started at LG and played 31 snaps, but sustained a concussion early in the third quarter and was sidelined for the remainder of the game...Vs. Chicago (Sept. 18): Started at LG and played all 63 snaps as part of a line that cleared the way for Green Bay to rack up 203 yards on 38 carries (5.3 ayo.), its first 200-yard rushing game since Dec. 27, 2020, vs. Tennessee (37-234)...At Tampa Bay (Sept. 25): Started at LG and played all 64 canses (37-234)...At Tampa Bay (Sept. 25): Started at LG and played all 65 snaps, part of a line that rotected Podgers as he three where for 222 yards and two TDs with no INTs...Vs. N.Y. Jets (Oct. 9): Started at LG and played all 63 snaps, part of a line that protected Podgers as he three whor 222 yards and two TDs with no INTs...Vs. N.Y. Jets (Oct. 16): Started at LG and played all 63 snaps, part of a line that protected Podgers as he three with or 222 yards and two TDs with no INTs...Vs. N.Y. Jets (Oct. 16): Started at LG and played all 63 snaps, part of a line that protected Podgers as he three with or 222 yards and two TDs with no INTs...Vs. N.Y. Jets (Oct. 16): Started at LG and played all 73 snaps...At Washington (Oct. 23): Made his first career start at RG, appearing on all 54 snaps as part of a line that did not allow a sack on the afternoon...At Buffalo (Oct. 30): Started at RG and played all 64 snaps, helping Green Bay post 30-plus points (31), 400-plus total yards (45) and 200-plus rushing oras (207) for the first time since Dec. 27, 2020, vs. Tennessee...Vs. Tennessee (Nov. 17): Started at RG and played all 64 snaps, helping Green Bay post 30-plus points (31), 400-plus total yards (45) snaps...At Chicago (Dec. 4): Started at RT and played all 64 snaps, helping Green Bay post 30-plus points (31), 400-plus total yards (45) snaps...At Chicago (207) for the first time since Dec. and played all 66 snaps, part of a line that did not allow a sack of Rodgers and cleared the way for the team is 175 rushing yards and two TDs on 32 carries (5.5 avg.)...Vs. L.A. Rams (Dec. 19): Started at RG and played all 71 snaps as the offense posted season highs in first downs (27) and time of possession_(37:19)...At Miami (Dec. 25): Started at RG and played all 66 snaps, helping to protect Rodgers as he threw for 238 yards and a TD on 24-of-38 passing.

JON	RUNYAN	'S NFL RI	EGUL
DATE	TEAM	GP	GS
2020	Packers	16	0
2021	Packers	17	16
2022	Packers	15	15
NFL T	OTALS	48	31

JON RUNYAN'S NFL POSTSEASON STATISTICS

DATE	TEAM	GP	GS
2020	Packers	2	0
2021	Packers	1	1
NFL T	OTALS	3	1

2022 GXG REGULAR SEASON (PACKERS)

DATE	OPPONENT	P/S	W/L	SCORE
09/11	at Vikings	S	L	7-23
09/18	Bears	S	W	27-10
09/25	at Buccaneers	S	W	14-12
10/02	Patriots	S	W	27-24+
10/09	Giants	S	L	22-27
10/16	Jets	S	L	10-27
10/23	at Commanders	S	L	21-23
10/30	at Bills	S	L	17-27
11/06	at Lions	S	L	9-15
11/13	Cowboys	S	W	31-28+
11/17	Titans	S	L	17-27
11/27	at Eagles	Ś	L	33-40
12/04	at Bears	Ś	W	28-19
12/19	Rams	S	W	24-12
12/25	at Dolphins	S	W	26-20
2022 TOT	ALS	15-15	7-8	

+ - Overtime



- AT A GLANCE
- Is one of six NFL safeties, including teammate Adrian Amos, who have posted 55-plus tackles, five-plus passes defensed and two-plus interceptions each season from 2019-21 (Stathead.com). Posted a team-high eight interceptions from 2019-21, No. 10 among NFL safeties over that span (Stathead.com).
- 33 »
- Has registered multiple INTs in each of his first three seasons in the NFL (2019-21), the only Green Bay safety to do so since 33
- Among NFL safeties, is tied for No. 1 (Justin Simmons) in passes defensed (21) and tied for No. 5 in interceptions (six) over the past two seasons (2020-21), according to Stathead.com.
- Earned All-Big Ten honors from media and coaches in each of his final two seasons at Maryland, being named honorable mention in 2017 and second team in 2018.

Started and played 65 of 66 defensive snaps, recording three tackles (two solo). Also appeared on eight special teams plays...At Philadelphia (Nov. 27): Appeared on one special teams play and on one defensive snap before a foot injury sustained on the third play from scrimmage ended his night...At Chicago (Dec. 4): Inactive (foot) ...Vs. L.A. Rams (Dec. 19): Appeared on one play on defense recorded a solo tackle. Also appeared on nine special teams snaps and made a tackle...At Miami (Dec. 25): Appeared on 32 snaps on defense and recorded a solo tackle. Also played eight snaps on special teams.

REGULAR-SEASON COMPARISON: DEFENSIVE - MINNESOTA VIKINGS

				1	ACKLES								N	AISC	
DATE	OPP	W/L	GP/GS	TOT	SOLO	ASST	SACK	YDS.	INT	TFL	PD	QBH	TD	FF	FR
9/15/19	GB vs. MIN	Ŵ	S	7	6	1	0.0	0.0	0	0	2	0	0	1	0
12/23/19		W	S	3	1	2	0.0	0.0	0	0	0	0	0	0	0
9/13/20	GB @ MIN	W	S	5	3	2	0.0	0.0	0	0	0	0	0	0	0
11/1/20	GB vs. MIN	L	S	4	3	1	0.0	0.0	0	0	0	0	0	0	0
11/21/21	GB @ MIN	L	S	7	6	1	0.0	0.0	0	0	2	0	0	0	0
9/11/22	GB @ MIN	L	S	2	2	0	0.0	0.0	0	0	0	0	0	0	0
TOTALS		3/3	6/6	28	21	7	0.0	0.0	0	0	4	0	0	1	0

							TA	CKLE	8			IN	TERC	EPT	101	IS							ST			MIS	SC
YEAR	TEAM	GF	GS	TK	S	A	TFL	YDS	SK	YDS	QBH	NO	YDS	LG	TD	PD	FF	FR	TD	YDS	ΤK	S	AF	FI	FR	S	Α
2019	Packers	14	14	61	41	20	1	2	0.0	0.0	1	2	37	28	0	7	2	0	0	0	0	0	0	0	0	0	0
2020	Packers	15	15	75	56	19	3	14	1.0	10.0	2	4	13	9	0	12	0	1	0	0	0	0	0	0	0	0	0
2021	Packers	17	' 17	63	48	15	2	1	0.0	0.0	0	2	0	0	0	9	0	0	0	0	0	0	0	0	0	0	0
2022	Packers	14	11	44	34	10	1	2	0.0	0.0	0	0	0	0	0	2	0	1	0	2	1	1	0	0	0	0	0
NFL TO	DTALS	60	57	243	179	64	7	19	1.0	10.0	3	8	50	28	0	30	2	2	0	2	1	1	0	0	0	0	0

DAR	NELL S	AVAGE'S	NFL P	0	STS	SE	AS	ON I	DEF	ENS	SIVE	ST		ST	ICS	5											
							T/	ACKL	ES			IN	TERC	EPT	TION	S							ST			MI	SC
YEAR	TEAM	GP	GS	ТΚ	S	Α	TFL	YDS	SK	YDS	QBH	NO	YDS	LG	TD	PD	FF	FR	TD	YDS	TK	S	Α	FF	FR	S	Α
2019	Packers	2	2	12	9	3	1	4	0.0	0.0	0	0	0	0	0	0	0	0	0	0	0	0	0	0	0	0	0
2020	Packers	2	2	4	3	1	0	0	0.0	0.0	1	0	0	0	0	0	0	0	0	0	0	0	0	0	0	0	0
2021	Packers	: 1	1	0	0	0	0	0	0.0	0.0	0	0	0	0	0	0	0	0	0	0	0	0	0	0	0	0	0
NFL TO	DTALS	5	5	16	12	4	1	4	0.0	0.0	1	0	0	0	0	0	0	0	0	0	0	0	0	0	0	0	0

SINGLE-GAME HIGHS: DEFENSIVE

Total Tackles	10 at Chicago Bears, Jan 03, 2021
	8 vs. Dallas Cowboys, Nov 13, 2022
	2 more at 8.
Solo Tackles	8 at Chicago Bears, Jan 03, 2021
	8 at Detroit Lions, Dec 13, 2020
Sacks	1.0 at Detroit Lions, Dec 13, 2020
Passes Defensed	3 vs. Tennessee Titans, Dec 27, 2020
	2 at Minnesota Vikings, Nov 21, 2021
	4 more at 2.
Forced Fumbles	1 vs. Washington Redskins, Dec 08, 2019
	1 vs. Minnesota Vikings, Sep 15, 2019

2022 GXG REGULAR SEASON (PACKERS)

DATE	OPPONENT	P/S	TK	S	A SK	YDS	IŃT	PD	FF	FR
09/11	at Vikings	S	2	2	0.00	0.0	0	0	0	0
09/18	Bears	S	6	6	0 0.0	0.0	0	0	0	0
09/25	at Buccaneers	S	1	1	0.00	0.0	0	0	0	1
10/02	Patriots	S	4	2	2 0.0	0.0	0	0	0	0
10/09	Giants	S	3	3	0 0.0	0.0	0	0	0	0
10/16	Jets	S	3	3	0.00	0.0	0	1	0	0
10/23	at Commanders	S	4	0	4 0.0	0.0	0	0	0	0
10/30	at Bills	S	4	4	0.00	0.0	0	0	0	0
11/06	at Lions	S	4	3	1 0.0	0.0	0	0	0	0
11/13	Cowboys	S	8	6	2 0.0	0.0	0	1	0	0
11/17	Titans	S	3	2	1 0.0	0.0	0	0	0	0
11/27	at Eagles	Р	0	0	0 0.0	0.0		0	0	0
12/04	at Bears				ON IN/			IST		
12/19	Rams	Р	1	1	0.00	0.0	0	0	0	0
12/25	at Dolphins	Р	1	1	0.0.0	0.0	0	0	0	0
2022 T	OTALS	14-11	44 :	34	100.0	0.0	0	2	0	1

Fumble Recoveries	1 at Indianapolis Colts, Nov 22, 2020
Tackles For Loss	1 at Kansas City Chiefs, Nov 07, 2021
	1 at San Francisco 49ers, Sep 26, 2021 4 more at 1.
Interceptions	2 vs. Chicago Bears, Nov 29, 2020
	1 vs. Cleveland Browns, Dec 25, 2021 5 more at 1.
Interception Return Yards	28 at New York Giants, Dec 01, 2019

Return Yards 28 at New York Giants, Dec 01, 2019 9 vs. Tennessee Titans, Dec 27, 2020 ...1 more at 9.



Ht: 6-4 | Wt: 330 | Born: October 3, 1997 | NFL Games Played/Started: 32/0 | Acquired: D5a-21

AT A GLANCE

- » Played in all 17 games as a rookie, posting 23 tackles (14 solo), a sack, two QB hits and a blocked FG. Also appeared in the Divisional Playoff and registered a tackle for a loss.
- 33 Played in 45 games with 14 starts in four seasons at Florida (2017-20), recording 98 tackles (34 solo), 31/2 sacks, 10 tackles for a loss, nine QB hurries, a pass defensed and a fumble recovery. Selected by the Packers as the first of two picks in the fifth round (No. 173 overall) of the 2021 NFL Draft, the first defensive
- 33
- Uneman drafted out of the University of Florida in frachise history. Was selected to the 2017 U.S. Army All-American Bowl as an offensive lineman following his senior season at American Heritage School (Plantation, Fla.), where he was coached by former NFL cornerback Patrick Surtain Sr.

2022 SEASON: Has played in all 15 games and has posted 24 tackles (11 solo) and a TFL...At Minnesota (Sept. 11): Appeared on 18 Miami (Dec. 25): Appeared on 20 defensive snaps, posting three tackles (two solo) and a tackle for a loss. Brought down RB Raheem Mostert for a 1-yard loss on a run midway through the third quarter. Also appeared on 11 special teams snaps.

REGULAR-SEASON COMPARISON: DEFENSIVE - MINNESOTA VIKINGS

				1	ACKLES								N	AISC	
DATE	OPP	W/L	GP/GS	TOT	SOLO	ASST	SACK	YDS.	INT	TFL	PD	QBH	TD	FF	FR
11/21/21	GB @ MIN	Ĺ	Р	2	1	1	0.0	0.0	0	0	0	0	0	0	0
9/11/22	GB @ MIN	L	Р	1	0	1	0.0	0.0	0	0	0	0	0	0	0
TOTALS		0/2	2/0	3	1	2	0.0	0.0	0	0	0	0	0	0	0

T.J. SLATON'S NFL REGULAR-SEASON DEFENSIVE STATISTICS

						T/	CKLE	S			IN	TERC	EPT		S							ST			MI	SC
YEAR	TEAM	GP	GS T	K S	Α	TFL	YDS	SK	YDS	QBH	NO	YDS	LG	TD	PD	FF	FR	TD	YDS	TK	S	A	FF	FR	S	A
2021	Packers	17	0 2	3 14	9	0	0	1.0	4.5	2	0	0	0	0	0	0	0	0	0	0	0	0	0	0	0	0
2022	Packers	15	0 2	4 11	13	1	0	0.0	0.0	0	0	0	0	0	0	0	0	0	0	0	0	0	0	0	0	0
NFL T	OTALS	32	04	7 25	22	1	0	1.0	4.5	2	0	0	0	0	0	0	0	0	0	0	0	0	0	0	0	0

T.J. SLATON'S NFL POSTSEASON DEFENSIVE STATISTICS

							T/	ACKL	ES			IN	ITERC	EPT	ION	S							S 1	Γ		MI	SC
YEAR	TEAM	GP	GS	ΤK	S	A	TFL	YDS	SK	YDS	QBH	NO	YDS	LG	TD	PD	FF	FR	TD	YDS	ΤK	S	Α	FF	FR	S	A
2021	Packers	1	0	1	1	0	1	2	0.0	0.0	0	0	0	0	0	0	0	0	0	0	0	0	0	0	0	0	0
NFL T	DTALS	1	0	1	1	0	1	2	0.0	0.0	0	0	0	0	0	0	0	0	0	0	0	0	0	0	0	0	0

SINGLE-GAME HIGHS: DEFENSIVE

Tr

S

otal Tackles	4 vs. New York Giants, Oct 09, 2022 4 at Baltimore Ravens, Dec 19, 2021 1 more at 4.
olo Tackles	3 at Kansas City Chiefs, Nov 07, 2021 2 at Miami Dolphins, Dec 25, 2022 5 more at 2.

Sacks

Tackles For Loss

0.5 at Cincinnati Bengals, Oct 10, 2021 0.5 at San Francisco 49ers, Sep 26, 2021 1 at Miami Dolphins, Dec 25, 2022

2022	GXG REGULA	R SEAS	501	I (I						
DATE	OPPONENT	P/S	TK	S	A SK	YDS	INT	PD	FF	FR
09/11	at Vikings	Р	1	0	1 0.0	0.0	0	0	0	0
09/18	Bears	Р	0	0	0.0 0	0.0	0	0	0	0
09/25	at Buccaneers	Р	0	0	0.0 0	0.0	0	0	0	0
10/02	Patriots	Р	1	1	0.0 0	0.0	0	0	0	0
10/09	Giants	Р	4	2	2 0.0	0.0	0	0	0	0
10/16	Jets	Р	1	0	1 0.0	0.0	0	0	0	0
10/23	at Commanders	Р	3	0	3 0.0	0.0	0	0	0	0
10/30	at Bills	Р	2	0	2 0.0	0.0	0	0	0	0
11/06	at Lions	Р	1	1	0.0 0	0.0	0	0	0	0
11/13	Cowboys	Р	0	0	0.0 0	0.0	0	0	0	0
11/17	Titans	Р	2	2	0.0 0	0.0	0	0	0	0
11/27	at Eagles	Р	3	1	2 0.0	0.0	0	0	0	0
12/04	at Bears	Р	1	1	0.0 0	0.0	0	0	0	0
12/19	Rams	Р	2	1	1 0.0	0.0	0	0	0	0
12/25	at Dolphins	Р	3	2	1 0.0	0.0	0	0	0	0
2022 T	OTALS	15-0	24	11	13 0.0	0.0	0	0	0	0



Ht: 6-5 | Wt: 265 | Born: November 17, 1992 | NFL Games Played/Started: 127/110 | Acquired: UFA [Was.]-19

AT A GLANCE

- 33 Is one of two NFL players (T.J. Watt) with 50-plus sacks (57.0), five-plus INTs (five) and four-plus forced fumbles (seven) since 2015
- 33 Is one of six players in the NFL with four-plus sacks in each of the last eight seasons (2015-22) 33
- Joined with Rashan Gary in 2021 to become just the second linebacker duo in team history (since 1982) to both register nineolus sacks in the same season 33 In 2019, teamed with LB Za'Darius Smith (13½) as the only duo in NFL history with 12-plus sacks each in their first season as
- teammates
- Was named a Pro Bowl alternate in 2019 in his first season with the Packers after ranking No. 8 in the NFL with a career-best 12 sacks and finishing No. 2 on the team with 29 OB hits and 43 OB pressures. Plaved in 64 games with 50 starts for the Washington Redskins (2015-18), including starts in all 48 games over his final three
- seasons with the team
- Played collegiately at Mississippi State from 2011-14. As a senior, earned first-team All-SEC honors from the league's coaches and became the first player in conference history to be named SEC Defensive Lineman of the Week for three consecutive weeks

2022 SEASON: Has started all 15 contests, registering 55 tackles (36 solo), a team-best 8.5 sacks, nine tackles for a loss (No. 1 on the team) and a team-leading 19 QB hits. ..At Minnesota (Sept. 11): Led the OLBs with 53 defensive snaps and registered three tackles (two solo) as well as two QB hits. Took down RB Dalvin Cook for no gain midway through the first quarter and teamed with DL Jarran Reed to stop RB Alexander Mattison for a loss of a yard in the fourth quarter...Vs. Chicago (Sept. 18): Led the defense with seven tackles (four solo), two sacks, two tackles for a loss of a yards in the fourth quarter...Vs. Chicago (Sept. 18): Led the defense and his fifth as a Packer...At Tampa Bay (Sept. 25): Played 51 snaps on defense and two on special teams...Vs. New England (Oct. 4): Posted three solo), at earn-high three QB hits, Took (D arise, It was his eight career game with two-plus sacks. NY. Giants (Oct. 9): Finished with four tackles (three solo), at earn-high three QB hits, at ackle for a loss acked WB Daniel Jones for a loss of 4 yards in the second quarter. Early in the third quarter...Vs. NY Lets (Oct. 16): Finished with four tackles (three solo), at earn-high three QB hits, at ackle for a loss and baniel Jones for a loss of 4 yards in the second quarter. Early in the third quarter, fought off a block to stop RB Saquon Barkley for no gain...Vs. N.Y. Jets (Oct. 16): Played 43 snaps on defense and posted two tackles (both solo)... At Washington (Oct. 23): Finished with four tackles (two solo), a QB hit and a tackle for a loss when he dropped WR Curtis Samuel for a loss of 3 yards on a end-around in the tackles (two solo), a OB hit and a tackle for a loss when he dropped WR Curtis Sam/uel for a loss of 3 yards on a end-around in the third quarter...At Buffalo (Oct. 30): Tied for the team lead with five tackles (four solo) and a tackle for a loss when he beat a pulling block by C Mitch Morse and dropped RB Devin Singletary tor a loss of 4 yards early in the fourth quarter...At Detroit (Nov. 6): Registered a tackle (assist) and a pass defensed on 50 defensive snaps. Batted a BB ared Goff pass in the air late in the first quarter twas nearly picked off by him and LB Rashan Gary...Vs. Dallas (Nov. 13): Posted two tackles (both solo) and a OB hit. Vs. Tennessee (Nov. 17): Posted five tackles (two solo), two OB hits, a tackle for a loss and 1.5 sacks. Combined with LB Quay Walker to drop OB Ryan Tannehill or a loss of 9 yards on second-and-8 in the first quarter, forcing a third-and-17 the Titans did not convert. Sacked Tannehill again in the fourth quarter on third-and-5 to force a punt. Marked his 20th game recording at least one sack since joining the Packers in 2019, the most on the team over that span. It was the 12th game of his career and the second this a sack with DL Jarran Reed late in the second quarter when they brought OB Jalen Hurts down for a loss of 1 yards on second-and-3...**At Chicago (Dec. 4)**: Tied for No. 4 on the team with five tackles (four solo), including two tackles for no gain...**Vs. L.A. Rams** (**Dec. 19**): Posted thre tackles (two solo), four OB hits, two tackles for a loss and two sacks. It marked his sint two-sack game as Packer, the most on the leam since 2019. He has 10 sacks in his last him since 321.5 sacks in prime-time games since 2015. Jied for No. 3 on the team with five tackles (No. 3 on the team with two tackles four how so the keam with two tackles four how so the team with two tackles four how so the tackles four solo). since 2015, tied for the fourth most in the league since 2015...At Miami (Dec. 25): Finished No. 3 on the team with five tackles (all solo), two QB hits and forced a fumble on a sack of QB Tua Tagovailoa that was recovered by the Dolphins.

REGULAR-SEASON COMPARISON: DEFENSIVE - MINNESOTA VIKINGS

				1	ACKLES								N	AISC	
DATE	OPP	W/L	GP/GS	TOT	SOLO	ASST	SACK	YDS.	INT	TFL	PD	QBH	TD	FF	FR
11/13/16	WAS vs. MIN	Ŵ	S	4	2	2	2.0	16.0	1	2	1	2	0	0	0
11/12/17	WAS vs. MIN	L	S	2	1	1	0.0	0.0	0	0	0	1	0	0	0
9/15/19	GB vs. MIN	W	S	4	3	1	0.0	0.0	1	0	1	3	0	0	0
12/23/19	GB @ MIN	W	S	4	1	3	0.5	2.0	0	0	0	1	0	0	0
11/1/20	GB vs. MIN	L	S	3	3	0	0.0	0.0	0	0	0	0	0	0	0
11/21/21	GB @ MIN	L	S	6	4	2	2.0	23.0	0	2	0	3	0	1	0
1/2/22	GB vs. MIN	W	S	4	3	1	1.0	5.0	0	2	1	1	0	0	0
9/11/22	GB @ MIN	L	S	3	2	1	0.0	0.0	0	0	0	2	0	0	0
TOTALS		4/4	8/8	30	19	11	5.5	46.0	2	6	3	13	0	1	0

PRES	TON SMI	TH'S NFI	L RE	GU	LA	R-SI	EAS	ON	DE	ENS	IVE	ST		IST	IC	S										
							TA	CKLE	S			IN	TERC	EPT	101	S						S	Г		MI	SC
YEAR	TEAM	GP	GS	TK	S	Α	TFL	YDS	SK	YDS	QBH	NO	YDS	LG	TD	PD	FF	FR	TD	YDS	TK	SA	FF	FR	S	Α
2015	Redskins	16	2	30	20	10	6	39	8.0	77.0	10	0	0	0	0	4	2	1	0	0	5	41	1	0	0	0
2016	Redskins	16	16	38	22	16	8	37	4.5	31.5	12	1	22	22	0	3	0	0	0	0	0	00	0	0	0	0
2017	Redskins	16	16	42	31	11	10	48	8.0	40.5	21	2	26	18	0	3	1	1	0	12	0	00	0	0	0	0
2018	Redskins	16	16	53	30	23	5	26	4.0	32.5	16	1	3	3	0	3	0	1	1	1	0	00	0	0	0	0
2019	Packers	16	16	75	42	33	11	69	12.0	88.0	29	1	5	5	0	3	1	0	0	0	0	00	0	0	0	0
2020	Packers	16	13	42	29	13	7	25	4.0	24.0	11	0	0	0	0	3	0	1	1	14	0	00	0	0	0	0
2021	Packers	16	16	38	25	13	9	55	9.0	65.0	17	0	0	0	0	2	2	1	0	6	0	00	0	0	0	0
2022	Packers	15	15	55	36	19	9	49	8.5	64.0	19	0	0	0	0	1	1	0	0	0	0	00	0	0	0	0
NFL TO	DTALS	127	110	373	235	138	65	348	58.0	422.5	135	5	56	22	0	22	7	5	2	33	5	4 1	1	0	0	0

PRESTON SMITH'S NFL POSTSEASON DEFENSIVE STATISTICS

							T	ACKL	ES			IN	TERC	EPT	ΠΟΝ	IS							ST	Ĩ.		MI	SC
YEAR	TEAM	GP	GS	TK	S	A	TFL	YDS	SK	YDS	QBH	NO	YDS	LG	TD	PD	FF	FR	TD	YDS	ΤK	S	A	FF	FR	S	Α
2015	Redskins	1	0	3	2	1	1	5	1.0	5.0	1	0	0	0	0	0	0	0	0	0	0	0	0	0	0	0	0
2019	Packers	2	2	7	4	3	1	6	2.0	6.0	3	0	0	0	0	0	0	0	0	0	0	0	0	0	0	0	0
2020	Packers	2	2	6	4	2	0	0	0.0	0.0	2	0	0	0	0	2	0	0	0	0	0	0	0	0	0	0	0
2021	Packers	1	1	9	6	3	0	0	0.0	0.0	0	0	0	0	0	0	0	0	0	0	0	0	0	0	0	0	0
NFL T	DTALS	6	5	25	16	9	2	11	3.0	11.0	6	0	0	0	0	2	0	0	0	0	0	0	0	0	0	0	0

SINGLE-GAME HIGHS: DEFENSIVE

Total Tackles	9 vs. Carolina Panthers, Nov 10, 2019	Fumble Recoveries	1 vs. Los Angeles Rams, Nov 28, 2021
	9 at Los Angeles Chargers, Nov 03, 2019		1 vs. Chicago Bears, Nov 29, 2020
Solo Tackles	7 vs. Carolina Panthers, Nov 10, 2019		3 more at 1.
	6 at Los Angeles Chargers, Nov 03, 2019	Tackles For Loss	2 vs. Los Angeles Rams, Dec 19, 2022
	1 more at 6.		2 vs. Chicago Bears, Sep 18, 2022
Sacks	3.0 vs. Denver Broncos, Sep 22, 2019		12 more at 2.
	3.0 at Philadelphia Eagles, Dec 26, 2015	Interceptions	1 vs. Minnesota Vikings, Sep 15, 2019
Passes Defensed	1 vs. Minnesota Vikings, Jan 02, 2022		1 vs. Houston Texans, Nov 18, 2018
	1 vs. Los Angeles Rams, Nov 28, 2021		3 more at 1.
	19 more at 1.	Interception Return Yards	22 vs. Minnesota Vikings, Nov 13, 2016
Forced Fumbles	1 at Miami Dolphins, Dec 25, 2022		18 vs. Arizona Cardinals, Dec 17, 2017
	1 vs. Chicago Bears, Dec 12, 2021		

...5 more at 1.

DATE	OPPONENT	P/S	TK	S	A SK	YDS	INT	PD	FF	FR	
09/11	at Vikings	S	3	2	1 0.0	0.0	0	0	0	0	
09/18	Bears	S	7	4	3 2.0	15.0	0	0	0	0	
09/25	at Buccaneers	S	0	0	0.0 0	0.0	0	0	0	0	
10/02	Patriots	S	3	1	2 0.5	3.0	0	0	0	0	
10/09	Giants	S	4	3	1 1.0	4.0	0	0	0	0	
10/16	Jets	S	2	2	0.0 0	0.0	0	0	0	0	
10/23	at Commanders	S	4	2	2 0.0	0.0	0	0	0	0	
10/30	at Bills	S	5	4	1 0.0	0.0	0	0	0	0	
11/06	at Lions	S	1	0	1 0.0	0.0	0	1	0	0	
11/13	Cowboys	S	2	2	0.0 0	0.0	0	0	0	0	
11/17	Titans	S	5	2	3 1.5	12.5	0	0	0	0	
11/27	at Eagles	S	6	3	3 0.5	5.5	0	0	0	0	
12/04	at Bears	S	5	4	1 0.0			0	0	0	
12/19	Rams	S	3	2	1 2.0	14.0	0	0	0	0	
12/25	at Dolphins	S	5	5	0 1.0	10.0	0	0	1	0	
2022 T	OTALS	15-15	55	36	198.5	64.0	0	1	1	0	



AT A GLANCE

- » Played in 16 games with 14 starts as a rookie and recorded a team-high 14 passes defensed, tied for No. 11 overall and tied for No. 1 among NFL rookies last season.
- » For all NFL defensive backs targeted over 45 times, ranked No. 4 in the league in lowest completion percentage (49.5) when targeted (Stathead.com).
- Started at CB in all nine regular-season games as a junior in 2020, earning first-team All-Southeastern Conference honors from The Associated Press after finishing tied for No. 2 in the conference and tied for No. 8 in the nation with four interceptions.
 Was tied for No. 2 in the country in 2020 with two INT returns for TDs, posting a 30-yard TD at Arkansas and a 37-yard TD vs.
- Florida
- Earned Class 4A honorable mention from the Atlanta Journal-Constitution as a senior at Eastside High School (Covington, Ga.) in 2016 after posting 20 tackles, two INTs and five passes defensed.

2022 SEASON: Started the first nine games before ankle/knee injuries ended his season...Was placed on injured reserve on Nov. 2022 SEASON: Started the first nine games before ankle/knee injuries ended his season...Was placed on injured reserve on Nov. 12...Posted 25 tackles (20 solo) while also contributing on special teams, registering a tackle...At Minnesota (Sept. 11): Recorded four tackles (three solo) on defense and also appeared on 12 special teams plays, registering a tackle...Vs. Chicago (Sept. 18): Finished with two tackles (one solo) on defense and logged 12 snaps on special teams...At Tampa Bay (Sept. 25): One of four players to play all 65 defensive snaps, posting a tackle (solo)...Vs. New England (Oct. 2): Finished with five tackles (all solo). Made two tackles within 3 yards of the line of scrimmage and two tackles on third down that were short of the yard to gain, forcing a punt both times...Vs. N.Y. Giants (Oct. 9): Played all 61 snaps and finished No. 2 on the team with six tackles (twe solo, tied for the team lead)...Vs. N.Y. Jets (Oct. 16): Was one of five Packers to play all 55 defensive snaps and posted three tackles (all solo)...At Washington (Oct. 23): Played 36 of 74 defensive snaps, nosting three tackles (two solo)...At Buffaio (Oct. 30): Played 58 of 59 defensive snaps and eight plays on special teams...At Detroit (Nov. 6): Posted a tackle (assist) on 10 defensive snaps before ande/knee ibit dw. ankle/knee injuries ended his day.

ERIC STOKES' NFL REGULAR-SEASON DEFENSIVE STATISTICS

							T/	CKL	S			IN	TERC	EPT		IS						_	S 1	[MI	SC
YEAR	TEAM	GP	GS	TK	S	A	TFL	YDS	SK	YDS	QBH	NO	YDS	LG	TD	PD	FF	FR	TD	YDS	TK	S	A	FF	FR	S	Α
2021	Packers	16	14	55	43	12	0	0	0.0	0.0	0	1	0	0	0	14	0	0	0	0	0	0	0	0	0	0	0
2022	Packers	9	9	25	20	5	0	0	0.0	0.0	0	0	0	0	0	0	0	0	0	0	1	1	0	0	0	0	0
NFL T	OTALS	25	23	80	63	17	0	0	0.0	0.0	0	1	0	0	0	14	0	0	0	0	1	1	0	0	0	0	0

ERIC STOKES' NFL POSTSEASON DEFENSIVE STATISTICS

						1	ACKL	.ES			IN	TERC	EPT	101	S							S 1			MI	SC
YEAR	TEAM	GP	GS	TK	S	TFL	YDS	SK	YDS	QBH	NO	YDS	LG	TD	PD	FF	FR	TD	YDS	ΤK	S	Α	FF	FR	S	Α
2021	Packers	1	1	4	3 -	0	0	0.0	0.0	0	0	0	0	0	0	0	0	0	0	0	0	0	0	0	0	0
NFL TO	DTALS	1	1	4	3 1	0	0	0.0	0.0	0	0	0	0	0	0	0	0	0	0	0	0	0	0	0	0	0

SINGLE-GAME HIGHS: DEFENSIVE

Total Tackles	8 vs. Pittsburgh Steelers, Oct 03, 2021	Passes Defensed	2 vs. Los Angeles Rams, Nov 28, 2021
	7 at Baltimore Ravens, Dec 19, 2021		2 vs. Pittsburgh Steelers, Oct 03, 2021
Solo Tackles	8 vs. Pittsburgh Steelers, Oct 03, 2021		1 more at 2.
	7 at Baltimore Ravens, Dec 19, 2021	Interceptions	1 vs. Pittsburgh Steelers, Oct 03, 2021

DATE	OPPONENT	P/S	TK	S À SK	YDS	INT	PD	FF	FR
09/11	at Vikings	S	4	310.0	0.0	0	0	0	0
09/18	Bears	S	2	110.0	0.0	0	0	0	0
09/25	at Buccaneers	S	1	100.0	0.0	0	0	0	0
10/02	Patriots	S	5	500.0	0.0	0	0	0	0
10/09	Giants	S	6	510.0	0.0	0	0	0	0
10/16	Jets	S	3	300.0	0.0	0	0	0	0
10/23	at Commanders	S	3	210.0	0.0	0	0	0	0
10/30	at Bills	S	0	0 0 0.0	0.0	0	0	0	0
11/06	at Lions	S	1	010.0	0.0		0	0	0
11/13	Cowboys			INJUR	ED R	ESEF	RVE		
11/17	Titans			INJUR	ED R	ESEF	RVE		
11/27	at Eagles			INJUR	ED R	ESEF	RVE		
12/04	at Bears			INJUR	ED R	ESEF	RVE		
12/19	Rams			INJUR	ED R	ESEF	RVE		
12/25	at Dolphins			INJUR	ED R	ESEF	RVE		
2022 T	9-9	25	20 5 0.0	0.0	0	0	0	0	



Ht: 6-2 | Wt: 217 | Born: April 29, 1998 | NFL Games Played/Started: 21/0 | Acquired: FA-20

AT A GLANCE

- » Appeared in nine games for the Packers last season and posted 23 carries for 89 yards (3.9 avg.) and a TD.
- » Spent the entire 2020 season on the reserve/non-football injury list. Originally signed with the Packers as an undrafted free agent on April 30, 2020.
- Played in 45 games with four starts at Memphis and finished his career with 2,884 rushing yards and 36 TDs on 536 carries (5.4 avg.).
- Finished his career ranked No. 3 in school history in rushing yards, tied for No. 2 in rushing TDs, No. 4 in carries, tied for No. 5 in yards per carry and No. 5 in all-purpose yards (3,322).

2022 SEASON: Has appeared in 12 games, seeing time on offense and special teams...Has five carries for 21 yards (4.2 avg.) along with a 17-yard reception...Has registered two tackles on special teams...Was elevated from the practice squad to the active roster in Week 2 vs. Chicago and then was signed to the active roster on Sept. 24...Was released on Nov. 1, signed to the practice squad on Nov. 3 and then was signed to the active roster on Dec. 19...Vs. Chicago (Sept. 18): Appeared on eight plays on special teams... If Tampa Bay (Sept. 25): Played 10 snaps on special teams...Vs. New England (Oct. 2): Appeared on one snap on offense and 12 on special teams... At Washington (Oct. 23): Played 11 snaps on special teams... At Buffalo (Oct. 30): Played seven snaps on special teams... At Buffalo (Oct. 30): Played seven snaps on special teams... At Buffalo (Oct. 30): Played seven snaps on special teams... At Buffalo (Oct. 30): Played seven snaps on special teams... At Buffalo (Oct. 30): Played seven snaps on special teams... At Buffalo (Oct. 30): Played seven snaps on special teams... At Buffalo (Oct. 30): Played seven snaps on special teams... At Buffalo (Oct. 30): Played seven snaps on special teams... At Buffalo (Oct. 30): Played seven snaps on special teams... At Buffalo (Oct. 30): Played seven snaps on special teams... At Buffalo (Oct. 30): Played seven snaps on special teams... At Buffalo (Oct. 30): Played seven snaps on special teams... At Buffalo (Oct. 30): Played seven snaps on special teams... At Buffalo (Oct. 30): Played seven snaps on special teams... At Buffalo (Oct. 30): Played seven snaps on special teams... At Buffalo (Oct. 30): Played seven snaps on special teams... At Buffalo (Oct. 30): Played seven snaps on offense and tight on special teams, picking up 15 yards on four carries (3.8 avg.)... At Miami (Dec. 25): Played five snaps on offense and tive on special teams... Had a career-long reception on Green Bay's opening drive of the second half, hauling in a short pass from Rodgers and taking i down th

PATE	PATRICK TAYLOR'S NFL REGULAR-SEASON RUSHING/RECEIVING STATISTICS												
RUSHING RECEIVING													
DATE	TEAM	GP	GS	NO.	YDS.	AVG.	LG	TD	NO.	YDS.	AVG.	LG	TD
2021	Packers	9	0	23	89	3.9	12	1	2	3	1.5	3	0
2022	Packers	12	0	5	21	4.2	6	0	1	17	17.0	17	0
NFL TOTALS 21 0 28					110	3.9	12	1	3	20	6.7	17	0

PATRICK TAYLOR'S NFL POSTSEASON RUSHING/RECEIVING STATISTICS

RUSHING										REC	EIVING		
DATE	TEAM	GP	GS	NO.	YDS.	AVG.	LG	TD	NO.	YDS.	AVG.	LG	TD
2021	Packers	1	0	0	0	0.0	0	0	0	0	0.0	0	0
NFL TO	DTALS	1	0	0	0	0.0	0	0	0	0	0.0	0	0

SINGLE-GAME HIGHS: RUSHING/RECEIVING

11 at Detroit Lions, Jan 09, 2022 6 vs. Minnesota Vikings, Jan 02, 2022	Receiving Yards Longest Receptions	3 at Detroit Lions, Jan 09, 2022 17 at Miami Dolphins, Dec 25, 2022
53 at Detroit Lions, Jan 09, 2022		3 at Detroit Lions, Jan 09, 2022
18 vs. Minnesota Vikings, Jan 02, 2022	All-Purpose Yards	56 at Detroit Lions, Jan 09, 2022
4.8 at Detroit Lions, Jan 09, 2022		18 vs. Minnesota Vikings, Jan 02, 2022
12 at Detroit Lions, Jan 09, 2022	Most TDs	1 at Detroit Lions, Jan 09, 2022
11 vs. Minnesota Vikings, Jan 02, 2022	Miscellaneous Tackles	1 at Detroit Lions, Jan 09, 2022
1 at Detroit Lions, Jan 09, 2022		
2 at Detroit Lions, Jan 09, 2022		
	6 vs. Minnesota Vikings, Jan 02, 2022 53 at Detroit Lions, Jan 09, 2022 18 vs. Minnesota Vikings, Jan 02, 2022 4.8 at Detroit Lions, Jan 09, 2022 12 at Detroit Lions, Jan 09, 2022 11 vs. Minnesota Vikings, Jan 02, 2022 1 at Detroit Lions, Jan 09, 2022	6 vs. Minnesota Vikings, Jan 02, 2022 53 at Detroit Lions, Jan 09, 2022 18 vs. Minnesota Vikings, an 02, 2022 4.8 at Detroit Lions, Jan 09, 2022 12 at Detroit Lions, Jan 09, 2022 11 vs. Minnesota Vikings, Jan 02, 2022 11 vs. Minnesota Vikings, Jan 02, 2022 Most TDs 11 vs. Minnesota Vikings, Jan 02, 2022 Miscellaneous Tackles 1 at Detroit Lions, Jan 09, 2022

				RU	SHING				REC	EIVING		
DATE	OPPONENT	P/S	NO.	YDS.	AVG.	LG	TD	NO.	YDS.	AVG.	LG	TD
09/11	at Vikings					PR/	ACTICE S	SQUAD				
09/18	Bears					PR/	ACTICE S	SQUAD				
09/25	at Buccaneers	Р	0	0	0.0	0	0	0	0	0.0	0	0
10/02	Patriots	Р	0	0	0.0	0	0	0	0	0.0	0	0
10/09	Giants	Р	0	0	0.0	0	0	0	0	0.0	0	0
10/16	Jets	Р	0	0	0.0	0	0	0	0	0.0	0	0
10/23	at Commanders	Р	0	0	0.0	0	0	0	0	0.0	0	0
10/30	at Bills	Р	0	0	0.0	0	0	0	0	0.0	0	0
11/06	at Lions					PR/	ACTICE S	SQUAD				
11/13	Cowboys					PR/	ACTICE S	SQUAD				
11/17	Titans	Р	0	0	0.0	0	0	0	0	0.0	0	0
11/27	at Eagles					PR/	ACTICE S	SQUAD				
12/04	at Bears					PR/	ACTICE S	SQUAD				
12/19	Rams	Р	4	15	3.8	6	0	0	0	0.0	0	0

12/25	at Dolphins	Р	0	0	0.0	0	0	1	17	17.0	17	0
2022 TOTALS		9-0	4	15	3.8	6	0	1	17	17.0	17	0



Ht: 6-8 | Wt: 314 | Born: September 1, 1999 | NFL Games Played/Started: 1/0 | Acquired: W-22 (Ind.)

AT A GLANCE

- Was selected in the sixth round (No. 209 overall) by the Buffalo Bills in the 2022 NFL Draft.
 Spent the 2022 preseason with the Bills before being waived after the preseason and then spent the first five weeks of the season with the Indianapolis Colts (gameday inactive for all five games).
 Appeared in 34 games with 26 starts at Virginia Tech, earning All-Atlantic Coast Conference honorable mention in 2021 and
- third-team honors in 2020.

2022 SEASON: Has appeared in one game, seeing limited action on special teams...Has also been active for three other games, but did not see any action in those contests...Was inactive for the other five games since joining the team...Was claimed by Green Bay off waivers from the Indianapolis Colts on Oct. 18...At Washington (Oct. 23): Inactive (healthy scratch)...At Buffalo (Oct. 30): Inactive (healthy scratch)...At Detroit (Nov. 6): Inactive (healthy scratch)...Vs. Dallas (Nov. 13): Inactive (healthy scratch)...Xt Tennessee (Nov. 17): Inactive (healthy scratch)...At Philadelphia (Nov. 27): Dressed, but did not play...At Chicago (Dec. 4): Was active, but did not play...Vs. L.A. Rams (Dec. 19): Was active, but did not play...At Miami (Dec. 25): Made his NFL debut, appearing on four plays on special teams.

LUK	LUKE TENUTA'S NFL REGULAR-SEASON STATISTICS									
DATE	TFAM	GP	GS							
2022	Packers	1	0							
NFL TO	DTALS	1	0							



AT A GLANCE

- 33 Appeared in 48 games with 37 starts (23 at left tackle, 14 at center) over the course of four seasons at Wake Forest (2018-21), ncluding all 36 games over the last three seasons
- 33 Played on 3,107 snaps over the course of his career and gave up just two sacks.
- In 2021, earned second-team All-America honors from Phil Steele's College Football, The Athletic and the Football Writers » Association of America and earned first-team All-Atlantic Coast Conference honors from the coaches and media. 33
- Started all 13 games in 2019 and was named honorable mention All-ACC 33 Earned first-team all-state honors from the Louisiana Sports Writers Association and first-team All-District 5-5A recognition as a senior as he helped Catholic High School (Baton Rouge, La.) to an undefeated regular season.

2022 SEASON: Has appeared in seven games with five starts (four at LT, one at LG)...Dressed, but did not play in the other eight contests...At Minnesota (Sept. 11): Took over at LG early in the third quarter for an injured Jon Runyan (concussion) and played the Contests...At Mininesota (Sept. 17). Too over at Lo early in the time quarter for an injured on human (concession) and prayed the final 30 snaps of the game in his NFL debut...Vs. Chicago (Sept. 18): Dressed, but did not see any action...At Tampa Bay (Sept. 25): Was active, but did not play...Vs. NY. Jets (Oct. 16): Dressed, but did not play...At Washington (Oct. 23): Made his first NFL start, opening at L T in place of an injured David Bakhtari (knee), becoming the first Green Bay rookie to start a game at LT since Bakhtari (and 10 ot play...At Washington (Oct. 30): Started for the second etraicht week this time opening at L for the first first on place of an injured David Bakhtari (knee), becoming the first Green Bay rookie to start a game at LT since Bakhtari (and the first Green Bay rookie to start a game at LT since Bakhtari (bit and the game at LS for the first Green Bay rookie to start a game at LP since Bakhtari (bit and the first Green Bay rookie to start a game at LP since Bakhtari (bit and the first Green Bay rookie to start a game at LP since Bakhtari (bit and the first Green Bay rookie to start a game at LP since Bakhtari (bit and the first Green Bay rookie to start a game at LP since Bakhtari (bit and the first Green Bay rookie to start a game at LP since Bakhtari (bit and the first Green Bay rookie to start a game at LP since Bakhtari (bit and the first Green Bay rookie to start a game at LP since Bakhtari (bit and the first Green Bay rookie to start a game at LP since Bakhtari (bit and the first Green Bay rookie to start a game at LP since Bakhtari (bit and the first Green Bay rookie to start a game at LP since Bakhtari (bit and the first Green Bayhtari (bit in 2013. Appeared on all 54 snaps as part of a line that did not allow a sack on the afternoon...At Buffalo (Oct. 30): Started for the second straight week, this time opening at LG for the first time in his career in place of an injured Eigton Jenkins (loot). Played all 66 snaps as the Packers racked up a season-high 200 yards rushing on 31 carries (6.7 arg.)...At Detroit (Nov. 6): Played 45 snaps, taking over at RG for an injured Eigton Jenkins (loot). Played 45 snaps, taking over at RG for an injured Jon Runyan (knee) for 13 snaps in the first half and then at LT for an injured Bakhtiari (knee) for the entire second half outside of the final drive (32 snaps)... **VS. Dallas (Nov. 13**): Was active, but did not see any action... **VS. Tennessee (Nov. 17**): Dressed, but did not play... **At Philadelphia (Nov. 27**): Was active, but did not play... **At Chicago (Dec. 4**): Started at LT in place of Bakhtiari (illness) and played all 66 snaps. Was part of a line that did not allow a sack of Rodgers and cleared the way for the team's 175 rushing yards and two TDS on 32 carries (5.5 arg.)...VS. L.A. Rams (Dec. 19): Started at LT in place dat LT in place of Bakhtiari (abdomen) and played at LT in place third straight game in place of Bakhtiari (abdomen) and appeared on all 66 snaps, helping to protect Rodgers as he threw for 238 yards and a TD on 24-of-38 passing.

ZACH TOM'S NFL REGULAR-SEASON STATISTICS

DATE 1	TEAM	GP	GS
2022	Packers	7	5
NFL TOT	TALS	7	5

2022 GXG REGULAR SEASON (PACKERS) OPPONENT P/S MI /I SCORE 09/11 at Vikings Bears 7-23 27-10 DID NOT PLAY (NON-INJURY) WWW 09/18 00/25 at Buccaneers Patriots DID NOT PLAY (NON-INJURY DID NOT PLAY (NON-INJURY 14-12 22-27 10-27 10/09 Giants DID NOT PLAY (NON-INJURY L 10/16 Jets DID NOT PLAY (NON-INJURY at Commanders at Bills S 21-23 17-27 10/30 11/06 at Lions Cowboys 9-15 31-28+ Ŵ DID NOT PLAY (NON-INJURY) 11/17 Titans DID NOT PLAY (NON-INJURY) DID NOT PLAY (NON-INJURY) 17-27 33-40 11/27 at Fagles at Bears 28-19 24-12 12/04 12/19 S W Rams 12/25 at Dolphins ŵ 26-20 7-5 7-8



Ht: 6-5 | Wt: 240 | Born: April 30, 1994 | NFL Games Played/Started: 66/18 | Acquired: FA-17

AT A GLANCE

- Last name is pronounced TUN-yin.
- » Tied the single-season franchise record (Paul Coffman, 1984) for the most TD receptions by a tight end with 11 in 2020, which was also tied with Chiefs TE Travis Kelce for the league lead among TEs.
- » Became the first Green Bay TE to lead the NFL in TD receptions since Bubba Franks in 2002 (tied for No. 1 with seven) ^w Becardie the first Green Bay TE to fead the WFL in TD receptions Since Bubba Franks in 2002 (fied not No. 1 with seven).
 ^w Posted career highs for receptions (52) and receiving yards (586) in 2020, joining Coffman (54-814-11 in 1983) as the only TEs in team history to register 45-plus catches, 500-plus receiving yards and nine-plus receiving TDs in a season.
 ^w Registered a TD catch in five straight games in 2020 (Weeks 11-15), the longest streak by a TE in franchise history.
 ^w Joined the Packers in December 2017 and spent the final four weeks that season on Green Bay's practice squad. Originally entered the NFL with the Detroit Lions in May 2017 as an undrafted free agent.
 ^w Played WR for his final three seasons at Indiana State, where he finished as the school's leader in career TD receptions (20), single-season TD receptions (10, 2016) and most consecutive games with a reception (21, 2015-16).

2022 SEASON: Has appeared in all 15 games with three starts and ranks No. 3 on the team with 47 receptions for 389 yards (8.3 arg.) and a TD...At Minnesota (Sept. 11): Started and played 22 snaps in his first game action since Week 8 last season and posted three receptions for 36 yards (12.0 avg.)...Vs. Chicago (Sept. 18): Appeared on 27 snaps and caught two passes for 11 yards (5.5 avg.)...At Tampa Bay (Sept. 25): Started and played 36 snaps, ranking No. 2 on the team with a season-high six receptions for 37 yards (6.2 awg.)...Ws. Wew England (Oct. 2): Played 32 snaps and caught two passes for 22 yards (11.0 avg.), highlighted by a 20-yard TD reception over the middle early in the third quarter...Vs. N.Y. Giants (Oct. 9): Played 28 snaps and posted four receptions for 30 yards (5.8 avg.)...Vs. N.Y. Jets (Oct. 16): Led the team with 10 receptions for 90 yards (9.0 avg.) as he set the single-game team record for the most receptions by a TE, eclipsing the previous high of nine (four players)...At Washington (Oct. 23): Appeared on 34 snaps and caught three passes for 22 yards (7.0 avg.)...Ks. Detroit (Nov. 6): Appeared on 34 plays and caught three passes for 29 yards (7.0 avg.)...Ks. Detroit (Nov. 6): Appeared on 34 plays and caught three passes for 29 yards (7.0 avg.)...Ks. St. Detroit (Nov. 6): Appeared on 34 plays and agent due the passes for 37 avg.)...Ks. Dallas (Nov. 13): Started as the Packers opened with two tight ends, appearing on 41 snaps and posting an 8-yard reception...Vs. Tennessee (Nov. 17): Appeared on 36 snaps and caught two passes for 19 yards (9.2 avg.)...Xs. Played 25 snaps and caught two passes and posting an 8-yard reception...Vs. Tennessee (Nov. 17): Appeared on 35 snaps and caught two passes for 19 yards (9.2 avg.)...Xs. Played 25 snaps and posting an 8-yard reception...Vs. Tennessee (Nov. 17): Appeared on 36 snaps and caught two passes for 19 yards (9.2 avg.)...Xs. Played 25 snaps and caught three passes for 20 yards (6.1 avg.)...At Chicago (Dec. 4): Appeared on 34 snaps and posted a 10-y

PEGULAP-SEASON COMPARISON: RECEIVING - MINNESOTA VIKINGS

DATE	OPP	W/L	GP/GS	REC	YDS.	AVG.	TD	LG	TGTS	YAC
11/1/20	GB vs. MIN	Ĺ	S	5	79	15.8	0	45	7	28
9/11/22	GB @ MIN	L	S	3	36	12.0	0	23	5	26
TOTALS		0/2	2/2	8	115	14.4	0	45	12	54

ROBERT TONYAN'S NFL REGULAR-SEASON RECEIVING STATISTICS

					REC	EIVING		
DATE	TEAM	GP	GS	NO.	YDS.	AVG.	LG	TD
2018	Packers	16	1	4	77	19.3	54t	1
2019	Packers	11	1	10	100	10.0	28	1
2020	Packers	16	8	52	586	11.3	45	11
2021	Packers	8	5	18	204	11.3	33	2
2022	Packers	15	3	47	389	8.3	23	1
NFL T	OTALS	66	18	131	1,356	10.4	54t	16

ROBERT TONYAN'S NFL POSTSEASON RECEIVING STATISTICS

						RECEIVING		
DATE	TEAM	GP	GS	NO.	YDS.	AVG.	LG	TD
2019	Packers	2	0	0	0	0.0	0	0
2020	Packers	2	0	8	82	10.3	33	1
NFL T	OTALS	4	0	8	82	10.3	33	1

SINGLE-GAME HIGHS: RECEIVING

Receptions	10 vs. New York Jets, Oct 16, 2022 6 at Tampa Bay Buccaneers, Sep 25, 2022	Longest Receptions	54t at Seattle Se 45 vs. Minnesota
	1 more at 6.	Receiving TDs	3 vs. Atlanta Falo
Receiving Yards	98 vs. Atlanta Falcons, Oct 05, 2020		1 vs. Washington
	90 vs. New York Jets, Oct 16, 2022		11 more at 1.
Receiving Average	17.3 vs. Detroit Lions, Sep 20, 2021		
	16.3 at Arizona Cardinals, Oct 28, 2021		
	1 more at 16.3.		

Seattle Seahawks, Nov 15, 2018 Minnesota Vikings, Nov 01, 2020 Atlanta Falcons, Oct 05, 2020 Washington Football Team, Oct 24, 2021

		,		REC	EIVING				RUS	SHING		
DATE	OPPONENT	P/S	NO.	YDS.	AVG.	LG	TD	NO.	YDS.	AVG.	LG	TD
09/11	at Vikings	S	3	36	12.0	23	0	0	0	0.0	0	0

12/25 2022 TOTALS	at Dolphins	P 15-3	47	13 389	13.0 8.3	13 23	0	0	0	0.0	0	0
12/19	Rams	Р	1	4	4.0	4	0	0	0	0.0	0	0
12/04	at Bears	Р	1	10	10.0	10	0	0	0	0.0	0	0
11/27	at Eagles	Р	3	20	6.7	17	0	0	0	0.0	0	0
11/17	Titans	Р	2	19	9.5	10	0	0	0	0.0	0	0
11/13	Cowboys	S	1	8	8.0	8	0	0	0	0.0	0	0
11/06	at Lions	Р	3	29	9.7	17	0	0	0	0.0	0	0
10/30	at Bills	Р	5	35	7.0	15	0	0	0	0.0	0	0
10/23	at Commanders	Р	3	32	10.7	21	0	0	0	0.0	0	0
10/16	Jets	Р	10	90	9.0	16	0	0	0	0.0	0	0
10/09	Giants	Р	4	23	5.8	14	0	0	0	0.0	0	0
10/02	Patriots	Р	2	22	11.0	20t	1	0	0	0.0	0	0
09/25	at Buccaneers	S	6	37	6.2	9	0	0	0	0.0	0	0
09/18	Bears	Р	2	11	5.5	9	0	0	0	0.0	0	0



Ht: 6-1 | Wt: 191 | Born: March 24, 1998 | NFL Games Played/Started: 9/2 | Acquired: D7d-22

AT A GLANCE

- Name is pronounced suh-MORE-ee too-ray
- » As a senior at Nebraska in 2021, led the Big Ten in yards per reception (19.5 avg), the second-best single-season mark (min. 40 rec.) in school history.
- Ranked No. 6 in the Big Ten in 2021 with 898 receiving yards and matched the single-season school record with five 100-yard 33 receiving games
- As a junior at Montana in 2019, ranked No. 2 in the FCS with a school-record 1,495 receiving yards and 13 TDs on a school-record 87 receptions (17.2 avg.).
- »

Set a single-game school record with 303 receiving yards vs. Southeast Louisiana in 2019, also topping the mark set by Marshall WR Randy Moss (288 yards vs. Delaware in 1996) for the most receiving yards in an FCS playoff game. Selected by the Packers with the fourth of four picks in the seventh round (No. 258 overall) of the 2022 NFL Dark, becoming the first wide receiver from the University of Nebraska to be selected by Green Bay since Frank Lockett in 1979 (10th round). »

2022 SEASON: Has appeared in nine games with two starts and has posted five catches for 82 yards (16.4 avg.) and a TD...Has been inactive for the other six games...At Minnesota (Sept. 11): Inactive (healthy scratch)...Vs. Chicago (Sept. 18): Inactive (healthy scratch)...Vs. Chicago (Sept. 18): Inactive (healthy scratch)...Vs. Chicago (Sept. 18): Inactive (healthy scratch)....At Tampa Bay (Sept. 25): Inactive (healthy scratch)...Vs. New England (Oct. 2): Inactive (healthy scratch)....At Washington (Oct. 23): Made his first career start as the Packers opened with three WRs. Appeared on 19 snaps and posted his first career reception when he hauled in a 4-yard pass from OB Aaron Rodgers in the fourth quarter...At Buffalo (Oct. 30): Played 14 snaps on offense and posted his first NEL touchdown, hauling in a 37-yard pass in the end zone from OB Aaron Rodgers with 6.32 remaining in the game...At Detroit (Nov. 6): Appeared on 28 snaps and recorded two receptions for 34 yards (17.0 avg.), including a 32-yard grab to the Detroit 17 on fourth-and-2 on the Packers' final drive...Vs. Dallas (Nov. 13): Played 12 snaps on offense....At Chicago (Dec. 4): Played 12 snaps on offense and posted 17-yard reception...Vs. L.A. Rams (Dec. 19): Appeared on two plays on offense...At Miami (Dec. 25): Played six snaps on offense... on offense

SAMORI TOURE'S NFL REGULAR-SEASON RUSHING/RECEIVING STATISTICS

					BEC	FIVING				RUS	SHING		
DATE	TEAM	GP	GS	NO.	YDS.	AVG.	LG	TD	NO.	YDS.	AVG.	LG	TD
2022	Packers	9	2	5	82	16.4	37t	1	0	0	0.0	0	0
NFL TO	DTALS	9	2	5	82	16.4	37t	1	0	0	0.0	0	0

SAMORI TOURE'S NFL REGULAR-SEASON RETURN STATISTICS

			KICKOFF	RETURNS					PUNT RETU	IRNS		
DATE	TEAM	RET.	YDS.	AVG.	LG	TD	NO.	FC	YDS.	AVG.	LG	TD
2022	Packers	0	0	0.0	0	0	0	0	0	0.0	0	0
NFL T	OTALS	0	0	0.0	0	0	0	0	0	0.0	0	0

				REC	EIVING				RUS	SHING		
DATE	OPPONENT	P/S	NO.	YDS.	AVG.	LG	TD	NO.	YDS.	AVG.	LG	TD
09/11	at Vikings					ON I	NACTIV	E LIST				
09/18	Bears					ON I	NACTIV	E LIST				
09/25	at Buccaneers					ON I	NACTIV	E LIST				
10/02	Patriots					ON I	NACTIV	E LIST				
10/09	Giants					ON I	NACTIV	E LIST				
10/16	Jets					ON I	NACTIV	E LIST				
10/23	at Commanders	S	1	4	4.0	4	0	0	0	0.0	0	0
10/30	at Bills	Р	1	37	37.0	37t	1	0	0	0.0	0	0
11/06	at Lions	Р	2	34	17.0	32	0	0	0	0.0	0	0
11/13	Cowboys	Р	0	0	0.0	0	0	0	0	0.0	0	0
11/17	Titans	Р	0	0	0.0	0	0	0	0	0.0	0	0
11/27	at Eagles	S	0	0	0.0	0	0	0	0	0.0	0	0
12/04	at Bears	Р	1	7	7.0	7	0	0	0	0.0	0	0
12/19	Rams	Р	0	0	0.0	0	0	0	0	0.0	0	0
12/25	at Dolphins	Р	0	0	0.0	0	0	0	0	0.0	0	0
2022 TOTALS		9-2	5	82	16.4	37t	1	0	0	0.0	0	0



AT A GLANCE

- » Started at LB in all 15 games as a senior in 2021, tying for No. 3 on the team with a career-high 67 tackles (39 solo) while adding 5½ tackles for a loss, 1½ sacks and 25 QB pressures. Was part of a Georgia defense that ranked No. 1 in the country in 2021 in points allowed (10.2 ppg), the top mark posted since
- 33 Alabama (8.2 ppg) in 2011, and helped the Bulldogs win their first national championship since 1980 33
- Posted a team-high eight tackles (seven solo) and a career-high six QB pressures vs. Alabama in the College Football Playoff title game. 33

- Selected by the Packers with the first of two picks in the first round (No. 22 overall) of the 2022 NFL Draft, the first University of Georgia linebacker to be drafted in the first round since Roquan Smith in 2018 (Chicago, No. 8 overall). Became the first inside LB to be selected by the Packers in the first round since LB AJ. Hawk in 2006 (No. 5 overall). Earned Class 3A first-team all-state honors from the Atlanta Journal-Constitution as a senior at Crisp County High School (Cordele, Ga.) in 2017 after posting 76 tackles, 10 tackles for a loss and five passes defensed.

2022 SEASON: Has played in all 15 games with 14 starts and leads the team with 104 tackles (62 solo, also No. 1 on the team), five tackles for a loss, four OB hits, 1.5 sacks, six passes defensed and a fumble recovery he returned 63 yards...Leads the team with three forced fumbles, the most by a Green Bay rookie (per the Elias Sports Bureau) since RB Basil Mitchell in 1999 (three)...Has two tackles on special teams...Joins Houston S Jalen Pitre as the only rookies with five-plus tackles in 14 games this season (Stathead com)...Has the most tackles by a GB rookie since LB A.J. Hawk (155) in 2006...At **Minnesota (Seq1. 11)**: Statred in his NFL debut and played 38 snaps on defense before a shoulder injury ended his day in the third quarter. Finished with eight tackles, including a team-high seven solo tackles...Vs. Chicago (Sept. 18): Tied for No. 3 on the team with five tackles (three solo) and a pass defensed...At **Tampa Bay (Sept. 25)**: Finished No. 4 on the team with five tackles (three solo) and in the final minute of the second quarter, forced a lumble (first of his career) by WR Breshad Perriman at the GB 26-yard line that was recovered by S Darnell Savage...Vs. New England (Oct. 2): Tied for No. 2 on the team with seven tackles (tore solo) and a tackle for solo is and tackles four solo) and a tackle for a loss of 2 yards...Vs. N.Y. Jets (Oct. 16): Finished No. 2 on the team with seven tackles (three solo), and to the finished No. 2 on the team with seven tackles (five solo)...Vs. N.Y. Jets (Oct. 16): Finished No. 2 on the team with accret-best 13 tackles (five solo), but oB is and a pass defensed...Mas and the second quarter, tracked AB Rhamondre Stevenson to the outside and tackled him for a loss of 2 yards...Vs. NY. Jets (Oct. 16): Finished No. 2 on the team with accret-best 13 tackles (five solo), but oB hits and a pass defensed...Mas etherside and tackled him for a loss of 2 yards...Vs. NY using (Oct. 2): Led the team with eight tackles (five solo)....Vs. NY. Jets (Oct. 16): Finished No. 2 on the team 2022 SEASON: Has played in all 15 games with 14 starts and leads the team with 104 tackles (62 solo, also No. 1 on the team), five and a pass defensed. Made eight tackles within 3 yards of the line of scrimmage...At Buffal (Oct. 30): Tied for the team lead with five tackles (four solo) and forced a fumble before being disqaulfied after an unsportsmanike conduct penalty with under four minutes to play in the second quarter...Al Detroit (Nov. 6): Played all 62 defensive snaps and posted five tackles, including four solo to tie for the team lead, and a tackle for a loss when he beat a block and took down RB Jamaal Williams for a loss of 2 yards on third-and-1 tate in the fourth quarter. It forced a fourth-and-3 that Detroit did not convert..Vs. Dallas (Nov. 13). Recorded eight tackles (four solo), a use tackle for a loss and a pass defensed..Vs. Tennessee (Nov. 17): Finished No. 2 on the team with 11 tackles (seven solo), a 0B hit, a tackle for a loss and combined with LB Preston Smith to sack OB Ryan Tannehill for a loss of 9 yards on second-and-8 in the first quarter, forcing a third-and-17 the Titans did not convert. It was the first time he was in on a sack..Alt Philadelphia (Nov. 27): Served as the defensive play-caller for the fourth straight week with LB De Vondre Campbell out due to injury. Posted a team-best 11 tackles (four solo) and recorded his first career fumble recovery. Scooped up a tumble that S Rudy Ford forced on WR A.J. Brown and returned it 63 yards in the second quarter. It tied LB Clay Matthews (2017) as the longest fumble return by the Packers since 2000...At Chicago (Dec. 4). Played all 52 defensive snaps and tied for No. 2 on the team with geven tackles (three solo). Four of his seven tackles only went for a gain of a yard...Vs. L.A. Rams (Dec. 20): Posted five tackles (all solo), a sack, a tackle for a loss, a 0B hit, a forced fumble and two passes defensed. Ow OM B Baker Mayfield just after the two-minute warning for a 9-yard sack in the second quarter, also causing a fumble that the Rams recovered. Only one of his five tackles went beyond two yards so the line of scrimmage...At Miami (Dec. 25): Star defensed

QUA	Y WALKI	ER'S NFL F	REGU	LAF	l-SI	EAS	ON	DE	FEN	SIVE	S S	ГАТ	IST		S											
						TA	CKLE	S			IN	TERC	EPT		IS							S T			MIS	C
YEAR	TEAM	GP	GS	TK S	A	TFL	YDS	SK	YDS	QBH	NO	YDS	LG	TD	PD	FF	FR	TD	YDS	ΤK	S	A	FF	FR	S	Α
2022	Packers	15	14 1	04 62	2 42	5	8	1.5	13.5	4	0	0	0	0	6	3	1	0	63	2	2	0	0	0	0	0
NFL T	DTALS	15	14 1	04 62	2 42	5	8	1.5	13.5	4	0	0	0	0	6	3	1	0	63	2	2	0	0	0	0	0

SINGLE-GAME HIGHS: DEFENSIVE

Total Tackles	13 at Washington Commanders, Oct 23, 2022 11 at Philadelphia Eagles, Nov 27, 2022 1 more at 11.	Forced Fumbles	1 vs. Los Angeles Rams, Dec 19, 2022 1 at Buffalo Bills, Oct 30, 2022 1 more at 1.
Solo Tackles	7 vs. Tennessee Titans, Nov 17, 2022	Fumble Recoveries	1 at Philadelphia Eagles, Nov 27, 2022
	7 at Minnesota Vikings, Sep 11, 2022	Tackles For Loss	1 vs. Los Angeles Rams, Dec 19, 2022
Sacks	1.0 vs. Los Angeles Rams, Dec 19, 2022 0.5 vs. Tennessee Titans, Nov 17, 2022		1 vs. Tennessee Titans, Nov 17, 2022 3 more at 1.
Passes Defensed	2 vs. Los Angeles Rams, Dec 19, 2022 1 at Miami Dolphins, Dec 25, 2022 3 more at 1.	Special Teams Tackles	1 vs. Tennessee Titans, Nov 17, 2022 1 vs. New England Patriots, Oct 02, 2022

2022	GXG REGULAI	R SEASO	DN (PA	CKE	RS)				
DATE	OPPONENT	P/S	TK	S	A SK	YDŚ	INT	PD	FF	FR
09/11	at Vikings	S	8	7	1 0.0	0.0	0	0	0	0
09/18	Bears	S	5	3	2 0.0	0.0	0	1	0	0
09/25	at Buccaneers	Р	5	3	2 0.0	0.0	0	0	1	0
10/02	Patriots	S	6	4	2 0.0	0.0	0	0	0	0
10/09	Giants	S	8	5	3 0.0	0.0		0	0	0
10/16	Jets	S	6	3	3 0.0	0.0		0	0	0
10/23	at Commanders	S	13	6	7 0.0	0.0		1	0	0
10/30	at Bills	S	5	4	1 0.0	0.0		0	1	0
11/06	at Lions	S	5	4	1 0.0	0.0		0	0	0
11/13	Cowboys	S	8	4	4 0.0	0.0	0	1	0	0
11/17	Titans	S	11	7	4 0.5	4.5	0	0	0	0
11/27	at Eagles	S	11	4	7 0.0	0.0	0	0	0	1
12/04	at Bears	S	7	3	4 0.0	0.0	0	0	0	0
12/19	Rams	S	5	5	0 1.0	9.0	0	2	1	0
12/25	at Dolphins	S	1	0	1 0.0	0.0	0	1	0	0
2022 T	OTALS	15-14	104	62	42 1.5	13.5	0	6	3	1



Ht: 6-6 | Wt: 324 | Born: February 13, 2000 | NFL Games Played/Started: 1/0 | Acquired: D7c-22

AT A GLANCE

- 33 Played in 36 games over four seasons at Penn State, starting the final 32 contests at left tackle.
- >> Earned third-team All-Big Ten honors from the media and honorable mention from the coaches in both of his final two seasons (2020-21)
- »
- »
- Helped Penn State rank No. 3 in the Big Ten in scoring in 2020 (29.8 ppg) and No. 2 in 2019 (35.8 ppg). Selected by the Packers with the third of four picks in the seventh round (No. 249 overall), becoming the first offensive lineman drafted by Green Bay out of Penn State since G Marco Rivera (sixth round, No. 208 overall) in 1996. Earned first-team All-USA Maryland Football Team honors from USA Today as a senior at North Point High School (Waldorf, Md.) and was selected to the U.S. Army All-American Bowl. 33

2022 SEASON: Has appeared in one game, seeing limited action on special teams...Has been active for six other games, but did not see any action in those contests...Has been inactive for the other eight contests...At Minnesota (Sept. 11): Dressed, but did not see any action...Vs. Chicago (Sept. 18): Was active, but did not play...At Tampa Bay (Sept. 25): Inactive (healthy scratch)...Vs. New England (Oct. 2): Inactive (healthy scratch)...Vs. N.Y. Giants (Oct. 9): Inactive (healthy scratch)...Vs. V. Jets (Oct. 16): Inactive (healthy scratch)...Vs. New Seratch)...Vs. New Seratch)....Vs. New Seratch)...Vs. New Seratch) plays on special teams.

RASI	HEED WA	LKER'S N	IFL R	EGULAR-SEASON STATISTICS
DATE	TFAM	CP	GS	
		ui	uo	
2022	Packers	1	0	
NFL T	OTALS	1	0	

DATE	OPPONENT	P/S		W/L	SCORE
09/11	at Vikings		DID NOT PLAY (NON-INJURY)	L	7-23
09/18	Bears		DID NOT PLAY (NON-INJURY)	W	27-10
09/25	at Buccaneers		ON INACTIVE LIST	W	14-12
10/02	Patriots		ON INACTIVE LIST	W	27-24+
10/09	Giants		ON INACTIVE LIST	L	22-27
10/16	Jets		ON INACTIVE LIST	L	10-27
10/23	at Commanders		DID NOT PLAY (NON-INJURY)	L	21-23
10/30	at Bills		DID NOT PLAY (NON-INJURY)	L	17-27
11/06	at Lions		ON INACTIVE LIST	L	9-15
11/13	Cowboys		ON INACTIVE LIST	W	31-28+
11/17	Titans		ON INACTIVE LIST	L	17-27
11/27	at Eagles		ON INACTIVE LIST	L	33-40
12/04	at Bears		DID NOT PLAY (NON-INJURY)	W	28-19
12/19	Rams		DID NOT PLAY (NON-INJURY)	W	24-12
12/25	at Dolphins	Р		W	26-20
2022 TOT		1-0		7-8	
+ - Overtim	e				



Ht: 6-4 | Wt: 208 | Born: May 12, 1999 | NFL Games Played/Started: 12/9 | Acquired: D2-22

AT A GLANCE

- Finished his career at North Dakota State ranked No. 2 in school history (min. 50 rec.) in yards per reception (20.4 avg.) and yards per kickoff return (26.4 avg.), No. 8 in receiving yards (2,140) and No. 10 in receptions (105). Earned second-team All-America honors at wide receiver from The Associated Press as a senior in 2021 after leading the team
- 33
- with a career-high 43 cathes for a career-best 801 yards (18.6 avg.) and seven TDs. Earned first-team AP All-America recognition at kickoff returner as a junior in 2020 after averaging 33.8 yards on 10 kickoff returns. Was the only FCS player to register two kickoff return TDs (100, 94 yards) in 2020 as he tied the NDSU single-season and career records.
- Played for NDSU teams that won the FCS national championship in 2018, 2019 and 2021, with the Bison posting a 52-4 record during his four seasons
- Selected by the Packers in the second round (No. 34 overall) of the 2022 NFL Draft, becoming the highest-drafted WR out of North Dakota State (Stacy Robinson, No. 46 overall in 1985). His father, Tim, was drafted by the Packers in the sixth round of the 1993 NFL Draft and went on to play DB for the Kansas City Chiefs (1993-95), N.Y. Giants (1995) and Philadelphia Eagles (1997). »

Cherks (1993-95), N.Y. Grants (1995) and Phinadelphia Edgles (1997).
2022 SEASON: Has played in 12 games with nine starts and has posted 35 receptions for 496 yards (14.2 avg.) and seven TDs (No. 1 on the team)...ls tied for No. 1 in the NFL among rookies in TD catches and tied for No. 11 in the league among all players...Ranks No. 6 among rookies in the receiving yards...Ranks No. 6 among rookies in the receiving yards...Ranks No. 6 among rookies behind only Billy Howton (13 in 1952) and Max McGee (nine in 1954)...Is the first Green Bay rookie to post multiple TD receptions of 50-plus yards since Howton (six) in 1952...Aso has five carries for 68 yards (13.6 avg.) and two TDs...Is one of only three players in franchise history to post seven-plus receiving TDs and multipler ushing TDs in a season, joining Don Hutson (1941) and Johnny "Blood" McNally (1931)...Is yes the second NFL rookie to accomplish that feat (Chase Claypool, 2020)...Has been inactive (hamstring). for the other three contests...**At Minnesola (Sept. 11**): Started and played 40 snaps, the first rookie WR to start for the Packers in Week 1 since James Jones in 2007. Posted two receptions for 34 yards (17.0 avg.) and a 7-yard run...Vs. Chicago (Sept. 18): Appeared on 22 plays on offense and caught three passes for 9 yards (3.0 avg.)...**At Tamp Bay (Sept. 25)**: Inactive (hamstring)... No New England (Oct. 2): Posted his first NFL touchdown, scoring on a 15-yard run early in the second quarter. Appeared on 18 snaps and added an 8-yard reception...Vs. N.Y. Jets (Oct. 16): Inactive (hamstring)... At Washington (Oct. 23): Inactive (hamstring)....**At Buffalo (Oct. 30)**: Started and played six singe a concussion on his 12-yard reception on 31 sends (Nov. 3): Started and played 54 of 64 snaps, leading the earne in the single-game team rookie record for receiving yards and a career-best three TDs on four catches (26.8 avg.). Became the first Green Bay rookie to post 100-plus receiving yards and a career-best three TDs on four catches (26.8 avg.). matched McGee's mark for the most by a Green Bay rookie over a two-game span and were tied for the most by an NFL rookie over a two-game span since 2000 with Falcons WR Calvin Ridley (2018) and Giants WR Odell Beckham Jr. (2014)... At Philadelphia (Nov. 2017. Started and played 45 of 49 snaps, leading the team with a career-high 110 receiving yards and a TD on four receiving yards and a TD while adding a 46-yard rushing TD with 1:51 remaining that clinched the win. Became only the second rookie WR in NFL history to post 45adding a 46-yard rushing ID with 1:51 remaining that clinched the win. Became only the second rookle WR in NFL history to post 45-plus rushing yards, a rushing ID, 45-plus receiving yards and a receiving ID in a game (Jaeg Galloway on Nov. 12, 1995). His two TDs on the day gave him eight from scrimmage over his last four games, tied for the most over a four-game span by a rookie WR in NFL history (Moss, 1998). Became the first rookie in team history with seven TD catches over a four-game span and the first NFL rookie to do so since Beckham in 2014. Brought his streak of consecutive games with a TD catch to four, the second-longest streak by a rookie in team history behind Howton (five in 1952)... **Vs. L.A. Rams (Dec. 19)**: Started and played 62 of 71 snaps, hauling in four passes for 46 yards (11.5 avg.) and picking up a first down on three of the grabs...**At Miami (Dec. 25)**: Started and played 25 snaps, pacing the team with a career-high six receptions for 49 yards (8.2 avg.). Sustained a hip injury late in the first half that sidelined him for the remainder of the game.

CHRISTIAN WATSON'S NFL REGULAR-SEASON RUSHING/RECEIVING STATISTICS DATE TEAM NO AVG NO AVG Packers 12 9 496 14.2 63t 7 68 13.6 46t 2 35 5 NFL TOTALS 12 9 35 496 7 5 2 14.2 63t 68 13.6 46t

CHRISTIAN WATSON'S NFL REGULAR-SEASON RETURN STATISTICS

			KICKOF	F RETURNS	S				PUNT RET	JRNS		
DATE	TEAM	RET.	YDS.	AVG.	LG	TD	NO.	FC	YDS.	AVG.	LG	TD
2022	Packers	2	35	17.5	18	0	0	0	0	0.0	0	0
NFL T	OTALS	2	35	17.5	18	0	0	0	0	0.0	0	0

100-YAI	RD RECEIVING	GAMES (2): REC	GULAR-SEASON			
DATE	TEAM	NO.	YDS.	AVG.	LG	TD
11/13/22	COWBOYS	4	107	26.8	58t	3
11/27/22	at Eagles	4	110	27.5	63t	1

				REC	EIVING			RUSHING								
DATE	OPPONENT	P/S	NO.	YDS.	AVG.	LG	TD	NO.	YDS.	AVG.	LG	TD				
09/11	at Vikings	S	2	34	17.0	25	0	1	7	7.0	7	0				
09/18	Bears	Р	3	9	3.0	9	0	0	0	0.0	0	0				
09/25	at Buccaneers					ON	INACTI	VE LIST								
10/02	Patriots	Р	1	8	8.0	8	0	1	15	15.0	15t	1				
10/09	Giants	Р	1	1	1.0	1	0	1	-3	-3.0	-3	0				
10/16	Jets					ON	INACTI	VE LIST								
10/23	at Commanders		ON INACTIVE LIST ON INACTIVE LIST													
10/30	at Bills	S	1	12	12.0	12	0	0	0	0.0	0	0				
11/06	at Lions	S	2	24	12.0	18	0	0	0	0.0	0	0				
11/13	Cowboys	S	4	107	26.8	58t	3	0	0	0.0	0	0				
11/17	Titans	S	4	48	12.0	18	2	1	3	3.0	3	0				
11/27	at Eagles	S	4	110	27.5	63t	1	0	0	0.0	0	0				
12/04	at Bears	S	3	48	16.0	19	1	1	46	46.0	46t	1				
12/19	Rams	S	4	46	11.5	15	0	0	0	0.0	0	0				
12/25	at Dolphins	S	6	49	8.2	20	0	0	0	0.0	0	0				
2022 TOTALS		12-9	35	496	14.2	63t	7	5	68	13.6	46t	2				



Ht: 6-1 | Wt: 230 | Born: September 26, 1994 | NFL Games Played/Started: 89/27 | Acquired: FA-22 [PS-N0]

AT A GLANCE

- Was originally signed as an undrafted free agent by the Minnesota Vikings in 2017.
- » Spent the past offseason with the New Orleans Saints before being waived after training camp and was on the Saints' practice squad for the first four weeks of the season.
- In five seasons with the Vikings (2017-20), Philadelphia Eagles (2021) and Houston Texans (2021), appeared in 78 regular-33 season games with 27 starts and recorded 254 tackles (136 solo), eight sacks, four interceptions, nine passes defensed, a forced fumble and two fumble recoveries.
- On special teams, posted 26 tackles, a forced fumble, a fumble recovery, a blocked punt and a blocked extra point.
- » Has appeared in four postseason games with two starts, recording 13 tackles (nine solo), a OB hit and a special teams tackle.

2022 SEASON: Has played in 11 games, contributing on special teams and defense... Has recorded three tackles (two solo) and a sack on defense and is title for No. 2 on the team with 10 tackles on special teams. Was signed by Green Bay off the New Orleans Saints' practice squad on Oct. 4...Vs. N.Y. Giants (Oct. 9): Played on 13 special teams snaps in his Packers debut...Vs. N.Y. Jets Saints' practice squad on Oct. 4., Vs. N.Y. Giants (Oct. 9): Played on 13 special teams snaps in his Packers debut... Vs. N.Y. Jets (Oct. 16): Appeared on 17 special teams snaps and forced a 6-yard punt early in the second quarter after getting a piece of P Braden Mann's punt...At Washington (Oct. 23): Appeared on 19 special teams snaps...At Buffalo (Oct. 30): Saw his most significant action on defense as a Packer with LBs Quay Walker (ejected) and De'Vondre Campbell (knee) out of the game. Played 23 snaps and recorded three tackles (two solo) and a sack, pushing QB Josh Allen out of bounds for a 2-yard loss with 17 seconds left in the first half. Also appeared on 13 plays on special teams and posted a tackle...At Detroit (Nov. 6): Appeared on nine special teams snaps and led the team with a season-high three tackles...Vs. Dallas (Nov. 13): Appeared on 17 special teams snaps...Vs. Tennessee (Nov. 17): Appeared on 16 special teams snaps and recorded a tackle...At Philadelphia (Nov. 27): Appeared on 18 special teams snaps and posted a tackle...At Chicago (Dec. 4): Appeared on 15 special teams snaps and recorded a tackle....At while team snaps and recorded at teams snaps and posted a tackle...At Chicago (Dec. 4): Appeared on 15 special teams snaps and recorded a tackle....At Maimi (Dec. 25): Appeared on 15 special teams snaps and posted a tackle...At Chicago (Dec. 4): Appeared on 15 special teams snaps and recorded a tackle...At Miami (Dec. 25): Appeared on 15 special teams snaps and posted a tackle... snaps and registered a tackle.

ERIC WILSON'S NFL F	

							TAC	KLES				IN.	<u>rerc</u>	EPT	101	S							<u>ST</u>			MIS	C
YEAR	TEAM	GP	GS	TK	S	Α	TFL	YDS	SK	YDS	QBH	NO	YDS	LG	TD	PD	FF	FR	TD	YDS	ТΚ	S	A	FF	FR	S	A
2017	Vikings	16	0	0	0	0	0	0	0.0	0.0	0	0	0	0	0	0	0	0	0	0	8	5	3	1	0	0	0
2018	Vikings	16	4	32	23	9	4	18	2.0	13.0	5	0	0	0	0	0	0	0	0	0	10	8	2	0	0	0	0
2019	Vikings	16	6	57	32	25	6	28	3.0	24.0	5	0	0	0	0	0	0	0	0	0	5	4	1	0	1	0	0
2020	Vikings	16	15	121	62	59	8	36	3.0	14.5	9	3	23	16	0	8	1	2	0	7	1	0	1	0	0	0	0
2021	Eagles	7	2	43	18	25	1	3	0.0	0.0	1	1	7	7	0	1	0	0	0	0	0	0	0	0	0	0	0
2021	Texans	7	0	1	1	0	0	0	0.0	0.0	0	0	0	0	0	0	0	0	0	0	2	1	1	0	0	0	0
2021	TOTAL	14	2	44	19	25	1	3	0.0	0.0	1	1	7	7	0	1	0	0	0	0	2	1	1	0	0	0	0
2022	Packers	11	0	3	2	1	1	2	1.0	2.0	0	0	0	0	0	0	0	0	0	0	10	6	4	0	0	0	0
NFL T	OTALS	89	27	257	138	119	20	87	9.0	53.5	20	4	30	16	0	9	1	2	0	7	36	24	12	1	1	0	0

ERIC WILSON'S NFL POSTSEASON DEFENSIVE STATISTICS

					1	FACKL	.ES			IN	TERC	EPT	ION	IS							S 1	1		MI	SC
YEAR TEAM	GP	GS	ΤK	S	TFL	YDS	SK	YDS	QBH	NO	YDS	LG	TD	PD	FF	FR	TD	YDS	ТΚ	S	Α	FF	FR	S	Α
2017 Vikings	2	0	0	0 0	0 0	0	0.0	0.0	0	0	0	0	0	0	0	0	0	0	1	0	1	0	0	0	0
2019 Vikings	2	2	13	94	i 0	0	0.0	0.0	1	0	0	0	0	0	0	0	0	0	0	0	0	0	0	0	0
NFL TOTALS	4	2	13	94	1 0	0	0.0	0.0	1	0	0	0	0	0	0	0	0	0	1	0	1	0	0	0	0

SINGLE-GAME HIGHS: DEFENSIVE

Total Tackles	13 vs. Detroit Lions, Nov 08, 2020	Interceptions	1 vs. Kansas City Chiefs, Oct 03, 2021
Solo Tackles	12 vs. Chicago Bears, Dec 29, 2019 8 vs. Detroit Lions, Nov 08, 2020		1 vs. Detroit Lions, Nov 08, 2020 2 more at 1.
	7 vs. Chicago Bears, Dec 29, 2019	Interception Return Yards	16 vs. Detroit Lions, Nov 08, 2020
	1 more at 7.		7 vs. Kansas City Chiefs, Oct 03, 2021
Sacks	2.0 vs. Oakland Raiders, Sep 22, 2019		1 more at 7.
	1.0 at Buffalo Bills, Oct 30, 2022	Special Teams Tackles	3 at Detroit Lions, Nov 06, 2022
	5 more at 1.0.		2 at Chicago Bears, Dec 04, 2022
Passes Defensed	2 at New Orleans Saints, Dec 25, 2020		5 more at 2.
	1 vs. Kansas City Chiefs, Oct 03, 2021	Special Teams Forced Fumbles	1 vs. Cincinnati Bengals, Dec 17, 2017
	6 more at 1.	Special Teams Fumble Recoveries	1 vs. Denver Broncos, Nov 17, 2019
Forced Fumbles	1 vs. Green Bay Packers, Sep 13, 2020	Longest Opponent's Fumble Return	4 at Green Bay Packers, Nov 01, 2020
Fumble Recoveries	1 at Green Bay Packers, Nov 01, 2020		3 vs. Atlanta Falcons, Oct 18, 2020
	1 vs. Atlanta Falcons, Oct 18, 2020		
Tackles For Loss	3 at Detroit Lions, Dec 23, 2018		
	2 at Detroit Lions, Jan 03, 2021		
	3 more at 2.		



Ht: 6-3 | Wt: 304 | Born: March 31, 1998 | NFL Games Played/Started: 14/0 | Acquired: D1b-22

AT A GLANCE

- » Played in 49 games with 25 starts in four years at Georgia, recording 113 tackles (49 solo), five sacks, 70 QB pressures, 12
- Earned second-team All-America honors from The Associated Press, first-team All-SEC recognition from the coaches and second-team AP All-SEC honors in 2021. 33

- second-team AP AI-SEC honors in 2021.
 Was part of a Georgia defense that ranked No. 1 in the country in 2021 in points allowed (10.2 ppg), the top mark posted since Alabama (8.2 ppg) in 2011, and helped the Bulldogs win their first national championship since 1980.
 Selected by the Packers as the second of two picks in the first round (No. 28 overall), teaming with LB Quay Walker (No. 22 overall) to mark the first time the Packers drafted two players in the first round from the same school.
 Attended Towers High School (Decatur, Ga.) and earned Class 3A all-state honors as a senior in 2016 from the Atlanta Journal-Constitution and the Georgia Sportswriters Association.

2022 SEASON: Has appeared in 14 games and has been inactive for one contest... Has recorded 13 tackles (six solo), a half-sack, two defensive snaps, recording an assisted tackle and a QB hit. Also played two snaps on special teams.

DEVONTE WYATT'S NFL REGULAR-SEASON DEFENSIVE STATISTICS

	TACKLES INTERCEPTIONS															ST			MISC							
YEAR	TEAM	GP	GS	ΤK	S A	TFL	YDS	SK	YDS	QBH	NO	YDS	LG	TD	PD	FF	FR	TD	YDS	ΤK	S	Α	FF	FR	S	A
2022	Packers	14	0	13	67	0	0	0.5	1.5	2	0	0	0	0	1	0	0	0	0	0	0	0	0	0	0	0
NFL TO	DTALS	14	0	13	6 7	0	0	0.5	1.5	2	0	0	0	0	1	0	0	0	0	0	0	0	0	0	0	0

SINGLE-GAME HIGHS: DEFENSIVE

2 vs. Los Angeles Rams, Dec 19, 2022 Total Tackles 2 at Detroit Lions, Nov 06, 2022 1 more at 2 Solo Tackles 2 at Washington Commanders, Oct 23, 2022

1 at Philadelphia Eagles, Nov 27, 2022 ...2 more at 1

2022 GXG REGULAR SEASON (PACKERS)

DATE	OPPONENT	P/S	TK S A	SK	YDS	INT	PD	FF	FR
09/11	at Vikings	Р	101		0.0	0	0	0	0
09/18	Bears	Р	000	0.0	0.0	0	0	0	0
09/25	at Buccaneers	Р	000	0.0	0.0	0	0	0	0
10/02	Patriots	Р	110	0.0	0.0	0	0	0	0
10/09	Giants		0)n in	IACT	IVE I	IST	Г	
10/16	Jets	Р	000	0.0	0.0	0	0	0	0
10/23	at Commanders	Р	220	0.0	0.0	0	0	0	0
10/30	at Bills	Р	000	0.0	0.0	0	0	0	0
11/06	at Lions	Р	202		0.0	0	1	0	0
11/13	Cowboys	Р	110	0.0	0.0	0	0	0	0
11/17	Titans	Р		0.0	0.0	0	0	0	0
11/27	at Eagles	Р	110	0.0	0.0	0	0	0	0
12/04	at Bears	Р	101	0.0	0.0	0	0	0	0
12/19	Rams	Р	211	0.5	1.5	0	0	0	0
12/25		Р	101		0.0	0	0	0	0
2022 T	OTALS	14-0	1367	0.5	1.5	0	1	0	0

Sacks 0.5 vs. Los Angeles Bams, Dec 19, 2022